

11/13

11/15

11/19

11/22

11/26

11/27

11/28

12/2

12/6 12/11

12/19

12/22

12/31

1/4

1/10

1/13

1/16

1/20

1/24

1/28

1/31

2/4

2/7

2/11

2/15

2/18

2/21

2/24

2/27

3/3

3/4

3/17

-- ŴNIT

1/7

Bradley

Rutgers

at Nebraska

at Michigan

Penn State

at Purdue

Michigan

at Indiana

Purdue

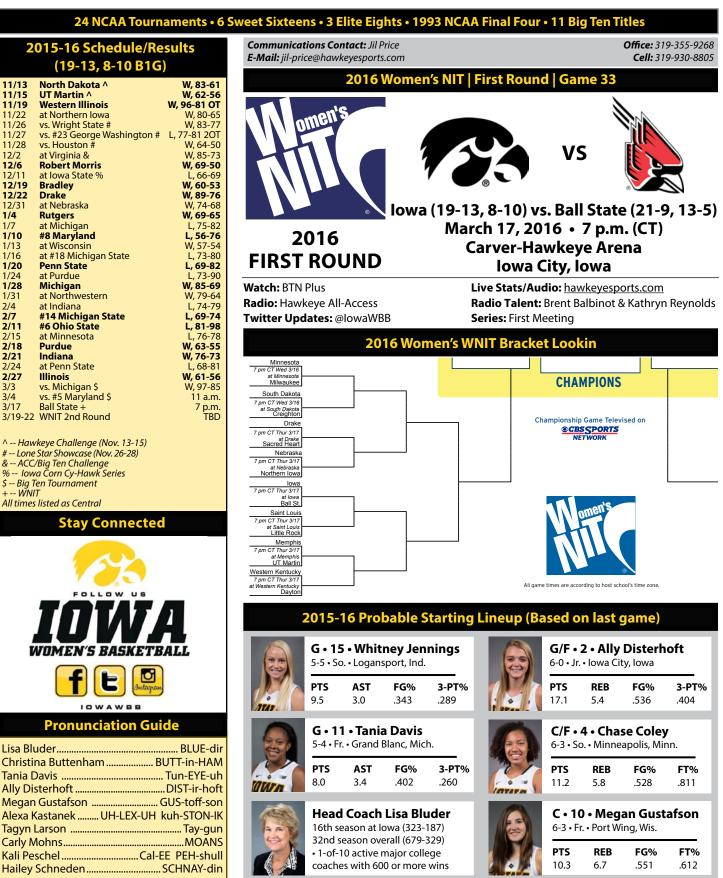
Indiana

Illinois

Ball State

Drake

### **@IowaWBB** Notes



### **Inside the Numbers**

	IOWA	OPP
Scoring Average	73.2	71.1
Scoring Defense	71.1	
Scoring Margin	+2.1	
FG%	.453	.421
FG% Defense	.421	
FT%	.732	.697
3-PT FG%	.327	.331
3-PT FG% Defense	.331	
Rebound Margin	+1.2	
Assists Per Game	16.1	14.5
Turnovers Per Game	16.1	13.6
Turnover Margin	-2.5	
Steals Per Game	6.1	8.6
Blocks Per Game	4.7	3.7

Iowa Athletic Communications

S300 Carver-Hawkeye Arena Iowa City, Iowa 52242 Phone: 319-335-9411 Fax: 319-335-9417

hawkeyesports.com iowawbb.com

WBB Contact: Jil Price Cell: 319-930-8805 Office: 319-335-9268 Email: jil-price@hawkeyesports.com

#### How Many Times a Hawkeye Player...

Scored 20 or More Points
Ally Disterhoft
Chase Coley5
Alexa Kastanek4
Megan Gustafson2
Whitney Jennings1
Scored 15 or More Points
Ally Disterhoft
Chase Coley
Megan Gustafson8
Alexa Kastanek
Whitney Jennings
Tania Davis
Kali Peschel1
Grabbed 10 or More Rebounds
Megan Gustafson8
Chase Coley6
Kali Peschel
Ally Disterhoft1
Grabbed 7 or More Rebounds
Megan Gustafson16
Ally Disterhoft10
Chase Coley10
Kali Peschel
Whitney Jennings2 Alexa Kastanek
Alexa Kastanek
Dished Out 5 or More Assists
Tania Davis9
Ally Disterhoft6
Whitney Jennings6
Alexa Kastanek
Chase Coley2
Posted a Double-Double
Megan Gustafson8
Chase Coley
Tania Davis1
Ally Disterhoft1
Kali Peschel1
Recorded 3 or More Steals
Tania Davis5
Ally Disterhoft2
Whitney Jennings2
Alexa Kastanek
Chase Coley1
Blocked 3 or More Shots
Megan Gustafson9
Chase Coley4
Ally Disterhoft2

2015-16 Margin of Victory/Defeat												
Points	1	2	3	4	5	6	7	8	9	10-1	4 15-1	1 <b>9 20+</b> 1
Wins	0	0	2	1	1	3	1	1	0	4	5	1
Losses	0	1	1	1	2	0	2	0	0	2	2	2

#### WNIT MATCHUP

The University of Iowa women's basketball team hosts Ball State in the 2016 Women's NIT First Round Thursday, March 17 at 7 p.m. (CT) inside Carver-Hawkeye Arena. The winner will advance to play either Little Rock or Saint Louis in the WNIT Second Round. Date, time, and location will be announced at a later date.

#### TICKET INFORMATION

 Tickets for Thursday's WNIT First Round contest are on sale now through the UI Athletics Ticket Office. To order, call 1-800-IA-HAWKS or visit <u>hawkeyesports.com</u>.

• Fans can also purchase tickets in person between 9 a.m. to 5 p.m. (CT) at the UI Athletics Ticket Office, located inside the main entrance of Carver-Hawkeye Arena.

• Tickets are free for UI students, \$12 for adults, and \$8 for youth (18 and under).

#### GAME COVERAGE

• Fans can watch the game live on BTN Plus available online at <u>btn2go.com</u>.

• Audio of the contest is also available through Hawkeye All-Access. Brent Balbinot (play-by-play) and Kathryn Reynolds (color) will call the action.

• Balbinot is in his 12th year as lowa's play-by-play voice, while Reynolds is in her first providing analysis.

• Reynolds, a member of the famous Core Four and team captain for the Hawkeyes in 2014-15, is pursuing a law degree at the University of Iowa.

• Links to video, audio, and live stats are available on the women's basketball schedule page at <u>hawkeyesports.</u> com.

#### POSTSEASON NOTABLES

• Iowa has made nine consecutive postseason appearances (8 NCAA Tournaments, 1 WNIT).

• The Hawkeyes have made a postseason tournament appearance in 15 of head coach Lisa Bluder's 16 seasons at

the helm of the program, appearing in the NCAA Tournament 12 times and the WNIT three times (2003, 2005, 2016). • Iowa is 7-2 all-time in the WNIT and 3-0 in games played in Iowa City.

- The Hawkeyes have advanced to the quarterfinals in every WNIT appearance.
- In its most recent WNIT appearance in 2005, Iowa advanced to the semifinal round where it lost to Missouri

State, 89-80, in Springfield, Missouri. The Hawkeyes defeated Creighton, 67-52, in the first round, Nebraska, 71-67, in the second round, and Arkansas State, 66-52, in the quarterfinals.

• Iowa is one of six Big Ten Conference teams (Minnesota, Michigan, Nebraska, Northwestern, Rutgers) and one of three teams from Iowa (Drake, UNI) to be included in the WNIT field of 64.

#### **BALL STATE RUNDOWN**

• The Hawkeyes and Cardinals are meeting for the first time Thursday.

• Ball State (21-9, 13-5) finished runner-up in the West Division of the Mid-American Conference.

		2015-16 Roster						
No.	Name	Yr.	Ht.	Pos.	Hometown (High School)			
1	Alexa Kastanek	Jr.	5-10	G	Lincoln, Neb. (Southeast)			
2	Ally Disterhoft	Jr.	6-0	G/F	lowa City, lowa (West)			
3	Claire Till	Sr.	6-0	F	Dubuque, Iowa (Wahlert)			
4	Chase Coley	So.	6-3	F/C	Minneapolis, Minn. (Washburn)			
10	Megan Gustafson	Fr.	6-3	F/C	Port Wing, Wis. (South Shore)			
11	Tania Davis	Fr.	5-4	G	Grand Blanc, Mich. (Goodrich)			
15	Whitney Jennings	So.	5-5	G	Logansport, Ind. (Logansport)			
21	Hannah Stewart	Fr.	6-2	F	Minot, N.D. (Bishop Ryan Catholic)			
23	Christina Buttenham	So.	6-0	F	Hamilton, Ontario, Canada (St. Mary Catholic)			
24	Tagyn Larson	Fr.	6-2	F	Sioux Falls, S.D. (Roosevelt)			
25	Kali Peschel	Sr.	6-1	F	Sauk Centre, Minn. (Sauk Centre)			
34	Carly Mohns	So.	6-1	F	Brodhead, Wis. (Brodhead)			
40	Hailey Schneden	Jr.	6-2	F	Davenport, Iowa (Assumption)			
45	Nicole Smith	Sr.	6-4	С	Rockton, III. (Hononegah)			

Head Coach: Lisa Bluder (16th year -- Northern Iowa, 1983) Associate Head Coach: Jan Jensen (16th year -- Drake, 1991) Assistant Coaches: Jenni Fitzgerald (16th year -- Drake, 1990), Lacey Goldwire (3rd year -- Oklahoma State, 2010) Director of Basketball Operations: Abby Emmert (7th year -- Iowa, 2008)



### 2015-16 Team Captains

#### lowa co-captains are senior Kali Peschel and junior Ally Disterhoft.

• The Cardinals entered their conference tournament as the No. 3 seed and fell in the quarterfinals to the No. 6 seed Eastern Michigan, 67-53.

• Senior Nathalie Fontaine leads Ball State. She is a three-time All-MAC first team selection and was named MAC Player of the Year. The forward averages a double-double with 20.7 points and 10.2 rebounds per game.

• Junior Jill Morrison was named to the All-MAC third team for the second consecutive year. She averages 10.4 points and 4.1 rebounds per contest.

• Freshman Carmen Grande was named to the All-Freshman Team. She started all 30 games, dished out a team-high 151 assists (5.0 per game), and led the team in steals with 53 this season (1.8).

• As a team, Ball State averages 69.0 points and 40.5 rebounds per contest.

• Four Cardinals average double figures in scoring, including Fontaine (20.7), Moriah Monaco (10.9), Morrison (10.4), and Renee Bennett (10.1).

• The Hawkeyes and Cardinals had one common opponent this season in Purdue. Ball State fell at Purdue, 73-63, on Dec. 13, while Iowa split with the Boilermakers with a 90-73 loss on the road and a 63-55 win at home.

#### **B1G TOURNAMENT REVIEW**

• The No. 9 seed Hawkeyes matched Big Ten Tournament records with 28 assists, 37 field goals, and 12 blocked shots in their opening win over No. 8 seed Michigan, 97-85.

• Iowa's .667 three-point field goal percentage ties the third-best percentage in Big Ten Tournament history.

• The team's 97 points scored against Michigan is tied for the third-highest total in tournament history.

• The Hawkeyes' .607 field goal percentage is the fourth-best percentage in tournament history.

• Sophomore Chase Coley posted the third-highest block total (6), freshman Tania Davis dished out the eighth-highest assist total (10), and sophomore Whitney Jennings recorded the ninth-highest steal total (9) in tournament history.

 Freshman Megan Gustafson posted her eighth double-double (25 points, 10 rebounds), while Coley recorded her sixth career double-double (20 points, 10 rebounds) in the contest.

• Freshman Tania Davis compiled the first double-double of her career with 10 points and 10 assists. The last Hawkeye to distribute 10 or more assists in a Big Ten Tournament game is Samantha Logic (11 vs. Purdue in 2014).

• The Hawkeyes exited the tournament with a 75-55 loss to No. 1 seed and fifthranked Maryland. The Terrapins went on to win the Big Ten Tournament Championship for the second consecutive season to secure the automatic NCAA Tournament bid.

#### **DOUBLE-DOUBLE MACHINE**

• In the last 12 games, freshman Megan Gustafson has posted eight double-doubles, the first of her career.

• The stretch began with three consecutive double-doubles against Michigan (12 rebounds, 10 points) on Jan. 28, at Northwestern (15 points, 13 rebounds) on Jan. 31, and at Indiana (12 points, 10 rebounds).

• After recording eight rebounds and seven points against Michigan State on Feb. 7, Gustafson returned to her double-double ways with 13 points and 11 rebounds against Ohio State on Feb. 11.

• The Port Wing, Wisconsin, native secured her fifth double-double at Minnesota on Feb. 15, tallying 14 points and a career-high 19 boards. The last player to record more than 17 rebounds in a game was Samantha Logic (vs. Drake on Dec. 21, 2013). The Iowa record for rebounds in a game is 26 (Jerica Watson vs. Creighton on Dec. 15, 2001).

• After a two-game break, Gustafson secured a double-double with 15 points and a team-high 11 rebounds at Penn State on Feb. 24.

• Gustafson ended the regular season with a double-double, tallying a team-high 16 points and 10 rebounds against Illinois on Feb. 27.

• Gustafson made her Big Ten Tournament debut with her eighth double-double (25 points, 10 rebounds) against Michigan on March 3.

### **Head Coach Lisa Bluder**

Lisa Bluder (pronounced BLUE-dir), the all-time winningest coach in program history, is in her 16th season as head coach at the University of Iowa and her 32nd season as a college head coach.

Under her direction, the Hawkeyes have advanced to 15 postseason appearances (12 NCAA and three WNIT) in 16 seasons, including NCAA Tournament berths in eight of the last nine seasons.



Bluder, the 2015 Carol Eckman Award winner, has posted a 323-187 (.633) record at lowa and her career record stands

at 679-329 (.674). Bluder surpassed Hall of Famer C. Vivian Stringer (269 wins) as the all-time winningest coach in program history on Feb. 10, 2014, as the Hawkeyes defeated Northwestern, 90-84.

Bluder, 1-of-10 active major college coaches with 600 or more wins, is a three-time Big Ten Coach of the Year (2001, 2008 and 2010) and two-time WBCA Regional Coach of the Year (2001 and 2008). She has guided lowa to a winning record in 15 of her 16 years at lowa, including 11 upper-division finishes in the challenging Big Ten Conference. Bluder, who ranks fourth among Big Ten coaches all-time in league victories (161), has led lowa to nine 20-win seasons in her 15 years, including seven of the last eight years.

Bluder has coached numerous players to different awards in her 15 years in lowa City. She has mentored 19 players to 47 All-Big Ten honors, including 12 first team picks, 16 second, 11 third and eight honorable mention selections. She has also had two Big Ten Freshman of the Year award winners, two Big Ten Sixth Player of the Year recipients, eight members of the Big Ten All-Freshman team and three players named to the Big Ten All-Defensive team, with Kachine Alexander earning the honor twice.

Five players during Bluder's tenure have earned a total of seven Women's Basketball Coaches Association (WBCA) all-region team accolades and six players have earned a total of 11 honorable mention All-America honors. Bluder coached her first consensus All-American in Samantha Logic, who earned the honor after being named a WBCA Division I Coaches All-American, USBWA All-American, ESPN Second Team All-American, and Third Team Associated Press All-American.

With Bluder on the lowa sidelines, student-athletes have been named Academic All-Big Ten 75 times, including a program-best eight honorees in 2011 and 2012. The 75 honorees equal the third-highest total in the Big Ten during the last 15 years. Bluder has also mentored three Academic All-Americans in Ally Disterhoft (2015, 2016), Logic (2015), and Lindsey Meder (2001, 2002).

In her 10 years at Drake, Bluder brought great success and tradition to the Bulldog program and established herself as one of the top coaches in the country. She led Drake to five 20plus win seasons in her last six years, including five postseason appearances. She guided the Bulldogs to eight Missouri Valley Conference Tournament appearances, reaching the semifinals six times and winning the tournament four times. Bluder was also named the Conference Coach of the Year three times at Drake.

Bluder began her coaching career at St. Ambrose, where she coached six successful seasons, building the Bees into a NAIA powerhouse. During her tenure at St. Ambrose, Bluder guided the Bees to four straight national tournaments, including two consecutive Final Four appearances. The 1990 St. Ambrose team was ranked No. 1 and Bluder was named the NAIA Converse Coach of the Year.

A graduate of Linn-Mar High School in Marion, Iowa, Bluder was a three-year starter at Northern Iowa. She graduated from UNI in 1983 with a bachelor's degree in marketing.

> Career Coaching Record: 679-329 (.674) Record at St. Ambrose: 169-36 (.824) Record at Drake: 187-106 (.638) Conference record at Drake: 116-60 (.659) Record at Iowa: 323-187 (.633) Conference record at Iowa: 161-106 (.603)



#### **Big Ten Standings**

<u>Team</u>	<u>Big Ten</u>	<u>Pct.</u>	<u>Overall</u>	Pct.
Maryland	16-2	.889	30-3	.909
Ohio State	15-3	.833	24-7	.774
Michigan Stat	te 13-5	.722	24-8	.750
Indiana	12-6	.667	20-11	.645
Minnesota	11-7	.611	19-11	.633
Purdue	10-8	.556	20-11	.645
Nebraska	9-9	.500	18-12	.600
Michigan	9-9	.500	17-13	.567
IOWA	8-10	.444	19-13	.594
Rutgers	8-10	.444	18-14	.563
Penn State	6-12	.333	12-19	.387
Northwesterr	n 4-14	.222	18-16	.529
Wisconsin	3-15	.167	7-22	.241
Illinois	2-16	.111	9-21	.300

### Big Ten Teams in the Postseason

2016 NCAA Tournament: Maryland, Ohio State, Michigan State, Indiana, Purdue

2016 Women's NIT: Iowa, Minnesota, Nebraska, Michigan, Rutgers, Northwestern



### **National Rankings**

Ass	ociated Press Poll	USA TODAY Coaches Po		
Mar	ch 15 - Postseason	Mar	ch 1 - Week 17	
1.	UConn (32) 800	1.	UConn (32)800	
2.	Notre Dame753	2.	South Carolina75	
3.	South Carolina 747	3.	Notre Dame746	
4.	Baylor707	4.	Baylor706	
5.	Maryland672	5.	Maryland668	
6.	Oregon State635	6.	Louisville 590	
7.	Texas595	7.	Texas 57	
8.	Louisville568	8.	Oregon State 552	
9.	Ohio State 504	9.	Ohio State530	
10.	UCLA475	10.	Florida State490	
11.	Arizona State443	11.	Arizona State 484	
12.	Kentucky433	12.	Stanford462	
13.	Stanford	13.	Kentucky43	
14.	Syracuse	14.	UCLA	
15.	Mississippi State 376	15.	Texas A&M 375	
16.	Michigan State342	16.	Mississippi State 326	
17.	Florida State311	17.	Syracuse280	
18.	Texas A&M268	18.	DePaul25	
19.	Miami233	19.	Michigan State22	
20.	DePaul168	20.	South Florida 19	
21.	South Florida 151	21.	Miami (FL)176	
22.	Colorado State 135	22.	Oklahoma102	
23.	West Virginia 120	23.	Colorado State 72	
24.	Oklahoma 73	24.	Florida4	
25.	Florida	25.	UTEP 38	

#### AWARDS SEASON

• Three Hawkeyes were honored with Big Ten Conference awards on Feb. 29.

• Junior Ally Disterhoft garnered second team All-Big Ten accolades by coaches and media for the second consecutive season and received Iowa's Sportsmanship Award. The preseason All-Big Ten pick by coaches has scored in double figures in every game this season and in 77 of her 83 consecutive starts.

• Disterhoft, who was named to the Big Ten Player of the Week Honor Roll twice in the regular season, leads the Hawkeyes in scoring, averaging 17.1 points per game.

• Freshmen Tania Davis and Megan Gustafson were named to the Big Ten All-Freshman Team. It is the fifth time in 15 years that a conference team has had two players named to the Big Ten All-Freshman Team and the first time since 2008 when Ohio State accomplished the feat (Kalisha Keane, Brittney Thomas).

• Davis is one of two Big Ten freshmen to lead her team in assists per game (3.4) and average at least one steal per game (1.1) this season. She has dished out 110 assists through 32 games played, the second-highest total recorded by a freshman at lowa. Samantha Logic holds the record for assists in a freshman season at lowa with 136.

• The point guard has paced the Hawkeyes in assists in 10 games, dishing out five or more in nine contests. Davis posted a career-high 10 assists against Michigan in the Big Ten Tournament on March 3.

• Gustafson is the only freshman and one of three players in the conference overall to lead her team in field goal percentage (.551), rebounds (213), and blocks (55) this season. She recorded eight double-doubles in the last 12 games and earned lowa's first Big Ten Freshman of the Week since 2012 on Feb. 22.

• The center has blocked 55 shots, the third-highest total recorded by a freshman in lowa history. Morgan Johnson holds the record for blocks in a freshman season with 79, followed by Tangela Smith who tallied 73. Gustafson has posted three or more stuffs in nine games, including a career-high five at Virginia on Dec. 2. She has led lowa in rebounding in 16 games, including 11 of the last 12 games.

#### **ACADEMIC ALL-AMERICA OF THE YEAR**

• Junior Ally Disterhoft was named Academic All-America of the Year for Division I women's basketball and a CoSIDA first team Academic All-America on March 3.

• She is the only junior to earn first team Academic All-America recognition and owns the top GPA (4.03) of all Academic All-Americans this year.

• The lowa City, lowa, native was the only sophomore to earn Academic All-America honors (third team) in 2015.

• Fellow Hawkeye Jarrod Uthoff earned the Academic All-America of the Year honor for men's Division I basketball. It is the first time players from the same institution were recognized for the award in the same year.

#### **BIG DIFFERENCE**

• Since altering the lineup to include freshman Megan Gustafson and sophomore Chase Coley, the Hawkeyes have seen an increase in production offensively.

• In the last 13 games, lowa has had four players average double figures in scoring rather than three in the previous 19 games. Leading the pack is junior Ally Disterhoft (18.1), followed by Gustafson (13.0), Coley (12.5), and sophomore Whitney Jennings (10.7). Freshman Tania Davis is just shy of double figures, averaging 9.8 points per game.

• Gustafson has seen her rebounds per game average spike from 4.8 to 9.4 in the last 13 games, while Coley has made the jump from 5.0 to 7.0.

• The 6-3 duo accounts for 47 percent of the team's rebounding effort and 35 percent of Iowa's offensive production.

#### FUN FACTS

• lowa recorded its first victory without making a three-pointer (0-for-5) in 18 years against Purdue on Feb. 18. The last win in program history without a three-pointer was against Ohio State in the opening round of the Big Ten Tournament on Feb. 28, 1998. The Hawkeyes went 0-for-2 in three-point field goal attempts and recorded a 72-54 win.

• The Hawkeyes were a perfect 16-for-16 at the free throw line at Minnesota on Feb. 15. A perfect performance at the charity stripe has only happened six times in program history, most recently on Feb. 21, 2015 against Ohio State (13-for-13).

• lowa is one of just two teams (Northwestern) to outrebound Maryland this season. The Hawkeyes recorded 38 rebounds to the Terrapins' 37 on Jan. 10 inside Carver-Hawkeye Arena.

#### HAWKEYE FRESHMEN REPORT

• Freshman Megan Gustafson leads all Big Ten freshmen in blocks with 55. Gustafson is one of two freshmen to lead her team in blocks this year (Hallie Thome, Michigan – 37 blocks).

• Gustafson leads league freshmen in blocks per game (1.7), is second in rebounding (213), and fourth in scoring (330). She is one of two freshmen in the conference who lead their team in rebounds.

Gustafson has blocked three or more shots in nine of her 32 career games.

• Freshman Tania Davis is one of two Big Ten freshmen who lead their team in the assists category. She has distributed 110 this season, bested only by Penn State's Teniya Page (127). Davis is only the second freshman in Iowa women's basketball history to dish out more than 100 assists (Samantha Logic - 136).

• Davis is second among Big Ten freshmen in steals (35) behind Page (37) and sixth in scoring (256). She has dished out five or more assists in nine of her 32 games played.

#### CALL ON ME

 Junior Ally Disterhoft, a Second Team All-Big Ten honoree for the second year in a row and preseason All-Big Ten selection by league coaches, has been a consistent force for the Hawkeyes all season.

• Disterhoft, who averages 36.5 minutes per contest, is third in the conference and 13th nationally with 1,169 minutes played this season.

• The 6-0 forward paces lowa in points per game (17.1), and is third in rebounds per game (5.4), assists per game (2.7), and steals per game (0.9).

• She has scored double figures in every game of the season and in 77 of her 83 career starts.

• The lowa City, lowa, native has led lowa in scoring in 15 of 32 games this season, scoring 20 points or more in 10 contests.

• Disterhoft owns a .536 field goal percentage, a .404 three-point field goal percentage, and a .722 free throw percentage.

#### MOVING UP THE CHARTS

• Junior Ally Disterhoft is 11th all-time in scoring (1,523 career points), 13th all-time in three-point field goals made (113), and 18th all-time in rebounding (602 career rebounds) in Iowa women's basketball history.

• Disterhoft, who has played in every game of her Hawkeye career with 83 consecutive starts, has scored double figures in every game this year and in 77 of her 83 career starts. She is the third-highest scoring junior in program history with 546 points this season. The record for points in a junior season is 564 (Michelle Edwards, 1986-87).

• Megan Gustafson has compiled 55 blocks through 32 games played this season, which is third on the all-time freshman list at Iowa. The program record of 79 stuffs was set by Morgan Johnson in 2009-10. Gustafson averages a team-leading 1.7 blocks per contest and has compiled three or more stuffs in nine games this season.

• Gustafson owns the sixth-highest rebound total of all freshmen in program history with 213 boards. The record for most rebounds in a freshman season is 252 (Krista Vande-Venter, 2004-05).

• Alexa Kastanek has netted 56 three-point field goals so far in her junior campaign, which is fourth in her class in program history. The record for three-pointers made in a junior season is 97 (Melissa Dixon, 2013-14).

• Tania Davis is the second-highest rated freshman passer in program history with 110 assists. The record for assists in a freshman season is 136 (Samantha Logic, 2011-12).

#### SHARP SHOOTING HAWKEYES ADVANCE

No. 9 seed lowa defeated No. 8 seed Michigan, 97-85, in Big Ten Tournament action on March 3.

• The Hawkeyes had three players with double-doubles for the first time this year, including freshman Megan Gustafson (25 points, 10 rebounds), sophomore Chase Coley (20 points, 10 rebounds), and freshman Tania Davis (10 points, 10 assists).

 Iowa scored a season-high 97 points. The squad shot a season-best 60.7 percent from the field and a season-high 66.7 percent from three-point range.

 lowa posted a season-high 12 blocks. Coley led the way, setting a career-high with six stuffs. She ranks third all-time for blocked shots in a single game of the Big Ten Tournament.

• The Hawkeyes scored 52 points in the first half for their best offensive half of the season. In the second quarter alone, lowa netted 31 points, the highest point total in a quarter this year.

• Several Hawkeyes set career-highs in the contest, including junior Ally Disterhoft (4 three-point field goals, 3 blocks), Coley (6 assists, 6 blocks), Gustafson (25 points), Davis (10 assists), and sophomore Whitney Jennings (6 steals).

#### SENIOR SALUTE

 The Hawkeyes sent seniors Kali Peschel, Nicole Smith, and Claire Till out of Carver-Hawkeye Arena with a 61-56 victory over Illinois on Feb. 27.

• Iowa outrebounded Illinois, 44-31, and shot 42.1 percent from the floor to record the win.

• Freshman Megan Gustafson led lowa with 16 points and 10 rebounds for her seventh career double-double. She sunk 8-of-11 field goal attempts and posted a pair of blocks.

• Joining her in double figures were sophomore Whitney Jennings (14), junior Ally Disterhoft (13), and sophomore Chase Coley (10). Coley added four blocks to her line to match her career-high.

### 2016 Recruiting Class

Bre Cera (Mukwonago, Wisconsin), Makenzie Meyer (Mason City, Iowa), Amanda Ollinger (Cedar Rapids, Iowa), and Alexis Sevillian (Goodrich, Michigan) have inked National Letters of Intent to play basketball at the University of Iowa, UI head coach Lisa Bluder announced on Nov. 11. The class of four is ranked 18th nationally by Blue Star Basketball.

"We are excited about our 2016 recruiting class," Bluder said. "We have signed four tremendous athletes that also succeed academically and are all-around great young women. They will be wonderful additions to our Hawkeye family."

Cera, a 5-10 guard from Mukwonago High School in Mukwonago, Wisconsin, is a Blue Star Basketball Top 300 recruit, ranking as the 83rd-best prospect nationally.

The two-time first team all-state honoree has helped Mukwonago to a trio of top three conference finishes in her high school career, including a conference championship in the 2012-13 season. Cera guided her team to a state runner-up finish that year as a freshman, a semifinal appearance at state as a sophomore, and a regional berth as a junior. The two-time team captain has been named first team all-conference, first team all-area, and first team all-county in consecutive seasons.

Cera became Mukwonago's all-time leading scorer in February of her junior season. She averaged 17 points, five rebounds, three assists, and two steals per game that year. As a sophomore, Cera surpassed the 1,000 career points mark, was named Milwaukee Journal-Sentinel prep athlete of the week, and averaged 14 points, four rebounds, three assists, and two steals per game. She also owns the school record for points in a game with 37.

"Bre is a terrific defensive player, a hard worker, and unbelievable competitor," Bluder said. "She makes her presence known on both ends of the court. Bre is a great athlete who has the versatility to play a variety of positions on the floor."

Meyer, a 5-10 guard from Mason City High School in Mason City, Iowa, is an ESPN HoopGurlz Top 100 recruit, ranking as the 83rd-best prospect nationally and the 23rd-best point guard.

The two-year captain, only the fifth player in Mason City history to join the 1,000 career point club, helped her team to state quarterfinals in 2015 and semifinals in 2013 at the 5A level, and a trio of conference co-championships. As a junior, Meyer averaged 20.5 points, 6.8 rebounds, 3.2 assists, and 2.3 steals per game. She was named first team all-conference, first team all-district, first team all-state, and to the Sports Spotlight Iowa High School Girls Basketball All State Team.

Meyer, the school record holder for points scored in a game with 36, gamered first team all-district, first team all-state, and Mason City Globe Gazette Player of the Year honors as a sophomore. The National Honors Society member also excels academically, earning Principle List and academic all-conference recognition.

"Makenzie has the opportunity to play the point or the off guard for us," Bluder said. "She controls the tempo, but also has a scorer's mentality. Makenzie was our first commitment from this class and got the ball rolling for us. She is a great player who has consistently competed at the highest level, not only within the state of lowa, but nationally. We are excited to have another native lowan in Makenzie."

Ollinger, a 6-1 forward from Linn-Mar High School in Cedar Rapids, Iowa, is an ESPN HoopGurlz Top 100 recruit, ranking as the 90th-best player overall and 18th-best forward.

The two-time second team all-state and three-time all-metro and all-conference honoree most recently helped Linn-Mar to a runner-up conference finish, averaging 12.3 points, 4.8 rebounds, and 1.1 blocks per game as a junior. She also earned the team's top free throw percentage award, and is only the second player in program history to net six three-pointers in a game (joining Linn-Mar and Hawkeye women's basketball alum Jaime Printy).

As a sophomore, Ollinger averaged 18.6 points, 7.2 rebounds, and 2.3 blocks per game. She is also a standout volleyball player, who led the state in kills, kills per set, and kills in a season at the 5A level. The two-time team captain is a two-time all-state volleyball honoree.

"She is an all-around athlete that can play either forward position for us," Bluder said. "Amanda is an excellent rebounder, but can also nail the open three. She runs the floor so well for a player her size and will beat people guarding her down the court or off the bounce. It's great to have another lowa player on our roster, especially one from so close to lowa City."

Sevillian, a 5-6 guard from Goodrich High School in Goodrich, Michigan, is a Blue Star Basketball Top 300 recruit, ranking as the 91st-best prospect nationally. She has a familiar face on the Hawkeye roster in freshman Tania Davis, also a Goodrich graduate.

The two-time all-state, all-area, and all-conference honoree has guided Goodrich to three consecutive conference championships, two district and regional championships, and a state championship in 2013. As a junior, Sevillian started every game, registered 422 points, 94 rebounds, 62 steals, and 60 assists, and led her team to state semifinals and a 23-2 final record. She tallied 304 points in her sophomore season, helping Goodrich to a 22-3 mark.

Sevillian, a preseason all-state and Miss Michigan Basketball candidate, is a National Honor Society member. She also excels in track and field and was named an All-American in the shot put after placing third nationally in the event.

"Alexis is a great defensive player, who can also shoot the three. She has a tremendous work ethic and competes all the time. Her older sister, Keke, currently plays basketball at Penn State, so she knows Big Ten basketball."

Name	Pos.	Ht.	Hometown
Bre Cera	G	5-10	Mukwonago, Wisconsin
Makenzie Meyer	G	5-10	Mason City, Iowa
Amanda Ollinger	F	6-1	Cedar Rapids, Iowa
Alexis Sevillian	G	5-6	Goodrich, Michigan



### Career Scoring in lowa History

Rank NoPlayer Years
3
41821Michelle Edwards
5
6
7 1606 Toni Foster 89-93
8
9
10 1546 Samantha Logic 12-15
11 1523Ally Disterhoft 14-present
12 1483 Kamille Wahlin 09-12
13 1480 Melissa Dixon 12-15
14 1455 Kristi Smith 05-09
15 1439Megan Skouby
16 1353 Bethany Doolittle 12-15

### Career Rebounding in Iowa History

Rank.	. No	Player	Years
15	650	Bethany Doolittle	.12-15
16	615	Kachine Alexander	.08-11
17	614	Lynn Kennedy	.83-87
18	.602	Ally Disterhoft 14-pi	resent
19	570	Johanna Solverson02	-05, 08
20	564	Necole Tunsil	.90-94
21	561	Kelly Krei	.09-12
22	536	Kim Howard	.78-82

### Career 3-Pointers Made

### in Iowa History

Rank No	.Player	Years
9138	.Kristi Faulkner	01-04
10 125	.Johanna Solverson02-	05, 08
11118	.Nadine Domond	94-98
12 116	.Crystal Smith	02-06
13 113	.Ally Disterhoft14-pr	esent
14 108	.Jenna Armstrong	01-05
1597	.Franthea Price	87-90

### Freshmen Block Totals in Iowa History

Ranl	«No	Player	Year
1	79	Morgan Johnson	90-10
2	73	Tangela Smith	
3	55	Megan Gustafson	15-16
4	47	Megan Skouby	05-06
5	22	Jennie Lillis	00-01
6	19	Bethany Doolittle	11-12
7	18	Toni Foster	

#### **1ST TIME FRESHMAN OF THE WEEK**

• Megan Gustafson earned Big Ten Freshman of the Week recognition on Feb. 22. It is the first conference honor of her career and first freshman of the week accolade for Iowa since Feb. 28, 2012 (Samantha Logic).

• The center averaged a double-double with 14 points and 10.7 rebounds per game to guide lowa to a 2-1 record. She shot .563 from the field and averaged 3.3 blocks per contest in the three-game stretch.

• Gustafson recorded a career-high 19 rebounds at Minnesota on Feb. 15, the highest rebounding total in a single game in Iowa women's basketball history since Feb. 16 2012 (Samantha Logic, 18 rebounds, at Michigan). She added 14 points, netting 6-of-12 field goal attempts, to secure her fifth career double-double in a six-game stretch.

• The Port Wing, Wisconsin, native poured in 18 points and led the team for the seventh straight game with seven rebounds against Purdue on Feb. 18. She also recorded a team-high four blocks and shot .778 from the field to lead the Hawkeyes to victory.

• In Iowa's third game in seven days, Gustafson posted 10 points to reach double figures for the fourth consecutive game and six boards against Indiana on Feb. 21. The 6-foot-3 center also added a team-high four blocks to help the Hawkeyes win their second straight Big Ten game.

#### **A QUALITY NONCONFERENCE START**

• lowa compiled a 10-2 record in nonconference action, facing challenging opponents at home and on the road to prepare for Big Ten play.

• The Hawkeyes won seven of 12 nonconference games by 10 or more points.

• In the first 12 games, Iowa outscored, outrebounded, outassisted, and outblocked its opponents.

The Hawkeyes own a .440 field goal percentage, .771 free throw percentage, and .309 three-point field goal
percentage in nonconference action.

• lowa had four or more players score in double figures in seven of the 12 nonconference games played. A seasonhigh six scored in double figures for the Hawkeyes against Drake on Dec. 22, including Ally Disterhoft (20), Megan Gustafson (16), Whitney Jennings (15), Alexa Kastanek (15), Chase Coley (11), and Tania Davis (10).

#### **DISTERHOFT, COLEY EARN BIG TEN HONOR ROLL RECOGNITION**

• Junior Ally Disterhoft was named to the Big Ten Player of the Week Honor Roll on Dec. 28, after helping Iowa defeat intrastate rival Drake, 89-76.

• The 6-0 forward scored a team-high 20 points, tied for the team lead with seven rebounds, and dished out four assists against the Bulldogs.

• The lowa City, lowa native, hit 6-of-9 field goals, including a 3-of-6 performance from beyond the arc in the game.

• Disterhoft was also named to the Big Ten Honor Roll on Dec. 7, after guiding the Hawkeyes to a pair of wins at Virginia and against Robert Morris.

• Sophomore Chase Coley earned her first career Big Ten Player of the Week Honor Roll nod on Feb. 1, after leading lowa to a pair of wins over Michigan, 85-69, and Northwestern, 79-64.

• The 6-3 center/forward posted a .759 field goal percentage, and averaged 20.0 points and 8.5 rebounds per game in the two-game stretch.

#### DISTERHOFT EARNS PRESEASON HONOR

Junior forward Ally Disterhoft was named a preseason All-Big Ten honoree by league coaches. The two-year starter and team-elected co-captain, was a second team All-Big Ten selection in 2015, and an honorable mention All-Big Ten honoree, Big Ten All-Freshman Team member, and Big Ten All-Tournament Team selection in 2014.

The lowa City, lowa, native entered the season 34th all-time in scoring at lowa with 977 career points. Disterhoft -- the only sophomore to be named a CoSIDA Capital One Academic All-American in 2014-15 -- led the Hawkeyes in points (503) and points per game (14.8) last season.

Statistical Matchup: Iowa vs. Ball State							
IOWA	ALL GAMES	BALL STATE	<u>Series</u>				
<u>19-13 (8-10 B1G)</u>	RECORD	21-9 (13-5 MAC)	First meeting				
73.2	POINTS/GAME	69.0	_				
71.1	OPP POINTS/GAME	61.3	lowa in the WNIT				
.453	FG%	.423	(all games)				
.421	OPP FG%	.367	7-2				
.327	3-PT FG%	.316					
.331	OPP 3-PT FG%	.306	lowa in the WNIT				
.732	FT%	.743	(at home)				
38.0	REBOUNDS/GAME	40.5	3-0				
36.8	OPP REBOUNDS/GAME	34.3					
16.1	ASSISTS/GAME	16.4					
16.1	TURNOVERS/GAME	16.6					
1.0	A/T RATIO	1.0					
6.1	STEALS/GAME	7.1					
4.7	BLOCKS/GAME	2.7					



### Junior Point Totals in Iowa History

Rank NoPlayer
1 564 Michelle Edwards
2 556 Crystal Smith
3 546Ally Disterhoft
4
539Cindy Haugejorde
6
7
8
9
10 481 Tiffany Gooden
11 477 Samantha Logic
12473 Melissa Dixon
13461 Morgan Johnson
14459Franthea Price

Junior 3-Pointers Made Totals in Iowa History

Rank.	. No	Player	Years
1	.97	.Melissa Dixon	.13-14
2	.78	.Wendy Ausdemore	.07-08
3	.68	Lindsey Meder	.00-01
4	. 56	Alexa Kastanek	15-16
		. <b>Alexa Kastanek</b>	
5	.55		.09-10

### Freshmen Rebound Totals in Iowa History

Rank.	. No	Player	. Years
1	252	Krista VandeVenter	.04-05
2	237	Cindy Haugejorde	.76-77
3	229	Ally Disterhoft	.13-14
4	220	Samantha Logic	.11-12
5	217	Morgan Johnson	.09-10
6	. 213	Megan Gustafson	.15-16
7	173	Jennie Lillis	.00-01
8	152	Lynn Kennedy	.83-84

### Freshmen Assist Totals in Iowa History

Rank No	Player	Year
1136	Samantha Logic	11-12
2 110	Tania Davis	15-16
399	Jaime Printy	09-10
494	Cara Consuegra	97-98
592	Whitney Jennings	14-15
687	Kamille Wahlin	08-09
782	Kristi Smith	05-06

#### **DISTERHOFT NAMED TO WBCA ALLSTATE GOOD WORKS TEAM**

• Junior Ally Disterhoft was named to the 2016 WBCA Allstate Good Works Team on Dec. 2.

• Student-athletes are recognized for making outstanding contributions in the areas of volunteerism and civic involvement, and for their leadership on and off the court.

• Disterhoft was nominated for raising helmet awareness for moped riders in the lowa City area.

#### **DISTERHOFT MAKES HISTORY**

Junior Ally Disterhoft became the 34th player in Iowa women's basketball history to reach the 1,000 career points mark. The Iowa City, Iowa, native scored 20 points in season-opening action against North Dakota and surpassed the 1,000-point threshold with 11 points against UT Martin on Nov. 15.

#### HAWKEYES IN BIG TEN PLAY

lowa head coach Lisa Bluder is a three-time Big Ten Coach of the Year (2001, 2008 and 2010). She has guided lowa to 11 upper-division finishes in the Big Ten in 16 seasons. Iowa won a share of the Big Ten regular season championship in 2008 and finished in a three-way tie for second in 2009. The Hawkeyes clinched a share of the title in 2008 with a win at Wisconsin in the regular season finale (March 2, 2008).

In conference games alone, Bluder owns a 161-106 (.603) record at Iowa. Since the 2008 season, Iowa has finished first once, second three times, third twice, fourth once, seventh once, and ninth once. Iowa finished second in the inaugural 14-team league in 2015 and ninth in 2016.

#### **2 TOURNAMENTS, 2 TEAM TROPHIES**

• The Hawkeyes took home the hardware in both regular season tournaments this year, beginning with the Hawkeye Challenge, Nov. 13-15, and continuing at the Lone Star Showcase, Nov. 26-28.

• lowa topped North Dakota and UT Martin at its annual tournament in lowa City opening weekend to secure its first team championship with a 2-0 record.

 Ally Disterhoft (MVP), Kali Peschel, and Megan Gustafson earned Hawkeye Challenge All-Tournament team accolades.

• The Hawkeyes edged out the competition in their bracket at the Lone Star Showcase over Thanksgiving break. The squad recorded wins over Wright State and Houston, but fell to No. 23 George Washington in double overtime.

• Iowa and George Washington both posted 2-1 records, but the Hawkeyes earned the team title by the margin of victory tie breaker.

### ACADEMIC PROWESS

• Junior Ally Disterhoft was named Academic All-America of the Year and to the CoSIDA Academic All-America first team in 2015-16. She possesses the highest GPA (4.03) of any Academic All-American this year and is the lone junior on the first team. It is her second Academic All-America selection.

• In 2014-15, Iowa was the only program to have two Academic All-Americans in Disterhoft and Samantha Logic. There were 15 total honorees.

• Disterhoft was the only sophomore in the country to earn Capital One Academic All-American honors in 2014-15. • Seven Hawkeyes, Disterhoft, Bethany Doolittle, Alexa Kastanek, Samantha Logic, Kali Peschel, Kathryn Reynolds,

and Hailey Schneden, earned Academic All-Big Ten recognition following the 2014-15 season.

• To be eligible for Academic All-Big Ten, student-athletes must be letterwinners and be in at least their second academic year at the institution. They must also carry a cumulative grade point average of 3.0 or better.

#### TOP 15 IN ATTENDANCE

In 2014-15, the University of Iowa ranked 11th in total attendance nationally after drawing 95,417 fans to Carver-Hawkeye Arena. With an average of 5,301 fans per game, the Hawkeyes were 14th in national attendance among Division I teams. It is the sixth-straight season Iowa has ranked inside the top 25 in attendance.

The Hawkeyes were 15th in average attendance (5,213) and 13th in total attendance (83,406) in 2013-14, 22nd in attendance (4,395) in 2012-13, 19th in both 2011-12 and 2010-11, and 13th in 2009-10.

#### **#REDWHITENBLUDER**

Sixteenth-year UI head coach Lisa Bluder took her talents to the international stage as head coach of the U.S. Pan American Women's Basketball Team in 2015. She guided the Red, White, and Blue to four consecutive wins in four days to reach the gold medal contest, where Team USA ultimately fell to the Pan American Games host in Canada in day five of competition. It marked the 14th medal all-time (seven gold, five silver, two bronze) for the U.S. and the second for Bluder, who earned a gold medal with the team as an assistant coach at the World University Games in 2001.

#### **BUTTENHAM REPRESENTS CANADA**

Sophomore forward Christina Buttenham was one of 12 named to the Canadian Junior Women's National Team for the second consecutive year in 2015. The Hamilton, Ontario, Canada, native was unable to compete with the team, which finished eighth in the competition held in Chekhov, Russia, due to injury. Buttenham was one of just 12 women's basketball players in the Big Ten selected to represent the conference in international competition.









**#1** Alexa Kastanek Junior Guard



#2 Ally Disterhoft Junior Guard



**#3** Claire Till Senior Forward



#4 Chase Coley Sophomore Center



= 2015-16 Roster



**#11** Tania Davis Freshman Guard



#25 Kali Peschel Senior Forward



Jan Jensen Associate Head Coach



**#15** Whitney Jennings Sophomore Guard



**#34** Carly Mohns Sophomore Forward



**Jenni Fitzgerald** Assistant Coach



**#21** Hannah Stewart Freshman Forward



#**40** Hailey Schneden Junior Forward



Lacey Goldwire Assistant Coach



**#23** Christina Buttenham Sophomore Forward



#45 Nicole Smith Senior Center



Abby (Emmert) Stamp Director of Operations



**#24** Tagyn Larson Freshman Forward



Lisa Bluder Head Coach



Sean Sullivan Video Coordinator



### **PLAYER BIOS**

24 NCAA Tournaments • 6 Sweet Sixteens • 3 Elite Eights • 1993 NCAA Final Four • 11 Big Ten Titles

## Alexa Kastanek



### Guard • 5-10 • Junior Lincoln, Neb. Southeast

2015-16... Has played every game for lowa this season (32) with 19 starts, the first starts of her career... leads lowa in three point shots made (56), averaging 1.8 per game... netted three points and registered a steal against Maryland (March 4)... registered seven minutes, a rebound, and an assist in Iowa's win over Michigan (March 1)... matched her career-high with seven assists and netted six points against Illinois (Feb. 27)... scored 10 points and dished out five assists at Penn State (Feb. 24) ... netted three points and blocked a shot in Iowa's win over Indiana (Feb. 21)... dished out an assist and registered 12 minutes in Iowa's win over Purdue (Feb. 18)... netted 15 points and dished out two assists against Ohio State (Feb. 11)... registered a steal and a rebound at Indiana (Feb. 4)... dished out six assists and blocked a shot at Northwestern (Jan. 31)... netted seven points and dished out two assists in Iowa's win over Michigan (Jan. 28)... registered eight points and two assists against Penn State (Jan. 20)... scored the first five points of the second half for Iowa against Maryland (Jan. 10)... tied a career-high with 7 rebounds and compiled nine points and four assists at Michigan (Jan. 7)... scored 20 points with three steals against Rutgers (Jan. 4)... scored 13 points with two steals in Iowa's Big Ten-opening win at Nebraska (Dec. 31)... recorded career-highs for field goal attempts (14), three-point field goal attempts (12), and assists (7) against Drake (Dec. 22)... netted 22 points at Virginia (Dec. 2), tying her career-high... made a career-

				Tot	al	3-Poin	iters	Free th	rows		Rebou	nds	1							
Opponent	Date	gs	min	fg-fga	pct	3fg-fga	pct	ft-fta	pct	off	def	tot	avg	pf	а	t/o	blk	stl	pts	avg
NORTH DAKOTA	11/13/15	*	13	1-5	.200	1-3	.333	0-0	.000	0	0	0	0.0	4	1	1	0	1	3	3.0
UT MARTIN	11/15/15	*	28	3-6	.500	3-6	.500	2-2	1.000	0	0	0	0.0	1	1	1	0	0	11	7.0
WESTERN ILLINOIS	11/19/15	*	29	4-11	.364	2-8	.250	3-3	1.000	0	5	5	1.7	1	5	4	0	5	13	9.0
at UNI	11/22/15	*	28	8-8	1.000	4-4	1.000	2-5	.400	0	2	2	1.8	2	2	6	0	1	22	12.3
vs Wright State	11/26/15	*	26	6-12	.500	6-9	.667	0-0	.000	0	3	3	2.0	4	1	2	0	1	18	13.4
vs George Washington	11/27/15	*	39	2-12	.167	0-5	.000	2-2	1.000	1	3	4	2.3	3	3	2	0	0	6	12.2
vs Houston	11/28/15	*	26	4-9	.444	3-6	.500	2-3	.667	1	4	5	2.7	1	3	3	1	2	13	12.3
at Virginia	12/02/15	*	21	8-11	.727	4-7	.571	2-2	1.000	0	0	0	2.4	5	0	0	0	2	22	13.5
ROBERT MORRIS	12/6/15	*	19	1-4	.250	1-3	.333	0-0	.000	0	1	1	2.2	1	3	2	0	1	3	12.3
at Iowa State	12-11-15	*	29	4-10	.400	3-6	.500	3-3	1.000	0	4	4	2.4	4	1	2	0	2	14	12.5
BRADLEY	12/19/15	*	25	4-13	.308	1-7	.143	2-2	1.000	1	3	4	2.5	0	3	3	0	1	11	12.4
DRAKE	12/22/15	*	35	5-14	.357	3-12	.250	2-4	.500	1	4	5	2.8	3	7	5	0	2	15	12.6
at Nebraska	12/31/15	*	33	5-8	.625	2-5	.400	1-2	.500	0	3	3	2.8	3	0	2	0	2	13	12.6
RUTGERS	1/4/16	*	36	5-11	.455	5-10	.500	5-8	.625	0	2	2	2.7	0	3	5	0	3	20	13.1
at Michigan	01/07/16	*	28	3-8	.375	3-8	.375	0-0	.000	0	7	7	3.0	1	4	5	0	0	9	12.9
MARYLAND	1/10/16	*	23	1-7	.143	1-6	.167	2-2	1.000	0	0	0	2.8	3	3	4	0	1	5	12.4
at Wisconsin	01/13/16	*	24	1-6	.167	1-6	.167	0-0	.000	0	1	1	2.7	4	3	4	0	1	3	11.8
at Michigan State	01/16/16	*	14	2-4	.500	0-2	.000	0-0	.000	1	3	4	2.8	3	1	2	0	0	4	11.4
PENN STATE	1/20/16	*	26	2-10	.200	1-8	.125	3-3	1.000	0	1	1	2.7	2	2	2	0	0	8	11.2
at Purdue	1/24/16		18	1-3	.333	1-2	.500	0-0	.000	0	0	0	2.6	0	2	3	0	0	3	10.8
MICHIGAN	1/28/16		17	3-6	.500	1-4	.250	0-0	.000	0	1	1	2.5	0	2	1	0	0	7	10.6
at Northwestern	01/31/16		21	1-3	.333	1-3	.333	0-0	.000	0	4	4	2.5	4	6	1	1	1	3	10.3
at Indiana	2/4/16		15	0-2	.000	0-0	.000	0-0	.000	0	1	1	2.5	2	0	0	0	1	0	9.8
MICHIGAN STATE	2/7/16		3	0-0	.000	0-0	.000	0-0	.000	0	0	0	2.4	2	0	1	0	0	0	9.4
OHIO STATE	2/11/16		18	4-9	.444	4-6	.667	3-4	.750	0	0	0	2.3	0	2	2	0	0	15	9.6
at Minnesota	02/15/16		7	0-2	.000	0-2	.000	0-0	.000	0	0	0	2.2	0	1	2	0	0	0	9.3
PURDUE	2/18/16		12	0-2	.000	0-2	.000	0-0	.000	0	0	0	2.1	1	1	2	0	0	0	8.9
INDIANA	2/21/16		4	1-2	.500	0-0	.000	1-2	.500	0	1	1	2.1	1	0	2	1	0	3	8.7
at Penn State	02/24/16		22	4-8	.500	2-6	.333	0-0	.000	0	0	0	2.0	3	5	2	0	0	10	8.8
ILLINOIS	2/27/16		21	2-5	.400	2-5	.400	0-0	.000	1	2	3	2.0	1	7	2	0	1	6	8.7
vs Michigan	03/03/16		7	0-1	.000	0-1	.000	0-0	.000	0	1	1	2.0	0	1	0	0	0	0	8.4
vs Maryland	03/04/16		8	1-1	1.000	1-1	1.000	0-0	.000	0	1	1	2.0	0	0	2	0	1	3	8.2

2015-16 Game-by-Game

Games played: 32 Minutes/game: 21.1 Points/game: 8.2 FG Pct: 40.4 3FG Pct: 36.6 FT Pct: 74.5

Totals

high 8 field goals at Virginia (Dec. 2)... scored Iowa's first 12 points in the second half against Virginia (Dec. 2)... netted a career-best six 3-pointers against Wright State (Nov. 26)... tallied career-highs for field goal attempts (12) and 3-point field goal attempts (9) against Wright State (Nov. 26)... tied her career-high for blocks in win over Houston (Nov. 28)... was a perfect 8-for-8 from the floor, tying lowa's single game field goal percentage record (1.000), and posted career-high numbers in points (22) and three-pointers made (4) against UNI (Nov. 22)... played a career-high 29 minutes and tallied career-highs in points (13), field goal attempts (11), 3-point field goal attempts (8) and steals (5) in win over Western Illinois (Nov. 19)... matched her career-high in assists (5) against Western Illinois (Nov. 19)... played a career-high 28 minutes and matched her career-high with three, 3-pointers against UT Martin (Nov. 15).

19 675

86-213 .404 56-153

**2014-15...** Competed in 32-of-34 games... netted eight points at No. 5 Maryland... scored a season-high

Rebounds/game: 2.0 Assists/game: 2.3 Turnovers/game: 2.3 Assist/turnover ratio: 1.0 Steals/game: 0.9 Blocks/game: 0.1

.745

.366 35-47

10 points in win over USC Upstate (Nov. 14)... dished out a season best four assists in victory at Northwestern (Jan. 29)... Academic All-Big Ten honoree.

6 57 63 2.0 59 73 75 3 29 263 8.2

Points:	22, 2x, last at Virginia (12/2/15)
<b>Rebounds:</b>	7, 2x, last at Michigan (1/7/16)
FGM:	8, 2x, last at Virginia (12/2/15)
FGA:	14 vs. Drake (12/22/15)
3-pt FG:	6 vs. Wright State (11/26/15)
3-pt FGA:	12 vs. Drake (12/22/15)
FTM:	5 vs. Rutgers (1/4/16)
FTA:	8 vs. Rutgers (1/4/16)
Assists:	7, 2x, last vs. Illinois (2/27/16)
Steals:	5 vs. Western Illinois (11/19/15)
Blocks:	1, 7x, last vs. Indiana (2/21/16)
Minutes:	39 vs. George Washington (11/27/15)

, j		,	5		- <u>-</u>		,,,,,,,,,,,,,,,,,,,,,,,,,,,,,,,,,,,,,,,														
			Total		3-Point		F-Throw	s		Rebo	ounds								Scori	ng	
Season	gp-gs	min/avg	fg-fga	pct	fg-fga	pct	ft-fta	pct	off	def	tot	avg	pf	fo	ast	to	blk	stl	pts	avg	
2013-14	34-0	433/12.7	50-136	.368	20-71	.282	20-34	.588	5	32	37	1.1	50	0	48	40	2	26	140	4.1	
2014-15	32-0	263/8.2	25-73	.342	10-28	.357	17-24	.708	7	28	35	1.1	30	0	27	20	2	13	77	2.4	
2015-16	32-19	675/21.1	86-213	.404	56-153	.366	35-47	.745	6	57	63	2.0	59	1	73	75	3	29	263	8.2	
TOTAL	98-19	1371/14.0	161-422	.382	86-252	.341	72-105	.686	18	117	135	1.4	139	1	148	135	7	68	480	4.9	





24 NCAA Tournaments • 6 Sweet Sixteens • 3 Elite Eights • 1993 NCAA Final Four • 11 Big Ten Titles

## Ally Disterhoft



### Guard • 6-0 • Junior Iowa City, Iowa West

2015-16... Named Academic All-America of the Year on March 3. Second Team All-Big Ten and Iowa's Sportsmanship Award recipient... First Team Academic All-District... team elected co-captain... has started every game for the Hawkeyes (32) ... named to the Big Ten Honor Roll on Dec. 7 and again on Dec. 28... leads lowa in points per game (17.1) through 32 games... has played in 102 career games with 83 consecutive starts... has scored in double figures in 77-of-83 career starts... ranks 11th on lowa's career scoring list (1,523), 13th on the career three-point field goals made list (113), and 18th on the career rebounding list (602)... scored 16 points, pulled down three rebounds, and dished out two assists against Maryland (March 4)... netted 8-of-11 field goal attempts and a 4-of-4 three-pointer field goal attempts against Michigan (March 3)... scored 13 points and pulled down three rebounds against Illinois (Feb. 27)... netted 21 points, dished out three as-sists, and blocked two shots at Penn State (Feb. 24)... scored 19 points, pulled down eight rebounds, and dished out two assists against Indiana (Feb. 21)... netted 12 points and pulled down four rebounds against Purdue (Feb. 18)... scored 20 points, pulled down five rebounds, and blocked a shot at Minnesota (Feb. 15)... netted 20 points and dished out five assists against Ohio State (Feb. 11)... scored 17 points, pulled down seven rebounds, and dished out three assists against Michigan State (Feb. 7) ... netted 20 points, blocked two shots and recorded two steals at Indiana (Feb. 4)... scored 18 points and pulled down five rebounds at Northwestern (Jan. 31) ... netted 16 points, pulled down five rebounds, dished out three assists and registered two steals in lowa's win over Michigan (Jan. 28)... scored 21 points, posted four rebounds, blocked two shots, and recorded two steals at Purdue (Jan. 24)... registered 13 points, seven rebounds and blocked two shots against Penn State (Jan. 20)... scored 13 points, recorded a team-high seven rebounds, and dished out two assists at Michigan State (Jan. 16)... sunk 8-of-9 field goal attempts to score 18 points at Wisconsin (Jan. 13), also tallied two steals and a block... netted 14 points with seven rebounds and one assist against Maryland (Jan. 10)... scored 14 points with five rebounds and three assists at Michigan (Jan. 7)... scored 15 points, dished

				201	5-	16 C	Sam	ne-b	y-G	an	ıe									
				Total		3-Poin		Free the			Rebou	nds	1							
Opponent	Date	gs	min	fg-fga	pct	3fg-fga	pct	ft-fta	pct	off	def	tot	avg	pf	а	t/o	blk	stl	pts	avg
NORTH DAKOTA	11/13/15	*	30	7-13	.538	2-2	1.000	4-4	1.000	2	1	3	3.0	2	5	0	0	2	20	20.0
UT MARTIN	11/15/15	*	35	4-10	.400	0-4	.000	3-3	1.000	1	5	6	4.5	3	2	3	1	2	11	15.5
WESTERN ILLINOIS	11/19/15	*	36	9-19	.474	0-2	.000	3-4	.750	2	2	4	4.3	3	3	2	1	0	21	17.3
at UNI	11/22/15	*	34	5-9	.556	0-2	.000	5-6	.833	1	2	3	4.0	1	5	2	1	0	15	16.8
vs Wright State	11/26/15	*	35	3-6	.500	0-0	.000	4-4	1.000	3	3	6	4.4	2	5	8	0	0	10	15.4
vs George Washington	11/27/15	*	47	7-14	.500	1-6	.167	4-5	.800	1	4	5	4.5	4	5	3	0	2	19	16.0
vs Houston	11/28/15	*	34	4-8	.500	1-2	.500	6-7	.857	3	3	6	4.7	1	0	2	0	0	15	15.9
at Virginia	12/02/15	*	34	6-8	.750	0-1	.000	6-6	1.000	4	3	7	5.0	1	4	3	0	1	18	16.1
ROBERT MORRIS	12/6/15	*	31	6-9	.667	2-4	.500	2-3	.667	1	2	3	4.8	0	3	1	1	0	16	16.1
at Iowa State	12-11-15	*	39	8-18	.444	1-3	.333	9-12	.750	3	5	8	5.1	1	3	1	3	4	26	17.1
BRADLEY	12/19/15	*	31	4-7	.571	2-3	.667	6-10	.600	1	4	5	5.1	3	1	4	1	1	16	17.0
DRAKE	12/22/15	*	35	6-9	.667	3-6	.500	5-6	.833	1	6	7	5.3	2	4	2	0	0	20	17.3
at Nebraska	12/31/15	*	35	7-14	.500	2-5	.400	1-2	.500	4	7	11	5.7	2	1	4	0	0	17	17.2
RUTGERS	1/4/16	*	38	7-11	.636	0-2	.000	1-3	.333	0	3	3	5.5	0	4	3	2	0	15	17.1
at Michigan	01/07/16	*	38	5-9	.556	2-3	.667	2-3	.667	1	4	5	5.5	4	3	3	0	1	14	16.9
MARYLAND	1/10/16	*	35	5-10	.500	1-2	.500	3-6	.500	1	6	7	5.6	0	1	2	0	0	14	16.7
at Wisconsin	01/13/16	*	36	8-9	.889	1-1	1.000	1-1	1.000	2	3	5	5.5	1	2	2	1	2	18	16.8
at Michigan State	01/16/16	*	38	4-10	.400	1-2	.500	4-6	.667	0	7	7	5.6	2	2	1	0	0	13	16.6
PENN STATE	1/20/16	*	36	3-14	.214	1-5	.200	6-9	.667	4	3	7	5.7	0	3	1	2	1	13	16.4
at Purdue	1/24/16	*	38	6-11	.545	0-1	.000	9-12	.750	1	3	4	5.6	3	1	4	2	2	21	16.6
MICHIGAN	1/28/16	*	37	5-12	.417	3-7	.429	3-6	.500	2	3	5	5.6	2	3	2	1	2	16	16.6
at Northwestern	01/31/16	*	37	6-10	.600	1-3	.333	5-7	.714	0	5	5	5.5	2	1	3	0	1	18	16.6
at Indiana	2/4/16	*	36	7-12	.583	1-3	.333	5-8	.625	1	4	5	5.5	4	0	4	2	2	20	16.8
MICHIGAN STATE	2/7/16	*	39	5-11	.455	1-2	.500	6-7	.857	6	1	7	5.6	2	3	1	2	1	17	16.8
OHIO STATE	2/11/16	*	35	8-12	.667	0-1	.000	4-8	.500	1	6	7	5.6	0	5	1	0	1	20	16.9
at Minnesota	02/15/16	*	39	8-14	.571	2-6	.333	2-2	1.000	2	3	5	5.6	3	1	1	1	1	20	17.0
PURDUE	2/18/16	*	39	4-8	.500	0-0	.000	4-6	.667	2	2	4	5.6	0	2	7	0	1	12	16.9
INDIANA	2/21/16	*	37	8-14	.571	1-3	.333	2-2	1.000	3	5	8	5.6	1	2	3	1	0	19	16.9
at Penn State	02/24/16	*	38	8-13	.615	3-5	.600	2-3	.667	0	4	4	5.6	1	3	1	2	0	21	17.1
ILLINOIS	2/27/16	*	36	5-12	.417	1-6	.167	2-5	.400	1	2	3	5.5	0	2	1	0	1	13	16.9
vs Michigan	03/03/16	*	40	8-11	.727	4-4	1.000	2-2	1.000	2	3	5	5.5	1	5	2	3	0	22	17.1
vs Maryland	03/04/16	*	40	6-11	.545	3-3	1.000	1-1	1.000	0	3	3	5.4	2	2	3	1	2	16	17.1
Totals	-	32	1168	192-358	.536	40-99	.404	122-169	.722	56	117	173	5.4	53	86	80	28	30	546	17.1

Games played: 32 Minutes/game: 36.5 Points/game: 17.1 FG Pct: 53.6 3FG Pct: 40.4 FT Pct: 72.2

out four assists, pulled down three rebounds, and blocked two shots to help lowa top Rutgers (Jan. 4)... posted her first double-double of the season and the sixth of her career with 17 points and 11 rebounds at Nebraska (Dec. 31)... scored 20 points, pulled down seven rebounds, and dished out four assists to help lowa defeat Drake on Dec. 22... netted a career-high 26 points at lowa State (Dec. 11)... registered career-highs for free throw attempts (12), steals (4) and blocks (3) at Iowa State (Dec. 11)... tallied a career-high 19 field goal attempts and added a season-high with 21 points against Western Illinois (Nov. 19) ... surpassed the 1,000 career point mark with a layup in the second quarter against UT Martin (Nov. 15), becoming the 34th player in Iowa women's basketball history to reach the milestone... named to the Hawkeye Challenge All-Tournament Team (MVP)... reached double figures and led the team in scoring with 20 points in lowa's win over North Dakota (Nov. 13)... 2016 WBCA Allstate Good Works Team honoree for her efforts in the community raising helmet awareness for moped riders... named November female student-athlete of the month by UI Athletics Academics Services on Dec. 7... preseason All-Big Ten pick by league coaches.

**2014-15...** Second team All-Big Ten honoree... Capital One Academic All-American (only sophomore nationally to earn the accolade)... Academic All-Big Ten honoree... started the last 51 games (last 17 of last year; all 34 this season)... scored in double figures in 45-of-51 career starts; lowa is 39-12 when she starts... tied for first on the team and 13th in the conference in scoring (14.8)... 12th in the Big Ten in free throw shooting (78.3%)...scored

Rebounds/game: 5.4 Assists/game: 2.7 Turnovers/game: 2.5 Assist/turnover ratio: 1.1 Steals/game: 0.9 Blocks/game: 0.9

in double figures in 23 of the last 26 contests... lowa's leading scorer in First Round NCAA Tournament victory (18 points)... named to the Big Ten Player of the Week Honor Roll on Feb. 2 after averaging 21.3 points and eight rebounds in Iowa's wins over No. 15 Nebraska and Northwestern and 93-88 loss at No. 5 Maryland... led the Hawkeyes in rebounds in 12 games... named to 2014 Hawkeye Challenge All-Tournament Team... 503 points this season are 4th-most ever by a Hawkeye sophomore.

Points:	26 at Iowa State (12/11/15)
<b>Rebounds:</b>	13 vs. Nebraska (1/26/15)
FGM:	11 vs. Arkansas (11/28/14)
FGA:	19 vs. Western Illinois (11/19/15)
3-pt FG:	4, 2x, last vs. Michigan (3/3/16)
3-pt FGA:	7 vs. Michigan (1/28/16)
FTM:	12 at Ohio State (1/19/14)
FTA:	12, 3x, last at Purdue (1/24/16)
Assists:	8 vs. Penn State (12/28/14)
Steals:	4 at Iowa State (12/11/15)
Blocks:	3, 2x, last vs. Michigan (3/3/16)
Minutes:	47 vs. George Washington (11/27/15)

		5 . ,			-		-		-		-										
			Total		3-Point		F-Throw	s		Rebo	ounds								Scori	ng	
Season	gp-gs	min/avg	fg-fga	pct	fg-fga	pct	ft-fta	pct	off	def	tot	avg	pf	fo	ast	to	blk	stl	pts	avg	
2013-14	36-17	1035/28.8	155-317	.489	33-97	.340	131-176	.744	71	158	229	6.4	72	2	49	77	12	24	474	13.2	
2014-15	34-34	1104/32.5	163-380	.429	40-109	.367	137-175	.783	73	127	200	5.9	59	0	83	60	13	29	503	14.8	
2015-16	32-32	1168/36.5	192-358	.536	40-99	.404	122-169	.722	56	117	173	5.4	53	0	86	80	28	30	546	17.1	
TOTAL	102-83	3307/32.4	510-1055	.483	113-305	.370	390-520	.750	200	402	602	5.9	184	2	218	217	53	83	1523	14.9	





### = PLAYER BIOS

24 NCAA Tournaments • 6 Sweet Sixteens • 3 Elite Eights • 1993 NCAA Final Four • 11 Big Ten Titles

## **Claire Till**



### Forward • 6-0 • Senior **Dubuque**, Iowa Wahlert

2015-16... Appeared in 14 games this season and 95 games in her career before a chronic knee injury ended her career... Till underwent career-ending surgery on Feb. 22... registered three minutes and a rebound at Wisconsin (Jan. 13)... scored two points and pulled down three rebounds in five minutes played at Nebraska (Dec. 31)... dished out an assist against Bradley (Dec. 19)... tallied two assists and a block in three minutes played against Robert Morris (Dec. 6)... netted a free throw at Virginia (Dec. 2) for her first point of the season ... registered one assist in Iowa's win over North Dakota (Nov. 13).

2014-15... Appeared in 29 games... grabbed a season-best eight rebounds, while also logging a season-high 15 minutes in Iowa's win over No. 25 Nebraska in the Big Ten Tournament (March 6)... scored a season-high six points in regular season finale win over Minnesota (March 1).

				Tota	.	3-Point	ers	Free th	rows		Rebou	nds	1							
Opponent	Date	gs	min	fg-fga	pct	3fg-fga	pct	ft-fta	pct	off	def	tot	avg	pf	а	t/o	blk	stl	pts	avg
NORTH DAKOTA	11/13/15		5	0-2	.000	0-1	.000	0-0	.000	0	0	0	0.0	2	1	0	0	0	0	0.0
UT MARTIN	11/15/15		4	0-0	.000	0-0	.000	0-0	.000	0	1	1	0.5	2	0	0	0	0	0	0.0
WESTERN ILLINOIS	11/19/15		2	0-0	.000	0-0	.000	0-0	.000	0	1	1	0.7	0	0	0	0	0	0	0.0
at UNI	11/22/15		2	0-0	.000	0-0	.000	0-0	.000	0	0	0	0.5	0	0	0	0	0	0	0.0
vs Wright State	11/26/15		2	0-0	.000	0-0	.000	0-0	.000	0	0	0	0.4	1	0	0	0	0	0	0.0
vs Houston	11/28/15		1	0-0	.000	0-0	.000	0-0	.000	0	0	0	0.3	2	0	1	0	0	0	0.0
at Virginia	12/02/15		2	0-0	.000	0-0	.000	1-2	.500	0	0	0	0.3	0	0	0	0	0	1	0.1
ROBERT MORRIS	12/6/15		3	0-0	.000	0-0	.000	2-2	1.000	0	0	0	0.3	0	2	0	1	0	2	0.4
at Iowa State	12-11-15		2	0-0	.000	0-0	.000	0-0	.000	0	0	0	0.2	0	0	0	0	0	0	0.3
BRADLEY	12/19/15		7	0-1	.000	0-0	.000	0-0	.000	2	3	5	0.7	2	1	0	0	0	0	0.3
DRAKE	12/22/15		2	0-0	.000	0-0	.000	0-0	.000	0	0	0	0.6	0	0	0	0	0	0	0.3
at Nebraska	12/31/15		5	0-0	.000	0-0	.000	2-2	1.000	2	1	3	0.8	2	0	2	1	0	2	0.4
MARYLAND	1/10/16		5	0-1	.000	0-0	.000	0-0	.000	0	0	0	0.8	3	0	0	0	0	0	0.4
at Wisconsin	01/13/16		3	0-0	.000	0-0	.000	0-0	.000	0	1	1	0.8	0	0	0	0	0	0	0.4
Totals		0	45	0-4	.000	0-1	.000	5-6	.833	4	7	11	0.8	14	4	3	2	0	5	0.4

2015-16 Game-by-Game

Games played: 14 Minutes/game: 3.2 Points/game: 0.4 FG Pct: 0.0 3FG Pct: 0.0 FT Pct: 83.3

#### Rebounds/game: 0.8 Assists/game: 0.3 Turnovers/game: 0.2 Assist/turnover ratio: 1.3 Blocks/game: 0.1

Personal Be	ests
Points:	7, 2x, last vs. USC (11/28/13)
<b>Rebounds:</b>	12 vs. Ark-Pine Bluff (11/13/13)
FGM:	3, 2x, last vs. Minnesota (3/1/15)
FGA:	8 vs. Drake (12/21/13)
3-pt FG:	2 vs. Nebraska (3/9/14)
3-pt FGA:	3, 2x, last vs. Nebraska (3/9/14)
FTM:	5, 2x, last vs. WVU (11/25/12)
FTA:	8 at Florida International (11/23
Assists:	3, 2x, last vs. Nebraska (3/9/14)
Steals:	3 vs. Drake (12/21/13)
Blocks:	2, 3x, last vs. Ohio State (3/7/15)
Minutes:	25 vs. Ark-Pine Bluff (11/13/13)

			Total		- 3-Point		F-Throw	s		Rebo	ounds								Scori	ng
Season	gp-gs	min/avg	fg-fga	pct	fg-fga	pct	ft-fta	pct	off	def	tot	avg	pf	fo	ast	to	blk	stl	pts	avg
2012-13	16-0	108/6.8	5-20	.250	2-7	.286	15-22	.682	9	17	26	1.6	11	0	3	9	3	3	27	1.7
2013-14	36-0	504/14.0	33-87	.379	6-19	.316	25-50	.500	46	59	105	2.9	88	3	22	29	10	14	97	2.7
2014-15	29-0	167/5.8	13-23	.565	0-1	.000	0-2	.000	16	26	42	1.4	38	0	4	9	5	4	26	0.9
2015-16	14-0	45/3.2	0-4	.000	0-1	.000	5-6	.833	4	7	11	0.8	14	0	4	3	2	0	5	0.4
TOTAL	95-0	824/8.7	51-134	.381	8-28	.286	45-80	.563	75	109	184	1.9	151	3	33	50	20	21	155	1.6





24 NCAA Tournaments • 6 Sweet Sixteens • 3 Elite Eights • 1993 NCAA Final Four • 11 Big Ten Titles

## Chase Coley



### Center • 6-3 • Sophomore Minneapolis Washburn

**2015-16...** Has played every game for the Hawkeyes this year (32) with 31 starts, the first starts of her career... netted four points and dished out three asissts against Maryland (March 4) ... recorded her sixth career double-double with 20 points and 10 rebounds against Michigan (March 1)... scored 10 points, pulled down six rebounds, and blocked four shots against Illinois (Feb. 27)... netted four points and pulled down three rebounds at Penn State (Feb. 24)... recorded her fifth career double-double with 10 points and 10 rebounds against Indiana (Feb. 21)... netted 14 points, pulled down seven rebounds, and blocked a shot against Purdue (Feb. 18)... compiled her fourth double-double of the season with 21 points and 11 rebounds at Minnesota (Feb. 15)... scored 12 points and dished out two assists against Ohio State (Feb. 11)... netted 13 points and earned a career-high four steals against Michigan State (Feb. 7)... scored eight points and registered six rebounds at Indiana (Feb. 4)... named to the Big Ten Player of the Week Honor Roll for the first time in her career on Feb. 1 for her role in Hawkeye wins against Michigan and at Northwesern... named Iowa's female Student-Athlete of the Month for her efforts on and off the court in the month of January ... netted a teamhigh 19 points and pulled down seven rebounds at Northwestern (Jan. 31)... recorded her third career double-double with a team-high 21 points and 10 rebounds against Michigan (Jan. 28)... posted a teamhigh eight rebounds and scored seven points at Purdue (Jan. 24)... netted a team-high 16 points and recorded a steal against Penn State (Jan. 20)... scored six points and registered two rebounds at Michigan State (Jan. 16)... netted seven points and tallied four rebounds at Wis-consin (Jan. 13)... scored the first six points for lowa in the second half and ended the game with a team-high 18 points at Michigan (Jan. 7)... scored Iowa first four points of the game against Rutgers, ending the contest

				201	15-	16 C	Jam	le-b	y-G	an	າຍ									
				Total		3-Poin		Free th			Rebou	nds								
Opponent	Date	gs	min	fg-fga	pct	3fg-fga	pct	ft-fta	pct	off	def	tot	avg	pf	а	t/o	blk	stl	pts	avg
NORTH DAKOTA	11/13/15	*	14	0-5	.000	0-0	.000	0-0	.000	1	1	2	2.0	2	1	1	0	1	0	0.0
UT MARTIN	11/15/15	*	15	3-7	.429	0-0	.000	2-2	1.000	1	2	3	2.5	2	1	0	1	0	8	4.0
WESTERN ILLINOIS	11/19/15	*	16	6-9	.667	0-0	.000	1-1	1.000	1	1	2	2.3	2	0	1	1	0	13	7.0
at UNI	11/22/15	*	30	8-13	.615	0-0	.000	0-0	.000	4	10	14	5.3	2	5	1	4	1	16	9.3
vs Wright State	11/26/15	*	34	11-16	.688	0-0	.000	0-1	.000	2	7	9	6.0	3	2	1	1	1	22	11.8
vs George Washington	11/27/15	*	40	8-12	.667	1-1	1.000	5-7	.714	0	10	10	6.7	2	1	4	0	0	22	13.5
vs Houston	11/28/15	*	21	0-3	.000	0-0	.000	0-0	.000	0	5	5	6.4	1	2	1	2	1	0	11.6
at Virginia	12/02/15	*	28	2-3	.667	0-0	.000	2-2	1.000	1	4	5	6.3	3	2	2	1	0	6	10.9
ROBERT MORRIS	12/6/15	*	16	1-4	.250	0-0	.000	2-2	1.000	3	2	5	6.1	2	2	3	1	1	4	10.1
at Iowa State	12-11-15	*	28	5-10	.500	0-0	.000	2-3	.667	1	3	4	5.9	2	1	0	2	1	12	10.3
BRADLEY	12/19/15	*	18	4-10	.400	0-0	.000	0-0	.000	2	4	6	5.9	2	0	1	0	0	8	10.1
DRAKE	12/22/15	*	21	4-7	.571	0-0	.000	3-3	1.000	2	5	7	6.0	4	1	1	1	1	11	10.2
at Nebraska	12/31/15	*	19	6-9	.667	0-0	.000	4-5	.800	1	5	6	6.0	2	0	3	0	1	16	10.6
RUTGERS	1/4/16	*	20	5-8	.625	0-0	.000	0-0	.000	1	3	4	5.9	2	0	2	0	1	10	10.6
at Michigan	01/07/16	*	20	7-10	.700	0-0	.000	4-4	1.000	0	3	3	5.7	2	1	1	2	1	18	11.1
MARYLAND	1/10/16	*	17	0-4	.000	0-0	.000	1-2	.500	0	0	0	5.3	3	0	0	0	2	1	10.4
at Wisconsin	01/13/16	*	25	3-9	.333	0-0	.000	1-2	.500	0	4	4	5.2	3	0	0	0	1	7	10.2
at Michigan State	01/16/16	*	19	3-5	.600	0-0	.000	0-1	.000	0	2	2	5.1	2	0	0	0	1	6	10.0
PENN STATE	1/20/16	*	26	7-10	.700	0-0	.000	2-4	.500	1	3	4	5.0	3	1	1	0	1	16	10.3
at Purdue	1/24/16	*	29	3-8	.375	0-0	.000	1-1	1.000	2	6	8	5.2	2	2	2	0	1	7	10.2
MICHIGAN	1/28/16		32	7-9	.778	0-0	.000	7-8	.875	1	9	10	5.4	4	3	1	2	1	21	10.7
at Northwestern	01/31/16	*	31	8-10	.800	0-0	.000	3-4	.750	0	7	7	5.5	5	2	3	1	0	19	11.0
at Indiana	2/4/16	*	28	3-6	.500	0-0	.000	2-3	.667	1	5	6	5.5	5	2	2	1	0	8	10.9
MICHIGAN STATE	2/7/16	*	36	6-14	.429	0-0	.000	1-2	.500	1	5	6	5.5	1	3	2	0	4	13	11.0
OHIO STATE	2/11/16	*	22	5-7	.714	0-0	.000	2-2	1.000	0	5	5	5.5	5	2	3	1	1	12	11.0
at Minnesota	02/15/16	*	34	8-21	.381	0-0	.000	5-5	1.000	6	5	11	5.7	1	3	2	2	0	21	11.4
PURDUE	2/18/16	*	34	6-12	.500	0-0	.000	2-2	1.000	3	4	7	5.7	2	0	3	1	0	14	11.5
INDIANA	2/21/16	*	33	3-12	.250	0-0	.000	4-4	1.000	2	8	10	5.9	2	4	0	3	0	10	11.5
at Penn State	02/24/16	*	16	2-3	.667	0-0	.000	0-0	.000	2	1	3	5.8	4	1	3	0	0	4	11.2
ILLINOIS	2/27/16	*	27	3-7	.429	0-0	.000	4-4	1.000	2	4	6	5.8	3	1	1	4	2	10	11.2
vs Michigan	03/03/16	*	37	10-13	.769	0-0	.000	0-0	.000	1	9	10	5.9	1	6	2	6	0	20	11.5
vs Maryland	03/04/16	*	27	2-6	.333	0-0	.000	0-0	.000	1	1	2	5.8	4	3	2	0	0	4	11.2
Totals		31	813	149-282	.528	1-1	1.000	60-74	.811	43	143	186	5.8	83	52	49	37	24	359	11.2

2015 16 Cama by Cama

Games played: 32 Minutes/game: 25.4 Points/game: 11.2 FG Pct: 52.8 3FG Pct: 100.0

with 10 points and four rebounds (Jan. 4)... scored the first seven points of the game in lowa's win at Nebraska (Dec. 31)... scored 16 points and recorded six rebounds in her first Big Ten Conference start at Nebraska (Dec. 31)... shot .571 against Drake on Dec. 22, tallying 11 points and seven rebounds in the win... scored lowa's first four points of the game, and the team's first seven points in the second half at Iowa State (Dec. 11)... netted a career-high 22 points and 11 field goals against Wright State (Nov. 26)... posted her second career double-double and her second in the last three games with 22 points and 10 rebounds against George Washington (Nov. 27)... attempted and made the first 3-pointer of her career to beat the halftime buzzer against George Washington (Nov. 27)... played a career-high 40 minutes against George Washington (Nov. 27)... posted her first career double-double at UNI (Nov. 22), ending the game with 16 points and 14 rebounds... also recorded career-best numbers in points (16), rebounds (14), blocks (4), assists (5) and steals (1) at UNI... netted a career-high 13 points in win over Western Illinois (Nov. 19)... tallied careerhighs in field goals made (6) and field goal attempts (9) against Western Illinois (Nov. 19)... made her first career start in the season-opener against North Dakota (Nov. 13)... posted eight points in Iowa's victory over UT Martin (Nov. 13).

Rebounds/game: 5.8 Assists/game: 1.6 Turnovers/game: 1.5 Assist/turnover ratio: 1.1 Steals/game: 0.8

**2014-15...** Played in 29 games as a freshman, averaging 6.9 minutes and 2.9 points per contest... posted six points off the bench in Iowa's NCAA Tournament Second Round victory over Miami (Mar. 22)... netted six points in the win at No. 16 Rutgers (Jan. 4), going 3-of-4 from the field... recorded a season-high nine points in victory over Indiana (Feb. 15)... notched a season-best three blocks against Arkansas (Nov. 28)... grabbed a season-best five rebounds in loss at Ohio State (Feb. 21).

Points: Rebounds: FGM: FGA: 3-pt FG: 3-pt FGA: FTM: FTA: Assists: Steals: Blocks: Minutes:	22, 2x, last vs. George Washington (11/27/15) 14 at UNI (11/22/15) 11 vs. Wright State (11/26/15) 21 at Minnesota (2/15/16) 1 vs. George Washington (11/27/15) 1 vs. George Washington (11/27/15) 7 vs. Michigan (1/28/16) 8 vs. Michigan (1/28/16) 6 vs. Michigan (3/3/16) 4 vs. Michigan (3/3/16) 40 vs. George Washington (11/27/15)
FTA:	8 vs. Michigan (1/28/16)
Assists:	6 vs. Michigan (3/3/16)
Steals:	4 vs. Michigan State (2/7/16)
Blocks:	6 vs. Michigan (3/3/16)

			Total		3-Point		F-Throw	s		Rebo	ounds								Scori	ng
Season	gp-gs	min/avg	fg-fga	pct	fg-fga	pct	ft-fta	pct	off	def	tot	avg	pf	fo	ast	to	blk	stl	pts	avg
2014-15	29-0	201/6.9	37-57	.649	0-0	.000	9-17	.529	18	27	45	1.6	21	0	7	13	10	1	83	2.9
2015-16	32-31	813/25.4	149-282	.528	1-1	1.000	60-74	.811	43	143	186	5.8	83	3	52	49	37	24	359	11.2
TOTAL	61-31	1014/16.6	186-339	.549	1-1	1.000	69-91	.758	61	170	231	3.8	104	3	59	62	47	25	442	7.2





24 NCAA Tournaments • 6 Sweet Sixteens • 3 Elite Eights • 1993 NCAA Final Four • 11 Big Ten Titles

## Megan Gustafson



### Center • 6-3 • Freshman Port Wing, Wis. **South Shore**

2015-16... Named to the Big Ten All-Freshman Team... has appeared in every game of her Hawkeye career (32) with 13 starts... leads lowa in blocked shots (55) and rebounds (213)... made the first start of her career at Purdue (Jan. 24)... netted seven points and blocked two shots against Maryland (March 4)... recorded her eighth career double-double in 11 games with a career-high 25 points and 10 rebounds against Michigan (March 1)... registered her seventh career double-double in 10 games against Illinois (Feb. 27) with 16 points and 10 rebounds... registered her sixth career double-double in nine games with 15 points and 11 rebounds at Penn State (Feb. 24)... named Big Ten Freshman of the Week on Feb. 22 after averaging a double-double with 14 points and 10.7 rebounds in a three-game stretch (at Minnesota, vs Purdue, vs Indiana)... scored 10 points, pulled down six rebounds, and blocked four shots against Indiana (Feb. 21)... netted 18 points, pulled down seven rebounds, and blocked four shots against Purdue (Feb. 18)... posted a career-high 19 rebounds, the highest single game total in Iowa history since Feb. 16, 2012 (Samantha Logic), and 14 points to secure her fifth double-double in the last six games at Minnesota (Feb. 15)... recorded her fourth career double-double with 13 points and 11 rebounds against Ohio State (Feb. 11)... netted seven points and dished out a career-high two assists against Michigan State (Feb. 7)... recorded her third consecutive double-double with 12 points and 10 rebounds at Indiana (Feb. 4)... recorded her second consecutive double-double with 15 points and 13 rebounds at Northwestern (Jan. 31)... recorded her first career double-double with 10 points and a career-high 12 rebounds against Michigan (Jan. 28)... tallied seven points, one block, and one assist in her first career start at Purdue (Jan. 24) ... recorded five points, a block, and a steal against Penn State (Jan. 20)... blocked two shots and scored seven points with five rebounds at Michigan State (Jan. 16)... netted five points, pulled down four

				20	13-	100	all	ie-n	y-u	an	IE									
				Tota	1	3-Point	ers	Free th	rows		Rebou	inds								
Opponent	Date	gs	min	fg-fga	pct	3fg-fga	pct	ft-fta	pct	off	def	tot	avg	pf	а	t/o	blk	stl	pts	avg
NORTH DAKOTA	11/13/15		23	5-6	.833	0-0	.000	2-2	1.000	3	4	7	7.0	1	1	1	1	0	12	12.0
UT MARTIN	11/15/15		17	3-4	.750	0-0	.000	4-6	.667	1	0	1	4.0	2	1	0	1	0	10	11.0
WESTERN ILLINOIS	11/19/15		29	10-14	.714	0-0	.000	3-4	.750	6	3	9	5.7	1	1	2	3	1	23	
at UNI	11/22/15		10	1-2	.500	0-0	.000	1-2	.500	1	3	4	5.3	4	0	4	0	0	3	12.0
vs Wright State	11/26/15		6	2-5	.400	0-0	.000	0-0	.000	0	1	1	4.4	3	0	0	0	0	4	10.4
vs George Washington	11/27/15		10	1-1	1.000	0-0	.000	0-0	.000	0	0	0	3.7	2	0	1	0	0	2	9.0
vs Houston	11/28/15		19	3-9	.333	0-0	.000	5-6	.833	2	6	8	4.3	3	0	2	0	0	11	9.3
at Virginia	12/02/15		11	1-3	.333	0-0	.000	0-1	.000	2	2	4	4.3	1	0	1	5	0	2	8.4
ROBERT MORRIS	12/6/15		23	6-9	.667	0-0	.000	3-3	1.000	0	6	6	4.4	1	0	1	2	1	15	9.1
at Iowa State	12-11-15		11	1-3	.333	0-0	.000	0-0	.000	2	1	3	4.3	0	0	1	0	0	2	8.4
BRADLEY	12/19/15		20	2-3	.667	0-0	.000	0-0	.000	0	7	7	4.5	1	0	1	4	0	4	8.0
DRAKE	12/22/15		18	6-11	.545	0-0	.000	4-5	.800	5	2	7	4.8	2	0	4	1	0	16	8.7
at Nebraska	12/31/15		16	3-7	.429	0-0	.000	0-0	.000	1	2	3	4.6	3	1	3	3	0	6	8.5
RUTGERS	1/4/16		20	3-6	.500	0-0	.000	0-2	.000	2	4	6	4.7	0	1	0	3	0	6	8.3
at Michigan	01/07/16		20	5-6	.833	0-0	.000	4-4	1.000	0	3	3	4.6	0	0	2	2	0	14	8.7
MARYLAND	1/10/16		30	5-11	.455	0-0	.000	4-6	.667	2	7	9	4.9	2	0	2	1	0	14	9.0
at Wisconsin	01/13/16		15	2-8	.250	0-0	.000	1-2	.500	1	3	4	4.8	0	1	0	1	0	5	8.8
at Michigan State	01/16/16		21	2-2	1.000	0-0	.000	3-3	1.000	3	2	5	4.8	5	0	1	2	0	7	8.7
PENN STATE	1/20/16		16	2-5	.400	0-0	.000	1-2	.500	2	2	4	4.8	3	1	1	1	1	5	8.5
at Purdue	1/24/16	*	19	3-6	.500	0-0	.000	1-3	.333	0	0	0	4.6	1	1	1	1	0	7	8.4
MICHIGAN	1/28/16	*	22	3-10	.300	0-0	.000	4-5	.800	6	6	12	4.9	3	1	3	3	1	10	8.5
at Northwestern	01/31/16	*	33	6-13	.462	0-0	.000	3-11	.273	6	7	13	5.3	2	0	2	3	1	15	8.8
at Indiana	2/4/16	*	26	6-10	.600	0-0	.000	0-1	.000	4	6	10	5.5	3	0	1	0	0	12	8.9
MICHIGAN STATE	2/7/16	*	24	3-6	.500	0-0	.000	1-2	.500	1	7	8	5.6	3	2	3	2	0	7	8.8
OHIO STATE	2/11/16	*	25	6-17	.353	0-0	.000	1-2	.500	7	4	11	5.8	3	1	1	1	1	13	9.0
at Minnesota	02/15/16	*	32	6-12	.500	0-0	.000	2-2	1.000	6	13	19	6.3	2	3	1	2	0	14	9.2
PURDUE	2/18/16	*	33	7-9	.778	0-0	.000	4-7	.571	2	5	7	6.3	2	1	1	4	1	18	9.5
INDIANA	2/21/16	*	34	5-11	.455	0-0	.000	0-2	.000	1	5	6	6.3	2	2	2	4	1	10	9.5
at Penn State	02/24/16	*	33	7-9	.778	0-0	.000	1-2	.500	4	7	11	6.5	4	2	5	0	0	15	9.7
ILLINOIS	2/27/16	*	33	8-11	.727	0-0	.000	0-0	.000	3	7	10	6.6	2	2	2	2	1	16	9.9
vs Michigan	03/03/16	*	32	10-13	.769	0-0	.000	5-9	.556	1	9	10	6.7	1	1	3	1	0	25	10.4
vs Maryland	03/04/16	*	24	2-3	.667	0-0	.000	3-4	.750	3	2	5	6.7	5	1	1	2	0	7	10.3
Totals		13	705	135-245	.551	0-0	.000	60-98	.612	77	136	213	6.7	67	24	53	55	9	330	10.3

2015-16 Game-by-Game

Games played: 32 Minutes/game: 22.0 Points/game: 10.3 FG Pct: 55 1 FT Pct: 61.2

rebounds and blocked a shot at Wisconsin (Jan. 13)... played a career-high 30 minutes and matched a career-high with nine rebounds, one shy of recording her first career double-double against Maryland (Jan. 10)... shot .833 (5-of-6) from field goal range and sunk 4-of-4 free throw attempts at Michigan for 14 points (Jan. 7)... blocked three shots, scored six points and dished out one assist against Rutgers (Jan. 4)... blocked three shots, scored six points, and pulled down three rebounds in her first Big Ten Conference game at Nebraska (Dec. 31)... reached double figures for the sixth time with 16 points and seven rebounds against Drake (Dec. 22)... tallied a career-high five blocks in Iowa's win at Virginia (Dec. 2)... had 11 points and eight rebounds in win over Houston (Nov. 28)... netted a career-high 23 points and was one rebound shy of her first career doubledouble against Western Illinois (Nov. 19)... tallied career-highs for rebounds (9), field goals made (10), field goals attempted (14), steals (1), blocks (3) and minutes (29) against Western Illinois (Nov. 19)... came off the bench in Iowa's win over North Dakota (Nov. 13) for her collegiate debut... scored in double figures in three of her collegiate games so far, posting 12 points against North Dakota (Nov 13), 10 points against UT Martin (Nov. 15) and 23 against Western Illinois (Nov. 19)... named to the Hawkeye Challenge All-Tournament Team.

Rebounds/game: 6.7 Assists/game: 0.8 Turnovers/game: 1.7 Assist/turnover ratio: 0.5 Steals/game: 0.3 Blocks/game: 1.7

High School... Ranked No. 12 at her position and No. 80 in her class by ESPN HoopGurlz... four-time first team all-conference honoree, three-time first team all-state selection, and three-time team captain... ESPN Top 100 recruit... compiled 3,229 points, 1724 rebounds, and 628 blocks in her career... all-time scoring leader in Wisconsin, and the only player in state history to eclipse 3,000 points... scored a single game, state-record 64 points as a senior... scored more than 50 points in back-to-back nights... scored 1,127 points in a season, another record for the state of Wisconsin.

#### Personal Bests

Points:	25 vs. Michigan (3/3/16)
Rebounds:	19 at Minnesota (2/15/16)
FGM:	10, 2x, last vs. Michigan (3/3/16)
FGA:	17 vs. Ohio State (2/11/16)
3-pt FG:	
3-pt FGA:	
FTM:	5, 2x, last vs. Michigan (3/3/16)
FTA:	11 at Northwestern (1/31/16)
Assists:	3 at Minnesota (2/15/16)
Steals:	1, 9x, last vs. Illinois (2/27/16)
Blocks:	5 at Virginia (12/2/15)
Minutes:	34 vs. Indiana (2/21/16)

			Total		3-Point		F-Throw	s		Rebo	ounds								Scori	ng
Season	gp-gs	min/avg	fg-fga	pct	fg-fga	pct	ft-fta	pct	off	def	tot	avg	pf	fo	ast	to	blk	stl	pts	avg
2015-16	32-13	705/22.0	135-245	.551	0-0	.000	60-98	.612	77	136	213	6.7	67	2	24	53	55	9	330	10.3
TOTAL	32-13	705/22.0	135-245	.551	0-0	.000	60-98	.612	77	136	213	6.7	67	2	24	53	55	9	330	10.3





### **PLAYER BIOS**

24 NCAA Tournaments • 6 Sweet Sixteens • 3 Elite Eights • 1993 NCAA Final Four • 11 Big Ten Titles

## Tania Davis



### Guard • 5-4 • Freshman Grand Blanc, Mich. Goodrich

2015-16... Named to the Big Ten All-Freshman Team... has played in every game of her collegiate career for the Hawkeyes (32) with 15 starts... made career for the Hawkeyes (32) with 15 starts... made the first start of her career at point guard against Bradley (Dec. 19)... leads lowa in assists (110), dish-ing out an average of 3.4 per game... netted four points and recorded four steals against Maryland (March 4)... dished out a career-high 10 assists and added 10 points for her first career double-double against Michigan (March 3)... dished out six assists and pulled down four rebounds against Illinois (Feb. 27)... netted six points and dished out three assists at Penn State (Feb. 24)... scored 17 points, pulled down three rebounds, and dished out three assists against Indiana (Feb. 21)... pulled down six rebounds, netted 12 points, dished out six assists, and recorded four steals against Purdue (Feb. 18)... and recorded four steals against Purdue (Feb. 18).. dished out five assists and netted eight points at Minnesota (Feb. 15)... scored five points, pulled down a career-high six reounds and dished out four assists against Ohio State (Feb. 11) ... netted 13 points and (Feb. 7)... made a career-high 36 minutes at Indiana (Feb. 7)... made a career-high 12 field goal attempts and played a career-high 36 minutes at Indiana (Feb. 4)... scored 11 points, pulled down four rebounds, and dished out four assists at Northwestern (Jan. and dished out four assists at Northwestern (Jan. 31)... registered career-highs in minutes (35), points (18), and three-point field goals made (4) against Michigan (Jan. 28)... netted 14 points, dished out a career-high seven assists, and played a career-high 32 minutes at Purdue (Jan. 24)... dished out a career-high six assists and matched her career-high four steals, while adding nine points areainst Pure State (Jan six assists and matched her career-night our stears, while adding nine points against Penn State (Jan. 20)... netted a career-high 16 points and tied career-highs with five assists and six rebounds at Michigan State (Jan. 16)... recorded three rebounds, two assists, and two points at Wisconsin (Jan. 13)... scored four ponts and dished out four assists against Maryland

				201	<b>5</b> -1	16 G	iam	e-b	y-G	am	ne									
				Total	- I	3-Poin	ters	Free th	rows		Rebou	nds	1							
Opponent	Date	gs	min	fg-fga	pct	3fg-fga	pct	ft-fta	pct	off	def	tot	avg	pf	а	t/o	blk	stl	pts	avg
NORTH DAKOTA	11/13/15		17	1-8	.125	0-2	.000	0-0	.000	0	3	3	3.0	0	4	2	0	0	2	2.0
UT MARTIN	11/15/15		29	5-9	.556	2-5	.400	0-0	.000	0	6	6	4.5	1	4	1	0	2	12	7.0
WESTERN ILLINOIS	11/19/15		22	3-9	.333	0-2	.000	2-2	1.000	1	3	4	4.3	3	3	1	0	0	8	7.3
at UNI	11/22/15		16	1-7	.143	0-2	.000	2-2	1.000	1	3	4	4.3	0	1	1	0	0	4	6.5
vs Wright State	11/26/15		19	5-10	.500	1-5	.200	2-2	1.000	0	2	2	3.8	1	4	2	0	3	13	7.8
vs George Washington	11/27/15		5	0-0	.000	0-0	.000	0-0	.000	0	1	1	3.3	2	0	2	0	0	0	6.5
vs Houston	11/28/15		13	0-1	.000	0-1	.000	1-2	.500	0	1	1	3.0	2	0	1	0	0	1	5.7
at Virginia	12/02/15		19	4-6	.667	1-2	.500	3-4	.750	0	1	1	2.8	2	2	2	0	0	12	6.5
ROBERT MORRIS	12/6/15		13	4-6	.667	0-2	.000	0-0	.000	1	3	4	2.9	1	0	3	0	1	8	6.7
at Iowa State	12-11-15		16	2-4	.500	0-1	.000	0-0	.000	0	2	2	2.8	3	1	0	0	0	4	6.4
BRADLEY	12/19/15	*	29	1-9	.111	0-5	.000	1-2	.500	1	2	3	2.8	0	5	4	0	4	3	6.1
DRAKE	12/22/15	*	29	4-10	.400	0-2	.000	2-6	.333	2	3	5	3.0	0	2	1	0	2	10	6.4
at Nebraska	12/31/15		21	2-5	.400	1-2	.500	2-2	1.000	1	0	1	2.8	1	4	3	0	0	7	6.5
RUTGERS	1/4/16		28	0-1	.000	0-0	.000	6-6	1.000	1	2	3	2.9	1	1	3	0	0	6	6.4
at Michigan	01/07/16		20	3-10	.300	1-3	.333	0-0	.000	0	0	0	2.7	1	3	1	0	0	7	6.5
MARYLAND	1/10/16		17	2-5	.400	0-0	.000	0-1	.000	0	1	1	2.6	1	2	2	0	0	4	6.3
at Wisconsin	01/13/16		19	1-4	.250	0-2	.000	0-0	.000	0	3	3	2.6	0	2	1	0	0	2	6.1
at Michigan State	01/16/16		26	5-12	.417	4-5	.800	2-4	.500	3	3	6	2.8	1	5	3	0	0	16	6.6
PENN STATE	1/20/16		25	4-12	.333	0-3	.000	1-2	.500	1	2	3	2.8	1	6	2	0	4	9	6.7
at Purdue	1/24/16	*	32	5-9	.556	1-4	.250	3-4	.750	1	0	1	2.7	0	7	1	0	1	14	7.1
MICHIGAN	1/28/16	*	35	6-10	.600	4-8	.500	2-2	1.000	0	0	0	2.6	2	5	0	1	0	18	7.6
at Northwestern	01/31/16	*	34	5-10	.500	1-3	.333	0-1	.000	0	4	4	2.6	1	4	0	0	0	11	7.8
at Indiana	2/4/16	*	36	3-12	.250	0-2	.000	2-4	.500	0	3	3	2.7	0	4	4	0	2	8	7.8
MICHIGAN STATE	2/7/16	*	37	4-9	.444	0-2	.000	5-5	1.000	0	5	5	2.8	3	2	4	0	1	13	8.0
OHIO STATE	2/11/16	*	31	2-6	.333	0-2	.000	1-1	1.000	0	6	6	2.9	1	4	4	0	1	5	7.9
at Minnesota	02/15/16	*	36	2-6	.333	0-2	.000	4-4	1.000	0	0	0	2.8	2	5	4	0	1	8	7.9
PURDUE	2/18/16	*	35	3-5	.600	0-2	.000	6-6	1.000	0	6	6	2.9	0	6	2	0	4	12	8.0
INDIANA	2/21/16	*	38	5-7	.714	2-2	1.000	5-5	1.000	0	3	3	2.9	0	3	2	0	2	17	8.4
at Penn State	02/24/16	*	35	3-6	.500	0-2	.000	0-0	.000	0	2	2	2.9	1	3	6	0	1	6	8.3
ILLINOIS	2/27/16	*	31	1-3	.333	0-2	.000	0-0	.000	0	4	4	2.9	1	6	3	0	1	2	8.1
vs Michigan	03/03/16	*	33	4-10	.400	2-2	1.000	0-0	.000	0	0	0	2.8	2	10	1	1	1	10	8.1
vs Maryland	03/04/16	*	35	2-8	.250	0-0	.000	0-0	.000	0	2	2	2.8	1	2	5	1	4	4	8.0
Totals		15	831	92-229	.402	20-77	.260	52-67	.776	13	76	89	2.8	35	110	71	3	35	256	8.0

Games played: 32 Minutes/game: 26.0 Points/game: 8.0

(Jan. 10)... posted seven points and three assists at Michigan (Jan. 7)... played 28 minutes off the bench against Rutgers, compiling six points, three rebounds, and one assist (Jan. 4)... dished out four assists and scored seven points in her Big Ten Conference debut at Nebraska (Dec. 31)... Big Ten Conference debut at Nebraska (Dec. 31)... scored 10 points, pulled down five rebounds, and distributed two assists against Drake (Dec. 22)... dished out a career-high five assists and tallied a career-high four steals against Bradley (Dec. 19)... took a career-high four free throw shots, making a career-high 13 points in the first half alone against Wright State, reaching double digits for the first time (Nov. 26)... netted a career-high two the first time (Nov. 26)... netted a career-high two free throws against Western Illinois (Nov. 19)... reached double figures in scoring (12) for the first time in her collegiate career in win over UT Martin (Nov. 15)... came off the bench in Iowa's win over North Dakota (Nov. 13) for her collegiate debut.

High School... Named Michigan Miss Basketball by the Basketball Coaches Association of Michigán and the Detroit Free Press in 2015... ESPN Top 40 guard (ranked No. 36)... ESPN HoopGurlz Top 100 recruit, ranked as the 36th-best prospect nationally and the 12th-best point guard... top prospect in the 2015 class in the state of Michigan by Lady Baller Insider... two-time Flint Journal Dream Team Player of the Year (2014, 2015)... all-time leading scorer and assists leader

Rebounds/game: 2.8 Assists/game: 3.4 Turnovers/game: 2.2

at Goodrich... averaged 18.9 points, 6.3 assists, 4.2 rebounds, and 3.2 steals per game as a senior... helped Goodrich to a 100-8 record in her high school career, which included an undefeated record against Genesee Area Conference Red Division opponents, four esse Area Conterence Red Division opponents, four conference championships, four district titles, and three regional championships... averaged 8.1 points, 2.1 rebounds, 2.3 assists, and 1.7 steals... named a Parade All-American, Associated Press Class B Player of the Year, Basketball Coaches Association Best of the Best (top 11 players in state), Detroit News First Team All-State, and first team all-conference honors.

#### Personal Bests

Points:	18 vs. Michigan (1/28/16)
<b>Rebounds:</b>	6, 4x, last vs. Purdue (2/18/16)
FGM:	6 vs. Michigan (1/28/16)
FGA:	12, 3x, last at Indiana (2/4/16)
3-pt FG:	4, 2x, last vs. Michigan (1/28/16)
3-pt FGA:	8 vs. Michigan (1/28/16)
FTM:	6, 2x, last vs. Purdue (2/18/16)
FTA:	6, 2x, last vs. Purdue (2/18/16)
Assists:	10 vs. Michigan (3/3/16)
Steals:	4, 4x, last vs. Maryland (3/4/16)
Blocks:	1, 3x, last vs. Maryland (3/4/16)
Minutes:	38 vs. Indiana (2/21/16)

			Total		3-Point		F-Throw	s		Rebo	unds								Scori	ng
Season	gp-gs	min/avg	fg-fga	pct	fg-fga	pct	ft-fta	pct	off	def	tot	avg	pf	fo	ast	to	blk	stl	pts	avg
2015-16	32-15	831/26.0	92-229	.402	20-77	.260	52-67	.776	13	76	89	2.8	35	0	110	71	3	35	256	8.0
TOTAL	32-15	831/26.0	92-229	.402	20-77	.260	52-67	.776	13	76	89	2.8	35	0	110	71	3	35	256	8.0





24 NCAA Tournaments • 6 Sweet Sixteens • 3 Elite Eights • 1993 NCAA Final Four • 11 Big Ten Titles

## Whitney Jennings



### Guard • 5-5 • Sophomore Logansport, Ind. Logansport

2015-16... Has played in every contest (32) with 30 starts at point guard... netted 11 points, pulled down four rebounds, and dished out three assists against Maryland (March 4)... scored 11 points and registered a career-high six steals against Michigan (March 3)... netted 14 points and made a career-high four three pointers against Illinois (Feb. 27)... scored seven points, dished out six assists, and pulled down six rebounds at Penn State (Feb. 24)... netted 10 points and dished out three assists against Indiana (Feb. 21)... scored six points and pulled down two rebounds against Purdue (Feb. 18)... netted eight points and pulled down three rebounds at Minnesota (Feb. 15)... scored 14 points against Ohio State (Feb. 11)... netted 10 points and dished out four assists against Michigan State (Feb. 7)... scored a careerhigh 22 points at Indiana (Feb. 4)... netted 11 points and blocked a career-high two shots at Northwestern (Jan. 31)... scored eight points, all from the free throw line, and matched her career-high with six assists against Michigan (Jan. 28)... netted seven points and recorded a steal at Purdue (Jan. 24)... recorded 11 points, three assists, and two steals against Penn State (Jan. 20) ... netted a season-high 15 points and took a career-high 15 field goal attempts at Michigan State (Jan. 16)... scored 11 points at Wisconsin (Jan. 13)... netted 10 points and dished out two assists against Maryland (Jan. 10)... matched her career-high six assists and added eight points at Michigan (Jan. 7)... dished out four assists and netted 10 points against Rutgers (Jan. 4)... dished out four assists, tallied five rebounds, and scored six points at Nebraska (Dec. 31)... scored a season-high 15 points, hitting a career-high 8-of-8 free throw attempts, against Drake (Dec. 22)... netted 13 points and recorded

				201	15-	16 G	am	le-b	y-G	am	ne									
				Total		3-Point	ers	Free th	rows		Rebou	nds								
Opponent	Date	gs	min	fg-fga	pct	3fg-fga	pct	ft-fta	pct	off	def	tot	avg	pf	а	t/o	blk	stl	pts	avg
NORTH DAKOTA	11/13/15	*	27	5-11	.455	1-2	.500	3-4	.750	1	3	4	4.0	0	2	3	0	1	14	14.0
UT MARTIN	11/15/15	*	23	0-4	.000	0-2	.000	0-0	.000	0	3	3	3.5	1	2	1	0	0	0	7.0
WESTERN ILLINOIS	11/19/15	*	30	4-11	.364	1-5	.200	1-3	.333	0	4	4	3.7	3	6	2	0	0	10	8.0
at UNI	11/22/15	*	27	3-8	.375	2-5	.400	0-0	.000	0	7	7	4.5	4	3	2	0	1	8	8.0
vs Wright State	11/26/15	*	23	1-5	.200	1-2	.500	3-4	.750	0	3	3	4.2	2	3	2	0	0	6	7.6
vs George Washington	11/27/15	*	47	4-11	.364	2-7	.286	3-4	.750	0	5	5	4.3	3	2	6	0	6	13	8.5
vs Houston	11/28/15	*	33	1-7	.143	1-4	.250	2-2	1.000	1	6	7	4.7	1	1	2	0	1	5	8.0
at Virginia	12/02/15	*	28	2-7	.286	1-3	.333	2-4	.500	1	1	2	4.4	1	4	2	0	2	7	7.9
ROBERT MORRIS	12/6/15	*	27	3-11	.273	0-3	.000	1-2	.500	0	2	2	4.1	1	5	0	0	2	7	7.8
at Iowa State	12-11-15	*	30	0-7	.000	0-2	.000	2-2	1.000	0	2	2	3.9	3	3	4	0	2	2	7.2
BRADLEY	12/19/15		22	3-9	.333	2-5	.400	0-0	.000	0	4	4	3.9	3	1	1	0	1	8	7.3
DRAKE	12/22/15		30	3-8	.375	1-5	.200	8-8	1.000	0	2	2	3.8	3	3	2	0	2	15	7.9
at Nebraska	12/31/15	*	32	1-8	.125	1-4	.250	3-4	.750	1	4	5	3.8	4	4	2	1	2	6	7.8
RUTGERS	1/4/16	*	35	4-7	.571	1-2	.500	1-2	.500	0	4	4	3.9	1	4	3	0	1	10	7.9
at Michigan	01/07/16	*	36	3-10	.300	2-5	.400	0-0	.000	2	1	3	3.8	5	6	2	0	1	8	7.9
MARYLAND	1/10/16	*	33	5-9	.556	0-1	.000	0-0	.000	0	6	6	3.9	1	2	1	0	2	10	8.1
at Wisconsin	01/13/16	*	38	4-11	.364	2-4	.500	1-2	.500	0	0	0	3.7	2	1	1	0	0	11	8.2
at Michigan State	01/16/16	*	32	6-15	.400	1-4	.250	2-2	1.000	1	0	1	3.6	5	3	7	0	0	15	8.6
PENN STATE	1/20/16	*	36	4-8	.500	1-3	.333	2-2	1.000	1	1	2	3.5	5	3	1	0	2	11	8.7
at Purdue	1/24/16	*	34	3-7	.429	1-3	.333	0-0	.000	0	1	1	3.4	5	1	5	0	1	7	8.7
MICHIGAN	1/28/16	*	32	0-7	.000	0-4	.000	8-8	1.000	0	1	1	3.2	1	6	3	0	0	8	8.6
at Northwestern	01/31/16	*	35	2-8	.250	1-4	.250	6-8	.750	0	1	1	3.1	1	3	3	2	1	11	8.7
at Indiana	2/4/16	*	38	9-17	.529	3-7	.429	1-3	.333	0	2	2	3.1	3	2	1	2	1	22	9.3
MICHIGAN STATE	2/7/16	*	38	4-8	.500	2-4	.500	0-0	.000	0	3	3	3.1	5	4	6	0	1	10	9.3
OHIO STATE	2/11/16	*	34	6-12	.500	0-4	.000	2-2	1.000	0	2	2	3.0	1	1	1	0	0	14	9.5
at Minnesota	02/15/16	*	36	2-9	.222	2-6	.333	2-2	1.000	0	3	3	3.0	0	1	1	0	2	8	9.5
PURDUE	2/18/16	*	33	3-10	.300	0-1	.000	0-0	.000	0	2	2	3.0	1	2	2	1	0	6	9.3
INDIANA	2/21/16	*	34	4-10	.400	2-5	.400	0-0	.000	0	2	2	3.0	4	3	2	0	1	10	9.4
at Penn State	02/24/16	*	27	2-9	.222	2-7	.286	1-2	.500	0	6	6	3.1	3	6	2	0	0	7	9.3
ILLINOIS	2/27/16	*	37	5-14	.357	4-10	.400	0-0	.000	0	3	3	3.1	0	1	2	0	0	14	9.4
vs Michigan	03/03/16	*	33	3-10	.300	0-2	.000	5-6	.833	0	2	2	3.0	3	5	1	1	6	11	9.5
vs Maryland	03/04/16	*	39	5-15	.333	0-3	.000	1-1	1.000	1	3	4	3.1	0	3	5	0	2	11	9.5
Totals		30	1039	104-303	.343	37-128	.289	60-77	.779	9	89	98	3.1	75	96	78	7	41	305	9.5

2015 16 Cama by Cama

Games played: 32 Minutes/game: 32.5 Points/game: 9.5 FG Pct: 34.3 3FG Pct: 28.9 FT Pct: 77.9

career-highs with six steals and 47 minutes against George Washington (Nov. 27)... scored a clutch three-pointer with four seconds left in regulation to send lowa into overtime with Western Illinois (Nov. 19)... tied her career-high with six assists against Western Illinois (Nov. 19)... reached double figures in scoring (14) and matched her career-high with four rebounds against North Dakota (Nov. 13).

**2014-15...** Competed in all 34 contests with 31 starts... started the last 27 games... scored 16 points in lowa's First Round NCAA Tournament victory (lowa's 2nd-leading scorer), finishing 4-of-5 from the field, 2-of-3 from 3-point range, and 6-of-6 from the line... tallied 11 points in lowa's Second Round win over Miami... perfect (9-of-9) from the free throw line during lowa's NCAA Tournament run (3 games)... scored in double figures in 17 games this season... sent lowa and No. 15 Nebraska into overtime after going 1-for-2 at the free throw line with one second remaining in regulation (Jan. 26)... logged a season-high 38 minutes in lowa's loss to Ohio State in the semifinals of the Big Ten Tournament (March 7), scoring five points while

Rebounds/game: 3.1 Assists/game: 3.0 Turnovers/game: 2.4 Assist/turnover ratio: 1.2 Steals/game: 1.3 Blocks/came: 0.2

adding three assists... started her first career game in season-opener against USC Upstate (Nov. 14), tallying seven points and five assists... tallied 15 points in Hawkeye Challenge win against Dayton (Nov. 22)...posted seasonbest 19 points in win over Gonzaga in Las Vegas (Nov. 29)...dished out a season-high six assists in home win over Northwestern (Jan. 14).

Points:	22 at Indiana (2/4/16)
<b>Rebounds:</b>	7, 2x, last vs. Houston (11/28/15)
FGM:	9 at Indiana (2/4/16)
FGA:	17 at Indiana (2/4/16)
3-pt FG:	4, 2x, last vs. Illinois (2/27/16)
3-pt FGA:	10 vs. Illinois (2/27/16)
FTM:	8, 2x, last vs. Michigan (1/28/16)
FTA:	8, 4x, last at Northwestern (1/31/16)
Assists:	6, 5x, last at Penn State (2/24/16)
Steals:	6, 2x, last vs. Michigan (3/3/16)
Blocks:	2, 2x, last at Indiana (2/4/16)
Minutes:	47 vs. George Washington (11/27/15)

			Total		3-Point		F-Throw	s		Rebo	ounds								Scori	ng
Season	gp-gs	min/avg	fg-fga	pct	fg-fga	pct	ft-fta	pct	off	def	tot	avg	pf	fo	ast	to	blk	stl	pts	avg
2014-15	34-31	1050/30.9	101-262	.385	36-112	.321	70-100	.700	9	59	68	2.0	73	2	92	53	6	35	308	9.1
2015-16	32-30	1039/32.5	104-303	.343	37-128	.289	60-77	.779	9	89	98	3.1	75	5	96	78	7	41	305	9.5
TOTAL	66-61	2089/31.7	205-565	.363	73-240	.304	130-177	.734	18	148	166	2.5	148	7	188	131	13	76	613	9.3





### **PLAYER BIOS**

24 NCAA Tournaments • 6 Sweet Sixteens • 3 Elite Eights • 1993 NCAA Final Four • 11 Big Ten Titles

## Hannah Stewart



### Forward • 6-2 • Freshman Minot, N.D. Bishop Ryan Catholic

2015-16... Has appeared in 12 games off the bench this season... registered two minutes in Iowa's game against Maryland in the quarterfinals of the Big Ten Tournament (March 4)... played a career-high four minutes and pulled down a rebound against Ohio State (Feb. 11)... dished out an assist against Michigan (Jan. 28)... registered a steal and a rebound in three minutes at Purdue (Jan. 24)... matched a career-high with three rebounds against Maryland in two minutes (Jan. 10), her first Big Ten game of the season... netted two points against Robert Morris (Dec. 6)... tallied an assist against Houston (Nov. 28)... tallied a steal and netted a point against UNI (Nov. 22)... came off the bench in Iowa's win over North Dakota (Nov. 13) for her collegiate debut... registered two blocks, one assist, and two points in just three minutes played against North Dakota (Nov. 13).

**High School...** Named North Dakota Miss Basketball by North Dakota Associated Press Sportscasters and Sportswriters Association in 2015... Gatorade North Dakota Girls Basketball Player of the Year in 2015, after being a nominee for the same award in 2014... two-time Athlete of the Year for the state of North Dakota (2014, 2015)...

			201	5-1	6 Ga	ame	e-by	/-Ga	m	е									
			Tota	1	3-Point	ers	Free th	rows		Rebou	nds								
Opponent	Date ge	s min	fg-fga	pct	3fg-fga	pct	ft-fta	pct	off	def	tot	avg	pf	а	t/o	blk	stl	pts	avg
NORTH DAKOTA	11/13/15	3	1-2	.500	0-0	.000	0-0	.000	1	2	3	3.0	1	1	0	2	0	2	2.0
at UNI	11/22/15	2	0-0	.000	0-0	.000	1-2	.500	0	0	0	1.5	1	0	0	0	1	1	1.5
vs Houston	11/28/15	2	0-0	.000	0-0	.000	0-0	.000	0	0	0	1.0	0	1	0	0	0	0	1.0
at Virginia	12/02/15	2	0-0	.000	0-0	.000	0-0	.000	0	0	0	0.8	0	0	0	0	0	0	0.8
ROBERT MORRIS	12/6/15	2	1-2	.500	0-0	.000	0-0	.000	0	0	0	0.6	0	0	0	0	0	2	1.0
MARYLAND	1/10/16	2	0-0	.000	0-0	.000	0-2	.000	2	1	3	1.0	0	0	1	0	0	0	0.8
at Purdue	1/24/16	3	0-0	.000	0-0	.000	0-0	.000	0	1	1	1.0	0	0	1	0	1	0	0.7
MICHIGAN	1/28/16	2	0-0	.000	0-0	.000	0-0	.000	0	0	0	0.9	0	1	0	0	0	0	0.6
at Indiana	2/4/16	1	0-0	.000	0-0	.000	0-0	.000	0	0	0	0.8	0	0	0	0	0	0	0.6
OHIO STATE	2/11/16	4	0-2	.000	0-0	.000	0-0	.000	0	1	1	0.8	0	0	1	0	0	0	0.5
INDIANA	2/21/16	2	0-0	.000	0-0	.000	0-0	.000	0	0	0	0.7	0	0	0	0	0	0	0.5
vs Maryland	03/04/16	2	0-0	.000	0-0	.000	0-0	.000	0	0	0	0.7	0	0	1	0	0	0	0.4
Totals	0	27	2-6	.333	0-0	.000	1-4	.250	3	5	8	0.7	2	3	4	2	2	5	0.4

Games played: 12 Minutes/game: 2.3 Points/game: 0.4 FG Pct: 33.3 FT Pct: 25.0 Rebounds/game: 0.7 Assists/game: 0.3 Turnovers/game: 0.3 Assist/turnover ratio: 0.8 Steals/game: 0.2 Blocks/game: 0.2

three-time all-area and all-tournament team selection... 82nd-best player and the 15th best forward in the Class of 2015 by ESPN HoopGurlz... led Bishop Ryan Catholic High School to three consecutive Class B state championships... four-time all-state (first team in 2013-15 and second team in 2012), all-region, and all-district honoree... three-time state tournament MVP... averaged 19.3 points, 11.8 rebounds, 5.7 steals, 4.6 blocks, and 4.3 assists per game as a senior... also shot 60.9 percent from inside the arc... record holder in career points, career rebounds, career blocks, career steals, and rebounds in a game.

Points: Rebounds: FGM:	2, 2x, last vs. Robert Morris (12/6/15) 3, 2x, last vs. Maryland (1/10/16) 1, 2x, last vs. Robert Morris (12/6/15)
FGA:	2, 3x, last vs. Ohio State (2/11/16)
3-pt FG:	
3-pt FGA:	
FTM:	1 at UNI (11/22/15)
FTA:	2, 2x, last vs. Maryland (1/10/16)
Assists:	1, 3x, last vs. Michigan (1/28/16)
Steals:	1, 2x, last at Purdue (1/24/16)
Blocks:	2 vs. North Dakota (11/13/15)
Minutes:	4 vs. Ohio State (2/11/16)

			Total		3-Point		F-Throw	s		Rebo	unds								Scori	ng
Season	gp-gs	min/avg	fg-fga	pct	fg-fga	pct	ft-fta	pct	off	def	tot	avg	pf	fo	ast	to	blk	stl	pts	avg
2015-16	12-0	27/2.3	2-6	.333	0-0	.000	1-4	.250	3	5	8	0.7	2	0	3	4	2	2	5	0.4
TOTAL	12-0	27/2.3	2-6	.333	0-0	.000	1-4	.250	3	5	8	0.7	2	0	3	4	2	2	5	0.4





### **PLAYER BIOS**

24 NCAA Tournaments • 6 Sweet Sixteens • 3 Elite Eights • 1993 NCAA Final Four • 11 Big Ten Titles

463

35-92

0

one block in 20 minutes off the bench at

Michigan (Jan. 7)... dished out two assists in

eight minutes played against Rutgers (Jan.

4)... played 16 minutes with two assists, a

career-high six rebounds, and three points

at Nebraska (Dec. 31)... tallied career-highs

for assists (4), field goal attempts (8) and

three-point field goal attempts (6) against

Bradley (Dec. 19)... tied her career-high

of four three-point field goal attempts

in Iowa's win over Virginia (Dec. 2)... tal-

lied an assist against Houston (Nov. 28)... matched her career-high with three assists

against Western Illinois (Nov. 19)... reached

double figures in scoring (10) and logged a career-high 24 minutes in win over North

Dakota (Nov. 13)... posted a career-high

five rebounds against UT Martin (Nov. 15).

2014-15... Competed in 27 contests...

played a season-high 15 minutes while

.380 18-57

## Christina Buttenham



Forward • 6-0 • Sophomore Hamilton, Ontario, Canada St. Mary Catholic Secondary

2015-16... Has competed in 30 contests this season, averaging 15.4 minutes per game... dished out an assist against Maryland (March 4)... registered six points in 16 minutes of play against Michigan (March 3)... pulled down five rebound against Illinois (Feb. 27)... netted four points and dished out two assists in Iowa's win over Indiana (Feb. 21)... pulled down three rebounds and dished out an assist against Purdue (Feb. 18)... pulled down five rebounds against Ohio State (Feb. 11)... recorded a career-high two steals, pulled down four rebounds and netted nine points against Michigan State (Feb. 7)... registered six rebounds to match her career-high and scored five points against Michigan (Jan. 28)... set career-highs in points (14), field goals made (5), three-point field goals made (3), and minutes played (27) at Purdue (Jan. 24)... matched her career-high with six rebounds in 16 minutes against Penn State (Jan. 20)... registered 20 minutes and five rebounds at Michigan State (Jan. 16)... tied her career-high with six rebounds to lead the Hawkeyes in that category and netted five points at Wisconsin (Jan. 13)... scored two points and added two rebounds off the bench against Maryland (Jan. 10)... compiled four rebounds, three points, two assists, and

				<i>π</i> <b>2</b> .	5 Dutt	ennai	n, en	iistiila											
			Tota	a	3-Poin	ters	Free th	nrows		Rebou	nds								
Opponent	Date	gs min	fg-fga	pct	3fg-fga	pct	ft-fta	pct	off	def	tot	avg	pf	а	t/o	blk	stl	pts	avg
NORTH DAKOTA	11/13/15	24	4-7	.571	2-4	.500	0-0	.000	0	2	2	2.0	1	2	2	0	1	10	10.0
UT MARTIN	11/15/15	22	1-3	.333	1-3	.333	0-0	.000	2	3	5	3.5	1	2	2	0	1	3	6.5
WESTERN ILLINOIS	11/19/15	14	0-1	.000	0-1	.000	0-0	.000	1	2	3	3.3	2	3	0	0	1	0	4.3
at UNI	11/22/15	16	1-4	.250	1-3	.333	0-0	.000	2	0	2	3.0	3	0	1	0	0	3	4.0
vs Wright State	11/26/15	16	1-4	.250	0-2	.000	0-0	.000	0	0	0	2.4	0	0	1	1	0	2	3.6
vs George Washington	11/27/15	13	1-2	.500	1-1	1.000	2-2	1.000	0	1	1	2.2	2	0	4	0	0	5	3.8
vs Houston	11/28/15	6	0-1	.000	0-0	.000	0-0	.000	0	0	0	1.9	0	1	3	0	0	0	3.3
at Virginia	12/02/15	13	2-5	.400	2-4	.500	0-0	.000	0	2	2	1.9	1	1	2	0	1	6	3.6
ROBERT MORRIS	12/6/15	19	2-4	.500	0-1	.000	0-0	.000	0	1	1	1.8	0	0	0	0	0	4	3.7
at Iowa State	12-11-15	15	1-2	.500	0-0	.000	0-0	.000	0	1	1	1.7	3	0	1	0	0	2	3.5
BRADLEY	12/19/15	23	3-8	.375	1-6	.167	0-0	.000	2	0	2	1.7	1	4	0	0	1	7	3.8
DRAKE	12/22/15	15	0-1	.000	0-0	.000	0-0	.000	3	1	4	1.9	0	0	2	0	1	0	3.5
at Nebraska	12/31/15	16	1-3	.333	1-3	.333	0-0	.000	1	5	6	2.2	1	2	0	0	0	3	3.5
RUTGERS	1/4/16	8	0-0	.000	0-0	.000	0-0	.000	0	0	0	2.1	0	2	2	0	0	0	3.2
at Michigan	01/07/16	20	1-3	.333	1-3	.333	0-0	.000	2	2	4	2.2	1	2	1	1	1	3	3.2
MARYLAND	1/10/16	16	1-3	.333	0-1	.000	0-0	.000	1	1	2	2.2	3	0	1	0	0	2	3.1
at Wisconsin	01/13/16	19	2-3	.667	1-2	.500	0-0	.000	4	2	6	2.4	1	0	1	0	1	5	3.2
at Michigan State	01/16/16	20	0-2	.000	0-1	.000	0-0	.000	2	3	5	2.6	1	1	1	0	0	0	3.1
PENN STATE	1/20/16	16	0-4	.000	0-2	.000	1-2	.500	4	2	6	2.7	1	1	0	0	0	1	2.9
at Purdue	1/24/16	27	5-6	.833	3-3	1.000	1-2	.500	2	1	3	2.8	3	1	1	0	1	14	3.5
MICHIGAN	1/28/16	20	1-5	.200	1-5	.200	2-2	1.000	4	2	6	2.9	1	0	2	0	0	5	3.6
MICHIGAN STATE	2/7/16	20	4-5	.800	1-2	.500	0-2	.000	2	2	4	3.0	3	1	2	0	2	9	3.8
OHIO STATE	2/11/16	15	0-5	.000	0-2	.000	0-0	.000	2	3	5	3.0	2	1	1	0	0	0	3.7
at Minnesota	02/15/16	4	0-1	.000	0-1	.000	0-0	.000	0	0	0	2.9	2	1	0	0	0	0	3.5
PURDUE	2/18/16	11	0-1	.000	0-0	.000	0-0	.000	1	2	3	2.9	1	1	2	0	1	0	3.4
INDIANA	2/21/16	14	2-3	.667	0-1	.000	0-0	.000	2	0	2	2.9	1	2	0	0	1	4	3.4
at Penn State	02/24/16	12	0-1	.000	0-1	.000	0-0	.000	0	0	0	2.8	1	0	2	0	0	0	3.3
ILLINOIS	2/27/16	8	0-2	.000	0-2	.000	0-0	.000	1	4	5	2.9	1	1	2	0	0	0	3.1
vs Michigan	03/03/16	16	2-3	.667	2-3	.667	0-0	.000	0	0	0	2.8	1	0	0	0	0	6	3.2
vs Maryland	03/04/16	5	0-0	.000	0-0	.000	0-0	.000	0	0	0	2.7	1	1	0	0	0	0	3.1

2015-16 Game-by-Game #23 Buttenham. Christina

Games played: 30 Minutes/game: 15.4 Points/game: 3.1 FG Pct: 38.0 3FG Pct: 31.6 FT Pct: 60.0

Totals

Rebounds/game: 2.7 Assists/game: 1.0 Turnovers/game: 1.2 Assist/turnover ratio: 0.8 Steals/game: 0.4 Blocks/game: 0.1

.316 6-10

netting a season-best 11 points in win over Penn State (Dec. 28)... went a perfect 3-for-3 from behind the arc to record nine points against Pepperdine (Nov. 21).

.600 38 42 80 2.7 39 30 36 2 13 94 3.1

Points:	14 at Purdue (1/24/16)
Rebounds:	6, 4x, last vs. Michigan (1/28/16)
FGM:	5, 2x, last at Purdue (1/24/16)
FGA:	8, 2x, last vs. Bradley (12/19/15)
3-pt FG:	3, 2x, last at Purdue (1/24/16)
3-pt FGA:	6 vs. Bradley (12/19/15)
FTM:	2, 3x, last vs. Michigan (1/28/16)
FTA:	4 vs. North Dakota (11/13/15)
Assists:	4 vs. Bradley (12/19/15)
Steals:	2, 2x, last vs. Michigan State (2/7/16)
Blocks:	1, 2x, last at Michigan (1/7/16)
Minutes:	27 at Purdue (1/24/16)

		•					-				-									
			Total		3-Point		F-Throw	s		Rebo	unds								Scori	ng
Season	gp-gs	min/avg	fg-fga	pct	fg-fga	pct	ft-fta	pct	off	def	tot	avg	pf	fo	ast	to	blk	stl	pts	avg
2014-15	27-0	161/6.0	27-59	.458	8-23	.348	4-10	.400	4	18	22	0.8	12	0	9	14	0	6	66	2.4
2015-16	30-0	463/15.4	35-92	.380	18-57	.316	6-10	.600	38	42	80	2.7	39	0	30	36	2	13	94	3.1
TOTAL	57-0	624/10.9	62-151	.411	26-80	.325	10-20	.500	42	60	102	1.8	51	0	39	50	2	19	160	2.8





### **PLAYER BIOS**

24 NCAA Tournaments • 6 Sweet Sixteens • 3 Elite Eights • 1993 NCAA Final Four • 11 Big Ten Titles

## Tagyn Larson



### Forward • 6-2 • Freshman Sioux Falls, S.D. Roosevelt

**2015-16...** Has played in five games off the bench for the Hawkeyes... registered two minutes and a rebound against Maryland (Jan. 10), playing in the first Big Ten game of her career... played two minutes in lowa's win over Robert Morris (Dec. 6)... registered two minutes in lowa's win at UNI (Nov. 22)... came off the bench in lowa's win over North Dakota (Nov. 13) for her collegiate debut.

**High School...** Four-time all-state, all-city, and all-conference honoree... 100th-best player and the 15th-best wing in the Class of 2015 by ESPN HoopGurlz... averaged 12 points and eight rebounds and registered 90 blocks as a sophomore, leading Roosevelt to a conference title... averaged 16 points and eight rebounds, tallying 69 blocks as a junior... also shot 51 percent from the field and 80 percent from the foul line... holds the school record for career blocks, blocks in a game, and career rebounds.

### 2015-16 Game-by-Game

			Tota	ı	3-Point	ers	Free th	rows		Rebou	nds								
Opponent	Date gs	min	fg-fga	pct	3fg-fga	pct	ft-fta	pct	off	def	tot	avg	pf	а	t/o	blk	stl	pts	avg
NORTH DAKOTA	11/13/15	3	0-0	.000	0-0	.000	0-0	.000	0	0	0	0.0	0	0	0	0	0	0	0.0
at UNI	11/22/15	2	0-0	.000	0-0	.000	0-0	.000	0	0	0	0.0	0	0	0	0	0	0	0.0
ROBERT MORRIS	12/6/15	2	0-0	.000	0-0	.000	0-0	.000	0	0	0	0.0	0	0	0	0	0	0	0.0
MARYLAND	1/10/16	2	0-0	.000	0-0	.000	0-0	.000	0	1	1	0.3	0	0	0	0	0	0	0.0
OHIO STATE	2/11/16	1	0-0	.000	0-0	.000	0-0	.000	0	0	0	0.2	0	0	0	0	0	0	0.0
Totals	0	10	0-0	.000	0-0	.000	0-0	.000	0	1	1	0.2	0	0	0	0	0	0	0.0

Games played: 5 Minutes/game: 2.0 Rebounds/game: 0.2

Points:	
Rebounds:	1 vs. Maryland (1/10/16)
FGM:	
FGA:	
3-pt FG:	
3-pt FGA:	
FTM:	
FTA:	
Assists:	
Steals:	
Blocks:	
Minutes:	3 vs. North Dakota (11/13/15)

			Total		3-Point	:	F-Throw	s		Rebo	unds	1							Scori	ng
Season	gp-gs	min/avg	fg-fga	pct	fg-fga	pct	ft-fta	pct	off	def	tot	avg	pf	fo	ast	to	blk	stl	pts	avg
2015-16	5-0	10/2.0	0-0	.000	0-0	.000	0-0	.000	0	1	1	0.2	0	0	0	0	0	0	0	0.0
TOTAL	5-0	10/2.0	0-0	.000	0-0	.000	0-0	.000	0	1	1	0.2	0	0	0	0	0	0	0	0.0





### **PLAYER BIOS**

24 NCAA Tournaments • 6 Sweet Sixteens • 3 Elite Eights • 1993 NCAA Final Four • 11 Big Ten Titles

## Kali Peschel



### Forward • 6-1 • Senior Sauk Centre, Minn. Sauk Centre

2015-16... Team elected co-captain... has played in 31 games with 20 starts this season ... netted 10 points and pulled down two rebounds against Maryland (March 4)... registered three points and a steal in two minutes of play against Michigan (March 3)... pulled down two rebounds in Iowa's win over Illinois (Feb. 27)... scored five points and dished out four assists at Penn State (Feb. 24)... netted three points in Iowa's win over Indiana (Feb. 21)... scored five points and dished out a pair of assists at Minnesota (Feb. 15)... netted two points, pulled down a rebound, and dished out an assist against Ohio State (Feb. 11)... scored four points and tallied three rebounds at Indiana (Feb. 4)... netted two points and pulled down two rebounds at Northwestern (Jan. 31)... scored six points and earned two rebounds against Penn State (Jan. 20)... netted 12 points and tallied four rebounds at Michigan State (Jan. 16)... scored six points and tallied five rebounds in Iowa's win at Wisconsin (Jan. 13)... earned five rebounds and netted four points against Maryland (Jan. 10)... compiled two points, two rebounds, and one block at Michigan (Jan. 7)... posted three rebounds and two points against Rutgers (Jan. 4)... pulled down eight rebounds and netted four points at Nebraska (Dec. 31)... matched her career-high with two steals against Bradley (Dec. 19)... tallied a career-high seven 3-point field goal attempts against Virginia (Dec. 2)... recorded a career-high 35 minutes against Western Illinois (Nov. 19)... recorded her second career

				Tota	i	3-Poin	ters	Free th	rows		Rebou	nds								
Opponent	Date	gs	min	fg-fga	pct	3fg-fga	pct	ft-fta	pct	off	def	tot	avg	pf	а	t/o	blk	stl	pts	avg
NORTH DAKOTA	11/13/15	*	29	6-11	.545	3-6	.500	2-2	1.000	8	6	14	14.0	3	1	1	0	0	17	17.0
UT MARTIN	11/15/15	*	27	2-6	.333	1-4	.250	2-2	1.000	1	4	5	9.5	4	1	3	0	0	7	12.0
WESTERN ILLINOIS	11/19/15	*	35	1-7	.143	1-6	.167	2-2	1.000	2	9	11	10.0	3	2	3	0	1	5	9.7
at UNI	11/22/15	*	19	2-6	.333	0-1	.000	2-2	1.000	0	3	3	8.3	4	1	1	0	0	6	8.8
vs Wright State	11/26/15	*	32	4-8	.500	0-1	.000	0-1	.000	0	5	5	7.6	3	0	1	1	1	8	8.6
vs George Washington	11/27/15	*	32	2-6	.333	0-1	.000	4-4	1.000	2	3	5	7.2	4	0	0	1	1	8	8.5
vs Houston	11/28/15	*	26	3-7	.429	1-4	.250	1-2	.500	0	4	4	6.7	5	2	0	1	1	8	8.4
at Virginia	12/02/15	*	27	2-10	.200	2-7	.286	0-0	.000	1	6	7	6.8	3	3	4	1	1	6	8.1
ROBERT MORRIS	12/6/15	*	26	2-9	.222	1-4	.250	1-2	.500	3	5	8	6.9	1	0	1	0	0	6	7.9
at Iowa State	12-11-15	*	15	1-4	.250	0-1	.000	0-0	.000	2	1	3	6.5	5	0	1	0	0	2	7.3
BRADLEY	12/19/15	*	25	1-3	.333	1-2	.500	0-0	.000	1	2	3	6.2	3	1	1	1	2	3	6.9
DRAKE	12/22/15	*	15	0-3	.000	0-1	.000	2-2	1.000	1	3	4	6.0	3	4	2	1	0	2	6.5
at Nebraska	12/31/15	*	23	1-3	.333	0-1	.000	2-2	1.000	1	7	8	6.2	1	1	3	1	0	4	6.3
RUTGERS	1/4/16	*	15	0-0	.000	0-0	.000	2-2	1.000	1	2	3	5.9	1	0	2	0	0	2	6.0
at Michigan	01/07/16	*	18	1-5	.200	0-3	.000	0-0	.000	1	1	2	5.7	2	0	2	1	0	2	5.7
MARYLAND	1/10/16	*	19	1-4	.250	0-1	.000	2-2	1.000	2	3	5	5.6	1	0	2	0	0	4	5.6
at Wisconsin	01/13/16	*	21	2-4	.500	2-4	.500	0-0	.000	0	5	5	5.6	3	0	4	0	1	6	5.6
at Michigan State	01/16/16	*	30	3-6	.500	3-4	.750	3-4	.750	0	4	4	5.5	4	1	2	0	0	12	6.0
PENN STATE	1/20/16	*	19	2-5	.400	1-4	.250	1-2	.500	1	1	2	5.3	5	1	4	0	0	6	6.0
MICHIGAN	1/28/16	*	3	0-0	.000	0-0	.000	0-0	.000	0	1	1	5.1	1	0	0	0	0	0	5.7
at Northwestern	01/31/16		9	1-2	.500	0-0	.000	0-0	.000	1	1	2	5.0	0	0	2	0	0	2	5.5
at Indiana	2/4/16		20	1-1	1.000	0-0	.000	2-2	1.000	1	2	3	4.9	1	1	0	0	0	4	5.5
MICHIGAN STATE	2/7/16		3	0-0	.000	0-0	.000	0-0	.000	0	0	0	4.7	0	0	0	0	0	0	5.2
OHIO STATE	2/11/16		14	1-1	1.000	0-0	.000	0-0	.000	0	1	1	4.5	0	1	1	0	0	2	5.1
at Minnesota	02/15/16		12	2-6	.333	0-2	.000	1-1	1.000	2	0	2	4.4	3	2	0	0	0	5	5.1
PURDUE	2/18/16		3	0-0	.000	0-0	.000	1-2	.500	0	0	0	4.2	0	0	2	0	1	1	4.9
INDIANA	2/21/16		4	1-2	.500	1-2	.500	0-0	.000	0	0	0	4.1	1	0	1	0	0	3	4.9
at Penn State	02/24/16		11	2-4	.500	0-1	.000	1-1	1.000	0	0	0	3.9	5	4	1	0	1	5	4.9
ILLINOIS	2/27/16		7	0-3	.000	0-3	.000	0-0	.000	0	2	2	3.9	0	0	2	0	0	0	4.7
vs Michigan	03/03/16		2	0-0	.000	0-0	.000	3-4	.750	0	0	0	3.7	0	0	0	0	1	3	4.6
vs Maryland	03/04/16		20	3-4	.750	2-2	1.000	2-2	1.000	0	2	2	3.7	3	0	2	1	0	10	4.8
Totals		20	561	47-130	.362	19-65	.292	36-43	.837	31	83	114	3.7	72	26	48	9	11	149	4.8

2015-16 Game-by-Game

Games played: 31 Minutes/game: 18.1 Points/game: 4.8 FG Pct: 36.2 3FG Pct: 29.2 FT Pct: 83.7

double-double (13 points, 10 rebounds) with 50 seconds left in the first half against North Dakota (Nov. 13) and ended the game with 17 points and 14 rebounds... also matched career-highs with a team-high 14 rebounds, 11 field goal attempts, and three, three-pointers made, and set a career-high with six, three-point field goal attempts against North Dakota... reached double figures (17) in scoring in win over North Dakota (Nov. 13)... named to the Hawkeye Challenge All-Tournament Team for the second time in her career.

**2014-15...** Played in all 34 games, with three starts... has made a career-high three 3-pointers three different times this season, most recently against Ohio State in the semifinal round of the Big Ten Tournament (March 7)... shot 43.4% from 3-point range, the eighth-best season in program history from beyond the arc led the team in 3-point field goals (3-5) in win over No. 25 Nebraska at the Big Ten Tournament (March 6)... netted a careerbest 19 points in win over Robert Morris (Nov. 16)...

Rebounds/game: 3.7 Assists/game: 0.8 Turnovers/game: 1.5 Assist/turnover ratio: 0.5 Steals/game: 0.4 Blocks/game: 0.3

shot 62.5 percent (10-16) from behind the arc during the postseason; a stretch of five games... nominated for the 2015 Allstate WBCA Good Works Team<sup>®</sup>.

Points:	19 vs. Robert Morris (11/16/14)
<b>Rebounds:</b>	14, 2x, last vs. North Dakota (11/13/15)
FGM:	7 vs. Robert Morris (11/16/14)
FGA:	11, 2x, last vs. North Dakota (11/13/15)
3-pt FG:	3, 4x, last at Michigan State (1/16/16)
3-pt FGA:	7 at Virginia (12/2/15)
FTM:	8 vs. Boston College (11/29/13)
FTA:	8 vs. Boston College (11/29/13)
Assists:	6 vs. Syracuse (12/5/13)
Steals:	2, 6x, last vs. Bradley (12/19/15)
Blocks:	2, 2x, last vs. Penn State (1/5/14)
Minutes:	35 vs. Western Illinois (11/19/15)

					-						-										
			Total		3-Point		F-Throw	s		Rebo	ounds								Scori	ng	
Season	gp-gs	min/avg	fg-fga	pct	fg-fga	pct	ft-fta	pct	off	def	tot	avg	pf	fo	ast	to	blk	stl	pts	avg	
2012-13	28-0	198/7.1	4-26	.154	1-11	.091	7-12	.583	18	11	29	1.0	28	0	8	9	4	6	16	0.6	
2013-14	36-19	659/18.3	44-127	.346	7-43	.163	65-85	.765	48	92	140	3.9	79	2	26	40	8	16	160	4.4	
2014-15	34-3	556/16.4	58-127	.457	23-53	.434	34-43	.791	36	61	97	2.9	69	1	20	35	5	13	173	5.1	
2015-16	31-20	561/18.1	47-130	.362	19-65	.292	36-43	.837	31	83	114	3.7	72	4	26	48	9	11	149	4.8	
TOTAL	129-42	1974/15.3	153-410	.373	50-172	.291	142-183	.776	133	247	380	2.9	248	7	80	132	26	46	498	3.9	





24 NCAA Tournaments • 6 Sweet Sixteens • 3 Elite Eights • 1993 NCAA Final Four • 11 Big Ten Titles

## **Carly Mohns**



### Forward • 6-1 • Sophomore Brodhead, Wis. Brodhead

2015-16... Will miss four months after having surery to repair a left knee injury on Dec. 17... appeared in nine games for the Hawkeyes this season... netted two points in Iowa's win over Robert Morris (Dec. 6)... tallied a career-high three assists against Robert Morris (Dec. 6)... netted a free throw to tie her career-high in Iowa's win over Virginia (Dec. 2)... logged a career-high 19 minutes against Houston (Nov. 28)... netted a career-high 11 points and five field goals, and dished out two assists against Houston (Nov. 28)... logged 14 minutes at UNI (Nov. 22)... tallied a career high for three point field goals (1) against Western Illinois (Nov. 19)... logged eight minutes and scored three points in Iowa's win over North Dakota (Nov. 13).

**2014-15...** Played in 14 games, averaging 4.6 minutes per game... scored a season-high six points while going 3-for-3 from the field in win over Pepperdine (Nov. 21)... grabbed a season-best seven rebounds in season-opener against USC Upstate (Nov. 14).

			Tota	al	3-Poin	ters	Free th	rows		Rebou	nds								
Opponent	Date g	js min	fg-fga	pct	3fg-fga	pct	ft-fta	pct	off	def	tot	avg	pf	а	t/o	blk	stl	pts	avg
NORTH DAKOTA	11/13/15	8	1-1	1.000	0-0	.000	1-2	.500	0	2	2	2.0	2	0	1	0	0	3	3.0
WESTERN ILLINOIS	11/19/15	12	1-2	.500	1-1	1.000	0-0	.000	1	4	5	3.5	0	1	0	0	0	3	3.0
at UNI	11/22/15	14	1-3	.333	0-2	.000	0-0	.000	1	2	3	3.3	3	0	1	1	1	2	2.7
vs Wright State	11/26/15	7	0-1	.000	0-0	.000	0-0	.000	1	2	3	3.3	1	0	0	0	0	0	2.0
vs George Washington	11/27/15	17	1-2	.500	0-0	.000	0-0	.000	0	0	0	2.6	1	1	0	0	0	2	2.0
vs Houston	11/28/15	19	5-7	.714	1-3	.333	0-1	.000	1	2	3	2.7	0	2	2	1	0	11	3.5
at Virginia	12/02/15	15	2-2	1.000	0-0	.000	1-2	.500	2	1	3	2.7	0	1	1	0	0	5	3.7
ROBERT MORRIS	12/6/15	17	1-3	.333	0-2	.000	0-0	.000	2	4	6	3.1	0	3	2	0	0	2	3.5
at Iowa State	12-11-15	15	1-4	.250	0-1	.000	0-0	.000	2	2	4	3.2	3	2	0	0	0	2	3.3
Totals		0 124	13-25	.520	2-9	.222	2-5	.400	10	19	29	3.2	10	10	7	2	1	30	3.3

2015-16 Game-by-Game

Games played: 9 Minutes/game: 13.8 Points/game: 3.3 FG Pct: 52.0 3FG Pct: 22.2 FT Pct: 40.0

Rebounds/game: 3.2 Assists/game: 1.1 Turnovers/game: 0.8 Assist/turnover ratio: 1.4 Steals/game: 0.1 Blocks/game: 0.2

Points:	11 vs. Houston (11/28/15)
Rebounds:	7 vs. USC Upstate (11/14/14)
FGM:	5 vs. Houston (11/28/15)
FGA:	7 vs. Houston (11/28/15)
3-pt FG:	1, 2x, last vs. Houston (11/28/15)
3-pt FGA:	3 vs. Houston (11/28/15)
FTM:	1, 3x, last at Virginia (12/2/15)
FTA:	6 vs. USC Upstate (11/14/14)
Assists:	3 vs. Robert Morris (12/6/15)
Steals:	1, 4x, last at UNI (11/22/15)
Blocks:	1, 2x, last vs. Houston (11/28/15)
Minutes:	19 vs. Houston (11/28/15)

			Total		3-Point		F-Throw	s		Rebo	unds								Scori	ng
Season	gp-gs	min/avg	fg-fga	pct	fg-fga	pct	ft-fta	pct	off	def	tot	avg	pf	fo	ast	to	blk	stl	pts	avg
2014-15	14-0	64/4.6	5-10	.500	0-1	.000	1-8	.125	6	13	19	1.4	11	0	3	5	1	3	11	0.8
2015-16	9-0	124/13.8	13-25	.520	2-9	.222	2-5	.400	10	19	29	3.2	10	0	10	7	2	1	30	3.3
TOTAL	23-0	188/8.2	18-35	.514	2-10	.200	3-13	.231	16	32	48	2.1	21	0	13	12	3	4	41	1.8



### = PLAYER BIOS

24 NCAA Tournaments • 6 Sweet Sixteens • 3 Elite Eights • 1993 NCAA Final Four • 11 Big Ten Titles

## Hailey Schneden



### Forward • 6-2 • Junior Davenport, Iowa Assumption

**2015-16...** Has appeared in two games for the Hawkeyes this year and 16 in her career... played one minute in Iowa's win over North Dakota (Nov. 13).

**2014-15...** Played in three games... Academic All-Big Ten honoree.

### 2015-16 Game-by-Game

				Tota	·	3-Point	ers	Free th	rows		Rebou	nds	- 1							
Opponent	Date	gs	min	fg-fga	pct	3fg-fga	pct	ft-fta	pct	off	def	tot	avg	pf	а	t/o	blk	stl	pts	avg
NORTH DAKOTA	11/13/15		1	0-0	.000	0-0	.000	0-0	.000	0	0	0	0.0	0	0	0	0	0	0	0.0
MARYLAND	1/10/16		0	0-0	.000	0-0	.000	0-0	.000	0	0	0	0.0	0	0	0	0	0	0	0.0
Totals		0	1	0-0	.000	0-0	.000	0-0	.000	0	0	0	0.0	0	0	0	0	0	0	0.0

Games played: 2 Minutes/game: 0.5

Points:	2, 4x, last vs. Idaho State (12/7/13)
<b>Rebounds:</b>	2 vs. UNC-Wilmington (11/30/13)
FGM:	1, 3x, last vs. Idaho State (12/7/13)
FGA:	2, 2x, last vs. Idaho State (12/7/13)
3-pt FG:	
3-pt FGA:	
FTM:	2 vs. Ark-Pine Bluff (11/13/13)
FTA:	2, 2x, last vs. UNC-Wilmington (11/30/13)
Assists:	2 vs. Pepperdine (11/21/1)
Steals:	1, 2x, last vs. North Dakota (12/28/13)
Blocks:	1, 2x, last vs. Stony Brook (11/17/13)
Minutes:	10 vs. UNC-Wilmington (11/30/13)

		1	Total	1	3-Point		F-Throw	s		Rebo	unds	1						1	Scori	ng
Season	gp-gs	min/avg	fg-fga	pct	fg-fga	pct	ft-fta	pct	off	def	tot	avg	pf	fo	ast	to	blk	stl	pts	avg
2013-14	11-0	35/3.2	3-5	.600	0-0	.000	2-4	.500	1	4	5	0.5	5	0	3	1	2	2	8	0.7
2014-15	3-0	5/1.7	0-0	.000	0-0	.000	0-0	.000	1	1	2	0.7	0	0	2	0	0	0	0	0.0
2015-16	2-0	1/0.5	0-0	.000	0-0	.000	0-0	.000	0	0	0	0.0	0	0	0	0	0	0	0	0.0
TOTAL	16-0	41/2.6	3-5	.600	0-0	.000	2-4	.500	2	5	7	0.4	5	0	5	1	2	2	8	0.5





### **PLAYER BIOS**

24 NCAA Tournaments • 6 Sweet Sixteens • 3 Elite Eights • 1993 NCAA Final Four • 11 Big Ten Titles

## Nicole Smith



### Center • 6-4 • Senior Rockton, III. Hononegah

**2015-16...** Has appeared in four games for the Hawkeyes this season and 18 in her career... netted two points against Maryland in one minute off the bench (Jan. 10)... registered two minutes in Iowa's win over Robert Morris (Dec. 6)... logged three minutes in Iowa's win over North Dakota (Nov. 13).

**2014-15...** Played in three games, averaging 2.7 minutes off the bench... recorded a rebound in four minutes played against USC Upstate on Nov. 14... scored her first two points of the season against Pepperdine on Nov. 21, going 1-for-1 from the floor.

### 2015-16 Game-by-Game

				<u>т</u> .,,	.	3-Point	I	<b>F</b> 4h			Rebou		1							
Opponent	Date	~~	min	Tota fg-fga	ai pct		pct	Free th ft-fta	rows pct	off	def	nas tot	avq	pf	а	t/o	blk	stl	pts	
Opponent	Date	gs	111111	iy-iya	ροι	Jig-iga	ροι	Il·Ild	ροι	011	uei	101	avy	рі	a	1/0	DIK	รแ	pis_	avg
NORTH DAKOTA	11/13/15		3	0-0	.000	0-0	.000	0-0	.000	0	0	0	0.0	0	0	0	0	0	0	0.0
ROBERT MORRIS	12/6/15		2	0-0	.000	0-0	.000	0-0	.000	0	0	0	0.0	0	0	0	0	0	0	0.0
MARYLAND	1/10/16		1	1-1	1.000	0-0	.000	0-0	.000	0	0	0	0.0	0	0	0	0	0	2	0.7
OHIO STATE	2/11/16		1	0-0	.000	0-0	.000	0-0	.000	0	0	0	0.0	0	0	0	0	0	0	0.5
Totals		0	7	1-1	1.000	0-0	.000	0-0	.000	0	0	0	0.0	0	0	0	0	0	2	0.5

Games played: 4 Minutes/game: 1.8 Points/game: 0.5 FG Pct: 100.0

Points:	4 vs. Missouri State (12/19/12)
<b>Rebounds:</b>	1, 6x, last vs. USC Upstate (11/14/14)
FGM:	1, 4x, last vs. Pepperdine (11/21/14)
FGA:	2 vs. NIU (11/9/12)
3-pt FG:	
3-pt FGA:	
FTM:	2 vs. Missouri State (12/19/12)
FTA:	2 vs. Missouri State (12/19/12)
Assists:	
Steals:	
Blocks:	1, 2x, last vs. Pepperdine (11/21/14)
Minutes:	4, 2x, last vs. USC Upstate (11/14/14)

			Total		3-Point		F-Throv	vs		Rebo	unds								Scori	ng
Season	gp-gs	min/avg	fg-fga	pct	fg-fga	pct	ft-fta	pct	off	def	tot	avg	pf	fo	ast	to	blk	stl	pts	avg
2012-13	7-0	12/1.7	2-4	.500	0-0	.000	2-2	1.000	0	1	1	0.1	2	0	0	1	0	0	6	0.9
2013-14	5-0	7/1.4	1-1	1.000	0-0	.000	0-0	.000	1	3	4	0.8	2	0	0	0	1	0	2	0.4
2014-15	3-0	8/2.7	1-1	1.000	0-0	.000	0-0	.000	0	1	1	0.3	2	0	0	1	1	0	2	0.7
2015-16	4-0	7/1.8	1-1	1.000	0-0	.000	0-0	.000	0	0	0	0.0	0	0	0	0	0	0	2	0.5
TOTAL	19-0	34/1.8	5-7	.714	0-0	.000	2-2	1.000	1	5	6	0.3	6	0	0	2	2	0	12	0.6





### **Game-by-Game Results**

	32
7	

The Automated ScoreBook IOWA Season Schedule/Results & Leaders (as of Mar 14, 2016) All games



<b>RECORD:</b>	OVERALL	HOME		AWAY	NEUTRAL	
ALL GAMES	19-13	11-4		5-7	3-2	
CONFERENC		5-4		3-6	0-0	
NON-CONFE	RENCE 11-3	6-0		2-1	3-2	
Date	Opponent		Score	Att.	High Points	High Rebounds
11/13/15	^NORTH DAKOTA	W	83-61	4358	(20)Disterhoft, Ally	(14)Peschel, Kali
11/15/15	^UT MARTIN	W	62-56	3555	(12)Davis, Tania	(6)Davis, Tania
						(6)Disterhoft, Ally
11/19/15	WESTERN ILLINOIS	Wot	96-81	3543	(23)Gustafson, Megan	(11)Peschel, Kali
11/22/15	at UNI	W	80-65	2384	(22)Kastanek, Alexa	(14)Coley, Chase
11/26/15	vs Wright State	W	83-77		(22)Coley, Chase	(9)Coley, Chase
11/27/15	vs George Washington		77-81	Lo2 627	(22)Coley, Chase	(10)Coley, Chase
11/28/15	vs Houston	W	64-50		(15)Disterhoft, Ally	(8)Gustafson, Megan
12/02/15	at Virginia	W	85-73	3360	(22)Kastanek, Alexa	(7)Peschel, Kali
, - , -	5				( ) ,	(7)Disterhoft, Ally
12/6/15	ROBERT MORRIS	W	69-50	3620	(16)Disterhoft, Ally	(8)Peschel, Kali
12-11-15	2at Iowa State		66-69		(26)Disterhoft, Ally	(8)Disterhoft, Ally
12/19/15	BRADLEY	W	60-53		(16)Disterhoft, Ally	(7)Gustafson, Megan
12/22/15	DRAKE	W	89-76		(20)Disterhoft, Ally	(7)Coley, Chase
,,	210.02		0,0,0	0.00		(7)Disterhoft, Ally
						(7)Gustafson, Megan
12/31/15	*at Nebraska	W	74-68	7329	(17)Disterhoft, Ally	(11)Disterhoft, Ally
1/4/16	*RUTGERS	W	69-65		(20)Kastanek, Alexa	(6)Gustafson, Megan
01/07/16	*at Michigan	**	75-82		(18)Coley, Chase	(7)Kastanek, Alexa
1/10/16	*MARYLAND		56-76		(14)Gustafson, Megan	(9)Gustafson, Megan
1/10/10	MARILAND		50 70	L ///0	(14)Disterhoft, Ally	())Gustaison, riegan
01/13/16	*at Wisconsin	W	57-54	3235	(18)Disterhoft, Ally	(6)Buttenham, Christina
01/16/16	*at Michigan State		73-80		(16)Davis, Tania	(7)Disterhoft, Ally
1/20/16	*PENN STATE		69-82		(16)Coley, Chase	(7)Disterhoft, Ally
1/24/16	*at Purdue		73-90		(21)Disterhoft, Ally	(8)Coley, Chase
1/28/16	*MICHIGAN	W	85-69		(21)Coley, Chase	(12)Gustafson, Megan
01/31/16	*at Northwestern	W	79-64		(19)Coley, Chase	(13)Gustafson, Megan
2/4/16	*at Indiana		74-79		(22)Jennings, Whitney	(10)Gustafson, Megan
2/7/16	*MICHIGAN STATE		69-74		(17)Disterhoft, Ally	(8)Gustafson, Megan
2/11/16	*OHIO STATE		81-98		(20)Disterhoft, Ally	(11)Gustafson, Megan
02/15/16	*at Minnesota		76-78		(21)Coley, Chase	(19)Gustafson, Megan
2/18/16	*PURDUE	W	63-55		(18)Gustafson, Megan	(7)Gustafson, Megan
2,10,10	TORDOL		00 00	5055	(10) Custanson, riegun	(7)Coley, Chase
2/21/16	*INDIANA	W	76-73	9838	(19)Disterhoft, Ally	(10)Coley, Chase
02/24/16	*at Penn State		68-81		(21)Disterhoft, Ally	(11)Gustafson, Megan
2/27/16	*ILLINOIS	W	61-56		(16)Gustafson, Megan	(10)Gustafson, Megan
03/03/16	vs Michigan	W	97-85	1010	(25)Gustafson, Megan	(10)Gustafson, Megan
00,00,10			27 00			(10)Coley, Chase
03/04/16	vs Maryland		55-75	L	(16)Disterhoft, Ally	(5)Gustafson, Megan
03/04/10	və Harylanu		33-75	L	(10)Disternort, Airy	(5)Gustaison, negali

* - Conference game			
Attendance Summary	Games	Attend	Avg/Game
Home	15	72974	4865
Away	12	59868	4989
Neutral	5	627	125
Total	32	133469	4171







### **Game-by-Game Statistics**



#### The Automated ScoreBook IOWA Team Game-by-Game (as of Mar 14, 2016) All games



#### TEAM STATISTICS

				Total		3-Point	ers	Free th	rows		Rebou	inds								
Opponent	Date	Score		fg-fga	pct	3fg-fga	pct	ft-fta	pct	off	def	tot	avg	pf	a	t/o	blk	stl	pts	avg
NORTH DAKOTA	11/13/15	83-61	W	31-71	.437	9-20	.450	12-14	.857	19	26	45	45.0	18	19	12	3	6	83	83.0
UT MARTIN	11/15/15	62-56	W	21-49	.429	7-24	.292	13-15	.867	6	26	32	38.5	17	14	11	3	5	62	72.5
WESTERN ILLINOIS	11/19/15	96-81	Wot	38-83	.458	5-25	.200	15-19	.789	17	36	53	43.3	18	24	16	5	8	96	80.3
at UNI	11/22/15	80-65	W	30-60	.500	7-19	.368	13-19	.684	13	37	50	45.0	24	17	19	6	5	80	80.2
vs Wright State	11/26/15	83-77	W	33-67	.493	8-19	.421	9-12	.750	8	30	38	43.6	20	15	17	3	6	83	80.8
vs George Washington	11/27/15	77-81	Lot	26-60	.433	5-21	.238	20-24	.833	7	28	35	42.2	23	12	22	1	9	77	80.2
vs Houston	11/28/15	64-50	W	20-52	.385	7-20	.350	17-23	.739	11	35	46	42.7	16	12	17	5	5	64	77.9
at Virginia	12/02/15	85-73	W	29-55	.527	10-24	.417	17-23	.739	13	23	36	41.9	17	17	17	7	7	85	78.8
ROBERT MORRIS	12/6/15	69-50	W	27-61	.443	4-19	.211	11-14	.786	11	30	41	41.8	7	18	13	5	6	69	77.7
at Iowa State	12-11-15	66-69	L	23-62	.371	4-14	.286	16-20	.800	12	22	34	41.0	24	11	10	5	9	66	76.5
BRADLEY	12/19/15	60-53	W	22-63	.349	7-28	.250	9-14	.643	14	30	44	41.3	15	16	15	6	10	60	75.0
DRAKE	12/22/15	89-76	W	28-63	.444	7-26	.269	26-34	.765	15	31	46	41.7	17	21	19	3	8	89	76.2
at Nebraska	12/31/15	74-68	W	26-57	.456	7-20	.350	15-19	.789	14	37	51	42.4	19	13	24	6	5	74	76.0
RUTGERS	1/4/16	69-65	W	24-44	.545	6-14	.429	15-23	.652	8	26	34	41.8	5	15	21	5	5	69	75.5
at Michigan	01/07/16	75-82	L	28-61	.459	9-25	.360	10-11	.909	8	21	29	40.9	16	19	17	6	4	75	75.5
MARYLAND	1/10/16	56-76	L	21-55	.382	2-11	.182	12-21	.571	10	28	38	40.8	17	8	16	1	5	56	74.2
at Wisconsin	01/13/16	57-54	W	23-54	.426	7-19	.368	4-7	.571	10	26	36	40.5	14	9	13	2	6	57	73.2
at Michigan State	01/16/16	73-80	L	25-56	.446	9-18	.500	14-20	.700	14	26	40	40.4	23	13	18	2	1	73	73.2
PENN STATE	1/20/16	69-82	L	24-68	.353	4-25	.160	17-26	.654	18	16	34	40.1	20	18	12	3	9	69	73.0
at Purdue	1/24/16	73-90	L	26-50	.520	6-13	.462	15-22	.682	7	13	20	39.1	14	15	19	3	7	73	73.0
MICHIGAN	1/28/16	85-69	W	25-59	.424	9-28	.321	26-31	.839	15	24	39	39.1	14	21	12	7	4	85	73.6
at Northwestern	01/31/16	79-64	W	29-56	.518	4-13	.308	17-31	.548	8	34	42	39.2	15	16	14	7	4	79	73.8
at Indiana	2/4/16	74-79	L	29-60	.483	4-12	.333	12-21	.571	8	24	32	38.9	18	9	13	5	6	74	73.8
MICHIGAN STATE	2/7/16	69-74	L	26-53	.491	4-10	.400	13-18	.722	12	23	35	38.8	19	15	19	4	9	69	73.6
OHIO STATE	2/11/16	81-98	L	32-71	.451	4-15	.267	13-19	.684	12	28	40	38.8	12	17	15	2	4	81	73.9
at Minnesota	02/15/16	76-78	L	28-71	.394	4-19	.211	16-16	1.000	20	26	46	39.1	13	17	13	5	4	76	74.0
PURDUE	2/18/16	63-55	W	23-47	.489	0-5	.000	17-23	.739	10	25	35	38.9	7	13	21	6	8	63	73.6
INDIANA	2/21/16	76-73	W	29-61	.475	6-13	.462	12-15	.800	10	25	35	38.8	12	16	12	9	5	76	73.7
at Penn State	02/24/16	68-81	L	28-53	.528	7-22	.318	5-8	.625	6	21	27	38.4	22	24	22	2	2	68	73.5
ILLINOIS	2/27/16	61-56	W	24-57	.421	7-28	.250	6-9	.667	12	32	44	38.6	8	20	15	6	6	61	73.1
vs Michigan	03/03/16	97-85	W	37-61	.607	8-12	.667	15-21	.714	5	28	33	38.4	9	28	9	12	8	97	73.8
vs Maryland	03/04/16	55-75	L	21-48	.438	6-9	.667	7-8	.875	7	18	25	38.0	16	12	22	5	9	55	73.2
IOWA		2344		856-1888	.453	193-590	.327	439-600	.732	360	855	1215	38.0	509	514	515	150	195	2344	73.2
Opponents		2276		873-2076	.421	190-574	.331	340-488	.697	424	754	1178	36.8	615	463	434	118	275	2276	71.1

Games played: 32 Points/game: 73.2 FG Pct: 45.3 3FG Pct: 32.7 FT Pct: 73.2 Rebounds/game: 38.0 Assists/game: 16.1 Turnovers/game: 16.1 Assist/turnover ratio: 1.0 Steals/game: 6.1 Blocks/game: 4.7



### Season & Career Bests

IOWA BASKETBALL

## **Season Bests**

Plaver	Points	3-Pointers	Rebounds	Assists	Blocks	Steals
#1 Alexa Kastanek	22, 2x	6 vs. Wright State	7 at Michigan	7, 2x	1, 3x	5 vs. Western Illinois
#2 Ally Disterhoft	26 at Iowa State	4 vs. Michigan	11 at Nebraska	5, 5x	3, 2x	4 at Iowa State
#3 Claire Till	2, 2x		5 vs. Bradley	2 vs. Robert Morris	1, 2x	
#4 Chase Coley	22, 2x	1 vs. George Washington	14 at UNI	6 vs. Michigan	6 vs. Michigan	4 vs. Michigan State
#10 Megan Gustafson	25 vs. Michigan		19 at Minnesota	3 at Minnesota	5 at Virginia	1, 9x
#11 Tania Davis	18 vs. Michigan	4, 2x	6, 4x	10 vs. Michigan	1, 3x	4, 4x
#15 Whitney Jennings	22 at Indiana	4 vs. Illinois	7, 2x	6, 5x	2, 2x	6, 2x
#21 Hannah Stewart	2, 2x		3, 2x	1, 3x	2 vs. North Dakota	1, 2x
#23 Christina Buttenham	14 at Purdue	3 at Purdue	6, 3x	4 vs. Bradley	1, 2x	2, 2x
#24 Tagyn Larson			1 vs. Maryland			
#25 Kali Peschel	17 vs. North Dakota	3, 2x	14 vs. North Dakota	4, 2x	1, 8x	2 vs. Bradley
#34 Carly Mohns	11 vs. Houston	1, 2x	6 vs. Robert Morris	3 vs. Robert Morris	1, 2x	1 at UNI
#40 Hailey Schneden						
#45 Nicole Smith	2 vs. Maryland					

## **Career Bests**

Plaver	Points	3-Pointers	Rebounds	Assists	Blocks	Steals
#1 Alexa Kastanek	22, 2x	6 vs. Wright State	7, 2x	7, 2x	1, 7x	5 vs. Western Illinois
#2 Ally Disterhoft	26 at Iowa State	4, 2x	13 vs. Nebraska	8 vs. Penn State	3, 2x	4 at Iowa State
#3 Claire Till	7, 2x	2 vs. Nebraska	12 vs. Ark. Pine Bluff	3, 2x	2, 3x	3 vs. Drake
#4 Chase Coley	22, 2x	1 vs. George Washington	14 at UNI	6 vs. Michigan	6 vs. Michigan	4 vs. Michigan State
#10 Megan Gustafson	25 vs. Michigan		19 at Minnesota	3 at Minnesota	5 at Virginia	1, 9x
#11 Tania Davis	18 vs. Michigan	4, 2x	6, 4x	10 vs. Michigan	1, 3x	4, 4x
#15 Whitney Jennings	22 at Indiana	4, 2x	7, 2x	6, 5x	2, 2x	6, 2x
#21 Hannah Stewart	2, 2x		3, 2x	1, 3x	2 vs. North Dakota	1, 2x
#23 Christina Buttenham	14 at Purdue	3, 2x	6, 4x	4 vs. Bradley	1, 2x	2, 2x
#24 Tagyn Larson			1 vs. Maryland			
#25 Kali Peschel	19 vs. Robert Morris	3, 4x	14, 2x	6 vs. Syracuse	2, 2x	2, 6x
#34 Carly Mohns	11 vs. Houston	1, 2x	6 vs. Robert Morris	3 vs. Robert Morris	1, 2x	1, 4x
#40 Hailey Schneden	2, 4x		2 vs. UNCW	2 vs. Pepperdine	1, 2x	1 vs. Stony Brook
#45 Nicole Smith	4 vs. Missouri State		1, 6x		1, 2x	

BOLD - set career best during curent season

\* - - tied school single-game record

^ - - set school single-game record



VA BASKIELBALL

**@IowaWBB NOTES** 

### The Last Time...

### <u> The Last Time a Player . . .</u>

#### Had 30 or more points

Iowa - - 30, Samantha Logic, at Wisconsin, 2/8/15 Opponent - - 35, Rachel Banham, Minnesota, 2/15/16

#### Made at least 80% of her FGA (10 att.)

Iowa - - .833 (10-12), Melissa Dixon, at Northwestern, 1/29/15 Opponent - - .800 (8-10), Martina Ellerbe, Ohio State, 1/19/14

#### Made 100% of her FTA (10 att.)

Iowa - - 1.000 (12-12), Ally Disterhoft, at Ohio State, 1/19/14 Opponent - - 1.000 (11-11), Courtney Vandersloot, Gonzaga, 3/19/11

#### Had 15 or more rebounds

Iowa - - 19, Megan Gustafson, at Minnesota, 2/15/16 Opponent - - 21, Amanda Zahui, Minnesota, 3/1/15

#### Had 10 or more assists

Iowa - - 10, Tania Davis, vs. Michigan, 3/3/16 Opponent - - 16, Niya Johnson, #5 Baylor, 3/27/15

Had 5 or more blocks Iowa - - 6, Chase Coley, vs. Michigan, 3/3/16 Opponent - - 5, Alexa Hart, Ohio State, 3/7/15

Had 5 or more steals Iowa - - 6, Whitney Jennings, vs. Michigan, 3/3/16 Opponent - - 5, Emily Vogelpohl, Wright State, 11/26/15

### <u> The Last Time A Team . . .</u>

Scored 100 or more points Iowa - - 102 at Northwestern, 1/29/15 Opponent - - 100, Ohio State, 2/23/15

#### Scored 40 or fewer points

Iowa - - 40, vs. Illinois, 2/10/77 Opponent - - 40, Stony Brook, 11/17/13

#### *Won an overtime game* Iowa - - 96-81 vs. Western Illinois, 11/19/15 Opponent - -81-77, George Washington, 11/27/15

Made at least 60% of its FGA (20 att.) Iowa - - .607 (37-61), vs. Michigan, 3/3/16 Opponent - - .654 (34-52), Ohio State, 2/12/06

### Made at least 50% of its 3-pt. FGA (8 att.)

lowa - - .556 (5-9), vs. Miami, 3/22/15 Opponent - .556 (10-18), Wisconsin, 2/26/15

#### *Made at least 90% of its FTA (10 att.)* Iowa - - 1.000 (16-16), vs. Minnesota, 2/15/16

Opponents - - .938 (15-16), Minnesota, 2/17/15

\* - Carver-Hawkeye Arena record ^ - school record

#### IOWA RECORD WHEN...

Playing at home:       11-4         Playing on the road:       5-7         Playing on a neutral floor:       3-2
Leading at the half:17-7Trailing at the half:1-6Tied at the half:1-0
Wearing white:10-4Wearing black:8-7Wearing gold:0-2Wearing pink:1-0
Scoring 80+ points:         8-1           Scoring 70-79 points:         3-6           Scoring 60-69 points:         7-4           Scoring 59 or fewer points:         1-2
Allowing 80+ points:       2-7         Allowing 70-79 points:       4-5         Allowing 60-69 points:       6-1         Allowing 59 or fewer points:       7-0
Shooting at least 50% FG:5-3 Shooting less than 50% FG:14-10
Shooting at least 80% FT:
Shooting at least 40% 3-pt. FG:
Most 1st half points:52 vs. Michigan (March 3) Most 2nd half points: 50 vs. North Dakota (Nov. 13)
Fewest opponent 1st half points: 21, Bradley (Dec. 19)         Fewest opponent 2nd half points: 22, Robert Morris (Dec. 6)         Iowa has more rebounds:
lowa has more assists:15-4Opponent has more assists:4-7Assists are equal:0-2
lowa has fewer turnovers:
lowa has more steals:
Playing on Sunday:5-3Playing on Monday:1-1Playing on Tuesday:1-0Playing on Wednesday:2-2Playing on Thursday:6-3Playing on Friday:1-3Playing on Saturday:3-1
Playing on BTN:       5-7         Playing on CBS Sports Network:       0-0         Playing on ESPN       0-0         Playing on ESPN2:       0-1         Playing on Mediacom:       0-0         Playing on BTDN       0-0         Playing on KCRG.       0-0
Largest Iowa lead:





### **Points-Rebounds-Assists**

				01	02	03	04	10	11	15
Opponent	Date	Score		KASTANEK,A	DISTERHOFT	TILL,CLAIR	COLEY,CHAS	GUSTAFSON,	DAVIS, TANI	JENNINGS,W
NORTH DAKOTA	11/13/15	83-61	W	3-0-1	20-3-5	0-0-1	0-2-1	12-7-1	2-3-4	14-4-2
UT MARTIN	11/15/15	62-56	W	11-0-1	11-6-2	0-1-0	8-3-1	10-1-1	12-6-4	0-3-2
WESTERN ILLINOIS	11/19/15	96-81	W	13-5-5	21-4-3	0-1-0	13-2-0	23-9-1	8-4-3	10-4-6
at UNI vs Wright State	11/22/15 11/26/15	80-65 83-77	W	22-2-2 18-3-1	15-3-5 10-6-5	0-0-0 0-0-0	16-14-5 22-9-2	3-4-0 4-1-0	4-4-1 13-2-4	8-7-3 6-3-3
vs George Washington	11/27/15	77-81	L	6-4-3	19-5-5	DNP	22-10-1	2-0-0	0-1-0	13-5-2
vs Houston	11/28/15	64-50	W	13-5-3	15-6-0	0-0-0	0-5-2	11-8-0	1-1-0	5-7-1
at Virginia	12/02/15	85-73	W	22-0-0	18-7-4	1-0-0	6-5-2	2-4-0	12-1-2	7-2-4
ROBERT MORRIS at Iowa State	12/6/15 12-11-15	69-50 66-69	W	3-1-3 14-4-1	16-3-3 26-8-3	2-0-2 0-0-0	4-5-2 12-4-1	15-6-0 2-3-0	8-4-0 4-2-1	7-2-5 2-2-3
BRADLEY	12/19/15	60-53	W	11-4-3	16-5-1	0-0-0	8-6-0	4-7-0	3-3-5	8-4-1
DRAKE	12/22/15	89-76	W	15-5-7	20-7-4	0-0-0	11-7-1	16-7-0	10-5-2	15-2-3
at Nebraska	12/31/15	74-68	W	13-3-0	17-11-1	2-3-0	16-6-0	6-3-1	7-1-4	6-5-4
RUTGERS at Michigan	1/4/16 01/07/16	69-65 75-82	W	20-2-3 9-7-4	15-3-4 14-5-3	DNP DNP	10-4-0 18-3-1	6-6-1 14-3-0	6-3-1 7-0-3	10-4-4 8-3-6
MARYLAND	1/10/16	56-76	L	5-0-3	14-7-1	0-0-0	1-0-0	14-9-0	4-1-2	10-6-2
at Wisconsin	01/13/16	57-54	W	3-1-3	18-5-2	0-1-0	7-4-0	5-4-1	2-3-2	11-0-1
at Michigan State	01/16/16	73-80	L	4-4-1	13-7-2	DNP	6-2-0	7-5-0	16-6-5	15-1-3
PENN STATE at Purdue	1/20/16 1/24/16	69-82 73-90	L	8-1-2 3-0-2	13-7-3 21-4-1	DNP DNP	16-4-1 7-8-2	5-4-1 7-0-1	9-3-6 14-1-7	11-2-3 7-1-1
MICHIGAN	1/24/10	85-69	W	7-1-2	16-5-3	DNP	21-10-3	10-12-1	18-0-5	8-1-6
at Northwestern	01/31/16	79-64	W	3-4-6	18-5-1	DNP	19-7-2	15-13-0	11-4-4	11-1-3
at Indiana	2/4/16	74-79	L	0-1-0	20-5-0	DNP	8-6-2	12-10-0	8-3-4	22-2-2
MICHIGAN STATE OHIO STATE	2/7/16 2/11/16	69-74 81-98	L	0-0-0 15-0-2	17-7-3 20-7-5	DNP DNP	13-6-3 12-5-2	7-8-2 13-11-1	13-5-2 5-6-4	10-3-4 14-2-1
at Minnesota	02/15/16	76-78	L	0-0-1	20-7-5	DNP	21-11-3	14-19-3	8-0-5	8-3-1
PURDUE	2/18/16	63-55	W	0-0-1	12-4-2	DNP	14-7-0	18-7-1	12-6-6	6-2-2
INDIANA	2/21/16	76-73	W	3-1-0	19-8-2	DNP	10-10-4	10-6-2	17-3-3	10-2-3
at Penn State ILLINOIS	02/24/16 2/27/16	68-81 61-56	L W	10-0-5 6-3-7	21-4-3 13-3-2	DNP DNP	4-3-1 10-6-1	15-11-2 16-10-2	6-2-3 2-4-6	7-6-6 14-3-1
vs Michigan	03/03/16	97-85	W	0-1-1	22-5-5	DNP	20-10-6	25-10-1	10-0-10	14-3-1
vs Maryland	03/04/16	55-75	L	3-1-0	16-3-2	DNP	4-2-3	7-5-1	4-2-2	11-4-3
				21	23	24	25	34	40	45
Opponent	Date	Score		21 STEWART,HA	23 BUTTENHAM,	24 LARSON,TAG	25 PESCHEL,KA	MOHNS,CARL	40 SCHNEDEN,H	45 SMITH,NICO
NORTH DAKOTA	11/13/15	83-61	W	STEWART,HA 2-3-1	BUTTENHAM, 10-2-2	LARSON,TAG 0-0-0	PESCHEL,KA 17-14-1	MOHNS,CARL 3-2-0	<b>SCHNEDEN,H</b> 0-0-0	<b>SMITH,NICO</b> 0-0-0
NORTH DAKOTA UT MARTIN	11/13/15 11/15/15	83-61 62-56	W W	STEWART,HA 2-3-1 DNP	BUTTENHAM, 10-2-2 3-5-2	LARSON,TAG 0-0-0 DNP	PESCHEL,KA 17-14-1 7-5-1	MOHNS,CARL 3-2-0 DNP	SCHNEDEN,H 0-0-0 DNP	SMITH,NICO 0-0-0 DNP
NORTH DAKOTA UT MARTIN WESTERN ILLINOIS	11/13/15 11/15/15 11/19/15	83-61 62-56 96-81	W W W	STEWART,HA 2-3-1 DNP DNP	BUTTENHAM, 10-2-2 3-5-2 0-3-3	LARSON,TAG 0-0-0 DNP DNP	PESCHEL,KA 17-14-1 7-5-1 5-11-2	MOHNS,CARL 3-2-0 DNP 3-5-1	SCHNEDEN,H 0-0-0 DNP DNP	SMITH,NICO 0-0-0 DNP DNP
NORTH DAKOTA UT MARTIN WESTERN ILLINOIS at UNI	11/13/15 11/15/15 11/19/15 11/22/15	83-61 62-56	W W	STEWART,HA 2-3-1 DNP	BUTTENHAM, 10-2-2 3-5-2	LARSON,TAG 0-0-0 DNP	PESCHEL,KA 17-14-1 7-5-1 5-11-2 6-3-1 8-5-0	MOHNS,CARL 3-2-0 DNP 3-5-1 2-3-0	SCHNEDEN,H 0-0-0 DNP DNP DNP DNP	SMITH,NICO 0-0-0 DNP
NORTH DAKOTA UT MARTIN WESTERN ILLINOIS at UNI vs Wright State vs George Washington	11/13/15 11/15/15 11/19/15 11/22/15 11/26/15 11/27/15	83-61 62-56 96-81 80-65 83-77 77-81	W W W W	STEWART,HA 2-3-1 DNP DNP 1-0-0 DNP DNP	BUTTENHAM, 10-2-2 3-5-2 0-3-3 3-2-0 2-0-0 5-1-0	LARSON,TAG 0-0-0 DNP 0-0-0 DNP DNP DNP	PESCHEL,KA 17-14-1 5-11-2 6-3-1 8-5-0 8-5-0	MOHNS,CARL 3-2-0 DNP 3-5-1 2-3-0 0-3-0 2-0-1	SCHNEDEN,H 0-0-0 DNP DNP DNP DNP DNP DNP	SMITH,NICO 0-0-0 DNP DNP DNP DNP DNP DNP
NORTH DAKOTA UT MARTIN WESTERN ILLINOIS at UNI vs Wright State vs George Washington vs Houston	11/13/15 11/15/15 11/19/15 11/22/15 11/26/15 11/27/15 11/28/15	83-61 62-56 96-81 80-65 83-77 77-81 64-50	W W W W L W	STEWART,HA 2-3-1 DNP DNP 1-0-0 DNP DNP 0-0-1	BUTTENHAM, 10-2-2 3-5-2 0-3-3 3-2-0 2-0-0 5-1-0 0-0-1	LARSON,TAG 0-0-0 DNP 0-0-0 DNP DNP DNP DNP	PESCHEL,KA 17-14-1 7-5-1 5-11-2 6-3-1 8-5-0 8-5-0 8-5-0 8-4-2	MOHNS,CARL 3-2-0 DNP 3-5-1 2-3-0 0-3-0 2-0-1 11-3-2	SCHNEDEN,H 0-0-0 DNP DNP DNP DNP DNP DNP DNP	SMITH,NICO 0-0-0 DNP DNP DNP DNP DNP DNP DNP
NORTH DAKOTA UT MARTIN WESTERN ILLINOIS at UNI vs Wright State vs George Washington vs Houston at Virginia	11/13/15 11/15/15 11/19/15 11/22/15 11/26/15 11/27/15 11/28/15 12/02/15	83-61 62-56 96-81 80-65 83-77 77-81 64-50 85-73	W W W W L W W	STEWART,HA 2-3-1 DNP DNP 1-0-0 DNP DNP 0-0-1 0-0-0	BUTTENHAM, 10-2-2 3-5-2 0-3-3 3-2-0 2-0-0 5-1-0 0-0-1 6-2-1	LARSON,TAG 0-0-0 DNP 0-0-0 DNP DNP DNP DNP DNP	PESCHEL,KA 17-14-1 7-5-1 5-11-2 6-3-1 8-5-0 8-5-0 8-4-2 6-7-3	MOHNS,CARL 3-2-0 DNP 3-5-1 2-3-0 0-3-0 2-0-1 11-3-2 5-3-1	SCHNEDEN,H 0-0-0 DNP DNP DNP DNP DNP DNP DNP DNP	SMITH,NICO 0-0-0 DNP DNP DNP DNP DNP DNP DNP DNP
NORTH DAKOTA UT MARTIN WESTERN ILLINOIS at UNI vs Wright State vs George Washington vs Houston at Virginia ROBERT MORRIS	11/13/15 11/15/15 11/19/15 11/22/15 11/26/15 11/27/15 11/28/15	83-61 62-56 96-81 80-65 83-77 77-81 64-50	W W W W L W	STEWART,HA 2-3-1 DNP DNP 1-0-0 DNP DNP 0-0-1	BUTTENHAM, 10-2-2 3-5-2 0-3-3 3-2-0 2-0-0 5-1-0 0-0-1 6-2-1 4-1-0 2-1-0	LARSON,TAG 0-0-0 DNP 0-0-0 DNP DNP DNP DNP	PESCHEL,KA 17-14-1 7-5-1 5-11-2 6-3-1 8-5-0 8-5-0 8-5-0 8-4-2	MOHNS,CARL 3-2-0 DNP 3-5-1 2-3-0 0-3-0 2-0-1 11-3-2	SCHNEDEN,H 0-0-0 DNP DNP DNP DNP DNP DNP DNP	SMITH,NICO 0-0-0 DNP DNP DNP DNP DNP DNP DNP
NORTH DAKOTA UT MARTIN WESTERN ILLINOIS at UNI vs Wright State vs George Washington vs Houston at Virginia ROBERT MORRIS at Iowa State BRADLEY	11/13/15 11/15/15 11/19/15 11/22/15 11/26/15 11/27/15 11/28/15 12/02/15 12/02/15 12/6/15 12-11-15 12/19/15	83-61 62-56 96-81 80-65 83-77 77-81 64-50 85-73 69-50 66-69 60-53	W W W U W W W U W W	STEWART,HA 2-3-1 DNP DNP 1-0-0 DNP DNP 0-0-1 0-0-0 2-0-0 DNP DNP	BUTTENHAM, 10-2-2 3-5-2 0-3-3 3-2-0 2-0-0 5-1-0 0-0-1 6-2-1 4-1-0 2-1-0 7-2-4	LARSON,TAG 0-0-0 DNP DNP DNP DNP DNP DNP DNP 0-0-0 DNP 0-00 DNP 0-0NP	PESCHEL,KA 17-14-1 7-5-1 5-11-2 6-3-1 8-5-0 8-5-0 8-5-0 8-4-2 6-7-3 6-8-0 2-3-0 3-3-1	MOHNS,CARL 3-2-0 DNP 3-5-1 2-3-0 0-3-0 2-0-1 11-3-2 5-3-1 2-6-3 2-4-2 DNP	SCHNEDEN,H 0-0-0 DNP DNP DNP DNP DNP DNP DNP DNP	SMITH,NICO 0-0-0 DNP DNP DNP DNP DNP DNP 0-0-0 DNP DNP 0-0-0 DNP DNP
NORTH DAKOTA UT MARTIN WESTERN ILLINOIS at UNI vs Wright State vs George Washington vs Houston at Virginia ROBERT MORRIS at Iowa State BRADLEY DRAKE	11/13/15 11/15/15 11/19/15 11/22/15 11/26/15 11/27/15 11/28/15 12/02/15 12/6/15 12/6/15 12/19/15 12/19/15 12/22/15	83-61 62-56 96-81 80-65 83-77 77-81 64-50 85-73 69-50 66-69 60-53 89-76	W W W W U W W U W W W W	STEWART,HA 2-3-1 DNP DNP 1-0-0 DNP 0-0-1 0-0-0 2-0-0 DNP DNP DNP DNP	BUTTENHAM, 10-2-2 3-5-2 0-3-3 3-2-0 2-0-0 5-1-0 0-0-1 6-2-1 4-1-0 2-1-0 2-1-0 7-2-4 0-4-0	LARSON,TAG 0-0-0 DNP DNP 0-0-0 DNP DNP DNP 0-0-0 DNP 0-0-0 DNP DNP 0NP 0NP	PESCHEL,KA 17-14-1 7-5-1 5-11-2 6-3-1 8-5-0 8-5-0 8-5-0 8-4-2 6-7-3 6-8-0 2-3-0 3-3-1 2-4-4	MOHNS,CARL 3-2-0 DNP 3-5-1 2-3-0 0-3-0 2-0-1 11-3-2 5-3-1 2-6-3 2-4-2 DNP DNP	SCHNEDEN,H 0-0-0 DNP DNP DNP DNP DNP DNP DNP DNP	SMITH,NICO 0-0-0 DNP DNP DNP DNP DNP DNP 0-0-0 DNP DNP DNP DNP DNP DNP
NORTH DAKOTA UT MARTIN WESTERN ILLINOIS at UNI vs Wright State vs George Washington vs Houston at Virginia ROBERT MORRIS at Iowa State BRADLEY DRAKE at Nebraska	11/13/15 11/15/15 11/19/15 11/22/15 11/26/15 11/28/15 12/02/15 12/6/15 12/6/15 12/1-15 12/19/15 12/19/15 12/22/15 12/231/15	83-61 62-56 96-81 80-65 83-77 77-81 64-50 85-73 69-50 66-69 60-53 89-76 74-68	W W W W U W W U W W W W W	STEWART,HA 2-3-1 DNP DNP 1-0-0 DNP 0-0-1 0-0-0 2-0-0 DNP DNP DNP DNP DNP	BUTTENHAM, 10-2-2 3-5-2 0-3-3 3-2-0 2-0-0 5-1-0 0-0-1 6-2-1 4-1-0 2-1-0 7-2-4 0-4-0 3-6-2	LARSON,TAG 0-0-0 DNP DNP 0-0-0 DNP DNP DNP 0-0-0 DNP DNP DNP DNP DNP DNP DNP DNP	PESCHEL,KA 17-14-1 7-5-1 5-11-2 6-3-1 8-5-0 8-5-0 8-5-0 8-4-2 6-7-3 6-8-0 2-3-0 3-3-1 2-4-4 4-8-1	MOHNS,CARL 3-2-0 DNP 3-5-1 2-3-0 0-3-0 2-0-1 11-3-2 5-3-1 2-6-3 2-4-2 DNP DNP DNP	SCHNEDEN,H 0-0-0 DNP DNP DNP DNP DNP DNP DNP DNP	SMITH,NICO 0-0-0 DNP DNP DNP DNP DNP DNP 0-0-0 DNP DNP DNP DNP DNP DNP
NORTH DAKOTA UT MARTIN WESTERN ILLINOIS at UNI vs Wright State vs George Washington vs Houston at Virginia ROBERT MORRIS at lowa State BRADLEY DRAKE at Nebraska RUTGERS at Michigan	11/13/15 11/15/15 11/12/15 11/22/15 11/26/15 11/28/15 11/28/15 12/02/15 12/6/15 12/19/15 12/19/15 12/22/15 12/22/15 12/31/15 1/4/16 01/07/16	83-61 62-56 96-81 80-65 83-77 77-81 64-50 85-73 69-50 66-69 60-53 89-76 74-68 69-65 75-82	W W W W U W W U W W W W	STEWART,HA 2-3-1 DNP DNP 1-0-0 DNP DNP 0-0-1 0-0-0 2-0-0 DNP DNP DNP DNP DNP DNP DNP DNP	BUTTENHAM, 10-2-2 3-5-2 0-3-3 3-2-0 2-0-0 5-1-0 0-0-1 6-2-1 4-1-0 2-1-0 7-2-4 0-4-0 3-6-2 0-0-2 3-4-2	LARSON,TAG 0-0-0 DNP DNP 0-0-0 DNP DNP DNP 0-0-0 DNP 0-0-0 DNP DNP DNP DNP DNP DNP DNP DNP	PESCHEL,KA 17-14-1 7-5-1 5-11-2 6-3-1 8-5-0 8-5-0 8-4-2 6-7-3 6-8-0 2-3-0 3-3-1 2-4-4 4-8-1 2-3-0 2-2-0	MOHNS,CARL 3-2-0 DNP 3-5-1 2-3-0 0-3-0 2-0-1 11-3-2 5-3-1 2-6-3 2-4-2 DNP DNP DNP DNP DNP DNP	SCHNEDEN,H 0-0-0 DNP DNP DNP DNP DNP DNP DNP DNP	SMITH,NICO 0-0-0 DNP DNP DNP DNP DNP DNP 0-0-0 DNP DNP DNP DNP DNP DNP DNP DNP DNP DNP
NORTH DAKOTA UT MARTIN WESTERN ILLINOIS at UNI vs Wright State vs George Washington vs Houston at Virginia ROBERT MORRIS at lowa State BRADLEY DRAKE at Nebraska RUTGERS at Michigan MARYLAND	11/13/15 11/15/15 11/12/15 11/22/15 11/26/15 11/27/15 11/27/15 12/02/15 12/02/15 12/6/15 12/19/15 12/19/15 12/19/15 12/15 12/15 1/4/16 01/07/16 1/10/16	83-61 62-56 96-81 80-65 83-77 77-81 64-50 85-73 69-50 66-69 60-53 89-76 74-68 69-65 74-68 69-65 75-82 56-76	W W W W W W W W W W W W W W U L L	STEWART,HA 2-3-1 DNP DNP 1-0-0 DNP DNP 0-0-1 0-0-0 2-0-0 DNP DNP DNP DNP DNP DNP DNP 0-0-1 0-0-0 0-0-1 0-0-1 0-0-0 0-0-1 0-0-0 0-0-1 0-0-0 0-0-1 0-0-0	BUTTENHAM, 10-2-2 3-5-2 0-3-3 3-2-0 2-0-0 5-1-0 0-0-1 6-2-1 4-1-0 2-1-0 7-2-4 0-4-0 3-6-2 0-0-2 3-4-2 2-2-0	LARSON,TAG 0-0-0 DNP DNP DNP DNP DNP DNP 0-0-0 DNP DNP DNP DNP DNP DNP DNP DNP	PESCHEL,KA 17-14-1 7-5-1 5-11-2 6-3-1 8-5-0 8-5-0 8-4-2 6-7-3 6-8-0 2-3-0 3-3-1 2-4-4 4-8-1 2-3-0 2-2-0 4-5-0	MOHNS,CARL 3-2-0 DNP 3-5-1 2-3-0 0-3-0 2-0-1 11-3-2 5-3-1 2-6-3 2-4-2 DNP DNP DNP DNP DNP DNP DNP DNP	SCHNEDEN,H           0-0-0           DNP           DNP     <	SMITH,NICO           0-0-0           DNP           DNP     <
NORTH DAKOTA UT MARTIN WESTERN ILLINOIS at UNI vs Wright State vs George Washington vs Houston at Virginia ROBERT MORRIS at Iowa State BRADLEY DRAKE at Nebraska RUTGERS at Michigan MARYLAND at Wisconsin	11/13/15 11/15/15 11/12/15 11/22/15 11/22/15 11/26/15 11/27/15 12/02/15 12/02/15 12/15 12/15 12/15 12/19/15 12/15 12/22/15 12/31/15 1/4/16 01/07/16 01/13/16	83-61 62-56 96-81 80-65 83-77 77-81 64-50 85-73 69-50 66-69 60-53 89-76 74-68 69-65 75-82 56-76 57-54	W W W W W W W W W W W W W W W W W W W	STEWART,HA 2-3-1 DNP DNP 1-0-0 DNP DNP 0-0-1 0-0-0 2-0-0 DNP DNP DNP DNP DNP DNP DNP DNP DNP DNP	BUTTENHAM, 10-2-2 3-5-2 0-3-3 3-2-0 2-0-0 5-1-0 0-0-1 6-2-1 4-1-0 2-1-0 7-2-4 0-4-0 3-6-2 0-0-2 3-6-2 0-0-2 3-4-2 2-2-0 5-6-0	LARSON,TAG 0-0-0 DNP DNP DNP DNP DNP DNP 0-0-0 DNP DNP DNP DNP DNP DNP DNP DNP	PESCHEL,KA 17-14-1 7-5-1 5-11-2 6-3-1 8-5-0 8-5-0 8-5-0 8-4-2 6-7-3 6-8-0 2-3-0 3-3-1 2-4-4 4-8-1 2-3-0 2-2-0 4-5-0 6-5-0	MOHNS,CARL 3-2-0 DNP 3-5-1 2-3-0 0-3-0 2-0-1 11-3-2 5-3-1 2-6-3 2-6-3 2-6-3 2-6-3 2-6-3 2-6-3 DNP DNP DNP DNP DNP DNP DNP DNP	SCHNEDEN,H 0-0-0 DNP DNP DNP DNP DNP DNP DNP DNP	SMITH,NICO           0-0-0           DNP           DNP     <
NORTH DAKOTA UT MARTIN WESTERN ILLINOIS at UNI vs Wright State vs George Washington vs Houston at Virginia ROBERT MORRIS at Iowa State BRADLEY DRAKE at Nebraska RUTGERS at Michigan MARYLAND at Wisconsin at Michigan State	11/13/15 11/15/15 11/12/15 11/22/15 11/22/15 11/27/15 11/27/15 12/02/15 12/02/15 12/6/15 12/19/15 12/19/15 12/22/15 12/21/15 12/21/15 12/21/15 12/21/15 12/21/15 12/11/15 1/4/16 01/10/16	83-61 62-56 96-81 80-65 83-77 77-81 64-50 85-73 69-50 66-69 60-53 89-76 89-76 74-68 69-65 75-82 56-75-84 73-80	W W W W W W W W W W W W W U L L	STEWART,HA 2-3-1 DNP DNP 1-0-0 DNP DNP 0-0-1 0-0-0 2-0-0 DNP DNP DNP DNP DNP DNP DNP DNP DNP DNP	BUTTENHAM, 10-2-2 3-3-2-0 2-0-0 5-1-0 0-0-1 6-2-1 4-1-0 2-1-0 7-2-4 0-4-0 3-6-2 0-0-2 3-4-2 2-2-0 5-6-0 0-5-1	LARSON,TAG 0-0-0 DNP DNP DNP DNP DNP 0-0-0 DNP 0-0-0 DNP DNP DNP DNP DNP DNP DNP DNP DNP DNP	PESCHEL,KA 17-14-1 7-5-1 5-11-2 6-3-1 8-5-0 8-5-0 8-4-2 6-7-3 6-8-0 2-3-0 3-3-1 2-4-4 4-8-1 2-3-0 2-2-0 4-5-0 6-5-0 12-4-1	MOHNS,CARL 3-2-0 DNP 3-5-1 2-3-0 0-3-0 2-0-1 11-3-2 5-3-1 2-6-3 2-4-2 DNP DNP DNP DNP DNP DNP DNP DNP	SCHNEDEN,H 0-0-0 DNP DNP DNP DNP DNP DNP DNP DNP DNP DNP	SMITH,NICO           0-0-0           DNP           DNP     <
NORTH DAKOTA UT MARTIN WESTERN ILLINOIS at UNI vs Wright State vs George Washington vs Houston at Virginia ROBERT MORRIS at lowa State BRADLEY DRAKE at Nebraska RUTGERS at Michigan MARYLAND at Wisconsin at Michigan State PENN STATE at Purdue	11/13/15 11/15/15 11/12/15 11/22/15 11/26/15 11/28/15 11/28/15 12/02/15 12/02/15 12/6/15 12/19/15 12/19/15 12/19/15 12/19/15 12/19/15 12/31/15 1/4/16 01/07/16 1/10/16 1/20/16 1/24/16	83-61 62-56 96-81 80-65 83-77 77-81 64-50 85-73 69-50 66-69 60-53 89-76 69-65 75-82 56-76 57-54 73-80 69-82 73-90	W W W W W W W W W W W W W W W W W W W	STEWART,HA 2-3-1 DNP DNP DNP 0-0-1 0-0-1 0-0-1 0-0-0 2-0-0 DNP DNP DNP DNP DNP DNP DNP DNP	BUTTENHAM, 10-2-2 3-5-2 0-3-3 3-2-0 2-0-0 5-1-0 0-0-1 6-2-1 4-1-0 2-1-0 7-2-4 0-4-0 3-6-2 0-0-2 3-4-2 2-2-0 5-6-0 0-5-1 1-6-1 14-3-1	LARSON,TAG 0-0-0 DNP DNP 0-0-0 DNP DNP DNP 0-0-0 DNP DNP DNP DNP DNP DNP DNP DNP	PESCHEL,KA 17-14-1 7-5-1 5-11-2 6-3-1 8-5-0 8-5-0 8-5-0 8-4-2 6-7-3 6-8-0 2-3-0 3-3-1 2-4-4 4-8-1 2-3-0 2-2-0 4-5-0 6-5-0 12-4-1 6-2-1 DNP	MOHNS,CARL 3-2-0 DNP 3-5-1 2-3-0 0-3-0 2-0-1 11-3-2 5-3-1 2-6-3 2-4-2 DNP DNP DNP DNP DNP DNP DNP DNP	SCHNEDEN,H 0-0-0 DNP DNP DNP DNP DNP DNP DNP DNP	SMITH,NICO           0-0-0           DNP           DNP     <
NORTH DAKOTA UT MARTIN WESTERN ILLINOIS at UNI vs Wright State vs George Washington vs Houston at Virginia ROBERT MORRIS at Iowa State BRADLEY DRAKE at Nebraska RUTGERS at Michigan MARYLAND at Wisconsin at Michigan State PENN STATE at Purdue MICHIGAN	11/13/15 11/15/15 11/12/15 11/22/15 11/26/15 11/28/15 12/02/15 12/02/15 12/6/15 12/19/15 12/19/15 12/19/15 12/22/15 12/31/15 1/4/16 01/07/16 1/10/16 01/16/16 1/22/16 1/28/16	83-61 62-56 96-81 80-65 83-77 77-81 64-50 85-73 69-50 66-69 60-53 89-76 74-68 69-65 75-82 56-76 57-54 73-80 69-85 73-80 85-69	W W W W W W W W W U L U L L U W	STEWART,HA 2-3-1 DNP DNP DNP 0-0-1 0-0-1 0-0-0 2-0-0 DNP DNP DNP DNP DNP DNP DNP DNP	BUTTENHAM, 10-2-2 3-5-2 0-3-3 3-2-0 2-0-0 5-1-0 0-0-1 6-2-1 4-1-0 2-1-0 7-2-4 0-4-0 3-6-2 0-2 3-6-2 0-0-2 3-4-2 2-2-0 5-6-0 0-5-1 1-6-1 14-3-1 5-6-0	LARSON,TAG 0-0-0 DNP DNP 0-0-0 DNP DNP DNP 0-0-0 DNP 0-0-0 DNP DNP 0-0-0 DNP	PESCHEL,KA 17-14-1 7-5-1 5-11-2 6-3-1 8-5-0 8-5-0 8-4-2 6-7-3 6-8-0 2-3-0 3-3-1 2-4-4 4-8-1 2-3-0 2-3-0 4-5-0 6-5-0 12-4-1 6-2-1 DNP 0-1-0	MOHNS,CARL 3-2-0 DNP 3-5-1 2-3-0 0-3-0 2-0-1 11-3-2 5-3-1 2-6-3 2-4-2 DNP DNP DNP DNP DNP DNP DNP DNP	SCHNEDEN,H 0-0-0 DNP DNP DNP DNP DNP DNP DNP DNP	SMITH,NICO           0-0-0           DNP           DNP     <
NORTH DAKOTA UT MARTIN WESTERN ILLINOIS at UNI vs Wright State vs George Washington vs Houston at Virginia ROBERT MORRIS at lowa State BRADLEY DRAKE at Nebraska RUTGERS at Michigan MARYLAND at Wisconsin at Michigan State PENN STATE at Purdue MICHIGAN at Northwestern	11/13/15 11/15/15 11/12/15 11/22/15 11/26/15 11/28/15 12/02/15 12/6/15 12/19/15 12/19/15 12/22/15 12/19/15 12/19/15 12/21/15 1/4/16 01/07/16 1/10/16 01/16/16 1/28/16 01/31/16	83-61 62-56 96-81 80-65 83-77 77-81 64-50 69-50 66-69 60-53 89-76 74-68 69-65 75-82 56-76 57-54 73-80 69-82 73-80 69-82 73-90 85-69 79-64	W W W W W W W W W W W U L L L L W W W	STEWART,HA 2-3-1 DNP DNP DNP DNP 0-0-1 0-0-0 2-0-0 DNP DNP DNP DNP DNP DNP DNP DNP DNP DNP	BUTTENHAM, 10-2-2 3-5-2 0-3-3 3-2-0 2-0-0 5-1-0 0-0-1 6-2-1 4-1-0 2-1-0 7-2-4 0-4-0 3-6-2 0-0-2 3-4-2 2-2-0 5-6-0 0-5-1 1-6-1 14-3-1 14-3-1 5-6-0 DNP	LARSON,TAG 0-0-0 DNP DNP 0-0-0 DNP DNP DNP 0-0-0 DNP 0-0-0 DNP DNP DNP DNP DNP DNP DNP DNP	PESCHEL,KA 17-14-1 7-5-1 5-11-2 6-3-1 8-5-0 8-5-0 8-4-2 6-7-3 6-8-0 2-3-0 3-3-1 2-4-4 4-8-1 2-3-0 2-2-0 4-5-0 6-5-0 12-4-1 6-2-1 DNP 0-1-0 2-2-0	MOHNS,CARL 3-2-0 DNP 3-5-1 2-3-0 0-3-0 2-0-1 11-3-2 5-3-1 2-6-3 2-4-2 DNP DNP DNP DNP DNP DNP DNP DNP	SCHNEDEN,H 0-0-0 DNP DNP DNP DNP DNP DNP DNP DNP	SMITH,NICO           0-0-0           DNP           DNP     <
NORTH DAKOTA UT MARTIN WESTERN ILLINOIS at UNI vs Wright State vs George Washington vs Houston at Virginia ROBERT MORRIS at lowa State BRADLEY DRAKE at Nebraska RUTGERS at Michigan MARYLAND at Wisconsin at Michigan State PENN STATE at Purdue MICHIGAN at Northwestern at Indiana	11/13/15 11/15/15 11/12/15 11/22/15 11/22/15 11/28/15 12/02/15 12/6/15 12/19/15 12/19/15 12/19/15 12/19/15 12/19/15 12/19/15 12/19/15 1/4/16 01/07/16 1/10/16 1/20/16 1/24/16 0/31/16 2/4/16	83-61 62-56 96-81 80-65 83-77 77-81 64-50 85-73 69-50 66-69 89-76 74-68 69-65 74-68 69-65 75-82 56-76 57-54 73-80 69-82 73-90 85-69 79-64 74-79	W W W W W W W W W U L U L L U W	STEWART,HA 2-3-1 DNP DNP DNP 0-0-1 0-0-1 0-0-0 DNP DNP DNP DNP DNP 0-NP 0-3-0 DNP 0-0-1 0-NP 0-0-1 0-0 0-0-1 0-0 0-0-1 0-0 0-0	BUTTENHAM, 10-2-2 3-5-2 0-3-3 3-2-0 2-0-0 5-1-0 0-0-1 6-2-1 4-1-0 2-1-0 7-2-4 0-4-0 3-6-2 0-0-2 3-6-2 0-0-2 3-4-2 2-2-0 5-6-0 0-5-1 1-6-1 14-3-1 5-6-0 DNP DNP	LARSON,TAG 0-0-0 DNP DNP DNP DNP DNP DNP 0-0-0 DNP DNP DNP DNP DNP DNP DNP DNP	PESCHEL,KA 17-14-1 7-5-1 5-11-2 6-3-1 8-5-0 8-5-0 8-4-2 6-7-3 6-8-0 2-3-0 3-3-1 2-4-4 4-8-1 2-3-0 2-2-0 4-5-0 6-5-0 12-4-1 6-2-1 DNP 0-1-0 2-2-0 4-3-1	MOHNS,CARL 3-2-0 DNP 3-5-1 2-3-0 0-3-0 2-0-1 11-3-2 5-3-1 2-6-3 2-4-2 DNP DNP DNP DNP DNP DNP DNP DNP	SCHNEDEN,H           0-0-0           DNP           DNP     <	SMITH,NICO           0-0-0           DNP           DNP     <
NORTH DAKOTA UT MARTIN WESTERN ILLINOIS at UNI vs Wright State vs George Washington vs Houston at Virginia ROBERT MORRIS at lowa State BRADLEY DRAKE at Nebraska RUTGERS at Michigan MARYLAND at Wisconsin at Michigan State PENN STATE at Purdue MICHIGAN at Northwestern at Indiana MICHIGAN STATE OHIO STATE	11/13/15 11/15/15 11/12/15 11/22/15 11/27/15 11/28/15 12/02/15 12/02/15 12/6/15 12/19/15 12/22/15 12/22/15 12/22/15 12/23/1/15 1/4/16 01/07/16 1/20/16 1/20/16 1/28/16 01/31/16 2/4/16 2/71/16 2/11/16	83-61 62-56 96-81 80-65 83-77 77-81 64-50 85-73 69-50 66-69 60-53 89-76 89-76 89-76 89-76 89-76 57-54 73-80 69-82 73-90 85-69 79-64 74-74 81-98	W W W W W W W W W W W U L L L L L W W U L	STEWART,HA 2-3-1 DNP DNP DNP 0-0-1 0-0-1 0-0-1 0-0-0 2-0-0 DNP DNP DNP DNP DNP DNP DNP 0-3-0 DNP DNP 0-3-0 DNP 0-3-0 DNP 0-1-0 0-0-1 DNP 0-1-0 0-0-1 0-0 0-1 0-0 0-0 0-0	BUTTENHAM, 10-2-2 3-5-2 0-3-3 3-2-0 2-0-0 5-1-0 0-0-1 6-2-1 4-1-0 2-1-0 7-2-4 0-4-0 3-6-2 0-0-2 3-4-2 2-2-0 5-6-0 0-5-1 1-6-1 14-3-1 5-6-0 DNP DNP 9-4-1 0-5-1	LARSON,TAG 0-0-0 DNP DNP 0-0-0 DNP DNP DNP 0-0-0 DNP DNP DNP DNP DNP DNP DNP DNP	PESCHEL,KA 17-14-1 7-5-1 5-11-2 6-3-1 8-5-0 8-5-0 8-5-0 8-4-2 6-7-3 6-8-0 2-3-0 3-3-1 2-4-4 4-8-1 2-3-0 2-2-0 4-5-0 6-5-0 12-4-1 6-2-1 DNP 0-1-0 2-2-0 4-3-1 0-0-0 2-1-1	MOHNS,CARL 3-2-0 DNP 3-5-1 2-3-0 0-3-0 2-0-1 11-3-2 5-3-1 2-6-3 2-4-2 DNP DNP DNP DNP DNP DNP DNP DNP	SCHNEDEN,H 0-0-0 DNP DNP DNP DNP DNP DNP DNP DNP	SMITH,NICO 0-0-0 DNP DNP DNP DNP DNP DNP 0-0-0 DNP DNP DNP DNP DNP DNP DNP DNP
NORTH DAKOTA UT MARTIN WESTERN ILLINOIS at UNI vs Wright State vs George Washington vs Houston at Virginia ROBERT MORRIS at lowa State BRADLEY DRAKE at Nebraska RUTGERS at Michigan MARYLAND at Wisconsin at Michigan State PENN STATE at Purdue MICHIGAN at Northwestern at Indiana MICHIGAN STATE OHIO STATE at Minnesota	11/13/15 11/15/15 11/12/15 11/22/15 11/26/15 11/28/15 12/02/15 12/02/15 12/6/15 12/19/15 12/19/15 12/19/15 12/19/15 12/19/15 12/19/15 12/31/15 1/4/16 01/07/16 1/10/16 01/13/16 01/13/16 01/13/16 1/22/16 1/28/16 01/31/16 2/71/16 2/11/16 02/15/16	83-61 62-56 96-81 80-65 83-77 77-81 64-50 85-73 69-50 66-69 60-53 89-76 69-65 74-68 69-65 75-82 56-76 57-54 73-80 85-69 79-64 74-79 69-74 81-98 76-78	W W W W U L W W W W U L W W W U L U W W W U L L U U U U	STEWART,HA 2-3-1 DNP DNP DNP 0-0-1 0-0-1 0-0-1 0-0-1 0-0-0 2-0-0 DNP DNP DNP DNP DNP DNP DNP 0-3-0 DNP DNP 0-3-0 DNP 0-1-0 0-0-1 DNP 0-1-0 0-0-1 DNP 0-1-0 DNP DNP DNP DNP DNP DNP DNP DNP	BUTTENHAM, 10-2-2 3-5-2 0-3-3 3-2-0 2-0-0 5-1-0 0-0-1 6-2-1 4-1-0 2-1-0 7-2-4 0-4-0 3-6-2 0-2 3-6-2 0-2 3-4-2 2-2-0 5-6-0 0-5-1 1-6-1 14-3-1 5-6-0 DNP DNP 9-4-1 0-5	LARSON,TAG 0-0-0 DNP DNP 0-0-0 DNP DNP 0-0-0 DNP 0-0-0 DNP 0NP 0NP 0NP 0NP 0NP 0NP 0NP 0	PESCHEL,KA 17-14-1 7-5-1 5-11-2 6-3-1 8-5-0 8-5-0 8-5-0 8-4-2 6-7-3 6-8-0 2-3-0 3-3-1 2-4-4 4-8-1 2-3-0 2-2-0 4-5-0 6-5-0 12-4-1 6-2-1 DNP 0-1-0 2-2-0 4-3-1 0-0-0 2-1-1 5-2-2	MOHNS,CARL 3-2-0 DNP 3-5-1 2-3-0 0-3-0 2-0-1 11-3-2 5-3-1 2-6-3 2-4-2 DNP DNP DNP DNP DNP DNP DNP DNP	SCHNEDEN,H           0-0-0           DNP           DNP     <	SMITH,NICO 0-0-0 DNP DNP DNP DNP DNP DNP DNP DNP DNP DNP
NORTH DAKOTA UT MARTIN WESTERN ILLINOIS at UNI vs Wright State vs George Washington vs Houston at Virginia ROBERT MORRIS at lowa State BRADLEY DRAKE at Nebraska RUTGERS at Michigan MARYLAND at Wisconsin at Michigan State PENN STATE at Purdue MICHIGAN at Northwestern at Indiana MICHIGAN STATE OHIO STATE at Minnesota PURDUE	11/13/15 11/15/15 11/12/15 11/22/15 11/26/15 11/28/15 12/02/15 12/6/15 12/19/15 12/19/15 12/19/15 12/19/15 12/22/15 12/31/15 1/4/16 01/07/16 01/13/16 01/16/16 1/28/16 01/31/16 2/4/16 2/17/16 2/15/16 2/15/16	83-61 62-56 96-81 80-65 83-77 77-81 64-50 85-73 69-50 66-69 60-53 89-76 74-68 69-65 75-82 56-76 57-54 73-80 69-65 57-54 73-80 69-74 73-80 85-69 79-64 74-79 69-74 81-98 76-78 63-55	W W W W U L W W W U L W W W U L L L L W W W W	STEWART,HA 2-3-1 DNP DNP DNP DNP 0-0-1 0-0-0 2-0-0 DNP DNP DNP DNP DNP DNP DNP DNP	BUTTENHAM, 10-2-2 3-5-2 0-3-3 3-2-0 2-0-0 5-1-0 0-0-1 6-2-1 4-1-0 2-1-0 7-2-4 0-4-0 3-6-2 0-2 3-6-2 0-2 3-4-2 2-2-0 5-6-0 0-5-1 1-6-1 14-3-1 5-6-0 DNP DNP 9-4-1 0-5-1 0-0-1 0-3-1	LARSON,TAG 0-0-0 DNP DNP 0-0-0 DNP DNP DNP 0-0-0 DNP 0-0-0 DNP 0-0-0 DNP 0-0-0 DNP 0-0-0 DNP 0-0-0 DNP 0-0-0 DNP 0-0-0 DNP 0-0-0 DNP 0-0-0 DNP 0-0-0 DNP 0-0-0 0	PESCHEL,KA 17-14-1 7-5-1 5-11-2 6-3-1 8-5-0 8-5-0 8-4-2 6-7-3 6-8-0 2-3-0 3-3-1 2-4-4 4-8-1 2-3-0 2-2-0 4-5-0 6-5-0 12-4-1 6-2-1 DNP 0-1-0 2-2-0 4-3-1 0-0-0 2-1-1 5-2-2 1-0-0	MOHNS,CARL 3-2-0 DNP 3-5-1 2-3-0 0-3-0 2-0-1 11-3-2 5-3-1 2-6-3 2-4-2 DNP DNP DNP DNP DNP DNP DNP DNP	SCHNEDEN,H           0-0-0           DNP           DNP     <	SMITH,NICO           0-0-0           DNP           DNP     <
NORTH DAKOTA UT MARTIN WESTERN ILLINOIS at UNI vs Wright State vs George Washington vs Houston at Virginia ROBERT MORRIS at lowa State BRADLEY DRAKE at Nebraska RUTGERS at Michigan MARYLAND at Wisconsin at Michigan MARYLAND at Wisconsin at Michigan State PENN STATE at Purdue MICHIGAN at Northwestern at Indiana MICHIGAN STATE OHIO STATE at Minnesota PURDUE INDIANA	11/13/15 11/15/15 11/12/15 11/22/15 11/26/15 11/28/15 12/02/15 12/6/15 12/19/15 12/19/15 12/19/15 12/19/15 12/19/15 12/11/15 1/4/16 01/07/16 1/20/16 1/24/16 1/28/16 2/11/16 02/15/16 2/15/16 2/15/16	83-61 62-56 96-81 80-65 83-77 77-81 64-50 69-53 89-70 60-53 89-76 74-68 57-54 73-80 69-65 75-82 56-76 57-54 73-80 69-89 73-80 85-69 79-64 74-79 69-74 81-98 76-73	W W W W W W W W W W W W W W W W W W W	STEWART,HA 2-3-1 DNP DNP DNP 0-0-1 0-0-1 0-0-0 2-0-0 DNP DNP DNP DNP DNP DNP DNP 0-3-0 DNP DNP 0-3-0 DNP 0-1-0 0-1-0 DNP DNP DNP DNP DNP DNP DNP DNP	BUTTENHAM, 10-2-2 3-5-2 0-3-3 3-2-0 2-0-0 5-1-0 0-0-1 6-2-1 4-1-0 2-1-0 7-2-4 0-4-0 3-6-2 0-2 3-4-2 2-2-0 5-6-0 0-5-1 1-6-1 14-3-1 5-6-0 DNP DNP 9-4-1 0-5-1 0	LARSON,TAG 0-0-0 DNP DNP 0-0-0 DNP DNP 0-0-0 D	PESCHEL,KA 17-14-1 7-5-1 5-11-2 6-3-1 8-5-0 8-5-0 8-4-2 6-7-3 6-8-0 2-3-0 3-3-1 2-4-4 4-8-1 2-3-0 2-2-0 4-5-0 6-5-0 12-4-1 6-2-1 DNP 0-1-0 2-2-0 4-3-1 0-0-0 2-1-1 5-2-2 1-0-0 3-0-0	MOHNS,CARL 3-2-0 DNP 3-5-1 2-3-0 0-3-0 2-0-1 11-3-2 5-3-1 2-6-3 2-4-2 DNP DNP DNP DNP DNP DNP DNP DNP	SCHNEDEN,H           0-0-0           DNP           DNP     <	SMITH,NICO           0-0-0           DNP           DNP     <
NORTH DAKOTA UT MARTIN WESTERN ILLINOIS at UNI vs Wright State vs George Washington vs Houston at Virginia ROBERT MORRIS at lowa State BRADLEY DRAKE at Nebraska RUTGERS at Michigan MARYLAND at Wisconsin at Michigan State PENN STATE at Purdue MICHIGAN at Northwestern at Northwestern at Indiana MICHIGAN STATE OHIO STATE at Minnesota PURDUE INDIANA at Penn State ILLINOIS	11/13/15 11/15/15 11/12/15 11/22/15 11/26/15 11/27/15 11/28/15 12/02/15 12/6/15 12/19/15 12/19/15 12/19/15 12/19/15 12/19/15 12/15 12/15 12/15 12/15 12/16 01/13/16 01/16/16 1/28/16 01/31/16 2/15/16 2/15/16 2/21/16 02/24/16 2/27/16	83-61 62-56 96-81 80-65 83-77 77-81 64-50 85-73 69-50 66-69 80-53 89-76 74-68 69-65 75-82 56-76 57-54 73-80 69-82 73-90 85-69 85-69 85-69 85-69 85-69 79-64 74-79 69-74 81-98 76-78 63-55 76-73 68-81 63-55 76-73 68-81 61-56	W W W W U L W W W U L W W W U L L L L W W W W	STEWART,HA 2-3-1 DNP DNP DNP DNP 0-0-1 0-0-0 DNP DNP DNP DNP DNP 0-3-0 DNP 0-3-0 DNP 0-1-0 DNP 0-1-0 DNP 0-1-0 DNP 0-1-0 DNP 0-1-0 DNP 0-1-0 DNP 0-1-0 DNP 0-1-0 DNP 0-1-0 DNP 0-1-0 DNP 0-1-0 DNP 0-1-0 DNP 0-0-1 DNP 0-1-0 DNP 0-1-0 DNP 0-0-1 DNP 0-0-1 DNP DNP 0-0-1 DNP DNP 0-0-1 DNP 0-0-1 DNP 0-0-1 DNP 0-1-0 DNP 0-1-0 DNP 0-1-0 DNP 0-1-0 DNP 0-0-0 DNP	BUTTENHAM, 10-2-2 3-5-2 0-3-3 3-2-0 2-0-0 5-1-0 0-0-1 6-2-1 4-1-0 2-1-0 7-2-4 0-4-0 3-6-2 0-2 3-6-2 0-2 3-4-2 2-2-0 5-6-0 0-5-1 1-6-1 14-3-1 5-6-0 DNP DNP 9-4-1 0-5-1 0-0-1 0-3-1	LARSON,TAG 0-0-0 DNP DNP 0-0-0 DNP DNP DNP 0-0-0 DNP 0-0-0 DNP 0-0-0 DNP 0-0-0 DNP 0-0-0 DNP 0-0-0 DNP 0-0-0 DNP 0-0-0 DNP 0-0-0 DNP 0-0-0 DNP 0-0-0 DNP 0-0-0 0	PESCHEL,KA 17-14-1 7-5-1 5-11-2 6-3-1 8-5-0 8-5-0 8-4-2 6-7-3 6-8-0 2-3-0 3-3-1 2-4-4 4-8-1 2-3-0 2-2-0 4-5-0 6-5-0 12-4-1 6-2-1 DNP 0-1-0 2-2-0 4-3-1 0-0-0 2-1-1 5-2-2 1-0-0 3-0-0 5-0-4 0-2-0	MOHNS,CARL 3-2-0 DNP 3-5-1 2-3-0 0-3-0 2-0-1 11-3-2 5-3-1 2-6-3 2-4-2 DNP DNP DNP DNP DNP DNP DNP DNP	SCHNEDEN,H           0-0-0           DNP           DNP     <	SMITH,NICO           0-0-0           DNP           DNP     <
NORTH DAKOTA UT MARTIN WESTERN ILLINOIS at UNI vs Wright State vs George Washington vs Houston at Virginia ROBERT MORRIS at lowa State BRADLEY DRAKE at Nebraska RUTGERS at Michigan MARYLAND at Wisconsin at Michigan MARYLAND at Wisconsin at Michigan MARYLAND at Wisconsin at Michigan MICHIGAN at Northwestern at Indiana MICHIGAN STATE OHIO STATE at Minnesota PURDUE INDIANA at Penn State	11/13/15 11/15/15 11/12/15 11/22/15 11/26/15 11/28/15 12/02/15 12/6/15 12/19/15 12/19/15 12/19/15 12/19/15 12/19/15 12/15 12/15 12/15 12/15 12/15 12/16 01/07/16 1/20/16 1/28/16 01/31/16 2/11/16 02/15/16 2/11/16 02/15/16 2/21/16 02/24/16	83-61 62-56 96-81 80-65 83-77 77-81 64-50 69-50 66-69 60-53 89-76 74-68 69-65 75-82 56-76 57-54 73-80 69-82 73-80 69-82 73-90 85-69 79-64 74-79 69-74 81-98 76-73 63-81	W W W W W U L W W W W U L U W W W U L L L U W W W U L L L L	STEWART,HA 2-3-1 DNP DNP DNP DNP 0-0-1 0-0-0 2-0-0 DNP DNP DNP DNP DNP DNP 0-3-0 DNP DNP 0-3-0 DNP 0-1-0 0-0-1 DNP 0-1-0 DNP DNP 0-1-0 DNP DNP 0-1-0 DNP DNP DNP DNP DNP DNP DNP DNP	BUTTENHAM, 10-2-2 3-5-2 0-3-3 3-2-0 2-0-0 5-1-0 0-0-1 6-2-1 4-1-0 2-1-0 7-2-4 0-4-0 3-6-2 0-0-2 3-4-2 2-2-0 5-6-0 0-5-1 1-6-1 14-3-1 5-6-0 DNP DNP 9-4-1 0-5-1 0-0-1 0-3-1 4-2-2 0-0-0 0-0-0 0-0-1 0-0-1 0-0-1 0-0-2 0-0-0 0-0-1	LARSON,TAG 0-0-0 DNP DNP DNP DNP DNP 0-0-0 DNP 0-0-0 DNP 0-0-0 DNP 0-1-0 DNP 0NP 0NP 0NP 0NP 0NP 0NP 0NP 0	PESCHEL,KA 17-14-1 7-5-1 5-11-2 6-3-1 8-5-0 8-5-0 8-4-2 6-7-3 6-8-0 2-3-0 3-3-1 2-4-4 4-8-1 2-3-0 2-2-0 4-5-0 6-5-0 12-4-1 6-2-1 DNP 0-1-0 2-2-0 4-3-1 0-0-0 2-1-1 5-2-2 1-0-0 3-0-0 5-0-4	MOHNS,CARL 3-2-0 DNP 3-5-1 2-3-0 0-3-0 2-0-1 11-3-2 5-3-1 2-6-3 2-4-2 DNP DNP DNP DNP DNP DNP DNP DNP	SCHNEDEN,H           0-0-0           DNP           DNP     <	SMITH,NICO           0-0-0           DNP           DNP     <





ע אין ל

### **@IowaWBB NOTES**

### **Season Highs And Lows/Specialty Statistics**

WA BASKETBALL

ATEGORY		IOWA	OPPONENTS				_		
oints	High	97 vs. Michigan	98, Ohio State		GAME-BY-GA	ME SPE	HI HI	ί STAT	i
	Low	55 vs. Maryland	50, Houston			Pts. Off	Pts. in	2nd	
			40 Ohio Chata			TO's	Paint	Chance	
i Made	High	38 vs. Western Illinois	40, Ohio State						
	Low	20 vs. Houston	20, UT Martin		Opponent	IA-Opp.	IA-Opp.	IA-Opp.	
					North Dakota	27-18	34-12	9-5	
Att.	High	83 vs. Western Illinois	77, Houston		UT Martin	12-16	26-22	4-11	
	Low	44 vs. Rutgers	52, UT Martin		Western Illinois	18-14	60-24	12-10	
					at Northern Iowa	13-20	34-14	8-10	
<u>%</u>	High	.607 vs. Michigan	.586, Purdue		vs. Wright State	16-23	36-32	11-15	
_	Low	.349 vs. Bradley	.253, Houston		vs. George Wash.	22-24	24-40	4-11	
			,		vs. Houston	13-10	26-20	7-10	
<u> Made</u>	High	10 at Virginia	13. UNI		at Virginia	17-15	30-36	12-10	
THUC	Low	0 vs. Purdue	2, Maryland		Robert Morris	17-7	36-20	7-10	
	LOW	0 vs. Fuluue	2, Wai yialiu		at Iowa State	9-12	34-28	7-12	
	112.1	20	26 1101		Bradley	18-8	24-22	13-5	
i Att.	High	28 vs. Illinois	36, UNI		Drake	17-15	36-40	14-8	
	Low	5 vs. Purdue	7, Maryland	12/31	at Nebraska	11-21	26-36	12-8	
					Rutgers	17-23	16-24	16-11	
<u>%</u>	High	.667 vs. Michigan	.583, Purdue	1/7	at Michigan	18-26	38-46	5-20	
	Low	.000 vs. Purdue	.167, Northwestern	1/10	Maryland	9-18	22-30	9-8	
					at Wisconsin	7-8	22-28	11-8	
4	High	26 vs. Michigan	25, Michigan State	1/16	at Michigan State	11-21	22-36	22-16	
	Low	4 at Wisconsin	2, Minnesota		Penn State	17-10	24-28	13-12	
	LOW		z, Minnesota		at Purdue	18-24	32-48	11-11	
					Michigan	11-8	18-26	12-13	
	High	34 vs. Drake	34, Michigan State		at Northwestern	6-14	36-34	4-20	
	Low	7 at Wisconsin	3, Minnesota		at Indiana	17-12	36-40	10-8	
					Michigan State	13-18	34-40	11-12	
<u>6 (min. 10)</u>	High	1.000 at Minnesota	.900, UT Martin		Ohio State	9-16	40-54	12-8	
	Low	.548 at Northwestern	.429, Houston		at Minnesota	9-10	42-32	23-13	
			,		Purdue	16-22	36-22	9-13	
. Reb.	High	19 vs. North Dakota	26, Houston		Indiana	15-16	40-38	13-12	
	Low	6 vs. UT Martin	6, UT Martin		at Penn State	20-24	32-32	3-5	
	2011	0 13. 01 1001011	o, or Martin		Illinois	6-24	26-30	7-4	
Dah	1 liak	26 via North Daliata	21 Coorgo Washington		Michigan	21-9	40-36	7-4	
. Reb.	High	36 vs. North Dakota	31, George Washington			15-30	40-56 18-50	4-9	
	Low	13 at Purdue	16, Virginia	5/4	Maryland	15-30	19-20	4-9	
		<b>FO A MARKET MILLER</b>	50. Common March instance						
al Reb.	High	53 vs. Western Illinois	50, George Washington						
	Low	20 at Purdue	25, Virginia						
_									l
ists	High	28 vs. Michigan	24, Purdue						
	Low	8 vs. Maryland	5, Bradley						
als	High	9 at Iowa State	17, Maryland						
	Low	1 at Michigan State	3, Iowa State						
		2 at monour otate							
cks	High	12 vs. Michigan	9, Iowa State						
CING	Low	1 vs. George Washington	1, twice, last by UT Martin						
	LOW	T vs. George wasnington	I, LWICE, IAST DY UT MARTIN						
novers	High	24 at Nebraska	22, George Washington						
	Low	9 vs. Michigan	7, Michigan State						
uls	High	24 at Iowa State	29, Drake						

### IOWA AND OPPONENT INDIVIDUAL HIGH PERFORMANCES

CATEGORY		IOWA		OPPONENTS
Points	26	Ally Disterhoft at Iowa State	35	Rachel Banham, Minnesota
Field Goals Made	11	Chase Coley vs. Wright State	15	Rachel Banham, Minnesota
Field Goals Attempted	21	Chase Coley at Minnesota	31	Rachel Banham, Minnesota
3-Point Field Goals Made	6	Alexa Kastanek vs. Wright State	7	Amber Sorenson, UNI
3-Point Field Goals Attempted	12	Whitney Jennings vs. Drake	15	Madison Weekly, UNI
Free Throws Made	9	Ally Disterhoft at Iowa State	9	Tori Jankoska, Michigan State
Free Throws Attempted	12	Ally Disterhoft at Iowa State	13	Jessica Shepard, Nebraska
Offensive Rebounds	8	Kali Peschel vs. North Dakota	8	Jonquel Jones, George Washington
Defensive Rebounds	10	Chase Coley vs. George Washington	18	Jonquel Jones, George Washington
Total Rebounds	19	Megan Gustafson at Minnesota	26	Jonquel Jones, George Washington
Assists	10	Tania Davis vs. Michigan	12	April Wilson, Purdue
Steals	6	Whitney Jennings vs. Michigan	6	Ashley Deary, Northwestern
Blocks	6	Chase Coley vs. Michigan	5	Jessie Edwards, Minnesota







Official Basketball Box Score -- Game Totals -- Final Statistics North Dakota vs IOWA 11/13/15 6 PM at Iowa City, Iowa

North Dakota 61 e 0-1

	rth Dakota 61 • 0-1														
			Total	3-Ptr			ound								
**	Player		FG-FGA	FG-FGA	FT-FTA	Off	Def 1	Tot	PF	TP	Α	TO	Blk	Stl	Min
02	LOYD, Mia	f	4-8	0-0	1-2	2	3	5	5	9	1	1	1	1	21
34	KLABO, Lexi	f	0-3	0-0	0-0	1	5	6	4	0	0	1	2	0	17
35	FREIJE, Fallyn	f	5-9	3-4	1-2	1	3	4	3	14	1	2	2	1	31
10	DYER, Makailah	9	2-10	0-4	6-6	1	4	5	1	10	1	6	0	0	30
15	KNOX, Kelsey	q	0-2	0-1	0-0	0	2	2	2	0	6	5	0	0	31
03	KLAPPRODT, Katie		0-1	0-0	0-0	0	1	1	0	0	0	0	0	1	3
04	MORTON, Jill		2-8	1-3	1-2	0	0	0	0	6	1	2	1	0	18
05	ROSCOE, Samantha		6-7	1-2	0-1	2	0	2	1	13	1	0	2	0	18
12	ASUNCIÓN, Kanani		0-0	0-0	0-2	1	1	2	0	0	2	0	0	2	9
21	RIPPLINGER, Ellie		0-0	0-0	0-0	0	0	0	0	0	1	0	0	0	1
22	BOIKE, Sydney		0-0	0-0	0-0	0	0	0	0	0	0	0	0	0	1
30	SMITH, Stephanie		4-6	0-0	1-3	1	3	4	1	9	0	1	1	2	20
	Team					0	0	0				1			
	Totals		23-54	5-14	10-18	9	22	31	17	61	14	19	9	7	200
	- FG %: 6-16 37.5% 2nd 3FG %: 3-6 50.0% FT %: 0-0 0.0%	1: 7-16 1-4 1-3	43.8% 25.0% 33.3%	3rd: 5-11 0-3 7-10	0.0%	4th:	5-11 1-1 2-5	100	.5% .0%	Game	5-:	14	42.6% 35.7% 55.6%	R	Deadball ebounds
101	WA 83 • 1-0	13	33.3 %	, 10	70.070		2.5				10	10	33.0 %		4
			Total	3-Ptr		Reb	ound	ds							
**	Player		FG-FGA	FG-FGA	FT-FTA	Off	Def 1	Tot	PF	TP	А	то	Blk	Stl	Min
25	Peschel, Kali	f	6-11	3-6	2-2	8	6	14	3	17	1	1	0	0	29
25 04	Coley, Chase		0-5	0-0	0-0	1	1	2	2	0	1	1	0	1	14
04 01	Kastanek, Alexa	c	1-5	1-3	0-0	0	0	2	4	3	1	1	0	1	13
02	Disterhoft, Ally	9 9	7-13	2-2	4-4	2	1	3	2	20	5	0	0	2	30
15	Jennings, Whitney		5-11	1-2	3-4	1	3	4	0	14	2	3	0	1	27
13	Till, Claire	9	0-2	0-1	0-0	0	0	0	2	0	1	0	0	0	5
10	Gustafson, Megan		5-6	0-0	2-2	3	4	7	1	12	1	1	1	0	23
	Davis, Tania		1-8	0-0	0-0	0	3	3	0	2	4	2	0	0	17
11 21	Stewart, Hannah		1-0	0-2	0-0	1	2	3	1	2	4	0	2	Ő	3
23	Buttenham, Christina		4-7	2-4	0-0	0	2	2	1	10	2	2		1	24
23 24	Larson, Tagyn		0-0	0-0	0-0	0	0	0	0	0	0	0	0	0	24
24 34	Mohns, Carly		1-1	0-0	1-2	0	2	2	2	3	0	1	0	0	8
34 40	Schneden, Hailey		0-0	0-0	0-0	0	0	2	2	0	0	0	0	0	0
40 45	Smith, Nicole		0-0	0-0	0-0	0	0	0	0	0	0	0	0	0	3
4D			0-0	0-0	0-0	3	2	5	0	0	0	0	0	0	5
	Team Totals		31-71	9-20	12-14	19		45	18	83	19	12	3	6	200
	Totals		1 21-/1	1 9-20	12-14	1 1 9	20	45	10	0.21	19	12	5	0	200
	- FG %: 8-22 36.4% 2nd 3FG %: 2-5 40.0% FT %: 3-3 100.0%	1: 5-16 2-4 0-0	31.3% 50.0% 0.0%	3rd: 9-14 3-4 3-4	64.3% 75.0% 75.0%	4th:	9-19 2-7 6-7	28	.4% 1.6% i.7%	Game	9-2	20	43.7% 45.0% 85.7%	R	Deadball ebounds 1
ech tte	tials: Roy Gulbeyan, Amy E nnical fouls: North Dakota- ndance: 4358 keye Challenge								1	F;			P	1	1
oul	ed Out: #02 ND 2:43 4th												_		•
	re by periods	1st	2nd 3rd		Total		Points		In Paint	Of T/		2nd	Fa te Br	ast	Bench
	th Dakota	15	16 17		61		UND	5	Paint 12	18		.nano 5		eaĸ 0	28
IOW	/A	21	12 24	26	83		IOWA		34	21		9		9	29
arge	FG - UND 4th-00:40, IOWA 4 est lead - UND None, IOWA by led for 00:00, IOWA led for 3	23 4th	-02:13.		20					core ti ead ch				i.	

## Official Basketball Box Score -- Game Totals -- Final Statistics Western Illinois vs IOWA 11/19/15 7 PM at Iowa City, Iowa

#### Western Illinois 81 + 2-1

We	estern Illinois 81 • 2	-1													
			Total	3-Ptr		Re	boun	ds							
**	Player		FG-FGA	FG-FGA	FT-FTA	Off	Def	Tot	PF	TP	Α	TO	Blk	Stl	Min
44	Sophie Reichelt	f	1-8	0-2	2-2	2	3	5	3	4	0	1	0	0	25
10	Mallory Boyle	g	5-13	0-2	2-5	5	4	9	2	12	2	2	0	0	35
14	Michelle Maher	g	3-13	0-6	1-4	1	5	6	4	7	4	1	1	4	41
15	Emily Clemens	g	1-5	1-1	2-2	0		2	4	5	2	1	0	1	28
22	Michelle Farrow	g	5-12	4-11	0-0	0	2	2	1	14	0	0	0	1	32
04	Ciara Marlow		2-2	1-1	0-2	0	0	0	1	5	0	1	0	0	4
21	Jasmine Patrick		6-10	1-1	1-2	3		6	3	14	2	2	0	0	20
23	Taylor McClintock		2-4	2-4	0-0	1	1	2	2	6	1	3	0	0	14
24	Taylor Higginbotham		5-11	3-6	1-2	0	7	7	4	14	1	5	0	1	25
25	Liz Skotowski		0-0	0-0	0-0	0	0	0	0	0	0	0	0	0	1
	Team					6	3	9							
	Totals		30-78	12-34	9-19	18	30	48	24	81	12	16	1	7	225
1st		9-18	50.0%	3rd: 10-1		4th	: 6-14		7.5%	Game	: 30-		38.5%	1	Deadball
	3FG %: 2-13 15.4% FT %: 0-0 0.0%	2-5 6-7	40.0% 85.7%	5-7 1-7	71.4% 14.3%		3-8 1-2		7.5% 0.0%		12- 9-		35.3% 47.4%	R	ebounds 4
		0-7	03.770	1-7	14.5%		1-2	5	0.0%		5-	19 .	47.4470		4
10	WA 96 • 3-0														
			Total	3-Ptr			boun	ds							
##	Player				FT-FTA		Def	Tot		TP			Blk		Min
25	Peschel, Kali	f	1-7	1-6	2-2	2	9	11	3	5	2	3	0	1	35
04	Coley, Chase	с	6-9	0-0	1-1	1	1	2	2	13	0	1	1	0	16
01	Kastanek, Alexa	g	4-11	2-8	3-3	0		5	1	13	5	4	0	5	29
02	Disterhoft, Ally	g	9-19	0-2	3-4	2		4	3	21	3	2	1	0	36
15	Jennings, Whitney	g	4-11	1-5	1-3	0		4	3	10	6	2	0	0	30
03	Till, Claire		0-0	0-0	0-0	0	1	1	0	0	0	0	0	0	2
10	Gustafson, Megan		10-14	0-0	3-4	6	3	9	1	23	1	2	3	1	29
11	Davis, Tania		3-9	0-2	2-2	1	3	4	3	8	3	1	0	0	22
23	Buttenham, Christina		0-1	0-1	0-0	1	2	3	2	0	3	0	0	1	14
34	Mohns, Carly		1-2	1-1	0-0	1	4	5	0	3	1	0	0	0	12
	Team Totals		38-83	5-25	15-19	3	2	5 53	18	96	24	16	5	8	225
	Iotais		38-83	5-25	15-19	11/	36	53	18	96	24	10	5	8	225
		10-15	66.7%	3rd: 7-21		4th	: 7-2		5.0%	Game	: 38-		45.8%		Deadball
	3FG %: 0-4 0.0% FT %: 3-3 100.0%	3-7 5-6	42.9% 83.3%	0-6	0.0%		1-5		0.0%		5- 15-		20.0% 78.9%	R	ebounds 2
Offic	ials: Maj Forsberg, Pualani	Courle	nek loff C												-
	nical fouls: Western Illinois									C	-		_	_	7
Atte	ndance: 3543									Ľ	а	11	11	2	3
Fee	re by periods	1st	2nd 3rd	4th	OT Tot	-			In			2nd	E		_
	stern Illinois	10	26 26		3 8:		Point	s	Paint				e Bri		Bench
IOW		21	28 14		18 <b>9</b>		WIU		24 60	14		10 12		1	39 34
1011			20 11	120			10.0	•	00	10	2	12	- 1	2	34
	FG - WIU OT-03:39, IOWA OT									core ti					
	est lead - WIU by 5 1st-06:23, led for 11:23. IOWA led for 29				26.				Le	ead ch	ange	d - 7	times		

## Official Basketball Box Score -- Game Totals -- Final Statistics UT Martin vs IOWA 11/15/15 1 PM at Iowa City, Iowa

UT Martin 56 • 1-1

			Total	3-Ptr											
	Player				FT-FTA								Blk		
14	ROBERTS, Chelsea	f			0-0								1		
23	HOWARD, Haley	f	2-5	0-2	2-2						0	1			24
04	ROBERTSON, Emanye	g	1-2	1-1	0-0	0		0					0		18
20	SCHUBERT, Katie	g	4-8	2-4	0-0	0			2	10	1	5		1	40
21	WARD, Jessy	g	2-13	2-9	0-0	0			1	6		1		1	
10	RUFFIN, DaiJia		5-12	0-1	7-8							1			
33	TAYLOR, Myah		3-6	2-4	0-0				2	8	0	1	0	0	16
	Team														
	Totals		20-52	7-23	9-10	6	23	29	17	56	10	11	1	5	200
1st	- FG %: 4-14 28.6% 2nd: 3FG %: 2-9 22.2% FT %: 2-2 100.0%	4-13 2-7 4-5	30.8% 28.6% 80.0%	3rd: 6-12 2-4 0-0	50.0% 50.0% 0.0%	4th:	6-13 1-3 3-3	33	3.3%	Game	7-2	23 3	30.4%		
10	WA 62 • 2-0														
			Total	3-Ptr		Reb	oun	ds							
	Player		FG-FGA	FG-FGA	FT-FTA	Off	Def	Tot	PF	тр	А	то	Blk	Stl	Min
25		f													
04	Coley, Chase														
01															
02	Disterhoft, Ally	-	4-10	0-4	3-3	1			3	11	2	3	1		35
15	Jennings, Whitney		0-4	0-2	0-0	0			1	0	2	1	0	0	23
03	Till, Claire	,	0-0	0-0	0-0	0	1	1	2	0	0	0	0	0	4
10	Gustafson, Megan		3-4	0-0	4-6	1	0	1	2	10	1	0	1	0	17
11	Davis, Tania		5-9	2-5	0-0	0	6	6	1	12	4	1	0	2	29
23	Buttenham, Christina		1-3	1-3	0-0	2	3	5	1	3	2	2	Ō	1	22
	Team					0	2	2							
	Totals		21-49	7-24	13-15	6	26	32	17	62	14	11	3	5	200
1st		6-15	40.0%	3rd: 6-9	66.7% 33.3%	4th:	6-13			Game					
	FT %: 2-2 100.0%	syster         FG-FGA/FG-FGA/FG-FGA/FT-FTA         Off Def Tot         PF         TP         A TO Blk         St         Min           DBERTS, Chelsea         r         3-6         0-2         0-0         2         7         9         3         6         1         2         1         1         38           WARD, Haley         f         2-5         0-2         2-2         1.2         3         4         6         0         1         0         1         2         3         0         0         1.3         3         0         0         1.8           VBERTSON, Emanye         g         1-2         1.1         0-0         0         0         2         3         0         0         1.8           VBUBERT, Katie         g         4-8         2-4         0-0         0         2         2         8         0         1         0         1.2         0         1         0         1.3         0         1         1         1         0         1         0         1         0         1         0         1         0         1         0         1         0         1         0         1         0		1											
				ht											
		. IOW	A-None.							-		_	_		7
	keye Challenge									1		Π	E	4	5
Sco	re by periods	1st	2nd 3r	d 4th	Total				In	0	Ŧ	2nd	F;	st	
	Martin							s	Paint	Τ/	ò c	hano	e Bre	eak	
IOV		10	16 21												
							10117		20	1.	-				
Large	est lead - UTM by 10 1st-05:41	, IOWA	by 9 4th-	05:37.	30				Le	ead ch	ange	1 - 3	times		
0114	.co.io. 17.00. 10 WA led 101 19		e was t												

TOWA 80 • 4-0

10	WA 80 • 4-0														
			Total	3-Ptr		Rel	boun	ds							
	Player		FG-FGA	FG-FGA	FT-FTA	Off	Def	Tot	PF	ΤP	A	то	Blk	Stl	Min
01	Kastanek, Alexa	*	8-8	4-4	2-5	0	2	2	2	22	2	6	0	1	28
02	Disterhoft, Ally	*	5-9	0-2	5-6	1	2	3	1	15	5	2	1	0	34
04	Coley, Chase	*	8-13	0-0	0-0	4	10	14	2	16	5	1	4	1	30
15	Jennings, Whitney	*	3-8	2-5	0-0	0	7	7	4	8	3	2	0	1	27
25	Peschel, Kali	*	2-6	0-1	2-2	0	3	3	4	6	1	1	0	0	19
03	Till, Claire		0-0	0-0	0-0	0	0	0	0	0	0	0	0	0	2
10	Gustafson, Megan		1-2	0-0	1-2	1	3	4	4	3	0	4	ō	Õ	10
11	Davis, Tania		1-7	0-2	2-2	1	3	4	0	4	1	1	0	0	16
21	Stewart, Hannah		0-0	0-0	1-2	0	Ō	0	1	1	0	0	Ō	1	2
23	Buttenham, Christina		1-4	1-3	0-0	2	Ő	2	3	3	Ő	1	Ő	0	16
24	Larson, Tagyn		0-0	0-0	0-0	0	õ	0	0	0	Ő	Ô	õ	0	2
34	Mohns, Carly		1-3	0-2	0-0	1	2	3	3	2	0	1	1	1	14
54	Team		15	02	00	3	5	8	5	2	0	-	-	-	14
	Totals		30-60	7-19	13-19	13	37	50	24	80	17	19	6	5	200
	Totals		30=00	7-19	12-19	112	57	50	24	80	1/	19	0	5	200
	3FG %: 2-6 33.3% FT %: 0-0 0.0%	8-15 2-7 6-9	53.3% 28.6% 66.7%	3rd: 6-17 1-3 2-4	35.3% 33.3% 50.0%	4th	5-1 2-3 5-6	6	0.0% 5.7% 3.3%	Gam	e: 30 7- 13	19	50.0% 36.8% 68.4%		Deadba eboun 2
UN	I 65 • 2-1														
			Total	3-Ptr		Rel	boun	ds .							
	Player		FG-FGA	FG-FGA	FT-FTA	Off	Def	Tot	PF	TP	Α	TO	Blk	Stl	Min
02	Weekly, Madison	*	5-15	4-10	3-4	1	0	1	3	17	3	2	0	3	34
05	Sorenson, Amber	*	7-14	7-11	2-2	1	2	3	1	23	0	2	1	1	26
10	Herzberg, Ellie	*	0-4	0-1	0-0	0	2	2	4	0	0	1	0	0	20
13	Lamar, Sharnae	*	1-9	0-3	3-4	1	3	4	2	5	6	1	1	5	32
42	Keitel, Jen	*	1-7	0-3	0-0	1	2	3	3	2	2	0	1	1	22
04	Parker, Lauren		0-0	0-0	0-0	0	0	0	0	0	0	1	0	0	2
11	Davison, Angie		1-4	1-4	1-2	Ō	1	1	2	4	1	4	Õ	Õ	18
20	Schonhardt, Hannah		0-3	0-1	1-2	Ő	1	1	4	1	0	0	Ő	0	15
24	Morgan, Mikaela		3-6	1-3	0-3	6	5	11	1	7	Ő	õ	õ	0	16
34	Hagen, Taylor		2-3	0-0	2-3	0	0	0	1	6	1	0	0	0	15
34	Team		2.5	00	2.5	1	5	6	-	0	-	0	0	0	15
	Totals		20-65	13-36	12-20	11	21	32	21	65	13	11	3	10	200
1st	- FG %: 4-19 21.1% 2nd: 3FG %: 3-9 33.3% FT %: 4-4 100.0%	8-16 5-10 0-1	50.0% 50.0% 0.0%	3rd: 3-12 3-10 6-8	25.0%	4th		B 2	7.8% 8.6% 8.6%		e: 20	-65 -36	30.8% 36.1% 60.0%		Deadba eboun 5
Tech	ials: John Whitson, Katie L Inical fouls: IOWA-None. Ul ndance: 2384			Hopson						Ę	a	11	l C	•	4
	re by periods	1st	2nd 3rd		Total				In	0		2nd		st	
ION	/A	24	24 15		80		Poin IOW		Paint 34	T/ 1		Chanc 8		≘ak 4	Bench 13
UNI		15	21 15	14	65		UNI	~	14	2		10		* 4	18
Large	FG - IOWA 4th-05:17, UNI 4th est lead - IOWA by 19 4th-07:1 A led for 37:43. UNI led for 01	55, UNI	by 2 1st-0		9.					core t ead ch			e. times		



Official Basketball Box Score -- Game Totals -- Final Statistics IOWA vs UNI 11/22/15 2 p.m. at Cedar Falls, Iowa (McLeod Center)





	ight State 77 + 4 2													
vr	ight State 77 • 4-2		Total	3-Ptr		Reb	ounds							
#	Player			FG-FGA			Def To		TP			Blk	Stl	Min
2 3	HAYES, Antania VOGELPOHL, Emily	*	5-19 4-6	0-0	4-5 6-6	7	3 1 2	0 1 2 0	14 15	1	3 1	0	2 5	29 30
4	DEMMINGS, Kim		11-27	1-9	5-8	4		8 1	28	1	5	0	2	34
5	DENHAM, Symone	*	0-5	0-2	2-2	0		2 3	2	1	3	0	1	24
2	van der KEIJL, Riche WILLIAMS, JJ		4-6 0-5	0-0	3-3	5	61	1 4 3 0	11	0	0	1	0	25 10
2	TAYLOR, Mackenzie		0-1	0-0	0-0	0		0 1	0	1	ō	0	1	10
3 5	SIMMONS, Symone		2-6	2-3 0-0	0-0	3		6 4 2 1	6	0	0	3 0	0	23
5	SMITH, Lexi Team		0-1	0-0	0-0	2		2 1 5	0	0	0	0	1	15
	Totals		26-76	4-16	21-26	22	27 4	9 15	77	10	13	4	12	200
1st	- FG %: 6-21 28.6% 2nd: 3FG %: 0-1 0.0%	5-20 0-6	25.0% 0.0%	3rd: 6-12 3-4	50.0% 75.0%	4th:	9-23 1-5	39.1% 20.0%	Game	: 26-7 4-1	6 3	4.2% 5.0%		eadball
	FT %: 2-2 100.0%	6-8	75.0%	9-10	90.0%		4-6	66.7%		21-2	6 8	0.8%	R	ebounds 3
0	WA 83 • 5-0		Total	3-Ptr		Reb	ounds							
#	Player			FG-FGA		Off D	Def To	ot PF	TP		то		Stl	Min
1 2	Kastanek, Alexa Disterhoft, Ally	*	6-12 3-6	6-9 0-0	0-0	0		3 4 6 2	18 10	1	2 8	0	1	26 35
4	Coley, Chase		11-16	0-0	0-1	2	7	9 3	22	2	1	1	1	34
5	Jennings, Whitney	*	1-5 4-8	1-2 0-1	3-4 0-1	0		32 53	6 8	3	2	0	0	23 32
5 3	Peschel, Kali Till, Claire		0-0	0-0	0-0	0		0 1	0	0	0	0	0	2
0	Gustafson, Megan		2-5	0-0	0-0	0	1	1 3	4	0	0	0	0	6
1 3	Davis, Tania Buttenham, Christina		5-10 1-4	1-5 0-2	2-2	0		2 1 0 0	13 2	4	2	0	3	19 16
4	Mohns, Carly		0-1	0-0	0-0	1	2	3 1	0	0	0	0	0	7
_	Team Totals		33-67	8-19	9-12	2		6 8 20	83	15	17	3	6	200
1st	- FG %: 8-21 38.1% 2nd:	12-17	70.6%	3rd: 7-18	38.9%		6-11	54.5%		: 33-6	7 4	9.3%		200 Deadball
	3FG %: 1-3 33.3% FT %: 0-0 0.0%	2-4 2-4	50.0% 50.0%	3-8 2-2	37.5% 100.0%		2-4 5-6	50.0% 83.3%		8-19 9-1		2.1% 5.0%	R	ebounds 2
ech	cials: Greg Norton, Brian Mo nnical fouls: Wright State-No ndance:	orrow, one. Io	Stacie Blo DWA-None	e.					C	a		• -	•	5
an	ne 1 of the Lone Star Showo	ase							4	đ	11	LE		J
	pre by periods ght State	<b>1st</b> 14	2nd 3rd 16 24		Total 77		Points	In Pain	Of t T/	f :	2nd nance	Fa Bre		Bench
οv		17	28 19		83		WSU IOWA	32 36	23	3	15 11	1		7 19
rg SU	FG - WSU 4th-01:50, IOWA 4tl est lead - WSU by 5 2nd-08:00 led for 05:55. IOWA led for 31 ficial Basketball Box	, IOWA :55. G	aby 21 3rd ame was t			nal S	Statis		Score ti .ead ch	anged	- 6 t	imes.		
Df	est lead - WSU by 5 2nd-08:00 I led for 05:55. IOWA led for 31	, IOWA :55. G	i by 21 3rd ame was t	me Tota	als Fi			tics	ead ch	anged	- 6 t	imes.	-	
Df Ho	est lead - WSU by 5 2nd-08:00 led for 05:55. 10WA led for 31 ficial Basketball Box suston vs IOWA	, IOWA :55. G	re Ga Park, T	me Tota Texas (C	als Fi	ark C	Cente	tics	ead ch	anged	- 6 t	imes.	-	
	et lead - WSU by 5 2nd-08:00 led for 05:55. JOWA led for 31 ficial Basketball Box Juston vs IOWA /28/15 11 a.m. at C ouston 50 • 1-5	, IOWA :55. G	re Gai Park, T	me Tota Texas (C	als Fi Cedar P	ark C	<b>Cente</b>	tics r)	TP	anged	- 6 t	imes.		Min
	ficial Basketball Box puston vs IOWA led for 31 ficial Basketball Box puston vs IOWA ./28/15 11 a.m. at C ouston 50 • 1-5 Player BLAKE, Jacqueline	, IOWA :55. G	e Gai Park, T Total FG-FGA 0-6	me Tota Texas (C 3-Ptr FG-FGA 0-0	als Fi Cedar P FT-FTA 0-0	Rebo Rebo	ounds	tics r)	TP 0	A 1	-6t <u>FO E</u> 3	<u>Blk</u>	Stl	9
Df Hc 11 H <sup>0</sup> 15	ficial Basketball Box buston vs IOWA /28/15 11 a.m. at C ouston 50 • 1-5 Player BLAKE, Jacqueline SMITH, Alecia	, IOWA :55. G Scor edar	re Gai Park, T Total FG-FGA 0-6 2-11	me Tota Texas (C 3-Ptr FG-FGA 0-0 1-8	els Fi Cedar P FT-FTA 0-0 0-0	Rebo Off D 2	ounds Oef To 0	tics r) t PF 1 3 7 3	TP 0 5	A 1 0 3	-6t 3 2	Blk 0 0	<u>Stl</u>	9 34
Of Hc 11 H 12 15 22	ficial Basketball Box puston vs IOWA led for 31 ficial Basketball Box puston vs IOWA ./28/15 11 a.m. at C ouston 50 • 1-5 Player BLAKE, Jacqueline	, IOWA :55. G	e Gai Park, T Total FG-FGA 0-6	me Tota Texas (C 3-Ptr FG-FGA 0-0	als Fi Cedar P FT-FTA 0-0	Rebo Rebo	ounds Def To 0 5 2	tics r)	TP 0	A 1	-6t <u>FO E</u> 3	<u>Blk</u>	Stl	9
Of Hc 11 H 22 23 25	ficial Basketball Box Juston vs JOWA led for 31 ficial Basketball Box Juston vs JOWA J28/15 11 a.m. at C ouston 50 • 1-5 Player BLAKE, Jacqueline SMITH, Alecia AMERSON, Marche' HAWKINS, Serithia GRAVES, Kierra	, IOWA :55. G Scor edar	e Gai Park, T Total FG-FGA 0-6 2-11 1-7 5-15 1-10	me Tota 3-Ptr FG-FGA 0-0 1-8 1-3 1-1 0-0	Als Fi Cedar P FT-FTA 0-0 0-0 0-0 1-3 2-2	Rebo Off D 1 2 0 8 2	ounds Def To 0 5 2 1 0	tics r) t PF 1 3 7 3 2 1 9 2 2 0	TP 0 5 3 12 4	A 1 0 3 1 1 2	- 6 t 3 2 0 5 2	Blk 0 0 0 1 0	Stl 1 1 1 1 3	9 34 19 30 29
of Hc 11 15 22 23 25 10	ficial Basketball Box buston vs IOWA /28/15 11 a.m. at C ouston 50 • 1-5 Player BLAKE, Jacqueline SMITH, Alecia AMERSON, Marche' HAWKINS, Serithia GRAVES, Kierra NEWMAN, Cenecia	, IOWA :55. G Scor edar	e Gai Park, T Total FG-FGA 0-6 2-11 1-7 5-15	me Tota 3-Ptr FG-FGA 0-0 1-8 1-3 1-1	EFT-FTA 0-0 0-0 0-0 1-3	Rebo Off D 1 2 0 8	ounds Def To 0 5 2 1 0 2	tics r) 1 3 7 3 2 1 9 2	TP 0 5 3 12	A 1 0 3 1 1	- 6 t 3 2 0 5	Blk 0 0 0 1	<u>Stl</u> 1 1 0 1	9 34 19 30
Df Hc 15 22 23 25 10 21 24	ficial Basketball Box buston vs IOWA /28/15 11 a.m. at C ouston 50 • 1-5 Player BLAKE, Jacqueline SMITH, Alecia AMERSON, Marche' HAWKINS, Serithia GRAVES, Kierra NEWMAN, Cenecia PALMER, Jessieka MITCHELL, Mariah	, IOWA :55. G Scor edar	e Gau Park, T Total FG-FGA 0-6 2-11 1-7 5-15 1-10 2-3 3-10 2-7	me Tota 3-Ptr FG-FGA 0-0 1-8 1-3 1-1 0-0 1-2 2-4 1-3	ET-FTA 0-0 0-0 1-3 2-2 0-0 0-0 0-0	Rebo Off D 1 2 0 8 2 0 3 0	Cente ounds Def To 0 5 2 1 9 2 1 2 1 2 2	tics r) t PF 3 7 3 2 1 9 2 0 2 0 4 1 2 4	TP 0 5 3 12 4 5 8 5	A 7 0 3 1 1 2 0 1 0	-6t 3 2 0 5 2 0 3 0 3 0	3lk 0 0 1 0 0 0 0 0	Stl 1 1 1 1 3 1 1 0	9 34 19 30 29 9 21 21
Df Hc 12 22 23 25 10 21 24 32	ficial Basketball Box buston vs IOWA /28/15 11 a.m. at C ouston 50 • 1-5 Player BLAKE, Jacqueline SMITH, Alecia AMERSON, Marche' HAWKINS, Serithia GRAVES, Kierra NEWMAN, Cenecia PALMER, Jessieka MITCHELL, Mariah BROWN, Sharayla	, IOWA :55. G Scor edar	re Gau Park, T Total FG-FGA 0-6 2-11 1-7 5-15 1-10 2-3 3-10 2-7 0-1	me Tota 	FT-FTA Cedar P 0-0 0-0 1-3 2-2 0-0 0-0	Rebo Off D 1 2 0 8 2 0 3 0 3 0 3	Cente ounds Def To 0 5 2 1 2 2 1 2 2 2 2 2	tics r) t PF 1 3 3 2 1 1 3 2 2 0 2 0 2 0 2 0 2 0 2 0 2 0 2 0 2 0 2	TP 0 5 3 12 4 5 8	A 7 0 3 1 1 2 0 1	-6t 3 2 0 5 2 0 3	Blk 0 0 1 0 0 0 0 0	Stl 1 1 0 1 3 1 1	9 34 19 30 29 9 21 21 21 6
Df Hc 12 22 23 25 10 21 24 32	ficial Basketball Box buston vs IOWA /28/15 11 a.m. at C ouston 50 • 1-5 Player BLAKE, Jacqueline SMITH, Alecia AMERSON, Marche' HAWKINS, Serithia GRAVES, Kierra NEWMAN, Cenecia PALMER, Jessieka MITCHELL, Mariah BROWN, Sharayla GILBERT, Tyler Team	, IOWA :55. G Scor edar	re Gai Park, T Total FG-FGA 0-6 2-11 1-7 5-15 1-10 2-3 3-10 2-7 0-1 4-9	me Tota 3-Ptr FG-FGA 0-0 1-8 1-3 1-1 0-0 1-2 2-4 1-3 0-0 0-0 0-0	FT-FTA 0-0 0-0 0-0 1-3 2-2 0-0 0-0 0-0 0-0 0-0 0-2 0-0	Rebo Off D 1 2 0 8 2 0 3 0 3 5 2	Cente ounds Def To 0 2 1 2 2 2 2 2 3	tics r) t PF 1 3 7 3 2 1 9 2 0 2 0 2 0 2 0 2 0 4 1 2 4 5 2 7 3	TP 0 5 3 12 4 5 8 5 0 8 5 0 8	A 7 0 3 1 1 2 0 1 0 0 0 0 0	- 6 t 5 2 0 3 0 5 2 0 3 0 1 0	Blk 0 0 0 1 0 0 0 0 0 0 1	Stl 1 1 1 1 1 1 0 0 0	9 34 19 30 29 9 21 21 6 22
Df Hc 15 22 23 25 10 21 24 33	ficial Basketball Box bield to 55:55. 10WA led for 31 ficial Basketball Box buston vs 10WA /28/15 11 a.m. at C buston 50 • 1-5 Player BLAKE, Jacqueline SMITH, Alecia AMERSON, Marche' HAWKINS, Serithia GRAVES, Kierra NEWMAN, Cenecia PALMER, Jessieka MITCHELL, Mariah BROWN, Sharayla GILBERT, Tyler Team Totals	, 10WAA ::55. G Scor edar * * * *	e Gai Park, T Total FG-FGA 0-6 2-11 1-7 5-15 1-10 2-3 3-10 2-7 0-1 4-9 20-79	me Tota 3-Ptr FG-FGA 0-0 1-8 1-3 1-1 0-0 1-2 2-4 1-3 0-0 0-0 1-2 2-4 1-3 0-0 0-0 1-2 2-4 1-3 0-0 1-2 2-4 1-3 0-0 1-2 2-4 1-3 1-3 1-3 1-1 0-0 1-2 2-4 1-3 1-3 1-2 1-3 1-2 1-3 1-3 1-3 1-3 1-3 1-3 1-3 1-2 2-4 1-3 1-3 1-3 1-3 1-3 1-2 2-4 1-3 1-3 1-3 1-3 1-3 1-3 1-3 1-3	FT-FTA Cedar P 0-0 0-0 1-3 2-2 0-0 0-0 0-0 0-0 0-2 0-0 0-0 0-2 0-0 0-0	Rebo Off D 1 2 0 8 2 0 3 0 3 5 2 26 2	Cente ounds Def To 0 2 1 2 2 2 2 2 2 3 2 2 4	tics r) t PF 3 7 3 7 3 2 1 9 2 2 1 9 2 2 0 0 2 0 2 0 2 0 2 0 2 0 2 0 2 0 2	TP 0 5 3 12 4 5 8 5 0 8 5 0 8 5 0	A 1 0 3 1 1 2 0 1 0 0 0 0 0 8 1	- 6 t 3 2 0 5 2 0 3 0 1 0	Blk 0 0 0 1 0 0 0 0 1 2	Stl 1 1 1 0 1 1 1 0 0 0 8	9 34 19 30 29 9 21 21 6 22 200
Df Hc 15 22 23 25 10 21 24 33	ficial Basketball Box bield to 55:55. 10WA led for 31 ficial Basketball Box buston vs 10WA /28/15 11 a.m. at C buston 50 • 1-5 Player BLAKE, Jacqueline SMITH, Alecia AMERSON, Marche' HAWKINS, Serithia GRAVES, Kierra NEWMAN, Cenecia PALMER, Jessieka MITCHELL, Mariah BROWN, Sharayla GILBERT, Tyler Team Totals	, IOWA :55. G Scor edar	re Gai Park, T Total FG-FGA 0-6 2-11 1-7 5-15 1-10 2-3 3-10 2-7 0-1 4-9	me Tota 3-Ptr FG-FGA 0-0 1-8 1-3 1-1 0-0 1-2 2-4 1-3 0-0 0-0 0-0	FT-FTA Cedar P 0-0 0-0 1-3 2-2 0-0 0-0 0-0 0-0 0-2 0-0 0-0 0-2 0-0 0-0	Rebo Off D 1 2 0 8 2 0 3 0 3 5 2	Cente ounds Def To 0 2 1 2 2 2 2 2 3	tics r) t PF 1 3 7 3 2 1 9 2 0 2 0 2 0 2 0 2 0 4 1 2 4 5 2 7 3	TP 0 5 3 12 4 5 8 5 0 8 5 0 8	A 1 0 3 1 1 2 0 1 0 0 0 0 0 8 1	- 6 t 3 2 0 5 2 0 3 0 1 0 16 - 6 t	Blk 0 0 0 1 0 0 0 0 0 0 1	Stl 1 1 0 1 3 1 1 0 0 0 8	9 34 19 30 29 9 21 21 6 22
rgSU SU DfHc 11 14 02 22 23 22 21 22 23 23 21 24 32 23 33 19 19	ficial Basketball Box buston vs IOWA /28/15 11 a.m. at C ouston 50 • 1-5 Player BLAKE, Jacqueline SMITH, Alecia AMERSON, Marche' HAWKINS, Serithia GRAVES, Kierra NEWMAN, Cenecia PALMER, Jessieka MITCHELL, Mariah BROWN, Sharayla GILBERT, Tyler Team Totals	, IOWAA ::55. G Scor edar * * * * *	e Gai Park, T Total FG-FGA 0-6 0-7 0-1 1-7 5-15 2-11 1-7 2-11 1-7 2-11 1-7 2-11 1-7 2-11 1-7 2-11 1-7 2-11 1-7 2-11 1-7 2-12 2-11 1-7 2-13 2-1 2-1 2-1 2-1 1-7 2-1 2-1 2-1 2-1 2-1 2-1 2-1 2-1	me Tota Texas (C 3-Ptr FG-FGA 0-0 1-8 1-3 1-1 0-0 1-2 2-4 1-3 0-0 1-2 2-4 1-3 0-0 1-2 3-4 0-0 1-3 1-1 3-0 1-2 2-4 1-3 0-0 1-8 1-3 1-3 1-3 1-3 1-3 1-3 1-3 1-3	EFT-FTA 0-0 0-0 0-0 1-3 2-2 0-0 0-0 0-0 0-2 0-0 0-2 0-0 3-7 38.9%	Rebo Off C 1 2 0 8 2 0 3 0 3 5 2 2 6 2 4th:	Cente ounds Def To 0 5 2 2 1 4 2 2 2 2 2 2 2 2 2 2 0 4 1 4 -14 1-3	tics r) tics r) tics r) tics r) tics r) 2 2 2 2 2 2 2 2 0 2 2 0 2 2 0 2 2 0 2 2 0 0 2 0 0 2 0 0 2 0 0 2	TP 0 5 3 12 4 5 8 5 0 8 5 0 8 5 0	A 1 0 3 1 1 2 0 0 0 0 0 0 0 8 1 2 0.7-21	- 6 t 3 2 0 5 2 0 3 0 1 0 16 - 6 t	Blk 0 0 0 0 0 0 0 0 1 2 33%	Stl 1 1 0 1 3 1 1 0 0 0 8	9 34 19 30 29 9 21 21 6 22 200 eadball bounds
rg SU SU Df Hc 111 PH 222 233 250 202 115 222 233 202 211 24 322 33 33 11 11 11	ficial Basketball Box bield tor 55:55. 10WA led for 33 ficial Basketball Box buston vs IOWA /28/15 11 a.m. at C ouston 50 • 1-5 Player BLAKE, Jacqueline SMITH, Alecia BLAKE, Jacqueline SMITH, Alecia AMERSON, Marche' HAWKINS, Serithia GRAVES, Kierra NEWNAN, Cenecia PALMER, Jessieka MITCHELL, Mariah BROWN, Sharayia GILBERT, Tyler Team Totals * -F6%: 4-240 16.7% 2nd 3787 %: 2-2 100.0%	, IOWAA ::55. G Scor edar * * * * *	e Gai Park, T Total FG-FGA 2-11 1-7 5-15 1-10 2-3 3-10 2-3 3-10 2-7 2-7 2-7 2-7 2-7 2-7 2-7 2-7 2-7 2-7	me Tota 	FT-FTA           0-0           0-0           0-0           0-1-3           2-2           0-0           0-13-7           38.9%           0.0%	Rebo Rebo 0 ff C 1 2 0 3 0 3 5 2 4th: Rebo	Cente ounds Def To 0 5 2 2 1 2 2 2 2 2 2 2 2 2 2 2 2 0 4 1 4 -16 1-4 1-3 0 0 0 0 0 0 0 0 0 0 0 0 0 0 0 0 0 0 0	tics r) t PF 1 3 2 1 9 2 2 0 2 0 2 0 2 0 2 0 2 0 2 0 2 0 2 0 2	TP 0 5 3 12 4 5 8 5 0 8 50 Game	A 1 0 3 1 1 2 0 1 2 0 0 0 0 0 0 0 0 0 0 0 0	- 6 t TO E 3 2 0 5 2 0 3 0 1 0 16 - 25 - 3 - 42 - 3 - 42 - 3 - 42 - 42  - 42 - 42	Blk 0 0 0 0 0 0 0 0 0 0 0 0 0 0 0 1 2 :.3%	Stl 1 1 0 1 1 1 0 0 0 0 0 8	9 34 19 30 29 9 21 21 6 22 200 eadball bounds 2,2
Official sector of the sector	tei lead - WSU by 5 2nd-08:00 lead tor 55:55. 10WA lead for 31 substant vs IOWA /28/15 11 a.m. at C ouston 50 e 1-5 Player BLAKE, Jacqueline SMITH, Alecia PALMER, Jacqueline SMITH, Alecia PALMER, Jacqueline GRAVES, Kierra NEWMAN, Cenecia PALMER, Jessieka MITCHELL, Mariah BROWN, Sharayla GILBERT, Tyler Team Totals at 56% i -24 2.00.0% DWA 64 e 6-1 Player Kastanek, Alexa	, IOWAA ::55. G Scor edar * * * * *	e Gai Park, T Total FG-FGA 0-6 2-11 1-7 5-15 2-11 1-7 5-15 1-7 2-11 1-7 2-11 1-7 5-15 1-7 2-11 1-7 5-15 1-7 2-11 1-7 5-15 1-7 5-15 1-7 2-11 1-7 5-15 1-7 5-15 1-7 5-15 1-7 5-15 1-7 5-15 1-7 5-15 1-7 5-15 1-7 5-15 1-7 5-15 1-7 5-15 1-7 5-15 1-7 5-15 1-7 5-15 1-7 5-15 1-7 5-15 1-7 1-7 5-15 1-7 1-7 5-15 1-7 1-7 5-15 1-7 1-7 1-7 5-15 1-7 1-7 1-7 1-7 1-7 1-7 1-7 1-7	me Tota 3-Ptr FG-FGA 0-0 1-3 1-1 0-0 0-2 2-4 1-3 0-0 0-0 1-2 2-4 3-4 1-3 0-0 0-0 1-2 3-4 1-3 0-0 0-0 1-3 1-3 1-3 1-3 0-0 0-0 1-3 1-3 1-3 1-3 1-3 1-3 0-0 0-0 1-2 2-4 3-4 1-3 0-0 0-0 1-2 2-4 3-4 1-3 0-0 0-0 1-2 2-4 3-4 1-3 0-0 0-0 1-2 2-4 3-4 1-3 0-0 0-0 1-2 2-4 3-4 1-3 0-0 0-0 0-0 1-2 2-4 3-4 1-3 0-0 0-0 0-0 1-2 2-4 3-4 3-4 0-0 0-0 0-0 1-2 2-4 3-4 3-4 0-2 0-0 0-0 0-0 1-2 3-4 3-4 0-2 0-0 0-0 0-0 0-0 0-0 0-0 0-0	FT-FTA           0-0           0-0           0-0           0-1           32-2           0-0	Rebo Rebo 0 ff C 1 2 0 3 0 3 5 2 4th: Rebo	Cente ounds Def Tc 0 5 2 2 2 2 2 2 2 2 2 2 2 4 4 -16 1-4 1-3 0 0 0 2 2 2 2 2 2 0 4 4 -16 1-4 1-3 0 0 2 2 2 2 2 2 3 2 2 2 3 3 2 2 4 4 5 0 0 2 2 2 3 3 2 2 4 4 5 1 0 0 5 5 5 5 5 5 5 5 5 5 5 5 5 5 5 5	tics r) t PF 1 3 2 1 9 2 2 0 2 0 2 0 2 0 2 0 2 0 2 0 2 0 2 0 2	TP 0 5 3 12 4 5 5 0 8 5 0 8 5 0 5 0 6 ame TP 13	A 7 0 3 1 1 2 0 0 0 0 0 0 0 0 0 0 0 0 0 0 0 0 0	- 6 t TO E 3 2 0 3 0 1 0 1 0 1 0 1 0 1 0 1 0 1 0 1 0 1 0 1 0 1 0 1 0 1 0 1 1 1 1 1 1 1 1 1 1 1 1 1	Blk 0 0 0 0 0 0 0 0 0 0 0 0 0 0 0 1 2 :.3%	Stl         1           1         1           0         1           3         1           1         0           0         0           8         Re           Sttl         2	9 34 19 30 29 9 21 21 21 6 22 200 eadball bounds 2,2 Min 26
Of Hc 11 Hc 22 23 25 10 21 24 33 25 10 21 24 33 25 10 21 24 33 25 10 21 24 33 25 10 21 24 33 25 10 21 24 33 25 25 25 25 25 25 25 25 25 25 25 25 25	ficial Basketball Box buston vs IOWA /28/15 11 a.m. at C ouston 50 • 1-5 Player BLAKE, Jacqueline SMITH, Alecia AMERSON, Marche' HAWKINS, Serithia GRAVES, Kierra NEWMAN, Cenecia PALMER, Jessieka MITCHELL, Mariah BROWN, Sharayla GILBERT, Tyler Team Totals 4-6%: 4-24 16.7% Tr 28.6% 2005 2005 2005 2005 2005 2005 2005 200	, IOWA ::55. G Scor edar * * * * * *	e Gai Park, T Total FG-FGA 0-6 2-11 1-7 5-15 0-2-3 3-10 2-7 0-1 2-3-9% 16.0% 70-49 20-79 21.9% Total FG-FGA 4-9	me Tota <sup>3</sup> -Ptr FG-FGA 0-0 1-8 1-3 1-1 1-2 2-4 1-3 0-0 1-2 2-4 3-6 -7-21 3-et -7-21 3-Pt -7-21	FT-FTA           FT-FTA           0-0           0-0           0-0           0-13           2-2           0-0           0-0           0-0           0-0           0-0           0-0           0-0           0-0           0-0           0-13           3-7 </td <td>Rebo           0ff D           1           2           0           3           5           2           3           5           26           4th:           Rebo           0ff D           1           3           5           26           1           3</td> <td>Cente ounds Def Tc 0 5 2 2 1 4 0 2 2 2 1 4 1 2 2 2 4 4 1-4 1-3 0 0 2 0 4 4 1-4 1-4 1-3 0 0 4 4 1-4 1-4 1-4 1-4 1-4 1-4 1-4 1-4 1-4</td> <td>tics r) t PF 1 3 7 3 2 0 2 0 2 0 2 0 2 0 2 0 2 0 2 0</td> <td>TP 0 5 3 12 4 5 8 5 0 8 50 Game TP 13 15</td> <td>A 1 0 3 1 1 2 0 0 0 0 0 0 0 0 0 0 0 0 0 0 0 0 0</td> <td>- 6 t TO E 3 2 0 3 0 5 2 0 3 0 1 0 1 0 1 0 5 2 0 3 2 0 1 0 5 2 0 3 2 0 5 2 0 5 2 0 1 0 0 1 0 1 0 1 0 1 0 1 0 1 0 1 0 1 0 1 0 1 0 1 0 1 0 1 0 1 1 0 1 1 1 1 1 1 1 1 1 1 1 1 1</td> <td>Blk 0 0 0 0 0 0 0 0 0 0 0 0 0 0 0 0 0 0 0</td> <td>Stl           1           1           1           1           0           0           0           0           0           0           0           0           0           0           0           0           0           0           0           0           0           0           0           Stl           2           0</td> <td>9 34 19 30 29 9 21 21 21 6 22 200 eadball bounds 2,2 Min 26 34</td>	Rebo           0ff D           1           2           0           3           5           2           3           5           26           4th:           Rebo           0ff D           1           3           5           26           1           3	Cente ounds Def Tc 0 5 2 2 1 4 0 2 2 2 1 4 1 2 2 2 4 4 1-4 1-3 0 0 2 0 4 4 1-4 1-4 1-3 0 0 4 4 1-4 1-4 1-4 1-4 1-4 1-4 1-4 1-4 1-4	tics r) t PF 1 3 7 3 2 0 2 0 2 0 2 0 2 0 2 0 2 0 2 0	TP 0 5 3 12 4 5 8 5 0 8 50 Game TP 13 15	A 1 0 3 1 1 2 0 0 0 0 0 0 0 0 0 0 0 0 0 0 0 0 0	- 6 t TO E 3 2 0 3 0 5 2 0 3 0 1 0 1 0 1 0 5 2 0 3 2 0 1 0 5 2 0 3 2 0 5 2 0 5 2 0 1 0 0 1 0 1 0 1 0 1 0 1 0 1 0 1 0 1 0 1 0 1 0 1 0 1 0 1 0 1 1 0 1 1 1 1 1 1 1 1 1 1 1 1 1	Blk 0 0 0 0 0 0 0 0 0 0 0 0 0 0 0 0 0 0 0	Stl           1           1           1           1           0           0           0           0           0           0           0           0           0           0           0           0           0           0           0           0           0           0           0           Stl           2           0	9 34 19 30 29 9 21 21 21 6 22 200 eadball bounds 2,2 Min 26 34
Dfhc113 Dfh	teit lead - WSU by 5 2nd-08:00 lead to 55:55. 10WA lead for 31 ficial Basketball Box buston vs IOWA /28/15 11 a.m. at C ouston 50 • 1-5 Player BLAKE, Jacqueline SMITH, Alecia AMERSON, Marche' HAWKINS, Serithia GRAVES, Kierra NEWMAN, Cenecia PALMER, Jessieka MITCHELL, Mariah BROWN, Sharayla GILBERT, Yeler Team Totals ar 56 %: 4-24 16.7% PLAUER, Vier Totals DWA 64 • 6-1 Player Kastanek, Alexa Disterhoft, Ally Coley, Chase	, IOWA :55. G Scor edar * * * * * * *	e Gai Park, T Total FG-FGA 0-6 2-11 1-7 5-10 2-3 3-10 2-3 3-10 2-3 3-10 2-3 3-10 2-3 2-3 3-10 2-3 2-3 3-10 2-3 2-3 3-10 2-3 2-3 3-10 2-3 2-3 2-10 2-11 4-9 7 0-1 4-9 7 0-1 4-9 7 0-1 4-9 7 0-1 4-9 7 0-1 4-9 7 0-1 4-9 7 0-1 4-9 7 0-1 4-9 7 0-1 4-9 7 0-1 4-9 7 0-1 1-7 1 5-7 1 1-7 1 5-7 1 1-7 1 5-7 1 1-7 1 5-7 1 1-7 1 5-7 1 1-7 1 5-7 1 1-7 1 5-7 1 1-7 1 5-7 1 1-7 1 5-7 1 1 1 1 1 1 1 1 1 1 1 1 1 1 1 1 1 1 1	me Tota 3-Ptr FG-FGA 0-0 1-3 1-1 0-0 0-2 2-4 1-3 0-0 0-0 1-2 2-4 3-4 1-3 0-0 0-0 1-2 3-4 1-3 0-0 0-0 1-3 1-3 1-3 1-3 0-0 0-0 1-3 1-3 1-3 1-3 1-3 1-3 0-0 0-0 1-2 2-4 3-4 1-3 0-0 0-0 1-2 2-4 3-4 1-3 0-0 0-0 1-2 2-4 3-4 1-3 0-0 0-0 1-2 2-4 3-4 1-3 0-0 0-0 1-2 2-4 3-4 1-3 0-0 0-0 0-0 1-2 2-4 3-4 1-3 0-0 0-0 0-0 1-2 2-4 3-4 3-4 0-0 0-0 0-0 1-2 2-4 3-4 3-4 0-2 0-0 0-0 0-0 1-2 3-4 3-4 0-2 0-0 0-0 0-0 0-0 0-0 0-0 0-0	FT-FTA           0-0           0-0           0-0           0-1           32-2           0-0	Rebo 0 ff C 1 2 0 8 2 0 3 5 2 2 6 4 th: Rebo 0 0 1 2 0 1 2 0 0 3 5 2 2 0 1 2 0 0 1 2 0 0 0 0 0 0 0 0 0 0 0 0 0	Cente ounds Def To 0 5 5 2 2 2 2 2 2 2 2 2 2 4 1 2 2 2 2 2 2 2 2	tics r) t PF 1 3 3 2 1 1 3 2 2 1 3 2 2 0 4 1 1 2 2 0 2 0 2 0 2 0 2 0 2 0 2 0 2 0 2 0 2	TP 0 5 3 12 4 5 5 0 8 5 0 8 5 0 5 0 6 ame TP 13	A 1 0 3 1 1 2 0 0 0 0 0 0 0 0 0 0 0 0 0 0 0 0 0	- 6 t TO E 3 2 0 3 0 1 0 1 0 1 0 1 0 1 0 1 0 1 0 1 0 1 0 1 0 1 0 1 0 1 0 1 1 1 1 1 1 1 1 1 1 1 1 1	Blk 0 0 0 1 0 0 0 0 0 0 0 1 0 0 0 0 1 1 2 3.3% .9%	Stl         1           1         1           3         1           1         0           0         0           8         D           Re         Stl           2         0           1         1	9 34 19 30 29 9 21 21 21 6 22 200 eadball bounds 2,2 Min 26
rgSU Df Hc 11 12 22 23 22 21 22 22 21 22 22 22 22 21 22 22	ficial Basketball Box buston vs IOWA /28/15 11 a.m. at C ouston 50 e 1-5 Player BLAKE, Jacqueline SMITH, Alecia AMERSON, Marche' HAWKINS, Serithia GRAVES, Kierra NEWMAN, Cenecia PALMER, Jessieka MITCHELL, Mariah BROWN, Sharayla GILBERT, Tyler Team Totals ar 6% e 24 16.7% 2nd FT% 22 100.0% PT% 6 24 16.7% 2nd FT% 7 24	, IOWAA ::55. G Scor edar * * * * * * *	e Gai Park, T Total FG-FGA 0-6 2-11 1-7- 5 1-10 2-3 3-10 0-1 2-3 3-10 0-1 2-3 3-10 0-1 4-9 20-79 21 20-79 10-1 4-9 20-79 21 4-9 4-8 4-9 4-8 4-9 4-8 4-9 4-8 3-7 7 7-7 5 5 7 7 7 7	me Tota 	FT-FTA           0-0  <	Rebo 0ff L 1 2 0 8 2 0 3 0 0 3 2 2 4 th: Rebo 0 1 2 0 3 0 1 2 0 3 0 1 2 0 3 0 1 2 0 3 0 1 2 0 1 2 0 1 2 0 1 2 0 1 2 0 1 2 0 1 2 0 1 2 0 1 2 0 1 2 0 1 2 0 1 2 0 1 2 0 1 2 0 1 1 1 1 1 1 1 1 1 1 1 1 1	Cente ounds Def Ta 0 5 2 2 1 2 2 2 2 2 3 2 2 2 3 2 2 2 3 2 2 2 3 2 2 2 3 2 2 3 2 2 3 2 2 3 2 2 3 2 2 3 2 2 3 2 2 3 2 2 3 2 2 3 2 2 3 3 2 2 3 3 2 2 3 3 2 2 3 3 2 2 3 3 2 3	tics r) t PF 1 3 3 2 1 1 3 2 2 1 2 2 2 0 2 0 2 0 2 0 2 0 2 0 2 0 2 0 2 0	TP 0 5 3 12 4 5 5 0 8 50 6 ame TP 13 15 0 5 8	A 1 0 3 1 1 2 0 0 1 0 0 0 0 0 0 0 0 0 0 0 0 0 0	- 6 t 3 2 0 3 0 1 1 0 1 1 0 1 0 1 1 1 1 1 1 1 1 1 1 1 1 1	Blk 0 0 0 1 0 0 0 0 0 0 0 0 0 0 0 0 0 0 0	Stl         1           1         1           0         1           1         0           0         0           8         0           8         0           1         1           1         1           1         1           1         1           1         1           1         1	9 34 19 30 29 9 21 21 6 22 200 eadball bounds 2,2 200 eadball 200 eadball 2,2 33 26
11 11 11 11 11 11 11 11 11 11 11 11 11	ficial Basketball Box bield to 55:55. 10WA led for 33 ficial Basketball Box buston vs IOWA /28/15 11 a.m. at C ouston 50 • 1-5 Player BLAKE, Jacqueline SMITH, Alecia AMERSON, Marche' HAWKINS, Serithia GRAVES, Kierra NEWMAN, Cenecia PALMER, Jessieka MITCHELL, Mariah BROWN, Sharayla GILBERT, Tyler Team Totals *-F6%: 4-24 16.7% at 65%: 22 28.6% DWA 64 • 6-1 Player Kastanek, Alexa Disterhoft, Ally Coley, Chase Jennings, Whitney Peschel, Kali TIII, Claire	, IOWAA ::55. G Scor edar * * * * * * *	ve Gaa Park, T Total FG-FGA 0-6 0-6 2-11 1-7 2-73 3-10 2-79 20-70 20-	me Tota 'exas (( 3-Ptr T FG-FGA 0-0 1-8 1-3 1-1 1-3 0-0 1-2 2-4 1-3 0-0 1-2 3-etr - 7-21 3-etr - 7-21 3-etr - 1-2 3-Ptr - 1-3 1-3 1-3 1-3 1-3 1-3 1-3 1-	FT-FTA           0-0           0-0           0-0           0-1           32-2           0-0           0-2           0-0	Rebo Off C 1 2 0 8 2 0 3 0 3 5 2 2 6 2 4 th: Rebo Off C 1 2 0 3 0 3 5 2 2 1 1 2 0 3 0 3 5 2 2 1 1 2 0 3 0 3 5 2 2 1 1 2 0 3 1 1 2 1 1 2 1 1 2 1 1 1 2 1 1 1 2 1 1 1 1 1 1 1 1 1 1 1 1 1	Cente ounds Def To 0 5 2 2 3 2 2 2 2 2 2 2 2 2 2 2 2 2 2 2 2	tics r) t PF 1 3 7 3 2 2 0 0 4 1 4 1 2 4 2 2 0 0 4 1 2 2 2 0 0 4 4 1 2 2 5 2 2 0 0 4 4 1 2 2 5 2 2 0 0 4 4 1 2 2 5 5 1 9 5 1 5 1 5 1 7 3 3 3 3 3 3 3 5 5 1 9 7 3 2 2 0 0 0 4 1 7 3 1 2 2 0 0 5 1 7 3 1 2 2 0 0 4 1 7 3 1 2 2 0 0 1 5 1 7 3 1 2 2 0 0 1 5 1 7 3 1 2 2 0 0 1 5 1 7 3 1 2 2 0 0 1 7 3 1 2 2 0 0 1 5 1 7 3 1 2 2 0 0 1 7 3 1 2 2 0 0 1 1 1 1 1 1 1 1 1 1 1 1 1 1 1 1 1 1	TP 0 5 3 12 4 5 8 8 5 0 6 8 8 50 Game TP 13 15 0 5	A 1 0 3 1 1 2 0 1 0 0 0 0 0 0 0 0 0 0 0 0 0 0 0	- 6 t - 7 t -	Blk 0 0 0 1 0 0 0 1 0 0 0 1 1 0 0 0 1 1 0 0 0 1 1 0 0 0 0 1 0 0 0 0 0 1 0	Stl         1           1         1           1         1           1         0           0         0           0         0           0         0           Stl         0           2         0           1         1           1         1	9 34 19 30 29 9 21 21 6 22 200 eadball bounds 2,2 Min 26 34 21 33
Official sector of the sector	ficial Basketball Box bield to 55:55. 10WA led for 31 ficial Basketball Box buston vs IOWA /28/15 11 a.m. at C ouston 50 • 1-5 Player BLAKE, Jacqueline SMITH, Alecia AMERSON, Marche' HAWKINS, Serithia GRAVES, Kierra NEWNAN, Cenecia PALMER, Jessieka MITCHELL, Mariah BROWN, Sharayla GILBERT, Tyler Tetals *-F6 %: 4-24 16.7% MITCHELL, Mariah BROWN, Sharayla GILBERT, Tyler Tetals *-F6 %: 4-24 16.7% MITCHELL, Mariah BROWN, Sharayla GILBERT, Tyler Tetals *-F6 %: 4-24 16.7% MITCHEL, Mariah BROWN, Sharayla GILBERT, Tyler Gustafson, Megan Davis, Tania	, IOWAA ::55. G Scor edar * * * * * * *	e Gai Park, T Total FG-FGA 62-11 1-7 5-15 12-3 3-10 2-7 0-1 4-9 20-79 2-2 -7 0-1 1-4-9 2-2 -7 0-1 1-7 5-15 1-1 -7 2-3 3-10 0-4 -9 4-9 4-9 4-9 4-9 4-9 4-9 4-9 4-9 4-	me Tota 	ET-FTA 0-0 0-0 0-0 0-0 0-0 0-0 0-0 0-0 0-0 0-	Rebo 0 Off D 1 2 0 3 2 2 6 3 2 4 th: Rebo 8 2 0 3 5 2 4 th: 1 3 0 1 1 2 0 3 5 2 0 1 1 2 0 3 5 2 0 1 1 2 0 3 3 5 2 0 1 1 2 0 3 3 5 2 1 1 2 0 3 3 5 2 1 1 1 2 0 3 3 5 2 1 1 1 2 0 3 3 5 2 1 1 1 1 1 1 1 1 1 1 1 1 1	Cente ounds Def To 0 5 2 2 1 2 2 2 2 2 2 1 2 2 2 1 2 2 2 1 4 1 4	tics r) t PF 5 1 5 1 5 1 5 1 5 1 5 1 5 1 5 1	TP 0 5 3 12 4 5 8 5 0 6 ame 7 7 13 15 5 8 0 6 3 8 8 50 6 6 7 8 8 50 6 7 8 8 7 9 7 12 13 15 5 8 8 7 9 10 15 10 10 10 10 10 10 10 10 10 10 10 10 10	A 1 0 3 1 1 2 0 0 0 0 0 8 1 1 2 0 0 0 0 0 0 0 0 0 0 0 0 0 0 0 0 0	- 6 t TO E 3 2 0 5 2 0 3 2 0 1 0 1 2 0 1 2 0 1 0 1 2 0 1 0 1 2 0 1 0 1 2 0 1 1 1 1 1 1 1 1 1 1 1 1 1	Blk 0 0 0 0 1 0 0 0 0 1 0 0 0 0 1 2 3% 1 0 0 0 0 1 1 0 0 0 0 0 0 0 0 0 0 0 0	Stl         1           1         1           0         1           3         1           1         0           0         8           Stl         2           0         1           1         0           0         0           8         0           1         1           0         0           0         1           1         0           0         0	9 34 19 30 29 9 21 21 6 22 200 eadball bounds 2,2 Min 26 34 21 33 26 1 19 13
Of Had 11 1 1 1 1 1 1 1 1 1 1 1 1 1 1 1 1 1	ticial Basketball Box bield to 55:55. 10WA led for 31 ficial Basketball Box buston vs IOWA /28/15 11 a.m. at C ouston 50 • 1-5 Player BLAKE, Jacqueline SMITH, Alecia AMERSON, Marche' HAWKINS, Serithia GRAVES, Klerra NEWMAN, Cenecia PALMER, Jessieka MITCHELL, Mariah BROWN, Sharayla GILBERT, Tyler Team Totals arGw : 27 28.6% FF %: 2-24 16.7% 2100 GILBERT, Tyler Team Totals DWA 64 e 6-1 Player Player Kastanek, Alexa Disterhoft, Ally Coley, Chase Jennings, Walt Till, Claire Gustafson, Megan Davis, Tania Stewart, Hannah	, IOWAA ::55. G Scor edar * * * * * * *	e Gai FG-FGA 75-15 1-7 5-15 1-10 2-3-90 2-16-74 0-76 4-9 2-16-74 0-79 2-2-79 2-2-79 2-2-79 2-2-79 2-16-74 0-76 4-9 2-0-74 2-16-74 0-75 1-7 1-7 1-7 1-7 1-10 2-3-79 2-3-	me Tot: <sup>3-Ptr</sup> <u>FG-FGA</u> 1-3 1-3 1-3 0-0 1-2 2-4 1-3 0-0 1-2 2-4 1-3 0-0 1-2 2-4 1-3 0-0 1-3 3-Ptr <u>FG-FGA</u> 3-4 1-3 0-0 0-0 1-3 1-3 1-3 1-3 1-3 1-3 1-3 1-3	FT-FTA           0-0           0-0           0-0           0-13           2-2           0-0           3-75.0%           0-0           2-3           0-0           2-3           0-0           2-3           0-0           2-2           0-0           2-2           0-0           2-2           0-0           2-2           0-0           2-2           0-0           2-2           0-0	Rebo Off C 1 2 0 8 2 0 3 5 2 2 0 3 5 2 2 0 3 5 2 2 4 th: 1 3 0 0 1 1 3 0 0 1 1 0 0 3 5 2 2 0 0 3 5 2 2 0 0 3 5 5 2 0 0 3 5 5 2 0 0 0 3 5 5 2 0 0 3 5 5 2 0 0 3 5 5 2 0 0 3 5 5 2 0 0 3 5 5 2 0 0 3 5 5 2 0 0 3 5 5 2 0 0 3 5 5 2 0 0 3 5 5 2 0 0 3 5 5 2 0 0 3 5 5 2 0 0 3 5 5 5 2 0 0 3 5 5 5 2 0 0 3 5 5 5 2 0 0 3 5 5 5 2 0 0 3 5 5 5 2 0 0 0 3 5 5 5 2 0 0 0 3 5 5 5 2 0 0 3 5 5 5 2 0 0 3 5 5 5 2 0 0 3 5 5 2 0 0 3 5 5 2 0 0 3 5 5 2 0 0 3 5 5 2 0 0 3 5 5 2 0 0 3 5 5 5 2 0 0 3 5 5 2 0 0 0 3 5 5 5 2 0 0 0 3 5 5 5 2 2 0 0 3 5 5 5 2 0 0 3 5 5 2 0 0 0 3 5 5 5 2 0 0 0 3 5 5 2 0 0 3 5 5 2 2 0 0 3 5 5 5 2 0 0 0 3 5 5 5 5 0 0 0 0 3 5 5 5 0 0 0 0	Cente ounds Def To 0 5 2 2 1 2 2 2 2 2 2 2 2 1 4 1 6 3 4 4 1 3 0 0 5 5 2 1 2 2 2 2 3 4 4 1 3 1 3 4 4 1 6 0 5 5 2 2 1 1 0 0 0 5 5 2 2 1 1 0 0 0 5 2 2 1 1 0 0 0 2 2 1 1 0 0 0 1 2 2 1 1 0 0 0 1 2 2 1 1 1 0 0 0 2 2 1 1 1 2 2 2 2	tics r) t PF 1 3 3 7 3 2 2 0 4 1 4 5 2 2 0 4 4 1 4 5 2 3 3.3% t PF 1 3 7 3 2 2 0 0 4 1 1 5 1 9 2 2 0 0 4 1 1 5 1 9 2 2 0 0 1 9 2 2 0 0 1 9 2 2 0 0 1 9 2 2 0 0 1 9 1 9 1 9 1 9 1 9 1 9 1 9 1 9	TP 0 5 3 12 4 5 8 5 0 8 5 0 6 ame 7 7 9 13 15 5 0 8 8 5 0 8 8 5 0 8 8 5 0 8 8 5 0 12 12 13 15 5 8 8 5 0 10 10 10 10 10 10 10 10 10 10 10 10 1	A 1 0 3 1 1 2 0 0 0 0 0 0 0 0 0 0 0 0 0 0 0 0 0	- 6 t FO E 3 2 0 5 2 0 3 0 1 0 1 2 0 1 2 1 2 1 0 1 0 1 0 1 0 1 0 1 0 1 0 1 0	Blk 0 0 0 1 0 0 0 0 1 0 0 0 0 1 0 0 0 0 1 1 0 0 0 0 1 1 0	Stl         1           1         1           3         1           1         0           0         0           8         D           Re         0           1         1           0         0           1         1           0         0           0         0           0         0           0         0           0         0           0         0	9 34 19 30 29 9 21 6 22 200 eadball bounds 2,2 200 eadball bounds 2,2 1 1 3 3 2 6 1 1 1 9 2 2 2 0 0 1 2 1 1 6 2 2 9 9 9 1 1 2 1 6 6 2 2 9 9 9 9 9 9 9 9 9 9 9 9 9 9 9 9
Of Hat 11 1 1 1 1 1 1 1 1 1 1 1 1 1 1 1 1 1	ficial Basketball Box bield to 55:55. 10WA led for 31 ficial Basketball Box buston vs IOWA /28/15 11 a.m. at C ouston 50 • 1-5 Player BLAKE, Jacqueline SMITH, Alecia BLAKE, Jacqueline SMITH, Alecia AMERSON, Marche' HAWKINS, Serithia GRAVES, Kierra NEWNAN, Cenecia PALMER, Jessieka MITCHELL, Mariah BROWN, Sharayla GILBERT, Tyler Team Totals * -fo <sup>16</sup> : 4-24 16.7% GILBERT, Tyler Team Totals * -fo <sup>16</sup> : 4-24 16.7% Coley, Chase Jennings, Whitney Peschel, Kali Till, Claire Gustafson, Megan Davis, Tania Stewart, Hannah Buttenham, Christine	, IOWAA ::55. G Scor edar * * * * * * *	e Gai Park, T Total FG-FGA 62-11 1-7 5-15 12-3 3-10 2-7 0-1 4-9 20-79 2-2 -7 0-1 1-4-9 2-2 -7 0-1 1-7 5-15 1-1 -7 2-3 3-10 0-4 -9 4-9 4-9 4-9 4-9 4-9 4-9 4-9 4-9 4-	me Tota 	ET-FTA 0-0 0-0 0-0 0-0 0-0 0-0 0-0 0-0 0-0 0-	Rebo 0 Off D 1 2 0 3 2 2 6 3 2 4 th: Rebo 8 2 0 3 5 2 4 th: 1 3 0 1 1 2 0 3 5 2 0 1 1 2 0 3 5 2 0 1 1 2 0 3 3 5 2 0 1 1 2 0 3 3 5 2 1 1 2 0 3 3 5 2 1 1 1 2 0 3 3 5 2 1 1 1 2 0 3 3 5 2 1 1 1 1 1 1 1 1 1 1 1 1 1	Cente ounds $\frac{Def Tot}{0}$ 5 2 2 1 1 2 2 2 1 1 2 2 2 2 1 1 2 2 2 2 2 3 2 2 3 2 2 2 3 2 2 3 2 2 3 2 2 2 3 2 2 2 2 2 2 2 2 3 2 2 2 2 2 2 2 2 2 2	tics r) t PF 5 1 5 1 5 1 5 1 5 1 5 1 5 1 5 1	TP 0 5 3 12 4 5 8 5 0 6 ame 7 7 13 15 5 8 0 6 3 8 8 50 6 6 7 8 8 50 6 7 8 8 7 9 7 12 13 15 5 8 8 7 9 10 15 10 10 10 10 10 10 10 10 10 10 10 10 10	A 1 0 3 1 1 2 0 0 0 0 0 8 1 1 2 0 0 0 0 0 0 0 0 0 0 0 0 0 0 0 0 0	- 6 t TO E 3 2 0 5 2 0 3 2 0 1 0 1 2 0 1 2 0 1 0 1 2 0 1 0 1 2 0 1 0 1 2 0 1 1 1 1 1 1 1 1 1 1 1 1 1	Blk 0 0 0 0 1 0 0 0 0 1 0 0 0 0 1 2 3% 1 0 0 0 0 1 1 0 0 0 0 0 0 0 0 0 0 0 0	Stl         1           1         1           0         1           3         1           1         0           0         8           Stl         2           0         1           1         0           0         0           8         0           1         1           0         0           0         1           1         0           0         0	9 34 19 30 29 9 21 21 6 22 200 eadball bounds 2,2 Min 26 34 21 33 26 1 19 13
Of Hat 11 1 1 1 1 1 1 1 1 1 1 1 1 1 1 1 1 1	ticial Basketball Box bield to 55:55. 10WA led for 31 ticlot or 55:55. 10WA led for 31 ticlot or 55:55. 10WA led for 31 ticlot or 50 to 1-5 player BLAKE, Jacqueline SMITH, Alecia AMERSON, Marche' HAWKINS, Serithia GRAVES, Kierra NEWMAN, Cenecia PALMER, Jessieka MITCHELL, Mariah BROWN, Sharayla GILBERT, Tyler Team Totals * 56% : 42.7 28.6% BT% : 22 200.6% DWA 64 • 6-1 Player Kastanek, Alexa Disterhoft, Ally Coley, Chase Jennings, Whitney Peschel, Kali Till, Claire Guistafson, Megan Davis, Tania Stewart, Hannah Buttenham, Christina Mohns, Carly Team	, IOWAA ::55. G Scor edar * * * * * * *	ve Gai Park, T Total FG-FGA 2-11 1-7 5-15 1-10 2-7 0-1 2-7 0-1 2-7 0-1 2-7 0-1 2-7 0-1 1-7 5-15 2-3 3-10 2-7 0-1 1-7 3-10 -7 4-9 4-9 4-9 4-9 4-9 4-9 4-9 4-9 4-9 4-9	me Tota 	ais Fi           Cedar P           0-0           0-0           0-13           2-2           0-0           0-0           0-0           0-0           0-0           0-0           0-0           0-0           0-0           0-0           0-0           0-0           0-0           0-0           0-0           0-0           0-0           0-0           0-1	Rebo 0 ff L 1 2 0 8 2 0 3 3 0 3 5 2 2 6 4 th: 1 2 0 3 5 2 2 6 2 0 3 5 2 2 0 3 5 2 2 0 3 5 2 2 0 3 5 2 2 0 1 3 5 2 2 0 1 3 5 2 2 0 1 3 5 2 2 0 1 3 5 2 2 0 1 3 5 2 2 0 1 3 5 2 2 0 1 3 5 2 2 0 1 1 3 0 0 1 1 3 5 2 2 0 0 1 1 1 0 0 0 1 1 1 1 0 0 0 1 1 1 0 0 0 1 1 1 0 0 0 1 1 1 0 0 0 1 1 1 0 0 0 1 1 0 0 0 1 1 0 0 0 0 1 1 0 0 0 0 0 1 1 0 0 0 0 0 0 0 0 0 0 0 0 0	Cente ounds Def Tc 0 5 2 2 1 2 2 2 2 2 2 2 2 2 2 2 2 2 2 2 2	tics r) t PF 1 3 3 2 1 3 2 2 1 1 3 2 2 2 0 2 0 2 0 2 0 2 0 2 0 2 0	TP 0 5 3 12 4 5 8 5 0 6 3 8 5 0 6 3 8 5 0 6 3 12 4 5 8 5 0 6 8 5 0 8 5 0 8 5 0 8 5 0 8 5 0 8 5 0 5 0	A 1 0 3 1 1 2 0 0 0 0 0 0 0 0 0 0 0 0 0 0 0 0 0	- 6 t - 7 - 7 - 7 - 7 - 7 - 7 - 7 - 7 - 7 - 7	Blk 0 0 0 0 0 0 0 0 0 0 0 0 0 0 0 0 0 0 0	Stl 1 1 1 1 1 1 1 1 0 0 0 8 8 8 8 8 8 8 1 1 1 0 0 0 0	9 34 19 30 29 9 21 21 6 22 200 eadball bounds 2,2 200 eadball 19 13 26 11 19 13 2 6 19
Of Hat 11 1 1 1 1 1 1 1 1 1 1 1 1 1 1 1 1 1	teiteid - WSU by 5.2nd-08:00 lied tor 55:55. 10WA led for 31 source of the second seco	, 10WA :55. G Scor edar * * * * * * * * * * * * *	e Gai Park, T Total FG-FG0-66 2-11 1-7 5-15 1-10 2-3 3-10 2-7 0-1 2-3 2-3 3-10 2-7 0-1 2-3 2-3 3-10 2-7 0-7 9 2-3 2-3 3-10 0-7 9 2-3 2-3 3-10 0-7 0-7 2-3 2-3 3-10 0-7 0-7 0-7 0-7 0-7 0-7 0-7 0-7 0-7 0-	me Tot: 3-Ptr FG-FGA 1-8 1-3 1-1 0-0 1-2 2-4 1-3 0-0 7-21 3-Ptr FG-FGA 1-3 1-3 1-3 1-3 1-3 1-3 1-3 1-3	als          Fi           Cedar         P         P           FT-FTA         O-0         O-0           0-0         0-0         0-0           1-3         2-2         O-0           0-0         0-0         0-0           0-0         0-0         0-0           3-7         3-5,0%         0-0%           7-57.0%         0-0         0-2           0-0         0-2         1-2           0-0         0-5-6         1-2           17-23         28.6%         28.6%	Rebo off L 1 2 0 8 2 0 3 5 2 2 6 4th: Rebo 0 1 3 0 1 2 0 3 5 2 2 6 4th: 1 0 0 3 5 2 2 0 0 3 5 2 2 0 0 3 5 2 2 0 0 3 5 2 2 0 0 3 5 2 2 0 0 3 5 2 2 0 0 3 5 2 2 0 0 3 5 2 2 0 0 1 1 3 0 0 1 1 0 0 0 1 1 0 0 0 1 1 0 0 0 0 1 1 0 0 0 0 0 0 0 1 1 0 0 0 0 0 0 0 0 0 0 0 0 0	Cente ounds Def Tc 0 5 2 2 2 2 2 2 2 2 2 2 2 2 2 2 2 2 2 2	tics r) tics r) t PF 2 0 2 0 2 0 2 0 2 0 2 0 2 0 2 0 2 0 2 0	TP 0 5 3 12 4 5 8 5 0 6 8 5 0 6 3 12 4 5 5 0 6 3 12 4 5 5 0 6 8 5 0 6 8 5 0 8 5 0 6 7 9 12 4 5 0 5 0 5 0 5 0 5 0 5 0 5 0 5 0 5 0 5	A 1 0 3 1 1 2 0 0 0 0 0 0 0 0 0 0 0 0 0 0 0 0 0	- 6 t - 7 t -	Blk 0 0 0 1 0 0 0 0 0 0 0 0 0 0 0 0 0 0 0	Stl         1           1         1           0         1           1         0           0         0           8         D           Re         2           1         1           0         0           0         0           0         0           0         0           0         0           0         0           0         0           0         0           0         0	9 34 19 30 29 9 21 6 22 200 eadball bounds 2,2 200 eadball 13 26 19 13 26 19 13 20 200
Difficult 11 11 11 11 11 11 11 11 11 1	ficial Basketball Box buston vs IOWA (28/15 11 a.m. at C ouston 50 e 1-5 Player BLAKE, Jacqueline SMITH, Alecia AMERSON, Marche' HAWKINS, Serithia GRAVES, Klerra NEWMAN, Cenecia PALMER, Jessieka MITCHELL, Mariah BROWN, Sharayla GILBERT, Jessieka MITCHELL, Mariah BROWN, Sharayla GILBERT, Jessieka MITCHELL, Mariah BROWN, Sharayla GILBERT, Vier Team Totals * F6 %: 5-24 16.7% DWA 64 e 6-1 Player Kastanek, Alexa Disterhoft, Ally Coley, Chase Jennings, Whitney Peschel, Kali Till, Claire Gustafson, Megan Davis, Tania Stewart, Hannah Buttenham, Christina Mohns, Carly Team Totals	, IOWA :55. G Scor edar * * * * * * * * * *	e Gai Park, T Total FG-FGA 2-11 1-7 5-15 1-10 2-3 3-10 2-7 0-1 2-7 0-1 2-3 3-10 2-7 0-1 2-7 0-4-9 2-0-79 2-20-79 2-	me Tot: 3-Ptr FG-FGA 1-8 1-3 1-1 0-0 1-2 2-4 1-3 1-1 0-0 1-2 2-4 1-3 0-0 7-21 3-Ptr FG-FGA 1-3 0-0 1-3 1-3 1-3 1-1 0-0 1-2 2-4 1-3 0-0 1-3 1-3 1-3 1-3 1-3 1-2 2-4 0-0 1-3 1-3 1-3 1-3 1-3 1-2 1-2 2-4 0-0 1-3 1-3 1-3 1-2 1-2 1-3 0-0 1-2 1-3 1-3 1-2 1-3 1-2 1-3 1-2 1-3 1-2 1-3 1-2 1-2 1-3 1-2 1-3 1-2 1-2 1-3 1-2 1-2 1-3 1-2 1-2 1-3 1-2 1-2 1-3 1-2 1-3 1-2 1-2 1-3 1-2 1-3 1-2 1-2 1-3 1-2 1-2 1-3 1-2 1-2 1-3 1-2 1-3 1-2 1-2 1-3 1-2 1-2 1-3 1-2 1-2 1-3 1-2 1-2 1-2 1-3 1-2 1-2 1-2 1-2 1-3 1-2 1-2 1-2 1-2 1-3 1-2 1-2 1-2 1-2 1-2 1-2 1-2 1-2	ais          Fi           Cedar         P         P           0-0         0-0         0-0         1-3           2-2         0-0         0-0         0-0           0-0         0-0         0-0         0-0           0-0         0-0         0-0         0-0           0-0         0-0         0-0         0-0           1-1         3-89%         6-7         0-0           0-0         0-1         0-2         1-2           0-0         0-1         17-23         1-2	Rebo 0ff C 1 2 0 8 2 0 3 5 2 2 0 3 5 2 2 4 th: Rebo 0 3 5 2 4 th: 1 0 0 3 5 2 2 4 th: 1 0 0 3 5 2 2 4 th: 1 0 0 3 5 2 2 4 th: 1 1 0 0 3 5 2 4 th: 1 1 0 0 3 5 2 4 th: 1 1 0 0 3 5 2 4 th: 1 1 0 0 3 5 2 4 th: 1 1 0 0 3 5 2 4 th: 1 1 0 0 0 1 1 1 1 1 1 1 1 1 1 1 1 1	Cente ounds $\frac{\partial ef Tc}{0}$ 5 2 2 2 2 2 2 2 2 2 2	tics r) t PF 1 3 3 2 1 2 2 0 2 2 0 2 2 0 0 4 1 1 2 4 2 2 0 0 4 1 2 2 0 0 2 0 0 4 1 2 2 0 0 2 0 0 4 1 2 2 0 0 2 0	TP 0 5 3 12 4 5 8 5 0 6 8 5 0 6 3 12 4 5 5 0 6 3 12 4 5 5 0 6 8 5 0 6 8 5 0 8 5 0 6 7 9 12 4 5 0 5 0 5 0 5 0 5 0 5 0 5 0 5 0 5 0 5	A 1 0 3 1 1 2 0 0 0 0 0 0 0 0 0 0 0 0 0 0 0 0 0	- 6 t - 7 - 7 - 7 - 7 - 7 - 7 - 7 - 7 - 7 - 7	Blk 0 0 0 1 0 0 0 0 1 0 0 0 0 0 0 0 0 0 0	Stl         1           1         1           0         1           1         0           0         0           8         D           Re         2           1         1           0         0           0         0           0         0           0         0           0         0           0         0           0         0           0         0           0         0	9 34 19 30 29 9 21 21 6 22 200 200 200 200 200 200 200 200 20
Difference (Construction) (Construct	teiteid - WSU by 5 2nd-08:00 lied tor 55:55. 10WA led for 31 source of the second seco	, IOWA :55. G Scor edar * * * * * * * * * * * * * * * * *	e Gai FG-FGA FG-FGA 2-11 1-7 5-15 1-10 2-3-90 2-	me Tot: 3-Ptr FG-FGA 1-8 1-3 1-1 0-0 1-2 2-4 1-3 1-1 0-0 1-2 2-4 1-3 0-0 7-21 3-Ptr FG-FGA 1-3 0-0 1-3 1-3 1-3 1-1 0-0 1-2 2-4 1-3 0-0 1-3 1-3 1-3 1-3 1-3 1-2 2-4 0-0 1-3 1-3 1-3 1-3 1-3 1-2 1-2 2-4 0-0 1-3 1-3 1-3 1-2 1-2 1-3 0-0 1-2 1-3 1-3 1-2 1-3 1-2 1-3 1-2 1-3 1-2 1-3 1-2 1-2 1-3 1-2 1-3 1-2 1-2 1-3 1-2 1-2 1-3 1-2 1-2 1-3 1-2 1-2 1-3 1-2 1-3 1-2 1-2 1-3 1-2 1-3 1-2 1-2 1-3 1-2 1-2 1-3 1-2 1-2 1-3 1-2 1-3 1-2 1-2 1-3 1-2 1-2 1-3 1-2 1-2 1-3 1-2 1-2 1-2 1-3 1-2 1-2 1-2 1-2 1-3 1-2 1-2 1-2 1-2 1-3 1-2 1-2 1-2 1-2 1-2 1-2 1-2 1-2	als          Fi           Cedar         P	Rebo 0ff C 1 2 0 8 2 0 3 5 2 2 0 3 5 2 2 4 th: Rebo 0 3 5 2 4 th: 1 0 0 3 5 2 2 4 th: 1 0 0 3 5 2 2 4 th: 1 0 0 3 5 2 2 4 th: 1 1 0 0 3 5 2 4 th: 1 1 0 0 3 5 2 4 th: 1 1 0 0 3 5 2 4 th: 1 1 0 0 3 5 2 4 th: 1 1 0 0 3 5 2 4 th: 1 1 0 0 0 1 1 1 1 1 1 1 1 1 1 1 1 1	Cente ounds Def Tc 0 5 2 2 2 2 2 2 2 2 2 2 2 2 2 2 2 2 2 2	tics r) t PF 1 3 3 2 1 2 2 0 2 0 2 0 2 0 2 0 2 0 2 0 2	TP 0 5 3 12 4 5 8 5 0 6 8 5 0 6 3 12 4 5 5 0 6 3 12 4 5 5 0 6 8 5 0 6 8 5 0 8 5 0 6 7 9 12 4 5 0 5 0 5 0 5 0 5 0 5 0 5 0 5 0 5 0 5	A 1 0 3 1 1 2 0 0 0 0 0 0 0 0 0 0 0 0 0 0 0 0 0	- 6 t - 7 - 7 - 7 - 7 - 7 - 7 - 7 - 7 - 7 - 7	Blk 0 0 0 1 0 0 0 0 0 0 1 1 2 3% 2 0 0 0 0 0 0 0 1 1 0 0 0 0 0 0 1 1 0 0 0 0 0 0 0 0 1 1 0	Stl         1           1         1           0         1           1         0           0         0           8         D           Re         2           1         1           0         0           0         0           0         0           0         0           0         0           0         0           0         0           0         0           0         0	9 34 19 30 29 9 21 21 6 22 200 200 200 200 200 200 200 200 13 26 1 19 9 200 200 200 200 200 200 200 200 200
11 10 10 10 10 10 10 10 10 10 10 10 10 1	ticial Basketball Box bield to 55:55. 10WA led for 31 ticle to 50:55. 10WA led for 30 ticle to	, IOWA :555. G Scor edar • • • • • • • • • • • • • • • • • • •	e Gai FG-FGA FG-FGA 2-11 1-7 5-15 1-10 2-3-90 2-	me Tot: FG-FGA 1-3 1-3 1-3 1-3 1-3 1-3 1-3 1-3	als Fi           Cedar P           FT-FTA           0-0           0-0           0-0           0-0           0-0           0-0           0-0           0-0           0-0           0-0           0-0           0-0           0-0           0-0           0-1           35-56%           0-7           35-76%           0-7           35-76%           0-7           35-76%           0-7           35-76%           0-7           35-76%           0-7           35-76%           0-7           0-7           0-7           0-7           0-7           0-7           0-7           0-7           0-7           0-7           0-7           0-7           0-7           0-7           0-7           0-7           17-23           286%           0-7   <	Rebuild         Rebuild           0ff L         0           1         2           0         8           2         0           3         0           3         2           0         3           2         26           4th:         1           0         0           1         0           0         0           0         0           1         1           0         0           1         1           0         0           1         1           1         1           0         0           1         1           1         1           1         1           1         1           1         1           1         1           1         1           1         1	Cente ounds Def Tc 0 5 2 2 2 2 2 2 2 2 2 2 2 2 2 2 2 2 2 2	tics r) t PF 1 3 3 2 1 2 2 0 2 0 2 0 2 0 2 0 2 0 2 0 2	TP         0           5         3           12         4           4         5           0         6           50         6           0         11           1         64           Game         64           Game         64	A 1 0 3 1 1 2 0 0 1 1 2 0 0 0 0 0 0 0 0 0 0 0 0	- 6 t - 7 - 7 - 7 - 7 - 7 - 7 - 7 - 7 - 7 - 7	Blk 0 0 0 1 0 0 0 0 0 0 1 1 2 3% 2 0 0 0 0 0 0 0 1 1 0 0 0 0 0 0 1 1 0 0 0 0 0 0 0 0 1 1 0	Stl         1           1         0           1         1           0         0           8         D           Re         Stl           2         0           1         1           0         0	9 34 19 30 29 9 21 21 6 22 200 200 200 200 200 200 200 200 13 26 1 19 9 200 200 200 200 200 200 200 200 200

Official Basketball Box Score -- Game Totals -- Final Statistics George Washington vs IOWA 11/27/15 1:30 p.m. at Cedar Park, Texas (Cedar Park Center)

George Washington 81 • 6-1

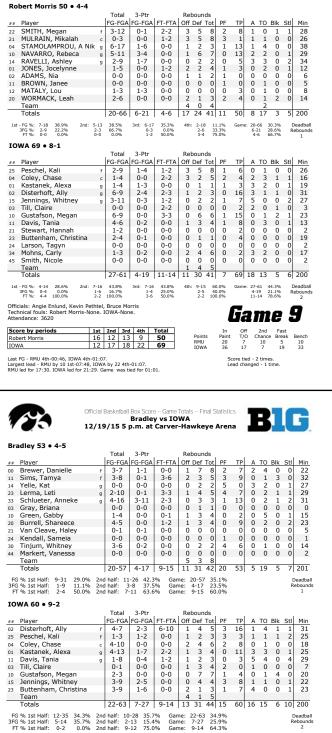
<ul> <li>Player</li> <li>WASHINGTON, Caira</li> <li>CHASE, Lauren</li> <li>CRANSHAW, Shannon</li> <li>CRANDLER, Alexis</li> <li>JONES, Jonquel</li> <li>BROWN, Aaliyah</li> <li>SCHAIBLE, Hannah</li> </ul>	5-10 5-8	FG-FGA	1-1	Off Def Tot         PF         TP         A         TO         Blk         Stl         Min           3         3         6         5         11         1         5         1         1         34           1         1         2         5         10         3         2         0         0         33
A CHASE, Lauren + CRANSHAW, Shannon + CHANDLER, Alexis + JONES, Jonquel + BROWN, Aaliyah		0.0		
CRANSHAW, Shannon * CHANDLER, Alexis * JONES, Jonquel * BROWN, Aaliyah		0-0	0-0	
4 CHANDLER, Alexis * 35 JONES, Jonquel * 35 BROWN, Aaliyah	1-6	1-3	1-4	0 3 3 0 4 4 5 0 3 31
5 JONES, Jonquel * 5 BROWN, Aaliyah	2-5	0-0	2-2	1 1 2 2 6 3 2 0 1 29
s BROWN, Aaliyah	10-23	0-2	3-6	8 18 26 4 23 3 5 4 2 46
SCHAIBLE, Hannah	1-3	0-2	0-0	2 1 3 0 2 2 0 0 1 9
	4-11	2-5	2-2	3 1 4 2 12 1 3 0 1 26
PRANGE, Kelli	0-3	0-1	0-0	1 0 1 0 0 1 0 0 0 10
4 CUMMINGS, Brianna	5-9	1-2	2-3	0 2 2 3 13 0 0 0 2 32
Team				0 1 1
Totals	33-78	4-15	11-18	19 31 50 21 81 18 22 5 11 250
1st - FG %: 6-16 37.5% 2nd: 7-20	35.0%	3rd: 5-17	29.4%	4th: 9-12 75.0% Game: 33-78 42.3% Deadball
3FG %: 0-2 0.0% 3-7	42.9%	0-2	0.0%	1-2 50.0% 4-15 26.7% Rebounds
	0.0%	2-3	66.7%	1-4 25.0% 11-18 61.1% 5
IOWA 77 • 5-1	Tetel	2.0		Daharanda
Plaver	Total	3-Ptr FG-FGA	FT-FTA	Rebounds Off Def Tot PF TP A TO Blk Stl Min
Player 1 Kastanek, Alexa *	2-12	0-5	2-2	1 3 4 3 6 3 2 0 0 39
	7-14	1-6	4-5	1 4 5 4 19 5 3 0 2 47
		1-0	5-7	
a concert chase	8-12		3-4	
	4-11 2-6	2-7 0-1	3-4	0 5 5 3 13 2 6 0 6 47 2 3 5 4 8 0 0 1 1 32
0 Gustafson, Megan	1-1	0-0	0-0	
1 Davis, Tania Buttopham Christina	0-0	0-0	0-0	0 1 1 2 0 0 2 0 0 5 0 1 1 2 5 0 4 0 0 13
Buttenham, Christina	1-2		2-2	
4 Mohns, Carly	1-2	0-0	0-0	
Team Totals	26-60	5-21	20-24	3 1 4 7 28 35 23 77 12 22 1 9 250
1st - FG %: 7-14 50.0% 2nd: 6-11 3FG %: 1-4 25.0% 3-4	54.5% 75.0%	3rd: 6-12 1-5 3-4	20.0%	4th: 3-8 37.5% Game: 26-60 43.3% Deadbal 0-3 0.0% 5-21 23.8% Rebound 7-8 87.5% 20-24 83.3% 0
3FG %: 1-4 25.0% 3-4 FT %: 2-2 100.0% 3-4	75.0% 75.0%		75.0%	7-8 87.5% 20-24 83.3% 0
fficials: Doug Williams, Stacie Blow echnical fouls: George Washington-	Jace Coo	dy (A-Nono		
echnical fouls: George Washington- ttendance: 627	vone. IOW	A-NONE.		liame b
	446 0-	072 7.1	-	In Off 2nd Fast
Seorge Washington 15 17 12	2 4th OT 2 20 5	0T2 Tot 12 81		Points Paint T/O Chance Break Bench
OWA 17 18 16	13 5	8 77	,	GW 40 24 11 2 27 IOWA 24 22 4 0 9
st EG = GW 0T2-00:13 TOWA 072-00:2	ч. —			IOWA 24 22 4 0 9 Score tied - 17 times.
ast FG - GW OT2-00:13, IOWA OT2-00:2 argest lead - GW by 8 4th-04:32, IOWA	by 11 3rd-0	7:41.		Lead changed - 8 times.
W led for 12:11. IOWA led for 23:43. Ga	me was tie	su IUI 13:2	<i>.</i> .	
Official Basketball Box Sco	·	me To**	ale F	nal Statistics
OWA vs Virginia	- 64			
12/02/15 7 p.m. at JPJ Are	na, Cha	rlottes		
			vine, va	a.
			vine, va	3.
	Total		ville, va	
IOWA 85 • 7-1	Total	3-Ptr		Rebounds
IOWA 85 • 7-1	FG-FGA	3-Ptr FG-FGA	FT-FTA	Rebounds Off Def Tot PF TP A TO Bik Sti Min
IOWA 85 • 7-1 Player Coley, Chase f	FG-FGA 2-3	3-Ptr FG-FGA 0-0	FT-FTA	Rebounds         Off Def Tot         PF         TP         A TO Blk         Stl         Min           1         4         5         3         6         2         2         1         0         28
IOWA 85 • 7-1 Player Coley, Chase f S Peschel, Kali f	FG-FGA 2-3 2-10	3-Ptr FG-FGA 0-0 2-7	FT-FTA 2-2 0-0	Rebounds           Off Def Tot         PF         TP         A TO Blk         Stl         Min           1         4         5         3         6         2         2         1         0         28           1         6         7         3         6         3         4         1         1         27
COWA 85 • 7-1 Player 4 Coley, Chase f 5 Peschel, Kali f 1 Kastanek, Alexa g	FG-FGA 2-3 2-10 8-11	3-Ptr FG-FGA 0-0 2-7 4-7	FT-FTA 2-2 0-0 2-2	Rebounds         F         TP         A         TO         Bik         Sti         Min           Off Def Tot         PF         TP         A         TO         Bik         Sti         Min           1         4         5         3         6         2         2         1         0         28           1         6         7         3         6         3         4         1         27           0         0         5         22         0         0         2         21
COWA 85 • 7-1 Player Coley, Chase r Sechel, Kali r Kastanek, Alexa 2 Disterhoft, Ally g	FG-FGA 2-3 2-10 8-11 6-8	3-Ptr FG-FGA 0-0 2-7 4-7 0-1	FT-FTA 2-2 0-0 2-2 6-6	Rebounds           Off Def Tot         PF         TP         A TO Bik         Sti         Min           1         4         5         3         6         2         2         1         0         28           1         6         7         3         6         3         4         1         1         27           0         0         0         5         22         0         0         2         21           4         3         7         1         18         4         3         0         1         34
IOWA 85 • 7-1 Player 4 Coley, Chase f 5 Peschel, Kali f 11 Kastanek, Alexa g 2 Disterhoft, Ally g 5 Jennings, Whitney g	FG-FGA 2-3 2-10 8-11 6-8 2-7	3-Ptr FG-FGA 0-0 2-7 4-7 0-1 1-3	FT-FTA 2-2 0-0 2-2 6-6 2-4	Rebounds         F         TP         A         TO         Bik         Sti         Min           1         4         5         3         6         2         2         1         0         28           1         6         7         3         6         3         4         1         27           0         0         0         5         22         0         0         2         21           4         3         7         1         18         4         3         0         2         21           4         3         7         1         18         4         3         0         1         3         1         3         1         3         1         3         1         3         1         3         1         3         2         2         28         3         1         3         1         3         1         3         1         3         1         3         1         3         1         3         1         3         1         3         1         3         1         3         1         3         1         3         1         3         1
COWA 85 • 7-1 Player Coley, Chase f Seschel, Kali f Kastanek, Alexa g Disterhoft, Ally g Josterhoft,	FG-FGA 2-3 2-10 8-11 6-8 2-7 0-0	3-Ptr FG-FGA 0-0 2-7 4-7 0-1 1-3 0-0	FT-FTA 2-2 0-0 2-2 6-6 2-4 1-2	Rebounds         Pf         TP         A         TO         Bik         Sti         Min           1         4         5         3         6         2         1         0         28           1         6         7         3         6         2         1         0         28           0         0         5         22         0         0         2         21           4         3         7         1         18         4         3         0         1         34           1         1         2         1         7         4         2         0         2         2           0         0         0         0         0         0         0         2         2
IOWA 85 • 7-1 Player Coley, Chase f Peschel, Kali f Is Kastanek, Alexa g Disterhoft, Ally g Jo Disterhoft, Ally g Jist, Claire O Gustafson, Megan	FG-FGA 2-3 2-10 8-11 6-8 2-7 0-0 1-3	3-Ptr FG-FGA 0-0 2-7 4-7 0-1 1-3 0-0 0-0	FT-FTA 2-2 0-0 2-2 6-6 2-4 1-2 0-1	Bebounds         F         TP         A         TO         Bik         Sti         Min           1         4         5         3         6         2         2         1         0         28           1         6         7         3         6         2         2         1         0         28           0         0         0         5         22         0         0         2         21           4         3         7         1         18         4         3         0         2         21           4         3         7         1         18         4         3         0         1         34           1         1         2         1         7         4         2         0         2         28           0         0         0         1         0         0         0         2         2           2         2         4         1         2         0         1         5         0         11
towa 85 + 7-1 Player Coley, Chase f to Peschel, Kali f to Kastanek, Alexa g Disterhoft, Ally g Disterhoft, Ally g Till, Claimer Gustafson, Megan 11 Davis, Tania	FG-FGA 2-3 2-10 8-11 6-8 2-7 0-0 1-3 4-6	3-Ptr FG-FGA 0-0 2-7 4-7 0-1 1-3 0-0 0-0 1-2	FT-FTA 2-2 0-0 2-2 6-6 2-4 1-2 0-1 3-4	Rebounds         Pf         PF         A         TO         Bik         Sti         Min           1         4         5         3         6         2         2         1         0         28           1         6         7         3         6         3         4         1         22           0         0         5         22         0         0         2         21           4         3         7         1         18         4         3         0         1           1         1         2         1         7         4         2         0         2         28           0         0         0         1         0         0         0         2         28           0         0         0         1         0         0         0         2         28           0         0         0         1         0         0         0         2         24           1         2         1         1         2         2         0         1         1
WWA 85 • 7-1         # Player         44       Coley, Chase       r         15       Peschel, Kali       r         16       Astanek, Alexa       g         2       Disterhoft, Ally       g         3       Jennings, Whitney       g         3       Till, Claire       g         0       Gustafson, Megan       1         1       Davis, Tania       1         1       Stewart, Hannah       1	FG-FGA 2-3 2-10 8-11 6-8 2-7 0-0 1-3 4-6 0-0	3-Ptr FG-FGA 0-0 2-7 4-7 0-1 1-3 0-0 0-0 1-2 0-0	FT-FTA 2-2 0-0 2-2 6-6 2-4 1-2 0-1 3-4 0-0	Rebounds           Off Def Tot         PF         TP         A TO Bik         Sti         Min           1         4         5         3         6         2         2         1         0         28           1         6         7         3         6         2         2         1         0         28           1         6         7         3         6         3         4         1         1         27           0         0         0         5         22         0         0         2         21           4         3         7         1         18         4         3         0         1         34           1         1         2         1         7         4         2         0         2         2           0         0         0         0         0         0         2         2         3         1         1         2         1         7         0         0         2         2         2         4         1         2         0         1         5         0         11         1         1         2         <
WWA 85 € 7-1 <sup>19</sup> Coley, Chase <sup>19</sup> Coley, Chase <sup>19</sup> Coley, Chase <sup>19</sup> Sechel, Kali <sup>10</sup> Kastanek, Alexa <sup>10</sup> Zisterhoft, Ally <sup>10</sup> Jisterhoft, Ally <sup>10</sup> Sisterhoft, Ally <sup>10</sup> Jisterhoft, Ally <sup>10</sup> Sisterhoft, Ally <sup>11</sup> Sisterhoft, Ally	FG-FGA           2-3           2-10           8-11           6-8           2-7           0-0           1-3           4-6           0-0           2-5	3-Ptr FG-FGA 0-0 2-7 4-7 0-1 1-3 0-0 0-0 0-0 1-2 0-0 2-4	FT-FTA 2-2 0-0 2-2 6-6 2-4 1-2 0-1 3-4 0-0 0-0	Rebounds         PF         TP         A         TO         Bik         Sti         Min           1         4         5         3         6         2         2         1         0         28           1         6         7         3         6         3         4         1         27           0         0         5         22         0         0         2         21           4         3         7         1         18         4         3         0         2         21           4         3         7         1         18         4         3         0         2         21           1         1         2         1         7         4         2         0         2         28           0         0         0         1         0         0         0         2         24           1         1         2         1         2         2         0         1         2         0         1         2         0         1         2         1         1         1         2         1         1         3         1         1<
OWA 85 • 7-1  Player Coley, Chase Coley,	FG-FGA 2-3 2-10 8-11 6-8 2-7 0-0 1-3 4-6 0-0	3-Ptr FG-FGA 0-0 2-7 4-7 0-1 1-3 0-0 0-0 1-2 0-0	FT-FTA 2-2 0-0 2-2 6-6 2-4 1-2 0-1 3-4 0-0	Rebounds           Off Def Tot PF         PF         TP         A TO Bik Sti         Min           1         4         5         3         6         2         1         0         28           1         6         7         3         6         2         2         1         0         28           1         6         7         3         6         3         4         1         27           0         0         0         5         22         0         0         2         21           4         3         7         1         18         4         3         0         1         34           1         1         2         1         7         4         2         0         2         2           0         0         0         0         0         0         0         2         2           0         0         0         0         0         0         0         2         0         1           0         1         1         2         2         2         0         1         1         3         1         3
WWA 85 ◆ 7-1              Player              Coley, Chase          r         f         Seschel, Kali         r         f         Kastanek, Alexa         g         Disterhoft, Ally         g         Sieterhoft, Ally         Gustafson, Megan         Seuders, Tania         Seuders, Tania         Seuders, Tania         Seuders, Tania         Suttenham, Christina         Mohns, Carly         Team	FG-FGA 2-3 2-10 8-11 6-8 2-7 0-0 1-3 4-6 0-0 2-5 2-2	3-Ptr FG-FGA 0-0 2-7 4-7 0-1 1-3 0-0 0-0 1-2 0-0 2-4 0-0	FT-FTA 2-2 0-0 2-2 6-6 2-4 1-2 0-1 3-4 0-0 1-2	Rebounds         PF         TP         A         TO         Bit         Sti         Min           1         4         5         3         6         2         2         1         0         28           1         6         7         3         6         3         4         1         27           0         0         5         22         0         0         2         21           4         3         7         1         18         4         3         0         24           1         1         2         1         7         4         3         0         1           1         1         1         7         1         8         4         3         0         2           2         2         4         1         2         0         0         2         2           0         0         0         1         1         0         0         2         2           1         1         2         12         2         0         0         1         1         1         1         1         1         1         1         1
WWA 85 € 7-1 <sup>#</sup> Player <sup>4</sup> Coley, Chase <sup>5</sup> Peschel, Kali <sup>1</sup> Kastanek, Alexa <sup>2</sup> Disterhoft, Ally <sup>3</sup> Till, Claire <sup>3</sup> Gustafson, Megan <sup>1</sup> Davis, Tania <sup>1</sup> Stewart, Hannah <sup>1</sup> Buttenham, Christina <sup>4</sup> Mohns, Carly        Team             Totals	FG-FGA 2-3 2-10 8-11 6-8 2-7 0-0 1-3 4-6 0-0 2-5 2-2 2-2 29-55	3-Ptr FG-FGA 0-0 2-7 4-7 0-1 1-3 0-0 0-0 0-0 1-2 0-0 2-4	FT-FTA 2-2 0-0 2-2 6-6 2-4 1-2 0-1 3-4 0-0 1-2	Rebounds         Pf         PF         P         A         TO         Bit         Stl         Min           1         4         5         3         6         2         2         1         0         28           1         6         7         3         6         3         4         1         27           0         0         5         22         0         0         2         21           4         3         7         1         18         4         3         0         24           1         1         2         1         7         4         3         0         1         4           0         0         0         1         0         0         0         2         28           0         0         0         1         0         0         0         2         28           0         0         0         1         2         0         1         2         1         1         2         1         1         2         1         1         2         1         1         2         1         1         1         2         1
WWA 85 € 7-1 <sup>#</sup> Player <sup>4</sup> Coley, Chase <sup>5</sup> Peschel, Kali <sup>1</sup> Kastanek, Alexa <sup>2</sup> Disterhoft, Ally <sup>3</sup> Till, Claire <sup>3</sup> Gustafson, Megan <sup>1</sup> Davis, Tania <sup>1</sup> Stewart, Hannah <sup>1</sup> Buttenham, Christina <sup>4</sup> Mohns, Carly        Team             Totals	FG-FGA 2-3 2-10 8-11 6-8 2-7 0-0 1-3 4-6 0-0 2-5 2-2 2-2 29-55	3-Ptr FG-FGA 0-0 2-7 4-7 0-1 1-3 0-0 0-0 1-2 0-0 2-4 0-0 2-4 0-0 10-24 3rd: 9-16	FT-FTA           2-2           0-0           2-2           6-6           2-4           1-2           0-1           3-4           0-0           0-0           1-2           17-23	Rebounds         Pf         PF         P         A         TO         Bit         Stl         Min           1         4         5         3         6         2         2         1         0         28           1         6         7         3         6         3         4         1         27           0         0         5         22         0         0         2         21           4         3         7         1         18         4         3         0         24           1         1         2         1         7         4         3         0         1         4           0         0         0         1         0         0         0         2         28           0         0         0         1         0         0         0         2         28           0         0         0         1         2         0         1         2         1         1         2         1         1         2         1         1         2         1         1         2         1         1         1         2         1
OWA 85 • 7-1  Player Coley, Chase Coley, C	FG-FGA 2-3 2-10 8-11 6-8 2-7 0-0 1-3 4-6 0-0 2-5 2-2	3-Ptr FG-FGA 0-0 2-7 4-7 0-1 1-3 0-0 0-0 1-2 0-0 2-4 0-0 2-4 0-0	FT-FTA           2-2           0-0           2-2           6-6           2-4           1-2           0-1           3-4           0-0           0-0           1-2           17-23	$\begin{array}{c c c c c c c c c c c c c c c c c c c $
* Player           4         Coley, Chase           5         Peschel, Kali           6         Teschel, Kali           7         Hischer, Alexa           9         Disterhoft, Ally           9         Disterhoft, Ally           9         Till, Claire           0         Gustafson, Megan           1         Davis, Tania           1         Stewart, Hannah           3         Buttenham, Christina           4         Mohns, Carly           Team         Totals           Totals         3           118:         -10.00%           117:         10.00%	FG-FGA 2-3 2-10 8-11 6-8 2-7 0-0 1-3 4-6 0-0 2-5 2-2 2-5 2-2 29-55	3-Ptr FG-FGA 0-0 2-7 4-7 0-1 1-3 0-0 0-0 1-2 0-0 10-24 3-6 3-6 3-6	FT-FTA 2-2 0-0 2-2 6-6 2-4 1-2 0-1 3-4 0-0 1-2 17-23 56.3%	$\begin{array}{c c c c c c c c c c c c c c c c c c c $
Image: Second	FG-FGA 2-3 2-10 8-11 6-8 2-7 0-0 1-3 4-6 0-0 2-5 2-2 29-55 50.0% 37.5% 0.0%	3-Ptr FG-FGA 0-0 2-7 4-7 0-1 1-3 0-0 1-2 0-0 1-2 0-0 10-24 3-8 2-3 3-Ptr	FT-FTA 2-2 0-0 2-2 6-6 2-4 1-2 0-1 3-4 0-0 1-2 17-23 56.3% 66.7%	Rebounds         Off Def Tot         PF         TP         A TO Bik         Sti         Min           1         4         5         6         2         1         0         28           1         6         7         3         6         2         1         0         28           1         6         7         3         6         2         1         1         28           1         6         7         3         6         3         4         1         22           0         0         5         22         0         0         2         21           4         3         7         1         18         4         3         0         1         34           0         0         0         0         0         0         0         2         2         0         12         2         0         0         2         2         0         13           0         0         0         0         0         0         0         12         1         13         2         1         13         12         1         12         12         1         1
48         Player           44         Coley, Chase         ft           45         Peschel, Kali         ft           15         Seschel, Kali         ft           16         Disterhoft, Ally         gt           17         Jostafson, Megan         gt           10         Dustafson, Megan         gt           11         Davis, Tania         gt           12         Stewart, Hannah         gt           13         Buttenham, Christina         Mohns, Carly           Team         Totals         gt         gt           13f - 55 (20,0%)         2nd: 9-18         9-18           147 - 45 (20,0%)         2nd: 9-18         9-10           147 - 55 - 3         Virginia 73 • 5-3         9-10	FG-FGA 2-3 2-10 8-11 6-8 2-7 0-0 1-3 4-6 0-0 2-5 2-2 29-55 50.0% 37.5% 0.0%	3-Ptr FG-FGA 0-0 2-7 4-7 0-1 1-3 0-0 1-2 0-0 1-2 0-0 10-24 3-8 2-3 3-Ptr	FT-FTA 2-2 0-0 2-2 6-6 2-4 1-2 0-1 3-4 0-0 1-2 17-23 56.3% 66.7%	Rebounds         Off Def Tot         PF         TP         A TO Bik         Sti         Min           1         4         5         6         2         1         0         28           1         6         7         3         6         2         1         0         28           1         6         7         3         6         2         1         1         28           1         6         7         3         6         3         4         1         22           0         0         5         22         0         0         2         21           4         3         7         1         18         4         3         0         1         34           0         0         0         0         0         0         0         2         2         0         12         2         0         0         2         2         0         13           0         0         0         0         0         0         0         12         1         13         2         1         13         12         1         12         12         1         1
WWA 85 • 7-1           **         Player           **         Coley, Chase         r           **         Coley, Chase         r           **         Teschel, Kali         r           **         Teschel, Kali         r           **         Disterhoft, Ally         g           **         Jisterhoft, Ally         g           **         Totas         Gustafson, Megan           **         Obust, Tania         1           **         Stewart, Hannah         3           **         Buttenham, Christina         4           **         Mohns, Carly         3           **         Team         7         3*8           **         Totals         3*8         7*6           ***         100.0%         2nd: 9*18         3*8           ***         ***         0*0         3*8           ***         ***         0*0         0*0	FG-FGA 2-3 2-10 8-11 6-8 2-7 0-0 1-3 4-6 0-0 2-5 2-2 29-55 50.0% 37.5% 0.0%	3-Ptr FG-FGA 0-0 2-7 4-7 0-1 1-3 0-0 0-0 1-2 0-0 2-4 0-0 2-4 3rd: 9-16 3-8 2-3	FT-FTA 2-2 0-0 2-2 6-6 2-4 1-2 0-1 3-4 0-0 1-2 17-23 56.3% 66.7%	$\begin{array}{c c c c c c c c c c c c c c c c c c c $
WWA 85 • 7-1           # Player           4         Coley, Chase           15         Peschel, Kali           16         Transa           17         Kastanek, Alexa           18         Steank, Alexa           19         Till, Claire           10         Sustafson, Megan           11         Davis, Tania           13         Buttenham, Christina           4         Mohns, Carly           Team         Totals           87*%         2: 2: 00.0%           97*%         2: 3: 5*.38           #         Player           1         Lauren Moses	FG-FGA           2-3           2-10           8-11           6-8           2-7           0-0           1-3           4-6           0-0           2-5           2-9-55           37.5%           37.5%           37.5%           37.5%           50.0%           Total           FG-FGA           5-7	3-Ptr FG-FGA 0-0 2-7 4-7 0-1 1-3 0-0 0-0 1-2 0-0 2-4 0-0 10-24 3rd: 9-16 3-2-3 3-Ptr FG-FGA 0-0	FT-FTA 2-2 0-0 2-2 6-6 2-4 1-2 0-1 3-4 0-0 1-2 17-23 55.3% 66.7% FT-FTA 1-5	$ \begin{array}{c c c c c c c c c c c c c c c c c c c $
Bayer         Player           4         Coley, Chase         r           5         Peschel, Kali         r           11         Kastanek, Alexa         g           2         Disterhoft, Ally         g           3         Till, Claire         g           0         Gustafson, Megan         g           1         Davis, Tania         g           1         Stewart, Hannah         g           13         Stewart, Hannah         g           14         Mohns, Carly         Team           Totals         Team         3-8           17***         10.00%         2nd: 9-18           9*****         10.00%         2nd: 9-18           9***********         10.00%         2nd: 9-18           9************************************	FG-FGA           2-3           2-10           8-11           6-8           2-7           0-0           1-3           4-6           0-0           2-5           2-2           29-55           50.0%           37.5%           0.0%           Total           FG-FGA           5-FG           3-7	3-Ptr FG-FGA 0-0 2-7 4-7 0-1 1-3 0-0 0-0 10-24 3-8 2-3 3-Ptr FG-FGA 0-0 0-0 0-0	FT-FTA 2-2 0-0 2-2 6-6 2-4 1-2 0-1 3-4 0-0 0-0 1-2 17-23 55.3% 66.7% FT-FTA 1-5 0-0	$ \begin{array}{c c c c c c c c c c c c c c c c c c c $
a         Player           4         Coley, Chase         r           5         Peschel, Kali         r           15         Peschel, Kali         r           16         Kastanek, Alexa         g           17         Kastanek, Alexa         g           18         Isterhoft, Ally         g           19         Titli, Claire         g           10         Gustafson, Megan         1           1         Davis, Tania         1           13         Buttenham, Christina         4           Mohns, Carly         Team         3.8           Totals         3.6         1.6           15         Fride, 2.2         100.0%         2.0           16         Gustafson, Alexa         2.0         1.6           17         Totals         3.6         7.14         3.0 0%         0.0           17         Totals         3.8         7.14         3.0 0%         0.0         0.0           17         Jauren Moses         r         1.4         Jauren Moses         r         1.4	FG-FGA           2-3           2-10           8-11           6-8           2-7           0-0           1-3           4-6           0-0           2-5           2-9-55           50.0%           37.5%           0.0%           75.9%           Total           FG-FGA           5-7           3-7           9-18	3-Ptr FG-FGA 0-0 2-7 4-7 0-1 1-3 0-0 0-0 10-24 3-rd: 9-16 3-8 2-3 3-Ptr FG-FGA 0-0 0-0 0-0 0-0 0-2 10-24 10	FT-FTA 2-2 0-0 2-2 6-6 2-4 1-2 0-1 3-4 0-0 0-0 1-2 17-23 56.7% 66.7% FT-FTA 1-5 0-6-6	$ \begin{array}{c c c c c c c c c c c c c c c c c c c $
Bayer         Player           4         Coley, Chase         r           5         Peschel, Kali         r           14         Kastanek, Alexa         r           2         Disterhoft, Ally         r           32         Jisterhoft, Ally         r           33         Till, Claire         r           34         Gustafson, Megan         r           15         Davis, Tania         r           35         Stewart, Hannah         r           34         Mohns, Carly         r           Team         Totals         r           17         Stewart, 1000%         2mt: 9-18           917         Totals         -0           #         Mohns, Carly         -0           #         Team         -0           #         Tauren Moses         r           #         Sydney Umeri         r           1         Lauren Moses         r           14         Sydney Umeri         r           15         Breyana Mason         g	FG-FGA           2-3           2-10           8-11           6-8           2-7           0-0           1-3           4-6           0-0           2-3           2-3           2-55           37.5%           0.0%           37.5%           0.0%           37.5%           0.0%           37.5%           0.0%           37.5%           0.0%           37.5%           0.0%           37.5%           0.0%           37.5%           0.0%           37.5%           0.0%           37.5%           0.0%           37.5%           0.0%           37.5%           0.0%           37.5%           37.5%           37.5%           37.5%           37.5%           37.5%           37.5%           37.5%           37.5%           37.5%           37.5%           37.5%           <	3-Ptr FG-FGA 0-0 2-7 4-7 0-1 1-3 0-0 0-0 1-2 0-0 1-2 0-0 2-4 3-8 2-3 3-Ptr FG-FGA 0-0 0-0 2-4 0-0 10-24 3-7 0-1 2-7 0-1 1-3 0-0 1-2 0-0 1-2 0-0 1-2 0-0 1-2 0-0 1-2 0-0 1-2 0-0 1-2 0-0 1-2 0-0 1-2 0-0 1-2 0-0 1-2 0-0 1-2 0-0 1-2 0-0 1-2 0-0 1-2 0-0 1-2 0-0 1-2 0-0 1-2 0-0 1-2 1-3 0-0 1-2 1-3 1-3 0-0 1-2 1-3 1-3 1-2 1-3 1-2 1-2 1-2 1-3 1-2 1-2 1-2 1-3 1-2 1-2 1-2 1-2 1-2 1-2 1-2 1-2	FT-FTA 2-2 0-0 2-2 6-6 2-4 1-2 0-1 3-4 0-0 0-0 1-2 17-23 56.3% 37.5% 66.7% FT-FTA 1-5 0-0 6-6 2-2	$ \begin{array}{c c c c c c c c c c c c c c c c c c c $
av         Player           M         Coley, Chase         f           14         Coley, Chase         f           15         Peschel, Kali         f           16         Kastanek, Alexa         g           17         Ikastanek, Alexa         g           18         Isterhoft, Ally         g           19         Jennings, Whitney         g           10         Gustafson, Megan         1           11         Davis, Tarila         1           12         Buttenham, Christina         1           14         Mohns, Carly         1           15         Buttenham, Christina         1           16         Buttenham, Christina         1           17         Feas         200.0%         0           18         Buttenham, Christina         1         1           17         Totals         1         1         1           17         10.00.0%         0         0         0           vigginia         73< 5-3	FG-FGA           2-3           2-10           8-11           6-8           2-7           0-0           1-3           4-6           0-0           2-52           29-55           50.0%           Total           FG-FGA           5-7           9-18           3-6	3-Ptr FG-FGA 0-0 2-7 4-7 0-1 1-3 0-0 1-2 0-0 10-24 3rd: 9-16 3-8 2-3 3-Ptr FG-FGA 0-0 0-0 4-10 2-2 0-2	FT-FTA           2-2           0-0           2-26           6           2-4           1-2           0-0           1-2           17-23           56.3%           37.5%           66.7%           FT-FTA           1-5           0-0           6-6           2-2           0-0	$\begin{array}{c c c c c c c c c c c c c c c c c c c $
Bayer         4           4         Coley, Chase         r           5         Peschel, Kali         r           1         Kastanek, Alexa         g           2         Disterhoft, Ally         g           3         Till, Claire         g           0         Gustafson, Megan         1           1         Davis, Tania         1           13         Stewart, Hannah         3           14         Mohns, Carly         3-8           Totals	FG-FGA           2-3           2-10           8-11           6-8           2-7           0-0           1-3           4-6           0-0           2-55           50.0%           37.5%           0           FG-FGA           5-7           3-7           9-18           3-6           6-11	3-Ptr FG-FGA 0-0 2-7 4-7 0-1 1-3 0-0 1-3 0-0 2-4 0-0 2-4 0-0 10-24 3-8 2-3 3-Ptr FG-FGA 0-0 0-0 0-0 10-24 0-1 1-3 0-0 10-24 10-24 0-0 0-0 10-24 0-0 0-0 10-24 0-0 0-0 10-24 0-0 0-0 10-24 0-0 0-0 10-24 0-0 0-0 10-24 0-0 0-0 10-24 0-0 10-24 0-0 10-24 0-0 0-0 10-24 0-0 0-0 0-0 0-0 10-24 0-0 0-0 0-0 0-0 0-0 0-0 0-0 0-	FT-FTA 2-2 0-0 2-2 2-4 1-2 2-4 1-2 1-2 1-2 17-23 55.3% 66.7% FT-FTA 1-5 0-0 6-6 2-2 2 0-0 0-0	$ \begin{array}{c c c c c c c c c c c c c c c c c c c $
Bayer           4         Coley, Chase         r           5         Peschel, Kali         r           14         Coley, Chase         r           25         Peschel, Kali         r           15         Isstanck, Alexa         r           20         Disterhoft, Ally         r           20         Disterhoft, Ally         r           3         Till, Claire         r           0         Gustafson, Megan         1           1         Davis, Tania         1           1         Stewart, Hannah         1           3         Buttenham, Christina         4           Mohns, Carly         Team         7           Totals         14         76 %: 7.14         200 %         245           Fr %: 22         200 0%         0         6           /irginia 73 • 5-3         8         7         6           #         Player         1         1         1           14         Sudney Umeri         r         4         5           4         Sydney Umeri         r         1         1           5         Breyana Mason         6         6      <	FG-FGA           2-3           2-10           8-11           6-8           2-7           0-0           1-3           4-6           0-0           2-5           2-72           29-55           37.5%           37.5%           37.5%           37.5%           37.5%           37.5%           6.0%           10           FG-FGA           57.7%           9-18           3-6           6-11           0-1           2-5	3-Ptr FG-FGA 0-0 2-7 4-7 0-1 1-3 0-0 1-2 0-0 10-24 0-0 10-24 3-9 2-3 3-Ptr FG-FGA 0-0 0-0 0-0 4-10 0-0 2-2 0-0 0-0 2-2 0-0 0-0 2-2 4 0-0 0-0 2-2 7 1-3 1-3 1-3 1-3 1-3 1-3 1-2 2-3 1-2 1-2 1-2 1-2 1-2 1-2 1-2 1-2 1-2 1-2	FT-FTA           2-2         0-0           2-2         0-0           2-2         0-0           2-2         0-0           1-2         1-3           -4         1-2           17-723         56.3%           56.3%         66.7%           FT-FTA         1-5           0-0         6-6           2-2         0-0           0-0         0-0	$\begin{array}{c c c c c c c c c c c c c c c c c c c $
WWA 85 • 7-1           # Player           4         Coley, Chase         f           15         Peschel, Kali         f           14         Kastanek, Alexa         g           12         Disterhoft, Ally         g           13         Till, Claire         g           14         Davis, Tania         1           15         Exemany, Hannah         1           16         Buttenham, Christina         4           4         Mohns, Carly         g           17         Totals         2nd: 9-18           187.6%         25.00%         3-6           197.6%         25.00%         6-8           197.6%         25.3         9           11         Lauren Moses         f           11         Lauren Moses         f           12         Jaren Mason         g           12         Lauren Moses         f           14         Mikayla Venson         g           19         Fauren Maoloph         3           10         Jixyar Brown         3           12         Mone Jones         f	FG-FGA           2-3           2-10           8-11           6-8           2-7           0-0           1-3           4-6           0-0           2-55           50.0%           37.5%           0           FG-FGA           5-7           3-7           9-18           3-6           6-11	3-Ptr FG-FGA 0-0 2-7 4-7 0-1 1-3 0-0 1-3 0-0 2-4 0-0 2-4 0-0 10-24 3-8 2-3 3-Ptr FG-FGA 0-0 0-0 0-0 10-24 0-1 1-3 0-0 10-24 10-24 0-0 0-0 10-24 0-0 0-0 10-24 0-0 0-0 10-24 0-0 0-0 10-24 0-0 0-0 10-24 0-0 0-0 10-24 0-0 0-0 10-24 0-0 10-24 0-0 10-24 0-0 0-0 10-24 0-0 0-0 0-0 0-0 10-24 0-0 0-0 0-0 0-0 0-0 0-0 0-0 0-	FT-FTA 2-2 0-0 2-2 2-4 1-2 2-4 1-2 2-4 1-2 1-3-4 0-0 0-0 1-2 17-23 35.3% 66.7% FT-FTA 1-5 0-0 6-6 2-2 20-00 0-0 0-0 0-00 0-00 0-0	$ \begin{array}{c c c c c c c c c c c c c c c c c c c $
ay         Player           4         Coley, Chase         r           5         Peschel, Kali         r           14         Coley, Chase         r           25         Peschel, Kali         r           20         Disterhoft, Ally         g           20         Sisterhoft, Ally         g           21         Jisterhoft, Ally         g           23         Till, Claire         g           3         Till, Claire         g           3         Suttenham, Christina         1           4         Mohns, Carly         3           7         Totals         3         3           15         7         3         5           4         Frier         2         100.0%         3           9         Filly         Lauren Moses         6           9         Fayner         1         Sudrey Umeri         1           14         Sudrey Umeri         1         1         Sudrey Umeri           15         Kaya Boxon         9         1         3           9         Faith Randolph         9         3           9         Jaliyah Huland El	FG-FGA           2-3           2-10           8-11           6-8           2-7           0-0           1-3           4-6           0-0           2-5           2-72           29-55           50.0%           37.5%           0.0%           Total           FG-FGA           5-7           3-7           9-18           3-6           6-11           0-1           2-5           1-3	3-Ptr FG-FGA 0-0 2-7 4-7 0-1 1-3 0-0 0-1 1-2 0-0 1-2 2-3 3-ftr FG-FGA 0-0 0-2 -4 0-0 1-2 2-4 3-7 1-3 3-ft 1-3 3-ft 1-3 3-ft 1-3 3-ft 1-3 3-ft 1-3 3-ft 1-3 3-ft 1-3 3-ft 1-3 3-ft 1-3 3-ft 1-3 3-ft 1-3 3-ft 1-3 1-2 1-3 1-2 1-3 1-2 1-3 1-2 1-3 1-2 1-3 1-2 1-3 1-2 1-3 1-2 1-3 1-2 1-2 1-3 1-2 1-3 1-2 1-3 1-2 1-2 1-3 1-2 1-2 1-3 1-2 1-3 1-2 1-2 1-3 1-2 1-2 1-3 1-2 1-2 1-3 1-3 1-2 1-2 1-3 1-2 1-2 1-2 1-3 1-2 1-2 1-2 1-2 1-2 1-2 1-2 1-2	FT-FTA           2-2           0-0           2-2           6-6           1-2           3-4           0-0           1-2           17-23           56.3%           6-66           6-6           6-6           6-7%           FT-FTA           0-0           0-0           0-0           0-0           0-0           0-0           0-0           0-0           0-0           0-0           0-0           0-0	$\begin{array}{c c c c c c c c c c c c c c c c c c c $
av         Player           4         Coley, Chase         r           5         Peschel, Kali         r           11         Kastanek, Alexa         r           22         Disterhoft, Ally         g           23         Till, Claire         g           24         Disterhoft, Ally         g           25         Jennings, Whitney         g           26         Gustafson, Megan         1           10         Gustafson, Megan         1           26         Gustafson, Megan         1           35         Buttenham, Christina         1           4         Mohns, Carly         Team         7           7         Team         7         5           7         Team         7         5           7         Totals         2         1           18<-FG % 7.14	FG-FGA           2-3           2-10           8-11           6-8           2-70           0-13           4-6           0-2-2           29-55           50.0%           37.5%           57.7%           9-18           3-6           0-1           2-5           1-3           29-58	3-Ptr FG-FGA 0-0 2-7 4-7 4-7 0-1 1-3 0-0 0-0 2-4 2-3 3-etr FG-FGA 0-0 0-0 3-etr FG-FGA 0-0 0-2 2-2 3-Ptr FG-FGA 0-0 0-0 2-2 2-3 2-3 2-3 2-7 2-7 2-7 2-7 2-7 2-7 2-7 2-7 2-7 2-7	FT-FTA           2-2           0-0           2-2           6-6           1-2           3-4           0-0           1-2           17-233           35-3%           26-7%           6-6           2-2           6-6           2-2           0-0           0-12           17-233           35-3%           6-6           0-0	$\begin{array}{c c c c c c c c c c c c c c c c c c c $
Bayer         Player           4         Coley, Chase         r           5         Peschel, Kali         r           1         Kastanek, Alexa         g           2         Disterhoft, Ally         g           3         Till, Claire         g           0         Gustafson, Megan         g           1         Davis, Tania         g           1         Stewart, Hannah         g           3         Stewart, Hannah         g           1         Stewart, Janaa         g           1         Stewart, Janaa         g           1         Stewart, Janaa         g           14         Mohns, Carly         g           Team         Totals         g           14         Jare Moss         g           9         Fait Randolph         g           9         Faith Randolph         g           9         Faith Randolph         g           9         Jiyah Huland El         Mone Jones           16         Team         Totals	FG-FGA           2-3           2-10           8-11           6-8           2-7           0-0           2-5           2-2           29-55           5-7           3-6           6-11           0-1           2-5           1-3           29-58           35,00%           30,00%	3-Ptr FG-FGA 0-0 2-7 0-1 1-3 0-0 0-0 0-0 1-2 2-3 3-Ptr 1-3 0-0 0-0 1-2 2-3 3-1 1-3 3-3 1-2 2-3 3-1 1-2 2-3 3-1 1-2 2-3 3-1 1-2 2-3 3-1 1-2 2-3 3-1 1-2 2-3 3-1 1-2 2-3 3-1 1-2 2-3 3-1 1-2 2-3 3-1 1-2 1-2 1-2 1-2 1-2 1-2 1-2 1	FT-FTA           2-2           0-0           2-2           6-6           2-2           6-7           17-23           3-4           0-0           17-23           51.3%           66.7%           66.7%           67.7%           66.7%           9-13           28-4%           9-13           29-4%           9-13	$\begin{array}{c c c c c c c c c c c c c c c c c c c $
Bayer         Player           14         Coley, Chase         r           15         Peschel, Kali         r           16         Stastanek, Alexa         r           17         Kastanek, Alexa         r           18         Josterhoft, Ally         g           19         Disterhoft, Ally         g           10         Gustafson, Megan         1           10         Gustafson, Megan         1           10         Gustafson, Megan         1           11         Davis, Tania         1           12         Stewart, Hannah         1           13         Stewart, Hannah         1           14         Mohns, Carly         Team           Totals         1         1           18         Fri %: 22 100.0%         2nd: 9-18           19         Fri %: 22 100.0%         2nd: 9-18           10         Mikayla Venson         9           12         Breyana Mason         9           13         Aliyah Huland El         10           10         Jikaya Brown         12           12         Hore Jones         1           14         Feistie 144 <td< td=""><td>FG-FGA           2-3           2-10           8-11           6-8           2-7           0-0           2-5           2-2           29-55           53.8%</td><td>3-Ptr FG-FGA 0-0 2-7 0-1 1-3 0-0 0-0 0-0 2-4 0-0 10-24 0-0 10-24 3-8 2-3 3-Ptr FG-FGA 0-0 0-0 0-0 0-0 0-0 0-0 0-0 0-</td><td>FT-FTA           2-2           0-0           2-2           6-6           2-4           1-2           1-3-4           0-0           1-2           17-233           55.3%           66.7%           FT-FTA           1-5           0-0           0-6           2-2           0-6           2-2           0-0           0-0           0-0           9-13           29.4%</td><td><math display="block"> \begin{array}{c c c c c c c c c c c c c c c c c c c </math></td></td<>	FG-FGA           2-3           2-10           8-11           6-8           2-7           0-0           2-5           2-2           29-55           53.8%	3-Ptr FG-FGA 0-0 2-7 0-1 1-3 0-0 0-0 0-0 2-4 0-0 10-24 0-0 10-24 3-8 2-3 3-Ptr FG-FGA 0-0 0-0 0-0 0-0 0-0 0-0 0-0 0-	FT-FTA           2-2           0-0           2-2           6-6           2-4           1-2           1-3-4           0-0           1-2           17-233           55.3%           66.7%           FT-FTA           1-5           0-0           0-6           2-2           0-6           2-2           0-0           0-0           0-0           9-13           29.4%	$ \begin{array}{c c c c c c c c c c c c c c c c c c c $
Bayer         Player           Main         Coley, Chase         f           14         Coley, Chase         f           15         Peschel, Kali         f           16         Steaner, Alexa         g           17         Ikastanek, Alexa         g           18         Isterhoft, Ally         g           19         Steknark, Alexa         g           10         Gustafson, Megan         1           10         Gustafson, Megan         1           11         Davis, Tania         1           12         Stewart, Hannah         1           13         Buttenham, Christina         1           14         Mohns, Carly         1         1           Team         Totals         1         1           15         Fedwart, Hannah         1         1           16         Mohns, Carly         1         1           17         Totals         2         1         1           17         Totals         1         1         1           11         Lauren Moses         r         1         1           12         Aliyah Huland El         1         1	FG-FGA 2-30 8-11 6-8 2-70 8-11 6-8 2-7 2-2 29-55 500% 0.0% 73% 0.0% 73% 0.0% 73% 73% 0.0% 73% 73% 0.0% 73% 73% 73% 73% 73% 73% 73% 73% 73% 73	3-Ptr FG-FGA 0-0 2-7 0-1 1-3 0-0 0-0 2-4 0-0 10-24 0-0 2-3 3-Ptr FG-FGA 0-0 0-2 -2-4 0-0 2-3 3-Ptr FG-FGA 0-0 0-2 -2-4 0-0 0-0 0-2-4 0-0 0-0 0-2-4 0-0 0-0 0-2-4 0-0 0-0 0-2-4 0-0 0-0 0-2-4 0-0 0-0 0-0 0-2-4 0-0 0-0 0-2-4 0-0 0-0 0-0 0-2-4 0-0 0-0 0-0 0-0 0-0 0-0 0-0 0	FT-FTA           2-2           0-0           2-2           6-6           2-2           6-7           17-23           3-4           0-0           17-23           51.3%           66.7%           66.7%           67.7%           66.7%           9-13           28-4%           9-13           29-4%           9-13	$\begin{array}{c c c c c c c c c c c c c c c c c c c $
Bayer         9           34         Coley, Chase         r           35         Peschel, Kali         r           36         Coley, Chase         r           37         Kastanek, Alexa         g           32         Disterhoft, Ally         g           33         Till, Claire         g           33         Till, Claire         g           33         Till, Claire         g           34         Gustafson, Megan         g           35         Stewart, Hannah         g           34         Mohns, Carly         Team           Totals         Fr         s: 2: 000.%         2nd: 9-18           97         Fr         2: 000.%         2nd: 9-18           97         Fr         2: 000.%         2nd: 9-18           97         Fr         2: 000.%         2nd: 9-18           98         Player         21         Lauren Moses         f           91         Mikayla Venson         g         g           92         Faith Randolph         9         9           93         Faith Randolph         9         9           92         Alityah Huland El         9	FG-FGA 2-30 8-11 6-8 2-70 8-11 6-8 2-7 2-2 29-55 500% 0.0% 73% 0.0% 73% 0.0% 73% 73% 0.0% 73% 73% 0.0% 73% 73% 73% 73% 73% 73% 73% 73% 73% 73	3-Ptr FG-FGA 0-0 2-7 0-1 1-3 0-0 0-0 2-4 0-0 10-24 0-0 2-3 3-Ptr FG-FGA 0-0 0-2 -2-4 0-0 2-3 3-Ptr FG-FGA 0-0 0-2 -2-4 0-0 0-0 0-2-4 0-0 0-0 0-2-4 0-0 0-0 0-2-4 0-0 0-0 0-2-4 0-0 0-0 0-2-4 0-0 0-0 0-0 0-2-4 0-0 0-0 0-2-4 0-0 0-0 0-0 0-2-4 0-0 0-0 0-0 0-0 0-0 0-0 0-0 0	FT-FTA           2-2           0-0           2-2           6-6           2-2           6-7           17-23           3-4           0-0           17-23           51.3%           66.7%           66.7%           67.7%           66.7%           9-13           28-4%           9-13           29-4%           9-13	$\begin{array}{c c c c c c c c c c c c c c c c c c c $
az         Player           34         Coley, Chase         r           35         Coley, Chase         r           36         Coley, Chase         r           37         Kastanek, Alexa         r           30         Ili, Claire         r           30         Jennings, Whitney         g           31         Ili, Claire         r           32         Stewart, Hannah         a           34         Mohns, Carly         ream           Totals         Jerreits         3.60,0%         2nd: 9.13,36           347.6%         3.2,36,00%         2nd: 9.13,36         3.6           347.6%         3.2,36,00%         2nd: 9.13,36         3.6           347.6%         3.6         3.6         7.6         3.6           347.6%         3.6         3.6         6.0         9.0           347.6%         3.6         5.3         3.6         7.13         3.6           32         Lauren Moses         r         r         1.6         1.6         3.6           32         Aluyah Huland El         3.6         7.13         3.7         1.7.13         3.7         1.7.13         3.7         1.7.13<	FG-FGA 2-30 8-11 6-8 2-70 8-11 6-8 2-7 2-2 2-2 2-2 2-2 2-2 2-2 2-2 2-2 2-2	3-Ptr FG-FGA 0-0 2-7 0-1 1-3 0-0 0-0 2-4 0-0 10-24 0-0 2-3 3-Ptr FG-FGA 0-0 0-2 -2-4 0-0 2-3 3-Ptr FG-FGA 0-0 0-2 -2-4 0-0 0-0 0-2-4 0-0 0-0 0-2-4 0-0 0-0 0-2-4 0-0 0-0 0-2-4 0-0 0-0 0-2-4 0-0 0-0 0-0 0-2-4 0-0 0-0 0-2-4 0-0 0-0 0-0 0-2-4 0-0 0-0 0-0 0-0 0-0 0-0 0-0 0	FT-FTA           2-2           0-0           2-2           6-6           2-2           6-7           17-23           3-4           0-0           17-23           51.3%           66.7%           66.7%           67.7%           66.7%           9-13           28-4%           9-13           29-4%           9-13	$\begin{array}{c c c c c c c c c c c c c c c c c c c $
Bayer         Player           34         Coley, Chase         r           35         Player         r           36         Coley, Chase         r           37         Kastanek, Alexa         g           32         Disterhoft, Ally         g           33         Till, Claire         g           33         Till, Claire         g           33         Till, Claire         g           33         Wohns, Carly         g           316         Mohns, Carly         g           387         93.5         60.0%           717         100.0%         2nd: 9-18           316         94.7         3-8           717         21.00.0%         2nd: 9-18           12         Lauren Moses         r           12         Baren Mason         g           23         Mone Jones         7-13           12         Eaven Mason         g           24         Mone Sone         7-3           25         7-14         3-7           26         7-18         2-10.0%         3-6           21         Lauren Moses         r         7-13 <tr< td=""><td>FG-FGA 2-30 8-11 6-8 2-70 8-11 6-8 2-7 0-0 1-3 4-6 0-0 2-5 2-2 2-2 29-55 5-7 3-7 3-7 9-7 3-7 3-7 5-7 3-7 3-7 5-7 3-7 3-7 9-7 9-7 0-0 1-3 3-70 0-0 1-3 3-70 0-0 1-3 3-70 0-0 1-3 3-70 0-0 2-5 2-2 2-2 10 8-11 0-0 2-5 2-2 2-2 2-2 10 8-11 1-3 2-2 2-2 2-2 10 8-11 1-3 2-2 2-2 2-2 2-2 2-2 2-2 2-2 2-2 2-2 2</td><td>3-Ptr FG-FGA 0-0 2-7 0-1 1-3 0-0 0-0 2-4 0-0 10-24 0-0 2-3 3-Ptr FG-FGA 0-0 0-2 -2-4 0-0 2-3 3-Ptr FG-FGA 0-0 0-2 -2-4 0-0 0-0 0-2-4 0-0 0-0 0-2-4 0-0 0-0 0-2-4 0-0 0-0 0-2-4 0-0 0-0 0-2-4 0-0 0-0 0-0 0-2-4 0-0 0-0 0-2-4 0-0 0-0 0-0 0-2-4 0-0 0-0 0-0 0-0 0-0 0-0 0-0 0</td><td>FT-FTA           2-2           0-0           2-2           6-6           2-2           6-7           17-23           3-4           0-0           17-23           51.3%           66.7%           66.7%           67.7%           66.7%           9-13           28-4%           9-13           29-4%           9-13</td><td><math display="block">\begin{array}{c c c c c c c c c c c c c c c c c c c </math></td></tr<>	FG-FGA 2-30 8-11 6-8 2-70 8-11 6-8 2-7 0-0 1-3 4-6 0-0 2-5 2-2 2-2 29-55 5-7 3-7 3-7 9-7 3-7 3-7 5-7 3-7 3-7 5-7 3-7 3-7 9-7 9-7 0-0 1-3 3-70 0-0 1-3 3-70 0-0 1-3 3-70 0-0 1-3 3-70 0-0 2-5 2-2 2-2 10 8-11 0-0 2-5 2-2 2-2 2-2 10 8-11 1-3 2-2 2-2 2-2 10 8-11 1-3 2-2 2-2 2-2 2-2 2-2 2-2 2-2 2-2 2-2 2	3-Ptr FG-FGA 0-0 2-7 0-1 1-3 0-0 0-0 2-4 0-0 10-24 0-0 2-3 3-Ptr FG-FGA 0-0 0-2 -2-4 0-0 2-3 3-Ptr FG-FGA 0-0 0-2 -2-4 0-0 0-0 0-2-4 0-0 0-0 0-2-4 0-0 0-0 0-2-4 0-0 0-0 0-2-4 0-0 0-0 0-2-4 0-0 0-0 0-0 0-2-4 0-0 0-0 0-2-4 0-0 0-0 0-0 0-2-4 0-0 0-0 0-0 0-0 0-0 0-0 0-0 0	FT-FTA           2-2           0-0           2-2           6-6           2-2           6-7           17-23           3-4           0-0           17-23           51.3%           66.7%           66.7%           67.7%           66.7%           9-13           28-4%           9-13           29-4%           9-13	$\begin{array}{c c c c c c c c c c c c c c c c c c c $
Bayer         Player           14         Coley, Chase         r           15         Peschel, Kali         r           16         Stastanek, Alexa         g           17         Kastanek, Alexa         g           18         Josterhoft, Ally         g           19         Disterhoft, Ally         g           10         Sustanek, Alexa         g           11         Davis, Tania         1           12         Stewart, Hannah         1           13         Buttenham, Christina         14           14         Mohns, Carly         2nd:           15         Team         7         16           16         Sydrey Umeri         16         34           17         Styra Brown         19         16           12         Breyana Mason         10         10           12         Breyana Mason         10         35           18         Fd*         34         36           19         Totals         30         30         30           14         Sydrey Umeri         15         30         30           12         Breyana Mason         10	FG-FGA 2-3 2-10 8-11 6-8 2-7 0-0 1-3 4-6 0-0 2-5 2-2 2-2 29-55 5-7 3-7 7 3-7 7 3-7 9-18 3-6 6-11 0-1 2-5 2-2 2-2 2-2 2-2 2-2 2-2 2-2 2-5 5-5 2-2 2-2	3-Ptr FG-FGA 0-0 2-7 0-1 1-3 0-0 0-0 2-4 0-0 10-24 0-0 2-3 3-Ptr FG-FGA 0-0 0-2 -2-4 0-0 2-3 3-Ptr FG-FGA 0-0 0-2 -2-4 0-0 0-0 0-2-4 0-0 0-0 0-2-4 0-0 0-0 0-2-4 0-0 0-0 0-2-4 0-0 0-0 0-2-4 0-0 0-0 0-0 0-2-4 0-0 0-0 0-2-4 0-0 0-0 0-0 0-2-4 0-0 0-0 0-0 0-0 0-0 0-0 0-0 0	FT-FTA           2-2           0-0           2-2           6-6           2-2           6-7           17-23           3-4           0-0           17-23           51.3%           66.7%           66.7%           67.7%           66.7%           9-13           28-4%           9-13           29-4%           9-13	$\begin{array}{c c c c c c c c c c c c c c c c c c c $
Bayer         Player           14         Coley, Chase         r           15         Peschel, Kali         r           16         Stastanek, Alexa         g           17         Kastanek, Alexa         g           18         Josenings, Whitney         g           19         Disterhoft, Ally         g           10         Gustafson, Megan         g           11         Davis, Tania         g           12         Stewart, Hannah         g           13         Buttenham, Christina         g           14         Mohns, Carly         g           17         Team         Totals           18*         TG*8: 7.54         00.0%         g           19*         Team         Totals         14           14         Nohns, Carly         g         14           15*         TG*8: 7.54         00.0%         g           16*         Sydney Umeri         f         14           16         Sydney Umeri         g         16           16         Totals         36         36         36           17         Totals         36         36         36	FG-FGA           2-3           2-10           8-11           6-8           2-7           8-11           6-8           2-7           2-10           8-11           3-5           5.7%           0.7% <td>3-Ptr FG-FGA 0-0 2-7 0-1 1-3 0-0 1-2 0-0 10-24 0-0 10-24 0-0 10-24 0-0 3-Ptr FG-FGA 0-0 0-0 4-10 2-2 3-Ptr FG-FGA 0-0 0-0 10-24 10-2 3-Ptr FG-FGA 0-0 0-0 10-2 3-Ptr FG-FGA 0-0 0-0 10-2 3-Ptr FG-FGA 0-0 0-0 10-2 3-Ptr FG-FGA 0-0 0-0 10-2 3-Ptr FG-FGA 0-0 0-0 10-2 3-Ptr FG-FGA 0-0 0-0 10-2 3-Ptr FG-FGA 0-0 0-0 10-2 3-Ptr FG-FGA 0-0 0-0 10-2 3-Ptr FG-FGA 0-0 0-0 5-2 3-Ptr FG-FGA 0-0 0-0 5-2 3-Ptr FG-FGA 0-0 0-0 5-2 3-Ptr FG-FGA 0-0 0-0 5-2 3-Ptr FG-FGA 0-0 0-0 5-2 3-Ptr FG-FGA 0-0 0-0 5-2 5-2 5-2 5-2 5-2 5-2 5-2 5-2</td> <td>FT-FTA           2-2           0-0           2-2           6-6           2-2           6-7           17-23           3-4           0-0           17-23           51.3%           66.7%           66.7%           67.7%           66.7%           9-13           28-4%           9-13           29-4%           9-13</td> <td>Rebounds         Off Def Tot         PF         TP         A         TO         Bit         Sti         Min           1         4         5         3         6         2         1         0         28           1         6         7         3         6         3         4         1         27           0         0         5         22         0         0         221         4         3         7         1         18         4         3         0         14         1         27           4         3         7         1         18         4         3         0         14         1         2         2         2         1         2         0         0         1         2         2         2         1         1         1         2         1         0         1         1         2         0         1</td>	3-Ptr FG-FGA 0-0 2-7 0-1 1-3 0-0 1-2 0-0 10-24 0-0 10-24 0-0 10-24 0-0 3-Ptr FG-FGA 0-0 0-0 4-10 2-2 3-Ptr FG-FGA 0-0 0-0 10-24 10-2 3-Ptr FG-FGA 0-0 0-0 10-2 3-Ptr FG-FGA 0-0 0-0 10-2 3-Ptr FG-FGA 0-0 0-0 10-2 3-Ptr FG-FGA 0-0 0-0 10-2 3-Ptr FG-FGA 0-0 0-0 10-2 3-Ptr FG-FGA 0-0 0-0 10-2 3-Ptr FG-FGA 0-0 0-0 10-2 3-Ptr FG-FGA 0-0 0-0 10-2 3-Ptr FG-FGA 0-0 0-0 5-2 3-Ptr FG-FGA 0-0 0-0 5-2 3-Ptr FG-FGA 0-0 0-0 5-2 3-Ptr FG-FGA 0-0 0-0 5-2 3-Ptr FG-FGA 0-0 0-0 5-2 3-Ptr FG-FGA 0-0 0-0 5-2 5-2 5-2 5-2 5-2 5-2 5-2 5-2	FT-FTA           2-2           0-0           2-2           6-6           2-2           6-7           17-23           3-4           0-0           17-23           51.3%           66.7%           66.7%           67.7%           66.7%           9-13           28-4%           9-13           29-4%           9-13	Rebounds         Off Def Tot         PF         TP         A         TO         Bit         Sti         Min           1         4         5         3         6         2         1         0         28           1         6         7         3         6         3         4         1         27           0         0         5         22         0         0         221         4         3         7         1         18         4         3         0         14         1         27           4         3         7         1         18         4         3         0         14         1         2         2         2         1         2         0         0         1         2         2         2         1         1         1         2         1         0         1         1         2         0         1
Bayer         Player           34         Coley, Chase         r           55         Peschel, Kali         r           54         Coley, Chase         r           55         Peschel, Kali         r           52         Deschel, Kali         r           52         Disterhoft, Ally         g           53         Jennings, Whitney         g           53         Jennings, Whitney         g           53         Till, Claire         10           50         Gustafson, Megan         10           51         Stewart, Hannah         23         Stewart, Hannah           23         Stewart, Hannah         38         71%           54         Mohns, Carly         Team         71           Totals         14         -16 %: 7.16         3.60 %           14         -16 %: 7.14         90.0%         2nd: 91           12         Lauren Moses         71         32           12         Bareyan Mason         92         28         36           12         Breyana Mason         92         313'6'8'2'''''''''''''''''''''''''''''''''	FG-FGA 2-30 8-11 6-8 2-70 8-11 6-8 2-7 2-2 29-55 50% 7.75% 7	3-Ptr FG-FGA 0-0 2-7 0-1 1-3 0-0 0-0 2-4 0-0 2-4 0-0 2-3 3rd: 9-16 2-3 3rd: 9-16 2-3 3rd: 9-16 2-3 3rd: 9-16 2-3 3rd: 9-16 0-0 0-0 2-4 0-0 2-4 0-0 0-2-4 0-0 0-2-4 0-0 2-3 3rd: 9-16 2-3 3rd: 9-16 0-24 0-2 0-2 2-3 3rd: 9-16 0-24 0-2 2-3 3rd: 9-16 0-2 2-3 3rd: 9-16 0-2 0-2 2-3 3rd: 9-16 0-2 0-2 2-3 3rd: 9-16 0-2 0-2 2-3 3rd: 9-16 0-2 0-2 2-3 3rd: 9-16 0-2 0-2 2-3 3rd: 9-16 0-2 0-2 0-2 2-3 3rd: 9-16 0-2 0-2 0-2 0-2 0-2 2-3 3rd: 9-16 0-2 0-0 0-2 2-3 3rd: 9-16 0-2 0-0 0-2 2-3 3rd: 9-16 0-2 0-0 0-2 2-3 3rd: 9-16 0-2 0-0 0-2 2-3 3rd: 9-16 0-2 0-0 0-2 2-3 3rd: 9-16 0-2 0-0 0-0 0-2 0-2 0-2 0-0 0-0 0-2 2-3 3rd: 9-16 0-2 0-0 0-0 0-0 0-0 0-0 0-0 0-0 0-2 2-3 3rd: 9-16 3 3rd: 9-16 3 3 3rd: 9-16 3 3rd: 9-16 3 3rd: 9-16 3 3rd: 9-16 3 3 3rd: 9-16 3 3 3rd: 9-16 3 3 3 3rd: 9-16 3 3 3 3rd: 9-16 3 3 3 3rd: 9-16 3 3 3 3 3rd: 9-16 3 3 3 3 3 3 3 3 3 3 3 3 3 3 3 3 3 3 3	FT-FTA           2-2           0-0           2-2           6-6           0-1           3-4           1-7-23           17-23           66.7%           66.7%           66.7%           9-13           9-13           9-13           0.0%           0.0%           0.0%	Rebounds         Off Def Tot PF         TP         A TO BIK Stl         Min           1         4         5         3         6         2         2         1         0         28           1         6         7         3         6         3         4         1         27           0         0         5         22         0         0         2         21           4         3         7         1         18         4         3         0         1           1         1         2         1         2         0         0         2         28           0         0         0         1         1         2         0         1
Bayer	FG-FGA           2-3           2-10           8-11           6-8           2-7           8-11           6-8           2-7           2-10           8-11           2-55           5.7           3.75%           0.75%	3-Ptr FG-FGA 0-0 2-7 0-1 1-3 0-0 1-2 2-4 0-0 10-24 0-0 10-24 0-0 10-24 0-0 10-24 0-0 10-24 0-0 10-24 0-0 10-24 0-0 10-2 2-4 0-0 10-2 2-4 0-0 10-2 2-4 0-0 10-2 2-4 0-0 10-2 2-4 0-0 10-2 2-4 0-0 10-2 2-4 0-0 10-2 2-4 0-0 10-2 2-4 0-0 0-0 10-2 2-4 0-0 0-0 10-2 2-4 0-0 0-0 10-2 2-4 0-0 0-0 10-2 2-4 0-0 0-0 10-2 2-4 0-0 0-0 0-0 10-2 2-4 0-0 0-0 0-0 0-0 0-0 0-0 0-0 0	FT-FTA           2-2           0-0           2-2           6-6           0-1           3-4           0-0           1-12           17-23           55.3%           55.3%           57.5%           66.7%           FT-FTA           10-0           66.7%           FT-FTA           0-0	$\begin{array}{c c c c c c c c c c c c c c c c c c c $
Bayer         Player           34         Coley, Chase         r           55         Peschel, Kali         r           54         Coley, Chase         r           55         Peschel, Kali         r           52         Deschel, Kali         r           52         Disterhoft, Ally         g           53         Jennings, Whitney         g           53         Jennings, Whitney         g           53         Till, Claire         10           50         Gustafson, Megan         10           51         Stewart, Hannah         23         Stewart, Hannah           23         Stewart, Hannah         38         71%           54         Mohns, Carly         Team         71           Totals         14         -16 %: 7.16         3.60 %           14         -16 %: 7.14         90.0%         2nd: 91           12         Lauren Moses         71         32           12         Bareyan Mason         92         28         36           12         Breyana Mason         92         313'6'8'2'''''''''''''''''''''''''''''''''	FG-FGA 2-30 8-11 6-8 2-70 8-11 6-8 2-7 2-2 29-55 50% 7.75% 7	3-Ptr FG-FGA 0-0 2-7 0-1 1-3 0-0 1-2 2-4 0-0 10-24 0-0 10-24 0-0 10-24 0-0 10-24 0-0 10-24 0-0 10-24 0-0 10-24 0-0 10-2 2-4 0-0 10-2 2-4 0-0 10-2 2-4 0-0 10-2 2-4 0-0 10-2 2-4 0-0 10-2 2-4 0-0 10-2 2-4 0-0 10-2 2-4 0-0 10-2 2-4 0-0 0-0 10-2 2-4 0-0 0-0 10-2 2-4 0-0 0-0 10-2 2-4 0-0 0-0 10-2 2-4 0-0 0-0 10-2 2-4 0-0 0-0 0-0 10-2 2-4 0-0 0-0 0-0 0-0 0-0 0-0 0-0 0	FT-FTA           2-2           0-0           2-2           6-6           0-1           3-4           1-7-23           17-23           66.7%           66.7%           66.7%           9-13           9-13           9-13           0.0%           0.0%           0.0%	Rebounds Off Def Tot $Pf$ TP         A         TO         Bit         Stl         Min.           1         4         5         3         6         2         2         1         0         28           1         6         7         3         6         3         4         1         27           0         0         5         22         0         0         221         4         3         7         1         18         4         3         0         14         1         2         2         28         0         0         0         0         0         0         22         28         0         0         0         0         0         0         22         28         0 <td< td=""></td<>





Official Basketball Box Score -- Game Totals -- Final Statistics Robert Morris vs IOWA 12/6/15 1 p.m. at Carver-Hawkeye Arena

[] []



## Officials: Barb Smith, Brian Hall, Doug Knight Technical fouls: Bradley-None. IOWA-None. Attendance: 4051 Fouled Out: #14 BU 0:09 4th quarter

 
 1st
 2nd
 3rd
 4th
 Total

 7
 14
 10
 22
 53

 17
 12
 17
 14
 60
 Score by periods

In Paint 22 24 Off T/O 8 18 Points BU IOWA Score tied - 0 times. Lead changed - 0 times.

Game 11

2nd Fast Chance Break 5 0 11 6

Bench 17 19

Last FG - BU 4th-00:16, IOWA 4th-03:57. Largest lead - BU None, IOWA by 18 3rd-03:04. BU led for 00:00. IOWA led for 37:32. Game was tied for 02:01.

Official Basketball Box Score -- Game Totals -- Final Statistics IOWA vs Iowa State 12-11-15 7:06 p.m. at Hilton Coliseum - Ames, Iowa

BASKETBAI

01 K	layer		Total	3-Ptr	FT-FTA	Rebour	ids _		TP	AI	го е			Min
01 K						Off Def	Tot	PF						
	astanek, Alexa	*	4-10	3-6	3-3	0 4	4	4	14	1	2	0	2	29
02 C	Disterhoft, Ally	*	8-18	1-3	9-12	3 5	8	1	26	3	1	3	4	39
	Coley, Chase	*	5-10	0-0	2-3	1 3	4	2	12	1	0	2	1	28
	ennings, Whitney eschel, Kali	*	0-7	0-2	2-2	0 2 2	2	3	2	3	4	0	2	30 15
	ill, Claire		0-0	0-0	0-0	0 0	0	0	0	0	0	0	0	2
	Sustafson, Megan		1-3	0-0	0-0	2 1	3	Ō	2	Ō	1	Ō	0	11
	Davis, Tania		2-4	0-1	0-0	0 2	2	3	4	1	0	0	0	16
	Suttenham, Christina		1-2	0-0	0-0	0 1	1	3	2	0	1	0	0	15
	Iohns, Carly		1-4	0-1	0-0	2 2 2 2	4	3	2	2	0	0	0	15
	eam otals		23-62	4-14	16-20	12 22		24	66	11 :	10	5	9 2	200
1st - F 3F		6-13 2-4 7-7	46.2% 50.0% 100.0%	3rd: 8-14 1-3 4-5	57.1% 33.3% 80.0%	4th: 4-1 1-6 3-6		.7% .7% .0%	Game:	23-6. 4-14 16-20	2 3/	.1% .6% .0%	Reb	adball iounds
		/-/	100.0%	4-5	80.0%	3-0	5 50	.0%		10-20	0 80	.0%		2
Iowa	a State 69 • 5-3		Total	3-Ptr		Rebour	nds							
## P	layer				FT-FTA	Off Def		PF	TP	A 1	го е	Blk S	Stl	Min
11 B	Buckley, Jadda	*	3-8	1-2	5-6	02	2	1	12	6	2	0	0	39
	ohnson, Seanna	*	7-12	0-1	8-9	4 6	10	3	22	5	5	1	0	38
15 B	Blaskowsky, Nicole	•	3-9	3-7	0-2	1 4	5	2	9	1	3	0	0	38
	starks, TeeTee ernstrom, Bryanna		0-2	0-1	0-0	0 2	2	1	0	0	2 0	0	0	14 13
	ourr, Emily		0-0	0-0	0-0	0 0	0	0	0	0	Ő	0	0	1
21 C	Carleton, Bridget		5-14	1-5	0-1	1 3	4	4	11	0	2	4	1	29
	licketts, Claire		0-0	0-0	0-0	0 0	0	1	0	0	0	0	0	1
	Burkhall, Meredith		5-7	0-0	3-5	4 4	8	2	13	0	0	1	2	27
	eam otals		24-55	5-16	16-23	13 28	6 41	17	69	13 :	15	9	3 2	200
		4-14	28.6%	3rd: 7-14	50.0%	4th: 8-1		.3%	Game:			-6%		adball
3F	G %: 5-12 41.7% 2nd: G %: 1-2 50.0% T %: 3-4 75.0%	4-14 1-6 5-7	28.0% 16.7% 71.4%	3rd: 7-14 1-3 3-4	33.3% 75.0%	401: 6-1 2-5 5-8	: 40	.3% .0% .5%	Game:	24-5 5-16 16-2	31	.0% .3% .6%	Reb	ounds
	ls: Bob Trammell, Jesse D													3,1
Techni	cal fouls: IOWA-None. Io			,				-					-	•
AP Rar	ance: 11373 nking: Iowa #23								a	11	le	1		
ouled	Out: UI #25 Peschel @ 0	):55.8						_			-		<u>`</u>	
	by periods		2nd 3rd		Total	Deie	•	In	Off		nd	Fast Brea		
IOWA		12 14	21 21 14 18		66 69	Poin IOW	ts A	Paint 34	T/O 9		7	6		ench 10
Iowa S	State		11 10	1201		ISU		28	12		12	0		24
Offic	ial Basketball Box	Scor	e Gai	me Tota	als Fi	nal Sta	tisti	ics						
Drak	ial Basketball Box e vs IOWA 2/15 5 p.m. at Car					nal Sta	tisti	ics						
Offic Drak L2/2	e vs IOWA		Hawkey	ye Arer				ics						
Offic Drak L2/2 Drak	e vs IOWA 2/15 5 p.m. at Car xe 76 ● 7-4		Hawkey Total	y <b>e Arer</b> 3-Ptr	ia	Rebou	nds	1	тр	•	10	BIL	5+1	Min
Offic Drak 12/2 Drak ## P	e vs IOWA 2/15 5 p.m. at Car ce 76 • 7-4 layer	ver-	Total FG-FGA	3-Ptr	FT-FTA	Rebou Off Def	nds Tot	1	TP 35		<u>T0</u>	Blk	Stl	Min 30
Offic Drak 12/2 Drak ## P	e vs IOWA 2/15 5 p.m. at Car ce 76 ● 7-4 <sup>layer</sup> Vendell,Lizzy	ver-	Hawkey Total	y <b>e Arer</b> 3-Ptr	ia	Rebou Off Def	nds Tot	PF	TP 35 2	A 0 0		Blk 0 0	Stl 2 2	Min 30 13
Offic Drak 12/2 Drak ## P 03 V 05 D 20 D	e vs IOWA 12/15 5 p.m. at Car ae 76 • 7-4 layer Vendell,Lizzy Donahue,Emma Dean,Maddy	ver-	Total FG-FGA 14-28 0-3 2-10	3-Ptr FG-FGA 3-11 0-0 0-5	FT-FTA 4-6	Rebou Off Def 2 2 2 0 4 7	nds Tot 4 2	PF 4 2 4	35 2 7	0	4 0 5	0 0 0	2 2 1	30 13 30
Offic Drak 12/2 Drak ## P 03 V 05 C 20 C 21 B	e vs IOWA 2/15 5 p.m. at Car ce 76 • 7-4 layer Vendell,Lizzy Vonahue,Erma Dean,Maddy Vachrodt,Sammie	f c	Total FG-FGA 14-28 0-3 2-10 2-5	3-Ptr FG-FGA 3-11 0-0 0-5 1-3	FT-FTA 4-6 2-2 3-4 1-2	Rebou Off Def 2 2 2 0 4 7 1 2	nds Tot 4 2 11 3	PF 4 2 4 5	35 2 7 6	0 0 1	4 0 5 4	0 0 0	2 2 1 6	30 13 30 28
Offic Drak 12/2 Drak ## P 03 V 05 C 20 C 21 B 22 I	e vs IOWA 22/15 5 p.m. at Car tee 76 • 7-4 layer Vendell,Lizzy Donahue,Emma Dean,Maddy Bachrodt,Sammie ngle,Caitlin	f c g	Total FG-FGA 14-28 0-3 2-10 2-5 2-9	3-Ptr FG-FGA 3-11 0-0 0-5 1-3 0-1	FT-FTA 4-6 2-2 3-4 1-2 0-0	Rebou Off Def 2 2 2 0 4 7 1 2 0 3	nds Tot 4 2 11 3 3	PF 4 2 4 5 2	35 2 7 6 4	0 1 1 12	4 0 5 4	0 0 1 0	2 2 1 6 4	30 13 30 28 34
Offici Drak 12/2 Drak ## P 03 V 05 C 20 C 21 B 22 Ii 15 C	e vs IOWA 12/15 5 p.m. at Car ite 76 • 7-4 layer Vendell, Lizzy Vendell, Lizzy Vendell, Carthin achrodt, Sammie ngle, Caitlin reiner, Paige	f c g	Total FG-FGA 14-28 0-3 2-10 2-5 2-9 1-3	3-Ptr FG-FGA 3-11 0-0 0-5 1-3 0-1 1-2	FT-FTA 4-6 2-2 3-4 1-2 0-0 0-0	Rebou Off Def 2 2 2 0 4 7 1 2 0 3 0 1	nds Tot 4 2 11 3 3 1	PF 4 2 4 5 2 4	35 2 7 6 4 3	0 1 1 12 0	4 0 5 4 1 0	0 0 1 0 0	2 2 1 6 4 0	30 13 30 28 34 15
Offic Drak 12/2 Drak ## P 03 V 05 C 20 C 21 B 22 Ii 15 C 24 M	e vs IOWA IZ/155 p.m. at Car ite 76 • 7-4 Vendell, Lizzy Vonahue, Emma Jean, Maddy Jachrodt, Sammie ngle, Caitlin Breiner, Palge Illier, Nicole	f c g	Total FG-FGA 14-28 0-3 2-10 2-5 2-9 1-3 2-5	3-Ptr FG-FGA 3-11 0-0 0-5 1-3 0-1 1-2 2-5	FT-FTA 4-6 2-2 3-4 1-2 0-0 0-0 1-2	Rebou Off Def 2 2 2 0 4 7 1 2 0 3 0 1 0 0	nds Tot 4 11 3 1 1 0	PF 4 2 4 5 2 4 4 4	35 2 7 6 4 3 7	0 1 1 12 0 1	4 0 5 4 1 0 2	0 0 1 0 0 0	2 2 1 6 4 0 0	30 13 30 28 34
Diffic Drak 12/2 Drak ## P 03 V 05 C 20 C 21 B 22 II 15 G 24 M 34 R	e vs IOWA 12/15 5 p.m. at Car ite 76 • 7-4 layer Vendell, Lizzy Vendell, Lizzy Vendell, Carthin achrodt, Sammie ngle, Caitlin reiner, Paige	f c g	Total FG-FGA 14-28 0-3 2-10 2-5 2-9 1-3	3-Ptr FG-FGA 3-11 0-0 0-5 1-3 0-1 1-2	FT-FTA 4-6 2-2 3-4 1-2 0-0 0-0	Rebou Off Def 2 2 2 0 4 7 1 2 0 3 0 1 0 0	nds Tot 2 11 3 1 0 1	PF 4 2 4 5 2 4	35 2 7 6 4 3	0 1 1 12 0	4 0 5 4 1 0	0 0 1 0 0	2 2 1 6 4 0	30 13 30 28 34 15 18
Dffic Drak 12/2 Drak 03 V 05 C 20 C 21 B 22 II 15 G 24 R 34 R 50 R T	e vs IOWA I2/155 p.m. at Car ice 76 • 7-4 Hayer Vendell, Lizzy Donahue, Emma Dean, Maddy Jackrodt, Sammie ngle, Caitlin Greiner, Paige filler, Nicole tush, Cortni thine, Sara eam	f c g	Total FG-FGA 14-28 0-3 2-10 2-5 2-9 1-3 2-5 1-2 4-6	3-Ptr FG-FGA 3-11 0-0 0-5 1-3 0-1 1-2 2-5 1-2 0-0	FT-FTA 4-6 2-2 3-4 1-2 0-0 0-0 1-2 0-0 1-4	Rebou Off Def 2 2 2 0 4 7 1 2 0 3 0 1 0 0 1 0 0 1 0 0 4 4 2 4	nds Tot 4 2 11 3 1 0 1 8 6	PF 4 2 4 5 2 4 4 1 3	35 2 7 6 4 3 7 3 9	0 1 1 12 0 1 0 0	4 0 5 4 1 0 2 0 1	0 0 1 0 0 0 0 0	2 2 1 6 4 0 0 0 0 0	30 13 30 28 34 15 18 9 23
Diffic Drak 12/2 Drak ## P D3 V D5 C C 20 C 21 B 22 Ii 15 C 22 Ii 15 C 24 M 34 R 50 R T	e vs IOWA 12/15 5 p.m. at Car ite 76 • 7-4 Vendell, Lizzy Vonahue, Emma Dean, Maddy tachrodt, Sammie ngle, Caitlin sreiner, Paige tiller, Nicole tush, Cortni thine, Sara	f c g	Total FG-FGA 14-28 0-3 2-10 2-5 2-9 1-3 2-5 1-2	3-Ptr FG-FGA 3-11 0-0 0-5 1-3 0-1 1-2 2-5 1-2 0-0	FT-FTA 4-6 2-2 3-4 1-2 0-0 0-0 1-2 0-0	Rebou Off Def 2 2 2 0 4 7 1 2 0 3 0 1 0 0 1 0 0 1 0 0 4 4 2 4	nds Tot 4 2 11 3 1 0 1 8 6	PF 4 2 4 5 2 4 4 1 3	35 2 7 6 4 3 7 3	0 1 1 12 0 1 0 0	4 0 5 4 1 0 2 0	0 0 1 0 0 0 0 0	2 1 6 4 0 0 0 0 15	30 13 30 28 34 15 18 9 23 200
Offici Drak 12/2 Drak ## P 03 V 05 C 20 C 21 B 22 Iii 15 G 24 M 34 R 50 R 50 R T T	e vs IOWA IZ/155 p.m. at Car ke 76 • 7-4 Hayer Vendell, Lizzy Jonahue, Emma Jean, Maddy Jachrodt, Sammie ngle, Caitlin Jachrodt, Sammie ngle, Caitlin Greiner, Paige Miller, Nicole Jush, Cortni Hine, Sara eam Jotals	7-117 4-5	Total FG-FGA 14-28 0-3 2-10 2-5 2-9 1-3 2-5 1-2 4-6	3-Ptr FG-FGA 3-11 0-0 0-5 1-3 0-1 1-2 2-5 1-2 0-0 8-29 3rd: 6-18	FT-FTA 4-6 2-2 3-4 1-2 0-0 0-0 1-2 0-0 1-4 12-20 3 33.3%	Rebou Off Def 2 2 2 0 4 7 1 2 0 3 0 1 0 0 1 0 4 4 2 4 16 23 4th; 19	nds Tot 4 2 11 3 3 1 0 1 8 6 39	PF 4 2 4 5 2 4 4 1 3	35 2 7 6 4 3 7 3 9 76	0 1 1 12 0 1 0 0	4 0 5 4 1 0 2 0 1 17 71 3	0 0 1 0 0 0 0 0	2 2 1 6 4 0 0 0 0 0 15	30 13 30 28 34 15 18 9 23 200 eadball
Difficion Drak 12/2 Drak ## P 03 V 05 C 20 C 21 B 22 II 15 G 24 M 34 R 7 T T 11st - F 3F 7 F	e vs IOWA I2/155 p.m. at Car ize 76 • 7-4 Verdell, Lizzy Vorahue, Emma Dean, Maddy Jachrodt, Sammie ngle, Caitlin Sreiner, Paige Hiller, Nicole tush, Cortni Ihine, Sara eam Otals	r <b>ver-</b> f c g g g g	Total FG-FGA 14-28 0-3 2-10 2-5 2-9 1-3 2-5 1-2 4-6 28-71 41.2%	3-Ptr FG-FGA 3-11 0-0 0-5 1-3 0-1 1-2 2-5 1-2 0-0 8-29	FT-FTA 4-6 2-2 3-4 1-2 0-0 0-0 1-2 0-0 1-4 12-20 3 33.3%	Rebou Off Def 2 2 2 0 4 7 1 2 0 3 0 1 0 0 1 0 1 0 4 4 2 4 16 23	nds Tot 4 2 11 3 3 1 0 1 8 6 39	PF 4 2 4 4 5 2 4 4 1 3 29 5.5%	35 2 7 6 4 3 7 3 9 76	0 0 1 12 0 1 0 0 15 : 28-:	4 0 5 4 1 0 2 0 1 17	0 0 1 0 0 0 0 0 1 89.4%	2 2 1 6 4 0 0 0 0 0 15	30 13 30 28 34 15 18 9 23 200 eadball
Offic Drak 12/2 Drak ## P 05 C 20 C 21 B 22 Ii 50 C 24 N 34 R 50 R T T 1st - F	e vs IOWA IZ/155 p.m. at Car ke 76 • 7-4 Hayer Vendell, Lizzy Jonahue, Emma Jean, Maddy Jachrodt, Sammie ngle, Caitlin Jachrodt, Sammie ngle, Caitlin Greiner, Paige Miller, Nicole Jush, Cortni Hine, Sara eam Jotals	7-117 4-5	Total FG-FGA 14-28 0-3 2-10 2-5 2-9 1-3 2-5 1-2 4-6 28-71 41.0% 80.0% 50.0%	3-Ptr FG-FGA 3-11 0-0 0-5 1-3 0-1 1-2 2-5 1-2 0-0 8-29 3rd: 6-11 0-8 2-5	FT-FTA 4-6 2-2 3-4 1-2 0-0 0-0 1-2 0-0 1-4 12-20 3 33.3%	Rebou 2 2 2 0 4 7 1 2 0 3 0 1 0 0 1 0 4 4 2 4 16 23 4th: 10- 2-5- 5-	nds Tot 4 2 11 3 3 1 0 1 8 6 39	PF 4 2 4 5 2 4 4 1 3 29 5.5%	35 2 7 6 4 3 7 3 9 76	0 0 1 12 0 1 0 0 15 :: 28-: 8-2	4 0 5 4 1 0 2 0 1 17	0 0 1 0 0 0 0 0 0 1 89.4%	2 2 1 6 4 0 0 0 0 0 15	30 13 30 28 34 15 18 9 23 200 eadball
Diffic Drak 12/2 Drak ## P 03 V 05 C 20 C 21 B 220 C 21 B 22 II 15 C 24 M 34 R 50 R T T 1st - F 5 F F	e vs IOWA I2/155 p.m. at Car ice 76 • 7-4 Hayer Vendell, Lizzy Donahue, Emma Donahue, Emma Donahue, Emma Donahue, Sammie ngle, Caitlin sceiner, Paige Hiller, Nicole tush, Cortni thine, Sara eam Otals G %: 2.6 3.3% G %: 2.6 3.3% G %: 3.4 75.0% A 89 • 10-2	7-117 4-5	Total FG-FGA 14-28 0-3 2-10 2-5 2-9 1-3 2-5 1-2 4-6 28-71 41.2% 80.0% 50.0% Total	3-Ptr FG-FGA 3-11 0-0 0-5 1-3 0-1 1-2 2-5 1-2 0-0 8-29 3rd: 6-18 0-8 2-5	FT-FTA 4-6 2-2 3-4 1-2 0-0 0-0 1-2 0-0 1-4 12-20 3333% 40.0%	Rebou Off Def 2 2 2 0 4 7 1 2 0 3 0 1 0 0 1 0 4 4 16 23 4th: 10- 2- 5- Rebou	nds Tot 4 2 111 3 3 1 0 1 8 6 39 22 4 20 2 7 7	PF 4 2 4 5 2 4 4 1 3 29 5.5% 0.0%	35 2 7 6 4 3 7 3 9 76	0 0 1 12 0 1 0 0 0 15 :: 28- : 8-2 12-:	4 0 5 4 1 0 2 0 1 1 71 3 20 6	0 0 1 0 0 0 0 0 0 1 89.4%	2 2 1 6 4 0 0 0 0 0 15	30 13 30 28 34 15 18 9 23 200 eadball
Offic Drak 12/2 Drak ** P 03 V 20 C 20 C 21 B 22 II 50 C 24 M 34 R 50 R T T 1st - F 3 <sup>5</sup> T 1st - F	e vs IOWA I2/155 p.m. at Car ize 76 • 7-4 Verdell, Lizzy Vorahue, Emma Dean, Maddy Jachrodt, Sammie ngle, Caitlin Sreiner, Paige Hiller, Nicole tush, Cortni Ihine, Sara eam Otals	7-117 4-5	Total FG-FGA 14-28 0-3 2-10 2-5 2-9 1-3 2-5 1-2 4-6 28-71 41.2% 80.0% 50.0% Total	3-Ptr FG-FGA 3-11 0-0 0-5 1-3 0-1 1-2 2-5 1-2 0-0 8-29 3rd: 6-18 0-8 2-5	FT-FTA 4-6 2-2 3-4 1-2 0-0 0-0 1-2 0-0 1-4 12-20 3 33.3%	Rebou Off Def 2 2 2 0 4 7 1 2 0 3 0 1 0 0 1 0 4 4 16 23 4th: 10- 2- 5- Rebou	nds Tot 4 2 111 3 3 1 0 0 1 8 6 39 22 4 20 2 7 7 7 7 7 7 7 7 7 7 7 7 7 7 7 7	PF 4 2 4 5 2 4 4 1 3 2 9 29 29 1.4%	35 2 7 6 4 3 7 3 9 76 Game	0 0 1 12 0 1 0 0 0 15 :: 28- : 8-2 12-:	4 0 5 4 1 0 2 0 1 1 71 3 20 6	0 0 1 0 0 0 0 0 0 1 1	2 2 1 6 4 0 0 0 0 0 15	30 13 30 28 34 15 18 9 23 200 eadball abounds 4
Offic Drak 12/2 Drak ## P 03 V 05 C 20 C 20 C 21 B 34 R 7 155 R 7 T 155 F 7 F 10W	e vs 10WA 12/15 5 p.m. at Car ite 76 • 7-4 Vendell, Lizzy Vonahue,Emma ovanhue,Em	f f c g g g g g g 2-4	Total FG-FGA 14-28 0-3 2-10 2-5 2-9 1-3 2-5 1-2 4-6 28-71 4.2% 50.0% 50.0% Total FG-FGA 6-9 0-3	3-Ptr FG-FGA 3-11 0-0 0-5 1-3 0-1 1-2 0-0 8-29 3rd: 6-11 0-8 2-5 3-Ptr FG-FGA 3-6 0-1	FT-FTA 4-6 2-2 3-4 1-2 0-0 1-2 0-0 1-2 0-0 1-4 12-20 333% 40.0% FT-FTA 5-6 2-2	Rebou Off Def 2 2 2 0 4 7 1 2 2 0 3 0 1 0 0 0 1 0 1 0 4 4 2 4 16 23 4th: 10- 2- 5- 7- 7- 7- 7- 7- 7- 7- 7- 7- 7- 7- 7- 7-	nds Tot 1 1 1 1 1 1 1 1 1 1 1 1 1	PF 4 2 4 5 2 4 4 1 3 29 5.5% 0.0% 1.4%	35 2 7 6 4 3 7 3 9 7 6 6 4 3 7 7 3 9 9 7 6 6 6 7 6 6 7 7 6 6 7 7 7 6 7 7 7 6 6 4 3 7 7 7 6 6 4 3 9 9 7 7 6 6 7 7 7 7 6 6 7 7 7 7 6 6 7 7 7 7 6 6 7 7 7 7 6 6 7 7 7 7 6 6 7 7 7 7 7 6 6 7	0 0 1 1 1 2 0 0 0 1 5 ********************************	4 0 5 4 1 0 2 0 1 1 17 71 3 2 20 6 5 7 1 7 17 7 7 2 20 6	0 0 1 0 0 0 0 0 0 0 1 1 99.4% 6 7.7.6% 0.0% Blk 0 1	2 2 1 6 4 0 0 0 0 0 15 15 	30 13 30 28 34 15 18 9 23 200 eadball 200 eadball 4 Min 35 15
Offici Drak 12/2 Drak ** P 03 V 20 C 21 B 22 II 34 R 50 R T T 1st - F 5 F F IOW ** P 02 C 24 N T	e vs IOWA 12/15 5 p.m. at Car ice 76 • 7-4 layer Vendell, Lizzy Vonahue, Emma Vendell, Lizzy Vonahue, Emma Vendell, Lizzy Vonahue, Emma Vendell, Lizzy Vendell, Liz	7-17 7-17 4-5 2-4	Total FG-FGA 14-28 0-3 2-10 2-5 2-9 1-3 2-5 1-2 4-6 28-71 41.2% 80.0% 50.0% Total FG-FGA 6-9 0-3 4-7	3-Ptr FG-FGA 3-11 0-0 1-3 0-1 1-2 2-5 1-2 0-0 8-29 3rd: 6-11 2-5 2-5 3-Ptr FG-FGA 3-6 0-1 0-0	FT-FTA 4-6 2-2 3-4 1-2 0-0 1-2 0-0 1-4 12-20 3-33.3% 40.0% FT-FTA 5-6 2-2 3-3	Rebou Off Def 2 2 2 0 4 7 1 2 0 3 0 1 0 0 1 0 4 4 2 4 16 23 4th: 10- 2 5- Rebou Off Def 1 6 1 3 2 5	nds Tot 4 2 11 3 3 1 1 8 6 39 22 4 10 2 7 7 7 7 10 10 11 8 6 39 10 10 10 10 10 10 10 10 10 10	PF 4 2 4 5 2 4 4 1 3 2 9 5.5% 0.0% 1.4%	35 2 7 6 4 3 7 3 9 7 6 6 4 3 7 7 3 9 9 7 6 6 6 7 6 6 7 7 6 6 7 7 7 6 6 4 3 7 7 7 6 6 4 3 9 9 7 7 6 6 7 7 7 7 6 6 7 7 7 7 6 6 7 7 7 7 6 6 7 7 7 7 7 6 6 7 7 7 7 6 6 7 7 7 7 6 6 7 7 7 7 6 6 7 7 7 7 7 6 6 7 7 7 7 7 7 7 7 7 7 6 6 7	0 0 1 1 12 0 1 0 0 15 **********************************	4 0 5 4 1 0 0 1 1 7 1 7 2 20 6 TO 2 2 1	0 0 1 0 0 0 0 0 0 0 1 1 99.4% 50.0% Blk 0 1 1	2 2 1 6 4 0 0 0 0 15 8 8 8 8 8 8 8 8 8 8 8 8 8 8 8 8 8 8	30 13 30 28 34 15 18 9 23 200 eeadball 200 4 Min 35 15 21
Offici Drak ## P 03 V 05 C 20 C 21 B 22 Ii 15 G 22 Ii 15 G 24 M 50 R T 15 F F 10W ## P 02 C 25 P 02 C 25 P 02 C 25 P 02 C 25 P 02 C 25 P 02 C	e vs 10WA 12/15 5 p.m. at Car ice 76 • 7-4 layer Vendell, Lizzy Jonahue, Emma Joachrodt, Sammie ngle, Caltlin sreiner, Paige Hiller, Nicole tush, Cortni thine, Sara eam Otals G %: 514 35.7% data G %: 2-6 33.5% G %: 2-6 33.5% G %: 2-6 33.5% A 89 • 10-2 layer Sisterhoft, Ally teschel, Kali Loley, Chase Gastanek, Alexa	7-17 4-5 2-4 f f c g g g g g g g g g g g g g g g g g g	Total FG-FGA 14-28 0-3 2-10 2-5 2-9 1-3 2-5 1-2 4-6 28-71 41.2% 80.0% 50	3-Ptr FG-FGA 3-11 0-0 0-5 1-3 0-1 1-2 2-5 1-2 2-5 1-2 0-0 8-29 3-rdt 6-11 0-8 3-9 FG-FGA 3-6 0-1 0-1 0-1 0-1 2-5	FT-FTA 4-6 2-2 3-4 1-2 0-0 0-0 1-2 0-0 1-4 12-20 33.3% 40.0% FT-FTA 5-6 2-2 3-3 2-4	Rebou 0ff Def 2 2 2 0 4 7 1 2 0 3 0 1 1 0 1 0 4 4 2 4 1 6 2 3 4 th: 10- 2- 5- Rebou 0ff Def 1 3 2 5 1 4 3 5 1 4 4 5 5 5 1 4 1 5 1 5 1 5 1 5 1 4 1 5 1 5 1 5 1 5 1 5 1 5 1 5 1 5	nds Tot 4 2 111 3 3 1 0 1 8 6 39 22 4 10 2 7 7 7 1 1 8 6 39 22 4 10 2 10 1 1 8 6 39 7 7 7 7 7 7 7 7 7 7 7 7 7	PF 4 2 4 5 2 4 4 1 3 2 9 5.5% 0.0% 1.4%	35 2 7 6 4 3 7 3 9 7 6 4 3 9 9 7 6 Game TP 20 2 11 15	0 0 1 1 1 0 1 0 0 1 5 8-2 12-: 8-2 12-: A 4 4 1 7	4 0 5 4 1 0 2 0 1 1 7 1 7 2 20 6 7 2 20 6 7 1 7 2 2 20 6 7 1 5	0 0 1 0 0 0 0 0 0 0 0 0 0 0 0 0 0 0 0 0	2 2 1 6 4 0 0 0 0 1 5 5 1 5 8 8 8 8 8 9 8 9 9 9 9 9 9 9 9 9 9 9 9	30 13 30 28 34 15 18 9 23 200 eadball 200 eadball 4 Min 35 15 21 35
Diffic Drak 12/2 Drak ## P 03 V 05 C 21 B 22 II 5 G 24 M 34 R T T 1st - F 5 F F IOW ## P 02 C 25 P 04 C 25 P 04 C 20 I K	e vs IOWA 12/155 p.m. at Car ice 76 • 7-4 layer Vendell, Lizzy Jonahue, Emma Joan, Maddy Jackrodt, Sammie ngle, Caitlin areiner, Paige filler, Nicole tush, Cortni thine, Sara team totals 6 %: 5-16 32.7% 13.2% 7 %: 3-4 72.0% A 89 • 10-2 layer Nisterhoft, Ally teschel, Kali Joley, Chase Kastanek, Alexa Javis, Tania	7-17 4-5 2-4	Total FG-FGA 14-28 0-3 2-10 2-5 2-9 1-3 2-5 1-2 4-6 28-71 41.2% 50.0% 50.0% Total FG-FGA 6-9 0-3 4-7 5-14 4-7 5-14 4-7	3-Ptr           FG-FGA           3-11           0-0           0-5           1-3           0-1           1-2           2-5           1-2           2-5           1-2           2-5           3-0-0           8-29           3-6           9-7           3-9           76-FGA           0-1           0-2	FT-FTA 4-6 2-2 3-4 1-2 0-0 0-0 1-2 0-0 1-2 0-0 1-2 0-0 1-2 0-0 1-2 0-0 1-2 0-0 1-2 3 3-33% 40.0% FT-FTA 5-6 2-2 3-3 2-4 4.2-6 2-2 3-3	Rebou           Off Def           2         2           2         2           0         3           0         1         2           1         6         2           4         4         2           4         4         2           4         4         2           6         7         3           0         0         1         6           2         4         1         1           2         4         7         3           0         0         1         3         3           1         6         2         3         3           0         1         16         2         3           0         1         1         3         3           2         3         1         4         2           2         3         4         2         3	nds Tot 11 3 1 1 0 1 8 6 3 9 1 0 1 8 6 7 7 7 7 7 7 7 5 5	PF 4 2 4 5 2 4 4 4 1 3 29 5.5% 0.0% 1.4% PF 2 3 4 3 0	35 2 7 6 4 3 7 7 3 9 9 7 6 Game TP 20 2 11 15 10	0 0 1 1 1 0 1 1 0 0 1 1 5 8-2 12-3 8-2 12-3 8-2 12-3 8-2 12-3 8-2 12-3 8-2 12-3 12-3 8-2 12-3	4 0 5 4 1 0 2 0 1 1 7 1 7 2 20 6 7 2 20 6 7 1 7 2 2 1 5 1	0 0 0 0 0 0 0 0 0 0 0 1 1 9.4% 6 0 0 1 1 1 0 0 0	2 2 1 6 4 0 0 0 0 1 5 5 5 5 1 0 0 1 2 2	30 13 30 28 34 15 18 9 23 200 eadball 200 eadball 4 Min 35 5 21 35 29
Offic Drak 12/2 Drak ## P 03 V 05 C 21 B 22 II 15 C 20 C 21 B 22 II 15 C 34 R 34 R T T T 1 1st - F f f F F IOW ## P 02 C 25 P 04 C 01 K	e vs IOWA i2/155 p.m. at Car ice 76 • 7-4 Hayer Vendell, Lizy Jonahue, Emma Dean, Maddy Joachrodt, Sammie ngle, Caitlin reiner, Paige Hiller, Nicole tush, Cortni thine, Sara 'eam totals G %: 5:41 35.7% eam totals G %: 5:41 35.7% at 39 • 10-2 Hayer Sisterhoft, Ally teschel, Kali Joley, Chase (astanek, Alexa Davis, Tania III, Claire	7-17 4-5 2-4 f f c g g g g g g g g g g g g g g g g g g	Total           FG-FGA           14-28           0-3           2-10           2-5           2-9           1-3           2-5           1-2           4-6           28-71           4.2           50.0%           Total           FG-FGA           6-9           0-3	3-Ptr FG-FGA 3-11 0-0 0-5 1-3 0-1 1-2 2-5 1-2 2-5 1-2 0-0 8-29 3-rdt 6-11 0-8 3-9 FG-FGA 3-6 0-1 0-1 0-1 0-1 2-5	FT-FTA 4-6 2-2 3-4 1-2 0-0 0-0 1-2 0-0 1-4 12-20 33.3% 40.0% FT-FTA 5-6 2-2 3-3 2-4	Rebou 0ff Def 2 2 2 0 4 7 1 2 0 3 0 1 1 0 1 0 4 4 2 4 1 6 2 3 4 th: 10- 2- 5- Rebou 0ff Def 1 3 2 5 1 4 3 5 1 4 4 5 5 5 1 4 1 5 1 5 1 5 1 5 1 4 1 5 1 5 1 5 1 5 1 5 1 5 1 5 1 5	nds Tot 4 2 11 3 3 1 0 1 1 0 1 1 0 1 1 0 1 1 0 1 1 0 1 1 0 1 1 0 1 1 0 1 1 0 1 1 0 1 1 0 1 1 0 1 1 0 1 1 0 0 1 1 0 0 1 1 0 0 1 0 1 0 1 0 0 1 0 1 0 1 0 0 1 0 1 0 0 1 0 1 0 0 0 1 0 1 0 1 0 0 0 1 0 1 0 1 0 1 0 1 0 0 0 1 1 1 1 1 1 1 1 1 1 1 1 1	PF 4 2 4 5 2 4 4 1 3 2 9 5.5% 0.0% 1.4%	35 2 7 6 4 3 7 7 3 9 9 7 6 Game 7 6 20 2 11 15 10 0	0 0 1 1 1 0 1 0 0 1 5 8-2 12-: 8-2 12-: A 4 4 1 7	4 0 5 4 1 0 2 0 1 1 7 1 7 2 20 6 7 2 20 6 7 1 7 2 2 20 6 7 1 5	0 0 1 0 0 0 0 0 0 0 0 0 0 0 0 0 0 0 0 0	2 2 1 6 4 0 0 0 0 1 5 5 5 1 5 0 0 1 2 2 0	30 13 30 28 34 15 18 9 23 200 eadball 200 eadball 4 Min 35 15 21 35
Diffici Dirak 12/2 Dirak ## P 03 V 20 C 20 C 20 C 21 B 22 In 15 C 22 In 15 C 20 C 22 In 15 C 25	e vs IOWA 12/155 p.m. at Car ice 76 • 7-4 layer Vendell, Lizzy Jonahue, Emma Joan, Maddy Jackrodt, Sammie ngle, Caitlin areiner, Paige filler, Nicole tush, Cortni thine, Sara team totals 6 %: 5-16 32.7% 13.2% 7 %: 3-4 72.0% A 89 • 10-2 layer Nisterhoft, Ally teschel, Kali Joley, Chase Kastanek, Alexa Javis, Tania	7-17 4-5 2-4 f f c g g g g g g g g g g g g g g g g g g	Total FG-FGA 14-28 0-3 2-10 2-5 2-9 1-3 2-5 1-2 4-6 28-71 41.2% 50.0% 50.0% Total FG-FGA 6-9 0-3 4-7 5-14 4-7 5-14 4-7	3-Ptr           FG-FGA           3-11           0-0           0-5           1-3           1-2           2-5           1-2           0-0           8-29           3-Ptr           FG-FGA           3-6           0-1           3-25	FT-FTA           4-6           2-2           3-4           1-2           0-0           1-2           0-0           1-2           0-0           1-2           0-0           1-2           0-0           1-2           0-0           1-4           5-6           2-3           2-4           2-6           0-0	Rebou           Off Def           2         2           2         2           3         3           1         2           2         3           3         1           1         0           2         4           7         1           2         3           3         1           1         6           1         6           1         6           1         6           1         6           1         6           1         6           1         6           1         6           1         6           1         6           1         6           1         6           1         7           2         3           1         4           2         3           1         4           2         3           1         4           2         3           3         0	nds Tot 4 2 3 3 1 3 3 1 0 0 1 8 6 3 9 0 1 8 6 3 9 0 1 8 6 3 9 0 1 1 8 6 7 7 7 5 5 0 0 7 7 7 7 7 7 7 7 7 7 7 7 7	PF 4 2 4 5 2 4 4 4 1 3 29 29 5.5% 0.0% 1.4% PF 2 3 4 4 3 0 0 0	35 2 7 6 4 3 7 7 3 9 9 7 6 Game TP 20 2 11 15 10	0 0 1 1 12 0 1 0 0 15 8-2 12-3 12-3 A 4 4 4 1 7 2 0	4 0 5 4 1 0 2 0 1 1 7 1 3 2 0 6 7 1 2 2 0 6 7 1 2 2 0 6 7 1 7 7 1 7 7 7 1 7 7 7 2 2 0 6 7 7 7 7 7 7 7 7 7 7 7 7 7 7 7 7 7 7	0 0 0 0 0 0 0 0 0 0 1 1 9.4% 6 0 0 1 1 0 0 0 0	2 2 1 6 4 0 0 0 0 1 5 5 5 5 1 0 0 1 2 2	30 13 30 28 34 15 18 9 23 200 eadball bebound: 4 Min 35 15 21 35 29 2 18 30
Diffic Drak 12/2 Drak ## P 03 V 20 C 20 C 20 C 20 C 20 C 20 C 20 C 20 C	e vs IOWA I2/155 p.m. at Car ice 76 • 7-4 Iaver Vendell, Lizzy Jonahue, Emma Joean, Maddy Jachrodt, Sammie ngle, Caitlin sreiner, Paige tiller, Nicole tush, Cortni thine, Sara eam Otals G %: 2-6 33.5% G %: 2-6 33.5% G %: 2-6 3.5% Castanek, Alay Stoterhoft, Ally teschel, Kali Joley, Chase Gastanek, Alexa Javis, Tania Til, Clarie Gustafson, Megan ennings, Whitney Suttenham, Christina	7-17 4-5 2-4 f f c g g g g g g g g g g g g g g g g g g	Total FG-FGA 2-9 1-3 2-9 1-3 2-9 1-3 2-9 1-2 4-6 28-71 4-2 4-6 50.0% 50.0% 50.0% Total FG-FGA 6-9 0-3 4-7 4-7 4-10 0-0 6-11	3-Ptr FG-FGA 3-11 0-0 0-5 1-3 0-1 1-2 2-5 1-2 0-0 8-29 3-rtr FG-FGA 3-Ptr FG-FGA 3-Ptr 5-1 0-0 0-1 0-2 0-1 0-2 0-0 0-2 0-0 0-2 0-2 0-2 0-2	FT-FTA           4-6           2-2           3-4           1-2           0-0           12-20           12-20           12-20           0-0           1-2           0-0           1-2           0-0           1-2           0-0           1-2           0-0           1-2           0-0           1-2           0-0           1-2           0-0           1-2           0-0           1-2           0-0           1-2           0-0           1-2           0-0           1-2           1-2           1-2           0-0           1-2           1-2           1-2           1-2           1-2           1-2           1-2           1-2           1-2           1-2           1-2           1-2           1-2           1-2           1-2     <	Rebou           Off Def           2         2           0         4           2         2           0         3           0         1           0         0           1         0           1         0           4         2           4         16           2         4           1         6           1         6           1         6           1         6           1         6           1         6           2         5           8         8           8         8           9         1           1         6           2         5           2         1           4         2           3         1	nds Tot 4 2 3 3 1 3 3 1 3 3 1 0 0 4 3 3 1 1 8 6 3 3 9 22 4 2 7 7 7 7 5 5 0 0 7 2 4 4 7 7 7 4 7 7 7 7 7 7 7 7 7 7 7 7	PF 4 2 4 5 2 4 4 1 3 2 9 5.5% 0.0% 1.4% PF 2 3 4 3 0 0 2	35 2 7 6 4 3 7 7 3 9 9 7 6 4 3 7 7 3 9 9 7 6 6 4 3 7 7 2 0 2 2 11 15 10 0 0 16	0 0 1 1 12 0 1 0 0 1 1 5 8-2 12-3 12-3 A 4 4 4 1 7 2 0 0 0 0 0 0 0 0 0 0 0 0 0	4 0 5 4 1 0 2 0 1 1 7 1 7 2 20 6 7 1 2 20 6 7 1 2 2 0 6 7 1 2 2 0 6 7 1 7 7 7 7 2 2 0 6 7 7 7 7 7 7 7 7 7 7 7 7 7 7 7 7 7 7	0 0 0 0 0 0 0 0 0 0 0 0 0 0 0 0 0 0 1 1 1 0 0 0 0 1 1	2 2 1 6 4 0 0 0 0 1 5 5 1 5 0 0 1 2 2 0 0	30 13 30 28 34 15 15 18 9 23 200 eadball ebounds 4 Min 35 15 21 5 29 29 2 18
Offic Drak ## P 03 V 05 C 20 C 20 C 21 B 22 Ii 15 C 22 Ii 15 C 22 Ii 15 C 7 7 7 7 7 7 7 7 7 7 7 7 7 7 7 7 7 7 7	e vs IOWA i2/155 p.m. at Car ize 76 • 7-4 layer Vendell, Lizy Jonahue,Emma Jean,Maddy Jachrodt,Sammie ngle,Catlin sreiner,Paige filler,Nicole tush,Cortni thine,Sara eam Totals G %: 5-13,35% 2005 Stats A 89 • 10-2 layer Sisterhoft, Ally Stechnoft, Kalli Sisterhoft, Ally Stechnoft, Ally St	7-17 4-5 2-4 f f c g g g g g g g g g g g g g g g g g g	Hawkey           FG-FGA           14-28           2-10           2-5           2-9           1-3           2-5           1-2           2-5           1-2           2-5           1-3           2-5           1-2           2-5           1-3           2-5           1-3           2-5           1-3           2-5           1-3           2-5           1-3           2-5           1-3           2-5           1-3           2-5           1-3           2-5           1-3           2-5           1-3           2-5           1-3           2-5           1-4           1-7           3-8           0-1	3-Ptr           FG-FGA           3-11           0-0           0-3           1-1           2-5           1-2           2-5           1-2           2-5           1-2           2-5           3-01           1-2           2-5           3-00           8-29           3-Ptr           FG-FGA           3-6           0-1           0-0           3-12           2-2           0-0           3-10           0-1           0-1           0-2           0-0           3-12           0-2           0-0           1-2           0-2           0-0           1-5           0-0	FT-FTA 4-6 2-2 3-4 1-2 0-0 0-0 1-2 12-20 0-0 1-4 12-20 0-0 1-4 12-20 0-0 0-0 1-4 FT-FTA 5-6 2-2 2-3 3-3 3-2-4 6 0-0 4-5 8-8 8-0 0-0	Rebou           Off Def           2         2           0         4           2         2           0         3           0         1           0         0           1         0           4         2           4         16           2         2           0         4           1         16           2         2           5         1           4         2           5         1           4         2           5         1           4         2           5         2           3         1           0         0           5         2           3         0           0         5           2         3           0         0	nds Tot 4 11 3 3 10 11 8 6 6 7 10 22 4 7 7 7 7 7 7 7 7 7 7 7 7 7	PF 4 2 4 5 5 2 4 4 4 1 3 2 9 29 29 29 29 29 29 29 24 4 3 0 00 2 3 0 0 2 3 0	35 2 7 6 4 3 7 3 9 9 7 6 Game 7 6 11 15 10 0 16 5 10 0	0 0 1 1 1 0 0 0 1 1 1 2 8-2 12- 1 2 8-2 12- 1 2 8-2 12- 1 2 8- 2 12- 12- 12- 12- 12- 12- 12-	4 0 5 4 1 0 0 1 17 71 3 2 20 6 6 7 1 7 17 7 2 2 0 6 7 1 17 7 2 2 2 0 6 7 1 1 1 7 2 2 2 0 6 7 1 1 1 1 1 1 1 1 1 1 1 1 1	0 0 0 1 0 0 0 0 0 0 0 0 0 0 0 0 0 0 0 0	2 2 1 6 4 0 0 0 0 0 1 15 0 0 0 1 2 2 0 0 0 2 1	30 13 30 28 34 15 18 9 23 200 eadball 4 200 eadball 5 5 21 5 22 29 2 2 18 30 0 15
Diffic Drak 12/2 Drak ** P 20 C 20 C 20 C 20 C 20 C 20 C 20 C 20 C	e vs IOWA i2/155 p.m. at Car ice 76 • 7-4 Hayer Vendell, Lizy Jonahue,Emma Jean,Maddy Jeachrodt,Sammie ngle,Catilin sreiner,Paige filler,Nicole tush,Cortni thine,Sara team otals G %: 5:14 35.7% eam otals G %: 5:44 35.7% eam otals G %: 5:43 35.7% at 25.0% A 89 • 10-2 Hayer Sisterhoft, Ally teschel, Kali Joley, Chase Castanek, Alexa Javis, Tania Jusis, Christina Eastanek, Alexa Javis, Tania Jusis, Christina Eastanek, Alexa Javis, Tania Jusis, Christina Eastanek, Alexa Jusis, Chase Castanek, Alexa Jusis, Chase Cast	7-17 4-5 2-4 f f c g g g g	Total           FG-FGA           0-3           2-10           2-5           2-9           1-2           2-5           2-9           2-5           2-9           2-5           2-9           2-5           2-9           2-10           2-5           2-9           2-3           2-5           2-9           2-3           2-5           2-9           2-10           2-5           2-5           2-6           2-7           2-7           2-8           2-9 </td <td>3-Ptr           FG-FGA           3-11           0-0           0-3           1-1           2-5           1-2           1-2           2-5           3-0-1           1-2-2           3-0-0           8-29           3-Ptr           FG-FGA           3-6           0-1           0-0           3-26           0-1           0-0           3-20           0-0           0-15           0-0           7-26</td> <td>FT-FTA           4-6           2-2           3-4           1-2           0-0           1-2           0-0           1-2           0-1           12-200           3-33.9%           40.0%           FT-FTA           FT-FTA           0-0           1-4           12-200           3-33.9%           40.0%           FT-FTA           0-0           4-5-6           2-2           3-3-3%           0-0           4-5           0-0           4-5           0-0           2-6-34</td> <td>Rebou           Off Def           2         2           0         4           2         2           0         3           0         1           0         0           1         0           4         16           2         2           0         4           2         4           0         0           0         1           0         1           0         1           2         2           3         1           0         2           3         0           0         2           3         1           0         5           2         3           1         5           15         3</td> <td>nds Tot 4 111 3 3 3 10 11 8 6 39 -22 4 - - - - - - - - - - - - -</td> <td>PF 4 2 4 4 4 4 1 3 29 PF 2 3 4 4 3 0 0 2 2 3 0 0 17</td> <td>35 2 7 6 4 3 7 7 6 6 7 6 Game 7 7 6 Game 7 7 6 15 10 0 0 16 15 0 8 9</td> <td>0 0 1 1 1 2 0 1 1 1 0 0 0 1 5 *-28 12 1</td> <td>4 0 5 4 1 0 2 0 1 1 7 1 3 20 6 7 1 20 6 7 1 20 6 7 1 7 1 7 2 20 6 7 1 7 7 1 7 2 20 6 7 7 1 7 7 1 7 7 7 7 1 7 7 7 7 7 7 7 7</td> <td>0 0 0 0 0 0 0 0 0 0 0 0 0 0 0 0 1 1 1 0 0 0 0 1 1 0 0 0 0 3</td> <td>2 2 1 6 4 4 0 0 0 0 1 15</td> <td>30 13 30 28 34 15 200 eadball 4 Min 35 15 29 2 18 30 15 200 200 200</td>	3-Ptr           FG-FGA           3-11           0-0           0-3           1-1           2-5           1-2           1-2           2-5           3-0-1           1-2-2           3-0-0           8-29           3-Ptr           FG-FGA           3-6           0-1           0-0           3-26           0-1           0-0           3-20           0-0           0-15           0-0           7-26	FT-FTA           4-6           2-2           3-4           1-2           0-0           1-2           0-0           1-2           0-1           12-200           3-33.9%           40.0%           FT-FTA           FT-FTA           0-0           1-4           12-200           3-33.9%           40.0%           FT-FTA           0-0           4-5-6           2-2           3-3-3%           0-0           4-5           0-0           4-5           0-0           2-6-34	Rebou           Off Def           2         2           0         4           2         2           0         3           0         1           0         0           1         0           4         16           2         2           0         4           2         4           0         0           0         1           0         1           0         1           2         2           3         1           0         2           3         0           0         2           3         1           0         5           2         3           1         5           15         3	nds Tot 4 111 3 3 3 10 11 8 6 39 -22 4 - - - - - - - - - - - - -	PF 4 2 4 4 4 4 1 3 29 PF 2 3 4 4 3 0 0 2 2 3 0 0 17	35 2 7 6 4 3 7 7 6 6 7 6 Game 7 7 6 Game 7 7 6 15 10 0 0 16 15 0 8 9	0 0 1 1 1 2 0 1 1 1 0 0 0 1 5 *-28 12 1	4 0 5 4 1 0 2 0 1 1 7 1 3 20 6 7 1 20 6 7 1 20 6 7 1 7 1 7 2 20 6 7 1 7 7 1 7 2 20 6 7 7 1 7 7 1 7 7 7 7 1 7 7 7 7 7 7 7 7	0 0 0 0 0 0 0 0 0 0 0 0 0 0 0 0 1 1 1 0 0 0 0 1 1 0 0 0 0 3	2 2 1 6 4 4 0 0 0 0 1 15	30 13 30 28 34 15 200 eadball 4 Min 35 15 29 2 18 30 15 200 200 200
Offic Drak 12/2 Drak # P 03 V 05 C 20 C 21 B 22 I 15 C 22 I 15 C 22 I 15 C 22 A N 34 R T T 15 C 22 N 02 C 7 T 10 V 25 P 02 C 25 P 02 C 11 C 25 P 10 C 11 C 25 P 11 C 25 P 25 P 25 P 25 P 25 P 25 P 25 P 25 P	e vs 10WA 12/155 p.m. at Car ice 76 • 7-4 layer Vendell, Lizzy Jonahue, Emma Joan, Maddy Jackrodt, Sammie ngle, Caitlin orderlier, Päge filler, Nicole tush, Cortni thine, Sara team Totals G %: 5-14 35.7% 2nd: G %: 5-14 35.7% 2nd: A 89 • 10-2 layer Disterhoft, Ally eschel, Kali Loley, Chase Castanek, Alexa Jostafson, Megan ennings, Whitney Justafson, Justafson, Megan ennings, Whitney Justafson, Megan ennings, Whitney Hegan ennings, Whitney Hegan Hegan Hegan Hegan Hegan Hegan Hegan Hegan Hegan Hegan Hegan Hegan Hegan Hegan Hegan Hegan Hegan Hegan Hega	7-17 4-5 2-4 f f c g g g g g	Total FG-FCA 14-28 0-3 2-5 2-9 4-6 28-71 1-2 4-6 28-71 1-2 4-6 7-FCA 6-9 9-9 9-9 9-9 3-4-7 7-7 4-10 00 6-1 3-8 0-1 28-63 3 (1.1%)	3-Ptr           FG-FGA           3-11           3-11           3-11           2-5           3-11           2-5           3-12           2-5           3-12           2-5           3-12           2-5           3-12           3-2           3-6           6-1           0-1           0-2           3-Ptr           FG-FGA           0-0           0-1           0-2           0-2           3-Ptr           FG-FGA           0-1           0-2           0-3-12           0-0           0-1           0-2           0-2           0-3-12           0-2           0-2           0-3-12           0-0           0-1           0-2           0-3-12           0-3-12           0-4           0-5           0-6           0-7-26	FT-FTA           4-6           2-2           3-4           1-2           0-0           1-2           0-1-4           12-200           1-2           0-0           1-2           0-1-4           12-200           3-33.9%           2-2           3-33.9%           2-4           2-5           8-8           0-0           2-6-34           3-33.9%           2-6-34	Rebou           Off Ded           2         2           0         4           1         0           1         0           1         0           1         0           1         0           1         0           1         0           1         0           1         0           0         1           0         1           0         1           0         1           0         1           0         5           2         3           1         0           0         5           1         5           1         5           1         5           1         5           1         5           1         5	nds Tot 4 2 111 3 3 11 0 11 8 6 39 22 4 10 2 2 4 10 2 2 4 7 7 7 7 7 7 7 7 7 7 7 7 7	PF 4 2 4 4 4 3 2 2 9 5.5% 0.0% 1.4% PF 2 3 3 4 3 0 0 2 2 3 0 0 17	35 2 7 6 4 3 7 3 9 9 7 6 Game 7 6 11 15 10 0 16 5 10 0	0 0 1 1 1 0 0 1 1 0 0 1 1 0 0 1 1 0 0 1 1 0 0 1 1 0 0 1 1 0 0 1 1 0 0 1 1 0 0 0 1 1 0 0 0 1 1 0 0 0 1 1 0 0 0 0 1 1 0 0 0 0 1 1 2 8 -2 -2 -2 -2 -2 -2 -2 -2 -2 -2	4 0 5 4 1 0 2 0 1 17 7 2 2 2 1 5 1 0 4 2 2 1 5 1 0 2 2 1 5 1 1 1 7 1 5 2 2 6 6 6 1 1 1 1 1 1 1 1 1 1 1 1 1	0 0 0 1 0 0 0 0 0 0 0 0 0 0 0 0 0 0 0 0	2 2 1 6 4 0 0 0 0 1 5 5 1 5 0 0 0 1 2 2 0 0 0 1 2 2 1 1 8 0 0 0 0 0 1 5 1 5 0 0 0 0 0 0 0 0 0 0 0	30 13 30 28 34 15 200 eadball 4 Min 35 15 20 20 15 200 15 200 15 200 15 200
Diffic Drak 12/2 Drak ** P 03 V 05 C 20 C 21 B 20 C 21 B 21 B 50 R T T 15 S 7 7 15 S 7 7 1 15 S 7 7 1 15 S 7 7 10 0 0 1 K 10 0 10 10 10 10 10 10 10 10 10 10 10 1	e vs 10WA 12/15 5 p.m. at Car ice 76 • 7-4 layer Vendell, Lizzy Jonahue, Emma Joan, Maddy Jackrodt, Sammie ngle, Caitlin orderlier, Päge filler, Nicole tush, Cortni thine, Sara team Totals G %: 5-16 35.7% 2nd: G %: 5-26 35.2% 2nd: G %: 5-26 35.2% 2nd: G %: 5-26 35.2% 2nd: Coley, Chase Chase Coley, Chase Castanek, Alexa Joavis, Tania III, Claire Justafson, Megan ennings, Whitney Justafson, Megan ennings, Whitney Hombus en ings en ings en ings en ings en ings en ings en ings en ings en ings	f c c g g g g g g g g g g g g g g g g g	Total FG-FGA 0-3 2-10 2-5 2-9 1-3 2-5 2-9 1-2 4-6 28-71 4-2 8-70 6-9 0-3 7-7 4-7 4-7 4-7 4-7 4-7 6-9 0-3 7-5-14 4-10 0-0 0-1 3-8-7 6-9 0-3 0-1 2-10 2-8-7 1-2 2-8-7 1-2 2-8-7 1-2 2-9 1-2 2-9 1-2 2-9 1-2 2-9 1-2 2-9 1-2 2-9 1-2 2-9 1-2 2-9 1-2 2-9 1-2 2-9 1-2 2-9 1-2 2-9 1-2 2-9 1-2 2-9 1-2 2-9 1-2 2-9 1-2 2-9 2-9 1-2 2-9 2-9 1-2 2-9 2-9 1-2 2-9 2-9 1-2 2-9 2-9 1-2 2-9 2-9 1-2 2-9 2-9 1-2 2-9 2-9 1-2 2-9 2-9 1-2 2-9 2-9 1-2 2-9 2-9 1-2 2-9 2-9 2-9 2-9 1-2 2-9 2-9 2-9 2-9 2-9 2-9 2-9 2-9 2-9 2	3-Ptr FG-FGA 3-11 0-0 0-5 1-2 2-5 1-2 0-0 8-29 3-Ptr FG-FGA 3-6 0-1 0-0 3-12 0-2 0-2 0-0 3-12 2-5 3-Ptr FG-FGA 3-6 0-1 0-0 0-0 3-12 2-5 2-5 2-5 2-5 2-5 2-5 2-5 2-5 2-5 2-	FT-FTA           4-6           2-2           3-4           1-2           0-0           1-2           0-1-4           12-200           1-2           0-0           1-2           0-1-4           12-200           3-33.9%           2-2           3-33.9%           2-4           2-5           8-8           0-0           2-6-34           3-33.9%           2-6-34	Rebou           Off Def           2         2           0         4           2         2           0         3           0         1           0         0           1         0           4         16           2         2           0         4           2         4           0         0           0         1           0         1           0         1           2         2           3         1           0         2           3         0           0         2           3         1           0         5           2         3           1         5           15         3	nds Tot 4 2 111 3 3 11 0 11 8 6 39 22 4 10 2 2 4 10 2 2 4 7 7 7 7 7 7 7 7 7 7 7 7 7	PF 4 2 4 4 4 4 1 3 29 29 29 29 23 4 4 3 0 0 0 2 3 0 0 17 3.3%	35 2 7 6 4 3 7 7 6 6 7 6 Game 7 7 6 Game 7 7 6 15 10 0 0 16 15 0 8 9	0 0 1 1 1 2 0 1 1 0 0 1 1 2 1 2 1 2 3 0 1 1 2 2 3 0 1 1 2 2 3 -2 -2 -2 -2 -2 -2 -2 -2 -2 -2	4 0 5 4 1 0 2 0 1 17 7 2 2 2 1 5 1 0 4 2 2 1 5 1 0 2 2 1 5 1 1 1 7 1 5 2 2 6 6 6 1 1 1 1 1 1 1 1 1 1 1 1 1	0 0 0 0 0 0 0 0 0 0 0 0 0 0 0 0 0 0 0	2 2 1 6 4 0 0 0 0 1 5 5 1 5 0 0 0 1 2 2 0 0 0 1 2 2 1 1 8 0 0 0 0 0 1 5 1 5 0 0 0 0 0 0 0 0 0 0 0	30 13 30 28 34 15 18 9 23 200 eadball 4 4 Min 35 21 35 21 35 21 8 30 15 21 8 30 22 8 20 22 8 20 8 20 8 20 8 20 8 2
Difficion Drak 12/2 Drak ** P 03 V 20 C 20 C 20 C 20 C 20 C 20 C 20 C 20 C	e vs IOWA 12/155 p.m. at Car ice 76 • 7-4 layer Vendell, Lizzy Jonahue, Emma Joan, Maddy Jackrodt, Sammie ngle, Caitlin orden, Sammie Jackrodt, Sammie ngle, Caitlin Greiner, Paige filler, Nicole Lush, Cortni thine, Sara team Otals Gress 5-14 35.7% 2 ad: 10 ad: 2 ad: 2 ad: 2 ad: 10 ad: 10 ad: 2 ad: 10 ad: 2 ad: 10 ad: 10 ad: 2 ad: 10 ad:	7-17 4-5 2-4 f f c g g g g g g g 11-18 2-7 6-6 6, Douy	Total FG-FGA 14-28 0-3 2-5 2-9 1-2 4-6 28-711 1-2 4-6 28-71 1-2 4-6 28-71 1-2 4-6 70-1 75-14 4-10 0-0 6-11 3-8 0-1 28-63 0-1 28-63 0-1 28-63 0-1 28-63 0-1 28-63 0-1 28-63 0-1 28-63 0-1 28-63 0-1 28-63 0-1 28-63 0-1 28-63 0-1 28-63 0-1 28-63 0-1 28-63 0-1 28-63 0-1 28-63 0-1 28-63 0-1 28-63 0-1 28-74 0-1 0-1 1-2 1-2 1-2 1-2 1-2 1-2 1-2 1	3-Ptr           FG-FGA           3-11           3-11           3-11           2-5           3-11           2-5           3-12           2-5           3-12           2-5           3-12           2-5           3-12           3-2           3-6           6-1           0-1           0-2           3-Ptr           FG-FGA           0-0           0-1           0-2           0-2           3-Ptr           FG-FGA           0-1           0-2           0-3-12           0-0           0-1           0-2           0-2           0-3-12           0-2           0-2           0-3-12           0-0           0-1           0-2           0-3-12           0-3-12           0-4           0-5           0-6           0-7-26	FT-FTA           4-6           2-2           3-4           1-2           0-0           1-2           0-1-4           12-200           1-2           0-0           1-2           0-1-4           12-200           3-33.9%           2-2           3-33.9%           2-4           2-5           8-8           0-0           2-6-34           3-33.9%           2-6-34	Rebou           Off Ded           2         2           0         4           1         0           1         0           1         0           1         0           1         0           1         0           1         0           1         0           1         0           0         1           0         1           0         1           0         1           0         1           0         5           2         3           1         0           0         5           1         5           1         5           1         5           1         5           1         5           1         5	nds Tot 4 2 111 3 3 11 0 11 8 6 39 22 4 10 2 2 4 10 2 2 4 7 7 7 7 7 7 7 7 7 7 7 7 7	PF 4 2 4 4 4 3 2 2 9 5.5% 0.0% 1.4% PF 2 3 3 4 3 0 0 2 2 3 0 0 17	35 2 7 6 4 3 7 7 6 6 7 6 Game 7 7 6 Game 7 7 6 15 10 0 0 16 15 0 8 9	0 0 1 1 1 0 0 1 1 0 0 1 1 0 0 1 1 0 0 1 1 0 0 1 1 0 0 1 1 0 0 1 1 0 0 1 1 0 0 0 1 1 0 0 0 1 1 0 0 0 1 1 0 0 0 0 1 1 0 0 0 0 1 1 2 8 -2 -2 -2 -2 -2 -2 -2 -2 -2 -2	4 0 5 4 1 0 2 0 1 17 71 3 2 20 6 1 71 3 2 2 0 1 17 71 3 2 2 2 0 6 1 1 17 7 1 2 2 0 6 1 1 1 1 1 1 1 1 1 1 1 1 1	0 0 0 0 0 0 0 0 0 0 0 0 0 0 0 0 0 0 0	2 2 1 6 4 0 0 0 0 1 5 5 1 5 0 0 0 1 2 2 0 0 0 1 2 2 1 1 8 0 0 0 0 0 1 5 1 5 0 0 0 0 0 0 0 0 0 0 0	30 13 30 28 34 15 23 200 eadball eadball 35 15 29 2 18 30 4 Min 35 15 29 2 18 30 200 15 200 15 200 15 200 15 200 15 200 15 200 200 200 200 200 200 200 20
Difficion Drakk ## P 03 V 20 D 21 B 22 I 15 C 20 C 20 C 20 C 20 C 20 C 20 C 20 C 20	e vs IOWA 12/15 5 p.m. at Car ice 76 • 7-4 Hayer Vendell, Lizy Jonahue,Emma Dean,Maddy Joachrodt,Sammie ngle,Caitlin reiner,Paige filler,Nicole tush,Cortni thine,Sara eam totals Cas 6 %: 2-6 33.5% at 95 • 10-2 Hayer Sisterhoft, Ally eschel, Kali Substr, Tania 11, Claire Sisterhoft, Ally eschel, Kali Substr, San at 15 0.0% (as - 6 - 6 - 6 - 6 - 6 - 6 - 6 - 6 - 6 -	7-17 4-5 2-4 f f c g g g g g g g 11-18 2-7 6-6 6, Douy	Total FG-FGA 14-28 0-3 2-5 2-9 1-2 4-6 28-711 1-2 4-6 28-71 1-2 4-6 28-71 1-2 4-6 70-1 75-14 4-10 0-0 6-11 3-8 0-1 28-63 0-1 28-63 0-1 28-63 0-1 28-63 0-1 28-63 0-1 28-63 0-1 28-63 0-1 28-63 0-1 28-63 0-1 28-63 0-1 28-63 0-1 28-63 0-1 28-63 0-1 28-63 0-1 28-63 0-1 28-63 0-1 28-63 0-1 28-63 0-1 28-74 0-1 0-1 1-2 1-2 1-2 1-2 1-2 1-2 1-2 1	3-Ptr           FG-FGA           3-11           3-11           3-11           2-5           3-11           2-5           3-12           2-5           3-12           2-5           3-12           2-5           3-12           3-2           3-6           6-1           0-1           0-2           3-Ptr           FG-FGA           0-0           0-1           0-2           0-2           3-Ptr           FG-FGA           0-1           0-2           0-3-12           0-0           0-1           0-2           0-2           0-3-12           0-2           0-2           0-3-12           0-0           0-1           0-2           0-3-12           0-3-12           0-4           0-5           0-6           0-7-26	FT-FTA           4-6           2-2           3-4           1-2           0-0           1-2           0-1-4           12-200           1-2           0-0           1-2           0-1-4           12-200           3-33.9%           2-2           3-33.9%           2-4           2-5           8-8           0-0           2-6-34           3-33.9%           2-6-34	Rebou           Off Dela           2         2           0         4           1         0           1         0           1         0           1         0           1         0           1         0           1         0           1         0           1         0           0         1           0         1           0         1           0         1           0         1           0         5           1         4           2         3           1         0           0         2           3         1           0         5           2         3           1         0           15         31	nds Tot 4 2 111 3 3 11 0 11 8 6 39 22 4 10 2 2 4 10 2 2 4 7 7 7 7 7 7 7 7 7 7 7 7 7	PF 4 2 4 4 4 3 2 2 9 5.5% 0.0% 1.4% PF 2 3 3 4 3 0 0 2 2 3 0 0 17	35 2 7 6 4 3 7 7 6 6 7 6 Game 7 7 6 Game 7 7 6 15 10 0 0 16 15 0 8 9	0 0 1 1 1 0 0 1 1 0 0 1 1 0 0 1 1 0 0 1 1 0 0 1 1 0 0 1 1 0 0 1 1 0 0 1 1 0 0 0 1 1 0 0 0 1 1 0 0 0 0 1 1 0 0 0 0 0 0 0 0 0 0 0 0 0	4 0 5 4 1 0 2 0 1 17 71 3 2 20 6 1 71 3 2 2 0 1 17 71 3 2 2 2 0 6 1 1 17 7 1 2 2 0 6 1 1 1 1 1 1 1 1 1 1 1 1 1	0 0 0 0 0 0 0 0 0 0 0 0 0 0 0 0 0 0 0	2 2 1 6 4 0 0 0 0 1 5 5 1 5 0 0 0 1 2 2 0 0 0 1 2 2 1 1 8 0 0 0 0 0 1 5 1 5 0 0 0 0 0 0 0 0 0 0 0	30 13 30 28 34 15 200 eadball 4 Min 35 15 20 20 15 200 15 200 15 200 15 200
Diffic Drak 12/2 Drak 903 V 200 C 200 C 20	e vs IOWA 12/15 5 p.m. at Car ice 76 • 7-4 Hayer Vendell, Lizzy Donahue,Emma Dean,Maddy achrodt,Sammie ngle,Cattlin reiner,Paige filler,Nicole tush,Cortni thine,Sara eam Otals 6 %: 514 35.7% eam totals 6 %: 514 35.7% as 9 tot-20 totals 6 %: 514 35.7% as 9 tot-20 totals 6 %: 514 35.7% A 89 tot-20 Nicole tush,Cortni thine,Sara eam Otals 6 %: 514 35.7% A 89 tot-20 Sisterhoft, Ally veschel, Kali Soley, Chase Castanek, Alexa Davis, Tania 111, Claire Disterhoft, Ally veschel, Kali Soley, Chase Castanek, Alexa Davis, Tania 111, Claire Disterhoft, Ally veschel, Kali Sisterhoft, Ally veschel, Kali Sisterhoft, Ally tutenham, Christina eam Otals 6 %: 4.6 \$0.0% as 8.8 ab Smith, Brian Hall cal folis: Drake-None. IC ance: 5430 Out: #21 DU 0:37 2nd	f c c g g g g g g g g g f f f c c g g g g	Total FG-FGA 14-28 0-2-5 2-9 1-2 2-5 1-2 4-6 28-71 1-2 4-6 28-71 1-2 4-6 7-6 28-71 1-2 4-7 50.0% 50.0% 50.0% 7-1 28-63 0-1 28-63 0-1 28-63 0-1 28-63 0-1 28-63 0-1 28-63 0-1 28-63 0-1 28-63 0-1 28-63 0-1 0-1 28-63 0-1 0-1 28-63 0-1 0-1 28-63 0-1 0-1 28-63 0-1 0-1 0-1 28-74 0-1 0-1 0-1 0-1 0-1 0-1 0-1 0-1	3-Ptr           FG-FGA           3-11           0-0           0-5           1-3           1-2           2-5           3-Ptr           FG-FGA           3-2           3-3           1-2           2-5           3-9tr           FG-FGA           0-0           3-25           3-0-1           0-0           0-10           3-12           0-0           0-0           0-15           0-0           7-26           3-15           0-0	FT-FTA           4-6           2-2           3-4           1-2           0-0           1-2           0-0           1-2           0-1           12-2           3-33.0%           40.0%           FT-FTA           5-2-2           3-3.3%           2-4           2-6           2-2           3-3.3%           0-0           40.0%           60.0%	Rebou           Off Dela           2         2           0         4           1         0           1         0           1         0           1         0           1         0           1         0           1         0           1         0           1         0           0         1           0         1           0         1           0         1           0         1           0         5           1         4           2         3           1         0           0         2           3         1           0         5           2         3           1         0           15         31	nds Tot 4 2 111 3 3 11 0 11 8 6 39 22 4 10 2 2 4 10 2 2 4 7 7 7 7 7 7 7 7 7 7 7 7 7	PF 4 2 4 4 5 5 2 4 4 1 3 2 9 PF 2 3 4 3 0 0 0 2 3 0 0 17 3.3%	35 2 7 6 4 3 7 7 6 4 3 9 9 7 6 Game 7 7 6 3 9 9 7 6 6 4 3 7 7 7 6 6 4 3 7 7 7 6 6 4 3 7 7 7 6 6 4 3 7 7 7 6 6 6 4 3 7 7 7 6 6 6 4 3 7 7 7 6 6 6 6 4 3 7 7 7 6 6 6 6 7 7 7 7 6 6 6 7 7 7 7 6 6 6 7 7 7 7 6 6 6 7 7 7 7 6 6 7 7 7 7 6 6 6 7 7 7 7 6 6 7 7 7 7 6 6 7 7 7 7 6 6 7 7 7 7 6 6 7 7 7 7 6 6 7 7 7 7 7 6 6 7 7 7 7 7 7 6 7 7 7 7 7 7 7 7 7 7 6 7	0 0 1 1 1 2 0 1 1 2 1 2 1 2 1 2 1 2 1 2 1 2 1 2 1 2 1 2 2 2 1 2 2 2 1 2 2 2 2 1 2 2 2 1 2 2 2 1 2 2 2 1 2 2 2 2 2 2 2 2 2 2 2 2 2	4 0 5 4 1 0 2 0 1 17 7 2 2 2 1 5 1 0 4 2 2 1 5 1 0 2 2 1 5 1 1 1 7 1 5 2 2 6 6 6 1 1 1 1 1 1 1 1 1 1 1 1 1	0 0 0 0 0 0 0 0 0 0 0 0 0 0 0 0 0 0 0	2 2 1 6 4 0 0 0 0 1 5 5 1 5 0 0 0 1 2 2 0 0 0 1 2 2 1 1 8 0 0 0 0 0 1 5 1 5 0 0 0 0 0 0 0 0 0 0 0	30 13 30 28 34 15 23 200 eadball eadball 35 15 29 2 18 30 4 Min 35 15 29 2 18 30 200 15 200 15 200 15 200 15 200 15 200 15 200 200 200 200 200 200 200 20
Difficion Difficion	e vs IOWA 12/15 5 p.m. at Car ice 76 • 7-4 Hayer Vendell, Lizzy Donahue,Emma Dean,Maddy Jeachrodt,Sammie mgle,Caitlin orderlier,Paige filler,Nicole Lush,Cortni thine,Sara feam Totals Citals	f c g g g g g g g g g g g g g g g g g g	Total FG-FGA 0-3 2-10 2-5 2-9 2-5 2-9 1-2 4-6 28-71 1-2 4-6 28-71 1-2 4-6 0-3 5.0% Total FG-FGA 6-9 0-3 3-8 0-1 28-60 (-1) 3-8 0-1 0-1 28-60 (-1) 28-71 1-2 1-2 1-2 1-2 1-2 1-2 1-2 1-	3-Ptr           FG-FGA           3-11           0-0           1-2           2-5           1-2           2-5           3-Ptr           3-Ptr           9-0           3-2           3-9           9-1           1-2           2-5           3-3           9-6           3-6           0-1           3-6           0-0           3-12           2-2           0-0           3-6           0-1           3-6           0-2           0-0           3-15           0-0           1-5           0-0           1-5           0-0           1-6           0-0           1-7-26           0-0           1-4           1-4	FT-FTA           4-6           2-2           0-0           1-2           0-0           1-2           0-0           1-2           0-0           1-2           0-0           1-2           0-0           1-2           0-0           1-2           0-0           1-2           0-0           1-2           0-0           1-2           0-0           1-2           0-0           1-2           0-0           1-2           0-0           1-2           0-0           1-2           0-0           1-2           0-0           1-2           0-0           1-2           1-2           1-2           2-3-3           3-3-3%           0-0           1-2           0-3-3           1-2           1-2           1-2           1-2           1-2	Rebou           Off Ded           2         2           2         0           3         1           0         1           0         1           0         1           0         1           0         1           0         1           0         1           0         1           0         1           0         1           0         1           0         1           0         1           0         1           0         1           0         1           0         1           0         2           3         1           0         0           0         2           3         1           0         5           15         31           4th: 6         1           17         1	nds Tot 4 211 3 3 3 1 0 1 8 6 39 22 4 7 7 7 7 7 7 7 7 4 7 7 7 7 7 7 4 7 7 7 7 7 7 7 7 7 7 7 7 7	PF 4 2 4 4 5 2 2 4 4 4 1 3 2 9 5.5% 6 0.0% 1.4% PF 2 3 4 4 3 0 0 2 2 3.0% 17 3.33% 8.0%	35 2 7 6 4 3 7 7 6 4 3 7 7 6 4 3 9 9 7 6 6 4 3 7 7 7 6 6 4 3 7 7 7 6 6 4 3 7 7 7 6 6 4 3 7 7 7 6 6 6 4 3 7 7 7 6 6 6 4 9 9 7 7 6 6 6 6 4 3 7 7 7 6 6 6 6 4 3 7 7 7 6 6 6 6 7 7 7 7 6 6 6 7 7 7 7 6 6 6 7 7 7 7 6 6 6 7 7 7 7 6 6 6 7 7 7 7 7 6 6 6 7 7 7 7 6 6 6 7 7 7 7 7 6 6 6 7 7 7 7 7 6 6 6 7 7 7 7 7 7 6 6 7 7 7 7 7 7 6 6 7 7 7 7 7 7 7 7 7 7 6 7	0 0 1 1 1 2 0 1 1 1 2 0 0 0 1 1 1 2 8-2 12-: 1	4 0 5 4 1 0 2 2 0 1 17 71 3 2 2 2 0 6 1 7 1 7 2 2 2 0 6 1 1 7 1 7 2 2 2 0 6 1 1 7 1 7 2 2 2 0 6 1 1 7 1 7 1 3 2 2 2 0 6 1 1 7 1 3 2 2 2 0 6 1 1 7 1 3 2 2 2 0 6 1 1 1 7 1 3 2 2 2 0 6 1 1 1 7 1 3 2 2 2 0 6 1 1 1 7 1 3 2 2 2 0 6 1 1 1 1 1 1 1 1 1 1 1 1 1	0 0 0 1 0 0 0 0 0 0 0 0 0 0 0 0 0 0 0 0	2 2 1 6 4 0 0 0 0 1 15 Ref Stl 0 0 0 1 2 2 0 0 0 2 1 1 8 B Ref Stl 3 3 1 5 1 5 1 1 5 1 5 1 1 5 1 5 1 1 5 1 5	30 13 30 28 34 15 15 20 200 eadball 4 Min 35 15 21 35 21 35 21 200 15 200 200 200 200 200 200 200 20
Official Drakk ## P 03 V 05 C 20 C 20 C 20 C 20 C 20 C 20 C 20 C 20	e vs IOWA 12/15 5 p.m. at Car ice 76 • 7-4 Hayer Vendell, Lizzy Donahue,Emma Dean,Maddy Jeachrodt,Sammie mgle,Caitlin orderlier,Paige filler,Nicole Lush,Cortni thine,Sara feam Totals Citals	f c g g g g g g g g g g g g g g	Total           FG-FGA           12-28           14-28           12-32           2-5           2-9           1-2           4-6           28-711           12-2           4-6           28-71           1-2           4-6           28-71           20.0%           50.0%           50.0%           70-1           28-63           0-1           28-63           00.0%           28.0%           28.0%           28.0%           28.0%           28.0%           28.0%           28.0%           28.0%           28.0%           28.0%           100.0%           28.0%           100.0%           28.0%           100.0%           28.0%           20.14	3-Ptr           FG-FGA           3-11           0-0           0-5           1-3           1-1           2-5           3-Ptr           FG-FGA           3-2           3-12           0-0           8-29           3-Ptr           FG-FGA           0-0           3-25           3-Ptr           FG-FGA           0-0           1-5           0-0           7-26           3-12           0-0           7-26           1-4th           1-4th           1-2           1-2	FT-FTA           4-6           2-2           3-4           1-2           0-0           1-2           0-0           1-2           0-1           2-3           3-3.3%           40.0%           FT-FTA           7-6           2-2-4           2-3-3           2-4           2-6           2-7           3-3.3%           0-0           2-6-34           3-3.3%           0-0           2-6-34           3-3.3%           0-0           2-6-34           0-0           2-6-34           0-0%	Rebou           Off Del           1         2           2         0           3         1           0         0           1         2           0         3           1         2           0         16           2         5           1         4           16         23           2         5           1         4           0         0           0         0           2         5           1         4           0         0           0         0           0         0           0         0           0         0           1         4           0         0           1         4           0         17	nds Tot 4 211 3 3 3 1 0 1 1 3 3 1 0 1 1 3 3 1 0 1 1 3 3 1 0 1 1 3 3 1 0 1 1 3 3 1 0 1 1 1 3 3 1 1 0 1 1 1 1 1 1 1 1 1 1 1 1 1	PF 4 2 4 5 2 2 4 4 4 1 3 2 9 5.5% 6 0.0% 1.4% PF 2 3 4 4 3 0 0 2 2 3.0% 1.17 3.3% 6.8.0%	35 2 7 6 4 4 3 7 7 6 4 4 3 7 7 6 6 4 4 3 7 7 6 6 4 4 3 7 7 7 6 6 4 4 3 9 9 9 7 6 6 6 4 4 3 9 9 9 9 9 7 6 6 6 7 7 7 6 6 6 7 7 7 7 6 6 6 7 7 7 7 6 6 6 7 7 7 6 6 6 7 7 7 6 6 6 7 7 7 6 6 6 7 7 7 7 6 6 6 7 7 7 6 6 6 7 7 7 6 6 6 7 7 7 6 6 6 7 7 7 7 6 6 6 7 7 7 6 6 6 7 7 7 6 6 6 7 7 7 6 6 6 7 7 7 6 6 6 7 7 7 6 6 6 7 7 7 6 6 7 7 7 6 6 7 7 7 7 6 6 7 7 7 7 6 6 7 7 7 7 6 6 7	0 0 1 1 12 0 1 1 2 8-2 12-3 12-	4 0 5 4 1 0 2 0 1 17 71 3 2 20 6 1 71 3 2 20 6 7 1 3 2 20 7 1 1 7 1 3 2 20 6 7 1 1 7 1 3 2 7 1 3 2 7 7 1 3 2 7 7 7 1 3 2 7 7 7 7 7 7 7 7 7 7 7 7 7 7 7 7 7 7 7	0 0 0 1 0 0 0 0 0 0 0 0 0 0 0 0 0 0 0 0	2 2 1 6 4 0 0 0 0 1 15 0 0 0 1 12 2 0 0 0 1 2 2 1 8 8 0 0 0 1 2 2 1 0 0 0 0 1 5 1 5 1 0 0 0 0 0 0 0 0 0 0	30 13 30 28 34 15 18 9 23 200 Min 35 15 21 200 4 Min 35 15 21 200 4 28 200 28 4 200 28 200 200 200 200 200 200
Official Drakk ## P 03 V 05 C 20 C 20 C 20 C 21 B 22 I 15 G 22 C 24 M 34 R 50 R T T 15 - F 7 9 02 C 25 P 04 C 01 K 7 7 15 J 23 B 7 7 7 7 7 7 7 7 7 7 7 7 7 7 7 7 7 7 7	e vs IOWA 12/15 5 p.m. at Car ice 76 • 7-4 Hayer Vendell, Lizy Jonahue, Emma Dean, Maddy Joachrodt, Sammie ngle, Caitlin reiner, Paige tiller, Nicole tush, Cortni thine, Sara eam otals G %: 514 35.7% at 99 • 10-2 Hayer Sisterhoft, Ally eschel, Kali Joley, Chase (astanek, Alexa Davis, Tania 11), Claire Sisterhoft, Ally eschel, Kali Joley, Chase (astanek, Alexa Davis, Tania 11), Claire Sisterhoft, Ally eschel, Kali Justafson, Megan ennings, Whitney buttenham, Christina eam otals G %: 715 46.7% 2006 G %: 715 46.7% 2007 Sisterhoft, Ally Holey, Chase (astanek, Alexa Davis, Tania 11), Claire Sisterhoft, Brian Hall at Cails: Drake-None. IC ance: 5430 Out: #21 DU 0:37 2nd Esperiods	f f c c g g g g g g g g g g g g g g f f f c c c g g g g g g l11-18 c - 6 f f c c 115 15 21	Total           FG-FGA           14-28           0-32           15           2-5           2-9           2-5           2-9           2-6           28-711           2-7           2-6           28-71           1-2           4-6           28-71           28-70           28-70           28-71           28-71           28-71           28-71           28-71           28-71           28-71           28-71           28-71           28-71           28-71           28-71           28-71           28-71           28-71           28-71           28-71           38           0-1           28-76           28-76           28-76           28-76           28-76           28-71           28-71           28-71           28-71           28-71           28-71	3-Ptr           FG-FGA           3-11           0-0           0-5           1-2           2-5           3-Ptr           FG-FGA           6-8           2-5           3-Ptr           FG-FGA           0-0           3-25           3-Ptr           FG-FGA           0-0           1-2           0-0           0-15           0-0           1-5           0-0           7-26           3-12           0-0           1-2           1-2           1-2           0-0           1-5           0-0           1-5           0-0           1-2           1-2           1-2           1-2           1-2           1-2           1-2           1-2           1-2           1-2           1-2           1-2           1-2           1-2           1-2      1-2 <	FT-FTA           4-6           2-2           0-0           1-2           0-0           1-2           0-0           1-2           0-0           1-2           0-0           1-2           0-0           1-2           0-0           1-2           0-0           1-2           0-0           1-2           0-0           1-2           0-0           1-2           0-0           1-2           0-0           1-2           0-0           1-2           0-0           1-2           0-0           1-2           0-0           1-2           0-0           1-2           1-2           1-2           2-3-3           3-3-3%           0-0           1-2           0-3-3           1-2           1-2           1-2           1-2           1-2	Rebou           Off Del           0           1           2           0           3           16           2           4th:           16           2           4th:           0           0           0           0           0           0           0           0           0           0           1           1           2           3           1           0           5           2           3           1           0           5           15           15           17	nds Tot 4 211 3 3 3 1 0 1 1 3 3 1 0 1 1 3 3 1 0 1 1 3 3 1 0 1 1 3 3 1 0 1 1 3 3 1 0 1 1 1 3 3 1 1 0 1 1 1 1 1 1 1 1 1 1 1 1 1	PF 4 2 4 4 5 2 4 4 4 1 3 2 9 2 9 2 9 4 4 3 0 0 0 2 3 3 4 3 0 0 0 2 3 0 0 17 3.3% 0 0 0 2 17 0 17 0 17 0 17 0 17 0 17 0 1	35 2 7 6 4 4 3 7 7 6 4 4 3 7 7 6 6 4 4 3 7 7 6 6 4 4 3 7 7 6 6 7 7 7 6 6 4 4 3 9 9 9 9 9 9 9 9 7 6 6 6 7 7 7 6 6 6 7 7 7 7	0 0 1 1 12 0 0 1 12 0 0 1 12 0 0 1 12 0 0 1 12 0 0 0 1 12 12 12 12 12 12 12 12 12	4 0 5 4 1 0 2 2 0 1 17 3 2 2 2 0 6 7 1 3 2 7 1 3 1 3 1 3 1 3 1 3 1 3 1 3 1 3 1 3 1	0 0 0 0 0 0 0 0 0 0 0 0 0 0 0 0 0 0 0	2 2 1 6 4 0 0 0 0 1 15 0 0 0 1 12 2 0 0 0 1 2 2 1 8 8 0 0 0 1 2 2 1 0 0 0 0 1 5 1 5 1 0 0 0 0 0 0 0 0 0 0	30 13 30 28 34 15 18 9 23 200 eadball eadball eadball eadball 5 200 2 2 2 8 30 2 2 2 2 2 2 2 2 2 2 2 2 2
Official Drakk ## P 03 V 05 C 20 C 20 C 20 C 21 B 22 I 15 G 22 C 24 M 34 R 50 R T T 15 - F 7 9 02 C 25 P 04 C 01 K 7 7 15 J 23 B 7 7 7 7 7 7 7 7 7 7 7 7 7 7 7 7 7 7 7	e vs IOWA 12/15 5 p.m. at Car ice 76 • 7-4 Hayer Vendell, Lizzy Donahue,Emma Dean,Maddy Jeachrodt,Sammie mgle,Caitlin orderlier,Paige filler,Nicole Lush,Cortni thine,Sara feam Totals Citals	f f c c g g g g g g g g g g g g g g f f f c c c g g g g g g l11-18 c - 6 f f c c 115 15 21	Total           FG-FGA           14-28           0-32           15           2-5           2-9           2-5           2-9           2-6           28-711           2-7           2-6           28-71           1-2           4-6           28-71           28-70           28-70           28-71           28-71           28-71           28-71           28-71           28-71           28-71           28-71           28-71           28-71           28-71           28-71           28-71           28-71           28-71           28-71           28-71           38           0-1           28-76           28-76           28-76           28-76           28-76           28-71           28-71           28-71           28-71           28-71           28-71	3-Ptr           FG-FGA           3-11           0-0           0-5           1-2           2-5           3-Ptr           FG-FGA           6-8           2-5           3-Ptr           FG-FGA           0-0           3-25           3-Ptr           FG-FGA           0-0           1-2           0-0           0-15           0-0           1-5           0-0           7-26           3-12           0-0           1-2           1-2           1-2           0-0           1-5           0-0           1-5           0-0           1-2           1-2           1-2           1-2           1-2           1-2           1-2           1-2           1-2           1-2           1-2           1-2           1-2           1-2           1-2      1-2 <	FT-FTA           4-6           2-2           3-4           1-2           0-0           1-2           0-0           1-2           0-0           1-2           0-0           1-2           3-33.3%           40.0%           FT-FTA           9-5-6           2-2           3-3.3%           0-0           4-5-8           0-0           2-6-34           3-3.3%           0-0%           26-34           3-3.3%           0-0%	Rebou           Off Del           1         2           2         0           3         1           0         0           1         2           0         3           1         2           0         16           2         5           1         4           16         23           2         5           1         4           0         0           0         0           2         5           1         4           0         0           0         0           0         0           0         0           0         0           1         4           0         0           1         4           0         17	nds Tot 4 211 3 3 3 1 0 1 1 3 3 1 0 1 1 3 3 1 0 1 1 3 3 1 0 1 1 3 3 1 0 1 1 3 3 1 0 1 1 1 3 3 1 1 0 1 1 1 1 1 1 1 1 1 1 1 1 1	PF 4 2 4 4 5 2 2 9 5.5% 2 9 7 4 4 3 0 0 0 2 3 3.0% 8.0%	35 2 7 6 4 4 3 7 7 6 4 4 3 7 7 6 6 4 4 3 7 7 6 6 4 4 3 7 7 7 6 6 4 4 3 9 9 9 7 6 6 6 4 4 3 9 9 9 9 9 7 6 6 6 7 7 7 6 6 6 7 7 7 7 6 6 6 7 7 7 7 6 6 6 7 7 7 6 6 6 7 7 7 6 6 6 7 7 7 6 6 6 7 7 7 7 6 6 6 7 7 7 6 6 6 7 7 7 6 6 6 7 7 7 6 6 6 7 7 7 7 6 6 6 7 7 7 6 6 6 7 7 7 6 6 6 7 7 7 6 6 6 7 7 7 6 6 6 7 7 7 6 6 6 7 7 7 6 6 7 7 7 6 6 7 7 7 7 6 6 7 7 7 7 6 6 7 7 7 7 6 6 7	0 0 1 1 12 0 1 1 12 0 1 1 1 2 0 1 1 1 2 0 1 1 1 2 0 1 1 1 2 0 1 1 1 1 0 0 0 1 1 1 1 0 0 0 1 1 1 1 0 0 0 1 1 1 1 0 0 0 1 1 1 1 0 0 0 1 1 1 1 1 0 0 0 1 1 1 1 1 1 1 0 0 0 0 1 1 1 1 1 1 1 1 1 1 1 1 1	4 0 5 4 1 0 2 0 1 1 7 2 2 0 6 1 7 7 2 2 0 6 1 7 7 2 2 2 0 6 1 7 7 2 2 2 0 6 6 7 7 7 2 2 2 0 6 6 7 7 7 2 2 2 0 6 6 7 7 7 2 2 2 0 6 7 7 7 2 2 2 0 6 7 7 7 2 2 2 0 6 7 7 7 7 2 2 2 0 6 7 7 7 7 2 2 2 0 6 7 7 7 7 7 7 7 7 7 7 7 7 7	0 0 0 0 0 0 0 0 0 0 0 0 0 0 0 0 0 0 0	2 2 1 6 4 0 0 0 0 1 15 0 0 0 1 12 2 0 0 0 1 2 2 1 8 8 0 0 0 1 2 2 1 0 0 0 0 1 5 1 5 1 0 0 0 0 0 0 0 0 0 0	30 13 30 28 34 15 18 9 23 200 Min 35 15 21 200 4 Min 35 15 21 200 4 28 200 28 4 200 28 200 200 200 200 200 200

IOWA



|  | at Pinnacle Bank Arena   | ı (Lıncoln, Neb.)  
   
   
   
   | 1/4/16 7 p.m. at Carver-Hawkeye Arena  |  |   
  |   |
|--|--
--
--
--
--
--|--|--|--|---|
| OWA 74 • 11-2, 1-0   | Total 3-Ptr  | Rebounds   
   
   
   
   | Rutgers 65 • 10-4, 1-1<br>Total 3-Ptr  | Rebounds   |   
  |   |
| Player   | FG-FGA FG-FGA F  | T-FTA Off Def Tot PF TP A TO Blk Stl Min   
   
   
   
   |  |  |   
  |   |
| Coley, Chase<br>Peschel, Kali  |  | 4-5         1         5         6         2         16         0         3         0         1         19         2-2         1         7         8         1         4         1         3         1         0         23         23         1         4         1         3         1         0         23         23         1         4         1         3         1         0         23         23         23         23         23         23         23         23         24         23         23         23         23         24         23         24         23         24         23         24         23         24         23         24         23         24         23         24 <th24< th=""> <th24< th=""> <th24< th=""></th24<></th24<></th24<>   
   
   
   
   |  |  |   
  |   |
| Kastanek, Alexa  |  | 1-2 0 3 3 3 13 0 2 0 2 33  
   
   
   
   | 03 Scaife, Tyler g 8-15 2-6 0-0  | 0 2 2  |   
  |   |
| Disterhoft, Ally   |  |  
   
   
   
   |  |  |   
  |   |
| Jennings, Whitney<br>Till, Claire  |  | 3-4         1         4         5         4         6         4         2         1         2         32           2-2         2         1         3         2         2         0         2         1         0         5   
   
   
   
   |  |  |   
  |   |
| Gustafson, Megan   | 3-7 0-0  | 0-0 1 2 3 3 6 1 3 3 0 16   
   
   
   
   | 12 Sanders, Khadaizha 0-2 0-0 0-0  |  |   
  |   |
| Davis, Tania<br>Buttenham, Christin  |  | 2-2         1         0         1         1         7         4         3         0         0         21           0-0         1         5         6         1         3         2         0         0         0         16  
   
   
   
   |  |  |   
  |   |
| Team   |  | 2 3 5 2  
   
   
   
   | 43 Butts, Ariel 0-0 0-0 0-0  | 0 0 0  |   
  |   |
| Totals   | 26-57 7-20 1   | .5-19   14 37 51   19 74   13 24 6 5   200   
   
   
   
   | Team<br>Totals 29-68 5-15 2-4  | 0 1<br>4 14 17 3   |   
  |   |
| :-FG %: 6-16 37.5% 2<br>3FG %: 3-7 42.9%   | nd: 9-16 56.3% 3rd: 7-17<br>2-5 40.0% 1-6  | 41.2% 4th: 4-8 50.0% Game: 26-57 45.6% Deadba<br>16.7% 1-2 50.0% 7-20 35.0% Reboun   
   
   
   
   | all  |  |   
  |   |
| FT %: 3-3 100.0%   | 4-4 100.0% 0-0   | 0.0% 8-12 66.7% 15-19 78.9% 2  
   
   
   
   | ds 1st - FG %: 9-16 56.3% 2nd: 8-15 53.3% 3rd: 7-19 36.8<br>3FG %: 1-2 50.0% 2-6 33.3% 2-3 66.7<br>FT %: 0-0 0.0% 0-0 0.0% 0-0 0.0   | 7% 0-4   |   
  |   |
| braska 68 • 9-3, 0   |  |  
   
   
   
   | IOWA 69 • 12-2, 2-0  | 24   |   
  |   |
| Player   | Total 3-Ptr<br>FG-FGA FG-FGA F   | Rebounds<br>T-FTA Off Def Tot PF TP A TO Blk Stl Min   
   
   
   
   | Total 2 Dis  | Rebounds   |   
  |   |
| Player<br>Shepard, Jessica   |  | 8-13 1 7 8 3 28 0 2 0 0 39   
   
   
   
   | ## Player  FG-FGA FG-FGA FT-F  |  |   
  |   |
| Havers, Allie  |  | 0-0 1 4 5 2 6 1 1 0 0 27   
   
   
   
   |  |  |   
  |   |
| Clark, Kyndal<br>Romeo, Natalie  |  | 0-0 1 2 3 5 2 3 0 0 3 34<br>4-4 0 1 1 2 15 4 2 0 4 40  
   
   
   
   |  |  |   
  |   |
| Theriot, Rachel  | g 7-25 1-3   | 0-0 1 2 3 3 15 9 3 1 1 40  
   
   
   
   | 01 Kastanek, Alexa g 5-11 5-10 5-8   | 8 0 2  |   
  |   |
| Wood, Emily  | 0-0 0-0  | 0-0 0 0 0 0 0 0 0 0 4  
   
   
   
   |  |  |   
  |   |
| Kalenta, Anya<br>Cincore, Jasmine  |  | 0-0         2         1         3         2         2         0         1         1         1         9           0-0         0         1         1         4         0         0         0         1         7  
   
   
   
   |  |  |   
  |   |
| Team   |  | 4 1 5  
   
   
   
   | 23 Buttenham, Christina 0-0 0-0 0-0  | 0 0 0  |   
  |   |
| Totals   |  | 2-17 10 19 29 21 68 17 9 2 10 200  
   
   
   
   | Team<br>Totals 24-44 6-14 15-2   | 3 6<br>23 8 26 3   |   
  |   |
| - FG %: 8-20 40.0% 2<br>3FG %: 0-1 0.0%  | nd: 3-16 18.8% 3rd: 8-16<br>0-3 0.0% 1-1 1   | 50.0% 4th: 7-19 36.8% Game: 26-71 36.6% Deadba<br>00.0% 3-7 42.9% 4-12 33.3% Reboun<br>00.0% 4-6 66.7% 12-17 70.6% 3   
   
   
   
   | all  | •  |   
  |   |
| 3FG %: 0-1 0.0%<br>FT %: 1-1 100.0%  | 5-8 62.5% 2-2 1  | 00.0% 3-7 42.9% 4-12 33.3% Reboun<br>00.0% 4-6 66.7% 12-17 70.6% 3   
   
   
   
   | US 15t - FG %: /-13 53.8% 210: /-9 //.6% 376: 5-12 41./<br>3FG %: 2-5 40.0% 1-1 100.0% 2-5 40.0<br>FT %: 2-4 50.0% 0-0 0.0% 11-13 84.6   | 7% 4th: 5-10<br>2% 1-3<br>5% 2-6   |   
  |   |
| nical fouls: IOWA-None.  | McConnell, Missy Brooks<br>Nebraska-None.  | Game 13  
   
   
   
   | Officials: Dee Kantner, Joseph Vaszily, Angelica Suffren   | -  |   
  |   |
| ndance: 7329   |  | uanit IJ   
   
   
   
   | Technical fouls: Rutgers-None. IOWA-None.<br>Attendance: 4959  |  |   
  |   |
| ore by periods   |  | tal In Off 2nd Fast<br>A Points Paint T/O Chance Break Bench   
   
   
   
   |  |  |   
  |   |
| A<br>raska   |  | Points         Paint         I/O         Chance         Break         Bench           IOWA         26         11         12         4         18           NEB         36         21         8         4         2   
   
   
   
   | Score by periods         1st         2nd         3rd         4th         Total           Rutgers         19         18         16         12         65  | Points   |   
  |   |
| EG - IOWA 4th-02:08. NEB   |  | Score tied - 3 times.  
   
   
   
   | IOWA 18 15 23 13 69  | RU<br>IOWA   |   
  |   |
|  | 05:23. Game was tied for 01:17.  |  
   
   
   
   | Largest lead - RU by 6 3rd-09:45, IOWA by 7 2nd-03:45.<br>RU led for 11:52. IOWA led for 25:09. Game was tied for 02:52.   |  |   
  |   |
|  |  |  
   
   
   
   |  |  |   
  |   |
| ficial Basketball Box  | x Score Game Totals  | Final Statistics   
   
   
   
   | Official Basketball Box Score Game Totals I  | Final Statist  |   
  |   |
| WA vs Michigan   | x Score Game Totals  |  
   
   
   
   | Official Basketball Box Score Game Totals  <br>Maryland vs IOWA<br>1/10/16/2 or up 4f carver-Hawkeye Arena   | Final Statist  |   
  |   |
| WA vs Michigan<br>/07/16 7:00 PM at  | x Score Game Totals<br>Crisler Center, Ann Art   |  
   
   
   
   | Maryland vs IOWA<br>1/10/16 2 p.m. at Carver-Hawkeye Arena   | Final Statist  |   
  |   |
| WA vs Michigan   | Crisler Center, Ann Art  | bor, MI  
   
   
   
   | Maryland vs IOWA<br>1/10/16 2 p.m. at Carver-Hawkeye Arena<br>Maryland 76 ● 14-2, 3-1  |  |   
  |   |
| WA vs Michigan<br>/07/16 7:00 PM at<br>WA 75 • 12-3, 2-1   | Crisler Center, Ann Art  | Poor, MI   
   
   
   
   | Maryland vs IOWA<br>1/10/16 2 p.m. at Carver-Hawkeye Arena<br>Maryland 76 • 14-2, 3-1<br>  | Rebounds   |   
  |   |
| WA vs Michigan<br>/07/16 7:00 PM at<br>WA 75 • 12-3, 2-1<br>Player   | Total 3-Ptr  | bor, MI  
   
   
   
   | Maryland vs IOWA         1/10/16 2 p.m. at Carver-Hawkeye Arena           Maryland 76 ● 14-2, 3-1         Total 3-Ptr           ## Player         FG-FGA FG-FGA FT-FT.           42 Brionna Jones         f -11         0-0         3-5  | Rebounds<br>A Off Def Tot<br>1 10 11   |   
  |   |
| WA vs Michigan<br>/07/16 7:00 PM at<br>WA 75 • 12-3, 2-1<br>Player<br>Coley, Chase<br>Peschel, Kali  | Total         3-Ptr           FG-FGA         FG-FGA         FT           f         7-10         0-0         4           f         1-5         0-3         0  | Rebounds         FTA         Off Def Tot         PF         TP         A         TO         Blk         Sti         Min           4-4         0         3         3         2         18         1         2         1         2         1         2         1         0         1         1         2         1         <   
   
   
   
   | Maryland vs IOWA           1/10/16 2 p.m. at Carver-Hawkeye Arena           Maryland 76 • 14-2, 3-1           Total 3-Ptr           ## Player         FG-FGA FG-FGA FG-FGA           42         Brionna Jones         f         6-11         0-0         3-5           05         Malina Howard         c         0-1         0-0         1-2  | Rebounds<br>A Off Def Tot<br>1 10 11<br>2 0 2  |   
  |   |
| WA vs Michigan<br>/07/16 7:00 PM at<br>WA 75 • 12-3, 2-1<br>Player<br>Coley, Chase<br>Peschel, Kali<br>Kastanek, Alexa   | FG-FGA         FG-FGA         FG-FGA         FT           f         7-10         0-0         4           f         1-5         0-3         0           g         3-8         3-8         3-8         5   | Rebounds         FTA         Off Def Tot         PF         TP         A         TO         Bik         Sti         Min           4-4         0         3         3         2         18         1         1         2         1         20           0-0         1         1         2         2         0         2         1         0         18         1         1         2         1         20           0-0         0         7         1         9         4         5         0         18         2         1         2   
   
   
   
   | Maryland vs IOWA           1/10/16 2 p.m. at Carver-Hawkeye Arena           Maryland 76 • 14-2, 3-1           Total 3-Ptr           ## Player         FG-FGA FG-FGA FT-FT.           42         Brionna Jones         f         6-11         0-0         3-5           05         Malina Howard         c         0-1         1-2         12         Kristen Confroy         g         4-8         3-4         0-0           15         Chole Pavlech         g         1-4         1-3         0-0  | Rebounds           A         Off Def Tot           1         10         11           2         0         2           3         2         5           1         0         1   |   
  |   |
| WA vs Michigan<br>/07/16 7:00 PM at<br>WA 75 • 12-3, 2-1<br>Player<br>Coley, Chase<br>Peschel, Kali<br>Kastanek, Alexa<br>Disterhoft, Ally<br>Jennings, Whitney  | Total         3-Ptr           FG-FGA         FG-FGA         FT           f         7-10         0-0         4           f         1-5         0-3         0         4           g         3-8         0         3-8         0         9         5-9         2-3         2         3         3-10         2-5         0         10   | Rebounds         TP         A         TO         Bit         Sti         Min           4-4         0         3         3         2         18         1         1         2         1         20           0-0         1         1         2         2         0         2         1         0         1         20         20         2         1         0         18         21         1         20         10         18         21         1         20         1         0         18         21         1         20         1         0         18         1         1         2         1         20         1         0         18         21         1         20         1         0         18         21         1         20         1         0         18         21         1         0         18         20         1         0         18         20         1         31         34         1         30         1         38         22         1         3         5         4         14         3         3         0         1         36         36         2         1         35  
   
   
   
   | Maryland vs IOWA           1/10/16 2 p.m. at Carver-Hawkeye Arena           Maryland 76 • 14-2, 3-1           ##         Player         Total         3-Ptr           42         Brionna Jones         f         6-11         0-0         3-5           65         Malina Howard         c         0-11         0-0         3-5           12         Kristen Confroy         g         4-8         3-4         0-0           15         Chloe Pavlech         g         1-4         1-3         0-0           12         S. Walker-Kimbrough         g         7-15         2-4         3-5  | Rebounds<br>A Off Def Tot<br>1 10 11<br>2 0 2<br>3 2 5<br>1 0 1<br>0 4 4   |   
  |   |
| WA vs Michigan<br>/07/16 7:00 PM at<br>WA 75 • 12-3, 2-1<br>Player<br>Coley, Chase<br>Peschel, Kali<br>Kastanek, Alexa<br>Disterhoft, Ally<br>Jennings, Whitney<br>Gustafson, Megan  | Forsiler         Center, Ann Art           FG-FGA         FG-FGA         FG-FGA           r         7.10         0-0.4         4           r         7.10         0-0.4         6           r         7.10         0-0.4         6           g         5-9         2-3.3         2           g         3-10         2-5         4           5-6         0-0         4         6  | Rebounds           -FTA Off Def Tot PF TP A TO BIK Stl Min           44         0         3         2         18         1         1         2         1         20           0-0         1         1         2         2         0         2         1         0         1         28           0-0         7         7         1         9         4         5         0         28           2-3         1         4         5         4         14         3         3         1         38           0-0         2         1         3         5         8         6         2         0         1         38           0-44         0         3         3         0         1         0         2         2         0         2         1         36         1         38  
   
   
   
   | Maryland vs JOWA           1/10/16 2 p.m. at Carver-Hawkeye Arena           Maryland 76 • 14-2, 3-1           ##         Player         Total         3-Ptr           42         Brionna Jones         f         6-11         0-0         3-5           05         Malina Howard         c         0-11         0-0         3-5           12         Kristen Confroy         g         4-8         3-4         0-0           15         Chloe Pavlech         g         1-4         1-3         0-0           12         S. Walker-Kimbrough         g         7-15         2-4         3-5           00         Aja Ellison         0-1         0-1         0-0         0   | Rebounds<br>A Off Def To<br>1 10 1<br>2 0 2<br>3 2 5<br>1 0 1<br>0 4 2<br>0 0 0 0<br>0 2 2   |   
  |   |
| WA vs Michigan<br>/07/16 7:00 PM at<br>WA 75 • 12-3, 2-1<br>Player<br>Coley, Chase<br>Peschel, Kali<br>Kastanek, Alexa<br>Disterhoft, Ally<br>Jennings, Whitney  | Total         3-Ptr           FG-FGA         FG           f         7-710         0-0         4           f         7-10         0-0         4           f         7-50         0-3         0           g         3-8         3-8         0           g         3-10         2-5         0           3-10         1-3         0         4  | Rebounds         TP         A         TO         Bit         Sti         Min           4-4         0         3         3         2         18         1         1         2         1         20           0-0         1         1         2         2         0         2         1         0         1         20         20         2         1         0         18         21         1         20         10         18         21         1         20         1         0         18         21         1         20         1         0         18         1         1         2         1         20         1         0         18         21         1         20         1         0         18         21         1         20         1         0         18         21         1         0         18         20         1         0         18         20         1         31         34         1         30         1         38         22         1         3         5         4         14         3         3         0         1         36         36         2         1         35  
   
   
   
   | Maryland vs JOWA<br>1/10/16 2 p.m. at Carver-Hawkeye Arena           Maryland 76 • 14-2, 3-1           Total 3-Ptr           #* Player         FG-FGA/FG-FGA/FT-FT.           42         Brionna Jones         f         6-11         0-0         3-9t           42         Brionna Jones         f         6-11         0-0         3-5           45         Malina Howard         c         0-1         0-0         3-6           12         Kristen Confroy         g         1-4         1-3         0-0           12         S. Walker-Kimbrough         g         7-15         2-4         3-5           00         Aja Ellison         0-0         0-0         0-0         0-1         0-0           02         Kiara Leslie         0-0         0-1         0-1         0-0         0-1         0-0         0-1         0-0         0-0         0-1         0-1         0-0         0-1         0-1         0-1         0-0         0-1         0-1         0-0         0-1         0-1         0-0         0-1         0-1         0-0         0-1         0-1         0-0         0-1         0-1         0-1         0-1         0-1  | Rebounds           A         Off Def To           1         10           2         0           3         2           1         0           0         0           0         0           0         0           0         0   |   
  |   |
| WA vs Michigan<br>/07/16 7:00 PM at<br>WA 75 • 12-3, 2-1<br>Player<br>Coley, Chase<br>Peschel, Kali<br>Kastanek, Alexa<br>Disterhoft, Ally<br>Jennings, Whitney<br>Gustafson, Megan<br>Davis, Tania<br>Buttenham, Christin<br>Team   | Total         3-Ptr           FG-FGA FG-FGA         FT           r         7-10         0-0         4           r         1-5         0-3         0         6           g         3-8         2         3-8         2           g         3-10         2-5         0         5-6         0-0         4           5-6         0-0         4         3-10         1-3         0  | Rebounds           Rebounds           TP         A         TO         Bit         Sti         Min           4-4         0         3         3         2         18         1         1         2         1         20           0-4         1         1         2         2         0         2         1         20           0-0         1         7         1         9         4         5         0         28           2-3         1         4         5         4         14         3         0         1         32           0-0         2         7         1         9         4         5         0         28           2-3         1         4         5         4         14         3         0         1         34           0-0         2         3         3         0         14         0         2         0         20           0-0         0         0         1         7         3         10         0         20           0-0         0         2   
   
   
   
   | Maryland vs IOWA<br>1/10/16 2 p.m. at Carver-Hawkeye Arena           Maryland 76 • 14-2, 3-1           Total 3-Ptr           ** Player         FG-FGA/FG-FGA/FG-FGA           42         Brionna Jones         f         6-11         0-0         3-5           55         Malima Howard         c         0-1         0-0         3-5           12         Kristen Confroy         g         4-8         3-4         0-0           15         Chloe Pavlech         g         1-4         1-3         0-0           25         Walker-Kimbrough         g         7-15         2-4         3-5           06         Ja Ellison         0-0         0-0         0-0         0-0           05         Kiah Gillespie         0-1         0-1         0-0         0         0         Kiah Kiah Kiah Gillespie         0-0         0-0         0-0         0         16         Kiah Kiah Kiah Kiah Kiah Kiah Kiah Kiah  | Rebounds           A         Off Def Tol           1         10           2         0           3         2           1         0           0         4           0         0           0         2           0         0           0         0           0         0           0         0           0         0           0         0           0         0           0         1           4         4  |   
  |   |
| IA vs Michigan<br>07/16 7:00 PM at<br>VA 75 • 12-3, 2-1<br>Player<br>Coley, Chase<br>Peschel, Kali<br>Kastanek, Alexa<br>Disterhoft, Ally<br>Jennings, Whitney<br>Gustafson, Megan<br>Davis, Tania<br>Buttenham, Christin<br>Team<br>Totals  | Total         3-Ptr           FG-FGA         FG-FGA           r         7-10         0-0           q         7-10         0-0           q         3-8         1-8           (0         5-9         2-3           g         3-10         2-5           5-6         0-0         4           3-10         1-3         0           na         1-3         1-3           28-61         9-25         10  | Rebounds         FTA         Off Def Tot         PF         TP         A         TO         Bit         Sti         Min           4-4         0         3         3         2         18         1         1         2         1         20           0-4         0         3         3         2         18         1         1         2         1         20           0-0         1         1         2         2         0         2         1         3         20         12         20         0         2         1         30         1         30         1         30         1         30         1         30         1         30         1         30         1         30         1         30         1         30         1         30         1         30         1         30         1         30         1         30         1         30         2         1         30         2         1         30         2         1         30         2         1         30         30         1         30         30         1         1         1         20         2         1         2   
   
   
   
   | Maryland vs JOWA           1/10/16 2 p.m. at Carver-Hawkeye Arena           Maryland 76 • 14-2, 3-1           Total 3-Ptr           #** Player         FG-FGA FG-FGA FT-FT.           42         Brionna Jones         f         6-11         0-0         3-5           55         Malina Howard         c         0-1         0-0         3-5           12         Kristen Confroy         g         1-4         1-3         0-0           12         S. Walker-Kimbrough         g         7-15         2-4         3-5           10         Aja Ellison         0-1         0-1         0-0           14h Gillespie         0-1         0-1         0-0         0           14h Gillespie         0-1         0-1         0-0         0           10         Kiara Leslie         0-0         0-0         0         2-4         3-5   | Rebounds           A         Off Def To           1         10           2         0           1         0           0         0           0         0           0         0           0         0           0         0           0         0           1         4           0         0           0         0           1         4           0         0   |   
  |   |
| VA vs Michigan<br>07/16 7:00 PM at<br>VA 75 • 12-3, 2-1<br>Player<br>Coley, Chase<br>Peschel, Kali<br>Kastanek, Alexa<br>Disterhoft, Ally<br>Jennings, Whitney<br>Gustafson, Megan<br>Davis, Tania<br>Buttenham, Christin<br>Team<br>Totals  | Crisler Center, Ann Art<br>FG-FGA  FG-FGA  FT<br>r 7-10 0-0 4<br>r 1-5 0-3 (<br>g 5-9 2-3 2<br>g 3-10 2-5 (<br>5-6 0-0 4<br>3-10 1-3 (<br>a 1-3 1-3 (<br>a 1-3 1-3 (<br>a 28-61 9-25 1(<br>md 9-25 1(<br>a 3-10 1-3 (<br>a 3-10  | Rebounds         FTA         Off Def Tot         PF         TP         A         TO         Bik         Stl         Min           44         0         3         2         18         1         1         2         1         20           0-0         1         1         2         2         0         2         1         0         18           0-0         7         7         1         9         4         0         0         2         0         2         1         0         18           0-0         7         7         1         9         4         0         0         28         0         2         1         0         18           0-0         7         7         1         9         4         0         0         28         0         1         3         0         1         3         0         1         3         0         1         3         0         1         0         2         0         1         0         0         0         0         0         1         0         0         1         0         0         0         0         0         0 </td <td>Maryland vs IOWA           1/10/16 2 p.m. at Carver-Hawkeye Arena           Maryland 76 • 14-2, 3-1           Total 3-Ptr           #** Player         FG-FGA FG-FGA FT-FT.           42         Brionna Jones         f         6-11         0-0         3-5           25         Malina Howard         c         0-1         0-0         3-5           26         Malina Howard         c         0-1         0-0         3-4           12         Kristen Confroy         g         1-4         1-3         0-0           25         S. Walker-Kimbrough         g         7-15         2-4         3-5           00         Aja Ellison         0-1         0-1         0-0         0         0-3         7-7         1-2         2-4           12         Tierne Moseley         3-7         1-2         2-4<td>Rebounds           A         Off Def To           1         10           2         0           3         2           5         1           0         0           0         0           0         0           0         0           0         0           1         4           0         0           0         0           1         4           0         0           1         3</td></td>   
   
   
   
   | Maryland vs IOWA           1/10/16 2 p.m. at Carver-Hawkeye Arena           Maryland 76 • 14-2, 3-1           Total 3-Ptr           #** Player         FG-FGA FG-FGA FT-FT.           42         Brionna Jones         f         6-11         0-0         3-5           25         Malina Howard         c         0-1         0-0         3-5           26         Malina Howard         c         0-1         0-0         3-4           12         Kristen Confroy         g         1-4         1-3         0-0           25         S. Walker-Kimbrough         g         7-15         2-4         3-5           00         Aja Ellison         0-1         0-1         0-0         0         0-3         7-7         1-2         2-4           12         Tierne Moseley         3-7         1-2         2-4 <td>Rebounds           A         Off Def To           1         10           2         0           3         2           5         1           0         0           0         0           0         0           0         0           0         0           1         4           0         0           0         0           1         4           0         0           1         3</td>  | Rebounds           A         Off Def To           1         10           2         0           3         2           5         1           0         0           0         0           0         0           0         0           0         0           1         4           0         0           0         0           1         4           0         0           1         3   |  |                                      
  |
| A vs Michigan<br>D7/16 7:00 PM at<br>VA 75 • 12-3, 2-1<br>Player<br>Coley, Chase<br>Peschel, Kali<br>Kastanek, Alexa<br>Disterhoft, Ally<br>Jennings, Whitney<br>Gustafson, Megan<br>Davis, Tania<br>Buttenham, Christin<br>Team<br>Totals<br>Fo %: 7-19 36.8% 27<br>Fo %: 7-19   | Crisler Center, Ann Art           Total         3-Ptr           FG-FGA         FG-FGA         FT           r         7 10         0-0         4           r         7 10         0-0         4           g         3-8         3-8         6           g         5-9         2-3         2           g         3-10         2-5         6           5-6         0-0         4         3-10         1-3           a         1-3         1-3         0           na         1-3         1-3         1-3         1           ct         66.7%         2-7         2         2           g         9-13         69.2%         3-614         4-7           424         66.7%         2-7         2         2           22         100.0%         5-6         6         7  | Rebounds         TP         A TO         Bik         Sti         Min           -FTA         0f         Def         Tot         PF         TP         A TO         Bik         Sti         Min           4         0f         2         1         1         1         2         2         0         2         1         0         1         2         0         2         1         0         1         2         0         2         1         0         1         3         0         1         4         0         1         0         1         0         1         0         1         0         1         0         1         0         1         0         1         0         1         0         1  
   
   
   
  | Maryland vs IOWA<br>1/10/16 2 p.m. at Carver-Hawkeye Arena           Maryland 76 • 14-2, 3-1           Total 3-Prr           *** Player         FG-FGA FG-FGA FT-FT.           42         Brionna Jones         f         6-11         0-0         3-5           55         Malina Howard         c         0-1         0-0         3-5           20         Kristen Confroy         g         1-4         1-3         0-0           12         Kristen Confroy         g         1-4         1-3         0-0           12         Kristen Confroy         g         1-4         1-3         0-0           12         Kristen Confroy         g         1-4         1-3         0-0           13         Kiara Lesile         0-0         0-1         0-1         0-0           0         Kiara Lesile         0-0         0-0         0-3         3-7         1-2         2-4           13         Kiara Lesile         0-0         0-0         0-0         0-3         3-7         1-2         2-4           2         Tierne Moseley         3-7         1-2         2-4         2         2         2-6         0-0  | Rebounds           A         Off Def To           1         10           2         0           3         2           1         0           0         0           0         0           0         0           0         0           0         0           0         0           0         0           0         0           0         0           0         0           0         0           0         0           1         3           2         1           1         3           4         9           0         0           0         0           1         3           4         9           4         6-13  |  |                   
   |
| A vs Michigan<br>07/16 7:00 PM at<br>VA 75 • 12-3, 2-1<br>Player<br>Coley, Chase<br>Peschel, Kali<br>Kastanek, Alexa<br>Disterhoft, Ally<br>Jennings, Whitney<br>Gustafson, Megan<br>Davis, Tania<br>Buttenham, Christin<br>Team<br>Totals   | Crisler Center, Ann Art<br>FG-FGA   G-FGA   FG<br>f 7 7 10 0-0 4<br>f 7 7 10 0-0 4<br>f 7 1-5 0-3 (<br>g 3-8 3-8 (<br>g 3-10 2-5 (<br>5-9 2-3 2<br>g 3-10 1-3 (<br>3-10 1-3 (<br>28-61 9-25 10<br>14 4 3 2-3 (<br>15 4 2-3 (  | Part Off Def Tet P         TP         A         TO         BI         1         1         1         0         1 <th block"="" colspa="&lt;/td&gt;&lt;td&gt;Maryland vs IOWA&lt;br&gt;1/10/16 2 p.m. at Carver-Hawkeye Arena           Maryland 76 • 14-2, 3-1           Total 3-Ptr           *** Player         FG-FGA [G-FGA [FT-FT]           42         Brionna Jones         f         6-11         0-0         3-5           65         Malina Howard         c         0-1         0-0         3-5           7         5         5         Malina Howard         c         0-1         0-0         1-2           12         12 Kristen Confroy         g         1-4         1-3         0-0         0           12         5         Walker-Kimbrough         g         7-15         2-4         3-5           00         13 kia Gillespie         0-1         0-1         0-0         0         3-7         1-2         2-4           12         Tierne Moseley         3-7         1-2         2-4         2-4         2-4         2-4         2-2         2-4&lt;/td&gt;&lt;td&gt;Rebounds           A         Off Def To           1         10           2         0           1         0           1         0           1         0           0         0           0         0           0         0           0         0           0         0           0         0           1         3           2         7           9         28           6         4th: 6-13&lt;/td&gt;&lt;/tr&gt;&lt;tr&gt;&lt;td&gt;WA vs Michigan&lt;br&gt;(77/16 7:00 PM at&lt;br&gt;WA 75 • 12-3, 2-1&lt;br&gt;Player&lt;br&gt;Coley, Chase&lt;br&gt;Peschel, Kali&lt;br&gt;Kastanek, Alexa&lt;br&gt;Disterhoft, Ally&lt;br&gt;Jennings, Whitney&lt;br&gt;Gustafson, Megan&lt;br&gt;Davis, Tania&lt;br&gt;Buttenham, Christin&lt;br&gt;Team&lt;br&gt;Totals&lt;br&gt;- rofw: 7:19 36.8% 2r&lt;br&gt;37° % 1-19 36.8% 2r&lt;br&gt;37° % 2-21 00.0%&lt;br&gt;chigan 82 • 9-5, 1-&lt;br&gt;Player&lt;/td&gt;&lt;td&gt;Crisler Center, Ann Ark&lt;br&gt;Total 3-Ptr&lt;br&gt;FG-FGA FG-FGA FT&lt;br&gt;f 7-10 0-0 4&lt;br&gt;f 1-5 0-3 (&lt;br&gt;g 3-8 3-8 (&lt;br&gt;g 3-10 2-5 (&lt;br&gt;5-6 0-0 4&lt;br&gt;3-10 1-3 (&lt;br&gt;28-61 9-25 1(&lt;br&gt;10&lt;br&gt;28-61 9-25 1(&lt;br&gt;28-61 9-25 1(&lt;br&gt;10&lt;br&gt;22-5 000 8&lt;br&gt;22-5 000 8&lt;br&gt;25 0 8&lt;br&gt;25 0&lt;/td&gt;&lt;td&gt;Rebounds         TP         A         TO         BIK         Stl         Min           4         01         01         Def         Tot         PF         TP         A         TO         BIK         Stl         1         1         2         1         0         1         1         2         0         2         1         1         1         2         1         0         1         1         2         0         0         1         1         2         2         0         2         1         0         1         2         0         0         1         1         2         2         0         2         1         0         128           0-0         0         7         1         9         4         5         0         1         3         0         1         3         3         0         14         3         3         0         1         3         3         0         14         0         2         0         0         0         0         1         3         1         1         0         0         0         0         0         0         0         0         0&lt;/td&gt;&lt;td&gt;Maryland vs IOWA&lt;br&gt;1/10/16 2 p.m. at Carver-Hawkeye Arena           Maryland 76 • 14-2, 3-1           Total 3-Ptr&lt;br&gt;42 Brionna Jones r   6-11 0-0 3-5&lt;br&gt;5 Malina Howard c   0-1 1 0-0 1-2&lt;br&gt;12 Kristen Confroy g   4-8 3-4 0-0&lt;br&gt;15 Chice Pavlech g   1-4 1-3 0-0&lt;br&gt;12 S. Walker-Kimbrough g   7-15 2-4 3-5&lt;br&gt;0 Aja Ellison 0-1 0-1 0-0&lt;br&gt;0 Kiah Gillespie 0-1 0-1 0-0&lt;br&gt;0 Kiah Gillespie 0-1 0-1 0-0&lt;br&gt;0 Kiara Leslie 0-0 0-0 0-0 0-0&lt;br&gt;0 Kiara Leslie 0-1 0-1 0-1 0-0&lt;br&gt;3 A Parene Moseley 3-7 1-2 2-4&lt;br&gt;2 Tierney Pfirman 4-9 1-1 0-0&lt;br&gt;3 Brianna Fraser 4-6 0-0 1-1&lt;br&gt;Totals 29-62 8-15 10-1:1&lt;br&gt;14-76% 72-3 350% 2-16 56.35% 3d-7; 13 350%&lt;br&gt;57 % 5-12 3-3 66.7% 5-8 62.5%           IOWA 56 • 12-4, 2-2&lt;/td&gt;&lt;td&gt;Rebounds           A Off Def Tot           1 1011           2 0 2           3 2 5           1 1001           2 0 12           3 2 5           1 10 1           0 0 0           0 0 0           0 0 0           0 0 0           0 0 0           0 0 0           0 0 0           0 0 0           1 3 4 4           0 0 0 0           0 1 3 4           0 3 2           1 3 4 4           0 4 0 5           4 0 5           4 0 5           4 0 5           4 0 4 5&lt;/td&gt;&lt;/tr&gt;&lt;tr&gt;&lt;td&gt;NA vs Michigan&lt;br&gt;(07/16 7:00 PM at&lt;br&gt;WA 75 • 12-3, 2-1&lt;br&gt;Player&lt;br&gt;Coley, Chase&lt;br&gt;Peschel, Kali&lt;br&gt;Kastanek, Alexa&lt;br&gt;Disterhoft, Ally&lt;br&gt;Jennings, Whitney&lt;br&gt;Gustafson, Megan&lt;br&gt;Davis, Tania&lt;br&gt;Buttenham, Christin&lt;br&gt;Team&lt;br&gt;Totals&lt;br&gt;Fr6%: 7-19 36.8%&lt;br&gt;22 200.0%&lt;br&gt;Fr6%: 2-20 30.0%&lt;br&gt;Fr6%: 2-20 30.0%&lt;br&gt;Fr&lt;/td&gt;&lt;td&gt;Crisler Center, Ann Ark&lt;br&gt;Total 3-Ptr&lt;br&gt;FG-FGA FG-FGA FT&lt;br&gt;r 7 7.10 0-0 4&lt;br&gt;r 1-5 0-3 (&lt;br&gt;g 3-8 3-8 (&lt;br&gt;c 5-9 2-3 2&lt;br&gt;g 3-10 2-5 (&lt;br&gt;5-6 0-0 4&lt;br&gt;3-10 1-3 (&lt;br&gt;28-61 9-25 10&lt;br&gt;1-3 1-3 (&lt;br&gt;28-61 9-25 10&lt;br&gt;1-3 1-3 (&lt;br&gt;28-61 9-25 10&lt;br&gt;1-3 1-3 (&lt;br&gt;28-61 9-25 10&lt;br&gt;1-3 1-3 (&lt;br&gt;1-3 1-3 (&lt;br&gt;1&lt;/td&gt;&lt;td&gt;Rebounds           FTA Off Def Tet PF TP A TO BIK StI Min           44         0         3         2         18         1         1         2         1         20           0-0         1         1         2         2         0         2         1         0         18           0-0         7         1         9         4         5         0         1         2         2         0         2         1         0         18           0-0         7         7         1         9         4         5         0         1         3         0         1         3         0         1         3         0         1         3         0         1         3         0         1         3         0         1         3         0         1         3         0         1         3         0         1         3         0         1         3         0         1         3         0         1         3         1         1         0         2         0         2         0         2         1         1         1         2         1         1         1&lt;/td&lt;/td&gt;&lt;td&gt;Maryland vs IOWA&lt;br&gt;1/10/16 2 p.m. at Carver-Hawkeye Arena           Maryland 76 • 14-2, 3-1           #** Player         Total         3-Ptr           42         Brionna Jones         f         6-11         0-0         1-2           12         Kristen Confroy         g         1-8         4-00         1-2         1-0-0         1-2           12         Kristen Confroy         g         1-4         1-3         0-0         0-2         1-4         1-3         0-0         0         1-2         2-K         Kind Glespie         0-0&lt;/td&gt;&lt;td&gt;Rebounds           A         Off Def Toi           1         10         1           2         0         2           3         2         5           1         0         1           0         4         0         0           0         0         2         0           0         0         0         0           0         0         0         0           1         4         5         0           1         4         5         0           1         4         5         1           4         0         0         2           0         3         2         2           1         4         5         2           4         0         0         2           5         2         4         2&lt;/td&gt;&lt;/tr&gt;&lt;tr&gt;&lt;td&gt;A vs Michigan&lt;br&gt;07/16 7:00 PM at&lt;br&gt;VA 75 • 12-3, 2-1&lt;br&gt;Player&lt;br&gt;Coley, Chase&lt;br&gt;Peschel, Kali&lt;br&gt;Kastanek, Alexa&lt;br&gt;Disterhoft, Ally&lt;br&gt;Jennings, Whitney&lt;br&gt;Gustafson, Megan&lt;br&gt;Davis, Tania&lt;br&gt;Buttenham, Christin&lt;br&gt;Team&lt;br&gt;Totals&lt;br&gt;Fr %: 24 30.0%&lt;br&gt;Fr %:&lt;/td&gt;&lt;td&gt;Crisler Center, Ann Ark&lt;br&gt;Total 3-Ptr&lt;br&gt;FG-FGA FG-FGA FT&lt;br&gt;f 7.10 -0.0 4&lt;br&gt;f 7.15 0-3 (&lt;br&gt;g 3.8 3-8 (&lt;br&gt;5-9 3-23 2&lt;br&gt;g 3-10 2-5 (&lt;br&gt;5-6 0-0 4&lt;br&gt;3-10 1-3 (&lt;br&gt;2-5 (&lt;br&gt;2-&lt;/td&gt;&lt;td&gt;Rebounds           FTA Off Def Tet P         P         TP         A TO BIK StI         Min           44         0         3         2         18         1         1         2         1         2           0-0         1         1         2         2         0         2         1         0         18           0-0         7         1         9         4         5         0         14         0         2         1         0         18           0-0         7         1         9         4         5         0         18         0         1         3         0         1         3         0         1         3         0         1         3         0         1         3         0         1         0&lt;/td&gt;&lt;td&gt;Maryland vs IOWA&lt;br&gt;1/10/16 2 p.m. at Carver-Hawkeye Arena           Maryland 76 • 14-2, 3-1           ***         Player         FG-FGA/FG-FGA/FT-FT,&lt;br&gt;0-10           42         Brionna Jones         f         6-11         0-0         3-5           25         Malina Howard         c         0-1         0-0         3-5           21         Kristen Confroy         g         1-4         1-3         0-0           25         S. Walker-Kimbrough         g         1-4         1-3         0-0           25         S. Walker-Kimbrough         g         7-15         2-4         3-5           00         14 hi Gillespie         0-1         0-1         0-0         0           03         Arbusus Harrison         0-0         0-0         0-0         0           36         Brianna Fraser         4-6         0-0         1-1           1         Total         29-62         8-15         1-1           11         10-76 % 7.20         2-3         6-2%         6-2%           11         11         1-1         10-0         1-1         1-1           12         12         1-1         10-0         0-0         0-0         0-0     &lt;/&lt;/td&gt;&lt;td&gt;Rebounds           A         Off Def To           1         10         11           2         0         2           3         2         2         2           3         2         2         1           0         0         0         0         0           0         0         0         0         0           0         0         0         0         0           0         0         0         0         0           1         3         2         3         2           0         0         0         0         0         0           0         0         0         0         0         0         0           1         3         2         3         2         2         3           6         40%         2         2         3         2         2         3           6         2         2         4         2         4         3         2         4           6         40%         2         4         4         4         4         4         4         4         4&lt;/td&gt;&lt;/tr&gt;&lt;tr&gt;&lt;td&gt;VA vs Michigan&lt;br&gt;07/16 7:00 PM at&lt;br&gt;NA 75 • 12-3, 2-1&lt;br&gt;Player&lt;br&gt;Coley, Chase&lt;br&gt;Peschel, Kali&lt;br&gt;Kastanek, Alexa&lt;br&gt;Disterhoft, Ally&lt;br&gt;Jennings, Whitney&lt;br&gt;Gustafson, Megan&lt;br&gt;Davis, Tania&lt;br&gt;Buttenham, Christin&lt;br&gt;Team&lt;br&gt;Totals&lt;br&gt;&lt;sup&gt;76&lt;/sup&gt; : 7-19 36.8%&lt;br&gt;Buttenham, Christin&lt;br&gt;Team&lt;br&gt;Totals&lt;br&gt;&lt;sup&gt;76&lt;/sup&gt; : 7-19 36.8%&lt;br&gt;Prime 2-2 30.0%&lt;br&gt;&lt;b&gt;Higan 82 • 9-5, 1&lt;/b&gt;-&lt;br&gt;Player&lt;br&gt;Mitchell, Kelsey&lt;br&gt;Thome, Hallie&lt;br&gt;Ristovski, Madison&lt;br&gt;Thompson, Siera&lt;/td&gt;&lt;td&gt;Crisler Center, Ann Art           FG-FGA         FG-FGA         FG           r         7.10         0.00         4           g         3.80         3.88         3.88           g         5.90         2.93         2           g         3.10         2.55         0.00           a         1.3         1.3         1.3         0           nd         1.3         1.3         1.3         1.3         1.3           c         28-61         9-2.55         10         1.13         1.25         6           a         1.3         1.3         1.3         1.5         0         1.5         5         6           2         100.00         3.94:         6.14         4         2.5         7         6           2         Total         3.Ptr         FG-FGA         FG         7         6         0         1         1         7         0         1&lt;/&lt;/td&gt;&lt;td&gt;Rebounds           -FTA Off Def Tot PF         TP         A         TO         Bit         Sti         Min           44         0         3         3         2         18         1         1         2         2           0-0         1         1         2         2         0         2         1         0         18           0-0         1         1         2         2         0         2         1         0         18           0-0         7         7         1         9         4         0         0         2           0-0         2         1         3         5         8         6         2         0         2         0         2         0         2         0         2         0         2         0         2         0         2         0         2         0         2         0         2         0&lt;/td&gt;&lt;td&gt;Maryland vs IOWA&lt;br&gt;1/10/16 2 p.m. at Carver-Hawkeye Arena           Maryland 76 • 14-2, 3-1           # Player         Total         3-Ptr           42         Brionna Jones         f         6-11         0-0         3-5           28         Player         FG-FGA/FG-FGA         FT-FT.         4-8         3-4         0-0           21         Kristen Confroy         g         1-4         1-3         0-0           20         Stristen Confroy         g         1-4         1-3         0-0           22         Kristen Confroy         g         1-4         1-3         0-0           20         Strate Confroy         g         1-4         1-3         0-0           23         Strate Confroy         g         1-4         1-3         0-0           21         Kristen Confroy         g         1-4         1-3         0-0           23         Klava Leslie         0-0         0-1         0-1         0-0           23         Klava Harrison         0-0         0-0         0-3         3-7         1-2         2-4           24         Tiernery Pirrman         4-9         1-1         0-0         0-1         1-1&lt;/td&gt;&lt;td&gt;Rebounds           A         Off Def To           1         10         11           2         0         2           3         2         2         1           3         2         2         1         10           0         4         0         0         0         0           0         0         0         0         0         0         0         0         0         0         0         0         0         0         0         0         0         1         3         2         3         0&lt;/td&gt;&lt;/tr&gt;&lt;tr&gt;&lt;td&gt;WA vs Michigan&lt;br&gt;(07/16 7:00 PM at           WA 75 • 12-3, 2-1           Player           Coley, Chase           Peschel, Kali           Kastanek, Alexa           Disterhoft, Ally           Jennings, Whitney           Gustafson, Megan           Davis, Tania           Buttenham, Christin           Team           Totals           Ff %: 27.19           Schiges           Payer           Mitchell, Kelsey           Thome, Hallie           Ristovski, Madison           Thatelynan, Sleraj           Thatelyna, Katelynn&lt;/td&gt;&lt;td&gt;Crisler Center, Ann Ark&lt;br&gt;FG-FGA   FG-FGA   FG-&lt;br&gt;f   7-10   0-0   4&lt;br&gt;f   7-10   0-0   4&lt;br&gt;f   7-10   0-0   4&lt;br&gt;f   7-5   0-3   6&lt;br&gt;g   3-8   3-8   5&lt;br&gt;g   3-10   2-5   10&lt;br&gt;3-10   2-5   10&lt;br&gt;3-10   1-3   6&lt;br&gt;a   1-3&lt;/td&gt;&lt;td&gt;Rebounds           FTA OF Def Tet P         P         TP         A TO BIK StI         Min           44         0         3         2         18         1         1         2         1         20           0-0         1         1         2         2         0         2         1         0         18           0-0         7         7         1         9         4         5         0         2         0         2         1         0         18           0-0         7         7         1         9         4         0         0         2         1         0         18           0-0         2         1         3         5         8         2         0         1         0         2         0         20         0         20         0         20         0         0         0         0         0         0         0         0         0         1         0         0         20         0         0         0         0         0         0         0         1         0         0         0         0&lt;/td&gt;&lt;td&gt;Maryland vs IOWA&lt;br&gt;1/10/16 2 p.m. at Carver-Hawkeye Arena           Maryland 76 • 14-2, 3-1           ## Player         Total         3-Ptr           ## Player         FG-FGA [FG-FG]         FT-FG           28 Brionna Jones         r         6-11         0-0         3-5           05 Malina Howard         c         0-1         0-0         1-2           12 Kristen Confroy         g         1-4         1-3         0-0           02 S. Walker-Kimbrough         g         1-4         1-3         0-0           03 Brene Moseley         3-7         1-2         2-4         3-5           04 Ajb Elison         0-0         0-0         0-0         0-0           05 Brene Moseley         3-7         1-2         2-4         2-2           14t Terrey Pfirman         4-6         0-0         1-0         0-1           35 Altexus Harrison         0-0         0-0         0-0         0-0           36 Brane Moseley         2-62         8-15         10-11         1-7           Total         29-62         8-15         10-11         1-7         1-7           14t -76 %: 7-20         32.0%         2-3         6.7%         1-1         1-3         3-8&lt;/td&gt;&lt;td&gt;Rebounds           A         Off Def To           A         Off Def To           1         10           2         0           3         2           1         0           0         0           0         0           0         0           0         0           0         0           0         0           0         0           1         4           0         0           0         0           1         4           0         0           1         3           1         4           0         0           0         3           1         4           4         6           7         9           2         3           2         4           Rebounds         2           2         3           2         3           2         3           2         3           2         3           3         0           4&lt;/td&gt;&lt;/tr&gt;&lt;tr&gt;&lt;td&gt;VA vs Michigan&lt;br&gt;(07/16 7:00 PM at&lt;br&gt;NA 75 • 12-3, 2-1&lt;br&gt;Player&lt;br&gt;Coley, Chase&lt;br&gt;Peschel, Kali&lt;br&gt;Kastanek, Alexa&lt;br&gt;Disterhoft, Ally&lt;br&gt;Jennings, Whitney&lt;br&gt;Gustafson, Megan&lt;br&gt;Davis, Tania&lt;br&gt;Buttenham, Christin&lt;br&gt;Team&lt;br&gt;Totals&lt;br&gt;rf %: 2-10 36.8% 22&lt;br&gt;hitgan 82 • 9-5, 1-&lt;br&gt;Player&lt;br&gt;Mitchell, Kelsey&lt;br&gt;Thome, Hallie&lt;br&gt;Ristovski, Madison&lt;br&gt;Thompson, Siera&lt;br&gt;Flaherty, Katelynn&lt;br&gt;Munger, Nicole&lt;br&gt;Dunston, Jilian&lt;/td&gt;&lt;td&gt;&lt;math display=">\begin{array}{c c c c c c c c c c c c c c c c c c c </th> | \begin{array}{c c c c c c c c c c c c c c c c c c c  | Rebounds           TTO A TO BIK StI Min           4-4         0         3         2         18         1         1         2         1         20           4-4         0         3         3         2         18         1         1         2         1         20           0-0         1         1         2         2         0         2         1         0         18           0-0         7         7         1         9         4         5         0         2         1         0         18           0-0         2         1         3         5         8         2         0         2         1         0         12           0-0         2         1         3         5         8         2         0         1         0         2         0         2         0         2         0         2         0         2         0         2         0         2         0         2         0         2         0         2         0         2         0         2         0         2         0         2         0         2           | Maryland vs IOWA<br>1/10/16 2 p.m. at Carver-Hawkeye Arena           Maryland 76 • 14-2, 3-1           #** Player         Total         3-Ptr           42         Brionna Jones         f         6-11         0-0         3-5           05         Malina Howard         c         0-1         0-0         3-5           05         Malina Howard         c         0-1         0-0         1-4         0-0           12         Kristen Confroy         g         1-4         1-3         0-0           02         S. Walker-Kimbrough         g         7-15         2-4         3-5           00         Ajs Ellison         0-0         0-0         0-0         0-0           03         Branne Kraser         4-6         0-0         1-0         1-2         2-2           125         Strom Mozeley         3-7         1-2         2-4         2-2         1-2         2-2         2-2         1-1         1-0-0         3-2         3-2         3-4         0-0         0-0         0-0         0-0         0-0         0-0         0-0         0-0         0-0         0-0         0-0         0-0         0-0         0-0         0-0         1-0         1-3-5   | Rebounds           A         Off Def To           A         Off Def To           1         10           2         0           3         2           1         0           3         2           1         0           0         0           0         0           0         0           0         0           1         1           0         0           0         0           1         3           1         3           1         3           1         3           1         3           1         3           1         3           1         3           1         3           7         9           2         3           2         3           4         Off Def To           2         3           2         3           2         3           2         3           3         0           0         0           0  |
| WA vs Michigan<br>(07/16 7:00 PM at<br>WA 75 • 12-3, 2-1           Player           Coley, Chase           Peschel, Kali           Kastanek, Alexa           Disterhoft, Ally           Jennings, Whitney           Gustafson, Megan           Davis, Tania           Buttenham, Christin           Totals           Ff %: 2-2 100.0%           Hitchell, Kelsey           Thompson, Siera           Flaherty, Katelynn, Munger, Nicole           Dunston, Jillian           Witchell, Kelsey           Thompson, Siera           Flaherty, Katelynn, Bunielle   | Crisler Center, Ann Art<br>FG-FGA   G-FGA   FG-FGA   FG<br>f   7-10 0-0 d<br>f   7-10 0-0 d<br>f   7-10 0-0 d<br>f   7-10 0-0 d<br>f   7-10 0-0 d<br>g   3-8 - 3-8 d<br>g   3-10 - 2-5 d<br>g   3-10 - 2-5 d<br>g   3-10 - 1-3 d<br>f   7-10 - 0-0 d<br>g   4-7 - 0-0 d<br>g   0-4 - 1 d<br>g   1-20 - 1-8 d<br>g   3-4 d<br>g   3-0 d<br>g   1-20 - 1-8 d<br>g   3-4 d<br>g   1-1 d<br>g   1-20 - 1-8 d<br>g   3-4 d<br>g   1-1 d<br>g   1-20 - 1-8 d<br>g   3-4 d<br>g   1-20 - 1-8 d<br>g   3-4 d<br>g   1-20 - 1-8 d<br>g   3-4 d<br>g   1-1 d<br>g   1-20 - 1-8 d<br>g   3-4 d<br>g   | Rebounds           FTA Off Def Tet P         TP         A TO BIK         StI         Min           44         0         3         2         18         1         1         2         1         20           0-0         1         1         2         2         0         2         1         0         1           0-0         7         7         1         9         4         5         0         1         3         2         1         0         12         2         0         2         1         0         12         2         0         2         1         0         12         0         12         1         0         12         0         2         1         0         13         0         14         3         0         1         3         0         1         3         0         1         3         0         1         3         0         1         3         1         1         0         0         0         0         0         0         0         0         0         0         0         0         0         0         0         0         0   
   
   
   
   | Maryland vs IOWA<br>1/10/16 2 p.m. at Carver-Hawkeye Arena           Maryland 76 • 14-2, 3-1           ***         Player         FG-FGA FG-FGA FT-FT,<br>0 - 5 fmona Jones         f           42         Brionna Jones         f         6-11         0-0         3-5           21         Kristen Confroy         g         1-4         1-3         0-0           22         Kristen Confroy         g         1-4         1-3         0-0           25         Walker-Kimbrough         g         1-4         1-3         0-0           25         S. Walker-Kimbrough         g         7-15         2-4         3-5           00         14 sh Gillespie         0-1         0-1         0-0           03         Kizeus Harrison         0-0         0-0         0-0         0-0           36         Kizeus Harrison         0-0         0-0         0-0         0-1         1-1           1         Team         24         50.0%         2-4         50.0%         2-4         50.0%         2-4         50.0%         2-4         50.0%         2-4         50.0%         2-4         50.0%         2-4         50.0%         2-4         50.0%         2-4         50.0%         2-4   | Rebounds           A         Off Def To           A         Off Def To           1         10           2         0           3         2           1         0           0         0           0         0           0         0           0         0           1         4           0         0           0         0           1         4           0         0           1         4           0         0           1         4           0         0           1         4           0         3           1         4           4         6           0         3           2         3           2         4           8         2           2         3           2         3           2         3           2         3           2         3           2         3           2         3           2         3<   |   
  |   |
| A vs Michigan<br>07/16 7:00 PM at<br>VA 75 • 12-3, 2-1<br>Player<br>Coley, Chase<br>Peschel, Kali<br>Coley, Chase<br>Peschel, Kali<br>Statanek, Alexa<br>Disterhoft, Ally<br>Jennings, Wihtney<br>Gustafson, Megan<br>Davis, Tania<br>Buttenham, Christin<br>Team<br>Totals<br>Totals<br>Totals<br>Totals<br>Payer<br>Mitchell, Kelsay<br>Thome, Hallie<br>Ristovski, Madison<br>Thompson, Siera<br>Thaherty, Katelynn<br>Munger, Nicole<br>Dunston, Jillian<br>Williams, Danielle   | Crisler Center, Ann Ark<br>FG-FGA   FG-FGA   FT<br>FG-FGA   FG-FGA   FT<br>f 7-10 0-0 4<br>f 1-5 0-3 (<br>g 3-8 3-8 0<br>g 3-10 2-5 0<br>5-6 0-0 4<br>3-10 1-3 (0<br>1-3 1-3 1-3   | Rebounds           TTO A TO BIK StI Min           4-4         0         3         2         18         1         1         2         1         20           4-4         0         3         3         2         18         1         1         2         1         20           0-0         1         1         2         2         0         2         1         0         18           0-0         7         7         1         9         4         5         0         2         1         0         18           0-0         2         1         3         5         8         2         0         2         1         0         12           0-0         2         1         3         5         8         2         0         1         0         2         0         2         0         2         0         2         0         2         0         2         0         2         0         2         0         2         0         2         0         2         0         2         0         2         0         2         0         2   
   
   
   
   | Maryland vs IOWA<br>1/10/16 2 p.m. at Carver-Hawkeye Arena           Maryland 76 • 14-2, 3-1           ***         Player         Total         3-Pr           42         Brionna Jones         f         6-11         0-0         3-5           21         Kristen Confroy         g         1-8         3-4         0-0           22         Kristen Confroy         g         1-4         1-3         0-0           25         Walker-Kimbrough         g         1-4         1-3         0-0           25         S. Walker-Kimbrough         g         7-15         2-4         3-5           0         Aja Ellison         0-0         0-0         0-0         0-1         0-1         0-0           0         Kikara Leslie         0-0         0-0         0-0         0-0         0-0         0-0         0-0         0-0         0-0         0-0         0-0         0-1         1-1         10-0         0-1         1-1         10-0         0         3-7         1-2         2-4         3-5         2-4         3-5         2-4         3-7         1-2         2-4           10-1         0-1         0-0         0-0         0-0         0-0         0-0  | Rebounds           A) Off Def To           1         10           2         0           3         2           1         0           3         2           1         0           3         2           1         0           0         0           0         0           0         0           0         0           0         0           1         3           0         0           0         0           0         0           1         3           4         0           0         0           1         3           4         0           0         0           1         3           4         0           0         0           2-4         3           2         1           0         0           0         0           0         0           0         0           0         0           0         0  |  |  
  |
| VA vs Michigan<br>07/167:00 PM at<br>NA 75 • 12-3, 2-1<br>Player<br>Coley, Chase<br>Peschel, Kali<br>Coley, Chase<br>Peschel, Kali<br>Sanings, Witney<br>Gustafson, Megan<br>Davis, Tania<br>Buttenham, Christin<br>Team<br>Totals<br>$F_{0}^{664} : 2:10 36.8\%$<br>Pigare<br>Nitchell, Kelsey<br>Thome, Hallie<br>Ristovski, Madison<br>Thome, Nicole<br>Dunston, Jillian<br>Williams, Danielle  | $\begin{array}{c c c c c c c c c c c c c c c c c c c $   | Bebounds           FTA         Off Def Tot PF         TP         A         TO         Bit         State         Min           4-4         0         3         3         2         18         1         1         2         1         20           0         1         1         2         2         0         2         1         20           0         0         7         1         9         4         5         0         2         1         0         18           0         0         3         3         0         14         3         3         0         1         3         1         0         2         1         0         12           0         0         0         0         1         3         1         0  
   
   
   
   | Maryland vs IOWA<br>1/10/16 2 p.m. at Carver-Hawkeye Arena           Maryland 76 • 14-2, 3-1           Total         3-Ptr           ## Player         Total         3-Ptr           42         Brionna Jones         f         6-11         0-0         1-2           12         Kristen Confroy         g         1-4         1-3         0-0           12         Kristen Confroy         g         1-4         1-3         0-0           12         Kristen Confroy         g         1-4         1-3         0-0           13         Kalacer-Kimbrough         g         7-15         2-4         3-5           00         Aja Ellison         0-0         0-0         0-0         0-0           02         Kiara Leslie         0-1         0-1         0-0         0-2           03         Altexus Harrison         0-0         0-0         0-0         0-0         0-0           14         -6         0-72         32.5%         2-62         8-15         10-11           15         Jones         2-32         36.7%         31.7         33.8%           14         -76         5  | Rebounds           A         Off Def To           2         0         1         10         1           2         0         2         0         2           1         0         1         0         1         0           3         2         2         1         0         0         2           1         0         1         0         0         2         0 |   
  |   |
| A vs Michigan<br>07/16 7:00 PM at<br>VA 75 • 12-3, 2-1<br>Player<br>Coley, Chase<br>Peschel, Kali<br>Kastanek, Alexa<br>Disterhoft, Ally<br>Jennings, Wihney<br>Gustafson, Megan<br>Davis, Tania<br>Buttenham, Christin<br>Team<br>Totals<br>FG %: 7-19<br>Davis, Tania<br>Buttenham, Christin<br>Team<br>Totals<br>FG %: 7-19<br>Davis, Tania<br>Buttenham, Christin<br>Team<br>Totals<br>FG %: 7-19<br>Davis, Tania<br>Buttenham, Christin<br>Team<br>Team<br>Team<br>Mingan 82 • 9-5, 1-<br>Player<br>Mitchell, Kelsey<br>Thome, Hallie<br>Ristovski, Madison<br>Thompson, Siera<br>Flaherty, Katelynn<br>Munger, Nicole<br>Dunston, Jillian<br>Williams, Danielle<br>Trammel, Sam<br>Brozoski, Boogie<br>Team<br>Totals  | $\begin{array}{c c c c c c c c c c c c c c c c c c c $   | Rebounds           TTP         A         TO         BIL           100         T         P         TP         A         TO         BIL         MI           1   
   
   
   
   | Maryland vs IOWA<br>1/10/16 2 p.m. at Carver-Hawkeye Arena           Maryland 76 • 14-2, 3-1           Total         3-Ptr           *** Player         Total         3-Ptr           42         Brionna Jones         r         6-11         0-0         1-2           21         Kristen Confroy         g         1-4         1-3         0-0           12         Kristen Confroy         g         1-4         1-3         0-0           12         Kristen Confroy         g         1-4         1-3         0-0           13         Kalker-Kimbrough         g         7-15         2-4         3-5           00         Aja Ellison         0-0         0-0         0-0         0-0           03         Brianna Fraser         4-6         0-0         1-1         1-1         3-8           14         Free (r. 20)         35.0%         2-16         5-3%         1-1         1-1         3-2           23         Altexus Harrison         0-0         0-0         0-0         0-0         0-0         0-0         0-0         0-0         0-0         0-1         1-1         1-1         1-1         3-8   | Rebounds           A         Off Def To           A         Off Def To           2         0           3         2           1         10           3         2           1         0           0         0           0         0           0         0           0         0           0         0           0         0           0         0           0         0           1         3           0         0           0         0           1         3           1         3           1         3           1         3           1         3           1         3           1         3           1         3           2         3           2         3           2         3           2         3           2         3           2         3           2         3           2         3           2         3<   |   
  |   |
| A vs Michigan<br>D7/16 7:00 PM at<br>VA 75 • 12-3, 2-1<br>Player<br>Coley, Chase<br>Peschel, Kali<br>Kastanek, Alexa<br>Disterhoft, Ally<br>Jennings, Wihney<br>Gustafson, Megan<br>Davis, Tania<br>Buttenham, Christin<br>Team<br>Totals<br>Fr %: 2-100 36.8%<br>Indian 82 • 9-5, 1-<br>Player<br>Mitchell, Kelsey<br>Thome, Hallie<br>Ristovski, Madison<br>Flaherty, Katelynn<br>Munger, Nicole<br>Dunston, Jillan<br>Williams, Danielle<br>Williams, Danielle<br>Williams, Danielle<br>Fram<br>Prozoski, Boogie<br>Team<br>Totals  | Crisler Center, Ann Art<br>Total 3-Ptr<br>FG-FGA FG-FGA FT<br>r 7-10 0-0 4<br>r 1-5 0-3 (<br>9-38 3-8 0<br>9-3-10 2-5 (<br>0-5-6 0-0 4<br>3-10 1-3 (<br>0-5-6 1-9-25 10<br>1-3 (0-1)<br>28-61 9-25 10<br>1-3 (0-1)<br>29 (0-1)<br>20 (0-1)<br>1-3 (0-1)<br>20 (0-1)<br>1-3                | Rebounds           FTA Off Def Tet P         TP         A         TO         BK         StI         Min           44         0         3         2         18         1         1         2         1         0         18         1         1         2         1         0         18         1         1         2         1         0         18         1         1         2         1         0         18         1         1         2         1         0         18         1         1         2         1         0         18         1         1         2         1         0         18         1         1         0         18         0         1         3         0         1         0         18         0         1         3         0         1         3         0         1         0         1         0  
   
   
   
  | Maryland vs IOWA<br>1/10/16 2 p.m. at Carver-Hawkeye Arena           Maryland 76 • 14-2, 3-1           Total 3-Ptr<br>FG-FGA [FG-FGA [FT-FT,<br>42 Brionna Jones f [ 6-11 0-0 1-2<br>12 Kristen Confroy 9 1-4 1-3 0-0<br>12 S. Walker-Kimbrough 9 1-4 1-3 0-0<br>01 Kiara Leslie 0-1 0-1 1-2 2-4<br>12 Kristen Confroy 9 1-4 1-3 0-0<br>01 Kiara Leslie 0-0 0-0 0-0<br>01 Kiara Leslie 0-1 0-1 1-2 2-4<br>22 Titerney Pfirman 4-7 11 0-0<br>03 Brianus Harrison 4-7 11 1-2 2-4<br>22 Titerney Pfirman 4-7 11 1-2 2-4<br>23 Griene Moseley 3-7 1-2 2-4<br>24 500% 2-1 0-1 0-1 0-0<br>34 Brianus Harrison 4-6 0-0 0-10<br>35 Grieg 5-32 800% 2-1 5 0-10-11<br>Team Fraser 4-6 0-0 1-1<br>Team Fraser 4-6 0-0 1-1<br>Team Fraser 4-6 0-0 1-1<br>2-1 0-10 2-2 8-15 10-11<br>Team Fraser 4-6 0-0 1-1<br>2-1 0-10 2-2 8-15 10-11<br>Team Fraser 1-1 0-2 8-62 8-15 10-12<br>1-1 10-10 2-2 1-4 2-2           Total 3-Ptr<br>FG-FGA [FC-FGA [FC-FGA [FT-FT<br>25 Peschel, Kali f 1-4 0-1 1-2 2-<br>04 Coley, Chase c 1-4 0-1 1-2 2-<br>04 Coley, Chase c 1-7 1-6 2-2<br>00 Disterhoft, Ally 9 5-10 1-2 2-36<br>5 15 Jennings, Whitrey 9 5-9 0-1 0-0<br>10 Gustafson, Megan 5-11 0-0 4-6<br>11 Davis, Tania 2-5 0-0 0-1<br>2 Sthwart, Hannah 0-0 0-0 0-0<br>2 4 Larson, Tayyn 0-0 0-0 0-0<br>2 4 Erson, Tayyn 0-0 0-0 0-0  | Rebounds           A         Off Def To           1         10           2         0           3         2           1         0           3         2           1         0           3         2           1         0           0         0           0         0           0         0           0         0           0         0           0         0           1         3           2         0           0         0           0         0           1         3           4         0           0         0           1         3           2         3           4         0           0         0           2         3           0         0           0         0           0         0           0         1           0         1           0         1   |  |   
   |
| VA vs Michigan<br>07/16 7:00 PM at<br>NA 75 • 12-3, 2-1<br>Player<br>Coley, Chase<br>Peschel, Kali<br>Kastanek, Alexa<br>Disterhoft, Ally<br>Jennings, Whitney<br>Gustafson, Megan<br>Davis, Tania<br>Buttenham, Christin<br>Team<br>Totals<br>F <sup>6</sup> %: 7:19 36.8%<br>Etterham, Christin<br>Team<br>Nitchell, Kelsey<br>Thome, Hallie<br>Ristovski, Madison<br>Thompson, Siera<br>Flaherty, Katelynn<br>Munger, Nicole<br>Dunston, Jillian<br>Williams, Danielle<br>Trammel, Sam<br>Brozoski, Boogie<br>Team<br>Totals  | Crisler Center, Ann Art<br>FG-FGA   G-FGA   FG<br>f   7-10 0-0 4<br>f   7-10 0-0 4<br>g   3-8 - 3-8 - 0<br>g   3-10 - 2-5 - 0<br>5-6 0-0 4<br>5-70 1-3 - 0<br>28-61 9-25 10<br>md: 9-13 623% 3-dd: 6-14 4<br>2-2 100.0% 3-dd: 5-7 - 0<br>g   1-20 1-8 - 1<br>g   1-2   | Rebounds           -FTA Off Def Tet P         TP         A TO BIK St         Min           - TT         1         A TO BIK St         Min           - TA Off Def Tet P         P         A TO BIK St         Min           - TO TO DEF Tet P         A TO BIK St         Min           00         1         1         1         1         1         1         0         2 <th 2"2"2"2"2"2"2"2"2"2"2"2"2"2"2"2"2"2<="" colspan="2" td=""><td>Maryland vs IOWA<br/>1/10/16 2 p.m. at Carver-Hawkeye Arena           Maryland 76 • 14-2, 3-1           ##         Figure         Total         3-Ptr           ##         Player         FG-GG/FG-FGA         FT-FT           42         Brionna Jones         f         6-11         0-0         3-5           05         Malina Howard         c         0-1         0-0         3-5           05         Malina Howard         c         0-1         0-0         3-4         0-0           12         KK Chile Pavietn         g         7-15         2-4         3-5         0-0         1-</td><td>Rebounds           A         Off Def To           1         1         1         1         1         2         2         2         3         2         5         1         0         0         2         3         2         5         1         0         1         4         0         0         0         1         4         0         1         3         2         1         1         3         2         7         7         7         9         2         3         2         3         4         0         0         0         0         0         1         1         1         2         3         2         1         1         2         3         2         1         1         2         1         1         1         1         1         1         1         1         1         1         1         1         1         1         1         1         1</td></th>   
   
   
   
   | <td>Maryland vs IOWA<br/>1/10/16 2 p.m. at Carver-Hawkeye Arena           Maryland 76 • 14-2, 3-1           ##         Figure         Total         3-Ptr           ##         Player         FG-GG/FG-FGA         FT-FT           42         Brionna Jones         f         6-11         0-0         3-5           05         Malina Howard         c         0-1         0-0         3-5           05         Malina Howard         c         0-1         0-0         3-4         0-0           12         KK Chile Pavietn         g         7-15         2-4         3-5         0-0         1-</td> <td>Rebounds           A         Off Def To           1         1         1         1         1         2         2         2         3         2         5         1         0         0         2         3         2         5         1         0         1         4         0         0         0         1         4         0         1         3         2         1         1         3         2         7         7         7         9         2         3         2         3         4         0         0         0         0         0         1         1         1         2         3         2         1         1         2         3         2         1         1         2         1         1         1         1         1         1         1         1         1         1         1         1         1         1         1         1         1</td>   |  | Maryland vs IOWA<br>1/10/16 2 p.m. at Carver-Hawkeye Arena           Maryland 76 • 14-2, 3-1           ##         Figure         Total         3-Ptr           ##         Player         FG-GG/FG-FGA         FT-FT           42         Brionna Jones         f         6-11         0-0         3-5           05         Malina Howard         c         0-1         0-0         3-5           05         Malina Howard         c         0-1         0-0         3-4         0-0           12         KK Chile Pavietn         g         7-15         2-4         3-5         0-0         1-   
  | Rebounds           A         Off Def To           1         1         1         1         1         2         2         2         3         2         5         1         0         0         2         3         2         5         1         0         1         4         0         0         0         1         4         0         1         3         2         1         1         3         2         7         7         7         9         2         3         2         3         4         0         0         0         0         0         1         1         1         2         3         2         1         1         2         3         2         1         1         2         1         1         1         1         1         1         1         1         1         1         1         1         1         1         1         1         1 |
| A vs Michigan<br>07/16 7:00 PM at<br>VA 75 • 12-3, 2-1<br>Player<br>Coley, Chase<br>Peschel, Kali<br>Kastanek, Alexa<br>Disterhoft, Ally<br>Jennings, Witney<br>Gustafson, Megan<br>Davis, Tania<br>Buttenham, Christin<br>Team<br>Totals<br>Frither 2-19 36.8% 22<br>Frither 2-19 36.8% 22<br>Frither 2-19 36.8% 22<br>Higher 2-19 36.8% 22<br>Frither 2-19 36.8% 22<br>Frit   | Crisler Center, Ann Art<br>FG-FGA   FG-FGA   FG-FGA  <br>f   7-10   0-0   4<br>f   1-5   0-3   6<br>g   3-8   3-8   5<br>g   3-10   2-5   10<br>3-8   3-8   -3   6<br>g   3-10   2-5   10<br>3-10   1-3   0<br>a   1-3   1-3   6<br>a   1-3   1-3   1-3   6<br>a   1-3   1-3   1-3   6<br>a   1-3   1-3   1-3   1-3   1-3   1-3   1-3   1-3   1-3   1-3   1-3   1-3   1-3   1-3   1-3   1-3   1-3   1-2   1-3   1-3   1-3   1-2   1-3   | Rebounds           FTA Off Def Tet P         TP         A         TO         BK         StI         Min           44         0         3         2         18         1         1         2         1         0         18         1         1         2         1         0         18         1         1         2         1         0         18         1         1         2         1         0         18         1         1         2         1         0         18         1         1         2         1         0         18         1         1         2         1         0         18         1         1         0         18         0         1         3         0         1         0         18         0         1         3         0         1         3         0         1         0         1         0   
   
   
   
   | Maryland vs IOWA<br>1/10/16 2 p.m. at Carver-Hawkeye Arena           Maryland 76 • 14-2, 3-1           ** Player         Total         3-Ptr           ** Player         Total         3-Ptr           ** Player         Total         3-Ptr           ** Player         Total         6-11         0-0         3-Ptr           ** Player         Total         6-11         0-0         1-2         2           12         K Malker-Kimbrough         9         7-15         2.4         3           0-0         0-0         0-0         0-0         0.0         0.0         0.0         0.0         0.0         0.0         0.0         0.0         0.0         0.0         0.0         0.0         0.0         0.0         0.0         0.0         0.0         0.0         0.0 <t< td=""><td>Rebounds           A) Off Def To           2         1           1         10           3         2           1         0           3         2           1         0           3         2           1         0           0         0           0         0           0         0           0         0           1         3           2         1           0         0           0         0           1         3           2         1           0         0           1         3           2         1           1         3           2         1           4         0           0         0           2         1           0         0           0         0           0         1           0         0           1         1           1         1           0         0           0         0</td></t<>  | Rebounds           A) Off Def To           2         1           1         10           3         2           1         0           3         2           1         0           3         2           1         0           0         0           0         0           0         0           0         0           1         3           2         1           0         0           0         0           1         3           2         1           0         0           1         3           2         1           1         3           2         1           4         0           0         0           2         1           0         0           0         0           0         1           0         0           1         1           1         1           0         0           0         0  |  |  
  |
| A vs Michigan<br>07/16 7:00 PM at<br>I/A 75 • 12-3, 2-1<br>Player<br>Coley, Chase<br>Peschel, Kali<br>Kastanek, Alexa<br>Disterhoft, Ally<br>Jennings, Wihney<br>Gustafson, Megan<br>Davis, Tania<br>Buttenham, Christin<br>Team<br>Totals<br>FG %: 719<br>56% 3-10<br>30.0%<br>FT %: 2-2 100.0%<br>higan 82 • 9-5, 1-<br>Player<br>Mitchell, Kelsey<br>Thome, Hallie<br>Ristovski, Malson<br>Thompson, Siera<br>Flaherty, Katelynn<br>Munger, Nicole<br>Dunston, Jillian<br>Williams, Danielle<br>Trammel, Sam<br>Brozoski, Boojee<br>Team<br>Fr %: 1-9 2.0%<br>Siera Siera<br>Siera Siera Siera<br>Siera Siera Siera<br>Siera Siera Siera<br>Siera Siera Siera Siera<br>Siera Siera Siera Siera<br>Siera Siera Siera<br>Siera Siera Siera Siera<br>Siera Siera Siera Siera Siera<br>Siera   | Crisler Center, Ann Art<br>FG-FGA   FG-FGA   FG-FGA  <br>f   7-10   0-0   4<br>f   1-5   0-3   6<br>g   3-8   3-8   5<br>g   3-10   2-5   10<br>3-8   3-8   -3   6<br>g   3-10   2-5   10<br>3-10   1-3   0<br>a   1-3   1-3   6<br>a   1-3   1-3   1-3   6<br>a   1-3   1-3   1-3   6<br>a   1-3   1-3   1-3   1-3   1-3   1-3   1-3   1-3   1-3   1-3   1-3   1-3   1-3   1-3   1-3   1-3   1-3   1-2   1-3   1-3   1-3   1-2   1-3   | Rebounds           FTA Off Def Tet P         TP         A         TO         BK         StI         Min           44         0         3         2         18         1         1         2         1         0         18         1         1         2         1         0         18         1         1         2         1         0         18         1         1         2         1         0         18         1         1         2         1         0         18         1         1         2         1         0         18         1         1         2         1         0         18         1         1         0         18         0         1         3         0         1         0         18         0         1         3         0         1         3         0         1         0         1         0   
   
   
   
   | Maryland vs IOWA<br>1/10/16 2 p.m. at Carver-Hawkeye Arena           Maryland 76 • 14-2, 3-1           Total 3-Ptr           ** Player         FG-FGA/FG-FGA/FT-FT.           42         Brionna Jones         r         6-11         0-0         3-5           21         Kristen Confroy         g         1-4         1-3         0-0           22         Kristen Confroy         g         1-4         1-3         0-0           22         Kristen Confroy         g         1-4         1-3         0-0           25         Walker-Kimbrough         g         7-15         2-4         3-5           00         0, Kiara Leslie         0-0         0-1         0-1         0-0           03         ArLexus Harrison         0-0         0-0         0-0         0-3           34         Friems 1-2         50.0%         2-4         50.0%         2-4         9           10         10         10         10         10         10         10           12         Tierner Moseley         3-7         7-2         2-4           14         1-1         29-62         8-15         10-1         11   | Rebounds           A) Off Det Tof           1         10           1         10           2         0           3         2           5         1           0         0           2         0           0         0           0         0           0         0           0         0           0         0           0         0           0         0           0         0           0         0           0         0           0         0           0         0           0         0           0         0           1         3           2         3           0         0           2         3           0         0           0         0           0         0           0         0           1         1           1         1           1         1           1         1      1         1      1  |   
  |   |
A vs Michigan D7/16 7:00 PM at XA 75 • 12-3, 2-1 Player Coley, Chase Peschel, Kali Kastanek, Alexa Disterhoft, Ally Jennings, Witney Gustafson, Megan Davis, Tania Buttenham, Christin Team Totals r %: 2-19 Michell, Kelsey Thome, Hallie Ristovski, Madison Thomeson, Siera Ristovski, Madison Thomeson, Siera Ristovski, Madison Thomeson, Siera Ristovski, Madison Thomeson, Siera Ristovski, Madison Thomeson, Siera Ristovski, Balie Ristovski, Balie Ristovs	Crisler Center, Ann Art FG-FGA FG-FGA FT f 7-10 0-0 4 f 1-5 0-3 ( g 3-8 3-8 ( g 3-10 2-5 ( g 3-10 2-5 ( g 3-10 2-5 ( g 3-10 1-3 ( g 3-1 1-3 (	Nebunds         TP         A         TO         BK         St         Min           0         0         7         1         9         4         5         3         2         18         1         1         2         1         0         18         1         1         2         1         0         18         1         1         2         1         0         18         1         1         2         1         0         18         1         1         2         1         0         18         1         1         2         1         0         18         1         1         2         1         0         18         1         1         2         1         0         18         0         13         0         1         3         0         1         3         0         1         0	Maryland vs IOWA 1/10/16 2 p.m. at Carver-Hawkeye Arena           Maryland 76 • 14-2, 3-1           Total 3-Ptr Payer           FG-FGA FG-FGA FT-FT. 42 Brionna Jones r ( 5 G) Malina Howard c ( 6 G) 1 0-0 1-2 12 K/insten Confroy 9 1-48 3-4 0-0 12 S. Walker-Kimbrough 9 7-15 2.4 3-5 00 Aja Elison 0-0 0-0 0-0 01 K/iara Lesile 0-0 1-1 0-1 0-0 02 K/iara Lesile 0-0 1-1 0-1 0-0 03 Branch Moselly 1-2 2.4 0-3 Altexup Himmion 0-0 1-1 0-0 03 Altexup Himmion 0-0 1-1 0-0 03 Altexup Himmion 0-0 1-1 1-2 04 Brainana Fraser 1-4 0-0 1-1 1-1 Team Totals 2-962 8-15 10-11 1-4 1-6 %: 1-2 305% 2-21 6-56.3 % 3-1 1-1 1-3 3.2 % 1-5 1-2 305% 2-21 6-56.3 % 3-1 1-1 1-3 3.2 % 1-5 1-2 3.0 % 2-3 1-1 1-2 -2 % Coley, Chase c ( 1-4 0-1 1-2-2 0 Kastanek, Alexa 9 1-7 1-6 2-2 0 Disterhoft, Ally 9 5-10 1-2 2-36 15 Jennings, Wintey 9 5-9 0-1 0-0 0 3 Till, Claire 0-1 1-0-0 0-0 12 Stewart, Hannah 0-0 0-0 0-0 0-2 22 Buttenham, Christina 1-3 0-11 0-0 0-0 12 Stewart, Hannah 1-3 0-1 0-0 0-1 12 Stewart, Hannah 1-3 0-1 0-0 0-1 12 Stewart, Hannah 1-3 0-1 0-0 0-0 12 Stematon, Hanjey 0-0 0-0 0-0 0-0 24 Larson, Tayyn 0-0 0-0 0-0 0-0 24 Larson, Tayyn 0-0 0-0 0-0 0-0 25 Schneden, Hailey 0-0 0-0 0-0 0-0 25 Schneden, Barb Smith	Rebounds           A) Off Def To           2         1           1         10           3         2           1         0           3         2           1         0           3         2           1         0           0         0           0         0           0         0           0         0           1         3           2         1           0         0           0         0           1         3           2         1           0         0           1         3           2         1           1         3           2         1           4         0           0         0           2         1           0         0           0         0           0         1           0         0           1         1           1         1           0         0           0         0		
A vs Michigan D7/16 7:00 PM at (A 75 • 12-3, 2-1 <sup>2</sup> layer Coley, Chase Peschel, Kali (astanek, Alexa Disterhoft, Ally lennings, Whitney Sustafson, Megan Davis, Tania Buttenham, Christin Feam Totals (F %: 2-10) 56.8%, 22 (F %: 2-2) 200.0% (F %: 2-	Crisler Center, Ann Art FG-FGA   FG-FGA   FT f 7-10 0-0 4 f 1-5 0-3 ( g 3-8 3-8 ( 5-9 3-2 3 g 3-10 2-5 ( 5-6 0-4 4 3-10 1-3 ( 28-61 9-25 10 1-3 1-3 ( 28-61 9-25 10 1-3 1-3 ( 28-61 9-25 10 1-3 ( 28-61 9-25 10 1-3 ( 2-5 ( 1-3 1-3 ( 2-5 ( 1-3 1-3 1-3 ( 2-5 ( 1-4 4 2-2 100.0% 3-27 ( 2-7 2) 2-5 ( 1-4 4 2-2 100.0% 3-27 ( 2-7 2) 3-4 ( 1-2 0-0 ( 0-1 0-0 ( 0-0	Part of the f ret $P$ TP A TO BIK St Min           TO TO PET Tet $P$ A TO BIK St Min           A TO DI DET Tet $P$ A TO BIK St Min           A TO DI DET Tet $P$ A TO BIK St Min           A TO DI DET Tet $P$ COL 2         2 <th 2"2"2"2"2"2"2"2"2"2"2"2"2"2"2"2"2"2<="" colspan="2" td=""><td>Maryland vs IOWA 1/10/16 2 p.m. at Carver-Hawkeye Arena           Maryland 76 • 14-2, 3-1           Total 3-Ptr           ** Player         FG-FGA/FG-FGA/FT-FT.           42         Brionna Jones         r         6-11         0-0         3-5           21         Kristen Confroy         g         1-4         1-3         0-0           22         Kristen Confroy         g         1-4         1-3         0-0           22         Kristen Confroy         g         1-4         1-3         0-0           25         Walker-Kimbrough         g         7-15         2-4         3-5           00         0, Kiara Leslie         0-0         0-1         0-1         0-0           03         ArLexus Harrison         0-0         0-0         0-0         0-3           34         Friems 1-2         50.0%         2-4         50.0%         2-4         9           10         10         10         10         10         10         10           12         Tierner Moseley         3-7         7-2         2-4           14         1-1         29-62         8-15         10-1         11</td><td>Rebounds           A) Off Def To           2           1           1           1           3           2           1           3           1           1           1           1           1           1           1           1           0           0           0           0           1</td></th>	<td>Maryland vs IOWA 1/10/16 2 p.m. at Carver-Hawkeye Arena           Maryland 76 • 14-2, 3-1           Total 3-Ptr           ** Player         FG-FGA/FG-FGA/FT-FT.           42         Brionna Jones         r         6-11         0-0         3-5           21         Kristen Confroy         g         1-4         1-3         0-0           22         Kristen Confroy         g         1-4         1-3         0-0           22         Kristen Confroy         g         1-4         1-3         0-0           25         Walker-Kimbrough         g         7-15         2-4         3-5           00         0, Kiara Leslie         0-0         0-1         0-1         0-0           03         ArLexus Harrison         0-0         0-0         0-0         0-3           34         Friems 1-2         50.0%         2-4         50.0%         2-4         9           10         10         10         10         10         10         10           12         Tierner Moseley         3-7         7-2         2-4           14         1-1         29-62         8-15         10-1         11</td> <td>Rebounds           A) Off Def To           2           1           1           1           3           2           1           3           1           1           1           1           1           1           1           1           0           0           0           0           1</td>		Maryland vs IOWA 1/10/16 2 p.m. at Carver-Hawkeye Arena           Maryland 76 • 14-2, 3-1           Total 3-Ptr           ** Player         FG-FGA/FG-FGA/FT-FT.           42         Brionna Jones         r         6-11         0-0         3-5           21         Kristen Confroy         g         1-4         1-3         0-0           22         Kristen Confroy         g         1-4         1-3         0-0           22         Kristen Confroy         g         1-4         1-3         0-0           25         Walker-Kimbrough         g         7-15         2-4         3-5           00         0, Kiara Leslie         0-0         0-1         0-1         0-0           03         ArLexus Harrison         0-0         0-0         0-0         0-3           34         Friems 1-2         50.0%         2-4         50.0%         2-4         9           10         10         10         10         10         10         10           12         Tierner Moseley         3-7         7-2         2-4           14         1-1         29-62         8-15         10-1         11	Rebounds           A) Off Def To           2           1           1           1           3           2           1           3           1           1           1           1           1           1           1           1           0           0           0           0           1
A vs Michigan 7/16 7:00 PM at A 75 • 12-3, 2-1 layer oloey, Chase eschel, Kali astanek, Alexa sisterhoft, Ally ennings, Whitney iustafson, Megan avis, Tania uttenham, Christin eam otals 2 %: 7:19 36.8% 2 2: 200.0% igan 82 • 9-5, 1- layer litchell, Kelsey home, Hallie istovski, Maison hompson, Siera laherty, katelynn lunger, Nicole uruston, Jillian laherty, katelynn lunger, Nicole uruston, Jillian laherty, Katelynn lunger, Nicole uruston, Jillian laherty, Katelynn lunger, Nicole uruston, Jillian Si %: 1-4 250% 2 %: 1-5 %	Crisler Center, Ann Art FG-FGA  FG-FGA  FT f 7-10 0-0 4 f 1-5 0-3 ( g 3-8 3-8 ( 5-9 3-2 3 g 3-10 2-5 ( 5-6 0-4 4 3-10 1-3 ( 28-61 9-25 10 1-3 1-3 ( 28-61 9-25 10 1-3 1-3 ( 28-61 9-25 10 1-3 1-3 ( 28-61 9-25 10 1-3 1-3 ( 27 20 1-3 1-3 ( 1-3 1-3 ( 1-2 1-3 1-3 ( 1-3 1-3 ( 1-2 1-3 1-3 ( 1-2 1-3 1-3 ( 1-2 1-3 1-3 ( 1-2 1-3 1-3 ( 1-3 1-3 ( 1-2 1-3 1-3 ( 1-3 1-3 1-3 ( 1-3 1-3 1-3 ( 1-3 1-3 1-3 1-3 ( 1-3 1-3 1-3 ( 1-3 1-3 1-3 1-3 ( 1-3 1-3 1-3 ( 1-3 1-3 1-3 ( 1-3 1-3 1-3 ( 1-3 1-3 1-3 1-3 1-3 ( 1-3 1-3 1-3 1-3 1-3 ( 1-3 1-3 1-3 1-3 1-3 (	Shor, MI           Rebounds           CFIA         Off Def Tet         P         TP         A         TO         BK         SI         Min           010         1         1         2         2         0         2         1         0	Maryland vs IOWA 1/10/16 2 p.m. at Carver-Hawkeye Arena           Maryland 76 • 14-2, 3-1           **         Player         Total         3-Ptr           42         Brionna Jones         f         6-11         0-0         1-2           21         Kristen Confroy         g         1-4         1-3         0-0           12         Kristen Confroy         g         1-4         1-3         0-0           14         1-3         0-0         0         0         0         0         0           14         1-65         7-2         2-4         3-5         1-1         0-0         0           14         1-65         7-2         2-4         3-7         1-2         2-4           15         10-11         0-0         0-0         0-0         0-0         0-0         0-0         0-0         0-0         0-0         0-0         0-0         0-0         0-0	Rebounds           A         Off Def Ti           2         0           3         2           1         10           3         2           1         0           3         2           0         0           0         4           0         0           1         1           1         0           0         0           0         0           1         3           1         3           1         3           1         3           2         3           4         4           0         0           1         3           2         3           0         0           0         0           0         1           0         1           0         0           0         0           0         0           1         10           1         2           1         2           3         4           3         4		
VA vs Michigan (07/16 7:00 PM at NA 75 • 12-3, 2-1 Player Coley, Chase Coley, Chase Coley, Chase Coley, Chase Coley, Chase Peschel, Kali Sentanov, Chase Josterhoft, Ally Jennings, Witney Gustafson, Megan Davis, Tania Buttenham, Christin Team Totals Refer 2: 21 00.000 Buttenham, Christin Team Totals Refer 2: 21 00.000 Refer 2: 22 00.000 Refer 2: 20 0000 Refer 2: 20 0000 Re	Crisler Center, Ann Art FG-FGA   FG-FGA   FT f 7-10 0-0 4 f 1-5 0-3 ( g 3-8 3-8 ( 5-6 0-4 3-10 1-3 ( g 3-10 2-5 ( 5-6 0-4 3-10 1-3 ( 1-3 1-3 ( 2-5 ( a 1-3 1-3 ( 1-3 1-3 ( 2-5 ( a 1-3 1-3 ( 1-3 1-3 ( 2-5 ( a 1-3 1-3 ( 2-5 ( 2-5 ( 1-1 1-3 ( 2-5 ( 1-1 1-3 ( 1-3 ( 2-5 ( 1-1 1-3 ( 2-5 ( 1-1 1-3 ( 2-5 ( 1-1 1-3 ( 1-1 1-3 ( 2-5 ( 1-1 1-3 (	Part of the f ret $P$ TP A TO BIK St Min           TO TO PET Tet $P$ A TO BIK St Min           A TO DI DET Tet $P$ A TO BIK St Min           A TO DI DET Tet $P$ A TO BIK St Min           A TO DI DET Tet $P$ COL 2         2 <th 2"2"2"2"2"2"2"2"2"2"2"2"2"2"2"2"2"2<="" colspan="2" td=""><td>Maryland vs IOWA 1/10/16 2 p.m. at Carver-Hawkeye Arena           Maryland 76 • 14-2, 3-1           Total 3-Ptr 42 Brionna Jones f 6-11 0-0 1-2 12 Kristen Confroy 9 1-8 3-4 0-0 15 Chiee Pavlech 9 1-1 1-2 4 0-5 20 5 Wellieos Kimbrough 9 1-1 1-2 4 0-5 20 5 Wellieos Kimbrough 9 1-1 1-2 4 0-5 20 5 Wellieos Kimbrough 9 1-1 0-1 0-0 0-0 00 Kiah Gillespie 0-1 1 0-1 1-0-0 00 00 Kiah Gillespie 0-1 1 0-1 1 0-0 01 8 Brene Moseley 3-7 1-2 2-4 22 Tierney Pfirman 4-9 1-1 0-0 03 Brene Moseley 3-7 1-2 2-4 23 Brene Moseley 3-7 1-2 2-4 23 Brene Moseley 3-7 1-2 2-4 24 Direney Pfirman 4-9 1-1 0-0 03 A Lexus Harrison 0-0 0-0 0-0 0-0 04 Brianna Fraser 4-6 0-0 1-1 Totals 29-62 8-15 10-1: 11-1 Team 7-13 250% 2-3 60.7% 3-8 0.0% 3-11 0-0 03 Brene Moseley 2-3 60.7% 5-8 0.0% 17 %: 12 20.0% 2-3 0.0% 18 Disteriof, Ally 9 5-10 1-2 2-36 19 Jennings, Whitney 9 5-9 0-1 0-0 10 Gustafson, Megan 5-11 0-0 4-6 11 Davis, Frania 2-5 0-0 0-1 23 Buttenham, Christina 1-3 0-1 0-0 0 0-0 24 Latson, Tagyn 0-0 0-0 0-0 24 Latson, Tagyn 0-0 0-0 0-0 25 Sinth, Regan 5-11 0-0 0-0 0 0-0 24 Latson, Tagyn 0-0 0-0 0-0 24 Latson, Tagyn 0-0 0-0 0-0 25 Sinth, Regan 5-11 0-0 0-0 0 0-0 24 Latson, Tagyn 0-0 0-0 0-0 25 Sinth, Regan 5-11 0-0 0-0 26 Sinth, Regan 5-11 0-0 0-0 27 Hindlais: Las Mattingly, Beverly Roberts, Barb Smith Totals 1-20.5% 2-11 1-12-23 11 -0-0 0.0% 11 -0-0 0.0% 11 -0-0 0.0% 11 -0-0 0.0% 12 -0.0% 2-23 0.0% 2-23 0.0% 2-23 0.0% 13 -0.0% 2-23 0.0% 2-23 0.0% 13 -0.0% 2-23 0.0% 13 -0.0% 2-23 0.0% 14 -0.0% 2-23 0.0% 15 -0.0% 15 -0</td><td>Rebounds           A         Off Def To           A         0ff Def To           1         10           3         2           1         0           3         2           1         0           0         0           0         0           0         0           0         0           1         1           0         0           0         0           1         4           0         0           1         4           4         6           6         6           0         0           1         6           0         0           1         6           0         0           1         1           0         0           2         1           1         1           0         0           2         1           1         1           0         0           2         2           1         1           0         0&lt;</td></th>	<td>Maryland vs IOWA 1/10/16 2 p.m. at Carver-Hawkeye Arena           Maryland 76 • 14-2, 3-1           Total 3-Ptr 42 Brionna Jones f 6-11 0-0 1-2 12 Kristen Confroy 9 1-8 3-4 0-0 15 Chiee Pavlech 9 1-1 1-2 4 0-5 20 5 Wellieos Kimbrough 9 1-1 1-2 4 0-5 20 5 Wellieos Kimbrough 9 1-1 1-2 4 0-5 20 5 Wellieos Kimbrough 9 1-1 0-1 0-0 0-0 00 Kiah Gillespie 0-1 1 0-1 1-0-0 00 00 Kiah Gillespie 0-1 1 0-1 1 0-0 01 8 Brene Moseley 3-7 1-2 2-4 22 Tierney Pfirman 4-9 1-1 0-0 03 Brene Moseley 3-7 1-2 2-4 23 Brene Moseley 3-7 1-2 2-4 23 Brene Moseley 3-7 1-2 2-4 24 Direney Pfirman 4-9 1-1 0-0 03 A Lexus Harrison 0-0 0-0 0-0 0-0 04 Brianna Fraser 4-6 0-0 1-1 Totals 29-62 8-15 10-1: 11-1 Team 7-13 250% 2-3 60.7% 3-8 0.0% 3-11 0-0 03 Brene Moseley 2-3 60.7% 5-8 0.0% 17 %: 12 20.0% 2-3 0.0% 18 Disteriof, Ally 9 5-10 1-2 2-36 19 Jennings, Whitney 9 5-9 0-1 0-0 10 Gustafson, Megan 5-11 0-0 4-6 11 Davis, Frania 2-5 0-0 0-1 23 Buttenham, Christina 1-3 0-1 0-0 0 0-0 24 Latson, Tagyn 0-0 0-0 0-0 24 Latson, Tagyn 0-0 0-0 0-0 25 Sinth, Regan 5-11 0-0 0-0 0 0-0 24 Latson, Tagyn 0-0 0-0 0-0 24 Latson, Tagyn 0-0 0-0 0-0 25 Sinth, Regan 5-11 0-0 0-0 0 0-0 24 Latson, Tagyn 0-0 0-0 0-0 25 Sinth, Regan 5-11 0-0 0-0 26 Sinth, Regan 5-11 0-0 0-0 27 Hindlais: Las Mattingly, Beverly Roberts, Barb Smith Totals 1-20.5% 2-11 1-12-23 11 -0-0 0.0% 11 -0-0 0.0% 11 -0-0 0.0% 11 -0-0 0.0% 12 -0.0% 2-23 0.0% 2-23 0.0% 2-23 0.0% 13 -0.0% 2-23 0.0% 2-23 0.0% 13 -0.0% 2-23 0.0% 13 -0.0% 2-23 0.0% 14 -0.0% 2-23 0.0% 15 -0.0% 15 -0</td> <td>Rebounds           A         Off Def To           A         0ff Def To           1         10           3         2           1         0           3         2           1         0           0         0           0         0           0         0           0         0           1         1           0         0           0         0           1         4           0         0           1         4           4         6           6         6           0         0           1         6           0         0           1         6           0         0           1         1           0         0           2         1           1         1           0         0           2         1           1         1           0         0           2         2           1         1           0         0&lt;</td>		Maryland vs IOWA 1/10/16 2 p.m. at Carver-Hawkeye Arena           Maryland 76 • 14-2, 3-1           Total 3-Ptr 42 Brionna Jones f 6-11 0-0 1-2 12 Kristen Confroy 9 1-8 3-4 0-0 15 Chiee Pavlech 9 1-1 1-2 4 0-5 20 5 Wellieos Kimbrough 9 1-1 1-2 4 0-5 20 5 Wellieos Kimbrough 9 1-1 1-2 4 0-5 20 5 Wellieos Kimbrough 9 1-1 0-1 0-0 0-0 00 Kiah Gillespie 0-1 1 0-1 1-0-0 00 00 Kiah Gillespie 0-1 1 0-1 1 0-0 01 8 Brene Moseley 3-7 1-2 2-4 22 Tierney Pfirman 4-9 1-1 0-0 03 Brene Moseley 3-7 1-2 2-4 23 Brene Moseley 3-7 1-2 2-4 23 Brene Moseley 3-7 1-2 2-4 24 Direney Pfirman 4-9 1-1 0-0 03 A Lexus Harrison 0-0 0-0 0-0 0-0 04 Brianna Fraser 4-6 0-0 1-1 Totals 29-62 8-15 10-1: 11-1 Team 7-13 250% 2-3 60.7% 3-8 0.0% 3-11 0-0 03 Brene Moseley 2-3 60.7% 5-8 0.0% 17 %: 12 20.0% 2-3 0.0% 18 Disteriof, Ally 9 5-10 1-2 2-36 19 Jennings, Whitney 9 5-9 0-1 0-0 10 Gustafson, Megan 5-11 0-0 4-6 11 Davis, Frania 2-5 0-0 0-1 23 Buttenham, Christina 1-3 0-1 0-0 0 0-0 24 Latson, Tagyn 0-0 0-0 0-0 24 Latson, Tagyn 0-0 0-0 0-0 25 Sinth, Regan 5-11 0-0 0-0 0 0-0 24 Latson, Tagyn 0-0 0-0 0-0 24 Latson, Tagyn 0-0 0-0 0-0 25 Sinth, Regan 5-11 0-0 0-0 0 0-0 24 Latson, Tagyn 0-0 0-0 0-0 25 Sinth, Regan 5-11 0-0 0-0 26 Sinth, Regan 5-11 0-0 0-0 27 Hindlais: Las Mattingly, Beverly Roberts, Barb Smith Totals 1-20.5% 2-11 1-12-23 11 -0-0 0.0% 11 -0-0 0.0% 11 -0-0 0.0% 11 -0-0 0.0% 12 -0.0% 2-23 0.0% 2-23 0.0% 2-23 0.0% 13 -0.0% 2-23 0.0% 2-23 0.0% 13 -0.0% 2-23 0.0% 13 -0.0% 2-23 0.0% 14 -0.0% 2-23 0.0% 15 -0.0% 15 -0	Rebounds           A         Off Def To           A         0ff Def To           1         10           3         2           1         0           3         2           1         0           0         0           0         0           0         0           0         0           1         1           0         0           0         0           1         4           0         0           1         4           4         6           6         6           0         0           1         6           0         0           1         6           0         0           1         1           0         0           2         1           1         1           0         0           2         1           1         1           0         0           2         2           1         1           0         0<

rs 65 • 10-4, 1-1														
		Total	3-Ptr		Ret	ooun	ds							
yer		FG-FGA	FG-FGA	FT-FTA	Off	Def	Tot	PF	TP	Α	то	Blk	Stl	Min
pper, Kahleah	f	9-18	2-4	0-0	3	4	7	4	20	2	3	0	1	38
llivay, Rachel	с	6-10	0-0	0-2	2	4	6	4	12	0	2	3	2	28
aife, Tyler	9	8-15	2-6	0-0	2	2	4	4	18	2	3	0	3	33
nty, Briyona	q	2-10	0-0	2-2	3	3	6	3	6	5	1	0	2	34
rker, Shrita	g	0-6	0-4	0-0	0	1	1	1	0	1	1	0	1	31
une, Aliyah		1-1	1-1	0-0	2	1	3	2	3	1	0	0	0	9
nders, Khadaizha		0-2	0-0	0-0	0	0	0	2	0	5	0	0	1	15
rnandez, Cynthia		0-0	0-0	0-0	0	0	0	0	0	0	0	0	0	0+
rris, Victoria		3-6	0-0	0-0	2	1	3	0	6	0	0	0	2	9
tts, Ariel		0-0	0-0	0-0	0	0	0	0	0	0	1	0	0	3
am					0	1	1				2			
tals		29-68	5-15	2-4	14	17	31	20	65	16	13	3	12	200
	8-15	53.3%	3rd: 7-19	36.8%	4th:			7.8%	Game	: 29-		2.6%		eadball
%: 1-2 50.0% %: 0-0 0.0%	2-6 0-0	33.3% 0.0%	2-3 0-0	66.7% 0.0%		0-4 2-4		D.0% D.0%		5-: 2-		3.3% 0.0%	R	ebounds 1
69 • 12-2, 2-0														
05 0 12 2, 2 0		Total	3-Ptr		Pot	ooun	de							
		FG-FGA				Def		PF	тр	А	то	DIL	Sti	Min
yer		7-11	0-2	1-3	0	3	3	0	15	4		2		38
sterhoft, Ally schel, Kali	f	0-0	0-2	2-2	1	2	3	1	2	4	3	0	0	15
ley, Chase	f	5-8	0-0	0-0	1	2	4	2	10	0	2	0	1	20
stanek, Alexa	c	5-11	5-10	5-8	0	2	2	0	20	3	5	0	3	36
nings, Whitney	g	4-7	1-2	1-2	0	4	4	1	10	4	3	0	1	35
stafson, Megan	g	3-6	0-0	0-2	2	4	6	0	6	1	0	3	0	20
vis, Tania		0-1	0-0	6-6	1	2	3	1	6	1	3	0	0	20
		0-0	0-0	0-0	0	0	0	0	0	2	2	0	0	20
ttenham, Christina		0-0	0-0	0-0	3	6	9	0	0	2	2	0	0	8
am tals		24-44	6-14	15-23	8	26	34	5	69	15	21	5	5	200
lais		24-44	0-14	15-25	0	20	241	5	091	15	21	5	5	200
%: 7-13 53.8% 2nd: %: 2-5 40.0%	7-9	77.8%	3rd: 5-12	41.7%	4th:	5-10		D.0% 3.3%	Game	24-		4.5%		eadball
%: 2-5 40.0% %: 2-4 50.0%	1-1 0-0	0.0%		40.0% 84.6%		1-3 2-6		3.3% 3.3%		15-		2.9% 5.2%	R	ebounds 3
Dee Kantner, Joseph V	/aszily	, Angelica	Suffren					_					_	-
I fouls: Rutgers-None.								Æ	ai	-	C	1		1
nce: 4959									d I	П	G		7	F
y periods	1st	2nd 3rd		Total				In	Of		2nd		st	
	19	18 16		65		Point RU	s	Paint 24	T/ 2		hance 11		eak B	Bench 9
	18	15 23	13	69		IOW	A	16	1		16		5	12

Score tied - 4 times. Lead changed - 14 times.

### 45. for 02:52.

#### e Totals -- Final Statistics Arena

Ма	ryland 76 • 14-2, 3-	1													
			Total	3-Ptr		Ret	oun	ds							
**	Player		FG-FGA	FG-FGA	FT-FTA	Off	Def	Tot	PF	TP	А	то	Blk	Stl	Min
42	Brionna Jones	f	6-11	0-0	3-5	1	10	11	4	15	2	5	1	4	21
05	Malina Howard	c	0-1	0-0	1-2	2	0	2	4	1	2	1	0	0	18
12	Kristen Confroy	q	4-8	3-4	0-0	3	2	5	4	11	2	1	1	1	39
15	Chloe Pavlech	9	1-4	1-3	0-0	1	0	1	1	3	5	1	0	1	23
32	S. Walker-Kimbrough	9	7-15	2-4	3-5	Ō	4	4	1	19	3	1	Õ	1	38
00	Aja Ellison		0-0	0-0	0-0	0	0	0	0	0	0	0	0	0	1
01	Kiah Gillespie		0-1	0-1	0-0	0	2	2	2	0	0	0	1	0	2
02	Kiara Leslie		0-0	0-0	0-0	0	0	0	2	0	0	0	0	0	5
03	Brene Moseley		3-7	1-2	2-4	0	0	0	2	9	1	2	0	0	19
22	Tierney Pfirman		4-9	1-1	0-0	1	4	5	0	9	1	0	1	0	18
33	A'Lexus Harrison		0-0	0-0	0-0	0	0	0	0	0	0	0	0	0	1
34	Brianna Fraser		4-6	0-0	1-1	0	3	3	3	9	0	0	2	2	15
	Team					1	3	4							
	Totals		29-62	8-15	10-17	9	28	37	23	76	16	11	6	9	200
1.44	- FG %: 7-20 35.0% 2nd	9-16	56.3%	3rd: 7-13	53.8%	4th:	6-13		6.2%	Game		67	46.8%		Deadbal
	3FG %: 3-6 50.0%	2-4	50.0%	1-1	100.0%	401.	2-4		0.0%	Game	8-1		53.3%		ebound
	FT %: 1-2 50.0%	2-3	66.7%	5-8	62.5%		2-4	5	0.0%		10-	17	58.8%		3
τοι	WA 56 • 12-4, 2-2														
			Total	3-Ptr		Rok	oun	de							
##	Player			FG-FGA			Def			TP			Blk		Min
25	Peschel, Kali	f	1-4	0-1	2-2	2	3	5	1	4	0	2	0	0	19
04	Coley, Chase	с	0-4	0-0	1-2	0	0	0	3	1	0	0	0	2	17
01	Kastanek, Alexa	9	1-7	1-6	2-2	0	0	0	3	5	3	4	0	1	23
02	Disterhoft, Ally	g	5-10	1-2	3-6	1	6	7	0	14	1	2	0	0	35
15	Jennings, Whitney	9	5-9	0-1	0-0	0	6	6	1	10	2	1	0	2	33
03	Till, Claire		0-1	0-0	0-0	0	0	0	3	0	0	0	0	0	5
10	Gustafson, Megan		5-11	0-0	4-6	2	7	9	2	14	0	2	1	0	30
11	Davis, Tania		2-5	0-0	0-1	0	1	1	1	4	2	2	0	0	17
21	Stewart, Hannah		0-0	0-0	0-2	2	1	3	0	0	0	1	0	0	2
23	Buttenham, Christina		1-3	0-1	0-0	1	1	2	3	2	0	1	0	0	16
24	Larson, Tagyn		0-0	0-0	0-0	0	1	1	0	0	0	0	0	0	2
40	Schneden, Hailey		0-0	0-0	0-0	0	0	0	0	0	0	0	0	0	0+
45	Smith, Nicole		1-1	0-0	0-0	0	0	0	0	2	0	0	0	0	1
	Team		21-55	2.44	42.24			38	47	56			1	5	200
	Totals		21-55	2-11	12-21	10	28	38	17	56	8	16	1	5	200
		7-15	46.7%	3rd: 6-13		4th:	3-15		0.0%	Game			38.2%		Deadbal
	3FG %: 1-2 50.0% FT %: 3-5 60.0%	0-2 2-2	0.0%	1-2	50.0% 66.7%		0-5		0.0% 7.5%		2-:		18.2% 57.1%	F	lebound
					00.7 70		50	5			**	~ ~	57.2.70		5
	ials: Lisa Mattingly, Beverly			Smith					~						
	nical fouls: Maryland-None ndance: 7776	. 10WA	A-None.						13	ai		16	•	1	5
Atte	ndance: 7776														
Sco	re by periods	1st	2nd 3rd	i 4th	Total				In	Of		2nd		ast	
Mar	yland	18	22 20	16	76		Point	s	Paint	T/(			e Br		Bench
IOW		14	16 17	9	56		UMD IOW	۵	30 22	18	3	8		.0 5	27 22
							1011		22	9		2		-	22
Last	FG - UMD 4th-02:58, IOWA 4t	h-01:02	2.							ore ti					
Large	FG - UMD 4th-02:58, IOWA 4ti est lead - UMD by 22 4th-01:4 led for 38:51 IOWA led for 00	9, IOW/	A None.	ied for 00%	16										imes. 0 times.



\_



#### Official Basketball Box Score -- Game Totals -- Final Statistics IOWA vs Wisconsin 01/13/16 7:00 pm at Kohl Center, Madison, Wis. IOWA 57 • 13-4, 3-2 Total 3-Ptr Rebounds FG-FGA FG-FGA FT-FTA Off Def Tot PF ## Player Min 2 3 0 5 0 4 0 1 02 Disterhoft, Ally 25 Peschel, Kali 8-9 2-4 1-1 2-4 1-1 0-0 36 21 5 4 1 0 1 4 3 6 7 1 3 4 2 0 0 0 0 1 Coley, Chase Kastanek, Alexa Jennings, Whitney Till, Claire 3-9 1-6 4-11 0-0 1-2 0-0 1-2 0-0 04 0-0 1-6 2-4 0-0 0-0 0-2 1-2 0 0 0 25 24 38 3 15 19 01 15 03 0 1 3 3 2 4 Gustafson, Megan 2-8 1-4 2-3 10 1-2 0-0 1 0 11 Davis, Tania Buttenham, Christina 23 0-0 4 19 Team Totals 23-54 10 26 36 14 6 200 7-19 4-7 57 9 13 4th: 2-10 0-5 2-4 1st - FG %: 4-14 28.6% 2nd: 9-17 52.9% 3FG %: 3-6 50.0% 1-5 20.0% FT %: 0-0 0.0% 0-0 0.0% 3rd: 8-13 61.5% 3-3 100.0% 2-3 66.7% 20.0% 0.0% 50.0% Game: 23-54 42.6% 7-19 36.8% 4-7 57.1% Deadball Rebounds Wisconsin 54 • 6-9, 2-3 3-Ptr Total Rebounds TP ## Player A TO Blk Stl Min A IO Bik 1 1 1 0 1 0 4 1 2 3 4 1 0 2 0 2 0 0 0 1 0 10 12 14 16 Johnson Michala 6 1 7 5 2 2 0 2 2 0 1 0 1 2 0 2 28 14 32 30 35 38 25 40 01 04 1 5 2 2 0 0 0 0 2 0 2 1 1 1 0 Johnson, Michala Young, Avyanna Whyte, Dakota Bauman, Nicole McMorris, Cayla Marble, Roichelle 18 15 23 0 0 2 0 0 05 0 1 1 0 0 0 11 Howard, Marsha Cichy, Tessa 1-3 0-3 0-1 0-0 0-0 0-0 0 10 14 22 41 Gambino, Rosanna 0-1 0-0 0-0 0 8 <u>Team</u> Totals 22-54 4-18 6-7 21 54 11 10 4 5 200 1st - FG %: 7-15 46.7% 2nd: 3-11 27.3% 3rd: 5-12 41.7% 3FG %: 0-3 0.0% 3-6 50.0% 0-4 0.0% FT %: 2-2 100.0% 0-0 0.0% 0-0 0.0% 4th: 7-16 43.8% Game: 22-54 40.7% Deadball 1-5 20.0% 4-18 22.2% Rebounds 4-5 80.0% 6-7 85.7% 0.2 Officials: Laura Morris, Maj Forsberg, Angelica Suffren Technical fouls: IOWA-None. Wisconsin-None. Attendance: 3235 Game 17 1st 2nd 3rd 4th Total 11 19 21 6 57 16 9 10 19 54 Score by periods In Paint 22 28 Off T/O 7 8 2nd Fast Chance Break 11 5 8 2 Bench 12 2 Points IOWA WIS Wisconsin Last FG - IOWA 4th-04:22, WIS 4th-00:52. Largest lead - IOWA by 16 3rd-00:12, WIS by 5 1st-00:19. IOWA led for 26:00. WIS led for 10:55. Game was tied for 03:05. Score tied - 4 times. Lead changed - 5 times **Official Basketball Box Score -- Game Totals -- Final Statistics** Penn State vs IOWA 1/20/16 7 p.m. at Carver-Hawkeye Arena Penn State 82 • 7-11, 2-5 Total 3-Ptr Rebounds FG-FGA FG-FGA FT-FTA Off Def Tot PF TP ## Player A TO BIK Stl Min Off Def Tot 2 5 7 3 7 10 0 3 3 2 5 7 0 6 6 0 2 2 1 0 1 2 4 6 0 0 0 4 2 6 pr Ip 3 12 3 14 4 16 2 14 1 16 3 6 1 0 5 4 4 0 0 2 0 1 3 3 4 2 8 3 0 2 0 0 0 1 0 1 0 3 Mitchell, Kalıyan Whitted, Peyton Banks, Brianna 4-9 5-6 5-11 2 0 1 0 3 1 1-1 0-0 29 36 3-4 5-6 5-6 4-4 0-0 0-0 0-0 0-0 0-0 3 10 3 3 4 7 2 6 1 2 3 1 1 6 5 0 4 6 48 1-4 1-3 2-7 0-0 0-0 0-0 0-0 1 2 0 0 0 0 24 Banks, Brianna Page, Teniya Spann, Lindsey Agee, Candice Knizner, Leah Williams, Jaylen Thomas, Ashanti Team 5-11 4-10 5-14 3-4 0-0 2-3 0-0 38 36 10 11 1 0 0 2 1 01 6 13 8 22 23 24 Team Totals 28-57 5-15 21-24 14 34 82 15 17 5 8 200 1st - FG %: 12-16 75.0% 3FG %: 1-2 50.0% FT %: 0-0 0.0% 4th: 2-11 18.2% 0-3 0.0% 10-12 83.3% Game: 28-57 49.1% Deadball 5-15 33.3% Rebounds 21-24 87.5% 2 2nd: 5-13 38.5% 2-5 40.0% 9-10 90.0% 3rd: 9-17 52.9% 2-5 40.0% 2-2 100.0% IOWA 69 • 13-6, 3-4 Total 3-Ptr Rebounds PF TP 0 13 5 6 3 16 2 8 5 11 3 5 1 9 1 1 Player Disterhoft, Ally Peschel, Kali Coley, Chase Kastanek, Alexa A TO Blk 3 1 2 1 4 0 1 1 0 2 2 0 3 1 0 Min 36 19 Stl 02 25 1 0 1 0 04 01 26 26 3 1 0 2 1 1 1 1 6 2 0 4 1 0 0 0 36 16 25 15 10 Jennings, Whitney Gustafson, Megan 11 Davis, Tania 23 Buttenham, Christina 16 Team Totals \_ 9 200 69 18 12 3 1st - FG %: 6-16 37.5% 3FG %: 1-6 16.7% FT %: 6-8 75.0% 2nd: 7-17 41.2% 2-6 33.3% 3-6 50.0% 3rd: 5-16 31.3% 0-7 0.0% 1-1 100.0% 4th 6-19 31.6% 1-6 16.7% 7-11 63.6% 24-68 35.3% 4-25 16.0% 17-26 65.4% Deadball Rebounds Officials: Brian Hall, Cameron Inouye, Doug Knight Technical fouls: Penn State-None. IOWA-None. Attendance: 3873 Fouled Out: #25 IA 5:40 4th, #23 PSU 4:04 4th, #15 IA :23 4th Game 19 1st 2nd 3rd 4th Total 25 21 22 14 82 19 19 11 20 69 Score by periods 2nd Fast Chance Break 12 10 13 3 Off T/O 10 17 In Paint 28 24 Points PSU IOWA Penn State IOWA Last FG - PSU 4th-00:10, IOWA 4th-00:56. Largest lead - PSU by 22 4th-07:46, IOWA None. PSU led for 39:05. IOWA led for 00:00. Game was tied for 00:55. Score tied - 1 time. Lead changed - 0 times

## Official Basketball Box Score -- Game Totals -- Final Statistics IOWA vs Michigan State 01/16/16 4:30 p.m. at East Lansing, Mich. (Breslin Center)

Total 3-Ptr

IOWA 73 • 13-5, 3-3 B1G

			, iotai	510			Jound								
**	Player		FG-FGA	FG-FGA	FT-FTA	Off	Def '	Tot	PF	TP	Α	то	Blk	Stl	Min
04	Coley, Chase	f	3-5	0-0	0-1	0	2	2	2	6	0	0	0	1	19
01	Kastanek, Alexa	g	2-4	0-2	0-0	1	3	4	3	4	1	2	0	0	14
02	Disterhoft, Ally	9	4-10	1-2	4-6	0	7	7	2	13	2	1	0	0	38
15	Jennings, Whitney	g	6-15	1-4	2-2	1	0	1	5	15	3	7	0	0	32
25	Peschel, Kali	g	3-6	3-4	3-4	0	4	4	4	12	1	2	0	0	30
10	Gustafson, Megan		2-2	0-0	3-3	3	2	5	5	7	0	1	2	0	21
11	Davis, Tania		5-12	4-5	2-4	3	3	6	1	16	5	3	0	0	26
23	Buttenham, Christina		0-2	0-1	0-0	2	3	5	1	0	1	1	0	0	20
	Team					4	2	6				1			
	Totals		25-56	9-18	14-20	14	26	40	23	73	13	18	2	1	200
1st		7-10	70.0%	3rd: 3-14	21.4%	4th:	10-22		.5%	Game	e: 25-		44.6%		Deadball
	3FG %: 3-4 75.0% FT %: 3-4 75.0%	3-4	75.0% 75.0%	1-5	20.0% 100.0%		2-5 4-8		.0%		9-: 14-		50.0% 70.0%		lebounds 1
															1
MI	chigan State 80 • 13	-4, 4		3-Ptr											
			Total				ouno			1					
##	Player			FG-FGA			Def '		PF	TP			Blk		Min
04	Hines, Jasmine	f	4-9	0-0	5-6	3	3	6	4	13	1	1	0	1	27
23	Powers, Aerial	f	8-15	0-2	7-8	1	6	7	3	23	3	2	0	1	36
45	Taylor, Akyah	f	2-3	0-0	1-5	5	1	6	1	5	2	0	0	2	24
01	Jankoska, Tori	g	4-14	1-6	9-11	1	4	5	3	18	3	0	0	0	38
10	Agee, Branndais	9	5-11	2-4	2-2	2	5	7	4	14	1	3	1	2	33
02	Miller, Cara		0-1	0-1	0-0	0	0	0	0	0	0	0	0	0	2
13	Green, Morgan		3-8	0-2	0-0	3	1	4	3	6	1	1	2	0	27
33	Allen, Jenna		0-3	0-0	1-2	1	0	1	0	1	1	0	0	0	13
	Team		26.64	2.45	25.24	1	1	2	10	0.0	10	-			200
	Totals		26-64	3-15	25-34	17	21	38	18	80	12	7	3	6	200
1st		3-18	16.7%	3rd: 8-13	61.5%	4th:	9-15		.0%	Game	: 26-		40.6%		Deadball
	3FG %: 1-6 16.7% FT %: 0-0 0.0%	1-4 3-6	25.0% 50.0%	1-3 6-9	33.3% 66.7%		0-2		.0%		3-: 25-		20.0% 73.5%		ebounds 4.1
~ ~ ~															4,1
	cials: Sue Blauch, Bryan Ent nnical fouls: IOWA-None. Mi								1			-	_	1	10
	ndance: 9017	ciligai	i State-Inc	me.						7	21		E		0
_													-		
	ore by periods	1st	2nd 3rd		Total		Point	-	In Paint	Of T/		2nd hano		ast eak	Bench
IOV		16	20 11		73		IOWA		22	- 11	1	22	1	5	23
Mic	higan State	13	10 23	34	80		MSU		36	21	1	16		6	7

Rehounds

Last FG - IOWA 4th-00:32, MSU 4th-01:59. Largest lead - IOWA by 16 2nd-00:26, MSU by 14 4th-04:12. IOWA led for 24:00. MSU led for 12:40. Game was tied for 03:02.

Official Basketball Box Score -- Game Totals -- Final Statistics

IOWA vs Purdue 1/24/16 3 p.m. at West Lafayette, Ind. (Mackey Arena)

-															
10	WA 73 • 13-7, 3-5		Total	3-Ptr		Del	oun								
										-					
88	Player				FT-FTA	Off				TP			Blk		
04	Coley, Chase	f	3-8	0-0	1-1	2	6	8	2	7	2	2	0	1	29
10	Gustafson, Megan	f	3-6	0-0	1-3	0	0	0	1	7	1	1	1	0	19
02	Disterhoft, Ally	9	6-11	0-1	9-12	1	3	4	3	21	1	4	2	2	38
11	Davis, Tania	g	5-9	1-4	3-4	1	0	1	0	14	7	1	0	1	32
15	Jennings, Whitney	9	3-7	1-3	0-0	0	1	1	5	7	1	5	0	1	34
01	Kastanek, Alexa		1-3	1-2	0-0	0	0	0	0	3	2	3	0	0	18
21	Stewart, Hannah		0-0	0-0	0-0	0	1	1	0	0	0	1	0	1	3
23	Buttenham, Christina		5-6	3-3	1-2	2	1	3	3	14	1	1	0	1	27
	Team					1	1	2				1			
	Totals		26-50	6-13	15-22	7	13	20	14	73	15	19	3	7	200
1st	- FG %: 6-12 50.0% 2nd:	9-12	75.0%	3rd: 8-1	3 61.5%	4th:	3-13	2	3.1%	Game	e: 26-	50	52.0%		Deadball
	3FG %: 2-2 100.0%	3-3	100.0%	0-3			1-5	20	D.0%		6-	13 .	46.2%	P	ebounds
	FT %: 1-2 50.0%	4-6	66.7%	7-9	77.8%		3-5	60	0.0%		15-	22	58.2%		2,1
Pu	rdue 90 • 15-4, 6-2														
			Total	3-Ptr		Ret	oun	ds							
	Player		FG-FGA	FG-FGA	FT-FTA	Off	Def	Tot	PF	TP	Α	то	Blk	Stl	Min
04	Thornton, Torrie	f	2-4	0-0	0-0	2	2	4	3	4	0	1	1	2	15
13	Perry, Bridget	f	3-7	1-1	0-0	1	2	3	3	7	1	4	1	1	23
01	Morrissette, Ashley	q	5-7	2-4	3-4	Ō	3	3	3	15	3	3	î	2	34
24	Keys, Andreona	q	3-7	0-0	4-5	2	3	5	2	10	5	2	0	4	32
25	Wilson, April	a	10-16	3-5	1-2	0	3	3	2	24	12	3	0	1	40
03	Murphy, Tiara	9	1-2	1-2	0-0	0	1	1	0	3	2	0	0	2	6
12	Kiesler, Nora		0-0	0-0	0-0	1	0	1	1	õ	0	Õ	0	0	2
20	McBryde, Dominique		6-11	0-0	6-8	3	3	6	3	18	0	0	3	1	24
22	Horrocks, Bree		4-4	0-0	1-1	1	4	5	3	9	1	Õ	1	1	24
	Team					2	1	3	5		-	Ŭ	-	-	
	Totals		34-58	7-12	15-20	12	22	34	20	90	24	13	7	14	200
					1										
	- FG %: 13-20 65.0% 2nd: 3FG %: 2-3 66.7%	5-10 3-4	50.0% 75.0%	3rd: 11-1 2-3		4th:	5-12 0-2		1.7%	Game	e: 34- 7-		58.6% 58.3%		Deadball Lebounds
	FT %: 0-0 0.0%	2-4	50.0%	2-2	100.0%		11-1		B.6%		15-		75.0%		3
Offic	ials: Tina Napier, Bryan Ent	erline	Barh Sm	ith					_	_				_	_
	nical fouls: IOWA-None. Pu			inciri					E	_	_			T.	
Atte	ndance: 7865								U	đ			2	Z	U
C.c.	re by periods	1st	2nd 3rd	i 4th	Total				In			2nd		ist	_
IOW		15t	25 23		73		Point	s	Paint	T/			e Bre		Bench
Pure		28	15 26		90		IOW/	A	32	1		11		4	17
ruft	100	20	13 20	1 21	30		PUR		48	24	4	11	1	6	30
Last	FG - IOWA 4th-00:22, PUR 4th-	01:15							S	core ti	ied - 2	2 tim	es.		
Large	est lead - IOWA by 1 1st-08:19			0:27.					Le	ad ch	ange	d - 4	times		

Largest lead - IOWA by 1 1st-08:19, PUR by 20 4th-00:27. IOWA led for 00:26. PUR led for 38:23. Game was tied for 01:11.

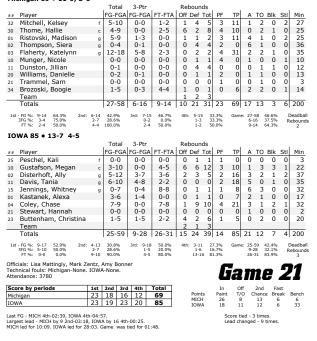
Score tied - 4 times. Lead changed - 8 times





Official Basketball Box Score -- Game Totals -- Final Statistics Michigan vs IOWA 1/28/16 7 p.m. at Carver-Hawkeye Arena

Michigan 69 • 11-9, 3-6



#### Official Basketball Box Score -- Game Totals -- Final Statistics

10WA vs Northwestern 01/31/16 2 P.M. at WELSH-RYAN ARENA (EVANSTON, ILL.)

IOWA 79 • 15-7, 5-5 B1G

			Total	3-Ptr		Reb	oun	ds							
	Player		FG-FGA	FG-FGA	FT-FTA	Off I	Def	Tot	PF	TP	Α	то	Blk	Stl	Min
10	Gustafson, Megan	f	6-13	0-0	3-11	6	7	13	2	15	0	2	3	1	33
4	Coley, Chase	f	8-10	0-0	3-4	0	7	7	5	19	2	3	1	0	31
11	Davis, Tania	g	5-10	1-3	0-1	0	4	4	1	11	4	0	0	0	34
15	Jennings, Whitney	g	2-8	1-4	6-8	0	1	1	1	11	3	3	2	1	35
2	Disterhoft, Ally	g	6-10	1-3	5-7	0	5	5	2	18	1	3	0	1	37
1	Kastanek, Alexa		1-3	1-3	0-0	0	4	4	4	3	6	1	1	1	21
25	Peschel, Kali		1-2	0-0	0-0	1	1	2	0	2	0	2	0	0	9
	Team					1	5	6							
	Totals		29-56	4-13	17-31	8	34	42	15	79	16	14	7	4	200
1st	- FG %: 7-15 46.7% 2	2nd: 8-15 0-3	53.3%	3rd: 8-15	53.3% 33.3%	4th:	6-13		4.5% 5.7%	Game	: 29- 4-1		51.8%		Deadba
	FT %: 4-5 80.0%	1-4	25.0%	1-5	12.5%		11-1		3.6%		17-		54.8%	R	5
No	rthwestern 64 • 1	3-9, 2-	8 B1G												
			Total	3-Ptr		Reb	oun	ds							
	Player		FG-FGA	FG-FGA	FT-FTA	Off	Def	Tot	PF	TP	А	то	Blk	Stl	Min
10	Coffey, Nia	f	8-20	0-3	4-7	3	11	14	4	20	1	1	0	1	37
14	Kunaiyi-Akpanah, P	<b>Р.</b> f	1-4	0-0	0-0	5	2	7	4	2	0	0	0	0	12
24	Inman, Christen	g	5-17	0-4	2-2	2	2	4	2	12	2	2	0	1	40

24	Inman, Christen	9	J-1/	0-4	Z=Z	2	2	4	2	12	2	2	U	1	40
25	Lyon, Maggie	g	7-16	3-7	1-2	0	6	6	2	18	5	3	1	1	40
3	Deary, Ashley	g	3-14	0-4	0-0	0	3	3	4	6	9	3	0	6	39
12	Rohde, Lydia		0-0	0-0	0-0	0	0	0	4	0	1	0	0	0	11
30	Tuttle, Allie		1-3	0-0	2-2	1	2	3	2	4	0	1	0	0	16
32	Johnson, Christen		0-0	0-0	0-0	0	2	2	0	0	0	0	0	0	1
34	Jamison, Amber		1-1	0-0	0-0	0	0	0	2	2	0	0	0	0	2
5	Hankins, Jordan		0-0	0-0	0-0	0	0	0	0	0	1	0	0	0	2
	Team					6	0	6							
	Totals		26-75	3-18	9-13	17	28	45	24	64	19	10	1	9	200
1st	- FG %: 8-23 34.8% 3FG %: 1-7 14.3% FT %: 0-0 0.0%	2nd: 6-17 0-4 4-4	35.3% 0.0% 100.0%	3rd: 8-17 1-1 0-2	47.1% 100.0% 0.0%	4th:	4-18 1-6 5-7	16	.2% .7% .4%	Game	26- 3-1 9-1	18 1	14.7% 16.7% 19.2%		Deadball ebounds 2

Officials: FELICIA GRINTER, BRYAN ENTERLINE, KEVIN PETHTEL Technical fouls: IOWA-None. Northwestern-None. Attendance: 2016

Score by periods	1st	2nd	3rd	4th	Total
IOWA	19	17	18	25	79
Northwestern	17	16	17	14	64

Last FG - IOWA 4th-01:59, NU 4th-03:51. Largest lead - IOWA by 15 4th-00:15, NU by 3 1st-09:49. IOWA led for 33:53. NU led for 01:57. Game was tied for 03:50.



Official Basketball Box Score -- Game Totals -- Final Statistics IOWA vs Indiana 2/4/16 7 p.m. at Bloomington, Ind. (Assembly Hall)

IOWA 74 • 15-8, 5-6

			Total	3-Ptr		Ret	ound	ls							
	Player		FG-FGA	FG-FGA	FT-FTA	Off	Def 1	Гot	PF	TP	А	то	Blk	Stl	Min
04	Coley, Chase	f	3-6	0-0	2-3	1	5	6	5	8	2	2	1	0	28
10	Gustafson, Megan	f	6-10	0-0	0-1	4	6	10	3	12	0	1	0	0	26
02	Disterhoft, Ally	q	7-12	1-3	5-8	1	4	5	4	20	0	4	2	2	36
11	Davis, Tania	q	3-12	0-2	2-4	0	3	3	0	8	4	4	0	2	36
15	Jennings, Whitney	q	9-17	3-7	1-3	0	2	2	3	22	2	1	2	1	38
01	Kastanek, Alexa	-	0-2	0-0	0-0	0	1	1	2	0	0	0	0	1	15
21	Stewart, Hannah		0-0	0-0	0-0	0	0	0	0	0	0	0	0	0	1
25	Peschel, Kali		1-1	0-0	2-2	1	2	3	1	4	1	0	0	0	20
	Team					1	1	2				1			
	Totals		29-60	4-12	12-21	8	24	32	18	74	9	13	5	6	200
1.07	- FG %: 6-13 46.2% 2n	d: 10-17	58.8%	3rd: 7-14	50.0%		6-16	37	7.5%	Game	. 70.	60 /	18.3%		Deadball
130	3FG %: 2-4 50.0%	1-2	50.0%	0-3	0.0%		1-3	33	3.3%	Guine	4-:	12 3	33.3%		ebounds
	FT %: 2-3 66.7%	1-1	100.0%	6-11	54.5%		3-6	50	0.0%		12-	21 1	57.1%		4
Ind	diana 79 • 14-9, 6-	5													
			Total	3-Ptr		Ret	ound	ls							
	Player		FG-FGA	FG-FGA	FT-FTA	Off	Def 1	Гot	PF	TP	А	то	Blk	Stl	Min
33	Amanda Cahill	f	10-14	2-4	2-6	2	6	8	5	24	2	3	1	1	27
43	Jenn Anderson	c	6-11	0-0	6-8	3	3	6	2	18	1	2	1	1	30
03	Tyra Buss	q	5-14	1-4	7-8	2	8	10	4	18	7	4	0	2	40-
21	Karlee McBride	q	3-6	2-3	0-0	0	0	0	2	8	1	1	0	0	28
23	Alexis Gassion	q	3-9	1-1	2-4	1	10	11	1	9	8	1	1	1	34
02	Jess Walter	-	1-2	0-1	0-0	0	0	0	1	2	1	0	0	0	15
11	Kym Royster		0-1	0-0	0-0	1	0	1	1	0	0	0	0	0	7
24	Tyshee Towner		0-0	0-0	0-0	0	0	0	1	0	0	0	0	0	3
40	Lyndsay Leikem		0-1	0-0	0-0	1	1	2	0	0	1	2	0	0	16
	Team					0	0	0							
	Totals		28-58	6-13	17-26	10	28	38	17	79	21	13	3	5	200
1et	- FG %: 7-17 41.2% 2r	d: 4-13	30.8%	3rd: 7-16	43.8%	4th-	10-12	87	3.3%	Game	. 78.	58	18.3%		Deadball
130	3FG %: 0-3 0.0%	0-3	0.0%	2-3	66.7%		4-4	100	0.0%	Guine	6-	13 4	16.2%		ebounds
	FT %: 1-2 50.0%	0-0	0.0%	8-13	61.5%		8-11	72	2.7%		17-	26 6	55.4%		5
	ials: Jesse Dickerson, Car			na Cross					4						77
	nical fouls: IOWA-None. 1 ndance: 2421	Indiana	-None.							FF.	17	77	e	- 2	23
ALLE	10011CC. 2721								•	-			-	-	
Sco	re by periods	1st	2nd 3rd		Total				In	Of		2nd	Fa		
IOV	/A	16	22 20		74		Points		Paint 36	T/0 17		hanc 10	e Bre		Bench 4
Ind	ana	15	8 24	32	79		IND		40	12		8	ŝ		2
	FG - IOWA 4th-00:43, IND 4 est lead - IOWA by 17 3rd-03			02:08.						core ti ad ch				s.	
	A led for 26:05. IND led for 1				3.										

Official Basketball Box Score -- Game Totals -- Final Statistics Michigan State vs IOWA 2/7/16 2 p.m. at Carver-Hawkeye Arena

Mic	higan State 74 • 18	-5, 9	-3												
			Total	3-Ptr			oun								
88	Player		FG-FGA	FG-FGA		Off				TP	Α		Blk		
23	Powers, Aerial	f	10-18	0-1	5-6	4	3	7	2	25	2	1	1	2	37
45	Taylor, Akyah	f	4-6	0-0	0-0	1	2	3	3	8	0	4	0	0	20
04	Hines, Jasmine	с	5-10	0-0	1-3	4	6	10	4	11	0	5	0	1	37
01	Jankoska, Tori	q	3-9	1-5	4-4	1	3	4	1	11	3	1	0	1	29
10	Agee, Branndais	g	6-12	3-5	0-0	0	1	1	2	15	4	3	1	1	33
02	Miller, Cara		0-1	0-1	0-0	0	0	0	1	0	0	0	0	0	7
13	Green, Morgan		0-2	0-0	0-0	0	0	0	4	0	5	2	0	1	23
33	Allen, Jenna		2-2	0-0	0-0	0	2	2	3	4	1	0	0	1	13
55	Johnson, Kennedy		0-1	0-0	0-0	0	0	0	2	0	0	0	0	0	1
	Team					1	1	2							
	Totals		30-61	4-12	10-13	11	18	29	22	74	15	16	2	7	200
		4-10	40.0%	3rd: 10-1		4th:	8-10		D.0%	Gam	e: 30-		49.2%		Deadbal
	3FG %: 2-4 50.0% FT %: 2-3 66.7%	1-3 0-0	33.3% 0.0%	0-3 2-4	0.0%		1-2		D.0% D.0%		4-		33.3% 76.9%	F	Rebound
		00	0.070	2.4	50.0 %		0.0	10	0.070		10	15	/0.//0		0
101	WA 69 • 15-9, 5-7														
			Total	3-Ptr		Ret	oun	ds							
	Player		FG-FGA	FG-FGA	FT-FTA	Off	Def	Tot	PF	TP	Α	то	Blk	Stl	Min
04	Coley, Chase	f	6-14	0-0	1-2	1	5	6	1	13	3	2	0	4	36
10	Gustafson, Megan	с	3-6	0-0	1-2	1	7	8	3	7	2	3	2	0	24
02	Disterhoft, Ally	q	5-11	1-2	6-7	6	1	7	2	17	3	1	2	1	39
11	Davis, Tania	q	4-9	0-2	5-5	0	5	5	3	13	2	4	0	1	37
15	Jennings, Whitney	g	4-8	2-4	0-0	0	3	3	5	10	4	6	0	1	38
01	Kastanek, Alexa		0-0	0-0	0-0	0	0	0	2	0	0	1	0	0	3
23	Buttenham, Christina		4-5	1-2	0-2	2	2	4	3	9	1	2	0	2	20
25	Peschel, Kali		0-0	0-0	0-0	0	0	0	0	0	0	0	0	0	3
	Team					2	0	2							
	Totals		26-53	4-10	13-18	12	23	35	19	69	15	19	4	9	200
1st	- FG %: 7-16 43.8% 2nd	6-12	50.0%	3rd: 5-12	41.7%	4th:	8-1	3 6	1.5%	Gam	e: 26-	53	49.1%		Deadbal
	3FG %: 1-1 100.0% FT %: 3-4 75.0%	1-4 1-2	25.0% 50.0%	1-3 7-7	33.3% 100.0%		1-2		D.0% D.0%		4-		40.0%	F	Rebound
	FI %: 3-4 75.0%	1-2	50.0%	/-/	100.0%		2-3	- 41	J.0%		13-	18	12.2%		2
	ials: Lisa Mattingly, Bob Tr								-	-				-	
	nical fouls: Michigan State- ndance: 6255	-None.	IOWA-N	one.						ī٩	1	-	0	- 2	24
	ed Out: #15 IA :15 4th								-	G		Н	5	4	17
Fee	re by periods	1st	2nd 3r	d 4th	Total				In	0		2nd		st	
300	nigan State	20	2na 3r 9 22		74		Poin	ts	Paint	T/		2nd Chanc		ast eak	Bench
Mick									40	1		12		7	4
			14 19	2 10	60		MSU								
Mich IOW		18	14 18	3 19	69		IOW		40 34	1		11		5	9

Largest lead - MSU by 9 2nd-06:26, IOWA by 4 4th-09:19. MSU led for 32:44. IOWA led for 05:43. Game was tied for 01:33.








TOWA BASKETBAL

Official Basketball Box Score -- Game Totals -- Final Statistics Ohio State vs IOWA 2/11/16 7:30 p.m. at Carver-Hawkeye Arena



 
 A
 TO
 Blk

 3
 2
 2

 3
 1
 2

 1
 1
 1

 5
 4
 0

 1
 1
 0

 1
 2
 0

 1
 0
 0

 2
 0
 0

 2
 0
 0
 Stl 0 1 1 2 0 0 0 Min 34 32 39 36 36 36 7 4 12 21 14 20 8 8 8 0 0 5 28-71 4-19 16-16 20 26 6 46 13 76 17 13 5 4 200 4th: 6-16 37.5% 0-5 0.0% 6-6 100.0% 28-71 39.4% Deadball 4-19 21.1% Rebounds 16-16 100.0% 0 3rd: 7-16 43.8% 2-3 66.7% 4-4 100.0% Game Rebounds TO Blk 0 0 1 0 3 0 0 0 2 0 4 0 0 5 0 0 FT-FTA 0-0 0-0 0-0 0-0 TP 0 35 A 0 8 2 1

Rebounds

ΤР

 
 Rebounds

 Off
 Def
 Tot

 0
 0
 0
 0

 2
 7
 9
 1
 2
 0

 1
 2
 0
 0
 0
 0
 0

 0
 2
 2
 0
 1
 1
 1
 5
 4
 9
 0
 5
 5
 2
 0
 2
 2
 0
 2
 5
 2
 7
 7

 Stl
 Min

 0
 3

 1
 39

 1
 19

 0
 18

 1
 38

 0
 26

 1
 33

 1
 20

 0
 4
 0 2 1 2 1 4 5 2 4 5 17 8 6 3 0 0-0 2-2 0-1 3 3 0 0-0 0-0 0 0 0 2-3 23 200 19 78 17 Game: 33-73 45.2% 10-19 52.6% 2-3 66.7% 3rd: 11-19 57.9% 4-5 80.0% 0-0 0.0% 4th: 9-17 52.9% 4-6 66.7% 2-3 66.7% Deadball Rebounds

Official Basketball Box Score -- Game Totals -- Final Statistics

Game 26 2nd Chance 23 13 Fast Break 6 15 Off T/O 9 10 In Pain 42 32 Points IOWA MINN Score tied - 3 times. Lead changed - 13 times



all Box Score Game Totals Final Statistics	
Indiana vs IOWA	
p.m. at Carver-Hawkeye Arena	

RIG

Bench 5 17

			Total	3-Ptr		Ret	ooun	ds							
	Player		FG-FGA	FG-FGA	FT-FTA	Off	Def	Tot	PF	TP	Α	то	Blk	Stl	Min
33	Amanda Cahill	f	8-17	1-4	5-5	3	11	14	4	22	3	3	0	0	37
43	Jenn Anderson	с	5-9	0-0	0-0	7	3	10	2	10	0	1	1	0	30
03	Tyra Buss	g	8-19	2-6	0-0	1	1	2	3	18	3	3	0	4	40
21	Karlee McBride	g	2-12	2-10	0-0	0	2	2	2	6	4	3	0	4	24
23	Alexis Gassion	g	6-10	1-2	2-2	0	3	3	1	15	4	1	0	1	40
02	Jess Walter		0-2	0-2	0-0	0	0	0	1	0	1	1	0	0	15
11	Kym Royster		1-1	0-0	0-0	0	3	3	4	2	0	1	1	0	10
24	Tyshee Towner		0-1	0-0	0-0	0	0	0	0	0	0	0	0	0	1
40	Lyndsay Leikem		0-1	0-0	0-0	1	0	1	1	0	0	0	0	0	3
	Team					5	1	6							
	Totals		30-72	6-24	7-7	17	24	41	18	73	15	13	2	9	200
1st	- FG %: 9-19 47.4% 2nd:	3-15	20.0%	3rd: 11-19	57.9%	4th:	7-1	э з	6.8%	Game	: 30-	72	41.7%		Deadball
	3FG %: 2-6 33.3% FT %: 0-0 0.0%	0-5	0.0%	3-6 0-0	50.0% 0.0%		1-7 5-5		4.3% 0.0%		6-3		25.0%		ebounds
		2-2	100.0%	0-0	0.0%		5-5	10	0.0%			· 1	00.0%		0
10	WA 76 • 17-11, 7-9														
			Total	3-Ptr			ooun								
	Player		FG-FGA	FG-FGA	FT-FTA	Off	Def	Tot		TP	Α	то	Blk	Stl	Min
04	Coley, Chase	f	3-12	0-0	4-4	2	8	10	2	10	4	0	3	0	33
10	Gustafson, Megan	с	5-11	0-0	0-2	1	5	6	2	10	2	2	4	1	34
02	Disterhoft, Ally	g	8-14	1-3	2-2	3	5	8	1	19	2	3	1	0	37
11	Davis, Tania	g	5-7	2-2	5-5	0	3	3	0	17	3	2	0	2	38
15	Jennings, Whitney	g	4-10	2-5	0-0	0	2	2	4	10	3	2	0	1	34
01	Kastanek, Alexa		1-2	0-0	1-2	0	1	1	1	3	0	2	1	0	4
21	Stewart, Hannah		0-0	0-0	0-0	0	0	0	0	0	0	0	0	0	2
23	Buttenham, Christina		2-3	0-1	0-0	2	0	2	1	4	2	0	0	1	14
25	Peschel, Kali		1-2	1-2	0-0	0	0	0	1	3	0	1	0	0	4
	Team					2	1	3							
	Totals		29-61	6-13	12-15	10	25	35	12	76	16	12	9	5	200
1st	- FG %: 7-14 50.0% 2nd:	10-20	50.0%	3rd: 6-13	46.2%	4th	6-14	1 4	2.9%	Game	. 29-	61	47.5%		Deadball
	3FG %: 2-3 66.7%	3-6	50.0%	0-1	0.0%		1-3		3.3%		6-		46.2%		ebounds
	FT %: 3-6 50.0%	1-1	100.0%	4-4	100.0%		4-4	10	0.0%		12-	15	80.0%		1
	cials: Barb Smith, Doug Knig			d					_					_	_
	nnical fouls: Indiana-None. I ndance: 9838	IOWA-	None.						lī	aı	121			"	ĸ
Atte	ilualice. 9836									-	11			-	
Sco	ore by periods	1st	2nd 3rd		Total				In	Of		2nd		ast	
Ind	iana	20	8 25		73		Poin	ts	Paint 38	T/0 16		hanc 12	e Bre	eak .0	Bench 2
IOV	VA	19	24 16	17	76		IOW	A	38 40	15		12		.U 6	10
	FG - IND 4th-00:50, IOWA 4th est lead - IND by 9 1st-07:24, I			13-20						core ti ead ch					
	lad for 00:22 IOWA lad for 20:				2				Le	.au cli	unge	- 1	ane.		







Scuson	Box Scores		
Official Basketball Box Score - Game Totals - Final Statistics IOWA vs Penn State 02/24/16 7 p.m. at University Park, Pa.	Official Basketball Box Score - Game Totals Final Statistics Illinois vs IOWA 2/27/16 5 p.m. at Carver-Hawkeye Arena		
IOWA 68 • 17-12, 7-10 B1G	Illinois 56 • 9-20, 2-16		
$ \begin{array}{c c c c c c c c c c c c c c c c c c c $	$\begin{array}{c c c c c c c c c c c c c c c c c c c $		
FT %:: 0-0 0.0% 1-2 50.0% 3-4 75.0% 1-2 50.0% 5-8 62.5% 1,1 Penn State 81 ● 11-17, 6-11 B1G	IOWA 61 • 18-12, 8-10 Total 3-Ptr Rebounds		
Total         3-Ptr         Rebounds           ##         Player         FG-FGA   FG-FGA	$\begin{array}{c c c c c c c c c c c c c c c c c c c $		
Score by periods         1st.         2nd.         3rd.         4th.         Total         In         Off.         Znd.         Fait           IOWA         13         10         20         25         68         Points         Paint         TO/O.         Charace         Braint         7/O.         Charace         Braint         TO/O.         Charace         Braint         7/O.         Charace         Braint         7/O.         Charace         Braint         Points         In         Off.         Znd.         Paint         TO/O.         Charace         Braint         Points         In         Off.         Znd.         Paint         TO/O.         Charace         Braint         Points         In         Off.         Znd.         Paint         TO/O.         Charace         Braint         Ya         Znd.         A is         Points         In         Off.         Snd.         Ya         Znd.         A is         Points         In         Off.         Znd.         Znd. <t< td=""><td>Last G - ILL 4th-01:06, 10WA 4th-00:45, 10WA 9t 8 3rd-00:12, Largest lead - ILL by 2 1st-06:55, 10WA by 18 3rd-00:12, Lead changed - 2 times, ILL leid for 00:15, 10WA left of 76 35:2, Casem was teld for 02:52.</td></t<>	Last G - ILL 4th-01:06, 10WA 4th-00:45, 10WA 9t 8 3rd-00:12, Largest lead - ILL by 2 1st-06:55, 10WA by 18 3rd-00:12, Lead changed - 2 times, ILL leid for 00:15, 10WA left of 76 35:2, Casem was teld for 02:52.		
Official Basketball Box Score - Game Totals - Final Statistics <b>IOWA vs Michigan</b> 0303/16 12:03 pm EST at Bankers Life Fieldhouse-Indianapolis, IN	Official Basketball Box Score –. Game Totals – Final Statistics TOWA vs Maryland 03/04/16 12:03 pm EST at Bankers Life Fieldhouse-Indianapolis, IN		
Total 3-Ptr         Rebounds           **         Player         FG-FGA         FG-FGA         FT-FTA         Off Def Tot         PF         TP         A         TO<	Total         - Rebounds           is Player         FG-FGA FG-FGA FT-FTA         Off Def Tot         PF         TP         A         TO         Bits Sti         Min           02         Disterhoft, Ally         6-111         3         1         16         2         2         0         3         1         1         2         0         0         2         0         2         1         1         2 <th 2"2"2"2"2"2"2"2"2"2"2"2"2"2"2"2"2"2<="" colspan="2" th=""></th>		
$\begin{array}{c c c c c c c c c c c c c c c c c c c $	Total         Total         3-Pr         Rebounds           05         Malina Howard         2-4         0-0         2-3         1         2         6         1		
Score by periods         1st         2nd         ard         4th         Total           IOWA         21         31         18         27         97           Michigan         29         13         20         23         85           Last FG - IOWA 4th-01:47, MICH 4th-00:29. Largest lead - IOWA by 16 4th-01:47, MICH by 16 1st-03:09.         Score tied - 2 times. Lead changed - 3 times.         Score tied - 2 times.	International coord         Coord         Fast         In         Off         2nd         Fast           IOWA         28         4         15         8         55         Paint         T/O         Diamate         Brank         Bench           Maryland         18         21         18         8         75         DiWA         18         5         4         13         13         14         13         UWA         10         13         UWA         18         5         4         10         13         UWA         18         15         4         10         13         UWA         18         10         13         UWA         18         10         13         <		





### **Overall Stats**



### The Automated ScoreBook IOWA Combined Team Statistics (as of Mar 04, 2016 All games

	RE	CORD:			ov	'ERA		н	OME			WAY			NEU	TR/	AL	_				
		L GAMES	_			9-13			11-4			5-7				-2						
				Ē		8-10			5-4 6-0			3-6 2-1				-0						
	NC	N-CONFE	RENC	-		11-3			6-0			2-1			2	-2						
					Total		3-Poir	nt	F-Thro	W		Rebou	inds									
##	Player	gp-gs	min	avg	fg-fga	fg%	3fg-fga	3fg%	ft-fta	ft%	off	def	tot	avg	pf	dq	а	to	blk	stl	pts	avg
02	Disterhoft, Ally	32-32	1168	36.5	192-358	.536	40-99	.404	122-169	.722	56	117	173	5.4	53	0	86	80	28	30	546	17.1
04	Coley, Chase	32-31	813	25.4	149-282	.528	1-1	1.000	60-74	.811	43	143	186	5.8	83	3	52	49	37	24	359	11.2
10	Gustafson, Megan	32-13	705	22.0	135-245	.551	0-0	.000	60-98	.612	77	136	213	6.7	67	2	24	53	55	9	330	10.3
15	Jennings, Whitney	32-30	1039	32.5	104-303	.343	37-128	.289	60-77	.779	9	89	98	3.1	75	5	96	78	7	41	305	9.5
01	Kastanek, Alexa	32-19	675	21.1	86-213	.404	56-153	.366	35-47	.745	6	57	63	2.0	59	1	73	75	3	29	263	8.2
11	Davis, Tania	32-15	831	26.0	92-229	.402	20-77	.260	52-67	.776	13	76	89	2.8	35	0	110	71	3	35	256	8.0
25	Peschel, Kali	31-20	561	18.1	47-130	.362	19-65	.292	36-43	.837	31	83	114	3.7	72	4	26	48	9	11	149	4.8
34	Mohns, Carly	9-0	124	13.8	13-25	.520	2-9	.222	2-5	.400	10	19	29	3.2	10	0	10	7	2	1	30	3.3
23	Buttenham, Christin	na 30-0	463	15.4	35-92	.380	18-57	.316	6-10	.600	38	42	80	2.7	39	0	30	36	2	13	94	3.1
45	Smith, Nicole	4-0	7	1.8	1-1	1.000	0-0	.000	0-0	.000	0	0	0	0.0	0	0	0	0	0	0	2	0.5
21	Stewart, Hannah	12-0	27	2.3	2-6	.333	0-0	.000	1-4	.250	3	5	8	0.7	2	0	3	4	2	2	5	0.4
03	Till, Claire	14-0	45	3.2	0-4	.000	0-1	.000	5-6	.833	4	7	11	0.8	14	0	4	3	2	0	5	0.4
40	Schneden, Hailey	2-0	1	0.5	0-0	.000	0-0	.000	0-0	.000	0	0	0	0.0	0	0	0	0	0	0	0	0.0
24	Larson, Tagyn	5-0	10	2.0	0-0	.000	0-0	.000	0-0	.000	0	1	1	0.2	0	0	0	0	0	0	0	0.0
_	Team										70	80	150					11				
	Total	32	6469		856-1888	.453	193-590	.327	439-600	.732	360		1215			15	514	515	150	195	2344	73.2
	Opponents	32	6467		873-2076	.421	190-574	.331	340-488	.697	424	754	1178	36.8	615	14	463	434	118	275	2276	71.1
	AM STATISTICS			WA	OF				Date		ppone								Sco			Att.
	ORING			.344 73.2	227 71				11/13/15			DAK	ATC				W		83-6			358
-	oints per game coring margin			+2.1	/ 1	.1		۸	11/15/15					c			W		62-5 96-8			555 542
	ELD GOALS-ATT		856-1		873-207	76			11/19/15 11/22/15		UNI	RN IL	LINUI	3			Wa W		90-c 80-6			543 384
	ield goal pct			453	.42				11/26/15			ht Stat	e				W		83-7		2	0
3 F	POINT FG-ATT		193-	590	190-57	74			11/27/15		•	ge Wa		ton			Lo		77-8			627
3-	-point FG pct			327	.33				11/28/15		s Hous	•	Ū				W		64-5	60		0
	-pt FG made per gar	ne	400	6.0		.9			12/02/15		Virgir						W		85-7			360
	EE THROWS-ATT		439-		340-48 .69				12/6/15			TMO	RRIS				W		69-5			620
	ree throw pct -Throws made per g	ame		.732 13.7	.0:			2	12-11-15		lowa						L		66-6			373
	BOUNDS	unio		215	117				12/19/15 12/22/15		radli Rake						W		60-5 89-7			051 430
	ebounds per game			38.0	36			*	12/31/15		Nebra						w		74-6			329
	ebounding margin			+1.2		-			1/4/16		UTGE						W		69-6			959
	SISTS			514	46			*	01/07/16	at	Michi	gan					L		75-8	32	1	889
	ssists per game			16.1	14				1/10/16		ARYL						L		56-7			776
	RNOVERS urnovers per game			515 16.1	43 13				01/13/16		Wisc	-					W		57-5			235
	urnover margin			-2.5	10	-			01/16/16 1/20/16			gan Si STATE					L		73-8 69-8			017 873
	ssist/turnover ratio			1.0	1	.1			1/24/16		Purdu		•				L		73-9			865
ST	EALS			195	27	75			1/28/16		ICHIG						w		85-6			780
	teals per game			6.1		.6			01/31/16	at	North	weste	m				W		79-6	64		016
	OCKS			150		18			2/4/16		India						L		74-7			421
	locks per game TENDANCE		70	4.7 974	3 7188	.7 M			2/7/16			SAN S					L		69-7			255
	ome games-Avg/Ga	me	15-4		12-498				2/11/16 02/15/16		HIO S Minne						L		81-9 76-7			667 167
	eutral site-Avg/Gam		10-4	-	5-240				2/18/16		URDU						L W		76-7 63-5			167 659
						-			2/21/16		IDIAN.						W		76-7			838
	ore by Periods	1st 2n				DT2	<u>Totals</u>		02/24/16		Penn						L		68-8			812
IOV		561 62				8	2344		2/27/16		LINOI						W		61-5			610
Op	ponents	549 49	5 59	7 61	58	12	2276		03/03/16		s Mich	•					W		97-8			783
									03/04/16	VS	s Mary	and					L		55-7	э	6	606

\* - Conference game





### **Big Ten Stats**



# The Automated ScoreBook IOWA Combined Team Statistics (as of Mar 04, 2016 Conference games



	RECO	ORD:			٥v	/ERA	LL	н	IOME		A	WAY	1		NEU	TR/	AL	_				
		SAMES				8-10			5-4			3-6				-0						
		ERENC				8-10			5-4			3-6				-0						
	NON-	CONFE	RENC	E.		0-0			0-0			0-0			0	-0						
					Total		3-Poir	nt	F-Thro	W		Rebou	unds									
##	Player	gp-gs	min	avg	fg-fga	fg%	3fg-fga	3fg%	ft-fta	ft%	off	def	tot	avg	pf	dq	а	to	blk	stl	pts	avg
02	Disterhoft, Ally	18-18	667	37.1	109-206	.529	21-57	.368	62-96	.646	31	71	102	5.7	27	0	39	44	16	16	301	16.7
04	Coley, Chase	18-17	468	26.0	85-164	.518	0-0	.000	43-53	.811	23	79	102	5.7	51	3	25	29	17	17	213	11.8
10	Gustafson, Megan	18-11	452	25.1	82-159	.516	0-0	.000	30-56	.536	51	90	141	7.8	40	1	19	31	35	7	194	10.8
15	Jennings, Whitney	18-18	620	34.4	67-179	.374	25-78	.321	29-37	.784	5	42	47	2.6	47	5	53	45	6	15	188	10.4
11	Davis, Tania	18-11			56-132	.424	14-46	.304	39-47	.830	7	44	51	2.8	17	0	72	45	1	18	165	9.2
01	Kastanek, Alexa	18-7	342	19.0	35-96	.365	24-75	.320	15-21	.714	2	26	28	1.6	30	0	42	42	2	10	109	6.1
25	Peschel, Kali	17-8	231	13.6	18-46	.391	7-25	.280	15-18	.833	10	30	40	2.4	28	2	11	28	2	3	58	3.4
23	Buttenham, Christina	16-0	246	15.4	17-47	.362	8-29	.276	4-8	.500	28	29	57	3.6	23	0	16	18	1	7	46	2.9
45	Smith, Nicole	2-0	2	1.0	1-1	1.000	0-0	.000	0-0	.000	0	0	0	0.0	0	0	0	0	0	0	2	1.0
03	Till, Claire	3-0	13	4.3	0-1	.000	0-0	.000	2-2	1.000	2	2	4	1.3	5	0	0	2	1	0	2	0.7
21	Stewart, Hannah	6-0	14	2.3	0-2	.000	0-0	.000	0-2	.000	2	3	5	0.8	0	0	1	3	0	1	0	0.0
24	Larson, Tagyn	2-0	3	1.5	0-0	.000	0-0	.000	0-0	.000	0	1	1	0.5	0	0	0	0	0	0	0	0.0
40	Schneden, Hailey	1-0	0	0.0	0-0	.000	0-0	.000	0-0	.000	0	0	0	0.0	0	0	0	0	0	0	0	0.0
	Team										41	38	79					9				
	Total	18	3594		470-1033	.455	99-310	.319	239-340	.703	202	455	657	36.5	268	11	278	296	81	94	1278	71.0
	Opponents	18	3591		516-1148	.449	95-289	.329	197-267	.738	211	416	627	34.8	346	5	288	216	62	156	1324	73.6
	AM STATISTICS			WA	OF			_	Date	0	ppone	ent							Scor	e		Att.
	ORING			278	132			*	12/31/15		Nebra						W		74-6			329
	oints per game			71.0 -2.6	73	.6		*	1/4/16		UTGE						W		69-6			959
	coring margin ELD GOALS-ATT		470-1		516-114	- 18		*	01/07/16		Michi	•					L		75-8 56-7			889 776
	ield goal pct			455	.44			*	1/10/16 01/13/16		ARYL Wisco						L W		50-7 57-5			235
	POINT FG-ATT			310	95-28			*	01/16/16		Michi		tate				L		73-8			017
3-	point FG pct			319	.32			*	1/20/16		ENN S						L		69-8			873
	pt FG made per game			5.5		.3		*	1/24/16		Purdu						L		73-9			865
	EE THROWS-ATT		239-	340 703	197-26 .73			*	1/28/16		ICHIG						W		85-6			780
	ree throw pct -Throws made per gam	<u>م</u>		13.3	.7、 10			*	01/31/16		North		ern				W		79-6			016
	BOUNDS	C		657	62			*	2/4/16 2/7/16		India ICHIG		тате				L		74-7 69-7			421 255
	ebounds per game			36.5	34			*	2/11/16		HIO S						L		81-9			667
R	ebounding margin		-	<b>⊦</b> 1.7		-		*	02/15/16		Minne						L		76-7			167
	SISTS			278	28			*	2/18/16		URDU						W		63-5	5		659
	ssists per game			15.4	16			*	2/21/16		IDIAN						W		76-7			838
	RNOVERS urnovers per game			296 16.4	2 <sup>-</sup> 12			*	02/24/16		Penn						L		68-8			812
	urnover margin			-4.4	12	-		·	2/27/16	IL	LINOI	5					W		61-5	0	4	610
	ssist/turnover ratio			0.9	1	.3		* -	Conferen	ce dam	e											
	EALS			94		56					-											
	teals per game			5.2		.7																
	OCKS			81		62																
	locks per game TENDANCE		/9	4.5 417	3 427	5.4 51																
	ome games-Avg/Game			380	9-47																	
	eutral site-Avg/Game		00	-		-0																
		1st 2r																				
101		305 34																				
Op	ponents	339 26	33 36	9 35	3 1324	4																

### NCAA Statistics

### lowa - 2015-16 Women's Basketball Ranking Summary thru games 03/13/2016

	National	Conference				Conference	
Statistic	Rank	Rank	Value	National Leader	Value	Leader	Value
Assist Turnover Ratio (344 ranked)	61	9	1.00	UConn	1.82	Northwestern	1.34
Assists (344 ranked)	23	6	514	Baylor	707	Maryland	641
Assists Per Game (344 ranked)	28	6	16.1	UConn	21.6	Maryland	19.4
Blocked Shots (344 ranked)	37	4	150	Baylor West Virginia	207 207	Rutgers	171
Blocked Shots Per Game (344 ranked)	49	5	4.7	Chattanooga	6.5	Rutgers	5.3
Defensive Rebounds per Game (30 ranked)				Oregon St.	32	Maryland	30
Fewest Fouls (344 ranked)	115	8	509	Penn	332	Nebraska	439
Fewest Turnovers (344 ranked)	223	12	515	Villanova	234	Minnesota	399
Field-Goal Percentage (344 ranked)	21	5	45.3	UConn	52.5	Maryland	49.8
Field-Goal Percentage Defense (344 ranked)	287	10	42.1	Oregon St.	32.0	Maryland	36.6
Free Throw Attempts (344 ranked)	55	3	600	South Carolina	770	Indiana	675
Free Throws Made (344 ranked)	44	4	439	St. Mary's (CA)	551	Indiana	493
Free-Throw Percentage (344 ranked)	61	6	73.2	UConn	79.6	Michigan St.	76.9
Offensive Rebounds per Game (30 ranked)				Sacramento St.	20	Maryland	15
Personal Fouls Per Game (344 ranked)	79	6	15.9	UConn	11.3	Maryland	14.4
Rebound Margin (344 ranked)	130	5	1.2	Maryland	15.5	Maryland	15.5
Rebounds (344 ranked)	99	5	1,215	Wright St.	1,573	Maryland	1,502
Rebounds Per Game (344 ranked)	166	6	37.97	George Washington	48.59	Maryland	45.52
Scoring Defense (344 ranked)	298	8	71.1	UConn	47.9	Rutgers	59.7
Scoring Margin (344 ranked)	153	11	2.1	UConn	39.7	Maryland	24.0
Scoring Offense (344 ranked)	37	7	73.3	UConn	87.6	Ohio St.	86.7
Steals (344 ranked)	280	12	195	Sacramento St.	461	Northwestern	333
Steals Per Game (344 ranked)	303	12	6.1	Sacramento St.	14.9	Northwestern	9.8
Three Pt FG Defense (344 ranked)	272	9	33.1	James Madison	23.2	Purdue	28.5
Three-Point Field Goals Attempted (149 ranked)	105	5	590	Sacramento St.	1,318	Minnesota	766
Three-Point Field Goals Made (344 ranked)	98	7	193	Sacramento St.	386	Minnesota	272
Three-Point Field Goals Per Game (344 ranked)	119	7	6.0	Sacramento St.	12.5	Minnesota	9.1
Three-Point Field-Goal Percentage (344 ranked)	100	9	32.7	Army West Point	41.6	Maryland	40.4
Turnover Margin (344 ranked)	284	14	-2.53	Syracuse	10.41	Northwestern	5.32
Turnovers Forced (344 ranked)	306	13	13.56	Syracuse	24.59	Northwestern	17.76
Turnovers Per Game (344 ranked)	181	13	16.1	Villanova	7.8	Northwestern	12.4
Won-Lost Percentage (344 ranked)	127	8	59.4	UConn	100.0	Maryland	90.9

Statistic	Player	National Rank	Conference Rank	Value	National Leader	Value	Conference Leader	Value
Assist Turnover Ratio (250 ranked)	Tania Davis Whitney Jennings	135 210	15 20	1.55 1.23	Katie Schubert, UT Martin	3.56	Brene Moseley, Maryland	2.49
Assists (145 ranked)					Niya Johnson, Baylor	286	Ashley Deary, Northwestern	230
Assists Per Game (250 ranked)	Tania Davis	213	17	3.4	Niya Johnson, Baylor	8.7	Rachel Theriot, Nebraska	7.3
Blocked Shots (150 ranked)	Megan Gustafson	64	5	55	Bego Faz Davalos, Fresno St.	127	Rachel Hollivay, Rutgers	109
Blocked Shots Per Game (247 ranked)	Megan Gustafson Chase Coley	76 214	6 12	1.72 1.16	Jasmine Joyner, Chattanooga	4.03	Rachel Hollivay, Rutgers	3.41
Defensive Rebounds per Game (30 ranked)					Anna Strickland, Houston Baptist	10	Nia Coffey, Northwestern	7
Double Doubles (50 ranked)					Tori Jarosz, Marist Lexi Martins, Lehigh	24 24	Chatrice White, Illinois	18
Field Goal Attempts (146 ranked)					Jasmine Nwajei, Wagner	784	Rachel Banham, Minnesota	625
Field Goals Made (149 ranked)	Ally Disterhoft	76	15	192	Jasmine Nwajei, Wagner	298	Rachel Banham, Minnesota	285
Field-Goal Percentage (250 ranked)	Ally Disterhoft	39	5	53.6	Brionna Jones, Maryland	67.2	Brionna Jones, Maryland	67.2
Final Points (198 ranked)	Ally Disterhoft	63	14	546	Jasmine Nwajei, Wagner	841	Rachel Banham, Minnesota	829
Free Throw Attempts (149 ranked)	Ally Disterhoft	55	7	169	Jasmine Nwajei, Wagner	260	Tyra Buss, Indiana	252
Free Throws Made (145 ranked)	Ally Disterhoft	62	5	122	Kelsey Plum, Washington	229	Tyra Buss, Indiana	195
Free-Throw Percentage (250 ranked)	Ally Disterhoft	239	15	72.2	Kim Albrecht, Binghamton	91.4	Tori Jankoska, Michigan St.	87.3
Minutes Played (150 ranked)	Ally Disterhoft	14	3	1169:00	Christen Inman, Northwestern	1238:00	Christen Inman, Northwestern	1238:00
Minutes Played Per Game (150 ranked)	Ally Disterhoft	37	6	36.53	Malia Tate-DeFreitas, Hampton	39.26	Carlie Wagner, Minnesota	37.70
Offensive Rebounds per Game (30 ranked)					Jillian Alleyne, Oregon Ruvanna Campbell, IllChicago	5 5	Brionna Jones, Maryland	4
Points Per Game (250 ranked)	Ally Disterhoft	85	14	17.1	Jasmine Nwajei, Wagner	29.0	Rachel Banham, Minnesota	27.6
Rebounds (148 ranked)					Lexi Martins, Lehigh	421	Nia Coffey, Northwestern	333
Rebounds Per Game (250 ranked)					Anna Strickland, Houston Baptist	14.2	Brionna Jones, Maryland	9.8
Steals (144 ranked)					Ashley Deary, Northwestern	138	Ashley Deary, Northwestern	138
Steals Per Game (250 ranked)					Ashley Deary, Northwestern	4.06	Ashley Deary, Northwestern	4.06
Three-Point Field Goals Attempted (149 ranked)					Brianna Butler, Syracuse	354	Kelsey Mitchell, Ohio St.	286
Three-Point Field Goals Made (144 ranked)					Kiyanna Black, Ohio Kelsey Mitchell, Ohio St.	115 115	Kelsey Mitchell, Ohio St.	115
Three-Point Field Goals Per Game (248 ranked)					Kiyanna Black, Ohio	3.83	Kelsey Mitchell, Ohio St.	3.71
Three-Point Field-Goal Percentage (179 ranked)					Shatori Walker-Kimbrough, Maryland	54.0	Shatori Walker-Kimbrough, Maryland	54.0
Triple Doubles (2 ranked)					Kendall Noble, Western Ky.	2	Natalie Romeo, Nebraska	1

Women's National Invitation Tournament

## **POSTSEASON WNIT BRACKET**

Produced by

