

3 FINAL FOURS | 8 BIG TEN CHAMPIONSHIPS | 2 BIG TEN TOURNAMENT TITLES | 26 NCAA TOURNAMENTS

## IOWA (7-3, 1-1) vs. IOWA STATE (6-3, 0-0)

Dec. 12, 2019 // Ames, Iowa // Hilton Coliseum // 7:01 p.m. CT

#### **IOWA STATE CYCLONES**

Pos.	No.	Name	Ht.	Wt.	Yr.	Hometown	Statistical Summary
G	45	Rasir Bolton	6-3	183	So.	Petersburg, Va.	15.3 ppg, 3.8 rpg, 2.0 apg
G	22	Tyrese Haliburton	6-5	175	So.	Oshkosh, Wis.	16.2 ppg, 6.0 rpg, 8.2 apg
G	11	Prentiss Nixon	6-2	188	Sr.	Bolingbrook, Ill.	10.2 ppg, 2.6 rpg, 2.0 apg
F	33	Solomon Young	6-8	242	RS-Jr.	Sacramento, Calif.	9.7 ppg, 4.0 rpg, 1.1 bpg
F	12	Michael Jacobson	6-9	240	RS-Sr.	Waukee, Iowa	9.1 ppg, 7.6 rpg, 0.8 apg
Head Coach: Steve Prohm (Alabama, 1997); Fifth Season at Iowa State (89-56); Ninth Season Overall (193-85)							

#### **IOWA HAWKEYES**

Pos.	No.	Name	Ht.	Wt.	Yr.	Hometown	Statistical Summary
G	3	Jordan Bohannon	6-1	185	Sr.	Marion, Iowa	8.4 ppg. 1.2 rpg, 3.3 apg
G	30	Connor McCaffery	6-5	205	RS-So.	Iowa City, Iowa	7.7 ppg, 3.5 rpg, 4.1 apg
G	5	CJ Fredrick	6-3	195	RS-Fr.	Cincinnati, Ohio	10.4 ppg, 1.6 rpg, 3.3 apg
G	10	Joe Wieskamp	6-6	210	So.	Muscatine, Iowa	11.9 ppg, 5.4 rpg, 1.8 apg
С	55	Luka Garza	6-11	260	Jr.	Washington, D.C.	22.5 ppg, 9.8 rpg, 1.3 bpg
Head Coach: Fran McCaffery (Penn. 1979): 10th Season at Jowa (181-135): 23rd Season Overall (432-312)							

### IOWA CORN CY-HAWK SERIES STORYLINES

- · Luka Garza made history becoming the first Hawkeye in program history to be recognized as the USBWA Oscar Robertson National Player of the Week for his efforts in road games at Syracuse and No. 4 Michigan last week. Garza averaged 33.5 points, shooting 55 percent from the field and 78 percent from the free throw line, and 8.5 rebounds. The Big Ten scorer leader was also named Big Ten Player of the Week.
- Luka Garza reached the 1,000-point threshold with a free throw in the first half of last Friday's contest at Michigan. Garza finished the contest with 44 points, the most points scored by an lowa big man in program history and most by a visiting player in Crisler Center history, second only to Michigan's Rudy Tomjanovich.
- The home team has won 14 of the last 16 in the Iowa-ISU series, dating back to 2004. The Hawkeyes' last victory in Ames came on March 21, 2003 (54-53).
- lowa ranks second in the country in assist-to-turnover ratio (1.61), is tied for fifth in assists (17.9) and tied for 17th in fewest turnovers per game (11.1).
- Iowa's three defeats have come to teams with a combined 27-2 record (DePaul, San Diego State, Michigan).
- Thursday will be Iowa's fifth game away from Iowa City in six games. In fact, Iowa will only play one more home game (Dec. 29) between now and Jan. 10, 2020.
- Jordan Bohannon dished out 10 assists with zero turnovers in Iowa's win over Minnesota on Monday. It marked the seventh time that the senior was credited with 10 or more steals in a game in his career. Bohannon is one of six Hawkeyes with 1,000 points and 500 assists (B.J. Armstrong, Jeff Horner, Dean Oliver, Andre Woolridge, Mike Gesell).
- Jordan Bohannon, Iowa's all-time leader in 3-pointers made, is 17 points from tying former teammate Tyler Cook for 20th on Iowa's all-time scoring chart.
- Connor McCaffery has 41 assists and only nine turnovers, tops in the Big Ten and fourth nationally in assist-to-turnover ratio (4.5).
- Iowa has led the Big Ten in scoring offense two of the last six years, including last season.
- lowa has qualified for four NCAA tournaments over the last six years (2014, 2015, 2016, 2019) and seven postseason tournaments over the last eight seasons (4 NCAA; 3 NIT).
- Fran McCaffery has guided Iowa to 20 wins or more in five of the last seven seasons and upper division finishes in the Big Ten six of the last seven seasons. Only Michigan State (7) has more first division finishes than Iowa (6) and Wisconsin (6) since the 2013 season.

#### *2019-20 SCHEDULE/RESULTS*

<u>Date</u>	Opponent (TV)	<u>Time</u>
Nov. 8	SIU Edwardsville	W, 87-60
Nov. 11	DePaul ^	L, 78-93
Nov. 15	Oral Roberts	W, 87-74
Nov. 21	North Florida \$	W, 83-68
Nov. 24	Cal Poly \$	W, 85-59
Nov. 28	vs. #12/12 Texas Tech #	W, 72-61
Nov. 29	vs. San Diego State #	L, 73-83
Dec. 3	at Syracuse %	W, 68-54
Dec. 6	at #4/5 Michigan	L, 91-103
Dec. 9	Minnesota	W, 72-52
Dec. 12	at Iowa State + (ESPN2)	7:01 p.m.
Dec. 21	vs. Cincinnati * (BTN)	8:05 p.m.
Dec. 29	Kennesaw State (ESPNU)	3:05 p.m.
Jan. 4	vs. Penn State ~ (BTN)	1 p.m.
Jan. 7	at Nebraska (BTN)	8 p.m.
Jan. 10	Maryland (FS1)	6 p.m.
Jan. 14	at Northwestern (BTN)	7 p.m.
Jan. 17	Michigan (FS1)	8 p.m.
Jan. 22	Rutgers (BTN)	8 p.m.
Jan. 27	Wisconsin (BTN)	7:30 p.m.
Jan. 30	at Maryland (BTN)	7:30 p.m.
Feb. 2	Illinois (FS1)	Noon
Feb. 5	at Purdue (BTN)	6 p.m.
Feb. 8	Nebraska (BTN)	5 p.m.
Feb. 13	at Indiana (BTN)	7 p.m.
Feb. 16	at Minnesota (FS1)	Noon
Feb. 20	Ohio State (ESPN/2)	6 p.m.
Feb. 25	at Michigan State (ESPN/2)	6 p.m.
Feb. 29	Penn State (BTN)	11 a.m.
March 3	Purdue (BTN)	8 p.m.
March 8	at Illinois (BTN)	6 p.m.

#### all times listed are central

- ^ -- Gavitt Games Iowa City
- \$ -- Las Vegas Invitational Preliminary Game
- # -- Las Vegas Invitational Las Vegas
- % -- Big Ten/ACC Challenge
- + -- Iowa Corn Cy-Hawk Series
- \* -- Chicago Legends Chicago (United Center)
- ~-- played at The Palestra Philadelphia

#### PRONUNCIATION GUIDE

Michael Baer	BEAR
Bakari Evelynbuh-CA	R-ee EVE-uh-lyn
Luka Garza	LOU-kuh
Ryan Kriener	KREE-ner
Jack Nunge NONE-jee (rhyn	nes with bungee)
Cordell Pemsl	PEM-sull
Joe Toussaint	two-SAHNT
Joe Wieskamp	WEEZ-camp

### **MULTIMEDIA GAME INFORMATION**

### **TELEVISION**

• ESPN2

#### **MOBILE APPS/ONLINE**

WATCHESPN

Jason Benetti (PxP) Dan Dakich (analyst)

- Hawkeye Radio Network
- XM 372

Gary Dolphin (PxP) Bob Hansen (analyst)

### LIVE STATISTICS

• Sidearm

hawkeyesports.com











INSIDE TH	ie numi	BERS
	IOWA	ISU
Scoring Average	79.6	82.0
Scoring Defense	70.7	70.4
Scoring Margin	+8.9	+11.6
FG%	.448	.461
FG% Defense	.434	.428
FT%	.728	.731
3-PT FG%	.351	.300
3-PT FG% Defense	.326	.351
Rebound Margin	+2.2	-2.4
Assists Per Game	17.9	16.3
Turnovers Per Game	11.1	11.4
Steals Per Game	6.8	9.1
Blocks Per Game	2.9	5.7
MICCELLE	a Molle C	mane

#### MISURURANUUS STATS

Double-Figure Sco	oring Ga	mes			
Player	16-17	17-18	18-19	19-20	Career
Jordan Bohannon	17	22	20	3	62
Luka Garza		20	20	9	49
Joe Wieskamp			21	7	28
Cordell Pemsl	15	8		1	24
Ryan Kriener	2	2	7	1	12
Jack Nunge		7		2	9
Connor McCaffery			3	3	6
CJ Fredrick				5	5
Joe Toussaint				3	3
Riley Till			1		1
20-Point Scoring (	Games				
Player	16-17	17-18	18-19	19-20	Career
Luka Garza		4	8	6	18
Jordan Bohannon	5	8	3	1	17
Joe Wieskamp			4		4
CJ Fredrick				1	1
Double-Figure Rel	houndii	ng Game	·s		
Player	16-17	17-18	18-19	19-20	Career
Luka Garza		5	1	5	11
Cordell Pemsl	2	1			3
Joe Wieskamp			1		1
Ryan Kriener			1		1
Jack Nunge				1	1
Double-Doubles					
Player	16-17	17-18	18-19	19-20	Career
Luka Garza	10-17	4	10-13	5	10
Jordan Bohannon	3	3	1	3	6
Cordell Pemsl	ა 1	3			1
Jack Nunge				1	1
Joe Wieskamp			1	1	1
Ryan Kriener			1		1
Nyair Krieffer			-		-

16-17 17-18 18-19 19-20 Career

11

9

1

1

1

16-17 17-18 18-19 19-20 Career

1

1

2

19-20

2

1

2

---

31

12

2

Career

4

3

2

2

14

22

1

16-17 17-18 18-19

3

2

4

2

17-18 18-19

16-17

1

MARGIN OF VICTORY/DEFEAT												
Points	1	2	3	4	5	6	7	8	9	10+	15+	20+
Wins	0	0	0	0	0	0	0	0	0	3	1	3
Losses	0	0	0	0	0	0	0	0	0	2	1	0

#### **THE SETTING**

Iowa (7-3, 1-1) travels to Ames, Iowa, for a Thursday game at Iowa State (6-3, 0-0). Tipoff for the Iowa Corn Cy-Hawk Series contest is set for 7:01 p.m. (CT) at Hilton Coliseum.

#### **ON THE AIR**

Radio: Iowa games are broadcast on the Hawkeye Radio Network. Gary Dolphin handles the play-by-play, along with color commentator Bob Hansen. The network includes more than 40 stations that blanket the state of lowa and include portions of Illinois, Nebraska, Minnesota, Missouri and Wisconsin. The Hawkeye Radio Network coverage includes a 60-minute pregame show.

TV: Thursday's game will be televised nationally on ESPN2. Jason Benetti and Dan Dakich will call the action.

#### HAWKEYES CRUISE TO VICTORY OVER MINNESOTA

Joe Wieskamp (23) and Luka Garza (21) combined for 44 of Iowa's 72 points in a 72-52 convincing victory over Minnesota in the Hawkeyes' Big Ten home opener Monday night at Carver-Hawkeye Arena.

- Iowa has won six of the last seven against Minnesota in Carver-Hawkeye Arena. Iowa held the Gophers to 52 points, the fewest in the series since 2007 (49).
- Joe Wieskamp posted season bests in scoring (23) and 3-pointers made (5). It marked the fifth time in his career that the sophomore eclipsed 20 points in a game.
- Luka Garza posted his fifth double-double of the season with 21 points and 10 rebounds. Garza has topped 20 points a team-best six times this season.
- Jordan Bohannon dished out a season-high 10 assists (zero turnovers), marking the seventh time in his career that the senior was credited with 10 assists or more with the last time coming versus Minnesota in Iowa City in 2017. Bohannon became the sixth Hawkeye to join the 1,000-point/500-assist club. Bohannon's 10 assists tonight pushed him over the 500-assists milestone.
- The Hawkeyes assisted on 20 of their 26 field goals. Iowa (10) made four more 3-pointers than Minnesota (6).
- Connor McCaffery had eight points, four rebounds, and two steals, while posting a staggering +32 in plus/minus in 31 minutes of action. The +32 is the best by an lowa player in a game this season.
- The Gophers were led by Daniel Oturu, who tallied 22 points, 12 rebounds, and five blocks. Oturu was 10-of-12 from the field, including making his only 3-point attempt.

2019-20 IOWA HAWKEYES ROSTER

Monday was Iowa's first home game since Nov. 24.

No.	Name	Pos.	Ht.	Wt.	Yr.	Hometown (Last School)	
0	Michael Baer	F	6-7	205	Jr.	Bettendorf, Iowa (Bettendorf)	
1	Joe Toussaint	G	6-0	185	Fr.	Bronx, New York (Cardinal Have	

1	Joe Toussaint	G	6-0	185	Fr.	Bronx, New York (Cardinal Hayes)
2	Jack Nunge	F	6-11	245	RS-So.	Newburgh, Ind. (Castle)
3	Jordan Bohannon	G	6-1	185	Sr.	Marion, Iowa (Linn-Mar)
4	Bakari Evelyn	G	6-2	180	RS-Sr.	Detroit, Mich. (Nebraska/Valparaiso)
5	CJ Fredrick	G	6-3	195	RS-Fr.	Cincinnati, Ohio (Covington Catholic)
10	Joe Wieskamp	G	6-6	210	So.	Muscatine, Iowa (Muscatine)
13	Austin Ash	G	6-3	175	RS-So.	Cedar Rapids, Iowa (Mount Vernon)
15	Ryan Kriener	F	6-10	255	Sr.	Spirit Lake, Iowa (Spirit Lake)
20	Riley Till	F	6-7	200	RS-Jr.	Dubuque, Iowa (Wahlert)
22	Patrick McCaffery	F	6-9	190	Fr.	Iowa City, Iowa (West)
24	Nicolas Hobbs	G	6-2	200	Jr.	Chicago, III. (Fenwick)
30	Connor McCaffery	G	6-5	205	RS-So.	Iowa City, Iowa (West)
35	Cordell Pemsl	F	6-9	248	RS-Jr.	Dubuque, Iowa (Wahlert)
51	Aidan Vanderloo	G	6-2	190	Fr.	Sioux City, Iowa (Sioux City East)
55	Luka Garza	C	6-11	260	Jr.	Washington, D.C. (Maret)

Head Coach: Fran McCaffery

Assistant Coaches: Kirk Speraw, Sherman Dillard, Billy Taylor





2

1

4+ Three-Pointer Games...

Jordan Bohannon 8

Jordan Bohannon 20

Jordan Bohannon ---

Connor McCaffery

CJ Fredrick Joe Wieskamp

Cordell Pemsl

Ryan Kriener 3+ Steals Games...

Joe Wieskamp

Cordell Pemsl

Jack Nunge Connor McCaffery ---

Luka Garza 3+ Blocks Games... Player

Luka Garza

Rvan Kriener

Cordell Pemsl

Jack Nunge

Joe Wieskamp CJ Fredrick 5+ Assists Games...

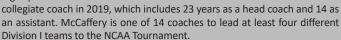
Plaver

### <u>HEAD COACH FRAN McCAFFERY</u>

Fran McCaffery, who is signed through the 2023 season, is in his 10th season as the head basketball coach at the University of Iowa and his 24th year overall as a college head coach. McCaffery has reached the 20-win plateau eight of the last 12 seasons, including four of the last six years.

McCaffery spent five seasons (2005-10) as the head coach at Siena, six years at UNC-Greensboro (1999-2005) and three seasons at Lehigh (1985-88) before joining the Hawkeyes.

McCaffery has three decades of Division I coaching experience. He concluded his 37th season as a



McCaffery, 59, holds a career mark of 432-312 (.581) and guided his teams to 12 postseason appearances (nine NCAA & four NIT). He is 181-135 (.573) at Iowa; the second winningest coach in program history. Mc-Caffery led Iowa to NCAA Tournament wins in three of the last five years (2015, 2016, and 2019).

Since taking over the Iowa program in 2010, the Hawkeyes have earned seven postseason tournament berths (4 NCAA, 3 NIT). McCaffery coached lowa to 25 victories in 2013, equaling the second-most win total in program history. McCaffery has guided seven different Hawkeyes to all-conference honors, including four straight first team honorees (2014-17). The last time lowa had four consecutive first-team all-league honorees was 1945-48.

McCaffery has posted upper division finishes in six of the last seven seasons at Iowa and 18 of 23 seasons as a head coach. He has posted 20 wins or more nine of the last 13 seasons, including five of the last seven years at Iowa (2013, 2014, 2015, 2016, and 2019). Iowa's 163 victories between 2013-19 are the most over an eight-year span at lowa since 1987-94.

McCaffery and the Hawkeyes have made Carver-Hawkeye Arena one of the most feared arenas to play nationally. Fans have embraced McCaffery and his team's style of play with attendance increasing by more than 50 percent since 2010. The Hawkeyes boast a 96-27 (.780) home record the last seven seasons, which includes a school-record 18 wins in 2014.

McCaffery's five years at Siena were the best in its 70-year history. He led the Saints on an incredible run that ended with three straight Metro Atlantic Athletic Conference championships and NCAA Tournament appearances.

McCaffery's Saints owned a 112-51 (.687) record in his five years with the program. He guided the Saints to four consecutive 20-win seasons. McCaffery's achievements earned the head coach Siena Hall of Fame recognition in 2017.

The 2009 MAAC Coach of the Year and 2010 District I Coach of the Year is the third winningest coach, by percentage, in league history (68-22, .756). He is the only coach to guide a MAAC program to two NCAA Tournament wins. McCaffery led his 2008 and 2009 teams to first round NCAA Tournament victories over Vanderbilt and Ohio State, respectively.

In his final two seasons at Siena, he coached the Saints to back-to-back 27-win campaigns and boasted a combined 39-3 (.929) record against MAAC opponents, which included MAAC Tournament contests.

McCaffery began his coaching career as an assistant at Penn (1982-83) and Lehigh (1983-85). After three seasons as head coach at Lehigh, he spent 11 seasons as an assistant at Notre Dame (1988-99).

McCaffery played basketball at Wake Forest his freshman year (1977-78) and then concluded his collegiate playing career at Penn his final three seasons (1979-82).

He earned his B.S. degree in Economics from The Wharton School (Penn) in 1982. McCaffery also earned a Master of Education from Lehigh in 1985.

#### **COACHING HONORS**

NABC District I Coach of the Year, 2009-10 MAAC Coach of the Year, 2008-09

#### **HEAD COACHING EXPERIENCE**

Lehigh (1985-88):	49-39 (.557); 8-6 (.571) League
UNC-Greensboro (1999-05)	90-87 (.508); 49-47 (.510) League
Siena (2005-10)	112-51 (.687); 68-22 (.756) League
Iowa (2010-present):	181-135 (.573); 79-87 (.476) League

#### THE McCAFFERY FILE

Born: May 23, 1959

Philadelphia, Pennsylvania Hometown:

**High School:** LaSalle, 1977

B.S. in Economics, The Wharton School (Penn), 1982 College:

Master of Education, Lehigh, 1985

Family: Wife, Margaret

Sons, Connor, Patrick and Jonathan Francis

Daughter, Marit Katherine

Brother, Jack (sportswriter in Philadelphia area)

#### **Coaching Honors**

MAAC Coach of the Year, 2009

NABC District I Coach of the Year, 2009-10

### **Coaching History (36 years)**

1982-83	Assistant Coach, Penn
1983-85	Assistant Coach, Lehigh
1985-88	Head Coach, Lehigh

1988-99 Assistant Coach, Notre Dame Head Coach, UNC-Greensboro 1999-05

2005-10 Head Coach, Siena

2010-present Head Coach, University of Iowa

### **Coaching Chart**

Overall (23 seasons): 432-312 (.581) At Iowa (nine seasons): 181-135 (.573) At Siena (five seasons): 112-51 (.688) At UNCG (six seasons): 90-87 (.508) At Lehigh (three seasons): 49-40 (.551) NCAA Tournament (nine appearances\*): 5-8

NIT (four appearances): 6-4

\*McCaffery is the first coach to bring three different programs from one-bid leagues to the NCAA Tournament (conferences that sent just one team the year his program advanced).

#### McCaffery in Postseason Play

1988	NCAA Tournament Lehigh
1989	NCAA Tournament Notre Dame
1990	NCAA Tournament Notre Dame

1992 NIT - - Notre Dame NIT - - Notre Dame 1997

2001 NCAA Tournament -- UNC-Greensboro

2002 NIT - - UNC-Greensboro 2008 NCAA Tournament -- Siena 2009 NCAA Tournament -- Siena 2010 NCAA Tournament -- Siena

2012 NIT -- Iowa 2013 NIT -- Iowa

2014 NCAA Tournament -- Iowa 2015 NCAA Tournament -- Iowa 2016 NCAA Tournament -- Iowa

2017 NIT -- Iowa

2019 NCAA Tournament -- Iowa

### **Playing Experience**

Wake Forest, 1977-78 Penn, 1979-82







### Big Ten Standings/Schedule

Team	Big Ten	Pct.	Overall	Pct.
Maryland	1-0	1.000	10-0	1.000
Ohio State	1-0	1.000	9-0	1.000
Michigan	1-0	1.000	8-1	.889
Michigan State	e 1-0	1.000	6-3	.667
Purdue	1-0	.000	6-3	.667
Wisconsin	1-0	1.000	5-4	.556
Nebraska	0-0	.000	4-5	.444
IOWA	1-1	.500	7-3	.700
Penn State	0-1	.000	7-2	.778
Indiana	0-1	.000	8-1	.889
Illinois	0-1	.000	6-3	.667
Rutgers	0-1	.000	6-3	.667
Northwestern	0-1	.000	4-4	.500
Minnesota	0-1	.000	4-5	.444

#### Tuesday, Dec. 10

Maryland at Penn State, 6 p.m. Indiana vs. Connecticut, 8 p.m. (New York City)

#### Wednesday, Dec. 11

Wisconsin at Rutgers, 6 p.m. Michigan at Illinois, 8 p.m.

Thursday, Dec. 12 IOWA at Iowa State, 7 p.m.

#### Friday, Dec. 13

Nebraska at Indiana, 7 p.m.

#### Saturday, Dec. 14

Oregon at Michigan, 11 a.m. Michigan State vs. Oakland, 11 a.m. Alabama at Penn State, 1 p.m. Seton Hall at Rutgers, 3 p.m. Old Dominion at Illinois, 5 p.m.

All times are central

	National !	ings	
AP	Poll	USA	A Today Poll
Dec	. 9	Dec	. 9
1.	Louisville	1.	Louisville
2.	Kansas	2.	Ohio State
3.	Ohio State	3.	Kansas
4.	Maryland	4.	Maryland
5.	Michigan	5.	Duke
6.	Gonzaga	6.	Gonzaga
7.	Duke	7.	Michigan
8.	Kentucky	8.	Virginia
9.	Virginia	9.	Kentucky
10.	Oregon	10.	Auburn
11.	Baylor	11.	Baylor
12.	Auburn	12.	Dayton
13.	Memphis	13.	Oregon
14.	Dayton	14.	Arizona
15.	Arizona	15.	Michigan State
16.	Michigan State	16.	North Carolina
17.	North Carolina	17.	Memphis
18.	Butler		Tennessee
19.	Tennessee	19.	Butler
20.	Villanova	20.	Villanova
21.	Florida State	21.	Florida State
22.	Seton Hall	22.	Seton Hall
23.	Xavier	23.	Colorado
24.	Colorado	24.	San Diego State
25.	San Diego State	25.	Washington

#### 2019-20 IOWA CAPTAINS

Iowa captains are Jordan Bohannon, Luka Garza, Ryan Kriener, and Connor McCaffery.

#### GARZA NAMED NATIONAL, BIG TEN PLAYER OF THE WEEK

Junior Luka Garza made history by becoming the first Hawkeye in program history to earn the Oscar Robertson National Player of the Week accolade for his efforts in two games last week. The national honor is voted upon by the U.S. Basketball Writers Association (USBWA). Garza was also named Big Ten Player of the Week.

Garza averaged 33.5 points, shooting 55 percent from the field and 78 percent from the free throw line, and 8.5 rebounds in road games last week at Syracuse and No. 4 Michigan.

Garza scored a career-high 44 points last Friday in Ann Arbor -- the most points scored in a game by an Iowa big man, third most in program history, most by an opposing player in Crisler Center history behind only Rudy Tomjanovich's 48 points versus Indiana in 1969, and the most points scored by a Hawkeye since guard John Johnson poured in a schoolrecord 49 points against Northwestern in 1970. Garza reached 1,000 career points in Friday's game.

Garza's 44 points are believed to be the most in a game by a Big Ten player since Purdue's Glenn Robinson scored 44 against Kansas on March 24, 1994. Garza made 17 field goals versus Michigan, tying Bruce King (vs. Michigan on Jan. 31, 1976) for third most in a game in Iowa history. His 32 attempts tie three others (Fred Brown, Murray Wier and Charles Darling) for fourth most in a game in Iowa history.

Last Tuesday, Garza led Iowa to a Big Ten/ACC Challenge victory at Syracuse (68-54). The native of Washington, D.C., posted game bests in scoring (23) and rebounding (9).

Since the 1958-59 season, the USBWA has named a National Player of the Year. In 1998, the award was named in honor of the University of Cincinnati Hall of Famer and two-time USBWA Player of the Year Oscar Robertson. It is the nation's oldest award and the only one named after a former player.

#### **LUKA GARZA MAKES HISTORY**

- Luka Garza became the 49th Hawkeye to score No. 1,000 points, reaching the 1,000-point milestone after netting a career-high 44 points against the Wolverines on Dec. 6. Garza's 44 points are the most by an Iowa big man, third most in a single-game in program history, and are the most scored by a Hawkeye in a single-game since guard John Johnson poured in a school-record 49 points against Northwestern on Feb. 24, 1970.
- Garza's 44 points are the most scored by a visiting player in Crisler Center history, besting Ohio State's Dennis Hopson's 39 points on Jan. 8, 1987. The 44-point outburst is the second highest scoring output by any player in Crisler Center history (48 by Rudy Tomjanovich vs. Indiana on Jan. 7, 1969).
- Garza's 44 points are believed to be the most in a game by a Big Ten player since Purdue's Glenn Robinson scored 44 against Kansas on March 24, 1994.
- Garza made 17 field goals, tying Bruce King (vs. Michigan on Jan. 31, 1976) for third most in a game in Iowa history. Garza's 32 attempts tie three others (Fred Brown, Murray Wier and Charles Darling) for fourth most in Iowa history.
- Garza's 27 first-half points are the most by a Hawkeye in a half since Jarrod Uthoff had 30 at Iowa State (Dec. 10, 2015).
- Garza scored all 44 of his points against the Wolverines at the free throw line and inside the 3-point arc. Garza is the first Big Ten player to score 40 points or more without making a 3-pointer since Jared Sullinger tallied 40 points without a triple against IUPUI in 2010.

### BOHANNON JOINS 1,000-POINT/500-ASSIST CLUB

Jordan Bohannon dished out 10 assists in Iowa's 20-point win over Minnesota Monday evening. His 10 assists pushed the senior over 500 career assists to become one of six Hawkeyes in program history with 1,000 points and 500 assists. The other five Hawkeyes in the exclusive club includes B.J. Armstrong, Dean Oliver, Andre Woolridge, Jeff Horner, and Mike Gesell.

Bohannon, Iowa's all-time leader in 3-pointers made, Hawkeye senior enters Thursday's road game at Iowa State with 282 3-pointers; Ohio State's Jon Diebler (2008-11) is the Big Ten all-time leader in triples made (374).



#### **SCOUTING IOWA STATE**

- Iowa State enters Thursday night's game having won its last two contests, including a 10-point win over Seton Hall Sunday night in Ames. The Cyclones played the Pirates twice in three games (84-76 loss on Nov. 29 in the Bahamas).
- The Cyclones are a perfect 5-0 at home in Hilton Coliseum, winning by an average of 22 points in the five games.
- In their last outing on Sunday, the Cyclones outscored Seton Hall, 26-8, at the free throw line. Tyrese Haliburton, George Conditt, and Rasie Bolton each netted 17 points in the winning effort.
- Four Cyclones average in double figures in scoring: Tyrese Haliburton (16.2); Rasir Bolton (15.3); George Conditt (10.6); and Prentiss Nixon (10.2).
- Last season as a freshman at Penn State, Rasir Bolton averaged 11.6 points per game. Bolston scored 16 points (5-10 FG, 5-5 FT) and had two assists in a loss to Iowa on Jan. 16, 2019 in University Park.
- The Cyclones have been to seven NCAA Tournaments in the last eight seasons.
- Steve Prohm is in his fifth season as head coach of Iowa State. Prohm has won 89 games as the Cyclones' head coach and 193 overall in his nine seasons as a college head coach.

#### **ALL-TIME SERIES RECORDS**

Iowa holds a 45-27 advantage in the series. Iowa State has won the four of the last six meetings. The Hawkeyes won last year's contest, 98-84, in Iowa City. The home team has won 14 of the last 16 in the series, dating back to 2004, with the Cyclones winning in Iowa City in 2010 and 2015.

The Cyclones own a slim, 19-17, advantage in games played at Ames. Iowa State has won the last eight meetings in Hilton Coliseum. The Hawkeyes' last victory in Ames came on March 21, 2003 (54-53) in the postseason NIT. Iowa's last regular season victory in Hilton was Dec. 8, 2001 (78-53).

#### **LAST MEETING**

Tyler Cook (26) and Isaiah Moss (20) combined for 46 of Iowa's 98 points in a 98-84 Iowa win over Iowa State in an Iowa Corn Cy-Hawk Series contest in last season in Iowa City.

- Iowa led by as many as 20 points in the second half. The Cyclones closed to within eight points with 6:05 remaining in the contest, but Iowa responded by scoring eight straight points over the next two minutes to seal the win.
- Iowa outrebounded Iowa State by 20 (44-24) and outscored the Cyclones 23-13 in second-chance opportunities.
- The last time Iowa scored 90 points or more against Iowa State was Dec. 10, 1988, in Iowa City (Iowa won 91-71).
- Tyler Cook reached the 20-point plateau for the second time this season, finishing with 26 points. Cook also grabbed a team-best 11 rebounds. Cook became the fourth player with a 20-point, 10-rebound performance in an Iowa-Iowa State game since 2002-03 (ISU's Jared Homan in 2004; Iowa's Aaron White in 2013; ISU's Jameel McKay in 2015; Iowa's Tyler Cook in 2018).
- Nicholas Baer (14) and Connor McCaffery (12) also scored in double figures for the Hawkeyes. McCaffery was a perfect 8-of-8 from the free throw line and had five assists.
- Iowa was white-hot shooting the basketball, making 57 percent of its field goal attempts (35-of-61), including 50 percent from 3-point range (9-of-18). Isaiah Moss and Nicholas Baer combined to shoot 8-of-10 from distance, each making 4-of-5 attempts.
- Four Cyclones scored in double figures: Talen Horton-Tucker (21), Marial Shayok (19), Michael Jacobson (12), and Tyrese Haliburton (10).

#### GARZA PRODUCING BOTH INSIDE AND OUT

Luka Garza has been Iowa's bell cow the first 10 games. The junior is producing both inside and out, ranking second on the squad in 3-point percentage (.435, 10-of-23) and is third in field goal efficiency (.550, 88-of-160).

Garza's 225 points are the most by a Hawkeye after the first 10 games of the season since Peter Jok's 238 in 2015-16.

Garza leads the team in 10 statistical categories: scoring (22.5), rebounding (9.8), double-doubles (5), offensive rebounding (3.7), defensive rebounding (6.1), blocked shots (1.3), field goals made (88) and attempted (160), free throws made (39) and attempted (59).

The native of Washington, D.C., leads the Big Ten in scoring (22.5 ppg), tied for second in double-doubles (5), and is fourth in rebounding (9.8 rpg).

Garza has scored 25 points or more in three games (44 at Michigan; 30 vs. Oral Roberts; 29 vs. North Florida) and has controlled eight rebounds or more in all nine contests in 2019-20.

Garza has grabbed a season-high 12 rebounds in three games this season (SIUE, North Florida, and Texas Tech).

Garza registered 30 points and 10 rebounds against Oral Roberts, becoming the first Hawkeye since Peter Jok in 2016 to total at least 30 points and 10 rebounds in a game.

#### ON THE ROAD AGAIN...

Over the next six weeks, Iowa will play games in three different time zones, seven different states, and travel 8,362 total miles.

lowa is in the middle of a stretch playing eight of 10 games away from Iowa City. The Hawkeyes will play six of seven contests against teams who finished in the Top 100 of the NCAA NET Ranking a year ago from Nov. 28 to Dec. 21 (Texas Tech, Syracuse, Michigan, Minnesota, Iowa State, and Cincinnati).

### McCAFFERY'S JOIN LIST OF BROTHERS ON SAME TEAM

Redshirt sophomore Connor McCaffery and freshman Patrick Mc-Caffery are one of 16 brothers nationally who are playing on the same Division I team this season. The McCaffery's at Iowa join brothers playing at Oklahoma State, Ohio, Northwestern State, Vermont, Pepperdine, Eastern Washington, Mount St. Mary's, Navy, Maryland, Coppin State, Boston College, Robert Morris, Ohio State, SIUE, and The Citadel.

Iowa is one of 13 father/coach and son/player duos in Division I in 2019-20 (Cal Poly, Central Connecticut State, Davidson, Detroit Mercy, Illinois, Oregon State, Portland, Syracuse, Texas Southern, UT Martin, Utah, and Wright State. Of the 13 schools, the McCaffery's are the only program with a father/coach and two sons on the roster.

### **NUNGE SUFFERS TORN ACL**

University of Iowa men's basketball sophomore Jack Nunge suffered a season-ending torn anterior cruciate ligament (ACL) of his right knee in Sunday's home game versus Cal Poly. The injury occurred late in the first half as Nunge was driving to the basket.

"All of us feel for Jack," said McCaffery. "This is an unfortunate setback for a young man who spent countless hours in the gym and weight room last year preparing for this season. Jack has the full support of his teammates and coaches during his recovery."

Nunge (6-foot-11, 245 pounds) started lowa's first five games, averaging six points, 4.6 rebounds, and 1.8 assists. The native of Newburgh, Indiana, redshirted last season.





#### UI ATHLETIC COMMUNICATIONS

S300 Carver-Hawkeye Arena, Iowa City, IA 52242 <u>hawkeyesports.com</u> • <u>hawkeyebasketball.com</u>

#### MBB CONTACT: MATTHEW WEITZEL

office: 319-335-6590 • cell: 319-430-8176 email: matthew-weitzel@hawkeyesports.com Twitter: @BigWeitz

#### **UI CAREER 3-POINT FGM**

1.	282	Jordan Bohannon	2016-
2.	262	Jeff Horner	2003-06
3.	239	Matt Gatens	2009-12
4.	226	Chris Kingsbury	1994-96

#### **UI CAREER SCORING**

18.	1,361	Bruce King	1975-77
19.	1,343	James Moses	1989-92
20.	1,315	Tyler Cook	2016-
21.	1,298	Jarrod Uthoff	2014-16
	1,298	Jordan Bohannon	2016-
23.	1,248	Jeff Moe	1985-88
24.	1,230	Kenyon Murray	1993-96
25.	1,189	Kevin Boyle	1979-82
26.	1,188	Dave Gunther	1957-59
27.	1,188	Bill Logan	1954-56
28.	1,181	Val Barnes	1991-93
29.	1,176	Sam Williams	1967-68
30.	1,172	John Johnson	1969-70
31.	1,168	Chad Calabria	1968-70
32.	1,145	Kevin Kunnert	1971-73
	1,145	Bob Hansen	1980-83
34.	1,119	Melsahn Basabe	2011-14
35.	1,118	Chris Kingsbury	1994-96
	1,118	Michael Payne	1982-85
37.	1,112	Kenny Arnold	1979-82
38.	1,094	Charles Darling	1950-52

### **UI CAREER ASSISTS**

1.	612	Jeff Horner	2003-06
2.	575	Andre Woolridge	1995-97
3.	561	Dean Oliver	1998-01
4.	557	Mike Gesell	2012-16
5.	517	B.J. Armstrong	1986-89
6.	501	Jordan Bohannon	2016-
7.	480	Ronnie Lester	1977-80

#### *UI CAREER BIG COACHING WINS*

1.	125	Tom Davis	1986-99
2.	92	Lute Olson	1975-83
3.	78	Fran McCaffery	2010-

### **UI CAREER COACHING WINS**

1.	269	Tom Davis	1986-99
2.	181	Fran McCaffery	2010-
3	168	Lute Olson	1975-83

#### **VALUING THE BASKETBALL**

Iowa has three of the top players ranked in the Big Ten in assist-to-turnover ratio: Connor McCaffery (1st, 4.6); Jordan Bohannon (2nd, 3.8); CJ Fredrick (T-3rd, 2.7).

#### **GET TO KNOW THE NAME -- CJ FREDRICK**

Redshirt freshman CJ Fredrick has made an impact on this team, just eight games into his collegiate career. Fredrick was named to the Las Vegas Invitational All-Tournament Team after averaging 13 points, 3.5 assists, and 3.0 rebounds. The native of Cincinnati, Ohio, did not play at Syracuse (Dec. 3) due to a sore left quad, however returned to the starting lineup in Iowa's last two outings, scoring six points and dishing out a team-best five assists at Michigan last Friday and netting 10 points versus Minnesota on Monday.

Fredrick is third on the team in scoring (10.4) and ranks third in the Big Ten in 3-point accuracy (.517, 15-of-29), is second in assist-to-turnover ratio (2.7), 11th in field goal percentage (.576, 34-of-59), and 13th in assists (3.3).

Fredrick led Iowa in scoring in three games (DePaul, Cal Poly, and San Diego State).

#### **2 HAWKEYES NAMED TO PRESEASON WATCH LISTS**

Junior Luka Garza and sophomore Joe Wieskamp have been named to preseason watch lists. Garza is one of 20 players named to the Kareem Abdul-Jabbar Award Watch List. The honor recognizes the top center in college basketball. Garza has been a force over the first month of the 2019-20 season, leading the Big Ten in scoring (22.5), and scoring his 1,000th career point in a 44-point effort at No. 4/5 Michigan last week. The 44 points are the most by an lowa big man in program history and ranks third most in school history (49 and 46 points by John Johnson).

Wieskamp is one of 20 players named to the Jerry West Award Watch List. The honor recognizes the top shooting guard in men's college basketball. Wieskamp was named to the All-Big Ten Freshman Team last season. Wieskamp ranks second on the team in scoring (11.9) and rebounding (5.4).

Both lists will be narrowed down to 10 in mid-February and then five finalists will be selected in March that will be presented to Abdul-Jabbar and West and the selection committees.

### **GETTING TO THE FREE THROW LINE**

Iowa has earned 224 free throw attempts through nine games. Iowa's 22.4 average ranks 51st in the country. The Hawkeyes have made more free throws (163) than their opponents (153) have attempted (+10). Jordan Bohannon, who has led the Big Ten in free throw accuracy each of the last two seasons, leads the conference again so far this year (12-of-12), while Connor McCaffery ranks fifth (.885).

#### WIESKAMP NAMED PRESEASON ALL-BIG TEN

Sophomore shooting guard Joe Wieskamp is one of 10 men's basketball players selected to the 2019-20 Preseason All-Big Ten team as selected by a media voting panel.

Wieskamp was named to the five-player All-Big Ten Freshman Team a season ago, leading the team the team and finishing second in the Big Ten in 3-point field goal percentage (.424, 59-of-139). He ranked third on the team in scoring (11.1) and steals (32), and second in rebounding (4.9). The Muscatine, Iowa, native joins Ayo Dosunmu of Illinois and Maryland's Jalen Smith as the only underclassmen recognized on the 10-player team. Wieskamp is the third Hawkeye in the last five seasons to be named Preseason All-Big Ten (Peter Jok, 2016; Jarrod Uthoff, 2015).

#### **GARZA JOINS ELITE COMPANY**

Luka Garza has put up numbers that few Hawkeyes have done through their sophomore season. Garza joins Aaron White, Jess Settles, and Tyler Cook as the only Hawkeyes to total more than 800 points and 350 rebounds through their sophomore year.

Garza's sophomore campaign started with surgery in early September to remove a benign cyst in his abdomen. The native of Washington, D.C., recovered in time to start the season opener and have another stellar season for the Hawkeyes. Garza was an honorable mention all-conference honoree and was voted the MVP of the 2K Empire Classic in New York City.



#### **BOHANNON RECOVERS FROM HIP SURGERY**

Senior guard Jordan Bohannon has been recovering from hip surgery in May. Bohannon entered the 2019-20 season with 96 consecutive starts, which tied for the eighth-longest active streak in the country. The streak was snapped in Iowa's opener versus SIUE, playing 19 minutes off the bench.

Bohannon (6-foot-1, 185 pounds) suffered the injury early his junior season and managed the injury until the end of the season.

A third-team All-Big Ten performer last season, Bohannon was credited with a team-best 118 assists, becoming just the seventh Hawkeye to register three 100-assist seasons. The native of Marion, Iowa, is one of 10 Division I basketball players since 1992, to total at least 79 3-pointers and 118 assists in each of his first three seasons. As a junior, Bohannon ranked third on the team in scoring (11.6 ppg) and led the Big Ten in free throw accuracy during league play. Bohannon is Iowa's all-time leader in 3-point field goals made (275). Last season, Bohannon netted 85 points over the final two minutes of regulation and two minutes of overtime to rank among the nation's best.

Bohannon became the seventh Hawkeye to register three 100-assist seasons (Dean Oliver, Jeff Horner, B.J. Armstrong, Andre Woolridge, Mike Gesell, Devyn Marble).

#### FRESHMAN GAINING CONFIDENCE

Freshman Joe Toussaint is gaining confidence with each game played. The native of New York is Iowa's leading scorer off the bench (6.8) and is fourth in assists (2.1).

Against North Florida, Toussaint shined, scoring seven of his 10 points and dishing out three of his four assists in highlight fashion over the final 20 minutes. The native of Bronx, New York, equaled a personal best with 13 points, including sinking all nine free throw attempts, against San Diego State in Las Vegas on Nov. 29.

#### RYAN KRIENER TAKES THE NEXT STEP

Ryan Kriener registered single-season bests in nearly every statistical category as a junior last year. His scoring (5.7) and rebounding (3.0) averages improved, along with his shooting percentages. Kriener tallied double figures seven times in 2018-19.

The native of Spirit Lake, Iowa, is off to a good start in 2019-20 ranking second off the bench in scoring (6.1) and fourth overall in rebounding (4.2). He is second on the team in field goal accuracy, making 23 of his 40 attempts (.575) and is 14-of-20 (.700) from the charity stripe.

#### McCAFFERY'S JOIN LIST OF BROTHERS ON SAME TEAM

Redshirt sophomore Connor McCaffery and freshman Patrick Mc-Caffery are one of 16 brothers nationally who are playing on the same Division I team this season. The McCaffery's at Iowa join brothers playing at Oklahoma State, Ohio, Northwestern State, Vermont, Pepperdine, Eastern Washington, Mount St. Mary's, Navy, Maryland, Coppin State, Boston College, Robert Morris, Ohio State, SIUE, and The Citadel.

Iowa is one of 13 father/coach and son/player duos in Division I in 2019-20 (Cal Poly, Central Connecticut State, Davidson, Detroit Mercy, Illinois, Oregon State, Portland, Syracuse, Texas Southern, UT Martin, Utah, and Wright State. Of the 13 schools, the McCaffery's are the only program with a father/coach and two sons on the roster.

#### **IOWA'S STATISTICAL COMPARISONS**

	All Games	Big Ten	Home Games	Away Games	lowa Wins	lowa Losses
Record	7-3	1-1	6-1	2-2	7-0	0-3
Points	79.6	81.5	82.0	76.0	79.1	80.7
Opp. Pts	70.7	77.5	67.7	75.3	61.1	93.0
FG%	.448	.452	.459	.431	.452	.439
FG Def.	.434	.461	.431	.439	.383	.563
3-PT%	.351	.361	.357	.343	.361	.321
3-pt. Def.	.326	.327	.321	.333	.265	.471
FT%	.728	.737	.699	.789	.696	.789
REB	37.0	34.0	39.7	33.0	40.4	29.0
AST	17.9	16.5	18.8	16.5	19.7	13.7
TO	11.1	7.5	10.7	11.8	10.1	13.3
STL	6.8	3.5	6.8	6.8	7.0	6.3
BLK	2.9	1.5	4.2	1.0	3.9	0.7

#### <u> 3 HAWKEYES RETURN AFTER REDSHIRT YEAR</u>

Forwards Jack Nunge and Cordell Pemsl, along with guard CJ Fredrick are on this season's roster after redshirting a year ago.

Nunge saw action in all 33 games as a freshman, ranking second on the team in blocked shots (25), fourth in steals (21), and fifth in scoring (5.7). However, Nunge will miss the remainder of the 2019-20 season after suffering a torn ACL in his right knee in Iowa's fifth contest of the season. Pemsl played in two nonconference games before undergoing a procedure to remove hardware near his knee last December. He has played in 68 career games, averaging 7.2 points and 4.7 rebounds per game.

Fredrick was the 2018 Kentucky Gatorade Player of the Year his senior year at Covington Catholic High School.

Joining the three redshirts on the roster this season will be newcomers: Bakari Evelyn, Joe Toussaint, Patrick McCaffery, and Aidan Vanderloo. Evelyn is a graduate transfer from Valparaiso, while Toussaint, McCaffery and Vanderloo (walk-on) are true freshmen.

#### 2019-20 SCHEDULE NOTES

- Iowa will play 14 games against teams who finished in the Top 50 of the NCAA NET Rankings last season. Furthermore, the Hawkeyes will play six of seven games against teams who finished in the Top 100 of the NCAA NET Ranking a year ago from Nov. 28 to Dec. 21 (Texas Tech, Syracuse, Michigan, Minnesota, Iowa State, Cincinnati).
- lowa will play games in three different time zones and ten states, including games in Las Vegas, Chicago, Indianapolis, Philadelphia, and New York.
- From Nov. 28-Jan. 4, the Hawkeyes will travel 8,362 total miles (Las Vegas, Syracuse, Ann Arbor, Ames, Chicago, Philadelphia).
- Iowa will visit the Palestra in Philadelphia on Jan. 4, for a Big Ten game against Penn State. It will mark the Hawkeyes' first visit to the historic building since 1961. Fran McCaffery played inside the Palestra for three years while a guard at Penn (1980-82).
- Iowa will play three straight Big Ten home games for the first time since 2003. The Hawkeyes will host Michigan on Jan. 17; Rutgers on Jan. 22; Wisconsin on Jan. 27.
- The Hawkeyes will play Cincinnati for the second straight season on Dec. 21 (Chicago), after beating the Bearcats in the first round of the NCAA Tournament last March in Columbus. Four of the previous nine meetings against Cincinnati have come on a neutral floor.
- Iowa will host nine weekend home games in Carver-Hawkeye Arena, including five Big Ten games on Friday, Saturday or Sunday.







#### PATRICK McCAFFERY GRANTED #22

Patrick McCaffery has been granted uniform No. 22 to wear by All-American Bill Seaberg (1954-56) in honor of his friend Austin "Flash" Schroeder, who passed away in 2015.

McCaffery started wearing No. 22 when his father was the coach at Siena and it was the number of his favorite Siena player, Ryan Rossiter. McCaffery has worn that number for each team he has played for at every level. It also was the number that Schroeder wore in baseball.

Cancer touched both of their lives. McCaffery had surgery on March 19, 2014, to remove a tumor on his thyroid. On that same day, while on a family spring break trip to Mexico, Austin discovered a large lump in his groin. Two days after Patrick's surgery, doctors informed his family that the tumor was malignant. A second surgery was scheduled in April. That month, Schroeder started chemotherapy for T-Cell lymphoma. Schroeder was 15 when he passed away on April 28, 2015.

Seaberg's No. 22 hasn't appeared for 63 seasons and 1,845 games. McCaffery wrote Seaberg a letter, explaining what No. 22 means to him. Seaberg agreed to let McCaffery wear it, with the stipulation that it return to retired status after McCaffery's playing career ends at Iowa.

McCaffery played in Iowa's first two games, however has missed the last six contests.

#### **IOWA VS. RANKED TEAMS**

The Hawkeyes are 1-1 against ranked opponents in 2019-20. Iowa beat No. 12/12 Texas Tech in Las Vegas (72-61) and lost at No. 4/5 Michigan last Friday (103-91).

Below are Iowa's most recent victories over nationally-ranked opponents:

74-59 win over 5th-ranked Michigan, 2/1/19 At Home:

72-62 win over 16th-ranked Ohio State, 1/12/19 93-84 win over 24th-ranked Nebraska, 1/6/19 83-78 win over 17th-ranked Purdue, 1/12/17

78-64 win over 25th-ranked Iowa State, 12/8/16 59-57 win over 21st-ranked Wisconsin, 3/2/17 On the Road:

83-69 win over 24th-ranked Maryland, 2/25/17

76-59 win over 4th-ranked Michigan State, 1/14/16 **Neutral Court:** 72-61 win over 12th-ranked Texas Tech, 11/28/19

79-72 win over 22nd-ranked Cincinnati, 3/22/19 77-69 win over 13th-ranked Oregon, 11/15/18 84-61 win over 20th-ranked Wichita State, 11/29/15

#### FRAN McCAFFERY SIGNS FIRST GRAD TRANSFER

Fran McCaffery enters his 10th season as head coach of the Hawkeyes and signed his first graduate transfer this past July. Bakari Evelyn, a native of Detroit, played the previous two seasons at Valparaiso (2017-18) and his freshman year at Nebraska (2016).

Last season at Valparaiso, Evelyn tied for first on the team in 3-pointers made (48), ranked second in assists (68) and fifth in scoring (8.4 ppg). He led the team in steals and assists in six games, and scoring three times.

As a sophomore, Evelyn was a Missouri Valley Conference All-Newcomer Team selection and was named co-MVP of the Savannah Invitational. He was the only Crusader to start all 32 games, ranking second on the team in scoring (12.6 ppg) and first in assists (93).

Evelyn saw limited action in 18 games as a freshman at Nebraska.

#### HAWKEYE FASTBREAKS

- Iowa ranks second nationally in assist-to-turnover ratio (1.5), tied for fifth in assists per game (17.7), tied for 17th in fewest turnovers per game (11.1), 50th in scoring offense (80.4), and 51st in free throw attempts per game (23.3).
- Luka Garza and CJ Fredrick were named to the 2019 Las Vegas Invitational All-Tournament Team.
- Iowa played in front of its fourth largest crowd for a regular season game on Dec. 3, at Syracuse (20,844).
- Iowa finished runners-up at the Las Vegas Invitational, beating No. 12 Texas Tech in the semifinals and falling to undefeated San Diego State in the championship game.
- Luka Garza netted a career-high 30 points, bolstered by sinking 12 field goals against Oral Roberts (Nov. 15). The 12 field goals made ties four former Hawkeyes for most in a single-game in the Fran McCaffery era (Peter Jok, Jarrod Uthoff, Matt Gatens, and Isaiah Moss). Garza is the seventh Hawkeye to score 30 or more points in a single game in the McCaffery era. Garza is the first Hawkeye to total 29 or more points in back-to-back games (Oral Roberts, North Florida) since Matt Gatens in 2011-12.
- Jordan Bohannon is the 10th player in all of Division I basketball since 1992, to post at least 79 triples and 118 assists per season in each of his first three seasons.
- Luka Garza netted a career-high 30 points, making 12 field goals, including two 3-pointers, and four free throws. The 12 field goals made ties four former Hawkeyes for most in a single-game in the Fran McCaffery era (Peter Jok, Jarrod Uthoff, Matt Gatens, and Isaiah Moss). Garza is the seventh Hawkeye to score 30 or more points in a single game in the McCaffery era.
- lowa won 21 games in the 2018-19 regular season, matching the highest total in 13 seasons (2015 and 2016).
- Iowa posted five victories over nationally-ranked opponents in 2018-19, equaling Iowa's highest total in the Fran McCaffery era and the most since 2006 (8).
- Iowa has won its last three NCAA Tournament first round games (2015 vs. Davidson; 2016 vs. Temple; and 2019 vs. Cincinnati).
- Riley Till and Michael Baer earned Dean's List recognition for their academic achievements in the Fall of 2018.
- lowa has won 63 of its last 68 nonconference home games, dating back to 2012.
- lowa is 90-22 when scoring 80 points or more, the last 10 seasons. The Hawkeyes are 75-2 when holding opponents to fewer than 61 points, the last 10 years.
- Fran McCaffery has guided Iowa to upper division finishes in the Big Ten in six of the last seven seasons. McCaffery has accumulated 18 first division finishes in 23 years as a head coach.

#### LUTE OLSON ENSHRINED IN HALL OF FAME

Former Iowa head men's basketball coach Lute Olson was enshrined in the College Basketball Hall of Fame in Kansas City on Nov. 24. Olson coached lowa for nine seasons (1974-83), taking the Hawkeyes to five straight NCAA Tournaments, including the 1980 Final Four. He left as the Hawkeyes' winningest coach -- his 165 wins now rank third most in school history. Olson was instrumental in the vision and construction of Carver-Hawkeye Arena, which opened on Jan. 5, 1983. Olson went on to coach at the University of Arizona for 25 years (1983-2008).



#### **COACHING EXPERIENCE**

Fran McCaffery has the most experienced coaching staffs in the country. The Iowa men's basketball staff has 72 years of combined collegiate head coaching experience and more than 125 years of collegiate coaching under their belts.

Iowa is one of two programs nationwide who have four current/ former Division I head coaches on their active coaching staffs (Pitt).

Listed below are the number of years of head coaching experience on the Iowa staff.

Coach	Years
Fran McCaffery	23 years
Kirk Speraw	20 years
Sherman Dillard	10 years
Billy Taylor	14 years
Al Seibert	5 years

#### RECENT GRADUATES PLAYING PROFESSIONAL BASKETBALL

A number of recent Iowa basketball graduates are playing professionally: Jarrod Uthoff (NBA G League: Memphis Hustle), Nicholas Baer (NBA G League; Raptors 905), Tyler Cook (NBA; Cleveland Cavaliers), Devyn Marble (NBA G League; Santa Cruz Warriors), Adam Woodbury (NBA G League: Grand Rapids Drive), Anthony Clemmons (Monaco), Gabriel Olaseni (Turkey), Melsahn Basabe (Slovakia), Peter Jok (France), and Aaron White (Italy).

#### **IOWA HISTORY**

Iowa has played 2,818 games since beginning basketball in 1902. lowa's overall record is 1,656-1,160 (.588). lowa's 1,656 wins are 36th most among Division I programs. That includes a 1,058-371 (.740) record in home games, a 592-788 (.429) record in contests away from Iowa City, a 777-789 (.496) mark in Big Ten games and a 463-145 (.762) record in Carver-Hawkeye Arena.

### McCAFFERY RECORDS WIN NO. 20

Last season, Fran McCaffery and the Iowa Hawkeyes reached the 20-win plateau for the fifth time in seven seasons. McCaffery joins Lute Olson (6) and Tom Davis (10) as the only Iowa head coaches to win 20 or more games in at least five seasons. Both Olson and Davis had 20 or more victories over a span of six of seven seasons.

McCaffery has taken Iowa to the NCAA Tournament four times. Among Iowa's head basketball coaches, McCaffery ranks third in tournament appearances behind Davis (9) and Olson (5). Davis is Iowa's all-time winningest coach, while McCaffery moved past Olson into second place earlier this season.

#### **WEEKLY NEWS CONFERENCE SCHEDULE**

Head coach Fran McCaffery will hold a weekly news conference and teleconferences to discuss his team preview upcoming games. Below are the upcoming dates:

#### **Upcoming News Conference Schedule**

Dec. 19 (Thurs., TBD)

Jan. 2 (Thurs., TBD) Jan. 9 (Thurs., TBD) Jan. 16 (Thurs., TBD)

**Upcoming Teleconferences** 

Dec. 11 (Wed., 10:30 am) Dec. 27 (Thurs., TBD) Jan. 6 (Mon., TBD)

Jan. 13 (Mon., TBD)

#### **ON THE HORIZON**

Iowa will travel to Chicago for a nonconference game against Cincinnati in the Chicago Legends event. Tipoff is set for 8 p.m. (CT) from the United Center. The game will be televised nationally on BTN.







### 2019-20 GAME-BY-GAME STATS

				Tota	al	3-Point	ers	Free th	rows		Rebo	unds	5							
Opponent	Date	GS	MIN	FG-FGA	PCT	3FG-3FGA	PCT	FT-FTA	PCT	OFF	DEF	тот	AVG	PF	Α	T/O	BLK	STL	PTS	AVG
SIUE	11/08/2019		2	0-0	.000	0-0	.000	0-0	.000	0	0	0	0.0	0	0	1	0	0	0	0.0
North Florida	11/21/2019		1	0-0	.000	0-0	.000	0-0	.000	0	0	0	0.0	0	0	0	0	0	0	0.0
Cal Poly	11/24/2019		3	0-2	.000	0-1	.000	0-0	.000	0	0	0	0.0	1	0	0	0	1	0	0.0
Totals		0	6	0-2	.000	0-1	.000	0-0	.000	0	0	0	0.0	1	0	1	0	1	0	0.0

#### **POINTS**

SEASON: - - -

CAREER: 9 vs. SAVANNAH STATE (12/22/18)

#### **REBOUNDS**

SEASON: --

CAREER: 1, 5x, LAST VS. MICHIGAN (3/15/19)

#### **ASSISTS**

SEASON: - - -

CAREER: 2 VS. SAVANNAH STATE (12/22/18)

#### **BLOCKS**

SEASON: - - -CAREER: - - -

#### STEALS

SEASON: 1 VS. CAL POLY (11/24/19) CAREER: 1, 3x, LAST AT WISCONSIN (3/7/19)

SEASON: 3 VS. CAL POLY (11/24/19) CAREER: 19 VS. SAVANNAH STATE (12/22/18)

#### FIELD GOALS MADE

SEASON: - - -

CAREER: 3 VS. SAVANNAH STATE (12/22/18)

#### FIELD GOALS ATTEMPTED

SEASON: 2 VS. CAL POLY (11/24/19) CAREER: 9 vs. SAVANNAH STATE (12/22/18)

#### **3-POINT FIELD GOALS MADE**

SEASON: - - -

CAREER: 3 VS. SAVANNAH STATE (12/22/18)

#### **3-POINT FIELD GOALS ATTEMPTED**

SEASON: 1 VS. CAL POLY (11/24/19) CAREER: 8 VS. SAVANNAH STATE (12/22/18)

#### FREE THROWS MADE

SEASON: - - -CAREER: - - -

#### FREE THROWS ATTEMPTED

SEASON: - - -

CAREER: 1 vs. NORTHERN IOWA (12/15/18)

- Non-scholarship athlete
- Academic All-Big Ten honoree (2019)

PRO	DUC	MON	TR	AC	KER

	Season	Career
Scored 10+ Points:	0	0
Scored 15+ Points:	0	0
Scored 20+ Points:	0	0
Had 5+ Assists:	0	0
Had 3+ Blocks:	0	0
Had 3+ Steals:	0	0
Made 3+ 3-Pointers:	0	1
Led Team in Scoring:	0	0
Led Team in Rebounding:	0	0
Led Team in Assists:	0	0
Led Team in Steals:	0	1
Led Team in Blocks:	0	0
Double-Double:	0	0



LAREE	R STATE															
YEAR	G/GS	FG-A	PCT	3-PT	PCT	FT-A	PCT	REB	AVG	PF-FO	AST	то	BLK	STL	PTS	AVG
Fresh.	9/0	5-18	.278	5-16	.313	0-1	.000	5	0.6	1-0	4	0	0	3	15	1.7
Soph.	3/0	0-2	.000	0-1	.000	0-0	.000	0	0.0	1-0	0	1	0	1	0	0
TOTALS	12/0	5-20	.278	5-17	.294	0-1	.000	5	0.4	2-0	4	1	0	4	15	1.3





### Junior • Forward • 6-7 • 205 Bettendorf, Iowa • Bettendorf HS

### 2019-20 GAME-BY-GAME STATS

				Tota	al	3-Point	ers	Free th	rows		Rebo	unds	;						
Opponent	Date	GS	MIN	FG-FGA	PCT	3FG-3FGA	PCT	FT-FTA	PCT	OFF	DEF	тот	AVG	PF A	T/O	BLK	STL	PTS A	١VG
Cal Poly	11/24/2019		3	0-0	.000	0-0	.000	0-0	.000	0	1	1	1.0	0 0	0	0	0	0	0.0
Totals		0	3	0-0	.000	0-0	.000	0-0	.000	0	1	1	1.0	0 0	0	0	0	0 (	0.0

### POINTS

SEASON: - - -

CAREER: 3, 2x, LAST VS. SAVANNAH ST. (12/22/18)

SEASON: 1 VS. CAL POLY (11/24/19) SEASON: 2 VS. SAVANNAH STATE (12/22/18)

#### **ASSISTS**

SEASON: - - -CAREER: - - -

#### **BLOCKS**

SEASON: - - -CAREER: - - -

#### STEALS

SEASON: - - -CAREER: - - -

#### MINUTES

SEASON: 3 VS. CAL POLY (11/24/19) CAREER: 7 VS. SAVANNAH STATE (12/22/18)

### FIELD GOALS MADE

CAREER: 1, 2x, LAST VS. SAVANNAH ST. (12/22/18)

#### FIELD GOALS ATTEMPTED

SEASON: - - -

CAREER: 2 VS. ALABAMA STATE (11/21/18)

#### **3-POINT FIELD GOALS MADE**

SEASON: - - -

CAREER: 1 VS. SAVANNAH STATE (12/22/18)

#### **3-POINT FIELD GOALS ATTEMPTED**

SEASON: - - -

CAREER: 1 VS. SAVANNAH STATE (12/22/18)

#### FREE THROWS MADE

CAREER: 1 VS. ALABAMA STATE (11/21/18)

### FREE THROWS ATTEMPTED

SEASON: --

CAREER: 2, 2x, LAST VS. ILLINOIS (1/20/19)

- Non-scholarship athlete
- Academic All-Big Ten honoree (2019)

	Season	Caree
Scored 10+ Points:	0	0
Scored 15+ Points:	0	0
Scored 20+ Points:	0	0
Had 5+ Assists:	0	0
Had 3+ Blocks:	0	0
Had 3+ Steals:	0	0
Made 3+ 3-Pointer	s: 0	0
Led Team in Scorin	g: 0	0
Led Team in Rebou	nding: 0	0
Led Team in Assists	s: 0	0
Led Team in Steals	0	0
Led Team in Blocks	: 0	0
Double-Double:	0	0



CAREER STATS	C A		4.4	•	40		4.1	
	um	7.	77	1		н	7 1	~

YEAR	G/GS	FG-A	PCT	3-PT	PCT	FT-A	PCT	REB	AVG	PF-FO	AST	то	BLK	STL	PTS	AVG
Soph.	9/0	2-4	.500	1-1	1.000	1-4	.250	4	0.4	1-0	0	1	0	0	6	0.7
Junior	1/0	0-0	.000	0-0	.000	0-0	.000	1	1.0	0-0	0	0	0	0	0	0.0
TOTALS	10/0	2-4	.500	1-1	1.000	1-4	.250	5	0.5	1-0	0	1	0	0	6	0.6







### 2019-20 GAME-BY-GAME STATS

				Tota	al	3-Point	ers	Free t	hrows		Rebo	und	5							
Opponent	Date	GS	MIN	FG-FGA	PCT	3FG-3FGA	PCT	FT-FTA	PCT	OFF	DEF	тот	AVG	PF	Α	T/O	BLK	STL	PTS	AVG
SIUE	11/08/2019		19:14	2-5	.400	1-4	.250	4-4	1.000	0	2	2	2.0	0	4	0	0	0	9	9.0
DePaul	11/11/2019		16:06	1-6	.167	1-3	.333	0-0	.000	0	0	0	1.0	1	0	2	0	1	3	6.0
Oral Roberts	11/15/2019		22:18	4-8	.500	3-7	.429	0-0	.000	0	1	1	1.0	3	2	0	0	1	11	7.7
North Florida	11/21/2019		18:18	2-8	.250	1-6	.167	0-0	.000	0	1	1	1.0	0	2	0	0	1	5	7.0
vs Texas Tech	11/28/2019	*	33:25	4-11	.364	4-9	.444	8-8	1.000	0	1	1	1.0	1	6	1	0	0	20	9.6
vs San Diego St.	11/29/2019	*	23:01	1-4	.250	1-3	.333	0-0	.000	0	0	0	0.8	2	2	3	0	2	3	8.5
at Syracuse	12/03/2019	*	36:41	6-15	.400	5-14	.357	0-0	.000	1	0	1	0.9	3	1	1	0	1	17	9.7
at Michigan	12/06/2019	*	29:36	3-11	.273	2-6	.333	0-0	.000	0	0	0	0.8	3	3	1	0	0	8	9.5
Minnesota	12/09/2019	*	24:48	0-4	.000	0-2	.000	0-0	.000	0	5	5	1.2	2	10	0	0	0	0	8.4
Totals		5	223:27	23-72	.319	18-54	.333	12-12	1.000	1	10	11	1.2	15	30	8	0	6	76	8.4

#### **POINTS**

SEASON: 20 VS. TEXAS TECH (11/28/19) CAREER: 30 VS. UAB (11/22/17)

SEASON: 5 VS. MINNESOTA (12/9/19) CAREER: 6, 3x, LAST VS. TENNESSEE (3/24/19)

SEASON: 10 VS. MINNESOTA (12/9/19) CAREER: 13 VS. TCU (3/19/17)

#### **BLOCKS**

SEASON: -

CAREER: 1, 2x, LAST AT MINNESOTA (2/8/17)

SEASON: 2 VS. SAN DIEGO STATE (11/29/19) CAREER: 6 VS. PITTSBURGH (11/27/18)

SEASON: 37 AT SYRACUSE (12/4/19) CAREER: 45 AT MINNESOTA (2/8/17)

#### FIELD GOALS MADE

SEASON: 6 AT SYRACUSE (12/4/19) CAREER: 9 VS. UAB (11/22/17)

#### FIELD GOALS ATTEMPTED

SEASON: 15 AT SYRACUSE (12/4/19) CAREER: 18 AT NOTRE DAME (11/29/16)

#### 3-POINT FIELD GOALS MADE

SEASON: 5 AT SYRACUSE (12/4/19) CAREER: 8 AT MARYLAND (2/25/17)

#### 3-POINT FIELD GOALS ATTEMPTED

SEASON: 14 AT SYRACUSE (12/4/19) CAREER: 15 AT NOTRE DAME (11/29/16)

#### FREE THROWS MADE

SEASON: 8 VS. TEXAS TECH (11/28/19) CAREER: 10, 2x, LAST VS. NEBRASKA (1/6/19)

#### FREE THROWS ATTEMPTED

SEASON: 8 VS. TEXAS TECH (11/28/19) CAREER: 10, 4x, LAST VS. NEBRASKA (1/7/19)

- Dished out 10 assists (zero turnovers) in win over Minnesota to become the sixth Hawkeye in program history to score 1.000+ points and 500+ assists
- Credited 10 assists or more seven times in his career, including Monday's game versus Minnesota
- ${\it His}~501~assists~are~the~sixth~most~in~program~history~and~16~behind~B.J.~Armstrong~for~fifth~all-time$
- Owns the second-best assist-to-turnover ratio (3.8) in the conference and 11th-best in the nation
- Leads Iowa in 3-point field goals made (2.0), which is tied for the 11th-best in the conference
- Drained five of his last eight 3-pointers in win at Syracuse after starting 0-for-6 to set season high in threes
- Scored season high & team-best 20 points (4-9 3FG, 8-8 FT) in his first start of the year in win over #12 Texas Tech
- Tied with Jarrod Uthoff on Iowa's all-time scoring list, and is 18 points from passing former teammate Tyler Cook for spot No. 20 on the all-time list
- Third-team All-Big Ten honoree by the coaches and an honorable mention selection by the media (2019)
- Netted 85 points over the final 2 minutes of regulation & 2 minutes of overtime last season to rank among the nation's best
- Became Iowa's all-time leader in 3-pointers made last season, passing Jeff Horner's (2003-06) mark of 262

	Season	Career
Scored 10+ Points:	3	62
Scored 15+ Points:	2	38
Scored 20+ Points:	1	17
Had 5+ Assists:	2	50
Had 3+ Blocks:	0	0
Had 3+ Steals:	0	4
Made 3+ 3-Pointers:	3	48
Led Team in Scoring:	1	21
Led Team in Rebounding:	0	0
Led Team in Assists:	3	69
Led Team in Steals:	2	65
Led Team in Blocks:	0	0
Double-Double:	0	6



Н	1	d	1	R	I	S	ı	Y	1	Y	١	5

YEAR	G/GS	FG-A	PCT	3-PT	PCT	FT-A	PCT	REB	AVG	PF-FO	AST	TO	BLK	STL	PTS	AVG
Fresh.	34/28	118-304	.388	89-214	.416	47-55	.855	76	2.2	55-0	175	76	2	29	372	10.9
Soph.	33/33	137-324	.423	96-223	.430	75-83	.904	74	2.2	59-0	178	68	0	22	445	13.5
Junior	35/35	112-294	.381	79-206	.383	102-117	.880	84	2.4	61-0	118	58	0	23	405	11.6
Senior	9/5	23-72	.319	18-54	.333	12-12	1.000	11	1.2	15-0	30	8	0	6	76	8.4
TOTALS	111/10	L 390-994	.392	282-697	.405	236-267	.884	245	2.2	190-0	501	210	2	80	1,298	11.7







# BAKARI EVELYN

### RS-Senior • Guard • 6-2 • 180 Detroit, Mich. • Southfield Christian/Nebraska/Valparaiso



### 2019-20 GAME-BY-GAME STATS

				Tot	al	3-Point	ers	Free t	hrows		Rebo	und	5							
Opponent	Date	GS	MIN	FG-FGA	PCT	3FG-3FGA	PCT	FT-FTA	PCT	OFF	DEF	тот	AVG	PF	Α	T/O	BLK	STL	PTS	AVG
SIUE	11/08/2019		15:32	1-2	.500	1-2	.500	2-2	1.000	0	0	0	0.0	1	1	1	0	0	5	5.0
DePaul	11/11/2019		15:35	0-2	.000	0-2	.000	0-0	.000	0	1	1	0.5	1	3	0	0	2	0	2.5
Oral Roberts	11/15/2019		10:24	0-1	.000	0-1	.000	0-0	.000	0	1	1	0.7	1	0	1	0	0	0	1.7
North Florida	11/21/2019		12:44	0-4	.000	0-2	.000	0-0	.000	0	0	0	0.5	1	1	1	0	0	0	1.3
Cal Poly	11/24/2019		14:29	2-2	1.000	0-0	.000	0-1	.000	0	0	0	0.4	0	0	3	0	0	4	1.8
vs Texas Tech	11/28/2019		08:05	0-1	.000	0-1	.000	0-0	.000	0	0	0	0.3	2	1	0	0	0	0	1.5
vs San Diego St.	11/29/2019		17:00	1-1	1.000	1-1	1.000	0-0	.000	1	1	2	0.6	3	0	1	0	2	3	1.7
at Syracuse	12/03/2019		18:03	1-3	.333	1-3	.333	0-0	.000	0	1	1	0.6	1	1	2	0	1	3	1.9
at Michigan	12/06/2019		08:42	0-0	.000	0-0	.000	0-0	.000	0	0	0	0.6	1	0	0	0	0	0	1.7
Minnesota	12/09/2019		09:48	0-0	.000	0-0	.000	0-0	.000	0	1	1	0.6	0	0	1	0	0	0	1.5
Totals		0	130:22	5-16	.313	3-12	.250	2-3	.667	1	5	6	0.6	11	7	10	0	5	15	1.5

SEASON: 5 vs. SIUE (11/8/19) CAREER: 30 vs. UNCW (11/25/17)

SEASON: 2 VS. SAN DIEGO STATE (11/29/19) CAREER: 9 AT SOUTHERN ILLINOIS (2/3/18)

SEASON: 3 vs. DEPAUL (11/11/19) CAREER: 7 AT SIU-EDWARDSVILLE (11/15/17)

#### **BLOCKS**

SEASON: - - -

CAREER: 1, 6x, LAST AT SOUTHERN ILLINOIS (1/12/19)

SEASON: 2, 2x, LAST VS. SAN DIEGO STATE (11/29/19) CAREER: 4, 3x, LAST AT UNLV 11/28/18

SEASON: 18 AT SYRACUSE (12/4/19) CAREER: 39, 3x, LAST AT EVANSVILLE (2/2/19)

#### FIELD GOALS MADE

SEASON: 2 VS. CAL POLY (11/24/19) CAREER: 10 AT GEORGE WASHINGTON (12/8/18)

#### FIELD GOALS ATTEMPTED

SEASON: 4 vs. North Florida (11/21/19) CAREER: 18 AT ILLINOIS STATE (1/27/18)

#### **3-POINT FIELD GOALS MADE**

SEASON: 1, 3x, LAST AT SYRACUSE (12/4/19) CAREER: 6 AT GEORGE WASHINGTON (12/8/18)

#### **3-POINT FIELD GOALS ATTEMPTED**

SEASON: 3 AT SYRACUSE (12/4/19) CAREER: 10 AT UC RIVERSIDE (12/20/17)

#### FREE THROWS MADE

SEASON: 2 vs. SIUE (11/8/19) CAREER: 11 vs UNCW (11/25/17)

#### FREE THROWS ATTEMPTED

SEASON: 2 vs. SIUE (11/8/19) CAREER: 11 vs UNCW (11/25/17) • First graduate transfer under Fran McCaffery; previously played at Nebraska (2017) & Valparaiso (2018, 2019)

	Season	Career
Scored 10+ Points:	0	36
Scored 15+ Points:	0	12
Scored 20+ Points:	0	5
Had 5+ Assists:	0	5
Had 3+ Blocks:	0	0
Had 3+ Steals:	0	7
Made 3+ 3-Pointers:	0	17
Led Team in Scoring:	0	13
Led Team in Rebounding:	0	4
Led Team in Assists:	1	22
Led Team in Steals:	2	21
Led Team in Blocks:	0	5
Double-Double:	0	0



AREER STATS								
	1	2	7		5	1	į	Œ

YEAR	G/GS	FG-A	PCT	3-PT	PCT	FT-A	PCT	REB	AVG	PF-FO	AST	то	BLK	STL	PTS	AVG
FR (Neb)	18/0	7-23	.304	2-15	.133	8-8	1.000	9	0.5	14-0	4	8	0	0	24	1.3
SO (Valpo)	32/32	140-312	.449	57-149	.383	65-85	.765	98	3.1	71-0	93	88	3	44	402	12.6
JR (Valpo)	32/14	91-271	.336	48-157	.306	40-52	.769	76	2.4	61-0	68	64	3	18	270	8.4
SR (Iowa)	10/0	5-16	.313	3-12	.250	2-3	.667	6	0.6	11-0	7	10	0	5	15	1.5
TOTALS	92/46	243-622	.391	110-333	.330	115-148	.777	189	2.1	156-0	172	170	6	67	711	7.7







#### 2019-20 GAME-BY-GAME STATS

				Tota	al	3-Point	ers	Free tl	nrows	- 1	Rebo	und	5							
Opponent	Date	GS	MIN	FG-FGA	PCT	3FG-3FGA	PCT	FT-FTA	PCT	OFF	DEF	тот	AVG	PF	Α	T/O	BLK	STL	PTS	AVG
SIUE	11/08/2019	*	19:02	2-3	.667	0-1	.000	0-0	.000	0	1	1	1.0	1	4	1	0	1	4	4.0
DePaul	11/11/2019	*	25:07	5-7	.714	2-3	.667	4-6	.667	0	0	0	0.5	3	1	2	0	2	16	10.0
Oral Roberts	11/15/2019	*	23:51	2-7	.286	1-4	.250	1-1	1.000	3	2	5	2.0	2	3	1	1	0	6	8.7
North Florida	11/21/2019	*	18:55	2-6	.333	1-2	.500	0-0	.000	0	0	0	1.5	1	3	1	0	0	5	7.8
Cal Poly	11/24/2019	*	25:46	7-8	.875	5-5	1.000	2-3	.667	1	0	1	1.4	0	5	0	0	1	21	10.4
vs Texas Tech	11/28/2019	*	28:38	3-5	.600	2-3	.667	2-2	1.000	0	3	3	1.7	2	2	3	0	1	10	10.3
vs San Diego St.	11/29/2019	*	31:30	6-10	.600	2-5	.400	2-3	.667	2	1	3	1.9	1	5	1	0	1	16	11.1
at Michigan	12/06/2019	*	29:37	3-6	.500	0-2	.000	0-0	.000	0	0	0	1.6	2	5	2	0	0	6	10.5
Minnesota	12/09/2019	*	28:26	4-7	.571	2-4	.500	0-1	.000	0	1	1	1.6	2	2	0	0	0	10	10.4
Totals		9	230:52	34-59	.576	15-29	.517	11-16	.688	6	8	14	1.6	14	30	11	1	6	94	10.4

#### **POINTS**

SEASON: 21 VS. CAL POLY (11/24/19)

#### **REBOUNDS**

SEASON: 5 VS. ORAL ROBERTS (11/15/19)

#### **ASSISTS**

SEASON: 5, 3x, LAST AT MICHIGAN (12/6/19)

#### **BLOCKS**

SEASON: 1 VS. ORAL ROBERTS (11/15/19)

SEASON: 2 VS. DEPAUL (11/11/19)

SEASON: 32 VS. SAN DIEGO STATE (11/29/19)

#### FIELD GOALS MADE

SEASON: 7 VS. CAL POLY (11/24/19)

### FIELD GOALS ATTEMPTED

SEASON: 10 VS. SAN DIEGO STATE (11/29/19)

#### 3-POINT FIELD GOALS MADE

SEASON: 5 VS. CAL POLY (11/24/19)

#### **3-POINT FIELD GOALS ATTEMPTED**

SEASON: 5, 2x, LAST VS. SAN DIEGO STATE (11/29/19)

#### **FREE THROWS MADE**

SEASON: 4 VS. DEPAUL (11/11/19)

#### **FREE THROWS ATTEMPTED**

SEASON: 6 VS. DEPAUL (11/11/19)

- Did not play in Iowa's road game at Syracuse on Dec. 3 (quad)
- Named to the Las Vegas Invitational All-Tournament Team after averaging 13 points per game on 60 percent shooting (9-of-15) and 3.5 asssists per game over Thanksgiving
- Leads Iowa in 3-point field goal percentage (.517) and Iowa's third-leading scorer (10.4)
- Tied for third in the Big Ten in assist-to-turnover ratio (2.7) and tied for 14th in assissts (3.3) with teammate Jordan Bohannon
- Has made two or more three-pointers in five of nine games
- Has tallied five assists in three games (Cal Poly, San Diego State, Michigan)
- Scored a season-high 21 points on a perfect 5-of-5 shooting from the 3-point line in win over Cal Poly
- Redshirted last season

### PRODUCTION TRACKER

	Season	Career
Scored 10+ Points:	5	5
Scored 15+ Points:	3	3
Scored 20+ Points:	1	1
Had 5+ Assists:	3	3
Had 3+ Blocks:	0	0
Had 3+ Steals:	0	0
Made 3+ 3-Pointers:	1	1
Led Team in Scoring:	2	2
Led Team in Rebounding:	0	0
Led Team in Assists:	3	3
Led Team in Steals:	1	1
Led Team in Blocks:	1	1
Double-Double:	0	0



#### CAREER STATS

YEAR	G/GS	FG-A	PCT	3-PT	PCT	FT-A	PCT	REB	AVG	PF-FO	AST	то	BLK	STL	PTS	AVG
Fresh.	9/9	34-59	.576	15-29	.517	11-16	.688	14	1.6	14-0	30	11	1	6	94	10.4





#### 2019-20 GAME-BY-GAME STATS

				Tota	ıl	3-Point	ers	Free th	irows		Rebo	ound	s							
Opponent	Date	GS	MIN	FG-FGA	PCT	3FG-3FGA	PCT	FT-FTA	PCT	OFF	DEF	тот	AVG	PF	Α	T/O	BLK	STL	PTS	AVG
SIUE	11/08/2019	*	26:07	7-13	.538	0-1	.000	6-10	.600	3	9	12	12.0	0	0	2	2	0	20	20.0
DePaul	11/11/2019	*	25:08	5-12	.417	2-3	.667	2-2	1.000	4	4	8	10.0	0	1	3	1	0	14	17.0
Oral Roberts	11/15/2019	*	29:46	12-19	.632	2-4	.500	4-8	.500	6	4	10	10.0	1	1	2	1	2	30	21.3
North Florida	11/21/2019	*	27:56	12-18	.667	2-2	1.000	3-6	.500	5	7	12	10.5	2	0	0	3	0	29	23.3
Cal Poly	11/24/2019	*	26:53	8-13	.615	1-2	.500	1-2	.500	1	8	9	10.2	0	1	1	3	0	18	22.2
vs Texas Tech	11/28/2019	*	32:51	7-13	.538	0-2	.000	3-6	.500	1	11	12	10.5	3	1	3	2	1	17	21.3
vs San Diego St.	11/29/2019	*	24:38	3-8	.375	1-3	.333	2-2	1.000	3	5	8	10.1	4	1	2	0	1	9	19.6
at Syracuse	12/03/2019	*	35:56	9-15	.600	1-1	1.000	4-5	.800	4	5	9	10.0	1	2	2	0	1	23	20.0
at Michigan	12/06/2019	*	36:25	17-32	.531	0-3	.000	10-13	.769	6	2	8	9.8	4	0	0	0	0	44	22.7
Minnesota	12/09/2019	*	29:53	8-17	.471	1-2	.500	4-5	.800	4	6	10	9.8	3	2	3	1	1	21	22.5
Totals		10	295:33	88-160	.550	10-23	.435	39-59	.661	37	61	98	9.8	18	9	18	13	6	225	22.5

SEASON: 44 AT MICHIGAN (12/6/19) CAREER: 44 AT MICHIGAN (12/6/19)

SEASON: 12, 3x, LAST VS. TEXAS TECH (11/28/19) CAREER: 16 vs. WISCONSIN (1/23/17)

SEASON: 2 AT SYRACUSE (12/3/19) CAREER: 3, 5x, AT MICHIGAN STATE (12/3/18)

#### BLOCKS

SEASON: 3, 2x, LAST VS. CAL POLY (11/24/19) CAREER: 5 VS. NORTHERN ILLINOIS (12/29/17)

#### STFALS

SEASON: 2 VS. ORAL ROBERTS (11/15/19) CAREER: 3 vs. DRAKE (12/16/17)

SEASON: 36 AT SYRACUSE (12/4/19) CAREER: 36 AT SYRACUSE (12/4/19)

#### FIELD GOALS MADE

SEASON: 17 AT MICHIGAN (12/6/19) CAREER: 17 AT MICHIGAN (12/6/19)

#### FIFLD GOALS ATTEMPTED

SEASON: 32 AT MICHIGAN (12/6/19) CAREER: 32 AT MICHIGAN (12/6/19)

#### **3-POINT FIELD GOALS MADE**

SEASON: 2, 2x, LAST VS. ORAL ROBERTS (11/15/19) CAREER: 3, 2x, LAST AT MINNESOTA (1/27/19)

#### **3-POINT FIELD GOALS ATTEMPTED**

SEASON: 4 vs. ORAL ROBERTS (11/15/19) CAREER: 5, 3x, LAST VS. UNI (12/15/18)

#### FREE THROWS MADE

SEASON: 10 AT MICHIGAN (12/6/19) CAREER: 10, 2x, LAST AT MICHIGAN (12/6/19)

#### FREE THROWS ATTEMPTED

SEASON: 13 AT MICHIGAN (12/6/19) CAREER: 13 AT MICHIGAN (12/6/19)

- Named Oscar Robertson National Player of the Week & Big Ten Player of the Week after averaging 33.5 points and 8.5 rebounds in two road games last week, whlie shooting 55 percent from the floor
- One of 20 players named to the 2020 Kareem Abdul-Jabbar Award Center of the Year Watch List
- Became the 49th Hawkeye to score 1,000 points with his career-high 44-point output at No. 4 Michigan
- His 44 points were the most in a single-game by an lowa big man, third most in a single-game in program history, most scored by a Hawkeye in a single-game since guard John Johnson (49) in 1970, and most scored by a visiting player in Crisler Center history
- Leads the Big Ten in scoring and is tied for ninth in the country (22.5), with six games of 20+ points
- Ranks fourth in the Big Ten in field goal accuracy (.550)
- Ranks third in the Big Ten in offensive rebounding (3.7) and is tied for fourth in rebounding (9.8); ranks 30th in the country in total rebounds per game (9.8)
- Draws 5.4 fouls per game, including a season-high 11 at Michigan
- Leads Iowa in blocks (1.3), which ranks 11th-best in the Big Ten
- Named to Las Vegas Invitational All-Tournament Team after averaging a double-double (13.0 points, 10.0 rebounds) in two games over Thanksgiving
- Posted five double-doubles this season -- tied for second-most in the conference and 11th-most in the nation
- Made 12 of his last 13 shots in his 29-point performance against North Florida, becoming the first Hawkeye since Matt Gatens in 2011-12 to record 29+ points in back-to-back games
- Honorable Mention All-Big Ten honoree by the media (2019)

	Season	Career
Scored 10+ Points:	9	49
Scored 15+ Points:	8	35
Scored 20+ Points:	6	18
Had 5+ Assists:	0	0
Had 3+ Blocks:	2	7
Had 3+ Steals:	0	1
Made 3+ 3-Pointers:	0	1
Led Team in Scoring:	5	20
Led Team in Rebounding:	10	27
Led Team in Assists:	0	3
Led Team in Steals:	1	5
Led Team in Blocks:	5	25
Double-Double:	5	10



CAREER	STATS															
YEAR	G/GS	FG-A	PCT	3-PT	PCT	FT-A	PCT	REB	AVG	PF-FO	AST	то	BLK	STL	PTS	AVG
Fresh.	33/26	146-262	.557	16-46	.348	92-135	.681	211	6.4	80-2	35	35	32	11	400	12.1
Soph.	32/30	156-294	.531	21-72	.292	86-107	.804	144	4.5	74-1	28	42	17	10	419	13.1
Junior	10/10	88-160	.550	10-23	.435	39-59	.661	98	9.8	18-0	9	18	13	6	225	22.5
TOTALS	75/66	390-716	.545	47-141	.333	217-301	.721	453	6.0	172-3	72	95	62	27	1,044	13.9





# 24 NICOLAS HOBBS

**Junior • Guard • 6-2 • 200** Chicago, Illinois • Fenwick HS

### 2019-20 GAME-BY-GAME STATS

				Tota	al	3-Point	ers	Free th	rows	F	Rebo	unds	5					
Opponent	Date	GS	MIN	FG-FGA	PCT	3FG-3FGA	PCT	FT-FTA	PCT	OFF	DEF	тот	AVG	PF	A T	O BL	K STL	PTS AVO
SIUE	11/08/2019		1	0-0	.000	0-0	.000	0-0	.000	0	0	0	0.0	0	0	0 (	0 0	0 0.0
Cal Poly	11/24/2019		3	0-0	.000	0-0	.000	0-0	.000	0	0	0	0.0	1	0	1 (	0 0	0 0.0
Totals		0	4	0-0	.000	0-0	.000	0-0	.000	0	0	0	0.0	1	0	1 (	0	0 0.0

#### **POINTS**

SEASON: - - -

CAREER: 5 VS. SAVANNAH STATE (12/22/18)

#### **REBOUNDS**

SEASON: --

CAREER: 1, 2x, LAST VS. MICHIGAN (3/15/19)

#### **ASSISTS**

SEASON: - - -

CAREER: 2 VS. SAVANNAH STATE (12/22/18)

#### **BLOCKS**

SEASON: - - -CAREER: - - -

#### **STEALS**

SEASON: - - -CAREER: - - -

#### **MINUTES**

SEASON: 3 VS. CAL POLY (11/24/19) CAREER: 7 VS. SAVANNAH STATE (12/22/18)

#### FIELD GOALS MADE

SEASON: - - -

CAREER: 2 VS. SAVANNAH STATE (12/22/18)

### FIELD GOALS ATTEMPTED

CAREER: 3 VS. SAVANNAH STATE (12/22/18)

#### **3-POINT FIELD GOALS MADE**

SEASON: - - -

CAREER: 1, 2x, LAST VS. MICHIGAN (3/15/19)

#### **3-POINT FIELD GOALS ATTEMPTED**

SEASON: - - -

CAREER: 2 VS. SAVANNAH STATE (12/22/18)


#### **FREE THROWS MADE**

SEASON: - - -CAREER: - - -

#### FREE THROWS ATTEMPTED

SEASON: - - -CAREER: - - - Non-scholarship athlete

	Season	Career
Scored 10+ Points:	0	0
Scored 15+ Points:	0	0
Scored 20+ Points:	0	0
Had 5+ Assists:	0	0
Had 3+ Blocks:	0	0
Had 3+ Steals:	0	0
Made 3+ 3-Pointers:	0	0
Led Team in Scoring:	0	0
Led Team in Rebounding:	0	0
Led Team in Assists:	0	0
Led Team in Steals:	0	0
Led Team in Blocks:	0	0
Double-Double:	0	0



CAREE	R STATS	5														
YEAR	G/GS	FG-A	PCT	3-PT	PCT	FT-A	PCT	REB	AVG	PF-FO	AST	то	BLK	STL	PTS	AVG
Soph.	6/0	3-5	.600	2-3	.667	0-0	.000	2	0.3	0-0	3	1	0	0	8	1.3
Junior	2/0	0-0	.000	0-0	.000	0-0	.000	0	0.0	0-0	0	1	0	0	0	0.0
TOTALS	8/0	3-5	.600	2-3	.667	0-0	.000	2	0.3	0-0	3	2	0	0	8	1.0



#### 2019-20 GAME-BY-GAME STATS

				Tot	al	3-Point	ers	Free ti	hrows		Rebo	unds	5							
Opponent	Date	GS	MIN	FG-FGA	PCT	3FG-3FGA	PCT	FT-FTA	PCT	OFF	DEF	тот	AVG	PF	Α	T/O	BLK	STL	PTS	AVG
SIUE	11/08/2019		14:33	2-4	.500	0-0	.000	5-5	1.000	0	5	5	5.0	1	0	2	0	1	9	9.0
DePaul	11/11/2019		17:19	5-5	1.000	0-0	.000	3-5	.600	3	5	8	6.5	1	0	4	0	0	13	11.0
Oral Roberts	11/15/2019		12:55	1-2	.500	0-0	.000	0-1	.000	1	2	3	5.3	0	1	1	0	0	2	8.0
North Florida	11/21/2019		13:19	2-3	.667	0-0	.000	3-4	.750	3	0	3	4.8	1	0	0	1	1	7	7.8
Cal Poly	11/24/2019		14:59	3-3	1.000	0-0	.000	1-2	.500	1	3	4	4.6	2	1	0	1	2	7	7.6
vs Texas Tech	11/28/2019		06:42	0-3	.000	0-1	.000	0-1	.000	1	0	1	4.0	0	0	0	0	0	0	6.3
vs San Diego St.	11/29/2019		16:15	3-6	.500	1-2	.500	2-2	1.000	3	2	5	4.1	2	1	1	0	0	9	6.7
at Syracuse	12/03/2019	*	13:46	1-3	.333	0-0	.000	0-0	.000	1	4	5	4.3	3	2	2	0	1	2	6.1
at Michigan	12/06/2019		14:15	3-4	.750	0-0	.000	0-0	.000	2	1	3	4.1	2	0	0	0	0	6	6.1
Minnesota	12/09/2019		16:31	3-7	.429	0-2	.000	0-0	.000	3	2	5	4.2	2	0	1	0	1	6	6.1
Totals		1	140:34	23-40	.575	1-5	.200	14-20	.700	18	24	42	4.2	14	5	11	2	6	61	6.1

SEASON: 13 VS. DEPAUL (11/11/19) CAREER: 15, 3x, LAST VS. MICHIGAN (2/1/19)

SEASON: 5, 3x, LAST VS. MINNESOTA (12/9/19) CAREER: 10 VS. MICHIGAN (2/1/19)

#### **ASSISTS**

SEASON: 2 AT SYRACUSE (12/4/19) CAREER: 5 AT PENN STATE (1/16/19)

#### **BLOCKS**

SEASON: 3 VS. CAL POLY (11/24/19) CAREER: 3, 4x, LAST VS. CAL POLY (11/24/19)

SEASON: 2 VS. CAL POLY (11/24/19) CAREER: 2, 7x, LAST VS. CAL POLY (11/24/19)

SEASON: 17, 2x, LAST VS. MINNESOTA (12/9/19) CAREER: 26, 2x, LAST VS. NEBRASKA (1/6/19)

#### FIELD GOALS MADE

SEASON: 5 VS. DEPAUL (11/11/19) CAREER: 7 AT MINNESOTA (2/21/18)

### FIELD GOALS ATTEMPTED

SEASON: 7 VS. MINNESOTA (12/9/19) CAREER: 11 AT MINNESOTA (2/21/18)

#### **3-POINT FIELD GOALS MADE**

SEASON: 1 vs. SAN DIEGO STATE (11/29/19) CAREER: 2 AT PENN STATE (1/16/19)

### **3-POINT FIELD GOALS ATTEMPTED**

SEASON: 2, 2x, LAST VS. MINNESOTA (12/9/19) CAREER: 3, 3x, LAST AT PENN STATE (1/16/19)

#### FREE THROWS MADE

SEASON: 5 vs. SIUE (11/8/19) CAREER: 5 vs. SIUE (11/8/19)

#### FREE THROWS ATTEMPTED

SEASON: 5 VS. SIUE (11/8/19) CAREER: 5, 2x, LAST VS. SIUE (11/8/19)

- Second in scoring off the bench (6.1) and Iowa's third-leading rebounder (4.2)
- Started his third career game in win at Syracuse
- As a juinior, posted single season bests in FGM (76), FGA (141), 3FGM (9), 3FGA (27), 3FG% (.333),FTM (54), FTA (90), FT% (.685), REB (3.0), and PTS (5.7)

	Season	Caree
Scored 10+ Points:	1	12
Scored 15+ Points:	0	3
Scored 20+ Points:	0	0
Had 5+ Assists:	0	1
Had 3+ Blocks:	0	3
Had 3+ Steals:	0	0
Made 3+ 3-Pointers:	0	0
Led Team in Scoring:	0	3
Led Team in Rebounding:	1	3
Led Team in Assists:	0	0
Led Team in Steals:	1	9
Led Team in Blocks:	0	11
Double-Double:	0	1



-	$\mathbf{R}$	ŀ	ī	ŀ		7	į	,	п	7
-1	1.3			100	-	-				7

YEAR	G/GS	FG-A	PCT	3-PT	PCT	FT-A	PCT	REB	AVG	PF-FO	AST	то	BLK	STL	PTS	AVG
Fresh.	28/0	38-69	.551	1-5	.200	9-15	.600	61	2.2	39-0	11	18	9	6	86	3.1
Soph.	27/0	43-78	.551	2-10	.200	8-21	.381	52	1.9	48-1	26	20	7	13	96	3.6
Junior	35/2	76-141	.539	9-27	.333	37-54	.685	104	3.0	61-0	25	35	12	15	198	5.7
Senior	10/1	23-40	.575	1-5	.200	14-20	.700	42	4.2	14-0	5	11	2	6	61	6.1
TOTALS	100/3	180-328	.649	13-47	.277	68-110	.618	259	2.6	162-1	67	84	30	40	441	4.4

# **30 CONNOR McCAFFERY** RS-Sophomore • Guard • 6-5 • 205 Iowa City, Iowa • Iowa West HS

### 2019-20 GAME-BY-GAME STATS

	nonent Date GS MIN			Tota	al	3-Point	ers	Free ti	nrows		Rebo	und	5							
Opponent	Date	GS	MIN	FG-FGA	PCT	3FG-3FGA	PCT	FT-FTA	PCT	OFF	DEF	тот	AVG	PF	Α	T/O	BLK	STL	PTS	AVG
SIUE	11/08/2019	*	23:25	2-4	.500	1-2	.500	2-2	1.000	0	1	1	1.0	1	3	1	0	1	7	7.0
DePaul	11/11/2019	*	23:40	1-3	.333	1-2	.500	6-6	1.000	0	0	0	0.5	3	3	2	0	0	9	8.0
Oral Roberts	11/15/2019	*	27:38	3-6	.500	0-2	.000	4-5	.800	0	3	3	1.3	3	7	1	0	2	10	8.7
North Florida	11/21/2019	*	22:38	0-2	.000	0-2	.000	0-0	.000	0	3	3	1.8	2	7	1	1	0	0	6.5
Cal Poly	11/24/2019	*	29:30	2-4	.500	0-1	.000	2-2	1.000	1	1	2	1.8	0	7	2	0	3	6	6.4
vs Texas Tech	11/28/2019	*	24:42	2-6	.333	1-4	.250	0-0	.000	1	4	5	2.3	5	4	0	0	1	5	6.2
vs San Diego St.	11/29/2019	*	27:56	5-7	.714	2-3	.667	3-4	.750	0	5	5	2.7	4	3	0	0	0	15	7.4
at Syracuse	12/03/2019	*	35:57	2-6	.333	1-4	.250	0-0	.000	0	5	5	3.0	2	4	0	0	1	5	7.1
at Michigan	12/06/2019	*	29:46	4-8	.500	0-2	.000	4-5	.800	4	3	7	3.4	4	3	0	0	0	12	7.7
Minnesota	12/09/2019	*	30:41	2-7	.286	2-4	.500	2-2	1.000	0	4	4	3.5	2	0	2	0	2	8	7.7
Totals		10	275:53	23-53	.434	8-26	.308	23-26	.885	6	29	35	3.5	26	41	9	1	10	77	7.7

#### **POINTS**

SEASON: 15 VS. SAN DIEGO STATE (11/29/19) CAREER: 19 VS. CONNECTICUT (11/16/18)

SEASON: 7 AT MICHIGAN (12/6/19) CAREER: 7 AT MICHIGAN (12/6/19)

SEASON: 7, 3x, LAST VS. CAL POLY (11/24/19) CAREER: 8, 2x, LAST VS. ILLINOIS (3/14/19)

SEASON: 1 VS. NORTH FLORIDA (11/21/19) CAREER: 1, 4x, LAST VS. NORTH FLORIDA (11/21/19)

SEASON: 3 VS. CAL POLY (11/24/19) CAREER: 3, 2x, LAST VS. CAL POLY (11/24/19)

#### MINUTES

SEASON: 36 AT SYRACUSE (12/4/19) CAREER: 36 AT SYRACUSE (12/4/19)

### FIELD GOALS MADE

SEASON: 5 vs. SAN DIEGO STATE (11/29/19) CAREER: 5, 2x, LAST VS. SAN DIEGO STATE (11/29/19)

#### FIELD GOALS ATTEMPTED

SEASON: 8 AT MICHIGAN (12/6/19) CAREER: 8, 2x, LAST AT MICHIGAN (12/6/19)

#### 3-POINT FIELD GOALS MADE

SEASON: 2, 2x, LAST VS. MINNESOTA (12/9/19) CAREER: 2, 2x, LAST VS. MINNESOTA (12/9/19)

#### **3-POINT FIELD GOALS ATTEMPTED**

SEASON: 4, 2x, LAST VS. MINNESOTA (12/9/19) CAREER: 4, 2x, LAST VS. MINNESOTA (12/9/19)

#### FREE THROWS MADE

SEASON: 6 VS. DEPAUL (11/11/19) CAREER: 9 VS. CONNECTICUT (11/16/18)

#### FREE THROWS ATTEMPTED

SEASON: 6 VS. DEPAUL (11/11/19) CAREER: 11 VS. CONNECTICUT (11/16/18)

- Ranks fifth in the nation and leads the Big Ten in assist-to-turnover ratio (4.6; 41 assists, 9 turnovers)
- Leads team in assists (4.1), which is tied for the eighth-best in the conference
- Posted Iowa's best plus/minus (+32) of the season in win over Minnesota
- Reached double-figures in two of his last four games
- Scored a season-high 15 points (5-7 FG, 2-3 3FG) against San Diego State
- Two-sport athlete, playing basketball and baseball

	Season	Career
Scored 10+ Points:	3	6
Scored 15+ Points:	1	2
Scored 20+ Points:	0	0
Had 5+ Assists:	3	11
Had 3+ Blocks:	0	0
Had 3+ Steals:	0	0
Made 3+ 3-Pointers:	0	0
Led Team in Scoring:	0	0
Led Team in Rebounding:	0	0
Led Team in Assists:	5	20
Led Team in Steals:	3	8
Led Team in Blocks:	0	2
Double-Double:	0	0



TS AVG
3 2.0
4.4
7 7.7
234 4.9
3





# 22 PATRICK McCAFFERY

Freshman • Forward • 6-9 • 190 Iowa City, Iowa • Iowa City West



### 2019-20 GAME-BY-GAME STATS

			Tota	al	3-Pointe	ers	Free th	rows	F	Rebo	unds	;					
Opponent	Date	GS MIN	FG-FGA	PCT	3FG-3FGA	PCT	FT-FTA	PCT	OFF	DEF	тот	AVG	PF A	T/0	BLK	STL	PTS AVG
SIUE	11/08/2019	16	2-7	.286	0-3	.000	0-0	.000	2	2	4	4.0	0 0	0	0	0	4 4.0
DePaul	11/11/2019	10	1-3	.333	0-1	.000	0-0	.000	0	1	1	2.5	2 1	. 0	0	1	2 3.0
Totals		0 27	3-10	.300	0-4	.000	0-0	.000	2	3	5	2.5	2 1	. 0	0	1	6 3.0

#### **POINTS**

SEASON: 4 vs. SIUE (11/8/19)

#### **REBOUNDS**

SEASON: 4 VS. SIUE (11/8/19)

#### ASSISTS

SEASON: 1 VS. DEPAUL (11/11/19)

#### **BLOCKS**

SEASON: - - -

#### STEALS

SEASON: 1 vs. DEPAUL (11/11/19)

#### **MINUTES**

SEASON: 16 VS. SIUE (11/8/19)

#### FIELD GOALS MADE

SEASON: 2 vs. SIUE (11/8/19)

### FIELD GOALS ATTEMPTED

SEASON: 7 VS. SIUE (11/8/19)

#### **3-POINT FIELD GOALS MADE**

SEASON: - - -

#### **3-POINT FIELD GOALS ATTEMPTED**

SEASON: 3 VS. SIUE (11/8/19)

#### FREE THROWS MADE

SEASON: - - -

### FREE THROWS ATTEMPTED

SEASON: - - -

- Missed Iowa's last eight games
- Granted retired uniform number #22 by All-American Bill Seaberg (1954-56) in honor of his friend Austin "Flash" Schroeder, who passed away in 2015.
- Recipient of the Mary Ann Raymond Donnelly Fighting Spirit Award at Coaches vs. Cancer event in New York this past October

	Season	Caree
Scored 10+ Points:	0	0
Scored 15+ Points:	0	0
Scored 20+ Points:	0	0
Had 5+ Assists:	0	0
Had 3+ Blocks:	0	0
Had 3+ Steals:	0	0
Made 3+ 3-Pointers:	0	0
Led Team in Scoring:	0	0
Led Team in Rebounding:	0	0
Led Team in Assists:	0	0
Led Team in Steals:	0	0
Led Team in Blocks:	0	0
Double-Double:	0	0



CAREER STATS	C N	-	100		c	4.1	м	41	c
	υн	11	 -7	•	3		н	•	Ρ.

YEAR	G/GS	FG-A	PCT	3-PT	PCT	FT-A	PCT	REB	AVG	PF-FO	AST	TO	BLK	STL	PTS	AVG
Fresh.	2/0	3-10	.300	0-4	.000	0-0	.000	5	2.5	2-0	1	0	0	1	6	3.0







## 2 JACK NUNGE

### RS-Sophomore • Forward • 6-11 • 245 Newburgh, Indiana • New Castle HS



#### 2019-20 GAME-BY-GAME STATS

					al	3-Pointe	ers	Free th	rows	F	Rebo	unds	5						
Opponent	Date	GS	MIN	FG-FGA	PCT	3FG-3FGA	PCT	FT-FTA	PCT	OFF	DEF	тот	AVG	PF	A T	O BLI	( STL	PTS	AVG
SIUE	11/08/2019	*	15	0-3	.000	0-2	.000	2-2	1.000	1	0	1	1.0	2	2	2 (	0	2	2.0
DePaul	11/11/2019	*	10	0-2	.000	0-0	.000	0-0	.000	0	0	0	0.5	1	0	1 (	0	0	1.0
Oral Roberts	11/15/2019	*	27	6-13	.462	2-5	.400	0-0	.000	3	7	10	3.7	2	2	1 (	0	14	5.3
North Florida	11/21/2019	*	24	5-11	.455	1-5	.200	0-0	.000	1	6	7	4.5	2	3	1 (	) 1	11	6.8
Cal Poly	11/24/2019	*	12	1-4	.250	0-2	.000	1-2	.500	2	3	5	4.6	0	2	1 (	0	3	6.0
Totals		5	88	12-33	.364	3-14	.214	3-4	.750	7	16	23	4.6	7	9	6 (	) 1	30	6.0

SEASON: 14 VS. ORAL ROBERTS (11/15/19) CAREER: 18 AT OHIO STATE (2/10/18)

SEASON: 10 VS. ORAL ROBERTS (11/15/19) CAREER: 10 VS. ORAL ROBERTS (11/15/19)

SEASON: 3 VS. NORTH FLORIDA (11/21/19) CAREER: 4, 2x, LAST VS. SOUTHERN UTAH (12/19/17)

#### BLOCKS

SEASON: - - -

CAREER: 4 VS. SOUTHERN (12/10/17)

#### STEALS

SEASON: 1 vs. North Florida (11/21/19) CAREER: 4 VS. CHICAGO STATE (11/10/17)

SEASON: 27 VS. ORAL ROBERTS (11/15/19) CAREER: 28 VS. LOUISIANA (11/20/17)

#### FIELD GOALS MADE

SEASON: 6 vs. ORAL ROBERTS (11/15/19) CAREER: 7 AT IOWA STATE (12/7/17)

#### FIELD GOALS ATTEMPTED

SEASON: 13 VS. ORAL ROBERTS (11/15/19) CAREER: 14 AT IOWA STATE (12/7/17)

#### **3-POINT FIELD GOALS MADE**

SEASON: 2 VS. ORAL ROBERTS (11/15/19) CAREER: 3 vs. GRAMBLING STATE (11/16/17)

#### 3-POINT FIELD GOALS ATTEMPTED

SEASON: 5, 2x, LAST VS. NORTH FLORIDA (11/21/19) CAREER: 5, 4x, LAST VS. NORTH FLORIDA (11/21/19)

#### FREE THROWS MADE

SEASON: 2 vs. SIUE (11/8/19)

CAREER: 6, 2x, LAST VS. SOUTHERN (12/10/17)

#### FREE THROWS ATTEMPTED

SEASON: 2, 2x, LAST VS. CAL POLY (11/24/19) CAREER: 7 vs. CHICAGO STATE (11/10/17)

- Suffered season-ending torn ACL of his right knee against Cal Poly
- Recorded first career double-double (14 points, 10 rebounds) in win over Oral Roberts
- Redshirted last season
- Academic All-Big Ten honoree (2019)

	Season	Caree
Scored 10+ Points:	2	9
Scored 15+ Points:	0	3
Scored 20+ Points:	0	0
Had 5+ Assists:	0	0
Had 3+ Blocks:	0	0
Had 3+ Steals:	0	2
Made 3+ 3-Pointers:	0	1
Led Team in Scoring:	0	2
Led Team in Rebounding:	1	4
Led Team in Assists:	0	0
Led Team in Steals:	1	7
Led Team in Blocks:	0	9
Double-Double:	1	1



CAREE	R STATS															
YEAR	G/GS	FG-A	PCT	3-PT	PCT	FT-A	PCT	REB	AVG	PF-FO	AST	то	BLK	STL	PTS	AVG
Fresh.	33/14	66-149	.443	19-57	.333	37-49	.755	91	2.8	38-0	34	32	25	21	188	5.7
Soph.	5/5	12-33	.364	3-14	.214	3-4	.750	23	4.6	7-0	9	6	0	1	30	6.0
TOTALS	38/19	78-182	.429	22-71	.310	40-53	.755	114	3.0	45-0	43	38	25	22	218	5.7





### 2019-20 GAME-BY-GAME STATS

				Tota	al	3-Point	ers	Free t	irows	- 1	Rebo	unds	5							
Opponent	Date	GS	MIN	FG-FGA	PCT	3FG-3FGA	PCT	FT-FTA	PCT	OFF	DEF	тот	AVG	PF	Α	T/O	BLK	STL	PTS	AVG
DePaul	11/11/2019		13:04	0-1	.000	0-0	.000	2-4	.500	0	2	2	2.0	1	0	0	1	0	2	2.0
Oral Roberts	11/15/2019		10:14	0-3	.000	0-0	.000	1-3	.333	0	1	1	1.5	1	1	0	0	0	1	1.5
North Florida	11/21/2019		14:30	0-3	.000	0-0	.000	2-4	.500	3	4	7	3.3	0	0	1	0	0	2	1.7
Cal Poly	11/24/2019		15:52	3-5	.600	0-0	.000	4-5	.800	0	3	3	3.3	3	2	0	0	0	10	3.8
vs Texas Tech	11/28/2019		14:32	0-1	.000	0-0	.000	2-2	1.000	1	3	4	3.4	3	2	0	1	1	2	3.4
vs San Diego St.	11/29/2019		11:11	0-0	.000	0-0	.000	0-0	.000	0	2	2	3.2	3	0	1	0	0	0	2.8
at Michigan	12/06/2019		09:44	0-1	.000	0-0	.000	2-2	1.000	0	4	4	3.3	1	0	1	0	0	2	2.7
Minnesota	12/09/2019		08:12	0-0	.000	0-0	.000	1-2	.500	0	1	1	3.0	0	2	0	0	0	1	2.5
Totals		0	97:19	3-14	.214	0-0	.000	14-22	.636	4	20	24	3.0	12	7	3	2	1	20	2.5

#### **POINTS**

SEASON: 10 VS. CAL POLY (11/24/19) CAREER: 21 vs. STETSON (12/5/16)

SEASON: 7 vs. vs. North Florida (11/21/19) CAREER: 14 AT VIRGINIA TECH (11/28/17)

SEASON: 2, 3x, LAST VS. MINNESOTA (12/9/19) CAREER: 6 AT VIRGINIA TECH (11/28/17)

#### **BLOCKS**

SEASON: 1, 2x, LAST VS. TEXAS TECH (11/28/19)

CAREER: 3 VS. RUTGERS (1/8/17)

SEASON: 1 VS. TEXAS TECH (11/28/19) CAREER: 4 VS. SOUTH DAKOTA (3/15/17)

SEASON: 16 vs. CAL POLY (11/24/19) CAREER: 34 AT NEBRASKA (1/5/17)

#### FIELD GOALS MADE

SEASON: 3 VS. CAL POLY (11/24/19) CAREER: 9 VS. STETSON (12/5/16)

#### FIELD GOALS ATTEMPTED

SEASON: 5 VS. CAL POLY (11/24/19) CAREER: 12 VS. INDIANA (3/9/17)

#### **3-POINT FIELD GOALS MADE**

SEASON: - - -CAREER: - - -

#### **3-POINT FIELD GOALS ATTEMPTED**

SEASON: - - -

CAREER: 1 VS. SETON HALL (11/17/16)

#### FREE THROWS MADE

SEASON: 4 VS. CAL POLY (11/24/19) CAREER: 7 VS. WISCONSIN (1/23/18)

### FREE THROWS ATTEMPTED

SEASON: 5 VS. CAL POLY (11/24/19) CAREER: 8, 3x, LAST VS. WISCONSIN (1/23/18)

- Did not play in Iowa's road game at Syracuse on Dec. 3 (back)
- Scored a season-best 10 points (3-5 FG, 4-5 FT) in 16 minutes against Cal Poly
- Granted medical hardship last season after only playing in two games due to injury

#### PRODUCTION TRACKER

	Season	Caree
Scored 10+ Points:	1	23
Scored 15+ Points:	0	6
Scored 20+ Points:	0	1
Had 5+ Assists:	0	2
Had 3+ Blocks:	0	1
Had 3+ Steals:	0	0
Made 3+ 3-Pointers:	0	0
Led Team in Scoring:	0	3
Led Team in Rebounding:	0	11
Led Team in Assists:	0	3
Led Team in Steals:	0	7
Led Team in Blocks:	1	15
Double-Double:	0	1



### AREER STATS

YEAR	G/GS	FG-A	PCT	3-PT	PCT	FT-A	PCT	REB	AVG	PF-FO	AST	то	BLK	STL	PTS	AVG
Fresh.	34/14	116-188	.617	0-1	.000	69-120	.575	169	5.0	84-0	37	53	24	25	301	8.9
Soph.	32/0	65-115	.565	0-0	.000	51-76	.671	144	4.5	53-0	47	45	10	7	181	5.7
Junior	2/0	2-3	.667	0-0	.000	4-4	1.000	8	4.0	5-0	2	5	1	0	8	4.0
<b>RS-Junior</b>	8/0	3-14	.214	0-0	.000	14-22	.636	24	3.0	12-0	7	3	2	1	20	2.5
TOTALS	76/14	186-320	.581	0-1	.000	138-222	.622	345	4.5	154-0	93	106	37	33	510	6.7







### RS-Junior • Forward • 6-7 • 200 **Dubuque, Iowa • Wahlert HS**

#### 2019-20 GAME-BY-GAME STATS

				Tot	al	3-Point	ers	Free ti	hrows		Rebo	und	s							
Opponent	Date	GS	MIN	FG-FGA	PCT	3FG-3FGA	PCT	FT-FTA	PCT	OFF	DEF	тот	AVG	PF	Α	T/O	BLK	STL	PTS	AVG
SIUE	11/08/2019		04:55	0-0	.000	0-0	.000	2-2	1.000	0	1	1	1.0	1	0	0	1	2	2	2.0
DePaul	11/11/2019		03:44	1-1	1.000	0-0	.000	0-0	.000	0	0	0	0.5	0	0	1	0	0	2	2.0
North Florida	11/21/2019		01:20	0-0	.000	0-0	.000	0-0	.000	0	0	0	0.3	0	0	0	0	0	0	1.3
Cal Poly	11/24/2019		07:43	0-0	.000	0-0	.000	1-4	.250	0	2	2	0.8	1	0	0	1	0	1	1.3
at Syracuse	12/03/2019		10:03	0-0	.000	0-0	.000	0-1	.000	2	1	3	1.2	2	1	0	0	0	0	1.0
Minnesota	12/09/2019		01:40	0-0	.000	0-0	.000	0-0	.000	0	0	0	1.0	0	0	0	0	0	0	0.8
Totals		0	29:25	1-1	1.000	0-0	.000	3-7	.429	2	4	6	1.0	4	1	1	2	2	5	0.8

#### **POINTS**

SEASON: 2 VS. SIUE (11/8/19)

CAREER: 10 VS. SAVANNAH STATE (12/22/18)

SEASON: 3 AT SYRACUSE (12/4/19) CAREER: 3, 3x, LAST VS. SYRACUSE (12/4/19)

SEASON: 1 AT SYRACUSE (12/4/19) CAREER: 2, 2x, LAST AT WISCONSIN (3/7/19)

SEASON: 1, 2x, vs. Cal Poly (11/24/19) CAREER: 1, 3x, LAST VS. CAL POLY (11/24/19)

SEASON: 2 vs. SIUE (11/8/19) CAREER: 2, 2x, LAST VS. SIUE (11/8/19)

#### MINUTES

SEASON: 10 AT SYRACUSE (12/4/19) CAREER: 20 VS. SAVANNAH STATE (12/22/18)

### **FIELD GOALS MADE**

SEASON: 1 VS. DEPAUL (11/11/19) CAREER: 4 VS. SAVANNAH STATE (12/22/18)

#### FIELD GOALS ATTEMPTED

SEASON: 1 vs. DEPAUL (11/11/19) CAREER: 5 VS. SAVANNAH STATE (12/22/18)

#### 3-POINT FIELD GOALS MADE

SEASON: - - -CAREER: - - -

### **3-POINT FIELD GOALS ATTEMPTED**

SEASON: - - -

CAREER: 2, 2x, LAST VS. ALABAMA STATE (11/21/18)

#### **FREE THROWS MADE**

SEASON: 2 VS. SIUE (11/8/19) CAREER: 3 AT MICHIGAN STATE (12/3/18)

#### FREE THROWS ATTEMPTED

SEASON: 4 VS. CAL POLY (11/24/19) CAREER: 5 VS. SAVANNAH STATE (12/22/18)

- Played season-high 10 minutes in win over Syracuse, tying career high in rebounds (3) with one assist
- Granted athletic scholarship last summer after being a walk-on the previous three seasons
- Sister, Claire, played basketball at lowa (2013-16); brother-in-law, George Kittle, is an All-Pro tight end for the San Francisco 49ers

	Season	Caree
Scored 10+ Points:	0	0
Scored 15+ Points:	0	0
Scored 20+ Points:	0	0
Had 5+ Assists:	0	0
Had 3+ Blocks:	0	0
Had 3+ Steals:	0	0
Made 3+ 3-Pointers:	0	0
Led Team in Scoring:	0	0
Led Team in Rebounding:	0	0
Led Team in Assists:	0	1
Led Team in Steals:	1	2
Led Team in Blocks:	0	1
Double-Double:	0	0



CAREE	R STATS															
YEAR	G/GS	FG-A	PCT	3-PT	PCT	FT-A	PCT	REB	AVG	PF-FO	AST	то	BLK	STL	PTS	AVG
Fresh.	8/0	1-5	.200	0-4	.000	0-0	.000	1	0.1	2-0	0	1	0	2	2	0.3
Soph.	16/0	6-12	.500	0-3	.000	10-15	.667	9	0.6	12-0	5	3	2	5	22	1.4
Junior	6/0	1-1	1.000	0-0	.000	3-7	.429	6	1.2	4-0	1	1	2	2	5	1.0
TOTALS	30/0	8-18	.444	0-7	.000	13-22	.591	16	0.6	18-0	6	5	4	9	29	1.0



# JOE TOUSSAINT

### Freshman • Guard • 6-0 • 185 Bronx, New York • Cardinal Hayes HS

### 2019-20 GAME-BY-GAME STATS

				Tota	al	3-Pointe	ers	Free t	hrows		Rebo	unds	5							
Opponent	Date	GS	MIN	FG-FGA	PCT	3FG-3FGA	PCT	FT-FTA	PCT	OFF	DEF	тот	AVG	PF	Α	T/O	BLK	STL	PTS	AVG
SIUE	11/08/2019		14:49	3-5	.600	2-3	.667	1-2	.500	0	0	0	0.0	0	1	1	0	2	9	9.0
DePaul	11/11/2019		13:08	4-7	.571	0-1	.000	5-7	.714	0	1	1	0.5	2	2	1	0	2	13	11.0
Oral Roberts	11/15/2019		06:13	1-2	.500	0-0	.000	0-0	.000	0	0	0	0.3	2	1	0	0	0	2	8.0
North Florida	11/21/2019		18:49	3-5	.600	0-0	.000	4-4	1.000	2	1	3	1.0	1	4	1	0	0	10	8.5
Cal Poly	11/24/2019		17:23	1-9	.111	0-2	.000	3-5	.600	3	5	8	2.4	0	2	2	0	1	5	7.8
vs Texas Tech	11/28/2019		15:39	1-4	.250	0-0	.000	0-0	.000	0	2	2	2.3	2	2	1	0	1	2	6.8
vs San Diego St.	11/29/2019		22:22	2-11	.182	0-2	.000	9-9	1.000	1	0	1	2.1	1	4	4	0	2	13	7.7
at Syracuse	12/03/2019		13:09	2-7	.286	0-4	.000	1-2	.500	0	2	2	2.1	3	2	1	0	2	5	7.4
at Michigan	12/06/2019		11:44	3-6	.500	0-0	.000	0-1	.000	0	1	1	2.0	2	1	2	0	1	6	7.2
Minnesota	12/09/2019		15:27	1-4	.250	0-0	.000	1-2	.500	2	1	3	2.1	1	2	1	0	2	3	6.8
Totals		0	148:43	21-60	.350	2-12	.167	24-32	.750	8	13	21	2.1	14	21	14	0	13	68	6.8

SEASON: 13, 2x, LAST VS. SAN DIEGO STATE (11/29/19)

SEASON: 8 VS. CAL POLY (11/24/19)

#### **ASSISTS**

SEASON: 4, 2x, LAST VS. SAN DIEGO STATE (11/29/19)

#### **BLOCKS**

SEASON: - - -

#### STEALS

SEASON: 2, 4x, LAST AT SYRACUSE (12/4/19)

SEASON: 22 VS. SAN DIEGO STATE (11/29/19)

#### FIELD GOALS MADE

SEASON: 4 vs. DEPAUL (11/11/19)

### FIELD GOALS ATTEMPTED

SEASON: 11 VS. SAN DIEGO STATE (11/29/19)

### **3-POINT FIELD GOALS MADE**

SEASON: 2 vs. SIUE (11/8/19)

### **3-POINT FIELD GOALS ATTEMPTED**

SEASON: 4 AT SYRACUSE (12/4/19)

#### **FREE THROWS MADE**

SEASON: 9 VS. SAN DIEGO STATE (11/29/19)

#### FREE THROWS ATTEMPTED

SEASON: 9 VS. SAN DIEGO STATE (11/29/19)

- Leads Iowa in minutes (14.9) and points (6.8) off the bench
- Leads Iowa in steals per game (1.3) and is tied for the 12th-most in the Big Ten
- Tied season-high 13 points in season-best 22 minutes of action against San Diego State
- Snagged a personal-best eight rebounds in win over Cal Poly
- Tallied seven of his 10 points and three of his four assists in the second half in win over North Florida

### PRODUCTION TRACKER

	Season	Caree
Scored 10+ Points:	3	3
Scored 15+ Points:	0	0
Scored 20+ Points:	0	0
Had 5+ Assists:	0	0
Had 3+ Blocks:	0	0
Had 3+ Steals:	0	0
Made 3+ 3-Pointers:	0	0
Led Team in Scoring:	0	0
Led Team in Rebounding:	0	0
Led Team in Assists:	0	0
Led Team in Steals:	5	5
Led Team in Blocks:	0	0
Double-Double:	0	0



### **CAREER STATS**

YEAR	G/GS	FG-A	PCT	3-PT	PCT	FT-A	PCT	REB	AVG	PF-FO	AST	то	BLK	STL	PTS	AVG
Fresh.	10/0	21-60	.350	2-12	.167	24-32	.750	21	2.1	14-0	21	14	0	13	68	7.8







#### 2019-20 GAME-BY-GAME STATS

				Tota	al	3-Point	ers	Free t	hrows		Rebo	und	5							
Opponent	Date	GS	MIN	FG-FGA	PCT	3FG-3FGA	PCT	FT-FTA	PCT	OFF	DEF	тот	AVG	PF	Α	T/O	BLK	STL	PTS	AVG
SIUE	11/08/2019	*	27:47	5-10	.500	3-7	.429	3-3	1.000	1	3	4	4.0	1	2	1	1	2	16	16.0
DePaul	11/11/2019	*	26:40	1-7	.143	0-3	.000	2-2	1.000	0	5	5	4.5	1	1	3	0	2	4	10.0
Oral Roberts	11/15/2019	*	29:36	3-7	.429	0-1	.000	5-8	.625	2	4	6	5.0	2	3	1	1	0	11	10.3
North Florida	11/21/2019	*	25:56	6-12	.500	1-3	.333	1-2	.500	5	3	8	5.8	0	2	0	2	0	14	11.3
Cal Poly	11/24/2019	*	27:36	3-7	.429	1-3	.333	3-3	1.000	2	2	4	5.4	1	1	1	1	0	10	11.0
vs Texas Tech	11/28/2019	*	35:26	6-12	.500	4-7	.571	0-0	.000	0	6	6	5.5	3	2	6	0	3	16	11.8
vs San Diego St.	11/29/2019	*	26:07	2-10	.200	1-4	.250	0-0	.000	1	0	1	4.9	0	0	0	0	0	5	10.9
at Syracuse	12/03/2019	*	36:26	5-12	.417	3-8	.375	0-0	.000	3	6	9	5.4	0	4	2	1	3	13	11.1
at Michigan	12/06/2019	*	30:11	2-6	.333	1-2	.500	2-3	.667	2	3	5	5.3	3	1	1	0	0	7	10.7
Minnesota	12/09/2019	*	34:34	8-15	.533	5-7	.714	2-2	1.000	1	5	6	5.4	1	2	0	2	0	23	11.9
Totals		10	300:19	41-98	.418	19-45	.422	18-23	.783	17	37	54	5.4	12	18	15	8	10	119	11.9

SEASON: 23 VS. MINNESOTA (12/9/19) CAREER: 24, 2x, LAST VS. ILLINOIS (1/20/19)

#### REBOUNDS

SEASON: 9 vs. SYRACUSE (12/4/19) CAREER: 11 vs. PITTSBURGH (11/27/18)

SEASON: 4 AT SYRACUSE (12/4/19) CAREER: 4 AT SYRACUSE (12/4/19)

#### **BLOCKS**

SEASON: 2, 2x, LAST VS. MINNESOTA (12/9/19) CAREER: 2, 6x, LAST VS. MINNESOTA (12/9/19)

#### STFALS

SEASON: 3, 2x, LAST AT SYRACUSE (12/4/19) CAREER: 5 VS. MICHIGAN (2/1/19)

SEASON: 36 AT SYRACUSE (12/4/19) CAREER: 40 AT NEBRASKA (3/10/19)

#### **FIELD GOALS MADE**

SEASON: 8 VS. MINNESOTA (12/9/19) CAREER: 8, 3x, LAST VS. MINNESOTA (12/9/19)

#### FIFLD GOALS ATTEMPTED

SEASON: 15 VS. MINNESOTA (12/9/19) CAREER: 15 vs. MINNESOTA (12/9/19)

#### **3-POINT FIELD GOALS MADE**

SEASON: 5 VS. MINNESOTA (12/9/19) CAREER: 6 vs. ILLINOIS (1/20/19)

#### **3-POINT FIELD GOALS ATTEMPTED**

SEASON: 8 AT SYRACUSE (12/4/19) CAREER: 8, 2x, LAST VS. SYRACUSE (12/4/19)

#### FREE THROWS MADE

SEASON: 5 VS. DEPAUL (11/11/19) CAREER: 8 vs. TENNESSEE (3/24/19)

#### FREE THROWS ATTEMPTED

SEASON: 8 VS. DEPAUL (11/11/19) CAREER: 8 vs. TENNESSEE (3/24/19)

- One of 20 players named to the 2020 Jerry West Shooting Guard of the Year Watch List
- Posted season bests in scoring (23) and three-pointers made (3) in win over Minnesota, eclipsing 20 points for the fifth time in his career
- lowa's second-leading scorer (11.9) and rebounder (5.4)
- Dished out career out four assists and grabbed season-high nine rebounds in road win over Syracuse
- Set season high with four 3-pointers to tie season high in points (16) against No. 12 Texas Tech
- One of five players voted to the All-Big Ten Freshman Team (2019)
- One of 10 players voted to the media's Preseason All-Big Ten Team (2020)

	Season	Career
Scored 10+ Points:	7	28
Scored 15+ Points:	3	13
Scored 20+ Points:	1	5
Had 5+ Assists:	0	0
Had 3+ Blocks:	0	0
Had 3+ Steals:	0	0
Made 3+ 3-Pointers:	4	14
Led Team in Scoring:	1	7
Led Team in Rebounding:	1	7
Led Team in Assists:	1	4
Led Team in Steals:	4	15
Led Team in Blocks:	2	7
Double-Double:	0	1



CAREER	STATS															
YEAR	G/GS	FG-A	PCT	3-PT	PCT	FT-A	PCT	REB	AVG	PF-FO	AS	то	BLK	STL	PTS	AVG
Fresh.	35/35	125-256	.488	59-139	.424	79-103	.767	172	4.9	65-0	39	38	16	31	388	11.1
Soph.	10/10	41-98	.418	19-45	.422	18-23	.783	54	5.4	12-0	18	15	8	10	119	11.9
TOTALS	45/45	166-354	.469	78-184	.424	97-126	.770	226	5.0	77-0	57	53	24	41	507	11.3







# **GAME-BY-GAME RESULTS**

(	Overall:	7-3	Big Ten:	0-1	Home:	5-1	Away:	1-1	Neutral:	1-1
	Date	Opponent		Result	Attend.	Top Scorer			Top Rebounder	
	Nov. 8	SIUE		W, 87-60	10,300	Luka Garza	, 20		Luka Garza, 12	
٨	Nov. 11	DePaul		L, 78-93	9,961	CJ Fredrick	, 16		Kriener/Garza, 8	
	Nov. 15	Oral Roberts		W, 87-74	11,021	Luka Garza	, 30		Garza, Nunge, 10	
	Nov. 21	North Florida		W, 83-68	9,389	Luka Garza	, 29		Luka Garza, 12	
	Nov. 24	Cal Poly		W, 85-59	10,730	CJ Fredrick	, 21		Luka Garza, 9	
#	Nov. 28	#12 Texas Tech		W, 72-61	4,855	Jordan Boh	nannon, 20		Luka Garza, 12	
#	Nov. 29	San Diego State	9	L, 73-83	4,855	CJ Fredrick	, 16		Luka Garza, 8	
\$	Dec. 3	at Syracuse		W, 68-54	20,844	Luka Garza	, 23		Garza/Wieskamp, 9	
*	Dec. 6	at #4/5 Michiga	an	L, 91-103	12,707	Luka Garza	, 44		Luka Garza, 8	
*	Dec. 9	Minnesota		W, 72-52	10,442	Joe Wieska	mp, 23		Luka Garza, 10	

<sup>^ -</sup> Gavitt Games

<sup>% -</sup> Big Ten Tournament -- Indianapolis

Attendance Summary	Games	Totals	Average
Home	6	61,843	10,307
Away	2	33,551	16,775
Neutral	2	9,710	4,855
Totals	10	10,510	10,510





<sup>\$ -</sup> Big Ten/ACC Challenge

<sup>+ -</sup> Iowa Corn Cy-Hawk Series

<sup># -</sup> Las Vegas Invitational -- Las Vegas

<sup>\* -</sup> Big Ten Conference Game



# GAME-BY-GAME STATISTICS

Team	Score	FG-A	PCT	3-PT. FG	PCT	FT-FTA	PCT	REB	PF	AST	то	BLK	STL
at Iowa	87	26-56	.464	8-25	.320	27-32	.844	38	8	17	12	4	9
SIUE	60	26-62	.419	4-18	.222	4-4	1.000	31	25	11	18	3	6
at Iowa	78	24-56	.429	6-18	.333	24-32	.750	28	16	12	19	2	10
DePaul	93	35-57	.614	11-20	.550	12-20	.600	34	25	20	21	8	12
at Iowa	87	32-68	.471	8-24	.333	15-26	.577	44	17	21	8	3	5
Oral Roberts	74	28-65	.431	8-23	.348	10-12	.833	34	21	12	12	1	3
at Iowa	83	32-72	.444	6-22	.273	13-20	.650	48	10	22	6	7	3
North Florida	68	24-61	.393	12-29	.414	8-10	.800	35	18	15	11	5	4
at Iowa	85	30-57	.526	7-16	.438	18-29	.621	43	9	21	11	6	8
Cal Poly	59	24-65	.369	3-22	.136	8-9	.889	32	21	11	14	2	7
Iowa	71	23-56	.411	11-27	.407	15-19	.789	36	21	20	14	3	8
vs. #12/12 Texas Tech	61	20-61	.328	4-24	.167	17-22	.773	40	22	12	11	2	8
Iowa	73	23-57	.404	9-23	.391	18-20	.900	29	20	16	14	0	8
vs. San Diego State	83	27-52	.519	11-24	.458	18-19	.947	29	20	12	15	4	6
Iowa	68	26-61	.426	11-34	.324	5-8	.625	37	15	17	12	1	10
at Syracuse	54	19-52	.365	6-21	.286	10-15	.667	36	13	13	16	2	6
Iowa	91	35-74	.473	3-15	.200	18-24	.750	30	22	13	7	0	1
at #4/5 Michigan	103	32-58	.552	10-24	.417	29-34	.853	38	19	21	9	6	4
at Iowa	72	26-61	.426	10-21	.476	10-14	.714	38	13	20	8	3	6
Minnesota	52	21-57	.368	6-25	.240	4-8	.500	38	14	14	15	9	2









# SEASON & CAREER BESTS/THE LAST TIME...

#### **Season Bests**

Player	Points	3-Pointers	Rebounds	Assists	Blocks	<u>Steals</u>
Austin Ash						1, Cal Poly
Michael Baer			1, Cal Poly			
Jordan Bohannon	20, Texas Tech	5, Syracuse	5, Minnesota	10, Minnesota		2, San Diego State
Bakari Evelyn	5, SIUE	1, three times	2, San Diego State	3, DePaul		2, twice
CJ Fredrick	21, Cal Poly	5, Cal Poly	5, Oral Roberts	5, three times	1, Oral Roberts	2, DePaul
Luka Garza	44, Michigan	2, three times	12, three times	2, twice	3, twice	2, Oral Roberts
Nicolas Hobbs						
Ryan Kriener	13, DePaul	1, San Diego State	8, DePaul	2, Syracuse	1, twice	2, Cal Poly
Connor McCaffery	15, San Diego State	2, San Diego State	7, Michigan	7, three timees	1, North Florida	3, Cal Poly
Patrick McCaffery	4, SIUE		4, SIUE	1, DePaul		1, DePaul
Jack Nunge	14, Oral Roberts	2, Oral Roberts	10, Oral Roberts	3, North Florida		1, North Florida
Cordell Pemsl	10, Cal Poly		7, North Florida	2, three times	1, twice	1, Texas Tech
Riley Till	2, twice		3, Syracuse	1, Syracuse	1, twice	2, SIUE
Joe Toussaint	13, twice	2, SIUE	8, Cal Poly	4, twice		2, five times
Joe Wieskamp	23, Minnesota	5, Minnesota	9, Syracuse	4, Syracuse	2, twice	3, twice

#### **Career Bests**

Player	Points	3-Pointers	Rebounds	Assists	Blocks	Steals
Austin Ash	9, Savannah St., '18	3, Savannah St., '18	1, four times	2, Savannah St., '18		1, four times
Michael Baer	3, twice	1, Savannah St., '18	3 2, Savannah St., '18			
Jordan Bohannon	30, UAB, '17	8, Maryland, '17	6, twice	13, TCU, '17	1, Nebraska '17	6, Pitt, '18
Bakari Evelyn	30, UNCW, '17	6, G. Wash, '18	9, SIU, '18	7, SIUE, '17	1, six times	4, three times
CJ Fredrick	21, Cal Poly, '19	5, Cal Poly, '19	5, Oral Roberts, '19	5, three times	1, Oral Roberts, '19	2, DePaul, '19
Luka Garza	44, Michigan, '19	3, twice	16, Wisconsin, '18	3, five times	5, NIU, '17	3, Drake, '17
Nicolas Hobbs	5, Savannah St., '18	1, Savannah St., '18	1, Savannah St., '18	2, Savannah St., '18		
Ryan Kriener	15, three times	2, Penn State, '19	10, Michigan, '19	5, Penn State, '19	3, twice	2, seven times
Connor McCaffery	19, UConn, '18	1, six times	7, Michigan, '19	8, twice	1, twice	3, Indiana, '19
Patrick McCaffery	4, SIUE, '19		4, SIUE, '19			
Jack Nunge	18, Ohio State, '18	3, Grambling St, '17	20, Oral Roberts, '19	4, twice	4, Southern, '17	4, Chicago St, '17
Cordell Pemsl	21, Stetson, '16		14, Virginia Tech, '17	6, Virginia Tech, '17	3, Rutgers, '17	4, South Dakota, '17
Riley Till	10, Savannah St., '18	3	3, twice	2, twice	1, five times	2, twice
Joe Toussaint	13, twice	2, SIUE, '19	8, Cal Poly, '19	4, twice		2, five times
Joe Wieskamp	24, twice	6, Illinois, '18	11, Pitt, '18	3, four times	2, three times	5, Michigan, '19

### The Last Time a Player . . .

#### Had 30 or more points

Iowa -- 30, Luka Garza at Michigan, 12/6/19 Opponent -- 31, Kipper Nichols, Illinois, 2/28/18

#### Made at least 90% of his FGA (10 att.)

Iowa -- .900 (9-10), Aaron White vs. Md.-Eastern Shore, 11/14/13 Opponent -- .900 (9-10), Mike Watkins, Penn State, 2/3/18

#### Made 100% of his FTA (10 att.)

Iowa -- 1.000 (10-10), Jordan Bohannon vs. Nebraska 1/6/19 Opponent -- 1.000 (12-12), Bonzie Colson, Notre Dame, 11/29/16

### Had 15 or more rebounds

Iowa -- 15, Tyler Cook vs. Wisconsin, 11/30/18 Opponent --17, Jordan Murphy, Minnesota 1/30/18

#### Had 10 or more assists

Iowa -- 10, Jordan Bohannon vs. Minnesota, 12/9/19 Opponent -- 11, Zavier Simpson, Michigan, 3/16/19

#### Had 5 or more blocks

Iowa -- 5, Nicholas Baer vs. Bryant, 12/29/18 Opponent -- 5, Daniel Oturu, Minnesota, 12/9/19

### Had 5 or more steals

Iowa -- 5, Joe Wieskamp vs. Michigan, 2/1/19 Opponent -- 5, Geo Baker, Rutgers, 2/16/19

#### The Last Time a Team . . .

#### Scored 100 or more points

Iowa -- 110 vs. Savannah State, 12/22/18 Opponent -- 103 by Michigan, 12/6/19

#### Scored 40 or fewer points

Iowa -- 40 at Wisconsin, 3/3/10 Opponent -- 39 by UNC Wilmington, 11/8/13

#### Won an overtime game

Iowa -- 76-70 (OT) at Indiana, 2/22/19 Opponent -- 83-77 (OT) by Tennessee, 3/24/19

#### Made at least 60% of its FGA (20 att.)

Iowa -- .680 (34-50) vs. Illinois, 1/20/19 Opponent -- .614 (35-57) by DePaul, 11/11/19

#### Made at least 50% of its 3-pt. FGA (8 att.)

Iowa -- .500 (11-22) vs. Cincinnati, 3/22/19 Opponent -- .500 (11-20) by DePaul, 11/11/19

#### Made at least 90% of its FTA (10 att.)

Iowa -- .900 (18-20) vs. San Diego State, 11/29/19 Opponent -- .947 (18-19) by San Diego State, 11/29/19









# SEASON HIGHS & LOWS/SPECIALITY STATS

CATEGORY			IOWA		OPPONENTS	9
<u>Points</u>	High	91	Michigan	103	Michigan	-
	Low	68	Syracuse	52	Minnesota	
FG Made	High	35	Michigan	35	DePaul	<u>D</u>
	Low	23	Texas Tech/San Diego State	19	Syracuse	1
FG Att.	High	74	Michigan	65	Oral Roberts/Cal Poly	1
	Low	56	SIUE/DePaul/Texas Tech	52	San Diego State/Syracuse	1
FG%	High	.526	Cal Poly	.614	DePaul	1
	Low	.404	San Diego State	.328	Texas Tech	1
3FG Made	High	11	Texas Tech/Syracuse	12	North Florida	1
	Low	3	Michigan	3	Cal Poly	1
3FG Att.	High	34	Syracuse	29	North Florida	1
	Low	15	Michigan	18	SIUE	1
3FG%	High	.476	Minnesota	.550	DePaul	A
	Low	.200	Michigan	.136	Cal Poly	
<u>FTM</u>	High	27	SIUE	29	Michigan	
	Low	5	Syracuse	4	SIUE/Minnesota	
<u>FTA</u>	High	32	SIUE/DePaul	34	Michigan	
	Low	8	Syracuse	4	SIUE	
FT% (min. 10)	High	.900	San Diego State	.947	San Diego State	
	Low	.577	Oral Roberts	.600	DePaul	
Off. Reb.	High	20	North Florida	12	Michigan	
	Low	5	Texas Tech	5	DePaul	
Def. Reb.	High	31	Cal Poly	30	Texas Tech	
	Low	15	Michigan	21	San Diego State	
Total Reb.	High	48	North Florida	40	Texas Tech	
	Low	28	DePaul	29	San Diego State	
<u>Assists</u>	High	22	North Florida	21	Michigan	
	Low	12	DePaul	11	SIUE/Cal Poly	
<u>Steals</u>	High	10	DePaul/Syracuse	12	DePaul	
	Low	1	Michigan	2	Minnesota	
<u>Blocks</u>	High	7	North Florida	9	Minnesota	
	Low	0	San Diego State/Michigan	1	Oral Roberts	
<u>Turnovers</u>	High	19	DePaul	21	DePaul	
	Low	6	North Florida	9	Michigan	
<u>Fouls</u>	High	22	Michigan	25	SIUE/DePaul	
	Low	8	SIUE	13	Syracuse	

	<u>F</u>	ts. Off	Pts. in	2nd	Bench
		TO's	Paint	Chance	Point
<u>Date</u>	Opponent				
11/8	SIUE	11	36	13	38
11/11	DePaul	21	32	10	35
11/15	Oral Roberts	18	42	13	16
11/21	North Florida	16	40	24	24
11/24	Cal Poly	17	34	13	27
11/28	vs. #12 Texas Tech	8	18	8	4
11/29	vs. San Diego State	17	22	10	25
12/3	at Syracuse	14	24	15	8
12/6	at #4/5 Michigan	10	56	27	14
12/9	Minnesota	16	32	10	10
AVG.		14.8	33.6	14.3	19.1

### **IOWA AND OPPONENT INDIVIDUAL HIGH PERFORMANCES**

CATEGORY		IOWA		OPPONENTS
<u>Points</u>	44	Luka Garza at Michigan	28	Malachi Flynn (San Diego State)
Field Goals Made	17 (17-32)	Luka Garza at Michigan	10 (10-12)	Daniel Oturu (Minnesota)
Field Goals Attempted	32 (17-32)	Luka Garza at Michigan	19 (9-16)	Max Abmas (Oral Roberts)
Field Goal Percentage (min. 5 made)	1.000 (5-5)	Ryan Kriener vs. DePaul	.900 (9-10)	Tuukka Jaakkola (Cal Poly)
3-Point Field Goals Made	5	Fredrick (twice)/Wieskamp (once)	6 (6-9)	Ivan Gandia-Rosa (North Florida)
3-Point Field Goals Attempted	14 (5-14)	Jordan Bohannon at Syracuse	10	Two players
3-Point Field Goals Pct. (min. 5 made)	1.000 (5-5)	CJ Fredrick vs. Cal Poly	.667 (6-9)	Ivan Gandia-Rosa (North Florida)
Free Throws Made	10 (10-13)	Luka Garza at Michigan	9	Flynn (San Diego State) / Wagner (Michigan)
Free Throws Attempted	13 (10-13)	Luka Garza at Michigan	10 (9-10)	Franz Wagner (Michigan)
Free Throw Pct. (min. 7 made)	1.000 (9-9)	Joe Toussaint vs. San Diego State	1.000 (9-9)	Malachi Flynn (San Diego State)
Offensive Rebounds	6	Garza vs. Oral Roberts/Michigan	5	Kevin Obanor (Oral Roberts)
Defensive Rebounds	11	Luka Garza vs. Texas Tech	11	Paul Reed (DePaul) / Daniel Oturu (Minnesota)
<u>Total Rebounds</u>	12	Luka Garza vs. SIUE/North Florida/Texas Te	ch 12	Paul Reed (DePaul) / Daniel Oturu (Minnesota)
<u>Assists</u>	10	Jordan Bohannon vs. Minnesota	7	Three players
<u>Steals</u>	3	Three times	4	Paul Reed (DePaul)
<u>Blocks</u>	3	Luka Garza vs. North Florida/Cal Poly	5	Two players
Turnovers	6	Joe Wieskamp vs. Texas Tech	8	Daniel Oturu (Minnesota)





# 2019-20 IOWA RECORD WHEN...

When playing at home: When playing on the road: When playing on a neutral court:	1-1 Wher	n leading at the h n trailing at the h n tied at the half	alf: 0-2	When wearing When wearing When wearing When wearing	Black: Gold:	5-0 2-1 0-1 0-1
When Iowa scores 100 points or more When Iowa scores 90-99 points: When Iowa scores 80-89 points: When Iowa scores 70-79 points: When Iowa scores under 70 points:	:	0-0 0-1 4-0 2-2 1-0	Iowa field goal po Iowa 3-point per Iowa 3-point per Iowa free throw	ercentage at home: ercentage on road: centage at home: centage on road: percentage at home: percentage on road:	170-370 107-248 45-126 34-99 107-153 56-71	.459 .431 .357 .343 .699 .789
When opponent scores 100 points or When opponent scores 90-99 points: When opponent scores 80-89 points:	more:	0-1 0-1 0-1	On Sunday: On Monday:	1-0 1-1	30-71	.765
When opponent scores 70-79 points: When opponent scores 60-69 points: When opponent scores fewer than 60	points:	1-0 3-0 3-0	On Tuesday: On Wednesday: On Thursday: On Friday:	1-0 0-0 2-0 2-2		
When Iowa shoots at least 50% from the When Iowa shoots less than 50% from When opponent shoots at least 50% for When opponent shoots less than 50% from the whole when opponent shoots at least 50% from the whole when opponent shoots at least 50% from the whole when opponent shoots at least 50% from the whole when opponent shoots at least 50% from the whole when opponent shoots at least 50% from the whole when opponent shoots at least 50% from the whole when opponent shoots at least 50% from the whole when opponent shoots at least 50% from the whole when opponent shoots at least 50% from the whole when opponent shoots at least 50% from the whole when opponent shoots at least 50% from the whole when opponent shoots less than 50% from the whole when opponent shoots less than 50% from the whole when opponent shoots less than 50% from the whole when opponent shoots less than 50% from the whole when opponent shoots less than 50% from the whole when opponent shoots less than 50% from the whole when opponent shoots less than 50% from the whole when opponent shoots less than 50% from the whole when opponent shoots less than 50% from the whole when opponent shoots less than 50% from the whole when opponent shoots less than 50% from the whole when opponent shoots less than 50% from the whole when the whole whole whole whole whole whole who whole	n the field: rom the field:	1-0 6-3 0-3 7-0	On Saturday: On BTN: On CBS:	0-0 4-0 0-0		
When Iowa has higher FG% than oppo When opponent has higher FG%: When FG% is equal:		7-0 0-3 0-0	On ESPN: On ESPN2: On ESPNU: On BTN Plus: On FS1 On CBS SN:	0-0 1-0 0-0 0-0 1-3 0-0		
When Iowa outrebounds opponent: When opponent has more rebounds: When rebounds are equal:		5-0 1-2 1-1	On NBC SN: truTV:	0-0 0-0		
When lowa shoots at least 80% from the When lowa shoots less than 80% from When opponent shoots at least 80% for When opponent shoots less than 80% When lowa shoots more free throws the When opponent shoots more free throws attempts are equal When lowa has higher FT% than opponent has higher FT%: When FT% is equal:	n the line: rom the line: from the line: chan opponent: ows:	1-1 6-2 4-2 3-1 5-1 2-2 0-0 2-1 5-2 0-0	Fewest Points, Fi Most Points Allor Fewest Points, Sec Fewest Points, Sec Most Points Allor Fewest Points Allor Fewest Points All Largest Halftime	t Half: 55 vs. Oral Roberst Half: 30 vs. DePaulwed, First Half: 53 vs. owed, First Half: 25 vs. Oond Half: 53 at Michigecond Half: 32 vs. Oralwed, Second Half: 23 vs. Oral Advantage: 15 vs. Oral Deficit: 23 vs. DePaul	/Syracuse DePaul Cal Poly can I Roberts/SDSU at Michigan 3 vs. Minnesot Roberts	
When Iowa shoots at least 50% from 3 When Iowa shoots less than 50% from When opponent shoots at least 50% f When opponent shoots less than 50% When Iowa has a higher 3-point FG% When opponent has a higher 3-point When 3-point FG% is equal:	n 3-point range: rom 3-point range from 3-point rang than opponent:		0-0 7-3 0-1 7-2 5-0 2-3 0-0			
When Iowa has more assists than opp When opponent has more assists: When assists are equal:	onent:		7-1 0-2 0-0			
When Iowa has fewer turnovers than When opponent has fewer turnovers: When turnovers are equal: When Iowa has more steals than oppowhen opponent has more steals: When steals are equal:			6-3 1-0 0-0 4-1 2-2 1-0			









# UNDER McCAFFERY... IOWA RECORD WHEN...

When playing at home: 123 When playing on the road: 34 When playing on a neutral court: 24	63 Wher	n leading at th n trailing at th n tied at the h	ne half:	150-36 25-95 5-3	When wearing When wearing When wearing When wearing	Black: Gold:	115-41 45-81 18-10 3-2
When lowa scores 100 points or more: When lowa scores 90-99 points: When lowa scores 80-89 points: When lowa scores 70-79 points: When lowa scores under 70 points:		9-0 31-7 53-14 61-38 27-76	lowa Iowa Iowa Iowa	field goal per 3-point perce 3-point perce free throw pe	centage at home: centage on road: entage at home: entage on road: ercentage at home: ercentage on road:	4452-9644 3758-8700 1127-3116 959-2802 2896-4045 2108-2841	.432 .362 .342 .716
When opponent scores 100 points or mo	ore:	0-5	iowa	nee thow pe	creentage on road.	2100-2041	./42
When opponent scores 90-99 points:		3-23	On S	unday:	33-23		
When opponent scores 80-89 points:		9-36		londay:	11-6		
When opponent scores 70-79 points:		46-44		uesday:	26-20		
When opponent scores 60-69 points:		61-25		Vednesday:	19-20		
When opponent scores fewer than 60 po	oints:	62-2		hursday:	27-29		
				riday:	24-13		
When Iowa shoots at least 50% from the		60-14	On S	aturday:	39-23		
When Iowa shoots less than 50% from th		121-121	O = D	TNI	76.67		
When opponent shoots at least 50% from		5-58 34-77	On B On C		76-67 2-3		
When opponent shoots less than 50% from When Iowa has higher FG% than oppone		33-21	On E		2-5 11-17		
When opponent has higher FG%:	:110.	23-111		SPN2:	16-16		
When FG% is equal:		2-2		SPNU:	16-9		
vinen i 6/6 is equal.			On F		7-7		
				lediacom:	12-0		
When Iowa outrebounds opponent:		132-52	On C	BS SN:	1-3		
When opponent has more rebounds:		43-74	ON N	IBC SN:	2-1		
When rebounds are equal:		6-9	truT\	<b>/</b> :	1-0		
When lowa shoots at least 80% from the When lowa shoots less than 80% from the When opponent shoots at least 80% from When opponent shoots less than 80% from When lowa shoots more free throws that When opponent shoots more free throw When free throws attempts are equal: When lowa has higher FT% than opponent When opponent has higher FT%: When FT% is equal:	ne line: m the line: om the line: n opponent: vs:	44-27 137-106 33-31 149-103 149-61 25-70 7-4 119-59 59-73 3-3	Fewe Most Fewe Most Fewe Most Fewe Large	est Points, First Points Allower est Points Allow Points, Secont est Points, Sec Points Allower est Points Allower est Halftime A	Half: 68 vs. Alabama S t Half: 14 vs. Indiana d, First Half: 55, twice wed, First Half: 12 vs. nd Half: 63 at Minne ond Half: 15 vs. Nor ed, Second Half: 61 awed, Second Half: 10 dvantage: 37 vs. Ark eficit: 31 vs. Purdue	a, '13 t, last at Minno UNC Wilmin sota, '18 thern Iowa, ' at Oregon, '1 6 vs. UNI, '10 ansas-Pine Bl	gton, '13 14 2
When Iowa shoots at least 50% from 3-p	oint range:		26-9				
When Iowa shoots less than 50% from 3			154-127				
When opponent shoots at least 50% from			3-24				
When opponent shoots less than 50% from		ge:	179-111				
When Iowa has a higher 3-point FG% tha			130-41				
When opponent has a higher 3-point FG	%:		46-96				
When 3-point FG% is equal:			0-1				
When Iowa has more assists than oppon	ent:		135-33				
When opponent has more assists:			40-90				
When assists are equal:			6-11				
When Iowa has fewer turnovers than op	ponent:		117-48				
When opponent has fewer turnovers:			54-76				
When turnovers are equal:			11-11				
When Iowa has more steals than oppone	ent:		109-43				
When opponent has more steals:			55-78				
When steals are equal:			17-13				









## IOWA SUPERLATIVES UNDER McCAFFERY

### **TEAM**

#### **Most Points Scored**

- 116 -- Savannah State (11/13/16)
- 2. 111 -- SIU Edwardsville (11/26/10)
- 110 -- Savannah State (12/22/18)
- 109 -- Md. Eastern Shore (11/14/13)
- 105 -- Alabama State (11/21/18)
- 105 Central Arkansas (12/19/11)

#### **Fewest Points Allowed**

- 36 -- Howard (11/15/12)
- 39 -- UNC Wilmington (11/8/13)
- 39 -- Northern Iowa (12/7/10)
- 40 -- Louisiana Monroe (11/16/10)
- 5. 41 -- Abilene Christian (11/17/13)

#### Field Goals Made

- 42 -- Savannah State (11/13/16)
- 42 -- Central Arkansas (12/19/11) 40 -- Coppin State (11/15/15)
- 39 -- Savannah State (12/22/18)
- 38 -- Abilene Christian (11/17/13)

#### **Field Goals Attempted**

- 1. 87 -- Savannah State (11/13/16) 2. 79 -- Oregon (3/18/12)
- 77 -- Nebraska (1/5/17)
- 76 -- Central Arkansas (12/19/11)
- 76 -- South Dakota (12/4/12)

# Field Goal Percentage (20 Made) 1. .680 -- Illinois (1/20/19) 2. .643 -- Maryland (2/8/15) 3. .630 -- Indiana (1/29/12)

- .627 -- Michigan (2/5/15)
- .623 -- Abilene Christian (11/17/13)
- .617 -- Arkansas-Pine Bluff (12/22/13)

### 3-Point Field Goals Made

- 19 -- Savannah State (12/22/18)\*
   18 -- Savannah State (11/13/16)
   16 -- Maryland (2/25/17)

- 16 -- TCU (3/19/17)
- 5. 15 -- Illinois (1/20/19) 6. 14 -- Omaha (12/3/16) 5. 13 -- Southern (12/10/17)
- 13 -- Northern Illinois (11/17/11)

### 3-Point Field Goals Attempted

- 1. 43 -- Savannah State (11/13/16) \*
- 3. 36 -- Iowa State (12/22/18) 3. 36 -- Iowa State (12/7/17) 4. 35 -- Notre Dame (11/29/16) 5. 34 -- Syracuse (12/3/19)

- - 34 -- Omaha (12/3/16)

### 3-Point FG Percentage (10 Made)

- 1. .714 (15-21) Illinois (1/20/19)
- .619 (13-21) Northern Illinois (11/17/11) .615 (16-26) Maryland (2/25/17) .611 (11-18) Rutgers (1/31/17)

- .588 (10-17) Arkansas-Pine Bluff (12/22/13) .588 (10-17) Michigan (2/1/14)

#### **Free Throws Made**

- 39 -- Indiana (2/21/17) 38 -- Omaha (11/10/13)
- 34 -- Green Bay (11/11/18) 34 -- Illinois (2/28/18)
- 33 -- Illinois (1/11/18)
- 6. 32 -- Md. Eastern Shore (11/14/13)

### Free Throws Attempted

- 1. 49 -- Omaha (11/10/13)
- 47 -- Indiana (2/21/17)
- 3. 45 -- Green Bay (11/11/18) 43 -- UM Eastern Shore (11/14/13)
- 43 -- Michigan State (1/28/14)
- 41 -- Illinois (2/28/18) 40 -- Illinois (1/11/18)
- 40 -- Penn State (2/15/14)

#### Free Throw Percentage (10 Made)

- 1. 1.000 (15-15) Virginia (3/27/13)
- 2. 1.000 (13-13) Purdue (12/28/16) 3. .929 (26-28) North Florida (12/22/14) 4. .926 (25-27) Penn State (2/28/15)
- 5. .923 (12-13) Iowa State (12/12/14)
- .917 (11-12) Michigan St (3/15/13)

#### Most Rebounds

- 1. 57 -- Md. Eastern Shore (11/14/13)
- 2. 56 -- UNC Wilmington (11/8/13)
  - 56 Brown (12/3/11)
- 56 -- SC State (12/19/12) 54 -- Fairleigh Dickinson (12/9/13)
  - 54 -- Coppin State (12/22/12)

#### Most Assists

- 1. 34 -- Northern Illinois (12/29/17)
- 33 -- Savannah State (11/13/16)
- 3. 32 -- Central Arkansas (12/19/11)
- 4. 31 -- Coppin State (11/15/15)
- 30 -- Savannah State (12/22/18)
- 29 -- Illinois (1/20/19) 26 -- Northern Illinois (11/17/11)
- 26 -- TCU (3/19/17)
- 25 -- Southern Utah (12/19/17)

### Most Steals

- 1. 19 SIU Edwardsville (11/26/10)
- 2. 16 -- UMBC (12/6/14)
- 3. 15 -- Rutgers (1/31/17
- 4. 14 -- Maryland (1/19/17)
  - 14 -- Marquette (11/19/15)
  - 14 -- Penn (11/22/13)
  - 14 Idaho St (12/4/10)
- 14 Chicago St (11/11/11)
- 13 -- Rutgers (2/19/15)
  - 13 IPFW (11/26/11)
- 13 -- UT-Pan American (11/9/12)

### Most Blocked Shots

- 1. 14 -- Drake (12/19/15) \*
- 2. 13 -- Illinois (3/5/13)
- 3. 12 -- UNC Wilmington (11/8/13)
  - 12 -- Northern Illinois (11/26/14)
- 11 -- Michigan State (12/29/15)
- 10 -- Penn State (2/15/14) 10 -- UT-Pan Amèrican (11/9/12)

### **Fewest Turnovers**

- 1. 3 -- Temple (3/18/16)
  - 3 -- Drake (12/19/15)
- 4 -- Michigan (1/17/16)
- 4 -- Northwestern (2/15/15)
- 5 -- Stetson (12/5/16) 5 -- Davidson (3/20/15)
  - 5 -- Abilene Christian (11/17/13)
  - 5 -- Drake (12/7/13)
  - 5 -- UTEP (11/29/13)
  - 5 -- Purdue (3/2/14) 5 - Boise St (12/22/11)
- \* -- denotes school record

### INDIVIDUAL

#### Most Points:

- 1. 44 -- Luka Garza at Michigan (12/6/19)
- 2. 42 -- Peter Jok vs. Memphis (11/26/16)
- 35 -- Peter Jok vs. Indiana (2/21/17)
- 34 -- Peter Jok vs. Nebraska (1/5/17)
- 33 -- Peter Jok vs. Omaha (12/3/16) 33 -- Matt Gatens vs. Wisconsin (2/23/12)
- 7. 32 -- Isaiah Moss at Minnesota (2/21/18) 32 -- Jarrod Uthoff vs. Iowa State (12/10/15)

- 1. 17 -- Luka Garza at Michigan (12/6/19)
   2. 12 -- Luka Garza vs. North Florida (11/21/19)
   12 -- Luka Garza vs. Oral Roberts (11/15/19)
   12 -- Isaiah Moss at Minnesota (2/21/18)
   12 -- Jarrod Uthoff vs. Iowa State (12/10/15)
   12 -- Matt Gatens vs Wisconsin (2/23/12)
   13 -- Poter Lakus Nebraska (1/2/17)

  - 12 -- Peter Jok vs. Nebraska (1/5/17)

- Field Goals Attempted

  1. 32 -- Luka Garza at Michigan (12/6/19)

  2. 24 -- Devyn Marble vs. Wisconsin (1/5/14)
  24 -- Peter Jok vs. Nebraska (1/5/17)

- 23 -- Devyn Marble vs. Xavier (11/28/13)
   23 -- Devyn Marble vs. Villanova (11/30/13)
   22 -- Tyler Cook vs. Michigan State (2/6/18)

#### 3-Point FG Made

- 8 -- Peter Jok vs. Memphis (11/26/16)
- 8 -- Peter Jok Vs. Memphis (11/26/16)
  8 -- Jordan Bohannon vs. Maryland (2/25/17)
  7 -- Jordan Bohannon vs. N'western (2/25/18)
  7 -- Jordan Bohannon vs Notre Dame (11/29/16)
  7 -- Jordan Bohannon vs TCU (3/19/17)
  7 -- Devyn Marble vs Oregon (3/18/12)
  7 -- Matt Gatens vs Wisconsin (2/23/12)

#### 7 – Matt Gatens vs Indiana (2/19/12)

- 3-Point Field Goals Attempted
- 15 Jordan Bohannon at Notre Dame (12/3/16) 14 Jordan Bohannon at Syracuse (12/3/19) 14 Jordan Bohannon vs. Savannah St. (12/22/18)
- 14 -- Jordan Bohannon vs. N'western (2/25/18)
- 12 -- Jordan Bohannon at Illinois (1/11/18) 12 -- Jordan Bohannon vs. Omaha (12/3/16)

- Free Throws Made

- 22 -- Peter Jok vs. Indiana (2/21/17) \*
  14 -- Roy Devyn Marble vs. UNI (12/15/12)
  14 -- Aaron White vs. Texas (11/20/14)
  13 -- Tyler Cook vs. UAB (11/22/17)
  13 -- Aaron White vs. Wisconsin (1/19/13)

- Most Rebounds:

- ost Rebounds:

  18 Adam Woodbury vs. Wisconsin (2/24/16)

  17 Aaron White vs. Iowa State (12/13/13)

  16 Luka Garza vs. Wisconsin (1/23/18)

  16 Gabriel Olaseni at Purude (1/24/15)

  15 Luka Garza at Michigan State (12/3/18)

  15 Tyler Cook vs. Wisconsin (11/30/18)

  15 Jarrod Uthoff vs. Minnesota (2/14/16)
- 15 -- Adam Woodbury vs. Indiana (2/11/16) 15 -- Adam Woodbury vs. Penn State (2/3/16) 15 -- Aaron White vs. Omaha (11/10/13)

- **Most Assists** 

  - ost Assists

    13 -- Jordan Bohannon vs. TCU (3/19/17)
    12 -- Mike Gesell vs. Minnesota (2/14/16)
    12 -- Mike Gesell vs. Coppin State (11/15/15)
    11 -- Jordan Bohannon vs. Wisconsin (1/23/18)
    11 -- Jordan Bohannon vs. South Dakota (3/15/17)
    11 -- Mike Gesell vs. Michigan (3/5/16)
    11 -- Devyn Marble vs. Wisconsin (2/22/14)
    11 -- Bryce Cartwright vs. Dayton (3/13/12)
    10 -- Jordan Bohannon vs. Minnesota (12/9/19)
  - 10 -- Jordan Bohannon vs. Minnesota (12/9/19) 10 -- Jordan Bohannon vs. Minnesota (1/30/18)

  - 10 -- Jordan Bohannon vs. Ohio State (1/4/18) 10 -- Jordan Bohannon vs. Indiana (3/9/17) 10 -- Mike Gesell vs. Nebraska (1/5/16) 10 -- Mike Gesell vs. Tenn. Tech (12/22/15)

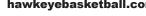
- Most Steals
  1. 7 -- Eric May vs. SIUE (11/26/10)
  2. 6 -- Jordan Bohannon vs. Pitt (11/27/18)
  6 -- Roy Devyn Marble vs. Penn (11/22/13)
  6 -- Eric May at Wake Forest (11/30/10)
  4. 5 -- Nicholas Baer vs. Drake (12/16/17)
  5 -- Isaiah Moss vs. Indiana (3/9/17)
  5 -- Jarryd Cole at Mich St (3/2/11)
  5 -- Matt Gatens vs. Idaho St (12/4/10)
  5 -- Aaron White vs. North Florida (12/22/14)
  5 -- Mike Gesell at Penn State (2/28/15)

- 7 -- Melsahn Basabe vs. Iowa St (12/10/10)
   7 -- Gabriel Olaseni vs. Illinois (3/5/13)
   6 -- Nicholas Baer at Nebraska (1/5/17)
   6 -- Jarrod Uthoff vs. Minnesota (2/14/16)
   6 -- Jarrod Uthoff vs. Michigan State (12/29/15)
   6 -- Nicholas Baer vs. Drake (12/19/15)
   6 -- Melsahn Basaba vs. Ohio St (1/4/11)

  - 6 -- Melsahn Basabe vs. Ohio St (1/4/11)









### **Game 1 - Iowa 87, SIUE 60**

SIUE	- 60		Re	cord: 1-	1													
				FG	3P	FT	Re	bou	ınds	Fo	ıls	ΤD	۸0	то	ст	Blo	cks	+/-
NO.	Name		Min	M-A	M-A	M-A	OR	DR	TOT	PF	FD	11	Α3	10	31	BS	BA	T/-
30	Anselm Uzuegbunem	F	23:11	3-4	0-0	0-0	1	6	7	1	1	6	0	0	0	0	0	-14
32	Brandon Jackson	F	13:07	1-1	1-1	2-2	0	1	1	4	2	5	0	1	1	0	0	-10
11	Tyresse Williford	G	23:06	1-3	0-1	2-2	0	0	0	1	2	4	2	3	1	0	0	-11
14	Zeke Moore	G	22:26	4-8	0-2	0-0	1	2	3	2	0	8	2	3	0	0	2	-17
24	Cam Williams	G	21:48	5-11	0-2	0-0	1	4	5	3	0	10	3	4	1	0	0	-14
00	Treavon Martin		04:13	0-2	0-0	0-0	0	1	1	4	0	0	1	0	0	1	0	-2
1	Kenyon Duling		18:48	4-8	2-5	0-0	0	1	1	1	1	10	0	1	0	1	1	-21
52	ziah James		16:54	1-7	1-5	0-0	0	0	0	1	0	3	0	2	1	0	1	-16
5	Mike Adewunmi		16:29	3-7	0-1	0-0	0	2	2	3	1	6	0	0	1	1	0	-6
55	Lamar Wright		17:59	2-5	0-0	0-0	3	3	6	2	0	4	0	0	0	0	0	-15
42	Shamar Wright		19:46	2-6	0-1	0-0	0	2	2	3	1	4	3	2	1	0	0	-13
22	Justin Benton		02:13	0-0	0-0	0-0	0	0	0	0	0	0	0	0	0	0	0	4
Tean	n						2	1	3			0		2				
Tota	ls			26-62	4-18	4-4	8	23	31	25	8	60	11	18	6	3	4	-27

Shooti	ng By P	eriod
1st FG%	11-30	36.7%
3PT%	2-10	20.0%
FT%	2-2	100%
2 <sup>nd</sup> FG%	15-32	46.9%
3PT%	2-8	25.0%
FT%	2-2	100%
GM FG%	26-62	41.9%
3PT%	4-18	22.2%
FT%	4-4	100.0%

													Т	echr	nical	Fou	s: N	ONE	
wa ·	- 87		Re	cord: 1	-0														
				FG	3P	FT			nds			тр	ΔS	то	ST		cks	+/-	Shooti
10.	Name		Min	M-A	M-A	M-A	OR	DR	TOT	PF	FD	٠	~		٥.	BS	BA	.,-	1st FG%
2	Jack Nunge	F	15:03	0-3	0-2	2-2	1	0	1	2	2	2	2	2	0	0	1	12	3PT%
55	Luka Garza	С	26:07	7-13	0-1	6-10	3	9	12	0	9	20	0	2	0	2	1	18	FT%
5	CJ Fredrick	G	19:02	2-3	0-1	0-0	0	1	1	1	0	4	4	1	1	0	0	17	2 <sup>nd</sup> FG%
10	Joe Wieskamp	G	27:47	5-10	3-7	3-3	1	3	4	1	3	16	2	1	2	1	1	16	3PT%
30	Connor McCaffery	G	23:25	2-4	1-2	2-2	0	1	1	1	3	7	3	1	1	0	0	15	FT%
3	Jordan Bohannon		19:14	2-5	1-4	4-4	0	2	2	0	2	9	4	0	0	0	0	15	GM FG%
15	Ryan Kriener		14:33	2-4	0-0	5-5	0	5	5	1	3	9	0	2	1	0	0	15	3PT%
4	Bakari Evelyn		15:32	1-2	1-2	2-2	0	0	0	1	1	5	1	1	0	0	0	13	FT%
22	Patrick McCaffery		16:17	2-7	0-3	0-0	2	2	4	0	0	4	0	0	0	0	0	10	Dead
1	Joe Toussiant		14:49	3-5	2-3	1-2	0	0	0	0	1	9	1	1	2	0	0	10	
20	Riley Till		04:55	0-0	0-0	2-2	0	1	1	1	1	2	0	0	2	1	0	-1	
13	Austin Ash		02:13	0-0	0-0	0-0	0	0	0	0	0	0	0	1	0	0	0	-4	
24	Nicolas Hobbs		01:03	0-0	0-0	0-0	0	0	0	0	0	0	0	0	0	0	0	-1	
ean	1		-	-		-	4	3	7			0		0		•			
ota	s			26-56	8-25	27-32	11	27	38	8	25	87	17	12	9	4	3	27	

	ng By Pe	riod
1st FG%	11-25	44.0%
3PT%	4-12	33,3%
FT%	12-14	85.7%
2 <sup>nd</sup> FG%	15-31	48.4%
3PT%	4-13	30.8%
FT%	15-18	83,3%
GM FG%	26-56	46.4%
3PT%	8-25	32,0%
FT%	27-32	84,4%
Dead	Ball Rebo	unds: 1.

### Game 2 - DePaul 93, Iowa 78

DePa	ul - 93		R	ecord: 4	1-0													
				FG	3P	FT	Re	bοι	ınds	Fo	uls	ΤP	ΔS	то	ST		cks	+/-
NO.	Name		Min	M-A	M-A	M-A	OR	DR	TOT	PF	FD				٠.	BS	BA	.,
1	Romeo Weems	F	35:30	4-7	1-2	0-0	1	5	6	3	0	9	5	2	1	3	0	14
2	Jaylen Butz	F	20:17	3-4	0-0	2-4	0	3	3	5	2	8	1	2	1	1	1	16
4	Paul Reed	F	35:02	10-14	3-4	2-2	1	11	12	2	1	25	1	3	4	2	0	16
5	Jalen Coleman-Lands	G	33:55	5-11	4-8	3-5	1	1	2	2	5	17	5	1	2	0	0	18
11	Charlie Moore	G	16:44	3-6	1-3	1-2	0	1	1	4	1	8	3	3	0	0	0	2
3	Devin Gage		29:00	6-6	1-1	0-1	0	2	2	2	3	13	4	4	3	1	0	6
13	Darious Ha		17:43	1-3	0-0	4-6	2	1	3	3	3	6	1	3	0	0	1	-7
0	Markese Jacobs		10:06	2-4	1-2	0-0	0	0	0	2	0	5	0	1	1	1	0	8
14	Nick Ongenda		01:43	1-2	0-0	0-0	0	1	1	2	0	2	0	0	0	0	0	2
Tear	n			•	•		0	4	4			0		2				
Tota	ls			35-57	11-20	12-20	5	29	34	25	15	93	20	21	12	8	2	15
													Τe	echn	ical	Fou	s: N	ONE

Shooti	ng By Pe	riod
1st FG%	22-35	62.9%
3PT%	8-14	57.1%
FT%	1-3	33,3%
2 <sup>nd</sup> FG%	13-22	59.1%
3PT%	3-6	50.0%
FT%	11-17	64.7%
GM FG%	35-57	61.4%
3PT%	11-20	55.0%
FT%	12-20	60.0%

owa	- 78		Re	ecord: 1	-1													
				FG	3P	FT	Re	bοι	ınds	Fo	uls	ΤP	40	то	СТ	Blo	cks	+/-
NO.	Name		Min	M-A	M-A	M-A	OR	DR	TOT	PF	FD	IP	AS	10	31	BS	BA	+/-
2	Jack Nunge	F	10:02	0-2	0-0	9	0	0	0	1	0	0	0	1	0	0	1	-9
55	Luka Garza	С	25:08	5-12	2-3	2-2	4	4	8	0	2	14	1	3	0	1	1	-8
5	CJ Fredrick	G	25:07	5-7	2-3	4-6	0	0	0	3	4	16	1	2	2	0	0	-13
10	Joe Wieskamp	G	26:40	1-7	0-3	2-2	0	5	5	1	2	4	1	3	2	0	2	-14
30	Connor McCaffery	G	23:40	1-3	1-2	6-6	0	0	0	3	3	9	3	2	0	0	0	-16
15	Ryan Kriener		17:19	5-5	0-0	3-5	3	5	8	1	6	13	0	4	0	0	0	-9
3	Jordan Bohannon		16:06	1-6	1-3	0-0	0	0	0	1	0	3	0	2	1	0	0	-10
1	Joe Toussaint		13:08	4-7	0-1	5-7	0	1	1	2	4	13	2	1	2	0	0	-1
4	Bakari Evelyn		15:35	0-2	0-2	0-0	0	1	1	1	1	0	3	0	2	0	1	-2
35	Corde Pems		13:04	0-1	0-0	2-4	0	2	2	1	2	2	0	0	0	1	1	2
22	Patrick McCaffery		10:27	1-3	0-1	0-0	0	1	1	2	1	2	1	0	1	0	2	-3
20	Riley Til		03:44	1-1	0-0	0-0	0	0	0	0	0	2	0	1	0	0	0	8
Tean	n						1	1	2			0		0				
Tota	ls			24-56	6-18	24-32	8	20	28	16	25	78	12	19	10	2	8	-15
										Т	ect	nnica	al Fo	uls:	Tou	ssain	nt 2 <sup>nd</sup>	9:1

Shooti	ng By Pe	riod
1st FG%	10-29	34.5%
3PT%	2-8	25.0%
FT%	8-10	80%
2 <sup>nd</sup> FG%	14-27	51.9%
3PT%	4-10	40.0%
FT%	16-22	72.7%
GM FG%	24-56	42,9%
3PT%	6-18	33.3%
FT%	24-32	75.0%

	DEPAUL	IOWA	Points from
Biggest lead	25 (1 <sup>st</sup> 0:57)	0 (1 <sup>st</sup> 20:00)	Turnovers
Best Scoring Run	13 (1 <sup>st</sup> 17:02)	7 (2 <sup>nd</sup> 2:00)	
Lead Changes	C	ĺ	Second Ch
Times Tied	C	)	Fast Break
Time with Lead	39:39	00:00	Bench

Points from	DEPAUL	IOWA	Period by	Peri	od Sc	oring
Turnovers	25	21		1st	2nd	TOT
Paint	42	32		1		
Second Chance	8	10	DEPAUL	53	40	93
Fast Breaks	19	18	IOWA	30	48	78
Rench	26	25	IOWA	30	48	18

### Game 3 - Iowa 87, Oral Roberts 74

 Points from
 SIUE IOWA

 Turnovers
 15
 11

 Paint
 30
 36

 Second Chance
 4
 13

 Fast Breaks
 10
 20

 Bench
 27
 38

Period by Period Scoring
1st 2nd TOT

**SIUE** 26 34 60

IOWA 38 49

Oral F	Roberts - 74		Re	cord: 1	-3													
				FG	3P	FT	Re	bοι	nds	Fo	uls	TP	40	то	СТ	Blo	cks	+/-
NO.	Name		Min	M-A	M-A	M-A	OR	DR	TOT	PF	FD	112	AS	10	31	BS	BA	T/-
00	Kevin Obanor	F	27:47	3-11	1-4	1-2	5	4	9	1	2	8	0	2	0	0	0	-24
23	Emmanuel Nzekwesi	F	21:42	6-12	1-1	1-1	1	7	8	2	1	14	0	0	0	1	1	3
2	Deondre Burns	G	33:03	2-8	0-1	4-4	0	5	5	3	5	8	4	4	0	0	2	-1
3	Max Abmas	G	25:58	9-16	4-10	3-3	0	0	0	1	2	25	0	1	1	0	0	-1
12	R.J. Fuqua	G	29:31	3-6	0-0	0-0	0	1	1	4	1	6	5	1	2	0	0	0
1	Elijah Lufile		17:12	1-2	0-0	0-0	1	2	3	5	1	2	0	2	0	0	0	-6
10	Sam Kearns		28:25	2-6	1-5	0-0	0	1	1	1	1	5	2	2	0	0	0	-1
21	Ty Lazenby		03:49	2-3	1-1	0-0	0	2	2	3	2	5	1	0	0	0	0	4
13	Aidan Saunders		02:20	0-0	0-0	0-0	0	1	1	1	0	0	0	0	0	0	0	-1
22	Francis Läcis		10:13	0-1	0-1	1-2	0	1	1	0	2	1	0	0	0	0	0	0
Tean	n						2	1	3			0		0				
Tota	s			28-65	8-23	10-12	9	25	34	21	17	74	12	12	3	1	3	-1
													Т	echr	nica	Fou	ls: N	101

SIUE IOWA

3 (1st 18:57) 31 (2nd 2:24) Best Scoring Run 5 (1<sup>st</sup> 18:57) 7 (1<sup>st</sup> 17:00)

 Lead Changes
 2

 Times Tied
 1

 Time with Lead
 00:33

+/-	Shootii	ng By Po	eriod
-/-	1st FG%	14-30	46.7%
24	3PT%	6-14	42.9%
3	FT%	6-7	85,7%
13	2 <sup>nd</sup> FG%	14-35	40.0%
11	3PT%	2-9	22.2%
0	FT%	4-5	80%
9	GM FG%	28-65	43.1%
14	3PT%	8-23	34.8%
4	FT%	10-12	83.3%
-1	Dead	Ball Rebo	ounds: 2, 0
- 1			

lowa	- 87		Re	cord: 2	×1									ecnr		. 54		
				FG	3P	FT	Re	bou	nds	Fo	uls	TP	40	то	CT.	Blo	cks	+/-
NO.	Name		Min	M-A	M-A	M-A	OR	DR	TOT	PF	FD	IP	AS	10	31	BS	BA	T/-
2	Jack Nunge	Ŧ	27:05	6-13	2-5	0-0	3	7	10	2	0	14	2	1	0	0	0	16
55	Luka Garza	С	29:46	12-19	2-4	4-8	6	4	10	1	4	30	1	2	2	1	0	18
5	CJ Fredrick	G	23:51	2-7	1-4	1-1	3	2	5	2	4	6	3	1	0	1	0	16
10	Joe Wieskamp	G	29:35	3-7	0-1	5-8	2	4	6	2	5	11	3	1	0	1	0	18
30	Connor McCaffery	G	27:38	3-6	0-2	4-5	0	3	3	3	3	10	7	1	2	0	0	18
3	Jordan Bohannon		22:18	4-8	3-7	0-0	0	1	1	3	0	11	2	0	1	0	0	<b>-</b> 5
15	Ryan Kriener		12:55	1-2	0-0	0-1	1	2	3	0	2	2	1	1	0	0	0	-3
1	Joe Toussaint		06:13	1-2	0-0	0-0	0	0	0	2	0	2	1	0	0	0	0	-3
4	Bakari Evelyn		10:25	0-1	0-1	0-0	0	1	1	1	0	0	0	1	0	0	0	-5
35	Cordel Pemsi		10:14	0-3	0-0	1-3	0	1	1	1	3	1	1	0	0	0	1	-5
Tean	n						2	2	4			0		0				
Tota	İs			32-68	8-24	15-26	17	27	44	17	21	87	21	8	5	3	1	13
													T	echr	nical	Fou	s: N	ONE

		ng By P	
1st F	G%	19-33	57.6%
3	PT%	6-12	50.0%
F	Т%	11-19	57.9%
2 <sup>nd</sup> F	G%	13-35	37.1%
3	PT%	2-12	16.7%
F	Т%	4-7	57.1%
GM F	G%	32-68	47.1%
3	PT%	8-24	33.3%
F	Т%	15-26	57.7%
	Dead	Rall Reb	ounds: 5.

Game 4.	Iowa 83	North F	lorida 68
Game 4 -	IUWA 03	, North F	Toriua oo

				FG	3P	FT	Re	bou	nds	Fo	uls		••	то		Blo	cks	+/-
NO.	Name		Min	M-A	M-A	M-A	OR	DR	TOT	PF	FD	TP	AS	10	51	BS	BA	+/-
2	Wajid Aminu	F	27:55	6-16	0-1	1-2	3	4	7	2	2	13	0	1	0	5	1	-9
5	Dorian James	F	26:02	2-5	0-0	0-0	2	2	4	2	0	4	0	0	1	0	1	-9
23	Carter Hendricksen	F	34:22	5-9	3-7	4-4	0	9	9	3	3	17	3	1	0	0	0	-10
3	J.T. Escobar	G	27:42	4-10	2-6	2-2	0	1	1	1	1	12	1	1	0	0	2	-14
10	van Gandia-Rosa	G	34:36	6-11	6-9	0-0	0	3	3	1	1	18	7	2	2	0	0	-12
12	Ryan Burkhardt		17:57	0-4	0-4	0-0	1	0	1	3	1	0	1	0	0	0	1	-4
21	Josh Endicott		11:22	0-3	0-0	1-2	0	1	1	2	1	1	0	2	0	0	1	-8
0	Emmanuel Adedoyin		13:43	1-2	1-1	0-0	1	1	2	3	0	3	2	3	1	0	1	-6
4	Ezekiel Balogun		06:21	0-1	0-1	0-0	1	3	4	1	1	0	1	0	0	0	0	-3
Tear	n			•	•		1	2	3			0		1				
Tota	ils			24-61	12-29	8-10	9	26	35	18	10	68	15	11	4	5	7	-15

											T	echr	nical	Fou	ls: N	ONE		
	Re	cord: 3	-1															
		FG	3P	FT	Re	bou	nds	Fo	uls	TP	46	то	СТ	Blo	cks	+/-	Shooting E	y Period
	Min	M-A	M-A	M-A	OR	DR	TOT	PF	FD	IP	AS	10	31	BS	BA	+/-	1st FG% 15-	38 39.5%
F	24:15	5-11	1-5	0-0	1	6	7	2	0	11	3	1	1	0	0	8	3PT% 2-	
С	27:55	12-18	2-2	3-6	5	7	12	2	5	29	0	0	0	3	2	10	FT% 7-	11 63.6%
G	18:54	2-6	1-2	0-0	0	0	0	1	0	5	3	1	0	0	1	12	2 <sup>nd</sup> FG% 17-	34 50.0%
G	25:56	6-12	1-3	1-2	5	3	8	0	1	14	2	0	0	2	1	18	3PT% 4-	
G	22:37	0-2	0-2	0-0	0	3	3	2	1	0	7	1	0	1	0	3	FT% 6-	9 66.7%
	13:20	2-3	0-0	3-4	3	0	3	1	3	7	0	0	1	1	0	5	GM FG% 32-	
	18:19	2-8	1-6	0-0	0	1	1	0	2	5	2	0	1	0	0	12	3PT% 6-2	
	18:50	3-5	0-0	4-4	2	1	3	1	3	10	4	1	0	0	0	6	FT% 13-	
	14:30	0-3	0-0	2-4	3	4	7	0	3	2	0	1	0	0	1	7	Dead Ball	Rebounds: 1, 0
	12:44	0-4	0-2	0-0	0	0	0	1	0	0	1	1	0	0	0	0		
	01:20	0-0	0-0	0-0	0	0	0	0	0	0	0	0	0	0	0	-3		
	01:20	0-0	0-0	0-0	0	0	0	0	0	0	0	0	0	0	0	-3		
	01.20	5.0	0.0	5-0	1	3	4	-		0	ř	0	۲					
					-	,	-	_	_		_		_	_		_		

Shooting By Period
1st F6% 12-29 41.4%
3PT% 6-12 50.0%
FT% 5-5 100%
2nd F6% 12-32 37.5%
3PT% 6-17 35.3%
FT% 3-5 60%
GM F6% 24-61 38.3%
3PT% 12-29 41.4%
FT% 8-10 80.0%
Dead Ball Rebounds 2.0

Team		20.70				1	3	4			0		0			
Totals			32-72	6-22	13-20	20	28	48	10	18	83	22	6	3	7 5	15
•												T	echr	ical I	ouls: 1	NONE
	UNF	IOW	ΙA	Poi	nts fro	n	-10	JNF	IOW	Δ	Dav	الده:	L. D.	ul a al	Scorin	
Biggest lead	6 (1 <sup>st</sup> 16:04)	24 (2 <sup>nd</sup>	7:00)		novers		۲	7	16	7	rei	iou i	1st			
Best Scoring Run	7 (1 <sup>st</sup> 16:04)	10 (2 <sup>nd</sup> 1	14:19)	Pair	nt		1:	22	40	1		_		1		-
Lead Changes		10		Sec	ond C	nanc	e	8	24	7	U	ΝF	35	33	68	
Times Tied		7		Fas	t Breal	s		5	14	I	101	AIA	39	44	83	7
Time with Lead	07:52	29:3	13	Ber	nch		Г	4	24	1	IOWA		39	44	83	1

NO. Name

NO. Name

2 Jack Nunge

55 Luka Garza

5 CJ Fredrick

10 Joe Wilsskamp

30 Connor McCaffery

15 Ryan Kriener

3 Jordan Bohannon

1 Joe Toussaint

35 Cordel Pemsl

4 Bakari Evelyn

13 Austin Ash

20 Rilley Till

Team

				ecnn	icai Fc	ouis: N
Points from	UNF	IOWA	Period	by Pe	riod S	coring
Turnovers	7	16		1st	2nd	TOT
Paint	22	40	UNF			
Second Chance	8	24	UNF	35	33	68
Fast Breaks	5	14	IOWA	39		83
Bench	4	24	IOWA	39	44	83
			_	_	_	

	ORU	IOWA
Biggest lead	3 (1 <sup>st</sup> 19:33)	21 (2 <sup>nd</sup> 15:43)
Best Scoring Run	7 (2 <sup>nd</sup> 1:34)	9 (1 <sup>st</sup> 12:40)
Lead Changes		1
Times Tied		1
Time with Lead	00:17	39:00

Points from	ORU	IOWA		Period I	эу Ре	riod S	coring
Turnovers	10	18			1st	2nd	TOT
Paint	36	42					
Second Chance	9	13		ORU	40	34	74
Fast Breaks	14	13		IOWA	55	32	87
Bench	13	16	ĺ	IOWA	55	32	87

### Game 5 - Iowa 85, Cal Poly 59

Cal P	oly - 59		Rec	ord: 1-5	,														
				FG	3P	FT	Re	bou	nds	Fo	uls	тп	40	то	ст	Blo	cks	+/-	ŀΓ
NO.	Name		Min	M-A	M-A	M-A	OR	DR	TOT	PF	FD	11-	AS	10	31	BS	BA	+/-	1
14	Tuukka Jaakkola	F	34:04	9-10	0-0	0-0	1	1	2	1	0	18	0	1	0	1	1	-21	Н
33	Kyle Colvin	F	18:41	0-6	0-3	0-0	2	1	3	4	0	0	1	0	1	0	2	-9	Н
2	Malek Harwell	G	26:39	3-8	2-5	2-2	2	3	5	2	3	10	0	3	0	1	2	-16	2
24	Junior Ballard	G	25:54	5-18	1-7	0-0	1	3	4	2	0	11	1	1	2	0	0	-12	Н
25	Jamal Smith	G	16:27	0-4	0-2	0-0	0	1	1	3	0	0	0	0	1	0	0	-10	Н
15	Alimamy Koroma		17:09	2-7	0-0	3-3	2	5	7	4	2	7	1	0	0	0	0	-9	l
00	Keith Smith		22:11	2-5	0-1	0-0	0	3	3	0	0	4	5	3	2	0	1	-21	Н
3	Colby Rogers		18:25	2-4	0-2	0-0	0	2	2	2	0	4	1	3	0	0	0	-20	Н
5	Mark Crowe		07:45	1-2	0-1	0-0	0	0	0	2	1	2	0	1	1	0	0	-5	-
1	Job Alexander		08:49	0-0	0-0	1-2	0	1	1	1	1	1	0	1	0	0	0	-10	
22	Colin McCarthy		02:38	0-1	0-1	2-2	0	1	1	0	2	2	1	0	0	0	0	3	
10	Jared Rice		01:18	0-0	0-0	0-0	0	0	0	0	0	0	1	0	0	0	0	0	
Tean	n						2	1	3			0		1					l
Tota	ls			24-65	3-22	8-9	10	22	32	21	9	59	11	14	7	2	6	-26	l

Shooti	ng By Pe	eriod
1 <sup>st</sup> FG%	11-34	32.4%
3PT%	0-10	0.0%
FT%	3-3	100%
2 <sup>nd</sup> FG%	13-31	41.9%
3PT%	3-12	25.0%
FT%	5-6	83.3%
GM FG%	24-65	36.9%
3PT%	3-22	13.6%
FT%	8-9	88.9%

lowa	- 85		Re	cord: 4-	1													
				FG	3P	FT	Re	bou	nds	Fo	uls	ΤP	40	то	СТ	Blo	cks	+/-
NO.	Name		Min	M-A	M-A	M-A	OR	DR	TOT	PF	FD	11-	AS	10	31	BS	BA	+/-
2	Jack Nunge	Ŧ	11:55	1-4	0-2	1-2	2	3	5	0	2	3	2	1	0	0	0	10
55	Luka Garza	С	26:53	8-13	1-2	1-2	1	8	9	0	2	18	1	1	0	3	0	20
5	CJ Fredrick	G	25:46	7-8	5-5	2-3	1	0	1	0	3	21	5	0	1	0	0	16
10	Joe Wieskamp	G	27:36	3-7	1-3	3-3	3	2	5	1	2	10	1	1	0	1	1	21
30	Connor McCaffery	G	29:30	2-4	0-1	2-2	1	1	2	0	1	6	7	2	3	0	0	24
1	Joe Toussaint		17:23	1-9	0-2	3-5	3	5	8	0	3	5	2	2	1	0	1	18
4	Bakari Evelyn		14:29	2-2	0-0	0-1	0	0	0	0	1	4	0	3	0	0	0	5
15	Ryan Kriener		14:59	3-3	0-0	1-2	1	3	4	2	1	7	1	0	2	1	0	6
35	Cordell Pemsl		15:52	3-5	0-0	4-5	0	3	3	3	4	10	2	0	0	0	0	19
20	Riley Till		07:43	0-0	0-0	1-4	0	2	2	1	2	1	0	0	0	1	0	0
0	Michael Baer		02:38	0-0	0-0	0-0	0	1	1	0	0	0	0	0	0	0	0	-3
13	Austin Ash		02:38	0-2	0-1	0-0	0	0	0	1	0	0	0	0	1	0	0	-3
24	Nicolas Hobbs		02:38	0-0	0-0	0-0	0	0	0	1	0	0	0	1	0	0	0	-3
Tear	n						0	3	3			0		0				
Tota	ls			30-57	7-16	18-29	12	31	43	9	21	85	21	11	8	6	2	26

CALPOL IOWA 0 (1st 20:00) 29 (2nd 3:41) Best Scoring Run 6(1<sup>st</sup> 12:48) 9(2<sup>nd</sup> 11:36)

Lead Changes

Shooti	ng By Pe	eriod
1st FG%	14-31	45.2%
3PT%	3-9	33.3%
FT%	4-6	66.7%
2 <sup>nd</sup> FG%	16-26	61.5%
3PT%	4-7	57.1%
FT%	14-23	60.9%
GM FG%	30-57	52.6%
3PT%	7-16	43.8%
FT%	18-29	62.1%

### Game 6 - Iowa 72, #12/12 Texas Tech 61

- 72		Re	cord: 5	-1													
			FG	3P	FT	Re	bou	nds	Fo	uls	TD	۸.	то	ет	Blo	cks	+/-
Name		Min	M-A	M-A	M-A	OR	DR	TOT	PF	FD	11	AS	10	31	BS	BA	+/-
Luka Garza	С	32:51	7-13	0-2	3-6	1	11	12	3	7	17	1	3	1	2	0	12
Jordan Bohannon	G	33:25	4-11	4-9	8-8	0	1	1	1	6	20	6	1	0	0	0	12
CJ Fredrick	G	28:38	3-5	2-3	2-2	0	3	3	2	2	10	2	3	1	0	0	19
Joe Wieskamp	G	35:26	6-12	4-7	0-0	0	6	6	3	0	16	2	6	3	0	0	18
Connor McCaffery	G	24:42	2-6	1-4	0-0	1	4	5	5	2	5	4	0	1	0	0	8
Cordell Pemsl		14:32	0-1	0-0	2-2	1	3	4	3	2	2	2	0	1	1	1	5
Joe Toussaint		15:39	1-4	0-0	0-0	0	2	2	2	2	2	2	1	1	0	0	-3
Bakari Evelyn		08:05	0-1	0-1	0-0	0	0	0	2	0	0	1	0	0	0	0	-10
Ryan Kriener		06:42	0-3	0-1	0-1	1	0	1	0	1	0	0	0	0	0	1	-6
n						1	1	2			0		0				
ls			23-56	11-27	15-19	5	31	36	21	22	72	20	14	8	3	2	11
	Name Luka Garza Jordan Bohannon CJ Fredrick Joe Wieskamp Connor McCaffery Cordell Pemsl Joe Toussaint Bakari Evelyn n	Name Luka Garza C Jordan Bohannon G CU Fredrick G Joe Wieskamp G Connor McCaffery G Cordell Pems Joe Toussaint Bakari Evelyn Ryan Kriener	Name         Min           Luka Garza         C 32:51           Jordan Bohannon         G 32:52           CJ Fredrick         G 28:32           CJ Fredrick         G 28:33           Joe Wieskamp         G 35:26           Connor McCaffery         G 44:22           Cordell Pemsl         14:32           Joe Toussaint         15:39           Bakari Evelyn         08:05           Ryan Kriener         06:42	Name         Min         Factor           Luka Garza         C 32-51         7-13           Jordan Bohannon         G 3325         4-11           CJ Fredrick         G 283         3-5           Joe Wieskamp         G 3525         6-12           Connor McCaffery         G 2442         2-6           Cordell Pemsl         14-32         0-1           Joe Toussaint         15-39         1-4           Bakari Evelyn         08:05         0-1           Ryan Kriener         06:42         0-3	Name	Name         Min         Ho         3P         FT           Luka Garza         C         22:51         7-13         0.2         36:54         11         49         8-8           Jordan Bohamno         G         32:55         4-11         4-9         8-8         2-2         2-2         4-7         0-9         3-8         2-2         2-2         4-7         0-0         2-2         2-2         4-7         0-0         0-0         2-2         2-2         4-7         0-0         0-0         2-2         2-2         1-3         1-0         0-2         2-2         2-2         1-3         1-1         0-0         2-2         2-2         1-3         1-1         0-0         2-2         2-2         1-3         1-1         0-0         2-2         2-2         3-2         1-1         0-0         2-2         2-3         1-1         0-0         2-2         2-3         1-1         0-0         3-2         1-1         0-0         3-2         1-1         0-0         3-2         1-1         0-0         1-1         0-0         3-2         1-1         0-0         1-1         0-0         1-1         0-0         1-1         0-1         0-0         1-1	Name         Min         FG         3P         FT         Re           Liuka Garza         C         32:51         Mn         Mn	Name         Min         FG bar	Name         Min         FG bases         BP bases         FT bases         Rebounds one more transcription           Luka Garza         C         29.57         7.13         0.2         3.6         1.11         1.2         3.6         1.11         1.2         3.6         1.11         1.2         3.6         1.11         1.2         3.6         1.11         1.2         3.6         1.11         1.2         3.2         1.2         3.2         3.2         3.2         2.2         2.0         3.3         3.2         3.2         2.0         3.3         3.0         Wieskamp         6.8         6.12         4.7         0.0         0.6         6.         Cordell Pemsi         4.2         2.6         4.7         0.0         1.4         3.2         3.4         4.0         0.0         2.2         1.3         4.         4.0         0.0         2.2         1.3         4.         4.0         0.0         0.0         0.2         2.2         Bakari Evelyn         0.8         0.1         0.1         0.0         0.0         0.0         0.0         0.0         0.0         0.0         0.0         0.0         0.0         0.0         0.0         0.0         0.0         0.0         0.0	Name	Name         Min         FQ         3P         TA         Rebounds         Fouls           Lika Garza         C 32:51         51.71         0.2         36.1         11 11 2         3 7           Jordan Bohannon         C 32:55         4-11         4.9         8-8         0.1         1.1         1.0         3 2.2         2.0         3.3         2.2         2.0         3.3         2.2         2.0         3.3         2.2         2.0         3.3         2.2         2.0         3.3         2.2         2.0         3.3         2.2         2.0         3.3         2.2         2.0         3.3         2.2         2.0         3.3         2.2         2.0         3.3         2.2         2.0         3.3         2.2         2.0         3.3         2.2         2.0         3.3         2.2         2.0         3.3         2.2         2.0         3.3         2.2         2.0         3.6         3.5         2.2         3.0         3.2         2.2         2.0         3.4         3.2         2.2         2.0         3.6         3.5         5.2         2.0         3.6         6.1         3.0         4.0         1.0         1.0         1.0         0.0         0.0	Name         Min         FG base         JB base         FT base         Rebounds         Found to the FP base         TP base         FP base         TP base	Name         Min         Isda. Ma.h.         FT. Math. Ma.h.         Rebounds (not not per leg)         Foul to 18 (not not per leg)         TP. AS           Luka Garza         C 32:55 7:13 0.2 3 6.6 1 11 12 9 7 7 17 1 dordan Bohamno         G 33:25 4:11 4.9 8.8 0 1 1 1 1 6 20 6 C C Fredrick         G 28:38 3 .5 2.3 2 2 0 3 3 2 2 10 2 6 2 2 10 2 6 do 5 2 do 6 4 2 2 do 6 4 4 7 0.0 0 6 6 6 3 0 16 2 c Cornor McCaftery         G 35:26 6:12 4.7 0.0 1 6 6 6 3 0 16 2 c Cornor McCaftery         G 35:26 6:12 4.7 0.0 1 3 4 3 2 2 2 0 2 2 2 2 2 2 2 2 2 2 2 2 2 2 2	Name	Name         Min         FG         3P         FT         Rebounds         FP is press         TP AS         TO         ST         AS         TO         ST         MS         TP is press         TP AS         TO         ST         ST	Name         Min         FQ         3P         As based         Bebounds         Fouls         TP AS         TO         ST         Blost Bs           Luka Garza         C         32:51         51.7         13.0         36.1         11.1         12.3         7.7         17.1         3.1         2.2         3.7         17.1         1.3         1.2         2.0         3.7         17.1         1.0         0.0         0.0         1.1         1.6         20.6         1.1         1.0         2.0         1.0         0.0         0.0         1.1         1.1         6.2         0.6         1.1         0.0         0.0         1.1         1.6         20.6         1.1         0.0         0.0         1.2         3.2         2.0         3.0         1.0         0.0         0.0         0.0         0.0         1.0         0.0	Name         Min         FG J Min         BA J Min         FT J Min         Rebounds (no n tot)         Foul by FF F D         TP AS         TO ST         Blocks (ss ba

/-	Shooti	ng By Pe	riod
	1st FG%	14-33	42.4%
2	3PT%	7-15	46.7%
	FT%	1-2	50%
9	2 <sup>nd</sup> FG%	9-23	39.1%
В	3PT%	4-12	33.3%
	FT%	14-17	82.4%
	GM FG%	23-56	41.1%
3	3PT%	11-27	40.7%
0	FT%	15-19	78.9%
:	D	D-II D-k-	da. 0 0

Texas Tech - 61 Record: 5-1																								
				FG	3P	FT	Re	bou	nds	Fo	uls	ΤP	AS	то	ст	Blo	cks	+/-						
NO.	Name		Min	M-A	M-A	M-A	OR	DR	TOT	PF	FD	11-	АЗ	10	31	BS	BA	+/-						
22	TJ Holyfield	F	32:03	4-13	0-2	2-2	3	2	5	4	2	10	0	0	1	1	1	-6						
00	Kyler Edwards	G	32:00	3-10	1-6	3-4	0	4	4	0	2	10	3	2	1	0	0	2						
1	Terrence Shannon, Jr.	G	20:11	1-6	0-2	7-8	1	8	9	4	8	9	1	2	2	0	1	-12						
3	Jahmi'us Ramsey	G	24:44	3-11	1-5	0-1	0	4	4	1	2	7	0	3	0	0	1	-4						
25	Davide Moretti	G	35:42	2-8	2-7	2-2	0	1	1	2	3	8	1	1	1	0	0	-6						
15	Kevin McCullar		14:42	1-2	0-1	2-2	1	3	4	5	1	4	2	0	1	1	0	-8						
24	Avery Benson		03:18	0-0	0-0	0-0	0	0	0	1	1	0	0	0	0	0	0	-8						
44	Chris Clarke		31:09	5-9	0-1	1-2	4	6	10	3	1	11	5	3	2	0	0	-10						
54	Russel Tchewa		03:35	1-2	0-0	0-0	0	0	0	1	0	2	0	0	0	0	0	-3						
2	Clarence Nadolny		01:23	0-0	0-0	0-1	0	0	0	1	1	0	0	0	0	0	0	0						
12	Andrei Savrasov		01:13	0-0	0-0	0-0	0	0	0	0	0	0	0	0	0	0	0	0						
Tear	n		1	2	3			0		0														
Tota	ls			20-61	4-24	17-22	10	30	40	22	21	61	12	11	8	2	3	-11						
													Te	Technical Fouls::NONE										

Sh	ooting By P	eriod
1 <sup>st</sup> FG	% 11-29	37.9%
3P	Γ% 1-12	8.3%
FT	% 3-6	50%
2 <sup>nd</sup> FG	% 9-32	28.1%
3P	Γ% 3-12	25.0%
FT	% 14-16	87.5%
GM FG	% 20-61	32.8%
3P	Γ% 4-24	16.7%
FT	% 17-22	77.3%

IWA
15 (1 <sup>st</sup> 2:26)
7(1 <sup>st</sup> 4:19)
36:41
•

						Te	echnica	al Foul
	TTU	Points from	IWA	TTU	Period	l hy P	erind S	Corine
-,	2 (1 <sup>st</sup> 19:50)	Turnovers	8	8	. 01.00	1st	2nd	TOT
1)	9(2 <sup>nd</sup> 18:33)	Paint	18	28		36	-00	72
-		Second Chance	8	12	IWA	36	36	/2
(		Fast Breaks	13	8	TTU	26	35	61
	03:09	Bench	4	17	110	26	35	ю

### Game 7 - San Diego State 83, Iowa 73

| Points from | CALPOL | IOWA | Turnovers | 12 | 17 | 1st 2nd | ToT | CALPOL | 25 | 34 | 59 | Sench | 20 | 27 | IOWA | 35 | 50 | 85 |

				FG	3P	FT	Re	bou	nds	Fo	uls	1	•		~=	Blo	cks	· .	
10.	Name		Min	M-A	M-A	M-A	OR	DR	тот	PF	FD	TP	AS	то	ST	BS	ВА	+/-	15
5	Yanni Wetzell	F	29:42	6-9	1-1	1-2	0	3	3	3	2	14	0	1	1	0	0	15	
31	Nathan Mensah	F	16:51	0-0	0-0	2-2	0	2	2	3	3	2	0	1	2	3	0	4	
10	KJ Feagin	G	29:22	3-9	2-4	2-2	1	3	4	3	3	10	5	4	0	0	0	19	21
20	Jordan Schakel	G	33:54	5-6	4-5	0-0	2	4	6	0	0	14	0	0	0	0	0	9	
22	Malachi Flynn	G	29:12	8-16	3-10	9-9	1	4	5	4	6	28	4	1	3	0	0	11	
35	Joel Mensah		04:51	0-0	0-0	0-0	0	0	0	0	0	0	0	0	0	0	0	5	G
4	Trey Pulliam		13:16	1-4	0-0	0-0	1	1	2	2	0	2	2	2	0	0	0	-9	
11	Matt Mitchell		24:09	4-6	1-2	2-2	0	3	3	3	4	11	0	2	0	1	0	12	
3	Aguek Arop		10:05	0-0	0-0	0-0	0	0	0	0	0	0	1	2	0	0	0	-15	_
2	Adam Seiko		08:38	0-2	0-2	2-2	0	1	1	2	1	2	1	1	0	0	0	-1	
ear	n			•		•	3	0	3			0		1					
Tota	ls			27-52	11-24	18-19	8	21	29	20	19	83	13	15	6	4	0	10	

	Shootii	ng By Pe	riod
1 <sup>st</sup>	FG%	12-23	52.2%
	3PT%	6-12	50.0%
	FT%	2-2	100%
2 <sup>nd</sup>	FG%	15-29	51.7%
	3PT%	5-12	41.7%
	FT%	16-17	94.1%
GM	FG%	27-52	51.9%
	3PT%	11-24	45.8%
	FT%	18-19	94.7%

Technical Fouls: Feagin 2<sup>nd</sup>0:35

owa	- 73		Re	cord: 5-	2														
				FG	3P	FT	Re	bou	nds	Fo	uls				~=	Blo	cks	,	Г
NO.	Name		Min	M-A	M-A	M-A	OR	DR	TOT	PF	FD	IP	AS	то	SI	BS	BA	+/-	15
55	Luka Garza	С	24:38	3-8	1-3	2-2	3	5	8	4	2	9	1	2	1	0	0	-13	ıl
3	Jordan Bohannon	G	23:01	1-4	1-3	0-0	0	0	0	2	1	3	2	3	2	0	0	-19	ıl
5	CJ Fredrick	G	31:30	6-10	2-5	2-3	2	1	3	1	2	16	5	1	1	0	0	-8	2
10	Joe Wieskamp	G	26:07	2-10	1-4	0-0	1	0	1	0	0	5	0	0	0	0	- 1	-21	Ш
30	Connor McCaffery	G	27:56	5-7	2-3	3-4	0	5	5	4	4	15	3	0	0	0	0	-24	Ш
1	Joe Toussaint		22:22	2-11	0-2	9-9	1	0	1	1	6	13	4	4	2	0	3	6	G
35	Cordell Pemsl		11:11	0-0	0-0	0-0	0	2	2	3	1	0	0	1	0	0	0	9	ıl
4	Bakari Evelyn		17:00	1-1	1-1	0-0	1	1	2	3	0	3	0	1	2	0	0	11	ıl
15	Ryan Kriener		16:15	3-6	1-2	2-2	3	2	5	2	3	9	1	1	0	0	0	9	_
Tear	n						2	0	2			0		1		•			1
Tota	ls			23-57	9-23	18-20	13	16	29	20	19	73	16	14	8	0	4	-10	ı
											Tec	hnic	al Fo	uls:	McC	affe	ry 2 <sup>n</sup>	d0:35	

13-28 6-14	46.4% 42.9%
	42 9%
9-10	90%
10-29	34.5%
3-9	33.3%
9-10	90%
23-57	40.4%
9-23	39.1%
18-20	90.0%
	3-9 9-10 23-57 9-23

### Game 8 - Iowa 68, Syracuse 54

				FG	3P	FT	Re	bou	ınds	Fo	uls				~=	Blo	cks	,
NO.	Name		Min	M-A	M-A	M-A	OR	DR	тот	PF	FD	TP	AS	то	51	BS	ВА	+/-
15	Ryan Kriener	F	13:46	1-3	0-0	0-0	1	4	5	3	0	2	2	2	1	0	0	-1
55	Luka Garza	С	35:56	9-15	1-1	4-5	4	5	9	1	8	23	2	2	1	0	2	17
3	Jordan Bohannon	G	36:41	6-15	5-14	0-0	1	0	1	3	0	17	1	1	1	0	0	9
10	Joe Wieskamp	G	36:26	5-12	3-8	0-0	3	6	9	0	0	13	4	2	3	1	0	17
30	Connor McCaffery	G	35:57	2-6	1-4	0-0	0	5	5	2	1	5	4	0	1	0	0	12
1	Joe Toussaint		13:09	2-7	0-4	1-2	0	2	2	3	3	5	2	1	2	0	0	7
20	Riley Till		10:03	0-0	0-0	0-1	2	1	3	2	1	0	1	0	0	0	0	-2
4	Bakari Evelyn		18:02	1-3	1-3	0-0	0	1	-1	1	0	3	1	2	1	0	0	11
Tean	n				•	•	1	1	2			0		2				
Tota	ls			26-61	11-34	5-8	12	25	37	15	13	68	17	12	10	1	2	14

-	Shootii	ng By Pe	eriod
-/-	1st FG%	11-32	34.4%
1	3PT%	5-18	27.8%
7	FT%	3-5	60%
9	2 <sup>nd</sup> FG%	15-29	51.7%
7	3PT%	6-16	37.5%
2	FT%	2-3	66.7%
7	GM FG%	26-61	42.6%
2	3PT%	11-34	32.4%
1	FT%	5-8	62.5%
	Dead	Ball Rebo	unds: 1, 0

Syrac	use - 54		Re	cord: 4-	4														
				FG	3P	FT	Re	bou	ınds	Fo	uls	ΤP	AS	то	ет	Blo	cks	+/-	H
NO.	Name		Min	M-A	M-A	M-A	OR	DR	TOT	PF	FD	11-	AS	10	31	BS	BA	+/-	
21	Marek Dolezaj	F	28:47	4-6	1-1	3-4	1	3	4	3	5	12	2	3	1	0	0	-13	
33	Elijah Hughes	F	40:00	3-13	3-5	1-2	1	6	7	0	1	10	2	4	1	2	1	-14	l
34	Bourama Sidibe	F	26:24	3-4	0-0	2-5	4	4	8	3	3	8	0	2	0	0	0	-18	l
11	Joseph Girard III	G	30:02	2-8	0-4	2-2	0	3	3	0	2	6	4	1	2	0	0	-14	l
35	Buddy Boeheim	G	29:08	2-10	1-5	2-2	1	0	1	2	2	7	3	2	0	0	0	-18	l
1	Quincy Guerrier		22:05	2-5	0-2	0-0	1	6	7	4	1	4	0	1	1	0	0	-2	l
0	Brycen Goodine		14:22	0-2	0-2	0-0	0	0	0	1	0	0	1	2	0	0	0	2	l
10	Howard Washington		06:28	2-3	1-2	0-0	0	0	0	0	1	5	1	1	1	0	0	2	l
14	Jesse Edwards		02:44	1-1	0-0	0-0	0	0	0	0	0	2	0	0	0	0	0	5	l
Tear	n					•	3	3	6			0		0					l
Tota	ls			19-52	6-21	10-15	11	25	36	13	15	54	13	16	6	2	1	-14	l

Ш		Shooti	ng By Pe	riod
Ш	1 <sup>st</sup>	FG%	10-27	37.0%
П		зрт%	4-12	33.3%
П		FT%	5-8	62.5%
П	2 <sup>nd</sup>	FG%	9-25	36.0%
П		зрт%	2-9	22.2%
П		FT%	5-7	71.4%
П	GM	FG%	19-52	36.5%
П		зрт%	6-21	28.6%
П		FT%	10-15	66.7%
Ι.		Dead	Ball Rebo	unds: 2, 0

							Tech	nical	Fouls::	NONE
	IOWA	SYR	Points from	IOWA	SYR	Period I	hy Do	riod S	coring	1
Biggest lead	19 (2 <sup>nd</sup> 4:14)	4 (1st 18:17)	Turnovers	14	10	renou	1st		TOT	
Best Scoring Run	12(2 <sup>nd</sup> 8:57)	5(1st 13:43)	Paint	24	26	·				
Lead Changes	9	9	Second Chance	15	8	IOWA	30	38	68	
Times Tied			Fast Breaks	5	12	SYR	29	25	54	
Time with Lead	28:11	08:00	Bench	8	11	SIR	29	25	54	

						recillin	ai ru	JIS.IVIC	Callely .
	SDS	IWA	Points from	SDS	DA/A				
Biggest lead	10 (2 <sup>nd</sup> 0:41)	16 (1 <sup>st</sup> 3:05)	Turnovers	15	17	Period	1st	2nd	TOT
Best Scoring Run	8(1 <sup>st</sup> 16:59)	9(1 <sup>st</sup> 6:09)	Paint	20	22		1.21		
Lead Changes	5		Second Chance	10	10	SDS	32	51	83
Times Tied	4		Fast Breaks	10	8	IWA	44	32	73
Time with Lead	18:36	18:16	Bench	15	25	IWA	41	32	/3

## Game 9 - #4/5 Michigan 103, Iowa 91

Iowa	- 91	Re	cord: 6-	3 (0-1)																
			FG	3P	FT	Re	bou	ınds	Fo	uls	ΤP	40	то	СТ	Blo	cks	+/-	Shooti	ng By Pe	erioc
NO.	Name	Min	M-A	M-A	M-A	OR	DR	TOT	PF	FD	IP	AS	10	31	BS	BA	+/-	1 <sup>st</sup> FG%	15-34	44
55	Luka Garza C	36:25	17-32	0-3	10-13	6	2	8	4	11	44	0	0	0	0	3	-11	3PT%	1-4	25
3	Jordan Bohannon G	29:36	3-11	2-6	0-0	0	0	0	3	1	8	3	1	0	0	-1	-11	FT%	7-8	87
5	CJ Fredrick G	29:37	3-6	0-2	0-0	0	0	0	2	1	6	5	2	0	0	0	-11	2 <sup>nd</sup> FG%	20-40	50
10	Joe Wieskamp G	30:11	2-6	1-2	2-3	2	3	5	3	1	7	1	1	0	0	-1	-12	3PT%	2-11	18
30	Connor McCaffery G	29:46	4-8	0-2	4-5	4	3	7	4	3	12	3	0	0	0	0	-8	FT%	11-16	68
15	Ryan Kriener	14:15	3-4	0-0	0-0	2	1	3	2	0	6	0	0	0	0	0	-2	GM FG%	35-74	47
1	Joe Toussaint	11:44	3-6	0-0	0-1	0	1	1	2	1	6	1	2	1	0	1	0	3PT%	3-15	20
4	Bakari Evelyn	08:42	0-0	0-0	0-0	0	0	0	1	0	0	0	0	0	0	0	-1	FT%	18-24	75
35	Cordell Pemsl	09:44	0-1	0-0	2-2	0	4	4	1	1	2	0	1	0	0	0	-4	Dead	Ball Rebo	ound
Tea	n	•				1	1	2			0		0		•					
Tota	ls		35-74	3-15	18-24	15	15	30	22	19	91	13	7	1	0	6	-12			

-12	3PT%	2-11	18.2
-8	3PT% FT% GM FG%	11-16	68.8
-2	GM FG%	35-74	47.3
0	3PT%	3-15	20.0
-1	ET9/	10 24	75.0

Michigan - 103	Record: 8	-1 (1-0)				
	FG	3P	FT	Rebounds	Fouls	TD

	FG 3P FT Rebounds Fouls Blocks																	
				FG	3P	FT	Re	bou	nds	Fo	uls	TP	AS	то	ст	Blo	cks	+/-
NO.	Name		Min	M-A	M-A	M-A	OR	DR	TOT	PF	FD	IP	AS	10	31	BS	ВА	+/-
2	Isaiah Livers	F	31:55	3-7	2-4	6-6	1	5	6	5	3	14	3	0	0	1	0	13
15	Jon Teske	С	23:11	7-9	0-1	2-2	2	3	5	4	1	16	3	3	1	4	0	7
3	Zavier Simpson	G	28:28	4-5	2-3	6-8	0	6	6	3	6	16	7	4	2	0	0	15
21	Franz Wagner	G	27:49	4-10	1-5	9-10	1	1	2	1	5	18	0	1	1	0	0	7
55	Eli Brooks	G	34:47	4-8	3-6	2-4	0	5	5	1	2	13	4	1	0	1	0	8
11	Colin Castleton		06:55	1-1	0-0	2-2	0	1	1	2	1	4	0	0	0	0	0	2
0	David DeJulius		18:05	1-6	0-2	0-0	0	0	0	0	2	2	3	0	0	0	0	0
51	Austin Davis		09:54	4-6	0-0	0-0	2	1	3	3	0	8	0	0	0	0	0	3
23	Brandon Johns Jr.		18:56	4-6	2-3	2-2	5	3	8	0	2	12	1	0	0	0	0	5
Tear	eam						1	1	2			0		0				
Tota	tals			32-58	10-24	29-34	12	26	38	19	22	103	21	9	4	6	0	12

11		Shooti	ng By Pe	eriod
П	1 <sup>st</sup>	FG%	17-31	54.8%
		зрт%	6-13	46.2%
		FT%	10-10	100%
	2 <sup>nd</sup>	FG%	15-27	55.6%
		зрт%	4-11	36.4%
		FT%	19-24	79.2%
	GM	FG%	32-58	55.2%
		зрт%	10-24	41.7%
		FT%	29-34	85.3%
ľ		Dead	Ball Rebo	unds: 4, 0

#### Technical Fouls::NONE

Technical Fouls::NONE

	lowa	Mich	Points from	lows	Mich				
Biggest lead	0 (481 40.00)	16 (2 <sup>nd</sup> 1:06)			-	Period	by Pe	erioa S	coring
Diggest lead	2 (1 16:20)	16 (2 1:06)	Turnovers	10	6		1st	2nd	TOT
Best Scoring Run	6(1st 11:33)	7(1st 12:39)	Paint	56	38	l			
Lead Changes		7	Second Chance	27	13	Iowa	38	53	91
Times Tied		3	Fast Breaks	4	10	Mich	50	53	103
Time with Lead	01:24	35:28	Bench	14	26	MICH	50	53	103

## Game 10 - Iowa 72, Minnesota 52

				FG	3P	FT	Re	bou	nds	Fo	uls	ΤP	:	то		Blo	cks	
NO.	Name		Min	M-A	M-A	M-A	OR	DR	TOT	PF	FD	IP	AS	10	SI	BS	ВА	+/-
30	Alihan Demir	F	28:27	5-9	2-3	1-1	5	0	5	4	1	13	2	3	1	2	0	-13
25	Daniel Oturu	С	30:47	10-12	1-1	1-3	1	11	12	3	6	22	1	8	1	5	0	-17
0	Payton Willis	G	29:45	2-9	2-7	2-2	0	4	4	1	1	8	2	0	0	0	0	-20
5	Marcus Carr	G	38:44	1-10	0-4	0-0	0	5	5	1	4	2	7	1	0	0	1	-18
22	Gabe Kalscheur	G	32:09	0-10	0-8	0-0	0	1	1	4	0	0	0	1	0	0	0	-14
35	Isaiah Ihnen		01:29	0-0	0-0	0-0	1	0	1	0	0	0	0	0	0	0	0	-2
21	Jarvis Omersa		13:47	1-2	0-0	0-0	0	1	1	0	0	2	0	1	0	2	1	-1
42	Michael Hurt		15:39	1-2	1-1	0-2	1	1	2	0	1	3	1	0	0	0	0	-7
1	Tre' Williams		07:57	1-2	0-1	0-0	0	0	0	1	0	2	0	0	0	0	1	-6
3	Bryan Greenlee		01:16	0-1	0-0	0-0	0	0	0	0	0	0	1	0	0	0	0	-2
Tear	n						3	4	7			0		1				
Tota	ls			21-57	6-25	4-8	11	27	38	14	13	52	14	15	2	9	3	-20

	Shooti	ng By Pe	riod
1 <sup>st</sup>	FG%	11-29	37.9%
	3PT%	4-15	26.7%
	FT%	3-6	50%
2 <sup>nd</sup>	FG%	10-28	35.7%
	3PT%	2-10	20.0%
	FT%	1-2	50%
GM	FG%	21-57	36.8%
	3PT%	6-25	24.0%
	FT%	4-8	50.0%

lowa	- 72	Re	cord: 7-	3 (1-1)														
			FG	3P	FT	Re	bou	ınds	Fo	uls	ΤP	AS	τ0	СТ	Blo	cks	. ,	Ιſ
NO.	Name	Min	M-A	M-A	M-A	OR	DR	TOT	PF	FD	IP	AS	10	31	BS	ВА	+/-	Н
55	Luka Garza C	29:53	8-17	1-2	4-5	4	6	10	3	4	21	2	3	1	1	3	16	П
3	Jordan Bohannon G	24:48	0-4	0-2	0-0	0	5	5	2	0	0	10	0	0	0	0	24	Н
5	CJ Fredrick G	28:26	4-7	2-4	0-1	0	1	1	2	1	10	2	0	0	0	0	13	H
10	Joe Wieskamp G	34:34	8-15	5-7	2-2	1	5	6	1	3	23	2	0	0	2	2	16	Н
30	Connor McCaffery G	30:41	2-7	2-4	2-2	0	4	4	2	1	8	0	2	2	0	1	32	Н
1	Joe Toussaint	15:27	1-4	0-0	1-2	2	1	3	1	3	3	2	1	2	0	1	-4	Н
15	Ryan Kriener	16:31	3-7	0-2	0-0	3	2	5	2	0	6	0	1	1	0	2	-6	Н
4	Bakari Evelyn	09:48	0-0	0-0	0-0	0	1	1	0	1	0	0	1	0	0	0	5	Н
35	Cordell Pemsl	08:12	0-0	0-0	1-2	0	1	1	0	1	1	2	0	0	0	0	2	١.
20	Riley Till	01:40	0-0	0-0	0-0	0	0	0	0	0	0	0	0	0	0	0	2	
Tear	n					1	1	2			0		0					l
Tota	ls		26-61	10-21	10-14	11	27	38	13	14	72	20	8	6	3	9	20	

Sho	oting By Po	eriod
1 <sup>st</sup> FG9	4-33	42.4%
3PT	% 6-12	50.0%
FT%	3-3	100%
2 <sup>nd</sup> FG9	12-28	42.9%
3PT	% 4-9	44.4%
FT%	7-11	63.6%
GM FG%	26-61	42.6%
3PT	% 10-21	47.6%
FT%	10-14	71.4%

			_									
									7	Techi	nical F	ouls::
	MINN	IOWA	T				IOWA	_				
Biggest lead	et	nd		Points		MINN		Perio	od b	y Pe	riod S	coring
biggest leau	2 (1 <sup>st</sup> 19:38)	22 (2.000:24	4)	Turno	vers	12	16			1st	2nd	TOT
Best Scoring Run	7(2 <sup>nd</sup> 10:44)	10(2 <sup>nd</sup> 0:24	1)	Paint		30	32					
Lead Changes		5	7	Secon	d Chane	<b>ce</b> 6	10	MIM	4N	29	23	52
Times Tied		0	7	Fast B	reaks	4	18	IOV		37	35	72
Time with Lead	01:55	37:43	П	Bench		7	10	IOV	VA	3/	33	12





### 2019-20 Iowa Men's Basketball Combined Team Statistics In Conference games

Page 1/1 as of Dec 10, 2019

**Game Records** 

Record	Overall	Home	Away	Neutral
ALL GAMES	1-1	1-0	0-1	0-0
CONFERENCE	1-1	1-0	0-1	0-0
NON-CONFERENCE	0-0	0-0	0-0	0-0

Score by Periods

Team	1st	2nd	ОТ	тот
Iowa	75	88	0	163
Opponents	79	76	0	155

#### **Team Box Score**

	III DOX SCOLE																					
N.	Player				Tota	al	3-Poi	int	F-Th	row	6	Rebo	und	s								
NO.	Player	GP-GS	MIN	AVG	FG-FGA	FG%	3FG-FGA	3FG%	FT-FTA	FT%	OFF I	DEF	тот	AVG	PF	DQ	Α	то	BLK	STL	PTS	AVG
55	GARZA, Luka	2-2	66:18	33.2	25-49	.510	1-5	.200	14-18	.778	10	8	18	9.0	7	0	2	3	1	1	65	32.5
10	WIESKAMP, Joe	2-2	64:45	32.4	10-21	.476	6-9	.667	4-5	.800	3	8	11	5.5	4	0	3	1	2	0	30	15.0
30	MCCAFFERY, Connor	2-2	60:27	30.2	6-15	.400	2-6	.333	6-7	.857	4	7	11	5.5	6	0	3	2	0	2	20	10.0
5	FREDRICK, CJ	2-2	58:03	29.0	7-13	.538	2-6	.333	0-1	.000	0	1	1	0.5	4	0	7	2	0	0	16	8.0
15	KRIENER, Ryan	2-0	30:46	15.4	6-11	.545	0-2	.000	0-0	.000	5	3	8	4.0	4	0	0	1	0	1	12	6.0
1	TOUSSAINT, Joe	2-0	27:11	13.6	4-10	.400	0-0	.000	1-3	.333	2	2	4	2.0	3	0	3	3	0	3	9	4.5
3	BOHANNON, Jordan	2-2	54:24	27.2	3-15	.200	2-8	.250	0-0	.000	0	5	5	2.5	5	0	13	1	0	0	8	4.0
35	PEMSL, Cordell	2-0	17:56	9.0	0-1	.000	0-0	.000	3-4	.750	0	5	5	2.5	1	0	2	1	0	0	3	1.5
20	TILL, Riley	1-0	01:40	1.7	0-0	.000	0-0	.000	0-0	.000	0	0	0	0.0	0	0	0	0	0	0	0	0.0
4	EVELYN, Bakari	2-0	18:30	9.3	0-0	.000	0-0	.000	0-0	.000	0	1	1	0.5	1	0	0	1	0	0	0	0.0
Tea	im										2	2	4									
Tot	:al	2	400		61-135	.452	13-36	.361	28-38	.737	26	42	68	34.0	35	0	33	15	3	7	163	81.5
Op	ponents	2	400		53-115	.461	16-49	.327	33-42	.786	23	53	76	38.0	33	-	35	24	15	6	155	77.5

#### **Team Statistics**

	IOWA	OPI
Scoring	163	155
Points per game	81.5	77.5
Scoring margin	+4.0	-
Field goals-att	61-135	53-115
Field goal pct	.452	.461
3 point fg-att	13-36	16-49
3-point FG pct	.361	.327
3-pt FG made per game	6.5	8.0
Free throws-att	28-38	33-42
Free throw pct	.737	.786
F-Throws made per game	14.0	16.5
Rebounds	68	76
Rebounds per game	34.0	38.0
Rebounding margin	-4.0	-
Assists	33	35
Assists per game	16.5	17.5
Turnovers	15	24
Turnovers per game	7.5	12.0
Turnover margin	+4.5	-
Assist/turnover ratio	2.2	1.5
Steals	7	6
Steals per game	3.5	3.0
Blocks	3	15
Blocks per game	1.5	7.5
Winning streak	1	
Home win streak	4	
Attendance	10442	12707
Home games-Avg/Game	1-10442	1-12707
Neutral site-Avg/Game	-	0-0

### **Team Results**

Date	Opponent		Score	Att.
12/06/2019	at Michigan	L	91-103	12707
12/09/2019	Minnesota	W	72-52	10442





### 2019-20 Iowa Men's Basketball Combined Team Statistics All games

Page 1/1 as of Dec 10, 2019

**Game Records** 

Record	Overall	Home	Away	Neutral
ALL GAMES	7-3	5-1	1-1	1-1
CONFERENCE	1-1	1-0	0-1	0-0
NON-CONFERENCE	6-2	4-1	1-0	1-1

core	bν	Peri	od
COLE	IJУ	ren	ou.

	Team	1st	2nd	ОТ	тот
	Iowa	379	417	0	796
١	Opponents	345	362	0	707

**Team Box Score** 

NI.	Diaman				Tota	ıl	3-Poi	nt	F-Thr	ow		Rebo	unds									
NO.	Player	GP-GS	MIN	AVG	FG-FGA	FG%	3FG-FGA	3FG%	FT-FTA	FT%	OFF	DEF	TOT	AVG	PF	DQ	Α	то	BLK	STL	PTS	AVG
55	GARZA, Luka	10-10	295:33	29.6	88-160	.550	10-23	.435	39-59	.661	37	61	98	9.8	18	0	9	18	13	6	225	22.5
10	WIESKAMP, Joe	10-10	300:19	30.0	41-98	.418	19-45	.422	18-23	.783	17	37	54	5.4	12	0	18	15	8	10	119	11.9
5	FREDRICK, CJ	9-9	230:52	25.7	34-59	.576	15-29	.517	11-16	.688	6	8	14	1.6	14	0	30	11	1	6	94	10.4
3	BOHANNON, Jordan	9-5	223:27	24.8	23-72	.319	18-54	.333	12-12	1.000	1	10	11	1.2	15	0	30	8	0	6	76	8.4
30	MCCAFFERY, Connor	10-10	275:53	27.6	23-53	.434	8-26	.308	23-26	.885	6	29	35	3.5	26	1	41	9	1	10	77	7.7
1	TOUSSAINT, Joe	10-0	148:43	14.9	21-60	.350	2-12	.167	24-32	.750	8	13	21	2.1	14	0	21	14	0	13	68	6.8
15	KRIENER, Ryan	10-1	140:34	14.1	23-40	.575	1-5	.200	14-20	.700	18	24	42	4.2	14	0	5	11	2	6	61	6.1
2	NUNGE, Jack	5-5	88:20	17.7	12-33	.364	3-14	.214	3-4	.750	7	16	23	4.6	7	0	9	6	0	1	30	6.0
22	MCCAFFERY, Patrick	2-0	26:44	13.4	3-10	.300	0-4	.000	0-0	.000	2	3	5	2.5	2	0	1	0	0	1	6	3.0
35	PEMSL, Cordell	8-0	97:19	12.2	3-14	.214	0-0	.000	14-22	.636	4	20	24	3.0	12	0	7	3	2	1	20	2.5
4	EVELYN, Bakari	10-0	130:22	13.0	5-16	.313	3-12	.250	2-3	.667	1	5	6	0.6	11	0	7	10	0	5	15	1.5
20	TILL, Riley	6-0	29:25	4.9	1-1	1.000	0-0	.000	3-7	.429	2	4	6	1.0	4	0	1	1	2	2	5	0.8
0	BAER, Michael	1-0	02:38	2.6	0-0	.000	0-0	.000	0-0	.000	0	1	1	1.0	0	0	0	0	0	0	0	0.0
24	HOBBS, Nicolas	2-0	03:41	1.8	0-0	.000	0-0	.000	0-0	.000	0	0	0	0.0	1	0	0	1	0	0	0	0.0
13	ASH, Austin	3-0	06:11	2.1	0-2	.000	0-1	.000	0-0	.000	0	0	0	0.0	1	0	0	1	0	1	0	0.0
Tea	m										14	16	30					3				
Tot	al	10	2000		277-618	.448	79-225	.351	163-224	.728	123	247	370	37.0	151	1	179	111	29	68	796	79.6
Op	ponents	10	2000		256-590	.434	75-230	.326	120-153	.784	93	255	348	34.8	198	-	142	142	42	58	707	70.7

#### **Team Statistics**

	IOWA	OPP
Scoring	796	707
Points per game	79.6	70.7
Scoring margin	+8.9	-
Field goals-att	277-618	256-590
Field goal pct	.448	.434
3 point fg-att	79-225	75-230
3-point FG pct	.351	.326
3-pt FG made per game	7.9	7.5
Free throws-att	163-224	120-153
Free throw pct	.728	.784
F-Throws made per game	16.3	12.0
Rebounds	370	348
Rebounds per game	37.0	34.8
Rebounding margin	+2.2	-
Assists	179	142
Assists per game	17.9	14.2
Turnovers	111	142
Turnovers per game	11.1	14.2
Turnover margin	+3.1	-
Assist/turnover ratio	1.6	1.0
Steals	68	58
Steals per game	6.8	5.8
Blocks	29	42
Blocks per game	2.9	4.2
Winning streak	1	
Home win streak	4	-
Attendance	61843	33551
Home games-Avg/Game	6-10307	2-16776
Neutral site-Avg/Game	-	2-4855

### **Team Results**

Date	Opponent		Score	Att.
11/08/2019	SIUE	W	87-60	10300
11/11/2019	DePaul	L	78-93	9961
11/15/2019	Oral Roberts	W	87-74	11021
11/21/2019	North Florida	W	83-68	9389
11/24/2019	Cal Poly	W	85-59	10730
11/28/2019	vs Texas Tech	W	72-61	4855
11/29/2019	vs San Diego St.	L	73-83	4855
12/03/2019	at Syracuse	W	68-54	20844
12/06/2019	at Michigan	L	91-103	12707
12/09/2019	Minnesota	W	72-52	10442

