

IOWA HAWKEYES BASEBALL

Games 27-29

Location


Twitter

Facebook

ESTABLISHED 1890 | 7 BIG TEN CHAMPIONSHIPS | 4 NCAA REGIONAL APPEARANCES | 1 COLLEGE WORLD SERIES APPEARANCE | 16 ALL-AMERICANS

| 2016 SCHEDULE | | | |
|---|--|--|--|
| Date | Opponent | Time | |
| Feb. 19 | at #31 Dallas Baptist | L, 1-5 | |
| Feb. 20 | at #31 Dallas Baptist | L, 3-7 | |
| Feb. 21 | at #31 Dallas Baptist | L, 1-4 | |
| Feb. 26 | ! vs. Indiana State | L, 3-11 | |
| Feb. 27 | ! vs. Dartmouth | W, 4-1 | |
| Feb. 28 | ! vs. Chicago State | W, 15-3 | |
| March 4 | at Southern Illinois | L, 1-2 (11) | |
| March 5 | at Southern Illinois | W, 7-5 | |
| March 6 | at Southern Illinois | L, 1-6 | |
| March 8 | Northwestern (Iowa) College | W, 28-0 (7) | |
| March 11 | % vs. Nebraska Omaha | L, 2-3 | |
| March 12 | % vs. Seton Hall | L, 1-7 | |
| March 13 | % vs. Savannah State | W, 14-4 | |
| March 14 | % vs. Point University | W, 7-1 | |
| March 18 | at #12/19 Missouri State | L, 1-4 | |
| March 19 | at #12/19 Missouri State | L, 4-5 | |
| March 20 | at #12/19 Missouri State | L, 6-8 | |
| March 22 | Bradley (BTN Plus) | W, 7-6 | |
| March 25 | * Maryland (BTN Plus) | W, 8-1 | |
| March 26 | * Maryland (BTN Plus) | W, 4-1 | |
| March 27 | * Maryland (BTN Plus) Northern Illinois | L, 1-4 W, 12-3 | |
| March 29 | * at Minnesota (BTN Plus) | , | |
| April 1 April 3 | * at Minnesota (BTN Plus) | L, 1-4 W, 6-3 | |
| April 3 | * at Minnesota (BTN) | L, 3-6 | |
| April 5 | Milwaukee | L, 5-0 W, 9-1 | |
| April 8 | * Illinois (BTN Plus) | 4:05 p.m. | |
| April 9 | * Illinois | 2:05 p.m. | |
| | | | |
| April 10 | * Illinois (BTN Plus) | 1:05 p.m. | |
| | * Illinois (BTN Plus) Air Force | 1:05 p.m. 6:05 p.m. | |
| April 10 | · · · | | |
| April 10 April 12 | Air Force | 6:05 p.m. | |
| April 10 April 12 April 13 | Air Force Air Force | 6:05 p.m. 6:05 p.m. | |
| April 10 April 12 April 13 April 15 | Air Force Air Force * at Indiana (BTN Plus) | 6:05 p.m. 6:05 p.m. 5:05 p.m. | |
| April 10 April 12 April 13 April 15 April 16 | Air Force Air Force * at Indiana (BTN Plus) * at Indiana (BTN Plus) | 6:05 p.m. 6:05 p.m. 5:05 p.m. 1:05 p.m. | |
| April 10 April 12 April 13 April 15 April 16 April 17 | Air Force Air Force * at Indiana (BTN Plus) * at Indiana (BTN Plus) * at Indiana (BTN) | 6:05 p.m. 6:05 p.m. 5:05 p.m. 1:05 p.m. 2:05 p.m. | |
| April 10 April 12 April 13 April 15 April 16 April 17 April 20 | Air Force Air Force * at Indiana (BTN Plus) * at Indiana (BTN Plus) * at Indiana (BTN) at Bradley * Michigan (BTN Plus) * Michigan (BTN Plus) | 6:05 p.m. 6:05 p.m. 5:05 p.m. 1:05 p.m. 2:05 p.m. 6 p.m. | |
| April 10 April 12 April 13 April 15 April 16 April 17 April 20 April 22 April 23 April 24 | Air Force Air Force * at Indiana (BTN Plus) * at Indiana (BTN Plus) * at Indiana (BTN) at Bradley * Michigan (BTN Plus) | 6:05 p.m. 6:05 p.m. 5:05 p.m. 1:05 p.m. 2:05 p.m. 6 p.m. 6:05 p.m. 2:05 p.m. 1:05 p.m. | |
| April 10 April 12 April 13 April 15 April 16 April 20 April 22 April 23 April 24 April 26 | Air Force Air Force * at Indiana (BTN Plus) * at Indiana (BTN Plus) * at Indiana (BTN) at Bradley * Michigan (BTN Plus) * Michigan (BTN Plus) * Michigan (BTN Plus) Grand View | 6:05 p.m. 6:05 p.m. 5:05 p.m. 1:05 p.m. 2:05 p.m. 6 p.m. 6:05 p.m. 2:05 p.m. | |
| April 10 April 12 April 13 April 15 April 16 April 20 April 22 April 23 April 24 April 26 April 27 | Air Force Air Force * at Indiana (BTN Plus) * at Indiana (BTN Plus) * at Indiana (BTN) at Bradley * Michigan (BTN Plus) * Michigan (BTN Plus) * Michigan (BTN Plus) Grand View Nebraska Omaha | 6:05 p.m. 6:05 p.m. 5:05 p.m. 1:05 p.m. 2:05 p.m. 6:05 p.m. 2:05 p.m. 1:05 p.m. 6:05 p.m. 6:05 p.m. 6:05 p.m. | |
| April 10 April 12 April 13 April 15 April 16 April 20 April 22 April 23 April 24 April 27 April 29 | Air Force Air Force * at Indiana (BTN Plus) * at Indiana (BTN Plus) * at Indiana (BTN) at Bradley * Michigan (BTN Plus) * Michigan (BTN Plus) * Michigan (BTN Plus) Grand View Nebraska Omaha Kansas State (BTN Plus) | 6:05 p.m. 6:05 p.m. 5:05 p.m. 1:05 p.m. 2:05 p.m. 6:05 p.m. 2:05 p.m. 1:05 p.m. 6:05 p.m. 6:05 p.m. 6:05 p.m. | |
| April 10 April 12 April 13 April 15 April 16 April 20 April 22 April 23 April 24 April 27 April 29 April 30 | Air Force Air Force * at Indiana (BTN Plus) * at Indiana (BTN Plus) * at Indiana (BTN Plus) * at Indiana (BTN) at Bradley * Michigan (BTN Plus) * Michigan (BTN Plus) * Michigan (BTN Plus) Grand View Nebraska Omaha Kansas State (BTN Plus) Kansas State (BTN Plus) | 6:05 p.m. 6:05 p.m. 5:05 p.m. 1:05 p.m. 2:05 p.m. 6:05 p.m. 2:05 p.m. 1:05 p.m. 6:05 p.m. 6:05 p.m. 6:05 p.m. 2:05 p.m. | |
| April 10 April 12 April 13 April 15 April 16 April 20 April 22 April 23 April 24 April 26 April 27 April 30 May 1 | Air Force Air Force * at Indiana (BTN Plus) * at Indiana (BTN Plus) * at Indiana (BTN Plus) * at Indiana (BTN) at Bradley * Michigan (BTN Plus) * Michigan (BTN Plus) * Michigan (BTN Plus) Grand View Nebraska Omaha Kansas State (BTN Plus) Kansas State | 6:05 p.m. 6:05 p.m. 5:05 p.m. 1:05 p.m. 2:05 p.m. 6:05 p.m. 2:05 p.m. 1:05 p.m. 6:05 p.m. 6:05 p.m. 6:05 p.m. 2:05 p.m. 1:05 p.m. 1:05 p.m. | |
| April 10 April 12 April 13 April 15 April 16 April 20 April 22 April 23 April 24 April 26 April 27 April 30 May 1 May 3 | Air Force Air Force * at Indiana (BTN Plus) * at Indiana (BTN Plus) * at Indiana (BTN Plus) * at Indiana (BTN) at Bradley * Michigan (BTN Plus) * Michigan (BTN Plus) * Michigan (BTN Plus) Grand View Nebraska Omaha Kansas State (BTN Plus) Kansas State Western Illinois (BTN Plus) | 6:05 p.m. 6:05 p.m. 5:05 p.m. 1:05 p.m. 2:05 p.m. 6:05 p.m. 2:05 p.m. 1:05 p.m. 6:05 p.m. 6:05 p.m. 6:05 p.m. 2:05 p.m. 1:05 p.m. 1:05 p.m. 1:05 p.m. | |
| April 10 April 12 April 13 April 15 April 16 April 20 April 22 April 23 April 24 April 26 April 27 April 30 May 1 May 3 May 6 | Air Force Air Force * at Indiana (BTN Plus) * at Indiana (BTN Plus) * at Indiana (BTN Plus) * at Indiana (BTN) at Bradley * Michigan (BTN Plus) * Michigan (BTN Plus) * Michigan (BTN Plus) Grand View Nebraska Omaha Kansas State (BTN Plus) Kansas State Western Illinois (BTN Plus) * at Ohio State (BTN Plus) | 6:05 p.m. 6:05 p.m. 5:05 p.m. 1:05 p.m. 2:05 p.m. 6:05 p.m. 2:05 p.m. 1:05 p.m. 6:05 p.m. 6:05 p.m. 6:05 p.m. 2:05 p.m. 1:05 p.m. 1:05 p.m. 1:05 p.m. 5:35 p.m. | |
| April 10 April 12 April 13 April 15 April 16 April 20 April 20 April 21 April 22 April 23 April 24 April 26 April 27 April 30 May 1 May 3 May 6 May 7 | Air Force Air Force * at Indiana (BTN Plus) * at Indiana (BTN Plus) * at Indiana (BTN Plus) * at Indiana (BTN) at Bradley * Michigan (BTN Plus) * Michigan (BTN Plus) * Michigan (BTN Plus) Grand View Nebraska Omaha Kansas State (BTN Plus) Kansas State Western Illinois (BTN Plus) * at Ohio State (BTN Plus) | 6:05 p.m. 6:05 p.m. 5:05 p.m. 1:05 p.m. 2:05 p.m. 6:05 p.m. 2:05 p.m. 1:05 p.m. 6:05 p.m. 6:05 p.m. 6:05 p.m. 2:05 p.m. 1:05 p.m. 1:05 p.m. 2:05 p.m. 2:05 p.m. 2:05 p.m. | |
| April 10 April 12 April 13 April 15 April 15 April 16 April 20 April 20 April 22 April 23 April 24 April 26 April 27 April 29 April 29 April 30 May 1 May 3 May 6 May 7 May 8 | Air Force Air Force * at Indiana (BTN Plus) * at Indiana (BTN Plus) * at Indiana (BTN Plus) * at Indiana (BTN) at Bradley * Michigan (BTN Plus) * Michigan (BTN Plus) * Michigan (BTN Plus) Grand View Nebraska Omaha Kansas State (BTN Plus) Kansas State Western Illinois (BTN Plus) * at Ohio State (BTN Plus) * at Ohio State (BTN Plus) * at Ohio State (BTN Plus) | 6:05 p.m. 6:05 p.m. 5:05 p.m. 1:05 p.m. 2:05 p.m. 6:05 p.m. 2:05 p.m. 1:05 p.m. 6:05 p.m. 6:05 p.m. 6:05 p.m. 2:05 p.m. 1:05 p.m. 5:35 p.m. 2:05 p.m. 12:05 p.m. | |
| April 10 April 12 April 13 April 15 April 16 April 20 April 20 April 22 April 23 April 24 April 26 April 27 April 28 April 30 May 1 May 3 May 6 May 7 May 8 May 13 | Air Force Air Force * at Indiana (BTN Plus) * at Indiana (BTN Plus) * at Indiana (BTN Plus) * at Indiana (BTN) at Bradley * Michigan (BTN Plus) * Michigan (BTN Plus) * Michigan (BTN Plus) Grand View Nebraska Omaha Kansas State (BTN Plus) Kansas State (BTN Plus) * at Ohio State (BTN Plus) | 6:05 p.m. 6:05 p.m. 5:05 p.m. 1:05 p.m. 2:05 p.m. 6:05 p.m. 2:05 p.m. 1:05 p.m. 6:05 p.m. 6:05 p.m. 6:05 p.m. 2:05 p.m. 6:35 p.m. 2:05 p.m. 1:2:05 p.m. 12:05 p.m. 6:05 p.m. | |
| April 10 April 12 April 13 April 15 April 16 April 20 April 20 April 21 April 22 April 23 April 24 April 26 April 27 April 28 April 30 May 1 May 3 May 6 May 7 May 8 May 13 May 14 | Air Force Air Force * at Indiana (BTN Plus) * at Indiana (BTN Plus) * at Indiana (BTN Plus) * at Indiana (BTN) at Bradley * Michigan (BTN Plus) * Michigan (BTN Plus) * Michigan (BTN Plus) Grand View Nebraska Omaha Kansas State (BTN Plus) Kansas State (BTN Plus) Kansas State Western Illinois (BTN Plus) * at Ohio State (BTN Plus) * Michigan State (BTN Plus) | 6:05 p.m. 6:05 p.m. 5:05 p.m. 1:05 p.m. 2:05 p.m. 6:05 p.m. 2:05 p.m. 1:05 p.m. 6:05 p.m. 6:05 p.m. 2:05 p.m. 1:05 p.m. 1:05 p.m. 2:05 p.m. 2:05 p.m. 1:2:05 p.m. 2:05 p.m. 2:05 p.m. | |
| April 10 April 12 April 13 April 15 April 16 April 20 April 20 April 22 April 23 April 24 April 26 April 27 April 28 April 30 May 3 May 6 May 7 May 8 May 13 May 14 | Air Force Air Force * at Indiana (BTN Plus) * at Indiana (BTN Plus) * at Indiana (BTN Plus) * at Indiana (BTN) at Bradley * Michigan (BTN Plus) * Michigan (BTN Plus) * Michigan (BTN Plus) Grand View Nebraska Omaha Kansas State (BTN Plus) Kansas State (BTN Plus) * at Ohio State (BTN Plus) * dhichigan State (BTN Plus) * Michigan State (BTN Plus) * Michigan State (BTN Plus) * Michigan State (BTN Plus) * Michigan State (BTN Plus) | 6:05 p.m. 6:05 p.m. 5:05 p.m. 1:05 p.m. 2:05 p.m. 6:05 p.m. 2:05 p.m. 1:05 p.m. 6:05 p.m. 6:05 p.m. 6:05 p.m. 1:05 p.m. 1:05 p.m. 5:35 p.m. 2:05 p.m. 12:05 p.m. 12:05 p.m. 12:05 p.m. 12:05 p.m. 1:05 p.m. | |
| April 10 April 12 April 13 April 15 April 16 April 20 April 20 April 21 April 22 April 23 April 26 April 27 April 28 April 30 May 1 May 3 May 6 May 7 May 8 May 13 May 14 May 15 May 17 | Air Force Air Force * at Indiana (BTN Plus) * at Indiana (BTN Plus) * at Indiana (BTN Plus) * at Indiana (BTN) at Bradley * Michigan (BTN Plus) * Michigan (BTN Plus) * Michigan (BTN Plus) Grand View Nebraska Omaha Kansas State (BTN Plus) Kansas State (BTN Plus) Kansas State (BTN Plus) * at Ohio State (BTN Plus) * Michigan State (BTN Plus) | 6:05 p.m. 6:05 p.m. 5:05 p.m. 1:05 p.m. 2:05 p.m. 6:05 p.m. 2:05 p.m. 1:05 p.m. 6:05 p.m. 6:05 p.m. 6:05 p.m. 2:05 p.m. 1:05 p.m. 2:05 p.m. 1:05 p.m. | |
| April 10 April 12 April 13 April 15 April 16 April 20 April 20 April 22 April 23 April 24 April 26 April 27 April 30 May 1 May 3 May 6 May 7 May 8 May 13 May 14 May 15 May 19 | Air Force Air Force * at Indiana (BTN Plus) * at Indiana (BTN Plus) * at Indiana (BTN Plus) * at Indiana (BTN) at Bradley * Michigan (BTN Plus) * Michigan (BTN Plus) * Michigan (BTN Plus) Grand View Nebraska Omaha Kansas State (BTN Plus) Kansas State (BTN Plus) Kansas State (BTN Plus) * at Ohio State (BTN Plus) * dichigan State (BTN Plus) * Michigan State (BTN Plus) | 6:05 p.m. 6:05 p.m. 5:05 p.m. 1:05 p.m. 2:05 p.m. 6:05 p.m. 2:05 p.m. 1:05 p.m. 6:05 p.m. 6:05 p.m. 6:05 p.m. 1:05 p.m. 6:35 p.m. 2:05 p.m. 12:05 p.m. 12:05 p.m. 12:05 p.m. 1:05 p.m. 1:05 p.m. 2:05 p.m. 1:05 p.m. | |
| April 10 April 12 April 13 April 15 April 16 April 20 April 20 April 22 April 23 April 24 April 26 April 27 April 30 May 1 May 3 May 6 May 7 May 8 May 13 May 14 May 15 May 19 May 20 | Air Force Air Force * at Indiana (BTN Plus) * at Indiana (BTN Plus) * at Indiana (BTN Plus) * at Indiana (BTN) at Bradley * Michigan (BTN Plus) * Michigan (BTN Plus) * Michigan (BTN Plus) Grand View Nebraska Omaha Kansas State (BTN Plus) Kansas State (BTN Plus) * at Ohio State (BTN Plus) * Michigan State (BTN Plus) | 6:05 p.m. 6:05 p.m. 5:05 p.m. 1:05 p.m. 2:05 p.m. 6:05 p.m. 2:05 p.m. 1:05 p.m. 6:05 p.m. 6:05 p.m. 6:05 p.m. 2:05 p.m. 1:05 p.m. 2:05 p.m. 2:05 p.m. 1:05 p.m. 2:05 p.m. 1:05 p.m. 1:05 p.m. 2:05 p.m. 1:05 p.m. | |
| April 10 April 12 April 13 April 15 April 16 April 20 April 22 April 23 April 24 April 26 April 27 April 30 May 1 May 3 May 6 May 7 May 8 May 13 May 14 May 15 May 19 May 20 May 21 | Air Force Air Force * at Indiana (BTN Plus) * at Indiana (BTN Plus) * at Indiana (BTN Plus) * at Indiana (BTN) at Bradley * Michigan (BTN Plus) * Michigan (BTN Plus) * Michigan (BTN Plus) Grand View Nebraska Omaha Kansas State (BTN Plus) Kansas State (BTN Plus) * at Ohio State (BTN Plus) * Michigan State (BTN Plus) * Michigan State (BTN Plus) * Michigan State (BTN Plus) * Michigan State (BTN Plus) at Western Illinois * at Penn State * at Penn State * at Penn State | 6:05 p.m. 6:05 p.m. 5:05 p.m. 1:05 p.m. 2:05 p.m. 6:05 p.m. 2:05 p.m. 1:05 p.m. 6:05 p.m. 6:05 p.m. 2:05 p.m. 1:05 p.m. 2:05 p.m. 2:05 p.m. 1:05 p.m. 2:05 p.m. 1:05 p.m. | |
| April 10 April 12 April 13 April 15 April 16 April 20 April 20 April 22 April 23 April 24 April 26 April 27 April 30 May 1 May 3 May 6 May 7 May 8 May 13 May 14 May 15 May 19 May 20 | Air Force Air Force * at Indiana (BTN Plus) * at Indiana (BTN Plus) * at Indiana (BTN Plus) * at Indiana (BTN) at Bradley * Michigan (BTN Plus) * Michigan (BTN Plus) * Michigan (BTN Plus) Grand View Nebraska Omaha Kansas State (BTN Plus) Kansas State (BTN Plus) * at Ohio State (BTN Plus) * Michigan State (BTN Plus) | 6:05 p.m. 6:05 p.m. 5:05 p.m. 1:05 p.m. 2:05 p.m. 6:05 p.m. 2:05 p.m. 1:05 p.m. 6:05 p.m. 6:05 p.m. 6:05 p.m. 2:05 p.m. 1:05 p.m. 2:05 p.m. 2:05 p.m. 1:05 p.m. 2:05 p.m. 1:05 p.m. 1:05 p.m. 2:05 p.m. 1:05 p.m. | |

All times Central and subject to change | ! Snowbird Baseball Classic (Port Charlotte, Fla.) | % Spring Swing at LakePointe (Emerson, Ga.) | * Big Ten Conference contest | # played at TD Ameritrade Park (Omaha, Neb.) | Big Ten Network (BTN)



HAWKEYES

LEADING OFF

• The Hawkeyes have won their last five home Big Ten series dating back to the start of the 2015 season. Iowa's last league series loss at Duane Banks Field came to the Fighting Illini in the final series of the 2014 campaign. Illinois swept the three-game series.

April 8-10 lowa City, lowa

Duane Banks Field

hawkeyesports.com

facebook/iowabaseball

instagram/UIBaseball

@UIBaseball

Illinois (12-14, 3-3)

FIGHTING ILLINI

• Iowa is 6-1 at Duane Banks Field this season and 23-4 dating back to the start of the 2015 season.

• The Hawkeyes have posted six come-from-behind victories during the 2016 season. Iowa tallied its seventh walk-off victory since the start of 2015 when it defeated Bradley, 7-6, on March 22.

• lowa is leading the Big Ten in team fielding percentage -- a staple of Rick Heller-coached teams -- at .978. Iowa ranks 18th nationally in the category.

 Redshirt sophomore C.J. Eldred has pitched complete games in back-to-back starts. He leads the Big Ten in complete games and ranks fifth nationally in the category.

• The Hawkeyes hit four home runs in their 12-3 victory over Northern Illinois on March 29. It was the team's most home runs in a game since 2010 in a win over Coe College.

• Iowa has had a pair of freshman honored by the Big Ten this season as Freshman of the Week. Zach Daniels earned the distinction March 14 and Robert Neustrom was honored March 28. • Follow the Hawkeyes on social media via Facebook/iowa baseball, Twitter/UIBaseball, and Instagram/UIBaseball.

PLAYER TO WATCH



Iowa City West HS

2016 Season Stats: 3-2, 2.89 ERA, 25 K

Sophomore Nick

Gallagher will make his first career Big Ten start Sunday in the series finale. The lowa City, lowa, native is 3-2 with a 2.89 ERA this season. He has worked in relief since starting the year as the Saturday starter.

PROJECTED IOWA STARTERS

| IN THE FIELD | | | | |
|--------------|-------------------|----------------------------|--|--|
| ٢ | _Jimmy Frankos | .297, 2 R, 5 RBIs | | |
| 1B | Tyler Peyton | .258, 16 R, 13 RBIs | | |
| 2B | _Zach Daniels | .220, 10 R, 11 RBIs | | |
| 3B | Mason McCoy | .255, 11 R, 13 RBIs | | |
| SS | Nick Roscetti | .315, 21 R, 20 RBIs, 8 2Bs | | |
| LF | Devin Pickett | .176, 3 R | | |
| CF | _Joel Booker | .358, 24 R, 39 H, 9 SB | | |
| RF | Robert Neustrom _ | .322, 10 R, 9 RBIs | | |
| DH | _Austin Guzzo | 273, 13 R, 3 HR, 15 RBIs | | |

STARTING PITCHING

| No. 1 | RHP C.J. Eldred | 2-3, 2.51 ERA, 2 CG, 31 K |
|-------|--------------------|---------------------------|
| No. 2 | RHP Tyler Peyton | 1-3, 4.66 ERA, 25 K |
| No. 3 | RHP Nick Gallagher | 3-2, 2.89 ERA, 25 K |

Instagram: UIBaseball









UI head coach Rick Heller is in his third season leading the Hawkeye baseball program.

Heller, an Eldon, Iowa, native, has been head coach at four institutions -- Iowa (2014-present), Indiana State (2009-13), Northern Iowa (1999-2009), and Upper Iowa (1987-99) -- leading all four schools to NCAA postseason play. He is one of nine coaches all-time and one of five active coaches to lead three different Division I programs to NCAA Regional play.

Heller is the winningest coach in his first two seasons in Iowa history, posting a 71-41 record, and he is one of two UI head coaches to lead the program to the NCAA Tournament. In 28 seasons as a head coach, Heller owns a career record of 761-606-4.

The Hawkeyes had a breakthrough season in Heller's second season in Iowa City, going 41-18 with the 41 victories being the second-most alltime and just the fourth 40-win season in program history. Iowa earned the school's first NCAA Regional berth since 1990, where it went 2-2 at the Springfield Regional for the program's first NCAA Tournament win since 1972.

The Hawkeyes rolled to a 15-5 start and won its first 11 series of the season, including a school-record eight consecutive Big Ten series wins dating back to the 2014 season. Iowa swept No. 19 Indiana to open Big Ten play to catapult the Hawkeyes into the national rankings for the first time in 25 years. Iowa climbed to as high as No. 13 before finishing the year 20th by Collegiate Baseball, 25th by Baseball America, and 28th by the NCBWA -- the program's first appearance in the final rankings in school history.

Heller guided lowa to a Big Ten runner-up (three games ahead of the third place finisher) finish in a year where the league was at its alltime best with a record five NCAA Regional participants. Iowa went 19-5 in conference play for a .792 winning percentage -- the best winning percentage by a second place team since the Big Ten returned to single division play in 1988.

In NCAA Regional play, Heller led the Hawkeyes to a pair of wins over Oregon in Springfield, Missouri, and lost two games to No. 8 national seed Missouri State by a combined three runs. Senior reliever Nick Hibbing was tabbed as the Springfield Regional's Most Outstanding Player and was named to the all-tournament team.

Under Heller's watch, Iowa had a pair of players earn three All-America distinctions, had a school-record six All-Big Ten selections, and a semifinalist for the John Olerud Two-Way Player of the Year Award.

HELLER YEAR-BY-YEAR

| Year | School | Record | Pct. | 2003 | No. Iowa | 27-28 | .491 |
|-------------|----------|---------|------|--------|------------|-------|------|
| 1988 | Upper IA | 7-30 | .189 | 2004 | No. Iowa | 25-31 | .446 |
| 1989 | Upper IA | 10-23 | .303 | 2005 | No. Iowa | 26-28 | .481 |
| 1990 | Upper IA | 19-17 | .527 | 2006 | No. Iowa | 28-27 | .509 |
| 1991 | Upper IA | 22-13 | .629 | 2007 | No. Iowa | 23-28 | .450 |
| 1992 | Upper IA | 23-16 | .590 | 2008 | No. Iowa | 30-24 | .556 |
| 1993 | Upper IA | 21-15-1 | .581 | 2009 | No. Iowa | 23-26 | .469 |
| 1994 | Upper IA | 21-18-1 | .538 | 2010 | Ind. State | 35-19 | .648 |
| 1995 | Upper IA | 31-13 | .705 | 2011 | Ind. State | 29-28 | .509 |
| 1996 | Upper IA | 37-14 | .725 | 2012 | Ind. State | 41-19 | .683 |
| 1997 | Upper IA | 30-14 | .682 | 2013 | Ind. State | 26-25 | .510 |
| 1998 | Upper IA | 38-8 | .826 | 2014 | lowa | 30-23 | .566 |
| <u>1999</u> | Upper IA | 30-15-1 | .663 | 2015 | lowa | 41-18 | .695 |
| 2000 | No. Iowa | 23-33 | .411 | 2016 | lowa | 12-14 | .462 |
| 2001 | No. Iowa | 35-28 | .556 | Totals | 773-620-4 | ł. | |
| 2002 | No. Iowa | 30-25-1 | .545 | | | | |

THIS WEEK

The University of Iowa baseball team welcomes Illinois to Duane Banks Field for a three-game Big Ten Conference series from April 8-10. Friday's series opener will start at 4:05 p.m. (CT) followed by 2:05 p.m. and 1:05 p.m. starts Saturday and Sunday.

GAME COVERAGE

 Friday and Sunday's games will be video streamed live on BTN Plus, while Saturday's game will be streamed on Hawkeye All-Access.

 Friday and Saturday's games will be broadcast on the radio on AM-800 KXIC; all three games will be available online via Hawkeye All-Access. Brent Balbinot will be on the call with Steve Duncan providing color commentary.

• Live statistics will be available at www.hawkeyesports.com and fans can follow the action via Twitter/UIBaseball.

GAME PROMOTIONS

• Friday will be a baseball bingo day at Duane Banks Field.

• On Saturday, kids can run the bases postgame.

 On Sunday, free #Hellerball t-shirts will be handed out to the first 250 fans. Kids can also run the bases postgame.

FAN PARKING

With the 2016 Olympic Team Trials being held in Carver-Hawkeye Arena, parking will be at a premium around Duane Banks Field on Saturday and Sunday. There will be a charge to park in university lots.

IOWA TIDBITS

 lowa lost just its second Big Ten series since the start of 2015 last weekend, dropping two of three games at Minnesota. The Hawkeyes have won nine of their last 11 league series since the start of 2015.

 lowa has 17 home runs in 26 games -- ranking sixth in the Big Ten -- this season with nine different players hitting at least one home run. Joel Booker, Tyler Peyton, and Austin Guzzo pace the team with three home runs apiece.

• The Hawkeyes rank in the top five in the Big Ten in pitching and defense. Iowa's fielding percentage of .978 is tops in the conference, while the 3.58 ERA ranks fifth.

• Six lowa pitchers combined to two-hit

Milwaukee in a 9-1 victory Wednesday at Duane Banks Field. It was the team's first two-hitter of the season; the Hawkeyes had three two-hitters during the 2015 season.

 Iowa's John Barrett and Illinois' Cody Sedlock were high school teammates at Rock Island Alleman High School.

• The Hawkeyes have a +45 run differential this season. Iowa is 10-1 when scoring at least six runs and 0-9 when scoring 0-2 runs.

ILLINOIS NOTABLES

• The Fighting Illini are 12-14 overall and 3-3 in Big Ten Conference play. Illinois won two of three games over Penn State to open league action before dropping two of three games at Nebraska last weekend. It was the team's first Big Ten series loss since 2014.

• Illinois won the opening game in Lincoln, 6-4, before falling 9-8 and 9-7 in games two and three. The Illini led 7-4 in the eighth in game two before the Huskers rallied for the win.

• Iowa and Illinois have played three common nonconference opponents in Northern Illinois, Southern Illinois, and Indiana State. Iowa is 2-3 against the trio; Illinois is 1-4.

• The Fighting Illini are hitting .253 as a team and averaging 4.8 runs per game. Two regulars

-- Jason Goldstein and Dan Rowbottom -- are hitting above .300. Goldstein is hitting .347 with 14 RBIs, while Rowbotton is hitting .300 with 7 runs scored. Anthony Drago has team-highs in home runs (four) and RBIs (16), while Doran Turchan has a team-best 19 runs scored.

• Illinois has a 4.18 team ERA, allowing 131 runs (105 earned) in 226 innings. The staff has given up 233 hits and has 189 strikeouts to 77 walks on the year.

• Junior RHP Cody Sedlock (4-1, 3.50 ERA) will start Friday, redshirt sophomore LHP Doug Hayes (3-2, 3.14 ERA) will take the ball Saturday, and freshman RHP Cole Bellair (0-1, 2.48 ERA) will start Sunday.

• Sedlock, one of the top pitching prospects in the conference, leads the Big Ten in strikeouts (52) and strikeouts looking (16).

SERIES RECORD

The Fighting Illini lead the all-time series over lowa, 125-82-2. The first meeting came in 1895.
In a scheduling oddity, lowa and Illinois have only played two series since 2010 with both series being contested in lowa City. lowa won 2-of-3 games in 2010, while the Illini swept a threegame series in 2014.

COMPLETE GAME C.J.

Redshirt sophomore C.J. Eldred has pitched backto-back complete games in his last two starts. He leads the Big Ten in the complete game category and ranks fifth nationally.

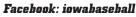
Eldred is the first Hawkeye since Jared Hippen in 2011 to pitch back-to-back complete games. Hippen did it in consecutive road games at Ohio State and Purdue.

TOP 13 BOOKER

Joel Booker ranks in the top 13 in the Big Ten in eight different offensive categories. He is tied for fourth in doubles (9), tied for fifth in triples (2), seventh in total bases (61), tied for eighth in steals (9), ninth in hits (39), 10th in slugging percentage (.560), 12th in batting average (.358), and 13th in runs (24).



Twitter: @UIBaseball



GALLAGHER JOINS ROTATION

Sophomore Nick Gallagher will make his first career Big Ten start in the series finale against Illinois. The right-hander started the Hawkeyes' second game of the season at Dallas Baptist where he was tagged with the loss, allowing five runs (four earned) in 1 1/3 innings. Gallagher is 1-0 with a 1.69 ERA in two Big Ten appearances, allowing two runs on seven hits over 10 2/3 innings.

• He earned is first Big Ten victory (third win overall) against Maryland on March 26, scattering two hits and fanning four in four innings.

HE'S A FRESHMAN?

After getting off to a slow start to his freshman season, Robert Neustrom has adjusted well to Division I baseball. The Sioux City, Iowa native is hitting .322 with 10 runs and nine RBIs. All nine RBIs have come in the team's last 14 games. • The Sioux City, Iowa native is leading the Hawkeyes with a .444 (8-of-18) average in Big Ten play, which ranks eighth in the league. He has three RBIs and three runs scored. Neustrom has five multi-hit games this season, including three three-hit contests. He is tied for fourth on the team with four multi-RBI games. Against Northern Illinois, Neustrom connected on his first career home run -- a two-run shot into the wind to right field and finished 2-for-3 with two runs and a career-high four RBIs. • The outfielder is hitting .323 (10-of-31) -- second-best on the team -- with eight RBIs and six runs scored over his last 10 games. He has reached safely in seven straight games -- a career-best.

PITCHING EMERGES

lowa's pitching staff emerged in the Big Ten series-opening victory over Maryland. The Hawkeyes limited the Terrapins to six runs over 27 innings, posting a 2.00 ERA and striking out 23 to seven walks. Maryland hit .221 in the three-game series.

• The Hawkeye pitching staff has posted a 3.29 team ERA in six Big Ten games. Iowa has only used eight pitchers in Big Ten action.

• lowa has allowed 105 runs (89 earned) in 26 games. The figures are fourth-best in the Big Ten.

SEE YA LATER

The Hawkeyes hit four home runs in their 12-3 victory over Northern Illinois on March 29 at Duane Banks Field. It was the team's first four home run game since 2010 -- a 16-6 victory over Coe College. Senior Tyler Peyton hit a grand slam in Iowa's eight-run sixth inning. It was Iowa's first grand slam since Blake Hickman hit one at Austin Peay in Rick Heller's second game as Iowa's head coach.

BIG TEN HONORS

Zach Daniels earned Big Ten Freshman of the Week honors on March 14 after hitting .571 with five RBIs and three runs scored in two lowa victories. He had four RBIs in a 28-0 win over Northwestern College and went 3-for-4 with two runs and an RBI in a win over Savannah State.
Robert Neustrom was honored as the Big Ten Freshman of the Week on March 28 after hitting .500 in helping lowa to a 3-1 record last week. Neustrom had hits in three of four games, including two multi-hit contests, and posted a .667 slugging and .462 on-base percentage.
It is the first time lowa has had two different

players earn the freshman honoree in the same season.

BANKS MAGIC

lowa is 23-4 at home since the start of the 2015 season. The Hawkeyes went 17-3 last season for the most home victories since 1996. lowa has five walk-off victories at Duane Banks Field since the start of 2015.

BOOKER'S BREAKOUT

Senior Joel Booker is doing his part to be the catalyst at the top of the Hawkeye lineup. In his first season as Iowa's leadoff hitter, the Columbus, North Carolina, native is having a breakout season.

• The outfielder is hitting a team-best .358 with 39 hits and 24 runs scored. He has nine doubles, two triples, and three home runs -- surpass-ing his is extra base hit output from his junior season.

Booker is second on the team with 10 multi-hit games, including four three-hit contests.
He had a career-best 14-game hitting streak and reached safely in 18 consecutive games earlier this season. He has hit safely in 20-of-26 games and reached safely in all but two contests.
Booker has posted career-bests in hits (4 vs. Chicago State), RBIs (4 vs. Savannah State), and tied a career-high in runs (3 at Missouri State) this season.

• He is hitting .372 (16-of-43) with 12 runs and six extra base hits over his last 10 games.

THINGS ARE "ROSEY"

After hitting .391 in Big Ten play as a junior, senior Nick Roscetti has started 2016 where he left off.

Roscetti has a team-best 12 multi-hit games and six multi-RBI contests. He had a career-best 15-game hitting streak from Feb. 26-March 22.
He has six games with two or more RBIs, including a four-RBI performance, tying a career-high, in lowa's 7-6 walk-off victory over Bradley on March 22. Roscetti had the game-winning RBI single in the bottom of the ninth inning.

TEAM COMPARISON

Below is a look at how lowa stacks up against this week's opponent in overall statistics.

| Overall Record Home/Away Conference Record vs. Top 25 Last 10 games | IOWA 12-14 6-1/2-10 3-3 0-6 6-4 | ILL 12-14 3-1/6-10 3-3 1-4 5-5 |
|---|---|---|
| Batting Avg. | .261 | .253 |
| Runs | 150 | 124 |
| Hits | 226 | 223 |
| 2B-3B-HR | 42-4-17 | 46-3-14 |
| RBIs | 130 | 108 |
| ERA | 3.58 | 4.18 |
| Innings | 224.0 | 226.0 |
| Hits | 215 | 233 |
| Runs-Earned | 105-89 | 131-105 |
| ВВ-К | 78-171 | 77-189 |
| Fielding Pct. | .978 | .960 |
| Errors | 21 | 39 |
| Double Plays | 21 | 27 |

2016 B1G STANDINGS (As of April 6)

| Team | B1G | Pct. | Overall | Pct. |
|----------------|-----|-------|----------------|------|
| Michigan State | 3-0 | 1.000 | 19-5 | .792 |
| Michigan | 3-0 | 1.000 | 21-6 | .778 |
| Nebraska | 5-1 | .833 | 20-9 | .690 |
| Penn State | 4-2 | .667 | 17-12 | .586 |
| Ohio State | 2-1 | .667 | 19-8-1 | .704 |
| Minnesota | 2-1 | .667 | 16-10 | .615 |
| Illinois | 3-3 | .500 | 12-14 | .462 |
| lowa | 3-3 | .500 | 12-14 | .462 |
| Rutgers | 2-4 | .333 | 12-16 | .429 |
| Indiana | 1-2 | .333 | 14-13 | .519 |
| Maryland | 1-2 | .333 | 15-15 | .500 |
| Northwestern | 1-5 | .167 | 7-22 | .241 |
| Purdue | 0-6 | .000 | 4-21 | .160 |
| | | | | |

April 8-10

Rutgers vs. Saint Joseph's Minnesota at Michigan Ohio State at Maryland Indiana vs. Purdue Michigan State at Penn State Illinois at Iowa Northwestern at Nebraska

April 12

Maryland at Richmond Minnesota vs. South Dakota State Purdue vs. Eastern Michigan Rutgers at Seton Hall Ohio State vs. Morehead State Illinois vs. Illinois State Iowa vs. Air Force Nebraska at Creighton April 13 Rutgers at Seton Hall

Minnesota vs. Eastern Michigan Northwestern vs. Bradley Indiana vs. Ball State Penn State vs. Bucknell Michigan State vs. Central Michigan Ohio State vs. Morehead State Iowa vs. Air Force

April 15-17

Nebraska at Michigan Penn State at Northwestern Maryland at Minnesota Iowa at Indiana Michigan State at Purdue Rutgers at Ohio State Illinois vs. Saint Louis





| UNIVERSITY QUICK FACTS | |
|------------------------|--------------------------|
| Location: | Iowa City, Iowa |
| Enrollment: | |
| Founded: | 1847 |
| Nickname: | |
| Colors | Black and Gold |
| Conference: | |
| National Affiliation | NCAA, Division I |
| President: | Bruce Harreld |
| Director of Athletics: | Gary A. Barta |
| Baseball Secretary: | Syrena Even |
| Baseball Office | 232 Carver-Hawkeye Arena |
| | Iowa City, Iowa 52242 |
| | (319) 335-9389 |

BASEBALL INFORMATION

| Head Coach | Rick Heller/3rd season |
|--------------------------------|---------------------------------------|
| Alma Mater/Year | Upper lowa/1986 |
| Hitting Coach | Marty Sutherland/3rd season |
| Alma Mater/Year | Northern Iowa/2002 |
| Pitching Coach | Scott Brickman/3rd season |
| Alma Mater/Year | Northern Iowa/1998 |
| Volunteer Assistant Coach | Erik Foor/1st season |
| Alma Mater/Year Californ | nia State University, Bernardino/2009 |
| Director of Baseball Operation | ns Desi Druschel/2nd season |
| Alma Mater/Year | Mount Mercy/1998 |

2016 TEAM INFORMATION

| 2015 Record | 41-18 |
|-----------------------|-----------------------|
| Home | 17-3 |
| Away | 14-12 |
| Neutral | 10-3 |
| Big Ten Record/Finish | 19-5/2nd |
| Postseason | _ NCAA Regionals, 2-2 |

2016 OUTLOOK

| Letterwinners Returning/Lost | 20/13 |
|------------------------------|---------|
| Starters Returning/Lost | 4/4 +DH |
| Pitchers Returning/Lost | 10/5 |
| Newcomers | 13 |

STADIUM INFORMATION

| Home Facility | Duane Banks Field |
|---------------|---------------------|
| Capacity | 3,000 |
| Opened | 1974 |
| Dimensions | 329-373-395-373-329 |
| Surface | AstroTurf |

MEDIA INFORMATION

| Assistant SID/Baseball Contact | James Allan |
|--------------------------------|---------------------------|
| Email | james-allan@uiowa.edu |
| Cell Phone | (319) 530-5792 |
| Student Assistant | Jack Rossi |
| Email | jack-rossi@uiowa.edu |
| Cell Phone | (847) 477-0081 |
| Athletic Communications Phone | e (319) 335-9411 |
| Athletic Communications Fax | (319) 335-9417 |
| Press Box Phone | (319) 335-9520 |
| Website | hawkeyesports.com |
| Twitter | |
| Facebook: | facebook.com/iowabaseball |
| | |

OFFENSIVE NOTES

Senior Jimmy Frankos has started five of six games in Big Ten play behind the plate. He is hitting .313 with two RBIs, collecting five hits in 16 at-bats.
Sophomore Austin Guzzo has started 19 games, primarily as lowa's DH. He hit a three-run home run at Minnesota -- his team-leading third long ball of the season. Guzzo is hitting .273 with 13 runs and 15 RBIs.
Guzzo scored five runs against Northwestern College to tie a school record. He is one of three players to score five runs in a game and the first since John Mahoney in 1978.

SOPHOMORE C.J. ELDRED...

• has been lowa's most consistent pitcher, going 2-3 with a 2.51 ERA in seven appearances (six starts). He took over as lowa's Friday night starter on March 4 at Southern Illinois.

has 31 strikeouts to 12 walks in 46 2/3 innings
 third-most innings in the Big Ten -- and is limiting opposing batters to a .218 batting average.

• has a team-best three quality starts. He has allowed one run or fewer in three of his five starts.

• pitched back-to-back complete games against Maryland and at Minnesota.

 pitched his first career complete game against the Terps, allowing one run on six hits and striking out nine to out duel Maryland All-American Mike Shawaryn. He went eight innings at Minnesota, allowing four runs on seven hits in a 4-1 loss.

• posted back-to-back quality starts against Southern Illinois and Omaha... threw nine innings of two-hit, one run ball against the SIU. He had a no-hitter through 7 2/3 innings, but wasn't involved in the decision. He allowed three runs in six innings in a 3-2 loss to Omaha.

• picked up his first career win against Dartmouth in his first career start, allowing one run on four hits over five innings, fanning five.

sat out the 2015 season after transferring from Indiana University, where he redshirted in 2014.
is the son of former Hawkeye first round MLB Draft

pick and Major Leaguer Cal Éldred.

B1G OVERALL STATS (ALL GAMES - As of 4/6)

| Batti | ng Average | | | | | | | | |
|---------------------|----------------|------|--|--|--|--|--|--|--|
| 1. | Minnesota | .330 | | | | | | | |
| 2. | Michigan State | .311 | | | | | | | |
| 3. | Michigan | .306 | | | | | | | |
| 9. | IOWA | .261 | | | | | | | |
| ERA | | | | | | | | | |
| 1. | Michigan State | 2.36 | | | | | | | |
| 2. | Indiana | 2.58 | | | | | | | |
| 3. | Michigan | 3.05 | | | | | | | |
| 5. | IOWA | 3.58 | | | | | | | |
| Fielding Percentage | | | | | | | | | |
| 1. | IOWA | .978 | | | | | | | |
| 2. | Minnesota | .977 | | | | | | | |
| 3. | Nebraska | .972 | | | | | | | |

SENIOR TYLER PEYTON...

Earned his first victory of the season at Minnesota on April 3, allowing one run on five hits over five innings.
logged a quality start at Dallas Baptist, going 6 1/3 innings, scattering two hits, and striking out six. Both runs were unearned, as he took the loss.

• had his best outing since the series opener in game two against Maryland. He pitched five innings, allowing one run on three hits and struck out seven, but wasn't involved in the decision.

missed a start at Southern Illinois due to forearm tightness.

• is 13-8 in his lowa career with a 3.96 ERA in 36 starts. Peyton has 15 quality starts and has pitched into the seventh inning 14 times in his career.

• has logged 200 innings in two-plus seasons, where he has 144 strikeouts to 67 walks.

• earned third-team All-America honors by D1Baseball. com and the USBWA as a junior.

• has the best change-up in the Big Ten Conference according to Baseball America.

IN RELIEF...

• lowa's bullpen has been strong, posting a 2.61 ERA. The Hawkeye relievers have allowed 44 runs (34 earned) in 117 1/3 innings and are holding opposing hitters to a .239 average.

• Redshirt junior Ryan Erickson has looked like the Erickson of 2015 during his last four appearances. the southpaw has a 1.64 ERA over his last 11 innings pitched, allowing two runs on nine hits with six strikeouts.

• Redshirt junior Josh Martsching is 1-0 with one save and a 1.35 ERA in five appearances. He has allowed one run on five hits in 6 2/3 innings.

BREAKING DOWN 28-0

lowa opened its 2016 home schedule with a 28-0 blasting of Northwestern College on March 8 at Banks Field. The 28 runs are the second-most in a single game in school history.

All nine starters and 11 players tallied an RBI in the game. Iowa had 24 RBIs among the 28 runs.
Nine different players tallied a hit, eight posted multi-

B1G-ONLY OVERALL STATS (ALL GAMES - As of 4/3)

Batting Average

| ng Average | |
|----------------|---|
| Michigan | .364 |
| Nebraska | .359 |
| Michigan STate | .320 |
| IOWA | .228 |
| | |
| Penn State | 2.78 |
| Minnesota | 3.00 |
| Michigan | 3.00 |
| Ohio State | 3.00 |
| IOWA | 3.29 |
| ing Percentage | |
| Michigan | 1.000 |
| Indiana | .991 |
| Minnesota | .991 |
| IOWA | .978 |
| | Michigan Nebraska Michigan STate IOWA Penn State Minnesota Michigan Ohio State IOWA Michigan Indiana Minnesota |





| APRIL 8-10 10W | /A CITY, | IOWA | | | | | | | | | | | | | | | | | 5 |
|----------------------|----------|------|----|----|--------|-----|----|-----|-------|------|----------|------|----|-------|-------|----------|--------|---|-------|
| 2016 WEEKEND | IN ST/ | ATS | | | | | | | | | | | | | | | | | |
| | | | | B | ATTING | i i | | | | | PITCHING | | | | | FIELDING | | | |
| SERIES | W-L | AVG | R | H | 2B | 3B | HR | RBI | BB-SO | SB-A | ERA | IP | H | R-ER | BB-SO | BAA | PO-A | E | FLD |
| at Dallas Baptist | 0-3 | .144 | 5 | 13 | 1 | 0 | 2 | 5 | 12-21 | 1-2 | 3.38 | 24.0 | 20 | 16-9 | 12-18 | .222 | 72-24 | 4 | .960 |
| at Snowbird Classic | 2-1 | .321 | 22 | 35 | 10 | 0 | 0 | 20 | 18-26 | 5-7 | 3.67 | 27.0 | 26 | 15-11 | 3-22 | .250 | 81-32 | 6 | .950 |
| at Southern Illinois | 1-2 | .231 | 9 | 24 | 4 | 0 | 2 | 8 | 11-15 | 3-5 | 3.95 | 27.1 | 34 | 13-12 | 9-16 | .306 | 82-32 | 1 | .991 |
| at Spring Swing | 2-2 | .288 | 24 | 40 | 4 | 0 | 3 | 20 | 20-29 | 2-3 | 3.60 | 35.0 | 30 | 15-14 | 7-28 | .244 | 105-48 | 2 | .987 |
| at Missouri State | 0-3 | .247 | 11 | 24 | 4 | 1 | 0 | 8 | 12-29 | 6-11 | 5.84 | 24.2 | 25 | 17-16 | 20-15 | .281 | 74-27 | 0 | 1.000 |
| Maryland | 2-1 | .253 | 13 | 25 | 5 | 1 | 2 | 12 | 2-21 | 4-6 | 2.00 | 27.0 | 21 | 6-6 | 7-23 | .221 | 81-32 | 3 | .974 |
| at Minnesota | 1-2 | .200 | 10 | 18 | 4 | 0 | 2 | 9 | 12-26 | 2-4 | 4.68 | 25.0 | 27 | 13-13 | 8-14 | .276 | 75-35 | 2 | .982 |
| Illinois | | | | | | | | | | | | | | | | | | | |
| Air Force | | | | | | | | | | | | | | | | | | | |
| at Indiana | | | | | | | | | | | | | | | | | | | |
| Michigan | | | | | | | | | | | | | | | | | | | |
| Kansas State | | | | | | | | | | | | | | | | | | | |
| at Ohio State | | | | | | | | | | | | | | | | | | | |
| Michigan State | | | | | | | | | | | | | | | | | | | |
| at Penn State | | | | | | | | | | | | | | | | | | | |
| Midweek Games | 4-0 | .341 | 56 | 47 | 10 | 2 | 6 | 48 | 25-22 | 3-3 | 2.12 | 34.0 | 32 | 10-8 | 12-35 | .252 | 102-38 | 3 | .979 |
| | | | | | | | | | | | | | | | | | | | |

a single season in school history. It was lowa's fourth

• Heller is the winningest coach in his first two seasons

posted back-to-back 30 win seasons for the first time

• Iowa had a school-record six All-Big Ten selections in 2015. The Hawkeyes have had 11 All-Big Ten honorees

• lowa has posted winning streaks of nine games (in

2015) and seven games (in 2014) -- the longest streaks

• Of Iowa's 37-man roster, 20 are upperclassmen. The

Hawkeyes' roster features 11 freshman, seven sopho-

• lowa has 19 native lowans on the 2016 roster -- the

• The Hawkeyes have 20 letterwinners, four positional

starters, 2/3 of their starting rotation, and 10 total

lowa baseball fans can follow the Hawkeyes on

Facebook/iowabaseball, Twitter: @UIBaseball, and

Instagram/UIBaseball in addition to coverage on

most of any state. Thirteen hail from Illinois.

in program history, winning 71 games. Iowa has

40-win season in program history.

since 1989 and 1990.

in two seasons under Heller.

for the program since 2012.

mores, seven juniors, and 12 seniors.

ROSTER BREAKDOWN

pitchers returning in 2016.

FOLLOW THE HAWKEYES

hawkeyesports.com.

hit games, and 13 different players scored at least one run. Iowa drew 11 walks in the contest.

TEAM CAPTAINS

Seniors Jimmy Frankos, Calvin Mathews, Tyler Radtke, and Nick Roscetti are the team captains for the 2016 season. Radtke is in his second season as team captain.

MR. EVERYTHING RETURNS

DDIL 0 10 LIOWA CITY IOW

Senior Tyler Peyton returns as Iowa's Most Valuable Player as a two-way player. The Grimes, Iowa, native is the team's Friday night starter, where he went 7-4 with a 3.03 ERA as a junior, logging 95 innings. Peyton also is the team's top hitter, batting .337 with 31 runs and 31 RBIs in the three spot in the order last season. He was a semifinalist for the John Olerud Two-Way Player of the Year Award in 2015 and earned third-team All-America honors from D1Baseball.com and the NCBWA. • Peyton bypassed the 2015 Major League Baseball Draft to return to Iowa City. He turned down seventh round talk and returned after being selected in the 33rd round by the Cincinnati Reds.

MCCOY'S BREAKOUT SUMMER

Junior college transfer Mason McCoy, a two-time All-American at Illinois Central College, had a breakout summer in the Northwoods League, breaking league single-season records in hits (112), runs (80), and total bases (168). The Washington, Illinois, native was the Northwoods League MVP, La Crosse Loggers MVP, an NWL All-Star, and a Postseason All-Star.

#HELLERBALL

• UI head coach Rick Heller is one of nine coaches alltime (one of four active) to lead three different NCAA Division I teams to regional play.

• The Hawkeyes finished the 2015 season ranked No. 20 by Collegiate Baseball, 25th by Baseball America, and 28th by the NCBWA. It was the program's first end of season rankings in school history.

• lowa finished as the runner-up in Big Ten play, winning 19 games during the regular season -- the most for the program since 1990.

• The Hawkeyes won 41 games -- the second-most in







C.J. Eldred (3)

at Southern Illinois - 9 IP, 2 H, 1 R (O ER), 5 K, 1 BB vs. Omaha - 6 IP, 3 R, 10 H, 5 K, 0 BB Maryland - 9 IP, 1 R, 9 K, 2 BB

Tyler Peyton (1)

at Dallas Baptist - 6.1 IP, 2 H, 2 R (O ER), 6 K, 1 BB

POSITION PLAYER NOTES

1 - **Mason McCoy** - **IF** - Is hitting .255 with 11 runs and 13 RBIs... has started every game, including the last 22 contests at third base... has six multi-hit games... connected on his first career home run -- a three-run shot -- in a victory over Milwaukee (4/6)... hit .375 during the three-game series at Minnesota (4/1-3)... drove in two runs in a game two win before going 2-for-3 in the series finale... went 2-for-3 with an double, RBI, and run scored in series-opening victory over Maryland (3/25)... posted his fourth multi-hit game against Savannah State (3/13), finishing 3-for-6 with a run and RBI... went 3-for-5 with an RBI in the opening game of the series at Southern Illinois (3/4)... hit .400 (6-of-15) at the Snowbird Classic, posting two multi-hit games... went 3-for-5 against Indiana State (2/26) and went 2-for-6 against Chicago State (2/28)... roped a double to right centerfield in his first at-bat as a Hawkeye on Feb. 19... preseason all-conference selection by Perfect Game... named the 15th-best prospect in the Big Ten by Perfect Game... 2015 Northwoods League MVP, setting league records in hits (112), runs (80), and total bases (168)... two-time junior-college All-American at Illinois Central College -- the alma mater of Jim Thome.

2 - Zach Daniels - IF -- Hitting .220 with 11 RBIs and 10 runs scored... started 14 games at second base... named the Big Ten Freshman of the Week on March 14 after hitting .571 with five RBIs and three runs in two lowa wins... went 2-for-4 with a run and RBI against Milwaukee (4/6)... hit .364 in three-game series at Minnesota (4/1-3), collecting hits in all three games... went 2-for-4 with an RBI in game one and scored two runs and had a double in game two victory... scored the game-tying run in the eighth inning in a 4-1 come-from-behind victory over Maryland (3/26)... drove in the game-tying run and scored the winning run in lowa's 7-6 walk-off victory over Bradley (3/22)... hit .429 at the Spring Swing with two RBIs and three runs... finished 3-for-4 with two runs and an RBI against Savannah State (3/13)... made his first career start at second base against Northwestern College (3/8), finishing 1-for-3 with a run and four RBIs... drove in his first career run against Indiana State (2/26).

3 - Nick Roscetti - IF - lowa's starting shortstop and a team captain... hitting .315 with 34 hits, 21 runs, 20 RBIs, and eight doubles... has a team-leading 12 multi-hit games (10 two-hit, one three-hit, one four-hit) and six multi-RBI games... has hits in 18-of-26 games, including a career-best 15 straight contest from Feb. 26-March 22... had six straight multi-hit games and eight in 10 contests from March 6-22... finished 2-for-5 with a solo home run against Northern Illinois (3/29)... went 3-for-4 with a double and tied career high with four RBIs in walk-off victory over Bradley (3/22)... had the game-winning RBI single in the bottom of the ninth inning... posted a .462 average in the three-game series at Missouri State (3/18-20), posting two-hit games in all three contests... hit .400 with four runs and five RBIs at Spring Swing... had two multi-hit games, including a 2-for-3, three run, two RBI game against Point University (3/14)... hit his second career home run against Omaha (3/11)... went 2-for-3 with a career-high four runs scored, three walks, and two RBIs against Northwestern College (3/8)... went 2-for-3 with a run scored in series finale at Southern Illinois (3/6)... hit .500 (7-of-14) with six runs, three doubles, and three RBIs at the Snowbird Classic... went 2-for-3 with a run scored against Indiana State (2/26) before finishing with a career-high four hits against Chicago State (2/28)... went 4-for-6 with two doubles, a career-best three runs, and two RBIs... preseason Third-Team All-Big Ten selection by College Sports Madness... rated as the 20th-best prospect in the Big Ten by Perfect Game... named to the Big Ten Players to Watch List... voted as the player with the best infield arm leading into 2016 by Baseball America... third-team All-Big Ten selection as a junior after hitting .303 with 27 runs and 27 RBIs... hit .391 in league play -- the fourth-best average in Big Ten.

4 - Mitchell Boe - IF - Started eight games at second base... drew two walks and scored a run in Iowa's 12-3 victory over Northern Illinois (3/29)... made his first career start Feb. 27 against Dartmouth, going 1-for-4... went 1-for-4 with two runs and an RBI in a win over Chicago State (2/28)... saw his first career collegiate action as a defensive replacement at Dallas Baptist (2/19).

6 - Daniel Perry - IF - Selected in 13th round of 2015 MLB Draft by Toronto Blue Jays... was the highest recruit drafted in Big Ten Conference... missed much of the fall with an ankle injury.

7 - Devin Pickett - OF - Primarily a pinch-running option... has started three games in the outfield... scored the game-tying run in the eighth in Iowa's 4-1 come-frombehind victory over Maryland (3/26).

9 - Luke Farley - OF - Hitting .217 with seven RBIs and seven runs scored... has started six games -- four at DH and two in the outfield... went 2-for-3 with two runs and a career-high four RBIs in win over Northwestern College (3/8)... just missed a first-inning grand slam... made his first career start as designated hitter against Chicago State (2/28), finishing 2-for-3 with a double, two walks, three RBIs, and two runs scored... drew a walk in his first career at-bat -- as a pinch hitter -- at Dallas Baptist.

14 - Corbin Woods - IF - Has started 14 games -- nine as an outfielder, four at third base, and one at first base... hitting .186 with five runs and four RBIs... went 2-for-2 with one run and one RBI against Northwestern College (3/8) for his first career multi-hit game... started all three games at third base at Dallas Baptist (2/19-21)... collected hits in 2-of-3 games and belted his first career home run -- a solo shot --- in game two of the series... saw limited action during his first season as a Hawkeye in 2015.

16 - Jimmy Frankos - C - Voted one of four team captains for 2016 season... hitting .297 with five RBIs and two runs scored... started nine games behind the plate and one at DH... had two hits, going 2-for-5 with an RBI in the series-opening win over Maryland (3/25)... went 2-for-2 with a career-best two RBIs against Northwestern College (3/8)... started game two of the series at Dallas Baptist as designated hitter.

20 - Austin Guzzo - C/3B - Hitting .273 with 15 RBIs and 13 runs... tied for the team lead with three home runs and 15 walks... has started 19 games at four different positions -- 13 at DH, one at first base, four in outfield, and one at catcher... reached base safely in 13 straight games from Feb. 21-March 19... connected on his third home run of the season -- a two-run shot -- at Minnesota (4/3), finishing the game 1-for-3 with two RBIs... hit .333 in the series against Maryland (3/25-27), including a 3-for-4, two double, two RBI performance in a game one victory... belted his second home run against Savannah State (3/13), finishing 1-for-3 with two runs and an RBI... went 3-for-4 with a double, three RBIs, and five runs scored against Northwestern College (3/8)... tied a school record with five runs... hit .500 in a pair of games at Southern Illinois, finishing 2-for-2 with two walks in the finale (3/6)... had a pinch-hit two-run single against Chicago State (2/28).. started the third game of the series at Dallas Baptist (2/21) at DH.

22 - **Eric Schenck-Joblinske - OF** - Started 12 games in the outfield... hitting .212 with five RBIs and 10 runs scored... went 1-for-3 with a solo home run in the series finale against Maryland (3/27)... went 1-for-2 with a triple and scored two runs against Bradley (3/22)... led off the ninth inning with a triple and scored game-tying run in bottom of the ninth... finished 2-for-2 with two runs and two RBIs against Northwest-ern College (3/8)... went 2-for-4 with an RBI double in game two at Southern Illinois (3/5)... collecting hits in 4-of-6 games... started all three games in left field at Dallas Baptist (2/19-21), collecting hits in 2-of-3 games... had an RBI single in the middle game of the series.

23 - **Joel Booker** - **OF** - lowa's leadoff hitter... hitting .358 with 39 hits, nine doubles, two triples, and three home runs... has scored 24 runs and drove in 13... is 9-for-10 on the base paths... had a career-best 14-game hitting from Feb. 28 to March 25 and an 18-game reached base streak from Feb. 21 to March 26... has 11 multi-hit games (four two-hit, five three-hit, and two four-hit)... has hit safely in 20-of-26 games and reached safely in 24-of-26 contests... went 3-for-5 with a double, two runs, and an RBI against Milwaukee (4/6)... hit a team-best .417 at Minnesota (4/1-3)... posted his second four-hit game, gonig 4-for-5 with a home run, double, and two runs scored in game two victory... went 2-for-3 with a two-run home run in the series opening win over Maryland (3/25)... posted his second straight three hit game, going 3-for-5 with a triple and two runs scored against Bradley (3/22)... finished with a .357 average at Missouri State (3/18-20), including a 3-for-5, three run game in the series finale... hit .389 at the Spring Swing with two multi-hit games, four RBIs and four runs scored... went 3-for-6 with a home run and four RBIs against Savannah State... home run was a three-run shot... was 2-for-5 with two runs against Point... finished with a .333





average (5-for-15) with two doubles in three-game series at Southern Illinois (3-4/6)... went 3-for-5 with two runs in game two... finished with a .500 (6-of-12) average with three doubles and two RBIs at the Snowbird Classic... had a career-high four hits, going 4-for-5 with two RBIs against Chicago State (2/28)... selected as the player with the best outfield arm leading into 2016 by Baseball America... started all 59 games in right field as a junior.

27 - Zach Fricke - C - Played two seasons at NIACC, where he hit 17 home runs in two seasons.

31 - Daniel Aaron Moriel - C - Strong arm behind the plate... has started 17 games... hitting .226 with eight RBIs and nine runs scored... went 1-for-3 with two runs and an RBI on a solo home run off the top of the Banks Field scoreboard against Northern II-linois (3/29)... tallied his second two-hit game of the season, finishing 2-for-2 in game one at Missouri State (3/18)... went 2-for-3 with career-highs in runs (3) and RBIs (3) against Northwestern College (3/8)... hit a team-leading .250 (2-for-8) with two RBIs at Dallas Baptist... went 1-for-2 with a solo home run in the opener Feb. 19.

35 - Grant Klenovich - 1B/3B - Hitting .182 with three runs and three RBIs... started six games on the year -- five at first base... had a pair of sacrifice flies to drive in two runs in series finale at Missouri State (3/20)... played in 14 games as a true freshman, hitting .308 with five RBIs.

36 - John Barrett - OF - Pinch-hitting option and a reserve outfielder... has started five games in the outfield... was 1-for-2 with an RBI single, starting the series finale at Missouri State (3/20)... finished 1-for-2 with an RBI double against Chicago State (2/29)... Opening Day starter at Dallas Baptist (2/19) in right field.

38 - Tyler Peyton - 1B/DH -- Hitting .258 with 13 RBIs and 16 runs scored... reached safely in 19 straight games from Feb. 21 to March 29... has seven multi-hit games... had two hits, finishing 2-for-3 with two runs and an RBI -- coming on an opposite field solo home run -- against Milwaukee (4/6)... went 1-for-4 with four RBIs via his first career grand slam against Northern Illinois (3/29)... went 2-for-5 with a double and three runs scored in the opener and was 2-for-4 with the game-winning two-run double in the game two victory... finished with a .385 (5-of-13) average in series against Maryland (3/25-27)... hit a team-best .438 (7-of-16) at the Spring Swing with three multihit games... preseason first-team All-Big Ten selection by College Sports Madness as an infielder... rated as the seventh-best prospect in the Big Ten by Perfect Game... named to the Big Ten Players to Watch List... third-team All-America by D1Baseball.com and NCBWA as a utility player as a junior... selected as the Big Ten's best first baseman leading into 2016 by Baseball America... third-team All-Big Ten selection as a junior... semifinalist for the John Olerud Two-Way Player of the Year Award... selected in the 33rd round (985th pick) by the Cincinnati Reds in the 2015 Major League Baseball First-Year Player Draft... hit a team-leading .337 (63-of-187) with 31 runs and 31 RBIs as a junior and reached safely in 47 contests.

44 - **Robert Neustrom - OF** - Hitting .322 with 10 runs and nine RBIs... has started 16 games in the outfield... has a team-best .444 average in Big Ten play with a .611 slugging percentage... named Big Ten Freshman of the Week on March 28 after hitting .500 and driving three runs in four games... went 2-for-3 with two runs and a career-high four RBIs against Northern Illinois (3/29)... connected on his first career home run -- a two-run shot -- in the second innim... hit a team-best .667 (6-of-9) against Maryland, tallying hits in all three games... went 2-for-3 with a triple, two RBIs, and run scored in game one (3/25) and 3-for-3 in game two (3/26)... posted a .500 average (4-for-8) at Missouri State (3/18-20)... went 3-for-4 with a double in game two of the series... hit .400 (4-for-10) at the Spring Swing... posted his first career multi-hit game against Savannah State (3/13), finishing 3-for-6 with a double, two runs, and RBI... started 2-of-3 games in right field at Dallas Baptist... collected his first career hit in game two, finishing 1-for-3 with a run scored... named the No. 2 impact freshman in the Big Ten Conference by D1Baseball.com... expected to be a part of an outfield platoon to start the season.

PITCHER NOTES

2 - Zach Daniels - RHP - Strong relief option out of the bullpen... 3/4 arm slot... is 1-1 with a 3.52 ERA in seven appearances with eight strikeouts to one walk... allowed zero runs in five of his seven appearances... earned his first win, throwing one perfect inning against Bradley (3/22)... named Big Ten Freshman of the Week on March 14... threw 1 2/3 shutout innings in his collegiate debut at Dallas Baptist (2/20), striking out one.

5 - Luke Vandermaten - RHP - Expected to share the closer role with senior Tyler Radtke... named to the NCBWA Stopper of the Year Watch List... pitches at a 3/4 arm slot... is 1-0 with a 5.06 ERA and one save in eight appearances -- tied for team high... pitched two innings of two-hit ball to earn his first save in a win over Southern Illinois (3/5)... went 2-0 with a 1.06 ERA and four saves in 22 appearances in relief... allowed six runs (five earned) on 32 hits in 42 1/3 innings... four saves were tied for 10th in Big Ten... his 1.06 ERA was third-best in a single season in lowa history.

11 - Cole McDonald - RHP - High 3/4 delivery... good feel for secondary pitches... is 2-1 with a 3.48 ERA over 10 1/3 innings... has 11 strikeouts to two walks... had a career-high four strikeouts in two innings against Northern Illinois (3/29)... earned his second straight win, allowing one hit over two innings against Point University (3/14)... made his first career start and tallied his first win, throwing two shutout innings against Northwestern College (3/8)... made his first career appearance at Dallas Baptist (2/21).

12 - Sam Lizarraga - RHP - Is 1-0 with a 1.17 ERA in six appearances... has nine strikeouts to two walks in 7 2/3 innings... earned his first career victory, throwing two shutouts innings and fanning one against Milwaukee (4/6)... threw 2 1/3 innings against Northwestern College (3/8), allowing three hits and striking out three... made his collegiate debut against Indiana State (2/26), striking out the only batter he faced.

13 - Jared Mandel - LHP - Multi-angle southpaw... is 0-0 with a 0.00 ERA in six appearances, tossing 4 1/3 innings.... struck out the side in the eighth inning in Iowa's 7-6 come-from-behind win over Bradley (3/22).

17 - Josh Martsching - RHP - Is 1-0 with a 1.35 ERA over 6 2/3 innings... earned his first save of the season, getting the final out in a 6-3 win at Minnesota (4/3)... notched his first victory of the season, tossing two shutout inning and striking out a pair against Northern Illinois (3/29)... threw two shutout innings in relief against Point University (3/14)... made his first appearance of the season at Southern Illinois (3/6), allowing one run on four hits over two innings.

18 - Shane Ritter - RHP - Is 0-0 with a 0.00 ERA in five appearances (one start)... made his first career start against Milwaukee (4/6), tossing two shutout innings, fanning a pair... threw 1 2/3 innings of hitless relief against Bradley (3/22) with two strikeouts and two walks... made his collegiate debut against Northwestern College (3/8), throwing two innings of one-hit ball.

24 - Nick Allgeyer - LHP - Is 0-0 with a 4.05 ERA in nine appearances -- which are most on the team... has allowed zero runs in five of his nine outings... tossed 2 1/3 hitless innings at Missouri State (3/18)... earned his first save of the season in a 4-1 victory over Dartmouth, allowing one hit and fanning four over a career-high four innings.

29 - Tyler Radtke - RHP - Is 0-1 with a 2.35 ERA in seven appearances... has eight strikeouts to four walks in 7 2/3 innings... threw two shutout innings in relief at Dallas Baptist (2/21), allowing two hits and striking out two... voted one of four team captains in 2016 for a second straight season.

30 - Nick Gallagher - RHP - Three-pitch pitcher... is 3-2 with a 2.89 ERA in seven appearances (one start)... has 25 strikeouts to 11 walks... is 3-1 with a 1.69 ERA in six relief appearances with 24 strikeouts to eight walks... is 1-0 with a 1.69 ERA in two Big Ten appearances, allowing two runs on seven hits in 10 2/3 innings... went a careerlong 6 2/3 innings in relief at Minnesota (4/3), allowing two runs on five hits... earned his third victory, tossing four shutout innings, scattering two hits and fanning four against Maryland (3/26)... allowed one run on two hits and struck out a career-high





six in relief at Missouri State (3/19), but was tagged with the loss... posted his second straight win against Savannah State (3/13), tossing 5 1/3 shutout innings, scattering three hits and striking out five... recorded his first career win, allowing two runs on seven hits over 4 2/3 innings at Southern Illinois (3/5)... pitched shutout two innings in relief against Chicago State, striking out five of the six batters he faced. was lowa's midweek starter as a freshman... made his first career weekend start Feb. 20 at Dallas Baptist... went 0-0 with a 2.18 ERA in nine appearances (five starts) in 2015.

32 - Calvin Mathews - RHP - Is 0-3 with a 7.36 ERA, allowing 19 runs (18 earned) on 31 hits over 22 innings... suffered the loss at Southern Illinois (3/6), allowing two runs on seven hits over four innings, striking out four.... went four innings in starts against Dallas Baptist (2/21) and Chicago State (2/28)... voted one of four team captains for 2016 season... preseason First-Team All-Big Ten by College Sports Madness... named to the Big Ten Players to Watch List...second-team All-Big Ten as a junior after going5-3 with a 2.45 ERA over 73 1/3 innings.

33 - **C.J. Eldred** - **RHP** - Is 2-3 with a 2.51 ERA over 46 2/3 innings, striking out 31 to 12 walks... limiting hitters to a .218 average... has three quality starts and two complete games... tossed his second straight complete game at Minnesota (4/1), allowing four runs on seven hits over eight innings in a 4-1 loss... threw his first career complete game, scattering six hits and striking out a career-high nine in an 8-1 series-opening victory over Maryland (3/25)... suffered his first loss vs. Omaha (3/11), allowing three runs on 10 hits with five strikeouts against Omaha (3/11)... made his first career Friday start at Southern Illinois (3/4), throwing nine innings of two hit ball and allowing one unearned run to tally a quality start... had a no-hitter through 7 2/3 innings... earned his first career win in his first collegiate starting, throwing five innings of four-hit, one-run ball against Dartmouth (2/27), where he had five strikeouts to one walk... entered in relief in his first collegiate game and retired the first 13 hitters he faced at Dallas Baptist (2/20)... allowed two runs (one earned) on two hits over four innings with three strikeouts... son of former Hawkeye and MLB pitcher Cal Eldred.

38 - Tyler Peyton - RHP - lowa's staff ace... 90-94 fastball... is 1-3 with a 4.66 ERA in six starts... has 25 strikeouts to 10 walks over 29 innings... notched his first win, allowing one run on five hits in five innings at Minnesota (4/3)... pitched five innings, allowing one run on three hits and fanning a season-high seven against Maryland (3/26) in a no-decision... missed his March 4 start at Southern Illinois with forearm stiffness... tagged with the loss in the season-opener at Dallas Baptist (2/19) despite a quality start... gave up two unearned runs on two hits and struck out six over 6 1/3 innings... selected as the pitcher with the "best changeup" leading into 2016 by Baseball America... went 7-4 with a 3.03 ERA over 95 innings as a junior... had 74 strikeouts -- seventh-most in Big Ten -- against 24 walks.

41 - Ryan Erickson - LHP - Is 0-0 with a 4.43 ERA over 22 1/3 innings... has allowed two runs on nine hits over his last 11 innings... went 3 2/3 innings in relief, allowing two runs at Minneseota (4/3)... threw 4 1/3 shutout innings of two-hit ball, fanning two against Maryland (3/27)... made his first career start at Southern Illinois (3/5)... went 4-1 with a 2.79 ERA and one save in 18 relief appearances as a sophomore... had 27 strikeouts against 20 walks... rated as the 19th-best prospect in the Big Ten by Perfect Game... went 3-0 with a 1.74 ERA, allowing four earned runs in 20 2/3 innings in Big Ten play... pitched sparingly at Johnson County Community College in 2014.





STARTING LINEUPS BY GAME

| Date | Opp. | C | 1B | 2B | 3B | SS | LF | CF | RF | DH/P |
|-------|--------------|---------|-----------|---------|-------|----------|-------------|-------------|----------|-----------|
| 2/19 | at DBU | Moriel | Klenovich | McCoy | Woods | Roscetti | S.Joblinske | Booker | Barrett | Peyton |
| 2/20 | at DBU | Moriel | Peyton | McCoy | Woods | Roscetti | S.Joblinske | Booker | Neustrom | Frankos |
| 2/21 | at DBU | Moriel | Peyton | McCoy | Woods | Roscetti | S.Joblinske | Booker | Neustrom | Guzzo |
| 2/26 | vs. Ind. St. | Moriel | Guzzo | McCoy | Woods | Roscetti | Neustrom | S.Joblinske | Booker | Peyton |
| 2/27 | vs. Dart. | Frankos | Peyton | Boe | McCoy | Roscetti | S.Joblinske | Booker | Pickett | Guzzo |
| 2/28 | vs. CSU | Moriel | Peyton | Boe | McCoy | Roscetti | S.Joblinske | Booker | Woods | Farley |
| 3/4 | at SIU | Moriel | Peyton | Boe | McCoy | Roscetti | S.Joblinske | Booker | Woods | Farley |
| 3/5 | at SIU | Frankos | Peyton | Boe | McCoy | Roscetti | S.Joblinske | Booker | Woods | Guzzo |
| 3/6 | at SIU | Moriel | Peyton | Boe | McCoy | Roscetti | S.Joblinske | Booker | Woods | Guzzo |
| 3/8 | NWC | Moriel | Peyton | Daniels | McCoy | Roscetti | Farley | Booker | Woods | Guzzo |
| 3/11 | vs. UNO | Frankos | Peyton | Boe | McCoy | Roscetti | Farley | Booker | Woods | Guzzo |
| 3/12 | vs. SHU | Moriel | Klenovich | Boe | McCoy | Roscetti | Guzzo | Booker | Barrett | Peyton |
| 3/13 | vs. SSU | Guzzo | Peyton | Daniels | McCoy | Roscetti | Woods | Booker | Neustrom | Farley |
| 3/14 | vs. Point | Moriel | Peyton | Daniels | McCoy | Roscetti | Neustrom | Booker | Woods | Guzzo |
| 3/18 | at MSU | Moriel | Peyton | Daniels | McCoy | Roscetti | Barrett | Booker | Woods | Guzzo |
| 3/19 | at MSU | Frankos | Woods | Daniels | McCoy | Roscetti | Neustrom | Booker | Neustrom | Peyton |
| 3/20 | at MSU | Moriel | Klenovich | Daniels | McCoy | Roscetti | Barrett | Booker | Neustrom | Farley |
| 3/22 | Bradley | Moriel | Peyton | Daniels | McCoy | Roscetti | Neustrom | Booker | Barrett | Klenovich |
| 3/25 | Maryland | Frankos | Peyton | Daniels | МсСоу | Roscetti | S.Joblinske | Booker | Neustrom | Guzzo |
| 3/26 | Maryland | Frankos | Klenovich | Daniels | МсСоу | Roscetti | Guzzo | Booker | Neustrom | Peyton |
| 3/27 | Maryland | Frankos | Peyton | Daniels | МсСоу | Roscetti | S.Joblinske | Booker | Neustrom | Guzzo |
| 3/29 | N. Illinois | Moriel | Peyton | Boe | МсСоу | Roscetti | S.Joblinske | Booker | Neustrom | Guzzo |
| 4/1 | at Minn. | Frankos | Peyton | Daniels | МсСоу | Roscetti | S.Joblinske | Booker | Neustrom | Guzzo |
| 4/3-1 | at Minn. | Moriel | Klenovich | Daniels | McCoy | Roscetti | Pickett | Booker | Nuestrom | Peyton |
| 4/3-2 | at Minn. | Frankos | Peyton | Daniels | McCoy | Roscetti | Guzzo | Booker | Neustrom | Moriel |
| 4/5 | Milwaukee | Booker | Peyton | Daniels | McCoy | Roscetti | Pickett | Booker | Neustrom | Guzzo |

STARTING LINEUPS - BATTING ORDER

- 1. Booker (25), McCoy (1)
- 2. McCoy (10), Roscetti (5), Daniels (9), Peyton (1), Neustrom (1)
- 3. Peyton (7), Roscetti (20)
- 4. Klenovich (2), Neustrom (3), Moriel (1), Guzzo (8), Peyton (12)
- Roscetti (2), Schenck-Joblinske (1), Moriel (5), Guzzo (6), Peyton (4), Klenovich (2), Farley (2), McCoy (2), Frankos (2)
- 6. Moriel (4), Neustrom (4), McCoy (4), Frankos (7), Farley (3), Guzzo (3), Peyton (1)
- Schenck-Joblinske (7), Booker (1), Woods (1), Moriel (5), Farley (1), McCoy (8), Barrett (1), Neustrom (1), Guzzo (1)
- Barrett (2), Frankos (1), Guzzo (1), Woods (9), Pickett (1), Schenck-Joblinske (5), Neustrom (3), Klenovich (2), McCoy (1), Moriel (1)
- 9. Woods (4), Neustrom (4), Boe (8), Daniels (5), Barrett (2), Pickett (2), Moriel (1)

CAREER MULTI-HIT GAMES

| Player | 2013 | 2014 | 2015 | 2016 | Total |
|-------------------|------|------|------|------|-------|
| Joel Booker | | | 14 | 10 | 24 |
| Zach Daniels | | | | 2 | 2 |
| Luke Farley | | | | 2 | 2 |
| Austin Guzzo | | | 2 | 3 | 5 |
| Jimmy Frankos | | 9 | 3 | 2 | 14 |
| Grant Klenovich | | | 1 | | 1 |
| Mason McCoy | | | | 6 | 6 |
| Daniel Moriel | | | 5 | 2 | 7 |
| Robert Neustrom | | | | 5 | 5 |
| Tyler Peyton | | 13 | 18 | 6 | 37 |
| Nick Roscetti | 6 | 1 | 21 | 12 | 40 |
| Eric SchJoblinske | | | | 2 | 2 |
| Corbin Woods | | | | 1 | 1 |

CAREER MULTI-RBI GAMES

| Player 2 | 2013 | 2014 | 2015 | 2016 | Total |
|----------------------|------|------|------|------|-------|
| John Barrett | | | 2 | | 2 |
| Joel Booker | | | 7 | 3 | 10 |
| Zach Daniels | | | | 1 | 1 |
| Austin Guzzo | | | 1 | 5 | 6 |
| Luke Farley | | | | 2 | 2 |
| Jimmy Frankos | | 1 | | 1 | 2 |
| Grant Klenovich | | | 2 | 1 | 3 |
| Mason McCoy | | | | 1 | 1 |
| Daniel Aaron Moriel | | | 1 | 2 | 3 |
| Robert Neustrom | | | | 2 | 2 |
| Tyler Peyton | | 9 | 7 | 2 | 18 |
| Nick Roscetti | 1 | 1 | 8 | 6 | 16 |
| E. Schenck-Joblinske | | | 1 | 1 | 2 |
| | | | | | |

HITTING/ON-BASE STREAKS

| Player | Hitting | Career | On-Base | Career |
|-----------------------|---------|--------|---------|--------|
| John Barrett | | 4 | | 7 |
| Mitchell Boe | | 2 | 1 | 4 |
| Joel Booker | 2 | 14 | 4 | 18 |
| Zach Daniels | 3 | 3 | | 3 |
| Luke Farley | | 1 | 1 | 1 |
| Jimmy Frankos | 2 | 7 | 2 | 10 |
| Austin Guzzo | 1 | 5 | 2 | 11 |
| Grant Klenovich | | 3 | | 4 |
| Mason McCoy | 2 | 4 | 2 | 7 |
| Daniel Aaron Moriel | | 4 | | 10 |
| Robert Neustrom | 2 | 4 | 7 | 7 |
| Tyler Peyton | | 12 | 1 | 19 |
| Devin Pickett | | 1 | | 3 |
| Nick Roscetti | | 15 | | 20 |
| Eric Schenck-Joblinsk | e | 3 | | 5 |
| Corbin Woods | | 2 | | 3 |

PINCH-HITTING BREAKDOWN

| Player | Avg. | AB-H-RBI | 2B-3B-HR | BB-HBP-SO |
|----------------------|------|----------|----------|-----------|
| John Barrett | .000 | 5-0-1 | 0-0-0 | 0-0-1 |
| Mitchell Boe | .000 | 1-0-0 | 0-0-0 | 0-0-0 |
| Zach Daniels | .000 | 3-0-1 | 0-0-0 | 0-0-0 |
| Luke Farley | .000 | 4-0-0 | 0-0-0 | 2-0-2 |
| Jimmy Frankos | .000 | 4-0-0 | 0-0-0 | 1-1-1 |
| Austin Guzzo | .500 | 2-1-2 | 0-0-0 | 0-0-1 |
| Grant Klenovich | .667 | 3-2-1 | 0-0-0 | 0-0-1 |
| Daniel Aaron Moriel | .000 | 2-0-0 | 0-0-0 | 0-1-0 |
| Robert Neustrom | .400 | 5-2-0 | 0-0-0 | 1-0-2 |
| Devin Pickett | .400 | 5-2-0 | 0-0-0 | 2-0-2 |
| E. Schenck-Joblinske | .333 | 3-1-2 | 0-0-0 | 1-0-1 |
| Corbin Woods | .000 | 1-0-0 | 0-0-0 | 0-0-0 |

Instagram: UIBaseball





STARTING PITCHERS

| Pitcher | Date | Opp. | Dec. | IP | н | R | ER | BB | S0 | NP | Score | Final |
|-----------------------|-------|-----------------|------|-----|----|---|----|----|----|-----|-------|-------|
| Tyler Peyton | 2/19 | at D. Baptist | L | 6.1 | 2 | 2 | 0 | 1 | 6 | 90 | 1-1 | 1-4 |
| Nick Gallagher | 2/20 | at D. Baptist | L | 1.1 | 5 | 5 | 4 | 3 | 1 | 45 | 0-4 | 3-7 |
| Calvin Mathews | 2/21 | at D. Baptist | ND | 4.0 | 4 | 1 | 1 | 3 | 3 | 79 | 0-1 | 1-4 |
| Tyler Peyton | 2/26 | vs. Indiana St. | L | 3.0 | 6 | 5 | 5 | 1 | 1 | 67 | 1-5 | 3-11 |
| C.J. Eldred | 2/27 | vs. Dartmouth | W | 5.0 | 4 | 1 | 1 | 1 | 5 | 84 | 4-1 | 4-1 |
| Calvin Mathews | 2/28 | vs. Chicago St. | ND | 4.0 | 4 | 2 | 1 | 0 | 1 | 60 | 4-1 | 15-3 |
| C.J. Eldred | 3/4 | at So. Illinois | ND | 9.0 | 2 | 1 | 0 | 1 | 4 | 93 | 1-0 | 1-2 |
| Ryan Erickson | 3/5 | at So. Illinois | ND | 2.1 | 6 | 3 | 3 | 2 | 4 | 55 | 0-3 | 7-5 |
| Calvin Mathews | 3/6 | at So. Illinois | L | 4.0 | 7 | 2 | 2 | 0 | 4 | 64 | 0-2 | 1-6 |
| Cole McDonald | 3/8 | NW College | W | 2.0 | 0 | 0 | 0 | 0 | 2 | 24 | 14-0 | 28-0 |
| C.J. Eldred | 3/11 | vs. Omaha | L | 6.0 | 10 | 3 | 3 | 0 | 5 | 81 | 2-3 | 2-3 |
| Tyler Peyton | 3/12 | vs. Seton Hall | L | 5.0 | 5 | 4 | 4 | 1 | 3 | 64 | 0-4 | 1-7 |
| Calvin Mathews | 3/13 | vs. Sav. St. | ND | 3.2 | 2 | 4 | 4 | 3 | 4 | 65 | 2-4 | 14-4 |
| Cole McDonald | 3/14 | vs. Point | W | 2.0 | 1 | 0 | 0 | 0 | 2 | 21 | 4-0 | 7-1 |
| C.J. Eldred | 3/18 | at Missouri St. | L | 5.2 | 5 | 4 | 3 | 6 | 1 | 72 | 1-4 | 1-4 |
| Tyler Peyton | 3/19 | at Missouri St. | ND | 4.2 | 7 | 4 | 4 | 3 | 5 | 100 | 3-4 | 4-5 |
| Calvin Mathews | 3/20 | at Missouri St. | ND | 3.0 | 3 | 2 | 2 | 2 | 1 | 55 | 2-1 | 6-8 |
| Cole McDonald | 3/22 | Bradley | ND | 1.1 | 4 | 2 | 2 | 1 | 2 | 45 | 1-2 | 7-6 |
| C.J. Eldred | 3/25 | Maryland | W | 9.0 | 6 | 1 | 1 | 2 | 9 | 119 | 8-1 | 8-1 |
| Tyler Peyton | 3/26 | Maryland | ND | 5.0 | 3 | 1 | 1 | 0 | 7 | 69 | 0-1 | 4-1 |
| Calvin Mathews | 3/27 | Maryland | L | 2.2 | 7 | 4 | 4 | 2 | 1 | 63 | 0-4 | 1-4 |
| Cole McDonald | 3/29 | N. Illinois | ND | 2.0 | 4 | 1 | 1 | 0 | 4 | 41 | 2-1 | 12-3 |
| C.J. Eldred | 4/1 | at Minnesota | L | 8.0 | 7 | 4 | 4 | 2 | 4 | 86 | 1-4 | 1-4 |
| Tyler Peyton | 4/3-1 | at Minnesota | W | 5.0 | 5 | 1 | 1 | 4 | 3 | 85 | 6-1 | 6-3 |
| Calvin Mathews | 4/3-2 | at Minnesota | L | 0.2 | 4 | 4 | 4 | 0 | 1 | 24 | 0-4 | 3-6 |
| Shane Ritter | 4/6 | Milwaukee | W | 2.0 | 0 | 0 | 0 | 2 | 2 | 35 | 1-0 | 9-1 |

STARTING PITCHER RECORDS

| Pitcher | 2016 | Career |
|----------------|------|--------|
| C.J. Eldred | 2-3 | 2-3 |
| Ryan Erickson | 0-0 | 0-0 |
| Nick Gallagher | 0-1 | 0-1 |
| Connor Grant | | 1-2 |
| Calvin Mathews | 0-3 | 10-14 |
| Cole McDonald | 2-0 | 2-0 |
| Tyler Peyton | 1-3 | 13-8 |
| Shane Ritter | 0-0 | 0-0 |

STARTING PITCHER STATS

| Pitcher | Starts | IP | W-L | R-ER | BB-K | ERA | B/AVG. |
|----------------|--------|-------|------|-------|-------|-------|--------|
| C.J. Eldred | 6 | 42.2 | 2-3 | 14-12 | 12-28 | 2.53 | .227 |
| Ryan Erickson | 1 | 2.1 | 0-0 | 3-3 | 2-4 | 11.57 | .462 |
| Nick Gallagher | 1 | 1.1 | 0-1 | 4-5 | 3-1 | 27.00 | .556 |
| Calvin Mathews | 7 | 29.0 | 0-3 | 19-18 | 10-15 | 7.36 | .326 |
| Cole McDonald | 4 | 7.1 | 2-0 | 3-3 | 1-10 | 3.68 | .310 |
| Tyler Peyton | 6 | 29.0 | 1-3 | 17-15 | 10-25 | 4.66 | .257 |
| Shane Ritter | 1 | 2.0 | 0-0 | 0-0 | 2-2 | 0.00 | .000 |
| TOTALS | 26 | 106.2 | 5-10 | 61-55 | 40-85 | 4.64 | .275 |

RUN SUPPORT

| | | Starts | Total Runs | Avg. |
|----------------|--|-----------------|------------|------|
| C.J. Eldred | | 6 | 20 | 3.3 |
| | High: 8 vs. Maryland (3/25) Low: 1, 2X, last at Missouri State | (3/18) | | |
| Ryan Erickson | High: 7 at Southern Illinois (3/5) Low: 7 at Southern Illinois (3/5) | 1 | 7 | 7.0 |
| Nick Gallagher | , High: 3 at Dallas Baptist (2/20) Low: 3 at Dallas Baptist (2/20) | 1 | 3 | 3.0 |
| Calvin Mathew | /s High: 15 vs. Chicago State (2/28) Low: 1, 3X, last vs. Maryland (3/2 | | 41 | 5.9 |
| Cole McDonald | High: 28 vs. Northwestern Colleg Low: 7, 2X, last vs. Bradley (3/22) | | 54 | 13.5 |
| Tyler Peyton | High: 6 at Minnesota (4/3) Low: 1, 2X, last vs. Seton Hall (3/ | 6 12) | 19 | 3.2 |
| Shane Ritter | High: 9 vs. Milwaukee (4/6) Low: 9 vs. Milwaukee (4/6) | 1 | 9 | 9.0 |





BULLPEN STATISTICS

| Pitcher | W-L-S | App. | ERA | IP | Н | R | ER | BB | К | B/Avg. |
|------------------|-------|------|------|------|----|----|----|----|----|--------|
| Nick Allgeyer | 0-0-1 | 9 | 4.05 | 13.1 | 11 | 8 | 6 | 4 | 7 | .229 |
| Zach Daniels | 1-1-0 | 7 | 3.52 | 7.2 | 8 | 3 | 3 | 1 | 8 | .286 |
| C.J. Eldred | 0-0-0 | 1 | 2.25 | 4.0 | 2 | 2 | 1 | 0 | 3 | .133 |
| Ryan Erickson | 0-0-0 | 7 | 3.60 | 20.0 | 19 | 14 | 8 | 7 | 10 | .253 |
| Nick Gallagher | 3-1-0 | 6 | 1.69 | 26.2 | 20 | 5 | 5 | 8 | 24 | .204 |
| Sam Lizarraga | 1-0-0 | 6 | 1.17 | 7.2 | 5 | 1 | 1 | 2 | 9 | .192 |
| Jared Mandel | 0-0-0 | 6 | 0.00 | 4.1 | 4 | 0 | 0 | 2 | 5 | .286 |
| Josh Martsching | 1-0-1 | 5 | 1.35 | 6.2 | 5 | 1 | 1 | 3 | 5 | .227 |
| Cole McDonald | 0-1-0 | 1 | 3.00 | 3.0 | 0 | 1 | 1 | 1 | 1 | .000 |
| Tyler Radtke | 0-1-0 | 7 | 2.35 | 7.2 | 11 | 2 | 2 | 4 | 8 | .333 |
| Shane Ritter | 0-0-0 | 4 | 0.00 | 5.2 | 3 | 0 | 0 | 3 | 3 | .158 |
| Luke Vandermaten | 1-0-1 | 8 | 5.06 | 10.2 | 14 | 7 | 6 | 3 | 3 | .350 |
| TOTALS | | | | | | | | | | |

BULLPEN STATISTICS

| Opponent | Date | W-L-S | Pitchers | Inn. | Н | R-ER | BB-SO |
|-----------------|-------|-------|---|------|---|------|-------|
| Dallas Baptist | 2/19 | 0-0-0 | Erickson, Vandermaten, Allgeyer | 1.2 | 3 | 3-0 | 1-1 |
| Dallas Baptist | 2/20 | 0-0-0 | Eldred, Daniels, Mandel | 6.2 | 2 | 2-1 | 1-5 |
| Dallas Baptist | 2/21 | 0-1-0 | Radtke, McDonald, Vandermaten | 4.0 | 4 | 3-3 | 3-2 |
| vs. Indiana St. | 2/26 | 0-0-0 | Erickson, Lizarraga | 6.0 | 7 | 6-4 | 1-3 |
| vs. Dartmouth | 2/27 | 0-0-1 | Allgeyer | 4.0 | 1 | 0-0 | 0-4 |
| vs. Chicago St. | 2/28 | 1-0-0 | Vandermaten, Gallagher, Daniels, Radtke | 4.0 | 4 | 1-0 | 0-8 |
| at So. Illinois | 3/4 | 0-1-0 | Daniels, Radtke | 1.1 | 2 | 1-1 | 1-1 |
| at So. Illinois | 3/5 | 1-0-1 | Gallagher, Vandermaten | 6.2 | 9 | 2-2 | 2-1 |
| at So. Illinois | 3/6 | 0-0-0 | Allgeyer, Martsching | 4.0 | 8 | 4-4 | 3-2 |
| NW College | 3/8 | 0-0-0 | Ritter, Lizarraga, Mandel | 5.0 | 6 | 0-0 | 2-5 |
| vs. Omaha | 3/11 | 0-0-0 | Daniels, Allgeyer | 2.0 | 1 | 0-0 | 0-2 |
| vs. Seton Hall | 3/12 | 0-0-0 | Erickson, Ritter | 4.0 | 1 | 3-2 | 1-2 |
| vs. Sav. State | 3/13 | 1-0-0 | Gallagher | 5.1 | 3 | 0-0 | 0-4 |
| vs. Point | 3/14 | 0-0-0 | Lizarraga, Martsching, Vandermaten, Radtke | 7.0 | 7 | 1-1 | 2-6 |
| at Missouri St. | 3/18 | 0-0-0 | Allgeyer | 2.1 | 0 | 0-0 | 1-1 |
| at Missouri St. | 3/19 | 0-1-0 | Gallagher | 4.0 | 2 | 1-1 | 4-6 |
| at Missouri St. | 3/20 | 0-1-0 | Erickson, Vandermaten, Radtke, Allgeyer, Martsching, Mandel | 5.0 | 8 | 6-6 | 4-1 |
| Bradley | 3/22 | 1-0-0 | Allgeyer, Ritter, Vandermaten, Erickson, Lizarraga, Mandel, Daniels | 7.2 | 9 | 4-3 | 5-10 |
| Maryland | 3/25 | 0-0-0 | | | | | |
| Maryland | 3/26 | 1-0-0 | Gallagher | 4.0 | 2 | 0-0 | 1-4 |
| Maryland | 3/27 | 0-0-0 | Erickson, Vandermaten, Mandel | 6.1 | 3 | 0-0 | 2-2 |
| N. Illinois | 3/29 | 1-0-0 | Martsching, Lizarraga, Ritter, Radtke, Allgeyer, Daniels | 7.0 | 7 | 2-2 | 0-6 |
| at Minnesota | 4/1 | 0-0-0 | | | | | |
| at Minnesota | 4/3-1 | 0-0-1 | Erickson, Martsching | 4.0 | 6 | 2-2 | 0-2 |
| at Minnesota | 4/3-2 | 0-0-0 | Gallagher, Mandel | 7.1 | 5 | 2-2 | 2-4 |
| Milwaukee | 4/6 | 1-0-0 | McDonald, Lizarraga, Allgeyer, Radtke, Daniels | 7.0 | 2 | 1-0 | 2-4 |

SAVE OPPORTUNITIES

| Pitcher | 2016 | Career |
|------------------|------|--------|
| Nick Allgeyer | 1/1 | 3/3 |
| Zach Daniels | 0/1 | 0/1 |
| Ryan Erickson | | 1/1 |
| Connor Grant | | 2/2 |
| Jared Mandel | | 1/1 |
| Josh Martsching | 1/1 | 2/2 |
| Tyler Radtke | 0/1 | 5/8 |
| Luke Vandermaten | 1/1 | 5/5 |

INHERITED RUNNERS

| Pitcher | 2016 | Career |
|------------------|------|--------|
| Nick Allgeyer | 4/1 | 12/2 |
| Zach Daniels | 5/2 | 5/2 |
| C.J. Eldred | 2/1 | 2/1 |
| Ryan Erickson | 7/4 | 28/12 |
| Nick Gallagher | 6/1 | 6/1 |
| Connor Grant | | 9/4 |
| Sam Lizarraga | 3/1 | 3/1 |
| Jared Mandel | 5/1 | 35/10 |
| Josh Martsching | 5/4 | 20/11 |
| Calvin Mathews | | 3/0 |
| Cole McDonald | 0/0 | 0/0 |
| Tyler Radtke | 2/2 | 55/27 |
| Shane Ritter | 2/2 | 2/2 |
| Luke Vandermaten | 8/4 | 28/10 |





CAREER HIGHS

| 1 - Mason McCoy | |
|----------------------|--|
| Hits | 3, 3X, last vs. Savannah State, 3/13/16 |
| Runs | 4 vs. Northwestern College, 3/8/16 |
| RBIs | 3 vs. Milwaukee, 4/6/16 |
| | |
| 2 - Zach Daniels | Due Course h Chata D/12/16 |
| HITS | 3 vs. Savannah State, 3/13/16 2, 3X, last at Minnesota, 4/3/16 |
| Rulis | 4 vs. Northwestern College, 3/8/16 |
| | 1.2 at Dallas Baptist, 2/20/16 |
| Strikeouts | 2, 2X, last vs. Milwaukee, 4/6/16 |
| | |
| 3 - Nick Roscetti | |
| Hits | 4 vs. Chicago State, 2/28/16 |
| Runs | 4 vs. Northwestern College, 3/8/16 |
| RBIs | 4, 2X, last vs. Bradley, 3/22/16 |
| 4 - Mitchell Boe | |
| | 1, 3X, last at Southern Illinois, 3/5/16 |
| | 1, 5X, last at southern minors, 5/5/10 |
| RBIs | 1 vs. Chicago State, 2/28/16 |
| | |
| 5 - Luke Vandermate | |
| Innings | 4, 2X, last at Rutgers, 5/16/15 |
| Strikeouts | 4, 3X, last vs. Indiana, 5/22/15 |
| (D) I D | |
| 6 - Daniel Perry | NI/A |
| Runs | N/A N/A |
| | N/A |
| 1013 | |
| 7 - Devin Pickett | |
| Hits | 1, 4X, last vs. Northern Illinois, 3/29/16 |
| Runs | 1, 6X, last vs. Milwaukee, 4/6/16 |
| RBIs | N/A |
| 8 - Connor Grant | |
| | 4.0 at Western Illinois, 4/1/15 |
| Strikeouts | 4, 2X, last at Western Illinois, 4/1/15 |
| | , , |
| 9 - Luke Farley | |
| | 2, 2X, last vs. Northwestern College, 3/8/16 |
| | 2, 3X, last vs. Savannah State, 3/13/16 |
| RBIs | 4 vs. Northwestern College, 3/8/16 |
| 11 - Cole McDonald | |
| | 2, 4X, last vs. Milwaukee, 4/6/16 |
| Strikeouts | 4 vs. Northern Illinois, 3/29/16 |
| | |
| 12 - Sam Lizarraga | |
| Innings | 2.1 vs. Northwestern College, 3/8/16 |
| Strikeouts | 3 vs. Northwestern College, 3/8/16 |
| 12 Januari Maranda I | |
| 13 - Jared Mandel | 2.2.2V last at Durdus E/1E/14 |
| | 3.2, 2X, last at Purdue, 5/15/14 6 at Purdue, 5/15/14 |
| | |
| 14 - Corbin Woods | |
| Hits | 2 vs. Northwestern College, 3/8/16 |
| Runs | 1, 10X, last vs. Savannah State, 3/13/16 |
| RBIs | 1, 4X, last vs. Savannah State, 3/13/16 |
| | |
| 16 - Jimmy Frankos | A |
| HILS | 4 vs. Minnesota, 4/19/14 |
| RRIs | 3 at Ohio State, 5/4/14 _2, 2X, last vs. Northwestern College, 3/8/16 |
| נוטוו | _2, 2/, 105 v3. NOT HIVESTELL COLLEGE, 3/0/10 |
| 17 - Josh Martshing | |
| Innings | 4.1 vs. Michigan State, 5/12/13 |
| a | 5 vs. Kansas, 4/9/13 |

18 - Shane Ritter Innings ____ _____ 2.0, 2X, last vs. Milwaukee, 4/6/16 _____ 2, 2X, last vs. Milwaukee, 4/6/16 Strikeouts ____ 19 - Kyle Wade Innings ____ N/A Strikeouts ____N/A 20 - Austin Guzzo Hits _ 3, 2X, last vs. Maryland, 3/25/16 5 vs. Northwestern College, 3/8/16 Runs RBIs ______ 3 vs. Northwestern College, 3/8/16 22 - Eric Schenck-Joblinske Hits _____2, 2X, last vs. Northwestern College, 3/8/16 _____2, 4X, last vs. Bradley, 3/22/16 Runs RBIs _____2, 2X, last vs. Northwestern College, 3/8/16 23 - Joel Booker Hits _____ 4, 2X, last at Minnesota, 4/3/16 Runs______ 3, 2X, last at Missouri State, 3/20/16 RBIs _____ 4, 2X, last vs. Savannah State, 3/13/16 24 - Nick Allgeyer Hits _____ N/A Runs_ _N/A RBIs _N/A _____4 vs. Dartmouth, 2/27/16 Innings Strikeouts _____4 vs. Dartmouth, 2/27/16 27 - Zach Fricke Hits _____ _N/A Runs___ N/A RBIs N/A Innings _ _____N/A _N/A Strikeouts _ 29 - Tyler Radtke Innings ______ 3.1, 2X, last vs. Nebraska, 3/22/14 Strikeouts ______ 4, 4X, last vs. Cincinnati, 2/27/15 30 - Nick Gallagher 6.2 at Minnesota, 4/3/16 Innings ____ 6.2 at Minnesota, 4/3/16 6 at Missouri State, 3/19/16 Strikeouts ____ 31 - Daniel Aaron Moriel ______3 at Rutgers, 5/16/15 Hits ______ 3 at Rutgers, 5/ 10/ 15 Runs ______ 3 vs. Northwestern College, 3/8/16 ______ 3 vs. Northwestern College, 3/8/16 RBIs _ 1 vs. AIB, 3/11/15 Inninas Strikeouts _____N/A 32 - Calvin Mathews Innings ____ _ 9 at Michigan, 3/28/14 9 at Michigan, 3/28/14 9, 2X, last at Michigan, 3/28/14 Strikeouts ____ 33 - C.J. Eldred _____ 9, 2X, last vs. Maryland, 3/25/16 Innings _____ Strikeouts ____ _____ 9 vs. Maryland, 3/25/16 34 - Cole Baker Innings ____ _____N/A _____N/A Strikeouts 35 - Grant Klenovich Hits _____ ___ 2 at Rutgers, 5/16/15 Runs_____1, 6X, last vs. Bradley, 3/22/16 RBIs _____ 2, 3X, last at Missouri State, 3/20/16

| 36 - John Barrett | |
|----------------------|---|
| | 1, 8X, last at Missouri State, 3/20/16 |
| ПIСS | 1, 0A, IdSt at WIISSUUT State, 3/20/10 |
| | 1, 4X, last vs. Chicago State, 2/27/16 |
| KBIS | 2, 2X, last vs. Cornell College, 4/15/15 |
| 20 Tular Dautan | |
| 38 - Tyler Peyton | 0 |
| Innings | 9 vs. Indiana, 3/27/15 |
| Strikeouts | 10 vs. Saint Joseph's, 3/16/14 |
| Hits | 4, 2X, last vs. Indiana, 3/29/154 |
| Runs | 3, 2X, last vs. Maryland, 3/25/16 |
| RBIs | 4, 2X, last vs. Northern Illinois, 3/29/16 |
| | |
| 41 - Ryan Erickson | |
| Innings | 5.2, 2X, last vs. Indiana State, 2/26/16 |
| | 5 vs. Cincinnati, 2/27/15 |
| | |
| 44 - Robert Neustrom | |
| | 2 2V Jacture Maruland 2/26/16 |
| ПІС | 3, 3X, last vs. Maryland, 3/26/16 _ 2, 2X, last vs. Northern Illinois, 3/29/16 |
| | |
| KRIS | 4 vs. Northern Illinois, 3/29/16 |
| | |
| 45 - Kyle Shimp | |
| | N/A |
| Strikeouts | N/A |
| | |
| | |
| | |
| | |
| | |
| | |
| | |
| | |
| | |
| | |
| | |
| | |
| | |
| | |
| | |
| | |
| | |
| | |
| | |
| | |
| | |
| | |
| | |
| | |
| | |
| | |
| | |
| | |
| | |
| | |
| | |
| | |
| | |
| | |
| | |
| | |
| | |
| | |
| | |
| | |
| | |
| | |
| | |
| | |
| | |
| | |
| | |
| | |
| | |
| | |
| | |
| | |
| | |



2016 IOWA BASEBALL OVERALL STATISTICS

| 1 | | | 1 | | | | | | | | 1 | | | | | 1 | | | | ı | | | |
|-------------------------|------|-------|-----|-----|-----|----|----|----|-----|-----|------|-----|----|-----|-----|------|----|----|--------|-----|-----|----|-------|
| Player | avg | gp-gs | ab | r | h | 2b | 3b | hr | rbi | tb | slg% | bb | hp | SO | gdp | ob% | sf | sh | sb-att | ро | а | е | fld% |
| 23 Booker, Joel | .358 | 26-26 | 109 | 24 | 39 | 9 | 2 | 3 | 13 | 61 | .560 | 6 | 2 | 10 | 0 | .398 | 1 | 3 | 9-10 | 58 | 4 | 1 | .984 |
| 3 Roscetti, Nick | .315 | 26-26 | 108 | 21 | 34 | 8 | 0 | 2 | 20 | 48 | .444 | 10 | 2 | 20 | 0 | .380 | 1 | 0 | 4-6 | 37 | 74 | 2 | .982 |
| 38 Peyton, Tyler | .258 | 25-25 | 93 | 16 | 24 | 4 | 0 | 3 | 13 | 37 | .398 | 10 | 0 | 18 | 5 | .327 | 1 | 1 | 2-3 | 163 | 9 | 3 | .983 |
| 1 McCoy, Mason | .255 | 26-26 | 98 | 11 | 25 | 3 | 0 | 1 | 13 | 31 | .316 | 12 | 1 | 26 | 1 | .339 | 1 | 2 | 1-3 | 25 | 59 | 3 | .966 |
| | | | | | | | | | | | | | | | | | | | | | | | |
| 44 Neustrom, Robert | .322 | 23-16 | 59 | 10 | 19 | 3 | 1 | 1 | 9 | 27 | .458 | 8 | 0 | 14 | 2 | .397 | 1 | 0 | 1-3 | 22 | 1 | 2 | .920 |
| 16 Frankos, Jimmy | .297 | 22-10 | 37 | 2 | 11 | 2 | 0 | 0 | 5 | 13 | .351 | 7 | 3 | 2 | 1 | .447 | 0 | 1 | 0-0 | 77 | 1 | 0 | 1.000 |
| 20 Guzzo, Austin | .273 | 21-19 | 55 | 13 | 15 | 3 | 0 | 3 | 15 | 27 | .491 | 15 | 1 | 19 | 0 | .437 | 0 | 0 | 0-2 | 15 | 1 | 3 | .842 |
| 31 Moriel, Daniel Aaron | .226 | 23-17 | 53 | 9 | 12 | 2 | 0 | 2 | 8 | 20 | .377 | 8 | 5 | 7 | 3 | .379 | 0 | 2 | 3-4 | 93 | 16 | 1 | .991 |
| 2 Daniels, Zach | .220 | 18-14 | 50 | 10 | 11 | 2 | 0 | 0 | 11 | 13 | .260 | 7 | 0 | 9 | 0 | .316 | 0 | 6 | 4-5 | 18 | 47 | 2 | .970 |
| 9 Farley, Luke | .217 | 12-6 | 23 | 7 | 5 | 2 | 0 | 0 | 7 | 7 | .304 | 6 | 0 | 9 | 1 | .367 | 1 | 0 | 0-0 | 3 | 0 | 0 | 1.000 |
| 22 Schenck-Joblinske, E | .212 | 23-13 | 52 | 10 | 11 | 3 | 1 | 1 | 5 | 19 | .365 | 6 | 1 | 14 | 0 | .305 | 0 | 0 | 0-1 | 34 | 2 | 0 | 1.000 |
| 14 Woods, Corbin | .186 | 20-14 | 43 | 5 | 8 | 0 | 0 | 1 | 4 | 11 | .256 | 6 | 2 | 11 | 1 | .314 | 0 | 0 | 1-2 | 33 | 5 | 0 | 1.000 |
| 35 Klenovich, Grant | .182 | 12-6 | 22 | 3 | 4 | 0 | 0 | 0 | 3 | 4 | .182 | 2 | 0 | 13 | 0 | .231 | 2 | 0 | 0-0 | 56 | 0 | 1 | .982 |
| 7 Pickett, Devin | .176 | 15-3 | 17 | 3 | 3 | 0 | 0 | 0 | 0 | 3 | .176 | 3 | 1 | 9 | 0 | .333 | 0 | 0 | 0-0 | 6 | 0 | 0 | 1.000 |
| 4 Boe, Mitchell | .111 | 15-8 | 27 | 5 | 3 | 0 | 0 | 0 | 1 | 3 | .111 | 5 | 0 | 3 | 1 | .250 | 0 | 1 | 1-1 | 14 | 23 | 2 | .949 |
| 36 Barrett, John | .100 | 13-5 | 20 | 1 | 2 | 1 | 0 | 0 | 3 | 3 | .150 | 1 | 1 | 5 | 1 | .174 | 1 | 1 | 0-1 | 9 | 0 | 0 | 1.000 |
| Totals | .261 | 26 | 866 | 150 | 226 | 42 | 4 | 17 | 130 | 327 | .378 | 112 | 19 | 189 | 16 | .355 | 9 | 17 | 26-41 | 672 | 268 | 21 | .978 |
| Opponents | .257 | 26 | 837 | 105 | 215 | 31 | 5 | 13 | 91 | 295 | .352 | 78 | 23 | 171 | 15 | .333 | 10 | 14 | 20-29 | 679 | 277 | 29 | .971 |

Record: 12-14 Home: 6-1 Away: 2-10 Neutral: 4-3 Big Ten: 3-3

LOB - Team (194), Opp (185). DPs turned - Team (21), Opp (20). IBB - Team (0), Opp (6).

(All games Sorted by Earned run avg)

| Player | era | w-l | app gs | cg | sho | sv | ip | h | r | er | bb | so | 2b | 3b | hr l | b/avg | wp | hp | bk s | fa s | sha |
|---------------------|------|-------|--------|----|-----|----|-------|-----|-----|-----|-----|-----|----|----|------|-------|----|----|------|------|-----|
| 33 Eldred, C.J. | 2.51 | 2-3 | 76 | 2 | 0/0 | 0 | 46.2 | 36 | 16 | 13 | 12 | 31 | 3 | 0 | 0 | .218 | 5 | 5 | 0 | 1 | 4 |
| 30 Gallagher, Nick | 2.89 | 3-2 | 71 | 0 | 0/0 | 0 | 28.0 | 25 | 10 | 9 | 11 | 25 | 4 | 0 | 2 | .234 | 2 | 2 | 0 | 0 | 1 |
| 38 Peyton, Tyler | 4.66 | 1-3 | 66 | 0 | 0/0 | 0 | 29.0 | 28 | 17 | 15 | 10 | 25 | 4 | 1 | 2 | .257 | 5 | 6 | 0 | 1 | 2 |
| | | | | | | | | | | | | | | | | | | | | | |
| 18 Ritter, Shane | 0.00 | 0-0 | 51 | 0 | 0/1 | 0 | 7.2 | 3 | 0 | 0 | 5 | 5 | 1 | 1 | 0 | .120 | 2 | 3 | 0 | 0 | 0 |
| 13 Mandel, Jared | 0.00 | 0-0 | 60 | 0 | 0/1 | 0 | 4.1 | 4 | 0 | 0 | 2 | 5 | 1 | 0 | 0 | .286 | 0 | 2 | 0 | 0 | 0 |
| 12 Lizarraga, Sam | 1.17 | 1-0 | 60 | 0 | 0/1 | 0 | 7.2 | 5 | 1 | 1 | 2 | 9 | 0 | 0 | 0 | .192 | 3 | 0 | 0 | 0 | 0 |
| 17 Martsching, Josh | 1.35 | 1-0 | 50 | 0 | 0/0 | 1 | 6.2 | 5 | 1 | 1 | 3 | 5 | 1 | 0 | 0 | .227 | 0 | 0 | 0 | 1 | 0 |
| 29 Radtke, Tyler | 2.35 | 0-1 | 70 | 0 | 0/0 | 0 | 7.2 | 11 | 2 | 2 | 4 | 8 | 3 | 0 | 0 | .333 | 1 | 0 | 0 | 1 | 0 |
| 11 McDonald, Cole | 3.48 | 2-1 | 64 | 0 | 0/1 | 0 | 10.1 | 9 | 4 | 4 | 2 | 11 | 1 | 0 | 0 | .243 | 0 | 1 | 0 | 0 | 0 |
| 2 Daniels, Zach | 3.52 | 1-1 | 70 | 0 | 0/0 | 0 | 7.2 | 8 | 3 | 3 | 1 | 8 | 0 | 1 | 0 | .286 | 0 | 1 | 0 | 0 | 2 |
| 24 Allgeyer, Nick | 4.05 | 0-0 | 90 | 0 | 0/0 | 1 | 13.1 | 11 | 8 | 6 | 4 | 7 | 2 | 0 | 0 | .229 | 1 | 0 | 0 | 1 | 0 |
| 41 Erickson, Ryan | 4.43 | 0-0 | 8 1 | 0 | 0/0 | 0 | 22.1 | 25 | 17 | 11 | 9 | 14 | 1 | 1 | 2 | .284 | 3 | 2 | 0 | 2 | 2 |
| 5 Vandermaten, Luke | 5.06 | 1-0 | 8 0 | 0 | 0/0 | 1 | 10.2 | 14 | 7 | 6 | 3 | 3 | 3 | 0 | 1 | .350 | 0 | 1 | 0 | 2 | 2 |
| 32 Mathews, Calvin | 7.36 | 0-3 | 77 | 0 | 0/0 | 0 | 22.0 | 31 | 19 | 18 | 10 | 15 | 7 | 1 | 6 | .326 | 1 | 0 | 1 | 1 | 1 |
| Totals | 3.58 | 12-14 | 26 26 | 2 | 1/1 | 3 | 224.0 | 215 | 105 | 89 | 78 | 171 | 31 | 5 | 13 | .257 | 23 | 23 | 1 | 10 | 14 |
| Opponents | 4.93 | 14-12 | 26 26 | 1 | 0/0 | 8 | 226.1 | 226 | 150 | 124 | 112 | 189 | 42 | 4 | 17 | .261 | 21 | 19 | 10 | 9 | 17 |

PB - Team (13), Moriel 12, Frankos 1, Opp (4). Pickoffs - Team (1), Moriel 1. SBA/ATT - Moriel (11-18), Frankos (8-8), Gallagher (5-6), Mathews (5-6), Erickson (3-3), Peyton (2-3), Eldred (1-2), McDonald (1-2), Vandermaten (1-2), Martsching (0-2), Guzzo (1-1), Mandel (0-1), Ritter (1-1), Radtke (1-1).





2016 IOWA BASEBALL BIG TEN-ONLY STATISTICS

| Diaman | | | | _ | Ŀ | 24 | 24 | b | | | -1-0/ | | . | | | | - 6 | - 1- | | | _ | - f ld0/ |
|-------------------------|------|-------|-----|----|----|----|----|----------|-----|----|-------|----|----------|------|---|------|-----|------|--------|-----|----|-----------------|
| Player | | gp-gs | ab | r | h | 2b | 30 | hr | rbi | tb | slg% | | пр | so g | | ob% | ST | sn | sb-att | ро | а | e fld% |
| 44 Neustrom, Robert | .444 | 6-6 | 18 | 3 | 8 | 1 | 1 | 0 | 3 | 11 | .611 | 3 | 0 | 5 | 0 | .524 | 0 | 0 | 0-1 | 8 | 0 | 1 .889 |
| 1 McCoy, Mason | .333 | 6-6 | 18 | 1 | 6 | 1 | 0 | 0 | 3 | 7 | .389 | 1 | 0 | 6 | 0 | .368 | 0 | 2 | 1-1 | 4 | 11 | 1 .938 |
| 16 Frankos, Jimmy | .313 | 6-5 | 16 | 1 | 5 | 1 | 0 | 0 | 2 | 6 | .375 | 2 | 1 | 1 | 0 | .421 | 0 | 1 | 0-0 | 33 | 0 | 0 1.000 |
| 20 Guzzo, Austin | .294 | 5-5 | 17 | 3 | 5 | 2 | 0 | 1 | 4 | 10 | .588 | 1 | 1 | 6 | 0 | .368 | 0 | 0 | 0-0 | 4 | 0 | 1 .800 |
| 23 Booker, Joel | .292 | 6-6 | 24 | 4 | 7 | 1 | 0 | 2 | 3 | 14 | .583 | 1 | 1 | 2 | 0 | .346 | 0 | 0 | 2-2 | 15 | 0 | 0 1.000 |
| 38 Peyton, Tyler | .217 | 6-6 | 23 | 3 | 5 | 2 | 0 | 0 | 4 | 7 | .304 | 1 | 0 | 5 | 2 | .240 | 1 | 0 | 1-2 | 37 | 3 | 0 1.000 |
| 2 Daniels, Zach | .190 | 6-6 | 21 | 3 | 4 | 1 | 0 | 0 | 1 | 5 | .238 | 1 | 0 | 5 | 0 | .227 | 0 | 3 | 2-3 | 6 | 25 | 1 .969 |
| 3 Roscetti, Nick | .080 | 6-6 | 25 | 1 | 2 | 0 | 0 | 0 | 0 | 2 | .080 | 1 | 0 | 7 | 0 | .115 | 0 | 0 | 0-1 | 11 | 19 | 0 1.000 |
| | | | | | | | | | | | | | | | | | | | | | | |
| 22 Schenck-Joblinske, E | .091 | 6-3 | 11 | 2 | 1 | 0 | 0 | 1 | 1 | 4 | .364 | 0 | 1 | 3 | 0 | .167 | 0 | 0 | 0-0 | 6 | 1 | 0 1.000 |
| 35 Klenovich, Grant | .000 | 2-2 | 6 | 0 | 0 | 0 | 0 | 0 | 0 | 0 | .000 | 0 | 0 | 4 | 0 | .000 | 0 | 0 | 0-0 | 17 | 0 | 0 1.000 |
| 31 Moriel, Daniel Aaron | .000 | 5-2 | 6 | 1 | 0 | 0 | 0 | 0 | 0 | 0 | .000 | 2 | 1 | 1 | 1 | .333 | 0 | 1 | 0-0 | 4 | 0 | 0 1.000 |
| 7 Pickett, Devin | .000 | 3-1 | 3 | 1 | 0 | 0 | 0 | 0 | 0 | 0 | .000 | 1 | 0 | 1 | 0 | .250 | 0 | 0 | 0-0 | 0 | 0 | 0 .000 |
| 14 Woods, Corbin | .000 | 3-0 | 1 | 0 | 0 | 0 | 0 | 0 | 0 | 0 | .000 | 0 | 0 | 1 | 0 | .000 | 0 | 0 | 0-0 | 6 | 0 | 0 1.000 |
| 36 Barrett, John | .000 | 1-0 | 0 | 0 | 0 | 0 | 0 | 0 | 0 | 0 | .000 | 0 | 0 | 0 | 0 | .000 | 0 | 0 | 0-0 | 1 | 0 | 0 1.000 |
| Totals | .228 | 6 | 189 | 23 | 43 | 9 | 1 | 4 | 21 | 66 | .349 | 14 | 5 | 47 | 3 | .297 | 1 | 7 | 6-10 | 156 | 67 | 5 .978 |
| Opponents | .249 | 6 | 193 | 19 | 48 | 6 | 0 | 6 | 17 | 72 | .373 | 15 | 7 | 37 | 9 | .324 | 1 | 3 | 3-3 | 156 | 63 | 6 .973 |

Record: 3-3 Home: 2-1 Away: 1-2 Big Ten: 3-3

LOB - Team (37), Opp (44). DPs turned - Team (11), Opp (4). IBB - Team (0), Opp (1).

(Big Ten games only Sorted by Earned run avg)

| Player | era | w-l | app g | 5 | cg | sho | sv | ip | h | r | er | bb | so | 2b | 3b | hr | b/avg | wp | hp | bk s | fa s | ha |
|---------------------|-------|-----|-------|---|----|-----|----|------|----|----|----|----|----|----|----|----|-------|----|----|------|------|----|
| 30 Gallagher, Nick | 1.69 | 1-0 | 2 (|) | 0 | 0/0 | 0 | 10.2 | 7 | 2 | 2 | 3 | 8 | 2 | 0 | 1 | .179 | 0 | 1 | 0 | 0 | 0 |
| 38 Peyton, Tyler | 1.80 | 1-0 | 2 2 | 2 | 0 | 0/0 | 0 | 10.0 | 8 | 2 | 2 | 4 | 10 | 1 | 0 | 1 | .216 | 2 | 1 | 0 | 0 | 0 |
| 41 Erickson, Ryan | 2.25 | 0-0 | 2 (|) | 0 | 0/0 | 0 | 8.0 | 8 | 2 | 2 | 1 | 4 | 0 | 0 | 1 | .276 | 1 | 0 | 0 | 0 | 1 |
| 33 Eldred, C.J. | 2.65 | 1-1 | 2 2 | 2 | 2 | 0/0 | 0 | 17.0 | 13 | 5 | 5 | 4 | 13 | 1 | 0 | 0 | .213 | 0 | 3 | 0 | 0 | 1 |
| | | | | | | | | | | | | | | | | | | | | | | |
| 5 Vandermaten, Luke | 0.00 | 0-0 | 1 (|) | 0 | 0/0 | 0 | 1.1 | 1 | 0 | 0 | 1 | 0 | 0 | 0 | 0 | .333 | 0 | 0 | 0 | 0 | 1 |
| 13 Mandel, Jared | 0.00 | 0-0 | 2 (|) | 0 | 0/0 | 0 | 1.1 | 0 | 0 | 0 | 0 | 0 | 0 | 0 | 0 | .000 | 0 | 2 | 0 | 0 | 0 |
| 17 Martsching, Josh | 0.00 | 0-0 | 1 (|) | 0 | 0/0 | 1 | 0.1 | 0 | 0 | 0 | 0 | 0 | 0 | 0 | 0 | .000 | 0 | 0 | 0 | 0 | 0 |
| 32 Mathews, Calvin | 21.60 | 0-2 | 2 2 | 2 | 0 | 0/0 | 0 | 3.1 | 11 | 8 | 8 | 2 | 2 | 2 | 0 | 3 | .550 | 0 | 0 | 0 | 1 | 0 |
| Totals | 3.29 | 3-3 | 6 | 5 | 2 | 0/0 | 1 | 52.0 | 48 | 19 | 19 | 15 | 37 | 6 | 0 | 6 | .249 | 3 | 7 | 0 | 1 | 3 |
| Opponents | 3.29 | 3-3 | 6 | 5 | 1 | 0/0 | 2 | 52.0 | 43 | 23 | 19 | 14 | 47 | 9 | 1 | 4 | .228 | 5 | 5 | 0 | 1 | 7 |

PB - Team (2), Moriel 1, Frankos 1. SBA/ATT - Frankos (2-2), Peyton (1-1), Gallagher (1-1), Mathews (1-1), Moriel (1-1).

2016 IOWA BASEBALL CAREER STATS

| 18 Ritter, Shane 13 Mandel, Jared 12 Lizarraga, Sam 17 Martsching, Josh 29 Radtke, Tyler 11 McDonald, Cole 2 Daniels, Zach 24 Allgeyer, Nick 41 Erickson, Ryan 5 Vandermaten, Luke 32 Mathews, Calvin Totals Opponents | Player 33 Eldred, C.J. 30 Gallagher, Nick 38 Peyton, Tyler | Player 23 Booker, Joel 3 Roscetti, Nick 38 Peyton, Tyler 1 McCoy, Mason 44 Neustrom, Robert 16 Frankos, Jimmy 20 Guzzo, Austin 31 Moriel, Daniel Aaron 2 Daniels, Zach 9 Farley, Luke 22 Schenck-Joblinske, E 14 Woods, Corbin 35 Klenovich, Grant 7 Pickett, Devin 4 Boe, Mitchell 36 Barrett, John Totals Opponents |
|---|---|---|
| 0.0000 0.0000 0.0000 0.0000 0.0000 0.0000 0.000000 | ERA 2.51 2.89 4.66 | Avg .358 .255 .255 .2273 .2273 .2273 .2273 .2273 .2273 .2273 .2273 .2273 .2273 .2273 .2273 .212 .2172 .2178 |
| 111 142 142 142 142 142 142 142 142 142 | -1-3-2- 3-2-3- 3-2-3- | G-GS 26-26 26-26 26-26 26-26 26-26 25-25 26-26 21-19 21-19 21-19 21-19 21-19 21-19 21-19 21-19 21-19 21-19 21-19 21-19 23-17 18-14 12-6 15-3 15-3 15-3 26-26 21-19 21-26 26-26 |
| 266 7 8 8 9 7 6 7 5 6 5 5 | App 7 6 | 6 |
| 26 70 - 00 4 00 00 - | 6 <u>→</u> 6 | |
| →N00000000000000 | 0 0 2 CG | 105 22 22 22 22 22 22 22 22 22 22 22 22 22 |
| o | 0 0 0 0 0 0 0 | 222 25 222 25 25 25 25 25 25 25 25 25 25 |
| ∞wo→o→ooo→ooo | SEASON | SEASON 228 380 29 20 28 38 4 0 2 2 0 2 0 |
| 2224.0 2224.0 226.1 | 0180 | |
| | | 3 3 1 0 0 0 0 1 3 1 0 0 1 1 1 1 1 1 1 1 1 1 |
| 221 31 42 51 80 91 55 43 91 55 43 | l game H 36 25 | 9 <u>130</u> 220245728556 22288 |
| 150 105 105 | *Sor 16 17 | 78 3 3 5 5 5 6 6 7 8 12 7 8 12 10 10 10 10 10 10 10 10 10 10 10 10 10 |
| 124 189 180 100 124 100 100 100 100 100 100 100 100 100 10 | ted by ER 13 15 | Hbp 23 23 |
| 1 10 10 10 10 10 10 10 10 10 10 10 10 10 | / Earn 12 10 | SO S |
| 171 171 171 171 171 15 12 12 12 12 12 12 12 12 12 12 12 12 12 | All games Sorted by Earned run avg) H R ER BB SO EI 36 16 13 12 31 2 25 10 9 11 25 2 2 28 17 15 10 25 3 3 | Sb-Att 9-10 |
| 0.00 3.27 4.10 3.48 3.48 3.36 3.52 3.54 | avg) ERA 2.51 3.96 | Avg .2276 .2276 .255 .255 .255 .220 .2217 .2217 .2217 .2217 .2217 .2255 .2217 .2255 .2217 .2255 .2255 .2217 .2255 .2177 .2178 .2177 .21788 .2178 .217888 .21788 .21788 .217888 .217888 .217888 .217888 .2178888 .2178888 .2178888 .21788888888 .217888888888888888888888888888888888888 |
| 10-10 3-0 10-14 4-10 4-14 4-10 4-14 | ₩-L 13-2 13-8 | G-GS 1152-125 1152-125 1152-125 26-26 23-16 105-63 31-14 12-6 57-24 12-6 57-24 12-6 35-15 57-24 12-6 31-4 12-6 |
| 49 46 46 46 46 46 46 46 46 46 46 46 46 46 | App 7 16 36 | AB 326 422 50 50 50 50 50 50 50 50 50 50 50 50 50 |
| <u>+00404040404040</u> | Soo Soo | 55661217122881 170857 55661217128881 170857 |
| <u>→0000000000</u> | | |
| 00000000000 | → 0 C | жана са |
| 05-w005N0-0 | CARE Sv 0 | CCAREER 16 20 21 22 22 23 24 2 2 2 2 2 2 2 2 2 2 2 2 2 |
| 44.0 59.1 53.0 208.1 | ER 1P 46.2 200.0 | x |
| 1 0 1 2 2 2 0 0 1 2 2 2 0 0 1 2 2 2 1 0 0 1 2 5 5 5 3 3 3 1 1 1 1 1 1 1 1 1 1 1 1 1 1 | рр 2 36 2 203 | 00 1 20 1 20 20 1 20 20 1 20 20 20 20 20 20 20 20 20 20 20 20 20 |
| 98331234 8331234 8331234 833123 83312 8312 8 | 95 5 6 R | 146 5 3 9 7 16 5 3 9 7 16 5 3 9 7 16 5 3 9 7 16 7 3 8 12 12 12 12 12 12 12 12 12 12 12 12 12 1 |
| 8 82244 8 8210 8 8 8 8 8 8 8 8 8 8 8 8 8 8 8 8 8 8 8 | 5 13 88 | 30 10 35 00 11 25 0 1 34 1 35 0 1 1 25 0 1 35 0 1 35 0 1 1 25 0 1 34 1 35 0 1 35 0 1 3 1 35 0 1 3 1 35 0 1 3 1 3 1 3 1 3 1 3 1 3 1 3 1 3 1 3 1 |
| 10 11 12 12 11 12 12 12 12 12 12 12 12 12 | BB 12 67 | SO 2132 2132 2132 2132 2132 2132 2132 213 |
| 7772885 1227772885 14227772885 14227772885 14227772885 14227772885 14227772885 14227772885 142285 142285 142285 142285 142285 142285 142285 142285 142285 142285 142285 142285 142285 142285 142285 142285 14555 14285 14455 1 | 3 SO 2 31 7 144 | Sb-Att 222-27 22-27 22-27 2-2-27 2-2-27 2-4 2-4 2-4 2-4 2-4 2-4 2-4 2-4 2-4 2-4 |

Record: 12-14 Home: 6-1 Away: 2-10 Neutral: 4-3 Big Ten: 3-3

15

130



130

2016 IOWA BASEBALL GAME SUMMARY

| Score b IOWA Opponer | - | ngs | 1 18 22 | | 3 8 11 | 4 20 11 | 5 21 14 | | 7 11 14 | 8 16 7 | 9 4 7 | EX 1 2 | 1 | tal 150 105 |
|-----------------------------------|-------------------------|--|--|---|---|----------------------------|----------------------|----------------|----------------------|-------------------------|---------------------|--|----------------------------|---|
| | | Non-Co Hom Awa Ne Da Nigl | Over onferen onferen ie gam ay gam utral si ay gam ot gam ft start | all ce ce es es te es es es er | 12-14 3-1 9-1 6- 2-11 4-1 11-1 1- 2-1 10-1 | 3 1 0 3 1 5 | | | | After After | tra 7 lea tra | ailing tiec ading ailing tiec ading ailing |)))))) | 9-1 2-11 1-2 9-1 2-11 0-2 10-0 1-13 0-1 |
| | | 1-Rัเ 2-Rเ 5+Rเ | in gam in gam in gam a innin | es es es | 1- 1- 7- 0- | 3 1 3 | | | | Hit 0 h 1 . 2+ h | homo Iome | e rur runs | 1 | 6-9 2-5 4-0 |
| | S | Scoring | Shutou 0-2 ru 3-5 ru | ns | 1-0 0-0 2-4 | 9 | | Орр | | nt 0 h 1 | | e rur | ۱ | 8-10 4-2 0-2 |
| | 00 | | 6-9 ru 10+ ru | ns ns | 6- 4- | 1 0 | | | | | e 0 e 1 2+ e | erro | r | 7-7 2-4 3-3 |
| | Ор | | 3-5 ru 6-9 ru | ns ns | 6- 5- 1- 0- | 7 5 | | (| ••• | . mad | 1 | erro | r | 2-9 3-4 7-1 |
| | Op | red in 1 op. scor Sc Opp. sc | ed in 1 ores fir | st st | 5-4 4- 6- | 5 6 | | С | | ut-hit hit by Hit | | onen | t | 7-3 4-11 1-0 |
| Record Runs W-L | when 0 0-0 | team : 1 0-8 | 2 0-1 | : 3 0-3 | 2 2- | 4 -1 | 5 0-0 | 6 1-1 | L | 7 3-0 | 8 1-0 | | 9 1-0 | 10+ 4-0 |
| Record Runs W-L | when 0 1-0 | oppon 1 5-0 | ent sc 2 0-1 | ores: 3 3-1 | 2 | 1 -4 | 5 1-2 | 6 1-2 | | 7 0-2 | 8 0-1 | | 9 0-0 | 10+ 0-1 |
| Record Inn. W-L | when 1 5-3 | leadin 2 8-4 | g afte 3 8-4 | r: 4 8-3 | 9- 9- | 5 -2 | 6 9-1 | 7 9-1 | 1 | 8 10-0 | | | EEICI | TS OVER |
| Record Inn. W-L | when 1 4-4 | trailin 2 3-5 | g afte 3 3-7 | r: 4 4-9 | 5 3- | | 6 2-11 | 7 2-1 | 1 | 8 1-13 | | Ti Ti | ailed 5 ailed 3 | 5-1 after 5 8-0 after 1, |
| Record Inn. W-L | when 1 3-7 | tied a 2 1-5 | f ter: 3 1-3 | 4 0-2 | | 5 -1 | 6 1-2 | 7 0-2 | | 8 0-1 | | * Ti | Trailed ailed 1 | I-3 after 8 6-5 after 8 I-0 after 1 |
| Current Longest Longest | winnin | ig strea | k: 3 | | | | | | | | | | | -0 after 7. -0 after 1 |
| Home at Away att Total att | tendan | ice: 8 | 872 (| 19 da | ates a | vg = | = 46 | 2) 6) 4) | | | | * | Walko | ff wins |

VERCOME fter 5 innings at Southern Illinois (3/5) Won, 7-5 fter 1, 4-2 after 4 vs. Sav. State (3/13) Won, 14-4 fter 8 innings at Missouri State (3/19) Loss, 4-5 Won, 7-6 after 8.5 innings vs. Bradley (3/22) fter 1 vs. Maryland (3/25) Won, 8-1 fter 7.5 vs. Maryland (3/26) Won, 4-1 Won, 12-3 fter 1 vs. Northern Illinois (3/29)





2016 IOWA BASEBALL HITTING STATS

| Date | Opponent | ab | <u>r</u> | <u>h</u> | rbi | 2b | 3b | hr | tb | | ibb | sb | CS | hbp | sac | sf | gdp | <u>k</u> | ро | <u>a</u> | e | lob | avg |
|---------|----------------------|-----|----------|----------|-----|----|----|----|-----|-----|-----|----|----|-----|-----|----|-----|----------|-----|----------|----|-----|------|
| Feb 19 | at Dallas Baptist | 27 | 1 | 3 | 1 | 1 | 0 | 1 | 7 | 6 | 0 | 1 | 1 | 1 | 1 | 0 | 0 | 9 | 24 | 7 | 3 | 7 | .111 |
| Feb 20 | at Dallas Baptist | 32 | 3 | 6 | 3 | 0 | 0 | 1 | 9 | 2 | 0 | 0 | 0 | 0 | 0 | 0 | 2 | 3 | 24 | 8 | 0 | 4 | .153 |
| Feb 21 | at Dallas Baptist | 31 | 1 | 4 | 1 | 0 | 0 | 0 | 4 | 4 | 0 | 0 | 0 | 3 | 0 | 0 | 0 | 9 | 24 | 9 | 1 | 10 | .144 |
| Feb 26 | vs Indiana State | 36 | 3 | 9 | 2 | 4 | 0 | 0 | 13 | 8 | 0 | 2 | 0 | 0 | 0 | 0 | 1 | 10 | 27 | 13 | 3 | 14 | .175 |
| Feb 27 | vs Dartmouth | 34 | 4 | 7 | 3 | 0 | 0 | 0 | 7 | 3 | 0 | 3 | 1 | 1 | 1 | 0 | 0 | 11 | 27 | 6 | 1 | 8 | .181 |
| Feb 28 | vs Chicago State | 39 | 15 | 19 | 15 | 6 | 0 | 0 | 25 | 7 | 0 | 0 | 1 | 1 | 1 | 0 | 1 | 5 | 27 | 13 | 2 | 9 | .241 |
| Mar 04 | at Southern Illinois | 37 | 1 | 7 | 1 | 0 | 0 | 0 | 7 | 4 | 0 | 3 | 1 | 0 | 1 | 0 | 0 | 8 | 31 | 10 | 1 | 8 | .233 |
| Mar 05 | at Southern Illinois | 34 | 7 | 9 | 6 | 3 | 0 | 2 | 18 | 4 | 0 | 0 | 1 | 1 | 0 | 0 | 1 | 5 | 27 | 13 | 0 | 5 | .237 |
| Mar 06 | at Southern Illinois | 33 | 1 | 8 | 1 | 1 | 0 | 0 | 9 | 3 | 0 | 0 | 0 | 1 | 1 | 0 | 1 | 2 | 24 | 9 | 0 | 10 | .238 |
| Mar 08 | NORTHWESTERN COL | 37 | 28 | 18 | 24 | 5 | 0 | 0 | 23 | 11 | 0 | 0 | 0 | 2 | 0 | 3 | 0 | 4 | 21 | 12 | 0 | 7 | .265 |
| Mar 11 | vs Omaha | 32 | 2 | 5 | 2 | 0 | 0 | 1 | 8 | 3 | 0 | 0 | 0 | 0 | 0 | 0 | 0 | 9 | 24 | 14 | 0 | 6 | .255 |
| Mar 12 | vs Seton Hall | 32 | 1 | 8 | 1 | 0 | 0 | 0 | 8 | 4 | 0 | 0 | 1 | 0 | 0 | 0 | 2 | 8 | 27 | 11 | 2 | 8 | .255 |
| Mar 13 | vs Sav. State | 46 | 14 | 19 | 12 | 1 | 0 | 2 | 26 | 6 | 0 | 0 | 0 | 1 | 0 | 1 | 1 | 8 | 27 | 10 | 0 | 13 | .271 |
| Mar 14 | vs Point | 29 | 7 | 8 | 5 | 3 | 0 | 0 | 11 | 7 | 0 | 2 | 0 | 1 | 0 | 0 | 1 | 4 | 27 | 13 | 0 | 6 | .271 |
| Mar 18 | at Missouri State | 32 | 1 | 8 | 1 | 0 | 0 | 0 | 8 | 2 | 0 | 2 | 1 | 0 | 1 | 0 | 1 | 11 | 24 | 9 | 0 | 7 | .270 |
| Mar 19 | at Missouri State | 34 | 4 | 8 | 2 | 1 | 1 | 0 | 11 | 6 | 0 | 1 | 2 | 0 | 1 | 0 | 1 | 9 | 26 | 11 | 0 | 10 | .268 |
| Mar 20 | at Missouri State | 31 | 6 | 8 | 5 | 3 | 0 | 0 | 11 | 4 | 0 | 3 | 2 | 0 | 1 | 2 | 0 | 9 | 24 | 7 | 0 | 5 | .267 |
| Mar 22 | BRADLEY | 33 | 7 | 11 | 6 | 3 | 2 | 0 | 18 | 1 | 0 | 1 | 0 | 1 | 2 | 2 | 0 | 8 | 27 | 9 | 3 | 7 | .271 |
| *Mar 25 | MARYLAND | 38 | 8 | 13 | 8 | 4 | 1 | 1 | 22 | 1 | 0 | 3 | 0 | 2 | 1 | 0 | 0 | 9 | 27 | 11 | 2 | 10 | .275 |
| *Mar 26 | MARYLAND | 30 | 4 | 7 | 3 | 1 | 0 | 0 | 8 | 1 | 0 | 1 | 2 | 1 | 2 | 0 | 0 | 5 | 27 | 8 | 1 | 6 | .273 |
| *Mar 27 | MARYLAND | 31 | 1 | 5 | 1 | 0 | 0 | 1 | 8 | 0 | 0 | 0 | 0 | 1 | 0 | 0 | 2 | 7 | 27 | 13 | 0 | 4 | .268 |
| Mar 29 | NORTHERN ILLINOIS | 33 | 12 | 9 | 12 | 0 | 0 | 4 | 21 | 6 | 0 | 1 | 0 | 0 | 0 | 0 | 1 | 4 | 27 | 7 | 0 | 3 | .269 |
| *Apr 01 | at Minnesota | 27 | 1 | 3 | 1 | 0 | 0 | 0 | 3 | 7 | 0 | 0 | 2 | 1 | 1 | 0 | 0 | 9 | 24 | 13 | 1 | 8 | .263 |
| *Apr 03 | at Minnesota | 32 | 6 | 8 | 5 | 3 | 0 | 1 | 14 | 4 | 0 | 0 | 0 | 0 | 2 | 1 | 0 | 11 | 27 | 15 | 0 | 6 | .262 |
| *Apr 03 | at Minnesota | 31 | 3 | 7 | 3 | 1 | 0 | 1 | 11 | 1 | 0 | 2 | 0 | 0 | 1 | 0 | 1 | 6 | 24 | 7 | 1 | 3 | .261 |
| Apr 06 | MILWAUKEE | 35 | 9 | 9 | 6 | 2 | 0 | 2 | 17 | 7 | 0 | 1 | 0 | 1 | 0 | 0 | 0 | 6 | 27 | 10 | 0 | 10 | .261 |
| Totals | | 866 | 150 | 226 | 130 | 42 | 4 | 17 | 327 | 112 | 0 | 26 | 15 | 19 | 17 | 9 | 16 | 189 | 672 | 268 | 21 | 194 | .261 |







2016 IOWA BASEBALL PITCHING SUMMARY

| Date | Opponent | ab | r | h | rbi | 2b | 3b | hr | tb | bb | ibb | sb | CS | hbp | sac | sf | qdp | k | ро | а | е | lob | avg |
|---------|----------------------|-----|-----|-----|-----|----|----|----|-----|-----|-----|----|----|-----|-----|----|-----|-----|-----|-----|----|-----|------|
| Feb 19 | at Dallas Baptist | 27 | 1 | 3 | 1 | 1 | 0 | 1 | 7 | 6 | 0 | 1 | 1 | 1 | 1 | 0 | 0 | 9 | 24 | 7 | 3 | 7 | .111 |
| Feb 20 | at Dallas Baptist | 32 | 3 | 6 | 3 | 0 | 0 | 1 | 9 | 2 | 0 | 0 | 0 | 0 | 0 | 0 | 2 | 3 | 24 | 8 | 0 | 4 | .153 |
| Feb 21 | at Dallas Baptist | 31 | 1 | 4 | 1 | 0 | 0 | 0 | 4 | 4 | 0 | 0 | 0 | 3 | 0 | 0 | 0 | 9 | 24 | 9 | 1 | 10 | .144 |
| Feb 26 | vs Indiana State | 36 | 3 | 9 | 2 | 4 | 0 | 0 | 13 | 8 | 0 | 2 | 0 | 0 | 0 | 0 | 1 | 10 | 27 | 13 | 3 | 14 | .175 |
| Feb 27 | vs Dartmouth | 34 | 4 | 7 | 3 | 0 | 0 | 0 | 7 | 3 | 0 | 3 | 1 | 1 | 1 | 0 | 0 | 11 | 27 | 6 | 1 | 8 | .181 |
| Feb 28 | vs Chicago State | 39 | 15 | 19 | 15 | 6 | 0 | 0 | 25 | 7 | 0 | 0 | 1 | 1 | 1 | 0 | 1 | 5 | 27 | 13 | 2 | 9 | .241 |
| Mar 04 | at Southern Illinois | 37 | 1 | 7 | 1 | 0 | 0 | 0 | 7 | 4 | 0 | 3 | 1 | 0 | 1 | 0 | 0 | 8 | 31 | 10 | 1 | 8 | .233 |
| Mar 05 | at Southern Illinois | 34 | 7 | 9 | 6 | 3 | 0 | 2 | 18 | 4 | 0 | 0 | 1 | 1 | 0 | 0 | 1 | 5 | 27 | 13 | 0 | 5 | .237 |
| Mar 06 | at Southern Illinois | 33 | 1 | 8 | 1 | 1 | 0 | 0 | 9 | 3 | 0 | 0 | 0 | 1 | 1 | 0 | 1 | 2 | 24 | 9 | 0 | 10 | .238 |
| Mar 08 | NORTHWESTERN COL | 37 | 28 | 18 | 24 | 5 | 0 | 0 | 23 | 11 | 0 | 0 | 0 | 2 | 0 | 3 | 0 | 4 | 21 | 12 | 0 | 7 | .265 |
| Mar 11 | vs Omaha | 32 | 2 | 5 | 2 | 0 | 0 | 1 | 8 | 3 | 0 | 0 | 0 | 0 | 0 | 0 | 0 | 9 | 24 | 14 | 0 | 6 | .255 |
| Mar 12 | vs Seton Hall | 32 | 1 | 8 | 1 | 0 | 0 | 0 | 8 | 4 | 0 | 0 | 1 | 0 | 0 | 0 | 2 | 8 | 27 | 11 | 2 | 8 | .255 |
| Mar 13 | vs Sav. State | 46 | 14 | 19 | 12 | 1 | 0 | 2 | 26 | 6 | 0 | 0 | 0 | 1 | 0 | 1 | 1 | 8 | 27 | 10 | 0 | 13 | .271 |
| Mar 14 | vs Point | 29 | 7 | 8 | 5 | 3 | 0 | 0 | 11 | 7 | 0 | 2 | 0 | 1 | 0 | 0 | 1 | 4 | 27 | 13 | 0 | 6 | .271 |
| Mar 18 | at Missouri State | 32 | 1 | 8 | 1 | 0 | 0 | 0 | 8 | 2 | 0 | 2 | 1 | 0 | 1 | 0 | 1 | 11 | 24 | 9 | 0 | 7 | .270 |
| Mar 19 | at Missouri State | 34 | 4 | 8 | 2 | 1 | 1 | 0 | 11 | 6 | 0 | 1 | 2 | 0 | 1 | 0 | 1 | 9 | 26 | 11 | 0 | 10 | .268 |
| Mar 20 | at Missouri State | 31 | 6 | 8 | 5 | 3 | 0 | 0 | 11 | 4 | 0 | 3 | 2 | 0 | 1 | 2 | 0 | 9 | 24 | 7 | 0 | 5 | .267 |
| Mar 22 | BRADLEY | 33 | 7 | 11 | 6 | 3 | 2 | 0 | 18 | 1 | 0 | 1 | 0 | 1 | 2 | 2 | 0 | 8 | 27 | 9 | 3 | 7 | .271 |
| *Mar 25 | MARYLAND | 38 | 8 | 13 | 8 | 4 | 1 | 1 | 22 | 1 | 0 | 3 | 0 | 2 | 1 | 0 | 0 | 9 | 27 | 11 | 2 | 10 | .275 |
| *Mar 26 | MARYLAND | 30 | 4 | 7 | 3 | 1 | 0 | 0 | 8 | 1 | 0 | 1 | 2 | 1 | 2 | 0 | 0 | 5 | 27 | 8 | 1 | 6 | .273 |
| *Mar 27 | MARYLAND | 31 | 1 | 5 | 1 | 0 | 0 | 1 | 8 | 0 | 0 | 0 | 0 | 1 | 0 | 0 | 2 | 7 | 27 | 13 | 0 | 4 | .268 |
| Mar 29 | NORTHERN ILLINOIS | 33 | 12 | 9 | 12 | 0 | 0 | 4 | 21 | 6 | 0 | 1 | 0 | 0 | 0 | 0 | 1 | 4 | 27 | 7 | 0 | 3 | .269 |
| *Apr 01 | at Minnesota | 27 | 1 | 3 | 1 | 0 | 0 | 0 | 3 | 7 | 0 | 0 | 2 | 1 | 1 | 0 | 0 | 9 | 24 | 13 | 1 | 8 | .263 |
| *Apr 03 | at Minnesota | 32 | 6 | 8 | 5 | 3 | 0 | 1 | 14 | 4 | 0 | 0 | 0 | 0 | 2 | 1 | 0 | 11 | 27 | 15 | 0 | 6 | .262 |
| *Apr 03 | at Minnesota | 31 | 3 | 7 | 3 | 1 | 0 | 1 | 11 | 1 | 0 | 2 | 0 | 0 | 1 | 0 | 1 | 6 | 24 | 7 | 1 | 3 | .261 |
| Apr 06 | MILWAUKEE | 35 | 9 | 9 | 6 | 2 | 0 | 2 | 17 | 7 | 0 | 1 | 0 | 1 | 0 | 0 | 0 | 6 | 27 | 10 | 0 | 10 | .261 |
| Totals | | 866 | 150 | 226 | 130 | 42 | 4 | 17 | 327 | 112 | 0 | 26 | 15 | 19 | 17 | 9 | 16 | 189 | 672 | 268 | 21 | 194 | .261 |





2016 IOWA BASEBALL MISCELLANEOUS STATS

| Multiple Hit Games | 2 | 3 | 4 | 5+ | Total |
|------------------------|----|----|---|----|-------|
| 3 Roscetti, Nick | 10 | 1 | 1 | - | 12 |
| 23 Booker, Joel | 4 | 4 | 2 | - | 10 |
| 38 Peyton, Tyler | 6 | - | - | - | 6 |
| 1 McCoy, Mason | 3 | 3 | - | - | 6 |
| 44 Neustrom, Robert | 2 | 3 | - | - | 5 |
| 20 Guzzo, Austin | 1 | 2 | - | - | 3 |
| 9 Farley, Luke | 2 | - | - | - | 2 |
| 16 Frankos, Jimmy | 2 | - | - | - | 2 |
| 31 Moriel, Daniel Aaro | 2 | - | - | - | 2 |
| 2 Daniels, Zach | 1 | 1 | - | - | 2 |
| 22 Schenck-Joblinske, | 2 | - | - | - | 2 |
| 14 Woods, Corbin | 1 | - | - | - | 1 |
| TEAM | 36 | 14 | 3 | 0 | 53 |

| Hitting Streaks | Longest | Current |
|------------------------|---------|---------|
| 3 Roscetti, Nick | 15 | - |
| 23 Booker, Joel | 14 | 2 |
| 20 Guzzo, Austin | 5 | 1 |
| 38 Peyton, Tyler | 5 | - |
| 1 McCoy, Mason | 4 | 2 |
| 44 Neustrom, Robert | 4 | 2 |
| 31 Moriel, Daniel Aaro | 3 | - |
| 2 Daniels, Zach | 3 | 3 |
| 22 Schenck-Joblinske, | 3 | - |
| 16 Frankos, Jimmy | 2 | 2 |
| 35 Klenovich, Grant | 2 | - |
| 14 Woods, Corbin | 2 | - |
| 4 Boe, Mitchell | 2 | - |
| 36 Barrett, John | 1 | - |
| 7 Pickett, Devin | 1 | - |
| 9 Farley, Luke | 1 | - |

| Multiple RBI Games | 2 | 3 | 4 | 5+ | Total |
|------------------------|----|---|---|----|-------|
| 3 Roscetti, Nick | 5 | - | 1 | - | 6 |
| 20 Guzzo, Austin | 4 | 1 | - | - | 5 |
| 23 Booker, Joel | 2 | - | 1 | - | 3 |
| 44 Neustrom, Robert | 1 | - | 1 | - | 2 |
| 31 Moriel, Daniel Aaro | 1 | 1 | - | - | 2 |
| 38 Peyton, Tyler | 1 | - | 1 | - | 2 |
| 9 Farley, Luke | - | 1 | 1 | - | 2 |
| 35 Klenovich, Grant | 1 | - | - | - | 1 |
| 2 Daniels, Zach | - | - | 1 | - | 1 |
| 1 McCoy, Mason | 1 | - | - | - | 1 |
| 16 Frankos, Jimmy | 1 | - | - | - | 1 |
| 22 Schenck-Joblinske, | 1 | - | - | - | 1 |
| TEAM | 18 | 3 | 6 | 0 | 27 |

| Reached Base Streaks | Longest | Current |
|------------------------|---------|---------|
| 38 Peyton, Tyler | 19 | 1 |
| 23 Booker, Joel | 18 | 4 |
| 3 Roscetti, Nick | 15 | - |
| 20 Guzzo, Austin | 11 | 2 |
| 44 Neustrom, Robert | 7 | 7 |
| 1 McCoy, Mason | 7 | 2 |
| 31 Moriel, Daniel Aaro | 6 | - |
| 22 Schenck-Joblinske, | 5 | - |
| 4 Boe, Mitchell | 4 | 1 |
| 16 Frankos, Jimmy | 4 | 2 |
| 7 Pickett, Devin | 3 | - |
| 2 Daniels, Zach | 3 | 3 |
| 14 Woods, Corbin | 3 | - |
| 36 Barrett, John | 2 | - |
| 35 Klenovich, Grant | 2 | - |
| 9 Farley, Luke | 1 | 1 |







THE LAST TIME...

Hitting Categories:

| intenny categories. | |
|---|---|
| A Hawkeye hit a walk-off home run | |
| A Hawkeye hit a lead-off home run | Eric Toole, March 21, 2015 vs. Michigan (L, 5-8) |
| A Hawkeye hit a grand slam | Tyler Peyton, March 29, 2016 vs. Northern Illinois (W, 12-3) |
| A Hawkeye hit for the cycle | Jason White, April 22, 2007 vs. Illinois (W, 17-12) (4-for-6, 4 RBIs) |
| A Hawkeye had 7 or more at-bats | |
| A Hawkeye hit four home runs in a game | Bill Heinz, April 20, 1988 at Minnesota (W, 17-3) |
| A Hawkeye hit three home runs in a game | Jason White, April 21, 2007 vs. Illinois (W, 10-9) (3-for-4, 4 RBIs) |
| A Hawkeye hit two home runs in a game | Taylor Zeutenhorst, April 26, 2014 vs. South Dakota State, (W, 12-3) (2-for-4, 3 R, 2 RBIs) |
| A Hawkeye had five hits in a game | Eric Toole, May 17, 2013 at Purdue (W, 9-5, 10 innings) (5-for-5, 1 R) |
| A Hawkeye had three doubles in a game | Nate Yoho, April 23, 2004 vs. Penn State |
| A Hawkeye hit two triples in a game | Zach McCool, April 20, 2010 vs Western Illinois (W, 6-5) |
| A Hawkeye had six RBIs in a game | Mike McQuillan, Feb. 20, 2010 vs. Illinois State (W, 19-11) |
| A Hawkeye stole five bases in a game | Lance Platz at Purdue in 1979 |
| A Hawkeye stole home | Tyler Peyton, March 15, 2014 vs. Georgetown (W, 13-1) |
| A Hawkeye walked four times in a game | Eric Toole, April 18, 2015 vs. Northwestern (W, 13-4) |
| A Hawkeye had three sacrifice hits in a game | Travis Sweet, March 23, 2007 at North Dakota State (W, 6-5) |
| A Hawkeye scored five runs in a game | Austin Guzzo, March 8, 2016, vs. Northwestern College (W, 28-0). |
| A Hawkeye was hit by three pitches in a game | Nick Day, April 25, 2014 vs. South Dakota State |
| A Hawkeye hit a home run in consecutive games | |
| A Hawkeye hit triples in consecutive games | |
| The Hawkeyes hit back-to-back triples in a game | |
| The Hawkeyes hit five or more home runs in a game | |
| | 4, March 29, 2016 vs. Northern Illinois (W, 12-3) (Neustrom, Roscetti, Moriel, Peyton) |
| The Hawkeyes left 12 or more people on base | |
| The Hawkeyes hit into five double plays | May 23, 2007 vs. Illinois (L, 12-3 in Big Ten Tournament) |
| | |

Pitching Categories:

| A Hawkeye pitcher threw a no-hitter (7 innings) | Rill Dramhel 1979 vs. Kansas State |
|---|---|
| 7 1 1 1 | |
| A Hawkeye pitcher threw a perfect game (7 innings) | |
| A Hawkeye pitcher threw a one-hitter (9 innings) | Jarred Hippen, April 29, 2011 at Minnesota (L, 1-0) |
| A Hawkeye pitcher threw a two-hitter (7 innings) | Steve Turnbull, March 23, 2007 vs. North Dakota State (W, 8-0) |
| lowa was one hit | |
| lowa was no-hit | Apr. 21, 2012 vs. Penn State (L, 2-0) |
| A Hawkeye pitcher threw a complete game (7 innings) | Steve Turnbull, May 3, 2008 vs. Minnesota (W, 6-1) |
| A Hawkeye pitcher threw a complete game (9 innings) | C.J. Eldred, March 25, 2016 vs. Maryland (W, 8-1), April 1, 2016, at Minnesota (L, 1-4) |
| A Hawkeye pitcher threw a complete game shutout (9 innings) | Tyler Peyton, March 27, 2015 vs. No. 19 Indiana (W, 2-0) |
| The Hawkeyes shut out an opponent (1 or more pitchers) | March 8, 2016, vs. Northwestern College (W, 28-0) (McDonald/Ritter/Lizarraga, Mandel) |
| The Hawkeyes were shut out | March 26, 2014 vs. Bradley (L, 0-7) |
| A Hawkeye pitcher recorded nine or more wins in a season | |
| A Hawkeye closer recorded 10 or more saves in a season | 13, Kevin Lee, 2010 |
| A Hawkeye pitcher recorded 10 or more strikeouts | |
| | |


Fielding Categories:

| The Hawkeyes committed five errors or more in a game | April 28, 2013 vs. Minnesota (L, 9-5) committed five. |
|--|---|
| A Hawkeye had 20 or more putouts | 20, Steve Stumpff, 1975 vs. Tulsa |
| A Hawkeye had 15 or more putouts | |
| A Hawkeye had eight or more assists in a game | |
| The Hawkeyes turned five double plays in a game | |
| , | |

Scoring and Misc. Categories:

| The Hawkeyes recorded 20 or more hits | 21, May 17, 2014 at Purdue (W, 17-5) |
|--|---|
| The Hawkeyes scored 20 or more runs | 28, March 8, 2016 vs. Northwestern College (W, 28-0) |
| lowa swept a four-game Big Ten series | at Northwestern, Apr. 27-29, 2007 (W, 16-6, 15-10, 13-8, 14-10) |
| lowa swept a three-game Big Ten series | vs. Minnesota (May 8-10, 2015) (W, 7-3, 10-2, 7-1) |
| lowa swept consecutive three-game Big Ten series | vs. No. 19 Indiana (March 27-29, 2015); at Purdue (April 3-5, 2015) |
| lowa was swept in a Big Ten three-game series | vs. Illinois, May 9-11, 2014 (L, 1-4, L, 1-5, L, 2-4) |
| lowa defeated a ranked team | April 11-12, 2015, at No. 16 Maryland (W, 3-1, 2-1) |
| lowa swept a series over a ranked opponent | ••• March 27-29, 2015 vs. No. 19 Indiana (W, 2-0, 5-1, 10-6), April 25-26, 2015 vs. No. 25 Nebraska (W, 4-3, 3-2 (10), 5-1) |
| lowa defeated a top-10 team | vs. No. 7 Vanderbilt, Mar. 1, 2008 (W, 6-3) |
| The Hawkeyes played 14 or more innings | vs. Sacramento State, 4/28/15 (W, 4-3, 18 innings) |
| lowa played a game over four and a half hours | 5:40 vs. Sacramento State, 4/28/15 (W, 4-3, 18 innings) |

* Bolded items are from the 2016 season ^Tied school record





2016 IOWA BASEBALL ROSTER

| No. | Name | Pos. | B/T | Ht./Wt. | Yr. | Hometown/Last School |
|-----|------------------------|-----------|-----|----------|--------|--|
| 1 | Mason McCoy | IF | R/R | 6-0/175 | Jr. | Washington, III./IIIinois Central College |
| 2 | Zach Daniels | IF/RHP | L/R | 5-11/150 | Fr. | Robins, Iowa/Cedar Rapids Kennedy |
| 3 | Nick Roscetti | IF | R/R | 6-3/190 | Sr. | Sherman, III./Williamsville |
| 4 | Mitchell Boe | IF | L/R | 5-10/170 | Fr. | Naperville, III./Joilet Catholic |
| 5 | Luke Vandermaten | RHP | R/R | 6-1/155 | Sr. | Fort Dodge, Iowa/Iowa Central CC |
| 6 | Daniel Perry | IF | R/R | 6-2/180 | Fr. | Susanville, Calif./Lassen |
| 7 | Devin Pickett | OF | R/R | 6-2/195 | RS Jr. | Flossmoor, III. /Marian Catholic |
| 8 | Connor Grant | RHP | R/R | 6-3/205 | Sr. | Dubuque, Iowa/Ellsworth CC |
| 9 | Luke Farley | OF | R/R | 6-0/200 | Fr. | Denver, Iowa/Waterloo Columbus |
| 11 | Cole McDonald | RHP | L/R | 6-1/185 | Fr. | New Hampton, Iowa/New Hampton |
| 12 | Sammy Lizarraga | RHP | R/R | 6-6/200 | Fr. | Cedar Rapids, Iowa/Kennedy |
| 13 | Jared Mandel | LHP | R/L | 5-10/160 | RS Jr. | Mundelein, III./Mundelein |
| 14 | Corbin Woods | IF | R/R | 6-2/200 | Jr. | Cedar Rapids, Iowa/Heartland CC |
| 16 | Jimmy Frankos | C | L/R | 5-11/220 | Sr. | Park Ridge, III. /Maine South |
| 17 | Josh Martsching | RHP | L/R | 6-2/210 | RS Jr. | Bloomfield, Iowa/Davis County |
| 18 | Shane Ritter | RHP | R/R | 6-4/175 | Fr. | Plainfield, III./Plainfield South |
| 19 | Kyle Wade | RHP | R/R | 6-2/170 | RS Fr. | Chino Hills, Calif./Chino Hills |
| 20 | Austin Guzzo | C/3B | L/R | 6-2/185 | So. | Brooklin, Ontario/All Saints Catholic |
| 22 | Eric Schenck-Joblinske | OF | L/L | 5-10/210 | Sr. | Dike, Iowa/Kirkwood CC |
| 23 | Joel Booker | OF | R/R | 6-2/190 | Sr. | Columbus, N.C./Indian Hills CC |
| 24 | Nick Allgeyer | LHP/OF/1B | L/L | 6-3/210 | So. | St. Louis, Mo./Vianney |
| 27 | Zach Fricke | C/RHP | L/R | 6-0/190 | Jr. | Waterloo, Iowa/North Iowa Area CC |
| 29 | Tyler Radtke | RHP | R/R | 6-4/225 | Sr. | Buffalo Grove, III./Stevenson |
| 30 | Nick Gallagher | RHP | R/R | 6-3/200 | So. | Iowa City, Iowa/West High |
| 31 | Daniel Aaron Moriel | RHP/C | R/R | 6-0/190 | Sr. | East Los Angeles, Calif./East Los Angeles CC |
| 32 | Calvin Mathews | RHP | R/R | 6-4/200 | Sr. | Bloomfield, Iowa/Davis County |
| 33 | C.J. Eldred | RHP | R/R | 6-1/220 | RS So. | Mount Vernon, Iowa/Indiana University |
| 34 | Cole Baker | RHP | R/R | 6-4/220 | Fr. | Grimes, Iowa/Dallas Center-Grimes |
| 35 | Grant Klenovich | 1B/3B | R/R | 6-4/225 | So. | Winnetaka, III./New Trier Township |
| 36 | John Barrett | OF | R/R | 6-3/200 | Sr. | Moline, III./Rock Island Alleman |
| 38 | Tyler Peyton | RHP/1B | R/R | 6-3/200 | Sr. | Grimes, Iowa/Iowa Central CC |
| 41 | Ryan Erickson | LHP | L/L | 6-3/200 | RS Jr. | Mason City, Iowa/Johnson County CC |
| 44 | Robert Neustrom | OF | L/L | 6-3/200 | Fr. | Sioux City, Iowa/Sioux City North |
| 45 | Kyle Shimp | LHP | R/L | 6-7/212 | Fr. | Yorkville, III./Yorkville |

COACHING STAFF

- 21 Rick Heller Head Coach
- 25 Scott Brickman Pitching Coach
- 15 Marty Sutherland Hitting Coach
- 40 Erik Foor Volunteer Assistant Coach Desi Druschel - Director of Baseball Operations

PRONUNCIATION GUIDE

| Nick Allgeyer | All-Guy-ur |
|------------------------|-----------------------|
| Austin Guzzo | Goo - zow |
| Grant Klenovich | Klin - o - vich |
| Sammy Lizarraga | Liz-uh-rah-guh |
| Jared Mandel | Mandle (like Handle) |
| Josh Martsching | Mart-shing |
| Daniel Aaron Moriel | More - EE - el |
| Tyler Radtke | Rad-key |
| Nick Roscetti | Row-ZET-ee |
| Eric Schenck-Joblinske | Skank Juh-Blin - skee |
| | |





21