

11-5 Overall, 2-3 Big Ten

3 FINAL FOURS | 8 BIG TEN CHAMPIONSHIPS | 2 BIG TEN TOURNAMENT TITLES | 26 NCAA TOURNAMENTS

RV/24 IOWA (11-5, 2-3) at NORTHWESTERN (6-9, 1-4)

Jan. 14, 2020 // Evanston, Illinois // Welsh-Ryan Arena // 7:01 p.m. CT

IOWA HAWKEYES

Pos.	No.	Name	Ht.	Wt.	Yr.	Hometown	Statistical Summary
G	1	Joe Toussaint	6-0	185	Fr.	Bronx, N.Y.	7.3 ppg, 1.9 rpg, 2.8 apg
G	30	Connor McCaffery	6-5	205	RS-So.	Iowa City, Iowa	7.0 ppg, 3.9 rpg, 3.6 apg
F	10	Joe Wieskamp	6-6	210	So.	Muscatine, Iowa	14.8 ppg, 6.2 rpg, 1.7 apg
F	15	Ryan Kriener	6-10	255	Sr.	Spirit Lake, Iowa	7.3 ppg, 4.4 rpg, 0.9 apg
С	55	Luka Garza	6-11	260	Jr.	Washington, D.C.	22.0 ppg, 10.8 rpg, 1.5 bpg

Head Coach: Fran McCaffery (Penn, 1979); 10th Season at Iowa (185-137); 23rd Season Overall (436-314)

NORTHWESTERN WILDCATS

Pos.	No.	Name	Ht.	Wt.	Yr.	Hometown	Statistical Summary
G	12	Pat Spencer	6-3	205	Sr.	Davidsonville, Md.	10.8 ppg, 3.6 rpg, 3.9 apg
G	10	Miller Kopp	6-7	210	So.	Houston, Texas	12.8 ppg, 3.7 rpg, 1.1 apg
F	31	Robbie Beran	6-9	205	Fr.	Richmond, Va.	4.7 ppg, 3.3 rpg, 0.6 apg
F	22	Pete Nance	6-10	225	So.	Akron, Ohio	9.6 ppg, 6.6 rpg, 1.9 apg
C	15	Ryan Young	6-10	235	RS-Fr.	Stewartsville, N.J.	10.1 ppg, 6.9 rpg, 1.6 apg
Head	Coach	Chris Callins (Duke 190	16) Sivth	Season	at North	western (107-105). Seventi	Season Overall (107-105)

GAME #17 STORYLINES

- Tuesday will be the only regular season contest against Northwestern. In fact, three of Iowa's next four games are one-plays (Northwestern, Rutgers, Wisconsin).
- lowa rallied from a 15-point deficit to beat Northwestern the last time the teams met, Feb. 10, 2019, in Iowa City. Jordan Bohannon sank the winning shot with 0.6 seconds left.
- Luka Garza is one of only four players nationally (only player from Power 5 Conference) to average better than 20 points and 10 rebounds per game. Garza is first in the Big Ten in scoring (22.0 ppg) and double-doubles (10), and second in rebounding (10.8 rpg).
- Iowa leads the Big Ten in scoring offense (79.6); the Hawkeyes led the conference in scoring two of the last six previous seasons, including last year.
- Luka Garza is first nationally with seven 20-point/10-rebound games this season, fifth in double-doubles (10), sixth in scoring (22.0), and 12th in rebounding (10.8).
- Connor McCaffery is second in the country in assist-to-turnover ratio (4.67).
- After Tuesday's game at Northwestern, the Hawkeyes will play straight contests at home: Michigan (Jan. 17); Rutgers (Jan. 22); Wisconsin (Jan. 27).
- Luka Garza's 352 points are the most points through the first 16 games for a Hawkeye since Fred Brown's 445 in 1970-71. Garza is one of five Big Ten players to have multiple 30-point/10-rebound performances in the same year since 2010-11.
- Joe Wieskamp averaged 23.5 points, nine rebounds, and 2.5 steals in two games last week. In Iowa's victory over No. 12 Maryland, he netted a career-high 26 points, to go along with a season-high four steals and equaling a career high with 11 rebounds for his second double-double in three games.
- lowa has scored a combined 176 paint points (44 per game) over the last four games.
- The Hawkeyes have posted three Quad 1 wins (Maryland, Texas Tech, Iowa State) and three Quad 2 victories (Minnesota, Cincinnati, Syracuse).
- Iowa has won four games away from home the last six weeks, beating Texas Tech (Las Vegas) and Cincinnati (Chicago) and true road wins at Syracuse and Iowa State.
- lowa ranks sixth nationally in eighth in assists (17.9), assist-to-turnover ratio (1.5), 27th in scoring offense (79.6), and 44th in fewest fouls (15.3).
- Luka Garza tallied 44 points at Michigan on Dec. 6, the most points scored by an Iowa big man in school history and most by a visiting player in Crisler Center history, second only to Michigan's Rudy Tomjanovich.

2019-20 SCHEDULE/RESULTS

<u>Date</u>	Opponent (TV)	<u>Time</u>
Nov. 8	SIU Edwardsville	W, 87-60
Nov. 11	DePaul ^	L, 78-93
Nov. 15	Oral Roberts	W, 87-74
Nov. 21	North Florida \$	W, 83-68
Nov. 24	Cal Poly \$	W, 85-59
Nov. 28	vs. #12/12 Texas Tech #	W, 72-61
Nov. 29	vs. San Diego State #	L, 73-83
Dec. 3	at Syracuse %	W, 68-54
Dec. 6	at #4/5 Michigan	L, 91-103
Dec. 9	Minnesota	W, 72-52
Dec. 12	at Iowa State +	W, 84-68
Dec. 21	vs. Cincinnati *	W, 77-70
Dec. 29	Kennesaw State	W, 93-51
Jan. 4	vs. #21/21 Penn State ~	L, 86-89
Jan. 7	at Nebraska	L, 70-76
Jan. 10	#12/14 Maryland	W, 67-49
Jan. 14	at Northwestern (BTN)	7:01 p.m.
Jan. 17	Michigan (FS1)	8 p.m.
Jan. 22	Rutgers (BTN)	8 p.m.
Jan. 27	Wisconsin (BTN)	7:30 p.m.
Jan. 30	at Maryland (BTN)	7:30 p.m.
Feb. 2	Illinois (FS1)	Noon
Feb. 5	at Purdue (BTN)	6 p.m.
Feb. 8	Nebraska (BTN)	5 p.m.
Feb. 13	at Indiana (BTN)	7 p.m.
Feb. 16	at Minnesota (FS1)	Noon
Feb. 20	Ohio State (ESPN/2)	6 p.m.
Feb. 25	at Michigan State (ESPN/2)	6 p.m.
Feb. 29	Penn State (BTN)	11 a.m.
March 3	Purdue (BTN)	8 p.m.
March 8	at Illinois (BTN)	6 p.m.

all times listed are central

- ^ -- Gavitt Games Iowa City
- \$ -- Las Vegas Invitational Preliminary Game
- # -- Las Vegas Invitational Las Vegas
- % -- Big Ten/ACC Challenge
- + -- Iowa Corn Cy-Hawk Series
- * -- Chicago Legends Chicago (United Center)
- ~ -- played at The Palestra Philadelphia

PRONUNCIATION GUIDE

Michael Baer	BEAR
Bakari Evelynbuh-CAR-e	e EVE-uh-lyn
Luka Garza	LOU-kuh
Ryan Kriener	KREE-ner
Jack Nunge NONE-jee (rhymes	with bungee)
Cordell Pemsl	PEM-sull
Joe Toussaint	two-SAHNT
Joe Wieskamp	WEEZ-camp

MULTIMEDIA GAME INFORMATION

TELEVISION

BTN

MOBILE APPS/ONLINE

FOX SPORTS APP

Dave Revsine (PxP) Stephen Bardo (analyst)

- Hawkeye Radio Network
- XM 195 / Sirius 121

Gary Dolphin (PxP) Bob Hansen (analyst)

LIVE STATISTICS

• Sidearm

hawkeyesports.com









INSIDE TH	ie num	BERS
	IOWA	NW
Scoring Average	79.6	66.8
Scoring Defense	69.4	65.7
Scoring Margin	+10.2	+1.1
FG%	.453	.424
FG% Defense	.421	.410
FT%	.716	.755
3-PT FG%	.347	.313
3-PT FG% Defense	.305	.308
Rebound Margin	+4.5	-1.7
Assists Per Game	17.8	14.2
Turnovers Per Game	12.3	11.3
Steals Per Game	7.1	4.9
Blocks Per Game	3.6	2.7

Turnovers Per G	12.3		11.3		
Steals Per Game	7.1		4.9		
Blocks Per Game	9	3.6			2.7
MISCE	, I., E.,	ANO	US S	TAT	5
Double-Figure Sco					
Player Jordan Bohannon		17-18 22	18-19 20	19-20 4	Career 63
Luka Garza		20	20	15	55
Bakari Evelyn				1	37
Joe Wieskamp Cordell Pemsl			21	13	34
Ryan Kriener	15 2	8	7	1 2	24 13
Ryan Kriener Jack Nunge		2 7		2	9
Connor McCaffery			3	4	7
CJ Fredrick Joe Toussaint				7 5	7 5
Riley Till			1		1
20-Point Scoring G	iames				
Player Luka Garza	16-17	17-18	18-19	19-20	Career
Jordan Bohannon		8	3 4	1 3	17 7
Joe Wieskamp CJ Fredrick				2	2
Ryan Kriener				1	1
Double-Figure Rek	oundii	ng Game	es		
Player Luka Garza	16-17	17-18	18-19	19-20	Career
Luka Garza Cordell Pemsl	2	5 1	1	10	16 3
Joe Wieskamp			1	2	3
Joe Wieskamp Ryan Kriener Jack Nunge			1		1
Jack Nunge				1	1
Double-Doubles					
Player		17-18 4		19-20 10	Career 15
Luka Garza Jordan Bohannon	3	3	1		6
Joe Wieskamp			1	2	3
Cordell Pemsl	1				1
Cordell Pemsi Jack Nunge Ryan Kriener			1	1	1 1
4+ Three-Pointer (Samos				
		17-18	18-19	19-20	Career
Jordan Bohannon		14	7	2	31
Joe Wieskamp			6	3	9
CJ Fredrick				1	1
5+ Assists Games. Player		17-18	18-19	19-20	Career
Jordan Bohannon		22	11	1	54
Connor McCaffery			9	3	12
CJ Fredrick			1	4 2	4
Cordell Pemsl	1	1			2
Joe Wieskamp Cordell Pemsl Joe Toussaint				2	2
Ryan Kriener			1		1
3+ Steals Games		47	40.10	40.55	
Player Jordan Bohannon	16-17	17-18	18-19 1	19-20	Career 4
Joe Wieskamp				3	3
Connor McCaffery			1	2	3
Cordell Pemsl		2			2
Jack Nunge Joe Toussaint		2		1	2 1
Luka Garza		1			1
3+ Blocks Games					
Player	16-17	17-18	18-19	19-20	Career
Luka Garza		4	1 1	3 1	8 4
Ryan Kriener Jack Nunge	2	2	1	1	2
Cordell Pemsl	1				1

MARGIN OF VICTORY/DEFEAT												
Points	1	2	3	4	5	6	7	8	9	10+	15+	20+
Wins	0	0	0	0	0	0	1	0	0	3	2	4
Losses	0	0	1	0	0	1	0	0	0	2	1	0

THE SETTING

RV/24 Iowa (11-5, 2-3) hits the road for its only regular season contest against Northwestern (6-9, 1-4). Tipoff is slated for 7 p.m. (CT) at Welsh Ryan-Arena in Evanston, Illinois.

The Hawkeyes have won five of their last seven games, while the Wildcats have lost five of their last six.

ON THE AIR

Radio: Iowa games are broadcast on the Hawkeye Radio Network. Gary Dolphin handles the play-by-play, along with color commentator Bob Hansen. The network includes more than 40 stations that blanket the state of Iowa and include portions of Illinois, Nebraska, Minnesota, Missouri and Wisconsin.

TV: Tuesday night's game will be televised nationally on BTN. Dave Revsine and Stephen Bardo will call the action.

HAWKEYES OVERWHELM MARYLAND. 67-49

Fueled by a 19-2 run in the first half, Iowa cruised to a 67-49 victory over 12th-ranked Maryland on Friday in Iowa City, handing the Terrapins only their third setback of the season.

- Maryland's 49 points are the fewest the Terrapins have scored against the Hawkeyes in the 10-game series and the fewest they have scored in a league game since joining the Big Ten in 2014-15.
- Friday's win was lowa's second of the season over a ranked opponent: No. 12 Maryland (Jan. 10) and No. 12 Texas Tech (Nov. 28).
- Luka Garza posted his 10th double-double of the season and sixth in seven games (21 points, 13 rebounds). Garza is the first Hawkeye with 10 or more double-doubles in a season since Greg Brunner in 2005-06. Garza registered his seventh 20-point/10rebound game of the season, which ties for first nationally.
- Joe Wieskamp scored all 18 of his career-high 26 points in the first half. The sophomore tied a career high with five 3-pointers, marking the second time in three games that he sank five triples. Wieskamp also was credited with a season-high four steals and tied a personal best with 11 rebounds, notching his second double-double in three games.
- The Hawkeyes won its sixth straight home game, improving to 7-1 at Carver-Hawkeye Arena this season.
- Jalen Smith (13 points) was the only player to score in double figures for Maryland. The Terrapins were 4-of-22 (.182) from 3-point range and 11-of-20 (.550) at the foul line.

<i>2019-20</i>	I IOV	VA HA	WKEY	ES RU	<i>ISTER</i>
----------------	-------	-------	------	-------	--------------

No.	Name	Pos.	Ht.	Wt.	Yr.	Hometown (Last School)
0	Michael Baer	F	6-7	205	Jr.	Bettendorf, Iowa (Bettendorf)
1	Joe Toussaint	G	6-0	185	Fr.	Bronx, New York (Cardinal Hayes)
2	Jack Nunge	F	6-11	245	RS-So.	Newburgh, Ind. (Castle)
3	Jordan Bohannon	G	6-1	185	Sr.	Marion, Iowa (Linn-Mar)
4	Bakari Evelyn	G	6-2	180	RS-Sr.	Detroit, Mich. (Nebraska/Valparaiso)
5	CJ Fredrick	G	6-3	195	RS-Fr.	Cincinnati, Ohio (Covington Catholic)
10	Joe Wieskamp	G	6-6	210	So.	Muscatine, Iowa (Muscatine)
13	Austin Ash	G	6-3	175	RS-So.	Cedar Rapids, Iowa (Mount Vernon)
15	Ryan Kriener	F	6-10	255	Sr.	Spirit Lake, Iowa (Spirit Lake)
20	Riley Till	F	6-7	200	RS-Jr.	Dubuque, Iowa (Wahlert)
22	Patrick McCaffery	F	6-9	190	Fr.	Iowa City, Iowa (West)
24	Nicolas Hobbs	G	6-2	200	Jr.	Chicago, III. (Fenwick)
30	Connor McCaffery	G	6-5	205	RS-So.	Iowa City, Iowa (West)
35	Cordell Pemsl	F	6-9	248	RS-Jr.	Dubuque, Iowa (Wahlert)
51	Aidan Vanderloo	G	6-2	190	Fr.	Sioux City, Iowa (Sioux City East)
55	Luka Garza	C	6-11	260	Jr.	Washington, D.C. (Maret)

Head Coach: Fran McCaffery

Assistant Coaches: Kirk Speraw, Sherman Dillard, Billy Taylor



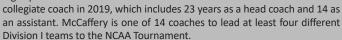


<u>HEAD COACH FRAN McCAFFERY</u>

Fran McCaffery, who is signed through the 2023 season, is in his 10th season as the head basketball coach at the University of Iowa and his 24th year overall as a college head coach. McCaffery has reached the 20-win plateau eight of the last 12 seasons, including four of the last six years.

McCaffery spent five seasons (2005-10) as the head coach at Siena, six years at UNC-Greensboro (1999-2005) and three seasons at Lehigh (1985-88) before joining the Hawkeyes.

McCaffery has three decades of Division I coaching experience. He concluded his 37th season as a



McCaffery, 59, holds a career mark of 436-314 (.581) and guided his teams to 12 postseason appearances (nine NCAA & four NIT). He is 185-137 (.574) at Iowa; the second winningest coach in program history. Mc-Caffery led Iowa to NCAA Tournament wins in three of the last five years (2015, 2016, and 2019).

Since taking over the Iowa program in 2010, the Hawkeyes have earned seven postseason tournament berths (4 NCAA, 3 NIT). McCaffery coached lowa to 25 victories in 2013, equaling the second-most win total in program history. McCaffery has guided seven different Hawkeyes to all-conference honors, including four straight first team honorees (2014-17). The last time lowa had four consecutive first-team all-league honorees was 1945-48.

McCaffery has posted upper division finishes in six of the last seven seasons at Iowa and 18 of 23 seasons as a head coach. He has posted 20 wins or more nine of the last 13 seasons, including five of the last seven years at Iowa (2013, 2014, 2015, 2016, and 2019). Iowa's 163 victories between 2013-19 are the most over an eight-year span at lowa since 1987-94.

McCaffery and the Hawkeyes have made Carver-Hawkeye Arena one of the most feared arenas to play nationally. Fans have embraced McCaffery and his team's style of play with attendance increasing by more than 50 percent since 2010. The Hawkeyes boast a 96-27 (.780) home record the last seven seasons, which includes a school-record 18 wins in 2014.

McCaffery's five years at Siena were the best in its 70-year history. He led the Saints on an incredible run that ended with three straight Metro Atlantic Athletic Conference championships and NCAA Tournament appearances.

McCaffery's Saints owned a 112-51 (.687) record in his five years with the program. He guided the Saints to four consecutive 20-win seasons. McCaffery's achievements earned the head coach Siena Hall of Fame recognition in 2017.

The 2009 MAAC Coach of the Year and 2010 District I Coach of the Year is the third winningest coach, by percentage, in league history (68-22, .756). He is the only coach to guide a MAAC program to two NCAA Tournament wins. McCaffery led his 2008 and 2009 teams to first round NCAA Tournament victories over Vanderbilt and Ohio State, respectively.

In his final two seasons at Siena, he coached the Saints to back-to-back 27-win campaigns and boasted a combined 39-3 (.929) record against MAAC opponents, which included MAAC Tournament contests.

McCaffery began his coaching career as an assistant at Penn (1982-83) and Lehigh (1983-85). After three seasons as head coach at Lehigh, he spent 11 seasons as an assistant at Notre Dame (1988-99).

McCaffery played basketball at Wake Forest his freshman year (1977-78) and then concluded his collegiate playing career at Penn his final three seasons (1979-82).

He earned his B.S. degree in Economics from The Wharton School (Penn) in 1982. McCaffery also earned a Master of Education from Lehigh in 1985.

COACHING HONORS

NABC District I Coach of the Year, 2009-10 MAAC Coach of the Year, 2008-09

HEAD COACHING EXPERIENCE

Lehigh (1985-88):	49-39 (.557); 8-6 (.571) League
UNC-Greensboro (1999-05)	90-87 (.508); 49-47 (.510) League
Siena (2005-10)	112-51 (.687); 68-22 (.756) League
Iowa (2010-present):	. 185-137 (.574); 80-89 (.473) League

THE McCAFFERY FILE

Born: May 23, 1959

Philadelphia, Pennsylvania Hometown:

High School: LaSalle, 1977

B.S. in Economics, The Wharton School (Penn), 1982 College:

Master of Education, Lehigh, 1985

Family: Wife, Margaret

Sons, Connor, Patrick and Jonathan Francis

Daughter, Marit Katherine

Brother, Jack (sportswriter in Philadelphia area)

Coaching Honors

MAAC Coach of the Year, 2009

NABC District I Coach of the Year, 2009-10

Coaching History (36 years)

1982-83	Assistant Coach, Penn
1983-85	Assistant Coach, Lehigh
1985-88	Head Coach, Lehigh

1988-99 Assistant Coach, Notre Dame Head Coach, UNC-Greensboro 1999-05

2005-10 Head Coach, Siena

2010-present Head Coach, University of Iowa

Coaching Chart

Overall (23 seasons): 436-314 (.581) At Iowa (nine seasons): 185-137 (.574) At Siena (five seasons): 112-51 (.688) At UNCG (six seasons): 90-87 (.508) At Lehigh (three seasons): 49-40 (.551) NCAA Tournament (nine appearances*): 5-8

NIT (four appearances): 6-4

*McCaffery is the first coach to bring three different programs from one-bid leagues to the NCAA Tournament (conferences that sent just one team the year his program advanced).

McCaffery in Postseason Play

1988	NCAA Tournament Lehigh
1989	NCAA Tournament Notre Dame
1990	NCAA Tournament Notre Dame

1992 NIT - - Notre Dame NIT - - Notre Dame 1997

2001 NCAA Tournament -- UNC-Greensboro

2002 NIT - - UNC-Greensboro 2008 NCAA Tournament -- Siena 2009 NCAA Tournament -- Siena 2010 NCAA Tournament -- Siena

2012 NIT -- Iowa 2013 NIT -- Iowa

2014 NCAA Tournament -- Iowa 2015 NCAA Tournament -- Iowa 2016 NCAA Tournament -- Iowa

2017 NIT -- Iowa

2019 NCAA Tournament -- Iowa

Playing Experience

Wake Forest, 1977-78 Penn, 1979-82







Big Ten Standings/Schedule

Team	Big Ten	Pct.	Overall	Pct.
Michigan State	5-1	.833	13-4	.765
Illinois	4-2	.667	12-5	.706
Indiana	3-2	.600	13-3	.813
Maryland	3-2	.600	13-3	.813
Rutgers	3-2	.600	12-4	.750
Wisconsin	3-2	.600	10-6	.625
Purdue	3-3	.500	10-7	.588
Minnesota	3-3	.500	9-7	.563
Penn State	2-3	.400	12-4	.750
IOWA	2-3	.400	11-5	.688
Michigan	2-3	.400	11-5	.688
Nebraska	2-3	.400	7-9	.438
Ohio State	1-4	.200	11-5	.688
Northwestern	1-4	.200	6-9	.400

Tuesday, Jan. 14

Nebraska at Ohio State, 5:30 p.m.

IOWA at Northwestern, 7:01 p.m.

Maryland at Wisconsin, 8 p.m.

Wednesday, Jan. 15

Indiana at Rutgers, 6 p.m. Penn State at Minnesota, 8 p.m.

Friday, Jan. 17

Wisconsin at Michigan State, 6 p.m. Michigan at IOWA, 8 p.m.

Saturday, Jan. 18

Ohio State at Penn State, 11 a.m. Purdue at Maryland, 1 p.m. Northwestern at Illinois, 4 p.m. Indiana at Nebraska, 6 p.m.

All times are central

National Rankings										
AP F	Poll	US	SΑ	Today Poll						
Jan.	13	Jai	n	13						
1.	Gonzaga	1.		Gonzaga						
2.	Baylor	2.		Baylor						
3.	Duke	3.		Duke						
4.	Auburn	4.		Auburn						
5.	Butler	5.		Butler						
6.	Kansas	6.		San Diego State						
7.	San Diego State	7.		Kansas						
8.	Oregon	8.		Oregon						
9.	Florida State	9.		Florida State						
10.	Kentucky	10	١.	Louisville						
11.	Louisville	11		Dayton						
12.	West Virginia	12		Kentucky						
13.	Dayton	13		West Virginia						
14.	Villanova	14		Michigan State						
15.	Michigan State	15		Villanova						
16.	Wichita State	16		Wichita State						
17.	Maryland	17		Maryland						
18.	Seton Hall	18		Seton Hall						
19.	Michigan	19		Ohio State						
20.	Colorado	20	١.	Michigan						
21.	Ohio State	21		Colorado						
22.	Memphis	22		Memphis						
		23		Texas Tech						
24.	Illinois		•	IOWA						
25.	Creighton	25		Stanford						
	Jan. 1. 2. 3. 4. 5. 6. 7. 8. 9. 10. 11. 12. 13. 14. 15. 16. 17. 18. 19. 20. 21. 22. 23. 24.	AP Poll Jan. 13 1. Gonzaga 2. Baylor 3. Duke 4. Auburn 5. Butler 6. Kansas 7. San Diego State 8. Oregon 9. Florida State 10. Kentucky 11. Louisville 12. West Virginia 13. Dayton 14. Villanova 15. Michigan State 16. Wichita State 17. Maryland 18. Seton Hall 19. Michigan 20. Colorado 21. Ohio State 22. Memphis 23. Texas Tech 24. Illinois	AP Poll Jan. 13 1. Gonzaga 1. 2. Baylor 2. 3. Duke 3. 4. Auburn 5. Butler 6. Kansas 6. 7. San Diego State 8. Oregon 9. Florida State 10. Kentucky 11. Louisville 11. Louisville 12. West Virginia 12. West Virginia 14. Villanova 14. Villanova 15. Michigan State 16. Wichita State 17. Maryland 18. Seton Hall 19. Michigan 19 20. Colorado 21. Ohio State 22. Memphis 23. Texas Tech 24. Illinois 24. 22.	AP Poll Jan. 13 1. Gonzaga 1. 2. Baylor 2. 3. Duke 3. 4. Auburn 5. Butler 6. Kansas 6. 7. San Diego State 8. Oregon 9. Florida State 10. Kentucky 10. Louisville 11. Louisville 11. Louisville 11. Louisville 12. West Virginia 12. 13. Dayton 13. 14. Villanova 14. 15. Michigan State 16. 17. Maryland 17. 18. Seton Hall 19. Michigan 19. 20. Colorado 21. Ohio State 22. Memphis 22. 23. Texas Tech 24.						

2019-20 IOWA CAPTAINS

Iowa captains are Jordan Bohannon, Luka Garza, Ryan Kriener, and Connor McCaffery.

ALL-TIME SERIES RECORDS

lowa holds a 118-60 advantage over Northwestern in the series. The Hawkeyes have won 10 of the last 13 meetings, including both contests last season.

lowa holds a 47-41 edge in games played in Evanston. The two teams have split the last six meetings in Evanston, dating back to 2012. The Hawkeyes won last year's meeting in Evanston by 10 points (73-63), on Jan. 9, 2019.

SCOUTING NORTHWESTERN

- Northwestern snapped a five-game losing streak Tuesday with a 62-57 triumph over Nebraska at home. Four of the Wildcats five losses during that stretch each came by five points or less: Michigan State (77-72), DePaul (83-78), Hartford (67-66), Indiana (66-62).
- Tuesday is the second game of four of five at home for Northwestern. The Wildcats are 4-4 inside Welsh-Ryan Arena this season.
- In Northwestern's triumph over the Huskers, the Wildcats sank 10 triples and four Wildcats scored in double figures; Miller Kopp scored a game-best 15 points, while Pat Spencer netted 14 points, followed by 11 by A.J. Turner and 10 from Robbie Beran.
- Four Wildcats average double digits in scoring: Miller Kopp (12.8); Boo Buie (10.8); Pat Spencer (10.8); and Ryan Young (10.1). Young (6.9) and Pete Nance (6.6) led the team in rebounding. Buie has missed the last three games due to injury.
- Graduate student Pat Spencer was a four-time All-American playing lacrosse at Loyola (Md.) before transferring to Northwestern to compete in basketball this season.
- Northwestern ranks second in the Big Ten in free throw accuracy (.755) and fifth in assist-to-turnover ratio (1.3). Individually, Pat Spencer is seventh in the league in assists (3.9); Ryan Young is eighth in field goal percentage (.563); and Miller Kopp is eighth in 3-point field goal percentage (.417).
- Chris Collins is in his seventh season as a head coach, all at Northwestern (107-105, .505). Collins led the Wildcats to their first-ever NCAA Tournament in 2017.

LAST MEETING

Jordan Bohannon scored the game-winning 3-pointer with 0.6 seconds remaining to lift the Hawkeyes to an 80-79 win over Northwestern on Feb. 8, 2019.

- Jordan Bohannon scored all 15 of his points in the second half, including 13 points in the final 3:20.
- Northwestern led Iowa by 15 points (72-57) with 4:15 left in the game and 11 points (76-65) with 2:09 remaining. Iowa outscored Northwestern 23-7 to rally for one of its largest comebacks in school history with under five minutes remaining.
- Joe Wieskamp netted a team-best 21 points. Tyler Cook led Iowa with 19 points and 11 rebounds.
- lowa's defense forced 16 turnovers, including four in the final five minutes to give its offense opportunities to make the comeback.
- Iowa outscored Northwestern, 19-9, in fast break points.
- Four Wildcats scored in double figures: Vic Law (24), Ryan Taylor (16), A.J. Turner (15), and Dererk Pardon (13). Law was 5-of-6 from 3-point range in the first half.

FRESHMAN GAINING CONFIDENCE

Freshman Joe Toussaint is gaining confidence with each game. The native of New York has started Iowa's last five games after coming off the bench in Iowa's first 11 contests.

Toussaint was named Big Ten Freshman of the Week (Jan. 6) for his efforts versus No. 21 Penn State (Jan. 4). He scored a personal-best 18 points to go along with team bests in assists (4) and steals (2). Toussaint netted 16 of his 18 points in the second half and tied a personal best sinking two 3-pointers.

Toussaint is second on the squad in assists (2.8) and tied for fifth in scoring (7.3). He started his first collegiate game on Dec. 21, versus Cincinnati. He posted personal bests in assists (7) and steals (5) against Kennesaw State (Dec. 29), while netting 18 points in the second half versus Penn State in Philadelphia.

Against North Florida, Toussaint shined, scoring seven of his 10 points and dishing out three of his four assists in highlight fashion over the final 20 minutes. The native of Bronx, New York, had 13 points, including sinking all nine free throw attempts, against San Diego State in Las Vegas (Nov. 29).



ALL-AMERICA CANDIDATE LUKA GARZA

Last week, Luka Garza was named to two national player of the year mid-season watch lists (Wooden Award; Lute Olson Award).

Garza is one of only four players in the country (only player from a Power 5 Conference) averaging better than 20 points and 10 rebounds per game. He is tied for first nationally with seven 20-point/10-rebound games this season, fifth in double-doubles (10) and points per 40 minutes played (28.7), sixth in scoring (22.0), and 12th rebounding (10.8). The native Washington, D.C., has totaled 352 so far this season, the most by a Hawkeye after the first 16 games of a season since Fred Brown's 445 in 1970-71.

He is one of 21 Hawkeyes in school history with 1,100 points and 500 rebounds. and one of only five Big Ten student-athletes since the 2010-11 season to register multiple 30-point/10-rebounds games in the same season.

Garza has scored 25 points or more in four games (44 at Michigan; 34 vs. Penn State; 30 vs. Oral Roberts; 29 vs. North Florida) and has controlled eight rebounds or more in all 16 contests, including 10 or more 10 times in 2019-20. He has grabbed 12 or more rebounds seven times this year (SIUE, North Florida, Texas Tech, Cincinnati, Penn State, Nebraska, Maryland). He snagged a career-best 18 boards at Nebraska (Jan. 7).

Garza registered 30 points and 10 rebounds against Oral Roberts, and 34 points and 12 boards versus Penn State. He is one of five Big Ten players to have multiple 30-point/10-rebound performances in the same season since the 2010-11 season (Wisconsin's Ethan Happ, 2018-19; Illinois' Malcolm Hill, 2015-16; Iowa's Peter Jok, 2016-17; Ohio State's Jared Sullinger, 2010-11).

Garza moved up two spots to No. 32 on lowa's all-time scoring chart last Tuesday at Nebraska, surpassing Bob Hansen (1980-83) and Kevin Kunnert (1971-73). He is 18 points from tying Chad Calabria (1968-70) for 31st place.

BUILT GARZA TOUGH

Luka Garza's toughness has been on display in every game this season, but none more so than the Texas Tech and Iowa State games. Garza got hit in the mouth versus Texas Tech, received four stitches, then returned down the stretch to lead the Hawkeyes to victory. Against Iowa State, he got hit by an elbow near the basket, which jarred one of his front teeth loose.

ROAD WARRIORS

Tuesday will be Iowa's ninth time away from home in 12 games. lowa played games in three different time zones, seven different states, and traveled over 8,500 miles between Nov. 28-Jan. 7.

The Hawkeyes played seven straight contests against teams in the Top 90 of the NCAA NET Ranking from Nov. 28 to Dec. 21 (Texas Tech, San Diego State, Syracuse, Michigan, Minnesota, Iowa State, and Cincinnati).

GARZA NAMED NATIONAL, B1G PLAYER OF THE WEEK - DEC. 10

Junior Luka Garza made history by becoming the first Hawkeye in program history to earn the Oscar Robertson National Player of the Week (Dec. 10) accolade for his efforts in road games at Syracuse and Michigan. The national honor is voted upon by the U.S. Basketball Writers Association (USBWA). Garza was also named Big Ten Player of the Week.

Garza averaged 33.5 points and 8.5 rebounds in road games at Syracuse and No. 4 Michigan. He reached 1,000 career points in the process of amassing a career-high 44 points in Ann Arbor -the most points scored in a game by an Iowa big man, third most in program history, most by an opposing player in Crisler Center history behind only Rudy Tomjanovich's 48 points versus Indiana in 1969, and the most points scored by a Hawkeye since guard John Johnson poured in a school-record 49 points against Northwestern in 1970.

Garza's 44 points are believed to be the most in a game by a Big Ten player since Purdue's Glenn Robinson scored 44 against Kansas on March 24, 1994. Garza made 17 field goals versus Michigan, tying Bruce King (vs. Michigan on Jan. 31, 1976) for third most in a game in Iowa history. His 32 attempts tie three others (Fred Brown, Murray Wier and Charles Darling) for fourth most in a game in Iowa history.

Garza led Iowa to a Big Ten/ACC Challenge victory at Syracuse (68-54). The native of Washington, D.C., posted game bests in scoring (23) and rebounding (9).

2010-19 IS 3RD HIGHEST DECADE WIN TOTAL IN SCHOOL HISTORY

The Hawkeyes registered 189 wins over the last decade, the third highest winning decade in program history. Iowa won 207 games in the 1980's and 194 in the 1990's.

LAST FIVE GAMES STATISTICS

Na	Player				Tota	ıl	3-Poi	nt	F-Th	row		Rebo	ounds	5								
NO.	Player	GP-GS	MIN	AVG	FG-FGA	FG%	3FG-FGA	3FG%	FT-FTA	FT%	OFF	DEF	TOT	AVG	PF	DQ	Α	то	BLK	STL	PTS	AVG
55	GARZA, Luka	5-5	163:34	32.7	42-78	.538	3-16	.188	19-35	.543	22	42	64	12.8	13	0	7	5	11	6	106	21.2
10	WIESKAMP, Joe	5-5	168:03	33.6	40-77	.519	15-40	.375	9-10	.900	11	26	37	7.4	9	0	9	13	1	6	104	20.8
5	FREDRICK, CJ	3-3	76:21	25.5	9-20	.450	5-11	.455	6-8	.750	3	5	8	2.7	6	0	8	4	2	3	29	9.7
15	KRIENER, Ryan	5-2	110:06	22.0	19-28	.679	4-10	.400	6-6	1.000	7	15	22	4.4	7	0	8	9	6	1	48	9.6
1	TOUSSAINT, Joe	5-5	104:38	20.9	16-41	.390	2-9	.222	8-8	1.000	4	5	9	1.8	14	0	20	17	1	10	42	8.4
30	MCCAFFERY, Connor	5-5	154:59	31.0	7-33	.212	6-18	.333	3-10	.300	1	20	21	4.2	14	0	15	3	2	7	23	4.6
4	EVELYN, Bakari	5-0	115:19	23.1	6-20	.300	5-15	.333	4-4	1.000	5	10	15	3.0	13	0	13	12	1	1	21	4.2
35	PEMSL, Cordell	5-0	76:10	15.2	8-13	.615	1-2	.500	1-2	.500	3	13	16	3.2	1	0	10	9	2	3	18	3.6
0	BAER, Michael	1-0	05:28	5.5	1-1	1.000	0-0	.000	0-2	.000	1	2	3	3.0	1	0	0	0	0	0	2	2.0
24	HOBBS, Nicolas	1-0	04:04	4.1	0-2	.000	0-1	.000	0-0	.000	0	0	0	0.0	0	0	0	0	0	0	0	0.0
20	TILL, Riley	3-0	21:18	7.1	0-5	.000	0-0	.000	0-2	.000	1	1	2	0.7	4	0	2	1	2	0	0	0.0
Tea	am										9	9	18					2				
To	tal	5	1000		148-318	.465	41-122	.336	56-87	.644	67	148	215	43.0	82	0	92	75	28	37	393	78.6
Ор	ponents	5	1000		120-303	.396	33-118	.280	62-96	.646	52	118	170	34.0	84	2	61	67	15	41	335	67.0





UI ATHLETIC COMMUNICATIONS

S300 Carver-Hawkeye Arena, Iowa City, IA 52242 <u>hawkeyesports.com</u> • <u>hawkeyebasketball.com</u>

MBB CONTACT: MATTHEW WEITZEL

office: 319-335-6590 • cell: 319-430-8176 email: matthew-weitzel@hawkeyesports.com

UI IN THE RANKINGS

NCAA NET	31
KenPom	19
Sagarin	19
BPI	22

UI CAREER 3-POINT FGM

1.	284	Jordan Bohannon	2016-
2.	262	Jeff Horner	2003-06
3.	239	Matt Gatens	2009-12
4.	226	Chris Kingsbury	1994-96

UI CAREER SCORING

18.	1.361	Drugo King	1975-77
	,	Bruce King	
19.	1,343	James Moses	1989-92
20.	1,315	Tyler Cook	2016-
21.	1,310	Jordan Bohannon	2016-
22.	1,298	Jarrod Uthoff	2014-16
23.	1,248	Jeff Moe	1985-88
24.	1,230	Kenyon Murray	1993-96
25.	1,189	Kevin Boyle	1979-82
26.	1,188	Dave Gunther	1957-59
27.	1,188	Bill Logan	1954-56
28.	1,181	Val Barnes	1991-93
29.	1,176	Sam Williams	1967-68
30.	1,172	John Johnson	1969-70
31.	1,171	Luka Garza	2017-

UI CAREER ASSISTS

1.	612	Jeff Horner	2003-06
2.	575	Andre Woolridge	1995-97
3.	561	Dean Oliver	1998-01
4.	557	Mike Gesell	2012-16
5.	517	B.J. Armstrong	1986-89
6.	504	Jordan Bohannon	2016-
7.	480	Ronnie Lester	1977-80

UI CAREER BIG COACHING WINS

1.	125	Tom Davis	1986-99
2.	92	Lute Olson	1975-83
3.	79	Fran McCaffery	2010-

UI CAREER COACHING WINS

1.	269	Tom Davis	1986-99
2.	185	Fran McCaffery	2010-

INJURED UNIT

lowa has had all 16 players on its active roster practice just one time since preseason practice due to injuries and illness. Below is a list of Iowa's injury situation:

Player	Injury/Illness	Status
Jack Nunge	ACL	Out For Season
Jordan Bohannon	Hip	Out For Season
CJ Fredrick	Foot	Stress Reaction (Day-to-Day)
Austin Ash	Mono	Missed last 3 Games
Riley Till	Eye	Missed Cincinnati Game
Patrick McCaffery	Illness	Missed Last 13 Games
Cordell Pemsl	Back	Missed Syracuse Game

GET TO KNOW THE NAME -- CJ FREDRICK

Redshirt freshman CJ Fredrick has made an impact on this team. Fredrick was named to the Las Vegas Invitational All-Tournament Team after averaging 13 points, 3.5 assists, and 3.0 rebounds. He equaled a personal-best 21 points in Iowa's win over Cincinnati.

The native of Cincinnati, Ohio, did not play at Syracuse due to a sore left quad and missed the last two and a half games (second half vs. Penn State; entire games vs. Nebraska and Maryland) due to a stress reaction in his left foot. He is questionable for Tuesday's game at Northwestern.

Fredrick is third on the team in scoring (10.3), and first in the Big Ten in 3-point accuracy (.500, 23-of-46) and 13th in field goal percentage (.540, 47-of-87). He is 13-of-22 (.591) from 3-point range in Iowa's seven home games this season.

Fredrick led Iowa in scoring in four games (DePaul, Cal Poly, San Diego State, and Cincinnati).

LUKA GARZA MAKES HISTORY

- Luka Garza became the 49th Hawkeye to score No. 1,000 points, reaching the 1,000-point milestone after netting a career-high 44 points against the Wolverines on Dec. 6. Garza's 44 points are the most by an Iowa big man, third most in a single-game in program history, and are the most scored by a Hawkeye in a single-game since guard John Johnson poured in a school-record 49 points against Northwestern on Feb. 24, 1970.
- Garza's 44 points are the most scored by a visiting player in Crisler Center history, besting Ohio State's Dennis Hopson's 39 points on Jan. 8, 1987. The 44-point outburst is the second highest scoring output by any player in Crisler Center history (48 by Rudy Tomjanovich vs. Indiana on Jan. 7, 1969).
- Garza's 44 points are believed to be the most in a game by a Big Ten player since Purdue's Glenn Robinson scored 44 against Kansas on March 24, 1994.
- · Garza made 17 field goals, tying Bruce King (vs. Michigan on Jan. 31, 1976) for third most in a game in Iowa history. Garza's 32 attempts tie three others (Fred Brown, Murray Wier and Charles Darling) for fourth most in Iowa history.
- Garza's 27 first-half points are the most by a Hawkeye in a half since Jarrod Uthoff had 30 at Iowa State (Dec. 10, 2015).
- Garza scored all 44 of his points against the Wolverines at the free throw line and inside the 3-point arc. Garza is the first Big Ten player to score 40 points or more without making a 3-pointer since Jared Sullinger tallied 40 points without a triple against IUPUI in 2010.

RYAN KRIENER TAKES THE NEXT STEP

Ryan Kriener is off to a good start in 2019-20 ranking fifth on the team in scoring (7.3) and fourth in rebounding (4.4). He is tops on the team in field goal accuracy, making 45 of his 74 attempts (.608) and is 21-of-27 (.778) from the charity stripe.

Kriener had a career night against Kennesaw State (Dec. 29). The senior was a perfect 9-of-9 from the field, including sinking his only 3-point attempt, and making his only free throw attempt for a career-best 20 points. Kriener scored eight straight points in the first half, while also rejecting a personal-best three shots versus Penn State in Philadelphia

He has had four games this year where he did not miss a field goal attempt (5-of-5 vs. DePaul; 3-of-3 vs. Cal Poly; 9-of-9 vs. Kennesaw State; 2-of-2 vs. Maryland).

The native of Spirit Lake, Iowa, registered single-season bests in nearly every statistical category as a junior last year.



<u>IOWA'S STATISTICAL COMPARISONS</u>

	All Games	Big Ten	Home Games	Away Games	Iowa Wins	lowa Losses
Record	11-5	2-3	7-1	4-4	11-0	0-5
Points	79.6	77.2	81.5	77.6	79.5	79.6
Opp. Pts	69.4	73.8	63.3	75.5	60.5	88.8
FG%	.453	.435	.468	.438	.458	.441
FG Def.	.421	.442	.410	.431	.376	.524
3-PT%	.347	.314	.364	.333	.373	.287
3-pt. Def.	.305	.304	.299	.310	.254	.410
FT%	.716	.714	.692	.747	.704	.743
REB	39.2	40.6	39.3	39.1	40.8	35.6
AST	17.8	16.4	19.5	15.9	19.1	14.8
TO	12.3	11.8	11.1	13.5	11.9	13.2
STL	7.1	5.4	8.1	6.0	7.6	5.8
BLK	3.6	3.2	4.8	2.5	4.4	2.0

McCAFFERY'S JOIN LIST OF BROTHERS ON SAME TEAM

Redshirt sophomore Connor McCaffery and freshman Patrick Mc-Caffery are one of 16 brothers nationally who are playing on the same Division I team this season. The McCaffery's at Iowa join brothers playing at Oklahoma State, Ohio, Northwestern State, Vermont, Pepperdine, Eastern Washington, Mount St. Mary's, Navy, Maryland, Coppin State, Boston College, Robert Morris, Ohio State, SIUE, and The Citadel.

Iowa is one of 13 father/coach and son/player duos in Division I in 2019-20 (Cal Poly, Central Connecticut State, Davidson, Detroit Mercy, Illinois, Oregon State, Portland, Syracuse, Texas Southern, UT Martin, Utah, and Wright State. Of the 13 schools, the McCaffery's are the only program with a father/coach and two sons on the roster.

2 HAWKEYES NAMED TO PRESEASON WATCH LISTS

Junior Luka Garza and sophomore Joe Wieskamp have been named to preseason watch lists.

Garza is one of 20 players named to the Kareem Abdul-Jabbar Award Watch List. The honor recognizes the top center in college basketball. Garza has been a force the first half of the 2019-20 season, leading the Big Ten in scoring (22.0) and ranking second in rebounding (10.8). He has scored 30+ points in three games this season (Oral Roberts, Michigan, Penn State).

Wieskamp is one of 20 players named to the Jerry West Award Watch List. The honor recognizes the top shooting guard in college basketball. Wieskamp was named to the All-Big Ten Freshman Team last season. He ranks second on the team in scoring (14.8) and rebounding (6.2).

Both lists will be narrowed down to 10 in mid-February and then five finalists will be selected in March that will be presented to Abdul-Jabbar and West and the selection committees.

GARZA JOINS ELITE COMPANY

Luka Garza put up numbers that few Hawkeyes have done through their sophomore season. Garza joined Aaron White, Jess Settles, and Tyler Cook as the only Hawkeyes to total more than 800 points and 350 rebounds through their sophomore year.

Garza's sophomore campaign started with surgery in early September to remove a benign cyst in his abdomen. The native of Washington, D.C., recovered in time to start the season opener and have another stellar season for the Hawkeyes. Garza was an honorable mention all-conference honoree and was voted the MVP of the 2K Empire Classic in New York City.

WIESKAMP NAMED PRESEASON ALL-BIG TEN

Sophomore shooting guard Joe Wieskamp is one of 10 men's basketball players selected to the 2019-20 Preseason All-Big Ten team as selected by a media voting panel.

Wieskamp was named to the five-player All-Big Ten Freshman Team a season ago, leading the team the team and finishing second in the Big Ten in 3-point field goal percentage (.424, 59-of-139). He ranked third on the team in scoring (11.1) and steals (32), and second in rebounding (4.9). The Muscatine, Iowa, native joins Ayo Dosunmu of Illinois and Maryland's Jalen Smith as the only underclassmen recognized on the 10-player team. Wieskamp is the third Hawkeye in the last five seasons to be named Preseason All-Big Ten (Peter Jok, 2016; Jarrod Uthoff, 2015).

SAMPLING OF IOWA WINS BY COACH McCAFFERY ON THE ROAD

In 10 seasons as Iowa's head coach, Fran McCaffery has led the Hawkeyes to wins at a number of visiting arenas. Below is a sample of some of the arenas Iowa has posted wins under coach McCaffery.

- All 13 visiting arenas in the Big Ten
- Carrier Dome (Syracuse)
- Hilton Coliseum (Iowa State)
- United Center (Big Ten Tournament)
- Madison Square Garden (multiple times)
- Bankers Life Fieldhouse (Big Ten Tournament)
- Barclays Center (NCAA Tournament)
- KeyArena (NCAA Tournament)
- Dean Dome (North Carolina)
- John Paul Jones Arena (Virginia)

McCAFFERY'S JOIN LIST OF BROTHERS ON SAME TEAM

Redshirt sophomore Connor McCaffery and freshman Patrick Mc-Caffery are one of 16 brothers nationally who are playing on the same Division I team this season. The McCaffery's at Iowa join brothers playing at Oklahoma State, Ohio, Northwestern State, Vermont, Pepperdine, Eastern Washington, Mount St. Mary's, Navy, Maryland, Coppin State, Boston College, Robert Morris, Ohio State, SIUE, and The Citadel.

Iowa is one of 13 father/coach and son/player duos in Division I in 2019-20 (Cal Poly, Central Connecticut State, Davidson, Detroit Mercy, Illinois, Oregon State, Portland, Syracuse, Texas Southern, UT Martin, Utah, and Wright State. Of the 13 schools, the McCaffery's are the only program with a father/coach and two sons on the roster.

3 HAWKEYES RETURN AFTER REDSHIRT YEAR

Forwards Jack Nunge and Cordell Pemsl, along with guard CJ Fredrick are on this season's roster after redshirting a year ago.

Nunge saw action in all 33 games as a freshman, ranking second on the team in blocked shots (25), fourth in steals (21), and fifth in scoring (5.7). However, Nunge will miss the remainder of the 2019-20 season after suffering a torn ACL in his right knee in Iowa's fifth contest of the season. Pemsl played in two nonconference games before undergoing a procedure to remove hardware near his knee last December.

Fredrick was the 2018 Kentucky Gatorade Player of the Year his senior year at Covington Catholic High School.

Joining the three redshirts on the roster this season will be newcomers: Bakari Evelyn, Joe Toussaint, Patrick McCaffery, and Aidan Vanderloo. Evelyn is a graduate transfer from Valparaiso, while Toussaint, McCaffery and Vanderloo (walk-on) are true freshmen.





IOWA IN BIG TEN STATISTICS

	All Games		Conf	Only	NCAA		
Category	Stat	Rank	Stat	Rank	Stat	Rank	
Scoring Offense	79.6	1st	77.2	1st	79.6	27th	
Assist/TO Ratio	1.4	2nd	1.4	3rd	1.4	8th	
Assists	17.8	2nd	16.4	2nd	17.8	6th	
Steals	7.1	3rd	5.4	5th	7.1	127th	
3-Pt. Field Goal %	.347	3rd	.314	6th	.347	109th	
Turnover Margin	+1.4	4th	+0.2	7th	+1.4	108th	
3-Pt. FG Per Game	8.1	5th	7.4	3rd	8.1	97th	
3-PT FG Defense	.305	6th	.304	9th	.305	78th	
Field Goal %	.453	7th	.435	4th	.453	107th	
Scoring Margin	+10.2	7th	+3.4	4th	+9.7	56th	
Free Throw %	.716	9th	.714	9th	.716	124th	
Rebound Margin	+4.5	9th	+4.4	5th	+4.5	73rd	
Blocked Shots	3.6	11th	3.2	12th	3.6	121st	
FG% Defense	.421	12th	.442	12th	.421	167th	
Scoring Defense	69.4	13th	73.8	12th	69.4	197th	

		All G	ames	NC	AA
Category	Player	Stat	Rank	Stat	Rank
Double-Doubles	Luka Garza	10	T-1st	10	T-5th
Scoring	Luka Garza	22.0	1st	22.0	6th
	Joe Wieskamp	14.8	T-8th		
Rebounding	Luka Garza	10.8	2nd	10.8	12th
	Joe Wieskamp	6.2	T-18th		
Steals	Joe Toussaint	1.4	T-3rd		
Assists	Connor McCaffery	3.6	8th	3.6	202nd
Blocked Shots	Luka Garza	1.6	T-9th	1.6	78th
	Joe Toussaint	2.8	17th		
FG%	Luka Garza	.547	12th		
	CJ Fredrick	.540	13th		
3-pointers	Joe Wieskamp	2.3	T-5th	1.8	179th
	CJ Fredrick	1.8	13th		
3-point FG%	CJ Fredrick	.500	T-1st		
FT%	Joe Toussaint	.810	4th		
Assist/TO Ratio	Connor McCaffery	4.5	1st	4.5	2nd

BOHANNON UNDERGOES SEASON-ENDING SURGERY

Senior Jordan Bohannon underwent season-ending hip surgery (left) on Dec. 19, at the University of Iowa Hospitals & Clinics. Recovery from this procedure is typically 6-9 months.

The Hawkeye guard had the same procedure successfully performed on his right hip this past May and played in 10 games this season (8.8 ppg and 3.3 apg). During the course of the last couple months, pain developed in his left hip that ultimately resulted in the decision for additional surgery.

A third-team All-Big Ten performer last season, Bohannon was credited with a team-best 118 assists, becoming just the seventh Hawkeye to register three 100-assist seasons. The native of Marion, Iowa, is one of 10 Division I basketball players since 1992, to total at least 79 3-pointers and 118 assists in each of his first three seasons. As a junior, Bohannon ranked third on the team in scoring (11.6 ppg) and led the Big Ten in free throw accuracy during league play. Bohannon is Iowa's all-time leader in 3-point field goals made (284). Last season, Bohannon netted 85 points over the final two minutes of regulation and two minutes of overtime to rank among the nation's best.

Bohannon became the seventh Hawkeye to register three 100-assist seasons (Dean Oliver, Jeff Horner, B.J. Armstrong, Andre Woolridge, Mike Gesell, Devyn Marble).

HAWKEYE FASTBREAKS

- Luka Garza and CJ Fredrick were named to the 2019 Las Vegas Invitational All-Tournament Team.
- Iowa recorded an 84-68 win over Iowa State in Ames on Dec. 12. The win snapped Iowa State's eight-game win streak over the Hawkeyes in Hilton Coliseum. The Hawkeye victory is Iowa's first over the Cyclones in Ames since March 21, 2003.
- Iowa visited The Palestra in Philadelphia on Jan. 4, for a Big Ten game against Penn State. It marked the Hawkeyes' first visit to the historic building since 1961. Fran McCaffery played in The Palestra for three years while a guard at Penn (1980-82).
- Iowa played in front of its fourth largest crowd for a regular season game on Dec. 3, at Syracuse (20,844).
- Iowa finished runners-up at the Las Vegas Invitational, beating No. 12 Texas Tech in the semifinals and falling to undefeated San Diego State in the championship game.
- Jordan Bohannon dished out a season-high 10 assists (zero turnovers) against Minnesota (Dec. 9), marking the seventh time in his career that the senior was credited with 10 assists or more.
- Luka Garza netted a career-high 30 points, bolstered by sinking 12 field goals against Oral Roberts (Nov. 15). The 12 field goals made ties four former Hawkeyes for most in a single-game in the Fran McCaffery era (Peter Jok, Jarrod Uthoff, Matt Gatens, and Isaiah Moss). Garza is the seventh Hawkeye to score 30 or more points in a single game in the McCaffery era. Garza is the first Hawkeye to total 29 or more points in back-to-back games (Oral Roberts, North Florida) since Matt Gatens in 2011-12.
- Iowa held the Minnesota to 52 points on Dec. 9, the fewest in the series since 2007 (49). The Hawkeyes held Maryland to 49 points on Jan. 10, its lowest point total in a league game since joining the Big Ten in 2014-15.
- Iowa will play three straight Big Ten home games for the first time since 2003. The Hawkeyes will host Michigan on Jan. 17; Rutgers on Jan. 22; Wisconsin on Jan. 27.
- Luka Garza netted a career-high 30 points, making 12 field goals, including two 3-pointers, and four free throws. The 12 field goals made ties four former Hawkeyes for most in a single-game in the Fran McCaffery era (Peter Jok, Jarrod Uthoff, Matt Gatens, and Isaiah Moss). Garza is the seventh Hawkeye to score 30 or more points in a single game in the McCaffery era.
- Iowa won 21 games in the 2018-19 regular season, matching the highest total in 13 seasons (2015 and 2016).
- Iowa has qualified for four NCAA tournaments over the last six years (2014, 2015, 2016, 2019) and seven postseason tournaments over the last eight seasons (4 NCAA; 3 NIT).
- Iowa posted five victories over nationally-ranked opponents in 2018-19, equaling Iowa's highest total in the Fran McCaffery era and the most since 2006 (8).
- Iowa has won 64 of its last 69 nonconference home games, dating back to 2012.
- Iowa has led the Big Ten in scoring offense two of the last six years, including last season.
- Iowa is 92-23 when scoring 80 points or more, the last 10 seasons. The Hawkeyes are 77-2 when holding opponents to fewer than 61 points, the last 10 years.
- Fran McCaffery has guided Iowa to upper division finishes in the Big Ten in six of the last seven seasons. McCaffery has accumulated 18 first division finishes in 23 years as a head coach.
- Fran McCaffery has guided Iowa to 20 wins or more in five of the last seven seasons and upper division finishes in the Big Ten six of the last seven seasons. Only Michigan State (7) has more first division finishes than Iowa (6) and Wisconsin (6) since the 2013 season.



IOWA VS. RANKED TEAMS

The Hawkeyes are 2-2 against ranked opponents. Iowa beat No. 12 Texas Tech in Las Vegas (72-61) and No. 12 Maryland (67-49) in Iowa City. The Hawkeyes lost to No. 4 Michigan (103-91) in Ann Arbor and to No. 21 Penn State in Philadelphia (89-86).

Below are Iowa's most recent victories over nationally-ranked opponents:

At Home: 67-49 win over 12th-ranked Maryland, 1/10/20 74-59 win over 5th-ranked Michigan, 2/1/19

72-62 win over 16th-ranked Ohio State, 1/12/19 93-84 win over 24th-ranked Nebraska, 1/6/19 83-78 win over 17th-ranked Purdue, 1/12/17

59-57 win over 21st-ranked Wisconsin, 3/2/17 On the Road: 83-69 win over 24th-ranked Maryland, 2/25/17

76-59 win over 4th-ranked Michigan State, 1/14/16 72-61 win over 12th-ranked Texas Tech, 11/28/19

79-72 win over 22nd-ranked Cincinnati, 3/22/19 77-69 win over 13th-ranked Oregon, 11/15/18 84-61 win over 20th-ranked Wichita State, 11/29/15

NUNGE SUFFERS TORN ACL

Neutral Court:

Sophomore Jack Nunge suffered a season-ending torn anterior cruciate ligament (ACL) of his right knee on Nov. 24, against Cal Poly. The injury occurred late in the first half as Nunge was driving to the basket.

Nunge (6-foot-11, 245 pounds) started lowa's first five games, averaging six points, 4.6 rebounds, and 1.8 assists. The native of Newburgh, Indiana, redshirted last season.

BOHANNON JOINS 1.000-POINT/500-ASSIST CLUB

Jordan Bohannon dished out 10 assists in Iowa's 20-point win over Minnesota (Dec. 9). His 10 assists pushed the senior over 500 career assists to become one of six Hawkeyes in program history with 1,000 points and 500 assists. The other five Hawkeyes in the exclusive club includes B.J. Armstrong, Dean Oliver, Andre Woolridge, Jeff Horner, and Mike Gesell.

Bohannon is Iowa's all-time leader in 3-pointers made with 284 3-pointers; Ohio State's Jon Diebler (2008-11) is the Big Ten alltime leader in triples made (374).

LUTE OLSON ENSHRINED IN HALL OF FAME

Former Iowa head men's basketball coach Lute Olson was enshrined in the College Basketball Hall of Fame in Kansas City on Nov. 24. Olson coached Iowa for nine seasons (1974-83), taking the Hawkeyes to five straight NCAA Tournaments, including the 1980 Final Four. He left as the Hawkeyes' winningest coach -- his 165 wins now rank third most in school history. Olson was instrumental in the vision and construction of Carver-Hawkeye Arena, which opened on Jan. 5, 1983. Olson went on to coach at the University of Arizona for 25 years (1983-2008).

FRAN McCAFFERY SIGNS FIRST GRAD TRANSFER

Fran McCaffery, who is in his 10th season as Iowa's head coach, signed his first graduate transfer last July. Bakari Evelyn, a native of Detroit, played the previous two seasons at Valparaiso (2017-18) and his freshman year at Nebraska (2016).

Last year at Valparaiso, Evelyn tied for first on the team in 3-pointers made (48), ranked second in assists (68) and fifth in scoring (8.4 ppg). He led the team in steals and assists in six games, and scoring three times.

As a sophomore, Evelyn was a Missouri Valley Conference All-Newcomer Team selection and was named co-MVP of the Savannah Invitational. He was the only Crusader to start all 32 games, ranking second on the team in scoring (12.6 ppg) and first in assists (93).

Evelyn saw limited action in 18 games as a freshman at Nebraska.

IOWA HISTORY

Iowa has played 2,824 games since beginning basketball in 1902. lowa's overall record is 1,660-1,162 (.588). lowa's 1,660 wins are 36th most among Division I programs. That includes a 1,060-371 (.741) record in home games, a 594-790 (.429) record in contests away from Iowa City, a 778-791 (.496) mark in Big Ten games and a 465-145 (.762) record in Carver-Hawkeye Arena.

COACHING EXPERIENCE

Fran McCaffery has the most experienced coaching staffs in the country. The Iowa men's basketball staff has 72 years of combined collegiate head coaching experience and more than 125 years of collegiate coaching under their belts.

Iowa is one of two programs nationwide who have four current/ former Division I head coaches on their active coaching staffs (Pitt).

Listed below are the number of years of head coaching experience on the lowa staff.

Coach	Years
Fran McCaffery	23 years
Kirk Speraw	20 years
Sherman Dillard	10 years
Billy Taylor	14 years
Al Seihert	5 years

RECENT GRADUATES PLAYING PROFESSIONAL BASKETBALL

A number of recent Iowa basketball graduates are playing professionally: Jarrod Uthoff (NBA G League: Memphis Hustle), Nicholas Baer (NBA G League; Raptors 905), Devyn Marble (NBA G League; Santa Cruz Warriors), Tyler Cook (NBA G League; Canton Charge), Adam Woodbury (NBA G League: Grand Rapids Drive), Anthony Clemmons (Monaco), Gabriel Olaseni (Turkey), Melsahn Basabe (Slovakia), Peter Jok (France), and Aaron White (Italy).

McCAFFERY RECORDS WIN NO. 20

Last season, Fran McCaffery and the Iowa Hawkeyes reached the 20-win plateau for the fifth time in seven seasons. McCaffery joins Lute Olson (6) and Tom Davis (10) as the only Iowa head coaches to win 20 or more games in at least five seasons.

McCaffery has taken Iowa to the NCAA Tournament four times. Among Iowa's head basketball coaches, McCaffery ranks third in tournament appearances behind Davis (9) and Olson (5). Davis is Iowa's all-time winningest coach, while McCaffery is second.

"HAWK TALK WITH FRAN MCCAFFERY"

Iowa basketball fans may join Iowa Coach Fran McCaffery, and radio announcers Gary Dolphin and Bob Hansen for the "Hawk Talk with Fran McCaffery" radio show. The next show will take place Wednesday (Jan. 15) at Cedar Ridge Distillery in Swisher, Iowa, from 7-8:30 p.m. (CT). Fans can submit their questions for Coach McCaffery via Twitter by using the hashtag #HawkTalk.

WEEKLY NEWS CONFERENCE SCHEDULE

Head coach Fran McCaffery will hold a weekly news conference and teleconferences to discuss his team preview upcoming games. Below are the upcoming dates:

Upcoming News Conference Schedule

Jan. 16 (Thurs., TBD) Jan. 21 (Tues., 2 pm) Feb. 7 (Fri., 2 pm)

Upcoming Teleconferences

Jan. 13 (Mon., 10:30 am) Jan. 24 (Fri., 10:30 am) Jan. 29 (Wed., 10:30 am)





				Tota	al	3-Point	ers	Free th	rows		Rebo	unds	5							
Opponent	Date	GS	MIN	FG-FGA	PCT	3FG-3FGA	PCT	FT-FTA	PCT	OFF	DEF	тот	AVG	PF	Α	T/O	BLK	STL	PTS	AVG
SIUE	11/08/2019		2	0-0	.000	0-0	.000	0-0	.000	0	0	0	0.0	0	0	1	0	0	0	0.0
North Florida	11/21/2019		1	0-0	.000	0-0	.000	0-0	.000	0	0	0	0.0	0	0	0	0	0	0	0.0
Cal Poly	11/24/2019		3	0-2	.000	0-1	.000	0-0	.000	0	0	0	0.0	1	0	0	0	1	0	0.0
Totals		0	6	0-2	.000	0-1	.000	0-0	.000	0	0	0	0.0	1	0	1	0	1	0	0.0

POINTS

SEASON: - - -

CAREER: 9 vs. SAVANNAH STATE (12/22/18)

REBOUNDS

SEASON: --

CAREER: 1, 5x, LAST VS. MICHIGAN (3/15/19)

ASSISTS

SEASON: - - -

CAREER: 2 VS. SAVANNAH STATE (12/22/18)

BLOCKS

SEASON: - - -CAREER: - - -

STEALS

SEASON: 1 VS. CAL POLY (11/24/19) CAREER: 1, 3x, LAST AT WISCONSIN (3/7/19)

SEASON: 3 VS. CAL POLY (11/24/19) CAREER: 19 VS. SAVANNAH STATE (12/22/18)

FIELD GOALS MADE

SEASON: - - -

CAREER: 3 VS. SAVANNAH STATE (12/22/18)

FIELD GOALS ATTEMPTED

SEASON: 2 VS. CAL POLY (11/24/19) CAREER: 9 vs. SAVANNAH STATE (12/22/18)

3-POINT FIELD GOALS MADE

SEASON: - - -

CAREER: 3 VS. SAVANNAH STATE (12/22/18)

3-POINT FIELD GOALS ATTEMPTED

SEASON: 1 VS. CAL POLY (11/24/19) CAREER: 8 VS. SAVANNAH STATE (12/22/18)

FREE THROWS MADE

SEASON: - - -CAREER: - - -

FREE THROWS ATTEMPTED

SEASON: - - -

CAREER: 1 vs. NORTHERN IOWA (12/15/18)

- Non-scholarship athlete
- Academic All-Big Ten honoree (2019)

PRO	DUC	MON	TR	AΠ	(ER

	Season	Career
Scored 10+ Points:	0	0
Scored 15+ Points:	0	0
Scored 20+ Points:	0	0
Had 5+ Assists:	0	0
Had 3+ Blocks:	0	0
Had 3+ Steals:	0	0
Made 3+ 3-Pointers:	0	1
Led Team in Scoring:	0	0
Led Team in Rebounding:	0	0
Led Team in Assists:	0	0
Led Team in Steals:	0	1
Led Team in Blocks:	0	0
Double-Double:	0	0



LAREE	R STATE															
YEAR	G/GS	FG-A	PCT	3-PT	PCT	FT-A	PCT	REB	AVG	PF-FO	AST	то	BLK	STL	PTS	AVG
Fresh.	9/0	5-18	.278	5-16	.313	0-1	.000	5	0.6	1-0	4	0	0	3	15	1.7
Soph.	3/0	0-2	.000	0-1	.000	0-0	.000	0	0.0	1-0	0	1	0	1	0	0
TOTALS	12/0	5-20	.278	5-17	.294	0-1	.000	5	0.4	2-0	4	1	0	4	15	1.3





Junior • Forward • 6-7 • 205 Bettendorf, Iowa • Bettendorf HS

2019-20 GAME-BY-GAME STATS

				To	tal	3-Pointe	ers	Free th	rows	1	Rebo	und	5					
Opponent	Date	GS	MIN	FG-FGA	PCT	3FG-3FGA	PCT	FT-FTA	PCT	OFF	DEF	TOT	AVG	PF	A T	O BLI	STL	PTS AV
Cal Poly	11/24/2019		02:38	0-0	.000	0-0	.000	0-0	.000	0	1	1	1.0	0	0	0 0	0	0 0.
Kennesaw St.	12/29/2019		05:28	1-1	1.000	0-0	.000	0-2	.000	1	2	3	2.0	1	0	0 0	0	2 1.
Totals		0	08:06	1-1	1.000	0-0	.000	0-2	.000	1	3	4	2.0	1	0	0 0	0	2 1.

POINTS

SEASON: 2 VS. KENNESAW STATE (12/29/19) CAREER: 3, 2x, LAST VS. SAVANNAH ST. (12/22/18)

SEASON: 3 VS. KENNESAW STATE (12/29/19) SEASON: 3 VS. KENNESAW STATE (12/29/19)

ASSISTS

SEASON: - - -CAREER: - - -

BLOCKS

SEASON: - - -CAREER: - - -

STEALS

SEASON: - - -CAREER: - - -

MINUTES

SEASON: 5 VS. KENNESAW STATE (12/29/19) CAREER: 7 VS. SAVANNAH STATE (12/22/18)

FIELD GOALS MADE

SEASON: 1 VS. KENNESAW STATE (12/29/19) CAREER: 1, 3x, LAST VS. KENNESAW STATE (12/29/19)

FIELD GOALS ATTEMPTED

SEASON: 1 VS. KENNESAW STATE (12/29/19) CAREER: 2 VS. ALABAMA STATE (11/21/18)

3-POINT FIELD GOALS MADE

SEASON: - - -

CAREER: 1 VS. SAVANNAH STATE (12/22/18)

3-POINT FIELD GOALS ATTEMPTED

SEASON: - - -

CAREER: 1 vs. SAVANNAH STATE (12/22/18)

FREE THROWS MADE

CAREER: 1 VS. ALABAMA STATE (11/21/18)

FREE THROWS ATTEMPTED

SEASON: 2 VS. KENNESAW STATE (12/29/19) CAREER: 2, 3x, LAST VS. KENNESAW STATE (12/29/19)

- Non-scholarship athlete
- Academic All-Big Ten honoree (2019)

PRODUCTION TRACKER

	Season	Career
Scored 10+ Points:	0	0
Scored 15+ Points:	0	0
Scored 20+ Points:	0	0
Had 5+ Assists:	0	0
Had 3+ Blocks:	0	0
Had 3+ Steals:	0	0
Made 3+ 3-Pointers:	0	0
Led Team in Scoring:	0	0
Led Team in Rebounding:	0	0
Led Team in Assists:	0	0
Led Team in Steals:	0	0
Led Team in Blocks:	0	0
Double-Double:	0	0



CAREER STATS

YEAR	G/GS	FG-A	PCT	3-PT	PCT	FT-A	PCT	REB	AVG	PF-FO	AST	то	BLK	STL	PTS	AVG
Soph.	9/0	2-4	.500	1-1	1.000	1-4	.250	4	0.4	1-0	0	1	0	0	6	0.7
Junior	2/0	1-1	1.000	0-0	.000	0-2	.000	4	2.0	1-0	0	0	0	0	2	1.0
TOTALS	11/0	3-5	.600	1-1	1.000	1-6	.167	8	0.7	2-0	0	1	0	0	8	0.7







				Tota	al	3-Point	ers	Free t	hrows		Rebo	unds	5							
Opponent	Date	GS	MIN	FG-FGA	PCT	3FG-3FGA	PCT	FT-FTA	PCT	OFF	DEF	тот	AVG	PF	Α	T/O	BLK	STL	PTS	AVG
SIUE	11/08/2019		19:14	2-5	.400	1-4	.250	4-4	1.000	0	2	2	2.0	0	4	0	0	0	9	9.0
DePaul	11/11/2019		16:06	1-6	.167	1-3	.333	0-0	.000	0	0	0	1.0	1	0	2	0	1	3	6.0
Oral Roberts	11/15/2019		22:18	4-8	.500	3-7	.429	0-0	.000	0	1	1	1.0	3	2	0	0	1	11	7.7
North Florida	11/21/2019		18:18	2-8	.250	1-6	.167	0-0	.000	0	1	1	1.0	0	2	0	0	1	5	7.0
vs Texas Tech	11/28/2019	*	33:25	4-11	.364	4-9	.444	8-8	1.000	0	1	1	1.0	1	6	1	0	0	20	9.6
vs San Diego St.	11/29/2019	*	23:01	1-4	.250	1-3	.333	0-0	.000	0	0	0	0.8	2	2	3	0	2	3	8.5
at Syracuse	12/03/2019	*	36:41	6-15	.400	5-14	.357	0-0	.000	1	0	1	0.9	3	1	1	0	1	17	9.7
at Michigan	12/06/2019	*	29:36	3-11	.273	2-6	.333	0-0	.000	0	0	0	0.8	3	3	1	0	0	8	9.5
Minnesota	12/09/2019	*	24:48	0-4	.000	0-2	.000	0-0	.000	0	5	5	1.2	2	10	0	0	0	0	8.4
at Iowa St.	12/12/2019	*	26:39	2-12	.167	2-7	.286	6-6	1.000	0	5	5	1.6	2	3	3	0	2	12	8.8
Totals		6	250:06	25-84	.298	20-61	.328	18-18	1.000	1	15	16	1.6	17	33	11	0	8	88	8.8

POINTS

SEASON: 20 VS. TEXAS TECH (11/28/19) CAREER: 30 VS. UAB (11/22/17)

SEASON: 5, 2x, LAST AT IOWA STATE (12/12/19) CAREER: 6, 3x, LAST VS. TENNESSEE (3/24/19)

SEASON: 10 VS. MINNESOTA (12/9/19) CAREER: 13 vs. TCU (3/19/17)

BLOCKS

SEASON: -

CAREER: 1, 2x, LAST AT MINNESOTA (2/8/17)

SEASON: 2, 2x, LAST AT IOWA STATE (12/12/19) CAREER: 6 VS. PITTSBURGH (11/27/18)

SEASON: 37 AT SYRACUSE (12/4/19) CAREER: 45 AT MINNESOTA (2/8/17)

FIELD GOALS MADE

SEASON: 6 AT SYRACUSE (12/4/19) CAREER: 9 VS. UAB (11/22/17)

FIELD GOALS ATTEMPTED

SEASON: 15 AT SYRACUSE (12/4/19) CAREER: 18 AT NOTRE DAME (11/29/16)

3-POINT FIELD GOALS MADE

SEASON: 5 AT SYRACUSE (12/4/19) CAREER: 8 AT MARYLAND (2/25/17)

3-POINT FIELD GOALS ATTEMPTED

SEASON: 14 AT SYRACUSE (12/4/19) CAREER: 15 AT NOTRE DAME (11/29/16)

FREE THROWS MADE

SEASON: 8 VS. TEXAS TECH (11/28/19) CAREER: 10, 2x, LAST VS. NEBRASKA (1/6/19)

FREE THROWS ATTEMPTED

SEASON: 8 VS. TEXAS TECH (11/28/19) CAREER: 10, 4x, LAST VS. NEBRASKA (1/7/19)

- Elected to undergo season-ending hip surgery (left) on Dec. 19
- Dished out 10 assists (zero turnovers) in win over Minnesota to become the sixth Hawkeye in program history to score 1,000+ points and 500+ assists
- Recorded his seventh career game with 10 or more assists in win over Minnesota
- His 504 assists are the sixth most in program history and 14 away from passing B.J. Armstrong for fifth all-time
- Six points away from passing former teammate Tyler Cook for 20th all-time on Iowa's career scoring list
- A perfect 18-of-18 from the free throw line this year, and has made 24 straight FTs dating back to last season
- Drained five of his last eight 3-pointers in win at Syracuse after starting 0-for-6 to set season high in threes

Scored season high & team-best 20 points (4-9 3FG, 8-8 FT) in his first start of the year in win over #12 Texas Tech

Became Iowa's all-time leader in 3-pointers made last season, passing Jeff Horner's (2003-06) mark of 262

	Season	Career
Scored 10+ Points:	4	63
Scored 15+ Points:	2	38
Scored 20+ Points:	1	17
Had 5+ Assists:	2	50
Had 3+ Blocks:	0	0
Had 3+ Steals:	0	4
Made 3+ 3-Pointers:	3	48
Led Team in Scoring:	1	21
Led Team in Rebounding:	0	0
Led Team in Assists:	3	69
Led Team in Steals:	3	66
Led Team in Blocks:	0	0
Double-Double:	0	6



7	7		7	æ	1.1		 æ
н	7.7	7	10	-		н	7

YEAR	G/GS	FG-A	PCT	3-PT	PCT	FT-A	PCT	REB	AVG	PF-FO	AST	то	BLK	STL	PTS	AVG
Fresh.	34/28	118-304	.388	89-214	.416	47-55	.855	76	2.2	55-0	175	76	2	29	372	10.9
Soph.	33/33	137-324	.423	96-223	.430	75-83	.904	74	2.2	59-0	178	68	0	22	445	13.5
Junior	35/35	112-294	.381	79-206	.383	102-117	.880	84	2.4	61-0	118	58	0	23	405	11.6
Senior	10/6	25-84	.298	20-61	.328	18-18	1.000	16	1.6	17-0	33	11	0	8	88	8.8
TOTALS	112/102	392-1006	.390	284-704	.403	242-273	.886	250	2.2	192-0	504	213	2	82	1,310	11.7



				Tot	al	3-Point	ers	Free t	hrows		Rebo	unds	5							
Opponent	Date	GS	MIN	FG-FGA	PCT	3FG-3FGA	PCT	FT-FTA	PCT	OFF	DEF	тот	AVG	PF	Α	T/O	BLK	STL	PTS	AVG
SIUE	11/08/2019		15:32	1-2	.500	1-2	.500	2-2	1.000	0	0	0	0.0	1	1	1	0	0	5	5.0
DePaul	11/11/2019		15:35	0-2	.000	0-2	.000	0-0	.000	0	1	1	0.5	1	3	0	0	2	0	2.5
Oral Roberts	11/15/2019		10:24	0-1	.000	0-1	.000	0-0	.000	0	1	1	0.7	1	0	1	0	0	0	1.7
North Florida	11/21/2019		12:44	0-4	.000	0-2	.000	0-0	.000	0	0	0	0.5	1	1	1	0	0	0	1.3
Cal Poly	11/24/2019		14:29	2-2	1.000	0-0	.000	0-1	.000	0	0	0	0.4	0	0	3	0	0	4	1.8
vs Texas Tech	11/28/2019		08:05	0-1	.000	0-1	.000	0-0	.000	0	0	0	0.3	2	1	0	0	0	0	1.5
vs San Diego St.	11/29/2019		17:00	1-1	1.000	1-1	1.000	0-0	.000	1	1	2	0.6	3	0	1	0	2	3	1.7
at Syracuse	12/03/2019		18:03	1-3	.333	1-3	.333	0-0	.000	0	1	1	0.6	1	1	2	0	1	3	1.9
at Michigan	12/06/2019		08:42	0-0	.000	0-0	.000	0-0	.000	0	0	0	0.6	1	0	0	0	0	0	1.7
Minnesota	12/09/2019		09:48	0-0	.000	0-0	.000	0-0	.000	0	1	1	0.6	0	0	1	0	0	0	1.5
at Iowa St.	12/12/2019		07:03	0-1	.000	0-1	.000	1-2	.500	1	0	1	0.6	0	0	1	0	1	1	1.5
vs Cincinnati	12/21/2019		28:47	4-7	.571	3-4	.750	4-4	1.000	2	5	7	1.2	1	4	5	0	0	15	2.6
Kennesaw St.	12/29/2019		19:19	1-2	.500	1-2	.500	0-0	.000	0	1	1	1.2	2	3	2	0	1	3	2.6
vs Penn St.	01/04/2020		22:32	0-1	.000	0-0	.000	0-0	.000	1	1	2	1.2	3	2	2	0	0	0	2.4
at Nebraska	01/07/2020		14:39	0-3	.000	0-3	.000	0-0	.000	0	0	0	1.1	3	2	0	1	0	0	2.3
Maryland	01/10/2020		30:02	1-7	.143	1-6	.167	0-0	.000	2	3	5	1.4	4	2	3	0	0	3	2.3
Totals		0	252:44	11-37	.297	8-28	.286	7-9	.778	7	15	22	1.4	24	20	23	1	7	37	2.3

SEASON: 15 VS. CINCINNATI (12/21/19) CAREER: 30 vs. UNCW (11/25/17)

SEASON: 7 VS. CINCINNATI (12/21/19) CAREER: 9 AT SOUTHERN ILLINOIS (2/3/18)

SEASON: 4 vs. CINCINNATI (12/21/19) CAREER: 7 AT SIU-EDWARDSVILLE (11/15/17)

BLOCKS

SEASON: 1 AT NEBRASKA (1/7/19)

CAREER: 1, 6x, LAST AT SOUTHERN ILLINOIS (1/12/19)

SEASON: 2, 2x, LAST VS. SAN DIEGO STATE (11/29/19) CAREER: 4, 3x, LAST AT UNLV 11/28/18

SEASON: 30 VS. MARYLAND (1/10/20) CAREER: 39, 3x, LAST AT EVANSVILLE (2/2/19)

FIELD GOALS MADE

SEASON: 4 VS. CINCINNATI (12/21/19) CAREER: 10 AT GEORGE WASHINGTON (12/8/18)

FIELD GOALS ATTEMPTED

SEASON: 7, 3x, LAST VS. MARYLAND (1/10/20) CAREER: 18 AT ILLINOIS STATE (1/27/18)

3-POINT FIELD GOALS MADE

SEASON: 3 VS. CINCINNATI (12/21/19) CAREER: 6 AT GEORGE WASHINGTON (12/8/18)

3-POINT FIELD GOALS ATTEMPTED

SEASON: 6 VS. MARYLAND (1/10/20) CAREER: 10 AT UC RIVERSIDE (12/20/17)

FREE THROWS MADE

SEASON: 4 VS. CINCINNATI (12/21/19) CAREER: 11 VS UNCW (11/25/17)

FREE THROWS ATTEMPTED

SEASON: 4 VS. CINCINNATI (12/21/19) CAREER: 11 vs UNCW (11/25/17)

- Posted season highs in minutes played (29), points (15), rebounds (7), assists (4), field goals made and attempted (4-of-7), 3-pointers attempted (3-of-4), and free throws made an attempted (4-of-4) in win over Cincinnati
- First graduate transfer under Fran McCaffery; previously played at Nebraska (2017) & Valparaiso (2018, 2019)

Career

Scored 10+ Points:	1	37
Scored 15+ Points:	1	13
Scored 20+ Points:	0	5
Had 5+ Assists:	0	5
Had 3+ Blocks:	0	0
Had 3+ Steals:	0	7
Made 3+ 3-Pointers:	1	18
Led Team in Scoring:	0	13
Led Team in Rebounding:	0	4

Season

Scored 15+ Points:	1	13
Scored 20+ Points:	0	5
Had 5+ Assists:	0	5
Had 3+ Blocks:	0	0
Had 3+ Steals:	0	7
Made 3+ 3-Pointers:	1	18
Led Team in Scoring:	0	13
Led Team in Rebounding:	0	4
Led Team in Assists:	2	23
Led Team in Steals:	2	21
Led Team in Blocks:	1	6
Double-Double:	0	0



CAREER	STATS															
YEAR	G/GS	FG-A	PCT	3-PT	PCT	FT-A	PCT	REB	AVG	PF-FO	AST	то	BLK	STL	PTS	AVG
FR (Neb)	18/0	7-23	.304	2-15	.133	8-8	1.000	9	0.5	14-0	4	8	0	0	24	1.3
SO (Valpo)	32/32	140-312	.449	57-149	.383	65-85	.765	98	3.1	71-0	93	88	3	44	402	12.6
JR (Valpo)	32/14	91-271	.336	48-157	.306	40-52	.769	76	2.4	61-0	68	64	3	18	270	8.4
SR (Iowa)	16/0	11-37	.297	8-28	.286	7-9	.778	22	1.4	24-0	20	23	1	7	37	2.3
TOTALS	98/46	249-643	.387	115-349	.330	120-154	.779	205	2.1	170-0	185	183	7	69	733	7.5





				Tota	al	3-Point	ers	Free t	hrows	1	Rebo	und	5							
Opponent	Date	GS	MIN	FG-FGA	PCT	3FG-3FGA	PCT	FT-FTA	PCT	OFF	DEF	тот	AVG	PF	Α	T/O	BLK	STL	PTS	AVG
SIUE	11/08/2019	*	19:02	2-3	.667	0-1	.000	0-0	.000	0	1	1	1.0	1	4	1	0	1	4	4.0
DePaul	11/11/2019	*	25:07	5-7	.714	2-3	.667	4-6	.667	0	0	0	0.5	3	1	2	0	2	16	10.0
Oral Roberts	11/15/2019	*	23:51	2-7	.286	1-4	.250	1-1	1.000	3	2	5	2.0	2	3	1	1	0	6	8.7
North Florida	11/21/2019	*	18:55	2-6	.333	1-2	.500	0-0	.000	0	0	0	1.5	1	3	1	0	0	5	7.8
Cal Poly	11/24/2019	*	25:46	7-8	.875	5-5	1.000	2-3	.667	1	0	1	1.4	0	5	0	0	1	21	10.4
vs Texas Tech	11/28/2019	*	28:38	3-5	.600	2-3	.667	2-2	1.000	0	3	3	1.7	2	2	3	0	1	10	10.3
vs San Diego St.	11/29/2019	*	31:30	6-10	.600	2-5	.400	2-3	.667	2	1	3	1.9	1	5	1	0	1	16	11.1
at Michigan	12/06/2019	*	29:37	3-6	.500	0-2	.000	0-0	.000	0	0	0	1.6	2	5	2	0	0	6	10.5
Minnesota	12/09/2019	*	28:26	4-7	.571	2-4	.500	0-1	.000	0	1	1	1.6	2	2	0	0	0	10	10.4
at Iowa St.	12/12/2019	*	32:15	4-8	.500	3-6	.500	0-0	.000	0	0	0	1.4	2	0	0	0	2	11	10.5
vs Cincinnati	12/21/2019	*	37:16	6-11	.545	3-6	.500	6-8	.750	2	1	3	1.5	3	1	3	1	1	21	11.5
Kennesaw St.	12/29/2019	*	25:18	3-5	.600	2-3	.667	0-0	.000	0	4	4	1.8	2	5	1	1	2	8	11.2
vs Penn St.	01/04/2020	*	13:47	0-4	.000	0-2	.000	0-0	.000	1	0	1	1.7	1	2	0	0	0	0	10.3
Totals		13	339:28	47-87	.540	23-46	.500	17-24	.708	9	13	22	1.7	22	38	15	3	11	134	10.3

POINTS

SEASON: 21, 2x, LAST VS. CINCINNATI (12/21/19)

SEASON: 5 VS. ORAL ROBERTS (11/15/19)

ASSISTS

SEASON: 5, 4x, LAST VS. KENNESAW STATE (12/29/19)

BLOCKS

SEASON: 1, 3x, LAST VS. KENNESAW STATE (12/29/19)

SEASON: 2, 3x, LAST VS. KENNESAW STATE (12/29/19)

SEASON: 37 vs. CINCINNATI (12/21/19)

FIELD GOALS MADE

SEASON: 7 VS. CAL POLY (11/24/19)

FIELD GOALS ATTEMPTED

SEASON: 11 VS. CINCINNATI (12/21/19)

3-POINT FIELD GOALS MADE

SEASON: 5 VS. CAL POLY (11/24/19)

3-POINT FIELD GOALS ATTEMPTED

SEASON: 6, 2x, LAST VS. CINCINNATI (12/21/19)

FREE THROWS MADE

SEASON: 6 VS. CINCINNATI (12/21/19)

FREE THROWS ATTEMPTED

SEASON: 8 VS. CINCINNATI (12/21/19)

- Missed second half of Penn State game (Jan. 4) and following two games (Nebraska, Maryland) due to stress reaction in left foot
- Tied personal-best 21 points (6-11 FG, 3-6 3FG) in season-high 37 minutes in win over Cincinnati
- Leads Big Ten in 3-point field goal percentage (.500) and Iowa's third-leading scorer (10.3)
- Tied for 13th in the Big Ten 3-point field goals made per game (1.8) and tied for 14th in assists per game (2.9)
- Has made two or more 3-pointers in four of his last five games and eight of 13 games overall
- Has tallied five assists in four games (Cal Poly, San Diego State, Michigan, Kennesaw State)
- Did not play in Iowa's road game at Syracuse on Dec. 3 (quad)
- Named to the Las Vegas Invitational All-Tournament Team after averaging 13 points per game on 60 percent shooting (9-of-15) and 3.5 assists per game over Thanksgiving
- Redshirted last season

RODUCTION TRACKER

	Season	Career
Scored 10+ Points:	7	7
Scored 15+ Points:	4	4
Scored 20+ Points:	2	2
Had 5+ Assists:	4	4
Had 3+ Blocks:	0	0
Had 3+ Steals:	0	0
Made 3+ 3-Pointers:	3	3
Led Team in Scoring:	2	2
Led Team in Rebounding:	0	0
Led Team in Assists:	3	3
Led Team in Steals:	3	3
Led Team in Blocks:	1	1
Double-Double:	0	0



CAREER STATS

YEAR	G/GS	FG-A	PCT	3-PT	PCT	FT-A	PCT	REB	AVG	PF-FO	AST	то	BLK	STL	PTS	AVG
Fresh.	13/13	47-87	.540	23-46	.500	17-24	.708	22	1.7	22-0	38	15	3	11	134	10.3







SEASON: 44 AT MICHIGAN (12/6/19) CAREER: 44 AT MICHIGAN (12/6/19)

SEASON: 18 AT NEBRASKA (1/7/20) CAREER: 18 AT NEBRASKA (1/7/20)

SEASON: 3 AT IOWA STATE (12/12/19) CAREER: 3, 6x, LAST AT IOWA STATE (12/12/19)

BLOCKS

SEASON: 5 VS. CINCINNATI (12/21/19) CAREER: 5, 2x, LAST VS. CINCINNATI (12/21/19)

STFALS

SEASON: 2, 2x, LAST VS. KENNESAW STATE (12/29/19) CAREER: 3 VS. DRAKE (12/16/17)

SEASON: 36, 2x, LAST AT NEBRASKA (1/7/20) CAREER: 36, 2x, LAST AT NEBRASKA (1/7/20)

FIELD GOALS MADE

SEASON: 17 AT MICHIGAN (12/6/19) CAREER: 17 AT MICHIGAN (12/6/19)

FIFLD GOALS ATTEMPTED

SEASON: 32 AT MICHIGAN (12/6/19) CAREER: 32 AT MICHIGAN (12/6/19)

3-POINT FIELD GOALS MADE

SEASON: 2, 2x, LAST VS. ORAL ROBERTS (11/15/19) CAREER: 3, 2x, LAST AT MINNESOTA (1/27/19)

3-POINT FIELD GOALS ATTEMPTED

SEASON: 4, 3x, LAST AT NEBRASKA (1/7/20) CAREER: 5, 3x, LAST VS. UNI (12/15/18)

FREE THROWS MADE

SEASON: 10 AT MICHIGAN (12/6/19) CAREER: 10, 2x, LAST AT MICHIGAN (12/6/19)

FREE THROWS ATTEMPTED

SEASON: 14 VS. PENN STATE (1/4/20) CAREER: 14 VS. PENN STATE (1/4/20)

2019-20 GAME-BY-GAME STATS

				Tota	I	3-Point	ers	Free ti	irows		Reb	ounds	5							
Opponent	Date	GS	MIN	FG-FGA	PCT	3FG-3FGA	PCT	FT-FTA	PCT	OFF	DEF	TOT	AVG	PF	Α	T/O	BLK	STL	PTS	AVG
SIUE	11/08/2019	*	26:07	7-13	.538	0-1	.000	6-10	.600	3	9	12	12.0	0	0	2	2	0	20	20.0
DePaul	11/11/2019	*	25:08	5-12	.417	2-3	.667	2-2	1.000	4	4	8	10.0	0	1	3	1	0	14	17.0
Oral Roberts	11/15/2019	*	29:46	12-19	.632	2-4	.500	4-8	.500	6	4	10	10.0	1	1	2	1	2	30	21.3
North Florida	11/21/2019	*	27:56	12-18	.667	2-2	1.000	3-6	.500	5	7	12	10.5	2	0	0	3	0	29	23.3
Cal Poly	11/24/2019	*	26:53	8-13	.615	1-2	.500	1-2	.500	1	8	9	10.2	0	1	1	3	0	18	22.2
vs Texas Tech	11/28/2019	*	32:51	7-13	.538	0-2	.000	3-6	.500	1	11	12	10.5	3	1	3	2	1	17	21.3
vs San Diego St.	11/29/2019	*	24:38	3-8	.375	1-3	.333	2-2	1.000	3	5	8	10.1	4	1	2	0	1	9	19.6
at Syracuse	12/03/2019	*	35:56	9-15	.600	1-1	1.000	4-5	.800	4	5	9	10.0	1	2	2	0	1	23	20.0
at Michigan	12/06/2019	*	36:25	17-32	.531	0-3	.000	10-13	.769	6	2	8	9.8	4	0	0	0	0	44	22.7
Minnesota	12/09/2019	*	29:53	8-17	.471	1-2	.500	4-5	.800	4	6	10	9.8	3	2	3	1	1	21	22.5
at Iowa St.	12/12/2019	*	34:16	9-16	.563	1-3	.333	2-3	.667	6	5	11	9.9	2	3	0	1	0	21	22.4
vs Cincinnati	12/21/2019	*	34:26	5-12	.417	1-4	.250	1-4	.250	3	10	13	10.2	4	2	3	5	1	12	21.5
Kennesaw St.	12/29/2019	*	22:58	9-11	.818	0-1	.000	5-8	.625	2	6	8	10.0	1	2	0	1	2	23	21.6
vs Penn St.	01/04/2020	*	34:56	13-19	.684	1-3	.333	7-14	.500	6	6	12	10.1	3	0	1	2	1	34	22.5
at Nebraska	01/07/2020	*	36:01	7-15	.467	0-4	.000	2-3	.667	6	12	18	10.7	2	2	0	1	1	16	22.1
Maryland	01/10/2020	*	35:13	8-21	.381	1-4	.250	4-6	.667	5	8	13	10.8	3	1	1	2	1	21	22.0
Totals		16	493:24	139-254	.547	14-42	.333	60-97	.619	65	108	173	10.8	33	19	23	25	12	352	22.0

- Accolades

 One of 30 players named to Lute Olson National Player of the Year Mid-Season Watch List (Jan. 7) and one of
- 25 players named to John Wooden Award Mid-Season Watch List (Jan. 8)
 One of 20 players named to the 2020 Kareem Abdul-Jabbar Award Center of the Year Watch List
 Named Andy Katz/March Madness Player of the Week (Dec. 16) following a pair of double-doubles in wins over
- Minnesota and lowa State
 Oscar Robertson National Player of the Week (Dec. 10), Jay Bilas' Co-National Player of the Week (Dec. 9), & B1G
 Player of the Week (Dec. 9) after averaging 33.5 points & 8.5 rebounds in road games at Syracuse & Michigan
 Named to Las Vegas Invitational All-Tournament Team

- Historical Milestones
 Garza's 352 points scored in 16 games are the most to start a season since Fred Brown scored 445 in 1971
 Only player in the country averaging 20+ points and 10+ rebounds per game
 First Hawkeye with 10+ double-doubles since Greg Brunner had 11 in 2005-06
 One of 21 Hawkeyes in school history with 1,100 points and 500 rebounds.
 One of five Big Ten player since 2010-11 with multiple 30-point/10-rebound games in the same season
 Became the 49th Hawkeye to score 1,000 points with his career-high 44-point output at No. 4 Michigan
 His 44 points were the most in a single-game by an lowa big man, third most in a single-game in program history, most scored by a Hawkeye in a single-game since guard John Johnson (49) in 1970, and most scored by a visiting player in Crisler Center history
 Became 27th Hawkeye to join the 1,000-point/500-rebound club with 18-rebound performance against Nebraska -- the 18 rebounds tied for the most in the Fran McCaffery era
 Made 12 of his last 13 shots in his 29-point performance against North Florida, becoming the first Hawkeye since Matt Gatens in 2011-12 to record 29+ points in back-to-back games
- since Matt Gatens in 2011-12 to record 29+ points in back-to-back games

- Season Highlights
 Averaging 27.2 points and 12.2 rebounds in Big Ten play
 Posted three straight double-doubles and sxith in last seven games after his 21-point, 13-rebound performance over Maryland (Jan. 10)

- over Maryland (Jan. 10)
 His 10 double-doubles tie for the most in the Big Ten and fifth-most in the NCAA
 His seven games of 20+ points and 10+ rebounds are tied for the most in the NCAA
 Owns a 35.99 Player Efficiency Rating (PER) to rank second in the country (average is 15.00)
 Ranks fifth nationally in points per 40 minutes (28.7)
 Leads the Big Ten in scoring and is seventh in the country (22.0), with 10 games of 20+ points
 Leads the Big Ten in total field goals made (139) and attempted (254); ranks fifth in the country in FGM
 Ranks sixth in the Big Ten in field goal accuracy (.547)
 Ranks second in the Big Ten and 12th in the nation in overall rebounding (10.8); ranks second in the Big Ten in
 offensive rebounding (4.1) seventh nationally; recorded 10 games of 10+ rebounds
 Draws 5.9 fouls per game, including a season-high 11 at Michigan, and averaging 6.1 free throw attempts per game
 Leads Iowa in blocks (1.6), which is tied for ninth-best in the Big Ten
 Tied a career-high with five blocks in win over Cincinnati (Dec. 21)

	Season	Career	NATIONAL RANKINGS		
Scored 10+ Points:	15	55			
Scored 15+ Points:	13	40	STAT	VALUE	RANK
Scored 20+ Points:	10	22	20-Point/10-Rebound Games	7	T-1st
Had 5+ Assists:	0	0	Player Efficiency Rating (PER)	35.99	2nd
Had 3+ Blocks:	2	7	Field Goals Made	139	5th
Had 3+ Steals:	0	1	Points Per 40 Minutes	28.7	5th
Made 3+ 3-Pointers:	0	1	Double-Doubles	10	T-5th
Led Team in Scoring:	8	23	Points Per Game	22.0	7th
Led Team in Rebounding:	16	33	Offensive Rbs Per Game	4.1	7th
Led Team in Assists:	0	3	Rebounds Per Game	10.8	12th
Led Team in Steals:	2	6	Free Throw Attempts	97	45th
Led Team in Blocks:	7	27	Field Goal Percentage	.547	58th
Double-Double:	10	15			

CAREE	R STATS															
YEAR	G/GS	FG-A	PCT	3-PT	PCT	FT-A	PCT	REB	AVG	PF-FO	AST	то	BLK	STL	PTS	AVG
Fresh.	33/26	146-262	.557	16-46	.348	92-135	.681	211	6.4	80-2	35	35	32	11	400	12.1
Soph.	32/30	156-294	.531	21-72	.292	86-107	.804	144	4.5	74-1	28	42	17	10	419	13.1
Junior	16/16	139-254	.547	14-42	.333	60-97	.619	173	10.8	33-0	19	23	25	12	352	22.0
TOTALS	81/72	441-810	.544	51-160	.319	238-339	.702	528	6.5	187-2	82	100	74	33	1,171	14.5





Stephen Bardo (1/4/20)

"If you look up the word, 'work' in the dictionary, you see a picture of Luka Garza. He can't go on vacation without working on his game. Luka is one of the premiere players in the country. He keeps coming at you."

Robbie Hummel (12/29/19)

"Luka Garza is the MVP of the Big Ten through the first semester of play. He's one of the most improved players in all of college basketball. Luka has every move in the post. He has great handle for his size."

Brian Anderson (12/21/19)

"Luka Garza is one of the fastest rising stars in the game today."

Seth Greenberg (12/12/19)

"Luka Garza is a terrific player. He has great foot work, he can step out and shoot the three, and is a very good passer. He has a complete offensive game. He is a relentless worker. Luka is a tough match-up because of his energy, passion, work ethic, and how versatile he is around the basket."

Dan Dakich (12/12/19)

"I believe Luka Garza is a first-team All-American right now. He can do everything. He's as tough a player you are ever going to find. If there is a guy playing better than him in the country, I need to see him. He can shoot it, and plays harder than anybody on the court. He plays so hard. He doesn't get rattled. He can do everything. He's fun to watch. He's everything you want in a college basketball player. He doesn't take a possession off."

Robbie Hummel (12/9/19)

"He wears you down. He will bury you in the paint. He's so good at getting position and holding defenders off. He draws contact and draws fouls as good as anyone in the country. He puts pressure on your defense. He's such a nimble athlete. You love his balance. He gets to where he wants to go and takes contact. He is so impressive. He is playing like an All-American."

Jon Rothstein (12/3/19)

"Luka Garza is playing as well as any big man in college basketball. Has taken a massive step forward. Performing like an All-American for Iowa."









24 NICOLAS HOBBS

Junior • Guard • 6-2 • 200 Chicago, Illinois • Fenwick HS



2019-20 GAME-BY-GAME STATS

				Tota	al	3-Pointe	ers	Free th	rows		Rebo	und	5							
Opponent	Date	GS	MIN	FG-FGA	PCT	3FG-3FGA	PCT	FT-FTA	PCT	OFF	DEF	тот	AVG	PF	Α	T/O	BLK	STL	PTS	AVG
SIUE	11/08/2019		01:03	0-0	.000	0-0	.000	0-0	.000	0	0	0	0.0	0	0	0	0	0	0	0.0
Cal Poly	11/24/2019		02:38	0-0	.000	0-0	.000	0-0	.000	0	0	0	0.0	1	0	1	0	0	0	0.0
Kennesaw St.	12/29/2019		04:04	0-2	.000	0-1	.000	0-0	.000	0	0	0	0.0	0	0	0	0	0	0	0.0
Totals		0	07:45	0-2	.000	0-1	.000	0-0	.000	0	0	0	0.0	1	0	1	0	0	0	0.0

POINTS

SEASON: - - -

CAREER: 5 VS. SAVANNAH STATE (12/22/18)

REBOUNDS

SEASON: --

CAREER: 1, 2x, LAST VS. MICHIGAN (3/15/19)

ASSISTS

SEASON: - - -

CAREER: 2 VS. SAVANNAH STATE (12/22/18)

BLOCKS

SEASON: - - -CAREER: - - -

STEALS

SEASON: - - -CAREER: - - -

MINUTES

SEASON: 4 VS. KENNESAW STATE (12/29/19) CAREER: 7 VS. SAVANNAH STATE (12/22/18)

FIELD GOALS MADE

SEASON: - - -

CAREER: 2 VS. SAVANNAH STATE (12/22/18)

FIELD GOALS ATTEMPTED

SEASON: 2 VS. KENNESAW STATE (12/29/19) CAREER: 3 VS. SAVANNAH STATE (12/22/18)

3-POINT FIELD GOALS MADE

SEASON: - - -

CAREER: 1, 2x, LAST VS. MICHIGAN (3/15/19)

3-POINT FIELD GOALS ATTEMPTED

SEASON: 1 VS. KENNESAW STATE (12/29/19) CAREER: 2 VS. SAVANNAH STATE (12/22/18)


FREE THROWS MADE

SEASON: - - -CAREER: - - -

FREE THROWS ATTEMPTED

SEASON: - - -CAREER: - - - Non-scholarship athlete

	Season	Caree
Scored 10+ Points:	0	0
Scored 15+ Points:	0	0
Scored 20+ Points:	0	0
Had 5+ Assists:	0	0
Had 3+ Blocks:	0	0
Had 3+ Steals:	0	0
Made 3+ 3-Pointers:	0	0
Led Team in Scoring:	0	0
Led Team in Rebounding:	0	0
Led Team in Assists:	0	0
Led Team in Steals:	0	0
Led Team in Blocks:	0	0
Double-Double:	0	0



CAREER	STATE															
YEAR	G/GS	FG-A	PCT	3-PT	PCT	FT-A	PCT	REB	AVG	PF-FO	AST	то	BLK	STL	PTS	AVG
Soph.	6/0	3-5	.600	2-3	.667	0-0	.000	2	0.3	0-0	3	1	0	0	8	1.3
Junior	3/0	0-2	.000	0-1	.000	0-0	.000	0	0.0	1-0	0	1	0	0	0	0.0
TOTALS	9/0	3-7	.600	2-4	.500	0-0	.000	2	0.2	1-0	3	2	0	0	8	1.0





			Total 3-Pointers		ers	Free throws			Rebo	und	s									
Opponent	Date	GS	MIN	FG-FGA	PCT	3FG-3FGA	PCT	FT-FTA	PCT	OFF	DEF	тот	AVG	PF	Α	T/O	BLK	STL	PTS	AVG
SIUE	11/08/2019		14:33	2-4	.500	0-0	.000	5-5	1.000	0	5	5	5.0	1	0	2	0	1	9	9.0
DePaul	11/11/2019		17:19	5-5	1.000	0-0	.000	3-5	.600	3	5	8	6.5	1	0	4	0	0	13	11.0
Oral Roberts	11/15/2019		12:55	1-2	.500	0-0	.000	0-1	.000	1	2	3	5.3	0	1	1	0	0	2	8.0
North Florida	11/21/2019		13:19	2-3	.667	0-0	.000	3-4	.750	3	0	3	4.8	1	0	0	1	1	7	7.8
Cal Poly	11/24/2019		14:59	3-3	1.000	0-0	.000	1-2	.500	1	3	4	4.6	2	1	0	1	2	7	7.6
vs Texas Tech	11/28/2019		06:42	0-3	.000	0-1	.000	0-1	.000	1	0	1	4.0	0	0	0	0	0	0	6.3
vs San Diego St.	11/29/2019		16:15	3-6	.500	1-2	.500	2-2	1.000	3	2	5	4.1	2	1	1	0	0	9	6.7
at Syracuse	12/03/2019	*	13:46	1-3	.333	0-0	.000	0-0	.000	1	4	5	4.3	3	2	2	0	1	2	6.1
at Michigan	12/06/2019		14:15	3-4	.750	0-0	.000	0-0	.000	2	1	3	4.1	2	0	0	0	0	6	6.1
Minnesota	12/09/2019		16:31	3-7	.429	0-2	.000	0-0	.000	3	2	5	4.2	2	0	1	0	1	6	6.1
at Iowa St.	12/12/2019		17:29	3-6	.500	1-1	1.000	1-1	1.000	3	3	6	4.4	2	1	2	0	0	8	6.3
vs Cincinnati	12/21/2019		17:34	2-4	.500	1-2	.500	2-2	1.000	0	2	2	4.2	1	1	3	0	0	7	6.3
Kennesaw St.	12/29/2019		16:53	9-9	1.000	1-1	1.000	1-1	1.000	1	4	5	4.2	1	2	0	2	0	20	7.4
vs Penn St.	01/04/2020		25:07	3-6	.500	2-4	.500	0-0	.000	1	1	2	4.1	1	2	2	3	0	8	7.4
at Nebraska	01/07/2020	*	28:27	3-7	.429	0-3	.000	0-0	.000	3	4	7	4.3	2	2	1	0	1	6	7.3
Maryland	01/10/2020	*	22:05	2-2	1.000	0-0	.000	3-3	1.000	2	4	6	4.4	2	1	3	1	0	7	7.3
Totals		3	268:09	45-74	.608	6-16	.375	21-27	.778	28	42	70	4.4	23	14	22	8	7	117	7.3

SEASON: 20 vs. KENNESAW STATE (12/29/19) CAREER: 20 VS. KENNESAW STATE (12/29/19)

SEASON: 7 AT NEBRASKA (1/7/10) CAREER: 10 VS. MICHIGAN (2/1/19)

ASSISTS

SEASON: 2, 4x, LAST AT NEBRASKA (1/7/20) CAREER: 5 AT PENN STATE (1/16/19)

SEASON: 3, 2x, LAST VS. PENN STATE (1/4/20) CAREER: 3, 5x, LAST VS. PENN STATE (1/4/20)

SEASON: 2 VS. CAL POLY (11/24/19) CAREER: 2, 7x, LAST VS. CAL POLY (11/24/19)

SEASON: 28 AT NEBRASKA (1/7/20) CAREER: 28 AT NEBRAKSA (1/7/20)

FIFLD GOALS MADE

SEASON: 9 VS. KENNESAW STATE (12/29/19) CAREER: 9 vs. KENNESAW STATE (12/29/19)

FIELD GOALS ATTEMPTED

SEASON: 9 vs. KENNESAW STATE (12/29/19) CAREER: 11 AT MINNESOTA (2/21/18)

3-POINT FIELD GOALS MADE

SEASON: 2 VS. PENN STATE (1/4/20) CAREER: 2, 2x, LAST AT PENN STATE (1/4/20)

3-POINT FIELD GOALS ATTEMPTED

SEASON: 4 VS. PENN STATE (1/4/20) CAREER: 4 VS. PENN STATE (1/4/20)

FREE THROWS MADE

SEASON: 5 vs. SIUE (11/8/19) CAREER: 5 vs. SIUE (11/8/19)

FREE THROWS ATTEMPTED

SEASON: 5 VS. SILIF (11/8/19) CAREER: 5, 2x, LAST VS. SIUE (11/8/19)

- Started last two games (Nebraska, Maryland)
- Played career-high 28 minutes in second start of the season and fourth of his career against Nebraska (Jan. 7), recording six points and season-high seven rebounds
- Did not miss a field goal attempt in three games this year (DePaul, Cal Poly, Kennesaw State)
- Posted career-high 20 points (9-9 FG, 1-1 3FG, 1-1 FT) in 17 minutes in win over Kennesaw State
- His 9-for-9 performance from the field against Kennesaw State was two made field goals away from tying Greg Stokes from most makes without a miss, who went 11-for-11 in 1984 vs. Georgia State
- Started his third career game in win at Syracuse
- As a juinior, posted single season bests in FGM (76), FGA (141), 3FGM (9), 3FGA (27), 3FG% (.333),FTM (54), FTA (90), FT% (.685), REB (3.0), and PTS (5.7)

	Season	Caree
Scored 10+ Points:	2	13
Scored 15+ Points:	1	4
Scored 20+ Points:	1	1
Had 5+ Assists:	0	1
Had 3+ Blocks:	1	4
Had 3+ Steals:	0	0
Made 3+ 3-Pointers:	0	0
Led Team in Scoring:	0	3
Led Team in Rebounding:	1	3
Led Team in Assists:	0	0
Led Team in Steals:	1	9
Led Team in Blocks:	2	13
Double-Double:	0	1



CAR	1212	R S	TV:	ΠS
			ш	-

YEAR	G/GS	FG-A	PCT	3-PT	PCT	FT-A	PCT	REB	AVG	PF-FO	AST	то	BLK	STL	PTS	AVG
Fresh.	28/0	38-69	.551	1-5	.200	9-15	.600	61	2.2	39-0	11	18	9	6	86	3.1
Soph.	27/0	43-78	.551	2-10	.200	8-21	.381	52	1.9	48-1	26	20	7	13	96	3.6
Junior	35/2	76-141	.539	9-27	.333	37-54	.685	104	3.0	61-0	25	35	12	15	198	5.7
Senior	16/3	45-74	.608	6-16	.375	21-27	.778	70	4.4	23-0	14	22	8	7	117	7.3
TOTALS	106/5	202-362	.558	18-58	.310	75-117	.641	287	2.7	171-1	76	95	36	41	497	4.7









				Total		3-Pointers		Free t	hrows		Rebo	und	5							
Opponent	Date	GS	MIN	FG-FGA	PCT	3FG-3FGA	PCT	FT-FTA	PCT	OFF	DEF	тот	AVG	PF	Α	T/O	BLK	STL	PTS	AVG
SIUE	11/08/2019	*	23:25	2-4	.500	1-2	.500	2-2	1.000	0	1	1	1.0	1	3	1	0	1	7	7.0
DePaul	11/11/2019	*	23:40	1-3	.333	1-2	.500	6-6	1.000	0	0	0	0.5	3	3	2	0	0	9	8.0
Oral Roberts	11/15/2019	*	27:38	3-6	.500	0-2	.000	4-5	.800	0	3	3	1.3	3	7	1	0	2	10	8.7
North Florida	11/21/2019	*	22:38	0-2	.000	0-2	.000	0-0	.000	0	3	3	1.8	2	7	1	1	0	0	6.5
Cal Poly	11/24/2019	*	29:30	2-4	.500	0-1	.000	2-2	1.000	1	1	2	1.8	0	7	2	0	3	6	6.4
vs Texas Tech	11/28/2019	*	24:42	2-6	.333	1-4	.250	0-0	.000	1	4	5	2.3	5	4	0	0	1	5	6.2
vs San Diego St.	11/29/2019	*	27:56	5-7	.714	2-3	.667	3-4	.750	0	5	5	2.7	4	3	0	0	0	15	7.4
at Syracuse	12/03/2019	*	35:57	2-6	.333	1-4	.250	0-0	.000	0	5	5	3.0	2	4	0	0	1	5	7.1
at Michigan	12/06/2019	*	29:46	4-8	.500	0-2	.000	4-5	.800	4	3	7	3.4	4	3	0	0	0	12	7.7
Minnesota	12/09/2019	*	30:41	2-7	.286	2-4	.500	2-2	1.000	0	4	4	3.5	2	0	2	0	2	8	7.7
at Iowa St.	12/12/2019	*	30:54	3-6	.500	1-3	.333	5-5	1.000	1	6	7	3.8	1	2	1	0	1	12	8.1
vs Cincinnati	12/21/2019	*	28:03	0-4	.000	0-1	.000	3-6	.500	1	8	9	4.3	3	3	2	1	1	3	7.7
Kennesaw St.	12/29/2019	*	29:26	2-8	.250	1-4	.250	0-2	.000	0	3	3	4.2	2	2	0	1	2	5	7.5
vs Penn St.	01/04/2020	*	29:01	1-6	.167	1-3	.333	0-0	.000	0	4	4	4.1	3	4	0	0	0	3	7.1
at Nebraska	01/07/2020	*	37:17	3-8	.375	3-7	.429	0-2	.000	0	2	2	4.0	4	4	0	0	3	9	7.3
Maryland	01/10/2020	*	31:12	1-7	.143	1-3	.333	0-0	.000	0	3	3	3.9	2	2	1	0	1	3	7.0
Totals		16	461:46	33-92	.359	15-47	.319	31-41	.756	8	55	63	3.9	41	58	13	3	18	112	7.0

POINTS

SEASON: 15 vs. SAN DIEGO STATE (11/29/19) CAREER: 19 VS. CONNECTICUT (11/16/18)

SEASON: 9 VS. CINCINNATI (12/21/19) CAREER: 9 vs. CINCINNATI (12/21/19)

SEASON: 7, 3x, LAST VS. CAL POLY (11/24/19) CAREER: 8, 2x, LAST VS. ILLINOIS (3/14/19)

SEASON: 1, 3x, LAST VS. KENNESAW STATE (12/29/19) CAREER: 1, 6x, LAST VS. KENNESAW STATE (12/29/19)

SEASON: 3, 2x, LAST AT NEBRASKA (1/7/20) CAREER: 3, 3x, LAST AT NEBRASKA (1/7/20)

MINUTES

SEASON: 37 AT NEBRASKA (1/7/20) CAREER: 37 AT NEBRASKA (1/7/20)

FIELD GOALS MADE

SEASON: 5 VS. SAN DIEGO STATE (11/29/19) CAREER: 5, 2x, LAST VS. SAN DIEGO STATE (11/29/19)

FIELD GOALS ATTEMPTED

SEASON: 8, 2x, LAST AT NEBRASKA (1/7/20) CAREER: 8, 4x, LAST AT NEBRASKA (1/7/20)

3-POINT FIELD GOALS MADE

SEASON: 3 AT NEBRASKA (1/7/20) CAREER: 3 AT NEBRASKA (1/7/20)

3-POINT FIELD GOALS ATTEMPTED

SEASON: 7 AT NEBRASKA (1/7/20) CAREER: 7 AT NEBRASKA (1/7/20)

FRFF THROWS MADE

SEASON: 6 VS. DEPAUL (11/11/19) CAREER: 9 VS. CONNECTICUT (11/16/18)

FREE THROWS ATTEMPTED

SEASON: 6 VS. DEPAUL (11/11/19) CAREER: 11 VS. CONNECTICUT (11/16/18)

- Ranks second in the nation and leads the Big Ten in assist-to-turnover ratio (4.5; 58 assists, 13 turnovers)
- Played career-high 37 minutes against Nebraska (Jan. 7), knocking down career-high three 3-pointers and equaling a personal best with three steals
- Posted Iowa's two highest plus/minus' of the season: +40 vs. Kennesaw State, +32 vs. Minnesota
- Leads team and ranks eighth in the conference in assists (3.6)
- Averages 1.1 steals per game to rank second on the team and tie for 18th in the conference
- Posted seven games with zero turnovers and six games of five or more rebounds
- Grabbed career-high nine rebounds in win over Cincinnati
- Scored a season-high 15 points (5-7 FG, 2-3 3FG) against San Diego State
- Two-sport athlete, playing basketball and baseball

	Season	Career
Scored 10+ Points:	4	7
Scored 15+ Points:	1	2
Scored 20+ Points:	0	0
Had 5+ Assists:	3	11
Had 3+ Blocks:	0	0
Had 3+ Steals:	1	1
Made 3+ 3-Pointers:	1	1
Led Team in Scoring:	0	0
Led Team in Rebounding:	0	0
Led Team in Assists:	7	22
Led Team in Steals:	5	10
Led Team in Blocks:	0	2
Double-Double:	0	0



CAREE	R STATS															
YEAR	G/GS	FG-A	PCT	3-PT	PCT	FT-A	PCT	REB	AVG	PF-FO	AST	то	BLK	STL	PTS	AVG
Fresh.	4/0	2-3	.667	1-2	.500	3-4	.750	4	1.0	2-0	7	4	0	2	8	2.0
RS-Fresh.	34/0	35-97	.361	6-29	.207	73-97	.753	49	1.4	61-0	102	43	3	23	149	4.4
Soph.	16/16	33-92	.359	15-47	.319	31-41	.756	63	3.9	41-1	58	13	3	18	112	7.0
TOTALS	54/16	70-192	.365	22-78	.282	107-142	.754	116	2.1	104-1	167	60	6	43	269	5.0





22 PATRICK McCAFFERY

Freshman • Forward • 6-9 • 190 Iowa City, Iowa • Iowa City West



2019-20 GAME-BY-GAME STATS

			Tota	al	3-Pointers		Free th	rows	F	Rebo	unds	;					
Opponent	Date	GS MIN	FG-FGA	PCT	3FG-3FGA	PCT	FT-FTA	PCT	OFF	DEF	тот	AVG	PF A	T/0	BLK	STL	PTS AVG
SIUE	11/08/2019	16	2-7	.286	0-3	.000	0-0	.000	2	2	4	4.0	0 0	0	0	0	4 4.0
DePaul	11/11/2019	10	1-3	.333	0-1	.000	0-0	.000	0	1	1	2.5	2 1	. 0	0	1	2 3.0
Totals		0 27	3-10	.300	0-4	.000	0-0	.000	2	3	5	2.5	2 1	. 0	0	1	6 3.0

POINTS

SEASON: 4 vs. SIUE (11/8/19)

REBOUNDS

SEASON: 4 vs. SIUE (11/8/19)

ASSISTS

SEASON: 1 VS. DEPAUL (11/11/19)

BLOCKS

SEASON: - - -

STEALS

SEASON: 1 vs. DEPAUL (11/11/19)

MINUTES

SEASON: 16 VS. SIUE (11/8/19)

FIELD GOALS MADE

SEASON: 2 vs. SIUE (11/8/19)

FIELD GOALS ATTEMPTED

SEASON: 7 VS. SIUE (11/8/19)

3-POINT FIELD GOALS MADE

SEASON: - - -

3-POINT FIELD GOALS ATTEMPTED

SEASON: 3 VS. SIUE (11/8/19)

FREE THROWS MADE

SEASON: - - -

FREE THROWS ATTEMPTED

SEASON: - - -

- Has not played since DePaul game on Nov. 11
- Granted retired uniform number #22 by All-American Bill Seaberg (1954-56) in honor of his friend Austin "Flash" Schroeder, who passed away in 2015.
- Recipient of the Mary Ann Raymond Donnelly Fighting Spirit Award at Coaches vs. Cancer event in New York this past October

PRODUCTION TRACKER

	Season	Career
Scored 10+ Points:	0	0
Scored 15+ Points:	0	0
Scored 20+ Points:	0	0
Had 5+ Assists:	0	0
Had 3+ Blocks:	0	0
Had 3+ Steals:	0	0
Made 3+ 3-Pointers:	0	0
Led Team in Scoring:	0	0
Led Team in Rebounding	g: 0	0
Led Team in Assists:	0	0
Led Team in Steals:	0	0
Led Team in Blocks:	0	0
Double-Double:	0	0



CAREER STATS

YEAR	G/GS	FG-A	PCT	3-PT	PCT	FT-A	PCT	REB	AVG	PF-FO	AST	TO	BLK	STL	PTS	AVG
Fresh.	2/0	3-10	.300	0-4	.000	0-0	.000	5	2.5	2-0	1	0	0	1	6	3.0





2 JACK NUNGE

RS-Sophomore • Forward • 6-11 • 245 Newburgh, Indiana • New Castle HS



2019-20 GAME-BY-GAME STATS

				Tota	al	3-Point	ers	Free th	irows	F	Rebo	unds	5							
Opponent	Date	GS	MIN	FG-FGA	PCT	3FG-3FGA	PCT	FT-FTA	PCT	OFF	DEF	тот	AVG	PF	ΑТ	/O I	BLK	STL	PTS	AVG
SIUE	11/08/2019	*	15	0-3	.000	0-2	.000	2-2	1.000	1	0	1	1.0	2	2	2	0	0	2	2.0
DePaul	11/11/2019	*	10	0-2	.000	0-0	.000	0-0	.000	0	0	0	0.5	1	0	1	0	0	0	1.0
Oral Roberts	11/15/2019	*	27	6-13	.462	2-5	.400	0-0	.000	3	7	10	3.7	2	2	1	0	0	14	5.3
North Florida	11/21/2019	*	24	5-11	.455	1-5	.200	0-0	.000	1	6	7	4.5	2	3	1	0	1	11	6.8
Cal Poly	11/24/2019	*	12	1-4	.250	0-2	.000	1-2	.500	2	3	5	4.6	0	2	1	0	0	3	6.0
Totals		5	88	12-33	.364	3-14	.214	3-4	.750	7	16	23	4.6	7	9	6	0	1	30	6.0

SEASON: 14 VS. ORAL ROBERTS (11/15/19) CAREER: 18 AT OHIO STATE (2/10/18)

SEASON: 10 VS. ORAL ROBERTS (11/15/19) CAREER: 10 VS. ORAL ROBERTS (11/15/19)

SEASON: 3 VS. NORTH FLORIDA (11/21/19) CAREER: 4, 2x, LAST VS. SOUTHERN UTAH (12/19/17)

BLOCKS

SEASON: - - -

CAREER: 4 vs. SOUTHERN (12/10/17)

STEALS

SEASON: 1 vs. North Florida (11/21/19) CAREER: 4 VS. CHICAGO STATE (11/10/17)

SEASON: 27 VS. ORAL ROBERTS (11/15/19) CAREER: 28 VS. LOUISIANA (11/20/17)

FIELD GOALS MADE

SEASON: 6 VS. ORAL ROBERTS (11/15/19) CAREER: 7 AT IOWA STATE (12/7/17)

FIELD GOALS ATTEMPTED

SEASON: 13 VS. ORAL ROBERTS (11/15/19) CAREER: 14 AT IOWA STATE (12/7/17)

3-POINT FIELD GOALS MADE

SEASON: 2 VS. ORAL ROBERTS (11/15/19) CAREER: 3 vs. GRAMBLING STATE (11/16/17)

3-POINT FIELD GOALS ATTEMPTED

SEASON: 5, 2x, LAST VS. NORTH FLORIDA (11/21/19) CAREER: 5, 4x, LAST VS. NORTH FLORIDA (11/21/19)

FREE THROWS MADE

SEASON: 2 vs. SIUE (11/8/19)

CAREER: 6, 2x, LAST VS. SOUTHERN (12/10/17)

FREE THROWS ATTEMPTED

SEASON: 2, 2x, LAST VS. CAL POLY (11/24/19) CAREER: 7 VS. CHICAGO STATE (11/10/17)

- Suffered season-ending torn ACL of his right knee against Cal Poly
- Recorded first career double-double (14 points, 10 rebounds) in win over Oral Roberts
- Redshirted last season
- Academic All-Big Ten honoree (2019)

	Season	Caree
Scored 10+ Points:	2	9
Scored 15+ Points:	0	3
Scored 20+ Points:	0	0
Had 5+ Assists:	0	0
Had 3+ Blocks:	0	0
Had 3+ Steals:	0	2
Made 3+ 3-Pointers:	0	1
Led Team in Scoring:	0	2
Led Team in Rebounding:	1	4
Led Team in Assists:	0	0
Led Team in Steals:	1	7
Led Team in Blocks:	0	9
Double-Double:	1	1



CAREER	R STATS															
YEAR	G/GS	FG-A	PCT	3-PT	PCT	FT-A	PCT	REB	AVG	PF-FO	AST	то	BLK	STL	PTS	AVG
Fresh.	33/14	66-149	.443	19-57	.333	37-49	.755	91	2.8	38-0	34	32	25	21	188	5.7
Soph.	5/5	12-33	.364	3-14	.214	3-4	.750	23	4.6	7-0	9	6	0	1	30	6.0
TOTALS	28/10	70 102	120	22 71	210	40 E2	755	11/	2.0	4E 0	//2	20	25	22	210	5.7







				Tot	al	3-Point	ers	Free th	irows	1	Rebo	unds	5							
Opponent	Date	GS	MIN	FG-FGA	PCT	3FG-3FGA	PCT	FT-FTA	PCT	OFF	DEF	тот	AVG	PF	Α	T/O	BLK	STL	PTS	AVG
DePaul	11/11/2019		13:04	0-1	.000	0-0	.000	2-4	.500	0	2	2	2.0	1	0	0	1	0	2	2.0
Oral Roberts	11/15/2019		10:14	0-3	.000	0-0	.000	1-3	.333	0	1	1	1.5	1	1	0	0	0	1	1.5
North Florida	11/21/2019		14:30	0-3	.000	0-0	.000	2-4	.500	3	4	7	3.3	0	0	1	0	0	2	1.7
Cal Poly	11/24/2019		15:52	3-5	.600	0-0	.000	4-5	.800	0	3	3	3.3	3	2	0	0	0	10	3.8
vs Texas Tech	11/28/2019		14:32	0-1	.000	0-0	.000	2-2	1.000	1	3	4	3.4	3	2	0	1	1	2	3.4
vs San Diego St.	11/29/2019		11:11	0-0	.000	0-0	.000	0-0	.000	0	2	2	3.2	3	0	1	0	0	0	2.8
at Michigan	12/06/2019		09:44	0-1	.000	0-0	.000	2-2	1.000	0	4	4	3.3	1	0	1	0	0	2	2.7
Minnesota	12/09/2019		08:12	0-0	.000	0-0	.000	1-2	.500	0	1	1	3.0	0	2	0	0	0	1	2.5
at Iowa St.	12/12/2019		04:23	0-3	.000	0-0	.000	0-0	.000	1	0	1	2.8	1	0	1	0	0	0	2.2
vs Cincinnati	12/21/2019		14:02	1-1	1.000	0-0	.000	1-2	.500	0	4	4	2.9	0	1	2	0	0	3	2.3
Kennesaw St.	12/29/2019		19:12	4-6	.667	0-0	.000	0-0	.000	1	0	1	2.7	1	3	0	1	1	8	2.8
vs Penn St.	01/04/2020		11:03	0-0	.000	0-0	.000	0-0	.000	1	5	6	3.0	0	1	3	0	1	0	2.6
at Nebraska	01/07/2020		09:11	2-3	.667	0-1	.000	0-0	.000	1	2	3	3.0	0	1	2	1	0	4	2.7
Maryland	01/10/2020		22:42	1-3	.333	1-1	1.000	0-0	.000	0	2	2	2.9	0	4	2	0	1	3	2.7
Totals		0	177:52	11-30	.367	1-2	.500	15-24	.625	8	33	41	2.9	14	17	13	4	4	38	2.7

POINTS

SEASON: 10 VS. CAL POLY (11/24/19) CAREER: 21 vs. STETSON (12/5/16)

SEASON: 7 vs. vs. North Florida (11/21/19) CAREER: 14 AT VIRGINIA TECH (11/28/17)

SEASON: 4 VS. MARYLAND (1/10/20) CAREER: 6 AT VIRGINIA TECH (11/28/17)

BLOCKS

SEASON: 1, 4x, LAST AT NEBRASKA (1/7/20)

CAREER: 3 VS. RUTGERS (1/8/17)

SEASON: 1, 4x, LAST VS. MARYLAND (1/10/20) CAREER: 4 VS. SOUTH DAKOTA (3/15/17)

SEASON: 25 VS. MARYLAND (1/10/20) CAREER: 34 AT NEBRASKA (1/5/17)

FIELD GOALS MADE

SEASON: 4 vs. KENNESAW STATE (12/29/19) CAREER: 9 vs. STETSON (12/5/16)

FIELD GOALS ATTEMPTED

SEASON: 6 VS. KENNESAW STATE (12/29/19) CAREER: 12 VS. INDIANA (3/9/17)

3-POINT FIELD GOALS MADE

SEASON: 1 VS. MARYLAND (1/10/20) CAREER: 1 VS. MARYLAND (1/10/20)

3-POINT FIELD GOALS ATTEMPTED

SEASON: 1, 2x, LAST VS. MARYLAND (1/10/10) CAREER: 1, 3x, LAST VS. MARYLAND (1/10/20)

FREE THROWS MADE

SEASON: 4 VS. CAL POLY (11/24/19) CAREER: 7 VS. WISCONSIN (1/23/18)

FREE THROWS ATTEMPTED

SEASON: 5 VS. CAL POLY (11/24/19) CAREER: 8, 3x, LAST VS. WISCONSIN (1/23/18)

- Played season-high 25 minutes in win over No. 12 Maryland (Jan. 10), recording season-high four assists
- Made first career three-pointer in win over No. 12 Maryland (Jan. 10)
- Did not play in Iowa's road game at Syracuse on Dec. 3 (back)
- Scored a season-best 10 points (3-5 FG, 4-5 FT) in 16 minutes against Cal Poly
- Granted medical hardship last season after only playing in two games due to injury

PRODUCTION TRACKER

	Season	Career
Scored 10+ Points:	1	23
Scored 15+ Points:	0	6
Scored 20+ Points:	0	1
Had 5+ Assists:	0	2
Had 3+ Blocks:	0	1
Had 3+ Steals:	0	0
Made 3+ 3-Pointers:	0	0
Led Team in Scoring:	0	3
Led Team in Rebounding:	0	11
Led Team in Assists:	0	3
Led Team in Steals:	0	7
Led Team in Blocks:	2	16
Double-Double:	0	1



CAREER STATS

YEAR	G/GS	FG-A	PCT	3-PT	PCT	FT-A	PCT	REB	AVG	PF-FO	AST	то	BLK	STL	PTS	AVG
Fresh.	34/14	116-188	.617	0-1	.000	69-120	.575	169	5.0	84-0	37	53	24	25	301	8.9
Soph.	32/0	65-115	.565	0-0	.000	51-76	.671	144	4.5	53-0	47	45	10	7	181	5.7
Junior	2/0	2-3	.667	0-0	.000	4-4	1.000	8	4.0	5-0	2	5	1	0	8	4.0
RS-Junior	14/0	11-30	.367	1-2	.500	15-24	.625	41	2.9	14-0	17	13	4	4	38	2.7
TOTALS	82/14	194-336	.577	1-3	.333	139-224	.621	362	4.4	156-0	103	116	39	36	528	6.4







RS-Junior • Forward • 6-7 • 200 **Dubuque, Iowa • Wahlert HS**

2019-20 GAME-BY-GAME STATS

	-			Tot	al	3-Point	ers	Free ti	hrows		Rebo	unds	5							
Opponent	Date	GS	MIN	FG-FGA	PCT	3FG-3FGA	PCT	FT-FTA	PCT	OFF	DEF	тот	AVG	PF	Α	T/O	BLK	STL	PTS	AVG
SIUE	11/08/2019		04:55	0-0	.000	0-0	.000	2-2	1.000	0	1	1	1.0	1	0	0	1	2	2	2.0
DePaul	11/11/2019		03:44	1-1	1.000	0-0	.000	0-0	.000	0	0	0	0.5	0	0	1	0	0	2	2.0
North Florida	11/21/2019		01:20	0-0	.000	0-0	.000	0-0	.000	0	0	0	0.3	0	0	0	0	0	0	1.3
Cal Poly	11/24/2019		07:43	0-0	.000	0-0	.000	1-4	.250	0	2	2	0.8	1	0	0	1	0	1	1.3
at Syracuse	12/03/2019		10:03	0-0	.000	0-0	.000	0-1	.000	2	1	3	1.2	2	1	0	0	0	0	1.0
Minnesota	12/09/2019		01:40	0-0	.000	0-0	.000	0-0	.000	0	0	0	1.0	0	0	0	0	0	0	0.8
Kennesaw St.	12/29/2019		13:29	0-4	.000	0-0	.000	0-2	.000	1	1	2	1.1	0	1	0	2	0	0	0.7
at Nebraska	01/07/2020		04:18	0-0	.000	0-0	.000	0-0	.000	0	0	0	1.0	3	0	1	0	0	0	0.6
Maryland	01/10/2020		03:31	0-1	.000	0-0	.000	0-0	.000	0	0	0	0.9	1	1	0	0	0	0	0.6
Totals		0	50:43	1-6	.167	0-0	.000	3-9	.333	3	5	8	0.9	8	3	2	4	2	5	0.6

POINTS

SEASON: 2 VS. SIUE (11/8/19)

CAREER: 10 VS. SAVANNAH STATE (12/22/18)

SEASON: 3 AT SYRACUSE (12/4/19) CAREER: 3, 3x, LAST VS. SYRACUSE (12/4/19)

SEASON: 1, 3x, LAST VS. MARYLAND (1/10/20) CAREER: 2, 2x, LAST AT WISCONSIN (3/7/19)

SEASON: 2 VS. KENNESAW STATE (12/29/19) CAREER: 2 VS. KENNESAW STATE (12/29/19)

SEASON: 2 vs. SIUE (11/8/19) CAREER: 2, 2x, LAST VS. SIUE (11/8/19)

MINUTES

SEASON: 13 VS. KENNESAW STATE (12/29/19) CAREER: 20 VS. SAVANNAH STATE (12/22/18)

FIELD GOALS MADE

SEASON: 1 VS. DEPAUL (11/11/19) CAREER: 4 VS. SAVANNAH STATE (12/22/18)

FIELD GOALS ATTEMPTED

SEASON: 1, 2x, LAST VS. MARYLAND (1/10/20) CAREER: 5 vs. SAVANNAH STATE (12/22/18)

3-POINT FIELD GOALS MADE

SEASON: - - -CAREER: - - -

3-POINT FIELD GOALS ATTEMPTED

SEASON: - - -

CAREER: 2, 2x, LAST VS. ALABAMA STATE (11/21/18)

FREE THROWS MADE

SEASON: 2 VS. SIUE (11/8/19) CAREER: 3 AT MICHIGAN STATE (12/3/18)

FREE THROWS ATTEMPTED

SEASON: 4 VS. CAL POLY (11/24/19) CAREER: 5 VS. SAVANNAH STATE (12/22/18)

- Played 10 minutes in win over Syracuse, tying career high in rebounds (3) with one assist
- Granted athletic scholarship last summer after being a walk-on the previous three seasons

Career

0

0

Sister, Claire, played basketball at lowa (2013-16); brother-in-law, George Kittle, is an All-Pro tight end for the San Francisco 49ers

Season Scored 10+ Points: 0 Scored 15+ Points: 0 0 0

PRODUCTION TRACKER

Scored 20+ Points: 0 Had 5+ Assists: 0 Had 3+ Blocks: 0 0 Had 3+ Steals: 0 0 Made 3+ 3-Pointers: 0 Led Team in Scoring: 0 0 Led Team in Rebounding: 0 0 Led Team in Assists: 0 1 Led Team in Steals: 2 1 Led Team in Blocks: 2 1



CAREER	R STATS	5														
YEAR	G/GS	FG-A	PCT	3-PT	PCT	FT-A	PCT	REB	AVG	PF-FO	AST	то	BLK	STL	PTS	AVG
Fresh.	8/0	1-5	.200	0-4	.000	0-0	.000	1	0.1	2-0	0	1	0	2	2	0.3
Soph.	16/0	6-12	.500	0-3	.000	10-15	.667	9	0.6	12-0	5	3	2	5	22	1.4
Junior	9/0	1-6	.167	0-0	.000	3-9	.333	8	0.9	8-0	3	2	4	2	5	0.6
TOTALS	22/0	0 22	2/10	0.7	000	12 2/	E/12	10	0.5	22 A	Q	6	6	٥	20	0.0





Double-Double:

1 JOE TOUSSAINT

Freshman • Guard • 6-0 • 185 Bronx, New York • Cardinal Hayes HS



2019-20 GAME-BY-GAME STATS

				Tota	al	3-Point	ers	Free t	hrows	1	Rebo	unds	5							
Opponent	Date	GS	MIN	FG-FGA	PCT	3FG-3FGA	PCT	FT-FTA	PCT	OFF	DEF	тот	AVG	PF	Α	T/O	BLK	STL	PTS	AVG
SIUE	11/08/2019		14:49	3-5	.600	2-3	.667	1-2	.500	0	0	0	0.0	0	1	1	0	2	9	9.0
DePaul	11/11/2019		13:08	4-7	.571	0-1	.000	5-7	.714	0	1	1	0.5	2	2	1	0	2	13	11.0
Oral Roberts	11/15/2019		06:13	1-2	.500	0-0	.000	0-0	.000	0	0	0	0.3	2	1	0	0	0	2	8.0
North Florida	11/21/2019		18:49	3-5	.600	0-0	.000	4-4	1.000	2	1	3	1.0	1	4	1	0	0	10	8.5
Cal Poly	11/24/2019		17:23	1-9	.111	0-2	.000	3-5	.600	3	5	8	2.4	0	2	2	0	1	5	7.8
vs Texas Tech	11/28/2019		15:39	1-4	.250	0-0	.000	0-0	.000	0	2	2	2.3	2	2	1	0	1	2	6.8
vs San Diego St.	11/29/2019		22:22	2-11	.182	0-2	.000	9-9	1.000	1	0	1	2.1	1	4	4	0	2	13	7.7
at Syracuse	12/03/2019		13:09	2-7	.286	0-4	.000	1-2	.500	0	2	2	2.1	3	2	1	0	2	5	7.4
at Michigan	12/06/2019		11:44	3-6	.500	0-0	.000	0-1	.000	0	1	1	2.0	2	1	2	0	1	6	7.2
Minnesota	12/09/2019		15:27	1-4	.250	0-0	.000	1-2	.500	2	1	3	2.1	1	2	1	0	2	3	6.8
at Iowa St.	12/12/2019		14:38	2-3	.667	0-1	.000	2-2	1.000	0	1	1	2.0	1	4	2	0	0	6	6.7
vs Cincinnati	12/21/2019	*	03:33	0-0	.000	0-0	.000	0-0	.000	0	0	0	1.8	3	0	3	0	0	0	6.2
Kennesaw St.	12/29/2019	*	21:54	2-5	.400	0-0	.000	2-2	1.000	0	1	1	1.8	2	7	2	0	5	6	6.2
vs Penn St.	01/04/2020	*	28:32	6-14	.429	2-4	.500	4-4	1.000	0	1	1	1.7	3	4	3	0	2	18	7.0
at Nebraska	01/07/2020	*	34:34	7-18	.389	0-5	.000	0-0	.000	3	3	6	2.0	4	4	4	0	0	14	7.5
Maryland	01/10/2020	*	16:05	1-4	.250	0-0	.000	2-2	1.000	1	0	1	1.9	2	5	5	1	3	4	7.3
Totals		5	267:59	39-104	.375	4-22	.182	34-42	.810	12	19	31	1.9	29	45	33	1	23	116	7.3

SEASON: 18 VS. PENN STATE (1/4/20)

REBOUNDS

SEASON: 8 VS. CAL POLY (11/24/19)

SEASON: 7 vs. KENNESAW STATE (12/29/19)

BLOCKS

SEASON: 1 VS. MARYLAND (1/10/20)

SEASON: 5 VS. KENNESAW STATE (12/29/19)

SEASON: 34 AT NEBRAKSA (1/7/20)

FIELD GOALS MADE

SEASON: 7 AT NEBRAKSA (1/7/20)

FIELD GOALS ATTEMPTED

SEASON: 18 AT NEBRAKSA (1/7/20)

3-POINT FIELD GOALS MADE

SEASON: 2, 2x, LAST VS. PENN STATE (1/4/20)

3-POINT FIELD GOALS ATTEMPTED

SEASON: 5 AT NEBRAKSA (1/7/20)

FREE THROWS MADE

SEASON: 9 VS. SAN DIEGO STATE (11/29/19)

FREE THROWS ATTEMPTED

SEASON: 9 VS. SAN DIEGO STATE (11/29/19)

- Averaging 9.0 points and 3.2 assists per game in Big Ten play
- Named Big Ten Freshman of the Week (Jan. 6) after recording personal-best 18 points against No. 21 Penn State (Jan. 4) behind a 16-point outburst in the second half
- Posted personal-bests in assists (7) and steals (5) in second career start against Kennesaw State; marked the 11th time a player in the Fran McCaffery era has recorded at least five steals
- Started first career game in win over Cincinnati
- Leads Iowa in steals per game (1.4) and tied for third in the Big Ten
- Snagged a personal-best eight rebounds in win over Cal Poly

PRODUCTION TRACKER

	Season	Career
Scored 10+ Points:	5	5
Scored 15+ Points:	1	1
Scored 20+ Points:	0	0
Had 5+ Assists:	2	2
Had 3+ Blocks:	1	1
Had 3+ Steals:	2	2
Made 3+ 3-Pointers:	0	0
Led Team in Scoring:	0	0
Led Team in Rebounding:	0	0
Led Team in Assists:	5	5
Led Team in Steals:	7	7
Led Team in Blocks:	0	0
Double-Double:	0	0



CAREER STATS

YEAR	G/GS	FG-A	PCT	3-PT	PCT	FT-A	PCT	REB	AVG	PF-FO	AST	то	BLK	STL	PTS	AVG
Fresh.	16/5	39-104	.375	4-22	.182	34-42	.810	31	1.9	29-0	45	33	1	23	116	7.3







				Tota	al	3-Pointe	ers	Free t	hrows		Rebo	und	5							
Opponent	Date	GS	MIN	FG-FGA	PCT	3FG-3FGA	PCT	FT-FTA	PCT	OFF	DEF	тот	AVG	PF	Α	T/O	BLK	STL	PTS	AVG
SIUE	11/08/2019	*	27:47	5-10	.500	3-7	.429	3-3	1.000	1	3	4	4.0	1	2	1	1	2	16	16.0
DePaul	11/11/2019	*	26:40	1-7	.143	0-3	.000	2-2	1.000	0	5	5	4.5	1	1	3	0	2	4	10.0
Oral Roberts	11/15/2019	*	29:36	3-7	.429	0-1	.000	5-8	.625	2	4	6	5.0	2	3	1	1	0	11	10.3
North Florida	11/21/2019	*	25:56	6-12	.500	1-3	.333	1-2	.500	5	3	8	5.8	0	2	0	2	0	14	11.3
Cal Poly	11/24/2019	*	27:36	3-7	.429	1-3	.333	3-3	1.000	2	2	4	5.4	1	1	1	1	0	10	11.0
vs Texas Tech	11/28/2019	*	35:26	6-12	.500	4-7	.571	0-0	.000	0	6	6	5.5	3	2	6	0	3	16	11.8
vs San Diego St.	11/29/2019	*	26:07	2-10	.200	1-4	.250	0-0	.000	1	0	1	4.9	0	0	0	0	0	5	10.9
at Syracuse	12/03/2019	*	36:26	5-12	.417	3-8	.375	0-0	.000	3	6	9	5.4	0	4	2	1	3	13	11.1
at Michigan	12/06/2019	*	30:11	2-6	.333	1-2	.500	2-3	.667	2	3	5	5.3	3	1	1	0	0	7	10.7
Minnesota	12/09/2019	*	34:34	8-15	.533	5-7	.714	2-2	1.000	1	5	6	5.4	1	2	0	2	0	23	11.9
at Iowa St.	12/12/2019	*	32:23	5-10	.500	2-6	.333	1-1	1.000	2	6	8	5.6	0	0	1	0	2	13	12.0
vs Cincinnati	12/21/2019	*	36:19	5-11	.455	3-7	.429	3-4	.750	1	5	6	5.7	2	4	3	0	0	16	12.3
Kennesaw St.	12/29/2019	*	21:59	8-12	.667	1-4	.250	1-1	1.000	2	1	3	5.5	2	2	1	0	1	18	12.8
vs Penn St.	01/04/2020	*	35:02	8-15	.533	5-10	.500	2-2	1.000	2	8	10	5.8	2	1	4	0	0	23	13.5
at Nebraska	01/07/2020	*	35:33	10-23	.435	1-10	.100	0-0	.000	3	4	7	5.9	2	2	3	0	1	21	14.0
Maryland	01/10/2020	*	39:10	9-16	.563	5-9	.556	3-3	1.000	3	8	11	6.2	1	0	2	1	4	26	14.8
Totals		16	500:45	86-185	.465	36-91	.396	28-34	.824	30	69	99	6.2	21	27	29	9	18	236	14.8

SEASON: 26 VS. MARYLAND (1/10/20) CAREER: 26 VS. MARYLAND (1/10/20)

REBOUNDS

SEASON: 11 VS. MARYLAND (1/10/20) CAREER: 11, 2x, LAST VS. MARYLAND (1/10/20)

SEASON: 4, 2x, LAST VS. CINCINNATI (12/21/19) CAREER: 4, 2x, LAST VS. CINCINNATI (12/21/19)

BLOCKS

SEASON: 2, 2x, LAST VS. MINNESOTA (12/9/19) CAREER: 2, 6x, LAST VS. MINNESOTA (12/9/19)

STFALS

SEASON: 4 VS. MARYLAND (1/10/20) CAREER: 5 VS. MICHIGAN (2/1/19)

SEASON: 39 VS. MARYLAND (1/10/20) CAREER: 40 AT NEBRASKA (3/10/19)

FIELD GOALS MADE

SEASON: 10 AT NEBRASKA (1/7/20) CAREER: 10 AT NEBRASKA (1/7/20)

FIFLD GOALS ATTEMPTED

SEASON: 23 AT NEBRASKA (1/7/20) CAREER: 23 AT NEBRASKA (1/7/20)

3-POINT FIELD GOALS MADE

SEASON: 5, 3x, LAST VS. MARYLAND (1/10/20) CAREER: 6 vs. ILLINOIS (1/20/19)

3-POINT FIELD GOALS ATTEMPTED

SEASON: 10, 2x, LAST AT NEBRASKA (1/7/20) CAREER: 10, 2x, LAST AT NEBRASKA (1/7/20)

FREE THROWS MADE

SEASON: 5 VS. DEPAUL (11/11/19) CAREER: 8 vs. TENNESSEE (3/24/19)

FREE THROWS ATTEMPTED

SEASON: 8 VS. DEPAUL (11/11/19) CAREER: 8 VS. TENNESSEE (3/24/19)

- One of 20 players named to the 2020 Jerry West Shooting Guard of the Year Watch List
- One of 10 players voted to the media's Preseason All-Big Ten Team (2020)
- Scored 18 of his career-high 26 points in the first half in win over No. 12 Maryland, while tying career-high 11 rebounds to post his second double-double in three games
- Averaging 20 points and 7.3 rebounds over last seven games on 51.9 percent (53-of-102) shooting
- Ranks fourth in scoring in Big Ten games only (20 points per game) and his 17 three-pointers made in Big Ten action lead the conference
- Reached 20 or more points in three straight games
- Recorded double-doubles and made five three-pointers in two of las three games
- lowa's second-leading scorer (14.8) and rebounder (6.2), ranking eighth in scoring and tied for 18th in rebounding in the conference
- Ranks sixth in the Big Ten in three-point accuracy (.396; 36-of-91) and ninth in the conference in field goal accuracy (.465; 86-of-185)
- Tied for sixth in the Big Ten in 3-pointers made per game (2.3)

	Season	Career
Scored 10+ Points:	13	34
Scored 15+ Points:	7	17
Scored 20+ Points:	4	8
Had 5+ Assists:	0	0
Had 3+ Blocks:	0	0
Had 3+ Steals:	3	3
Made 3+ 3-Pointers:	7	17
Led Team in Scoring:	2	8
Led Team in Rebounding:	1	7
Led Team in Assists:	2	5
Led Team in Steals:	6	17
Led Team in Blocks:	2	7
Double-Double:	2	3



CAREER STATS																	
Ī	YEAR	G/GS	FG-A	PCT	3-PT	PCT	FT-A	PCT	REB	AVG	PF-FO	AS	то	BLK	STL	PTS	AVG
	Fresh.	35/35	125-256	.488	59-139	.424	79-103	.767	172	4.9	65-0	39	38	16	31	388	11.1
	Soph.	16/16	86-185	.465	36-91	.396	28-34	.824	99	6.2	21-0	27	29	9	18	236	14.8
	TOTALS	51/51	211-441	.478	95-230	.413	107-137	.781	271	5.3	86-0	66	67	25	49	624	12.2







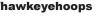
GAME-BY-GAME RESULTS

Overall:	11-5	Big Ten: 2-3	Home:	7-1	Away:	2-2	Neutral:	2-2
Date	Opponent	Result	Attend.	Top Score	er		Top Rebounder	
Nov. 8	SIUE	W, 87-	60 10,300	Luka Garz	a, 20		Luka Garza, 12	
^ Nov. 13	1 DePaul	L, 78-9	3 9,961	CJ Fredric	k, 16		Kriener/Garza, 8	
Nov. 15	5 Oral Roberts	W, 87-	74 11,021	Luka Garz	a, 30		Garza, Nunge, 10	
Nov. 22	1 North Florida	W, 83-	68 9,389	Luka Garz	a, 29		Luka Garza, 12	
Nov. 24	4 Cal Poly	W, 85-	59 10,730	CJ Fredric	k, 21		Luka Garza, 9	
# Nov. 28	8 #12 Texas Tech	n W, 72-	61 4,855	Jordan Bo	hannon, 20		Luka Garza, 12	
# Nov. 29	9 San Diego Stat	te L, 73-8	3 4,855	CJ Fredric	k, 16		Luka Garza, 8	
\$ Dec. 3	at Syracuse	W, 68-	54 20,844	Luka Garz	a, 23		Garza/Wieskamp, 9	
* Dec. 6	at #4/5 Michig	gan L, 91-1	03 12,707	Luka Garz	a, 44		Luka Garza, 8	
* Dec. 9	Minnesota	W, 72-	52 10,442	Joe Wiesk	camp, 23		Luka Garza, 10	
+ Dec. 12	2 at Iowa State	W, 84-	68 14,384	Luka Garz	a, 21		Luka Garza, 11	
~ Dec. 23	1 vs. Cincinnati	W, 77-	70 6,814	CJ Fredric	k, 21		Luka Garza, 13	
Dec. 29	9 Kennesaw Stat	te W, 93-	51 15,056	Luka Garz	a, 23		Luka Garza, 8	
!* Jan. 4	vs. #21 Penn S	State L, 86-8	9 7,881	Luka Garz	a, 34		Luka Garza, 12	
* Jan. 7	at Nebraska	L, 70-7	6 14,722	Joe Wiesk	camp, 21		Luka Garza, 18	
* Jan. 10	#12/14 Maryla	and W, 67-	49 11,721	Joe Wiesk	camp, 26		Luka Garza, 13	

^{^ -} Gavitt Games

^{% -} Big Ten Tournament -- Indianapolis

Attendance Summary	Games	Totals	Average
Home	8	88,620	11,077
Away	4	62,657	15,664
Neutral	4	24,405	6,101
Totals	16	175,682	10,980





^{\$ -} Big Ten/ACC Challenge

^{+ -} Iowa Corn Cy-Hawk Series

^{# -} Las Vegas Invitational -- Las Vegas

^{* -} Big Ten Conference Game

^{~ -} Chicago Legends -- Chicago

^{! -} The Palestra -- Philadelphia



GAME-BY-GAME STATISTICS

Team	Score	FG-A	PCT	3-PT. FG	PCT	FT-FTA	PCT	REB	PF	AST	то	BLK	STL
at Iowa	87	26-56	.464	8-25	.320	27-32	.844	38	8	17	12	4	9
SIUE	60	26-62	.419	4-18	.222	4-4	1.000	31	25	11	18	3	6
at Iowa	78	24-56	.429	6-18	.333	24-32	.750	28	16	12	19	2	10
DePaul	93	35-57	.614	11-20	.550	12-20	.600	34	25	20	21	8	12
at Iowa	87	32-68	.471	8-24	.333	15-26	.577	44	17	21	8	3	5
Oral Roberts	74	28-65	.431	8-23	.348	10-12	.833	34	21	12	12	1	3
at Iowa	83	32-72	.444	6-22	.273	13-20	.650	48	10	22	6	7	3
North Florida	68	24-61	.393	12-29	.414	8-10	.800	35	18	15	11	5	4
at Iowa	85	30-57	.526	7-16	.438	18-29	.621	43	9	21	11	6	8
Cal Poly	59	24-65	.369	3-22	.136	8-9	.889	32	21	11	14	2	7
Iowa	71	23-56	.411	11-27	.407	15-19	.789	36	21	20	14	3	8
vs. #12/12 Texas Tec	h 61	20-61	.328	4-24	.167	17-22	.773	40	22	12	11	2	8
Iowa	73	23-57	.404	9-23	.391	18-20	.900	29	20	16	14	0	8
vs. San Diego State	83	27-52	.519	11-24	.458	18-19	.947	29	20	12	15	4	6
lowa	68	26-61	.426	11-34	.324	5-8	.625	37	15	17	12	1	10
at Syracuse	54	19-52	.365	6-21	.286	10-15	.667	36	13	13	16	2	6
lowa	91	35-74	.473	3-15	.200	18-24	.750	30	22	13	7	0	1
at #4/5 Michigan	103	32-58	.552	10-24	.417	29-34	.853	38	19	21	9	6	4
at Iowa	72	26-61	.426	10-21	.476	10-14	.714	38	13	20	8	3	6
Minnesota	52	21-57	.368	6-25	.240	4-8	.500	38	14	14	15	9	2
lowa	84	28-65	.431	10-28	.357	18-20	.900	42	11	13	11	1	8
at Iowa State	68	29-69	.420	6-26	.231	4-7	.571	37	17	15	11	5	5
lowa	77	23-50	.460	11-24	.458	20-30	.667	48	17	16	24	7	3
vs. Cincinnati	70	25-72	.347	6-24	.250	14-18	.778	31	25	14	7	3	13
at Iowa	93	39-65	.600	6-16	.375	9-18	.500	32	14	27	7	8	14
Kennesaw State	51	19-54	.352	5-18	.278	8-10	.800	34	15	7	24	1	2
lowa	86	31-65	.477	11-26	.423	13-20	.650	43	16	16	15	5	4
vs. #21 Penn State	89	33-72	.458	8-28	.286	15-22	.682	39	16	13	8	5	11
lowa	70	32-77	.416	4-33	.121	2-5	.400	48	21	17	11	3	6
at Nebraska	76	26-53	.491	10-26	.385	14-26	.538	34	14	16	11	1	7
at Iowa	67	23-61	.377	9-23	.391	12-14	.857	44	16	16	18	5	10
#12/14 Maryland	49	17-52	.327	4-22	.182	11-20	.550	32	14	11	17	5	8









SEASON & CAREER BESTS/THE LAST TIME...

Season Bests

Player	Points	3-Pointers	Rebounds	Assists	Blocks	<u>Steals</u>
Austin Ash						1, Cal Poly
Michael Baer	2, Kennesaw State		3, Kennesaw State			
Jordan Bohannon	20, Texas Tech	5, Syracuse	5, twice	10, Minnesota		2, twice
Bakari Evelyn	15, Cincinnati	3, Cincinnati	7, Cincinnati	4, Cincinnati	1, Nebraska	2, twice
CJ Fredrick	21, twice	5, Cal Poly	5, Oral Roberts	5, four times	1, three times	2, three times
Luka Garza	44, Michigan	2, three times	18, Nebraska	3, Iowa State	5, Cincinnati	2, twice
Nicolas Hobbs						
Ryan Kriener	20, Kennesaw State	2, Penn State	8, DePaul	2, four times	3, Penn State	2, Cal Poly
Connor McCaffery	15, San Diego State	3, Nebraska	9, Cincinnati	7, three timees	1, three times	3, twice
Patrick McCaffery	4, SIUE		4, SIUE	1, DePaul		1, DePaul
Jack Nunge	14, Oral Roberts	2, Oral Roberts	10, Oral Roberts	3, North Florida		1, North Florida
Cordell Pemsl	10, Cal Poly	1, Maryland	7, North Florida	4, Maryland	1, four times	1, four times
Riley Till	2, twice		3, Syracuse	1, three times	2, Kennesaw State	2, SIUE
Joe Toussaint	18, Penn State	2, twice	8, Cal Poly	7, Kennesaw State		5, Kennesaw State
Joe Wieskamp	26, Maryland	5, three times	11, Maryland	4, twice	2, twice	4, Maryland

Career Bests

Player	Points	3-Pointers	Rebounds	Assists	Blocks	Steals
Austin Ash	9, Savannah St., '18	3, Savannah St., '18	1, four times	2, Savannah St., '18		1, four times
Michael Baer	3, twice	1, Savannah St., '18	3, Kennesaw St, '19			
Jordan Bohannon	30, UAB, '17	8, Maryland, '17	6, twice	13, TCU, '17	1, Nebraska '17	6, Pitt, '18
Bakari Evelyn	30, UNCW, '17	6, G. Wash, '18	9, SIU, '18	7, SIUE, '17	1, seven times	4, three times
CJ Fredrick	21, twice	5, Cal Poly, '19	5, Oral Roberts, '19	5, four times	1, three times	2, three times
Luka Garza	44, Michigan, '19	3, twice	18, Nebraska, '20	3, six times	5, twice	3, Drake, '17
Nicolas Hobbs	5, Savannah St., '18	1, Savannah St., '18	3 1, Savannah St., '18	2, Savannah St., '18		
Ryan Kriener	20, Kennesaw St, '19	2, Penn State, '19	10, Michigan, '19	5, Penn State, '19	3, three times	2, seven times
Connor McCaffery	19, UConn, '18	3, Nebraska, '20	9, Cincinnati, '19	8, twice	1, four times	3, three times
Patrick McCaffery	4, SIUE, '19		4, SIUE, '19			
Jack Nunge	18, Ohio State, '18	3, Grambling St, '17	20, Oral Roberts, '19	4, twice	4, Southern, '17	4, Chicago St, '17
Cordell Pemsl	21, Stetson, '16	1, Maryland, '20	14, Virginia Tech, '17	6, Virginia Tech, '17	3, Rutgers, '17	4, South Dakota, '17
Riley Till	10, Savannah St., '18		3, twice	2, twice	2, Kennesaw State	2, twice
Joe Toussaint	18, Penn State, '20	2, twice	8, Cal Poly, '19	7, Kennesaw St, '19		5, Kennesaw St, '19
Joe Wieskamp	26, Maryland, '20	6, Illinois, '18	11, twice	4, twice	2, three times	5, Michigan, '19

The Last Time a Player . . .

Had 30 or more points

Iowa -- 34, Luka Garza vs. Penn State, 1/4/20 Opponent -- 31, Kipper Nichols, Illinois, 2/28/18

Made at least 90% of his FGA (10 att.)

Iowa -- .900 (9-10), Aaron White vs. Md.-Eastern Shore, 11/14/13 Opponent -- .900 (9-10), Mike Watkins, Penn State, 2/3/18

Made 100% of his FTA (10 att.)

Iowa -- 1.000 (10-10), Jordan Bohannon vs. Nebraska 1/6/19 Opponent -- 1.000 (12-12), Bonzie Colson, Notre Dame, 11/29/16

Had 15 or more rebounds

Iowa -- 18, Luka Garza vs. Nebraska, 1/7/20 Opponent --17, Jordan Murphy, Minnesota 1/30/18

Had 10 or more assists

Iowa -- 10, Jordan Bohannon vs. Minnesota, 12/9/19 Opponent -- 10, Cam Mack, Nebraska, 1/7/20

Had 5 or more blocks

Iowa -- 5, Luka Garza vs. Cincinnati, 12/21/19 Opponent -- 5, Daniel Oturu, Minnesota, 12/9/19

Had 5 or more steals

Iowa -- 5, Joe Toussaint vs. Kennesaw State, 12/29/19 Opponent -- 5, Chris McNeal, Cincinnati, 12/21/19

The Last Time a Team . . .

Scored 100 or more points

Iowa -- 110 vs. Savannah State, 12/22/18 Opponent -- 103 by Michigan, 12/6/19

Scored 40 or fewer points

Iowa -- 40 at Wisconsin, 3/3/10 Opponent -- 39 by UNC Wilmington, 11/8/13

Won an overtime game

Iowa -- 76-70 (OT) at Indiana, 2/22/19 Opponent -- 83-77 (OT) by Tennessee, 3/24/19

Made at least 60% of its FGA (20 att.)

Iowa -- .600 (39-65) vs. Kennesaw State, 12/29/19 Opponent -- .614 (35-57) by DePaul, 11/11/19

Made at least 50% of its 3-pt. FGA (8 att.)

Iowa -- .500 (11-22) vs. Cincinnati, 3/22/19 Opponent -- .500 (11-20) by DePaul, 11/11/19

Made at least 90% of its FTA (10 att.)

Iowa -- .900 (18-20) vs. Iowa State, 12/12/19 Opponent -- .947 (18-19) by San Diego State, 11/29/19







SEASON HIGHS & LOWS/SPECIALITY STATS

CATEGORY			IOWA		OPPONENTS	GAME-BY-GA
<u>Points</u>	High	93	Kennesaw State	103	Michigan	GAINE-BI-GA
	Low	67	Maryland	49	Maryland	
FG Made	High	39	Kennesaw State	35	DePaul	Date Opponent
	Low	23	4x, last vs. Maryland	17	Maryland	11/8 SIUE
FG Att.	High	77	Nebraska	72	Cincinnati/Penn State	11/11 DePaul
	Low	50	Cincinnati	52	3x, last vs. Maryland	11/15 Oral Roberts
FG%	High	.600	Kennesaw State	.614	DePaul	11/21 North Florida
	Low	.377	Maryland	.327	Maryland	11/24 Cal Poly 11/28 vs. #12 Texas T
3FG Made	High	11	4x, last vs. Penn State	12	North Florida	11/29 vs. San Diego S
	Low	3	Michigan	3	Cal Poly	12/3 at Syracuse
3FG Att.	High	34	Syracuse	29	North Florida	12/6 at #4/5 Michig
	Low	15	Michigan	18	SIUE/Kennesaw State	12/9 Minnesota
3FG%	High	.476	Minnesota	.550	DePaul	12/12 at Iowa State
	Low	.121	Nebraska	.136	Cal Poly	12/21 vs. Cincinnati
<u>FTM</u>	High	27	SIUE	29	Michigan	12/29 Kennesaw Stat
	Low	2	Nebraska	4	SIUE/Minnesota/Iowa State	1/4 vs. #21 Penn S
<u>FTA</u>	High	32	SIUE/DePaul	34	Michigan	1/7 at Nebraska 1/10 #12/14 Maryla
	Low	5	Nebraska	4	SIUE	AVG.
FT% (min. 10)	High	.900	San Diego State/Iowa State	.947	San Diego State	
	Low	.500	Kennesaw State	.538	Nebraska	
Off. Reb.	High	20	North Florida	15	Iowa State/Penn State	
	Low	5	Texas Tech	5	DePaul	
<u>Def. Reb.</u>	High	38	Cincinnati	30	Texas Tech	
	Low	15	Michigan	21	San Diego State/Cincinnati	
Total Reb.	High	48	3x, last at Nebraska	40	Texas Tech	
	Low	28	DePaul	29	San Diego State	
<u>Assists</u>	High	27	Kennesaw State	21	Michigan	
	Low	12	DePaul	7	Kennesaw State	
<u>Steals</u>	High	14	Kennesaw State	13	Cincinnati	
	Low	1	Michigan	2	Minnesota/Kennesaw State	
<u>Blocks</u>	High	8	Kennesaw State	9	Minnesota	
	Low	0	San Diego State/Michigan	1	3x, last at Nebraska	
Turnovers	High	24	Cincinnati	24	Kennesaw State	
	Low	6	North Florida	7	Cincinnati	
<u>Fouls</u>	High	22	Michigan	25	SIUE/DePaul/Cincinnati	
	Low	8	SIUE	13	Syracuse	

IOWA AND OPPONENT INDIVIDUAL HIGH PERFORMANCES

CATEGORY		IOWA		OPPONENTS
<u>Points</u>	44	Luka Garza at Michigan	28	Malachi Flynn (San Diego State)
Field Goals Made	17 (17-32)	Luka Garza at Michigan	10 (10-12)	Daniel Oturu (Minnesota)
Field Goals Attempted	32 (17-32)	Luka Garza at Michigan	16	Abams (Oral Roberts) / Cumberland (Cincinnati)
Field Goal Percentage (min. 5 made)	1.000 (9-9)	Ryan Kriener vs. Kennesaw State	.900 (9-10)	Tuukka Jaakkola (Cal Poly)
3-Point Field Goals Made	5	5x, last by Wieskamp vs. Maryland	6 (6-9)	Ivan Gandia-Rosa (North Florida)
3-Point Field Goals Attempted	14 (5-14)	Jordan Bohannon at Syracuse	10	Two players
3-Point Field Goals Pct. (min. 5 made)	1.000 (5-5)	CJ Fredrick vs. Cal Poly	.667 (6-9)	Ivan Gandia-Rosa (North Florida)
Free Throws Made	10 (10-13)	Luka Garza at Michigan	9	Flynn (San Diego State) / Wagner (Michigan)
Free Throws Attempted	14 (7-14)	Luka Garza vs. Penn State	10 (9-10)	Franz Wagner (Michigan)
Free Throw Pct. (min. 7 made)	1.000 (9-9)	Joe Toussaint vs. San Diego State	1.000 (9-9)	Malachi Flynn (San Diego State)
Offensive Rebounds	6	5x, last by Luka Garza at Nebraska	5	Kevin Obanor (Oral Roberts)
<u>Defensive Rebounds</u>	12	Luka Garza at Nebraska	11	Paul Reed (DePaul) / Daniel Oturu (Minnesota)
<u>Total Rebounds</u>	18	Luka Garza at Nebraska	12	Paul Reed (DePaul) / Daniel Oturu (Minnesota)
<u>Assists</u>	10	Jordan Bohannon vs. Minnesota	7	Three players
<u>Steals</u>	5	Joue Toussaint vs. Kennesaw State	5	Chris McNeal (Cincinnati)
<u>Blocks</u>	5	Luka Garza vs. Cincinnati	5	Two players
Turnovers	6	Joe Wieskamp vs. Texas Tech	8	Two players





2019-20 IOWA RECORD WHEN...

When playing at home: When playing on the road: When playing on a neutral court:	2-2 W	hen leading at the I hen trailing at the h hen tied at the half	nalf: 0-4	When wearing When wearing When wearing When wearing	Black: Gold:	8-0 3-3 0-1 0-1
When Iowa scores 100 points or more When Iowa scores 90-99 points: When Iowa scores 80-89 points: When Iowa scores 70-79 points: When Iowa scores under 70 points:	:	0-0 1-1 5-1 3-3 2-0	Iowa field goal p Iowa 3-point per Iowa 3-point per Iowa free throw	percentage at home: percentage on road: rcentage at home: rcentage on road: percentage at home: percentage on road:	232-496 198-455 60-165 70-210 128-185 109-146	.474 .435 .364 .333 .692
When opponent scores 100 points or when opponent scores 90-99 points: When opponent scores 80-89 points: When opponent scores 70-79 points:	more:	0-1 0-1 0-2 2-1	On Sunday: On Monday: On Tuesday:	2-0 1-1 1-1		
When opponent scores 60-69 points: When opponent scores fewer than 60		4-0 5-0	On Wednesday: On Thursday: On Friday:	3-0 3-2		
When Iowa shoots at least 50% from t When Iowa shoots less than 50% from When opponent shoots at least 50% fr When opponent shoots less than 50% When Iowa has higher FG% than oppo When opponent has higher FG%: When FG% is equal:	the field: om the field: from the field	2-0 9-5 0-3 11-2 11-1 0-4 0-0	On Saturday: On BTN: On CBS: On ESPN: On ESPN2: On ESPNU: On BTN Plus: On FS1 On CBS SN:	1-1 5-2 0-0 0-0 2-0 1-0 0-0 2-3 0-0		
When lowa outrebounds opponent: When opponent has more rebounds: When rebounds are equal:		9-2 1-2 1-1	On NBC SN: truTV:	0-0 0-0		
When Iowa shoots at least 80% from the When Iowa shoots less than 80% from When opponent shoots at least 80% from When opponent shoots less than 80% When Iowa shoots more free throws the When opponent shoots more free throws the When free throws attempts are equals when Iowa has higher FT% than oppowhen opponent has higher FT%: When FT% is equal:	the line: rom the line: from the line: han opponent ows:		Fewest Points, F Most Points Allo Fewest Points, Sec Fewest Points, S Most Points Allo Fewest Points Al Largest Halftime	t Half: 55 vs. Oral Robe irst Half: 30 vs. DePaul owed, First Half: 53 vs. I owed, First Half: 24 at Ic cond Half: 53 at Michig econd Half: 29 vs. Mar owed, Second Half: 53 a llowed, Second Half: 22 Advantage: 19 vs. Kenn e Deficit: 23 vs. DePaul	/Syracuse DePaul bwa State/M an yland at Michigan L vs. Kennesa esaw State	,
When Iowa shoots at least 50% from 3 When Iowa shoots less than 50% from When opponent shoots at least 50% from When opponent shoots less than 50% When Iowa has a higher 3-point FG% to When opponent has a higher 3-point FG When 3-point FG% is equal:	3-point range om 3-point ra from 3-point i han opponent	nge: range:	0-0 11-5 0-1 11-4 9-1 2-4 0-0			
When lowa has more assists than opp When opponent has more assists: When assists are equal:	onent:		10-3 1-2 0-0			
When lowa has fewer turnovers than of When opponent has fewer turnovers: When turnovers are equal: When lowa has more steals than oppowhen opponent has more steals: When steals are equal:			7-3 3-1 1-1 7-1 3-4 1-0			









UNDER McCAFFERY... IOWA RECORD WHEN...

When playing at home: 125-41 When playing on the road: 35-64 When playing on a neutral court: 25-30	When leading at When trailing at When tied at the	the half: 25-97	When wearing When wearing When wearing	Black: 46-83 Gold: 18-10
When Iowa scores 100 points or more: When Iowa scores 90-99 points:	9-0 32-7		When wearing I percentage at home: I percentage on road:	Gray: 3-2 4514-9770 .462 3872-8957 .432
When Iowa scores 80-89 points:	54-15		percentage at home:	1142-3155 .362
When lowa scores 70-79 points:	62-39		percentage on road:	995-2913 .341
When Iowa scores under 70 points:	28-76		w percentage at home:	2917-4077 .715
when lowe scores under 70 points.	20 70		w percentage on road:	2161-2916 .741
When opponent scores 100 points or more:	0-5	iowa nee uno	m percentage on road	2101 2310 17 11
When opponent scores 90-99 points:	3-23	On Sunday:	34-23	
When opponent scores 80-89 points:	9-37	On Monday:	11-6	
When opponent scores 70-79 points:	47-45	On Tuesday:	26-21	
When opponent scores 60-69 points:	62-25	On Wednesda		
When opponent scores fewer than 60 points		On Thursday:	28-29	
when opponent scores lewer than oo point.	3. 04-2	On Friday:	25-13	
When Iowa shoots at least 50% from the fie	ld: 61-14	On Saturday:	40-24	
When Iowa shoots less than 50% from the fi		On Saturday.	40-24	
When opponent shoots at least 50% from the		On BTN:	77-69	
When opponent shoots less than 50% from		On CBS:	2-3	
When Iowa has higher FG% than opponent:		On ESPN:	2-3 11-17	
When opponent has higher FG%:	23-112	On ESPN2:	17-16	
When FG% is equal:	23-112	On ESPNU:	17-10	
When FG% is equal.	2-2	On FS1	8-7	
When lows outrobounds appearants	126 54	On Mediacom		
When lowa outrebounds opponent:	136-54	On CBS SN:	1-3	
When opponent has more rebounds:	43-74	ON NBC SN:	2-1	
When rebounds are equal:	6-9	truTV:	1-0	
When Iowa shoots at least 80% from the line	e: 46-27	Most Points F	irst Half: 68 vs. Alabama	State '18
When Iowa shoots less than 80% from the li			, First Half: 14 vs. Indian	
When opponent shoots at least 80% from the			owed, First Half: 55, twice	
When opponent shoots less than 80% from When lowa shoots more free throws than o			Allowed, First Half: 12 vs Second Half: 63 at Minne	
	25-72		, Second Half: 15 vs. Noi	
When property attempts are equal:	7-4			
When free throws attempts are equal: When lowa has higher FT% than opponent:	7-4 121-59		llowed, Second Half: 61 Allowed, Second Half: 1	
	61-75			
When opponent has higher FT%: When FT% is equal:	3-3		ne Advantage: 37 vs. Ark	
Wileli F1 % is equal.	3-3	Largest Hairtii	ne Deficit: 31 vs. Purdue	E, 10
When Iowa shoots at least 50% from 3-poin	t range:	26-9		
When Iowa shoots less than 50% from 3-poi		158-129		
When opponent shoots at least 50% from 3-		3-24		
When opponent shoots less than 50% from		183-113		
When Iowa has a higher 3-point FG% than o		134-42		
When opponent has a higher 3-point FG%:	pponent.	46-97		
When 3-point FG% is equal:		0-1		
The point of a square		V -		
When lowa has more assists than opponent	:	138-35		
When opponent has more assists:		41-90		
When assists are equal:		6-11		
When Iowa has fewer turnovers than oppor	ent:	118-48		
When opponent has fewer turnovers:		56-77		
When turnovers are equal:		12-12		
When Iowa has more steals than opponent:		112-43		
When opponent has more steals:		56-80		
When steals are equal:		17-13		









IOWA SUPERLATIVES UNDER McCAFFERY

TEAM

Most Points Scored

- 116 -- Savannah State (11/13/16)
- 2. 111 -- SIU Edwardsville (11/26/10)
- 110 -- Savannah State (12/22/18)
- 109 -- Md. Eastern Shore (11/14/13)
- 5. 105 -- Alabama State (11/21/18)
- 105 Central Arkansas (12/19/11)

Fewest Points Allowed

- 36 -- Howard (11/15/12) 39 -- UNC Wilmington (11/8/13)
- 39 -- Northern Iowa (12/7/10)
- 40 -- Louisiana Monroe (11/16/10)
- 5. 41 -- Abilene Christian (11/17/13)

Field Goals Made

- 42 -- Savannah State (11/13/16)
 42 -- Central Arkansas (12/19/11)
 40 -- Coppin State (11/15/15)
- 39 -- Savannah State (12/22/18)
 - 39 -- Kennesaw State (12/29/19)

Field Goals Attempted

- 87 -- Savannah State (11/13/16)
 79 -- Oregon (3/18/12)
 77 -- Nebraska (1/7/20)
- - 77 -- Nebraska (1/5/17)
- 76 -- Central Arkansas (12/19/11)
- 76 -- South Dakota (12/4/12)

Field Goal Percentage (20 Made)

- .680 -- Illinois (1/20/19) .643 -- Maryland (2/8/15)
- .630 Indiana (1/29/12)
- .627 -- Michigan (2/5/15)
- .623 -- Abilene Christian (11/17/13)
- 6. .617 -- Arkansas-Pine Bluff (12/22/13)

3-Point Field Goals Made

- 19 -- Savannah State (12/22/18)*
- 18 -- Savannah State (11/13/16)

- 5. 16 -- Maryland (2/25/17) 16 -- TCU (3/19/17) 5. 15 -- Illinois (1/20/19) 6. 14 -- Omaha (12/3/16) 5. 13 -- Southern (12/10/17)
 - 13 -- Northern Illinois (11/17/11)

3-Point Field Goals Attempted

- 43 -- Savannah State (11/13/16) *
 42 -- Savannah State (12/22/18)
 36 -- Iowa State (12/7/17)

- 35 -- Notre Dame (11/29/16) 34 -- Syracuse (12/3/19)
- - 34 -- Omaha (12/3/16)

3-Point FG Percentage (10 Made)1. .714 (15-21) Illinois (1/20/19)

- .619 (13-21) Northern Illinois (11/17/11)
- .615 (16-26) Maryland (2/25/17)
- .611 (11-18) Rutgers (1/31/17)
- .588 (10-17) Arkansas-Pine Bluff (12/22/13) .588 (10-17) Michigan (2/1/14)

Free Throws Made

- 39 -- Indiana (2/21/17) 38 -- Omaha (11/10/13)
- 34 -- Green Bay (11/11/18) 34 -- Illinois (2/28/18)
- 33 -- Illinois (1/11/18)
- 6. 32 -- Md. Eastern Shore (11/14/13)

Free Throws Attempted

- 49 -- Omaha (11/10/13)
 47 -- Indiana (2/21/17)
- 45 -- Green Bay (11/11/18)
- 43 -- UM Eastern Shore (11/14/13)
- 43 -- Michigan State (1/28/14) 6. 41 -- Illinois (2/28/18)

Free Throw Percentage (10 Made)

- 1. 1.000 (15-15) Virginia (3/27/13)
- 2. 1.000 (13-13) Purdue (12/28/16) 3. .929 (26-28) North Florida (12/22/14) 4. .926 (25-27) Penn State (2/28/15)
- 5. .923 (12-13) Iowa State (12/12/14)
- .917 (11-12) Michigan St (3/15/13)

Most Rebounds

- 1. 57 -- Md. Eastern Shore (11/14/13)
- 2. 56 -- UNC Wilmington (11/8/13) 56 -- Brown (12/3/11)
- 56 -- SC State (12/19/12) 54 -- Fairleigh Dickinson (12/9/13)
 - 54 -- Coppin State (12/22/12)

Most Assists

- 1. 34 -- Northern Illinois (12/29/17)
- 2. 33 -- Savannah State (11/13/16) 3. 32 -- Central Arkansas (12/19/11) 4. 31 -- Coppin State (11/15/15)

- 30 -- Savannah State (12/22/18)
- 29 -- Illinois (1/20/19)
- 7. 27 -- Kennesaw State (12/29/19) 7. 26 -- Northern Illinois (11/17/11)
 - 26 -- TCU (3/19/17)

Most Steals

- 1. 19 SIU Edwardsville (11/26/10)
- 2. 16 -- UMBC (12/6/14)
- 3. 15 -- Rutgers (1/31/17)
- 4. 14 -- Kennesaw State (12/29/19)
 - 14 -- Maryland (1/19/17)
 - 14 -- Marquette (11/19/15) 14 -- Penn (11/22/13) 14 -- Idaho St (12/4/10)

 - 14 Chicago St (11/11/11) 13 Rutgers (2/19/15)
 - 13 IPFW (11/26/11)
 - 13 -- UT-Pan American (11/9/12)

Most Blocked Shots

- 1. 14 -- Drake (12/19/15) *
- 1. 14 -- Drake (12/15/15) 2. 13 -- Illinois (3/5/13) 3. 12 -- UNC Wilmington (11/8/13) 12 -- Northern Illinois (11/26/14)
- 11 -- Michigan State (12/29/15)
- 10 -- Penn State (2/15/14)
- 10 -- UT-Pan American (11/9/12)

Fewest Turnovers

- 1. 3 -- Temple (3/18/16)
 - 3 -- Drake (12/19/15)
- 3. 4 -- Michigan (1/17/16) 4 -- Northwestern (2/15/15) 5. 5 -- Stetson (12/5/16)
- - 5 -- Davidson (3/20/15) 5 -- Abilene Christian (11/17/13)

 - 5 -- Drake (12/7/13) 5 -- UTEP (11/29/13)
 - 5 -- Purdue (3/2/14) 5 - Boise St (12/22/11)
- * -- denotes school record

INDIVIDUAL

Most Points:

- 1. 44 -- Luka Garza at Michigan (12/6/19)
- 42 -- Peter Jok vs. Memphis (11/26/16) 35 -- Peter Jok vs. Indiana (2/21/17)
- 34 -- Luka Garza vs. Penn State (1/4/20) 34 -- Peter Jok vs. Nebraska (1/5/17)
- 33 -- Peter Jok vs. Omaha (12/3/16)
- 33 -- Matt Gatens vs. Wisconsin (2/23/12) 32 -- Isaiah Moss at Minnesota (2/21/18) 32 -- Jarrod Uthoff vs. Iowa State (12/10/15)

- eld Goals Made
 17 -- Luka Garza at Michigan (12/6/19)
 13 -- Luka Garza vs. Penn State (1/4/20)
 12 -- Luka Garza vs. North Florida (11/21/19)
 12 -- Luka Garza vs. Oral Roberts (11/15/19)
 12 -- Isaiah Moss at Minnesota (2/21/18)
 12 -- Jarrod Uthoff vs. Iowa State (12/10/15)
 12 -- Matt Gatens vs Wisconsin (2/23/12)
 12 -- Peter Jok vs. Nebraska (1/5/17)

- Field Goals Attempted

 1. 32 -- Luka Garza at Michigan (12/6/19)

 2. 24 -- Devyn Marble vs. Wisconsin (1/5/14)
 24 -- Peter Jok vs. Nebraska (1/5/17)

 4. 23 -- Joe Wieskamp at Nebraska (1/7/20)
 23 -- Devyn Marble vs. Xavier (11/28/13)
 23 -- Devyn Marble vs. Villanova (11/30/13)

- 3-Point FG Made

 1. 8 -- Peter Jok vs. Memphis (11/26/16)
 8 -- Jordan Bohannon vs. Maryland (2/25/17)
 3. 7 -- Jordan Bohannon vs. N'western (2/25/18)

 - 7 -- Jordan Bohannon vs. N. Western (2/23/12) 7 -- Jordan Bohannon vs. Notre Dame (11/29/16) 7 -- Jordan Bohannon vs. TCU (3/19/17) 7 -- Devyn Marble vs. Oregon (3/18/12) 7 -- Matt Gatens vs. Wisconsin (2/23/12) 7 -- Matt Gatens vs. Indiana (2/19/12)

- 3-Point Field Goals Attempted
- 15 Jordan Bohannon at Notre Dame (12/3/16)
 14 Jordan Bohannon at Syracuse (12/3/19)
 14 Jordan Bohannon vs. Savannah St. (12/22/18)
 14 Jordan Bohannon vs. N'western (2/25/18)
 12 Jordan Bohannon at Illinois (1/11/18)
- - 12 -- Jordan Bohannon vs. Omaha (12/3/16)

- Free Throws Made

- 22 -- Peter Jok vs. Indiana (2/21/17) *
 14 -- Roy Devyn Marble vs. UNI (12/15/12)
 14 -- Aaron White vs. Texas (11/20/14)
 13 -- Tyler Cook vs. UAB (11/22/17)
 13 -- Aaron White vs. Wisconsin (1/19/13)

- Most Rebounds:

 1. 18 -- Luka Garza at Nebraska (1/7/20)
 18 -- Adam Woodbury vs. Wisconsin (2/24/16)
 3. 17 -- Aaron White vs. lowa State (12/13/13)
 4. 16 -- Luka Garza vs. Wisconsin (1/23/18)
 16 -- Gabriel Olaseni at Purude (1/24/15)
 6. 15 -- Luka Garza at Michigan State (12/3/18)
 15 -- Tyler Cook vs. Wisconsin (11/30/18)
 15 -- Jarrod Uthoff vs. Minnesota (2/14/16)
 15 -- Adam Woodbury vs. Indiana (2/11/16)
 15 -- Adam Woodbury vs. Penn State (2/3/16)
 15 -- Aaron White vs. Omaha (11/10/13)

- Most Assists

 1. 13 -- Jordan Bohannon vs. TCU (3/19/17)

 2. 12 -- Mike Gesell vs. Minnesota (2/14/16)
 12 -- Mike Gesell vs. Coppin State (11/15/15)

 4. 11 -- Jordan Bohannon vs. Wisconsin (1/23/18)
 11 -- Jordan Bohannon vs. South Dakota (3/15/17)
 11 -- Mike Gesell vs. Michigan (3/5/16)
 11 -- Devyn Marble vs. Wisconsin (2/22/14)
 11 -- Bryce Cartwright vs. Dayton (3/13/12)

 9. 10 -- Jordan Bohannon vs. Minnesota (1/29/19)
 10 -- Jordan Bohannon vs. Minnesota (1/30/18)
 10 -- Jordan Bohannon vs. Ohjo State (1/4/18)

 - 10 -- Jordan Bohannon vs. Ohio State (1/4/18)
 - 10 -- Jordan Bohannon vs. Indiana (3/9/17) 10 -- Mike Gesell vs. Nebraska (1/5/16) 10 -- Mike Gesell vs. Tenn. Tech (12/22/15)

- Most Steals
 1. 7 -- Eric May vs. SIUE (11/26/10)
 2. 6 -- Jordan Bohannon vs. Pitt (11/27/18)
 6 -- Roy Devyn Marble vs. Penn (11/22/13)
 6 -- Eric May at Wake Forest (11/30/10)
 5. 5 -- Joe Toussaint vs. Kennesaw St (12/29/19)
 5 -- Nicholas Baer vs. Drake (12/16/17)
 5 -- Isaiah Moss vs. Indiana (3/9/17)
 5 -- Jarryd Cole at Mich St (3/2/11)
 5 -- Matt Gatens vs. Idaho St (12/4/10)
 5 -- Aaron White vs. North Florida (12/22/14)
 5 -- Mike Gesell at Penn State (2/28/15)

- **Most Blocks**
- 7 -- Melsahn Basabe vs. Iowa St (12/10/10)
 7 -- Gabriel Olaseni vs. Illinois (3/5/13)
 6 -- Nicholas Baer at Nebraska (1/5/17)
 6 -- Jarrod Uthoff vs. Minnesota (2/14/16)

 - 6 -- Jarrod Uthoff vs. Michigan State (12/29/15) 6 -- Nicholas Baer vs. Drake (12/19/15) 6 -- Melsahn Basabe vs. Ohio St (1/4/11)

Game 1 - Iowa 87, SIUE 60

SIUE	- 60		Re	cord: 1-	1													
NO.	Name		Min	FG M-A	3P M-A	FT M-A		bou DR	nds TOT	Fot PF	uls FD	ΤP	AS	то	ST	Blo BS	cks BA	+/-
30	Anselm Uzuegbunem	F	23:11	3-4	0-0	0-0	1	6	7	1	1	6	0	0	0	0	0	-14
32	Brandon Jackson	F	13:07	1-1	1-1	2-2	0	1	1	4	2	5	0	1	1	0	0	-10
11	Tyresse Willford	G	23:06	1-3	0-1	2-2	0	0	0	1	2	4	2	3	1	0	0	-11
14	Zeke Moore	G	22:26	4-8	0-2	0-0	1	2	3	2	0	8	2	3	0	0	2	-17
24	Cam Williams	G	21:48	5-11	0-2	0-0	1	4	5	3	0	10	3	4	1	0	0	-14
00	Treavon Martin		04:13	0-2	0-0	0-0	0	1	1	4	0	0	1	0	0	1	0	-2
1	Kenyon Duling		18:48	4-8	2-5	0-0	0	1	1	1	1	10	0	1	0	1	1	-21
52	ziah James		16:54	1-7	1-5	0-0	0	0	0	1	0	3	0	2	1	0	1	-16
5	Mike Adewunmi		16:29	3-7	0-1	0-0	0	2	2	3	1	6	0	0	1	1	0	-6
55	Lamar Wright		17:59	2-5	0-0	0-0	3	3	6	2	0	4	0	0	0	0	0	-15
42	Shamar Wright		19:46	2-6	0-1	0-0	0	2	2	3	1	4	3	2	1	0	0	-13
22	Justin Benton		02:13	0-0	0-0	0-0	0	0	0	0	0	0	0	0	0	0	0	4
Tean	n						2	1	3			0		2				
Tota	ls			26-62	4-18	4-4	8	23	31	25	8	60	11	18	6	3	4	-27

	ng By Po 11-30	36.7%
3PT%		20.0%
FT%	2-2	100%
2 nd FG%	15-32	46.9%
3PT%	2-8	25.0%
FT%	2-2	100%
GM FG%	26-62	41.9%
3PT%	4-18	22.2%
FT%	4-4	100.0%

												T	echr	nical	Fou	s: N	ONE
owa	- 87	F	ecord: 1	-0													
			FG	3P	FT	Re	bou	ınds	Fo	uls	TP	40	то	ет	Blo	cks	+/-
NO.	Name	Min	M-A	M-A	M-A	OR	DR	TOT	PF	FD	IP	AS	10	31	BS	BA	-/-
2	Jack Nunge	15:03	0-3	0-2	2-2	1	0	1	2	2	2	2	2	0	0	1	12
55	Luka Garza (26:07	7-13	0-1	6-10	3	9	12	0	9	20	0	2	0	2	1	18
5	CJ Fredrick (3 19:02	2-3	0-1	0-0	0	1	1	1	0	4	4	1	1	0	0	17
10	Joe Wieskamp	3 27:47	5-10	3-7	3-3	1	3	4	1	3	16	2	1	2	1	1	16
30	Connor McCaffery 0	3 23:25	2-4	1-2	2-2	0	1	1	1	3	7	3	1	1	0	0	15
3	Jordan Bohannon	19:14	2-5	1-4	4-4	0	2	2	0	2	9	4	0	0	0	0	15
15	Ryan Kriener	14:33	2-4	0-0	5-5	0	5	5	1	3	9	0	2	1	0	0	15
4	Bakari Evelyn	15:32	1-2	1-2	2-2	0	0	0	1	1	5	1	1	0	0	0	13
22	Patrick McCaffery	16:17	2-7	0-3	0-0	2	2	4	0	0	4	0	0	0	0	0	10
1	Joe Toussiant	14:49	3-5	2-3	1-2	0	0	0	0	1	9	1	1	2	0	0	10
20	Riley Till	04:55	0-0	0-0	2-2	0	1	1	1	1	2	0	0	2	1	0	-1
13	Austin Ash	02:13	0-0	0-0	0-0	0	0	0	0	0	0	0	1	0	0	0	-4
24	Nicolas Hobbs	01:03	0-0	0-0	0-0	0	0	0	0	0	0	0	0	0	0	0	-1
Tear	n					4	3	7			0		0				
Tota	ls		26-56	8-25	27-32	11	27	38	8	25	87	17	12	9	4	3	27
												T	echr	nical	Fou	s: N	ONE

SIUE IOWA

3 (1st 18:57) 31 (2nd 2:24) Best Scoring Run 5 (1st 18:57) 7 (1st 17:00)

38:08 Bench

Biggest lead

Lead Changes Times Tied

Totals

Time with Lead 00:33

	ng By Pe	
1st FG%	11-25	44.0%
3PT%	4-12	33,3%
FT%	12-14	85.7%
2 nd FG%	15-31	48.4%
3PT%	4-13	30.8%
FT%	15-18	83,3%
GM FG%	26-56	46.4%
3PT%	8-25	32,0%
FT%	27-32	84,4%

Game 2 - DePaul 93, Iowa 78

DePa	ul - 93		R	ecord: 4	⊢ 0													
				FG	3P	FT	Re	bou	ınds	Fo	uls	ΤP	40	то	ОТ	Blo	cks	+/-
NO.	Name		Min	M-A	M-A	M-A	OR	DR	TOT	PF	FD	11	AS	10	31	BS	BA	T/-
1	Romeo Weems	F	35:30	4-7	1-2	0-0	1	5	6	3	0	9	5	2	1	3	0	14
2	Jaylen Butz	F	20:17	3-4	0-0	2-4	0	3	3	5	2	8	1	2	1	1	1	16
4	Paul Reed	F	35:02	10-14	3-4	2-2	1	11	12	2	1	25	1	3	4	2	0	16
5	Jalen Coleman-Lands	G	33:55	5-11	4-8	3-5	1	1	2	2	5	17	5	1	2	0	0	18
11	Charlie Moore	G	16:44	3-6	1-3	1-2	0	1	1	4	1	8	3	3	0	0	0	2
3	Devin Gage		29:00	6-6	1-1	0-1	0	2	2	2	3	13	4	4	3	1	0	6
13	Darious Hall		17:43	1-3	0-0	4-6	2	1	3	3	3	6	1	3	0	0	1	-7
0	Markese Jacobs		10:06	2-4	1-2	0-0	0	0	0	2	0	5	0	1	1	1	0	8
14	Nick Ongenda		01:43	1-2	0-0	0-0	0	1	1	2	0	2	0	0	0	0	0	2
Tear	n						0	4	4			0		2				
Tota	ils			35-57	11-20	12-20	5	29	34	25	15	93	20	21	12	8	2	15
													Te	echn	ical	Fou	s: N	ONE

1 st FG% 3PT% FT% 2 nd FG%	8-14 1-3	62.9% 57.1% 33.3%
FT%	1-3	
		33.3%
2 nd FG%		
	13-22	59,1%
3PT%	3-6	50.0%
FT%	11-17	64.7%
GM FG%	35-57	61.4%
3PT%	11-20	55.0%
FT%	12-20	60.0%

owa	- 78		Re	cord: 1	-1													
				FG	3P	FT	Re	bοι	ınds	Fo	uls	TP	۸e	то	ет	Blo	cks	+/-
NO.	Name		Min	M-A	M-A	M-A	OR	DR	TOT	PF	FD	11-	~3	10	31	BS	BA	Ψ,
2	Jack Nunge	F	10:02	0-2	9	9	0	0	0	1	0	0	0	1	0	0	1	-9
55	Luka Garza	С	25:08	5-12	2-3	2-2	4	4	8	0	2	14	1	3	0	1	1	-8
5	CJ Fredrick	G	25:07	5-7	2-3	4-6	0	0	0	3	4	16	1	2	2	0	0	-13
10	Joe Wieskamp	G	26:40	1-7	0-3	2-2	0	5	5	1	2	4	1	3	2	0	2	-14
30	Connor McCaffery	G	23:40	1-3	1-2	6-6	0	0	0	3	3	9	3	2	0	0	0	-16
15	Ryan Kriener		17:19	5-5	0-0	3-5	3	5	8	1	6	13	0	4	0	0	0	-9
3	Jordan Bohannon		16:06	1-6	1-3	0-0	0	0	0	1	0	3	0	2	1	0	0	-10
1	Joe Toussaint		13:08	4-7	0-1	5-7	0	1	1	2	4	13	2	1	2	0	0	-1
4	Bakari Evelyn		15:35	0-2	0-2	0-0	0	1	1	1	1	0	3	0	2	0	1	-2
35	Corde Pems		13:04	0-1	0-0	2-4	0	2	2	1	2	2	0	0	0	1	1	2
22	Patrick McCaffery		10:27	1-3	0-1	0-0	0	1	1	2	1	2	1	0	1	0	2	-3
20	Riley Til		03:44	1-1	0-0	0-0	0	0	0	0	0	2	0	1	0	0	0	8
Tear	n						1	1	2			0		0				
Tota	ls			24-56	6-18	24-32	8	20	28	16	25	78	12	19	10	2	8	-15
										1	ect	nnica	al Fo	uls:	Tou	ssair	nt 2 ^{nc}	9:1

Shooti	ng By Pe	eriod
1st FG%	10-29	34.5%
3PT%	2-8	25.0%
FT%	8-10	80%
2 nd FG%	14-27	51.9%
3PT%	4-10	40.0%
FT%	16-22	72.7%
GM FG%	24-56	42.9%
3PT%	6-18	33.3%
FT%	24-32	75.0%
Dead	Ball Rebo	unds: 3, 0

	DEPAUL	IOWA	Points from
Biggest lead	25 (1st 0:57)	0 (1 st 20:00)	Turnovers
Best Scoring Run	13 (1 st 17:02)	7 (2 nd 2:00)	Paint
Lead Changes	C		Second Cha
Times Tied	C		Fast Breaks
Time with Lead	39:39	00:00	Bench

Points from	DEPAUL	IOWA	Period by	Peri	od Sc	oring
Turnovers	25	21		1st	2nd	TOT
Paint	42	32				
Second Chance	8	10	DEPAUL	53	40	93
Fast Breaks	19	18	IOWA	30	48	78
Rench	26	35	IOWA	30	48	78

Game 4 - Iowa 83, North Florida 68

Game 3 - Iowa 87, Oral Roberts 74

Period by Period Scoring
1st 2nd TOT

SIUE 26 34 60

IOWA 38 49

 Points from
 SIUE IOWA

 Turnovers
 15
 11

 Paint
 30
 36

 Second Chance
 4
 13

 Fast Breaks
 10
 20

 Bench
 27
 38

rai				FG	3P	FT			nds	Fo						Dia	cks	
NO.	Name		Min	M-A	M-A	M-A	OR		TOT		FD	TP	AS	то	ST	BS	BA	+/-
00	Kevin Obanor	F	27:47	3-11	1-4	1-2	5	4	9	1	2	8	0	2	0	0	0	-24
23	Emmanuel Nzekwesi	F	21:42	6-12	1-1	1-1	1	7	8	2	1	14	0	0	0	1	1	3
2	Deondre Burns	G	33:03	2-8	0-1	4-4	0	5	5	3	5	8	4	4	0	0	2	-13
3	Max Abmas	G	25:58	9-16	4-10	3-3	0	0	0	1	2	25	0	1	1	0	0	-1
12	R.J. Fugua	G	29:31	3-6	0-0	0-0	0	1	1	4	1	6	5	1	2	0	0	0
1	Elijah Lufile		17:12	1-2	0-0	0-0	1	2	3	5	1	2	0	2	0	0	0	-9
10	Sam Kearns		28:25	2-6	1-5	0-0	0	1	1	1	1	5	2	2	0	0	0	-1
21	Ty Lazenby		03:49	2-3	1-1	0-0	0	2	2	3	2	5	1	0	0	0	0	4
13	Aidan Saunders		02:20	0-0	0-0	0-0	0	1	1	1	0	0	0	0	0	0	0	-1
22	Francis Läcis		10:13	0-1	0-1	1-2	0	1	1	0	2	1	0	0	0	0	0	C
Tear	n						2	1	3			0		0				
Tota				28-65	8-23	10-12	9	25	34	21	17	74	12 T	12	3 nica	1 Fou	3 I ls : N	
Γota			Re	ecord: 2	-1		9	25	34			,		12	٠	Fou	ıls: N	
ota	als - 87			cord: 2	-1 3P	FT	9 Re	25 bou	34 inds	Fo	uls	,	Т	12	nica	Fou	ls: N	101
να NO.	- 87 Name		Min	FG M-A	1 3P M-A	FT M-A	9 Re OR	25 bou	34 inds	Fo PF	uls FD	74 TP	AS	12 echr	st	Blo	lls: N ocks BA	101
NO.	- 87 Name Jack Nunge	F	Min 27:05	FG M-A 6-13	1 3P M-A 2.5	FT M-A 0-0	9 Re OR	25 bou DR 7	34 Inds TOT 10	Fo PF	uls FD	74 TP	AS 2	12 echr	ST 0	Blo BS	ocks BA	+
NO.	- 87 Name Jack Nunge Luka Garza	C	Min 27:05 29:46	FG M-A 6-13 12-19	1 3P M-A 2-5 2-4	FT M-A 0-0 4-8	9 Re OR 3 6	25 bou DR 7 4	34 inds TOT 10 10	Fo PF 2	uls FD 0 4	74 TP 14 30	AS 2 1	TO	ST 0 2	Blo BS 0	ocks BA 0	+,
NO. 2 55 5	- 87 Name Jack Nunge Luka Garza CJ Fredrick	C G	Min 27:05 29:46 23:51	FG M-A 6-13 12-19 2-7	1 3P M-A 2-5 2-4 1-4	FT M-A 0-0 4-8 1-1	9 Re OR 3 6 3	DR 7 4	34 nds TOT 10 10 5	Fo PF 2 1 2	uls FD 0 4 4	74 TP 14 30 6	AS 2 1 3	TO 1 2 1	ST 0 2 0	Blo BS 0 1	ocks BA 0 0	+ 1 1
NO. 2 55 5 10	Name Jack Nunge Luka Garza CJ Fredrick Joe Wieskamp	C G	Min 27:05 29:46 23:51 29:35	FG M-A 6-13 12-19 2-7 3-7	1 3P M-A 2-5 2-4 1-4 0-1	FT M-A 0-0 4-8 1-1 5-8	9 OR 3 6 3 2	25 DR 7 4 2 4	34 nds TOT 10 10 5 6	Fo PF 2 1 2 2	uls FD 0 4 4 5	74 TP 14 30 6 11	2 1 3 3	12 echr TO 1 2 1 1	ST 0 2 0 0	Blo BS 0 1 1	DCKS BA 0 0 0 0	+ 1 1 1
NO. 2 55 5 10 30	- 87 Name Jack Nunge Luka Garza CJ Fredrick Joe Wieskamp Connor McCaffery	C G	Min 27:05 29:46 23:51 29:35 27:38	ecord: 2 FG M-A 6-13 12-19 2-7 3-7 3-6	3P M-A 2-5 2-4 1-4 0-1 0-2	FT M-A 0-0 4-8 1-1 5-8 4-5	9 OR 3 6 3 2 0	25 DR 7 4 2 4 3	34 TOT 10 10 5 6 3	Fo PF 2 1 2 2 3	0 4 4 5 3	74 TP 14 30 6 11 10	AS 2 1 3 3 7	12 echr 1 2 1 1 1	ST 0 2 0 0 2	Bic BS 0 1 1 1 0	DCKS BA 0 0 0 0 0	+, 1, 1, 1, 1, 1, 1, 1,
NO. 2 55 5 10 30 3	- 87 Name Jack Nunge Luka Garza CJ Fredrick Joe Wieskamp Connor McCaffery Jordan Bohannon	C G	Min 27:05 29:46 23:51 29:35 27:38 22:18	ecord: 2 FG M-A 6-13 12-19 2-7 3-7 3-6 4-8	3P M-A 2-5 2-4 1-4 0-1 0-2 3-7	FT M-A 0-0 4-8 1-1 5-8 4-5 0-0	9 Re OR 3 6 3 2 0 0	25 DR 7 4 2 4 3	34 Inds TOT 10 10 5 6 3 1	Fo PF 2 1 2 2 3 3	uls FD 0 4 4 5 3 0	74 TP 14 30 6 11 10 11	AS 2 1 3 3 7 2	12 echr 1 2 1 1 1 0	ST 0 2 0 0 2 1	Bic BS 0 1 1 1 0 0	0 0 0 0 0	+ 1 1 1 1 1 1 1 1 1 1 1 1 1 1 1 1 1 1 1
NO. 2 55 5 10 30 3 15	S - 87 Name Jack Nunge Luka Garza CJ Fredrick Joe Wieskamp Connor McCaffery Jordan Bohannon Ryan Kriener	C G	Min 27:05 29:46 23:51 29:35 27:38 22:18 12:55	FG M-A 6-13 12-19 2-7 3-7 3-6 4-8 1-2	3P M-A 2-5 2-4 1-4 0-1 0-2 3-7 0-0	FT M-A 0-0 4-8 1-1 5-8 4-5 0-0 0-1	9 Re OR 3 6 3 2 0 0 1	25 DR 7 4 2 4 3 1	34 TOT 10 10 5 6 3 1 3	Fo PF 2 1 2 2 3 3	0 4 4 5 3 0 2	74 TP 14 30 6 11 10 11 2	2 1 3 7 2 1	12 echr 1 2 1 1 1 0 1	ST 0 2 0 0 2 1 0	Blo BS 0 1 1 1 0 0 0 0	0 0 0 0 0 0	+/ 16 16 16 16 16 16 16
NO. 2 55 5 10 30 3 15	S - 87 Name Jack Nunge Luka Garza CJ Fredrick Joe Wieskamp Jordan Bohannon Ryan Kriener Joe Toussaint	C G	Min 27:05 29:46 23:51 29:35 27:38 22:18 12:55 06:13	ecord: 2 FG M-A 6-13 12-19 2-7 3-7 3-6 4-8 1-2 1-2	2-5 2-4 1-4 0-1 0-2 3-7 0-0 0-0	FT M-A 0-0 4-8 1-1 5-8 4-5 0-0 0-1 0-0	9 Re OR 3 6 3 2 0 0 1 0	25 DR 7 4 2 4 3 1 2 0	34 TOT 10 10 5 6 3 1 3 0	Fo PF 2 1 2 2 3 3 0 2	0 4 4 5 3 0 2	74 TP 14 30 6 11 10 11 2	AS 2 1 3 3 7 2 1 1	TO 1 2 1 1 1 0 1 0 1 0	ST 0 2 0 0 2 1 0 0	Blo BS 0 1 1 1 0 0 0 0 0 0	0 0 0 0 0 0 0	+) 16 18 16 18 18 18 -5
NO. 2 55 10 30 3 15 1 4	Name Jack Nunge Luka Garza CJ Fredrick Joe Wieskamp Connor McCaffery Jordan Bohannon Ryan Kriener Joe Toussaint Bakari Evelyn	C G	Min 27:05 29:46 23:51 29:35 27:38 22:18 12:55 06:13 10:25	ecord: 2 FG M-A 6-13 12-19 2-7 3-7 3-6 4-8 1-2 1-2 0-1	3P M-A 2-5 2-4 1-4 0-1 0-2 3-7 0-0 0-0 0-1	FT M-A 0-0 4-8 1-1 5-8 4-5 0-0 0-1 0-0 0-0	9 OR 3 6 3 2 0 0 1 0	25 DR 7 4 2 4 3 1 2 0	34 TOT 10 10 5 6 3 1 3 0 1	Fo PF 2 1 2 2 3 3 0 2 1	0 4 4 5 3 0 2 0	74 TP 14 30 6 11 10 11 2	AS 2 1 3 3 7 2 1 1 0	12 echr 1 2 1 1 1 0 1 0 1	ST 0 2 0 0 2 1 0 0 0 0	Bld BS 0 1 1 1 0 0 0 0 0 0 0	0 0 0 0 0 0 0	+ 1 1 1 1 1 1 1 1 1 1 1 1 1 1 1 1 1 1 1
NO. 2 55 5 10 30 3 15	S - 87 Name Jack Nunge Luka Garza CJ Fredrick Joe Wieskamp Jordan Bohannon Ryan Kriener Joe Toussaint Bakari Evelyn Cordel Pemsl	C G	Min 27:05 29:46 23:51 29:35 27:38 22:18 12:55 06:13	ecord: 2 FG M-A 6-13 12-19 2-7 3-7 3-6 4-8 1-2 1-2	2-5 2-4 1-4 0-1 0-2 3-7 0-0 0-0	FT M-A 0-0 4-8 1-1 5-8 4-5 0-0 0-1 0-0	9 Re OR 3 6 3 2 0 0 1 0	25 DR 7 4 2 4 3 1 2 0	34 TOT 10 10 5 6 3 1 3 0	Fo PF 2 1 2 2 3 3 0 2	0 4 4 5 3 0 2	74 TP 14 30 6 11 10 11 2	AS 2 1 3 3 7 2 1 1	TO 1 2 1 1 1 0 1 0 1 0	ST 0 2 0 0 2 1 0 0	Blo BS 0 1 1 1 0 0 0 0 0 0	0 0 0 0 0 0 0	+, 1-, 1-, 1-, 1-, 1-, 1-, 1-, 1-, 1-, 1-

32-68 8-24 15-26 17 27 44 17 21 87 21 8 5 3 1 13

Shootii	ng By Pe	riod
1st FG%	14-30	46.7%
3PT%	6-14	42.9%
FT%	6-7	85,7%
2 nd FG%	14-35	40.0%
3PT%	2-9	22.2%
FT%	4-5	80%
GM FG%	28-65	43.1%
3PT%	8-23	34.8%
FT%	10-12	83.3%
Dead	Ball Rebo	unds: 2,

	T	echr	nical	Fou	s: N	SNE				
Р	AS	то	ST	Blo BS	cks BA	+/-	1 st		ng By Pe 19-33	eriod 57.6%
4	2	1	0	0	0	16		3РТ%	6-12	50.0%
80	1	2	2	1	0	18		FT%	11-19	57.9%
6	3	1	0	1	0	16	2 nd	FG%	13-35	37.1%
1	3	1	0	1	0	18		3PT%	2-12	16.7%
0	7	1	2	0	0	18		FT%	4-7	57.1%
1	2	0	1	0	0	-5	GM	FG%	32-68	47.1%
2	1	1	0	0	0	-3		3PT%	8-24	33.3%
2	1	0	0	0	0	-3		FT%	15-26	57.7%
0	0	1	0	0	0	-5		Dead	Ball Rebo	ounds: 5, 1
1	1	0	0	0	1	-5				

eoru	Florida - 68			FG	3P	FT)		ınds	Fo						ы.	cks	
NO	Name		Min	M-A	M-A	M-A	OR		TOT	PF	UIS FD	TP	AS	то	ST	BIO	BA	+
2	Wajid Aminu	F	27:55	6-16	0-1	1-2	3	4	7	2	2	13	0	1	0	5	1	_
5	Dorian James	F	26:02	2-5	0-0	0-0	2	2	4	2	0	4	0	0	1	0	1	
23	Carter Hendricksen	F	34:22	5-9	3-7	4-4	0	9	9	3	3	17	3	1	0	0	0	_
3	J.T. Escobar	G	27:42	4-10	2-6	2-2	0	1	1	1	1	12	1	1	0	0	2	_
10	van Gandia-Rosa	G	34:36	6-11	6-9	0-0	0	3	3	1	1	18	7	2	2	0	0	_
12	Ryan Burkhardt		17:57	0-4	0-4	0-0	1	0	1	3	1	0	1	0	0	0	1	
21	Josh Endicott		11:22	0-3	0-0	1-2	0	1	1	2	1	1	0	2	0	0	1	
0	Emmanuel Adedovin		13:43	1-2	1-1	0-0	1	1	2	3	0	3	2	3	1	0	1	
4	Ezekiel Balogun		06:21	0-1	0-1	0-0	1	3	4	1	1	0	1	0	0	0	0	
Tea	n						1	2	3			0		1				
Tota			Re		12-29	8-10	9	26	35	18	10	68	15 T	11 echr	4 nical	5 Fou	7 I ls : N	
owa	- 83			ecord: 3	-1 3P	FT	Re	bou	ınds	Fo	uls		Т	echr	nical	Fou	ils: N	0
owa	- 83 Name		Min	FG M-A	3P M-A	FT M-A	Re	ebou DR	ınds TOT	Fo	uls FD	TP	AS			Blo BS	ils: N ocks BA	,
NO.	- 83 Name Jack Nunge	F	Min 24:15	FG M-A 5-11	3P M-A	FT M-A 0-0	Re OR	DR 6	inds TOT 7	Fo PF	uls FD	TP 11	AS 3	TO 1	ST 1	Blo BS	ocks BA	0
NO. 2 55	- 83 Name Jack Nunge Luka Garza	C	Min 24:15 27:55	FG M-A 5-11 12-18	3P M-A 1-5 2-2	FT M-A 0-0 3-6	Re OR	DR 6	nds TOT 7 12	Fo PF 2 2	uls FD 0 5	TP 11 29	AS 3 0	TO 1 0	ST 1 0	Blo BS 0 3	ocks BA 0 2	,
NO. 2 55 5	- 83 Name Jack Nunge Luka Garza CJ Fredrick	C	Min 24:15 27:55 18:54	FG M-A 5-11 12-18 2-6	1 3P M-A 1-5 2-2 1-2	FT M-A 0-0 3-6 0-0	Re OR 1 5 0	DR 6 7	7 12 0	Fo PF 2 2	uls FD 0 5	TP 11 29 5	AS 3 0 3	TO 1 0 1	ST 1 0 0	Blo BS 0 3 0	ocks BA 0 2	
NO. 2 55 5 10	-83 Name Jack Nunge Luka Garza CJ Fredrick Joe Wieskamp	G G	Min 24:15 27:55 18:54 25:56	FG M-A 5-11 12-18 2-6 6-12	1 3P M-A 1-5 2-2 1-2 1-3	FT M-A 0-0 3-6 0-0 1-2	Re OR 1 5 0 5	DR 6 7 0 3	7 12 0 8	Fo PF 2 2 1 0	0 5 0	TP 11 29 5 14	3 0 3 2	TO 1 0 1 0	ST 1 0 0 0	Blo BS 0 3 0 2	ocks BA 0 2 1	
NO. 2 55 5 10 30	-83 Name Jack Nunge Luka Garza CJ Fredrick Joe Wieskamp Connor McCaffery	C	Min 24:15 27:55 18:54 25:56 22:37	5-11 12-18 2-6 6-12 0-2	1-5 2-2 1-3 0-2	FT M-A 0-0 3-6 0-0 1-2 0-0	Re OR 1 5 0 5 0	6 7 0 3	7 12 0 8 3	Fo PF 2 2 1 0 2	0 5 0 1	TP 11 29 5 14 0	3 0 3 2 7	TO 1 0 1 0 1	ST 1 0 0 0 0 0	Blo BS 0 3 0 2 1	0 2 1 1 0	
NO. 2 55 5 10 30 15	-83 Name Jack Nunge Luka Garza CJ Fredrick Joe Wieskamp Connor McCaffery Ryan Kriener	G G	Min 24:15 27:55 18:54 25:56 22:37 13:20	5-11 12-18 2-6 6-12 0-2 2-3	1-5 2-2 1-3 0-2 0-0	FT M-A 0-0 3-6 0-0 1-2 0-0 3-4	Re OR 1 5 0 5	6 7 0 3 3	7 12 0 8 3	Fo PF 2 2 1 0	0 5 0 1 1 3	TP 11 29 5 14 0 7	AS 3 0 3 2 7 0	TO 1 0 1 0	ST 1 0 0 0 0 1	Blo BS 0 3 0 2 1	0 2 1 0 0	
NO. 2 55 5 10 30	Name Jack Nunge Luka Garza CJ Fredrick Joe Wieskamp Connor McCaffery Ryan Kriener Jordan Bohannon	G G	Min 24:15 27:55 18:54 25:56 22:37 13:20 18:19	FG M-A 5-11 12-18 2-6 6-12 0-2 2-3 2-8	1-5 2-2 1-2 1-3 0-2 0-0 1-6	FT M-A 0-0 3-6 0-0 1-2 0-0 3-4 0-0	Re OR 1 5 0 5 0 3 0	6 7 0 3 3 0	7 12 0 8 3 3	Fo PF 2 2 1 0 2	0 5 0 1 1 3 2	TP 11 29 5 14 0 7 5	3 0 3 2 7 0 2	TO 1 0 1 0 1	ST 1 0 0 0 0 1 1 1	Blc BS 0 3 0 2 1 1 0	0 2 1 1 0 0 0	
NO. 2 55 5 10 30 15 3	- 83 Name Jack Nunge Luka Garza CJ Fredrick Joe Wieskamp Connor McCaffery Ryan Kriener Jordan Bohannon Joe Toussaint	G G	Min 24:15 27:55 18:54 25:56 22:37 13:20 18:19 18:50	FG M-A 5-11 12-18 2-6 6-12 0-2 2-3 2-8 3-5	1-5 2-2 1-3 0-2 0-0 1-6 0-0	FT M-A 0-0 3-6 0-0 1-2 0-0 3-4 0-0 4-4	Re OR 1 5 0 3 0 2	6 7 0 3 3 0 1	7 12 0 8 3 3 1	Fo PF 2 2 1 0 2 1 0 1	0 5 0 1 1 3 2 3	TP 11 29 5 14 0 7 5 10	AS 3 0 3 2 7 0 2 4	TO 1 0 1 0 1 0 1 1 0 1	ST 1 0 0 0 1 1 1 0	Blo BS 0 3 0 2 1 1 0 0 0	0 2 1 1 0 0 0	•
NO. 2 55 5 10 30 15 3 1 35	- 83 Name Jack Nunge Luka Garza CJ Fredrick Joe Wieskamp Connor McCaffery Ryan Kriener Jordan Bohannon Joe Toussaint Cordel Pemsl	G G	Min 24:15 27:55 18:54 25:56 22:37 13:20 18:19 18:50 14:30	FG M-A 5-11 12-18 2-6 6-12 0-2 2-3 2-8 3-5 0-3	1-1 3P M-A 1-5 2-2 1-2 1-3 0-2 0-0 1-6 0-0 0-0	FT M-A 0-0 3-6 0-0 1-2 0-0 3-4 0-0 4-4 2-4	Re OR 1 5 0 5 0 3 0 2 3	DR 6 7 0 3 3 0 1 1 4	7 12 0 8 3 3 1 3 7	Fo PF 2 2 1 0 2 1 0 1 0	0 5 0 1 1 3 2 3	TP 11 29 5 14 0 7 5 10 2	3 0 3 2 7 0 2 4 0	TO 1 0 1 0 1 0 1 1 0 1 1 1 1 1 1 1 1 1 1	ST 1 0 0 0 1 1 1 0 0 0	Blo BS 0 3 0 2 1 1 0 0 0 0	0 2 1 1 0 0 0 1 1	
NO. 2 55 5 10 30 15 3 1 35 4	- 83 Name Jack Nunge Luka Garza CJ Fredrick Joe Wieskamp Connor McCaffery Ryan Kriener Jordan Bohannon Joe Toussaint Cordel Pemsl Bakari Evelyn	G G	Min 24:15 27:55 18:54 25:56 22:37 13:20 18:19 18:50 14:30 12:44	5-11 12-18 2-6 6-12 0-2 2-3 2-8 3-5 0-3 0-4	1-5 2-2 1-2 1-3 0-2 0-0 1-6 0-0 0-0 0-2	FT M-A 0-0 3-6 0-0 1-2 0-0 3-4 0-0 4-4 2-4 0-0	Record 1 5 0 5 0 3 0 2 3 0	0R 6 7 0 3 3 3 0 1 1 4 0	7 12 0 8 3 3 1 3 7	Fo PF 2 2 1 0 2 1 0 1 0 1	0 5 0 1 1 3 2 3 3 0	TP 11 29 5 14 0 7 5 10 2 0	3 0 3 2 7 0 2 4 0	TO 1 0 1 0 0 1 1 1 1 1	ST 1 0 0 0 1 1 0 0 0 0	Blo BS 0 3 0 2 1 1 0 0 0 0 0	0 2 1 1 0 0 0 1 0 0 0 1 0 0 0 0 0 0 0 0	
2 55 5 10 30 15 3 1 35	- 83 Name Jack Nunge Luka Garza CJ Fredrick Joe Wieskamp Connor McCaffery Ryan Kriener Jordan Bohannon Joe Toussaint Cordel Pemsl	G G	Min 24:15 27:55 18:54 25:56 22:37 13:20 18:19 18:50 14:30	5-11 12-18 2-6 6-12 0-2 2-3 2-8 3-5 0-3 0-4 0-0	1-1 3P M-A 1-5 2-2 1-2 1-3 0-2 0-0 1-6 0-0 0-0	FT M-A 0-0 3-6 0-0 1-2 0-0 3-4 0-0 4-4 2-4	Re OR 1 5 0 5 0 3 0 2 3	DR 6 7 0 3 3 0 1 1 4	7 12 0 8 3 3 1 3 7	Fo PF 2 2 1 0 2 1 0 1 0	0 5 0 1 1 3 2 3	TP 11 29 5 14 0 7 5 10 2	3 0 3 2 7 0 2 4 0	TO 1 0 1 0 1 0 1 1 0 1 1 1 1 1 1 1 1 1 1	ST 1 0 0 0 1 1 1 0 0 0	Blo BS 0 3 0 2 1 1 0 0 0 0	0 2 1 1 0 0 0 1 1	

Shootii	ng By Pe	eriod
1st FG%	15-38	39.5%
3PT%	2-10	20.0%
FT%	7-11	63.6%
2 nd FG%	17-34	50.0%
3PT%	4-12	33.3%
FT%	6-9	66.7%
GM FG%	32-72	44,4%
3PT%	6-22	27.3%
FT%	13-20	65.0%

Shooting By Pe 1st FG% 12-29 3PT% 6-12 FT% 5-5 2nd FG% 12-32 3PT% 6-17 FT% 3-5 GM FG% 24-61 3PT% 12-29 FT% 8-10 Deed Rell Rehol

41.4% 50.0% 100% 37.5% 35.3% 60% 39.3% 41.4% 80.0%

							ecnn	icai rc	ouis:
	ORU	IOWA	Points from	OPII	IOWA	Period	n-		
Biggest lead	3 (1 st 19:33)	21 (2 nd 15:43)	Turnovers	10	18	Period	1st	_	TO
Best Scoring Run	7 (2 nd 1:34)	9 (1 st 12:40)	Paint	36	42		101		
Lead Changes		1	Second Chance	9	13	ORU	40	34	74
Times Tied		1	Fast Breaks	14	13	IOWA	55	32	87
Time with Lead	00:17	39:00	Bench	13	16	IOWA	55	32	01

2	Jack Nunge	F	24:15	5-11	1-5	0-0	1	6	7	2	0	11	3	1	1	0	0	8
55	Luka Garza	(27:55	12-18	2-2	3-6	5	7	12	2	5	29	0	0	0	3	2	10
5	CJ Fredrick	(18:54	2-6	1-2	0-0	0	0	0	1	0	5	3	1	0	0	1	12
10	Joe Wieskam	р (25:56	6-12	1-3	1-2	5	3	8	0	1	14	2	0	0	2	1	18
30	Connor McCa	ffery (22:37	0-2	0-2	0-0	0	3	3	2	1	0	7	1	0	1	0	3
15	Ryan Kriener		13:20	2-3	0-0	3-4	3	0	3	1	3	7	0	0	1	1	0	5
3	Jordan Bohan	non	18:19	2-8	1-6	0-0	0	1	1	0	2	5	2	0	1	0	0	12
1	Joe Toussaint		18:50	3-5	0-0	4-4	2	1	3	1	3	10	4	1	0	0	0	6
35	Corde Pems	l	14:30	0-3	0-0	2-4	3	4	7	0	3	2	0	1	0	0	1	7
4	Bakari Evelyn		12:44	0-4	0-2	0-0	0	0	0	1	0	0	1	1	0	0	0	0
13	Austin Ash		01:20	0-0	0-0	0-0	0	0	0	0	0	0	0	0	0	0	0	-3
20	Riley Till		01:20	0-0	0-0	0-0	0	0	0	0	0	0	0	0	0	0	0	-3
Tea	n						1	3	4			0		0				
Tota	als			32-72	6-22	13-20	20	28	48	10	18	83	22	6	3	7	5	15
										•			Т	echr	iical	Fou	ıls: N	ONE
		UNF	IOV	VA.	Poi	nts fro	m	- 1	UNF	IOW	M	D		D.				п
Bigg	gest lead	6 (1 st 16:04)	24 (2 nd	7:00)		novers		+	7	16	7	rer	IOd				oring	4
_		- (. 10.01)	\-		i ur	1104615	•		1	10	-1	1		1st	1 2n	id l	TOT	1

						T	echn	ical Fo	uls: NC
	UNF	IOWA	Points from	UNF	IOWA	Period I	hy Po	riod S	coring
		24 (2 nd 7:00)	Turnovers	7	16	i ciiou i	1st	2nd	TOT
Best Scoring Run	7 (1 st 16:04)	10 (2 nd 14:19)	Paint	22	40				
Lead Changes		10	Second Chance	8	24	UNF	35	33	68
Times Tied		7	Fast Breaks	5	14	IOWA	39	44	83
Time with Lead	07:52	29:33	Bench	4	24	IOWA	39	44	83

Game 5 - Iowa 85, Cal Poly 59

Cal Po	oly - 59		Red	ord: 1-5	,														
				FG	3P	FT	Re	bou	nds	Fo	uls	тп	40	то	ст	Blo	cks	+/-	П
NO.	Name		Min	M-A	M-A	M-A	OR	DR	TOT	PF	FD	11-	AS	10	31	BS	BA	+/-	1
14	Tuukka Jaakkola	F	34:04	9-10	0-0	0-0	1	1	2	1	0	18	0	1	0	1	1	-21	Ш
33	Kyle Colvin	F	18:41	0-6	0-3	0-0	2	1	3	4	0	0	1	0	1	0	2	-9	Ш
2	Malek Harwell	G	26:39	3-8	2-5	2-2	2	3	5	2	3	10	0	3	0	1	2	-16	2
24	Junior Ballard	G	25:54	5-18	1-7	0-0	1	3	4	2	0	11	1	1	2	0	0	-12	Ш
25	Jamal Smith	G	16:27	0-4	0-2	0-0	0	1	1	3	0	0	0	0	1	0	0	-10	
15	Alimamy Koroma		17:09	2-7	0-0	3-3	2	5	7	4	2	7	1	0	0	0	0	-9	G
00	Keith Smith		22:11	2-5	0-1	0-0	0	3	3	0	0	4	5	3	2	0	1	-21	Ш
3	Colby Rogers		18:25	2-4	0-2	0-0	0	2	2	2	0	4	1	3	0	0	0	-20	Ш
5	Mark Crowe		07:45	1-2	0-1	0-0	0	0	0	2	1	2	0	1	1	0	0	-5	١-
1	Job Alexander		08:49	0-0	0-0	1-2	0	1	1	1	1	1	0	1	0	0	0	-10	l
22	Colin McCarthy		02:38	0-1	0-1	2-2	0	1	1	0	2	2	1	0	0	0	0	3	
10	Jared Rice		01:18	0-0	0-0	0-0	0	0	0	0	0	0	1	0	0	0	0	0	l
Tean	1		•	•			2	1	3			0		1				•	
Tota	ls			24-65	3-22	8-9	10	22	32	21	9	59	11	14	7	2	6	-26	

Shooti	ng By Pe	riod
1 st FG%	11-34	32.4%
3PT%	0-10	0.0%
FT%	3-3	100%
2 nd FG%	13-31	41.9%
3PT%	3-12	25.0%
FT%	5-6	83.3%
GM FG%	24-65	36.9%
3PT%	3-22	13.6%
FT%	8-9	88.9%

Techr	nical	Fouls::N	ONE

lowa -	- 85	Re	cord: 4-	1													
			FG	3P	FT	Re	bou	ınds	Fo	uls	ΤP	40	то	СТ	Blo	cks	+/-
NO.	Name	Min	M-A	M-A	M-A	OR	DR	TOT	PF	FD	IP	AS	10	31	BS	BA	+/-
2	Jack Nunge F	11:55	1-4	0-2	1-2	2	3	5	0	2	3	2	1	0	0	0	10
55	Luka Garza C	26:53	8-13	1-2	1-2	1	8	9	0	2	18	1	1	0	3	0	20
5	CJ Fredrick G	25:46	7-8	5-5	2-3	1	0	1	0	3	21	5	0	1	0	0	16
10	Joe Wieskamp G	27:36	3-7	1-3	3-3	3	2	5	1	2	10	1	1	0	1	1	21
30	Connor McCaffery G	29:30	2-4	0-1	2-2	1	1	2	0	1	6	7	2	3	0	0	24
1	Joe Toussaint	17:23	1-9	0-2	3-5	3	5	8	0	3	5	2	2	1	0	1	18
4	Bakari Evelyn	14:29	2-2	0-0	0-1	0	0	0	0	1	4	0	3	0	0	0	5
15	Ryan Kriener	14:59	3-3	0-0	1-2	1	3	4	2	1	7	1	0	2	1	0	6
35	Cordell Pemsl	15:52	3-5	0-0	4-5	0	3	3	3	4	10	2	0	0	0	0	19
20	Riley Till	07:43	0-0	0-0	1-4	0	2	2	1	2	1	0	0	0	1	0	0
0	Michael Baer	02:38	0-0	0-0	0-0	0	1	1	0	0	0	0	0	0	0	0	-3
13	Austin Ash	02:38	0-2	0-1	0-0	0	0	0	1	0	0	0	0	1	0	0	-3
24	Nicolas Hobbs	02:38	0-0	0-0	0-0	0	0	0	1	0	0	0	1	0	0	0	-3
Tean	n					0	3	3			0		0				
Tota	ls		30-57	7-16	18-29	12	31	43	9	21	85	21	11	8	6	2	26

 CALPOL
 IOWA

 Biggest lead
 0 (1st 20:00)
 29 (2nd 3:41)

Shooti	ng By Pe	riod
1 st FG%	14-31	45.2%
3PT%	3-9	33.3%
FT%	4-6	66.7%
2 nd FG%	16-26	61.5%
3PT%	4-7	57.1%
FT%	14-23	60.9%
GM FG%	30-57	52.6%
3PT%	7-16	43.8%
FT%	18-29	62.1%

Game 6 - Iowa 72, #12/12 Texas Tech 61

lowa	- 72		Re	cord: 5	4													
				FG	3P	FT	Re	bou	ınds	Fo	uls	TP	AS	то	ет	Blo	cks	+/-
NO.	Name		Min	M-A	M-A	M-A	OR	DR	TOT	PF	FD	11	AS	10	31	BS	BA	+/-
55	Luka Garza	С	32:51	7-13	0-2	3-6	1	11	12	3	7	17	1	3	1	2	0	12
3	Jordan Bohannon	G	33:25	4-11	4-9	8-8	0	1	1	1	6	20	6	1	0	0	0	12
5	CJ Fredrick	G	28:38	3-5	2-3	2-2	0	3	3	2	2	10	2	3	1	0	0	19
10	Joe Wieskamp	G	35:26	6-12	4-7	0-0	0	6	6	3	0	16	2	6	3	0	0	18
30	Connor McCaffery	G	24:42	2-6	1-4	0-0	1	4	5	5	2	5	4	0	1	0	0	8
35	Cordell Pemsl		14:32	0-1	0-0	2-2	1	3	4	3	2	2	2	0	1	1	1	5
1	Joe Toussaint		15:39	1-4	0-0	0-0	0	2	2	2	2	2	2	1	1	0	0	-3
4	Bakari Evelyn		08:05	0-1	0-1	0-0	0	0	0	2	0	0	1	0	0	0	0	-10
15	Ryan Kriener		06:42	0-3	0-1	0-1	1	0	1	0	1	0	0	0	0	0	1	-6
Tear	n						1	1	2			0		0				
Tota	ls			23-56	11-27	15-19	5	31	36	21	22	72	20	14	8	3	2	11
													т,	ohn	iool	Eau	leN	ONI

Shooti	ng By Pe	riod
1 st FG%	14-33	42.4%
3PT%	7-15	46.7%
FT%	1-2	50%
2 nd FG%	9-23	39.1%
3PT%	4-12	33.3%
FT%	14-17	82.4%
GM FG%	23-56	41.1%
3PT%	11-27	40.7%
FT%	15-19	78.9%

Texas	Tech - 61		Re	cord: 5-	1													
				FG	3P	FT	Re	bou	nds	Fo	uls	ΤP	40	то	ст	Blo	cks	+/-
NO.	Name		Min	M-A	M-A	M-A	OR	DR	TOT	PF	FD	11-	AS	10	31	BS	BA	+/-
22	TJ Holyfield	F	32:03	4-13	0-2	2-2	3	2	5	4	2	10	0	0	1	1	1	-6
00	Kyler Edwards	G	32:00	3-10	1-6	3-4	0	4	4	0	2	10	3	2	1	0	0	2
1	Terrence Shannon, Jr.	G	20:11	1-6	0-2	7-8	1	8	9	4	8	9	1	2	2	0	1	-12
3	Jahmi'us Ramsey	G	24:44	3-11	1-5	0-1	0	4	4	1	2	7	0	3	0	0	1	-4
25	Davide Moretti	G	35:42	2-8	2-7	2-2	0	1	1	2	3	8	1	1	1	0	0	-6
15	Kevin McCullar		14:42	1-2	0-1	2-2	1	3	4	5	1	4	2	0	1	1	0	-8
24	Avery Benson		03:18	0-0	0-0	0-0	0	0	0	1	1	0	0	0	0	0	0	-8
44	Chris Clarke		31:09	5-9	0-1	1-2	4	6	10	3	1	11	5	3	2	0	0	-10
54	Russel Tchewa		03:35	1-2	0-0	0-0	0	0	0	1	0	2	0	0	0	0	0	-3
2	Clarence Nadolny		01:23	0-0	0-0	0-1	0	0	0	1	1	0	0	0	0	0	0	0
12	Andrei Savrasov		01:13	0-0	0-0	0-0	0	0	0	0	0	0	0	0	0	0	0	0
Tear	n				•	•	1	2	3			0		0				
Tota	ls			20-61	4-24	17-22	10	30	40	22	21	61	12	11	8	2	3	-11
													=			_		

Shooti	ng By Pe	eriod
1 st FG%	11-29	37.9%
3PT%	1-12	8.3%
FT%	3-6	50%
2 nd FG%	9-32	28.1%
3PT%	3-12	25.0%
FT%	14-16	87.5%
GM FG%	20-61	32.8%
3PT%	4-24	16.7%
FT%	17-22	77.3%
Dead	Ball Rebo	unds: 3. 0

Techn	ical	Foul	s::N	ONE

IWA	TTU	Dointo from	DA/A	TTII				
ot	et		IVVA	110	Period	by P	eriod S	coring
- (/	(,	Turriovers	8	8		1st	2nd	TOT
7(1 st 4:19)	9(2 nd 18:33)	Paint	18	28				70
	3	Second Chance	8	12	IWA	36	36	72
	0	Fast Breaks	13	8	****	00	0.5	61
36:41	03:09	Bench	4	17	110	20	3	61
	15 (1 st 2:26) 7(1 st 4:19)	15 (1 st 2:26) 2 (1 st 19:50) 7(1 st 4:19) 9(2 nd 18:33) 3 0	15 (1 St 2:26) 2 (1 St 19:50) Turnovers Points from Turnovers Paint Second Chance 0 Fast Breaks	15 (1 st 2:26) 2 (1 st 19:50) Turnovers 8 7 (1 st 4:19) 9(2 nd 18:33) Paint 18 Second Chance 8 Fast Breaks 13	15 (1st 2:26) 2 (1st 19:50) Turnovers 8 8	O Fast Breaks 13 S	Period by P 15 (1 st 2.26) 2 (1 st 1.950) Points from WA TTU 15 (1 st 2.26) 2 (1 st 1.950) Points from WA TTU 15 (1 st 2.26) 2 (1 st 1.950) Points from WA TTU 15 (1 st 2.26) Points from WA 15 (1 st 2.26) Points from WA TTU 1	Points from IVA TTU 15 (1 ⁴⁷ 226) 2 (1 ⁴⁷ 1950) Turovers 8 8 8 7 (1 ⁴⁷ 4:19) 9(2 ⁴⁷ d 18:33) Paint 18 26 3 Second Chance 8 12 0 Fast Breaks 13 8 TTU Period by Period 2 15 (1 ⁴⁷ 226) 15 (1 ⁴⁸ 1950) 15 (1 ⁴⁸ 1950)

Game 7 - San Diego State 83, Iowa 73

an I	Diego St 83		Re	cord: 8	-0														
				FG	3P	FT	Re	bou	ınds	Fo	uls	ΤP	40	то	7.	Blo	cks	+/-	Shootin
NO.	Name		Min	M-A	M-A	M-A	OR	DR	тот	PF	FD	IP	AS	10	31	BS	ВА	+/-	1st FG%
5	Yanni Wetzell	F	29:42	6-9	1-1	1-2	0	3	3	3	2	14	0	1	1	0	0	15	3PT%
31	Nathan Mensah	F	16:51	0-0	0-0	2-2	0	2	2	3	3	2	0	1	2	3	0	4	FT%
10	KJ Feagin	G	29:22	3-9	2-4	2-2	1	3	4	3	3	10	5	4	0	0	0	19	2 nd FG%
20	Jordan Schakel	G	33:54	5-6	4-5	0-0	2	4	6	0	0	14	0	0	0	0	0	9	3PT%
22	Malachi Flynn	G	29:12	8-16	3-10	9-9	1	4	5	4	6	28	4	1	3	0	0	11	FT%
35	Joel Mensah		04:51	0-0	0-0	0-0	0	0	0	0	0	0	0	0	0	0	0	5	GM FG%
4	Trey Pulliam		13:16	1-4	0-0	0-0	1	1	2	2	0	2	2	2	0	0	0	-9	3PT%
11	Matt Mitchell		24:09	4-6	1-2	2-2	0	3	3	3	4	11	0	2	0	1	0	12	FT%
3	Aguek Arop		10:05	0-0	0-0	0-0	0	0	0	0	0	0	1	2	0	0	0	-15	Dead B
2	Adam Seiko		08:38	0-2	0-2	2-2	0	1	1	2	1	2	1	1	0	0	0	-1	
Tea	n						3	0	3			0		1					
Tota	ıls			27-52	11-24	18-19	8	21	29	20	19	83	13	15	6	4	0	10	

,	Shooti	ng By Pe	riod
-/-	1st FG%	12-23	52.2%
15	3PT%	6-12	50.0%
4	FT%	2-2	100%
19	2 nd FG%	15-29	51.7%
9	3PT%	5-12	41.7%
11	FT%	16-17	94.1%
5	GM FG%	27-52	51.9%
-9	3PT%	11-24	45.8%
12	FT%	18-19	94.7%
15	Dead	Ball Rebo	unds: 2,
-1			

83	13	15	6	4	0	10
					- 04	-

owa	- 73		Re	cord: 5-	2														
				FG	3P	FT	Re	bou	nds	Fo	uls	1	AS		~=	Blo	cks	,	ıſ
NO.	Name		Min	M-A	M-A	M-A	OR	DR	тот	PF	FD	IP	AS	10	SI	BS	BA	+/-	П
55	Luka Garza	С	24:38	3-8	1-3	2-2	3	5	8	4	2	9	1	2	1	0	0	-13	П
3	Jordan Bohannon	G	23:01	1-4	1-3	0-0	0	0	0	2	1	3	2	3	2	0	0	-19	П
5	CJ Fredrick	G	31:30	6-10	2-5	2-3	2	1	3	1	2	16	5	1	1	0	0	-8	
10	Joe Wieskamp	G	26:07	2-10	1-4	0-0	1	0	1	0	0	5	0	0	0	0	1	-21	ıl
30	Connor McCaffery	G	27:56	5-7	2-3	3-4	0	5	5	4	4	15	3	0	0	0	0	-24	П
1	Joe Toussaint		22:22	2-11	0-2	9-9	1	0	1	1	6	13	4	4	2	0	3	6	П
35	Cordell Pemsi		11:11	0-0	0-0	0-0	0	2	2	3	1	0	0	1	0	0	0	9	1
4	Bakari Evelyn		17:00	1-1	1-1	0-0	1	1	2	3	0	3	0	1	2	0	0	11	ì
15	Ryan Kriener		16:15	3-6	1-2	2-2	3	2	5	2	3	9	1	1	0	0	0	9	ľ
Tear	n						2	0	2			0		1					ì
Tota	ls			23-57	9-23	18-20	13	16	29	20	19	73	16	14	8	0	4	-10	i

/-	Shootii	ng By Pe	eriod
	1st FG%	13-28	46.4%
13	3PT%	6-14	42.9%
19	FT%	9-10	90%
8	2 nd FG%	10-29	34.5%
21	3PT%	3-9	33.3%
24	FT%	9-10	90%
ŝ	GM FG%	23-57	40.4%
Э	3PT%	9-23	39.1%
1	FT%	18-20	90.0%
Э	Dead	Ball Rebo	unds: 2, 0
- 7			

Game 8 - Iowa 68, Syracuse 54

				FG	3P	FT	Re	bou	ınds	Fo	uls					Blo	cks		ŀΓ
NO.	Name		Min	M-A	M-A	M-A	OR	DR	тот		FD	TP	AS	то	ST	BS	ВА	+/-	Ш
15	Ryan Kriener	F	13:46	1-3	0-0	0-0	1	4	5	3	0	2	2	2	1	0	0	-1	Н
55	Luka Garza	С	35:56	9-15	1-1	4-5	4	5	9	1	8	23	2	2	1	0	2	17	Н
3	Jordan Bohannon	G	36:41	6-15	5-14	0-0	1	0	1	3	0	17	1	1	1	0	0	9	H
10	Joe Wieskamp	G	36:26	5-12	3-8	0-0	3	6	9	0	0	13	4	2	3	1	0	17	Н
30	Connor McCaffery	G	35:57	2-6	1-4	0-0	0	5	5	2	1	5	4	0	1	0	0	12	Н
1	Joe Toussaint		13:09	2-7	0-4	1-2	0	2	2	3	3	5	2	1	2	0	0	7	Ц
20	Riley Till		10:03	0-0	0-0	0-1	2	1	3	2	1	0	1	0	0	0	0	-2	Н
4	Bakari Evelyn		18:02	1-3	1-3	0-0	0	1	1	1	0	3	1	2	1	0	0	11	Н
Tear	n						1	1	2			0		2				•	١.
Tota	ls			26-61	11-34	5-8	12	25	37	15	13	68	17	12	10	1	2	14	

1	Shooti	ng By Pe	riod
Ш	1 st FG%	11-32	34.4%
1	3PT%	5-18	27.8%
L	FT%	3-5	60%
	2 nd FG%	15-29	51.7%
L	3PT%	6-16	37.5%
ı	FT%	2-3	66.7%
L	GM FG%	26-61	42.6%
L	3PT%	11-34	32.4%
1	FT%	5-8	62.5%

Dead Ball Rebounds: 1, 0

								- 11	ecnn	icai	rou	IS::IV	ONE					
Syrac	use - 54		Re	cord: 4-	4													
				FG	3P	FT	Re	bou	nds	Fo	uls	TP	AS	то	ст	Blo	cks	+/-
NO.	Name		Min	M-A	M-A	M-A	OR	DR	TOT	PF	FD	11-	AS	10	31	BS	BA	+/-
21	Marek Dolezaj	F	28:47	4-6	1-1	3-4	1	3	4	3	5	12	2	3	1	0	0	-13
33	Elijah Hughes	F	40:00	3-13	3-5	1-2	1	6	7	0	1	10	2	4	1	2	1	-14
34	Bourama Sidibe	F	26:24	3-4	0-0	2-5	4	4	8	3	3	8	0	2	0	0	0	-18
11	Joseph Girard III	G	30:02	2-8	0-4	2-2	0	3	3	0	2	6	4	1	2	0	0	-14
35	Buddy Boeheim	G	29:08	2-10	1-5	2-2	1	0	1	2	2	7	3	2	0	0	0	-18
1	Quincy Guerrier		22:05	2-5	0-2	0-0	1	6	7	4	1	4	0	1	1	0	0	-2
0	Brycen Goodine		14:22	0-2	0-2	0-0	0	0	0	1	0	0	1	2	0	0	0	2
10	Howard Washington		06:28	2-3	1-2	0-0	0	0	0	0	1	5	1	1	1	0	0	2
14	Jesse Edwards	02:44	1-1	0-0	0-0	0	0	0	0	0	2	0	0	0	0	0	5	
Tear	eam							3	6			0		0				
Tota	ls		19-52	6-21	10-15	11	25	36	13	15	54	13	16	6	2	1	-14	

		ng By Pe	
1 st FC	3%	10-27	37.0%
3F	т%	4-12	33.3%
FT	%	5-8	62.5%
2 nd FC	3%	9-25	36.0%
3F	т%	2-9	22.2%
FT	%	5-7	71.4%
GM FC	3%	19-52	36.5%
3F	т%	6-21	28.6%
FT	%	10-15	66.7%
-	hear	Ball Rebo	unde: 2 1

							Tech	nical	Fouls::	NONE
	IOWA	SYR	Points from	IOWA	SYR	Period I	hy Do	rind S	coring	1
Biggest lead	19 (2 nd 4:14)	4 (1st 18:17)	Turnovers	14	10	renou	1st	2nd	TOT	
Best Scoring Run	12(2 nd 8:57)	5(1st 13:43)	Paint	24	26	·				
Lead Changes	9	9	Second Chance	15	8	IOWA	30	38	68	
Times Tied	6	3	Fast Breaks	5	12	SYR	29	25	54	
Time with Lead	28:11	08:00	Bench	8	11	SIR	29	25	54	

						recinic	ai i ot	iio.ivic	Cantry 2
	SDS	IWA	Points from	ene	IWA	n · ·			
	10 (2 nd 0:41)		Turnovers	15	17	Period	1st	2nd	TOT
Best Scoring Run	8(1 st 16:59)	9(1 st 6:09)	Paint	20	22	000	32	51	
Lead Changes			Second Chance	10	10	SDS	32	51	83
Times Tied	4		Fast Breaks	10	8	IWA	41	32	73
Time with Lead	18:36	18:16	Bench	15	25	IVVA	+1	52	13

Game 9 - #4/5 Michigan 103, Iowa 91

owa	91	Re	cord: 6-	3 (0-1)																
			FG	3P	FT	Re	bou	nds	Fo	uls	ΤP	۸.	то	ет	Blo	cks	+/-	Shootii	ng By Pe	riod
NO.	Name	Min	M-A	M-A	M-A	OR	DR	TOT	PF	FD	11	AS	10	31	BS	BA	+/-	1 st FG%	15-34	44.1%
55	Luka Garza C	36:25	17-32	0-3	10-13	6	2	8	4	11	44	0	0	0	0	3	-11	3PT%	1-4	25.0%
3	Jordan Bohannon G	29:36	3-11	2-6	0-0	0	0	0	3	1	8	3	1	0	0	1	-11	FT%	7-8	87.5%
5	CJ Fredrick G	29:37	3-6	0-2	0-0	0	0	0	2	1	6	5	2	0	0	0	-11	2 nd FG%	20-40	50.0%
10	Joe Wieskamp G	30:11	2-6	1-2	2-3	2	3	5	3	1	7	1	1	0	0	1	-12	3PT%	2-11	18.2%
30	Connor McCaffery G	29:46	4-8	0-2	4-5	4	3	7	4	3	12	3	0	0	0	0	-8	FT%	11-16	68.8%
15	Ryan Kriener	14:15	3-4	0-0	0-0	2	1	3	2	0	6	0	0	0	0	0	-2	GM FG%	35-74	47.3%
1	Joe Toussaint	11:44	3-6	0-0	0-1	0	1	1	2	1	6	1	2	1	0	1	0	3PT%	3-15	20.0%
4	Bakari Evelyn	08:42	0-0	0-0	0-0	0	0	0	1	0	0	0	0	0	0	0	-1	FT%	18-24	75.0%
35	Cordell Pemsl	09:44	0-1	0-0	2-2	0	4	4	1	1	2	0	1	0	0	0	-4	Dead	Ball Rebo	unds: 4, 0
Tear	n					1	1	2			0		0							
Tota	ls		35-74	3-15	18-24	15	15	30	22	19	91	13	7	1	0	6	-12			

Michi	gan - 103		Re	cord: 8	-1 (1-0)													
				FG	3P	FT	Re	bou	ınds	Fo	uls	TP	40	то	СТ	Blo	cks	+/-
NO.	Name		Min	M-A	M-A	M-A	OR	DR	TOT	PF	FD	IP	AS	10	31	BS	BA	+/-
2	Isaiah Livers	F	31:55	3-7	2-4	6-6	1	5	6	5	3	14	3	0	0	1	0	13
15	Jon Teske	С	23:11	7-9	0-1	2-2	2	3	5	4	1	16	3	3	1	4	0	7
3	Zavier Simpson	G	28:28	4-5	2-3	6-8	0	6	6	3	6	16	7	4	2	0	0	15
21	Franz Wagner	G	27:49	4-10	1-5	9-10	1	1	2	1	5	18	0	1	1	0	0	7
55	Eli Brooks	G	34:47	4-8	3-6	2-4	0	5	5	1	2	13	4	1	0	1	0	8
11	Colin Castleton		06:55	1-1	0-0	2-2	0	1	1	2	1	4	0	0	0	0	0	2
0	David DeJulius		18:05	1-6	0-2	0-0	0	0	0	0	2	2	3	0	0	0	0	0
51	Austin Davis		09:54	4-6	0-0	0-0	2	1	3	3	0	8	0	0	0	0	0	3
23	Brandon Johns Jr.		18:56	4-6	2-3	2-2	5	3	8	0	2	12	1	0	0	0	0	5
Tear	n	•		•	•	1	1	2			0		0					
Tota	ls			32-58	10-24	29-34	12	26	38	19	22	103	21	9	4	6	0	12

| Note |

,	Shooti	ng By Pe	riod
	1 st FG%	17-31	54.8%
3	3PT%	6-13	46.2%
	FT%	10-10	100%
5	2 nd FG%	15-27	55.6%
	3PT%	4-11	36.4%
:	FT%	19-24	79.2%
2	GM FG%	32-58	55.2%
ш	3PT%	10-24	41.7%
	FT%	29-34	85.3%
1	Dead	Ball Rebo	unds: 4, 0
2			

0	-4	_	Dead	Ball Rebo	unds: 4. 0
6	-12				
s::N	ONE				
cks			Shooti	ng By Pe	eriod
BA	+/-	1 st	FG%	17-31	54.8%
0	13		3PT%	6-13	46.2%
0	7		FT%	10-10	100%
0	15	2 nd	FG%	15-27	55.6%
0	7		3PT%	4-11	36.4%
0	8		FT%	19-24	79.2%
0	2	GM	FG%	32-58	55.2%
^	^				

+/-		3110011	ng by re	riou
	1 st	FG%	17-31	54.8%
13		3PT%	6-13	46.2%
7		FT%	10-10	100%
15	2 nd	FG%	15-27	55.6%
7		3PT%	4-11	36.4%
8		FT%	19-24	79.2%
2	GM	FG%	32-58	55.2%
0 3 5		3PT%	10-24	41.7%
3		FT%	29-34	85.3%
5		Dead	Ball Rebo	unds: 4, 0
12				
NE				

Game 10 - Iowa 72, Minnesota 52

				FG	3P	FT	Re	bou	nds	Fo	uls				~=	Blo	cks	
NO.	Name		Min	M-A	M-A	M-A	OR	DR	TOT	PF	FD	TP	AS	то	SI	BS	ВА	+/
30	Alihan Demir	F	28:27	5-9	2-3	1-1	5	0	5	4	1	13	2	3	1	2	0	-13
25	Daniel Oturu	С	30:47	10-12	1-1	1-3	1	11	12	3	6	22	1	8	1	5	0	-17
0	Payton Willis	G	29:45	2-9	2-7	2-2	0	4	4	1	1	8	2	0	0	0	0	-20
5	Marcus Carr	G	38:44	1-10	0-4	0-0	0	5	5	1	4	2	7	1	0	0	1	-18
22	Gabe Kalscheur	G	32:09	0-10	0-8	0-0	0	1	1	4	0	0	0	1	0	0	0	-14
35	Isaiah Ihnen		01:29	0-0	0-0	0-0	1	0	1	0	0	0	0	0	0	0	0	-2
21	Jarvis Omersa		13:47	1-2	0-0	0-0	0	1	1	0	0	2	0	1	0	2	1	-1
42	Michael Hurt		15:39	1-2	1-1	0-2	1	1	2	0	1	3	1	0	0	0	0	-7
1	Tre' Williams		07:57	1-2	0-1	0-0	0	0	0	1	0	2	0	0	0	0	1	-6
3	Bryan Greenlee		01:16	0-1	0-0	0-0	0	0	0	0	0	0	1	0	0	0	0	-2
Tean	n					3	4	7			0		1					
Гota	ls		21-57	6-25	4-8	11	27	38	14	13	52	14	15	2	9	3	-20	

Shoo	ting By P	eriod
1st FG%	11-29	37.9%
3PT%	6 4-15	26.7%
FT%	3-6	50%
2 nd FG%	10-28	35.7%
3PT%	6 2-10	20.0%
FT%	1-2	50%
GM FG%	21-57	36.8%
3PT%	6 6-25	24.0%
FT%	4-8	50.0%
Dea	d Ball Rebo	ounds: 2. (

lowa	- 72	Re	cord: 7-	3 (1-1)														
			FG	3P	FT	Re	bou	ınds	Fo	uls	1	•		~=	Blo	cks	,	ï
NO.	Name	Min	M-A	M-A	M-A	OR	DR	TOT	PF	FD	TP	AS	10	SI	BS	ВА	+/-	П
55	Luka Garza C	29:53	8-17	1-2	4-5	4	6	10	3	4	21	2	3	1	1	3	16	i
3	Jordan Bohannon G	24:48	0-4	0-2	0-0	0	5	5	2	0	0	10	0	0	0	0	24	П
5	CJ Fredrick G	28:26	4-7	2-4	0-1	0	1	1	2	1	10	2	0	0	0	0	13	ıI
10	Joe Wieskamp G	34:34	8-15	5-7	2-2	1	5	6	1	3	23	2	0	0	2	2	16	П
30	Connor McCaffery G	30:41	2-7	2-4	2-2	0	4	4	2	1	8	0	2	2	0	1	32	П
1	Joe Toussaint	15:27	1-4	0-0	1-2	2	1	3	1	3	3	2	1	2	0	1	-4	П
15	Ryan Kriener	16:31	3-7	0-2	0-0	3	2	5	2	0	6	0	1	1	0	2	-6	П
4	Bakari Evelyn	09:48	0-0	0-0	0-0	0	1	-1	0	1	0	0	1	0	0	0	5	П
35	Cordell Pemsl	08:12	0-0	0-0	1-2	0	1	1	0	1	1	2	0	0	0	0	2	
20	Riley Till	01:40	0-0	0-0	0-0	0	0	0	0	0	0	0	0	0	0	0	2	
Tea	n					1	1	2			0		0					ĺ
Tota	ls		26-61	10-21	10-14	11	27	38	13	14	72	20	8	6	3	9	20	i

Shootii	ng By Pe	riod
1 st FG%	14-33	42.4%
3PT%	6-12	50.0%
FT%	3-3	100%
2 nd FG%	12-28	42.9%
3PT%	4-9	44.4%
FT%	7-11	63.6%
GM FG%	26-61	42.6%
3PT%	10-21	47.6%
FT%	10-14	71.4%

MINN IOWA	T						
	Points from	MINN	IOWA	Period b	v Pe	rind S	coring
2 (1st 19:38) 22 (2nd 0:24	Turnovers	12	16		1st	2nd	TOT
Best Scoring Run 7(2 nd 10:44) 10(2 nd 0:24	Paint	30	32				
ead Changes 5	Second Chance	6	10	MINN	29	23	52
imes Tied 0	Fast Breaks	4	18	IOWA	37	35	72
ime with Lead 01:55 37:43	Bench	7	10	IOWA	3/	35	12

Game 12 - Iowa 77, Cincinnati 70

Game 11 - Iowa 84, Iowa State 68

owa	- 84		Re	cord: 8-	3													
				FG	3P	FT	Re	bοι	ınds	Fo	uls	TP	40	то	СТ	Blo	cks	+/-
NO.	Name		Min	M-A	M-A	M-A	OR	DR	TOT	PF	FD	IP	AS	10	31	BS	ВА	+/-
55	Luka Garza	С	34:16	9-16	1-3	2-3	6	5	11	2	6	21	3	0	0	1	2	17
3	Jordan Bohannon	G	26:39	2-12	2-7	6-6	0	5	5	2	4	12	3	3	2	0	0	6
5	CJ Fredrick	G	32:15	4-8	3-6	0-0	0	0	0	2	0	11	0	0	2	0	0	19
10	Joe Wieskamp	G	32:23	5-10	2-6	1-1	2	6	8	0	1	13	0	1	2	0	1	15
30	Connor McCaffery	G	30:54	3-6	1-3	5-5	1	6	7	1	2	12	2	1	1	0	1	4
1	Joe Toussaint		14:38	2-3	0-1	2-2	0	1	-1	1	2	6	4	2	0	0	0	10
15	Ryan Kriener		17:29	3-6	1-1	1-1	3	3	6	2	1	8	1	2	0	0	0	8
35	Cordell Pemsl		04:23	0-3	0-0	0-0	1	0	-1	1	0	0	0	1	0	0	1	2
4	Bakari Evelyn		07:03	0-1	0-1	1-2	1	0	1	0	1	1	0	1	1	0	0	-1
Tear	n			•		•	1	1	2			0		0		•		
Tota	ls			28-65	10-28	18-20	15	27	42	11	17	84	13	11	8	1	5	16
													Te	chni	cal	Foul	s::N	ONE

.,		Shooti	oting By Period								
+/-	1 st	FG%	15-39	38.5%							
17		3PT%	4-16	25.0%							
6		FT%	5-6	83.3%							
19	2 nd	FG%	13-26	50.0%							
15		3PT%	6-12	50.0%							
4		FT%	13-14	92.9%							
10	GM	FG%	28-65	43.1%							
8		3PT%	10-28	35.7%							
2		FT%	18-20	90.0%							
-1		Dead	Ball Rebo	unds: 2, 0							
	6 19 15 4	17 6 19 2 ^{no} 15 4 10 8	+/- 17	18t FG% 15-39 3PT% 4-16 6 FT% 5-6 19 2nd FG% 13-26 3PT% 6-12 4 FT% 13-14 10 GM FG% 28-65 8 3PT% 10-28							

		Cinci	nnati - 70		Re	cord: 8-	5													
Pe	riod					FG	3P	FT	Re	bou	nds	Fo	uls	TP	40	то	ст	Blo	cks	+
9	38.5%	NO.	Name		Min	M-A	M-A	M-A	OR	DR	TOT	PF	FD	11-	AS	10	31	BS	BA	*
5	25.0%	13	Tre Scott	T	30:20	3-11	0-1	0-0	2	5	7	0	2	6	3	1	2	0	1	
	83.3%	33	Chris Vogt	С	28:13	3-6	0-0	5-6	4	4	8	3	4	11	1	0	1	1	1	-
6	50.0%	2	Keith Williams	G	25:44	2-13	0-3	4-6	1	2	3	5	4	8	1	3	1	1	2	-
2	50.0%	3	Mika Adams-Woods	G	22:38	3-5	2-3	2-2	0	5	5	4	3	10	1	0	2	0	0	١.
4	92.9%	34	Jarron Cumberland	G	35:31	6-16	3-8	3-4	0	1	1	2	2	18	3	2	1	0	2	١.
5	43.1%	0	Chris McNeal		20:52	4-11	1-7	0-0	1	0	1	2	2	9	4	0	5	0	0	
8	35.7%	21	Jaevin Cumberland		15:49	2-5	0-2	0-0	0	1	1	4	0	4	1	0	0	0	0	١.
0	90.0%	35	Jaume Sorolla		10:55	1-2	0-0	0-0	1	3	4	2	0	2	0	0	1	0	1	
ebo	unds: 2, 0	23	Zach Harvey		02:07	0-0	0-0	0-0	0	0	0	2	0	0	0	0	0	0	0	١.
		20	Mamoudou Diarra		07:51	1-3	0-0	0-0	1	0	1	1	0	2	0	1	0	1	0	
		Tear	n						0	0	0			0		0				
		Tota	ls			25-72	6-24	14-18	10	21	31	25	17	70	14	7	13	3	7	

Shooti	ng By Pe	eriod
1 st FG%	12-37	32.4%
3PT%	3-8	37.5%
FT%	4-6	66.7%
2 nd FG%	13-35	37.1%
3PT%	3-16	18.8%
FT%	10-12	83.3%
GM FG%	25-72	34.7%
3PT%	6-24	25.0%
FT%	14-18	77.8%
Dead	Ball Rebo	unds: 2

owa State - 68 Record: 6-4																		
				FG	3P	FT	Re	bou	nds	Fo	uls	TD	AS	τ0	СТ	Blo	cks	+/-
NO.	Name		Min	M-A	M-A	M-A	OR	DR	тот	PF	FD	IP	AS	10	31	BS	BA	+/-
12	Michael Jacobson	T	28:15	4-11	1-4	0-0	2	3	5	2	1	9	1	3	1	1	1	-5
33	Solomon Young	F	20:35	4-6	0-0	2-3	2	0	2	4	3	10	0	2	1	0	0	-10
11	Prentiss Nixon	G	27:59	3-11	2-6	0-0	1	6	7	0	2	8	4	0	1	1	0	-18
22	Tyrese Haliburton	G	40:00	10-17	2-7	0-0	3	2	5	1	0	22	5	2	1	0	0	-16
45	Rasir Bolton	G	31:38	2-10	0-3	2-2	1	1	2	2	1	6	4	2	0	1	0	-18
3	Tre Jackson		03:54	0-2	0-1	0-0	0	1	1	1	1	0	0	1	0	0	0	-8
4	George Conditt		19:25	3-5	0-0	0-2	5	3	8	4	3	6	0	0	0	1	0	-6
0	Zion Griffin		07:04	0-1	0-1	0-0	0	1	1	2	0	0	0	0	0	0	0	-1
2	Caleb Grill		10:55	0-2	0-2	0-0	0	1	1	1	0	0	0	1	1	0	0	-4
24	Terrence Lewis		10:15	3-4	1-2	0-0	0	1	1	0	0	7	1	0	0	1	0	6
Tear	n			•		•	1	3	4			0		0				
Tota	ls			29-69	6-26	4-7	15	22	37	17	11	68	15	11	5	5	1	-16
Technical Fouls::NONE																		

IOW ISU

25 (2nd 8:25) 0 (1st 20:00)

Best Scoring Run 11(2nd 11:06) 9(2nd 6:21)

Time with Lead

	Sh	ootii	ng By P	eriod
-	1 st FC	3%	11-32	34.4%
٥.	3F	т%	2-13	15.4%
0	FT	%	0-2	0%
В	2 nd FC	3%	18-37	48.6%
6	3F	т%	4-13	30.8%
В	FT	%	4-5	80%
3	GM FC	3%	29-69	42.0%
6	3F	T%	6-26	23.1%
	FT	%	4-7	57.1%
ŀ		Dead I	Ball Reb	ounds: 1, 0

									T	ech	nica	ΙFοι	ıls:C	umb	oerla	nd 1 ^s	10:37		
wa	- 77	Re	cord: 9	-3															
			FG	3P	FT	Re	bou	nds	Fo	uls	ΤP	AS	то	ет	Blo	cks	+/-		
10.	. Name	Min	M-A	M-A	M-A	OR	DR	TOT	PF	FD	115	AS	10	31	BS	BA	+/-	1 st F	
55	Luka Garza C	34:26	5-12	1-4	1-4	3	10	13	4	6	12	2	3	1	5	1	14	3	
1	Joe Toussaint G	03:33	0-0	0-0	0-0	0	0	0	3	0	0	0	3	0	0	0	-7	F	
5	CJ Fredrick G	37:16	6-11	3-6	6-8	2	1	3	3	6	21	1	3	1	1	0	9	2 nd F	
10	Joe Wieskamp G	36:19	5-11	3-7	3-4	1	5	6	2	4	16	4	3	0	0	1	2	3	
30	Connor McCaffery G	28:03	0-4	0-1	3-6	1	8	9	3	3	3	3	2	1	1	0	18	F	
4	Bakari Evelyn	28:47	4-7	3-4	4-4	2	5	7	1	4	15	4	5	0	0	1	12	GM F	
15	Ryan Kriener	17:34	2-4	1-2	2-2	0	2	2	1	1	7	1	3	0	0	0	-10	3	
35	Cordell Pemsi	14:02	1-1	0-0	1-2	0	4	4	0	1	3	1	2	0	0	0	-3	F	
ea	m					1	3	4			0		0						
ota	als		23-50	11-24	20-30	10	38	48	17	25	77	16	24	3	7	3	7		
												Te	echn	ical	Fou	s::N	ONE		

+/-	Shooti	ng By Pe	riod
-/-	1st FG%	13-29	44.8%
14	3PT%	7-16	43.8%
-7	FT%	6-10	60%
9	2 nd FG%	10-21	47.6%
2	3PT%	4-8	50.0%
18	FT%	14-20	70%
12	GM FG%	23-50	46.0%
10	3PT%	11-24	45.8%
-3	FT%	20-30	66.7%
	Dead	Ball Rebo	unds: 4, 1
7			

CIN IOW Points from CIN IOW Period by		
Biggest lead 5 (1st 17:34) 15 (2nd 16:51)	_	
Best Scoring Run 10(2 nd 11:05) 8(1 st 1:51) Paint 38 20	st 2nd	TOT
CIN 3	1 39	70
Lead Changes 9 Second Chance 9 13		
Times Tied 5 Fast Breaks 14 10 IOW 3	9 38	77
Time with Lead 07:26 28:45 Bench 17 25 0 3:	9 30	11

Game 13 - Io	wa 93, Kenne:	saw State 51
--------------	---------------	--------------

Points from IOW ISU Perio

Turnovers 8 17
Paint 34 42
Second Chance 18 15
Fast Breaks 4 10

od by Period Scoring
1st 2nd TOT

IOW 39 45 84

will	esaw St 51	_	- N	cord: 1	3P	FT	ъ-	L	nds	F-						DI-	-1	$\overline{}$	Ch4	D. D.	
				FG	3P	FI	Re	bou				TP	ΔS	то	ST		cks	+/-		ng By Pe	
NO.	Name		Min	M-A	M-A	M-A	OR	DR	TOT	PF	FD		~		٠.	BS	BA	.,	1st FG%	11-26	42.3
15	Ugo Obineke	Ŧ	35:01	5-10	3-6	0-0	0	5	5	3	0	13	0	4	0	0	0	-32	3PT%	3-8	37.5
24	Bryson Lockley	F	30:27	2-11	0-3	2-2	2	4	6	3	3	6	1	4	0	1	2	-41	FT%	5-7	71.4
41	Drew Romich	F	26:28	1-2	0-0	0-0	3	2	5	1	1	2	1	1	0	0	1	-21	2 nd FG%	8-28	28.6
1	Terrel Burden	G	37:35	6-12	0-3	2-3	0	2	2	1	5	14	3	8	0	0	2	-40	3PT%	2-10	20.0
3	Adili Kuerban	G	21:13	2-7	1-4	2-2	0	5	5	2	2	7	0	2	0	0	1	-15	FT%	3-3	100
12	Jamie Lewis		19:26	2-9	1-1	2-2	1	2	3	1	2	7	1	3	1	0	2	-25	GM FG%	19-54	35.2
45	Pietro Agostini		13:17	0-1	0-0	0-1	4	0	4	3	1	0	0	0	0	0	0	-21	3PT%	5-18	27.8
13	C.J. Washington		08:10	1-1	0-0	0-0	0	0	0	1	0	2	0	2	1	0	0	-6	FT%	8-10	80.0
10	John Ogwuche		08:23	0-1	0-1	0-0	0	0	0	0	0	0	1	0	0	0	0	-9	Dead I	Ball Rebo	unds: 1
Tea	n -						2	2	4			0		0				T			
Tota	nis			19-54	5-18	8-10	12	22	34	15	14	51	7	24	2	1	8	-42			

owa	- 03		D,	cord: 1	U-3									CCIII	licai	Fou	13.14	OTAL
Jwa	- 35		100	FG	3P	FT	Re	bou	ınds	Fo	uls	ΤP	40	то	ет	Blo	cks	+/-
NO.	Name		Min	M-A	M-A	M-A	OR	DR	TOT	PF	FD	115	AS	10	31	BS	BA	T/-
55	Luka Garza	С	22:58	9-11	0-1	5-8	2	6	8	1	6	23	2	0	2	1	0	29
1	Joe Toussaint	G	21:54	2-5	0-0	2-2	0	1	1	2	1	6	7	2	5	0	0	29
5	CJ Fredrick	G	25:18	3-5	2-3	0-0	0	4	4	2	0	8	5	1	2	1	0	27
10	Joe Wieskamp	G	21:59	8-12	1-4	1-1	2	1	3	2	2	18	2	1	1	0	1	30
30	Connor McCaffery	G	29:26	2-8	1-4	0-2	0	3	3	2	1	5	2	0	2	1	0	40
4	Bakari Evelyn		19:19	1-2	1-2	0-0	0	1	1	2	0	3	3	2	1	0	0	21
15	Ryan Kriener		16:53	9-9	1-1	1-1	1	4	5	1	2	20	2	0	0	2	0	17
35	Corde Pems		19:12	4-6	0-0	0-0	1	0	1	1	0	8	3	0	1	1	0	12
20	Riley Til		13:29	0-4	0-0	0-2	1	1	2	0	2	0	1	0	0	2	0	7
0	Michael Baer		05:28	1-1	0-0	0-2	1	2	3	1	1	2	0	0	0	0	0	0
24	Nicolas Hobbs		04:04	0-2	0-1	0-0	0	0	0	0	0	0	0	0	0	0	0	-2
Tear	n		1	0	1			0		1								
Tota	s			39-65	6-16	9-18	9	23	32	14	15	93	27	7	14	8	1	42

Shooti	ng By Po	eriod
1st FG%	19-31	61.3%
3PT%	4-10	40.0%
FT%	7-11	63.6%
2 nd FG%	20-34	58.8%
3PT%	2-6	33.3%
FT%	2-7	28,6%
GM FG%	39-65	60.0%
3PT%	6-16	37.5%
FT%	9-18	50.0%
Dead	Ball Rebo	unds: 4,

Game 14 - #21/21 Penn State 89 Iowa 86

				FG	3P	FT	Re	bou	ınds	Fo	uls		AS		~=	Blo	cks	
NO.	Name		Min	M-A	M-A	M-A	OR	DR	TOT	PF	FD	IP	AS	10	51	BS	ВА	+/
55	Luka Garza	С	34:56	13-19	1-3	7-14	6	6	12	3	10	34	0	1	1	2	1	-4
1	Joe Toussaint	G	28:32	6-14	2-4	4-4	0	1	1	3	3	18	4	3	2	0	2	-1
5	CJ Fredrick	G	13:47	0-4	0-2	0-0	1	0	1	1	0	0	2	0	0	0	1	-7
10	Joe Wieskamp	G	35:02	8-15	5-10	2-2	2	8	10	2	1	23	1	4	0	0	0	0
30	Connor McCaffery	G	29:01	1-6	1-3	0-0	0	4	4	3	0	3	4	0	0	0	1	3
4	Bakari Evelyn		22:32	0-1	0-0	0-0	1	1	2	3	0	0	2	2	0	0	0	6
15	Ryan Kriener		25:07	3-6	2-4	0-0	1	1	2	1	2	8	2	2	0	3	0	(
35	Cordell Pemsl		11:03	0-0	0-0	0-0	1	5	6	0	0	0	1	3	1	0	0	2
Tear	m						2	3	5			0		0				
Tota	als			31-65	11-26	13-20	14	29	43	16	16	86	16	15	4	5	5	7

+/-	Shootii	ng By Pe	riod
+/-	1st FG%	13-28	46.4%
-4	3PT%	5-12	41.7%
-15	FT%	7-10	70%
-7	2 nd FG%	18-37	48.6%
0	3PT%	6-14	42.9%
3	FT%	6-10	60%
6	GM FG%	31-65	47.7%
0	3PT%	11-26	42.3%
2	FT%	13-20	65.0%
	Dead	Ball Rebo	unds: 3, 0
-3			
ONE			

Penn	St 89	Re	cord: 12	-2 (2-1)															
			FG	3P	FT	Re	bou	nds	Fo	uls	ΤP	40	то	СТ	Blo	cks	. ,	Shootii	ng By Pe	eriod
NO.	Name	Min	M-A	M-A	M-A	OR	DR	TOT	PF	FD	IP	AS	10	31	BS	ВА	+/-	1 st FG%	15-34	44.1%
11	Lamar Stevens F	23:27	6-11	0-2	4-8	2	2	4	4	4	16	1	3	2	0	0	9	3PT%	4-15	26.7%
24	Mike Watkins C	21:17	2-5	0-0	0-1	3	1	4	5	1	4	1	1	1	3	2	1	FT%	5-8	62.5%
0	Myreon Jones G	29:16	2-9	1-6	0-0	2	1	3	2	0	5	0	1	1	0	1	-3	2 nd FG%	18-38	47.4%
2	Myles Dread G	27:42	3-11	2-8	6-6	2	5	7	0	4	14	4	0	1	0	1	6	3PT%	4-13	30.8%
5	Jamari Wheeler G	25:24	2-5	0-1	0-0	0	1	1	1	1	4	3	1	2	0	1	0	FT%	10-14	71.4%
21	John Harrar	13:37	0-0	0-0	0-0	3	3	6	2	0	0	0	1	1	0	0	6	GM FG%	33-72	45.8%
12	Izaiah Brockington	24:16	9-15	0-3	5-7	1	1	2	2	4	23	0	0	2	0	0	0	3PT%	8-28	28.6%
4	Curtis Jones	22:39	6-9	4-6	0-0	0	4	4	0	1	16	3	0	0	2	0	4	FT%	15-22	68.2%
1	Seth Lundy	10:15	3-6	1-2	0-0	2	1	3	0	1	7	1	0	1	0	0	-3	Dead	Ball Rebo	unds: 2, 0
15	Trent Buttrick	02:07	0-1	0-0	0-0	0	0	0	0	0	0	0	0	0	0	0	-5			
Tear	n		•			0	5	5			0		1							
Tota	is		33-72	8-28	15-22	15	24	39	16	16	89	13	8	11	5	5	3			

							Commi	cai rou
IOA	PSU	Dainta frans	10.4	DCII				
7 (2nd a-2n)	8 (1St 3-A8)		IUA		Period	by Pe	eriod S	
(,	. (/	Turriovers	-7	_		1st	2nd	TOT
9(1 st 0:37)	6(1 st 3:48)	Paint	34	38				
2-	4	Second Chance	19	18	IOA	38	48	86
10	0	Fast Breaks	15	22	DCII	20		89
19:25	14:53	Bench	8	46	P50	39	50	89
	7 (2 nd 9:30) 9(1 st 0:37) 2	7 (2 nd 9:30) 8 (1 st 3:48) 9(1 st 0:37) 6(1 st 3:48) 24 10	7 (2 nd 9:30) 8 (1 st 3:48) 9(1 st 0:37) 6(1 st 3:48) 24	7 (2 nd 9:30) 8 (1 st 3:49) 9(1 st 0:37) 6(1 st 3:49) 7urnovers 7 Paint 34 Second Chance 19 10 Fast Breaks 15	7 (2 nd 9:30) 8 (1 st 3:48) Turnovers 7 20 9(1 st 0:37) 8(1 st 3:48) Paint 34 38 Second Chance 19 18 11 10 Fast Breaks 15 22	7 (2 nd 9:30) 8 (1 nd 3:48) Points from IOA PSU Period Points PSU Points Points	IOA PSU Points from IOA PSU Turnovers 7 20 1st 1st 24 24 Fast Breaks 15 22 Fast Breaks 15 23 23 23 23 23 23 23 2	IOA PSU Points from IOA PSU

KSU IOWA

0 (1st 20:00) 46 (2nd 3:14) Best Scoring Run 5 (1st 8:39) 16 (2nd 12:20)
Lead Changes 0





Game 15 - Nebraska 76, Iowa 70

Iowa	- 70	Rec	ord: 10-	-5 (1-3)																
		FG 3P F		FT	Re	bou	nds	Fo	uls	ΤP	40	то	ст	Blo	cks	+/-	Shooti	ng By Pe	eriod	
NO.	Name	Min	M-A	M-A	M-A	OR	DR	TOT	PF	FD	11-	АЗ	10	31	BS	BA	+/-	1 st FG%	14-36	38.9%
15	Ryan Kriener F	28:27	3-7	0-3	0-0	3	4	7	2	1	6	2	1	1	0	0	-7	3PT%	2-19	10.5%
55	Luka Garza C	36:01	7-15	0-4	2-3	6	12	18	2	6	16	2	0	1	1	0	0	FT%	1-1	100%
1	Joe Toussaint G	34:34	7-18	0-5	0-0	3	3	6	4	2	14	4	4	0	0	0	-15	2 nd FG%	18-41	43.9%
10	Joe Wieskamp G	35:33	10-23	1-10	0-0	3	4	7	2	0	21	2	3	1	0	1	-1	3PT%	2-14	14.3%
30	Connor McCaffery G	37:17	3-8	3-7	0-2	0	2	2	4	4	9	4	0	3	0	0	0	FT%	1-4	25%
4	Bakari Evelyn	14:39	0-3	0-3	0-0	0	0	0	3	1	0	2	0	0	1	0	-4	GM FG%	32-77	41.6%
35	Cordell Pemsl	09:11	2-3	0-1	0-0	1	2	3	0	0	4	1	2	0	1	0	2	3PT%	4-33	12.1%
20	Riley Till	04:18	0-0	0-0	0-0	0	0	0	3	0	0	0	1	0	0	0	-5	FT%	2-5	40.0%
Tear	eam				•	3	2	5			0		0					Dead	Ball Rebo	unds: 1, 0
Tota	ls		32-77	4-33	2-5	19	29	48	21	14	70	17	11	6	3	1	-6			

Tablesiant	Fouls:Coach	48147-0

																ouo		,			
Nebr	aska - 76		Re	cord: 7-	8 (2-2)																
				FG	3P	FT	Re	bou	nds	Fo	uls	Ŧ	AS	τ0	СТ	Blo	cks	. ,	Shooti	ng By Pe	eriod
NO.	Name		Min	M-A	M-A	M-A	OR	DR	тот	PF	FD	IP	AS	10	31	BS	ВА	+/-	1 st FG%	14-30	46.7%
24	Yvan Ouedraogo	F	21:50	2-4	0-0	1-2	0	7	7	2	1	5	3	3	1	0	1	-5	3PT%	7-16	43.8%
3	Cam Mack	G	39:26	6-13	2-7	1-2	0	2	2	0	2	15	10	1	0	0	0	6	FT%	3-6	50%
11	Dachon Burke	G	28:25	5-8	1-3	2-3	0	1	1	4	3	13	0	2	0	0	0	-2	2 nd FG%	12-23	52.2%
22	Haanif Cheatham	G	33:25	4-8	3-4	3-8	2	4	6	0	3	14	0	2	1	0	1	2	3PT%	3-10	30.0%
34	Thorir Thorbjarnarson	G	35:40	6-9	3-6	2-4	1	8	9	3	3	17	1	2	2	0	0	8	FT%	11-20	55%
1	Kevin Cross		18:10	3-8	1-3	4-5	1	4	5	3	6	11	0	1	1	0	1	11	GM FG%	26-53	49.1%
25	Matej Kavas		07:23	0-0	0-0	0-0	0	0	0	0	0	0	1	0	0	1	0	5	3PT%	10-26	38.5%
30	Charlie Easley		15:41	0-3	0-3	1-2	0	1	1	2	2	1	1	0	2	0	0	5	FT%	14-26	53.8%
Tea	m						2	1	3			0		0					Dead	Ball Rebo	ounds: 4, 0
Tota	als			26-53	10-26	14-26	6	28	34	14	20	76	16	11	7	1	3	6			

Techr	nical	Fouls:	ION:

	IOWA	NEB	Points from	IOWA	NED				
Biggest lead	1 (2 nd 12:41)	12 (1 st 8·03)				Period b			
33	,	(/	Turnovers	16	10		1st	2nd	TOT
Best Scoring Run	8(2 nd 18:08)	8(1 st 10:59)	Paint	52	26				70
Lead Changes	2	2	Second Chance	17	3	IOWA	31	39	70
Times Tied	4	1	Fast Breaks	7	9	NEB	38	38	76
Time with Lead	00:38	37:41	Bench	4	12	IVED	36	38	76

Game 16 - Iowa 67, #12/14 Maryland 49

laryi	and - 49		Re	cord: 13	-3 (3-2)												
				FG	3P	FT	Re	Rebounds Fouls		Fouls T		тв	AS	то	ст	Blo	cks	+
NO.	Name		Min	M-A	M-A	M-A	OR	DR	TOT	PF	FD	11	AS	10	31	BS	BA	+
24	Donta Scott	F	25:08	2-7	1-4	2-2	1	2	3	1	3	7	2	1	2	0	0	-1
25	Jalen Smith	F	29:21	5-7	0-0	3-4	1	4	5	0	3	13	0	2	1	2	0	-1
1	Anthony Cowan	G	35:34	2-10	2-9	3-7	1	3	4	1	5	9	3	3	0	1	0	-2
2	Aaron Wiggins	G	16:24	0-4	0-2	0-0	0	0	0	3	0	0	1	3	1	0	0	-
11	Darryl Morsell	G	29:51	3-9	0-1	1-2	2	4	6	1	1	7	2	1	3	0	1	-1
5	Eric Ayala		27:17	0-6	0-3	2-2	0	5	5	2	1	2	1	4	0	1	2	-2
4	Ricky Lindo Jr.		06:39	2-2	0-0	0-0	0	2	2	2	0	4	0	0	0	1	0	8
10	Serrel Smith Jr.		13:48	2-4	1-2	0-2	1	0	1	3	1	5	1	1	1	0	1	-
0	Joshua Tomaic		03:24	1-1	0-0	0-0	1	1	2	0	0	2	0	0	0	0	0	-
12	Reese Mona		03:24	0-0	0-0	0-1	1	0	1	0	1	0	0	0	0	0	0	-:
15	Chol Marial		07:15	0-1	0-0	0-0	1	1	2	1	0	0	1	2	0	0	1	-
13	Hakim Hart		01:55	0-1	0-1	0-0	0	0	0	0	0	0	0	0	0	0	0	4
Tear	n			•			0	1	1			0		0				_
Tota	ıls			17-52	4-22	11-20	9	23	32	14	15	49	11	17	8	5	5	-1

Shooting By Period												
1st FG%	7-23	30.4%										
3PT%	2-9	22.2%										
FT%	8-16	50%										
2 nd FG%	10-29	34.5%										
3PT%	2-13	15.4%										
FT%	3-4	75%										
GM FG%	17-52	32.7%										
3PT%	4-22	18.2%										
FT%	11-20	55.0%										

lowa	- 67	Re	cord: 11	-5 (2-3	()												
			FG	3P	FT	Re	bounds		Fouls		TP	40	то		Blocks		+/-
NO.	Name	Min	M-A	M-A	M-A	OR	DR	TOT	PF	FD	IP	AS	10	31	BS	BA	+/-
15	Ryan Kriener F	22:05	2-2	0-0	3-3	2	4	6	2	2	7	1	3	0	1	0	8
55	Luka Garza C	35:13	8-21	1-4	4-6	5	8	13	3	6	21	1	1	1	2	3	14
1	Joe Toussaint G	16:05	1-4	0-0	2-2	1	0	1	2	2	4	5	5	3	1	1	13
10	Joe Wieskamp G	39:10	9-16	5-9	3-3	3	8	11	1	3	26	0	2	4	1	0	17
30	Connor McCaffery G	31:12	1-7	1-3	0-0	0	3	3	2	0	3	2	1	1	0	0	7
4	Bakari Evelyn	30:02	1-7	1-6	0-0	2	3	5	4	0	3	2	3	0	0	-1	10
35	Cordell Pemsl	22:42	1-3	1-1	0-0	0	2	2	0	1	3	4	2	1	0	0	14
20	Riley Till	03:31	0-1	0-0	0-0	0	0	0	1	0	0	1	0	0	0	0	7
Tear	n				2	1	3			0		1				,	
Tota	ls		23-61	9-23	12-14	15	29	44	16	14	67	16	18	10	5	5	18

Shoo	ting By Pe	eriod
1 st FG%	13-32	40.6%
3PT%	6-10	60.0%
FT%	6-7	85.7%
2 nd FG%	10-29	34.5%
3PT%	3-13	23.1%
FT%	6-7	85.7%
GM FG%	23-61	37.7%
3PT%	9-23	39.1%
FT%	12-14	85.7%

Technical	Fouls:Coach	1St14-36

	UMD	IOWA											
	_	_	Points from	UMD	IOWA	Dariad h	v Do	Period Scoring					
Biggest lead	5 (1st 12:12)	22 (2 nd 2:03)	Turnovers	17	13	r eriou L		2nd	TOT				
Best Scoring Run	5(1st 2:26)	14(1st 6:37)	Paint	24	26								
Lead Changes		3	Second Chance	9	13	UMD	24	25	49				
Times Tied		3	Fast Breaks	11	12	IOWA	38	29	67				
Time with Lead	07:58	29:27	Bench	13	6	IOWA	30	23	67				



2019-20 Iowa Men's Basketball **Combined Team Statistics In Conference games**

Page 1/1 as of Jan 11, 2020

Game Records

Record	Overall	Home	Away	Neutral
ALL GAMES	2-3	2-0	0-2	0-1
CONFERENCE	2-3	2-0	0-2	0-1
NON-CONFERENCE	0-0	0-0	0-0	0-0

Score by Periods

Team	1st	2nd	ОТ	тот
Iowa	182	204	0	386
Opponents	180	189	0	369

Team Box Score

					Tota	I	3-Poi	nt	F-Thr	ow		Rebo	ounds	5								
No.	Player	GP-GS	MIN	AVG	FG-FGA	FG%	3FG-FGA	3FG%	FT-FTA	FT%	OFF	DEF	тот	AVG	PF	DQ	Α	то	BLK	STL	PTS	AVG
55	GARZA, Luka	5-5	172:28	34.5	53-104	.510	3-16	.188	27-41	.659	27	34	61	12.2	15	0	5	5	6	4	136	27.2
10	WIESKAMP, Joe	5-5	174:30	34.9	37-75	.493	17-38	.447	9-10	.900	11	28	39	7.8	9	0	6	10	3	5	100	20.0
1	TOUSSAINT, Joe	5-3	106:22	21.3	18-46	.391	2-9	.222	7-9	.778	6	6	12	2.4	12	0	16	15	1	8	45	9.0
30	MCCAFFERY, Connor	5-5	157:57	31.6	11-36	.306	7-19	.368	6-9	.667	4	16	20	4.0	15	0	13	3	0	6	35	7.0
15	KRIENER, Ryan	5-2	106:25	21.3	14-26	.538	2-9	.222	3-3	1.000	11	12	23	4.6	9	0	5	7	4	2	33	6.6
5	FREDRICK, CJ	3-3	71:50	23.9	7-17	.412	2-8	.250	0-1	.000	1	1	2	0.7	5	0	9	2	0	0	16	5.3
3	BOHANNON, Jordan	2-2	54:24	27.2	3-15	.200	2-8	.250	0-0	.000	0	5	5	2.5	5	0	13	1	0	0	8	4.0
35	PEMSL, Cordell	5-0	60:52	12.2	3-7	.429	1-2	.500	3-4	.750	2	14	16	3.2	1	0	8	8	1	2	10	2.0
4	EVELYN, Bakari	5-0	85:43	17.1	1-11	.091	1-9	.111	0-0	.000	3	5	8	1.6	11	0	6	6	1	0	3	0.6
20	TILL, Riley	3-0	09:29	3.2	0-1	.000	0-0	.000	0-0	.000	0	0	0	0.0	4	0	1	1	0	0	0	0.0
Tea	am										9	8	17					1				
Tot	tal	5	1000		147-338	.435	37-118	.314	55-77	.714	74	129	203	40.6	86	0	82	59	16	27	386	77.2
Op	ponents	5	1000		129-292	.442	38-125	.304	73-110	.664	53	128	181	36.2	77	2	75	60	26	32	369	73.8

	IOWA	OPF
Scoring	386	369
Points per game	77.2	73.8
Scoring margin	+3.4	-
Field goals-att	147-338	129-292
Field goal pct	.435	.442
3 point fg-att	37-118	38-125
3-point FG pct	.314	.304
3-pt FG made per game	7.4	7.6
Free throws-att	55-77	73-110
Free throw pct	.714	.664
F-Throws made per game	11.0	14.6
Rebounds	203	181
Rebounds per game	40.6	36.2
Rebounding margin	+4.4	-
Assists	82	75
Assists per game	16.4	15.0
Turnovers	59	60
Turnovers per game	11.8	12.0
Turnover margin	+0.2	-
Assist/turnover ratio	1.4	1.3
Steals	27	32
Steals per game	5.4	6.4
Blocks	16	26
Blocks per game	3.2	5.2
Winning streak	1	-
Home win streak	2	-
Attendance	22163	27429
Home games-Avg/Game	2-11082	2-13715
Neutral site-Avg/Game	-	1-7881

Team Results

i cuiii itcsuits				
Date	Opponent		Score	Att.
12/06/2019	at Michigan	L	91-103	12707
12/09/2019	Minnesota	W	72-52	10442
01/04/2020	vs Penn St.	L	86-89	7881
01/07/2020	at Nebraska	L	70-76	14722
01/10/2020	Maryland	w	67-49	11721





2019-20 Iowa Men's Basketball Combined Team Statistics All games

Page 1/1 as of Jan 11, 2020

Game Records

Record	Overall	Home	Away	Neutral
ALL GAMES	11-5	7-1	2-2	2-2
CONFERENCE	2-3	2-0	0-2	0-1
NON-CONFERENCE	9-2	5-1	2-0	2-1

core	by	Periods

ļ	Team	1st	2nd	ОТ	тот
l	Iowa	613	660	0	1273
l	Opponents	531	579	0	1110

Team Box Score

Na	Player				Tota	I	3-Poi	nt	F-Thr	ow	Rebounds											
NO.	Player	GP-GS	MIN	AVG	FG-FGA	FG%	3FG-FGA	3FG%	FT-FTA	FT%	OFF	DEF	TOT	AVG	PF	DQ	Α	то	BLK	STL	PTS	AVG
55	GARZA, Luka	16-16	493:24	30.8	139-254	.547	14-42	.333	60-97	.619	65	108	173	10.8	33	0	19	23	25	12	352	22.0
10	WIESKAMP, Joe	16-16	500:45	31.3	86-185	.465	36-91	.396	28-34	.824	30	69	99	6.2	21	0	27	29	9	18	236	14.8
5	FREDRICK, CJ	13-13	339:28	26.1	47-87	.540	23-46	.500	17-24	.708	9	13	22	1.7	22	0	38	15	3	11	134	10.3
3	BOHANNON, Jordan	10-6	250:06	25.0	25-84	.298	20-61	.328	18-18	1.000	1	15	16	1.6	17	0	33	11	0	8	88	8.8
15	KRIENER, Ryan	16-3	268:09	16.8	45-74	.608	6-16	.375	21-27	.778	28	42	70	4.4	23	0	14	22	8	7	117	7.3
1	TOUSSAINT, Joe	16-5	267:59	16.7	39-104	.375	4-22	.182	34-42	.810	12	19	31	1.9	29	0	45	33	1	23	116	7.3
30	MCCAFFERY, Connor	16-16	461:46	28.9	33-92	.359	15-47	.319	31-41	.756	8	55	63	3.9	41	1	58	13	3	18	112	7.0
2	NUNGE, Jack	5-5	88:20	17.7	12-33	.364	3-14	.214	3-4	.750	7	16	23	4.6	7	0	9	6	0	1	30	6.0
22	MCCAFFERY, Patrick	2-0	26:44	13.4	3-10	.300	0-4	.000	0-0	.000	2	3	5	2.5	2	0	1	0	0	1	6	3.0
35	PEMSL, Cordell	14-0	177:52	12.7	11-30	.367	1-2	.500	15-24	.625	8	33	41	2.9	14	0	17	13	4	4	38	2.7
4	EVELYN, Bakari	16-0	252:44	15.8	11-37	.297	8-28	.286	7-9	.778	7	15	22	1.4	24	0	20	23	1	7	37	2.3
0	BAER, Michael	2-0	08:06	4.1	1-1	1.000	0-0	.000	0-2	.000	1	3	4	2.0	1	0	0	0	0	0	2	1.0
20	TILL, Riley	9-0	50:43	5.6	1-6	.167	0-0	.000	3-9	.333	3	5	8	0.9	8	0	3	2	4	2	5	0.6
13	ASH, Austin	3-0	06:11	2.1	0-2	.000	0-1	.000	0-0	.000	0	0	0	0.0	1	0	0	1	0	1	0	0.0
24	HOBBS, Nicolas	3-0	07:45	2.6	0-2	.000	0-1	.000	0-0	.000	0	0	0	0.0	1	0	0	1	0	0	0	0.0
Tea	am										24	26	50					5				
Tot	tal	16	3200		453-1001	.453	130-375	.347	237-331	.716	205	422	627	39.2	244	1	284	197	58	113	1273	79.6
Op	ponents	16	3200		405-962	.421	114-374	.305	186-256	.727	160	395	555	34.7	299	6	218	220	62	104	1110	69.4

Team Statistics

	IOWA	OPF
Scoring	1273	1110
Points per game	79.6	69.4
Scoring margin	+10.2	-
Field goals-att	453-1001	405-962
Field goal pct	.453	.421
3 point fg-att	130-375	114-374
3-point FG pct	.347	.305
3-pt FG made per game	8.1	7.1
Free throws-att	237-331	186-256
Free throw pct	.716	.727
F-Throws made per game	14.8	11.6
Rebounds	627	555
Rebounds per game	39.2	34.7
Rebounding margin	+4.5	-
Assists	284	218
Assists per game	17.8	13.6
Turnovers	197	220
Turnovers per game	12.3	13.8
Turnover margin	+1.4	-
Assist/turnover ratio	1.4	1.0
Steals	113	104
Steals per game	7.1	6.5
Blocks	58	62
Blocks per game	3.6	3.9
Winning streak	1	-
Home win streak	6	-
Attendance	88620	62657
Home games-Avg/Game	8-11078	4-15664
Neutral site-Avg/Game	-	4-6101

Team Results

Team Results				
Date	Opponent		Score	Att.
11/08/2019	SIUE	W	87-60	10300
11/11/2019	DePaul	L	78-93	9961
11/15/2019	Oral Roberts	w	87-74	11021
11/21/2019	North Florida	W	83-68	9389
11/24/2019	Cal Poly	w	85-59	10730
11/28/2019	vs Texas Tech	w	72-61	4855
11/29/2019	vs San Diego St.	L	73-83	4855
12/03/2019	at Syracuse	w	68-54	20844
12/06/2019	at Michigan	L	91-103	12707
12/09/2019	Minnesota	w	72-52	10442
12/12/2019	at Iowa St.	l w	84-68	14384
12/21/2019	vs Cincinnati	w	77-70	6814
12/29/2019	Kennesaw St.	w	93-51	15056
01/04/2020	vs Penn St.	L	86-89	7881
01/07/2020	at Nebraska	L	70-76	14722
01/10/2020	Maryland	w	67-49	11721

