Basketball

Game #30

2009-10 Schedule/Results 17-12 Overall, 10-8 Big Ten

11/14	vs. Santa Clara^	W, 67-51
11/15	vs. Illinois State [^]	W, 75-67
11/18	vs. #19 Kansas	L, 66-55
11/22	at Northern Iowa	W, 81-70
11/24	William & Mary	W, 78-54
11/27	vs. West Virginia#	L, 66-69
11/28	vs. Columbia#	W, 72-69
12/2	vs. Boston College\$	L, 67-72
12/6	vs. Michigan	L, 51-54
12/10	at Iowa State+	L, 66-85
12/20	vs. Drake	W, 73-61
12/22	vs. South Dakota Sta	ite W, 82-69
12/28	at Penn State	L, 73-77 (OT)
12/31	vs. Wisconsin	W, 61-51
1/3	at Minnesota	L, 69-72 (OT)
1/7	at Michigan	L, 46-63
1/14	vs. Penn State	L, 62-68
1/17	at Purdue	L, 59-81
1/21	at Illinois	W, 75-64
1/24	vs. Northwestern	W, 78-69
1/31	vs. Purdue	W, 70-50
2/4	at #8 Ohio State	L, 82-86
2/7	vs. Michigan State	W, 77-66
2/11	at Indiana	W, 71-67
2/14	vs. Illinois	W, 77-67
2/18	vs. Minnesota	W, 75-54
2/21	at Northwestern	L, 66-72
2/25	vs. Indiana	W, 76-64
2/28	at Wisconsin	W, 68-60 (OT)
3/5	vs. Penn State/Minne	esota* 1 p.m.

^ -- KCRG-TV9 Hawkeye Challenge, Iowa City

- # -- Nugget Classic, Reno, NV
- \$ -- ACC/Big Ten Challenge
- + -- Hy-Vee Cy-Hawk Series
- * -- at Big Ten Tournament, Indianapolis, IN

Pronunciation Guide

Kachine Alexander Kah-SHEEN
Lisa BluderBLUE-dir
Megan ConsidineCAHN-sih-dine
Kelsey CermakSIR-mack
Kamille Wahlin Kah-MEAL Wah-LEEN
Kelly Krei CRY
Gabby Machado Muh-CHA-doe
Theairra Taylorthee-AIR-uh

SID Contact: Aaron Blau E-Mail: aaron-blau@hawkeyesports.com



Big Ten Tournament (Iowa, 17-12, 10-8) March 5, 2010 • 1 p.m. Conseco Fieldhouse • Indianapolis, IN Radio: AM-800 KXIC, AM-600 WMT, AM-1040 WHO TV: Big Ten Network • Webcast: None • Live Stats: hawkeyesports.com

Big Ten Women's Basketball Tournament Record: 14-13



Office: (319) 335-9268

Cell: (319) 430-5103

March 5,

THE SETTING

The Iowa Hawkeyes (17-12, 10-8) enter the 2010 Big Ten Women's Basketball Tournament as the No. 3 seed. Iowa will play in Game 5 Friday at approximately 1 p.m. (CT). The Hawkeyes will take the winner of No. 6 Penn State vs. No. 11 Minnesota, which takes place Thursday at approximately 1:30 p.m. (CT).

ON YOUR TELEVISION

Iowa's quarterfinal game of the Big Ten Tournament will be broadcast to a national cable audience on the Big Ten Network (HD). Mark Neely, Mary Murphy and Leah Secando will call the action.

<u>ON YOUR RADIO</u>

Brent Balbinot and Shelley Till will call all Big Ten Tournament games for the Hawkeye Radio Network. The games can be heard on AM-800 KXIC, AM-600 WMT, AM-1040 WHO, and also on the Hawkeye All-Access page of **hawkeyesports.com**. Balbinot is in his sixth season as Iowa's play-by-play voice, while Till is in her fifth year providing analysis.

ON YOUR COMPUTER

Hawkeye fans can follow the game via live stats (Gametracker). The Gametracker link can be accessed under the "Calendar" tab on the front page of <u>hawkeyesports.com</u> or on the women's basketball schedule page.

IOWA HISTORY

lowa has played 1,031 games, since beginning basketball in 1974. Iowa's overall record is 627-404 (.608). That includes a 318-158 (.668) mark in regular season Big Ten contests and a 297-87 (.773) mark in Carver-Hawkeye Arena.

Tentative Starting Lineup (2009-10 averages)

Iowa	Hawkey	yes (17-12, 10-8 Big Ten)			
Pos.	No.	Name	Ht.	Yr.	Statistical Summary
G	2	Kamille Wahlin - Scored double figrues in	5-8 n nine-stra	So. ight ga	
G	24	Jaime Printy - Scored 13 of her 17 poir			15.0 ppg, 4.1 rpg, 3.0 apg, .431 FG%, .873 FT% om three-point distance and free throw line
G	21	Kachine Alexander - Recorded 15 or more re			15.6 ppg, 11.3 rpg, 3.8 apg, .417 FG%, .774 FT% mes
F	20	Kelly Krei - Has five or more rebour	6-2 nds in seve		8.2 ppg, 4.8 rpg, 1.2 spg, .399 FG%, .734 FT% wa's last nine games
с	12	Morgan Johnson - Tied career-high with 18			9.3 ppg, 6.7 rpg, 2.5 bpg, .500 FG%, .588 FT% shooting against Indiana

Head Coach: Lisa Bluder (Northern Iowa, 1983); 10th Season at Iowa (186-121); 26th Season Overall (542-263)



Inside the Numbers

	IOWA
Scoring Average	69.6
Scoring Defense	66.2
Scoring Margin	+3.4
FG%	.416
FG% Defense	.397
FT%	.758
3-PT FG%	.370
3-PT FG% Defense	.339
Rebound Margin	+2.5
Assists Per Game	14.1
Turnovers Per Game	17.1
Turnover Margin	-1.7
Steals Per Game	6.1
Blocks Per Game	4.4

Big Ten Tournament

History

14-13 All-Time Last 10 Games Listed Below

Opponent/Year Ohio State/2009 Minnesota/2009 Purdue/2008 Michigan/2008 Indiana/2007 Michigan State/2006 Penn State/2005 Michigan/2005 Michigan State/2004	Score L, 56-72 W, 79-64 L, 73-80 W, 58-37 L, 53-67 L, 58-79 L, 66-68 W, 70-42 L, 54-81	Site Indianapolis Indianapolis Indianapolis Indianapolis Indianapolis Indianapolis Indianapolis Indianapolis
Michigan State/2004	L, 54-81	Indianapolis
Purdue/2003	L, 57-84	Indianapolis

How Many Times a <u>Hawkeye Pl</u>ayer...

Scored 30 or More Points Kamille Wahlin1
Scored 20 or More Points Jaime Printy
Scored 15 or More PointsJaime Printy14Kamille Wahlin14Kachine Alexander12Morgan Johnson6Kelly Krei2Theairra Taylor1
Grabbed 10 or More Rebounds Kachine Alexander
Grabbed 7 or More Rebounds Kachine Alexander
Dished out 7 or More Assists Jaime Printy2 Kachine Alexadner2
Dished our 5 or More Assists Kamille Wahlin 5 Kachine Alexander 5 Jaime Printy 4 Theairra Taylor 1
Recorded 4 or More Steals Kachine Alexander 2 Kelly Krei 1 Kamille Wahlin 1
Blocked 3 or More Shots Morgan Johnson

2009-10 Margin of Victory/Defeat												
Points	1	2	3	4	5	6	7	8	9	10-14	15-19	20+
Wins	0	0	1	1	0	0	0	2	2	7	1	3
Losses	0	0	3	2	1	2	0	0	0	1	2	1

HAWKEYE BIG TEN TOURNAMENT FACTS

• Iowa is 14-13 overall in the Big Ten Tournament, which includes championships in 1997 and 2001.

• The Hawkeyes are 11-13 in Conesco Fieldhouse. Iowa won the 2001 tournament when it was hosted in Grand Rapids, MI, which was Coach Bluder's first season at Iowa and the only year the tournament was not hosted in Indianapolis.

• Coach Bluder holds an 8-8 record in Big Ten Tournament games.

• This year marks the first time in the tournament's 16-year history that lowa will compete as the No. 3 seed.

• The No. 3 seed has won the Big Ten Tournament three times, all of which were won by Purdue (2000, 2003, 2008).

- No. 3 seeds have a combined record of 19-12 in the Big Ten Tournament.
- The Hawkeyes are 6-6 in quarterfinal round games of the Big Ten Tournament.

• Iowa is 0-2 all-time vs. Penn State in quarterfinal matchups, and 2-0 vs. Minnesota. The Hawkeyes lost to Penn State in the 1995 quarterfinals (62-69) and the 2005 quarterfinals (66-68). Iowa defeated Minnesota in the 1995 first round (57-44), the 2003 quarterfinals (80-77) and the 2009 quarterfinals (79-64).

FOUR HAWKEYES EARN ALL-BIG TEN HONORS

The 2009-10 all-Big Ten awards were announced Monday, with Head Coach Lisa Bluder, freshman Jaime Printy, junior Kachine Alexander and sophomore Kamille Wahlin taking home honors.

Bluder was named Big Ten Coach of the Year by the media, while Printy was tabbed Big Ten Freshman of the Year by both the league coaches and media. Printy was also a media second team all-Big Ten pick, a third team coaches all-Big Ten selection, and was a unanimous selection on the coaches all-Freshmen team.

Alexander was a first team all-Big Ten pick by the coaches and a second team all-Big Ten honoree by the league media. Alexander was also selected to the coaches' all-Defensive team. Wahlin was a third team all-Big Ten selection by both the coaches and media.

HOT AT THE RIGHT TIME

The Hawkeyes closed the regular season by winning nine of its last 12 games. Iowa jumped from last place in the Big Ten (1-6 entering game at Illinois Jan. 21), to a tie for third place.

In addition, Iowa is guaranteed to finish with a winning record for the ninth time in 10 seasons under Head Coach Lisa Bluder. Iowa's third place finish in the Big Ten is also the seventh time under Bluder the Hawkeyes recorded an upper-division finish in the conference.

	2009-10 Iowa Hawkeye Roster									
	No.	Name	Yr.	Ht.	Pos.	Hometown (High School/College)				
	2	Kamille Wahlin	So.	5-8	G	Crookston, MN (Crookston)				
	11	Trisha Nesbitt	Fr.	5-7	G	Ames, IA (Ames)				
	12	Morgan Johnson	Fr.	6-5	С	Platte City, MO (Platte County)				
	20	Kelly Krei	So.	6-2	F	Iowa City, IA (City)				
	21	Kachine Alexander	Jr.	5-9	G	Minneapolis, MN (Benilde-St. Margaret's)				
	22	Kelsey Cermak	Jr.	6-1	F	Norwalk, IA (Norwalk)				
	23	Theairra Taylor	Fr.	5-11	G	St. Paul, MN (Central)				
	24	Jaime Printy	Fr.	5-11	G	Marion, IA (Linn-Mar)				
	31	Hannah Draxten	So.	6-0	G/F	Fergus Falls, MN (Fergus Falls)				
	33	Danni Huss	Sr.	5-8	G	Fort Doge, IA (St. Edmonds/Iowa Central CC)				
	45	JoAnn Hamlin	Sr.	6-3	F/C	Douglass, KS (Winfield/Kansas State)				
	50	Gabby Machado	Fr.	6-0	F	Pontiac, MI (Northern)				
	54	Megan Considine	So.	5-8	G	Byron, IL (Byron)				
Head Coach: Lisa Bluder Associate Head Coach: Jan Jensen										

Assistant Coaches: Jenni Fitzgerald and Shannon Gage



KASH IN THE BANK

• As a 5-9 guard, junior Kachine Alexander leads the Big Ten and ranks eighth nationally with 11.3 rebounds per game.

• Alexander claimed the Big Ten rebounding title, averaging 11.1 boards per game in league games.

• Alexander is the top rebounding guard in the country, and is one of only two guards in the entire country to average a double-double (15.6 points, 11.3 rebounds per game). She is also one of only three Big Ten players to average a double-double, with the other two being post players.

• Alexander has 14 double-doubles this season and 23 in her career.

• Alexander has scored double figures in 17 of 22 games played, including seven 20-plus point performances. She has 10 or more rebounds in 16 of those games, with an impressive 10 games with 12 or more boards.

HAWKEYES BREAK NUMEROUS INDIVIDUAL RECORDS

Members of the Iowa women's basketball team have either set or tied many individual records this season.

• Jaime Printy shattered the freshmen scoring record at Iowa. Printy broke the previous record (Lisa Becker, 416 points, 1983-84) against Indiana Feb. 25. She currently has 436 points.

• Printy also set the freshmen record for three-pointers made Feb. 4 at Ohio State. She broke Lindsey Meder's record of 49, set during the 1998-99 season. Printy currently has 71 made treys.

• Sophomore Kamille Wahlin now holds the record for three-pointers made by a sophomore. She broke Wendy Ausdemore's previous record of 62 made three's set during the 2006-07 season, Feb. 18 vs Minnesota. Wahlin has made 75 three-pointers this season.

• Wahlin also went 7-15 from three-point range against Penn State Dec. 28, which set a new school record for three-point attempts in a game and tied the school record for three-pointers made in a single game.

• Junior Kachine Alexander set two school records and a Big Ten mark from the free throw line Feb. 14 vs. Illinois. Alexander was 17-20 from the charity stripe, setting new school marks for makes and attempts. In addition, her 17 made free throws are the most by a single player in a Big Ten game.

• Freshman Morgan Johnson broke both the school and Carver-Hawkeye Arena record for blocks in a single game with eight against Minnesota Feb. 18. The previous record was seven, which she had already tied twice.

TEAM RECORDS FALLING. TOO

The 2009-10 Hawkeyes have also put their names in the team records book as well.

• Iowa shattered the single season record for three-pointers made and attempted. Iowa has made 227 treys and attempted 613. The previous mark for made three-pointers was 199 and attempts was 554, both set during the 2001-02 season.

• The Hawkeyes broke the school record for team blocks in a single game with 13 against MInnesota Feb. 18. The old mark was 12, set at Drake in 2009.

• Iowa tied the school record for three-pointers made in a game twice, by draining 12 triples Nov. 28 vs. Columbia and vs. Illinois Feb. 14. Iowa's 34 three-point attempts at Penn State Dec. 28 also tied a school record.

• Iowa went a perfect 16-16 from the free throw line against Columbia Nov. 28, which tied the school record for team free throw percentage (1.000). In addition, Iowa set a new mark for free throw percentage (minimum 20 attempts) at Minnesota Jan. 3, shooting .952 from the line (20-21).

Head Coach Lisa Bluder

Lisa Bluder (pronounced BLUE-dir) is in her 10th season as head coach at the University of Iowa and her 26th season as a college head coach. She is a three-time Big Ten and twotime WBCA Regional Coach of the Year.

Bluder, 47, has a career record of 542-263 (.673), including a 186-121 (.606) record at lowa, a 187-106 (.638) record in 10 seasons (1990-2000) at Drake and a six-year mark (1984-90) of 169-36 (.824) at St. Ambrose.



Bluder is Iowa's second all-time winningest coach and trails only C. Vivian Stringer. She has guided the Hawkeyes to six post-season tournaments (4 NCAA, 2 WNIT) and six upper-division finishes in the Big Ten Conference, including winning a share of the league championship in 2008 and tying for second place in 2009.

In her first season with the Hawkeyes, Bluder transformed a struggling program into a 21-game winner. Iowa finished second in the Big Ten, won the conference tournament and advanced to the second round of the NCAA Tournament. Bluder became Iowa's third coach to be named Big Ten Coach of the Year. She was also honored as the College Coach of the Year by the *Women's Basketball News Service* and was named the WBCA District 6 Coach of the Year. Iowa's 2001-02 squad finished fourth in the Big Ten and advanced to the second round of the NCAA Tournament for the second consecutive year. In 2003, Bluder guided the Hawkeyes to their first-ever WNIT appearance. Iowa, which had nine underclassmen on its roster, advanced to the quarterfinals before falling to Creighton. In 2004-05, Iowa finished 23-10, starting the year 13-0 and was the last Division I undefeated team standing. In 2005-06, Bluder mentored a team plagued by injuries to a fifth-place Big Ten finish and an NCAA Tournament berth.

In her 10 years at Drake, Bluder brought great success and tradition to the Bulldog program and established herself as one of the top coaches in the country. She led Drake to five 20-plus win seasons in her last six years, including five post-season appearances. She guided the Bulldogs to eight Missouri Valley Conference Tournament appearances, reaching the semifinals six times and winning the tournament four times. Bluder was also named the Conference Coach of the Year three times at Drake.

Bluder began her coaching career at St. Ambrose, where she coached six successful seasons, building the Bees into a NAIA powerhouse. During her tenure at St. Ambrose, Bluder guided the Bees to four straight national tournaments, including two consecutive Final Four appearances. The 1990 St. Ambrose team was ranked No. 1 and Bluder was named the NAIA Converse Coach of the Year.

A graduate of Linn-Mar High School in Marion, IA, Bluder was a three-year starter at Northern Iowa. She graduated from UNI in 1983 with a bachelor's degree in marketing.





Career Double-Doubles in lowa History

RankNo	.Player	Years
1 35	. Lisa Long	1983-87
2 27	. Tangela Smith	1994-98
3 27	. Toni Foster	1989-93
4 24	. Amy Herrig	1995-99
523	.Kachine Alexander	2007-
6 21	. Shanda Berry	1985-89
7 18	. Jennie Lillis	2000-04
8 17	. Randi Peterson	1997-00
9 13	. Jerica Watson	1999-02
10 13	. Franthea Price	1986-90

Single-Season Double-Double in Iowa History

RankNoPlayer	Years
1 16 Amy Herrig.	
214Kachine Ale	kander 2009-10
3 12 Lisa Long	
T4 11 Randi Peters	on2000-01
11 Shanda Berr	y1987-88
11 Lisa Long	
T7 10 Jerica Watso	n2001-02
10 Tangela Smit	:h1997-98
10 Toni Foster .	
10 Shanda Berr	y1988-89
T119 Kachine Ale	kander 2008-09
9 Jamie Cavey	2004-05
9 Jennie Lillis.	
14 8 Toni Foster .	

Hawkeyes in NCAA Stats

Iowa	Rank	Avg.
3-Pointers Made	12th	7.8
3-Point Percentage	25th	.370
Kachine Alexander	Rank	Avg.
Rebounding	8th	11.3
Double-Doubles	20th	14
Kamille Wahlin	Rank	Avg.
3-Pointers Made	31st	2.7
3-Point Percentage	56th	.387
Jaime Printy	Rank	Avg.
3-Point Percentage	47th	.397
3-Pointers Made	54th	2.4
Morgan Johnson	Rank	Avg.
Blocked Shots	18th	2.5

Big Ten Standings/Schedule

Team Ohio State Michigan Stat Wisconsin Iowa Purdue Michigan Penn State Northwestern Illinois	10-8 10-8 9-9 8-10 8-10 n 7-11	Pct. .833 .667 .556 .556 .500 .444 .444 .389 .389	Overall 27-4 21-8 20-9 17-12 14-15 16-12 16-13 15-13	Pct. .871 .724 .690 .586 .483 .571 .571 .552 .536	Thursday, March 4 Game 1: #7 Michig Game 2: #6Penn St Game 3: #8 Indiana Friday, March 5 Game 4: #2 Michig Game 5: #3 Iowa vs Game 6: #1 Ohio St Game 7: #4 Wiscor Saturday, March 6 Game 8: Game 4 W Game 9: Game 6 W
Northwestern	n 7-11	.389	16-13	.552	Game 8: Game 4 W
Illinois	7-11	.389	15-13	.536	
Indiana	7-11	.389	14-15	.483	Sunday, March 7
Minnesota	6-12	.333	13-16	.448	Game 10: Game 8

me 1: #7 Michigan vs. #10 Northwestern

me 2: #6Penn State vs. #11 Minnesota me 3: #8 Indiana vs. #9 Illinois

dav. March 5

me 4: #2 Michigan State vs. Game 1 Winner me 5: #3 Iowa vs. Game 2 Winner me 6: #1 Ohio State vs. Game 3 Winner me 7: #4 Wisconsin vs. #5 Purdue

urday, March 6

me 8: Game 4 Winner vs. Game 5 Winner me 9: Game 6 Winner vs. Game 7 Winner

<u>nday, March 7</u>

me 10: Game 8 Winner vs. Game 9 Winner

CLIMBING THE RECORDS LADDER

• Morgan Johnson's 72 blocks are the second-most for an Iowa freshmen. Tangela Smith (73) is in first place. Smith's 73 blocks also rank first all-time in Iowa history.

• Jaime Printy's 87 assists are tied for the second most among Iowa freshmen. She is tied with current teammate, Kamille Wahlin, and trails Cara Consuegra (94) for first place.

• Johnson's 193 rebounds are third among freshman. She trails Cindy Haugejorde (237) for second place.

 Kachine Alexander's 248 rebounds rank second among juniors in Iowa history. she strials Shanda Berry (263) for first place.

• Johnson's 193 rebounds are third among freshman. She trails Cindy Haugejorde (237) for second place.

 Kamille Wahlin currently ranks ninth in sophomore scoring. She trais Tangela Smith (422) for eighth place.

LEADING THE LEAGUE

Several Hawkeyes finished the Big Ten schedule a top of statistical categories, and are currently leading in overall stats.

 Junior Kachine Alexander claimed the Big Ten rebounding crown, averaging 11.1 boards per contest in league games. She also finished first in defensive rebounds (8.12 per game).

 Sophomore Kamille Wahlin topped the conference with 2.59 made three-pointers per game.

 Freshman Morgan Johnson led the entire conference in field goal percentage, shooting .508 from the field.

 As a team, the Hawkeyes made more treys per game (7.72) than any other league opponent during the conference season.

- In all games, Alexander ranks first in rebounding (11.3) and offensive rebounds (3.59).
- Jaime Printy currently leads the conference in free throw percentage (.873).
- Wahlin tops the conference in three-pointers made per game (2.68).
- Iowa tops the conference with 7.83 treys made per game.

ONE. TWO FROM THREE

Kamille Wahlin and Jaime Printy are proving to be a potent one-two punch from behind the three-point arc.

The duo ranks first and second in the Big Ten in three pointers made per game. Wahlin leads the league with 2.68 per game, while Printy is second at 2.45.

ROOKIES ON TOP

Freshmen Jaime Printy and Morgan Johnson wrapped up the conference season with some pretty impressive figures compared to their young counterparts.

Printy led all freshmen in scoring (15.8) and free throw percentage (.836), while Johnson led the way in rebounds (6.6), field goal percentage (.508) and blocks (2.61).

In all games, Printy leads league freshmen in scoring (15.0), three-point percentage (.397) and free throw percentage (.873), while Johnson is first in rebounding (6.7), field goal percentage (.500) and blocks (2.48).



Big Ten Overall Individual Stats

Kachine Alexander Rebounding Offensive Rebounds Defensive Rebounds Scoring Assists Minutes Played Assist/Turnover Ratio	Rank 1st 3rd 7th 7th 7th 10th	Avg. 11.3 3.59 7.68 15.6 3.77 34.50 1.24	Kamille Wahlin 3-Pointers Made Minutes Played Scoring 3-Point Percentage Assists Assist/Turnover Ratio	Rank 1st 4th 10th 10th T-11th 14th	Avg. 2.68 35.43 14.4 .387 3.18 0.93
Free Throw Percentage Steals	14th 15th	.744 1.50	Morgan Johnson Field Goal Percentage	Rank 2nd	Avg. .500
Jaime Printy Free Throw Percentage 3-Pointers Made Scoring 3-Point Percentage Assist/Turnover Ratio	Rank 1st 2nd 8th 8th 11th	Avg. .873 2.45 15.0 .397 1.18	Blocked Shots Rebounding Offensive Rebounds Defensive Rebounds Scoring	3rd 6th 6th 11th 25th	2.48 6.7 2.38 4.28 9.3
Assist furniver Ratio Minutes Played Field Goal Percentage Assists	12th 13th 15th	33.52 .431 3.00	Kelly Krei 3-Point Percentage 3-Pointers Made	Rank 9th T-15th	Avg. .396 1.45

UNDERCLASSMEN CONTRIBUTING

lowa's freshmen and sophomore class are putting up big numbers for the Hawkeyes this season.

Hawkeye underclassmen are responsible for 80 percent of the teams' points and minutes played.

In addition, Iowa fields the youngest starting lineup in the Big Ten, with two freshmen, two sophomores and one junior.

TAKING ADVANTAGE OF FREE THROWS

lowa, under Head Coach Lisa Bluder, is proving to be one of the best free throw shooting teams in the country.

The Hawkeyes have ranked in the top 15 in the nation four of the past five seasons. Iowa finished the 2005-06 season ranked 10th (.760), 2006-07 ranked fifth (.788) and also ranked fifth (.792) last season.

The 2009-10 campaign is no different. Iowa currently ranks 12th in free throw percentage across the NCAA (.758). The Hawkeyes are led at the charity stripe by Jaime Printy (.873) and Kamille Wahlin (.871).

HITTING 70 POINTS

If the Hawkeyes score 70 or more points, chances are they will walk away with a win. Fourteen of Iowa's 17 wins have come when the team scores 70 or more points. The Hawkeyes are 12-1 when scoring between 70-79 points, and 2-1 when reaching 80 points.

ATTACKING THE GLASS

lowa dominated the glass at Indiana Feb. 11, out-rebounding the Hoosiers by 24 (53-29). Feb. 11 was the first time since March 20, 2003 that lowa held a rebounding margin of that size. Iowa out-rebounded St. Louis in the first round of the WNIT by 30 (57-27).

Iowa's 53 rebounds were also the most team rebounds since Dec. 30, 2003, when the Hawkeyes grabbed 55 against Missouri.

PRINTY LEADS CHARGE AT INDIANA

Freshman Jaime Printy sparked Iowa in the second half at Indiana Feb. 11, scoring 20 of her 28 points in the final 20 minutes. Printy scored 14-straight points for the Hawkeyes between the 10:41 and 4:05 mark in the second half.

With Iowa leading by just one point with 20 seconds left, Printy nailed a runner in the paint as the shot clock expired to put the Hawkeyes up three points.

KASH GETS NO. 500

Kachine Alexander became the 19th player in Iowa history to reach the 500-career rebound plateau at Iowa Feb. 7 against Michigan State.

Alexander enters the Big Ten Tournament game with 582 rebounds.

Big Ten Overall Stats

Scoring Offense	
1. Ohio State78 2. Iowa69	3.5
2. Iowa0	9.0
Scoring Defense 1. Wisconsin5	52
11. Iowa60	5.2 5.2
Scoring Margin	
1. Ohio State+1	7.2
5. Iowa+;	3.4
Free Throw Percentage	
1. Minnesota7 2. Iowa7	59 58
Field Goal Percentage 1. Ohio State4	61
4. Iowa4	16
Field Goal Percentage Defense	
1. Michigan State3	51
10. lowa3	97
3-Point Field Goals Made	00
1. Iowa7.	83
3-Point Field Goal Percentage	00
1. Ohio State4 2. lowa3	06 70
3-Point Field Goal Percentage Defense 1. Purdue2	78
9. Iowa3	39
Rebounding	
1. Michigan State4	
4. Iowa38	3.9
Rebounding Allowed	
1. Wisconsin32	2.7 6.4
Rebounding Margin 1. Ohio State+(6.0
T4. lowa+;	2.5
Offensive Rebounds	
1. Penn State14.	46
6. Iowa12.	41
Defensive Rebounds	06
1. Ohio State28. 5. Iowa26.	52
Blocked Shots	
1. Michigan State6.	62
5. lowa4.	45
Assists	
1. Ohio State 17. 4. Iowa 14.	26
	14
Steals	03
1. Minnesota8. 11. Iowa6.	14
Turnover Margin	
1. Ohio State+2.	77
10. Iowa1.	66
Assist/Turnover Ratio	
1. Ohio State1. 5. Jowa 0.	



Final Big Ten League Stats

Scoring Offense
1. Ohio State72.8
2. Iowa68.6
Scoring Defense
1. Michigan State 57.5
9. Iowa65.9
Scoring Margin
1. Ohio State+11.5
4. Iowa+2.7
Free Throw Percentage
1. Northwestern774
4. Iowa749
Field Goal Percentage
1. Ohio State .431
3. Iowa410
Field Goal Percentage Defense
1. Michigan State .351
6. Iowa392
3-Point Field Goals Made
3-Point Field Goals Made 1. Iowa7.72
3-Point Field Goal Percentage
1. Ohio State400 2. Iowa357
2. IOwa
3-Point Field Goal Percentage Defense
1. Michigan State277
8. Iowa348
Rebounding
1. Michigan State39.6
5. Iowa 38.8
Rebounding Allowed
1. Wisconsin 34.1
6. Iowa36.2
Rebounding Margin
1. Ohio State+3.6
4. Iowa+2.6
Offensive Rebounds
1. Michigan State14.00
5. Iowa12.33
Defensive Rebounds
1. Ohio State 27.11
2. Iowa26.44
Blocked Shots
1. Michigan State5.78
4. Iowa 4.50
Acciete
Assists 1. Northwestern15.50
4. lowa 13.39
Steals 8.94
10. Iowa6.06
Turnover Margin
1. Purdue+2.11 T9. Iowa-2.11
Assist/Turnover Ratio
1. Ohio State0.97

Final Big Ten League Stats

Kachine Alexander Rebounding Defensive Rebounds Offensive Rebounds	Rank 1st 1st 3rd	Avg. 11.1 8.12 2.94	Kamille Wahlin 3-Pointers Made Minutes Played Assists	Rank 1st 9th 11th	Avg. 2.59 35.18 3.29
Minutes Played	5th	36.18	Assist/Turnover Ratio	11th	0.97
Assists	7th	3.76	Scoring	15th	13.0
Scoring	8th	15.5	3-Point Percentage	15th	.346
Assist/Turnover Ratio	8th	1.31			
Field Goal Percentage	10th	.429	Morgan Johnson	Rank	Avg.
-			Field Goal Percentage	1st	.508
Jaime Printy	Rank	Avg.	Blocked Shots	3rd	2.61
Free Throw Percentage	2nd	.836	Offensive Rebounds	6th	2.56
3-Pointers Made	2nd	2.56	Rebounding	T-8th	6.6
Scoring	7th	15.8	Scoring	T-29th	8.3
3-Point Percentage	8th	.393	Ŭ		
Minutes Played	11th	34.67	Kelly Krei	Rank	Avg.
Field Goal Percentage	14th	.405	3-Point Percentage	11th	.375
Assists	T-15th	2.50	3-Pointers Made	14th	1.50
			Scoring	T-26th	9.0
			o o o na	. 2001	0.0

IT'S BEEN A WHILE

In Iowa's win against Purdue Jan. 31, both Morgan Johnson (16 points, 11 rebounds) and Kachine Alexander (16 points, 10 rebounds) recorded double-doubles.

The last time Iowa had two players record double-doubles, in the same game, was Feb. 19, 2005 in Iowa's 78-59 win at Michigan. Johanna Solverson finished with 18 points and 10 assists, while Jamie Cavey ended with 19 points and 14 rebounds.

The last time lowa had two players record double-doubles with points and rebounds was Dec. 10, 2004 in Iowa's 91-82 win at Creighton. Krista VandeVenter had 19 points and 14 rebounds, while Jamie Cavey had 20 points and 10 rebounds.

HALFWAY TO 100

lowa scored 50 points in the first half against Minnesota Feb. 18. The last time lowa scored 50 or more points in a first half was Nov. 29, 2003 at Florida International. Iowa led 53-34 at half, and won 93-86.

<u>OH. SO CLOSE</u>

Eight of Iowa's 12 losses have been by six points or less, with three of those being by three points. Iowa has also lost two overtime games by a combined seven points.

• The Hawkeyes had a three-point attempt at the buzzer against West Virginia fall short, that would have sent the game to overtime.

• Against Boston College (Dec. 2), Iowa missed a three-pointer with seven seconds left that would have tied the game.

• Against Michigan (Dec. 6), Iowa missed the front-end of a one-and-one from the free throw line with both 27 and 11 seconds left, each time trailing by only one point.

• Iowa's two overtime losses came at Penn State (Dec. 28, four point loss) and at Minnesota (Jan. 3, three point loss). In each of those games, the Hawkeyes had the potential game winning shot in regulation bounce off the iron as time expired.

• Iowa led by nine points with 9:48 remaining against Penn State (Jan. 14), but an 11-0 Lady Lion run gave them a 51-49 advantage with 7:13 left. Penn State took the lead for good with 5:36 left, as Iowa could only come within four points with 44 seconds left.

• The Hawkeyes had a 72-71 lead with 4:58 at then-No. 8 ranked Ohio State, but couldn't hold on to the win, losing by four points.

• Iowa dropped a six-point decision at Northwestern. The Hawkeyes trailed by only two with 13 seconds remaining, but clutch free throw shooting by Northwestern dealt Iowa the loss.

• In addition, Iowa led No. 19 Kansas by three points (54-51) with 6:41 remaining in the game, but the Jayhawks closed the contest with a 15-1 run.



THREE HAWKEYES OUT FOR SEASON

Senior JoAnn Hamlin, sophomore Hannah Draxten and freshman Theairra Taylor will all miss the season with injuries.

Hamlin has missed the entire season after having a blood clot removed in her right leg. Taylor suffered a torn ACL in Iowa's win over South Dakota State. Draxten has played four games this season, despite suffering from a herniated disc. It was announced after Iowa's loss at Penn State that Draxten will be forced to miss the rest of the season due to the back injury.

ALEXANDER NAMED BIG TEN PLAYER OF THE WEEK

Junior Kachine Alexander was named Ten Player of the Week for the second time this season Feb. 15.

The Minneapolis, MN, native averaged 22.5 points and 11 rebounds in wins at Indiana and at home against Illinois. She shot .579 from the field and .875 from the free throw line. She scored 21 points and grabbed 16 rebounds at Indiana, and followed with 24 points, six rebounds and six asissts against Illinois.

Alexander first received the award Nov. 16, after earning MVP honors at the KCRG-TV9 Hawkeye Challenge. She tied a Hawkeye Challenge tournament record by grabbing 18 rebounds (nine offensive, nine defensive), along with netting 19 points in Iowa's season-opening win over Santa Clara. Both her 19 points and 18 rebounds were game highs.

Alexander followed on Sunday with a 21 point, 12 rebound (nine offensive, three defensive) performance in the championship game against Illinois State. Alexander was clutch down the stretch at the free-throw line, making 13-16 attempts from the charity stripe.

PRINTY EARNS FRESHMAN OF THE WEEK HONORS

Jaime Printy was named Big Ten Freshman of the Week for the fourth time this season, Feb. 15.

Printy averaged 22.5 points along with 4.5 rebounds in Iowa's wins at Indiana and over Illinois. She scored a career-high 28 points at Indiana, and netted 17 points vs. Illinois.

Printy led the Hawkeyes to back-to-back conference wins, as lowa defeated Illinois in Champaign, and knocked off Northwestern in Iowa City. The Marion, IA, native averaged 22.5 points on the week, and shot a blistering .522 (12-23) from the field, including .400 (4-10) from three-point range and .850 (17-20) from the charity stripe. Printy led Iowa with 22 points at Illinois, including 8-8 from the free throw line, which set career highs in both makes and attempts. She also added four rebounds, four assists and two steals. Against Northwestern, Printy led the Hawkeyes with 23 points on 6-10 shooting, and played 38 minutes in the win.

Printy first earned the award Nov. 30, after a stellar performance against William & Mary, and an impressive two-game stretch at the Nugget Classic in Reno, NV. Her second accolade came Jan. 4, after the Hawkeyes defeated Wisconsin and dropped a tough overtime game at Minnesota. Her third honor came Jan. 25 after wins over Illinois and Northwestern.

JOHNSON EARNS FRESHMAN OF THE WEEK HONORS

Morgan Johnson was named Big Ten Freshman of the Week (Feb. 1) for her efforts in Iowa's win against Purdue.

Johnson led Iowa against the Boilermakers with her third career double-double. The Platte City, MO, native netted 16 points and 11 rebounds, and finished 7-8 from the field. She made her first seven shots of the game before missing her final attempt at the 2:10 mark in the second half. Johnson added two blocks in 24 minutes of action.

Hawkeyes Ink Talented Recruit

Jade Rogers has signed a National Letter of Intent to attend the University of Iowa next fall.

"We are eager to have Jade Rogers join our team," Bluder said. "Jade is a tremendous kid that loves the game, and has grown up as a Hawkeye fan. Jade will be a versatile player that can play a number of positions. She can post up or she can shoot the long ball. She is also a good rebounder. Jade has had a great career at Cedar Rapids Kennedy, and is looking forward to continuing her career as a Hawkeye."

Rogers, a 5-11 forward, is from nearby Hiawatha, IA, and attends Cedar Rapids Kennedy High School. She led the state in scoring (22.3) and rebounding (13.4) as a sophomore, and was named the Missouri Valley Conference Player of the Year. She also earned first team all-state, all-district, all-metro and all-conference honors.

Rogers suffered an ACL injury during the summer of the 2008, but returned to the court and helped lead Kennedy to the semifinal round of the state tournament. Rogers played in 17 games as a junior and averaged 17.9 points and 10.6 rebounds. She was named first team all-state, alldistrict, all-metro and all-conference, along with being named to the state tournament all-tournament team.

As a freshman, Rogers earned second team all-state honors, along with first team all-district, all-metro and all-conference recognition.

Rogers currently has 1,089 points (18.5 per game average), which is fourth on the all-time scoring list at Kennedy. She also holds school records for single-game rebounds (20), single-season rebounds per game (12.6) and is on pace to become Kennedy's career rebounding leader. Rogers is also a three-time team captain.

Rogers has also lettered in volleyball. She helped lead the Kennedy volleyball team to a state tournament appearance this year.

HAWKEYES RACKING UP THE HONORS

Freshman Jaime Printy has now been named Big Ten Freshman of the Week a conference-leading four times this season. As a team, the Hawkeyes have collected seven weekly honors this season, second only to Ohio State's nine awards.

HAWKEYE HUDDLE ANNOUNCED

Hawkeye fans attending the Big Ten Women's Basketball Tournament in Indianapolis should make plans to attend the pre-game Hawkeye Hoops Huddles held prior to each Iowa basketball game.

The Hoops Huddles, presented by the National I-Club and UI Alumni Association, will be held at Jillian's, 141 S. Meridian Street in Indianapolis. Jillian's is located one block west of Conseco Fieldhouse, on the corner of Meridian and Georgia.

The first Hawkeye Huddle will be held Friday from 11:30-1 p.m. (ET). As lowa progresses through the tournament, Huddles will be held 2 1/2 hours prior to each Hawkeye game.

All Hawkeye fans are welcome to attend the free event, which includes snacks, cash refreshments, Hawk Shop door prizes and a performance by the Iowa Spirit Squad.

Fans can visit hawkeyesports.com/iclub for more information.



Diversity of lowa

Updated Iowa Player Bio

Kamille Wahlin





Guard, 5-8, Sophomore Crookston MN Crookston HS

• Has missed only four free throws this season (27-31, .871).

• Returned to action vs. Illinois, after missing Indiana game with concussion.

• Started the first 23 games of the season, before missing game at Indiana due to concussion.

• Scored 27 points at Penn State, and set school record for three-pointers attempted (15) and tied school record for treys made (7).

• Nugget Classic all-tournament team selection.

• Hit game-winning three-pointer with 10 seconds remaining against Columbia.

• Scored career-high 33 points (11-19 FGs, 6-10 3Pt. FGs) in win at UNI.

Personal Bests

Points: Rebounds:	33 at UNI (11/22/09) 8 vs. Wisconsin (2/19/09)
FGM:	11 at UNI (11/22/09)
FGA:	19 at UNI (11/22/09)
3-pt FG:	7 at Penn State (12/28/09)
3-pt FGA:	15 at Penn State (12/28/09)
FTM:	5 at UNI (11/22/09)
FTA:	6 at UNI (11/22/09)
Assists:	10 vs. Michigan (1/26/09)
Steals:	4 vs. Wisconsin (12/31/09)
Blocks:	1, twice, last vs. Minn. (2/18/10)
Minutes:	43 vs. Penn State (2/1/09)

				Total		3-Point	ers	Free th	rows		Rebou	nds								
Opponent	Date	gs	min	fg-fga	pct	3fg-fga	pct	ft-fta	pct	off	def	tot	avg	pf	а	t/o	blk	stl	pts	avg
SANTA CLARA	11/14/09	*	28	5-13	.385	3-10	.300	0-0	.000	0	3	3	3.0	0	1	2	0	1	13	13.0
ILLINOIS STATE	11/15/09	*	37	5-12	.417	2-5	.400	3-4	.750	0	4	4	3.5	2	2	2	0	0	15	14.0
KANSAS	11/18/09	*	37	4-13	.308	1-5	.200	0-0	.000	0	1	1	2.7	0	0	7	0	0	9	12.3
at UNI	11/22/09	*	40	11-19	.579	6-10	.600	5-6	.833	0	2	2	2.5	2	2	3	0	1	33	17.5
WILLIAM & MARY	11/24/09	*	34	8-13	.615	4-8	.500	0-0	.000	1	5	6	3.2	1	5	1	0	1	20	18.0
vs West Virginia	11/27/09	*	38	7-18	.389	2-6	.333	0-0	.000	2	2	4	3.3	2	5	7	0	1	16	17.7
vs Columbia	11/28/09	*	37	5-13	.385	4-7	.571	4-4	1.000	0	3	3	3.3	0	4	2	0	2	18	17.7
BOSTON COLLEGE	12/2/09	*	40	9-16	.563	3-6	.500	2-2	1.000	0	2	2	3.1	0	4	4	0	0	23	18.4
MICHIGAN	12/6/09	*	40	3-15	.200	1-11	.091	0-0	.000	0	7	7	3.6	1	6	6	0	1	7	17.1
at Iowa State	12/10/09	*	34	3-7	.429	1-2	.500	0-0	.000	0	4	4	3.6	1	3	5	0	0	7	16.1
DRAKE	12/20/09	*	37	5-13	.385	2-3	.667	0-0	.000	1	4	5	3.7	0	6	3	0	0	12	15.7
SOUTH DAKOTA STATE	12/22/09	*	32	6-11	.545	3-5	.600	2-2	1.000	0	4	4	3.8	4	1	2	0	0	17	15.8
at Penn State	12/28/09	*	43	9-23	.391	7-15	.467	2-2	1.000	0	2	2	3.6	0	4	2	0	3	27	16.7
WISCONSIN	12/31/09	*	35	5-11	.455	3-8	.375	0-1	.000	0	5	5	3.7	0	2	5	0	4	13	16.4
at Minnesota	01/03/10	*	41	2-12	.167	0-4	.000	0-0	.000	0	4	4	3.7	3	2	9	0	2	4	15.6
at Michigan	01/07/10	*	37	3-11	.273	2-8	.250	2-2	1.000	0	3	3	3.7	0	4	4	0	1	10	15.3
PENN STATE	1/14/10	*	32	2-9	.222	1-4	.250	0-0	.000	0	7	7	3.9	0	2	5	0	0	5	14.6
at Purdue	01/17/10	*	18	1-5	.200	1-4	.250	0-0	.000	0	2	2	3.8	0	1	4	0	0	3	14.0
at Illinois	01/21/10	*	31	4-11	.364	4-9	.444	0-0	.000	0	6	6	3.9	0	2	4	0	1	12	13.9
NORTHWESTERN	1/24/10	*	34	6-10	.600	2-3	.667	2-2	1.000	0	2	2	3.8	1	2	2	0	0	16	14.0
PURDUE	1/31/10	*	39	4-10	.400	3-7	.429	0-0	.000	2	3	5	3.9	1	4	0	0	1	11	13.9
at Ohio State	02/04/10	*	37	8-12	.667	2-5	.400	0-0	.000	0	5	5	3.9	2	4	6	0	0	18	14.0
MICHIGAN STATE	2/7/10	*	31	5-11	.455	1-5	.200	3-3	1.000	0	4	4	3.9	0	3	1	0	0	14	14.0
ILLINOIS	2/14/10	*	36	6-15	.400	4-9	.444	0-0	.000	0	1	1	3.8	0	2	2	0	2	16	14.1
MINNESOTA	2/18/10	*	31	5-12	.417	5-9	.556	0-0	.000	0	3	3	3.8	0	4	2	1	1	15	14.2
at Northwestern	02/21/10	*	38	8-17	.471	2-10	.200	2-2	1.000	0	1	1	3.7	2	6	3	0	0	20	14.4
INDIANA	2/25/10	*	35	4-11	.364	2-8	.250	0-0	.000	0	2	2	3.6	2	4	2	0	0	10	14.2
at Wisconsin	02/28/10	*	40	8-16	.500	4-8	.500	0-1	.000	0	3	3	3.6	1	4	1	0	0	20	14.4
Totals		28	992	151-359	.421	75-194	.387	27-31	.871	6	94	100	3.6	25	89	96	1	22	404	14.4

2009-10 Game-by-Game

.

Games played: 28 Minutes/game: 35.4 Points/game: 14.4 FG Pct: 42.1 3FG Pct: 38.7 FT Pct: 87.1 Rebounds/game: 3.6 Assists/game: 3.2 Turnovers/game: 3.4 Assist/turnover ratio: 0.9 Steals/game: 0.8 Blocks/game: 0.0

CAREER	STATIST	ICS														
YEAR	G/GS	FG-A	РСТ	3-PT	PCT	FT-A	РСТ	O-D-REB	AVG	PF-FO	AS	то	BK	ST	PTS	AVG
Fresh.	32/14	90-191	.471	28-68	.412	35-46	.761	19-83-102	3.2	27-0	87	60	1	22	243	7.6
Soph.	28/28	151-359	.421	75-194	.387	27-31	.871	6-94-100	3.6	25-0	89	96	1	22	404	14.4
TOTALS	60/42	241-550	.438	103-262	.393	62-77	.805	25-177-202	3.4	52-0	176	156	2	44	647	10.8





Trisha Nesbitt





Guard, 5-7, Freshman Ames, IA Ames HS

• Has played in all 29 games this season.

 Recorded first career start and played a career-high 37 minutes in win at Indiana.

- Three-time all-conference and two-time first team all-district and all-state pick.
- Led the state in free throw makes (145) and attempts (207) as a senior.
- Finished prep career with 1,075 points, 424 assists and 162 steals.

Personal Bests

Points:	8 at UNI (11/22/09)
Rebounds:	3 vs. W&M (11/24/09)
FGM:	2, 5x, last at Illinois (1/21/10)
FGA:	8 at Indiana (2/11/10)
3-pt FG:	2 vs. Columbia (11/28/09)
3-pt FGA:	4 at Indiana (2/11/10)
FTM:	4, twice, last vs. SDSU (12/22/09)
FTA:	5 at UNI (11/22/09)
Assists:	4, 3x, last at Iowa State (12/10/09)
Steals:	3 at Minnesota (1/3/10)
Blocks:	
Minutes:	37 at Indiana (2/11/10)

				Tot	al	3-Poin	iters	Free th	rows		Rebou	nds								
Opponent	Date	gs	min	fg-fga	pct	3fg-fga	pct	ft-fta	pct	off	def	tot	avg	pf	а	t/o	bik	sti	pts	avg
SANTA CLARA	11/14/09		10	0-1	.000	0-0	.000	0-0	.000	0	1	1	1.0	0	0	1	0	0	0	0.0
ILLINOIS STATE	11/15/09		3	0-1	.000	0-1	.000	0-0	.000	0	0	0	0.5	0	0	0	0	0	0	0.0
KANSAS	11/18/09		3	0-0	.000	0-0	.000	0-0	.000	0	0	0	0.3	1	0	0	0	0	0	0.0
at UNI	11/22/09		19	2-3	.667	0-1	.000	4-5	.800	0	2	2	0.8	4	4	1	0	2	8	2.0
WILLIAM & MARY	11/24/09		17	1-4	.250	0-1	.000	0-1	.000	0	3	3	1.2	0	1	0	0	0	2	2.0
vs West Virginia	11/27/09		17	1-4	.250	0-0	.000	0-0	.000	0	0	0	1.0	2	0	2	0	0	2	2.0
vs Columbia	11/28/09		21	2-4	.500	2-3	.667	0-0	.000	0	0	0	0.9	1	4	3	0	1	6	2.6
BOSTON COLLEGE	12/2/09		21	0-2	.000	0-1	.000	0-0	.000	0	0	0	0.8	3	1	2	0	0	0	2.3
MICHIGAN	12/6/09		16	1-3	.333	0-1	.000	0-0	.000	1	1	2	0.9	0	1	0	0	0	2	2.2
at Iowa State	12/10/09		21	1-4	.250	0-2	.000	3-3	1.000	1	1	2	1.0	3	4	1	0	0	5	2.5
DRAKE	12/20/09		11	0-0	.000	0-0	.000	0-0	.000	0	0	0	0.9	0	1	3	0	0	0	2.3
SOUTH DAKOTA STATE	12/22/09		12	1-3	.333	1-2	.500	4-4	1.000	0	2	2	1.0	1	3	1	0	0	7	2.7
at Penn State	12/28/09		16	0-1	.000	0-0	.000	0-0	.000	0	0	0	0.9	2	0	1	0	0	0	2.5
WISCONSIN	12/31/09		16	1-2	.500	0-1	.000	0-0	.000	0	1	1	0.9	1	0	2	0	1	2	2.4
at Minnesota	01/03/10		23	0-2	.000	0-1	.000	4-4	1.000	0	2	2	1.0	3	3	2	0	3	4	2.5
at Michigan	01/07/10		14	2-4	.500	1-2	.500	0-0	.000	0	0	0	0.9	0	0	1	0	0	5	2.7
PENN STATE	1/14/10		20	0-4	.000	0-2	.000	0-0	.000	0	1	1	0.9	0	2	3	0	0	0	2.5
at Purdue	01/17/10		28	2-4	.500	0-2	.000	2-2	1.000	0	1	1	0.9	4	3	4	0	1	6	2.7
at Illinois	01/21/10		18	2-2	1.000	1-1	1.000	0-0	.000	0	0	0	0.9	0	1	1	0	0	5	2.8
NORTHWESTERN	1/24/10		11	0-0	.000	0-0	.000	0-0	.000	0	0	0	0.9	0	1	0	0	0	0	2.7
PURDUE	1/31/10		12	0-3	.000	0-1	.000	1-2	.500	0	0	0	0.8	4	0	0	0	0	1	2.6
at Ohio State	02/04/10		13	1-3	.333	1-2	.500	0-0	.000	0	1	1	0.8	1	3	1	0	0	3	2.6
MICHIGAN STATE	2/7/10		21	1-1	1.000	0-0	.000	3-4	.750	0	0	0	0.8	2	1	2	0	1	5	2.7
at Indiana	02/11/10	*	37	0-8	.000	0-4	.000	0-0	.000	0	1	1	0.8	2	2	3	0	2	0	2.6

.000 0-0

.000 2-2 1.000 0 0

.000 0-0

.000 0-0

.000 2-2 1.000

.207 25-29

2009-10 Game-by-Game

Games played: 29 Minutes/game: 16.2 Points/game: 2.4 FG Pct: 26.8 3FG Pct: 20.7 FT Pct: 86.2

ILLINOIS

INDIANA

Totals

MINNESOTA

at Wisconsin

at Northwestern

2/14/10

2/18/10

02/21/10

2/25/10

02/28/10

14 0-2

18 0-1

6

14 1-2

17 0-1

469

1

0-2

19-71

.000. 0-1

.000. 0-0

.000. 0-0

.500 0-0

.000 0-0

.268 6-29

> Rebounds/game: 0.7 Assists/game: 1.3 Turnovers/game: 1.3 Assist/turnover ratio: 1.0 Steals/game: 0.5

.000 0 0 0 0.8 1 1 2 0 1 0 2.5

.000 0 0 0 0.7 0 0 0 0 0 0 2.4

.000 0 1 1 0.7 3 1 1 0

.862

0 0.7 2 1 0 0 1

0.7

19

2

0 0

21 0.7 40 38 37

0

2 2.5

2 2.4

1

0 0 2 2.4

0 14 69 24

CAREER	STATIST	ICS														
YEAR	G/GS	FG-A	РСТ	3-PT	РСТ	FT-A	РСТ	O-D-REB	AVG	PF-FO	AS	то	BK	ST	PTS	AVG
Fresh.	29/1	19-71	.268	6-29	.207	25-29	.862	2-19-21	0.7	40-0	38	37	0	14	69	2.4





Morgan Johnson





Center, 6-5, Freshman Platte City, MO Platte County HS

• Currently leads Big Ten freshman in rebounds, field goal percentage and blocked shots.

• Tied career-high with 18 points in win over Indiana.

• Set school and Carver-Hawkeye Arena records with eight blocks in win over Minnesota.

• Named Big Ten Freshman of the Week (Feb. 1).

• Has three double-doubles this season.

• 18 points and 12 rebounds in win over Columbia for first-career double-double.

• "Miss Show Me Basketball" award winner, given to top prep senior in Missouri.

• *Kansas City Star* Scholar Athlete of the Year.

Personal Bests

Points:	18, twice, last vs. Indiana (2/25/10)
Rebounds:	12 vs. Columbia (11/28/09)
FGM:	9 vs. Indiana (2/25/10)
FGA:	16 at Iowa State (12/10/09)
3-pt FG:	1 at Iowa State (12/10/09)
3-pt FGA:	2 at Iowa State (12/10/09)
FTM:	6 vs. Columbia (11/28/09)
FTA:	6, 4x, last v. Illinois (2/14/10)
FTA:	6, 4x, last v. Illinois (2/14/10)
Assists:	4, twice, last vs. Penn St. (1/14/10)
Steals:	3 at Illinois (1/21/10)
Blocks:	8 vs. Minnesota (2/18/10)
Minutes:	36 at Minnesota (1/3/10)

				Tota	.	3-Pointe	ers	Free th	rows		Rebou	nds								
Opponent	Date	gs	min	fg-fga	pct	3fg-fga	pct	ft-fta	pct	off	def	tot	avg	pf	а	t/o	blk	stl	pts	av
SANTA CLARA	11/14/09	*	30	7-15	.467	0-0	.000	1-1	1.000	4	1	5	5.0	0	0	1	1	2	15	15
ILLINOIS STATE	11/15/09	*	23	2-6	.333	0-0	.000	1-2	.500	0	5	5	5.0	3	0	1	1	1	5	10
KANSAS	11/18/09	*	22	4-8	.500	0-0	.000	0-0	.000	3	4	7	5.7	4	2	2	2	0	8	9
at UNI	11/22/09	*	31	5-10	.500	0-0	.000	1-3	.333	2	6	8	6.3	1	1	2	7	0	11	9
WILLIAM & MARY	11/24/09	*	13	0-3	.000	0-0	.000	3-4	.750	1	1	2	5.4	2	1	2	2	0	3	8
vs West Virginia	11/27/09	*	27	3-5	.600	0-0	.000	0-0	.000	1	3	4	5.2	2	1	3	2	0	6	8
vs Columbia	11/28/09	*	30	6-8	.750	0-0	.000	6-6	1.000	3	9	12	6.1	3	0	0	0	1	18	9
BOSTON COLLEGE	12/2/09	*	34	6-11	.545	0-0	.000	4-6	.667	3	3	6	6.1	1	0	3	2	1	16	1(
MICHIGAN	12/6/09	*	32	5-10	.500	0-1	.000	2-2	1.000	1	6	7	6.2	4	0	2	1	0	12	1(
at Iowa State	12/10/09	*	28	5-16	.313	1-2	.500	2-2	1.000	0	11	11	6.7	1	4	4	3	0	13	1(
DRAKE	12/20/09	*	29	8-10	.800	0-0	.000	0-1	.000	1	4	5	6.5	0	0	2	4	0	16	1
SOUTH DAKOTA STATE	12/22/09	*	23	4-10	.400	0-0	.000	3-6	.500	5	4	9	6.8	4	0	0	1	1	11	1
at Penn State	12/28/09	*	29	1-2	.500	0-0	.000	0-0	.000	2	5	7	6.8	2	0	4	1	0	2	1
WISCONSIN	12/31/09	*	29	3-8	.375	0-0	.000	2-4	.500	2	6	8	6.9	2	1	3	2	0	8	1(
at Minnesota	01/03/10	*	36	2-4	.500	0-0	.000	0-0	.000	2	7	9	7.0	2	0	0	4	0	4	9
at Michigan	01/07/10	*	28	1-5	.200	0-0	.000	0-0	.000	2	4	6	6.9	4	0	1	3	0	2	9
PENN STATE	1/14/10	*	32	3-9	.333	0-1	.000	0-2	.000	1	5	6	6.9	3	4	1	7	1	6	9
at Purdue	01/17/10	*	32	3-9	.333	0-0	.000	0-2	.000	4	6	10	7.1	4	1	3	2	0	6	9
at Illinois	01/21/10	*	25	5-7	.714	0-0	.000	1-3	.333	2	5	7	7.1	3	1	3	1	3	11	9
NORTHWESTERN	1/24/10	*	24	4-9	.444	0-0	.000	2-2	1.000	4	3	7	7.1	5	0	4	1	0	10	9
PURDUE	1/31/10	*	24	7-8	.875	0-0	.000	2-6	.333	4	7	11	7.2	2	0	1	2	0	16	9
at Ohio State	02/04/10	*	25	3-6	.500	0-0	.000	2-3	.667	2	4	6	7.2	4	0	1	1	1	8	9
MICHIGAN STATE	2/7/10	*	31	5-7	.714	0-0	.000	0-0	.000	1	2	3	7.0	3	1	2	2	0	10	1
at Indiana	02/11/10	*	20	0-5	.000	0-0	.000	2-4	.500	5	3	8	7.0	1	0	2	0	0	2	1
ILLINOIS	2/14/10	*	18	2-2	1.000	0-0	.000	5-6	.833	1	5	6	7.0	5	0	1	4	0	9	1
MINNESOTA	2/18/10	*	25	6-11	.545	0-0	.000	0-2	.000	3	4	7	7.0	1	1	2	8	0	12	1
at Northwestern	02/21/10	*	29	3-7	.429	0-0	.000	0-0	.000	3	0	3	6.9	4	1	0	2	2	6	9
INDIANA	2/25/10	*	26	9-12	.750	0-0	.000	0-0	.000	3	0	3	6.7	3	0	2	3	0	18	1
at Wisconsin	02/28/10	*	35	3-7	.429	0-0	.000	1-1	1.000	4	1	5	6.7	4	2	1	3	1	7	9
Totals		29	790	115-230	.500	1-4	.250	40-68	.588	69	124	193	6.7	77	21	53	72	14	271	1

2009-10 Game-by-Game

Games played: 29 Minutes/game: 27.2 Points/game: 9.3 FG Pct: 50.0 3FG Pct: 25.0 FT Pct: 58.8 Rebounds/game: 6.7 Assists/game: 0.7 Turnovers/game: 1.8 Assist/turnover ratio: 0.4 Steals/game: 0.5 Blocks/game: 2.5

CAREER	STATIST	ICS														
YEAR	G/GS	FG-A	РСТ	3-PT	РСТ	FT-A	РСТ	O-D-REB	AVG	PF-FO	AS	то	ВК	ST	PTS	AVG
Fresh.	29/29	115-230	.500	1-4	.250	40-68	.588	69-124-193	6.7	77-2	21	53	72	14	271	9.3





Kelly Krei





Forward, 6-2, Sophomore Iowa City, IA City HS

• First career double-double in win over Indiana, with 14 points and a career-high 13 rebounds.

• 14 points and eight rebounds in win over Michigan State.

• Netted a career-high 16 points and two blocks against West Virginia.

• Played all 40 minutes in win against Illinois State, scoring 15 points (4-6 3Pt. FGs).

• Played in 27 games as a freshman.

• Missed only seven free throws in her freshman season (30-37, .811).

Personal Bests

Points:	16 vs. WVU (11/27/09)
Rebounds:	13 vs. Indiana (2/25/10)
FGM:	6 vs. Michigan State (2/7/10)
FGA:	13 vs. Michigan State (2/7/10)
3-pt FG:	4 vs. Illinois State (11/15/09)
3-pt FGA:	7, twice, last at Nwestern (2/21/10)
FTM:	9 vs. Northwestern (1/24/10)
FTA:	11 vs. Northwestern (1/24/10)
Assists:	4, 3x, last vs. Indiana (2/25/10)
Steals:	6 vs. Wisconsin (12/31/09)
Blocks:	3 at Michigan (1/7/10)
Minutes:	40, twice, last vs. Kansas (11/18/09)
_	

								-												
				Tota	u	3-Poin	ters	Free th	rows		Rebou	nds								
Opponent	Date	gs	min	fg-fga	pct	3fg-fga	pct	ft-fta	pct	off	def	tot	avg	pf	а	t/o	blk	stl	pts	avg
SANTA CLARA	11/14/09	*	24	1-4	.250	0-1	.000	0-0	.000	0	3	3	3.0	3	4	3	0	2	2	2.0
ILLINOIS STATE	11/15/09	*	40	4-8	.500	4-6	.667	3-6	.500	1	1	2	2.5	2	0	0	0	0	15	8.5
KANSAS	11/18/09	*	40	1-7	.143	1-5	.200	3-5	.600	2	4	6	3.7	2	0	1	0	1	6	7.7
at UNI	11/22/09	*	32	1-2	.500	1-2	.500	0-0	.000	0	5	5	4.0	3	1	1	1	1	3	6.5
WILLIAM & MARY	11/24/09		25	1-6	.167	0-3	.000	0-0	.000	3	2	5	4.2	0	1	2	1	2	2	5.6
vs West Virginia	11/27/09	*	33	5-8	.625	3-5	.600	3-4	.750	0	6	6	4.5	1	1	1	2	1	16	7.3
vs Columbia	11/28/09	*	22	1-4	.250	1-3	.333	0-0	.000	0	0	0	3.9	5	2	5	0	0	3	6.7
BOSTON COLLEGE	12/2/09	*	37	3-7	.429	1-3	.333	0-0	.000	2	6	8	4.4	1	2	1	0	3	7	6.8
MICHIGAN	12/6/09	*	31	5-7	.714	2-4	.500	0-0	.000	2	1	3	4.2	2	1	1	0	1	12	7.3
at Iowa State	12/10/09	*	33	3-3	1.000	3-3	1.000	0-0	.000	0	2	2	4.0	2	0	1	2	1	9	7.5
DRAKE	12/20/09	*	33	1-3	.333	0-2	.000	0-0	.000	2	7	9	4.5	2	4	2	0	1	2	7.0
SOUTH DAKOTA STATE	12/22/09	*	32	3-5	.600	1-1	1.000	5-7	.714	4	4	8	4.8	1	1	3	1	1	12	7.4
at Penn State	12/28/09	*	30	3-10	.300	1-4	.250	2-3	.667	2	3	5	4.8	3	1	1	0	0	9	7.5
WISCONSIN	12/31/09	*	32	1-4	.250	1-4	.250	0-0	.000	1	4	5	4.8	3	1	2	1	6	3	7.2
at Minnesota	01/03/10	*	32	4-9	.444	1-4	.250	2-3	.667	0	2	2	4.6	3	1	3	0	2	11	7.5
at Michigan	01/07/10	*	29	1-4	.250	0-3	.000	0-1	.000	1	3	4	4.6	1	1	3	3	1	2	7.1
PENN STATE	1/14/10	*	28	5-10	.500	3-7	.429	0-1	.000	0	0	0	4.3	1	0	2	0	1	13	7.5
at Purdue	01/17/10	*	30	3-8	.375	2-4	.500	5-5	1.000	2	1	3	4.2	3	0	2	0	2	13	7.8
at Illinois	01/21/10	*	32	5-8	.625	2-4	.500	1-2	.500	0	1	1	4.1	4	0	1	0	1	13	8.1
NORTHWESTERN	1/24/10	*	34	1-8	.125	1-4	.250	9-11	.818	3	3	6	4.2	3	0	2	0	2	12	8.3
PURDUE	1/31/10	*	23	0-5	.000	0-2	.000	0-0	.000	0	3	3	4.1	2	2	1	0	0	0	7.9
at Ohio State	02/04/10	*	27	2-6	.333	2-5	.400	0-0	.000	0	6	6	4.2	3	2	1	0	0	6	7.8
MICHIGAN STATE	2/7/10	*	34	6-13	.462	2-5	.400	0-0	.000	3	5	8	4.3	1	1	3	0	0	14	8.0
at Indiana	02/11/10	*	27	1-6	.167	0-3	.000	6-7	.857	4	3	7	4.5	4	2	3	0	0	8	8.0
ILLINOIS	2/14/10	*	28	3-6	.500	3-4	.750	0-0	.000	0	5	5	4.5	2	1	1	2	2	9	8.1
MINNESOTA	2/18/10	*	22	3-6	.500	1-2	.500	0-0	.000	0	5	5	4.5	1	0	1	0	0	7	8.0
at Northwestern	02/21/10	*	34	4-10	.400	3-7	.429	2-3	.667	2	2	4	4.5	1	1	3	0	1	13	8.2
INDIANA	2/25/10	*	29	3-9	.333	2-5	.400	6-6	1.000	6	7	13	4.8	0	4	1	0	1	14	8.4
at Wisconsin	02/28/10	*	28	1-2	.500	1-1	1.000	0-0	.000	0	4	4	4.8	2	1	3	0	1	3	8.2
Totals		28	881	75-188	.399	42-106	.396	47-64	.734	40	98	138	4.8	61	35	54	13	34	239	8.2

2009-10 Game-by-Game

Games played: 29 Minutes/game: 30.4 Points/game: 8.2 FG Pct: 39.9 3FG Pct: 39.6 FT Pct: 73.4 Rebounds/game: 4.8 Assists/game: 1.2 Turnovers/game: 1.9 Assist/turnover ratio: 0.6 Steals/game: 1.2 Blocks/game: 0.4

CAREER	STATIST	ICS														
YEAR	G/GS	FG-A	РСТ	3-PT	РСТ	FT-A	РСТ	O-D-REB	AVG	PF-FO	AS	то	BK	ST	PTS	AVG
Fresh.	27/0	19-54	.352	7-19	.368	30-37	.811	7-55-62	2.3	27-0	11	29	2	6	75	2.8
Soph.	29/28	75-188	.399	42-106	.396	47-64	.734	40-98-138	4.8	61-1	35	54	13	34	239	8.2
TOTALS	56/28	94-242	.388	49-125	.392	77-101	.762	47-153-200	3.6	88-1	46	83	15	40	314	5.6





Kachine Alexander

2009-10 Game-by-Game





Guard, 5-9, Junior Minneapolis, MN Benilde-St. Margaret's HS

• Has 23 career double-doubles, including 14 this season.

• Named Big Ten Player of the Week (Feb. 15).

• Returned to action Dec. 20 vs. Drake, after missing seven games with a stress fracture in her right leg.

• Named co-Big Ten Player of the Week (11/16) after earning MVP honors of the KCRG-TV9 Hawkeye Challenge.

• Became the first Big Ten women's basketball player to record two triple-doubles in the same season when she accomplished the feat as a sophomore.

Personal Bests

Points:	26 vs. Penn State (2/1/09)
Rebounds:	21 vs. Penn State (2/1/09)
FGM:	8, 4x, last at Indiana (2/11/10)
FGA:	21 vs. Santa Clara (11/14/09)
3-pt FG:	2 at Wisconsin (2/28/10)
3-pt FGA:	5 vs. Minnesota (2/18/10)
FTM:	17 vs. Illinois (2/14/10)
FTA:	20 vs. Illinois (2/14/10)
Assists:	12 vs. Northwestern (1/18/09)
Steals:	4, twice, last vs. NWestern (1/24/10)
Blocks:	3 vs. Texas State (11/16/08)
Minutes:	50 vs. Penn State (2/1/09)

				Total		3-Poin	ters	Free thr	ows		Rebou	inds								
Opponent	Date	gs	min	fg-fga	pct	3fg-fga	pct	ft-fta	pct	off	def	tot	avg	pf	а	t/o	blk	stl	pts	avg
SANTA CLARA	11/14/09	*	30	8-21	.381	1-4	.250	2-2	1.000	9	9	18	18.0	2	5	4	1	1	19	19.0
ILLINOIS STATE	11/15/09	*	38	4-14	.286	0-4	.000	13-16	.813	9	3	12	15.0	3	4	4	2	4	21	20.0
KANSAS	11/18/09	*	36	8-16	.500	1-2	.500	6-8	.750	7	10	17	15.7	1	4	4	0	1	23	21.0
DRAKE	12/20/09		15	4-6	.667	0-0	.000	0-0	.000	2	4	6	13.3	1	1	1	0	0	8	17.8
SOUTH DAKOTA STATE	12/22/09		25	3-13	.231	0-2	.000	3-4	.750	2	5	7	12.0	2	5	5	0	3	9	16.0
at Penn State	12/28/09	*	38	4-15	.267	0-2	.000	3-4	.750	3	5	8	11.3	4	4	2	1	3	11	15.2
WISCONSIN	12/31/09	*	34	4-8	.500	1-1	1.000	12-16	.750	2	8	10	11.1	1	3	0	0	0	21	16.0
at Minnesota	01/03/10	*	40	5-11	.455	1-2	.500	4-4	1.000	3	8	11	11.1	4	2	6	2	2	15	15.9
at Michigan	01/07/10	*	32	5-13	.385	0-2	.000	0-0	.000	5	7	12	11.2	1	2	3	0	3	10	15.2
PENN STATE	1/14/10	*	36	2-5	.400	0-0	.000	4-6	.667	4	9	13	11.4	4	4	7	0	3	8	14.5
at Purdue	01/17/10	*	30	7-12	.583	1-2	.500	3-5	.600	3	5	8	11.1	3	2	1	0	3	18	14.8
at Illinois	01/21/10	*	36	3-6	.500	0-0	.000	4-7	.571	3	9	12	11.2	2	4	4	0	0	10	14.4
NORTHWESTERN	1/24/10	*	35	3-8	.375	0-0	.000	3-4	.750	3	3	6	10.8	1	4	2	0	4	9	14.0
PURDUE	1/31/10	*	37	3-13	.231	0-4	.000	10-13	.769	2	8	10	10.7	2	3	5	0	3	16	14.1
at Ohio State	02/04/10	*	34	6-15	.400	1-2	.500	7-10	.700	3	7	10	10.7	4	1	3	1	0	20	14.5
MICHIGAN STATE	2/7/10	*	37	5-8	.625	1-2	.500	12-14	.857	2	8	10	10.6	1	4	2	0	1	23	15.1
at Indiana	02/11/10	*	40	8-12	.667	1-1	1.000	4-4	1.000	2	14	16	10.9	2	2	2	0	0	21	15.4
ILLINOIS	2/14/10	*	35	3-7	.429	1-1	1.000	17-20	.850	2	4	6	10.7	3	6	2	0	0	24	15.9
MINNESOTA	2/18/10	*	34	5-12	.417	1-5	.200	3-4	.750	5	12	17	11.0	2	7	3	0	0	14	15.8
at Northwestern	02/21/10	*	40	7-14	.500	1-1	1.000	2-3	.667	2	8	10	11.0	2	4	1	0	0	17	15.9
INDIANA	2/25/10	*	35	2-7	.286	0-1	.000	3-4	.750	4	11	15	11.1	2	8	2	0	0	7	15.4
at Wisconsin	02/28/10	*	42	6-16	.375	2-4	.500	5-7	.714	2	12	14	11.3	2	4	4	1	2	19	15.6
Totals		20	759	105-252	.417	13-42	.310	120-155	.774	79	169	248	11.3	49	83	67	8	33	343	15.6

Games played: 22 Minutes/game: 34.5 Points/game: 15.6 FG Pct: 41.7 3FG Pct: 31.0 FT Pct: 77.4 Rebounds/game: 11.3 Assists/game: 3.8 Turnovers/game: 3.0 Assist/turnover ratio: 1.2 Steals/game: 1.5 Blocks/game: 0.4

CAREER	STATIST	ICS													
YEAR	G/GS	FG-A	РСТ	3-PT	РСТ	FT-A PCT	O-D-REB	AVG	PF-FO	AS	то	BK	ST	PTS	AVG
Fresh.	18/0	14-40	.350	0-1	.000	12-24 .500	26-26-52	2.9	21-0	12	15	2	10	40	2.2
Soph.	32/32	93-220	.423	2-12	.167	131-176 .744	84-198-282	8.8	81-3	121	94	7	29	319	10.0
Junior	22/20	105-252	.417	13-42	.310	120-155 .774	79-169-248	11.3	49-0	83	67	8	33	343	15.6
TOTALS	72/52	212-512	.414	15-55	.273	263-355 .741	189-393-582	8.1	151-3	216	176	17	72	702	9.8





Kelsey Cermak





Forward, 6-1, Junior Norwalk, IA Norwalk HS

- Has played in all 29 games this season.
- Career-high 10 points in win at Indiana.

• Started first game of career in win at UNI.

• Set career-highs in rebounds (5) and minutes played (26), along with tying a career-high in points (5) in win over Santa Clara.

- Academic all-Big Ten in 2008-09.
- Played in 17 gamse as a sophomore.

• Did not see action in Iowa's first four games last year due to a back injury.

Personal Bests

Points:	10 at Indiana (2/11/10)
Rebounds:	5 vs. Santa Clara (11/14/09)
FGM:	4 at Indiana (2/11/10)
FGA:	8 at Indiana (2/11/10)
3-pt FG:	2, twice, last at Wisc. (2/28/10)
3-pt FGA:	4 at Indiana (2/11/10)
FTM:	2, 4x, last vs. Indiana (2/25/10)
FTA:	2, 7x, last at Wisconsin (2/28/10)
Assists:	2, 6x, last vs. Indiana (2/25/10)
Steals:	1, 12x, last vs. Penn St. (1/14/10)
Blocks:	2, 3x, last vs. Minn. (2/18/10)
Minutes:	26 vs. Santa Clara (11/14/09)

				Tota	al	3-Poin	ters	Free th	rows		Rebou	nds								
Opponent	Date	gs	min	fg-fga	pct	3fg-fga	pct	ft-fta	pct	off	def	tot	avg	pf	а	t/o	blk	stl	pts	avg
SANTA CLARA	11/14/09		26	2-5	.400	0-1	.000	1-2	.500	2	3	5	5.0	3	0	0	0	0	5	5.0
ILLINOIS STATE	11/15/09		16	1-3	.333	1-3	.333	0-0	.000	2	2	4	4.5	0	0	0	1	0	3	4.0
KANSAS	11/18/09		16	1-2	.500	0-0	.000	0-0	.000	0	1	1	3.3	2	0	0	0	1	2	3.3
at UNI	11/22/09	*	17	0-1	.000	0-0	.000	0-0	.000	1	2	3	3.3	1	1	0	0	0	0	2.5
WILLIAM & MARY	11/24/09	*	23	1-5	.200	0-0	.000	1-1	1.000	2	1	3	3.2	0	1	0	0	0	3	2.6
vs West Virginia	11/27/09		7	0-0	.000	0-0	.000	0-0	.000	0	0	0	2.7	0	0	0	0	0	0	2.2
vs Columbia	11/28/09		19	0-1	.000	0-1	.000	0-0	.000	1	0	1	2.4	2	0	0	0	1	0	1.9
BOSTON COLLEGE	12/2/09		9	0-1	.000	0-0	.000	2-2	1.000	0	1	1	2.3	2	2	0	0	1	2	1.9
MICHIGAN	12/6/09		7	0-1	.000	0-1	.000	0-0	.000	0	0	0	2.0	0	0	1	0	0	0	1.7
at Iowa State	12/10/09		7	0-0	.000	0-0	.000	0-0	.000	1	0	1	1.9	1	0	0	0	0	0	1.5
DRAKE	12/20/09		7	0-0	.000	0-0	.000	0-0	.000	0	0	0	1.7	0	1	0	0	0	0	1.4
SOUTH DAKOTA STATE	12/22/09		9	0-1	.000	0-0	.000	0-0	.000	1	0	1	1.7	1	0	0	0	0	0	1.3
at Penn State	12/28/09		15	1-1	1.000	0-0	.000	0-0	.000	0	0	0	1.5	0	0	1	0	1	2	1.3
WISCONSIN	12/31/09		8	0-0	.000	0-0	.000	0-1	.000	0	0	0	1.4	0	0	2	0	0	0	1.2
at Minnesota	01/03/10		13	1-2	.500	1-2	.500	2-2	1.000	1	1	2	1.5	0	2	0	0	0	5	1.5
at Michigan	01/07/10		14	1-3	.333	0-1	.000	0-0	.000	1	2	3	1.6	0	2	0	0	1	2	1.5
PENN STATE	1/14/10		12	0-1	.000	0-0	.000	0-0	.000	0	0	0	1.5	0	1	0	0	1	0	1.4
at Purdue	01/17/10		10	0-0	.000	0-0	.000	0-0	.000	1	0	1	1.4	0	0	0	0	0	0	1.3
at Illinois	01/21/10		19	0-2	.000	0-0	.000	1-2	.500	1	2	3	1.5	2	1	0	2	0	1	1.3
NORTHWESTERN	1/24/10		6	0-0	.000	0-0	.000	0-0	.000	0	0	0	1.5	1	0	1	0	0	0	1.3
PURDUE	1/31/10		17	1-3	.333	1-2	.500	0-0	.000	0	1	1	1.4	1	0	2	0	0	3	1.3
at Ohio State	02/04/10		18	2-4	.500	1-3	.333	0-0	.000	1	0	1	1.4	2	0	0	1	0	5	1.5
MICHIGAN STATE	2/7/10		6	0-1	.000	0-1	.000	0-0	.000	0	0	0	1.3	0	0	0	0	0	0	1.4
at Indiana	02/11/10		21	4-8	.500	2-4	.500	0-0	.000	2	1	3	1.4	1	1	1	0	0	10	1.8
ILLINOIS	2/14/10		13	1-2	.500	0-0	.000	0-0	.000	2	1	3	1.5	0	2	0	0	0	2	1.8
MINNESOTA	2/18/10		18	1-2	.500	0-1	.000	0-0	.000	1	2	3	1.5	1	1	0	2	0	2	1.8
at Northwestern	02/21/10		6	0-0	.000	0-0	.000	0-0	.000	0	2	2	1.6	0	0	2	0	0	0	1.7
INDIANA	2/25/10		14	2-3	.667	0-1	.000	2-2	1.000	0	2	2	1.6	0	2	0	1	0	6	1.9
at Wisconsin	02/28/10		17	2-2	1.000	2-2	1.000	1-2	.500	0	2	2	1.6	1	0	0	0	0	7	2.1
Totals		2	390	21-54	.389	8-23	.348	10-14	.714	20	26	46	1.6	21	17	10	7	6	60	2.1

2009-10 Game-by-Game

Games played: 29 Minutes/game: 13.4 Points/game: 2.1 FG Pct: 38.9 3FG Pct: 34.8 FT Pct: 71.4

Rebounds/game: 1.6 Assists/game: 0.6 Turnovers/game: 0.3 Assist/turnover ratio: 1.7 Steals/game: 0.2 Blocks/game: 0.2

CAREER	STATIST	ICS														
YEAR	G/GS	FG-A	РСТ	3-PT	РСТ	FT-A	РСТ	O-D-REB	AVG	PF-FO	AS	то	BK	ST	PTS	AVG
Fresh.	10/0	2-6	.333	0-1	.000	6-7	.857	5-4-9	0.9	3-0	2	2	0	1	10	1.0
Soph.	17/0	2-9	.222	0-1	.000	0-0	.000	4-5-9	0.5	10-0	3	3	4	5	4	0.2
Junior	29/2	21-54	.389	8-23	.348	10-14	.714	20-26-46	1.6	21-0	17	10	7	6	60	2.1
TOTALS	56/2	25-69	.362	8-25	.320	16-21	.762	29-35-64	1.1	34-0	22	15	11	12	74	1.3





Theairra Taylor





Guard, 5-11, Freshman St. Paul, MN Central HS

• Will miss the remainder of the season after suffering an ACL injury in Iowa's win over South Dakota State.

• 16 points, nine rebounds, five assists and three blocks in first career start against William & Mary.

• Scored 12 points, including eight in the final two minutes in win at UNI.

• Scored three points, grabbed five rebounds and added three assists in win over Santa Clara in first collegiate action.

• Finalist for 2009 Miss Minnesota Basketball.

• Associated Press and Pioneer Press first team all-State as a senior.

• Averaged 18.6 points, 8.0 rebounds, 3.6 steals and 2.8 assists as a senior.

Personal Bests

Points:	16 vs. W&M (11/24/09)
Rebounds:	9 vs. W&M (11/24/09)
FGM:	7 vs. W&M (11/24/09)
FGA:	15 vs. W&M (11/24/09)
3-pt FG:	2 vs. W&M (11/24/09)
3-pt FGA:	5 vs. Boston College (12/2/09)
FTM:	4, 3x, last vs. Columbia (11/28/09)
FTA:	4, 4x, last vs. Drake (12/20/09)
Assists:	5 vs. W&M (11/24/09)
Steals:	3, twice, last vs. Mich (12/6/09)
Blocks:	4, twice, last vs. Mich (12/6/09)
Minutes:	36 vs. W&M (11/24/09)

2009-10 Game-by-Game

				Tota	al	3-Point	ers	Free th	rows		Rebou	nds								
Opponent	Date	gs	min	fg-fga	pct	3fg-fga	pct	ft-fta	pct	off	def	tot	avg	pf	а	t/o	blk	sti	pts	avg
SANTA CLARA	11/14/09		18	1-7	.143	0-2	.000	1-2	.500	2	3	5	5.0	1	3	1	0	1	3	3.0
at UNI	11/22/09		24	4-8	.500	0-1	.000	4-4	1.000	1	6	7	6.0	3	0	2	0	2	12	7.5
WILLIAM & MARY	11/24/09	*	36	7-15	.467	2-3	.667	0-0	.000	4	5	9	7.0	1	5	2	3	1	16	10.3
vs West Virginia	11/27/09	*	26	2-6	.333	1-2	.500	0-1	.000	0	4	4	6.3	5	2	3	1	1	5	9.0
vs Columbia	11/28/09	*	27	3-11	.273	1-4	.250	4-4	1.000	1	6	7	6.4	2	4	4	0	1	11	9.4
BOSTON COLLEGE	12/2/09	*	32	2-12	.167	2-5	.400	0-0	.000	1	2	3	5.8	4	4	4	0	3	6	8.8
MICHIGAN	12/6/09	*	32	6-12	.500	1-3	.333	0-1	.000	1	6	7	6.0	2	4	4	4	3	13	9.4
at Iowa State	12/10/09	*	27	3-7	.429	2-4	.500	2-2	1.000	2	1	3	5.6	3	0	6	1	1	10	9.5
DRAKE	12/20/09	*	17	0-7	.000	0-2	.000	3-4	.750	2	1	3	5.3	1	2	2	1	0	3	8.8
SOUTH DAKOTA STATE	12/22/09	*	8	1-1	1.000	0-0	.000	0-0	.000	1	0	1	4.9	0	0	1	0	0	2	8.1
Totals		8	247	29-86	.337	9-26	.346	14-18	.778	15	34	49	4.9	22	24	29	10	13	81	8.1

Games played: 10 Minutes/game: 24.7 Points/game: 8.1 FG Pct: 33.7 3FG Pct: 34.6 FT Pct: 77.8 Rebounds/game: 4.9 Assists/game: 2.4 Turnovers/game: 2.9 Assist/turnover ratio: 0.8 Steals/game: 1.3 Blocks/game: 1.0

CAREE	R STATIST	ICS														
YEAR	G/GS	FG-A	РСТ	3-PT	РСТ	FT-A	РСТ	O-D-REB	AVG	PF-FO	AS	то	ВК	ST	PTS	AVG
Fresh.	10/8	29-86	.337	9-26	.346	14-18	.778	15-34-49	4.9	22-1	24	29	10	13	81	8.1





Jaime Printy





Guard, 5-11, Freshman Marion, IA Linn-Mar HS

• Currently leads Big Ten freshmen in scoring, free throw percentage and three-point percentage.

• Named Big Ten Freshman of the Week (Feb. 15).

Career-high 28 points in win at Indiana.
Named Big Ten Freshman of the Week (Jan. 26).

• Named Big Ten co-Freshman of the Week (Jan. 4).

• Named Big Ten Freshman of the Week (Nov. 30).

• Played high school basketball at Head Coach Lisa Bluder's alma mater (Linn-Mar).

• Became youngest player (15) to ever verbally commit to the Iowa women's basketball program.

Personal Bests

Points:	28 at Indiana (2/11/10)
Rebounds:	9 vs. W&M (11/24/09)
FGM:	11 at Indiana (2/11/10)
FGA:	23 at Indiana (2/11/10)
3-pt FG:	4, 7x, last vs. Illinois (2/14/10)
3-pt FGA:	10, twice, last vs. Indiana (2/25/10)
FTM:	9 vs. Northwestern (1/24/10)
FTA:	12 vs. Northwestern (1/24/10)
Assists:	8 vs. WVU (11/27/09)
Steals:	3 vs. Illinois (2/14/10)
Blocks:	1, twice, last at Purdue (1/17/10)
Blocks: Minutes:	

				Total		3-Poin	ters	Free th	rows		Rebou	nds								
Opponent	Date	gs	min	fg-fga	pct	3fg-fga	pct	ft-fta	pct	off	def	tot	avg	pf	а	t/o	blk	sti	pts	a
SANTA CLARA	11/14/09	*	27	1-5	.200	0-4	.000	0-0	.000	1	4	5	5.0	2	6	2	0	1	2	2
ILLINOIS STATE	11/15/09	*	37	6-12	.500	2-7	.286	2-2	1.000	1	6	7	6.0	2	4	2	0	0	16	9
KANSAS	11/18/09	*	36	2-9	.222	1-7	.143	0-0	.000	1	5	6	6.0	3	5	3	0	2	5	7
at UNI	11/22/09	*	32	4-8	.500	1-3	.333	3-3	1.000	1	4	5	5.8	5	3	6	0	0	12	8
WILLIAM & MARY	11/24/09	*	33	7-13	.538	3-6	.500	3-3	1.000	1	8	9	6.4	3	5	3	1	0	20	1
vs West Virginia	11/27/09	*	34	5-8	.625	3-4	.750	4-4	1.000	1	5	6	6.3	4	8	5	0	2	17	12
vs Columbia	11/28/09	*	35	4-10	.400	4-9	.444	0-0	.000	1	4	5	6.1	2	3	3	0	0	12	12
BOSTON COLLEGE	12/2/09	*	27	4-11	.364	3-6	.500	2-2	1.000	1	4	5	6.0	1	1	3	0	1	13	12
MICHIGAN	12/6/09	*	34	1-9	.111	1-3	.333	2-3	.667	3	4	7	6.1	1	1	2	0	0	5	1
at Iowa State	12/10/09	*	28	5-6	.833	2-3	.667	2-2	1.000	0	0	0	5.5	4	2	0	0	0	14	1
DRAKE	12/20/09	*	28	8-12	.667	4-5	.800	2-2	1.000	2	2	4	5.4	0	4	0	0	2	22	12
SOUTH DAKOTA STATE	12/22/09	*	31	8-17	.471	2-8	.250	0-0	.000	1	1	2	5.1	0	1	3	0	2	18	13
at Penn State	12/28/09	*	38	6-21	.286	3-13	.231	1-1	1.000	2	3	5	5.1	4	2	2	0	2	16	1
WISCONSIN	12/31/09	*	35	4-10	.400	1-4	.250	3-6	.500	1	4	5	5.1	0	7	4	0	1	12	13
at Minnesota	01/03/10	*	31	7-13	.538	4-8	.500	8-8	1.000	0	2	2	4.9	4	3	1	0	2	26	14
at Michigan	01/07/10	*	34	4-15	.267	2-8	.250	2-2	1.000	1	4	5	4.9	3	0	0	0	2	12	13
PENN STATE	1/14/10	*	32	9-19	.474	4-8	.500	4-4	1.000	0	4	4	4.8	4	2	2	0	0	26	14
at Purdue	01/17/10	*	38	2-11	.182	1-5	.200	0-0	.000	1	1	2	4.7	2	2	3	1	0	5	14
at Illinois	01/21/10	*	33	6-13	.462	2-6	.333	8-8	1.000	3	1	4	4.6	4	4	5	0	2	22	14
NORTHWESTERN	1/24/10	*	38	6-10	.600	2-4	.500	9-12	.750	0	1	1	4.5	2	1	4	0	0	23	14
PURDUE	1/31/10	*	31	4-9	.444	1-4	.250	3-3	1.000	1	5	6	4.5	4	4	2	0	0	12	14
at Ohio State	02/04/10	*	36	9-11	.818	4-4	1.000	0-0	.000	0	2	2	4.4	4	2	3	0	1	22	1
MICHIGAN STATE	2/7/10	*	31	3-8	.375	3-6	.500	2-2	1.000	0	3	3	4.3	3	4	3	0	1	11	14
at Indiana	02/11/10	*	38	11-23	.478	4-10	.400	2-2	1.000	3	2	5	4.4	2	1	1	0	0	28	1
ILLINOIS	2/14/10	*	35	6-13	.462	4-7	.571	1-2	.500	2	2	4	4.4	1	2	2	0	3	17	18
MINNESOTA	2/18/10	*	32	5-10	.500	3-5	.600	2-2	1.000	0	1	1	4.2	0	3	3	0	0	15	1
at Northwestern	02/21/10	*	36	3-7	.429	2-4	.500	0-2	.000	0	3	3	4.2	2	3	3	0	2	8	1
INDIANA	2/25/10	*	36	5-14	.357	3-10	.300	4-4	1.000	1	2	3	4.1	2	2	2	0	0	17	1
at Wisconsin	02/28/10	*	36	3-16	.188	2-8	.250	0-0	.000	1	1	2	4.1	2	2	2	0	1	8	1
Totals		29	972	148-343	.431	71-179	.397	69-79	.873	30	88	118	4.1	70	87	74	2	27	436	1

2009-10 Game-by-Game

Games played: 29 Minutes/game: 33.5 Points/game: 15.0 FG Pct: 43.1 3FG Pct: 39.7 FT Pct: 87.3 Rebounds/game: 4.1 Assists/game: 3.0 Turnovers/game: 2.6 Assist/turnover ratio: 1.2 Steals/game: 0.9 Blocks/game: 0.1

CAREER S	STATIST	ICS														
YEAR	G/GS	FG-A	РСТ	3-PT	РСТ	FT-A	РСТ	O-D-REB	AVG	PF-FO	AS	то	BK	ST	PTS	AVG
Fresh.	29/29	148-343	.431	71-179	.397	69-79	.873	30-88-118	4.1	70-1	87	74	2	27	436	15.0





Hannah Draxten





G/F, 6-0, Sophomore Fergus Falls, MN Fergus Falls HS

• Will miss remainder of the season due to a herniated disc in her back.

• Eight points and three rebounds in win over Drake.

• Saw first action of the season against West Virginia, after missing first five games with herniated disc in her back.

• Missed only one free throw as a freshman (10-11, .909).

• Played in 30 games and ranked fourth in team 3-pointers made (23) and attempted (65).

• Her 23 triples rank fifth-best in a singleseason by an Iowa freshman.

Personal Bests

Points:	13 vs. Northwestern (1/18/09)
Rebounds:	8 at Michigan State (1/29/09)
FGM:	5 vs. Northwestern (1/18/09)
FGA:	9 vs. Northwestern (1/18/09)
3-pt FG:	3, twice, last vs. N'Western (1/18/09)
3-pt FGA:	6 vs. Northwestern (1/18/09)
FTM:	4, 4x, last vs. Ohio St. (3/7/09)
FTA:	2, 5x, last vs. Ohio St. (3/7/09)
Assists:	4, twice, last vs. Mich. St. (1/29/09)
Steals:	2, twice, last vs. Ohio St. (3/7/09)
Blocks:	1 vs. Minnesota (1/11/09)
Minutes:	28 at Michigan State (1/29/09)

CAREER	STATIST	ICS														
YEAR	G/GS	FG-A	РСТ	3-PT	РСТ	FT-A	РСТ	O-D-REB	AVG	PF-FO	AS	то	ВК	ST	PTS	AVG
Fresh.	30/0	32-93	.344	23-65	.354	10-11	.909	20-41-61	2.0	35-1	33	21	1	9	97	3.2
Soph.	4/0	3-10	.300	2-8	.250	0-0	.000	3-2-5	1.3	3-0	1	4	0	3	8	2.0
TOTALS	34/0	35-103	.340	25-73	.342	10-11	.909	23-43-66	1.9	38-1	34	25	1	12	105	3.1

2009-10 Game-by-Game

					. 1		1		1				1							
				Tota	1	3-Point	ers	Free th	rows		Rebou	nds								
Opponent	Date	gs	min	fg-fga	pct	3fg-fga	pct	ft-fta	pct	off	def	tot	avg	pf	а	t/o	blk	stl	pts	avg
vs West Virginia	11/27/09		5	0-1	.000	0-1	.000	0-0	.000	0	0	0	0.0	1	0	0	0	1	0	0.0
at Iowa State	12/10/09		10	0-1	.000	0-1	.000	0-0	.000	0	1	1	0.5	1	1	1	0	0	0	0.0
DRAKE	12/20/09		13	3-6	.500	2-5	.400	0-0	.000	2	1	3	1.3	1	0	2	0	1	8	2.7
SOUTH DAKOTA STATE	12/22/09		11	0-2	.000	0-1	.000	0-0	.000	1	0	1	1.3	0	0	1	0	1	0	2.0
Totals		0	39	3-10	.300	2-8	.250	0-0	.000	3	2	5	1.3	3	1	4	0	3	8	2.0

Games played: 4 Minutes/game: 9.8 Points/game: 2.0 FG Pct: 30.0 3FG Pct: 25.0

Rebounds/game: 1.3 Assists/game: 0.3 Turnovers/game: 1.0 Assist/turnover ratio: 0.3 Steals/game: 0.8





Danni Huss



G, 5-8, Senior Fort Dodge, IA Iowa Central CC/St. Edmonds HS

• Saw first collegiate action against Minnesota.

• Two-time NJCAA all-region selection at Iowa Central Community College.

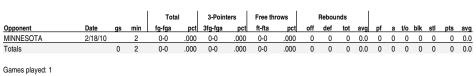
• First team all-conference and all-district selection at St. Edmonds High School.

• Joined team as a walk-on, and was cleared to dress before Iowa's game at Ohio State Feb. 4.

Personal Bests

Points:	
Rebounds:	
FGM:	
FGA:	
3-pt FG:	
3-pt FGA:	
FTM:	
FTA:	
Assists:	
Steals:	
Blocks:	
Minutes:	2 vs. Minnesota (2/18/10)

2009-10 Game-by-Game



Minutes/game: 2.0

CAREER	STATIST	ICS														
YEAR	G/GS	FG-A	РСТ	3-PT	РСТ	FT-A	РСТ	O-D-REB	AVG	PF-FO	AS	то	BK	ST	PTS	AVG
Fresh.	1/0	0-0	.000	0-0	.000	0-0	.000	0-0-0	.000	0-0	0	0	0	0	0	0.0





JoAnn Hamlin





F/C, 6-3, Senior Douglass, KS Kansas State/Winfield HS

• Will miss remainder of season after having blood clot removed in right leg.

• Started first 18 games of her junior year before suffering an ankle injury.

• Posted four double-doubles last season.

• Ranked second in team rebounding (6.0) and blocks (23).

Personal Bests

Points:	24 vs. Detroit (11/20/05)
Rebounds:	14 vs. South Carolina (11/28/08)
FGM:	11, twice, last vs. Missouri (2/1/06)
FGA:	18 vs. Missouri (2/1/06)
3-pt FG:	2, 3x, last at Drake (12/20/08)
3-pt FGA:	2 vs. Indiana (2/3/08)
FTM:	10 vs. Detroit (11/20/05)
FTA:	12 vs. Detroit (11/20/05)
Assists:	4 vs. Northern Illinois (12/8/07)
Steals:	3, 3x, last vs. Idaho St. (3/17/06)
Blocks:	5 at Drake (12/20/08)
Minutes:	36 vs. Minnesota (1/11/09)

CAREER	STATIST	ICS														
YEAR	G/GS	FG-A	РСТ	3-PT	РСТ	FT-A	РСТ	O-D-REB	AVG	PF-FO	AS	то	BK	ST	PTS	AVG
Fresh.	33/31	139-265	.525	0-2	.000	52-77	.675	61-91-152	4.6	171-9	19	62	22	26	330	10.0
Soph.	32/1	44-95	.463	6-9	.667	23-33	.697	31-67-98	3.1	61-3	27	36	23	12	117	3.7
Junior	27/18	83-169	.491	1-7	.143	37-54	.685	49-113-162	6.0	88-5	21	71	23	11	204	7.6
Senior																
TOTALS	92/50	266-529	.503	7-18	.389	112-164	4 .683	141-271-412	4.5	320-17	67	169	68	49	651	7.1

2009-10 Game-by-Game





Gabby Machado





Forward, 6-0, Freshman Pontiac, MI Northern HS

• 11 points and a career high nine rebounds in win over Purdue.

• 12 points, eight rebounds, two assists and two steals in win over William & Mary.

• Saw first collegiate action against Illinois State, and grabbed one rebound.

• Ranked in the Top 10 in the state of Michigan's 2009 class.

• Holds school record for career rebounds (1,106).

• Averaged 23 points, 14 rebounds and three assists as a senior.

Personal Bests

Points: Rebounds: FGM: FGA: 3-pt FG: 3-pt FGA: FTM: FTA: Assists: Steals: Blocks: Minutes:	12 vs. W&M (11/24/09) 9 vs. Purdue (1/31/10) 6 vs. W&M (11/24/09) 10 vs. W&M (11/24/09) 6 vs. Northwestern (1/24/10) 6, twice, last vs. NWestern (1/24/10) 2, 4x, last vs. Indiana (2/11/10) 2, twice, last at Ohio St. (2/4/10) 2, twice, last vs. Minn (2/18/10) 21 vs. Illinois (2/14/10)
Minutes:	21 vs. Illinois (2/14/10)

2009-10	Game-by-Game
---------	--------------

Opponent ILLINOIS STATE at UNI WILLIAM & MARY vs West Virginia vs Columbia MICHIGAN	Date 11/15/09 11/22/09 11/24/09 11/27/09 11/28/09	gs	min 1 3 19	fg-fga 0-0 1-3	pct .000 .333	3fg-fga 0-0	pct .000	ft-fta	pct	off	def	tot	avg	pf	а	t/o	blk	sti	pts	avg
at UNI WILLIAM & MARY vs West Virginia vs Columbia	11/22/09 11/24/09 11/27/09 11/28/09		3 19	1-3			.000	~ ~												
WILLIAM & MARY vs West Virginia vs Columbia	11/24/09 11/27/09 11/28/09		19		.333			0-0	.000	0	1	1	1.0	1	0	1	0	0	0	0.0
vs West Virginia vs Columbia	11/27/09 11/28/09					0-0	.000	0-0	.000	0	0	0	0.5	1	0	1	0	0	2	1.0
vs Columbia	11/28/09			6-10	.600	0-0	.000	0-0	.000	2	6	8	3.0	3	2	3	0	2	12	4.7
			13	2-3	.667	0-0	.000	0-2	.000	2	1	3	3.0	4	0	1	1	0	4	4.5
MICHIGAN	10/0/00		9	1-5	.200	0-0	.000	2-2	1.000	1	4	5	3.4	2	0	4	1	1	4	4.4
	12/6/09		8	0-1	.000	0-0	.000	0-2	.000	0	1	1	3.0	1	0	2	0	0	0	3.7
at Iowa State	12/10/09		12	4-6	.667	0-0	.000	0-0	.000	0	2	2	2.9	4	0	1	1	0	8	4.3
DRAKE	12/20/09		10	1-4	.250	0-0	.000	0-0	.000	2	0	2	2.8	0	1	1	1	1	2	4.0
SOUTH DAKOTA STATE	12/22/09		17	1-6	.167	0-0	.000	4-6	.667	3	3	6	3.1	4	2	1	0	1	6	4.2
at Penn State	12/28/09		16	2-4	.500	0-0	.000	2-2	1.000	3	3	6	3.4	4	0	3	0	0	6	4.4
WISCONSIN	12/31/09		11	1-3	.333	0-0	.000	0-0	.000	1	1	2	3.3	3	0	3	0	0	2	4.2
at Minnesota	01/03/10		9	0-1	.000	0-0	.000	0-0	.000	0	0	0	3.0	3	0	2	0	1	0	3.8
at Michigan	01/07/10		9	1-6	.167	0-0	.000	1-2	.500	1	1	2	2.9	4	0	0	0	0	3	3.8
PENN STATE	1/14/10		8	1-1	1.000	0-0	.000	2-3	.667	2	0	2	2.9	2	0	2	0	0	4	3.8
at Purdue	01/17/10		8	2-4	.500	0-0	.000	2-2	1.000	1	1	2	2.8	5	0	0	1	0	6	3.9
at Illinois	01/21/10		6	0-0	.000	0-0	.000	0-0	.000	0	0	0	2.6	3	0	0	2	0	0	3.7
NORTHWESTERN	1/24/10		18	1-4	.250	0-0	.000	6-6	1.000	1	5	6	2.8	4	1	2	1	1	8	3.9
PURDUE	1/31/10		16	5-8	.625	0-0	.000	1-4	.250	5	4	9	3.2	1	1	3	1	1	11	4.3
at Ohio State	02/04/10		10	0-1	.000	0-0	.000	0-0	.000	0	2	2	3.1	5	0	3	0	2	0	4.1
MICHIGAN STATE	2/7/10		9	0-2	.000	0-0	.000	0-0	.000	0	2	2	3.1	2	2	1	0	0	0	3.9
at Indiana	02/11/10		15	1-2	.500	0-0	.000	0-2	.000	2	4	6	3.2	1	2	3	1	0	2	3.8
ILLINOIS	2/14/10		21	0-3	.000	0-0	.000	0-1	.000	1	4	5	3.3	4	0	6	1	1	0	3.6
MINNESOTA	2/18/10		15	3-6	.500	0-0	.000	2-2	1.000	1	3	4	3.3	1	1	0	2	0	8	3.8
at Northwestern	02/21/10		11	1-3	.333	0-0	.000	0-0	.000	2	3	5	3.4	3	1	0	0	0	2	3.8
INDIANA	2/25/10		11	1-2	.500	0-0	.000	0-0	.000	0	4	4	3.4	2	0	5	1	0	2	3.7
at Wisconsin	02/28/10		10	0-2	.000	0-0	.000	2-2	1.000	1	1	2	3.3	2	0	2	1	0	2	3.6
Totals		0	295	35-90	.389	0-0	.000	24-38	.632	31	56	87	3.3	69	13	50	15	11	94	3.6

Games played: 26 Minutes/game: 11.3 Points/game: 3.6 FG Pct: 38.9 FT Pct: 63.2 Rebounds/game: 3.3 Assists/game: 0.5 Turnovers/game: 1.9 Assist/turnover ratio: 0.3 Steals/game: 0.4 Blocks/game: 0.6

CAREER	STATIST	ICS														
YEAR	G/GS	FG-A	РСТ	3-PT	РСТ	FT-A	РСТ	O-D-REB	AVG	PF-FO	AS	то	BK	ST	PTS	AVG
Fresh.	26/0	35-90	.389	0-0	.000	24-38	.632	31-56-87	3.3	69-2	13	50	15	11	94	3.6





Megan Considine





Guard, 5-8, Sophomore Byron, IL Byron HS

• Scored first career points and recorded first career assist at Purdue.

• Joined team as a walk-on Jan. 13, and saw three minutes of action in first collegiate game at Michigan.

• Holds school records for career points (2,077), assists (498) and steals (582) at Byron HS.

• Named to 11 different all-state teams during her high school career.

Personal Bests

Rebounds: 2 FGM: - FGA: 1, 3-pt FG: - 3-pt FGA: 1, FTM: 2 a Assists: 1 a Steals: - Blocks: -	at Purdue (1/17/10) vs. Purdue (1/31/10) - twice, last vs. Purdue (1/31/10) - twice, last vs. Purdue (1/31/10) at Purdue (1/17/10) at Purdue (1/17/10) - - at Purdue (1/17/10)
--	--

				Total		3-Point	ters	Free th	nrows		Rebou	nds								
Opponent	Date	gs n	nin	fg-fga	pct	3fg-fga	pct	ft-fta	pct	off	def	tot	avg	pf	а	t/o	blk	stl	pts	avg
at Michigan	01/07/10		3	0-0	.000	0-0	.000	0-0	.000	0	0	0	0.0	0	0	0	0	0	0	0.0
at Purdue	01/17/10		6	0-1	.000	0-1	.000	2-2	1.000	0	0	0	0.0	0	1	1	0	0	2	1.0
PURDUE	1/31/10		1	0-1	.000	0-1	.000	0-0	.000	1	1	2	0.7	0	0	0	0	0	0	0.7
at Indiana	02/11/10		2	0-1	.000	0-0	.000	0-0	.000	1	0	1	0.8	0	0	0	0	0	0	0.5
MINNESOTA	2/18/10		3	0-0	.000	0-0	.000	0-0	.000	0	0	0	0.6	1	0	0	0	0	0	0.4
Totals		0	15	0-3	.000	0-2	.000	2-2	1.000	2	1	3	0.6	1	1	1	0	0	2	0.4

2009-10 Game-by-Game

Games played: 5 Minutes/game: 3.0 Points/game: 0.4 FG Pct: 0.0 3FG Pct: 0.0 FT Pct: 100.0

Rebounds/game: 0.6 Assists/game: 0.2 Turnovers/game: 0.2 Assist/turnover ratio: 1.0

CAREER S	TATIST	CS														
YEAR	G/GS	FG-A	РСТ	3-PT	РСТ	FT-A	РСТ	O-D-REB	AVG	PF-FO	AS	то	ВК	ST	PTS	AVG
Fresh.	5/0	0-3	.000	0-2	.000	2-2	1.000	2-1-3	0.6	1-0	1	1	0	0	2	0.4



Game-by-Game Results

versity o

5/

Overall:	17-12	Big Ten:	10-8	Home:	12-4	Away:	4-7	Neutral: 1-1
Date	Opponent		Result	Attend.	Top S	corer		Top Rebounder
Nov. 14	Santa Clara [^]		W, 67-51	2,277	Kachi	ne Alexander (19)	Kachine Alexander (18)
Nov. 15	Illinois State [^]		W, 75-67	2,793	Kachi	ne Alexander (21)	Kachine Alexander (12)
Nov. 18	Kansas		L, 55-66	3,336	Kachi	ne Alexander (23)	Kachine Alexander (17)
Nov. 22	at Northern low	а	W, 81-70	1,607	Kamil	le Wahlin (33)		Morgan Johnson (8)
Nov. 24	William & Mary		W, 78-54	2,537	Wahl	in, Printy (20)		Taylor, Printy (9)
Nov. 27	vs. West Virginia	h #	L, 66-69	736	Jaime	Printy (17)		Krei, Printy (6)
Nov. 28	vs. Columbia#		W, 72-69	261	Wahli	in, Johnson (18)	Johnson (12)
Dec. 2	Boston College	;	L, 67-72	2,273	Kamil	lle Wahlin (23)		Kelly Krei (8)
Dec. 6	Michigan*		L, 51-54	2,856	Theai	rra Taylor (13)		Four Players (7)
Dec. 10	at Iowa State		L, 66-85	12,244	Jaime	e Printy (14)		Morgan Johnson (11)
Dec. 20	Drake		W, 73-61	4,312	Jaime	e Printy (22)		Kelly Krei (9)
Dec. 22	South Dakota St	ate	W, 82-69	2,440	Jaime	e Printy (18)		Morgan Johnson (9)
Dec. 28	at Penn State*		L, 73-77	4,286	Kamil	le Wahlin (27)		Kachine Alexander (8)
Dec. 31	Wisconsin*		W, 61-51	3,276	Kachi	ne Alexander (21)	Kachine Alexander (10)
Jan. 3	at Minnesota*		L, 69-72	5,008	Jaime	e Printy (26)		Kachine Alexander (11)
Jan. 7	at Michigan*		L, 46-63	1,532	Jaime	e Printy (12)		Kachine Alexander (12)
Jan. 14	Penn State*		L, 62-68	3,148	Jaime	e Printy (26)		Kachine Alexander (13)
Jan. 17	at Purdue*		L, 59-81	9,041	Kachi	ne Alexander (1	L8)	Morgan Johnson (10)
Jan. 21	at Illinois*		W, 74-65	1,314	Jaime	e Printy (22)		Kachine Alexander (12)
Jan. 24	Northwestern*		W, 78-69	3,788	Jaime	e Printy (23)		Morgan Johnson (7)
Jan. 31	Purdue*		W, 70-50	7,737	Johns	on, Alexander	(16)	Morgan Johnson (11)
Feb. 4	at Ohio State*		L, 82-86	2,926	Jaime	e Printy (22)		Kachine Alexander (10)
Feb. 7	Michigan State*	:	W, 77-66	2,860	Kachi	ne Alexander (2	23)	Kachine Alexander (10)
Feb. 11	at Indiana*		W, 71-67	1,803	Jaime	e Printy (28)		Kachine Alexander (16)
Feb. 14	Illinois*		W, 77-67	5,353	Kachi	ne Alexander (24)	Alexander, Johnson (6)
Feb. 18	Minnesota*		W, 75-54	3,254	Wahli	in, Printy (15)		Kachine Alexander (17)
Feb. 21	at Northwesterr	۱*	L, 72-66	1,471	Kamil	le Wahlin (20)		Kachine Alexander (10)
Feb. 25	Indiana*		W, 76-64	3,573	Morg	an Johnson (18)	Kachine Alexander (15)
Feb. 28	at Wisconsin*		W, 68-60	11,369	Kamil	le Wahlin (20)		Kachine Alexander (14)

^ - KCRG-TV9 Hawkeye Challenge, Iowa City, IA

- # Nugget Classic, Reno, NV
- \$ Big Ten/ACC Challenge
- * Big Ten Conference Game

% - Big Ten Tournment, Indianapolis, IN

Attendance Summary	Games	Totals	Average
Home	16	52,987	3,312
Away	11	52,601	4,782
Neutral	2	997	498
Totals	29	109,411	3,773

Domen & Basketball

Game-by-Game Statistics

Team	Score	FG-A	РСТ	3-PT. FG	РСТ	FT-A	РСТ	REB	PF	AS	то	BLK	ST
at Iowa	67	29-77	.377	4-22	.182	5-7	.714	50	12	19	15	3	9
Santa Clara	51	21-55	.382	5-20	.250	4-7	.571	34	10	14	24	2	6
at Iowa	75	22-58	.379	9-26	.346	22-30	.733	39	13	10	11	4	5
Illinois State	67	26-57	.456	4-15	.267	11-13	.846	35	23	17	15	4	5
at Iowa	55	21-59	.356	4-19	.211	9-14	.643	42	14	12	17	2	5
Kansas	66	26-69	.377	6-16	.375	8-12	.667	46	18	11	13	4	11
lowa	81	28-54	.519	8-17	.471	17-21	.810	34	21	12	18	8	6
at Northern Iowa	70	23-64	.359	5-21	.238	19-24	.792	42	19	14	16	0	7
at Iowa	78	31-69	.449	9-21	.429	7-9	.778	49	10	21	14	7	6
William & Mary	54	23-65	.354	4-14	.286	4-14	.286	38	15	18	13	1	5
lowa	66	25-53	.472	9-18	.500	7-11	.636	33	21	17	22	6	6
vs. West Virginia	69	24-63	.381	2-13	.154	19-22	.864	36	15	10	14	5	14
lowa	72	22-56	.393	12-27	.444	16-16	1.000	38	17	17	21	1	7
vs. Columbia	69	24-62	.387	7-21	.333	14-22	.636	35	12	14	13	3	8
at Iowa	67	26-40	.400	9-21	.429	10-12	.833	30	12	14	17	2	9
Boston College	72	30-66	.455	5-21	.238	7-8	.875	45	18	14	22	1	9
at Iowa	51	21-58	.362	5-24	.208	4-8	.500	41	11	13	18	5	5
Michigan	54	23-58	.397	4-18	.222	4-9	.444	37	15	14	14	7	6
lowa	66	24-50	.480	9-17	.529	9-9	1.000	28	20	14	19	7	2
at Iowa State	85	28-62	.452	16-34	.471	13-17	.765	32	13	21	9	4	9
at Iowa	73	30-61	.492	8-17	.471	5-7	.714	42	5	20	17	6	5
Drake	61	25-61	.410	11-22	.500	0-0	.000	27	11	17	16	2	6
at Iowa	82	27-69	.391	7-19	.368	21-29	.724	46	17	13	17	2	9
South Dakota State	69	24-54	.444	5-18	.278	16-20	.800	34	26	13	23	3	7
lowa	73	26-78	.333	11-34	.324	10-12	.833	39	19	11	17	2	9
at Penn State	77	27-64	.422	2-10	.200	21-24	.875	49	18	14	0	9	9
at Iowa	61	19-46	.413	6-18	.333	17-28	.607	36	10	14	23	3	12
Wisconsin	51	19-56	.339	5-20	.250	8-12	.667	38	25	8	24	2	10
lowa	69	21-54	.389	7-21	.333	20-21	.952	38	22	13	26	6	12
at Minnesota	72	24-61	.393	9-22	.409	15-26	.577	40	19	15	23	5	12
lowa	46	18-61	.295	5-24	.208	5-7	.714	37	13	9	12	6	8
at Michigan	63	21-58	.362	8-25	.320	13-17	.765	46	13	13	12	6	4
at Iowa	62	22-58	379	8-22	.364	10-16	.625	35	14	15	22	7	6
Penn State	68	26-63	.413	6-16	.375	10-13	.769	44	19	15	20	2	8
lowa	59	20-54	.370	5-18	.278	14-18	.778	30	21	10	19	4	6
at Purdue	81	27-56	.482	8-17	.471	19-25	.760	35	17	18	12	3	11
lowa	74	25-49	.510	9-20	.450	15-22	.682	37	18	13	19	5	7
at Illinois	65	25-69	.362	4-16	.250	11-18	.611	38	19	12	9	5	9
at Iowa	78	21-49	.429	5-11	.455	31-37	.838	32	17	9	17	2	7
Northwestern	69	25-51	.490	7-11	.636	12-14	.857	28	25	20	19	4	10
at Iowa	70	24-60	.400	5-21	.238	17-28	.607	49	17	14	15	3	5
Purdue	50	18-49	.367	4-13	.308	10-24	.417	35	22	9	18	3	8
lowa	82	31-58	.534	11-21	.524	9-13	.692	35	25	12	19	3	4
at Ohio State	86	25-59	.424	8-17	.471	28-34	.824	31	16	17	10	1	8
at Iowa	77	25-51	.490	7-19	.368	20-23	.870	36	12	16	16	2	3
Michigan State	66	24-57	.421	9-24	.375	9-12	.750	26	23	19	13	4	5
lowa	71	25-65	.385	7-22	.318	14-19	.737	53	13	10	15	1	2
at Indiana	67	22-60	.367	8-23	.348	15-18	.833	29	18	12	7	0	5
at Iowa	77	21-50	.420	12-22	.545	23-29	.793	38	16	14	17	7	9
Illinois	67	24-57	.421	3-12	.250	16-20	.800	29	20	12	15	5	8
at lowa	75	28-60	.467	10-22	.455	9-12	.750	48	9	18	11	13	2
<u>Minnesota</u>	54	20-66	.303	10-25	.400	4-6	.667	33	15	16	8	4	7
lowa	66	26-60	.433	8-22	.364	6-10	.600	30	14	16	12	2	5
at Northwestern	72	24-49	.490	9-15	.600	15-20	.750	34	14	20	15	3	4
at lowa	76	27-60	.450	7-25	.280	15-16	.938	46	14	21	16	5	2
Indiana	64	20-66	.303	5-21	.238	19-24	.792	37	17	13	8	1	8
lowa	68	23-62	.371	11-23	.478	11-15	.733	38	14	13	13	5	5
at Wisconsin	60	22-63	.349	5-24	.208	11-13	.846	43	16	13	17	4	7

~``



Season & Career Bests

Season Bests

Player	Points	3-Pointers	Rebounds	Assists	Blocks	<u>Steals</u>
Kachine Alexander	24, Illinois	2, Wisconsin '10	18, Santa Clara	8, Indiana	2, twice	4, Northwestern
Kelsey Cermak	10, Indiana	2, twice	5, Santa Clara	2, five times	2, twice	1, four times
Megan Considine	2, Purdue		1, Indiana	1, Purdue		
Hannah Draxten	8, Drake	2, Drake	3, Drake	1, Iowa State		1, three times
JoAnn Hamlin						
Morgan Johnson	18, twice	1, Iowa State	12, Columbia	4, twice	8, Minnesota*	3, Illinois
Kelly Krei	16, WVU	4, Illinois State	13, Indiana	4, three times	3, Michigan	6, Wisconsin
Gabby Machado	12, William & Mary		9, Purdue	2, four times	2, Minnesota	2, twice
Trisha Nesbitt	8, UNI	2, Columbia	3, William & Mary	4, three times		3, Minnesota
Jaime Printy	28, Indiana	4, seven times	9, William & Mary	8, WVU	1, twice	3, Illinois
Theairra Taylor	20, William & Mary	3, William & Mary	9, William & Mary	6, Santa Clara	4, Michigan	3, twice
Kamille Wahlin	33, UNI	7, Penn State	7, Michigan	6, three times	1, Minnesota	4, Wisconsin

Career Bests

Player	Points	3-Pointers	Rebounds	Assists	Blocks	Steals
Kachine Alexander	26, Penn State, '09	2, Wisconsin '10	21, Penn State, '09	12, N'western, '09*	3, Texas St, '08	4, twice
Kelsey Cermak	10, Indiana, '10	2, twice	5, Santa Clara	2, five times	2, three times	1, ten times
Megan Considine	2, Purdue		1, Indiana, '10	1, Purdue		
Hannah Draxten	13, N'western, '09	3, Duke, '08	8, Mich. State, '09	4, twice	1, Minnesota, '09	2, twice
JoAnn Hamlin	24, Detroit, '05	2, Indiana, '08	14, South Florida, '08	4, N. Illinois, '07	5, Drake, '08	3, three times
Morgan Johnson	18, twice		12, Columbia	4, twice	7, twice	3, Illinois
Kelly Krei	16, WVU	4, Illinois State	13, Indiana	4, three times	3, Michigan	6, Wisconsin
Gabby Machado	12, William & Mary		9, Purdue	2, four times	2, Minnesota, '10	2, twice
Trisha Nesbitt	8, UNI	2, Columbia	3, William & Mary	4, three times		3, Minnesota
Jaime Printy	28, Indiana	4, seven times	9, William & Mary	8, WVU	1, twice	3, Illinois
Theairra Taylor	20, William & Mary	3, William & Mary	9, William & Mary	6, Santa Clara	4, Michigan	3, twice
Kamille Wahlin	33, UNI	7, Penn State	8, Wisconsin, '09	10, Michigan, '09	1, twice	4, Wisconsin

BOLD - set career best during curent season

* - - tied school single-game and Carver-Hawkeye Arena record



The Last Time...

<u>The Last Time a Player . . .</u>

Had 30 or more points

Iowa - - 33, Kamille Wahlin, at Northern Iowa, 11/22/09 Opponent - - 30, Amy Jaeschke, Northwestern, 1/24/10

Made at least 80% of her FGA (10 att.)

Iowa - - .818 (9-11), Jaime Printy, Ohio State, 2/4/10 Opponent - - .875 (14-16), Liz Shimek, Michigan State, 3/3/06

Made 100% of her FTA (10 att.)

Iowa - - 1.000 (10-10), Kristi Smith vs. Ohio State, 2/12/09 Opponent - - 1.000 (13-13), Jolene Anderson, Wisconsin, 1/13/08*

Had 15 or more rebounds

Iowa - - 15, Kachine Alexander vs. Indiana, 2/25/10 Opponent - - 17, Jantel Lavender, Ohio State, 3/7/09

Had 10 or more assists

Iowa - - 10, Kachine Alexander vs. Penn State, 2/1/09 Opponent - - 10, Brittnay McCoy, Minnesota, 2/18/10

Had 5 or more blocks

Iowa - - 8, Morgan Johnson, Minnesota, 2/18/10*^ Opponent - - 5, Ebony Ellis, Northern Illinois, 12/8/07

Had 5 or more steals

Iowa - - 6, Kelly Krei, vs. Wisconsin, 12/31/09 Opponent - - 5, Alison Lacey, Iowa State, 12/10/09

<u> The Last Time A Team . . .</u>

Scored 100 or more points Iowa - - 100 vs. Minnesota, 2/12/88

Opponent - - 101, Iowa State, 12/3/03

Scored 40 or fewer points

Iowa - - 40, vs. Illinois, 2/10/77 Opponent - - 39, Iowa State, 12/4/02

Won an overtime game

Iowa - - 68-60 (OT), at Wisconsin, 2/28/10 Opponent - -72-69, at Minnesota 1/3/10

Made at least 60% of its FGA (20 att.)

lowa - - .632 (36-57), vs. Rider, 11/26/05 Opponent - - .654 (34-52), Ohio State, 2/12/06

Made at least 50% of its 3-pt. FGA (8 att.)

Iowa - - .545 (12-22), vs. Illinois 2/14/10 Opponent - - .600 (9-15), Northwestern, 2/21/10

Made at least 90% of its FTA (10 att.)

lowa - - .938 (15-16), vs. Indiana, 2/25/10 Opponents - - .944 (17-18), Indiana, 12/29/05

* - Carver-Hawkeye Arena record ^ - ties school record



Diversity of lowa

Miscellaneous Records and Statistics

GAME-BY-GAME, POINTS-REBOUNDS-ASSISTS-STEALS

		2	11	12	20	21	22	23	24	31	45	50	54	33
# starte		Wahlin	Nesbitt	Johnson	Krei	Alexander	Cermak	Taylor	Printy	Draxten	Hamlin	Machado	Considine	Huss
Date	Opponent	P-R-A-S	P-R-A-S	P-R-A-S	P-R-A-S	P-R-A-S	P-R-A-S	P-R-A-S	P-R-A-S	P-R-A-S	P-R-A-S	P-R-A-S	P-R-A-S	P-R-A-S
Nov. 14	Santa Clara	13-3-1-1#	0-1-0-0	15-5-0-2#	2-3-4-2#	19-18-5-1#	5-5-0-0	3-5-3-1	2-5-6-1#	DNP	DNP	DNP		
Nov. 15	Illinois State	15-4-2-0#	0-0-0-0	5-5-0-1#	15-2-0-0#	21-12-4-4#	3-4-0-0#	DNP	16-7-4-0#	DNP	DNP	0-1-0-0		
Nov. 18	Kansas	9-1-0-0#	0-0-0-0	8-7-2-0#	6-6-0-1#	23-17-4-1#	2-1-0-1	DNP	5-6-5-2#	DNP	DNP	DNP		
Nov. 22	at Northern Iowa	33-2-2-1#	8-2-4-2	11-8-1-0#	3-5-1-1#	DNP	0-3-1-0#	12-7-0-2	12-5-3-0#	DNP	DNP	2-0-0-0		
Nov. 24	William & Mary	20-6-5-1#	2-3-1-0	3-2-1-0#	2-5-1-2	DNP	3-3-1-0#	16-9-5-1#	20-9-5-0#	DNP	DNP	12-8-2-2		
Nov. 27	vs. West Virginia	16-4-5-1#	2-0-0-0	6-4-0-1#	16-6-1-1#	DNP	0-0-0-0	5-4-2-1#	17-6-8-2#	0-0-0-1	DNP	4-3-0-0		
Nov. 28	vs. Columbia	18-3-4-2#	6-0-4-1	18-12-0-1#	3-0-2-0#	DNP	0-1-0-1	11-7-4-1#	12-5-3-0#	DNP	DNP	4-5-0-1		
Dec. 2	Boston College	23-2-4-0#	0-0-1-0	16-6-0-1#	7-8-2-3#	DNP	2-1-2-1	6-3-4-3#	13-5-1-1#	DNP	DNP	DNP		
Dec. 6	Michigan	7-7-6-1#	5-7-1-0	12-7-0-0#	12-3-1-1#	DNP	0-0-0-0	13-7-4-3#	5-7-1-0#	DNP	DNP	0-1-0-0		
Dec. 10	at Iowa State	7-4-3-0#	5-2-4-0	13-11-4-0#	9-2-0-1#	DNP	0-1-0-0	10-3-0-1#	14-0-2-0#	0-1-1-0	DNP	8-2-0-0		
Dec 20	Drake	12-5-6-0#	0-0-1-0	16-5-0-0#	2-9-4-1#	8-4-1-0	0-0-1-0	3-3-2-0#	22-4-4-2#	8-3-0-1	DNP	2-2-1-1		
Dec. 22	South Dakota State	17-4-1-0#	7-2-3-0	11-9-0-1#	12-8-1-1#	9-7-5-3	0-1-0-0	2-1-0-0#	18-2-1-2#	0-1-0-1	DNP	6-6-2-1		
Dec. 28	at Penn State	27-2-4-3#	0-0-0-0	2-7-0-0#	9-5-1-0#	11-8-4-3#	2-0-0-1	DNP	16-5-2-2	DNP	DNP	6-6-0-0		
Dec. 31	Wisconsin	13-5-2-4#	2-1-0-1	8-8-1-0#	3-5-1-6#	21-10-3-0#	0-0-0-0	DNP	12-5-7-1#	DNP	DNP	2-2-0-0		
Jan. 3	at Minnesota	4-4-2-2#	4-2-3-3	4-9-0-0#	11-2-1-2#	15-11-2-2#	5-2-2-0	DNP	26-2-3-2	DNP	DNP	0-0-0-1		
Jan. 7	at Michigan	10-3-4-1#	5-0-0-0	2-6-0-0#	1-4-1-1#	10-12-2-3#	2-3-2-1	DNP	12-5-0-2	DNP	DNP	3-2-0-0	0-0-0-0	
Jan. 14	Penn State	5-7-2-0#	0-1-2-0	6-6-4-1#	13-0-0-1#	8-13-4-3#	0-0-1-1	DNP	26-4-2-0#	DNP	DNP	4-2-0-0	DNP	
Jan. 17	at Purdue	3-2-1-0#	6-1-3-1	6-10-1-0#	13-3-0-2#	18-8-2-3#	0-1-0-0	DNP	5-2-2-0#	DNP	DNP	6-2-0-0	2-0-1-0	
Jan. 21	at Illinois	12-6-2-1#	5-0-1-0	11-7-1-3#	13-1-0-1#	10-12-4-0#	1-3-1-0	DNP	22-4-4-2	DNP	DNP	0-0-0-0	DNP	
Jan. 24	Northwestern	16-2-2-0#	0-0-1-0	10-7-0-0#	12-6-0-2#	9-6-4-4#	0-0-0-0	DNP	23-1-1-0#	DNP	DNP	8-6-1-1	DNP	
Jan. 31	Purdue	11-5-4-1#	1-0-0-0	16-11-0-0#	0-3-2-0#	16-10-3-3#	3-1-0-0	DNP	12-6-4-0#	DNP	DNP	11-9-1-1	0-2-0-0	
Feb. 4	at Ohio State	18-5-2-1#	3-1-3-0	8-6-0-1#	6-6-2-0#	20-10-1-0#	5-1-0-0	DNP	22-2-2-1#	DNP	DNP	0-2-0-2	DNP	
Feb. 7	Michigan State	14-4-3-0#	5-0-1-1	10-3-1-0#	14-8-1-0#	23-10-4-1#	0-0-0-0	DNP	11-3-4-1#	DNP	DNP	0-2-2-0	DNP	
Feb. 11	at indiana	DNP	0-1-2-2#	2-8-0-0#	8-7-2-0#	21-16-2-0#	10-3-1-0	DNP	28-5-1-0#	DNP	DNP	2-6-2-0	0-1-0-0	
Feb. 14	Illinois	16-1-2-2#	0-0-1-1	9-6-0-0#	9-5-1-2#	24-6-6-0#	2-3-2-0	DNP	17-4-2-3#	DNP	DNP	0-5-0-1	DNP	
Feb. 18	Minnesota	15-3-4-1#	2-0-1-1	12-7-1-0#	7-5-0-0#	14-17-7-0#	2-3-1-0	DNP	15-1-3-0#	DNP	DNP	8-4-1-0	0-0-0-0	0-0-0-0
Feb. 21	at Northwestern	20-1-6-0#	0-0-0-0	6-3-1-2#	13-4-1-1#	17-10-4-0#	0-2-0-0	DNP	8-3-3-2#	DNP	DNP	2-5-1-0	DNP	DNP
Feb. 25	Indiana	10-2-4-0#	2-1-1-1	18-3-0-0#	14-13-4-1#	7-15-8-0#	6-2-2-0	DNP	17-3-2-0#	DNP	DNP	2-4-0-0	DNP	DNP
Feb. 28	Wisconsin	20-3-4-0#	2-1-0-0	7-5-2-1#	3-4-1-1#	19-14-4-2#	7-2-0-0	DNP	8-2-2-1#	DNP	DNP	2-2-0-0	DNP	DNP
		20.5 . 01	2100		5.11.		. 200	2	5 = = 10	2	2	2200	2	2

IOWA RECORD WHEN...

	1000	A RECU	KD WHEN		
	OVERALL	BIG TEN	1	OVERALL	BIG TEN
Playing at home:	12-4	7-2	Iowa has more assists:	10-2	6-0
Playing on the road:	4-7	3-6	Opponent has more assists:	5-8	3-7
Playing on a neutral floor:	1-1	0-0	Assists are equal:	2-2	1-1
Leading at the half:	12-4	8-3	Iowa has fewer turnovers:	7-3	4-2
Trailing at the half:	4-8	1-5	Opponent has fewer turnovers:	10-8	6-5
Tied at the half:	1-0	1-0	Turnovers are equal:	0-1	0-1
Wearing white:	8-2	6-0	Iowa has more steals:	5-2	2-2
Wearing black:	5-6	3-5	Opponent has more steals:	11-6	8-4
Wearing gold:	4-3	1-2	Steals are equal:	1-3	0-2
Wearing pink:	1-1	1-1	Game is decided by 1-4 points:	2-5	1-4
Scoring 80 points or more:	2-1	0-1	Game is decided by 5-10 points:	6-3	5-2
Scoring 70-79 points:	12-1	8-1	Game is decided by 11 points or more:	9-4	4-2
Scoring 60-69 points:	3-6	2-3	Bench outscores opponent bench:	7-2	2-1
Scoring 50-59 points:	0-3	0-2	Playing on Sunday:	8-4	5-4
Scoring fewer than 50 points:	0-1	0-1	Playing on Monday:	0-1	0-1
Allowing 80 points or more:	0-3	0-2	Playing on Tuesday:	2-0	0-0
Allowing 70-79 points:	1-4	0-3	Playing on Wednesday:	0-2	0-0
Allowing 60-69 points:	10-4	7-2	Playing on Thursday:	5-4	5-3
Allowing 50-59 points:	5-1	3-1	Playing on Friday:	0-1	0-0
Allowing fewer than 50 points:	0-0	0-0	Playing on Saturday:	2-0	0-0
Shooting 50% or better FG:	2-1	1-1	Playing on ESPN2:	1-0	1-0
Shooting less than 50% FG:	15-11	9-7	Playing on Big Ten Network:	3-4	2-3
Opponent shoots 50% FG or better:	0-0	0-0	Playing on KCRG-TV9:	4-0	3-0
Opponent shoots Jow FG of Detter:	17-12	10-8	Playing on Mediacom Connections:	1-0	0-0
lowa has higher FG%:	13-3	8-1	Playing on opp. television:	0-1	0-0
Opponent has higher FG%:	4-9	2-7	Playing on no television:	8-7	4-5
FG% is equal:	0-0	0-0	Biggest Iowa lead:	30 vs. III	inois (2/14/10)
lowa outrebounds opponent:	13-2	7-2	Biggest Iowa deficit:	31 at Iowa St	ate (12/10/09)
Opponent has more rebounds:	4-10	3-6	Biggest lead in a loss:	11 vs. West Virg	nia (11/27/09)
Rebounds are equal:	0-0	0-0	Biggest deficit in a win:	8 vs. William	& Mary/Drake
Shoots at least 80% FT:	6-4	3-2	Biggest halftime lead:		inois (2/14/10)
Shoots less than 80% FT:	6-4 11-8	3-2 7-6	Biggest halftime deficit:	21 at Pu	rdue (1/17/10)
	6-4	4-2	Best Iowa 1st half FG%:		
Opponent shoots at least 80% FT:	0-4 11-6	6-4	Worst Iowa 1st half FG%:	182 at Mic	higan (1/7/10)
Opponent shoots less than 80% FT: Iowa shoots more FT:	11-0	8-0	Best Iowa 2nd half FG%:		ake (12/20/09)
	5-9	2-7	Worst 2nd half FG%:		
Opponent shoots more FT:	1-2	0-1	Best Opp. 1st half FG%:	600 vs Northwes	tern (1/24/10)
FT attempts are equal:			Worst Opp. 1st half FG%:		
Iowa has higher FT%:	10-4 7-8	5-3 5-5	Best Opp. 2nd half FG%:		estern (2/21/10)
Opponent has higher FT%:			Worst Opp. 2nd half FG%:		
FT% is equal:	0-0	0-0	Most points by Iowa in 1st half:	50 vs. Minne	sota (2/18/10)
Shoots at least 40% 3-pt:	9-5	5-2	Fewest points by Iowa in 1st half:		
Shoots less than 40% 3-pt:	8-7	5-6	Most points by opp. in 1st half:		
Opponent shoots at least 40% 3-pt:	3-5	2-4	Fewest points by opp. in 1st half:		
Opponent shoots less than 40% 3-pt:	14-7	8-4	Most points by Iowa in 2nd half:4		
Iowa has higher 3-pt%:	10-5	5-2	Fewest points by Iowa in 2nd half:		
Opponent has higher 3-pt%:	6-7	4-6	Most points by opp. in 2nd half:		
3-pt% is equal:	0-0	0-0	Fewest points by opp. in 2nd half:	20 vs. Mich	igan (12/6/09)

IN FINAL FIVE MINUTES OF GAME										
Player	FTM	FTA	Pct.							
Megan Considine	2	2	1.000							
Trisha Nesbitt	7	8	.875							
Kelly Krei	17	19	.895							
, Kamille Wahlin	15	17	.882							
Kachine Alexander	40	54	.741							
Theairra Taylor	5	7	.714							
laime Printy	12	17	.706							
Morgan Johnson	9	13	.692							
Morgan Johnson	1	2	.500							
Gabby Machado	1	2	.500							
Kelsey Cermak	2	4	.500							
TOTALS	111	145	.766							
<u>N FINAL TWO MINUT</u> Player	ES OF GAME	FTA	Pct.							
Kelly Krei	13	13	1.000							
Trisha Nesbitt	6	6	1.000							
Kamille Wahlin	7	9	.778							
Kachine Alexander	20	27	.741							
Theairra Taylor	5	7	.714							
laime Printy	8	13	.615							
TOTALS	59	75	.787							
IN FINAL ONE MINUT	<u>E OF GAME</u>									
Player	FTM	FTA	Pct.							
Kelly Krei	11	11	1.000							
Trisha Nesbitt	4	4	1.000							
Kamille Wahlin	4	5	.800							
Theairra Taylor	4	5	.800							
		4.0	750							
Kachine Alexander Jaime Printy	12 3	16 7	.750 .429							



Hawkeyesports.com

TS

IOWA AND	OPPOI	NENT INDIVIDUAL HIGH	PE	RFORMANCES
CATEGORY		IOWA		OPPONENTS
<u>Points</u>	33	Kamille Wahlin vs. UNI	30	Amy Jaeschke (Northwestern)
Field Goals Made	11	Kamille Wahlin (UNI) & Jaime Printy (Indiana)	11	Amy Jaeschke (Northwestern)
Field Goals Attempted	23	Kamille Wahlin (Penn State) & Printy (Indiana)	23	Amy Jaeschke (Northwestern)
3-Point Field Goals Made	7	Kamille Wahlin vs. Penn State	8	Kelsey Bolte (Iowa State)
3-Point Field Goals Attempted	15	Kamille Wahlin vs. Penn State	14	Kiara Buford (Minnesota)
Free Throws Made	17	Kachine Alexander vs. Illinois	13	Tyra Grant (Penn State)
Free Throws Attempted	20	Kachine Alexander vs. Illinois	14	Tyra Grant (Penn State)
Offensive Rebounds	9	Kachine Alexander vs. Santa Clara/Illinois State	7	Jenna Smith (Illinois)
Defensive Rebounds	14	Kachine Alexander at Indiana	15	Veronica Hicks (Michigan)
Total Rebounds	18	Kachine Alexander vs. Santa Clara	18	Veronica Hicks (Michigan)
Assists	8	Printy (W. Virginia) & Alexander (Indiana)	13	Alison Lacey (Iowa State)
<u>Steals</u>	6	Kelly Krei vs. Wisconsin	5	Lacey (Iowa State)/Jones (Drake)/D'Alie(Wiscon.)
<u>Blocks</u>	8	Morgan Johnson vs. Minnesota	4	Allyssa DeHaan (Michigan State)
Turnovers	9	Kamille Wahlin at Minnesota	7	Kk Houser (Purdue)/ D'Alie (Wisconsin)

IOWA	AND	OPPONENT	INDIVIDUAL	HIGH	PERFORMANCES

i iigii	71	Onio State	50	Doston Conege		
Low	18	Michigan	18	Purdue	Date	Oppo
High	78	Penn State	69	Kansas/Illinois		
Low	46	Wisconsin	49	Purdue/Northwestern	-	
High	.534	Ohio State	.490	Northwestern (twice)	11/18	
Low	.295	Michigan	.303	Minnesota, Indiana	11/22	at UN
High	12	Illinois	16	Iowa State	11/24	Willia
Low	4	Santa Clara/Kansas	2	West Virginia/Penn State	11/27	vs. W
High	34	Penn State	34	Iowa State	11/28	vs. Co
Low	11	Northwestern	10	Penn State	12/2	Bosto
High	.545	Illinois	.636	Northwestern	12/6	Mich
Low	.182	Santa Clara	.154	West Virginia	12/10	at lov
High	31	Northwestern	28	Ohio State	12/20	Drake
Low	4	Michigan	0	Drake	12/22	South
High	37	Northwestern	34	Ohio State	12/28	at Pe
Low	7	Santa Clara/Drake/Michigan	0	Drake	12/31	Wisco
High	1.000	Columbia	.875	Penn State	1/3	at Mi
Low	.500	Michigan	.286	William & Mary	1/7	at Mi
High	21	three times	20	Illinois	1/14	Penn
Low	5	UNI/Iowa State	7	Santa Clara, Purdue, Nwestern	1/17	at Pu
High	35	Minnesota	35	Penn State	1/21	at Illi
Low	18	at Purdue	17	Illinois		North
High	53	Indiana	49	Penn State		Purd
Low	28	Iowa State	26	Michigan State		at Oh
High	21	William & Mary, Indiana	21	Iowa State		Mich
Low	9	Michigan/Northwestern	8	Wisconsin		at Inc
High	12		14	West Virginia		Illinoi
Low	2	three times, last vs. Indiana	4	Michigan/Northwestern		Minn
High	13	Minnesota	9	Penn State		at No
Low	1	twice	0	UNI/Indiana		India
High	26	Minnesota	25	Penn State	2/28	at Wi
Low	11	twice	-	Indiana		
High	25	Ohio State	26	South Dakota State		
Low	5	Drake	10	Santa Clara		
	Low High Low	Low 18 High 78 Low 46 High .534 Low .295 High 12 Low 4 High 34 Low 11 High .545 Low .182 High 37 Low .4 High 37 Low .500 High 1.000 Low .500 High .25 High .21 Low .500 High .21 Low .500 High .21 Low .28 High .21 Low .28 High .21 Low .29 High .21 Low .29 High .21 Low .29 High .21	Low18MichiganHigh78Penn StateLow46WisconsinHigh.534Ohio StateLow.295MichiganHigh12IllinoisLow4Santa Clara/KansasHigh34Penn StateLow11NorthwesternHigh.545IllinoisLow11NorthwesternHigh31NorthwesternLow4Santa Clara/Drake/MichiganHigh37NorthwesternLow7Santa Clara/Drake/MichiganHigh37NorthwesternLow7Santa Clara/Drake/MichiganHigh1.000ColumbiaLow.500MichiganHigh21three timesLow5UNI/lowa StateHigh35IndianaLow28Iowa StateHigh12William & Mary, IndianaLow2three times, last vs. IndianaLow2three times, last vs. IndianaLow1twiceHigh13MinnesotaLow1twiceHigh26MinnesotaLow11twiceHigh25Ohio State	Low18Michigan18High78Penn State69Low46Wisconsin49High.534Ohio State.490Low.295Michigan.303High12Illinois16Low4Santa Clara/Kansas2High34Penn State34Low11Northwestern10High.545Illinois.636Low.182Santa Clara.154High31Northwestern28Low4Michigan0High37Northwestern34Low7Santa Clara/Drake/Michigan0High37Northwestern34Low7Santa Clara/Drake/Michigan0High35Michigan.286High21three times20Low5UNI/lowa State7High35Indiana49Low28Iowa State26High21Wisconsin/Minnesota14Low2three times, last vs. Indiana4High13Minnesota4High13Minnesota9Low1twice0High25Ohio State26	Low18Michigan18PurdueHigh78Penn State69Kansas/IllinoisLow46Wisconsin49Purdue/NorthwesternHigh534Ohio State.490Northwestern (twice)Low.295Michigan.303Minnesota, IndianaHigh12Illinois.16Iowa StateLow4Santa Clara/Kansas2West Virginia/Penn StateHigh34Penn State34Iowa StateLow11Northwestern10Penn StateHigh.545Illinois.636NorthwesternLow.182Santa Clara.154West VirginiaLow.182Santa Clara.154West VirginiaLow.182Santa Clara.154West VirginiaLow.182Santa Clara.154West VirginiaLow.182Santa Clara/Drake/Michigan0DrakeHigh.1000Columbia.875Penn StateLow.500Michigan.286William & MaryHigh.21three times.20IllinoisLow.5UNI/Iowa State.7Santa Clara, Purdue, NwesternHigh.31Indiana.49Penn StateLow.5UNI/Iowa State.7Santa Clara, Purdue, NwesternHigh.3Indiana.49Penn StateLow.50Minesota.35Penn StateLow <th>Low18Michigan18PurdueDateHigh78Penn State69Kansas/Illinois11/14Low46Wisconsin49Purdue/Northwestern11/15High.534Ohio State.490Northwestern (twice)11/18Low.295Michigan.303Minnesota, Indiana11/22Low.295Michigan.303Minnesota, Indiana11/22Low4Santa Clara/Kansas2West Virginia/Penn State11/24Low4Santa Clara/Kansas2West Virginia/Penn State11/26Low11Northwestern10Penn State12/26Low11Northwestern28Ohio State12/20Low.182Santa Clara.154West Virginia12/10Low.182Santa Clara.154West Virginia12/20Low.182Santa Clara/Drake/Michigan0Drake12/28Low7Santa Clara/Drake/Michigan0Drake12/31Low.500Michigan.286William & Mary1/7High11three times20Illinois1/44Low.500Michigan.286William & Mary1/7High.100Santa Clara/Drake/Michigan0Drake1/31Low.500Michigan.286William & Mary1/7High.100Sunsisa.35Penn State1/31<!--</th--></th>	Low18Michigan18PurdueDateHigh78Penn State69Kansas/Illinois11/14Low46Wisconsin49Purdue/Northwestern11/15High.534Ohio State.490Northwestern (twice)11/18Low.295Michigan.303Minnesota, Indiana11/22Low.295Michigan.303Minnesota, Indiana11/22Low4Santa Clara/Kansas2West Virginia/Penn State11/24Low4Santa Clara/Kansas2West Virginia/Penn State11/26Low11Northwestern10Penn State12/26Low11Northwestern28Ohio State12/20Low.182Santa Clara.154West Virginia12/10Low.182Santa Clara.154West Virginia12/20Low.182Santa Clara/Drake/Michigan0Drake12/28Low7Santa Clara/Drake/Michigan0Drake12/31Low.500Michigan.286William & Mary1/7High11three times20Illinois1/44Low.500Michigan.286William & Mary1/7High.100Santa Clara/Drake/Michigan0Drake1/31Low.500Michigan.286William & Mary1/7High.100Sunsisa.35Penn State1/31 </th

05	Kalisas/ IIIII015	11/14	Santa Clara	19-2	38-20	
49	Purdue/Northwestern	11/15		15-12	20-36	
.490	Northwestern (twice)	11/18	Kansas	11-11	28-30	
.303	Minnesota, Indiana	11/22	at UNI	15-17	22-20	
16	Iowa State	11/24	William & Mary	18-10	36-26	
2	West Virginia/Penn State	11/27	vs. West Virginia	15-19	24-44	
34	Iowa State	11/28	vs. Columbia	16-26	13-28	
10	Penn State	12/2	Boston College	22-24	22-44	
.636	Northwestern	12/6	Michigan	10-8	14-34	
.154	West Virginia	12/10	at Iowa State	15-29	18-18	
28	Ohio State	12/20	Drake	18-15	28-22	
0	Drake	12/22	South Dakota State	29-17	30-26	ĩ
34	Ohio State	12/28	at Penn State	12-16	20-32	
0	Drake	12/31	Wisconsin	17-21	20-24	
.875	Penn State	1/3	at Minnesota	21-18	22-22	
.286	William & Mary	1/7	at Michigan	10-11	20-22	
20	Illinois	1/14	Penn State	10-16	26-28	
7	Santa Clara, Purdue, Nwestern	1/17	at Purdue	15-22	22-30	
35	Penn State	1/21	at Illinois	10-17	24-22	
17	Illinois	1/24	Northwestern	22-21	20-26	
49	Penn State	1/31	Purdue	17-14	26-24	
26	Michigan State	2/4	at Ohio State	6-23	24-28	

GAME-BY-GAME SPECIALTY STATS

TO's

nigan State

ndiana

nesota

/isconsin

orthwestern

ois

ana

8-16

9-19

22-17

11-8

17-8

11-20

15-13

28-18

22-24

27-20

28-20

34-22

14-28

Pts. Off Pts. in

IA-Opp. IA-Opp.

Paint

2nd

Chance

IA-Opp.

13-2

10-15 5-15

11-9

9-21

8-11 9-25

14-8

12-2 29-11

8-10

13-10

9-18

16-16 11-5

13-7

10-5

19-6

13-12

10-2

10-9

16-13

Fast

Break

IA-Opp.

13-8

10-12

2-12

0-16

2-10

12-4

Season eciality **Statistics** And Low

OPPONENTS

Boston College

Ohio State

Purdue

86

50

30

CATEGORY

Points

FG Made

High

Low

High

82

51

31

IOWA

Ohio State

Michigan

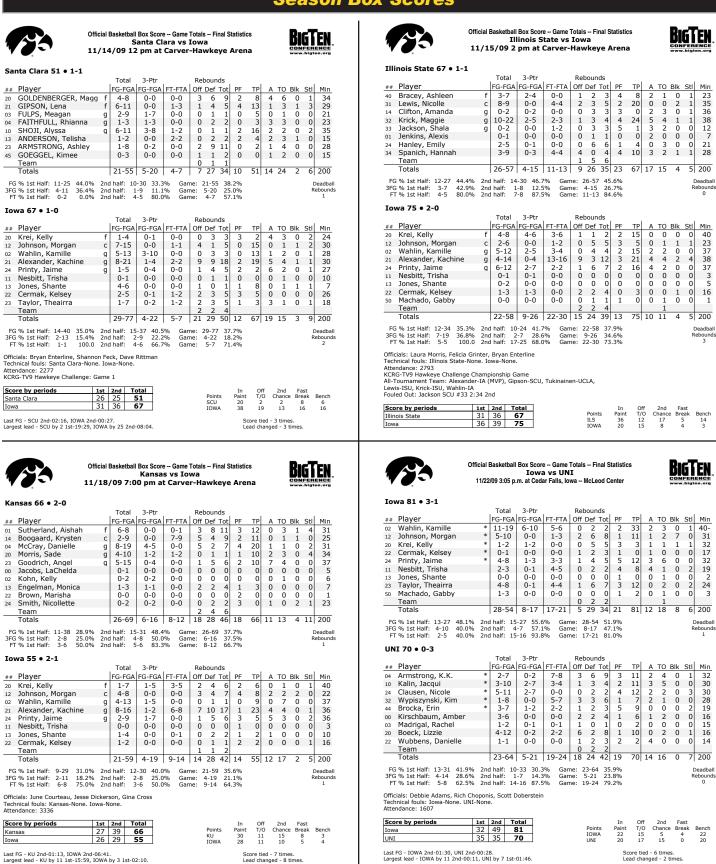
Ohio State

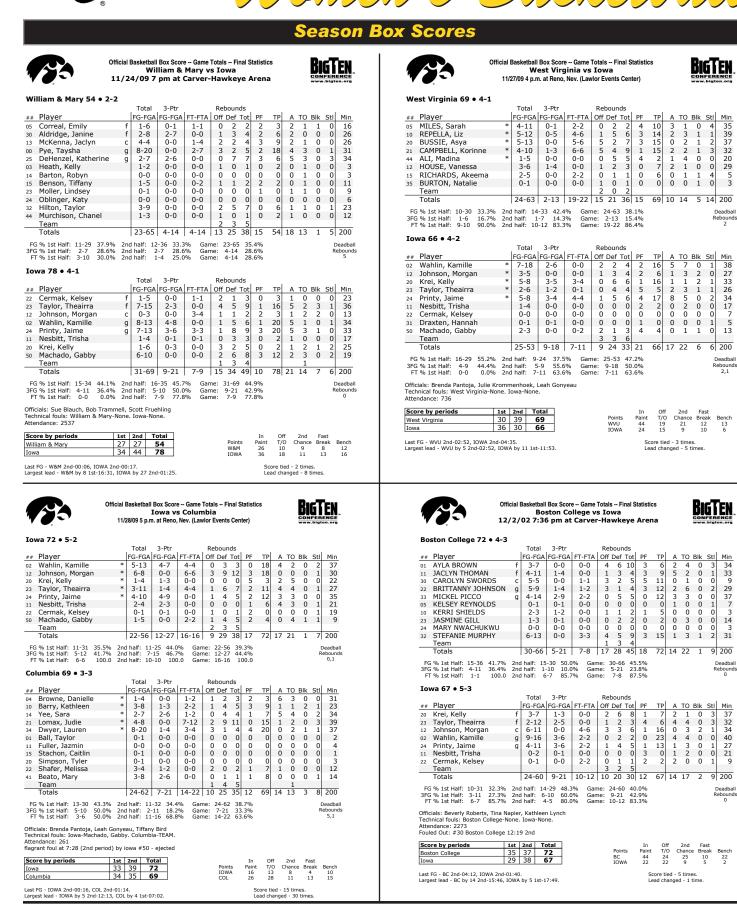
versity of l U <u>/</u>

Season Box Scores

Uni

iversity of l



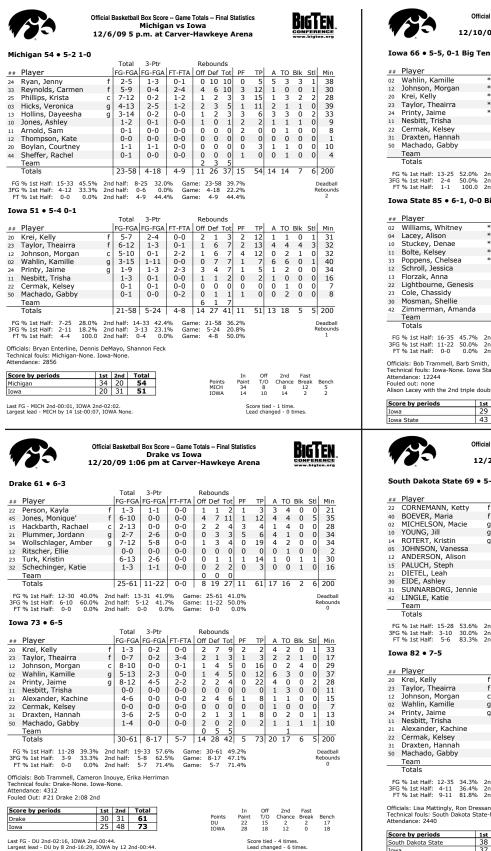


University of lo

13

eason Box Scores

versitu of l



			lotal	3-Ptr			oun								
##				FG-FGA	FT-FTA	Off	Def	Tot	PF	TP			Blk		Min
02	Wahlin, Kamille	*	3-7	1-2	0-0	0	4	4	1	7	3	5	0	0	34
12	Johnson, Morgan	*	5-16	1-2	2-2	0	11	11	1	13	4	4	3	0	28
20	Krei, Kelly	*	3-3	3-3	0-0	0	2	2	2	9	0	1	2	1	33
23	Taylor, Theairra	*	3-7	2-4	2-2	2	1	3	3	10	0	6	1	1	27
24	Printy, Jaime	*	5-6	2-3	2-2	0	0	0	4	14	2	0	0	0	28
11	Nesbitt, Trisha		1-4	0-2	3-3	1	1	2	3	5	4	1	0	0	21
22	Cermak, Kelsey		0-0	0-0	0-0	1	0	1	1	0	0	0	0	0	7
31	Draxten, Hannah		0-1	0-1	0-0	0	1	1	1	0	1	1	0	0	10
50	Machado, Gabby		4-6	0-0	0-0	0	2	2	4	8	0	1	1	0	12
	Team					1	1	2							
	Totals		24-50	9-17	9-9	5	23	28	20	66	14	19	7	2	200
F	3 % 1st Half: 2-4 50.0% T % 1st Half: 1-1 100.0 wa State 85 ● 6-1, 0-) 2nc	d half: 8	-13 53.8 -8 100		ne: 9 ne:	9-17 9-9		.9% 00.0					R	eboun 0,1
			Total	3-Ptr		Reb	oun	ds							
##	Player		FG-FGA	FG-FGA	FT-FTA	Off	Def	Tot	PF	TP	Α	то	Blk	Stl	Min
02	Williams, Whitney	*	5-6	4-5	0-0	0	0	0	0	14	0	1	0	1	25
04	Lacey, Alison	*	5-16	2-8	7-7	4	7	11	2	19		1	2	5	35
10	Stuckey, Denae	*	0-4	0-2	0-1	1	4	5	1	0	3	0	0	1	30
11	Bolte, Kelsey	*	9-14	8-13	0-0	1	1	2	1	26	2	1	0	2	35
33	Poppens, Chelsea	*	5-10	0-0	1-1	2	2	4	3	11	1	2	2	0	22
12	Schroll, Jessica		2-5	0-0	2-3	0	0	0	3	6	1	0	0	0	11
13	Florzak, Anna		0-0	0-0	0-0	0	0	0	0	0	0	0	0	0	4
22	Lightbourne, Genesis		0-1	0-0	0-0	0	0	0	1	0	0	0	0	0	4
23	Cole, Chassidy		2-4	2-4	2-3	0	4	4	1	8	0	1	0	0	15
30	Mosman, Shellie		0-0	0-0	1-2	0	0	0	0	1	0	0	0	0	5
42	Zimmerman, Amanda		0-2	0-2	0-0	1	2	3	1	0	1	2	0	0	14
	Team					2	1	3				1			
	Totals		28-62	16-34	13-17	11	21	32	13	85	21	9	4	9	200
FG % 1st Half: 16-35 45.7% 2nd half: 12-27 44.4% Game: 28-62 45.2% Deadball 3FG % 1st Half: 11-22 50.0% 2nd half: 5-12 41.7% Game: 28-62 45.2% Deadball FT % 1st Half: 0-0 0.0% 2nd half: 13-17 76.5% Game: 13-17 76.5% 3 Officials: Bob Trammell, Barb Smith, Amy Bonner Technical fous: Iowa State-None. Attendance: 12244 Foulde out: 12-17 76.5% 3															
Alis	on Lacey with the 2nd triple	double	e in schoo	I history.	(J. Loben	stein)									
Score by periods 1st 2nd Total															
Sco	ore by periods														
Scc Iow		1st 29		56											

Official Basketball Box Score -- Game Totals -- Final Statistics

South Dakota State vs Iowa 12/22/09 7 pm at Carver-Hawkeye Arena

Official Basketball Box Score -- Game Totals -- Final Statistics

Iowa vs Iowa State 12/10/09 7 p.m. at Hilton Coliseum - Ames, Iowa

Rebounds

3-Ptr Total

BIG

BIGTEN



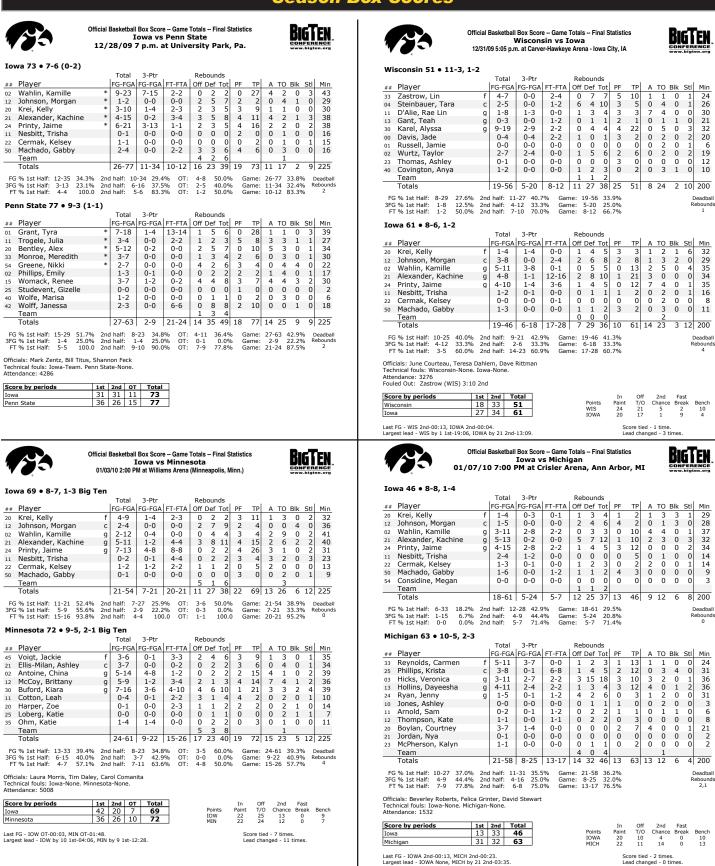
South Dakota State 69 • 5-6															
		-	Total	3-Ptr		Reb	ooun	ds							
##	Player		FG-FGA	FG-FGA	FT-FTA		Def		PF	TP	A	то	Blk	Stl	Min
22	CORNEMANN, Ketty	f	5-7	2-3	2-2	1	4	5	3	14	3	4	0	1	26
40	BOEVER, Maria	f	6-8	0-0	1-1	2	3	5	4	13	0	2	2	0	24
02	MICHELSON, Macie	g	2-8	1-4	3-4	0	3	3	3	8	2	2	0	3	31
10	YOUNG, Jill	g	6-14	1-8	3-4	4	5	9	1	16	4	3	0	1	35
14	ROTERT, Kristin	g	2-5	1-2	0-0	0	3	3	3	5	1	4	0	1	29
05	JOHNSON, Vanessa		0-1	0-1	1-2	0	0	0	1	1	0	0	0	0	5
12	ANDERSON, Alison		0-0	0-0	0-0	0	1	1	2	0	0	0	0	0	3
15	PALUCH, Steph		0-3	0-0	0-0	0	1	1	0	0	1	0	0	0	7
21	DIETEL, Leah		0-2	0-0	0-1	0	1	1	2	0	2	0	0	1	13
30	EIDE, Ashley		0-0	0-0	0-0	0	0	0	0	0	0	1	0	0	1
31	SUNNARBORG, Jennie		1-2	0-0	6-6	0	3	3	4	8	0	3	0	0	12
42	LINGLE, Katie		2-4	0-0	0-0	1	0	1	3	4	0	3	1	0	14
	Team					0	2	2				1		_	
	Totals		24-54	5-18	16-20	8	26	34	26	69	13	23	3	7	200
FG	% 1st Half: 15-28 53.6%	2n	d half: 9	-26 34.6	5% Gan	ne: 2	4-54	44	.4%						Deadball
	6 % 1st Half: 3-10 30.0%			2-8 25.0		ne:			.8%					R	ebounds
FT	% 1st Half: 5-6 83.3%	2n	d half: 1	1-14 78.6	5% Gan	ne: 1	.6-20	80	.0%						1
Ιον	va 82 ● 7-5														
			Total	3-Ptr		Reb	ooun	ds							
##	Player		FG-FGA	FG-FGA	FT-FTA	Off	Def	Tot	PF	TP	A	то	Blk	Stl	Min
20	Krei, Kelly	f	3-5	1-1	5-7	4	4	8	1	12	1	3	1	1	32
23	Taylor, Theairra	f	1-1	0-0	0-0	1	0	1	0	2	0	1	0	0	8
12	Johnson, Morgan	С	4-10	0-0	3-6	5	4	9	4	11	0	0	1	1	23
02	Wahlin, Kamille	g	6-11	3-5	2-2	0	4	4	4	17	1	2	0	0	32
24	Printy, Jaime	g	8-17	2-8	0-0	1	1	2	0	18	1	3	0	2	31
11	Nesbitt, Trisha		1-3	1-2	4-4	0	2	2	1	7	3	1	0	0	12
21	Alexander, Kachine		3-13	0-2	3-4	2	5	7	2	9	5	5	0	3	25
22	Cermak, Kelsey		0-1	0-0	0-0	1	0	1	1	0	0	0	0	0	9
31	Draxten, Hannah		0-2	0-1	0-0	1	0	1	0	0	0	1	0	1	11
50	Machado, Gabby		1-6	0-0	4-6	3	3	6	4	6	2	1	0	1	17
	Team					3	2	5							
	Totals		27-69	7-19	21-29	21	25	46	17	82	13	17	2	9	200
FG	6 % 1st Half: 12-35 34.3%	2n	d half: 1	5-34 44.1	L% Gar	ne: 2	27-69	39	.1%						Deadball
	6 % 1st Half: 4-11 36.4%			3-8 37.5		ne:			.8%					R	ebounds
FT	% 1st Half: 9-11 81.8%	2n	d half: 12	2-18 66.7	7% Gan	ne: 2	21-29	72	.4%						3
Offic	ials: Lisa Mattingly, Ron Dre	essan	der, Billy	Smith											
Tech	nical fouls: South Dakota S														
Atte	ndance: 2440														
	re by periods	1st	2nd T	otal					In	0	ff	2nd	E	st	
_	th Dakota State	38		69			Point SDSL		Paint 26		0 0		e Br		Bench 13
	re by periods	1 et	2nd T	otal					In	0	ff	and	E.		

Chance 11 29 Paint 26 Hawkeyesports.com

Season Box Scores

Un

iversity of l



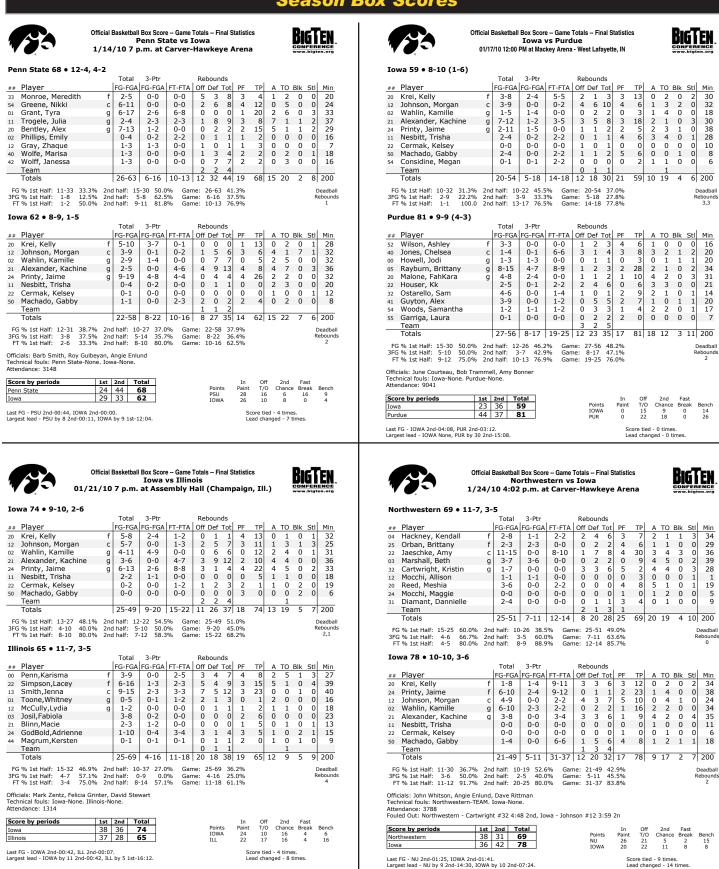
Hawkeyesports.com

13:

eason Box Scores

Uni

iversity of l

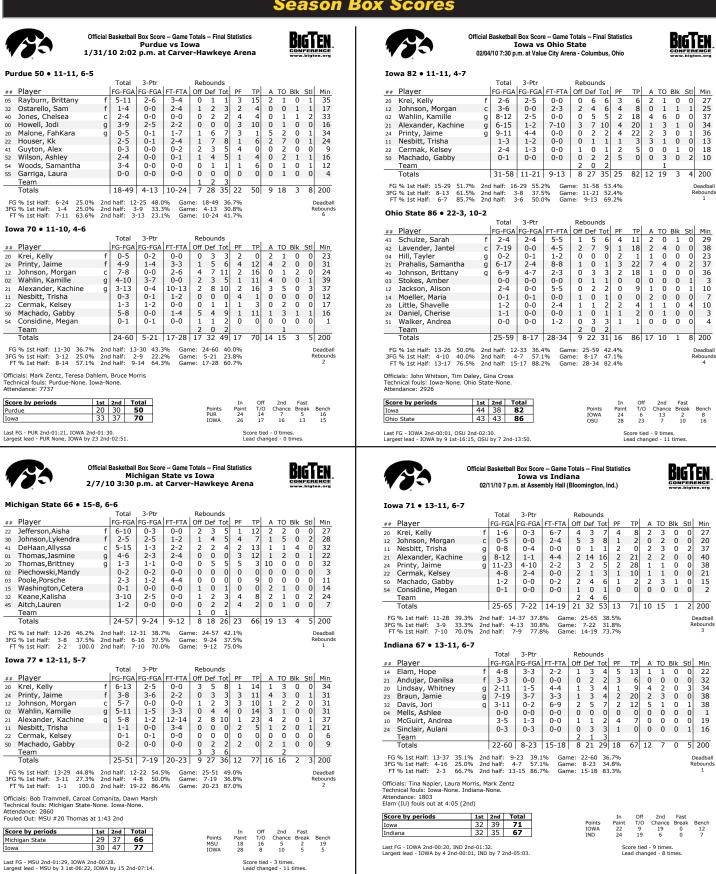


Hawkeyesports.com

eason Box Scores

Un

iversitu of l





Season Box Scores

University of lo



Hawkeyesports.com





Season Box Scores

Season L	Box Scores
Official Basketball Box Score – Game Totals – Final Statistics Iowa vs Wisconsin 02/28/10 1 p.m. at Kohl Center, Madison, Wis.	
Iowa 68 • 17-12, 10-8 Total 3-Ptr Rebounds ## Player Total 3-Ptr Rebounds 20 Krei, Kelly f G-FGA FG-FGA FG-FGA FG-FGA FG-FGA FF TP A Nin 20 Krei, Kelly f 1-2 1-1 0-0 0 4 4 2 3 1 3 0 1 28 20 Wahlin, Kamille g 8-16 4-8 0-1 0 3 1 20 4 1 2 4 4 2 2 0 1 35 20 Wahlin, Kamille g 8-16 2-8 0-0 1 1 2 8 2 0 0 40-1 21 Alexander, Kachine g 6-16 2-4 5-7 2 1 1 0 2 0 0 0 17 22 Cermak, Kelsey 2-2	
The field of t	
In Off 2nd Fast Score by periods 1st 2nd 0T Total Iowa 33 23 12 68 Wisconsin 21 35 4 60 Last FG - IOWA OT-00:35, WIS OT-00:27. Score tide - 5 times. Laad tide - 5 times. Largest lead - IOWA by 13 2nd-16:57, WIS by 6 1st-18:25. Score tide - 5 times.	



2009-10 IOWA WOMEN'S BASKETBALL Iowa Combined Team Statistics (as of Feb 28, 2010) All games



RECORD:	OVERALL	HOME	AWAY	NEUTRAL
ALL GAMES	17-12	12-4	4-7	1-1
CONFERENCE	10-8	7-2	3-6	0-0
NON-CONFERENCE	7-4	5-2	1-1	1-1

					Total		3-Point F-Throw			Rebounds												
##	Player	gp-gs	min	avg	fg-fga	fg%	3fg-fga	3fg%	ft-fta	ft%	off	def	tot	avg	pf	dq	а	to	blk	stl	pts	avg
21	Alexander, Kachine	22-20	759	34.5	105-252	.417	13-42	.310	120-155	.774	79	169	248	11.3	49	0	83	67	8	33	343	15.6
24	Printy, Jaime	29-29	972	33.5	148-343	.431	71-179	.397	69-79	.873	30	88	118	4.1	70	1	87	74	2	27	436	15.0
02	Wahlin, Kamille	28-28	992	35.4	151-359	.421	75-194	.387	27-31	.871	6	94	100	3.6	25	0	89	96	1	22	404	14.4
12	Johnson, Morgan	29-29	790	27.2	115-230	.500	1-4	.250	40-68	.588	69	124	193	6.7	77	2	21	53	72	14	271	9.3
20	Krei, Kelly	29-28	881	30.4	75-188	.399	42-106	.396	47-64	.734	40	98	138	4.8	61	1	35	54	13	34	239	8.2
23	Taylor, Theairra	10-8	247	24.7	29-86	.337	9-26	.346	14-18	.778	15	34	49	4.9	22	1	24	29	10	13	81	8.1
50	Machado, Gabby	26-0	295	11.3	35-90	.389	0-0	.000	24-38	.632	31	56	87	3.3	69	2	13	50	15	11	94	3.6
13	Jones, Shante	4-0	24	6.0	5-12	.417	0-0	.000	0-1	.000	1	2	3	0.8	3	0	1	2	1	1	10	2.5
11	Nesbitt, Trisha	29-1	469	16.2	19-71	.268	6-29	.207	25-29	.862	2	19	21	0.7	40	0	38	37	0	14	69	2.4
22	Cermak, Kelsey	29-2	390	13.4	21-54	.389	8-23	.348	10-14	.714	20	26	46	1.6	21	0	17	10	7	6	60	2.1
31	Draxten, Hannah	4-0	39	9.8	3-10	.300	2-8	.250	0-0	.000	3	2	5	1.3	3	0	1	4	0	3	8	2.0
54	Considine, Megan	5-0	15	3.0	0-3	.000	0-2	.000	2-2	1.000	2	1	3	0.6	1	0	1	1	0	0	2	0.4
33	Huss, Danni	1-0	2	2.0	0-0	.000	0-0	.000	0-0	.000	0	0	0	0.0	0	0	0	0	0	0	0	0.0
	Team										62	56	118					18				
	Total	29	5875		706-1698	.416	227-613	.370	378-499	.758	360	769	1129	38.9	441	7	410	495	129	178	2017	69.6
	Opponents	29	5875		690-1739	.397	184-543	.339	355-488	.727	348	708	1056	36.4	511	-	423	447	100	226	1919	66.2

TEAM STATISTICS	ION	/A	OPP		Date	Opponent		Score	Att.
SCORING	20	17	1919	#	11/14/09	SANTA CLARA	W	67-51	2277
Points per game	69	9.6	66.2	#	11/15/09	ILLINOIS STATE	W	75-67	2793
Scoring margin	+3	3.4	-		11/18/09	KANSAS	L	55-66	3336
FIELD GOALS-ATT	706-16		-1739		11-22-09	at UNI	W	81-70	1607
Field goal pct		16	.397		11/24/09	WILLIAM & MARY	W	78-54	2537
3 POINT FG-ATT	227-6		4-543	٨	11/27/09	vs West Virginia	L	66-69	736
3-point FG pct	.3	70	.339	٨	11/28/09	vs Columbia	W	72-69	261
3-pt FG made per game	7	7.8	6.3		12/2/09	BOSTON COLLEGE	L	67-72	2273
FREE THROWS-ATT	378-4	99 35	5-488	*	12/6/09	MICHIGAN	L	51-54	2856
Free throw pct		58	.727		12/10/09	at Iowa State	L	66-85	12244
F-Throws made per gam		3.0	12.2		12/20/09	DRAKE	W	73-61	4312
REBOUNDS	11	29	1056		12/22/09	SOUTH DAKOTA STATE	W	82-69	2440
Rebounds per game	38	3.9	36.4	*	12/28/09	at Penn State	Lot	73-77	4286
Rebounding margin	+2	2.5	-	*	12/31/09	WISCONSIN	W	61-51	3276
ASSISTS	4	10	423	*	01/03/10	at Minnesota	Lot	69-72	5008
Assists per game	14	1.1	14.6	*	01/07/10	at Michigan	L	46-63	1532
TURNOVERS		95	447	*	1/14/10	PENN STATE	L	62-68	3148
Turnovers per game	17	7.1	15.4	*	01/17/10	at Purdue	L	59-81	9041
Turnover margin		.7	-	*	01/21/10	at Illinois	W	74-65	1314
Assist/turnover ratio).8	0.9	*	1/24/10	NORTHWESTERN	W	78-69	3788
STEALS	1	78	226	*	1/31/10	PURDUE	W	70-50	7737
Steals per game		6.1	7.8	*	02/04/10	at Ohio State	L	82-86	2926
BLOCKS	1	29	100	*	2/7/10	MICHIGAN STATE	W	77-66	2860
Blocks per game		1.4	3.4	*	02/11/10	at Indiana	W	71-67	1803
ATTENDANCE	558		53598	*	2/14/10	ILLINOIS	W	77-67	5353
Home games-Avg/Game	16-34		-4782	*	2/18/10	MINNESOTA	W	75-54	3254
Neutral site-Avg/Game		- 2	2-498	*	02/21/10	at Northwestern	L	66-72	1471
				*	2/25/10	INDIANA	W	76-64	3573
	1st 2nd OT	Totals		*	02/28/10	at Wisconsin	Wot	68-60	11369
	936 1051 30	2017							
Opponents	903 987 29	1919		#	= KCRG-TV9	Hawkeye Challenge; Iowa City, IA			

m = Nong-1 vэ наwкеуе Challenge; Iowa City, I
 ^ = at Nugget Classic; Reno, NV
 * = Conference game



2009-10 IOWA WOMEN'S BASKETBALL Iowa Combined Team Statistics (as of Feb 28, 2010) Conference games



RECORD:	OVERALL	HOME	AWAY	NEUTRAL
ALL GAMES	10-8	7-2	3-6	0-0
CONFERENCE	10-8	7-2	3-6	0-0
NON-CONFERENCE	0-0	0-0	0-0	0-0

					Total		3-Poir	nt	F-Thro	w	Rebounds		Rebounds									
<u>##</u>	Player	gp-gs	min	avg	fg-fga	fg%	3fg-fga	3fg%	ft-fta	ft%	off	def	tot	avg	pf	dq	а	to	blk	stl	pts	avg
24	Printy, Jaime	18-18	624	34.7	94-232	.405	46-117	.393	51-61	.836	19	45	64	3.6	44	0	45	44	1	17	285	15.8
21	Alexander, Kachine	17-17	615	36.2	78-182	.429	11-30	.367	96-125	.768	50	138	188	11.1	40	0	64	49	5	24	263	15.5
23	Taylor, Theairra	1-1	32	32.0	6-12	.500	1-3	.333	0-1	.000	1	6	7	7.0	2	0	4	4	4	3	13	13.0
02	Wahlin, Kamille	17-17	598	35.2	83-211	.393	44-127	.346	11-13	.846	2	60	62	3.6	13	0	56	58	1	16	221	13.0
20	Krei, Kelly	18-18	530	29.4	51-131	.389	27-72	.375	33-42	.786	26	58	84	4.7	39	0	19	34	6	21	162	9.0
12	Johnson, Morgan	18-18	500	27.8	65-128	.508	0-2	.000	19-37	.514	46	73	119	6.6	56	2	12	33	47	8	149	8.3
50	Machado, Gabby	18-0	211	11.7	19-53	.358	0-0	.000	18-28	.643	21	39	60	3.3	50	2	8	37	11	6	56	3.1
22	Cermak, Kelsey	18-0	234	13.0	16-35	.457	7-18	.389	6-9	.667	10	16	26	1.4	9	0	12	10	6	3	45	2.5
11	Nesbitt, Trisha	18-1	314	17.4	11-45	.244	3-18	.167	14-16	.875	1	10	11	0.6	25	0	20	23	0	11	39	2.2
54	Considine, Megan	5-0	15	3.0	0-3	.000	0-2	.000	2-2	1.000	2	1	3	0.6	1	0	1	1	0	0	2	0.4
33	Huss, Danni	1-0	2	2.0	0-0	.000	0-0	.000	0-0	.000	0	0	0	0.0	0	0	0	0	0	0	0	0.0
	Team										44	30	74					14				
	Total	18	3675		423-1032	.410	139-389	.357	250-334	.749	222	476	698	38.8	279	4	241	307	81	109	1235	68.6
	Opponents	18	3675		416-1061	.392	114-328	.348	240-329	.729	214	438	652	36.2	331	•	260	269	71	139	1186	65.9

TEAM STATISTICS	IOWA	OPP		Date	Opponent		Score	Att.
SCORING	1235	1186	*	12/6/09	MICHIGAN	L	51-54	2856
Points per game	68.6	65.9	*	12/28/09	at Penn State	Lot	73-77	4286
Scoring margin	+2.7	-	*	12/31/09	WISCONSIN	W	61-51	3276
FIELD GOALS-ATT	423-1032	416-1061	*	01/03/10	at Minnesota	Lot	69-72	5008
Field goal pct	.410	.392	*	01/07/10	at Michigan	L	46-63	1532
3 POINT FG-ATT	139-389	114-328	*	1/14/10	PENN STATE	L	62-68	3148
3-point FG pct	.357	.348	*	01/17/10	at Purdue	L	59-81	9041
3-pt FG made per game	7.7	6.3	*	01/21/10	at Illinois	W	74-65	1314
FREE THROWS-ATT	250-334	240-329	*	1/24/10	NORTHWESTERN	W	78-69	3788
Free throw pct	.749	.729	*	1/31/10	PURDUE	W	70-50	7737
F-Throws made per game	13.9	13.3	*	02/04/10	at Ohio State	L	82-86	2926
REBOUNDS	698	652	*	2/7/10	MICHIGAN STATE	W	77-66	2860
Rebounds per game	38.8	36.2	*	02/11/10	at Indiana	W	71-67	1803
Rebounding margin	+2.6	-	*	2/14/10	ILLINOIS	W	77-67	5353
ASSISTS	241	260	*	2/18/10	MINNESOTA	W	75-54	3254
Assists per game	13.4	14.4	*	02/21/10	at Northwestern	L	66-72	1471
TURNOVERS	307	269	*	2/25/10	INDIANA	W	76-64	3573
Turnovers per game	17.1	14.9	*	02/28/10	at Wisconsin	Wot	68-60	11369
Turnover margin	-2.1	-						
Assist/turnover ratio	0.8	1.0	#	# = KCRG-TV	Hawkeye Challenge; Iowa City, IA			
STEALS	109	139			Classic; Reno, NV			
Steals per game	6.1	7.7		= Conference				
BLOCKS	81	71			0			
Blocks per game	4.5	3.9						
ATTENDANCE	35845	38750						
Homo gomoo Ava/Como	0 2002	0 4206						

Neutral site-Avg/Game			0 000	-
Score by Periods	1st	2nd	ОТ	Totals
lowa	588	617	30	1235
Opponents	547	610	29	1186

Home games-Avg/Game

9-3983

9-4306

0-0