

20-9 Overall, 11-7 Big Ten

3 FINAL FOURS | 8 BIG TEN CHAMPIONSHIPS | 2 BIG TEN TOURNAMENT TITLES | 26 NCAA TOURNAMENTS

PURDUE (15-14, 8-10) at #18/18 IOWA (20-9, 11-7)

March 3, 2020 // Iowa City, Iowa // Carver-Hawkeye Arena // 8:07 p.m. CT

Pos	. No.	Name	Ht.	Wt.	Yr.	Hometown	Statistical Summary
G	2	Eric Hunter, Jr.	6-4	175	So.	Indianapolis, Ind.	10.2 ppg, 3.3 rpg, 2.6 apg
G	55	Sasha Stefanovic	6-4	195	So.	Cown Point, Ind.	8.8 ppg, 2.4 rpg, 1.5 apg
G	20	Nojel Eastern	6-7	225	Jr.	Evanston, III.	5.2 ppg, 4.1 rpg, 2.6 apg
F	12	Evan Boudreaux	6-8	225	Sr.	Lake Forest, III.	5.1 ppg, 4.0 rpg, 0.6 apg
F	50	Trevion Williams	6-9	270	So.	Chicago, III.	11.7 ppg, 7.7 rpg, 1.5 apg
					_		

Head Coach: Matt Painter (Purdue, 1994); 15th Season at Purdue (336-173); 16th Season Overall (361-178)

IOWA HAWKEYES

Pos.	No.	Name	Ht.	Wt.	Yr.	Hometown	Statistical Summary
G	1	Joe Toussaint	6-0	185	Fr.	Bronx, N.Y.	6.3 ppg, 2.0 rpg, 2.9 apg
G	30	Connor McCaffery	6-5	205	RS-So.	Iowa City, Iowa	6.1 ppg, 4.0 rpg, 3.9 apg
G	5	CJ Fredrick	6-3	195	RS-Fr.	Cincinnati, Ohio	10.7 ppg, 2.0 rpg, 2.6 apg
F	10	Joe Wieskamp	6-6	210	So.	Muscatine, Iowa	14.4 ppg, 6.1 rpg, 1.6 apg
С	55	Luka Garza	6-11	260	Jr.	Washington, D.C.	23.7 ppg, 9.8 rpg, 1.7 bpg
Head Coach: Fran McCaffery (Penn. 1979): 10th Season at Iowa (194-141): 23rd Season Overall (445-318)							

HOME FINALE STORYLINES

- Four seniors will be recognized on the court prior to Tuesday's game: Ryan Kriener, Bakari Evelyn, Riley Till, and Jarrett Knepper (manager).
- lowa has seven victories over ranked opponents, the most by an lowa team since 2006 (8) and are the most by any team in the country this season.
- The Hawkeyes own eight Quad 1 wins and five Quad 2 victories. The 13 combined victories are third most in the Big Ten (Penn State and Maryland both have 13).
- Luka Garza is 14 points from breaking the Iowa's 50-year old single-season scoring record of 699 points set by John Johnson in 1970.
- lowa is 14-1 at home this year, winning its last 13 contests inside Carver-Hawkeye Arena.
- Fran McCaffery has led Iowa to another 20-win season. McCaffery has guided Iowa to 20 wins or more in six of the last eight seasons. Prior to this season, he has led Iowa to Big Ten upper division finishes six of the last seven seasons. Only Michigan State (7) has more first division finishes than Iowa (6) and Wisconsin (6) since the 2013 season.
- Luka Garza has scored 20+ points in 14 straight Big Ten games, breaking the school's 49-year old record. The 14-game streak is the most by any Big Ten player over the last 20 years. Garza has scored 20+ points in 18-of-19 Big Ten games this season. His 686 points are most by an lowa junior and second most in a single-season.
- National Player of the Year candidate Luka Garza is one of only two players nationally to average better than 23 points and nine rebounds per game. Garza ranks first in the Big Ten in scoring (23.7 ppg), third in double-doubles (14), and fourth in rebounding (9.8 rpg).
- Luka Garza (23.7) and Joe Wieskamp (14.4) combine to average 38.1 points per game, which is the fifth best Division I scoring duo in the country.
- The Hawkeyes have won 10 or more Big Ten games five of the last six seasons.
- Connor McCaffery is the only player in the country with 110+ assists and less than 25 turnovers. He also leads the country in assist-to-turnover ratio (4.7).
- lowa leads the Big Ten in scoring offense (78.1); the Hawkeyes led the conference in scoring two of the last six previous seasons, including last year. In Big Ten games only, Iowa leads the league in scoring (76.6) and assists (16.7).
- Luka Garza is trying to become just the fourth Hawkeye over the last four decades to average better than 20 points per game. The other three are Adam Haluska (20.5) in 2007, Andre Woolridge (20.2) in 1997, and Roy Marble (20.5) in 1989.

2019-20 SCHEDULE/RESULTS

Opponent (TV)

Date	Opponent (1V)	<u>rime</u>
Nov. 8	SIU Edwardsville	W, 87-60
Nov. 11	DePaul ^	L, 78-93
Nov. 15	Oral Roberts	W, 87-74
Nov. 21	North Florida \$	W, 83-68
Nov. 24	Cal Poly \$	W, 85-59
Nov. 28	vs. #12/12 Texas Tech #	W, 72-61
Nov. 29	vs. San Diego State #	L, 73-83
Dec. 3	at Syracuse %	W, 68-54
Dec. 6	at #4/5 Michigan	L, 91-103
Dec. 9	Minnesota	W, 72-52
Dec. 12	at Iowa State +	W, 84-68
Dec. 21	vs. Cincinnati *	W, 77-70
Dec. 29	Kennesaw State	W, 93-51
Jan. 4	vs. #21/21 Penn State ~	L, 86-89
Jan. 7	at Nebraska	L, 70-76
Jan. 10	#12/14 Maryland	W, 67-49
Jan. 14	at Northwestern	W, 75-62
Jan. 17	#19/20 Michigan	W, 90-83
Jan. 22	#24/25 Rutgers	W, 85-80
Jan. 27	Wisconsin	W, 68-62
Jan. 30	at #15/15 Maryland	L, 72-82
Feb. 2	#19/19 Illinois	W, 72-65
Feb. 5	at Purdue	L, 68-104
Feb. 8	Nebraska	W, 96-72
Feb. 13	at Indiana	L, 77-89
Feb. 16	at Minnesota	W, 58-55
Feb. 20	#25/24 Ohio State	W, 85-76
Feb. 25	at #24/24 Michigan State	L, 70-78
Feb. 29	#16/14 Penn State	W, 77-68
March 3	Purdue (BTN)	8:07 p.m.
March 8	at #23/22 Illinois (BTN)	6 p.m.

all times listed are central

^ -- Gavitt Games - Iowa City

\$ -- Las Vegas Invitational Preliminary Game

-- Las Vegas Invitational - Las Vegas

% -- Big Ten/ACC Challenge

+ -- Iowa Corn Cy-Hawk Series

* -- Chicago Legends - Chicago (United Center)

~ -- played at The Palestra - Philadelphia

PRONUNCIATION GUIDE

Michael BaerBEAR	₹
Bakari Evelynbuh-CAR-ee EVE-uh-lyn	1
Luka Garza LOU-kuh	1
Ryan KrienerKREE-ner	ſ
Jack Nunge NONE-jee (rhymes with bungee))
Cordell PemslPEM-sull	ı
Joe Toussainttwo-SAHNT	
Joe Wieskamp WEEZ-camp)

MULTIMEDIA GAME INFORMATION

TELEVISION

BTN

MOBILE APPS/ONLINE

FOX SPORTS APP

Dave Revsine (PxP) Shon Morris (analyst) Olivia Dekker (sideline)

- Hawkeye Radio Network
- XM 83 / Sirius 83

Gary Dolphin (PxP) Bob Hansen (analyst)

LIVE STATISTICS

• Sidearm

hawkeyesports.com











INSIDE TH	E NUM	BERS
	IOWA	PUR
Scoring Average	78.1	67.9
Scoring Defense	71.9	62.2
Scoring Margin	+6.2	+5.7
FG%	.452	.422
FG% Defense	.430	.407
FT%	.741	.672
3-PT FG%	.347	.336
3-PT FG% Defense	.322	.302
Rebound Margin	+2.7	+4.0
Assists Per Game	17.3	13.4
Turnovers Per Game	12.1	11.4
Steals Per Game	6.3	6.5
Blocks Per Game	3.8	3.4
MICGRITT	4 31011C C	mame

Assists Per Gam	ie	17.3	3	1	.3.4
Turnovers Per G	ame	12.3	1	1	1.4
Steals Per Game	9	6.3		(6.5
Blocks Per Gam	e	3.8			3.4
					_
MISCE	777	ANU	US 5	TAT	5
Daubla Fianna Car					
Double-Figure Sco	oring Ga 16-17	17-18	18-19	19-20	Career
Player Luka Garza		20	20	28	68
Jordan Bohannon	17	22	20	4	63
Joe Wieskamp Bakari Evelyn			21	23	44
Bakari Evelyn Cordell Pemsl Ryan Kriener	45			2 1 8 13	38
Cordell Pemsi	15	8	7	2	24 22
CI Fredrick			7 	13	13
CJ Fredrick Jack Nunge	15 2 	7		2	9
Connor McCaffery	/		3	5	8
Connor McCaffery Joe Toussaint				7	7
Riley Till			1		1
20-Point Scoring	Games				
20-Point Scoring (Player Luka Garza	16-17	17-18	18-19	19-20	Career
Luka Garza		4	8	23	35
Jordan Bohannon	5	8	3 4	1 5	17 9
CI Fredrick				3	3
Jordan Bohannon Joe Wieskamp CJ Fredrick Ryan Kriener				1	1
		_			
Double-Figure Re Player Luka Garza Joe Wieskamp	boundii	ng Game	2S 10-10	10-20	Caroor
Luka Garza		5	1	14	20
Joe Wieskamp			1	3	4
Cordell Pemsi	2	1			3
Ryan Kriener			1		1
Joe Wieskamp Cordell Pemsl Ryan Kriener Jack Nunge Connor McCaffery	,			1 1	1 1
Common Miccanery	,			1	1
Double-Doubles					
Player Luka Garza	16-17	17-18	18-19	19-20	Career
Luka Garza		4	1	14	19
Jordan Bohannon Joe Wieskamp Cordell Pemsl Jack Nunge	3	3	1	3	6 4
Cordell Pemsl	1				1
Jack Nunge				1	1
Ryan Kriener			1		1
4+ Three-Pointer	Games.				
Plaver	16-17	 17-18	18-19	19-20	Career
Jordan Bohannon	8	14	7	2	31
Joe Wieskamp			6	3	9
Jordan Bohannon Joe Wieskamp CJ Fredrick Luka Garza				1 1	1 1
Luka Gaiza				1	1
5+ Assists Games					
Player	16-17	17-18			Career
Player Jordan Bohannon Connor McCaffen	, 20	22	11 9	1 7	54 16
Connor McCaffery	/ 			6	6
Bakari Evelyn		1		3	4
Joe Toussaint				4	4
Joe Wieskamp			1	2	3
Cordell Pemsl Ryan Kriener	1	1	1		2 1
Ryan Kriener			-		_
3+ Steals Games					
Player	16-17	17-18	18-19	19-20	Career
Connor McCaffery Jordan Bohannon		3	1 1	5	6 4
Joe Wieskamp				4	4
Cordell Pemsl		2			2
Jack Nunge		2			2
Joe Toussaint		1		1	1
Luka Garza		1			1
3+ Blocks Games.					
Player	16-17	17-18	18-19	19-20	Career
Luka Garza	2	4	1	7 2	12 5
Ryan Kriener Jack Nunge	2	2	1		2
Cordell Pemsl	1				1

		MA	RGII	V OF	VIC:	TOR	Y/Di	EFE,	AT			
Points	1	2	3	4	5	6	7	8	9	10+	15+	20+
Wins	0	0	1	0	1	1	3	0	2	4	2	5
Losses	0	0	1	0	0	1	0	1	0	4	1	1

THE SETTING

No. 18/18 Iowa (20-9, 11-7) will challenge Purdue (15-14, 8-10) on Tuesday in its home finale. Tipoff is set for 8:07 p.m. (CT) on Mediacom Court at Carver-Hawkeye Arena. Tickets are available for purchase at hawkeyesports.com/tickets.

ON THE AIR

Radio: Iowa games are broadcast on the Hawkeye Radio Network. Gary Dolphin handles the play-by-play, along with color commentator Bob Hansen. The network includes more than 40 stations that blanket the state of lowa and include portions of Illinois, Nebraska, Minnesota, Missouri and Wisconsin.

TV: Tuesday's game will be televised nationally on BTN. Dave Revsine, Shon Morris, and Olivia Dekker will call the action.

BIG SECOND HALF LIFTS HAWKEYES OVER NITTANY LIONS

A 14-2 run spanning halves help lift No. 18 Iowa over No. 16 Penn State in a Top 25 Showdown last Saturday at a sold out Carver-Hawkeye Arena in Iowa City.

- Three Hawkeyes scored in double figures: Luka Garza (25); Joe Wieskamp (13); and CJ Fredrick (10).
- Luka Garza recorded his team-leading 14th double-double of the season (25 points, 17 rebounds). The junior center has surpassed 20 points in 14 consecutive league contests, breaking the school's 49-year record established in 1971 by Fred Brown (13). His game bests in rebounds (17) and blocks (4) were both one shy of a career best.
- Garza scored his 1,500th career point and moved into second place on lowa's singleseason scoring list surpassing Fred Brown and Roy Marble. He is 14 points from breaking the school single-season record set in 1979 by John Johnson (699).
- After shooting 3-of-16 (.188) in the first half, Garza was 8-of-12 (.667) from the field in the second stanza.
- The Hawkeyes were credited with 22 assists on 28 field goals. Freshman Joe Toussaint dished out a personal-best eight assists.
- Starting guard CJ Fredrick returned to action scoring 10 points in 32 minutes after missing the previous three and a half games with an injury (ankle).
- Penn State was led by senior Lamar Stevens (20 points and 10 rebounds), freshman Seth Lundy (19 points and two steals), and sophomore Myles Dread (11 points).

ALL-TIME SERIES RECORDS

Purdue holds a 91-76 advantage in the series. The two teams have split the last 10 meetings, dating back to 2013. The Boilermakers have won the last three in the series.

Iowa holds a 52-28 advantage in Iowa City, including winning four of the last five meetings, dating back to 2014. The Hawkeyes have won 12 of the last 19 meetings in Iowa City and hold an 18-13 edge in Carver-Hawkeye Arena.

No.	Name	Pos.	Ht.	Wt.	Yr.	Hometown (Last School)
0	Michael Baer	F	6-7	205	Jr.	Bettendorf, Iowa (Bettendorf)
1	Joe Toussaint	G	6-0	185	Fr.	Bronx, New York (Cardinal Hayes)
2	Jack Nunge	F	6-11	245	RS-So.	Newburgh, Ind. (Castle)
3	Jordan Bohannon	G	6-1	185	Sr.	Marion, Iowa (Linn-Mar)
4	Bakari Evelyn	G	6-2	180	RS-Sr.	Detroit, Mich. (Nebraska/Valparaiso)
5	CJ Fredrick	G	6-3	195	RS-Fr.	Cincinnati, Ohio (Covington Catholic)
10	Joe Wieskamp	G	6-6	210	So.	Muscatine, Iowa (Muscatine)
13	Austin Ash	G	6-3	175	RS-So.	Cedar Rapids, Iowa (Mount Vernon)
15	Ryan Kriener	F	6-10	255	Sr.	Spirit Lake, Iowa (Spirit Lake)
20	Riley Till	F	6-7	200	RS-Jr.	Dubuque, Iowa (Wahlert)
22	Patrick McCaffery	F	6-9	190	Fr.	Iowa City, Iowa (West)
24	Nicolas Hobbs	G	6-2	200	Jr.	Chicago, III. (Fenwick)
30	Connor McCaffery	G	6-5	205	RS-So.	Iowa City, Iowa (West)
35	Cordell Pemsl	F	6-9	248	RS-Jr.	Dubuque, Iowa (Wahlert)
51	Aidan Vanderloo	G	6-2	190	Fr.	Sioux City, Iowa (Sioux City East)
55	Luka Garza	C	6-11	260	Jr.	Washington, D.C. (Maret)

Head Coach: Fran McCaffery

Assistant Coaches: Kirk Speraw, Sherman Dillard, Billy Taylor



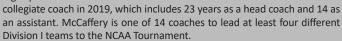


<u>HEAD COACH FRAN McCAFFERY</u>

Fran McCaffery, who is signed through the 2023 season, is in his 10th season as the head basketball coach at the University of Iowa and his 24th year overall as a college head coach. McCaffery has reached the 20-win plateau eight of the last 12 seasons, including four of the last six years.

McCaffery spent five seasons (2005-10) as the head coach at Siena, six years at UNC-Greensboro (1999-2005) and three seasons at Lehigh (1985-88) before joining the Hawkeyes.

McCaffery has three decades of Division I coaching experience. He concluded his 37th season as a



McCaffery, 59, holds a career mark of 445-318 (.583) and guided his teams to 12 postseason appearances (nine NCAA & four NIT). He is 194-141 (.579) at Iowa; the second winningest coach in program history. Mc-Caffery led Iowa to NCAA Tournament wins in three of the last five years (2015, 2016, and 2019).

Since taking over the Iowa program in 2010, the Hawkeyes have earned seven postseason tournament berths (4 NCAA, 3 NIT). McCaffery coached lowa to 25 victories in 2013, equaling the second-most win total in program history. McCaffery has guided seven different Hawkeyes to all-conference honors, including four straight first team honorees (2014-17). The last time lowa had four consecutive first-team all-league honorees was 1945-48.

McCaffery has posted upper division finishes in six of the last seven seasons at Iowa and 18 of 23 seasons as a head coach. He has posted 20 wins or more nine of the last 13 seasons, including five of the last seven years at Iowa (2013, 2014, 2015, 2016, and 2019). Iowa's 163 victories between 2013-19 are the most over an eight-year span at lowa since 1987-94.

McCaffery and the Hawkeyes have made Carver-Hawkeye Arena one of the most feared arenas to play nationally. Fans have embraced McCaffery and his team's style of play with attendance increasing by more than 50 percent since 2010. The Hawkeyes boast a 96-27 (.780) home record the last seven seasons, which includes a school-record 18 wins in 2014.

McCaffery's five years at Siena were the best in its 70-year history. He led the Saints on an incredible run that ended with three straight Metro Atlantic Athletic Conference championships and NCAA Tournament appearances.

McCaffery's Saints owned a 112-51 (.687) record in his five years with the program. He guided the Saints to four consecutive 20-win seasons. McCaffery's achievements earned the head coach Siena Hall of Fame recognition in 2017.

The 2009 MAAC Coach of the Year and 2010 District I Coach of the Year is the third winningest coach, by percentage, in league history (68-22, .756). He is the only coach to guide a MAAC program to two NCAA Tournament wins. McCaffery led his 2008 and 2009 teams to first round NCAA Tournament victories over Vanderbilt and Ohio State, respectively.

In his final two seasons at Siena, he coached the Saints to back-to-back 27-win campaigns and boasted a combined 39-3 (.929) record against MAAC opponents, which included MAAC Tournament contests.

McCaffery began his coaching career as an assistant at Penn (1982-83) and Lehigh (1983-85). After three seasons as head coach at Lehigh, he spent 11 seasons as an assistant at Notre Dame (1988-99).

McCaffery played basketball at Wake Forest his freshman year (1977-78) and then concluded his collegiate playing career at Penn his final three seasons (1979-82).

He earned his B.S. degree in Economics from The Wharton School (Penn) in 1982. McCaffery also earned a Master of Education from Lehigh in 1985.

COACHING HONORS

NABC District I Coach of the Year, 2009-10 MAAC Coach of the Year, 2008-09

HEAD COACHING EXPERIENCE

Lehigh (1985-88):	49-39 (.557); 8-6 (.571) League
UNC-Greensboro (1999-05)	90-87 (.508); 49-47 (.510) League
Siena (2005-10)	112-51 (.687); 68-22 (.756) League
Iowa (2010-present):	194-141 (.579); 89-93 (.489) League

THE McCAFFERY FILE

Born: May 23, 1959

Philadelphia, Pennsylvania Hometown:

High School: LaSalle, 1977

B.S. in Economics, The Wharton School (Penn), 1982 College:

Master of Education, Lehigh, 1985

Family: Wife, Margaret

Sons, Connor, Patrick and Jonathan Francis

Daughter, Marit Katherine

Brother, Jack (sportswriter in Philadelphia area)

Coaching Honors

MAAC Coach of the Year, 2009

NABC District I Coach of the Year, 2009-10

Coaching History (36 years)

1982-83	Assistant Coach, Penn
1983-85	Assistant Coach, Lehigh
1985-88	Head Coach, Lehigh

1988-99 Assistant Coach, Notre Dame Head Coach, UNC-Greensboro 1999-05

2005-10 Head Coach, Siena

2010-present Head Coach, University of Iowa

Coaching Chart

Overall (23 seasons): 445-318 (.583) At Iowa (nine seasons): 194-141 (.579) At Siena (five seasons): 112-51 (.688) At UNCG (six seasons): 90-87 (.508) At Lehigh (three seasons): 49-40 (.551) NCAA Tournament (nine appearances*): 5-8

NIT (four appearances): 6-4

*McCaffery is the first coach to bring three different programs from one-bid leagues to the NCAA Tournament (conferences that sent just one team the year his program advanced).

McCaffery in Postseason Play

1988	NCAA Tournament Lehigh
1989	NCAA Tournament Notre Dame
1990	NCAA Tournament Notre Dame

1992 NIT - - Notre Dame NIT - - Notre Dame 1997

2001 NCAA Tournament -- UNC-Greensboro

2002 NIT - - UNC-Greensboro 2008 NCAA Tournament -- Siena 2009 NCAA Tournament -- Siena 2010 NCAA Tournament -- Siena

2012 NIT -- Iowa 2013 NIT -- Iowa

2014 NCAA Tournament -- Iowa 2015 NCAA Tournament -- Iowa 2016 NCAA Tournament -- Iowa

2017 NIT -- Iowa

2019 NCAA Tournament -- Iowa

Playing Experience

Wake Forest, 1977-78 Penn, 1979-82







Big Ten Standings/Schedule

Team	Big Ten	Pct.	Overall	Pct.
Maryland	13-5	.722	23-6	.793
Illinois	12-6	.667	20-9	.690
Michigan State	e 12-6	.667	20-9	.690
Wisconsin	12-6	.667	19-10	.655
Penn State	11-7	.611	21-8	.724
IOWA	11-7	.611	20-9	.690
Ohio State	10-8	.556	20-9	.690
Michigan	9-9	.500	18-11	.621
Rutgers	9-9	.500	18-11	.621
Indiana	8-10	.444	18-11	.621
Purdue	8-10	.444	15-14	.517
Minnesota	7-11	.389	13-15	.464
Northwestern	2-16	.111	7-21	.250
Nebraska	2-16	.111	7-22	.241

Tuesday, March 3

Maryland at Rutgers, 6 p.m. Michigan State at Penn State, 6 p.m. Purdue at IOWA, 8:07 p.m.

Wednesday, March 4

Minnesota at Indiana, 6 p.m. Northwestern at Wisconsin, 8 p.m.

Thursday, March 5

Nebraska at Michigan, 5:30 p.m. Illinois at Ohio State, 6 p.m.

Saturday, March 7

Wisconsin at Indiana, 11 a.m. Rutgers at Purdue, 1 p.m. Penn State at Northwestern, 3 p.m.

All times are central

	National :	Rank	ings
AP I	Poll	USA	Today Poll
Mai	rch 2	Mai	rch 2
1.	Kansas	1.	Kansas
2.	Gonzaga	2.	Gonzaga
3.	Dayton	3.	Dayton
4.	Baylor	4.	Baylor
5.	San Diego State	5.	San Diego Stat
6.	Kentucky	6.	Kentucky
7.	Florida State	7.	Seton Hall
8.	Seton Hall	8.	Florida State
9.	Maryland	9.	Maryland
	Louisville	10.	Louisville
11.	Creighton	11.	Duke
12.	Duke	12.	Villanova
13.	Oregon	13.	Oregon
14.	Villanova	14.	Creighton
15.	BYU	15.	BYU
16.	Michigan State		Auburn
17.	Auburn	17.	Michigan State
18.	IOWA	18.	IOWA
19.	Ohio State	19.	Ohio State
20.	Penn State	20.	Penn State
21.	Houston	21.	Houston
22.	Virginia	22.	Virginia
23.	Illinois		Illinois
24.	Wisconsin	24.	Wisconsin
25.	Michigan	25.	Butler

2019-20 IOWA CAPTAINS

Iowa captains are Jordan Bohannon, Luka Garza, Ryan Kriener, and Connor McCaffery.

SCOUTING PURDUE

- Purdue (35 NET Ranking) enters Tuesday's game having lost four of its last five contests. The Boilermakers are 11-4 at home this season, but 3-8 in true road games.
- The Boilermakers snapped a four-game losing skid in their last outing against Indiana last Thursday in West Lafayette, 57-49, to sweep the season series against their in-state rival. Purdue won by eight points despite shooting 2-of-17 (.118) from 3-point range. The Boilermakers netted more than half of their points in the paint (34/57). Trevion Williams led all scorers with 19 points, while Eric Hunter Jr. netted 17 points.
- Purdue is 9-2 this season when scoring 70 points or more and 4-10 in games decided by 10 points or less.
- Two Boilermakers average double figures in scoring: Trevion Williams (11.7) and Eric Hunter Jr. (10.2). Williams ranks ninth in the league in rebounding (7.6) and 12th in field goal percentage (.528). He also ranks 28th nationally in offensive rebounding (3.38). Matt Haarms ranks fifth in the conference and 47th nationally in blocked shots (1.9), while Sasha Stefanovic is sixth in the Big Ten in 3-pointers made per game (2.0).
- Purdue ranks first in the Big Ten and 15th nationally in scoring defense (62.2); second in the Big Ten and 40th in the country in 3-point field goal percentage defense (.302); 35th in the nation in fewest turnovers per game (11.4); 23rd in offensive rebounding (12.45); and 57th in assist-to-turnover ratio (1.17).
- Matt Painter is in his 15th season as head coach at Purdue (336-173, .660). Painter has guided the Boilermakers to 11 NCAA Tournaments.

LAST MEETING

Purdue recorded a 104-68 win over No. 17 Iowa on Feb. 5, at Mackey Arena in West Lafavette, Indiana.

- Luka Garza led all scorers with 26 points becoming the first Hawkeye since Fred Brown in 1971 to register 20+ points in eight consecutive Big Ten games. Garza tallied 25+ points for the ninth time this season and fifth time in seven games.
- The win was Purdue's 10th in 11 games against Iowa at Mackey Arena.
- The Boilermakers shot 63 percent (41-of-65) from the field and 56 percent from 3-point range (19-of-34).
- Five Boilermakers scored in double figures, led by senior Evan Boudreaux's 18 points.

COOL HAND LUKA

Luka Garza is looking to become the sixth Hawkeye to average 22+ points per game and first in 49 years since Fred Brown averaged 27.6 points per game in 1971. He is seeking to become the fourth Big Ten player since 1993 to average at least 23 points per game (Glenn Robinson, Shawn Respert, and Carsen Edwards).

No player has averaged more than 21.6 points per game in Big Ten play since 2000. Garza currently averages 26.1 points per game through 18 league games played. His average of 26.1 points per game in Big Ten play are the highest by a true center since Minnesota's Tom Kondla (28.3 ppg) in 1967.

Garza tallied 38 points at Indiana (Feb. 13). The 38 points were two points shy of matching the Assembly Hall single-game record by an opponent. Garza has the two highest single-game point totals in the Big Ten this year: 44 at Michigan & 38 at Indiana.

Garza's 686 points through 29 games played overall is a single-season record by an Iowa junior, surpassing B.J. Armstrong's 592 points scored in 34 games during the 1988 season.

CONNOR McCAFFERY VALUING THE BASKETBALL

Sophomore Connor McCaffery is one of the nation's best in taking care of the basketball. He is the only player in the country with 110+ assists and less than 25 turnovers. He is the national leader in assist-to-turnover ratio (4.7) and is only player in the country averaging at least six points, four rebounds, 3.5 assists per game, and fewer than one turnover per game.

McCaffery has registered 22 assists and only one turnover over the last four games (140 minutes). In the last eight games, he has had three seven-assist/0-turnover efforts, boasting a 9.25 assist-to-turnover ratio (37 assists; four turnovers in a combined 265 minutes).

McCaffery, who has had to play multiple positions this season due to lack of depth (1-4), has more steals (33) than turnovers (24).

McCaffery, a finance major, was named to the CoSIDA Academic All-District First Team, last week, posting a 3.5 GPA.







ALL-AMERICA CANDIDATE LUKA GARZA

Luka Garza is on five late season watch lists: Wooden Award, Naismith Trophy, Oscar Robertson Trophy, Lute Olson Award, and the Kareem Abdul-Jabbar Center of the Year Award. He was also named a first-team midseason All-American by Sporting News.

Garza is one of only two players in the nation (only player from a Power 5 Conference) averaging 23 points and nine rebounds per game. He ranks first nationally with 11 20-point/10-rebound games this season, fifth in scoring (23.7), 20th in double-doubles (14), third in points per 40 minutes played (30.1), and 34th rebounding (9.8). His 14 double-doubles are the most by a Hawkeye in a single season since Reggie Evans' 18 during the 2001-02 season.

The native Washington, D.C., has totaled 686 points, the most by a Hawkeye to start a season since Fred Brown in 1971 and second most in a single-season at Iowa. Garza has netted 20+ points in 14 straight Big Ten games, breaking the school's 49-yard old record established by Fred Brown in 1971. Furthermore, he is the first Big Ten player to accomplish the feat in 20 seasons. Garza has scored 20+ points in 10 straight games against AP Top-25 competition, the longest streak by any player in the country in the last 15 seasons.

Garza has scored 25 points or more 11 times this year (fifth nationally). He has controlled 10 rebounds or more in 13 games. He has grabbed 12 or more rebounds nine times. He snagged a careerbest 18 boards twice this year (at Nebraska and versus Wisconsin).

Garza is the only Big Ten player to have six or more 25-point/10rebound performances over the past 17 seasons. His 23 games of 20+ points or more are third most in the country and most by a Hawkeye in a single-season in program history.

He has produced the two highest point totals in a single-game by a Big Ten player this season (44 at Michigan; 38 at Indiana).

Garza was twice named Big Ten Player of the Week, Dec. 9 and Jan. 20. He averaged 33.5 points and 8.5 rebounds in road games at Syracuse and No. 4 Michigan in early December and averaged 30 points and five rebounds in wins over Northwestern and Michigan.

He is one of eight Hawkeyes in school history with 1,500 points and 600 rebounds and one of only five Big Ten student-athletes since the 2010-11 season to register multiple 30-point/10-rebounds games in the same season.

Garza is 16th on Iowa's career scoring chart with 1,505 points. Garza amassed 77 points in two games against Michigan, the most points by any Big Ten player versus a single opponent in regular season conference play over the last 20 seasons.

BIG TEN SIXTH MAN OF THE YEAR CANDIDATE

Ryan Kriener has been playing at a high level in his final season as a Hawkeye. Kriener is making a case for Big Ten Sixth Man of the Year, ranking fifth on the team in scoring (7.9) and fourth in rebounding (4.2). He leads the team in field goal accuracy, making 88 of his 158 attempts (.557). Kriener is averaging 12 points and 5.75 rebounds over the lat four games.

Kriener has posted double digits in three of Iowa's last four outings. Against No. 25 Ohio State (12 points and four rebounds); at Minnesota (10 points, seven rebounds, and rejected a game and personal-best four shots) and at Michigan State (18 points and seven rebounds). The Hawkeyes are 4-1 this season in games that Kriener starts.

He made 16 straight field goals over a span of three home games (Kennesaw State; Maryland; Michigan). He has had four games this year where he did not miss a field goal attempt (5-of-5 vs. DePaul; 3-of-3 vs. Cal Poly; 9-of-9 vs. Kennesaw State; 2-of-2 vs. Maryland).

Kriener had a career night against Kennesaw State (Dec. 29). The senior was a perfect 9-of-9 from the field, including sinking his only 3-point attempt, and making his only free throw attempt for a career-best 20 points. Kriener scored eight straight points in the first half, while also rejecting a personal-best three shots versus Penn State (Jan. 4).

TOUSSAINT SHINING AS POINT GUARD IN FRESHMAN SEASON

Freshman Joe Toussaint has started Iowa's last 18 games after coming off the bench in Iowa's first 11 contests. He is first on the squad in steals per game (1.2), second in assists (2.9) and is fifth among active players in scoring (6.3).

Toussaint has made four of his last five 3-point attempts (.800) over the last four games.

The New York native was named Big Ten Freshman of the Week (Jan. 6) for his efforts versus No. 21 Penn State (Jan. 4). He scored a personal-best 18 points to go along with team bests in assists (4) and steals (2). Toussaint netted 16 of his 18 points in the second half and tied a personal best sinking two 3-pointers.

IOWA HISTORY

lowa has played 2,836 games since beginning basketball in 1902. lowa's overall record is 1,668-1,166 (.588). lowa's 1,668 wins are 38th most among Division I programs. That includes a 1,066-371 (.742) record in home games, a 596-794 (.429) record in contests away from Iowa City, a 786-795 (.497) mark in Big Ten games and a 471-145 (.765) record in Carver-Hawkeye Arena.

Dlaver					Total	3-Point	F-Throw	
٠.	Player	GP-GS	MIN	AVG	FG-FGA FG%	3FG-FGA 3FG%	FT-FTA FT%	OFF

Na	Player				Tota	al	3-Poi	nt	F-Th	row		Reb	ound	S								
NO	Player	GP-GS	MIN	AVG	FG-FGA	FG%	3FG-FGA	3FG%	FT-FTA	FT%	OFF	DEF	TOT	AVG	PF	DQ	Α	то	BLK	STL	PTS	AVG
55	GARZA, Luka	3-3	109:53	36.6	28-64	.438	3-16	.188	10-20	.500	14	18	32	10.7	8	0	8	5	4	0	69	23.0
15	KRIENER, Ryan	3-2	61:37	20.5	13-22	.591	3-7	.429	9-10	.900	3	13	16	5.3	11	2	0	3	3	1	38	12.7
4	EVELYN, Bakari	3-0	76:21	25.5	9-19	.474	5-12	.417	8-8	1.000	1	3	4	1.3	5	0	8	6	1	1	31	10.3
10	WIESKAMP, Joe	3-3	106:06	35.4	8-30	.267	2-15	.133	12-12	1.000	5	10	15	5.0	3	0	2	4	0	2	30	10.0
5	FREDRICK, CJ	1-1	32:29	32.5	4-8	.500	2-4	.500	0-0	.000	0	2	2	2.0	3	0	3	0	1	0	10	10.0
30	MCCAFFERY, Connor	3-3	101:53	34.0	7-13	.538	5-10	.500	1-3	.333	0	5	5	1.7	5	0	15	1	0	6	20	6.7
35	PEMSL, Cordell	3-0	53:31	17.8	8-10	.800	0-0	.000	2-6	.333	5	17	22	7.3	4	0	4	5	2	2	18	6.0
1	TOUSSAINT, Joe	3-3	57:40	19.2	6-16	.375	3-4	.750	1-1	1.000	3	3	6	2.0	8	0	14	6	1	3	16	5.3
20	TILL, Riley	1-0	00:19	0.3	0-0	.000	0-0	.000	0-0	.000	0	0	0	0.0	2	0	0	0	0	0	0	0.0
13	ASH, Austin	1-0	00:12	0.2	0-1	.000	0-1	.000	0-0	.000	0	0	0	0.0	0	0	0	0	0	0	0	0.0
Tea	am										3	9	12					3				
То	tal	3	600		83-183	.454	23-69	.333	43-60	.717	34	80	114	38.0	49	2	54	33	12	15	232	77.3
Ор	ponents	3	600		79-186	.425	26-81	.321	38-51	.745	35	76	111	37.0	55	2	50	35	12	17	222	74.0

LAST THREE GAMES STATISTICS





UI ATHLETIC COMMUNICATIONS

S300 Carver-Hawkeye Arena, Iowa City, IA 52242 <u>hawkeyesports.com</u> • <u>hawkeyebasketball.com</u>

MBB CONTACT: MATTHEW WEITZEL

office: 319-335-6590 • cell: 319-430-8176 email: matthew-weitzel@hawkeyesports.com

UI IN THE RANKINGS

NCAA NET	.29
KenPom	.21
Sagarin	. 19
BPI	.24

UI CAREER 3-POINT FGM

1.	284	Jordan Bohannon	2016-
2.	262	Jeff Horner	2003-06
3.	239	Matt Gatens	2009-12
4.	226	Chris Kingsbury	1994-96

UI CAREER SCORING

13.	1,522	Don Nelson	1960-62
14.	1,516	Greg Brunner	2003-06
15.	1,508	Peter Jok	2014-17
16.	1,505	Luka Garza	2017-
17.	1,502	Jeff Horner	2003-06
18.	1,372	Ed Horton	1986-89
19.	1,361	Bruce King	1975-77
20.	1,343	James Moses	1989-92
21.	1,315	Tyler Cook	2016-
22.	1,310	Jordan Bohannon	2016-

UI SINGLE-SEASON SCORING

1. 2. 3. 4.	699 686 675 662 645	John Johnson Luka Garza Roy Marble Fred Brown Andre Woolridge	1970 2020 1989 1971 1997
6. 7. 8. 9.	638 637 636 632 624	Greg Stokes Adam Haluska Peter Jok Sam Williams Jarrod Uthoff	1985 2007 2017 1968 2016

UI SEASON SCORING (JUNIOR)

1.	686	Luka Garza	2020
2.	592	B.J. Armstrong	1988
3.	586	Acie Earl	1992
4.	554	Devyn Marble	2013
5.	544	Sam Williams	1967

UI CAREER ASSISTS

1.	612	Jeff Horner	2003-06
2.	575	Andre Woolridge	1995-97
3.	561	Dean Oliver	1998-01
4.	557	Mike Gesell	2012-16
5.	517	B.J. Armstrong	1986-89
6.	504	Jordan Bohannon	2016-
7.	480	Ronnie Lester	1977-80

UI CAREER BIG COACHING WINS

3. 89 F		
2. 92 Li	ute Olson	1975-83
1. 125 To	om Davis	1986-99

UI CAREER COACHING WINS

1.	269	Tom Davis	1986-99
2.	194	Fran McCaffery	2010-

CJ FREDRICK MAKING IMMEDIATE IMPACT

Redshirt freshman CJ Fredrick has made an impact on this team. Fredrick suffered an ankle injury midway through the first half at Indiana (Feb. 13) and did not return. He missed three games late in February (Minnesota, Feb. 16; Ohio State, Feb. 20; Michigan State, Feb. 25).

Fredrick is third on the team in scoring (10.7), and first in the Big Ten in 3-point accuracy (.468, 44-of-94) and 14th in field goal percentage (.497, 84-of-169). His 10.7 points per game ranks third highest among Big Ten freshmen. Fredrick is 24-of-48 (.500) from 3-point range in 12 home games played this season.

Fredrick was named Big Ten Freshman of the Week on Jan. 20, after averaging 16 points, four assists, and three rebounds in wins over Northwestern and Michigan.

Fredrick was named to the Las Vegas Invitational All-Tournament Team after averaging 13 points, 3.5 assists, and 3.0 rebounds. He equaled a personal-best 21 points in Iowa's win over Cincinnati.

The native of Cincinnati, Ohio, did not play at Syracuse due to a sore left quad and missed two and a half games (second half vs. Penn State; entire games vs. Nebraska and Maryland) due to a stress reaction in his left foot.

Fredrick has led Iowa in scoring four times (DePaul, Cal Poly, San Diego State, and Cincinnati).

GARZA NAMED NATIONAL. B1G PLAYER OF THE WEEK - DEC. 10

Luka Garza made history by becoming the first Hawkeye in program history to be named Oscar Robertson National Player of the Week (Dec. 10) for his efforts in road games at Syracuse and Michigan. The national honor is voted upon by the USBWA. Garza was also named Big Ten Player of the Week.

Garza averaged 33.5 points and 8.5 rebounds in the two road games. He reached 1,000 career points in the process of amassing a career-high 44 points in Ann Arbor -- the most points scored in a game by an lowa big man, third most in program history, most by an opposing player in Crisler Center history, and the most points scored by a Hawkeye since guard John Johnson poured in a school-record 49 points against Northwestern in 1970.

Garza's 44 points are believed to be the most in a game by a Big Ten player since Purdue's Glenn Robinson scored 44 against Kansas on March 24, 1994. Garza made 17 field goals versus Michigan, tying Bruce King (vs. Michigan on Jan. 31, 1976) for third most in a game in Iowa history. His 32 attempts tie three others (Fred Brown, Murray Wier and Charles Darling) for fourth most in a game in Iowa history.

Garza led Iowa to a Big Ten/ACC Challenge victory at Syracuse (68-54). The native of Washington, D.C., posted game bests in scoring (23) and rebounding (9).

LUKA GARZA MAKES HISTORY

- Luka Garza became the 49th Hawkeye to score No. 1,000 points, reaching the 1,000-point milestone after netting a career-high 44 points against the Wolverines on Dec. 6. Garza's 44 points are the most by an Iowa big man, third most in a single-game in program history, and are the most scored by a Hawkeye in a single-game since guard John Johnson poured in a school-record 49 points against Northwestern on Feb. 24, 1970.
- Garza's 44 points are the most scored by a visiting player in Crisler Center history, besting Ohio State's Dennis Hopson's 39 points on Jan. 8, 1987. The 44-point outburst is the second highest scoring output by any player in Crisler Center history (48 by Rudy Tomjanovich vs. Indiana on Jan. 7, 1969).
- · Garza's 44 points are believed to be the most in a game by a Big Ten player since Purdue's Glenn Robinson scored 44 against Kansas on March 24, 1994.
- Garza made 17 field goals, tying Bruce King (vs. Michigan on Jan. 31, 1976) for third most in a game in Iowa history. Garza's 32 attempts tie three others (Fred Brown, Murray Wier and Charles Darling) for fourth most in Iowa history.
- Garza's 27 first-half points are the most by a Hawkeye in a half since Jarrod Uthoff had 30 at Iowa State (Dec. 10, 2015).
- Garza scored all 44 of his points against the Wolverines at the free throw line and inside the 3-point arc. Garza is the first Big Ten player to score 40 points or more without making a 3-pointer since Jared Sullinger had 40 points without a triple against IUPUI in 2010.



<u>IOWA'S STATISTICAL COMPARISONS</u>

	All Games	Big Ten	Home Games	Away Games	Iowa Wins	lowa Losses
Record	20-9	11-7	14-1	6-8	20-0	0-9
Points	78.1	76.6	81.7	74.4	79.1	76.1
Opp. Pts	71.9	74.7	67.5	76.7	64.5	88.6
FG%	.452	.446	.470	.432	.462	.431
FG Def.	.430	.441	.417	.445	.392	.520
3-PT%	.347	.338	.373	.322	.379	.278
3-pt. Def.	.322	.332	.302	.345	.276	.431
FT%	.741	.759	.736	.748	.737	.750
REB	37.8	37.4	38.9	36.7	39.5	34.2
AST	17.3	16.7	19.1	15.5	18.9	13.9
TO	12.1	11.8	11.3	12.9	11.5	13.3
STL	6.3	5.4	6.7	6.0	6.5	6.1
BLK	3.8	3.8	4.4	3.1	4.4	2.6

WIESKAMP NAMED PRESEASON ALL-BIG TEN

Sophomore Joe Wieskamp is one of 10 players selected to the 2019-20 Preseason All-Big Ten team as selected by the media.

Wieskamp was named to the five-player All-Big Ten Freshman Team a season ago, leading the team the team and finishing second in the Big Ten in 3-point field goal percentage (.424, 59-of-139). He ranked third on the team in scoring (11.1) and steals (32), and second in rebounding (4.9). The Muscatine, Iowa, native joins Ayo Dosunmu of Illinois and Maryland's Jalen Smith as the only underclassmen recognized on the 10-player team. Wieskamp is the third Hawkeye in the last five seasons to be named Preseason All-Big Ten (Peter Jok, 2016; Jarrod Uthoff, 2015).

IOWA VS. RANKED TEAMS

The Hawkeyes are 7-4 against ranked opponents, recording wins over No. 12 Texas Tech, No. 12 Maryland, No. 19 Michigan, No. 24 Rutgers, No. 19 Illinois, No. 25 Ohio State, and No. 16 Penn State. lowa's seven wins over ranked opponents are the most in a singleseason since 2006 (8) and most by any team nationally this year.

Below are Iowa's most recent victories over nationally-ranked opponents:

At Home:	77-68 over	16th-ranked	Penn	State, 2/29/20

85-76 over 25th-ranked Ohio State, 2/20/20 72-65 over 19th-ranked Illinois, 2/2/20

85-80 over 24th-ranked Rutgers, 1/22/20 90-83 over 19th-ranked Michigan, 1/17/20

On the Road: 59-57 over 21st-ranked Wisconsin, 3/2/17 83-69 over 24th-ranked Maryland, 2/25/17

76-59 over 4th-ranked Michigan State, 1/14/16 72-61 over 12th-ranked Texas Tech, 11/28/19

Neutral Court: 79-72 over 22nd-ranked Cincinnati, 3/22/19 77-69 over 13th-ranked Oregon, 11/15/18

84-61 over 20th-ranked Wichita State, 11/29/15

2 HAWKEYES NAMED FINALISTS FOR POSITION AWARDS

Luka Garza and Joe Wieskamp are finalists for national position

Garza is one of 10 finalists for the Kareem Abdul-Jabbar Center of the Year Award, which recognizes the top center in college basketball. Garza has been a force, leading the Big Ten in scoring (23.7) and ranking fourth in rebounding (9.8). He has scored 30+ points in five games this season, tying for eighth most in the country.

Wieskamp is one of 10 finalists for the Jerry West Shooting Guard of the Year Award. The honor recognizes the top shooting guard in college basketball. Wieskamp, who was an All-Big Ten Freshman Team last season, ranks second on the team in scoring (14.4) and rebounding (6.1) as a sophomore.

Fans can vote for Garza and Wieskamp at hoophallawards. com/men/vote.php.

FRAN McCAFFERY SIGNS FIRST GRAD TRANSFER

Fran McCaffery, who is in his 10th season as Iowa's head coach, signed his first graduate transfer last July. Bakari Evelyn, a native of Detroit, played the previous two seasons at Valparaiso (2017-18) and his freshman year at Nebraska (2016).

Last year at Valparaiso, he tied for first on the team in 3-pointers (48), ranked second in assists (68) and fifth in scoring (8.4 ppg).

As a sophomore, Evelyn was a Missouri Valley Conference All-Newcomer Team selection and was named co-MVP of the Savannah Invitational. He was the only Crusader to start all 32 games, ranking second on the team in scoring (12.6 ppg) and first in assists (93).

Evelyn saw limited action in 18 games as a freshman at Nebraska.

McCAFFERY'S JOIN LIST OF BROTHERS ON SAME TEAM

Redshirt sophomore Connor McCaffery and freshman Patrick Mc-Caffery are one of 16 brothers nationally who are playing on the same Division I team this season. The McCaffery's at Iowa join brothers playing at Oklahoma State, Ohio, Northwestern State, Vermont, Pepperdine, Eastern Washington, Mount St. Mary's, Navy, Maryland, Coppin State, Boston College, Robert Morris, Ohio State, SIUE, and The Citadel.

lowa is one of 13 father/coach and son/player duos in Division I in 2019-20 (Cal Poly, Central Connecticut State, Davidson, Detroit Mercy, Illinois, Oregon State, Portland, Syracuse, Texas Southern, UT Martin, Utah, and Wright State. Of the 13 schools, the McCaffery's are the only program with a father/coach and two sons on the roster.

GARZA VS. BIG TI	EN BI	G MEN												
at Michigan (12/6)	PTS	FGM-FGA	REB	BLK	Michigan (1/17)	PTS	FGM-FGA	REB	BLK	Nebraska (2/8)	PTS	FGM-FGA	REB	BLK
Luka Garza	44	17-32	8	0	Luka Garza	33	10-18	7	1	Luka Garza	22	9-13	8	1
Jon Teske	16	7-9	5	4	Jon Teske	14	5-8	2	2	Yvan Ouedrago	2	1-5	4	0
Minnesota (12/9)	PTS	FGM-FGA	REB	BLK	Rutgers (1/22)	PTS	FGM-FGA	REB	BLK	at Indiana (2/13)	PTS	FGM-FGA	REB	BLK
Luka Garza	21	8-17	10	1	Luka Garza	28	11-17	13	4	Luka Garza	38	14-22	8	4
Daniel Oturu	22	10-12	12	5	Myles Johnson	10	4-5	4	0	Joey Brunk	3	1-3	1	0
vs. Penn State (1/4)	PTS	FGM-FGA	REB	BLK	Wisconsin (1/27)	PTS	FGM-FGA	REB	BLK	Minnesota (2/13)	PTS	FGM-FGA	REB	BLK
Luka Garza	34	13-19	12	2	Luka Garza	21	6-17	18	3	Luka Garza	24	11-21	8	1
Mike Watkins	4	2-5	4	3	Nate Reuvers	13	6-15	3	2	Daniel Oturu	15	6-13	6	3
at Nebraska (2/8)	PTS	FGM-FGA	REB	BLK	at Maryland (1/30)	PTS	FGM-FGA	REB	BLK	Ohio State (2/20)	PTS	FGM-FGA	REB	BLK
Luka Garza	16	7-15	18	1	Luka Garza	21	9-19	4	2	Luka Garza	24	9-15	6	4
Yvan Ouedrago	5	2-4	7	0	Jalen Smith	18	5-9	14	5	Kaleb Wesson	10	4-10	7	3
Maryland (1/10)	PTS	FGM-FGA	REB	BLK	Illinois (2/2)	PTS	FGM-FGA	REB	BLK	Mich. State (2/25)	PTS	FGM-FGA	REB	BLK
Luka Garza	21	8-21	13	2	Luka Garza	25	9-16	10	1	Luka Garza	20	8-21	9	0
Jalen Smith	13	5-7	5	2	Kofi Cockburn	6	2-6	6	0	Xavier Tillman	6	2-4	6	2
at N'western (1/14)	PTS	FGM-FGA	REB	BLK	at Purdue (2/5)	PTS	FGM-FGA	REB	BLK	Penn State (2/29)	PTS	FGM-FGA	REB	BLK
Luka Garza	27	10-14	3	2	Luka Garza	26	10-17	1	1	Luka Garza	25	11-28	17	4
Ryan Young	8	3-5	4	0	Trevion Williams	9	4-6	2	0	John Harrar	4	1-2	8	0



IOWA IN BIG TEN STATISTICS

	All G	ames	Conf	Only	NCAA				
Category	Stat	Rank	Stat	Rank	Stat	Rank			
Scoring Offense	78.1	1st	76.6	1st	78.1	23rd			
Assist/TO Ratio	1.4	1st	1.4	2nd	1.4	6th			
Assists	17.3	2nd	16.7	1st	17.3	5th			
Field Goal %	.452	3rd	.446	2nd	.452	106th			
3-Pt. Field Goal %	.347	4th	.338	4th	.347	100th			
Free Throw %	.741	5th	.759	4th	.741	74th			
Steals	6.3	5th	5.4	5th	6.3	178th			
Turnover Margin	+0.5	6th	-0.4	8th	+0.5	148th			
3-Pt. FG Per Game	7.8	7th	7.4	7th	7.8	116th			
Blocked Shots	3.8	8th	3.8	7th	3.8	91st			
3-PT FG Defense	.322	8th	.332	11th	.322	135th			
Scoring Margin	+6.2	8th	+1.9	6th	+6.2	72nd			
Rebound Margin	+2.7	9th	+1.6	7th	+2.7	107th			
FG% Defense	.430	13th	.441	13th	.430	187th			
Scoring Defense	71.9	13th	74.7	13th	71.9	245th			

		All G	ames	NCA	AΑ
Category	Player	Stat	Rank	Stat	Rank
Double-Doubles	Luka Garza	14	3rd	14	20th
Scoring	Luka Garza	23.7	1st	23.7	5th
	Joe Wieskamp	14.4	9th		
	CJ Fredrick	10.7	29th		
Rebounding	Luka Garza	9.8	4th	9.8	34th
	Joe Wieskamp	6.1	14th		
Steals	Joe Toussaint	1.2	7th		
	Connor McCaffery	1.1	11th		
Assists	Connor McCaffery	3.9	7th	3.9	154th
Blocked Shots	Luka Garza	1.7	9th	1.7	63rd
FG%	Ryan Kriener	.557	4th		
	Luka Garza	.541	6th	.550	49th
3-pointers	CJ Fredrick	1.9	10th		
	Joe Wieskamp	1.8	12th		
3-point FG%	CJ Fredrick	.468	1st		
FT%	Joe Wieskamp	.848	4th	.848	60th
Assist/TO Ratio	Connor McCaffery	4.7	1st	4.7	1st
Minutes Played	Joe Wieskamp	32.6	8th		

McCAFFERY'S JOIN LIST OF BROTHERS ON SAME TEAM

Redshirt sophomore Connor McCaffery and freshman Patrick McCaffery are one of 16 brothers nationally who are playing on the same Division I team this season. The McCaffery's join brothers playing at Oklahoma State, Ohio, Northwestern State, Vermont, Pepperdine, Eastern Washington, Mount St. Mary's, Navy, Maryland, Coppin State, Boston College, Robert Morris, Ohio State, SIUE, and The Citadel.

Iowa is one of 13 father/coach and son/player duos in Division I in 2019-20 (Cal Poly, Central Connecticut State, Davidson, Detroit Mercy, Illinois, Oregon State, Portland, Syracuse, Texas Southern, UT Martin, Utah, and Wright State. Of the 13 schools, the McCaffery's are the only program with a father/coach and two sons on the roster.

GARZA, DOYLE NAMED TO NAISMITH TROPHY WATCH LISTS

lowa is one of eight schools nationally that has both a male (Luka Garza) and a female (Kathleen Doyle) on the Naismith Trophy Midseason team.

HAWKEYE FASTBREAKS

- Iowa posted a 4-2 record in Big Ten one-plays this season. The Hawkeyes beat Ohio State, Northwestern, Rutgers, and Wisconsin. Iowa lost at Indiana and at No. 24 Michigan State.
- Iowa has six victories away from Iowa City (four true road wins), fifth most in the Big Ten behind Michigan State (8), Michigan (8), Penn State (7), and Maryland (7).
- Iowa is 13-0 this season when holding opponents to 69 points or fewer. The Hawkeyes are 14-3 when outrebounding their opponents this season.
- Iowa and Maryland are the only Big Ten schools to have both men's and women's basketball teams ranked in the AP Poll this week.
- Iowa has been nationally ranked in the AP Poll each of the last seven weeks and in the Coaches Poll eight straight weeks.
- Iowa is 19-4 when Joe Wieskamp scores in double figures.
- Iowa won five straight Big Ten games during the month of January, marking the fourth time in the last six seasons that the Hawkeyes have won at least five consecutive Big Ten games (2019-20; 2018-19; 2015-16; 2014-15).
- The Hawkeyes registered 189 wins over the last decade, the third highest winning decade in program history. Iowa won 207 games in the 1980's and 194 in the 1990's.
- Iowa recorded an 84-68 win over Iowa State in Ames on Dec. 12. The win snapped Iowa State's eight-game win streak over the Hawkeyes in Hilton Coliseum. The Hawkeye victory is Iowa's first over the Cyclones in Ames since March 21, 2003.
- Luka Garza and CJ Fredrick were named to the 2019 Las Vegas Invitational All-Tournament Team.
- Iowa finished runners-up at the Las Vegas Invitational, beating No. 12 Texas Tech in the semifinals and falling to undefeated San Diego State in the championship game.
- Iowa's 85 points are the most Rutgers has allowed this season (Jan. 22). The Hawkeyes were also the first Rutgers opponent to shoot better than 50 percent from the field this season.
- Iowa visited The Palestra in Philadelphia on Jan. 4, for a Big Ten game against Penn State. It marked the Hawkeyes' first visit to the historic building since 1961. Fran McCaffery played in The Palestra for three years while a guard at Penn (1980-82).
- Iowa held Maryland to 49 points on Jan. 10 in Iowa City, its fewest point total against the Hawkeyes in the 10-game series and the fewest the Terrapins have scored in a league game since joining the Big Ten in 2014-15.
- Jordan Bohannon dished out a season-high 10 assists (zero turnovers) against Minnesota (Dec. 9), marking the seventh time in his career that the senior was credited with 10 assists or more.
- Luka Garza netted a career-high 30 points, bolstered by sinking 12 field goals against Oral Roberts (Nov. 15). The 12 field goals made ties four former Hawkeyes for most in a single-game in the Fran McCaffery era (Peter Jok, Jarrod Uthoff, Matt Gatens, and Isaiah Moss). Garza is the seventh Hawkeye to score 30 or more points in a single game in the McCaffery era. Garza is the first Hawkeye to total 29 or more points in back-to-back games (Oral Roberts, North Florida) since Matt Gatens in 2011-12.
- Iowa's 96 points against Nebraska on Feb. 8 (96-72) in Iowa City is a season high and most points scored against Nebraska in the 34-game series history. The 24-point win is Iowa's third largest margin of victory over Nebraska in the series.
- Iowa registered its first season sweep over Minnesota in eight seasons and posted its first win at Williams Arena in five years.
- Iowa held the Minnesota to 52 points on Dec. 9, the fewest in the series since 2007 (49). The Hawkeyes held Maryland to 49 points on Jan. 10, its lowest point total in a league game since joining the Big Ten in 2014-15.



- Luka Garza netted a career-high 30 points, making 12 field goals, including two 3-pointers, and four free throws. The 12 field goals made ties four former Hawkeyes for most in a single-game in the Fran McCaffery era (Peter Jok, Jarrod Uthoff, Matt Gatens, and Isaiah Moss). Garza is the seventh Hawkeye to score 30 or more points in a single game in the McCaffery era.
- lowa won 21 games in the 2018-19 regular season, matching the highest total in 13 seasons (2015 and 2016).
- Iowa has qualified for four NCAA tournaments over the last six years (2014, 2015, 2016, 2019) and seven postseason tournaments over the last eight seasons (4 NCAA; 3 NIT).
- lowa posted five victories over nationally-ranked opponents in 2018-19, equaling Iowa's highest total in the Fran McCaffery era and the most since 2006 (8).
- Iowa has won 64 of its last 69 nonconference home games, dating back to 2012.
- lowa is 96-23 when scoring 80 points or more, the last 10 seasons. The Hawkeyes are 78-2 when holding opponents to fewer than 61 points, the last 10 years.
- Fran McCaffery has guided Iowa to upper division finishes in the Big Ten in six of the last seven seasons. McCaffery has accumulated 18 first division finishes in 23 years as a head coach.

BOHANNON UNDERGOES SEASON-ENDING SURGERY

Senior Jordan Bohannon underwent season-ending hip surgery (left) on Dec. 19, at the University of Iowa Hospitals & Clinics. Recovery from this procedure is typically 6-9 months.

The Hawkeye guard had the same procedure successfully performed on his right hip this past May and played in 10 games this season (8.8 ppg and 3.3 apg). During the course of the last couple months, pain developed in his left hip that ultimately resulted in the decision for additional surgery.

A third-team All-Big Ten performer last year, Bohannon was credited with a team-best 118 assists, becoming just the seventh Hawkeye to register three 100-assist seasons. He is one of 10 Division I basketball players since 1992, to total at least 79 3-pointers and 118 assists in each of his first three seasons. As a junior, Bohannon ranked third on the team in scoring (11.6 ppg) and led the Big Ten in free throw accuracy during league play. Bohannon is Iowa's all-time leader in 3-point field goals made (284).

Bohannon became the seventh Hawkeye to register three 100-assist seasons (Dean Oliver, Jeff Horner, B.J. Armstrong, Andre Woolridge, Mike Gesell, Devyn Marble).

NUNGE SUFFERS TORN ACL

Sophomore Jack Nunge suffered a season-ending torn anterior cruciate ligament (ACL) of his right knee on Nov. 24, against Cal Poly. The injury occurred late in the first half as Nunge was driving to the basket.

Nunge (6-foot-11, 245 pounds) started lowa's first five games, averaging six points, 4.6 rebounds, and 1.8 assists. The native of Newburgh, Indiana, redshirted last season.

<u>"HAWK TALK WITH FRAN McCAFFERY"</u>

Iowa basketball fans may join Iowa Coach Fran McCaffery, and radio announcers Gary Dolphin and Bob Hansen for the "Hawk Talk with Fran McCaffery" radio show. The next show will take place Wednesday (March 4) at Twelve01 Kitchen and Tap in Coralville, from 7-8:30 p.m. (CT). Fans can submit their questions for Coach McCaffery via Twitter by using the hashtag #HawkTalk.

LUTE OLSON ENSHRINED IN HALL OF FAME

Former Iowa head men's basketball coach Lute Olson was enshrined in the College Basketball Hall of Fame in Kansas City last November. Olson coached Iowa for nine seasons (1974-83), taking the Hawkeyes to five straight NCAA Tournaments, including the 1980 Final Four. He left as the Hawkeyes' winningest coach -- his 165 wins now rank third most in school history. Olson was instrumental in the vision and construction of Carver-Hawkeye Arena. Olson went on to coach at the University of Arizona for 25 years.

COACHING EXPERIENCE

Fran McCaffery has the most experienced coaching staffs in the country. The Iowa men's basketball staff has 72 years of combined collegiate head coaching experience and more than 125 years of collegiate coaching under their belts.

Iowa is one of two programs nationwide who have four current/ former Division I head coaches on their active coaching staffs (Pitt).

Listed below are the number of years of head coaching experience on the Iowa staff.

Coach	Years
Fran McCaffery	23 years
Kirk Speraw	20 years
Sherman Dillard	10 years
Billy Taylor	14 years
Al Seibert	5 years

RECENT GRADUATES PLAYING PROFESSIONAL BASKETBALL

A number of recent lowa basketball graduates are playing professionally: Jarrod Uthoff (NBA: Memphis Grizzlies), Nicholas Baer (NBA G League; Raptors 905), Devyn Marble (Italy), Tyler Cook (NBA G League; Canton Charge), Adam Woodbury (NBA G League: Grand Rapids Drive), Anthony Clemmons (Monaco), Gabriel Olaseni (Turkey), Melsahn Basabe (Slovakia), Peter Jok (France), and Aaron White (Spain).

McCAFFERY RECORDS WIN NO. 20

Fran McCaffery and the Iowa Hawkeyes have reached the 20-win plateau for the sixth time in eight seasons. McCaffery joins Lute Olson (6) and Tom Davis (10) as the only Iowa head coaches to win 20 or more games in at least five seasons.

McCaffery has taken Iowa to the NCAA Tournament four times. Among Iowa's head basketball coaches, McCaffery ranks third in tournament appearances behind Davis (9) and Olson (5). Davis is Iowa's all-time winningest coach, while McCaffery is second.

WEEKLY PRESS AVAILABILITY SCHEDULE

Head coach Fran McCaffery will hold a weekly news conference and teleconferences to discuss his team preview upcoming games. Below are the upcoming dates:

Upcoming News Conference Schedule March 2 (Mon., 2 pm)

Upcoming Teleconferences March 7 (Fri., 10:30 am)

ON THE HORIZON

Iowa will close out the 2019-20 regular season on Sunday at Illinois. Tipoff is set for 6 p.m. (CT) at the State Farm Center in Champaign, Illinois.



				Total		Total 3-Pointer			Free throws Rebounds		Free throws			Rebounds								
Opponent	Date	GS	MIN	FG-FGA	PCT	3FG-3FGA	PCT	FT-FTA	PCT	OFF	DEF	тот	AVG	PF	Α	T/O	BLK	STL	PTS	AVG		
SIUE	11/08/2019		02:13	0-0	.000	0-0	.000	0-0	.000	0	0	0	0.0	0	0	1	0	0	0	0.0		
North Florida	11/21/2019		01:20	0-0	.000	0-0	.000	0-0	.000	0	0	0	0.0	0	0	0	0	0	0	0.0		
Cal Poly	11/24/2019		02:38	0-2	.000	0-1	.000	0-0	.000	0	0	0	0.0	1	0	0	0	1	0	0.0		
Wisconsin	01/27/2020		00:00	0-0	.000	0-0	.000	0-0	.000	0	0	0	0.0	0	0	0	0	0	0	0.0		
at Maryland	01/30/2020		00:12	0-1	.000	0-1	.000	0-0	.000	0	0	0	0.0	0	0	0	0	0	0	0.0		
at Purdue	02/05/2020		04:13	1-2	.500	1-2	.500	0-0	.000	0	1	1	0.2	1	1	1	0	0	3	0.5		
Nebraska	02/08/2020		09:02	2-5	.400	2-5	.400	2-2	1.000	0	2	2	0.4	1	0	0	0	0	8	1.6		
at Indiana	02/13/2020		05:10	0-1	.000	0-1	.000	1-2	.500	0	2	2	0.6	0	1	0	0	2	1	1.5		
at Michigan St.	02/25/2020		00:12	0-1	.000	0-1	.000	0-0	.000	0	0	0	0.6	0	0	0	0	0	0	1.3		
Totals		0	24:60	3-12	.250	3-11	.273	3-4	.750	0	5	5	0.6	3	2	2	0	3	12	1.3		

SEASON: 8 VS. NEBRASKA (2/8/20) CAREER: 9 vs. SAVANNAH STATE (12/22/18)

SEASON: 2, 2x, LAST AT INDIANA (2/3/20) CAREER: 2, 2x, LAST AT INDIANA (2/3/20)

SEASON: 1, 2x, LAST AT INDIANA (2/3/20) CAREER: 2 VS. SAVANNAH STATE (12/22/18)

BLOCKS

SEASON: - - -CAREER: - - -

STEALS

SEASON: 2 AT INDIANA (2/3/20) CAREER: 2 AT INDIANA (2/3/20)

MINUTES

SEASON: 9 vs. NEBRASKA (2/8/20) CAREER: 19 VS. SAVANNAH STATE (12/22/18)

FIELD GOALS MADE

SEASON: 2 VS. NEBRASKA (2/8/20) CAREER: 3 vs. SAVANNAH STATE (12/22/18)

FIELD GOALS ATTEMPTED

SEASON: 5 VS. NEBRASKA (2/8/20) CAREER: 9 VS. SAVANNAH STATE (12/22/18)

3-POINT FIELD GOALS MADE

SEASON: 2 VS. NEBRASKA (2/8/20) CAREER: 3 vs. SAVANNAH STATE (12/22/18)

3-POINT FIELD GOALS ATTEMPTED

SEASON: 5 VS. NEBRASKA (2/8/20) CAREER: 8 vs. SAVANNAH STATE (12/22/18)

FREE THROWS MADE

SEASON: 2 VS. NEBRASKA (2/8/20) CAREER: 2 VS. NEBRASKA (2/8/20)

FREE THROWS ATTEMPTED

SEASON: 2, 2x, LAST AT INDIANA (2/13/20) CAREER: 2, 2x, LAST AT INDIANA (2/13/20)

- Posted career highs in steals (2) and rebounds (2) to go along with one point and an assist at Indiana
- Set season highs in minutes (9), points (8), 3-pt FGM (2), and 3-pt FGA (5) in home win over Nebraska
- Non-scholarship athlete
- Academic All-Big Ten honoree (2019)

	Season	Career
Scored 10+ Points:	0	0
Scored 15+ Points:	0	0
Scored 20+ Points:	0	0
Had 5+ Assists:	0	0
Had 3+ Blocks:	0	0
Had 3+ Steals:	0	0

Scored Zor Follits.	U	U
Had 5+ Assists:	0	0
Had 3+ Blocks:	0	0
Had 3+ Steals:	0	0
Made 3+ 3-Pointers:	0	1
Led Team in Scoring:	0	0
Led Team in Rebounding:	0	0
Led Team in Assists:	0	0
Led Team in Steals:	1	2
Led Team in Blocks:	0	0
Double-Double:	0	0



CAREER	STATS															
YEAR	G/GS	FG-A	PCT	3-PT	PCT	FT-A	PCT	REB	AVG	PF-FO	AST	то	BLK	STL	PTS	AVG
Fresh.	9/0	5-18	.278	5-16	.313	0-1	.000	5	0.6	1-0	4	0	0	3	15	1.7
Soph.	9/0	3-12	.250	3-11	.273	3-4	.750	5	0.6	3-0	2	2	0	3	12	1.3
TOTALS	18/0	8-30	.267	8-27	.296	3-5	.600	10	0.6	4-0	6	2	0	6	27	1.5



Junior • Forward • 6-7 • 205 Bettendorf, Iowa • Bettendorf HS

2019-20 GAME-BY-GAME STATS

				Tot	al	3-Point	ers	Free throws Rebounds												
Opponent	Date	GS	MIN	FG-FGA	PCT	3FG-3FGA	PCT	FT-FTA	PCT	OFF	DEF	TOT	AVG	PF	ΑТ	/0	BLK	STL	PTS	AVG
Cal Poly	11/24/2019		02:38	0-0	.000	0-0	.000	0-0	.000	0	1	1	1.0	0	0	0	0	0	0	0.0
Kennesaw St.	12/29/2019		05:28	1-1	1.000	0-0	.000	0-2	.000	1	2	3	2.0	1	0	0	0	0	2	1.0
at Purdue	02/05/2020		02:12	0-0	.000	0-0	.000	0-0	.000	0	0	0	1.3	0	0	0	0	0	0	0.7
Nebraska	02/08/2020		03:39	0-1	.000	0-0	.000	0-0	.000	1	0	1	1.3	1	0	0	0	0	0	0.5
Totals		0	13:57	1-2	.500	0-0	.000	0-2	.000	2	3	5	1.3	2	0	0	0	0	2	0.5

POINTS

SEASON: 2 VS. KENNESAW STATE (12/29/19) CAREER: 3, 2x, LAST VS. SAVANNAH ST. (12/22/18)

SEASON: 3 VS. KENNESAW STATE (12/29/19) SEASON: 3 VS. KENNESAW STATE (12/29/19)

ASSISTS

SEASON: - - -CAREER: - - -

BLOCKS

SEASON: - - -CAREER: - - -

STEALS

SEASON: - - -CAREER: - - -

MINUTES

SEASON: 5 VS. KENNESAW STATE (12/29/19) CAREER: 7 VS. SAVANNAH STATE (12/22/18)

FIELD GOALS MADE

SEASON: 1 VS. KENNESAW STATE (12/29/19) CAREER: 1, 3x, LAST VS. KENNESAW STATE (12/29/19)

FIELD GOALS ATTEMPTED

SEASON: 1, 2x, LAST VS. NEBRASKA (2/8/20) CAREER: 2 VS. ALABAMA STATE (11/21/18)

3-POINT FIELD GOALS MADE

SEASON: - - -

CAREER: 1 VS. SAVANNAH STATE (12/22/18)

3-POINT FIELD GOALS ATTEMPTED

SEASON: - - -

CAREER: 1 vs. SAVANNAH STATE (12/22/18)

FREE THROWS MADE

CAREER: 1 VS. ALABAMA STATE (11/21/18)

FREE THROWS ATTEMPTED

SEASON: 2 VS. KENNESAW STATE (12/29/19) CAREER: 2, 3x, LAST VS. KENNESAW STATE (12/29/19)

- Non-scholarship athlete
- Academic All-Big Ten honoree (2019)

PRODUCTION TRACKER

	Season	Caree
Scored 10+ Points:	0	0
Scored 15+ Points:	0	0
Scored 20+ Points:	0	0
Had 5+ Assists:	0	0
Had 3+ Blocks:	0	0
Had 3+ Steals:	0	0
Made 3+ 3-Pointers:	0	0
Led Team in Scoring:	0	0
Led Team in Rebounding:	0	0
Led Team in Assists:	0	0
Led Team in Steals:	0	0
Led Team in Blocks:	0	0
Double-Double:	0	0



CAREER STATS

YEAR	G/GS	FG-A	PCT	3-PT	PCT	FT-A	PCT	REB	AVG	PF-FO	AST	то	BLK	STL	PTS	AVG
Soph.	9/0	2-4	.500	1-1	1.000	1-4	.250	4	0.4	1-0	0	1	0	0	6	0.7
Junior	4/0	1-2	.500	0-0	.000	0-2	.000	5	1.3	2-0	0	0	0	0	2	0.5
TOTALS	13/0	3-6	.500	1-1	1.000	1-6	.167	9	0.7	3-0	0	1	0	0	8	0.6







2019-20 GAME-BY-GAME STATS

				Tota	al	3-Point	ers	Free t	hrows		Rebo	unds	5							
Opponent	Date	GS	MIN	FG-FGA	PCT	3FG-3FGA	PCT	FT-FTA	PCT	OFF	DEF	тот	AVG	PF	Α	T/O	BLK	STL	PTS	AVG
SIUE	11/08/2019		19:14	2-5	.400	1-4	.250	4-4	1.000	0	2	2	2.0	0	4	0	0	0	9	9.0
DePaul	11/11/2019		16:06	1-6	.167	1-3	.333	0-0	.000	0	0	0	1.0	1	0	2	0	1	3	6.0
Oral Roberts	11/15/2019		22:18	4-8	.500	3-7	.429	0-0	.000	0	1	1	1.0	3	2	0	0	1	11	7.7
North Florida	11/21/2019		18:18	2-8	.250	1-6	.167	0-0	.000	0	1	1	1.0	0	2	0	0	1	5	7.0
vs Texas Tech	11/28/2019	*	33:25	4-11	.364	4-9	.444	8-8	1.000	0	1	1	1.0	1	6	1	0	0	20	9.6
vs San Diego St.	11/29/2019	*	23:01	1-4	.250	1-3	.333	0-0	.000	0	0	0	0.8	2	2	3	0	2	3	8.5
at Syracuse	12/03/2019	*	36:41	6-15	.400	5-14	.357	0-0	.000	1	0	1	0.9	3	1	1	0	1	17	9.7
at Michigan	12/06/2019	*	29:36	3-11	.273	2-6	.333	0-0	.000	0	0	0	0.8	3	3	1	0	0	8	9.5
Minnesota	12/09/2019	*	24:48	0-4	.000	0-2	.000	0-0	.000	0	5	5	1.2	2	10	0	0	0	0	8.4
at Iowa St.	12/12/2019	*	26:39	2-12	.167	2-7	.286	6-6	1.000	0	5	5	1.6	2	3	3	0	2	12	8.8
Totals		6	250:06	25-84	.298	20-61	.328	18-18	1.000	1	15	16	1.6	17	33	11	0	8	88	8.8

POINTS

SEASON: 20 VS. TEXAS TECH (11/28/19) CAREER: 30 VS. UAB (11/22/17)

SEASON: 5, 2x, LAST AT IOWA STATE (12/12/19) CAREER: 6, 3x, LAST VS. TENNESSEE (3/24/19)

SEASON: 10 VS. MINNESOTA (12/9/19) CAREER: 13 vs. TCU (3/19/17)

BLOCKS

SEASON: -

CAREER: 1, 2x, LAST AT MINNESOTA (2/8/17)

SEASON: 2, 2x, LAST AT IOWA STATE (12/12/19) CAREER: 6 VS. PITTSBURGH (11/27/18)

SEASON: 37 AT SYRACUSE (12/4/19) CAREER: 45 AT MINNESOTA (2/8/17)

FIELD GOALS MADE

SEASON: 6 AT SYRACUSE (12/4/19) CAREER: 9 VS. UAB (11/22/17)

FIELD GOALS ATTEMPTED

SEASON: 15 AT SYRACUSE (12/4/19) CAREER: 18 AT NOTRE DAME (11/29/16)

3-POINT FIELD GOALS MADE

SEASON: 5 AT SYRACUSE (12/4/19) CAREER: 8 AT MARYLAND (2/25/17)

3-POINT FIELD GOALS ATTEMPTED

SEASON: 14 AT SYRACUSE (12/4/19) CAREER: 15 AT NOTRE DAME (11/29/16)

FREE THROWS MADE

SEASON: 8 VS. TEXAS TECH (11/28/19) CAREER: 10, 2x, LAST VS. NEBRASKA (1/6/19)

FREE THROWS ATTEMPTED

SEASON: 8 VS. TEXAS TECH (11/28/19) CAREER: 10, 4x, LAST VS. NEBRASKA (1/7/19)

- Elected to undergo season-ending hip surgery (left) on Dec. 19
- Dished out 10 assists (zero turnovers) in win over Minnesota to become the sixth Hawkeye in program history to score 1,000+ points and 500+ assists
- Recorded his seventh career game with 10 or more assists in win over Minnesota
- His 504 assists are the sixth most in program history and 14 away from passing B.J. Armstrong for fifth all-time
- Six points away from passing former teammate Tyler Cook for 20th all-time on Iowa's career scoring list
- A perfect 18-of-18 from the free throw line this year, and has made 24 straight FTs dating back to last season
- Drained five of his last eight 3-pointers in win at Syracuse after starting 0-for-6 to set season high in threes Scored season high & team-best 20 points (4-9 3FG, 8-8 FT) in his first start of the year in win over #12 Texas Tech
- Became Iowa's all-time leader in 3-pointers made last season, passing Jeff Horner's (2003-06) mark of 262

	Season	Career
Scored 10+ Points:	4	63
Scored 15+ Points:	2	38
Scored 20+ Points:	1	17
Had 5+ Assists:	2	50
Had 3+ Blocks:	0	0
Had 3+ Steals:	0	4
Made 3+ 3-Pointers:	3	48
Led Team in Scoring:	1	21
Led Team in Rebounding:	0	0
Led Team in Assists:	3	69
Led Team in Steals:	3	66
Led Team in Blocks:	0	0
Double-Double:	0	6



	,				

YEAR	G/GS	FG-A	PCT	3-PT	PCT	FT-A	PCT	REB	AVG	PF-FO	AST	то	BLK	STL	PTS	AVG
Fresh.	34/28	118-304	.388	89-214	.416	47-55	.855	76	2.2	55-0	175	76	2	29	372	10.9
Soph.	33/33	137-324	.423	96-223	.430	75-83	.904	74	2.2	59-0	178	68	0	22	445	13.5
Junior	35/35	112-294	.381	79-206	.383	102-117	.880	84	2.4	61-0	118	58	0	23	405	11.6
Senior	10/6	25-84	.298	20-61	.328	18-18	1.000	16	1.6	17-0	33	11	0	8	88	8.8
TOTALS	112/102	2 392-1006	.390	284-704	.403	242-273	.886	250	2.2	192-0	504	213	2	82	1,310	11.7







BAKARI EVELYN

RS-Senior • Guard • 6-2 • 180 Detroit, Mich. • Southfield Christian/Nebraska/Valparaiso



SEASON: 15, 2x, LAST VS. OHIO ST (2/20/20) CAREER: 30 vs. UNCW (11/25/17)

SEASON: 7 VS. CINCINNATI (12/21/19) CAREER: 9 AT SOUTHERN ILLINOIS (2/3/18)

ASSISTS

SEASON: 7 AT NORTHWESTERN (1/14/20) CAREER: 7, 3x, LAST AT NORTHWESTERN (1/14/20)

SEASON: 1 AT NEBRASKA (1/7/19) CAREER: 1, 6x, LAST AT SOUTHERN ILLINOIS (1/12/19)

SEASON: 2, 2x, LAST VS. SAN DIEGO STATE (11/29/19) CAREER: 4, 3x, LAST AT UNLV 11/28/18

SEASON: 30 VS. MARYLAND (1/10/20) CAREER: 39, 3x, LAST AT EVANSVILLE (2/2/19)

FIELD GOALS MADE

SEASON: 5 VS. OHIO STATE (2/20/20) CAREER: 10 AT GEORGE WASHINGTON (12/8/18)

FIELD GOALS ATTEMPTED

SEASON: 8 VS. OHIO STATE (2/20/20) CAREER: 18 AT ILLINOIS STATE (1/27/18)

3-POINT FIELD GOALS MADE

SEASON: 3, 2x, LAST VS. OHIO ST (2/20/20) CAREER: 6 AT GEORGE WASHINGTON (12/8/18)

3-POINT FIELD GOALS ATTEMPTED

SEASON: 6 VS. MARYLAND (1/10/20) CAREER: 10 AT UC RIVERSIDE (12/20/17)

FREE THROWS MADE

SEASON: 4, 2x, LAST VS. PENN ST (2/29/20) CAREER: 11 vs UNCW (11/25/17)

FREE THROWS ATTEMPTED

SEASON: 4, 3x, LAST VS. PENN ST (2/29/20) CAREER: 11 VS UNCW (11/25/17)

2019-20 GAME-BY-GAME STATS

				Tot	al	3-Point	ers	Free th	irows		Rebo	unds	5							
Opponent	Date	GS	MIN	FG-FGA	PCT	3FG-3FGA	PCT	FT-FTA	PCT	OFF	DEF	тот	AVG	PF	Α	T/O	BLK	STL	PTS	AVG
SIUE	11/08/2019		15:32	1-2	.500	1-2	.500	2-2	1.000	0	0	0	0.0	1	1	1	0	0	5	5.0
DePaul	11/11/2019		15:35	0-2	.000	0-2	.000	0-0	.000	0	1	1	0.5	1	3	0	0	2	0	2.5
Oral Roberts	11/15/2019		10:24	0-1	.000	0-1	.000	0-0	.000	0	1	1	0.7	1	0	1	0	0	0	1.7
North Florida	11/21/2019		12:44	0-4	.000	0-2	.000	0-0	.000	0	0	0	0.5	1	1	1	0	0	0	1.3
Cal Poly	11/24/2019		14:29	2-2	1.000	0-0	.000	0-1	.000	0	0	0	0.4	0	0	3	0	0	4	1.8
vs Texas Tech	11/28/2019		08:05	0-1	.000	0-1	.000	0-0	.000	0	0	0	0.3	2	1	0	0	0	0	1.5
vs San Diego St.	11/29/2019		17:00	1-1	1.000	1-1	1.000	0-0	.000	1	1	2	0.6	3	0	1	0	2	3	1.7
at Syracuse	12/03/2019		18:03	1-3	.333	1-3	.333	0-0	.000	0	1	1	0.6	1	1	2	0	1	3	1.9
at Michigan	12/06/2019		08:42	0-0	.000	0-0	.000	0-0	.000	0	0	0	0.6	1	0	0	0	0	0	1.7
Minnesota	12/09/2019		09:48	0-0	.000	0-0	.000	0-0	.000	0	1	1	0.6	0	0	1	0	0	0	1.5
at Iowa St.	12/12/2019		07:03	0-1	.000	0-1	.000	1-2	.500	1	0	1	0.6	0	0	1	0	1	1	1.5
vs Cincinnati	12/21/2019		28:47	4-7	.571	3-4	.750	4-4	1.000	2	5	7	1.2	1	4	5	0	0	15	2.6
Kennesaw St.	12/29/2019		19:19	1-2	.500	1-2	.500	0-0	.000	0	1	1	1.2	2	3	2	0	1	3	2.6
vs Penn St.	01/04/2020		22:32	0-1	.000	0-0	.000	0-0	.000	1	1	2	1.2	3	2	2	0	0	0	2.4
at Nebraska	01/07/2020		14:39	0-3	.000	0-3	.000	0-0	.000	0	0	0	1.1	3	2	0	1	0	0	2.3
Maryland	01/10/2020		30:02	1-7	.143	1-6	.167	0-0	.000	2	3	5	1.4	4	2	3	0	0	3	2.3
at Northwestern	01/14/2020		27:31	3-7	.429	2-4	.500	0-0	.000	0	5	5	1.6	2	7	0	0	0	8	2.6
Michigan	01/17/2020		19:34	0-2	.000	0-1	.000	0-0	.000	0	1	1	1.6	2	5	1	0	0	0	2.5
Rutgers	01/22/2020		12:05	0-1	.000	0-1	.000	0-0	.000	0	2	2	1.6	3	3	2	0	0	0	2.4
Wisconsin	01/27/2020		10:50	0-2	.000	0-1	.000	0-0	.000	0	0	0	1.5	1	1	0	0	0	0	2.3
at Maryland	01/30/2020		11:55	0-2	.000	0-1	.000	2-2	1.000	0	0	0	1.4	0	1	0	0	1	2	2.2
Illinois	02/02/2020		15:55	0-1	.000	0-1	.000	0-0	.000	0	1	1	1.4	3	2	0	0	0	0	2.1
at Purdue	02/05/2020		22:33	1-4	.250	1-4	.250	1-2	.500	1	1	2	1.4	1	5	2	0	0	4	2.2
Nebraska	02/08/2020		16:31	1-7	.143	1-4	.250	2-2	1.000	1	1	2	1.5	4	2	1	0	0	5	2.3
at Indiana	02/13/2020		27:28	3-5	.600	0-1	.000	3-4	.750	0	2	2	1.5	2	1	4	0	1	9	2.6
at Minnesota	02/16/2020		29:14	2-4	.500	1-2	.500	2-2	1.000	1	1	2	1.5	3	2	3	0	1	7	2.8
Ohio St.	02/20/2020		29:19	5-8	.625	3-5	.600	2-2	1.000	0	0	0	1.4	1	3	1	1	0	15	3.2
at Michigan St.	02/25/2020		26:55	3-7	.429	1-5	.200	2-2	1.000	1	2	3	1.5	3	1	3	0	0	9	3.4
Penn St.	02/29/2020		20:07	1-4	.250	1-2	.500	4-4	1.000	0	1	1	1.5	1	4	2	0	1	7	3.6
Totals		0	522:41	30-91	.330	18-60	.300	25-29	.862	11	32	43	1.5	50	57	42	2	11	103	3.6

- Averaging 9.4 points over last five games on 50 percent (14-of-28 shooting)
- $Made\ all\ seven\ points, including\ making\ all\ four\ free\ throw\ attempts, in\ the\ final\ 7:42\ of\ the\ second\ half\ to\ help\ all\ points$ Iowa pull away from Penn State (Feb. 29)
- Set a season high in FGM (5) and tied a season high in points (15) and 3FGM (3) in win over #25 Ohio State
- Sank two clutch free throws in the final minutes in win at Minnesota (Feb. 16)
- Tallied nine points, two rebounds, one steal, and an assist at Indiana (Feb. 13)
- Dished out five assists at Purdue (Feb. 5) -- his fourth game with at least four assists
- Tied career high with seven assists in win over Northwestern (Jan. 14), while adding eight points and five rebounds
- Scored season-high 15 points on three 3-point field goals in win over Cincinnati
- First graduate transfer under Fran McCaffery; previously played at Nebraska (2017) & Valparaiso (2018, 2019)

	Season	Caree
Scored 10+ Points:	2	38
Scored 15+ Points:	2	14
Scored 20+ Points:	0	5
Had 5+ Assists:	2	7
Had 3+ Blocks:	0	0
Had 3+ Steals:	0	7
Made 3+ 3-Pointers:	2	19
Led Team in Scoring:	0	13
Led Team in Rebounding:	0	4
Led Team in Assists:	5	26
Led Team in Steals:	2	21
Led Team in Blocks:	2	7
Double-Double:	0	0



G	1	R	P	2	ì		5	П	1	۷	1	5
_	-	_	_	_	-	-	-	_	-			-

YEAR	G/GS	FG-A	PCT	3-PT	PCT	FT-A	PCT	REB	AVG	PF-FO	AST	то	BLK	STL	PTS	AVG
FR (Neb)	18/0	7-23	.304	2-15	.133	8-8	1.000	9	0.5	14-0	4	8	0	0	24	1.3
SO (Valpo)	32/32	140-312	.449	57-149	.383	65-85	.765	98	3.1	71-0	93	88	3	44	402	12.6
JR (Valpo)	32/14	91-271	.336	48-157	.306	40-52	.769	76	2.4	61-0	68	64	3	18	270	8.4
SR (Iowa)	29/0	30-91	.330	18-60	.300	25-29	.862	43	1.5	50-0	57	42	2	11	103	3.6
TOTALS	111/46	268-697	.385	125-381	.328	138-174	.793	226	2.0	196-0	222	202	8	73	799	7.2









SEASON: 21, 3x, LAST VS. MICHIGAN (1/17/20)

SEASON: 5 VS. ORAL ROBERTS (11/15/19)

ASSISTS

SEASON: 5, 5x, LAST AT NORTHWESTERN (1/14/20)

BLOCKS

SEASON: 1, 5x, LAST VS. PENN ST (2/29/20)

SEASON: 2, 4x, LAST AT NORTHWESTERN (1/14/20)

SEASON: 38 VS. MICHIGAN (1/17/20)

FIELD GOALS MADE

SEASON: 7 VS. CAL POLY (11/24/19)

FIELD GOALS ATTEMPTED

SEASON: 12 AT MARYLAND (1/30/20)

3-POINT FIELD GOALS MADE

SEASON: 5 VS. CAL POLY (11/24/19)

3-POINT FIELD GOALS ATTEMPTED

SEASON: 8 AT MARYLAND (1/30/20)

FREE THROWS MADE

SEASON: 6, 2x, LAST VS. MICHIGAN (1/17/20)

FREE THROWS ATTEMPTED

SEASON: 8 VS. CINCINNATI (12/21/19)

2019-20 GAME-BY-GAME STATS

				Tota	al	3-Point	ers	Free th	irows		Rebo	und	5							
Opponent	Date	GS	MIN	FG-FGA	PCT	3FG-3FGA	PCT	FT-FTA	PCT	OFF	DEF	тот	AVG	PF	Α	T/O	BLK	STL	PTS	AVG
SIUE	11/08/2019	*	19:02	2-3	.667	0-1	.000	0-0	.000	0	1	1	1.0	1	4	1	0	1	4	4.0
DePaul	11/11/2019	*	25:07	5-7	.714	2-3	.667	4-6	.667	0	0	0	0.5	3	1	2	0	2	16	10.0
Oral Roberts	11/15/2019	*	23:51	2-7	.286	1-4	.250	1-1	1.000	3	2	5	2.0	2	3	1	1	0	6	8.7
North Florida	11/21/2019	*	18:55	2-6	.333	1-2	.500	0-0	.000	0	0	0	1.5	1	3	1	0	0	5	7.8
Cal Poly	11/24/2019	*	25:46	7-8	.875	5-5	1.000	2-3	.667	1	0	1	1.4	0	5	0	0	1	21	10.4
vs Texas Tech	11/28/2019	*	28:38	3-5	.600	2-3	.667	2-2	1.000	0	3	3	1.7	2	2	3	0	1	10	10.3
vs San Diego St.	11/29/2019	*	31:30	6-10	.600	2-5	.400	2-3	.667	2	1	3	1.9	1	5	1	0	1	16	11.1
at Michigan	12/06/2019	*	29:37	3-6	.500	0-2	.000	0-0	.000	0	0	0	1.6	2	5	2	0	0	6	10.5
Minnesota	12/09/2019	*	28:26	4-7	.571	2-4	.500	0-1	.000	0	1	1	1.6	2	2	0	0	0	10	10.4
at Iowa St.	12/12/2019	*	32:15	4-8	.500	3-6	.500	0-0	.000	0	0	0	1.4	2	0	0	0	2	11	10.5
vs Cincinnati	12/21/2019	*	37:16	6-11	.545	3-6	.500	6-8	.750	2	1	3	1.5	3	1	3	1	1	21	11.5
Kennesaw St.	12/29/2019	*	25:18	3-5	.600	2-3	.667	0-0	.000	0	4	4	1.8	2	5	1	1	2	8	11.2
vs Penn St.	01/04/2020	*	13:47	0-4	.000	0-2	.000	0-0	.000	1	0	1	1.7	1	2	0	0	0	0	10.3
at Northwestern	01/14/2020	*	30:55	4-10	.400	3-7	.429	0-0	.000	0	2	2	1.7	1	5	2	0	2	11	10.4
Michigan	01/17/2020	*	38:04	6-9	.667	3-4	.750	6-6	1.000	0	4	4	1.9	1	3	4	1	0	21	11.1
Rutgers	01/22/2020	*	35:30	3-8	.375	2-7	.286	0-0	.000	1	1	2	1.9	2	3	1	0	0	8	10.9
Wisconsin	01/27/2020	*	36:51	5-11	.455	2-5	.400	5-6	.833	3	1	4	2.0	2	2	2	0	1	17	11.2
at Maryland	01/30/2020	*	35:12	4-12	.333	3-8	.375	1-1	1.000	0	2	2	2.0	3	1	1	0	1	12	11.3
Illinois	02/02/2020	*	35:53	6-8	.750	2-4	.500	4-5	.800	1	2	3	2.1	1	1	0	0	0	18	11.6
at Purdue	02/05/2020	*	24:48	3-6	.500	2-2	1.000	0-0	.000	0	1	1	2.0	1	2	4	0	1	8	11.5
Nebraska	02/08/2020	*	29:05	2-9	.222	2-6	.333	0-0	.000	1	2	3	2.0	2	3	1	0	1	6	11.2
at Indiana	02/13/2020	*	11:11	0-1	.000	0-1	.000	0-0	.000	0	0	0	2.0	1	0	1	0	0	0	10.7
Penn St.	02/29/2020	*	32:29	4-8	.500	2-4	.500	0-0	.000	0	2	2	2.0	3	3	0	1	0	10	10.7
Totals		23	649:26	84-169	.497	44-94	.468	33-42	.786	15	30	45	2.0	39	61	31	5	17	245	10.7

- Missed three and a half games with sprained ankle (at Indiana; at Minnesota; Ohio State; at Michigan State)
- Made three or more 3-pointers in six games; Iowa is 5-1 in such games
- Named B1G Freshman of the Week (Jan. 20) after matching season-high 21 points in win over #19 Michigan, aided by three 3-pointers and season-high six free throws made
- lowa's third-leading scorer (10.7); tied for 29th in the Big Ten in scoring; ranked fourth among Big Ten freshmen
- Shooting a Big Ten-best 46.8 percent (44-of-94) from 3-point range
- Ranks 10th in the conference in 3-pointers made per game (1.9)
- His 2.7 assists per game average are tied for the third most among Big Ten rookies
- Tallied five assists in five games (Cal Poly, San Diego State, Michigan, Kennesaw State, Northwestern)
- Did not play in Iowa's road game at Syracuse on Dec. 3 (quad)
- Named to the Las Vegas Invitational All-Tournament Team after averaging 13 points per game on 60 percent shooting (9-of-15) and 3.5 assists per game over Thanksgiving
- Redshirted last season

PRODUCTION TRACKER

	Season	Career
Scored 10+ Points:	13	13
Scored 15+ Points:	7	7
Scored 20+ Points:	3	3
Had 5+ Assists:	5	5
Had 3+ Blocks:	0	0
Had 3+ Steals:	0	0
Made 3+ 3-Pointers:	6	6
Led Team in Scoring:	2	2
Led Team in Rebounding:	0	0
Led Team in Assists:	3	3
Led Team in Steals:	5	5
Led Team in Blocks:	1	1
Double-Double:	0	0



CAREER STATS

YEAR	G/GS	FG-A	PCT	3-PT	PCT	FT-A	PCT	REB	AVG	PF-FO	AST	то	BLK	STL	PTS	AVG
Fresh.	23/23	84-169	.497	44-94	.468	33-42	.786	45	2.0	39-0	61	31	5	17	245	10.7







SEASON: 44 AT MICHIGAN (12/6/19) CAREER: 44 AT MICHIGAN (12/6/19)

SEASON: 18, 2x, LAST VS. WISCONSIN (1/27/20) CAREER: 18, 2x, LAST VS. WISCONSIN (1/27/20)

SEASON: 4 VS. OHIO STATE (2/20/20) CAREER: 4 VS. OHIO STATE (2/20/20)

BLOCKS

SEASON: 5 VS. CINCINNATI (12/21/19) CAREER: 5, 2x, LAST VS. CINCINNATI (12/21/19)

STFALS

SEASON: 2, 5x, LAST AT MINNEOSTA (2/16/20) CAREER: 3 VS. DRAKE (12/16/17)

SEASON: 39, 2x, LAST AT MICH. STATE (2/25/20) CAREER: 39, 2x, LAST AT MICH. STATE (2/25/20)

FIELD GOALS MADE

SEASON: 17 AT MICHIGAN (12/6/19) CAREER: 17 AT MICHIGAN (12/6/19)

FIFLD GOALS ATTEMPTED

SEASON: 32 AT MICHIGAN (12/6/19) CAREER: 32 AT MICHIGAN (12/6/19)

3-POINT FIELD GOALS MADE

SEASON: 4 VS. ILLINOIS (2/2/20) CAREER: 4 VS. ILLINOIS (2/2/20)

3-POINT FIELD GOALS ATTEMPTED

SEASON: 9 vs. ILLINOIS (2/2/20) CAREER: 9 VS. ILLINOIS (2/2/20)

FREE THROWS MADE

SEASON: 11 VS. MICHIGAN (1/17/20) CAREER: 11 VS. MICHIGAN (1/17/20)

FREE THROWS ATTEMPTED

SEASON: 14 VS. PENN STATE (1/4/20) CAREER: 14 VS. PENN STATE (1/4/20)

2019-20 GAME-BY-GAME STATS

				Tota	ı	3-Point	ers	Free th	rows		Rebo	unds								
Opponent	Date	GS	MIN	FG-FGA	PCT	3FG-3FGA	PCT	FT-FTA	PCT	OFF	DEF	тот	AVG	PF	Α	T/O	BLK	STL	PTS	AVG
SIUE	11/08/2019	*	26:07	7-13	.538	0-1	.000	6-10	.600	3	9	12	12.0	0	0	2	2	0	20	20.0
DePaul	11/11/2019	*	25:08	5-12	.417	2-3	.667	2-2	1.000	4	4	8	10.0	0	1	3	1	0	14	17.0
Oral Roberts	11/15/2019	*	29:46	12-19	.632	2-4	.500	4-8	.500	6	4	10	10.0	1	1	2	1	2	30	21.3
North Florida	11/21/2019	*	27:56	12-18	.667	2-2	1.000	3-6	.500	5	7	12	10.5	2	0	0	3	0	29	23.3
Cal Poly	11/24/2019	*	26:53	8-13	.615	1-2	.500	1-2	.500	1	8	9	10.2	0	1	1	3	0	18	22.2
vs Texas Tech	11/28/2019	*	32:51	7-13	.538	0-2	.000	3-6	.500	1	11	12	10.5	3	1	3	2	1	17	21.3
vs San Diego St.	11/29/2019	*	24:38	3-8	.375	1-3	.333	2-2	1.000	3	5	8	10.1	4	1	2	0	1	9	19.6
at Syracuse	12/03/2019	*	35:56	9-15	.600	1-1	1.000	4-5	.800	4	5	9	10.0	1	2	2	0	1	23	20.0
at Michigan	12/06/2019	*	36:25	17-32	.531	0-3	.000	10-13	.769	6	2	8	9.8	4	0	0	0	0	44	22.7
Minnesota	12/09/2019	*	29:53	8-17	.471	1-2	.500	4-5	.800	4	6	10	9.8	3	2	3	1	1	21	22.5
at Iowa St.	12/12/2019	*	34:16	9-16	.563	1-3	.333	2-3	.667	6	5	11	9.9	2	3	0	1	0	21	22.4
vs Cincinnati	12/21/2019	*	34:26	5-12	.417	1-4	.250	1-4	.250	3	10	13	10.2	4	2	3	5	1	12	21.5
Kennesaw St.	12/29/2019	*	22:58	9-11	.818	0-1	.000	5-8	.625	2	6	8	10.0	1	2	0	1	2	23	21.6
vs Penn St.	01/04/2020	*	34:56	13-19	.684	1-3	.333	7-14	.500	6	6	12	10.1	3	0	1	2	1	34	22.5
at Nebraska	01/07/2020	*	36:01	7-15	.467	0-4	.000	2-3	.667	6	12	18	10.7	2	2	0	1	1	16	22.1
Maryland	01/10/2020	*	35:13	8-21	.381	1-4	.250	4-6	.667	5	8	13	10.8	3	1	1	2	1	21	22.0
at Northwestern	01/14/2020	*	23:56	10-14	.714	2-3	.667	5-6	.833	0	3	3	10.4	3	0	2	2	0	27	22.3
Michigan	01/17/2020	*	32:39	10-18	.556	2-3	.667	11-13	.846	1	6	7	10.2	2	0	2	1	1	33	22.9
Rutgers	01/22/2020	*	34:32	11-17	.647	2-4	.500	4-7	.571	5	8	13	10.3	3	0	0	4	2	28	23.2
Wisconsin	01/27/2020	*	36:54	6-17	.353	0-2	.000	9-13	.692	6	12	18	10.7	3	0	4	3	0	21	23.1
at Maryland	01/30/2020	*	24:46	9-19	.474	2-5	.400	1-2	.500	1	3	4	10.4	4	2	2	2	0	21	23.0
Illinois	02/02/2020	*	33:12	9-16	.563	4-9	.444	3-5	.600	4	6	10	10.4	2	1	4	1	1	25	23.0
at Purdue	02/05/2020	*	30:41	10-17	.588	1-4	.250	5-7	.714	1	0	1	10.0	3	0	2	1	2	26	23.2
Nebraska	02/08/2020	*	26:39	9-13	.692	2-4	.500	2-3	.667	2	6	8	9.9	2	2	2	1	2	22	23.1
at Indiana	02/13/2020	*	39:40	14-22	.636	3-6	.500	7-8	.875	2	6	8	9.8	3	0	3	4	0	38	23.7
at Minnesota	02/16/2020	*	27:39	11-21	.524	1-3	.333	1-3	.333	4	4	8	9.7	5	1	3	1	2	24	23.7
Ohio St.	02/20/2020	*	35:01	9-15	.600	2-7	.286	4-9	.444	2	4	6	9.6	2	4	2	0	0	24	23.7
at Michigan St.	02/25/2020	*	39:36	8-21	.381	0-5	.000	4-7	.571	5	4	9	9.6	4	3	2	0	0	20	23.6
Penn St.	02/29/2020	*	35:16	11-28	.393	1-4	.250	2-4	.500	7	10	17	9.8	2	1	1	4	0	25	23.7
Totals		29	913:55	266-492	.541	36-101	.356	118-184	.641	105	180	285	9.8	71	33	52	49	22	686	23.7

Accolades

- Wooden Award Late Season Top 20; Naismith Trophy Midseason Watch List; Oscar Robertson Trophy Semifinalist; Lute Olson Award Midseason Top 30; Sporting News Midseason First-Team All-American; Kareem Abdul-Jabbar Award Center of the Year Finalist
- Two-time Jay Bilas National Player of the Week; Jan. 21 following 33-point game at home against Michigan and Dec. 9 following dominant performances on the road at Syracuse and Michigan
- First ever Hawkeye to earn Oscar Robertson National Player of the Week (Dec. 10) after averaging 33.5 points and 8.5 rebounds in road games at Syracuse and Michigan
- Two-time Big Ten Player of the Week; Jan. 20 after averaging 30 points & five rebounds in wins at Northwestern and vs. #19 Michigan and Dec. 9)
- Named Andy Katz/March Madness Player of the Week (Dec. 16) following a pair of double-doubles in wins over Minnesota and Iowa State
- Named to Las Vegas Invitational All-Tournament Team

Statistical Season Highlights

- Only Power 5 conference player and one of two players nationally averaging 23+ points and 9+ rebounds
- Broke Iowa's 49-year old record of scoring 20 or more points in 14 straight Big Ten games
- One of two centers in the nation shooting 35 percent or better from 3-point range (min. 100 attempts); made multiple 3-pointers in nine of last 13 games
- Produced the two highest single-game scoring efforts in the Big Ten this season, with both coming on the road (44 at Michigan; 38 at Indiana)
- Scored 20+ points in all but one Big Ten game this season (at Nebraska, 16)
- His 14 double-doubles this year are third most in the Big Ten and tied for the 20th most in the nation
- Increased his scoring average by 10.6 points and rebounding average by 5.3 boards from previous year
- Needed only 19 games in his junior campaign to best his season point totals from his freshman (400) and sophomore (419) seasons
- His 11 games of 20+ points and 10+ rebounds are tied for the NCAA lead; his six games of 25+ points and 10+ rebounds are the most of any player in a major conference and only Big Ten player to accomplish the feat over the last 17 seasons
- Leads the country with a 35.49 Player Efficiency Rating (PER); (average is 15.00)
- Ranks third nationally in points per 40 minutes (30.1)
- Leads Big Ten in scoring & is fifth in the country (23.7); his 23 games of 20+ points are third most in the nation and most in Iowa single-season history; his five 30-point games are tied for the ninth most
- Ranks sixth in the Big Ten in field goal accuracy (.541) and 49th nationally
- Leads the Big Ten in FGM (266) and FGA (492); ranks third in the nation in FGM and 10th in FGA
- Ranks fourth in the Big Ten and 34th in the nation in overall rebounding (9.8); ranks second in the Big Ten in offensive rebounding (3.6) and 20th nationally; recorded 14 games of 10+ rebounds
- Averaging 26.1 points and 9.6 rebounds in Big Ten play, ranking first in scoring and fifth in rebounding
- Draws 6.3 fouls per game, including a season-high 12 vs. Michigan, and averaging 6.4 free throw attempts per game
- Leads Iowa in blocks (1.7), which is tied for the ninth best in the Big Ten

CAREER	STATS															
YEAR	G/GS	FG-A	PCT	3-PT	PCT	FT-FTA	PCT	REB	AVG	PF-FO	AST	то	BLK	STL	PTS	AVG
Fresh.	33/26	146-262	.557	16-46	.348	92-135	.681	211	6.4	80-2	35	35	32	11	400	12.1
Soph.	32/30	156-294	.531	21-72	.292	86-107	.804	144	4.5	74-1	28	42	17	10	419	13.1
Junior	289/29	266-492	.541	36-101	.356	118-184	.641	285	9.8	71-1	33	52	49	22	686	23.7
TOTALS	94/85	568-1048	.542	73-219	.333	296-426	.695	640	6.8	225-3	96	129	98	43	1,505	16.0







MORE GARZA STATS AND FACTS

BIG TEN'S LEADING SCORER | PLAYER OF THE YEAR & FIRST TEAM ALL-AMERICA

Historical Milestones

- Seeking to become the first Hawkeye to win Big Ten MVP honors since 1968 (Sam Williams)
- Moved into second on lowa's single-season scoring list with 686 points; needs only 14 points to become lowa's single-season leader in points scored (John Johnson is current record holder with 699 points set in 1970)
- Ranks 16th on Iowa's all-time career scoring list (1,505) and needs only four points to pass Peter Jok for 15th
- His 686 points are the most points by a junior in lowa single-season history, shattering B.J. Armstrong's previous benchmark of 592 points scored in 34 games during the 1988 season
- Seventh Hawkeye to score 600 points in one season after scoring 24 points at Minnesota (Feb. 16); surpassed the 500-point mark in the Illinois' (Feb. 2) game
- One of only eight Hawkeyes in school history with 1,500 points and 600 rebounds
- Became 27th Hawkeye to join the 1,000-point/500-rebound club with 18-rebound effort against Nebraska
- His 14 double-doubles are the most by a Hawkeye in a single season since Reggie Evans' 18 (2001-02 season)
- Became the 49th Hawkeye to score 1,000 points with his career-high 44-point output at #4 Michigan
- His 44 points were the most in a single-game by an lowa big man, third most in a single-game in program history, most scored by a Hawkeye in a single-game since guard John Johnson (49) in 1970, and most scored by a visiting player in Crisler Center history
- Garza's 44-point effort at Michigan ties for the fifth highest point total in a single-game in the NCAA this season

Game-By-Game Highlights

- Scored 20 points at #24 Michigan State (Feb. 25), 24 points vs. #25 Ohio State (Feb. 20), 22 points vs. Nebraska (Feb. 8), 38 points at Indiana (Feb. 13), and 24 points in 27 minutes, including Iowa first 10, in road win at Minnesota (Feb. 16) to bring his 20-point game streak to 13 games, which ties a school record for most consecutive 20+ point games in the Big Ten
- His 38-point outburst at Indiana was the fifth time this season he netted 30+ points; he also blocked a gamehigh four shots and snagged a team-best eight rebounds against the Hoosiers
- Garza's 38-point performance at Indiana is the third highest point total by a Hawkeye over the last 44 years
- Recorded career-high 18 rebounds for second time this season in win over Wisconsin (Jan. 27) -- the 18 rebounds are tied for the most in the McCaffery era
- Recorded third straight game with at least 27 points in win over #24 Rutgers, while adding 13 rebounds; he's grabbed 12 boards or more in eight contests this season
- Topped 30 points for the fourth time this season with 33-point performance over #19 Michigan, sinking a career-high 11 free throws
- Scored 27 points (10-14 FG) in only 24 minutes in win over Northwestern (Jan. 14)
- Etched name in Hawkeye record book with 44-point performance at #4 Michigan, making 17-of-32 field goals
- Made 12 of his last 13 shots in his 29-point performance against North Florida, becoming the first Hawkeye since Matt Gatens in 2011-12 to record 29+ points in back-to-back games

Miscellaneous Stats

- Recorded 10 straight 20-point games against AP Top-25 teams -- the longest streak by any player in the country over the last 15 seasons
- On track to become fourth Big Ten player since 1993 to average 23 points or better (Shawn Respert, Carson Edwards, Glenn Robinson)
- His scoring average of 26.1 points per game in Big Ten play is the highest by a true center since Minnesota's Tom Kondla (28.3 ppg) in 1967
- No player has averaged more than 21.6 points per game in Big Ten play since 2000. Garza currently averages 26.1 points per game through 18 league games played
- Averaging 26.5 points and 11.3 rebounds in 11 games against AP Top-25 teams this season
- His six games with 25+ points & 10+ rebounds are the most in the Big Ten over the last 17 seasons
- Only two players over the last 15 season have averaged 25.0+ points and 10.0+ rebounds against ranked opponents -- Kevin Durant (Texas, '06-'07) and Michael Beasley (Kansas State, '07-'08)
- One of five Big Ten player since 2010-11 with multiple 30-point/10-rebound games in the same season
- Only player with multiple 30-point games against a single opponent this season
- Garza's 77 points against Michigan are the most by any Big Ten player versus a single opponent in regular season conference play over the last 20 seasons

	Season	Career
Scored 10+ Points:	28	68
Scored 15+ Points:	26	53
Scored 20+ Points:	23	35
Had 5+ Assists:	0	0
Had 3+ Blocks:	6	11
Had 3+ Steals:	0	1
Made 3+ 3-Pointers:	2	3
Led Team in Scoring:	20	35
Led Team in Rebounding:	23	40
Led Team in Assists:	1	4
Led Team in Steals:	5	9
Led Team in Blocks:	15	35
Double-Double:	14	19

NATIONAL RANKINGS		
<u>STAT</u>	<u>VALUE</u>	<u>RANK</u>
Player Efficiency Rating (PER)	35.49	1st
Field Goals Made	266	4th
20-Point/10-Rebound Games	11	T-1st
20-Point Games	23	3rd
Points Per 40 Minutes	30.1	3rd
Points Per Game	23.7	5th
30-Point Games	5	T-9th
Free Throw Attempts	184	27th
Double-Doubles	14	T-20th
Offensive Rbs Per Game	3.62	20th
Rebounds Per Game	9.8	34th
Field Goal Percentage	.541	49th









Michigan State Head Coach Tom Izzo (2/24/20)

"Luka Garza has one of the highest basketball IQ's for a big guy that I have ever seen."

Casey Jacobsen (2/20/20)

'The Big Ten is completely loaded with big guys and Luka Garza has separated himself among this group. He is clearly better inside and out, and is tougher than nails. I saw him get his face cracked open twice in one game and come back both times & still deliver."

Dave Revsine (2/16/20)

"Luka Garza is phenomenal. As good as he looks on TV, it's that much more impressive in person. He made himself into a great player through hard work and dedication."

Gary Parrish (2/14/20)

"He is an overwhelming force, around the rim and out to the 3-point line. I feel comfortable right now saying Luka is going to be a first-team All-American and is a deserving candidate for National Player of the Year."

Minnesota Head Coach Richard Pitino (2/16/20)

'Luka Garza is terrific, one of the best players in the country."

Indiana Head Coach Archie Miller (2/13/20)

have the utmost respect for Luka Garza. He has to be the national Player of the Year."

Nebraska Head Coach Fred Hoiberg (2/8/20)
"Luka Garza is as good a player as there is in the country right now. He obviously has a skillset; you can't stop him in the paint when he gets an angle. He carves out space as well as anybody I have seen at this level. He is able to step out and knock down the three, but the thing I like most is his intensity, effort, and relentlessness and it is a good lesson for our young players to go out there and play with that type of effort every possession.

Lefty Driesell, Maryland legend and father of Garza's high school coach, via BTN The Journey (2/5/20)

"Right now he's the best post-up big man in America. He has all kinds of moves: hook shots, up-and-unders, goes underneath the basket, turnaround jumper. If he pulled up and made four or five threes a game, he'd be all-world."

Illinois Head Coach Brad Underwood (2/2/20)

"(Iowa) has a **National Player of the Year candidate in Luka Garza**, who proved tonight why he is every bit of that."

Mike DeCourcy (1/28/20)

"Luka Garza would be your midseason Big Ten Player of the Year. (He's) proving to be a nightmare for opposing defenders because he can shoot away from the basket. He is shooting over 38 percent from 3-point range; there are a lot of shooting guards that would love to (shoot that percentage). (Luka) has great strength and toughness. You can knock him down and he comes back fighting harder - he's been the best player in the league this year."

Sean Farnham (1/28/20)

"Luka Garza has dominated the game at both ends of the floor. He's been playing the best basketball of anybody in the best conference."

Wisconsin Head Coach Greg Gard (1/27/20)

His growth and development is similar to what I saw with Frank Kaminsky. Watching last year's film and then seeing him this year up close, he's made a tremendous jump, and he's done a terrific job with his body. He plays with a tremendous motor.

Jon Rothstein (1/27/20)

"America is officially running out of adjectives for Luka Garza. First-Team All-American."

Rutgers Head Coach Steve Pikiell (1/22/20)

"(Luka) can post guys up and play angles. He's relentless. He's a problem for a lot of people. This league is filled with a lot of good guys and he's at the top of the list."

Stephen Bardo (1/22/20)

"If (Luka Garza) isn't first-team All-America, I don't know who is. He does everything, but sell popcorn and posters.

Michigan Head Coach Juwan Howard (1/17/20)

(Luka) has proven that he is one of the best college basketball players in the country."

Jeff Goodman (1/17/20)

"(Luka Garza) has had one heck of a season. He is squarely in the mix for National Player of the Year."

Seth Greenberg (1/18/20)

"Luka Garza plays harder than any player in college basketball. That dude is as efficient and productive as any player in America. He has to be in the conversation (for the best player in the country).

Stephen Bardo (1/4/20)

"if you look up the word, 'work' in the dictionary, you see a picture of Luka Garza. He can't go on vacation without working on his game. He can beat you inside and outside. Luka is one of the premiere players in the country. He keeps coming at you. Luka is a joy to watch."

Robbie Hummel (12/29/19)

"Luka Garza is the MVP of the Big Ten through the first semester of play. He's one of the most improved players in all of college basketball. Luka has every move in the post. He has great handle for his size.

Seth Greenberg (12/12/19)

"Luka Garza is a terrific player. He has great foot work, he can step out and shoot the three, and is a very good passer. He has a complete offensive game. He is a relentless worker. Luka is a tough match-up because of his energy, passion, work ethic, and how versatile he is around the basket.

"I believe Luka Garza is a first-team All-American right now. He can do everything. He's as tough a player you are ever going to find. If there is a guy playing better than him in the country, I need to see him. He can shoot it, and plays harder than anybody on the court. He's fun to watch. He's everything you want in a college basketball player.

Robbie Hummel (12/9/19)

"He wears you down. He's so good at getting position. He draws contact and draws fouls as good as anyone in the country. He puts pressure on your defense. He's such a nimble athlete. You love his balance. He gets to where he wants to go and takes contact. He is so impressive. He is playing like an All-American.

Jon Rothstein (12/3/19)

"Luka Garza is playing as well as any big man in college basketball. Has taken a massive step forward. Performing like an All-American for lowa."







24 NICOLAS HOBBS

Junior • Guard • 6-2 • 200 Chicago, Illinois • Fenwick HS

2019-20 GAME-BY-GAME STATS

	1				al	3-Pointe	ers	Free th	rows		Rebo	unds	5						
Opponent	Date	GS	MIN	FG-FGA	PCT	3FG-3FGA	PCT	FT-FTA	PCT	OFF	DEF	тот	AVG	PF	A T	O BLI	(STI	. PTS	AVG
SIUE	11/08/2019		01:03	0-0	.000	0-0	.000	0-0	.000	0	0	0	0.0	0	0	0 (0	0	0.0
Cal Poly	11/24/2019		02:38	0-0	.000	0-0	.000	0-0	.000	0	0	0	0.0	1	0	1 (0	0	0.0
Kennesaw St.	12/29/2019		04:04	0-2	.000	0-1	.000	0-0	.000	0	0	0	0.0	0	0	0 (0	0	0.0
at Purdue	02/05/2020		01:39	0-0	.000	0-0	.000	0-0	.000	0	0	0	0.0	0	0	0 (0	0	0.0
Nebraska	02/08/2020		03:39	1-4	.250	0-0	.000	0-0	.000	0	1	1	0.2	0	0	1 (0	2	0.4
Totals		0	13:03	1-6	.167	0-1	.000	0-0	.000	0	1	1	0.2	1	0	2 (0	2	0.4

SEASON: 2 VS. NEBRASKA (2/8/20) CAREER: 5 VS. SAVANNAH STATE (12/22/18)

REBOUNDS

SEASON: 1 VS. NEBRASKA (2/8/20) CAREER: 1, 3X, LAST VS. NEBRASKA (2/8/20)

ASSISTS SEASON: - - -

CAREER: 2 VS. SAVANNAH STATE (12/22/18)

BLOCKS

SEASON: - - -CAREER: - - -

STEALS

SEASON: - - -CAREER: - - -

MINUTES

SEASON: 4, 2x, LAST VS. NEBRASKA (2/8/20) CAREER: 7 VS. SAVANNAH STATE (12/22/18)

FIELD GOALS MADE

SEASON: 1 VS. NEBRASKA (2/8/20) CAREER: 2 VS. SAVANNAH STATE (12/22/18)

FIELD GOALS ATTEMPTED

SEASON: 4 vs. Nebraska (2/8/20) CAREER: 4 VS. NEBRASKA (2/8/20)

3-POINT FIELD GOALS MADE

SEASON: - - -

CAREER: 1, 2x, LAST VS. MICHIGAN (3/15/19)

3-POINT FIELD GOALS ATTEMPTED

SEASON: 1 VS. KENNESAW STATE (12/29/19) CAREER: 2 VS. SAVANNAH STATE (12/22/18)

FREE THROWS MADE


SEASON: - - -CAREER: - - -

FREE THROWS ATTEMPTED

SEASON: - - -CAREER: - - - Non-scholarship athlete

PRODUCTION TRACKER

	Season	Caree
Scored 10+ Points:	0	0
Scored 15+ Points:	0	0
Scored 20+ Points:	0	0
Had 5+ Assists:	0	0
Had 3+ Blocks:	0	0
Had 3+ Steals:	0	0
Made 3+ 3-Pointers:	0	0
Led Team in Scoring:	0	0
Led Team in Rebounding:	0	0
Led Team in Assists:	0	0
Led Team in Steals:	0	0
Led Team in Blocks:	0	0
Double-Double:	0	0



CAREER STATS

YEAR	G/GS	FG-A	PCT	3-PT	PCT	FT-A	PCT	REB	AVG	PF-FO	AST	TO	BLK	STL	PTS	AVG
Soph.	6/0	3-5	.600	2-3	.667	0-0	.000	2	0.3	0-0	3	1	0	0	8	1.3
Junior	5/0	1-6	.167	0-1	.000	0-0	.000	1	0.2	1-0	0	2	0	0	2	0.4
TOTALS	11/0	4-1	.364	2-4	.500	0-0	.000	3	0.3	1-0	3	3	0	0	10	0.9





SEASON: 20 vs. KENNESAW STATE (12/29/19) CAREER: 20 VS. KENNESAW STATE (12/29/19)

SEASON: 7, 4x, LAST AT MICH. STATE (2/25/20) CAREER: 10 VS. MICHIGAN (2/1/19)

ASSISTS

SEASON: 3 vs. MICHIGAN (1/17/20) CAREER: 5 AT PENN STATE (1/16/19)

SEASON: 4 AT MINNESOTA (2/16/20) CAREER: 4 AT MINNESOTA (2/16/20)

SEASON: 2 VS. CAL POLY (11/24/19) CAREER: 2, 7x, LAST VS. CAL POLY (11/24/19)

SEASON: 34 AT MINNESOTA (2/16/20) CAREER: 34 AT MINNESOTA (2/16/20)

FIFLD GOALS MADE

SEASON: 9 VS. KENNESAW STATE (12/29/19) CAREER: 9 vs. KENNESAW STATE (12/29/19)

FIELD GOALS ATTEMPTED

SEASON: 14 AT MINNESOTA (2/16/20) CAREER: 14 AT MINNESOTA (2/16/20)

3-POINT FIELD GOALS MADE

SEASON: 2, 3x, LAST AT MICH. STATE (2/25/20) CAREER: 2, 4x, LAST AT MICH. STATE (2/25/20)

3-POINT FIELD GOALS ATTEMPTED

SEASON: 4, 3x, LAST AT MICH. STATE (2/25/20) CAREER: 4, 3x, LAST AT MICH. STATE (2/25/20)

FREE THROWS MADE

SEASON: 5, 2x, LAST VS. OHIO ST (2/20/20) CAREER: 5, 2x, LAST VS. OHIO ST (2/20/20)

FREE THROWS ATTEMPTED

SEASON: 6 VS. OHIO STATE (2/20/20) CAREER: 6 vs. Ohio State (2/20/20)

2019-20 GAME-BY-GAME STATS

				Tota	al	3-Point	ers	Free t	hrows		Rebo	unds	;							
Opponent	Date	GS	MIN	FG-FGA	PCT	3FG-3FGA	PCT	FT-FTA	PCT	OFF	DEF	тот	AVG	PF	Α	T/O	BLK	STL	PTS	AVG
SIUE	11/08/2019		14:33	2-4	.500	0-0	.000	5-5	1.000	0	5	5	5.0	1	0	2	0	1	9	9.0
DePaul	11/11/2019		17:19	5-5	1.000	0-0	.000	3-5	.600	3	5	8	6.5	1	0	4	0	0	13	11.0
Oral Roberts	11/15/2019		12:55	1-2	.500	0-0	.000	0-1	.000	1	2	3	5.3	0	1	1	0	0	2	8.0
North Florida	11/21/2019		13:19	2-3	.667	0-0	.000	3-4	.750	3	0	3	4.8	1	0	0	1	1	7	7.8
Cal Poly	11/24/2019		14:59	3-3	1.000	0-0	.000	1-2	.500	1	3	4	4.6	2	1	0	1	2	7	7.6
vs Texas Tech	11/28/2019		06:42	0-3	.000	0-1	.000	0-1	.000	1	0	1	4.0	0	0	0	0	0	0	6.3
vs San Diego St.	11/29/2019		16:15	3-6	.500	1-2	.500	2-2	1.000	3	2	5	4.1	2	1	1	0	0	9	6.7
at Syracuse	12/03/2019	*	13:46	1-3	.333	0-0	.000	0-0	.000	1	4	5	4.3	3	2	2	0	1	2	6.1
at Michigan	12/06/2019		14:15	3-4	.750	0-0	.000	0-0	.000	2	1	3	4.1	2	0	0	0	0	6	6.1
Minnesota	12/09/2019		16:31	3-7	.429	0-2	.000	0-0	.000	3	2	5	4.2	2	0	1	0	1	6	6.1
at Iowa St.	12/12/2019		17:29	3-6	.500	1-1	1.000	1-1	1.000	3	3	6	4.4	2	1	2	0	0	8	6.3
vs Cincinnati	12/21/2019		17:34	2-4	.500	1-2	.500	2-2	1.000	0	2	2	4.2	1	1	3	0	0	7	6.3
Kennesaw St.	12/29/2019		16:53	9-9	1.000	1-1	1.000	1-1	1.000	1	4	5	4.2	1	2	0	2	0	20	7.4
vs Penn St.	01/04/2020		25:07	3-6	.500	2-4	.500	0-0	.000	1	1	2	4.1	1	2	2	3	0	8	7.4
at Nebraska	01/07/2020	*	28:27	3-7	.429	0-3	.000	0-0	.000	3	4	7	4.3	2	2	1	0	1	6	7.3
Maryland	01/10/2020	*	22:05	2-2	1.000	0-0	.000	3-3	1.000	2	4	6	4.4	2	1	3	1	0	7	7.3
at Northwestern	01/14/2020		20:20	4-5	.800	1-1	1.000	1-2	.500	1	4	5	4.4	1	1	1	1	0	10	7.5
Michigan	01/17/2020		22:24	6-8	.750	1-3	.333	1-1	1.000	1	1	2	4.3	2	3	1	0	0	14	7.8
Rutgers	01/22/2020		18:17	4-7	.571	2-4	.500	1-2	.500	1	1	2	4.2	1	2	3	0	0	11	8.0
Wisconsin	01/27/2020		20:07	1-5	.200	0-2	.000	2-2	1.000	0	1	1	4.0	4	0	1	2	0	4	7.8
at Maryland	01/30/2020		13:18	2-5	.400	0-1	.000	1-1	1.000	2	1	3	4.0	2	1	1	0	0	5	7.7
Illinois	02/02/2020		19:53	0-3	.000	0-1	.000	0-0	.000	1	2	3	3.9	2	1	1	2	1	0	7.3
at Purdue	02/05/2020		18:44	4-8	.500	0-2	.000	1-2	.500	3	1	4	3.9	1	1	0	0	0	9	7.4
Nebraska	02/08/2020		14:41	2-3	.667	0-0	.000	0-0	.000	2	5	7	4.0	2	1	1	0	0	4	7.3
at Indiana	02/13/2020		18:26	3-4	.750	0-0	.000	0-0	.000	0	3	3	4.0	4	0	1	1	0	6	7.2
at Minnesota	02/16/2020	*	34:13	4-14	.286	0-3	.000	2-3	.667	1	6	7	4.1	1	2	1	4	0	10	7.3
Ohio St.	02/20/2020	*	25:59	3-4	.750	1-2	.500	5-6	.833	0	4	4	4.1	5	0	1	1	0	12	7.5
at Michigan St.	02/25/2020	*	18:10	7-12	.583	2-4	.500	2-2	1.000	2	5	7	4.2	5	0	1	1	1	18	7.9
Penn St.	02/29/2020		17:28	3-6	.500	0-1	.000	2-2	1.000	1	4	5	4.2	1	0	1	1	0	8	7.9
Totals		6	530:09	88-158	.557	13-40	.325	39-50	.780	43	80	123	4.2	54	26	36	21	9	228	7.9

- Helped lowa win 76 games during his four-year career and will play in his third postseason tournament later this month
- Started three of the last four games, averaging 12 points shooting 50 percent (17-of-34) from the field
- Reached double figures in three of the last four contests
- Iowa's leading scorer off the bench (7.9)
- Scored 18 points in 18 minutes on the road at #24 Michigan State
- Shooting 51.9 percent (54-of-104) in conference action to rank eighth
- Made 16 straight field goals over a span of three home games (Kennesaw State; Maryland; Michigan)
- Scored 11 of his 14 points in four minutes of the first half in win over #19 Michigan
- Did not miss a field goal attempt in three games this year (DePaul, Cal Poly, Kennesaw State)
- Posted career-high 20 points (9-9 FG, 1-1 3FG, 1-1 FT) in 17 minutes in win over Kennesaw State
- His 9-for-9 performance from the field against Kennesaw State was two made field goals away from tying Greg Stokes from most makes without a miss, who went 11-for-11 in 1984 vs. Georgia State
- Started his third career game in win at Syracuse

	Season	Caree
Scored 10+ Points:	7	18
Scored 15+ Points:	2	5
Scored 20+ Points:	1	1
Had 5+ Assists:	0	1
Had 3+ Blocks:	2	5
Had 3+ Steals:	0	0
Made 3+ 3-Pointers:	0	0
Led Team in Scoring:	0	3
Led Team in Rebounding:	2	4
Led Team in Assists:	0	0
Led Team in Steals:	1	9
Led Team in Blocks:	6	17
Double-Double:	0	1

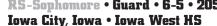


LAKEL	K SIAIS															
YEAR	G/GS	FG-A	PCT	3-PT	PCT	FT-A	PCT	REB	AVG	PF-FO	AST	то	BLK	STL	PTS	AVG
Fresh.	28/0	38-69	.551	1-5	.200	9-15	.600	61	2.2	39-0	11	18	9	6	86	3.1
Soph.	27/0	43-78	.551	2-10	.200	8-21	.381	52	1.9	48-1	26	20	7	13	96	3.6
Junior	35/2	76-141	.539	9-27	.333	37-54	.685	104	3.0	61-0	25	35	12	15	198	5.7
Senior	29/6	88-158	.557	13-40	.325	39-50	.780	123	4.2	54-2	26	36	21	9	228	7.9
TOTALS	110/9	245-446	5/10	25-82	305	93_1//0	664	3/10	2 9	202-3	99	100	19	/13	608	5.1











POINTS

SEASON: 15 vs. SAN DIEGO STATE (11/29/19) CAREER: 19 VS. CONNECTICUT (11/16/18)

SEASON: 13 VS. MICHIGAN (1/17/20) CAREER: 13 VS. MICHIGAN (1/17/20)

SEASON: 7, 6x, LAST AT MICH. STATE (2/25/20) CAREER: 8, 2x, LAST VS. ILLINOIS (3/14/19)

SEASON: 1, 3x, LAST VS. KENNESAW STATE (12/29/19) CAREER: 1, 6x, LAST VS. KENNESAW STATE (12/29/19)

SEASON: 3, 5x, LAST AT MICH. STATE (2/25/20) CAREER: 3, 6x, LAST AT MICH. STATE (2/25/20)

MINUTES

SEASON: 39 AT MINNESOTA (2/16/20) CAREER: 39 AT MINNESOTA (2/16/20)

FIELD GOALS MADE

SEASON: 5 VS. SAN DIEGO STATE (11/29/19) CAREER: 5, 2x, LAST VS. SAN DIEGO STATE (11/29/19)

FIELD GOALS ATTEMPTED

SEASON: 8, 3x, LAST AT MICH. STATE (2/25/20) CAREER: 8, 5x, LAST AT MICH. STATE (2/25/20)

3-POINT FIELD GOALS MADE

SEASON: 3, 2x, LAST VS. ILLINOIS (2/2/20) CAREER: 3, 2x, LAST VS. ILLINOIS (2/2/20)

3-POINT FIELD GOALS ATTEMPTED

SEASON: 7 AT NEBRASKA (1/7/20) CAREER: 7 AT NEBRASKA (1/7/20)

FRFF THROWS MADE

SEASON: 6 VS. DEPAUL (11/11/19) CAREER: 9 VS. CONNECTICUT (11/16/18)

FREE THROWS ATTEMPTED

SEASON: 6 VS. DEPAUL (11/11/19) CAREER: 11 VS. CONNECTICUT (11/16/18)

2019-20 GAME-BY-GAME STATS

				Tota	al	3-Point	ers	Free th	hrows		Rebo	unds	5							
Opponent	Date	GS	MIN	FG-FGA	PCT	3FG-3FGA	PCT	FT-FTA	PCT	OFF	DEF	тот	AVG	PF	Α	T/O E	LK	STL	PTS	AVC
SIUE	11/08/2019	*	23:25	2-4	.500	1-2	.500	2-2	1.000	0	1	1	1.0	1	3	1	0	1	7	7.0
DePaul	11/11/2019	*	23:40	1-3	.333	1-2	.500	6-6	1.000	0	0	0	0.5	3	3	2	0	0	9	8.0
Oral Roberts	11/15/2019	*	27:38	3-6	.500	0-2	.000	4-5	.800	0	3	3	1.3	3	7	1	0	2	10	8.7
North Florida	11/21/2019	*	22:38	0-2	.000	0-2	.000	0-0	.000	0	3	3	1.8	2	7	1	1	0	0	6.5
Cal Poly	11/24/2019	*	29:30	2-4	.500	0-1	.000	2-2	1.000	1	1	2	1.8	0	7	2	0	3	6	6.4
vs Texas Tech	11/28/2019	*	24:42	2-6	.333	1-4	.250	0-0	.000	1	4	5	2.3	5	4	0	0	1	5	6.2
vs San Diego St.	11/29/2019	*	27:56	5-7	.714	2-3	.667	3-4	.750	0	5	5	2.7	4	3	0	0	0	15	7.4
at Syracuse	12/03/2019	*	35:57	2-6	.333	1-4	.250	0-0	.000	0	5	5	3.0	2	4	0	0	1	5	7.1
at Michigan	12/06/2019	*	29:46	4-8	.500	0-2	.000	4-5	.800	4	3	7	3.4	4	3	0	0	0	12	7.7
Minnesota	12/09/2019	*	30:41	2-7	.286	2-4	.500	2-2	1.000	0	4	4	3.5	2	0	2	0	2	8	7.7
at Iowa St.	12/12/2019	*	30:54	3-6	.500	1-3	.333	5-5	1.000	1	6	7	3.8	1	2	1	0	1	12	8.1
vs Cincinnati	12/21/2019	*	28:03	0-4	.000	0-1	.000	3-6	.500	1	8	9	4.3	3	3	2	1	1	3	7.7
Kennesaw St.	12/29/2019	*	29:26	2-8	.250	1-4	.250	0-2	.000	0	3	3	4.2	2	2	0	1	2	5	7.5
vs Penn St.	01/04/2020	*	29:01	1-6	.167	1-3	.333	0-0	.000	0	4	4	4.1	3	4	0	0	0	3	7.1
at Nebraska	01/07/2020	*	37:17	3-8	.375	3-7	.429	0-2	.000	0	2	2	4.0	4	4	0	0	3	9	7.3
Maryland	01/10/2020	*	31:12	1-7	.143	1-3	.333	0-0	.000	0	3	3	3.9	2	2	1	0	1	3	7.0
at Northwestern	01/14/2020	*	30:49	3-5	.600	2-3	.667	0-0	.000	2	5	7	4.1	3	3	1	0	0	8	7.1
Michigan	01/17/2020	*	34:24	0-2	.000	0-0	.000	0-0	.000	4	9	13	4.6	2	5	2	0	1	0	6.7
Rutgers	01/22/2020	*	24:05	0-4	.000	0-3	.000	4-4	1.000	0	4	4	4.6	3	3	2	0	0	4	6.5
Wisconsin	01/27/2020	*	30:32	0-4	.000	0-4	.000	3-4	.750	1	5	6	4.7	2	2	1	0	0	3	6.4
at Maryland	01/30/2020	*	28:21	1-3	.333	1-2	.500	0-0	.000	2	4	6	4.7	5	5	1	0	0	3	6.2
Illinois	02/02/2020	*	37:46	3-5	.600	3-5	.600	0-0	.000	0	3	3	4.6	2	7	0	0	3	9	6.3
at Purdue	02/05/2020	*	26:40	0-5	.000	0-4	.000	0-0	.000	0	3	3	4.6	2	2	1	0	0	0	6.0
Nebraska	02/08/2020	*	26:53	3-6	.500	2-4	.500	0-0	.000	0	0	0	4.4	3	4	0	0	3	8	6.1
at Indiana	02/13/2020	*	34:36	0-4	.000	0-2	.000	4-4	1.000	2	0	2	4.3	4	2	2	0	1	4	6.0
at Minnesota	02/16/2020	*	38:57	1-5	.200	1-3	.333	3-4	.750	1	3	4	4.3	1	7	0	0	1	6	6.0
Ohio St.	02/20/2020	*	35:25	1-3	.333	1-3	.333	0-0	.000	0	1	1	4.1	1	4	1	0	2	3	5.9
at Michigan St.	02/25/2020	*	38:19	4-8	.500	2-5	.400	1-2	.500	0	2	2	4.1	1	7	0	0	3	11	6.1
Penn St.	02/29/2020	*	28:09	2-2	1.000	2-2	1.000	0-1	.000	0	2	2	4.0	3	4	0	0	1	6	6.1
Totals		29	876:42	51-148	.345	29-87	.333	46-60	.767	20	96	116	4.0	73	113	24	3	33	177	6.1

- Tallied 22 assists and only one turnover in last four games, spanning 140 minutes
- Last turnover occurred at the 14:01 mark of the first half versus Ohio State on Feb. 20
- Recorded three seven-assists/zero-turnover performances in last eight games, boasting a 9.25 assist-to-turnover ratio (37 assists, four turnovers) in that span (265 minutes)
- Made at least one 3-pointer in last four contests (Iowa won three of those four games)
- Recorded sixth game of season-high seven assists on the road at #24 Michigan State, while adding career-high three steals and 11 points
- Leads the NCAA in assist-to-turnover ratio (4.7; 113 assists, 24 turnovers)
- Only player in the country with more than 110 assists and less than 25 turnovers
- Only Power 5 player averaging at least six points, four rebounds, 3.5 assists, and less than one turnover per game
- Surpassed last season's assist total (102) with two regular season games left to play
- Leads team and tied for seventh in the conference in assists (3.9) and tied for 11th in steals per game (1.1)
- Posted 12 games with zero turnovers and 10 games of five or more rebounds
- First Team Academic All-District (finance major; 3.5 GPA)
- Tied career-high three 3-pointers made in win over #19 Illinois
- Posted Iowa's two highest plus/minus' of the season: +40 vs. Kennesaw State, +32 vs. Minnesota
- Grabbed career-high 13 rebounds in win over #19 Michigan -- the second most by a Hawkeye this season
- Scored a season-high 15 points (5-7 FG, 2-3 3-FG) against San Diego State
- Two-sport athlete, playing basketball and baseball

	Season	Career
Scored 10+ Points:	5	8
Scored 15+ Points:	1	2
Scored 20+ Points:	0	0
Had 5+ Assists:	8	16
Had 3+ Blocks:	0	0
Had 3+ Steals:	4	4
Made 3+ 3-Pointers:	2	2
Led Team in Scoring:	0	0
Led Team in Rebounding:	2	2
Led Team in Assists:	14	29
Led Team in Steals:	9	14
Led Team in Blocks:	0	2
Double-Double:	0	0



LAKEER	STATE															
YEAR	G/GS	FG-A	PCT	3-PT	PCT	FT-A	PCT	REB	AVG	PF-FO	AST	то	BLK	STL	PTS	AVG
Fresh.	4/0	2-3	.667	1-2	.500	3-4	.750	4	1.0	2-0	7	4	0	2	8	2.0
RS-Fresh.	34/0	35-97	.361	6-29	.207	73-97	.753	49	1.4	61-0	102	43	3	23	149	4.4
Soph.	29/29	51-148	.345	29-87	.333	46-60	.767	116	4.0	73-2	113	24	3	33	177	6.1
TOTALS	67/29	88-248	.355	36-118	.305	122-161	.758	169	2.5	136-2	222	71	6	58	334	5.0



22 PATRICK McCAFFERY

Freshman • Forward • 6-9 • 190 Iowa City, Iowa • Iowa City West



2019-20 GAME-BY-GAME STATS

			Tota	al	3-Pointe	ers	Free th	rows	F	Rebo	unds	;					
Opponent	Date	GS MIN	FG-FGA	PCT	3FG-3FGA	PCT	FT-FTA	PCT	OFF	DEF	тот	AVG	PF A	T/0	BLK	STL	PTS AVG
SIUE	11/08/2019	16	2-7	.286	0-3	.000	0-0	.000	2	2	4	4.0	0 0	0	0	0	4 4.0
DePaul	11/11/2019	10	1-3	.333	0-1	.000	0-0	.000	0	1	1	2.5	2 1	. 0	0	1	2 3.0
Totals		0 27	3-10	.300	0-4	.000	0-0	.000	2	3	5	2.5	2 1	. 0	0	1	6 3.0

POINTS

SEASON: 4 vs. SIUE (11/8/19)

REBOUNDS

SEASON: 4 VS. SIUE (11/8/19)

ASSISTS

SEASON: 1 VS. DEPAUL (11/11/19)

BLOCKS

SEASON: - - -

STEALS

SEASON: 1 vs. DEPAUL (11/11/19)

MINUTES

SEASON: 16 VS. SIUE (11/8/19)

FIELD GOALS MADE

SEASON: 2 vs. SIUE (11/8/19)

FIELD GOALS ATTEMPTED

SEASON: 7 VS. SIUE (11/8/19)

3-POINT FIELD GOALS MADE

SEASON: - - -

3-POINT FIELD GOALS ATTEMPTED

SEASON: 3 VS. SIUE (11/8/19)

FREE THROWS MADE

SEASON: - - -

FREE THROWS ATTEMPTED

SEASON: - - -

- Has not played since DePaul game on Nov. 11
- Granted retired uniform number #22 by All-American Bill Seaberg (1954-56) in honor of his friend Austin "Flash" Schroeder, who passed away in 2015.
- Recipient of the Mary Ann Raymond Donnelly Fighting Spirit Award at Coaches vs. Cancer event in New York this past October

Season	Caree
0	0
0	0
0	0
0	0
0	0
0	0
0	0
0	0
0	0
0	0
0	0
0	0
0	0
	0 0 0 0 0 0 0



Darber State	e a						•		7	ևւ	1
	LН	M	ы	ы	N.	4	-	,	н		7

YEAR	G/GS	FG-A	PCT	3-PT	PCT	FT-A	PCT	REB	AVG	PF-FO	AST	TO	BLK	STL	PTS	AVG
Fresh.	2/0	3-10	.300	0-4	.000	0-0	.000	5	2.5	2-0	1	0	0	1	6	3.0





2 JACK NUNGE

RS-Sophomore • Forward • 6-11 • 245 Newburgh, Indiana • New Castle HS



2019-20 GAME-BY-GAME STATS

				Tota	al	3-Pointe	ers	Free ti	nrows		Rebo	und	5							
Opponent	Date	GS	MIN	FG-FGA	PCT	3FG-3FGA	PCT	FT-FTA	PCT	OFF	DEF	тот	AVG	PF	Α	T/O	BLK	STL	PTS	AVG
SIUE	11/08/2019	*	15	0-3	.000	0-2	.000	2-2	1.000	1	0	1	1.0	2	2	2	0	0	2	2.0
DePaul	11/11/2019	*	10	0-2	.000	0-0	.000	0-0	.000	0	0	0	0.5	1	0	1	0	0	0	1.0
Oral Roberts	11/15/2019	*	27	6-13	.462	2-5	.400	0-0	.000	3	7	10	3.7	2	2	1	0	0	14	5.3
North Florida	11/21/2019	*	24	5-11	.455	1-5	.200	0-0	.000	1	6	7	4.5	2	3	1	0	1	11	6.8
Cal Poly	11/24/2019	*	12	1-4	.250	0-2	.000	1-2	.500	2	3	5	4.6	0	2	1	0	0	3	6.0
Totals		5	88	12-33	.364	3-14	.214	3-4	.750	7	16	23	4.6	7	9	6	0	1	30	6.0

SEASON: 14 VS. ORAL ROBERTS (11/15/19) CAREER: 18 AT OHIO STATE (2/10/18)

SEASON: 10 VS. ORAL ROBERTS (11/15/19) CAREER: 10 VS. ORAL ROBERTS (11/15/19)

SEASON: 3 VS. NORTH FLORIDA (11/21/19) CAREER: 4, 2x, LAST VS. SOUTHERN UTAH (12/19/17)

BLOCKS

SEASON: - - -

CAREER: 4 VS. SOUTHERN (12/10/17)

STEALS

SEASON: 1 vs. North Florida (11/21/19) CAREER: 4 VS. CHICAGO STATE (11/10/17)

SEASON: 27 VS. ORAL ROBERTS (11/15/19) CAREER: 28 VS. LOUISIANA (11/20/17)

FIELD GOALS MADE

SEASON: 6 vs. ORAL ROBERTS (11/15/19) CAREER: 7 AT IOWA STATE (12/7/17)

FIELD GOALS ATTEMPTED

SEASON: 13 VS. ORAL ROBERTS (11/15/19) CAREER: 14 AT IOWA STATE (12/7/17)

3-POINT FIELD GOALS MADE

SEASON: 2 VS. ORAL ROBERTS (11/15/19) CAREER: 3 vs. GRAMBLING STATE (11/16/17)

3-POINT FIELD GOALS ATTEMPTED

SEASON: 5, 2x, LAST VS. NORTH FLORIDA (11/21/19) CAREER: 5, 4x, LAST VS. NORTH FLORIDA (11/21/19)

FREE THROWS MADE

SEASON: 2 vs. SIUE (11/8/19)

CAREER: 6, 2x, LAST VS. SOUTHERN (12/10/17)

FREE THROWS ATTEMPTED

SEASON: 2, 2x, LAST VS. CAL POLY (11/24/19) CAREER: 7 VS. CHICAGO STATE (11/10/17)

- Suffered season-ending torn ACL of his right knee against Cal Poly
- Recorded first career double-double (14 points, 10 rebounds) in win over Oral Roberts
- Redshirted last season
- Academic All-Big Ten honoree (2019)

	Season	Caree
Scored 10+ Points:	2	9
Scored 15+ Points:	0	3
Scored 20+ Points:	0	0
Had 5+ Assists:	0	0
Had 3+ Blocks:	0	0
Had 3+ Steals:	0	2
Made 3+ 3-Pointers:	0	1
Led Team in Scoring:	0	2
Led Team in Rebounding:	1	4
Led Team in Assists:	0	0
Led Team in Steals:	1	7
Led Team in Blocks:	0	9
Double-Double:	1	1



CAREE	R STATS															
YEAR	G/GS	FG-A	PCT	3-PT	PCT	FT-A	PCT	REB	AVG	PF-FO	AST	то	BLK	STL	PTS	AVG
Fresh.	33/14	66-149	.443	19-57	.333	37-49	.755	91	2.8	38-0	34	32	25	21	188	5.7
Soph.	5/5	12-33	.364	3-14	.214	3-4	.750	23	4.6	7-0	9	6	0	1	30	6.0
TOTALS	38/19	78-182	429	22-71	310	40-53	755	114	3.0	45-0	43	38	25	22	218	5.7





POINTS

SEASON: 10 VS. CAL POLY (11/24/19) CAREER: 21 vs. STETSON (12/5/16)

SEASON: 8, 3x, LAST VS. MICH. STATE (2/25/20) CAREER: 14 AT VIRGINIA TECH (11/28/17)

SEASON: 4, 3x, LAST VS. ILLINOIS (1/2/20) CAREER: 6 AT VIRGINIA TECH (11/28/17)

BLOCKS

SEASON: 1, 8x, LAST VS. PENN STATE (2/29/20)

CAREER: 3 vs. RUTGERS (1/8/17)

SEASON: 2 VS. OHIO STATE (2/20/20) CAREER: 4 VS. SOUTH DAKOTA (3/15/17)

SEASON: 25 VS. MARYLAND (1/10/20) CAREER: 34 AT NEBRASKA (1/5/17)

FIFLD GOALS MADE

SEASON: 4, 2x, LAST VS. OHIO ST (2/20/20) CAREER: 9 vs. STETSON (12/5/16)

FIELD GOALS ATTEMPTED

SEASON: 6 vs. KENNESAW STATE (12/29/19) CAREER: 12 VS. INDIANA (3/9/17)

3-POINT FIELD GOALS MADE

SEASON: 1 VS. MARYLAND (1/10/20) CAREER: 1 VS. MARYLAND (1/10/20)

3-POINT FIELD GOALS ATTEMPTED

SEASON: 1, 3x, LAST AT NORTHWESTERN (1/14/20) CAREER: 1, 4x, LAST AT NORTHWESTERN (1/14/20)

FREE THROWS MADE

SEASON: 6 AT PURDUE (2/5/20) CAREER: 7 VS. WISCONSIN (1/23/18)

FREE THROWS ATTEMPTED

SEASON: 6 AT PURDUE (2/5/20) CAREER: 8, 3x, LAST VS. WISCONSIN (1/23/18)

2019-20 GAME-BY-GAME STATS

				Tot	al	3-Point	ers	Free th	nrows		Rebo	und	5							
Opponent	Date	GS	MIN	FG-FGA	PCT	3FG-3FGA	PCT	FT-FTA	PCT	OFF	DEF	тот	AVG	PF	Α	T/O	BLK	STL	PTS	AVC
DePaul	11/11/2019		13:04	0-1	.000	0-0	.000	2-4	.500	0	2	2	2.0	1	0	0	1	0	2	2.0
Oral Roberts	11/15/2019		10:14	0-3	.000	0-0	.000	1-3	.333	0	1	1	1.5	1	1	0	0	0	1	1.5
North Florida	11/21/2019		14:30	0-3	.000	0-0	.000	2-4	.500	3	4	7	3.3	0	0	1	0	0	2	1.7
Cal Poly	11/24/2019		15:52	3-5	.600	0-0	.000	4-5	.800	0	3	3	3.3	3	2	0	0	0	10	3.8
vs Texas Tech	11/28/2019		14:32	0-1	.000	0-0	.000	2-2	1.000	1	3	4	3.4	3	2	0	1	1	2	3.4
vs San Diego St.	11/29/2019		11:11	0-0	.000	0-0	.000	0-0	.000	0	2	2	3.2	3	0	1	0	0	0	2.8
at Michigan	12/06/2019		09:44	0-1	.000	0-0	.000	2-2	1.000	0	4	4	3.3	1	0	1	0	0	2	2.7
Minnesota	12/09/2019		08:12	0-0	.000	0-0	.000	1-2	.500	0	1	1	3.0	0	2	0	0	0	1	2.5
at Iowa St.	12/12/2019		04:23	0-3	.000	0-0	.000	0-0	.000	1	0	1	2.8	1	0	1	0	0	0	2.2
vs Cincinnati	12/21/2019		14:02	1-1	1.000	0-0	.000	1-2	.500	0	4	4	2.9	0	1	2	0	0	3	2.3
Kennesaw St.	12/29/2019		19:12	4-6	.667	0-0	.000	0-0	.000	1	0	1	2.7	1	3	0	1	1	8	2.8
vs Penn St.	01/04/2020		11:03	0-0	.000	0-0	.000	0-0	.000	1	5	6	3.0	0	1	3	0	1	0	2.6
at Nebraska	01/07/2020		09:11	2-3	.667	0-1	.000	0-0	.000	1	2	3	3.0	0	1	2	1	0	4	2.7
Maryland	01/10/2020		22:42	1-3	.333	1-1	1.000	0-0	.000	0	2	2	2.9	0	4	2	0	1	3	2.7
at Northwestern	01/14/2020		15:27	0-1	.000	0-1	.000	0-0	.000	0	2	2	2.9	3	4	1	1	1	0	2.5
Michigan	01/17/2020		05:19	0-0	.000	0-0	.000	0-0	.000	0	0	0	2.7	2	2	0	0	0	0	2.4
Rutgers	01/22/2020		11:00	1-1	1.000	0-0	.000	0-0	.000	1	1	2	2.6	0	0	2	0	0	2	2.4
Wisconsin	01/27/2020		04:42	0-1	.000	0-0	.000	0-0	.000	0	1	1	2.6	1	0	0	1	0	0	2.2
at Maryland	01/30/2020		15:20	2-3	.667	0-0	.000	0-0	.000	5	3	8	2.8	2	0	0	0	0	4	2.3
Illinois	02/02/2020		12:04	0-1	.000	0-0	.000	0-0	.000	1	1	2	2.8	1	4	2	0	0	0	2.2
at Purdue	02/05/2020		14:13	0-1	.000	0-1	.000	6-6	1.000	0	1	1	2.7	0	1	0	0	0	6	2.4
Nebraska	02/08/2020		11:35	1-1	1.000	0-0	.000	1-2	.500	1	3	4	2.8	0	1	1	0	1	3	2.4
at Minnesota	02/16/2020		17:08	3-3	1.000	0-0	.000	0-2	.000	1	2	3	2.8	2	1	0	1	0	6	2.6
Ohio St.	02/20/2020		18:45	4-4	1.000	0-0	.000	1-3	.333	1	7	8	3.0	3	3	1	0	2	9	2.8
at Michigan St.	02/25/2020		20:04	1-3	.333	0-0	.000	1-3	.333	2	6	8	3.2	0	0	2	1	0	3	2.8
Penn St.	02/29/2020		14:42	3-3	1.000	0-0	.000	0-0	.000	2	4	6	3.3	1	1	2	1	0	6	3.0
Totals		0	338:11	26-52	.500	1-4	.250	24-40	.600	22	64	86	3.3	29	34	24	9	8	77	3.0

- Averaging 7.3 rebounds over the last three games, including recording back-to-back eight-rebound games versus Ohio State and at Michigan State to tie a season high
- Made all three field goal attempts and grabbed six rebounds in home win over #16 Penn State (Feb. 29)
- Made all six free throw attempts -- a season high -- at Purdue
- Recorded season-high four assists for third time this season in win over #19 Illinois
- Played season-high 25 minutes in win over #12 Maryland (Jan. 10), recording season-high four assists
- Made first career 3-pointer in home win over #12 Maryland
- Did not play in Iowa's road game at Syracuse on Dec. 3 (back)
- Scored a season-best 10 points (3-5 FG, 4-5 FT) in 16 minutes against Cal Poly
- Granted medical hardship last season after only playing in two games due to injury

PRODUCTION TRACKER

	Season	Career
Scored 10+ Points:	1	23
Scored 15+ Points:	0	6
Scored 20+ Points:	0	1
Had 5+ Assists:	0	2
Had 3+ Blocks:	0	1
Had 3+ Steals:	0	0
Made 3+ 3-Pointers:	0	0
Led Team in Scoring:	0	3
Led Team in Rebounding:	2	13
Led Team in Assists:	0	3
Led Team in Steals:	1	8
Led Team in Blocks:	3	17
Double-Double:	0	1



CAREER STATS

YEAR	G/GS	FG-A	PCT	3-PT	PCT	FT-A	PCT	REB	AVG	PF-FO	AST	то	BLK	STL	PTS	AVG
Fresh.	34/14	116-188	.617	0-1	.000	69-120	.575	169	5.0	84-0	37	53	24	25	301	8.9
Soph.	32/0	65-115	.565	0-0	.000	51-76	.671	144	4.5	53-0	47	45	10	7	181	5.7
Junior	2/0	2-3	.667	0-0	.000	4-4	1.000	8	4.0	5-0	2	5	1	0	8	4.0
RS-Junior	26/0	26-52	.500	1-4	.250	24-40	.600	86	3.3	29-0	34	24	9	8	77	3.0
TOTALS	94/14	209-358	.584	1-5	.200	148-240	.617	407	4.3	171-0	120	127	44	40	567	6.0







POINTS

SEASON: 2, 2x, LAST AT PURDUE (2/5/20) CAREER: 10 VS. SAVANNAH STATE (12/22/18)

SEASON: 3 AT SYRACUSE (12/4/19) CAREER: 3, 3x, LAST VS. SYRACUSE (12/4/19)

SEASON: 1, 4x, LAST VS. NEBRASKA (2/8/20) CAREER: 2, 2x, LAST AT WISCONSIN (3/7/19)

SEASON: 2 VS. KENNESAW STATE (12/29/19) CAREER: 2 VS. KENNESAW STATE (12/29/19)

SEASON: 2 vs. SIUE (11/8/19) CAREER: 2, 2x, LAST VS. SIUE (11/8/19)

MINUTES

SEASON: 13 VS. KENNESAW STATE (12/29/19) CAREER: 20 VS. SAVANNAH STATE (12/22/18)

FIELD GOALS MADE

SEASON: 1, 3x, LAST VS. NEBRASKA (2/8/20) CAREER: 4 VS. SAVANNAH STATE (12/22/18)

FIELD GOALS ATTEMPTED

SEASON: 3 VS. NEBRASKA (2/8/20) CAREER: 5 VS. SAVANNAH STATE (12/22/18)

3-POINT FIELD GOALS MADE

SEASON: - - -CAREER: - - -

3-POINT FIELD GOALS ATTEMPTED

SEASON: - - -

CAREER: 2, 2x, LAST VS. ALABAMA STATE (11/21/18)

FREE THROWS MADE

SEASON: 2 VS. SIUE (11/8/19) CAREER: 3 AT MICHIGAN STATE (12/3/18)

FREE THROWS ATTEMPTED

SEASON: 4 VS. CAL POLY (11/24/19) CAREER: 5 VS. SAVANNAH STATE (12/22/18)

2019-20 GAME-BY-GAME STATS

				Tot	al	3-Point	ers	Free th	irows		Rebo	unds	5							
Opponent	Date	GS	MIN	FG-FGA	PCT	3FG-3FGA	PCT	FT-FTA	PCT	OFF	DEF	тот	AVG	PF	Α	T/O	BLK	STL	PTS	AVG
SIUE	11/08/2019		04:55	0-0	.000	0-0	.000	2-2	1.000	0	1	1	1.0	1	0	0	1	2	2	2.0
DePaul	11/11/2019		03:44	1-1	1.000	0-0	.000	0-0	.000	0	0	0	0.5	0	0	1	0	0	2	2.0
North Florida	11/21/2019		01:20	0-0	.000	0-0	.000	0-0	.000	0	0	0	0.3	0	0	0	0	0	0	1.3
Cal Poly	11/24/2019		07:43	0-0	.000	0-0	.000	1-4	.250	0	2	2	0.8	1	0	0	1	0	1	1.3
at Syracuse	12/03/2019		10:03	0-0	.000	0-0	.000	0-1	.000	2	1	3	1.2	2	1	0	0	0	0	1.0
Minnesota	12/09/2019		01:40	0-0	.000	0-0	.000	0-0	.000	0	0	0	1.0	0	0	0	0	0	0	0.8
Kennesaw St.	12/29/2019		13:29	0-4	.000	0-0	.000	0-2	.000	1	1	2	1.1	0	1	0	2	0	0	0.7
at Nebraska	01/07/2020		04:18	0-0	.000	0-0	.000	0-0	.000	0	0	0	1.0	3	0	1	0	0	0	0.6
Maryland	01/10/2020		03:31	0-1	.000	0-0	.000	0-0	.000	0	0	0	0.9	1	1	0	0	0	0	0.6
Wisconsin	01/27/2020		00:00	0-0	.000	0-0	.000	0-0	.000	0	0	0	0.8	0	0	0	0	0	0	0.5
at Maryland	01/30/2020		06:16	0-0	.000	0-0	.000	0-0	.000	1	1	2	0.9	0	0	0	1	0	0	0.5
Illinois	02/02/2020		00:49	0-0	.000	0-0	.000	0-0	.000	0	0	0	0.8	0	0	0	0	0	0	0.4
at Purdue	02/05/2020		09:06	1-1	1.000	0-0	.000	0-0	.000	0	0	0	0.8	0	0	1	0	1	2	0.5
Nebraska	02/08/2020		06:37	1-3	.333	0-0	.000	0-0	.000	0	1	1	0.8	0	1	0	0	0	2	0.6
at Indiana	02/13/2020		09:33	0-1	.000	0-0	.000	0-0	.000	1	1	2	0.9	4	0	0	0	0	0	0.6
at Minnesota	02/16/2020		04:39	0-0	.000	0-0	.000	0-0	.000	0	0	0	0.8	0	0	1	0	0	0	0.6
at Michigan St.	02/25/2020		00:19	0-0	.000	0-0	.000	0-0	.000	0	0	0	0.8	2	0	0	0	0	0	0.5
Totals		0	88:02	3-11	.273	0-0	.000	3-9	.333	5	8	13	0.8	14	4	4	5	3	9	0.5

- Seen game action in eight of Iowa's last nine contests
- Played six minutes at #15 Maryland on the road, tallying two rebounds and one block
- Played 10 minutes in win over Syracuse, tying career high in rebounds (3) with one assist
- Granted athletic scholarship last summer after being a walk-on the previous three seasons
- Sister, Claire, played basketball at Iowa (2013-16); brother-in-law, George Kittle, is an All-Pro tight end for the San Francisco 49ers

	Season	Caree
Scored 10+ Points:	0	0
Scored 15+ Points:	0	0
Scored 20+ Points:	0	0
Had 5+ Assists:	0	0
Had 3+ Blocks:	0	0
Had 3+ Steals:	0	0
Made 3+ 3-Pointers:	0	0
Led Team in Scoring:	0	0
Led Team in Rebounding:	0	0
Led Team in Assists:	0	1
Led Team in Steals:	1	2
Led Team in Blocks:	1	2
Double-Double:	0	0



CAREER	STATS															
YEAR	G/GS	FG-A	PCT	3-PT	PCT	FT-A	PCT	REB	AVG	PF-FO	AST	то	BLK	STL	PTS	AVG
Fresh.	8/0	1-5	.200	0-4	.000	0-0	.000	1	0.1	2-0	0	1	0	2	2	0.3
Soph.	16/0	6-12	.500	0-3	.000	10-15	.667	9	0.6	12-0	5	3	2	5	22	1.4
Junior	17/0	3-11	.273	0-0	.000	3-9	.333	13	0.8	14-0	4	4	5	3	9	0.5
TOTALS	41/0	10-28	.357	0-7	.000	13-24	.542	23	0.6	28-0	9	8	7	10	33	0.8





JOE TOUSSAINT

Freshman • Guard • 6-0 • 185 Bronx, New York • Cardinal Hayes HS



SEASON: 18 VS. PENN STATE (1/4/20)

REBOUNDS

SEASON: 8 VS. CAL POLY (11/24/19)

ASSISTS

SEASON: 8 VS. PENN STATE (2/29/20)

BLOCKS

SEASON: 1, 2x, LAST AT PURUDE (2/5/20)

SEASON: 5 VS. KENNESAW STATE (12/29/19)

SEASON: 34 AT NEBRAKSA (1/7/20)

FIELD GOALS MADE

SEASON: 7 AT NEBRAKSA (1/7/20)

FIELD GOALS ATTEMPTED

SEASON: 18 AT NEBRAKSA (1/7/20)

3-POINT FIELD GOALS MADE

SEASON: 2, 3x, LAST VS. OHIO ST (2/20/20)

3-POINT FIELD GOALS ATTEMPTED

SEASON: 5 AT NEBRAKSA (1/7/20)

FREE THROWS MADE SEASON: 9 vs. SAN DIEGO STATE (11/29/19)

FREE THROWS ATTEMPTED

SEASON: 9 VS. SAN DIEGO STATE (11/29/19)

2019-20 GAME-BY-GAME STATS

				Tota	al	3-Point	ers	Free tl	nrows	ı	Rebo	und	5							
Opponent	Date	GS	MIN	FG-FGA	PCT	3FG-3FGA	PCT	FT-FTA	PCT	OFF	DEF	тот	AVG	PF	Α	T/O	BLK	STL	PTS	AVG
SIUE	11/08/2019		14:49	3-5	.600	2-3	.667	1-2	.500	0	0	0	0.0	0	1	1	0	2	9	9.0
DePaul	11/11/2019		13:08	4-7	.571	0-1	.000	5-7	.714	0	1	1	0.5	2	2	1	0	2	13	11.0
Oral Roberts	11/15/2019		06:13	1-2	.500	0-0	.000	0-0	.000	0	0	0	0.3	2	1	0	0	0	2	8.0
North Florida	11/21/2019		18:49	3-5	.600	0-0	.000	4-4	1.000	2	1	3	1.0	1	4	1	0	0	10	8.5
Cal Poly	11/24/2019		17:23	1-9	.111	0-2	.000	3-5	.600	3	5	8	2.4	0	2	2	0	1	5	7.8
vs Texas Tech	11/28/2019		15:39	1-4	.250	0-0	.000	0-0	.000	0	2	2	2.3	2	2	1	0	1	2	6.8
vs San Diego St.	11/29/2019		22:22	2-11	.182	0-2	.000	9-9	1.000	1	0	1	2.1	1	4	4	0	2	13	7.7
at Syracuse	12/03/2019		13:09	2-7	.286	0-4	.000	1-2	.500	0	2	2	2.1	3	2	1	0	2	5	7.4
at Michigan	12/06/2019		11:44	3-6	.500	0-0	.000	0-1	.000	0	1	1	2.0	2	1	2	0	1	6	7.2
Minnesota	12/09/2019		15:27	1-4	.250	0-0	.000	1-2	.500	2	1	3	2.1	1	2	1	0	2	3	6.8
at Iowa St.	12/12/2019		14:38	2-3	.667	0-1	.000	2-2	1.000	0	1	1	2.0	1	4	2	0	0	6	6.7
vs Cincinnati	12/21/2019	*	03:33	0-0	.000	0-0	.000	0-0	.000	0	0	0	1.8	3	0	3	0	0	0	6.2
Kennesaw St.	12/29/2019	*	21:54	2-5	.400	0-0	.000	2-2	1.000	0	1	1	1.8	2	7	2	0	5	6	6.2
vs Penn St.	01/04/2020	*	28:32	6-14	.429	2-4	.500	4-4	1.000	0	1	1	1.7	3	4	3	0	2	18	7.0
at Nebraska	01/07/2020	*	34:34	7-18	.389	0-5	.000	0-0	.000	3	3	6	2.0	4	4	4	0	0	14	7.5
Maryland	01/10/2020	*	16:05	1-4	.250	0-0	.000	2-2	1.000	1	0	1	1.9	2	5	5	1	3	4	7.3
at Northwestern	01/14/2020	*	15:50	0-5	.000	0-0	.000	0-0	.000	0	0	0	1.8	0	1	0	0	0	0	6.8
Michigan	01/17/2020	*	13:07	1-3	.333	0-0	.000	0-0	.000	1	1	2	1.8	0	1	3	0	0	2	6.6
Rutgers	01/22/2020	*	30:08	5-8	.625	1-1	1.000	3-6	.500	2	5	7	2.1	3	4	2	0	1	14	6.9
Wisconsin	01/27/2020	*	25:19	4-8	.500	0-1	.000	3-3	1.000	0	2	2	2.1	2	4	1	0	1	11	7.2
at Maryland	01/30/2020	*	26:46	2-10	.200	0-1	.000	4-4	1.000	0	2	2	2.1	5	4	1	0	2	8	7.2
Illinois	02/02/2020	*	11:49	1-5	.200	0-0	.000	0-0	.000	0	2	2	2.1	2	2	3	0	1	2	7.0
at Purdue	02/05/2020	*	18:48	0-2	.000	0-1	.000	2-2	1.000	1	1	2	2.1	2	1	1	0	1	2	6.7
Nebraska	02/08/2020	*	23:29	3-5	.600	0-1	.000	0-0	.000	0	1	1	2.0	2	3	1	0	2	6	6.7
at Indiana	02/13/2020	*	16:12	1-3	.333	0-0	.000	1-1	1.000	1	0	1	2.0	2	5	5	0	1	3	6.6
at Minnesota	02/16/2020	*	11:49	1-2	.500	1-1	1.000	0-0	.000	0	2	2	2.0	2	0	1	0	1	3	6.4
Ohio St.	02/20/2020	*	18:49	3-6	.500	2-2	1.000	1-1	1.000	1	2	3	2.0	3	3	3	0	1	9	6.5
at Michigan St.	02/25/2020	*	22:29	2-5	.400	1-2	.500	0-0	.000	2	1	3	2.1	4	3	2	1	0	5	6.5
Penn St.	02/29/2020	*	16:22	1-5	.200	0-0	.000	0-0	.000	0	0	0	2.0	1	8	1	0	2	2	6.3
Totals		18	518:56	63-171	.368	9-32	.281	48-59	.814	20	38	58	2.0	57	84	57	2	36	183	6.3

- Dished out a personal-best eight assists in home win over #16 Penn State (Feb. 29)
- Shooting 4-of-5 from 3-point range over last four games
- Leads Iowa in steals per game (1.2) and tied for seventh in the Big Ten
- His 2.9 assists per game are the second most by Big Ten freshmen
- Named Big Ten Freshman of the Week (Jan. 6) after recording personal-best 18 points against #21 Penn State behind a 16-point outburst in the second half
- Posted personal bests in assists (7) and steals (5) in second career start against Kennesaw State; marked the 11th time a player in the Fran McCaffery era has recorded at least five steals
- Started first career game in win over Cincinnati
- Snagged a personal-best eight rebounds in win over Cal Poly

PRODUCTION TRACKER

	Season	Caree
Scored 10+ Points:	6	6
Scored 15+ Points:	1	1
Scored 20+ Points:	0	0
Had 5+ Assists:	4	4
Had 3+ Blocks:	1	1
Had 3+ Steals:	2	2
Made 3+ 3-Pointers:	0	0
Led Team in Scoring:	0	0
Led Team in Rebounding:	0	0
Led Team in Assists:	9	9
Led Team in Steals:	8	8
Led Team in Blocks:	1	1
Double-Double:	0	0



CAREER STATS

YEAR	G/GS	FG-A	PCT	3-PT	PCT	FT-A	PCT	REB	AVG	PF-FO	AST	то	BLK	STL	PTS	AVG
Fresh.	29/18	63-171	.368	9-32	.281	48-59	.814	58	2.0	57-1	84	57	2	36	183	6.3







SEASON: 30 VS. NEBRASKA (2/8/20) CAREER: 30 VS. NEBRASKA (2/8/20)

REBOUNDS

SEASON: 11 VS. MARYLAND (1/10/20) CAREER: 11, 2x, LAST VS. MARYLAND (1/10/20)

SEASON: 4, 3x, LAST VS. RUTGERS (1/22/20) CAREER: 4, 3x, LAST VS. RUTGERS (1/22/20)

BLOCKS

SEASON: 2, 2x, LAST VS. MINNESOTA (12/9/19) CAREER: 2, 6x, LAST VS. MINNESOTA (12/9/19)

STFALS

SEASON: 4 VS. MARYLAND (1/10/20) CAREER: 5 VS. MICHIGAN (2/1/19)

SEASON: 39 VS. MARYLAND (1/10/20) CAREER: 40 AT NEBRASKA (3/10/19)

FIELD GOALS MADE

SEASON: 10, 2x, LAST VS. NEBRASKA (2/8/20) CAREER: 10, 2x, LAST VS. NEBRASKA (2/8/20)

FIFLD GOALS ATTEMPTED

SEASON: 23 AT NEBRASKA (1/7/20) CAREER: 23 AT NEBRASKA (1/7/20)

3-POINT FIELD GOALS MADE

SEASON: 5, 3x, LAST VS. MARYLAND (1/10/20) CAREER: 6 vs. ILLINOIS (1/20/19)

3-POINT FIELD GOALS ATTEMPTED

SEASON: 10, 2x, LAST AT NEBRASKA (1/7/20) CAREER: 10, 2x, LAST AT NEBRASKA (1/7/20)

FREE THROWS MADE

SEASON: 9 VS. MICHIGAN (1/17/20) CAREER: 9 vs. MICHIGAN (1/17/20)

FREE THROWS ATTEMPTED

SEASON: 10 VS. MICHIGAN (1/17/20) CAREER: 10 VS. MICHIGAN (1/17/20)

2019-20 GAME-BY-GAME STATS

				Tota	I	3-Point	ers	Free th	rows		Rebo	unds	i							
Opponent	Date	GS	MIN	FG-FGA	PCT	3FG-3FGA	PCT	FT-FTA	PCT	OFF	DEF	TOT	AVG	PF	Α	T/O	BLK	STL	PTS	AVG
SIUE	11/08/2019	*	27:47	5-10	.500	3-7	.429	3-3	1.000	1	3	4	4.0	1	2	1	1	2	16	16.0
DePaul	11/11/2019	*	26:40	1-7	.143	0-3	.000	2-2	1.000	0	5	5	4.5	1	1	3	0	2	4	10.0
Oral Roberts	11/15/2019	*	29:36	3-7	.429	0-1	.000	5-8	.625	2	4	6	5.0	2	3	1	1	0	11	10.3
North Florida	11/21/2019	*	25:56	6-12	.500	1-3	.333	1-2	.500	5	3	8	5.8	0	2	0	2	0	14	11.3
Cal Poly	11/24/2019	*	27:36	3-7	.429	1-3	.333	3-3	1.000	2	2	4	5.4	1	1	1	1	0	10	11.0
vs Texas Tech	11/28/2019	*	35:26	6-12	.500	4-7	.571	0-0	.000	0	6	6	5.5	3	2	6	0	3	16	11.8
vs San Diego St.	11/29/2019	*	26:07	2-10	.200	1-4	.250	0-0	.000	1	0	1	4.9	0	0	0	0	0	5	10.9
at Syracuse	12/03/2019	*	36:26	5-12	.417	3-8	.375	0-0	.000	3	6	9	5.4	0	4	2	1	3	13	11.1
at Michigan	12/06/2019	*	30:11	2-6	.333	1-2	.500	2-3	.667	2	3	5	5.3	3	1	1	0	0	7	10.7
Minnesota	12/09/2019	*	34:34	8-15	.533	5-7	.714	2-2	1.000	1	5	6	5.4	1	2	0	2	0	23	11.9
at Iowa St.	12/12/2019	*	32:23	5-10	.500	2-6	.333	1-1	1.000	2	6	8	5.6	0	0	1	0	2	13	12.0
vs Cincinnati	12/21/2019	*	36:19	5-11	.455	3-7	.429	3-4	.750	1	5	6	5.7	2	4	3	0	0	16	12.3
Kennesaw St.	12/29/2019	*	21:59	8-12	.667	1-4	.250	1-1	1.000	2	1	3	5.5	2	2	1	0	1	18	12.8
vs Penn St.	01/04/2020	*	35:02	8-15	.533	5-10	.500	2-2	1.000	2	8	10	5.8	2	1	4	0	0	23	13.5
at Nebraska	01/07/2020	*	35:33	10-23	.435	1-10	.100	0-0	.000	3	4	7	5.9	2	2	3	0	1	21	14.0
Maryland	01/10/2020	*	39:10	9-16	.563	5-9	.556	3-3	1.000	3	8	11	6.2	1	0	2	1	4	26	14.8
at Northwestern	01/14/2020	*	35:12	2-8	.250	0-3	.000	7-7	1.000	2	4	6	6.2	3	3	0	1	2	11	14.5
Michigan	01/17/2020	*	34:29	4-11	.364	3-5	.600	9-10	.900	1	4	5	6.1	2	3	1	0	0	20	14.8
Rutgers	01/22/2020	*	34:23	5-9	.556	2-5	.400	6-6	1.000	0	4	4	6.0	1	4	1	1	0	18	15.0
Wisconsin	01/27/2020	*	34:45	4-12	.333	1-5	.200	3-4	.750	1	9	10	6.2	0	1	0	1	0	12	14.9
at Maryland	01/30/2020	*	37:53	5-14	.357	2-5	.400	5-7	.714	1	5	6	6.2	1	1	2	1	3	17	15.0
Illinois	02/02/2020	*	32:39	6-11	.545	1-3	.333	5-7	.714	1	5	6	6.2	2	1	3	0	1	18	15.1
at Purdue	02/05/2020	*	26:23	3-8	.375	1-5	.200	1-2	.500	1	3	4	6.1	3	0	2	0	2	8	14.8
Nebraska	02/08/2020	*	28:10	10-15	.667	2-4	.500	8-8	1.000	1	6	7	6.1	0	3	0	1	2	30	15.4
at Indiana	02/13/2020	*	37:43	5-11	.455	1-3	.333	5-8	.625	0	6	6	6.1	1	0	2	0	2	16	15.4
at Minnesota	02/16/2020	*	36:21	1-7	.143	0-1	.000	0-0	.000	0	8	8	6.2	2	1	1	0	0	2	14.9
Ohio St.	02/20/2020	*	36:42	4-12	.333	1-6	.167	4-4	1.000	1	3	4	6.1	1	1	0	0	1	13	14.9
at Michigan St.	02/25/2020	*	33:57	1-8	.125	0-5	.000	2-2	1.000	3	2	5	6.1	2	0	2	0	1	4	14.5
Penn St.	02/29/2020	*	35:27	3-10	.300	1-4	.250	6-6	1.000	1	5	6	6.1	0	1	2	0	0	13	14.4
Totals		29	944:49	139-321	.433	51-145	.352	89-105	.848	43	133	176	6.1	39	46	45	14	32	418	14.4

- One of 10 finalists for the 2020 Jerry West Shooting Guard of the Year Award
- One of 10 players voted to the media's Preseason All-Big Ten Team (2020)
- Iowa is 19-4 when Wieskamp scores in double figures this season
- Made all six free throw attempts in a 13-point/6-rebound performance in home win over #16 Penn State
- Netted 20 of his career-high 30 points in the second half in home victory over Nebraska
- Registered three double-doubles in January (#21 Penn State, #12 Maryland, Wisconsin)
- Reached double digits in 13 straight games from Dec. 9 to Feb. 2
- Improved scoring average by 3.7 points since Dec. 6
- lowa's second-leading scorer (14.4) and rebounder (6.1), ranking ninth in scoring and tied for 14th in rebounding
- Ranks fourth in Big Ten free throw accuracy (.848; 89-of-105)
- Tied for 12th in 3-pointers made per game (1.8) in the Big Ten
- Drained 100th career 3-pointer with 1:27 remaining in win over No. 24 Rutgers
- Scored 18 of his career-high 26 points in the first half in win over #12 Maryland, while tying career-high 11 rebounds

	Season	Career
Scored 10+ Points:	23	44
Scored 15+ Points:	13	23
Scored 20+ Points:	6	10
Had 5+ Assists:	0	0
Had 3+ Blocks:	0	0
Had 3+ Steals:	4	4
Made 3+ 3-Pointers:	8	18
Led Team in Scoring:	4	10
Led Team in Rebounding:	3	9
Led Team in Assists:	3	6
Led Team in Steals:	10	21
Led Team in Blocks:	3	8
Double-Double:	3	4



	ī	E	c	į	-	5	П

YEAR	G/GS	FG-A	PCT	3-PT	PCT	FT-A	PCT	REB	AVG	PF-FO	AS	то	BLK	STL	PTS	AVG
Fresh.	35/35	125-256	.488	59-139	.424	79-103	.767	172	4.9	65-0	39	38	16	31	388	11.1
Soph.	29/29	139-321	.433	51-145	.352	89-105	.848	176	6.1	39-0	46	45	14	32	418	14.4
TOTALS	64/64	264-577	.458	110-284	.387	168-208	.808	348	5.4	104-0	85	83	30	63	806	12.6







GAME-BY-GAME RESULTS

Ov	erall:	20-9 Big Ten:	11-7	Home:	14-1 Away:	4-6	Neutral:	2-2
D	Date	Opponent	Result	Attend.	Top Scorer		Top Rebounder	
N	lov. 8	SIUE	W, 87-60	10,300	Luka Garza, 20		Luka Garza, 12	
^ N	lov. 11	DePaul	L, 78-93	9,961	CJ Fredrick, 16		Kriener/Garza, 8	
N	lov. 15	Oral Roberts	W, 87-74	11,021	Luka Garza, 30		Garza, Nunge, 10	
N	lov. 21	North Florida	W, 83-68	9,389	Luka Garza, 29		Luka Garza, 12	
N	lov. 24	Cal Poly	W, 85-59	10,730	CJ Fredrick, 21		Luka Garza, 9	
# N	lov. 28	#12 Texas Tech	W, 72-61	4,855	Jordan Bohannon, 20		Luka Garza, 12	
# N	lov. 29	San Diego State	L, 73-83	4,855	CJ Fredrick, 16		Luka Garza, 8	
\$ D	Dec. 3	at Syracuse	W, 68-54	20,844	Luka Garza, 23		Garza/Wieskamp, 9	
* D	ec. 6	at #4/5 Michigan	L, 91-103	12,707	Luka Garza, 44		Luka Garza, 8	
* D	Dec. 9	Minnesota	W, 72-52	10,442	Joe Wieskamp, 23		Luka Garza, 10	
+ D	ec. 12	at Iowa State	W, 84-68	14,384	Luka Garza, 21		Luka Garza, 11	
~ D	ec. 21	vs. Cincinnati	W, 77-70	6,814	CJ Fredrick, 21		Luka Garza, 13	
D	ec. 29	Kennesaw State	W, 93-51	15,056	Luka Garza, 23		Luka Garza, 8	
!* Ja	an. 4	vs. #21 Penn State	L, 86-89	7,881	Luka Garza, 34		Luka Garza, 12	
* Ja	an. 7	at Nebraska	L, 70-76	14,722	Joe Wieskamp, 21		Luka Garza, 18	
* Ja	an. 10	#12/14 Maryland	W, 67-49	11,721	Joe Wieskamp, 26		Luka Garza, 13	
* Ja	an. 14	at Northwestern	W, 75-62	6,023	Luka Garza, 27		Connor McCaffery, 7	
* Ja	an. 17	#19/20 Michigan	W, 90-83	14,136	Luka Garza, 33		Connor McCaffery, 13	
* Ja	an. 22	#24/25 Rutgers	W, 85-80	10,006	Luka Garza, 28		Luka Garza, 13	
* Ja	an. 27	Wisconsin	W, 68-62	12,566	Luka Garza, 21		Luka Garza, 18	
* Ja	an. 30	at #15/15 Maryland	L, 72-82	16,369	Luka Garza, 21		Cordell Pemsl, 8	
* F	eb. 2	#19/19 Illinois	W, 72-65	15,056	Luka Garza, 25		Luka Garza, 10	
* F	eb. 5	at Purdue	L, 68-104	14,804	Luka Garza, 26		Wieskamp/Kriener, 4	
* F	eb. 8	Nebraska	W, 96-72	15,056	Joe Wieskamp, 30		Luka Garza, 8	
* F	eb. 13	at Indiana	L, 77-89	17,222	Luka Garza, 38		Luka Garza, 8	
* F	eb. 16	at Minnesota	W, 58-55	14,625	Luka Garza, 24		Garza/Wieskamp, 8	
* F	eb. 20	#25/24 Ohio State	W, 85, 76	14,001	Luka Garza, 24		Cordell Pemsl, 8	
* F	eb. 22	at #24/24 Michigan State	L, 70-78	14,797	Luka Garza, 20		Luka Garza, 9	
* F	eb. 29	#16/14 Penn State	W, 77-68	15,056	Luka Garza, 25		Luka Garza, 17	


^{^ -} Gavitt Games

^{% -} Big Ten Tournament -- Indianapolis

Attendance Summary	Games	Totals	Average
Home	15	184,497	1,2300
Away	10	146,497	14,649
Neutral	4	24,405	6,101
Totals	29	355,399	12,255







^{\$ -} Big Ten/ACC Challenge

^{+ -} Iowa Corn Cy-Hawk Series

^{# -} Las Vegas Invitational -- Las Vegas

^{* -} Big Ten Conference Game

^{~ -} Chicago Legends -- Chicago

^{! -} The Palestra -- Philadelphia



GAME-BY-GAME STATISTICS

Team S	Score	FG-A	PCT	3-PT. FG	PCT	FT-FTA	PCT	REB	PF	AST	то	BLK	STL
at Iowa	87	26-56	.464	8-25	.320	27-32	.844	38	8	17	12	4	9
SIUE	60	26-62	.419	4-18	.222	4-4	1.000	31	25	11	18	3	6
at Iowa	78	24-56	.429	6-18	.333	24-32	.750	28	16	12	19	2	10
DePaul	93	35-57	.614	11-20	.550	12-20	.600	34	25	20	21	8	12
at Iowa	87	32-68	.471	8-24	.333	15-26	.577	44	17	21	8	3	5
Oral Roberts	74	28-65	.431	8-23	.348	10-12	.833	34	21	12	12	1	3
at Iowa	83	32-72	.444	6-22	.273	13-20	.650	48	10	22	6	7	3
North Florida	68	24-61	.393	12-29	.414	8-10	.800	35	18	15	11	5	4
at lowa	85	30-57	.526	7-16	.438	18-29	.621	43	9	21	11	6	8
<u>Cal Poly</u>	59	24-65	.369	3-22	.136	8-9	.889	32	21	11	14	2	7
lowa	71	23-56	.411	11-27	.407	15-19	.789	36	21	20	14	3	8
vs. #12/12 Texas Tech	61	20-61	.328	4-24	.167	17-22	.773	40	22	12	11	2	8
lowa	73	23-57	.404	9-23	.391	18-20	.900	29	20	16	14	0	8
vs. San Diego State	83	27-52	.519	11-24	.458	18-19	.947	29	20	12	15	4	6
lowa	68	26-61	.426	11-34	.324	5-8	.625	37	15	17	12	1	10
at Syracuse	54	19-52	.365	6-21	.286	10-15	.667	36	13	13	16	2	6
lowa	91	35-74	.473	3-15	.200	18-24	.750	30	22	13	7	0	1
at #4/5 Michigan	103	32-58	.552	10-24	.417	29-34	.853	38	19	21	9	<u>6</u>	4
at Iowa	72 53	26-61	.426	10-21	.476	10-14	.714	38	13	20	8	3	6
Minnesota	52	21-57	.368	6-25	.240	4-8	.500	38	14	14	15	<u>9</u> 1	<u>2</u> 8
lowa	84	28-65	.431	10-28	.357	18-20	.900	42	11	13	11	_	
at Iowa State	68	29-69	.420	6-26	.231	4-7	.571	37	17	<u>15</u>	11	<u>5</u> 7	<u>5</u>
lowa	77	23-50	.460	11-24	.458	20-30	.667	48	17 25	16	24	-	
vs. Cincinnati	70	25-72	.347	6-24	.250	14-18	.778	31	25	<u>14</u> 27	<u>7</u> 7	3	13
at lowa	93	39-65	.600	6-16	.375	9-18	.500	32	14			8	14
Kennesaw State	<u>51</u> 86	19-54	.352	5-18	.278	8-10	.800	34 43	<u>15</u> 16	7 16	24 15	15	<u>2</u> 4
lowa		31-65	.477	11-26	.423	13-20	.650						
vs. #21 Penn State	89 70	33-72	.458	8-28 4-33	.286	<u>15-22</u> 2-5	.682	39 48	<u>16</u> 21	13 17	8 11	<u>5</u> 3	11
lowa	76	32-77	.416	4-33 10-26	.121	2-3 14-26	.400 .538			16	11	3 1	6
<u>at Nebraska</u> at Iowa	67	26-53 23-61	.491 .377	9-23	.385 .391	12-14	.356 .857	34 44	<u>14</u> 16	16	18	<u>_</u> 5	<u>7</u> 10
#12/14 Maryland	49	23-61 17-52	.327	9-23 4-22	.182	11-20	.550	32	14	11	17	5	
lowa	75	26-55	.473	10-22	.455	13-15	.867	32	16	24		<u>5</u>	<u>8</u> 5
at Northwestern	62	21-58	.362	5-17	.433	15-13	.714	36	18	13	9	2	4
at lowa	90	27-53	.502	9-16	.563	27-30	.900	38	13	22	15	2	2
#19/20 Michigan	83	34-68	.500	11-34	.324	4-5	.800	25	23	24	8	5	8
at Iowa	85	29-55	.527	9-25	.360	18-25	.720	38	17	19	15	<u>5</u>	3
#24/25 Rutgers	80	29-63	.460	7-21	.333	15-21	.714	30	21	17	9	0	<u>5</u>
at Iowa	68	20-60	.333	3-20	.150	25-32	.781	46	15	10	9	7	2
Wisconsin	62	24-64	.375	8-28	.286	6-11	.545	40	28	12	9	4	2
lowa	72	25-69	.362	8-24	.333	14-17	.824	38	22	15	8	4	<u>-</u> 7
at #15/15 Maryland	82	26-57	.456	7-25	.280	23-26	.885	42	18	14	10	8	<u> </u>
at Iowa	72	25-50	.500	10-23	.435	12-17	.706	31	15	19	13	3	
#19/19 Illinois	65	24-58	.414	8-22	.364	9-11	.818	33	19	12	13	0	6
lowa	68	23-54	.426	6-25	.240	16-21	.762	24	14	13	14	1	 7
at Purdue	104	41-65	.631	19-34	.559	3-8	.375	32	17	29	9	2	10
at Iowa	96	35-72	.486	11-28	.393	15-17	.882	42	17	20	8	2	11
Nebraska	72	28-66	.424	5-25	.200	11-14	.786	36	17	15	12	2	7
lowa	77	26-52	.500	4-14	.286	21-27	.778	28	22	9	19	<u>-</u>	
at Indiana	89	28-61	.459	11-21	.524	22-32	.688	39	20	16	17	5	1 <u>1</u>
lowa	58	23-56	.411	4-13	.308	8-14	.571	39	16	14	12	6	5
at Minnesota	55	21-59	.356	7-25	.280	6-12	.500	39	17	17	13	7	3
at Iowa	85	29-52	.558	10-25	.400	17-25	.680	29	16	18	10	2	<u>5</u>
#25/24 Ohio State	76	26-62	.419	9-30	.300	15-18	.833	38	22	18	14	3	<u>5</u>
lowa	70	26-65	.400	6-27	.222	12-18	.667	40	21	14	13	3	<u>5</u>
at #24 Michigan State		27-54	.500	7-20	.350	17-23	.739	32	18	19	11	4	6
at lowa	77	28-66	.424	7-17	.412	14-17	.824	45	12	22	10	7	4
#16/14 Penn State	68	26-70	.371	10-31	.323	6-10	.600	41	15	13	10	5	6
20, 2		_0 , 0	, -			<u> </u>	.555						









SEASON & CAREER BESTS/THE LAST TIME...

Season Bests

Player	Points	3-Pointers	Rebounds	Assists	Blocks	<u>Steals</u>
Austin Ash	8, Nebraska	2, Nebraska	2, twice	1, twice		2, Indiana
Michael Baer	2, Kennesaw State		3, Kennesaw State			
Jordan Bohannon	20, Texas Tech	5, Syracuse	5, twice	10, Minnesota		2, twice
Bakari Evelyn	15, twice	3, twice	7, Cincinnati	7, Northwestern	1, twice	2, twice
CJ Fredrick	21, three times	5, Cal Poly	5, Oral Roberts	5, five times	1, five times	2, four times
Luka Garza	44, Michigan	4, Illinois	18, twice	4, Ohio State	5, Cincinnati	2, six times
Nicolas Hobbs	2, Nebraska		1, Nebraska			
Ryan Kriener	20, Kennesaw State	2, twice	8, DePaul	3, Michigan	4, Minnesota	2, Cal Poly
Connor McCaffery	15, San Diego State	3, twice	13, Michigan	7, five times	1, three times	3, five times
Patrick McCaffery	4, SIUE		4, SIUE	1, DePaul		1, DePaul
Jack Nunge	14, Oral Roberts	2, Oral Roberts	10, Oral Roberts	3, North Florida		1, North Florida
Cordell Pemsl	10, Cal Poly	1, Maryland	8, three times	4, three times	1, six times	2, Ohio State
Riley Till	2, four times		3, Syracuse	1, four times	2, Kennesaw State	2, SIUE
Joe Toussaint	18, Penn State	2, twice	8, Cal Poly	8, Penn State		5, Kennesaw State
Joe Wieskamp	30, Nebraska	5, three times	11, Maryland	4, three times	2, twice	4, Maryland

Career Bests

Player	Points	3-Pointers	Rebounds	Assists	Blocks	Steals
Austin Ash	9, Savannah St., '18	3, Savannah St., '18	2, twice	2, Savannah St., '18		2, Indiana
Michael Baer	3, twice	1, Savannah St., '18	3, Kennesaw St, '19			
Jordan Bohannon	30, UAB, '17	8, Maryland, '17	6, twice	13, TCU, '17	1, Nebraska '17	6, Pitt, '18
Bakari Evelyn	30, UNCW, '17	6, G. Wash, '18	9, SIU, '18	7, twice	1, eight times	4, three times
CJ Fredrick	21, three times	5, Cal Poly, '19	5, Oral Roberts, '19	5, six times	1, five times	2, four times
Luka Garza	44, Michigan, '19	4, Illinois, '20	18, twice	4, Ohio State	5, twice	3, Drake, '17
Nicolas Hobbs	5, Savannah St., '18	1, Savannah St., '18	1, twice	2, Savannah St., '18		
Ryan Kriener	20, Kennesaw St, '19	2, twice	10, Michigan, '19	5, Penn State, '19	4, Minnesota	2, seven times
Connor McCaffery	19, UConn, '18	3, twice	13, Michigan, '20	8, twice	1, four times	3, five times
Patrick McCaffery	4, SIUE, '19		4, SIUE, '19			
Jack Nunge	18, Ohio State, '18	3, Grambling St, '17	20, Oral Roberts, '19	4, twice	4, Southern, '17	4, Chicago St, '17
Cordell Pemsl	21, Stetson, '16	1, Maryland, '20	14, Virginia Tech, '17	6, Virginia Tech, '17	3, Rutgers, '17	4, South Dakota, '17
Riley Till	10, Savannah St., '18		3, twice	2, twice	2, Kennesaw State	2, twice
Joe Toussaint	18, Penn State, '20	2, twice	8, Cal Poly, '19	8, Penn State, '20		5, Kennesaw St, '19
Joe Wieskamp	30, Nebraska, '20	6, Illinois, '18	11, twice	4, three times	2, three times	5, Michigan, '19

The Last Time a Player . . .

Had 30 or more points

Iowa -- 38, Luka Garza at Indiana, 2/13/20 Opponent -- 31, Anthony Cowan, Maryland, 1/30/20

Made at least 90% of his FGA (10 att.)

Iowa -- .900 (9-10), Aaron White vs. Md.-Eastern Shore, 11/14/13 Opponent -- .900 (9-10), Mike Watkins, Penn State, 2/3/18

Made 100% of his FTA (10 att.)

Iowa -- 1.000 (10-10), Jordan Bohannon vs. Nebraska 1/6/19 Opponent -- 1.000 (12-12), Bonzie Colson, Notre Dame, 11/29/16

Had 15 or more rebounds

Iowa -- 18, Luka Garza vs. Penn State, 2/29/20 Opponent --17, Jordan Murphy, Minnesota 1/30/18

Had 10 or more assists

Iowa -- 10, Jordan Bohannon vs. Minnesota, 12/9/19 Opponent -- 10, Cam Mack, Nebraska, 1/7/20

Had 5 or more blocks

Iowa -- 5, Luka Garza vs. Cincinnati, 12/21/19 Opponent -- 5, Jalen Smith, Maryland, 1/30/20

Had 5 or more steals

Iowa -- 5, Joe Toussaint vs. Kennesaw State, 12/29/19 Opponent -- 5, Chris McNeal, Cincinnati, 12/21/19

The Last Time a Team . . .

Scored 100 or more points

Iowa -- 110 vs. Savannah State, 12/22/18 Opponent -- 104 by Purdue, 2/5/20

Scored 40 or fewer points

Iowa -- 40 at Wisconsin, 3/3/10 Opponent -- 39 by UNC Wilmington, 11/8/13

Won an overtime game

Iowa -- 76-70 (OT) at Indiana, 2/22/19 Opponent -- 83-77 (OT) by Tennessee, 3/24/19

Made at least 60% of its FGA (20 att.)

Iowa -- .600 (39-65) vs. Kennesaw State, 12/29/19 Opponent -- .631 (41-65) by Purdue, 2/5/20

Made at least 50% of its 3-pt. FGA (8 att.)

Iowa -- .563 (9-16) vs. Michigan, 1/17/20 Opponent -- .524 (11-21) by Indiana, 2/13/20

Made at least 90% of its FTA (10 att.)

Iowa -- .900 (27-30) vs. Michigan, 1/17/20 Opponent -- .947 (18-19) by San Diego State, 11/29/19







SEASON HIGHS & LOWS/SPECIALITY STATS

CATEGORY			IOWA		OPPONENTS	GAI	ME-BY-GAN	IE SP	ECIA	LTY S	TATS
<u>Points</u>	High	96	Nebraska	104	Purdue			Pts. Off		2nd	Bench
	Low	58	Minnesota	49	Maryland			TO's	Paint	Chance	Points
FG Made	High	39	Kennesaw State	41	Purdue	<u>Date</u>	Opponent				
	Low	20	Wisconsin	17	Maryland	11/8	SIUE	11	36	13	38
FG Att.	High	77	Nebraska	72	Cincinnati/Penn State	11/11	DePaul	21	32	10	35
	Low	50	Cincinnati/Illinois	52	3x, last vs. Maryland	, -	Oral Roberts	18	42	13	16
FG%	High	.600	Kennesaw State	.631	Purdue		North Florida	16	40	24	24
	Low	.333	Wisconsin	.327	Maryland		Cal Poly	17	34	13	27
3FG Made	High	11	5x, last vs. Nebraska	19	Purdue		vs. #12 Texas Tecl		18 22	8 10	4 25
	Low	3	Michigan/Wisconsin	3	Cal Poly		at Syracuse	.6 17	24	15	8
3FG Att.	High	34	Syracuse	34	Michigan/Purdue	12/6	at #4/5 Michigan		56	27	14
	Low	13	Minnesota	17	Northwestern	12/9	Minnesota	16	32	10	10
3FG%	High	.563	Michigan	.559	Purdue	12/12	at Iowa State	8	34	18	15
	Low	.121	Nebraska	.136	Cal Poly	12/21	vs. Cincinnati	10	20	13	25
<u>FTM</u>	High	27	SIUE/Michigan	29	Michigan		Kennesaw State	34	64	8	33
	Low	2	Nebraska	3	Purdue	1/4	vs. #21 Penn Stat		34	19	8
FTA	High	32	SIUE/DePaul/Wisconsin	34	Michigan	1/7	at Nebraska	16	52	17	4
	Low	5	Nebraska	4	SIUE	1/10 1/12	#12/14 Maryland at Northwestern	13 3	26 26	13 4	6 18
FT% (min. 10)	High	.900	SDSU/Iowa St/Michigan	.947	San Diego State	1/12	#19/20 Michigan	5 6	30	2	14
	Low	.500	Kennesaw State	.500	Minnesota	1/22	#24/25 Rutgers	12	36	11	13
Off. Reb.	High	20	North Florida	16	Indiana	1/27	Wisconsin	9	28	16	4
	Low	5	3x, last vs. Ohio State	5	DePaul	1/30	at #15/15 Maryla	nd 9	24	14	11
Def. Reb.	High	38	Cincinnati	32	Maryland	2/2	#19/19 Illinois	13	30	9	0
	Low	15	Michigan/Purdue	19	Michigan	2/5	at Purdue	14	26	9	24
Total Reb.	High	48	3x, last at Nebraska	42	Maryland	2/8	Nebraska	19	40	14	24
	Low	24	Purdue	25	Michigan	2/13	at Indiana	18	38 32	8 8	16
Assists	High	27	Kennesaw State	29	Purdue	2/16 2/20	at Minnesota #25/24 Ohio Stat	11	32 34	8 7	13 24
	Low	9	Indiana	7	Kennesaw State		at #24 Michigan S		34 34	20	12
Steals	High	14	Kennesaw State	13	Cincinnati		#16/14 Penn Stat		38	12	21
	Low	1	Michigan	1	Maryland	AVG.		13.8	33.9	12.6	16.1
Blocks	High	8	Kennesaw State	9	Minnesota						
	Low	0	San Diego State/Michigan	0	Rutgers/Illinois						
Turnovers	High	24	Cincinnati	24	Kennesaw State						
	Low	6	North Florida	7	Cincinnati						
<u>Fouls</u>	High	22	Michigan/Maryland/Indiana	28	Wisconsin						
_ 	Low	8	SIUE	13	Syracuse						
					•						

IOWA AND OPPONENT INDIVIDUAL HIGH PERFORMANCES

CATEGORY		IOWA		OPPONENTS
<u>Points</u>	44	Luka Garza at Michigan	31	Anthony Cowan (Maryland)
Field Goals Made	17 (17-32)	Luka Garza at Michigan	10	Oturu (Minnesota) / Harper (Rutgers)
Field Goals Attempted	32 (17-32)	Luka Garza at Michigan	18 (8-18)	Lamar Stevens (Penn State)
Field Goal Percentage (min. 5 made)	1.000 (9-9)	Ryan Kriener vs. Kennesaw State	.900 (9-10)	Tuukka Jaakkola (Cal Poly)
3-Point Field Goals Made	5	5x, last by Wieskamp vs. Maryland	7 (7-11)	Devonte Green (Indiana)
3-Point Field Goals Attempted	14 (5-14)	Jordan Bohannon at Syracuse	12 (5-12)	Seth Lundy (Penn State)
3-Point Field Goals Pct. (min. 5 made)	1.000 (5-5)	CJ Fredrick vs. Cal Poly	.667 (6-9)	Ivan Gandia-Rosa (North Florida)
Free Throws Made	10 (10-13)	Luka Garza at Michigan	10 (10-11)	Anthony Cowan (Maryland)
Free Throws Attempted	14 (7-14)	Luka Garza vs. Penn State	11 (10-11)	Anthony Cowan (Maryland)
Free Throw Pct. (min. 7 made)	1.000 (9-9)	Joe Toussaint vs. San Diego State	1.000 (9-9)	Malachi Flynn (San Diego State)
Offensive Rebounds	7	Luka Garza vs. Penn State	7	Trayce Jackson-Davis (Indiana)
<u>Defensive Rebounds</u>	12	2x, last by Luka Garza vs. Wisconsin	11	3x, last by Jalen Smith (Maryland)
Total Rebounds	18	2x, last by Luka Garza vs. Wisconsin	14	Jalen Smith (Maryland)
<u>Assists</u>	10	Jordan Bohannon vs. Minnesota	9	Cassius Winson (Michigan State)
<u>Steals</u>	5	Joue Toussaint vs. Kennesaw State	5	Chris McNeal (Cincinnati)
<u>Blocks</u>	5	Luka Garza vs. Cincinnati	5	3x, last by Jalen Smith (Maryland)
Turnovers	6	Joe Wieskamp vs. Texas Tech	8	Two players





2019-20 IOWA RECORD WHEN...

When playing at home: When playing on the road: When playing on a neutral court:	4-6 W	hen leading at the hen trailing at the hen tied at the half:	alf: 3-7	When wearing When wearing When wearing When wearing	Black: Gold:	12-0 6-7 2-1 0-1
When Iowa scores 100 points or more When Iowa scores 90-99 points: When Iowa scores 80-89 points: When Iowa scores 70-79 points: When Iowa scores under 70 points:	::	0-0 3-1 7-1 6-6 4-1	lowa field goal per lowa 3-point per lowa 3-point per lowa free throw p	ercentage at home: ercentage on road: centage at home: centage on road: percentage at home: percentage on road:	425-904 370-856 119-319 108-335 256-348 193-258	.470 .432 .373 .322 .736 .748
When opponent scores 100 points or When opponent scores 90-99 points: When opponent scores 80-89 points: When opponent scores 70-79 points: When opponent scores 60-69 points: When opponent scores fewer than 60		0-2 0-1 2-4 4-2 8-0 6-0	On Sunday: On Monday: On Tuesday: On Wednesday: On Thursday:	4-0 2-1 2-2 1-1 4-2		
When Iowa shoots at least 50% from the When Iowa shoots less than 50% from When opponent shoots at least 50% for When opponent shoots less than 50% When Iowa has higher FG% than opposed when opponent has higher FG%: When FG% is equal:	n the field: rom the field: from the field	6-1 14-8 1-5 1: 20-4 18-2 1-7 0-0	On Friday: On Saturday: On BTN: On CBS: On ESPN: On ESPN2: On ESPNU: On BTN Plus:	4-2 3-1 10-5 0-0 1-0 2-1 1-0 0-0		
When lowa outrebounds opponent: When opponent has more rebounds: When rebounds are equal:		14-3 4-5 2-1	On FS1 On CBS SN: On NBC SN: truTV:	5-3 0-0 0-0 0-0		
When lowa shoots at least 80% from the When lowa shoots less than 80% from When opponent shoots at least 80% for When opponent shoots less than 80% When lowa shoots more free throws the When opponent shoots more free throws attempts are equal when lowa has higher FT% than opponent has higher FT%: When FT% is equal:	n the line: rom the line: from the line: than opponent ows: :		Fewest Points, Fir Most Points Allow Fewest Points, Second Most Points, Second Fewest Points Allow Fewest Points Allow Largest Halftime A	Half: 55 vs. Oral Roberst Half: 26 at Minnesowed, First Half: 61 at Powed, First Half: 24 at loond Half: 55 vs. Nebracecond Half: 29 vs. Marwed, Second Half: 53 aowed, Second Half: 22 Advantage: 19 vs. Kenn Deficit: 25 at Purdue	ota Purdue Iwa State/Maska yland at Michigan I vs. Kennesa	·
When Iowa shoots at least 50% from 3 When Iowa shoots less than 50% from When opponent shoots at least 50% f When opponent shoots less than 50% When Iowa has a higher 3-point FG% When opponent has a higher 3-point When 3-point FG% is equal:	n 3-point range rom 3-point ra from 3-point than opponen	nge: range:	1-0 19-9 0-3 20-6 17-2 3-7 0-0			
When lowa has more assists than opp When opponent has more assists: When assists are equal:	onent:		15-4 4-5 1-0			
When lowa has fewer turnovers than When opponent has fewer turnovers: When turnovers are equal: When lowa has more steals than oppowhen opponent has more steals: When steals are equal:			11-4 5-4 4-1 12-2 6-7 2-0			









UNDER McCAFFERY... IOWA RECORD WHEN...

When playing at home: When playing on the road: When playing on a neutral court:	37-68 Wh	en leading at the en trailing at the en tied at the ha	e half:	159-37 28-100 6-3	When wearing When wearing When wearing When wearing	Black: Gold:	122-41 49-87 20-10 3-2
When lowa scores 100 points or m When lowa scores 90-99 points: When lowa scores 80-89 points: When lowa scores 70-79 points: When lowa scores under 70 points		9-0 34-7 56-15 65-42 30-77	lowa Iowa Iowa Iowa	field goal pero 3-point perce 3-point perce free throw pe	centage at home: centage on road: ntage at home: ntage on road: ercentage at home:	4678-10123 4021-9308 1192-3284 1033-3038 3027-4215	3 .432 4 .363 3 .340 5 .718
When opponent scores 100 points When opponent scores 90-99 poin When opponent scores 80-89 poin When opponent scores 70-79 poin When opponent scores 60-69 poin	ts: ts: ts: ts:	0-6 3-23 11-39 49-46 66-25	On Si On M On Ti On W	unday: londay: uesday: /ednesday:	36-23 12-6 27-22 19-21	2245-3028	3 .741
When opponent scores fewer than When Iowa shoots at least 50% fro When Iowa shoots less than 50% f When opponent shoots at least 50 When opponent shoots less than 5	om the field: rom the field: % from the field:	65-2 65-15 129-126 6-60 46-81	On F		28-31 26-13 42-24 81-72 2-3		
When Iowa has higher FG% than o When opponent has higher FG%: When FG% is equal:	pponent:	45-23 24-115 2-2	On El On El On El On Fl On N	SPN: SPN2: SPNU: S1 Jediacom:	12-17 17-17 17-9 11-7 12-0		
When lowa outrebounds opponen When opponent has more rebound When rebounds are equal:		141-55 46-77 7-9		BS SN: IBC SN: /:	1-3 2-1 1-0		
When Iowa shoots at least 80% from When Iowa shoots less than 80% for When opponent shoots at least 80 When opponent shoots less than 80 When Iowa shoots more free throw When opponent shoots more free When free throws attempts are equivalent with the work opponent has higher FT%: When FT% is equal:	rom the line: % from the line: 80% from the line: ws than opponent: throws: ual:	50-28 144-111 38-32 158-108 160-62 26-75 7-4 128-61 63-77 3-3	Fewe Most Fewe Most Fewe Large	est Points, First Points Allowed st Points Allow Points, Secon est Points, Secon Points Allowed est Points Allowed est Halftime Ad	lalf: 68 vs. Alabama t Half: 14 vs. Indiana d, First Half: 61 at Pur ved, First Half: 12 vs and Half: 63 at Minne and Half: 15 vs. Nor ed, Second Half: 61 wed, Second Half: 1 dvantage: 37 vs. Ark eficit: 31 vs. Purdue	a, '13 rdue, '20 . UNC Wilmin sota, '18 thern Iowa, at Oregon, '1 6 vs. UNI, '10 kansas-Pine B	'14 12 0
When lowa shoots at least 50% from When lowa shoots less than 50% from When opponent shoots at least 50 When opponent shoots less than 50 When loward has a higher 3-point FO When opponent has a higher 3-po When 3-point FG% is equal:	rom 3-point range: % from 3-point ran 60% from 3-point ra 6% than opponent:	ge: inge: 1	27-9 166-133 3-26 192-115 142-43 47-100 0-1				
When lowa has more assists than when opponent has more assists: When assists are equal:	opponent:		143-36 44-93 7-11				
When lowa has fewer turnovers the When opponent has fewer turnover When turnovers are equal: When lowa has more steals than of When opponent has more steals: When steals are equal:	ers:		122-49 58-80 15-12 117-44 59-83 18-13				







IOWA SUPERLATIVES UNDER McCAFFERY

TEAM

Most Points Scored

- 116 -- Savannah State (11/13/16)
- 2. 111 -- SIU Edwardsville (11/26/10)
- 110 -- Savannah State (12/22/18)
- 109 -- Md. Eastern Shore (11/14/13)
 105 -- Alabama State (11/21/18)
- 105 Central Arkansas (12/19/11)

Fewest Points Allowed

- 1. 36 -- Howard (11/15/12)
- 39 -- UNC Wilmington (11/8/13) 39 -- Northern Iowa (12/7/10)
- 4. 40 -- Louisiana Monroe (11/16/10)
- 41 -- Abilene Christian (11/17/13)

Field Goals Made

- 42 -- Savannah State (11/13/16)
- 42 -- Central Arkansas (12/19/11)
 3. 40 -- Coppin State (11/15/15)
- 39 -- Savannah State (12/22/18) 39 -- Kennesaw State (12/29/19)

Field Goals Attempted

- 1. 87 -- Savannah State (11/13/16)

- 79 -- Oregon (3/18/12) 77 -- Nebraska (1/7/20) 77 -- Nebraska (1/5/17)
- 76 -- Central Arkansas (12/19/11)
 - 76 -- South Dakota (12/4/12)

Field Goal Percentage (20 Made) 1. .680 -- Illinois (1/20/19) 2. .643 -- Maryland (2/8/15) 3. .630 -- Indiana (1/29/12)

- .627 -- Michigan (2/5/15)
- 5. .623 -- Abilene Christian (11/17/13)
- .617 -- Arkansas-Pine Bluff (12/22/13)

3-Point Field Goals Made

- 19 -- Savannah State (12/22/18)*
 18 -- Savannah State (11/13/16)
 16 -- Maryland (2/25/17)

- 16 -- TCU (3/19/17)
- 15 -- Illinois (1/20/19)
- 6. 14 -- Omaha (12/3/16)
- 13 -- Southern (12/10/17)
 - 13 -- Northern Illinois (11/17/11)

3-Point Field Goals Attempted

- 1. 43 -- Savannah State (11/13/16) *
- 42 -- Savannah State (12/22/18)
- 3. 36 -- lowa State (12/7/17) 4. 35 -- Notre Dame (11/29/16) 5. 34 -- Syracuse (12/3/19)
- 34 -- Omaha (12/3/16)

3-Point FG Percentage (10 Made)

- .714 (15-21) Illinois (1/20/19)
- 2. .619 (13-21) Northern Illinois (11/17/11)

- .615 (16-26) Maryland (2/25/17) .611 (11-18) Rutgers (1/31/17) .588 (10-17) Arkansas-Pine Bluff (12/22/13) .588 (10-17) Michigan (2/1/14)

Free Throws Made

- 1. 39 -- Indiana (2/21/17) 2. 38 -- Omaha (11/10/13)
- 34 -- Green Bay (11/11/18)
- 34 -- Illinois (2/28/18) 33 -- Illinois (1/11/18)
- 6. 32 -- Md. Eastern Shore (11/14/13)

Free Throws Attempted

- 1. 49 -- Omaha (11/10/13) 2. 47 -- Indiana (2/21/17)
- 45 -- Green Bay (11/11/18)
- 43 -- UM Eastern Shore (11/14/13)
- 43 -- Michigan State (1/28/14)
- 41 -- Illinois (2/28/18)

Free Throw Percentage (10 Made)

- 1. 1.000 (15-15) Virginia (3/27/13)
- 1.000 (13-13) Purdue (12/28/16) .929 (26-28) North Florida (12/22/14) .926 (25-27) Penn State (2/28/15)
- 5. .923 (12-13) Iowa State (12/12/14)
- .917 (11-12) Michigan St (3/15/13)

Most Rebounds

- 1. 57 -- Md. Eastern Shore (11/14/13)
- 2. 56 -- UNC Wilmington (11/8/13)
 - 56 Brown (12/3/11)
- 56 -- SC State (12/19/12) 54 -- Fairleigh Dickinson (12/9/13)
 - 54 -- Coppin State (12/22/12)

Most Assists

- 1. 34 -- Northern Illinois (12/29/17)
- 33 -- Savannah State (11/13/16)
- 3. 32 -- Central Arkansas (12/19/11) 4. 31 -- Coppin State (11/15/15)

- 30 -- Savannah State (12/22/18)
- 29 -- Illinois (1/20/19)
- 7. 27 -- Kennesaw State (12/29/19) 7. 26 -- Northern Illinois (11/17/11)
 - 26 -- TCU (3/19/17)

Most Steals

- 1. 19 SIU Edwardsville (11/26/10)
- 2. 16 -- UMBC (12/6/14)
- 3. 15 -- Rutgers (1/31/17)
- 4. 14 -- Kennesaw State (12/29/19)
 - 14 -- Maryland (1/19/17)
 - 14 -- Marquette (11/19/15) 14 -- Penn (11/22/13) 14 -- Idaho St (12/4/10)

 - 14 Chicago St (11/11/11) 13 Rutgers (2/19/15)

 - 13 IPFW (11/26/11)
 - 13 -- UT-Pan American (11/9/12)

Most Blocked Shots

- 1. 14 -- Drake (12/19/15) *
- 1. 14 -- Drake (12/15/15) 2. 13 -- Illinois (3/5/13) 3. 12 -- UNC Wilmington (11/8/13) 12 -- Northern Illinois (11/26/14)
- 11 -- Michigan State (12/29/15) 10 -- Penn State (2/15/14)
 - 10 -- UT-Pan American (11/9/12)

- Fewest Turnovers 1. 3 -- Temple (3/18/16)
 - 3 -- Drake (12/19/15)
- 3. 4 -- Michigan (1/17/16) 4 -- Northwestern (2/15/15) 5. 5 -- Stetson (12/5/16)
- - 5 -- Davidson (3/20/15)
 - 5 -- Abilene Christian (11/17/13)
 - 5 -- Drake (12/7/13)
 - 5 -- UTEP (11/29/13)
 - 5 -- Purdue (3/2/14)
 - 5 Boise St (12/22/11)

* -- denotes school record

INDIVIDUAL

Most Points:

- 1. 44 -- Luka Garza at Michigan (12/6/19)
- 42 -- Peter Jok vs. Memphis (11/26/16)
 38 -- Luka Garza at Indiana (2/13/20)
- 35 -- Peter Jok vs. Indiana (2/21/17) 34 -- Luka Garza vs. Penn State (1/4/20) 34 -- Peter Jok vs. Nebraska (1/5/17)
- 33 -- Luka Garza vs. Michigan (1/17/20)
- 33 -- Peter Jok vs. Omaha (12/3/16) 33 -- Matt Gatens vs. Wisconsin (2/23/12)

Field Goals Made

- 1. 17 -- Luka Garza at Michigan (12/6/19)
- 1. 1 Luka Garza at Indiana (12/3/20)
 2. 14 Luka Garza at Indiana (2/13/20)
 3. 13 Luka Garza vs. Penn State (1/4/20)
 4. 12 Luka Garza vs. North Florida (11/21/19)
 12 Luka Garza vs. Oral Roberts (11/15/19)
 12 Isaiah Moss at Minnesota (2/21/18)

 - 12 -- Jarrod Uthoff vs. Iowa State (12/10/15) 12 -- Matt Gatens vs Wisconsin (2/23/12) 12 -- Peter Jok vs. Nebraska (1/5/17)

Field Goals Attempted

- 21 Goals Attempted
 22 -- Luka Garza at Michigan (12/6/19)
 28 -- Luka Garza vs. Penn State (2/29/20)
 24 -- Devyn Marble vs. Wisconsin (1/5/14)
 24 -- Peter Jok vs. Nebraska (1/5/17)
 23 -- Joe Wieskamp at Nebraska (1/7/20)
 23 -- Devyn Marble vs. Xavier (11/28/13)
 23 -- Devyn Marble vs. Villanova (11/30/13)

- 3-Point FG Made
- 8 -- Peter Jok vs. Memphis (11/26/16)
 9 -- Jordan Bohannon vs. Maryland (2/25/17)
 7 -- Jordan Bohannon vs. N'western (2/25/18)
 7 -- Jordan Bohannon vs. Notre Dame (11/29/16)
 7 -- Jordan Bohannon vs. TCU (3/19/17)

 - 7 Devyn Marble vs Oregon (3/18/12) 7 Matt Gatens vs Wisconsin (2/23/12)
 - 7 Matt Gatens vs Indiana (2/19/12)

- 3-Point Field Goals Attempted
 15 Jordan Bohannon at Notre Dame (12/3/16)
 14 -- Jordan Bohannon at Syracuse (12/3/19)

 14 -- Jordan Bohannon vs. Savannah St. (12/22/18)
 14 -- Jordan Bohannon vs. N'western (2/25/18)

 12 -- Jordan Bohannon at Illinois (1/11/18)
 12 -- Jordan Bohannon vs. Omaha (12/3/16)
- 12 -- Jordan Bohannon vs. Omaha (12/3/16)

- Free Throws Made
- 22 -- Peter Jok vs. Indiana (2/21/17) *
 14 -- Roy Devyn Marble vs. UNI (12/15/12)
 14 -- Aaron White vs. Texas (11/20/14)
 13 -- Tyler Cook vs. UAB (11/22/17)
 13 -- Aaron White vs. Wisconsin (1/19/13)

- Most Rebounds:
- 18 -- Luka Garza vs. Wisconsin (1/27/20)
 18 -- Luka Garza at Nebraska (1/7/20)
 18 -- Adam Woodbury vs. Wisconsin (2/24/16)
 17 -- Aaron White vs. Iowa State (12/13/13)
 16 -- Luka Garza vs. Wisconsin (1/23/18)
 16 -- Gabriel Olaseni at Purude (1/24/15)

- **Most Assists**
- 13 -- Jordan Bohannon vs. TCU (3/19/17) 12 -- Mike Gesell vs. Minnesota (2/14/16)

- 12 -- Mike Gesell vs. Minnesota (2/14/16) 12 -- Mike Gesell vs. Coppin State (11/15/15) 11 -- Jordan Bohannon vs. Wisconsin (1/23/18) 11 -- Jordan Bohannon vs. South Dakota (3/15/17) 11 -- Mike Gesell vs. Michigan (3/5/16) 11 -- Devyn Marble vs. Wisconsin (2/22/14) 11 -- Bryce Cartwright vs. Dayton (3/13/12) 10 -- Jordan Bohannon vs. Minnesota (12/9/19)
- 10 -- Jordan Bohannon vs. Minnesota (1/30/18) 10 -- Jordan Bohannon vs. Ohio State (1/4/18) 10 -- Jordan Bohannon vs. Indiana (3/9/17) 10 -- Mike Gesell vs. Nebraska (1/5/16) 10 -- Mike Gesell vs. Tenn. Tech (12/22/15)

- 63- Steals
 7 -- Eric May vs. SIUE (11/26/10)
 6 -- Jordan Bohannon vs. Pitt (11/27/18)
 6 -- Roy Devyn Marble vs. Penn (11/22/13)
 6 -- Eric May at Wake Forest (11/30/10)
 5 -- Joe Toussaint vs. Kennesaw St (12/29/19)

- 5 -- Nicholas Baer vs. Drake (12/16/17) 5 -- Isaiah Moss vs. Indiana (3/9/17) 5 -- Jarryd Cole at Mich St (3/2/11)
- 5 -- Matt Gatens vs. Idaho St (12/4/10) 5 -- Aaron White vs. North Florida (12/22/14) 5 -- Mike Gesell at Penn State (2/28/15)

- 7 -- Melsahn Basabe vs. Iowa St (12/10/10)
 7 -- Gabriel Olaseni vs. Illinois (3/5/13)
 6 -- Nicholas Baer at Nebraska (1/5/17)
 6 -- Jarrod Uthoff vs. Minnesota (2/14/16)
 6 -- Jarrod Uthoff vs. Michigan State (12/29/15)
 6 -- Nicholas Baer vs. Drake (12/19/15)
 - 6 -- Melsahn Basabe vs. Ohio St (1/4/11)

Game 1 - Iowa 87, SIUE 60

SIUE	- 60		Re	cord: 1-	1													
				FG	3P	FT	Re	bou	ınds	Fo	uls	ΤD	۸0	то	ст	Blo	cks	+/-
NO.	Name		Min	M-A	M-A	M-A	OR	DR	TOT	PF	FD	11	Α3	10	31	BS	BA	T/-
30	Anselm Uzuegbunem	F	23:11	3-4	0-0	0-0	1	6	7	1	1	6	0	0	0	0	0	-14
32	Brandon Jackson	F	13:07	1-1	1-1	2-2	0	1	1	4	2	5	0	1	1	0	0	-10
11	Tyresse Williford	G	23:06	1-3	0-1	2-2	0	0	0	1	2	4	2	3	1	0	0	-11
14	Zeke Moore	G	22:26	4-8	0-2	0-0	1	2	3	2	0	8	2	3	0	0	2	-17
24	Cam Williams	G	21:48	5-11	0-2	0-0	1	4	5	3	0	10	3	4	1	0	0	-14
00	Treavon Martin		04:13	0-2	0-0	0-0	0	1	1	4	0	0	1	0	0	1	0	-2
1	Kenyon Duling		18:48	4-8	2-5	0-0	0	1	1	1	1	10	0	1	0	1	1	-21
52	ziah James		16:54	1-7	1-5	0-0	0	0	0	1	0	3	0	2	1	0	1	-16
5	Mike Adewunmi		16:29	3-7	0-1	0-0	0	2	2	3	1	6	0	0	1	1	0	-6
55	Lamar Wright		17:59	2-5	0-0	0-0	3	3	6	2	0	4	0	0	0	0	0	-15
42	Shamar Wright		19:46	2-6	0-1	0-0	0	2	2	3	1	4	3	2	1	0	0	-13
22	Justin Benton		02:13	0-0	0-0	0-0	0	0	0	0	0	0	0	0	0	0	0	4
Tean	n						2	1	3			0		2				
Tota	ls			26-62	4-18	4-4	8	23	31	25	8	60	11	18	6	3	4	-27

Shooti	ng By P	eriod
1st FG%	11-30	36.7%
3PT%	2-10	20.0%
FT%	2-2	100%
2 nd FG%	15-32	46.9%
3PT%	2-8	25.0%
FT%	2-2	100%
GM FG%	26-62	41.9%
3PT%	4-18	22.2%
FT%	4-4	100.0%

													Т	echi	nical	Fou	s: N	ONE	
wa -	- 87		Re	cord: 1	-0														
				FG	3P	FT			nds			тр	ΔS	то	ST		cks	+/-	Shooti
Ю.	Name		Min	M-A	M-A	M-A	OR	DR	TOT	PF	FD	٠	~	''	٥.	BS	BA	.,-	1 st FG%
2	Jack Nunge	F	15:03	0-3	0-2	2-2	1	0	1	2	2	2	2	2	0	0	1	12	3PT%
55	Luka Garza	С	26:07	7-13	0-1	6-10	3	9	12	0	9	20	0	2	0	2	1	18	FT%
5	CJ Fredrick	G	19:02	2-3	0-1	0-0	0	1	1	1	0	4	4	1	1	0	0	17	2 nd FG%
10	Joe Wieskamp	G	27:47	5-10	3-7	3-3	1	3	4	1	3	16	2	1	2	1	1	16	3PT%
30	Connor McCaffery	G	23:25	2-4	1-2	2-2	0	1	1	1	3	7	3	1	1	0	0	15	FT%
3	Jordan Bohannon		19:14	2-5	1-4	4-4	0	2	2	0	2	9	4	0	0	0	0	15	GM FG%
15	Ryan Kriener		14:33	2-4	0-0	5-5	0	5	5	1	3	9	0	2	1	0	0	15	3PT%
4	Bakari Evelyn		15:32	1-2	1-2	2-2	0	0	0	1	1	5	1	1	0	0	0	13	FT%
22	Patrick McCaffery		16:17	2-7	0-3	0-0	2	2	4	0	0	4	0	0	0	0	0	10	Dead
1	Joe Toussiant		14:49	3-5	2-3	1-2	0	0	0	0	1	9	1	1	2	0	0	10	
20	Riley Till		04:55	0-0	0-0	2-2	0	1	1	1	1	2	0	0	2	1	0	-1	
13	Austin Ash		02:13	0-0	0-0	0-0	0	0	0	0	0	0	0	1	0	0	0	-4	
24	Nicolas Hobbs		01:03	0-0	0-0	0-0	0	0	0	0	0	0	0	0	0	0	0	-1	
ean	n		-	-		-	4	3	7			0		0		•			
ota	s			26-56	8-25	27-32	11	27	38	8	25	87	17	12	9	4	3	27	

	ng By Pe	riod
1st FG%	11-25	44.0%
3PT%	4-12	33,3%
FT%	12-14	85.7%
2 nd FG%	15-31	48.4%
3PT%	4-13	30.8%
FT%	15-18	83,3%
GM FG%	26-56	46.4%
3PT%	8-25	32,0%
FT%	27-32	84,4%
Dead	Ball Rebo	unds: 1.

Game 2 - DePaul 93, Iowa 78

DePa	ul - 93		R	ecord: 4	1-0													
				FG	3P	FT	Re	bοι	ınds	Fo	uls	ΤP	ΔS	то	ST		cks	+/-
NO.	Name		Min	M-A	M-A	M-A	OR	DR	TOT	PF	FD		~		٠.	BS	BA	''-
1	Romeo Weems	F	35:30	4-7	1-2	0-0	1	5	6	3	0	9	5	2	1	3	0	14
2	Jaylen Butz	F	20:17	3-4	0-0	2-4	0	3	3	5	2	8	1	2	1	1	1	16
4	Paul Reed	F	35:02	10-14	3-4	2-2	1	11	12	2	1	25	1	3	4	2	0	16
5	Jalen Coleman-Lands	G	33:55	5-11	4-8	3-5	1	1	2	2	5	17	5	1	2	0	0	18
11	Charlie Moore	G	16:44	3-6	1-3	1-2	0	1	1	4	1	8	3	3	0	0	0	2
3	Devin Gage		29:00	6-6	1-1	0-1	0	2	2	2	3	13	4	4	3	1	0	6
13	Darious Ha		17:43	1-3	0-0	4-6	2	1	3	3	3	6	1	3	0	0	1	-7
0	Markese Jacobs		10:06	2-4	1-2	0-0	0	0	0	2	0	5	0	1	1	1	0	8
14	Nick Ongenda		01:43	1-2	0-0	0-0	0	1	1	2	0	2	0	0	0	0	0	2
Tear	n			-	-		0	4	4			0		2				
Tota	ls			35-57	11-20	12-20	5	29	34	25	15	93	20	21	12	8	2	15
													Τe	echn	ical	Fou	s: N	ONE

Shooti	ng By Pe	riod
1st FG%	22-35	62.9%
3PT%	8-14	57.1%
FT%	1-3	33,3%
2 nd FG%	13-22	59.1%
3PT%	3-6	50.0%
FT%	11-17	64.7%
GM FG%	35-57	61.4%
3PT%	11-20	55.0%
FT%	12-20	60.0%

owa	- 78		Re	ecord: 1	-1													
				FG	3P	FT	Re	bοι	ınds	Fo	uls	ΤP	40	то	СТ	Blo	cks	+/-
NO.	Name		Min	M-A	M-A	M-A	OR	DR	TOT	PF	FD	IP	AS	10	31	BS	BA	+/-
2	Jack Nunge	F	10:02	0-2	0-0	9	0	0	0	1	0	0	0	1	0	0	1	-9
55	Luka Garza	С	25:08	5-12	2-3	2-2	4	4	8	0	2	14	1	3	0	1	1	-8
5	CJ Fredrick	G	25:07	5-7	2-3	4-6	0	0	0	3	4	16	1	2	2	0	0	-13
10	Joe Wieskamp	G	26:40	1-7	0-3	2-2	0	5	5	1	2	4	1	3	2	0	2	-14
30	Connor McCaffery	G	23:40	1-3	1-2	6-6	0	0	0	3	3	9	3	2	0	0	0	-16
15	Ryan Kriener		17:19	5-5	0-0	3-5	3	5	8	1	6	13	0	4	0	0	0	-9
3	Jordan Bohannon		16:06	1-6	1-3	0-0	0	0	0	1	0	3	0	2	1	0	0	-10
1	Joe Toussaint		13:08	4-7	0-1	5-7	0	1	1	2	4	13	2	1	2	0	0	-1
4	Bakari Evelyn		15:35	0-2	0-2	0-0	0	1	1	1	1	0	3	0	2	0	1	-2
35	Corde Pems		13:04	0-1	0-0	2-4	0	2	2	1	2	2	0	0	0	1	1	2
22	Patrick McCaffery		10:27	1-3	0-1	0-0	0	1	1	2	1	2	1	0	1	0	2	-3
20	Riley Til		03:44	1-1	0-0	0-0	0	0	0	0	0	2	0	1	0	0	0	8
Tean	eam							1	2			0		0				
Tota	otals 24-56 6-18 24-							20	28	16	25	78	12	19	10	2	8	-15
	Technical Fouls: Toussaint 2 nd 9:10																	

Shooti	ng By Pe	riod
1st FG%	10-29	34.5%
3PT%	2-8	25.0%
FT%	8-10	80%
2 nd FG%	14-27	51.9%
3PT%	4-10	40.0%
FT%	16-22	72.7%
GM FG%	24-56	42,9%
3PT%	6-18	33.3%
FT%	24-32	75.0%

	DEPAUL	IOWA	Points from
Biggest lead	25 (1 st 0:57)	0 (1 st 20:00)	Turnovers
Best Scoring Run	13 (1 st 17:02)	7 (2 nd 2:00)	
Lead Changes	C	ĺ	Second Ch
Times Tied	C)	Fast Break
Time with Lead	39:39	00:00	Bench

Points from	DEPAUL	IOWA	Period by	Peri	od Sc	oring
Turnovers	25	21		1st	2nd	TOT
Paint	42	32		1		
Second Chance	8	10	DEPAUL	53	40	93
Fast Breaks	19	18	IOWA	30	48	78
Rench	26	25	IOWA	30	48	18

Game 3 - Iowa 87, Oral Roberts 74

 Points from
 SIUE IOWA

 Turnovers
 15
 11

 Paint
 30
 36

 Second Chance
 4
 13

 Fast Breaks
 10
 20

 Bench
 27
 38

Period by Period Scoring
1st 2nd TOT

SIUE 26 34 60

IOWA 38 49

Oral F	ral Roberts - 74 Record: 1-3																	
				FG	3P	FT	Re	bou	nds	Fo	uls	TP	40	то	СТ	Blo	cks	+/-
NO.	Name		Min	M-A	M-A	M-A	OR	DR	TOT	PF	FD	112	AS	10	31	BS	BA	Ψ/-
00	Kevin Obanor	F	27:47	3-11	1-4	1-2	5	4	9	1	2	8	0	2	0	0	0	-24
23	Emmanuel Nzekwesi	F	21:42	6-12	1-1	1-1	1	7	8	2	1	14	0	0	0	1	1	3
2	Deondre Burns	G	33:03	2-8	0-1	4-4	0	5	5	3	5	8	4	4	0	0	2	-1
3	Max Abmas	G	25:58	9-16	4-10	3-3	0	0	0	1	2	25	0	1	1	0	0	-1
12	R.J. Fuqua	G	29:31	3-6	0-0	0-0	0	1	1	4	1	6	5	1	2	0	0	0
1	Elijah Lufile		17:12	1-2	0-0	0-0	1	2	3	5	1	2	0	2	0	0	0	-6
10	Sam Kearns		28:25	2-6	1-5	0-0	0	1	1	1	1	5	2	2	0	0	0	-1-
21	Ty Lazenby		03:49	2-3	1-1	0-0	0	2	2	3	2	5	1	0	0	0	0	4
13	Aidan Saunders		02:20	0-0	0-0	0-0	0	1	1	1	0	0	0	0	0	0	0	-1
22	Francis Läcis		10:13	0-1	0-1	1-2	0	1	1	0	2	1	0	0	0	0	0	0
Tean	'eam						2	1	3			0		0				
Tota	otals 28-65 8-23						9	25	34	21	17	74	12	12	3	1	3	-1
									Т	echr	nica	Fou	ls: N	101				

SIUE IOWA

3 (1st 18:57) 31 (2nd 2:24) Best Scoring Run 5 (1st 18:57) 7 (1st 17:00)

 Lead Changes
 2

 Times Tied
 1

 Time with Lead
 00:33

+/-	Shootii	ng By Po	eriod
-/-	1st FG%	14-30	46.7%
24	3PT%	6-14	42.9%
3	FT%	6-7	85,7%
13	2 nd FG%	14-35	40.0%
11	3PT%	2-9	22.2%
0	FT%	4-5	80%
9	GM FG%	28-65	43.1%
14	3PT%	8-23	34.8%
4	FT%	10-12	83.3%
-1	Dead	Ball Rebo	ounds: 2, 0
- 1			

owa	- 87		Re	cord: 2	×1									ecnr				
				FG	3P	FT	Re	bou	nds	Fo	uls	TP	40	то	CT.	Blo	cks	+/-
NO.	Name		Min	M-A	M-A	M-A	OR	DR	TOT	PF	FD	IP	AS	10	31	BS	BA	T/-
2	Jack Nunge	F	27:05	6-13	2-5	0-0	3	7	10	2	0	14	2	1	0	0	0	16
55	Luka Garza	С	29:46	12-19	2-4	4-8	6	4	10	1	4	30	1	2	2	1	0	18
5	CJ Fredrick	G	23:51	2-7	1-4	1-1	3	2	5	2	4	6	3	1	0	1	0	16
10	Joe Wieskamp	G	29:35	3-7	0-1	5-8	2	4	6	2	5	11	3	1	0	1	0	18
30	Connor McCaffery	G	27:38	3-6	0-2	4-5	0	3	3	3	3	10	7	1	2	0	0	18
3	Jordan Bohannon		22:18	4-8	3-7	0-0	0	1	1	3	0	11	2	0	1	0	0	- 5
15	Ryan Kriener		12:55	1-2	0-0	0-1	1	2	3	0	2	2	1	1	0	0	0	-3
1	Joe Toussaint		06:13	1-2	0-0	0-0	0	0	0	2	0	2	1	0	0	0	0	-3
4	Bakari Evelyn		10:25	0-1	0-1	0-0	0	1	1	1	0	0	0	1	0	0	0	-5
35	Cordel Pemsi		10:14	0-3	0-0	1-3	0	1	1	1	3	1	1	0	0	0	1	-5
Tean	Team						2	2	4			0		0				
Tota	İs			32-68	8-24	15-26	17	27	44	17	21	87	21	8	5	3	1	13
													T	echr	nical	Fou	s: N	ONE

		ng By P	
1st F	G%	19-33	57.6%
3	BPT%	6-12	50.0%
F	Т%	11-19	57.9%
2 nd F	G%	13-35	37.1%
3	BPT%	2-12	16.7%
F	T%	4-7	57.1%
GM F	G%	32-68	47.1%
3	BPT%	8-24	33.3%
F	Т%	15-26	57.7%
	Dead	Rall Reb	ounds: 5.

Game 4 -	Lows 83	North F	lorida 68
Game 4 -	IOWA 05	, North F	iorida oo

				FG	3P	FT	Re	bou	nds	Fo	uls		••	то		Blo	cks	+/-
NO.	Name		Min	M-A	M-A	M-A	OR	DR	TOT	PF	FD	TP	AS	10	51	BS	BA	+/-
2	Wajid Aminu	F	27:55	6-16	0-1	1-2	3	4	7	2	2	13	0	1	0	5	1	-9
5	Dorian James	F	26:02	2-5	0-0	0-0	2	2	4	2	0	4	0	0	1	0	1	-9
23	Carter Hendricksen	F	34:22	5-9	3-7	4-4	0	9	9	3	3	17	3	1	0	0	0	-10
3	J.T. Escobar	G	27:42	4-10	2-6	2-2	0	1	1	1	1	12	1	1	0	0	2	-14
10	van Gandia-Rosa	G	34:36	6-11	6-9	0-0	0	3	3	1	1	18	7	2	2	0	0	-12
12	Ryan Burkhardt		17:57	0-4	0-4	0-0	1	0	1	3	1	0	1	0	0	0	1	-4
21	Josh Endicott		11:22	0-3	0-0	1-2	0	1	1	2	1	1	0	2	0	0	1	-8
0	Emmanuel Adedoyin		13:43	1-2	1-1	0-0	1	1	2	3	0	3	2	3	1	0	1	-6
4	Ezekiel Balogun		06:21	0-1	0-1	0-0	1	3	4	1	1	0	1	0	0	0	0	-3
Tear	n			•	•		1	2	3			0		1				
Tota	ils			24-61	12-29	8-10	9	26	35	18	10	68	15	11	4	5	7	-15

											T	echr	nical	Fou	ls: N	ONE		
	Re	cord: 3	-1															
		FG	3P	FT	Re	bou	nds	Fo	uls	TP	46	то	СТ	Blo	cks	+/-	Shooting E	y Period
	Min	M-A	M-A	M-A	OR	DR	TOT	PF	FD	IP	AS	10	31	BS	BA	+/-	1st FG% 15-	38 39.5%
F	24:15	5-11	1-5	0-0	1	6	7	2	0	11	3	1	1	0	0	8	3PT% 2-	
С	27:55	12-18	2-2	3-6	5	7	12	2	5	29	0	0	0	3	2	10	FT% 7-	11 63.6%
G	18:54	2-6	1-2	0-0	0	0	0	1	0	5	3	1	0	0	1	12	2 nd FG% 17-	34 50.0%
G	25:56	6-12	1-3	1-2	5	3	8	0	1	14	2	0	0	2	1	18	3PT% 4-	
G	22:37	0-2	0-2	0-0	0	3	3	2	1	0	7	1	0	1	0	3	FT% 6-	9 66.7%
	13:20	2-3	0-0	3-4	3	0	3	1	3	7	0	0	1	1	0	5	GM FG% 32-	
	18:19	2-8	1-6	0-0	0	1	1	0	2	5	2	0	1	0	0	12	3PT% 6-2	
	18:50	3-5	0-0	4-4	2	1	3	1	3	10	4	1	0	0	0	6	FT% 13-	
	14:30	0-3	0-0	2-4	3	4	7	0	3	2	0	1	0	0	1	7	Dead Ball	Rebounds: 1, 0
	12:44	0-4	0-2	0-0	0	0	0	1	0	0	1	1	0	0	0	0		
	01:20	0-0	0-0	0-0	0	0	0	0	0	0	0	0	0	0	0	-3		
	01:20	0-0	0-0	0-0	0	0	0	0	0	0	0	0	0	0	0	-3		
	01.20	5.0	0.0	5-0	1	3	4	-		0	ř	0	۲					
					-	,	-	_	_		_		_	_		_		

Shooting By Period
1st F6% 12-29 41.4%
3PT% 6-12 50.0%
FT% 5-5 100%
2nd F6% 12-32 37.5%
3PT% 6-17 35.3%
FT% 3-5 60%
GM F6% 24-61 38.3%
3PT% 12-29 41.4%
FT% 8-10 80.0%
Dead Ball Rebounds 2.0

Team						1	3	4			0		0			
Totals			32-72	6-22	13-20	20	28	48	10	18	83	22	6	3	7 5	15
•												T	echr	ical F	ouls: N	ONE
	UNF	IOW	ΙA	Poi	nts from	m	-10	JNF	IOW	Δ	Dav	الده:	L. D.	!!	Scorin	_
Biggest lead	ggest lead 6 (1 st 16:04) 24 (2 nd 7:					3	۲	7	16	7	rei	iou i	1st			
Best Scoring Run	7 (1 st 16:04)	10 (2 nd 1	14:19)	Pair	nt		1:	22	40	T		_		1	1	+
Lead Changes			Sec	ond Cl	hanc	e	8	24	7	U	ΝF	35	33	68		
Times Tied	d 7				t Break	(S		5	14	Ι.	101	AIA	39	44	83	1
Time with Lead	me with Lead 07:52 20:33						Г	4	24	-1	יטון	WA.	39	44	83	- 1

NO. Name

NO. Name

2 Jack Nunge

55 Luka Garza

5 CJ Fredrick

10 Joe Wilsskamp

30 Connor McCaffery

15 Ryan Kriener

3 Jordan Bohannon

1 Joe Toussaint

4 Bakari Evelyn

13 Austin Ash

20 Rilley Till

Team

				ecnn	icai Fo	ouis: N
Points from	UNF	IOWA	Period	by Pe	riod S	coring
Turnovers	7	16		1st	2nd	TOT
Paint	22	40	UNF			
Second Chance	8	24	UNF	35	33	68
Fast Breaks	5	14	IOWA	39		83
Bench	4	24	IOWA	39	44	83
			_	_	_	

	ORU	IOWA
Biggest lead	3 (1 st 19:33)	21 (2 nd 15:43)
Best Scoring Run	7 (2 nd 1:34)	9 (1st 12:40)
Lead Changes		1
Times Tied		1
Time with Lead	00:17	39:00

Points from	ORU	IOWA		Period I	оу Ре	riod S	coring
Turnovers	10	18			1st	2nd	TOT
Paint	36	42					
Second Chance	9	13		ORU	40	34	74
Fast Breaks	14	13		IOWA	55	32	87
Bench	13	16	ĺ	IOWA	55	32	8/

Game 5 - Iowa 85, Cal Poly 59

Cal P	oly - 59		Rec	ord: 1-5	,														
				FG	3P	FT	Re	bou	nds	Fo	uls	тп	40	то	ст	Blo	cks	+/-	ŀΓ
NO.	Name		Min	M-A	M-A	M-A	OR	DR	TOT	PF	FD	11-	AS	10	31	BS	BA	+/-	1
14	Tuukka Jaakkola	F	34:04	9-10	0-0	0-0	1	1	2	1	0	18	0	1	0	1	1	-21	Н
33	Kyle Colvin	F	18:41	0-6	0-3	0-0	2	1	3	4	0	0	1	0	1	0	2	-9	Н
2	Malek Harwell	G	26:39	3-8	2-5	2-2	2	3	5	2	3	10	0	3	0	1	2	-16	2
24	Junior Ballard	G	25:54	5-18	1-7	0-0	1	3	4	2	0	11	1	1	2	0	0	-12	Н
25	Jamal Smith	G	16:27	0-4	0-2	0-0	0	1	1	3	0	0	0	0	1	0	0	-10	Н
15	Alimamy Koroma		17:09	2-7	0-0	3-3	2	5	7	4	2	7	1	0	0	0	0	-9	l
00	Keith Smith		22:11	2-5	0-1	0-0	0	3	3	0	0	4	5	3	2	0	1	-21	Н
3	Colby Rogers		18:25	2-4	0-2	0-0	0	2	2	2	0	4	1	3	0	0	0	-20	Н
5	Mark Crowe		07:45	1-2	0-1	0-0	0	0	0	2	1	2	0	1	1	0	0	-5	-
1	Job Alexander		08:49	0-0	0-0	1-2	0	1	1	1	1	1	0	1	0	0	0	-10	
22	Colin McCarthy		02:38	0-1	0-1	2-2	0	1	1	0	2	2	1	0	0	0	0	3	
10	Jared Rice		01:18	0-0	0-0	0-0	0	0	0	0	0	0	1	0	0	0	0	0	
Tean	n						2	1	3			0		1					l
Tota	ls			24-65	3-22	8-9	10	22	32	21	9	59	11	14	7	2	6	-26	l

Shooti	ng By Pe	eriod
1 st FG%	11-34	32.4%
3PT%	0-10	0.0%
FT%	3-3	100%
2 nd FG%	13-31	41.9%
3PT%	3-12	25.0%
FT%	5-6	83.3%
GM FG%	24-65	36.9%
3PT%	3-22	13.6%
FT%	8-9	88.9%

lowa	- 85		Re	cord: 4-	1													
				FG	3P	FT	Re	bou	nds	Fo	uls	ΤP	40	то	СТ	Blo	cks	+/-
NO.	Name		Min	M-A	M-A	M-A	OR	DR	TOT	PF	FD	11-	AS	10	31	BS	BA	+/-
2	Jack Nunge	Ŧ	11:55	1-4	0-2	1-2	2	3	5	0	2	3	2	1	0	0	0	10
55	Luka Garza	С	26:53	8-13	1-2	1-2	1	8	9	0	2	18	1	1	0	3	0	20
5	CJ Fredrick	G	25:46	7-8	5-5	2-3	1	0	1	0	3	21	5	0	1	0	0	16
10	Joe Wieskamp	G	27:36	3-7	1-3	3-3	3	2	5	1	2	10	1	1	0	1	1	21
30	Connor McCaffery	G	29:30	2-4	0-1	2-2	1	1	2	0	1	6	7	2	3	0	0	24
1	Joe Toussaint		17:23	1-9	0-2	3-5	3	5	8	0	3	5	2	2	1	0	1	18
4	Bakari Evelyn		14:29	2-2	0-0	0-1	0	0	0	0	1	4	0	3	0	0	0	5
15	Ryan Kriener		14:59	3-3	0-0	1-2	1	3	4	2	1	7	1	0	2	1	0	6
35	Cordell Pemsl		15:52	3-5	0-0	4-5	0	3	3	3	4	10	2	0	0	0	0	19
20	Riley Till		07:43	0-0	0-0	1-4	0	2	2	1	2	1	0	0	0	1	0	0
0	Michael Baer		02:38	0-0	0-0	0-0	0	1	1	0	0	0	0	0	0	0	0	-3
13	Austin Ash		02:38	0-2	0-1	0-0	0	0	0	1	0	0	0	0	1	0	0	-3
24	Nicolas Hobbs		02:38	0-0	0-0	0-0	0	0	0	1	0	0	0	1	0	0	0	-3
Tear	n						0	3	3			0		0				
Tota	ls			30-57	7-16	18-29	12	31	43	9	21	85	21	11	8	6	2	26

| CALPOL | IOWA | Points from | CALPOL | IOWA | Turnovers | 12 | 17 | 1st 2nd | Toro | Lead Changes | 0 | (1st 2nd) | 24 | (2st 2nd) | 25 | (2

CALPOL IOWA

Shooti	ng By Pe	eriod
1st FG%	14-31	45.2%
3PT%	3-9	33.3%
FT%	4-6	66.7%
2 nd FG%	16-26	61.5%
3PT%	4-7	57.1%
FT%	14-23	60.9%
GM FG%	30-57	52.6%
3PT%	7-16	43.8%
FT%	18-29	62.1%

Game 6 - Iowa 72, #12/12 Texas Tech 61

- 72		Re	cord: 5	-1													
			FG	3P	FT	Re	bou	nds	Fo	uls	тп	۸.	то	ст	Blocks		+/-
Name		Min	M-A	M-A	M-A	OR	DR	TOT	PF	FD	11-	АЗ	10	31	BS	BA	+/*
Luka Garza	С	32:51	7-13	0-2	3-6	1	11	12	3	7	17	1	3	1	2	0	12
Jordan Bohannon	G	33:25	4-11	4-9	8-8	0	1	1	1	6	20	6	1	0	0	0	12
CJ Fredrick	G	28:38	3-5	2-3	2-2	0	3	3	2	2	10	2	3	1	0	0	19
Joe Wieskamp	G	35:26	6-12	4-7	0-0	0	6	6	3	0	16	2	6	3	0	0	18
Connor McCaffery	G	24:42	2-6	1-4	0-0	1	4	5	5	2	5	4	0	1	0	0	8
Cordell Pemsl		14:32	0-1	0-0	2-2	1	3	4	3	2	2	2	0	1	1	1	5
Joe Toussaint		15:39	1-4	0-0	0-0	0	2	2	2	2	2	2	1	1	0	0	-3
Bakari Evelyn		08:05	0-1	0-1	0-0	0	0	0	2	0	0	1	0	0	0	0	-10
Ryan Kriener		06:42	0-3	0-1	0-1	1	0	1	0	1	0	0	0	0	0	1	-6
n						1	1	2			0		0				
ls			23-56	11-27	15-19	5	31	36	21	22	72	20	14	8	3	2	11
	Name Luka Garza Jordan Bohannon CJ Fredrick Joe Wieskamp Connor McCaffery Cordell Pemsl Joe Toussaint Bakari Evelyn n n	Name Luka Garza C Jordan Bohannon G CU Fredrick G Joe Wieskamp G Connor McCaffery G Cordell Pems Joe Toussaint Bakari Evelyn Ryan Kriener	Name Min Luka Garza C 32:51 Jordan Bohannon G 32:52 CJ Fredrick G 28:32 CJ Fredrick G 28:33 Joe Wieskamp G 35:26 Connor McCaffery G 44:22 Cordell Pemsl 14:32 Joe Toussaint 15:39 Bakari Evelyn 08:05 Ryan Kriener 06:42	Name Min Factor Luka Garza C 32-51 7-13 Jordan Bohannon G 3325 4-11 CJ Fredrick G 283 3-5 Joe Wieskamp G 3525 6-12 Connor McCaffery G 2442 2-6 Cordell Pemsl 14-32 0-1 Joe Toussaint 15-39 1-4 Bakari Evelyn 08:05 0-1 Ryan Kriener 06:42 0-3	Name	Name Min Ho 3P FT Luka Garza C 22:51 7-13 0.2 36:54 11 49 8-8 Jordan Bohamno G 32:55 4-11 4-9 8-8 2-2 2-2 4-7 0-9 3-8 2-2 2-2 4-7 0-0 2-2 2-2 4-7 0-0 0-0 2-2 2-2 4-7 0-0 0-0 2-2 2-2 1-3 1-0 0-2 2-2 2-2 1-3 1-1 0-0 2-2 2-2 1-3 1-1 0-0 2-2 2-2 1-3 1-1 0-0 2-2 2-2 3-2 1-1 0-0 2-2 2-3 1-1 0-0 2-2 2-3 1-1 0-0 3-2 1-1 0-0 3-2 1-1 0-0 3-2 1-1 0-0 1-1 0-0 3-2 1-1 0-0 1-1 0-0 1-1 0-0 1-1 0-1 0-0 1-1	Name Min FG 3P FT Re Liuka Garza C 32:51 Mn Mn	Name Min FG bar	Name Min FG bases BP bases FT bases Rebounds one more transcription Luka Garza C 29.57 7.13 0.2 3.6 1.11 1.2 3.6 1.11 1.2 3.6 1.11 1.2 3.6 1.11 1.2 3.6 1.11 1.2 3.6 1.11 1.2 3.2 1.2 3.2 3.2 3.2 2.2 2.0 3.3 3.2 3.2 2.0 3.3 3.0 Wieskamp 6.8 6.12 4.7 0.0 0.6 6. Cordell Pemsi 4.2 2.6 4.7 0.0 1.4 3.2 3.4 4.0 0.0 2.2 1.3 4. 0.0 2.2 1.3 4. 0.0 0.0 2.2 1.3 4. 0.0 0.0 0.2 2.2 Bakari Evelyn 0.8 0.1 0.1 0.0 0.0 0.0 0.0 0.0 0.0 0.0 0.0 0.0 0.0 0.0 0.0 0.0	Name	Name Min FQ 3P TA Rebounds Fouls Lika Garza C 32:51 51.71 0.2 36.1 11 11 2 3 7 Jordan Bohannon C 32:55 4-11 4.9 8-8 0.1 1.1 1.0 3 2.2 2.0 3.3 2.2 2.0 3.3 2.2 2.0 3.3 2.2 2.0 3.3 2.2 2.0 3.3 2.2 2.0 3.3 2.2 2.0 3.3 2.2 2.0 3.3 2.2 2.0 3.3 2.2 2.0 3.3 2.2 2.0 3.3 2.2 2.0 3.3 2.2 2.0 3.3 2.2 2.0 3.3 2.2 2.0 3.3 2.2 2.0 3.6 3.5 2.2 3.0 3.2 2.2 2.0 3.4 3.2 2.2 2.0 3.6 3.5 5.2 2.0 3.6 6.1 3.0 4.0 1.0 1.0 1.0 0.0 0.0	Name Min FG 3P FA Rebounds Fouls TP IV Lika Garza C 32:51 7.13 0.2 3.6 1 11 2 3.7 17 3.7 17 3.7 17 3.7 17 3.7 17 3.7 17 3.7 17 3.7 17 3.7 17 3.7 17 3.7 17 3.7 17 3.7 17 3.7 17 3.7 17 3.7 17 3.7 17 3.7 17 3.7 17 1.7 3.7 17 3.7 17 3.7 17 1.6 2.0 1.3 3.2 2.0 3.3 3.2 2.0 3.3 3.2 2.0 0.0 3.2 2.0 0.0 1.6 6.6 3.0 16 6.0 3.0 16 6.0 3.0 16 6.0 3.0 16 6.0 3.0 16 6.0 3.0 16 5.5 </td <td>Name Min Isda. Ma.h. FT. Math. Ma.h. Rebounds (not not per leg) Foul to 18 (not not per leg) TP. AS Luka Garza C 32:55 7:13 0.2 3 6.6 1 11 12 9 7 7 17 1 dordan Bohamno G 33:25 4:11 4.9 8.8 0 1 1 1 1 6 20 6 C C Fredrick G 28:38 3 .5 2.3 2 2 0 3 3 2 2 10 2 6 2 2 10 2 6 do 5 2 do 6 4 2 2 do 6 4 4 7 0.0 0 6 6 6 3 0 16 2 c Cornor McCaftery G 35:26 6:12 4.7 0.0 1 6 6 6 3 0 16 2 c Cornor McCaftery G 35:26 6:12 4.7 0.0 1 3 4 3 2 2 2 0 2 2 2 2 2 2 2 2 2 2 2 2 2 2 2</td> <td> Name</td> <td>Name Min FG 3P FT Rebounds FP is press TP AS TO ST Luka Garza C 32:51 7.13 0.2 3-6 1 11 1 12 2 3 7 17 1 3 1 3 1 0 5 13 3 7 17 1 3 1 3 1 0 2 10 3 7 17 1 3 1 0 2 10 2 3 1 1 3 1 0 2 10 2 3 1 1 0 2 1 3 1 1 0 2 1 3 1 1 0 0 1 1 1 1 1 1 1 1 1 1 1 1 1 1</td> <td>Name Min FQ 3P As based Bebounds Fouls TP AS TO ST Blost Bs Luka Garza C 32:51 51.7 13.0 36.1 11.1 12.3 7.7 17.1 3.1 2.2 3.7 17.1 1.3 1.2 2.0 3.7 17.1 1.0 0.0 0.0 1.1 1.6 20.6 1.1 1.0 2.0 1.0 0.0 0.0 1.1 1.1 6.2 0.6 1.1 0.0 0.0 1.1 1.6 20.6 1.1 0.0 0.0 1.2 3.2 2.0 3.0 1.0 0.0 0.0 0.0 0.0 1.0 0.0</td> <td>Name Min FG J Min BA J Min FT J Min Rebounds (no n tot) Foul by FF F D TP AS TO ST Blocks (ss ba /td>	Name Min Isda. Ma.h. FT. Math. Ma.h. Rebounds (not not per leg) Foul to 18 (not not per leg) TP. AS Luka Garza C 32:55 7:13 0.2 3 6.6 1 11 12 9 7 7 17 1 dordan Bohamno G 33:25 4:11 4.9 8.8 0 1 1 1 1 6 20 6 C C Fredrick G 28:38 3 .5 2.3 2 2 0 3 3 2 2 10 2 6 2 2 10 2 6 do 5 2 do 6 4 2 2 do 6 4 4 7 0.0 0 6 6 6 3 0 16 2 c Cornor McCaftery G 35:26 6:12 4.7 0.0 1 6 6 6 3 0 16 2 c Cornor McCaftery G 35:26 6:12 4.7 0.0 1 3 4 3 2 2 2 0 2 2 2 2 2 2 2 2 2 2 2 2 2 2 2	Name	Name Min FG 3P FT Rebounds FP is press TP AS TO ST Luka Garza C 32:51 7.13 0.2 3-6 1 11 1 12 2 3 7 17 1 3 1 3 1 0 5 13 3 7 17 1 3 1 3 1 0 2 10 3 7 17 1 3 1 0 2 10 2 3 1 1 3 1 0 2 10 2 3 1 1 0 2 1 3 1 1 0 2 1 3 1 1 0 0 1 1 1 1 1 1 1 1 1 1 1 1 1 1	Name Min FQ 3P As based Bebounds Fouls TP AS TO ST Blost Bs Luka Garza C 32:51 51.7 13.0 36.1 11.1 12.3 7.7 17.1 3.1 2.2 3.7 17.1 1.3 1.2 2.0 3.7 17.1 1.0 0.0 0.0 1.1 1.6 20.6 1.1 1.0 2.0 1.0 0.0 0.0 1.1 1.1 6.2 0.6 1.1 0.0 0.0 1.1 1.6 20.6 1.1 0.0 0.0 1.2 3.2 2.0 3.0 1.0 0.0 0.0 0.0 0.0 1.0 0.0	Name Min FG J Min BA J Min FT J Min Rebounds (no n tot) Foul by FF F D TP AS TO ST Blocks (ss ba

/-	Shooti	ng By Pe	riod
	1st FG%	14-33	42.4%
2	3PT%	7-15	46.7%
	FT%	1-2	50%
9	2 nd FG%	9-23	39.1%
В	3PT%	4-12	33.3%
	FT%	14-17	82.4%
	GM FG%	23-56	41.1%
3	3PT%	11-27	40.7%
0	FT%	15-19	78.9%
:	D	D-II D-k-	da. 0 0

Texas	Tech - 61		Re	cord: 5-	1													
				FG	3P	FT	Re	bou	ınds	Fo	uls	TP	AS	то	ст	Blo	cks	+/-
NO.	Name		Min	M-A	M-A	M-A	OR	DR	TOT	PF	FD	11-	АЗ	10	31	BS	BA	+/-
22	TJ Holyfield	F	32:03	4-13	0-2	2-2	3	2	5	4	2	10	0	0	1	1	1	-6
00	Kyler Edwards	G	32:00	3-10	1-6	3-4	0	4	4	0	2	10	3	2	1	0	0	2
1	Terrence Shannon, Jr.	G	20:11	1-6	0-2	7-8	1	8	9	4	8	9	1	2	2	0	1	-12
3	Jahmi'us Ramsey	G	24:44	3-11	1-5	0-1	0	4	4	1	2	7	0	3	0	0	1	-4
25	Davide Moretti	G	35:42	2-8	2-7	2-2	0	1	1	2	3	8	1	1	1	0	0	-6
15	Kevin McCullar		14:42	1-2	0-1	2-2	1	3	4	5	1	4	2	0	1	1	0	-8
24	Avery Benson		03:18	0-0	0-0	0-0	0	0	0	1	1	0	0	0	0	0	0	-8
44	Chris Clarke		31:09	5-9	0-1	1-2	4	6	10	3	1	11	5	3	2	0	0	-10
54	Russel Tchewa		03:35	1-2	0-0	0-0	0	0	0	1	0	2	0	0	0	0	0	-3
2	Clarence Nadolny		01:23	0-0	0-0	0-1	0	0	0	1	1	0	0	0	0	0	0	0
12	Andrei Savrasov		01:13	0-0	0-0	0-0	0	0	0	0	0	0	0	0	0	0	0	0
Tear	n						1	2	3			0		0				
Tota	ls			20-61	4-24	17-22	10	30	40	22	21	61	12	11	8	2	3	-11
													Te	echn	ical	Foul	s::N	ONE

Sh	ootir	ng By Po	eriod
1 st FG	%	11-29	37.9%
3P	Г%	1-12	8.3%
FT	%	3-6	50%
2 nd FG	%	9-32	28.1%
3P	Г%	3-12	25.0%
FT	%	14-16	87.5%
GM FG	%	20-61	32.8%
3P	Г%	4-24	16.7%
FT	%	17-22	77.3%

IWA
15 (1 st 2:26)
7(1 st 4:19)
36:41

						Te	echnica	al Foul
	TTU	Points from	IWA	TTU	Period	l hy P	erind S	Corine
-,	2 (1 st 19:50)	Turnovers	8	8	. 01.00	1st	2nd	TOT
)	9(2 nd 18:33)	Paint	18	28		36		72
-		Second Chance	8	12	IWA	36	36	/2
-		Fast Breaks	13	8	TTU	26	35	61
	03:09	Bench	4	17	110	26	35	ю
		•		•		•	•	

Game 7 - San Diego State 83, Iowa 73

				FG	3P	FT	Re	bou	ınds	Fo	uls					Blo	cks		
NO.	Name		Min	M-A	M-A	M-A	OR	DR	тот	PF	FD	TP	AS	то	ST	BS	ВА	+/-	15
5	Yanni Wetzell	F	29:42	6-9	1-1	1-2	0	3	3	3	2	14	0	1	1	0	0	15	
31	Nathan Mensah	F	16:51	0-0	0-0	2-2	0	2	2	3	3	2	0	1	2	3	0	4	
10	KJ Feagin	G	29:22	3-9	2-4	2-2	1	3	4	3	3	10	5	4	0	0	0	19	21
20	Jordan Schakel	G	33:54	5-6	4-5	0-0	2	4	6	0	0	14	0	0	0	0	0	9	
22	Malachi Flynn	G	29:12	8-16	3-10	9-9	1	4	5	4	6	28	4	1	3	0	0	11	
35	Joel Mensah		04:51	0-0	0-0	0-0	0	0	0	0	0	0	0	0	0	0	0	5	G
4	Trey Pulliam		13:16	1-4	0-0	0-0	1	1	2	2	0	2	2	2	0	0	0	-9	
11	Matt Mitchell		24:09	4-6	1-2	2-2	0	3	3	3	4	11	0	2	0	1	0	12	
3	Aguek Arop		10:05	0-0	0-0	0-0	0	0	0	0	0	0	1	2	0	0	0	-15	-
2	Adam Seiko		08:38	0-2	0-2	2-2	0	1	1	2	1	2	1	1	0	0	0	-1	
ear	n			•		•	3	0	3			0		1					
Tota	ls			27-52	11-24	18-19	8	21	29	20	19	83	13	15	6	4	0	10	

	Shooti	ng By Pe	riod
1 st	FG%	12-23	52.2%
	3PT%	6-12	50.0%
	FT%	2-2	100%
2 ^{nc}	FG%	15-29	51.7%
	3PT%	5-12	41.7%
	FT%	16-17	94.1%
GN	IFG%	27-52	51.9%
	3PT%	11-24	45.8%
	FT%	18-19	94.7%

Technical Fouls: Feagin 2nd0:35

owa	- 73		Re	cord: 5-	2														
				FG	3P	FT	Re	bou	nds	Fo	uls	1			~=	Blo	cks	,	Г
NO.	Name		Min	M-A	M-A	M-A	OR	DR	TOT	PF	FD	IP	AS	то	SI	BS	BA	+/-	15
55	Luka Garza	С	24:38	3-8	1-3	2-2	3	5	8	4	2	9	1	2	1	0	0	-13	ıl
3	Jordan Bohannon	G	23:01	1-4	1-3	0-0	0	0	0	2	1	3	2	3	2	0	0	-19	ıl
5	CJ Fredrick	G	31:30	6-10	2-5	2-3	2	1	3	1	2	16	5	1	1	0	0	-8	2
10	Joe Wieskamp	G	26:07	2-10	1-4	0-0	1	0	1	0	0	5	0	0	0	0	1	-21	Ш
30	Connor McCaffery	G	27:56	5-7	2-3	3-4	0	5	5	4	4	15	3	0	0	0	0	-24	Ш
1	Joe Toussaint		22:22	2-11	0-2	9-9	1	0	1	1	6	13	4	4	2	0	3	6	G
35	Cordell Pemsl		11:11	0-0	0-0	0-0	0	2	2	3	1	0	0	1	0	0	0	9	ıl
4	Bakari Evelyn		17:00	1-1	1-1	0-0	1	1	2	3	0	3	0	1	2	0	0	11	ıl
15	Ryan Kriener		16:15	3-6	1-2	2-2	3	2	5	2	3	9	1	1	0	0	0	9	_
Tear	n						2	0	2			0		1					1
Tota	ls			23-57	9-23	18-20	13	16	29	20	19	73	16	14	8	0	4	-10	ı
											Tec	hnic	al Fo	uls:	McC	affe	ry 2 ⁿ	d0:35	

	eriod
13-28	46.4%
6-14	42.9%
9-10	90%
10-29	34.5%
3-9	33.3%
9-10	90%
23-57	40.4%
9-23	39.1%
18-20	90.0%
Ball Rebo	unds: 2,
	6-14 9-10 10-29 3-9 9-10 23-57 9-23

Game 8 - Iowa 68, Syracuse 54

				FG	3P	FT	Re	bou	ınds	Fo	uls				~=	Blo	cks	,
NO.	Name		Min	M-A	M-A	M-A	OR	DR	тот	PF	FD	TP	AS	то	51	BS	ВА	+/-
15	Ryan Kriener	F	13:46	1-3	0-0	0-0	1	4	5	3	0	2	2	2	1	0	0	-1
55	Luka Garza	С	35:56	9-15	1-1	4-5	4	5	9	1	8	23	2	2	1	0	2	17
3	Jordan Bohannon	G	36:41	6-15	5-14	0-0	1	0	1	3	0	17	1	1	1	0	0	9
10	Joe Wieskamp	G	36:26	5-12	3-8	0-0	3	6	9	0	0	13	4	2	3	1	0	17
30	Connor McCaffery	G	35:57	2-6	1-4	0-0	0	5	5	2	1	5	4	0	1	0	0	12
1	Joe Toussaint		13:09	2-7	0-4	1-2	0	2	2	3	3	5	2	1	2	0	0	7
20	Riley Till		10:03	0-0	0-0	0-1	2	1	3	2	1	0	1	0	0	0	0	-2
4	Bakari Evelyn		18:02	1-3	1-3	0-0	0	-1	-1	1	0	3	1	2	1	0	0	11
Tean	am							1	2			0		2				
Tota	ls		26-61	11-34	5-8	12	25	37	15	13	68	17	12	10	1	2	14	

-	Shootii	ng By Pe	eriod
-/-	1st FG%	11-32	34.4%
1	3PT%	5-18	27.8%
7	FT%	3-5	60%
9	2 nd FG%	15-29	51.7%
7	3PT%	6-16	37.5%
2	FT%	2-3	66.7%
7	GM FG%	26-61	42.6%
2	3PT%	11-34	32.4%
1	FT%	5-8	62.5%
	Dead	Ball Rebo	unds: 1, 0

Syrac	use - 54		Re	cord: 4-	4													
				FG	3P	FT	Re	bou	nds	Fo	uls	TP	40	то	ст	Blo	cks	+/-
NO.	Name		Min	M-A	M-A	M-A	OR	DR	TOT	PF	FD	IP	AS	10	31	BS	BA	+/-
21	Marek Dolezaj	F	28:47	4-6	1-1	3-4	1	3	4	3	5	12	2	3	1	0	0	-13
33	Elijah Hughes	F	40:00	3-13	3-5	1-2	1	6	7	0	1	10	2	4	1	2	1	-14
34	Bourama Sidibe	F	26:24	3-4	0-0	2-5	4	4	8	3	3	8	0	2	0	0	0	-18
11	Joseph Girard III	G	30:02	2-8	0-4	2-2	0	3	3	0	2	6	4	1	2	0	0	-14
35	Buddy Boeheim	G	29:08	2-10	1-5	2-2	1	0	1	2	2	7	3	2	0	0	0	-18
1	Quincy Guerrier		22:05	2-5	0-2	0-0	1	6	7	4	1	4	0	1	1	0	0	-2
0	Brycen Goodine		14:22	0-2	0-2	0-0	0	0	0	1	0	0	1	2	0	0	0	2
10	Howard Washington		06:28	2-3	1-2	0-0	0	0	0	0	1	5	1	1	1	0	0	2
14	Jesse Edwards		02:44	1-1	0-0	0-0	0	0	0	0	0	2	0	0	0	0	0	5
Tear	eam								6			0		0				
Tota	ls			19-52	6-21	10-15	11	25	36	13	15	54	13	16	6	2	1	-14
	Technical Fouls::NONE																	

1	Shooti	ng By Pe	riod
	1 st FG%	10-27	37.0%
L	3PT%	4-12	33.3%
L	FT%	5-8	62.5%
ı	2 nd FG%	9-25	36.0%
ı	3PT%	2-9	22.2%
ı	FT%	5-7	71.4%
ı	GM FG%	19-52	36.5%
ı	3PT%	6-21	28.6%
ı	FT%	10-15	66.7%
l	Dead	Ball Rebo	unds: 2, 0

							Tech	nical	Fouls::
	IOWA	SYR	Points from	IOWA	SVR	Period I	D.	.:	
Biggest lead	19 (2nd 4:14)	4 (1st 18:17)	Turnovers	14	10	Period	,		
Best Scoring Run	40(00d 0.E7)	F(48140-40)	Paint		26		1st	2nd	TOT
	12(2.0 8:57)	5(1** 13:43)		24	-	IOWA	30	38	68
Lead Changes	9	9	Second Chance	15	8	IOWA	30	30	00
Times Tied	6	3	Fast Breaks	5	12	SYR	29	25	54
Time with Lead	28:11	08:00	Bench	8	11	STR	29	25	54

						recinii	ai Fu	JIS.IVIC	Callely .
	SDS	IWA	Points from	SDS	DA/A				
Biggest lead	10 (2 nd 0:41)	16 (1St 2:0E)				Period	by P		coring
	,	,	Turnovers	15	17		1st	2nd	TOT
Best Scoring Run	8(1 st 16:59)	9(1st 6:09)	Paint	20	22	000	-00		-00
Lead Changes			Second Chance	10	10	SDS	32	51	83
Times Tied	4		Fast Breaks	10	8	IWA	41	32	73
Time with Lead	18:36	18:16	Bench	15	25	IVVA	41	32	/3

Game 9 - #4/5 Michigan 103, Iowa 91

lowa	- 91		Re	cord: 6-	3 (0-1)															
				FG	3P	FT	Re	bou	nds	Fo	uls	TP	AS	то	ет	Blo	cks	+/-	Shootii	ng By
NO.	Name		Min	M-A	M-A	M-A	OR	DR	тот	PF	FD	IP	AS	10	31	BS	BA	+/-	1 st FG%	15-3
55	Luka Garza	С	36:25	17-32	0-3	10-13	6	2	8	4	11	44	0	0	0	0	3	-11	3PT%	1-4
3	Jordan Bohannon	G	29:36	3-11	2-6	0-0	0	0	0	3	1	8	3	1	0	0	1	-11	FT%	7-8
5	CJ Fredrick	G	29:37	3-6	0-2	0-0	0	0	0	2	1	6	5	2	0	0	0	-11	2 nd FG%	20-4
10	Joe Wieskamp	G	30:11	2-6	1-2	2-3	2	3	5	3	1	7	1	1	0	0	1	-12	3PT%	2-1
30	Connor McCaffery	G	29:46	4-8	0-2	4-5	4	3	7	4	3	12	3	0	0	0	0	-8	FT%	11-1
15	Ryan Kriener		14:15	3-4	0-0	0-0	2	1	3	2	0	6	0	0	0	0	0	-2	GM FG%	35-7
1	Joe Toussaint		11:44	3-6	0-0	0-1	0	1	1	2	1	6	1	2	1	0	1	0	3PT%	3-1
4	Bakari Evelyn		08:42	0-0	0-0	0-0	0	0	0	1	0	0	0	0	0	0	0	-1	FT%	18-2
35	Cordell Pemsl		09:44	0-1	0-0	2-2	0	4	4	1	1	2	0	1	0	0	0	-4	Dead	Ball R
Tear	n						1	1	2			0		0						
Tota	ls			35-74	3-15	18-24	15	15	30	22	19	91	13	7	1	0	6	-12		

+/-	Shootin	ng By Pe	eriod
+/-	1 st FG%	15-34	44.1%
-11	3PT%	1-4	25.0%
-11	FT%	7-8	87.5%
-11	2 nd FG%	20-40	50.0%
-12	3PT%	2-11	18.2%
-8	FT%	11-16	68.8%
-2	GM FG%	35-74	47.3%
0	3PT%	3-15	20.0%
-1	FT%	18-24	75.0%
-4	Dead I	Ball Rebo	ounds: 4, 0

			Minn	esota - 52		Rec	ord: 4-5	(0-1)													
ting	By Pe	riod					FG	3P	FT	Re	bou	nds	Fo	uls	ΤP	AS	τ0	от.	Blo	cks	
	15-34	44.1%	NO.	. Name		Min	M-A	M-A	M-A	OR	DR	TOT	PF	FD	IP	AS	10	31	BS	BA	+/
	1-4	25.0%	30	Alihan Demir	F	28:27	5-9	2-3	1-1	5	0	5	4	1	13	2	3	1	2	0	-13
	7-8	87.5%	25	Daniel Oturu	С	30:47	10-12	1-1	1-3	1	11	12	3	6	22	1	8	1	5	0	-17
	20-40	50.0%	0	Payton Willis	G	29:45	2-9	2-7	2-2	0	4	4	1	1	8	2	0	0	0	0	-20
	2-11	18.2%	5	Marcus Carr	G	38:44	1-10	0-4	0-0	0	5	5	1	4	2	7	1	0	0	1	-18
	11-16	68.8%	22	Gabe Kalscheur	G	32:09	0-10	0-8	0-0	0	1	1	4	0	0	0	1	0	0	0	-14
	35-74	47.3%	35	Isaiah Ihnen		01:29	0-0	0-0	0-0	1	0	1	0	0	0	0	0	0	0	0	-2
	3-15	20.0%	21	Jarvis Omersa		13:47	1-2	0-0	0-0	0	1	1	0	0	2	0	1	0	2	1	-1
	18-24	75.0%	42	Michael Hurt		15:39	1-2	1-1	0-2	1	1	2	0	1	3	1	0	0	0	0	-7
B	all Rebo	unds: 4, 0	1	Tre' Williams		07:57	1-2	0-1	0-0	0	0	0	1	0	2	0	0	0	0	1	-6
			3	Bryan Greenlee		01:16	0-1	0-0	0-0	0	0	0	0	0	0	1	0	0	0	0	-2
			Tear	m						3	4	7			0		1				
			Tota	als			21-57	6-25	4-8	11	27	38	14	13	52	14	15	2	9	3	-20

Shooti	ng By Pe	riod
1 st FG%	11-29	37.9%
3PT%	4-15	26.7%
FT%	3-6	50%
2 nd FG%	10-28	35.7%
3PT%	2-10	20.0%
FT%	1-2	50%
GM FG%	21-57	36.8%
3PT%	6-25	24.0%
FT%	4-8	50.0%

Dead B	all Reb	ounds:	2,	(

														CIIII	cai	oui	J V	JIVL
Michi	gan - 103		Re	cord: 8-	-1 (1-0)													
				FG	3P	FT	Re	bou	ınds	Fo	uls	TP	•	то	СТ	Blo	cks	. ,
NO.	Name		Min	M-A	M-A	M-A	OR	DR	TOT	PF	FD	IP	AS	10	31	BS	BA	+/-
2	Isaiah Livers	F	31:55	3-7	2-4	6-6	1	5	6	5	3	14	3	0	0	1	0	13
15	Jon Teske	С	23:11	7-9	0-1	2-2	2	3	5	4	1	16	3	3	1	4	0	7
3	Zavier Simpson	G	28:28	4-5	2-3	6-8	0	6	6	3	6	16	7	4	2	0	0	15
21	Franz Wagner	G	27:49	4-10	1-5	9-10	1	1	2	1	5	18	0	1	1	0	0	7
55	Eli Brooks	G	34:47	4-8	3-6	2-4	0	5	5	1	2	13	4	1	0	1	0	8
11	Colin Castleton		06:55	1-1	0-0	2-2	0	1	1	2	1	4	0	0	0	0	0	2
0	David DeJulius		18:05	1-6	0-2	0-0	0	0	0	0	2	2	3	0	0	0	0	0
51	Austin Davis		09:54	4-6	0-0	0-0	2	1	3	3	0	8	0	0	0	0	0	3
23	Brandon Johns Jr.		18:56	4-6	2-3	2-2	5	3	8	0	2	12	1	0	0	0	0	5
Tear	n		•		•	•	1	1	2			0		0				
Tota	ls			32-58	10-24	29-34	12	26	38	19	22	103	21	9	4	6	0	12

| Note | Note | Note | Note | Note | Note | Note | Note | Note | Note | Note | Note | Note | Note | Note | Note | Note | Note | Note | Note | Note | Note | Note | Note | Note | Note | Note | Note | Note | Note | Note | Note | Note | Note | Note | Note | Note | Note | Note | Note | Note | Note | Note | Note | Note | Note | Note | Note | Note | Note | Note | Note | Note | Note | Note | Note | Note | Note | Note | Note | Note | Note | Note | Note | Note | Note | Note | Note | Note | Note | Note | Note | Note | Note | Note | Note | Note | Note | Note | Note | Note | Note | Note | Note | Note | Note | Note | Note | Note | Note | Note | Note | Note | Note | Note | Note | Note | Note | Note | Note | Note | Note | Note | Note | Note | Note | Note | Note | Note | Note | Note | Note | Note | Note | Note | Note | Note | Note | Note | Note | Note | Note | Note | Note | Note | Note | Note | Note | Note | Note | Note | Note | Note | Note | Note | Note | Note | Note | Note | Note | Note | Note | Note | Note | Note | Note | Note | Note | Note | Note | Note | Note | Note | Note | Note | Note | Note | Note | Note | Note | Note | Note | Note | Note | Note | Note | Note | Note | Note | Note | Note | Note | Note | Note | Note | Note | Note | Note | Note | Note | Note | Note | Note | Note | Note | Note | Note | Note | Note | Note | Note | Note | Note | Note | Note | Note | Note | Note | Note | Note | Note | Note | Note | Note | Note | Note | Note | Note | Note | Note | Note | Note | Note | Note | Note | Note | Note | Note | Note | Note | Note | Note | Note | Note | Note | Note | Note | Note | Note | Note | Note | Note | Note | Note | Note | Note | Note | Note | Note | Note | Note | Note | Note | Note | Note | Note | Note | Note | Note | Note | Note | Note | Note | Note | Note | Note | Note | Note | Note | Note | Note | Note | Note | Note | Note | Note | Note | Note | Note | Note | Note | Note | Note | Note | Note | Note | Note | Note | Note | Note | Note | Note | Note | Note | Note | Note | Note | Note | Note | Note | Note | Note |

lowa Mich

25 (2nd 8:25) 0 (1st 20:00) Best Scoring Run 11(2nd 11:06) 9(2nd 6:21)

Shoot	ing By Pe	riod
1 st FG%	17-31	54.8%
3PT%	6-13	46.2%
FT%	10-10	100%
2 nd FG%	15-27	55.6%
3PT%	4-11	36.4%
FT%	19-24	79.2%
GM FG%	32-58	55.2%
3PT%	10-24	41.7%
FT%	29-34	85.3%

Technical Fouls::NONE

	Technical Fouls::NONE															Foul	s::N(ONE
lowa	- 72		Re	cord: 7-	3 (1-1)													
				FG	3P	FT	Re	bou	nds	Fo	uls	ΤP	AS	τ0	СТ	Blo	cks	+/-
NO.	Name		Min	M-A	M-A	M-A	OR	DR	тот	PF	FD	IP	AS	10	31	BS	ВА	+/-
55	Luka Garza	С	29:53	8-17	1-2	4-5	4	6	10	3	4	21	2	3	1	1	3	16
3	Jordan Bohannon	G	24:48	0-4	0-2	0-0	0	5	5	2	0	0	10	0	0	0	0	24
5	CJ Fredrick	G	28:26	4-7	2-4	0-1	0	1	1	2	1	10	2	0	0	0	0	13
10	Joe Wieskamp	G	34:34	8-15	5-7	2-2	1	5	6	1	3	23	2	0	0	2	2	16
30	Connor McCaffery	G	30:41	2-7	2-4	2-2	0	4	4	2	1	8	0	2	2	0	1	32
1	Joe Toussaint		15:27	1-4	0-0	1-2	2	1	3	1	3	3	2	1	2	0	1	-4
15	Ryan Kriener		16:31	3-7	0-2	0-0	3	2	5	2	0	6	0	1	1	0	2	-6
4	Bakari Evelyn		09:48	0-0	0-0	0-0	0	1	1	0	1	0	0	1	0	0	0	5
35	Cordell Pemsl		08:12	0-0	0-0	1-2	0	1	1	0	1	1	2	0	0	0	0	2
20	Riley Till		01:40	0-0	0-0	0-0	0	0	0	0	0	0	0	0	0	0	0	2
Tear	n						1	1	2			0		0				
Tota	ls			26-61	10-21	10-14	11	27	38	13	14	72	20	8	6	3	9	20
													Te	chni	ical	Foul	s::N	ONE

Game 10 - Iowa 72, Minnesota 52

Shoo	ting By Pe	eriod
1 st FG%	14-33	42.4%
3PT9	6 6-12	50.0%
FT%	3-3	100%
2nd FG%	12-28	42.9%
3PT9	6 4-9	44.4%
FT%	7-11	63.6%
GM FG%	26-61	42.6%
3PT%	6 10-21	47.6%
FT%	10-14	71.4%

							reciii	iicai r	ouis	VOIV
	MINN	IOWA								
Biggest lead	0 (48) 40 000	22 (2 nd 0:24)			IOWA	Period b	y Pe	riod S	coring	
	(,	, ,	Turriovers	12	16		1st	2nd	TOT	
Best Scoring Run	7(2 nd 10:44)	10(2 nd 0:24)	Paint	30	32	T				í
Lead Changes		5	Second Chance	6	10	MINN	29	23	52	
Times Tied		0	Fast Breaks	4	18	IOWA	37	35	72	i
Time with Lead	01:55	37:43	Bench	7	10	IOWA	3/	3	12	ı

Game 12 - Iowa 77, Cincinnati 70

Game 11 - Iowa 84, Iowa State 68

				FG	3P	FT	Re	bou	nds	Fο	uls					Blo	cks	
NO.	Name		Min	M-A	M-A	M-A	OR	DR	тот	_	FD	TP	AS	то	ST	BS	ВА	+
55	Luka Garza	С	34:16	9-16	1-3	2-3	6	5	11	2	6	21	3	0	0	1	2	1
3	Jordan Bohannon	G	26:39	2-12	2-7	6-6	0	5	5	2	4	12	3	3	2	0	0	6
5	CJ Fredrick	G	32:15	4-8	3-6	0-0	0	0	0	2	0	11	0	0	2	0	0	1
10	Joe Wieskamp	G	32:23	5-10	2-6	1-1	2	6	8	0	1	13	0	1	2	0	1	1
30	Connor McCaffery	G	30:54	3-6	1-3	5-5	1	6	7	1	2	12	2	1	1	0	1	
1	Joe Toussaint		14:38	2-3	0-1	2-2	0	1	1	1	2	6	4	2	0	0	0	1
15	Ryan Kriener		17:29	3-6	1-1	1-1	3	3	6	2	1	8	1	2	0	0	0	
35	Cordell Pemsl		04:23	0-3	0-0	0-0	1	0	1	1	0	0	0	1	0	0	1	:
4	Bakari Evelyn		07:03	0-1	0-1	1-2	1	0	1	0	1	1	0	1	1	0	0	-
Tear	n			•			1	1	2			0		0				
Γota	ls			28-65	10-28	18-20	15	27	42	11	17	84	13	11	8	1	5	1

,	Shooti	ng By Pe	eriod
-	1 st FG%	15-39	38.5%
7	3PT%	4-16	25.0%
3	FT%	5-6	83.3%
9	2 nd FG%	13-26	50.0%
5	3PT%	6-12	50.0%
ŀ	FT%	13-14	92.9%
0	GM FG%	28-65	43.1%
3	3PT%	10-28	35.7%
2	FT%	18-20	90.0%
1	Dead	Ball Rebo	unds: 2, 0

	nnati - 70		- 110	cord: 8-	3P	FT	Do	hou	nds	Ea	ulo					Dia	cks		Shoo	ing By Pe	oriod
					-					-		TP	AS	то	ST			+/-			
	Name		Min	M-A	M-A	M-A			TOT	PF						BS	BA			12-37	32.49
13	Tre Scott	F	30:20	3-11	0-1	0-0	2	5	7	0	2	6	3	1	2	0	1	-9	3PT%	3-8	37.59
33	Chris Vogt	С	28:13	3-6	0-0	5-6	4	4	8	3	4	11	1	0	1	1	1	-10	FT%	4-6	66.79
2	Keith Williams	G	25:44	2-13	0-3	4-6	1	2	3	5	4	8	1	3	1	1	2	-13	2 nd FG%	13-35	37.19
3	Mika Adams-Woods	G	22:38	3-5	2-3	2-2	0	5	5	4	3	10	1	0	2	0	0	-3	3PT%	3-16	18.89
34	Jarron Cumberland	G	35:31	6-16	3-8	3-4	0	1	1	2	2	18	3	2	1	0	2	-8	FT%	10-12	83.39
0	Chris McNeal		20:52	4-11	1-7	0-0	1	0	1	2	2	9	4	0	5	0	0	3	GM FG%	25-72	34.79
21	Jaevin Cumberland		15:49	2-5	0-2	0-0	0	1	1	4	0	4	1	0	0	0	0	-3	3PT%	6-24	25.09
35	Jaume Sorolla		10:55	1-2	0-0	0-0	1	3	4	2	0	2	0	0	1	0	1	5	FT%	14-18	77.89
23	Zach Harvey		02:07	0-0	0-0	0-0	0	0	0	2	0	0	0	0	0	0	0	-4	Dear	Ball Rebo	ounds: 2.
20	Mamoudou Diarra		07:51	1-3	0-0	0-0	1	0	1	1	0	2	0	1	0	1	0	7			
Tear	n						0	0	0			0		0							
Tota	ls			25-72	6-24	14-18	10	21	31	25	17	70	14	7	13	3	7	-7			

+/-			
	1 st FG%	12-37	32.4%
-9	3PT%	3-8	37.5%
-10	FT%	4-6	66.7%
-13	2 nd FG%	13-35	37.1%
-3	3PT%	3-16	18.8%
-8	FT%	10-12	83.3%
3	GM FG%	25-72	34.7%
-3	3PT%	6-24	25.0%
5	FT%	14-18	77.8%
-4	Dead	Ball Rebo	ounds: 2, 2
7			
-7			
0 07			

owa S	State - 68		Red	ord: 6-4								_						
				FG	3P	FT	Re	bou	nds	Fo	uls	TP	•	то	СТ	Blo	cks	+/-
NO.	Name		Min	M-A	M-A	M-A	OR	DR	TOT	PF	FD	IP	AS	10	51	BS	BA	+/-
12	Michael Jacobson	F	28:15	4-11	1-4	0-0	2	3	5	2	1	9	1	3	1	1	1	-5
33	Solomon Young	F	20:35	4-6	0-0	2-3	2	0	2	4	3	10	0	2	1	0	0	-10
11	Prentiss Nixon	G	27:59	3-11	2-6	0-0	1	6	7	0	2	8	4	0	1	1	0	-18
22	Tyrese Haliburton	G	40:00	10-17	2-7	0-0	3	2	5	1	0	22	5	2	1	0	0	-16
45	Rasir Bolton	G	31:38	2-10	0-3	2-2	1	1	2	2	1	6	4	2	0	1	0	-18
3	Tre Jackson		03:54	0-2	0-1	0-0	0	1	-1	1	1	0	0	1	0	0	0	-8
4	George Conditt		19:25	3-5	0-0	0-2	5	3	8	4	3	6	0	0	0	1	0	-6
0	Zion Griffin		07:04	0-1	0-1	0-0	0	1	-1	2	0	0	0	0	0	0	0	-1
2	Caleb Grill		10:55	0-2	0-2	0-0	0	1	1	1	0	0	0	1	1	0	0	-4
24	Terrence Lewis		10:15	3-4	1-2	0-0	0	1	-1	0	0	7	1	0	0	1	0	6
Tean	1					•	1	3	4			0		0				
Total	s			29-69	6-26	4-7	15	22	37	17	11	68	15	11	5	5	1	-16
													1	echi	nical	Fou	ls::N	ONE
		ow	ISL	J	Dointe				7W		T t=							

	Shooti	ng By Pe	riod
	1st FG%	11-32	34.4%
9	3PT%	2-13	15.4%
0	FT%	0-2	0%
8	2 nd FG%	18-37	48.6%
6	3PT%	4-13	30.8%
8	FT%	4-5	80%
3	GM FG%	29-69	42.0%
3	3PT%	6-26	23.1%
1	FT%	4-7	57.1%
1	Dead	Ball Rebo	unds: 1, 0
;			

									T	echi	nica	ΙFοι	ıls:C	Cumi	berla	ınd 1 ^s	st 0:37			
lowa	- 77	Re	cord: 9	-3																
			FG	3P	FT	Re	bou	nds	Fo	uls	TD	AS	то	ст	Blo	ocks	+/-	Shooti	ng By Pe	riod
NO.	Name	Min	M-A	M-A	M-A	OR	DR	TOT	PF	FD	11	AS	10	31	BS	BA	+/-	1st FG%	13-29	44.8%
55	Luka Garza C	34:26	5-12	1-4	1-4	3	10	13	4	6	12	2	3	1	5	1	14	3PT%	7-16	43.8%
1	Joe Toussaint G	03:33	0-0	0-0	0-0	0	0	0	3	0	0	0	3	0	0	0	-7	FT%	6-10	60%
5	CJ Fredrick G	37:16	6-11	3-6	6-8	2	1	3	3	6	21	1	3	1	1	0	9	2 nd FG%	10-21	47.6%
10	Joe Wieskamp G	36:19	5-11	3-7	3-4	1	5	6	2	4	16	4	3	0	0	1	2	3PT%	4-8	50.0%
30	Connor McCaffery G	28:03	0-4	0-1	3-6	1	8	9	3	3	3	3	2	1	1	0	18	FT%	14-20	70%
4	Bakari Evelyn	28:47	4-7	3-4	4-4	2	5	7	1	4	15	4	5	0	0	-1	12	GM FG%	23-50	46.0%
15	Ryan Kriener	17:34	2-4	1-2	2-2	0	2	2	1	1	7	1	3	0	0	0	-10	3PT%	11-24	45.8%
35	Cordell Pemsl	14:02	1-1	0-0	1-2	0	4	4	0	1	3	1	2	0	0	0	-3	FT%	20-30	66.7%
Tear	n		•	•	•	1	3	4			0		0					Dead	Ball Rebo	ounds: 4, 1
Tota	ls		23-50	11-24	20-30	10	38	48	17	25	77	16	24	3	7	3	7			
												Te	echn	ical	Fou	ls::N	ONE			

							Tech	nical F	ouls::N
	CIN	IOW	Points from	CIN	IOW	Period	L D	:	
Biggest lead	5 (1st 17:34)	15 (2 nd 16:51)	Turnovers	22	10	Period	1st	2nd	TOT
Best Scoring Run	10(2 nd 11:05)	8(1 st 1:51)	Paint	38	20				
Lead Changes		9	Second Chance	9	13	CIN	31	39	70
Times Tied		5	Fast Breaks	14	10	IOW	39	38	77
Time with Lead	07:26	28:45	Bench	17	25	IOW	39	36	//

10W ISU
st lead 25 (2 ⁷¹⁰ 82.5) 0 (1 ⁸² 20.00) Turnovers 8 17 1st 2nd TOT Scoring Run 11(2 nd 11:06) 9(2 nd 6:21) Paint 34 42 10W 39 45 84 Changes 0 Second Chance 18 15 IOW 39 45 84
Scoring Run 11(2 nd 11:06) 9(2 nd 6:21) Paint 34 42 Changes 0 Second Chance 18 15 IOW 39 45 84
Changes 0 Second Chance 18 15
Tied 1 Fast Breaks 4 10 ISU 24 44 68
with Lead 39:03 00:00 Bench 15 13 ISU 24 44 68
Game 13 - Iowa 93, Kennesaw

Kenn	esaw St 51	Re	cord: 1	-12																
			FG	3P	FT	Re	bou	nds	Fo	uls	ΤP	40	то	ОТ	Blo	cks	+/-	Shootii	ng By Pe	riod
NO.	Name	Min	M-A	M-A	M-A	OR	DR	TOT	PF	FD	IP	AS	10	31	BS	BA	+/-	1st FG%	11-26	42.3%
15	Ugo Obineke F	35:01	5-10	3-6	0-0	0	5	5	3	0	13	0	4	0	0	0	-32	3PT%	3-8	37.5%
24	Bryson Lockley F	30:27	2-11	0-3	2-2	2	4	6	3	3	6	1	4	0	1	2	-41	FT%	5-7	71.4%
41	Drew Romich F	26:28	1-2	0-0	0-0	3	2	5	1	1	2	1	1	0	0	1	-21	2 nd FG%	8-28	28,6%
1	Terrell Burden G	37:35	6-12	0-3	2-3	0	2	2	1	5	14	3	8	0	0	2	-40	3PT%	2-10	20.0%
3	Adili Kuerban G	21:13	2-7	1-4	2-2	0	5	5	2	2	7	0	2	0	0	1	-15	FT%	3-3	100%
12	Jamie Lewis	19:26	2-9	1-1	2-2	1	2	3	1	2	7	1	3	1	0	2	-25	GM FG%	19-54	35.2%
45	Pietro Agostini	13:17	0-1	0-0	0-1	4	0	4	3	1	0	0	0	0	0	0	-21	3PT%	5-18	27.8%
13	C.J. Washington	08:10	1-1	0-0	0-0	0	0	0	1	0	2	0	2	1	0	0	-6	FT%	8-10	80.0%
10	John Ogwuche	08:23	0-1	0-1	0-0	0	0	0	0	0	0	1	0	0	0	0	-9	Dead	Ball Rebo	unds: 1, 0
Tear	n -	-	-			2	2	4			0		0							
Tota	nls		19-54	5-18	8-10	12	22	34	15	14	51	7	24	2	1	8	-42			

enn	esaw St 51		Record:	1-12																
			FG	3P	FT	Re	bou	ınds	Fo	uls	т.		то	ОТ	Blo	cks	+/-	Shooti	ng By Pe	riod
NO.	Name	Mir	M-A	M-A	M-A	OR	DR	TOT	PF	FD	IP	AS	10	31	BS	BA	+/-	1st FG%	11-26	42.3%
15	Ugo Obineke F	35:0	1 5-10	3-6	0-0	0	5	5	3	0	13	0	4	0	0	0	-32	3PT%	3-8	37.5%
24	Bryson Lockley F	30:2	7 2-11	0-3	2-2	2	4	6	3	3	6	1	4	0	1	2	-41	FT%	5-7	71.4%
41	Drew Romich F	26:2	8 1-2	0-0	0-0	3	2	5	1	1	2	1	1	0	0	1	-21	2 nd FG%	8-28	28.6%
1	Terrell Burden G	37:3	5 6-12	0-3	2-3	0	2	2	1	5	14	3	8	0	0	2	-40	3PT%	2-10	20.0%
3	Adili Kuerban G	21:1	3 2-7	1-4	2-2	0	5	5	2	2	7	0	2	0	0	1	-15	FT%	3-3	100%
12	Jamie Lewis	19:2	6 2-9	1-1	2-2	1	2	3	1	2	7	1	3	1	0	2	-25	GM FG%	19-54	35.2%
45	Pietro Agostini	13:1	7 0-1	0-0	0-1	4	0	4	3	1	0	0	0	0	0	0	-21	3PT%	5-18	27.8%
13	C.J. Washington	08:1	0 1-1	0-0	0-0	0	0	0	1	0	2	0	2	1	0	0	-6	FT%	8-10	80.0%
10	John Ogwuche	08:2	3 0-1	0-1	0-0	0	0	0	0	0	0	1	0	0	0	0	-9	Dead	3all Rebo	unds: 1, 0
Tear	n -					2	2	4			0		0							
Tota	als		19-54	5-18	8-10	12	22	34	15	14	51	7	24	2	1	8	-42			
												Т	ech	nica	Fοι	ıls: N	ONE			
	02		Doords .	10.2																

														COIII	ii Cu	100	IIS: N	OIVE
owa	- 93		_	Record:			_		-	-		_		_		-		
				FG	3P	FT			ınds		uls	TP	AS	то	ST		cks	+/-
	Name		Mir		M-A	M-A		DR	TOT	PF	FD					BS	BA	
55	Luka Garza	•	C 22:5		0-1	5-8	2	6	8	1	6	23	2	0	2	1	0	29
1	Joe Toussaint		G 21:5		0-0	2-2	0	1	1	2	1	6	7	2	5	0	0	29
5	CJ Fredrick		G 25:1	8 3-5	2-3	0-0	0	4	4	2	0	8	5	1	2	1	0	27
10	Joe Wieskam) (G 21:5	9 8-12	1-4	1-1	2	1	3	2	2	18	2	1	1	0	1	30
30	Connor McCar	ffery (G 29:2	6 2-8	1-4	0-2	0	3	3	2	1	5	2	0	2	1	0	40
4	Bakari Evelyn		19:1	9 1-2	1-2	0-0	0	1	1	2	0	3	3	2	1	0	0	21
15	Ryan Kriener		16:5	3 9-9	1-1	1-1	1	4	5	1	2	20	2	0	0	2	0	17
35	Corde Pems		19:1	2 4-6	0-0	0-0	1	0	1	1	0	8	3	0	1	1	0	12
20	Riley Till		13:2	9 0-4	0-0	0-2	1	1	2	0	2	0	1	0	0	2	0	7
0	Michael Baer		05:2	8 1-1	0-0	0-2	1	2	3	1	1	2	0	0	0	0	0	0
24	Nicolas Hobbs		04:0	4 0-2	0-1	0-0	0	0	0	0	0	0	0	0	0	0	0	-2
Tear	n		•				1	0	1			0		1				
Tota	ls			39-65	6-16	9-18	9	23	32	14	15	93	27	7	14	8	1	42
							•						Т	ech	nical	Fοι	ıls: N	ONE
		KSU	IC)WA	Poi	nts fro	m	_	KSU	IOV	VA						orino	1
Bigg	est lead	0 (1 st 20:00)	46 (2	nd 3:14)		nover		-	4	34		Pei	rioa	1st	_		oring TOT	3
Best	Scoring Run	5 (1st 8:39)	16 (2 ^f	^{id} 12:20)	Pair		-	_	22	64		\vdash						1
Leac	Changes		0	,	Sec	ond C	har	ice	6	8	7	K	SU	30	2	1	51	1
Time	s Tied		0		Fas	t Brea	ıks		3	21	╛	_	WA	49	4		93	1
Time	with Lead	00:00	3	9:41	Ber	ıch			9	33	3	l IO	WA	49	4	4	93	

Shoot	ing By Po	eriod
1st FG%	19-31	61.3%
3PT%	4-10	40.0%
FT%	7-11	63.6%
2 nd FG%	20-34	58.8%
3PT%	2-6	33.3%
FT%	2-7	28.6%
GM FG%	39-65	60.0%
3PT%	6-16	37.5%
FT%	9-18	50.0%
Dead	Ball Rebo	unds: 4,

	Game	1	4 -	· #2	21/	21		P	er	ın	1	St	ta	te	•	89	9	lo	W	a 8	36	
lowa	- 86		Re	cord: 1	0-4 (1-2)																	
				FG	3P	FT	Re	bou	ınds	Fo	uls	ТР	۸.	то	ст	Blo	cks	+/-		Shooti	ng By Pe	riod
NO.	Name		Min	M-A	M-A	M-A	OR	DR	TOT	PF	FD	11-	AS	10	31	BS	ВА	+/-	1 st	FG%	13-28	46.4%
55	Luka Garza	С	34:56	13-19	1-3	7-14	6	6	12	3	10	34	0	1	1	2	1	-4		3PT%	5-12	41.7%
1	Joe Toussaint	G	28:32	6-14	2-4	4-4	0	1	1	3	3	18	4	3	2	0	2	-15		FT%	7-10	70%
5	CJ Fredrick	G	13:47	0-4	0-2	0-0	1	0	1	1	0	0	2	0	0	0	1	-7	2 nd	FG%	18-37	48.6%
10	Joe Wieskamp	G	35:02	8-15	5-10	2-2	2	8	10	2	1	23	1	4	0	0	0	0		3PT%	6-14	42.9%
30	Connor McCaffery	G	29:01	1-6	1-3	0-0	0	4	4	3	0	3	4	0	0	0	1	3		FT%	6-10	60%
4	Bakari Evelyn		22:32	0-1	0-0	0-0	1	1	2	3	0	0	2	2	0	0	0	6	GM	FG%	31-65	47.7%
15	Ryan Kriener		25:07	3-6	2-4	0-0	1	1	2	1	2	8	2	2	0	3	0	0	1	зрт%	11-26	42.3%
35	Cordell Pemsl		11:03	0-0	0-0	0-0	1	5	6	0	0	0	1	3	1	0	0	2		FT%	13-20	65.0%
Tea	n						2	3	5			0		0						Dead	Ball Rebo	unds: 3 0

						_			_								
			FG	3P	FT	Re	bou	nds	Fo	uls	TP	ΔS	TΩ	ST	Blo	cks	+/-
Name		Min	M-A	M-A	M-A	OR	DR	TOT	PF	FD		~~		٠.	BS	BA	.,
Luka Garza	С	34:56	13-19	1-3	7-14	6	6	12	3	10	34	0	1	1	2	1	-4
Joe Toussaint	G	28:32	6-14	2-4	4-4	0	1	1	3	3	18	4	3	2	0	2	-15
CJ Fredrick	G	13:47	0-4	0-2	0-0	1	0	1	1	0	0	2	0	0	0	1	-7
Joe Wieskamp	G	35:02	8-15	5-10	2-2	2	8	10	2	1	23	1	4	0	0	0	0
Connor McCaffery	G	29:01	1-6	1-3	0-0	0	4	4	3	0	3	4	0	0	0	1	3
Bakari Evelyn		22:32	0-1	0-0	0-0	1	1	2	3	0	0	2	2	0	0	0	6
Ryan Kriener		25:07	3-6	2-4	0-0	1	1	2	1	2	8	2	2	0	3	0	0
Cordell Pemsl		11:03	0-0	0-0	0-0	1	5	6	0	0	0	1	3	1	0	0	2
1						2	3	5			0		0				
S			31-65	11-26	13-20	14	29	43	16	16	86	16	15	4	5	5	-3
	Luka Garza Joe Toussaint CJ Fredrick Joe Wieskamp Connor McCaffery Jakari Evelyn Ryan Kriener Cordell Pemsl	Luka Garza C Joe Toussaint G CJ Fredrick G Gloe Wieskamp G Connor McCaffery G Sakari Evelyn Ryan Kriener Cordell Pemsl	Luka Garza C 34:56 Ioe Toussaint G 28:32 JA Fredrick G 13:47 Jo Wieskamp G 35:02 Joe Wieskamp G 29:01 Jakari Evelyn 22:32 29:01 Jayan Kriener 25:07 20:01 Cordell Pemsi 11:03	Luka Garza C 34.56 13.19 Ioe Toussaint C 28.52 6.14 Ja Fredrick G 13.47 0.4 Joe Wieskamp G 35.02 8.15 Connor McCaffery C 29.01 1.8 Akari Evelyn 22.32 0.1 Ayan Kriener 25.07 3.6 Cordell Pemsl 11:03 0.0	Juka Garza 0 4456 13-19 1-3 los Toussaint 2 8322 614 2-4 2J Fredrick G 1347 0-4 0-2 loe Wieskamp G 3502 8-15 5-10 Cornor McCaffery G 29501 1-6 1-3 Jakari Evelyn 22-32 0-1 0-0 Yapan Kriener 2507 3-6 2-4 Ordell Pernsl 11:03 0-0 0-0	Juka Garza C 34:56 13:19 1.3 7:14 loe Toussaint G 28:32 6:14 2.4 Al-Value 0.2 0.0 Loe Wieskamp G 3502 8:15 5:10 2.2 0.0 0.0 0.2 0.0 0.0 0.2 0.0 </td <td>Juka Garza C 94-56 13-19 1-3 7-14 6 Los Toussaint G 28-22 6-14 2-4 4 4 0 2 0-1 1 4-4 0 0 1 1 4-4 0 0 0 1 1 4-4 0 0 0 1 1 0 0 1 1 0 0 1 1 0 0 1 1 0</td> <td>Lika Garza C 34:56 13:19 1:3 7:14 6 6 6 10e Toussaint G 28:32 6:14 2:4 4:4 0 1 1 2 Fredrick G 13:47 0:4 0:2 0:1 1 0:0 0:0 Wisekamp G 35:02 8:15 5:10 2:2 2 8 6 0:0 0:0 0:0 0:0 0:0 0:0 0:0 0:0 0:0 0</td> <td>Juka Garza (2 94:56 13:19 1.3 7.14 6 6 12 12 12 12 12 12 12</td> <td>Juka Garza C 34-56 (3-19 1 - 3) 7-14 6 6 12 3 (5 10 - 10 - 10 - 10 - 10 - 10 - 10 - 10</td> <td>Juka Garza C 94-56 13-19 1-3 7-14 6 6 12 3 10 Loe Toussaint G 28-22 6-14 2-4 4-4 0 1 3 3 3 3-17 4-4 0 1 0 1 1 3 3 3 1 1 0 0 1 1 1 0 0 1 1 1 0 0 0 1 1 1 0 0 0 1 1 1 0 0 0 1 1 1 0 0 0 0 1 1 1 0 0 0 0 0 1 1 2 3 0 0 0 0 1 1 2 3 0 0 0 1 1 2 3 0 0 0 0 1 1 2 3 0 0 0</td> <td>Name Min IA-A MA-A IA-A IA-A</td> <td>Mame Min MA MA MA DNA DNA</td> <td>Name Min MA MA MA OR 107 FF FP V Luka Garza C 3456 13-19 1-3</td> <td>Name Min MsA MsA<td>Name Min Ms. A Ms. A Ms. OR DR TOT FF F0 V V B B Luka Garza C 3456 13-19 1-3 7-14 6 6 12 3 3 10 34 0 1 1 2 1 1 2 1 1 1 2 1 1 1 2 1 1 1 2 1 1 1 2 1 1 1 2 1 1 1 2 1 1 3 3 18 4 3 2 0</td><td>Name Min Is-A Is-A Is-A Is-A OR A TO F F F D Is-B Is-B BA List Garza C. 3456 15-19 1-3 7-14 6 6 12 3 3 10 34 0 1 1 1 1 2 1 1 1 2 2 1 1 2 3 1 1 3 3 3 18 4 3 2 0 2 2 0 2 2 0 2 2 0 0 2 2 0 0 2 0 0 2 1 0 2 1 0 0 1 1 2 3 3 1 4 4 0 0 1 0 0 1 0 1 5 2 2 2 8 1 0 2 1 23 1 1 4 0 0 0 1 0 0 1 1 2 3 3 4 0 0 0 1 1 1 2 3 1 2 3 1 4 4 0 0 0 1 1 0 0 1 1 2 3 3 4 0 0 0 1 1 1 2 3 1 2 3 1 4 1 0 0 0 1 1 0 0 1 1 1 2 3 3 0 0 0 1 2 2 0 0 0 1 1 1 2 3 1 2 3 1 2 3 1 1 4 1 0 0 1 1 0 0 1 1 1 2 3 1</td></td>	Juka Garza C 94-56 13-19 1-3 7-14 6 Los Toussaint G 28-22 6-14 2-4 4 4 0 2 0-1 1 4-4 0 0 1 1 4-4 0 0 0 1 1 4-4 0 0 0 1 1 0 0 1 1 0 0 1 1 0 0 1 1 0	Lika Garza C 34:56 13:19 1:3 7:14 6 6 6 10e Toussaint G 28:32 6:14 2:4 4:4 0 1 1 2 Fredrick G 13:47 0:4 0:2 0:1 1 0:0 0:0 Wisekamp G 35:02 8:15 5:10 2:2 2 8 6 0:0 0:0 0:0 0:0 0:0 0:0 0:0 0:0 0:0 0	Juka Garza (2 94:56 13:19 1.3 7.14 6 6 12 12 12 12 12 12 12	Juka Garza C 34-56 (3-19 1 - 3) 7-14 6 6 12 3 (5 10 - 10 - 10 - 10 - 10 - 10 - 10 - 10	Juka Garza C 94-56 13-19 1-3 7-14 6 6 12 3 10 Loe Toussaint G 28-22 6-14 2-4 4-4 0 1 3 3 3 3-17 4-4 0 1 0 1 1 3 3 3 1 1 0 0 1 1 1 0 0 1 1 1 0 0 0 1 1 1 0 0 0 1 1 1 0 0 0 1 1 1 0 0 0 0 1 1 1 0 0 0 0 0 1 1 2 3 0 0 0 0 1 1 2 3 0 0 0 1 1 2 3 0 0 0 0 1 1 2 3 0 0 0	Name Min IA-A MA-A IA-A IA-A	Mame Min MA MA MA DNA DNA	Name Min MA MA MA OR 107 FF FP V Luka Garza C 3456 13-19 1-3	Name Min MsA MsA <td>Name Min Ms. A Ms. A Ms. OR DR TOT FF F0 V V B B Luka Garza C 3456 13-19 1-3 7-14 6 6 12 3 3 10 34 0 1 1 2 1 1 2 1 1 1 2 1 1 1 2 1 1 1 2 1 1 1 2 1 1 1 2 1 1 1 2 1 1 3 3 18 4 3 2 0</td> <td>Name Min Is-A Is-A Is-A Is-A OR A TO F F F D Is-B Is-B BA List Garza C. 3456 15-19 1-3 7-14 6 6 12 3 3 10 34 0 1 1 1 1 2 1 1 1 2 2 1 1 2 3 1 1 3 3 3 18 4 3 2 0 2 2 0 2 2 0 2 2 0 0 2 2 0 0 2 0 0 2 1 0 2 1 0 0 1 1 2 3 3 1 4 4 0 0 1 0 0 1 0 1 5 2 2 2 8 1 0 2 1 23 1 1 4 0 0 0 1 0 0 1 1 2 3 3 4 0 0 0 1 1 1 2 3 1 2 3 1 4 4 0 0 0 1 1 0 0 1 1 2 3 3 4 0 0 0 1 1 1 2 3 1 2 3 1 4 1 0 0 0 1 1 0 0 1 1 1 2 3 3 0 0 0 1 2 2 0 0 0 1 1 1 2 3 1 2 3 1 2 3 1 1 4 1 0 0 1 1 0 0 1 1 1 2 3 1</td>	Name Min Ms. A Ms. A Ms. OR DR TOT FF F0 V V B B Luka Garza C 3456 13-19 1-3 7-14 6 6 12 3 3 10 34 0 1 1 2 1 1 2 1 1 1 2 1 1 1 2 1 1 1 2 1 1 1 2 1 1 1 2 1 1 1 2 1 1 3 3 18 4 3 2 0	Name Min Is-A Is-A Is-A Is-A OR A TO F F F D Is-B Is-B BA List Garza C. 3456 15-19 1-3 7-14 6 6 12 3 3 10 34 0 1 1 1 1 2 1 1 1 2 2 1 1 2 3 1 1 3 3 3 18 4 3 2 0 2 2 0 2 2 0 2 2 0 0 2 2 0 0 2 0 0 2 1 0 2 1 0 0 1 1 2 3 3 1 4 4 0 0 1 0 0 1 0 1 5 2 2 2 8 1 0 2 1 23 1 1 4 0 0 0 1 0 0 1 1 2 3 3 4 0 0 0 1 1 1 2 3 1 2 3 1 4 4 0 0 0 1 1 0 0 1 1 2 3 3 4 0 0 0 1 1 1 2 3 1 2 3 1 4 1 0 0 0 1 1 0 0 1 1 1 2 3 3 0 0 0 1 2 2 0 0 0 1 1 1 2 3 1 2 3 1 2 3 1 1 4 1 0 0 1 1 0 0 1 1 1 2 3 1

enn	St 89		Re	cord: 12	-2 (2-1)												
				FG	3P	FT	Re	bou	nds	Fo	uls	TP	AS		~=	Blo	cks	,
NO.	Name		Min	M-A	M-A	M-A	OR	DR	TOT	PF	FD	IP	AS	10	31	BS	ВА	+/-
11	Lamar Stevens	F	23:27	6-11	0-2	4-8	2	2	4	4	4	16	1	3	2	0	0	9
24	Mike Watkins	С	21:17	2-5	0-0	0-1	3	1	4	5	1	4	1	1	1	3	2	1
0	Myreon Jones	G	29:16	2-9	1-6	0-0	2	1	3	2	0	5	0	1	1	0	1	-3
2	Myles Dread	G	27:42	3-11	2-8	6-6	2	5	7	0	4	14	4	0	1	0	1	6
5	Jamari Wheeler	G	25:24	2-5	0-1	0-0	0	1	1	1	1	4	3	1	2	0	1	0
21	John Harrar		13:37	0-0	0-0	0-0	3	3	6	2	0	0	0	1	1	0	0	6
12	Izaiah Brockington		24:16	9-15	0-3	5-7	1	1	2	2	4	23	0	0	2	0	0	0
4	Curtis Jones		22:39	6-9	4-6	0-0	0	4	4	0	1	16	3	0	0	2	0	4
1	Seth Lundy		10:15	3-6	1-2	0-0	2	1	3	0	1	7	1	0	1	0	0	-3
15	Trent Buttrick		02:07	0-1	0-0	0-0	0	0	0	0	0	0	0	0	0	0	0	-5
Tear	n						0	5	5			0		1				
Tota	ls			33-72	8-28	15-22	15	24	39	16	16	89	13	8	11	5	5	3

	Shoot	ing By Pe	eriod
1 st	FG%	15-34	44.1%
	зрт%	4-15	26.7%
	FT%	5-8	62.5%
2 nd	FG%	18-38	47.4%
	зрт%	4-13	30.8%
	FT%	10-14	71.4%
GM	FG%	33-72	45.8%
	зрт%	8-28	28.6%
	FT%	15-22	68.2%
	Dead	Ball Rebo	ounds: 2, 0

								Commi	cai i ou
	IOA	PSU	Points from	10.4	PSU	ı			
Biggest lead	7 (2 nd 9:30)	8 (1 st 3:48)	Turnovers	7	20	Period	by Pe	2nd	TOT
Best Scoring Run	9(1 st 0:37)	6(1st 3:48)	Paint	34	38				
Lead Changes	2-	4	Second Chance	19	18	IOA	38	48	86
Times Tied	10	0	Fast Breaks	15	22	PSU	39	50	89
Time with Lead	19:25	14:53	Bench	8	46	F50	39	50	69







Game 15 - Nebraska 76, Iowa 70

owa -	- 70	Re	cord: 10	-5 (1-3)																
			FG	3P	FT	Re	bou	nds	Fo	uls	тп	40	то	ст	Blo	cks	+/-	Shooti	ng By Pe	riod
NO.	Name	Min	M-A	M-A	M-A	OR	DR	TOT	PF	FD	IP	AS	10	31	BS	BA	+/-	1 st FG%	14-36	38.9%
15	Ryan Kriener F	28:27	3-7	0-3	0-0	3	4	7	2	1	6	2	1	1	0	0	-7	3PT%	2-19	10.5%
55	Luka Garza C	36:01	7-15	0-4	2-3	6	12	18	2	6	16	2	0	1	1	0	0	FT%	1-1	100%
1	Joe Toussaint G	34:34	7-18	0-5	0-0	3	3	6	4	2	14	4	4	0	0	0	-15	2 nd FG%	18-41	43.9%
10	Joe Wieskamp G	35:33	10-23	1-10	0-0	3	4	7	2	0	21	2	3	1	0	1	-1	3PT%	2-14	14.3%
30	Connor McCaffery G	37:17	3-8	3-7	0-2	0	2	2	4	4	9	4	0	3	0	0	0	FT%	1-4	25%
4	Bakari Evelyn	14:39	0-3	0-3	0-0	0	0	0	3	1	0	2	0	0	1	0	-4	GM FG%	32-77	41.6%
35	Cordell Pemsl	09:11	2-3	0-1	0-0	1	2	3	0	0	4	1	2	0	1	0	2	3PT%	4-33	12.1%
20	Riley Till	04:18	0-0	0-0	0-0	0	0	0	3	0	0	0	1	0	0	0	-5	FT%	2-5	40.0%
Tean	n					3	2	5			0		0					Dead	Ball Rebo	unds: 1, 0
Tota	ls		32-77	4-33	2-5	19	29	48	21	14	70	17	11	6	3	1	-6			
			•																	

Ŧ.	 Fouls:Coach	48147-00

lebra	ska - 76		Re	cord: 7-	8 (2-2)													
				FG	3P	FT	Re	bou	ınds	Fo	uls	TD	AS	τ0	СТ	Blo	cks	+/
NO.	Name		Min	M-A	M-A	M-A	OR	DR	TOT	PF	FD	IP	AS	10	31	BS	BA	+/
24	Yvan Ouedraogo	F	21:50	2-4	0-0	1-2	0	7	7	2	1	5	3	3	1	0	1	-5
3	Cam Mack	G	39:26	6-13	2-7	1-2	0	2	2	0	2	15	10	1	0	0	0	6
11	Dachon Burke	G	28:25	5-8	1-3	2-3	0	1	1	4	3	13	0	2	0	0	0	-3
22	Haanif Cheatham	G	33:25	4-8	3-4	3-8	2	4	6	0	3	14	0	2	1	0	1	2
34	Thorir Thorbjarnarson	G	35:40	6-9	3-6	2-4	1	8	9	3	3	17	1	2	2	0	0	1
1	Kevin Cross		18:10	3-8	1-3	4-5	1	4	5	3	6	11	0	1	1	0	1	1
25	Matej Kavas		07:23	0-0	0-0	0-0	0	0	0	0	0	0	1	0	0	1	0	;
30	Charlie Easley		15:41	0-3	0-3	1-2	0	1	1	2	2	1	1	0	2	0	0	
Tean	n						2	1	3			0		0				
Tota	ls			26-53	10-26	14-26	6	28	34	14	20	76	16	11	7	1	3	(
													Te	chni	cal	Foul	s::N	10

	Shooti	ng By Pe	eriod
1 st	FG%	14-30	46.7%
	3РТ%	7-16	43.8%
	FT%	3-6	50%
2 nd	FG%	12-23	52.2%
	3PT%	3-10	30.0%
	FT%	11-20	55%
GM	IFG%	26-53	49.1%
1	3PT%	10-26	38.5%
	FT%	14-26	53.8%

	IOWA	NEB					
	IUWA	NED	Points from	IOWA	NFR	Period b	=
Biggest lead	1 (2 nd 12:41)	10 (151 0:00)				Period L	"
	,	,	Turnovers	16	10		ı
Best Scoring Run	8(2 nd 18:08)	8(1st 10:59)	Paint	52	26		t
Lead Changes	2		Second Chance	17	3	IOWA	l
Times Tied	4		Fast Breaks	7	9	NEB	t
Time with Lead	00:38	37:41	Bench	4	12	NEB	

Same	Note	e:Ach	ral a	Attendance	11	814	٠	

Game 17 - Iowa 75, Northwestern 62

Iowa	- 75		Re	cord: 12	2-5 (3-3)																
				FG	3P	FT	Re	bou	nds	Fo	uls	Ŧ	AS	τ0	СТ	Blo	cks		Shooti	ng By Pe	eriod
NO.	Name		Min	M-A	M-A	M-A	OR	DR	TOT	PF	FD	IP	AS	10	31	BS	BA	+/-	1 st FG%	15-28	53.6%
55	Luka Garza	С	23:56	10-14	2-3	5-6	0	3	3	3	7	27	0	2	0	2	0	11	3PT%	8-15	53.3%
1	Joe Toussaint	G	15:50	0-5	0-0	0-0	0	0	0	0	0	0	1	0	0	0	1	-6	FT%	3-4	75%
5	CJ Fredrick	G	30:55	4-10	3-7	0-0	0	2	2	1	0	11	5	2	2	0	0	14	2 nd FG%	11-27	40.7%
10	Joe Wieskamp	G	35:12	2-8	0-3	7-7	2	4	6	3	4	11	3	0	2	1	0	12	3PT%	2-7	28.6%
30	Connor McCaffery	G	30:49	3-5	2-3	0-0	2	5	7	3	0	8	3	1	0	0	0	7	FT%	10-11	90.9%
15	Ryan Kriener		20:20	4-5	1-1	1-2	1	4	5	1	4	10	1	1	0	1	1	1	GM FG%	26-55	47.3%
4	Bakari Evelyn		27:31	3-7	2-4	0-0	0	5	5	2	2	8	7	0	0	0	0	16	3PT%	10-22	45.5%
35	Cordell Pemsl		15:27	0-1	0-1	0-0	0	2	2	3	1	0	4	1	1	1	0	10	FT%	13-15	86.7%
Tear	n						0	2	2			0		0		•			Dead	Ball Rebo	ounds: 2, 0
Tota	ls			26-55	10-22	13-15	5	27	32	16	18	75	24	7	5	5	2	13			

														bCiiii	iicai	· ou	1314	OIVL
North	western - 62		Re	cord: 6-	10 (1-5)												
				FG	3P	FT	Re	bou	ınds	Fo	uls	TP	AS	τ0	СТ	Blo	cks	+/-
NO.	Name		Min	M-A	M-A	M-A	OR	DR	TOT	PF	FD	IP	AS	10	31	BS	BA	+/-
10	Miller Kopp	F	33:52	5-17	2-8	3-4	4	3	7	0	3	15	1	1	1	1	0	-15
22	Pete Nance	F	28:07	4-9	0-0	3-5	3	7	10	2	2	11	1	0	0	0	1	-6
31	Robbie Beran	F	27:40	4-11	1-1	0-0	1	4	5	3	0	9	0	2	2	1	2	-8
15	Ryan Young	С	18:12	3-5	1-1	1-3	2	2	4	5	4	8	1	1	0	0	0	-6
12	Pat Spencer	G	28:54	1-4	0-1	3-3	0	2	2	1	1	5	4	4	0	0	0	-15
21	A.J. Turner		31:49	2-7	1-5	3-4	1	0	1	2	4	8	4	0	0	0	1	-14
4	Jared Jones		14:56	1-3	0-0	2-2	0	2	2	5	2	4	0	0	0	0	1	-4
2	Ryan Greer		14:30	1-2	0-1	0-0	0	2	2	0	0	2	1	0	1	0	0	-1
33	Tino Malnati		02:00	0-0	0-0	0-0	0	0	0	0	0	0	1	0	0	0	0	4
Tear	n				•		2	1	3			0		1				

	Shooti	ng By Pe	riod
15	FG%	12-33	36.4%
11	3PT%	4-12	33.3%
Ш	FT%	7-10	70%
2 ⁿ	d FG%	9-25	36.0%
Ш	3PT%	1-5	20.0%
	FT%	8-11	72.7%
GI	/IFG%	21-58	36.2%
	3PT%	5-17	29.4%
Ш	FT%	15-21	71.4%
ľ	Dead	Ball Rebo	unds: 3, 1

Shooting By Period

st FG% 17-29 58.6%
3PT% 6-11 54.5%
FT% 3-4 75%
and FG% 12-34 35.3%
3PT% 1-10 10.0%
FT% 12-17 70.6%
MFG% 29-63 46.0%
3PT% 7-21 33.3%
FF% 15-21 71.4%

	IOW	UWU	ſ
Biggest lead	18 (2 nd 5:01)	4 (1 st 10:18)	
Best Scoring Run	9(2 nd 6:03)	5(1st 18:47)	Ī
Lead Changes	1:	2	5
Times Tied		,	Ē
Time with Lead	29:19	07:09	li

IOW	NWU		Period	by Pe	riod S	coring
3	5			1st	2nd	TOT
26	22					75
4	18		IOW	41	34	75
7	3		ADAZLI	٥٢	07	62
18	14		NWU	35	21	62
	3 26 4 7	3 5 26 22 4 18 7 3	3 5 26 22 4 18 7 3	3 5 26 22 4 18 7 3 NWU	3 5 1st 10W 41 7 3 NWU 35	3 5 26 22 4 18 7 3 NWU 35 27

21-58 5-17 15-21 13 23 36 18 16 62 13 9 4 2 5 -13

Game 19 - Iowa 85, #24/25 Rutgers 80

Rutge	ers - 80		Re	cord: 14	-5 (5-3	9												
				FG	3P	FT	Re	bou	ınds	Fo	uls	ΤP	AS	Τ0	СТ	Blo	cks	+/-
NO.	Name		Min	M-A	M-A	M-A	OR	DR	TOT	PF	FD	IP	AS	10	31	BS	ВА	+/-
1	Akwasi Yeboah	F	26:51	6-11	3-7	2-2	1	2	3	3	2	17	2	0	0	0	0	11
15	Myles Johnson	С	27:01	4-5	0-0	2-4	2	2	4	3	3	10	4	0	3	0	0	1
22	Caleb McConnell	G	25:09	2-6	1-2	1-3	0	1	1	4	2	6	5	2	0	0	0	4
23	Montez Mathis	G	17:15	2-10	0-1	2-4	3	1	4	1	3	6	1	0	0	0	4	-7
24	Ron Harper Jr.	G	31:24	10-14	3-6	6-6	2	7	9	4	4	29	0	1	0	0	1	4
0	Geo Baker		21:36	1-6	0-4	2-2	0	0	0	1	1	4	2	0	0	0	0	-3
4	Paul Mulcahy		16:36	1-2	0-0	0-0	0	5	5	3	0	2	2	2	1	0	0	-18
13	Shaq Carter		11:37	2-2	0-0	0-0	0	2	2	1	0	4	0	2	0	0	0	-2
42	Jacob Young		21:18	1-6	0-1	0-0	0	0	0	1	1	2	1	2	1	0	0	-12
11	Mamadou Doucoure		01:13	0-1	0-0	0-0	0	0	0	0	0	0	0	0	0	0	0	-3
Tear	n			•			2	0	2			0		0				
Tota	ls			29-63	7-21	15-21	10	20	30	21	16	80	17	9	5	0	5	-5
							_			_						_		ONE

owa -	· 85	Re	cord: 14	-5 (5-3)												
			FG	3P	FT	Re	bou	nds	Fo	uls	ΤP	AS	Τ0	СТ	Blo	cks	. ,
NO.	Name	Min	M-A	M-A	M-A	OR	DR	TOT	PF	FD	IP	AS	10	31	BS	BA	+/-
55	Luka Garza C	34:32	11-17	2-4	4-7	5	8	13	3	6	28	0	0	2	4	0	16
1	Joe Toussaint G	30:08	5-8	1-1	3-6	2	5	7	3	6	14	4	2	1	0	0	6
5	CJ Fredrick G	35:30	3-8	2-7	0-0	1	1	2	2	1	8	3	1	0	0	0	4
10	Joe Wieskamp G	34:23	5-9	2-5	6-6	0	4	4	1	4	18	4	1	0	1	0	9
30	Connor McCaffery G	24:05	0-4	0-3	4-4	0	4	4	3	2	4	3	2	0	0	0	-4
4	Bakari Evelyn	12:05	0-1	0-1	0-0	0	2	2	3	0	0	3	2	0	0	0	-2
15	Ryan Kriener	18:17	4-7	2-4	1-2	1	1	2	1	2	11	2	3	0	0	0	9
35	Cordell Pemsl	11:00	1-1	0-0	0-0	1	1	2	0	0	2	0	2	0	0	0	-13
Tean	n					1	1	2			0		2				
Tota	ls		29-55	9-25	18-25	11	27	38	17	21	85	19	15	3	5	0	5

						i ecnnicai	Foul	s:Coa	cn 2***2
	RU	IOWA	Points from	RII	IOWA	Period b	D-	-:	
Biggest lead	8 (2 nd 19:50)	10 (2 nd 10:25)	Turnovers	26	12	Period C	1st	2nd	TOT
Best Scoring Run	10(2 nd 2:25)	10(1st 12:11)	Paint	38	36				
Lead Changes		7	Second Chance	10	11	RU	43	37	80
Times Tied		12	Fast Breaks	9	13	IOWA	38	47	85
Time with Load	12-55	20:12	Donob	12	12	IOWA	30	4/	65

Game 16 - Iowa 67, #12/14 Maryland 49

				FG	3P	FT	Re	bou	nds	Fo	uls	TP	AS		~=	Blo	cks	-
NO.	Name		Min	M-A	M-A	M-A	OR	DR	тот	PF	FD	IP	AS	10	SI	BS	ВА	+/-
24	Donta Scott	F	25:08	2-7	1-4	2-2	1	2	3	1	3	7	2	1	2	0	0	-12
25	Jalen Smith	F	29:21	5-7	0-0	3-4	1	4	5	0	3	13	0	2	1	2	0	-15
1	Anthony Cowan	G	35:34	2-10	2-9	3-7	1	3	4	1	5	9	3	3	0	1	0	-2
2	Aaron Wiggins	G	16:24	0-4	0-2	0-0	0	0	0	3	0	0	1	3	1	0	0	-7
11	Darryl Morsell	G	29:51	3-9	0-1	1-2	2	4	6	1	1	7	2	1	3	0	1	-16
5	Eric Ayala		27:17	0-6	0-3	2-2	0	5	5	2	1	2	1	4	0	1	2	-20
4	Ricky Lindo Jr.		06:39	2-2	0-0	0-0	0	2	2	2	0	4	0	0	0	1	0	8
10	Serrel Smith Jr.		13:48	2-4	1-2	0-2	1	0	1	3	1	5	1	1	1	0	1	-6
0	Joshua Tomaic		03:24	1-1	0-0	0-0	1	1	2	0	0	2	0	0	0	0	0	-2
12	Reese Mona		03:24	0-0	0-0	0-1	1	0	1	0	1	0	0	0	0	0	0	-2
15	Chol Marial		07:15	0-1	0-0	0-0	1	1	2	1	0	0	1	2	0	0	1	-1
13	Hakim Hart		01:55	0-1	0-1	0-0	0	0	0	0	0	0	0	0	0	0	0	4
Tear	n						0	1	1			0		0				
Tota	ils			17-52	4-22	11-20	9	23	32	14	15	49	11	17	8	5	5	-18

Shooti	ng By Pe	eriod
1 st FG%	7-23	30.4%
3PT%	2-9	22.2%
FT%	8-16	50%
2 nd FG%	10-29	34.5%
3PT%	2-13	15.4%
FT%	3-4	75%
GM FG%	17-52	32.7%
3PT%	4-22	18.2%
FT%	11-20	55.0%

lowa -	- 67		Record: 1	1-5 (2-3	6)													
			FG	3P	FT	Re	bοι	ınds	Fo	uls	TD	AS	Τ0	СТ	Blo	cks	+/-	Ĺ
NO.	Name	Mir	M-A	M-A	M-A	OR	DR	TOT	PF	FD	IP	AS	10	31	BS	BA	+/-	Ĺ
15	Ryan Kriener	22:0	5 2-2	0-0	3-3	2	4	6	2	2	7	1	3	0	1	0	8	Ĺ
55	Luka Garza	35:1	3 8-21	1-4	4-6	5	8	13	3	6	21	1	1	1	2	3	14	i
1	Joe Toussaint (16:0	5 1-4	0-0	2-2	1	0	1	2	2	4	5	5	3	1	1	13	Ĺ
10	Joe Wieskamp	39:1	0 9-16	5-9	3-3	3	8	11	1	3	26	0	2	4	1	0	17	i
30	Connor McCaffery (31:1	2 1-7	1-3	0-0	0	3	3	2	0	3	2	1	1	0	0	7	Ĺ
4	Bakari Evelyn	30:0	2 1-7	1-6	0-0	2	3	5	4	0	3	2	3	0	0	1	10	i
35	Cordell Pemsl	22:4	2 1-3	1-1	0-0	0	2	2	0	1	3	4	2	1	0	0	14	Ĺ
20	Riley Till	03:3	1 0-1	0-0	0-0	0	0	0	1	0	0	1	0	0	0	0	7	i
Tear	n					2	1	3			0		1					ĺ
Tota	ls		23-61	9-23	12-14	15	29	44	16	14	67	16	18	10	5	5	18	i

Shooti	ng By Pe	eriod
1st FG%	13-32	40.6%
3PT%	6-10	60.0%
FT%	6-7	85.7%
2 nd FG%	10-29	34.5%
3PT%	3-13	23.1%
FT%	6-7	85.7%
GM FG%	23-61	37.7%
3PT%	9-23	39.1%
FT%	12-14	85.7%

ONID	IOWA	Points from	UMD	IOWA	Daried b	w Do	ried C	oorina
5 (1 St 12·12)	22 (2nd 2·03)			-	renou L			
- (,	Turnovers	1/	13		1st	2nd	TOT
5(1st 2:26)	14(1st 6:37)	Paint	24	26		.		
	3	Second Chance	9	13	UMD	24	25	49
	3	Fast Breaks	11	12	IOWA	20	20	67
07:58	29:27	Bench	13	6	IOWA	36	23	07
	5(1 st 2:26)	5 (1 st 12:12) 22 (2 nd 2:03) 5(1 st 2:26) 14(1 st 6:37) 3 3	5 (1st 12:12) 22 (2 nd 2:03) Turnovers 5 (1st 2:26) 14(1st 6:37) Paint 3 Second Chance 3 Fast Breaks	5 (1 ⁸¹ 12:12) 22 (2 nd 2:03) 5 (1 ⁸¹ 2:26) 14(1 ⁸¹ 6:37) 3 Points from UMD Turnovers 17 Paint 24 Second Chance 9 Fast Breaks 11	5 (1 st 12:12) 22 (2 nd 2:03) Turnovers 17 13 5 (1 st 2:26) 14(1 st 6:37) Paint 24 26 3 Second Chance 9 13 Fast Breaks 11 12	S (1 ⁸¹ 12:12) 22 (2 ⁷² 2:03) Funnowers 7 13 S (1 ⁸¹ 2:26) 14(1 ⁸¹ 6:37) Paint 24 25 S (260 Chance 9 13 3 Fast Breaks 11 12 UMD	S (1 st 12:12) 22 (2 rd 2:03) Funrowers 7 13 5(1 st 2:26) 14(1 st 6:37) Paint 24 25 25 25 25 25 25 25	Second Chance Second Chanc

Game 18 - Iowa 90, #19/20 Michigan 83

				FG	3P	FT	Re	bou	nds	Fo	uls	1	•		~=	Blo	cks	
NO.	Name		Min	M-A	M-A	M-A	OR	DR	тот	PF	FD	TP	AS	то	ST	BS	ВА	+/-
23	Brandon Johns Jr.	F	27:42	1-3	0-2	0-0	1	4	5	5	1	2	2	3	0	2	0	0
15	Jon Teske	С	33:50	5-8	2-4	2-2	1	1	2	4	2	14	7	0	4	2	0	-4
3	Zavier Simpson	G	28:50	3-7	1-3	0-1	0	1	1	2	3	7	6	2	1	0	2	-2
21	Franz Wagner	G	31:40	8-14	2-8	0-0	1	4	5	4	0	18	4	1	1	0	0	-1
55	Eli Brooks	G	40:00	9-17	5-11	2-2	1	3	4	0	2	25	1	2	2	0	0	-7
51	Austin Davis		11:53	2-3	0-0	0-0	1	0	1	4	1	4	0	0	0	0	0	-14
0	David DeJulius		18:47	5-12	0-3	0-0	0	4	4	2	3	10	4	0	0	0	0	-9
5	Adrien Nunez		03:42	1-3	1-3	0-0	0	0	0	0	0	3	0	0	0	0	0	1
11	Colin Castleton		03:36	0-1	0-0	0-0	1	1	2	1	1	0	0	0	0	1	0	1
Tear	n			•	•	•	0	1	1			0		0				
Tota	ls			34-68	11-34	4-5	6	19	25	23	13	83	24	8	8	5	2	-7

Shootii	ng By Pe	eriod
1st FG%	18-37	48.6%
3PT%	5-17	29.4%
FT%	2-2	100%
2 nd FG%	16-31	51.6%
3PT%	6-17	35.3%
FT%	2-3	66.7%
GM FG%	34-68	50.0%
3PT%	11-34	32.4%
FT%	4-5	80.0%
Dead	Ball Rebo	unds: 0, 0

owa -	- 90	Re	cord: 13	-5 (4-3)													
			FG	3P	FT	Re	bou	ınds	Fo	uls	ΤP	AS	то	ςт	Blo	cks	+/-	l
NO.	Name	Min	M-A	M-A	M-A	OR	DR	TOT	PF	FD				٥.	BS	BA	T /-	ı
55	Luka Garza C	32:39	10-18	2-3	11-13	1	6	7	2	12	33	0	2	1	1	2	4	l
1	Joe Toussaint G	13:07	1-3	0-0	0-0	1	1	2	0	0	2	1	3	0	0	0	-9	l
5	CJ Fredrick G	38:04	6-9	3-4	6-6	0	4	4	1	3	21	3	4	0	1	0	8	l
10	Joe Wieskamp G	34:29	4-11	3-5	9-10	1	4	5	2	4	20	3	1	0	0	2	-8	l
30	Connor McCaffery G	34:24	0-2	0-0	0-0	4	9	13	2	0	0	5	2	1	0	1	5	l
4	Bakari Evelyn	19:34	0-2	0-1	0-0	0	1	-1	2	0	0	5	1	0	0	0	10	l
15	Ryan Kriener	22:24	6-8	1-3	1-1	1	1	2	2	3	14	3	1	0	0	0	18	l
35	Cordell Pemsl	05:19	0-0	0-0	0-0	0	0	0	2	0	0	2	0	0	0	0	7	ı
Tean	n					1	3	4			0		1					ı
Toto	lo.		27.52	0.16	27.20	0	20	20	12	22	20	22	15	2	2	_	7	ı

Shooti	ng By Pe	riod
	15-29	51.7%
1		
3PT%	5-11	45.5%
FT%	12-12	100%
2 nd FG%	12-24	50.0%
3PT%	4-5	80.0%
FT%	15-18	83.3%
GM FG%	27-53	50.9%
3PT%	9-16	56.3%
FT%	27-30	90.0%
Dead	Ball Rebo	unds: 1, 0

	MICH	IOWA	j l						
	MICH	IUWA	Points from	MICH	IOWA	Period b	w Da	riod S	corina
Biggest lead	7 (1st 15:01)	11 (1st 7:48)	Turnovers	15	6	i cilou L	_	_	
							1st	2nd	TOT
Best Scoring Run	7(2 ^{nu} 12:46)	10(1 st 10:37)	Paint	34	30		43	40	
Lead Changes		5	Second Chance	7	2	MICH	43	40	83
Times Tied		2	Fast Breaks	12	16				
Time with Lead	14:11	24:05	Bench	17	14	IOWA	4/	43	90

Game 20 - Iowa 68, Wisconsin 62

11000	onsin - 62		nee	cord: 12			_		_	-		_	_		_		_	_
				FG	3P	FT	Re	bou	ınds	Fo	uls	TP	46	то	ςт	Blo	cks	+/-
NO.	Name		Min	M-A	M-A	M-A	OR	DR	TOT	PF	FD		~5	.0	٥.	BS	BA	Τ/-
2	Aleem Ford	F	19:07	2-8	1-3	1-2	1	1	2	3	2	6	0	1	0	0	1	-3
5	Tyler Wahl	F	25:52	2-6	0-2	0-1	2	5	7	3	3	4	1	2	0	0	2	-2
35	Nate Reuvers	F	28:33	6-15	0-2	1-3	0	3	3	4	2	13	0	0	0	2	1	-8
0	D'Mitrik Trice	G	36:46	5-10	3-6	3-4	1	8	9	4	3	16	6	1	1	0	1	-5
34	Brad Davison	G	33:03	2-8	2-7	0-0	1	4	5	5	2	6	1	2	0	0	0	-7
11	Micah Potter		14:55	3-7	0-2	1-1	3	3	6	4	2	7	1	1	1	2	1	3
1	Brevin PritzI		31:33	3-8	2-6	0-0	0	4	4	3	0	8	2	1	0	0	0	-8
12	Trevor Anderson		10:11	1-2	0-0	0-0	1	1	2	2	0	2	1	1	0	0	1	0
Tear	n						0	2	2			0		0				
Tota	ls			24-64	8-28	6-11	9	31	40	28	14	62	12	9	2	4	7	-6

_			
-	Shootii	ng By Pe	riod
-	1st FG%	11-33	33.3%
3	3PT%	4-12	33.3%
2	FT%	4-7	57.1%
3	2 nd FG%	13-31	41.9%
5	3PT%	4-16	25.0%
	FT%	2-4	50%
	GM FG%	24-64	37.5%
:	3PT%	8-28	28.6%
	FT%	6-11	54.5%
	Dead	Ball Rebo	unds: 3, 0

owa -	- 68		Re	cord: 15	-5 (6-3)												
				FG	3P	FT	Re	bou	nds	Fo	uls	тп	AS	то	ет	Blo	cks	+/-
NO.	Name		Min	M-A	M-A	M-A	OR	DR	тот	PF	FD	IP	AS	10	31	BS	BA	+/-
55	Luka Garza	О	36:54	6-17	0-2	9-13	6	12	18	3	12	21	0	4	0	3	1	7
-1	Joe Toussaint	G	25:19	4-8	0-1	3-3	0	2	2	2	4	11	4	1	1	0	-1	16
5	CJ Fredrick	G	36:51	5-11	2-5	5-6	3	1	4	2	4	17	2	2	1	0	0	6
10	Joe Wieskamp	G	34:45	4-12	1-5	3-4	1	9	10	0	4	12	1	0	0	1	2	7
30	Connor McCaffery	G	30:32	0-4	0-4	3-4	1	5	6	2	2	3	2	1	0	0	0	2
4	Bakari Evelyn		10:50	0-2	0-1	0-0	0	0	0	1	0	0	1	0	0	0	0	-3
15	Ryan Kriener		20:07	1-5	0-2	2-2	0	1	1	4	1	4	0	1	0	2	0	-3
35	Cordell Pemsl		04:42	0-1	0-0	0-0	0	1	1	1	0	0	0	0	0	1	0	-2
Tear	n			•			2	2	4			0		0		•		
Tota	ils			20-60	3-20	25-32	13	33	46	15	27	68	10	9	2	7	4	6
					•						-	Tack	nica	I Eo	ule-(Gara	2 2nd	กากว

	Shooti	ng By Pe	eriod
1 st	FG%	11-31	35.5%
	зрт%	1-11	9.1%
	FT%	7-10	70%
2 nd	FG%	9-29	31.0%
	зрт%	2-9	22.2%
	FT%	18-22	81.8%
GM	FG%	20-60	33.3%
	зрт%	3-20	15.0%
	FT%	25-32	78.1%
	Dead	Ball Rebo	unds: 3, 0

	WIS	IOWA							
Dimensal least			Points from	WIS	IOWA	Period b	y Pe	riod S	coring
Biggest lead	12 (2 nd 7:13)	7 (2110 0:14)	Turnovers	9	9		1st	2nd	TOT
Best Scoring Run	7(2 nd 13:39)	12(2 nd 2:18)	Paint	20	28				
Lead Changes		5	Second Chance	6	16	WIS	30	32	62
Times Tied	1	7	Fast Breaks	4	25	1014/4	20	20	
Time with Lead	22:24	14:09	Bench	17	4	IOWA	30	38	90
	22:24	14:09		17	4	IOWA	30	38	68



Game 21 - #15/15 Maryland 82, Iowa 72

owa-	· 72	Re	cord: 15	9-6 (b-4)													
			FG	3P	FT	Re	bou	ınds	Fo	uls	ΤP	40	то	ст	Blo	cks	+/-	l
NO.	Name	Min	M-A	M-A	M-A	OR	DR	TOT	PF	FD	11-	AS	10	31	BS	BA	+/-	l
55	Luka Garza (24:46	9-19	2-5	1-2	1	3	4	4	3	21	2	2	0	2	3	2	l
-1	Joe Toussaint (26:46	2-10	0-1	4-4	0	2	2	5	4	8	4	1	2	0	0	-4	l
5	CJ Fredrick (35:12	4-12	3-8	1-1	0	2	2	3	2	12	1	1	1	0	1	-3	l
10	Joe Wieskamp (37:53	5-14	2-5	5-7	1	5	6	1	5	17	1	2	3	1	1	-6	ı
30	Connor McCaffery (28:22	1-3	1-2	0-0	2	4	6	5	0	3	5	1	0	0	1	-6	ı
15	Ryan Kriener	13:18	2-5	0-1	1-1	2	1	3	2	1	5	1	1	0	0	1	-8	ı
4	Bakari Evelyn	11:55	0-2	0-1	2-2	0	0	0	0	1	2	1	0	1	0	0	-10	ı
35	Cordell Pemsl	15:20	2-3	0-0	0-0	5	3	8	2	2	4	0	0	0	0	1	-12	ı
20	Riley Till	06:16	0-0	0-0	0-0	1	1	2	0	0	0	0	0	0	1	0	-3	ı
13	Austin Ash	00:12	0-1	0-1	0-0	0	0	0	0	0	0	0	0	0	0	0	0	ı
Tear	n				•	2	3	5			0		0					l
Tota	ls		25-69	8-24	14-17	14	24	38	22	18	72	15	8	7	4	8	-10	l

Sho	oting By P	eriod
1st FG%	13-34	38.2%
3PT	% 5-13	38.5%
FT%	1-1	100%
2 nd FG%	12-35	34.3%
3PT	% 3-11	27.3%
FT%	13-16	81.3%
GM FG%	25-69	36.2%
3PT	% 8-24	33.3%
FT%	14-17	82.4%

Dead Ball Rebounds: 1, 0

Technical Fouls: Kriener 1st 10:	Technical	Fouls:Kriener	1 st 10:
----------------------------------	-----------	---------------	---------------------

nai yi	and - 82		ne	cora: 17			_			_								_
				FG	3P	FT	Re	bou	ınds	Fo	uls	ΤP	AS	то	ст	Blo	cks	+
NO.	Name		Min	M-A	M-A	M-A	OR	DR	TOT	PF	FD	11-	AS	10	31	BS	BA	1
24	Donta Scott	П	14:30	1-3	0-1	1-2	1	3	4	1	2	3	0	2	0	0	0	1
25	Jalen Smith	F	37:50	5-9	0-2	8-8	3	11	14	3	6	18	0	1	0	5	0	5
1	Anthony Cowan	G	36:27	9-15	3-8	10-11	1	5	6	3	7	31	6	2	1	0	1	8
5	Eric Ayala	G	34:48	2-5	2-5	0-0	0	3	3	1	1	6	3	2	0	0	0	1
11	Darryl Morsell	G	31:37	4-6	0-0	2-2	2	2	4	4	2	10	2	1	0	2	1	1
2	Aaron Wiggins		29:30	5-18	2-9	2-3	3	2	5	3	3	14	1	1	0	0	1	7
00	Joshua Tomaic		01:21	0-0	0-0	0-0	0	0	0	2	0	0	0	0	0	0	0	
4	Ricky Lindo Jr.		02:47	0-0	0-0	0-0	0	0	0	0	0	0	0	0	0	1	0	-3
10	Serrel Smith Jr.		11:10	0-1	0-0	0-0	0	5	5	1	0	0	2	1	0	0	1	6
Tear	n	,					0	1	1			0		0				
Tota	ls			26-57	7-25	23-26	10	32	42	18	21	82	14	10	1	8	4	1
	Technical Fouls::NONE																	

Shooti	ng By Pe	riod
1 st FG%	14-29	48.3%
3PT%	4-12	33.3%
FT%	4-4	100%
2 nd FG%	12-28	42.9%
3PT%	3-13	23.1%
FT%	19-22	86.4%
GM FG%	26-57	45.6%
3PT%	7-25	28.0%
FT%	23-26	88.5%

Shootii	ng By Pe	riod
1 st FG%	14-29	48.3%
3PT%	4-12	33.3%
FT%	4-4	100%
2 nd FG%	12-28	42.9%
3PT%	3-13	23.1%
FT%	19-22	86.4%
GM FG%	26-57	45.6%
3PT%	7-25	28.0%
FT%	23-26	88.5%

/-	1 st	FG%	14-29	48.3%
-		3PT%	4-12	33.3%
9		FT%	4-4	100%
3	2 nd	FG%	12-28	42.9%
1		3PT%	3-13	23.1%
0		FT%	19-22	86.4%
7	GM	FG%	26-57	45.6%
1		3PT%	7-25	28.0%
3		FT%	23-26	88.5%
6		Dead	Ball Rebo	unds: 0, 0

Biggest lead	6 (1 st 12:29)	13 (2 nd 6:24)
Best Scoring Run	8(1st 15:44)	10(2 nd 6:24)
Lead Changes		6
Times Tied		3
Time with Lead	11:27	26:01

IOWA UMD

Points from IOWA UMD Period by Period Scorin										
Turnovers	9	12				2nd	TOT			
Paint	24	34								
Second Chance	14	6		IOWA	32	40	72			
Fast Breaks	9	16		UMD	36	46	82			
Bench	11	14		UMD	30	40	82			

Game 23 - Purdue 104, Iowa 68

				FG	3P	FT	ъ.	L	nds	г.	uls					DI-	cks	
												TP	AS	то	ST			+/-
NO.	Name		Min	M-A	M-A	M-A	OR	DR	TOT	PF	FD					BS	BA	
55	Luka Garza	С	30:41	10-17	1-4	5-7	1	0	1	3	6	26	0	2	2	1	0	-32
1	Joe Toussaint	G	18:48	0-2	0-1	2-2	1	1	2	2	2	2	1	1	1	0	1	-12
5	CJ Fredrick	G	24:48	3-6	2-2	0-0	0	1	1	1	1	8	2	4	1	0	1	-18
10	Joe Wieskamp	G	26:23	3-8	1-5	1-2	1	3	4	3	1	8	0	2	2	0	0	-23
30	Connor McCaffery	G	26:40	0-5	0-4	0-0	0	3	3	2	1	0	2	1	0	0	0	-40
15	Ryan Kriener		18:44	4-8	0-2	1-2	3	1	4	1	1	9	1	0	0	0	0	-14
4	Bakari Evelyn		22:33	1-4	1-4	1-2	1	1	2	1	1	4	5	2	0	0	0	-30
35	Cordell Pemsl		14:13	0-1	0-1	6-6	0	1	1	0	4	6	1	0	0	0	0	-11
20	Riley Till		09:06	1-1	0-0	0-0	0	0	0	0	0	2	0	1	1	0	0	-2
13	Austin Ash		04:13	1-2	1-2	0-0	0	1	1	1	0	3	1	1	0	0	0	1
0	Michael Baer		02:12	0-0	0-0	0-0	0	0	0	0	0	0	0	0	0	0	0	1
24	Nicolas Hobbs		01:39	0-0	0-0	0-0	0	0	0	0	0	0	0	0	0	0	0	0
Tear	am						2	3	5			0		0				
Tota	ls			23-54	6-25	16-21	9	15	24	14	17	68	13	14	7	1	2	-36

	Shooti	ng By Pe	eriod							
151	FG%	13-30	43.3%							
	3PT%	2-13	15.4%							
	FT%	8-11	72.7%							
2 ⁿ	d FG%	10-24	41.7%							
	3PT%	4-12	33.3%							
	FT%	8-10	80%							
GI	ΛFG%	23-54	42.6%							
	3PT%	6-25	24.0%							
	FT%	16-21	76.2%							
Dead Ball Rebounds: 3, 1										

	Technical Fouls::NONE																	
PURE	DUE - 104		Re	cord: 13	-10 (6-	6)												
				FG	3P	FT	Re	bou	ınds	Fo	uls	TP	40	то	ОТ.	Blo	cks	
NO.	Name		Min	M-A	M-A	M-A	OR	DR	TOT	PF	FD	IP	AS	10	31	BS	BA	+/-
12	Evan Boudreaux	П	24:25	7-9	4-6	0-0	1	7	8	3	3	18	2	0	2	1	0	40
50	Trevion Williams	F	13:41	4-6	0-0	1-3	0	2	2	3	2	9	2	0	1	0	0	20
2	Eric Hunter Jr.	G	30:23	5-12	3-8	0-0	0	2	2	1	1	13	7	2	1	0	0	41
20	Nojel Eastern	G	18:23	1-1	0-0	0-0	3	1	4	1	0	2	6	1	1	0	0	17
55	Sasha Stefanovic	G	24:56	5-11	5-9	0-0	0	1	1	4	1	15	3	1	0	0	1	34
32	Matt Haarms		18:30	6-8	1-1	2-5	2	1	3	2	4	15	1	1	1	1	0	14
11	Isaiah Thompson		19:12	0-3	0-2	0-0	0	0	0	0	2	0	1	3	1	0	0	11
3	Jahaad Proctor		20:41	6-6	3-3	0-0	0	3	3	0	0	15	3	0	1	0	0	7
1	Aaron Wheeler		16:59	4-5	1-2	0-0	2	5	7	0	0	9	2	0	1	0	0	0
4	Emmanuel Dowuona		04:13	1-1	0-0	0-0	0	0	0	3	0	2	0	1	1	0	0	-1
15	Tommy Luce		04:13	2-3	2-3	0-0	0	0	0	0	1	6	0	0	0	0	0	-1
14	Jared Wulbrun		02:12	0-0	0-0	0-0	0	0	0	0	0	0	2	0	0	0	0	-1
21	Matt Frost		02:12	0-0	0-0	0-0	Λ	0	0	0	Ω	0	Λ	0	0	Λ	0	-1

												Te	chn	ical	Foul	s::N	ONE
			41-65	19-34	3-8	10	22	32	17	14	104	29	9	10	2	1	36
						2	0	2			0		0				
		02:12	0-0	0-0	0-0	0	0	0	0	0	0	0	0	0	0	0	-1
		02:12	0-0	0-0	0-0	0	0	0	0	0	0	2	0	0	0	0	-1
		04:13	2-3	2-3	0-0	0	0	0	0	1	6	0	0	0	0	0	-1
ı		04:13	1-1	0-0	0-0	0	0	0	3	0	2	0	1	1	0	0	-1
		16:59	4-5	1-2	0-0	2	5	7	0	0	9	2	0	1	0	0	0
		20:41	6-6	3-3	0-0	0	3	3	0	0	15	3	0	1	0	0	7
		19:12	0-3	0-2	0-0	0	0	0	0	2	0	1	3	1	0	0	11
		18:30	6-8	1-1	2-5	2	1	3	2	4	15	1	1	1	1	0	14
	G	24:56	5-11	5-9	0-0	0	1	1	4	1	15	3	1	0	0	1	34
	G	18:23	1-1	0-0	0-0	3	1	4	1	0	2	6	1	1	0	0	17
	G	30:23	5-12	3-8	0-0	0	2	2	1	1	13	7	2	1	0	0	41

	IOWA	PURDUE	Points from	10
Biggest lead	2 (1 st 19:42)	39 (2 nd 6:32)	Turnovers	۳
Best Scoring Run	6(2 nd 0:48)	17(1 st 16:05)		+:
Lead Changes	,	1	Second Chance	е
Times Tied		0	Fast Breaks	T
Time with Lead	00:29	39:13	Bench	1

			recnn	icai	rouis	::NON
ints from	IOWA	PURDUE	Period by	Perio	od Sc	oring
novers	14	27		1st	2nd	TOT
nt	26	36				-00
cond Chance	9	16	IOWA	36	32	68
st Breaks	6	9	PURDUE	61	43	104
nch	24	47	FUNDUE	01	43	104

Game 22 - Iowa 72, #19/19 Illinois 65

				FG	3P	FT	Re	bou	nds	Fo	uls	TP	••	то	~=	Blo	cks	
NO.	Name		Min	M-A	M-A	M-A	OR	DR	тот	PF	FD	IP	AS	10	SI	BS	ВА	+/-
15	Giorgi Bezhanishvili	F	28:18	3-9	0-0	1-1	4	2	6	2	2	7	1	4	0	0	1	-11
21	Kofi Cockburn	С	26:31	2-6	0-0	2-2	3	3	6	3	1	6	1	3	0	0	1	2
1	Trent Frazier	G	37:04	4-12	3-8	1-2	1	2	3	3	5	12	2	1	3	0	0	-14
11	Ayo Dosunmu	G	29:34	5-8	1-3	0-1	0	1	1	2	1	11	3	1	0	0	0	-9
20	Da'Monte Williams	G	10:45	0-0	0-0	0-0	0	2	2	2	2	0	1	0	0	0	0	2
0	Alan Griffin		19:03	2-7	2-7	0-0	0	5	5	1	0	6	2	3	1	0	0	3
10	Andres Feliz		28:26	6-11	2-4	3-3	2	2	4	2	3	17	1	0	2	0	1	0
2	Kipper Nichols		20:19	2-5	0-0	2-2	3	2	5	4	1	6	1	1	0	0	0	-8
Tean	n						0	1	1			0		0				
Tota	ls			24-58	8-22	9-11	13	20	33	19	15	65	12	13	6	0	3	-7

-/-	Shooti	ng By Pe	riod
-/-	1st FG%	13-30	43.3%
11	3PT%	4-13	30.8%
2	FT%	1-1	100%
14	2 nd FG%	11-28	39.3%
9	3PT%	4-9	44.4%
2	FT%	8-10	80%
3	GM FG%	24-58	41.4%
0	3PT%	8-22	36.4%
-8	FT%	9-11	81.8%
	Dead	Ball Rebo	unds: 1, 0

lowa -	- /2		He	cord: 1	b-6 (7-4)													
				FG	3P	FT	Re	bοι	ınds	Fo	uls	ΤP	ΛQ	то	ςт	Blo	cks	+/-
NO.	Name		Min	M-A	M-A	M-A	OR	DR	TOT	PF	FD		70		٥.	BS	BA	T /-
55	Luka Garza	С	33:12	9-16	4-9	3-5	4	6	10	2	8	25	1	4	1	1	0	12
1	Joe Toussaint	G	11:49	1-5	0-0	0-0	0	2	2	2	2	2	2	3	1	0	0	3
5	CJ Fredrick	G	35:53	6-8	2-4	4-5	1	2	3	1	3	18	1	0	0	0	0	9
10	Joe Wieskamp	G	32:39	6-11	1-3	5-7	1	5	6	2	5	18	1	3	1	0	0	13
30	Connor McCaffery	G	37:46	3-5	3-5	0-0	0	3	3	2	1	9	7	0	3	0	0	8
4	Bakari Evelyn		15:55	0-1	0-1	0-0	0	1	1	3	0	0	2	0	0	0	0	-6
15	Ryan Kriener		19:53	0-3	0-1	0-0	1	2	3	2	0	0	1	1	1	2	0	-10
35	Cordell Pemsl		12:04	0-1	0-0	0-0	1	1	2	1	0	0	4	2	0	0	0	8
20	Riley Till		00:49	0-0	0-0	0-0	0	0	0	0	0	0	0	0	0	0	0	-2
Tear	n					•	1	0	1			0		0				
Tota	ls			25-50	10-23	12-17	9	22	31	15	19	72	19	13	7	3	0	7

Choot	ing By Pe	riod
1 st FG%	11-25	44.0%
3PT%	5-11	45.5%
FT%	3-4	75%
2 nd FG%	14-25	56.0%
3PT%	5-12	41.7%
FT%	9-13	69.2%
GM FG%	25-50	50.0%
3PT%	10-23	43.5%
FT%	12-17	70.6%
Dead	Ball Rebo	unds: 1, 0

Technical Fouls::NONE

	ILL	AWOI	Points from	ILL	IOWA				
Biggest lead	0 (1St E-10)	10 (2 nd 0:12)			-	Period b	y Pe	riod S	coring
	. (/	,	Tuttiovers	9	13		1st	2nd	TOT
Best Scoring Run	8(1st 10:05)	11(2 nd 0:12)	Paint	32	30				0.5
Lead Changes		14	Second Chance	14	9	ILL	31	34	65
Times Tied		8	Fast Breaks	5	15	IOWA	30	42	72
Time with Lead	15:42	19:02	Bench	29	0	IOWA	30	42	12

Game 24 - Iowa 96, Nebraska 72

Nebra	ıska - 72		Re	cord: 7-	16 (2-1	0)												
				FG	3P	FT	Re	bou	nds	Fo	uls	TP	40	то	ет	Blo	cks	+/-
NO.	Name		Min	M-A	M-A	M-A	OR	DR	TOT	PF	FD	11-	AS	10	31	BS	BA	+/-
24	Yvan Ouedraogo	Ŧ	18:36	1-5	0-0	0-0	4	0	4	1	0	2	0	0	0	0	1	-9
3	Cam Mack	G	31:27	5-12	1-5	2-2	0	4	4	3	3	13	3	5	3	1	0	-30
11	Dachon Burke	G	22:12	5-10	0-1	2-2	2	2	4	1	5	12	0	2	1	0	1	-29
22	Haanif Cheatham	G	14:45	0-2	0-0	0-0	0	0	0	2	0	0	1	0	0	0	0	-29
34	Thorir Thorbjarnarson	G	23:08	2-6	0-3	2-2	0	1	1	3	1	6	1	1	2	0	0	-35
1	Kevin Cross		16:26	1-6	0-4	2-2	0	5	5	3	1	4	5	2	0	0	0	-12
23	Jervay Green		26:17	8-12	2-5	0-0	1	6	7	0	2	18	2	1	0	0	0	7
30	Charlie Easley		14:46	2-5	1-3	2-2	0	2	2	0	1	7	3	1	1	0	0	8
25	Matej Kavas		21:23	2-6	1-4	1-3	0	3	3	1	2	6	0	0	0	0	0	9
0	Akol Arop		11:00	2-2	0-0	0-1	2	1	3	3	2	4	0	0	0	1	0	0
Tear	n						2	1	3			0		0				
Tota	ls			28-66	5-25	11-14	11	25	36	17	17	72	15	12	7	2	2	-24

	·												Te	echn	ical	Fou	ls::N	ONE		
owa	- 96		Re	cord: 1	7-7 (8-5)															
				FG	3P	FT	Re	bou	nds	Fo	uls	ΤP	AS		~=	Blo	cks	,	Shoo	ting
NO.	Name		Min	M-A	M-A	M-A	OR	DR	тот	PF	FD	IP	AS	10	51	BS	BA	+/-	1st FG%	
55	Luka Garza	С	26:39	9-13	2-4	2-3	2	6	8	2	5	22	2	2	2	1	0	33	3PT9	6
1	Joe Toussaint	G	23:29	3-5	0-1	0-0	0	1	1	2	3	6	3	1	2	0	0	32	FT%	
5	CJ Fredrick	G	29:05	2-9	2-6	0-0	1	2	3	2	0	6	3	1	1	0	0	32	2 nd FG%	
10	Joe Wieskamp	G	28:10	10-15	2-4	8-8	1	6	7	0	5	30	3	0	2	1	1	35	3PT%	6
30	Connor McCaffery	G	26:53	3-6	2-4	0-0	0	0	0	3	0	8	4	0	3	0	0	27	FT%	
15	Ryan Kriener		14:41	2-3	0-0	0-0	2	5	7	2	0	4	1	1	0	0	0	6	GM FG%	
4	Bakari Evelyn		16:31	1-7	1-4	2-2	1	1	2	4	1	5	2	1	0	0	1	-8	3PT9	6
35	Cordell Pemsl		11:35	1-1	0-0	1-2	1	3	4	0	2	3	1	1	1	0	0	-1	FT%	
13	Austin Ash		09:02	2-5	2-5	2-2	0	2	2	1	1	8	0	0	0	0	0	-8	Dea	d B
20	Riley Till		06:37	1-3	0-0	0-0	0	1	1	0	0	2	1	0	0	0	0	-12		
0	Michael Baer		03:39	0-1	0-0	0-0	1	0	1	1	0	0	0	0	0	0	0	-8		
24	Nicolas Hobbs		03:39	1-4	0-0	0-0	0	1	1	0	0	2	0	1	0	0	0	-8		
Tear	n						4	1	5			0		0						
Tota	ls			35-72	11-28	15-17	13	29	42	17	17	96	20	8	11	2	2	24		
							•						Te	chn	ical	Fou	ls::N	ONE		

0	Journa Dy .	ciiou
1 st FG	% 16-35	45.7%
3P1	Γ% 5-16	31.3%
FT ^c	% 4-5	80%
2 nd FG	% 19-37	51.4%
3P1	Γ% 6-12	50.0%
FT9	% 11-12	91.7%
GM FG	% 35-72	48.6%
3P1	Γ% 11-28	39.3%
FT ^c	% 15-17	88.2%
D	ead Ball Rel	bounds: 1, 0

Shooting By Period

1st FG% 12.34 35.3%
3PT% 1-10 10.0%
FT% 5-5 100%
2nd FG% 16-32 50.0%
3PT% 4-15 26.7%
FT% 6-9 66.7%
GM FG% 28-66 42.4%
3PT% 5-25 20.0%
FT% 11-14 78.6%
Dead Bill Rebounds: 1.0
Dead Bill Rebounds: 1.0

	NEB	IOWA							
E			Points from	NEB	IOWA	Period b	v Pe	riod S	corina
	,	38 (2 nd 6:54)	Turriovers	10	19			2nd	TOT
Best Scoring Run	12(1st 5:41)	13(1st 16:28)	Paint	44	40				
Lead Changes		0	Second Chance	6	14	NEB	30	42	72
Times Tied		1	Fast Breaks	12	20	IOWA	44	55	96
Time with Lead	00:00	38:49	Bench	39	24	IOWA	41	55	96

Game 25 - Indiana 89, Iowa 77

lowa	- 77	Re	cord: 17	'-8 (8-6	i)													
			FG	3P	FT			nds	-	uls	TP	AS	то	ST	-	cks	+/-	ı
NO.	Name	Min	M-A	M-A	M-A	OR	DR	TOT	PF	FD			_	1	BS	BA		15
55	Luka Garza C	39:40	14-22	3-6	7-8	2	6	8	3	7	38	0	3	0	4	1	-9	11
1	Joe Toussaint G	16:12	1-3	0-0	1-1	1	0	1	2	3	3	5	5	1	0	1	-16	11
5	CJ Fredrick G	11:11	0-1	0-1	0-0	0	0	0	1	0	0	0	1	0	0	0	-10	2 ⁿ
10	Joe Wieskamp G	37:43	5-11	1-3	5-8	0	6	6	1	5	16	0	2	2	0	0	-10	
30	Connor McCaffery G	34:36	0-4	0-2	4-4	2	0	2	4	1	4	2	2	1	0	0	-1	
15	Ryan Kriener	18:27	3-4	0-0	0-0	0	3	3	4	0	6	0	1	0	1	1	-15	GI
4	Bakari Evelyn	27:28	3-5	0-1	3-4	0	2	2	2	2	9	1	4	1	0	1	2	11
20	Riley Till	09:33	0-1	0-0	0-0	1	1	2	4	0	0	0	0	0	0	1	0	1
13	Austin Ash	05:10	0-1	0-1	1-2	0	2	2	0	1	1	1	0	2	0	0	-1	-
Tear	n					1	1	2			0		1					
Tota	ls		26-52	4-14	21-27	7	21	28	22	19	77	9	19	7	5	5	-12	

,	Shootii	ng By Pe	eriod
-	1 st FG%	12-28	42.9%
9	3PT%	2-7	28.6%
6	FT%	8-11	72.7%
0	2 nd FG%	14-24	58.3%
0	3PT%	2-7	28.6%
1	FT%	13-16	81.3%
5	GM FG%	26-52	50.0%
2	3PT%	4-14	28.6%
)	FT%	21-27	77.8%
1	Dood	Dall Daha	undo: 2.0

/-		Shooti	ng By Pe	eriod
-	1 st	FG%	12-28	42.9%
9		3PT%	2-7	28.6%
6		FT%	8-11	72.7%
0	2 ^{no}	d FG%	14-24	58.3%
0		3PT%	2-7	28.6%
1		FT%	13-16	81.3%
5	GN	IFG%	26-52	50.0%
2		3PT%	4-14	28.6%
)		FT%	21-27	77.8%

-/-		Shooti	ng By Pe	riod
	1 st	FG%	12-28	42.9%
9		3PT%	2-7	28.6%
16		FT%	8-11	72.7%
10	2 nd	FG%	14-24	58.3%
10		3PT%	2-7	28.6%
1		FT%	13-16	81.3%
15	GN	IFG%	26-52	50.0%
2	П	3PT%	4-14	28.6%

13	,,	5	2	,	,	J	-
_	TL				C	L off	14.00

ndia	na - 89		Re	cord: 16	5-8 (6-7)													
				FG	3P	FT	Re	bou	ınds	Fo	uls	ΤP	AS	τ0	СТ	Blo	cks	
NO.	Name		Min	M-A	M-A	M-A	OR	DR	TOT	PF	FD	IP	AS	10	31	BS	BA	+/-
3	Justin Smith	F	31:31	1-5	0-0	4-6	4	3	7	2	3	6	1	1	0	0	1	2
4	Trayce Jackson-Davis	F	33:51	6-12	0-0	5-6	7	3	10	1	6	17	2	2	1	2	2	11
50	Joey Brunk	С	09:40	1-3	0-0	1-2	0	1	1	4	1	3	0	1	0	0	0	0
1	Aljami Durham	G	28:38	2-6	1-5	1-2	0	2	2	1	2	6	4	1	1	0	0	9
10	Rob Phinisee	G	26:15	4-9	2-3	2-2	0	2	2	4	1	12	5	5	3	0	0	-1
25	Race Thompson		24:44	4-6	0-0	2-5	0	4	4	2	3	10	0	2	4	2	0	16
11	Devonte Green		24:34	7-15	7-11	6-7	1	3	4	0	3	27	2	3	2	0	2	12
21	Jerome Hunter		08:29	1-2	1-2	0-0	0	4	4	3	1	3	0	1	0	0	0	10
20	De'Ron Davis		10:00	2-3	0-0	1-2	1	1	2	3	1	5	1	0	0	1	0	0
2	Armaan Franklin		02:18	0-0	0-0	0-0	0	0	0	0	0	0	1	0	0	0	0	1
Tear	n				•	•	3	0	3			0		1				
Tota	ls			28-61	11-21	22-32	16	23	39	20	21	89	16	17	11	5	5	12
							_				_						ond.	

IOW IND 4 (1st 16:56) 20 (2nd 15:32)

Best Scoring Run 7(1st 1:21) 12(1st 9:48)

Time with Lead 03:42 35:03 Bench

Lead Changes

Shootii	ng By Pe	
1 st FG%	16-34	47.1%
3PT%	7-12	58.3%
FT%	10-17	58.8%
2 nd FG%	12-27	44.4%
3PT%	4-9	44.4%
FT%	12-15	80%
GM FG%	28-61	45.9%
3PT%	11-21	52.4%
FT%	22-32	68.8%
Dead	Ball Rebo	unds: 6, 0

Game 26 - Iowa 58, Minnesota 55

owa -	- 58		Re	cord: 18	-8 (9-6)	1												
				FG	3P	FT	Re	bou	ınds	Fo	uls	TP	AS	Τ0	CT.	Blo	cks	
NO.	Name		Min	M-A	M-A	M-A	OR	DR	TOT	PF	FD	IP	AS	10	31	BS	ВА	+/
15	Ryan Kriener	F	34:13	4-14	0-3	2-3	1	6	7	1	4	10	2	1	0	4	2	4
55	Luka Garza	С	27:39	11-21	1-3	1-3	4	4	8	5	3	24	1	3	2	1	3	13
1	Joe Toussaint	G	11:49	1-2	1-1	0-0	0	2	2	2	0	3	0	1	1	0	1	3
10	Joe Wieskamp	G	36:21	1-7	0-1	0-0	0	8	8	2	2	2	1	1	0	0	0	-
30	Connor McCaffery	G	38:57	1-5	1-3	3-4	1	3	4	1	5	6	7	0	1	0	1	3
4	Bakari Evelyn		29:14	2-4	1-2	2-2	1	1	2	3	1	7	3	3	1	0	0	0
35	Cordell Pemsl		17:08	3-3	0-0	0-2	1	2	3	2	2	6	0	0	0	1	0	-6
20	Riley Till		04:39	0-0	0-0	0-0	0	0	0	0	0	0	0	1	0	0	0	0
Tean	n						1	4	5			0		2				_
Tota	ls			23-56	4-13	8-14	9	30	39	16	17	58	14	12	5	6	7	3
													Te	echn	ical	Foul	s::N	10

./-	Shooting By Period												
-/-	1 st FG%	12-26	46.2%										
4	3PT%	1-6	16.7%										
2	FT%	1-3	33.3%										
3	2 nd FG%	11-30	36.7%										
1	3PT%	3-7	42.9%										
3	FT%	7-11	63.6%										
)	GM FG%	23-56	41.1%										
6	3PT%	4-13	30.8%										
)	FT%	8-14	57.1%										
	Dead	Ball Rebo	unds: 3, 0										
•													

echnical	Fouls::NONE

26 32 58

31 24

Minne	sota - 55		Re	cord: 12	-12 (6-8	3)												
				FG	3P	FT	Re	bou	nds	Fo	uls	ΤP	۸.	то	ст	Blo	cks	+/-
NO.	Name		Min	M-A	M-A	M-A	OR	DR	TOT	PF	FD	11-	AS	10	31	BS	BA	+/-
30	Alihan Demir	F	23:18	2-7	0-1	1-2	1	8	9	5	1	5	2	2	0	0	1	-2
25	Daniel Oturu	С	36:23	6-13	0-1	3-7	2	4	6	3	8	15	0	4	1	3	2	-4
0	Payton Willis	G	34:14	3-9	2-7	0-0	0	1	1	3	0	8	4	0	2	0	0	-1
5	Marcus Carr	G	40:00	3-12	2-7	2-3	2	6	8	2	6	10	6	3	0	0	2	-3
22	Gabe Kalscheur	G	36:08	5-12	2-5	0-0	0	4	4	1	1	12	3	2	0	0	0	-6
1	Tre' Williams		07:34	0-1	0-0	0-0	0	1	1	1	0	0	0	0	0	1	-1	-2
35	Isaiah Ihnen		15:46	2-5	1-4	0-0	3	1	4	2	0	5	2	0	0	3	0	-1
21	Jarvis Omersa		04:33	0-0	0-0	0-0	1	0	1	0	0	0	0	0	0	0	0	1
42	Michael Hurt		02:04	0-0	0-0	0-0	0	0	0	0	0	0	0	0	0	0	0	3
Tean	n			•	•		3	2	5			0		2				
Tota	ls			21-59	7-25	6-12	12	27	39	17	16	55	17	13	3	7	6	-3
													Te	echr	ical	Foul	s::N	ONE

Shooti	ng By Pe	eriod
1st FG%	11-37	29.7%
3PT%	4-15	26.7%
FT%	5-8	62.5%
2 nd FG%	10-22	45.5%
3PT%	3-10	30.0%
FT%	1-4	25%
GM FG%	21-59	35.6%
3PT%	7-25	28.0%
FT%	6-12	50.0%
Dead	Ball Rebo	unds: 2, 0

	IOWA	MINN	Points from	IOWA	BAININI	l	
Biggest lead	8 (1 st 17:32)	8 (1st 1:12)	Turnovers	IOWA	MINIM		Period b
Best Scoring Run	- (- ,	- \ /	i ui i i ovei s	11	9		
	11(2.0002)	14(15.2:21)		32	20		IOWA
Lead Changes	2	2	Second Chance	8	15		IOWA
Times Tied	3	3	Fast Breaks	-1	15		MINN
Time with Lead	16:25	21:52	Bench	13	5		MIININ

Game 27 - Iowa 85, #25 Ohio State 76

| Points from | IOW | IND | Turnovers | 18 | 25 | Paint | 38 | 30 | Second Chance | 8 | 6 | Fast Breaks | 7 | 22 | Bench | 16 | 45 |

				FG	3P	FT	Re	bou	nds	Fo	uls	ΤP	40	то	СТ	Blo	cks	
NO.	Name		Min	M-A	M-A	M-A	OR	DR	TOT	PF	FD	IP	AS	10	31	BS	BA	+/-
24	Andre Wesson	F	32:20	4-6	1-2	0-0	0	2	2	5	0	9	5	1	1	1	0	-6
25	Kyle Young	F	25:11	2-4	0-0	4-4	6	1	7	3	2	8	1	2	0	0	1	-12
34	Kaleb Wesson	F	26:23	4-10	1-5	1-2	1	6	7	5	3	10	3	4	2	0	0	-8
1	Luther Muhammad	G	23:14	1-4	1-4	0-0	0	1	1	1	0	3	1	1	0	0	0	-13
13	CJ Walker	G	30:43	4-11	2-7	1-1	0	3	3	2	3	11	7	1	2	0	0	-5
4	Duane Washington Jr.		26:03	5-13	3-8	2-2	2	3	5	1	2	15	1	0	0	0	0	0
32	E.J. Liddell		26:21	5-11	0-1	7-9	3	5	8	3	6	17	0	2	0	2	1	2
10	Justin Ahrens		08:56	1-3	1-3	0-0	0	3	3	1	0	3	0	0	0	0	0	-4
0	Alonzo Gaffney		00:49	0-0	0-0	0-0	0	0	0	1	0	0	0	0	0	0	0	1
Tear	n						2	0	2			0		3				
Tota	ls			26-62	9-30	15-18	14	24	38	22	16	76	18	14	5	3	2	-9

s	+/-	Sho	ooting By P	eriod
Α	+/-	1 st FG	% 14-32	43.8%
)	-6	3P1	Γ% 3-13	23.1%
	-12	FT9	6 4-4	100%
)	-8	2 nd FG	% 12-30	40.0%
)	-13	3P1	Γ% 6-17	35.3%
)	-5	FT ⁹	6 11-14	78.6%
)	0	GM FG	% 26-62	41.9%
	2	3P1	r% 9-30	30.0%
)	-4	FT9	6 15-18	83.3%
)	1	De	ead Ball Reb	ounds: 1, 0
,	-9			

Shooting By Period

1st FG% 18-29 62.1%
3PT% 6-14 42.9%
FT% 4-6 66.7%
2nd FG% 11-23 47.8%
FT% 13-19 68.4%
GM FG% 29-52 55.8%
3PT% 10-25 40.0%
FT% 17-25 80.0%
Deart Fall Rebrounds 2 0

				Iowa
	Shooti	ng By Pe	riod	
1 st	FG%	14-32	43.8%	NO.
	3PT%	3-13	23.1%	15
	FT%	4-4	100%	55
2 nd	FG%	12-30	40.0%	1
	3PT%	6-17	35.3%	10
	FT%	11-14	78.6%	30
GM	IFG%	26-62	41.9%	4
	3PT%	9-30	30.0%	35
	FT%	15-18	83.3%	20
_	Dead	Ball Rebo	unds: 1, 0	13
				Tear

Game 28	- #24	Michia	an Stat	te 78.	Iowa 70
<u> </u>				,	

		T		FG	3P	FT	Re	bou	nds	Fo	uls	ΤP	AS	τ0	СТ	Blo	cks	+/-
NO.	Name		Min	M-A	M-A	M-A	OR	DR	TOT	PF	FD	IP	AS	10	31	BS	BA	+/-
15	Ryan Kriener	F	18:10	7-12	2-4	2-2	2	5	7	5	1	18	0	1	1	1	0	2
55	Luka Garza	C	39:36	8-21	0-5	4-7	5	4	9	4	7	20	3	2	0	0	4	-4
1	Joe Toussaint	G :	22:28	2-5	1-2	0-0	2	1	3	4	2	5	3	2	0	1	0	1
10	Joe Wieskamp	G	33:57	1-8	0-5	2-2	3	2	5	2	1	4	0	2	1	0	0	-2
30	Connor McCaffery	G:	38:19	4-8	2-5	1-2	0	2	2	1	2	11	7	0	3	0	0	-6
4	Bakari Evelyn		26:55	3-7	1-5	2-2	1	2	3	3	1	9	1	3	0	0	0	-14
35	Cordell PemsI		20:04	1-3	0-0	1-3	2	6	8	0	4	3	0	2	0	1	0	-11
20	Riley Till		00:19	0-0	0-0	0-0	0	0	0	2	0	0	0	0	0	0	0	-3
13	Austin Ash		00:12	0-1	0-1	0-0	0	0	0	0	0	0	0	0	0	0	0	-3
Tean	n				•	•	1	2	3			0		1				
Tota	ls			26-65	6-27	12-18	16	24	40	21	18	70	14	13	5	3	4	-8

+/-	Shooti	ng By Pe	riod
+/-	1st FG%	14-32	43.8%
2	3PT%	3-12	25.0%
-4	FT%	2-5	40%
1	2 nd FG%	12-33	36.4%
-2	3PT%	3-15	20.0%
-6	FT%	10-13	76.9%
-14	GM FG%	26-65	40.0%
-11	3PT%	6-27	22.2%
-3	FT%	12-18	66.7%
-3	Dead	Ball Rebo	unds: 3, 0
0			

Michi	gan St 78		Re	cord: 19	-9 (11-	6)												
				FG	3P	FT	Re	bou	ınds	Fo	uls	TP	AS	Τ0	СТ	Blo	cks	+/-
NO.	Name		Min	M-A	M-A	M-A	OR	DR	TOT	PF	FD	IP	AS	10	31	BS	BA	+/-
11	Aaron Henry	F	32:49	5-10	1-4	6-8	0	6	6	2	4	17	4	1	1	0	0	10
23	Xavier Tillman	F	24:48	2-4	0-0	2-4	2	4	6	3	2	6	1	1	2	2	1	11
30	Marcus Bingham Jr.	F	13:21	2-2	0-0	0-0	0	0	0	2	1	4	2	1	1	2	0	-3
2	Rocket Watts	G	27:00	9-17	2-7	1-1	0	2	2	0	2	21	1	2	0	0	0	1
5	Cassius Winston	G	37:22	5-9	4-5	6-8	1	4	5	1	7	20	9	3	1	0	1	9
15	Thomas Kithier		10:34	1-2	0-0	0-0	1	2	3	4	1	2	0	1	0	0	0	4
44	Gabe Brown		09:27	0-2	0-2	0-0	0	1	1	0	0	0	0	0	0	0	0	-3
0	Kyle Ahrens		15:08	0-1	0-1	2-2	0	1	1	1	1	2	0	2	1	0	0	9
25	Malik Hall		21:16	2-5	0-1	0-0	1	5	6	2	2	4	1	0	0	0	1	3
3	Foster Loyer		02:38	0-0	0-0	0-0	0	0	0	1	0	0	1	0	0	0	0	-1
34	Julius Marble		05:37	1-2	0-0	0-0	1	0	1	2	1	2	0	0	0	0	0	0
Tear	n						1	0	1			0		0				
Tota	ls			27-54	7-20	17-23	7	25	32	18	21	78	19	11	6	4	3	8

Shootii	ng By Pe	riod
1 st FG%	12-29	41.4%
3PT%	1-9	11.1%
FT%	2-3	66.7%
2 nd FG%	15-25	60.0%
3PT%	6-11	54.5%
FT%	15-20	75%
GM FG%	27-54	50.0%
3PT%	7-20	35.0%
FT%	17-23	73.9%
Dead	Ball Rebo	unds: 2,

							Teci	nnical	Fouls::	NOI
	lowa	MSU	Points from	lowa	MSU	Period	by D	ried C	corina	r
Biggest lead	10 (2 nd 17:29)	8 (2 nd 1:05)		18	17	renou	1st	2nd	TOT	ſ
Best Scoring Run	7(1st 4:49)	9(2 nd 11:03)	Paint	34	34					ì
Lead Changes	10)	Second Chance	20	11	lowa	33	37	70	ì
Times Tied	4		Fast Breaks	0	24	MSU	27	51	78	ı
Time with Lead	27:22	07:59	Bench	12	10	MSU	21	51	76	i

Totals			29-52	10-25	17-25	5	24	29	16	22	85	18	10	6	2 3	9
												Te	chn	ical I	Fouls::	NON
	OSU	IOW	Α	Points	from		osu	IOV	VΑ	De	viod	l by I	Dori	~4 C	coring	1
Biggest lead	0 (1st 20:00)	19 (1 st 1	0.00	Turno	_	_	13	19	_	Fe	iiiou	1:		2nd	TOT	
Best Scoring Run	6(2 nd 5:10)	12(1 st 14	1:16)	Paint			32	3	4	H				_		
Lead Changes		0		Secon	d Chan	се	17	7	,	1	osu	3	5	41	76	
Times Tied		0		Fast B	reaks		4	11	0	.,	OWA	4	_	39	85	
Time with Lead	00:00	38:2	9	Bench			35	2	4	10	JVVA	4	٩	39	85	

NO. Name
15 Ryan Kriener
55 Luka Garza
1 Joe Toussaint
10 Joe Wieskamp
30 Connor McCaffery
35 Cordell Pemsl
4 Bakari Evelyn

osu	IOWA	Period b	y Pe	riod S	coring
13	19		1st	2nd	TOT
32	34	0011	0.5		70
17	7	osu	35	41	76
4	10	10144	40	20	85
35	24	IOWA	46	39	85
	13 32 17 4	32 34 17 7 4 10	13 19 32 34 17 7 4 10	13 19 1st 0SU 35 4 10 10WA 46	13 19 32 34 17 7 4 10 IOWA 46 39

| Record: 19-8 (10-6) | Rebounds | Fouls | Fouls | Record: 19-8 (10-6) | Rebounds | Fouls | Rebounds | Fouls | Rebounds | Fouls | Rebounds | Fouls | Rebounds | Rebou

Game 29 - Iowa 77, #16 Penn State 68

Penn	St 68	Re	cord: 21	1-8 (11-7)															
			FG	3P	FT	Re	bou	ınds	Fo	uls	тп	AS	то	ст	Blo	cks	+/-	Shoot	ng By Pe	riod
NO.	Name	Min	M-A	M-A	M-A	OR	DR	TOT	PF	FD	11-	AS	10	31	BS	BA	+/-	1st FG%	14-36	38.9%
1	Seth Lundy F	26:10	7-16	5-12	0-0	1	3	4	2	2	19	0	0	2	1	0	-1	3PT%	5-14	35.7%
11	Lamar Stevens F	36:16	8-18	1-3	3-5	2	8	10	2	5	20	2	3	1	1	2	-9	FT%	1-1	100%
21	John Harrar F	17:11	1-2	0-0	2-4	4	4	8	1	3	4	0	2	0	0	1	-14	2 nd FG%	12-34	35.3%
2	Myles Dread G	27:32	4-9	3-7	0-0	2	3	5	1	0	11	1	0	0	0	0	-5	3PT%	5-17	29.4%
5	Jamari Wheeler G	16:40	0-1	0-1	0-0	3	3	6	4	0	0	2	1	0	0	0	-11	FT%	5-9	55.6%
0	Myreon Jones	23:12	2-9	0-3	0-0	0	1	1	1	0	4	1	2	1	1	2	-7	GM FG%	26-70	37.1%
12	Izaiah Brockington	15:17	0-5	0-1	0-0	0	1	1	0	0	0	3	0	0	0	1	-3	3PT%	10-31	32.3%
24	Mike Watkins	17:38	2-5	0-0	1-1	1	2	3	3	2	5	0	2	1	2	1	3	FT%	6-10	60.0%
4	Curtis Jones	19:32	2-5	1-4	0-0	0	1	1	1	0	5	4	0	1	0	0	1	Dead	Ball Rebo	unds: 2, 0
15	Trent Buttrick	00:32	0-0	0-0	0-0	0	0	0	0	0	0	0	0	0	0	0	1			
Tear	n					1	1	2			0		0		•					
Tota	ls		26-70	10-31	6-10	14	27	41	15	12	68	13	10	6	5	7	-9			

Tankadad Faulad	Wheeler 2 nd 12-57Watkin	ond 4.00

lowa -	- 77	Re	cord: 20	9 (11-	7)															
			FG	3P	FT	Re	bou	nds	Fo	uls	7	• 6	то	СТ	Blo	cks		Shoo	ting By Pe	eriod
NO.	Name	Min	M-A	M-A	M-A	OR	DR	TOT	PF	FD	IP	AS	10	31	BS	BA	+/-	1st FG%	14-38	36.8%
55	Luka Garza (35:16	11-28	1-4	2-4	7	10	17	2	4	25	1	1	0	4	2	6	3PT%	5-12	41.7%
1	Joe Toussaint (16:22	1-5	0-0	0-0	0	0	0	1	1	2	8	1	2	0	2	9	FT%	2-2	100%
5	CJ Fredrick (32:29	4-8	2-4	0-0	0	2	2	3	0	10	3	0	0	1	0	11	2 nd FG%	14-28	50.0%
10	Joe Wieskamp (35:27	3-10	1-4	6-6	1	5	6	0	2	13	1	2	0	0	1	11	3PT%	2-5	40.0%
30	Connor McCaffery C	28:09	2-2	2-2	0-1	0	2	2	3	2	6	4	0	1	0	0	7	FT%	12-15	80%
4	Bakari Evelyn	20:07	1-4	1-2	4-4	0	1	1	1	2	7	4	2	1	0	0	-9	GM FG%	28-66	42.4%
15	Ryan Kriener	17:28	3-6	0-1	2-2	1	4	5	1	1	8	0	1	0	1	0	6	3PT%	7-17	41.2%
35	Cordell Pemsl	14:42	3-3	0-0	0-0	2	4	6	1	1	6	1	2	0	1	0	4	FT%	14-17	82.4%
Tear	n					2	4	6			0		1					Dea	Ball Rebo	ounds: 1, 0
Tota	ls		28-66	7-17	14-17	13	32	45	12	13	77	22	10	4	7	5	9			
												Te	echn	ical	Foul	s::N	ONE			

Tachn	ical	Fou	le··N	

	PSU	IOWA							
Biggest lead		and a one	Points from	PSU	IOWA	Period b	y Pe	riod S	coring
			Turnovers	12	13		1st	2nd	TOT
Best Scoring Run	7(1st 10:42)	9(2 nd 4:07)	Paint	30	38	2011			
Lead Changes		7	Second Chance	10	12	PSU	34	34	68
Times Tied		2	Fast Breaks	19	21	IOWA	35	42	77
Time with Lead	13:31	25:16	Bench	14	21	IOWA	33	42	11



2019-20 Iowa Men's Basketball Combined Team Statistics In Conference games

Page 1/1 as of Feb 29, 2020

Game Records

Record	Overall	Home	Away	Neutral
ALL GAMES	11-7	9-0	2-6	0-1
CONFERENCE	11-7	9-0	2-6	0-1
NON-CONFERENCE	0-0	0-0	0-0	0-0

Score by Periods

4	Team	1st	2nd	ОТ	тот
l	Iowa	651	728	0	1379
١	Opponents	665	680	0	1345

Team Box Score

Na	Player				Total		3-Poi	nt	F-Thre	ow		Rebo	ounds	3								
NO.	riayei	GP-GS	MIN	AVG	FG-FGA	FG%	3FG-FGA	3FG%	FT-FTA	FT%	OFF	DEF	TOT	AVG	PF	DQ	Α	то	BLK	STL	PTS	AVG
55	GARZA, Luka	18-18	592:60	32.9	180-342	.526	25-75	.333	85-128	.664	67	106	173	9.6	53	1	19	34	30	14	470	26.1
10	WIESKAMP, Joe	18-18	618:33	34.4	90-211	.427	32-92	.348	70-81	.864	24	92	116	6.4	27	0	25	26	8	19	282	15.7
5	FREDRICK, CJ	13-13	381:48	29.4	44-99	.444	23-56	.411	16-19	.842	7	18	25	1.9	22	0	32	18	2	6	127	9.8
15	KRIENER, Ryan	18-5	368:25	20.5	57-110	.518	9-33	.273	21-26	.808	26	50	76	4.2	40	2	17	21	17	4	144	8.0
1	TOUSSAINT, Joe	18-16	357:19	19.9	42-113	.372	7-19	.368	21-26	.808	14	25	39	2.2	40	1	55	39	2	21	112	6.2
30	MCCAFFERY, Connor	18-18	572:53	31.8	29-92	.315	21-59	.356	21-28	.750	16	57	73	4.1	47	1	68	14	0	21	100	5.6
3	BOHANNON, Jordan	2-2	54:24	27.2	3-15	.200	2-8	.250	0-0	.000	0	5	5	2.5	5	0	13	1	0	0	8	4.0
4	EVELYN, Bakari	18-0	355:40	19.8	20-65	.308	11-41	.268	18-20	.900	7	22	29	1.6	37	0	43	25	2	4	69	3.8
35	PEMSL, Cordell	17-0	221:11	13.0	18-29	.621	1-4	.250	12-20	.600	16	45	61	3.6	16	0	25	19	6	6	49	2.9
13	ASH, Austin	6-0	18:49	3.1	3-10	.300	3-10	.300	3-4	.750	0	5	5	0.8	2	0	2	1	0	2	12	2.0
24	HOBBS, Nicolas	2-0	05:18	2.7	1-4	.250	0-0	.000	0-0	.000	0	1	1	0.5	0	0	0	1	0	0	2	1.0
20	TILL, Riley	11-0	46:48	4.3	2-6	.333	0-0	.000	0-0	.000	2	3	5	0.5	10	0	2	3	1	1	4	0.4
0	BAER, Michael	2-0	05:51	2.9	0-1	.000	0-0	.000	0-0	.000	1	0	1	0.5	1	0	0	0	0	0	0	0.0
Tea	im										27	37	64					10				
Tot	:al	18	3600		489-1097	.446	134-397	.338	267-352	.759	207	466	673	37.4	300	5	301	212	68	98	1379	76.6
Op	ponents	18	3600		484-1097	.441	152-458	.332	225-322	.699	198	446	644	35.8	329	9	294	204	73	106	1345	74.7

Team Statistics

	IOWA	OPI
Scoring	1379	1345
Points per game	76.6	74.7
Scoring margin	+1.9	-
Field goals-att	489-1097	484-1097
Field goal pct	.446	.441
3 point fg-att	134-397	152-458
3-point FG pct	.338	.332
3-pt FG made per game	7.4	8.4
Free throws-att	267-352	225-322
Free throw pct	.759	.699
F-Throws made per game	14.8	12.5
Rebounds	673	644
Rebounds per game	37.4	35.8
Rebounding margin	+1.6	-
Assists	301	294
Assists per game	16.7	16.3
Turnovers	212	204
Turnovers per game	11.8	11.3
Turnover margin	-0.4	-
Assist/turnover ratio	1.4	1.4
Steals	98	106
Steals per game	5.4	5.9
Blocks	68	73
Blocks per game	3.8	4.1
Winning streak	1	
Home win streak	9	-
Attendance	118040	111269
Home games-Avg/Game	9-13116	8-13909
Neutral site-Avg/Game	-	1-7881

Team Results

ream Results				
Date	Opponent		Score	Att.
12/06/2019	at Michigan	L	91-103	12707
12/09/2019	Minnesota	W	72-52	10442
01/04/2020	vs Penn St.	L	86-89	7881
01/07/2020	at Nebraska	L	70-76	14722
01/10/2020	Maryland	W	67-49	11721
01/14/2020	at Northwestern	W	75-62	6023
01/17/2020	Michigan	W	90-83	14136
01/22/2020	Rutgers	W	85-80	10006
01/27/2020	Wisconsin	w	68-62	12566
01/30/2020	at Maryland	L	72-82	16369
02/02/2020	Illinois	w	72-65	15056
02/05/2020	at Purdue	L	68-104	14804
02/08/2020	Nebraska	W	96-72	15056
02/13/2020	at Indiana	L	77-89	17222
02/16/2020	at Minnesota	W	58-55	14625
02/20/2020	Ohio St.	W	85-76	14001
02/25/2020	at Michigan St.	L	70-78	14797
02/29/2020	Penn St.	W	77-68	15056





2019-20 Iowa Men's Basketball Combined Team Statistics All games

Page 1/1 as of Feb 29, 2020

Game Records

Record	Overall	Home	Away	Neutral
ALL GAMES	20-9	14-1	4-6	2-2
CONFERENCE	11-7	9-0	2-6	0-1
NON-CONFERENCE	9-2	5-1	2-0	2-1

Score by Periods

	Team	1st	2nd	ОТ	тот
l	Iowa	1082	1184	0	2266
l	Opponents	1016	1070	0	2086

Team Box Score

No	Player				Tota		3-Poi	nt	F-Thr	ow		Reb	ounds									
NO.	Pidyer	GP-GS	MIN	AVG	FG-FGA	FG%	3FG-FGA	3FG%	FT-FTA	FT%	OFF	DEF	TOT	AVG	PF	DQ	Α	то	BLK	STL	PTS	AVG
55	GARZA, Luka	29-29	913:55	31.5	266-492	.541	36-101	.356	118-184	.641	105	180	285	9.8	71	1	33	52	49	22	686	23.7
10	WIESKAMP, Joe	29-29	944:49	32.6	139-321	.433	51-145	.352	89-105	.848	43	133	176	6.1	39	0	46	45	14	32	418	14.4
5	FREDRICK, CJ	23-23	649:26	28.2	84-169	.497	44-94	.468	33-42	.786	15	30	45	2.0	39	0	61	31	5	17	245	10.7
3	BOHANNON, Jordan	10-6	250:06	25.0	25-84	.298	20-61	.328	18-18	1.000	1	15	16	1.6	17	0	33	11	0	8	88	8.8
15	KRIENER, Ryan	29-6	530:09	18.3	88-158	.557	13-40	.325	39-50	.780	43	80	123	4.2	54	2	26	36	21	9	228	7.9
1	TOUSSAINT, Joe	29-18	518:56	17.9	63-171	.368	9-32	.281	48-59	.814	20	38	58	2.0	57	1	84	57	2	36	183	6.3
30	MCCAFFERY, Connor	29-29	876:42	30.2	51-148	.345	29-87	.333	46-60	.767	20	96	116	4.0	73	2	113	24	3	33	177	6.1
2	NUNGE, Jack	5-5	88:20	17.7	12-33	.364	3-14	.214	3-4	.750	7	16	23	4.6	7	0	9	6	0	1	30	6.0
4	EVELYN, Bakari	29-0	522:41	18.0	30-91	.330	18-60	.300	25-29	.862	11	32	43	1.5	50	0	57	42	2	11	103	3.6
22	MCCAFFERY, Patrick	2-0	26:44	13.4	3-10	.300	0-4	.000	0-0	.000	2	3	5	2.5	2	0	1	0	0	1	6	3.0
35	PEMSL, Cordell	26-0	338:11	13.0	26-52	.500	1-4	.250	24-40	.600	22	64	86	3.3	29	0	34	24	9	8	77	3.0
13	ASH, Austin	9-0	24:60	2.8	3-12	.250	3-11	.273	3-4	.750	0	5	5	0.6	3	0	2	2	0	3	12	1.3
20	TILL, Riley	17-0	88:02	5.2	3-11	.273	0-0	.000	3-9	.333	5	8	13	0.8	14	0	4	4	5	3	9	0.5
0	BAER, Michael	4-0	13:57	3.5	1-2	.500	0-0	.000	0-2	.000	2	3	5	1.3	2	0	0	0	0	0	2	0.5
24	HOBBS, Nicolas	5-0	13:03	2.6	1-6	.167	0-1	.000	0-0	.000	0	1	1	0.2	1	0	0	2	0	0	2	0.4
Tea	am										42	55	97					14				
Tot	tal	29	5800		795-1760	.452	227-654	.347	449-606	.741	338	759	1097	37.8	458	6	503	350	110	184	2266	78.1
Op	ponents	29	5800		760-1767	.430	228-707	.322	338-468	.722	305	713	1018	35.1	551	13	437	364	109	178	2086	71.9

Team Statistics

	IOWA	OPP
Scoring	2266	2086
Points per game	78.1	71.9
Scoring margin	+6.2	-
Field goals-att	795-1760	760-1767
Field goal pct	.452	.430
3 point fg-att	227-654	228-707
3-point FG pct	.347	.322
3-pt FG made per game	7.8	7.9
Free throws-att	449-606	338-468
Free throw pct	.741	.722
F-Throws made per game	15.5	11.7
Rebounds	1097	1018
Rebounds per game	37.8	35.1
Rebounding margin	+2.7	-
Assists	503	437
Assists per game	17.3	15.1
Turnovers	350	364
Turnovers per game	12.1	12.6
Turnover margin	+0.5	-
Assist/turnover ratio	1.4	1.2
Steals	184	178
Steals per game	6.3	6.1
Blocks	110	109
Blocks per game	3.8	3.8
Winning streak	1	-
Home win streak	13	-
Attendance	184497	146497
Home games-Avg/Game	15-12300	10-14650
Neutral site-Avg/Game	-	4-6101

Team Results

Date	Opponent		Score	Att.
11/08/2019	SIUE	W	87-60	10300
11/11/2019	DePaul	L	78-93	9961
11/15/2019	Oral Roberts	w	87-74	11021
11/21/2019	North Florida	W	83-68	9389
11/24/2019	Cal Poly	w	85-59	10730
11/28/2019	vs Texas Tech	w	72-61	4855
11/29/2019	vs San Diego St.	L	73-83	4855
12/03/2019	at Syracuse	w	68-54	20844
12/06/2019	at Michigan	L	91-103	12707
12/09/2019	Minnesota	w	72-52	10442
12/12/2019	at Iowa St.	w	84-68	14384
12/21/2019	vs Cincinnati	W	77-70	6814
12/29/2019	Kennesaw St.	w	93-51	15056
01/04/2020	vs Penn St.	L	86-89	7881
01/07/2020	at Nebraska	L	70-76	14722
01/10/2020	Maryland	W	67-49	11721
01/14/2020	at Northwestern	w	75-62	6023
01/17/2020	Michigan	W	90-83	14136
01/22/2020	Rutgers	w	85-80	10006
01/27/2020	Wisconsin	W	68-62	12566
01/30/2020	at Maryland	L	72-82	16369
02/02/2020	Illinois	W	72-65	15056
02/05/2020	at Purdue	L	68-104	14804
02/08/2020	Nebraska	W	96-72	15056
02/13/2020	at Indiana	L	77-89	17222
02/16/2020	at Minnesota	w	58-55	14625
02/20/2020	Ohio St.	w	85-76	14001
02/25/2020	at Michigan St.	L	70-78	14797
02/29/2020	Penn St.	w	77-68	15056

