# **S IOWA HAWKEYES** 16-5 Overall, 5-5 Big Ten

3 FINAL FOURS | 8 BIG TEN CHAMPIONSHIPS | 2 BIG TEN TOURNAMENT TITLES | 25 NCAA TOURNAMENTS

### #5/5 MICHIGAN (20-1, 9-1) vs. #19/21 IOWA (16-5, 5-5) Feb. 1, 2019 // Iowa City, Iowa // Carver-Hawkeye Arena (15,056) // 6:01 p.m. CT

Pos.	No.	Name	Ht.	Wt.	Yr.	Hometown	Statistical Summary
6	3	Zavier Simpson	6-0	190	Jr.	Lima, Ohio	8.9 ppg, 5.1 rpg, 5.9 apg
6	1	Charles Matthews	6-6	205	Jr.	Chicago, Ill.	12.9 ppg, 5.2 rpg, 1.2 spg
3	5	Jordan Poole	6-5	195	So.	Milwaukee, Wis.	12.7 ppg, 3.1 rpg, 2.0 apg
	13	Ignas Brazdeikis	6-7	215	Fr.	Oakville, Ontario	15.1 ppg, 5.5 rpg, 1.0 apg
:	15	Jon Teske	7-1	260	Jr.	Medina, Ohio	8.9 ppg, 6.3 rpg, 2.2 bpg
lead	Coacl	h: John Beilein (Wheeling	Jesuit, 19	975); 12	th Seasc	n at Michigan (268-144	4); 41st Season Overall (819-462
ow/	A HAW	/KEYES					
os.	No.	Name	Ht.	Wt.	Yr.	Hometown	Statistical Summary
ì	3	Jordan Bohannon	6-1	185	Jr.	Marion, Iowa	10.4 ppg, 2.4 rpg, 3.4 apg
			<b>C F</b>	200	<b>DC</b> 1		10.0 0.0 0.0

4 Isaiah Moss 208 RS-Jr. Chicago, Ill. 10.2 ppg, 2.6 rpg, 2.3 apg G 10 Joe Wieskamp 6-6 205 Fr. Muscatine, Iowa 11.2 ppg, 4.9 rpg, 1.0 apg F 25 6-9 250 16.6 ppg, 8.1 rpg, 2.7 apg Tyler Cook Jr. St. Louis, Mo. Washington, D.C. 245 F 55 Luka Garza 6-11 So. 14.8 ppg, 4.7 rpg, 0.9 apg

Head Coach: Fran McCaffery (Penn, 1979); Ninth Season at Iowa (167-125); 23rd Season Overall (418-302)

#### GAME #22 STORYLINES

- Friday is the annual Black & Gold Spirit Game. Fans are encouraged to wear black or gold clothing depending on their seat location in Carver-Hawkeye Arena.
- Sophomore Luka Garza has scored 20+ points in four straight Big Ten games (Penn State, Illinois, Michigan State, Minnesota). Garza is the first Hawkeye to accomplish the feat since Aaron White in 2015. Garza matched a career high with 25 points and three 3-pointers made at Minnesota on Sunday.
- Iowa has five players averaging in double figures: Tyler Cook (16.6); Luka Garza (14.8); • Joe Wieskamp (11.2); Jordan Bohannon (10.4); and Isaiah Moss (10.2).
- Junior Isaiah Moss has risen to first in the Big Ten in 3-point accuracy (.462, 36-of-78) • in large part to making 15 of his last 22 attempts (.682) over the last four games.
- Freshman Joe Wieskamp, who was named Big Ten Freshman of the Week on Jan. 21, has reached double figures in 11 of 13 home games this season.
- Jordan Bohannon became the 48th Hawkeye to score 1,000 career points versus Ohio State on Jan. 12. Jordan joins brothers Matt (1,092 at Northern Iowa) and Jason (1,170 at Wisconsin) in the 1,000-point club.
- Fran McCaffery is one win from tying Lute Olson for second on Iowa's all-time win chart.
- Tyler Cook had his streak of 15+ points and 5+ rebounds snapped at ten versus Illinois on Jan. 20. Cook was the first Hawkeye in 25 years to total 15+ points and 5+ rebounds in ten straight games (James Winters, 1993-94).
- Junior Jordan Bohannon shot 29 percent (14-of-48) from 3-point range over the first • nine games, but is 43.4 percent (30-of-69) from long distance over the last 11 contests.
- Senior Nicholas Baer is the only player in program history to total 500 points, 500 rebounds, 100 blocked shots, 100 steals, and 100 3-pointers.
- Junior Tyler Cook is one of 20 Hawkeyes to total 1,100 points and 500 rebounds.
- Iowa has been nationally ranked in either the Associated Press or Coaches Poll the last • 12 weeks (Nov. 19-present). Iowa is ranked No. 25 in this week's Coaches Poll.
- Jordan Bohannon has dished out five assists or more in five of the last eight contests.
- The Hawkeyes are 5-2 in games decided by nine points or less.
- lowa won all of its non-conference games for the first time since the 1986-87 season.

## MULTIMEDIA GAME INFORMATION

**TELEVISION** • FS1 Tim Brando (PxP) Donny Marshall (analyst) **MOBILE APPS/ONLINE** FOXSPORTSGO

RADIO

- Hawkeye Radio Network • Sirius 134; XM 195
  - Gary Dolphin (PxP) Bob Hansen (analyst)

#### 2019-19 SCHEDULE/RESULTS

Ja

Ja J

Ja

J Ja

J; J; FFFFFFNNN

Ν

Date	Opponent (TV)	<u>Time</u>
lov. 8	UMKC^	W, 77-63
lov. 11	Green Bay^	W, 93-82
lov. 15	vs. #13 Oregon#	W, 77-69
lov. 16	vs. Connecticut#	W, 91-72
lov. 21	Alabama State	W, 105-78
lov. 27	Pitt%	W, 69-68
lov. 30	#22/22 Wisconsin	L, 66-72
Dec. 3	at #9/8 Michigan State	L, 68-90
Dec. 6	Iowa State+	W, 98-84
Dec. 15	vs. Northern Iowa*	W, 77-54
Dec. 18	Western Carolina	W, 78-60
Dec. 22	Savannah State	W, 110-64
Dec. 29	Bryant	W, 72-67
an. 3	at Purdue	L, 70-86
an. 6	#24/23 Nebraska	W, 93-84
an. 9	at Northwestern	W, 73-63
an. 12	Ohio State	W, 72-62
an. 16	at Penn State	W, 89-82
an. 20	Illinois	W, 95-71
an. 24	#6/5 Michigan State	L, 67-82
an. 27	at Minnesota	L, 87-92
eb. 1	#5/5 Michigan (FS1)	6:01 p.m.
eb. 7	at Indiana (ESPN/2)	8 p.m.
eb. 10	Northwestern (BTN)	5:30 p.m.
eb. 16	at Rutgers (FS1)	5 p.m.
eb. 19	Maryland (BTN)	7 p.m.
eb. 22	Indiana (FS1)	8 p.m.
eb. 26	at Ohio State (BTN)	6 p.m.
March 2	Rutgers (BTN)	4 p.m.
March 7	at Wisconsin (ESPN/2)	6 p.m.
March 10	at Nebraska (BTN)	1 p.m.

all times listed are central

- ^ -- 2K Empire Classic Preliminary Game
- # -- 2K Empire Classic New York City
- % -- ACC/Big Ten Challenge
- + -- Iowa Corn Cy-Hawk Series
- \* -- The Hy-Vee Classic Des Moines, Iowa

#### PRONUNCIATION GUIDE

Kirk Speraw	SPEAR-awe
Michael/Nicholas Baer	BEAR
Maishe Dailey	MAY-she
Luka Garza	LOU-kah
Ryan Kriener	KREEN-ir
Jack NungeNONE-gee (rhyme	es with bungee)
Cordell Pemsl	PEM-sul
Joe Wieskamp	WEEZ-camp

## LIVE STATISTICS

StatBroadcast

hawkeyesports.com





### INSIDE THE NUMBERS

	IOWA	MICH
Scoring Average	82.2	71.4
Scoring Defense	73.6	56.1
Scoring Margin	+8.7	+15.2
FG%	.476	.456
FG% Defense	.443	.392
FT%	.755	.676
3-PT FG%	.372	.351
3-PT FG% Defense	.314	.294
Rebound Margin	+2.8	+2.9
Assists Per Game	16.9	13.5
Turnovers Per Game	12.3	9.6
Steals Per Game	6.6	6.7
Blocks Per Game	3.5	4.3

### MISCELLEANOUS STATS

Double-Figure Sco	oring Ga	mes			
Player	15-16	16-17	17-18	18-19	Career
Tyler Cook Jordan Bohannon		19 17	25 22	16 11	60 50
Isaiah Moss		9	19	10	38
Luka Garza Nicholas Baer		10	20 5	13 5	33 25
Cordell Pemsl		15	8		23
Joe Wieskamp			2	13	13
Ryan Kriener Jack Nunge		2	7	5	9 7
Maishe Dailey			4	1	5
Connor McCaffery Riley Till				3 1	3 1
20-Point Scoring (	Samos				
Player	15-16	16-17	17-18	18-19	Career
Tyler Cook Jordan Bohannon		2 5	9 8	3 1	14 14
Luka Garza			4	6	10
Isaiah Moss		1	3	3	7
Joe Wieskamp				3	3
Double-Figure Rel Player	boundir 15-16	ng Game 16-17	es 17-18	18-19	Career
Tyler Cook		3	7	5	15
Nicholas Baer Luka Garza		6	3 5	1 1	10 6
Cordell Pemsl		2	5		3
Joe Wieskamp				1	1
Isaiah Moss				1	1
Double-Doubles Player	15-16	16-17	17-18	18-19	Career
Tyler Cook		2	7	4	13
Jordan Bohannon		3	3		6
Luka Garza Nicholas Baer			4 1	1	5 4
Cordell Pemsl		1			1
Joe Wieskamp Isaiah Moss				1 1	1 1
4+ Three-Pointer	Comos				
Player	15-16		17-18	18-19	Career
Jordan Bohannon		8	14 5	4 4	26
Isaiah Moss Nicholas Baer	1	2 3	5	4	11 5
Joe Wieskamp				3	3
5+ Assists Games.					
Player Jordan Bohannon	15-16	<b>16-17</b> 20	<b>17-18</b> 22	18-19 7	Career 49
Connor McCaffery				6	6
Tyler Cook			2 2	3 2	5 5
Isaiah Moss Nicholas Baer		1 2	2		3
Cordell Pemsl		1	1		2
Maishe Dailey Joe Wieskamp			1	 1	1 1
Ryan Kriener				1	1
3+ Steals Games					
Player	15-16	16-17	17-18	18-19	Career 10
Nicholas Baer Jordan Bohannon			8 3	2 1	4
Tyler Cook			2	1	3
Cordell Pemsl Jack Nunge			2 2		2 2
Isaiah Moss Luka Garza			2 1		2
			1		1
3+ Blocks Games. Player	 15-16	16-17	17-18	18-19	Career
Nicholas Baer	1	6	1	3	11
Luka Garza Ryan Kriener		2	4	1 1	5 3
Jack Nunge			2		2
Cordell Pemsl Tyler Cook		1		1	1 1
iyici cook				1	1

MARGIN OF VICTORY/DEFEAT													
Points	1	2	3	4	5	6	7	8	9	10+	15+	20+	
Wins	1	0	0	0	1	0	1	1	1	5	2	4	
Losses	0	0	0	0	1	1	0	0	0	0	2	1	

#### THE SETTING

No. 25 Iowa (16-5, 5-5) will host No. 5/5 Michigan (20-1, 9-1) on Friday on Mediacom Court at Carver-Hawkeye Arena (15,056). Friday's game, which is sold out, is the only regular season meeting between the Hawkeyes and Wolverines.

Friday will be the second time in three games lowa will host a top-10 opponent (lost 82-67 to No. 6/5 Michigan State on Jan. 24).

Fans are encouraged to download the 'Hawkeye Lights' App to join the pregame light show: apple.co/2sRZDwt

#### ON THE AIR

Radio: lowa games are broadcast on the Hawkeye Radio Network. Gary Dolphin (play-byplay) and Bob Hansen (analysis) call the action. The network includes more than 40 stations that blanket the state of Iowa and include portions of Illinois, Nebraska, Minnesota, Missouri and Wisconsin. The Hawkeye Radio Network coverage includes a 60-minute pregame show. TV: Friday's game will be televised nationally on FS1 (FOXSPORTSGO). Tim Brando and Donny Marshall will call the action.

#### HAWKEYES FALL AT MINNESOTA

In the only regular season meeting between two teams, Minnesota outlasted Iowa, 92-87, Sunday evening at Williams Arena in Minneapolis.

- Minnesota led by as many as 16 points in the second half. Iowa trimmed the deficit to four points with 90 seconds remaining but were unable to get any closer.
- Luka Garza matched a career high with 25 points and three 3-pointers. Garza has scored 20+ points in four straight Big Ten games (Penn State, Illinois, Michigan State, Minnesota). He is the first Hawkeye to accomplish the feat since Aaron White in 2015.
- For the second time in a week, Isaiah Moss made his first five 3-point attempts in a game (Illinois & Minnesota). Moss finished with a personal-high six triples and 23 points. Moss has scored 15+ points in all four games played against the Gophers in his career. Moss has scored 20+ points in two of the last three games (Illinois & Minnesota).
- Tyler Cook (18 points) surpassed Bob Hansen and Kevin Kunnert for 30th on Iowa's career scoring list with 1,156 points.
- Both teams shot better than 50 percent from the field: Minnesota (.571, 32-of-56); Iowa (.542, 32-of-59). The Golden Gophers (31) attempted 10 more free throws than the Hawkeyes (21).
- Six of the last seven meetings between Iowa and Minnesota played in Minneapolis have been decided by six points or fewer.
- Jordan Murphy led the Golden Gophers registering his Big Ten-leading 13th doubledouble of the season (23 points and 11 rebounds). Amir Coffey contributed 23 points and five assists.

2018-19 IOWA HAWKEYES ROSTER								
No.	Name	Pos.	Ht.	Wt.	Yr.	Hometown (High School)		
0	Michael Baer	F	6-6	200	So.	Bettendorf, Iowa (Bettendorf)		
1	Maishe Dailey	G	6-7	200	Jr.	Beachwood, Ohio (Beachwood)		
2	Jack Nunge	F	6-11	235	So.	Newburgh, Ind. (Castle)		
3	Jordan Bohannon	G	6-1	185	Jr.	Marion, Iowa (Linn-Mar)		
4	Isaiah Moss	G	6-5	208	RS-Jr.	Chicago, III. (Simeon)		
5	CJ Fredrick	G	6-3	190	Fr.	Cincinnati, Kentucky (Covington Catholic)		
10	Joe Wieskamp	G	6-6	205	Fr.	Muscatine, Iowa (Muscatine)		
13	Austin Ash	G	6-2	170	RS-Fr.	Cedar Rapids, Iowa (Mount Vernon)		
15	Ryan Kriener	F	6-9	255	Jr.	Spirit Lake, Iowa (Spirit Lake)		
20	Riley Till	F	6-7	205	RS-So.	Dubuque, Iowa (Wahlert)		
24	Nicolas Hobbs	G	6-2	200	So.	Chicago, III. (Fenwick)		
25	Tyler Cook	F	6-9	250	Jr.	St. Louis, Mo. (Chaminade Prep)		
30	Connor McCaffery	G	6-5	205	RS-Fr.	Iowa City, Iowa (West)		
35	Cordell Pemsl	F	6-8	230	Jr.	Dubuque, Iowa (Wahlert)		
51	Nicholas Baer	F	6-7	218	Sr.^	Bettendorf, Iowa (Bettendorf)		
55	Luka Garza	F	6-11	245	So.	Washington, D.C. (Maret)		

Head Coach: Fran McCaffery

Assistant Coaches: Kirk Speraw, Sherman Dillard, Andrew Francis



#### HEAD COACH FRAN McCAFFERY

Fran McCaffery, who is signed through the 2023 season, is in his ninth season as the head basketball coach at the University of Iowa and his 23rd year overall as a college head coach. McCaffery has reached the 20-win plateau eight of the last 12 seasons, including four of the last six years.

McCaffery spent five seasons (2005-10) as the head coach at Siena, six years at UNC-Greensboro (1999-2005) and three seasons at Lehigh (1985-88) before joining the Hawkeyes.

McCaffery has three decades of Division I coaching experience. He completed his 36th season as a

collegiate coach in 2018, which includes 22 years as a head coach and 14 as an assistant. McCaffery is one of 12 coaches to lead four different Division I teams to the NCAA Tournament.

McCaffery, 59, holds a career mark of 418-302 (.580) and guided his teams to 11 postseason appearances (seven NCAA & four NIT). He is 167-125 (.572) at Iowa; the third winningest coach in program history. McCaffery led Iowa to NCAA Tournament wins in two of the last four years (2015 & 2016), the first time Hawkeye teams have won tournament games in consecutive seasons since 1996-97.

Since taking over the Iowa program in 2010, the Hawkeyes have earned six postseason tournament berths (3 NCAA, 3 NIT). McCaffery coached Iowa to 25 victories in 2013, equaling the second-most win total in program history. McCaffery has guided five different Hawkeyes to all-conference honors, including four straight first team honorees. The last time lowa had four consecutive first-team all-league honorees was 1945-48.

McCaffery has posted upper division finishes in five of the last six seasons at Iowa and 17 of 22 seasons as a head coach. He has posted 20 wins or more eight of the last 12 seasons, including four of the last six years at Iowa (2013, 2014, 2015, and 2016).

McCaffery and the Hawkeyes have made Carver-Hawkeye Arena one of the most feared arenas to play nationally. Fans have embraced McCaffery and his team's style of play with attendance increasing by more than 50 percent since 2010. The Hawkeyes boast a 82-23 (.781) home record the last six seasons, which includes a school-record 18 wins in 2014.

McCaffery's five years at Siena were the best in its 70-year history. He led the Saints on an incredible run that ended with three straight Metro Atlantic Athletic Conference championships and NCAA Tournament appearances.

McCaffery's Saints owned a 112-51 (.687) record in his five years with the program. He guided the Saints to four consecutive 20-win seasons. McCaffery's achievements earned the head coach Siena Hall of Fame recognition in 2017.

The 2009 MAAC Coach of the Year and 2010 District I Coach of the Year is the third winningest coach, by percentage, in league history (68-22, .756). He is the only coach to guide a MAAC program to two NCAA Tournament wins. McCaffery led his 2008 and 2009 teams to first round NCAA Tournament victories over Vanderbilt and Ohio State, respectively.

In his final two seasons at Siena, he coached the Saints to back-to-back 27-win campaigns and boasted a combined 39-3 (.929) record against MAAC opponents, which included MAAC Tournament contests.

McCaffery began his coaching career as an assistant at Penn (1982-83) and Lehigh (1983-85). After three seasons as head coach at Lehigh, he spent 11 seasons as an assistant at Notre Dame (1988-99).

McCaffery played basketball at Wake Forest his freshman year (1977-78) and then concluded his collegiate playing career at Penn his final three seasons (1979-82).

He earned his B.S. degree in Economics from The Wharton School (Penn) in 1982. McCaffery also earned a Master of Education from Lehigh in 1985.

#### **COACHING HONORS**

NABC District I Coach of the Year, 2009-10 MAAC Coach of the Year, 2008-09

#### HEAD COACHING EXPERIENCE

Lehigh (1985-88):4	9-39 (.557); 8-6 (.571) League
UNC-Greensboro (1999-05)9	0-87 (.508); 49-47 (.510) League
Siena (2005-10)1	.12-51 (.687); 68-22 (.756) League
Iowa (2010-present): 1	.67-125 (.572); 73-81 (.474) League

### THE McCAFFERY FILE

Born:	May 23, 1959
Hometown:	Philadelphia, Pennsylvania
High School:	LaSalle, 1977
College:	B.S. in Economics, The Wharton School (Penn), 1982
	Master of Education, Lehigh, 1985
Family:	Wife, Margaret
	Sons, Connor, Patrick and Jonathan Francis
	Daughter, Marit Katherine
	Brother, Jack (sportswriter in Philadelphia area)

#### **Coaching Honors**

MAAC Coach of the Year, 2009 NABC District I Coach of the Year, 2009-10

#### Coaching History (36 years)

1982-83	Assistant Coach, Penn
1983-85	Assistant Coach, Lehigh
1985-88	Head Coach, Lehigh
1988-99	Assistant Coach, Notre Dame
1999-05	Head Coach, UNC-Greensboro
2005-10	Head Coach, Siena
2010-present	Head Coach, University of Iowa

#### **Coaching Chart**

Overall (23 seasons): 418-302 (.580) At Iowa (nine seasons): 167-125 (.572) At Siena (five seasons): 112-51 (.688) At UNCG (six seasons): 90-87 (.508) At Lehigh (three seasons): 49-40 (.551) NCAA Tournament (eight appearances\*): 4-8 NIT (four appearances): 6-4

\*McCaffery is the first coach to bring three different programs from one-bid leagues to the NCAA Tournament (conferences that sent just one team the year his program advanced).

#### McCaffery in Postseason Play

1988	NCAA Tournament Lehigh
1989	NCAA Tournament Notre Dame
1990	NCAA Tournament Notre Dame
1992	NIT Notre Dame
1997	NIT Notre Dame
2001	NCAA Tournament UNC-Greensboro
2002	NIT UNC-Greensboro
2008	NCAA Tournament Siena
2009	NCAA Tournament Siena
2010	NCAA Tournament Siena
2012	NIT Iowa
2013	NIT Iowa
2014	NCAA Tournament Iowa
2015	NCAA Tournament Iowa
2016	NCAA Tournament Iowa
2017	NIT Iowa

#### **Playing Experience**

Wake Forest, 1977-78 Penn, 1979-82



#### **Big Ten Standings/Schedule**

Team	Big Ten	Pct.	Overall	Pct.
Michigan State	e 9-1	.900	18-3	.857
Michigan	9-1	.900	20-1	.952
Purdue	7-2	.778	14-6	.700
Maryland	8-3	.727	17-5	.773
Wisconsin	7-3	.700	15-6	.714
Minnesota	5-4	.556	15-5	.750
IOWA	5-5	.500	16-5	.762
Ohio State	3-6	.333	13-7	.650
Nebraska	3-7	.300	13-8	.619
Indiana	3-6	.333	12-8	.600
Northwestern	3-7	.300	12-9	.571
Rutgers	3-6	.333	10-9	.526
Illinois	2-7	.222	6-14	.300
Penn State	0-9	.000	7-13	.350

Wednesday, Jan. 30

Indiana at Rutgers, 6 p.m. Illinois at Minnesota, 8 p.m.

Thursday, Jan. 31 Purdue at Penn State, 6 p.m.

Friday, Feb. 1 Michigan at IOWA, 6 p.m. Maryland at Wisconsin, 8 p.m.

#### Saturday, Feb. 2

Rutgers at Ohio State, 11 a.m. Nebraska at Illinois, 1:15 p.m. Indiana at Michigan State, 5 p.m.

Sunday, Feb. 3 Minnesota at Purdue, 11 a.m.

All times are central

#### **National Rankings**

AP	Poll	USA	Today Poll
Jan	. 28	Jan.	28
1.	Tennessee	1.	Tennessee
2.	Duke	2.	Duke
3.	Virginia	3.	Virginia
4.	Gonzaga	4.	Gonzaga
5.	Michigan	5.	Michigan
6.	Michigan State	6.	Kentucky
7.	Kentucky	7.	Nevada
8.	Nevada	8.	Michigan Sta
9.	North Carolina	9.	Marquette
10.	Marquette	10.	North Carolin
11.	Kansas	11.	Virginia Tech
12.	Virginia Tech	12.	Kansas
13.	Houston	13.	Houston
14.	Villanova	14.	Villanova
15.	Louisville	15.	Texas Tech
16.	Texas Tech	16.	Louisville
17.	Purdue	17.	Buffalo
18.	Buffalo	18.	Purdue
19.	LSU	19.	LSU
20.	Iowa State	20.	Iowa State
21.	Maryland	21.	Mississippi St
22.	Mississippi St.	22.	N.C. State
23.	N.C. State	23.	Wisconsin
24.	Wisconsin	24.	Maryland

25. IOWA

#### 2018-19 IOWA CAPTAINS

Iowa captains are senior Nicholas Baer, and juniors Jordan Bohannon and Tyler Cook.

#### ALL-TIME SERIES RECORDS

Michigan holds a 94-63 advantage in the series that began with a 19-15 Wolverine win in 1912. The Wolverines have won 14 of the last 21, but the Hawkeyes have won five of the last eight. Michigan won all three meetings against the Hawkeyes last season.

Iowa owns a slim 38-37 edge in games played in Iowa City. Iowa holds a 17-14 edge in games played in Carver-Hawkeye Arena. Michigan snapped a four-game losing skid in Iowa City with a 75-68 win last season in Carver-Hawkeye Arena on Jan. 2, 2018.

Four of the last eight Iowa-Michigan games played in Iowa City have gone to overtime, dating back to 2009.

#### **SCOUTING MICHIGAN**

- Michigan is ranked fifth in both the AP and Coaches polls, and is fourth in the NCAA NET Ranking.
- Michigan enters Friday's contest having won all but one game this season, falling at Wisconsin on Jan. 19. The Wolverines are 6-1 in contests away from the Crisler Center, including a 4-1 mark in true road games.
- The Wolverines won their last contest, 65-49, over Ohio State Tuesday night in Ann Arbor. Michigan drained 10 triples and was 11-of-12 from the foul line. Zavier Simpson tallied the sixth triple-double in Michigan history -- 10 points, 11 rebounds, and 12 assists -- in the win over the Buckeyes.
- Ignas Brazdeikis is the reigning Big Ten Freshman of the Week after averaging 19 points and nine rebounds in wins over Minnesota and Indiana last week. Brazdeikis has been named Big Ten Freshman of the Week four times, the most in Wolverine history.
- Three Wolverines average double figures in scoring: Ignas Brazdeikis (15.1), Charles Matthews (12.9), Jordan Poole (12.7).
- Thirty-two percent of Michigan's offensive production come via the 3-ball, making 163 triples (489) and totaling 1,499 points this season. Three Wolverines have made 25 or more treys this season: Jordan Poole (45), Isaiah Livers (28), and Ignas Brazdeikis (26).
- Michigan ranks first in the Big Ten in scoring defense (56.1) and 3-point field goal percentage defense (.294); second in turnover margin (+3.8), scoring margin (+15.2) and field goal percentage defense (.392); third in assist-to-turnover ratio (1.4); and fourth in steals (6.7). Individually, Zavier Simpson ranks first in the league in assist-to-turnover ratio (3.5) and second assists (5.9). Isaiah Livers is sixth in the Big Ten in 3-point accuracy (.431). Freshman Ignas Brazdeikis ranks 13th in the conference in scoring (15.1) and 19th in rebounding (5.5).
- John Bielein is in his 41st season as head coach (819-462, .639) and his 11th at Michigan (268-144, .650). Beilein, who led the Wolverines to the 2018 NCAA National Championship Game, is Michigan's all-time winningest coach.

#### LAST MEETING

Iowa lost in overtime to eventual champion Michigan (77-71) in the second round of the Big Ten Tournament on March 1, 2018m at Madison Square Garden in New York City. Michigan ultimately went on to become national runners-up in the 2018 NCAA Tournament.

- The Hawkeyes held the sharp-shooting Wolverines to 3-of-19 from 3-point range. Michigan missed its first 12 3-point attempts over the first 30 minutes.
- Four Hawkeyes scored in double figures against the Wolverines, led by reserve forward Ryan Kriener's 14 points. Tyler Cook and Luka Garza each tallied 13 points, while Jordan Bohannon contributed 11. Bohannon was 3-of-11 from 3-point territory, including sinking a game-tying triple with 16 seconds remaining to ultimately send the game into overtime.
- Michigan was 18-of-32 from the foul line, including making seven of its 14 attempts in overtime, while Iowa was 10-of-18 from the charity stripe for the game.

#### COOK. BOHANNON JOIN 1.000-POINT CLUB

Jordan Bohannon joined classmate Tyler Cook in the 1,000-point club on Jan. 12. Bohannon is 76 assists from becoming the sixth Hawkeye to amass 1,000 points and 500 assists. Cook became the 20th Hawkeye to total 1,100 points and 500 rebounds with his rebounding totals in Iowa's win over Illinois.

25. Florida State

te

twitter.com/iowahoops 👧 facebook.com/hawkeyehoops 👧 hawkeyebasketball.com 👧 hawkeyesports.com



#### COOK ELEVATING HIS GAME

Tyler Cook has led the Hawkeyes in scoring seven of the last 13 games played and has led the squad in rebounding in nine of the 13. Cook recorded career point No. 1,000, in Iowa's win over Northern Iowa on Dec. 15. He netted 15+ points and 5+ rebounds in ten straight contests played, dating back to the Michigan State road game on Dec. 3. He is the first Hawkeye to accomplish the feat since James Winters 25 years ago (1993-94).

Cook is one of two Big Ten student-athletes to average better than 16.5 points and eight rebounds per game (Wisconsin's Ethan Happ). Cook ranks in the top ten in the league in both scoring and rebounding. The St. Louis native collected 18 points and a teambest nine rebounds in Iowa's last outing at Minnesota.

#### MOSS FILLIN' IT UP

Redshirt junior Isaiah Moss has been on fire shooting the basketball the last four games. Moss is 15-of-22 (.682) from 3-point range during that span. The Chicago native made all four 3-point attempts at Penn State -- all in the first half -- was 5-of-6 from long distance versus Illinois and 6-of-10 at Minnesota last Sunday.

Moss ranks first in the Big Ten in 3-point accuracy (.462).

#### FAST START FOR WIESKAMP

Joe Wieskamp is off to a fast start for the Hawkeyes as a freshman. The shooting guard ranks third on the team in scoring (11.2 ppg) and second in rebounding (4.9 rpg). Wieskamp is shooting at a 43.2 percent clip from 3-point range (35-of-81) -- second best on the team -- and 49.7 percent overall from the field (77-of-155).

Wieskamp, who was featured on last Sunday's episode of The Journey on BTN, led the team in scoring for the fifth time this season in Iowa's win over Illinois, matching a personal-best with 24 points. His efforts in Iowa's two victories two weeks ago earned the native of Muscatine, Iowa, Big Ten Freshman of the Week accolades on Jan. 21. Wieskamp helped Iowa set a Carver-Hawkeye Arena team record for field goal percentage, making 68 percent of its attempts (34-of-50) versus the Fighting Illini. He also helped the Hawkeyes total 89 points at Penn State, its highest point total ever at State College, dating back to 1955.

Wieskamp posted his first career double-double versus Pittsburgh on Nov. 27, totaling a team-best in points (18) and rebounds (11).

#### MAKING THE FREEBIES

Iowa has made 59 more free throws than any other Big Ten team. The Hawkeyes have made 416 fouls shots, while Minnesota is second behind Iowa with 357 makes.

The Hawkeyes are the only team with three players ranked in the top 10 in the league free throw percentage. Luka Garza ranks second (.870, 60-of-69), Jordan Bohannon is third (.862, 56-of-65), and Connor McCaffery is tenth (.792, 57-of-72).

#### **BAER MAKES HISTORY**

Redshirt senior Nicholas Baer is the only Hawkeye in program history to amass 500 points, 500 rebounds, 100 blocked shots, 100 3-pointers, and 100 steals. Baer's five rebounds at Penn State on Jan. 16, put him over 500 rebounds in his career.

#### BOHANNON RECEIVED MUSIAL AWARD

Jordan Bohannon was one of the honorees at the 2018 Musial Awards, which celebrated the greatest moments of sportsmanship and those in sports who embody class and character.

Last February, Bohannon, an Iowa sophomore, was approaching the Hawkeyes' consecutive free throws made record. The record was held by the late Chris Street, an Iowa basketball legend who died in a car accident in 1993 at age 20. With a chance to break the record, Bohannon intentionally -- and selflessly -- missed a free throw to honor Street and keep the record in his name.

The awards ceremony took place in St. Louis on Nov. 17. Bohannon traveled with the Street family from New York to St. Louis after Iowa's two games in New York City.

Other honorees included recently-inducted Baseball Hall of Famer Jim Thome, Loyola men's basketball team chaplain Sister Jean Dolores Schmidt, Florida State softball head coach Lonni Alameda, Minnesota high school pitcher Ty Koehn, and Hall of Fame shortstop Ozzie Smith.

The event is named for Stan Musial, the late St. Louis Cardinals legend who was beloved for his approach on and off the field. The mission of the Musial Awards is to encourage selflessness, integrity and civility in sports and society -- and to inspire people across the country to be good sports.

#### LAST FIVE GAMES STATISTICS

					Total		3-Poii	nt	F-Thro	w	I	Rebou	nds									
##	Player	gp-gs	min	avg	fg-fga	fg%	3fg-fga	3fg%	ft-fta	ft%	off	def	tot	avg	pf	dq	а	to	blk	stl	pts	avg
55	Luka Garza	5-5	141	28.2	41-66	.621	5-13	.385	16-18	.889	5	19	24	4.8	12	0	4	9	3	2	103	20.6
25	Tyler Cook	4-4	125	31.3	23-43	.535	0-0	.000	11-21	.524	4	26	30	7.5	7	0	10	16	3	3	57	14.3
04	Isaiah Moss	5-5	121	24.2	23-46	.500	16-26	.615	5-6	.833	1	9	10	2.0	9	0	11	3	1	6	67	13.4
10	Joe Wieskamp	5-5	141	28.2	16-33	.485	7-17	.412	13-14	.929	4	21	25	5.0	10	0	6	4	3	8	52	10.4
03	Jordan Bohannon	5-5	145	29.0	12-31	.387	9-20	.450	7-8	.875	3	9	12	2.4	8	0	26	8	0	3	40	8.0
51	Nicholas Baer	5-1	87	17.4	12-29	.414	5-17	.294	3-4	.750	8	13	21	4.2	5	0	11	5	2	5	32	6.4
15	Ryan Kriener	5-0	72	14.4	14-22	.636	3-4	.750	1-3	.333	7	6	13	2.6	10	0	9	7	1	2	32	6.4
30	Connor McCaffery	5-0	100	20.0	3-13	.231	0-3	.000	6-10	.600	3	4	7	1.4	9	0	18	4	0	5	12	2.4
01	Maishe Dailey	5-0	53	10.6	4-11	.364	1-5	.200	0-0	.000	1	4	5	1.0	6	0	3	1	0	2	9	1.8
20	Riley Till	4-0	11	2.8	2-3	.667	0-1	.000	2-2	1.000	0	0	0	0.0	0	0	0	0	0	2	6	1.5
00	Michael Baer	1-0	2	2.0	0-0	.000	0-0	.000	0-2	.000	0	0	0	0.0	0	0	0	0	0	0	0	0.0
13	Austin Ash	1-0	2	2.0	0-1	.000	0-1	.000	0-0	.000	0	1	1	1.0	0	0	0	0	0	1	0	0.0
	Team										6	9	15					3				
	Total	5	1000		150-298	.503	46-107	.430	64-88	.727	42	121	163	32.6	76	0	98	60	13	39	410	82.0
	Opponents	5	1000		138-299	.462	48-129	.372	65-85	.765	53	117	170	34.0	91	3	93	73	14	34	389	77.8

### IOWA IN BIG TEN STATISTICS

	All G	ames	Conf	Only	NCAA		
Category	Stat	Rank	Stat	Rank	Stat	Rank	
Free Throw %	.755	2nd	.766	3rd	.755	26th	
Scoring Offense	82.2	2nd	78.0	1st	82.2	30th	
Assists	16.9	2nd	16.5	2nd	16.9	21st	
3-Pt. FG Per Game	8.4	3rd	7.8	2nd	8.4	110th	
Field Goal %	.476	4th	.457	3rd	.476	47th	
3-Pt. Field Goal %	.372	4th	.373	4th	.372	61st	
Assist/TO Ratio	1.4	4th	1.4	2nd	1.4	28th	
Steals	6.6	6th	6.3	7th	6.6	155th	
3-PT FG Defense	.314	7th	.331	7th	.314	60th	
Rebound Margin	+2.8	7th	+0.6	5th	+2.8	114th	
Turnover Margin	+1.1	7th	-0.3	8th	+1.1	128th	
Scoring Margin	+8.7	8th	-0.4	6th	+8.7	57th	
Blocked Shots	3.5	12th	3.0	T-11th	3.5	148th	
FG% Defense	.443	12th	.469	13th	.443	233rd	
Scoring Defense	73.6	13th	78.4	14th	73.6	237th	

		All G	ames	NCA	AA
Category	Player	Stat	Rank	Stat	Rank
FG%	Tyler Cook	.579	8th	.579	34th
	Luka Garza	.545	12th	.545	56th
Rebounding	Tyler Cook	8.1	6th	8.1	93rd
Scoring	Tyler Cook	16.6	8th	16.6	167th
	Luka Garza	14.8	16th		
Assists	Jordan Bohannon	3.4	11th		
	Connor McCaffery	3.3	T-12th		
3-point FG%	Isaiah Moss	.462	1st		
	Joe Wieskamp	.432	5th		
Steals	Nicholas Baer	1.3	T-9th		
3-pointers	Jordan Bohannon	2.1	T-10th		
FT%	Luka Garza	.870	2nd	.870	36th
	Jordan Bohannon	.862	3rd	.862	46th
	Connor McCaffery	.792	10th	.792	198th
Blocked Shots	Nicholas Baer	1.1	T-14th	1.1	198th
Assist/TO Ratio	Connor McCaffery	3.0	2nd	3.1	18th
	Jordan Bohannon	2.4	T-4th	2.4	62nd

#### **IOWA HISTORY**

Iowa has played 2,794 games since beginning basketball in 1902. Iowa's overall record is 1,642-1,151 (.588). Iowa's 1,642 wins are 41st most among Division I programs. That includes a 1,050-368 (.740) record in home games, a 586-781 (.429) record in contests away from Iowa City, a 771-783 (.496) mark in Big Ten games and a 455-142 (.762) record in Carver-Hawkeye Arena.

#### HAWKEYES RETURN EXPERIENCE

Iowa returns 90.5 percent of minutes played a year ago, a percentage that is fourth most in the country: Washington (95.2 percent), Wisconsin (93.9 percent), and Syracuse (90.8 percent). Returning Iowa players scored 94.9 percent (2,496 of 2,630) of its offense a year ago and a combined 4,246 career points entering the 2018-19 season.

Iowa is one of four schools nationally to have all five starters return with all five being its top five scorers in 2017-18 (Syracuse, Brown, Harvard).

#### FAMILY AFFAIR

In addition to brothers Nicholas and Michael Baer on the Iowa men's basketball team, the Baers have two cousins competing on other sports at the University of Iowa. Molly Kelly is a senior on the volleyball team, while Joe Kelly is a freshman on the Iowa wrestling team. Additionally, cousin Kristin Baer is a senior on the Notre Dame volleyball team.

#### IOWA'S STATISTICAL COMPARISONS

	All Games	Big Ten	Home Games	Away Games	lowa Wins	lowa Losses
Record	16-5	5-5	11-2	5-3	16-0	0-5
Points	82.2	78.0	84.2	79.0	85.6	71.6
Opp. Pts	73.6	78.4	72.1	76.0	70.2	84.4
FG%	.476	.457	.488	.459	.495	.421
FG Def.	.443	.469	.438	.452	.420	.526
3-PT%	.372	.373	.375	.367	.388	.314
3-pt. Def.	.314	.331	.332	.284	.304	.361
FT%	.755	.766	.754	.758	.760	.732
REB	36.0	34.3	35.3	37.1	37.2	32.0
AST	16.9	16.5	17.5	16.0	17.6	14.6
то	12.3	11.6	12.2	12.5	12.6	11.2
STL	6.6	6.3	6.9	6.1	6.9	5.6
BLK	3.5	3.0	4.5	21.9	3.9	2.4

#### **MEASURING THE HAWKEYES**

Iowa has four players with wingspans over seven feet: Ryan Kriener (7-3), Jack Nunge (7-2), Luka Garza (7-1.5), and Tyler Cook (7-1). Guards Maishe Dailey (6-11) and Joe Wieskamp (6-11) have longest wingspans among backcourt players.

#### McCAFFERY REACHES MILESTONES

Iowa's regular season opener against UMKC was Fran McCaffery's 700th career game as a head coach. The 2018-19 season is McCaffery's ninth as Iowa's head coach and 23rd overall as a collegiate head coach. McCaffery has 418 overall wins and 167 victories while on the Iowa sidelines. He is third on Iowa's coaching win chart and two victories from surpassing Lute Olson for second. Tom Davis is Iowa's all-time winningest coach with 269 wins.

#### **COACHING EXPERIENCE**

Fran McCaffery has the most experienced coaching staffs in the country. The Iowa men's basketball staff has 58 years of combined collegiate head coaching experience and more than 125 years of collegiate coaching under their belts. Listed below are the number of years of head coaching experience on the Iowa staff.

Coach	Years
Fran McCaffery	22 years
Kirk Speraw	20 years
Sherman Dillard	10 years
Andrew Francis	2 years
Al Seibert	5 years

#### COOK ATTENDS NIKE BASKETBALL ACADEMY

Tyler Cook attended the prestigious Nike Basketball Academy last summer in California. The camp provided Cook the opportunity to train alongside some of the best NBA players and coaches. The prestigious skills development camp was limited to 25 of the nation's top collegiate players, which included a combine experience, drills, off-court workouts, film sessions, and competition.

Cook is the fourth Hawkeye in five years to be invited to this elite basketball camp, joining Aaron White (2014), Jarrod Uthoff (2015), and Peter Jok (2016).

#### RECENT GRADUATES PLAYING PROFESSIONAL BASKETBALL

A number of recent Iowa basketball graduates are playing professionally: Devyn Marble (Italy), Anthony Clemmons (Kazakhstan), Gabriel Olaseni (Germany), Jarrod Uthoff (Russia), Melsahn Basabe (Israel), Peter Jok (NBA G League: Northern Arizona Suns), Adam Woodbury (NBA G League: Stockton Kings), and Aaron White (Lithuania).



### IOWA SIGNS 2 PREP STANDOUTS

Joe Toussaint and Patrick McCaffery signed a National Letter of Intent to attend the University of Iowa on Nov. 14, 2018.

#### Joe Toussaint (pronounced TOO-saunt) Guard, 6-foot, 165 pounds

#### Bronx, New York (Cardinal Hayes High School)

- Averaged 22.5 points, 5.3 assists, 4.7 rebounds, and 1.7 assists helping lead Cardinal Hayes High School to a 21-8 record and a berth in the Catholic High School Athletic Association (CHSAA) semifinals
- Helped lead Cardinal Hayes HS to its first CHSAA city championship on the "AA" level since 1990 in 2017, earning MVP honors as a sophomore
- Enters his senior year with 1,059 points, 279 assists, 202 rebounds, 112 steals
- No. 5 ranked player in the state of New York, according to 247Sports
- Competed on varsity all four years
- Played with the PSA Cardinals on the Nike EYBL circuit, averaging 5.7 points and 4.2 assists per game helping lead the team to a berth at the 2018 Nike Peach Jam
- Averaged 5.4 points, 3.4 assists, and three rebounds in five games at the Nike Peach Jam
- Selected to participate in the Pangos All-American Camp and the NBPA Top 100 Camp along with Iowa recruit Patrick McCaffery

#### FRAN McCAFFERY ON JOE TOUSSAINT

"I love Joe's game. Joe can score, he's quick, defends, and loves moving the ball. His speed is at another level. He's special. Joe can really push the tempo and is incredibly unselfish, but he can also score. He'll impact the game in a variety of ways, not the least of which is his ability to pressure the ball. Joe has a great temperament; he's a terrific young man and has a great family. We are thrilled to have somebody of his ability, but more importantly his character join the program."

#### Patrick McCaffery

#### Forward, 6-foot-9, 190 pounds Iowa City, Iowa (West High School)

- · First team all-state, first team all-conference, and first team all-sub state as a junior
- Second team all-state, first team all-conference, and first team all-sub state as a sophomore
- Helped lead West High School to the 2017 4A State Championship; state runner-up finishes in 2016 and 2018
- Ranked as the 49th-best recruit in the nation according to ESPN.com
- Two-time team captain (2018, 2019)
- Played on teams that won 20 or more games each of the last three years: 21 (2016), 23 (2017), and 21 (2018)
- Shooting the basketball better than 50 percent during his prep career at West High School
- Averaged 19.9 points and six rebounds per game as a junior, and 13.8 points and five rebounds as a sophomore
- Invited for USA Basketball U18 Trials
- Member of the USA Basketball 3-on-3 Youth Olympics team that competed in Brazil in October, 2018
- Three-year starter and four-year letterwinner
- Competed on D1 Minnesota's AAU team last year
- Will join older brother, Connor, on Iowa's 2019-20 roster

#### FRAN McCAFFERY ON PATRICK McCAFFERY

"I'm really excited to have Patrick join our team. I think he's a great fit. He has grown up being in the locker room, at practice and games, and traveling with the team. To finally be able to put the Hawkeye jersey on is exciting for our entire family. His game continues to mature. Patrick had a terrific summer. He has had some great opportunities with USA Basketball, his AAU program, and West High School. One of his strengths is his versatility. He's doing so much more off the dribble and his 3-point shot is getting better. I think his complete skill set is going to be beneficial to our team."

#### IOWA VS. RANKED TEAMS

Friday's game versus Michigan will be Iowa's seventh contest against a nationally-ranked opponent this season.

The Hawkeyes are 3-3 against nationally-ranked teams, beating No. 13 Oregon in New York City, No. 24 Nebraska, and No. 16 Ohio State in Iowa City. Iowa lost to No. 22 Wisconsin in Iowa City, No. 10 Michigan State in East Lansing, and No. 6 Michigan State in Iowa City.

Below are Iowa's most recent results versus nationally-ranked opponents:

At Home:	82-67 loss to 6th-ranked Michigan State, 1/24/19 72-62 win over 16th-ranked Ohio State, 1/12/19 93-84 win over 24th-ranked Nebraska, 1/6/19 72-66 loss to 22nd-ranked Wisconsin, 11/30/18 96-93 loss to 4th-ranked Michigan State, 2/6/18 87-64 loss to 3rd-ranked Purdue, 1/20/18 84-76 loss to 25th-ranked Maryland, 1/19/17 83-78 win over 17th-ranked Purdue, 1/12/17 78-64 win over 25th-ranked Iowa State, 12/8/16 83-71 win over 22nd-ranked Purdue, 1/24/16
On the Road:	90-68 loss to 10th-ranked Michigan State, 12/3/18 74-59 loss to 21st-ranked Michigan, 2/14/18 82-64 loss to 14th-ranked Ohio State, 2/10/18 59-57 win over 21st-ranked Wisconsin, 3/2/17 83-69 win over 24th-ranked Maryland, 2/25/17 89-67 loss to 15th-ranked Purdue, 12/28/16 83-82 loss to 2nd-ranked Iowa State, 12/10/15 76-59 win over 4th-ranked Michigan State, 1/14/16
Neutral Court:	77-69 win over 13th-ranked Oregon, 11/15/18 77-71 (OT) loss to 15th-ranked Michigan, 3/1/18 74-41 loss to 6th-ranked Virginia, 11/25/16 87-68 loss to 6th-ranked Villanova, 3/20/16 68-62 loss to 17th-ranked Notre Dame, 11/27/15 84-61 win over 20th-ranked Wichita State, 11/29/15

#### CONNOR MCCAFFERY RETURNS HEALTHY

Guard Connor McCaffery received a medical redshirt following last season. McCaffery (6-foot-5, 205 pounds) has four years of men's basketball eligibility remaining after averaging 13.3 minutes in only four games last December as a true freshman. The native of Iowa City missed two games due to a sprained ankle, eight contests due to mononucleosis, and 19 games after undergoing a tonsillectomy in December.

McCaffery is the son of head coach Fran McCaffery. Iowa is one of 12 Division I teams in which the head coach has a son on the 2018-19 roster (Alabama, Cal State Bakersfield, Central Connecticut State, Central Florida, Detroit Mercy, Kentucky, Oregon State, Portland, Syracuse, Southern Illinois, Tennessee Martin).

McCaffery is believed to be one of three Division I men's basketball student-athletes who are dual-sport athletes in 2018-19. Mc-Caffery (basketball and baseball), joins South Carolina junior Evan Hinson (football and basketball) and Buffalo sophomore Dominic Johnson (football and basketball).

Iowa is 19-5 in games in which Connor McCaffery has played, dating back to last season. McCaffery is second on the team in assists (66) and eighth in scoring (5.1 ppg).

#### NUNGE. FREDRICK TO REDSHIRT

Sophomore forward Jack Nunge and freshman guard CJ Fredrick plan to redshirt the 2018-19 season. Nunge, one of seven forwards on this season's roster, saw action in all 33 games a year ago, ranking second on the team in blocked shots (25), fourth in steals (21), and fifth in scoring (5.7). Fredrick was the 2018 Kentucky Gatorade Player of the Year his senior year at Covington Catholic High School.

twitter.com/iowahoops 👧 facebook.com/hawkeyehoops 👧 hawkeyebasketball.com 👧 hawkeyesports.com



#### UI ATHLETIC COMMUNICATIONS

S300 Carver-Hawkeye Arena, Iowa City, IA 52242 hawkeyesports.com • hawkeyebasketball.com

#### MBB CONTACT: MATTHEW WEITZEL

office: 319-335-6590 • cell: 319-430-8176 email: matthew-weitzel@hawkeyesports.com Twitter: @BigWeitz

#### UI IN THE RANKINGS

NCAA NET	27
KenPom	
Sagarin	35
BPI	

#### UI CAREER 3-POINT FGM

1.	262	Jeff Horner	2003-06
2.	239	Matt Gatens	2009-12
<b>3.</b>	<b>229</b>	<b>Jordan Bohannon</b>	<b>2016</b> -
4.	226	Chris Kingsbury	1994-96

#### **UI CAREER SCORING**

27.	1,176	Sam Williams	1967-68
28.	1,172	John Johnson	1969-70
29.	1,168	Chad Calabria	1968-70
30.	1,156	Tyler Cook	2016-
31.	1,145	Kevin Kunnert	1971-73
	1,145	Bob Hansen	1980-83
33.	1,119	Melsahn Basabe	2011-14
34.	1,118	Chris Kingsbury	1994-96
	1,118	Michael Payne	1982-85
36.	1,112	Kenny Arnold	1979-82
37.	1,094	Charles Darling	1950-52
38.	1,091	Fred Brown	1970-71
39.	1,090	Ryan Bowen	1995-98
40.	1,072	Pierre Pierce	2002, '04-05
	1,072	Mike Gesell	2013-16
42.	1,060	Glen Worley	2001-04
43.	1,054	Carl Cain	1954-56
	1,054	Reggie Evans	2001-02
45.	1,038	Gerry Jones	1965-67
46.	1,037	Steve Carfino	1981-84
47.	1,035	Jordan Bohannon	2016-

#### **UI CAREER ASSISTS**

1.	612	Jeff Horner	2003-06
2.	575	Andre Woolridge	1995-97
3.	561	Dean Oliver	1998-01
4.	557	Mike Gesell	2012-16
5.	517	B.J. Armstrong	1986-89
6.	480	Ronnie Lester	1977-80
7.	424	Jordan Bohannon	2016-

#### **UI CAREER BLOCKED SHOTS**

1.	365	Acie Earl	1990-93
2.	229	Greg Stokes	1982-85
3.	212	Erek Hansen	2004-06
4.	177	Jarrod Uthoff	2013-16
5.	148	Melsahn Basabe	2011-14
6.	141	Gabriel Olaseni	2011-15
7.	124	Ryan Bowen	1995-98
8.	120	Michael Payne	1982-85
9.	108	Nicholas Baer	2015-

#### **UI CAREER BIG COACHING WINS**

3.	73	Fran McCaffery	2010-
2.	92	Lute Olson	1975-83
1.	125	Tom Davis	1986-99

#### **UI CAREER COACHING WINS**

1.	269	Tom Davis	1986-99
2.	168	Lute Olson	1975-83
3.	167	Fran McCaffery	2010-

#### HAWKEYE FASTBREAKS

- Iowa started the year 16-3, matching its best start in the Fran McCaffery era (2015-16).
- Iowa established a Carver-Hawkeye Arena field goal percentage record, making 68 percent of its attempts (34-of-50) in a 95-71 convincing victory over Illinois on Jan. 20.
- In both Iowa home Big Ten losses (Wisconsin and Michigan State), the Hawkeyes had eight point leads in the second half, but were unable to extend their advantage to double digits before the visitors came back to win.
- Iowa's 89 points in a seven-point win at Penn State on Jan. 16, are the most scored by the Hawkeyes in State College, dating back to 1955. The previous high was 86 on Jan. 6, 2001.
- Iowa has scored 94 points or more in the last three games versus Illinois (104 at Illinois on Jan. 11, 2018; 96 in New York on Feb. 28, 2018; 95 in Iowa City on Jan. 20, 2019).
- Junior Tyler Cook is one of 21 players in Iowa history to have 10 or more double-doubles.
- Iowa is one of 20 schools nationally to have five or more redshirts on their roster. Iowa's • five redshirts are tied for second most in the B1G with Michigan State (Wisconsin, 8).
- Two Hawkeyes were named to the 2K Empire Classic All-Tournament Team: Luka Garza (MVP) and Tyler Cook. Cook averaged 16.5 points and nine rebounds, while Garza averaged 16 points and 6.5 rebounds in the two victories. Iowa trailed for only two minutes in the two victories over No. 13 Oregon and Connecticut.
- Iowa is 84-20 when scoring 80 points or more, the last nine seasons. The Hawkeyes are 69-2 when holding opponents to fewer than 61 points, the last eight years.
- lowa has won 59 of its last 63 nonconference home games, dating back to 2012.
- Iowa made a school record with 19 3-pointers made versus Savannah State on Dec. 22, besting the previous mark of 18 previously set in 2016 against Savannah State.
- lowa posted 98 points in its 14-point win over lowa State. The last time lowa scored 90 points or more against Iowa State was Dec. 10, 1988, in Iowa City (Iowa won 91-71).
- Iowa improved to 6-1 all-time in The Hy-Vee Classic with its 77-54 win over Northern Iowa on Dec. 15 in Des Moines. In the seven-year history of four-team Hy-Vee Classic, Nicholas Baer is the only player to win four games in four years. Baer averaged 10 points, nine rebounds, 2.75 assists, 2.5 blocked shots, and two steals in four games played.
- Iowa's 105 points versus Alabama State, equaled the fourth highest point total by the Hawkeyes in a single-game in the Fran McCaffery era.
- Iowa torched Alabama State for 68 first-half points, the most points scored by Iowa in a half in the Fran McCaffery era besting a 63-point outburst in the second half at Minnesota a year ago.
- Fran McCaffery and his coaching staff are the first in program history to win 18 games or more in six straight seasons (2013-18).
- Fran McCaffery has guided lowa to upper division finishes in the Big Ten in five of the last six seasons. McCaffery has accumulated 17 first division finishes in 22 years as a head coach.

#### PEMSL HAS SEASON ENDING SURGERY

Junior Cordell Pemsl underwent season-ending surgery on Dec. 18.

"Cordell's procedure removed hardware near his knee from a previous surgery when he was in high school," said McCaffery.

Pemsl saw action in only two games this season, playing 13 minutes against UMKC (Nov. 8) and 18 minutes versus Iowa State (Dec. 6).

"I tried to give playing this season another shot in the Iowa State game, but after a week of rest and recovery, the chronic irritation caused by the hardware has remained resulting in my inability to play in Saturday's game versus UNI. After further discussions with the medical staff, we determined that the best course of action is to correct the problem at this time."

The native of Dubuque, Iowa, has played in 68 career games, averaging 7.2 points and 4.7 rebounds per game.

#### WEEKLY NEWS CONFERENCE SCHEDULE

Head coach Fran McCaffery will hold a weekly news conference and teleconferences to discuss his team preview upcoming games. Below are the upcoming dates:

#### **Upcoming News Conference Schedule**

Feb. 14 (Thurs., 2 pm) Feb. 5 (Tues., 2 pm) Jan. 31 (Thurs., 2 pm)

**Upcoming Teleconferences** Feb. 18 (Mon., 10:30 am)



#### ON THE HORIZON

Iowa will hit the road for a contest at Indiana on Thursday, Feb. 7, at Assembly Hall in Bloomington, Indiana. This contest will be the first of two games against the Hoosiers over a span of 15 days.

Tickets are available for Iowa's remaining home contests versus Northwestern (Sunday, Feb. 10); Maryland (Tuesday, Feb. 19); Indiana (Friday, Feb. 22); and Rutgers (Saturday, March, 2) at hawkeyesports.com/tickets.



# 51 NICHOLAS BAER

BIG

#### POINTS

SEASON: 16 VS. PITTSBURGH (11/27/18) CAREER: 20 VS. PENN STATE (3/5/17)

### REBOUNDS

SEASON: 10 AT NORTHWESTERN (1/9/19) CAREER: 14 VS. DRAKE (12/16/17)

#### ASSISTS

SEASON: 3, 4x, LAST VS. MICHIGAN STATE (1/24/19) CAREER: 6 VS. SAVANNAH STATE (11/13/16)

BLOCKS SEASON: 5 VS. BRYANT (12/29/18) CAREER: 6, 2X, LAST AT NEBRASKA (1/5/17)

STEALS SEASON: 4 VS. NEBRASKA (1/6/19) CAREER: 5 VS. DRAKE (12/16/17)

MINUTES SEASON: 34 VS. BRYANT (12/29/18) CAREER: 35 VS. INDIANA (2/21/17)

FIELD GOALS MADE SEASON: 5 VS. IOWA STATE (12/6/18) CAREER: 8 VS. TENNESSEE TECH (12/22/15)

#### FIELD GOALS ATTEMPTED SEASON: 10 VS. MICHIGAN STATE (1/24/19) CAREER: 13 VS. VILLANOVA (3/20/16)

**3-POINT FIELD GOALS MADE** SEASON: 4 VS. IOWA STATE (12/6/18) CAREER: 4, 5x, LAST VS. IOWA STATE (12/6/18)

**3-POINT FIELD GOALS ATTEMPTED** 

SEASON: 7, 2x, LAST VS. MICHIGAN STATE (1/24/19) CAREER: 7, 4x, LAST VS. MICHIGAN STATE (1/24/19)

FREE THROWS MADE SEASON: 5, 2x, LAST VS. PITTSBURGH (11/11/18) CAREER: 6 VS. IOWA STATE (12/8/16)

FREE THROWS ATTEMPTED SEASON: 8 VS. GREEN BAY (11/11/18) CAREER: 8 VS. GREEN BAY (11/11/18)

#### CAREER STATS

YEAR	G/GS	FG-A	РСТ	3-PT	РСТ	FT-A	РСТ	RB	AVG	PF-FO	AS	то	BK	ST	PTS	AVG
Fresh.	33/0	61-123	.496	26-66	.394	10-15	.667	85	2.6	49-0	17	17	19	23	158	4.8
Soph.	34/10	91-203	.448	46-116	.397	27-44	.614	197	5.8	78-1	59	27	43	48	255	7.5
Junior	27/17	53-132	.402	23-75	.307	13-22	.591	134	5.0	54-1	49	29	23	27	142	5.3
Senior	21/5	45-103	.437	24-64	.375	28-44	.636	96	4.6	30-0	28	17	23	28	142	6.8
TOTALS	115/32	250-561	.446	119-321	.371	78-125	.624	512	4.5	211-2	153	90	108	126	697	6.1

## 2018-19 GAME-BY-GAME STATS

				Tota	I	3-Poin	ters	Free th	rows		Rebou	nds								
Opponent	Date	gs	min	fg-fga	pct	3fg-fga	pct	ft-fta	pct	off	def	tot	avg	pf	а	t/o	blk	stl	pts	avg
UMKC	11/08/18		15	1-2	.500	0-1	.000	1-4	.250	0	6	6	6.0	1	0	1	1	2	3	3.0
GREEN BAY	11/11/18		19	3-5	.600	1-2	.500	5-8	.625	1	5	6	6.0	2	0	1	1	1	12	7.5
vs Oregon	11/15/18		16	1-7	.143	1-7	.143	4-4	1.000	2	2	4	5.3	2	0	0	0	1	7	7.3
vs Connecticut	11/16/18		20	1-4	.250	0-0	.000	0-0	.000	3	5	8	6.0	0	1	4	1	1	2	6.0
ALABAMA STATE	11/21/18		11	0-3	.000	0-2	.000	0-0	.000	0	3	3	5.4	0	1	0	1	1	0	4.8
PITTSBURGH	11/27/18		18	4-7	.571	3-5	.600	5-7	.714	2	3	5	5.3	2	0	2	0	1	16	6.7
WISCONSIN	11/30/18		23	2-4	.500	2-4	.500	2-4	.500	3	3	6	5.4	1	1	2	3	1	8	6.9
at Michigan State	12/03/18		11	2-4	.500	0-1	.000	0-0	.000	0	1	1	4.9	4	0	0	0	0	4	6.5
IOWA STATE	12/06/18		24	5-6	.833	4-5	.800	0-0	.000	4	3	7	5.1	2	3	2	0	1	14	7.3
vs Northern Iowa	12/15/18		20	2-5	.400	1-4	.250	0-0	.000	1	3	4	5.0	2	1	0	1	1	5	7.1
WESTERN CAROLINA	12/18/18		24	1-2	.500	1-2	.500	1-2	.500	1	1	2	4.7	1	1	0	4	3	4	6.8
SAVANNAH STATE	12/22/18	*	17	1-2	.500	0-0	.000	2-2	1.000	0	5	5	4.8	1	3	0	1	1	4	6.6
BRYANT	12/29/18	*	34	4-9	.444	2-4	.500	2-4	.500	0	4	4	4.7	1	2	0	5	2	12	7.0
at Purdue	01/03/19	*	26	2-4	.500	1-3	.333	1-2	.500	0	3	3	4.6	2	2	0	2	1	6	6.9
NEBRASKA	01/06/19		14	1-4	.250	1-3	.333	1-2	.500	0	1	1	4.3	2	0	0	1	4	4	6.7
at Northwestern	01/09/19	*	27	3-6	.500	2-4	.500	1-1	1.000	1	9	10	4.7	2	2	0	0	2	9	6.9
OHIO STATE	01/12/19		16	2-8	.250	0-4	.000	0-0	.000	2	3	5	4.7	0	3	1	0	1	4	6.7
at Penn State	01/16/19	*	21	1-4	.250	0-2	.000	1-2	.500	0	5	5	4.7	0	2	2	0	2	3	6.5
ILLINOIS	01/20/19		14	2-3	.667	2-3	.667	0-0	.000	0	3	3	4.6	1	1	1	1	0	6	6.5
MICHIGAN STATE	01/24/19		20	4-10	.400	2-7	.286	0-0	.000	3	0	3	4.6	1	3	0	0	1	10	6.7
at Minnesota	01/27/19		16	3-4	.750	1-1	1.000	2-2	1.000	3	2	5	4.6	3	2	1	1	1	9	6.8
Totals		5	406	45-103	.437	24-64	.375	28-44	.636	26	70	96	4.6	30	28	17	23	28	142	6.8

RS-Senior • Forward • 6-7 • 218

Bettendorf, Iowa • Bettendorf HS

- First Hawkeye to lead the team in steals in back-to-back seasons (1.3 spg in 2017 and 1.0 spg in 2018) since Jeff Horner in 2005 and 2006
- Only player in program history to surpass 500 points, 500 rebounds, 100 steals, 100 blocks, and 100 3-pointers
- Only player to win all four games in the seven-year history of the four-team Hy-Vee Classic
  - Leads team in blocks (1.1) and steals (1.3), and fourth in rebounding (4.6) as a reserve
- . Leading scorer off the bench (6.8)
- Scored 14 of his season-high 16 points in the second half to help lowa edge Pitt in the ACC/Big Ten Challenge

Career

26

5

1 4

10

9 13

2

21

1

32

42

4

Made a season-high four 3-pointers in win over Iowa State

#### **PRODUCTION TRACKER**

	Season
Scored 10+ Points:	5
Scored 15+ Points:	1
Scored 20+ Points:	0
Had 5+ Assists:	0
Had 3+ Blocks:	2
Had 3+ Steals:	1
Made 3+ 3-Pointers:	2
Led Team in Scoring:	0
Led Team in Rebounding:	2
Led Team in Assists:	0
Led Team in Steals:	8
Led Team in Blocks:	8
Double-Double:	0



#### JORDAN BOHANNON 3

**Junior • Guard • 6-1 • 185** Marion, Iowa • Linn-Mar HS



#### POINTS

SEASON: 25 VS. NEBRASKA (1/6/19) CAREER: 30 VS. UAB (11/22/17)

#### REBOUNDS

SEASON: 4, 4x, LAST VS. OHIO STATE (1/12/19) CAREER: 6, 2x, LAST VS. NORTHWESTERN (2/25/18)

#### ASSISTS

SEASON: 8, 2x, LAST VS. OHIO STATE (1/12/19) CAREER: 13 VS. TCU (3/19/17)

CAREER: 1, 2X, LAST AT MINNESOTA (2/8/17)

#### STEALS

SEASON: 6 VS. PITTSBURGH (11/27/18) CAREER: 6 VS. PITTSBURGH (11/27/18)

#### MINUTES

SEASON: 38 VS. BRYANT (12/29/18) CAREER: 45 AT MINNESOTA (2/8/17)

#### FIELD GOALS MADE

SEASON: 6, 2x, LAST AT PENN STATE (1/16/19) CAREER: 9 VS. UAB (11/22/17)

#### FIELD GOALS ATTEMPTED

SEASON: 14 VS. SAVANNAH STATE (12/22/18) CAREER: 18 AT NOTRE DAME (11/29/16)

#### **3-POINT FIELD GOALS MADE**

SEASON: 6 VS. SAVANNAH STATE (12/22/18) CAREER: 8 AT MARYLAND (2/25/17)

#### **3-POINT FIELD GOALS ATTEMPTED**

SEASON: 14 VS. SAVANNAH STATE (12/22/18) CAREER: 15 AT NOTRE DAME (11/29/16)

#### FREE THROWS MADE SEASON: 10 VS. NEBRASKA (1/6/19) CAREER: 10, 2x, LAST VS. NEBRASKA (1/6/19)

FREE THROWS ATTEMPTED

#### SEASON: 10, 2x, LAST VS. NEBRASKA (1/7/19) CAREER: 10, 4x, LAST VS. NEBRASKA (1/7/19)

#### CADEED CTAT

GANLLA																
YEAR	G/GS	FG-A	РСТ	3-PT	РСТ	FT-A	РСТ	RB	AVG	PF-FO	AS	то	ВК	ST	PTS	AVG
Fresh.	34/28	118-304	.388	89-214	.416	47-55	.855	76	2.2	55-0	175	76	2	29	372	10.9
Soph.	33/33	137-324	.423	96-223	.430	75-83	.904	74	2.2	59-0	178	68	0	22	445	13.5
Junior	21/21	59-161	.366	44-117	.376	56-65	.862	50	2.4	33-0	71	30	0	14	218	10.4
TOTALS	88/82	314-789	.398	229-554	.413	178-203	.877	200	2.3	147-0	424	174	2	65	1,035	11.8

#### 2018-19 GAME-BY-GAME STATS

				Total		3-Poin	ters	Free th	rows	I	Rebou	nds								
Opponent	Date	gs	min	fg-fga	pct	3fg-fga	pct	ft-fta	pct	off	def	tot	avg	pf	а	t/o	blk	stl	pts	avg
UMKC	11/08/18	*	25	2-6	.333	1-5	.200	7-8	.875	0	4	4	4.0	3	3	4	0	0	12	12.0
GREEN BAY	11/11/18	*	36	4-8	.500	3-6	.500	2-3	.667	0	4	4	4.0	1	3	0	0	1	13	12.5
vs Oregon	11/15/18	*	34	3-8	.375	1-5	.200	9-10	.900	0	4	4	4.0	2	8	4	0	2	16	13.7
vs Connecticut	11/16/18	*	23	1-4	.250	0-2	.000	5-6	.833	0	1	1	3.3	3	2	1	0	0	7	12.0
ALABAMA STATE	11/21/18	*	20	0-2	.000	0-1	.000	0-0	.000	0	2	2	3.0	0	3	1	0	0	0	9.6
PITTSBURGH	11/27/18	*	37	4-12	.333	3-9	.333	1-2	.500	0	2	2	2.8	3	2	3	0	6	12	10.0
WISCONSIN	11/30/18	*	33	3-12	.250	3-8	.375	2-2	1.000	0	3	3	2.9	1	0	0	0	0	11	10.1
at Michigan State	12/03/18	*	25	4-12	.333	2-7	.286	1-2	.500	0	1	1	2.6	1	0	1	0	0	11	10.3
IOWA STATE	12/06/18	*	26	2-7	.286	1-5	.200	2-2	1.000	1	1	2	2.6	3	5	2	0	0	7	9.9
vs Northern Iowa	12/15/18	*	23	3-6	.500	3-5	.600	0-0	.000	0	2	2	2.5	1	1	0	0	0	9	9.8
WESTERN CAROLINA	12/18/18	*	26	1-4	.250	1-3	.333	1-2	.500	0	1	1	2.4	1	1	1	0	0	4	9.3
SAVANNAH STATE	12/22/18	*	26	6-14	.429	6-14	.429	0-0	.000	0	3	3	2.4	1	4	0	0	0	18	10.0
BRYANT	12/29/18	*	38	5-12	.417	5-12	.417	2-2	1.000	0	2	2	2.4	2	2	0	0	1	17	10.5
at Purdue	01/03/19	*	33	2-5	.400	1-3	.333	3-4	.750	1	2	3	2.4	0	5	3	0	1	8	10.4
NEBRASKA	01/06/19	*	35	5-11	.455	5-8	.625	10-10	1.000	0	3	3	2.5	2	5	2	0	0	25	11.3
at Northwestern	01/09/19	*	32	2-7	.286	0-4	.000	4-4	1.000	0	1	1	2.4	1	1	0	0	0	8	11.1
OHIO STATE	01/12/19	*	34	1-7	.143	1-3	.333	3-4	.750	1	3	4	2.5	2	8	2	0	2	6	10.8
at Penn State	01/16/19	*	34	6-10	.600	5-8	.625	2-2	1.000	1	2	3	2.5	2	6	1	0	0	19	11.3
ILLINOIS	01/20/19	*	22	3-4	.750	2-2	1.000	2-2	1.000	0	3	3	2.5	1	4	1	0	1	10	11.2
MICHIGAN STATE	01/24/19	*	34	1-7	.143	1-7	.143	0-0	.000	1	1	2	2.5	1	3	1	0	0	3	10.8
at Minnesota	01/27/19	*	21	1-3	.333	0-0	.000	0-0	.000	0	0	0	2.4	2	5	3	0	0	2	10.4
Totals		21	617	59-161	.366	44-117	.376	56-65	.862	5	45	50	2.4	33	71	30	0	14	218	10.4

Joined Iowa's 1,000-point club in win over Ohio State

- Received the Musial Award for sportsmanship on Nov. 17 recognizing his FT miss honoring the late Chris Street •
- His six career double-doubles in points/assists are the most in program history
- Ten 3-pointers from tying Matt Gatens (2009-12) for second on Iowa's all-time 3-pointers made list
- Leads team in assists (3.4) and is fourth on the team in scoring (10.4)
- Leads team in 3-point field goals made (44) and attempted (117)
- Ranks third in the Big Ten in free throw accuracy (.862, 56-of-65) and fourth in assist-to-turnover-ratio (2.4)
- Dished out a game-high eight assists and led team in scoring in win over No. 13 Oregon at 2K Empire Classic
- Recorded a career-high six steals in win over Pittsburgh in ACC/Big Ten Challenge
- Notched a game and season-high 25 points (22 in the second half) in win over Nebraska
- Equaled a season high with eight assists in home win over #16 Ohio State

#### **PRODUCTION TRACKER**

	Season	Career
Scored 10+ Points:	11	50
Scored 15+ Points:	5	29
Scored 20+ Points:	1	14
Had 5+ Assists:	6	44
Had 3+ Blocks:	0	0
Had 3+ Steals:	1	4
Made 3+ 3-Pointers:	8	38
Led Team in Scoring:	2	17
Led Team in Rebounding:	0	0
Led Team in Assists:	8	58
Led Team in Steals:	5	60
Led Team in Blocks:	0	0
Double-Double:	0	6



### BLOCKS SEASON: ---

# TYLER COOK



#### POINTS

SEASON: 26, 2X, LAST VS. IOWA STATE (12/6/18) CAREER: 29 VS. UAB (11/22/17)

#### REBOUINDS

SEASON: 15 VS. WISCONSIN (11/30/18) CAREER: 15 VS. WISCONSIN (11/30/18)

ASSISTS SEASON: 6 VS. BRYANT (12/29/18) CAREER: 6, 2x, LAST VS. BRYANT (12/29/18)

BLOCKS SEASON: 3 VS. UMKC (11/8/18) CAREER: 3 VS. UMKC (11/8/18)

#### STEALS

SEASON: 3 VS. GREEN BAY (11/11/18) CAREER: 3, 3X, LAST VS. GREEN BAY (11/11/18)

MINUTES

SEASON: 40 VS. BRYANT (12/29/18) SEASON: 40 VS. BRYANT (12/29/18)

#### FIELD GOALS MADE

SEASON: 12 VS. IOWA STATE (12/6/18) CAREER: 12 VS. IOWA STATE (12/6/18)

FIELD GOALS ATTEMPTED SEASON: 17 VS. MICHIGAN STATE (1/24/19)

## CAREER: 22 VS. MICHIGAN STATE (2/6/18) **3-POINT FIELD GOALS MADE**

SEASON: ---CAREER: 1, 3X, LAST AT INDIANA (12/4/17)

**3-POINT FIELD GOALS ATTEMPTED** SEASON: 2 VS. ALABAMA STATE (11/21/18) CAREER: 3 VS. SETON HALL (11/17/16)

FREE THROWS MADE SEASON: 9, 2x, LAST VS. BRYANT (12/29/18) CAREER: 13 VS. UAB (11/22/17)

FREE THROWS ATTEMPTED SEASON: 13 VS. BRYANT (12/29/18) CAREER: 16 VS. UAB (11/22/17)

GARDER																
YEAR	G/GS	FG-A	РСТ	3-PT	РСТ	FT-A	РСТ	RB	AVG	PF-FO	AS	то	вк	ST	PTS	AVG
Fresh.	27/26	128-231	.554	2-8	.250	73-122	.598	143	5.3	67-0	26	65	11	18	331	12.3
Soph.	33/33	192-339	.566	1-7	.143	121-183	.661	224	6.8	87-2	58	82	20	21	506	15.3
Junior	19/19	113-195	.579	0-4	.000	90-131	.687	154	8.1	38-0	51	62	11	14	316	16.6
TOTALS	79/78	433-765	.566	3-19	.158	284-436	.651	521	6.6	192-2	135	209	42	53	1,153	14.6

#### Junior • Forward • 6-9 • 250 St. Louis, Missouri • Chaminade Prep

#### **2018-19 GAME-BY-GAME STATS**

				Tota	i	3-Point	ers	Free th	rows		Rebou	nds								
Opponent	Date	gs	min	fg-fga	pct	3fg-fga	pct	ft-fta	pct	off	def	tot	avg	pf	а	t/o	blk	stl	pts	avg
UMKC	11/08/18	*	30	4-7	.571	0-1	.000	4-7	.571	3	5	8	8.0	3	5	2	3	0	12	12.0
GREEN BAY	11/11/18	*	25	4-6	.667	0-0	.000	9-11	.818	1	5	6	7.0	2	1	6	0	3	17	14.5
vs Oregon	11/15/18	*	29	3-8	.375	0-0	.000	3-4	.750	2	8	10	8.0	3	0	4	0	1	9	12.7
vs Connecticut	11/16/18	*	38	10-14	.714	0-0	.000	6-10	.600	3	5	8	8.0	1	2	2	0	1	26	16.0
ALABAMA STATE	11/21/18	*	22	6-11	.545	0-2	.000	4-4	1.000	0	2	2	6.8	0	3	3	0	0	16	16.0
PITTSBURGH	11/27/18	*	31	1-5	.200	0-1	.000	7-12	.583	5	3	8	7.0	1	3	0	1	0	9	14.8
WISCONSIN	11/30/18	*	37	8-15	.533	0-0	.000	3-4	.750	6	9	15	8.1	3	4	4	0	0	19	15.4
at Michigan State	12/03/18	*	37	6-13	.462	0-0	.000	3-5	.600	1	7	8	8.1	4	3	2	0	2	15	15.4
IOWA STATE	12/06/18	*	36	12-16	.750	0-0	.000	2-4	.500	7	4	11	8.4	0	2	4	0	0	26	16.6
vs Northern Iowa	12/15/18	*	28	6-7	.857	0-0	.000	5-6	.833	2	11	13	8.9	2	5	3	0	0	17	16.6
WESTERN CAROLINA	12/18/18	*	33	6-12	.500	0-0	.000	6-8	.750	2	3	5	8.5	2	2	4	1	2	18	16.7
SAVANNAH STATE	12/22/18	*	18	6-8	.750	0-0	.000	4-6	.667	3	2	5	8.3	1	4	1	0	1	16	16.7
BRYANT	12/29/18	*	40	5-8	.625	0-0	.000	9-13	.692	6	6	12	8.5	2	6	4	1	0	19	16.8
at Purdue	01/03/19	*	33	9-16	.563	0-0	.000	6-7	.857	3	3	6	8.4	3	0	2	2	0	24	17.4
NEBRASKA	01/06/19	*	30	4-6	.667	0-0	.000	8-9	.889	2	5	7	8.3	4	1	5	0	1	16	17.3
OHIO STATE	01/12/19	*	30	5-10	.500	0-0	.000	5-9	.556	2	6	8	8.3	1	0	5	2	2	15	17.1
ILLINOIS	01/20/19	*	29	2-2	1.000	0-0	.000	3-4	.750	0	7	7	8.2	2	4	5	1	0	7	16.5
MICHIGAN STATE	01/24/19	*	35	8-17	.471	0-0	.000	1-1	1.000	2	4	6	8.1	2	2	1	0	1	17	16.6
at Minnesota	01/27/19	*	31	8-14	.571	0-0	.000	2-7	.286	0	9	9	8.1	2	4	5	0	0	18	16.6
Totals		19	592	113-195	.579	0-4	.000	90-131	.687	50	104	154	8.1	38	51	62	11	14	316	16.6


- Recorded least 15 points and five rebounds over 10-game span from Nov. 30 (vs. Wisconsin) to Jan. 12 (vs. Ohio State), becoming the first Hawkeye to do so in 10 straight games since James Winters (1993-94)
- . Named to the 2K Empire Classic All-Tournament Team, averaging 17.5 points and 9.0 rebounds in two wins
- Leads team in scoring (16.6) and rebounding (8.1), both ranking in the top 10 in the conference
- Shooting a team-best 57.9 percent (113-of-195) from the floor, which ranks eighth best in the Big Ten
- Attempted a team-best 131 free throws (6.9 per game), fourth most in the Big Ten
- Four double-doubles (Wisconsin, Iowa State, Northern Iowa, Bryant) are ninth most in the conference

#### PRODUCTION TRACKER

	Season	Career	
Scored 10+ Points:	16	60	
Scored 15+ Points:	15	39	) à
Scored 20+ Points:	3	14	a .
Had 5+ Assists:	3	5	UCONN
Had 3+ Blocks:	1	1	12 dweiser
Had 3+ Steals:	1	3	A Shinking
Made 3+ 3-Pointers:	0	0	
Led Team in Scoring:	7	17	
Led Team in Rebounding:	12	37	
Led Team in Assists:	5	8	
Led Team in Steals:	3	13	
Led Team in Blocks:	3	21	
Double-Double:	4	13	

twitter.com/iowahoops 👧 facebook.com/hawkeyehoops 👰 hawkeyebasketball.com 👧 hawkeyesports.com

# **MAISHE DAILEY**



#### POINTS

SEASON: 11 VS. UMKC (11/8/18) CAREER: 16 VS. COLORADO (12/22/17)

#### REBOUNDS

SEASON: 5 VS. SAVANNAH STATE (12/22/18) CAREER: 7 VS. DELAWARE STATE (12/22/16)

#### ASSISTS

SEASON: 3, 2X, LAST VS. UNI (12/15/18) CAREER: 6 AT MINNESOTA (2/21/18)

#### BLOCKS

SEASON: ---CAREER: 1, 3X, LAST VS. ILLINOIS (2/28/18)

#### STEALS

SEASON: 1, 5x, LAST AT MINNESOTA (1/27/19) CAREER: 2, 2X, LAST VS. ALABAMA ST (11/12/17)

#### MINUTES

SEASON: 24 VS. SAVANNAH STATE (12/22/18) CAREER: 28 AT MINNESOTA (2/21/18)

#### FIELD GOALS MADE

SEASON: 3, 2x, LAST VS. UNI (12/15/18) CAREER: 5, 2x, LAST VS. MICH STATE (2/6/18)

#### FIELD GOALS ATTEMPTED

SEASON: 7 VS. UNI (12/15/18) CAREER: 10, 2X, LAST VS. OHIO STATE (1/4/18)

#### **3-POINT FIELD GOALS MADE**

SEASON: 1, 8x, LAST AT PENN STATE (1/16/19) CAREER: 3, 2X, LAST VS. MICH STATE (2/6/18)

#### **3-POINT FIELD GOALS ATTEMPTED**

SEASON: 5 VS. SAVANNAH STATE (12/22/18) CAREER: 7 VS. DELAWARE STATE (12/22/16)

#### FREE THROWS MADE SEASON: 4 VS. UMKC (11/8/18) CAREER: 4, 3x, LAST VS. UMKC (11/8/18)

FREE THROWS ATTEMPTED SEASON: 4, 2x, LAST VS. W. CAROLINA (12/18/18) CAREER: 6 VS. COLORADO (12/22/17)

#### CAREER STATS

YEAR	G/GS	FG-A	РСТ	3-PT	РСТ	FT-A	РСТ	RB	AVG	PF-FO	AS	то	ВК	ST	PTS	AVG
Fresh.	12/0	10-22	.455	4-12	.333	3-6	.500	19	1.6	6-0	5	5	1	4	27	2.3
Soph.	33/0	58-136	.426	28-72	.389	19-33	.576	64	1.9	23-0	52	29	2	10	163	4.9
Junior	21/0	22-61	.361	8-38	.211	13-17	.765	31	1.5	21-0	23	13	0	7	65	3.1
TOTALS	66/0	90-219	.411	40-122	.328	35-56	.625	114	1.7	50-0	80	47	3	21	255	3.9

### **2018-19 GAME-BY-GAME STATS**

Junior • Guard • 6-7 • 200 Beachwood, Ohio • Beachwood HS

				Tota	al	3-Point	ers	Free th	rows		Rebou	nds								
Opponent	Date	gs	min	fg-fga	pct	3fg-fga	pct	ft-fta	pct	off	def	tot	avg	pf	а	t/o	blk	stl	pts	avg
UMKC	11/08/18		21	3-6	.500	1-4	.250	4-4	1.000	0	0	0	0.0	0	2	2	0	0	11	11.0
GREEN BAY	11/11/18		14	0-2	.000	0-1	.000	2-2	1.000	0	2	2	1.0	1	3	2	0	0	2	6.5
vs Oregon	11/15/18		14	1-2	.500	1-2	.500	0-1	.000	0	3	3	1.7	2	1	0	0	1	3	5.3
vs Connecticut	11/16/18		13	0-1	.000	0-1	.000	0-0	.000	0	0	0	1.3	0	2	1	0	0	0	4.0
ALABAMA STATE	11/21/18		20	2-5	.400	1-4	.250	3-3	1.000	0	3	3	1.6	0	1	0	0	0	8	4.8
PITTSBURGH	11/27/18		18	1-5	.200	1-4	.250	1-1	1.000	0	1	1	1.5	0	0	1	0	0	4	4.7
WISCONSIN	11/30/18		9	0-0	.000	0-0	.000	0-0	.000	0	1	1	1.4	0	0	0	0	0	0	4.0
at Michigan State	12/03/18		14	2-4	.500	1-3	.333	0-0	.000	0	0	0	1.3	1	0	0	0	1	5	4.1
IOWA STATE	12/06/18		4	0-0	.000	0-0	.000	0-0	.000	0	2	2	1.3	2	1	0	0	0	0	3.7
vs Northern Iowa	12/15/18		16	3-7	.429	1-4	.250	0-0	.000	0	0	0	1.2	2	3	1	0	1	7	4.0
WESTERN CAROLINA	12/18/18		16	1-3	.333	0-2	.000	2-4	.500	0	0	0	1.1	0	1	1	0	0	4	4.0
SAVANNAH STATE	12/22/18		24	1-6	.167	1-5	.200	1-2	.500	0	5	5	1.4	0	2	0	0	0	4	4.0
BRYANT	12/29/18		20	1-3	.333	0-1	.000	0-0	.000	0	3	3	1.5	0	1	0	0	1	2	3.8
at Purdue	01/03/19		12	0-2	.000	0-1	.000	0-0	.000	0	1	1	1.5	2	1	1	0	0	0	3.6
NEBRASKA	01/06/19		13	2-3	.667	0-1	.000	0-0	.000	0	2	2	1.5	2	0	2	0	0	4	3.6
at Northwestern	01/09/19		17	1-1	1.000	0-0	.000	0-0	.000	0	3	3	1.6	3	2	1	0	1	2	3.5
OHIO STATE	01/12/19		8	0-1	.000	0-0	.000	0-0	.000	0	2	2	1.6	1	1	1	0	1	0	3.3
at Penn State	01/16/19		14	1-4	.250	1-4	.250	0-0	.000	0	2	2	1.7	1	1	0	0	0	3	3.3
ILLINOIS	01/20/19		12	2-2	1.000	0-0	.000	0-0	.000	0	0	0	1.6	0	0	0	0	0	4	3.3
MICHIGAN STATE	01/24/19		8	1-3	.333	0-1	.000	0-0	.000	0	0	0	1.5	1	0	0	0	0	2	3.3
at Minnesota	01/27/19		11	0-1	.000	0-0	.000	0-0	.000	1	0	1	1.5	3	1	0	0	1	0	3.1
Totals		0	298	22-61	.361	8-38	.211	13-17	.765	1	30	31	1.5	21	23	13	0	7	65	3.1

. . .

. -

Netted a season-best 11 points and had two assists in season opening victory over UMKC

- Scored seven points, all in the second half in win over Northern Iowa
- . Grabbed a season-high five rebounds in win over Savannah State

#### PRODUCTION TRACKER

	Season	Career	
Scored 10+ Points:	1	5	
Scored 15+ Points:	0	1	
Scored 20+ Points:	0	0	
Had 5+ Assists:	0	1	IDWA
Had 3+ Blocks:	0	0	
Had 3+ Steals:	0	0	
Made 3+ 3-Pointers:	0	2	
Led Team in Scoring:	0	1	
Led Team in Rebounding:	0	1	
Led Team in Assists:	1	5	
Led Team in Steals:	0	5	
Led Team in Blocks:	0	2	
Double-Double:	0	0	

# 55 LUKA GARZA



#### POINTS

SEASON: 25 AT MINNESOTA (1/27/19) CAREER: 25, 2x, LAST AT MINNESOTA (1/27/19)

#### REBOUNDS

SEASON: 12 AT PENN STATE (1/16/19) CAREER: 16 VS. WISCONSIN (1/23/17)

#### ASSISTS

SEASON: 3 AT MICHIGAN STATE (12/3/18) CAREER: 3, 5x, AT MICHIGAN STATE (12/3/18)

BLOCKS SEASON: 3 VS. GREEN BAY (11/11/18)

CAREER: 5 VS. NORTHERN ILLINOIS (12/29/17) STEALS

SEASON: 2, 3X, LAST VS. WESTERN CARO. (12/18/18) CAREER: 3 VS. DRAKE (12/16/17)

#### MINUTES

SEASON: 31 VS. CONNECTICUT (11/16/18) CAREER: 31, 2x, LAST VS. CONNECTICUT (11/16/18)

#### FIELD GOALS MADE

SEASON: 9, 2x, LAST AT MINNESOTA (1/27/19) CAREER: 10 AT MICHIGAN (2/14/18)

FIELD GOALS ATTEMPTED SEASON: 15 VS. ILLINOIS (1/20/19) CAREER: 16 AT MICHIGAN (2/14/18)

**3-POINT FIELD GOALS MADE** SEASON: 3 AT MINNESOTA (1/27/19) CAREER: 3, 2x, LAST AT MINNESOTA (1/27/19)

**3-POINT FIELD GOALS ATTEMPTED** SEASON: 5, 2x, vs. UNI (12/15/18) CAREER: 5, 3X, LAST VS. UNI (12/15/18)

FREE THROWS MADE SEASON: 10 AT NORTHWESTERN (1/9/19) CAREER: 10 AT NORTHWESTERN (1/9/19)

#### FREE THROWS ATTEMPTED

SEASON: 11 AT NORTHWESTERN (1/9/19) CAREER: 11, 2x, LAST AT NORTHWESTERN (1/9/19)

#### Sophomore • Forward • 6-11 • 245 Washington, D.C. • Maret School

#### 2018-19 GAME-BY-GAME STATS

				Tota	u	3-Poin	ters	Free th	rows		Rebou	nds	- 1							
Opponent	Date	gs	min	fg-fga	pct	3fg-fga	pct	ft-fta	pct	off	def	tot	avg	pf	а	t/o	blk	stl	pts	avg
UMKC	11/08/18	*	17	2-5	.400	0-2	.000	4-4	1.000	1	2	3	3.0	2	0	1	0	0	8	8.0
GREEN BAY	11/11/18	*	26	8-12	.667	0-1	.000	1-3	.333	1	4	5	4.0	2	2	1	3	2	17	12.5
vs Oregon	11/15/18	*	25	3-5	.600	2-2	1.000	4-4	1.000	2	5	7	5.0	3	0	1	0	0	12	12.3
vs Connecticut	11/16/18	*	31	7-14	.500	2-5	.400	6-6	1.000	3	3	6	5.3	1	0	2	1	0	22	14.8
ALABAMA STATE	11/21/18	*	21	8-8	1.000	1-1	1.000	5-6	.833	2	2	4	5.0	2	1	1	2	2	22	16.2
PITTSBURGH	11/27/18	*	17	2-4	.500	1-1	1.000	0-0	.000	0	2	2	4.5	2	2	1	0	0	5	14.3
WISCONSIN	11/30/18	*	24	4-8	.500	0-3	.000	3-4	.750	1	2	3	4.3	4	2	1	0	0	11	13.9
at Michigan State	12/03/18	*	22	1-10	.100	1-3	.333	4-4	1.000	6	3	9	4.9	3	3	2	1	0	7	13.0
IOWA STATE	12/06/18	*	16	2-6	.333	0-1	.000	0-0	.000	1	3	4	4.8	2	0	2	0	0	4	12.0
vs Northern Iowa	12/15/18	*	26	7-14	.500	2-5	.400	1-2	.500	2	2	4	4.7	2	1	2	0	0	17	12.5
WESTERN CAROLINA	12/18/18	*	22	5-9	.556	1-3	.333	4-5	.800	2	4	6	4.8	3	0	0	0	2	15	12.7
NEBRASKA	01/06/19		10	3-6	.500	0-1	.000	2-2	1.000	1	1	2	4.6	2	1	1	0	0	8	12.3
at Northwestern	01/09/19		25	3-9	.333	0-3	.000	10-11	.909	2	3	5	4.6	3	0	2	0	0	16	12.6
OHIO STATE	01/12/19	*	27	6-7	.857	1-2	.500	3-4	.750	1	3	4	4.6	3	1	1	1	1	16	12.9
at Penn State	01/16/19	*	30	9-17	.529	0-2	.000	4-5	.800	3	9	12	5.1	3	0	4	0	0	22	13.5
ILLINOIS	01/20/19	*	30	9-15	.600	0-3	.000	2-2	1.000	0	2	2	4.9	0	2	1	2	0	20	13.9
MICHIGAN STATE	01/24/19	*	26	8-14	.571	1-2	.500	3-3	1.000	0	3	3	4.8	2	0	1	0	1	20	14.2
at Minnesota	01/27/19	*	28	9-13	.692	3-4	.750	4-4	1.000	1	2	3	4.7	4	1	2	0	0	25	14.8
Totals		16	423	96-176	.545	15-44	.341	60-69	.870	29	55	84	4.7	43	16	26	10	8	267	14.8

- Named to the 2K Empire Classic MVP, averaging 17 points & 6.5 rebounds in two wins
- Reached 20 or more points in four straight games (at Penn State, Illinois, #6 Michigan State, at Minnesota), becoming the first Hawkeye to do so since Aaron White in 2015
- Ranks second on the team in scoring (14.8) and third in rebounding (4.7) •
- Ranks second in the Big Ten in free throw percentage (.870, 60-of-69)
- Scored 22 points -- 18 in the first half -- in win over UConn in 2K Empire Classic Championship •
- Made all ten free throw attempts in the second half at Northwestern to help lead lowa to its first road win ٠
- Posted first double-double of the season (22 points, 12 rebounds) in win a Penn State
- Matched a career-high 25 points (9-13 FG, 3-4 3FG, 4-4 FT) against Minnesota

#### PRODUCTION TRACKER

	Season	Career
Scored 10+ Points:	13	33
Scored 15+ Points:	11	24
Scored 20+ Points:	6	10
Had 5+ Assists:	0	0
Had 3+ Blocks:	1	5
Had 3+ Steals:	0	1
Made 3+ 3-Pointers:	1	1
Led Team in Scoring:	6	12
Led Team in Rebounding:	3	15
Led Team in Assists:	1	3
Led Team in Steals:	1	4
Led Team in Blocks:	5	17
Double-Double:	1	5



CAREE	R STATS															
YEAR	G/GS	FG-A	РСТ	3-PT	РСТ	FT-A	РСТ	RB	AVG	PF-FO	AS	то	ВК	ST	PTS	AVG
Fresh.	33/26	146-262	.557	16-46	.348	92-135	.681	211	6.4	80-2	35	35	32	11	400	12.1
Soph.	18/16	96-176	.545	15-44	.341	60-69	.870	84	4.7	43-0	16	26	10	8	267	14.8
TOTALS	51/42	242-438	.553	31-90	.344	152-204	.745	295	5.8	123-2	51	61	42	19	667	13.1

twitter.com/iowahoops 👧 facebook.com/hawkeyehoops 👰 hawkeyebasketball.com 👧 hawkeyesports.com

# **15** RYAN KRIENER



#### POINTS

Season: 15 at Penn State (1/16/19) Career: 15, 2x, last at Penn State (1/16/19)

REBOUNDS

Season: 9 vs. Savannah State (12/22/18) Career: 9 vs. Savannah State (12/22/18)

ASSISTS

Season: 5 at Penn State (1/16/19) Career: 5 at Penn State (1/16/19)

BLOCKS SEASON: 3 VS. NEBRASKA (1/6/19)

CAREER: 3, 3X, LAST VS. NEBRASKA (1/6/19)

STEALS

Season: 2, 2x, last at Penn State (1/16/19) Career: 2, 6x, last at penn State (1/16/19)

MINUTES

Season: 26 vs. Nebraska (1/6/19) Career: 26, 2x, last vs. Nebraska (1/6/19)

#### FIELD GOALS MADE

Season: 6 at Penn State (1/16/19) Career: 7 at Minnesota (2/21/18)

#### FIELD GOALS ATTEMPTED

Season: 8, 3x, last at Penn State (1/16/19) Career: 11 at Minnesota (2/21/18)

#### **3-POINT FIELD GOALS MADE**

Season: 2 at Penn State (1/16/19) Career: 2 at Penn State (1/16/19)

#### 3-POINT FIELD GOALS ATTEMPTED

Season: 3, 3x, last at Penn State (1/16/19 Career: 3, 3x, last at Penn State (1/16/19

FREE THROWS MADE SEASON: 4 AT PURDUE (1/3/19) CAREER: 4 AT PURDUE (1/3/19)

#### FREE THROWS ATTEMPTED SEASON: 4, 2X, LAST AT PURDUE (1/3/19) CARFER: 4, 3X, LAST AT PURDUE (1/3/19)

## CAREER: 4, 3x, LAST AT PURDUE (1/3/19)

#### **CAREER STATS** YEAR G/GS FG-A РСТ 3-PT PCT FT-A PCT RB AVG PF-FO AS то BK ST PTS AVG Fresh. 28/0 38-69 .551 1-5 .200 9-15 .600 61 2.2 39-0 11 18 9 3.1 6 86 43-78 7 Soph. 27/0.551 2-10 .200 8-21 .381 52 1.9 48-1 26 20 13 96 3.6 21/2 43-78 7-19 .368 20-29 .690 61 2.9 34-0 20 22 Junior .551 10 11 113 5.4 TOTALS 76/2 124-225 .551 10-34 .294 37-65 .569 174 2.3 121-1 57 60 26 30 295 3.9

twitter.com/iowahoops 👧 facebook.com/hawkeyehoops

2018-19 GAME-BY-GAME STATS

Junior • Forward • 6-9 • 255

Spirit Lake, Iowa • Spirit Lake HS

				Tota	a	3-Poin	ters	Free th	rows		Rebou	nde	1							
Opponent	Date	gs	min	fg-fga	" pct	3fg-fga	pct	ft-fta	pct	off	def	tot	avg	pf	а	t/o	blk	stl	pts	avg
UMKC	11/08/18		16	2-5	.400	0-3	.000	2-4	.500	1	7	8	8.0	0	0	2	1	0	6	6.0
GREEN BAY	11/11/18		8	3-5	.600	1-2	.500	1-2	.500	0	1	1	4.5	1	0	0	0	0	8	7.0
vs Oregon	11/15/18		17	4-8	.500	1-3	.333	2-2	1.000	0	3	3	4.0	0	0	0	1	1	11	8.3
vs Connecticut	11/16/18		10	3-4	.750	0-0	.000	0-0	.000	2	0	2	3.5	2	1	1	0	0	6	7.8
ALABAMA STATE	11/21/18		16	3-4	.750	1-1	1.000	1-1	1.000	1	2	3	3.4	2	1	0	2	1	8	7.8
PITTSBURGH	11/27/18		9	0-0	.000	0-0	.000	0-0	.000	0	1	1	3.0	2	0	1	0	2	0	6.5
WISCONSIN	11/30/18		7	0-1	.000	0-1	.000	1-2	.500	0	0	0	2.6	1	0	2	0	0	1	5.7
at Michigan State	12/03/18		12	0-3	.000	0-2	.000	1-2	.500	0	1	1	2.4	2	0	0	1	1	1	5.1
IOWA STATE	12/06/18		4	0-1	.000	0-0	.000	0-0	.000	0	1	1	2.2	1	0	0	0	0	0	4.6
vs Northern Iowa	12/15/18		18	2-3	.667	0-0	.000	1-2	.500	0	4	4	2.4	1	1	1	0	1	5	4.6
WESTERN CAROLINA	12/18/18		12	2-3	.667	0-1	.000	1-1	1.000	0	4	4	2.5	2	1	1	1	1	5	4.6
SAVANNAH STATE	12/22/18		18	1-2	.500	0-0	.000	0-1	.000	1	8	9	3.1	3	4	1	0	1	2	4.4
BRYANT	12/29/18		3	0-0	.000	0-0	.000	2-2	1.000	0	1	1	2.9	0	0	1	0	0	2	4.2
at Purdue	01/03/19		17	3-3	1.000	0-0	.000	4-4	1.000	0	3	3	2.9	2	2	4	0	1	10	4.6
NEBRASKA	01/06/19	*	26	5-8	.625	1-1	1.000	3-3	1.000	1	2	3	2.9	4	1	0	3	0	14	5.3
at Northwestern	01/09/19	*	15	1-6	.167	0-1	.000	0-0	.000	2	2	4	3.0	1	0	1	0	0	2	5.1
OHIO STATE	01/12/19		13	5-7	.714	1-1	1.000	0-0	.000	1	1	2	2.9	1	0	2	1	0	11	5.4
at Penn State	01/16/19		21	6-8	.750	2-3	.667	1-3	.333	1	2	3	2.9	2	5	1	0	2	15	5.9
ILLINOIS	01/20/19		10	0-1	.000	0-0	.000	0-0	.000	1	0	1	2.8	3	1	3	0	0	0	5.6
MICHIGAN STATE	01/24/19		11	0-0	.000	0-0	.000	0-0	.000	1	3	4	2.9	3	0	0	0	0	0	5.4
at Minnesota	01/27/19		17	3-6	.500	0-0	.000	0-0	.000	3	0	3	2.9	1	3	1	0	0	6	5.4
Totals		2	280	43-78	.551	7-19	.368	20-29	.690	15	46	61	2.9	34	20	22	10	11	113	5.4

- After scoring in double figures once over the first 13 games, tallied double digits in four of last six games
- Grabbed a career-high eight rebounds in season opening victory over UMKC
- Led team in rebounding for the first time in his career in win over Savannah State, grabbing a career-best nine boards to go along with a season-high four assists
- Recorded then-season highs in points (14) and blocks (3) in first career start in win over Nebraska
- Posted career bests in scoring (15), assists (5), 3-pointers made (2) and attempted (3) in win at Penn State

#### **PRODUCTION TRACKER**

		Season	Career	, t		24 1/2			1	
	Scored 10+ Points:	7	9							
	Scored 15+ Points:	2	2		Lu ree					
	Scored 20+ Points:	0	0			No.				
	Had 5+ Assists:	1	1	_						
9)	Had 3+ Blocks:	1	3				1			
9)	Had 3+ Steals:	0	0					2		
	Made 3+ 3-Pointers:	0	0					21		
	Led Team in Scoring:	1	2							
	Led Team in Rebounding:	1	1							
	Led Team in Assists:	0	0				15	A	V	
	Led Team in Steals:	8	8					N	V	
	Led Team in Blocks:	7	10		•			T		
	Double-Double:	0	0				and the	1		
-DT		DD	AVG	DE-EO	٨٩	то	BK	ст	DTC	AVG

👧 hawkeyebasketball.com 👧



# **30** CONNOR McCAFFERY RS-Freshman • Guard • 6-5 • 205 Iowa City, Iowa • Iowa West HS



### POINTS

SEASON: 19 VS. CONNECTICUT (11/16/18) CAREER: 19 VS. CONNECTICUT (11/16/18)

#### REBOUNDS

SEASON: 4 AT MICHIGAN STATE (12/3/18) CAREER: 4 AT MICHIGAN STATE (12/3/18)

#### ASSISTS

SEASON: 8 VS. ILLINOIS (1/20/19) CAREER: 8 VS. ILLINOIS (1/29/19)

#### BLOCKS

SEASON: 1, 2X, LAST VS. BRYANT (12/29/18) CAREER: 1, 2X, LAST VS. BRYANT (12/29/18)

#### STEALS

SEASON: 2, 3X, LAST AT PENN STATE (1/16/19) CAREER: 2, 3X, LAST AT PENN STATE (1/16/19)

#### MINUTES

SEASON: 29 VS. CONNECTICUT (11/16/18) CAREER: 29 VS. CONNECTICUT (11/16/18)

#### FIELD GOALS MADE

SEASON: 5 VS. CONNECTICUT (11/16/18) CAREER: 5 VS. CONNECTICUT (11/16/18)

#### FIELD GOALS ATTEMPTED SEASON: 8 VS. CONNECTICUT (11/16/18) CAREER: 8 VS. CONNECTICUT (11/16/18)

### **3-POINT FIELD GOALS MADE**

SEASON: 1 VS. OREGON (11/15/18) CAREER: 1, 2X, LAST VS. OREGON (11/15/18)

**3-POINT FIELD GOALS ATTEMPTED** SEASON: 2, 2X, LAST AT PENN STATE (1/16/19) CAREER: 2, 2X, LAST AT PENN STATE (1/16/19)

#### FREE THROWS MADE SEASON: 9 VS. CONNECTICUT (11/16/18) CAREER: 9 VS. CONNECTICUT (11/16/18)

FREE THROWS ATTEMPTED SEASON: 11 VS. CONNECTICUT (11/16/18) CAREER: 11 VS. CONNECTICUT (11/16/18)

### 2018-19 GAME-BY-GAME STATS

				Tota	al	3-Poin	ters	Free th	rows		Rebou	nds								
Opponent	Date	gs	min	fg-fga	pct	3fg-fga	pct	ft-fta	pct	off	def	tot	avg	pf	а	t/o	blk	stl	pts	avg
UMKC	11/08/18		19	1-2	.500	0-1	.000	5-5	1.000	0	0	0	0.0	1	3	0	0	0	7	7.0
GREEN BAY	11/11/18		25	2-4	.500	0-1	.000	7-8	.875	0	1	1	0.5	3	3	1	0	2	11	9.0
vs Oregon	11/15/18		15	1-3	.333	1-1	1.000	4-4	1.000	0	1	1	0.7	4	1	1	0	0	7	8.3
vs Connecticut	11/16/18		29	5-8	.625	0-1	.000	9-11	.818	1	2	3	1.3	3	5	1	0	0	19	11.0
ALABAMA STATE	11/21/18		22	3-4	.750	0-0	.000	3-4	.750	0	1	1	1.2	2	7	2	0	1	9	10.6
PITTSBURGH	11/27/18		20	0-3	.000	0-1	.000	1-2	.500	0	2	2	1.3	3	4	0	0	0	1	9.0
WISCONSIN	11/30/18		22	2-3	.667	0-1	.000	2-2	1.000	0	1	1	1.3	1	1	1	0	0	6	8.6
at Michigan State	12/03/18		19	0-5	.000	0-2	.000	1-3	.333	3	1	4	1.6	3	3	1	0	0	1	7.6
IOWA STATE	12/06/18		21	2-5	.400	0-0	.000	8-8	1.000	1	2	3	1.8	3	5	2	1	0	12	8.1
vs Northern Iowa	12/15/18		19	0-1	.000	0-0	.000	0-0	.000	0	3	3	1.9	0	1	2	0	2	0	7.3
WESTERN CAROLINA	12/18/18		23	1-1	1.000	0-0	.000	7-10	.700	0	3	3	2.0	0	5	2	0	1	9	7.5
BRYANT	12/29/18		12	0-0	.000	0-0	.000	3-4	.750	0	0	0	1.8	3	2	1	1	1	3	7.1
at Purdue	01/03/19		18	0-3	.000	0-1	.000	0-0	.000	1	2	3	1.9	0	3	1	0	0	0	6.5
NEBRASKA	01/06/19		12	0-1	.000	0-0	.000	0-0	.000	1	2	3	2.0	4	1	1	0	0	0	6.1
at Northwestern	01/09/19		18	2-6	.333	0-0	.000	1-1	1.000	0	2	2	2.0	1	4	1	0	1	5	6.0
OHIO STATE	01/12/19		14	0-1	.000	0-0	.000	1-2	.500	1	0	1	1.9	1	0	1	0	1	1	5.7
at Penn State	01/16/19		25	1-4	.250	0-2	.000	1-2	.500	0	2	2	1.9	1	2	1	0	2	3	5.5
ILLINOIS	01/20/19		21	1-2	.500	0-0	.000	1-2	.500	0	1	1	1.9	2	8	2	0	0	3	5.4
MICHIGAN STATE	01/24/19		21	1-5	.200	0-0	.000	2-2	1.000	2	0	2	1.9	2	5	0	0	1	4	5.3
at Minnesota	01/27/19		19	0-1	.000	0-1	.000	1-2	.500	0	1	1	1.9	3	3	0	0	1	1	5.1
Totals		0	394	22-62	.355	1-12	.083	57-72	.792	10	27	37	1.9	40	66	21	2	13	102	5.1

- Iowa is 19-5 in games in which Connor McCaffery has played, dating back to last season
- Second on team in assists (3.3)
- Ranked tenth in the Big Ten in free throw percentage (.792, 57-of-72) and second in assist-to-turnover ratio (3.1)
- Tallied a season-best 19 points, bolstered by 9-of-11 at the FT line, in 2K Empire Classic title game vs. Connecticut
- Made 8-of-8 free throws down the stretch in win over instate rival Iowa State
- Recorded a career best and game-high eight assists in Iowa's fifth straight Big Ten win over Illinois ٠
- Dished out a team-best five assists in home loss to #6 Michigan State

#### **PRODUCTION TRACKER**

	Season	Career
Scored 10+ Points:	3	3
Scored 15+ Points:	1	1
Scored 20+ Points:	0	0
Had 5+ Assists:	5	5
Had 3+ Blocks:	0	0
Had 3+ Steals:	0	0
Made 3+ 3-Pointers:	0	0
Led Team in Scoring:	0	0
Led Team in Rebounding:	0	0
Led Team in Assists:	9	9
Led Team in Steals:	2	2
Led Team in Blocks:	1	1
Double-Double:	0	0



CAREER	STATS															
YEAR	G/GS	FG-A	РСТ	3-PT	РСТ	FT-A	РСТ	RB	AVG	PF-FO	AS	то	BK	ST	PTS	AVG
Fresh.	4/0	2-3	.667	1-2	.500	3-4	.750	4	1.0	2-0	7	4	0	2	8	2.0
RS-Fresh.	20/0	22-62	.355	1-12	.083	57-72	.792	37	1.9	40-0	66	21	2	13	102	5.1
TOTALS	24/0	24-65	.369	2-14	.143	60-76	.789	41	1.7	42-0	73	25	2	15	110	4.6

# ISAIAH MOSS



#### POINTS

SEASON: 23 AT MINNESOTA (1/27/19) CAREER: 32 AT MINNESOTA (2/21/18)

#### REBOUNDS

SEASON: 10 VS. NEBRASKA (1/6/19) CAREER: 10 VS. NEBRASKA (1/6/19)

#### ASSISTS

SEASON: 6, 2X, LAST VS. ILLINOIS (1/20/19) CAREER: 6, 2X, LAST VS. ILLINOIS (1/20/19)

#### BLOCKS

SEASON: 2 VS. WESTERN CARO. (12/18/18) CAREER: 2, 4X, LAST VS. WESTERN CARO. (12/18/18)

#### STEALS

SEASON: 2, 4x, LAST VS. MICHIGAN STATE (1/24/19) CRAEER: 5 VS. INDIANA (3/9/17)

#### MINUTES

SEASON: 34 AT NORTHWESTERN (1/9/19) CAREER: 37 AT NEBRASKA (1/5/17)

#### FIELD GOALS MADE

SEASON: 8, 2x, LAST AT MINNESOTA (1/27/19) CAREER: 12 AT MINNESOTA (2/21/18)

#### FIELD GOALS ATTEMPTED

SEASON: 14 AT MINNESOTA (1/27/19) CAREER: 18 AT MINNESOTA (2/21/18)

#### **3-POINT FIELD GOALS MADE**

SEASON: 6 AT MINNESOTA (1/27/19) CAREER: 6 AT MINNESOTA (1/27/19)

#### **3-POINT FIELD GOALS ATTEMPTED** SEASON: 10 AT MINNESOTA (1/27/19) CAREER: 10 AT MINNESOTA (1/27/19)

FREE THROWS MADE SEASON: 5 VS. NEBRASKA (1/6/19) CAREER: 10 VS. LOUISIANA (11/20/17)

#### FREE THROWS ATTEMPTED SEASON: 6 VS. NEBRASKA (1/6/19) CAREER: 10 VS. LOUISIANA (11/20/17)

#### CAREER STAT

G/GS	FG-A	РСТ	3-PT	РСТ	FT-A	РСТ	RB	AVG	PF-FO	AS	то	BK	ST	PTS	AVG
34/28	84-204	.412	29-81	.358	23-31	.742	55	1.6	42-1	29	36	13	19	220	6.5
33/33	129-307	.420	49-127	.386	58-66	.879	74	2.2	46-0	62	41	7	22	365	11.1
21/21	73-163	.448	36-78	.462	33-39	.846	55	2.6	38-0	49	25	6	20	215	10.2
88/82	286-674	.424	114-286	.399	114-136	.838	184	2.1	126-1	140	102	26	61	800	9.1
	<b>G/GS</b> 34/28 33/33 21/21	<b>G/GS FG-A</b> 34/28 84-204 33/33 129-307 21/21 73-163	G/GSFG-APCT34/2884-204.41233/33129-307.42021/2173-163.448	G/GSFG-APCT3-PT34/2884-204.41229-8133/33129-307.42049-12721/2173-163.44836-78	G/GSFG-APCT3-PTPCT34/2884-204.41229-81.35833/33129-307.42049-127.38621/2173-163.44836-78.462	G/GSFG-APCT3-PTPCTFT-A34/2884-204.41229-81.35823-3133/33129-307.42049-127.38658-6621/2173-163.44836-78.46233-39	G/GSFG-APCT3-PTPCTFT-APCT34/2884-204.41229-81.35823-31.74233/33129-307.42049-127.38658-66.87921/2173-163.44836-78.46233-39.846	G/GSFG-APCT3-PTPCTFT-APCTRB34/2884-204.41229-81.35823-31.7425533/33129-307.42049-127.38658-66.8797421/2173-163.44836-78.46233-39.84655	G/GSFG-APCT3-PTPCTFT-APCTRBAVG34/2884-204.41229-81.35823-31.742551.633/33129-307.42049-127.38658-66.879742.221/2173-163.44836-78.46233-39.846552.6	G/GSFG-APCT3-PTPCTFT-APCTRBAVGPF-FO34/2884-204.41229-81.35823-31.742551.642-133/33129-307.42049-127.38658-66.879742.246-021/2173-163.44836-78.46233-39.846552.638-0	G/GSFG-APCT3-PTPCTFT-APCTRBAVGPF-FOAS34/2884-204.41229-81.35823-31.742551.642-12933/33129-307.42049-127.38658-66.879742.246-06221/2173-163.44836-78.46233-39.846552.638-049	G/GSFG-APCT3-PTPCTFT-APCTRBAVGPF-FOASTO34/2884-204.41229-81.35823-31.742551.642-1293633/33129-307.42049-127.38658-66.879742.246-0624121/2173-163.44836-78.46233-39.846552.638-04925	G/GSFG-APCT3-PTPCTFT-APCTRBAVGPF-FOASTOBK34/2884-204.41229-81.35823-31.742551.642-129361333/33129-307.42049-127.38658-66.879742.246-06241721/2173-163.44836-78.46233-39.846552.638-049256	G/GSFG-APCT3-PTPCTFT-APCTRBAVGPF-FOASTOBKST34/2884-204.41229-81.35823-31.742551.642-12936131933/33129-307.42049-127.38658-66.879742.246-0624172221/2173-163.44836-78.46233-39.846552.638-04925620	G/GSFG-APCT3-PTPCTFT-APCTRBAVGPF-FOASTOBKSTPTS34/2884-204.41229-81.35823-31.742551.642-12936131922033/33129-307.42049-127.38658-66.879742.246-0624172236521/2173-163.44836-78.46233-39.846552.638-04925620215

### 2018-19 GAME-BY-GAME STATS

RS-Junior • Guard • 6-5 • 208

Chicago, Illinois • Simeon HS


				Total	1	3-Poin	toro	Free th	-		Rebou	ndo	1							
Opponent	Date	as	min	fg-fga	pct	3fa-faa	pct	ft-fta	pct	off	def	tot	avq	pf	а	t/o	blk	stl	pts	avg
UMKC	11/08/18	*	15	1-4	.250	1-2	.500	0-0	.000	0	2	2	2.0	1	0	1	0	1	3	3.0
GREEN BAY	11/11/18	*	16	0-5	.000	0-3	.000	3-4	.750	0	1	1	1.5	1	2	2	0	1	3	3.0
vs Oregon	11/15/18	*	17	2-5	.400	2-5	.400	2-2	1.000	0	3	3	2.0	2	2	1	0	0	8	4.7
vs Connecticut	11/16/18	*	17	2-6	.333	2-3	.667	2-2	1.000	0	1	1	1.8	3	0	2	0	1	8	5.5
ALABAMA STATE	11/21/18	*	20	6-9	.667	3-4	.750	0-0	.000	0	2	2	1.8	0	0	0	0	2	15	7.4
PITTSBURGH	11/27/18	*	16	0-3	.000	0-2	.000	4-4	1.000	1	0	1	1.7	4	1	4	1	1	4	6.8
WISCONSIN	11/30/18	*	12	1-5	.200	0-3	.000	0-0	.000	0	1	1	1.6	2	1	1	0	0	2	6.1
at Michigan State	12/03/18	*	33	4-8	.500	2-3	.667	3-3	1.000	1	0	1	1.5	1	3	2	0	1	13	7.0
IOWA STATE	12/06/18	*	31	8-12	.667	4-5	.800	0-0	.000	0	7	7	2.1	3	2	1	0	2	20	8.4
vs Northern Iowa	12/15/18	*	21	1-4	.250	0-3	.000	2-2	1.000	0	4	4	2.3	1	4	0	0	1	4	8.0
WESTERN CAROLINA	12/18/18	*	24	3-8	.375	1-4	.250	2-2	1.000	0	0	0	2.1	3	4	1	2	0	9	8.1
SAVANNAH STATE	12/22/18	*	25	6-10	.600	2-5	.400	1-2	.500	1	3	4	2.3	2	6	1	1	1	15	8.7
BRYANT	12/29/18	*	26	3-7	.429	1-3	.333	0-0	.000	0	4	4	2.4	2	2	1	0	1	7	8.5
at Purdue	01/03/19	*	31	5-9	.556	1-3	.333	2-2	1.000	0	0	0	2.2	2	2	3	0	0	13	8.9
NEBRASKA	01/06/19	*	31	3-10	.300	1-4	.250	5-6	.833	3	7	10	2.7	0	5	1	1	1	12	9.1
at Northwestern	01/09/19	*	34	5-12	.417	0-0	.000	2-4	.500	2	2	4	2.8	2	4	1	0	1	12	9.3
OHIO STATE	01/12/19	*	26	3-7	.429	1-4	.250	2-2	1.000	0	1	1	2.7	4	0	0	0	1	9	9.2
at Penn State	01/16/19	*	21	4-6	.667	4-4	1.000	0-0	.000	0	0	0	2.6	0	2	1	0	1	12	9.4
ILLINOIS	01/20/19	*	23	7-12	.583	5-6	.833	2-2	1.000	0	3	3	2.6	1	6	0	1	0	21	10.0
MICHIGAN STATE	01/24/19	*	18	1-7	.143	0-2	.000	0-0	.000	0	0	0	2.5	1	0	1	0	2	2	9.6
at Minnesota	01/27/19	*	33	8-14	.571	6-10	.600	1-2	.500	1	5	6	2.6	3	3	1	0	2	23	10.2
Totals		21	490	73-163	.448	36-78	.462	33-39	.846	9	46	55	2.6	38	49	25	6	20	215	10.2

#### Leads all Big Ten players in 3-point accuracy (.462)

- Sank four straight 3-point field goals in three of the last four games (Penn State, Illinois, Minnesota)
- Recorded first career double-double (12 points, 10 rebounds) and added five assists in win over Nebraska
  - Leads team in 3-point field goal percentage (.462, 36-of-78), which ranks second best in the conference
- Shooting 68.1 percent (15-of-22) from three-point range over last four games
- Scored 18 first-half points en route to 20 points with four 3-pointers made in win over Iowa State .
- Made all four 3-point attempts, all in the first half, in win at Penn State
- Sank 5-of-6 3-point attempts, netting a season-best 21 points, while tying a career-high six assists with zero turnovers versus Illinois
- Scored a season-best 23 points on a career-best six 3-point field goals made at Minnesota

#### **PRODUCTION TRACKER**

	Season	Career
Scored 10+ Points:	10	38
Scored 15+ Points:	5	18
Scored 20+ Points:	3	7
Had 5+ Assists:	3	6
Had 3+ Blocks:	0	0
Had 3+ Steals:	0	2
Made 3+ 3-Pointers:	5	16
Led Team in Scoring:	0	5
Led Team in Rebounding:	1	1
Led Team in Assists:	3	6
Led Team in Steals:	4	15
Led Team in Blocks:	1	13
Double-Double:	1	1



# **20 RILEY TILL**

RS-Sophomore • Forward • 6-7 • 205 **Dubuque, Iowa • Wahlert HS** 



### POINTS

SEASON: 10 VS. SAVANNAH STATE (12/22/18) CAREER: 10 VS. SAVANNAH STATE (12/22/18)

#### REBOUNDS

SEASON: 3, 2x, LAST VS. SAVANNAH ST. (12/22/18) CAREER: 3, 2x, LAST VS. SAVANNAH ST. (12/22/18)

#### ASSISTS

SEASON: 2 VS. SAVANNAH STATE (12/22/18) CAREER: 2 VS. SAVANNAH STATE (12/22/18)

#### BLOCKS

SEASON: 1, 2X, LAST VS. OREGON (11/15/18) CAREER: 1, 2X, LAST VS. OREGON (11/15/18)

#### STEALS

SEASON: 2 VS. SAVANNAH STATE (12/22/18) CAREER: 2 VS. SAVANNAH STATE (12/22/18)

#### MINUTES

SEASON: 20 VS. SAVANNAH STATE (12/22/18) CAREER: 20 VS. SAVANNAH STATE (12/22/18)

#### FIELD GOALS MADE

SEASON: 4 VS. SAVANNAH STATE (12/22/18) CAREER: 4 VS. SAVANNAH STATE (12/22/18)

#### FIELD GOALS ATTEMPTED SEASON: 5 VS. SAVANNAH STATE (12/22/18)

CAREER: 5 VS. SAVANNAH STATE (12/22/18)

**3-POINT FIELD GOALS MADE** SEASON: ---

CAREER: ----

**3-POINT FIELD GOALS ATTEMPTED** SEASON: 2 VS. ALABAMA STATE (11/21/18) CAREER: 2, 2X, LAST VS. ALABAMA STATE (11/21/18)

FREE THROWS MADE SEASON: 3 AT MICHIGAN STATE (12/3/18) CAREER: 3 AT MICHIGAN STATE (12/3/18)

#### FREE THROWS ATTEMPTED SEASON: 5 VS. SAVANNAH STATE (12/22/18) CAREER: 5 VS. SAVANNAH STATE (12/22/18)

#### 2018-19 GAME-BY-GAME STATS I T

				Tot	al	3-Point	ers	Free th	rows		Rebou	nds								
Opponent	Date	gs	min	fg-fga	pct	3fg-fga	pct	ft-fta	pct	off	def	tot	avg	pf	а	t/o	blk	stl	pts	avg
UMKC	11/08/18		1	0-0	.000	0-0	.000	0-0	.000	0	0	0	0.0	0	0	0	1	0	0	0.0
vs Oregon	11/15/18		6	0-0	.000	0-0	.000	0-0	.000	3	0	3	1.5	0	1	0	1	0	0	0.0
ALABAMA STATE	11/21/18		16	0-3	.000	0-2	.000	1-2	.500	0	2	2	1.7	3	0	1	0	0	1	0.3
at Michigan State	12/03/18		4	0-0	.000	0-0	.000	3-4	.750	1	0	1	1.5	2	0	0	0	0	3	1.0
vs Northern Iowa	12/15/18		6	0-0	.000	0-0	.000	0-0	.000	0	0	0	1.2	0	0	1	0	0	0	0.8
SAVANNAH STATE	12/22/18		20	4-5	.800	0-0	.000	2-5	.400	1	2	3	1.5	2	2	1	0	2	10	2.3
at Purdue	01/03/19		2	0-0	.000	0-0	.000	0-0	.000	0	0	0	1.3	3	0	0	0	0	0	2.0
NEBRASKA	01/06/19		0	0-0	.000	0-0	.000	0-0	.000	0	0	0	1.1	1	0	0	0	0	0	1.8
at Penn State	01/16/19		3	1-1	1.000	0-0	.000	0-0	.000	0	0	0	1.0	0	0	0	0	0	2	1.8
ILLINOIS	01/20/19		2	0-0	.000	0-0	.000	0-0	.000	0	0	0	0.9	0	0	0	0	0	0	1.6
MICHIGAN STATE	01/24/19		2	1-1	1.000	0-0	.000	2-2	1.000	0	0	0	0.8	0	0	0	0	1	4	1.8
at Minnesota	01/27/19		4	0-1	.000	0-1	.000	0-0	.000	0	0	0	0.8	0	0	0	0	1	0	1.7
Totals		0	66	6-11	.545	0-3	.000	8-13	.615	5	4	9	0.8	11	3	3	2	4	20	1.7

- Non-scholarship athlete
- Played six meaningful minutes, grabbing three offensive rebounds, blocking one shot and collecting an assist in • win over #13 Oregon at 2K Empire Classic game in New York City
- Posted career highs in minutes (20), points (10), assists (2), steals (2), and field goals made and attempted (4of-5) in win over Savannah State

Scored two meaningful points during Iowa's second half comeback at Penn State •

#### **PRODUCTION TRACKER**

	Season	Career
Scored 10+ Points:	0	0
Scored 15+ Points:	0	0
Scored 20+ Points:	0	0
Had 5+ Assists:	0	0
Had 3+ Blocks:	0	0
Had 3+ Steals:	0	0
Made 3+ 3-Pointers:	0	0
Led Team in Scoring:	0	0
Led Team in Rebounding:	0	0
Led Team in Assists:	0	0
Led Team in Steals:	1	1
Led Team in Blocks:	1	1
Double-Double:	0	0



CAREE	R STATS															
YEAR	G/GS	FG-A	РСТ	3-PT	РСТ	FT-A	РСТ	RB	AVG	PF-FO	AS	то	ВК	ST	PTS	AVG
Fresh.	8/0	1-5	.200	0-4	.000	0-0	.000	1	0.1	2-0	0	1	0	2	2	0.3
Soph.	12/0	6-11	.545	0-3	.000	8-13	.615	9	0.8	11-0	3	3	2	4	20	1.7
TOTALS	20/0	7-16	.438	0-7	.000	8-13	.615	10	0.5	13-0	3	4	2	6	22	1.1

twitter.com/iowahoops 👧 facebook.com/hawkeyehoops 👰 hawkeyebasketball.com 👧 hawkeyesports.com

#### 10 JOE WIESKAMP



S NAVALES	POINTS SEASON: 24, 2x, LAST VS. ILLINOIS (1/20/19) REBOUNDS SEASON: 11 VS. PITTSBURGH (11/27/18)	vs Northern Iowa WESTERN CAROLIN SAVANNAH STATE BRYANT at Purdue NEBRASKA at Northwestern OHIO STATE at Penn State ILLINOIS MICHIGAN STATE at Minnesota Totals	12/22/18 12/29/18 01/03/19 01/06/19 01/09/19 01/12/19 01/120/19 01/22/19 01/27/19	* 27 * 28 * 29 * 32 * 32 * 31 * 33 * 25	4-5 3-6 8-10 3-7 3-8 4-10 7-11 3-7 3-10 8-8 2-6 0-2 77-155	.800 .500 .429 .375 .400 .636 .429 .300 1.000 .333 .000 .497	2-3 1-3 5-7 1-5 3-6 2-4 2-5 0-2 0-3 6-6 1-5 0-1 35-81	.667 .333 .714 .200 .500 .500 .400 .000 .000 1.000 .200 .000 .432	3-4 3-6 0-0 3-5 4-4	.000 1.000 .750 .500 .000 .000 1.000 1.000 1.000 .000	1 0 1 1 1 3 2 2 2 2 3 4 2 5 1 6 2 5 0 5 1 2 0 3 29 74	2       5         2       4         4       7         5       7         5       7         5       7         5       7         5       7         5       3         3       3	4.6 4.6 4.6 4.7 4.9 5.0 5.1 5.1 5.0 4.9	1 3 3 0	2 0 0 0 2 0 0 0 1 1 1 0 1 2 1 1 1 0 1 0 0 0 26 9	1       10         1       24         0       10         0       9         0       10         1       19         2       10         2       10         1       24         2       5	10.1 10.1 11.3 11.2 11.0 10.9 11.4 11.3 11.9 11.6 <u>11.2</u> 11.2
SEASON / CAR	ASSISTS SEASON: 3, 2x, LAST VS. ILLINOIS (1/20/19) BLOCKS SEASON: 2, 2x, LAST VS. OHIO STATE (1/12/19 STEALS SEASON: 2, 5x, LAST VS. MICHIGAN STATE (1/24/19 MINUTES	9)															
F S S S S S S S S	SEASON: 34 VS. PITTSBURGH (11/27/18) FIELD GOALS MADE SEASON: 8, 2x, LAST VS. ILLINOIS (1/20/19) FIELD GOALS ATTEMPTED SEASON: 13 VS. PITTSBURGH (11/27/18) B-POINT FIELD GOALS MADE SEASON: 6 VS. ILLINOIS (1/20/19) B-POINT FIELD GOALS ATTEMPTED SEASON: 8 VS. PITTSPURCH (11/27/18)	<ul> <li>Big Ten Fres</li> <li>Reached do</li> <li>Recorded fii Pittsburgh in</li> <li>Second on t</li> <li>Third on the</li> <li>Netted 15 o</li> <li>Grabbed sex</li> <li>Tied a perso (1995, at Oh</li> <li>Joined Mich NBA, as the</li> </ul>	uble figures i rst career dc n ACC/Big Te he team in 3 team in sco f his game-bu ven rebound: nal-best 24 p io State) for igan's Nik Sta	in 11 o puble-c n Chall pring (1 est 19 s and s points lowa's auskas	f 13 hor louble ( enge field go 1.2) and points in cored a (8-8 FG, progran (2012-1	me ga 18 por al per d seco n the ll 10 c 6-6 3 n reco L3) an	orints, 1 rcentag and in r second of his p FG, 2-1 ord for d Ohio	ge (.43 reboun d half i ooints i 2 FT), t 3-poin o State	2, 35-c nding (4 n road n the s ying Je t perce 's D'An	of-81), 4.9) win a second eff Hor entage gelo R	which t Nort I half i ner (2 e in a s ussell	hwest hwest n road 004, v ingle g (2014	s fifth tern d victo vs. Pei game I-15),	best ory at nn Sta versu who a	in the I Penn S te) and s Illinoi are cur	Big Ten State I Jim Ba s on Su rently in	artles nday n the
	Season: 8 vs. Pittsburgh (11/27/18)					, ,		Dellei	from 3	i-point	. range			over1	the last	: 10 sea	
	REE THROWS MADE	INDUGI			2			Dellei	from 3	-point	Tange		Same	over	the last	: 10 sea	
S	FREE THROWS MADE Season: 6 vs. Alabama State (11/21/18)			Se	ason	C	areer		from 3	-point	Tange			over	the last	: 10 sea	Ň
FS		Scored 10+ Poi Scored 15+ Poi	nts: nts: nts: oring: bounding: sists: eals: pocks:	Se		C	Career 13 6 3 0 0 0 4 5 3 0 7 3 0		from 3			IVIA 10 mil		over 1	Remain and the last	To sea	

### 2018-19 GAME-BY-GAME STATS

gs min

\*

28

31

27

19

20

34

33

23

22

Date

11/08/18

11/15/18

11/11/18 \*

11/16/18 \*

11/21/18 \*

11/27/18 \*

11/30/18 \*

12/03/18 \*

12/06/18 \*

Opponent

GREEN BAY

vs Connecticut

PITTSBURGH

at Michigan State

IOWA STATE

WISCONSIN

ALABAMA STATE

vs Oregon

UMKC

Freshman • Guard • 6-6 • 205

pct

.500 4-6

.500

.167 1-4

.000. 0-1

.857 2-3

.538 4-8

.273 1-4

.400 0-1

.400 0-2

Total

fg-fga

5-10

3-6

1-6

0-2

6-7

7-13

3-11

2-5

2-5

Muscatine, Iowa • Muscatine HS

3-Pointers

pct

.667 1-2

.000 4-4 1.000

.250 1-2

.000 1-2

.667 6-7

.500 0-0

.250 1-1

.000. 4-7

.000. 3-5

3fg-fga

0-2

Free throws

pct off

.500

.500 0 3 3 4.7

.500 1 4

.857

1.000 1 7 8 6.1

.571 2 2

.600 1 0

ft-fta

Rebounds

avg pf

4.8

2 3 0 0 1

7 5.5

4 4.0 2 t/o blk stl

1 1

3 0 0

1 5.3 2 2 2 0 0

2 0 3 1 0

5 4.8 2 1 3 0 2 1 7.5

1 0 1 2 1

4 5.9 2 1 2 1 2 8 10.5

0 0

2 2 4 0 0 10 12.5

1 1

pts avg

15 15.0

4 9.7

20 10.0

18 11.3

8 10.9

7 10.1

def tot

3

4 3

> 4 5

9 11 5.8

1

.000 2





# **GAME-BY-GAME RESULTS**

(	Overall:	16-5 Big	Ten: 5-5	Home:	11-2	Away:	2-3	Neutral:	3-0
	Date	Opponent	Result	Attend.	Top Score	er		Top Rebounder	
	Nov. 8	UMKC	W, 77-63	9,317	Joe Wiesl	1 /		Tyler Cook, 9	
	Nov. 11	Green Bay	W, 93-82	10,597	Garza/Co	ok, 17		Joe Wieskamp, 7	
۸	Nov. 15	vs. #13 Oregon	W, 77-69	14,417	Jordan Bo	hannon, 16		Tyler Cook, 10	
۸	Nov. 16	vs. Connecticut	W, 91-72	10,909	Tyler Coo	k, 26		Cook, Baer, 8	
	Nov. 21	Alabama State	W, 105-78	12,939	Luka Garz	za, 22		Joe Wieskamp, 5	
\$	Nov. 27	Pittsburgh	W, 69-68	10,158	Joe Wiesl	kamp, 18		Joe Wieskamp,11	
*	Nov. 30	#22 Wisconsin	L, 66-72	15,056	Tyler Coo	k, 19		Tyler Cook, 15	
*	Dec. 3	at #10 Michigan Sta	ite L, 68-90	14,797	Tyler Coo	k, 15		Luka Garza, 15	
+	Dec. 6	Iowa State	W, 98-84	13,414	Tyler Coo	k, 26		Tyler Cook, 11	
#	Dec. 15	vs. Northern Iowa	W, 77-54	12,236	Garza/Co	ok, 17		Tyler Cook, 13	
	Dec. 18	Western Carolina	W, 78-60	9,642	Tyler Coo	k, 18		Luka Garza, 6	
	Dec. 22	Savannah State	W, 110-64	13,444	Joe Wiesl	kamp, 24		Ryan Kriener, 9	
	Dec. 29	Bryant	W, 72-67	13,726	Tyler Coo	k, 19		Tyler Cook, 12	
*	Jan. 3	at Purdue	L, 70-86	13,701	Tyler Coo	k, 24		Tyler Cook, 6	
*	Jan. 6	Nebraska	W, 93-84	11,782	Jordan Bo	hannon, 25		Isaiah Moss, 10	
*	Jan. 9	at Northwestern	W, 73-63	7,039	Joe Wiesl	kamp, 19		Nicholas Baer, 10	
*	Jan. 12	#16 Ohio State	W, 72-62	14,528	Luka Garz	za, 16		Joe Wieskamp, 7	
*	Jan. 16	at Penn State	W, 89-82	7,733	Luka Garz	za, 22		Luka Garza, 12	
*	Jan. 20	Illinois	W, 95-71	13,589	Joe Wies	kamp, 24		Tyler Cook, 7	
*	Jan. 24	#5 Michigan State	L, 67-82	14,416	Luka Garz	za, 20		Tyler Cook, 6	
*	Jan. 27	at Minnesota	L, 87-92	11,582	Luka Garz	za, 25		Tyler Cook, 9	

^ - 2K Empire Classic -- New York City

*\$ - ACC/Big Ten Challenge* 

+ - Iowa Corn Cy-Hawk Series

# - The Hy-Vee Classic -- Des Moines, Iowa

\* - Big Ten Conference Game

% - Big Ten Tournament -- Chicago

Attendance Summary	Games	Totals	Average
Home	13	162,608	12,508
Away	5	54,852	10,970
Neutral	3	37,472	12,491
Totals	21	241,460	11,498





# 😪 🛛 GAME-BY-GAME STATISTICS

Team	Score	FG-A	РСТ	3-PT. FG	РСТ	FT-FTA	РСТ	REB	PF	AST	то	BLK	STL
at Iowa	77	21-47	.447	7-25	.280	28-38	.737	38	15	15	16	6	3
UMKC	63	23-64	.359	9-27	.333	8-12	.667	36	27	10	12	0	11
at Iowa	93	27-53	,509	5-18	.278	34-45	.756	38	15	16	17	4	10
Green Bay	82	32-69	.464	7-26	.269	11-16	.688	32	30	17	20	2	9
lowa	77	19-52	.365	10-29	.345	29-33	.879	45	20	13	14	3	6
vs. #13 Oregon	69	23-64	.359	6-19	.316	17-24	.708	35	24	14	9	6	8
lowa	91	29-57	.509	4-13	.308	29-37	.784	43	15	14	18	2	5
vs. Connecticut	72	29-69	.420	4-26	.154	10-15	.667	31	24	10	15	0	11
at Iowa	105	36-61	.590	9-23	.391	24-29	.828	30	13	20	8	5	8
Alabama State	78	33-73	.452	10-29	.345	2-8	.250	40	19	19	18	1	3
at Iowa	69	19-52	.365	12-31	.387	19-28	.679	36	18	12	14	4	11
Pitt	68	26-55	.473	8-19	.421	8-13	.615	37	23	13	17	2	5
at Iowa	66	23-59	.390	6-24	.250	14-19	.737	38	16	9	11	4	2
#22 Wisconsin	72	27-56	.482	8-24	.333	10-14	.714	32	24	13	9	1	5
lowa	68	21-64	.328	6-22	.273	20-30	.667	37	23	13	11	3	7
at #10 Michigan St	ate 90	31-60	.517	3-12	.250	25-32	.781	44	25	28	8	6	7
at Iowa	98	35-61	.574	9-18	.500	19-23	.826	44	21	21	18	2	3
lowa State	84	30-64	.469	6-23	.261	18-29	.621	24	21	14	11	2	11
lowa	77	29-54	.537	10-25	.400	9-14	.643	36	14	18	12	1	6
vs. Northern Iowa	54	20-55	.364	6-29	.207	8-15	.533	28	16	12	12	0	3
at Iowa	78	23-49	.469	5-18	.278	27-37	.730	26	13	15	10	8	10
Western Carolina	60	21-43	.488	7-16	.438	11-18	.611	30	24	11	26	0	4
at Iowa	110	39-70	.557	19-42	.452	13-22	.591	45	10	30	6	2	8
Savannah State	64	25-68	.368	9-33	.273	5-9	.556	36	17	16	16	1	3
at Iowa	72	21-46	.457	9-25	.360	21-31	.677	32	13	16	9	7	6
Bryant	67	25-58	.431	10-26	.385	7-12	.583	32	23	10	13	0	3
lowa	70	24-50	.480	6-17	.353	16-19	.842	25	15	15	14	4	3
at Purdue	86	33-62	.532	9-24	.375	11-12	.917	28	18	22	7	3	4
at Iowa	93	27-59	.458	10-22	.455	29-32	.906	40	22	16	13	6	6
Nebraska	84	30-65	.462	4-23	.174	20-26	.769	31	25	17	8	3	8
lowa	73	24-58	.414	4-17	.235	21-26	.808	40	15	14	7	0	6
at Northwestern	63	22-57	.386	7-27	.259	12-16	.750	32	21	13	8	4	4
at Iowa	72	25-55	.455	4-16	.250	18-25	.720	37	15	15	14	6	11
#16 Ohio State	62	22-59	.373	10-25	.400	8-11	.727	37	23	14	21	1	9
lowa	89	32-64	.500	12-28	.429	13-18	.722	37	11	18	11	1	9
at Penn State	82	30-64	.469	12-35	.343	10-13	.769	35	20	23	12	5	6
at Iowa	95	34-50	.680	15-21	.714	12-16	.750	29	11	29	15	5	3
Illinois	71	27-69	.391	11-32	.344	6-9	.667	30	18	15	12	3	9
at Iowa	67	27-70	.386	5-24	.208	8-8	1.000	26	16	13	7	0	9
<u>#5 Michigan State</u>	82	27-51	.529	8-19	.421	20-21	.952	42	13	16	19	2	3
lowa	87	32-59	.542	10-18	.556	13-21	.619	34	23	23	13	1	7
at Minnesota	92	32-56	.571	7-18	.389	21-31	.677	26	17	25	9	3	7



# SEASON & CAREER BESTS/THE LAST TIME...

## Season Bests

Player	Points	3-Pointers	Rebounds	Assists	Blocks	<u>Steals</u>
Austin Ash	9, Savannah State	3, Savannah State	1, three times	2, Savannah State		1, twice
Michael Baer	3, twice	1, Savannah State	2, Savannah State			
Nicholas Baer	16, Pitt	4, Iowa State	10, Northwestern	3, four times	5, Bryant	4, Nebraska
Jordan Bohannon	25, Nebraska	6, Savannah State	4, four times	8, twice		6, Pitt
Tyler Cook	26, twice		15, Wisconsin	6, Bryant	3, UMKC	3, Green Bay
Maishe Dailey	11, UMKC	1, seven times	5, Savannah State	3, twice		1, seven times
Luka Garza	25, Minnesota	3, Minnesota	12, Penn State	3, Michigan State	3, Green Bay	2, three times
Niko Hobbs	5, Savannah State	1, Savannah State	1, Savannah State	2, Savannah State		
Ryan Kriener	15, Penn State	2, Penn State	9, Savannah State	5, Penn State	3, Nebraska	2, twice
Connor McCaffery	19, UConn	1, Oregon	4, Michigan State	8, Illinois	1, twice	2, twice
Isaiah Moss	23, Minnesota	6, Minnesota	10, Nebraska	6, twice	2, Western Carolina	2, four times
Cordell Pemsl	8, Iowa State		6, Iowa State	1, twice	1, Iowa State	
Riley Till	10, Savannah State		3, twice	2, Savannah State	1, twice	2, Savannah State
Joe Wieskamp	24, twice	6, Illinois	11, Pitt	3, twice	2, twice	2, five times

## **Career Bests**

Player	Points	3-Pointers	Rebounds	Assists	Blocks	Steals
Austin Ash	9, Savannah St., '18	3, Savannah St., '18	3 1, three times	2, Savannah St., '18		1, twice
Michael Baer	3, twice	1, Savannah St., '18	3 2, Savannah St., '18			
Nicholas Baer	20, Penn State, '17	4, four times	14, Drake, '17	6, Savannah St, '16	6, twice	5, Drake, '17
Jordan Bohannon	30, UAB, '17	8, Maryland, '17	6, Colorado, '17	13, TCU, '17	1, Nebraska '17	6, Pitt, '18
Tyler Cook	29, UAB, '17	1, three times	15, Wisconsin '18	6, twice	3, twice	3, three times
Maishe Dailey	16, Colorado, '17	3, twice	7, Delaware St, '16	6, Minnesota, '18	1, three times	2, twice
Luka Garza	25, twice	3, twice	16, Wisconsin, '18	3, five times	5, NIU, '17	3, Drake, '17
Niko Hobbs	5, Savannah St., '18	1, Savannah St., '18	3 1, Savannah St., '18	2, Savannah St., '18		
Ryan Kriener	15, twice	2, Penn State, '19	9, Savannah St., '18	5, Penn State, '19	3, twice	2, six times
Connor McCaffery	19, UConn, '18	1, twice	4, Michigan St., '18	8, Illinois, '18	1, twice	2, twice
Isaiah Moss	32, Minnesota, '18	6, Minnesota, '19	10, Nebraska, '19	6, twice	2, four times	5, Indiana, '17
Jack Nunge	18, Ohio State, '18	3, Grambling St, '17	8, Iowa State, '17	4, twice	4, Southern, '17	4, Chicago St, '17
Cordell Pemsl	21, Stetson, '16		14, Virginia Tech, '17	6, Virginia Tech, '17	3, Rutgers, '17	4, South Dakota, '17
Riley Till	10, Savannah St., '18	3	3, twice	2, Savannah St., '18	1, three times	2, Savannah St., '18
Joe Wieskamp	24, twice	6, Illinois, '18	11, Pitt, '18	3, twice	2, twice	2, five times

### The Last Time a Player . . . Had 30 or more points

Iowa -- 32, Isaiah Moss at Minnesota, 2/21/18 Opponent -- 31, Kipper Nichols, Illinois, 2/28/18

Made at least 90% of his FGA (10 att.) Iowa -- .900 (9-10), Aaron White vs. Md.-Eastern Shore, 11/14/13 Opponent -- .900 (9-10), Mike Watkins, Penn State, 2/3/18

#### Made 100% of his FTA (10 att.)

Iowa -- 1.000 (10-10), Jordan Bohannon vs. Nebraska 1/6/19 Opponent -- 1.000 (12-12), Bonzie Colson, Notre Dame, 11/29/16

#### Had 15 or more rebounds

Iowa -- 15, Tyler Cook vs. Wisconsin, 11/30/18 Opponent --17, Jordan Murphy, Minnesota 1/30/18

#### Had 10 or more assists

Iowa -- 10, Jordan Bohannon vs. Minnesota, 1/30/18 Opponent -- 10, Nick Weiler-Babb, Iowa State, 12/7/17

#### Had 5 or more blocks

Iowa -- 5, Nicholas Baer vs. Bryant, 12/29/18 Opponent -- 5, Bol Bol, Oregon, 11/15/18

#### Had 5 or more steals

Iowa -- 6, Jordan Bohannon vs. Pitt, 11/27/18 Opponent -- 5, Jordan Murphy, Minnesota, 2/21/18

#### The Last Time a Team . . . Scored 100 or more points Iowa -- 110 vs. Savannah State, 12/22/18 Opponent -- 101 by Minnesota, 2/8/17

Scored 40 or fewer points Iowa -- 40 at Wisconsin, 3/3/10 Opponent -- 39 by UNC Wilmington, 11/8/13

Won an overtime game Iowa -- 104-97 (OT) at Illinois, 1/11/18 Opponent -- 77-71 (OT) by Michigan, 3/1/18

Made at least 60% of its FGA (20 att.) lowa -- .680 (34-50) vs. Illinois, 1/20/19 Opponent -- .603 (35-58) by Indiana, 3/9/17

Made at least 50% of its 3-pt. FGA (8 att.) lowa -- .556 (10-18) vs. Minnesota, 1/27/19 Opponent -- .520 (13-25) by Northwestern, 2/25/18

Made at least 90% of its FTA (10 att.) Iowa -- .906 (29-32) vs. Nebraska, 1/6/19 Opponents -- .952 (20-21) by Michigan State, 1/24/19





# SEASON HIGHS & LOWS/SPECIALITY STATS

CATEGORY			IOWA	
<u>Points</u>	High	110	Savannah State	90
	Low	66	Wisconsin	54
FG Made	High	39	Savannah State	33
	Low	19	Oregon/Pitt	20
FG Att.	High	70	Savannah State	73
	Low	46	Bryant	43
<u>FG%</u>	High	.680	Illinois	.532
	Low	.328	Michigan State	.359
3FG Made	High	19	Savannah State	12
	Low	4	three times	3
<u>3FG Att.</u>	High	42	Savannah State	35
	Low	13	UConn	12
<u>3FG%</u>	High	.714	Illinois	.438
	Low	.235	Northwestern	.154
<u>FTM</u>	High	34	Green Bay	25
	Low	9	Northern Iowa	2
<u>FTA</u>	High	45	Green Bay	32
	Low	14	Northern Iowa	8
FT% (min. 10)	High	.906	Nebraska	.917
	Low	.591	Savannah State	.250
Off. Reb.	High	21	Michigan State	17
	Low	3	Illinois	5
Def. Reb.	High	35	Savannah State	30
	Low	16	Michigan State	11
Total Reb.	High	45	Oregon/Savannah State	44
	Low	25	Purdue	24
<u>Assists</u>	High	30	Savannah State	28
	Low	9	Wisconsin	10
<u>Steals</u>	High	11	Pitt/Ohio State	11
	Low	2	Wisconsin	3
<u>Blocks</u>	High	8	Western Carolina	6
	Low	0	Northwestern	0
Turnovers	High	18	UConn/Iowa State	26
	Low	6	Savannah State	7
<u>Fouls</u>	High	23	Michigan State	30
	Low	10	Savannah State	16

#### **OPPONENTS** Michigan State

Alabama State/Purdue Northern Iowa Alabama State Western Carolina Purdue UMKC/Oregon Penn State Michigan State Penn State Michigan State Western Carolina UConn Michigan State Alabama State Michigan State Alabama State Purdue Alabama State Alabama State/Illinois

Northern Iowa

		Pts. Off	Pts. in	2nd	Benc
		TO's	Paint	Chance	Point
<u>Date</u>	<b>Opponent</b>				
11/8	ИМКС	11	22	12	27
11/11	Green Bay	17	42	16	33
11/15	vs. #13 Oregon	8	16	16	28
11/16	vs. Connecticut	13	44	20	27
11/21	Alabama State	29	52	6	32
11/27	Pitt	9	14	9	21
11/30	#22 Wisconsin	7	26	15	15
12/3	at #10 Mich State	11	20	16	14
12/6	Iowa State	11	42	21	34
12/15	vs. Northern lowa	13	26	11	20
12/18	Western Carolina	28	34	10	22
12/22	Savannah State	23	34	13	33
12/29	Bryant	17	22	15	7
1/3	at Purdue	4	30	11	10
1/6	Nebraska	7	34	18	16
1/9	at Northwestern	9	30	15	23
1/12	#16 Ohio State	18	36	10	16
1/16	at Penn State	18	40	11	23
1/20	Illinois	20	32	5	13
1/24	#5 Michigan State	9	40	14	20
<u>1/27</u>	at Minnesota	10	38	16	16
AVG.		14.4	32.6	13.3	21.4

#### IOWA AND OPPONENT INDIVIDUAL HIGH PERFORMANCES

Wisconsin Pitt Iowa State Michigan State Iowa State Michigan State UMKC/UConn/Bryant UMKC/UConn/Iowa State

four teams

five teams Western Carolina Purdue Green Bay Northern Iowa

Oregon/Michigan State

#### CATEGORY

Points	2
Field Goals Made	12 (12-16
Field Goals Attempted	17 (9-17
Field Goal Percentage (min. 5 made)	1.000 (8-8
3-Point Field Goals Made	
3-Point Field Goals Attempted	14 (6-14
3-Point Field Goals Pct. (min. 5 made)	1.000 (6-6
Free Throws Made	1
Free Throws Attempted	13 (9-13
Free Throw Pct. (min. 7 made)	1.00
Offensive Rebounds	
Defensive Rebounds	1
Total Rebounds	1
Assists	
<u>Steals</u>	
Blocks	
Turnovers	

	IUWA	
26	Tyler Cook vs. UConn/Iowa State	26
16)	Tyler Cook vs. Iowa State	10 (10-10)
17)	Luka Garza at Penn State	20 (9-20)
8-8)	Luka Garza vs. Alabama State	1.000 (10-10)
6	3 players, last by Moss at Minnesota	5
14)	Jordan Bohannon vs. Savannah State	12
6-6)	Joe Wieskamp vs. Illinois	.625 (5-8)
10	Bohannon vs. Nebraska/Garza at Northwest	ern 8
13)	Tyler Cook vs. Bryant	11
000	2 players	1.000
7	Tyler Cook vs. Iowa State	10
11	Tyler Cook vs. UNI	12
15	Tyler Cook vs. Wisconsin	14
8	Bohannon vs. Ohio State/McCaffery vs.	Illinois 12
6	Jordan Bohannon vs. Pitt	4
5	Nicholas Baer vs. Bryant	4
6	Tyler Cook vs. Green Bay	6

<b>OPPONENTS</b>
------------------

Nick Ward (Michigan State) Jalen Adams (UConn) Adam Grant (Bryant) Nick Ward (Michigan State) Ehab Amin (Oregon)/Adam Grant (Bryant) Adam Grant (Bryant) Ehab Amin (Oregon) Palmer (Nebraska)/Winston (Michigan St.) Ward (Michigan State)/Palmer (Nebraska) 3 players, last by Winston/Ward (Michigan St) Fausto Pichardo (Alabama State) Kenny Goins (Michigan State) Goins (Michigan State) / Dotson (Savannah State) Cassius Winston (Michigan State) Tarin Smith (UConn)/Josh Reaves (Penn State) 3 players, last by Mike Watkins (Penn State) 3 players, last by Giorgi Bezhanishvili (Illinois)

IOWA





# 2018-19 IOWA RECORD WHEN...

When playing at home:11-2When playing on the road:2-3When playing on a neutral court:3-0	When leading at the h When trailing at the h When tied at the half:	alf: 3-3	When wearing When wearing When wearing When wearing	Black: Gold:	9-0 3-3 1-1 3-1
When Iowa scores 100 points or more: When Iowa scores 90-99 points: When Iowa scores 80-89 points: When Iowa scores 70-79 points: When Iowa scores under 70 points:	2-0 5-0 1-1 7-1 1-3	Iowa field goal pe Iowa 3-point perc Iowa 3-point perc Iowa free throw p	entage at home:	357-736 210-458 116-307 62-169 257-347 150-180	.485 .459 .378 .369 .741 .833
<ul> <li>When opponent scores 100 points or more:</li> <li>When opponent scores 90-99 points:</li> <li>When opponent scores 80-89 points:</li> <li>When opponent scores 70-79 points:</li> <li>When opponent scores 60-69 points:</li> <li>When opponent scores fewer than 60 points:</li> <li>When lowa shoots at least 50% from the field:</li> </ul>	0-0 0-2 4-2 3-1 8-0 1-0 8-1	On Sunday: On Monday: On Tuesday: On Wednesday: On Thursday: On Friday: On Saturday:	3-1 0-1 2-0 3-0 3-2 1-1 4-0		
When lowa shoots less than 50% from the field When opponent shoots at least 50% from the f When opponent shoots less than 50% from the When lowa has higher FG% than opponent: When opponent has higher FG%: When FG% is equal:	l: 8-4 ield: 0-4 field: 16-1 13-0 3-5 0-0	On BTN: On CBS: On ESPN: On ESPN2: On ESPNU: On BTN Plus: On FS1 On CBS SN:	8-2 0-0 2-0 2-0 3-0 1-3 0-0		
When lowa outrebounds opponent: When opponent has more rebounds: When rebounds are equal:	10-2 4-3 2-0	On NBC SN: truTV:	0-0 0-0		
When lowa shoots at least 80% from the line: When lowa shoots less than 80% from the line: When opponent shoots at least 80% from the l When opponent shoots less than 80% from the When lowa shoots more free throws than oppo When opponent shoots more free throws: When free throws attempts are equal: When lowa has higher FT% than opponent: When opponent has higher FT%: When FT% is equal:	ine: 0-2 e line: 16-3	Fewest Points, First Most Points Allow Fewest Points Allow Most Points, Seco Fewest Points, Sec Most Points Allow Fewest Points Allow Largest Halftime A	Half: 68 vs. Alabama 3 st Half: 24 vs. Ohio 51 red, First Half: 55 by 1 ved, First Half: 18 by 1 nd Half: 56 vs. Illinoi cond Half: 29 vs. Pitt, ed, Second Half: 51 by owed, Second Half: 2 dvantage: 31 vs. Alab Deficit: 10 vs. Michiga	ate Minnesota Northern Iowa s /Bryant Michigan State 2 by Pitt ama State	2
When Iowa shoots at least 50% from 3-point ra When Iowa shoots less than 50% from 3-point When opponent shoots at least 50% from 3-po When opponent shoots less than 50% from 3-p When Iowa has a higher 3-point FG% than oppo When opponent has a higher 3-point FG%: When 3-point FG% is equal:	range: int range: point range:	2-1 14-4 0-0 16-5 10-2 6-3 0-0			
When lowa has more assists than opponent: When opponent has more assists: When assists are equal:		11-0 5-5 0-0			
When Iowa has fewer turnovers than opponent When opponent has fewer turnovers: When turnovers are equal: When Iowa has more steals than opponent: When opponent has more steals: When steals are equal:	t:	9-1 6-4 1-0 10-1 6-2 0-2			





# 🗞 UNDER McCAFFERY... IOWA RECORD WHEN...

When playing on the road: 31-59 Whe	n leading at the l n trailing at the ł n tied at the half	nalf: 21-87	When wearing When wearing When wearing When wearing	Black: Gold:	107-38 39-76 18-9 3-1
When Iowa scores 100 points or more: When Iowa scores 90-99 points: When Iowa scores 80-89 points: When Iowa scores 70-79 points: When Iowa scores under 70 points:	9-0 31-5 47-14 54-33 26-73	Iowa field goal per Iowa field goal per Iowa 3-point perce Iowa 3-point perce Iowa free throw pe	centage on road: ntage at home:	4130-8912 3474-8057 1044-2877 860-2530 2694-3758	.431 .363 .340
When opponent scores 100 points or more:	0-4	Iowa free throw pe		1940-2612	.743
When opponent scores 90-99 points: When opponent scores 80-89 points: When opponent scores 70-79 points: When opponent scores 60-69 points:	3-20 9-33 41-43 56-23	On Sunday: On Monday: On Tuesday: On Wednesday:	31-21 10-5 25-18 19-20		
When opponent scores fewer than 60 points:	58-2	On Thursday: On Friday:	23-28 18-11		
When lowa shoots at least 50% from the field: When lowa shoots less than 50% from the field: When opponent shoots at least 50% from the field:	56-14 111-111 3-53	On Saturday: On BTN:	39-21 70-62		
When opponent shoots less than 50% from the field: When Iowa has higher FG% than opponent: When opponent has higher FG%: When FG% is equal:	22-72 22-21 20-101 2-2	On CBS: On ESPN: On ESPN2: On ESPNU: On FS1	1-2 10-16 15-16 16-9 3-4		
When Iowa outrebounds opponent: When opponent has more rebounds: When rebounds are equal:	124-51 38-68 5-6	On Mediacom: On CBS SN: ON NBC SN: truTV:	12-0 1-3 2-1 1-0		
When Iowa shoots at least 80% from the line: When Iowa shoots less than 80% from the line: When opponent shoots at least 80% from the line: When opponent shoots less than 80% from the line: When Iowa shoots more free throws than opponent: When opponent shoots more free throws: When free throws attempts are equal: When Iowa has higher FT% than opponent: When opponent has higher FT%: When FT% is equal:	42-25 125-98 29-26 139-98 139-54 22-67 6-4 112-55 52-67 3-3	Fewest Points, Firs Most Points Allowed Fewest Points Allow Most Points, Secon Fewest Points, Secon Most Points Allowed Fewest Points Allowed Largest Halftime Ad	lalf: 68 vs. Alabama S t Half: 14 vs. Indiana d, First Half: 55, twice ved, First Half: 12 vs. id Half: 63 at Minnes ond Half: 15 vs. Norr ed, Second Half: 10 dvantage: 37 vs. Ark eficit: 31 vs. Purdue,	a, '13 , last at Minno UNC Wilmin sota, '18 thern Iowa, ' at Oregon, '1 6 vs. UNI, '10 ansas-Pine Bl	gton, '13 14 2
When Iowa shoots at least 50% from 3-point range: When Iowa shoots less than 50% from 3-point range: When opponent shoots at least 50% from 3-point rang When opponent shoots less than 50% from 3-point ran When Iowa has a higher 3-point FG% than opponent: When opponent has a higher 3-point FG%: When 3-point FG% is equal:	e: nge: 165 12	23-9 3-117 3-22 5-103 18-40 44-87 0-1			
When lowa has more assists than opponent: When opponent has more assists: When assists are equal:		25-32 37-82 5-10			
When Iowa has fewer turnovers than opponent: When opponent has fewer turnovers: When turnovers are equal: When Iowa has more steals than opponent: When opponent has more steals: When steals are equal:	10	08-41 49-73 11-11 01-41 50-71 16-12			





# IOWA SUPERLATIVES UNDER McCAFFERY

**Field Goals Made** 

Field Goals Attempted

3-Point FG Made

Most Rebounds:

Most Assists

**Most Steals** 

Most Blocks

4

1.

1.

5.

3.

2.

4.

3.

5.

Id Goals Made
12 -- Isaiah Moss at Minnesota (2/21/18)
12 -- Jarrod Uthoff vs. Iowa State (12/10/15)
12 -- Matt Gatens vs Wisconsin (2/23/12)
12 -- Peter Jok vs. Nebraska (1/5/17)
11 -- Tyler Cook vs. Michigan State (2/6/18)
11 -- Jarrod Uthoff vs. Michigan (3/5/16)
11 -- Aaron White vs. Davidson (3/20/15)
11 -- Parer Jok vs. Memphis (11/26/16)

11 -- Peter Jok vs. Memphis (11/26/16) 11 -- Peter Jok vs. Seton Hall (11/17/16)

24 -- Devyn Marble vs. Wisconsin (1/5/14) 24 -- Devyn Marble vs. Wisconsin (1/5/14)
 24 -- Peter Jok vs. Nebraska (1/5/17)
 23 -- Devyn Marble vs. Xavier (11/28/13)
 23 -- Devyn Marble vs. Villanova (11/30/13)
 22 -- Tyler Cook vs. Michigan State (2/6/18)

8 --- Peter Jok vs. Memphis (11/26/16) 8 -- Jordan Bohannon vs. Maryland (2/25/17) 7 -- Jordan Bohannon vs. N'western (2/25/18)

7 -- Jordan Bohannon vs Notre Dame (11/29/16)

15 – Jordan Bohannon at Notre Dame (12/3/16) **14 – Jordan Bohannon vs. Savannah St. (12/22/18)** 14 – Jordan Bohannon vs. N'western (2/25/18) 12 – Jordan Bohannon at Illinois (1/11/18)

12 -- Jordan Bohannon vs. Omaha (12/3/16)

 Free Throws Made

 1. 22 -- Peter Jok vs. Indiana (2/21/17) \*

 2. 14 -- Roy Devyn Marble vs. UNI (12/15/12) 14 -- Aaron White vs. Texas (11/20/14)

 4. 13 -- Tyler Cook vs. UAB (11/22/17) 13 -- Aaron White vs. Wisconsin (1/19/13)

ost Rebounds: 18 -- Adam Woodbury vs. Wisconsin (2/24/16) 17 -- Aaron White vs. Iowa State (12/13/13) 16 -- Luka Garza vs. Wisconsin (1/23/18) 16 -- Gabriel Olaseni at Purude (1/24/15) 15 -- Tyler Cook vs. Wisconsin (11/30/18) 15 -- Jarrod Uthoff vs. Minnesota (2/14/16) 15 -- Darrod Uthoff vs. Minnesota (2/14/16)

15 -- Adam Woodbury vs. Indiana (2/11/16) 15 -- Adam Woodbury vs. Penn State (2/3/16) 15 -- Aaron White vs. Omaha (11/10/13)

Most Assists
13 -- Jordan Bohannon vs. TCU (3/19/17)
12 -- Mike Gesell vs. Minnesota (2/14/16)
12 -- Mike Gesell vs. Coppin State (11/15/15)
11 -- Jordan Bohannon vs. Wisconsin (1/23/18)
11 -- Jordan Bohannon vs. South Dakota (3/15/17)
11 -- Devyn Marble vs. Michigan (3/5/16)
11 -- Bryce Cartwright vs. Dayton (3/13/12)
10 -- Jordan Bohannon vs. Ohio State (1/4/18)
10 -- Jordan Bohannon vs. Indiana (3/9/17)

10 -- Jordan Bohannon vs. Indiana (3/9/17)

10 -- Mike Gesell vs. Nebraska (1/5/16) 10 -- Mike Gesell vs. Tenn. Tech (12/22/15)

ost Steals 7 -- Eric May vs. SIUE (11/26/10) 6 -- Jordan Bohannon vs. Pitt (11/27/18) 6 -- Roy Devyn Marble vs. Penn (11/22/13) 6 -- Eric May at Wake Forest (11/30/10) 5 -- Nicholas Baer vs. Drake (12/16/17) 5 -- Isaiah Moss vs. Indiana (3/9/17) 5 -- Jarryd Cole at Mich St (3/2/11) 5 -- Matt Gatens vs. Idaho St (12/4/10) 5 -- Matt Gacell at Denn Stata (2/28/15)

ost Blocks 7 -- Melsahn Basabe vs. Iowa St (12/10/10) 7 -- Gabriel Olaseni vs. Illinois (3/5/13) 6 -- Nicholas Baer at Nebraska (1/5/17) 6 -- Jarrod Uthoff vs. Minnesota (2/14/16) 6 -- Jarrod Uthoff vs. Michigan State (12/29/15) 6 -- Nicholas Baer vs. Drake (12/19/15) 6 -- Melsahn Basabe vs. Ohio St (1/4/11)

5 -- Mike Gesell at Penn State (2/28/15)

7 - Jordan Bohannon vs TCU (3/19/17)
7 - Devyn Marble vs Oregon (3/18/12)
7 - Matt Gatens vs Wisconsin (2/23/12)
7 - Matt Gatens vs Indiana (2/19/12)

**3-Point Field Goals Attempted** 

#### TEAM

#### Most Points Scored

- 116 -- Savannah State (11/13/16) 1. 2.
- 111 -- SIU Edwardsville (11/26/10) 3. 110 -- Savannah State (12/22/18)
- 4. 109 -- Md. Eastern Shore (11/14/13)
  5. 105 -- Alabama State (11/21/18)
- 105 Central Arkansas (12/19/11)

#### **Fewest Points Allowed**

- 36 -- Howard (11/15/12) 1.
- 39 -- UNC Wilmington (11/8/13) 39 -- Northern Iowa (12/7/10) 2.
- 4. 40 -- Louisiana Monroe (11/16/10) 5. 41 -- Abilene Christian (11/17/13)

#### **Field Goals Made**

- 42 -- Savannah State (11/13/16) 1.
- 42 -- Central Arkansas (12/19/11)
- 3 40 -- Coppin State (11/15/15)
- 39 -- Savannah State (12/22/18) 4.
- 5. 38 -- Abilene Christian (11/17/13)

#### Field Goals Attempted

- 1. 87 -- Savannah State (11/13/16)
- 2. 77 -- Nebraska (1/5/17)
- 79 -- Oregon (3/18/12)
- 4 76 -- Central Arkansas (12/19/11) 76 -- South Dakota (12/4/12)

#### Field Goal Percentage (20 Made)

- 1. .680 -- Illinois (1/20/19)
- .643 -- Maryland (2/8/15) 2.
- 3. .630 Indiana (1/29/12)
- .627 -- Michigan (2/5/15) 4.
- 5. .623 -- Abilene Christian (11/17/13)
- .617 -- Arkansas-Pine Bluff (12/22/13) 6.

#### **3-Point Field Goals Made**

- 19 -- Savannah State (12/22/18)\*
   18 -- Savannah State (11/13/16)
- 3. 16 -- Maryland (2/25/17) 16 -- TCU (3/19/17)

- **5. 15** -- **Illinois (1/20/19)** 6. 14 -- Omaha (12/3/16) 5. 13 -- Southern (12/10/17)
- 13 -- Northern Illinois (11/17/11)

#### **3-Point Field Goals Attempted**

- 1. 43 -- Savannah State (11/13/16) \* 2. 42 -- Savannah State (12/22/18)
- 3. 36 -- Iowa State (12/7/17)
- 4. 35 -- Notre Dame (11/29/16)
- 5. 34 -- Omaha (12/3/16)

#### 3-Point FG Percentage (10 Made)

- 1. .714 (15-21) Illinois (1/20/19)
- .619 (13-21) Northern Illinois (11/17/11) 2.
- .615 (16-26) Maryland (2/25/17) 3.
- 4. .611 (11-18) Rutgers (1/31/17)
- .588 (10-17) Arkansas-Pine Bluff (12/22/13) 5. .588 (10-17) Michigan (2/1/14)

#### Free Throws Made

- 1. 39 -- Indiana (2/21/17)
- 2. 38 -- Omaha (11/10/13)
- **34 -- Green Bay (11/11/18)** 34 -- Illinois (2/28/18) 3.
- 5. 33 -- Illinois (1/11/18)
- 6. 32 -- Md. Eastern Shore (11/14/13)

#### **Free Throws Attempted**

- 1. 49 -- Omaha (11/10/13) 2. 47 -- Indiana (2/21/17)
- 3. 45 -- Green Bay (11/11/18)
- 43 -- UM Eastern Shore (11/14/13) 4.
- 43 -- Michigan State (1/28/14)
  6. 41 -- Illinois (2/28/18)
  7. 40 -- Illinois (1/11/18)
  (2/28/18)
- 40 -- Penn State (2/15/14)

#### Free Throw Percentage (10 Made)

- 1.000 (15-15) Virginia (3/27/13) 1.000 (13-13) Purdue (12/28/16)
- 2
- 3. .929 (26-28) North Florida (12/22/14)
- .926 (25-27) Penn State (2/28/15) .923 (12-13) Iowa State (12/12/14) 4.
- 5.
- .917 (11-12) Michigan St (3/15/13)

#### Most Rebounds

- 57 -- Md. Eastern Shore (11/14/13)
- 56 -- UNC Wilmington (11/8/13)
- 56 Brown (12/3/11)
- 56 -- SC State (12/19/12) 54 -- Fairleigh Dickinson (12/9/13) 5.
- 54 -- Coppin State (12/22/12)

#### Most Assists

- 34 -- Northern Illinois (12/29/17) 1.
- 33 -- Savannah State (11/13/16) 32 -- Central Arkansas (12/19/11) 2.
- 3.
- 4.
- 5.
- 6.
- 31 -- Coppin State (11/15/11) 30 -- Savannah State (12/22/18) 29 -- Illinois (1/20/19) 26 -- Northern Illinois (11/17/11) 26 -- TCU (3/19/17) 7.
- 9. 25 -- Southern Utah (12/19/17)

#### Most Steals

- 1. 19 SIU Edwardsville (11/26/10)
- 2. 16 -- UMBC (12/6/14)
- 15 -- Rutgers (1/31/17)
   14 -- Maryland (1/19/17) 14 -- Marquette (11/19/15)
  - 14 -- Penn (11/22/13)
- 14 Idaho St (12/4/10)
- 14 Chicago St (11/11/11) 13 -- Rutgers (2/19/15) 13 IPFW (11/26/11) 9.

1. 14 -- Drake (12/19/15) \*

13 -- Illinois (3/5/13) 12 -- UNC Wilmington (11/8/13)

Most Blocked Shots

Fewest Turnovers

6.

13 -- UT-Pan American (11/9/12)

12 -- Northern Illinois (11/26/14) 11 -- Michigan State (12/29/15)

10 -- Penn State (2/15/14) 10 -- UT-Pan American (11/9/12)

Fewest Turnovers 1. 3 -- Temple (3/18/16) 3 -- Drake (12/19/15) 3. 4 -- Michigan (1/17/16) 4 -- Northwestern (2/15/15) 5. 5 -- Stetson (12/5/16) 5 -- Davidson (3/20/15) 5 -- Abilene Christian (11/17/13) 5 -- Drake (12/7/13) 5 -- UTEP (11/29/13) 5 -- Purdue (3/2/14)

**INDIVIDUAL** 

1. 42 -- Peter Jok vs. Memphis (11/26/16)

35 -- Peter Jok vs. Indiana (2/21/17)

34 -- Peter Jok vs. Nebraska (1/5/17)

33 -- Peter Jok vs. Omaha (12/3/16)

33 -- Matt Gatens vs. Wisconsin (2/23/12) 32 -- Isaiah Moss at Minnesota (2/21/18)

32 -- Jarrod Uthoff vs. Iowa State (12/10/15) 31 -- Devyn Marble vs. Oregon (3/18/12)

twitter.com/iowahoops 👧 facebook.com/hawkeyehoops 👧 hawkeyebasketball.com 👧 hawkeyesports.com

5 -- Purdue (3/2/14) 5 – Boise St (12/22/11)

\* -- denotes school record

Most Points:

2.

3.

6.

8.

#### Game 1 - Iowa 77, UMKC 63

#### Official Basketball Box Score -- Game Totals -- Final Statistics UMKC vs Iowa 11/08/18 7:00 p.m. at Carver-Hawkeye Arena - Iowa City, IA

UMKC 63 • 0-2 Total 3-Ptr Rebounds

	Total 51th Rebounds														
##	Player		FG-FGA	FG-FGA	FT-FTA	Off	Def	Tot	PF	TP	A	то	Blk	Stl	Min
04	Danny Dixon	f	1-2	0-0	3-4	1	1	2	5	5	0	0	0	1	12
05	Jordan Giles	f	2-6	1-3	0-0	0	3	3	3	5	1	1	0	1	26
30	Aleer Leek	f	2-4	1-1	0-1	3	3	6	1	5	0	1	0	1	19
00	Xavier Bishop	g	6-17	2-7	0-0	1	3	4	5	14	4	1	0	1	30
03	Brandon McKissic	g	5-13	2-4	2-2	1	4	5	4	14	2	1	0	0	30
02	Rob Whitfield		3-13	2-8	0-0	0	2	2	3	8	1	2	0	3	31
12	Kaleb Roy		0-0	0-0	0-0	0	1	1	0	0	0	0	0	0	4
13	Jamel Allen		2-4	1-3	1-3	0	2	2	2	6	1	1	0	0	18
22	Brandon Suggs		0-0	0-0	0-0	1	1	2	2	0	0	2	0	3	18
25	Steve Dulley		1-3	0-1	2-2	1	0	1	1	4	0	0	0	1	4
33	Marvin Nesbitt Jr.		1-2	0-0	0-0	1	1	2	1	2	1	0	0	0	8
	Team					3	3	6				3			
	Totals		23-64	9-27	8-12	12	24	36	27	63	10	12	0	11	200
FG % 1st Half:         10-32         31.3%         2nd half:         13-32         40.6%         Game:         23-64         35.9%         Deadball           3FG % 1st Half:         3-14         21.4%         2nd half:         6-13         46.2%         Game:         9-27         33.3%         Rebounds           FT % 1st Half:         3-5         60.0%         2nd half:         5-7         71.4%         Game:         8-12         66.7%         2															
			Total	3-Ptr		Re	boun	ds							

Total 3-Ptr Rebounds															
##	Player		FG-FGA	FG-FGA	FT-FTA	Off I	Def	Tot	PF	TP	Α	то	Blk	Stl	Min
55	Luka Garza	f	2-5	0-2	4-4	1	2	3	2	8	0	1	0	0	17
25	Tyler Cook	с	4-7	0-1	4-7	3	5	8	3	12	5	2	3	0	30
03	Jordan Bohannon	g	2-6	1-5	7-8	0	4	4	3	12	3	4	0	0	25
04	Isaiah Moss	g	1-4	1-2	0-0	0	2	2	1	3	0	1	0	1	15
10	Joe Wieskamp	g	5-10	4-6	1-2	1	3	4	2	15	1	1	0	0	28
01	Maishe Dailey		3-6	1-4	4-4	0	0	0	0	11	2	2	0	0	21
15	Ryan Kriener		2-5	0-3	2-4	1	7	8	0	6	0	2	1	0	16
20	Riley Till		0-0	0-0	0-0	0	0	0	0	0	0	0	1	0	1
30	Connor McCaffery		1-2	0-1	5-5	0	0	0	1	7	3	0	0	0	19
35	Cordell Pemsl		0-0	0-0	0-0	1	1	2	2	0	1	2	0	0	13
51	Nicholas Baer		1-2	0-1	1-4	0	6	6	1	3	0	1	1	2	15
	Team					0	1	1							
	Totals		21-47	7-25	28-38	7	31	38	15	77	15	16	6	3	200
FG % 1st Half:         8-25         32.0%         2nd half:         13-22         59.1%         Game:         21-47         44.7%         Deadball           3FG % 1st Half:         5-17         29.4%         2nd half:         2-8         25.0%         Game:         7-25         28.0%         Rebounds           FT % 1st Half:         13-16         1.3%         2nd half:         15-26         26.2%         Game:         7-25         28.0%         Rebounds										ebounds					
	Officials: Terry Oglesby, Rob Riley, John Floyd Technical fouls: UMKC-None. Iowa-None.														

Attendance: 9317 2K Empire Classic - Iowa City Regional Round - Game 1

1st 2nd Total Score by periods

26 37 63 34 43 77 UMKC Iowa

#### Game 3 - Iowa 77, #13 Oregon 69

#### Official Basketball Box Score -- Game Totals -- Final Statistics

11/15/18 9:35 p.m. at Madison Square Garden - New York, NY

Iowa 77 • 3-0

10wa // • 3-0															
			Total	3-Ptr		Reb	ooun	ds							
##	Player		FG-FGA	FG-FGA	FT-FTA	Off	Def	Tot	PF	TP	Α	то	Blk	Stl	Min
03	Bohannon, Jordan	f	3-8	1-5	9-10	0	4	4	2	16	8	4	0	2	34
04	Moss, Isaiah	f	2-5	2-5	2-2	0	3	3	2	8	2	1	0	0	17
10	Joe Wieskamp	f	1-6	1-4	1-2	0	3	3	2	4	0	3	1	0	27
55	Luka Garza	f	3-5	2-2	4-4	2	5	7	3	12	0	1	0	0	25
25	Tyler Cook	g	3-8	0-0	3-4	2	8	10	3	9	0	4	0	1	29
01	Dailey, Maishe		1-2	1-2	0-1	0	3	3	2	3	1	0	0	1	14
15	Ryan Kriener		4-8	1-3	2-2	0	3	3	0	11	0	0	1	1	17
20	Riley Till		0-0	0-0	0-0	3	0	3	0	0	1	0	1	0	6
30	Connor McCaffery		1-3	1-1	4-4	0	1	1	4	7	1	1	0	0	15
51	Nicholas Baer		1-7	1-7	4-4	2	2	4	2	7	0	0	0	1	16
	Team					3	1	4							
	Totals		19-52	10-29	29-33	12	33	45	20	77	13	14	3	6	200
FG % 1st Half:         15-31         48.4%         2nd half:         4-21         19.0%         Game:         19-52         36.5%         Deadball           3FG % 1st Half:         157         47.1%         2nd half:         2.21         16.7%         Game:         10-29         34.5%         Rebounds           FT % 1st Half:         1-33.3%         2nd half:         2.8-3%         Game:         29-33         87.9%         2															

#### Oregon 69 • 2-1

			Total	3-Ptr		, Rep	oun	us .							
##	Player		FG-FGA	FG-FGA	FT-FTA	Off	Def	Tot	PF	TP	Α	то	Blk	Stl	Min
13	WHITE, PAUL	f	3-13	0-4	1-2	1	6	7	1	7	2	0	1	1	35
14	WOOTEN, KENNY	f	1-4	0-0	0-0	2	4	6	4	2	0	1	0	0	14
01	BOL,BOL	с	5-11	0-1	4-6	3	4	7	1	14	1	0	4	0	25
03	PRITCHARD, PAYTON	g	1-9	0-4	3-6	1	5	6	5	5	5	2	0	0	35
04	AMIN, EHAB	g	7-16	5-8	6-7	1	0	1	2	25	1	3	1	3	29
00	RICHARDSON, WILL		0-1	0-0	0-0	0	1	1	2	0	1	2	0	2	18
10	BAILEY JR, VICTOR		4-8	1-2	3-3	1	1	2	4	12	1	0	0	1	20
24	KIGAB,ABU		2-2	0-0	0-0	2	0	2	3	4	4	0	0	1	18
33	OKORO, FRANCIS		0-0	0-0	0-0	1	0	1	2	0	0	0	0	0	6
	Team					0	2	2							
	Totals		23-64	6-19	17-24	12	23	35	24	69	15	8	6	8	200
3FC	FG % 1st Half:         8-33         24.2%         2nd half:         15-31         48.4%         Game:         23-64         35.9%         Deadball           3FG % 1st Half:         2-11         18.2%         2nd half:         4-8         50.0%         Game:         6-19         31.6%         Rebounds           FT % 1st Half:         10-13         6.9%         2nd half:         7-11         63.6%         Game:         7-24         70.8%         3														

Doboundo

Total 2 Dtr

Officials: Larry Scirotto, Bill Ek, Lewis Garrison Technical fouls: Iowa-None. Oregon-None. Attendance: 14417 2K Empire Classic

Z٨	Empire	Ciassi

Score by periods	1st	2nd	Total
Iowa	39	38	77
Oregon	28	41	69

#### Game 2 - Iowa 93, Green Bay 82

Official Basketball Box Score -- Game Totals -- Final Statistics Green Bay vs Iowa 11/11/18 2:00 pm at Carver-Hawkeye Arena - Iowa City, IA

#### Green Bay 82 • 1-2

			Total	3-Ptr		Ret	ooun	ds							
##	Player		FG-FGA	FG-FGA	FT-FTA	Off	Def	Tot	PF	TP	Α	то	Blk	Stl	Min
10	ShanQuan Hemphill	f	4-5	0-0	0-1	3	1	4	3	8	0	0	0	1	20
01	Sandy Cohen III	g	7-12	2-6	1-2	0	6	6	3	17	8	3	1	3	37
21	Kameron Hankerson	g	2-6	1-4	2-2	1	1	2	2	7	1	3	0	1	20
24	Jevon Smith	g	0-0	0-0	1-2	0	2	2	3	1	2	2	0	0	12
33	Cody Schwartz	g	1-6	1-4	0-0	1	2	3	4	3	1	3	0	1	22
00	TJ Parham		0-3	0-2	0-0	1	0	1	0	0	0	0	0	1	6
02	Pj Pipes		2-8	0-4	2-2	0	0	0	4	6	0	2	0	1	14
11	JayQuan McCloud		3-10	2-5	0-0	1	1	2	2	8	3	2	1	0	25
12	Josh McNair		2-3	0-0	1-1	0	3	3	1	5	1	1	0	0	11
13	Trevian Bell		4-4	1-1	1-3	1	0	1	4	10	0	1	0	0	9
15	Manny Patterson		7-12	0-0	3-3	3	2	5	3	17	1	1	0	0	21
30	Hunter Crist		0-0	0-0	0-0	0	0	0	1	0	0	2	0	1	3
	Team					0	3	3							
	Totals		32-69	7-26	11-16	11	21	32	30	82	17	20	2	9	200
FG	6 % 1st Half: 18-40 45.0%	2nc	i half: 14	-29 48.3	% Gan	ne: 3	2-69	46	.4%					(	Deadball
				10 20.0			7-26		.9%					R	ebounds
FT	% 1st Half: 5-9 55.6%	2nc	i half: 6	-7 85.7	'% Gan	ne: 1	1-16	68	.8%						1
To	wa 93 • 2-0														
101	Na 93 • 2-0		Total	3-Ptr			ooun								
	8								-	TO		то		cul	
##	Player			FG-FGA		-	Def			TP	A		Blk		
55	Luka Garza	f	8-12	0-1	1-3	1	4	5	2	17	2	1	3	2	26
25	Tyler Cook	с	4-6	0-0	9-11	1	5	6	2	17	1	6	0	3	25
03	Jordan Bohannon	g	4-8	3-6	2-3	0	4	4	1	13	3	0	0	1	36

25	I yier Cook	с	4-0	0-0	9-11	1	5	ы	2	1/1	1	ъ	0	3	25
03	Jordan Bohannon	g	4-8	3-6	2-3	0	4	4	1	13	3	0	0	1	36
04	Isaiah Moss	g	0-5	0-3	3-4	0	1	1	1	3	2	2	0	1	16
10	Joe Wieskamp	g	3-6	0-2	4-4	3	4	7	2	10	2	4	0	0	31
01	Maishe Dailey		0-2	0-1	2-2	0	2	2	1	2	3	2	0	0	14
15	Ryan Kriener		3-5	1-2	1-2	0	1	1	1	8	0	0	0	0	8
30	Connor McCaffery		2-4	0-1	7-8	0	1	1	3	11	3	1	0	2	25
51	Nicholas Baer		3-5	1-2	5-8	1	5	6	2	12	0	1	1	1	19
	Team					2	3	5							
	Totals		27-53	5-18	34-45	8	30	38	15	93	16	17	4	10	200
3FC	FG %         St Half:         14-28         50.0%         2nd half:         13-25         52.0%         Game:         27-53         50.19         Sol 10         4         10         Deadball           3FG %         Ist Half:         14-8         12.5%         2nd half:         13-25         52.0%         Game:         27-53         50.19         Sol 10         Deadball           3FG %         Ist Half:         1-8         12.5%         2nd half:         4-10         40.0%         Game:         5-18         27.8%         Rebounds           FT % Ist Half:         18-40         7.5%         Game:         5-18         27.8%         Rebounds														

3FG % 1st Half: 1-8 12.5% 2nd half: 4-10 40.0% Game: 5-18 27.8% FT % 1st Half: 18-24 75.0% 2nd half: 16-21 76.2% Game: 34-45 75.6%

Officials: Paul Szelc, Rob Kueneman, Kelly Pfeifer Technical fouls: Green Bay-None. Iowa-None. Attendance: 10597 2K Empire Classic - Iowa City Regional Round - Game 2

	 	,				
Cases but			4 - 4	2 m d	Tetal	

Score by perious	151	Zilu	Total
Green Bay	46	36	82
Iowa	47	46	93

#### Game 4 - Iowa 91, Connecticut 72

#### Official Basketball Box Score -- Game Totals -- Final Statistics

Connecticut vs Iowa 11/16/18 7 p.m. at Madison Square Garden - New York, NY

#### Connecticut 72 • 3-1

			Total	3-Ptr											
##	Player		FG-FGA	FG-FGA	FT-FTA	Off	Def	Tot	PF	TP	Α	то	Blk	Stl	Min
12	POLLEY, TYLER	f	2-7	0-1	0-0	2	1	3	4	4	0	1	0	1	20
25	CARLTON, JOSH	f	0-2	0-0	2-2	1	1	2	1	2	0	1	0	0	10
01	VITAL, CHRISTIAN	g	3-7	1-3	3-5	0	0	0	5	10	1	2	0	1	23
03	GILBERT,ALTERIQUE	g	5-14	1-9	1-2	0	5	5	2	12	4	4	0	2	33
04	ADAMS, JALEN	g	8-18	2-6	2-2	1	1	2	2	20	2	3	0	1	37
00	COBB,ERIC		7-8	0-0	2-3	6	1	7	4	16	0	1	0	2	23
02	SMITH, TARIN		2-9	0-6	0-1	0	2	2	1	4	1	2	0	4	29
05	WHALEY, ISAIAH		0-0	0-0	0-0	0	0	0	2	0	0	0	0	0	3
10	ADAMS, BRENDAN		1-2	0-1	0-0	1	1	2	0	2	2	0	0	0	10
14	YAKWE,KASSOUM		1-2	0-0	0-0	1	1	2	3	2	0	0	0	0	10
22	WILLIAMS, KWINTIN		0-0	0-0	0-0	0	0	0	0	0	0	0	0	0	1
45	AIYEGBUSI,TEMI		0-0	0-0	0-0	0	0	0	0	0	0	0	0	0	1
	Team					4	2	6				1			
	Totals		29-69	4-26	10-15	16	15	31	24	72	10	15	0	11	200
											Deadball ebounds 1				

#### Iowa 91 • 4-0

			Total	3-Ptr		Reb	ooun	ds							
##	Player		FG-FGA	FG-FGA	FT-FTA	Off	Def	Tot	PF	TP	Α	то	Blk	Stl	Min
03	BOHANNON, JORDAN	f	1-4	0-2	5-6	0	1	1	3	7	2	1	0	0	23
04	MOSS, ISAIAH	f	2-6	2-3	2-2	0	1	1	3	8	0	2	0	1	17
10	Joe Wieskamp	f	0-2	0-1	1-2	1	4	5	2	1	1	3	0	2	19
55	Luka Garza	f	7-14	2-5	6-6	3	3	6	1	22	0	2	1	0	31
25	Tyler Cook	g	10-14	0-0	6-10	3	5	8	1	26	2	2	0	1	38
01	DAILEY, MAISHE		0-1	0-1	0-0	0	0	0	0	0	2	1	0	0	13
15	Ryan Kriener		3-4	0-0	0-0	2	0	2	2	6	1	1	0	0	10
30	Connor McCaffery		5-8	0-1	9-11	1	2	3	3	19	5	1	0	0	29
51	Nicholas Baer		1-4	0-0	0-0	3	5	8	0	2	1	4	1	1	20
	Team					3	6	9				1			
	Totals		29-57	4-13	29-37	16	27	43	15	91	14	18	2	5	200
Offic	ials: Terry Oglesby, Bo Boros	ki, E	Brandon Ci	ruz											

Technical fouls: Connecticut-TEAM. Iowa-TEAM.

Attendance: 10909 2K EMPIRE CLASSIC-CHAMPIONSHIP CLASSIC

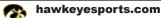
All Tournament Team Jalen Carey Syracuse, Bol Bol Oregon, Eric Cobb UConn Tyler Cook Iowa, Luka Garza -MVP-Iowa

Score by periods 1st 2nd Total 
 Connecticut
 27
 45
 72

 Iowa
 43
 48
 91

Points UCONN IOWA	In Paint 46 44	Off T/O 20 13	2nd Chance 13 20	Fast Break 10 6	Bench 24 27
			- 1 time. ged - 3 ti	mes.	

Last FG - UCONN 2nd-00:31, IOWA 2nd-00:04. Largest lead - UCONN by 2 1st-19:01, IOWA by 25 2nd-07:04. UCONN led for 01:57. IOWA led for 36:25. Game was tied for 01:38.



#### Official Basketball Box Score -- Game Totals -- Final Statistics Alabama St. vs Iowa

11/21/18 7:37 p.m. at Carver-Hawkeye Arena - Iowa City, IA

Alabama	St.	78	٠	2-3	
---------	-----	----	---	-----	--

				Total	Total 3-Ptr Rebounds											
##	Player			FG-FGA	FG-FGA	FT-FTA	Off	Def	Tot	PF	TP	Α	то	Blk	Stl	Min
15	Fausto Pichardo		f	5-9	0-0	2-5	10	3	13	5	12	0	3	0	1	17
24	Branden Johnson		с	3-5	0-0	0-2	1	5	6	2	6	0	2	0	0	23
10	Jacoby Ross		g	5-10	4-7	0-0	0	1	1	1	14	5	4	0	1	25
11	Austin Rogers		g	1-5	0-2	0-1	0	0	0	0	2	5	0	0	0	18
12	Reginald Gee		g	6-12	4-7	0-0	1	2	3	2	16	2	1	0	0	30
01	Therrell Gosier			0-0	0-0	0-0	0	0	0	1	0	0	0	0	0	5
02	Kevin Holston			1-1	0-0	0-0	0	0	0	0	2	0	2	0	0	2
03	Gene Davis			1-2	0-1	0-0	0	2	2	4	2	4	2	0	0	16
04	Leon Daniels			1-6	1-4	0-0	1	1	2	0	3	1	2	0	0	13
05	Tobi Ewuosho			2-8	0-3	0-0	2	3	5	0	4	1	1	1	1	22
13	AJ Farrar			2-4	1-3	0-0	1	2	3	0	5	0	0	0	0	7
14	Ed Jones			6-11	0-2	0-0	0	2	2	4	12	1	1	0	0	22
	Team						1	2	3							
	Totals			33-73	10-29	2-8	17	23	40	19	78	19	18	1	3	200
3FC	FG % 1st Half:         16-34         47.1%         2nd half:         17-39         43.6%         Game:         33.73         45.2%         Deadball           3FG % 1st Half:         4-13         30.8%         2nd half:         616         37.5%         Game:         10-29         34.5%         Rebounds           FT % 1st Half:         1-3         33.0%         2nd half:         1-5         20.0%         Game:         2-8         25.0%         3															

#### Iowa 105 • 5-0

			Total	3-Ptr		Reb	oun	ds							
##	Player		FG-FGA	FG-FGA	FT-FTA	Off	Def	Tot	PF	TP	Α	то	Blk	Stl	Min
55	Luka Garza	f	8-8	1-1	5-6	2	2	4	2	22	1	1	2	2	21
25	Tyler Cook	с	6-11	0-2	4-4	0	2	2	0	16	3	3	0	0	22
03	Jordan Bohannon	g	0-2	0-1	0-0	0	2	2	0	0	3	1	0	0	20
04	Isaiah Moss	g	6-9	3-4	0-0	0	2	2	0	15	0	0	0	2	20
10	Joe Wieskamp	g	6-7	2-3	6-7	1	4	5	2	20	3	0	0	1	20
00	Michael Baer		1-2	0-0	1-2	0	1	1	1	3	0	0	0	0	3
01	Maishe Dailey		2-5	1-4	3-3	0	3	3	0	8	1	0	0	0	20
13	Austin Ash		1-3	1-3	0-0	0	1	1	1	3	0	0	0	0	7
15	Ryan Kriener		3-4	1-1	1-1	1	2	3	2	8 1	1	0	2	1	16
20	Riley Till		0-3	0-2	1-2	0	2	2	3		0	1	0	0	16
24	Nicolas Hobbs		0-0	0-0	0-0	0	0	0	0	0	0	0	0	0	2
30	Connor McCaffery		3-4	0-0	3-4	0	1	1	2	9	7	2	0	1	22
51	Nicholas Baer		0-3	0-2	0-0	0	3	3	0	0	1	0	1	1	11
	Team					0	1	1							
	Totals		36-61	9-23	24-29	4	26	30	13	105	20	8	5	8	200
3FG FT Offic Tech	FG % Lst Half:         23-35         65.7%         2nd half:         13-26         50.0%         Game:         36-61         59.0%         Deadball           3FG % Lst Half:         23-35         65.7%         2nd half:         13-26         50.0%         Game:         36-61         59.0%         Deadball           3FG % Lst Half:         13-15         53.3%         2nd half:         18-18         12.5%         Game:         9-23         39.1%         Rebounds         3           Officials:         Edwin Young,Brandon Cruz, Chris Beaver         Technical fouls:         Alabama StNone. Iowa-None.         Altendance:         123-9         82.8%         3														
Sco	re by periods	1st	2nd To	otal					In	0	ff	2nd	E	ist	
	pama St.	37		78			Point	s	Paint			Chanc			Bench
Iow		68		05			ASU		42 52	2		14 6		9 5	28 32
1000	4	1 00 1	<u>,  </u>				IOW	A,	52	2	9	o	4	C	32

Last FG - ASU 2nd-00:21, IOWA 2nd-01:49. Largest lead - ASU None, IOWA by 38 2nd-04:17. ASU led for 00:00. IOWA led for 39:46, Game was tied for 00:14.

Score tied - 0 times. Lead changed - 0 times.

Stl Min

3 1 23

5 200 1

Deadball Rebounds

#### Game 7 - #22 Wisconsin 72, Iowa 66

#### Official Basketball Box Score -- Game Totals -- Final Statistics Wisconsin vs Iowa 11/30/18 7:11 p.m. at Carver-Hawkeye Arena - Iowa City, IA

			Total	3-Ptr		Ret	ooun	ds							
##	Player		FG-FGA	FG-FGA	FT-FTA	Off	Def	Tot	PF	TP	Α	то	Blk	Stl	Ľ
22	Ethan Happ	f	6-10	0-0	1-4	0	7	7	5	13	5	2	1	2	Ē
35	Nate Reuvers	f	1-3	0-2	0-0	0	2	2	4	2	0	1	0	0	Ľ
00	D'Mitrik Trice	g	6-14	4-8	4-4	0	7	7	3	20	1	3	0	1	
21	Khalil Iverson	g	2-3	0-0	3-4	1	2	3	3	7	2	1	0	1	L
84	Brad Davison	g	3-8	1-4	2-2	1	3	4	3	9	1	1	0	0	L
)1	Brevin Pritzl		5-9	2-6	0-0	1	3	4	1	12	0	0	0	1	L
2	Aleem Ford		2-4	0-1	0-0	1	0	1	4	4	1	0	0	0	
2	Trevor Anderson		1-1	0-0	0-0	0	0	0	0	2	0	0	0	0	L
3	Tai Strickland		0-0	0-0	0-0	0	0	0	1	0	0	1	0	0	
15	Charles Thomas IV		0-0	0-0	0-0	0	1	1	0	0	0	0	0	0	L
23	Kobe King		1-4	1-3	0-0	0	2	2	0	3	3	0	0	0	L
	Team					1	0	1							L
_	Totals		27-56	8-24	10-14	5	27	32	24	72	13	9	1	5	Ē

 
 FG % 1st Half:
 11-25
 44.0%
 2nd half:
 16-31
 51.6%
 Game:
 27-56
 48.2%

 3FG % 1st Half:
 3-11
 27.3%
 2nd half:
 5-13
 38.5%
 Game:
 8-24
 33.3%

 FT % 1st Half:
 2-5
 40.0%
 2nd half:
 8-9
 88.9%
 Game:
 10-14
 71.4%
 Iowa 66 • 6-1, 0-1

Total 3-Ptr Rebounds 
 FG-FGA
 FG-FGA
 FG-FGA
 FG-FGA
 FF-FTA
 Off Def Tot
 PF
 TP

 4-8
 0-3
 3-4
 1
 2
 3
 4
 11

 8-15
 0-0
 3-4
 6
 9
 15
 3
 19

 3-12
 3-8
 2-2
 0
 3
 3
 1
 11

 A
 TO
 Blk
 Stl
 Min

 2
 1
 0
 0
 24

 4
 4
 0
 0
 37

 0
 0
 0
 0
 33
 ## Player 55 Luka Garza 25 Tyler Cook 19 11 2 8 0 1 6 8 03 Jordan Bohannon 1-5 3-11 0-3 1-4 0-0 1-1 12 33 04 Isaiah Moss g 10 Joe Wieskamp g 0-0 0-1 2-3 0-0 1-2 2-2 0-0 01 Maishe Dailey 9 Ryan Kriener Connor McCaffery 0-0 0-1 0-1 15 22 30 51 Nicholas Baer 2-4 2-4 2-4 23 0 Team 0 0 66 9 11 4 2 200 23-59 6-24 14-19 11 27 38 16 Totals 
 FG %
 1st Half:
 11-30
 36.7%
 2nd half:
 12-29
 41.4%
 Game:
 23-59
 39.0%

 3FG %
 1st Half:
 2-12
 16.7%
 2nd half:
 4-12
 33.3%
 Game:
 6-24
 25.0%

 FT %
 1st Half:
 3-4
 75.0%
 2nd half:
 11-15
 73.3%
 Game:
 14-19
 73.7%
 Deadball Rebounds

## Officials: Steve McJunkins,Bill Ek,Bo Boroski Technical fouls: Wisconsin-None. Iowa-None Attendance: 15056

Score by periods	1st	2nd	Total		In	Off	2nd	Fast	
Wisconsin	27	45	72	Points	Paint	T/O 13	Chance	Break	Be
Iowa	27	39	66	WISC IOWA	38 26	13	4	8	2

Largest lead - WISC by 6 1st-06:32, IOWA by 8 2nd-12:56. WISC led for 19:31. IOWA led for 16:02. Game was tied for 04:27.

#### Game 6 - Iowa 69, Pittsburgh 68

Official Basketball Box Score -- Game Totals -- Final Statistics Pittsburgh vs Iowa 11/27/18 8:05 p.m. at Carver-Hawkeye Arena - Iowa City, IA

#### Pittsburgh 68 • 6-1

			Total	3-Ptr											
##	Player		FG-FGA	FG-FGA	FT-FTA	Off	Def	Tot	PF	TP	Α	то	Blk	Stl	Min
15	Kene Chukwuka	f	4-5	1-2	0-0	2	1	3	4	9	0	0	1	0	23
01	Xavier Johnson	g	6-14	2-5	4-5	0	4	4	5	18	6	6	0	1	40
02	Trey McGowens	g	3-6	2-3	2-2	0	5	5	2	10	1	3	0	1	31
03	Malik Ellison	g	2-4	0-1	0-0	1	2	3	3	4	1	2	0	0	19
05	Au'diese Toney	g	2-3	0-0	0-0	0	3	3	3	4	0	2	0	0	11
04	Jared Wilson-Frame		3-6	1-2	0-0	0	5	5	3	7	0	3	0	1	19
11	Sidy N'Dir		3-11	2-5	1-4	2	3	5	1	9	3	0	0	1	32
13	Khameron Davis		1-2	0-1	0-0	0	1	1	1	2	0	0	0	1	8
21	Terrell Brown		2-4	0-0	1-2	1	5	6	1	5	2	1	1	0	17
	Team					1	1	2							
	Totals		26-55	8-19	8-13	7	30	37	23	68	13	17	2	5	200
FG % 1st Half:         19-31         61.3%         2nd half:         7-24         29.2%         Game:         26-55         47.3%         Deadball           3FG % 1st Half:         5-11         45.5%         2nd half:         3-8         37.5%         Game:         8-19         42.1%         Rebounds           FT % 1st Half:         3-30         10.00.         2nd half:         5-10         50.0%         Game:         8-13         61.5%         1															

#### Iowa 69 • 6-0

10	10wa 09 0 0-0														
			Total	3-Ptr		Reb	oun	ds							
##	Player		FG-FGA	FG-FGA	FT-FTA	Off I	Def	Tot	PF	TP	Α	то	Blk	Stl	Min
55	Luka Garza	f	2-4	1-1	0-0	0	2	2	2	5	2	1	0	0	17
25	Tyler Cook	с	1-5	0-1	7-12	5	3	8	1	9	3	0	1	0	31
03	Jordan Bohannon	g	4-12	3-9	1-2	0	2	2	3	12	2	3	0	6	37
04	Isaiah Moss	g	0-3	0-2	4-4	1	0	1	4	4	1	4	1	1	16
10	Joe Wieskamp	g	7-13	4-8	0-0	2	9	11	1	18	0	1	2	1	34
01	Maishe Dailey		1-5	1-4	1-1	0	1	1	0	4	0	1	0	0	18
15	Ryan Kriener		0-0	0-0	0-0	0	1	1	2	0	0	1	0	2	9
30	Connor McCaffery		0-3	0-1	1-2	0	2	2	3	1	4	0	0	0	20
51	Nicholas Baer		4-7	3-5	5-7	2	3	5	2	16	0	2	0	1	18
	Team					0	3	3				1			
	Totals		19-52	12-31	19-28	10	26	36	18	69	12	14	4	11	200
3FC	FG % 1st Half:         11-26         42.3%         2nd half:         8-26         30.8%         Game:         19-22         30.8%         Deadball           FG % 1st Half:         8-15         53.3%         2nd half:         8-16         25.0%         Game:         19-22         33.7%         Rebounds           FT % 1st Half:         10-13         76.9%         2nd half:         9-15         60.0%         Game:         19-28         67.9%         2														
Tecl Atte	Officials: Courtney Green,Rob Kueneman,Larry Scirotto Technical fouls: Pittsburgh-None. Iowa-None. Attendance: 10158 ACC/Bio Ten Challenge														

 
 Score by periods
 1st
 2nd
 Total

 Pittsburgh
 46
 22
 68

 Iowa
 40
 29
 69
 Score by periods Iowa

In Points Paint PITT 34 IOWA 14 
 Off
 2nd
 Fast

 T/O
 Chance
 Break
 Bench

 21
 6
 13
 23

 9
 9
 11
 21
 Score tied - 9 times. Lead changed - 14 times.

Last FG - PITT 2nd-01:09, IOWA 2nd-04:47. Largest lead - PITT by 7 1st-00:56, IOWA by 4 1st-16:41. PITT led for 20:26. IOWA led for 14:23. Game was tied for 04:52.

#### Game 8 - #9 Michigan State 90, Iowa 68

Debounde

#### Official Basketball Box Score -- Game Totals -- Final Statistics 10WA vs Michigan State 12/03/18 6:30 PM ET at East Lansing, Mich. // Breslin Center

#### IOWA 68 • 6-2, 0-2 Big Ten Total 2 Dtr

			Iotai	3-Ptr		кес	boun	ias .							
##	Player		FG-FGA	FG-FGA	FT-FTA	Off	Def	Tot	PF	TP	Α	то	Blk	Stl	Min
10	Wieskamp,Joe	f	2-5	0-1	4-7	2	2	4	2	8	1	2	1	2	23
25	Cook,Tyler	f	6-13	0-0	3-5	1	7	8	4	15	3	2	0	2	37
55	Garza,Luka	с	1-10	1-3	4-4	6	3	9	3	7	3	2	1	0	22
03	Bohannon,Jordan	g	4-12	2-7	1-2	0	1	1	1	11	0	1	0	0	25
04	Moss,Isaiah	g	4-8	2-3	3-3	1	0	1	1	13	3	2	0	1	33
01	Dailey,Maishe		2-4	1-3	0-0	0	0	0	1	5	0	0	0	1	14
15	Kriener,Ryan		0-3	0-2	1-2	0	1	1	2	1	0	0	1	1	12
20	Till,Riley		0-0	0-0	3-4	1	0	1	2	3	0	0	0	0	4
30	McCaffery,Connor		0-5	0-2	1-3	3	1	4	3	1	3	1	0	0	19
51	Baer, Nicholas		2-4	0-1	0-0	0	1	1	4	4	0	0	0	0	11
_	Team					7	0	7				1			
	Totals		21-64	6-22	20-30	21	16	37	23	68	13	11	3	7	200
FG % 1st Half:         11-27         40.7%         2nd half:         10-37         27.0%         Game:         21-64         32.8%         Deadball           3FG % 1st Half:         2-6         33.3%         2nd half:         4-16         25.0%         Game:         6-22         27.3%         Rebounds           FT % 1st Half:         9-16         55.3%         2nd half:         11-14         78.6%         Game:         20-30         66.7%         4.1											ebounds				

#### Michigan State 90 • 7-2, 2-0 Big Ten

			Total	3-Ptr		Re	bour	nds .							
##	Player		FG-FGA	FG-FGA	FT-FTA	Off	Def	Tot	PF	TP	Α	то	Blk	Stl	Min
00	Kyle Ahrens	f	0-3	0-2	0-0	2	1	3	4	0	1	0	0	3	19
25	Kenny Goins	f	6-11	0-2	7-8	2	12	14	3	19	7	1	0	2	30
44	Nick Ward	f	10-10	0-0	6-11	4	5	9	4	26	0	3	2	0	23
01	Joshua Langford	g	5-13	2-4	2-2	0	1	1	2	14	5	1	0	1	31
05	Cassius Winston	g	2-9	1-3	3-4	0	0	0	1	8	12	1	0	1	30
03	Foster Loyer		0-0	0-0	0-0	0	0	0	1	0	1	1	0	0	8
10	Jack Hoiberg		0-1	0-0	0-0	0	0	0	0	0	0	0	0	0	2
11	Aaron Henry		2-3	0-0	1-1	0	0	0	3	5	0	0	0	0	20
13	Gabe Brown		0-0	0-0	2-2	0	0	0	0	2	0	0	0	0	8
15	Thomas Kithier		0-1	0-0	0-0	3	0	3	1	0	0	1	0	0	3
23	Xavier Tillman		5-6	0-0	4-4	1	7	8	4	14	1	0	4	0	18
30	Marcus Bingham Jr.		0-1	0-1	0-0	0	0	0	0	0	1	0	0	0	4
40	Braden Burke		1-2	0-0	0-0	1	0	1	1	2	0	0	0	0	2
41	Conner George		0-0	0-0	0-0	0	0	0	1	0	0	0	0	0	2
	Team					3	2	5							
	Totals		31-60	3-12	25-32	16	28	44	25	90	28	8	6	7	200
3FG FT	FG % 1st Half:         16-33         48.5%         2nd half:         15-27         55.6%         Game:         31-60         51.7%         Deadball           3FG % 1st Half:         2-7         28.6%         2nd half:         1-5         20.0%         Game:         3-12         25.0%         Rebounds           FT % 1st Half:         9-13         69.2%         2nd half:         16-19         84.2%         Game:         25-32         78.1%         3														
Onic	cials: D.J. Carstensen, Paul Szel	ς,	KOD KUEII	eman											

Technical fouls: IOWA-None. Michigan State-None. Attendance: 14797

Score by periods	1st	2nd	Total
OWA	33	35	68
Michigan State	43	47	90

ts A	In Paint 20 48	Off T/O 11 14	2nd Chance 16 14	Fast Break 8 13	Bench 14 23	
			- 3 times ged - 2 tir			

Point IOW MSU

A hawkeyesports.com

#### Official Basketball Box Score -- Game Totals -- Final Statistics Iowa State vs Iowa 12/06/18 7:00 p.m. at Carver-Hawkeye Arena - Iowa City, IA

Iowa State 84 • 7-2

			Total	3-Ptr		Reb	ooun	ds							
##	Player		FG-FGA	FG-FGA	FT-FTA	Off	Def	Tot	PF	TP	Α	то	Blk	Stl	Min
12	Michael Jacobson	f	4-8	1-2	3-5	2	0	2	4	12	1	1	0	1	24
01	Nick Weiler-Babb	g	2-5	1-3	3-7	1	1	2	2	8	3	1	0	0	40
03	Marial Shayok	g	7-15	1-5	4-6	2	1	3	3	19	2	4	0	3	37
11	Talen Horton-Tucker	g	9-19	0-4	3-4	2	4	6	4	21	2	3	0	2	28
22	Tyrese Haliburton	g	3-6	2-5	2-3	0	1	1	1	10	5	1	0	3	36
02	Cameron Lard		1-3	0-0	1-2	2	1	3	5	3	1	0	1	0	11
04	George Conditt		0-0	0-0	2-2	1	1	2	1	2	0	0	1	1	7
23	Zoran Talley Jr.		2-4	0-1	0-0	0	1	1	0	4	0	0	0	1	11
24	Terrence Lewis		2-4	1-3	0-0	0	0	0	1	5	0	0	0	0	6
	Team					3	1	4				1			
	Totals		30-64	6-23	18-29	13	11	24	21	84	14	11	2	11	200
3F0	FG % 1st Half:         14-33         42.4%         2nd half:         16-31         51.6%         Game:         30-64         46.9%         Deadball           3FG % 1st Half:         4-13         30.8%         2nd half:         2-10         20.0%         Game:         6-23         26.1%         Rebounds           FT % 1st Half:         6-9         66.7%         2nd half:         12-20         6.0%         Game:         8-23         26.1%         S														

FT % 1st Half: 6-9 66.7% 2nd half: 12-20 60.0% Game: 18-29 62.1%

Iowa	98	• 7-2	
------	----	-------	--

			Total	3-Ptr		Reb	oun	ds							
##	Player		FG-FGA	FG-FGA	FT-FTA	Off I	Def	Tot	PF	TP	Α	то	Blk	Stl	Min
55	Luka Garza	f	2-6	0-1	0-0	1	3	4	2	4	0	2	0	0	16
25	Tyler Cook	с	12-16	0-0	2-4	7	4	11	0	26	2	4	0	0	36
03	Jordan Bohannon	g	2-7	1-5	2-2	1	1	2	3	7	5	2	0	0	26
04	Isaiah Moss	g	8-12	4-5	0-0	0	7	7	3	20	2	1	0	2	31
10	Joe Wieskamp	g	2-5	0-2	3-5	1	0	1	2	7	2	2	0	0	22
01	Maishe Dailey		0-0	0-0	0-0	0	2	2	2	0	1	0	0	0	4
15	Ryan Kriener		0-1	0-0	0-0	0	1	1	1	0	0	0	0	0	4
30	Connor McCaffery		2-5	0-0	8-8	1	2	3	3	12	5	2	1	0	21
35	Cordell Pemsl		2-3	0-0	4-4	2	4	6	3	8	1	3	1	0	16
51	Nicholas Baer		5-6	4-5	0-0	4	3	7	2	14	3	2	0	1	24
	Team					0	0	0							
	Totals		35-61	9-18	19-23	17	27	44	21	98	21	18	2	3	200
3FC	FG % 1st Half:         17-30         56.7%         2nd half:         18-31         58.1%         Game:         35-61         57.4%         Deadball           3FG % 1st Half:         6-10         60.0%         2nd half:         3-8         37.5%         Game:         9-18         50.0%         Rebounds           FT % 1st Half:         5-6         3.3%         2nd half:         124-17         22.4%         Game:         9-18         50.0%         2														

Officials: Mike Eades, Keith Kimble, Terry Wymer Technical fouls: Iowa State-Michael Jacobson. Iowa-Connor McCaffery; Cordell

Pemsl. Attendance: 13414 Iowa Corn Cy-Hawk Series

Score by periods	1st	2nd	Total
Iowa State	38	46	84
Iowa	45	53	98
FG - ISU 2nd-00 Jest lead - ISU by			2nd-11

Last FG - ISU 2nd-00:07, IOWA 2nd-00:12. Largest lead - ISU by 4 1st-18:53, IOWA by 20 2nd-11:59. ISU led for 05:50. IOWA led for 32:35. Game was tied for 01:35.

#### Game 11 - Iowa 78, Western Carolina 60

#### Official Basketball Box Score -- Game Totals -- Final Statistics Western Carolina vs Iowa

12/18/18 8:07 p.m. at Carver-Hawkeye Arena - Iowa City, IA

#### Western Carolina 60 • 3-10, 0-1

			Total 3-Ptr Rebounds												
##	Player		FG-FGA	FG-FGA	FT-FTA	Off	Def	Tot	PF	TP	Α	то	Blk	Stl	Min
04	Carlos Dotson	f	5-11	0-0	0-1	0	8	8	5	10	0	6	0	0	30
12	Marc Gosselin	f	5-7	2-4	5-6	5	1	6	3	17	0	3	0	1	29
33	Onno Steger	f	1-3	1-2	0-0	1	3	4	2	3	3	5	0	1	27
02	Matt Halvorsen	g	5-9	2-6	4-4	0	2	2	3	16	3	3	0	1	34
14	Kameron Gibson	g	5-8	2-2	0-2	0	2	2	3	12	2	1	0	0	29
03	Jason McMillan		0-1	0-1	0-0	0	1	1	2	0	1	2	0	1	14
05	D.J. Myers		0-1	0-0	0-0	0	4	4	2	0	0	1	0	0	13
15	Josh Cottrell		0-1	0-1	2-3	0	0	0	2	2	1	0	0	0	8
21	Marcus Thomas		0-1	0-0	0-0	0	0	0	1	0	1	1	0	0	7
44	Adam Sledd		0-1	0-0	0-2	0	0	0	1	0	0	1	0	0	9
	Team					1	2	3				3			
	Totals		21-43	7-16	11-18	7	23	30	24	60	11	26	0	4	200
FG % 1st Hafr:         11-17         64.7%         2nd hafr:         10-26         38.5%         Game:         21-43         48.8%         Deadball           3FG % 1st Hafr:         1-6         66.7%         2nd hafr:         3-10         30.0%         Game:         7-16         43.8%         Rebound:           FT % 1st Hafr:         3-7         42.9%         2nd hafr:         8-11         72.7%         Game:         11-18         61.1%         4															

#### Iowa 78 • 9-2, 0-2

10	wa 78 ● 9-2, 0-2														
			Total	3-Ptr		Reb	oun	ds							
##	Player		FG-FGA	FG-FGA	FT-FTA	Off	Def	Tot	PF	TP	Α	то	Blk	Stl	Min
55	Luka Garza	f	5-9	1-3	4-5	2	4	6	3	15	0	0	0	2	22
25	Tyler Cook	с	6-12	0-0	6-8	2	3	5	2	18	2	4	1	2	33
03	Jordan Bohannon	g	1-4	1-3	1-2	0	1	1	1	4	1	1	0	0	26
04	Isaiah Moss	g	3-8	1-4	2-2	0	0	0	3	9	4	1	2	0	24
10	Joe Wieskamp	g	3-6	1-3	3-3	1	1	2	1	10	0	0	0	1	18
00	Michael Baer		0-0	0-0	0-0	0	0	0	0	0	0	0	0	0	1
01	Maishe Dailey		1-3	0-2	2-4	0	0	0	0	4	1	1	0	0	16
13	Austin Ash		0-1	0-0	0-0	0	0	0	0	0	0	0	0	0	1
15	Ryan Kriener		2-3	0-1	1-1	0	4	4	2	5	1	1	1	1	12
24	Nicolas Hobbs		0-0	0-0	0-0	0	0	0	0	0	0	0	0	0	0+
30	Connor McCaffery		1-1	0-0	7-10	0	3	3	0	9	5	2	0	1	23
51	Nicholas Baer		1-2	1-2	1-2	1	1	2	1	4	1	0	4	3	24
	Team					2	1	3							
	Totals		23-49	5-18	27-37	8	18	26	13	78	15	10	8	10	200
3FG FT Offic Tech	6 % 1st Half: 16-28 57.1% 6 % 1st Half: 4-8 50.0% 6 % 1st Half: 12-15 80.0% cials: Brian Dorsey,Kelly Pfei nnical fouls: Western Carolin ndance: 9642	2nd 2nd fer,La	i half: 1 i half: 15 rry Scirot	to	0% Gan	ne: 2 ne: ! ne: 2	5-18	27	.9% .8% .0%						Deadball ebounds 5
Fee	ore by periods	1st	2nd Te	otal					In	01	F F	2nd		st	
	stern Carolina	29		50			Poin		Paint	T/	0 0	hano	e Bre	eak	Bench
Iow		48		78			WCL IOW		28 34	7		12 10		7 .9	2 22
	-			-			1010	м	34	20	0	10	1	.9	44

#### Game 10 - Iowa 77, Northern Iowa 54

. .

**Official Basketball Box Score -- Game Totals -- Final Statistics** Iowa vs Northern Iowa 12/15/18 6:04 p.m. at Wells Fargo Arena - Des Moines, Iowa

----

#### Iowa 77 • 8-2

			Total	3-Ptr		Reb	ooun	ds							
##	Player		FG-FGA	FG-FGA	FT-FTA	Off	Def	Tot	PF	TP	А	то	Blk	Stl	Min
03	Jordan Bohannon	*	3-6	3-5	0-0	0	2	2	1	9	1	0	0	0	23
04	Isaiah Moss	*	1-4	0-3	2-2	0	4	4	1	4	4	0	0	1	21
10	Joe Wieskamp	*	4-5	2-3	0-1	1	0	1	3	10	0	2	0	0	18
25	Tyler Cook	*	6-7	0-0	5-6	2	11	13	2	17	5	3	0	0	28
55	Luka Garza	*	7-14	2-5	1-2	2	2	4	2	17	1	2	Ō	Õ	26
00	Michael Baer		0-0	0-0	0-0	0	0	0	0	0	0	0	0	0	2
01	Maishe Dailey		3-7	1-4	0-0	0	0	Ō	2	7	3	1	0	1	16
13	Austin Ash		1-1	1-1	0-1	0	1	1	0	3	0	0	0	0	2
15	Rvan Kriener		2-3	0-0	1-2	Ő	4	4	1	5	1	1	ŏ	1	18
20	Riley Till		0-0	0-0	0-0	0	0	0	0	0	0	1	0	0	6
24	Nicolas Hobbs		0-1	0-0	0-0	Ő	õ	õ	õ	Ő	1	Ô	õ	ŏ	1
30	Connor McCaffery		0-1	0-0	0-0	0	3	3	0	ŏ	1	2	0	2	19
51	Nicholas Baer		2-5	1-4	0-0	1	3	4	2	5	1	0	1	1	20
51	Team		2.5	1 1		0	0	0	2		-	0	-	-	20
_	Totals		29-54	10-25	9-14	6	30	36	14	77	18	12	1	6	200
			25 54							.,,	10	12	-	0	200
	% 1st Half: 14-26 53.8%		half: 15			ne: 2			.7%						Deadball
	% 1st Half: 5-11 45.5% % 1st Half: 6-9 66.7%			-14 35.7 -5 60.0		ne: 1 ne: '			.0% .3%					R	ebounds 2
FI	% 1st Hair: 6-9 66.7%	200	i nair: 3	-5 60.0	J‰ Gar	ne:	9-14	64	.3%						2
No	rthern Iowa 54 • 4-6														
			Total	3-Ptr		Roł	ooun	de							
##	Player			FG-FGA			Def		PF	тр		то	Blk	Stl	Min
	Green, AJ	*	1-8	0-4	0-2	0	3	3	0	2	2	1	0	0	31
04	Berhow, Trae	*	3-8	0-4	1-1	0	5	5	3	7	2	4	0	0	23
11 22	Lohaus, Wyatt	*	5-7	2-3	3-6	0	2	2	3	15	1	2	0	1	23
22		*	3-8	3-5	0-0	0	2	2	1	15	3	2	0	0	29
	Brown, Isaiah	*		0-0	0-0	3	2	2	3	2	0		-	1	29
34	McDonnell, Luke	*	1-2				2	2		2		1	0		
03	Pickford, Tywhon		1-3	0-2	0-0	0	2	2	0	2	0	1	0	0	16
10	Wentzien, Miles		2-3	0-1		1					2		0	1	12
12	Conrey, Lincoln		0-0	0-0	0-0	0	0	0	0	0	0	0	0	0	1
15	Dahl, Justin		0-1	0-0	0-0	1	1	2	1	0	0	0	0	0	6
20	Goldman, Shandon		4-9	1-4	1-2	1	5	6	3	10	1	1	0	0	29
30	Haldeman, Spencer		0-6	0-6	2-2	0	0	0	0	2	2	0	0	0	19
	Team					0	1	1				1			
	Totals		20-55	6-29	8-15	6	22	28	16	54	12	12	0	3	200
FG	% 1st Half: 6-28 21.4%	200	half: 14	-27 51.9	% Gar	ne: 2	0-55	36	.4%					r	Deadball
	% 1st Half: 2-15 13.3%		i half: 4-			ne:			.7%						ebounds
FT	% 1st Half: 4-6 66.7%	2nd	half: 4	-9 44.4	1% Gan	ne:	8-15	53	.3%						6
	ials: Tyler Kumpf, Steve Hor inical fouls: Iowa-None. Nort														
	ndance: 12236	.nem	10wa-inoii	ie.											
	3 Hv-Vee Classic														
	ankings: UI #22														
Foul	ed Out: none														
Sec	re by periods	1st	2nd To	otal					In	0	ee .	2nd		ast	
Iow		1st 39		77			Point	ts	Paint	T/			ra e Bre		Bench
		18		54			IOW		26	1	3	11		0	20
Nor	thern Iowa	10	101	74			UNI		20	1	1	4		0	19

#### Game 12 - Iowa 110, Savannah State 64

#### Official Basketball Box Score -- Game Totals -- Final Statistics Savannah State vs Iowa 12/22/18 12:00 p.m. at Carver-Hawkeye Arena - Iowa City, IA

Savannah State 64 • 3-11 Total 3-Ptr Rebounds 
 TP
 A
 TO
 Blk
 Stl
 Min

 7
 8
 4
 0
 1
 34

 3
 1
 0
 1
 34

 31
 1
 0
 1
 35

 5
 0
 1
 0
 0
 1

 13
 2
 4
 1
 0
 38

 8
 1
 3
 0
 0
 18

 0
 0
 0
 0
 13
 35

 5
 0
 1
 0
 0
 17

 13
 2
 4
 1
 0
 38

 10
 0
 0
 0
 8
 30

 0
 0
 0
 0
 20
 20

 ##
 Player

 00
 Tyrel Harper
 f

 01
 Zaquavian "Qua" Smit
 g
 03 Zach Sellers 10 Adam Saeed Jaquan Dotson 11 g 02 Collins Joseph 04 John Grant Jr. 05 Romani Hansen Team Totals 64 16 16 3 200 1 
 FG % 1st Half:
 10-35
 28.6%
 2nd half:
 15-33
 45.5%

 3FG % 1st Half:
 5-18
 27.8%
 2nd half:
 4-15
 26.7%

 FT % 1st Half:
 3-6
 50.0%
 2nd half:
 2-3
 66.7%
 Game: 25-68 36.8% Game: 9-33 27.3% Game: 5-9 55.6% Deadball Rebounds 2 Iowa 110 • 10-2 Total 3-Ptr Rebounds A TO Blk Stl Min 3 0 1 1 17 ## Player FG-FGA FG-FGA FT-FTA Off Def Tot PF TP 
 IO
 Bik

 0
 1

 1
 0

 0
 0

 1
 1

 0
 0

 1
 0

 0
 0

 1
 0

 0
 0

 1
 0

 0
 0

 1
 0

 1
 0

 1
 0
 0 5 3 2 0 3 1 3 1 3 1 1 1-2 6-8 6-14 6-10 8-10 1 1 0 1 1 51 Nicholas Baer 0-0 2-2 5 5 3 4 2 5 1 9 3 1 4 16 18 15 24 3 4 9 2 10 5 1 1 2 0 3 4 6 1 0 2 2 4 2 2 Tyler Cook Jordan Bohannon Isaiah Moss 4-6 0-0 1-2 3-4 18 26 25 19 25 0-0 6-14 2-5 5-7 03 Joe Wieskamp 10 1-1 1-6 3-9 1-2 4-5 7 24 19 00 Michael Baer 1-1 0-0 0 1 1 2 0 0 0 3 2 Maishe Dailey 1-5 3-8 0-0 0-0 1-2 0-0 0-1 2-5 01 13 Austin Ash 18 20 Ryan Kriener 15 20 Riley Till Nicolas Hobbs 2-3 1-2 0-0 0 1 Õ 24 Team 39-70 19-42 13-22 10 35 45 10 110 30 2 8 200 6 Totals 
 FG % 1st Half:
 20-37
 54.1%
 2nd half:
 19-33
 57.6%

 3FG % 1st Half:
 9-21
 42.9%
 2nd half:
 10-21
 47.6%

 FT % 1st Half:
 9-14
 64.3%
 2nd half:
 4-8
 50.0%
 Game: 39-70 55.7% Game: 19-42 45.2% Game: 13-22 59.1% Deadball Rebounds 4 Officials: Luke Schumer, Brian McNutt, Lewis Garrison Technical fouls: Savannah State-None. Iowa-None. Attendance: 13444 
 1st
 2nd
 Total

 28
 36
 64

 58
 52
 110
 Score by periods 
 Off
 2nd
 Fast

 T/O
 Chance
 Break

 3
 14
 7

 23
 13
 27
 In Paint 28 34 Points SSU Bench 18 33 Savannah State Iowa Last FG - SSU 2nd-00:16, IOWA 2nd-00:29. Largest lead - SSU None, IOWA by 51 2nd-07:51. SSU led for 00:00. IOWA led for 39:42. Game wa Score tied - 0 times. Lead changed - 0 times. . as tied for 00-18



### Game 13 - Iowa 72, Bryant 67

#### Official Basketball Box Score -- Game Totals -- Final Statistics vs Tow Bryant

12/29/18 7:05 p.m. at Carver-Hawkeye Arena - Iowa City, IA

Brya	ant 67 • 3-8														
			Total	3-Ptr		Reb	ooun	ds							
##	Player		FG-FGA	FG-FGA	FT-FTA	Off	Def	Tot	PF	TP	Α	то	Blk	Stl	Min
54	Sabastian Townes	f	2-7	0-1	1-2	4	1	5	5	5	2	0	0	0	24
03 I	Byron Hawkins	g	2-4	1-1	2-2	0	7	7	4	7	1	3	0	1	34
10	Taylor McHugh	g	1-4	0-2	0-1	1	3	4	0	2	1	1	0	1	24
	Adam Grant	g	9-20	5-12	0-0	2	0	2	2	23	1	0	0	1	38
	Tanner Johnson	g	5-10	4-9	2-3	1	4	5	4	16	1	0	0	0	36
	Brandon Carroll		0-0	0-0	0-0	1	0	1	2	0	0	1	0	0	4
	Joe Kasperzyk		6-12	0-1	1-2	1	3	4	2	13	2	5	0	0	25
	Patrick Harding		0-1	0-0	1-2	1	1	2	4	1	2	0	0	0	15
	Team					2	0	2				3			
-	Totals		25-58	10-26	7-12	13	19	32	23	67	10	13	0	3	200
3FG 9	% 1st Half: 6-14 42.9%	2nd		-30 40.0 12 33.3 -7 71.4	% Gan	ne: 2 ne: 1 ne:	0-26	38							Deadball ebounds 2
Iow	a 72 • 11-2														
			Total	3-Ptr		Ret	ooun	ds							
##	Player		FG-FGA	FG-FGA	FT-FTA	Off	Def	Tot	PF	TP	Α	то	Blk	Stl	Min
51 I	Nicholas Baer	f	4-9	2-4	2-4	0	4	4	1	12	2	0	5	2	34
	Tyler Cook	с	5-8	0-0	9-13	6	6	12	2	19	6	4	1	0	40
03	Jordan Bohannon	g	5-12	5-12	2-2	0	2	2	2	17	2	0	0	1	38
o. 1	taatala Maaa		2 7	1 2	0.0	0		- 4	2		2	-	0		20

04	Isaiah Moss	g	3-7	1-3	0-0	0	4	4	2	7	2	1	0	1	26
10	Joe Wieskamp	g	3-7	1-5	3-6	3	2	5	3	10	1	2	0	0	27
01	Maishe Dailey		1-3	0-1	0-0	0	3	3	0	2	1	0	0	1	20
15	Ryan Kriener		0-0	0-0	2-2	0	1	1	0	2	0	1	0	0	3
30	Connor McCaffer	/	0-0	0-0	3-4	0	0	0	3	3	2	1	1	1	12
	Team					0	1	1							
	Totals		21-46	9-25	21-31	9	23	32	13	72	16	9	7	6	200
3FC	6 % 1st Half: 13-27 6 % 1st Half: 5-14 7 % 1st Half: 12-14	35.7% 2n	d half: 8 d half: 4 d half: 9	-11 36.4	1% Gan	ne: 2 ne: 9 ne: 2	9-25	36	.0%						Deadball ebounds 7

Officials: Rob Sneddon,Bill McCarthy,Rob Kueneman Technical fouls: Bryant-None. Iowa-None.

Attendance: 13/26			
Score by periods	1st	2nd	Total
Bryant	34	33	67
Iowa	43	29	72

Points BRY IOWA	In Paint 24 22	Off T/O 11 15	2nd Chance 7 15	Fast Break 9 14	Bench 14 7
			- 6 times ged - 3 ti		

Last FG - BRY 2nd-03:08, IOWA 2nd-02:23. Largest lead - BRY by 3 1st-19:10, IOWA by 12 1st-03:28. BRY led for 00:49. IOWA led for 33:49. Game was tied for 05:22.

#### Game 15 - Iowa 93, Nebraska 84

#### Official Basketball Box Score -- Game Totals -- Final Statistics Nebraska vs Iowa

01/06/19 4:31 p.m. at Carver-Hawkeye Arena - Iowa City, IA

Nebraska 84 • 11-4, 1-3

			Total	3-Ptr		Reb	oun	ds							
##	Player		FG-FGA	FG-FGA	FT-FTA	Off	Def	Tot	PF	TP	Α	то	Blk	Stl	Min
14	Isaac Copeland	f	8-16	1-4	7-8	4	2	6	4	24	2	0	1	2	30
15	Isaiah Roby	f	8-10	1-1	0-0	2	7	9	4	17	0	0	1	0	23
00	James Palmer	g	6-15	0-5	8-11	0	2	2	3	20	4	5	0	3	39
05	Glynn Watson Jr.	g	3-10	0-5	0-0	0	2	2	4	6	5	1	0	1	30
12	Thomas Allen	g	3-8	1-4	3-4	2	2	4	2	10	4	1	0	1	35
20	Tanner Borchardt		0-0	0-0	0-0	0	0	0	4	0	0	0	1	0	14
25	Nana Akenten		2-6	1-4	2-3	0	5	5	3	7	1	0	0	1	21
34	Thorir Thorbjarnarso		0-0	0-0	0-0	0	0	0	0	0	0	0	0	0	0+
45	Brady Heiman		0-0	0-0	0-0	0	0	0	1	0	1	0	0	0	8
	Team					1	2	3				1			
	Totals		30-65	4-23	20-26	9	22	31	25	84	17	8	3	8	200
3F F	G % 1st Half: 15-31 48.4% G % 1st Half: 3-13 23.1% T % 1st Half: 7-9 77.8% Wa 93 ● 12-3, 1-3	2nd	l half: 15 l half: 1- l half: 13	10 10.0	9% Gan	ne: 3 ne: 4 ne: 2	4-23	17	.2% .4% .9%						Deadball ebounds 4
	na 55 ° 12 5, 1 5		Total	3-Ptr		Reł	oun	ds							

##	Player		FG-FGA	FG-FGA	FT-FTA	Off	Def	Tot	PF	TP	Α	TO	Blk	Stl	Min
15	Ryan Kriener	f	5-8	1-1	3-3	1	2	3	4	14	1	0	3	0	26
25	Tyler Cook	с	4-6	0-0	8-9	2	5	7	4	16	1	5	0	1	30
03	Jordan Bohannon	g	5-11	5-8	10-10	0	3	3	2	25	5	2	0	0	35
04	Isaiah Moss	g	3-10	1-4	5-6	3	7	10	0	12	5	1	1	1	31
10	Joe Wieskamp	g	4-10	2-4	0-0	3	4	7	1	10	2	1	1	0	29
01	Maishe Dailey		2-3	0-1	0-0	0	2	2	2	4	0	2	0	0	13
20	Riley Till		0-0	0-0	0-0	0	0	0	1	0	0	0	0	0	0+
30	Connor McCaffery		0-1	0-0	0-0	1	2	3	4	0	1	1	0	0	12
51	Nicholas Baer		1-4	1-3	1-2	0	1	1	2	4	0	0	1	4	14
55	Luka Garza		3-6	0-1	2-2	1	1	2	2	8	1	1	0	0	10
	Team					1	1	2							
	Totals		27-59	10-22	29-32	12	28	40	22	93	16	13	6	6	200
3FG FT Offic Tech	5 % 1st Half: 15-32 46.9% 5 % 1st Half: 4-9 44.4% 7 % 1st Half: 10-11 90.9% cials: Earl Walton,Bill Ek,Lar inical fouls: Nebraska-None ndance: 11782	2nd 2nd 2nd		13 46.2	% Gan	ne: 2 ne: 1 ne: 2	0-22	2 45	.5%						Deadball ebounds 1
Sco	re by periods	1st	2nd To	otal					In	0		2nd		st	
Neb	raska	40	44 8	34			Poin	ts	Paint 46	T/ 19		hanco 9		eak 6	Bench 7
Iow	а	44	49 9	93			IOW	A	34	7		18		9	16

#### 44 49 **93** Iowa

Last FG - NEB 2nd-00:07, IOWA 2nd-02:03. Largest lead - NEB by 4 1st-14:48, IOWA by 11 2nd-13:14. NEB led for 05:34. IOWA led for 33:11. Game was tied for 01:15.

### Game 14 - Purdue 86, Iowa 70

Official Basketball Box Score -- Game Totals -- Final Statistics Towa vs Purdue

01/03/19 7:00 p.m. at Mackey Arena - West Lafayette, IN

#### Towa 70 • 11-3, 0-3

			Total	3-Ptr		Reb	oun	ds							
##	Player		FG-FGA	FG-FGA	FT-FTA	Off	Def	Tot	PF	TP	Α	то	Blk	Stl	Min
51	Nicholas Baer	f	2-4	1-3	1-2	0	3	3	2	6	2	0	2	1	26
25	Tyler Cook	с	9-16	0-0	6-7	3	3	6	3	24	0	2	2	0	33
03	Jordan Bohannon	g	2-5	1-3	3-4	1	2	3	0	8	5	3	0	1	33
04	Isaiah Moss	g	5-9	1-3	2-2	0	0	0	2	13	2	3	0	0	31
10	Joe Wieskamp	g	3-8	3-6	0-0	2	2	4	1	9	0	0	0	0	28
01	Maishe Dailey		0-2	0-1	0-0	0	1	1	2	0	1	1	0	0	12
15	Ryan Kriener		3-3	0-0	4-4	0	3	3	2	10	2	4	0	1	17
20	Riley Till		0-0	0-0	0-0	0	0	0	3	0	0	0	0	0	2
30	Connor McCaffery		0-3	0-1	0-0	1	2	3	0	0	3	1	0	0	18
	Team					0	2	2							
	Totals		24-50	6-17	16-19	7	18	25	15	70	15	14	4	3	200
3FC	6 % 1st Half: 11-25 44.0% 6 % 1st Half: 6-10 60.0% 7 % 1st Half: 7-8 87.5%	2nc		-25 52.0 -7 0.0 -11 81.8	% Gan	ne: 2 ne: 0 ne: 1	5-17	35	.0% .3% .2%						Deadball ebounds 2,2

#### Purdue 86 • 9-5, 2-1

Pu	rdue 86 • 9-5, 2-1														
			Total	3-Ptr		Reb	oun	ds							
##	Player		FG-FGA	FG-FGA	FT-FTA	Off	Def	Tot	PF	TP	Α	то	Blk	Stl	Min
12	Evan Boudreaux	f	4-7	0-0	0-0	2	3	5	2	8	1	0	0	0	19
24	Grady Eifert	f	1-2	1-1	0-0	2	2	4	3	3	4	0	0	0	25
03	Carsen Edwards	g	8-17	3-9	2-2	0	5	5	1	21	2	1	0	1	29
14	Ryan Cline	g	2-6	2-4	0-0	0	0	0	3	6	6	0	0	0	34
20	Nojel Eastern	g	4-7	0-0	1-2	2	1	3	2	9	4	3	0	0	21
01	Aaron Wheeler		4-5	2-2	0-0	0	1	1	1	10	1	0	1	0	15
02	Eric Hunter Jr.		2-6	0-4	2-2	0	1	1	2	6	1	2	0	1	19
32	Matt Haarms		4-6	0-1	6-6	2	3	5	2	14	1	0	2	0	15
50	Trevion Williams		2-2	0-0	0-0	1	0	1	1	4	0	0	0	0	5
55	Sasha Stefanovic		2-4	1-3	0-0	0	1	1	1	5	2	1	0	2	18
	Team					0	2	2							
	Totals		33-62	9-24	11-12	9	19	28	18	86	22	7	3	4	200
3FG FT	% 1st Half: 5-10 50.0% % 1st Half: 9-10 90.0%	2nc 2nc	half: 2	-32 43.8 -14 28.6 -2 100	% Gan	ne: 3 ne: 9 ne: 1	9-24	37	.5%						Deadball ebounds 1,1
Offic	ials: Brian Dorsey,Bill Ek,D.J.	_ar	stensen												

Technical fouls: Iowa-None. Purdue-None. Attendance: 13701

Score by periods	1st	2nd	Total		In	Off	2nd	Fast	
Iowa	35	35	70	Points	Paint	T/O	Chance	Break	B
Purdue	52	34	86	IOWA PUR	30 42	4 23	9	10	

Largest lead - IOWA by 1 Ist-14:37, PUR by 26 2nd-07:36. IOWA led for 01:34. PUR led for 37:19. Game was tied for 01:07.

#### Game 16 - Iowa 73, Northwestern 63

Official Basketball Box Score -- Game Totals -- Final Statistics Iowa vs Northwestern

#### 01/09/19 8:12 p.m. at Carver-Hawkeye Arena - Iowa City, IA

Iowa 73 • 13-3, 2-3

			Total	3-Ptr		Reb	oun	ds							
##	Player		FG-FGA	FG-FGA	FT-FTA	Off I	Def	Tot	PF	TP	Α	то	Blk	Stl	Min
15	Ryan Kriener	f	1-6	0-1	0-0	2	2	4	1	2	0	1	0	0	15
51	Nicholas Baer	f	3-6	2-4	1-1	1	9	10	2	9	2	0	0	2	27
03	Jordan Bohannon	g	2-7	0-4	4-4	0	1	1	1	8	1	0	0	0	32
04	Isaiah Moss	g	5-12	0-0	2-4	2	2	4	2	12	4	1	0	1	34
10	Joe Wieskamp	g	7-11	2-5	3-5	2	5	7	2	19	1	1	0	1	32
01	Maishe Dailey		1-1	0-0	0-0	0	3	3	3	2	2	1	0	1	17
30	Connor McCaffery		2-6	0-0	1-1	0	2	2	1	5	4	1	0	1	18
55	Luka Garza		3-9	0-3	10-11	2	3	5	3	16	0	2	0	0	25
	Team					2	2	4							
	Totals		24-58	4-17	21-26	11	29	40	15	73	14	7	0	6	200
3FC	5 % 1st Half: 14-32 43.8% 5 % 1st Half: 2-11 18.2% 7 % 1st Half: 4-7 57.1%	2nc	l half: 10 l half: 2 l half: 17	-6 33.3	% Gan	ne: 2 ne: 4 ne: 2	-17	23	.5%						Deadball Bebounds 3

Northwestern 63 • 10-6, 1-4 Total 3-Ptr

140	i tiiwesteini 05 v	, 10-0,	÷	-												
				Total	3-Ptr		Rel	bour	ids _							
##	Player			FG-FGA	FG-FGA	FT-FTA	Off	Def	Tot	PF	TP	Α	то	Blk	Stl	Min
04	Vic Law		f	4-13	0-5	5-6	0	10	10	4	13	2	1	0	3	33
10	Miller Kopp		f	1-3	1-2	0-0	0	1	1	0	3	1	2	0	0	11
21	A.J. Turner		f	4-12	2-6	0-2	2	3	5	1	10	6	1	0	0	39
05	Dererk Pardon		с	3-5	0-1	0-1	3	2	5	5	6	1	1	1	0	29
14	Ryan Taylor		g	4-11	3-7	0-0	0	2	2	4	11	2	0	3	1	31
02	Ryan Greer			1-3	0-1	0-0	0	0	0	0	2	0	1	0	0	8
11	Anthony Gaines			3-3	0-0	7-7	2	4	6	2	13	1	1	0	0	29
22	Pete Nance			2-7	1-5	0-0	0	1	1	1	5	0	0	0	0	9
25	Barret Benson			0-0	0-0	0-0	0	0	0	4	0	0	1	0	0	11
	Team						0	2	2							
	Totals			22-57	7-27	12-16	7	25	32	21	63	13	8	4	4	200
3FG	% 1st Half: 12-31 % 1st Half: 3-14 % 1st Half: 7-7	21.4%	2nc		-26 38.5 -13 30.8 -9 55.6	% Gan	ne: 2 ne: 1	7-27	25	.9%						Deadball ebounds 3

Officials: Lewis Garrison, Terry Oglesby, Terry Wymer Technical fouls: Iowa-None. Northwestern-None. Attendance: 7039

Score by periods	1st	2nd	Total		In	Off	2nd	Fast	
Iowa	34	39	73	Points	Paint	T/O	Chance	Break 20	1
Northwestern	34	29	63	IOWA NW	30 28	9	15	10	

IOWA led for 30:09. NW led for 05:26. Game was tied for 04:25.

Score tied - 2 times. Lead changed - 10 times.



#### Official Basketball Box Score -- Game Totals -- Final Statistics Ohio State vs Iowa 01/12/19 1:42 p.m. at Carver-Hawkeye Arena - Iowa City, IA

#### Ohio State 62 • 12-4, 2-3

0	hio State 62 • 12-4, 2-3	3													
			Total	3-Ptr		Reb	oun	ds							
##	Player		FG-FGA	FG-FGA	FT-FTA	Off I	Def	Tot	PF	TP	Α	то	Blk	Stl	Min
24	Andre Wesson	f	4-7	2-3	3-4	3	0	3	4	13	4	1	1	1	19
25	Kyle Young	f	3-5	0-1	0-0	1	4	5	3	6	2	1	0	0	26
34	Kaleb Wesson	f	1-5	0-2	0-0	3	3	6	4	2	3	5	0	2	23
01	Luther Muhammad	g	2-9	1-5	2-2	0	1	1	0	7	2	1	0	1	28
32	Keyshawn Woods	g	1-5	0-1	0-0	0	5	5	0	2	0	3	0	0	18
02	Musa Jallow		3-6	2-3	0-0	2	2	4	1	8	0	2	0	3	21
03	C.J. Jackson		3-7	3-4	1-2	0	4	4	5	10	3	4	0	1	22
04	Duane Washington Jr.		1-4	0-2	0-0	0	1	1	2	2	0	3	0	0	14
10	Justin Ahrens		2-3	2-3	0-0	0	3	3	1	6	0	0	0	1	10
23	Jaedon LeDee		2-8	0-1	2-3	2	2	4	3	6	0	0	0	0	19
	Team					1	0	1				1			
	Totals		22-59	10-25	8-11	12	25	37	23	62	14	21	1	9	200
3F	G % 1st Half: 10-27 37.0% G % 1st Half: 4-11 36.4% T % 1st Half: 2-3 66.7%	2nc	half: 6	-32 37.5 -14 42.9 -8 75.0	% Gan	ne: 2 ne: 1 ne: 8		40	.3% .0% .7%						Deadball ebounds 0

#### Iowa 72 • 14-3, 3-3

0	wa 72 • 14-3, 3-3														
			Total	3-Ptr		Rel	boun	ds							
#	Player		FG-FGA	FG-FGA	FT-FTA	Off	Def	Tot	PF	TP	Α	то	Blk	Stl	Min
5	Luka Garza	f	6-7	1-2	3-4	1	3	4	3	16	1	1	1	1	27
5	Tyler Cook	с	5-10	0-0	5-9	2	6	8	1	15	0	5	2	2	30
3	Jordan Bohannon	g	1-7	1-3	3-4	1	3	4	2	6	8	2	0	2	34
4	Isaiah Moss	g	3-7	1-4	2-2	0	1	1	4	9	0	0	0	1	26
0	Joe Wieskamp	g	3-7	0-2	4-4	1	6	7	2	10	2	1	2	2	32
1	Maishe Dailey		0-1	0-0	0-0	0	2	2	1	0	1	1	0	1	8
5	Ryan Kriener		5-7	1-1	0-0	1	1	2	1	11	0	2	1	0	13
0	Connor McCaffery		0-1	0-0	1-2	1	0	1	1	1	0	1	0	1	14
1	Nicholas Baer		2-8	0-4	0-0	2	3	5	0	4	3	1	0	1	16
	Team					0	3	3							
	Totals		25-55	4-16	18-25	9	28	37	15	72	15	14	6	11	200
BFG	6 % 1st Half: 10-28 35.7% 6 % 1st Half: 2-10 20.0% 7 % 1st Half: 2-5 40.0%	2nd	i half: 15 i half: 2 i half: 2	-6 33.3	% Gan	ne:	25-55 4-16 18-25	25	.5% .0% .0%						eadba eboun 3

FT % 1st Half: 2-5 40.0% 2nd half: 16-20 80.0% Game: 18-25 72.0%

Officials: Kelly Pfeifer, Rob Riley, Paul Szelc Technical fouls: Ohio State-None. Iowa-None. Attendance: 14528

Score by periods	1st	2nd	Total
Ohio State	26	36	62
Iowa	24	48	72
ast FG - OSU 2nd-00:3 argest lead - OSU by 4			2nd-05:

Largest lead - OSU by 4 1st-10:13, IOWA by 16 2nd-05:14. OSU led for 13:04. IOWA led for 24:03. Game was tied for 02:53.

#### Game 19 - Iowa 95, Illinois 71

## Official Basketball Box Score -- Game Totals -- Final Statistics

Illinois vs Iowa 01/20/19 12:00 p.m. at Carver-Hawkeye Arena - Iowa City, IA

Illinois	71 •	5-13,	1-6
----------	------	-------	-----

	11013 / 1 • 3-13, 1-0														
			Total	3-Ptr		Reb	oun	ds							
##	Player		FG-FGA	FG-FGA	FT-FTA	Off	Def	Tot	PF	TP	Α	то	Blk	Stl	Min
02	Kipper Nichols	f	0-1	0-0	0-2	1	0	1	3	0	1	0	0	0	11
15	Giorgi Bezhanishvili	f	5-9	0-0	1-1	6	1	7	5	11	0	6	0	0	24
01	Trent Frazier	g	4-18	3-11	1-2	0	2	2	1	12	2	1	0	1	34
11	Ayo Dosunmu	g	6-15	1-6	2-2	2	2	4	0	15	6	1	0	2	32
20	Da'Monte Williams	g	1-4	1-3	0-0	2	0	2	0	3	1	0	0	1	27
00	Alan Griffin		3-4	2-3	0-0	0	1	1	0	8	0	1	0	1	7
04	Zach Griffith		0-0	0-0	0-0	0	1	1	0	0	0	0	0	0	3
05	Tevian Jones		1-3	1-3	0-0	1	0	1	3	3	1	0	0	2	16
10	Andres Feliz		1-4	0-0	2-2	0	1	1	0	4	0	1	0	2	14
23	Aaron Jordan		4-9	3-6	0-0	2	2	4	5	11	3	1	0	0	19
32	Tyler Underwood		0-0	0-0	0-0	0	0	0	0	0	0	0	0	0	2
34	Samba Kane		2-2	0-0	0-0	0	0	0	0	4	1	0	3	0	2 8
35	Samson Oladimeji		0-0	0-0	0-0	1	0	1	1	0	0	0	0	0	3
	Team					2	3	5				1			
	Totals		27-69	11-32	6-9	17	13	30	18	71	15	12	3	9	200
3FC	5 % 1st Half: 8-28 28.6% 5 % 1st Half: 5-18 27.8% 7 % 1st Half: 3-6 50.0%	2nd		-41 46.3 -14 42.9 -3 100	% Gan	ne: 2 ne: 1 ne:		34	.1% .4% .7%						Deadball ebounds 2,1

#### Iowa 95 • 16-3, 5-3

##	Player		FG-FGA	FG-FGA	FT-FTA	Off	Def	Tot	PF	TP	А	то	Blk	Stl	Min
55	Luka Garza	f	9-15	0-3	2-2	0	2	2	0	20	2	1	2	0	30
25	Tyler Cook	с	2-2	0-0	3-4	0	7	7	2	7	4	5	1	0	29
03	Jordan Bohannon	g	3-4	2-2	2-2	0	3	3	1	10	4	1	0	1	22
04	Isaiah Moss	g	7-12	5-6	2-2	0	3	3	1	21	6	0	1	0	23
10	Joe Wieskamp	g	8-8	6-6	2-2	0	5	5	1	24	3	1	0	1	33
00	Michael Baer		0-0	0-0	0-2	0	0	0	0	0	0	0	0	0	2
01	Maishe Dailey		2-2	0-0	0-0	0	0	0	0	4	0	0	0	0	12
13	Austin Ash		0-1	0-1	0-0	0	1	1	0	0	0	0	0	1	2
15	Ryan Kriener		0-1	0-0	0-0	1	0	1	3	0	1	3	0	0	10
20	Riley Till		0-0	0-0	0-0	0	0	0	0	0	0	0	0	0	2
30	Connor McCaffery		1-2	0-0	1-2	0	1	1	2	3	8	2	0	0	21
51	Nicholas Baer		2-3	2-3	0-0	0	3	3	1	6	1	1	1	0	14
	Team					2	1	3				1			
	Totals		34-50	15-21	12-16	3	26	29	11	95	29	15	5	3	200
											Deadball ebounds 3				
	inical fouls: Illinois-None	Iowa-N	one.												

Rebounds

Total 3-Ptr

Attendance: 13589

Score by periods	1st	2nd	Total
Illinois	24	47	71
Iowa	39	56	95
.ast FG - ILLINOIS 2nd-00: .argest lead - ILLINOIS Nor			

Last FG - ILLINOIS 2nd-00:19, IOWA 2nd-02:47. Largest lead - ILLINOIS None, IOWA by 27 2nd-02:47. ILLINOIS led for 00:00. IOWA led for 38:49. Game was tied for 01:11.

#### Game 18 - Iowa 72, #16 Ohio State 62

Official Basketball Box Score -- Game Totals -- Final Statistics Iowa vs Penn State

01/16/19 7:00 p.m. at Bryce Jordan Center, University Park, PA

#### Iowa 89 • 15-3, 4-3

IO	wa 89 • 15-3, 4-3														
			Total	3-Ptr		Reb	oun	ds							
##	Player		FG-FGA	FG-FGA	FT-FTA	Off	Def	Tot	PF	TP	Α	то	Blk	Stl	Min
51	Nicholas Baer	f	1-4	0-2	1-2	0	5	5	0	3	2	2	0	2	21
55	Luka Garza	f	9-17	0-2	4-5	3	9	12	3	22	0	4	0	0	30
03	Jordan Bohannon	g	6-10	5-8	2-2	1	2	3	2	19	6	1	0	0	34
04	Isaiah Moss	g	4-6	4-4	0-0	0	0	0	0	12	2	1	0	1	21
10	Joe Wieskamp	g	3-10	0-3	4-4	2	5	7	2	10	0	1	1	2	31
01	Maishe Dailey		1-4	1-4	0-0	0	2	2	1	3	1	0	0	0	14
15	Ryan Kriener		6-8	2-3	1-3	1	2	3	2	15	5	1	0	2	21
20	Riley Till		1-1	0-0	0-0	0	0	0	0	2	0	0	0	0	3
30	Connor McCaffery		1-4	0-2	1-2	0	2	2	1	3	2	1	0	2	25
	Team					1	2	3							
_	Totals		32-64	12-28	13-18	8	29	37	11	89	18	11	1	9	200
3F0	5 % 1st Half: 13-31 41.9% 5 % 1st Half: 9-19 47.4% 7 % 1st Half: 5-6 83.3%	2nd		-33 57.6 -9 33.3 -12 66.7	3% Gar	ne: 3 ne: 1 ne: 1	2-28	3 42	.0% .9% .2%						Deadball ebounds 1

			Total	3-Ptr		Reb	ooun	ds							
#	Player		FG-FGA	FG-FGA	FT-FTA	Off	Def	Tot	PF	TP	Α	то	Blk	Stl	Min
1	Stevens, Lamar	f	4-18	0-5	0-0	1	7	8	2	8	4	1	1	0	37
1	Watkins, Mike	f	5-5	0-0	1-4	2	9	11	2	11	2	0	4	2	26
2	Dread, Myles	g	5-10	4-9	0-0	0	2	2	3	14	1	2	0	0	33
5	Wheeler, Jamari	g	1-4	1-3	2-2	0	4	4	3	5	7	1	0	0	21
3	Reaves, Josh	g	6-12	4-9	0-0	0	1	1	4	16	7	5	0	4	31
L	Zemgulis, Deivis		1-1	1-1	0-0	0	0	0	0	3	0	1	0	0	3
)	McCloskey, Kyle		1-2	1-2	0-0	0	0	0	0	3	0	0	0	0	8
3	Bolton, Rasir		5-10	1-6	5-5	0	1	1	3	16	2	2	0	0	27
1	Harrar, John		2-2	0-0	2-2	2	3	5	3	6	0	0	0	0	14
	Team					2	1	3							
	Totals		30-64	12-35	10-13	7	28	35	20	82	23	12	5	6	200
FG	6 % 1st Half: 7-19 36.8% 2	nd		-28 42.9 -16 31.3 -11 72.7	% Gan	ne: 3 ne: 1 ne: 1	2-35	5 34	.9% .3% .9%						Deadba eboun 1

Officials: Bo Boroski, Steve McJunkins, Chris Beaver Technical fouls: Iowa-Luka Garza. Penn State-None. Attendance: 7733

Score by periods 1st 2nd Total

e by periods	1st	2nd	Total
lowa	40	49	89
Penn State	45	37	82
ast FG - IOWA 2nd-00:36 argest lead - IOWA by 9 1			st-18:49.

Largest lead - IOWA by 9 1st-07:34, PSU by 8 1st-18:49. IOWA led for 11:56. PSU led for 24:31. Game was tied for 03:33.

#### Game 20 - #6 Michigan State 82, Iowa 67

#### Official Basketball Box Score -- Game Totals -- Final Statistics Michigan State vs Iowa 01/24/19 6:00 p.m. at Carver-Hawkeye Arena - Iowa City, IA

Michigan State 82 • 18-2, 9-0

	engan otate of - ro r	-, -	•												
			Total	3-Ptr		Reb	oun	ds							
##	Player		FG-FGA	FG-FGA	FT-FTA	Off	Def	Tot	PF	TP	Α	то	Blk	Stl	Min
11	Aaron Henry	f	2-3	0-0	2-3	1	3	4	2	6	2	3	0	2	24
25	Kenny Goins	f	3-6	1-4	0-0	2	6	8	3	7	2	2	0	0	31
44	Nick Ward	f	7-10	0-0	7-7	1	9	10	2	21	0	3	1	0	28
05	Cassius Winston	g	6-14	3-5	8-8	0	1	1	1	23	7	3	1	0	35
20	Matt McQuaid	g	3-12	3-9	0-0	1	2	3	0	9	3	1	0	1	34
00	Kyle Ahrens		2-2	1-1	0-0	1	2	3	0	5	0	1	0	0	13
03	Foster Loyer		0-0	0-0	0-0	0	2	2	1	0	2	1	0	0	4
10	Jack Hoiberg		0-0	0-0	0-0	0	0	0	0	0	0	1	0	0	1
13	Gabe Brown		0-0	0-0	0-0	0	1	1	0	0	0	0	0	0	4
14	Brock Washington		0-0	0-0	0-0	0	0	0	0	0	0	0	0	0	1
15	Thomas Kithier		2-2	0-0	2-2	3	2	5	0	6	0	0	0	0	9
23	Xavier Tillman		2-2	0-0	1-1	2	2	4	3	5	0	1	0	0	13
30	Marcus Bingham Jr.		0-0	0-0	0-0	0	0	0	1	0	0	0	0	0	2
41	Conner George		0-0	0-0	0-0	0	0	0	0	0	0	0	0	0	1
	Team					0	1	1				3			
	Totals		27-51	8-19	20-21	11	31	42	13	82	16	19	2	3	200
	6 % 1st Half: 9-24 37.5%			-27 66.7		ne: 2			.9%						Deadball
	6 % 1st Half: 2-9 22.2% F % 1st Half: 11-11 100.0			-10 60.0 -10 90.0		ne: 8 ne: 2	3-19		.1%					R	ebounds 0
FI	1 % ISCHAIL: 11-11 100.0	200	1 nan': 9-	-10 90.0	1770 Gan	ne: 2	0-21	95	.2%						v

#### Iowa 67 • 16-4, 5-4

	Nu 07 + 10 +, 5 +														
			Total	3-Ptr		Reb	ound	ds .							
##	Player		FG-FGA	FG-FGA	FT-FTA	Off	Def <sup>-</sup>	Tot	PF	TP	Α	то	Blk	Stl	Min
55	Luka Garza	f	8-14	1-2	3-3	0	3	3	2	20	0	1	0	1	26
25	Tyler Cook	с	8-17	0-0	1-1	2	4	6	2	17	2	1	0	1	35
03	Jordan Bohannon	g	1-7	1-7	0-0	1	1	2	1	3	3	1	0	0	34
04	Isaiah Moss	g	1-7	0-2	0-0	0	0	0	1	2	0	1	0	2	18
10	Joe Wieskamp	g	2-6	1-5	0-0	1	2	3	3	5	0	1	0	2	25
01	Maishe Dailey		1-3	0-1	0-0	0	0	0	1	2	0	0	0	0	8
15	Ryan Kriener		0-0	0-0	0-0	1	3	4	3	0	0	0	0	0	11
20	Riley Till		1-1	0-0	2-2	0	0	0	0	4	0	0	0	1	2
30	Connor McCaffery		1-5	0-0	2-2	2	0	2	2	4	5	0	0	1	21
51	Nicholas Baer		4-10	2-7	0-0	3	0	3	1	10	3	0	0	1	20
	Team					2	1	3				2			
	Totals		27-70	5-24	8-8	12	14	26	16	67	13	7	0	9	200
3F0	6 % 1st Half: 14-35 40.0% 6 % 1st Half: 4-13 30.8% 7 % 1st Half: 3-3 100.0	2no	d half: 13 d half: 1 d half: 5		% Gan	ne: 2 ne: 1 ne:		20	.6% .8% 00.0						Deadball ebounds 0
Tec	cials: Bill Ek,Kelly Pfeifer,Pau nnical fouls: Michigan State- ndance: 14416			ıe.											
Sco	ore by periods	1st	2nd Te	otal					In	0	ff	2nd	Fa	ast	
	higan State	31	51 8	32			Point	s	Paint	Τ/		hanc			Bench
Iow		35	32 6	57			MSU IOWA		28 40	6		14 14		.7 8	16 20
Larg	FG - MSU 2nd-00:46, IOWA 2r est lead - MSU by 19 2nd-02:2 led for 25:01. IOWA led for 11	3, IOW	A by 8 2nd		13.		10107		So	ore t	ied - I lange	3 tim	es.	-	23

### Game 21 - Minnesota 92, Iowa 87

# Official Basketball Box Score -- Game Totals -- Final Statistics Iowa vs Minnesota 01/27/19 4:05 p.m. at Williams Arena - Minneapolis, MN

#### Iowa 87 • 16-5, 5-5

			Total 3-Ptr Rebounds												
##	Player		FG-FGA	FG-FGA	FT-FTA	Off	Def	Tot	PF	TP	Α	то	Blk	Stl	Min
55	Luka Garza	f	9-13	3-4	4-4	1	2	3	4	25	1	2	0	0	28
25	Tyler Cook	с	8-14	0-0	2-7	0	9	9	2	18	4	5	0	0	31
03	Jordan Bohannon	g	1-3	0-0	0-0	0	0	0	2	2	5	3	0	0	21
04	Isaiah Moss	g	8-14	6-10	1-2	1	5	6	3	23	3	1	0	2	33
10	Joe Wieskamp	g	0-2	0-1	3-4	0	3	3	2	3	1	0	0	1	20
01	Maishe Dailey		0-1	0-0	0-0	1	0	1	3	0	1	0	0	1	11
15	Ryan Kriener		3-6	0-0	0-0	3	0	3	1	6	3	1	0	0	17
20	Riley Till		0-1	0-1	0-0	0	0	0	0	0	0	0	0	1	4
30	Connor McCaffery		0-1	0-1	1-2	0	1	1	3	1	3	0	0	1	19
51	Nicholas Baer		3-4	1-1	2-2	3	2	5	3	9	2	1	1	1	16
	Team					1	2	3							
	Totals		32-59	10-18	13-21	10	24	34	23	87	23	13	1	7	200
										Deadball ebounds 5					

# Minnesota 92 • 15-5, 5-4 Total 3-Ptr

MI	nnesota 92 • 15-5, 5-4	ł.													
			Total	3-Ptr		Reb	oun	ds							
##	Player		FG-FGA	FG-FGA	FT-FTA	Off I	Def	Tot	PF	TP	Α	то	Blk	Stl	Min
03	Jordan Murphy	f	7-9	1-1	8-11	5	6	11	3	23	6	1	2	0	34
24	Eric Curry	f	3-4	0-0	2-4	0	2	2	1	8	3	2	0	1	28
01	Dupree McBrayer	g	1-4	0-2	4-7	0	4	4	4	6	7	1	0	2	31
05	Amir Coffey	g	8-15	2-4	5-7	0	3	3	2	23	5	3	0	1	36
22	Gabe Kalscheur	g	7-16	3-10	2-2	0	1	1	1	19	3	0	1	2	36
11	Isaiah Washington		3-4	1-1	0-0	0	0	0	1	7	0	2	0	0	13
21	Jarvis Omersa	0-0	0-0	0-0	0	0	0	2	0	0	0	0	0	2	
31	Brock Stull		0-0	0-0	0-0	0	0	0	0	0	1	0	0	0	4
35	Matz Stockman		3-4	0-0	0-0	1	1	2	3	6	0	0	0	1	16
	Team					0	3	3							
	Totals		32-56	7-18	21-31	6	20	26	17	92	25	9	3	7	200
3F0 F Offi Tec	FG %         1st Half:         21-32         65.6%         2nd half:         11-24         45.8%         Game:         32-56         57.1%         Deadball           3FG %         Ist Half:         21-32         65.6%         2nd half:         12-24         86.6%         Game:         32-56         57.1%         Deadball           3FG %         Ist Half:         5-11         45.5%         2nd half:         12-2         26.5%         Game:         7-18         38.9%         Rebounds           FT %         Ist Half:         8-8         100.0         2nd half:         13-23         56.5%         Game:         21-31         67.7%         4           Officials:         Rob kuneman, Steve McLunkins, Terry Wymer         Technical fouls:         Ivas-None.         Minesota-None.         4           Attendance:         11582														

#### Score by periods

4.6		
46	41	87
55	37	92
INN 2nd-00	.35	
	55 INN 2nd-00	55 37

Largest lead - IOWA by 1 1st-16:53, MINN by 16 2nd-05:50. IOWA led for 02:02. MINN led for 36:20. Game was tied for 01:38.

In Off 2nd Fast Points Paint T/O Chance Break Bench IOWA 38 10 13 16 MINN 40 16 9 18 13 Score tied - 2 times. Lead changed - 8 times.



## **IOWA HAWKEYE BASKETBALL** Iowa Combined Team Statistics (as of Jan 28, 2019) Conference games only

RECORD:	OVERALL	HOME	AWAY	NEUTRAL
ALL GAMES	5-5	3-2	2-3	0-0
CONFERENCE	5-5	3-2	2-3	0-0
NON-CONFERENCE	0-0	0-0	0-0	0-0

					Total		3-Poi	nt	F-Thro	w		Rebou	inds									
##	Player	gp-gs	min	avg	fg-fga	fg%	3fg-fga	3fg%	ft-fta	ft%	off	def	tot	avg	pf	dq	а	to	blk	stl	pts	avg
25	Tyler Cook	8-8	262	32.8	50-93	.538	0-0	.000	31-46	.674	16	50	66	8.3	21	0	18	29	5	6	131	16.4
55	Luka Garza	9-7	222	24.7	52-99	.525	6-23	.261	35-39	.897	15	28	43	4.8	24	0	10	15	4	2	145	16.1
04	Isaiah Moss	10-10	262	26.2	41-90	.456	20-39	.513	17-21	.810	7	19	26	2.6	16	0	26	11	2	9	119	11.9
10	Joe Wieskamp	10-10	286	28.6	35-78	.449	15-37	.405	21-27	.778	14	41	55	5.5	19	0	10	8	6	12	106	10.6
03	Jordan Bohannon	10-10	303	30.3	28-78	.359	20-50	.400	27-30	.900	4	19	23	2.3	13	0	37	14	0	4	103	10.3
51	Nicholas Baer	10-3	188	18.8	22-51	.431	11-32	.344	8-13	.615	12	30	42	4.2	16	0	16	7	8	13	63	6.3
15	Ryan Kriener	10-2	149	14.9	23-43	.535	4-9	.444	10-14	.714	10	14	24	2.4	20	0	12	14	5	4	60	6.0
30	Connor McCaffery	10-0	189	18.9	7-31	.226	0-7	.000	10-16	.625	8	12	20	2.0	18	0	30	9	0	6	24	2.4
01	Maishe Dailey	10-0	118	11.8	9-21	.429	2-10	.200	0-0	.000	1	11	12	1.2	14	0	6	5	0	4	20	2.0
20	Riley Till	7-0	17	2.4	2-3	.667	0-1	.000	5-6	.833	1	0	1	0.1	6	0	0	0	0	2	9	1.3
00	Michael Baer	1-0	2	2.0	0-0	.000	0-0	.000	0-2	.000	0	0	0	0.0	0	0	0	0	0	0	0	0.0
13	Austin Ash	1-0	2	2.0	0-1	.000	0-1	.000	0-0	.000	0	1	1	1.0	0	0	0	0	0	1	0	0.0
	Team										16	14	30					4				
	Total	10	2000		269-588	.457	78-209	.373	164-214	.766	104	239	343	34.3	167	0	165	116	30	63	780	78.0
	Opponents	10	2000		281-599	.469	79-239	.331	143-185	.773	99	238	337	33.7	204	5	186	113	31	62	784	78.4

TEAM STATISTICS	IOWA	OPP		Date	Opponent		Score	Att.
SCORING	780	784	*	11/30/18	WISCONSIN	L	66-72	15056
Points per game	78.0	78.4	*	12/03/18	at Michigan State	L	68-90	14797
Scoring margin	-0.4	-	*	01/03/19	at Purdue	L	70-86	13701
FIELD GOALS-ATT	269-588	281-599	*	01/06/19	NEBRASKA	W	93-84	11782
Field goal pct	.457	.469	*	01/09/19	at Northwestern	W	73-63	7039
3 POINT FG-ATT	78-209	79-239	*	01/12/19	OHIO STATE	W	72-62	14528
3-point FG pct	.373	.331	*	01/16/19	at Penn State	W	89-82	7733
3-pt FG made per game	7.8	7.9	*	01/20/19	ILLINOIS	W	95-71	13589
FREE THROWS-ATT	164-214	143-185	*	01/24/19	MICHIGAN STATE	L	67-82	14416
Free throw pct	.766	.773	*	01/27/19	at Minnesota	L	87-92	11582
F-Throws made per game	16.4	14.3						
REBOUNDS	343	337	۸	= 2K Empire	Classic - New York, NY			
Rebounds per game	34.3	33.7		= Conference				
Rebounding margin	+0.6	-			ee Classic - Des Moines, IA			
ASSISTS	165	186		,				
Assists per game	16.5	18.6						
TURNOVERS	116	113						
Turnovers per game	11.6	11.3						
Turnover margin	-0.3	-						
Assist/turnover ratio	1.4	1.6						
STEALS	63	62						
Steals per game	6.3	6.2						
BLOCKS	30	31						
Blocks per game	3.0	3.1						
ATTENDANČE	69371	54852						

Home games-Avg/Game Neutral site-Avg/Game		Ę	5-13874
Score by Periods	1st	2nd	Totals
lowa	357	423	780

5-10970 0-0

# **IOWA HAWKEYE BASKETBALL** Iowa Combined Team Statistics (as of Jan 28, 2019) All games

RECORD:	OVERALL	HOME	AWAY	NEUTRAL
ALL GAMES	16-5	11-2	2-3	3-0
CONFERENCE	5-5	3-2	2-3	0-0
NON-CONFERENCE	11-0	8-0	0-0	3-0

					Total		3-Poir	nt	F-Throw		Rebounds											
##	Player	gp-gs	min	avg	fg-fga	fg%	3fg-fga	3fg%	ft-fta	ft%	off	def	tot	avg	pf	dq	а	to	blk	stl	pts	avg
25	Tyler Cook	19-19	592	31.2	113-195	.579	0-4	.000	90-131	.687	50	104	154	8.1	38	0	51	62	11	14	316	16.6
55	Luka Garza	18-16	423	23.5	96-176	.545	15-44	.341	60-69	.870	29	55	84	4.7	43	0	16	26	10	8	267	14.8
10	Joe Wieskamp	21-21	549	26.1	77-155	.497	35-81	.432	46-63	.730	29	74	103	4.9	39	0	21	26	9	18	235	11.2
03	Jordan Bohannon	21-21	617	29.4	59-161	.366	44-117	.376	56-65	.862	5	45	50	2.4	33	0	71	30	0	14	218	10.4
04	Isaiah Moss	21-21	490	23.3	73-163	.448	36-78	.462	33-39	.846	9	46	55	2.6	38	0	49	25	6	20	215	10.2
51	Nicholas Baer	21-5	406	19.3	45-103	.437	24-64	.375	28-44	.636	26	70	96	4.6	30	0	28	17	23	28	142	6.8
15	Ryan Kriener	21-2	280	13.3	43-78	.551	7-19	.368	20-29	.690	15	46	61	2.9	34	0	20	22	10	11	113	5.4
30	Connor McCaffery	20-0	394	19.7	22-62	.355	1-12	.083	57-72	.792	10	27	37	1.9	40	0	66	21	2	13	102	5.1
35	Cordell Pemsl	2-0	29	14.5	2-3	.667	0-0	.000	4-4	1.000	3	5	8	4.0	5	0	2	5	1	0	8	4.0
01	Maishe Dailey	21-0	298	14.2	22-61	.361	8-38	.211	13-17	.765	1	30	31	1.5	21	0	23	13	0	7	65	3.1
13	Austin Ash	5-0	31	6.2	5-15	.333	5-13	.385	0-1	.000	0	4	4	0.8	1	0	2	0	0	2	15	3.0
20	Riley Till	12-0	66	5.5	6-11	.545	0-3	.000	8-13	.615	5	4	9	0.8	11	0	3	3	2	4	20	1.7
24	Nicolas Hobbs	4-0	10	2.5	2-4	.500	1-2	.500	0-0	.000	0	1	1	0.3	0	0	3	1	0	0	5	1.3
00	Michael Baer	5-0	15	3.0	2-3	.667	1-1	1.000	1-4	.250	1	2	3	0.6	1	0	0	1	0	0	6	1.2
	Team										28	32	60					6				
	Total	21	4200		567-1190	.476	177-476	.372	416-551	.755	211	545	756	36.0	334	0	355	258	74	139	1727	82.2
	Opponents	21	4200		568-1281	.443	161-512	.314	248-356	.697	223	475	698	33.2	452	14	333	281	45	133	1545	73.6

TEAM STATISTICS	IOWA	OPP		Date	Opponent		Score	Att.
SCORING	1727	1545	_	11/08/18	UMKC	W	77-63	9317
Points per game	82.2	73.6		11/11/18	GREEN BAY	W	93-82	10597
Scoring margin	+8.7	-	٨	11/15/18	vs Oregon	W	77-69	14417
FIELD GOALS-ATT	567-1190	568-1281	٨	11/16/18	vs Connecticut	W	91-72	10909
Field goal pct	.476	.443		11/21/18	ALABAMA STATE	W	105-78	12939
3 POINT FG-ATT	177-476	161-512		11/27/18	PITTSBURGH	W	69-68	10158
3-point FG pct	.372	.314	*	11/30/18	WISCONSIN	L	66-72	15056
3-pt FG made per game	8.4	7.7	*	12/03/18	at Michigan State	L	68-90	14797
FREE THROWS-ATT	416-551	248-356		12/06/18	IOWA STATE	W	98-84	13414
Free throw pct	.755	.697	%	12/15/18	vs Northern Iowa	W	77-54	12236
F-Throws made per game	19.8	11.8		12/18/18	WESTERN CAROLINA	W	78-60	9642
REBOUNDS	756	698		12/22/18	SAVANNAH STATE	W	110-64	13444
Rebounds per game	36.0	33.2		12/29/18	BRYANT	W	72-67	13726
Rebounding margin	+2.8	-	*	01/03/19	at Purdue	L	70-86	13701
ASSISTS	355	333	*	01/06/19	NEBRASKA	W	93-84	11782
Assists per game	16.9	15.9	*	01/09/19	at Northwestern	W	73-63	7039
TURNOVERS	258	281	*	01/12/19	OHIO STATE	W	72-62	14528
Turnovers per game	12.3	13.4	*	01/16/19	at Penn State	W	89-82	7733
Turnover margin	+1.1	-	*	01/20/19	ILLINOIS	W	95-71	13589
Assist/turnover ratio	1.4	1.2	*	01/24/19	MICHIGAN STATE	L	67-82	14416
STEALS	139	133	*	01/27/19	at Minnesota	L	87-92	11582
Steals per game	6.6	6.3						
BLOCKS	74	45	٨	= 2K Empire	Classic - New York, NY			
Blocks per game	3.5	2.1	*	= Conference	game			
ATTENDANCE	162608	92414	%	= The Hy-Ve	ee Classic - Des Moines, IA			
Home games-Avg/Game	13-12508	5-10970						
Neutral site-Avg/Game	-	3-12521						

1st 2nd Totals

861 866

734 811

Score by Periods

lowa

Opponents

1727

1545