

# IOWA HAWKEYES

# 5-6 Overall, 0-2 Big Ten

3 FINAL FOURS | 8 BIG TEN CHAMPIONSHIPS | 2 BIG TEN TOURNAMENT TITLES | 25 NCAA TOURNAMENTS

## DRAKE (5-5, 0-0) vs. IOWA (5-6, 0-2)

Dec. 16, 2017 // Des Moines, Iowa // Wells Fargo Arena // 1:04 p.m. CT

#### DRAKE BULLDOGS

Pos.	No.	Name	Ht.	Wt.	Yr.	Hometown	Statistical Summary
G	3	Graham Woodward	6-0	182	RS-Sr.	Edina, Minn.	11.7 ppg, 2.0 rpg, 2.0 apg
G	12	Reed Timmer	6-1	185	Sr.	New Berlin, Wis.	20.7 ppg, 4.2 rpg, 2.9 apg
G	4	De'Antae Murray	6-2	170	Sr.	Alton, III.	11.6 ppg, 3.9 rpg, 2.7 apg
G	0	C.J. Rivers	6-2	187	Sr.	Cahokia, III.	5.5 ppg, 5.7 rpg, 3.4 apg
F	35	Nick McGlynn	6-8	223	Jr.	Stoughton, Wis.	10.3 ppg, 5.6 rpg, 1.3 bpg
Head Coach: Nico Medved (Minnesota. 1994): First Season at Drake (5-5): Fifth Season Overall (67-75)							

#### **IOWA HAWKEYES**

Pos.	No.	Name	Ht.	Wt.	Yr.	Hometown	Statistical Summary
G	3	Jordan Bohannon	6-0	190	So.	Marion, Iowa	12.5 ppg, 1.8 rpg, 4.4 apg
G	4	Isaiah Moss	6-5	205	RS-Jr.	Chicago, III.	11.6 ppg, 2.3 rpg, 1.6 apg
F	2	Jack Nunge	6-11	225	Fr.	Newburgh, Ind.	9.2 ppg, 4.2 rpg, 1.0 spg
F	51	Nicholas Baer	6-7	210	RS-Jr.	Bettendorf, Iowa	4.8 ppg, 4.4 rpg, 1.0 apg
С	5	Tyler Cook	6-9	255	So.	St. Louis, Mo.	12.8 ppg, 6.8 rpg, 1.6 apg
Head Coach: Fran McCaffery (Penn. 1979): Fighth Season at Jowa (142-107): 21st Season Overall (393-284)							

#### THE HY-VEE CLASSIC STORYLINES

- lowa is 4-1 in games played as part of The Hy-Vee Classic in Des Moines. The Hawkeyes beat Drake twice (2013 and 2015) and Northern Iowa twice (2012 and 2016). The Panthers handed Iowa its only defeat in the event in 2014.
- Iowa has won the last five meetings against Drake, dating back to the 2009 season.
- Nicholas Baer shares the Wells Fargo Arena record for most blocked shots in a single game with Kentucky's Skal Labissiere. Baer denied a career-best six shots in Iowa's win over the Bulldogs in 2015.
- Four Hawkeyes played against Drake in the 2015 victory in Des Moines: Nicholas Baer (13 points, 7 rebounds, 6 blocked shots), Dom Uhl (7 points, 8 rebounds), Brady Ellingson (5 points), and Ahmad Wagner (2 rebounds, 1 block).
- Brady Ellingson netted a season-best 16 points at Indiana (Dec. 4). The 16 points are the most by the junior in a Big Ten game since scoring 17 versus Ohio State last season. Ellingson started his first career game at Iowa State.
- Point guard Jordan Bohannon is averaging 2.8 3-pointers made per game, which ranks first in the Big Ten and 78th in the country.
- Iowa has yet to play a regular season game at full strength. At least one Hawkeye has been sidelined for each of the first 11 games of the season.
- lowa's top seven scorers are underclassmen with sophomore Tyler Cook leading the pack, averaging 12.8 points. Freshman Luka Garza leads the squad in rebounding (6.9) and blocked shots (1.3), while rookie Jack Nunge leads the team in steals (1.0). Sophomore Jordan Bohannon has dished out a team-best 49 assists.
- lowa is 5-0 when scoring 80 points or more and 3-0 when lowa has fewer turnovers than its opponent this season.
- Isaiah Moss was named to the Cayman Islands Classic All-Tournament Team after averaging 18 points, leading the team in scoring in its first two games of the tournament.
- Iowa's 38.7 shooting percentage from 3-point range is second-best in the Big Ten. Iowa shot 61.5 percent (8-of-13) from long distance versus UAB on Nov. 22, which is the best shooting performance of any Big Ten team this season.
- Fran McCaffery has 393 wins in 22 seasons as a head coach; he is seven victories from reaching the 400-win milestone.

#### *2017-18 SCHEDULE/RESULTS*

<u>Date</u>	Opponent (TV)	<u>Time</u>
Nov. 10	Chicago State	W, 95-62
Nov. 12	Alabama State ^	W, 92-58
Nov. 16	Grambling State	W, 85-74
Nov. 20	vs. Louisiana #	L, 71-80
Nov. 21	vs. South Dakota State #	L, 72-80
Nov. 22	vs. UAB #	W, 95-85
Nov. 28	at Virginia Tech %	L, 55-79
Dec. 2	Penn State	L, 73-77
Dec. 4	at Indiana	L, 64-77
Dec. 7	at Iowa State +	L, 78-84
Dec. 10	Southern	W, 91-60
Dec. 16	vs. Drake * (BTN)	1:04 p.m.
Dec. 19	Southern Utah (BTN)	8 p.m.
Dec. 22	vs. Colorado ! (BTN)	8 p.m.
Dec. 29	Northern Illinois (BTN Plus)	7 p.m.
Jan. 2	Michigan (ESPN/2)	6 p.m.
Jan. 4	Ohio State (ESPNU)	4 p.m.
Jan. 7	at Maryland (FS1)	7 p.m.
Jan. 11	at Illinois (FS1)	7 p.m.
Jan. 17	at Rutgers (BTN)	6 p.m.
Jan. 20	Purdue (ESPN/2)	11 a.m.
Jan. 23	Wisconsin (ESPN/2)	6 p.m.
Jan. 27	at Nebraska (BTN)	7 p.m.
Jan. 30	Minnesota (BTN)	8 p.m.
Feb. 3	at Penn State (BTN)	5/7 p.m.
Feb. 6	Michigan State (ESPN/2)	8 p.m.
Feb. 10	at Ohio State (BTN)	5/7 p.m.
Feb. 14	at Michigan (BTN)	5:30 p.m.
Feb. 17	Indiana (ESPN/2)	1 p.m.
Feb. 21	at Minnesota (BTN)	8 p.m.
Feb. 25	Northwestern (BTN)	6:30 p.m.

#### all times listed are central

- ^ -- Cayman Islands Classic Preliminary Game
- # -- Cayman Islands Classic Cayman Islands
- % -- Big Ten/ACC Challenge
- + -- Iowa Corn Cy-Hawk Series
- \* -- The Hy-Vee Classic Des Moines, Iowa
- ! -- Played in Sioux Falls, South Dakota
- \$ -- Big Ten Tournament New York City

#### PRONUNCIATION GUIDE

Kirk Speraw	SPEAR-awe
Nicholas Baer	BAY-IR
Maishe Dailey	MAY-she
Luka Garza	LOU-kah
Ryan Kriener	KREEN-ir
Jack NungeNONE-gee (rhymes	with bungee)
Cordell Pemsl	PEM-sul
Dom Uhl	YULE

#### **MULTIMEDIA GAME INFORMATION**

#### **TELEVISION**

BTN

Wayne Randazzo (PxP) Shon Morris (analyst)

## **MOBILE APPS/ONLINE** BTN2GO

- Hawkeye Radio Network
- Sirius 113, XM 203

Gary Dolphin (PxP) Bob Hansen (analyst)

# LIVE STATISTICS

StatBroadcast

hawkeyesports.com







INSIDE TH	IE NUM	<b>BERS</b>
	IOWA	DRAKE
Scoring Average	79.2	81.5
Scoring Defense	74.2	77.5
Scoring Margin	+5.0	+4.0
FG%	.465	.449
FG% Defense	.417	.473
FT%	.652	.798
3-PT FG%	.387	.423
3-PT FG% Defense	.331	.355
Rebound Margin	+5.2	+0.5
Assists Per Game	18.3	16.8
Turnovers Per Game	14.1	12.3
Steals Per Game	5.6	5.9
Blocks Per Game	5.1	2.3

#### MISCELLEANOUS STATS

Double-Figure Sco	oring Ga	mes			
<b>Player</b> Tyler Cook	14-15	15-16	16-17		
Jordan Bohannon			19 17	7 6	26 23
			17 15 9	3	18
Isaiah Moss Nicholas Baer Dom Uhl Brady Ellingson Ahmad Wagner Jack Nunge		5 7 1	9	8	17
Nicholas Baer		5	10		15
Dom Uhl	1	1	1	1	9 8
Ahmad Wagner		1	4	1 1 6	6
Jack Nunge		1		6	6
				5	5
Ryan Kriener			2		2
Maishe Dailey				2	2
20-Point Scoring (	ames				
Player	14-15	15-16	16-17	17-18	Career
Jordan Bohannon			5 2	2 2	7 4
Rrady Ellingson		1	1		2
Isaiah Moss			1	1	2
Jordan Bohannon Tyler Cook Brady Ellingson Isaiah Moss Luka Garza				1	1
		ng G			
Double-Figure Rel Player	14-15	ng Game 15-16	:S 16-17	17-18	Career
Nicholas Baer			6		Career 6 4
Tyler Cook					
Cordell Pemsl			2	1	3
Luka Garza Dom Uhl		1	1	3	3 2
Dom om		1	-		
Double-Doubles					
Player	14-15	15-16	16-17	17-18	Career
Nicholas Baer Jordan Bohannon			3		3
Tyler Cook			2	1	3
Tyler Cook Luka Garza Dom Uhl				2	2
Dom Uhl		1			1
Cordell Pemsl			1		1
4+ Three-Pointer	Games.				
Plaver	14-15	15-16	16-17	17-18	Career
Jordan Bohannon		1	8	5	13
Nicholas Baer Isaiah Moss		1	3 2	2	4
Brady Ellingson			2		2
,			_		_
5+ Assists Games.	··.				
Player	14-15	15-16	16-17	<b>17-18</b> 5	
Jordan Bohannon Brady Ellingson				5 1	25 3
Nicholas Baer			2 2 1 1 1		2
Cordell Pemsl			1	1	2
Isaiah Moss			1		1
Anmad Wagner			1		1
Nicholas Baer Cordell Pemsl Isaiah Moss Ahmad Wagner Dom Uhl Tyler Cook				1	1
,					
3+ Steals Games Player		45.46	46.47	47.40	
Player Nicholas Baer Jordan Bohannon	14-15	15-16	16-17	<b>17-18</b> 7	
Iordan Bohannon				2	7 2
Cordell Pemsl Jack Nunge				2	2
Jack Nunge				2	2
Dom Uhl			1		1
Ahmad Wagner Tyler Cook			1	1	1 1
Isaiah Moss				1	1
3+ Blocks Games.		45.46	16.17	47.46	C
Player Nicholas Baer	14-15	<b>15-16</b> 1	<b>16-17</b> 6	<b>17-18</b>	Career 8
Luka Garza				3	3
Dom Uhl		1	1		2
Ryan Kriener			2		2
Jack Nunge			1	2	2
Ahmad Wagner Cordell Pemsl			1 1		1 1
23.46					-
twitter com/	iowa	haan	~ —	<b>E</b>	ahaa

	201	7-18	MAI	( <i>    </i>	OF .	VIC	TOR	Y/D	444	AT		
Points	1	2	3	4	5	6	7	8	9	10+	15+	20+
Wins	0	0	0	0	0	0	0	0	0	2	0	3
Losses	0	0	0	1	0	1	0	1	1	1	0	1

#### **THE SETTING**

Iowa (5-6, 0-2) will face Drake (5-5, 0-0) on Saturday at The Hy-Vee Classic. Tipoff is set for 1:04 p.m. (CT) at Wells Fargo Arena (15,424). Northern Iowa will face Iowa State in the doubleheader nightcap. Tipoff for that contest will start at 3:30 p.m. (CT).

Tickets, which range in price from \$30-75, are on sale through <u>Hy-VeeTix.com</u>, 844-55-HYVEE, 22 Hy-Vee Stores in Des Moines and Ames, or the Wells Fargo Arena Box Office. Tickets are good for admission to both games of the doubleheader.

One of the marquee basketball events in the Midwest, The Hy-Vee Classic sold more than 15,000 tickets each of the last three years.

#### **ON THE AIR**

**Radio:** Iowa games are broadcast on the Hawkeye Radio Network. Gary Dolphin handles the play-by-play, along with color commentator Bob Hansen. The network includes more than 40 stations that blanket the state of Iowa and include portions of Illinois, Nebraska, Minnesota, Missouri and Wisconsin. The Hawkeye Radio Network coverage includes a 60-minute pregame show.

**TV:** Saturday's game will be televised nationally on BTN (BTN2GO). Wayne Randazzo and Shon Morris will call the action.

#### HY-CLASSIC PREGAME PEP RALLY

There will be a four-team Spirit Rally prior to Saturday's game against Drake in Des Moines. The Huddle will be held from 11 a.m. to 12:30 p.m. in Veterans Memorial Hall in the Community Choice Credit Union Convention Center (730 Third Street). The convention Center is located across the street from the Wells Fargo Arena.

Admission to the Huddle is free and it includes cash refreshments and concessions, give-aways, live music, and performances by each school's band and spirit squads. Visit **jointhe-iclub.com** for more information.

In the spirit of the season the event will be collecting gently used or new winter weather items for those in need in central lowa. Please feel free to bring hats, gloves, mittens, coats and other winter weather gear to the event and we will donate them to Central lowa Shelter & Services in Downtown Des Moines.

#### RECENT GRADUATES PLAYING PROFESSIONAL BASKETBALL

A number of recent Iowa basketball graduates are playing professionally: Melsahn Basabe (Poland), Anthony Clemmons (Kazakhstan), Gabriel Olaseni (Spain), Jarrod Uthoff (NBA G League: Fort Wayne Mad Ants), Peter Jok (NBA G League: Northern Arizona Suns), Adam Woodbury (NBA G League: Westchester Knicks), and Aaron White (Lithuania).

					Hometown (High Schoo
241)	7-16	LUV	VA, H	AW	KEYES RUSTER

<b>No.</b> 0	<i>Name</i> Ahmad Wagner	<i>Pos.</i> F	<b>Ht.</b> 6-7	<b>Wt.</b> 235	<b>Yr.</b> Jr.	Hometown (High School) Yellow Springs, Ohio (Wayne)
1	Maishe Dailey	G	6-7	195	So.	Beachwood, Ohio (Beachwood)
2	Jack Nunge	F	6-11	225	Fr.	Newburgh, Ind. (Castle)
3	Jordan Bohannon	G	6-0	180	So.	Marion, Iowa (Linn-Mar)
4	Isaiah Moss	G	6-5	205	So.^	Chicago, III. (Simeon)
5	Tyler Cook	F	6-9	255	So.	St. Louis, Mo. (Chaminade Prep)
11	Charlie Rose	G	6-4	190	Sr.	Elmhurst, Ill. (York Community)
13	Austin Ash	G	6-2	160	Fr.	Cedar Rapids, Iowa (Mount Vernon)
15	Ryan Kriener	F	6-9	250	So.	Spirit Lake, Iowa (Spirit Lake)
20	Riley Till	F	6-7	200	Fr.^	Dubuque, Iowa (Wahlert)
24	Brady Ellingson	G	6-4	196	Jr.^	Menomonee Falls, Wis. (Hamilton)
25	Dom Uhl	F	6-9	220	Sr.	Frankfurt, Germany (Point Pleasant Beach, NJ)
30	Connor McCaffery	G	6-5	200	Fr.	Iowa City, Iowa (West)
35	Cordell Pemsl	F	6-8	240	So.	Dubuque, Iowa (Wahlert)
51	Nicholas Baer	F	6-7	210	Jr.^	Bettendorf, Iowa (Bettendorf)
55	Luka Garza	F	6-11	235	Fr.	Washington, D.C. (Maret)

**Head Coach:** Fran McCaffery

Assistant Coaches: Kirk Speraw, Sherman Dillard, Andrew Francis



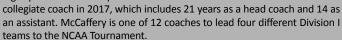


#### HEAD COACH FRAN McCAFFERY

Fran McCaffery, who is signed through the 2020 season, is in his eighth season as the head basketball coach at the University of Iowa and his 22nd year overall as a college head coach. McCaffery has reached the 20-win plateau eight of the last 11 seasons, including four of the last five years.

McCaffery spent five seasons (2005-10) as the head coach at Siena, six years at UNC-Greensboro (1999-2005) and three seasons at Lehigh (1985-88) before joining the Hawkeyes.

McCaffery has three decades of Division I coaching experience. He completed his 35th season as a



McCaffery, 57, holds a career mark of 393-283 (.580) and guided his teams to 11 postseason appearances (seven NCAA and four NIT). He is 142-107 (.570) at Iowa. McCaffery led Iowa to NCAA Tournament victories in two of the last three years (2015 and 2016), the first time Hawkeye teams have won tournament games in consecutive seasons since 1996-97.

Since taking over the Iowa program in 2010, the Hawkeyes have earned six postseason tournament berths (3 NCAA, 3 NIT). McCaffery coached Iowa to 25 victories in 2013, equaling the second-most win total in program history. McCaffery has guided five different Hawkeyes to all-conference honors, including four straight first team honorees. The last time Iowa had four consecutive first-team all-league honorees was 1945-48.

McCaffery has posted upper division finishes in each of the past five seasons at lowa and 17 of 21 seasons as a head coach. He has posted 20 wins or more eight of the last 11 seasons, including four of the last five years at lowa (2013, 2014, 2015, and 2016).

McCaffery and the Hawkeyes have made Carver-Hawkeye Arena one of the most feared arenas to play nationally. Fans have embraced McCaffery and his team's style of play with attendance increasing by more than 50 percent since 2010. The Hawkeyes boast a 73-17 (.811) home record the last five seasons, which includes a school-record 18 wins in 2014.

McCaffery's five years at Siena were the best in its 70-year history. He led the Saints on an incredible run that ended with three straight Metro Atlantic Athletic Conference championships and NCAA Tournament appearances. In so doing, Siena became the only program in the country to win its regular season and postseason title 2008-10.

McCaffery's Saints owned a 112-51 (.687) record in his five years with the program. He guided the Saints to four consecutive 20-win seasons.

The 2009 MAAC Coach of the Year and 2010 District I Coach of the Year is the third winningest coach, by percentage, in league history (68-22, .756). He is the only coach to guide a MAAC program to two NCAA Tournament wins. McCaffery led his 2008 and 2009 teams to first round NCAA Tournament victories over Vanderbilt and Ohio State, respectively.

In his final two seasons at Siena, he coached the Saints to back-to-back 27-win campaigns and boasted a combined 39-3 (.929) record against MAAC opponents, which included MAAC Tournament contests.

McCaffery began his coaching career as an assistant at Penn (1982-83) and Lehigh (1983-85). After three seasons as head coach at Lehigh, he spent 11 seasons as an assistant at Notre Dame (1988-99).

McCaffery played basketball at Wake Forest his freshman year (1977-78) and then concluded his collegiate playing career at Penn his final three seasons (1979-82).

He earned his B.S. degree in Economics from The Wharton School (Penn) in 1982. McCaffery also earned a Master of Education from Lehigh in 1985.

#### **COACHING HONORS**

NABC District I Coach of the Year, 2009-10 MAAC Coach of the Year, 2008-09

#### **HEAD COACHING EXPERIENCE**

Lehigh (1985-88):	49-39 (.557); 8-6 (.571) League
UNC-Greensboro (1999-05)	90-87 (.508); 49-47 (.510) League
Siena (2005-10)	112-51 (.687); 68-22 (.756) League
Iowa (2010-present):	142-107 (.570); 64-64 (.500) League

#### THE McCAFFERY FILE

**Born:** May 23, 1959 **Hometown:** Philadelphia, Pa. **High School:** LaSalle, 1977

**College:** B.S. in Economics, The Wharton School (Penn), 1982

Master of Education, Lehigh, 1985

Family: Wife, Margaret

Sons, Connor, Patrick and Jonathan Francis

Daughter, Marit Katherine

Brother, Jack (sportswriter in Philadelphia area)

#### **Coaching Honors**

MAAC Coach of the Year, 2009

NABC District I Coach of the Year, 2009-10

#### **Coaching History (30 years)**

1982-83	Assistant Coach, Penn
1983-85	Assistant Coach, Lehigh
1985-88	Head Coach, Lehigh

1988-99 Assistant Coach, Notre Dame 1999-05 Head Coach, UNC-Greensboro

2005-10 Head Coach, Siena

2010-present Head Coach, University of Iowa

#### **Coaching Chart**

Overall (21 seasons): 393-284 (.580)
At Iowa (eight seasons): 142-107 (.570)
At Siena (five seasons): 112-51 (.688)
At UNCG (six seasons): 90-87 (.508)
At Lehigh (three seasons): 49-40 (.551)
NCAA Tournament (eight appearances\*): 4-8

NIT (four appearances): 6-4

\*McCaffery is the first coach to bring three different programs from one-bid leagues to the NCAA Tournament (conferences that sent just one team the year his program advanced).

#### McCaffery in Postseason Play

1988	NCAA Tournament Lehigh
1989	NCAA Tournament Notre Dame
1990	NCAA Tournament Notre Dame

1992 NIT - - Notre Dame1997 NIT - - Notre Dame

2001 NCAA Tournament -- UNC-Greensboro

2002 NIT - - UNC-Greensboro
 2008 NCAA Tournament -- Siena
 2009 NCAA Tournament -- Siena
 2010 NCAA Tournament -- Siena

2012 NIT -- Iowa2013 NIT -- Iowa

2014 NCAA Tournament -- Iowa
 2015 NCAA Tournament -- Iowa
 2016 NCAA Tournament -- Iowa

2017 NIT -- Iowa

## **Playing Experience**

Wake Forest, 1977-78 Penn, 1979-82







## Big Ten Standings/Schedule

Team	Big Ten	Pct.	Overall	Pct.
Michigan State	2-0	1.000	9-1	.900
Purdue	2-0	1.000	10-2	.833
Ohio State	2-0	1.000	8-3	.727
Maryland	1-1	.500	9-3	.750
Minnesota	1-1	.500	9-3	.750
Michigan	1-1	.500	8-3	.727
Penn State	1-1	.500	8-3	.727
Nebraska	1-1	.500	7-4	.636
Northwestern	1-1	.500	6-4	.600
Indiana	1-1	.500	5-5	.500
Wisconsin	1-1	.500	4-7	.364
Rutgers	0-2	.000	8-3	.727
Illinois	0-2	.000	7-4	.636
IOWA	0-2	.000	5-6	.454

#### Tuesday, Dec. 12

Catholic at Maryland, 6 p.m. Fordham at Rutgers, 6 p.m. Michigan at Texas, 8 p.m.

#### Wednesday, Dec. 13

Longwood at Illinois, 7 p.m. Western Kentucky at Wisconsin, 7 p.m.

#### Thursday, Dec. 14

Valparaiso at Northwestern, 7 p.m.

All times are central

National Rankings									
AP I	Poll	USA	Today Poll						
Dec	. 11	Dec	. 11						
1.	Villanova	1.	Villanova						
2.	Michigan State	2.	Michigan State						
3.	Wichita State	3.	Wichita State						
4.	Duke	4.	Duke						
5.	Arizona State	5.	Kentucky						
6.	Miami	6.	Arizona State						
7.	North Carolina	7.	North Carolina						
8.	Kentucky	8.	Miami						
9.	Texas A&M	9.	Xavier						
10.	Xavier	10.	Texas A&M						
11.	West Virginia	11.	West Virginia						
12.	Gonzaga	12.	Kansas						
13.	Kansas	13.	Gonzaga						
14.	TCU	14.	TCU						
15.	Seton Hall	15.	Seton Hall						
16.	Virginia	16.	Virginia						
17.	Purdue	17.	Purdue						
18.	Notre Dame	18.	Notre Dame						
19.	Florida State	19.	Florida State						
20.	Tennessee	20.	Tennessee						
21.	Baylor	21.	Baylor						
22.	Florida	22.	Florida						
23.	Arizona	23.	Arizona						
24.	Texas Tech	24.	Oklahoma						
25.	Cincinnati	25.	Creighton						

#### *2017-18 IOWA GAPTAINS*

Iowa captains are senior Dom Uhl and junior Nicholas Baer.

#### IOWA SNAPS LOSING STREAK, BEATS SOUTHERN UNIVERSITY

Iowa posted season bests in blocked shots (8) and 3-pointers made (13) en route to a 91-60 convincing victory over Southern University Sunday afternoon in Iowa City.

- The Hawkeyes did an outstanding job sharing and valuing the basketball. Iowa was credited with 22 assists on 28 field goals and had a season-low seven turnovers.
- lowa's bench scored a season-high 52 points, besting the 49 points the reserves scored against Alabama State (Nov. 12).
- Freshman Luka Garza posted his second career double-double, netting a career-high 23 points, while equaling a personal best with 13 rebounds in 19 minutes.
- Sophomore Maishe Dailey tallied nine points, sinking a career best three 3-pointers.
- Jack Nunge rejected a personal-best four shots to go along with 11 points.
- Three Jaguars scored in double digits: Aaron Ray (12), Jared Sam (11), and Chris Thomas (10).

#### **SCOUTING DRAKE UNIVERSITY**

- Drake is in a middle of a stretch of playing six of seven games away from home. Iowa had a similar six of seven stretch away from home between Nov. 20 and Dec. 7.
- Like Iowa, the Bulldogs enter Saturday's game having lost four of their last five games.
- Saturday will be Drake's second straight game against a Big Ten opponent. The Bulldogs lost their last game, 68-67, at Minnesota Monday evening in Minneapolis. Minnesota outscored Drake, 42-18, in the paint, however the Bulldogs outscored the Gophers, 36-15, via the 3-point shot. Reed Timmer was held to 1-of-8 shooting from the field.
- Four Bulldog starters average in double figures in scoring, led by senior guard Reed Timmer's 20.7 points per game, followed by Graham Woodward (11.7), De'Antae Mc-Murray (11.6), and Nick McGlynn (10.3).
- Reed Timmer scored a game-best 25 points the last time Drake played Iowa in 2015. Timmer was 11-of-21 from the field, including 3-of-8 from 3-point range, while also collecting six rebounds, five assists, and zero turnovers.
- Drake ranks fifth nationally in free throw accuracy (.798, 150-of-188) and 13th in 3-point percentage (.423, 105-of-248). Senior Reed Timmer ranks 10th in the country in 3-point percentage (.523, 33-of-62) and 22nd in free throw percentage (.925, 62-of-67).
- Drake's starting five consists of five upperclassmen (four seniors and one junior).
- Drake and Iowa share two common opponents, Colorado and Chicago State. The Bulldogs lost to Colorado (86-81) in the Paradise Jam and beat Chicago State (79-67). Iowa topped Chicago State (95-62) and will play Colorado on Dec. 22, in South Dakota.
- First-year head coach Niko Medved is 5-5 in his first season as head coach of Drake.
  He took over Drake after four successful seasons as head coach at Furman where he
  guided the program to back-to-back postseason appearances and was named the 2017
  SoCon Coach of the Year. Iowa head coach Fran McCaffery also coached in the SoCon
  (UNC Greensboro, 1999-2005).

#### **ALL-TIME SERIES RECORDS**

Iowa holds a commanding 58-10 advantage in the Drake series that began with a 36-13 lowa victory in 1909. Iowa has won 32 of the last 35 meetings, including the last five. Saturday will be the third meeting between the two schools at a neutral site; Iowa won the first two contests (83-66, in 2013; 70-64 in 2015).

#### **GARZA SHINES IN EARLY SEASON GAMES**

Freshman Luka Garza ranks first on the team in rebounding (6.9) and blocked shots (1.3), second in free throw attempts (49), and is fifth in scoring (9.0).

Garza had his best game as a collegiate player in lowa's last outing against Southern University on Sunday, registering personal bests in scoring (23) and rebounding (13). He also made his first career 3-pointer and went 8-of-10 from the foul line against the Jaguars.

Against Chicago State on Nov. 10, Garza became the second Hawkeye in the last 20 years to register 16 points and five rebounds in their debut (Aaron White in 2011).

Garza followed up that performance against Chicago State (16 points, 5 rebounds) with a double-double against Alabama State. The native of Washington, D.C. had 11 points and a game-best 13 rebounds. Garza is the fifth Hawkeye to post a double-double in either his first or second game over the last 20 years, joining Dean Oliver, Reggie Evans, Devon Archie, and Aaron White. Garza's efforts in those first two wins garnered the forward Big Ten Freshman of the Week accolades.



#### **BACK IN ACTION**

Sophomore forward Cordell PemsI had successful sports hernia surgery in May. PemsI did not participate in the Prime Time League nor Iowa's exhibition games overseas.

Pemsl is averaging 5.8 points and 5.7 rebounds in 10 contests. The native of Dubuque, Iowa, reached double figures for the third time this season, scoring 10 points and snagging eight rebounds before leaving Iowa's game at Iowa State due to injury. Pemsl did not play in Iowa's last game against Southern University on Dec. 10. It is hopeful he will return to game action Saturday at Drake.

Pemsl netted a game-high 15 points in Iowa's win over Alabama State on Nov. 12. He had a personal-best 14 rebounds and a career-best six assists at Virginia Tech. The 14 boards against the Hokies are the third most by a Big Ten player this season.

Pemsl started 14 of 34 games a year ago, averaging 8.9 points and five rebounds per contest. The forward shot a single-season school record 61.7 percent (116-of-188) from the field his during freshman campaign.

#### **COOKIN' WITH TYLER**

Tyler Cook is having a solid start to his sophomore campaign. Cook ranks first in scoring (12.8) and is second in rebounding (6.8). Cook has made a team-best 55 percent of his field goal attempts (minimum 50 attempts). The native of St. Louis has grabbed six or more rebounds in nine of 11 games, including a career-best 12 against Penn State. He had the best game of his collegiate career against UAB on Nov. 22 (29 points on 8-of-11 shooting from the field and 13-of-16 from the free throw line).

Cook ranks 13th in the league in rebounding (7.1). He has one double-double to his credit this season (Penn State).

Not only has Cook done a good job getting to the free throw line, but making his foul shots. Cook ranks 59th nationally in free throw attempts (64) and 72nd in free throw makes (46).

#### HOME COOKIN'

Iowa is 4-1 in home games inside Carver-Hawkeye Arena this season. The Hawkeyes are shooting the basketball at a 50.7 percent clip through five home contests.

#### MOSS ELEVATING HIS GAME

Last year as a redshirt freshman playing alongside honorable mention All-American Peter Jok, Isaiah Moss averaged 6.5 points per game. Through 11 games his sophomore campaign, the native of Chicago is averaging 11.6 points per contest, a +5.1 points per game improvement.

Moss has netted double figures in eight of 11 games this season. He is shooting 42 percent from the field and has missed only one free throw in 18 attempts.

#### CONNOR McCAFFERY TO PLAY FRESHMAN SEASON

Freshman guard Connor McCaffery announced his decision earlier this month to play his freshman season on the basketball court. McCaffery will join the baseball team upon conclusion of the basketball season. A decision as to whether or not McCaffery will redshirt baseball this spring will be determined at that time.

However, the guard's start to his freshman year started slow. After playing in lowa's two exhibition games, McCaffery missed lowa's first 10 regular season games. McCaffery sat out the first two games due to a sprained ankle, while missing the following eight outings due to illness (mono).

McCaffery played his first game of the season on Dec. 10, against Southern University. The guard had five points, three rebounds, four assists, and a steal in 17 minutes of action.

#### **MISSING IN ACTION**

Iowa has yet to play a regular season game at full strength.

- Connor McCaffery: first 10 games (2 games, ankle; 8 games mono)
- Nicholas Baer: first six games (finger)
- Ahmad Wagner: UAB (shoulder)
- Ryan Kriener: Indiana (concussion)
- Cordell Pemsl: Southern University (leg laceration)

	LAST THREE GAMES STATISTICS																					
					Total		3-Poi	nt	F-Thr	ow	ı	Rebou	nds									
##	Player	gp-gs	min	avg	fg-fga	fg%	3fg-fga	3fg%	ft-fta	ft%	off	def	tot	avg	pf	dq	а	to	blk	stl	pts	avg
02	Nunge, Jack	3-3	69	23.0	13-27	.481	4-11	.364	9-11	.818	5	11	16	5.3	8	0	7	1	6	1	39	13.0
24	Ellingson, Brady	3-1	69	23.0	12-25	.480	6-14	.429	1-3	.333	0	6	6	2.0	2	0	10	2	1	3	31	10.3
55	Garza, Luka	3-1	41	13.7	11-15	.733	1-1	1.000	8-14	.571	8	12	20	6.7	7	0	4	4	1	0	31	10.3
03	Bohannon, Jordan	3-3	85	28.3	10-27	.370	7-19	.368	3-4	.750	0	8	8	2.7	5	0	11	9	0	1	30	10.0
05	Cook, Tyler	3-3	56	18.7	8-18	.444	1-3	.333	2-4	.500	8	9	17	5.7	9	0	5	7	2	1	19	6.3
04	Moss, Isaiah	3-3	55	18.3	7-23	.304	4-14	.286	0-0	.000	1	7	8	2.7	0	0	4	3	1	1	18	6.0
35	Pemsl, Cordell	2-0	35	17.5	6-10	.600	0-0	.000	0-1	.000	4	6	10	5.0	3	0	4	3	1	1	12	6.0
01	Dailey, Maishe	3-0	60	20.0	6-20	.300	6-13	.462	0-0	.000	2	13	15	5.0	1	0	6	1	0	0	18	6.0
51	Baer, Nicholas	3-1	47	15.7	5-13	.385	4-10	.400	1-3	.333	6	7	13	4.3	10	0	5	6	3	2	15	5.0
30	McCaffery, Connor	1-0	17	17.0	1-1	1.000	1-1	1.000	2-3	.667	0	3	3	3.0	0	0	4	1	0	1	5	5.0
15	Kriener, Ryan	2-0	18	9.0	4-10	.400	0-2	.000	0-0	.000	2	4	6	3.0	1	0	2	1	1	2	8	4.0
00	Wagner, Ahmad	3-0	36	12.0	3-9	.333	0-1	.000	1-2	.500	4	4	8	2.7	7	0	0	3	1	1	7	2.3
20	Till, Riley	1-0	4	4.0	0-2	.000	0-2	.000	0-0	.000	0	0	0	0.0	1	0	0	0	0	0	0	0.0
11	Rose, Charlie	1-0	2	2.0	0-1	.000	0-1	.000	0-0	.000	0	1	1	1.0	0	0	0	0	0	0	0	0.0
25	Uhl, Dom	2-0	6	3.0	0-1	.000	0-0	.000	0-0	.000	0	1	1	0.5	0	0	0	1	0	0	0	0.0
	Team										4	5	9					1				
	Total	3	600		86-202	.426	34-92	.370	27-45	.600	44	97	141	47.0	54	0	62	43	17	14	233	77.7
	Opponents	3	600		78-201	.388	20-69	.290	45-63	.714	38	85	123	41.0	51	0	34	29	9	24	221	73.7

#### **IOWA'S 2017-18 STATISTICAL COMPARISONS**

	All Games	Big Ten	Home Games	Away Games	lowa Wins	lowa Losses
Record	5-6	6-8	4-1	1-5	5-0	0-6
Points	79.2	75.6	87.2	72.5	91.6	68.8
Opp. Pts	74.2	79.1	66.2	80.8	67.8	79.5
FG%	.465	.427	.507	.432	.523	.421
FG Def.	.417	.461	.382	.447	.386	.445
3-PT%	.387	.346	.417	.361	.448	.333
3-pt. Def.	.331	.366	.324	.336	.273	.378
FT%	.652	.688	.654	.650	.683	.596
REB	41.3	37.4	42.4	40.3	40.4	42.0
AST	18.3	16.9	21.2	15.8	21.6	15.5
TO	14.1	13.4	12.8	15.2	11.4	16.3
STL	5.6	7.9	7.2	4.3	6.8	4.7
BLK	5.1	3.9	6.6	3.8	6.2	4.2

#### **IOWA HISTORY**

lowa has played 2,751 games since beginning basketball in 1902. lowa's overall record is 1,617-1,134 (.588). lowa's 1,617 wins are 39th most among Division I programs. That includes a 1,034-361 (.741) record in home games, a 579-770 (.429) record in contests away from lowa City, a 762-766 (.499) mark in Big Ten games and a 439-135 (.765) record in Carver-Hawkeye Arena.

#### **BOHANNON NAMED CANDIDATE FOR BOB COUSY AWARD**

Sophomore Jordan Bohannon is on the 20-player watch list for the 2018 Bob Cousy Point Guard of the Year Award. The annual honor recognizes the top point guards in Division I men's college basketball. A national committee comprised of top college basketball personnel determined the watch list of 20 candidates.

Bohannon joins Minnesota's Nate Mason and Bryant McIntosh of Northwestern as the only Big Ten student-athletes on the national list.

The native of Marion, Iowa, has had a great start to the 2017-18 campaign, dishing out a team-best 49 assists, and averaging 12.5 points. He is shooting 41 percent (31-of-68) from 3-point range and 85.7 percent (24-of-28) from the free throw line. He is averaging 2.8 3-pointers made per game, which ranks first in the league and 78th in the country.

Bohannon, one of five players named to the All-Big Ten Freshman Team, led the Hawkeyes in assists (175) and 3-pointers made (89), and was third in scoring (10.9 ppg). He was one of only two freshmen in the country over the last 25 seasons to register 175+ assists and 85+ 3-pointers. His 89 triples shattered lowa's single-season freshman record, besting Matt Gatens' previous mark of 52 set in 2009. Bohannon's 175 assists are the most by an lowa freshman and rank eighth-best by any Hawkeye player in a single season. He finished the season by posting a school-record three straight double-doubles in points and assists (Indiana, South Dakota, and TCU). Bohannon helped lead lowa to a win at nationally-ranked Maryland, draining eight 3-pointers (8-of-10) -- the most by a Hawkeye rookie and one shy of Chris Kingsbury's school record.

#### TRIPLE PLAY

Jordan Bohannon finished his rookie season with a flurry, posting a school-record three straight double-doubles in points and assists.

Bohannon tallied 24 points and 10 assists against Indiana at the Big Ten Tournament on March 9. The native of Marion, Iowa, then registered 19 points and 11 assists against South Dakota on March 15 in the first round of the NIT. Bohannon bested that performance again on March 19, posting personal bests in scoring (25) and assists (13). The 13 helpers are the most by a Hawkeye in a postseason game.

#### LOTS RETURNING

lowa is one of 16 teams in the country returning 70%+ of points, rebounds, and assists.

## Team | % points | % rebounds | % assists

Bradley | 96.8 | 95.8 | 98.4 Colgate | 93 | 93.5 | 90.1 Cornell | n/a | n/a | n/a Hawai'i | 71 | 75 | 77 Idaho | 84.8 | 74.6 | 81.5 Iowa | 73.7 | 82 | 77 Lipscomb | 81 | 79 | 85 Minnesota | 87.1 | 91.8 | 90.9 Navy | 82 | 73 | 87 Northern Kentucky | 77 | 84 | 84 Oakland | 82 | 82 | 82 Saint Joseph's | 89 | 82 | 88 Seton Hall | 90.5 | 89.8 | 72 SFA | 75 | 84.1 | 70.7 USC | 97.9 | 96.6 | 99.3

#### **HAWKEYES GO UNDEFEATED IN EUROPE**

Wichita State | 91.2 | 91.2 | 83.5

Iowa finished its European Tour with a perfect record in August notching wins in Germany, Switzerland, and Italy.

Four Hawkeyes averaged in double figures in the four games. Freshman Luka Garza averaged a double-double (22.5 points, 10.3 rebounds), sophomore Isaiah Moss averaged 12.5 points, Cook averaged 12.3 points, while Ryan Kriener averaged 11.3 points. As a team, the Hawkeyes shot 48.6 percent from the field, out-rebounded their opponents by 18, and had a +5.8 turnover margin.

lowa played its first game in Germany, the home of Hawkeye senior Dom Uhl. The native of Frankfurt, Germany, had seven points, seven rebounds, three assists, two steals, and a block in his homecoming.

Garza led the team in scoring in all four games.

#### HAWKEYE FASTBREAKS

- lowa scored 90 points or more nine times in 2016-17. The Hawkeyes netted 90-plus points in four of their five victories.
- lowa has won 49 of its last 53 nonconference home games, dating back to 2012.
- lowa is one of only three teams to have posted a Big Ten record of .500 or better each of the last five seasons (Michigan State and Wisconsin).
- Iowa is 70-15 when scoring 80 points or more, the last eight seasons. The Hawkeyes are 67-2 when holding opponents to fewer than 61 points, the last eight years.
- Fran McCaffery and his coaching staff are the first in program history to win 18 games or more in six straight seasons. McCaffery's 137 victories rank second behind Tom Davis (152) for most in the first seven seasons as lowa's head coach.
- Fran McCaffery has guided Iowa to upper division finishes in the Big Ten in each of the last five seasons. McCaffery has accumulated 17 first division finishes in 21 years as a head coach.

#### IOWA HEADSHOTS AVAILABLE ONLINE

Up-to-date head shots of all lowa players and coaches are available on the internet at <u>pics.hawkeyesports.com</u>.



## **IOWA SIGNS 2 PREP STANDOUTS**

Joe Wieskamp and C.J. Fredrick signed a National Letter of Intent to attend the University of Iowa on Nov. 8, 2017.

#### C.J. Fredrick

Guard, 6-foot-4, 185 pounds Cincinnati, Ohio (Covington Catholic High School)

- Averaged 19.7 ppg, 3.2 rpg, and 1.5 spg in 19 games as a junior
- Helped led Covington HS to district championship & regional runners-up honors... team ranked sixth in the state both his junior & senior seasons
- Team captain as a junior and senior
- Made 134-of-246 field goal attempts (.545), including 38-of-94 (.404) from 3-point range as a junior
- Averaged 10.7 ppg, 2.7 rpg, and 1.6 apg as a sophomore
- 2017 Most Outstanding Player 35th District Boys Basketball Tournament
- Helped his team place third at the 2016 King of the Bluegrass Tournament, while earning all-tournament team accolades
- Played on the Indian Elite AAU squad and head coach Mike Fox
- 2016 and 2017 All-Conference Division 1 All-Star Team
- 2016 & 2017 Northern Kentucky Coaches Association All-Star Team
- 2017 Adidas AAU No. 1 Class of 2018 Top 3-Point Percentage Shooter (.506)

#### FRAN McCAFFERY ON C.J. FREDRICK

"C.J. is a good shooter and scorer, but also is a good ball handler and creates shots for other people. He's equally adept at making plays for himself and his teammates that help you win. C.J. is fiercely competitive and can play multiple positions. He felt comfortable here during the recruiting process, watched us on TV, and really studied our program. I coached his uncle and have known his father for a long time."

#### Joe Wieskamp (pronounced WEEZ-kamp) Guard, 6-foot-7, 195 pounds Muscatine, Iowa (Muscatine High School)

- School record holder in career points (1,573), points in a single-game (50), 3-pointers in a single-season (62), scoring average (30.4 ppg), and career rebounds
- Averaged a school-record 30.4 points per game as a junior
- Made a school-record 62 3-pointers last season as a junior
- Team captain his senior year
- Two-time first team all-state honoree
- 2017 Iowa Gatorade Player of the Year
- Currently ranked 40th and 68th by Rivals and ESPN, respectively, in the Class of 2018
- Averaged 18.6 points as a freshman, 21.6 points as a sophomore, and 30.4 points as a junior
- 2017 All-Iowa Boys Basketball Elite Team (Des Moines Register)
- MAC Player of the Year as a junior
- Three-time first-team All-MAC Player
- Also played on the Iowa Barnstormers AAU program
- Member of the Adidas US-Select Team
- NBPA Top 100 All-Tournament Team
- Excels in the classroom, boasting a 4.0 GPA
- National Honor Society member

#### FRAN McCAFFERY ON JOE WIESKAMP

"Not only is Joe is an incredibly versatile player, but he is a person with terrific character, basketball intellect, and commitment to the team. He has one of the best 3-point shooting strokes I have ever seen. We could not be more thrilled because he epitomizes everything you look for. He understands how to win and does what it takes to win."

#### RECENT BIG TEN SUCCESS

Below is a list of conference wins the last three years and four years. The Hawkeyes rank high in both breakdowns.

Las	st 3 Years (2015-17)	
1.	Wisconsin40	
2.	Purdue38	
	Maryland38	
4.	Michigan State 35	
5.	IOWA34	
6.	Indiana31	
7.	Ohio State 29	
8.	Michigan 28	
9.	Northwestern 24	
10.	Illinois22	
11.	Minnesota19	
12.	Nebraska17	
	Penn State17	
14.	Rutgers6	

Las	t 4 Years (2014-17)	
1.	Wisconsin	. 52
2.	Michigan State	. 47
3.	IOWA	43
	Michigan	. 43
	Purdue	. 43
6.	Ohio State	. 39
7.	Indiana	. 38
8.	Northwestern	. 30
9.	Illinois	. 29
10.	Nebraska	. 28
11.	Minnesota	. 27
12.	Penn State	. 23

#### A CLOSER LOOK AT IOWA'S FRESHMEN PRODUCTION IN 2016-17

- Iowa's six freshmen accounted for 48.8 percent of Iowa's offense, besting Iowa's 1943-44 freshmen class who averaged 40.7 points.
- Iowa freshmen scored in double figures a program-best 62 times, besting the 1997-98 squad (42).
- For the first time in program history, lowa had four freshmen score at least 20 points in a single game: Tyler Cook (24 vs. Seton Hall; 21 at Maryland); Jordan Bohannon (24 at Maryland; 23 at Notre Dame; 24 vs. Indiana; 25 vs. TCU); Isaiah Moss (21 vs. Stetson); Cordell Pemsl (21 vs. Stetson).
- For the first time in school history, lowa had five freshmen reach double digits in scoring in a game throughout the season: Tyler Cook, Jordan Bohannon, Cordell Pemsl, Ryan Kriener, and Isaiah Moss.
- Iowa freshmen accumulated 96 combined starts, which is the most in program history.
- Iowa rookies combined to average 15.4 rebounds per game, second behind the 2000-01 squad (16.3 rpg).

#### COACHING EXPERIENCE

Fran McCaffery has the most experienced coaching staffs in the country. The Iowa men's basketball staff has 58 years of combined collegiate head coaching experience and more than 125 years of collegiate coaching under their belts. Listed below are the number of years of head coaching experience on the Iowa staff.

Coach	Years
Fran McCaffery	21 years
Kirk Speraw	20 years
Sherman Dillard	10 years
Andrew Francis	2 years
Al Seibert	5 years

#### WEEKLY NEWS CONFERENCE SCHEDULE

Head coach Fran McCaffery will hold a weekly news conference and teleconferences to discuss his team preview upcoming games. Below are the upcoming dates:

#### **News Conference Schedule**

Dec. 12 (Tues., 1:30 pm); Jan. 16 (Tues.); Jan. 29 (Mon., 2 pm); Feb. 5 (Mon, 2 pm)

Teleconferences (10:30 a.m. CT) Dec. 18 (Mon.); Dec. 21 (Thurs.)

#### ON THE HORIZON

Iowa will host Southern Utah on Tuesday, Dec. 19, at 8 p.m. (CT) inside Carver-Hawkeye Arena in Iowa City. The Hawkeyes will play their final game before Christmas Break on Friday, Dec. 22 against Colorado in Sioux Falls, South Dakota. Both games will be televised on BTN (BTN2GO).









#### 2017-18 GAME-BY-GAME STATS

				Tota		3-Point	ers	Free th	rows		Rebou	nds								
Opponent	Date	gs	min	fg-fga	pct	3fg-fga	pct	ft-fta	pct	off	def	tot	avg	pf	а	t/o	blk	stl	pts	avg
at Virginia Tech	11/28/17		22	2-9	.222	1-5	.200	0-0	.000	1	3	4	4.0	2	0	2	0	1	5	5.0
PENN STATE	12/02/17	*	26	2-7	.286	0-3	.000	0-0	.000	3	2	5	4.5	1	0	2	2	0	4	4.5
at Indiana	12/04/17		14	1-3	.333	1-3	.333	0-0	.000	0	3	3	4.0	4	1	3	3	1	3	4.0
at Iowa State	12-07-17		21	3-7	.429	2-5	.400	0-0	.000	5	2	7	4.8	4	2	2	0	0	8	5.0
SOUTHERN	12/10/17	*	12	1-3	.333	1-2	.500	1-3	.333	1	2	3	4.4	2	2	1	0	1	4	4.8
Totals		2	95	9-29	.310	5-18	.278	1-3	.333	10	12	22	4.4	13	5	10	5	3	24	4.8

#### **POINTS**

SEASON: 8 AT IOWA STATE (12/7/17) CAREER: 20 vs. PENN STATE (3/5/17)

SEASON: 7 AT IOWA STATE (12/7/17) CAREER: 12 AT NOTRE DAME (11/29/16)

SEASON: 2, 2x, LAST VS. SOUTHERN (12/10/17) CAREER: 6 VS. SAVANNAH STATE (11/13/16)

**SEASON: 3 AT INDIANA (12/4/17)** CAREER: 6, 2x, LAST AT NEBRASKA (1/5/17)

SEASON: 1, 3x, LAST VS. SOUTHERN (12/10/17) CAREER: 4 AT RUTGERS (1/31/17)

#### MINUTES

SEASON: 26 VS PENN STATE (12/2/17) CAREER: 35 VS. INDIANA (2/21/17)

#### FIELD GOALS MADE

SEASON: 3 AT IOWA STATE (12/7/17) CAREER: 8 vs. TENNESSEE TECH (12/22/15)

#### FIELD GOALS ATTEMPTED

SEASON: 9 AT VIRGINIA TECH (11/28/17) CAREER: 13 VS. VILLANOVA (3/20/16)

#### 3-POINT FIFLD GOALS MADE

SEASON: 2 AT IOWA STATE (12/7/17) CAREER: 4, 4x, LAST VS. TCU (3/19/17)

#### **3-POINT FIELD GOALS ATTEMPTED**

SEASON: 5, 2x, LAST AT IOWA STATE (12/7/17) CAREER: 7, 2x, LAST VS. ILLINOIS (2/18/17)

#### FREE THROWS MADE

SEASON: 1 vs. SOUTHERN (12/10/17) CAREER: 6 VS. IOWA STATE (12/8/16)

#### FREE THROWS ATTEMPTED

SEASON: 3 VS. SOUTHERN (12/10/17) CAREER: 7 VS. IOWA STATE (12/8/16)

- Missed Iowa's first six games due to a broken pinky finger in non-shooting hand (left)
- Started two games as a junior, including last game against Southern University
- Made at least one 3-pointer in four of five games played this season
- Played his first contest of the season at Virginia Tech, scoring five points and snagging four rebounds
- Blocked a team-best three shots at Indiana
- Posted season bests in scoring (8), rebounds (7), and assists (2) at Iowa State
- Started first game of the year posting season bests in rebounds (5) and blocks (2) versus Penn State
- Awarded the 2017 Big Ten Sixth Man of the Year as a sophomore
- Two-time Academic All-Big Ten honoree
- Only Division I player in 2016-17 and only Big Ten player over the last 25 seasons to amass 250 points, 45 steals, 45 3-pointers, and 40+ blocked shots in a season

Season	Career
0	15
0	4
0	1
0	2
1	8
0	7
0	10
0	2
0	13
0	1
1	14
1	22
0	3
	0 0 0 0 1 0 0 0 0



STATS															
G/GS	FG-A	PCT	3-PT	PCT	FT-A	PCT	RB	AVG	PF-FO	AS	то	ВК	ST	PTS	AVG
33/0	61-123	.496	26-66	.394	10-15	.667	85	2.6	49-0	17	17	19	23	158	4.8
34/10	91-203	.448	46-116	.397	27-44	.614	197	5.8	78-1	59	27	43	48	255	7.5
5/2	9-29	.310	5-18	.278	1-3	.333	22	4.4	13-0	5	10	5	3	24	4.8
72/12	161-355	.454	77-200	.385	38-62	.613	304	4.2	140-1	81	54	67	74	437	6.1
	<b>G/GS</b> 33/0 34/10 5/2	<b>G/GS FG-A</b> 33/0 61-123 34/10 91-203 5/2 9-29	<b>G/GS FG-A PCT</b> 33/0 61-123 .496 34/10 91-203 .448 5/2 9-29 .310	G/GS         FG-A         PCT         3-PT           33/0         61-123         .496         26-66           34/10         91-203         .448         46-116           5/2         9-29         .310         5-18	G/GS         FG-A         PCT         3-PT         PCT           33/0         61-123         .496         26-66         .394           34/10         91-203         .448         46-116         .397           5/2         9-29         .310         5-18         .278	G/GS         FG-A         PCT         3-PT         PCT         FT-A           33/0         61-123         .496         26-66         .394         10-15           34/10         91-203         .448         46-116         .397         27-44           5/2         9-29         .310         5-18         .278         1-3	G/GS         FG-A         PCT         3-PT         PCT         FT-A         PCT           33/0         61-123         .496         26-66         .394         10-15         .667           34/10         91-203         .448         46-116         .397         27-44         .614           5/2         9-29         .310         5-18         .278         1-3         .333	G/GS         FG-A         PCT         3-PT         PCT         FT-A         PCT         RB           33/0         61-123         .496         26-66         .394         10-15         .667         85           34/10         91-203         .448         46-116         .397         27-44         .614         197           5/2         9-29         .310         5-18         .278         1-3         .333         22	G/GS         FG-A         PCT         3-PT         PCT         FT-A         PCT         RB         AVG           33/0         61-123         .496         26-66         .394         10-15         .667         85         2.6           34/10         91-203         .448         46-116         .397         27-44         .614         197         5.8           5/2         9-29         .310         5-18         .278         1-3         .333         22         4.4	G/GS         FG-A         PCT         3-PT         PCT         FT-A         PCT         RB         AVG         PF-FO           33/0         61-123         .496         26-66         .394         10-15         .667         85         2.6         49-0           34/10         91-203         .448         46-116         .397         27-44         .614         197         5.8         78-1           5/2         9-29         .310         5-18         .278         1-3         .333         22         4.4         13-0	G/GS         FG-A         PCT         3-PT         PCT         FT-A         PCT         RB         AVG         PF-FO         AS           33/0         61-123         .496         26-66         .394         10-15         .667         85         2.6         49-0         17           34/10         91-203         .448         46-116         .397         27-44         .614         197         5.8         78-1         59           5/2         9-29         .310         5-18         .278         1-3         .333         22         4.4         13-0         5	G/GS         FG-A         PCT         3-PT         PCT         FT-A         PCT         RB         AVG         PF-FO         AS         TO           33/0         61-123         .496         26-66         .394         10-15         .667         85         2.6         49-0         17         17           34/10         91-203         .448         46-116         .397         27-44         .614         197         5.8         78-1         59         27           5/2         9-29         .310         5-18         .278         1-3         .333         22         4.4         13-0         5         10	33/0     61-123     .496     26-66     .394     10-15     .667     85     2.6     49-0     17     17     19       34/10     91-203     .448     46-116     .397     27-44     .614     197     5.8     78-1     59     27     43       5/2     9-29     .310     5-18     .278     1-3     .333     22     4.4     13-0     5     10     5	G/GS         FG-A         PCT         3-PT         PCT         FT-A         PCT         RB         AVG         PF-FO         AS         TO         BK         ST           33/0         61-123         .496         26-66         .394         10-15         .667         85         2.6         49-0         17         17         19         23           34/10         91-203         .448         46-116         .397         27-44         .614         197         5.8         78-1         59         27         43         48           5/2         9-29         .310         5-18         .278         1-3         .333         22         4.4         13-0         5         10         5         3	G/GS         FG-A         PCT         3-PT         PCT         FT-A         PCT         RB         AVG         PF-FO         AS         TO         BK         ST         PTS           33/0         61-123         .496         26-66         .394         10-15         .667         85         2.6         49-0         17         17         19         23         158           34/10         91-203         .448         46-116         .397         27-44         .614         197         5.8         78-1         59         27         43         48         255           5/2         9-29         .310         5-18         .278         1-3         .333         22         4.4         13-0         5         10         5         3         24







#### 2017-18 GAME-BY-GAME STATS

				Total		3-Point	ers	Free th	rows		Rebou	nds								
Opponent	Date	gs	min	fg-fga	pct	3fg-fga	pct	ft-fta	pct	off	def	tot	avg	pf	а	t/o	blk	stl	pts	avg
CHICAGO STATE	11/10/17	*	21	4-10	.400	4-7	.571	0-0	.000	0	1	1	1.0	1	6	0	0	1	12	12.0
ALABAMA STATE	11/12/17	*	18	1-4	.250	1-4	.250	2-2	1.000	0	1	1	1.0	1	6	1	0	0	5	8.5
GRAMBLING STATE	11/16/17	*	28	1-7	.143	1-4	.250	9-10	.900	1	1	2	1.3	2	7	1	0	2	12	9.7
vs Louisiana	11/20/17	*	36	7-16	.438	4-9	.444	3-4	.750	0	1	1	1.3	2	1	4	0	0	21	12.5
vs South Dakota State	11/21/17	*	32	2-5	.400	2-5	.400	1-2	.500	1	1	2	1.4	3	7	1	0	0	7	11.4
vs UAB	11/22/17	*	35	9-12	.750	6-8	.750	6-6	1.000	0	1	1	1.3	1	4	2	0	1	30	14.5
at Virginia Tech	11/28/17	*	36	4-12	.333	4-8	.500	0-0	.000	0	2	2	1.4	1	3	2	0	0	12	14.1
PENN STATE	12/02/17	*	34	3-6	.500	2-4	.500	0-0	.000	0	2	2	1.5	2	4	3	0	1	8	13.4
at Indiana	12/04/17	*	29	2-8	.250	2-6	.333	1-2	.500	0	4	4	1.8	1	4	5	0	0	7	12.7
at Iowa State	12-07-17	*	31	7-13	.538	5-10	.500	0-0	.000	0	1	1	1.7	3	2	4	0	0	19	13.3
SOUTHERN	12/10/17	*	25	1-6	.167	0-3	.000	2-2	1.000	0	3	3	1.8	1	5	0	0	1	4	12.5
Totals		11	325	41-99	.414	31-68	.456	24-28	.857	2	18	20	1.8	18	49	23	0	6	137	12.5

#### **POINTS**

SEASON: 30 VS. UAB (11/22/17) CAREER: 25 VS. TCU (3/19/17)

#### **REBOUNDS**

SEASON: 4 AT INDIANA (12/4/17) CAREER: 5, 3X, LAST VS. NEBRASKA (2/5/17)

#### ASSISTS

SEASON: 7, 2x, LAST VS. SDSU (11/21/17) CAREER: 13 VS. TCU (3/19/17)

#### **BLOCKS**

SEASON: - - -

CAREER: 1, 2x, LAST AT MINNESOTA (2/8/17)

#### STEALS

SEASON: 2, 2X, LAST VS. GRAMBLING ST (11/16/17) CAREER: 4, 2X, LAST VS. INDIANA (2/21/17)

#### MINUTES

SEASON: 36, 2x, LAST AT VIRGINIA TECH (11/28/17) CAREER: 45 AT MINNESOTA (2/8/17)

#### **FIELD GOALS MADE**

SEASON: 9 VS. UAB (11/22/17) CAREER: 9 VS. UAB (11/22/17)

#### FIELD GOALS ATTEMPTED

Season: 16 vs. Louisiana (11/20/17) Career: 18 at Notre Dame (11/29/16)

#### 3-POINT FIELD GOALS MADE

Season: 6 vs. UAB (11/22/17) Career: 8 at Maryland (2/25/17)

#### 3-POINT FIFLD GOALS ATTEMPTED

SEASON: 10 AT IOWA STATE (12/7/17) CAREER: 15 AT NOTRE DAME (11/29/16)

#### FREE THROWS MADE

SEASON: 9 vs. Grambling State (11/16/17) CAREER: 9 vs. Grambling State (11/16/17)

#### FREE THROWS ATTEMPTED

SEASON: 10 VS. GRAMBLING STATE (11/16/17) CAREER: 10 VS. GRAMBLING STATE (11/16/17)

- Leads the Big Ten and ranks 78th in the country in 3-pointers made (2.8)
- Made four or more 3-pointers five times, including a season-high six in victory versus UAB
- Dished out a game-high five assists and had zero turnovers in win over Southern University last Sunday
- Tallied a team-best 19 points, bolstered by 5-of-10 shooting from 3-point range, at lowa State
- Made first four 3-point attempts at Virginia Tech, finishing the game with 12 points on 4-of-8 from 3-point range
- Posted career bests in free throws made (9) and attempted (10) in win over Grambling State
- Missed only four free throws attempts (24-of-28, .857)
- Averaged a team-best 19.3 points and 4.0 assists in three games at the Cayman Islands Classic
- Scored a career-best 30 points, bolstered by 6-of-8 shooting from 3-point range, in win over UAB
- Scored 18 of 21 points in the second half versus Louisiana
- One of only two freshmen nationally the last 25 years to register 175+ assists and 85+ 3-pointers
- First Hawkeye ever to post three consecutive double-doubles in points and assists
- His 175 assists are most by a Hawkeye freshman in a single-season, besting Jeff Horner's 140 in 2003

	Season	Career
Scored 10+ Points:	6	23
Scored 15+ Points:	3	13
Scored 20+ Points:	2	7
Had 5+ Assists:	5	24
Had 3+ Blocks:	0	0
Had 3+ Steals:	0	2
Made 3+ 3-Pointers:	4	17
Led Team in Scoring:	2	9
Led Team in Rebounding:	0	0
Led Team in Assists:	9	32
Led Team in Steals:	2	9
Led Team in Blocks:	0	0
Double-Double:	0	3



CAREER	STATS															
YEAR	G/GS	FG-A	PCT	3-PT	PCT	FT-A	PCT	RB	AVG	PF-FO	AS	то	вк	ST	PTS	AVG
Fresh.	34/28	118-304	.388	89-214	.416	47-55	.855	76	2.2	55-0	175	76	2	29	372	10.9
Soph.	11/11	41-99	.414	31-68	.456	24-28	.857	20	1.8	18-0	49	23	0	6	137	12.5
TOTALS	45/39	159-403	.395	120-282	.426	71-83	.855	96	2.1	73-0	224	99	2	35	509	11.3







# ino

#### 2017-18 GAME-BY-GAME STATS 3-Pointers Date fg-fga 3fg-fga ft-fta def tot Opponent a t/o blk stl min pct pct pct avg CHICAGO STATE 11/10/17 4-4 1.000 .000 4-7 .571 6 6.0 3 0 ALABAMA STATE 11/12/17 \* 16 4-8 .500 0-1 .000 2-4 .500 6 6.0 2 2 0 0 GRAMBLING STATE 11/16/17 4-6 .875 29 .667 0-0 .000 7-8 6.3 3 15 12.3 vs Louisiana 11/20/17 \* 2-5 .400 0-0 .000 2-2 1.000 6.3 2 0 0 0 22 6 0 6 10.8 vs South Dakota State 11/21/17 28 4-10 .400 0-0 .000 3-4 .750 6 6.2 0 11 10.8 vs UAB 11/22/17 8-11 .727 0-0 .000 13-16 .813 6 6.2 4 1 3 0 0 35 5 29 13.8 at Virginia Tech 11/28/17 29 6-10 .600 0-0 .000 4-6 .667 8 9 6.6 3 1 2 2 0 16 14.1 12/02/17 \* PENN STATE 000 34 7-13 538 0-0 9-13 692 5 12 73 1 4 5 0 1 23 153 at Indiana 12/04/17 14 4-8 .500 1-1 1.000 0-0 .000 5 7.0 3 0 3 0 9 14.6 12-07-17 \* at Iowa State 25 1-5 .200 0-2 .000 0-2 .000 4 4 8 7.1 2 5 3 0 0 2 13.3 SOUTHERN .600 .000 12/10/17 17 0-0 1.000

.250 46-64

#### **POINTS**

SEASON: 29 VS. UAB (11/22/17) CAREER: 30 VS. UAB (11/22/17)

#### **REBOUNDS**

SEASON: 12 VS. PENN STATE (12/2/17) CAREER: 12 VS. PENN STATE (12/2/17)

#### **ASSISTS**

SEASON: 5 AT IOWA STATE (12/7/17) CAREER: 5 AT IOWA STATE (12/7/17)

#### **BLOCKS**

SEASON: 2, 3x, LAST VS. SOUTHERN (12/10/17) CAREER: 2, 3x, LAST VS. SOUTHERN (12/10/17)

#### STEALS

Season: 1, 4x, last at Indiana (12/4/17) Career: 3 at Rutgers (1/31/17)

#### MINUTES

SEASON: 35 vs. UAB (11/22/17) SEASON: 35 vs. UAB (11/22/17)

#### FIELD GOALS MADE

Season: 8 vs. UAB (11/22/17) Career: 9 vs. Seton Hall (11/17/16)

#### FIELD GOALS ATTEMPTED

Season: 13 vs. Penn State (12/2/17) Career: 15 vs. Seton Hall (11/17/16)

#### 3-POINT FIELD GOALS MADE

Season: 1 at Indiana (12/4/17) Career: 1, 2x, last at Indiana (12/4/16)

#### 3-POINT FIELD GOALS ATTEMPTED

SEASON: 2 AT IOWA STATE (12/7/17) CAREER: 3 VS. SETON HALL (11/17/16)

#### FREE THROWS MADE

Season: 13 vs. UAB (11/22/17) CAREER: 13 vs. UAB (11/22/17)

#### FREE THROWS ATTEMPTED

SEASON: 13, 2X LAST VS. PENN STATE (12/2/17) CAREER: 13, 2X LAST VS. PENN STATE (12/2/17) Grabbed six or more rebounds in nine of lowa's 11 games

11 270

Totals

47-85

553

- Scored in double figures in seven of 11 games
- Made a team-best 55 percent of his field goal attempts and has team bests in FTs made (46) and attempted (64)
- Ranks 13th in the Big Ten in rebounding (6.8)
- Tied career high with two blocked shots in win over Southern University last weekend
- Scored a season-low two points at Iowa State, but posted team bests in assists (5) and rebounds (8)
- Posted first double-double of the season, totaling game bests in scoring (23) and rebounding (12) vs. Penn State
- · Averaged 15.3 points and six rebounds in three games at the Cayman Islands Classic
- Poured in a career-best 29 points (8-of-11 FG, 13-of-16 FT) in win over UAB
- His 13 free throws made versus UAB are the fourth most in the Fran McCaffery era (2010-present)
- Equaled a career best with two rejections versus South Dakota State at Cayman Islands Classic
- Had his 22 consecutive field goals made streak snapped on his first attempt against Alabama State; streak spanned four games, dating back to the second half of the Indiana game at the Big Ten Tournament on March 9
- His 55.4 field goal percentage in 2016-17 ranks fifth best by an lowa freshman in school history

# PRODUCTION TRACKER

	Coocon	Canaa
	Season	Caree
Scored 10+ Points:	7	26
Scored 15+ Points:	4	11
Scored 20+ Points:	2	4
Had 5+ Assists:	0	0
Had 3+ Blocks:	0	0
Had 3+ Steals:	0	1
Made 3+ 3-Pointers:	0	0
Led Team in Scoring:	1	3
Led Team in Rebounding:	4	14
Led Team in Assists:	1	2
Led Team in Steals:	2	5
Led Team in Blocks:	2	9
Double-Double:	1	3



28 47 75 6.8 31 18 21 7 5 141 12.8

CAREER	STATS															
YEAR	G/GS	FG-A	PCT	3-PT	PCT	FT-A	PCT	RB	AVG	PF-FO	AS	то	ВК	ST	PTS	AVG
Fresh.	27/26	128-231	.554	2-8	.250	73-122	.598	143	5.3	67-0	26	65	11	18	331	12.3
Soph.	11/11	47-85	.553	1-4	.250	46-64	.719	75	6.8	31-1	18	21	7	5	141	12.8
TOTALS	38/37	175-316	.554	3-12	.250	119-186	.640	218	5.7	98-1	44	86	18	23	472	12.4

facebook.com/hawkeyehoops







# 1 MAISHE DAILEY

#### Sophomore • Guard • 6-7 • 195 Beachwood, Ohio • Beachwood HS



## 2017-18 GAME-BY-GAME STATS

				Tota	.	3-Poin	ters	Free th	rows		Rebou	nds								
Opponent	Date	gs	min	fg-fga	pct	3fg-fga	pct	ft-fta	pct	off	def	tot	avg	pf	а	t/o	blk	stl	pts	avg
CHICAGO STATE	11/10/17		18	3-5	.600	1-2	.500	3-3	1.000	1	1	2	2.0	1	1	3	0	0	10	10.0
ALABAMA STATE	11/12/17		20	4-10	.400	2-6	.333	1-2	.500	0	2	2	2.0	0	3	0	0	2	11	10.5
GRAMBLING STATE	11/16/17		7	1-2	.500	1-2	.500	0-0	.000	0	0	0	1.3	0	1	0	0	0	3	8.0
vs Louisiana	11/20/17		17	1-2	.500	0-1	.000	2-2	1.000	0	1	1	1.3	0	2	0	0	0	4	7.0
vs South Dakota State	11/21/17		5	0-2	.000	0-2	.000	0-0	.000	0	0	0	1.0	0	0	0	0	0	0	5.6
vs UAB	11/22/17		20	1-2	.500	1-1	1.000	4-4	1.000	0	2	2	1.2	1	1	0	0	0	7	5.8
at Virginia Tech	11/28/17		12	2-5	.400	0-2	.000	0-0	.000	0	0	0	1.0	1	0	2	0	0	4	5.6
PENN STATE	12/02/17		4	0-0	.000	0-0	.000	0-0	.000	0	0	0	0.9	0	0	0	0	0	0	4.9
at Indiana	12/04/17		21	1-7	.143	1-4	.250	0-0	.000	0	5	5	1.3	0	4	0	0	0	3	4.7
at Iowa State	12-07-17		18	2-4	.500	2-3	.667	0-0	.000	0	6	6	1.8	1	0	1	0	0	6	4.8
SOUTHERN	12/10/17		21	3-9	.333	3-6	.500	0-0	.000	2	2	4	2.0	0	2	0	0	0	9	5.2
Totals		0	163	18-48	.375	11-29	.379	10-11	.909	3	19	22	2.0	4	14	6	0	2	57	5.2

#### POINTS

SEASON: 12 VS. ALABAMA STATE (11/12/17) CAREER: 10 VS. CHICAGO STATE (11/10/17)

#### **REBOUNDS**

SEASON: 6 AT IOWA STATE (12/7/17)
CAREER: 7 VS. DELAWARE STATE (12/22/16)

#### ASSISTS

SEASON: 4 AT INDIANA (12/4/17) CAREER: 8 VS. ALABAMA STATE (11/12/17)

#### BLOCKS

SEASON: - -

CAREER: 1 VS. SAVANNAH STATE (11/13/16)

#### STEALS

SEASON: 2 VS. ALABAMA STATE (11/12/17)
CAREER: 2, 2x, LAST VS. ALABAMA ST (11/12/17)

#### MINUTES

SEASON: 21, 2X LAST VS. SOUTHERN (12/10/17) CAREER: 21, 3X, LAST VS. SOUTHERN (12/10/17)

#### FIELD GOALS MADE

SEASON: 4 VS. ALABAMA STATE (11/12/17) CAREER: 4 VS. ALABAMA STATE (11/12/17)

#### FIELD GOALS ATTEMPTED

SEASON: 10 vs. Alabama State (11/12/17) CAREER: 10 vs. Alabama State (11/12/17)

#### 3-POINT FIELD GOALS MADE

SEASON: 3 VS. SOUTHERN (12/10/17) CAREER: 3 VS. SOUTHERN (12/10/17)

#### 3-POINT FIELD GOALS ATTEMPTED

SEASON: 6, 2x, LAST VS. SOUTHERN (12/10/17) CAREER: 7 VS. DELAWARE STATE (12/22/16)

#### FREE THROWS MADE

SEASON: 4 VS. UAB (11/22/17) CAREER: 4 VS. UAB (11/22/17)

#### FREE THROWS ATTEMPTED

SEASON: 4 vs. UAB (11/22/17) CAREER: 4 vs. UAB (11/22/17)

- Played double-digit minutes in eight of 11 games, including 20 minutes or more in four games in 2017-18
- Has a 2.3 assist-to-turnover ratio (14 assists, 6 turnovers)
- Sank at least one 3-pointer in seven contests this year, including a career-best three in win over Southern Univ.
- Missed only one free throw attempts this season (10-of-11, .909)
- Pulled down a season-best six rebounds to go along with six points at Iowa State
- Tied a career best playing 21 minutes at Indiana, while dishing out a season-best four assists with zero turnovers
- Scored seven points, including crucial 3-pointer from the baseline late in the game, in win over UAB
- · Netted double figures in two of Iowa's first six games, including scoring a career-high 11 points vs. Alabama State

	Season	Career
Scored 10+ Points:	2	2
Scored 15+ Points:	0	0
Scored 20+ Points:	0	0
Had 5+ Assists:	0	0
Had 3+ Blocks:	0	0
Had 3+ Steals:	0	0
Made 3+ 3-Pointers:	1	1
Led Team in Scoring:	0	0
Led Team in Rebounding:	1	1
Led Team in Assists:	2	2
Led Team in Steals:	1	1
Led Team in Blocks:	0	0
Double-Double:	0	0



CAREEI	R STATS															
YEAR	G/GS	FG-A	PCT	3-PT	PCT	FT-A	PCT	RB	AVG	PF-FO	AS	то	вк	ST	PTS	AVG
Fresh.	12/0	10-22	.455	4-12	.333	3-6	.500	19	1.6	6-0	5	5	1	4	27	2.3
Soph.	11/0	18-48	.375	11-29	.379	10-11	.909	22	2.0	4-0	14	6	0	2	57	5.2
TOTALS	23/0	28-70	.400	15-41	.366	13-17	.765	41	1.8	10-0	19	11	1	6	84	3.7







Opponent CHICAGO STATE

vs Louisiana

at Virginia Tech

PENN STATE

at Iowa State

SOUTHERN

vs UAB

at Indiana

Totals

ALABAMA STATE

GRAMBLING STATE

vs South Dakota State

Free throws

000

.000

.000

.000

.000

.000

.500

.000

.000

Rebounds

0 0

0 4

0

1 1.0 0 4

2

0 1.0 0 0

1.3

1.2

0.9

0.8

0 0.8

1 1.0 0 4 0

3

0

0

4

0 12 12 1.1 5 24 7 2 6 51 4.6

1 3 0 0 0

0

4 1.1 1 5 2 0 2 7 4.3

0 0

0 0

1 0 1

9 9.0

0 2.5

16 4.0

# 2017-18 GAME-BY-GAME STATS

3-Pointers

600 0-0

.600 0-0

.000

.000 0-0

.000

.000 0-0

.000

.000

.750 1-2

.167 0-1

500 0-0

0-0

0-0

Total

.600 3-5

.500 3-5

.333

.000 0-2

.000

.000 0-1

.000 0-2

.000

.667 3-4

.273 1-6

.600 2-4

.413 12-32

0-0

3-5

3-6

0-1

0-1

0-2

0-0

6-9

3-11

3-5

19-46

11/10/17

11/12/17

11/16/17

11/20/17

11/21/17

11/22/17

11/28/17

12/02/17

12/04/17

12-07-17

12/10/17

28

20

10 0-3

6

6

24

30

15

# **POINTS**

SEASON: 16 AT INDIANA (12/4/17) CAREER: 23 VS. SAVANNAH STATE (11/13/16)

SEASON: 4 AT IOWA STATE (12/7/17) CAREER: 4, 3x, LAST AT IOWA STATE (12/7/17)

SEASON: 5 AT IOWA STATE (12/7/17) CAREER: 5, 3x, LAST AT IOWA STATE (12/7/17)

SEASON: 1, 2x, LAST AT INDIANA (12/4/17) CAREER: 1, 2x, LAST AT INDIANA (12/4/17)

#### STEALS

SEASON: 2 AT IOWA STATE (12/7/17) CAREER: 2, 2x, LAST AT IOWA STATE (12/7/17)

SEASON: 30 AT IOWA STATE (12/7/17) CAREER: 30 AT IOWA STATE (12/7/17)

#### FIELD GOALS MADE

SEASON: 6 AT INDIANA (12/4/17) CAREER: 7, 2x, LAST VS. SAVANNAH ST (11/13/16)

#### FIELD GOALS ATTEMPTED

SEASON: 11 AT IOWA STATE (12/7/17) CAREER: 11 AT IOWA STATE (12/7/17)

#### 3-POINT FIELD GOALS MADE

SEASON: 3, 3x, LAST AT INDIANA (12/4/17) CAREER: 5 VS. OHIO STATE (1/28/17)

#### 3-POINT FIELD GOALS ATTEMPTED

SEASON: 6 AT IOWA STATE (12/7/17) CAREER: 7 VS. OHIO STATE (1/28/17)

#### FRFF THROWS MADE

SEASON: 1 AT INDIANA (12/4/17) CAREER: 5, 2x, LAST VS. SAVANNAH ST (11/13/16)

#### FREE THROWS ATTEMPTED

SEASON: 1 AT IOWA STATE (12/7/17) CAREER: 6 VS. COPPIN STATE (11/15/15)

- Shifted from shooting guard to point guard the first 10 games due to Connor McCaffery missing time
- Boasts a 3.4 assist-to-turnover ratio (24 assists, 7 turnovers) Netted seven points or more in each of the last three contests
- Started first game in his 78 career game played at Iowa State on Dec. 7
- Registered season bests in rebounds (4), assists (5), and blocks (1) at Iowa State
- Tallied a game and season-best 16 points, while being credited with four assists at Indiana
- Posted nine points, four assists, and one rebound in each of the first two games
- Eighteen of his 21 field goal attempts have come from 3-point territory

	Season	Career
Scored 10+ Points:	1	8
Scored 15+ Points:	1	4
Scored 20+ Points:	0	2
Had 5+ Assists:	0	2
Had 3+ Blocks:	0	0
Had 3+ Steals:	0	0
Made 3+ 3-Pointers:	0	5
Led Team in Scoring:	0	3
Led Team in Rebounding:	0	0
Led Team in Assists:	2	4
Led Team in Steals:	2	5
Led Team in Blocks:	0	0
Double-Double:	0	0



CAREER	STATS															
YEAR	G/GS	FG-A	PCT	3-PT	PCT	FT-A	PCT	RB	AVG	PF-FO	AS	то	ВК	ST	PTS	AVG
Fresh.	7/0	4-8	.500	4-6	.667	1-2	.500	0	0.0	1-0	4	1	0	1	13	1.9
RS-Fresh.	27/0	28-61	.459	12-44	.273	7-10	.700	18	0.7	21-0	12	11	0	5	75	2.9
Soph.	34/0	49-111	.441	32-68	.471	18-18	1.000	39	1.1	28-0	37	14	0	11	148	4.4
Junior	11/1	19-46	.413	12-32	.375	1-3	.333	12	1.1	5-0	24	7	2	6	51	4.6
TOTALS	79/1	100-226	.442	60-150	.400	27-33	.818	69	0.9	55-0	77	33	2	23	287	3.6





2017-18 GA	ME-E	14	-UA	MES	14:4	15														
				Tota	al	3-Poin	ters	Free th	rows		Rebou	nds								
Opponent	Date	gs	min	fg-fga	pct	3fg-fga	pct	ft-fta	pct	off	def	tot	avg	pf	а	t/o	blk	stl	pts	avg
CHICAGO STATE	11/10/17	*	18	6-6	1.000	0-0	.000	4-8	.500	1	4	5	5.0	1	1	1	3	0	16	16.0
ALABAMA STATE	11/12/17	*	19	2-8	.250	0-1	.000	7-11	.636	5	8	13	9.0	1	1	1	2	0	11	13.5
GRAMBLING STATE	11/16/17	*	28	6-9	.667	0-1	.000	1-4	.250	2	7	9	9.0	3	2	2	3	2	13	13.3
vs Louisiana	11/20/17	*	12	0-2	.000	0-1	.000	0-0	.000	1	4	5	8.0	2	2	2	0	1	0	10.0
vs South Dakota State	11/21/17	*	28	2-7	.286	0-2	.000	0-3	.000	2	8	10	8.4	1	1	0	1	0	4	8.8
vs UAB	11/22/17	*	29	6-8	.750	0-0	.000	2-3	.667	2	5	7	8.2	4	1	1	3	0	14	9.7
at Virginia Tech	11/28/17	*	14	2-6	.333	0-0	.000	0-2	.000	2	2	4	7.6	2	0	0	1	0	4	8.9
PENN STATE	12/02/17	*	14	2-4	.500	0-1	.000	2-4	.500	0	3	3	7.0	0	0	0	0	1	6	8.5
at Indiana	12/04/17	*	15	3-4	.750	0-0	.000	0-2	.000	1	2	3	6.6	2	1	1	0	0	6	8.2
at Iowa State	12-07-17		7	1-1	1.000	0-0	.000	0-2	.000	1	3	4	6.3	2	1	2	0	0	2	7.6
SOUTHERN	12/10/17		19	7-10	.700	1-1	1.000	8-10	.800	6	7	13	6.9	3	2	1	1	0	23	9.0
Totals	•	9	203	37-65	.569	1-7	.143	24-49	.490	23	53	76	6.9	21	12	11	14	4	99	9.0

#### POINTS

SEASON: 23 vs. SOUTHERN (12/10/17)

#### **REBOUNDS**

SEASON: 13, 2x, LAST VS. SOUTHERN (12/10/17)

#### **ASSISTS**

SEASON: 2, 3x, LAST VS. SOUTHERN (12/10/17)

#### BLOCKS

SEASON: 3, 3x, LAST VS. UAB (11/22/17)

#### STEALS

SEASON: 2 VS. GRAMBLING STATE (11/16/17)

#### **MINUTES**

SEASON: 29 VS. UAB (11/22/17)

#### FIELD GOALS MADE

SEASON: 7 vs. SOUTHERN (12/10/17)

#### FIELD GOALS ATTEMPTED

SEASON: 10 vs. SOUTHERN (12/10/17)

#### 3-POINT FIELD GOALS MADE

SEASON: 1 VS. SOUTHERN (12/10/17)

#### 3-POINT FIELD GOALS ATTEMPTED

SEASON: 1, 4x, LAST VS. SOUTHERN (12/10/17)

#### FREE THROWS MADE

SEASON: 8 VS. SOUTHERN (12/10/17)

#### FREE THROWS ATTEMPTED

SEASON: 11 VS. ALABAMA STATE (11/12/17)

- Started the first nine games
- Ranks first on the team in rebounding (6.9) and blocked shots (1.3), and fifth in scoring (9.0)
- Ranks 11th in the Big Ten rebounding (6.9) and is 13th in blocked shots (1.3)
- Registered second double-double of the season while posting personal highs in scoring (23) and rebounding (13) in win over Southern University last weekend
- Was 16-of-39 (.410) from the foul line the first 10 games; made 8-of-10 (.800) in last outing vs. Southern Univ.
- Averaged six points and a team-best 7.3 rebounds in three games at the Cayman Islands Classic
- Led team in rebounding (7) and blocks (3) while also scoring 14 points in win over UAB
- Grabbed a team-best 10 rebounds versus South Dakota State at Cayman Islands Classic
- Tabbed Big Ten Freshman of the Week on Nov. 13 after leading the team in scoring (13.5), rebounding (9.0), and blocked shots (2.5) in wins over Chicago State and Alabama State
- Fifth Hawkeye to post a double-double in either his first or second game over the last 20 years (Dean Oliver, Reggie Evans, Devon Archie, Aaron White)

	Season	Career
Scored 10+ Points:	5	5
Scored 15+ Points:	2	2
Scored 20+ Points:	1	1
Had 5+ Assists:	0	0
Had 3+ Blocks:	3	3
Had 3+ Steals:	0	0
Made 3+ 3-Pointers:	0	0
Led Team in Scoring:	2	2
Led Team in Rebounding:	5	5
Led Team in Assists:	0	0
Led Team in Steals:	2	2
Led Team in Blocks:	3	3
Double-Double:	2	2



CAREE	R STATS	i														
YEAR	G/GS	FG-A	PCT	3-PT	PCT	FT-A	PCT	RB	AVG	PF-FO	AS	то	вк	ST	PTS	AVG
Fresh.	11/9	37-65	.569	1-7	.143	24-49	.490	76	6.9	21-0	12	11	14	4	99	9.0



.667

.250 0-1

.500

0-1

2-3

3-6

16-29

6

12



2017-16 UA	1M1-70-	2.5	·UA.	MITT	J.V.A.	7														
				Tota	al	3-Poin	ters	Free th	rows		Rebou	nds								
Opponent	Date	gs	min	fg-fga	pct	3fg-fga	pct	ft-fta	pct	off	def	tot	avg	pf	а	t/o	blk	stl	pts	avg
CHICAGO STATE	11/10/17		14	2-3	.667	0-0	.000	0-1	.000	0	1	1	1.0	3	2	3	2	0	4	4.0
ALABAMA STATE	11/12/17		17	2-2	1.000	0-0	.000	0-0	.000	1	3	4	2.5	4	4	0	0	1	4	4.0
GRAMBLING STATE	11/16/17		11	2-2	1.000	0-0	.000	0-0	.000	1	0	1	2.0	1	1	1	0	0	4	4.0
vs Louisiana	11/20/17		26	1-5	.200	0-0	.000	1-3	.333	1	3	4	2.5	5	2	0	1	2	3	3.8
vs South Dakota State	11/21/17		10	2-2	1.000	1-1	1.000	0-0	.000	0	1	1	2.2	1	0	3	0	0	5	4.0
vs UAB	11/22/17		11	1-1	1.000	0-0	.000	0-0	.000	0	1	1	2.0	4	0	2	0	0	2	3.7
at Virginia Tech	11/28/17		5	0-1	.000	0-0	.000	0-0	.000	0	0	0	1.7	3	0	0	0	2	0	3.1

.000

.000 0

.000 2

2.0 2 2 0 1 1

1 3 2.1 1 0 0 0 0 2 3.2

3 2.2 0

.250 8 14 22 2.2 24 13 10 5 8 35 3.5

1.000 0-0

> .000 0-0

.000 0-0

#### **POINTS**

SEASON: 6, VS. SOUTHERN (12/10/17) CAREER: 14, 2x, LAST VS. OHIO STATE (1/28/17)

#### REBOUNDS

SEASON: 5 VS. PENN STATE (12/2/17) CAREER: 7 VS. OHIO STATE (1/28/17)

SEASON: 4 VS. ALABAMA STATE (11/12/17) CAREER: 4 VS. ALABAMA STATE (11/12/17)

SEASON: 2 VS. CHICAGO STATE (11/10/17) CAREER: 3, 2x, LAST VS. INDIANA (2/21/17)

SEASON: 2, 3x, LAST VS. SOUTHERN (12/10/17) CAREER: 2, 3x, LAST VS. SOUTHERN (12/10/17)

SEASON: 26 vs. LOUISIANA (11/20/17) CAREER: 26 VS. LOUISIANA (11/20/17)

#### FIELD GOALS MADE

SEASON: 3 vs. SOUTHERN (12/10/17) CAREER: 6, 2x, LAST VS. OHIO STATE (1/28/17)

#### FIELD GOALS ATTEMPTED

SEASON: 6 vs. SOUTHERN (12/10/17) CAREER: 7, 2x, LAST VS. OHIO STATE (1/28/17)

#### 3-POINT FIFLD GOALS MADE

SEASON: 1, 2x, LAST VS. PENN STATE (12/2/17) CAREER: 1, 3x, LAST VS. PENN STATE (12/2/17)

#### 3-POINT FIELD GOALS ATTEMPTED

SEASON: 1, 3x, LAST VS. SOUTHERN (12/10/17) CAREER: 1, 4x, LAST VS. SOUTHERN (12/10/17)

#### FREE THROWS MADE

SEASON: 1 VS. LOUISIANA (11/20/17) CAREER: 2, 3x, LAST VS. OHIO STATE (1/28/17)

#### FREE THROWS ATTEMPTED

SEASON: 1 vs. CHICAGO STATE (11/10/17) CAREER: 3, 3x, LAST VS. LOUISIANA (11/20/17)

- Did not play at Indiana on Dec. 4 (concussion)
- Scored four points or more in six of 10 contests played

M7 10 CAME DV CAME CRAPC

12/02/17

12/04/17

12-07-17

12/10/17

PENN STATE

at Indiana

at Iowa State

SOUTHERN

Totals

- Led team in steals a team-best four times
- Scored a season-high six points and led team in steals with two in win over Southern University last weekend
- Made both 3-point attempts this season, including only attempt versus Penn State
- Tallied five points, four rebounds, one block, and one steal before leaving game in the second half due to injury Saturday versus Penn State
- Dished out a career-best four assists in win over Alabama State
- Led team in steals (2) at Virginia Tech
- Netted a season-best five points, sinking second career 3-pointer, versus SDSU at Cayman Islands Classic
- Led team in steals (2), assists (2), and blocked shots) versus Louisiana

	Season	Career
Scored 10+ Points:	0	2
Scored 15+ Points:	0	0
Scored 20+ Points:	0	0
Had 5+ Assists:	0	0
Had 3+ Blocks:	0	2
Had 3+ Steals:	0	0
Made 3+ 3-Pointers:	0	0
Led Team in Scoring:	0	1
Led Team in Rebounding:	0	0
Led Team in Assists:	0	0
Led Team in Steals:	4	4
Led Team in Blocks:	1	4
Double-Double:	0	0



CAREE	CAREER STATS															
YEAR	G/GS	FG-A	PCT	3-PT	PCT	FT-A	PCT	RB	AVG	PF-FO	AS	то	ВК	ST	PTS	AVG
Fresh.	28/0	38-69	.551	1-5	.200	9-15	.600	61	2.2	39-0	11	18	9	6	86	3.1
Soph.	10/0	16-29	.552	2-4	.500	1-4	.250	22	2.2	24-1	13	10	5	8	35	3.5
TOTALS	38/0	54-98	.551	3-9	.333	10-19	.526	83	2.2	63-1	24	28	14	14	121	3.2









## 2017-18 GAME-BY-GAME STATS

				Tota	al	3-Poin	ters	Free throws Rebounds												
Opponent	Date	gs	min	fg-fga	pct	3fg-fga	pct	ft-fta	pct	off	def	tot	avg	pf	а	t/o	blk	stl	pts	avg
SOUTHERN	12/10/17		17	1-1	1.000	1-1	1.000	2-3	.667	0	3	3	3.0	0	4	-1	0	1	5	5.0
Totals		0	17	1-1	1.000	1-1	1.000	2-3	.667	0	3	3	3.0	0	4	1	0	1	5	5.0

SEASON: 5 VS. SOUTHERN (12/10/17)

#### REBOUNDS

SEASON: 3 VS. SOUTHERN (12/10/17)

SEASON: 4 vs. SOUTHERN (12/10/17)

#### **BLOCKS**

SEASON: - - -

#### **STEALS**

SEASON: 1 vs. SOUTHERN (12/10/17)

SEASON: 17 VS. SOUTHERN (12/10/17)

#### FIELD GOALS MADE

SEASON: 1 vs. SOUTHERN (12/10/17)

#### FIELD GOALS ATTEMPTED

SEASON: 1 vs. SOUTHERN (12/10/17)

#### **3-POINT FIELD GOALS MADE**

SEASON: 1 vs. SOUTHERN (12/10/17)

#### **3-POINT FIELD GOALS ATTEMPTED**

SEASON: 1 vs. SOUTHERN (12/10/17)

#### FREE THROWS MADE

SEASON: 2 VS. SOUTHERN (12/10/17)

#### FREE THROWS ATTEMPTED

SEASON: 3 VS. SOUTHERN (12/10/17)

- Missed first two games due to a sprained ankle
- Missed following eight outings due to illness (mono)
- Played in first collegiate game last Sunday in win over Southern University, collecting five points, four assists, three rebounds, and one steal
- Two-sport athlete, also plans on playing baseball in the spring

	Season	Caree
Scored 10+ Points:	0	0
Scored 15+ Points:	0	0
Scored 20+ Points:	0	0
Had 5+ Assists:	0	0
Had 3+ Blocks:	0	0
Had 3+ Steals:	0	0
Made 3+ 3-Pointers:	0	0
Led Team in Scoring:	0	0
Led Team in Rebounding:	0	0
Led Team in Assists:	0	0
Led Team in Steals:	0	0
Led Team in Blocks:	0	0
Double-Double:	0	0



CAREE	R STATS															
YEAR	G/GS	FG-A	PCT	3-PT	PCT	FT-A	PCT	RB	AVG	PF-FO	AS	то	вк	ST	PTS	AVG
Fresh.	1/0	1-1	1.000	1-1	1.000	2-3	.667	3	3.0	0-0	4	1	0	1	5	5.0







# 4 ISAIAH MOSS

## RS-Sophomore • Guard • 6-5 • 205 Chicago, Illinois • Simeon HS



#### 2017-18 GAME-BY-GAME STATS

				Total		3-Point	ers	Free th	rows		Rebou	nds								
Opponent	Date	gs	min	fg-fga	pct	3fg-fga	pct	ft-fta	pct	off	def	tot	avg	pf	а	t/o	blk	stl	pts	avg
CHICAGO STATE	11/10/17	*	13	5-7	.714	4-6	.667	0-0	.000	0	1	1	1.0	2	1	1	0	1	14	14.0
ALABAMA STATE	11/12/17	*	18	4-7	.571	2-5	.400	2-2	1.000	0	2	2	1.5	3	1	2	1	0	12	13.0
GRAMBLING STATE	11/16/17	*	30	4-9	.444	3-6	.500	4-4	1.000	0	2	2	1.7	3	1	0	0	2	15	13.7
vs Louisiana	11/20/17	*	20	6-17	.353	2-5	.400	10-10	1.000	2	1	3	2.0	4	1	1	0	0	24	16.3
vs South Dakota State	11/21/17	*	32	8-16	.500	2-7	.286	0-0	.000	0	2	2	2.0	1	3	4	0	2	18	16.6
vs UAB	11/22/17	*	32	5-11	.455	1-2	.500	1-2	.500	0	2	2	2.0	2	4	1	0	1	12	15.8
at Virginia Tech	11/28/17	*	22	1-6	.167	0-2	.000	0-0	.000	0	2	2	2.0	2	1	4	0	0	2	13.9
PENN STATE	12/02/17	*	31	6-13	.462	1-3	.333	0-0	.000	0	3	3	2.1	2	2	4	0	1	13	13.8
at Indiana	12/04/17	*	17	1-5	.200	0-1	.000	0-0	.000	0	4	4	2.3	0	1	2	0	0	2	12.4
at Iowa State	12-07-17	*	17	2-8	.250	0-4	.000	0-0	.000	0	2	2	2.3	0	1	1	1	0	4	11.6
SOUTHERN	12/10/17	*	21	4-10	.400	4-9	.444	0-0	.000	1	1	2	2.3	0	2	0	0	1	12	11.6
Totals		11	253	46-109	.422	19-50	.380	17-18	.944	3	22	25	2.3	19	18	20	2	8	128	11.6

#### POINTS

Season: 24 vs. Louisiana (11/20/17) Career: 24 vs. Louisiana (11/20/17)

#### REBOUNDS

SEASON: 4 AT INDIANA (12/4/17) CAREER: 6 VS. STETSON (12/5/16)

#### assists

SEASON: 4 VS. UAB (11/22/17) CAREER: 5 AT NOTRE DAME (11/29/16)

#### BLOCKS

SEASON: 1, 2x, LAST AT IOWA STATE (12/7/17) CAREER: 2, 3x, LAST VS. S. DAKOTA (3/15/17)

#### STEALS

SEASON: 2, 2x, LAST VS. SDSU (11/21/17) CRAEER: 5 VS. INDIANA (3/9/17)

#### MINUTES

Season: 32, 2x, last vs. UAB (11/22/17) Career: 37 at Nebraska (1/5/17)

#### FIELD GOALS MADE

SEASON: 8 vs. SDSU (11/21/17) SEASON: 8, 2x, LAST vs. SDSU (11/21/17)

#### FIELD GOALS ATTEMPTED

SEASON: 17 VS. LOUISIANA (11/20/17) CAREER: 17 VS. LOUISIANA (11/20/17)

#### 3-POINT FIFLD GOALS MADE

SEASON: 4, 2X LAST VS. SOUTHERN (12/10/17) CAREER: 5 VS. STETSON (12/5/16)

#### **3-POINT FIELD GOALS ATTEMPTED**

Season: 9 vs. Southern (12/10/17) Career: 9, 2x, last vs. Southern (12/10/17)

#### FREE THROWS MADE

SEASON: 10 VS. LOUISIANA (11/20/17) CAREER: 10 VS. LOUISIANA (11/20/17)

#### FREE THROWS ATTEMPTED

SEASON: 10 VS. LOUISIANA (11/20/17) CAREER: 10 VS. LOUISIANA (11/20/17)

- Ranks third on the team, averaging 11.6 points per game
- Scored in double figures a team-best eight times this season
- · Voted to the Cayman Islands Classic All-Tournament Team, averaging 18 points in three games played
- Missed only one free throw attempt this season (17-of-18, .944)
- Poured in a career-best 24 points, bolstered by a perfect 10-of-10 at the FT line, versus Louisiana
- Registered team bests in scoring (18) and steals (2) versus South Dakota State

	Season	Career
Scored 10+ Points:	8	17
	_	
Scored 15+ Points:	3	7
Scored 20+ Points:	1	2
Had 5+ Assists:	0	1
Had 3+ Blocks:	0	0
Had 3+ Steals:	0	1
Made 3+ 3-Pointers:	3	7
Led Team in Scoring:	2	2
Led Team in Rebounding:	0	0
Led Team in Assists:	1	1
Led Team in Steals:	3	6
Led Team in Blocks:	1	8
Double-Double:	0	0



CAREER	R STATS															
YEAR	G/GS	FG-A	PCT	3-PT	PCT	FT-A	PCT	RB	AVG	PF-FO	AS	то	ВК	ST	PTS	AVG
Fresh.	34/28	84-204	.412	29-81	.358	23-31	.742	55	1.6	42-1	29	36	13	19	220	6.5
Soph.	11/11	46-109	.422	19-50	.380	17-18	.944	25	2.3	19-0	18	20	2	8	128	11.6
TOTALS	45/39	130-313	.415	48-131	.366	40-49	.816	80	1.8	61-1	47	56	15	27	348	7.7







# 2 JACK NUNGE

## Freshman • Forward • 6-11 • 225 Newburgh, Indiana • New Castle HS



2017-18 GA	ME-E	Y-	GA	ME S	ΤΑV	<b>15</b>														
				Tota	al	3-Pointers		Free th	rows		Rebou	nds	-1							
Opponent	Date	gs	min	fg-fga	pct	3fg-fga	pct	ft-fta	pct	off	def	tot	avg	pf	а	t/o	blk	stl	pts	avg
CHICAGO STATE	11/10/17		19	2-4	.500	0-1	.000	6-7	.857	1	3	4	4.0	1	0	2	1	4	10	10.0
ALABAMA STATE	11/12/17		20	2-6	.333	2-4	.500	0-0	.000	2	3	5	4.5	1	1	1	2	3	6	8.0
GRAMBLING STATE	11/16/17		27	6-8	.750	3-5	.600	2-4	.500	1	6	7	5.3	0	2	0	1	0	17	11.0
vs Louisiana	11/20/17		28	3-6	.500	0-1	.000	3-5	.600	2	0	2	4.5	1	0	4	0	1	9	10.5
vs South Dakota State	11/21/17		25	5-5	1.000	2-2	1.000	2-4	.500	1	1	2	4.0	2	1	2	0	1	14	11.2
vs UAB	11/22/17	*	14	0-3	.000	0-1	.000	0-0	.000	1	2	3	3.8	2	3	0	0	0	0	9.3
at Virginia Tech	11/28/17		20	2-4	.500	0-1	.000	0-0	.000	2	4	6	4.1	1	0	1	0	1	4	8.6
PENN STATE	12/02/17		15	1-1	1.000	0-0	.000	0-0	.000	0	1	1	3.8	2	0	2	3	0	2	7.8
at Indiana	12/04/17	*	26	4-8	.500	2-4	.500	2-2	1.000	1	5	6	4.0	3	1	0	1	1	12	8.2
at Iowa State	12-07-17	*	23	7-14	.500	1-5	.200	1-3	.333	4	4	8	4.4	4	4	0	1	0	16	9.0
SOUTHERN	12/10/17	*	20	2-5	.400	1-2	.500	6-6	1.000	0	2	2	4.2	1	2	1	4	0	11	9.2
Totals		4	237	34-64	.531	11-26	.423	22-31	.710	15	31	46	4.2	18	14	13	13	11	101	9.2

#### POINTS

SEASON: 17 VS. GRAMBLING STATE (11/16/17)

#### **REBOUNDS**

SEASON: 8 AT IOWA STATE (12/7/17)

#### **ASSISTS**

SEASON: 4 AT IOWA STATE (12/7/17)

#### **BLOCKS**

SEASON: 4 VS. SOUTHERN (12/10/17)

#### STEALS

SEASON: 4 VS. CHICAGO STATE (11/10/17)

#### MINUTES

SEASON: 28 VS. LOUISIANA (11/20/17)

#### FIELD GOALS MADE

SEASON: 7 AT IOWA STATE (12/7/17)

## FIELD GOALS ATTEMPTED

SEASON: 14 AT IOWA STATE (12/7/17)

#### 3-POINT FIELD GOALS MADE

SEASON: 3 VS. GRAMBLING STATE (11/16/17)

#### 3-POINT FIELD GOALS ATTEMPTED

SEASON: 5, 2x, LAST AT IOWA STATE (12/7/17)

#### FREE THROWS MADE

SEASON: 6, 2x, LAST VS. SOUTHERN (12/10/17)

#### FREE THROWS ATTEMPTED

SEASON: 7 vs. CHICAGO STATE (11/10/17)

- Credited with a team-best 11 steals and ranks second in blocked shots (13)
- Scored in double figures for the sixth time, and third straight game, with 11 points and denied a game and personal-best four shots in win over Southern University last weekend
- Grabbed a game-high eight rebounds to go along with 16 points at Iowa State
- Netted 12 points and snagged a team-best six rebounds at Indiana
- Rejected a game-best three shots and made only field goal attempt versus Penn State
- Netted double figures in three of Iowa's first six games (Chicago State, Grambling State, South Dakota State)
- Dished out a career-best three assists in first career start in Iowa's win over UAB
- Scored 14 points, bolstered by 5-of-5 shooting from the field and 2-of-2 from 3-point range, versus SDSU
- Posted season bests in scoring (17), rebounding (7), and 3-pointers made (3) in win over Grambling State

#### PRODUCTION TRACKER


	Season	Career
Scored 10+ Points:	6	6
Scored 15+ Points:	2	2
Scored 20+ Points:	0	0
Had 5+ Assists:	0	0
Had 3+ Blocks:	0	0
Had 3+ Steals:	2	2
Made 3+ 3-Pointers:	1	1
Led Team in Scoring:	1	1
Led Team in Rebounding:	2	2
Led Team in Assists:	0	0
Led Team in Steals:	3	3
Led Team in Blocks:	4	4
Double-Double:	0	0



#### **CAREER STATS** G/GS YEAR FG-A PCT 3-PT PCT FT-A PCT RB AVG PF-FO AS TO ВК ST PTS AVG Fresh. 11/4 34-64 .531 11-26 .423 22-31 .710 46 4.2 18-0 14 13 13 11 101 9.2







## 2017-18 GAME-BY-GAME STATS

				Tota	ı	3-Point	ters	Free th	rows		Rebou	nds								
Opponent	Date	gs	min	fg-fga	pct	3fg-fga	pct	ft-fta	pct	off	def	tot	avg	pf	а	t/o	blk	stl	pts	avg
CHICAGO STATE	11/10/17		13	2-5	.400	0-0	.000	1-3	.333	1	4	5	5.0	4	1	2	0	0	5	5.0
ALABAMA STATE	11/12/17		24	6-9	.667	0-0	.000	3-8	.375	4	1	5	5.0	1	1	2	1	1	15	10.0
GRAMBLING STATE	11/16/17		13	0-0	.000	0-0	.000	3-4	.750	1	1	2	4.0	1	1	3	0	0	3	7.7
vs Louisiana	11/20/17		18	2-3	.667	0-0	.000	0-0	.000	1	7	8	5.0	2	1	2	1	0	4	6.8
vs South Dakota State	11/21/17		12	0-1	.000	0-0	.000	2-2	1.000	0	3	3	4.6	1	2	1	0	0	2	5.8
vs UAB	11/22/17		16	0-1	.000	0-0	.000	1-4	.250	0	5	5	4.7	0	4	0	1	0	1	5.0
at Virginia Tech	11/28/17		21	2-8	.250	0-0	.000	2-2	1.000	7	7	14	6.0	1	6	0	1	0	6	5.1
PENN STATE	12/02/17		19	4-6	.667	0-0	.000	2-4	.500	0	5	5	5.9	2	1	2	0	0	10	5.8
at Indiana	12/04/17		18	1-4	.250	0-0	.000	0-1	.000	0	2	2	5.4	2	1	2	1	1	2	5.3
at Iowa State	12-07-17		17	5-6	.833	0-0	.000	0-0	.000	4	4	8	5.7	1	3	1	0	0	10	5.8
Totals		0	171	22-43	.512	0-0	.000	14-28	.500	18	39	57	5.7	15	21	15	5	2	58	5.8

SEASON: 15 VS. ALABAMA STATE (11/12/17) CAREER: 21 vs. STETSON (12/5/16)

SEASON: 14 AT VIRGINIA TECH (11/28/17) CAREER: 14 AT VIRGINIA TECH (11/28/17)

SEASON: 6 AT VIRGINIA TECH (11/28/17) CAREER: 6 AT VIRGINIA TECH (11/28/17)

SEASON: 1, 5x, LAST AT INDIANA (12/4/17) CAREER: 3 vs. RUTGERS (1/8/17)

SEASON: 1, 2x, LAST AT INDIANA (12/4/17) CAREER: 4 VS. SOUTH DAKOTA (3/15/17)

SEASON: 24 VS. ALABAMA STATE (11/12/17) CAREER: 34 AT NEBRASKA (1/5/17)

#### FIFLD GOALS MADE

SEASON: 6 VS. ALABAMA STATE (11/12/17) CAREER: 9 vs. STETSON (12/5/16)

#### FIELD GOALS ATTEMPTED

SEASON: 9 VS. ALABAMA STATE (11/12/17) CAREER: 12 VS. INDIANA (3/9/17)

#### 3-POINT FIELD GOALS MADE

SEASON: - - -CAREER: ---

#### **3-POINT FIELD GOALS ATTEMPTED**

SEASON: - -

CAREER: 1 vs. SETON HALL (11/17/16)

#### FREE THROWS MADE

SEASON: 3, 2x, LAST VS. GRAMBLING ST (11/16/17) CAREER: 6, 2x, LAST AT MICH. St. (2/11/17)

#### FREE THROWS ATTEMPTED

SEASON: 8 VS. ALABAMA STATE (11/12/17) CAREER: 8, 2x, LAST VS. ALABAMA ST (11/12/17)

- Attempted at least one free throw in eight of 10 games played
- Ranks third on the squad in rebounding, pulling down 5.7 per contest
- Made two incredible hustle plays diving into the seats to save possessions (Virginia Tech, Iowa State)
- Missed last game versus Southern University due to deep laceration of right leg sustained at Iowa State
- Registered 10 points, three assists, and a team-best eight rebounds before leaving game due to injury at ISU
- Posted game and career highs in rebounding (14) and assists (6), while also scoring six points and rejecting one shot at Virginia Tech
- The 14 rebounds are Virginia Tech are the third most by a Big Ten player this season
- Tallied a game-best 15 points, bolstered by 6-of-9 shooting from the field, in Iowa's win over Alabama State
- Shared team high assists honors with a season-best four in Iowa's win over UAB
- Posted team bests in rebounds (8) and blocked shots (1) versus Louisiana
- Made a school single-season record 61.7 percent of his field goal attempts as a freshman, besting Russ Millard's 60.9 percent set in 1996

	Season	Career
Scored 10+ Points:	3	18
Scored 15+ Points:	1	6
Scored 20+ Points:	0	1
Had 5+ Assists:	1	2
Had 3+ Blocks:	0	1
Had 3+ Steals:	0	0
Made 3+ 3-Pointers:	0	0
Led Team in Scoring:	1	3
Led Team in Rebounding:	3	9
Led Team in Assists:	2	2
Led Team in Steals:	1	6
Led Team in Blocks:	1	10
Double-Double:	0	1



CAREER	STATS															
YEAR	G/GS	FG-A	PCT	3-PT	PCT	FT-A	PCT	RB	AVG	PF-FO	AS	то	ВК	ST	PTS	AVG
Fresh.	34/14	116-188	.617	0-1	.000	69-120	.575	169	5.0	84-0	37	53	24	25	301	8.9
Soph.	10/0	22-43	.512	0-0	.000	14-28	.500	57	5.7	15-0	21	15	5	2	58	5.8
TOTALS	44/14	138-231	.597	0-1	.000	83-148	.561	226	5.1	99-0	58	68	29	27	359	8.2









# 11 CHARLIE ROSE

## Senior • Guard • 6-4 • 190 Elmhurst, Illinois • York Community



# 2017-18 GAME-BY-GAME STATS

				Tota	ı	3-Poin	ters	Free th	rows		Rebou	nds								
Opponent	Date	gs	min	fg-fga	pct	3fg-fga	pct	ft-fta	pct	off	def	tot	avg	pf	а	t/o	blk	stl	pts	avg
CHICAGO STATE	11/10/17		3	0-0	.000	0-0	.000	0-0	.000	0	0	0	0.0	1	0	0	0	0	0	0.0
ALABAMA STATE	11/12/17		4	1-2	.500	0-1	.000	0-0	.000	1	0	1	0.5	0	0	1	0	0	2	1.0
GRAMBLING STATE	11/16/17		dnp	-	-	-	-	-	-	-	-	-	-	-	-	-	-	-	-	-
vs Louisiana	11/20/17		dnp	-	-	-		-		-	-	-	-	-	-	-	-	-	-	-
vs South Dakota State	11/21/17		dnp	-	-	-	-	-	-	-	-	-	-	-	-	-	-	-	-	-
vs UAB	11/22/17		dnp	-	-	-		-		-	-	-	-	-	-	-	-	-	-	-
at Virginia Tech	11/28/17		dnp	-	-	-	-	-	-	-	-	-	-	-	-	-	-	-	-	-
PENN STATE	12/02/17		dnp	-	-	-		-		-	-	-	-	-	-	-	-	-	-	-
at Indiana	12/04/17		dnp	-	-	-	-	-	-	-	-	-	-	-	-	-	-	-	-	-
at Iowa State	12-07-17		dnp	-	-	-	-	-	-	-	-	-	-	-	-	-	-	-	-	-
SOUTHERN	12/10/17		2	0-1	.000	0-1	.000	0-0	.000	0	1	1	0.7	0	0	0	0	0	0	0.7
Totals		0	9	1-3	.333	0-2	.000	0-0	.000	1	1	2	0.7	1	0	1	0	0	2	0.7

#### POINTS

SEASON: ---

CAREER: 3 vs. NORTH DAKOTA ST (11/17/14)

#### REBOUNDS

Season: 1, 2x, last vs. Southern (12/10/17) Career: 1, 3x, last vs. Southern (12/10/17)

## ASSISTS

SEASON: - - -

CAREER: 1, 2x, LAST VS. DEL. STATE (12/22/16)

#### RIOCKS

SEASON: - - - CAREER: - - -

#### **STEALS**

SEASON: - - - CAREER: - - -

#### **MINUTES**

SEASON: 3 VS. CHICAGO STATE (11/10/17) CAREER: 3, 4x, LAST VS. CHICAGO ST (11/10/17)

#### FIELD GOALS MADE

SEASON: - - -

Career: 1, 2x, last vs. Savannah St (11/13/16)

#### FIELD GOALS ATTEMPTED

SEASON: 2 VS. ALABAMA STATE (11/12/17) CAREER: 2, 2x, LAST VS. ALABAMA ST (11/12/17)

#### **3-POINT FIELD GOALS MADE**

SEASON: ---

CAREER: 1 vs. North Dakota St (11/17/14)

#### 3-POINT FIELD GOALS ATTEMPTED

SEASON: 1, 2x, LAST VS. SOUTHERN (12/10/17) CAREER: 1, 3x, LAST VS. SOUTHERN (12/10/17)

#### FREE THROWS MADE

SEASON: - - - CAREER: - - -

#### FREE THROWS ATTEMPTED

SEASON: - - - CAREER: - - -

- Non-scholarship athlete
- Played in three games this season, scoring his first bucket in Iowa's win over Alabama State

	Season	Career
Scored 10+ Points:	0	0
Scored 15+ Points:	0	0
Scored 20+ Points:	0	0
Had 5+ Assists:	0	0
Had 3+ Blocks:	0	0
Had 3+ Steals:	0	0
Made 3+ 3-Pointers:	0	0
Led Team in Scoring:	0	0
Led Team in Rebounding:	0	0
Led Team in Assists:	0	0
Led Team in Steals:	0	0
Led Team in Blocks:	0	0
Double-Double:	0	0



CAREE	R STATS															
YEAR	G/GS	FG-A	PCT	3-PT	PCT	FT-A	PCT	RB	AVG	PF-FO	AS	то	вк	ST	PTS	AVG
Fresh.	8/0	1-1	1.000	1-1	1.000	0-0	.000	0	0.0	0-0	1	1	0	0	3	0.4
Junior	7/0	1-3	.333	0-1	.000	0-0	.000	1	0.2	3-0	1	1	0	0	2	0.3
Senior	3/0	1-3	.333	0-2	.000	0-0	.000	2	0.7	1-0	0	1	0	0	2	0.7
TOTALS	18/0	3-7	.429	1-4	.250	0-0	.000	3	0.2	4-0	2	3	0	0	7	0.4

# Sino

# 2017-18 GAME-BY-GAME STATS

				Total		3-Point	ers	Free th	rows		Rebou	nds								
Opponent	Date	gs	min	fg-fga	pct	3fg-fga	pct	ft-fta	pct	off	def	tot	avg	pf	а	t/o	blk	stl	pts	avg
CHICAGO STATE	11/10/17		5	0-0	.000	0-0	.000	0-0	.000	0	1	1	1.0	0	0	1	0	1	0	0.0
ALABAMA STATE	11/12/17		4	0-1	.000	0-1	.000	0-0	.000	0	0	0	0.5	0	0	0	0	0	0	0.0
GRAMBLING STATE	11/16/17		dnp	-	-	-	-	-	-	-	-	-	-	-	-	-	-	-	-	-
vs Louisiana	11/20/17		dnp	-	-	-	-	-	-	-	-	-	-	-	-	-	-	-	-	-
vs South Dakota State	11/21/17		0	0-0	.000	0-0	.000	0-0	.000	0	0	0	0.3	0	0	0	0	0	0	0.0
vs UAB	11/22/17		dnp	-	-	-	-	-	-	-	-	-	-	-	-	-	-	-	-	-
at Virginia Tech	11/28/17		dnp	-	-	-	-	-	-	-	-	-	-	-	-	-	-	-	-	-
PENN STATE	12/02/17		dnp	-	-	-	-	-	-	-	-	-	-	-	-	-	-	-	-	-
at Indiana	12/04/17		dnp	-	-	-	-	-	-	-	-	-	-	-	-	-	-	-	-	-
at Iowa State	12-07-17		dnp	-	-	-	-	-	-	-	-	-	-	-	-	-	-	-	-	-
SOUTHERN	12/10/17		4	0-2	.000	0-2	.000	0-0	.000	0	0	0	0.3	1	0	0	0	0	0	0.0
Totals		0	13	0-3	.000	0-3	.000	0-0	.000	0	1	1	0.3	1	0	1	0	1	0	0.0

## POINTS

SEASON: ---

#### REBOUNDS

SEASON: 1 VS. ALABAMA STATE (11/12/17)

#### **ASSISTS**

SEASON: - - -

#### BLOCKS

SEASON: - - -

#### **STEALS**

SEASON: 1 VS. CHICAGO STATE (11/10/17)

#### MINUTES

SEASON: 5 VS. CHICAGO STATE (11/10/17)

#### FIELD GOALS MADE

SEASON: - - -

#### FIELD GOALS ATTEMPTED

SEASON: 2 vs. SOUTHERN (12/10/17)

## 3-POINT FIELD GOALS MADE

SEASON: ---

#### **3-POINT FIELD GOALS ATTEMPTED**

SEASON: 2 vs. SOUTHERN (12/10/17)

## FREE THROWS MADE

SEASON: - - -

#### FREE THROWS ATTEMPTED

SEASON: - - -

- Non-scholarship athlete
- Redshirted last season as a true freshman
- Played limited minutes in four games this season

	Season	Career
Scored 10+ Points:	0	0
Scored 15+ Points:	0	0
Scored 20+ Points:	0	0
Had 5+ Assists:	0	0
Had 3+ Blocks:	0	0
Had 3+ Steals:	0	0
Made 3+ 3-Pointers:	0	0
Led Team in Scoring:	0	0
Led Team in Rebounding:	0	0
Led Team in Assists:	0	0
Led Team in Steals:	0	0
Led Team in Blocks:	0	0
Double-Double:	0	0



CAREE	R STATS	5														
YEAR	G/GS	FG-A	PCT	3-PT	PCT	FT-A	PCT	RB	AVG	PF-FO	AS	то	ВК	ST	PTS	AVG
Fresh.	4/0	0-3	.000	0-3	.000	0-0	.000	1	0.3	1-0	0	1	0	1	0	0.0







# 25 DOM UHL

# Senior • Forward • 6-9 • 220 Frankfurt, Germany • Point Pleasant Beach HS (NJ)

# TOWA

## 2017-18 GAME-BY-GAME STATS

				Tota	ı	3-Point	ers	Free th	rows		Rebou	nds								
Opponent	Date	gs	min	fg-fga	pct	3fg-fga	pct	ft-fta	pct	off	def	tot	avg	pf	а	t/o	blk	stl	pts	avg
CHICAGO STATE	11/10/17		8	0-1	.000	0-1	.000	1-2	.500	0	3	3	3.0	2	0	2	1	0	1	1.0
ALABAMA STATE	11/12/17		8	1-2	.500	0-0	.000	0-2	.000	2	2	4	3.5	0	1	0	0	0	2	1.5
GRAMBLING STATE	11/16/17		dnp	-	-	-	-	-	-	-	-	-	-	-	-	-	-	-	-	-
vs Louisiana	11/20/17		dnp	-	-	-	-	-	-	-	-	-	-	-	-	-	-	-	-	-
vs South Dakota State	11/21/17		2	0-0	.000	0-0	.000	0-0	.000	0	0	0	2.3	0	0	0	0	0	0	1.0
vs UAB	11/22/17		2	0-0	.000	0-0	.000	0-0	.000	0	0	0	1.8	0	0	1	0	0	0	0.8
at Virginia Tech	11/28/17		dnp	-	-	-	-	-	-	-	-	-	-	-	-	-	-	-	-	-
PENN STATE	12/02/17		dnp	-	-	-	-	-	-	-	-	-	-	-	-	-	-	-	-	-
at Indiana	12/04/17		2	0-1	.000	0-0	.000	0-0	.000	0	0	0	1.4	0	0	1	0	0	0	0.6
at Iowa State	12-07-17		dnp	-	-	-	-	-	-	-	-	-	-	-	-	-	-	-	-	-
SOUTHERN	12/10/17		4	0-0	.000	0-0	.000	0-0	.000	0	1	1	1.3	0	0	0	0	0	0	0.5
Totals		0	26	1-4	.250	0-1	.000	1-4	.250	2	6	8	1.3	2	1	4	1	0	3	0.5

#### POINTS

SEASON: 2 VS. ALABAMA STATE (11/12/17) CAREER: 18 VS. COPPIN STATE (11/15/15)

#### REBOUNDS

SEASON: 4 VS. ALABAMA STATE (11/12/17)
CAREER: 10, 2X, LAST VS. SETON HALL (11/17/16)

#### ASSISTS

SEASON: 1 VS. ALABAMA STATE (11/12/17) CAREER: 6 VS. OHIO STATE (1/28/17)

#### **BLOCKS**

SEASON:1 vs. CHICAGO STATE (11/10/17) CAREER: 5 vs. RUTGERS (1/8/17)

## STEALS

SEASON: - - -

CAREER: 3 AT MARQUETTE (11/19/15)

#### MINUTES

SEASON: 8, 2x, LAST VS. ALABAMA ST (11/12/17)

CAREER: 28 VS. DRAKE (12/19/15)

#### FIELD GOALS MADE

SEASON: 1 vs. Alabama State (11/12/17) CAREER: 7 vs. COPPIN STATE (11/15/15)

#### **FIELD GOALS ATTEMPTED**

Season: 2 vs. Alabama State (11/12/17) Career: 10, 2x, last vs. UMKC (12/5/15)

#### 3-POINT FIELD GOALS MADE

SEASON: - - -

CAREER: 3 VS. COPPIN STATE (11/15/15)

#### 3-POINT FIELD GOALS ATTEMPTED

SEASON: 2 VS. ALABAMA STATE (11/12/17) CAREER: 5, 2x, LAST VS. COPPIN ST (11/15/15)

#### FREE THROWS MADE

SEASON: 1 VS. CHICAGO STATE (11/10/17) CAREER: 6, 2X, LAST VS. KENN. ST. (11/11/16)

#### FREE THROWS ATTEMPTED

SEASON: 2, 2X, LAST VS. ALABAMA ST (11/12/17) CAREER: 10, 2X, LAST VS. KENN. ST. (11/11/16)

- Played eight minutes and scored in each of lowa's first two games of the season
- Seen limited minutes in six games

## PRODUCTION TRACKER

9 2
2
0
1
2
1
1
1
5
0
5
8
1



# CAREER STATS

YEAR	G/GS	FG-A	PCT	3-PT	PCT	FT-A	PCT	RB	AVG	PF-FO	AS	то	ВК	ST	PTS	AVG
Fresh.	33/0	26-72	.361	5-27	.185	11-21	.524	61	1.8	25-0	14	23	7	8	68	2.1
Soph.	33/1	69-166	.416	27-60	.450	34-58	.586	119	3.6	40-0	27	25	12	16	199	6.0
Junior	32/7	34-97	.351	10-42	.238	35-52	.673	102	3.2	31-0	38	31	9	5	113	3.5
Senior	6/0	1-4	.250	0-1	.000	1-4	.250	8	1.3	2-0	1	4	1	0	3	0.5
TOTALS	104/8	130-339	.383	42-130	.323	81-135	.600	290	2.8	98-0	80	83	29	29	383	3.7

# AHMAD WAGNER

#### Junior • Forward • 6-7 • 235 Yellow Springs, Ohio • Wayne HS



## 2017-18 GAME-BY-GAME STATS

				Tota	al	3-Poin	ters	Free th	rows		Rebou	nds								
Opponent	Date	gs	min	fg-fga	pct	3fg-fga	pct	ft-fta	pct	off	def	tot	avg	pf	а	t/o	blk	stl	pts	avg
CHICAGO STATE	11/10/17	*	19	0-2	.000	0-0	.000	2-4	.500	2	4	6	6.0	2	4	1	0	0	2	2.0
ALABAMA STATE	11/12/17	*	12	2-3	.667	1-1	1.000	0-2	.000	4	3	7	6.5	1	1	1	0	1	5	3.5
GRAMBLING STATE	11/16/17	*	12	0-0	.000	0-0	.000	1-2	.500	0	1	1	4.7	0	1	2	1	1	1	2.7
vs Louisiana	11/20/17	*	11	0-1	.000	0-0	.000	0-0	.000	0	1	1	3.8	1	1	2	0	1	0	2.0
vs South Dakota State	11/21/17	*	17	5-6	.833	1-1	1.000	0-0	.000	2	1	3	3.6	3	1	1	0	1	11	3.8
vs UAB	11/22/17		dnp	-	-	-	-	-	-	-	-	-	-	-	-	-	-	-	-	-
at Virginia Tech	11/28/17	*	12	1-3	.333	0-0	.000	0-0	.000	1	1	2	3.3	1	0	1	0	0	2	3.5
PENN STATE	12/02/17		10	1-2	.500	0-0	.000	0-0	.000	0	1	1	3.0	2	0	0	0	0	2	3.3
at Indiana	12/04/17		20	2-8	.250	0-1	.000	0-0	.000	4	0	4	3.1	4	0	1	0	1	4	3.4
at Iowa State	12-07-17		5	1-1	1.000	0-0	.000	0-0	.000	0	1	1	2.9	0	0	1	1	0	2	3.2
SOUTHERN	12/10/17		11	0-0	.000	0-0	.000	1-2	.500	0	3	3	2.9	3	0	1	0	0	1	3.0
Totals		6	129	12-26	.462	2-3	.667	4-10	.400	13	16	29	2.9	17	8	11	2	5	30	3.0

#### POINTS

SEASON: 11 vs. SDSU (11/21/17) CAREER: 12, 4x, LAST AT ILLINOIS (1/25/17)

#### REBOUNDS

SEASON: 7 VS. ALABAMA STATE (11/12/17)
CAREER: 9, 2x, LAST VS. SAVANNAH ST (11/13/16)

#### ASSISTS

SEASON: 4 vs. CHICAGO STATE (11/10/17) CAREER: 5 AT NORTHWESTERN (1/15/17)

#### BLOCKS

SEASON: 1, 2X, LAST AT IOWA STATE, 12/7/17 CAREER: 4 VS. KENNESAW STATE (11/11/16)

#### **STEALS**

SEASON: 1, 4x, LAST VS. SDSU (11/21/17) CAREER: 3 VS. NORTHWESTERN (1/31/16)

#### MINUTES

SEASON: 20 AT INDIANA (12/4/17) CAREER: 26 VS. NORTHERN IOWA (12/17/16)

#### FIELD GOALS MADE

SEASON: 5 vs. SDSU (11/21/17) CAREER: 5, 3x, LAST vs. SDSU (11/21/17)

#### FIELD GOALS ATTEMPTED

Season: 8 at Indiana (12/4/17) Career: 8, 2x, last at Indiana (12/4/17)

#### 3-POINT FIELD GOALS MADE

SEASON: 1, 2x, LAST VS. SDSU (11/21/17) CAREER: 1, 2x, LAST VS. SDSU (11/21/17)

#### **3-POINT FIELD GOALS ATTEMPTED**

SEASON: 1, 3x, LAST AT INDIANA (12/4/17) CAREER: 1, 6x, LAST AT INDIANA (12/4/17)

#### FREE THROWS MADE

SEASON: 2 VS. CHICAGO STATE (11/10/17) CAREER: 6 VS. MARYLAND (1/19/17)

#### FREE THROWS ATTEMPTED

SEASON: 4 VS. CHICAGO STATE (11/10/17) CAREER: 8 VS. MARYLAND (1/19/17)

- Started the first five games at forward, missing the UAB due to a shoulder injury
- Made his first career 3-pointer in the first half of win over Alabama State
- Netted a season-best 11 points, including making second career triple, versus SDSU at Cayman Islands Classic

	Season	Career
Scored 10+ Points:	1	6
Scored 15+ Points:	0	0
Scored 20+ Points:	0	0
Had 5+ Assists:	0	1
Had 3+ Blocks:	0	1
Had 3+ Steals:	0	1
Made 3+ 3-Pointers:	0	0
Led Team in Scoring:	0	0
Led Team in Rebounding:	1	2
Led Team in Assists:	0	2
Led Team in Steals:	1	7
Led Team in Blocks:	1	6
Double-Double:	0	0



STATS															
G/GS	FG-A	PCT	3-PT	PCT	FT-A	PCT	RB	AVG	PF-FO	AS	то	ВК	ST	PTS	AVG
32/0	32-47	.681	0-1	.000	19-37	.514	84	2.6	49-2	6	11	13	9	83	2.6
34/18	63-123	.512	0-2	.000	38-82	.463	116	3.4	71-0	46	30	14	27	164	4.8
10/6	12-26	.462	2-3	.667	4-10	.400	29	2.9	17-0	8	11	2	5	30	3.0
76/24	107-196	.546	2-6	.333	61-129	.473	229	3.0	137-2	60	52	29	41	277	3.6
	<b>G/GS</b> 32/0 34/18 10/6	32/0 32-47 34/18 63-123 10/6 12-26	<b>G/GS FG-A PCT</b> 32/0 32-47 .681 34/18 63-123 .512 10/6 12-26 .462	G/GS         FG-A         PCT         3-PT           32/0         32-47         .681         0-1           34/18         63-123         .512         0-2           10/6         12-26         .462         2-3	G/GS         FG-A         PCT         3-PT         PCT           32/0         32-47         .681         0-1         .000           34/18         63-123         .512         0-2         .000           10/6         12-26         .462         2-3         .667	G/GS         FG-A         PCT         3-PT         PCT         FT-A           32/0         32-47         .681         0-1         .000         19-37           34/18         63-123         .512         0-2         .000         38-82           10/6         12-26         .462         2-3         .667         4-10	G/GS         FG-A         PCT         3-PT         PCT         FT-A         PCT           32/0         32-47         .681         0-1         .000         19-37         .514           34/18         63-123         .512         0-2         .000         38-82         .463           10/6         12-26         .462         2-3         .667         4-10         .400	G/GS         FG-A         PCT         3-PT         PCT         FT-A         PCT         RB           32/0         32-47         .681         0-1         .000         19-37         .514         84           34/18         63-123         .512         0-2         .000         38-82         .463         116           10/6         12-26         .462         2-3         .667         4-10         .400         29	G/GS         FG-A         PCT         3-PT         PCT         FT-A         PCT         RB         AVG           32/0         32-47         .681         0-1         .000         19-37         .514         84         2.6           34/18         63-123         .512         0-2         .000         38-82         .463         116         3.4           10/6         12-26         .462         2-3         .667         4-10         .400         29         2.9	G/GS         FG-A         PCT         3-PT         PCT         FT-A         PCT         RB         AVG         PF-FO           32/0         32-47         .681         0-1         .000         19-37         .514         84         2.6         49-2           34/18         63-123         .512         0-2         .000         38-82         .463         116         3.4         71-0           10/6         12-26         .462         2-3         .667         4-10         .400         29         2.9         17-0	G/GS         FG-A         PCT         3-PT         PCT         FT-A         PCT         RB         AVG         PF-FO         AS           32/0         32-47         .681         0-1         .000         19-37         .514         84         2.6         49-2         6           34/18         63-123         .512         0-2         .000         38-82         .463         116         3.4         71-0         46           10/6         12-26         .462         2-3         .667         4-10         .400         29         2.9         17-0         8	G/GS         FG-A         PCT         3-PT         PCT         FT-A         PCT         RB         AVG         PF-FO         AS         TO           32/0         32-47         .681         0-1         .000         19-37         .514         84         2.6         49-2         6         11           34/18         63-123         .512         0-2         .000         38-82         .463         116         3.4         71-0         46         30           10/6         12-26         .462         2-3         .667         4-10         .400         29         2.9         17-0         8         11	G/GS         FG-A         PCT         3-PT         PCT         FT-A         PCT         RB         AVG         PF-FO         AS         TO         BK           32/0         32-47         .681         0-1         .000         19-37         .514         84         2.6         49-2         6         11         13           34/18         63-123         .512         0-2         .000         38-82         .463         116         3.4         71-0         46         30         14           10/6         12-26         .462         2-3         .667         4-10         .400         29         2.9         17-0         8         11         2	G/GS         FG-A         PCT         3-PT         PCT         FT-A         PCT         RB         AVG         PF-FO         AS         TO         BK         ST           32/0         32-47         .681         0-1         .000         19-37         .514         84         2.6         49-2         6         11         13         9           34/18         63-123         .512         0-2         .000         38-82         .463         116         3.4         71-0         46         30         14         27           10/6         12-26         .462         2-3         .667         4-10         .400         29         2.9         17-0         8         11         2         5	G/GS         FG-A         PCT         3-PT         PCT         FT-A         PCT         RB         AVG         PF-FO         AS         TO         BK         ST         PTS           32/0         32-47         .681         0-1         .000         19-37         .514         84         2.6         49-2         6         11         13         9         83           34/18         63-123         .512         0-2         .000         38-82         .463         116         3.4         71-0         46         30         14         27         164           10/6         12-26         .462         2-3         .667         4-10         .400         29         2.9         17-0         8         11         2         5         30





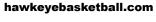
# GAME-BY-GAME RESULTS

Overa	II: 5-	6 Big Ten:	0-2	Home:	4-1 Away:	0-3	Neutral:	1-2
Date	!	Opponent	Result	Attend.	Top Scorer		Top Rebounder	
Nov.	10	Chicago State	W, 95-62	12,100	Luka Garza, 16		Wagner/Cook, 6	
Nov.	12	Alabama State	W, 92-58	11,637	Cordell Pemsl, 15		Luka Garza, 13	
Nov.	16	Grambling State	W, 85-74	10,540	Jack Nunge, 17		Luka Garza, 9	
^ Nov.	20	vs. Louisiana	L, 71-80	1,200	Isaiah Moss, 24		Cordell Pemsl, 8	
^ Nov.	21	vs. South Dakota State	L, 72-80	1,275	Isaiah Moss, 18		Luka Garza, 10	
^ Nov.	22	vs. UAB	W, 95-85	1,020	Jordan Bohannon, 30		Luka Garza, 7	
Nov.	28	at Virginia Tech	L, 55-79	7,101	Tyler Cook, 16		Cordell Pemsl, 14	
* Dec.	2	Penn State	L, 73-77	12,805	Tyler Cook, 23		Tyler Cook, 12	
* Dec.	4	at Indiana	L, 64-77	17,222	Brady Ellingson, 16		Jack Nunge, 6	
# Dec.	7	at Iowa State	L, 78-84	14,384	Jordan Bohannon, 19		Nunge/Cook/Pemsl, 8	
Dec.	10	Southern	W, 91-60	11,397	Luka Garza, 23		Luka Garza, 13	

<sup>^ -</sup> Cayman Islands Classic -- George Town, Cayman Islands

<sup>% -</sup> Big Ten Tournament -- New York City

Attendance Summary	Games	Totals	Average
Home	5	58,479	11,696
Away	3	38,707	12,902
Neutral	3	3,495	1,165
Totals	11	100,681	9,153



<sup>\$ -</sup> Big Ten/ACC Challenge

<sup>+ -</sup> Iowa Corn Cy-Hawk Series

<sup># -</sup> The Hy-Vee Classic -- Des Moines, Iowa

<sup>\* -</sup> Big Ten Conference Game



# GAME-BY-GAME STATISTICS

Team	Score	FG-A	PCT	3-PT. FG	PCT	FT-A	PCT	REB	PF	AS	то	BS	ST
at Iowa	95	31-52	.596	12-22	.545	21-35	.600	38	19	23	17	7	8
Chicago State	62	23-61	.377	6-26	.231	10-18	.556	33	33	10	20	2	9
at Iowa	92	32-68	.471	11-29	.379	17-33	.515	53	14	25	9	6	9
Alabama State	58	24-64	.375	4-14	.286	6-11	.545	38	22	10	17	6	<u>5</u>
at Iowa	85	25-46	.543	8-20	.400	27-36	.750	36	14	20	13	6	8
Grambling State	74	29-68	.426	10-24	.417	6-6	1.000	27	25	19	11	2	7
Iowa	71	22-60	.367	6-19	.316	21-26	.808	39	19	10	15	2	6
vs. Louisiana	80	30-61	.492	5-21	.238	15-22	.682	39	23	25	13	5	9
lowa	72	28-55	.509	8-21	.381	8-15	.533	35	17	16	15	3	4
vs. South Dakota State	80	27-61	.443	10-20	.500	16-19	.842	32	15	10	11	1	9
Iowa	95	30-50	.600	8-13	.615	27-35	.771	29	18	18	11	4	3
vs. UAB	85	31-69	.449	7-25	.280	16-18	.889	35	22	15	9	1	7
lowa	55	22-66	.333	5-20	.250	6-10	.600	44	20	11	14	5	5
at Virginia Tech	79	25-58	.431	7-23	.304	22-28	.786	40	13	15	10	4	6
at Iowa	73	28-55	.509	4-12	.333	13-21	.619	39	15	16	18	6	5
Penn State	77	28-64	.438	12-23	.522	9-11	.818	30	22	19	14	7	8
lowa	64	25-65	.385	10-24	.417	4-9	.444	42	20	17	18	6	6
at Indiana	77	27-66	.409	8-21	.381	15-23	.652	47	16	14	10	6	11
Iowa	78	33-74	.446	11-36	.306	1-8	.125	53	19	23	18	3	2
at Iowa State	84	30-65	.462	9-27	.333	15-20	.750	31	13	16	8	1	9
at Iowa	91	28-63	.444	13-32	.406	22-28	.786	46	15	22	7	8	6
Southern	60	21-70	.300	3-21	.143	15-20	.750	45	22	4	11	2	4









# SEASON & CAREER BESTS/THE LAST TIME...

## Season Bests

Player	Points	3-Pointers	Rebounds	Assists	Blocks	<u>Steals</u>
Nicholas Baer	8, Iowa State	2, Iowa State	7, Iowa State	2, twice	3, Indiana	1, three times
Jordan Bohannon	30, UAB	6, UAB	4, Indiana	7, twice		2, Grambling St
Tyler Cook	29, UAB	1, Indiana	12, Penn State	5, Iowa State	2, three times	1, five times
Maishe Dailey	11, Alabama State	3, Southern	6, Iowa State	4, Indiana		2, Alabama State
Brady Ellingson	16, Indiana	3, three times	4, Iowa State	5, Iowa State	1, twice	2, Iowa State
Luka Garza	23, Southern	1, Southern	13, twice	2, three times	3, three times	2, Grambling St
Ryan Kriener	6, Southern	1, twice	4, three times	4, Alabama State	2, Chicago State	2, three times
Connor McCaffery	5, Southern	1, Southern	3, Southern	4, Southern		1, Southern
Isaiah Moss	24, Louisiana	4, twice	4, Indiana	4, UAB	1, twice	2, twice
Jack Nunge	17, Grambling St	3, Grambling St	8, Iowa State	4, Iowa State	4, Southern	4, Chicago State
Cordell Pemsl	15, Alabama State		14, Virginia Tech	6, Virginia Tech	1, six times	1, twice
Charlie Rose	2, Alabama State		1, twice			
Riley Till			1, Chicago State			1, Chicago State
Dom Uhl	2, Alabama State		4, Alabama State	1, Alabama State	1, Chicago State	
Ahmad Wagner	11, SDSU	1, twice	7, Alabama State	4, Chicago State	1, twice	1, five times

## Career Bests

Player	Points	3-Pointers	Rebounds	Assists	Blocks	Steals
Nicholas Baer	20, Penn State, '17	4, three times	12, Notre Dame '16	6, Savannah St, '16	6, twice	4, Rutgers, '17
Jordan Bohannon	30, UAB, '17	8, Maryland, '17	5, three times	13, TCU, '17	1, Nebraska '17	4, twice
Tyler Cook	29, UAB, '17	1, three times	12, Penn State, '17	5, Iowa State, '17	2, three times	3, Rutgers, '17
Maishe Dailey	11, Alabama St, '17	3, Southern, '17	7, Delaware St, '16	4, Indiana, '17	1, Savannah St, '16	2, twice
Brady Ellingson	23, Savannah St, '16	5, Ohio State, '17	4, twice	5, three times	1, twice	2, twice
Luka Garza	23, Southern, '17	1, Southern, '17	13, twice	2, three times	3, three times	2, Grambling St, '17
Ryan Kriener	14, twice	1, three times	7, Ohio State	4, Alabama St, '17	3, twice	2, three times
Connor McCaffery	5, Southern, '17	1, Southern, '17	3, Southern, '17	4, Southern, '17		1, Southern, '17
Isaiah Moss	24, Louisiana, '17	5, Stetson, '16	6, Stetson, '16	5, Notre Dame	2, three times	5, Indiana, '17
Jack Nunge	17, Grambling St, '17	3, Grambling St, '17	8, Iowa State, '17	4, Iowa State, '17	4, Southern, '17	4, Chicago St, '17
Cordell Pemsl	21, Stetson, '16		14, Virginia Tech, '17	6, Virginia Tech, '17	3, Rutgers, '17	4, South Dakota, '17
Charlie Rose	3, NDSU, '14	1, NDSU, '14	1, three times	1, twice		
Riley Till			1, Chicago St, '17			1, Chicago State
Dom Uhl	18, Coppin St, '15	3, Coppin St, '15	10, twice	6, Ohio State, '17	5, Rutgers, '17	3, Marquette, '15
Ahmad Wagner	12, four times	1, twice	9, twice	5, Northwestern, '17	4, KSU, '16	3, Northwestern, '16

#### The Last Time a Player . . .

#### Had 30 or more points

Iowa -- 30, Jordan Bohannon vs. UAB, 11/22/17 Opponent -- 34, Glynn Watson Jr., Nebraska, 1/5/17

## Made at least 90% of his FGA (10 att.)

Iowa -- .900 (9-10), Aaron White vs. Md.-Eastern Shore, 11/14/13 Opponent -- .900 (9-10), E.J. Singler, Oregon, 3/18/12

## Made 100% of his FTA (10 att.)

Iowa -- 1.000 (10-10), Isaiah Moss vs. Louisiana, 11/20/17 Opponent -- 1.000 (12-12), Bonzie Colson, Notre Dame, 11/29/16

#### Had 15 or more rebounds

Iowa -- 18, Adam Woodbury vs. Wisconsin, 2/24/16 Opponent -- 17, Bonzie Colson, Notre Dame 11/29/16

#### Had 10 or more assists

Iowa -- 13, Jordan Bohannon vs. TCU, 3/19/17 Opponent -- 10, Nick Weiler-Babb, Iowa State, 12/7/17

#### Had 5 or more blocks

Iowa -- 5, Dom Uhl vs. Rutgers, 1/8/17 Opponent -- 5, Alex Olah, Northwestern, 2/15/15

#### Had 5 or more steals

Iowa -- 5, Isaiah Moss vs. Indiana, 3/9/17 Opponent -- 5, Tevin King, South Dakota State, 11/21/17

#### The Last Time a Team . . .

#### Scored 100 or more points

lowa -- 116 vs. Savannah State, 11/13/16 Opponent -- 101 by Minneosta, 2/8/17

#### Scored 40 or fewer points

Iowa -- 40 at Wisconsin, 3/3/10 Opponent -- 39 by UNC Wilmington, 11/8/13

#### Won an overtime game

lowa -- 96-90 (OT) vs. Indiana, 2/21/17 Opponent -- 95-92 (OT) by TCU, 3/19/17

#### Made at least 60% of its FGA (20 att.)

lowa -- .600 (30-50) vs. UAB, 11/22/17 Opponent -- .603 (35-58) by Indiana, 3/9/17

#### Made at least 50% of its 3-pt. FGA (8 att.)

lowa -- .615 (18-13) vs. UAB, 11/22/17 Opponent -- .500 (12-23) by Penn State, 12/1/17

#### Made at least 90% of its FTA (10 att.)

lowa -- 1.000 (13-13) at Purdue, 12/28/16 Opponents -- .939 (15-16) by Illinois, 2/25/15





# SEASON HIGHS & LOWS/SPECIALITY STATS

CATEGORY			IOWA		OPPONENTS	GΔ	ME-BY-GAN	Ħ
<u>Points</u>	High	95	Chicago State/UAB	85	UAB	<u>GA</u>		Pts
	Low	55	Virginia Tech	58	Alabama State			T(
FG Made	High	33	Iowa State	31	UAB	Date	<u>Opponent</u>	
	Low	22	Louisiana/Virginia Tech	21	Southern	11/10	Chicago State	
FG Att.	High	74	Iowa State	70	Southern	11/12	Alabama State	
	Low	46	Grambling State	58	Virginia Tech	11/16	Grambling State	
FG%	High	.600	UAB	.492	Louisiana		vs. Louisiana	
	Low	.333	Virginia Tech	.300	Southern		vs. South Dakota Si	1
3FG Made	High	13	Southern	12	Penn State		vs. UAB	
	Low	4	Penn State	3	Southern		at Virginia Tech	
3FG Att.	High	36	Iowa State	27	Iowa State	12/2 12/4	Penn State at Indiana	
	Low	12	Penn State	14	Alabama State	12/4	at Indiana at Iowa State	
3FG%	High	.615	UAB	.522	Penn State		Southern	
	Low	.250	Virginia Tech	.143	Southern	AVG.	Jodeneni	1
<u>FTM</u>	High	27	Grambling State/UAB	22	Virginia Tech			
	Low	1	Iowa State	6	Alabama State/Grambling State			
<u>FTA</u>	High	36	Grambling State	28	Virginia Tech			
	Low	8	Iowa State	6	Grambling State			
FT% (min. 10)	High	.808	Louisiana	.889	UAB			
	Low	.515	Alabama State	.545	Alabama State			
Off. Reb.	High	22	Alabama State	16	Indiana/Southern			
	Low	4	UAB	6	Iowa State			
Def. Reb.	High	36	Southern	31	Virginia Tech/Indiana			
	Low	25	UAB	14	Grambling State			
Total Reb.	High	53	Alabama State/Iowa State	47	Indiana			
	Low	29	UAB	23	Alabama State			
<u>Assists</u>	High	25	Alabama State	25	Louisiana			
	Low	10	Louisiana	4	Southern			
<u>Steals</u>	High	9	Alabama State	11	Indiana			
	Low	2	Iowa State	4	Southern			
<u>Blocks</u>	High	8	Southern	7	Penn State			
	Low	2	Louisiana	1	South Dakota State/UAB/Iowa St			
<u>Turnovers</u>	High	18	Penn State/Indiana/Iowa State	20	Chicago State			
	Low	7	Southern	8	Iowa State			
<u>Fouls</u>	High	20	Virginia Tech/Indiana	33	Chicago State			
	Low	14	Alabama State/Grambling State	13	Virginia Tech/Iowa State			

Date Date In 1/10         Opponent Change         Pts. off TO's         Pts. in Paint         2nd Chance Points           11/10         Chicago State         15         30         17         39           11/12         Alabama State         33         38         27         49           11/16         Grambling State         12         30         13         29           11/20         vs. Louisiana         14         26         13         20           11/21         vs. South Dakota St         15         28         6         21           11/22         vs. UAB         13         36         5         10           11/28         at Virginia Tech         3         30         13         19           12/2         Penn State         14         42         13         19           12/4         at Indiana         10         26         12         28           12/7         at lowa State         9         38         16         30           12/10         Southern         14         24         17         52           AVG.         13.8         31.6         13.8         28.7	Date         Opponent           11/10         Chicago State         15         30         17         39           11/12         Alabama State         33         38         27         49           11/16         Grambling State         12         30         13         29           11/20         vs. Louisiana         14         26         13         20           11/21         vs. South Dakota St         15         28         6         21           11/22         vs. UAB         13         36         5         10           11/28         at Virginia Tech         3         30         13         19           12/2         Penn State         14         42         13         19           12/4         at Indiana         10         26         12         28           12/7         at Iowa State         9         38         16         30           12/10         Southern         14         24         17         52	GAME-BY-GAME SPECIALTY STATS  Pts. Off Pts. in 2nd Bench											
Date         Opponent           11/10         Chicago State         15         30         17         39           11/12         Alabama State         33         38         27         49           11/16         Grambling State         12         30         13         29           11/20         vs. Louisiana         14         26         13         20           11/21         vs. South Dakota St         15         28         6         21           11/22         vs. UAB         13         36         5         10           11/28         at Virginia Tech         3         30         13         19           12/2         Penn State         14         42         13         19           12/4         at Indiana         10         26         12         28           12/7         at Iowa State         9         38         16         30           12/10         Southern         14         24         17         52	Date         Opponent           11/10         Chicago State         15         30         17         39           11/12         Alabama State         33         38         27         49           11/16         Grambling State         12         30         13         29           11/20         vs. Louisiana         14         26         13         20           11/21         vs. South Dakota St         15         28         6         21           11/22         vs. UAB         13         36         5         10           11/28         at Virginia Tech         3         30         13         19           12/2         Penn State         14         42         13         19           12/4         at Indiana         10         26         12         28           12/7         at Iowa State         9         38         16         30           12/10         Southern         14         24         17         52			Pts. Off	Pts. in	2nd	Bench						
11/10     Chicago State     15     30     17     39       11/12     Alabama State     33     38     27     49       11/16     Grambling State     12     30     13     29       11/20     vs. Louisiana     14     26     13     20       11/21     vs. South Dakota St     15     28     6     21       11/22     vs. UAB     13     36     5     10       11/28     at Virginia Tech     3     30     13     19       12/2     Penn State     14     42     13     19       12/4     at Indiana     10     26     12     28       12/7     at Iowa State     9     38     16     30       12/10     Southern     14     24     17     52	11/10     Chicago State     15     30     17     39       11/12     Alabama State     33     38     27     49       11/16     Grambling State     12     30     13     29       11/20     vs. Louisiana     14     26     13     20       11/21     vs. South Dakota St     15     28     6     21       11/22     vs. UAB     13     36     5     10       11/28     at Virginia Tech     3     30     13     19       12/2     Penn State     14     42     13     19       12/4     at Indiana     10     26     12     28       12/7     at Iowa State     9     38     16     30       12/10     Southern     14     24     17     52			TO's	Paint	Chance	Points						
11/12     Alabama State     33     38     27     49       11/16     Grambling State     12     30     13     29       11/20     vs. Louisiana     14     26     13     20       11/21     vs. South Dakota St     15     28     6     21       11/22     vs. UAB     13     36     5     10       11/28     at Virginia Tech     3     30     13     19       12/2     Penn State     14     42     13     19       12/4     at Indiana     10     26     12     28       12/7     at Iowa State     9     38     16     30       12/10     Southern     14     24     17     52	11/12     Alabama State     33     38     27     49       11/16     Grambling State     12     30     13     29       11/20     vs. Louisiana     14     26     13     20       11/21     vs. South Dakota St     15     28     6     21       11/22     vs. UAB     13     36     5     10       11/28     at Virginia Tech     3     30     13     19       12/2     Penn State     14     42     13     19       12/4     at Indiana     10     26     12     28       12/7     at Iowa State     9     38     16     30       12/10     Southern     14     24     17     52	<u>Date</u>	<u>Opponent</u>										
11/16     Grambling State     12     30     13     29       11/20     vs. Louisiana     14     26     13     20       11/21     vs. South Dakota St     15     28     6     21       11/22     vs. UAB     13     36     5     10       11/28     at Virginia Tech     3     30     13     19       12/2     Penn State     14     42     13     19       12/4     at Indiana     10     26     12     28       12/7     at Iowa State     9     38     16     30       12/10     Southern     14     24     17     52	11/16     Grambling State     12     30     13     29       11/20     vs. Louisiana     14     26     13     20       11/21     vs. South Dakota St     15     28     6     21       11/22     vs. UAB     13     36     5     10       11/28     at Virginia Tech     3     30     13     19       12/2     Penn State     14     42     13     19       12/4     at Indiana     10     26     12     28       12/7     at Iowa State     9     38     16     30       12/10     Southern     14     24     17     52	11/10	Chicago State	15	30	17	39						
11/20     vs. Louisiana     14     26     13     20       11/21     vs. South Dakota St     15     28     6     21       11/22     vs. UAB     13     36     5     10       11/28     at Virginia Tech     3     30     13     19       12/2     Penn State     14     42     13     19       12/4     at Indiana     10     26     12     28       12/7     at Iowa State     9     38     16     30       12/10     Southern     14     24     17     52	11/20     vs. Louisiana     14     26     13     20       11/21     vs. South Dakota St     15     28     6     21       11/22     vs. UAB     13     36     5     10       11/28     at Virginia Tech     3     30     13     19       12/2     Penn State     14     42     13     19       12/4     at Indiana     10     26     12     28       12/7     at Iowa State     9     38     16     30       12/10     Southern     14     24     17     52	11/12	Alabama State	33	38	27	49						
11/21     vs. South Dakota St     15     28     6     21       11/22     vs. UAB     13     36     5     10       11/28     at Virginia Tech     3     30     13     19       12/2     Penn State     14     42     13     19       12/4     at Indiana     10     26     12     28       12/7     at Iowa State     9     38     16     30       12/10     Southern     14     24     17     52	11/21     vs. South Dakota St     15     28     6     21       11/22     vs. UAB     13     36     5     10       11/28     at Virginia Tech     3     30     13     19       12/2     Penn State     14     42     13     19       12/4     at Indiana     10     26     12     28       12/7     at Iowa State     9     38     16     30       12/10     Southern     14     24     17     52	11/16	Grambling State	12	30	13	29						
11/22 vs. UAB 13 36 5 10 11/28 at Virginia Tech 3 30 13 19 12/2 Penn State 14 42 13 19 12/4 at Indiana 10 26 12 28 12/7 at Iowa State 9 38 16 30 12/10 Southern 14 24 17 52	11/22 vs. UAB 13 36 5 10 11/28 at Virginia Tech 3 30 13 19 12/2 Penn State 14 42 13 19 12/4 at Indiana 10 26 12 28 12/7 at Iowa State 9 38 16 30 12/10 Southern 14 24 17 52	11/20	vs. Louisiana	14	26	13	20						
11/28 at Virginia Tech     3     30     13     19       12/2 Penn State     14     42     13     19       12/4 at Indiana     10     26     12     28       12/7 at Iowa State     9     38     16     30       12/10 Southern     14     24     17     52	11/28 at Virginia Tech     3     30     13     19       12/2 Penn State     14     42     13     19       12/4 at Indiana     10     26     12     28       12/7 at Iowa State     9     38     16     30       12/10 Southern     14     24     17     52	11/21	vs. South Dakota St	15	28	6	21						
12/2     Penn State     14     42     13     19       12/4     at Indiana     10     26     12     28       12/7     at Iowa State     9     38     16     30       12/10     Southern     14     24     17     52	12/2     Penn State     14     42     13     19       12/4     at Indiana     10     26     12     28       12/7     at Iowa State     9     38     16     30       12/10     Southern     14     24     17     52	11/22	vs. UAB	13	36	5	10						
12/4     at Indiana     10     26     12     28       12/7     at Iowa State     9     38     16     30       12/10     Southern     14     24     17     52	12/4     at Indiana     10     26     12     28       12/7     at Iowa State     9     38     16     30       12/10     Southern     14     24     17     52	11/28	at Virginia Tech	3	30	13	19						
12/7 at lowa State 9 38 16 30 12/10 Southern 14 24 17 52	12/7 at lowa State 9 38 16 30 12/10 Southern 14 24 17 52	12/2	Penn State	14	42	13	19						
12/10 Southern 14 24 17 52	12/10 Southern 14 24 17 52	12/4	at Indiana	10	26	12	28						
		12/7	at Iowa State	9	38	16	30						
AVG. 13.8 31.6 13.8 28.7	AVG. 13.8 31.6 13.8 28.7	12/10	Southern	14	24	17	52						
		AVG.		13.8	31.6	13.8	28.7						

## **IOWA AND OPPONENT INDIVIDUAL HIGH PERFORMANCES**

CATEGORY		IOWA		OPPONENTS
<u>Points</u>	30	Jordan Bohannon vs. UAB	25	Chris Cokely (UAB)
Field Goals Made	9 (9-12)	Jordan Bohannon vs. UAB	9	3x, last by Lindell Wigginton (Iowa State)
Field Goals Attempted	17 (6-17)	Isaiah Moss vs. Louisiana	18	2x, last by Lindell Wigginton (Iowa State)
Field Goal Percentage (min. 5 made)	1.000 (6-6)	Tyler Cook vs. Chicago State	1.000 (6-6)	Bryce Washington (Louisiana)
3-Point Field Goals Made	6 (6-8)	Jordan Bohannon vs. UAB	4	4x, last by Lindell Wigginton (Iowa State)
3-Point Field Goals Attempted	10 (5-10)	Jordan Bohannon at Iowa State	10 (4-10)	Anthony Gaston (Grambling State)
3-Point Field Goals Pct. (min. 4 made)	.750 (6-8)	Jordan Bohannon vs. UAB	.400 (4-10)	Anthony Gaston (Grambling State)
Free Throws Made	13 (13-16)	Tyler Cook vs. UAB	7 (7-8)	Chris Cokely (UAB)
Free Throws Attempted	16 (13-16)	Tyler Cook vs. UAB	8 (7-8)	Chris Cokely (UAB)
Free Throw Pct. (min. 7 made)	1.000 (10-10)	Isaiah Moss vs. Louisiana	.875 (7-8)	Chris Cokely (UAB)
Offensive Rebounds	7	2x, last by Tyler Cook vs. Penn State	5	Axel Mpoyo (Grambling State)
Defensive Rebounds	8	Luka Garza vs. Alabama St/SDSU	10	Bryce Washington (Louisiana)
Total Rebounds	14	Cordell Pemsl at Virginia Tech	10	5x, last by Jared Sam (Southern)
<u>Assists</u>	7	Jordan Bohannon vs. Grambling St/SI	OSU 11	Marcus Stroman (Louisiana)
<u>Steals</u>	4	Jack Nunge vs. Chicago State	5	Tevin King (SDSU)
<u>Blocks</u>	4	Jack Nunge vs. Southern	4	3x, last by De'Ron Davis (Indiana)
Turnovers	5	Jordan Bohannon at Indiana	4	4x. last by Mike Daum (SDSU)









# 2017-18 IOWA RECORD WHEN...

When playing at home: When playing on the road:	0-3	When leadin	g at the ha	ılf: 0	)-4	When wearing When wearing	Black:	4-2 1-4
When playing on a neutral court:	1-2	When tied at	t the hair:	U	)-1	When wearing	Gold:	0-0
When Iowa scores 100 points or more When Iowa scores 90-99 points: When Iowa scores 80-89 points: When Iowa scores 70-79 points:	::	4- 1-	-0 -0	Iowa field g Iowa 3-poir			144-284 160-370 48-115 48-133	.507 .432 .417 .361
When Iowa scores under 70 points:		0-				ntage at home: ntage on road:	100-153 67-103	.654 .650
When opponent scores 100 points or	more:		-0					
When opponent scores 90-99 points:				On Sunday:		2-0		
When opponent scores 80-89 points:				On Monday		0-2		
When opponent scores 70-79 points:				On Tuesday		0-2		
When opponent scores 60-69 points:				On Wednes		1-0		
When opponent scores fewer than 60	points:	1-		On Thursda On Friday:	ay:	1-1 1-0		
When Iowa shoots at least 50% from t	the field:	3-	-2	On Saturda	y:	0-1		
When Iowa shoots less than 50% from	n the field:	2-	-4					
When opponent shoots at least 50% f	rom the fiel	d: 0-	-0	On BTN:		1-2		
When opponent shoots less than 50%	from the fi	eld: 5-	-6	On CBS:		0-0		
When Iowa has higher FG% than oppo	nent:	5-	-2	On ESPN:		0-0		
When opponent has higher FG%:		0-	-4	On ESPN2:		0-2		
When FG% is equal:		0-	-0	On ESPNU:		0-0		
·				On BTN Plu	is:	3-0		
				On FS1		0-0		
				On CBS SN:		0-0		
When Iowa outrebounds opponent:		4-	-4	On NBC SN	:	0-0		
When opponent has more rebounds:		1-	-1	truTV:		0-0		
When rebounds are equal:			-1					
When Iowa shoots at least 80% from t	the line:			Most Points	s, First Half: 5	52 vs. Chicago S	tate	
When Iowa shoots less than 80% from						f: 17 vs. Louisia		
When opponent shoots at least 80% f						irst Half: 41 by		
When opponent shoots less than 80%						irst Half: 22 vs. A		e
When Iowa shoots more free throws t						alf: 54 vs. Louisi		-
When opponent shoots more free thr						Half: 17 at Virgi		
When free throws attempts are equal		_				econd Half: 48		State
When Iowa has higher FT% than oppo						Second Half: 2		
When opponent has higher FT%:						age: 25 vs. Chica		
When FT% is equal:						:: 20 vs. Louisia		
When Iowa shoots at least 50% from 3				2-0				
When Iowa shoots less than 50% from				3-6				
When opponent shoots at least 50% f	•	-		0-2				
When opponent shoots less than 50%				5-4				
When Iowa has a higher 3-point FG%		ent:		4-1				
When opponent has a higher 3-point	FG%:			1-5				
When 3-point FG% is equal:				0-0				
When Iowa has more assists than opp	onent:			5-3				
When opponent has more assists:				0-3				
When assists are equal:				0-0				
When lowa has fewer turnovers than	• •			3-0				
When opponent has fewer turnovers:				2-6				
When turnovers are equal:				0-0				
When Iowa has more steals than oppo	onent:			2-0				
When opponent has more steals:				3-6				
When steals are equal:				0-0				







# UNDER McCAFFERY... IOWA RECORD WHEN...

When playing at home: When playing on the road:		hen leading at the hen trailing at the		121-31 17-73	When wearing When wearing		92-36 34-64
When playing on a neutral court:		hen tied at the ha		3-2	When wearing		15-6
When lowa scores 100 points or mor	e:	6-0			centage at home:	3490-7523	.464
When Iowa scores 90-99 points:		21-4			centage on road:	2944-6935	.424
When Iowa scores 80-89 points:		44-9			ntage at home:	852-2359	.361
When Iowa scores 70-79 points:		46-30			ntage on road:	725-2148	.338
When Iowa scores under 70 points:		25-64			ercentage at home:	2283-3204	.712
When opponent scores 100 points o	r more:	0-4	lowa <sup>-</sup>	free throw pe	ercentage on road:	1616-2272	.711
When opponent scores 90-99 points		2-14	On Su	ınday:	27-19		
When opponent scores 80-89 points		3-25		onday:	10-4		
When opponent scores 70-79 points		35-39		esday:	20-16		
				•			
When opponent scores 60-69 points		45-23		ednesday:	15-17		
When opponent scores fewer than 6	o points:	57-2		iursday:	19-24		
		44.40	On Fr		15-10		
When Iowa shoots at least 50% from		41-10	On Sa	turday:	34-16		
When Iowa shoots less than 50% fro		101-97					
When opponent shoots at least 50%		3-41	On BT		55-53		
When opponent shoots less than 50			On CE		1-2		
When Iowa has higher FG% than opp	onent:	125-19	On ES		10-13		
When opponent has higher FG%:		16-85	On ES		12-15		
When FG% is equal:		2-2	On ES	-	14-8		
			On FS		1-0		
				ediacom:	12-0		
When Iowa outrebounds opponent:		107-42	On CE		1-3		
When opponent has more rebounds	:	33-60		BC SN:	2-1		
When rebounds are equal:		2-5	truTV	:	1-0		
When Iowa shoots at least 80% from		35-20			lalf: 59 vs. Savannah		
When Iowa shoots less than 80% fro		107-87			t Half: 14 vs. Indiana		
When opponent shoots at least 80%		29-22			ed, First Half: 55 vs. I		
When opponent shoots less than 809	% from the line:		Fewes	st Points Allov	ved, First Half: 12 vs.	UNC Wilming	gton, '13
When Iowa shoots more free throws					nd Half: 58 vs. SIU-Ed		
When opponent shoots more free th	rows:	20-57			ond Half: 15 vs. Nort		
When free throws attempts are equa		6-4			ed, Second Half: 61 a		<u>)</u>
When Iowa has higher FT% than opp	onent:	92-46			wed, Second Half: 16		
When opponent has higher FT%:		47-58	Large	st Halftime Ad	dvantage: 37 vs. Ark	ansas-Pine Blu	ıff, '13
When FT% is equal:		3-3	Large	st Halftime De	eficit: 25 vs. Villanov	⁄a, '16	
When Iowa shoots at least 50% from			20-7				
When Iowa shoots less than 50% fro			21-101				
When opponent shoots at least 50%			2-19				
When opponent shoots less than 509			141-88				
When Iowa has a higher 3-point FG%		::	103-35				
When opponent has a higher 3-point	t FG%:		34-74				
When 3-point FG% is equal:			0-1				
When Iowa has more assists than op	ponent:	:	108-27				
When opponent has more assists:			29-69				
When assists are equal:			5-10				
When lowa has fewer turnovers than			96-38				
When opponent has fewer turnovers	5:		39-58				
When turnovers are equal:			8-10				
When Iowa has more steals than opp	onent:		87-37				
When opponent has more steals:			41-60				
When steals are equal:			14-9				







# IOWA SUPERLATIVES UNDER McCAFFERY

#### **TEAM**

#### **Most Points Scored**

- 116 -- Savannah State (11/13/16) 111 -- SIU Edwardsville (11/26/10) 109 -- Md. Eastern Shore (11/14/13) 105 -- Central Arkansas (12/19/11) 103 -- Coppin State (11/15/15)

- 103 -- Abilene Christian (11/17/13)

#### **Fewest Points Allowed**

- 36 -- Howard (11/15/12) 39 -- UNC Wilmington (11/8/13)
- 39 -- Northern Iowa (12/7/10) 4. 40 Louisiana Monroe (11/16/10)
- 5. 41 -- Abilene Christian (11/17/13)

#### **Field Goals Made**

- 42 -- Savannah State (11/13/16)
- 42 -- Central Arkansas (12/19/11) 40 -- Coppin State (11/15/15)
- 38 -- Abilene Christian (11/17/13)
- 37 SIU Edwardsville (11/26/10)
  - 37 Oregon (3/18/12)

#### **Field Goals Attempted**

- 87 -- Savannah State (11/13/16) 77 -- Nebraska (1/5/17)
- 79 -- Oregon (3/18/12) 76 -- Central Arkansas (12/19/11)
- 76 -- South Dakota (12/4/12)

- Field Goal Percentage (20 Made)
  1. .643 -- Maryland (2/8/15)
  2. .630 -- Indiana (1/29/12)
  3. .627 -- Michigan (2/5/15)
  4. .623 -- Abilene Christian (11/17/13)
  5. .617 -- Arkansas-Pine Bluff (12/22/13)

- 3-Point Field Goals Made
  1. 18 -- Savannah State (11/13/16) \*
  2. 16 -- Maryland (2/25/17)
  16 -- TCU (3/19/17)
  4. 14 -- Omaha (12/3/16)

- 5. 13 -- Southern (12/10/17)
  - 13 -- Northern Illinois (11/17/11)

#### 3-Point Field Goals Attempted

- 43 -- Savannah State (11/13/16) \* **36 -- Iowa State (12/7/17)**
- 35 -- Notre Dame (11/29/16) 34 -- Omaha (12/3/16)
- 5. 32 -- Southern (12/10/17)

#### 3-Point FG Percentage (10 Made)

- .619 (13-21) Northern Illinois (11/17/11)

- .615 (16-26) Maryland (2/25/17) .611 (11-18) Rutgers (1/31/17) .588 (10-17) Arkansas-Pine Bluff (12/22/13) .588 (10-17) Michigan (2/1/14)

#### **Free Throws Made**

- 1. 39 -- Indiana (2/21/17) 2. 38 -- Omaha (11/10/13) 3. 32 -- Md. Eastern Shore (11/14/13)
- 4. 31 -- Penn State (2/15/14) 31 -- Wichita State (11/21/12) 31 -- Penn State (1/31/13) 31 -- Nebraska (1/5/15)

#### **Free Throws Attempted**

- 49 -- Omaha (11/10/13) 47 -- Indiana (2/21/17) 43 -- UM Eastern Shore (11/14/13)
- 43 -- Michigan State (1/28/14) 40 -- Penn (11/22/13)
- - 40 -- Penn State (2/15/14)

#### Free Throw Percentage (10 Made)

- 1. 1.000 (15-15) Virginia (3/27/13)
- 1.000 (13-13) Purdue (12/28/16) .929 (26-28) North Florida (12/22/14) .926 (25-27) Penn State (2/28/15)
- 5. .923 (12-13) Iowa State (12/12/14)
- .917 (11-12) Michigan St (3/15/13)

#### Most Rebounds

- 1. 57 -- Md. Eastern Shore (11/14/13)
- 2. 56 -- UNC Wilmington (11/8/13)

  - 56 Brown (12/3/11) 56 SC State (12/19/12)
- 54 -- Fairleigh Dickinson (12/9/13)
  - 54 -- Coppin State (12/22/12)

#### Most Assists

- 1. 33 -- Savannah State (11/13/16)
- 32 -- Central Arkansas (12/19/11)
- 31 -- Coppin State (11/15/15)
- 4. 26 -- Northern Illinois (11/17/11)
  - 26 -- TCU (3/19/17)
- 25 -- Alabama State (11/12/17)
  - 25 -- Abilene Christian (11/17/13)

#### **Most Steals**

- 1. 19 SIU Edwardsville (11/26/10) 2. 16 UMBC (12/6/14)
- 3. 15 -- Rutgers (1/31/17)
- 4. 14 -- Maryland (1/19/17) 14 -- Marquette (11/19/15)

  - 14 -- Penn (11/22/13)
  - 14 Idaho St (12/4/10)
  - 14 Chicago St (11/11/11)
- 9. 13 -- Rutgers (2/19/15)
- 13 IPFW (11/26/11)
  - 13 -- UT-Pan American (11/9/12)

#### **Most Blocked Shots**

- 1. 14 -- Drake (12/19/15) \* 2. 13 -- Illinois (3/5/13)
- 3. 12 -- UNC Wilmington (11/8/13)
  - 12 -- Northern Illinois (11/26/14)
- 5. 11 -- Michigan State (12/29/15)
- 6. 10 -- Penn State (2/15/14)
  - 10 -- UT-Pan Amèrican (11/9/12)

#### **Fewest Turnovers**

- 1. 3 -- Temple (3/18/16) 3 -- Drake (12/19/15)
- 4 -- Michigan (1/17/16)
- 4 -- Northwestern (2/15/15)
- 5 -- Stetson (12/5/16)
- 5 -- Davidson (3/20/15) 5 -- Abilene Christian (11/17/13)
- 5 -- Drake (12/7/13)
- 5 -- UTEP (11/29/13)
- 5 -- Purdue (3/2/14)
- 5 Boise St (12/22/11)
- 12. 6 -- Notre Dame (11/29/16)
  - 6 -- UMKC (12/5/15)
  - 6 -- Michigan (2/5/15)
  - 6 -- Northwestern (3/7/15)
  - 6 -- Penn State (2/15/14)
  - 6 -- Tennessee (3/19/14) 6 - Illinois (3/8/12)
- \* -- denotes school record

## INDIVIDUAL

#### Most Points:

- 1. 42 -- Peter Jok vs. Memphis (11/26/16)
- 35 -- Peter Jok vs. Indiana (2/21/17)
- 3. 34 -- Peter Jok vs. Nebraska (1/5/17) 33 -- Peter Jok vs. Omaha (12/3/16)
- 33 -- Matt Gatens vs. Wisconsin (2/23/12)
- 32 -- Jarrod Uthoff vs. Iowa State (12/10/15) 7. 31 -- Devyn Marble vs. Oregon (3/18/12)

- Field Goals Made

  1. 12 -- Jarrod Uthoff vs. Iowa State (12/10/15)
  12 -- Matt Gatens vs Wisconsin (2/23/12)
  12 -- Peter Jok vs. Nebraska (1/5/17)
  4. 11 -- Jarrod Uthoff vs. Michigan (3/5/16)
  11 -- Aaron White vs. Davidson (3/20/15)
  11 -- Aaron White vs. Iowa State (12/13/13)
  11 -- Peter Jok vs. Memphis (11/26/16)
  11 -- Peter Jok vs. Seton Hall (11/17/16)
  11 -- Peter Jok vs. Kennesaw St. (11/11/16)
  11 -- Peter Jok vs. Purdue (1/12/17)

- Field Goals Attempted
  1. 24 -- Devyn Marble vs. Wisconsin (1/5/14)
  24 -- Peter Jok vs. Nebraska (1/5/17)
  3. 23 -- Devyn Marble vs. Xavier (11/28/13)
  23 -- Devyn Marble vs. Villanova (11/30/13)
  5. 21 -- Jarrod Uthoff vs. Temple (3/18/16)
  21 -- Matt Gatens vs. Minnesota (1/16/11)
  21 -- Peter Jok vs. Seton Hall (11/17/16)
  21 -- Peter Jok vs. Omaha (12/3/16)

- 3-Point FG Made
  1. 8 -- Peter Jok vs. Memphis (11/26/16)
  2. 8 -- Jordan Bohannon vs. Maryland (2/25/17)
  3. 7 -- Jordan Bohannon vs Notre Dame (11/29/16)
  7 -- Jordan Bohannon vs TCU (3/19/17)
  7 -- Devyn Marble vs Oregon (3/18/12)
  7 -- Matt Gatens vs Wisconsin (2/23/12)
  7 -- Matt Gatens vs Indiana (2/19/12)

- 3-Point Field Goals Attempted
  1. 15 Jordan Bohannon at Notre Dame (12/3/16)
  2. 12 Jordan Bohannon vs. Omaha (12/3/16)
  3. 11 Jordan Bohannon vs. Indiana (3/9/17)
  11 Peter Jok at Notre Dame (11/29/16)
  11 Peter Jok vs. Memphis (11/26/16)
  11 Peter Jok vs. Nebraska (1/5/17)
  11 Peter Jok vs. Penn State (2/17/16)
  11 Jarrod Uthoff vs. N'western (2/15/15)
  11 Josh Oglesby at Wisconsin (2/6/13)

- Free Throws Made
- ee Throws Made
  22 -- Peter Jok vs. Indiana (2/21/17) \*
  14 -- Roy Devyn Marble vs. UNI (12/15/12)
  14 -- Aaron White vs. Texas (11/20/14)
  13 -- Tyler Cook vs. UAB (11/22/17)
  13 -- Aaron White vs. Wisconsin (1/19/13)
  12 -- Peter Jok vs. Omaha (12/3/16)
  12 -- Peter Jok vs. Memphis (11/26/16)
  12 -- Devyn Marble vs. Indiana (12/31/12)
  12 -- Aaron White vs. Nebraska (1/5/15)

#### 12 -- Gabriel Olaseni vs. Nebraska (1/5/15)

- Most Rebounds:
- ost Rebounds:

  18 Adam Woodbury vs. Wisconsin (2/24/16)
  17 Aaron White vs. Iowa State (12/13/13)
  16 Gabriel Olaseni at Purude (1/24/15)
  15 Jarrod Uthoff vs. Minnesota (2/14/16)
  15 Adam Woodbury vs. Indiana (2/11/16)
  15 Adam Woodbury vs. Penn State (2/3/16)
  15 Aaron White vs. Omaha (11/10/13)
  15 Jarryd Cole vs. UNI (12/7/10)

- **Most Assists**

- ost Assists

  13 -- Jordan Bohannon vs. TCU (3/19/17)

  12 -- Mike Gesell vs. Minnesota (2/14/16)

  12 -- Mike Gesell vs. Coppin State (11/15/15)

  11 -- Jordan Bohannon vs. South Dakota (3/15/17)

  11 -- Mike Gesell vs. Michigan (3/5/16)

  11 -- Devyn Marble vs. Wisconsin (2/22/14)

  11 -- Bryce Cartwright vs. Dayton (3/13/12)

  10 -- Jordan Bohannon vs. Indiana (3/9/17)

  10 -- Mike Gesell vs. Nebraska (1/5/16)

  10 -- Mike Gesell vs. Tenn. Tech (12/22/15)

  10 -- Bryce Cartwright at Oregon (3/18/12)

  10 -- Bryce Cartwright vs. Mich St (2/2/11)
- **Most Steals**
- ost Steals
  7 -- Eric May vs SIUE (11/26/10)
  6 -- Roy Devyn Marble vs. Penn (11/22/13)
  6 -- Eric May at Wake Forest (11/30/10)
  5 -- Isaiah Moss vs. Indiana (3/9/17)
  5 -- Jarryd Cole at Mich St (3/2/11)
  5 -- Matt Gatens vs. Idaho St (12/4/10)
  5 -- Aaron White vs. North Florida (12/22/14)
  5 -- Mike Gesell at Penn State (2/28/15)

- **Most Blocks**

- ost Blocks
  7 -- Melsahn Basabe vs. Iowa St (12/10/10)
  7 -- Gabriel Olaseni vs. Illinois (3/5/13)
  6 -- Nicholas Baer at Nebraska (1/5/17)
  6 -- Jarrod Uthoff vs. Minnesota (2/14/16)
  6 -- Jarrod Uthoff vs. Michigan State (12/2/9/15)
  6 -- Nicholas Baer vs. Drake (12/19/15)
  6 -- Melsahn Basabe vs. Ohio St (1/4/11)

## Game 1 - Iowa 95, Chicago State 62

Official Basketball Box Score -- Game Totals -- Final Statistics Chicago State vs Iowa 11/10/17 8:05 p.m. at Carver-Hawkeye Arena - Iowa City, IA

#### Chicago State 62 • 0-1

			Total	3-Ptr		Reb	ooun	ds							
##	Player		FG-FGA	FG-FGA	FT-FTA	Off	Def	Tot	PF	TP	Α	TO	Blk	Stl	Min
10	Harris, Anthony	f	3-4	1-2	0-1	1	2	3	4	7	1	3	0	1	24
23	Szpir, Patrick	С	2-6	0-1	2-2	3	3	6	4	6	1	4	0	0	19
00	Burns, Glen	g	0-1	0-1	2-2	1	0	1	4	2	2	2	0	1	19
14	Sims, Jr., Fred	g	6-16	2-8	1-2	0	2	2	2	15	0	0	0	0	29
35	Shaw, Rob	g	5-11	0-3	0-0	0	1	1	2	10	6	3	0	4	30
02	Pruitt, Jelani		1-4	0-0	2-2	2	1	3	2	4	0	1	0	0	11
03	Simmons, Deionte		1-2	0-0	2-3	1	1	2	4	4	0	0	0	0	5
11	Townsen, Jr., Nathan		1-1	1-1	0-2	0	0	0	1	3	0	0	0	0	3
15	Henton, Simeon		0-1	0-0	1-2	0	0	0	0	1	0	0	0	1	6
21	Bowles, Cameron		1-4	0-1	0-2	2	1	3	3	2	0	2	1	1	12
30	Bell, Travon		0-5	0-4	0-0	0	3	3	1	0	0	0	0	0	11
32	Byrd, Montana		0-1	0-1	0-0	0	0	0	1	0	0	1	0	0	5
33	Joyce, John		2-4	2-4	0-0	1	0	1	2	6	0	1	0	1	14
42	Stephens-Holmes, Jale		1-1	0-0	0-0	1	2	3	3	2	0	2	1	0	12
	Team					3	2	5				1			
	Totals		23-61	6-26	10-18	15	18	33	33	62	10	20	2	9	200

FG % 1st Half: 11-37 29.7% 2nd half: 12-24 50.0% Game: 23-61 37.7% 3FG % 1st Half: 0-14 0.0% 2nd half: 6-12 50.0% Game: 6-26 23.1% FT % 1st Half: 5-7 71.4% 2nd half: 5-11 45.5% Game: 10-18 55.6%

#### Iowa 95 • 1-0

		Total	3-Ptr		Rebounds									
##	Player	FG-FGA	FG-FGA	FT-FTA	Off	Def	Tot	PF	TP	Α	TO	Blk	Stl	Min
00	Wagner, Ahmad f	0-2	0-0	2-4	2	4	6	2	2	4	1	0	0	19
05	Cook, Tyler f	4-4	0-0	4-7	2	4	6	1	12	3	0	0	1	21
55	Garza, Luka c	6-6	0-0	4-8	1	4	5	1	16	1	1	3	0	18
03	Bohannon, Jordan g	4-10	4-7	0-0	0	1	1	1	12	6	0	0	1	21
04	Moss, Isaiah g	5-7	4-6	0-0	0	1	1	2	14	1	1	0	1	13
01	Dailey, Maishe	3-5	1-2	3-3	1	1	2	1	10	1	3	0	0	18
02	Nunge, Jack	2-4	0-1	6-7	1	3	4	1	10	0	2	1	4	19
11	Rose, Charlie	0-0	0-0	0-0	0	0	0	1	0	0	0	0	0	3
15	Kriener, Ryan	2-3	0-0	0-1	0	1	1	3	4	2	3	2	0	14
20	Till, Riley	0-0	0-0	0-0	0	1	1	0	0	0	1	0	1	5
24	Ellingson, Brady	3-5	3-5	0-0	0	1	1	0	9	4	1	0	0	28
25	Uhl, Dom	0-1	0-1	1-2	0	3	3	2	1	0	2	1	0	8
35	Pemsl, Cordell	2-5	0-0	1-3	1	4	5	4	5	1	2	0	0	13
	Team				2	0	2							
	Totals	31-52	12-22	21-35	10	28	38	19	95	23	17	7	8	200

FG % 1st Half: 19-31 61.3% 2nd half: 12-21 57.1% Game: 31-52 59.5% 3FG % 1st Half: 7-14 50.0% 2nd half: 5-8 62.5% Game: 12-22 54.5% FT % 1st Half: 7-14 50.0% 2nd half: 14-21 66.7% Game: 21-35 60.0%

Officials: Glenn Mayborg, Lewis Garrison, Brooks Wells Technical fouls: Chicago State-None. Iowa-None. Attendance: 12100

Score by periods	1st	2nd	Total
Chicago State	27	35	62
Iowa	52	43	95

Last FG - CSU 2nd-00:14, IOWA 2nd-00:24. Largest lead - CSU by 2 1st-19:39, IOWA by 40 2nd-09:36. CSU led for 00:45. IOWA led for 38:54. Game was tied for 00:21.

Off 2nd Fast T/O Chance Break 14 8 14 15 17 5

## Game 2 - Iowa 92, Alabama State 58

Official Basketball Box Score -- Game Totals -- Final Statistics Alabama State vs Iowa 11/12/17 3:00 p.m. at Carver-Hawkeye Arena - Iowa City, IA

T-4-1 2 Dt-

#### Alabama State 58 • 0-2

		lotal	3-Ptr		Ret	ooun	ds							
##	Player	FG-FGA	FG-FGA	FT-FTA	Off	Def	Tot	PF	TP	Α	TO	Blk	Stl	Min
14	Jones, Ed f	2-8	0-1	1-1	1	1	2	5	5	0	0	1	0	23
24	Johnsen, Branden f	6-8	0-0	1-4	0	7	7	3	13	0	1	4	2	34
03	Davis, Gene g	3-6	2-2	0-1	1	1	2	1	8	2	4	0	0	21
05	Ewuosho, Tobi g	6-14	0-0	1-2	4	6	10	4	13	4	1	0	2	32
12	Gee, Reginald g	5-12	2-4	3-3	3	5	8	0	15	0	1	0	0	26
02	Johnson, Micah	1-1	0-0	0-0	0	1	1	1	2	2	3	0	0	7
10	Ross, Jacoby	0-3	0-3	0-0	0	0	0	0	0	1	1	0	0	12
11	Rogers, Austin	0-2	0-1	0-0	0	0	0	2	0	0	1	0	0	12
13	Deneus, Fredens	0-0	0-0	0-0	0	0	0	0	0	0	0	0	0	2
15	Pichardo, Fausto	0-1	0-0	0-0	0	0	0	4	0	0	1	0	0	5
21	Wright, Marice	1-4	0-1	0-0	4	2	6	1	2	1	0	1	1	15
30	LeFlore, Terrance	0-4	0-2	0-0	1	0	1	1	0	0	2	0	0	7
52	Rogers, Steve	0-1	0-0	0-0	0	0	0	0	0	0	1	0	0	4
	Team				1	0	1				1			
	Totals	24-64	4-14	6-11	15	23	38	22	58	10	17	6	5	200

FG % 1st Half: 10-34 29.4% 2nd half: 14-30 46.7% FG % 1st Half: 1-8 12.5% 2nd half: 3-6 50.0% FT % 1st Half: 1-4 25.0% 2nd half: 5-7 71.4%

#### Iowa 92 • 2-0

		Total	3-PLF		Ker	oun	us .							
##	Player	FG-FGA	FG-FGA	FT-FTA	Off	Def	Tot	PF	TP	Α	TO	Blk	Stl	Min
00	Wagner, Ahmad f	2-3	1-1	0-2	4	3	7	1	5	1	1	0	1	12
05	Cook, Tyler f	4-8	0-1	2-4	2	4	6	2	10	2	0	0	1	16
55	Garza, Luka f	2-8	0-1	7-11	5	8	13	1	11	1	1	2	0	19
03	Bohannon, Jordan g	1-4	1-4	2-2	0	1	1	1	5	6	1	0	0	18
04	Moss, Isaiah g	4-7	2-5	2-2	0	2	2	3	12	1	2	1	0	18
01	Dailey, Maishe	4-10	2-6	1-2	0	2	2	0	11	3	0	0	2	20
02	Nunge, Jack	2-6	2-4	0-0	2	3	5	1	6	1	1	2	3	20
11	Rose, Charlie	1-2	0-1	0-0	1	0	1	0	2	0	1	0	0	4
15	Kriener, Ryan	2-2	0-0	0-0	1	3	4	4	4	4	0	0	1	17
20	Till, Riley	0-1	0-1	0-0	0	0	0	0	0	0	0	0	0	4
24	Ellingson, Brady	3-6	3-5	0-0	0	1	1	0	9	4	0	0	0	20
25	Uhl, Dom	1-2	0-0	0-2	2	2	4	0	2	1	0	0	0	8
35	Pemsl, Cordell	6-9	0-0	3-8	4	1	5	1	15	1	2	1	1	24
	Team				1	1	2							
	Totals	32-68	11-29	17-33	22	31	53	14	92	25	9	6	9	200

FG % 1st Half: 14-31 45.2% 2nd half: 18-37 48.6% 3FG % 1st Half: 5-11 45.5% 2nd half: 6-18 33.3% FT % 1st Half: 14-23 60.9% 2nd half: 3-10 30.0%

Officials: Bill Ek, Rob Riley, Brian McNutt Technical fouls: Alabama State-None. Iowa-None. Attendance: 11637 Cayman Islands Classic Preliminary Game Fouled Out - Alabama State: Jones (1:09)

Score by periods	1st	2nd	Total
Alabama State	22	36	58
Iowa	47	45	92

Last FG - ALST 2nd-00:42, IOWA 2nd-00:18. Largest lead - ALST by 2 1st-19:02, IOWA by 42 2nd-11:12. ALST led for 00:48. IOWA led for 37:37. Game was tied for 01:35.

Score tied - 1 time. Lead changed - 3 times.

## Game 3 - Iowa 85, Grambling State 74

Official Basketball Box Score -- Game Totals -- Final Statistics Grambling State vs Iowa 11/16/17 7:00 p.m. at Carver-Hawkeye Arena - Iowa City, IA

#### Grambling State 74 ● 0-2

		Total	3-Ptr		Rebounds									
##	Player	FG-FGA	FG-FGA	FT-FTA	Off	Def	Tot	PF	TP	Α	TO	Blk	Stl	Min
11	Mpoyo, Axel f	8-18	1-1	4-4	5	1	6	1	21	2	1	1	2	35
32	Jackson, DeVante f	0-2	0-1	0-0	0	1	1	3	0	1	0	0	0	15
01	Smith, Jr., Ivy g	3-7	1-1	0-0	1	1	2	4	7	8	1	0	0	30
04	Gaston, Anthony g	6-14	4-10	0-0	2	1	3	4	16	4	1	0	1	37
05	Thomas, Shirmane g	2-6	1-3	0-0	1	4	5	3	5	2	3	0	1	25
02	Ribeiro, Nigel	5-9	2-3	0-0	0	0	0	2	12	2	0	0	1	16
03	Wright, Kareem	0-1	0-1	0-0	0	0	0	0	0	0	0	0	0	2
10	Wilks, Drake	0-2	0-2	0-0	0	0	0	1	0	0	1	0	0	6
12	Jackson, Bobby	0-2	0-0	0-0	2	4	6	3	0	0	1	1	1	14
23	Wol, Diing Diing	0-0	0-0	0-0	0	0	0	0	0	0	1	0	1	4
24	Jones, Diontae	5-7	1-2	2-2	0	2	2	4	13	0	2	0	0	16
	Team				2	0	2							
	Totals	29-68	10-24	6-6	13	14	27	25	74	19	11	2	7	200

FG % 1st Half: 14-32 43.8% 2nd half: 15-36 41.7% Game: 29-68 42.6% 3FG % 1st Half: 5-10 50.0% 2nd half: 5-14 35.7% Game: 10-24 41.7% FT % 1st Half: 2-2 10.00 2nd half: 4-4 10.00 Game 6-6 10.00

#### Iowa 85 • 3-0

		rotai	3-Ptr		Rei	oun	us							
##	Player	FG-FGA	FG-FGA	FT-FTA	Off	Def	Tot	PF	TP	Α	TO	Blk	Stl	Min
00	Wagner, Ahmad f	0-0	0-0	1-2	0	1	1	0	1	1	2	1	1	12
05	Cook, Tyler f	4-6	0-0	7-8	4	3	7	4	15	1	3	1	1	29
55	Garza, Luka c	6-9	0-1	1-4	2	7	9	3	13	2	2	3	2	28
03	Bohannon, Jordan g	1-7	1-4	9-10	1	1	2	2	12	7	1	0	2	28
04	Moss, Isaiah g	4-9	3-6	4-4	0	2	2	3	15	1	0	0	2	30
01	Dailey, Maishe	1-2	1-2	0-0	0	0	0	0	3	1	0	0	0	7
02	Nunge, Jack	6-8	3-5	2-4	1	6	7	0	17	2	0	1	0	27
15	Kriener, Ryan	2-2	0-0	0-0	1	0	1	1	4	1	1	0	0	11
24	Ellingson, Brady	1-3	0-2	0-0	0	2	2	0	2	3	1	0	0	15
35	Pemsl, Cordell	0-0	0-0	3-4	1	1	2	1	3	1	3	0	0	13
	Team				0	3	3							
	Totals	25-46	8-20	27-36	10	26	36	1//	85	20	13	- 6	Ω	200

FG % 1st Half: 12-22 54.5% 2nd half: 13-24 54.2% Game: 25-46 54.3% 3FG % 1st Half: 6-14 42.9% 2nd half: 2-6 33.3% Game: 8-20 40.0% FT % 1st Half: 13-18 72.2% 2nd half: 14-18 77.8% Game: 27-36 75.0%

Officials: Keith Kimble, Edwin Young, John Floyd Technical fouls: Grambling State-None. Iowa-None. Attendance: 10540

Score by periods	1st	2nd	Total
Grambling State	35	39	74
Iowa	43	42	85

Last FG - GRAMMBB 2nd-00:31, IOWA 2nd-02:49. Largest lead - GRAMMBB by 3 2nd-10:58, IOWA by 13 2nd-02:49. GRAMMBB led for 01:14. IOWA led for 32:41. Game was tied for 06:05.

Score tied - 7 times. Lead changed - 4 times.

#### Game 4 - Louisiana 80, Iowa 71

Official Basketball Box Score -- Game Totals -- Final Statistics

Total 3-Ptr

Louisiana vs Iowa 11/20/17 Noon at Cayman Islands Classic

#### Louisiana 80 • 3-1

		local	J-FU		Reboullus									
##	Player	FG-FGA	FG-FGA	FT-FTA	Off	Def	Tot	PF	TP	Α	TO	Blk	Stl	Min
01	Marquetti, Malik f	2-8	1-4	1-2	1	3	4	4	6	1	2	0	0	28
23	Gant, JaKeenan f	7-11	0-1	2-3	0	4	4	4	16	2	2	4	0	18
32	Washington, Bryce f	6-6	0-0	3-4	0	10	10	4	15	1	1	0	2	32
04	Bartley, Frank g	7-13	2-6	1-4	1	3	4	4	17	4	1	1	2	30
35	Stroman, Marcus g	0-8	0-4	2-3	1	2	3	2	2	11	4	0	4	33
00	Russell, Cedric	2-6	1-4	0-0	0	0	0	2	5	3	0	0	0	22
03	Miller, Justin	4-6	0-0	6-6	3	4	7	2	14	2	3	0	1	25
15	Hardy, P.J.	1-2	1-2	0-0	0	2	2	0	3	1	0	0	0	7
33	Stalcup, Larenz	1-1	0-0	0-0	1	0	1	1	2	0	0	0	0	5
	Team				3	1	4							
	Totals	30-61	5-21	15-22	10	29	39	23	80	25	13	5	9	200

Rehounds

FG % 1st Half: 16-31 51.6% 2nd half: 14-30 46.7% Game: 30-61 49.2% 3FG % 1st Half: 3-8 37.5% 2nd half: 2-13 15.4% Game: 5-21 23.8% FT % 1st Half: 2-3 66.7% 2nd half: 13-19 68.4% Game: 15-22 68.7%

#### Iowa 71 • 3-1

		rotai	3-Ptr		Kei	ooun	ıas							
##	Player	FG-FGA	FG-FGA	FT-FTA	Off	Def	Tot	PF	TP	Α	TO	Blk	StI	Min
00	Wagner, Ahmad f	0-1	0-0	0-0	0	1	1	1	0	1	2	0	1	11
05	Cook, Tyler f	2-5	0-0	2-2	2	4	6	2	6	0	0	0	0	22
55	Garza, Luka f	0-2	0-1	0-0	1	4	5	2	0	2	2	0	1	12
03	Bohannon, Jordan g	7-16	4-9	3-4	0	1	1	2	21	1	4	0	0	36
04	Moss, Isaiah g	6-17	2-5	10-10	2	1	3	4	24	1	1	0	0	20
01	Dailey, Maishe	1-2	0-1	2-2	0	1	1	0	4	2	0	0	0	17
02	Nunge, Jack	3-6	0-1	3-5	2	0	2	1	9	0	4	0	1	28
15	Kriener, Ryan	1-5	0-0	1-3	1	3	4	5	3	2	0	1	2	26
24	Ellingson, Brady	0-3	0-2	0-0	0	1	1	0	0	0	0	0	1	10
35	Pemsl, Cordell	2-3	0-0	0-0	1	7	8	2	4	1	2	1	0	18
	Team				4	3	7							
	Totals	22-60	6-19	21-26	13	26	39	19	71	10	15	2	6	200

FG % 1st Half: 7-27 25.9% 2nd half: 15-33 45.5% Game: 22-60 36.7% 3FG % 1st Half: 1-9 11.1% 2nd half: 5-10 50.0% Game: 6-19 31.6% FT% 1st Half: 2-4 50.0% 2nd half: 19-22 86.4% Game: 21-26 80.6%

Deadball Rebounds 1

Officials: Doug Shows, Steve Olsen, Rob Kuenenan Technical fouls: Louisiana-None. Iowa-None. Attendance: 1200 2017 Cayman Islands Classic Game #1

 
 1st
 2nd
 Total

 37
 43
 80

 17
 54
 71
 Score by periods Iowa

Last FG - LA 2nd-00:33, IOWA 2nd-00:19. Largest lead - LA by 24 2nd-18:06, IOWA by 2 1st-18:51. LA led for 31:15. IOWA led for 04:46. Game was tied for 03:59.

Off 2nd Fast T/O Chance Break 16 13 16 14 16 7

Score tied - 5 times. Lead changed - 1 time













## Game 5 - South Dakota State 80, Iowa 72

#### Official Basketball Box Score -- Game Totals -- Final Statistics Iowa vs South Dakota State 11/21/17 Noon at Cayman Island Classic

#### Iowa 72 • 3-2

		Total	3-Ptr		Rebounds									
##	Player	FG-FGA	FG-FGA	FT-FTA	Off	Def	Tot	PF	TP	Α	TO	Blk	Stl	Min
00	Wagner, Ahmad f	5-6	1-1	0-0	2	1	3	3	11	1	1	0	1	17
05	Cook, Tyler f	4-10	0-0	3-4	1	5	6	5	11	1	1	2	0	28
55	Garza, Luka f	2-7	0-2	0-3	2	8	10	1	4	1	0	1	0	28
03	Bohannon, Jordan g	2-5	2-5	1-2	1	1	2	3	7	7	1	0	0	32
04	Moss, Isaiah g	8-16	2-7	0-0	0	2	2	1	18	3	4	0	2	32
01	Dailey, Maishe	0-2	0-2	0-0	0	0	0	0	0	0	0	0	0	5
02	Nunge, Jack	5-5	2-2	2-4	1	1	2	2	14	1	2	0	1	25
15	Kriener, Ryan	2-2	1-1	0-0	0	1	1	1	5	0	3	0	0	10
20	Till, Riley	0-0	0-0	0-0	0	0	0	0	0	0	0	0	0	0+
24	Ellingson, Brady	0-1	0-1	0-0	0	1	1	0	0	0	2	0	0	9
25	Uhl, Dom	0-0	0-0	0-0	0	0	0	0	0	0	0	0	0	2
35	Pemsl, Cordell	0-1	0-0	2-2	0	3	3	1	2	2	1	0	0	12
	Team				2	3	5							
	Totals	28-55	8-21	8-15	9	26	35	17	72	16	15	3	4	200

#### South Dakota State 80 • 4-2

			Total	3-Ptr	1 1 1										
##	Player		FG-FGA	FG-FGA	FT-FTA	Off	Def	Tot	PF	TP	Α	TO	Blk	Stl	Min
23	Reed Tellinghuisen	f	4-12	2-4	5-5	0	3	3	3	15	2	0	0	0	36
24	Mike Daum	f	4-11	1-3	1-2	1	2	3	2	10	4	4	0	1	31
45	Ian Theisen	f	2-2	1-1	0-0	2	7	9	4	5	0	0	0	2	20
02	Tevin King	g	7-13	1-3	1-2	2	5	7	0	16	3	0	0	5	33
03	Chris Howell	g	0-4	0-0	0-0	0	0	0	0	0	1	1	0	0	11
00	Brandon Key		1-2	0-0	0-0	0	2	2	1	2	0	2	0	1	7
01	Skyler Flatten		0-1	0-0	0-0	0	0	0	0	0	0	0	0	0	6
05	David Jenkins Jr.		7-12	3-7	6-7	1	2	3	2	23	0	1	0	0	28
25	Lane Severyn		2-4	2-2	3-3	2	1	3	3	9	0	1	1	0	28
	Team					2	0	2				2			
	Totals		27-61	10-20	16-19	10	22	32	15	80	10	11	1	9	200
FG % 1st Half: 12-30															

Officials: Ron Groover, Steve Olsen, Rob Kuenenan Technical fouls: Iowa-None. South Dakota State-None. Attendance: 1275

Score by periods	1st	2nd	Total
Iowa	33	39	72
South Dakota State	36	44	80

Last FG - IOWA 2nd-00:13, SDSU 2nd-02:08. Largest lead - IOWA by 6 1st-18:16, SDSU by 9 2nd-00:42. IOWA led for 09:22. SDSU led for 26:25. Game was tied for 04:13.

## Game 6 - Iowa 95, UAB 85

#### Official Basketball Box Score -- Game Totals -- Final Statistics Iowa vs UAB 11/22/17 Noon at Cayman Island Classic

#### Towa 95 • 4-2

			Total	3-Ptr		Rel	boun	ds							
#	##	Player	FG-FGA	FG-FGA	FT-FTA	Off	Def	Tot	PF	TP	Α	TO	Blk	Stl	Min
0	)2	Nunge, Jack f	0-3	0-1	0-0	1	2	3	2	0	3	0	0	0	14
C	)5	Cook, Tyler f	8-11	0-0	13-16	1	5	6	4	29	1	3	0	0	35
5	55	Garza, Luka f	6-8	0-0	2-3	2	5	7	4	14	1	1	3	0	29
0	3	Bohannon, Jordan g	9-12	6-8	6-6	0	1	1	1	30	4	2	0	1	35
0	)4	Moss, Isaiah g	5-11	1-2	1-2	0	2	2	2	12	4	1	0	1	32
(	1	Dailey, Maishe	1-2	1-1	4-4	0	2	2	1	7	1	0	0	0	20
1	.5	Kriener, Ryan	1-1	0-0	0-0	0	1	1	4	2	0	2	0	0	11
2	24	Ellingson, Brady	0-1	0-1	0-0	0	0	0	0	0	0	1	0	1	6
2	25	Uhl, Dom	0-0	0-0	0-0	0	0	0	0	0	0	1	0	0	2
3	5	Pemsl, Cordell	0-1	0-0	1-4	0	5	5	0	1	4	0	1	0	16
		Team				0	2	2							
		Totals	30-50	8-13	27-35	4	25	29	18	95	18	11	4	3	200

FG % 1st Half: 15-27 55.6% 2nd half: 15-23 65.2% Game: 30-50 60.0% 3FG % 1st Half: 4-7 57.1% 2nd half: 4-6 66.7% Game: 8-13 61.5% FT% 1st Half: 15-18 83.3% 2nd half: 12-17 70.6% Game: 27-35 77.1%

Total 3-Ptr

#### UAB 85 • 3-3

##	Player		FG-FGA	FG-FGA	FT-FTA	Off	Def	Tot	PF	TP	Α	TO	Blk	Stl	Min
03	COKLEY, Chris	f	9-15	0-0	7-8	3	5	8	2	25	0	0	0	1	31
34	LEE, William	f	3-12	0-3	0-0	3	2	5	5	6	0	2	1	2	28
01	BRYANT, Zack	g	4-10	0-3	1-2	2	1	3	3	9	5	3	0	1	31
02	NORTON, Nick	g	3-7	2-6	2-2	0	1	1	2	10	5	3	0	1	21
13	DARLING, Nate	g	5-11	1-5	2-2	0	3	3	3	13	3	0	0	1	31
05	LAVENDER, Deion		0-0	0-0	0-0	0	0	0	2	0	0	0	0	0	4
11	GUEYE, Makhtar		0-0	0-0	0-0	0	0	0	2	0	0	0	0	0	5
21	PERRY, Jalen		3-9	3-6	4-4	0	5	5	0	13	2	1	0	1	31
23	SULLIVAN, Lewis		4-5	1-2	0-0	3	1	4	3	9	0	0	0	0	15
33	SMALLWOOD, Thomas		0-0	0-0	0-0	0	1	1	0	0	0	0	0	0	3
	Team					3	2	5							
	Totals		31-69	7-25	16-18	14	21	35	22	85	15	9	1	7	200

Rehounds

FG % 1st Half: 16-33 48.5% 2nd half: 15-36 41.7% Game: 31-69 44.9% 3FG % 1st Half: 3-11 27.3% 2nd half: 4-14 28.6% Game: 7-25 28.0% FT % 1st Half: 2-3 66.7% 2nd half: 14-15 93.3% Game: 16-18 88.9%

Deadball Rebounds 1

Deadball Rebounds

Officials: Pat Adams, Eric Curry, Mark Riggs Technical fouls: Iowa-None. UAB-TEAM. Attendance: 1020

			Total
Iowa	49	46	95
UAB	37	48	85

Last FG - IOWA 2nd-00:42, UAB 2nd-02:42. Largest lead - IOWA by 15 2nd-16:59, UAB by 9 1st-06:35. IOWA led for 33:04. UAB led for 05:22. Game was tied for 01:34.

Off 2nd Fast T/O Chance Break Bench 13 5 14 10 11 20 0 22 In Paint Points 36 40

Score tied - 4 times. Lead changed - 2 times.

## Game 7 - Virginia Tech 79, Iowa 55

Official Basketball Box Score -- Game Totals -- Final Statistics Iowa vs Virginia Tech 11/28/17 9:00 PM at Cassell Coliseum, Blacksburg, Va.

#### Iowa 55 • 4-3

		lotai	3-Ptr		Kei	ooun	as							
##	Player	FG-FGA	FG-FGA	FT-FTA	Off	Def	Tot	PF	TP	Α	TO	Blk	Stl	Min
00	Wagner, Ahmad *	1-3	0-0	0-0	1	1	2	1	2	0	1	0	0	12
03	Bohannon, Jordan *	4-12	4-8	0-0	0	2	2	1	12	3	2	0	0	36
04	Moss, Isaiah *	1-6	0-2	0-0	0	2	2	2	2	1	4	0	0	22
05	Cook, Tyler *	6-10	0-0	4-6	1	8	9	3	16	1	2	2	0	29
55	Garza, Luka *	2-6	0-0	0-2	2	2	4	2	4	0	0	1	0	14
01	Dailey, Maishe	2-5	0-2	0-0	0	0	0	1	4	0	2	0	0	12
02	Nunge, Jack	2-4	0-1	0-0	2	4	6	1	4	0	1	0	1	20
15	Kriener, Ryan	0-1	0-0	0-0	0	0	0	3	0	0	0	0	2	5
24	Ellingson, Brady	0-2	0-2	0-0	0	0	0	2	0	0	0	1	1	7
35	Pemsl, Cordell	2-8	0-0	2-2	7	7	14	1	6	6	0	1	0	21
51	Baer, Nicholas	2-9	1-5	0-0	1	3	4	2	5	0	2	0	1	22
	Team				1	0	1	1						
	Totals	22-66	5-20	6-10	15	29	44	20	55	11	14	5	5	200

FG % 1st Half: 15-29 51.7% 2nd half: 7-37 18.9% 3FG % 1st Half: 4-8 50.0% 2nd half: 1-12 8.3% FT % 1st Half: 4-4 100.0 2nd half: 2-6 33.3%

#### Virginia Tech 79 • 6-1

			Total	3-Ptr		Rel	our	ds							
##	Player		FG-FGA	FG-FGA	FT-FTA	Off	Def	Tot	PF	TP	Α	TO	Blk	Stl	Min
04	N. Alexander-Walker	*	1-4	1-2	2-2	0	4	4	2	5	1	2	2	0	22
05	Justin Robinson	*	2-8	0-1	0-0	2	5	7	2	4	6	3	0	2	30
10	Justin Bibbs	*	4-13	2-7	4-4	0	3	3	1	14	2	1	0	0	28
13	Ahmed Hill	*	6-13	3-9	3-5	1	6	7	2	18	2	0	0	1	30
24	Kerry Blackshear Jr.	*	2-3	0-1	3-4	3	7	10	3	7	0	1	1	0	17
01	Tyrie Jackson		0-0	0-0	0-0	0	2	2	0	0	1	0	0	0	5
03	Wabissa Bede		0-0	0-0	0-0	0	1	1	0	0	0	0	0	0	2
11	Devin Wilson		1-1	0-0	1-2	0	0	0	1	3	1	1	0	1	18
14	P.J. Horne		6-7	0-0	4-6	2	0	2	2	16	0	0	0	0	21
15	Chris Clarke		3-8	1-3	5-5	1	2	3	0	12	2	1	1	2	25
21	Nick Fullard		0-0	0-0	0-0	0	0	0	0	0	0	0	0	0	1
22	Justin Ammerman		0-1	0-0	0-0	0	0	0	0	0	0	0	0	0	1
	Team					0	1	1				1			
	Totals		25-58	7-23	22-28	9	31	40	13	79	15	10	4	6	200

FG % 1st Half: 11-27 40.7% 2nd half: 14-31 45.2% Game: 25-58 43.1% 3FG % 1st Half: 5-12 41.7% 2nd half: 2-11 18.2% Game: 7-23 30.4% FT % 1st Half: 11-15 73.3% 2nd half: 11-13 84.6% Game: 22-28 78.6%

Officials: Roger Ayers, Lee Cassell, Pat Driscoll Technical fouls: Iowa-TEAM. Virginia Tech-None. Attendance: 7101 Big Ten/ACC Challenge

Score by periods	1st	2nd	Total
Iowa	38	17	55
Virginia Tech	38	41	79

Last FG - IOWA 2nd-02:35, VT 2nd-02:08. Largest lead - IOWA by 5 1st-15:52, VT by 27 2nd-04:35. IOWA led for 11:34. VT led for 24:40. Game was tied for 03:46.

2nd Fast Chance Break Bench 13 0 19 13 12 31 Off T/O 3 12

## Game 8 - Penn State 77, Iowa 73

Official Basketball Box Score -- Game Totals -- Final Statistics Penn State vs Iowa 12/02/17 4 p.m. at Carver-Hawkeye Arena - Iowa City, IA

#### Penn State 77 • 7-2, 1-0

		lotai	3-Ptr		. Kei	ooun	as .							
##	Player	FG-FGA	FG-FGA	FT-FTA	Off	Def	Tot	PF	TP	Α	TO	Blk	Stl	Min
11	Stevens, Lamar f	7-15	2-4	6-6	2	3	5	3	22	0	1	2	2	28
24	Watkins, Mike f	9-13	0-0	1-3	3	4	7	4	19	0	3	3	1	36
10	Carr, Tony g	5-15	4-6	2-2	2	4	6	2	16	9	2	0	1	39
23	Reaves, Josh g	3-9	2-5	0-0	1	2	3	4	8	3	0	1	2	31
33	Garner, Shep g	4-7	4-6	0-0	0	2	2	4	12	2	4	0	1	27
03	Pierce, Satchel	0-1	0-0	0-0	1	1	2	3	0	0	1	0	0	5
04	Bostick, Nazeer	0-1	0-0	0-0	0	1	1	0	0	1	1	0	1	8
05	Wheeler, Jamari	0-3	0-2	0-0	0	1	1	0	0	4	1	0	0	20
21	Harrar, John	0-0	0-0	0-0	0	0	0	2	0	0	0	0	0	3
44	Moore, Julian	0-0	0-0	0-0	0	1	1	0	0	0	0	1	0	3
	Team				2	0	2				1			
	Totals	28-64	12-23	9-11	11	19	30	22	77	19	14	7	8	200

FG % 1st Half: 15-31 48.4% 2nd half: 13-33 39.4% Game: 28-64 43.8% 3FG % 1st Half: 7-12 58.3% 2nd half: 5-11 45.5% Game: 12-23 52.2% FT % 1st Half: 2-2 100.0 2nd half: 7-9 77.8% Game: 9-11 81.8%

#### Iowa 73 • 4-4, 0-1

	Nu /5 + + + 0 ±														
			Total	3-Ptr		Rel	ooun	ıds							
##	Player		FG-FGA	FG-FGA	FT-FTA	Off	Def	Tot	PF	TP	Α	TO	Blk	Stl	Min
05	Cook, Tyler	f	7-13	0-0	9-13	7	5	12	1	23	4	5	0	1	34
51	Baer, Nicholas	f	2-7	0-3	0-0	3	2	5	1	4	0	2	2	0	26
55	Garza, Luka	2	2-4	0-1	2-4	0	3	3	0	6	0	0	0	1	14
03	Bohannon, Jordan	9	3-6	2-4	0-0	0	2	2	2	8	4	3	0	1	34
04	Moss, Isaiah	9	6-13	1-3	0-0	0	3	3	2	13	2	4	0	1	31
00	Wagner, Ahmad		1-2	0-0	0-0	0	1	1	2	2	0	0	0	0	10
01	Dailey, Maishe		0-0	0-0	0-0	0	0	0	0	0	0	0	0	0	4
02	Nunge, Jack		1-1	0-0	0-0	0	1	1	2	2	0	2	3	0	15
15	Kriener, Ryan		2-3	1-1	0-0	3	1	4	2	5	2	0	1	1	7
24	Ellingson, Brady		0-0	0-0	0-0	0	0	0	1	0	3	0	0	0	6
35	Pemsl, Cordell		4-6	0-0	2-4	0	5	5	2	10	1	2	0	0	19
	Team					1	2	3							
	Totals	T	28-55	4-12	13-21	14	25	39	15	73	16	18	6	- 5	200

FG % 1st Half: 13-29 44.8% 2nd half: 15-26 57.7% Game: 28-55 50.9% 3FG % 1st Half: 1-5 20.0% 2nd half: 3-7 42.9% Game: 4-12 33.3% FT % 1st Half: 7-11 63.6% 2nd half: 6-10 60.0% Game: 13-21 61.9%

Officials: D.J. Carstensen, Larry Scirotto, Bill Ek Technical fouls: Penn State-None. Iowa-None. Attendance: 12805 
 Score by periods
 1st
 2nd
 Total

 Penn State
 39
 38
 77

 Iowa
 34
 39
 73

Last FG - PSU 2nd-00:20, IOWA 2nd-00:04. Largest lead - PSU by 10 1st-17:14, IOWA None. PSU led for 39:17. IOWA led for 00:00. Game was tied for 00:43.

Score tied - 1 time. Lead changed - 0 times.

Deadball Rebounds









## Game 9 - Indiana 77, Iowa 64

#### Official Basketball Box Score -- Game Totals -- Final Statistics Iowa vs Indiana 12/04/17 8:00 p.m. at Simon Skjodt Assembly Hall

#### Iowa 64 • 4-5, 0-2

			_												
			Total	3-Ptr			oun								
##	Player		FG-FGA	FG-FGA	FT-FTA	Off	Def	Tot	PF	TP	Α	TO	Blk	Stl	Min
02	Nunge, Jack	f	4-8	2-4	2-2	1	5	6	3	12	1	0	1	1	26
05	Cook, Tyler	f	4-8	1-1	0-0	4	1	5	3	9	0	3	0	1	14
55	Garza, Luka	f	3-4	0-0	0-2	1	2	3	2	6	1	1	0	0	15
03	Bohannon, Jordan	g	2-8	2-6	1-2	0	4	4	1	7	4	5	0	0	29
04	Moss, Isaiah	g	1-5	0-1	0-0	0	4	4	0	2	1	2	0	0	17
00	Wagner, Ahmad		2-8	0-1	0-0	4	0	4	4	4	0	1	0	1	20
01	Dailey, Maishe		1-7	1-4	0-0	0	5	5	0	3	4	0	0	0	21
24	Ellingson, Brady		6-9	3-4	1-2	0	1	1	1	16	4	0	1	1	24
25	Uhl, Dom		0-1	0-0	0-0	0	0	0	0	0	0	1	0	0	2
35	Pemsl, Cordell		1-4	0-0	0-1	0	2	2	2	2	1	2	1	1	18
51	Baer, Nicholas		1-3	1-3	0-0	0	3	3	4	3	1	3	3	1	14
	Team					4	1	5							
	Totals		25-65	10-24	4-9	14	28	42	20	64	17	18	6	6	200
3FG	FG % 1st Half: 9-31 29.0% 2nd half: 16-34 47.1% Game: 25-65 38.5% Deadball 3FG % 1st Half: 6-14 42.9% 2nd half: 4-10 40.0% Game: 10-24 41.7% Rebounds FT% 1st Half: 2-5 40.0% 2nd half: 2-4 50.0% Game: 4-9 44.4% 0														

#### Indiana 77 • 5-4. 1-1

			Total	3-Ptr		Rel	ooun	ds							
##	Player		FG-FGA	FG-FGA	FT-FTA	Off	Def	Tot	PF	TP	Α	TO	Blk	Stl	Min
13	Morgan, Juwan	f	6-9	0-1	3-4	4	6	10	3	15	0	1	1	2	29
20	Davis, De'Ron	f	5-11	0-0	3-9	4	2	6	0	13	1	2	4	2	18
01	Aljami Durham	g	3-7	1-3	0-0	1	1	2	3	7	0	1	0	1	22
02	Newkirk, Josh	g	2-5	1-1	1-2	2	5	7	0	6	1	1	0	2	28
04	Johnson, Robert	g	2-9	1-6	4-4	0	7	7	1	9	3	2	0	1	32
03	Smith, Justin		0-4	0-0	0-0	1	1	2	0	0	1	1	1	0	7
10	Jager, Johnny		0-0	0-0	0-0	0	0	0	0	0	0	0	0	0	1
11	Green, Devonte		4-8	2-4	2-2	1	1	2	2	12	4	2	0	1	25
15	McRoberts, Zach		1-2	0-0	0-0	1	1	2	2	2	1	0	0	1	12
21	McSwain Jr., Freddie		0-1	0-0	0-0	0	2	2	2	0	1	0	0	0	4
22	Moore, Clifton		0-1	0-0	0-0	0	0	0	1	0	0	0	0	0	2
30	Hartman, Collin		4-9	3-6	2-2	0	5	5	2	13	2	0	0	1	20
35	Priller, Tim		0-0	0-0	0-0	0	0	0	0	0	0	0	0	0	0+
	Team					2	0	2							
	Totals		27-66	8-21	15-23	16	31	47	16	77	14	10	6	11	200

FG % 1st Half: 14-33 42.4% 2nd half: 13-33 39.4% Game: 27-66 40.9% 3FG % 1st Half: 5-13 88.5% 2nd half: 3-8 37.5% Game: 8-21 88.1% FT % 1st Half: 8-11 72.7% 2nd half: 7-12 58.3% Game: 15-23 65.2%

Officials: Bo Boroski, Gene Steratore, Keith Kimble Technical fouls: Iowa-None. Indiana-None. Attendance: 17222

Score by periods	1st	2nd	Total
Iowa	26	38	64
Indiana	41	36	77

Last FG - IOWA 2nd-00:19, IND 2nd-03:06. Largest lead - IOWA by 3 1st-19:41, IND by 22 2nd-03:06. IOWA led for 04:06. IND led for 34:52. Game was tied for 01:02.

	In	Off	2nd	Fast	
Points	Paint	T/O	Chance	Break	Bench
IOWA	26	10	12	7	28
IND	36	22	12	15	27

Score tied - 3 times. Lead changed - 9 times.

## Game 11 - Iowa 91, Southern 60

Official Basketball Box Score -- Game Totals -- Final Statistics Southern vs Iowa 12/10/17 4 p.m. at Carver-Hawkeye Arena - Iowa City, IA

# Southern 60 • 2-8, 0-0

			Total	3-Ptr		Rel	ooun	ds							
##	Player		FG-FGA	FG-FGA	FT-FTA	Off	Def	Tot	PF	TP	Α	TO	Blk	Stl	Min
02	Emanuel Sheperd	f	0-4	0-0	2-2	3	3	6	2	2	1	1	1	0	22
12	Jared Sam	f	3-10	0-0	5-6	2	8	10	2	11	1	1	0	1	36
03	Eddie Reese	g	3-9	1-5	1-2	1	4	5	0	8	1	3	0	1	26
04	Chris Thomas	g	4-10	1-3	1-2	2	1	3	3	10	0	1	0	1	26
10	Jamar Sandifer	g	1-6	0-2	0-0	1	4	5	4	2	0	0	0	0	15
00	Richard Lee		1-5	0-3	0-0	0	2	2	2	2	0	0	0	0	8
01	LaQuentin Collins		0-3	0-1	2-2	0	1	1	0	2	0	1	0	0	14
14	Aaron Ray		4-7	1-2	3-4	0	0	0	4	12	0	0	0	1	21
22	Shaquille Benson		3-7	0-0	1-2	5	1	6	1	7	0	0	1	0	15
30	DeRias Johnson		2-8	0-5	0-0	1	1	2	1	4	1	1	0	0	10
44	Mubashar Ali		0-1	0-0	0-0	0	1	1	3	0	0	1	0	0	7
	Team					1	3	4				2			
	Totals		21-70	3-21	15-20	16	29	45	22	60	4	11	2	4	200

FG % 1st Half: 10-33 30.3% 2nd half: 11-37 29.7% Game: 21-70 30.0% 3FG % 1st Half: 1.-8 12.5% 2nd half: 21-31 15.4% Game: 3-21 14.3% FT % 1st Half: 10-14 71.4% 2nd half: 5-6 83.3% Game: 15-20 75.4%

#### Iowa 91 • 5-6, 0-2

101	JWA 91 • 5-0, 0-2														
			Total	3-Ptr		Reb	ooun	ds							
##	Player		FG-FGA	FG-FGA	FT-FTA	Off	Def	Tot	PF	TP	Α	TO	Blk	Stl	Min
02	Nunge, Jack	f	2-5	1-2	6-6	0	2	2	1	11	2	1	4	0	20
05	Cook, Tyler	f	3-5	0-0	2-2	0	4	4	4	8	0	1	2	0	17
51	Baer, Nicholas	f	1-3	1-2	1-3	1	2	3	2	4	2	1	0	1	12
03	Bohannon, Jordan	g	1-6	0-3	2-2	0	3	3	1	4	5	0	0	1	25
04	Moss, Isaiah	g	4-10	4-9	0-0	1	1	2	0	12	2	0	0	1	21
00	Wagner, Ahmad		0-0	0-0	1-2	0	3	3	3	1	0	1	0	0	11
01	Dailey, Maishe		3-9	3-6	0-0	2	2	4	0	9	2	0	0	0	21
11	Rose, Charlie		0-1	0-1	0-0	0	1	1	0	0	0	0	0	0	2
15	Kriener, Ryan		3-6	0-1	0-0	0	3	3	0	6	2	1	1	2	12
20	Till, Riley		0-2	0-2	0-0	0	0	0	1	0	0	0	0	0	4
24	Ellingson, Brady		3-5	2-4	0-0	0	1	1	0	8	1	0	0	0	15
25	Uhl, Dom		0-0	0-0	0-0	0	1	1	0	0	0	0	0	0	4
30	McCaffery, Connor		1-1	1-1	2-3	0	3	3	0	5	4	1	0	1	17
55	Garza, Luka		7-10	1-1	8-10	6	7	13	3	23	2	1	1	0	19
	Team					0	3	3							
	Totals		28-63	13-32	22-28	10	36	46	15	91	22	7	8	6	200

FG % 1st Half: 12-29 41.4% 2nd half: 16-34 47.1% Game: 28-63 44.4% 3FG % 1st Half: 7-15 46.7% 2nd half: 6-17 35.3% Game: 13-32 40.6% FT % 1st Half: 10-13 76.9% 2nd half: 12-15 80.0% Game: 22-28 78.6%

Officials: Mike Eades, Kelly Pfeifer, John Gaffney Technical fouls: Southern-None. Iowa-Cook, Tyler. Attendance: 11397

Score by periods	1st	2nd	Total
Southern	31	29	60
Iowa	41	50	91

Last FG - SOUTHERN 2nd-00:46, IOWA 2nd-02:51.
Largest lead - SOUTHERN by 6 1st-08:28, IOWA by 35 2nd-01:46.
SOUTHERN led for 05:38. IOWA led for 31:41. Game was tied for 02:41.

Score tied - 4 times. Lead changed - 3 times.

#### Game 10 - Iowa State 84, Iowa 78

Official Basketball Box Score -- Game Totals -- Final Statistics Iowa vs Iowa State 12-07-17 7:01 p.m. at Hilton Coliseum - Ames, Iowa

FG % 1st Half: 17-40 42.5% 2nd half: 16-34 47.1% Game: 33-74 44.6% 3FG % 1st Half: 7-18 38.9% 2nd half: 4-18 22.2% Game: 11-36 30.6% FT % 1st Half: 0-5 0.0% 2nd half: 1-3 33.3% Game: 1-8 12.5%

#### Iowa 78 • 4-6

		Total	3-Ptr		Rel	ooun	ds							
##	Player	FG-FGA	FG-FGA	FT-FTA	Off	Def	Tot	PF	TP	Α	TO	Blk	StI	Min
02	Nunge, Jack *	7-14	1-5	1-3	4	4	8	4	16	4	0	1	0	23
03	Bohannon, Jordan *	7-13	5-10	0-0	0	1	1	3	19	2	4	0	0	31
04	Moss, Isaiah *	2-8	0-4	0-0	0	2	2	0	4	1	1	1	0	17
05	Cook, Tyler *	1-5	0-2	0-2	4	4	8	2	2	5	3	0	0	25
24	Ellingson, Brady *	3-11	1-6	0-1	0	4	4	1	7	5	2	0	2	30
00	Wagner, Ahmad	1-1	0-0	0-0	0	1	1	0	2	0	1	1	0	5
01	Dailey, Maishe	2-4	2-3	0-0	0	6	6	1	6	0	1	0	0	18
15	Kriener, Ryan	1-4	0-1	0-0	2	1	3	1	2	0	0	0	0	6
35	Pemsl, Cordell	5-6	0-0	0-0	4	4	8	1	10	3	1	0	0	17
51	Baer, Nicholas	3-7	2-5	0-0	5	2	7	4	8	2	2	0	0	21
55	Garza, Luka	1-1	0-0	0-2	1	3	4	2	2	1	2	0	0	7
	Team				0	1	1				1			
	Totals	33-74	11-36	1-8	20	33	53	19	78	23	18	3	2	200

#### Iowa State 84 ● 6-2

		Total	3-Ptr		Reb	oun	ds .							
##	Player	FG-FGA	FG-FGA	FT-FTA	Off	Def	Tot	PF	TP	Α	TO	Blk	Stl	Min
01	Weiler-Babb, Nick *	5-10	1-3	4-5	0	6	6	1	15	10	3	0	4	37
04	Jackson, Donovan *	4-13	2-8	2-2	0	1	1	3	12	0	2	0	1	34
05	Wigginton, Lindell *	9-18	4-8	2-3	0	2	2	2	24	2	0	0	0	37
33	Young, Solomon *	4-8	0-0	0-1	2	5	7	2	8	0	0	0	1	28
55	Beverly, Jeff *	3-4	0-1	0-0	1	2	3	1	6	1	1	1	0	13
02	Lard, Cameron	3-5	0-0	0-1	3	0	3	3	6	0	1	0	0	12
13	Long, Jakolby	0-0	0-0	0-0	0	0	0	0	0	0	0	0	0	3
24	Lewis, Terrence	2-5	2-5	2-2	0	1	1	0	8	0	0	0	1	9
30	Brase, Hans	0-2	0-2	5-6	0	7	7	1	5	3	1	0	2	27
	Team				0	1	1							
	Totals	30-65	9-27	15-20	6	25	31	13	84	16	8	1	9	200

FG % 1st Half: 15-34 44.1% 2nd half: 15-31 48.4% 3FG % 1st Half: 3-13 23.1% 2nd half: 6-14 42.9% FT % 1st Half: 3-5 60.0% 2nd half: 12-15 80.0% Deadball Rebounds

Officials: Tom Eades, Mike Eades, Keith Kimble Technical fouls: Iowa-None. Iowa State-None. Attendance: 14384 Iowa Com Cy-Hawk Series Fouled Out: none

Score by periods	1st	2nd	Total		In
Iowa	41	37	78	Points	Pair
Iowa State	36	48	84	IOWA ISU	38 28

Last FG - IOWA 2nd-00:06, ISU 2nd-00:01. Largest lead - IOWA by 5 1st-00:36, ISU by 10 2nd-04:20. IOWA led for 15:20. ISU led for 21:21. Game was tied for 03:14.

Off 2nd Fast T/O Chance Break Bench 9 16 2 30 28 6 2 19

Score tied - 7 times. Lead changed - 17 times.





# 2017-18 IOWA HAWKEYES



#0 AHMAD WAGNER F, 6-7, 235, Jr.



#1 MAISHE DAILEY G, 6-7, 195, So.



#2 JACK NUNGE F, 6-11, 225, Fr.



#3 JORDAN BOHANNON G, 6-0, 180, So.



#4 ISAIAH MOSS G, 6-5, 205, RS-So.



#5 TYLER COOK F, 6-9, 255, So.



#11 CHARLIE ROSE G, 6-4, 190, Sr.



#13 AUSTIN ASH G, 6-2, 160, Fr.



#15 RYAN KRIENER F, 6-9, 250, So.



#20 RILEY TILL F, 6-7, 200, RS-Fr.



#24 BRADY ELLINGSON G, 6-4, 196, RS-Jr.



#25 DOM UHL F, 6-9, 220, Sr.



#30 CONNOR MCCAFFERY G, 6-5, 200, Fr.



#35 CORDELL PEMSL F, 6-8, 240, So.



#51 NICHOLAS BAER F, 6-7, 210, RS-Jr.



#55 LUKA GARZA F, 6-11, 235, Fr.



FRAN MCCAFFERY Head Coach



KIRK SPERAW Assistant Coach



SHERMAN DILLARD Assistant Coach



ANDREW FRANCIS
Assistant Coach

# **IOWA HAWKEYE BASKETBALL** Iowa Combined Team Statistics (as of Dec 10, 2017) All games

RECORD:	OVERALL	HOME	AWAY	NEUTRAL
ALL GAMES	5-6	4-1	0-3	1-2
CONFERENCE	0-2	0-1	0-1	0-0
NON-CONFERENCE	5-4	4-0	0-2	1-2

					Total		3-Poi	nt	F-Thro	w		Rebou	nds									
##	Player	gp-gs	min	avg	fg-fga	fg%	3fg-fga	3fg%	ft-fta	ft%	off	def	tot	avg	pf	dq	а	to	blk	stl	pts	avg
05	Cook, Tyler	11-11	270	24.5	47-85	.553	1-4	.250	46-64	.719	28	47	75	6.8	31	1	18	21	7	5	141	12.8
03	Bohannon, Jordan	11-11	325	29.5	41-99	.414	31-68	.456	24-28	.857	2	18	20	1.8	18	0	49	23	0	6	137	12.5
04	Moss, Isaiah	11-11	253	23.0	46-109	.422	19-50	.380	17-18	.944	3	22	25	2.3	19	0	18	20	2	8	128	11.6
02	Nunge, Jack	11-4	237	21.5	34-64	.531	11-26	.423	22-31	.710	15	31	46	4.2	18	0	14	13	13	11	101	9.2
55	Garza, Luka	11-9	203	18.5	37-65	.569	1-7	.143	24-49	.490	23	53	76	6.9	21	0	12	11	14	4	99	9.0
35	Pemsl, Cordell	10-0	171	17.1	22-43	.512	0-0	.000	14-28	.500	18	39	57	5.7	15	0	21	15	5	2	58	5.8
01	Dailey, Maishe	11-0	163	14.8	18-48	.375	11-29	.379	10-11	.909	3	19	22	2.0	4	0	14	6	0	2	57	5.2
30	McCaffery, Connor	1-0	17	17.0	1-1	1.000	1-1	1.000	2-3	.667	0	3	3	3.0	0	0	4	1	0	1	5	5.0
51	Baer, Nicholas	5-2	95	19.0	9-29	.310	5-18	.278	1-3	.333	10	12	22	4.4	13	0	5	10	5	3	24	4.8
24	Ellingson, Brady	11-1	170	15.5	19-46	.413	12-32	.375	1-3	.333	0	12	12	1.1	5	0	24	7	2	6	51	4.6
15	Kriener, Ryan	10-0	119	11.9	16-29	.552	2-4	.500	1-4	.250	8	14	22	2.2	24	1	13	10	5	8	35	3.5
00	Wagner, Ahmad	10-6	129	12.9	12-26	.462	2-3	.667	4-10	.400	13	16	29	2.9	17	0	8	11	2	5	30	3.0
11	Rose, Charlie	3-0	9	3.0	1-3	.333	0-2	.000	0-0	.000	1	1	2	0.7	1	0	0	1	0	0	2	0.7
25	Uhl, Dom	6-0	26	4.3	1-4	.250	0-1	.000	1-4	.250	2	6	8	1.3	2	0	1	4	1	0	3	0.5
20	Till, Riley	4-0	13	3.3	0-3	.000	0-3	.000	0-0	.000	0	1	1	0.3	1	0	0	1	0	1	0	0.0
	Team										15	19	34		1			1				
	Total	11	2200		304-654	.465	96-248	.387	167-256	.652	141	313	454	41.3	190	2	201	155	56	62	871	79.2
	Opponents	11	2200		295-707	.417	81-245	.331	145-196	.740	135	262	397	36.1	226	2	157	134	37	84	816	74.2

TEAM STATISTICS	IOWA	OPP
SCORING	871	816
Points per game	79.2	74.2
Scoring margin	+5.0	-
FIELD GOALS-ATT	304-654	295-707
Field goal pct	.465	.417
3 POINT FG-ATT	96-248	81-245
3-point FG pct	.387	.331
3-pt FG made per game	8.7	7.4
FREE THROWS-ATT	167-256	145-196
Free throw pct	.652	.740
F-Throws made per game	15.2	13.2
REBOUNDS	454	397
Rebounds per game	41.3	36.1
Rebounding margin	+5.2	-
ASSISTS	201	157
Assists per game	18.3	14.3
TURNOVERS	155	134
Turnovers per game	14.1	12.2
Turnover margin	-1.9	-
Assist/turnover ratio	1.3	1.2
STEALS	62	84
Steals per game	5.6	7.6
BLOCKS	56	37
Blocks per game	5.1	3.4
ATTENDANČE	58479	42202
Home games-Avg/Game	5-11696	3-12902
Neutral site-Avg/Game	-	3-1165

Score by Periods	1st	2nd	Totals
lowa	421	450	871
Opponents	379	437	816

_	Date	Opponent		Score	Att.
	11/10/17	CHICAGO STATE	W	95-62	12100
	11/12/17	ALABAMA STATE	W	92-58	11637
	11/16/17	GRAMBLING STATE	W	85-74	10540
#	11/20/17	vs Louisiana	L	71-80	1200
#	11/21/17	vs South Dakota State	L	72-80	1275
	11/22/17	vs UAB	W	95-85	1020
	11/28/17	at Virginia Tech	L	55-79	7101
*	12/02/17	PENN STATE	L	73-77	12805
*	12/04/17	at Indiana	L	64-77	17222
2	12-07-17	at Iowa State	L	78-84	14384
	12/10/17	SOUTHERN	W	91-60	11397

<sup># =</sup> Cayman Islands Classic, George Town, Cayman Islands \* = Conference game