MAY 18-20 | CHAMPAIGN, ILL.



IOWA HAWKEY

ESTABLISHED 1890 | 7 BIG TEN CHAMPIONSHIPS | 4 NCAA REGIONAL APPEARANCES | 1 COLLEGE WORLD SERIES APPEARANCE | 16 ALL-AMERICANS

ESTABLIS	ESTABLISHED 1890 7 DIG TEN CHAMIFTONSHIFS							
2017 SCHEDULE								
<u>Date</u>	<u>Opponent</u>	<u>Time</u>						
Feb. 17	at South Florida	L, 4-9						
Feb. 18	at South Florida	W, 4-2						
Feb. 19	at South Florida	L, 0-6						
Feb. 22	Loras College	W, 8-1						
Feb. 24	^ vs. Alabama State	W, 9-2						
Feb. 25	^ vs. Alabama State	L, 3-4						
Feb. 26	^ vs. Morehead State	W, 14-7						
March 3	% vs. Hawai'i	W, 7-6						
March 4	% vs. Oral Roberts	W, 7-5						
March 5	% at Minnesota (BTN Plus)	L, 3-6						
March 7	Northern Illinois (BTN Plus)	W, 12-8						
March 10	! vs. Villanova	L, 1-10						
March 11	! vs. Bucknell	L, 1-7						
March 12	! vs. Lehigh	W, 15-7						
March 12	! vs. Lehigh	W, 8-3						
March 17	at Kansas State	L, 0-3						
March 18	at Kansas State	L, 4-5 (10)						
March 19	at Kansas State	W, 12-11 (10)						
March 22	Bradley (BTN Plus)	W, 12-1						
March 24	* Purdue (BTN Plus)	L, 0-2						
March 25	* Purdue (HAA)	W, 5-1						
March 26	* Purdue (HAA)	W, 7-2						
March 28	Grand View (BTN Plus)	W, 6-5						
March 31	UNLV (BTN Plus)	W, 3-0						
April 1	UNLV (BTN Plus)	W, 6-5						
April 1	UNLV (BTN Plus)	W, 7-6						
April 4	South Dakota State (BTN Plus)	W, 4-3						
April 7	* at Northwestern	W, 14-2						
April 8	* at Northwestern	L, 5-7						
April 9	* at Northwestern	L, 5-6						
April 11	Western Illinois (BTN Plus)	W, 4-1						
April 14	* at Nebraska	W, 7-6 (10)						
April 15	* at Nebraska	W, 5-3						
April 16	* at Nebraska (BTN)	L, 6-8						
April 19	at Bradley (ESPN3)	L, 4-6						
April 21	* Rutgers (BTN Plus)	W, 8-3						
April 22	* Rutgers (BTN)	L, 3-5						
April 23	* Rutgers (BTN Plus)	L, 5-13						
April 25	Milwaukee (BTN Plus)	W, 4-3						
April 28	* Penn State (BTN Plus)	W, 4-2						
April 28	* Penn State (BTN Plus)	W, 8-2						
April 29	* Penn State (BTN Plus)	W, 9-1						
May 2	at Western Illinois	L, 5-7						
May 5	* at Michigan State (BTN Plus)	W, 3-2						
May 6	* at Michigan State (BTN Plus)	L, 1-2						
May 7	* at Michigan State (BTN Plus)	W, 9-4						
May 12	* Ohio State (BTN Plus)	W, 9-5						
May 13	* Ohio State (BTN Plus)	L, 7-12						
May 14	* Ohio State (BTN Plus)	W, 11-10						
May 16	Nebraska Omaha (BTN Plus)	W, 9-8						
May 18	* at Illinois (FightingIllini.com)	6 p.m.						
May 19	* at Illinois (FightingIllini.com)	6 p.m.						
May 20	* at Illinois (FightingIllini.com)	1 p.m.						
May 24-28	@ at Big Ten Tournament	TBA						

All times Central and subject to change | ^ Hoover Classic at Hoover, Ala. |! Snowbird Baseball Classic (Port Charlotte, Fla.) | % DQ Classic (Minneapolis) | * Big Ten Conference contest | @ Big Ten Tournament (Bloomington, Ind..) | Big Ten Network (BTN) | BTN Plus on BTN2Go (BTN Plus) | Hawkeye All-Access (HAA) |

Instagram: UIBaseball

NCAA Regionals

June 2-4



IOWA HAWKEYES (32-18, 13-8)

HEAD COACH | RICK HELLER (4TH SEASON) | CAREER RECORD: 823-650-4

ILLINOIS FIGHTING ILLINI (22-26, 8-13)

HEAD COACH | DAN HARTLEB (12TH SEASON) | CAREER RECORD: 376-279-1

GAMES 51-53 | CHAMPAIGN, ILL. | ILLINOIS, FIELD | PITCHING PROBABLES

GAME 51 | MAY 18 | 6 P.M. (CT)

GAME 52 | MAY 19 | 6 P.M. (CT)

GAME 53 | MAY 20 | 1 P.M. (CT)

Live Stats

Live Stats

Hawkeye Radio Network/WDQB/HAA Internet_ Fighting Illini Productions (fightingillini.com) Live Stats hawkeyesports.com

Internet_Fighting Illini Productions (fightingillini.com)

Internet_ Fighting Illini Productions (fightingillini.com)

Hawkeve Radio Network/WDOB/HAA

_Hawkeye Radio Network/KKFD/WDQB/HAA

hawkeyesports.com

hawkeyesports.com

RHP Nick Gallagher (7-1, 2.33 ERA, 72 K, 19 BB)

(2-6, 5.16 ERA, 51 K, 38 BB)

RHP Tv Weber



LHP Ryan Erickson



(2-3, 3.30 ERA, 38 K, 23 BB) **RHP Cyrillo Watson**



(3-4, 5.92 ERA, 29 K, 19 BB)





RHP Matthew James (1-1, 5.15 ERA, 38 K, 21 BB)

LEADING OFF

- The Hawkeyes clinched a berth in the Big Ten Tournament for a school record fourth straight season with their 11-10 come-from-behind victory over Ohio State on May 14. Iowa is fifth in the league standings with three games remaining in the regular season -- two games back of league-leading Minnesota.
- lowa has won seven of its last nine Big Ten series dating back to the 2016 season. The Hawkeyes have won three straight league series and five of seven this season.
- The Hawkeyes have posted four straight 30-win seasons for the first time since winning 30 or more games in seven consecutive seasons from 1979-85.
- lowa finished with a 19-4 record at Duane Banks Field this season -- the most home wins since 1989 (19-2). The Hawkeyes are 52-14 at home dating back to the 2015 season. Iowa won eight straight home games from March
- Junior Jake Adams earned his second Big Ten Player of the Week honor of the season after hitting .500 and homering in three straight games in the series win over Ohio State. Adams was also selected as the College Sports Madness Big Ten Player of the Week on May 15.
- Adams has hit five home runs over his last four games, giving him 21 blasts this season -- one off tying the school record. The home run total is the most by a Hawkeye since 1999 and tied for the second most all-time with Tim Costo and Brad Carlson.
- All-America candidate?! Adams is third nationally in home runs, fourth in total bases (146), sixth in slugging percentage (.734), and 17th in RBIs (59).
- Junior Nick Gallagher, who was the Big Ten Pitcher of the Week on May 1, is 5-0 with a 1.61 ERA over his last eight starts. In Big Ten play, Gallagher is 4-0 with a 1.87 ERA, posting a quality start in five of his seven starts.
- The Hawkeyes rank in the top five in the Big Ten in nine different offensive categories, including ranking second in doubles (96) and slugging percentage (.441), third in runs (307), RBIs (282), home runs (51), and on-base percentage (.375), fourth in batting average (.286) and hits (487), and fifth in total bases (752).
- lowa is 10th nationally with 54 double plays this season and the team ranks 30th with a .978 team fielding percentage.
- In Big Ten play, Iowa is second in team batting average (.299), third in team fielding percentage (.978), and sixth in ERA (4.21). Mason McCoy is tied for the league lead in runs (23), while Jake Adams is tied for first in home runs (7) and doubles (10).
- Follow the Hawkeyes on social media via Facebook/iowa baseball, Twitter/UIBaseball, and Instagram/UIBaseball.





lowa native Rick Heller is entering his fourth season as head coach of the University of Iowa baseball program. Heller was tabbed as the 20th head coach in program history on July 12, 2013.

Heller, an Eldon, lowa, native, has been head coach at four institutions -- lowa (2014-present), Indiana State (2009-13), Northern lowa (1999-2009), and Upper lowa (1987-99) -- leading all four schools to NCAA postseason play. He is one of nine coaches all-time and one of five active coaches to lead three different Division I programs to NCAA Regional play.

In 2015, Heller guided the Hawkeyes to an at-large berth into NCAA Regional play and posted the school's first NCAA Tournament win since 1972. He led Indiana State to its first outright Missouri Valley Conference title in 2012, and Northern lowa to the MVC title and into the NCAA Tournament in 2001, the first and only regional appearance for the Panthers as a Division I program.

Heller has rejuvenated the lowa program in just three seasons, going 101-67, making him the winningest coach in his first three seasons in school history. He is the first lowa coach to lead the program to the postseason in three consecutive years, he has coached at least one first-team All-Big Ten selection each season, and has 11 Major League Baseball Draft picks in three seasons — the most in a three-year stretch since 1991-93.

The success has translated on the recruiting trail, where Heller has turned the Hawkeyes into a major player on the national recruiting scene. lowa had the top-rated class in the Big Ten -- and 18th-best nationally -- in 2015, and the 2016 class was ranked third in the league.

In 30 seasons as a head coach, Heller owns a career record of 823-650-4. He is one of two lowa head coaches to lead the program to the NCAA Tournament.

HELLER YEAR-BY-YEAR

2002

No. Iowa

30-25-1 .545

Year	School	Record	Pct.	2003	No. Iowa	27-28	.491
1988	Upper IA	7-30	.189	2004	No. Iowa	25-31	.446
1989	Upper IA	10-23	.303	2005	No. Iowa	26-28	.481
1990	Upper IA	19-17	.527	2006	No. Iowa	28-27	.509
1991	Upper IA	22-13	.629	2007	No. Iowa	23-28	.450
1992	Upper IA	23-16	.590	2008	No. Iowa	30-24	.556
1993	Upper IA	21-15-1	.581	2009	No. Iowa	23-26	.469
1994	Upper IA	21-18-1	.538	2010	Ind. State	35-19	.648
1995	Upper IA	31-13	.705	2011	Ind. State	29-28	.509
1996	Upper IA	37-14	.725	2012	Ind. State	41-19	.683
1997	Upper IA	30-14	.682	2013	Ind. State	26-25	.510
1998	Upper IA	38-8	.826	2014	lowa	30-23	.566
1999	Upper IA	30-15-1	.663	2015	lowa	41-18	.695
2000	No. Iowa	23-33	.411	2016	lowa	27-25	.519
2001	No. Iowa	35-28	.556	2017	lowa	32-18	.640
	1988 1989 1990 1991 1992 1993 1994 1995 1996 1997 1998 1999 2000	1988 Upper IA 1989 Upper IA 1990 Upper IA 1991 Upper IA 1992 Upper IA 1993 Upper IA 1994 Upper IA 1995 Upper IA 1996 Upper IA 1997 Upper IA 1998 Upper IA 1999 Upper IA 2000 No. lowa	1988 Upper IA 7-30 1989 Upper IA 10-23 1990 Upper IA 19-17 1991 Upper IA 22-13 1992 Upper IA 23-16 1993 Upper IA 21-15-1 1994 Upper IA 21-18-1 1995 Upper IA 31-13 1996 Upper IA 37-14 1997 Upper IA 30-14 1998 Upper IA 30-15-1 2000 No. lowa 23-33	1988 Upper IA 7-30 .189 1989 Upper IA 10-23 .303 1990 Upper IA 19-17 .527 1991 Upper IA 22-13 .629 1992 Upper IA 23-16 .590 1993 Upper IA 21-15-1 .581 1994 Upper IA 21-18-1 .538 1995 Upper IA 31-13 .705 1996 Upper IA 37-14 .725 1997 Upper IA 30-14 .682 1998 Upper IA 30-15-1 .663 2000 No. lowa 23-33 .411	1988 Upper IA 7-30 .189 2004 1989 Upper IA 10-23 .303 2005 1990 Upper IA 19-17 .527 2006 1991 Upper IA 22-13 .629 2007 1992 Upper IA 23-16 .590 2008 1993 Upper IA 21-15-1 .581 2009 1994 Upper IA 21-18-1 .538 2010 1995 Upper IA 31-13 .705 2011 1996 Upper IA 37-14 .725 2012 1997 Upper IA 30-14 .682 2013 1998 Upper IA 30-15-1 .663 2015 2000 No. lowa 23-33 .411 2016	1988 Upper IA 7-30 .189 2004 No. lowa 1989 Upper IA 10-23 .303 2005 No. lowa 1990 Upper IA 19-17 .527 2006 No. lowa 1991 Upper IA 22-13 .629 2007 No. lowa 1992 Upper IA 23-16 .590 2008 No. lowa 1993 Upper IA 21-15-1 .581 2009 No. lowa 1994 Upper IA 21-18-1 .538 2010 Ind. State 1995 Upper IA 31-13 .705 2011 Ind. State 1996 Upper IA 37-14 .725 2012 Ind. State 1997 Upper IA 30-14 .682 2013 Ind. State 1998 Upper IA 30-15-1 .663 2015 lowa 2000 No. lowa 23-33 .411 2016 lowa	1988 Upper IA 7-30 .189 2004 No. Iowa 25-31 1989 Upper IA 10-23 .303 2005 No. Iowa 26-28 1990 Upper IA 19-17 .527 2006 No. Iowa 28-27 1991 Upper IA 22-13 .629 2007 No. Iowa 23-28 1992 Upper IA 23-16 .590 2008 No. Iowa 30-24 1993 Upper IA 21-15-1 .581 2009 No. Iowa 23-26 1994 Upper IA 21-18-1 .538 2010 Ind. State 35-19 1995 Upper IA 31-13 .705 2011 Ind. State 29-28 1996 Upper IA 37-14 .725 2012 Ind. State 41-19 1997 Upper IA 30-14 .682 2013 Ind. State 26-25 1998 Upper IA 30-15-1 .663 2015 Iowa 30-23 2

Instagram: UIBaseball

Totals

823-650-4

THIS WEEK

The University of Iowa baseball team closes out the regular season with a three-game series at Illinois from May 18-20 at Illinois Field in Champaign, Illinois. Thursday and Friday's games begin at 6 p.m. (CT), while Saturday's finale is set for 1 p.m.

GAME COVERAGE

- All three games will be carried on select stations around the state via the Hawkeye Radio Network and be streamed online via Hawkeye All-Access with Zach Mackey on the call.
- Select games will be available on AM-800 KXIC in lowa City and all three contests will be on WDBQ in Dubuque.
- The duration of the series will also be video streamed online via Fighting Illini Productions at fightingillini.com.
- Live statistics will be available at www. hawkeyesports.com and fans can follow the action via Twitter/UIBaseball.

IOWA TIDBITS

- lowa has scored seven or more runs in each of its last five games and have at least nine hits in all five contests. The Hawkeyes had an 11 run outburst May 14 against Ohio State, the most runs scored since April 7 (14 at Northwestern).
- The Hawkeyes have Big Ten series victories against Purdue, at Nebraska, Penn State, at Michigan State, and Ohio State. The road series win in Lincoln was the first in program history.
- lowa has won 20 of its last 22 midweek games dating back to the 2015 season. The Hawkeyes closed out midweek play with a 9-8 victory over Omaha on May 16 in lowa City. lowa went 8-2 in midweek contests in 2017.
- lowa hit two grand slams -- one from Tyler Cropley and one from Robert Neustrom -- in a 12-1 midweek victory over Bradley on March 22. It was the team's third grand slam of the season.
- The Hawkeyes have had 10 or more hits in 27 games this season and have scored 10 or more runs in seven contests. Iowa has scored seven or more runs in 21 games.
- lowa won its first 13 games when finishing with 10 or more hits. The team is 21-6 when reaching the 10-hit mark.

ILLINOIS NOTABLES

- The Fighting Illini have won two of their last three Big Ten series, taking 2-of-3 games against Minnesota and Maryland before dropping 2-of-3 games at Rutgers last weekend. Illinois is 22-26 overall and 8-13 in Big Ten play.
- Illinois is 4-6 against ranked opponents this season, posting wins over No. 21 Coastal Carolina, No. 18 Michigan, and two victories over No. 24 Maryland.
- The Fighting Illini are hitting .259 as a team and average 5.7 runs per game. Three players

hitting over .300 with Jack Yalowitz hitting .340 with 12 home runs and 43 RBIs. Pat McInerney is hitting .308 with 14 home runs and 40 RBIs.

- Illinois has a 5.73 team ERA and surrender 6.3 runs per contest. The Illini have give up 438 hits over 422 1/3 innings and have 326 strikeouts to 240 walks.
- Illinois will start RHP Ty Weber (2-6, 5.16 ERA) on Thursday, RHP Cyrillo Watson (3-4, 5.92 ERA) on Friday, and RHP Matthew James (1-1, 5.15) ERA on Saturday.
- Closer Joey Gerber is 2-1 with a 4.60 ERA with eight saves. He has 40 strikeouts in 31 1/3 innings.

SERIES RECORD

- Illinois leads the all-time series, 126-84-2. The Hawkeyes won 2-of-3 games last season in lowa City.
- This is lowa's first trip to Champaign since 2011 when the Fighting Illini took 2-of-3 games.

ADAMS EARNS 2 WEEKLY HONORS

Junior Jake Adams was selected as the Big Ten Player of the Week for a second time this season and as the College Sports Madness Big Ten Player of the Week after batting .500 and hitting home runs in three straight games in lowa's series win over Ohio State.

4 x 30

lowa secured its fourth straight 30-win season with its 9-5 series-opening victory over Ohio State on May 12 in lowa City. The program hasn't enjoyed a better stretch since posting seven consecutive 30 win campaigns from 1979-85.

• The Hawkeyes won 30 games in Heller's first season, 41 in 2015 en route to the program's first NCAA Regional appearance since 1990 before winning 30 games last season in a run to the Big Ten Tournament title game.

OFF TO BLOOMINGTON

lowa clinched its school-record fourth straight Big Ten Tournament berth with its 11-10 comefrom-behind victory over Ohio State on May 14. The tournament will be held May 24-28 in Bloomington, Indiana. Minnesota, Nebraska, Michigan, and Maryland have also clinched berths.

INSIDE THE NUMBERS

- lowa is out-scoring its opponents, 40-26, in the first inning this season. The Hawkeyes are 17-5 when scoring first.
- Over the first three innings, lowa is outscoring its opposition, 108-76.
- The Hawkeyes are 23-2 when scoring six or more runs this season. Iowa is 9-16 when scoring five runs or less.
- lowa is 20-9 when hitting a home run this



Twitter: @UIBaseball



season. The team is 12-4 when hitting two or more long balls.

- The Hawkeyes are 23-3 when leading after six innings, 24-2 after seven innings, and 24-1 after eight innings this season.
- Twenty-five games have been decided by two runs or less this season; lowa is 15-10.

BANKS MAGIC

- lowa finished 19-4 at home this season running its record to 52-14 at Banks Field since the start of the 2015 season. The 19 wins are the most by the team since winning 1989 (19-2).
- The Hawkeyes went 17-3 in 2015 -- the most home victories since 1996 -- and followed it up with 16 home wins in 2016. Iowa has 10 walk-off victories at Duane Banks Field since the start of 2015.

COMEBACK KIDS

The Hawkeyes have overcome deficits in 17 of their 32 victories this season. Iowa has posted walk-off victories in four games this season.

- Chris Whelan had the game-winning RBI single in the bottom of the ninth inning in lowa's 6-5 victory over UNLV on April 1.
- Mason McCoy had the game-winning RBI single in the Hawkeyes' 4-3 victory over Milwaukee on April 25.
- Robert Neustrom had a walk-off two-run home run -- a ball that traveled 446-feet over the batter's eye in center field at Banks Field -- to give Iowa an 11-10 win over Ohio State on May 14.
- McCoy hit a laser at the Maverick shortstop in the ninth inning May 16, allowing Corbin Woods to score the game-winning run in a 9-8 victory in the home finale.

NO DEFICIT IS TOO BIG

lowa rallied from a 9-2, sixth-inning deficit in the 11-10 come-from-behind win over Ohio State on May 14. It was the largest deficit the Hawkeyes have overcome since rallying from an 8-1 hole to defeat second-seeded Michigan, 11-8, in the semifinals of the 2010 Big Ten Tournament.

• The Hawkeyes railled from an 8-3, sixthinning deficit in their 9-8 victory over Omaha on May 16.

IOWA SETS SINGLE-SEASON K RECORD

The lowa pitching staff has set the singleseason strikeout record for a second straight season in 2017. Iowa has 400 strikeouts in 50 games, averaging eight punch outs per contest. The squad has shattered the previous record of 382 strikeouts set in 2016.

Instagram: UIBaseball

BIG BLAST BOB

Sophomore Robert Neustrom hit a walk-off 446-foot, two-run home run over the batter's eye in center field in lowa's 11-10 victory over Ohio State on May 14. It was Neustrom's first career walk-off home run and the first by a Hawkeye since Nick Day's blast in the opening round of the 2015 Big Ten Tournament in Minneapolis (which also downed Ohio State). It was lowa's first walk-off home run at Banks Field since Jason White in 2007 (against Illinois).

#SWINGFASTER

The Hawkeyes are tied for third in the Big Ten with 51 home runs this season. Ten different players have hit at least one home run.

- The 51 home runs are the most for the team in the Rick Heller era and the most for the Hawkeyes since 1999 when the team had 73
- lowa had 26 home runs in 56 games during the 2016 season.

GOING, GOING...

Junior Jake Adams is leading the Big Ten with 21 home runs this season. The South Dakota native has hit five home runs in his last four games, including two May 16 against Omaha. He is believed to be the first Hawkeve to homer in four straight contests.

- Adams is third nationally with 21 home runs. Morehead State's Niko Hulsizer is the national leader with 24.
- Adams' 21 home runs are the most by a Hawkeye since Brad Carlson in 1999 and are tied for the second-most in a single-season in program history. John Knapp hit 22 home runs in 1986.
- lowa is 15-3 when Adams hits a home run this season.
- Adams has two multi-homer games this season. He hit three home runs (and had seven RBIs) in Iowa's 12-11, 10-inning victory at Kansas State on March 19, becoming the first Hawkeye since Jason White in 2007 to hit three home runs in the same game. Adams hit two solo home runs in lowa's 9-8 victory over Omaha on May 16.
- In his three collegiate seasons, Adams has 63 home runs. He hit a school-record 25 home runs last year during his All-America season at DMACC and 42 in his two-year junior college career -- a school record.

MORE THAN A HOME RUN HITTER

Sure, Jake Adams has a Big Ten-best 21 home runs, but he's more than a home run hitter. Adams has hit safely in 39 games, reached safely in 44 contests, and posted 24 multi-hit games. He is tied for sixth in the Big Ten with a .347 batting average.

• Adams also leads the Big Ten in RBIs (59),

TEAM COMPARISON

Below is a look at how lowa stacks up against this week's opponent in overall statistics.

Overall Record Home/Away/Neutral Conference Record vs. Top 25 Last 10 games	10WA 32-18 19-4/7-11/6-3 13-8 0-0 7-3	ILL 22-26 10-9/10-15/2-2 8-13 4-6 6-4
Batting Avg.	.286	.259
Runs	307	272
Hits	487	433
2B-3B-HR	96-8-51	73-11-53
RBIs	282	252
ERA	4.39	5.73
Innings	442.2	422.1
Hits	471	438
Runs-Earned	245-216	302-269
ВВ-К	186-400	240-326
Fielding Pct.	.978	.974
Errors	43	47
Double Plays	54	56

2017 B1G STANDINGS (As of May 16)

Team	B1G	Pct.	Overall	Pct.
Minnesota	14-6	.700	32-17	.653
Nebraska	14-6-1	.690	32-17-1	.650
Michigan	14-7	.667	40-12	.769
Maryland	15-9	.625	33-17	.660
IOWA	13-8	.619	32-18	.640
Indiana	12-8-1	.595	30-19-2	.608
Purdue	10-11	.476	27-24	.529
Northwestern	10-11	.476	21-28	.429
Michigan State	9-12	.429	28-21	.571
Illinois	8-13	.381	22-26	.458
Rutgers	7-13	.350	19-31	.380
Ohio State	7-14	.333	21-32	.396
Penn State	3-18	.143	17-35	.327

May 18-20 Michigan vs. Michigan State Rutgers at Northwestern Maryland at High Point Nebraska at Penn State Indiana at Ohio State Iowa at Illinois Purdue at Minnesota

May 24-28 Big Ten Tournament (Bloomington, Ind.)





UNIVERSITY QUICK FACTS	
Location:	Iowa City, Iowa
Enrollment:	
Founded:	
Nickname:	
Colors	Black and Gold
Conference:	Big Ten
National Affiliation	MCAA Division I
President:	Carry A Parta
Director of Athletics:	Udry A. Barta
Baseball Secretary:	Kendra Wieditz
Baseball Office	
	Iowa City, Iowa 52242
	(319) 335-9389
BASEBALL INFORMATION	
Head Coach	Rick Heller/4th season
Alma Mater/Year	
Recruiting Coordinator	Marty Sutherland/4th season
Alma Mater/Vear	Morthorn Jours /2002
Alma Mater/Year Pitching Coach	Coott Brickman / Ath coason
Alma Mater/Veer	Northern Iowa/1998
Volunteer Assistant Coach (Hitting Co	
Alma Mater/Year	University of Iowa/2015
Director of Baseball Operations	
Alma Mater/Year	Mount Mercy/1998
2017 TEAM INFORMATION	
2016 Record	30-26
Home	
	7-15
N C I	7-4
Big Ten Record/Finish	12/12/t8th
Postseason	
2017 OUTLOOK	17/17
Letterwinners Returning/Lost	
Starters Returning/Lost	3+VH/5
Pitchers Returning/Lost	
Newcomers	18
STADIUM INFORMATION	
Home Facility	Duane Banks Field
Capacity	
Opened	1974
Dimensions	329-373-395-373-329
Surface	
MEDIA INFORMATION	
Associate SID/Baseball Contact	
Email	james-allan@uiowa.edu
Cell Phone	(319) 530-5792
Student Assistant/Secondary Co	ontact Austin Bramley
Email	austin-bramley@uiowa.edu
Cell Phone	(712) 298-1705
Athletic Communications Phone	e (319) 335-9411
Athletic Communications Fax	
Press Box Phone	
Website	
WCD3ICC	nawkeyesports.com

Twitter

Facebook: Instagram: slugging percentage (.734), and total bases (146), while ranking second in hits (69) and third in runs (45). His 14 doubles are tied for seventh in the league.

RBI KINGS

Junior Jake Adams and sophomore Robert Neustrom are first and fourth in the Big Ten in RBIs. Adams is leading the league with 59 RBIs -- the most by a Hawkeye since 2008. Adams has driven in at least one run in 31 games. Neustrom is fourth with 49 RBIs; he had the game-winning RBI double in Iowa's 4-3 win over South Dakota State on April 4 and a walk-off two-run home run in lowa's 11-10 victory over Ohio State.

- Adams drove in seven runs (on three home runs) in lowa's 12-11 victory over Kansas State on March 19. It was Adams' second game with six or more RBIs this season. He is tied for 17th nationally in RBIs.
- Iowa is 26-6 when Adams has at least one RBI.
- Adams is on pace for 65 RBIs this season, which would tie for the eighth-most in a single-season in program history.
- Neustrom had a career-best four hits and five RBIs to complete lowa's doubleheader sweep of Lehigh on March 12. Neustrom has seven games with three or more RBIs.

CONSISTENT SOPHOMORE

Sophomore Robert Neustrom has hit safely in 41 games this season and the outfielder had a careerbest 14-game hitting streak from April 4-28. He has two 10-plus game hitting streaks, as he opened the year with an 11-game hitting streak.

- Neustrom's 67 hits are tied for fifth in the Big Ten, he is tied for third in the conference with 15 doubles, and has 21 multi-hit games. He has 11 games this season with two or more RBIs and has driven in at least one run in 28 games. Iowa is 20-8 when Neustrom has at least one RBI.
- He tallied his first career four-hit game against Lehigh, finishing 4-for-5 with a career-best five RBIs.
- The Sioux City, Iowa native, has a career-best five home runs.

MCCOY: THE SHORTSTOP

After being lowa's primary third baseman as a junior, Mason McCoy is back at his natural position at shortstop in 2017. The Illinois native is tied for the Big Ten lead in doubles (16), is second in runs (46), and fourth in hits (68), while ranking 13th in the league with a .335 batting average.

- McCoy tied a career-high with a 15-game hitting streak from April 4-28. He has reached base safely in a career-best 24 straight games -- the longest streak by a Hawkeye since Eric Toole's 31-game reached base streak in 2015.
- McCoy has 21 multi-hit games this season and has hit safely in 42 contests. He has scored at least one run in 30 games. He tied a career-high, scoring four runs in lowa's 9-4 series-clinching victory at Michigan State and he had a solo home run -- his third of the year -- in game two.
- McCoy was an Northwest League All-Star selection in both 2015 and 2016, playing for the La Crosse
- McCoy is one of the top all-around shortstops in the Big Ten. He has just lowa has just six errors in a Big Ten-leading 285 chances this season.

WAY TO GO WHELAN

Sophomore Chris Whelan is hitting .331 with 32 runs and 19 RBIs. He also has five home runs and nine doubles.

- Whelan connected on a leadoff home run in lowa's 9-8 victory over Omaha on May 16. It was the Hawkeyes' first leadoff home run since Eric Toole at the 2015 Big Ten Tournament.
- The Illinois native is hitting .500 over his last five games with three-hit games in four contests. Whelan hit two home runs in lowa's 5-3 loss to Rutgers on April 22.
- Whelan has 19 multi-hit games this season and he reached base safely in a career-best 14 straight games from April 1-23.

B1G OVERALL STATS (As of 5/16)

Batting Average

1.	Minnesota	.297
2.	Michigan State	.293
3.	Michigan	.289
4.	IOWA	.286

ERA

@UIBaseball

UIBaseball

facebook.com/iowabaseball

2.	Nebraska	3.56
3.	Michigan State	3.73
6.	IOWA	4.39

Fielding Percentage

He	uning i ercentage	
1.	Michigan	.983
2.	Minnesota	.980
3.	Indiana	.979
5.	IOWA	.978

B1G-ONLY OVERALL STATS (5/16)

Batting Average

1.	Minnesota	.325			
2.	IOWA	.299			
3.	Nebraska	.293			
ERA					
1.	Maryland	3.61			
2.	Michigan	3.68			
3.	Minnesota	3.99			
6.	IOWA	4.21			
Fielding Percentage					

1.	Michigan	.98
2.	Indiana	.98
3.	IOWA	.97

Twitter: @UIBaseball Instagram: UIBaseball



2017 WEEKEND	IN ST	ATS																	
				В	ATTING	i							PIT	CHING			FI	IELDING	G
SERIES	W-L	AVG	R	Н	2B	3B	HR	RBI	BB-SO	SB-A	ERA	IP	Н	R-ER	BB-SO	BAA	PO-A	E	FLD
at South Florida	1-2	.179	8	17	2	1	3	8	11-39	3-4	4.68	25.0	26	17-13	11-21	.271	75-32	4	.964
at Hoover Classic	2-1	.307	26	31	10	0	3	23	22-12	5-5	4.00	27.0	29	13-12	11-21	.279	81-37	1	.992
at DQ Classic	2-1	.304	17	31	5	0	6	16	9-17	5-7	5.88	26.0	27	17-17	11-23	.281	78-40	1	.992
at Snowbird Classic	2-2	.321	25	44	9	0	1	23	23-28	3-8	6.00	36.0	45	27-24	13-40	.310	108-39	2	.987
at Kansas State	1-2	.226	16	24	2	0	4	15	12-17	0-0	5.86	27.2	36	19-18	13-21	.321	83-41	2	.984
Purdue	2-1	.351	12	33	6	2	0	12	8-13	3-7	1.67	27.0	22	5-5	10-30	.250	81-36	1	.992
UNLV	3-0	.263	16	26	11	1	1	13	10-13	4-4	2.00	27.0	24	11-6	10-20	.242	81-31	5	.957
at Northwestern	1-2	.312	24	34	7	0	5	23	20-21	5-8	4.68	25.0	27	15-13	8-20	.287	75-37	1	.991
at Nebraska	2-1	.296	18	34	8	0	3	18	9-13	1-2	4.33	27.0	31	17-13	15-20	.284	81-36	4	.967
Rutgers	1-2	.277	16	28	4	1	5	15	8-17	1-5	6.00	27.0	35	21-18	14-17	.330	81-41	4	.968
Penn State	3-0	.290	21	29	6	1	3	17	15-27	10-11	1.33	27.0	20	5-4	10-22	.211	81-32	3	.974
at Michigan State	2-1	.235	13	23	3	0	1	11	12-30	4-7	2.42	26.0	26	8-7	7-15	.280	78-39	2	.983
Ohio State	2-1	.333	27	36	6	0	6	24	10-16	2-2	9.00	27.0	47	27-27	13-30	.392	114-81	3	.974
at Illinois																			
Midweek	8-2	.285	68	97	17	2	10	63	42-78	12-13	3.99	88.0	76	43-39	40-100	.233	264-88	10	.972

IMPRESSIVE FRESHMAN

As lowa's every day center fielder, freshman Ben Norman is hitting .302 with 15 multi-hit games. He has scored 27 runs and has 14 RBIs and eight doubles, one triple, and one home run.

- Norman is lowa's top base-stealing threat, swiping 14 bags in 18 chances this season. He is tied for ninth in the Big Ten.
- Norman went 4-for-6 with two runs and two RBIs at Kansas State, which included a game-winning RBI double in the 10th inning of lowa's 12-11 extrainning win at Kansas State.

CROP HEATS UP

Junior Tyler Cropley was hitting as low as .105 midway through March before clawing himself out of his early-season hole. Cropley started April with a .203 average and through the first game in May, he has improved 64 points to a .267 clip.

- Cropley hit .308 with four home runs and four doubles in April, while driving in 12 runs and scoring 15 times. Since the UNLV series (March 31-April-1), Cropley is hitting a .326 average with eight doubles and four home runs. He has 10 multi-hit games during the stretch and has 21 RBIs.
- Cropley had the game-winning RBI single in the top of the ninth in the series opener at Michigan State before tying a career-high with four RBIs in the series-clinching victory in East Lansing.
- Over his last 10 games, Cropley is second on the team with a .364 (12-of-33) average with nine RBIs and five multi-hit games.

AROUND, AROUND THE MULBERRY BUSH

lowa has batted around the lineup eight times during the 2017 season. The Hawkeyes batted around twice in an April 7, 14-2 victory at Northwestern. lowa is 6-1 in such games.

- Feb. 24 vs. Alabama St. 9 batters 3rd 3 runs
 Feb. 26 vs. Morehead St. 10 batters 2nd 6
- reb. 26 vs. Morenead St. 10 batters 2nd b
- March 7 N. Illinois 10 batters 1st 5 runs
- April 7 at N'western 9 batters 2nd 5 runs
- April 7 at N'western 13 batters 8th 7 runs
- April 9 at N'western 9 batters 4th 3 runs

Instagram: UIBaseball

- April 29 Penn State 10 batters 8th 5 runs
- May 7 at Michigan St. 9 batters 9th 4 runs

OFFENSIVE TIDBITS

• Senior Corbin Woods hit a game-tying, three-run home run in the eighth inning of lowa's 11-10 victory over Ohio State on Senior Day on May 14. It was Woods' third hit and first three RBIs of the season. It was his second career home run. The Cedar Rapids, lowa, native also scored the game-winning run in lowa's walk-off win over Omaha on May 16.

BALLS & STRIKES

- The Hawkeyes are sixth in the Big Ten with a 4.21 team ERA. lowa's staff ranks fifth in the league with 400 strikeouts, averaging 8.0 per game.
- lowa's pitching staff has had 10 or more strikeouts in a game 15 times this season, including in three of the last four games.
- Senior Josh Martsching factored into both victories at Michigan State, earning the win in the series opener and the save in the series finale. He is 3-0 with a 3.13 ERA this season with 36 strikeouts (to seven walks) over 31 2/3 innings and leads the team with five saves. Martsching has made two weekend appearances six times during the 2017 season.
- Martsching's 67 career appearances are the fourthmost in school history and his 10 career saves are seventh all-time.
- Sophomore Zach Daniels is second in the Big Ten with seven victories. He is 7-3 with a 3.72 ERA in 20 relief appearances. Daniels went a career long 4 2/3 innings against Ohio State on May 16. He finished with a career-best eight strikeouts.
- Redshirt freshman Kyle Shimp made his return May 2 at Western Illinois after missing three weeks with mono. Shimp earned his fourth victory at Michigan State, allowing one run on one hit in two innings and his fifth win, tossing a perfect inning against Omaha. Shimp hasn't allowed a run in nine of his 12 appearances, where he is 5-0 with a 2.70 ERA. Opponents are hitting .162 against the southpaw this season and he has surrendered more than one hit just twice in 12 appearances.

2017 QUALITY STARTS LOG

C.J. Eldred (1)

at South Florida - 6 IP, 3 H, 1 ER, 4 K, 0 BB

Ryan Erickson (3)

at Nebraska - 6 IP, 3 R (2 ER), 5 K, 2 BB vs. Penn State - 7.1 IP, 4 H, 1 R, 5 K, 3 BB at Michigan State - 7 IP, 5 H, 1 R, 3 K, 3 BB

Nick Gallagher (9)

at South Florida - 7 IP, 5 H, 1 ER, 4 K, 1 BB vs. Alabama State - 7 IP, 7 H, 2 R, 7 K, 2 BB vs. Hawai'i - 7 IP, 7 H, 3 ER, 8 K, 0 BB vs. UNLV - 7 IP, 3 H, 0 R, 6 K, 0 BB at Northwestern - 7 IP, 3 H, 0 R, 5 K, 2 BB vs. Rutgers - 6 IP, 5 H, 2 R, 4 K, 4 BB vs. Penn State - 8 IP, 3 H, 2 R, 1 ER, 10 K, 0 BB at Michigan State - 7 IP, 9 H, 1 R, 6 K, 1 BB vs. Ohio State - 7 IP, 10 H, 2 ER, 9 K, 1 BB

Cole McDonald (1)

vs. Bucknell - 6.1 IP, 3 ER, 5 H, 5 K, 2 BB

IOWA IN-SEASON ACCOLADES

Jake Adams

Big Ten Player of the Week - May 15 College Sports Madness Big Ten Player of the Week - May 15 Big Ten Player of the Week - March 6 DO Classic All-Tournament Team

Zach Daniels

Big Ten Pitcher of the Week - March 27

Nick Gallagher

Big Ten Pitcher of the Week - May 1

Matt Hoeg

DQ Classic All-Tournament Team

Mason McCoy

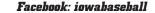
Big Ten Player of the Week - Feb. 27

Robert Neustrom

DQ Classic All-Tournament Team



Twitter: @UIBaseball



JUNIOR NICK GALLAGHER...

- is 15-4 with a 2.40 ERA in 35 career appearances, including 21 starts. He has 148 strikeouts against 48 walks in 161 innings.
- is 7-1 with a 2.32 ERA in 2017 -- his ERA is third in the Big Ten and wins are tied for second. He has 72 strikeouts to rank sixth and his 77 1/3 innings are fourth despite missing his March 17 start at Kansas State.
- In Big Ten play, Gallagher is 4-0 with a 1.87 ERA -- third-best in the league. He has 40 strikeouts over 43 1/3 innings and is limiting batters to a .245 average. He has had a quality start in five of his seven Big Ten starts.
- is 5-0 with a 1.61 ERA over his last eight starts. He has allowed 41 hits and fanned 46 over 50 1/3 innings.
- has nine quality starts in 2017 and has logged at least seven innings in eight of his 12 starts. Gallagher has five games with seven or more strikeouts this season.
- was the Big Ten Pitcher of the Week on May 1 after scattering three hits over eight innings and fanning a career-high 10 batters (without issuing a walk) against Penn State on April 28. It was his sixth win. He struck out eight of the first 10 batters he faced. He is the first Hawkeye since 2014 to strike out 10 in a game.
- punched out nine batters (to one walk) in his seventh win -- a 9-5 victory over Ohio State -- on May 12.
- went eight innings in lowa's 7-6 victory over Hawai'i at the DQ Classic where he had eight strikeouts (without walking a batter) in the game.
- tied for second in the Big Ten with eight victories as a sophomore, which were the sixth-most in a single-season in program history.
- was named to the 2016 Big Ten All-Tournament team after allowing one hit over six innings and fanning a career-high nine in a victory over Maryland.

SENIOR RYAN ERICKSON...

- will make his 10th consecutive start this weekend at Illinois. The southpaw is 2-3 with a 3.04 ERA since joining the starting rotation March 17 at Kansas State. He is 2-3 with a 3.30 ERA this season; ERA is ninth in the Big Ten. In league games, Erickson is 2-2 with a 3.32 ERA -- tied for the 11th-best ERA in the conference.
- has allowed 58 hits over 57 1/3 innings and fanned
 38. He is 8-5 in his career with a 3.43 ERA, fanning
 90 batters over 147 innings.
- Has three quality starts on the season, including two in back-to-back games against Penn State and Michigan State.
- earned his first career victory as a starter at Nebraska on April 15, allowing three runs (two earned) on six hits over six innings. It was his first career quality start.
- went a career-long 7 1/3 innings in a victory over Penn State on April 28. He tied a career-high with five strikeouts.

MISSING HAWKEYES

The Hawkeyes have dealt with adversity on the mound for much of the 2017 season. Left-handed pitchers Kole Kampen and Nick Allgeyer have missed the entire season following Tommy John surgery, and junior C.J. Eldred had season-ending surgery for a partial repair of the UCL on March 15 after making just one start in 2017.

• Sophomore Derek Lieurance also hasn't logged an inning because of a season-ending injury. Freshman Kyle Shimp missed three weeks in April with mono.

IOWA'S BACKBONE

The Hawkeyes have been built on pitching and defense under UI head coach Rick Heller.

- lowa has ranked in the top 14 nationally in the nation in team fielding percentage in each of the past two years. The Hawkeyes have been in the top four in the Big Ten throughout Heller's tenure.
- Iowa has posted team ERA records in each of the past two seasons (2.95 in 2015, 3.56 in 2016). The Hawkeyes ranked in the top four in the conference in both seasons.

TEAM CAPTAINS

lowa's team captains for the 2017 season are seniors Josh Martsching, Mason McCoy, and Corbin Woods, and junior C.J. Eldred.

#HELLERBALL

- UI head coach Rick Heller is one of nine coaches alltime to lead three different NCAA Division I teams to regional play.
- Heller recorded his 800th career win against Lehigh on March 12 at the Snowbird Classic in Florida.
- The Hawkeyes have won 30 or more games in each of Heller's four seasons as the helm of the program. It's a first for the team since winning 30 or more in seven straight seasons from 1979-85.
- Heller is the winningest coach in his first three seasons in program history, winning 101 games.
- lowa has advanced to the Big Ten Tournament in four straight years for the first time in program history.
- Heller has coached at least one first-team All-Big Ten selection each season, and has 11 Major League Baseball Draft picks in three seasons -- the most in a three-year stretch since 1991-93.
- lowa had a school-record six All-Big Ten selections in 2015. The Hawkeyes have had 13 All-Big Ten honorees in three seasons under Heller.
- lowa has posted winning streaks of nine games (in 2015) and seven games (in 2014) -- the longest streaks for the program since 2012.

FOLLOW THE HAWKEYES

lowa baseball fans can follow the Hawkeyes on Facebook/iowabaseball, Twitter: @UlBaseball, and Instagram/UlBaseball in addition to coverage on hawkeyesports.com.

Twitter: @UIBaseball

Instagram: UIBaseball



1 MASON McCOY

Sr. • SS • 6-0 • 182 Washington, Ill. • Illinois Central CC • Washington HS



E.	AB: 7 vs. Air Force, 4/13/16
프	H: 5 vs. Air Force, 4/13/16
1	R: 4, 2X, last at Michigan State, 5/7/17
A R	2B: 2 vs. Air Force, 4/13/16
Ü	3B: 1, 4X, LAST VS. RUTGERS, 4/21/17
	HR: 1, 5X, LAST AT MICHIGAN STATE, 5/5/17
	RBIs: 6 vs. Air Force, 4/14/16
	BB: 2, 7X, last vs. Omaha, 5/16/17
	SB: 2, 2X, last at Penn State, 5/20/16

				#1 N	lcCo	y, Ma	son -	50 g	ames	(All	game	es)									
Date Feb 17	Opponent at South Florida	Pos *SS	AB 4	R 1	н 3	RBI 0	2B 0	3B 1	HR 0	BB 0	SB 0	cs 0	НВР 3	SAC 0	SF 0	GDP ()	K 0	PO 3	A 5	E 1	Avg .750
Feb 18	at South Florida	*SS	3	1	1	1	Õ	Ó	1	1	Õ	Ő	Õ	Ő	Õ	Ŏ	2	2	5	Ó	.571
Feb 19	at South Florida	*SS	4	Ó	Ó	Ò	ŏ	ŏ	Ó	Ó	ŏ	ŏ	ŏ	ŏ	ŏ	ŏ	ō	ō	5	ŏ	.364
Feb 22	LORAS COLLEGE	*ss	4		1	1	Ō	Ō	Ō	1	1	Ō	Ō	Ō	Ō	Ō	Ō		Ō	Ō	.333
Feb 24	vs Alabama State	*ss	4	2	2	0	1	0	0	1	0	0	0	0	0	0	0	2	4	0	.368
Feb 25	vs Alabama State	*ss	4	1	2	1	1	0	0	1	1	0	0	0	0	0	0	3	3	0	.391
Feb 26	vs Morehead State	*ss	4	1		4	1	0	0	0	0	0	1	0	0	0	0	1		1	.407
Mar 03	vs Hawaii	*ss	5	1	2	0	1	0	0	0	0	0	0	0	0	0	0	1	1	0	.406
Mar 04	vs Oral Roberts	*ss	5	0	0	0	0	0	0	Q	0	1	0	0	0	1	1	1	5	0	.351
Mar 05	at Minnesota	*ss	3	1	1	0	0	0	0	1	0	0	0	0	0	0	0	2	3	0	.350
Mar 07	NORTHERN ILLINOIS	*ss	5	3	2	0	1	0	0	1	0	0	0	0	0	0	0	0		0	.356
Mar 10 Mar 11	vs Villanova vs Bucknell	*ss *ss	4	0	0	0	0	0	0	0	0	0	0	0	0	0	2	2 3 2	2 6 6	0	.327 .333
Mar 12	vs Lehigh-1	*SS	4			2	- 1	Ŏ	Ŏ	2	ő	ő	ő	Ó	Ó	1	ő	2	6	ő	.345
Mar 12	vs Lehigh-2	*SS	4	3	2	1	- 1	ŏ	ŏ	2	1	ŏ	ŏ	ŏ	ŏ	Ó	ŏ	4	2	ŏ	.356
Mar 17	at Kansas State	*SS	4	Ō	3	Ó	Ó	ŏ	ŏ	ō	Ó	ŏ	Ŏ	ŏ	Ŏ	Ŏ	Ŏ	2	4	Ŏ	.381
Mar 18	at Kansas State	*ss	5	Ť	Ť	Õ	Ŏ	Õ	Õ	Õ	Ŏ	Õ	Õ	Õ	Õ	Õ	Õ	4	6	Õ	.368
Mar 19	at Kansas State	ph	1	0	0	0	0	0	0	0	0	0	0	0	0	0	1	0	0	0	.362
Mar 22	BRADLEY	*SS	4	2	1	1	0	0	0	1	0	0	0	0	0	0	0	2	3	0	.356
Mar 24	PURDUE	*ss	3	0	2	0	0	0	0	1	0	0	0	0	0	0	0	4	2	0	.368
Mar 25	PURDUE	*ss	4	2	3	0	0	0	0	0	1	0	0	0	0	0	0	1	2	0	.387
Mar 26	PURDUE	*ss	3	1	1	0	1	0	0	1	0	0	0	0	0	0	1	4	3 2 2 3 6	0	.386 .368
Mar 28 Mar 31	GRAND VIEW UNLV	*ss *ss	4	0	0	0	0	0	0	0	0	0	0	0	0	0	0		5	0	.356
Apr 01	UNLV-1	*SS	4	ő	1	ő	Ő	ő	ő	Ó	ő	ő	ő	ő	ő	ő	ő	2	5	ő	.351
Apr 01	UNLV-2	*SS	5	Ŏ	Ó	1	ŏ	ŏ	ŏ	ŏ	Ŏ	Ő	ŏ	ŏ	ŏ	1	ŏ	2	ĭ	1	.333
Apr 04	SOUTH DAKOTA STA	*ss	4	ĭ	ĭ	Ó	ĭ	ŏ	ŏ	ŏ	ŏ	ŏ	ŏ	ŏ	ŏ	Ó	ĭ	2	4	Ó	.330
Apr 07	at Northwestern	*ss	5	3	3	4	1	Ō	1	1	Ō	Ō	Ō	0	Ō	Ō	1	4	6	Ō	.343
Apr 08	at Northwestern	*ss	5	1	1	0	0	0	0	0	0	0	0	0	0	1	0	1	3	0	.336
Apr 09	at Northwestern	*ss	4	1	2	0	1	0	0	1	0	1	0	0	0	0	0	4	4	0	.342
Apr 11	WESTERN ILLINOIS	*ss	4	0	2	0	0	0	0	0	0	0	0	0	0	0	0	3	4	0	.347
Apr 14	at Nebraska	*ss	4	0	1	0	0	0	0	1	0	0	0	0	0	0	1	1	3	1	.344
Apr 15	at Nebraska at Nebraska	*ss *ss	5 5	0	1	0	0	0	0	0	0	0	0	0	0	0	0	1	2	0	.338
Apr 16 Apr 19	at Bradley	*SS	5	0	1	1	0	0	0	0	0	0	0	Ö	0	0	0	0	1	0	.329
Apr 21	RUTGERS	*SS	4	2	3	Ó	Ö	1	Ö	ő	Ö	Ö	ő	Ŏ	ő	Ö	Ő	4	5	Ö	.340
Apr 22	RUTGERS	*ss	5	ō	ĭ	ŏ	ŏ	Ó	ŏ	ŏ	ŏ	ĭ	ŏ	ŏ	ŏ	ŏ	ĭ	1	4	ŏ	.336
Apr 23	RUTGERS	*ss	3	1	2	Ō	Ō	Ō	Ō	1	Ō	Ó	1	Ō	Ō	Ō	Ó	3	6	Ō	.342
Apr 25	MILWAUKEE	*ss	5	0	- 1	1	0	0	0	0	0	0	0	0	0	0	- 1	1	3	0	.338
Apr 28	PENN STATE-1	*ss	3	0	1	1	0	0	0	1	0	0	0	0	1	0	1	1	4	0	.338
Apr 28	PENN STATE-2	*ss	4	0	1	0	0	0	0	0	1	0	0	0	0	0	1	1	5	0	.335
Apr 29	PENN STATE	*ss	4	1	0	0	0	0	0	0	0	0	1	0	0	0	2	1	5 6	1	.327
May 02	at Western Illinois	*SS	5 4	0	2	1	0	0	0	0	0	0	0	0	0	0	0	2	9	0	.329
May 05 May 06	at Michigan State at Michigan State	*ss *ss	4	1	1	0	0	0	0	0	1	0	0	0	0	0	1	2	3	0	.326
May 07	at Michigan State	*SS	4	4	2	1	0	0	Ö	1	Ó	0	Ö	Ö	Ö	0	Ó	1	5	Ô	.330
May 12	OHIO STATE	*SS	4	ī	1	Ó	Õ	Õ	ő	1	Õ	ő	ŏ	ŏ	Õ	ő	Õ	4	2	Õ	.328
May 13	OHIO STATE	*ss	5	1		Ĭ	Ĭ	Ŏ	Ō	Ó	1	Ŏ	0	Ō	Ō	Ŏ	Ō	2	3	Ŏ	.330
May 14	OHIO STATE	*ss	5	1	2	1	1	Ŏ	Õ	0	Ó	Ō	Ŏ	0	0	Õ	0	3	4	Ŏ	.332
May 16	OMAHA	*ss	4	0	2	2	1	0	0	2	0	0	0	0	0	0	0	1	3	0	.33 <u>5</u> .335
Totals		49gs	203	46	68	27	16	2	3	24	7	3	3	1	2	5	17	101	178	6	.335

On base pct. .409 • Slugging pct. .478

SEASON HIGHLIGHTS

• Hitting .335 with 16 doubles, two triples, and three home runs... has 46 runs, 27 RBIs, and 24 walks... has reached base safely in a career-best 24 straight contests

2017 GAME-BY-GAME STATS

- Leads the Big Ten in doubles (16)... second in runs (46), fourth in hits (68), tied for 10th in total bases (97), and 13th in batting average (.335)... has a Big Ten-best 178 chances with only six errors
- Tops in conference in runs (23) in league games... tied for third in hits (32), and seventh in batting average (.368)
- Has hit safely in 42 games, including 21 multi-hit (16 two-hit, five three-hit) contests... reached base safely in 44 contests
- Tied a career-high 15 game hitting streak from April 4-28... currently riding an eight-game hitting streak with five two-hit contests
- Has started 49-of-50 games at shortstop... missed his first game as a Hawkeye in the series finale at Kansas State (3/9)
- Has there-straight two-hit games... hit a laser and reached on an error against Omaha (5/16), allowing the game-winning run to score in bottom of the ninth inning
- Tied a career-high, scoring four runs and finishing 2-for-4 in series finale at Michigan State... hit a solo home run in series opener (5/5) -- his third blast of the season
- Had a walk-off RBI single in the bottom of the ninth inning to give lowa a 4-3 victory over Milwaukee on April 25... it was his second career walk-off hit (vs. Ohio State, 2016 Big Ten Tournament)
- Big Ten Player of the Week on Feb. 27
- One of four Iowa team captains...two-time Northwoods League All-Star
- · Started 56 games in 2016, primarily at third base

CAREER	STATS												
YEAR	AVG.	G-GS	AB	R	Н	2B	3B	HR	RBIS	ВВ	НВР	so	SB-A
2016	.291	56-56	223	37	65	12	2	2	34	24	3	48	7-11
2017	.335	50-49	203	46	68	16	2	3	27	24	3	17	7-10
TOTALS	.312	106-105	426	83	133	28	4	5	61	48	6	65	14-21

Instagram: UIBaseball



Twitter: @UIBaseball



So. • RHP • 5-11 • 166 Robins, Iowa • Cedar Rapids Kennedy HS

2017 GAME-BY-GAME STATS

#2	Dar	niels	, Za	:h - 2	0 appe	aran	ces (All ga	mes)	
		п	гр	DD	00	2D	2D	IID	WD	DИ

Date Feb 17 Feb 22 Feb 26 Mar 05 Mar 12 Mar 12 Mar 22 Mar 25 Mar 25 Apr 01 Apr 04 Apr 08 Apr 14 Apr 08 Apr 14 Apr 21 Apr 21 Apr 24 Mar 25 Mar 21 Apr 24 Mar 21 Apr 24 Mar 25 Mar 34 Mar 34 Mar 34 Mar 34 Mar 35 Mar 36 Mar 36 Mar 37 Mar 37 Mar 37 Mar 38 Mar	Opponent at South Florida LORAS COLLEGE vs Morehead State vs Hawaii at Minnesota vs Lehigh-2 at Kansas State BRADLEY PURDUE GRAND VIEW UNLV-1 SOUTH DAKOTA STA at Northwestern at Nebraska at Nebraska RUTGERS MILWAUKEE PENN STATE at Michigan State OHIO STATE	G\$	1P 0.2 1.0 3.0 2.1 3.0 1.1 2.0 3.2 2.1 3.0 2.1 3.0 2.1 3.0 2.1 3.0 4.2 43.1	H 3 0 2 4 2 1 1 2 1 2 1 1 5 4 3	R 4 0 0 3 0 0 1 0 0 0 2 1 2 1 0 1 1 1 0 1 2 19	ER 4 0 0 3 0 0 1 0 0 0 2 1 2 1 0 0 1 1 1 0 0 2 18	BB 2 1 0 1 1 1 1 2 1 2 0 0 0 0 0 2 0 1 1 1 1	\$0 0 3 1 1 1 2 4 0 5 4 4 3 2 3 3 1 1 1 3 1 1 3 1 3 1 1 3 1 3 1 3	2B 0 0 0 0 0 0 0 0 0 0 0 0 0 0 0 0 0 0 0	3B 1 0 0 0 0 0 0 0 0 0 0 0 0 0 0 0 0 0 0	HR 0 0 0 0 0 0 0 0 0 0 0 0 0 0 0 0 0 0 0	WP 0 0 0 0 0 0 0 0 0 0 0 0 0 0 0 0 0 0 0	8K 0 0 0 0 0 0 0 0 0 0 0 0 0 0 0 0 0 0 0	HBP 0 0 0 0 0 0 0 0 0 0 0 0 0 0 0 0 0 0 0	IBB 0 0 0 0 0 0 0 0 0 0 0 0 0 0 0 0 0 0	\$core 4-9 8-1 14-7 7-6 3-6 8-5 12-1 5-5 6-5 4-3 9-1 11-10 132-92	W-L 0-1 0-1 1-1 1-1 1-1 2-1 3-1 4-1 5-1 6-2 6-2 6-2 7-2 7-3 7-3	Sv 0 0 0 0 0 0 0 0 0 0 0 0 0 0 0 0 1	54.00 21.60 7.71 11.12 7.88 5.73 5.84 5.02 4.00 3.91 3.81 4.06 4.02 3.93 4.08 3.82 3.74	NP 30 21 37 33 31 43 38 49 27 29 35 39 48 7 53 26 42 25 82
---	--	-----	---	---------------------------------	--	---	--	--	---	---	--	--	--	---	---	---	--	--	---	---

AB: 4, 9X, LAST VS. MINNESOTA, 5/25/16

H: 3 vs. Savannah State, 5/13/16

R: 2, 4X, vs. Maryland, 5/28/16

2B: 1, 2X, LAST AT MINNESOTA, 4/1/16

3B: N/A

HR: N/A

RBIs: 4 vs. Northwestern College, 3/8/16

BB: 3 vs. Maryland, 5/28/16

SB: 1, 6X, LAST VS. AT WESTERN ILLINOIS, 5/17/16

PITCHING

IP: 4.2 vs. Ohio State, 5/14/17

H: 5 vs. Ohio State, 5/14/17

R: 4 AT SOUTH FLORIDA, 2/17/17

ER: 4 AT SOUTH FLORIDA, 2/17/17

SO: 8 vs. Ohio State, 5/14/17

BB: 2, 5X, LAST VS. OHIO STATE, 5/14/17

SEASON HIGHLIGHTS

- Focusing solely on pitching after being a two-way player as a freshman
- Is 7-3 with a 3.74 ERA in 20 appearances... has 49 strikeouts over 43 1/3 innings
- Tied for second in the Big Ten with seven victories
- Big Ten Pitcher of the Week March 27
- Logged a career-best 4 2/3 innings against Ohio State... registered a career-high eight strikeouts
- Notched his first save of the season, allowing one run on four hits over three innings against Rutgers (4/21)
- Won his seventh game, going 2 1/3 innings against Penn State (4/29)... tallied his sixth win, going 2 1/3 innings against UNLV (4/1)... recorded his fifth win, tossing 2 2/3 perfect innings, fanning three, against Grand View (3/28)... picked up his fourth win, going a career-long 3 2/3 shutout innings against Purdue (3/25)... allowed just two hits and fanned four... tallied his third win of the season against Bradley (3/22), tossing two shutout innings, allowing one hit and fanning a career-high five... earned the win against Lehigh (3/12), pitching three shutout innings, allowing one hit and fanning four... tallied his first win, scattering two hits over three shutout innings against Morehead State (2/26).

CARE	ER STAT	5											
YEAR	ERA	W-L	APP	GS	CG	SHO	SV	IP	Н	R	ER	ВВ	so
2016	1.50	1-1	16	0	0	0	5	18.0	14	3	3	4	15
2017	3.74	7-3	20	0	0	0	1	43.1	43	19	18	19	49
TOTALS	3.08	8-4	36	0	0	0	6	61.1	57	22	21	23	64

Instagram: UIBaseball



Twitter: @UIBaseball



I

AB: 5, 3X, LAST AT NEBRASKA, 4/14/17 H: 2, 12X, LAST VS. OHIO STATE, 5/12/17 R: 3, 2X, LAST VS. ORAL ROBERTS, 3/4/17 2B: 2, 2X LAST VS. PENN STATE, 4/28/17 3B: 1 VS. LORAS COLLEGE, 2/22/17 HR: 1, 4X, LAST VS. OHIO STATE, 5/13/17 RBIS: 4 VS. RUTGERS, 4/21/17 BB: 2, 3X, LAST VS. PENN STATE, 4/28/17 SB: 1, 2X, LAST VS. PENN STATE, 4/29/17

围IG

				#3	Hoe	g, Ma	tt - 49	gan	nes (All ga	ımes))								
Date Feb 17 Feb 19 Feb 22 Feb 25 Feb 26 Feb 27 Feb 27 Feb 27 Feb 27 Feb 27 Feb 27 Feb 28 Feb 28 Feb 28 Feb 27 Feb	Opponent at South Florida at South Florida LORAS COLLEGE vs Alabama State vs Morehead State vs Hawaii vs Oral Roberts at Minnesota NORTHERN ILLINOIS vs Villanova vs Villanova vs Ustenigh- vs Lehigh- vs Lehigh- vs Lehigh- purbule purbule PURDUE VINLV- VINLV-1 VINLV-1 VINLV-2 SOUTH DAKOTA STA at Northwestern	Pos *3b ph/3b *3b *3b *3b *3b *3b *3b *3b *3b *3b *	AB 4 2 3 4 4 1 5 4 4 3 3 4 4 3 5 1 4 4 4 0 4 2 4 3 4 4 2 1 3 1 4 4 3 4 2 2 5 3 4 4 4	#3 R00001033030100010000000102000001111	H1012121200120010001002001111222	RBI 1 0 3 1 1 0 0 0 0 0 0 0 0 0 0 0 0 0 0 0	2B 0 0 1 1 0 2 0 0 0 0 0 0 0 0 0 0 0 0 0 0	3B 0 0 1 1 0 0 0 0 0 0 0 0 0 0 0 0 0 0 0	HR 0 0 0 0 0 0 0 0 0 0 0 0 0 0 0 0 0 0 0	BB0 00 11 11 11 00 00 01 12 00 00 01 10 00 00 11 00 00 00 00 00 00	SB 0 0 0 0 0 0 0 0 0 0 0 0 0 0 0 0 0 0 0	CS 1 0 0 0 0 0 0 0 0 0 0 0 0 0 0 0 0 0 0		\$F\$ 60 00 00 00 00 00 00 00 00 00 00 00 00		K31100000110111120333000011011002021100011	PO 1 0 0 0 0 0 0 1 1 1 1 0 0 0 0 0 1 0	A11130633202112103111230000111302131100	E0000000000000000000000000000000000000	Avg 250 2250 308 3857 3368 3853 3363 3363 3363 3266 278 2650 2270 247 247 247 247 247 247 247 247 247 247
Apr 16 Apr 19 Apr 21 Apr 22 Apr 23 Apr 25	at Nebraska at Bradley RUTGERS RUTGERS RUTGERS MILWAUKEE	*3b *3b *3b *3b *3b/2b *3b	4 4 4 4 4 3	1 1 1 1 1 0	2 2 2 1 1 0	0	0 0 1 0 0	0 0 0 0 0	0 0 1 0 1 0	Ō	0 0 0 0 0	0 0 0 0 0 0	0 0 0 0 0 0 0 0 0 0	0000	1 0 0 1 1 0 0	0 0 1 0 0 3	0 0 0 1 1	1 1 0 2 3 0	0 0 0 1 0	.257 .267 .275 .274 .274 .267
Apr 28 Apr 28 Apr 29 May 02 May 05 May 06 May 07 May 12 May 13	PENN STATE-1 PENN STATE-2 PENN STATE at Western Illinois at Michigan State at Michigan State at Michigan State OHIO STATE OHIO STATE	*3b *3b *3b *3b *3b *3b *3b *3b	2 3 4 3 4 4 4	0 2 0 0 0 0	0 2 2 1 0 0 1 2	1 1 2 0 0 0 0 2 3	0 0 0 0 0 0	0 0 0 0 0 0 0 0 0	0 0 0 0 0 0	1 2 0 1 0 1 0	0 1 1 0 0 0 0	0 0 0 1 0 0	0 0 0 0 0 0 0 0 0 0 0 0	1 0 0 0 0 0	0 0 0 0 0	0 0 0 2 2 2 0	0 0 1 1 0 0 2	1 1 2 0 1 2 0 3	0 0 1 0 0 0 1	.262 .272 .281 .280 .274 .268 .268 .274 .273
May 14 May 16 Totals	OHIO STATE OHIO STATE OMAHA	*3b/2b *3b 45gs	4 2 156	0 0 21	0 0 41	0 0 31	0 0	0 0	0 0	0 0 19	0 0 2	0 0	0 0 0 0 1 0	0 0 3	Ō	3 1 41	1 0 21	2 0 70	0 0 5	.266 .263

On base pct. .341 • Slugging pct. .423

2017 GAME-BY-GAME STATS

SEASON HIGHLIGHTS

- Hitting .263 with 31 RBIs and 21 runs... has 11 doubles, one triple, and four home runs... tied for fourth in Big Ten play with 21 RBIs
- Started 45 games... 44 at third base and one as designated hitter
- Has hit safely in 28 games with 12 multi-hit contests -- all two-hit games
- Had a career-best eight-game hitting streak April 11-23
- Hit a three-run home run -- his fourth of the season -- May 13 against Ohio State
- Had the go-ahead two-run single against Penn State on April 29, finished 2-for-3 with two RBIs in the game... had a career-high four RBIs in game one against Rutgers (4/24), finishing 2-for-4 with a two-run double and two-run home run... also hit a two-run home run in game three of the series (4/23), finishing 1-for-4 with two RBIs.
- Went 2-for-4 with two RBIs in series finale at Nebraska... had his third multi-RBI game of the season against Western Illinois, finishing 1-for-2 with a double and two RBIs
- Named to DQ Classic All-Tournament team after hitting .300 with three runs scored
- Hit his first collegiate home run against Oral Roberts (3/4)
- Junior-college All-American at Iowa Western Community College

CAREE	R STATS	5											
YEAR	AVG.	G-GS	AB	R	Н	2B	3B	HR	RBIS	ВВ	НВР	so	SB-A
2017	.263	49-45	156	21	41	11	1	4	31	19	1	41	2-6
TOTALS	.263	49-45	156	21	41	11	1	4	31	19	1	41	2-6

Instagram: UIBaseball








So. • IF • 5-10 • 175 Naperville, Ill. • Joilet Catholic HS

2017 GAME-BY-GAME STATS



HITS: 3 AT OHIO STATE, 5/7/16 RUNS: 3, 2X, LAST AT OHIO STATE, 5/7/16 2B: 1, 8X, LAST VS. OMAHA, 5/16/17 3B: 1, 2X, LAST VS. PENN STATE, 4/28/17 HR: N/A RBIS: 3, 2X, LAST VS. PENN STATE, 4/28/17 BB: 4 VS. AIR FORCE, 4/13/16

				#4 I	Boe,	Mitch	ell - 5	i0 ga	mes	(All g	ames	s)								
Date Feb 17 Feb 18	Opponent at South Florida at South Florida	Pos *2b *2b	AB 3 4	R 0	н 1 0	RBI 1 0	2B 0	3B 0 0	HR 0 0	BB 1	SB 0	0 0	0 0 0 0	SF 0	GDP 0	K 1	P0 1	A 3 5	0 0	Avg .333 .143
Feb 19	at South Florida	*2b	ż	Ŏ	Ŏ	Ŏ	Ŏ	Ŏ	Ŏ	ĭ	Ŏ	Ŏ	ŏŏ	Ŏ	Ŏ	Ó	2	ĭ	Ŏ	.111
Feb 22	LORAS COLLEGE	*2b	3	1	0	0	0	0	0	1	0	0	0 0	0	0	0	0	1	0	.083
Feb 24	vs Alabama State	*2b	4	1	1	0	0	0	0	1	0	0	0 0	0	0	1	1	2	0	.125
Feb 25	vs Alabama State	*2b	3	0	0	0	0	0	0	1	0	0	0 0		0	0	2	2	0	.105
Feb 26 Mar 03	vs Morehead State vs Hawaii	*2b *2b	4	1	0	0	0	0	0	2	0	0	0 1	1	0	0	1	4	0	.100 .125
Mar 04	vs Oral Roberts	*2b	3	0	Ó	0	0	0	0	1	0	0	0 0	0	0	0	1	4	0	.123
Mar 05	at Minnesota	*2b	2	Õ	ŏ	ŏ	Õ	ŏ	Ŏ	1	1	Ŏ	ŏŏ	Ŏ	Õ	ŏ	2	4	Ŏ	.103
Mar 07	NORTHERN ILLINOIS	*2b	4	Ŏ	ĭ	ž	Ŏ	Ŏ	Ŏ	1	Ó	Ŏ	ŏŏ	Ŏ	Ŏ	Ŏ	ō	Ó	Ŏ	.121
Mar 10	vs Villanova	*2b	2	0	1	0	0	0	0	0	0	0	0 0	0	0	1	1	1	1	.143
Mar 11	vs Bucknell	*2b		1	1	0	0	0	0	1	0	0	0 0	0	0	0	1	4	0	.158
Mar 12	vs Lehigh-1	*2b	4	2	1	2	1	0	0	1	0	0	0 0	0	0	0	1	0	0	.167
Mar 12	vs Lehigh-2	*2b *2b	4	2	2	0	1	0	0	0	0	0	0 1	0	0	1	2	4	0	.196 .224
Mar 17 Mar 18	at Kansas State at Kansas State	*2b	4	0	0	0	0	0	0	0	0	0	0 0	0	0	1	1	4	0	.224
Mar 19	at Kansas State	*2b	5	1	1	Ö	0	Ŏ	Ö	Ö	Ö	Ö	0 0	Ö	0	1	1	3	0	.207
Mar 22	BRADLEY	*2b	2	1	Ó	ĭ	ŏ	ŏ	ŏ	ĭ	ĭ	ŏ	ŏŏŏ	ŏ	ŏ	Ó	1	ĭ	ŏ	.200
Mar 24	PURDUE	*2b	3	0	Ō	Ó	Ō	Ō	Ō	Ó	Ó	Ō	0 0	Ō	Ō	Ō	2	1	Ō	.190
Mar 25	PURDUE	*2b	4	0	1	0	0	0	0	0	0	0	0 0		0	1	2	2	0	.194
Mar 26	PURDUE	2b	0	0	0	0	0	0	0	0	0	0	0 0	0	0	0	0	0	0	.194
Mar 28	GRAND VIEW	2b	0	0	0	0	0	0	0	0	0	0	0 0	0	0	0	0	0	0	.194
Mar 31 Apr 01	UNLV UNLV-1	*2b *2b	2	1	1	0	0	1	0	0	0	0	0 1	0	0	1	0	4	1	.203
Apr 01	UNLV-1	*2b	4	1	2	3	1	0	0	0	0	0	0 0	0	0	0	3	3	0	.234
Apr 04	SOUTH DAKOTA STA	*2b	3	1	1	Õ	Ó	ŏ	ő	1	Õ	ő	0 0	ő	Õ	1	2	4	Õ	.237
Apr 07	at Northwestern	*2b	4	1	1	Ŏ	Ŏ	Ŏ	Ŏ	1	Ŏ	Ŏ	0 0	ŏ	Ŏ	1	1	4	Ŏ	.238
Apr 08	at Northwestern	*2b	2	Ó	1	1	Ŏ	Ŏ	Ŏ	2	1	Õ	Õ Õ	Ō	Õ	Ó	Ó	1	- Ĭ	.244
Apr 09	at Northwestern	*2b	4	0	1	0	0	0	0	0	0	0	0 0	0	0	1	6	3	0	.244
Apr 11	WESTERN ILLINOIS	*2b	2	0	0	- 1	Õ	0	0	0	0	Q	0 0	1	0	0	2	1	0	.239
Apr 14	at Nebraska	*2b	5	1	2	1	0	0	0	0	0	1	0 0	0	0	0	0	5	0	.247
Apr 15 Apr 16	at Nebraska at Nebraska	*2b *2b	2	0	0	0	0	0	0	0	0	0	1 0	0	0	0	2	7	0	.242
Apr 19	at Bradley	*2b	4	1	- 1	ŏ	Ŏ	ŏ	ŏ	ŏ	ŏ	ŏ	0 0	ŏ	ŏ	1	Ö	4	ŏ	.243
Apr 21	RUTGERS	*2b	3	Ó	Ó	Ŏ	Ŏ	Ŏ	ŏ	Ŏ	Ŏ	Ŏ	ŏ ŏ	ŏ	Ŏ	Ó	Ŏ		Ŏ	.236
Apr 22	RUTGERS	*2b	4	Ŏ	Õ	Õ	Ŏ	Ŏ	Ŏ	Ŏ	Ŏ	Õ	0 0	Õ	Õ	Ĭ.	4	3	Õ	.228
Apr 23	RUTGERS_	*2b	2	0	0	0	0	0	0	0	0	0	0 0	0	0	0	2	3	0	.224
Apr 25	MILWAUKEE	*2b	4	0	1	0	0	0	0	0	0	0	0 0	0	0	1	2	3	0	.225
Apr 28	PENN STATE-1	*2b	4	1	0	0	0	0	0	0	0	0	0 0	0	0	2	1	1	0	.218
Apr 28 Apr 29	PENN STATE-2 PENN STATE	*2b *2b	5	1	2	0	0	0	0	0	1	0	0 0	0	0	1	2	4	0	.227
May 02	at Western Illinois	*2b	3	1	1	ő	Õ	ő	ő	ő	Ó	ő	0 0	ő	ő	2	2	4	ő	.228
May 05	at Michigan State	*2b	3	Ó	Ó	Ŏ	Ŏ	ŏ	ŏ	ŏ	ő	ŏ	ŏŏ	ŏ	Õ	1	1	5	ŏ	.223
May 06	at Michigan State	*2b	3	Ō	Ť	Ō	Ō	Ō	Õ	Ō	Ō	Ō	Õ Õ	Ō	Õ	Ó	Ó	Ĭ	Ž	.225
May 07	at Michigan State	*2b	3	1	2	0	0	0	0	1	0	0	0 0	0	0	0	3	3	0	.234
May 12	OHIO STATE	*2b	4	1	1	0	0	0	0	0	0	0	0 0	0	0	0	0	3	0	.235
May 13	OHIO STATE	*2b	4	0	0	0	0	0	0	0	0	0	0 0	0	0	0	1	1	0	.229
May 14 May 16	OHIO STATE OMAHA	*2b *2b	2	0	0	0	0	0	0	0	0	0	0 0	0	0	0	1	ئ 1	0	.226
Totals	UIVIATIA	48gs	159	25	37	19	7	2	0	20	4	1	1 3	2	0	24		136	4	.233
rotals		Togo	100	20	01	13	,	2	U	20	7	'	, ,		U	4	1.1	100	7	.200

On base pct. .319 • Slugging pct. .302

SEASON HIGHLIGHTS

SB: 1, 6X, LAST VS. PENN STATE, 4/29/17

- Started 48 games -- all at second base... hitting .233 with 25 runs and 19 RBIs... has 20 walks
- Reached safely in a career-best 14 games from Feb. 19-March 17... has eight multi-hit games -- all two-hit contests
- Went 2-for-4 with a run and RBI double against Omaha (5/16)... tied a career-high against Penn State, finishing 2-for-4 with a double, triple, and one run scored... had the game-winning RBI single in the 10th inning in lowa's 7-6 game one victory at Nebraska... has three game-tying or game-winning hits in the eighth inning or beyond this season
- Hit .500 with three doubles and a triple, four runs, and five RBIs against UNLV (3/31-4/1)... went 2-for-4 with two doubles, two runs and two RBIs in game two... had a game-tying two-run double in bottom of ninth inning and scored game-winning run... went 2-for-4 with a career-high three RBIs in game three, which included a game-tying two-run double in eighth... score go-ahead run in eighth

CAREE	R STATS	5											
YEAR	AVG.	G-GS	AB	R	Н	2B	3B	HR	RBIS	ВВ	НВР	so	SB-A
2016	.190	33-18	58	12	11	1	0	0	4	13	0	13	2-2
2017	.233	50-48	159	25	37	7	2	0	19	20	1	24	4-5
TOTALS	.221	83-66	217	37	48	8	2	0	23	33	1	37	6-7

Instagram: UIBaseball



Twitter: @UIBaseball



	AD. E. 2V . LCT LT MEDDACKA 4/1E/17
꼬	AB: 5, 2X, last at Nebraska, 4/15/17
 	H: 3, 2X, last vs. Rutgers, 4/22/17
ER-	R: 2, 7X, last vs. Penn State, 4/29/17
ARE	2B: 2 vs. UNLV, 3/31/17
Ľ	3B: 1 vs. Pudue, 3/24/17
	HR: 1, 6X, last vs. Penn State, 4/29/17
	RBIs: 4, 2X, last at Michigan State, 5/7/17
	BB: 2, 2X, last vs. Omaha, 5/16/17
	SB: 2 vs. UNLV, 4/1/17

				#5 C	ropl	ey, Ty	/ler -	50 ga	ames	(All	game	s)									
Date Feb 17 Feb 18 Feb 19 Feb 22 Feb 22 Feb 25 Feb 26 Mar 03 Mar 04 Mar 11 Mar 11 Mar 12 Mar 12 Mar 12 Mar 12 Mar 12 Mar 24 Mar 22 Mar 24 Mar 24 Apr 01 Apr 01 Apr 04 Apr 07 Apr 14 Apr 07 Apr 14 Apr 15 Apr 14 Apr 17 Apr 18 Apr 19 Apr 14 Apr 17 Apr 18 Apr 19 Apr 19 Apr 19 Apr 19 Apr 19 Apr 19 Apr 23 Apr 23 Apr 23	Opponent at South Florida LORAS COLLEGE vs Alabama State vs Alabama State vs Morehead State vs Hawaii vs Oral Roberts at Minnesota NORTHERN IILLINOIS vs Villanova vs Bucknell vs Lehigh-1 vs Lehigh-1 vs Lehigh-2 at Kansas State at Kansas State at Kansas State BRADLEY PURDUE PURDUE PURDUE PURDUE PURDUE PURDUE STAND VIEW UNLV UNLV-1 UNLV-2 SOUTH DAKOTA STA at Northwestern at Nor	Pos "C" C"	AB 343544411430032224334424334414424334533444424	R1002111100000002000112011000001022212201000000	H00012100000000011111013100020111121111011203301	RBI 0 0 0 0 1 1 1 1 0 0 0 0 0 0 0 1 1 0 0 0 0 0 0 1 1 0 0 0 0 0 0 1 1 2 2 0 0 0 0	2B 00 00 00 00 00 00 00 00 00 00 00 00 00	3B000000000000000000000000000000000000	HR 000000000000000000000000000000000000	(AII 9 1 0 0 0 0 0 1 1 1 0 0 0 0 0 0 1 1 0 0 0 0 0 0 0 1 1 0	\$0000000000000000000000000000000000000	CS 0 0 0 0 0 0 0 0 0 0 0 0 0 0 0 0 0 0 0	000000100000000000000000000000000000000	SAC00000000010000201000000000000000000000		GDP 000000000000000000000000000000000000	K3211110001100010100000011102002211121110000	P589981487410757112093767568780164875301	A0000110001030003030400111001110010000	E1000000000000000000000000000000000000	Avg 0000 0000 0000 0000 0000 0000 0000 0
Apr 22 Apr 23	RUTGERS RUTGERS	*c *c	4 2 4 3 4 3 3 3 4 4 4 3 3 3 3 3 4 5 16555	0	3	Ō	0	0	0	0	0	0	0	0	0	0	Ō	5	Ō	0	.236

On base pct. .360 • Slugging pct. .436

2017 GAME-BY-GAME STATS

SEASON HIGHLIGHTS

- lowa's primary starting catcher... has started 48 games -- 45 behind the plate and three in left field... has 12 multi-hit games (10 two-hit, two three-hit)... has 10 of his multi-hit games since March 31
- Hitting .267 with 31 runs and 30 RBIs... has eight doubles, one triple, and six home runs -- second-most on the team
- Has gunned down 16 would-be base stealers -- tops in the Big Ten
- Tied a career-high with four RBIs in series finale at Michigan State (5/7), finished 2-for-4 in the contest... elted his sixth home run against Penn State (4/29) -- a two run shot
- -- finished 2-for-3 with two RBIs and two runs... had his second career three-hit game, finishing 3-for-4 in game two against Rutgers (4/22)... connected on his fifth home run, a three-run shot in lowa's 7-6 series-opening win at Nebraska
- Hit a home run in back-to-back games at Northwestern, giving him four for the year, second-most on the team
- Had a career-high three hits, finishing 3-for-4 with a triple in series opener against Purdue (3/24)
- Hit his first career home run -- a two-run shot -- in game two at Kansas State (3/18)
- First-team all-region selection at Iowa Western CC in 2016

CAREE	R STATS												
YEAR	AVG.	G-GS	AB	R	Н	2B	3B	HR	RBIS	ВВ	НВР	so	SB-A
2017	.267	50-48	165	31	44	8	1	6	30	21	3	33	5-8
TOTALS	.267	50-48	165	31	44	8	1	6	30	21	3	33	5-8

Instagram: UIBaseball




Twitter: @UIBaseball



6 JUSTIN JENKINS

Fr. • OF • 5-10 • 196 Terre Haute, Ind. • Terre Haute South HS



AB: 3, 2X, LAST VS.	PENN STATE,	4/28/17
---------------------	-------------	---------

H: 1, 4X, LAST VS. MILWAUKEE, 4/25/17

R: 2 vs. Lehigh, 3/12/17

2B: 1, 2X, LAST VS. MILWAUKEE, 4/25/17

3B: N/A

HR: N/A

RBIs: 2 vs. Purdue, 3/25/17

BB: 1, 4X, LAST VS. PENN STATE, 4/28/17

SB: 1 AT NORTHWESTERN, 4/9/17

2017 GAME-BY-GAME STATS

On base pct. .333 • Slugging pct. .240

SEASON HIGHLIGHTS

- Has appeared in 32 games, primarily as a defensive replacement
- Started six games, all in center field
- Scored the game-tying run in lowa's 9-8 come-from-behind victory over Omaha (5/16)... went 1-for-1 with two RBIs and a run scored in game two win over Purdue (3/25)... had game-tying sacrifice fly and had an RBI single in lowa's eighth-inning rally


CAREEI	R STATS	•												
YEAR	AVG.	G-GS	AB	R	Н	2B	3B	HR	RBIS	ВВ	НВР	so	SB-A	
2017	.160	32-6	25	7	4	2	0	0	3	4	3	10	1-1	
TOTALS	.160	32-6	25	7	4	2	0	0	3	4	3	10	1-1	

Instagram: UIBaseball



Twitter: @UIBaseball





AB: 5 AT MICHIGAN STATE, 5/7/17

H: 2, 3X, LAST VS. OHIO STATE, 5/13/17

R: 1, 6X, LAST VS. OHIO STATE, 5/14/17

2B: 1 vs. Ohio State, 5/13/17

3B: N/A

HR: 1, 2X, LAST AT WESTERN ILLINOIS, 5/2/17

RBIs: 3 vs. Northern Illinois, 3/7/17

BB: 3 vs. Bucknell, 3/11/17

SB: 1 AT MICHIGAN STATE, 5/7/17

PITCHING

IP: 4.0 vs. Lehigh, 3/12/17

H: 5, 2X, LAST AT KANSAS STATE, 3/19/17

R: 5 vs. Northern Illinois, 3/7/17

ER: 5 vs. Northern Illinois, 3/7/17

SO: 5, 2X, LAST VS. LEHIGH, 3/12/17

BB: 2, 2X, LAST VS. OMAHA, 5/16/17

2017 GAME-BY-GAME STATS

			;	#7 Jı	udkii	ıs, Gı	ant -	26 g	ames	(All	gam	es)									
Date	Opponent	Pos	AB	R	Н	RBI	2B	3B	HR	ВВ	SB	cs	НВР	SAC	SF	GDP	K	PO	Α	Е	Avg .000
Feb 19	at South Florida	р	1	0	0	0	0	0	0	0	0	0	0	0	0	0	- 1	0	0	0	.000
Feb 24	vs Alabama State	ph/of	1	0	1	Ō	0	0	0	0	0	0	0	0	0	Ō	Q	Ō	0	0	.500
Mar 05	at Minnesota	*dh	3	Ō	0	0	0	0	0	0	0	0	0	0	0	0	1	0	0	0	.200
Mar 07	NORTHERN ILLINOIS	*p/dh	4	1	2	3	0	0	0	1	0	0	0	0	0	0	2	1	0	0	.333
Mar 10	vs Villanova	*dh	2	0	1	0	0	0	0	0	0	0	1	0	0	0	0	0	0	0	.364
Mar 11	vs Bucknell	*dh	1	0	0	0	0	0	0	3	0	2	1	0	0	Ō	1	0	0	0	.333
Mar 12	vs Lehigh-2	*p/dh	4	0	0	0	0	0	0	1	0	0	0	0	0	1	1	0	0	0	.250
Mar 17	at Kansas State	*dh	3	Ō	0	0	0	0	0	0	0	0	0	0	0	1	Ō	0	0	0	.211
Mar 18	at Kansas State	*dh	2	1	0	0	0	0	0	2	0	0	0	0	0	0	1	0	0	0	.190
Mar 24	PURDUE	*dh	4	0	2	0	0	0	0	0	0	0	0	0	0	0	1	0	0	0	.240
Mar 25	PURDUE	*dh	3	0	1	0	0	0	0	0	0	0	0	0	0	0	0	0	0	0	.250
Mar 26	PURDUE	*dh	3	0	1	2	0	0	0	1	0	0	0	0	0	0	Ō	0	0	0	.258
Mar 28	GRAND VIEW	*p/dh	4	0	0	0	0	0	0	0	0	0	0	0	0	0	1	0	0	0	.229
Apr 01	UNLV-1	*dh	3	0	1	0	0	0	0	0	0	0	0	0	0	0	0	0	0	0	.237
Apr 01	UNLV-2	ph	1	0	0	0	0	0	0	0	0	0	0	0	0	0	0	0	0	0	.231
Apr 09	at Northwestern	ph	0	0	0	0	0	0	0	0	0	0	1	0	0	0	0	0	0	0	.231
Apr 23	RUTGERS	ph/dh	2	1	0	Q	0	0	Q	1	0	0	0	0	0	0	- 1	0	0	0	.220
Apr 23 Apr 28 Apr 29	PENN STATE-2	ph *dh	1	1	1	1	0	0	1	0	0	0	0	0	0	0	Ō	0	0	0	.238
Apr 29	PENN STATE	*dh	1	Ō	0	Ō	0	0	0	2	0	0	0	0	0	0	1	0	0	0	.233
May 02	at Western Illinois	*dh	3	1	1	1	0	0	1	Ō	0	0	1	0	0	0	1	0	0	0	.239
May 05	at Michigan State	*dh	3	0	0	1	0	0	0	1	1	0	0	0	0	0	1	0	0	0	.224
May 06	at Michigan State	*dh	4	0	1	Ō	0	0	0	0	0	0	0	0	0	0	2	0	0	0	.226
May 07	at Michigan State	*dh	5	0	1	1	0	0	0	0	0	0	0	0	0	0	2	0	0	0	.224
May 12	OHIO SŤATE	*dh	4	0	1	0	0	0	0	1	0	0	0	0	0	0	0	0	0	0	.226
May 13	OHIO STATE	*dh	3	1	2	1	- 1	0	0	1	0	0	0	0	0	0	0	0	0	0	.246
May 14	OHIO STATE	*dh	4	_1_	1_	0	0	0	0	0	0	0	0	0	0	0	1_	0	0	0	.246
Totals		20gs	69	7	17	10	1	0	2	14	1	2	4	0	0	2	18	1	0	0	.246

On base pct. .402 • Slugging pct. .348

#7 Judkins, Grant - 10 appearances (All games)

Date	Opponent	GS	IP	Н	R	ER	BB	SO	2B	3B	HR	WP	BK	HBP	IBB	Score	W-L	Sv	ERA	NP
Feb 19	at South Florida		1.0	2	1	1	1	0	0	0	0	0	0	0	0	0-6	0-0	0	9.00	17
Feb 22	LORAS COLLEGE	*	3.0	1	0	0	1	4	1	0	0	0	0	0	0	8-1	1-0	0	2.25	46
Mar 07	NORTHERN ILLINOIS	*	3.0	5	5	5	2	5	0	0	0	0	0	0	0	12-8	1-0	0	7.71	62
Mar 12	vs Lehigh-2	*	4.0	3	1	1	1	5	1	0	0	1	0	2	0	8-3	1-0	0	5.73	69
Mar 19	at Kansas State		1.0	5	4	4	0	0	0	1	2	0	0	0	0	12-11	1-0	0	8.25	27
Mar 22	BRADLEY	*	3.0	1	1	1	1	3	1	0	0	1	0	1	0	12-1	1-0	0	7.20	46
Mar 28	GRAND VIEW	*	2.0	3	3	2	1	3	0	0	0	0	- 1	2	0	6-5	1-0	0	7.41	45
Apr 11	WESTERN ILLINOIS		2.0	4	1	1	1	1	0	0	0	1	0	0	0	4-1	1-0	0	7.11	33
Apr 19	at Bradley		0.1	3	2	2	0	0	1	0	1	0	0	0	0	4-6	1-0	0	7.91	19
May 16	OMAHA *		2.0	1	2	1	2	2	0	0	1	0	0	0	0	9-8	1-0	0	7.59	36
Totals		5	21.1	28	20	18	10	23	4	1	4	3	1	5	0	75-50	1-0	0	7.59	-

SEASON HIGHLIGHTS

- Hitting .246 with seven runs and 10 RBIs... is 1-0 with a 7.59 ERA in 10 appearances (five starts)
- Started 20 games as designated hitter, hitting for himself as a pitcher in three starts
- Had his third career two-hit game, finishing 2-for-3 with an RBI double in game two against Ohio State (5/13)
- Hit his first career home run -- a pinch-hit solo shot against Penn State (4/28)... connected on his second home run, a solo shot at Western Illinois (5/2)
- Went 2-for-4 with three RBIs in a win over Northern Illinois (3/7)... recorded his first career hit -- a pinch-hit single -against Alabama State (2/24)
- Earned a win in his first career start... tossed three shutout innings, allowing one hit and fanning four against Loras
- Rated as the eight-best freshman in the Big Ten by Baseball America


CAREE	R STATS	5											
YEAR	AVG.	G-GS	AB	R	Н	2B	3B	HR	RBIS	ВВ	НВР	so	SB-A
2017	.246	26-20	67	7	17	1	0	2	10	14	4	18	1-3
TOTALS	.246	26-20	67	7	17	1	0	2	10	14	4	18	1-3
YEAR	ERA	W-L	APP	GS	CG	SHO	sv	IP	Н	R	ER	ВВ	so
2017	7.59	1-0	10	5	0	0	0	21.1	28	20	18	10	23
TOTALS	7.59	1-0	10	5	0	0	0	21.1	28	20	18	10	23
					_					_			

Instagram: UIBaseball



Twitter: @UIBaseball





2	0	17	П	A	М	1.2	B	Y-	Н	1	٧ſ	F	5	ı	Ī	VI	7

				#8 F	Farle	y, Lu	ke - 2	21 ga	mes	(All g	ames	s)									
Date Feb 19	Opponent at South Florida	Pos *dh	AB 2	R 0	H 0	RBI ()	2B ()	3B ()	HR 0	BB ()	SB ()	cs	НВР	SAC	SF	GDP ()	к 2	PO 0	A 0	E 0	Avg .000
Feb 22	LORAS COLLEGE	ph	Õ	Ŏ	Ŏ	ŏ	Ŏ	Ŏ	Ŏ	1	Ŏ	1	Ŏ	ŏ	Ő	Ŏ	Ō	Ŏ	Õ	Ŏ	.000
Feb 24	vs Alabama State	ph	1	Õ	Ť	Õ	Õ	Ŏ	Õ	Ó	Õ	Ó	Õ	Õ	Õ	Õ	Õ	Õ	Õ	Õ	.333
Feb 25	vs Alabama State	ph	1	0	0	0	0	0	0	0	0	0	0	0	0	0	1	0	0	0	.250
Mar 10	vs Villanova	ph	1	0	1	0	0	0	0	0	0	0	0	0	0	0	0	0	0	0	.400
Mar 11	vs Bucknell	ph	1	0	0	0	0	0	0	Ō	0	0	0	0	0	0	0	0	0	0	.333
Mar 12	vs Lehigh-1	*dh	3	1	0	0	0	0	0	1	0	0	1	0	0	0	2	0	0	0	.222
Mar 22	BRADLEY	ph/dh	1	0	- 1	Q	Q	Ŭ.	0	1	0	Ŭ.	0	Ŭ.	0	0	0	0	0	0	.300
Mar 25	PURDUE	ph	1	0	1	1	1	Ŭ.	0	Ų	Ü	0	0	Ŏ	0	Ŏ	0	0	0	0	.364
Mar 26	PURDUE	ph *of	0	0	Ų	Ü	Ü	Ü	Ü	1	Ü	Ü	0	0	0	0	0	Ü	Ü	0	.364
Mar 28	GRAND VIEW	^Of	3	0	1	Ü	Ü	Ü	Ü	Ü	Ü	Ü	0	0	0	Ü	1	0	Ü	0	.357
Mar 31	UNLV	*dh	4	Ü	Ų	0	Ü	0	Ü	0	Ü	Ü	0	Ü	Ü	Ü	2	Ü	Ü	Ü	.278
Apr 01	UNLV-1 UNLV-2	ph *dh	3	0	1	0	Ü		0	0	0	U	0	Ü	0	Ü	0	Ü	Ü	0	.316
Apr 01 Apr 04	SOUTH DAKOTA STA	*dh	3	0	0	Ü	0	0	0	1	ı	0	0	0	0	0	2	0	0	0	.280
Apr 04 Apr 08	at Northwestern	ph	3	0	0	0	0	0	0	Ó	0	0	0	0	0	0	1	0	0	0	.259
Apr 22	RUTGERS		4	0	Ŏ	0	0	0	0	0	0	0	0	ň	0	Ŏ	- 1	ň	ő	0	.250
Apr 23	RUTGERS	ph of	- 1	Ö	0	Ö	0	0	0	Ö	0	0	0	0	0	Ö	1	0	Ö	Ö	.241
Apr 25	MILWAUKEE	*dh	2	ñ	ň	ñ	ň	ñ	ň	ñ	ň	ñ	ñ	ñ	ñ	ñ	2	ñ	ñ	ñ	.226
Apr 29	PENN STATE	ph/dh	1	1	ñ	ñ	ñ	ñ	Ŏ	1	ñ	ñ	ñ	ñ	ñ	Ŏ	1	ñ	ñ	ñ	.219
May 02	at Western Illinois	ph	1	Ó	Õ	Õ	ŏ	Õ	Õ	Ó	Õ	Õ	Õ	Õ	Õ	Õ	1	Õ	Õ	Õ	.212
Totals		7gs	33	3	7	1	1	Ŏ	Ö	7	1	1	1	Ŏ	Ŏ	Ö	18	Ŏ	Ö	Ŏ	.212

On base pct. .366 • Slugging pct. .242

AB: 4 vs. UNLV, 3/31/17

H: 2, 2X, LAST VS. NORTHWESTERN COLLEGE, 3/8/16

R: 2, 3X, LAST VS. SAVANNAH STATE, 3/13/16

2B: 14X, LAST VS. PURDUE, 3/25/17

3B: N/A

HR: 1 vs. Michigan, 4/23/16

RBIs: 4 vs. Northwestern College, 3/8/16

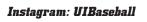
BB: 2, 2X, vs. Michigan, 4/24/16

SB: 1 vs. UNLV, 3/31/17

SEASON HIGHLIGHTS

- Hitting .212 with three runs and one RBI... lowa's top pinch hitter
- Has started seven games -- six at DH, one in left field.
- Hitting .455 (5-of-11) as a pinch hitter, including a pinch-hit double on March 25 against Purdue

CAREE	R STATS	5											
YEAR	AVG.	G-GS	AB	R	Н	2B	3B	HR	RBIS	ВВ	НВР	so	SB-A
2016	.239	29-14	46	10	11	3	0	1	12	13	2	16	1-1
2017	.212	21-7	33	3	7	1	0	0	1	7	1	18	1-2
TOTALS	.228	50-21	79	13	18	4	0	1	13	20	3	34	2-3










2017 GAME-BY-GAME STATS



AB: 6 AT KANSAS STATE, 3/19/17 H: 4 AT KANSAS STATE, 3/19/17 R: 3 VS. NORTHERN ILLINOIS, 3/7/17 2B: 2 AT KANSAS STATE, 3/19/17 3B: 1 VS. OMAHA, 5/16/17 HR: 1 VS. ORAL ROBERTS, 3/4/17 RBIS: 3 VS. ORAL ROBERTS, 3/4/17 BB: 2, 2X, LAST VS. OMAHA, 5/16/17 SB: 2 VS. HAWAII, 3/3/17

				#9 I	Norm	an, B	en - 4	48 ga	mes	(All ç	james	s)								
Date	Opponent	Pos	AB 4	R 0	H 0	RBI 0	2B 0	3B ()	HR 0	BB 0	SB 1	CS HBP	SAC 0	SF 0	GDP ()	K 3	P0 2	A 0	E	Avg .000
Feb 18 Feb 19	at South Florida at South Florida	*of/of of	1	0	0	0	0	0	0	0	0	0 0	0	0	0	0	0	0	0	.000
Feb 22	LORAS COLLEGE	*of	3	ő	ő	ŏ	ő	ő	ő	ő	ő	0 0	ő	ő	ő	ő	1	ő	ő	.000
Feb 24	vs Alabama State	pr/of	ĭ	ŏ	1	1	Ŏ	Ŏ	Ŏ	Ŏ	ő	ŏ ŏ	Ŏ	Ŏ	Ŏ	Ŏ	3	Ŏ	Õ	.111
Feb 25	vs Alabama State	*of	3	Ŏ	Ó	Ó	Ŏ	Ŏ	Ŏ	ĭ	Ŏ	ŏŏ	Ŏ	Ŏ	ŏ	Ŏ	2	Ŏ	Ŏ	.083
Feb 26	vs Morehead State	pr/dh	1	2	1	2	1	0	0	0	1	0 0	0	0	0	0	0	0	0	.154
Mar 03	vs Hawaii	*of	4	1	3	0	0	0	0	0	2	0 0	0	0	0	1	3	0	0	.294
Mar 04	vs Oral Roberts	*of	4	1	3	3	1	0	1	0	0	0 0	0	0	0	0	- 1	0	0	.381
Mar 05 Mar 07	at Minnesota NORTHERN ILLINOIS	*of	4	0	0	0	0	0	0	0	1	0 0	0	0	0	0	1	1	0	.320
Mar 10	vs Villanova	*of *of	3	3	2	0	0	0	0	Ó	0	0 1	0	0	0	0	3	0	0	.357
Mar 11	vs Bucknell	*of	3	0	1	0	Ö	Ö	Ö	1	0	0 1	0	Ö	0	Ö	1	Ö	Ö	.324
Mar 12	vs Lehigh-1	*of/of	3	1	- 1	ŏ	ŏ	ŏ	ŏ	1	ŏ	ŏó	ŏ	ŏ	ŏ	ŏ	1	ŏ	ŏ	.324
Mar 12	vs Lehigh-2	*of/of	5	1	3	Ŏ	Ŏ	Ŏ	Ŏ	Ó	Ĭ	Ŏ Ŏ	Ŏ	Ŏ	Ŏ	2	2	Ŏ	Ŏ	.357
Mar 17	at Kansas State	*of	3	0	1	0	0	0	0	1	0	0 0	0	0	0	0	2	0	0	.356
Mar 18	at Kansas State	*of/of	4	0	0	0	0	0	0	0	0	0 0	0	0	0	0	2	0	0	.327
Mar 19	at Kansas State	*of/of	6	2	4	2	2	0	0	0	0	0 0	0	0	0	- 1	2	0	0	.364
Mar 22 Mar 24	BRADLEY PURDUE	*of *of	5 5	0	2	0	1	0	0	0	0	0 0	0	0	0	1	1	0	0	.367 .354
Mar 25	PURDUE	*of/of	2	0	0	0	0	0	0	0	0	0 1	1	0	0	1	4	1	0	.343
Mar 26	PURDUE	*of/of	4	1	2	2	1	Õ	ŏ	ő	Ŏ	ŏó	Ó	ŏ	ŏ	Ó	Õ	Ó	Ŏ	.352
Mar 28	GRAND VIEW	*of/of	4	Ó	1	1	Ó	Ŏ	Ŏ	ŏ	1	0 0	Ő	Õ	Ŏ	Ŏ	2	Ŏ	1	.347
Mar 31	UNLV	*of/of	3	ĭ	Ó	Ó	Ŏ	Ŏ	Õ	ĭ	Ó	ŏŏ	Ŏ	Ŏ	Õ	ĭ	1	Ŏ	Ó	.333
Apr 01	UNLV-1	*of	4	0	0	0	0	0	0	0	0	0 0	0	0	0	0	0	0	1	.317
Apr 01	UNLV-2	*of	4	0	3	0	0	0	0	0	0	0 0	0	0	0	1	2	0	0	.337
Apr 04	SOUTH DAKOTA STA	*of/of	4	0	2	0	0	0	0	0	1	0 0	0	0	0	0	2	0	0	.344
Apr 07 Apr 08	at Northwestern at Northwestern	*of/of *of	4	1	1	2	0	0	0	2	Ó	1 0	0	0	0	Ó	3	0	0	.340
Apr 09	at Northwestern	*of	4	1	2	ŏ	ő	ő	ő	1	ő	0 0	ő	ő	ő	Õ	1	1	ő	.343
Apr 11	WESTERN ILLINOIS	*of/of	3	1	ō	Ŏ	Ŏ	ŏ	ŏ	1	ĭ	0 0	ŏ	Ŏ	ŏ	ĭ	1	Ò	ŏ	.333
Apr 14	at Nebraska	*of/of	3	1	Ť	Ō	Ō	Õ	Õ	1	1	0 1	Ō	Õ	Õ	Ó	3	Õ	0	.333
Apr 15	at Nebraska	*of/of	4	1	1	0	0	0	0	1	0	0 0	0	0	0	0	2	0	0	.330
Apr 16	at Nebraska	*of	3	0	0	0	0	0	0	- 1	0	0 0	0	0	0	0	1	0	0	.322
Apr 19	at Bradley	*of	4	1	0	0	0	0	0	1	1	0 0	0	0	0	0	5	0	0	.311
Apr 21 Apr 22	RUTGERS RUTGERS	*of/of *of	4	0	0	0	0	0	0	0	0	0 0	0	0	0	2	1	1	0	.296
Apr 23	RUTGERS	*of	3	ő	ő	ő	ő	ő	ő	ő	ő	1 0	ő	ő	ő	ő	Ó	ó	ŏ	.289
Apr 28	PENN STATE-1	*of/of	4	Ŏ	2	Õ	Õ	Ŏ	ŏ	ŏ	Ŏ	o o	Ő	ő	Ŏ	ŏ	1	ŏ	Ŏ	.295
Apr 28	PENN STATE-2	*of	3	ĭ	ō	ŏ	Ŏ	Ŏ	Ŏ	ĭ	ĭ	1 0	Ŏ	ŏ	ŏ	ĭ	Ó	Ŏ	Ŏ	.289
Apr 29	PENN STATE	*of/of	4	0	2	0	0	0	0	1	0	0 0	0	0	0	1	4	0	0	.295
May 02	at Western Illinois	*of	5	2	3	0	1	0	0	0	0	0 0	0	0	0	1	1	0	0	.306
May 05	at Michigan State	*of/of	4	0	0	0	0	0	0	0	0	0 0	0	0	0	2	2	0	0	.297
May 06	at Michigan State	*of *of/of	3 5	0	2	0	0	0	0	0	0	0 0	0	0	0	0	3	0	0	.305
May 07 May 12	at Michigan State OHIO STATE	*of/of	4	1	1	0	0	0	0	0	0	0 0	0	0	1	2	1	0	0	.295
May 13	OHIO STATE	*of	3	Ó	1	0	0	0	Ö	0	0	0 1	0	Ö	Ó	0	3	0	Ö	.294
May 14	OHIO STATE	*of	3	ĭ	1	ĭ	ŏ	ŏ	ŏ	ĭ	ŏ	ŏ ò	ŏ	ŏ	ŏ	ŏ	2	ŏ	2	.295
May 16	OMAHA	*of	3	1	2	Ó	Ŏ	1	Ŏ	2	Ŏ	Ŏ Ŏ	Ŏ	Ŏ	Ŏ	1	5	Ŏ	Ō	.302
Totals		45gs	169	27	51	14	8	1	1	20	14	4 6	1	0	1	28	85	5	4	.302

On base pct. .395 • Slugging pct. .379

SEASON HIGHLIGHTS

- Hitting .302 with 27 runs and 14 RBIs... has eight doubles, one triple, and one home run... lowa's top base stealer with 14 swipes in 18 chances, which are 10th in the Big Ten
- Has hit safely in 29 games with 15 multi-hit games (nine two-hit, five three-hit, and one four-hit)
- Has started 45 games -- 44 in center field and one in left field
- Had his first career triple against Omaha (5/16), finishing 2-for-3 with a run scored in the come-from-behind victory... had a career-high four hits, finishing 4-for-6 with two doubles and two RBIs in series finale at Kansas State... had the game-winning RBI double in the 10th inning
- Named to the DQ Classic All-Tournament team after hitting .500 (6-of-12) with three RBIs, three steals, and two runs scored... shared the batting title at DQ Classic with .500 average

CAREE	R STATS	5											
YEAR	AVG.	G-GS	AB	R	н	2B	3B	HR	RBIS	ВВ	НВР	SO	SB-A
2017	.302	48-45	169	27	51	8	1	1	14	20	6	28	14-18
TOTALS	.302	48-45	169	27	51	8	1	1	14	20	6	28	14-18

Instagram: UIBaseball



Twitter: @UIBaseball



11 COLE MCDONALD

So. • RHP • 6-1 • 195 New Hampton, Iowa • New Hampton HS



ā	IP: 6.1 vs. Bucknell, 3/11/17
E G	H: 7 vs. Alabama State, 2/25/17
E E	R: 4, 3X, last vs. Rutgers, 4/23/17
A K B	ER: 4, 3X, last vs. Rutgers, 4/23/17
-	SO: 6 vs. Western Illinois, 5/17/16
	BB: 4 vs. Rutgers, 4/23/17

SEASON HIGHLIGHTS

- Is 2-4 with a 6.42 ERA in 12 appearances, including 10 starts
- Tossed a career-high 6 1/3 innings in a loss to Bucknell, allowing three runs on five hits with five strikeouts
- Notched a victory against Oral Roberts (3/4), allowing three runs on four hits over five innings... had four strikeouts
- Made his first career weekend start against Alabama State (2/25)
- Earned his first win of the season, allowing one run on two hits over three innings at South Florida (2/18)... struck out four without issuing a walk

CAREEI	R STAT	5											
YEAR	ERA	W-L	APP	GS	CG	SHO	SV	IP	Н	R	ER	ВВ	SO
2016	3.33	4-1	10	8	0	0	0	24.1	23	9	9	6	29
2017	6.42	2-4	12	10	0	0	0	40.2	47	30	29	21	37
TOTALS	5.26	6-5	22	18	0	0	0	65.0	70	39	38	27	66

Instagram: UIBaseball




Twitter: @UIBaseball



12 NICK NELSEN

Jr. • RHP • 6-0 • 180 West Des Moines, Iowa • Johnson County CC • Valley HS



201	/ GANLE-DI		***		-															
				#12 I	Nelse	en, Ni	ck - 2	21 app	earar	ices (All g	ames)								
Date Feb 17	Opponent at South Florida	GS	IP 0.1	H ()	R 0	ER ()	BB 1	so 0	2B 0	3B ()	HR 0	WP 0	BK 0	нвр	IBB 0	Score 4-9	W-L 0-0	Sv 0	ERA 0.00	NP 7
Feb 22	LORAS COLLEGE		1.0	Ŏ	Ŏ	Ŏ	Ó	2	Ŏ	Ŏ	Ŏ	Ŏ	Ŏ	Ŏ	Ŏ	8-1	0-0	Ŏ	0.00	12
Feb 25	vs Alabama State		4.0	0	0	0	0	2	0	0	0	0	0	1	0	3-4	0-0	0	0.00	32
Mar 05	at Minnesota		1.0	2	1	1	0	1	0	0	0	0	0	0	0	3-6	0-0	0	1.42	20
Mar 10	vs Villanova		0.1	0	0	0	0	0	Ŏ	0	0	0	0	0	0	1-10	0-0	0	1.35	4
Mar 11	vs Bucknell		0.0	2	-]	1	1	0	0	1	Ü	Ü	Ü	0	0	1-7	0-0	0	2.70	44
Mar 17 Mar 18	at Kansas State		0.0	2	1	1	1	0	0	Ü	0	Ü	U	0	0	0-3	0-0 0-1	Ü	4.05 4.91	11 12
Mar 22	at Kansas State BRADLEY		0.2	0	0	Ų	Ų	1	0	0	0	0	0	0	0	4-5 12-1	0-1	0	4.50	11
Mar 24	PURDUE		1.0	0	0	0	1	1	0	0	0	0	0	0	0	0-2	0-1	0	4.00	12
Mar 28	GRAND VIEW		1.1	1	2	1	1	1	ň	ñ	ñ	1	ñ	ŏ	ŏ	6-5	0-1	ñ	4.35	29
Apr 07	at Northwestern		2.0	5	2	2	Ó	1	Õ	Õ	Õ	Ó	Õ	ŏ	ŏ	14-2	0-1	ŏ	5.11	1
Apr 14	at Nebraska		2.0	2	ō	ō	Ŏ	4	ŏ	Ŏ	Ŏ	ĭ	Ŏ	Ŏ	Ŏ	7-6	0-1	Ŏ	4.40	26
Apr 16	at Nebraska		1.1	2	2	2	Ō	Ó	Ŏ	Ō	Ō	Ó	Ō	Ō	Ō	6-8	0-2	Ŏ	5.17	18
Apr 19	at Bradley		1.0	2	3	5	0	1	0	0	0	0	0	1	0	4-6	0-3	0	5.94	28
Apr 23	RUTGERS		1.0	4	5	5	1	1	1	1	0	0	0	1	0	5-13	0-3	0	8.15	27
May 02	at Western Illinois		2.0	0	0	0	1	Ó	0	0	0	0	0	0	0	5-7	0-3	0	7.32	23
May 07	at Michigan State		1.1	4	2	2	Ŏ	1	2	Ŏ	Ŭ.	Ü	Ü	0	0	9-4	0-3	0	7.71	24
May 12	OHIO STATE		0.1	0	0	0	0	1	0	0	0	0	0	0	0	9-5	0-3	0	7.59	17
May 13 May 16	OHIO STATE OMAHA		0.2	1	0	0	1	1	1	0	0	Ü	0	0	0	7-12 9-8	0-3 0-3	0	7.36 7.04	17 12
Totals	UIVIANA	0	23.0	28	20	10	0	10	- 5	2	0	2	0	- 2	0	9-0 117 124	0-3	0	7.04	12

2/25/17
7/17
,
7
17
TATE, 5/13/17
17

SEASON HIGHLIGHTS

- Submarine style pitcher... is 0-3 with a 7.04 ERA in 21 appearances... has 19 strikeouts in 23 innings
- Tossed two shutout innings at Western Illinois (5/2)... pitched two shutout innings, scattering two hits and fanning four in a 7-6, series-opening win at Nebraska (4/14)
- Tossed four perfect innings, striking out a pair, against Alabama State (2/25)
- Was an honorable mention all-conference selection at Johnson County (Kansas) Community College after going 5-1 with a 2.36 ERA in 22 appearances... struck out 44 over 26 2/3 innings

CAREE	R STAT	5											
YEAR	ERA	W-L	APP	GS	CG	SHO	SV	IP	Н	R	ER	ВВ	so
2017	7.04	0-3	21	0	0	0	0	23.0	28	20	18	9	19
TOTALS	7.04	0-3	21	0	0	0	0	23.0	28	20	18	9	19

Instagram: UIBaseball




Twitter: @UIBaseball



14 *CORBIN WOODS*

Sr. • IF • 6-2 • 203 Cedar Rapids, Iowa • Heartland CC • Xavier



ZUI	/ UAME-BI-L	AME	-717	111	•												
			#	14 W	lood	ls, Co	rbin ·	- 20 g	game	s (All	gam	es)					
Date Feb 17	Opponent at South Florida	Pos pr	AB 0	R 1	H 0	RBI 0	2B ()	3B 0	HR 0	BB 0	SB 0	cs 0	HBP 0	SAC 0	SF 0	GDP ()	K 0
Feb 19 Feb 22	at South Florida LORAS COLLEGE	ph ph/of	1	0	1	0	0	0	0	0	0	0	0	0	0	0	0
Feb 26	vs Morehead State vs Villanova	*of	3	1	Ŏ	Ŏ	Ŏ	0	Ö	1	Ŏ	0	Ŏ	Ŏ	Ŏ	Ŏ	1
Mar 10 Mar 12	vs Lehigh-1	ph ph/of	1	0	0	0	0	Ō	0	0	0	0	0	0	0	0	0
Mar 22 Mar 24	BRADLÉY PURDUE	of pr	1	0	0	0	0	0	0	0	0	0	0	0	0	0	0
Mar 25 Mar 26	PÜRDÜE PURDUE	pr	0	0	0	0	0	0	0	0	0	0	0	0	0	0	0
Apr 01	UNLV-1	pr *3b	ŏ	1	Ŏ	Ŏ	Ō	Ŏ	Ŏ	Ŏ	Ŏ	0	0	Ŏ	Ŏ	ŏ	0
Apr 09 Apr 23	at Northwestern RUTGERS	of	1	0	0	0	0	0	0	0	0	0	0	0	0	0	0
Apr 25 Apr 29	MILWAUKEE PENN STATE	pr pr	0	1	0	0	0	0	0	0	1	0	0	0	0	0	0
May 02 May 07	at Western Illinois at Michigan State	pr/of pr	1	1	0	0	0	0	0	0	0	0	0	0	0	0	1
May 13 May 14	OHIO STATE OHIO STATE	pr ph/3b	0	0	0	0	0	0	0	0	Ŏ	0	0	0	0	0	0

On base pct. .333 • Slugging pct. .389

AB: 4, 5X, LAST VS. OMAHA, 5/16/17

H: 2, 2X, LAST VS. MICHIGAN, 4/24/16

R: 2, 3X, LAST VS. OMAHA, 5/16/17

2B: N/A

3B: N/A

HR: 1, 2X, LAST VS. OHIO STATE, 5/14/17

RBIs: 3 vs. Ohio State, 5/14/17

BB: 2, 3X, LAST VS. MICHIGAN STATE, 5/15/16

SB: 2 vs. Western Illinois, 5/3/16

SEASON HIGHLIGHTS

- Has appeared in 20 games, primarily a pinch-runner... has started three games -- two in left field and one at third base
- Has scored 12 runs on the season and has three RBIs
- Scored the game-winning run in the bottom of the ninth inning in lowa's 9-8 come-from-behind victory over Omaha (5/16)
- Hit a game-tying, three-run home run on Senior Day in Iowa's 11-10 come-from-behind victory over Ohio State (5/14)... it was his second career home run and first RBIs of 2017
- Scored the game-winning run in lowa's walk-off 4-3 victory over Milwaukee on April 25
- Earned his first start of the season at third base in series finale at Northwestern... finished 1-for-3 with a run scored
- One of four team captains


CAREE	R STATS	5											
YEAR	AVG.	G-GS	AB	R	Н	2B	3B	HR	RBIs	BB	НВР	SO	SB-A
2015	.167	15-1	6	5	1	0	0	0	0	1	1	0	1-2
2016	.164	39-21	61	11	10	0	0	1	5	14	2	13	4-6
2017	.222	20-3	18	12	4	0	0	1	3	2	1	4	1-1
TOTALS	.176	74-25	85	28	15	0	0	2	8	17	4	17	6-9

Instagram: UIBaseball



Twitter: @UIBaseball





а	П	4	7 /	1	1	-	Æ	Ю	v	7	6	П		4		 4	ы	J,	_
_	ш				н	V١	4	ю				н	U N	4	_				•

				#16	Fric	Ke, Za	icn -	15 ga	ımes	(All (game	S)									
Date Feb 17	Opponent at South Florida	Pos ph	AB 1	R 0	H 0	RBI 0	2B 0	3B 0	HR 0	BB 0	SB 0	cs 0	НВР 0	SAC 0	SF 0	GDP 0	K 1	PO 0	A 0	E	Avg .000
Feb 19	at South Florida	ph/c	1	0	0	0	0	0	0	0	0	0	0	0	0	0	0	1	0	0	.000
Feb 22	LORAS COLLEGE	ph	1	0	0	0	0	0	0	0	0	0	0	0	0	0	1	0	0	0	.000
Feb 26	vs Morehead State	*dh	2	2	1	1	1	0	0	2	0	0	0	0	0	0	0	0	0	0	.200
Mar 03	vs Hawaii	*dh	4	1	2	0	1	0	0	0	0	0	0	0	0	0	0	0	0	0	.333
Mar 04	vs Oral Roberts	*dh	4	0	0	0	0	0	0	0	0	0	0	0	0	0	3	0	0	0	.231
Mar 05	at Minnesota	ph	1	0	0	0	0	0	0	0	0	0	0	0	0	0	0	0	0	0	.214
Mar 10	vs Villanova	C	0	0	0	1	0	0	0	0	0	0	0	0	1	0	0	2	0	0	.214
Mar 11	vs Bucknell	ph/c	1	0	0	0	0	0	0	0	0	0	0	0	0	0	0	1	0	0	.200
Mar 19	at Kansas State	*dh	4	0	1	1	0	0	0	- 1	0	0	0	0	0	0	1	0	0	0	.211
Mar 22	BRADLEY	ph/c	2	0	0	0	0	0	0	0	0	0	0	0	0	0	1	2	0	0	.190
Mar 24	PURDUE	ph	1	0	0	0	0	0	0	0	0	0	0	0	0	0	1	0	0	0	.182
Apr 23	RUTGERS	ph/c	2	0	0	0	0	0	0	0	0	0	0	0	0	0	1	3	0	0	.167
Apr 25	MILWAUKEE	ph/dh	1	0	0	0	0	0	0	- 1	0	0	0	0	0	0	1	0	0	0	.160
<u>May 02</u>	at Western Illinois	*c	4	0	0	0	0	0	0	0	0	0	0	0	0	0	3_	4	_1_	0_	.138
Totals		5gs	29	3	4	3	2	0	0	4	0	0	0	0	1	0	13	13	1	0	.138

On base pct. .235 • Slugging pct. .207

H: 2 vs. Hawaii, 3/3/17

R: 2 vs. Morehead State, 2/26/17

2B: 1 vs. Morehead State, 2/26/17

3B: N/A

HR: N/A

RBIs: 1, 3X, LAST VS. KANSAS STATE, 3/19/17

BB: 2 vs. Morehead State, 2/26/17

SB: N/A

SEASON HIGHLIGHTS

- lowa's No. 2 catcher... has started five games -- four as designated hitter and one behind the plate... appeared in 15 games
- Collected his first multi-hit game, going 2-for-4 with a double and run scored against Hawai'i (3/3)

CAREE	R STATS												
YEAR	AVG.	G-GS	AB	R	н	2B	3B	HR	RBIS	ВВ	НВР	SO	SB-A
2017	.138	15-5	29	3	4	2	0	0	3	4	0	13	0-0
TOTALS	.138	15-5	29	3	4	2	0	0	3	4	0	13	0-0

Instagram: UIBaseball




Twitter: @UIBaseball



17 JOSH MARTSCHING

Sr. • RHP • 6-2 • 210 Bloomfield, Iowa • Davis County HS



2017 GAME-BY-GAME STATS

			#1	7 Ma	rtsch	ning,	Josh	- 22 a	appea	rance	es (Al	l gam	es)							
Date	Opponent	GS	IP	Н	Ŗ	ER	BB	so	2B	3B	HR	WP		НВР	IBB	Score	W-L	Sv	ERA	NP
Feb 17	at South Florida		0.0	3	4	0	0	0	2	0	0	0	0	1	0	4-9	0-0	0	0.00	10
Feb 25	vs Alabama State		2.0	1	Ų	Ų	2	2	0	Ü	0	0	0	0	0	3-4	0-0	0	0.00	33
Mar 04	vs Oral Roberts		1.0	2	1	1	0	1	0	0	0	0	0	0	0	7-5	0-0	Q	3.00	19
Mar 07	NORTHERN ILLINOIS		1.2	0	0	Q	Q	2	0	0	0	0	0	0	0	12-8	0-0	1	1.93	17
Mar 11	vs Bucknell		0.2	0	1	1	1	0	0	0	0	0	0	1	0	1-7	0-0	1	3.38	
Mar 17	at Kansas State		2.0	0	Q	Q	0	3	0	0	0	0	0	0	0	0-3	0-0	1	2.45	26
Mar 19	at Kansas State		1.2	4	1	1	0	1	2	0	0	0	0	0	0	12-11	0-0	1	3.00	20
Mar 24	PURDUE		2.0	0	0	0	0	5	0	0	0	0	0	0	0	0-2	0-0	1	2.45	31
Mar 26	PURDUE		1.0	0	0	0	0	2	0	0	0	0	0	0	0	7-2	0-0	1	2.25	_9
Mar 31	UNLV		2.0	0	0	0	1	1	0	0	0	0	0	0	0	3-0	0-0	2	1.93	28
Apr 04	SOUTH DAKOTA STA		1.0	0	0	0	0	1	0	0	0	0	0	0	0	4-3	0-0	3	1.80	16
Apr 09	at Northwestern		1.0	2	1	1	1	1	1	0	0	0	0	- 1	0	5-6	0-0	3	2.25	19
Apr 14	at Nebraska		2.1	0	0	0	1	3	0	0	0	0	0	0	0	7-6	1-0	3	1.96	38
Apr 16	at Nebraska		0.1	1	1	1	0	- 1	0	- 1	0	0	0	- 1	0	6-8	1-0	3	2.41	8
Apr 22	RUTGERS		3.0	4	1	1	1	2	0	0	0	0	0	0	0	3-5	1-0	3	2.49	45
Apr 25	MILWAUKEE		2.0	1	0	0	0	5	0	0	0	0	0	0	0	4-3	1-0	3	2.28	29
Apr 28	PENN STATE-1		1.0	1	0	0	0	1	0	0	0	0	0	0	0	4-2	1-0	4	2.19	17
Apr 28	PENN STATE-2		1.0	0	0	0	0	1	0	0	0	0	0	0	0	8-2	1-0	4	2.10	10
May 05	at Michigan State		2.0	1	1	1	0	1	1	0	0	1	0	0	0	3-2	2-0	4	2.28	27
May 07	at Michigan State		2.0	1	0	0	0	1	1	0	0	0	0	0	0	9-4	2-0	5	2.12	24
May 13	OHIO STATE		1.1	5	4	4	0	2	2	0	2	0	0	0	0	7-12	2-0	5	3.19	29
May 14	OHIO STATE		0.2	0	0	0	0	0	0	0	0	0	0	0	0	11-10	3-0	5	3.13	7
Totals		0	31.2	26	15	-11	7	36	9	- 1	2	- 1	0	4	0	120-114	3-0	5	3 13	

IP: 4.1 vs. Michigan State, 5/12/13 H: 7 vs. Wichita State, 3/3/13 R: 5, 2X, last vs. Omaha, 5/7/13 ER: 4, 3X, last vs. Ohio State, 5/13/17 SO: 5, 2X, last vs. Milwaukee, 4/25/17 BB: 2, 5X, last vs. Alabama State, 2/25/17

SEASON HIGHLIGHTS

- Is 2-0 with a 3.13 ERA in 22 appearances... has 36 strikeouts in 31 2/3 innings... has converted 5-of-7 save opportunities this season... the five saves are tied for 12th in the Big Ten this season
- His 67 career appearances are fourth-most in school history, while his 10 saves are seventh
- Has made multiple weekend appearances in six series this season
- Earned his third victory on Senior Day in an 11-10 come-from-behind victory over Ohio State (5/14)
- Earned his second win, tossing two innings against Michigan State (5/5) in the series opener... allowed one run in two innings... picked up his fifth save, tossing two shutout innings in the series finale... tied a career-high by striking out five batters in two innings against Milwaukee (4/25)
- Notched his first win of the season, tossing 2 1/3 shutout innings and fanning three at Nebraska (4/14)
- Over four appearances and six innings from March 24-April 4, didn't allow a hit or run and had nine strikeouts to one walk
- Tallied his third save, tossing a perfect ninth in the win over South Dakota State (4/4)... went two innings without allowing a hit against UNLV (3/31) to earn his second save... notched his first save, striking out a pair in 1 2/3 shutout innings against Northern Illinois (3/7)


CAREE	R STAT	5											
YEAR	ERA	W-L	APP	GS	CG	SHO	sv	IP	н	R	ER	ВВ	so
2013	4.98	0-2	18	2	0	0	1	34.1	43	25	19	14	23
2015	3.44	0-1	11	2	0	0	0	18.1	11	7	7	10	11
2016	1.50	1-1	16	0	0	0	5	18.0	14	3	3	4	15
2017	3.13	3-0	22	0	0	0	5	31.2	26	15	11	7	36
TOTALS	3.67	5-4	67	4	0	0	10	103.0	98	52	42	40	86

Instagram: UIBaseball



Twitter: @UIBaseball



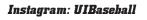


IP: 4.0 vs. Air Force, 4/12/16 H: 6 vs. Air Force, 4/12/16 R: 4 vs. Air Force, 4/12/16 ER: 4, 2X, last vs. Michigan, 4/23/16 SO: 6 vs. Air Force, 4/12/16 BB: 3, 2X, last vs. Penn State, 4/28/17

SEASON HIGHLIGHTS

- Is 2-2 with a 5.33 ERA in 20 appearances (one start)... has four saves
- Notched his first career three-inning save, scattering three hits over three shutout innings at Nebraska (4/15)... earned his third save against Western Illinois (4/11)
- Earned his second win, tossing two shutout innings, scattering two hits and fanning one against UNLV (4/1)
- Recorded his second save in a game two victory over Purdue... notched his first career save, striking out the only batter he faced in series finale at Kansas State (3/19)
- Recorded his first win of the season, allowing two runs on one hit and fanning four over 2 1/3 innings against Northern Illinois (3/7)
- Made his first career weekend start at South Florida (2/19)

CAREE	R STATS	5											
YEAR	ERA	W-L	APP	GS	CG	SHO	SV	IP	Н	R	ER	ВВ	SO
2016	3.00	2-1	13	2	0	0	0	27.0	26	10	9	14	19
2017	5.33	2-2	20	1	0	0	4	25.1	28	15	15	21	24
TOTALS	4.13	4-3	33	3	0	0	4	52.1	54	25	24	35	43










20 *AUSTIN GUZZO*

Jr. • C/IF • 6-2 • 203 Brooklin, Ontario • All Saints Catholic HS



H: 3, 4X, last vs. Rutgers, 4/21/17
R: 5 vs. Northwestern College, 3/8/16
2B: 2 vs. Maryland, 3/25/16
3B: 1 vs. AIB, 3/11/15
HR: 1, 5X, LAST VS. GRAND VIEW, 3/28/17
RBIs: 3, 2X, last vs. Alabama State, 2/24/17

			-	#20	Guzz	o, Au	stin -	30 g	ames	(All	game	es)									
Date	Opponent	Pos	AB	R	Н	RBI	2B	3B	HR	ВВ	SB	CS	НВР	SAC	SF	GDP	K	РО	Α	Е	Avg
Feb 17	at South Florida	*dh	2	0	0	0	0	0	0	1	0	0	0	0	0	0	0	0	0	0	.00Ŏ
Feb 18	at South Florida	*dh	4	0	0	0	0	0	0	0	0	0	0	0	0	0	3	0	0	0	.000
Feb 19	at South Florida	ph	1	0	0	0	0	0	0	0	0	0	0	0	0	0	1	0	0	0	.000
Feb 22	LORAS COLLEGE	*dh	2	- 1	- 1	1	0	0	Ó	1	0	0	0	0	0	0	1	0	0	0	.111
Feb 24	vs Alabama State	*dh	5	1	1	3	0	0	1	0	Ü	0	0	0	0	0	2	0	0	0	.143
Feb 25	vs Alabama State	*dh	2	Q	0	0	0	0	0	1	1	Ŭ.	Ŭ.	Ŭ.	0	0	1	0	0	0	.125
Feb 26	vs Morehead State	,c	1	1	Ũ	Ü	Ü	Ü	0	- 2	Ũ	Ũ	Ŏ	Ü	Ũ	Ų	Ų	2	Ũ	Ũ	.118
Mar 05	at Minnesota	*c	2	Ų	Ü	Ü	0	0	0	1	0	Ü	0	0	0	1	1	6	Ü	Ü	.105
Mar 10	vs Villanova	ph	Ų	1	Ų	Ü	Ü	0	0	1	0	Ŭ	Ü	Ü	0	0	Ŭ	0	Ú	0	.105
Mar 11 Mar 18	vs Bucknell	C	1	Ü	Ų	Ŭ	U	0	0	Ü	0	Ü	Ü	Ŭ	0	0	Ü	0	Ü	0	.100
Mar 22	at Kansas State BRADLEY	ph *dh	1	0	0	0	0	0	0	0	0	0	0	0	0	0	1	0	0	0	.095
Mar 28	GRAND VIEW	*C	1	2	0	1	0	0	1	4	0	0	0	0	0	0	Ų	9	1	0	.167
Apr 01	UNLV-1	ph	2	1	0	0	0	0	Ó	1	1	0	0	0	0	0	0	Ó	Ó	0	.167
Apr 07	at Northwestern	*dh	3	1	1	0	0	ő	Ő	- 1	'n	ň	ň	1	ň	ň	1	0	0	ő	.185
Apr 08	at Northwestern	*dh	1	Ó	Ó	ň	n	0	Ö	1	1	ñ	ñ	'n	Ö	Ö	1	0	n	Ô	.179
Apr 09	at Northwestern	ph	2	ň	ň	ñ	ñ	ň	Õ	'n	'n	ñ	ñ	ñ	ñ	Õ	'n	ñ	ñ	ñ	.167
Apr 11	WESTERN ILLINOIS	*dh	3	1	2	1	ñ	ñ	Õ	ñ	Ŏ	ñ	ñ	ñ	ñ	Õ	ñ	Ŏ	ñ	ñ	.212
Apr 14	at Nebraska	*dh	ă	Ò	ō	Ó	ň	ň	ŏ	ň	ŏ	ŏ	ŏ	ĭ	ŏ	ň	ĭ	ň	ň	ŏ	.189
Apr 15	at Nebraska	*dh	5	Ŏ	ĭ	ĭ	Õ	Ŏ	Ŏ	Ŏ	ŏ	Ŏ	Õ	Ó	ŏ	Ŏ	1	Õ	Õ	Ŏ	.190
Apr 16	at Nebraska	*dh	4	ŏ	- 1	i	Õ	Ŏ	ŏ	Ŏ	Ŏ	Ŏ	Ŏ	ŏ	Õ	ŏ	- i	ŏ	Ŏ	Ŏ	.196
Apr 19	at Bradley	*dh	3	Ŏ	Ó	Ó	Ŏ	Ŏ	Ŏ	Ŏ	Ŏ	Ŏ	Ĭ.	Ŏ	Ŏ	Ŏ	1	Ŏ	Ŏ	Ŏ	.184
Apr 21	RUTGERS	*dh	4	2	3	Õ	Õ	Õ	Õ	Õ	Õ	Ĭ.	Ó	Ŏ	Õ	Ŏ	Ó	Õ	Õ	Õ	.226
Apr 22	RUTGERS	*dh	2	0	0	0	0	0	0	1	0	0	0	0	0	0	1	0	0	0	.218
Apr 23	RÚTĞERS	*dh	1	0	0	0	0	0	0	0	0	0	0	0	0	0	0	0	0	0	.214
Apr 25 Apr 28 Apr 28	MILWAUKEE	*c	3	0	1	0	0	0	0	1	0	0	0	0	0	0	0	12	0	0	.220
Apr 28	PENN STATE-1	*dh	4	0	2	1	0	0	0	0	0	0	0	0	0	0	0	0	0	0	.238
Apr 28	PENN STATE-2	*dh	3	1	1	1	1	0	0	0	0	0	0	0	0	0	1	0	0	0	.242
Apr 29	PENN STATE	*c	3	0	0	0	0	0	0	0	0	0	0	0	0	0	2	3	1	0	.232
May 06	at Michigan State	ph	1_	0	0	0	0	0	0	0	0	0	0	0	0	0	_1	0	0	0	.229
Totals		22gs	70	14	16	10	1	0	2	15	3	1	1	2	0	1	21	30	2	0	.229

On base pct. .372 • Slugging pct. .329

2017 GAME-BY-GAME STATS

SEASON HIGHLIGHTS

BB: 2, 7X, LAST VS. BRADLEY, 3/22/17

SB: 1, 4X, LAST AT NORTHWESTERN, 4/8/17

- Hitting .220 with 14 runs and 10 RBIs... has two home runs... has started 22 games -- 18 at DH and four as catcher
- Tied a career-high with three hits in game one against Rutgers (4/21), finishing 3-for-4 with two runs scored
- Finished 2-for-3 with a run and RBI in 4-1 win over Western Illinois (4/11)
- Posted his first multi-hit game of the season against Grand View, finishing 2-for-2 with two runs and an RBI... hit a solo home run in the game -- his second of the season
- Big Ten All-Tournament team honoree as a sophomore


CAREE	R STATS												
YEAR	AVG.	G-GS	AB	R	Н	2B	3B	HR	RBIS	ВВ	НВР	so	SB-A
2015	.217	26-15	60	7	13	3	1	0	7	5	1	15	1-1
2016	.264	43-30	106	18	28	4	0	3	25	20	1	36	0-2
2017	.229	30-22	70	14	16	1	0	2	10	15	1	21	3-4
TOTALS	.242	99-67	236	39	57	8	1	5	42	40	3	72	4-7

Instagram: UIBaseball



Twitter: @UIBaseball





2017 GAME-BY-GAME STATS

				#23	Cro	wi, K	/ie - 1	ı 8 ga	mes	(All g	ame	5)									
Date Feb 17	Opponent at South Florida	Pos ph	AB 1	R 0	H 0	RBI 0	2B 0	3 B	HR 0	BB 0	SB 0	cs 0	HBP 0	SAC 0	SF 0	GDP 1	K 0	PO 0	A 0	E 0	Avg .000
Feb 18	at South Florida	*3b	4	1	1	2	0	0	1	0	0	0	0	0	0	0	- 1	0	1	0	.200
Feb 19	at South Florida	*3b	2	0	0	0	0	0	0	0	0	0	0	0	0	0	2	0	3	0	.143
Feb 22	LORAS COLLEGE	ph/3b	1	0	0	0	0	0	0	0	0	0	0	0	0	0	1	0	0	0	.125
Feb 25	vs Alabama State	*3b	3	0	0	0	0	0	0	0	0	0	0	0	0	0	- 1	0	2	0	.091
Mar 10	vs Villanova	ph/3b	2	Ō	0	Q	0	0	0	Q	0	0	0	Ō	0	Ō	1	0	Ō	0	.077
Mar 12	vs Lehigh-1	3b	1	0	0	1	0	0	0	1	0	0	0	0	0	0	0	0	0	0	.071
Mar 12	vs Lehigh-2	ph/3b	1	0	0	0	0	0	0	0	0	0	0	0	0	0	0	0	0	0	.067
Mar 17	at Kansas State	ph	1	0	0	0	0	0	0	0	0	0	0	0	0	0	0	0	0	0	.062
Mar 18	at Kansas State	*3b	3	0	0	0	0	0	0	0	0	0	0	0	0	0	0	0	1	Ō	.053
Mar 19	at Kansas State	*ss	4	0	0	0	0	0	0	0	0	0	1	0	0	0	2	4	3	1	.043
Mar 22	BRADLEY	ph/3b	2	0	0	0	0	0	0	0	0	0	0	0	0	0	1	0	0	0	.040
Mar 26	PURDUE	pr *3b	0	0	0	0	0	0	0	0	0	0	0	0	0	0	0	0	0	0	.040
Apr 01	UNLV-2	*3b	2	0	0	0	0	0	0	0	0	0	0	0	0	0	1	0	1	0	.037
Apr 09	at Northwestern	3b	0	0	0	0	0	0	0	0	0	0	0	0	0	0	0	0	0	0	.037
Apr 23	RUTGERS_	ph/3b	2	0	0	0	0	0	0	0	0	0	0	0	0	0	1	0	1	0	.034
Apr 25	MILWAUKEE	Зb	1	0	Ó	0	Ō	0	0	0	0	0	0	0	0	0	1	0	1	0	.033
May 16	OMAHA	3b	2	<u> </u>	_1_	1_	_1_	0	Ų	<u> </u>	0	0	1	0	0	Ú	- 0	0	0	_1_	.062
Totals		6as	32	- 1	')	4	- 1	()	1	- 1	()	()	')	()	()	- 1	12	4	1.3	')	062

On base pct. .143 • Slugging pct. .188

AB: 4, 2X, LAST AT KANSAS STATE, 3/19/17

H: 1, 2X, LAST VS. OMAHA, 5/16/17

R: 1 AT SOUTH FLORIDA, 2/18/17

2B: 1 vs. Omaha, 5/16/17

3B: N/A

HR: 1 at South Florida, 2/18/17

RBIs: 2 AT SOUTH FLORIDA, 2/18/17

BB: 1 vs. Lehigh, 3/12/17

SB: N/A

SEASON HIGHLIGHTS

- Has played in 18 games with six starts (five at third base, one at shortstop)
- Hit a two-run home run for his first collegiate hit at South Florida (2/18)... had an RBI double against Omaha (5/16)

CAREE	R STATS	5											
YEAR	AVG.	G-GS	AB	R	Н	2B	3B	HR	RBIS	ВВ	НВР	so	SB-A
2017	.063	18-6	32	1	2	1	0	1	4	1	2	12	0-0
TOTALS	.063	18-6	32	1	2	1	0	1	4	1	2	12	0-0

Instagram: UIBaseball




Twitter: @UIBaseball



26 *ELIJAH WOOD*

Jr. • LHP • 6-3 • 213 Washington, Iowa • Marshalltown CC • Washington HS



#26 Wood, Elijah - 13 appearances (All games) #26 Wood, Elijah - 13 appearances (All games) #27 Word | First | First

IP: 3.2 AT MICHIGAN STATE, 5/7/17 H: 7, 2X, LAST VS. OHIO STATE, 5/14/17 R: 6 VS. OHIO STATE, 5/14/17 ER: 6 VS. OHIO STATE, 5/14/17 SO: 3, 2X, LAST VS. GRAND VIEW, 3/28/17 BB: 2 VS. OHIO STATE, 5/14/17

SEASON HIGHLIGHTS

- Is 0-0 with a 4.55 ERA in 13 appearances (five starts)... has 14 strikeouts over 29 2/3 innings
- Went a career-long 3 2/3 innings at Michigan State, allowing one run on four hits... made his first career weekend start against Penn State (4/29)... went 3 1/3 innings, allowing seven hits, but zero runs
- Made his first career start against Western Illinois on April 11, scattering two hits over three shutout innings
- Junior-college transfer after playing two seasons at Marshalltown Community College

CAREE	R STATS	5											
YEAR	ERA	W-L	APP	GS	CG	SHO	sv	IP	Н	R	ER	ВВ	so
2017	4.55	0-0	13	5	0	0	0	29.2	42	16	15	9	14
TOTALS	4.55	0-0	13	5	0	0	0	29.2	42	16	15	9	14





Twitter: @UIBaseball





H: 3, 6X, last vs. Omaha, 5/16/17
R: 2, 7X, last vs. Omaha, 5/16/17
2B: 1, 9X, last vs. Omaha, 5/16/17

HR: 2 vs. Rutgers, 4/22/17

3B: N/A

RBIs: 3 vs. Rutgers, 4/22/17

BB: 2, 4X, LAST VS. SOUTH DAKOTA STATE, 4/4/17

SB: 1, 5X, LAST VS. WESTERN ILLINOIS, 4/11/17

<u> 2U</u>	17	941	ЙIF	ВΥ	UAL	МIE	91/A	15

Feb 17 a	Opponent	D																		
Feb 19 a Feb 24 L V Feb 25 V Feb 24 L V Feb 25 V Feb 26 V V Feb 27 V Fe	at South Florida correction of the South Florida at South Florida correction of the South Florida at South Florida at South Florida at Minnesota vs Bucknell as United Florida as Bucknell as Lehigh-1 as Lehigh-1 as Lehigh-1 as Lehigh-1 as Lehigh-1 by Le	Pos	AB433312445433624244423333443444423354254544444333444	R110001012112000010122000100001110002100001	H111001103321301112000020221101200021022111222000023	RBI 0 0 0 0 0 0 0 0 0 0 0 0 0 0 0 0 0 0 0	2B 1100011000000000000000000000000000000	3B 00 00 00 00 00 00 00 00 00 00 00 00 00	HR 0 0 0 0 0 0 0 0 0 0 0 0 0 0 0 0 0 0 0	BB 0 1 0 1 1 2 0 0 0 0 0 0 0 0 1 1 1 0 0 0 0	\$B 0 1 0 0 0 0 0 1 1 1 0 0 0 0 0 0 0 0 0	000000000000000000000000000000000000000	HBP S/ 0 0 0 0 0 0 0 0 0 0 0 0 0 0 0 0 0 0 0	000000000000000010001000000000000000000	GDP 0 0 1 1 0 0 0 0 0 0 0 0 0 0 0 0 0 0 0	K222100011011000000001101100011100001110001110001110001110001110001110001110001110001110001110001110001110001110001110001110001111	PO22220012105102002301001313211100301012103121	A 0 0 1 1 0 0 0 0 0 0 0 0 0 0 0 0 0 0 0	E0000000000000000000000000000000000000	Avg 250 2286 2201 231 231 231 231 231 236 236 336 336 336 336 336 337 333 331 332 331 332 331 331 331 331 331
May 07 a May 12 C May 13 C May 14 C			4 5 5 5 5 169	1 0 1 2 2 32									1 0 0 0 1		1 0 0 0 0	0 0 1 1 1 29	1 2 1 2 1 0			.309 .318 .314 .323 .331

On base pct. .433 • Slugging pct. .473

SEASON HIGHLIGHTS

- Hitting .331 with 32 runs and 19 RBIs... has nine doubles and five home runs... started 46 games -- 43 in left field, two at second base, and one as the DH
- Third in the Big Ten with a .433 on-base percentage... 15th in the conference with a .331 batting average
- Has 19 multi-hit (13 two-hit, six three-hit) contests... is 5-for-8 in steal attempts
- Missed four games from April 23-May 2 after suffering a wrist/elbow injury after making a diving catch in series finale against Rutgers
- Has 12 hits during his five-game hitting streak, hitting .500 with six runs scored
- Has three hits over the last four games... went 3-for-5 with two RBIs and two runs scored against Omaha (5/16) with a double and home run -- a lead off solo shot... it was his fifth blast of the year... had the game-tying RBI single in the bottom of the ninth inning... posted two three-hit games during Ohio State series... went 3-for-5 with two runs scored and a double in series finale
- Had three straight multi-hit games against Rutgers... went 2-fo-4 with two runs and three RBIs in game two... hit two home runs -- a solo home run and a two-run shot in the bottom of the ninth... had two multi-hit games at Nebraska... finished 2-for-5 with a two-run home run in the 7-6 series-opening victory
- Had the game-winning RBI single in the bottom of the ninth inning to give lowa a 7-6 walk-off victory over UNLV (3/31)
- Shared the DQ Classic batting title after hitting .500 (6-of-12) in three games... went 3-for-5 with two RBIs and two runs against Hawai'i (3/3) and 2-for-4 against Oral Roberts (3/4)
- Started his career at Bradley (2015) before playing at Parkland College in 2016

CAREE	R STATS	5											
YEAR	AVG.	G-GS	AB	R	н	2B	3B	HR	RBIS	ВВ	НВР	so	SB-A
2017	.331	46-46	169	32	56	9	0	5	19	23	8	29	5-8
TOTALS	.331	46-46	169	32	56	9	0	5	19	23	8	29	5-8

Instagram: UIBaseball



Twitter: @UIBaseball



29 SAMMY LIZARRAGA

So. • RHP • 6-6 • 248 Cedar Rapids, Iowa • Cedar Rapids Kennedy HS



2017 GAME-BY-GAME STATS

			#2	9 Liz	arra	ga, S	amm	y - 9 a	appear	rance	s (All	game	es)							
Date Feb 22	Opponent LORAS COLLEGE	GS	1P 1.0	Н 2	R 1	ER 1	BB 1	so 1	2B 1	3B ()	HR 0	WP 0	BK 0	HBP ()	IBB ()	Score 8-1	W-L 0-0	Sv 0	ERA 9.00	NP 24
Feb 26	vs Morehead State		1.0	2	2	1	1	1	1	Ō	Ō	1	Ō	Ō	Ō	14-7	0-0	Ō	9.00	26
Mar 12	vs Lehigh-1		3.0	5	2	2	0	5	0	0	0	1	0	0	0	15-7	0-0	0	7.20	48
Mar 19	at Kansas State		0.1	1	2	2	2	1	0	0	1	0	0	0	0	12-11	0-0	0	10.12	18
Apr 19	at Bradley		2.0	2	0	0	0	2	0	0	0	0	0	0	0	4-6	0-0	0	7.36	34
Apr 23 Apr 25	RUTGERS		3.0	3	0	0	0	1	1	0	0	0	0	0	0	5-13	0-0	0	5.23	27
Apr 25	MILWAUKEE		1.0	1	0	0	- 1	0	0	0	0	0	0	0	0	4-3	0-0	0	4.76	21
May 02	at Western Illinois		1.0	2	1	1	0	0	0	0	0	0	0	2	0	5-7	0-0	0	5.11	22
May 13	OHIO STATE		2.0	3	- 1	- 1	0	0	1	0	0	0	0	0	0	7-12	0-0	0	5.02	25
Totals		0	14.1	21	9	8	5	11	4	0	1	2	0	2	0	74-67	0-0	0	5.02	_

IP: 3.0, 2X, LAST VS. NEBRASKA, 4/23/17 H: 5 VS. LEHIGH, 3/12/17 R: 2, 3X, LAST AT KANSAS STATE, 3/19/17 ER: 2, 2X, LAST AT. KANSAS STATE, 3/19/17 SO: 5 VS. LEHIGH, 3/12/17 BB: 2, 2X, LAST AT KANSAS STATE, 3/19/17

SEASON HIGHLIGHTS

- Is 0-0 with a 5.02 ERA in nine appearances... has 11 strikeouts in 14 1/3 innings
- Scattered three hits in three shutout innings against Rutgers -- hist best outing of the season
- Tossed a career-high three innings, allowing two runs on five hits against Lehigh (3/12)... had a career-high five strikeouts without issuing a walk
- Went 1-0 with a 0.79 ERA as a freshman before missing the final month because of injury.

CAREER	R STAT	5											
YEAR	ERA	W-L	APP	GS	CG	SHO	SV	IP	Н	R	ER	ВВ	so
2016	0.79	1-0	8	0	0	0	0	11.1	6	1	1	3	12
2017	5.02	0-0	9	0	0	0	0	14.1	21	9	8	5	11
TOTALS	3.16	1-0	17	0	0	0	0	25.2	27	10	9	8	23









30 NICK GALLAGHER

Jr. • RHP • 6-3 • 205 Iowa City, Iowa • Iowa City West HS



201	7 GAME-BY	(-GAM	E S	ΠA	TS															
			#:	30 G	allag	her, I	Nick -	12 a _l	opeara	nces	(All	game	s)							
Date Feb 17 Feb 24 Mar 03 Mar 10 Mar 24 Mar 31 Apr 07 Apr 14 Apr 21 Apr 28 May 05	Opponent at South Florida vs Alabama State vs Hawaii vs Villanova PURDUE UNLV at Northwestern at Nebraska RUTGERS PENN STATE-1 at Michigan State	GS * * * * * * * * * * * * * * * * * * *	7.0 7.0 8.0 5.0 5.0 7.0 7.0 3.1 6.0 8.0 7.0	H 5 7 7 8 5 3 4 5 3 9	R 1 2 3 5 0 0 0 5 2 2 1	ER 1 2 3 5 0 0 3 2 1 1	BB 1 2 0 1 2 0 2 5 4 0	so 4 7 8 7 4 6 5 2 4 10 6	2B 0 1 0 1 1 1 0 1 1 0 0 3	3B 0 0 0 0 0 0 0	HR 0 0 1 2 0 0 0 0 0 0 0 0 0 0	WP 0 0 0 0 0 0 0 0 0 0 0 0 1 0 0 0 0 0 0	8K 0 0 0 0 0 0 0 0	HBP 0 0 0 1 0 0 0 0 0	0 0 0 0 0 0 0 0	Score 4-9 9-2 7-6 1-10 0-2 3-0 14-2 7-6 8-3 4-2 3-2	W-L 0-0 1-0 2-0 2-1 2-1 3-1 4-1 4-1 5-1 6-1	\$v 0 0 0 0 0 0	ERA NI 1.29 8: 1.93 10: 2.45 10: 3.67 8: 3.09 7: 2.54 9: 2.15 10: 2.55 7: 2.60 11: 2.42 10: 2.30 11:	2373571938
May 12 Totals	OHIO STATE	12	7.0	1 <u>0</u>	23	20	19 19	9 72	8	1	4	3	0	1 2	0	9-5 69-49	7-1 7-1	0	2.33 11	

IP: 8.0, 2X LAST VS. PENN STATE, 4/28/17 H: 10 VS. OHIO STATE, 5/14/17 R: 5, 3X, LAST AT NEBRASKA, 4/14/17 ER: 5 LAST VS. VILLANOVA, 3/10/17 SO: 10 VS. PENN STATE, 4/21/17 BB: 5 AT NEBRASKA, 4/14/17

SEASON HIGHLIGHTS

- lowa's Friday night starter... 90-93 fastball... excellent slider and change-up
- Is 7–1 with a 2.33 ERA... seven wins are tied for second in Big Ten... also ranks third in ERA (2.33), fourth in innings (77.1) and strikeouts looking (24), sixth in strikeouts (72), and 11th in batting average against (.243)... is 4–0 with a league-best 1.87 ERA in Big Ten play... has recorded a quality start in five of seven league starts
- Has nine quality starts and pitched at least seven innings in eight starts
- Is 5-0 with a 1.61 ERA over his last eight starts, allowing 42 hits over 50 1/3 innings with 46 strikeouts to 15 walks
- Was named the Big Ten Pitcher of the Week on May 1 after tossing eight innings in a 4-2 victory over Penn State (4/28)... scattered three hits and allowed one earned run to win his sixth game... struck out eight of the first 10 batters and finished with a career-high 10 strikeouts... first Hawkeye since 2014 to strike out 10 or more batters in a game
- Notched his seventh win, allowing two runs on 10 hits over seven innings against Ohio State (5/12)... had nine strikeouts to one walk his fifth game with seven or more strikeouts... had his eighth quality start in a no-decision at Michigan State... allowed nine hits and one run over seven innings... fanned six, while issuing one walk
- Won his fifth game, allowing two runs on five hits over six innings against Rutgers (4/21)... posted his second straight and fourth victory overall, scattering three hits and fanning five over seven innings at Northwestern (4/7)... earned his third victory, throwing seven shutout innings, scattering three hits and fanning six against UNLV (3/31)... retired 15 straight batters from the second to the seventh inning
- Missed start at Kansas State (3/18) with arm discomfort
- Logged a career-high eight innings, allowing three runs on seven hits in a win over Hawai'i... struck out eight without issuing a walk... went seven innings, allowing two runs on seven hits and fanned seven in a win over Alabama State (2/24)... notched a quality start in his first career Friday start at South Florida (2/17).
- Named to the Big Ten preseason honors list
- Voted to have the best breaking ball in the Big Ten by Baseball America... rated as the 13th-best draft prospect in the Big Ten by Perfect Game and 15th-best by Baseball America

CAREE	R STAT	5											
YEAR	ERA	W-L	APP	GS	CG	SHO	SV	IP	Н	R	ER	ВВ	so
2015	2.18	0-0	9	5	0	0	0	20.2	15	5	5	7	17
2016	2.57	8-3	14	4	0	0	0	63.0	49	20	18	22	59
2017	2.33	7-1	12	12	0	0	0	77.1	69	23	20	19	72
TOTALS	2.40	15-4	35	21	0	0	0	161.0	133	48	43	48	148

Instagram: UIBaseball



Twitter: @UIBaseball



32 SAM NORMAN

Sr. • LHP • 6-5 • 223

Des Moines, Iowa • Creighton • Roosevelt HS

BIG

2017 GAME-BY-GAME STATS

			,	732 1	10111	iaii, c	Jaiii -	4 app	pearai	1003	(All go	airies,								
Date Mar 10	Opponent vs Villanova	GS	IP 2.0	H 2	R 3	ER 0	BB 0	so	2B 1	3B 0	HR 0	WP 0	BK ()	HBP ()	IBB ()	Score 1-10	W-L 0-0	Sv 0	ERA 0.00	NP 40
Mar 17	at Kansas State		0.1	Ō	Ō	Ō	1	Ō	Ó	Ō	Ō	1	Ō	Ō	Ō	0-3	0-0	Ō	0.00	5
Mar 22	BRADLEY		0.1	1	0	0	0	0	0	0	0	0	0	0	0	12-1	0-0	0	0.00	12
May 16	OMAHA		1.0	0	0	0	1_	1_	0	0	0	1_	0	1_	0	9-8	0-0	0	0.00	13
Totals		0	3.2	3	3	0	2	4	1	0	0	2	0	1	0	22-22	0-0	0	0.00	-

1 5	IP: 2.0 vs. Villanova, 3/10/17
三日	H: 2 vs. Villanova, 3/10/17
1 N	R: 3 vs. Villanova, 3/10/17
RE	ER: N/A
Ŧ	SO: 3 vs. Villanova
	BB: 1, 2X, last vs. Omaha, 5/16/17

SEASON HIGHLIGHTS

- Graduate transfer from Creighton University... went 2-0 with a 2.25 ERA in 23 career appearances
- Older brother of freshman Ben Norman

CAREE	R STAT	5											
YEAR	ERA	W-L	APP	GS	CG	SHO	SV	IP	Н	R	ER	ВВ	SO
2017	0.00	0-0	4	0	0	0	0	3.2	3	3	0	2	4
TOTALS	0.00	0-0	4	0	0	0	0	3.2	3	3	0	2	4





#35 Adams, Jake - 50 games (All games)



H: 3, 6X, last vs. Ohio State, 5/12/17	
R: 4 at Kansas State, 3/19/17	

2B: 2 AT MICHIGAN STATE, 5/7/17

3B: N/A

HR: 3 AT KANSAS STATE, 3/19/17

RBIs: 7 AT KANSAS STATE, 3/19/17

BB: 2, 5X, LAST VS. OMAHA, 5/16/17

SB: 1, 5X, LAST VS. OHIO STATE, 5/13/17

Date	Opponent	Pos	AB	R	н	RBI	2B	3B	HR	BB	SB	CS H	BP SAC	SF	GDP	K	PO	Α	Е	Avg
Feb 17	at South Florida	*1b	4	0	0	- 1	0	0	0	0	1	0	0 0	0	1	1	9	1	1	.00Ŏ
Feb 18	at South Florida	*1b	4	1	1	1	Ō	Ō	1	Ō	Ó	Ö	0 0	Ō	Ó	1	10	Ó	Ó	.125
	at South Florida	*1b		Ó	ó	Ó	ŏ	ŏ	Ó	2	ŏ	ŏ	ŏŏ	ŏ	ŏ	- 1	10	ŏ	ŏ	.100
Feb 19			2		Ų	Ų										ı	/	Ų	Ų	
Feb 22	LORAS COLLEGE	*1b	5	0	1	1	0	0	0	0	0	0	0 0	0	0	2	6	1	1	.133
Feb 24	vs Alabama State	*1b	4	1	2	3	0	0	1	1	0	0	0 0	0	0	0	9	1	0	.211
Feb 25	vs Alabama State	*1b	3	Ó	2	1	Ō	Ō	Ó	1	Ō	Ō	0 0	Ō	Ō	1	8	Ó	Õ	.273
Feb 26	va Marahaad Ctata	*1b	4	1	Ó	,	Õ	ő	Õ	- 1	ő	ŏ	0 0	ő	1	Ó	16	ŏ	Õ	.231
	vs Morehead State		4	-!		U	Ų		Ų	ı						Ų		Ų		
Mar 03	vs Hawaii	*1b	4	1	3	3	1	0	1	0	0	0	0 0	0	0	1	10	1	0	.300
Mar 04	vs Oral Roberts	*1b	4	1	1	3	0	0	1	0	0	0	1 0	0	0	0	11	1	0	.294
Mar 05	at Minnesota	*1b	À	Ó	1	ñ	Ō	Ō	Ó	Õ	Ō	Ō	0 0	Ō	Ō	Ö	6	Ó	Õ	.289
Mar 07	NORTHERN ILLINOIS	*1b	7	ŏ	2	1	Õ	ŏ	ŏ	ŏ	ŏ	ŏ	1 0	ŏ	ŏ	1	3	1	1	.310
			4			ı										ı		ı	ı	
Mar 10	vs Villanova	*1b	4	0	0	U	0	0	0	0	0	0	0 0	0	0	3	8	0	0	.283
Mar 11	vs Bucknell	*1b	5	0	2	0	0	0	0	0	0	0	0 0	0	0	- 1	8	1	0	.294
Mar 12	vs Lehigh-1	*1b	5	1	3	6	1	0	1	0	0	0	0 0	0	0	1	7	0	0	.321
Mar 12	vs Lehigh-2	*1b	Š	Ó	ž	ň	Ó	Ŏ	Ó	Ŏ	Ŏ	ŏ	Ŏ Ŏ	Ŏ	ŏ	ż	5	ĭ	Ŏ	.328
Mar 17	vs Lengii-2	*1b	4	Ö	4	0		0		Õ	Ö			Ő	0	0		2	0	
Mar 17	at Kansas State		4		Ĭ	Ŭ	0		0			0					.5	4		.323
Mar 18	at Kansas State	*1b	4	0	0	0	0	0	0	0	0	0	0 0	0	0	2	12	1	0	.304
Mar 19	at Kansas State	*1b	4	4	3	7	0	0	3	2	0	0	0 0	0	0	1	12	0	0	.329
Mar 22	BRADLEY	*1b	5	1	2	1	Õ	Õ	Õ	0	Õ	Õ	0 0	Õ	Õ	2	9	Õ	Õ	.333
Mar 24	PURDUE	*1b	2	Ó	ō	'n	ŏ	Ŏ	ŏ	2	ŏ	ŏ	0 0	ŏ	Ŏ	1	5	2	Ŏ	.325
			4	ų.	V	V	V		0	4	Õ				Õ	1	2			.525
Mar 25	PURDUE	*1b	4	1	2	1	1	0		Ų		0	0 0	0		0	/	0	0	.333
Mar 26	PURDUE	*1b	3	1	2	1	0	0	0	- 1	0	0	0 0	0	0	0	9	0	0	.345
Mar 28	GRAND VIEW	*1b	3	2	- 1	1	0	0	- 1	- 1	0	0	0 0	0	0	1	5	2	0	.344
Mar 31	UNLV	*1b	4	1	1	0	1	0	0	0	0	0	0 0	0	0	1	10	0	0	.340
Apr 01	UNLV-1	*ĺĎ	વં	ż	- i	ž	ń	ŏ	ĭ	ĭ	Ŏ	Ŏ	Ŏ Ŏ	Ŏ	ŏ	Ó	12	ĭ	Õ	.340
Apr 01	UNLV-2	*1b	5	2	2	1	1	Ŏ	Ò	Ó	Ŏ	ŏ	0 0	ŏ	Ŏ	Ŏ	8	- i	ĭ	.343
Apr 01	SOUTH DAKOTA STA	*1b	4	4	4	,	,	ő	4	ŏ	ő	ŏ	0 0	ő	ő	4	12	- 1	Ó	.340
Apr 04			4	- !	_	2	Ų		ı	Ų						- !		ı		.340
Apr 07	at Northwestern	*1b	5	1	2	2	1	0	0	- 1	0	0	0 0	0	0	- 1	9	2	0	.342
Apr 08	at Northwestern	*1b	4	1	2	2	0	0	1	1	0	0	0 0	0	0	1	10	1	0	.348
Apr 09	at Northwestern	*1b	4	1	2	2	0	0	1	1	1	0	0 0	0	0	0	5	1	0	.353
Apr 11	WESTERN ILLINOIS	*1b	i	Ó	ō	ō	Ŏ	Ŏ	Ó	Ó	Ó	ŏ	Ŏ Ŏ	Ŏ	ĭ	ĭ	9	- i	Ŏ	.341
Apr 14	at Nebraska	*1b	5	1		1	Õ	Ŏ	1	Õ	ŏ	ŏ	ŏŏ	ŏ	Ó	Ó	10	- 1	Ŏ	
Apr 14				- !	3	ļ			ļ	Ų								ļ		.352
Apr 15	at Nebraska	*1b	4	1	2	2	2	0	0	1	0	0	0 0	0	0	0	10	2	0	.356
Apr 16	at Nebraska	*1b	5	2	2	0	2	0	0	0	0	0	0 0	0	0	0	9	0	0	.358
Apr 19	at Bradley	*1b	5	1	1	0	0	0	0	0	1	0	0 0	0	0	1	10	0	0	.352
Apr 21	RUTGERS	*1b	Ž	Ó	Ó	1	Ō	Ō	Ō	1	Ó	Ō	0 0	1	Ö	Ó	8	2	Õ	.347
Apr 22	RUTGERS	*1b	5	ŏ	2	Ó	1	ŏ	ŏ	Ó	ŏ	ŏ	ŏŏ	Ó	1	2	9	1	ŏ	.349
Apr 22				Ų			1			Ų								- 1		
Apr 23	RUTGERS	*1b	3	1	0	0	0	0	0	1	0	0	0 0	0	0	0	11	- 1	0	.342
Apr 25	MILWAUKEE	*1b	2	2	1	1	0	0	1	0	0	0	2 0	0	0	0	8	1	1	.344
Apr 28	PENN STATE-1	*1b	5	0	0	0	0	0	0	0	0	0	0 0	0	0	4	7	0	0	.333
Apr 28	PENN STATE-2	*1b	Ã	Ŏ	1	Õ	Õ	Õ	Õ	Õ	Õ	Õ	0 0	Õ	Õ	2	13	Õ	Õ	.331
Apr 29	PENN STATE	*1b	5	2	2	2	1	Ő	1	ŏ	ő	ŏ	ŏ ŏ	ő	ŏ	2	10	Õ	Ŏ	.333
Apr 29	PEININ STATE		Ş	2	4	4	ļ		ļ	Ų										.333
May 02	at Western Illinois	*1b	4	0	- 1	1	0	0	0	1	0	0	0 0	0	0	2	11	0	0	.331
May 05	at Michigan State	*1b	2	2	1	0	0	0	0	2	1	0	0 0	0	0	1	12	0	0	.333
May 06	at Michigan State	*1b	4	0	0	0	0	0	0	0	0	0	0 0	0	0	1	12	1	0	.326
May 07	at Michigan State	*1b	5	1	3	1	2	Ō	Ō	Õ	Ō	Ō	0 0	Ō	Ō	Ó	9	Ó	Õ	.333
May 12	OHIO STATE	*1b	ă	3	3	1	ō	ŏ	1	1	ŏ	ŏ	ŏŏ	ŏ	1	ŏ	6	Õ	ŏ	.342
May 12	OHIO STATE	*16	4	3	1	1	0	0	- 1	- 1	1	0	0 0	0	1	1	0	0	0	240

On base pct. .428 • Slugging pct. .734

2017 GAME-BY-GAME STATS

SEASON HIGHLIGHTS

- lowa's starting first baseman... hitting .347 with 69 hits, 45 runs, and 59 RBIs... has 14 doubles, 21 home runs, and a .734 slugging percentage
- Leads the Big Ten in home runs (21), RBIs (59), slugging percentage (.734), and total bases (146)... also tied for second in hits (69), tied for third in runs (45), fifth in on-base percentage (.428), sixth in batting average (.347), and tied for seventh in doubles (14)
- Third nationally in home runs and 17th in RBIs... most home runs by a Hawkeye since 1999, which are tied for the second-most in program history... also fourth in NCAA in total bases (146) and sixth in slugging percentage (.734)
- Has hit safely in 39-of-50 games and reached safely in 44-of-50 contests... has 24 multi-hit (18 two-hit, six three-hit) and 14 multi-RBI (seven two-RBI, four three-RBI, one six-RBI, one seven-RBI) games
- •Two-time Big Ten Player of the Week (May 15, March 26)... College Sports Madness Big Ten Player of the Week on May 15
- Has homered in four consecutive games blasts No. 17, 18, 19 against 0hio State (5/12-14) and homers No. 20 and 21 against 0maha (5/16)... went 3-for-4 with three runs and a solo shot in game one, 1-for-4 with a solo blast in game two, and 2-for-4 with two runs and a three-run home run in the finale in lowa's 11-10 come-from-behind victory... hit two solo home runs his second multi-homer game of the season against 0maha (5/16)
- Tied a career-high with three hits, including two doubles, in series finale at Michigan State (5/7)... hit his 16th home run -- a two-run shot in the series finale against Penn State... belted his 15th home run -- a solo blast -- in lowa's 4-3 victory over Milwaukee... the home run traveled 400 feet and had a 118 mph exit velocity... had three-straight multi-hit games at Nebraska, including hitting his 14th home run -- a solo shot -- in game one... had three straight multi-hit and multi-RBI games at Northwestern... hit home runs No. 12 and No. 13 in games two and three
- Hit his 11th home run -- a two-run shot -- and had three RBIs against South Dakota State (4/4)... hit his 10th home run of the season in game two, finishing 1-for-3 with two RBIs and two runs scored... finished 1-for-3 with two runs, including slugging a game-winning, seventh-inning home run in lowa's 6-5 victory over Grand View (3/28)
- Went 3-for-4 with three home runs, seven RBIs, and four runs in series finale at Kansas State... first Hawkeye since 2007 to hit three home runs in a game
- Hit .368 with six RBIs at the Snowbird Classic (3/10-12)... had multi-hit games in 3-of-4 contests, including a 3-for-5, six-RBI game in win over Lehigh... hit a second inning grand slam his fifth home run of season
- Named to the DQ Classic All-Tournament Team after hitting .417 (5-of-12) with two home runs and six RBIs... went 3-for-4 with three RBIs against Hawai'i (3/3)... hit a two-run home run and a double... went 1-for-3 with a three-run home run against Oral Roberts (3/4)
- Hit 42 home runs in two seasons at DMACC... ranked second in the nation during All-America sophomore season with 25 home runs... was committed to play baseball at North Dakota before the program was eliminated.

CAREE	R STATS	,											
YEAR	AVG.	G-GS	AB	R	Н	2B	3B	HR	RBIS	ВВ	НВР	so	SB-A
2017	.347	50-50	199	45	69	14	0	21	59	24	5	44	5-5
TOTALS	2/17	50-50	100	45	69	1/1	0	21	50	2/	5	11	5-5

Instagram: UIBaseball




Twitter: @UIBaseball



41 RYAN ERICKSON

Sr. • LHP • 6-3 • 200 Mason City, Iowa • Johnson County CC • Mason City HS



2017 GAME-BY-GAME STATS

			#	41 E	ricks	on, R	yan -	- 13 a _l	ppeara	ances	(All	game	s)							
Date Feb 19	Opponent at South Florida	GS	1 P 2.0	H 4	R 1	ER 1	BB 3	so 3	2B 0	3 B 0	HR 1	WP 0	вк 1	HBP 0	IBB 0	Score 0-6	W-L 0-0	Sv 0	ERA 4.50	NP 55
Feb 24	vs Alabama State		2.0	1	Ó	Ō	1	1	0	0	Ō	0	0	0	0	9-2	0-0	Q	2.25	27
Mar 04	vs Oral Roberts		3.0	1	1	1	Ŭ.	3	Ų	0	1	0	0	0	0	7-5	0-0	1	2.57	31
Mar 11	vs Bucknell		0.0	3	2	2	Ų	Ų	- 1	1	Ü	Ų	Ü	Ü	Ü	1-7	0-0]	5.14	-
Mar 17	at Kansas State		5.2	/	- 2	2	1	4	1	Ũ	Ü	4	Ü	Ų	Ü	0-3	0-1		4.26	86
Mar 25	PURDUE	:	4.2	6	1	- 1	Ų	3	2	Ũ	Ų	Ü	Ü	1	Ü	5-1	0-1]	3.63	77
Apr 01	UNLV-1		6.2	5	2	1	4	4	- 1	Ŭ	1	Ü	Ú	Ü	Ü	6-5	0-1	1	3.00	91
Apr 08 Apr 15	at Northwestern	*	3.0 6.0	ð	5	ð	2	1	1	Ų	Ŭ	Ų	Ų	Ŭ	Ų	5-7 5-3	0-1 1-1	1	3.67 3.55	56 100
Apr 15 Apr 22	at Nebraska RUTGERS	*	6.0	0	3	4	2	2	0	0	0	Ŭ	ı	0	ı	5-3 3-5	1-1	1	3.23	97
Apr 22 Apr 28	PENN STATE-2	*	7.0	0	4	1	2	٥	2	Ü	Ü	Ŭ	Ü	Ü	Ü	ა-ა 8-2	2-2	1	2.91	108
May 06	at Michigan State	*	7.0	5	1	- 1	3	3	0	1	0	0	0	0	0	1-2	2-2	1	2.70	84
May 13	OHIO STATE	*	4.0	7	5	5	3	3	2	0	0	1	0	1	0	7-12	2-2	1	3.30	90
Totals	OHIOSIAIL	9	57.1	58	29	21	23	38	11	2	3	5	2	2	1	57-60	2-3	1	3.30	

IP: 7.1 vs. Penn State, 4/28/17 H: 7, 4X, last vs. Ohio State, 5/13/17 R: 7 vs. Michigan State, 4/23/16 ER: 5, 2X, last vs. Ohio State, 5/13/17 SO: 5, 3X, last vs. Penn State, 4/28/17 BB: 4, 2X, last vs. UNLV, 4/1/17

SEASON HIGHLIGHTS

- lowa's Saturday starter... is 2-3 with a 3.30 ERA over 57 1/3 innings... has 38 strikeouts to 23 walks and has one save
- Ranks ninth in the Big Ten in ERA (3.30)... is 2-2 with a 3.32 ERA in Big Ten action... ERA is 11th-best in league games
- Has gone at least six innings in five of his last seven starts
- Is 2-3 with a 3.04 ERA over nine starts... has allowed 25 runs (17 earned) over 50 1/3 innings with 31 strikeouts
- Recorded his second straight and third quality start of the season at Michigan State, allowing one run on five hits over seven innings... notched his second win of the season, going a career-long 7 1/3 innings against Penn State (4/28)... allowed one run on four hits and tied a career-high with five strikeouts
- Earned his first career victory as a starter at Nebraska... notched a quality start, going six innings, allowing three runs (two earned) on six hits... fanned five
- Went a career-long 6 2/3 innings against UNLV (4/1), allowing three runs (one earned) on five hits in a no-decision

CAREE	R STAT	5											
YEAR	ERA	W-L	APP	GS	CG	SHO	sv	IP	Н	R	ER	ВВ	so
2015	2.79	4-1	18	0	0	0	1	42.0	47	18	13	20	27
2016	3.00	0-1	7	3	0	0	1	24.0	27	10	8	9	18
2017	3.30	2-3	13	9	0	0	1	57.1	58	29	21	23	38
TOTALS	3.43	8-5	47	12	0	0	2	147.0	152	80	56	67	90

Instagram: UIBaseball



Twitter: @UIBaseball



42 DRAKE ROBISON

Sr. • RHP • 6-1 • 165 Machesney Park, Ill. • Ole Miss • Harlem HS



201	7 GAME-BY-I	JAN	13.5	IA	ĽΕ															
			#4	42 R	obiso	n, Dı	rake -	- 18 a _l	ppeara	ances	(All	game	s)							
Date Feb 19 Feb 26 Mar 05 Mar 19 Mar 24 Mar 24 Mar 24 Apr 01 Apr 01 Apr 01 Apr 11 Apr 19 Apr 25 Apr 25 Apr 29 May 02 May 13	Opponent at South Florida vs Morehead State at Minnesota vs Lehigh-1 at Kansas State PURDUE PURDUE UNLV-2 SOUTH DAKOTA STA at Northwestern WESTERN ILLINOIS at Bradley RUTGERS MILWAUKEE PENN STATE at Western Illinois OHIO. STATE	GS	1P 4.0 3.2 6.0 5.0 1.0 2.1 0.2 2.0 1.0 3.0 4.0 1.0 2.0 3.1	H 2 7 5 6 8 2 4 2 0 0 1 4 4 4 4 0 0 3 3 3 3 3	R 1 3 4 5 4 2 1 0 0 1 4 0 0 1 4 2 2	ER 1 3 4 5 4 2 1 0 0 1 4 0 0 1 4 2 2	BB 1 2 4 0 0 0 1 1 1 1 3 0 0 0 2 1 0 0 2 3 2 2 3	- 18 a so 5 3 3 9 5 2 1 1 1 0 3 3 0 4 2 2 2 3	2B 0 2 1 1 1 2 1 1 0 0 0 2 1 1 0 0 0 2	3B 0 1 0 0 0 0 0 0 0 0 0 0 0 0 0 0 0 0 0	HR 0 0 1 1 1 1 1 0 0 0 0 0 0 0 0 0 0 0 0	game WP 0 0 1 1 0 0 0 1 1 0 0 1 1 0 0 1 1 0 0 1 1 0 0 0 1 1 0 0 0 1 1 0 0 0 0 1 0	BK 0 0 0 0 0 0 0 0 0 0 0 0 0 0 0 0 0 0 0	HBP 0 1 1 0 0 0 0 0 0 0 0 0 0 0 0 0 0 0 0	IBB 0 0 0 0 0 0 0 0 0 0 0 0 0 0 0 0 0 0	Score 0-6 14-7 3-6 15-7 12-11 0-2 7-2 4-3 5-6 4-1 4-6 5-13 4-3 9-1 5-7 7-12	W-L 0-0 0-0 1-1 1-1 1-2 1-2 1-2 1-2 2-2 2-2 3-2 3-2 3-2	Sv 0 0 0 0 0 0 0 0 0 0 0 0 0 0 0 0 0 0 0	ERA 2.25 4.50 6.17 6.75 7.23 6.97 5.79 6.37 5.79 5.29 6.37 5.60 6.37 5.60 6.46	NP 58 86 75 94 21 40 26 33 7 43 63 32 35 44 37
May 16 Totals	OMAHA	7	47.0	61	35	35	25	48	12	2	4	6	0	2	0	9-8 114-107	3-2 3-2	0	6.70 6.70	35

Z	IP: 6.0 vs. Lehigh, 3/12/17
豆豆	H: 8 at Kansas State, 3/19/17
FR	R: 5 vs. Lehigh, 3/12/17
ARE	ER: 5 vs. Lehigh, 3/12/17
	SO: 9 vs. Lehigh, 3/12/17
	BB: 4 at Minnesota, 3/5/17

SEASON HIGHLIGHTS

- Is 3-2 with a 6.70 ERA in 18 appearances, including sseven starts... has 48 strikeouts in 47 innings
- Picked up his third win, tossing two perfect innings against Milwaukee (4/25)... struck out four batters
- Earned his second win, allowing four hits over three shutout innings against Western Illinois... struck out three
- Notched his first career victory against Lehigh (3/12), allowing five runs on six hits and fanning a career-high nine without issuing a walk
- Made his first career weekend start against Morehead State (2/26), allowing three runs on seven hits in four innings in a no-decision
- First season back after sitting out due to NCAA transfer regulations... spent 2015 season at Ole Miss following a two-year stint at lowa Western CC.

CAREE	R STATS	5											
YEAR	ERA	W-L	APP	GS	CG	SHO	SV	IP	Н	R	ER	ВВ	so
2017	6.70	3-2	18	7	0	0	0	47.0	61	35	35	25	48
TOTALS	6.70	3-2	18	7	0	0	0	47.0	61	35	35	25	48

Instagram: UIBaseball



Twitter: @UIBaseball



43 GRANT LEONARD

Fr. • RHP • 5-11 • 166 Mokena, Ill • Lincoln Way HS

BIG

2017 GAME-BY-GAME STATS

#43 Leonard, Grant - 2 appearances (All games)

Date	Opponent	GS	IP	н	R	ER	BB	SO	2B	3B	HR	WP	BK	HBP	IBB	Score	W-L	Sv	ERA	NP
	vs Villanova		1.0	2	1	1	1	0	0	1	0	0	0	0	0	1-10	0-0	0	9.00	21
Apr 25 Totals	MILWAUKEE		1.0	1	0	0	0	0	1	0	0	0	0	0	0	4-3	0-0	0	4.50	11
Totals		0	2.0	3	1	1	1	0	1	1	0	0	0	0	0	5-13	0-0	0	4.50	-

IP: 1.0, 2X, LAST VS. MILWAUKEE, 4/25/17 H: 2 vs. VILLANOVA, 3/10/17 R: 1 vs. VILLANOVA, 3/10/17 SO: N/A BB: 1 vs. VILLANOVA, 3/10/17

SEASON HIGHLIGHTS


- Has made two appearances in 2017
- Joined team as a walk-on

CAREE	R STAT	5											
YEAR	ERA	W-L	APP	GS	CG	SHO	sv	IP	Н	R	ER	ВВ	SO
2017	4.50	0-0	2	0	0	0	0	2.0	3	1	1	1	0
TOTALS	4.50	0-0	2	0	0	0	0	2.0	3	1	1	1	0









3	AB: 6 vs. Savannah State, 3/13/16
Ė	H: 4 vs. Lehigh, 3/12/17
ER	R: 2, 11X, last vs. Penn State, 4/29/17
	2B: 2, 2X, last at Nebraska, 4/15/17
<u> </u>	3B: 1, 4X, LAST VS. PURDUE, 3/26/17
	HR: 1, 6X, LAST VS. OHIO STATE, 5/14/17
	RBIs: 5 vs. Lehigh, 3/12/17
	BB: 2, 2X, LAST VS. MARYLAND, 5/28/16
	SB: 2, 2X, last vs. Penn State, 4/29/17

	#44 Neustrom, Robert - 50 games (All games)																				
Date Feb 17	Opponent at South Florida	Pos *of	AB 3	R 0	Н 1	RBI 1	2B 0	3B 0	HR 0	BB 1	SB ()	cs 0	нвр s	SAC ()	SF ()	GDP ()	K 1	PO 0	A 0	E	Avg .333
Feb 18	at South Florida	*of	4	Ŏ		Ó	Ŏ	Ŏ	Ŏ	Ó	Ŏ	Ŏ	Ŏ	Ŏ	Ŏ	Ŏ	1	2	Ŏ	Ŏ	.429
Feb 19	at South Florida	*of	4	Ŏ	2	Ŏ	Ŏ	Ŏ	Ŏ	Ŏ	Ŏ	Ŏ	ŏ	Ŏ	Ŏ	Ŏ	Ó	1	Ŏ	Ŏ	.455
Feb 22	LORAS COLLEGE	*of	4	ĭ	2	ĭ	Ŏ	Ŏ	Ŏ	ĭ	Ŏ	Ŏ	Ŏ	Ŏ	Ŏ	Ŏ	Ŏ	2	Ŏ	Ŏ	.467
Feb 24	vs Alabama State	*of	5	1	2	Ó	ĭ	Ŏ	Ŏ	Ó	Ŏ	Ŏ	ŏ	Ŏ	Ŏ	Ŏ	ĭ	2	Ŏ	Ŏ	.450
Feb 25	vs Alabama State	*of	4	1	1	Ĭ	Ó	Ŏ	ĭ	Ŏ	Ŏ	Ŏ	Ŏ	Ŏ	Ŏ	Ŏ	1	3	Ŏ	Ŏ	.417
Feb 26	vs Morehead State	*of/of	5	Ó	1	1	Õ	Õ	Ó	Õ	1	Õ	Ŏ	Õ	Õ	Õ	Ó	Õ	Õ	Õ	.379
Mar 03	vs Hawaii	*of	4	1	2	1	1	Ō	Ō	Ō	Ó	1	Ö	Ō	Ō	Ō	Ō	Ō	Ō	Ō	.394
Mar 04	vs Oral Roberts	*of	5	1	2	0	0	0	Ó	0	0	0	0	0	0	0	1	4	1	0	.395
Mar 05	at Minnesota	*of	4	1	1	3	0	0	1	0	0	0	0	0	0	0	0	0	0	0	.381
Mar 07	NORTHERN ILLINOIS	*of	5	2	3	3	0	0	0	0	0	0	0	0	0	0	1	3	0	0	.404
Mar 10	vs Villanova	*of	4	0	0	0	0	0	0	0	0	0	0	0	0	0	1	4	0	0	.373
Mar 11	vs Bucknell	*of	3	0	1	0	0	0	0	1	0	0	1	0	0	0	0	2	0	0	.370
Mar 12	vs Lehigh-1	*of	5	2	3	1	1	0	0	0	1	1	1	0	0	0	0	1	0	0	.390
Mar 12	vs Lehigh-2	*of	5	1	4	5	0	0	0	0	0	1	0	0	1	0	0	2	1	0	.422
Mar 17	at Kansas State	*of	3	0	0	Ō	0	0	0	1	0	0	0	0	0	2	1	2	0	0	.403
Mar 18	at Kansas State	*of	4	0	2	1	0	0	0	Ō	0	0	0	0	0	0	0	2	Ó	0	.408
Mar 19	at Kansas State	*of	5	2	2	1	0	0	0	1	0	0	0	0	0	0	0	3	1	0	.408
Mar 22	BRADLEY	*of	5	1	1	4	0	0	1	0	Õ	0	0	0	0	0	1	0	0	0	.395
Mar 24	PURDUE	*of	4	0	0	0	0	0	0	0	0	0	0	0	0	0	0	0	0	0	.376
Mar 25	PURDUE	*of	4	0	1	0	0	0	0	0	1	0	0	0	0	0	0	1	0	0	.379
Mar 26	PURDUE	*of *of	4	1	2	2	0	1	0	0	0	0	0	0	0	0	0	1	0	0	.385
Mar 28 Mar 31	GRAND VIEW	*of	4	0	2	0	0	0	0	0	0	0	0	0	0	0	0	2	0	0	.379
Apr 01	UNLV UNLV-1	*of	4	0	1	1	1	0	0	0	0	0	0	0	0	0	1	4	0	0	.379
Apr 01	UNLV-1 UNLV-2	*of	5	0	0	Ó	0	0	0	0	0	0	0	0	0	0	Ó	2	0	0	.361
Apr 04	SOUTH DAKOTA STA	*of	7	ő	2	1	1	ő	Õ	ő	1	ő	ő	ő	Ő	ő	ő	1	Õ	Õ	.366
Apr 07	at Northwestern	*of	5	2	2	- 1	2	ő	Ö	1	Ó	Ŏ	Ö	Ö	0	1	1	Ó	0	Ö	.368
Apr 08	at Northwestern	*of	5	0	1	Ó	0	ő	ő	Ó	ő	ő	ő	ő	ő	Ó	1	1	1	Õ	.361
Apr 09	at Northwestern	*of	5	ő	- 1	Ö	Ö	ő	Ö	Ŏ	Õ	Ŏ	Ö	ő	Ő	Ŏ	1	1	Ó	Ö	.354
Apr 11	WESTERN ILLINOIS	*of	4	ŏ	- 1	ŏ	ŏ	ŏ	ŏ	ŏ	ŏ	ŏ	ŏ	ŏ	ŏ	ŏ	Ó	3	1	ŏ	.351
Apr 14	at Nebraska	*of	5	ĭ	2	ŏ	Ŏ	ŏ	ŏ	ŏ	Ŏ	Ŏ	Ŏ	Ŏ	ŏ	ĭ	ĭ	2	Ö	Ŏ	353
Apr 15	at Nebraska	*of	5	- i	2	ĭ	2	ŏ	ŏ	ŏ	ŏ	ŏ	ŏ	ŏ	ŏ	Ó	Ó	3	ŏ	ŏ	.353
Apr 16	at Nebraska	*of	5	1		2	Ō	Ŏ	Ŏ	Ŏ	Ŏ	Ŏ	Ŏ	Ŏ	Ŏ	Ŏ	Ŏ	2	Ŏ	Ŏ	356
Apr 19	at Bradley	*of	5	Ó	2	2	Ŏ	Ŏ	Ŏ	Ŏ	ž	Ŏ	ŏ	Ŏ	Ŏ	Ŏ	ĭ	1	Ŏ	Ŏ	.356 .358
Apr 21	RUTGERS	*of	4	2	2	2	1	Ō	1	Ō	0	Ō	Ö	Ō	Ō	1	Ó	3	Ō	Ō	.361
Apr 22	RUTGERS	*of	3	0	1	0	0	0	0	1	0	0	0	0	0	0	0	3	0	0	.361
Apr 23	RUTGERS	*of/of	4	0	1	3	1	0	0	0	0	0	0	0	0	0	1	3	0	0	.358
Apr 25	MILWAUKEE	*of	3	- 1	1	1	1	0	0	1	0	0	0	0	0	0	0	3	0	0	.358
Apr 28	PENN STATE-1	*of	3	2	1	0	0	0	0	1	1	0	0	0	0	0	0	4	0	0	.357
Apr 28	PENN STATE-2	*of	3	- 1	0	1	0	0	0	1	0	0	0	0	0	0	0	1	0	0	.351
Apr 29	PENN STATE	*of	5	2	3	1	1	0	0	0	2	0	0	0	0	0	0	0	0	0	.358 .348
May 02	at Western Illinois	*of	5	0	0	0	0	0	0	0	0	0	0	0	0	0	1	2	0	0	.348
May 05	at Michigan State	*of	3	0	1	0	1	0	0	1	0	0	0	0	0	0	1	2	0	0	.348
May 06	at Michigan State	*of	3	0	0	1	0	0	0	0	0	0	0	0	1	0	3	2	0	0	.342
May 07	at Michigan State	*of	4	1	Q	0	0	0	0	1	0	0	0	0	0	1	2	5	0	0	.335
May 12	OHIO STATE	*of	4	1	1	2	0	0	0	1	0	0	0	0	0	1	0	0	0	0	.333
May 13	OHIO STATE	*of	5	1	1	1	0	0	0	0	0	0	0	0	0	0	2	1	0	0	.330
May 14	OHIO STATE	*of	4	1	1	3	0	0	1	0	0	0	0	0	1	0	1	1	0	0	.328
May 16	OMAHA	*of	200	0	67	0	15	0	0	12	9	3	2	0	0	0	3	01	0	0	.321
Totals		50gs	209	33	67	49	15	- 1	5	13	9	3		U	3	- 1	29	91	5	U	.321

On base pct. .361 • Slugging pct. .474

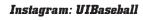
SEASON HIGHLIGHTS

• lowa's starting right fielder, starting all 50 games — 49 in right field, one in centerfield... hitting .321 with 67 hits, 33 runs, and 49 RBIs... has 15 doubles, one triple, and five home runs

2017 GAME-BY-GAME STATS

- Tied for third in the Big Ten in doubles (15)... fourth in RBIs (49), fifth in hits (67), and tied for eighth in total bases (99)
- Has hit safely in 41 games and reached safely in 44 contests... had a career-long 14-game hitting streak dating back to April 4-28... also had an 11-game hitting streak from Feb. 17-March 5
- Has 21 multi-hit games (17 two-hit, three three-hit, one four-hit contests) and 11 multi-RBI contests
- Hit a walk-off two-run 446-foot home run in the bottom of the ninth inning to give lowa an 11-10 victory over Ohio State (5/14)... it was lowa's first walk-off home run at Banks Field since 2007
- Went 3-for-4 with a double and two runs scored in series finale against Penn State (4/29)... hit his fourth home run, connecting on a two-run shot in game one against Rutgers (4/21)... also was 1-for-4 with a three-run double in series finale (4/23)
- Posted three-straight two-hit games at Nebraska... went 2-for-5 with two doubles in game two and 2-for-5 with two RBIs in series finale
- \bullet Had the game-winning RBI double during a 2-for-4 day against South Dakota State (4/4)
- Went 1-for-5 with a grand slam in lowa's 12-1 win over Bradley (3/22)
- Had three hits, going 3-for-5 with a double and two runs in game one against Lehigh (3/12) before going 4-for-5 with five RBIs in game two... the four hits and five RBIs were career highs
- Named to DQ Classic All-Tournament Team after hitting .385 (5-of-13) with three runs and four RBIs... had multi-hit games against Hawai'i (3/3) (2-for-4) and Oral Roberts (3/4) (2-for-5) before hitting a three-run home run against Minnesota (3/5)
- $\bullet \ Preseason \ All-Big \ Ten \ selection \ by \ Perfect \ Game... \ named \ to \ the \ Big \ Ten \ preseason \ honors \ list$
- Will play in the Cape Cod League in the summer of 2017 for the Hyannis Harbor Hawks
- Rated as the ninth-best draft prospect in the Big Ten for 2018 MLB Draft by Baseball America, 10th-best by D1Baseball.com, and 10th-best by Perfect Game.

CAREE	CAREER STATS												
YEAR	AVG.	G-GS	AB	R	Н	2B	3B	HR	RBIS	ВВ	НВР	so	SB-A
2016	.307	52-38	153	24	47	6	3	1	21	17	4	34	4-6
2017	.321	50-50	209	33	67	15	1	5	49	13	2	29	9-12
TOTALS	.315	102-88	362	57	114	21	4	6	70	30	6	63	13-18






Twitter: @UIBaseball



45 KYLE SHIMP

RS Fr. • LHP • 6-7 • 220 Yorkville, Ill • Yorkville HS



2017 GAME-BY-GAME STATS#45 Shimp, Kyle - 13 appearances (All games)

												,								
Date Feb 22	Opponent LORAS COLLEGE	GS	1 P 2.0	H 0	R 0	ER 0	BB 2	so 3	2B 0	3B 0	HR 0	WP 1	вк 0	HBP 0	IBB 0	Score 8-1	W-L 0-0	Sv 0	ERA 0.00	NP 39
Mar 05	at Minnesota		1.0	0	1	1	2	0	0	0	0	0	0	0	0	3-6	0-0	0	3.00	19
Mar 10	vs Villanova		0.2	1	1	1	3	1	0	0	0	0	0	0	0	1-10	0-0	0	4.91	29
Mar 19	at Kansas State		1.2	0	0	0	2	1	0	0	0	0	0	0	0	12-11	1-0	0	3.38	23
Mar 22	BRADLEY		1.0	1	0	0	0	1	0	0	0	0	0	0	0	12-1	1-0	0	2.84	21
Mar 26	PURDUE		2.0	1	0	0	1	3	0	0	0	0	0	0	0	7-2	2-0	0	2.16	35
Apr 01	UNLV-2		0.2	1	3	0	1	1	0	0	0	0	0	0	0	7-6	2-0	0	2.00	18
Apr 04 Apr 08	SOUTH DAKOTA STA		2.0	1	0	0	0	0	0	0	0	0	0	0	0	4-3	3-0	0	1.64	27
Apr 08	at Northwestern		2.1	1	0	0	1	3	0	0	0	0	0	0	0	5-7	3-0	0	1.35	39
May 02	at Western Illinois		2.0	2	0	0	0	3	0	0	0	1	0	0	0	5-7	3-0	0	1.17	34
May 07	at Michigan State		2.0	1	1	1	1	1	1	0	0	1	2	0	0	9-4	4-0	0	1.56	33
May 12	OHIO SŤATE		1.2	2	3	3	2	2	0	0	1	0	0	0	0	9-5	4-0	0	2.84	41
May 16	OMAHA		1.0	0	0	0	0	2	0	0	0	0	0	0	0	9-8	5-0	0	2.70	11
Totals		0	20.0	11	9	6	15	21	1	0	1	3	2	0	0	91-71	5-0	0	2.70	-

IP: 2.1 at Northwestern, 4/8/17 H: 2, 2X, last vs. Ohio State, 5/12/17 R: 3, 2X, last vs. Ohio State, 5/12/17 ER: 3 vs. Ohio State, 5/12/17 SO: 3, 3X, last at Western Illinois, 5/2/17 BB: 3 vs. Villanova, 3/10/17

SEASON HIGHLIGHTS

- Missed three weeks from April 11-May 1 after being diagnosed with mono
- Is 5-0 with a 2.70 ERA over 13 appearances... has allowed just 11 hits over 20 innings and has 21 strikeouts, but 15 walks... holding opponents to a .162 batting average
- Picked up his fifth win, tossing one perfect inning and striking out a pair against Omaha (5/16)... tallied his fourth win, allowing one run on one hit over two innings of relief at Michigan State (5/7)
- Returned to the mound for his first appearance in nearly a month... tossed two shutout innings, fanning three at Western Illinois (5/2)
- Tallied his third win, tossing two shutout innings, allowing one hit against South Dakota State (4/4)
- Notched his second win, allowing one hit and fanning three in two shutout innings in series-clinching victory over Purdue (3/26)
- Earned his first career victory, tossing 1 2/3 shutout innings at Kansas State (3/19)

CAREE	R STATS	5											
YEAR	ERA	W-L	APP	GS	CG	SHO	sv	IP	Н	R	ER	ВВ	so
2017	2.70	5-0	13	0	0	0	0	20.0	11	9	6	15	21
TOTALS	2.70	5-0	13	0	0	0	0	20.0	11	9	6	15	21

Instagram: UIBaseball



Twitter: @UIBaseball



STARTING LINEUPS BY GAME

Data	0	•	1D	np.	3 D	cc	16	CE.	DE	DU/D
<u>Date</u> 2/17	Opp.	Croplay	1B Adams	2B Boe	3B Hoeg	SS McCoy	LF Whelan	CF Jenkins	RF Neustrom	DH/P
	at USF at USF	Cropley			_	,		Norman	Neustrom	
2/18 2/19	at USF	Cropley	Adams	Boe	Crowl	McCoy	Whelan	Jenkins		
		Cropley	Adams	Boe	Crowl	McCoy	Whelan		Neustrom	,
2/22	Loras	Cropley	Adams	Boe	Hoeg	McCoy	Whelan	Norman	Neustrom	
2/24	vs. Ala. St	. ,	Adams	Boe	Hoeg	McCoy	Whelan	Jenkins	Neustrom	
2/25	vs. Ala. St	. ,	Adams	Boe	Crowl	McCoy	Whelan	Norman	Neustrom	
2/26	vs. More. St		Adams	Boe	Hoeg	McCoy	Whelan	Neustrom		Fricke
3/3	vs. Hawai'i	. ,	Adams	Boe	Hoeg	McCoy	Whelan	Norman	Neustrom	
3/4	vs. ORU	Cropley	Adams	Boe	Hoeg	McCoy	Whelan	Norman	Neustrom	
3/5	at Minn.	Guzzo	Adams	Boe	Hoeg	McCoy	Whelan	Norman	Neustrom	
3/7	N. Illinois		Adams	Boe	Hoeg	McCoy	Whelan	Norman	Neustrom	
3/10	vs. Villanova		Adams	Boe	Hoeg	McCoy	Whelan	Norman	Neustrom	
3/11	vs. Bucknell	. ,	Adams	Boe	Hoeg	McCoy	Whelan	Norman	Neustrom	
3/12	vs. Lehigh-1	. ,	Adams	Boe	Hoeg	McCoy	Whelan	Norman	Neustrom	,
3/13	vs. Lehigh-2	. ,	Adams	Boe	Hoeg	McCoy	Whelan	Norman	Neustrom	
3/17	at K-State		Adams	Boe	Hoeg	McCoy	Whelan	Norman	Neustrom	
3/18	at K-State	. ,	Adams	Boe	Crowl	McCoy	Whelan	Norman	Neustrom	
3/19	at K-State	Cropley	Adams	Boe	Hoeg	Crowl	Whelan	Norman	Neustrom	Fricke
3/22	Bradley	Cropley	Adams	Boe	Hoeg	McCoy	Whelan	Norman	Neustrom	Guzzo
3/24	Purdue	Cropley	Adams	Boe	Hoeg	McCoy	Whelan	Norman	Neustrom	Judkins
3/25	Purdue	Cropley	Adams	Boe	Hoeg	McCoy	Whelan	Norman	Neustrom	Judkins
3/26	Purdue	Cropley	Adams	Whelan	Hoeg	McCoy	Norman	Jenkins	Neustrom	Judkins
3/28	Grand View	Guzzo	Adams	Whelan	Hoeg	McCoy	Farley	Norman	Neustrom	Judkins
3/31	UNLV	Cropley	Adams	Boe	Hoeg	McCoy	Whelan	Norman	Neustrom	Farley
4/1	UNLV	Cropley	Adams	Boe	Hoeg	McCoy	Whelan	Norman	Neustrom	Judkins
4/1	UNLV	Cropley	Adams	Boe	Crowl	McCoy	Whelan	Norman	Neustrom	Farley
4/4	SD State	Cropley	Adams	Boe	Hoeg	McCoy	Whelan	Norman	Neustrom	Farley
4/7	at NW	Cropley	Adams	Boe	Hoeg	McCoy	Whelan	Norman	Neustrom	Guzzo
4/8	at NW	Cropley	Adams	Boe	Hoeg	McCoy	Whelan	Norman	Neustrom	Guzzo
4/9	at NW	Cropley	Adams	Boe	Woods	McCoy	Whelan	Norman	Neustrom	Hoeg
4/11	W. Illinois	Cropley	Adams	Boe	Hoeg	McCoy	Whelan	Norman	Neustrom	Guzzo
4/14	at Nebraska	Cropley	Adams	Boe	Hoeg	McCoy	Whelan	Norman	Neustrom	Guzzo
4/15	at Nebraska	Cropley	Adams	Boe	Hoeg	McCoy	Whelan	Norman	Neustrom	Guzzo
4/16	at Nebraska	. ,	Adams	Boe	Hoeg	McCoy	Whelan	Norman	Neustrom	Guzzo
4/19	at Bradley		Adams	Boe	Hoeg	McCoy	Whelan	Norman	Neustrom	Guzzo
4/21	Rutgers	Cropley	Adams	Boe	Hoeg	McCoy	Whelan	Norman	Neustrom	Guzzo
4/22	Rutgers	Cropley	Adams	Boe	Hoeg	McCoy	Whelan	Norman	Neustrom	
4/23	Rutgers	Cropley	Adams	Boe	Hoeg	McCoy	Whelan	Norman	Neustrom	
4/25	Milwaukee		Adams	Boe	Hoeg	McCoy	Cropley	Jenkins	Neustrom	
4/28	Penn St.	Cropley	Adams	Boe	Hoeg	McCoy	Whelan	Norman	Neustrom	,
4/28	Penn St.	Cropley	Adams	Boe	Hoeg	McCoy	Norman	Jenkins	Neustrom	
4/29	Penn St.	Guzzo	Adams	Boe	Hoeg	McCoy	Cropley	Norman	Neustrom	
5/2	at W. Illinois		Adams	Boe	Hoeg	McCoy	Cropley	Norman	Neustrom	
5/5	at Michigan St		Adams	Boe	Hoeg	McCoy	Whelan	Norman	Neustrom	
5/6	at Michigan St		Adams	Boe	Hoeg	McCoy	Whelan	Norman	Neustrom	
5/7	at Michigan St		Adams	Boe	Hoeg	McCoy	Whelan	Norman	Neustrom	
5/12	Ohio St.	Cropley	Adams	Boe	Hoeg	McCoy	Whelan	Norman	Neustrom	
5/13	Ohio St.	Cropley	Adams	Boe	Hoeg	McCoy	Whelan	Norman	Neustrom	
5/14	Ohio St.	Cropley	Adams	Boe	Hoeg	McCoy	Whelan	Norman	Neustrom	
5/16	Omaha	Cropley	Adams	Boe	H0eg	McCoy	Woods	Norman	Neustrom	
J/ 10	Ullialid	cropicy	Audilio	סטכ	nocy	MICCOY	¥#UUU3	ivoilliail	wenstrolli	AAIICIGII

PINCH-HITTING BREAKDOWN

Player	Avg.	AB-H-RBI	2B-3B-HR	BB-HBP-SO
Kyle Crowl	.000	7-0-0	0-0-0	0-0-1
Luke Farley	.455	11-5-1	1-0-0	3-0-4
Zach Fricke	.000	9-0-0	0-0-0	0-0-4
Austin Guzzo	.000	4-0-0	0-0-0	2-0-2
Matt Hoeg	.500	2-1-1	0-0-0	0-0-0
Justin Jenkins	1.000	1-1-0	0-0-0	0-0-0
Grant Judkins	.667	3-2-1	0-0-1	1-1-0
Mason McCoy	.000	1-0-0	0-0-0	0-0-1
Corbin Woods	.250	4-1-0	0-0-0	0-1-1

STARTING LINEUPS - BATTING ORDER

- 1. Whelan (37), Cropley (6), Norman (6), McCoy (1)
- 2. McCoy (48), Whelan (1), Adams (1)
- 3. Adams (29), Neustrom (21)
- 4. Neustrom (29), Adams (20), Hoeg (1)
- Norman (19), Cropley (12), Judkins (5), Whelan (5), Guzzo (3), Fricke (3), Hoeg (2), Farley (1)
- Cropley (17), Hoeg (11), Judkins (8)), Guzzo (6), Norman (3), Farley (2), Whelan (1), Fricke (1), Crowl (1)
- Hoeg (15), Guzzo (10), Norman (7), Judkins (6), Crowl (4), Farley (4), Whelan (2), Cropley (2)
- Hoeg (15), Cropley (11), Boe (7), Norman (7), Guzzo (3), Woods (2), Jenkins (2), Judkins (1), Crowl (1), Fricke (1)
- 9. Boe (41), Jenkins (4), B. Norman (3), Woods (1), Hoeg (1)

CAREER MULTI-HIT GAMES

Player	2015	2016	2017	Total
Jake Adams			24	24
Mitchell Boe		2	8	10
Tyler Cropley			12	12
Zach Daniels		4		4
Luke Farley		2		2
Zach Fricke			1	1
Austin Guzzo	2	6	4	12
Matt Hoeg			12	12
Grant Judkins			3	3
Mason McCoy		17	21	38
Robert Neustrom		12	21	33
Ben Norman			15	15
Chris Whelan			19	19
Corbin Woods		2		2

CAREER MULTI-RBI GAMES

Player	2015	2016	2017	Total
Jake Adams			14	14
Mitchell Boe			5	5
Tyler Cropley			8	8
Kyle Crowl			1	1
Zach Daniels		1		1
Luke Farley		3		3
Austin Guzzo	1	6	1	8
Matt Hoeg			9	9
Justin Jenkins			1	1
Grant Judkins			2	2
Mason McCoy		7	4	11
Robert Neustrom		5	11	16
Ben Norman			5	5
Chris Whelan			6	6

HITTING/ON-BASE STREAKS

tting	Career	On-Base	Career
5	10	5	13
1	8	1	14
	7	2	8
1	1	1	1
	5		5
	3		6
	2		2
	8		12
	5		11
	1		3
5	5	11	11
8	15	24	24
	14		16
4	5	4	11
2	2	2	3
5	7	5	14
	5 1 1 5 8 8 4 2	5 10 1 8 7 1 1 1 5 3 2 8 5 1 5 5 8 15 14 4 5 2 2	5 10 5 1 8 1 7 2 1 1 1 1 5 3 3 2 8 5 5 5 11 8 15 24 14 5 4 2 2 2 2

Instagram: UIBaseball Twitter: @UIBaseball



STARTING PITCHERS

Pitcher	Date	Орр.	Dec.	IP	Н	R	ER	ВВ	SO .	NP	Score	Final
Nick Gallagher	2/17	at USF	ND	7.0	5	1	1	1	4	82	4-0	4-9
C.J. Eldred	2/18	at USF	ND	6.0	3	1	1	0	4	70	2-1	4-2
Shane Ritter	2/19	at USF	L	1.0	2	3	3	2	1	23	0-3	0-6
Grant Judkins	2/22	Loras College	W	3.0	1	0	0	1	4	46	5-0	8-1
Nick Gallagher	2/24	vs. Alabama St.	W	7.0	7	2	2	2	7	103	6-2	9-2
Cole McDonald		vs. Alabama St.		3.0	7	4	4	2	4	76	4-0	3-4
Drake Robison	2/26	vs. Morehead St	.ND	4.0	7	3	3	2	3	75	6-3	14-7
Nick Gallagher	3/3	vs. Hawai'i	W	8.0	7	3	3	0	8	107	6-3	7-6
Cole McDonald	3/4	vs. Oral Roberts	W	5.0	4	3	3	3	4	85	4-2	7-5
Drake Robison	3/5	at Minnesota	ï.	3.2	5	4	4	4	3	75	3-4	3-6
Grant Judkins	3/7	N. Illinois	ND	3.0	5	5	5	2	5	62	5-2	12-8
Nick Gallagher	3/10	vs. Villanova	L	5.0	8	5	5	1	7	83	0-5	1-10
Cole McDonald		vs. Bucknell	Ĺ	6.1	5	3	3	2	5		1-1	1-7
Drake Robison		vs. Lehigh	W	6.0	6	5	5	0	9	94	13-5	15-7
Grant Judkins		vs. Lehigh	ND	4.0	3	1	1	1	5	69	1-1	8-3
Ryan Erickson	3/17	at K-State	L	5.2	7	2	2	1	4	86	0-2	0-3
l '	3/18	at K-State	ND	5.0	4	1	1	2	4	83	2-1	4-5
Drake Robison	3/19	at K-State	ND	5.0	8	4	4	0	5	64	7-4	12-11
Grant Judkins	3/22	Bradley	ND	3.0	1	1	1	1	3	46	12-1	12-1
Nick Gallagher	3/24	Purdue	ND	5.0	5	0	0	2	4	75	0-0	0-2
Ryan Erickson	3/25	Purdue	ND	4.2	6	1	1	0	3	77	0-1	5-1
Cole McDonald		Purdue	ND	2.2	1	1	1	2	2	51	1-1	7-2
Grant Judkins	3/28	Grand View	ND	2.0	3	3	2	1	3	45	0-3	6-5
Nick Gallagher	3/31	UNLV	W	7.0	3	0	0	0	6	97	1-0	3-0
Ryan Erickson	4/1-1	UNLV	ND	6.2	5	3	1	4	4	91	2-3	6-5
Cole McDonald		UNLV	ND	4.0	6	2	2	1	4	65	3-2	7-6
Drake Robison	4/4	SD State	ND	2.0	0	1	1	3	1	33	0-1	4-3
Nick Gallagher	4/7	at N'western	W	7.0	3	0	0	2	5	101	5-0	14-2
Rvan Erickson	4/8	at N'western	ND	3.0	3	5	3	2	1	56	2-5	5-7
Cole McDonald		at N'western	ND	3.0	6	4	4	1	4	56	5-4	5-7
Elijah Wood	4/11	W. Illinois	ND	3.0	2	0	0	1	2	48	1-0	4-1
Nick Gallagher		at Nebraska	ND	3.1	4	5	3	5	2	79	3-5	7-6
Ryan Erickson	4/15	at Nebraska	W	6.0	6	3	2	2	5	100	5-3	5-3
Cole McDonald		at Nebraska	ND	3.0	5	3	2	2	1	62	0-3	6-8
Drake Robison	4/19	at Nepraska at Bradley	ND	4.0	4	3 1	1	2	3	66	0-3 0-1	0-0 4-6
Nick Gallagher	4/21	Rutgers	W	6.0	5	2	2	4	4	113	8-2	8-3
Ryan Erickson	4/21	Rutgers	L	6.0	6	4	1	2	3	97	0-2 1-4	o-s 3-5
Cole McDonald		Rutgers	L	2.0	2	4	4	4	2	42	0-3	5-13
Eliiah Wood	4/25		ND.		4	2	2	0	2	31	0-3 2-2	3-13 4-3
Nick Gallagher		Milwaukee Penn State	W	2.0 8.0	3	2	1	0	10	108	2-2 4-2	4-3 4-2
_		Penn State	W		4	1	1	1	3	108	4-2 8-1	4-2 8-2
Ryan Erickson	4/20-2		ND	7.1	7	0	0	1	0			o-z 9-1
Elijah Wood		Penn State		3.1	1		2	2		66	0-0	
Cole McDonald		at W. Illinois	L	0.2		2			0	14	0-2	5-7
Nick Gallagher	5/5	at Michigan St.		7.0	9	1	1	1	6	118	2-1	3-2
Ryan Erickson	5/6	at Michigan St.		7.0	5	1	1	3	3	84	1-1	1-2
Elijah Wood	5/7	at Michigan St.		3.2	4	1	1	1	1	62	4-1	9-4
Nick Gallagher	5/12	Ohio State	W	7.0	10	2	2	1	9	111	7-2	9-5
Ryan Erickson	5/13	Ohio State	L	4.0	7	5	5	2	3	90	1-5	7-12
Elijah Wood	5/14	Ohio State	ND	2.0	7	6	6	2	2	57	2-6	11-10
Drake Robison	5/16	0maha	ND	1.0	3	2	2	2	2	35	1-2	9-8
1												

STARTING PITCHER RECORDS

Pitcher	2017	Career
Nick Allgeyer		0-0
C.J. Eldred		3-8
Ryan Erickson	2-3	2-4
Nick Gallagher	7-1	8-3
Grant Judkins	1-0	1-0
Cole McDonald	2-4	6-4
Shane Ritter	0-1	0-1
Drake Robison	1-1	1-1
Eliiah Wood	0-0	0-0

STARTING PITCHER STATS

Pitcher	Starts	IP	W-L	R-ER	BB-K	ERA	B/AVG.
C.J. Eldred	1	6.0	0-0	1-1	0-4	1.50	.150
Ryan Erickson	9	50.1	2-3	25-17	19-31	3.04	.268
Nick Gallagher	12	77.1	7-1	23-20	19-72	2.33	.243
Grant Judkins	5	15.0	1-0	10-9	6-20	5.40	.220
Cole McDonald	10	34.2	1-4	27-26	21-30	6.75	.311
Shane Ritter	1	1.0	0-1	3-3	2-1	27.00	.500
Drake Robison	7	25.2	1-1	20-20	13-26	7.01	.320
Elijah Wood	5	14.0	0-0	9-9	5-7	5.79	.387
TOTALS	50	224.0	12-10	118-105	85-191	4.22	.276

RUN SUPPORT

		Starts	Total Runs	Avg.
C.J. Eldred	High: 4, at South Florida, 2/18/1		4	4.0
Ryan Erickson	High: 8 vs. Penn State, 4/28/17 Low: 0, at K-State, 3/17/17	9	40	4.4
Nick Gallaghe	High: 14 at Northwestern, 4/7/ Low: 0, vs. Purdue, 3/24/17	12 17	69	5.8
Grant Judkins	High: 12, 2X, last vs. Bradley, 3/ Low: 6 vs. Grand View, 3/28/17	5 /22/17	46	9.2
Cole McDonal	d High: 7, 3X, last vs. UNLV, 4/1/1 Low: 1, vs. Bucknell, 3/11/17	10 7	50	5.0
Shane Ritter	High: 0. at South Florida, 2/19 Low: 0, at South Florida, 2/19	1	0	0.0
Drake Robison	n High: 15 vs. Lehigh, 3/12/17 Low: 3 vs. Minnesota, 3/5/17	7	61	8.7
Elijah Wood	High: 11 vs. Ohio State, 5/14/17 Low: 4, 2X, last vs. Milwaukee, 4		37	7.4

Twitter: @UIBaseball



Instagram: UIBaseball

BULLPEN STATISTICS

Pitcher	W-L-S	App.	ERA	IP	Н	R	ER	BB	K	B/Avg.
Zach Daniels	7-3-1	20	3.74	43.1	43	19	18	19	49	.270
Ryan Erickson	0-0-1	4	5.14	7.0	9	4	4	4	7	.310
Grant Judkins	0-0-0	5	12.79	6.1	15	10	9	4	3	.484
Grant Leonard	0-0-0	2	4.50	2.0	3	1	1	1	0	.375
Sammy Lizarraga	0-0-0	9	5.02	14.1	21	9	8	5	11	.339
Josh Martsching	3-0-5	22	3.13	31.2	26	15	11	7	36	.228
Cole McDonald	1-0-0	2	4.50	6.0	6	3	3	0	7	.273
Nick Nelsen	0-3-0	21	7.04	23.0	28	20	18	9	19	.308
Sam Norman	0-0-0	4	0.00	3.2	3	3	0	2	4	.250
Shane Ritter	2-1-4	19	4.44	24.1	26	12	12	19	23	.286
Drake Robison	2-1-0	11	6.33	21.1	28	15	15	12	22	.322
Kyle Shimp	5-0	13	2.70	20.0	11	9	6	15	2	.162
Elijah Wood	0-0-0	8	3.45	15.2	18	7	6	4	7	.290
TOTALS	20-8-11		4.57	218.2	237	127	111	101	209	.283

BULLPEN STATISTICS

at South Florida 2/17 0-1-0 Daniels, Martsching, Nelsen 1.0 6 8-4 3-0 at South Florida 2/18 1-0-0 McDonald 3.0 2 1-1 0-4 at South Florida 2/19 0-0-0 Erickson, Robison, Judkins 7.0 8 3-3 5-8 Loras College 2/22 0-0-0 Shimp, Nelsen, Lizarraga, Ritter, Daniels 6.0 2 1-1 4-11 vs. Alabama St. 2/25 0-0-0 Hartsching, Nelson 2.0 1 0-0 1-1 vs. Morehead St. 2/26 1-0-0 Ritter, Lizarraga, Daniels 5.0 6 4-3 2-2 vs. Hawaiî 3/3 0-0-0 Daniels 1.0 4 3-3 1-1 vs. Oral Roberts 3/4 0-0-1 Martsching, Erickson 4.0 3 2-2 0-4 at Minnesota 3/5 0-0-0 Daniels, Shimp, Nelsen 4.0 4 2-2 3-3
at South Florida 2/19 0-0-0 Erickson, Robison, Judkins 7.0 8 3-3 5-8 Loras College 2/22 0-0-0 Shimp, Nelsen, Lizarraga, Ritter, Daniels 6.0 2 1-1 4-11 vs. Alabama St. 2/24 0-0-0 Erickson 2.0 1 0-0 1-1 vs. Alabama St. 2/25 0-0-0 Martsching, Nelson 6.0 1 0-0 2-4 vs. Horehead St. 2/26 1-0-0 Ritter, Lizarraga, Daniels 5.0 6 4-3 2-2 vs. Hawaiî 3/3 0-0-0 Daniels 1.0 4 3-3 1-1 vs. Oral Roberts 3/4 0-0-1 Martsching, Erickson 4.0 3 2-2 0-4 at Minnesota 3/5 0-0-0 Daniels, Shimp, Nelsen 4.0 4 2-2 3-3
Loras College 2/22 0-0-0 Shimp, Nelsen, Lizarraga, Ritter, Daniels 6.0 2 1-1 4-11 vs. Alabama St. 2/24 0-0-0 Erickson 2.0 1 0-0 1-1 vs. Alabama St. 2/25 0-0-0 Martsching, Nelson 6.0 1 0-0 2-4 vs. Morehead St. 2/26 1-0-0 Ritter, Lizarraga, Daniels 5.0 6 4-3 2-2 vs. Hawaiî 3/3 0-0-0 Daniels 1.0 4 3-3 1-1 vs. Oral Roberts 3/4 0-0-1 Martsching, Erickson 4.0 3 2-2 0-4 at Minnesota 3/5 0-0-0 Daniels, Shimp, Nelsen 4.0 4 2-2 3-3
vs. Alabama St. 2/24 0-0-0 Erickson 2.0 1 0-0 1-1 vs. Alabama St. 2/25 0-0-0 Martsching, Nelson 6.0 1 0-0 2-4 vs. Morehead St. 2/26 1-0-0 Ritter, Lizarraga, Daniels 5.0 6 4-3 2-2 vs. Hawai'i 3/3 0-0-0 Daniels 1.0 4 3-3 1-1 vs. Oral Roberts 3/4 0-0-1 Martsching, Erickson 4.0 3 2-2 0-4 at Minnesota 3/5 0-0-0 Daniels, Shirmp, Nelsen 4.0 4 2-2 3-3
vs. Alabama St. 2/24 0-0-0 Erickson 2.0 1 0-0 1-1 vs. Alabama St. 2/25 0-0-0 Martsching, Nelson 6.0 1 0-0 2-4 vs. Morehead St. 2/26 1-0-0 Ritter, Lizarraga, Daniels 5.0 6 4-3 2-2 vs. Hawai'i 3/3 0-0-0 Daniels 1.0 4 3-3 1-1 vs. Oral Roberts 3/4 0-0-1 Martsching, Erickson 4.0 3 2-2 0-4 at Minnesota 3/5 0-0-0 Daniels, Shirmp, Nelsen 4.0 4 2-2 3-3
vs. Morehead St. 2/26 1-0-0 Ritter, Lizarraga, Daniels 5.0 6 4-3 2-2 vs. Hawai'i 3/3 0-0-0 Daniels 1.0 4 3-3 1-1 vs. Oral Roberts 3/4 0-0-1 Martsching, Erickson 4.0 3 2-2 0-4 at Minnesota 3/5 0-0-0 Daniels, Shimp, Nelsen 4.0 4 2-2 3-3
vs. Morehead St. 2/26 1-0-0 Ritter, Lizarraga, Daniels 5.0 6 4-3 2-2 vs. Hawai'i 3/3 0-0-0 Daniels 1.0 4 3-3 1-1 vs. Oral Roberts 3/4 0-0-1 Martsching, Erickson 4.0 3 2-2 0-4 at Minnesota 3/5 0-0-0 Daniels, Shimp, Nelsen 4.0 4 2-2 3-3
vs. Hawai'i 3/3 0-0-0 Daniels 1.0 4 3-3 1-1 vs. Oral Roberts 3/4 0-0-1 Martsching, Erickson 4.0 3 2-2 0-4 at Minnesota 3/5 0-0-0 Daniels, Shimp, Nelsen 4.0 4 2-2 3-3
at Minnesota 3/5 0-0-0 Daniels, Shimp, Nelsen 4.0 4 2-2 3-3
at Minnesota 3/5 0-0-0 Daniels, Shimp, Nelsen 4.0 4 2-2 3-3
Northern Illinois 3/7 1-0-1 Wood, Ritter, Martsching 6.0 3 3-3 2-9
vs. Villanova 3/10 0-0-0 Shimp, Nelsen, Norman, Leonard 4.0 5 5-2 4-4
vs. Bucknell 3/11 0-0-0 Erickson, Martsching, Nelsen, Wood 2.2 8 4-4 2-0
vs. Lehigh-1 3/12 0-0-0 Lizarraga 3.0 5 2-2 0-5
vs. Lehigh-2 3/12 1-0-0 Ritter, Daniels 5.0 5 2-2 3-5
at K-State 3/17 0-0-0 Nelsen, Norman, Martsching 2.1 2 1-1 2-3
at K-State 3/18 0-1-0 Wood, Daniels, Nelsen, Ritter 4.2 5 4-3 4-1
at K-State 3/19 1-0-1 Judkins, Lizarraga, Martsching, Shimp, Ritter 5.0 10 7-7 4-4
Bradley 3/22 1-0-0 Wood, Daniels, Ritter, Nelsen, Norman, Shimp 6.0 3 0-0 2-10
Purdue 3/24 0-1-0 Martsching, Robison, Nelsen 4.0 2 2-2 2-8
Purdue 3/25 1-0-1 Daniels, Ritter 4.1 2 0-0 2-4
Purdue 3/26 1-0-0 Robison, Martsching, Shimp, Ritter 6.1 6 1-1 2-8
Grand View 3/28 1-0-0 Wood, Nelsen, Daniels 7.0 4 2-1 0-3
UNLV 3/31 0-0-1 Martsching 2.0 0 0-0 1-1
UNLV-1 4/1 1-0-0 Daniels 2.1 3 2-2 0-2
UNLV-2 4/1 1-0-0 Wood, Robison, Shimp, Ritter 5.0 7 4-1 4-3
South Dakota St. 4/4 1-0-1 Wood, Daniels, Shimp, Martsching 7.0 5 2-2 1-3
at N'western 4/7 0-0-0 Nelsen 2.0 5 2-2 0-1
at N'western 4/8 0-1-0 Daniels, Shimp 5.0 5 2-2 1-3
at N'western 4/9 0-1-0 Martsching, Ritter, Robison 5.0 5 2-2 2-3
W. Illinois 4/11 1-0-1 Judkins, Robison, Ritter 6.0 8 1-1 2-5
at Nebraska 4/14 1-0-0 Daniels, Nelsen, Martsching 6.2 6 1-1 3-8
at Nebraska 4/15 0-0-1 Ritter 3.0 3 0-0 2-1
at Nebraska 4/16 0-1-0 Wood, Nelsen, Martsching, Daniels 5.0 7 5-5 1-3
at Bradley 4/19 0-1-0 Lizarraga, Judkins, Nelsen, Ritter 4.0 8 5-4 1-5
Rutgers 4/21 0-0-1 Daniels 3.0 4 1-1 1-3
Rutgers 4/22 0-0-0 Martsching 3.0 4 1-1 1-2
Rutgers 4/23 0-0-0 Robison, Nelsen, Lizarraga, Ritter 7.0 14 9-9 2-3
Milwaukee 4/25 1-0-0 Lizarraga, Martsching, Leonard, Daniels, Robison 7.0 5 1-1 2-10
Penn State-1 4/28 0-0-1 Martsching 1.0 1 0-0 0-1
Penn State-2 4/28 0-0-0 Ritter, Martsching 1.2 1 1-1 3-0
Penn State 4/29 1-0-0 Robison, Daniels 5.2 4 1-1 3-5
at W. Illinois 5/2 0-0-0 Robison, Ritter, Shimp, Lizarraga, Nelsen 7.1 7 5-5 6-5
at Michigan St. 5/5 1-0-0 Martsching 2.0 1 1-1 0-1 at Michigan St. 5/6 0-1-0 Daniels 1.0 1 1-0 1-1
at Michigan St. 5/6 0-1-0 Daniels 1.0 1 1-0 1-1 at Michigan St. 5/7 1-0-1 Nelsen, Shimp, Martsching 5.1 6 3-3 1-3
Ohio State 5/12 0-0-0 Shimp, Nelsen 2.0 2 3-3 2-3
Ohio State 5/13 0-0-0 Shiffip, Nelsen 2.0 2 3-3 2-3 0-3 0-3 0-3 0-3 0-3 0-3 0-3 0-3 0-3 0
Ohio State 5/14 1-0-0 Ritter, Daniels, Martsching 7.0 9 4-4 3-8
Omaha 5/16 1-0-0 McDonald, Ritter, Nelsen, Judkins, Norman, Shimp 8.0 7 6-5 4-9

SAVE OPPORTUNITIES

Pitcher	2017	Career
Nick Allgeyer		3/3
Zach Daniels	1/2	6/8
Ryan Erickson	1/1	2/2
Josh Martsching	5/7	10/12
Shane Ritter	4/4	4/4

INHERITED RUNNERS

Pitcher	2017	Caree
Nick Allgeyer		14/3
Zach Daniels	24/8	39/11
C.J. Eldred		2/1
Ryan Erickson	2/2	39/17
Nick Gallagher		11/1
Grant Judkins	2/0	2/0
Grant Leonard	0/0	0/0
Sammy Lizarraga	4/4	7/5
Josh Martsching	23/9	49/21
Cole McDonald	0/0	0/0
Nick Nelsen	19/6	19/6
Sam Norman	3/1	3/1
Shane Ritter	17/8	19/10
Drake Robison	9/1	9/1
Kyle Shimp	7/1	7/1
Elijah Wood	5/3	5/3



2017 IOWA BASEBALL OVERALL STATISTICS

Record: 32-18 Home: 19-4 Away: 7-11 Neutral: 6-3 B1G: 13-8

Player	avg	gp-gs	ab	r	h	2b	3b	hr	rbi	tb	slg%	bb	hp	so	gdp	ob%	sf	sh	sb-att	ро	а	e	fld%
35 Adams, Jake	.347	50-50	199	45	69	14	0	21	59	146	.734	24	5	44	5	.428	1	0	5-5	439	34	5	.990
1 McCoy, Mason	.335	50-49	203	46	68	16	2	3	27	97	.478	24	3	17	5	.409	2	1	7-10	101	178	6	.979
28 Whelan, Chris	.331	46-46	169	32	56	9	0	5	19	80	.473	23	8	29	3	.433	1	2	5-8	55	8	4	.940
44 Neustrom, Robert	.321	50-50	209	33	67	15	1	5	49	99	.474	13	2	29	7	.361	3	0	9-12	91	5	0	1.000
9 Norman, Ben	.302	48-45	169	27	51	8	1	1	14	64	.379	20	6	28	1	.395	0	1	14-18	85	5	4	.957
5 Cropley, Tyler	.267	50-48	165	31	44	8	1	6	30	72	.436	21	3	33	1	.360	0	8	5-8	363	38	4	.990
3 Hoeg, Matt	.263	49-45	156	21	41	11	1	4	31	66	.423	19	1	41	3	.341	3	0	2-6	21	70	5	.948
4 Boe, Mitchell	.233	50-48	159	25	37	7	2	0	19	48	.302	20	1	24	0	.319	2	3	4-5	71	136	4	.981
7 Judkins, Grant	.246	26-20	69	7	17	1	0	2	10	24	.348	14	4	18	2	.402	0	0	1-3	1	0	0	1.000
20 Guzzo, Austin	.229	30-22	70	14	16	1	0	2	10	23	.329	15	1	21	1	.372	0	2	3-4	30	2	0	1.000
14 Woods, Corbin	.222	20-3	18	12	4	0	0	1	3	7	.389	2	1	4	0	.333	0	0	1-1	2	2	0	1.000
8 Farley, Luke	.212	21-7	33	3	7	1	0	0	1	8	.242	7	1	18	0	.366	0	0	1-2	0	0	0	.000
6 Jenkins, Justin	.160	32-6	25	7	4	2	0	0	3	6	.240	4	3	10	0	.333	1	1	1-1	28	2	0	1.000
16 Fricke, Zach	.138	15-5	29	3	4	2	0	0	3	6	.207	4	0	13	0	.235	1	0	0-0	13	1	0	1.000
23 Crowl, Kyle	.063	18-6	32	1	2	1	0	1	4	6	.188	1	2	12	1	.143	0	0	0-0	4	13	2	.895
2 Daniels, Zach	.000	1-0	0	0	0	0	0	0	0	0	.000	0	0	0	0	.000	0	0	0-0	4	4	0	1.000
Totals	.286	50	1705	307	487	96	8	51	282	752	.441	211	41	341	29	.375	14	18	58-83	1328	559	43	.978
Opponents	.280	50	1683	245	471	79	17	28	225	668	.397	186	34	400	43	.361	13	33	33-51	1293	477	57	.969

LOB - Team (390), Opp (376). DPs turned - Team (54), Opp (40). CI - Team (0), Opp (1). IBB - Team (5), Adams 3, B. Norman 1, Neustrom 1, Opp (3). Picked off - B. Norman 4, McCoy 2, Whelan 2, Judkins 1, Fricke 1, Boe 1, Cropley 1.

(All games Sorted by Earned run avg)

Player	era	w-l	app gs	cg	sho	sv	ip	h	r	er	bb	so	2b	3b	hr	b/avg	wp	hp	bk s	sfa :	sha_
30 Gallagher, Nick	2.33	7-1	12 12	0	0/1	0	77.1	69	23	20	19	72	8	1	4	.243	3	2	0	0	6
41 Erickson, Ryan	3.30	2-3	13 9	0	0/0	1	57.1	58	29	21	23	38	11	2	3	.274	5	2	2	2	6
32 Norman, Sam	0.00	0-0	4 0	0	0/0	0	3.2	3	3	0	2	4	1	0	0	.250	2	1	0	1	2
33 Eldred, CJ.	1.50	0-0	1 1	0	0/0	0	6.0	3	1	1	0	4	0	1	0	.150	0	0	0	0	0
45 Shimp, Kyle	2.70	5-0	13 0	0	0/0	0	20.0	11	9	6	15	21	1	0	1	.162	3	0	2	1	1
17 Martsching, Josh	3.13	3-0	22 0	0	0/1	5	31.2	26	15	11	7	36	9	1	2	.228	1	4	0	2	2
2 Daniels, Zach	3.74	7-3	20 0	0	0/0	1	43.1	43	19	18	19	49	6	1	3	.270	5	3	0	2	3
43 Leonard, Grant	4.50	0-0	2 0	0	0/0	0	2.0	3	1	1	1	0	1	1	0	.375	0	0	0	0	0
26 Wood, Elijah	4.55	0-0	13 5	0	0/0	0	29.2	42	16	15	9	14	6	1	2	.339	3	2	1	0	2
29 Lizarraga, Sammy	5.02	0-0	9 0	0	0/0	0	14.1	21	9	8	5	11	4	0	1	.339	2	2	0	0	1
18 Ritter, Shane	5.33	2-2	20 1	0	0/0	4	25.1	28	15	15	21	24	5	2	1	.295	5	4	0	1	1
11 McDonald, Cole	6.42	2-4	12 10	0	0/0	0	40.2	47	30	29	21	37	6	2	3	.305	5	4	0	0	4
42 Robison, Drake	6.70	3-2	18 7	0	0/0	0	47.0	61	35	35	25	48	12	2	4	.321	6	2	0	3	2
12 Nelsen, Nick	7.04	0-3	21 0	0	0/0	0	23.0	28	20	18	9	19	5	2	0	.308	2	3	0	1	3
7 Judkins, Grant	7.59	1-0	10 5	0	0/0	0	21.1	28	20	18	10	23	4	1	4	.311	3	5	1	0	0
Totals	4.39	32-18	50 50	0	1/1	11	442.2	471	245	216	186	400	79	17	28	.280	45	34	6	13	33
Opponents	5.66	18-32	50 50	0	3/3	10	431.0	487	307	271	211	341	96	8	51	.286	42	41	7	14	18

PB - Team (12), Cropley 8, Guzzo 2, Fricke 2, Opp (9). Pickoffs - Team (6), Cropley 2, Robison 2, Martsching 1, Daniels 1, Opp (12). SBA/ATT - Cropley (27-43), Gallagher (3-7), McDonald (3-7), Erickson (5-7), Nelsen (5-7), Daniels (4-6), Guzzo (3-4), Fricke (3-3), Ritter (2-3), Judkins (3-3), Shimp (2-3), Martsching (2-2), Wood (1-2), Robison (1-2), Lizarraga (2-2).

Instagram: UIBaseball Twitter: @UIBaseball

2017 IOWA BASEBALL B1G-ONLY STATISTICS

Record: 13-8 Home: 8-4 Away: 5-4 B1G: 13-8

Player	avg	gp-gs	ab	r	h	2b	3b	hr	rbi	tb	slg%	bb	hp	so	gdp	ob%	sf	sh	sb-att	ро	а	e	fld%
35 Adams, Jake	.386	21-21	83	21	32	10	0	7	20	63	.759	14	0	16	2	.469	1	0	3-3	189	15	0	1.000
1 McCoy, Mason	.368	21-21	87	23	32	6	1	2	9	46	.529	9	2	9	2	.434	1	0	4-6	46	79	3	.977
28 Whelan, Chris	.351	19-19	77	12	27	4	0	3	8	40	.519	6	2	13	1	.412	0	1	1-4	21	3	1	.960
5 Cropley, Tyler	.333	21-21	75	16	25	2	1	4	16	41	.547	9	2	10	1	.419	0	3	2-4	151	22	2	.989
44 Neustrom, Robert	.294	21-21	85	17	25	8	1	2	20	41	.482	7	0	14	5	.340	2	0	4-4	36	1	0	1.000
3 Hoeg, Matt	.270	21-21	74	9	20	5	0	3	21	34	.459	9	0	18	2	.341	2	0	2-5	11	34	4	.918
9 Norman, Ben	.240	21-21	75	10	18	1	0	0	5	19	.253	10	4	14	1	.360	0	1	4-8	37	4	2	.953
4 Boe, Mitchell	.203	21-20	69	7	14	1	1	0	5	17	.246	5	1	9	0	.267	0	0	2-3	34	60	2	.979
14 Woods, Corbin	.400	9-1	5	4	2	0	0	1	3	5	1.000	0	1	1	0	.500	0	0	1-1	0	2	0	1.000
7 Judkins, Grant	.297	13-10	37	4	11	1	0	1	6	15	.405	7	1	9	0	.422	0	0	1-1	0	0	0	.000
20 Guzzo, Austin	.243	13-11	37	4	9	1	0	0	4	10	.270	3	0	10	0	.300	0	2	1-2	3	1	0	1.000
8 Farley, Luke	.167	6-0	6	1	1	1	0	0	1	2	.333	2	0	4	0	.375	0	0	0-0	0	0	0	.000
6 Jenkins, Justin	.100	14-2	10	3	1	0	0	0	2	1	.100	1	0	7	0	.167	1	1	1-1	16	0	0	1.000
16 Fricke, Zach	.000	2-0	3	0	0	0	0	0	0	0	.000	0	0	2	0	.000	0	0	0-0	3	0	0	1.000
23 Crowl, Kyle	.000	3-0	2	0	0	0	0	0	0	0	.000	0	0	1	0	.000	0	0	0-0	0	1	0	1.000
2 Daniels, Zach	.000	1-0	0	0	0	0	0	0	0	0	.000	0	0	0	0	.000	0	0	0-0	2	1	0	1.000
Totals	.299	21	725	131	217	40	4	23	120	334	.461	82	13	137	14	.377	7	8	26-42	558	251	18	.978
Opponents	.295	21	705	98	208	39	6	6	88	277	.393	77	15	154	20	.373	7	19	16-26	546	213	33	.958

LOB - Team (158), Opp (167). DPs turned - Team (25), Opp (19). IBB - Team (2), Neustrom 1, Adams 1, Opp (2). Picked off - B. Norman 3, Whelan 1.

(B1G games only Sorted by Earned run avg)

Player	era	w-I	app gs	cg	sho	sv	ip	h	r	er	bb	so	2b	3b	hr	b/avg	wp	hp	bk:	sfa	<u>sha</u>
30 Gallagher, Nick	1.87	4-0	7 7	'n	0/0	0	43.1	39	12	9	15	40	6	1	1	.245	3	1	0	0	3
41 Erickson, Ryan	3.32	2-2	7 7	' C	0/0	0	38.0	37	20	14	14	23	8	1	0	.266	1	2	1	1	6
29 Lizarraga, Sammy	1.80	0-0	2 () (0/0	0	5.0	6	1	1	0	1	2	0	0	.316	0	0	0	0	1
2 Daniels, Zach	2.70	2-2	8 () C	0/0	1	20.0	22	7	6	9	24	5	0	0	.286	3	3	0	1	1
18 Ritter, Shane	3.00	0-1	7 () C	0/0	2	12.0	14	4	4	7	7	1	1	0	.318	3	3	0	0	0
17 Martsching, Josh	4.08	3-0	12 () C	0/0	2	17.2	15	8	8	3	20	5	1	2	.246	1	2	0	2	2
45 Shimp, Kyle	4.50	2-0	4 () C	0/0	0	8.0	5	4	4	5	9	1	0	1	.200	1	0	2	1	1
26 Wood, Elijah	6.75	0-0	4 3	C	0/0	0	12.0	21	9	9	5	4	2	0	1	.389	0	0	0	0	2
11 McDonald, Cole	9.28	0-1	4 4	. (0/0	0	10.2	14	12	11	9	9	2	0	0	.350	1	3	0	0	2
42 Robison, Drake	9.31	0-1	6 () C	0/0	0	9.2	17	10	10	7	7	3	1	1	.405	1	0	0	1	1
12 Nelsen, Nick	10.24	0-1	8 () C	0/0	0	9.2	18	11	11	3	10	4	1	0	.400	1	1	0	1	0
Totals	4.21	13-8	21 2:	. (0/0	5	186.0	208	98	87	77	154	39	6	6	.295	15	15	3	7	19
Opponents	5.64	8-13	21 2	. (1/1	5	182.0	217	131	114	82	137	40	4	23	.299	17	13	3	7	8

PB - Team (5), Cropley 5, Opp (2). Pickoffs - Team (2), Cropley 1, Martsching 1, Opp (4). SBA/ATT - Cropley (15-24), Erickson (4-6), Gallagher (2-5), Nelsen (2-3), Ritter (2-3), Robison (1-2), Shimp (1-2), McDonald (1-2), Daniels (2-2), Guzzo (1-1), Wood (1-1).

Twitter: @UIBaseball Instagram: UIBaseball Facebook: iowabaseball

2017 IOWA BASEBALL GAME SUMMARY

Score IOWA Oppon	by inn i ents	ings	1 40 26	32	3 36 29	4 20 30	5 33 29	6 30 28	7 39 26	8 56 38	9 19 17	EX 2 1		otal 307 245
	ī	C Non-C Hor Aw No D Nig vs Le	when Over onferen onferen ne gam ay gam eutral s ay gam jht gam eft start	all ce ce es es te es es	32-18 13-8 19-10 19-4 7-11 6-3 21-15 11-3	3 4 1 3 5 3 7				Afte	tr 7 le tr t tr	ading ading tied ading ading ading ading		23-3 4-12 5-3 24-2 3-13 5-3 24-1 2-17 6-0
		1-Ř 2-R 5+R	Jht start un gam un gam un gam ra innin	es es es	24-11 11-4 4-6 12-6 2-1	4 5 5				Hit 0 1 2+	hom	e rur		12-9 8-5 12-4
		Scoring	Shutou 0-2 ru	īts ns	1-3 0-6	3 5		Op	•	ent 0 1	hom			20-11 8-5 4-2
			. 3-5 ru . 6-9 ru 10+ ru	ns ns	9-10 16-2 7-0	2					1	errors errors errors	-	13-8 12-7 7-3
	Οŗ		t 0-2 ru . 3-5 ru . 6-9 ru 10+ ru	ns ns	13-2 10-4 7-9 2-3	4 9				o. mad	1	error	•	13-8 10-5 9-5
		pp. sco S	1st inni red in 1 cores fi cores fi	.st st	14-3 10-5 17-5 15-13	5		(out-hit hit by Hi	opp			24-3 7-13 1-2
Recor Runs W-L	d wher 0 0-3	1 0-3	scores 2 0-0	3 2-3	4 5-		5 2-4	6 2-	5 -1	7 5-1	8 4-		9 5-0	10+ 7-0
Record Runs W-L	0 1-0	1 5-0	n ent so 2 7-2	ores: 3 5-1	4 1-		5 4-2		5 -4	7 2-3	8 2-		9 0-1	10+ 2-3
Record Inn. W-L	d wher 1 12-3	l eadi i 2 16-4	n g afte 3 23-3	r: 4 21-2	5 21		6 23-3	-	7 2	8 24-1				VERCOME fter 1 inning
Record Inn. W-L	d wher 1 5-5	trailir 2 6-9	n g afte 3 4-10	r: 4 5-13	5 9-1		6 4-12	-	7 13	8 2-17		Traile	d 3-0 a	fter 2.5 inni fter 1.5 inni fter .5 innin

Record when tied after:

1 2 3 15-10 10-5 5-5 4 5 6 7 8 6-3 2-5 5-3 5-3 6-0

Current winning streak: 2 Longest winning streak: 8 Longest losing streak: 2

Home attendance : 14779 (21 dates avg = 703) Away attendance : 39765 (27 dates avg = 1472) Total attendance: 54544 (48 dates avg = 1136)

DEFICITS OVERCOME	
Trailed 1-0 after 1 inning at South Florida (2/18)	Won, 4-2
Trailed 2-0 after 2.5 innings vs. Alabama State (2/24)	Won, 9-2
Trailed 3-0 after 1.5 innings vs. Morehead State (2/26)	Won, 14-7
Trailed 1-0 after .5 inning vs. Hawai'i (3/3)	Won, 7-6
Trailed 6-5 after 4.5 innings vs. Northern Illinois (3/7)	Won, 12-8
Trailed 2-1 after 2.5 innings vs. Bucknell (3/11)	Lost, 7-1
Trailed 1-0 through 4 innings at Kansas State (3/18)	Lost, 5-4 (10)
Trailed 1-0 through 5.5 innings vs. Purdue (3/25)	Won, 5-1
Trailed 3-0 through 2.5 innings vs. Grand View (3/28)	Won, 6-5
*Trailed 5-3 through 8.5 innings vs. UNLV (4/1)	Won, 6-5
Trailed 6-4 through 7.5 innings vs. UNLV (4/1)	Won, 7-6
Trailed 3-2 through 6.5 innings vs. South Dakota State (4/4)	Won, 4-3
Trailed 5-2 through 3, 5-3 through 4 innings vs. N'western (4/8)	Lost, 5-7
Trailed 6-3 through 5 innings at Nebraska (4/14)	Won, 7-6 (10)
Trailed 1-0 through 3 innings at Nebraska (4/15)	Won, 5-3
Trailed 5-4 through 7 innings at Nebraska (4/16)	Lost, 6-8
Trailed 1-0 through 4 innings at Bradley (4/19)	Lost, 4-6
Trailed 1-0 through 1.5 innings vs. Rutgers (4/21)	Won, 8-3
* Trailed 1-0 through .5 innings vs. Milwaukee (4/25)	Won, 4-3
Trailed 1-0 through 6.5 innings vs. Penn State (4/29)	Won, 9-1
Trailed 1-0 through 5.0 innings at Michigan State (5/6)	Lost, 1-2
*Trailed 9-2 through 6.5 innings vs. Ohio State (5/14)	Won, 11-10
*Trailed 8-3 through 6.5 innings vs. Omaha (5/16)	Won, 9-8

^{*} Walkoff wins





2017 IOWA BASEBALL HITTING STATS

Date	Opponent	ab	r	h	rbi	2b	3b	hr	tb	bb	ibb	sb	cs	hbp	sac	sf	gdp	k	ро	а	е	lob	avg
Feb 17	at South Florida	31	4	7	4	1	1	0	10	5	0	1	1	0	0	0	2	13	24	12	3	5	.226
Feb 18	at South Florida	34	4	6	4	1	0	3	16	2	0	2	0	0	0	0	0	16	27	11	0	5	.200
Feb 19	at South Florida	30	0	4	0	0	0	0	4	4	0	0	0	0	0	0	1	10	24	9	1	7	.179
Feb 22	LORAS COLLEGE	33	8	8	8	0	1	0	10	6	0	1	1	1	0	0	1	6	27	4	2	8	.195
Feb 24	vs Alabama State	37	9	15	9	4	0	2	25	7	0	0	0	0	0	0	0	5	27	13	0	11	.242
Feb 25	vs Alabama State	32	3	6	3	1	0	1	10	6	0	2	0	0	0	0	0	6	27	8	0	8	.234
Feb 26	vs Morehead State	32	14	10	11	5	0	0	15	9	0	3	0	2	1	1	1	1	27	16	1	7	.245
Mar 03	vs Hawaii	38	7	17	6	4	0	2	27	0	0	3	1	0	0	0	0	5	27	13	1	7	.273
Mar 04	vs Oral Roberts	35	7	10	7	1	0	3	20	4	0	0	1	1	0	0	1	7	27	15	0	6	.275
Mar 05	at Minnesota	29	3	4	3	0	0	1	7	5	0	2	0	0	0	0	1	5	24	12	0	4	.263
Mar 07	NORTHERN ILLINOIS	38	12	15	11	2	0	0	17	6	0	0	0	2	1	0	0	8	27	3	1	11	.276
Mar 10	vs Villanova	31	1	5	1	1	0	0	6	3	0	0	0	1	0	1	0	10	27	9	2	8	.268
Mar 11	vs Bucknell	31	1	9	1	1	0	0	10	7	0	0	2	4	1	1	0	6	27	13	0	16	.269
Mar 12	vs Lehigh	35	15	12	14	4	0	1	19	9	0	1	1	3	0	1	1	3	27	7	0	9	.275
Mar 12	vs Lehigh	40	8	18	7	3	0	0	21	4	0	2	2	0	3	1	1	9	27	10	0	13	.289
Mar 17	at Kansas State	33	0	8	0	0	0	0	8	2	0	0	0	0	0	0	3	5	24	11	0	8	.286
Mar 18	at Kansas State	33	4	4	3	0	0	1	7	4	0	0	0	0	1	0	0	4	29	14	1	4	.276
Mar 19	at Kansas State	40	12	12	12	2	0	3	23	6	1	0	0	2	1	0	0	8	30	16	1	8	.278
Mar 22	BRADLEY	35	12	10	12	1	0	2	17	7	0	1	0	2	0	0	0	7	27	6	1	8	.278
*Mar 24	PURDUE	33	0	8	0	0	1	0	10	4	0	1	2	0	0	0	0	6	27	11	0	10	.276
*Mar 25	PURDUE	31	5	15	5	3	0	0	18	0	0	2	0	2	1	2	0	2	27	10	0	7	.286
*Mar 26	PURDUE	30	7	10	7	3	1	0	15	4	0	0	2	0	1	0	0	5	27	15	1	4	.287
Mar 28	GRAND VIEW	32	6	8	6	1	0	2	15	3	1	1	0	0	0	0	0	4	27	12	2	5	.286
Mar 31	UNLV	29	3	6	3	3	1	0	11	4	1	0	0	0	1	0	0	7	27	10	1	7	.283
Apr 01	UNLV	34	6	8	6	3	0	1	14	3	0	1	0	0	0	0	0	3	27	11	1	5	.281
Apr 01	UNLV	36	7	12	5	5	0	0	17	3	0	3	0	0	1	0	2	3	27	10	3	9	.283
Apr 04	SOUTH DAKOTA STAT	32	4	8	4	2	0	1	13	4	0	2	0	0	0	0	0	10	27	12	0	8	.282
*Apr 07	at Northwestern	36	14	13	13	5	0	1	21	12	0	1	2	1	1	0	1	10	27	13	0	9	.285
*Apr 08	at Northwestern	36	5	10	5	1	0	2	17	4	1	2	0	0	0	0	1	6	24	12	1	8	.285
*Apr 09	at Northwestern	37	5	11	5	1	0	2	18	4	0	2	1	1	0	0	0	5	24	12	0	10	.285
Apr 11	WESTERN ILLINOIS	27	4	7	4	2	0	0	9	2	0	2	0	2	0	2	1	4	27	12	0	5	.285
*Apr 14	at Nebraska	40	7	13	7	0	0	3	22	2	0	1	1	2	1	0	1	5	30	10	2	8	.286
*Apr 15	at Nebraska	37	5	10	5	5	0	0	15	5	0	0	0	1	0	0	0	4	27	14	1	11	.286
*Apr 16	at Nebraska	38	6	11	6	3	0	0	14	2	0	0	0	0	0	0	1	4	24	12	1	7	.286
Apr 19	at Bradley	38	4	10	2	1	0	0	11	2	0	4	0	1	0	0	0	6	24	9	1	10	.285
*Apr 21	RUTGERS	31	8	12	7	2	1	2	22	2	0	1	2	1	0	1	1	3	27	11	0	3	.288
*Apr 22	RUTGERS	36	3	10	3	1	0	2	17	3	0	0	1	0	0	0	2	8	27	15	3	9	.287
*Apr 23	RUTGERS	34	5	6	5	1	0	1	10	3	0	0	1	1	0	0	0	6	27	15	1	6	.284
Apr 25	MILWAUKEE	31	4	7	4	2	0	1	12	3	0	0	0	3	0	0	0	10	27	10	2	9	.283
*Apr 28	PENN STATE	32	4	8	3	0	0	0	8	5	0	1	0	0	0	2	0	7	27	7	1	11	.282
*Apr 28	PENN STATE	32	8	9	7	4	1	1	18	3	0	3	1	0	1	0	0	9	27	12	0	4	.282
*Apr 29	PENN STATE	36	9	12	7	2	0	2	20	7	0	6	0	1	1	0	0	11	27	13	2	12	.284
May 02	at Western Illinois	38	5	11	4	2	0	1	16	1	0	1	0	1	0	0	0	12	24	13	0	8	.284
*May 05	at Michigan State	28	3	5	3	1	0	1	9	6	0	2	1	0	1	0	2	9	27	14	0	5	.282
*May 06	at Michigan State	32	1	5	1	0	0	0	5	1	0	2	0	0	0	1	0	12	24	14	1	6	.202
*May 07	at Michigan State	38	9	13	7	2	0	0	15	5	1	0	2	1	0	0	2	9	27	11	1	8	.281
*May 12	OHIO STATE	37	9	15	6	2	0	1	20	5	0	0	0	0	0	0	3	3	27	8	0	9	.283
*May 13	OHIO STATE	36	7		7	2	0	2	17	2	0	2	0	1	1	0	0	7	27	10	0	6	.283
*May 14	OHIO STATE	35	11	9 12	11	2	0	3	23	3	0	0	0	1	0	1	0	6	27	12	3	5	.283
May 16	OMAHA	36	9	13			1	3	28	8	0	0	0		0	0	0		27	7	3 1	13	
IVIAV IO	OIVIAI IA	30	y	10	8	4		J	20	0	U	U	U	3	U	U	U	11	21	- 1		10	.286





2017 IOWA BASEBALL PITCHING SUMMARY

Date	Opponent	ip	h	r	er	bb	so	2b	3b	hr	wp	bk	hbp	dp	ibb	score	w-l	sv	era
Feb 17	at South Florida	8.0	11	9	5	4	4	2	1	0	0	0	1	2	0	4-9	0-1	0	5.62
Feb 18	at South Florida	9.0	5	2	2	0	8	0	1	1	0	0	1	2	0	4-2	1-1	0	3.71
Feb 19	at South Florida	8.0	10	6	6	7	9	1	0	1	0	1	0	1	0	0-6	1-2	0	4.68
Feb 22	LORAS COLLEGE	9.0	3	1	1	5	15	2	0	0	1	0	0	0	0	8-1	2-2	0	3.71
Feb 24	vs Alabama State	9.0	8	2	2	3	8	1	0	0	0	0	0	2	0	9-2	3-2	0	3.35
Feb 25	vs Alabama State	9.0	8	4	4	4	8	0	0	1	1	0	1	1	0	3-4	3-3	0	3.46
Feb 26	vs Morehead State	9.0	13	7	6	4	5	4	1	0	1	0	2	1	0	14-7	4-3	0	3.84
Mar 03	vs Hawaii	9.0	11	6	6	1	9	0	0	1	0	0	0	1	0	7-6	5-3	0	4.11
Mar 04	vs Oral Roberts	9.0	7	5	5	3	8	1	0	1	0	0	0	0	0	7-5	6-3	1	4.22
Mar 05	at Minnesota	8.0	9	6	6	7	6	1	0	1	2	0	0	1	0	3-6	6-4	1	4.45
Mar 07	NORTHERN ILLINOIS	9.0	8	8	8	4	14	0	0	1	3	0	0	0	0	12-8	7-4	2	4.78
Mar 10	vs Villanova	9.0	13	10	7	5	11	2	1	2	0	0	1	0	0	1-10	7-5	2	4.97
Mar 11	vs Bucknell	9.0	13	7	7	4	5	2	3	0	1	0	2	3	0	1-7	7-6	2	5.13
Mar 12	vs Lehigh	9.0	11	7	7	0	14	1	0	1	2	0	0	0	0	15-7	8-6	2	5.27
Mar 12	vs Lehigh	9.0	8	3	3	4	10	2	0	0	1	0	2	0	0	8-3	9-6	2	5.11
Mar 17	at Kansas State	8.0	9	3	3	3	7	1	0	0	5	0	0	0	0	0-3	9-7	2	5.01
Mar 18	at Kansas State	9.2	9	5	4	6	5	3	1	0	0	0	1	3	0	4-5	9-8	2	4.93
Mar 19	at Kansas State	10.0	18	11	11	4	9	4	1	4	0	0	0	1	0	12-11	10-8	3	5.24
Mar 22	BRADLEY	9.0	4	1	1	3	13	1	0	0	1	0	1	0	0	12-1	11-8	3	5.02
*Mar 24	PURDUE	9.0	7	2	2	4	12	2	1	0	0	0	0	1	0	0-2	11-9	3	4.86
*Mar 25	PURDUE	9.0	8	1	1	2	8	3	0	0	0	0	1	1	0	5-1	12-9	4	4.68
*Mar 26	PURDUE	9.0	7	2	2	4	10	1	0	0	1	0	2	1	0	7-2	13-9	4	4.55
Mar 28	GRAND VIEW	9.0	7	5	3	2	10	1	0	0	1	1	2	0	0	6-5	14-9	4	4.49
Mar 31	UNLV	9.0	3	0	0	1	7	0	0	0	0	0	0	0	0	3-0	15-9	5	4.30
Apr 01	UNLV	9.0	8	5	3	4	6	1	0	3	0	0	0	3	0	6-5	16-9	5	4.24
Apr 01	UNLV	9.0	13	6	3	5	7	2	0	0	0	0	0	1	1	7-6	17-9	5	4.20
Apr 04	SOUTH DAKOTA STAT	9.0	5	3	3	4	5	0	0	1	1	1	1	1	0	4-3	18-9	6	4.15
*Apr 07	at Northwestern	9.0	8	2	2	2	6	1	0	0	0	0	0	1	0	14-2	19-9	6	4.07
*Apr 08	at Northwestern	8.0	8	7	5	3	7	1	0	0	0	0	2	1	0	5-7	19-10	6	4.12
*Apr 09	at Northwestern	8.0	11	6	6	3	7	2	0	0	0	0	4	2	0	5-6	19-11	6	4.20
Apr 11	WESTERN ILLINOIS	9.0	10	1	1	3	7	0	1	0	1	0	0	2	0	4-1	20-11	7	4.10
*Apr 14	at Nebraska	10.0	10	6	4	8	10	2	0	0	3	0	1	1	0	7-6	21-11	7	4.08
*Apr 15	at Nebraska	9.0	9	3	2	4	6	1	0	0	0	1	0	1	1	5-3	22-11	8	4.01
*Apr 16	at Nebraska	8.0	12	8	7	3	4	0	1	0	0	0	1	2	0	6-8	22-12	8	4.12
Apr 19	at Bradley	8.0	12	6	5	3	8	4	0	1	1	0	1	0	0	4-6	22-13	8	4.16
*Apr 21	RUTGERS	9.0	9	3	3	5	7	0	0	0	1	0	0	2	0	8-3	23-13	9	4.12
*Apr 22	RUTGERS	9.0	10	5	2	3	5	3	0	0	0	0	0	2	0	3-5	23-14	9	4.07
*Apr 23	RUTGERS	9.0	16	13	13	6	5	4	2	1	1	0	1	2	0	5-13	23-15	9	4.30
Apr 25	MILWAUKEE	9.0	9	3	3	2	12	3	0	1	1	0	0	3	0	4-3	24-15	9	4.27
*Apr 28	PENN STATE	9.0	4	2	1	0	11	0	1	0	1	0	0	0	0	4-2	25-15	10	4.19
*Apr 28	PENN STATE	9.0	5	2	2	6	6	0	0	0	2	0	0	3	0	8-2	26-15	10	4.13
*Apr 29	PENN STATE	9.0	11	1	1	4	5	0	0	0	1	0	0	1	0	9-1	27-15	10	4.06
May 02	at Western Illinois	8.0	8	7	7	8	5	0	1	0	4	0	2	1	0	5-7	27-16	10	4.14
*May 05	at Michigan State	9.0	10	2	2	1	7	4	0	0	1	0	0	1	0	3-2	28-16	10	4.09
*May 06	at Michigan State	8.0	6	2	1	4	4	0	1	0	0	0	0	1	1	1-2	28-17	10	4.03
*May 07	at Michigan State	9.0	10	4	4	2	4	5	0	0	1	2	0	1	0	9-4	29-17	11	4.03
*May 12	OHIO STATE	9.0	12	5	5	3	12	0	0	2	0	0	1	1	0	9-5	30-17	11	4.05
*May 13	OHIO STATE	9.0	19	12	12	5	8	6	0	2	1	0	1	0	0	7-12	30-18	11	4.22
*May 14	OHIO STATE	9.0	16	10	10	5	10	4	0	1	2	0	1	0	0	11-10	31-18	11	4.34
May 16	OMAHA	9.0	10	8	7	6	11	1	0	2	3	0	1	0	0	9-8	32-18	11	4.39
Totals	·	442.2	471	245	216	186	400	79	17	28	45	6	34	54	3	307-245	32-18	11	4.39

Instagram: UIBaseball



Twitter: @UIBaseball

120

2017 IOWA BASEBALL MISCELLANEOUS STATS

Multiple Hit Games	2	3	4	5+	Total
35 Adams, Jake	18	6	-	-	24
1 McCoy, Mason	16	5	-	-	21
44 Neustrom, Robert	17	3	1	-	21
28 Whelan, Chris	13	6	-	-	19
9 Norman, Ben	9	5	1	-	15
5 Cropley, Tyler	10	2	-	-	12
3 Hoeg, Matt	12	-	-	-	12
4 Boe, Mitchell	8	-	-	-	8
20 Guzzo, Austin	3	1	-	-	4
7 Judkins, Grant	3	-	-	-	3
16 Fricke, Zach	1	-	-	-	1
TEAM	110	28	2	0	140

Multiple RBI Games	2	3	4	5+	Total
35 Adams, Jake	7	5	-	2	14
44 Neustrom, Robert	4	5	1	1	11
3 Hoeg, Matt	6	2	1	-	9
5 Cropley, Tyler	5	1	2	-	8
28 Whelan, Chris	5	1	-	-	6
9 Norman, Ben	4	1	-	-	5
4 Boe, Mitchell	3	2	-	-	5
1 McCoy, Mason	2	-	2	-	4
7 Judkins, Grant	1	1	-	-	2
23 Crowl, Kyle	1	-	-	-	1
20 Guzzo, Austin	-	1	-	-	1
6 Jenkins, Justin	1	-	-	-	1
14 Woods, Corbin	-	1	-	-	1
TEAM	39	20	6	3	68

Hitting Streaks	Longest	Current
1 McCoy, Mason	15	8
44 Neustrom, Robert	14	-
35 Adams, Jake	10	5
4 Boe, Mitchell	8	1
3 Hoeg, Matt	8	-
5 Cropley, Tyler	7	-
28 Whelan, Chris	7	5
9 Norman, Ben	5	4
7 Judkins, Grant	5	5
20 Guzzo, Austin	3	-
8 Farley, Luke	3	-
14 Woods, Corbin	2	2
16 Fricke, Zach	2	-
23 Crowl, Kyle	1	1
6 Jenkins, Justin	1	-

Reached Base Streaks	Longest	Current
1 McCoy, Mason	24	24
44 Neustrom, Robert	16	-
4 Boe, Mitchell	14	1
28 Whelan, Chris	14	5
35 Adams, Jake	13	5
3 Hoeg, Matt	12	-
9 Norman, Ben	11	4
7 Judkins, Grant	11	11
5 Cropley, Tyler	9	2
20 Guzzo, Austin	6	-
8 Farley, Luke	5	-
6 Jenkins, Justin	3	-
16 Fricke, Zach	2	-
14 Woods, Corbin	2	2
23 Crowl, Kyle	1	1

THE LAST TIME...

Hitting Categories:	
A Hawkeye hit a walk-off home run	Robert Neustrom May 14 2017 vs Obio State (W 11-10)
A Hawkeye hit a lead-off home run	
A Hawkeye hit a grand slam	
A Hawkeye hit for the cycle	
, ,	
A Hawkeye hit four home runs in a game	
· · · · · · · · · · · · · · · · · · ·	Jake Adams, May 19, 2017, at Kansas State (3-for-4, 7 RBIs), 12-11 win (10 innings)
A Hawkeye hit two home runs in a game	
A Hawkeye had five hits in a game	
A Hawkeye had three doubles in a game	Nate Yoho, April 23, 2004 vs. Penn State
A Hawkeye hit two triples in a game	
A Hawkeye had six RBIs in a game	
A Hawkeye stole five bases in a game	
A Hawkeye stole home	
A Hawkeye walked four times in a game	
A Hawkeye had three sacrifice hits in a game	
A Hawkeye scored five runs in a game	
A Hawkeye was hit by three pitches in a game	
A Hawkeye hit a home run in four consecutive games	
A Hawkeye hit triples in consecutive games	
The Hawkeyes hit back-to-back triples in a game	
,	
The Hawkeyes hit two grand slams in the same game	
The Hawkeyes left 15 or more people on base	
The Hawkeyes hit into five double plays	
The number of the me double plays	
Pitching Categories:	
A Hawkeye pitcher threw a no-hitter (7 innings)	Bill Drambel, 1979 vs. Kansas State
A Hawkeye pitcher threw a perfect game (7 innings)	
A Hawkeye pitcher threw a one-hitter (9 innings)	
A Hawkeye pitcher threw a two-hitter (7 innings)	Steve Turnbull, March 23, 2007 vs. North Dakota State (W, 8-0)
lowa was one hit	Apr. 2, 2006 vs. Ohio State (L, 15-1)
lowa was no-hit	
A Hawkeye pitcher threw a complete game (7 innings)	
A Hawkeye pitcher threw a complete game shutout (9 innings)	
The Hawkeyes were shut out	
A Hawkeye pitcher recorded nine or more wins in a season	
A Hawkeye closer recorded 10 or more saves in a season	
A Hawkeye pitcher recorded 10 or more strikeouts	10, Nick Gallagher, Penn State, 4/28/17 (W, 4-2)
Fielding Categories:	
The Hawkeyes committed five errors or more in a game	
A Hawkeye had 20 or more putouts	
A Hawkeye had 15 or more putouts	
A Hawkeye had eight or more assists in a game	
The Hawkeyes turned five double plays in a game	
Scoring and Misc. Categories: The Hawkeyes recorded 20 or more hits	20 at Ohio Stato 5/7/16/JM 12 0)
lowa swept a four-game Big Ten series	
lowa swept a three-game Big Ten series	
lowa swept a timee-game big fen series	
lowa was swept in a Big Ten three-game series	
lowa defeated a ranked team	
lowa defeated a top-10 team	
The Hawkeyes played 14 or more innings	
lowa played a game over four and a half hours	

^{*} Bolded items are from the 2017 season ^Tied school record





2017 IOWA BASEBALL ROSTER

No.	Name	Pos.	B/T	Ht./Wt.	Yr.	Hometown/Last School
1	Mason McCoy	IF	R/R	6-0/182	Sr.	Washington, III./Illinois Central College
2	Zach Daniels	RHP	L/R	5-11/166	So.	Robins, Iowa/Cedar Rapids Kennedy
3	Matt Hoeg	IF	R/R	6-1/196	Jr.	Waukee, Iowa/Iowa Western CC
4	Mitchell Boe	IF	L/R	5-10/175	So.	Naperville, III./Joilet Catholic
5	Tyler Cropley	C/OF	R/R	5-11/185	Jr.	McCook Lake, S.D./Iowa Western CC
6	Justin Jenkins	0F	L/L	5-10/196	Fr.	Terre Haute, Ind./Terre Haute South
7	Grant Judkins	3B/RHP	L/R	6-3/207	Fr.	Pella, Iowa/Pella
8	Luke Farley	0F	R/R	6-0/212	So.	Denver, Iowa/Waterloo Columbus
9	Ben Norman	OF	L/R	6-2/189	Fr.	Des Moines, Iowa/Roosevelt
10	Derek Lieurance	RHP	R/R	6-0/207	So.	Cascade, Iowa/NIACC
11	Cole McDonald	RHP	L/R	6-1/195	So.	New Hampton, Iowa/New Hampton
12	Nick Nelsen	RHP	S/R	6-2/180	Jr.	West Des Moines, Iowa/Johnson County CC
14	Corbin Woods	IF	R/R	6-2/203	Sr.	Cedar Rapids, Iowa/Heartland CC
16	Zach Fricke	(L/R	6-0/202	RS Jr.	Waterloo, Iowa/NIACC
17	Josh Martsching	RHP	L/R	6-2/210	RS Sr.	Bloomfield, Iowa/Davis County
18	Shane Ritter	RHP	R/R	6-4/196	So.	Plainfield, III./Plainfield South
19	Adam LaRock	IF/OF	S/R	6-1/180	Fr.	Eau Claire, Wis./Eau Claire North
20	Austin Guzzo	C/3B	L/R	6-2/203	Jr.	Brooklin, Ontario/All Saints Catholic
22	Kole Kampen	LHP	S/L	6-1/200	Fr.	Fort Dodge, Iowa/Fort Dodge
23	Kyle Crowl	IF	R/R	6-2/195	Fr.	Council Bluffs, Iowa/Abraham Lincoln
24	Nick Allgeyer	LHP	L/L	6-3/210	Jr.	St. Louis, Mo./Vianney
26	Elijah Wood	LHP	R/L	6-3/213	Jr.	Washington, Iowa/Marshalltown CC
28	Chris Whelan	IF/OF	R/R	6-1/196	RS So.	Naperville, III./Parkland College
29	Sammy Lizarraga	RHP	R/R	6-6/248	So.	Cedar Rapids, Iowa/Kennedy
30	Nick Gallagher	RHP	R/R	6-3/205	Jr.	lowa City, lowa/West High
32	Sam Norman	LHP	L/L	6-5/223	Sr.	Des Moines, Iowa/Creighton
33	C.J. Eldred	RHP	R/R	6-1/231	RS Jr.	Mount Vernon, Iowa/Indiana University
34	Cole Pennock	LHP	R/L	6-8/247	Fr.	Clinton, Iowa/Clinton
35	Jake Adams	1B	R/R	6-2/250	Jr.	Brandon, S.D./DMACC
36	Connor Lindaman	1B	R/R	6-5/235	Fr.	Davenport, Iowa/Davenport Assumption
37	Kace Massner	0F	L/R	6-5/225	Fr.	Burlington, lowa/Burlington
41	Ryan Erickson	LHP	L/L	6-3/200	RS Sr.	Mason City, Iowa/Johnson County CC
42	Drake Robison	RHP	R/R	6-1/165	Sr.	Machesney Park, III./Ole Miss
43	Grant Leonard	RHP	R/R	5-11/166	Fr.	Mokena, Ill./Lincoln Way
44	Robert Neustrom	0F	L/L	6-3/209	So.	Sioux City, Iowa/Sioux City North
45	Kyle Shimp	LHP	R/L	6-7/220	RS Fr.	Yorkville, III./Yorkville

COACHING STAFF

21	Rick Heller - Head Coach
25	Scott Brickman - Pitching Coach
15	Marty Sutherland - Recruiting Coordinator
40	Sean Moore - Volunteer Assistant Coach/Hitting Coach
38	Shane Schmidt - Graduate Assistant
	Desi Druschel - Director of Baseball Operations

Instagram: UIBaseball

PRONUNCIATION GUIDE	
Nick Allgeyer	All-Guy-ur
Kyle Crowl	Rhymes with Growl
Zach Fricke	
Austin Guzzo	
Matt Hoeg	
Derek Lieurance	
Sammy Lizarraga	
Josh Martsching	Mart-shing
Kace Massner	Case Mazzner
Robert Neustrom	
Cole Pennock	
Drake Robison	
Chris Whelan	Way-lin



Twitter: @UIBaseball