Basketball

Game #22

2009-10 Schedule/Results 11-10 Overall, 4-6 Big Ten

11/14	vs. Santa Clara^	W, 67-51
11/15	vs. Illinois State [^]	W, 75-67
11/18	vs. #19 Kansas	L, 66-55
11/22	at Northern Iowa	W, 81-70
11/24	William & Mary	W, 78-54
11/27	vs. West Virginia#	L, 66-69
11/28	vs. Columbia#	W, 72-69
12/2	vs. Boston College\$	L, 67-72
12/6	vs. Michigan	L, 51-54
12/10	at Iowa State+	L, 66-85
12/20	vs. Drake	W, 73-61
12/22	vs. South Dakota State	W, 82-69
12/28	at Penn State	L, 73-77 (OT)
12/31	vs. Wisconsin	W, 61-51
1/3	at Minnesota L	., 69-72 (OT)
1/7	at Michigan	L, 46-63
1/14	vs. Penn State	L, 62-68
1/17	at Purdue	L, 59-81
1/21	at Illinois	W, 75-64
1/24	vs. Northwestern	W, 78-69
1/31	vs. Purdue	W, 70-50
2/4	at #8 Ohio State	6:30 p.m.
2/7	vs. Michigan State	3:30 p.m
2/11	at Indiana	6 p.m.
2/14	vs. Illinois	2 p.m.
2/18	vs. Minnesota	6:30 p.m.
2/21	at Northwestern	TBD
2/25	vs. Indiana	TBD
2/28	at Wisconsin	TBD
3/4-7	at Big Ten Tournament*	* TBD


^ -- KCRG-TV9 Hawkeye Challenge, Iowa City

- # -- Nugget Classic, Reno, NV
- \$ -- ACC/Big Ten Challenge
- + -- Hy-Vee Cy-Hawk Series
- * -- at Big Ten Tournament, Indianapolis, IN

Pronunciation Guide

Kachine Alexander Kah-SHEEN
Lisa BluderBLUE-dir
Megan ConsidineCAHN-sih-dine
Kelsey CermakSIR-mack
Kamille Wahlin Kah-MEAL Wah-LEEN
Kelly Krei CRY
Gabby Machado Muh-CHA-doe
Theairra Taylorthee-AIR-uh

SID Contact: Aaron Blau





#8 Ohio State (21-3, 9-2) vs. Iowa (11-10, 4-6) February 4, 2010 • 6:30 p.m. Value City Arena • Columbus, OH <u>Radio:</u> AM-800 KXIC, AM-600 WMT, AM-1040 WHO

February

Office: (319) 335-9268

Cell: (319) 430-5103

<u>TV:</u> Big Ten Network • <u>Webcast:</u> None • <u>Live Stats:</u> hawkeyesports.com Series Record: Iowa trails, 26-25

THE SETTING

The Iowa Hawkeyes (11-10, 4-6) return to the road to face No. 8 Ohio State (21-3, 9-2) Thursday at Value City Arena in Columbus, OH. Tip-off is scheduled for 6:30 p.m. (CT).

ON YOUR TELEVISION

Sunday's game will be televised live to a national cable audience on the Big Ten Network (HD). Mark Neely and Mary Murphy will call the action.

ON YOUR COMPUTER

Hawkeye fans can follow the game via live stats. The live stats link can be accessed under the "Calendar" tab on the front page of **hawkeyesports.com** or on the women's basketball schedule page.

<u>ON YOUR RADIO</u>

Brent Balbinot and former Hawkeye Nicole VanderPol will call Thursday's game for the Hawkeye Radio Network. The game can be heard on AM-800 KXIC, AM-600 WMT, AM-1040 WHO, and also on the Hawkeye All-Access page of **hawkeyesports.com**.

IOWA HISTORY

Iowa has played 1,023 games, since beginning basketball in 1974. Iowa's overall record is 621-402 (.607). That includes a 313-156 (.667) mark in regular season Big Ten contests and a 293-87 (.771) mark in Carver-Hawkeye Arena.

ALL-TIME SERIES

Thursday will be the 52nd meeting between the two schools, with Ohio State holding a slim, 26-25 advantage in the all-time series. Ohio State has won 11 of the last 12 meetings, dating back to the 2002-03 season. Iowa's lone win in that stretch came last season by 10 points in Iowa City (85-75, Feb. 12, 2009). The Hawkeyes are 7-16 in games played in Co-lumbus. Iowa's last win at Ohio State was Feb. 20, 1998 (74-71). Coach Bluder is 0-7 at Ohio State while coaching at Iowa.

lowa		yes (11-10, 4-6 Big Ten)	cing t		eup (2009-10 averages)
Pos.	No.	Name	Ht.	Yr.	Statistical Summary
G	2	Kamille Wahlin - Has played 35 or more	5-8 minutes in		13.9 ppg, 3.9 rpg, 3.0 apg, .404 FG%, .880 FT% lowa's 21 games this season
G	24	Jaime Printy - Made 27-consecutive j			14.8 ppg, 4.5 rpg, 3.2 apg, .427 FG%, .892 FT% en Dec. 31 (Wisconsin) and Jan. 24 (Northwestern)
G	21	Kachine Alexander - Has recorded 10 or mo			14.1 ppg, 10.7 rpg, 3.4 apg, .391 FG%, .753 FT% ht of her 14 games played this season
F	20	Kelly Krei - Scored 12 or more poin	6-2 nts in three		7.9 ppg, 4.1 rpg, 1.4 spg, .400 FG%, .688 FT% four games
с	12	Morgan Johnson - Has at least two block			9.5 ppg, 7.2 rpg, 2.3 bpg, .486 FG%, .577 FT% owa's 21 games this season

Head Coach: Lisa Bluder (Northern Iowa, 1983); 10th Season at Iowa (180-119); 26th Season Overall (536-261)





Inside the Numbers

	IOWA	OSU
Scoring Average	67.9	78.9
Scoring Defense	65.9	60.2
Scoring Margin	+2.0	+18.7
FG%	.406	.460
FG% Defense	.403	.382
FT%	.749	.733
3-PT FG%	.352	.401
3-PT FG% Defense	.332	.306
Rebound Margin	+0.5	+7.0
Assists Per Game	13.8	17.5
Turnovers Per Game	17.9	14.7
Turnover Margin	-1.0	+3.3
Steals Per Game	7.0	8.8
Blocks Per Game	4.3	3.8

Ohio State vs. Iowa

Series History

Iowa trails, 26-25 Last 10 meetings listed below

Date	Score	Site
Mar. 7, 2009	L, 52-76	Indianapolis
Feb. 12, 2009	W, 85-75	Iowa City
Feb. 21, 2008	L, 56-69	Columbus
Jan. 6, 2007	L, 65-73	Iowa City
Feb. 4, 2007	L, 49-85	Columbus
Dec. 31, 2006	L, 67-73	Iowa City
Feb. 12, 2006	L, 77-88	Columbus
Jan. 12, 2006	L, 62-72	Iowa City

How Many Times a Hawkeue Plauer...

Scored 30 or More Points Kamille Wahlin1
Scored 20 or More Points Jaime Printy
Scored 15 or More PointsKamille Wahlin9Jaime Printy9Kachine Alexander6Morgan Johnson5Kelly Krei2Theairra Taylor1
Grabbed 10 or More Rebounds Kachine Alexander9 Morgan Johnson4
Grabbed 7 or More ReboundsMorgan Johnson12Kachine Alexander9Theairra Taylor4Jaime Printy3Kelly Krei2Gabby Machado2Kamille Wahlin1
Dished out 7 or More Assists Jaime Printy9
Dished our 5 or More Assists 4 Jaime Printy 4 Kamille Wahlin 4 Kachine Alexander 2 Theairra Taylor 1
Recorded 4 or More Steals Kachine Alexander 2 Kelly Krei 1 Kamille Wahlin 1
Blocked 3 or More Shots Morgan Johnson

2009-10 Margin of Victory/Defeat												
Points	1	2	3	4	5	6	7	8	9	10-14	15-19	20+
Wins	0	0	1							4		2
Losses	0	0	3	1	1	1	0	0	0	1	2	1

SCOUTING OHIO STATE

The eighth-ranked Ohio State Buckeyes are 21-3 overall and lead the Big Ten with a 9-2 record. The Buckeyes are a perfect 16-0 in Value City Arena this season.

Two of Ohio State's three losses came last week, both on the road. The Buckeyes lost at Purdue (63-61) and at Indiana (67-62). Ohio State's only other loss came at then No. 11 ranked Duke (83-67).

Jantel Lavender leads the Buckeyes in points (21.0 per game) and rebounds (10.5 per game). Samantha Prahalis is next at 15.8 points per contest. Ohio State has four players who have started every game in Lavender, Prahalis, Brittany Johnson and Taylor Hill. Sarah Schulze has started 23 of the 24 games.

As a team, the Buckeyes lead the Big Ten in eight of the 19 statistical categories, including scoring offense (78.9 points per game), scoring margin (+18.7), field goal percentage (.460), three-point field goal percentage (.401) and turnover margin (+3.29).

LAST MEETING

Ohio State defeated Iowa, 76-52, in the semifinals of the Big Ten Tournament last season in Indianapolis.

Ohio State took an 18-2 lead in the opening minutes of the contest, and never looked back.

The Hawkeyes were led by Kamille Wahlin and Kristi Smith, who each scored 11 points. Wahlin also had six assists and grabbed seven rebounds. Wendy Ausdemore and Megan Skouby had nine points, while Kachine Alexander and Hannah Draxten netted eight points.

Ohio State's Jantel Lavender led all scorers with 21 points, and also added 17 rebounds. Star Allen had 13 points and 15 rebounds, while Ashley Trebilcock had 11 points. Brittany Johnson added 10 points.

HAWKEYES PUSH STREAK TO THREE. KNOCK OFF PURDUE

Iowa moved its winning streak to a season-long three games Sunday, thumping Purdue, 70-50, inside Carver-Hawkeye Arena in Iowa City.

The Hawkeyes avenged an earlier 21-point loss at Purdue by jumping out to a 19-1 lead in the first 12:38 of the contest. Iowa never trailed in the game, and held its biggest halftime lead (13 points) heading into the second half. The Hawkeyes fought off a Boilermaker surge in the second half to win its third straight Big Ten contest.

Five Hawkeyes scored double figures, including Morgan Johnson and Kachine Alexander, who each had 16 points. Both players ended with double-doubles, with Johnson grabbing 11 boards and Alexander finishing with 10. Jaime Printy added 12 points, while Kamille Wahilin and Gabby Machado each netting 11.

Purdue's Brittany Rayburn scored 15 points, while Jodi Howell finished with 11 points.

2009-10 Iowa Hawkeye Roster								
No.	Name	Yr.	Ht.	Pos.	Hometown (High School/College)			
2	Kamille Wahlin	So.	5-8	G	Crookston, MN (Crookston)			
11	Trisha Nesbitt	Fr.	5-7	G	Ames, IA (Ames)			
12	Morgan Johnson	Fr.	6-5	С	Platte City, MO (Platte County)			
20	Kelly Krei	So.	6-2	F	Iowa City, IA (City)			
21	Kachine Alexander	Jr.	5-9	G	Minneapolis, MN (Benilde-St. Margaret's)			
22	Kelsey Cermak	Jr.	6-1	F	Norwalk, IA (Norwalk)			
23	Theairra Taylor	Fr.	5-11	G	St. Paul, MN (Central)			
24	Jaime Printy	Fr.	5-11	G	Marion, IA (Linn-Mar)			
31	Hannah Draxten	So.	6-0	G/F	Fergus Falls, MN (Fergus Falls)			
45	JoAnn Hamlin	Sr.	6-3	F/C	Douglass, KS (Winfield/Kansas State)			
50	Gabby Machado	Fr.	6-0	F	Pontiac, MI (Northern)			
54	Megan Considine	So.	5-8	G	Byron, IL (Byron)			
Head Coach: Lisa Bluder Associate Head Coach: Jan Jensen								

Assistant Coaches: Jenni Fitzgerald and Shannon Gage



JOHNSON EARNS FRESHMAN OF THE WEEK HONORS

Morgan Johnson was named Big Ten Freshman of the Week (Feb. 1) for her efforts in Iowa's win against Purdue.

Johnson led Iowa against the Boilermakers with her third career double-double. The Platte City, MO, native netted 16 points and 11 rebounds, and finished 7-8 from the field. She made her first seven shots of the game before missing her final attempt at the 2:10 mark in the second half. Johnson added two blocks in 24 minutes of action.

Johnson's Freshman of the Week honor is the fourth for Iowa this season. Jaime Printy has earned the award three times. Iowa is the only team with four Freshman of the Week award winners (Illinois' Karisma Penn has won the award three times).

IT'S BEEN A WHILE

In Iowa's win against Purdue Jan. 31, both Morgan Johnson (16 points, 11 rebounds) and Kachine Alexander (16 points, 10 rebounds) recorded double-doubles.

The last time Iowa had two players record double-doubles, in the same game, was Feb. 19, 2005 in Iowa's 78-59 win at Michigan. Johanna Solverson finished with 18 points and 10 assists, while Jamie Cavey ended with 19 points and 14 rebounds.

The last time lowa had two players record double-doubles with points and rebounds was Dec. 10, 2004 in Iowa's 91-82 win at Creighton. Krista VandeVenter had 19 points and 14 rebounds, while Jamie Cavey had 20 points and 10 rebounds.

The Hawkeyes were close Sunday to having three players with double-doubles, as Gabby Machado finished with 11 points and nine rebounds.

HITTING FROM THE CHARITY STRIPE

Kachine Alexander scored 10 of her 16 points from the free throw line in Iowa's win over Purdue.

Alexander finished just 3-13 from the field, but converted on 10-13 from the line. She is shooting .753 (67-89) from the stripe this season, and is averaging 6.4 trips to the line a game.

YOUNGSTERS IN IOWA HISTORY

Jaime Printy is looking to be just the third freshman in Iowa history to lead a team in scoring.

Printy, who currently leads the team with 310 points (14.8 per game), can join Cindy Haugejorde (1976-77) and Lisa Becker (1983-84) as the only Hawkeye players to lead a team in scoring as a freshman.

CLIMBING THE RECORDS LADDER

Sophomore Kamille Wahlin and freshmen Jaime Printy and Morgan Johnson are putting their names in the Hawkeye records book this season.

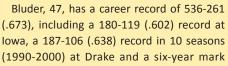
Printy's 46 made three-pointers rank second for an Iowa freshman. She trails Lindsey Meder, who made 49 treys during the 1998-99 season. Her 310 points also rank eighth among Hawkeye freshmen. She trails Robin Anderson for seventh place, who netted 326 points during the 1980-81 season.

Johnson's 47 blocks are tied for second with Megan Skouby for second place among Iowa freshmen. Tangela Smith (73) is in first place. Smith's 73 blocks also rank first all-time in Iowa history. Johnson's 152 rebounds are tied for fourth among freshman. She is teied with Lynn Kennedy, and trails Jennie Lilis (173) for third place.

Wahlin's 55 made three-pointers currently ranks second in Iowa history for a sophomore. She trails Wendy Ausdemore (62) for first place.

Head Coach Lisa Bluder

Lisa Bluder (pronounced BLUE-dir) is in her 10th season as head coach at the University of Iowa and her 26th season as a college head coach. She is a two-time Big Ten and WBCA Regional Coach of the Year, most recently earning honors a year ago in 2007-08.





(1984-90) of 169-36 (.824) at St. Ambrose. Bluder is Iowa's second all-time winningest coach and trails only C. Vivian Stringer. She has guided the Hawkeyes to six post-season tournaments (4 NCAA, 2 WNIT) and six upper-division finishes in the Big Ten Conference, including winning a share of the league championship in 2008 and tying for second place in 2009.

In her first season with the Hawkeyes, Bluder transformed a struggling program into a 21-game winner. Iowa finished second in the Big Ten, won the conference tournament and advanced to the second round of the NCAA Tournament. Bluder became Iowa's third coach to be named Big Ten Coach of the Year. She was also honored as the College Coach of the Year by the *Women's Basketball News Service* and was named the WBCA District 6 Coach of the Year. Iowa's 2001-02 squad finished fourth in the Big Ten and advanced to the second round of the NCAA Tournament for the second consecutive year. In 2003, Bluder guided the Hawkeyes to their first-ever WNIT appearance. Iowa, which had nine underclassmen on its roster, advanced to the quarterfinals before falling to Creighton. In 2004-05, Iowa finished 23-10, starting the year 13-0 and was the last Division I undefeated team standing. In 2005-06, Bluder mentored a team plagued by injuries to a fifth-place Big Ten finish and an NCAA Tournament berth.

In her 10 years at Drake, Bluder brought great success and tradition to the Bulldog program and established herself as one of the top coaches in the country. She led Drake to five 20-plus win seasons in her last six years, including five post-season appearances. She guided the Bulldogs to eight Missouri Valley Conference Tournament appearances, reaching the semifinals six times and winning the tournament four times. Bluder was also named the Conference Coach of the Year three times at Drake.

Bluder began her coaching career at St. Ambrose, where she coached six successful seasons, building the Bees into a NAIA powerhouse. During her tenure at St. Ambrose, Bluder guided the Bees to four straight national tournaments, including two consecutive Final Four appearances. The 1990 St. Ambrose team was ranked No. 1 and Bluder was named the NAIA Converse Coach of the Year.

A graduate of Linn-Mar High School in Marion, IA, Bluder was a three-year starter at Northern Iowa. She graduated from UNI in 1983 with a bachelor's degree in marketing.





Press Conferences

Below is a list of press conferences for Head Iowa Women's Basketball Coach Lisa Bluder. Press conferences will be held in the Press Room on the first floor of Carver-Hawkeye Arena. Select student-athletes will be available after Coach Bluder addresses the media.

Tuesday, Feb. 2	12:15 p.m.
Tuesday, Feb. 9	12:15 p.m.
Wednesday, Feb. 17	11:15 a.m.
Wednesday, Feb. 24	11:15 a.m.
Tuesday, March 2	

Big Ten Coaches Tele-conferences

The Big Ten Conference has scheduled tele-conferences with women's basketball coaches each month during the Big Ten portion of the 2009-10 season. The tele-conferences are held the first Tuesday of January, February and March, and will begin at 9 a.m. (CT).

Contact the Big Ten office of the Iowa Sports Information Office for the teleconference and play-back phone numbers. Below is a schedule of coaches.

9:00Felisha Legette-Jack, Indiana
9:08Kevin Borseth, Michigan
9:16Coquese Washington, PSU
9:24Sharon Versyp, Purdue
9:32Jolette Law, Illinois
9:40Lisa Stone, Wisconsin
9:48Suzy Merchant, Michigan St.
9:56Jim Foster, Ohio State
10:04Lisa Bluder, Iowa
10:12Pam Borton, Minnesota
10:20Joe McKeown, Northwestern
10:28Player of the Week (if available)

Big Ten Standings/Schedule

<u>Team</u>	<u>Big Ten</u>	<u>Pct.</u>	<u>Overall</u>	<u>Pct.</u>	Thursday, February 4
Ohio State	9-2	.818	21-3	.875	
Penn State	7-4	.636	15-6	.714	Penn State at Michigan State
Wisconsin	6-5	.545	16-6	.727	
Purdue	6-5	.545	11-11	.500	Wisconsin at Minnesota
Michigan Stat	e 5-5	.500	14-7	.667	
Michigan	5-6	.455	13-8	.619	Michigan at Northwestern
Indiana	5-6	.455	12-10	.545	
Iowa	4-6	.400	11-10	.524	Iowa at Ohio State (BTN)
Minnesota	4-6	.400	11-10	.524	
Northwesterr	n 4-7	.364	13-9	.591	Illinois at Purdue
Illinois	4-7	.364	12-9	.571	

DOUBLE TROUBLE

Kachine Alexander collected her eighth double-double of the season against Purdue Jan. 31. Alexander scored 16 points and recorded 10 rebounds. Alexander now has 17 career double-doubles.

Alexander had double-doubles in each of Iowa's first three games, before missing the next seven games with a stress fracture. Despite missing seven games, Alexander still ranks third in the Big Ten in double-doubles, behind Illinois' Jenna Smith (14) and Ohio State's Jantel Lavendar (13), who are both post players.

REACHING DOUBLE FIGURES

Iowa has had eight games this season where four or more players have scored in double figures. In those seven games, Iowa is a perfect 8-0.

The Hawkeyes picked up wins over Illinois State, Northern Iowa, William & Mary, Columbia, South Dakota State, Illinois, Northwestern and Penn State, when four or more players netted 10 or more points.

In addition, Iowa had four or more players reach the double figure mark in three-straight games for the first time this season in its last three contests (at Illinois, vs. Northwestern, vs. Purdue).

HAWKEYES LEADING IN STAT CATEGORIES

Several of Iowa's statistics are towards the top of the Big Ten, and measure up well across the country.

• As a team, the Hawkeyes lead the Big Ten in three-pointers made per game (7.33). The Hawkeyes are second in free throw percentage (.749), three-point field goal percentage (.352). Nationally - the Hawkeyes are 25th in free throw percentage, 23rd in three-pointers made per game and 59th in three-point percentage.

• In Big Ten games only, Iowa leads the league in three-pointers made per game (6.60), and rank third in scoring (64.3).

• Freshman Jaime Printy leads the Big Ten in free throw percentage (.892) and ranks third in three-pointers made per game (2.19). In league games only, Printy is third in three-pointers made per game (2.10). Among Big Ten freshmen, Printy ranks first in scoring and free-throw percentage. Nationally - Printy ranks 10th in free throw percentage.

• Freshman Morgan Johnson leads Big Ten freshmen in rebounding (7.2) and blocked shots (2.33). She also ranks third across the conference in blocks, second in league games only and 24th nationally.

• Sophomore Kamille Wahlin leads the league in three-pointers made per game (2.62) and is third in minutes played (35.43). In Big Ten games only, Wahlin ranks third in three-pointers made per game (2.10). Nationally, Wahlin is 44th in three-pointers made per game.

• In Big Ten games only, Kachine Alexander ranks second in steals (2.33) and third in rebounding (10.0), offensive rebounds (3.11) and defensive rebounds (6.89).



Big Ten Overall Individual Stats

Jaime Printy	Rank	Avg.	Morgan Johnson	Rank	Avg.
Free Throw Percentage	1st	.892	Blocked Shots	3rd	2.33
3-Pointers Made	3rd	2.19	Field Goal Percentage	4th	.486
Assist/Turnover Ratio	8th	1.24	Rebounding	5th	7.2
Scoring	8th	14.8	Defensive Rebounds	6th	5.00
Assists	9th	3.24	Offensive Rebounds	T-9th	2.24
Minutes Played	9th	32.95	Scoring	22nd	.486
Kamille Wahlin 3-Pointers Made Minutes Played Scoring 3-Point Percentage Assists	Rank 1st 3rd 10th 11th 13th	Avg. 2.62 35.43 13.9 .393 2.95	Kelly Krei 3-Point Percentage 3-Pointers Made	Rank 14th T-14th	Avg. .378 1.33

TAKING ADVANTAGE OF FREE THROWS

lowa, under Head Coach Lisa Bluder, is proving to be one of the best free throw shooting teams in the country.

The Hawkeyes have ranked in the top 25 in the nation four of the past five seasons. Iowa finished the 2005-06 season ranked 10th (.760), 2006-07 ranked fifth (.788) and also ranked fifth (.792) last season.

The 2009-10 campaign is no different. Iowa currently ranks 25th in free throw percentage across the NCAA (.749). The Hawkeyes are led by freshman Jaime Printy, who is a blistering .892 from the charity stripe. Sophomore Kamille Wahlin is also shooting an impressive .880 from the line.

CALL HER CLUTCH

Sophomore Kamille Wahlin has proven to be a clutch free throw shooter down the stretch for lowa this season.

Wahlin is 15-16 (.938) from the line in the final five minutes of a game. That includes a mark of 7-8 (.875) in the final two minutes and a perfect 4-4 in final 60 seconds.

LOGGING MAJOR MINUTES

Due to injuries, Iowa's roster has been forced to play a large amount of minutes so far. Four players have played over 30 minutes a game. Kamille Wahlin is playing 35.4 minutes per game, Jaime Printy and Kachine Alexander are playing 33 minutes and Kelly Krei is at 31.

PLAYING THEM ALL

Despite the injuries, six Hawkeyes have managed to play in all 21 games.

Kamille Wahlin, Jaime Printy, Morgan Johnson, Kelly Krei, Trisha Nesbitt and Kelsey Cermak have seen action in all contests. Wahlin, Printy and Johnson have started all 21 games, while Krei has started 20. Cermak has started two games.

NEVER RIDING THE PINE

Sophomores Kelly Krei and Kamille Wahlin have both played all 40 minutes in back-to-back games this season.

Krei never left the court in consecutive games against Illinois State (Nov. 15) and Kansas (Nov. 18). Wahlin did the same against Boston College (Dec. 2) and Michigan (Dec. 6).

Wahlin also played over 40 minutes in Iowa's two overtime games. She registered 43 minutes at Penn State (Dec. 28) and 41 minutes at Minnesota (Jan. 3).

UNDERCLASSMEN CONTRIBUTING

lowa's freshmen and sophomore class are putting up big numbers for the Hawkeyes this season.

Hawkeye underclassmen are responsible for 84 percent of the teams' points (1,199-1,425), 83 percent of the minutes played (3,511-4,250) and 68 percent of rebounds (547-805).

Big Ten Overall Stats

Scoring Offense	
1. Ohio State	
4. Iowa	07.9
Scoring Defense 1. Wisconsin	52.8
11. Iowa	65.9
Scoring Margin	
1. Ohio State	_+18.7
10. Iowa	+2.0
Free Throw Percentage	
1. Northwestern 2. lowa	760 749
Field Goal Percentage 1. Ohio State	.460
8. Iowa	.406
Field Goal Percentage Defense	
1. Penn State	345
11. Iowa	403
3-Point Field Goals Made	7.00
1. Iowa	
3-Point Field Goal Percentage	404
1. Ohio State 2. Iowa	401 .352
3-Point Field Goal Percentage Defense 1. Purdue	.268
9. Iowa	.332
Rebounding	
1. Michigan State	
6. Iowa	38.3
Rebounding Allowed	20.4
1. Wisconsin	37.8
Rebounding Margin	
1. Ohio State	+7.0
7. Iowa	+0.5
Offensive Rebounds	
Michigan State Iowa	15.10
Defensive Rebounds 1. Michigan State	28 52
7. Iowa	26.05
Blocked Shots	
1. Michigan State	7.05
5. Iowa	4.33
Assists	17 - 4
1. Ohio State	17.54 13.81
Steals 1. Minnesota	9.62
11. Iowa	6.95
Turnover Margin	
1. Ohio State	+3.29
10. Iowa	1.05
Assist/Turnover Ratio	1 10
1. Ohio State	0.77



Big Ten League Stats

Consider Officers	
Scoring Offense 1. Ohio State70	1
3. Iowa64	
	Ŭ
Scoring Defense	
1. Wisconsin54	.7
10. Iowa65	.0
Scoring Margin	
1. Ohio State+11	.1
6. Iowa0	.7
Free Throw Percentage 1. Northwestern79	0
4. Iowa72	6
Field Goal Percentage	
1. Ohio State41	0
6. Iowa38	3
Field Goal Percentage Defense	
1. Michigan State35	60
8. Iowa40	2
3-Point Field Goals Made 1. Iowa 6.6	0
1. Iowa6.6	U
3-Point Field Goal Percentage	
1. Ohio State38	6
9. lowa31	0
2 Daint Field Or al Dans attant Dafamas	
3-Point Field Goal Percentage Defense 1. Ohio State27	2
9. Iowa34	
Rebounding	
1. Michigan State41	.3
6. lowa 37	.4
Rebounding Allowed	
1. Minnesota 33	.0
T8. lowa 39	.0
Rebounding Margin 1. Minnesota+4	7
9. Iowa1	.6
Offensive Rebounds	
1. Michigan State15.0	0
6. Iowa12.0	U
Defensive Rebounds	
1. Penn State28.2	27
6. Iowa25.4	0
Blocked Shots	
1. Michigan State6.0	0
5. Iowa 4.3	
Assists	
1. Northwestern15.6 9. Iowa12.1	0
	0
Steals	
1. Purdue9.0	9
5. Iowa7.7	0
Turnover Margin	
1. Ohio State+2.8	32
9. Iowa	0
Assist/Turnover Ratio	5
1. Northwestern0.9	

Big Ten League Stats Kachine Alexander Rank Morgan Johnson Rank Avg.

Avg.

raonnio / novanaci	T WITH	/ wg.	l morgan connoon	T CALL	/wg.
Steals	2nd	2.33	Blocked Shots	2nd	2.40
Rebounding	3rd	10.0	Field Goal Percentage	3rd	.479
Offensive Rebounds	3rd	3.11	Rebounding	5th	7.8
Defensive Rebounds	3rd	6.89	Defensive Rebounds	6th	5.40
Minutes Played	7th	35.33	Offensive Rebounds	8th	2.40
Assist/Turnover Ratio	11th	0.93			
Assists	11th	3.11	Kamille Wahlin	Rank	Avg.
Scoring	12th	13.1	3-Pointers Made	2nd	2.40
-			Minutes Played	9th	35.00
Jaime Printy	Rank	Avg.	Assists	13th	2.90
3-Pointers Made	3rd	2.10	Scoring	17th	10.8
Scoring	6th	15.9			
Free Throw Percentage	6th	.851	Kelly Krei	Rank	Avg.
Minutes Played	T-10th	34.40	Steals	15th	1.60
3-Point Percentage	T-14th	.333	Scoring	28th	8.8
Assists	15th	2.60	Ŭ		

OH. SO CLOSE

Six of Iowa's 10 losses have been by six points or less, with three of those being by three points. Iowa has also lost two overtime games by a combined seven points.

 The Hawkeyes had a three-point attempt at the buzzer against West Virginia fall short, that would have sent the game to overtime.

 Against Boston College (Dec. 2), Iowa missed a three-pointer with seven seconds left that would have tied the game.

• Against Michigan (Dec. 6), Iowa missed the front-end of a one-and-one from the free throw line with both 27 and 11 seconds left, each time trailing by only one point.

 Iowa's two overtime losses came at Penn State (Dec. 28, four point loss) and at Minnesota (Jan. 3, three point loss). In each of those games, the Hawkeyes had the potential game winning shot in regulation bounce off the iron as time expired.

 Iowa led by nine points with 9:48 remaining against Penn State (Jan. 14), but an 11-0 Lady Lion run gave them a 51-49 advantage with 7:13 left. Penn State took the lead for good with 5:36 left, as Iowa could only come within four points with 44 seconds left.

• In addition, Iowa led No. 19 Kansas by three points (54-51) with 6:41 remaining in the game, but the Jayhawks closed the contest with a 15-1 run.

HAWKEYES HIT FREE THROW MARKS

Iowa shot 20-21 (.952) from the charity stripe at Minnesota Jan. 3, which is a school record for free throw percentage (minimum 20 attempts).

Jaime Printy led the way, going 8-8, while Kachine Alexander and Trisha Nesbitt each went 4-4.

Earlier this season, lowa tied the school record for single-game free throw percentage, converting all 16 attempts against Columbia (1.000).

Freshman Morgan Johnson led the way, going 6-6. Sophomore Kamille Wahlin and freshman Theairra Taylor each went 4-4, while freshman Gabby Machado finished 2-2.

JOHNSON TIES SCHOOL RECORD...AGAIN

Freshman Morgan Johnson has tied the school record for blocked shots in a game (7) twice this season.

Johnson first blocked seven shots at Northern Iowa Nov. 22. She repeated the accomplishment Jan. 14 against Penn State. Johnson's seven blocks are also a career high.

Johnson holds the record with Jerica Watson (vs. Kent State, 12/8/01) and Tangela Smith (at Michigan State, 1/15/95).

WAHLIN SHOOTS HER WAY INTO RECORD BOOKS

Sophomore Kamille Wahlin went 7-15 from three-point range against Penn State Dec. 28, which set one school record, and tied another.

Wahlin's 15 three-point attempts set a school record for long distance shots attempted in a single game. Her seven made treys also tied Lindsey Meder's school record, set against Wisconsin Dec. 31, 2000.



STEALING AWAY FROM THE BADGERS

Sophomores Kelly Krei and Kamille Wahlin both set career highs in steals against Wisconsin Dec. 31.

Krei finished with six steals, while Wahlin swiped four. The two combined for 10 of Iowa's 12 total steals. Krei had all six of her steals in the first half, while three of Wahlin's four came in the second period.

THREE HAWKEYES OUT FOR SEASON

Senior JoAnn Hamlin, sophomore Hannah Draxten and freshman Theairra Taylor will all miss the season with injuries.

Hamlin has missed the entire season after having a blood clot removed in her right leg. Taylor suffered a torn ACL in Iowa's win over South Dakota State. Draxten has played four games this season, despite suffering from a herniated disc. It was announced after Iowa's loss at Penn State that Draxten will be forced to miss the rest of the season due to the back injury.

PRINTY NAMED BIG TEN FRESHMAN OF THE WEEK

Jaime Printy was named Big Ten Freshman of the Week for the third time this season, Jan. 26.

Printy led the Hawkeyes to back-to-back conference wins, as lowa defeated Illinois in Champaign, and knocked off Northwestern in Iowa City. The Marion, IA, native averaged 22.5 points on the week, and shot a blistering .522 (12-23) from the field, including .400 (4-10) from three-point range and .850 (17-20) from the charity stripe. Printy led Iowa with 22 points at Illinois, including 8-8 from the free throw line, which set career highs in both makes and attempts. She also added four rebounds, four assists and two steals. Against Northwestern, Printy led the Hawkeyes with 23 points on 6-10 shooting, and played 38 minutes in the win.

Printy first earned the award Nov. 30, after a stellar performance against William & Mary, and an impressive two-game stretch at the Nugget Classic in Reno, NV. Her second accolade came Jan. 4, after the Hawkeyes defeated Wisconsin and dropped a tough overtime game at Minnesota.

Printy, along with Illinois' Karisma Penn, have been named Freshman of the Week a conference leading three times this season.

ALEXANDER NAMED CO-BIG TEN PLAYER OF THE WEEK

Junior Kachine Alexander was named co-Big Ten Player of the Week, Nov. 16, after earning MVP honors at the KCRG-TV9 Hawkeye Challenge.

Alexander recorded double-doubles in each of Iowa's first two games. She tied a Hawkeye Challenge tournament record by grabbing 18 rebounds (nine offensive, nine defensive), along with netting 19 points in Iowa's season-opening win over Santa Clara. Both her 19 points and 18 rebounds were game highs.

Alexander followed on Sunday with a 21 point, 12 rebound (nine offensive, three defensive) performance in the championship game against Illinois State. Alexander was clutch down the stretch at the free-throw line, making 13-16 attempts from the charity stripe.

WAHLIN ON ALL-TOURNAMENT TEAMS

Sophomore Kamille Wahlin was chosen to both the KCRG-TV9 Hawkeye Challenge and Nugget Classic all-tournament teams.

In the season-opening Hawkeye Challenge, Wahlin netted 13 points and added three rebounds.

She was clutch down the stretch in the championship against Illinois State, scoring seven points during Iowa's crucial 12-2 run in the final three minutes of the second half to give the Hawkeyes the victory. Wahlin drained a three-pointer with 3:46 left to give Iowa a one-point lead (64-63). She then hit a jumper with 37 second left,

Hawkeyes Ink Talented Recruit

Jade Rogers has signed a National Letter of Intent to attend the University of Iowa next fall.

"We are eager to have Jade Rogers join our team," Bluder said. "Jade is a tremendous kid that loves the game, and has grown up as a Hawkeye fan. Jade will be a versatile player that can play a number of positions. She can post up or she can shoot the long ball. She is also a good rebounder. Jade has had a great career at Cedar Rapids Kennedy, and is looking forward to continuing her career as a Hawkeye."

Rogers, a 5-11 forward, is from nearby Hiawatha, IA, and attends Cedar Rapids Kennedy High School. She led the state in scoring (22.3) and rebounding (13.4) as a sophomore, and was named the Missouri Valley Conference Player of the Year. She also earned first team all-state, all-district, all-metro and all-conference honors.

Rogers suffered an ACL injury during the summer of the 2008, but returned to the court and helped lead Kennedy to the semifinal round of the state tournament. Rogers played in 17 games as a junior and averaged 17.9 points and 10.6 rebounds. She was named first team all-state, alldistrict, all-metro and all-conference, along with being named to the state tournament all-tournament team.

As a freshman, Rogers earned second team all-state honors, along with first team all-district, all-metro and all-conference recognition.

Rogers currently has 1,089 points (18.5 per game average), which is fourth on the all-time scoring list at Kennedy. She also holds school records for single-game rebounds (20), single-season rebounds per game (12.6) and is on pace to become Kennedy's career rebounding leader. Rogers is also a three-time team captain.

Rogers has also lettered in volleyball. She helped lead the Kennedy volleyball team to a state tournament appearance this year.

extending lowa's lead to five points (70-65). Wahlin added two free throws on the next trip down the court to seal the win.

Wahlin scored 16 points, grabbed four rebounds and dished out five assists against West Virginia in the Nugget Classic. She followed with 18 points, including the game-winning three-pointer with 10 seconds left, to go along with three points and four assists against Columbia in the consolation game.

PRINTY HITS CAREER MARK AGAINST LADY LIONS

Freshman Jaime Printy tied a career high in points Jan. 14 against Penn State, finishing with 26 points.

Printy was 9-19 from the field, including 4-8 from three-point range and a perfect 4-4 from the charity stripe against Penn State. She aslo added two assists in 32 minutes of action.

Printy also scored 26 points in Iowa's game at Minnesota Jan. 3. Thursday's game marked the second time in three games Printy has gone for 26 points.

LAND OF 10.000 HAWKEYES

The 2009-10 edition of the Iowa Women's Basketball team has four players from the state of Minnesota. They include junior Kachine Alexander (Minneapolis), sophomores Kamille Wahlin (Crookston) and Hannah Draxten (Fergus Falls) and freshman Theairra Taylor (St. Paul).

ON THE HORIZON

The Hawkeyes face Michigan State Sunday at 3:30 p.m. inside Carver-Hawkeye Arena. The game will be Iowa's WBCA "Pink Zone" game, and the Hawkeyes will be sporting their pink jerseys.



University of lova

Updated Iowa Player Bio

Kamille Wahlin



Guard, 5-8, Sophomore **Crookston MN Crookston HS**

- Has started all 21 games this season.
- Scored 27 points at Penn State, and set school record for three-pointers attempted (15) and tied school record for treys made (7).
- Nugget Classic all-tournament team selection.
- Hit game-winning three-pointer with 10 seconds remaining against Columbia.
- Scored career-high 33 points (11-19 FGs,
- 6-10 3Pt. FGs) in win at UNI.
- KCRG-TV9 Hawkeye Challenge all-tournament team selection.
- Named to the all-Big Ten Freshmen team last season.

Personal Bests

Points: 33 at UNI (11/22/09) Rebounds: 8 vs. Wisconsin (2/19/09) FGM: 11 at UNI (11/22/09) FGA: 19 at UNI (11/22/09) 3-pt FG: 7 at Penn State (12/28/09) 3-pt FGA: 15 at Penn State (12/28/09) FTM: 5 at UNI (11/22/09) FTA: 6 at UNI (11/22/09) Assists: 10 vs. Michigan (1/26/09) Steals: 4 vs. Wisconsin (12/31/09) Blocks: Minutes: 43 vs. Penn State (2/1/09)

					I											
EER S	TATIST	ICS														
R	G/GS	FG-A	РСТ	3-PT	РСТ	FT-A	РСТ	O-D-REB	AVG	PF-FO	AS	то	ВК	ST	PTS	AVG
า.	32/14	90-191	.471	28-68	.412	35-46	.761	19-83-102	3.2	27-0	87	60	1	22	243	7.6
I .	21/21	107-265	.404	55-140	.393	22-25	.880	6-75-81	3.9	18-0	62	79	0	19	291	13.9
LS	53/35	197-456	.432	83-208	.399	57-71	.803	25-158-183	3.5	45-0	149	139	1	41	534	10.1

				Total		3-Point	ers	Free th	rows		Rebou	nds								
Opponent	Date	gs	min	fg-fga	pct	3fg-fga	pct	ft-fta	pct	off	def	tot	avg	pf	а	t/o	blk	stl	pts	avg
SANTA CLARA	11/14/09	*	28	5-13	.385	3-10	.300	0-0	.000	0	3	3	3.0	0	1	2	0	1	13	13.0
ILLINOIS STATE	11/15/09	*	37	5-12	.417	2-5	.400	3-4	.750	0	4	4	3.5	2	2	2	0	0	15	14.0
KANSAS	11/18/09	*	37	4-13	.308	1-5	.200	0-0	.000	0	1	1	2.7	0	0	7	0	0	9	12.3
at UNI	11/22/09	*	40	11-19	.579	6-10	.600	5-6	.833	0	2	2	2.5	2	2	3	0	1	33	17.5
WILLIAM & MARY	11/24/09	*	34	8-13	.615	4-8	.500	0-0	.000	1	5	6	3.2	1	5	1	0	1	20	18.0
vs West Virginia	11/27/09	*	38	7-18	.389	2-6	.333	0-0	.000	2	2	4	3.3	2	5	7	0	1	16	17.7
vs Columbia	11/28/09	*	37	5-13	.385	4-7	.571	4-4	1.000	0	3	3	3.3	0	4	2	0	2	18	17.7
BOSTON COLLEGE	12/2/09	*	40	9-16	.563	3-6	.500	2-2	1.000	0	2	2	3.1	0	4	4	0	0	23	18.4
MICHIGAN	12/6/09	*	40	3-15	.200	1-11	.091	0-0	.000	0	7	7	3.6	1	6	6	0	1	7	17.1
at Iowa State	12/10/09	*	34	3-7	.429	1-2	.500	0-0	.000	0	4	4	3.6	1	3	5	0	0	7	16.1
DRAKE	12/20/09	*	37	5-13	.385	2-3	.667	0-0	.000	1	4	5	3.7	0	6	3	0	0	12	15.7
SOUTH DAKOTA STATE	12/22/09	*	32	6-11	.545	3-5	.600	2-2	1.000	0	4	4	3.8	4	1	2	0	0	17	15.8
at Penn State	12/28/09	*	43	9-23	.391	7-15	.467	2-2	1.000	0	2	2	3.6	0	4	2	0	3	27	16.7
WISCONSIN	12/31/09	*	35	5-11	.455	3-8	.375	0-1	.000	0	5	5	3.7	0	2	5	0	4	13	16.4
at Minnesota	01/03/10	*	41	2-12	.167	0-4	.000	0-0	.000	0	4	4	3.7	3	2	9	0	2	4	15.6
at Michigan	01/07/10	*	37	3-11	.273	2-8	.250	2-2	1.000	0	3	3	3.7	0	4	4	0	1	10	15.3
PENN STATE	1/14/10	*	32	2-9	.222	1-4	.250	0-0	.000	0	7	7	3.9	0	2	5	0	0	5	14.6
at Purdue	01/17/10	*	18	1-5	.200	1-4	.250	0-0	.000	0	2	2	3.8	0	1	4	0	0	3	14.0
at Illinois	01/21/10	*	31	4-11	.364	4-9	.444	0-0	.000	0	6	6	3.9	0	2	4	0	1	12	13.9
NORTHWESTERN	1/24/10	*	34	6-10	.600	2-3	.667	2-2	1.000	0	2	2	3.8	1	2	2	0	0	16	14.0
PURDUE	1/31/10	*	39	4-10	.400	3-7	.429	0-0	.000	2	3	5	3.9	1	4	0	0	1	11	13.9
Totals		21	744	107-265	.404	55-140	.393	22-25	.880	6	75	81	3.9	18	62	79	0	19	291	13.9

2009-10 Game-by-Game

Games played: 21 Minutes/game: 35.4 Points/game: 13.9 FG Pct: 40.4 3FG Pct: 39.3 FT Pct: 88.0

Rebounds/game: 3.9 Assists/game: 3.0 Turnovers/game: 3.8 Assist/turnover ratio: 0.8 Steals/game: 0.9



CARE YEAR

Fresh.

Soph.

TOTAL



Trisha Nesbitt





Guard, 5-7, Freshman Ames, IA Ames HS

• Has played in all 21 games this season.

• Three-time all-conference and two-time first team all-district and all-state pick.

- Led the state in free throw makes (145) and attempts (207) as a senior.
- Finished prep career with 1,075 points, 424 assists and 162 steals.


Personal Bests

Points:	8 at UNI (11/22/09)
Rebounds:	3 vs. W&M (11/24/09)
FGM:	2, 5x, last at Illinois (1/21/10)
FGA:	3 vs. Purdue (1/31/10)
3-pt FG:	2 vs. Columbia (11/28/09)
3-pt FGA:	3 vs. Columbia (11/28/09)
FTM:	4, twice, last vs. SDSU (12/22/09)
FTA:	5 at UNI (11/22/09)
Assists:	4, 3x, last at Iowa State (12/10/09)
Steals:	3 at Minnesota (1/3/10)
Blocks:	
Minutes:	28 at Purdue (1/17/10)

2009-10 Game-by-Game

				Tota	al	3-Poin	iters	Free th	rows		Rebou	nds								
Opponent	Date	gs	min	fg-fga	pct	3fg-fga	pct	ft-fta	pct	off	def	tot	avg	pf	а	t/o	blk	sti	pts	avg
SANTA CLARA	11/14/09		10	0-1	.000	0-0	.000	0-0	.000	0	1	1	1.0	0	0	1	0	0	0	0.0
ILLINOIS STATE	11/15/09		3	0-1	.000	0-1	.000	0-0	.000	0	0	0	0.5	0	0	0	0	0	0	0.0
KANSAS	11/18/09		3	0-0	.000	0-0	.000	0-0	.000	0	0	0	0.3	1	0	0	0	0	0	0.0
at UNI	11/22/09		19	2-3	.667	0-1	.000	4-5	.800	0	2	2	0.8	4	4	1	0	2	8	2.0
WILLIAM & MARY	11/24/09		17	1-4	.250	0-1	.000	0-1	.000	0	3	3	1.2	0	1	0	0	0	2	2.0
vs West Virginia	11/27/09		17	1-4	.250	0-0	.000	0-0	.000	0	0	0	1.0	2	0	2	0	0	2	2.0
vs Columbia	11/28/09		21	2-4	.500	2-3	.667	0-0	.000	0	0	0	0.9	1	4	3	0	1	6	2.6
BOSTON COLLEGE	12/2/09		21	0-2	.000	0-1	.000	0-0	.000	0	0	0	0.8	3	1	2	0	0	0	2.3
MICHIGAN	12/6/09		16	1-3	.333	0-1	.000	0-0	.000	1	1	2	0.9	0	1	0	0	0	2	2.2
at Iowa State	12/10/09		21	1-4	.250	0-2	.000	3-3	1.000	1	1	2	1.0	3	4	1	0	0	5	2.5
DRAKE	12/20/09		11	0-0	.000	0-0	.000	0-0	.000	0	0	0	0.9	0	1	3	0	0	0	2.3
SOUTH DAKOTA STATE	12/22/09		12	1-3	.333	1-2	.500	4-4	1.000	0	2	2	1.0	1	3	1	0	0	7	2.7
at Penn State	12/28/09		16	0-1	.000	0-0	.000	0-0	.000	0	0	0	0.9	2	0	1	0	0	0	2.5
WISCONSIN	12/31/09		16	1-2	.500	0-1	.000	0-0	.000	0	1	1	0.9	1	0	2	0	1	2	2.4
at Minnesota	01/03/10		23	0-2	.000	0-1	.000	4-4	1.000	0	2	2	1.0	3	3	2	0	3	4	2.5
at Michigan	01/07/10		14	2-4	.500	1-2	.500	0-0	.000	0	0	0	0.9	0	0	1	0	0	5	2.7
PENN STATE	1/14/10		20	0-4	.000	0-2	.000	0-0	.000	0	1	1	0.9	0	2	3	0	0	0	2.5
at Purdue	01/17/10		28	2-4	.500	0-2	.000	2-2	1.000	0	1	1	0.9	4	3	4	0	1	6	2.7
at Illinois	01/21/10		18	2-2	1.000	1-1	1.000	0-0	.000	0	0	0	0.9	0	1	1	0	0	5	2.8
NORTHWESTERN	1/24/10		11	0-0	.000	0-0	.000	0-0	.000	0	0	0	0.9	0	1	0	0	0	0	2.7
PURDUE	1/31/10		12	0-3	.000	0-1	.000	1-2	.500	0	0	0	0.8	4	0	0	0	0	1	2.6
Totals		0	329	16-51	.314	5-22	.227	18-21	.857	2	15	17	0.8	29	29	28	0	8	55	2.6
Totals		0	329	16-51	.314	5-22	.227	18-21	.857	2	15	17	0.8	29	29	28	0	8		55

Games played: 21 Minutes/game: 15.7 Points/game: 2.6 FG Pct: 31.4 3FG Pct: 22.7 FT Pct: 85.7 Rebounds/game: 0.8 Assists/game: 1.4 Turnovers/game: 1.3 Assist/turnover ratio: 1.0 Steals/game: 0.4







Morgan Johnson



Center, 6-5, Freshman Platte City, MO Platte County HS

• Currently leads Big Ten freshman in rebounds and blocked shots.

• Named Big Ten Freshman of the Week (Feb. 1).

• Has three double-doubles this season.

• 18 points and 12 rebounds in win over Columbia for first-career double-double.

• Tied school record for blocks in a game with seven in win at UNI and against Penn State.

• Scored 15 points and grabbed five rebounds in 30 minutes of play in first career start in win over Santa Clara in season opener.

• "Miss Show Me Basketball" award winner, given to top prep senior in Missouri.

• *Kansas City Star* Scholar Athlete of the Year.

Personal Bests

Points:	18 vs. Columbia (11/28/09)
Rebounds:	12 vs. Columbia (11/28/09)
FGM:	8 vs. Drake (12/20/09)
FGA:	16 at Iowa State (12/10/09)
3-pt FG:	1 at Iowa State (12/10/09)
3-pt FGA:	2 at Iowa State (12/10/09)
FTM:	6 vs. Columbia (11/28/09)
FTA:	6, 3x, last vs. SDSU (12/22/09)
Assists:	4, twice, last vs. Penn St. (1/14/10)
Steals:	3 at Illinois (1/21/10)
Blocks:	7, twice, last vs. Penn St. (1/14/10)
Minutes:	36 at Minnesota (1/3/10)

				Tota	I	3-Point	ers	Free th	rows		Rebou	nds								
Opponent	Date	gs	min	fg-fga	pct	3fg-fga	pct	ft-fta	pct	off	def	tot	avg	pf	а	t/o	blk	stl	pts	avg
SANTA CLARA	11/14/09	*	30	7-15	.467	0-0	.000	1-1	1.000	4	1	5	5.0	0	0	1	1	2	15	15.0
ILLINOIS STATE	11/15/09	*	23	2-6	.333	0-0	.000	1-2	.500	0	5	5	5.0	3	0	1	1	1	5	10.0
KANSAS	11/18/09	*	22	4-8	.500	0-0	.000	0-0	.000	3	4	7	5.7	4	2	2	2	0	8	9.3
at UNI	11/22/09	*	31	5-10	.500	0-0	.000	1-3	.333	2	6	8	6.3	1	1	2	7	0	11	9.8
WILLIAM & MARY	11/24/09	*	13	0-3	.000	0-0	.000	3-4	.750	1	1	2	5.4	2	1	2	2	0	3	8.4
vs West Virginia	11/27/09	*	27	3-5	.600	0-0	.000	0-0	.000	1	3	4	5.2	2	1	3	2	0	6	8.0
vs Columbia	11/28/09	*	30	6-8	.750	0-0	.000	6-6	1.000	3	9	12	6.1	3	0	0	0	1	18	9.4
BOSTON COLLEGE	12/2/09	*	34	6-11	.545	0-0	.000	4-6	.667	3	3	6	6.1	1	0	3	2	1	16	10.3
MICHIGAN	12/6/09	*	32	5-10	.500	0-1	.000	2-2	1.000	1	6	7	6.2	4	0	2	1	0	12	10.4
at Iowa State	12/10/09	*	28	5-16	.313	1-2	.500	2-2	1.000	0	11	11	6.7	1	4	4	3	0	13	10.7
DRAKE	12/20/09	*	29	8-10	.800	0-0	.000	0-1	.000	1	4	5	6.5	0	0	2	4	0	16	11.2
SOUTH DAKOTA STATE	12/22/09	*	23	4-10	.400	0-0	.000	3-6	.500	5	4	9	6.8	4	0	0	1	1	11	11.2
at Penn State	12/28/09	*	29	1-2	.500	0-0	.000	0-0	.000	2	5	7	6.8	2	0	4	1	0	2	10.5
WISCONSIN	12/31/09	*	29	3-8	.375	0-0	.000	2-4	.500	2	6	8	6.9	2	1	3	2	0	8	10.3
at Minnesota	01/03/10	*	36	2-4	.500	0-0	.000	0-0	.000	2	7	9	7.0	2	0	0	4	0	4	9.9
at Michigan	01/07/10	*	28	1-5	.200	0-0	.000	0-0	.000	2	4	6	6.9	4	0	1	3	0	2	9.4
PENN STATE	1/14/10	*	32	3-9	.333	0-1	.000	0-2	.000	1	5	6	6.9	3	4	1	7	1	6	9.2
at Purdue	01/17/10	*	32	3-9	.333	0-0	.000	0-2	.000	4	6	10	7.1	4	1	3	2	0	6	9.0
at Illinois	01/21/10	*	25	5-7	.714	0-0	.000	1-3	.333	2	5	7	7.1	3	1	3	1	3	11	9.1
NORTHWESTERN	1/24/10	*	24	4-9	.444	0-0	.000	2-2	1.000	4	3	7	7.1	5	0	4	1	0	10	9.2
PURDUE	1/31/10	*	24	7-8	.875	0-0	.000	2-6	.333	4	7	11	7.2	2	0	1	2	0	16	9.5
Totals		21	581	84-173	.486	1-4	.250	30-52	.577	47	105	152	7.2	52	16	42	49	10	199	9.5

2009-10 Game-by-Game

Games played: 21 Minutes/game: 27.7 Points/game: 9.5 FG Pct: 48.6 3FG Pct: 25.0 FT Pct: 57.7

Rebounds/game: 7.2 Assists/game: 0.8 Turnovers/game: 2.0 Assist/turnover ratio: 0.4 Steals/game: 0.5 Blocks/game: 2.3

CAREEI	R STATIST	ICS														
YEAR	G/GS	FG-A	РСТ	3-PT	РСТ	FT-A	РСТ	O-D-REB	AVG	PF-FO	AS	то	BK	ST	PTS	AVG
Fresh.	21/21	84-173	.486	1-4	.250	30-52	.577	47-105-152	7.2	52-1	16	42	49	10	199	9.5





Kelly Krei





Forward, 6-2, Sophomore Iowa City, IA City HS

• Netted a career-high 16 points and two blocks against West Virginia.

• Played all 40 minutes in win against Illinois State, scoring 15 points (4-6 3Pt. FGs).

• Played in 27 games as a freshman.

• Missed only seven free throws in her freshman season (30-37, .811).

Personal Bests

Points:	16 vs. WVU (11/27/09)
FUILS.	10 vs. vv v0 (11/2//09)
Rebounds:	9 vs. Drake (12/20/09)
FGM:	5, 4x, last at Illinois (1/21/10)
FGA:	10 vs. Penn State (1/14/10)
3-pt FG:	4 vs. Illinois State (11/15/09)
3-pt FGA:	7 vs. Penn State (1/14/10)
FTM:	9 vs. Northwestern (1/24/10)
FTA:	11 vs. Northwestern (1/24/10)
Assists:	4, twice, last vs. Drake (12/20/09)
Steals:	6 vs. Wisconsin (12/31/09)
Blocks:	3 at Michigan (1/7/10)
Minutes:	40, twice, last vs. Kansas (11/18/09)

2009-10 Game-by-Game

				Tota	al	3-Poin	ters	Free th	rows		Rebou	nds								
Opponent	Date	gs	min	fg-fga	pct	3fg-fga	pct	ft-fta	pct	off	def	tot	avg	pf	а	t/o	blk	stl	pts	avg
SANTA CLARA	11/14/09	*	24	1-4	.250	0-1	.000	0-0	.000	0	3	3	3.0	3	4	3	0	2	2	2.0
ILLINOIS STATE	11/15/09	*	40	4-8	.500	4-6	.667	3-6	.500	1	1	2	2.5	2	0	0	0	0	15	8.5
KANSAS	11/18/09	*	40	1-7	.143	1-5	.200	3-5	.600	2	4	6	3.7	2	0	1	0	1	6	7.7
at UNI	11/22/09	*	32	1-2	.500	1-2	.500	0-0	.000	0	5	5	4.0	3	1	1	1	1	3	6.5
WILLIAM & MARY	11/24/09		25	1-6	.167	0-3	.000	0-0	.000	3	2	5	4.2	0	1	2	1	2	2	5.6
vs West Virginia	11/27/09	*	33	5-8	.625	3-5	.600	3-4	.750	0	6	6	4.5	1	1	1	2	1	16	7.3
vs Columbia	11/28/09	*	22	1-4	.250	1-3	.333	0-0	.000	0	0	0	3.9	5	2	5	0	0	3	6.7
BOSTON COLLEGE	12/2/09	*	37	3-7	.429	1-3	.333	0-0	.000	2	6	8	4.4	1	2	1	0	3	7	6.8
MICHIGAN	12/6/09	*	31	5-7	.714	2-4	.500	0-0	.000	2	1	3	4.2	2	1	1	0	1	12	7.3
at Iowa State	12/10/09	*	33	3-3	1.000	3-3	1.000	0-0	.000	0	2	2	4.0	2	0	1	2	1	9	7.5
DRAKE	12/20/09	*	33	1-3	.333	0-2	.000	0-0	.000	2	7	9	4.5	2	4	2	0	1	2	7.0
SOUTH DAKOTA STATE	12/22/09	*	32	3-5	.600	1-1	1.000	5-7	.714	4	4	8	4.8	1	1	3	1	1	12	7.4
at Penn State	12/28/09	*	30	3-10	.300	1-4	.250	2-3	.667	2	3	5	4.8	3	1	1	0	0	9	7.5
WISCONSIN	12/31/09	*	32	1-4	.250	1-4	.250	0-0	.000	1	4	5	4.8	3	1	2	1	6	3	7.2
at Minnesota	01/03/10	*	32	4-9	.444	1-4	.250	2-3	.667	0	2	2	4.6	3	1	3	0	2	11	7.5
at Michigan	01/07/10	*	29	1-4	.250	0-3	.000	0-1	.000	1	3	4	4.6	1	1	3	3	1	2	7.1
PENN STATE	1/14/10	*	28	5-10	.500	3-7	.429	0-1	.000	0	0	0	4.3	1	0	2	0	1	13	7.5
at Purdue	01/17/10	*	30	3-8	.375	2-4	.500	5-5	1.000	2	1	3	4.2	3	0	2	0	2	13	7.8
at Illinois	01/21/10	*	32	5-8	.625	2-4	.500	1-2	.500	0	1	1	4.1	4	0	1	0	1	13	8.1
NORTHWESTERN	1/24/10	*	34	1-8	.125	1-4	.250	9-11	.818	3	3	6	4.2	3	0	2	0	2	12	8.3
PURDUE	1/31/10	*	23	0-5	.000	0-2	.000	0-0	.000	0	3	3	4.1	2	2	1	0	0	0	7.9
Totals		20	652	52-130	.400	28-74	.378	33-48	.688	25	61	86	4.1	47	23	38	11	29	165	7.9

Games played: 21 Minutes/game: 31.0 Points/game: 7.9 FG Pct: 40.0 3FG Pct: 37.8 FT Pct: 68.8 Rebounds/game: 4.1 Assists/game: 1.1 Turnovers/game: 1.8 Assist/turnover ratio: 0.6 Steals/game: 1.4 Blocks/game: 0.5

CAREER	STATIST	ICS														
YEAR	G/GS	FG-A	РСТ	3-PT	РСТ	FT-A	РСТ	O-D-REB	AVG	PF-FO	AS	то	BK	ST	PTS	AVG
Fresh.	27/0	19-54	.352	7-19	.368	30-37	.811	7-55-62	2.3	27-0	11	29	2	6	75	2.8
Soph.	21/20	52-130	.400	28-74	.378	33-48	.688	25-61-86	4.1	47-1	23	38	11	29	165	7.9
TOTALS	47/19	71-179	.397	35-91	.385	63-85	.741	32-113-145	3.1	72-1	32	66	13	35	240	5.1





Kachine Alexander



Guard, 5-9, Junior Minneapolis, MN **Benilde-St. Margaret's HS**

• Has 17 career double-doubles, including eight this season.

• Returned to action Dec. 20 vs. Drake, after missing seven games with a stress fracture in her right leg.

• Named co-Big Ten Player of the Week (11/16) after earning MVP honors of the KCRG-TV9 Hawkeye Challenge.

 Second team all-Big Ten selection by the league coaches as a sophomore.

• Became the first Big Ten women's basketball player to record two triple-doubles in the same season when she accomplished the feat as a sophomore.

Personal Bests

Points:	26 vs. Penn State (2/1/09)
Rebounds:	21 vs. Penn State (2/1/09)
FGM:	8, 3x, last vs. Kansas (11/18/09)
FGA:	21 vs. Santa Clara (11/14/09)
3-pt FG:	1, 6x, last at Purdue (1/17/10)
3-pt FGA:	4, 3x, last vs. Purdue (1/31/10)
FTM:	14 vs. Ohio State (2/12/09)
FTA:	18 vs. Ohio State (2/12/09)
Assists:	12 vs. Northwestern (1/18/09)
Steals:	4, twice, last vs. NWestern (1/24/10)
Blocks:	3 vs. Texas State (11/16/08)
Minutes:	50 vs. Penn State (2/1/09)

CAREER	STATIST	ICS														
YEAR	G/GS	FG-A	РСТ	3-PT	РСТ	FT-A PC	СТ	O-D-REB	AVG	PF-FO	AS	то	BK	ST	PTS	AVG
Fresh.	18/0	14-40	.350	0-1	.000	12-24 .50	00	26-26-52	2.9	21-0	12	15	2	10	40	2.2
Soph.	32/32	93-220	.423	2-12	.167	131-176 .74	44	84-198-282	8.8	81-3	121	94	7	29	319	10.0
Junior	14/12	63-161	.391	5-25	.200	67-89 .75	53	57-93-150	10.7	31-0	47	48	6	30	198	14.1
TOTALS	64/44	170-421	.404	7-38	.184	210-289 .72	27	167-317-484	7.6	133-3	180	157	15	69	557	8.7

				Tota	ı	3-Poin	ters	Free th	rows		Rebou	nds								
Opponent	Date	gs	min	fg-fga	pct	3fg-fga	pct	ft-fta	pct	off	def	tot	avg	pf	а	t/o	blk	stl	pts	avg
SANTA CLARA	11/14/09	*	30	8-21	.381	1-4	.250	2-2	1.000	9	9	18	18.0	2	5	4	1	1	19	19.0
ILLINOIS STATE	11/15/09	*	38	4-14	.286	0-4	.000	13-16	.813	9	3	12	15.0	3	4	4	2	4	21	20.0
KANSAS	11/18/09	*	36	8-16	.500	1-2	.500	6-8	.750	7	10	17	15.7	1	4	4	0	1	23	21.0
DRAKE	12/20/09		15	4-6	.667	0-0	.000	0-0	.000	2	4	6	13.3	1	1	1	0	0	8	17.8
SOUTH DAKOTA STATE	12/22/09		25	3-13	.231	0-2	.000	3-4	.750	2	5	7	12.0	2	5	5	0	3	9	16.0
at Penn State	12/28/09	*	38	4-15	.267	0-2	.000	3-4	.750	3	5	8	11.3	4	4	2	1	3	11	15.2
WISCONSIN	12/31/09	*	34	4-8	.500	1-1	1.000	12-16	.750	2	8	10	11.1	1	3	0	0	0	21	16.0
at Minnesota	01/03/10	*	40	5-11	.455	1-2	.500	4-4	1.000	3	8	11	11.1	4	2	6	2	2	15	15.9
at Michigan	01/07/10	*	32	5-13	.385	0-2	.000	0-0	.000	5	7	12	11.2	1	2	3	0	3	10	15.2
PENN STATE	1/14/10	*	36	2-5	.400	0-0	.000	4-6	.667	4	9	13	11.4	4	4	7	0	3	8	14.5
at Purdue	01/17/10	*	30	7-12	.583	1-2	.500	3-5	.600	3	5	8	11.1	3	2	1	0	3	18	14.8
at Illinois	01/21/10	*	36	3-6	.500	0-0	.000	4-7	.571	3	9	12	11.2	2	4	4	0	0	10	14.4
NORTHWESTERN	1/24/10	*	35	3-8	.375	0-0	.000	3-4	.750	3	3	6	10.8	1	4	2	0	4	9	14.0
PURDUE	1/31/10	*	37	3-13	.231	0-4	.000	10-13	.769	2	8	10	10.7	2	3	5	0	3	16	14.1
Totals		12	462	63-161	.391	5-25	.200	67-89	.753	57	93	150	10.7	31	47	48	6	30	198	14.1

2009-10 Game-by-Game

Games played: 14 Minutes/game: 33.0 Points/game: 14.1 FG Pct: 39.1 3FG Pct: 20.0 FT Pct: 75.3

Rebounds/game: 10.7 Assists/game: 3.4 Turnovers/game: 3.4 Assist/turnover ratio: 1.0 Steals/game: 2.1 Blocks/game: 0.4



Kelsey Cermak





Forward, 6-1, Junior Norwalk, IA Norwalk HS

• Has played in all 21 games this season.

• Started first game of career in win at UNI.

• Set career-highs in rebounds (5) and minutes played (26), along with tying a career-high in points (5) in win over Santa Clara.

- Academic all-Big Ten in 2008-09.
- Played in 17 gamse as a sophomore.
- Did not see action in Iowa's first four games last year due to a back injury.

Personal Bests

Points:	5, 3x, last at Minnesota (1/3/10)
Rebounds:	5 vs. Santa Clara (11/14/09)
FGM:	2, 3x, last vs. Santa Clara (11/14/09)
FGA:	5, twice, last vs. W&M, 11/24/09)
3-pt FG:	1, 3x, last vs. Purdue (1/31/10)
3-pt FGA:	3 vs. Illinois State (11/15/09)
FTM:	2, 3x, last vs. BC (12/2/09)
FTA:	2, 5x, last at Illinois (1/21/10)
Assists:	2, 4x, last at Michigan (1/7/10)
Steals:	1, 12x, last vs. Penn St. (1/14/10)
Blocks:	2, twice, last at Illinois (1/21/10)
Minutes:	26 vs. Santa Clara (11/14/09)

					. 1								i.							
				Tota		3-Point		Free th			Rebou									
Opponent	Date	gs	min	fg-fga	pct	3fg-fga	pct	ft-fta	pct	off	def	tot	avg	pf	а	t/o	blk	stl	pts	avg
SANTA CLARA	11/14/09		26	2-5	.400	0-1	.000	1-2	.500	2	3	5	5.0	3	0	0	0	0	5	5.0
ILLINOIS STATE	11/15/09		16	1-3	.333	1-3	.333	0-0	.000	2	2	4	4.5	0	0	0	1	0	3	4.0
KANSAS	11/18/09		16	1-2	.500	0-0	.000	0-0	.000	0	1	1	3.3	2	0	0	0	1	2	3.3
at UNI	11/22/09	*	17	0-1	.000	0-0	.000	0-0	.000	1	2	3	3.3	1	1	0	0	0	0	2.5
WILLIAM & MARY	11/24/09	*	23	1-5	.200	0-0	.000	1-1	1.000	2	1	3	3.2	0	1	0	0	0	3	2.6
vs West Virginia	11/27/09		7	0-0	.000	0-0	.000	0-0	.000	0	0	0	2.7	0	0	0	0	0	0	2.2
vs Columbia	11/28/09		19	0-1	.000	0-1	.000	0-0	.000	1	0	1	2.4	2	0	0	0	1	0	1.9
BOSTON COLLEGE	12/2/09		9	0-1	.000	0-0	.000	2-2	1.000	0	1	1	2.3	2	2	0	0	1	2	1.9
MICHIGAN	12/6/09		7	0-1	.000	0-1	.000	0-0	.000	0	0	0	2.0	0	0	1	0	0	0	1.7
at Iowa State	12/10/09		7	0-0	.000	0-0	.000	0-0	.000	1	0	1	1.9	1	0	0	0	0	0	1.5
DRAKE	12/20/09		7	0-0	.000	0-0	.000	0-0	.000	0	0	0	1.7	0	1	0	0	0	0	1.4
SOUTH DAKOTA STATE	12/22/09		9	0-1	.000	0-0	.000	0-0	.000	1	0	1	1.7	1	0	0	0	0	0	1.3
at Penn State	12/28/09		15	1-1	1.000	0-0	.000	0-0	.000	0	0	0	1.5	0	0	1	0	1	2	1.3
WISCONSIN	12/31/09		8	0-0	.000	0-0	.000	0-1	.000	0	0	0	1.4	0	0	2	0	0	0	1.2
at Minnesota	01/03/10		13	1-2	.500	1-2	.500	2-2	1.000	1	1	2	1.5	0	2	0	0	0	5	1.5
at Michigan	01/07/10		14	1-3	.333	0-1	.000	0-0	.000	1	2	3	1.6	0	2	0	0	1	2	1.5
PENN STATE	1/14/10		12	0-1	.000	0-0	.000	0-0	.000	0	0	0	1.5	0	1	0	0	1	0	1.4
at Purdue	01/17/10		10	0-0	.000	0-0	.000	0-0	.000	1	0	1	1.4	0	0	0	0	0	0	1.3
at Illinois	01/21/10		19	0-2	.000	0-0	.000	1-2	.500	1	2	3	1.5	2	1	0	2	0	1	1.3
NORTHWESTERN	1/24/10		6	0-0	.000	0-0	.000	0-0	.000	0	0	0	1.5	1	0	1	0	0	0	1.3
PURDUE	1/31/10		17	1-3	.333	1-2	.500	0-0	.000	0	1	1	1.4	1	0	2	0	0	3	1.3
Totals		2	277	9-32	.281	3-11	.273	7-10	.700	14	16	30	1.4	16	11	7	3	6	28	1.3

2009-10 Game-by-Game

Games played: 21 Minutes/game: 13.2 Points/game: 1.3 FG Pct: 28.1 3FG Pct: 27.3 FT Pct: 70.0

Rebounds/game: 1.4 Assists/game: 0.5 Turnovers/game: 0.3 Assist/turnover ratio: 1.6 Steals/game: 0.3 Blocks/game: 0.1

CAREER	STATIST	ICS														
YEAR	G/GS	FG-A	РСТ	3-PT	РСТ	FT-A	РСТ	O-D-REB	AVG	PF-FO	AS	то	ВК	ST	PTS	AVG
Fresh.	10/0	2-6	.333	0-1	.000	6-7	.857	5-4-9	0.9	3-0	2	2	0	1	10	1.0
Soph.	17/0	2-9	.222	0-1	.000	0-0	.000	4-5-9	0.5	10-0	3	3	4	5	4	0.2
Junior	21/2	9-32	.281	3-11	.273	7-10	.700	14-16-30	1.4	16-0	11	7	3	6	28	1.3
TOTALS	48/2	13-47	.277	3-13	.231	13-17	.765	23-25-48	1.0	29-0	16	12	7	12	42	0.9





Theairra Taylor





Guard, 5-11, Freshman St. Paul, MN Central HS

• Will miss the remainder of the season after suffering an ACL injury in Iowa's win over South Dakota State.

• 16 points, nine rebounds, five assists and three blocks in first career start against William & Mary.

• Scored 12 points, including eight in the final two minutes in win at UNI.

• Scored three points, grabbed five rebounds and added three assists in win over Santa Clara in first collegiate action.

• Finalist for 2009 Miss Minnesota Basketball.

• Associated Press and Pioneer Press first team all-State as a senior.

• Averaged 18.6 points, 8.0 rebounds, 3.6 steals and 2.8 assists as a senior.

Personal Bests

Points:	16 vs. W&M (11/24/09)
Rebounds:	9 vs. W&M (11/24/09)
FGM:	7 vs. W&M (11/24/09)
FGA:	15 vs. W&M (11/24/09)
3-pt FG:	2 vs. W&M (11/24/09)
3-pt FGA:	5 vs. Boston College (12/2/09)
FTM:	4, 3x, last vs. Columbia (11/28/09)
FTA:	4, 4x, last vs. Drake (12/20/09)
Assists:	5 vs. W&M (11/24/09)
Steals:	3, twice, last vs. Mich (12/6/09)
Blocks:	4, twice, last vs. Mich (12/6/09)
Minutes:	36 vs. W&M (11/24/09)

2009-10 Game-by-Game

				Tota	al	3-Point	ers	Free th	rows		Rebou	nds								
Opponent	Date	gs	min	fg-fga	pct	3fg-fga	pct	ft-fta	pct	off	def	tot	avg	pf	а	t/o	blk	sti	pts	avg
SANTA CLARA	11/14/09		18	1-7	.143	0-2	.000	1-2	.500	2	3	5	5.0	1	3	1	0	1	3	3.0
at UNI	11/22/09		24	4-8	.500	0-1	.000	4-4	1.000	1	6	7	6.0	3	0	2	0	2	12	7.5
WILLIAM & MARY	11/24/09	*	36	7-15	.467	2-3	.667	0-0	.000	4	5	9	7.0	1	5	2	3	1	16	10.3
vs West Virginia	11/27/09	*	26	2-6	.333	1-2	.500	0-1	.000	0	4	4	6.3	5	2	3	1	1	5	9.0
vs Columbia	11/28/09	*	27	3-11	.273	1-4	.250	4-4	1.000	1	6	7	6.4	2	4	4	0	1	11	9.4
BOSTON COLLEGE	12/2/09	*	32	2-12	.167	2-5	.400	0-0	.000	1	2	3	5.8	4	4	4	0	3	6	8.8
MICHIGAN	12/6/09	*	32	6-12	.500	1-3	.333	0-1	.000	1	6	7	6.0	2	4	4	4	3	13	9.4
at Iowa State	12/10/09	*	27	3-7	.429	2-4	.500	2-2	1.000	2	1	3	5.6	3	0	6	1	1	10	9.5
DRAKE	12/20/09	*	17	0-7	.000	0-2	.000	3-4	.750	2	1	3	5.3	1	2	2	1	0	3	8.8
SOUTH DAKOTA STATE	12/22/09	*	8	1-1	1.000	0-0	.000	0-0	.000	1	0	1	4.9	0	0	1	0	0	2	8.1
Totals		8	247	29-86	.337	9-26	.346	14-18	.778	15	34	49	4.9	22	24	29	10	13	81	8.1

Games played: 10 Minutes/game: 24.7 Points/game: 8.1 FG Pct: 33.7 3FG Pct: 34.6 FT Pct: 77.8 Rebounds/game: 4.9 Assists/game: 2.4 Turnovers/game: 2.9 Assist/turnover ratio: 0.8 Steals/game: 1.3 Blocks/game: 1.0

CAREE	R STATIST	ICS														
YEAR	G/GS	FG-A	РСТ	3-PT	РСТ	FT-A	РСТ	O-D-REB	AVG	PF-FO	AS	то	ВК	ST	PTS	AVG
Fresh.	10/8	29-86	.337	9-26	.346	14-18	.778	15-34-49	4.9	22-1	24	29	10	13	81	8.1





Total

Jaime Printy





Guard, 5-11, Freshman Marion, IA Linn-Mar HS

• Currently leads the Big Ten in field goal percentage, and leads Big Ten freshmen in scoring.

• Named Big Ten Freshman of the Week (Jan. 26).

• Named Big Ten co-Freshman of the Week (Jan. 4).

• Career-high 26 points in overtime loss at Minnesota.

• Named Big Ten Freshman of the Week (Nov. 30).

• Played high school basketball at Head Coach Lisa Bluder's alma mater (Linn-Mar).

• Became youngest player (15) to ever verbally commit to the Iowa women's basketball program.

Personal Bests

Points:	26, twice, last vs. Penn St. (1/14/10)
Rebounds:	9 vs. W&M (11/24/09)
FGM:	9 vs. Penn State (1/14/10)
FGA:	19 vs. Penn State (1/14/10)
3-pt FG:	4, 4x, last vs. Penn St. (1/14/10)
3-pt FGA:	9 vs. Columbia (11/28/09)
FTM:	9 vs. Northwestern (1/24/10)
FTA:	12 vs. Northwestern (1/24/10)
Assists:	8 vs. WVU (11/27/09)
Steals:	2, 7x, last at Michigan (1/7/10)
Blocks:	1, twice, last at Purdue (1/17/10)
Minutes:	38, twice, last vs. NWestern (1/24/10)

	SANTA CLARA	11/14/09	*	27	1-5	.200	0-4	.000	0-0	.000	1	4	5	5.0	2	6	2	0	1	2	2.0
	ILLINOIS STATE	11/15/09	*	37	6-12	.500	2-7	.286	2-2	1.000	1	6	7	6.0	2	4	2	0	0	16	9.0
	KANSAS	11/18/09	*	36	2-9	.222	1-7	.143	0-0	.000	1	5	6	6.0	3	5	3	0	2	5	7.7
	at UNI	11/22/09	*	32	4-8	.500	1-3	.333	3-3	1.000	1	4	5	5.8	5	3	6	0	0	12	8.8
	WILLIAM & MARY	11/24/09	*	33	7-13	.538	3-6	.500	3-3	1.000	1	8	9	6.4	3	5	3	1	0	20	11.0
	vs West Virginia	11/27/09	*	34	5-8	.625	3-4	.750	4-4	1.000	1	5	6	6.3	4	8	5	0	2	17	12.0
	vs Columbia	11/28/09	*	35	4-10	.400	4-9	.444	0-0	.000	1	4	5	6.1	2	3	3	0	0	12	12.0
	BOSTON COLLEGE	12/2/09	*	27	4-11	.364	3-6	.500	2-2	1.000	1	4	5	6.0	1	1	3	0	1	13	12.1
	MICHIGAN	12/6/09	*	34	1-9	.111	1-3	.333	2-3	.667	3	4	7	6.1	1	1	2	0	0	5	11.3
	at Iowa State	12/10/09	*	28	5-6	.833	2-3	.667	2-2	1.000	0	0	0	5.5	4	2	0	0	0	14	11.6
	DRAKE	12/20/09	*	28	8-12	.667	4-5	.800	2-2	1.000	2	2	4	5.4	0	4	0	0	2	22	12.5
n	SOUTH DAKOTA STATE	12/22/09	*	31	8-17	.471	2-8	.250	0-0	.000	1	1	2	5.1	0	1	3	0	2	18	13.0
	at Penn State	12/28/09	*	38	6-21	.286	3-13	.231	1-1	1.000	2	3	5	5.1	4	2	2	0	2	16	13.2
	WISCONSIN	12/31/09	*	35	4-10	.400	1-4	.250	3-6	.500	1	4	5	5.1	0	7	4	0	1	12	13.1
	at Minnesota	01/03/10	*	31	7-13	.538	4-8	.500	8-8	1.000	0	2	2	4.9	4	3	1	0	2	26	14.0
	at Michigan	01/07/10	*	34	4-15	.267	2-8	.250	2-2	1.000	1	4	5	4.9	3	0	0	0	2	12	13.9
	PENN STATE	1/14/10	*	32	9-19	.474	4-8	.500	4-4	1.000	0	4	4	4.8	4	2	2	0	0	26	14.6
eld goal	at Purdue	01/17/10	*	38	2-11	.182	1-5	.200	0-0	.000	1	1	2	4.7	2	2	3	1	0	5	14.1
	at Illinois	01/21/10	*	33	6-13	.462	2-6	.333	8-8	1.000	3	1	4	4.6	4	4	5	0	2	22	14.5
men in	NORTHWESTERN	1/24/10	*	38	6-10	.600	2-4	.500	9-12	.750	0	1	1	4.5	2	1	4	0	0	23	14.9
	PURDUE	1/31/10	*	31	4-9	.444	1-4	.250	3-3	1.000	1	5	6	4.5	4	4	2	0	0	12	14.8
e Week	Totals		21	692	103-241	.427	46-125	.368	58-65	.892	23	72	95	4.5	54	68	55	2	19	310	14.8
	Games played: 21							Re	hounds/	name 4	5										

3fg-fga

2009-10 Game-by-Game

3-Pointers Free throws

ft-fta

Rebounds

off

def tot

avg

a t/o blk stl

pts avg

Games played: 21 Minutes/game: 33.0 Points/game: 14.8 FG Pct: 42.7 3FG Pct: 36.8 FT Pct: 89.2

Oppo

Rebounds/game: 4.5 Assists/game: 3.2 Turnovers/game: 2.6 Assist/turnover ratio: 1.2 Steals/game: 0.9 Blocks/game: 0.1

CAREER S	TATIST	ICS														
YEAR	G/GS	FG-A	РСТ	3-PT	РСТ	FT-A	РСТ	O-D-REB	AVG	PF-FO	AS	то	ВК	ST	PTS	AVG
Fresh.	21/21	103-241	.427	46-125	.368	58-65	.892	23-72-95	4.5	54-1	68	55	2	19	310	14.8





Hannah Draxten





G/F, 6-0, Sophomore Fergus Falls, MN Fergus Falls HS

• Will miss remainder of the season due to a herniated disc in her back.

• Saw first action of the season against West Virginia, after missing first five games with herniated disc in her back.

• Missed only one free throw as a freshman (10-11, .909).

• Played in 30 games and ranked fourth in team 3-pointers made (23) and attempted (65).

• Her 23 triples rank fifth-best in a singleseason by an Iowa freshman.

Personal Bests

Points: Rebounds: FGM: FGA: 3-pt FG: 3-pt FGA: FTM: FTA: Assists: Steals:	13 vs. Northwestern (1/18/09) 8 at Michigan State (1/29/09) 5 vs. Northwestern (1/18/09) 9 vs. Northwestern (1/18/09) 3, twice, last vs. N'Western (1/18/09) 6 vs. Northwestern (1/18/09) 4, 4x, last vs. Ohio St. (3/7/09) 2, 5x, last vs. Ohio St. (3/7/09) 4, twice, last vs. Mich. St. (1/29/09) 2, twice, last vs. Ohio St. (3/7/09)
	4, twice, last vs. Mich. St. (1/29/09) 2, twice, last vs. Ohio St. (3/7/09) 1 vs. Minnesota (1/11/09) 28 at Michigan State (1/29/09)

2009-10 Game-by-Game

				Tota	1	3-Pointers		Free throws		Rebounds										
Opponent	Date	gs	min	fg-fga	pct	3fg-fga	pct	ft-fta	pct	off	def	tot	avg	pf	а	t/o	blk	stl	pts	avg
vs West Virginia	11/27/09		5	0-1	.000	0-1	.000	0-0	.000	0	0	0	0.0	1	0	0	0	1	0	0.0
at Iowa State	12/10/09		10	0-1	.000	0-1	.000	0-0	.000	0	1	1	0.5	1	1	1	0	0	0	0.0
DRAKE	12/20/09		13	3-6	.500	2-5	.400	0-0	.000	2	1	3	1.3	1	0	2	0	1	8	2.7
SOUTH DAKOTA STATE	12/22/09		11	0-2	.000	0-1	.000	0-0	.000	1	0	1	1.3	0	0	1	0	1	0	2.0
Totals		0	39	3-10	.300	2-8	.250	0-0	.000	3	2	5	1.3	3	1	4	0	3	8	2.0

Games played: 4 Minutes/game: 9.8 Points/game: 2.0 FG Pct: 30.0 3FG Pct: 25.0

Rebounds/game: 1.3	
Assists/game: 0.3	
Turnovers/game: 1.0	
Assist/turnover ratio: 0.3	
Steals/game: 0.8	

CAREER	STATIST	ICS														
YEAR	G/GS	FG-A	РСТ	3-PT	РСТ	FT-A	РСТ	O-D-REB	AVG	PF-FO	AS	то	BK	ST	PTS	AVG
Fresh.	30/0	32-93	.344	23-65	.354	10-11	.909	20-41-61	2.0	35-1	33	21	1	9	97	3.2
Soph.	4/0	3-10	.300	2-8	.250	0-0	.000	3-2-5	1.3	3-0	1	4	0	3	8	2.0
TOTALS	34/0	35-103	.340	25-73	.342	10-11	.909	23-43-66	1.9	38-1	34	25	1	12	105	3.1





2009-10 Game-by-Game

JoAnn Hamlin





F/C, 6-3, Senior Douglass, KS Kansas State/Winfield HS

• Will miss remainder of season after having blood clot removed in right leg.

• Started first 18 games of her junior year before suffering an ankle injury.

• Posted four double-doubles last season.

• Ranked second in team rebounding (6.0) and blocks (23).

Personal Bests

Points:	24 vs. Detroit (11/20/05)
Rebounds:	14 vs. South Carolina (11/28/08)
FGM:	11, twice, last vs. Missouri (2/1/06)
FGA:	18 vs. Missouri (2/1/06)
3-pt FG:	2, 3x, last at Drake (12/20/08)
3-pt FGA:	2 vs. Indiana (2/3/08)
FTM:	10 vs. Detroit (11/20/05)
FTA:	12 vs. Detroit (11/20/05)
Assists:	4 vs. Northern Illinois (12/8/07)
Steals:	3, 3x, last vs. Idaho St. (3/17/06)
Blocks:	5 at Drake (12/20/08)
Minutes:	36 vs. Minnesota (1/11/09)

CAREER	STATIST	ICS														
YEAR	G/GS	FG-A	РСТ	3-PT	РСТ	FT-A	РСТ	O-D-REB	AVG	PF-FO	AS	то	BK	ST	PTS	AVG
Fresh.	33/31	139-265	.525	0-2	.000	52-77	.675	61-91-152	4.6	171-9	19	62	22	26	330	10.0
Soph.	32/1	44-95	.463	6-9	.667	23-33	.697	31-67-98	3.1	61-3	27	36	23	12	117	3.7
Junior	27/18	83-169	.491	1-7	.143	37-54	.685	49-113-162	6.0	88-5	21	71	23	11	204	7.6
Senior																
TOTALS	92/50	266-529	.503	7-18	.389	112-164	4 .683	141-271-412	4.5	320-17	67	169	68	49	651	7.1





Gabby Machado





Forward, 6-0, Freshman Pontiac, MI Northern HS

• 11 points and a career high nine rebounds in win over Purdue.

• 12 points, eight rebounds, two assists and two steals in win over William & Mary.

• Saw first collegiate action against Illinois State, and grabbed one rebound.

• Ranked in the Top 10 in the state of Michigan's 2009 class.

• Holds school record for career rebounds (1,106).

• Averaged 23 points, 14 rebounds and three assists as a senior.

Personal Bests

Points:	12 vs. W&M (11/24/09)
Rebounds:	9 vs. Purdue (1/31/10)
FGM:	6 vs. W&M (11/24/09)
FGA:	10 vs. W&M (11/24/09)
3-pt FG:	
3-pt FGA:	
FTM:	6 vs. Northwestern (1/24/10)
FTA:	6, twice, last vs. NWestern (1/24/10)
Assists:	2, twice, last vs. SDSU (12/22/09)
Steals:	2 vs. W&M (11/24/09)
Blocks:	2 at Illinois (1/21/10)
Minutes:	19 vs. W&M (11/24/09)
_	

2009-10 Game-by-Game

				Tota	al			Free th	rows		Rebou	nds	1							
Opponent	Date	gs	min	fg-fga	pct	3fg-fga	pct	ft-fta	pct	off	def	tot	avg	pf	а	t/o	blk	sti	pts	avg
ILLINOIS STATE	11/15/09		1	0-0	.000	0-0	.000	0-0	.000	0	1	1	1.0	1	0	1	0	0	0	0.0
at UNI	11/22/09		3	1-3	.333	0-0	.000	0-0	.000	0	0	0	0.5	1	0	1	0	0	2	1.0
WILLIAM & MARY	11/24/09		19	6-10	.600	0-0	.000	0-0	.000	2	6	8	3.0	3	2	3	0	2	12	4.7
vs West Virginia	11/27/09		13	2-3	.667	0-0	.000	0-2	.000	2	1	3	3.0	4	0	1	1	0	4	4.5
vs Columbia	11/28/09		9	1-5	.200	0-0	.000	2-2	1.000	1	4	5	3.4	2	0	4	1	1	4	4.4
MICHIGAN	12/6/09		8	0-1	.000	0-0	.000	0-2	.000	0	1	1	3.0	1	0	2	0	0	0	3.7
at Iowa State	12/10/09		12	4-6	.667	0-0	.000	0-0	.000	0	2	2	2.9	4	0	1	1	0	8	4.3
DRAKE	12/20/09		10	1-4	.250	0-0	.000	0-0	.000	2	0	2	2.8	0	1	1	1	1	2	4.0
SOUTH DAKOTA STATE	12/22/09		17	1-6	.167	0-0	.000	4-6	.667	3	3	6	3.1	4	2	1	0	1	6	4.2
at Penn State	12/28/09		16	2-4	.500	0-0	.000	2-2	1.000	3	3	6	3.4	4	0	3	0	0	6	4.4
WISCONSIN	12/31/09		11	1-3	.333	0-0	.000	0-0	.000	1	1	2	3.3	3	0	3	0	0	2	4.2
at Minnesota	01/03/10		9	0-1	.000	0-0	.000	0-0	.000	0	0	0	3.0	3	0	2	0	1	0	3.8
at Michigan	01/07/10		9	1-6	.167	0-0	.000	1-2	.500	1	1	2	2.9	4	0	0	0	0	3	3.8
PENN STATE	1/14/10		8	1-1	1.000	0-0	.000	2-3	.667	2	0	2	2.9	2	0	2	0	0	4	3.8
at Purdue	01/17/10		8	2-4	.500	0-0	.000	2-2	1.000	1	1	2	2.8	5	0	0	1	0	6	3.9
at Illinois	01/21/10		6	0-0	.000	0-0	.000	0-0	.000	0	0	0	2.6	3	0	0	2	0	0	3.7
NORTHWESTERN	1/24/10		18	1-4	.250	0-0	.000	6-6	1.000	1	5	6	2.8	4	1	2	1	1	8	3.9
PURDUE	1/31/10		16	5-8	.625	0-0	.000	1-4	.250	5	4	9	3.2	1	1	3	1	1	11	4.3
Totals		0	193	29-69	.420	0-0	.000	20-31	.645	24	33	57	3.2	49	7	30	9	8	78	4.3

Games played: 18 Minutes/game: 10.7 Points/game: 4.3 FG Pct: 42.0 FT Pct: 64.5 Rebounds/game: 3.2 Assists/game: 0.4 Turnovers/game: 1.7 Assist/turnover ratio: 0.2 Steals/game: 0.4 Blocks/game: 0.5

CAREER	STATIST	ICS														
YEAR	G/GS	FG-A	РСТ	3-PT	РСТ	FT-A	РСТ	O-D-REB	AVG	PF-FO	AS	то	ВК	ST	PTS	AVG
Fresh.	18/0	29-69	.420	0-0	.000	20-31	.645	24-33-57	3.2	49-1	7	30	9	8	78	4.3





Megan Considine





Guard, 5-8, Sophomore Byron, IL Byron HS

• Scored first career points and recorded first career assist at Purdue.

• Joined team as a walk-on Jan. 13, and saw three minutes of action in first collegiate game at Michigan.

• Holds school records for career points (2,077), assists (498) and steals (582) at Byron HS.

• Named to 11 different all-state teams during her high school career.

Personal Bests

2009-10 Game-by-Game

				Tota	Total 3-		3-Pointers		rows	Rebounds													
Opponent	Date	gs	min	fg-fga	pct	3fg-fga	pct	ft-fta	pct	off	def	tot	avg	pf	а	t/o	blk	sti	pts	avg			
at Michigan	01/07/10		3	0-0	.000	0-0	.000	0-0	.000	0	0	0	0.0	0	0	0	0	0	0	0.0			
at Purdue	01/17/10		6	0-1	.000	0-1	.000	2-2	1.000	0	0	0	0.0	0	1	1	0	0	2	1.0			
PURDUE	1/31/10		1	0-1	.000	0-1	.000	0-0	.000	1	1	2	0.7	0	0	0	0	0	0	0.7			
Totals		0	10	0-2	.000	0-2	.000	2-2	1.000	1	1	2	0.7	0	1	1	0	0	2	0.7			

Games played: 3 Minutes/game: 3.3 Points/game: 0.7 FG Pct: 0.0 3FG Pct: 0.0 FT Pct: 100.0 Rebounds/game: 0.7 Assists/game: 0.3 Turnovers/game: 0.3 Assist/turnover ratio: 1.0

CAREER S	AREER STATISTICS															
YEAR	G/GS	FG-A	РСТ	3-PT	РСТ	FT-A	РСТ	O-D-REB	AVG	PF-FO	AS	то	BK	ST	PTS	AVG
Fresh.	3/0	0-2	.000	0-2	.000	2-2	1.000	1-1-2	0.7	0-0	1	1	0	0	2	0.7



Son University of Jova Women's Basketball

Game-by-Game Results

Overall:	11-10	Big Ten:	4-6	Home:	8-4	Away:	2-5	Neutral: 1-1	
Date Nov. 14 Nov. 15	Opponent Santa Clara^ Illinois State^	W, W,	sult 67-51 75-67	Attend. 2,277 2,793	Kacl Kacl	Scorer hine Alexander hine Alexander	(21)	Top Rebounder Kachine Alexander (18) Kachine Alexander (12)	
Nov. 18	Kansas	,	5-66	3,336		nine Alexander	(23)	Kachine Alexander (17)	
Nov. 22	at Northern Iow	,	81-70	1,607		ille Wahlin (33)		Morgan Johnson (8)	
Nov. 24	William & Mary		78-54	2,537		lin, Printy (20)		Taylor, Printy (9)	
Nov. 27	vs. West Virginia	,	6-69	736		e Printy (17)		Krei, Printy (6)	
Nov. 28	vs. Columbia#	,	72-69	261		ilin, Johnson (18	,	Johnson (12)	
Dec. 2	Boston College\$	-	57-72	2,273		ille Wahlin (23)		Kelly Krei (8)	
Dec. 6	Michigan*		51-54	2,856		airra Taylor (13)		Four Players (7)	
Dec. 10	at Iowa State	,	6-85	12,244		e Printy (14)		Morgan Johnson (11)	
Dec. 20	Drake	,	73-61	4,312		e Printy (22)		Kelly Krei (9)	
Dec. 22	South Dakota St	,	82-69	2,440	Jaim	e Printy (18)		Morgan Johnson (9)	
Dec. 28	at Penn State*	L, 7	'3-77	4,286	Kam	ille Wahlin (27)		Kachine Alexander (8)	
Dec. 31	Wisconsin*	W,	61-51	3,276	Kach	nine Alexander	(21)	Kachine Alexander (10)	
Jan. 3	at Minnesota*	L, 6	59-72	5,008	Jaim	e Printy (26)		Kachine Alexander (11)	
Jan. 7	at Michigan*	L, 6	53-46	1,532	Jaim	e Printy (12)		Kachine Alexander (12)	
Jan. 14	Penn State*	L, 6	68-62	3,148	Jaim	e Printy (26)		Kachine Alexander (13)	
Jan. 17	at Purdue*	L, 5	59-81	9,041	Kacł	nine Alexander (18)	Morgan Johnson (10)	
Jan. 21	at Illinois*	W,	74-65	1,314	Jaim	e Printy (22)		Kachine Alexander (12)	
Jan. 24	Northwestern*	W,	78-69	3,788	Jaim	e Printy (23)		Morgan Johnson (7)	
Jan. 31	Purdue*	W,	70-50	7,737	Johr	nson, Alexander	(16)	Morgan Johnson (11)	
Feb. 4	at Ohio State*								
Feb. 7	Michigan State*	:							
Feb. 11	at Indiana*								
Feb. 14	Illinois*								
Eab 10	Minnosoto*								

- Feb. 18 Minnesota*
- Feb. 21 at Northwestern*
- Feb. 25 Indiana*
- Feb. 28 at Wisconsin*
- ^ KCRG-TV9 Hawkeye Challenge, Iowa City, IA
- # Nugget Classic, Reno, NV
- \$ Big Ten/ACC Challenge
- * Big Ten Conference Game
- % Big Ten Tournment, Indianapolis, IN

Attendance Summary	Games	Totals	Average
Home	12	37947	3162
Away	7	35032	5005
Neutral	2	997	498
Totals	21	76802	3657

Domen & Basketball

Game-by-Game Statistics

| 67
51
75
67 | 29-77
21-55 | .377

 | 4.22 |

 | | | |
 | | | | ST
 |
|----------------------|---
--
--
--|---
--
--	--
--
--|---|--|---|
| 75 | 21-55 |

 | 4-22 | .182

 | 5-7 | .714 | 50 | 12
 | 19 | 15 | 3 | 9
 |
| | | .382

 | 5-20 | .250

 | 4-7 | .571 | 34 | 10
 | 14 | 24 | 2 | 6
 |
| 67 | 22-58 | .379

 | 9-26 | .346

 | 22-30 | .733 | 39 | 13
 | 10 | 11 | 4 | 5
 |
| 10 | 26-57 | .456

 | 4-15 | .267

 | 11-13 | .846 | 35 | 23
 | 17 | 15 | 4 | 5
 |
| 55 | 21-59 | .356

 | 4-19 | .211

 | 9-14 | .643 | 42 | 14
 | 12 | 17 | 2 | 5
 |
| 66 | 26-69 | .377

 | 6-16 | .375

 | 8-12 | .667 | 46 | 18
 | 11 | 13 | 4 | 11
 |
| 81 | 28-54 | .519

 | 8-17 | .471

 | 17-21 | .810 | 34 | 21
 | 12 | 18 | 8 | 6
 |
| 70 | 23-64 | .359

 | 5-21 | .238

 | 19-24 | .792 | 42 | 19
 | 14 | 16 | 0 | 7
 |
| 78 | 31-69 | .449

 | 9-21 | .429

 | 7-9 | .778 | 49 | 10
 | 21 | 14 | 7 | 6
 |
| 54 | 23-65 | .354

 | 4-14 | .286

 | 4-14 | .286 | 38 | 15
 | 18 | 13 | 1 | 5
 |
| 66 | 25-53 | .472

 | 9-18 | .500

 | 7-11 | .636 | 33 | 21
 | 17 | 22 | 6 | 6
 |
| 69 | 24-63 | .381

 | 2-13 | .154

 | 19-22 | .864 | 36 | 15
 | 10 | 14 | 5 | 14
 |
| 72 | 22-56 | .393

 | 12-27 | .444

 | 16-16 | 1.000 | 38 | 17
 | 17 | 21 | 1 | 7
 |
| 69 | 24-62 | .387

 | 7-21 | .333

 | 14-22 | .636 | 35 | 12
 | 14 | 13 | 3 | 8
 |
| 67 | 26-40 | .400

 | 9-21 | .429

 | 10-12 | .833 | 30 | 12
 | 14 | 17 | 2 | 9
 |
| 72 | 30-66 | .455

 | 5-21 | .238

 | 7-8 | .875 | 45 | 18
 | 14 | 22 | 1 | 9
 |
| 51 | 21-58 | .362

 | 5-24 | .208

 | 4-8 | .500 | 41 | 11
 | 13 | 18 | 5 | 5
 |
| 54 | 23-58 | .397

 | 4-18 | .222

 | 4-9 | .444 | 37 | 15
 | 14 | 14 | 7 | 6
 |
| 66 | 24-50 | .480

 | 9-17 | .529

 | 9-9 | 1.000 | 28 | 20
 | 14 | 19 | 7 | 2
 |
| 85 | 28-62 | .452

 | 16-34 | .471

 | 13-17 | .765 | 32 | 13
 | 21 | 9 | 4 | 9
 |
| 73 | 30-61 | .492

 | 8-17 | .471

 | 5-7 | .714 | 42 | 5
 | 20 | 17 | 6 | 5
 |
| 61 | 25-61 | .410

 | 11-22 | .500

 | 0-0 | .000 | 27 | 11
 | 17 | 16 | 2 | 6
 |
| 82 | 27-69 | .391

 | 7-19 | .368

 | 21-29 | .724 | 46 | 17
 | 13 | 17 | 2 | 9
 |
| 69 | 24-54 | .444

 | 5-18 | .278

 | 16-20 | .800 | 34 | 26
 | 13 | 23 | 3 | 7
 |
| 73 | 26-78 | .333

 | 11-34 | .324

 | 10-12 | .833 | 39 | 19
 | 11 | 17 | 2 | 9
 |
| 77 | 27-64 | .422

 | 2-10 | .200

 | 21-24 | .875 | 49 | 18
 | 14 | 0 | 9 | 9
 |
| 61 | 19-46 | .413

 | 6-18 | .333

 | 17-28 | .607 | 36 | 10
 | 14 | 23 | 3 | 12
 |
| 51 | 19-56 | .339

 | 5-20 | .250

 | 8-12 | .667 | 38 | 25
 | 8 | 24 | 2 | 10
 |
| 69 | 21-54 | .389

 | 7-21 | .333

 | 20-21 | .952 | 38 | 22
 | 13 | 26 | 6 | 12
 |
| 72 | 24-61 | .393

 | 9-22 | .409

 | 15-26 | .577 | 40 | 19
 | 15 | 23 | 5 | 12
 |
| 46 | 18-61 | .295

 | 5-24 | .208

 | 5-7 | .714 | 37 | 13
 | 9 | 12 | 6 | 8
 |
| 63 | 21-58 | .362

 | 8-25 | .320

 | 13-17 | .765 | 46 | 13
 | 13 | 12 | 6 | 4
 |
| 62 | 22-58 | 379

 | 8-22 | .364

 | 10-16 | .625 | 35 | 14
 | 15 | 22 | 7 | 6
 |
| 68 | 26-63 | .413

 | 6-16 | .375

 | 10-13 | .769 | 44 | 19
 | 15 | 20 | 2 | 8
 |
| 59 | 20-54 | .370

 | 5-18 | .278

 | 14-18 | .778 | 30 | 21
 | 10 | 19 | 4 | 6
 |
| 81 | 27-56 | .482

 | 8-17 | .471

 | 19-25 | .760 | 35 | 17
 | 18 | 12 | 3 | 11
 |
| 74 | 25-49 | .510

 | 9-20 | .450

 | 15-22 | .682 | 37 | 18
 | 13 | 19 | 5 | 7
 |
| 65 | 25-69 | .362

 | 4-16 | .250

 | 11-18 | .611 | 38 | 19
 | 12 | 9 | 5 | 9
 |
| 78 | 21-49 | .429

 | 5-11 | .455

 | 31-37 | .838 | 32 | 17
 | 9 | 17 | 2 | 7
 |
| 69 | 25-51 | .490

 | 7-11 | .636

 | 12-14 | .857 | 28 | 25
 | 20 | 19 | 4 | 10
 |
| 70 | 24-60 | .400

 | 5-21 | .238

 | 17-28 | .607 | 49 | 17
 | 14 | 15 | 3 | 5
 |
| 50 | 18-49 | .367

 | 4-13 | .308

 | 10-24 | .417 | 35 | 22
 | 9 | 18 | 3 | 8
 |
| | 81 70 78 54 66 69 72 61 51 61 51 61 51 63 63 69 73 73 61 51 69 72 61 51 69 72 61 51 69 72 61 51 69 72 61 51 69 72 73 61 51 62 68 59 81 74 65 78 69 70 | 81 28-54 70 23-64 78 31-69 54 23-65 66 25-53 69 24-63 72 22-56 69 24-62 67 26-40 72 30-66 51 21-58 54 23-58 66 24-50 85 28-62 73 30-61 61 25-61 82 27-69 69 24-54 73 30-61 61 25-61 82 27-69 69 24-54 73 26-78 77 27-64 61 19-46 51 19-56 69 21-54 72 24-61 46 18-61 63 21-58 68 26-63 59 20-54 81 27-56 <td>81$28-54$.519$70$$23-64$.359$78$$31-69$.449$54$$23-65$.354$66$$25-53$.472$69$$24-63$.381$72$$22-56$.393$69$$24-62$.387$67$$26-40$.400$72$$30-66$.455$51$$21-58$.362$54$$23-58$.397$66$$24-50$.480$85$$28-62$.452$73$$30-61$.492$61$$25-61$.410$82$$27-69$.391$69$$24-54$.444$73$$26-78$.333$77$$27-64$.422$61$19-46.413$51$19-56.339$69$$21-54$.389$72$$24-61$.393$46$18-61.295$63$$21-58$.362$62$$22-58$379$68$$26-63$.413$59$$20-54$.370$81$$27-56$.482$74$$25-49$.510$65$$25-69$.362$78$$21-49$.429$69$$25-51$.490$70$$24-60$.400</td> <td>81$28-54$$.519$$8-17$$70$$23-64$$.359$$5-21$$78$$31-69$$.449$$9-21$$54$$23-65$$.354$$4-14$$66$$25-53$$.472$$9-18$$69$$24-63$$.381$$2-13$$72$$22-56$$.393$$12-27$$69$$24-62$$.387$$7-21$$67$$26-40$$.400$$9-21$$72$$30-66$$.455$$5-21$$51$$21-58$$.362$$5-24$$54$$23-58$$.397$$4-18$$66$$24-50$$.480$$9-17$$85$$28-62$$.452$$16-34$$73$$30-61$$.492$$8-17$$61$$25-61$$.410$$11-22$$82$$27-69$$.391$$7-19$$69$$24-54$$.444$$5-18$$73$$26-78$$.333$$11-34$$77$$27-64$$.422$$2-10$$61$$19-46$$.413$$6-18$$51$$19-56$$.339$$5-20$$69$$21-54$$.389$$7-21$$72$$24-61$$.393$$9-22$$46$$18-61$$.295$$5-24$$63$$21-58$$.362$$8-25$$62$$22-58$$.379$$8-22$$63$$21-54$$.3413$$6-16$$59$$20-54$$.370$$5-18$$81$$27-56$$.482$$8-17$<!--</td--><td>81$28-54$$.519$$8-17$$.471$$70$$23-64$$.359$$5-21$$.238$$78$$31-69$$.449$$9-21$$.429$$54$$23-65$$.354$$4-14$$.286$$66$$25-53$$.472$$9-18$$.500$$69$$24-63$$.381$$2-13$$.154$$72$$22-56$$.393$$12-27$$.444$$69$$24-62$$.387$$7-21$$.333$$67$$26-40$$.400$$9-21$$.429$$72$$30-66$$.455$$5-21$$.238$$51$$21-58$$.362$$5-24$$.208$$54$$23-58$$.397$$4-18$$.222$$66$$24-50$$.480$$9-17$$.529$$85$$28-62$$.452$$16-34$$.471$$73$$30-61$$.492$$8-17$$.471$$61$$25-61$$.410$$11-22$$.500$$82$$27-69$$.391$$7-19$$.368$$69$$24-54$$.444$$5-18$$.278$$73$$26-78$$.333$$11-34$$.324$$77$$27-64$$.422$$2-10$$.200$$61$$19-46$$.413$$6-18$$.333$$51$$19-56$$.339$$5-20$$.250$$69$$21-54$$.379$$8-22$$.364$$63$$21-58$$.362$$8-25$$.320$$63$$21-54$$.37$</td><td>$81$$28-54$$.519$$8\cdot17$$.471$$17\cdot21$70$23-64$$.359$$5\cdot21$$.238$$19\cdot24$78$31-69$$.449$$9\cdot21$$.429$$7\cdot9$$54$$23-65$$.354$$4\cdot14$$.286$$4\cdot14$$66$$25\cdot53$$.472$$9\cdot18$$.500$$7\cdot11$$69$$24-63$$.381$$2\cdot13$$.154$$19\cdot22$$72$$22\cdot56$$.393$$12\cdot27$$.444$$16\cdot16$$69$$24-62$$.387$$7\cdot21$$.333$$14\cdot22$$67$$26-40$$.400$$9\cdot21$$.429$$10\cdot12$$72$$30\cdot66$$.455$$5\cdot21$$.238$$7\cdot8$$51$$21\cdot58$$.362$$5\cdot24$$.208$$4\cdot8$$54$$23\cdot58$$.397$$4\cdot18$$.222$$4\cdot9$$66$$24\cdot50$$.480$$9\cdot17$$.529$$9\cdot9$$85$$28\cdot62$$.452$$16\cdot34$$.471$$13\cdot17$$73$$30\cdot61$$.492$$8\cdot17$$.471$$5\cdot7$$61$$25\cdot61$$.410$$11\cdot22$$.500$$0\cdot0$$82$$27\cdot69$$.391$$7\cdot19$$.368$$21\cdot29$$69$$24\cdot54$$.444$$5\cdot18$$.278$$16\cdot20$$73$$26\cdot78$$.333$$11\cdot34$$.324$$10\cdot12$$77$$27\cdot64$$.422$$2\cdot10$$.200$$21\cdot24$$61$$19\cdot46$$.413$$6\cdot18$$.333$</td><td>$81$$28-54$$.519$$8.17$$.471$$17-21$$.810$70$23-64$$.359$$5-21$$.238$$19-24$$.792$78$31-69$$.449$$9-21$$.429$$7-9$$.778$$54$$23-65$$.354$$4\cdot14$$.286$$4\cdot14$$.286$$66$$25-53$$.472$$9\cdot18$$.500$$7\cdot11$$.636$$69$$24-63$$.381$$2\cdot13$$.154$$19\cdot22$$.864$$72$$22\cdot56$$.393$$12\cdot27$$.444$$16\cdot16$$1.000$$69$$24-62$$.387$$7\cdot21$$.333$$14\cdot22$$.636$$67$$26\cdot40$$.400$$9\cdot21$$.429$$10\cdot12$$.833$$72$$30\cdot66$$.455$$5\cdot21$$.238$$.78$$.875$$51$$21\cdot58$$.362$$5\cdot24$$.208$$4\cdot8$$.500$$54$$23\cdot58$$.397$$4\cdot18$$.222$$4\cdot9$$.444$$66$$24\cdot50$$.480$$9\cdot17$$.529$$9\cdot9$$1.000$$85$$28\cdot62$$.452$$16\cdot34$$.471$$13\cdot17$$.765$$73$$30\cdot61$$.492$$8\cdot17$$.471$$5\cdot7$$.714$$61$$25\cdot61$$.410$$11\cdot22$$.500$$0\cdot0$$.000$$82$$27\cdot69$$.331$$7\cdot19$$.368$$21\cdot29$$.724$$69$$24\cdot54$$.444$$5\cdot18$$.278$$16\cdot20$$.800$</td><td>$81$$28\cdot54$$.519$$8\cdot17$$.471$$17\cdot21$$.810$$34$$70$$23\cdot64$$.359$$5\cdot21$$.238$$19\cdot24$$.792$$42$$78$$31\cdot69$$.449$$9\cdot21$$.429$$7\cdot9$$.778$$49$$54$$23\cdot65$$.354$$4\cdot14$$.226$$4\cdot14$$.226$$38$$66$$25\cdot53$$.472$$9\cdot18$$.500$$7\cdot11$$.636$$33$$69$$24\cdot63$$.381$$2\cdot13$$.154$$19\cdot22$$.864$$36$$72$$22\cdot56$$.393$$12\cdot27$$.444$$16\cdot16$$1.000$$38$$69$$24\cdot62$$.387$$7\cdot21$$.333$$14\cdot22$$.636$$35$$67$$2e\cdot40$$.400$$9\cdot21$$.429$$10\cdot12$$.833$$30$$72$$30\cdot66$$.455$$5\cdot21$$.238$$7\cdot8$$.875$$45$$51$$21\cdot58$$.397$$4\cdot18$$.222$$4\cdot9$$.444$$37$$54$$23\cdot58$$.397$$4\cdot18$$.222$$4\cdot9$$.444$$37$$54$$23\cdot58$$.397$$4\cdot18$$.222$$4\cdot9$$.444$$37$$54$$23\cdot58$$.397$$4\cdot18$$.222$$4\cdot9$$.444$$37$$54$$23\cdot58$$.397$$4\cdot18$$.222$$4\cdot9$$.444$$37$$54$$23\cdot58$$.397$$4\cdot18$$.222$$4\cdot9$$.1000$$28$$85$<td< td=""><td>81$28.54$$.519$$8.17$$.471$$17.21$$.810$$34$$21$$70$$23.64$$.359$$5.21$$.238$$19.24$$.792$$42$$19$$78$$31.69$$.449$$9.21$$.429$$7.9$$.778$$49$$10$$54$$23.65$$.354$$4.14$$.286$$4.14$$.286$$381$$21$$69$$24.63$$.381$$2.13$$.154$$19.22$$.864$$36$$15$$72$$22.56$$.393$$12.27$$.444$$16.16$$1.000$$38$$17$$69$$24.62$$.387$$7.21$$.333$$14.22$$.636$$35$$12$$67$$26.40$$.400$$9.21$$.429$$10.12$$.833$$30$$12$$72$$30.66$$.455$$5.21$$.238$$7.8$$.875$$45$$18$$51$$21.58$$.362$$5.24$$.208$$4.8$$.500$$41$$11$$54$$23.58$$.397$$4.18$$.222$$4.9$$.444$$37$$15$$66$$24.50$$.480$$9.17$$.529$$9.9$$1.000$$28$$20$$85$$28.62$$.452$$16.34$$.471$$13.17$$.714$$42$$5$$61$$25.61$$.410$$11.22$$.500$$0.0$$.000$$27$$11$$82$$27.69$$.391$$.719$$.368$$21$</td><td>81$28.54$$.519$$8.17$$.471$$17.21$$.810$$34$$21$$12$$70$$23.64$$.359$$5.21$$.238$$19.24$$.792$$42$$19$$14$$78$$31.69$$.449$$9.21$$.429$$7.9$$.772$$426$$19$$10$$211$$54$$23.65$$.354$$4.14$$.286$$4.14$$.286$$38$$15$$18$$66$$25.53$$.472$$9.18$$.500$$7.11$$.636$$33$$21$$177$$69$$24.63$$.381$$2.13$$.154$$19.22$$.864$$36$$15$$10$$72$$22.56$$.393$$12.27$$.444$$16.16$$1.000$$38$$17$$17$$69$$24.62$$.387$$7.21$$.333$$14.22$$.636$$35$$12$$14$$72$$30.66$$.455$$5.21$$238$$78$$8.75$$45$$18$$14$$51$$21.58$$.362$$5.24$$.208$$4.8$$.500$$41$$11$$13$$54$$23.58$$.397$$4.18$$.222$$4.9$$.444$$37$$15$$14$$66$$24.50$$.480$$9.17$$.529$$9.9$$1.000$$28$$20$$14$$85$$28.62$$.452$$16.34$$.471$$13.17$$.755$$32$$13$$21$$73$$30.61$$.492$</td><td>81$28.54$$.519$$8.17$$.471$$17.21$$.810$$34$$21$$12$$18$$70$$22.64$$.359$$5.21$$.238$$19.24$$.792$$42$$19$$14$$16$$78$$31.69$$.449$$9.21$$.428$$7.9$$.778$$49$$10$$21$$14$$54$$22.65$$.354$$4.14$$.286$$4.14$$.286$$38$$15$$18$$13$$66$$25.53$$.472$$9.18$$.500$$7.11$$.636$$33$$21$$17$$22$$69$$24.62$$.387$$7.21$$.333$$14.22$$.864$$36$$15$$10$$14$$72$$22.56$$.393$$12.27$$.444$$16.16$$1.000$$38$$17$$17$$21$$69$$24.62$$.387$$7.21$$.333$$14.22$$.636$$35$$12$$14$$13$$67$$26.40$$.400$$9.21$$.429$$10.12$$.833$$30$$12$$14$$17$$72$$30.66$$.455$$5.21$$.238$$.78$$.875$$45$$18$$422$$51$$21.58$$.362$$5.24$$.208$$4.8$$.500$$41$$11$$13$$18$$54$$23.58$$.397$$4.18$$.222$$4.9$$.444$$37$$15$$14$$14$$66$$24.50$$.480$$9.17$<t< td=""><td>$81$$28-54$$5.19$$8-17$$.471$$17-21$$.810$$34$$21$$12$$18$$8$$70$$23-64$$.359$$5-21$$.238$$19-24$$.792$$42$$19$$14$$16$$0$$78$$31-69$$.449$$9-21$$.42$$19-24$$.792$$42$$19$$14$$16$$0$$54$$23-65$$.354$$4-14$$.286$$4-14$$.286$$38$$15$$18$$13$$1$$66$$25-53$$.472$$9-18$$.500$$7\cdot11$$.636$$33$$21$$17$$22$$66$$69$$24-62$$.387$$7\cdot21$$.333$$14-22$$.636$$35$$12$$14$$13$$3$$67$$26-40$$.400$$9-21$$.429$$10\cdot12$$.833$$30$$12$$14$$17$$2$$72$$30-66$$.455$$5\cdot21$$.238$$7\cdot8$$.875$$45$$18$$14$$22$$11$$51$$21\cdot58$$.362$$5\cdot24$$.208$$4\cdot8$$.500$$41$$11$$13$$18$$5$$54$$23\cdot58$$.397$$-18$$.222$$4\cdot9$$444$$37$$14$$47$$7$$56$$24-50$$.480$$9-17$$5\cdot7$$7\cdot14$$42$$5$$20$$17$$6$$66$$24-50$$.480$$9-17$$5\cdot7$$7\cdot14$$42$$5$<t< td=""></t<></td></t<></td></td<></td></td> | 81 $28-54$.519 70 $23-64$.359 78 $31-69$.449 54 $23-65$.354 66 $25-53$.472 69 $24-63$.381 72 $22-56$.393 69 $24-62$.387 67 $26-40$.400 72 $30-66$.455 51 $21-58$.362 54 $23-58$.397 66 $24-50$.480 85 $28-62$.452 73 $30-61$.492 61 $25-61$.410 82 $27-69$.391 69 $24-54$.444 73 $26-78$.333 77 $27-64$.422 61 19-46.413 51 19-56.339 69 $21-54$.389 72 $24-61$.393 46 18-61.295 63 $21-58$.362 62 $22-58$ 379 68 $26-63$.413 59 $20-54$.370 81 $27-56$.482 74 $25-49$.510 65 $25-69$.362 78 $21-49$.429 69 $25-51$.490 70 $24-60$.400 | 81 $28-54$ $.519$ $8-17$ 70 $23-64$ $.359$ $5-21$ 78 $31-69$ $.449$ $9-21$ 54 $23-65$ $.354$ $4-14$ 66 $25-53$ $.472$ $9-18$ 69 $24-63$ $.381$ $2-13$ 72 $22-56$ $.393$ $12-27$ 69 $24-62$ $.387$ $7-21$ 67 $26-40$ $.400$ $9-21$ 72 $30-66$ $.455$ $5-21$ 51 $21-58$ $.362$ $5-24$ 54 $23-58$ $.397$ $4-18$ 66 $24-50$ $.480$ $9-17$ 85 $28-62$ $.452$ $16-34$ 73 $30-61$ $.492$ $8-17$ 61 $25-61$ $.410$ $11-22$ 82 $27-69$ $.391$ $7-19$ 69 $24-54$ $.444$ $5-18$ 73 $26-78$ $.333$ $11-34$ 77 $27-64$ $.422$ $2-10$ 61 $19-46$ $.413$ $6-18$ 51 $19-56$ $.339$ $5-20$ 69 $21-54$ $.389$ $7-21$ 72 $24-61$ $.393$ $9-22$ 46 $18-61$ $.295$ $5-24$ 63 $21-58$ $.362$ $8-25$ 62 $22-58$ $.379$ $8-22$ 63 $21-54$ $.3413$ $6-16$ 59 $20-54$ $.370$ $5-18$ 81 $27-56$ $.482$ $8-17$ </td <td>81$28-54$$.519$$8-17$$.471$$70$$23-64$$.359$$5-21$$.238$$78$$31-69$$.449$$9-21$$.429$$54$$23-65$$.354$$4-14$$.286$$66$$25-53$$.472$$9-18$$.500$$69$$24-63$$.381$$2-13$$.154$$72$$22-56$$.393$$12-27$$.444$$69$$24-62$$.387$$7-21$$.333$$67$$26-40$$.400$$9-21$$.429$$72$$30-66$$.455$$5-21$$.238$$51$$21-58$$.362$$5-24$$.208$$54$$23-58$$.397$$4-18$$.222$$66$$24-50$$.480$$9-17$$.529$$85$$28-62$$.452$$16-34$$.471$$73$$30-61$$.492$$8-17$$.471$$61$$25-61$$.410$$11-22$$.500$$82$$27-69$$.391$$7-19$$.368$$69$$24-54$$.444$$5-18$$.278$$73$$26-78$$.333$$11-34$$.324$$77$$27-64$$.422$$2-10$$.200$$61$$19-46$$.413$$6-18$$.333$$51$$19-56$$.339$$5-20$$.250$$69$$21-54$$.379$$8-22$$.364$$63$$21-58$$.362$$8-25$$.320$$63$$21-54$$.37$</td> <td>$81$$28-54$$.519$$8\cdot17$$.471$$17\cdot21$70$23-64$$.359$$5\cdot21$$.238$$19\cdot24$78$31-69$$.449$$9\cdot21$$.429$$7\cdot9$$54$$23-65$$.354$$4\cdot14$$.286$$4\cdot14$$66$$25\cdot53$$.472$$9\cdot18$$.500$$7\cdot11$$69$$24-63$$.381$$2\cdot13$$.154$$19\cdot22$$72$$22\cdot56$$.393$$12\cdot27$$.444$$16\cdot16$$69$$24-62$$.387$$7\cdot21$$.333$$14\cdot22$$67$$26-40$$.400$$9\cdot21$$.429$$10\cdot12$$72$$30\cdot66$$.455$$5\cdot21$$.238$$7\cdot8$$51$$21\cdot58$$.362$$5\cdot24$$.208$$4\cdot8$$54$$23\cdot58$$.397$$4\cdot18$$.222$$4\cdot9$$66$$24\cdot50$$.480$$9\cdot17$$.529$$9\cdot9$$85$$28\cdot62$$.452$$16\cdot34$$.471$$13\cdot17$$73$$30\cdot61$$.492$$8\cdot17$$.471$$5\cdot7$$61$$25\cdot61$$.410$$11\cdot22$$.500$$0\cdot0$$82$$27\cdot69$$.391$$7\cdot19$$.368$$21\cdot29$$69$$24\cdot54$$.444$$5\cdot18$$.278$$16\cdot20$$73$$26\cdot78$$.333$$11\cdot34$$.324$$10\cdot12$$77$$27\cdot64$$.422$$2\cdot10$$.200$$21\cdot24$$61$$19\cdot46$$.413$$6\cdot18$$.333$</td> <td>$81$$28-54$$.519$$8.17$$.471$$17-21$$.810$70$23-64$$.359$$5-21$$.238$$19-24$$.792$78$31-69$$.449$$9-21$$.429$$7-9$$.778$$54$$23-65$$.354$$4\cdot14$$.286$$4\cdot14$$.286$$66$$25-53$$.472$$9\cdot18$$.500$$7\cdot11$$.636$$69$$24-63$$.381$$2\cdot13$$.154$$19\cdot22$$.864$$72$$22\cdot56$$.393$$12\cdot27$$.444$$16\cdot16$$1.000$$69$$24-62$$.387$$7\cdot21$$.333$$14\cdot22$$.636$$67$$26\cdot40$$.400$$9\cdot21$$.429$$10\cdot12$$.833$$72$$30\cdot66$$.455$$5\cdot21$$.238$$.78$$.875$$51$$21\cdot58$$.362$$5\cdot24$$.208$$4\cdot8$$.500$$54$$23\cdot58$$.397$$4\cdot18$$.222$$4\cdot9$$.444$$66$$24\cdot50$$.480$$9\cdot17$$.529$$9\cdot9$$1.000$$85$$28\cdot62$$.452$$16\cdot34$$.471$$13\cdot17$$.765$$73$$30\cdot61$$.492$$8\cdot17$$.471$$5\cdot7$$.714$$61$$25\cdot61$$.410$$11\cdot22$$.500$$0\cdot0$$.000$$82$$27\cdot69$$.331$$7\cdot19$$.368$$21\cdot29$$.724$$69$$24\cdot54$$.444$$5\cdot18$$.278$$16\cdot20$$.800$</td> <td>$81$$28\cdot54$$.519$$8\cdot17$$.471$$17\cdot21$$.810$$34$$70$$23\cdot64$$.359$$5\cdot21$$.238$$19\cdot24$$.792$$42$$78$$31\cdot69$$.449$$9\cdot21$$.429$$7\cdot9$$.778$$49$$54$$23\cdot65$$.354$$4\cdot14$$.226$$4\cdot14$$.226$$38$$66$$25\cdot53$$.472$$9\cdot18$$.500$$7\cdot11$$.636$$33$$69$$24\cdot63$$.381$$2\cdot13$$.154$$19\cdot22$$.864$$36$$72$$22\cdot56$$.393$$12\cdot27$$.444$$16\cdot16$$1.000$$38$$69$$24\cdot62$$.387$$7\cdot21$$.333$$14\cdot22$$.636$$35$$67$$2e\cdot40$$.400$$9\cdot21$$.429$$10\cdot12$$.833$$30$$72$$30\cdot66$$.455$$5\cdot21$$.238$$7\cdot8$$.875$$45$$51$$21\cdot58$$.397$$4\cdot18$$.222$$4\cdot9$$.444$$37$$54$$23\cdot58$$.397$$4\cdot18$$.222$$4\cdot9$$.444$$37$$54$$23\cdot58$$.397$$4\cdot18$$.222$$4\cdot9$$.444$$37$$54$$23\cdot58$$.397$$4\cdot18$$.222$$4\cdot9$$.444$$37$$54$$23\cdot58$$.397$$4\cdot18$$.222$$4\cdot9$$.444$$37$$54$$23\cdot58$$.397$$4\cdot18$$.222$$4\cdot9$$.1000$$28$$85$<td< td=""><td>81$28.54$$.519$$8.17$$.471$$17.21$$.810$$34$$21$$70$$23.64$$.359$$5.21$$.238$$19.24$$.792$$42$$19$$78$$31.69$$.449$$9.21$$.429$$7.9$$.778$$49$$10$$54$$23.65$$.354$$4.14$$.286$$4.14$$.286$$381$$21$$69$$24.63$$.381$$2.13$$.154$$19.22$$.864$$36$$15$$72$$22.56$$.393$$12.27$$.444$$16.16$$1.000$$38$$17$$69$$24.62$$.387$$7.21$$.333$$14.22$$.636$$35$$12$$67$$26.40$$.400$$9.21$$.429$$10.12$$.833$$30$$12$$72$$30.66$$.455$$5.21$$.238$$7.8$$.875$$45$$18$$51$$21.58$$.362$$5.24$$.208$$4.8$$.500$$41$$11$$54$$23.58$$.397$$4.18$$.222$$4.9$$.444$$37$$15$$66$$24.50$$.480$$9.17$$.529$$9.9$$1.000$$28$$20$$85$$28.62$$.452$$16.34$$.471$$13.17$$.714$$42$$5$$61$$25.61$$.410$$11.22$$.500$$0.0$$.000$$27$$11$$82$$27.69$$.391$$.719$$.368$$21$</td><td>81$28.54$$.519$$8.17$$.471$$17.21$$.810$$34$$21$$12$$70$$23.64$$.359$$5.21$$.238$$19.24$$.792$$42$$19$$14$$78$$31.69$$.449$$9.21$$.429$$7.9$$.772$$426$$19$$10$$211$$54$$23.65$$.354$$4.14$$.286$$4.14$$.286$$38$$15$$18$$66$$25.53$$.472$$9.18$$.500$$7.11$$.636$$33$$21$$177$$69$$24.63$$.381$$2.13$$.154$$19.22$$.864$$36$$15$$10$$72$$22.56$$.393$$12.27$$.444$$16.16$$1.000$$38$$17$$17$$69$$24.62$$.387$$7.21$$.333$$14.22$$.636$$35$$12$$14$$72$$30.66$$.455$$5.21$$238$$78$$8.75$$45$$18$$14$$51$$21.58$$.362$$5.24$$.208$$4.8$$.500$$41$$11$$13$$54$$23.58$$.397$$4.18$$.222$$4.9$$.444$$37$$15$$14$$66$$24.50$$.480$$9.17$$.529$$9.9$$1.000$$28$$20$$14$$85$$28.62$$.452$$16.34$$.471$$13.17$$.755$$32$$13$$21$$73$$30.61$$.492$</td><td>81$28.54$$.519$$8.17$$.471$$17.21$$.810$$34$$21$$12$$18$$70$$22.64$$.359$$5.21$$.238$$19.24$$.792$$42$$19$$14$$16$$78$$31.69$$.449$$9.21$$.428$$7.9$$.778$$49$$10$$21$$14$$54$$22.65$$.354$$4.14$$.286$$4.14$$.286$$38$$15$$18$$13$$66$$25.53$$.472$$9.18$$.500$$7.11$$.636$$33$$21$$17$$22$$69$$24.62$$.387$$7.21$$.333$$14.22$$.864$$36$$15$$10$$14$$72$$22.56$$.393$$12.27$$.444$$16.16$$1.000$$38$$17$$17$$21$$69$$24.62$$.387$$7.21$$.333$$14.22$$.636$$35$$12$$14$$13$$67$$26.40$$.400$$9.21$$.429$$10.12$$.833$$30$$12$$14$$17$$72$$30.66$$.455$$5.21$$.238$$.78$$.875$$45$$18$$422$$51$$21.58$$.362$$5.24$$.208$$4.8$$.500$$41$$11$$13$$18$$54$$23.58$$.397$$4.18$$.222$$4.9$$.444$$37$$15$$14$$14$$66$$24.50$$.480$$9.17$<t< td=""><td>$81$$28-54$$5.19$$8-17$$.471$$17-21$$.810$$34$$21$$12$$18$$8$$70$$23-64$$.359$$5-21$$.238$$19-24$$.792$$42$$19$$14$$16$$0$$78$$31-69$$.449$$9-21$$.42$$19-24$$.792$$42$$19$$14$$16$$0$$54$$23-65$$.354$$4-14$$.286$$4-14$$.286$$38$$15$$18$$13$$1$$66$$25-53$$.472$$9-18$$.500$$7\cdot11$$.636$$33$$21$$17$$22$$66$$69$$24-62$$.387$$7\cdot21$$.333$$14-22$$.636$$35$$12$$14$$13$$3$$67$$26-40$$.400$$9-21$$.429$$10\cdot12$$.833$$30$$12$$14$$17$$2$$72$$30-66$$.455$$5\cdot21$$.238$$7\cdot8$$.875$$45$$18$$14$$22$$11$$51$$21\cdot58$$.362$$5\cdot24$$.208$$4\cdot8$$.500$$41$$11$$13$$18$$5$$54$$23\cdot58$$.397$$-18$$.222$$4\cdot9$$444$$37$$14$$47$$7$$56$$24-50$$.480$$9-17$$5\cdot7$$7\cdot14$$42$$5$$20$$17$$6$$66$$24-50$$.480$$9-17$$5\cdot7$$7\cdot14$$42$$5$<t< td=""></t<></td></t<></td></td<></td> | 81 $28-54$ $.519$ $8-17$ $.471$ 70 $23-64$ $.359$ $5-21$ $.238$ 78 $31-69$ $.449$ $9-21$ $.429$ 54 $23-65$ $.354$ $4-14$ $.286$ 66 $25-53$ $.472$ $9-18$ $.500$ 69 $24-63$ $.381$ $2-13$ $.154$ 72 $22-56$ $.393$ $12-27$ $.444$ 69 $24-62$ $.387$ $7-21$ $.333$ 67 $26-40$ $.400$ $9-21$ $.429$ 72 $30-66$ $.455$ $5-21$ $.238$ 51 $21-58$ $.362$ $5-24$ $.208$ 54 $23-58$ $.397$ $4-18$ $.222$ 66 $24-50$ $.480$ $9-17$ $.529$ 85 $28-62$ $.452$ $16-34$ $.471$ 73 $30-61$ $.492$ $8-17$ $.471$ 61 $25-61$ $.410$ $11-22$ $.500$ 82 $27-69$ $.391$ $7-19$ $.368$ 69 $24-54$ $.444$ $5-18$ $.278$ 73 $26-78$ $.333$ $11-34$ $.324$ 77 $27-64$ $.422$ $2-10$ $.200$ 61 $19-46$ $.413$ $6-18$ $.333$ 51 $19-56$ $.339$ $5-20$ $.250$ 69 $21-54$ $.379$ $8-22$ $.364$ 63 $21-58$ $.362$ $8-25$ $.320$ 63 $21-54$ $.37$ | 81 $28-54$ $.519$ $8\cdot17$ $.471$ $17\cdot21$ 70 $23-64$ $.359$ $5\cdot21$ $.238$ $19\cdot24$ 78 $31-69$ $.449$ $9\cdot21$ $.429$ $7\cdot9$ 54 $23-65$ $.354$ $4\cdot14$ $.286$ $4\cdot14$ 66 $25\cdot53$ $.472$ $9\cdot18$ $.500$ $7\cdot11$ 69 $24-63$ $.381$ $2\cdot13$ $.154$ $19\cdot22$ 72 $22\cdot56$ $.393$ $12\cdot27$ $.444$ $16\cdot16$ 69 $24-62$ $.387$ $7\cdot21$ $.333$ $14\cdot22$ 67 $26-40$ $.400$ $9\cdot21$ $.429$ $10\cdot12$ 72 $30\cdot66$ $.455$ $5\cdot21$ $.238$ $7\cdot8$ 51 $21\cdot58$ $.362$ $5\cdot24$ $.208$ $4\cdot8$ 54 $23\cdot58$ $.397$ $4\cdot18$ $.222$ $4\cdot9$ 66 $24\cdot50$ $.480$ $9\cdot17$ $.529$ $9\cdot9$ 85 $28\cdot62$ $.452$ $16\cdot34$ $.471$ $13\cdot17$ 73 $30\cdot61$ $.492$ $8\cdot17$ $.471$ $5\cdot7$ 61 $25\cdot61$ $.410$ $11\cdot22$ $.500$ $0\cdot0$ 82 $27\cdot69$ $.391$ $7\cdot19$ $.368$ $21\cdot29$ 69 $24\cdot54$ $.444$ $5\cdot18$ $.278$ $16\cdot20$ 73 $26\cdot78$ $.333$ $11\cdot34$ $.324$ $10\cdot12$ 77 $27\cdot64$ $.422$ $2\cdot10$ $.200$ $21\cdot24$ 61 $19\cdot46$ $.413$ $6\cdot18$ $.333$ | 81 $28-54$ $.519$ 8.17 $.471$ $17-21$ $.810$ 70 $23-64$ $.359$ $5-21$ $.238$ $19-24$ $.792$ 78 $31-69$ $.449$ $9-21$ $.429$ $7-9$ $.778$ 54 $23-65$ $.354$ $4\cdot14$ $.286$ $4\cdot14$ $.286$ 66 $25-53$ $.472$ $9\cdot18$ $.500$ $7\cdot11$ $.636$ 69 $24-63$ $.381$ $2\cdot13$ $.154$ $19\cdot22$ $.864$ 72 $22\cdot56$ $.393$ $12\cdot27$ $.444$ $16\cdot16$ 1.000 69 $24-62$ $.387$ $7\cdot21$ $.333$ $14\cdot22$ $.636$ 67 $26\cdot40$ $.400$ $9\cdot21$ $.429$ $10\cdot12$ $.833$ 72 $30\cdot66$ $.455$ $5\cdot21$ $.238$ $.78$ $.875$ 51 $21\cdot58$ $.362$ $5\cdot24$ $.208$ $4\cdot8$ $.500$ 54 $23\cdot58$ $.397$ $4\cdot18$ $.222$ $4\cdot9$ $.444$ 66 $24\cdot50$ $.480$ $9\cdot17$ $.529$ $9\cdot9$ 1.000 85 $28\cdot62$ $.452$ $16\cdot34$ $.471$ $13\cdot17$ $.765$ 73 $30\cdot61$ $.492$ $8\cdot17$ $.471$ $5\cdot7$ $.714$ 61 $25\cdot61$ $.410$ $11\cdot22$ $.500$ $0\cdot0$ $.000$ 82 $27\cdot69$ $.331$ $7\cdot19$ $.368$ $21\cdot29$ $.724$ 69 $24\cdot54$ $.444$ $5\cdot18$ $.278$ $16\cdot20$ $.800$ | 81 $28\cdot54$ $.519$ $8\cdot17$ $.471$ $17\cdot21$ $.810$ 34 70 $23\cdot64$ $.359$ $5\cdot21$ $.238$ $19\cdot24$ $.792$ 42 78 $31\cdot69$ $.449$ $9\cdot21$ $.429$ $7\cdot9$ $.778$ 49 54 $23\cdot65$ $.354$ $4\cdot14$ $.226$ $4\cdot14$ $.226$ 38 66 $25\cdot53$ $.472$ $9\cdot18$ $.500$ $7\cdot11$ $.636$ 33 69 $24\cdot63$ $.381$ $2\cdot13$ $.154$ $19\cdot22$ $.864$ 36 72 $22\cdot56$ $.393$ $12\cdot27$ $.444$ $16\cdot16$ 1.000 38 69 $24\cdot62$ $.387$ $7\cdot21$ $.333$ $14\cdot22$ $.636$ 35 67 $2e\cdot40$ $.400$ $9\cdot21$ $.429$ $10\cdot12$ $.833$ 30 72 $30\cdot66$ $.455$ $5\cdot21$ $.238$ $7\cdot8$ $.875$ 45 51 $21\cdot58$ $.397$ $4\cdot18$ $.222$ $4\cdot9$ $.444$ 37 54 $23\cdot58$ $.397$ $4\cdot18$ $.222$ $4\cdot9$ $.1000$ 28 85 <td< td=""><td>81$28.54$$.519$$8.17$$.471$$17.21$$.810$$34$$21$$70$$23.64$$.359$$5.21$$.238$$19.24$$.792$$42$$19$$78$$31.69$$.449$$9.21$$.429$$7.9$$.778$$49$$10$$54$$23.65$$.354$$4.14$$.286$$4.14$$.286$$381$$21$$69$$24.63$$.381$$2.13$$.154$$19.22$$.864$$36$$15$$72$$22.56$$.393$$12.27$$.444$$16.16$$1.000$$38$$17$$69$$24.62$$.387$$7.21$$.333$$14.22$$.636$$35$$12$$67$$26.40$$.400$$9.21$$.429$$10.12$$.833$$30$$12$$72$$30.66$$.455$$5.21$$.238$$7.8$$.875$$45$$18$$51$$21.58$$.362$$5.24$$.208$$4.8$$.500$$41$$11$$54$$23.58$$.397$$4.18$$.222$$4.9$$.444$$37$$15$$66$$24.50$$.480$$9.17$$.529$$9.9$$1.000$$28$$20$$85$$28.62$$.452$$16.34$$.471$$13.17$$.714$$42$$5$$61$$25.61$$.410$$11.22$$.500$$0.0$$.000$$27$$11$$82$$27.69$$.391$$.719$$.368$$21$</td><td>81$28.54$$.519$$8.17$$.471$$17.21$$.810$$34$$21$$12$$70$$23.64$$.359$$5.21$$.238$$19.24$$.792$$42$$19$$14$$78$$31.69$$.449$$9.21$$.429$$7.9$$.772$$426$$19$$10$$211$$54$$23.65$$.354$$4.14$$.286$$4.14$$.286$$38$$15$$18$$66$$25.53$$.472$$9.18$$.500$$7.11$$.636$$33$$21$$177$$69$$24.63$$.381$$2.13$$.154$$19.22$$.864$$36$$15$$10$$72$$22.56$$.393$$12.27$$.444$$16.16$$1.000$$38$$17$$17$$69$$24.62$$.387$$7.21$$.333$$14.22$$.636$$35$$12$$14$$72$$30.66$$.455$$5.21$$238$$78$$8.75$$45$$18$$14$$51$$21.58$$.362$$5.24$$.208$$4.8$$.500$$41$$11$$13$$54$$23.58$$.397$$4.18$$.222$$4.9$$.444$$37$$15$$14$$66$$24.50$$.480$$9.17$$.529$$9.9$$1.000$$28$$20$$14$$85$$28.62$$.452$$16.34$$.471$$13.17$$.755$$32$$13$$21$$73$$30.61$$.492$</td><td>81$28.54$$.519$$8.17$$.471$$17.21$$.810$$34$$21$$12$$18$$70$$22.64$$.359$$5.21$$.238$$19.24$$.792$$42$$19$$14$$16$$78$$31.69$$.449$$9.21$$.428$$7.9$$.778$$49$$10$$21$$14$$54$$22.65$$.354$$4.14$$.286$$4.14$$.286$$38$$15$$18$$13$$66$$25.53$$.472$$9.18$$.500$$7.11$$.636$$33$$21$$17$$22$$69$$24.62$$.387$$7.21$$.333$$14.22$$.864$$36$$15$$10$$14$$72$$22.56$$.393$$12.27$$.444$$16.16$$1.000$$38$$17$$17$$21$$69$$24.62$$.387$$7.21$$.333$$14.22$$.636$$35$$12$$14$$13$$67$$26.40$$.400$$9.21$$.429$$10.12$$.833$$30$$12$$14$$17$$72$$30.66$$.455$$5.21$$.238$$.78$$.875$$45$$18$$422$$51$$21.58$$.362$$5.24$$.208$$4.8$$.500$$41$$11$$13$$18$$54$$23.58$$.397$$4.18$$.222$$4.9$$.444$$37$$15$$14$$14$$66$$24.50$$.480$$9.17$<t< td=""><td>$81$$28-54$$5.19$$8-17$$.471$$17-21$$.810$$34$$21$$12$$18$$8$$70$$23-64$$.359$$5-21$$.238$$19-24$$.792$$42$$19$$14$$16$$0$$78$$31-69$$.449$$9-21$$.42$$19-24$$.792$$42$$19$$14$$16$$0$$54$$23-65$$.354$$4-14$$.286$$4-14$$.286$$38$$15$$18$$13$$1$$66$$25-53$$.472$$9-18$$.500$$7\cdot11$$.636$$33$$21$$17$$22$$66$$69$$24-62$$.387$$7\cdot21$$.333$$14-22$$.636$$35$$12$$14$$13$$3$$67$$26-40$$.400$$9-21$$.429$$10\cdot12$$.833$$30$$12$$14$$17$$2$$72$$30-66$$.455$$5\cdot21$$.238$$7\cdot8$$.875$$45$$18$$14$$22$$11$$51$$21\cdot58$$.362$$5\cdot24$$.208$$4\cdot8$$.500$$41$$11$$13$$18$$5$$54$$23\cdot58$$.397$$-18$$.222$$4\cdot9$$444$$37$$14$$47$$7$$56$$24-50$$.480$$9-17$$5\cdot7$$7\cdot14$$42$$5$$20$$17$$6$$66$$24-50$$.480$$9-17$$5\cdot7$$7\cdot14$$42$$5$<t< td=""></t<></td></t<></td></td<> | 81 28.54 $.519$ 8.17 $.471$ 17.21 $.810$ 34 21 70 23.64 $.359$ 5.21 $.238$ 19.24 $.792$ 42 19 78 31.69 $.449$ 9.21 $.429$ 7.9 $.778$ 49 10 54 23.65 $.354$ 4.14 $.286$ 4.14 $.286$ 381 21 69 24.63 $.381$ 2.13 $.154$ 19.22 $.864$ 36 15 72 22.56 $.393$ 12.27 $.444$ 16.16 1.000 38 17 69 24.62 $.387$ 7.21 $.333$ 14.22 $.636$ 35 12 67 26.40 $.400$ 9.21 $.429$ 10.12 $.833$ 30 12 72 30.66 $.455$ 5.21 $.238$ 7.8 $.875$ 45 18 51 21.58 $.362$ 5.24 $.208$ 4.8 $.500$ 41 11 54 23.58 $.397$ 4.18 $.222$ 4.9 $.444$ 37 15 66 24.50 $.480$ 9.17 $.529$ 9.9 1.000 28 20 85 28.62 $.452$ 16.34 $.471$ 13.17 $.714$ 42 5 61 25.61 $.410$ 11.22 $.500$ 0.0 $.000$ 27 11 82 27.69 $.391$ $.719$ $.368$ 21 | 81 28.54 $.519$ 8.17 $.471$ 17.21 $.810$ 34 21 12 70 23.64 $.359$ 5.21 $.238$ 19.24 $.792$ 42 19 14 78 31.69 $.449$ 9.21 $.429$ 7.9 $.772$ 426 19 10 211 54 23.65 $.354$ 4.14 $.286$ 4.14 $.286$ 38 15 18 66 25.53 $.472$ 9.18 $.500$ 7.11 $.636$ 33 21 177 69 24.63 $.381$ 2.13 $.154$ 19.22 $.864$ 36 15 10 72 22.56 $.393$ 12.27 $.444$ 16.16 1.000 38 17 17 69 24.62 $.387$ 7.21 $.333$ 14.22 $.636$ 35 12 14 72 30.66 $.455$ 5.21 238 78 8.75 45 18 14 51 21.58 $.362$ 5.24 $.208$ 4.8 $.500$ 41 11 13 54 23.58 $.397$ 4.18 $.222$ 4.9 $.444$ 37 15 14 66 24.50 $.480$ 9.17 $.529$ 9.9 1.000 28 20 14 85 28.62 $.452$ 16.34 $.471$ 13.17 $.755$ 32 13 21 73 30.61 $.492$ | 81 28.54 $.519$ 8.17 $.471$ 17.21 $.810$ 34 21 12 18 70 22.64 $.359$ 5.21 $.238$ 19.24 $.792$ 42 19 14 16 78 31.69 $.449$ 9.21 $.428$ 7.9 $.778$ 49 10 21 14 54 22.65 $.354$ 4.14 $.286$ 4.14 $.286$ 38 15 18 13 66 25.53 $.472$ 9.18 $.500$ 7.11 $.636$ 33 21 17 22 69 24.62 $.387$ 7.21 $.333$ 14.22 $.864$ 36 15 10 14 72 22.56 $.393$ 12.27 $.444$ 16.16 1.000 38 17 17 21 69 24.62 $.387$ 7.21 $.333$ 14.22 $.636$ 35 12 14 13 67 26.40 $.400$ 9.21 $.429$ 10.12 $.833$ 30 12 14 17 72 30.66 $.455$ 5.21 $.238$ $.78$ $.875$ 45 18 422 51 21.58 $.362$ 5.24 $.208$ 4.8 $.500$ 41 11 13 18 54 23.58 $.397$ 4.18 $.222$ 4.9 $.444$ 37 15 14 14 66 24.50 $.480$ 9.17 <t< td=""><td>$81$$28-54$$5.19$$8-17$$.471$$17-21$$.810$$34$$21$$12$$18$$8$$70$$23-64$$.359$$5-21$$.238$$19-24$$.792$$42$$19$$14$$16$$0$$78$$31-69$$.449$$9-21$$.42$$19-24$$.792$$42$$19$$14$$16$$0$$54$$23-65$$.354$$4-14$$.286$$4-14$$.286$$38$$15$$18$$13$$1$$66$$25-53$$.472$$9-18$$.500$$7\cdot11$$.636$$33$$21$$17$$22$$66$$69$$24-62$$.387$$7\cdot21$$.333$$14-22$$.636$$35$$12$$14$$13$$3$$67$$26-40$$.400$$9-21$$.429$$10\cdot12$$.833$$30$$12$$14$$17$$2$$72$$30-66$$.455$$5\cdot21$$.238$$7\cdot8$$.875$$45$$18$$14$$22$$11$$51$$21\cdot58$$.362$$5\cdot24$$.208$$4\cdot8$$.500$$41$$11$$13$$18$$5$$54$$23\cdot58$$.397$$-18$$.222$$4\cdot9$$444$$37$$14$$47$$7$$56$$24-50$$.480$$9-17$$5\cdot7$$7\cdot14$$42$$5$$20$$17$$6$$66$$24-50$$.480$$9-17$$5\cdot7$$7\cdot14$$42$$5$<t< td=""></t<></td></t<> | 81 $28-54$ 5.19 $8-17$ $.471$ $17-21$ $.810$ 34 21 12 18 8 70 $23-64$ $.359$ $5-21$ $.238$ $19-24$ $.792$ 42 19 14 16 0 78 $31-69$ $.449$ $9-21$ $.42$ $19-24$ $.792$ 42 19 14 16 0 54 $23-65$ $.354$ $4-14$ $.286$ $4-14$ $.286$ 38 15 18 13 1 66 $25-53$ $.472$ $9-18$ $.500$ $7\cdot11$ $.636$ 33 21 17 22 66 69 $24-62$ $.387$ $7\cdot21$ $.333$ $14-22$ $.636$ 35 12 14 13 3 67 $26-40$ $.400$ $9-21$ $.429$ $10\cdot12$ $.833$ 30 12 14 17 2 72 $30-66$ $.455$ $5\cdot21$ $.238$ $7\cdot8$ $.875$ 45 18 14 22 11 51 $21\cdot58$ $.362$ $5\cdot24$ $.208$ $4\cdot8$ $.500$ 41 11 13 18 5 54 $23\cdot58$ $.397$ -18 $.222$ $4\cdot9$ 444 37 14 47 7 56 $24-50$ $.480$ $9-17$ $5\cdot7$ $7\cdot14$ 42 5 20 17 6 66 $24-50$ $.480$ $9-17$ $5\cdot7$ $7\cdot14$ 42 5 <t< td=""></t<> |

at Ohio State at Iowa <u>Michigan State</u> Iowa at Indiana at Iowa <u>Illinois</u> at Iowa <u>Minnesota</u> Iowa at Northwestern at Iowa Indiana Iowa

at Wisconsin



Season & Career Bests

Season Bests

Player	Points	3-Pointers	Rebounds	Assists	Blocks	Steals
Kachine Alexander	23, Kansas	1, five times	18, Santa Clara	5, twice	2, twice	4, Northwestern
Kelsey Cermak	5, twice	1, three times	5, Santa Clara	2, twice	2, Illinois	1, four times
Megan Considine	2, Purdue			1, Purdue		
Hannah Draxten	8, Drake	2, Drake	3, Drake	1, Iowa State		1, three times
JoAnn Hamlin						
Morgan Johnson	18, Columbia	1, Iowa State	12, Columbia	4, twice	7, twice	3, Illinois
Kelly Krei	16, WVU	4, Illinois State	9, Drake	4, twice	3, Michigan	6, Wisconsin
Gabby Machado	12, William & Mary		9, Purdue	2, twice	1, seven times	2, William & Mary
Trisha Nesbitt	8, UNI	2, Columbia	3, William & Mary	4, three times		3, Minnesota
Jaime Printy	26, twice	4, four times	9, William & Mary	8, WVU	1, twice	2, seven times
Theairra Taylor	20, William & Mary	3, William & Mary	9, William & Mary	6, Santa Clara	4, Michigan	3, twice
Kamille Wahlin	33, UNI	7, Penn State	7, Michigan	6, twice		4, Wisconsin

Career Bests

Player	Points	3-Pointers	Rebounds	Assists	Blocks	Steals
Kachine Alexander	26, Penn State, '09	1, five times	21, Penn State, '09	12, N'western, '09*	3, Texas St, '08	4, twice
Kelsey Cermak	5, three times	1, three times	5, Santa Clara	2, three times	2, twice	1, ten times
Megan Considine	2, Purdue			1, Purdue		
Hannah Draxten	13, N'western, '09	3, Duke, '08	8, Mich. State, '09	4, twice	1, Minnesota, '09	2, twice
JoAnn Hamlin	24, Detroit, '05	2, Indiana, '08	14, South Florida, '08	4, N. Illinois, '07	5, Drake, '08	3, three times
Morgan Johnson	18, Columbia		12, Columbia	4, twice	7, twice	3, Illinois
Kelly Krei	16, WVU	4, Illinois State	9, Drake	4, twice	3, Michigan	6, Wisconsin
Gabby Machado	12, William & Mary		9, Purdue	2, William & Mary	1, seven times	2, William & Mary
Trisha Nesbitt	8, UNI	2, Columbia	3, William & Mary	4, three times		3, Minnesota
Jaime Printy	26, twice	4, four times	9, William & Mary	8, WVU	1, twice	2, seven times
Theairra Taylor	20, William & Mary	3, William & Mary	9, William & Mary	6, Santa Clara	4, Michigan	3, twice
Kamille Wahlin	33, UNI	7, Penn State	8, Wisconsin, '09	10, Michigan, '09	1, Iowa State, '08	4, Wisconsin

BOLD - set career best during curent season

* - - tied school single-game and Carver-Hawkeye Arena record



The Last Time...

<u>The Last Time a Player . . .</u>

Had 30 or more points

Iowa - - 33, Kamille Wahlin, at Northern Iowa, 11/22/09 Opponent - - 30, Amy Jaeschke, Northwestern, 1/24/10

Made at least 80% of her FGA (10 att.)

Iowa - - .900 (9-10), Wendy Ausdemore, Georgia Tech, 11/28/07 Opponent - - .875 (14-16), Liz Shimek, Michigan State, 3/3/06

Made 100% of her FTA (10 att.)

Iowa - - 1.000 (10-10), Kristi Smith vs. Ohio State, 2/12/09 Opponent - - 1.000 (13-13), Jolene Anderson, Wisconsin, 1/13/08*

Had 15 or more rebounds

Iowa - - 17, Kachine Alexander vs. Kansas, 11/18/09 Opponent - - 17, Jantel Lavender, Ohio State, 3/7/09

Had 10 or more assists

Iowa - - 10, Kachine Alexander vs. Penn State, 2/1/09 Opponent - - 13, Alison Lacey, Iowa State, 12/10/09

Had 5 or more blocks

Iowa - - 7, Morgan Johnson, Penn State, 1/14/10*^ Opponent - - 5, Ebony Ellis, Northern Illinois, 12/8/07

Had 5 or more steals

Iowa - - 6, Kelly Krei, vs. Wisconsin, 12/31/09 Opponent - - 5, Alison Lacey, Iowa State, 12/10/09

<u> The Last Time A Team . . .</u>

Scored 100 or more points

Iowa - - 100 vs. Minnesota, 2/12/88 Opponent - - 101, Iowa State, 12/3/03

Scored 40 or fewer points

Iowa - - 40, vs. Illinois, 2/10/77 Opponent - - 39, Iowa State, 12/4/02

Won an overtime game

Iowa - - 97-89 (3OT), vs. Penn State, 2/1/09 Opponent - -72-69, at Minnesota 1/3/10

Made at least 60% of its FGA (20 att.)

lowa - - .632 (36-57), vs. Rider, 11/26/05 Opponent - - .654 (34-52), Ohio State, 2/12/06

Made at least 50% of its 3-pt. FGA (8 att.)

Iowa - - .529 (9-17) at Iowa State, 12/10/09 Opponent - - .636 (7-11), Northwestern, 1/24/10

Made at least 90% of its FTA (10 att.)

Iowa - - .952 (20-21), at Minnesota, 1/3/10 Opponents - .944 (17-18), Indiana, 12/29/05

* - Carver-Hawkeye Arena record ^ - ties school record



versītu o

Miscellaneous Records and Statistics

GAME-BY-GAME, POINTS-REBOUNDS-ASSISTS-STEALS

		2	11	12	20	21	22	23	24	31	45	50	54
# starte	er	Wahlin	Nesbitt	Johnson	Krei	Alexander	Cermak	Taylor	Printy	Draxten	Hamlin	Machado	Considine
Date	Opponent	P-R-A-S	P-R-A-S	P-R-A-S	P-R-A-S	P-R-A-S	P-R-A-S	P-R-A-S	P-R-A-S	P-R-A-S	P-R-A-S	P-R-A-S	P-R-A-S
Nov. 14	Santa Clara	13-3-1-1#	0-1-0-0	15-5-0-2#	2-3-4-2#	19-18-5-1#	5-5-0-0	3-5-3-1	2-5-6-1#	DNP	DNP	DNP	
Nov. 15	Illinois State	15-4-2-0#	0-0-0-0	5-5-0-1#	15-2-0-0#	21-12-4-4#	3-4-0-0#	DNP	16-7-4-0#	DNP	DNP	0-1-0-0	
Nov. 18	Kansas	9-1-0-0#	0-0-0-0	8-7-2-0#	6-6-0-1#	23-17-4-1#	2-1-0-1	DNP	5-6-5-2#	DNP	DNP	DNP	
Nov. 22	at Northern Iowa	33-2-2-1#	8-2-4-2	11-8-1-0#	3-5-1-1#	DNP	0-3-1-0#	12-7-0-2	12-5-3-0#	DNP	DNP	2-0-0-0	
Nov. 24	William & Mary	20-6-5-1#	2-3-1-0	3-2-1-0#	2-5-1-2	DNP	3-3-1-0#	16-9-5-1#	20-9-5-0#	DNP	DNP	12-8-2-2	
Nov. 27	vs. West Virginia	16-4-5-1#	2-0-0-0	6-4-0-1#	16-6-1-1#	DNP	0-0-0-0	5-4-2-1#	17-6-8-2#	0-0-0-1	DNP	4-3-0-0	
Nov. 28	vs. Columbia	18-3-4-2#	6-0-4-1	18-12-0-1#	3-0-2-0#	DNP	0-1-0-1	11-7-4-1#	12-5-3-0#	DNP	DNP	4-5-0-1	
Dec. 2	Boston College	23-2-4-0#	0-0-1-0	16-6-0-1#	7-8-2-3#	DNP	2-1-2-1	6-3-4-3#	13-5-1-1#	DNP	DNP	DNP	
Dec. 6	Michigan	7-7-6-1#	5-7-1-0	12-7-0-0#	12-3-1-1#	DNP	0-0-0-0	13-7-4-3#	5-7-1-0#	DNP	DNP	0-1-0-0	
Dec. 10	at Iowa State	7-4-3-0#	5-2-4-0	13-11-4-0#	9-2-0-1#	DNP	0-1-0-0	10-3-0-1#	14-0-2-0#	0-1-1-0	DNP	8-2-0-0	
Dec 20	Drake	12-5-6-0#	0-0-1-0	16-5-0-0#	2-9-4-1#	8-4-1-0	0-0-1-0	3-3-2-0#	22-4-4-2#	8-3-0-1	DNP	2-2-1-1	
Dec. 22	South Dakota State	17-4-1-0#	7-2-3-0	11-9-0-1#	12-8-1-1#	9-7-5-3	0-1-0-0	2-1-0-0#	18-2-1-2#	0-1-0-1	DNP	6-6-2-1	
Dec. 28	at Penn State	27-2-4-3#	0-0-0-0	2-7-0-0#	9-5-1-0#	11-8-4-3#	2-0-0-1	DNP	16-5-2-2	DNP	DNP	6-6-0-0	
Dec. 31	Wisconsin	13-5-2-4#	2-1-0-1	8-8-1-0#	3-5-1-6#	21-10-3-0#	0-0-0-0	DNP	12-5-7-1#	DNP	DNP	2-2-0-0	
Jan. 3	at Minnesota	4-4-2-2#	4-2-3-3	4-9-0-0#	11-2-1-2#	15-11-2-2#	5-2-2-0	DNP	26-2-3-2	DNP	DNP	0-0-0-1	
Jan. 7	at Michigan	10-3-4-1#	5-0-0-0	2-6-0-0#	1-4-1-1#	10-12-2-3#	2-3-2-1	DNP	12-5-0-2	DNP	DNP	3-2-0-0	0-0-0-0
Jan. 14	Penn State	5-7-2-0#	0-1-2-0	6-6-4-1#	13-0-0-1#	8-13-4-3#	0-0-1-1	DNP	26-4-2-0#	DNP	DNP	4-2-0-0	DNP
Jan. 17	at Purdue	3-2-1-0#	6-1-3-1	6-10-1-0#	13-3-0-2#	18-8-2-3#	0-1-0-0	DNP	5-2-2-0#	DNP	DNP	6-2-0-0	2-0-1-0
Jan. 21	at Illinois	12-6-2-1#	5-0-1-0	11-7-1-3#	13-1-0-1#	10-12-4-0#	1-3-1-0	DNP	22-4-4-2	DNP	DNP	0-0-0-0	DNP
Jan. 24	Northwestern	16-2-2-0#	0-0-1-0	10-7-0-0#	12-6-0-2#	9-6-4-4#	0-0-0-0	DNP	23-1-1-0#	DNP	DNP	8-6-1-1	DNP
Jan. 31	Purdue	11-5-4-1#	1-0-0-0	16-11-0-0#	0-3-2-0#	16-10-3-3#	3-1-0-0	DNP	12-6-4-0#	DNP	DNP	11-9-1-1	0-2-0-0
Feb. 4	at Ohio State												
Feb. 7	Michigan State												

BIG TEN

3-0

1-5

0-1

3-1 1-4

0-1

1-1

- at indiana Feb. 11 Feb. 14 Illinois Minnesota Feb 18 Feb. 21 at Northwestern
- Feb. 25 Indiana
- Feb. 28 Wisconsin

	OVERALL	BIG TEN	l	OVERALL
Playing at home:	8-4	3-2	Iowa has more assists:	7-2
Playing on the road:	2-5	1-4	Opponent has more assists:	3-6
Playing on a neutral floor:	1-1	0-0	Assists are equal:	1-2
Leading at the half:	7-3	3-2	Iowa has fewer turnovers:	6-2
Trailing at the half:	4-7	1-4	Opponent has fewer turnovers:	5-7
Tied at the half:	0-0	0-0	Turnovers are equal:	0-1
Wearing white:	4-2	2-0	Iowa has more steals:	4-1
Wearing black:	3-5	1-4	Opponent has more steals:	6-5
Wearing gold:	4-3	1-2	Steals are equal:	1-3
Scoring 80 points or more:	2-0	0-0	Game is decided by 1-4 points:	1-4
Scoring 70-79 points:	7-1	3-1	Game is decided by 5-10 points:	4-2
Scoring 60-69 points:	2-5	1-2	Game is decided by 11 points or more:	6-4
Scoring 50-59 points:	0-3	0-2	Bench outscores opponent bench:	5-2
Scoring fewer than 50 points:	0-1	0-1	Playing on Sunday:	5-3
Allowing 80 points or more:	0-2	0-1	Playing on Monday:	0-1
			Playing on Tuesday:	2-0

IOWA RECORD WHEN...

wearing white:	4-2	2-0	iowa nas more stears.	4-1	1-1
Wearing black:	3-5	1-4	Opponent has more steals:	6-5	3-3
Wearing gold:	4-3	1-2	Steals are equal:	1-3	0-2
Scoring 80 points or more:	2-0	0-0	Game is decided by 1-4 points:	1-4	0-3
Scoring 70-79 points:	7-1	3-1	Game is decided by 5-10 points:	4-2	3-1
Scoring 60-69 points:	2-5	1-2	Game is decided by 11 points or more:	6-4	1-2
Scoring 50-59 points:	0-3	0-2	Bench outscores opponent bench:	5-2	0-1
Scoring fewer than 50 points:	0-1	0-1	Playing on Sunday:	5-3	2-3
Allowing 80 points or more:	0-2	0-1	Playing on Monday:	0-1	0-1
Allowing 70-79 points:	1-3	0-2	Playing on Tuesday:	2-0	0-0
Allowing 60-69 points:	5-4	2-2	Playing on Wednesday:	0-2	0-0
Allowing 50-59 points:	4-1	2-1	Playing on Thursday:	2-3	2-2
Allowing fewer than 50 points:	0-0	0-0	Playing on Friday:	0-1	0-0
Shooting 50% or better FG:	2-0	1-0	Playing on Saturday:	2-0	0-0
Shooting less than 50% FG:	9-10	3-6	Playing on ESPN2:	1-0	1-0
Opponent shoots 50% FG or better:	0-0	0-0	Playing on Big Ten Network:	1-3	0-2
Opponent shoots less than 50% FG:	11-10	4-6	Playing on KCRG-TV9:	3-0	2-0
Iowa has higher FG%:	8-2	3-0	Playing on Mediacom Connections:	1-0	0-0
Opponent has higher FG%:	3-8	1-6	Playing on opp. television:	0-1	0-0
FG% is equal:	0-0	0-0	Playing on no television:	5-6	1-4
Iowa outrebounds opponent:	8-1	2-1	Biggest Iowa lead: 27 v		
Opponent has more rebounds:	3-9	2-5	Biggest Iowa deficit:		
Rebounds are equal:	0-0	0-0	Biggest lead in a loss:11		
Shoots at least 80% FT:	4-4	1-2	Biggest deficit in a win:		
Shoots less than 80% FT:	7-6	3-4	Biggest halftime lead:		
Opponent shoots at least 80% FT:	3-3	1-1	Biggest halftime deficit:		
Opponent shoots less than 80% FT:	8-5	3-3	Best Iowa 1st half FG%:552		
Iowa shoots more FT:	6-1	3-0	Worst Iowa 1st half FG%:		
Opponent shoots more FT:	4-7	1-5	Best Iowa 2nd half FG%:		
FT attempts are equal:	1-2	0-1	Worst 2nd half FG%:		
Iowa has higher FT%:	7-4	2-3	Best Opp. 1st half FG%:60		
Opponent has higher FT%:	4-6	2-3	Worst Opp. 1st half FG%:		
FT% is equal:	0-0	0-0	Best Opp. 2nd half FG%:500 vs. Boston 0		
Shoots at least 40% 3-pt:	6-3	2-0	Worst Opp. 2nd half FG%:		
Shoots less than 40% 3-pt:	5-7	2-6	Most points by Iowa in 1st half:		
Opponent shoots at least 40% 3-pt:	2-3	1-2	Fewest points by Iowa in 1st half:		
Opponent shoots less than 40% 3-pt:	2-3 9-7	3-4	Most points by opp. in 1st half:		
lowa has higher 3-pt%:	9-7 6-4	5-4 1-1	Fewest points by opp. in 1st half:		
Opponent has higher 3-pt%:	4-6	2-5	Most points by Iowa in 2nd half:		
3-pt% is equal:	4-6 0-0	2-5 0-0	Fewest points by Iowa in 2nd half:		
5-pt/0 is equal.	0-0	0-0	Most points by opp. in 2nd half:		
		I	Fewest points by opp. in 2nd half:	20 vs. Mich	iigan (12/6/09)

LATE GAME CLU	JTCH FRE	E THROW	SHOOTIN
IN FINAL FIVE MINUT	ES OF GAME		
Player	FTM	FTA	Pct.
Trisha Nesbitt	4	4	1.000
Megan Considine	2	2	1.000
Kamille Wahlin	15	16	.938
Kelly Krei	8	10	.800
Theairra Taylor	5	7	.714
Jaime Printy	9	13	.692
Morgan Johnson	9	13	.692
Kachine Alexander	23	34	.676
Morgan Johnson	1	2	.500
Gabby Machado	1	2	.500
Kelsey Cermak	2	4	.500
TOTALS	79	107	.738
Kelly Krei Trisha Nesbitt	7 4	7 4	1.000 1.000
Kamille Wahlin	4 7	4 8	.875
Theairra Tavlor	5	7	.714
Kachine Alexander	7	12	.583
Jaime Printy	5	9	.556
TOTALS	35	47	.745
IN FINAL ONE MINUT	E OF GAME		
Player	FTM	FTA	Pct.
Kamille Wahlin	4	4	1.000
Kelly Krei	7	7	1.000
Trisha Nesbitt	4	4	1.000
Theairra Taylor	4	5	.800
Kachine Alexander	4	8	.500
Jaime Printy	2	5	.400
TOTALS	25	33	.758



S son alit atistics

Iowa State

85

OPPONENTS

versitu o

1 011103		02	South Ballota State	05	iowa state
	Low	51	Michigan	50	Purdue
FG Made	High	31	William & Mary	30	Boston College
	Low	18	Michigan	18	Purdue
FG Att.	High	78	Penn State	69	Kansas/Illinois
	Low	46	Wisconsin	49	Purdue
<u>FG%</u>	High	.519	UNI	.490	Northwestern
	Low	.295	Michigan	.339	Wisconsin
3FG Made	High	12	Columbia	16	Iowa State
	Low	4	Santa Clara/Kansas	2	West Virginia/Penn State
3FG Att.	High	34	Penn State	34	Iowa State
	Low	11	Northwestern	10	Penn State
<u>3FG%</u>	High	.529	Iowa State	.636	Northwestern
	Low	.182	Santa Clara	.154	West Virginia
<u>FTM</u>	High	31	Northwestern	21	Penn State
	Low	4	Michigan	0	Drake
<u>FTA</u>	High	37	Northwestern	26	Minnesota
	Low	7	Santa Clara/Drake/Michigan	0	Drake
<u>FT% (min. 10)</u>	High	1.000	Columbia	.875	Penn State
	Low	.500	Michigan	.286	William & Mary
<u>Off. Reb.</u>	High	21	twice	20	Illinois
	Low	5	UNI/Iowa State	7	Santa Clara, Purdue
Def. Reb.	High	34	William & Mary	35	Penn State
	Low	18	at Purdue	18	Illinois
Total Reb.	High	50	Santa Clara	49	Penn State
	Low	28	Iowa State	32	Iowa State
<u>Assists</u>	High	21	William & Mary	21	Iowa State
	Low	9	Michigan/Northwestern	8	Wisconsin
<u>Steals</u>	High	12	Wisconsin/Minnesota	14	West Virginia
	Low	2	Iowa State	4	Michigan
<u>Blocks</u>	High	8	UNI	9	Penn State
	Low	1	Columbia	0	UNI
<u>Turnovers</u>	High	26	Minnesota	25	Penn State

IOWA

South Dakota State

CATEGORY

High

82

11

22

5

Low

High

Low

Illinois State

Minnesota

Drake

<u>Points</u>

<u>Fouls</u>

		Pts. Off	Pts. in	2nd	Fast
		TO's	Paint	Chance	Break
Date	<u>Opponent</u>	IA-Opp.	IA-Opp.	IA-Opp.	IA-Opp.
11/14	Santa Clara	19-2	38-20	13-2	16-8
11/15	Illinois St.	15-12	20-36	8-17	4-5
11/18	Kansas	11-11	28-30	10-15	5-8
11/22	at UNI	15-17	22-20	5-15	4-0
11/24	William & Mary	18-10	36-26	11-9	13-8
11/27	vs. West Virginia	15-19	24-44	9-21	10-12
11/28	vs. Columbia	16-26	13-28	8-11	4-13
12/2	Boston College	22-24	22-44	9-25	5-10
12/6	Michigan	10-8	14-34	14-8	2-12
12/10	at Iowa State	15-29	18-18	8-21	0-0
12/20	Drake	18-15	28-22	12-2	0-2
12/22	South Dakota State	29-17	30-26	29-11	5-4
12/28	at Penn State	12-16	20-32	8-10	2-10
12/31	Wisconsin	17-21	20-24	1-5	9-2
1/3	at Minnesota	21-18	22-22	13-10	0-0
1/7	at Michigan	10-11	20-22	4-14	0-0
1/14	Penn State	10-16	26-28	8-6	0-16
1/17	at Purdue	15-22	22-30	9-18	0-0
1/21	at Illinois	10-17	24-22	16-16	4-4
1/24	Northwestern	22-21	20-26	11-5	8-2
1/31	Purdue	17-14	26-24	16-7	13-5
2/4	at Ohio State				
2/7	Michigan State				
2/11	at Indiana				
2/14	Illinois				
2/18	Minnesota				
2/21	at Northwestern				
2/25	Indiana				
2/28	at Wisconsin				

IOWA AND OPPONENT INDIVIDUAL HIGH PERI S

Santa Clara

Iowa State/Illinois

South Dakota State

	IOWA		OP
33	Kamille Wahlin vs. UNI	30	Amy
11	Kamille Wahlin vs. UNI	11	Amy
23	Kamille Wahlin vs. Penn State	22	Mag
7	Kamille Wahlin vs. Penn State	8	Kels
15	Kamille Wahlin vs. Penn State	13	Kels
13	Kachine Alexander vs. Illinois State	13	Tyra
16	Kachine Alexander vs. Illinois State/Wisconsin	14	Tyra
9	Kachine Alexander vs. Santa Clara/Illinois State	7	Jenr
11	Morgan Johnson at Iowa State	15	Vero
18	Kachine Alexander vs. Santa Clara	18	Vero
8	Jaime Printy vs. West Virginia	13	Alis
6	Kelly Krei vs. Wisconsin	5	Alis
7	Morgan Johnson vs. UNI/Penn St.	4	Nikl
9	Kamille Wahlin at Minnesota	7	Kk H
	11 23 7 15 13 16 9 11 18 8 6 7	 33 Kamille Wahlin vs. UNI 11 Kamille Wahlin vs. UNI 23 Kamille Wahlin vs. Penn State 7 Kamille Wahlin vs. Penn State 15 Kamille Wahlin vs. Penn State 13 Kachine Alexander vs. Illinois State/Wisconsin 9 Kachine Alexander vs. Santa Clara/Illinois State 11 Morgan Johnson at Iowa State 12 Kachine Alexander vs. Santa Clara 13 Jaime Printy vs. West Virginia 6 Kelly Krei vs. Wisconsin 7 Morgan Johnson vs. UNI/Penn St. 	33Kamille Wahlin vs. UNI3011Kamille Wahlin vs. UNI1123Kamille Wahlin vs. Penn State227Kamille Wahlin vs. Penn State815Kamille Wahlin vs. Penn State1313Kachine Alexander vs. Illinois State1316Kachine Alexander vs. Santa Clara/Illinois State711Morgan Johnson at Iowa State1518Kachine Alexander vs. Santa Clara188Jaime Printy vs. West Virginia136Kelly Krei vs. Wisconsin57Morgan Johnson vs. UNI/Penn St.4

9

26

10

GAME-BY-GAME SPECIALTY STATS

FOR	RMA	CES	

PPONENTS

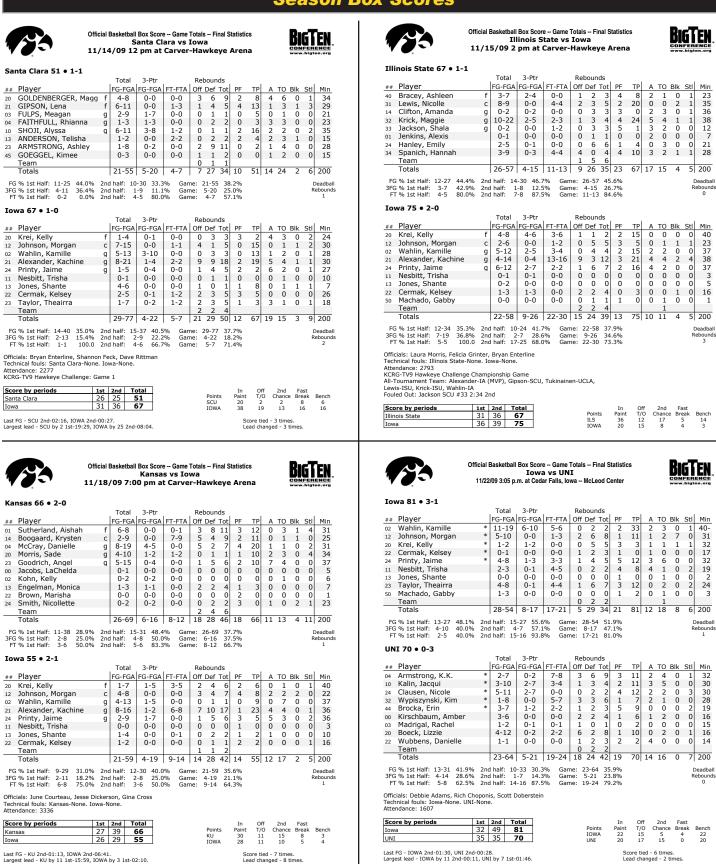
- my Jaeschke (Northwestern)
- my Jaeschke (Northwestern)
- aggie Krick (Illinois State)
- elsey Bolte (Iowa State)
- Isey Bolte (Iowa State)
- ra Grant (Penn State)
- ra Grant (Penn State) nna Smith (Illinois)
- eronica Hicks (Michigan)
- eronica Hicks (Michigan)
- ison Lacey (Iowa State)
- ison Lacey (Iowa State)/Jones (Drake)
- kki Greene/Krista Phillips (Michigan)
- Houser (Purdue)

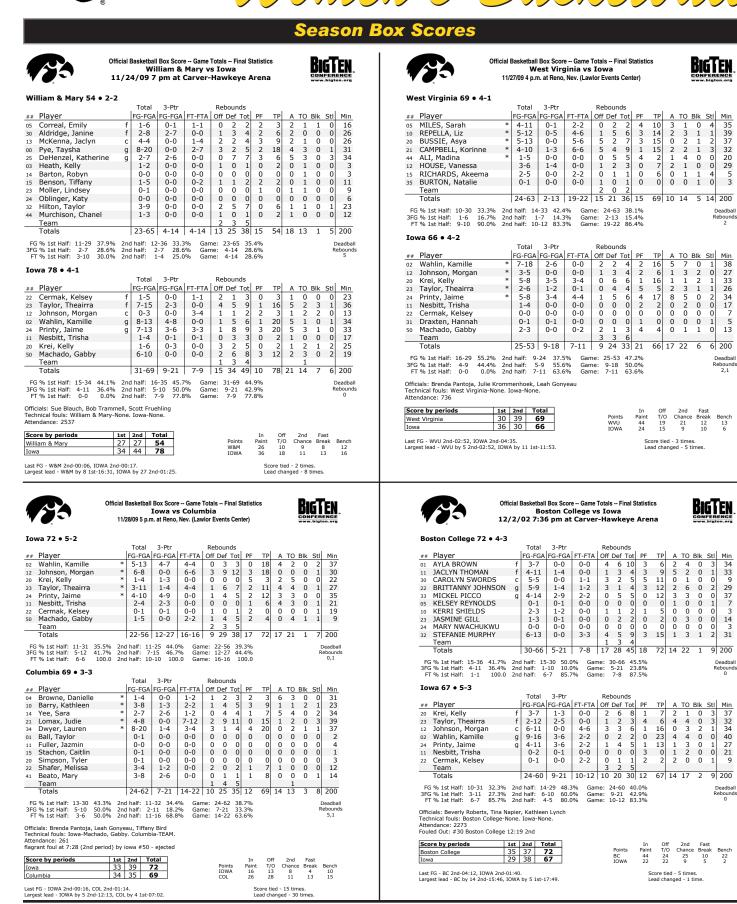


Season Box Scores

Uni

iversity of l



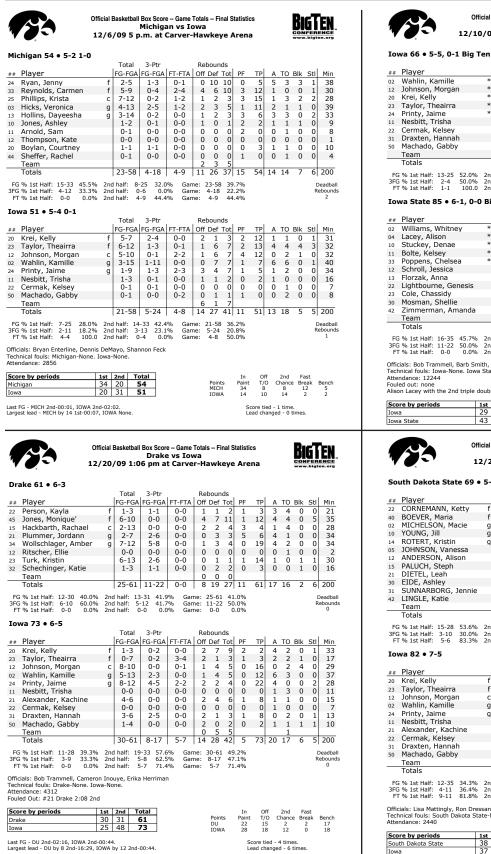


University of lo

13

eason Box Scores

versitu of l



			Iotai	3-Ptr		. Kei									
##	Player		FG-FGA	FG-FGA	FT-FTA	Off	Def	Tot	PF	TP	Α	то	Blk	Stl	Min
02	Wahlin, Kamille	*	3-7	1-2	0-0	0	4	4	1	7	3	5	0	0	34
12	Johnson, Morgan	*	5-16	1-2	2-2	0	11	11	1	13	4	4	3	0	28
20	Krei, Kelly	*	3-3	3-3	0-0	0	2	2	2	9	0	1	2	1	33
23	Taylor, Theairra	*	3-7	2-4	2-2	2	1	3	3	10	0	6	1	1	27
24	Printy, Jaime	*	5-6	2-3	2-2	0	0	0	4	14	2	0	0	0	28
11	Nesbitt, Trisha		1-4	0-2	3-3	1	1	2	3	5	4	1	0	0	21
22	Cermak, Kelsey		0-0	0-0	0-0	1	0	1	1	0	0	0	0	0	7
31	Draxten, Hannah		0-1	0-1	0-0	0	1	1	1	0	1	1	0	0	10
50	Machado, Gabby		4-6	0-0	0-0	0	2	2	4	8	0	1	1	0	12
	Team					1	1	2							
	Totals		24-50	9-17	9-9	5	23	28	20	66	14	19	7	2	200
FT															
	va State 85 • 6-1, 0-0	Big	g 12 Total	3-Ptr		Rel	ooun	ds							
	va State 85 • 6-1, 0-0 Player	Bi	Total	3-Ptr FG-FGA	FT-FTA			ds Tot	PF	тр	A	то	Blk	Sti	Min
Io		Big *	Total		FT-FTA 0-0				PF 0	тр 14	<u>A</u>	<u>то</u> 1	Blk 0	1	
Iov ##	Player		Total FG-FGA	FG-FGA		Off	Def	Tot							25
Iov ## 02	Player Williams, Whitney	*	Total FG-FGA 5-6	FG-FGA 4-5	0-0	Off 0	Def 0	Tot 0	0	14	0	1	0	1 5 1	25 35
Iov ## 02 04	Player Williams, Whitney Lacey, Alison	*	Total FG-FGA 5-6 5-16	FG-FGA 4-5 2-8	0-0 7-7	Off 0 4	Def 0 7	Tot 0 11	0 2	14 19	0 13	1 1	0 2	1 5	25 35 30
Iov ## 02 04 10	Player Williams, Whitney Lacey, Alison Stuckey, Denae	* *	Total FG-FGA 5-6 5-16 0-4	FG-FGA 4-5 2-8 0-2	0-0 7-7 0-1	Off 0 4 1 1 2	Def 0 7 4 1 2	Tot 0 11 5 2 4	0 2 1 1 3	14 19 0 26 11	0 13 3 2 1	1 1 0 1 2	0 2 0 0 2	1 5 1 2 0	25 35 30 35
Iov ## 02 04 10 11	Player Williams, Whitney Lacey, Alison Stuckey, Denae Bolte, Kelsey	* * *	Total FG-FGA 5-6 5-16 0-4 9-14	FG-FGA 4-5 2-8 0-2 8-13	0-0 7-7 0-1 0-0	Off 0 4 1	Def 0 7 4	Tot 0 11 5 2	0 2 1	14 19 0 26	0 13 3 2	1 1 0 1	0 2 0	1 5 1 2	25 35 30 35 22
Iov ## 02 04 10 11 33	Player Williams, Whitney Lacey, Alison Stuckey, Denae Bolte, Kelsey Poppens, Chelsea Schroll, Jessica Florzak, Anna	* * *	Total FG-FGA 5-6 5-16 0-4 9-14 5-10	FG-FGA 4-5 2-8 0-2 8-13 0-0 0-0 0-0	0-0 7-7 0-1 0-0 1-1 2-3 0-0	Off 0 4 1 2 0 0	Def 0 7 4 1 2 0 0	Tot 0 11 5 2 4 0 0	0 2 1 3 3 0	14 19 0 26 11 6 0	0 13 3 2 1 1 0	1 1 0 1 2 0 0	0 2 0 2 2 0 0	1 5 1 2 0 0	25 35 30 35 22 11 4
Iov ## 02 04 10 11 33 12	Player Williams, Whitney Lacey, Alison Stuckey, Denae Bolte, Kelsey Poppens, Chelsea Schroll, Jessica Florzak, Anna Lightbourne, Genesis	* * *	Total FG-FGA 5-6 5-16 0-4 9-14 5-10 2-5 0-0 0-1	FG-FGA 4-5 2-8 0-2 8-13 0-0 0-0	0-0 7-7 0-1 0-0 1-1 2-3 0-0 0-0	Off 0 4 1 2 0 0 0	Def 0 7 4 1 2 0 0 0	Tot 0 11 5 2 4 0 0 0	0 2 1 3 3 0 1	14 19 0 26 11 6 0 0	0 13 3 2 1 1 0 0	1 1 2 0 0 0	0 2 0 2 0 0 0 0	1 5 1 2 0 0 0 0	25 35 30 35 22 11 4 4
Iov ## 02 04 10 11 33 12 13	Player Williams, Whitney Lacey, Alison Stuckey, Denae Bolte, Kelsey Poppens, Chelsea Schroll, Jessica Florzak, Anna Lightbourne, Genesis Cole, Chassidy	* * *	Total FG-FGA 5-6 5-16 0-4 9-14 5-10 2-5 0-0 0-1 2-4	FG-FGA 4-5 2-8 0-2 8-13 0-0 0-0 0-0 0-0 0-0 2-4	0-0 7-7 0-1 0-0 1-1 2-3 0-0 0-0 2-3	Off 0 4 1 2 0 0 0 0 0 0	Def 0 7 4 1 2 0 0 0 0 4	Tot 0 11 5 2 4 0 0 0 4	0 2 1 3 3 0 1 1	14 19 0 26 11 6 0 0 8	0 13 3 2 1 1 0 0 0	1 1 2 0 0 0 1	0 2 0 2 0 0 0 0 0	1 5 1 2 0 0 0 0 0	25 35 30 35 22 11 4 4 15
Iov ## 02 04 10 11 33 12 13 22	Player Williams, Whitney Lacey, Alison Stuckey, Denae Bolte, Kelsey Poppens, Chelsea Schroll, Jessica Florzak, Anna Lightbourne, Genesis Cole, Chassidy Mosman, Shellie	* * *	Total FG-FGA 5-6 5-16 0-4 9-14 5-10 2-5 0-0 0-1 2-4 0-0	FG-FGA 4-5 2-8 0-2 8-13 0-0 0-0 0-0 0-0 0-0 2-4 0-0	0-0 7-7 0-1 0-0 1-1 2-3 0-0 0-0 2-3 1-2	Off 0 4 1 2 0 0 0 0 0 0 0 0	Def 0 7 4 1 2 0 0 0 0 4 0	Tot 0 11 5 2 4 0 0 0 4 0 4 0	0 2 1 3 3 0 1 1 0	14 19 0 26 11 6 0 0 8 1	0 13 3 2 1 1 0 0 0 0 0	1 1 2 0 0 0 1 0	0 2 0 2 0 0 0 0 0 0 0	1 5 1 0 0 0 0 0 0 0	Min 25 35 30 35 22 11 4 4 4 5 5
## 02 04 10 11 33 12 13 22 23	Player Williams, Whitney Lacey, Alison Stuckey, Denae Bolte, Kelsey Poppens, Chelsea Schroll, Jessica Florzak, Anna Lightbourne, Genesis Cole, Chassidy Mosman, Shellie Zimmerman, Amanda	* * *	Total FG-FGA 5-6 5-16 0-4 9-14 5-10 2-5 0-0 0-1 2-4	FG-FGA 4-5 2-8 0-2 8-13 0-0 0-0 0-0 0-0 0-0 2-4	0-0 7-7 0-1 0-0 1-1 2-3 0-0 0-0 2-3	Off 0 4 1 2 0 0 0 0 0 0 0 1	Def 0 7 4 1 2 0 0 0 4 0 2	Tot 0 11 5 2 4 0 0 0 4 0 3	0 2 1 3 3 0 1 1	14 19 0 26 11 6 0 0 8	0 13 3 2 1 1 0 0 0	1 1 2 0 0 0 1 0 2	0 2 0 2 0 0 0 0 0	1 5 1 2 0 0 0 0 0	25 35 30 35 22 11 4 4 15 5
## 02 04 10 11 33 12 13 22 23 30	Player Williams, Whitney Lacey, Alison Stuckey, Denae Bolte, Kelsey Poppens, Chelsea Schroll, Jessica Florzak, Anna Lightbourne, Genesis Cole, Chassidy Mosman, Shellie Zimmerman, Amanda Team	* * *	Total FG-FGA 5-6 5-16 0-4 9-14 5-10 2-5 0-0 0-1 2-4 0-0 0-2	FG-FGA 4-5 2-8 0-2 8-13 0-0 0-0 0-0 0-0 2-4 0-0 0-2	0-0 7-7 0-1 2-3 0-0 0-0 2-3 1-2 0-0	Off 0 4 1 2 0 0 0 0 0 0 0 1 2	Def 0 7 4 1 2 0 0 0 4 0 4 0 2 1	Tot 0 11 5 2 4 0 0 0 4 0 4 0 3 3 3	0 2 1 3 3 0 1 1 0 1	14 19 0 26 11 6 0 0 8 1 0	0 13 3 2 1 1 0 0 0 0 1	1 1 2 0 0 0 1 0 2 1	0 2 0 2 0 0 0 0 0 0 0 0	1 5 1 0 0 0 0 0 0 0 0	25 35 30 35 22 11 4 4 15 5 14
## 02 04 10 11 33 12 13 22 23 30	Player Williams, Whitney Lacey, Alison Stuckey, Denae Bolte, Kelsey Poppens, Chelsea Schroll, Jessica Florzak, Anna Lightbourne, Genesis Cole, Chassidy Mosman, Shellie Zimmerman, Amanda	* * *	Total FG-FGA 5-6 5-16 0-4 9-14 5-10 2-5 0-0 0-1 2-4 0-0 0-2	FG-FGA 4-5 2-8 0-2 8-13 0-0 0-0 0-0 0-0 0-0 2-4 0-0	0-0 7-7 0-1 2-3 0-0 0-0 2-3 1-2 0-0	Off 0 4 1 2 0 0 0 0 0 0 0 1	Def 0 7 4 1 2 0 0 0 4 0 2	Tot 0 11 5 2 4 0 0 0 4 0 3	0 2 1 3 3 0 1 1 0 1	14 19 0 26 11 6 0 0 8 1	0 13 3 2 1 1 0 0 0 0 1	1 1 2 0 0 0 1 0 2	0 2 0 2 0 0 0 0 0 0 0	1 5 1 0 0 0 0 0 0 0	25 35 30 35 22 11 4 4 15 5 14

Official Basketball Box Score -- Game Totals -- Final Statistics

Rebounds

Iowa vs Iowa State 12/10/09 7 p.m. at Hilton Coliseum - Ames, Iowa

> 3-Ptr Total

Fouled out: none Alison Lacey with the 2nd triple double in school history. (J. Lobenstein)

Score by periods
 1st
 2nd
 Total

 29
 37
 66
 43 42 85





BIGTEN

BIG

South Dakota State 69 • 5-6

		Total	3-Ptr		Reb	ound	İs							
## Player		FG-FGA	FG-FGA	FT-FTA	Off	Def 1	Гot	PF	TP	А	то	Blk	Stl	Min
22 CORNEMANN, Ketty	f	5-7	2-3	2-2	1	4	5	3	14	3	4	0	1	26
40 BOEVER, Maria	f	6-8	0-0	1-1	2	3	5	4	13	0	2	2	0	24
02 MICHELSON, Macie	g	2-8	1-4	3-4	0	3	3	3	8	2	2	0	3	31
10 YOUNG, Jill	g	6-14	1-8	3-4	4	5	9	1	16	4	3	0	1	35
14 ROTERT, Kristin	g	2-5	1-2	0-0	0	3	3	3	5	1	4	0	1	29
05 JOHNSON, Vanessa		0-1	0-1	1-2	0	0	0	1	1	0	0	0	0	5
12 ANDERSON, Alison		0-0	0-0	0-0	0	1	1	2	0	0	0	0	0	3
15 PALUCH, Steph		0-3	0-0	0-0	0	1	1	0	0	1	0	0	0	7
21 DIETEL, Leah		0-2	0-0	0-1	0	1	1	2	0	2	0	0	1	13
30 EIDE, Ashley		0-0	0-0	0-0	0	0	0	0	0	0	1	0	0	1
31 SUNNARBORG, Jennie		1-2	0-0	6-6	0	3	3	4	8	0	3	0	0	12
42 LINGLE, Katie		2-4	0-0	0-0	1	0	1	3	4	0	3	1	0	14
Team					0	2	2				1		_	
Totals		24-54	5-18	16-20	8	26	34	26	69	13	23	3	7	200
FG % 1st Half: 15-28 53.6% 3FG % 1st Half: 3-10 30.0%	2nd	half: 2	26 34.6	% Gan	ne: 2 ne: !	5-18	27	.8%						Deadball ebounds 1
FT % 1st Half: 5-6 83.3%	2nd	half: 11	-14 78.6	% Gan	ne: 1	6-20	80	.0%						1
Iowa 82 • 7-5														
		Total	3-Ptr		Reh	ound	ls							
## Player	1		FG-FGA	ET-ETA		Def 1		PF	TP	Δ	то	Blk	Stil	Min
20 Krei, Kelly	f	3-5	1-1	5-7	4	4	8	1	12	1	3	1	1	32
23 Taylor, Theairra	f	1-1	0-0	0-0	1	0	1	0	2	0	1	0	0	8
12 Johnson, Morgan	C	4-10	0-0	3-6	5	4	9	4	11	0	ō	1	1	23
02 Wahlin, Kamille	g	6-11	3-5	2-2	Ō	4	4	4	17	1	2	0	0	32
24 Printy, Jaime	a	8-17	2-8	0-0	1	1	2	0	18	1	3	0	2	31
11 Nesbitt, Trisha	-	1-3	1-2	4-4	0	2	2	1	7	3	1	0	0	12
21 Alexander, Kachine		3-13	0-2	3-4	2	5	7	2	9	5	5	0	3	25
22 Cermak, Kelsey		0-1	0-0	0-0	1	0	1	1	0	0	0	0	0	9
31 Draxten, Hannah		0-2	0-1	0-0	1	0	1	0	0	0	1	0	1	11
50 Machado, Gabby		1-6	0-0	4-6	3	3	6	4	6	2	1	0	1	17
Team					3	2	5							
Totals		27-69	7-19	21-29	21	25	46	17	82	13	17	2	9	200
FG % 1st Half: 12-35 34.3%	204	balf 15	-34 44.1	% Gar	ne: 2	7-60	30	.1%						Deadball
3FG % 1st Half: 4-11 36.4%			-34 44.1		ne: 2			.1%						ebounds
FT % 1st Half: 9-11 81.8%			-18 66.7		ne: 2		72	.4%						3
Officiales Line Methicals, Dec Dec		les Diller	·											
Officials: Lisa Mattingly, Ron Dre Technical fouls: South Dakota St														
Attendance: 2440	ace n	0 10Wi												
Score by periods	1st	2nd To	otal					In	Of	,	2nd	E	st	
South Dakota State	38		59			Points		Paint	T/0) C		e Bre		Bench
Iowa	37		32			SDSU		26	17		11		4 5	13
10110	5,		-			IOWA		30	29		29		2	22

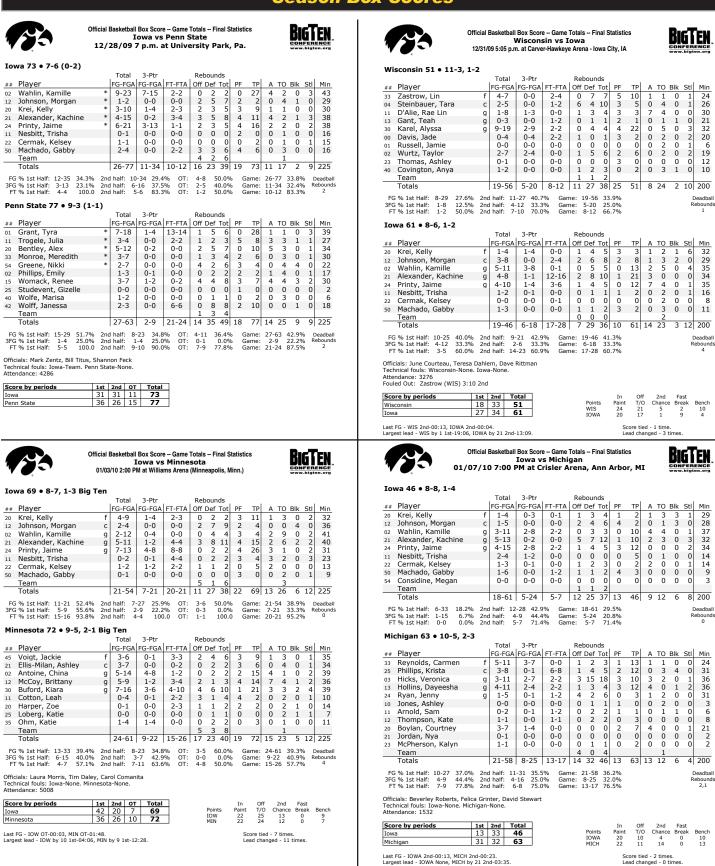




Season Box Scores

Un

iversity of l



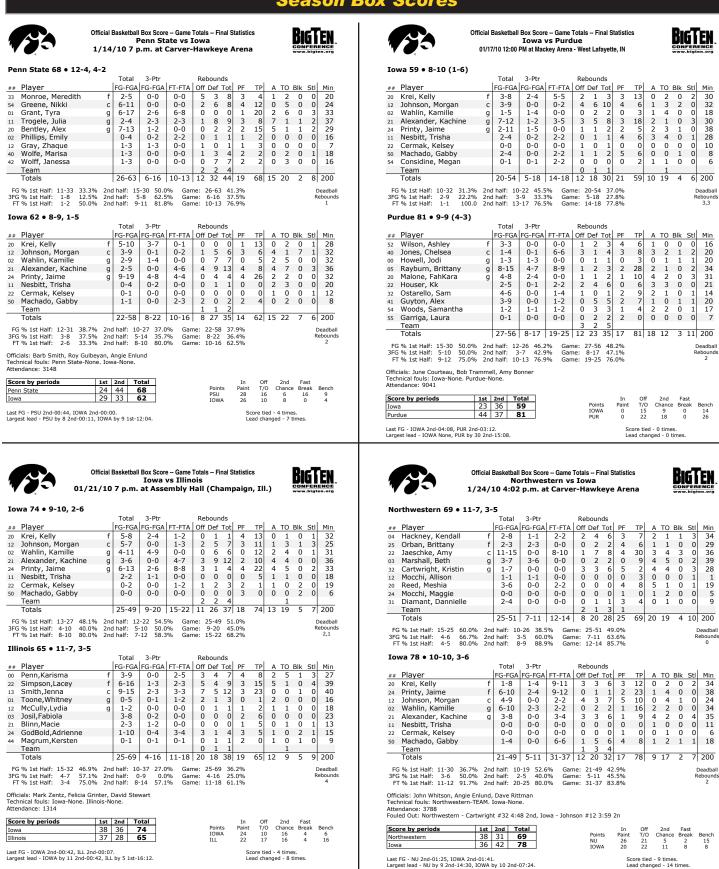
Hawkeyesports.com

13:

eason Box Scores

Uni

iversity of l



Hawkeyesports.com

Diversity of Jowa Women & Basketball

Season Box Scores

		Season	Box Scores	
1 30	Official Basketball Box Score – Game Totals – Final Statistics Purdue vs Iowa 1/31/10 2:02 p.m. at Carver-Hawkeye Arena	BIGTEN.		
Purdue 50 • 11-11, ## Player 5 Rayburn, Brittany 2 Ostarello, Sam 9 Jones, Chelsea 9 Howell, Jodi 20 Howell, Jodi 20 Hower, Kk 11 Guyton, Alex	$ \begin{array}{c c c c c c c c c c c c c c c c c c c $	$ \begin{array}{cccccccccccccccccccccccccccccccccccc$		
FG % 1st Half: 1-4 2	0-0 0-0 0-0 0 </td <td>5 0 1 0 1 12 0 0 1 0 0 4</td> <td></td> <td></td>	5 0 1 0 1 12 0 0 1 0 0 4		
 Player Krei, Kelly Frinty, Jaime Johnson, Morgan Wahlin, Kamille Alexander, Kachir Nesbitt, Trisha Machado, Gabby Considine, Megan Totals FG % 1st Half: 11-30 	$ \begin{array}{c ccccccccccccccccccccccccccccccccccc$	$ \begin{array}{cccccccccccccccccccccccccccccccccccc$		
FT % 1st Half: 8-14 5 FT % 1st Half: 8-14 5 Sofficials: Mark Zentz, Teree Technical fouls: Purdue-No kttendance: 733 Score by periods Purdue Iowa Last FG - PUR 2nd-01:21, IOW Last FG - PUR None, IOW	inf 2nd half: 9-14 64.3% Game: 17-28 60.7% sa Dahlem, Bruce Morris ne. Iowa-None. In In In In In In In In Points Paint In Value 20 30 50 Pulk 24 IOWA 26 VA 2nd-01:30. Score	Off 2nd Fast 1/0 Chance Break Bench 14 7 5 16 17 16 13 15 :tide - 0 times. changed - 0 times.		





2009-10 IOWA WOMEN'S BASKETBALL Iowa Combined Team Statistics (as of Jan 31, 2010) All games



RECORD:	OVERALL	HOME	AWAY	NEUTRAL
ALL GAMES	11-10	8-4	2-5	1-1
CONFERENCE	4-6	3-2	1-4	0-0
NON-CONFERENCE	7-4	5-2	1-1	1-1

					Total		3-Poir	nt	F-Thro	w		Rebou	inds									
##	Player	gp-gs	min	avg	fg-fga	fg%	3fg-fga	3fg%	ft-fta	ft%	off	def	tot	avg	pf	dq	а	to	blk	stl	pts	avg
24	Printy, Jaime	21-21	692	33.0	103-241	.427	46-125	.368	58-65	.892	23	72	95	4.5	54	1	68	55	2	19	310	14.8
21	Alexander, Kachine	14-12	462	33.0	63-161	.391	5-25	.200	67-89	.753	57	93	150	10.7	31	0	47	48	6	30	198	14.1
02	Wahlin, Kamille	21-21	744	35.4	107-265	.404	55-140	.393	22-25	.880	6	75	81	3.9	18	0	62	79	0	19	291	13.9
12	Johnson, Morgan	21-21	581	27.7	84-173	.486	1-4	.250	30-52	.577	47	105	152	7.2	52	1	16	42	49	10	199	9.5
23	Taylor, Theairra	10-8	247	24.7	29-86	.337	9-26	.346	14-18	.778	15	34	49	4.9	22	1	24	29	10	13	81	8.1
20	Krei, Kelly	21-20	652	31.0	52-130	.400	28-74	.378	33-48	.688	25	61	86	4.1	47	1	23	38	11	29	165	7.9
50	Machado, Gabby	18-0	193	10.7	29-69	.420	0-0	.000	20-31	.645	24	33	57	3.2	49	1	7	30	9	8	78	4.3
11	Nesbitt, Trisha	21-0	329	15.7	16-51	.314	5-22	.227	18-21	.857	2	15	17	0.8	29	0	29	28	0	8	55	2.6
13	Jones, Shante	4-0	24	6.0	5-12	.417	0-0	.000	0-1	.000	1	2	3	0.8	3	0	1	2	1	1	10	2.5
31	Draxten, Hannah	4-0	39	9.8	3-10	.300	2-8	.250	0-0	.000	3	2	5	1.3	3	0	1	4	0	3	8	2.0
22	Cermak, Kelsey	21-2	277	13.2	9-32	.281	3-11	.273	7-10	.700	14	16	30	1.4	16	0	11	7	3	6	28	1.3
54	Considine, Megan	3-0	10	3.3	0-2	.000	0-2	.000	2-2	1.000	1	1	2	0.7	0	0	1	1	0	0	2	0.7
	Team										40	38	78					13				
	Total	21	4250		500-1232	.406	154-437	.352	271-362	.749	258	547	805	38.3	324	5	290	376	91	146	1425	67.9
	Opponents	21	4250		509-1262	.403	127-382	.332	238-341	.698	260	534	794	37.8	372	7	301	354	78	174	1383	65.9

TEAM STATISTICS	IOWA	OPP		Date	Opponent		Score	Att.
SCORING	1425	1383	#	11/14/09	SANTA CLARA	W	67-51	2277
Points per game	67.9	65.9	#	11/15/09	ILLINOIS STATE	w	75-67	2793
Scoring margin	+2.0	-		11/18/09	KANSAS	L	55-66	3336
FIELD GOALS-ATT	500-1232	509-1262		11/22/09	at UNI	w	81-70	1607
Field goal pct	.406	.403		11/24/09	WILLIAM & MARY	W	78-54	2537
3 POINT FG-ATT	154-437	127-382	٨	11/27/09	vs West Virginia	L	66-69	736
3-point FG pct	.352	.332	٨	11/28/09	vs Columbia	W	72-69	261
3-pt FG made per game	7.3	6.0		12/2/09	BOSTON COLLEGE	L	67-72	2273
FREE THROWS-ATT	271-362	238-341	*	12/6/09	MICHIGAN	L	51-54	2856
Free throw pct	.749	.698		12/10/09	at Iowa State	L	66-85	12244
F-Throws made per game	12.9	11.3		12/20/09	DRAKE	w	73-61	4312
REBOUNDS	805	794		12/22/09	SOUTH DAKOTA STATE	W	82-69	2440
Rebounds per game	38.3	37.8	*	12/28/09	at Penn State	Lot	73-77	4286
Rebounding margin	+0.5	-	*	12/31/09	WISCONSIN	W	61-51	3276
ASSISTS	290	301	*	01/03/10	at Minnesota	Lot	69-72	5008
Assists per game	13.8	14.3	*	01/07/10	at Michigan	1	46-63	1532
TURNOVERS	376	354	*	1/14/10	PENN STATE	L	62-68	3148
Turnovers per game	17.9	16.9	*	01/17/10	at Purdue	-	59-81	9041
Turnover margin	-1.0	-	*	01/21/10	at Illinois	w	74-65	1314
Assist/turnover ratio	0.8	0.9	*		NORTHWESTERN	W	78-69	3788
STEALS	146	174	*		PURDUE	W	70-50	7737
Steals per game	7.0	8.3		1/01/10	1011202		1000	1101
BLOCKS	91	78	#	= KCBG-TV	9 Hawkeye Challenge; Iowa City, IA			
Blocks per game	4.3	3.7			Classic; Reno, NV			
ATTENDANCE	40773	36029		= Conference				
Home comes Ava/Come	10 0000	7 5005		- 5011616100	guillo			

Score by Periods	1st	2nd	ОТ	Totals
lowa	640	767	18	1425
Opponents	674	684	25	1383

12-3398

-

7-5005

2-498

Home games-Avg/Game

Neutral site-Avg/Game



Opponents

318 307 25

2009-10 IOWA WOMEN'S BASKETBALL Iowa Combined Team Statistics (as of Feb 01, 2010) Conference games



Att.

RECORD:	OVERALL	HOME	AWAY	NEUTRAL
ALL GAMES	4-6	3-2	1-4	0-0
CONFERENCE	4-6	3-2	1-4	0-0
NON-CONFERENCE	0-0	0-0	0-0	0-0

					Total		3-Poi	nt	F-Thro	w		Rebou	inds									
##	Player	gp-gs	min	avg	fg-fga	fg%	3fg-fga	3fg%	ft-fta	ft%	off	def	tot	avg	pf	dq	а	to	blk	stl	pts	avg
24	Printy, Jaime	10-10	344	34.4	49-130	.377	21-63	.333	40-47	.851	12	29	41	4.1	28	0	26	25	1	9	159	15.9
21	Alexander, Kachine	9-9	318	35.3	36-91	.396	3-13	.231	43-59	.729	28	62	90	10.0	22	0	28	30	3	21	118	13.1
23	Taylor, Theairra	1-1	32	32.0	6-12	.500	1-3	.333	0-1	.000	1	6	7	7.0	2	0	4	4	4	3	13	13.0
02	Wahlin, Kamille	10-10	350	35.0	39-117	.333	24-73	.329	6-7	.857	2	41	43	4.3	6	0	29	41	0	13	108	10.8
20	Krei, Kelly	10-10	301	30.1	28-73	.384	13-40	.325	19-26	.731	11	21	32	3.2	25	0	7	18	4	16	88	8.8
12	Johnson, Morgan	10-10	291	29.1	34-71	.479	0-2	.000	9-21	.429	24	54	78	7.8	31	1	7	22	24	4	77	7.7
50	Machado, Gabby	10-0	109	10.9	13-32	.406	0-0	.000	14-21	.667	14	16	30	3.0	30	1	2	17	5	3	40	4.0
11	Nesbitt, Trisha	10-0	174	17.4	8-25	.320	2-11	.182	7-8	.875	1	6	7	0.7	14	0	11	14	0	5	25	2.5
22	Cermak, Kelsey	10-0	121	12.1	4-13	.308	2-6	.333	3-5	.600	4	6	10	1.0	4	0	6	7	2	3	13	1.3
54	Considine, Megan	3-0	10	3.3	0-2	.000	0-2	.000	2-2	1.000	1	1	2	0.7	0	0	1	1	0	0	2	0.7
	Team										22	12	34					9				
	Total	10	2050		217-566	.383	66-213	.310	143-197	.726	120	254	374	37.4	162	2	121	188	43	77	643	64.3
	Opponents	10	2050		235-584	.402	57-167	.341	123-182	.676	126	264	390	39.0	192	3	138	176	49	87	650	65.0

TEAM STATISTICS	IOWA	OPP	_	Date	Opponent		Score
CORING	643	650	*	12/6/09	MICHIGAN	L	51-54
Points per game	64.3	65.0	*	12/28/09	at Penn State	Lot	73-77
Scoring margin	-0.7	-	*	12/31/09	WISCONSIN	W	61-51
IELD GOALS-ATT	217-566	235-584	*	01/03/10	at Minnesota	Lot	69-72
Field goal pct	.383	.402	*	01/07/10	at Michigan	L	46-63
3 POINT FG-ATT	66-213	57-167	*	1/14/10	PENN ŠTATE	L	62-68
3-point FG pct	.310	.341	*	01/17/10	at Purdue	L	59-81
3-pt FG made per game	6.6	5.7	*	01/21/10	at Illinois	W	74-65
REE THROWS-ATT	143-197	123-182	*	1/24/10	NORTHWESTERN	W	78-69
Free throw pct	.726	.676	*	1/31/10	PURDUE	W	70-50
F-Throws made per game	14.3	12.3					
REBOUNDS	374	390	4	= KCRG-TV	9 Hawkeye Challenge; Iowa City, IA		
Rebounds per game	37.4	39.0			Classic; Reno, NV		
Rebounding margin	-1.6	-		= Conference			
SSISTS	121	138			94		
Assists per game	12.1	13.8					
URNOVERS	188	176					
Turnovers per game	18.8	17.6					
Turnover margin	-1.2	-					
Assist/turnover ratio	0.6	0.8					
STEALS	77	87					
Steals per game	7.7	8.7					
BLOCKŚ	43	49					
Blocks per game	4.3	4.9					
ATTENDANCE	20805	21181					
Home games-Avg/Game	5-4161	5-4236					
Neutral site-Avg/Game	-	0-0					
Score by Periods 1st	2nd OT To	tals					
lowa 292		643					
.							