11/4

11/11

11/18

11/24

9/2

9/9

9/16

9/23

9/30

10/7

11/4

Ohio State*

Purdue*

Akron

Pittsburgh

at Iowa*

Indiana*

10/21 Michigan*

11/11 Rutgers*

11/18 Nebraska*

11/25 at Maryland*

*-- Big Ten Conference Game

10/28 at Ohio State*

Georgia State

at Northwestern*

at Michigan State*

at Wisconsin*

at Nebraska*

* -- Big Ten Conference Game

PENN STATE NITTANY LIONS

RESULTS/SCHEDULE 3-0, 0-0 B1G

@HawkeyeFootball Game Notes



2017 BIG TEN COACHES TELECONFERENCE

The Big Ten coaches teleconferences are held each Tuesday beginning Aug. 29, with the final weekly call scheduled for Nov. 21. Media wishing to participate in the teleconference can contact the Big Ten Office at 847-696-1010 to obtain the call-in information. All times listed below are central time:

11:00	Chris Ash, Rutgers
11:08	Jim Harbaugh, Michigan
11:16	Paul Chryst, Wisconsin
11:24	Mike Riley, Nebraska
11:32	Mark Dantonio, Michigan State
11:40	Kirk Ferentz, Iowa
11:48	P.J. Fleck, Minnesota
11:56	Pat Fitzgerald, Northwestern
12:04	Lovie Smith, Illinois
12:12	DJ Durkin, Maryland
12:20	Jeff Brohm, Purdue
12:28	James Franklin, Penn State
12:36	Urban Meyer, Ohio State
12:44	Tom Allen, Indiana



TBD

TBD

TRD

3 p.m./FS1

W. 52-0

W, 33-14

W, 56-0

11 a.m.

2:30 p.m.

11 a.m.

TBA

TBA

TBA

TBA

6:42 p.m./ABC

2:30 p.m./BTN

NITTANY LIONS Record: 3-0, 0-0 AP Ranking: 4th Coaches Ranking: 4th Head Coach: James Franklin Alma Mater: East Stroudsburg Overall Record: 49-30 (6 yrs) Record at PSU: 25-15 (3 yrs) Kirk Herbstreit, analyst Maria Taylor, analyst Radio: Hawkeye Radio Network Gary Dolphin, play-by-play Ed Podolak, color analyst Rob Brooks, sideline reporter KRUI Radio & Compass Radio Network Live Audio: <u>hawkeyesports.com</u> (Hawkeye All-Access) Live Stats: <u>hawkeyesports.com</u>

Twitter: @ThelowaHawkeyes / @IowaFBLive Satellite Radio: Sirius Channel 81: XM Channel 81



In a tradition that started at the University of Iowa football team's season opener in 2017, fans inside Kinnick Stadium and patients and families inside the UI Stead Family Children's Hospital will exchanges waves at the end of the first quarter.

QB Nate Stanley has 10 touchdown passes over the last three games, lowa's best threegame stretch since Chuck Hartlieb threw 11 touchdowns over a three-game stretch in 1987. Chuck Long threw 12 touchdowns over a three-game stretch in 1985.

The Hawkeyes have won four straight night games at Kinnick Stadium (9/19/15 vs. Pitt 27-24; 11/14/15 vs. Minn. 40-35; 9/10/16 vs. Iowa State 42-3; 11/12/16 vs. #2 Michigan 14-13).

lowa has won five straight Big Ten openers. Its last conference opening loss was in 2011 at Penn State (13-3). The Hawkeyes are chasing their fifth 4-0 start under head coach Kirk Ferentz (2003, 2006, 2009, 2015).

The Hawkeyes are opening the Big Ten Conference season at home for the first time since 2012 (31-13 win vs. Minnesota).

The Hawkeyes have won 399 games at home since becoming a varsity football team in 1889. The Hawkeyes are 399-216-16 (.645) at home, including a 117-36-1 (.763) mark at Iowa Field and a 282-180-15 (.607) record at Kinnick Stadium.

Iowa is 3-0, but has trailed each game (3-0 vs. Wyoming; 31-21 at Iowa State; 7-0 vs. North Texas).

8

RB Akrum Wadley ranks No. 3 in the Big Ten and No. 13 nationally averaging 170.0 all-purpose yards per game. Through three games, he has 258 yards rushing, 152 yards receiving, and 100 yards on kick returns. He has 2,681 career all-purpose yards, 18th most in program history.



The Hawkeyes have won six of the last 10 against Penn State and hold a 9-8 advantage since 1993 when the Nittany Lions joined the Big Ten Conference.



Iowa had 29 first downs at Iowa State, tied for second most in Kirk Ferentz era, and 28 first downs against North Texas, tied for fifth in the Kirk Ferentz era. The 57 combined first downs is the highest total in back-to-back games in the Kirk Ferentz era.



@HawkeyeFootball Game Notes



4 NATE STANLEY | SO | 6-5 | 235 Menomonie, Wisconsin (Menomonie)

25 AKRUM WADLEY | SR | 5-11 | 195

• 7 career starts/33 career games played

• Maxwell/Doak Walker Award Watch Lists

• 170 all-purpose yards/game rank No. 3 in Big Ten

• Ranks 15th in career rushing yards (344-2,021)

Newark, N.J. (Weequahic)

• 11 career 100-yard games

- 3 career start/10 career games played
- 10 TDs in 3 games, best 3-game stretch in Ferentz era
- 10 TD passes leads B1G, ties for fifth nationally
- 10 TDs to 6 diff. players (3 WR, 2 TE, 1 RB)
- 3rd career pass attempt was intercepted, 10 TDs since

RB



28 TOREN YOUNG | R-FR | 5-11 | 220 Madison, Wisconsin (Monona Grove) • 0 career starts/1 career game played • 19 carries, 78 yards in collegiate debut Week 3 • Blue-Grey All-American as a high school senior

• Conference Player of the Year, First Team All-State • 333 carries, 2,779 yards, 28 TDs as a senior



Detroit, Michigan (Renaissance) • 3 career start/3 career games played • Started Weeks 1-3 at LT

77 ALARIC JACKSON | R-FR | 6-7 | 320

- Top 10 player in state of Michigan as a prep
- Sports Medicine major · Played basketball, soccer, baseball, and track in HS



С

RT

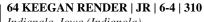
52 BOONE MYERS | SR | 6-5 | 310 Webster City, Iowa (Webster City)

- 23 career starts/30 career games played
- First start of 2017 vs. North Texas (LG)
- Joined team as a walk-on in 2013
- Put on scholarship prior to 2014
- · Environmental science major



78 JAMES DANIELS | JR | 6-4 | 295 Warren, Ohio (Harding)

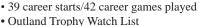
- 15 career starts/26 career games played
- Rimington Trophy Watch List
- Outland Trophy Watch List
- Missed Week 1 (injury), starting center Week 2-3
- 2016 third team All-Big Ten



- Indianala, Iowa (Indianola)
- 10 career starts/30 career games played
- First career start at center Week 1
- Started at LG Week 2, at RG Week 3
- Started 7 games in '16: 6 at LG, 1 at RG • Never missed a game in career



79 SEAN WELSH | SR | 6-3 | 295 Springboro, Ohio (Springboro)



- · Second team preseason All-American by SI.com
- 2016 second team All-America (USA Today)
- 2016 third team All-Big Ten





















• 3-for-3 field goal attempts in 2017 (44, 23, 42) • 15-for-15 in career extra point attempts

- Career-long 47-yard FG vs. Wisconsin in 2016
- Joined team in 2014 as a walk-on

8 TYLER WIEGERS | JR | 6-4 | 225

- *Lake Orion, Michigan (Detroit County Day)*
- 0 career starts/5 career games played
- 3-of-4 career passing, 32 yards
- Last pass attempt was Oct. 17, 2015 at NW
- Led Iowa's final drive vs. N. Texas, 1st appearance since '15
- · Biomedical engineering major



Brandon, S.D. (Brandon Valley) • 21 career start/44 career games played

84 NICK EASLEY | JR | 5-11 | 203

• 2 career start/3 career games played

• NJCAA All-American in 2016

Newark, New Jersey (Weequahic)

• 1 career start/3 career games played

- 114 career receptions, tied for 13th all-time
- 22 straight games played with reception

Newton, Iowa (Newton/Iowa Western CC)

• Missed 9 games in '16, granted medical redshirt for '17

• Led team in receptions Week 1 (4), Week 2 (7), Week 3 (5)

• 4 catches, 36 yards, 2 TDs in first career start at Iowa State

• Game-winning 5-yard TD reception in OT at Iowa State

• Attended same high school as teammate Akrum Wadley

• Fourth true freshmen to start at WR in Ferentz era

• Single-season school record 954 rec. yards in 2016

• Team leader in receptions (16), rec. yards (162)

6 IHMIR SMITH-MARSETTE | FR | 6-2 | 175

• Graduated and got married in Spring, 2017



TE NOAH FANT | SR | 6-4 | 252 Omaha, Nebraska (Omaha South)

- 2 career starts/14 career games played
- Team-high 3 TDs (all receiving)
- 7 receptions -- 3 TDs, 4 first downs
- 2 receiving TDs Week 1 (2, 27)
- 1 of 10 true freshman to play in 2016

38 T.J. HOCKENSON | R-FR | 6-5 | 243

- Chariton, Iowa (Chariton)
- 2 career start/3 career games played
- First career touchdown vs. North Texas (8 yards)
- First two career receptions at Iowa State (24, 17)
- 5 receptions -- 1 touchdown, 4 first downs
- Elite first team all-state as high school senior

45 DRAKE KULICK | SR | 6-1 | 240


- Muscatine, Iowa (Muscatine)
- 7 career starts/28 career games played
- Career-high two receptions at Iowa State
- Moved from LB to FB prior to 2014
- 2016 Academic All-Big Ten, Coaches Apprecation Award
- Joined team in 2013 as a walk-on, Graduated in Spring 2017











• Blocked 40-yards FG att. Week 3 vs. North Texas

15 JOSH JACKSON | JR | 6-1 | 192

• 4 career starts/29 career games played

• Played wide receiver in 2015 spring camp

27 AMANI HOOKER | SO | 6-0 | 210

Minneapolis, Minnesota (Park Center)

• 0 career starts/16 career games played

· Expected to make his first career start

• 1 of 10 true freshman to play in 2016 • Played DB, QB, RB and WR as a prep

5 MANNY RUGAMBA | SO | 6-0 | 185 Detroit, Michigan (East English Village)

• 5 career starts/14 career games played

• Missed Week 1 due to team suspension, started Weeks 2-3 • Preseason fourth team All-Big Ten (Athlon Sports)

• 1-of-4 true freshmen ('16) to start in secondary under Ferentz, join-

• Career high 3 tackles vs. North Texas last week

• 2 INT this season, tied for B1G lead

• Six PBU, tops in the Big Ten

Corinth Texas (Lake Dallas)



98 ANTHONY NELSON | SO | 6-7 | 260

- Urbandale, Iowa (Waukee)
- 4 career starts/16 career games played
- Preseason third team All-Big Ten (Athlon Sports)
- 1 tackle-for-loss and 0.5 sacks in 2017
- 6 sacks in 2016 ranked second on the team
- · Father Jeff Nelson played DL at Iowa



95 CEDRICK LATTIMORE | SO | 6-5 | 295

- Redford, Michigan (East English Village) • 3 career starts/9 career games played
- 1 of 10 true freshman to play in 2016
- Career-high two tackles vs. North Texas
- School record 17 sacks as high school senior
- Sports medicine major



Howells, Nebraska (Howells-Dodge) • 27 career starts/39 career games played • Preseason fourth team All-Big Ten (Athlon Sports)

99 NATHAN BAZATA | SR | 6-2 | 287

- Three-time Academic All-Big Ten • 2016 and 2017 Leadership Group
- Engaged to be married in March, 2018



64 PARKER HESSE | JR | 6-3 | 257

- Waukon, Iowa (Waukon)
- 24 career starts/29 career games played
- 2nd career INT set up game-tying 4Q FG at Iowa St.
- Team-best two QBH, four TFL • 2016 honorable mention All-Big Ten
- 2015 B1G All-Freshman team by BTN.com

44 BEN NIEMANN | SR | 6-3 | 233

Sycamore, Illinois (Sycamore)

- 30 career starts/43 career games played
- Second on the team with 22 tackles
- Preseason fourth team All-Big Ten (Athlon Sports)
- Father Jay is an assistant coach at Rutgers
- Brother Nick is a redshirt freshman linebacker



LB

43 JOSEY JEWELL | SR | 6-2 | 236

- Decorah, Iowa (Decorah) • 34 career (consecutive) starts/41 career games played
- Team leader, third in B1G with 28 tackles
- Camp, Bednarik, LOTT, & B1G Player of the Week (9/2)
- AP Preseason First Team All-American
- Lott IMPACT/Bednarik/Butkus/Nagurski Watch List



DI.

• Third on the team with 18 tackles • Career-high 91 tackles in '16, second on the team

41 BO BOWER | SR | 6-1 | 235

West Branch, Iowa (West Branch)

• 29 career starts/43 career games played

- 88-yard INT return for TD in '16, 7th longest in history
- Walk-on in 2013, put on scholarship in 2014

96 MATT NELSON | JR | 6-8 |285

Cedar Rapids, Iowa (Xavier)

- 13 career starts/29 career games played
- Tallest player on the team
- Started all 13 games in 2016
- 2015 and 2016 Academic All-Big Ten
- 5.5 sacks in 2016 ranked third on the team

LC











ing Desmond King ('13), Benny Sapp ('00), and Bob Sanders ('00)

- 11 MICHAEL OJEMUDIA | SO | 6-2| 200
- Farmington Hills, Michigan (Harrison) • 1 career start/16 career games played
- First career start Week 1 vs. Wyoming
- Career-high three tackles Week 1 vs. Wyoming • One career pass breakup
- Mechanical engineering major

94 A.J. EPENESA | FR | 6-5 | 270

- Edwardsville, Iowa (Edwardsville)
- 0 career starts/3 career games played
- 1.5 sacks ranks second on the team
- 5-star recruit, 3-time prep All-American
- Father Epenesa Epenesa is an Iowa football letterman
- 1-of-8 true freshmen to play in 2017

97 TYLER KLUVER | SR | 6-0 | 220

Marshalltown, Iowa (Marshalltown)

- 42 career games played
- Handled all deep snaps from 2014-17 (punt, PAT, FG)
- Redshirted in 2013, joined program as a walk-on
- Put on scholarship in 2016
- All-American long snapper as a prep

7 COLTEN RASTETTER | SO | 6-2 | 210

- Guttenberg, Iowa (Clayton Ridge)
- 4 career games played
- 12 punts, 39.8 average
- Joined program and redshirted in 2015
- First team all-state punter and wide receiver in 2014
- · Sports management major













LS

P

GENERAL INFORMATION

Location: Iowa City, Iowa Founded: 1847 Enrollment: 33,334 President: Bruce Harreld Director of Athletics: Gary Barta Conference: Big Ten (West Division) Nickname: Hawkeyes Mascot: Herky Colors: Black and Gold (PMS 116) First Year of Football: 1889 All-Time Record: 636-548-39 All-Time Bowl Record: 14-15-1 National Champions: 1921, '56, '58, '60

STADIUM INFORMATION

Stadium: Kinnick Stadium Opened: 1929 Capacity: 70,585 Playing Surface: Field Turf All-Time Record: 282-180-15

TEAM INFORMATION

Basic Offense: Multiple Basic Defense: 4-3 Lettermen Returning in 2017: 47 (21 offense, 23 defense, 3 specialist) Letterman Lost: 18 (12 offense, 5 defense, 1 specialist) Starters Returning/Lost: 15/8

UI ATHLETIC COMMUNICATIONS

Office: (319) 335-9411

Director (Contact): Steve Roe

E-Mail:steven-roe@uiowa.edu Associate (Secondary Contact): Matt Weitzel

E-Mail: matthew-weitzel@uiowa.edu Associate: Chris Brewer

E-Mail: ... christopher-brewer@uiowa.edu Associate: James Allan

E-Mail:james-allan@uiowa.edu Administrative Assistant: Rhonda Wetjen E-Mail:rhonda-wetjen@uiowa.edu

Mailing Address:

S300 Carver-Hawkeye Arena Iowa City, IA 52242-1020

FOLLOW THE #HAWKEYES

Hawkeye fans join the twitter conversation during each game by following **@lowaFBLive** and **@ThelowaHawkeyes**. Also, fans are encouraged to include **#Hawkeyes** in your tweets. Get insider information about the Iowa football team at **@HawkeyeFootball**.

HAWKEYE HISTORY

Iowa has played 1,223 games since beginning football in 1889. Iowa's overall record is 636-548-39 (.535). That includes a 399-216-16 (.645) record in home games, a 237-332-23 (.418) record in games away from Iowa City, a 320-369-25 (.464) mark in Big Ten games and a 282-180-15 (.607) record in Kinnick Stadium.

399 AND COUNTING

The Hawkeyes have won 399 games at home since becoming a varsity football team in 1889. The Hawkeyes are 399-216-16 (.645) at home, including a 117-36-1 (.763) mark at lowa Field and a 282-180-15 (.607) record at Kinnick Stadium.

Iowa's first win at home was 64-6 victory vs. Cornell in 1891 at Iowa Field.

Kinnick Stadium opened in 1929 as Iowa Stadium. It was renamed Kinnick Stadium in 1972 in honor of 1939 Heisman Trophy winner Nile Kinnick. Prior to 1929 Iowa played its home games at Iowa Field, located on the east bank of the Iowa River (now a parking lot between the English Philosophy Building and UI Main Library).

HAWKEYES AT HOME (*same stadium, different name)

 Iowa Field (1890-1928)
 117-36-1 (.763)

 *Iowa Stadium (1929-1971)
 106-82-11 (.560)

 *Kinnick Stadium (1972-present)
 176-98-4 (.640)

 TOTAL
 399-216-16 (.645)

IN THE RANKINGS

Iowa's 2017 schedule includes three schools ranked in the top 10 of the AP poll. They include No. 4 Penn State (9/23), No. 9 Wisconsin (11/11), and No. 10 Ohio State (11/4). Games against Penn State and Ohio State are at Kinnick Stadium. Iowa faces Wisconsin in Madison.

These are Iowa's most recent wins versus nationally-ranked opponents:

Home:	40-10 over #15 Nebraska, 11/25/16
	14-13 over #2 Michigan, 11/12/16
	24-16 over #13 Michigan, 11/5/11
Road:	40-10 over #20 Northwestern, 10/17/15
	10-6 over #18 Wisconsin, 10/3/15
	38-28 over #24 Michigan, 10/16/10
Neutral:	27-24 over #12 Missouri, Insight Bowl, 12/28/10
	24-14 over #9 Georgia Tech, Orange Bowl, 1/5/10
	30-25 over #11 LSU, Capital One Bowl, 1/1/05

A PLEASANT RESOLUTION TO THE CASE OF THE UNKNOWN

QB Nate Stanley is the 14th quarterback to start a game under Kirk Ferentz. Since 1999, both of Kirk Ferentz's Big Ten championships have been with a first-year starting quarterback. Brad Banks led Iowa to a share of the conference title in 2002, and Drew Tate did the same in 2004. In 2015, first-year starter C.J. Beathard was given the keys to the offense and drove Iowa to the Big Ten championship game and Rose Bowl.

Ferentz teams have also finished in the Associated Press top-10 on five occasions, and in four of those seasons the Hawkeyes were led by a first-year starter -- Banks in 2002, Nathan Chandler in 2003, Tate in 2004, and Beathard in 2015.

TACKLE BY JOSEY JEWELL

LB Josey Jewell leads the team and ranks third in the Big Ten with 28 tackles. He has led the team in tackles in each of the last two seasons (126 in 2015, 124 in 2016). Jewell was named Walter Camp, Lott IMPACT, and Bednarik Award national and Big Ten Conference Defensive Player of the Week following Iowa's 24-3 win over Wyoming on Sept. 2. Jewell led Iowa with 14 tackles, including seven solo stops. His totals included two sacks, 2.5 tackles for loss, and one pass break-up. His QB pressure late in the game led to Iowa's second interception. The Big Ten Player of the Week recognition was the first for Jewell.



Game #4 vs. #4 Penn State

@HawkeyeFootball Game Notes

HEAD COACH KIRK FERENTZ

Kirk Ferentz (pronounced FAIR-rintz, rhymes with parents) is in his 19th season as head football coach at Iowa. He is the dean of NCAA Division I football coaches. His contract runs through the 2025 season.

 Named Big Ten Coach of the Year for the fourth time in his career (2002, 2004, 2009, 2015). Only Michigan's Bo Schembechler (6) has more conference coach of the year awards.



- Guided Iowa to Big Ten titles in 2002 and 2004, and the Big Ten West Division title in 2015.
- Named Woody Hayes, Eddie Robinson, and Bobby Dodd Coach of the Year in 2015. Was a finalist for the Maxwell Football Club, Paul "Bear" Bryant Coach of the Year award.
- Ferentz is sixth with 138 overall wins as a member of the Big Ten Conference. He has 82 Big Ten wins, which ranks sixth all-time.
- Named the 2002 Associated Press and Walter Camp National Coach of the Year and AFCA Regional Coach of the Year.
- Iowa has made two BCS bowl appearances, including a 24-14 win in the 2010 FedEx Orange Bowl, and one CFP Bowl (2016).
- Iowa has played in 10 January bowl games with four January bowl victories (2004 Outback Bowl, 2005 Capital One Bowl, 2009 Outback Bowl and 2010 FedEx Orange Bowl).
- Iowa has posted a 129-71 (.645) overall mark and a 78-49 (.614) Big Ten record since 2001. Ferentz has placed in the top one-half of the conference 11 times, including Big Ten titles in 2002 and 2004, a second-place finish in 2009, and a West Division title in 2015.
- At Iowa, Ferentz holds an overall record of 138-92 (.600) and an 82-63 (.565) mark in Big Ten games. In 22 seasons as a college head coach, he holds a career mark of 150-113 (.570). He had an overall record of 12-21 at Maine from 1990-92.
- The only Division I head coach to coach three sons at the same college. Brian, an assistant coach since 2012 and Iowa's first-year offensive cordinator, was a Hawkeye letterman from 2003-05. James was a three-year starter on the Hawkeye offensive line before graduating in May, 2013. Steven was a senior offensive lineman in 2016.

FERENTZ COACHING RECORD AT IOWA (18 YEARS)

FERENTZ COACHING RECORD AT IOWA (18 TEARS)					
YEAR	OVERALL	(PCT)	BIG TEN	(PCT)	BOWL
2017	3-0	1.000	0-0	.000	
2016	8-5	.615	6-3	.667	Outback
2015	12-2	.857	8-0	1.000	Rose
2014	7-6	.538	4-4	.500	TaxSlayer
2013	8-5	.615	5-3	.625	Outback
2012	4-8	.333	2-6	.250	
2011	7-6	.538	4-4	.500	Insight
2010	8-5	.615	4-4	.500	Insight
2009	11-2	.846	6-2	.750	Orange
2008	9-4	.692	5-3	.625	Outback
2007	6-6	.500	4-4	.500	
2006	6-7	.462	2-6	.250	Alamo
2005	7-5	.583	5-3	.625	Outback
2004	10-2	.833	7-1	.875	Capital One
2003	10-3	.769	5-3	.625	Outback
2002	11-2	.846	8-0	1.000	Orange
2001	7-5	.583	4-4	.500	Alamo
2000	3-9	.250	3-5	.375	
<u>1999</u>	1-10	.091	0-8	.000	
Overall	138-92	.600	82-63	.565	

FERENTZ AMONG B1G LEADERS, CLOSING ON FRY

Kirk Ferentz has 138 overall wins and 82 Big Ten wins as lowa's head coach. The 82 conference wins rank sixth among the conference's all-time winningest coaches in Big Ten games.

Ferentz's 138 wins in all games coached as a member of the Big Ten Conference rank sixth in league history and second all-time at Iowa. He is five wins from tying Hayden Fry as the Hawkeyes' all-time winningest football coach.

Both Ferentz (138, 82) and Fry (143, 96) rank in the top seven in overall wins and Big Ten wins. Only Iowa and Michigan have two coaches ranked in the top 10 of both win categories (Bo Schembechler 194, 143; and Lloyd Carr 122, 81).

FERENTZ TOPS IN LONGEVITY

Kirk Ferentz is in his 19th season as Iowa's head football coach. He is the longest tenured active head coach in college football. Ferentz was named Iowa head coach on Dec. 2, 1998. Gary Patterson of TCU is No. 2 in coaching tenure. Patterson's first year with the Horned Frogs was 2001. Among Big Ten coaches, only Pat Fitzgerald (2006) and Mark Dantonio (2007) have been at their current schools for 10 seasons or more.

BIG TEN PERFECTION

University of Iowa head coach Kirk Ferentz has twice navigated the Big Ten regular season schedule with an undefeated record. The Hawkeyes were 8-0 in 2002 and shared the Big Ten championship with Ohio State, and 8-0 in 2015, winning the Big Ten West Division title.

Since 1954, when the conference schedule expanded to seven games, only six Big Ten coaches, including Ferentz, have multiple undefeated Big Ten seasons.

Coach (School)	Record	Year
Duffy Daugherty (MSU)	7-0	1965
Duffy Daugherty (MSU)	7-0	1966
Kirk Ferentz (Iowa)	8-0	2002
Kirk Ferentz (Iowa)	8-0	2015
Woody Hayes (OSU)	7-0	1954
Woody Hayes (OSU)	7-0	1957
Woody Hayes (OSU)	7-0	1968
Woody Hayes (OSU)	7-0	1970
Woody Hayes (OSU)	8-0	1975
Urban Meyer (OSU)	8-0	2012
Urban Meyer (OSU)	8-0	2013
Urban Meyer (OSU)	8-0	2014
Bo Schembechler (Michigan)	8-0	1971
Bo Schembechler (Michigan)	8-0	1980
Bo Schembechler (Michigan)	8-0	1989
Jim Tressel (OSU)	8-0	2002
Jim Tressel (OSU)	8-0	2006



2017 BIG TEN STANDINGS

WEST DIVISION					
<u>Team</u>	Big Ten	Pct.	Overall	Pct.	
Iowa	0-0	.000	3-0	1.00	
Minnesota	0-0	.000	3-0	1.00	
Wisconsin	0-0	.000	2-0	1.00	
Illinois	0-0	.000	2-1	.667	
Northwesterr	n 0-0 r	.000	2-1	.667	
Purdue	0-0	.000	2-1	.667	
Nebraska	0-0	.000	1-2	.333	
EAST DIVISI	ON				
<u>Team</u>	Big Ten	Pct.	Overall	Pct.	
Ohio State	1-0	.000	2-1	.667	
Michigan	0-0	.000	3-0	1.00	
Penn State	0-0	.000	3-0	1.00	
Maryland	0-0	.000	2-0	1.00	
Michigan Stat	e 0-0	.000	2-0	1.00	
Rutgers	0-0	1.00	1-2	.333	
Indiana	0-1	.000	1-1	.500	

NATIONAL RANKINGS

AP Poll	Amway Coaches Poll				
Sept. 17	Sept. 17 1. Alabama				
1. Alabama 2. Clemson					
	2. Clemson				
3. Oklahoma	3. Oklahoma				
4. Penn State	4. Penn State				
5. USC	5. USC				
6. Oklahoma State	6. Washington				
7. Washington	7. Oklahoma State				
8. Michigan	8. Michigan				
9. Wisconsin	9. Ohio State				
10. Ohio State	10. Wisconsin				
11. Georgia	11. Florida State				
12. Florida State	12. Georgia				
13. Virginia Tech	13. Virginia Tech				
14. Miami (FL)	14. Miami (FL)				
15. Auburn	15. TCU				
16. TCU	16. Auburn				
17. Mississippi State	17. South Florida				
18. Washington St.	18. Washington St.				
19. Louisville	19. Mississippi State				
20. Florida	20. Louisville				
21. South Florida	21. Utah				
22. San Diego State	22. Florida				
23. Utah	23. LSU				
24. Oregon	24. Oregon				
25. LSU	25. San Diego State				

HAWKEYES IN THE POLLS

Date	AP	СР	S16	CFP		
Pre.	NR	NR	NR	0.11		
9/5	NR	RV	NR			
9/10	NR	RV	NR			
9/10 9/17	RV	RV	NR			
·						
AP-ASS	AP=Associated Press; CP=Coaches;					

S16=Super 16; CFP=College Football Poll

THE SERIES

Saturday will be the 27th meeting between Iowa and Penn State, and the first meeting in Iowa City since 2012. The Nittany Lions have won the last three meetings and hold a 14-12 advantage in the series.

- Prior to the Hawkeyes' loss at #12 Penn State last year, lowa had won four straight meetings when Penn State entered the game ranked (2010, 24-3 vs. #22 PSU; 2009, 21-10 at #5 PSU; 2008, 24-23 vs. #3 PSU; 2002, 42-35 OT at #12 PSU). lowa is 6-12 all-time when playing a ranked Penn State team. The Hawkeyes are 1-1 when playing the Nittany Lions under the lights at Kinnick Stadium (W, 24-3 in 2010; L, 38-14 in 2012).
- The Hawkeyes have won six of the last 10 and hold a 9-8 advantage since 1993 when the Nittany Lions joined the Big Ten Conference. Iowa is 5-8 in games played in Iowa City.
- The teams first met Nov. 15, 1930, with Iowa winning 19-0 in Iowa City. PSU won five in a row, as Iowa didn't defeat PSU again until 1976.
- Both teams have had a five-game winning streak in the series. Penn State won each game played between 1971 and 1975. Iowa's longest streak in the series began with a double-overtime win in 2000 and included wins from 2000-04. The teams did not meet in 2005 and 2006.
- The teams have played two overtime games, both at Penn State. Iowa won in two overtimes in 2000 (26-23) and in single overtime in 2002 (42-35).

*11/15/30 *9/25/71 9/30/72 9/29/73 *9/28/74 *9/27/75 9/25/76 9/17/83 *9/15/84 *9/18/93 9/17/94 *10/21/95	W L L L W W L L L	19-0 14-44 10-14 8-27 0-27 10-30 7-6 42-34 17-20 0-31 21-61 27-61	*10/09/99 11/04/00 *9/29/01 9/28/02 *10/25/03 10/23/04 10/6/07 *11/08/08 9/26/09 *10/02/10 10/8/11 *10/20/12	L W W W U L W W L L L	7-31 26-23 (2OT) 24-18 42-35 (OT) 26-14 6-4 7-27 24-23 21-10 24-3 3-13 14-38
10/19/96	W	21-20	11/5/16 L	L 14-41	14-30

* - - at Iowa City

LAST MEETING - Nov. 5, 2016 (University Park, Pennsylvania)

Iowa lost its first road game in nearly two years, falling to No. 12 Penn State, 41-14, at Beaver Stadium. Penn State's win snapped Iowa's school-record nine-game road win streak.

Score

First Downs

Rushes-Yds.

Passing Yds.

Passes (C-A-I)

Total Offense

Fumbles-Lost

Penalties-Yards

Time of Possession

Punts-Avg.

Iowa was unable to slow down a Penn State offense that totaled 599 yards and 24 first downs.

The Hawkeyes, who entered the game averaging 168 yards rushing per game, were limited to 30 yards rushing on 26 attempts. RB Akrum Wadley was lowa's leading rusher with 28 yards on nine carries.

Penn State scored on four of its six first-half possessions. The home team scored the only points of the first quarter on a Saeed Blacknall 19-yard touchdown reception from quarterback Trace McSorley.

The Nittany Lions threatened again on their

second offensive possession, but Hawkeye LB Josey Jewell got a hand on Tyler Davis' 30yard field goal attempt to block the kick. The block was the first of Jewell's career.

1	
2	
77	
'	

IOWA

14

14

26-30

204

18-26-1

52-234

6-40.2

0-0

4-24

24:57

PSU

41

24

52-359

240

11-18-0

70-599

2-40.5

0-0

9-86

35:03

2017 STATISTICAL COMPARISON

	IOWA	PSU
Scoring Average	33.0	47.0
Scoring Defense	19.3	4.7
Rushing Yards	180.0	187.0
Passing Yards	218.3	282.0
Total Offense	398.3	469.0
Rushing Defense	97.0	126.0
Passing Defense	238.0	147.7
Total Defense	335.0	273.7
Punt Return Average	11.6	17.9
KO Return Average	22.9	26.8
Turnover Margin	-1	6

PRONUNCIATION GUIDE

Head Coach Kirk Ferentz	FAIR-ints FAIR-ints FAIR-ints PAWL-uh-seck
Asst. Coach Brian Ferentz	FAIR-ints
Asst. Coach Tim Polasek _	PAWL-uh-seck
Toks Akinribade	Toeks A-KIN-ri-body
Lane Akre	ACHE-ree
Nathan Bazata	BUZZH-uh-ta
Ike Boettger	BUTT-gir
Kyshaun Bryan	KEY-shaun
Djimon Colber	JYE-mun
Trey Creamer	CREAM-ir
A.J. Epensesa	EPP-uh-NESS-uh
Adrian Falconer	FALCON-ir
Noah Fant	FANT
Daniel Gaffey	GAFF-ee
Ryan Gersonde	fir-SAUN-dau
	JIR-voss
Camron Harrell	HUH-rel
Tommy Herion	HAIR-un
Parker Hesse	HESS-ee
	HUGH-let
Alaric Jackson	AH-lair-ick
Dalles Jacobus	DALLAS juh-COE-bus
Marcel Joly	JOLLY
Tyler Kluver	CLUE-vir
Jack Koerner	KERN-ir
Tommy Kujawa	
Drake Kulick	KOO-lick
Henry Marchese	mar-CASE
John Milani	muh-LON-ee
Ben Niemann	KNEE-mun
Nick Niemann	KNEE-mun
Michael Ojemudia	oh-jay-MOO-dee-uh
Peter Pekar	PEE-kar
Colten Rastatter	RASS-tet-ir muh-GEL ray-SEE-nos
Miguel Recinos	muh-GEL ray-SEE-nos
	REEF
Manny Rugamba	ru-GUM-buh
Kyler Schoot	SHOT
Austin Schulte	SHUL-tee
Ihmir Smith-Marsette	_ AH-meer Smith MAR-set
Jason Sobotka	suh-BOT-kuh
Austin Spiewak	
Jackson Subbert	SUE-birt
Nate Vejvoda	vuh-VO-duh
Akrum Wadley	ACK-rum
Tyler Wiegers	WEE-girs
Nate Wieting	WHEAT-ing
Tyler Wiegers Nate Wieting Jon Wisnieski	Wiz-NIS-ski

Penn State stretched its lead to 21-0 following a Saquon Barkley 57-yard scoring run and a McSorley 1-yard run.

lowa trimmed the deficit to 21-7 on its final drive of the first half. QB C.J. Beathard connected with Wadley for a 12-yard touchdown on a screen pass.

The Nittany Lions drained the final 4:13 of the second quarter, which culminated with a 30-yard field goal as time expired to give the home team a 24-7 halftime advantage.

Penn State scored a field goal in the third quarter and added two touchdowns in the fourth period.

Beathard tossed his second touchdown of the contest with 6:30 remaining, finding Jeminic Smith over the middle for a 36-yard touchdown.

Smith matched a career high with five catches for 85 yards and a score, while Beathard completed 16-of-24 for 204 yards and two touchdowns.

Defensively, FS Brandon Snyder led the Hawkeyes with a game-high 12 tackles, including two for loss. Jewell had 10 stops, his fifth double-digit tackle effort of the season.

HAWKEYES AT NIGHT

lowa has hosted 14 night games in Kinnick Stadium's history, holding a 10-4 record in those contests. The Hawkeyes have won four straight night games in Kinnick Stadium, including two games in both 2015 and 2016. Below is a list of night games in Kinnick Stadium:

Date	Opponent	Result	Start Time
Sept. 5, 1992	#1 Miami, FL	L, 24-7	7 p.m.
Sept. 18, 1999	N. Illinois	W, 24-0	5 p.m.
Sept. 14, 2002	Iowa State	L, 36-31	5 p.m.
Sept. 20, 2003	#16 Arizona St.	W, 21-2	5 p.m.
Sept. 30, 2006	#1 Ohio State	L, 38-17	7 p.m.
Sept. 8, 2007	Syracuse	W, 35-0	7 p.m.
Oct. 10, 2009	Michigan	W, 30-28	7 p.m.
Oct. 2, 2010	#20 Penn State	W, 24-3	7 p.m.
Oct. 15, 2011	Northwestern	W, 41-31	6 p.m.
Oct. 20, 2012	Penn State	L, 38-14	7 p.m.
Sept. 19, 2015	Pittsburgh	W, 27-24	7 p.m.
Nov. 14, 2015	Minnesota	W, 40-35	7 p.m.
Sept. 10, 2016	Iowa State	W, 42-3	6:30 p.m.
Nov. 12, 2016	#2 Michigan	W, 14-13	7 p.m.

REINVENTING THE STADIUM WAVE

In a tradition that started at the University of Iowa football team's season opener in 2017, fans inside Kinnick Stadium and patients and families inside the UI Stead Family Children's Hospital will exchanges waves at the end of the first quarter.

The UI Stead Family Children's Hospital opened in 2017. It is connected to the south end of the University of Iowa Hospitals and Clinics and overlooks Kinnick Stadium from the southwest grandstands. During Iowa football home games, patients and their families can watch the game from the top floor (Level 12), one of the highest vantage points in Iowa City.

The wave highlights the relationship between the football team and the hospital. The Hawkeyes' "Touchdowns for Kids" campaign has long been a fundraiser and during every game, a "Kid Captain" from the hospital receives special recognition from the Hawkeye football program.



HAWKEYE FOOTBALL BY THE NUMBERS

- 100 Ferentz became the 12th coach to win 100 games at a Big Ten school (at MSU, 19-16 2OT, 10/13/12)
- 62 Calvin Jones' retired number, one of two in school history
- 63 NFL Draft picks under Kirk Ferentz
- 43 Hawkeyes who have played in the Super Bowl
- **30** Bowl games (14-15-1)
- 27 All-America honors under Ferentz
- 26 Former Hawkeyes active in the NFL
- 25 Players have combined to earn Academic All-America honors on 45 occasions under Ferentz
- 25 Consensus All-Americans (nine under Kirk Ferentz)
- 24 Heisman Trophy winner (1939) Nile Kinnick's retired number
- **23** Times finished a season ranked
- **14** Bowl wins, CFB Hall of Famers
- 14 First or second round NFL
- draft picks under Kirk Ferentz
- **12** School record 12 wins in 2015
- **11** Big Ten Championships
- 9 Former players recognized on Kinnick Stadium Wall of Honor
- 7 Players under Ferentz who have won national awards
- 6 Bowl wins under Kirk Ferentz
- 5 Five times finished the year ranked in top 10 over the past 12 seasons
- 4 Kirk Ferentz has been named B1G Coach of the Year
- 3 Three times won 11 games or more under Kirk Ferentz (2002, 2009, 2015)
- 1 Only one Iowa coach ranks above Kirk Ferentz in career wins, Hayden Fry (143)

0	ON THE AVERAGE					
DOWN	PLAYS	AVG.				
First Down	99	5.7				
Second Down	71	4.0				
Third Down	47	6.4				
Fourth Down	7	6.0				
IOWA BY QUARTERS						
QUARTER	IOWA	OPPONENTS				
QUARTER First	IOWA 14	OPPONENTS 14				
First	14	14				
First Second	14 24	14 13				
First Second Third	14 24 21	14 13 14				
First Second Third Fourth OT	14 24 21 34	14 13 14 14 3				

	T/O Gained	Pts Scored
Iowa	5	6
Opponents	6	10

STANLEY MAKING HISTORY

QB Nate Stanley has 10 touchdown passes over the last three games, Iowa's best three-game stretch since Chuck Hartlieb threw 11 touchdowns over a three-game stretch in 1987. Chuck Long threw 12 touchdowns over a three-game stretch in 1985.

Stanley threw three touchdowns in his first career start Week 1. The last quarterback to do that was Ricky Stanzi (3, vs. Florida Atlantic in 2008). Since, 1999, the only other quarterback to throw three or more touchdowns in his first career start under Ferentz was Jon Beutjer (4, at Indiana in 2000).

Stanley threw for five touchdowns and 333 yards against Iowa State in Week 2, becoming the first Iowa quarterback with 300-plus passing yards and five-plus touchdown passes since Chuck Hartlieb vs. Northwestern in 1987.

Stanley had zero career completions when he was intercepted on his third pass attempt of the season. He has since completed 51-of-80 (63.8) attempts for 10 touchdowns and zero interceptions

HAWKEYES RETURN NATION'S TOP OFFENSIVE LINE UNIT

Seniors Ike Boettger (LT, LG, RT), Boone Myers (LT, LG), and Sean Welsh (RG, RT); juniors James Daniels (C), Lucas LeGrand (C), and Keegan Render (LG, RG); and sophomore Levi Paulsen (RG) all started at least one game for an offensive line that won the Joe Moore Award in 2016. The Joe Moore Award honors offensive line units that display a high level of toughness, effort, teamwork, consistency, technique, and "finishing". It is the only major college football award to honor a unit.

The Hawkeyes were selected over national runner-up Alabama and third-ranked Ohio State. Iowa was selected by a voting committee comprised solely of people who played or coached the offensive line position, including all of the current offensive line coaches at the Division I/FBS level as well as former players, coaches and colleagues of Coach Moore, and select media. Iowa's offense averaged 171.8 rushing yards per game -- averaging 4.5 yards per carry, and more than two yards before contact -- and 325 yards total offense per game.

1,000-YARD RUSHERS

The Hawkeyes are the only FBS team with two players that rushed for 1,000-plus yards in 2016. Senior RB Akrum Wadley led the Hawkeyes in rushing yards (1,081) in 2016, and senior RB James Butler rushed for 1,336 yards as a junior at Nevada in 2016.

In 2017, Wadley leads the Hawkeyes with 258 yards on 60 carries. Butler ranks second on the team with 158 yards on 36 carries.

FRESH LEGS

Running backs Toren Young and Ivory Kelly-Martin carried the ball for the first time in their careers Week 3 when RB Akrum Wadley and RB James Butler each left the North Texas game with injuries.

Young, a redshirt freshman, finished the game with a team-high 19 carries for a teambest 78 yards. Kelly-Martin, a true freshman, finished with 74 yards on 11 carries and two touchdowns (2, 6). Kelly-Martin is the first Iowa true freshman with two-plus rush TD in a game since Marcus Coker in 2010 (vs Missouri).

The rookies combined for 152 yards on 30 carries and two rushing touchdowns. Iowa's seniors, Wadley and Butler, had 98 yards rushing on 24 carries.

WADLEY PURSUES RARE FEAT

Senior RB Akrum Wadley has 258 yards rushing in 2017. He rushed for 1,081 yards in 2016, and with another 1,000-yard campaign he could become the fourth Hawkeye in program history to produce back-to-back 1,000-yard rushing seasons, and the first since Fred Russell went back-to-back in 2002 (1,355) and 2003 (1,264). The other Hawkeyes with back-to-back 1,000-yard seasons include Sedrick Shaw (1,002 in 1994, 1,477 in 1995, 1,116 in 1996) and Ladell Betts (1,090 in 2000 and 1,060 in 2001). Wadley is tied for 19th in career scoring with 144 points.



IOWA CAREER RECEPTIONS

	Name	No-Yards	TDs	Years
1.	K. Martin-Manley	174-1,799	12	2011-14
2.	D. Johnson-Koulianos	173-2,616	17	2007-10
3.	Marvin McNutt, Jr.	170-2,861	28	2008-11
4.	Kevin Kasper	157-1,947	11	1997-00
5.	Khalil Hill	152-1,892	15	1998-01
6.	Danan Hughes	146-2,216	21	1989-92
	Ronnie Harmon	146-2,045	10	1982-85
8.	Tim Dwight	139-2,271	21	1994-97
9.	Ed Hinkel	135-1,588	15	2002-05
10.	Marv Cook	126-1,825	6	1986-88
11.	Clinton Solomon	118-1,864	14	2002,04-05
12.	Scott Chandler	117-1,467	10	2003-06
13.	Al Bream	114-1,642	7	1966-68
	Matt VandeBerg	114-1,382	9	2013-pr.
15.	Bill Happel	112-1,685	10	1982-85
	Keenan Davis	112-1,470	7	2009-12
17.	Dave Moritz	109-1,912	9	1980-83
18.	Travis Watkins	108-1,765	10	1986-89
19.	Harold Jasper	107-1,863	8	1991-94
20.	Quinn Early	106-1,845	13	1984-87

IOWA CAREER RUSHING YARDS

	Name	No-Yards	Avg.	TDs Years
1.	Sedrick Shaw	837-4,156	5.0	33 1993-96
2.	Ladell Betts	831-3,686	4.4	25 1998-01
3.	Albert Young	660-3,173	4.8	23 2004-07
4.	Tavian Banks	505-2,977	5.9	33 1994-97
5.	Fred Russell	514-2,760	5.4	17 2001-03
6.	Mark Weisman	599-2,602	4.3	32 2012-14
7.	Tony Stewart	532-2,562	4.8	17 1987-90
8.	Owen Gill	489-2,556	5.2	22 1981-84
9.	Ronnie Harmon	443-2,271	5.1	22 1982-85
10.	Shonn Greene	376-2,228	5.9	22 2005 08
11.	Eddie Phillips	465-2,177	4.7	19 1980-83
12.	Dennis Mosley	458-2,133	4.6	14 1976-79
13.	Jordan Canzeri	390-2,073	5.3	14 2011-15
14.	Akrum Wadley	344-2,021	4.4	19 2014-pr.
15.	Marcus Coker	395-2,006	5.1	18 2010-11
16.	Levi Mitchell	425-1,927	4.5	10 1969-71
17.	LeShun Daniels, Jr.	408-1,888	4.6	19 2013-16
18.	Adam Robinson	384-1,775	4.6	15 2009-10

IOWA CAREER TACKLES

	Name	Total	Solo	Asst.	Years
1.	Larry Station	492	308	184	1982-85
2.	Andre Jackson	465	275	190	1972-75
3.	Abdul Hodge	453	289	164	2002-05
4.	Brad Quast	435	234	201	1986-89
5.	Chad Greenway	416	252	164	2002-05
6.	James Morris	400	180	220	2010-13
7.	Fred Barr	376	217	159	1999-02
8.	Tom Rusk	361	247	114	1975-78
9.	Matt Hughes	354	206	148	1995-98
10.	Bob Sanders	348	235	113	2000-03
11.	Dave Haight	346	213	133	1985-88
12.	Aaron Kampman	342	209	133	1998-01
13.	Melvin Foster	337	155	182	1987-90
14.	Bobby Diaco	334	175	159	1992-95
15.	George Davis	330	216	114	1983-86
16.	Josey Jewell	329	156	173	2014-pr.
17.	Christian Kirksey	315	151	164	2010-13
18.	Mike Wells	313	185	128	1990-93
19.	Damien Robinson	291	183	108	1993-96
20.	Jason Olejniczak	275	176	99	1990-93

BRIAN FERENTZ IMPACT ON OFFENSE

Brian Ferentz, a former Hawkeye football team captain and three-year letterman for the University of Iowa football team, was named Iowa's offensive coordinator on Jan. 9, 2017. He also coaches Iowa's running backs.

In his first three games as offensive coordinator:

- QB Nathan Stanley has thrown 10 touchdown passes, the best three-game stretch since 1987.
- Iowa has scored in 11 straight quarters plus one overtime period. The only quarter Iowa was shutout this season was the first quarter of the season opener against Wyoming.
- Iowa has five touchdown drives 87 yards or longer. Iowa had two scoring drives 87 yards or longer in 2016.
- Iowa has nine touchdown drives of 10 plays or more. Iowa had six such drives in 2016.
- Iowa's second-year tight ends, sophomore Noah Fant and redshirt freshman T.J. Hockenson, have 12 combined receptions, each resulting in a touchdown (4) or first down (8).
- Iowa's time of possession against North Texas was 40:45, the second highest under head coach Kirk Ferentz. Iowa ranks sixth in the country averaging 35:35 in time of possession.
- Iowa had 29 first downs at Iowa State, tied for second most in Kirk Ferentz era, and 28 first downs against North Texas, tied for fifth in the Kirk Ferentz era. The 57 combined first downs is the highest total in back-to-back games in the Kirk Ferentz era.

Ferentz, the eldest son of UI head coach Kirk Ferentz, was an Iowa offensive lineman from 2011-15. He joined the Iowa coaching staff in 2012, serving as offensive line coach and adding the title of run-game coordinator in 2015.

In 2016, Iowa's offensive line was the recipient of the Joe Moore Award, which goes to the best offensive line in college football. Due to injuries, Iowa was forced to use seven starting combinations on the offensive line, but the Hawkeyes were able to produce two 1,000-yard rushers in the same season for the first time in program history. The Hawkeyes were also a finalist for the Joe Moore Award in 2015.

Under Ferentz's direction, left tackle Brandon Scherff won the 2014 Outland Trophy, was the Rimington-Pace Offensive Lineman of the Year in the Big Ten; and earned unanimous consensus All-America honors. Scherff was the fifth player selected in the 2015 NFL Draft (Washington Redskins), while right tackle Andrew Donnal was selected by the St. Louis Rams in the fourth round. Center Austin Blythe was selected in the 2016 NFL Draft (Indianapolis).

CAREER 100-YARD PERFORMANCES | 2017 HAWKEYES

RUSHING					
AKRUM WAD	LEY (11)				
DATE	OPP	ATT.	YDS.	TDs	LONG
9/9/17	at Iowa State	28	118	1	35
9/2/17	vs. Wyoming	24	116	0	23
1/2/17	vs. #17 Florida	22	120	0	27
11/25/16	vs. #15 Nebraska	11	105	1	75
11/13/16	vs. #2 Michigan	23	115	0	22
10/15/16	at Purdue	15	176	1	75
10/8/16	at Minnesota	14	107	1	54
9/3/16	vs. Miami (Ohio)	12	121	2	38
11/7/15	at Indiana	12	120	1	65
10/17/15	at #20 Northwestern	26	204	4	41
11/1/14	vs. Northwestern	15	106	1	26
MATT VANDE	BERG (2)				
DATE	OPP	REC.	YDS.	TDs	LONG
9/10/16	vs. Iowa State	7	129	1	31
9/12/15	at Iowa State	9	114	1	48



2017 IOWA STATISTICS

BIG TEN TOP 10 IN BOLD

BIG TEN TOP 10 IN BOLL		CTATC		
INDIVIDUAL	CATEGORY Description TDe		BIG TEN 1st	NCAA 5th
Nate Stanley	Passing TDs	10 1.00	1st	1st
Miguel Recinos	Field Goal Percentage	.70	1st	8thnd
Joshua Jackson Akrum Wadley	Interceptions Per Game	.70 170	3rd	12th
	All Purpose YPG	165.1	4th	24th
Nate Stanley	Passing Efficiency Field Goals Per Game		4th	24th
Miguel Recinos	Forced Fumbles	1.00 .33	6th	48th 53rd
Ben Niemann				
Josey Jewell	Total Tackles	8.7 25	6th 6th	60th 35th
Akrum Wadley	KO Returns			
Nate Stanley	Passing Yards Per Game	218.3	6th 6th	59th
Nick Easley	Receptions Per Game Sacks	5.3 .67	7th	59th 62nd
Josey Jewell		.67	7th	59th
Nate Stanley Nate Stanley	Completions Per Game Completion Percentage	.614	8th	62nd
Akrum Wadley	Rushing Yards Per Game		8th	43rd
Akrum Wadley	Rushing Yards	258	8th	42nd
James Butler	Rush Yards Per Carry	4.39	9th	95th
Parker Hesse	Interceptions Per Game	.30	10th	83rd
Brady Reiff	Interceptions Per Game	.30	10th	83rd
Akrum Wadley	Rush Yards Per Carry	4.30	10th	102nd
Nick Easley	Receiving Yards	162	13th	133rd
Akrum Wadley	Combined Kick Returns	102	14th	95th
Miguel Recinos	Scoring	7.0	14th	126th
Noah Fant	Scoring	6.0	18th	149th
		0.0	1000	1.50
NCAA TOP 10 IN BOLD				
TEAM	STAT	BIG	TEN	NCAA
Punt Return Defense	0	1	.st	5th
Time of Possession	35:35	3	rd	6th
KO Return Defense	14.78		nd	8th
Fourth Down Conversion			th	15th
Rushing Defense	97.0		th	23rd
Third Down Conversions	.478		rd	24th
First Downs Offense	73	4	th	27th
Punt Returns	11.60	6	th	31st
Scoring Defense	19.3		th	40th
Turnovers Gained	5		th	42nd
KO Returns	22.88		th	46th
Total Defense	335.0		th	46th
Passing Yards Per Comple			th	51st
Scoring Offense	33.0		th	54th
Completion Percentage	.614		th	56th
First Downs Defense	54		th	57th
Rushing Offense	180.0		th	59th
Red Zone Offense	.833		Dth	69th
Fewest Penalties/Game	6.33		th	70th
Passing Offense	218.3		th	74th
Fewest Penalty Yards/Ga			Lth	75th
Fewest Penalty Yards	172		1th	78th
Turnover Margin	-1)th	78th
Total Offense	398.3)th	78th
Tackles for Loss Allowed	6.67)th	89th
Turnovers Lost	6		2th	93rd
Red Zone Defense Tackles for Loss	1.00 4.3		4th Oth	111th 113th
Tackies for LOSS	4.5	10	JUI	113(1)

Ferentz joined the Hawkeye staff after spending four years with the NFL's New England Patriots. He has been recognized by ESPN. com as one of the top assistant coaches in the Big Ten Conference under the age of 40. Prior to joining the Hawkeyes staff, Ferentz worked under Patriots head coach Bill Belichick and current Houston Texans head coach Bill O'Brien, serving as New England's tight ends coach in 2011, helping the Patriots win the AFC championship and a spot in the 2012 Super Bowl. He was an offensive assistant coach in 2010, working exclusively with the tight ends.

WALLACE, WOODS ADD COORDINATOR TITLES

Tight ends coach LeVar Woods added the title of special teams coordinator in 2017. Woods had assisted with special teams since joining the coaching staff in 2012.

Linebackers coach Seth Wallace added the title of assistant defensive coordinator in 2017. Wallace was defensive coordinator at Valdosta State before joining the Hawkeye coaching staff in 2014. He was recruiting coordinator his first two seasons. He coached defensive backs in 2015 and has coached linebackers since 2016.

COPELAND, O'KEEFE, POLASEK JOIN COACHING STAFF

lowa has three new faces on the 2017 coaching staff. Kelton Copeland coaches the Hawkeye receivers after spending the past four years at Northern Illinois. Ken O'Keefe is back on staff as quarterbacks coach. O'Keefe was lowa's offensive coordinator from 1999-2011 and lowa's quarterbacks coach from 2000-11. Tim Polasek, lowa's offensive line coach, spent the past three seasons as North Dakota State's offensive coordinator.

wadleY2K

RB Akrum Wadley is the 15th player in program history to rush for 2,000 career yards. He has 344 career carries for 2,021 rushing yards. Among the 15 career 2,000 yard rushers in program history, Wadley ties Tavian Banks and Shonn Greene for best average yards per carry (5.9).

THIS, THAT AND THE OTHER

RB Akrum Wadley ranks No. 3 in the Big Ten and No. 13 nationally averaging 170.0 all-purpose yards per game. Through three games, he has 258 yards rushing, 152 yards receiving, and 100 yards on kick returns. He has 2,681 career all-purpose yards, 18th most in program history (2,021 rush, 560 receiving, 100 KO returns).

ANOTHER HYPHEN OUT WIDE

In his first career start on Sept. 9, true freshman WR Ihmir Smith-Marsette had four receptions for 36 yards and two touchdowns, including the game-winning five-yard touchdown reception in overtime. He is 170 receptions from tying Kevonte Martin-Manley's all-time receptions record (174).

Smith-Marsette is the fourth true freshman in the Ferentz era to start at wide receiver. Jerminic Smith started two games in 2015, Matt VandeBerg started two games in 2013, and Dominique Douglas started 11 games in 2006.



INSTANT REPLAY

Listed below are all the plays that have been reviewed in an Iowa game in 2017.

Game (Rvs) Reviewed Play (Confirmed/Reversed)

- Wyoming (1) Wyoming TD (Reversed) Iowa St (5) ISU downed punt (confirmed) Iowa first down (overturned) Iowa TD reception (confirmed) Iowa fumble out of bounds (confirmed) ISU touchdown (confirmed)
- N. Texas (4) Iowa TD (overturned) Iowa incomplete pass (confirmed) Iowa first down (confirmed) Iowa ball spot (overturned)

IOWA IN OVERTIME

lowa holds a 7-4 record in overtime games. Iowa won its first overtime contest, defeating Penn State 26-23 on Nov. 4, 2000, in State College, Pa. The Hawkeyes are 3-3 in single overtime, 3-0 in double overtime and 1-1 in triple overtime. Iowa is 2-2 in overtime in Kinnick Stadium and 5-2 in overtime road games. Following are Iowa's overtime games:

Date	Result	OT's	Opponent
11/4/00	W, 26-23	Double	at Penn State
9/28/02	W, 42-35	Single	at Penn State
10/22/05	L, 23-20	Single	vs. Michigan
9/09/06	W, 20-13	Triple	at Syracuse
10/27/07	W, 34-27	Double	vs. Michigan St.
11/14/09	L, 27-24	Single	at Ohio State
9/10/11	L, 44-41	Triple	at Iowa State
10/13/12	W, 19-16	Double	at Michigan St.
10/26/13	W, 17-10	Single	vs. Northwestern
11/28/14	L, 37-34	Single	vs. Nebraska
9/9/17	W, 44-41	Single	at Iowa State
	11/4/00 9/28/02 10/22/05 9/09/06 10/27/07 11/14/09 9/10/11 10/13/12 10/26/13 11/28/14	11/4/00 W, 26-23 9/28/02 W, 42-35 10/22/05 L, 23-20 9/09/06 W, 20-13 10/27/07 W, 34-27 11/14/09 L, 27-24 9/10/11 L, 44-41 10/13/12 W, 19-16 10/26/13 W, 17-10 11/28/14 L, 37-34	11/4/00 W, 26-23 Double 9/28/02 W, 42-35 Single 10/22/05 L, 23-20 Single 9/09/06 W, 20-13 Triple 10/27/07 W, 34-27 Double 11/14/09 L, 27-24 Single 9/10/11 L, 44-41 Triple 10/13/12 W, 19-16 Double 10/26/13 W, 17-10 Single 11/28/14 L, 37-34 Single

GRADUATE NEWCOMERS

Graduate transfers RB James Butler and WR Matt Quarells joined the Hawkeyes in fall training camp after earning their degrees from Nevada and New Mexico, respectively.

Butler has 36 carries for 158 yards in 2017. He rushed for 1,336 yards and 12 touchdowns as a junior in 2016, and was a two-time All-Mountain West honorable mention selection. The senior has one year of eligibility remaining. He is a native of Bloomingdale, Illinois.

Quarells has not seen action in 2017. He played in 13 games in 2016, catching 11 balls for 180 yards and one touchdown in the Lobos' triple option offense. The junior has two years of eligibility remaining. He is a native of St. Louis.

WADLEY NAMED TO PAUL HORNUNG AWARD HONOR ROLL

RB Akrum Wadley was named to the Paul Hornung Award Honor Roll following Iowa's 44-41 overtime win at Iowa State Saturday. Wadley was one of five players nationally to earn the recognition. The Hornung Award is presented annually by the Louisville Sports Commission to the most versatile player in major college football.

Wadley accounted for 260 all-purpose yards against the Cyclones. He is averaging 170 all-purpose yards per game, third best in the Big Ten and 12th nationally.

Wadley rushed for 118 yards and one touchdown on a career-best 28 attempts, and had four receptions for 72 yards and one touchdown. He also added three kickoff returns for 70 yards. Wadley scored on a one-yard run to give Iowa a 21-10 advantage in the third quarter. He later hauled in a short pass from quarterback Nate Stanley and turned the play into a 46-yard scoring play that tied the game in the final two minutes of the fourth quarter.

STANLEY NAMED B1G CO-OFFENSIVE PLAYER OF THE WEEK

QB Nate Stanley was named Big Ten Conference co-Offensive Player of the Week following Iowa's 44-41 overtime win at Iowa State on Sept. 9. He was also one of eight quarterbacks nationally named the Manning Award "Star of the Week."

Stanley completed 27-of-41 pass attempts for 333 yards and five touchdowns, with no interceptions. His scoring passes covered 10, 17, 15, 46 and 5 yards, as nine Hawkeyes had at least one reception.

Stanley led the Iowa offense on four scoring drives of at least 89 yards. Iowa's final scoring drive in the closing minutes of the fourth quarter covered 89 yards in just seven plays as the Hawkeyes tied the game with 1:52 remaining. Stanley then completed 2-of-3 passes for 15 yards in overtime, including the game-winning touchdown after Iowa State had scored a field goal on its overtime possession.

Stanley established career highs in completions (27), attempts (41), yards (333), and touchdowns (5). He had eight touchdown passes in his first two career starts (10 in three

TRUE FRESHMEN STARTERS SINCE 1999

Since 1999, Kirk Ferentz's first year as Iowa head coach, 20 true freshmen have started for the Hawkeyes.

2017 Ihmir Smith-Marsette	2009 Brandon Wegher, RB (2 Games)
2016 Manny Rugamba, CB (3 Games)	2007 Bryan Bulaga, OL (5 games)
2015 Jerminic Smith, WR (2 Games) 2015 James Daniels, LG (2 Games)	2006 Dominique Douglas, WR (11 Games) 2006 A.J. Edds, LB (1 Game)
2013 Matt VandeBerg, WR (2 Games) 2013 Desmond King, CB (12 Games)	2003 Mike Jones, LG (7 Games) 2003 Champ Davis, FB (1 Game)
2012 Greg Garmon, RB (1 Game)	2000 Benny Sapp, CB (8 Games) 2000 Bob Sanders, SS (4 Games)
2011 Jordan Canzeri, RB (1 Game)	2000 Jonathan Babineaux, FB (3 Games)
2010 Marcus Coker, RB (2 Games) 2010 James Morris, LB (4 Games)	1999 Fred Barr, LB (6 Games)



OVERALL WINS (all games played as member of B1G)

	Coach, Team	Wins	Seasons	Years
1.	Woody Hayes, OSU	205	28	1951-78
2.	Amos Alonzo Stagg, CHI	199	37	1896-32
3.	Bo Schembechler, MICH	194	21	1969-89
4.	Joe Paterno, PSU	162	19	1993-11
5.	Hayden Fry, IOWA	143	20	1979-98
6.	Kirk Ferentz, IOWA	138	19	1999-pr.
7.	Henry Williams, MINN	136	22	1900-21
8.	Robert Zuppke, ILL	131	29	1913-41
9.	Lloyd Carr, MICH	122	13	1995-07
10.	Barry Alvarez, WIS	119	18	1990-05

BIG TEN CONFERENCE WINS

	Coach, Team	Wins	Seasons	Years
1.	Woody Hayes, OSU	153	28	1951-78
2.	Bo Schembechler, MICH	143	21	1969-89
3.	Amos Alonzo Stagg, CHI	115	37	1896-32
4.	Hayden Fry, IOWA	96	20	1979-98
5.	Joe Paterno, PSU	95	19	1993-11
6.	Kirk Ferentz, IOWA	82	18	1999-pr.
7.	Lloyd Carr, MICH	81	13	1995-07
8.	Robert Zuppke, ILL	76	29	1913-41
9.	Duffy Daugherty, MSU	72	19	1954-72
10.	John Cooper	70	13	1988-00

HAWKEYES UNDER FERENTZ

Overall138-92
vs. ranked teams25-39
vs. unranked teams113-53
vs. Big Ten teams82-64
vs. Big Ten teams (home)45-24
vs. Big Ten teams (away)37-39
vs. Big Ten teams (neutral)0-1
When rushing for 150 yards or more
When rushing for 200 yards or more55-6
When passing for 250 yards or more41-20
When passing for 300 yards or more10-8
When Iowa player rushes for 100 yards83-25
When opponent has 100-yard rusher20-41
When opponent has 300-yard passer16-12
When scoring 30 points or more76-8
When scoring 20 points or more104-39
When opponent scores 25 points or more17-58
When holding opponent to 10 pts or less54-1
When Iowa scores first104-29
When Iowa leads at halftime112-22
When Iowa trails at halftime21-67
When game is tied at halftime6-3
When Iowa leads after 3 quarters116-16
When Iowa trails after 3 quarters16-72
When game is tied after 3 quarters6-4
Games decided by 11 points or more80-33
Games decided by 10 points or less48-49
Games decided by 7 points or less
Games decided by 3 points or less18-30
When Iowa has a positive turnover margin80-20
When opponent has a positive turnover margin 22-51
When the turnover margin is equal34-20
When returning a punt/kickoff for a score9-6
Overtime games7-4
When temperature is 50 degrees or above97-68
When temperature is below 50 degrees38-21
When temperature is over 90 degrees4-3
When raining:11-8

games), more than any other quarterback in the Kirk Ferentz era.

Stanley became only the second Big Ten quarterback in the last 20 years with 300-plus passing yards, five-plus touchdown passes and no interceptions in a road game.

The Big Ten honor was the first career honor for Stanley.

IOWA LEADERSHIP GROUP

The University of Iowa football program has 17 players in its 2017 Leadership Group. The group includes five seniors, four juniors, four sophomores, two redshirt freshmen, and two true freshmen. The Leadership Group will vote on the weekly gameday captains, be involved in team decision-making throughout the season, and provide feedback to the head coach. Players were selected by team vote.

The group consists of seniors DL Nathan Bazata, LB Josey Jewell, LB Ben Niemann, WR Matt VandeBerg, OL Sean Welsh, juniors OL James Daniels, DE Parker Hesse, DB Brandon Snyder, and QB Tyler Wiegers, sophomores LB Amani Jones, DE Anthony Nelson, FB Brady Ross, and QB Nathan Stanley, redshirt freshmen LB Nick Niemann and RB Toren Young, and first-year freshmen DE A.J. Epenesa and OL Tristan Wirfs.

BIG TEN BOWL GAMES SINCE 2001

lowa has posted a 6-8 bowl record under head coach Kirk Ferentz. Since the 2001 season, only Ohio State and Wisconsin have won more bowl games (including the FBS championship game), than Iowa. The following is the record for Big Ten teams in bowl games since 2001:

Team	Record	Pct.	Team	Record	Pct.
Ohio State	8-7	.533	Wisconsin	7-8	.467
IOWA	6-8	.429	Purdue	3-5	.375
Rutgers	6-3	.667	Michigan	4-9	.308
Penn State	6-7	.462	Illinois	2-3	.400
Maryland	5-5	.500	Northwestern	2-7	.222
Michigan State	5-6	.455	Minnesota	5-7	.417
Nebraska	6-8	.429	Indiana	0-3	.000

BACK ON CAMPUS

Four former players are on the University of Iowa football staff in 2017. Brian Ferentz, a three-year letterman from 2003-05, is in his sixth year on staff and first as offensive coordinator.

LeVar Woods, a three-year letterman from 1998-2000, is in his 10th year on the lowa staff, his third coaching tight ends after coaching linebackers for three seasons. Woods was named Special Teams Coordinator in 2017. Woods rejoined the program as an administrative assistant in 2008.

Kelvin Bell joined the Iowa program as a defensive lineman in 2000, but had his career cut short due to injury. He returned to the program as a graduate assistant and served as director of on-campus recruiting from 2012-13 before being named recruiting coordinator and defensive assistant coach in February, 2016.

Broderick Binns, a four-year letterman from 2008-11, was named director of player development in April, 2016. Binns previously served as a graduate assistant in 2014 and 2015, working with the Hawkeye special teams.

HAWKEYE LEGACIES

lowa has nine players on its 2017 roster whose father played for the Hawkeyes: DL Will Anthony (Jason in 1991), WR Brandon Bishop (Willie in 1986), TE Drew Cook (Marv in 1985-88), DL A.J. Epenesa (Epenesa in 1997), LS Tyler Kluver (Todd in 1986-87), WR Henry Marchese (John in 1985), DE Anthony Nelson (Jeff in 1990-92), TE Peter Pekar (Jim in 1980-81), and QB Ryan Schmidt (Rick 1984-85).

Iowa has four sets of the brothers on the team: DL Jack Kallenberger and OL Mark Kallenberger, LB Ben Niemann and LB Nick Niemann, OL Landan Paulsen and OL Levi Paulsen, LB Kyle Taylor and SS Miles Taylor.



CAPTAINS BY WEEK

CONSECUTIVE GAMES, NOT SHUTOUT School Games **Last Shutout** Nebraska 258 Sept. 21, 1996 (26-0 at Arizona State) **IOWA** Oct. 14, 2000 198 (31-0 at Illinois) Oct. 14, 2000 Indiana 187 (58-0 at Michigan) Oct. 6, 2001 Penn State 186 (20-0 vs. Michigan) Purdue Nov. 2, 2013 43 (56-0 vs. Ohio State) Michigan Sept. 6, 2014 39 (31-0 at Notre Dame) Wisconsin Dec. 6, 2014 31 (59-0 vs. Ohio State) Maryland Oct. 3, 2015 23 (28-0 vs. Michigan) Minnesota Oct. 3, 2015 23 (27-0 at Northwestern) Northwestern Oct. 10, 2015 23 (38-0 at Michigan) Michigan State Dec. 31, 2015 15 (38-0 vs. Alabama, CFP Semifinal) Illinois Nov. 19, 2016 4 (28-0 vs. lowa) 4 Nov. 19, 2016 Rutgers (39-0 vs. Penn State) Ohio State Dec. 31, 2016 3 (31-0 vs. Clemson, CFP Semifinal)

Iowa has four players whose brothers played at Iowa: LS Marshall Coluzzi (Ron in 2016), OL James Daniels (LeShun in 2013-16), DL Brady Reiff (Riley in 2008-11), OL Kevin Ward (Ryan in 2012-16).

LS Austin Spiewak is the grandson of Gary Grouwinkel, who played for Iowa in the 1957 and 1959 Rose Bowl Games.

VANDEBERG RETURNS FOR 5th YEAR

Senior WR Matt VandeBerg missed Iowa's final nine games of 2016 due to a foot injury sustained in practice on Sept. 26. VandeBerg (6-1, 190), played in the first four games of the season, leading the team in receptions, receiving yards, and receiving touchdowns (19-284-3 TDs) before the injury.

On Dec. 21, the Big Ten Conference granted the University of Iowa's medical hardship waiver request on behalf of VandeBerg and granted the wide receiver a fifth year of eligibility.

VandeBerg has 114 career receptions, 13th most in program history. He has 1,382 career receiving yards, 25th in program history.

RUN AFTER HANDOFF, RUN AFTER CATCH, RETURN FOR SENIOR SEASON

Senior RB Akrum Wadley announced on Jan. 5 he would return to Iowa for his senior season. Wadley led the Hawkeyes in rushing yards (1,081) and all-purpose yards (1,396), and ranked second in receptions (36) in 2016. All three totals were career highs. He scored 13 touchdowns, tied for sixth in the Big Ten, and was named third team All-Big Ten by league coaches. He ranks 15th in career rushing yards (2,021) and is tied for 19th in career scoring (144 points).

He combined for 25 catches, 199 yards receiving, and two receiving touchdowns the final six weeks of 2016. He posted career bests in receptions (7) and receiving yards (72) in Week 8 against Wisconsin, and shared the team lead with five receptions in Week 9 at Penn State (32 yards, TD). He led Iowa with five catches, 52 receiving yards, and scored the team's only touchdown (3-yard reception) against Michigan.

Wadley rushed 22 times for 115 yards against Florida at the 2017 Outback Bowl, exceeding the 1,000-yard mark for the first time in his career.

NEW JERSEY PREPS LEAVE MARK ON CY-HAWK SERIES

Senior RB Akrum Wadley and true freshman WR Ihmir Smith-Marsette, both graduates of Weequahic (WEEK-way) High School in Newark, New Jersey, combined for four touchdowns in Iowa's 44-41 overtime win at Iowa State on Sept. 9. Wadley turned a short crossing route into a 46-yard touchdown reception in the final minutes of the fourth quarter to tie the game, 38-38, and Smith-Marsette caught a five-yard touchdown pass in the first overtime to win the game, 44-41.

Wadley completed the game with 118 rushing yards on a career-high 28 attempts, four receptions for 72 yards and three KO returns for 70 yards. Smith-Marsette finished his first career start with four receptions, 36 yards, and two touchdowns, including a 15-yard diving score in the fourth quarter, and one rushing attempt for seven yards.

GRADUATE STUDENT-ATHLETES

Eight Hawkeyes completed their undergraduate degrees prior to the 2017 season. Seniors OL Ike Boettger, DL Daniel Gaffey, FB Drake Kulick, WR Matt VandeBerg, and TE Jon Wisnieski, and junior DL Parker Hesse all earned undergraduate degrees from the University of Iowa. Senior RB James Butler and junior WR Matt Quarells joined the Hawkeyes after earning their degrees from Nevada and New Mexico, respectively.



2017 HONORS

Nathan Bazata

Preseason third team All-Big Ten by College Sports Madness Preseason fourth team All-Big Ten by Athlon Sports

James Butler

Preseason Senior Bowl Watch List

Ike Boettger

Preseason Senior Bowl Watch List

James Daniels

Rimington Award Preseason Watch List Outland Trophy Preseason Watch List Preseason fourth team All-America by Athlon Sports Preseason second team All-Big Ten by Athlon Sports Preseason second team All-Big Ten by College Sports Madness

Josey Jewell

Walter Camp National Defensive Player of the Week (9/3) Big Ten Conference Defensive Player of the Week (9/4) Preseason first team All-America by Associated Press **Big Ten Conference Preseason Watch List** Lott IMPACT Trophy Preseason Watch List Bednarik Award Preseason Watch List Butkus Award Preseason Watch List Bronko Nagurski Trophy Preseason Watch List Wuerffel Trophy Preseason Watch List Preseason first team All-America by Athlon Sports Preseason first team All-America by College Sports Madness Preseason second team All-America by SI.com Preseason Senior Bowl Watch List Named #29 on Sports Illustrated top 100 college football players Preseason first team All-Big Ten by Athlon Sports Preseason first team All-Big Ten by College Sports Madness

Boone Myers

Preseason third team All-Big Ten by College Sports Madness Preseason fourth team All-Big Ten by Athlon Sports

Anthony Nelson

Preseason third team All-Big Ten by Athlon Sports

Ben Niemann

Preseason fourth team All-Big Ten by Athlon Sports

Manny Rugamba

Preseason fourth team All-Big Ten by Athlon Sports

Nate Stanley

Big Ten Co-Offensive Player of the Week (9/11) Manning Award "Start of the Week" (9/11) Davey O'Brien "Great 8" (9/11)

Matt VandeBerg

Preseason Senior Bowl Watch List Preseason fourth team All-Big Ten by Athlon Sports

IOWA PROGRAM NOTES

- The Hawkeyes have earned bowl eligibility in 15 of the last 16 seasons.
- Iowa played in the Big Ten title game for the first time in program history on Dec. 5, 2015. Iowa earned Big Ten Conference championships in 2002 and 2004 and placed second in 2009. Iowa (8-0, 2002; 8-0, 2015) is one of three Big Ten teams to post a perfect mark in conference play since 1998 (BCS era), joining Michigan State (1) and Ohio State (5).
- Iowa has ranked in the top 10 in the final Associated Press and CNN/USA Today coaches polls five times since 2002, including a ranking of seventh in both polls at the conclusion of the 2009 season. Iowa ranked eighth in 2002, 2003 and 2004. The Hawkeyes finished 2015 ranked ninth in the AP poll and 10th in the USA Today Coaches Poll. In the Big Ten, only Ohio State has more top 10 finishes since 2002.
- Since 1936 when the first AP poll was released, Iowa has appeared in the poll 312 times, the fifth highest total in the Big Ten (Ohio State, Michigan, Wisconsin, and MSU). Iowa has been the top-ranked team in the country 11 times.
- Iowa set a school record with 12 wins in 2015. The Hawkeyes won 11 games in 2002 (11-2), and 2009 (11-2). In 2009, Iowa started 9-0 and won 10 regular season games for just the fourth time in school history.
- lowa won 10 or more games in three consecutive years (2002-04) for the first time in school history.
- Kirk Ferentz has been named Big Ten Coach of the Year four times (2002, 2004, 2009, 2015) and was named National Coach of the Year in 2002 and 2015. Only Michigan's Bo Schembechler (6) has more conference coach of the year honors. Iowa's Hayden Fry and Penn State's Joe Paterno both won the award three times.
- Iowa has had eight individual national award winners under head coach Kirk Ferentz. They include Brad Banks (2002 Davey O'Brien, Top Quarterback; 2002 Associated Press National Player of the Year); Dallas Clark (2002 Mackey, Top Tight End); Nate Kaeding (2002 Groza, Top Kicker); Robert Gallery (2003 Outland, Top Lineman); Shonn Greene (2008 Doak Walker, Top Running Back); Brandon Scherff (2014 Outland, Top Lineman), Desmond King (2015 Jim Thorpe).
- Iowa's offensive line earned the Joe Moore Award in 2016, an honor bestowed upon the top offensive line unit in the country.
- Iowa's football record in the 2000 decade was 80-45 (.640), a record that ranks as the best decade in Iowa football history, based on total wins. Iowa posted a record of 77-40-4 (.652) during the 1980's and the Hawkeyes were 62-53-2 (.538) in the 1990's. Iowa is 57-37 (.606) since 2010.
- Part of the Hawkeyes' long term success is due to the stability in the program. Iowa has had just two head coaches since 1979. Hayden Fry took over prior to the 1979 season and coached through the 1998 season, posting a record of 143-89-6. Current coach Kirk Ferentz replaced Fry and is leading the program for the 19th season. Ferentz also served as Iowa's offensive line coach from 1981-89 under Fry.



2017 HONORS

Akrum Wadley

Paul Hornung Award Honor Roll (9/11) Maxwell Award Preseason Watch List Doak Walker Award Preseason Watch List Preseason second team All-Big Ten by Athlon Sports Preseason second team All-Big Ten by College Sports Madness Preseason Senior Bowl Watch List

Sean Welsh

Outland Trophy Preseason Watch List Preseason second team All-America by SI.com Preseason third team All-America by Athlon Sports Preseason third team All-America by College Sports Madness Preseason first team All-Big Ten by Athlon Sports Preseason first team All-Big Ten by College Sports Madness Preseason Senior Bowl Watch List

DEFENDING THE DEAN'S LIST

Of the 22 Hawkeye football student-athletes that made the UI Dean's during the 2016-17 academic year, 20 return in 2017-18. They include Toks Akinribade, Brandon Bishop, Sam Brincks, Drew Cook, James Daniels, Jake Hulett, Anthony Nelson, Matt Nelson, Levi Paulson, Colton Rastetter, Brady Reiff, Ryan Schmidt, Caleb Shudak, Brandon Snyder, Jacob Sobotka, Nathan Stanley, Jackson Subbert, Miles Taylor, Nate Wieting, and Jon Wisnieski.

BLACK FRIDAY

lowa and Nebraska will meet on Black Friday, the day after Thanksgiving, for the seventh consecutive season. The teams have split the last six meetings on Black Friday. The schools have played on Black Friday every year since Nebraska joined the Big Ten Conference. This season, for the first time since the rivalry was resumed, the game will kickoff at 3 p.m. (CT) and be televised on FS1.

The two teams meet on Black Friday in 2018 and 2019, but the Big Ten Conference announced Sept. 12 that the teams will move off of their Black Friday date in 2020 and 2021. Iowa will close both seasons against Wisconsin, while Minnesota will close the regular season against Minnesota.

TROPHY GAMES

The Hawkeyes have four trophy games on the schedule in 2017. Iowa defended the Cy-Hawk trophy with a 44-41 overtime win at Iowa State on Sept. 9. The Hawkeyes will defend the Floyd of Rosedale trophy against Minnesota at Kinnick Stadium on Oct. 28, and the Heroes Trophy on Nov. 24 at Nebraska. Iowa will try to regain possession of the Heartland Trophy at Wisconsin on Nov. 11.



HAWKEYES IN THE NFL

Iowa football players have a long tradition of being well prepared for professional football following their college playing careers. Since 2010, 26 Hawkeyes have been selected in the NFL Draft. Today, 26 Hawkeyes are on NFL rosters.



Former Hawkeye, Current NFL Team (YRs)

C.J. Beathard, San Fransisco 49ers (R) Austin Blythe, Los Angeles Rams (2) Bryan Bulaga, Green Bay Packers (8) Adrian Clayborn, Atlanta Falcons (7) Cole Croston, New England Patriots (R) Mike Daniels, Green Bay Packers (6) Carl Davis, Baltimore Ravens (3) Andrew Donnal, Los Angeles Rams (3) James Ferentz, New England Patriots (3) CJ Fiedorowicz, Houston Texans (3) Adam Gettis, New York Giants (6) Anthony Hitchens, Dallas Cowboys (4) Micah Hyde, Buffalo Bills (5) Jaleel Johnson, Minnesota Vikings (R) Desmond King, Los Angeles Chargers (R) Christian Kirksey, Cleveland Browns (4) George Kittle, San Fransisco 49ers (R) Karl Klug, Tennessee Titans (7) Casey Kreiter, Denver Broncos (2) Henry Krieger Coble, Indianapolis Colts (2) Greg Mabin, Buffalo Bills (R) Riley McCarron, Houston Texans (R) Riley Reiff, Minnesota Vikings (6) Brandon Scherff, Washington Redskins (3) Matt Tobin, Seattle Seahawks (5) Marshal Yanda, Baltimore Ravens (11)

IOWA FOOTBALL AND THE NFL

- Since 1999, Kirk Ferentz's first year as head coach, 120 former Hawkeyes have played in the NFL.
- Five former Hawkeyes are playing offensive tackle in the NFL in 2017, tying for the most of any school at that position (Florida).
- At least one Iowa Hawkeye has been selected in every NFL Draft since 1978. Iowa's streak of 40 consecutive years with at least one selection ties as the seventh longest among all programs.
- Over the past 15 years, 137-of-154 (89 percent) of Iowa's senior starters have been drafted in the NFL or signed NFL free agent contracts.
- Over the past 10 years, Iowa has had 33 NFL Draft picks, second only to Ohio State (49) and tied with Penn State and Wisconsin.
- Since 2010, Iowa has had 30 players drafted in the NFL. Among Big Ten teams, only Ohio State has had more draft picks in that same time span (46). Michigan has also had 30 players selected in the NFL draft since 2010.
- Iowa has had four first round picks in the last eight NFL drafts -- OL Bryan Bulaga, 2010; DE Adrian Clayborn, 2011; OL Riley Reiff, 2012; OL Brandon Scherff, 2015. Only Ohio State (7) and Wisconsin (5) have more among Big Ten schools.
- Iowa had six players drafted in the 2012 NFL Draft, which tied for the most in the Big Ten and tied for fourth in the country.
- Former Hawkeye Marshal Yanda (Baltimore OL) is a six-time Pro-Bowler (2011-16) and was named NFL All-Pro in 2012, 2013, 2014, 2015, and 2016.
- In NFL 2011 regular season statistics, former Hawkeye linebackers Chad Greenway (Minnesota) and Pat Angerer (Indianapolis) finished third and fourth, respectively, in tackles. Greenway was named to the Pro Bowl in 2012 and 2013.
- Three former Hawkeyes were involved in the 2012 Super Bowl. DB Tyler Sash played for the Super Bowl champion New York Giants, while LB Jeff Tarpinian was on the injured reserve roster of the New England Patriots. Former Iowa center Brian Ferentz, now is his sixth year on staff and first as Iowa's offensive coordinator, was New England's tight ends coach.
- Former Iowa DB Sean Considine and OL Marshal Yanda won Super Bowl rings with the 2012 Baltimore Ravens in the 2013 Super Bowl.
- Former Iowa LB James Morris (injured reserve) earned a Super Bowl ring with the New England Patriots in 2015. Former TE Tony Moeaki played for the Seattle Seahawks in the same game.
- Former center James Ferentz was a member of the 2016 Super Bowl champion Denver Broncos.
- Former DT Jonathan Babineaux played for the Atlanta Falcons in Super Bowl LI. Former DE Adrian Clayborn and former DB Charles Godfrey were on the Atlanta injured reserve roster.
- Entering the 2017 season, every lowa senior starting tight end (12) under Kirk Ferentz has been drafted in the NFL or made an NFL team.
- All 11 members of Iowa's starting defensive unit in 2008 were either drafted or signed to NFL free agent contracts following the drafts.
- Six senior members of Iowa's 2016 team are on NFL opening day rosters, including, QB C.J. Beathard, OL Cole Croston, DL Jaleel Johnson, DB Desmond King, TE George Kittle and DB Greg Mabin.



Game #4 vs. Penn State

FIND THE NFL-ER

Cole Croston, a free agent signed by the New England Patriots following the 2017 NFL draft, made the team's 53-man roster, meaning the Hawkeyes have had a future NFL player on their offensive line in each of Kirk Ferentz' 18 completed seasons. Croston split time at both tackles positions for the Hawkeyes in 2016.

Austin Blythe, a four-year lowa starter and seventh-round selection of the Indianapolis Colts in 2016, was the 15th offensive linemen selected in the NFL draft since 1999, Kirk Ferentz's first year as UI head coach.

From 2007-14, an eventual NFL first-round draft pick started on the Iowa offensive line. Brandon Scherff, selected by the Washington Redskins fifth overall in 2015, was Iowa's left tackle from 2012-14. Riley Reiff, selected 23rd overall by the Detroit Lions in 2012, started at left tackle from 2010-11. Bryan Bulaga, selected 23rd overall by the Green Bay Packers in 2010, started at left guard in 2007 before moving to left tackle in 2008-09.

From 2005-06, Baltimore Ravens All-Pro Marshal Yanda shared time at tackle and guard for the Hawkeyes. Mike Elgin, a seventh round selection of New England, was Iowa's starting center in 2004. Pete McMahon, drafted by Oakland in 2005, was Iowa's right guard in 2003. Oakland's first round pick in 2004, Robert Gallery, was Iowa's left tackle from 2001-03. Eric Steinbach (Cincinnati) started at guard for Iowa from 2000-02, and Bruce Nelson (Carolina) was a four-year starter from 1999-02. Steinbach and Nelson were second round draft picks in 2003.

KIRK FERENTZ RADIO SHOW

Iowa Coach Kirk Ferentz is featured on "Hawk Talk with Kirk Ferentz" each week during the regular season. The radio call-in show is hosted by Gary Dolphin, the play-by-play voice of the Iowa Hawkeyes. The show airs live each Wednesday at 6:30 p.m. from Carlos O'Kelly's in Iowa City.

ALL ABOARD TO KINNICK STADIUM!

The Hawkeye Express, the passenger train that transports fans from Coralville to Kinnick Stadium, is in its 14th season in 2017.

Adults can ride the train for \$15, round trip, while children (12-and-under) ride for free. Tickets can be purchased in advance at the UI Ticket Office or on game day (cash only on game day) at the Hawkeye Express depot located near the boarding ramp. The trip to Kinnick Stadium is approximately 10 minutes. Media credentials are accepted as well.

Free parking is located in lots near the Comfort Suites and Coral Ridge Mall. Fans can begin boarding the train three hours prior to 11 a.m. kickoffs, and four hours prior to the start of afternoon and night games. Return trips begin at the start of the fourth period and run 90 minutes after the game.

The Hawkeye Express is owned by the Iowa Northern Railway Company and operates on the Iowa Interstate Railroad.

HOME GROWN HAWKEYES

Iowa's 2017 roster of 121 players includes 57 players from the state of Iowa. The roster includes 21 players from Illinois; nine from Wisconsin; six from Michigan; four from Maryland; three from Florida, New Jersey, South Dakota, and Texas; two from Missouri, Nebraska, and Ohio; and one from Georgia, Indiana, Kansas, Minnesota, Mississippi, Missouri, North Carolina, and Pennsylvania.

IOWA GAME DAY INFORMATION

The University of Iowa has implemented changes intended to improve the safety and game day experience for fans attending Iowa football home games at Kinnick Stadium this fall. Changes include, but are not limited to, a partial closure of Hawkins Drive, a postgame two-lane traffic pattern on Melrose Avenue, single-game ADA parking, and information regarding the UI Hawkeye Marching Band pregame performance in the Recreation Building. A complete list of game day changes and procedures is available at http:// hawkeyesports.com/footballgameday.

CHAD GREENWAY IS ANF HONOREE

The Iowa Farm Bureau and University of Iowa are teaming up to celebrate Iowa's farmers for the seventh annual America Needs Farmers (ANF) Game Day Saturday when Iowa hosts Penn State.

Former Iowa linebacker Chad Greenway is the sixth recipient of the ANF Wall of Honor, which salutes former University of Iowa football players who exemplify the tenacity, work ethic, and character of the Iowa farmer. Previous recipients include Casey Wiegmann (2012), Jared DeVries (2013), Bruce Nelson (2014), Robert Gallery (2015), and Dallas Clark (2016). Greenway will be recognized on the field at Saturday's game.

ANF was launched during the Hawkeyes' 1985 Rose Bowl season by head coach Hayden Fry, when the Farm Crisis of the 1980's was hitting the Heartland exceptionally hard. A gold ANF decal on the Hawkeye helmets is the effort's signature. This year marks the 32nd anniversary of ANF, a longstanding tribute to America's farmers. For more information about ANF and Game Day activities, visit www. americaneedsfarmers.org.





			Overall	Conference		
Date	Opponent	Score	Record	Record	Time	Attend
Sept. 2	Wyoming	W, 24-3	1-0	0-0	2:57	68,075
Sept. 9	at Iowa State \$	W, 44-41 (OT)	2-0	0-0	3:53	61,500
Sept. 16	North Texas	W, 31-14	3-0	0-0	3:26	65,668
Sept. 23	Penn State*					
Sept. 30	at Michigan State*					
Oct. 7	Illinois*					
Oct. 21	at Northwestern*					
Oct. 28	Minnesota*					
Nov. 4	Ohio State*					
Nov. 11	at Wisconsin*					

* -- Big Ten Conference game

Nov. 18 Nov. 24 Purdue*

at Nebraska*

\$ Iowa Corn Cy-Hawk Series

ALL PURPOSE YARDS

All Purpose	g	rush	rcv	pr	kr	ir	total	avg/g
Wadley, Akrum	3	258	152	0	100	0	510	170.0
Butler, James	3	158	26	0	0	0	184	61.3
Easley, Nick	3	0	162	0	0	0	162	54.0
Kelly-Martin,I.	3	74	0	0	83	0	157	52.3
Vandeberg, Matt	3	0	80	37	0	0	117	39.0
Fant, Noah	3	-4	89	0	0	0	85	28.3
Young, Toren	1	78	0	0	0	0	78	78.0
Hockenson, T.J.	3	0	70	0	0	0	70	23.3
Jackson, Joshua	3	0	0	21	0	46	67	22.3
Smith-Marsette,	3	11	36	0	0	0	47	15.7
Kulick, Drake	3	0	29	0	0	0	29	9.7
Hesse, Parker	3	0	0	0	0	13	13	4.3
Pekar, Peter	3	0	9	0	0	0	9	3.0
Reiff, Brady	3	0	0	0	0	5	5	1.7
Smith, Brandon	2	0	2	0	0	0	2	1.0
Team	2	-9	0	0	0	0	-9	-4.5
Stanley, Nate	3	-26	0	0	0	0	-26	-8.7
Total	3	540	655	58	183	64	1500	500.0
Opponents	3	291	714	0	133	0	1138	379.3



Iowa Hawkeyes Overall Team Statistics (as of Sep 18, 2017) All games

Team Statistics	IOWA	OPP
SCORING	99	58
Points Per Game	33.0	19.3
Points Off Turnovers	6	10
FIRST DOWNS	73	54
Rushing	36	14
Passing	31	34
Penalty	6	6
RUSHING YARDAGE	540	291
Yards gained rushing	618	348
Yards lost rushing	78	57
Rushing Attempts	141	73
Average Per Rush	3.8	4.0
	180.0	97.0
Average Per Game		
TDs Rushing	3	2
PASSING YARDAGE	655	714
Comp-Att-Int	51-83-1	66-115-4
Average Per Pass	7.9	6.2
Average Per Catch	12.8	10.8
Average Per Game	218.3	238.0
TDs Passing	10	5
TOTAL OFFENSE	1195	1005
Total Plays	224	188
Average Per Play	5.3	5.3
Average Per Game	398.3	335.0
KICK RETURNS: #-Yards	8-183	9-133
PUNT RETURNS: #-Yards	5-58	1-0
INT RETURNS: #-Yards	4-64	1-0
KICK RETURN AVERAGE	22.9	14.8
PUNT RETURN AVERAGE	11.6	0.0
INT RETURN AVERAGE	16.0	0.0
FUMBLES-LOST	7-5	3-1
PENALTIES-Yards	19-172	20-174
Average Per Game	57.3	58.0
PUNTS-Yards	12-478	17-591
	39.8	34.8
Average Per Punt	39.8	34.8
Net punt average		
KICKOFFS-Yards	18-1143	12-752
Average Per Kick	63.5	62.7
Net kick average	43.6	43.2
TIME OF POSSESSION/Game	35:35	24:25
3RD-DOWN Conversions	22/46	9/38
3rd-Down Pct	48%	24%
4TH-DOWN Conversions	6/7	3/4
4th-Down Pct	86%	75%
SACKS BY-Yards	5-45	4-26
MISC YARDS	14	0
TOUCHDOWNS SCORED	13	7
FIELD GOALS-ATTEMPTS	3-3	3-5
ON-SIDE KICKS	0-0	0-0
RED-ZONE SCORES	(10-12) 83%	(6-6) 100%
RED-ZONE TOUCHDOWNS	(9-12) 75%	(4-6) 67%
PAT-ATTEMPTS	(12-12) 100%	(7-7) 100%
ATTENDANCE	133743	61500
Games/Avg Per Game	2/66872	1/61500
Neutral Site Games	2/000/2	0/0
Score by Quarters 1st 2nd 3rd 4th	<u>от Total</u>	

Score by Quarters	1st	2nd	3rd	4th	от	Total
Iowa Hawkeyes	14	24	21	34	6	99
Opponents	14	13	14	14	3	58

Iowa Hawkeyes Overall Individual Statistics (as of Sep 18, 2017) All games

Rushing	gp	att	gain	loss	net	avg	td	lg	avg/g
Wadley, Akrum	3	60	272	14	258	4.3	1	35	86.0
Butler, James	3	36	168	10	158	4.4	0	12	52.7
Young, Toren	1	19	81	3	78	4.1	0	15	78.0
Kelly-Martin,I.	3	11	74	0	74	6.7	2	23	24.7
Smith-Marsette,	3	3	11	0	11	3.7	0	7	3.7
Fant, Noah	3	1	0	4	-4	-4.0	0	0	-1.3
Team	2	3	0	9	-9	-3.0	0	0	-4.5
Stanley, Nate	3	8	12	38	-26	-3.2	0	5	-8.7
Total	3	141	618	78	540	3.8	3	35	180.0
Opponents	3	73	348	57	291	4.0	2	41	97.0
Passing	gp			np-att-in		ct	yds	td	lg avg/g
Stanley, Nate	3	165.08	5	1-83-1	61	.4	655	10	68 218.3
Total	3	165.08		1-83-1	61		655	10	68 218.3
Opponents	3	116.94	66	-115-4	57	.4	714	5	74 238.0
Receiving	gp	no.	yds	avg	td	lg	avg		
Easley, Nick	3	16	162	10.1	2	45	54		
Vandeberg, Matt	3	8	80	10.0	1	17	26		
Fant, Noah	3	7	89	12.7	3	27	29		
Wadley, Akrum	3	6	152	25.3	1	68	50		
Hockenson, T.J.	3	5	70	14.0	1	24	23		
Smith-Marsette,	3	4	36	9.0	2	15	12		
Kulick, Drake	3	2	29	14.5	0	26		.7	
Butler, James	3	1	26	26.0	0	26		.7	
Pekar, Peter	3	1	9	9.0	0	9		.0	
Smith, Brandon	2	1	2	2.0	0	2		.0	
Total	3	51	655	12.8	10	68	218		
Opponents	3	66	714	10.8	5	74	238	.0	

Punt Returns	no.	yds avg	td	lg
Vandeberg, Matt	3	37 12.3	0	23
Jackson, Joshua	2	21 10.5	0	17
Total	5	58 11.6	0	23
Opponents	1	0 0.0	0	0
Interceptions	no.	yds avg	td	lg
Jackson, Joshua	2	46 23.0	0	41
Reiff, Brady	1	5 5.0	0	5
Hesse, Parker	1	13 13.0	0	13
Total	4	64 16.0	0	41
Opponents	1	0 0.0	0	0
Kick Returns	no.	yds avg	td	lg
Kelly-Martin,I.	4	83 20.8	0	24
Wadley, Akrum	4	100 25.0	0	30
Total	8	183 22.9	0	30
Opponents	9	133 14.8	0	21
Fumble Returns	no.	yds avg	td	lg
Total	0	0 0.0	0	0
Opponents	1	27 27.0	0	27

Iowa Hawkeyes Overall Individual Statistics (as of Sep 18, 2017) All games

				PAT					
Scoring	td	fg	kick	rush	rcv	pass	dxp	saf	pts
Recinos, Miguel	-	3-3	12-12	-	-	-	-	-	21
Fant, Noah	3	-	-	-	-	-	-	-	18
Wadley, Akrum	2	-	-	-	-	-	-	-	12
Kelly-Martin,I.	2	-	-	-	-	-	-	-	12
Smith-Marsette,	2	-	-	-	-	-	-	-	12
Easley, Nick	2	-	-	-	-	-	-	-	12
Hockenson, T.J.	1	-	-	-	-	-	-	-	6
Vandeberg, Matt	1	-	-	-	-	-	-	-	6
Total	13	3-3	12-12	-	-	-	-	-	99
Opponents	7	3-5	7-7	-	-	-	-	-	58
							-		

Total Offense	g	plays	rush	pass	total	avg/g
Stanley, Nate	3	91	-26	655	629	209.7
Wadley, Akrum	3	60	258	0	258	86.0
Butler, James	3	36	158	0	158	52.7
Young, Toren	1	19	78	0	78	78.0
Kelly-Martin, I.	3	11	74	0	74	24.7
Smith-Marsette,	3	3	11	0	11	3.7
Fant, Noah	3	1	-4	0	-4	-1.3
Team	2	3	-9	0	-9	-4.5
Total	3	224	540	655	1195	398.3
Opponents	3	188	291	714	1005	335.0

Field Goals	fg pct. 01-19	20-29	30-39	40-49	50-99	lg blk	Punting	no.	yds	avg	lg	tb	fc	20 50+	- blk
Recinos, Miguel	3-3 100.0 0-0	1-1	0-0	2-2	0-0	44 0	Rastetter, C.	12	478	39.8	47	0	3	3 () ()
							Total	12	478	39.8	47	0	3	3 () 0
FG Sequence	lowa Hawkeyes		Oppor	nents			Opponents	17	591	34.8	61	0	4	6 1	0
Wyoming	(44)		(49),4	7											
Iowa State	(23)		(24),(3	30)			Kickoffs	no.	yds	avg	tb	ob	retn	net	ydln
North Texas	(42)		40				Recinos, Miguel	18	1143	63.5	9	0			
							Total	18	1143	63.5	9	0	14.8	43.6	21

Numbers in (parentheses) indicate field goal was made.

Total	12	478	39.8	47	0	3	3	00
Opponents	17	591	34.8	61	0	4	6	1 0
Kickoffs	no.	yds	avg	tb	ob	retn	net	ydln
Recinos, Miguel	18	1143	63.5	9	0			
Total	18	1143	63.5	9	0	14.8	43.6	21
Opponents	12	752	62.7	2	2	22.9	43.2	21

Iowa Hawkeyes Overall Defensive Statistics (as of Sep 18, 2017) All games

		Tackles p ua a tot tfl/yds					Pass d	efens	e	Fumbles	5	blkd	
# Defensive Leaders	gp	ua	а	tot	tfl/yds	no-yds	int-yds	brup	qbh	rcv-yds	ff	kick	saf
43 Jewell, Josey	3	14	14	28	2.5-25	2.0-24		2	1				
44 Niemann, Ben	3	11	11	22	1.5-2			1	1		1		
41 Bower, Bo	3	6	12	18	0.5-0				1				
19 Taylor, Miles	3	8	9	17					1				
40 Hesse, Parker	3	9	5	14	4.0-17	1.0-8	1-13		2		1		
15 Jackson, Joshua	3	10	4	14	0.5-0		2-46	6				1	
30 Gervase, Jake	3	7	4	11	1.0-3			2					
11 Ojemudia, M.	3	5	3	8				1					
5 Rugamba, Manny	2	6	1	7				2					
98 Nelson, Anthony	3	4	2	6	1.0-6	0.5-5							
99 Bazata, Nathan	3	3	3	6	0.5-1								
96 Nelson, Matt	3	3	2	5					1				
8A Hankins, Matt	3	2	1	3									
52 Jones, Amani	3	2	1	3									
27 Hooker, Amani	3	2	1	3									
90 Brincks, Sam	3		3	3									
94 Epenesa, A.J.	3	1	2	3	1.5-8	1.5-8			1				
95 Lattimore, C.	3	1	1	2					1				
31 Mends, Aaron	3	1	1	2									
80 Young, Devonte	3	1	1	2									
91 Reiff, Brady	3	1	1	2			1-5		1				
20 Butler, James	3	1		1						1-0	1		
23 Dafney, D.	3	1		1									
21 Kelly-Martin, I.	3	1		1									
9A Stone, Geno	3	1		1									
49 Niemann, Nick	3	1		1									
Total	3	102	82	184	13-62	5-45	4-64	14	10	1-0	3	1	
Opponents	3	136	108	244	20-73	4-26	1-0	5	10	5-27	7		

Iowa Hawkeyes Red-Zone Results (as of Sep 18, 2017) All games

Iowa Hawkeyes Inside Opponent Red-Zone

				Times	Times	Total		Rush	Pass	FGs		Failed to score inside RZ				
Date	Opponent		Score	In RZ	Scored	Pts	TDs	TDs	TDs	Made	FGA	Down	Int	Fumb	Half	Game
Sep 02, 2017	WYOMING	W	24-3	1	1	7	1	0	1	0	0	0	0	0	0	0
Sep 09, 2017	at Iowa State	W	44-41	6	6	37	5	1	4	1	0	0	0	0	0	0
Sep 16, 2017	NORTH TEXAS	W	31-14	5	3	21	3	2	1	0	0	0	0	1	1	0
	Totals			12	10	65	9	3	6	1	0	0	0	1	1	0

10 of 12 (83.3%)

Opponents Inside Iowa Hawkeyes Red-Zone

				Times	Times	Total		Rush	Pass	FGs		Failed to score inside RZ				
Date	Opponent		Score	In RZ	Scored	Pts	TDs	TDs	TDs	Made	FGA	Down	Int	Fumb	Half	Game
Sep 02, 2017	WYOMING	W	24-3	0	0	0	0	0	0	0	0	0	0	0	0	0
Sep 09, 2017	at Iowa State	W	44-41	5	5	27	3	1	2	2	0	0	0	0	0	0
Sep 16, 2017	NORTH TEXAS	W	31-14	1	1	7	1	0	1	0	0	0	0	0	0	0
	Totals			6	6	34	4	1	3	2	0	0	0	0	0	0
	f = f f (100.00)															

6 of 6 (100.0%)

		OV	VA		-00	TE	BA	Τ.,	L
30 Bowl Gai	mes 11	Big Ten Cha	mpionships	25 Coi	nsensus All-Ame	ricans 14	CFB Hall of I	Fame Ind	luctees
		First	Rushing	Pass.	Passing	Total	Punts-	Fum	Pen.
Game	Score	Downs	Att-Net	Yards	ComAttInt	Offense	Avg.	Lost	Yds.
Wyoming	3	15	30-59	174	23-40-2	233	7-29.0	1-0	5-40
at Iowa	24	16	41-138	125	8-15-1	263	4-38.2	4-3	3-25
Iowa	44	29	41-164	333	27-41-0	497	7-39.7	1-0	10-84
at Iowa State	41	22	26-120	347	25-46-1	467	5-47.2	0-0	2-15
North Texas	14	17	17-112	193	18-29-1	305	5-30.4	2-1	13-119
at Iowa	31	28	59-238	197	16-27-0	435	1-47.0	2-2	6-63



30 Bowl Games 11 Big

11 Big Ten Championships 25 Consensus All-Americans

28, Akrum Wadley at Iowa State, 9/9/17

7, Nick Easley at Iowa State, 9/9/17

MA FOOTB

12, 4X, last Ivory Kelly-Martin vs. North Texas, 9/16/17

118 (28 att.), Akrum Wadley at Iowa State, 9/9/17

41 (27 comp.), Nate Stanley at Iowa State, 9/9/17

27 (41 att.), Nate Stanley at Iowa State, 9/9/17 333 (27-of-41), Nate Stanley at Iowa State, 9/9/17

80, Akrum Wadley vs. North Texas, 9/16/17

335, Nate Stanley at Iowa State, 9/9/17

260, Akrum Wadley at Iowa State, 9/9/17

37, Matt VandeBerg vs. Wyoming, 9/2/17

1, Miguel Recinos, 3X, last vs. North Texas, 9/16/17

1, 4X, last Josh Jackson vs. North Texas, 9/16/17

70, Akrum Wadley at Iowa State, 9/9/17

5, Miguel Recinos at Iowa State, 9/9/17

14, Josey Jewell vs. Wyoming, 9/2/17

2.0, Josey Jewell vs. Wyoming, 9/2/17

2.5, Josey Jewell vs. Wyoming, 9/2/17

238 (59 att.) vs. North Texas, 9/16/17

41 (27 comp.) at Iowa State, 9/9/17

333 (27-of-41) at Iowa State, 9/9/17

27 (41 att.) at Iowa State, 9/9/17

44 at Iowa State, 9/9/17

59 vs. North Texas, 9/16/17

497 at Iowa State, 9/9/17

82 at Iowa State, 9/9/17

29 at Iowa State, 9/9/17

3 vs. Wyoming, 9/2/17

17 vs. North Texas, 9/16/17

233 vs. Wyoming, 9/2/17

15 vs. Wyoming, 9/2/17

46 vs. North Texas, 9/16/17

59 (30 att.) vs. Wyoming, 9/2/17

29 (18 comp.) vs. North Texas, 9/16/17

18 (29 att.) vs. North Texas, 9/16/17

174 (23-of-40) vs. Wyoming, 9/2/17

14 CFB Hall of Fame Inductees

Individual

Points **Rushing Attempts** Yards Rushing Pass Attempts Pass Completions Yards Passing Receptions Yards Receiving Yards Total Offense All-Purpose Yards Yards Punt Returns Yards Kickoff Returns Field Goals Made Extra Points Interceptions Tackles Sacks TFL's

Team Offense (Iowa highs)

Points Rushing Attempts Net Yards Rushing Pass Attempts Pass Completions Yards Passing Yards Total Offense Total Plays First Downs

Team Defense (Opponents lows)

Points Rushing Attempts Net Yards Rushing Pass Attempts Pass Completions Yards Passing Yards Total Offense Total Plays First Downs

Longest Plays

Interception Return Fumble Return Punt Return Kickoff Return Scoring drive Non-scoring drive

Run

Pass Field Goal

35	Akrum Wadley at Iowa State, 9/9/17
68	Akrum Wadley vs. North Texas, 9/16/17
44	Miguel Recinos vs. Wyoming, 9/2/17
41	Joshua Jackson vs. Wyoming, 9/2/17
23	Matt VandeBerg vs. Wyoming, 9/2/17
30	Akrum Wadley vs. Wyoming, 9/2/17
94 (11 plays, 5:05)	at Iowa State, 9/9/17
77 (12 plays, 6:42)	vs. North Texas, 9/16/17





A kickoff was returned for a TD . . . by Iowa - - Jordan Cotton (92 yards), vs. Penn State, 10/21/12 by an opponent - - Will Likely (100 yards), Maryland, 10/31/15

A punt was returned for a TD... by Iowa - - Riley McCarron (returned 55 yards on PR), at Illinois, 11/19/16 by Iowa - - Paki O'Meara (returned 42 yards after block), vs. Eastern Illinois, 9/4/10 by an opponent - - Christian McCaffrey (63 yards), Stanford, 1/1/16 by an opponent - - Tremaine McCollum (returned six yards after block), Florida, 1/2/06

Two punts were returned for a TD. by Iowa - - Kevonte Martin-Manley (83 and 63 yards), vs. Western Michigan, 9/21/13

A punt was blocked . . by Iowa - - Aaron Mends vs. Maryland, 10/31/15 by an opponent - - Eric Murray at Minnesota, 11/8/14

A punt was blocked and returned for a TD.. by lowa -- Ben Niemann vs. Northwestern, 11/1/14 by an opponent -- Ryan Lewis (block), Pat Amara, Jr., return (TD) vs. Pittsburgh, 9/19/15

A field goal was blocked... by Iowa - - Josh Jackson, North Texas, 9/16/17 by an opponent - - Jerel Worthy, Michigan State, 11/12/11

An interception was returned for a TD . . . by Iowa - - Desmond King (41 yards), at Purdue, 10/15/16 by an opponent - - Chauncey Gardner, Jr., (58 yards), vs. Florida, 1/2/17

Two interceptions were returned for a TD . . . by Iowa (individual) - - B.J. Lowery (35 and 13 yards) vs. Western Michigan, 9/21/13 by Iowa (team) -- Josey Jewell (34 yards), Bo Bower (88 yards) vs. North Texas, 9/26/15

A fumble was returned for a TD... by Iowa - - Christian Kirksey (52 yards), vs. Northern Illinois, 8/31/13 by an opponent - - Blake Dueitt (35 yards), vs. Ball State, 9/6/14

A blocked PAT attempt was returned for a score . . . by Iowa - - D.J. Johnson (99 yards), at Penn State, 9/28/02 by an opponent - - Jason Simmons (85 yards), at Ohio State, 11/2/91

A safety was scored . . . by Iowa - - Jaleel Johnson TFL De'Veon Smith on rush vs. Michigan, 11/12/16 by an opponent - - Iowa punter ran out of back of end zone vs. Iowa State, 9/13/08

A player rushed for over 200 yards... by Iowa - - Akrum Wadley (26-204), at Northwestern, 10/17/15 by an opponent - - Melvin Gordon (31-200), Wisconsin, 11/22/14

A player passed for over 300 yards . . . by Iowa - - Nate Stanley (333), at Iowa State, 9/9/17 by an opponent - - Jacob Park (347), Iowa State, 9/9/17

A player scored four TDs . . . by Iowa - - Akrum Wadley (4 rush), at Northwestern, 10/17/15 by an opponent - - Darnell Autry (3 rush, 1 rec.), Northwestern, 11/9/96

A team rushed for over 400 yards . . . by lowa - - vs. Tulsa (408 yards), 9/13/97 by an opponent - - Indiana (433 yards), 9/30/00

A team passed for over 400 yards . by lowa - - vs. Indiana (426 yards), 10/23/99 by an opponent - - Purdue (458 yards), 10/15/16

A team gained over 600 yards of total offense . . .

by lowa - vs. Minnesota (613 yards), 11/19/05 by an opponent - - Wisconsin (604 yards), 11/13/99

A team scored over 50 points . . . by lowa - - vs. North Texas (62 points), 9/26/15 by an opponent - - at Minnesota (51 points), 11/8/14

A team was held under 75 yards rushing . . . by Iowa - - vs. Wyoming (30-59 yards), 9/2/17 by an opponent - - at Penn State (26-30 yards), 11/5/16

A team was held under 100 yards passing . . . by lowa - - at Nebraska (97 yards), 11/27/15 by an opponent - - vs. Florida (55 yards), 1/2/17

A team was held under 200 yards of total offense . . . by lowa - - at Illinois (198 yards), 11/19/16 by an opponent - - Minnesota (171 yards), 11/21/09

lowa scored 3 or more non-offensive touchdowns . . . by lowa - - vs. Western Michigan (2 punts, 2 interceptions), 9/21/13



@hawkeyefootball

LARGEST MARGINS

Iowa Victories

Opponent, Year	Score	Mar.
Iowa Teachers, 1914	95-0	95
Coe, 1908		92
Iowa Wesleyan, 1890	91-0	91
Cornell, 1904	88-0	88
Cornell, 1913	76-0	76
Des Moines, 1905	72-0	72
Northwestern, 1913		72
Grinnell, 1904		69
Iowa Teachers, 1900	68-0	68
Northern Iowa, 1997	66-0	66
Northwestern, 1981		64
Cornell, 1920		63
Indiana, 1997		62
UTEP, 1986		62
Grinnell, 1900		61
Washington (Mo.), 1902.	61-0	61
Knox, 1922		61
Cornell, 1894	60-0	60
Indiana, 1913		60
North Dakota St., 1947		59
Illinois, 1985		59
Cornell, 1891	64-6	58
Illinois, 1899	58-0	58
Drake, 1985		58
Upper Iowa, 1900	57-0	57
Western Michigan, 2013.	59-3	56
Ball State, 2005		56
Coe, 1893		56
Purdue, 1922	56-0	56
Utah State, 1957	70-14	56
Minnesota, 2008	55-0	55
Ripon, 1928		55
Iowa State, 1985	57-3	54
Northern Illinois, 1986	57-3	54
Cincinnati, 1990	63-10	53
Kansas State, 1959		53
Northwestern, 2002		52
Kent State, 2001		51
Minnesota, 1983	61-10	51
Northern Illinois, 1991		51

Iowa Defeats

Opponent, year	Score	Mar.
Michigan, 1902	0-107	107
Illinois, 1902		80
Minnesota, 1903	0-75	75
Minnesota, 1916	0-67	67
Ohio State, 1950	21-83	62
Denver A.C., 1893	0-58	58
Nebraska, 1980	0-57	57
Michigan, 1971	7-63	56
Michigan, 1970	0-55	55
USC, 1976	0-55	55
Kansas, 1895	0-54	54
Minnesota, 1936	0-52	52
Notre Dame, 1967	6-56	50
Illinois, 1973	0-50	50



OFFENSE

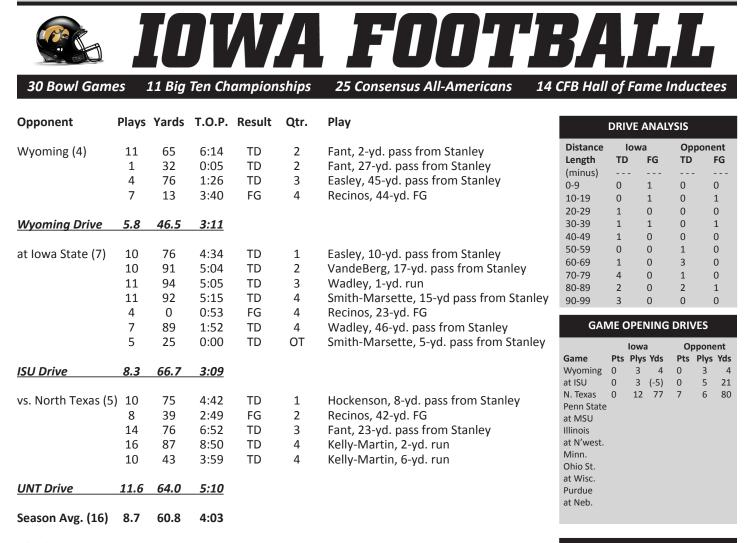
Opponent Wyoming at Iowa State North Texas Penn State at Michigan State Illinois at Northwestern Minnesota Ohio State at Wisconsin Purdue at Nebraska	0	TE/WR Hockenson Smith-Marsette Easley		LG Reynolds Render Myers	C Render Daniels Daniels	RG Welsh Welsh Render	RT Boetgger Boetgger Welsh	QB Stanley Stanley Stanley	RB Wadley Wadley Wadley	RB/WR/FB Butler Easley Kulick	TE Fant Fant Hockenson
Consec. Starts Career Starts	3 23	2 2	3 3	1 23	2 15	3 10	13 38	3 3	3 7	1 7	1 2
DEFENSE											
Opponent Wyoming at Iowa State North Texas Penn State at Michigan State Illinois at Northwestern Minnesota Ohio State at Wisconsin Purdue at Nebraska	RE A. Nelson A. Nelson A. Nelson	DT Lattimore Lattimore Lattimore	DT Bazata Bazata Bazata	LE Hesse Hesse Hesse	OLB Niemann Niemann	MLB Jewell Jewell Jewell	WLB Bower Bower Bower	CB Jackson Jackson Jackson	CB Ojemudia Rugamba Rugamba	Taylor	FS Gervase Gervase
Consec. Starts Career Starts	3 4	3 3	5 27	14 24	30 30	34 34	16 29	4 4	2 5	3 26	3 3

Offense Ca Quarterback	reer Starts Nate Stanley (3)	Offensive Line	lke Boettger (21) James Daniels (15) Alaric Jackson (3)	Defensive Line Linebacker	Nathan Bazata (27) Cedrick Lattimore (3) Bo Bower (29)
Wide Receiver	Nick Easley (2) Ihmir Smith-Marsette (1) Matt VandeBerg (21)		Lucas LeGrand (2) Boone Myers (23) Levi Paulsen (1)		Josey Jewell (34) Ben Niemann (30)
Running Back	James Butler (1) Akrum Wadley (7)		Keegan Render (10) Ross Reynolds (1) Sean Welsh (38)	Defensive Back	Jake Gervase (3) Joshua Jackson (4) Michael Ojemudia (1) Manny Rugamba (5)
Fullback	Drake Kulick (7)	Defense Ca	reer Starts		Brandon Snyder (13) Miles Taylor (26)
Tight End	Noah Fant (2) T.J. Hockenson (2) Peter Pekar (8) Nate Wieting (3)	Defensive End	Parker Hesse (24) Anthony Nelson (4) Matt Nelson (13)		



Game #4 vs. #5 Penn State

Iowa Scoring Drives



LONGEST DRIVES

Plays: 16 plays (87 yards, 8:50) Yards: 94 at Iowa State (11 plays, 94 yards, 5:05) Time of Possession: 8:50 (16 plays, 87 yards)

SECOND HALF OPENING DRIVES

		Iowa		Op	pone	ent
Game	Pts	Plys	Yds	Pts	Plys	Yds
Wyoming	0	4	19	0	7	37
at ISU	0	3	4	0	3	2
N. Texas	7	14	76	0	8	34
Penn State						
at MSU						
Illinois						
at N'west.						
Minn.						
Ohio St.						
at Wisc.						
Purdue						
at Neb.						

	3rd Down and																											
low	Iowa										Оррон	NENTS																
YARDS	WY) ISU	J UN1	PS	υı	MSU	ILL	NW	MINN	OSU	WIS	PUR	NEB TO	TAL	YARDS	WYO	ISU	UNT	PSU	MSU	ILL	NW	MINN	OSU	WIS	PUR	NEB	TOTAL
1-3	1-3	2-2	2 4-7	0-0	0	0-0	0-0	0-0	0-0	0-0	0-0	0-0	0-0 7	12	1-3	1-5	1-3	0-1	0-0	0-0	0-0	0-0	0-0	0-0	0-0	0-0	0-0	2-9
4-6	2-5	2-4	1-3	0-0	0	0-0	0-0	0-0	0-0	0-0	0-0	0-0	0-0 5	-12	4-6	1-5	2-3	0-1	0-0	0-0	0-0	0-0	0-0	0-0	0-0	0-0	0-0	3-9
7-9	0-3	0-2	L 5-7	0-0	0	0-0	0-0	0-0	0-0	0-0	0-0	0-0	0-0 5	-11	7-9	2-5	1-6	0-1	0-0	0-0	0-0	0-0	0-0	0-0	0-0	0-0	0-0	3-12
10-14	0-0	2-6	5 1-1	0-0	0	0-0	0-0	0-0	0-0	0-0	0-0	0-0	0-0	-7	10-14	1-2	0-2	0-1	0-0	0-0	0-0	0-0	0-0	0-0	0-0	0-0	0-0	1-5
15+	1-2	1-2	2 0-0	0-0	0	0-0	0-0	0-0	0-0	0-0	0-0	0-0	0-0	-4	15+	0-1	0-0	0-2	0-0	0-0	0-0	0-0	0-0	0-0	0-0	0-0	0-0	0-3
TOTAL	4-13	3 7-1	5 11-1	B 0-0	0	0-0	0-0	0-0	0-0	0-0	0-0	0-0	0-0 2	-46	TOTAL	5-18	4-14	0-6	0-0	0-0	0-0	0-0	0-0	0-0	0-0	0-0	0-0	9-38



hawkeyesports.com

youtube.com/gohawkstv



Yards	Туре	Player(s)	Opponent		DVIENCELL				тург
68	Pass	Nate Stanley to Akrum Wadley	North Texas		BY LENGTH			BY PLAY	
46	Pass	Nate Stanley to Akrum Wadley	at Iowa State	Yards	No.	TD	Т	уре	No.
45	Pass	Nate Stanley to Nick Easley	Wyoming	20-29	14	2	R	lushing	4
41	Interception	Joshua Jackson	Wyoming	30-39	2	0	P	assing	8
35	Run	Akrum Wadley	at Iowa State	40-49	3	2	Р	unt Returns	1
30	Kick Return	Akrum Wadley	Wyoming	50-59	0	0	к	ick Returns	6
29	Kick Return	Akrum Wadley	at Iowa State	60-69	1	0		nt. Returns	1
27	Pass	Nate Stanley to Noah Fant	Wyoming	70-79	0	0		umble Returns	-
26	Pass	Nate Stanley to James Butler	at Iowa State	80-89 90+	0	0		Other	0
26	Pass	Nate Stanley to Drake Kulick	at Iowa State	TOTAL	20	4		OTAL	20
24	Pass	Nate Stanley to T.J. Hockenson	at Iowa State	TOTAL	20	4		UIAL	20
24	Kick Return	Ivory Kelly-Martin	at Iowa State						
23	Pass	Nate Stanley to Noah Fant	North Texas		LON	IGEST P	LAYS	OF 2017	
23	Run	Ivory Kelly-Martin	North Texas	RUSHIN	IG				
23	Kick Return	Ivory Kelly-Martin	North Texas	35, Akru	um Wadley at Io	owa State,	, 9/9/1	7	
23	Punt Return	Matt VandeBerg	Wyoming						
23	Rush	Akrum Wadley	Wyoming		IG TOUCHDOW				
22	Kick Return	Akrum Wadley	at Iowa State	6, Ivory	Kelly-Martin vs	. North Te	exas, 9/	16/17	
21	Kick Return	Ivory Kelly-Martin	North Texas	RECEIV	NG				
20	Run	Akrum Wadley	at Iowa State		um Wadlev vs. N	North Texa	as. 9/16	6/17	

BOLD plays note touchdowns

3, Akrum Wadley vs. North Texas, 9/16/1

RECEIVING TOUCHDOWN 46, Akrum Wadley at Iowa State, 9/9/17

PUNT RETURN 23, Matt VandeBerg vs. Wyoming, 9/2/17

KICK RETURN 30, Akrum Wadley vs. Wyoming, 9/2/17

INTERCEPTION RETURN 41, Joshua Jackson vs. Wyoming, 9/2/17

FUMBLE RETURN

PUNT 47, Colten Rastetter vs. North Texas, 9/16/17

FIELD GOAL

44, Miguel Recinos vs. Wyoming, 9/2/17

GAME-BY-GAME LONGEST PLAYS

OPPONENT

Yds Opponent

23 Wyoming 74 at Iowa State 41 North Texas

Player(s) John Okwoli (reception) Hakeem Butler (reception-TD) Jeffery Wilson (rush-TD)/Turner Smiley (reception)

45 Wyoming 46

IOWA

Yds

at Iowa State 68 North Texas

Opponent

Player(s) Nick Easley (reception-TD) Akrum Wadley (reception-TD) Akrum Wadley (reception)



Game #4 vs. #5 Penn State

Miscelleanous Statistics



IOWA BIG PL	.AYS									
	Rushir	ng		Passing				Special Tea	ims	
OPPONENT	20-29	30-39	40+	20-29	30-39	40-49	50+	FG BLK	ΧΡΤ ΒΙΚ	PUNT BLK
Wyoming	1	0	0	1	0	1	0	0	0	0
at Iowa State	1	1	0	3	0	1	0	0	0	0
North Texas Penn State at Michigan St. Illinois at N'western Minnesota Ohio State at Wisconsin Purdue at Nebraska	1	0	0	1	0	0	1	1	0	0
TOTALS	3	1	0	5	0	2	1	1	0	0

OPPONENT BIG PLAYS

	Rushii	ng		Passing				Special Tea	ms	
OPPONENT	20-29	30-39	40+	20-29	30-39	40-49	50+	FG BLK	ΧΡΤ Βικ	PUNT BLK
Wyoming	0	0	0	0	0	0	0	0	0	0
at Iowa State	0	1	0	4	1	0	1	0	0	0
North Texas	0	0	1	0	0	1	0	0	0	0
Penn State at Michigan St. Illinois at N'western Minnesota Ohio State at Wisconsin Purdue at Nebraska										
TOTALS	0	1	1	4	1	1	1	0	0	0

TURNOVERS FORCED									
	lowa					Ор	ponent		
OPPONENT	FUM	INT	Тот	PTS OFF	MARGIN	FUM	INT	Τοτ	PTS OFF
Wyoming	0	2	2	3	-2	3	1	4	3
at Iowa State	0	1	1	3	+1	0	0	0	0
North Texas	1	1	2	0	0	2	0	2	7
Penn State									
at Michigan St.									
Illinois									
at N'western									
Minnesota									
Ohio State									
at Wisconsin									
Purdue									
at Nebraska									
TOTALS	1	4	5	6	-1	5	1	6	10





		IOWA	A DRIVE CH	ARTS				OPPONI	ENT DRIVE	CHART	-s
WYON	IING					WYOM	ING				
QTR.	START	Тіме	PLAYS-YDS	TOP	RESULT	QTR.	START	Тіме	PLAYS-YDS	ТОР	RESULT
1st	IA 31	15:00	3-4	1:39	Punt	1st	W 30	13:21	3-4	1:29	Punt
	W 47	11:52	3-2	0:55	Interception		W 32	10:57	7-32	3:01	Downs
	IA 36	7:56	3-6	1:28	Punt		W 19	6:28	4-17	2:28	Punt
	IA 29	4:00	6-38	2:54	Fumble		W 33	1:06	11-35	4:45	FIELD GOAL
2nd	IA 35	11:21	11-65	6:14	TOUCHDOWN	2nd	W 25	5:07	5-18	3:05	Punt
	IA 24	2:02	4-19	1:12	Fumble		IA 43	0:50	3-(-20)	0:23	Punt
	W 32	0:27	1-32	0:05	TOUCHDOWN		W 25	0:22	1-(-2)	0:22	Half
3rd	IA 8	11:20	4-19	2:09	Punt	3rd	W 25	15:00	7-37	3:40	Punt
	IA 24	7:00	4-76	1:26	TOUCHDOWN		W 31	9:11	6-20	2:11	Punt
	IA 48	3:53	1-(-12)	0:08	Fumble		W 12	5:34	3-5	1:41	Punt
	IA 30	2:17	3-1	2:28	Punt		IA 36	3:45	4-6	1:28	Missed FG
4th	W 39	11:32	7-13	3:40	FIELD GOAL	4th	W 32	14:49	8-44	3:17	Interception
	W 49	4:36	7-20	4:36	End of Game		W 17	7:52	10-42	3:16	Interception
Iowa	STATE					Iowa	STATE				
QTR.	START	Тіме	PLAYS-YDS	ТОР	RESULT	QTR.	START	Тіме	PLAYS-YDS	ТОР	RESULT
1st	IA 24	13:07	3-(-5)	2:14	Punt	1st	ISU 18	15:00	5-21	1:53	Punt
	IA 24	8:57	10-76	4:34	TOUCHDOWN		ISU 40	10:53	4-60	1:50	TOUCHDOWN
	IA 39	3:23	3-4	2:26	Punt		ISU 25	4:23	3-(-10)	1:00	Punt
2nd	IA 29	10:57	7-21	3:36	Punt		ISU 14	0:57	14-80	4:52	FIELD GOAL
	IA 9	5:56	10-91	5:04	TOUCHDOWN	2nd	ISU 15	7:21	5-37	1:25	Punt
3rd	IA 23	14:50	3-4	1:29	Punt	3rd	ISU 37	13:21	3-2	0:55	Punt
	IA 6	12:26	11-94	5:05	TOUCHDOWN		ISU 25	7:21	10-75	2:44	TOUCHDOWN
	IA 25	4:37	3-(-11)	2:07	Punt		ISU 42	2:30	6-58	1:38	TOUCHDOWN
	IA 24	0:45	3-4	0:51	Punt	4th	ISU 35	14:54	8-65	3:08	TOUCHDOWN
4th	IA 8	11:40	11-92	5:15	TOUCHDOWN		ISU 20	6:18	1-0	0:09	Interception
	ISU 5	6:09	4-0	0:53	FIELD GOAL		ISU 17	5:11	2-83	0:35	TOUCHDOWN
	IA 35	4:36	3-(-2)	1:04	Punt		ISU 25	3:32	3-3	0:31	Punt
	IA 11	3:01	7-89	1:52	TOUCHDOWN		ISU 20	1:03	3-5	1:03	Half
ОТ	ISU 25	15:00	5-25	0:00	TOUCHDOWN	ОТ	IA 25	15:00	6-12	0:00	FIELD GOAL
North	I TEXAS					NORTH	TEXAS				
QTR.	START	Тіме	PLAYS-YDS	ТОР	RESULT	QTR.	START	Тіме	PLAYS-YDS	ТОР	RESULT
1st	IA 23	15:00	12-77	6:42	Fumble	1st	UNT 20	8:18	6-80	2:44	TOUCHDOWN
	IA 25	5:34	10-75	4:42	TOUCHDOWN		UNT 12	0:52	7-17	2:45	Punt
2nd	IA 44	13:07	7-22	2:31	Downs	2nd	UNT 34	10:36	7-43	2:24	Missed FG
	IA 37	8:12	8-39	2:49	FIELD GOAL		UNT 25	5:23	3-9	2:08	Punt
	IA 43	3:15	3-0	1:23	Fumble		UNT 34	0:46	5-66	0:35	TOUCHDOWN
	IA 16	1:52	3-3	1:06	Punt	3rd	UNT 25	15:00	8-34	3:44	Punt
3rd	IA 24	11:16	14-76	6:52	TOUCHDOWN		UNT 25	4:24	6-34	2:18	Punt
	IA 13	2:06	16-87	8:50	TOUCHDOWN	4th	UNT 8	8:16	4-10	2:30	Punt
4th	UNT 43	5:46	10-43	3:59	TOUCHDOWN		UNT 25	1:47	1-0	0:07	Interception
	UNT 28	1:40	3-22	1:40	End of Half		2 25				
		-									

130



11 Big Ten Championships

25 Consensus All-Americans

14 CFB Hall of Fame Inductees

PASSING

Nate Stanley (So.)

Att: 41 at Iowa State (9/9/17) Comp: 27 at Iowa State (9/9/17) Yards: 333 at Iowa State (9/9/17) TDs: 5 at Iowa State (9/9/17) Long: 68 vs. North Texas (9/16/17)

Tyler Wiegers (Jr.)

Att: 2 at Northwestern (10/17/15) Comp: 1, 3X, last at Northwestern (10/17/15) Yards: 22 at Northwestern (10/17/15) TDs: -Long: 22 at Northwestern (10/17/15)

RUSHING

Toks Akinribade (So.)

Att: 7 vs. Iowa State (9/10/16) Yards: 21 vs. Iowa State (9/10/16) Long: 7 vs. Iowa State (9/10/16)

James Butler (Sr.)

Att: 16 vs. North Texas (9/16/17) Yards: 74 vs. North Texas (9/16/17) Long: 12 vs. North Texas (9/16/17) TD: --

Noah Fant (So.)

Att: 1 vs. Wyoming (9/2/17) Yards: --

Marcel Joly (Jr.)

Att: 1 vs. Illinois St. (9/5/15) Yards: 8 vs. Illinois St. (9/5/15) Long: 8 vs. Illinois St. (9/5/15) TD: --

Ivory Kelly-Martin (Fr.)

Att: 11 vs. North Texas (9/16/17) Yards: 74 vs. North Texas (9/16/17) Long: 23 vs. North Texas (9/16/17) TD: 2 vs. North Texas (9/16/17)

Drake Kulick (Sr.)

Att: 3 at Northwestern (10/17/15) Yards: 8 at Northwestern (10/17/15) Long: 6 at Northwestern (10/17/15)

Brady Ross (So.) Att: 1 at Illinois (11/19/16) Yards: 2 at Illinois (11/19/16) Long: 2 at Illinois (11/19/16)

Ihmir Smith-Marsette (Fr.)

Att: 1, 3X, last vs. North Texas (9/16/17) Yards: 7 at Iowa State (9/9/17) Long: 7 at Iowa State (9/9/17)

Nate Stanley (So.)

Att: 4 vs. Wyoming (9/2/17) Yards: 2 at Iowa State (9/9/17) Long: 5 vs. North Texas (9/16/17)

Matt VandeBerg (Sr.)

Att: 1, 3X, last vs. Iowa State (9/10/16) Yards: 25 vs. Iowa State (9/10/16) Long: 25 vs. Iowa State (9/10/16)

Akrum Wadley (Sr.)

Att: 28 at Iowa State (9/9/17) Yards: 204 at Northwestern (10/17/15) TDs: 4 at Northwestern (10/17/15) Long: 75, 2X, last vs. Nebraska (11/25/16)

Kevin Ward (Sr.)

Att: 1 vs. North Texas (9/26/15) Yards: 5 vs. North Texas (9/26/15) Long: 5 vs. North Texas (9/26/15) TD: --

Toren Young (RS Fr.)

Att: 19 vs. North Texas (9/16/17) Yards: 78 vs. North Texas (9/16/17) Long: 15 vs. North Texas (9/16/17) TD: --

RECEIVING

James Butler (Sr.)

Catches: 1 at Iowa State (9/9/17) Yards: 26 at Iowa State (9/9/17) Long: 26 at Iowa State (9/9/17)

Nick Easley (Jr.)

Catches: 7 at Iowa State (9/9/17) Yards: 77 vs. Wyoming (9/2/17) TD: 1, 2X, last at Iowa State (9/9/17) Long: 45 vs. Wyoming (9/2/17)

Noah Fant (So.)

Catches: 3, 2X, last at Iowa State (9/9/17) Yards: 30, 2X, last vs. North Texas (9/16/17) Long: 27 vs. Wyoming (9/2/17) TD: 2 vs. Wyoming (9/2/17)

T.J. Hockenson (Fr.)

Catches: 3 vs. North Texas (9/16/17) Yards: 41 at Iowa State (9/9/17) Long: 24 at Iowa State (9/9/17) TD: 1 vs. North Texas (9/16/17)

Austin Kelly (Jr.)

Catches: 1 at Purdue (10/15/16) Yards: 5 at Purdue (10/15/16) Long: 5 at Purdue (10/15/16)

Drake Kulick (Sr.)

Catches: 2 at lowa State (9/9/17) Yards: 29 at Iowa State (9/9/17) Long: 26 at Iowa State (9/9/17)

Peter Pekar (Sr.)

Catches: 1, 2X, last at Iowa State (9/9/17) Yards: 9 at Iowa State (9/9/17) Long: 9 at Iowa State (9/9/17)

Brady Ross (So.)

Catches: 1 at Rutgers (9/24/16) Yards: 6 at Rutgers (9/24/16) Long: 6 at Rutgers (9/24/16)

Brandon Smith (Fr.)

Catches: 1 vs. North Texas (9/16/17) Yards: 2 vs. North Texas (9/16/17) Long: 2 vs. North Texas (9/16/17)

Ihmir Smith-Marsette (Fr.)

Catches: 4 at Iowa State (9/9/17) Yards: 36 at Iowa State (9/9/17) TD: 2 at Iowa State (9/9/17) Long: 15 at Iowa State (9/9/17)

Matt VandeBerg (Sr.)

Catches: 9 at Iowa State (9/12/15) Yards: 129 vs. Iowa State (9/10/16) Long: 48 at Iowa State (9/12/15) TD: 2 vs. North Dakota St. (9/17/16)

Akrum Wadley (Sr.)

Catches: 7 vs. Wisconsin (10/22/16) Yards: 80 vs. North Texas (9/16/17) Long: 68 vs. North Texas (9/16/17) TD: 1, 5X, last at Iowa State (9/9/17)

DEFENSE

Nathan Bazata (Sr.)

Tackles: 6 vs. Miami (Ohio) (9/3/16) Solo: 3, 2X, last vs. Stanford (1/1/16) Asst: 5 vs. North Dakota St. (9/17/16) TFL: 1.0, 6X, last at Minnesota (10/8/16) Sack: 1, 3X, last vs. North Dakota St. (9/17/16) Blk: 1 vs. Illinois St. (9/5/15) QH: 1 at Iowa State (9/12/15) PB: 2 vs. Iowa State (9/10/16) FR: 1 vs. North Texas (9/26/15)

Bo Bower (Sr.)

Tackles: 11, 2X, last vs. Wyoming (9/2/17) Solos: 7 at Purdue (10/15/16) Asst: 9 vs. North Dakota St. (9/17/16) Sacks: 1, 3X, last vs. Michigan State (12/5/15) TFL: 1, 5X, last vs. Nebraska (11/27/15) INT: 1, 3X, last vs. North Texas (9/26/15) PB: 1, 7X, last at Illinois (11/19/16) FF: 1 at Minnesota (10/8/16) QH: 1, 4X, last vs. North Texas (9/16/17)

Sam Brincks (Jr.)

Tackles: 3 at Iowa State (9/9/17) Asst: 3 at Iowa State (9/9/17) TFL: 0.5 at Illinois (11/19/16) PB: 1 vs. Iowa State (9/10/16) FR: 1 vs. Miami (Ohio) (9/3/16)

James Butler (Sr.)

Tackles: 1 vs. North Texas (9/16/17) Solo: 1 vs. North Texas (9/16/17) FF: 1 vs. North Texas (9/16/17) FR: 1 vs. North Texas (9/16/17)





30 Bowl Games

11 Big Ten Championships

25 Consensus All-Americans

14 CFB Hall of Fame Inductees

Dominique Daffney (So.) Tackles: 1 vs. Wyoming (9/2/17) Solo: 1 vs. Wyoming (9/2/17)

A.J. Epenesa (Fr.)

Tackles: 2 vs. Wyoming (9/2/17) Solo: 2 vs. Wyoming (9/2/17) Asst: 1 at Iowa State (9/9/17) Sacks: 1 vs. Wyoming (9/2/17) TFL: 1 vs. Wyoming (9/2/17) QH: 1 at Iowa State (9/9/17)

Adrian Falconer (Jr.)

Tackles: 1, 2X, last at Illinois (11/19/16) Solo: 1, 2X, last at Illinois (11/19/16)

Jake Gervase (Jr.)

Tackles: 6 at Iowa State (9/9/17) Solo: 4 at Iowa State (9/9/17) Asst: 2, 2X, last at Iowa State (9/9/17) TFL: 1 vs. Wyoming (9/2/17) PB: 1, 2X, last at Iowa State (9/9/17)

Matt Hankins (Fr.)

Tackles: 1, 3X, last vs. North Texas (9/16/17) Solo: 1, 2X, last vs. North Texas (9/16/17) Asst: 1 at Iowa State (9/9/17)

Parker Hesse (Jr.)

Tackles: 7 at Iowa State (9/9/17) Solo: 5 at Iowa State (9/9/17) Assists: 4 vs. North Texas (9/26/15) Sacks: 2 at Rutgers (9/24/16) TFL: 2.5 at Rutgers (9/24/16) INT: 1, 2X, last at Iowa State (9/9/17) QH: 1, 5X, last at Iowa State (9/9/17) FR: 1, 2X, last vs. Miami (Ohio) (9/3/16) FF: 1, 3X, last vs. North Texas (9/16/17) PB: 1, 5X, last vs. Florida (1/2/17)

Josh Hockaday (Jr.)

Tackles: 6 vs. Miami (Ohio) (9/3/16) Solo: 3 vs. Miami (Ohio) (9/3/16) Asst: 3 vs. Miami (Ohio) (9/3/16) FF: 1, 2X, last vs. Michigan (11/12/16) PB: 1 vs. Miami (Ohio) (9/3/16)

Amani Hooker (So.)

Tackles: 3 vs. North Texas (9/16/17) Solo: 2 vs. North Texas (9/16/17) Asst: 1, 2X, last vs. North Texas (9/16/17)

Joshua Jackson (Jr.)

Tackles: 6 at Iowa State (9/9/17) Solo: 4 at Iowa State (9/9/17) Asst: 2, 3X, last at Iowa State (9/9/17) INT: 1, 2X, last vs. North Texas (9/16/17) TFL: 1 vs. Florida (1/2/17) PB: 3 at Iowa State (9/9/17) BFG: 1 vs. North Texas (9/16/17)

Garret Jansen (So.)

Tackles: 3 vs. Iowa State (9/10/16) Solo: 2 vs. Iowa State (9/10/16) Asst: 1 vs. Iowa State (9/10/16)

Josey Jewell (Sr.)

Tackles: 16, 2X, last vs. Wisconsin (10/22/16) Solos: 11 at Indiana (11/7/15) Asst: 10, 2X, last vs. Wisconsin (10/22/16) Sacks: 2, 2X, last vs. Wyoming (9/2/17) TFL: 2.5, 2X, last vs. Wyoming (9/2/17) INT: 1, 4X, last vs. Stanford (1/1/16) FF: 1, 2X, last vs. Wisconsin (10/22/16) FR: 1 vs. Illinois (10/10/15) PB: 3 vs. Nebraska (11/25/16) QH: 2 vs. Michigan State (12/5/15) BLK: 1 at Penn State (11/5/16) (FG)

Amani Jones (So.)

Tackles: 1, 3X, last vs. North Texas (9/16/17) Solo: 1, 3X, last vs. North Texas (9/16/17) PB: 1 at Purdue (10/15/16)

Ivory Kelly-Martin (Fr.)

Tackles: 1 at Iowa State (9/9/17) Solo: 1 at Iowa State (9/9/17)

Tyler Kluver (Sr.)

Tackles: 1 vs. Wisconsin (10/22/16) Solo: 1 vs. Wisconsin (10/22/16)

Cedrick Lattimore (So.)

Tackles: 2 vs. North Texas (9/16/17) Solo: 1, 2X, last vs. North Texas (9/16/17) Asst: 1 vs. North Texas (9/16/17) Sack: 1 at Illinois (11/19/16) TFL: 1 at Illinois (11/19/16) FF: 1 at Illinois (11/19/16) QH: 1 at Iowa State (9/9/17)

Aaron Mends (Jr.)

Tackles: 2, 3X, last at Iowa State (9/9/17) Solo: 1, 4X, last at Iowa State (9/9/17) Assts. 2 vs. Illinois St. (9/5/15) QH: 1 at Nebraska (11/27/15) Sack: 1, 2X, last vs. Florida (1/2/17) TFL: 1 vs. Florida (1/2/17) Punt Block: 1 vs. Maryland (10/31/15)

Anthony Nelson (So.)

Tackles: 6, 2X, last at Rutgers (9/24/16) Solo: 4 at Rutgers (9/24/16) Assts: 4 vs. Miami (Ohio) (9/3/16) Sacks: 2.5 vs. Miami (Ohio) (9/3/16) TFL: 2.5 vs. Miami (Ohio) (9/3/16) FF: 2 vs. Miami (Ohio) (9/3/16) PB: 1 vs. Miami (Ohio) (9/3/16) QH: 1, 3X, last vs. Florida (1/2/17)

Matt Nelson (Jr.)

Tackles: 6 at Rutgers (9/24/16) Solo: 4 at Rutgers (9/24/16) Asst: 5 vs. North Dakota St. (9/17/16) Sack: 2 at Rutgers (9/24/16) TFL: 3 at Rutgers (9/24/16) FR: 1, 3X, last vs. Northwestern (10/1/16) QH: 1 vs. Wyoming (9/2/17)

Ben Niemann (Sr.)

Tackles: 13 vs. Wyoming (9/2/17) Solos: 6 vs. Wyoming (9/2/17) Asst: 7 vs. Wyoming (9/2/17) Sack: 1, 4X, last at Indiana (11/7/15) Int: 1 vs. Iowa State (9/10/16) Blk: 1 vs. Northwestern (11/1/14) TFL: 2.5 vs. Illinois St. (9/5/15) FF: 1 vs. Wyoming (9/2/17) PB: 1, 7X, last vs. North Texas (9/16/17) QH: 1, 5X, last vs. Wyoming (9/2/17)

Nick Niemann (Fr.)

Tackles: 1 at Iowa State (9/9/17) Solo: 1 at Iowa State (9/9/17)

Michael Ojemudia (So.)

Tackles: 4 at Iowa State (9/9/17) Solo: 3 vs. Wyoming (9/2/17) Asst: 3 at Iowa State (9/9/17) PB: 1, 2X, last at Iowa State (9/9/17)

Brady Reiff (So.)

Tackles: 1, 3X, last at Iowa State (9/9/17) Solo: 1 at Iowa State (9/9/17) Asst: 1, 2X, last vs. Wyoming (9/2/17) TFL: 0.5 at Illinois (11/19/16) INT: 1 vs. Wyoming (9/2/17) QH: 1 at Iowa State (9/9/17)

Brady Ross (So.)

Tackles: 1, 3X, last at Penn State (11/5/16) Solo: 1, 3X, last at Penn State (11/5/16) FR: 1 vs. Michigan (11/12/16)

Manny Rugamba (So.)

Tackles: 7 at Illinois (11/19/16) Solo: 5 at Illinois (11/19/16) Asst: 2, 2X, last at Illinois (11/19/16) INT: 1, 2X, last vs. Michigan (11/12/16) FF: 1 at Illinois (11/19/16) FR: 1 at Illinois (11/19/16) TFL: 0.5 vs. Michigan (11/12/16) PB: 3 vs. Michigan (11/12/16)

Brandon Snyder (Jr.)

Tackles: 13 at Rutgers (9/24/16) Solo: 8, 2X, last at Penn State (11/5/16) Asst: 4, 3X, last at Penn State (11/5/16) INT: 1, 3X, last vs. Florida (1/2/17) TFL: 2 at Penn State (11/5/16) FF: 1, 3X, last vs. Florida (1/2/17) FR: 1, 2X, last at Minnesota (10/8/16) PB: 2 at Illinois (11/19/16)

Geno Stone (Fr.)

Tackles: 1 at Iowa State (9/9/17) Solo: 1 at Iowa State (9/9/17)





Miles Taylor (Sr.) Tackles: 8, 4X, last vs. Wyoming (9/2/17) Solo: 7 vs. Stanford (1/1/16) Asst: 6 at Nebraska (11/27/15) TFL: 1, 3X, last at Rutgers (9/24/16) PB: 1, 4X, last vs. Stanford (1/1/16) FR: 1 vs. Maryland (10/31/15) INT: 1 vs. Maryland (10/31/15) Sack: 1 vs. Michigan State (12/5/15) QH: 1 vs. Wyoming (9/2/17)

Kevin Ward (Sr.)

Tackles: 3 vs. North Texas (9/26/15) Solo: 3 vs. North Texas (9/26/15) Asst: 1, 3X, last vs. Iowa State (9/10/16) TFL: 1 vs. North Texas (9/26/15) PB: 1 at Minnesota (10/8/16)

Kristian Welch (So.)

Tackles: 2 vs. Nebraska (11/25/16) Solo: 2 vs. Nebraska (11/25/16) Asst: 1 vs. Miami (Ohio) (9/3/16)

Devonte Young (So.)

Tackles: 1, 3X, last vs. North Texas (9/16/17) Solo: 1, 2X, last vs. North Texas (9/16/17) Asst: 1 at Iowa State (9/9/17)

PUNT RETURNS

Joshua Jackson (Jr.)

Returns: 1, 2X, last vs. North Texas (9/16/17) Yards: 17 vs. North Texas (9/16/17) Long: 17 vs. North Texas (9/16/17)

Matt VandeBerg (Sr.)

Returns: 3, 4X, last vs. Wyoming (9/2/17) Yards: 37 vs. Wyoming (9/2/17) Long: 23, 2X, last vs. Wyoming (9/2/17)

KICKOFF RETURNS

Ivory Kelly-Martin (Fr.)

Returns: 2, 2X, last vs. North Texas (9/16/17) Yards: 44 vs. North Texas (9/16/17) Long: 24 at Iowa State (9/9/17)

Drake Kulick (Sr.)

Returns: 1 vs. Wisconsin (10/22/16) Yards: 13 vs. Wisconsin (10/22/16) Long: 13 vs. Wisconsin (10/22/16)

Brady Ross (So.)

Returns: 1, 2X, last at Purdue (10/15/16) Yards: 13 vs. North Dakota St. (9/17/16) Long: 13 vs. North Dakota St. (9/17/16)

Matt VandeBerg (Sr.)

Returns: 2 vs. Northern Iowa (8/30/14) Yards: 32 vs. Northern Iowa (8/30/14) Long: 23 vs. Northern Iowa (8/30/14)

Akrum Wadley (Sr.)

Returns: 3 at Iowa State (9/9/17) Yards: 70 at Iowa State (9/9/17) Long: 30 vs. Wyoming (9/2/17)

SPECIALISTS

Keith Duncan (So.)

FG: 2, 3X, last vs. Michigan (11/12/16) FGA: 3 vs. Wisconsin (10/22/16) PAT: 7 at Purdue (10/15/16) Long: 41 vs. Wisconsin (10/22/16)

Colten Rastetter (So.)

Punts: 7 at Iowa State (9/9/17) Yards: 278 at Iowa State (9/9/17) Avg.: 47.0 vs. North Texas (9/16/17) Long: 47 vs. North Texas (9/16/17)

Miguel Recinos (Jr.)

FG: 1, 4X, last vs. North Texas (9/16/17) FGA: 1, 6X, last vs. North Texas (9/16/17) PAT: 5 at Iowa State (9/9/17)





MOST POINTS

IVIO.		
1.	62 vs. Northwestern	
	62 vs. North Texas	
2.	59 vs. Northwestern	11-10-01
	59 vs. Western Michigan	9-21-13
4.	57 vs. Akron	8-31-02
5.	56 vs. Ball State	
0.	56 vs. Buffalo	
	50 vs. bullalo	
FF \A	EST POINTS ALLOWED	
		44 40 46
1.	0 at Illinois	
	0 vs. Ball State	
	0 vs. Minnesota	
	0 at Minnesota	11-22-08
	0 vs. Florida International	9-6-08
	0 vs. Syracuse	9-8-07
	0 vs. Ball State	
	0 vs. Kent State	
	0 vs. Northern Illinois	
MO	ST FIRST DOWNS	
1.	30 vs. Kent State	0_1 01
1. 2.	29 vs. Indiana	
۷.		
	29 vs. Indiana	
	29 at Iowa State	
5.	28 at Purdue	
	28 vs. Louisiana-Monroe	
	28 vs. Ball State	9-26-10
	28 at Indiana	10-11-08
	28 vs. Minnesota	11-19-05
	28 vs. Buffalo	9-6-03
	28 vs. North Texas	
FF\A	FST FIRST DOWNS ALLOWED	
	EST FIRST DOWNS ALLOWED	9-8-07
1.	5 vs. Syracuse	
	5 vs. Syracuse 6 vs. Eastern Illinois	9-4-10
1.	5 vs. Syracuse 6 vs. Eastern Illinois 6 at Minnesota	9-4-10 11-22-08
1. 2.	5 vs. Syracuse 6 vs. Eastern Illinois 6 at Minnesota 6 vs. Penn State	9-4-10 11-22-08 10-23-04
1.	5 vs. Syracuse 6 vs. Eastern Illinois 6 at Minnesota 6 vs. Penn State 8 vs. Ball State	9-4-10 11-22-08 10-23-04 9-26-10
1. 2. 5.	5 vs. Syracuse 6 vs. Eastern Illinois 6 at Minnesota 6 vs. Penn State 8 vs. Ball State 8 vs. Arizona	9-4-10 11-22-08 10-23-04 9-26-10 9-19-09
1. 2.	5 vs. Syracuse 6 vs. Eastern Illinois 6 at Minnesota 6 vs. Penn State 8 vs. Ball State 8 vs. Arizona 9 vs. Georgia Tech	9-4-10 11-22-08 10-23-04 9-26-10 9-19-09 1-5-10
1. 2. 5.	5 vs. Syracuse 6 vs. Eastern Illinois 6 at Minnesota 6 vs. Penn State 8 vs. Ball State 8 vs. Arizona	9-4-10 11-22-08 10-23-04 9-26-10 9-19-09 1-5-10
1. 2. 5.	5 vs. Syracuse 6 vs. Eastern Illinois 6 at Minnesota 6 vs. Penn State 8 vs. Ball State 9 vs. Arizona 9 vs. Georgia Tech 9 vs. Penn State 9 vs. Western Michigan	9-4-10 11-22-08 10-23-04 9-26-10 9-19-09 1-5-10 10-25-03 9-21-13
1. 2. 5.	5 vs. Syracuse 6 vs. Eastern Illinois 6 at Minnesota 6 vs. Penn State 8 vs. Ball State 8 vs. Arizona 9 vs. Georgia Tech 9 vs. Penn State	9-4-10 11-22-08 10-23-04 9-26-10 9-19-09 1-5-10 10-25-03 9-21-13
1. 2. 5.	5 vs. Syracuse 6 vs. Eastern Illinois 6 at Minnesota 6 vs. Penn State 8 vs. Ball State 9 vs. Arizona 9 vs. Georgia Tech 9 vs. Penn State 9 vs. Western Michigan	9-4-10 11-22-08 10-23-04 9-26-10 9-19-09 1-5-10 10-25-03 9-21-13
1. 2. 5. 7.	5 vs. Syracuse 6 vs. Eastern Illinois 6 at Minnesota 6 vs. Penn State 8 vs. Ball State 9 vs. Arizona 9 vs. Georgia Tech 9 vs. Penn State 9 vs. Western Michigan	9-4-10 11-22-08 10-23-04 9-26-10 9-19-09 1-5-10 10-25-03 9-21-13
1. 2. 5. 7.	5 vs. Syracuse 6 vs. Eastern Illinois 6 at Minnesota 6 vs. Penn State 8 vs. Ball State 9 vs. Georgia Tech 9 vs. Georgia Tech	9-4-10 11-22-08 10-23-04 9-26-10 9-19-09 10-25-03 9-21-13 9-27-14
1. 2. 5. 7.	5 vs. Syracuse 6 vs. Eastern Illinois 6 at Minnesota 6 vs. Penn State 8 vs. Ball State 8 vs. Arizona 9 vs. Georgia Tech 9 vs. Georgia Tech 9 vs. Western Michigan 9 at Purdue ST RUSHING ATTEMPTS	9-4-10 11-22-08 10-23-04 9-26-10 9-19-09 10-25-03 9-21-13 9-27-14
1. 2. 5. 7.	5 vs. Syracuse 6 vs. Eastern Illinois 6 at Minnesota 6 vs. Penn State 8 vs. Ball State 8 vs. Arizona 9 vs. Georgia Tech 9 vs. Georgia Tech 9 vs. Vestern Michigan 9 vs. Western Michigan 9 at Purdue 5 TRUSHING ATTEMPTS 60 vs. Kent State	9-4-10 11-22-08 10-23-04 9-26-10 9-19-09 10-25-03 9-21-13 9-27-14 9-4-04 9-4-04
1. 2. 5. 7. MO 1.	5 vs. Syracuse 6 vs. Eastern Illinois 6 at Minnesota 6 vs. Penn State	9-4-10 11-22-08 10-23-04 9-26-10 9-19-09 1-5-10 10-25-03 9-21-13 9-27-14 9-4-04 9-4-04 9-14-13 11-10-01
1. 2. 5. 7. MO 1. 3.	5 vs. Syracuse	9-4-10 11-22-08 10-23-04 9-26-10 9-219-09 1-5-10 9-21-13 9-27-14 9-27-14 9-4-04 9-14-13 11-10-01 9-16-17
1. 2. 5. 7. MO 1.	5 vs. Syracuse	9-4-10 11-22-08 10-23-04 9-26-10 9-21-09 10-25-03 9-21-13 9-27-14 9-4-04 9-14-13 11-10-01 9-16-17 9-7-13
1. 2. 5. 7. MO 1. 3. 5.	5 vs. Syracuse	9-4-10 11-22-08 10-23-04 9-26-10 9-26-10 9-21-13 9-27-14 9-27-14 9-4-04 9-4-04 9-14-13 11-10-01 9-16-17 9-7-13 9-21-13
1. 2. 5. 7. MO 1. 3. 5. 7.	5 vs. Syracuse	9-4-10 11-22-08 10-23-04 9-26-10 9-21-909 10-25-03 9-21-13 9-27-14 9-27-14 9-4-04 9-4-04 9-4-01 9-71-01 9-7-13 9-21-13 9-21-13 9-21-13
1. 2. 5. 7. MO 2 1. 3. 5. 7. 8.	5 vs. Syracuse	9-4-10 11-22-08 10-23-04 9-26-10 9-26-10 9-21-13 9-27-14 9-27-14 9-4-04 9-14-13 11-10-01 9-21-13 9-21-13 11-16-02 11-15-14
1. 2. 5. 7. MO 1. 3. 5. 7.	5 vs. Syracuse 6 vs. Eastern Illinois 6 at Minnesota 6 vs. Penn State 8 vs. Ball State 8 vs. Ball State 9 vs. Georgia Tech 9 vs. Georgia Tech 9 vs. Western Michigan 9 at Purdue ST RUSHING ATTEMPTS 60 vs. Kent State 60 vs. North Western 59 vs. Northwestern 59 vs. Missouri State 58 vs. Missouri State 58 vs. Minesota 55 at Illinois 53 vs. Minnesota	9-4-10 11-22-08 10-23-04 9-26-10 9-19-09 10-25-03 9-21-13 9-27-14 9-27-14 9-4-04 9-14-13 11-10-01 9-7-13 9-7-13 9-21-13 11-16-02 11-15-14 11-17-01
1. 2. 5. 7. MO 1. 3. 5. 7. 8. 9.	5 vs. Syracuse	9-4-10 11-22-08 10-23-04 9-26-10 9-19-09 10-25-03 9-21-13 9-27-14 9-4-04 9-4-04 9-14-13 11-10-01 9-7 -13 9-21-13 11-16-02 11-15-14 11-17-01 0-15-16
1. 2. 5. 7. MO 2 1. 3. 5. 7. 8.	5 vs. Syracuse 6 vs. Eastern Illinois 6 at Minnesota 6 vs. Penn State 8 vs. Ball State 8 vs. Ball State 9 vs. Georgia Tech 9 vs. Georgia Tech 9 vs. Western Michigan 9 at Purdue ST RUSHING ATTEMPTS 60 vs. Kent State 60 vs. North Western 59 vs. Northwestern 59 vs. Missouri State 58 vs. Missouri State 58 vs. Minesota 55 at Illinois 53 vs. Minnesota	9-4-10 11-22-08 10-23-04 9-26-10 9-19-09 10-25-03 9-21-13 9-27-14 9-4-04 9-4-04 9-14-13 11-10-01 9-7 -13 9-21-13 11-16-02 11-15-14 11-17-01 0-15-16
1. 2. 5. 7. 7. MO 1. 3. 5. 7. 8. 9. 11.	5 vs. Syracuse	9-4-10 11-22-08 10-23-04 9-26-10 9-26-10 9-26-10 9-26-10 9-27-13 9-27-14 9-27-14 9-4-04 9-4-04 9-4-04 9-4-04 9-4-04 9-14-13 9-7-13 9-7-13 9-7-13 9-7-13 9-7-13 9-7-13 9-7-14 9-7-13 9-7-14 9-7-15-16
1. 2. 5. 7. 7. MO 1. 3. 5. 7. 8. 9. 11. FEW	5 vs. Syracuse 6 vs. Eastern Illinois 6 at Minnesota 6 vs. Penn State 8 vs. Ball State 9 vs. Beall State 9 vs. Georgia Tech 9 vs. Penn State 9 vs. Western Michigan 9 at Purdue ST RUSHING ATTEMPTS 60 vs. Kent State 60 at Iowa State 59 vs. Northwestern 59 vs. North Texas 58 vs. Missouri State 58 vs. Minesota 53 vs. Minnesota 53 at Illinois 53 at Purdue 52 at Purdue VEST RUSHING ATT., OPPONENT	9-4-10 11-22-08 10-23-04 9-26-10 9-26-10 9-21-13 9-27-14 9-27-14 9-4-04 9-4-04 9-14-13 9-4-17 9-21-13 11-10-01 9-7-13 9-21-13 11-16-02 11-15-16 11-9-13
1. 2. 5. 7. 7. MO 1. 3. 5. 7. 8. 9. 11.	5 vs. Syracuse	9-4-10 11-22-08 10-23-04 9-26-10 9-21-909 10-25-03 9-21-13 9-27-14 9-27-14 9-4-04 9-4-04 9-4-04 9-4-04 9-7-13 9-21-13 11-16-02 11-15-14 11-17-01 0-15-16 11-9-13
1. 2. 5. 7. 7. MO 1. 3. 5. 7. 8. 9. 11. FEW	5 vs. Syracuse	9-4-10 11-22-08 10-23-04 9-26-10 9-21-13 9-27-14 9-27-14 9-27-14 9-4-04 9-14-13 11-10-01 9-21-13 9-21-23 9-21-23 9-21-23 9-21-23 9-21-23 9-21-23 9-21-23 9-21-23 9-21-23 9-21-23 9-21-23 9-21-23 9-21-23 9-21-23 9-21-23 9-21-23 9-21-23
1. 2. 5. 7. 7. MO 1. 3. 5. 7. 8. 9. 11. FEW	5 vs. Syracuse	9-4-10 11-22-08 10-23-04 9-26-10 9-21-13 9-27-14 9-27-14 9-27-14 9-4-04 9-14-13 11-10-01 9-21-13 9-21-23 9-21-23 9-21-23 9-21-23 9-21-23 9-21-23 9-21-23 9-21-23 9-21-23 9-21-23 9-21-23 9-21-23 9-21-23 9-21-23 9-21-23 9-21-23 9-21-23
1. 2. 5. 7. 1. 3. 5. 7. 8. 9. 111. FEW 1.	5 vs. Syracuse	9-4-10 11-22-08 10-23-04 9-26-10 9-19-09 9-19-09 9-21-13 9-27-14 9-27-14 9-4-04 9-14-13 11-10-01 9-21-13 9-21-13 9-21-13 11-15-16 11-9-13 9-7-02 9-4-05
1. 2. 5. 7. MO 1. 3. 5. 7. 8. 9. 11. FEW 1. 3.	5 vs. Syracuse	9-4-10 11-22-08 10-23-04 9-26-10 9-19-09 9-19-09 9-21-13 9-27-14 9-27-14 9-27-14 9-4-04 9-14-13 11-10-01 9-21-13
1. 2. 5. 7. MO 1. 3. 5. 7. 8. 9. 11. FEW 1. 3.	5 vs. Syracuse	9-4-10 11-22-08 10-23-04 9-26-10 9-19-09 10-25-03 9-21-13 9-27-14 9-27-14 9-4-04 9-14-13 11-10-01 9-7-13 9-7-13 9-7-13 9-7-102 9-7-02 9-7-02 9-405 10-30-10 9-405
1. 2. 5. 7. MO 1. 3. 5. 7. 8. 9. 11. FEW 1. 3.	5 vs. Syracuse 6 vs. Eastern Illinois 6 at Minnesota 6 vs. Penn State 8 vs. Ball State 8 vs. Ball State 9 vs. Georgia Tech 9 vs. Georgia Tech 9 vs. Western Michigan 9 at Purdue ST RUSHING ATTEMPTS 60 vs. Kent State 59 vs. Northwestern 59 vs. Northwestern 59 vs. Northtwestern 58 vs. Missouri State 58 vs. Missouri State 53 at Purdue 52 at Purdue 52 at Purdue 52 at Purdue 71 by North Texas 19 by Kent State 20 by Michigan State 20 by Wichigan 20 by Utah State	9-4-10 11-22-08 10-23-04 9-26-10 9-26-10 9-21-09 9-21-13 9-27-14 9-27-14 9-4-04 9-14-13 9-21-13 9-21-13 9-21-13 9-21-13 9-21-13 11-16-02 11-5-16 11-9-13 9-7-02 9-7-02 9-4-05
1. 2. 5. 7. MO 1. 3. 5. 7. 8. 9. 11. FEW 1. 3.	5 vs. Syracuse	9-4-10 11-22-08 10-23-04 9-26-10 9-26-10 9-21-09 9-21-13 9-27-14 9-27-14 9-27-14 9-4-04 9-4-04 9-4-04 9-4-04 9-27-13 9-21-13 11-10-01 9-7-13 9-7-13 9-7-13 9-7-02 9-7-02 9-7-02 9-4-05 9-702 9-405

MOS	ST RUSHING YARDS	
1.	376 vs. Akron	8-31-02
2.	365 vs. Minnesota	11-16-02
	365 at Purdue	10-15-16
3.	318 at Purdue	11-9-13
4.	304 at Illinois	11-15-14
5.	301 vs. Illinois	
6.	300 vs. Utah State	9-21-02
7.	298 vs. Missouri State	9-7-13
8.	294 at Northwestern	10-17-15

FEWEST RUSHING YARDS ALLOWED

1.	-13 vs. Kent State	9-4-04
2.	7 at Minnesota	11-22-08
3.	10 vs. Montana	9-2-06
4.	14 vs. Miami (Ohio)	9-7-02
5.	19 vs. Wisconsin	10-12-05

MOST PASSES ATTEMPTED

1	61 vs. Indiana	10-23-99
2.	56 at Maryland	10-18-14
3.	55 vs. Florida	1-1-06
	55 vs. Ball State	9-6-14
5.	51 vs. Minnesota	11-20-99
6.	48 vs. Pittsburgh	9-17-11
7.	47 vs. Michigan State	11-12-11
8.	46 vs. Michigan State	
	46 vs. Purdue	11-6-04
10.	45 vs. Oklahoma	12-30-11
	45 vs. Ohio State	10-30-99

MOST PASSES COMPLETED

1.	36 vs. Indiana	9-30-99
2.	35 vs. Ball State	9-6-14
3.	32 vs. Florida	1-1-06
	32 at Maryland	10-18-14
5.	31 vs. Pittsburgh	9-17-11
	31 vs. Northern Iowa	8-30-14
7.	30 vs. Indiana	9-30-00
8.	29 vs. Ohio State	10-30-99
9.	28 vs. Minnesota	11-20-99

FEWEST PASSES ATT., OPPONENT

1.	9 by Georgia Tech	1-5-10
2.	10 by Northwestern	10-27-12
3.	13 by Nebraska	9-23-00
	13 by Iowa State	9-11-99
5.	14 by Nebraska	11-23-12
	14 by Northwestern	10-26-13
	14 by Minnesota	11-8-14
	14 by Wisconsin	11-22-14
7.	15 by Nebraska	9-4-99
8.	16 by Northern Illinois	9-1-12
	16 by Wisconsin	11-13-99

FEWEST PASSES COMP., OPPONENT

1.	2 by Georgia Tech	1-5-10
2.	6 by Northern Illinois	
	6 by Iowa State	9-11-99
4.	7 by Northwestern	
	7 by Syracuse	9-8-07
	7 by Buffalo	9-6-03
	7 by LSU	1-1-14
	7 by Indiana	
8.	8 by Nebraska	
	8 by Ball State	
10.	9 by Maine	
	9 by Penn State	11-13-04

9 by Minnesota	
9 by Northwestern	11-1-14
MOST PASSING YARDS	

1.	426 vs. Indiana	10-23-99
2.	399 vs. Pittsburgh	9-17-11
2.	380 vs. Indiana	9-30-00
3.	377 vs. Minnesota	11-19-05
4.	364 at Minnesota	11-18-06
5.	357 vs. Purdue	

FEWEST PASSING YARDS ALLOWED

1.	12 vs. Georgia Tech	1-5-10
2.	54 vs. Northern Illinois	9-1-12
3.	56 vs. Ball State	9-26-10
4.	58 vs. Buffalo	9-6-03
5.	63 vs. Nebraska	11-23-12
6.	72 at Purdue	9-27-14
7.	73 vs. Minnesota	11-20-04
8.	74 vs. Maryland	10-31-15
9.	75 vs. Northwestern	11-1-14
10.	79 vs. Syracuse	9-8-07
11.	82 vs. LSU	1-1-14

MOST TOTAL OFFENSE

1.	613 vs. Minnesota	11-19-05
2.	602 vs. Northwestern	11-10-01
3.	593 vs. Akron	8-31-02
4.	587 at Illinois	11-14-14
5.	562 vs. Ball State	9-26-10
6.	552 vs. Indiana	10-23-99
7.	546 at Minnesota	11-18-06

FEWEST TOTAL YARDS ALLOWED

1.	103 vs. Syracuse	9-8-07
2.	110 vs. Kent State	9-4-04
3.	112 vs. Ball State	9-26-10
4.	134 at Minnesota	11-22-08
5.	144 vs. Montana	
	144 vs. Ball State	9-3-05

PUNTING AVERAGE (MIN. OF 4)

1.	51.5 vs. Western Michigan	9-9-00
2.	51.0 vs. Arizona	9-19-09
3.	50.2 vs. Penn State	11-4-00
4.	50.0 vs. Wisconsin	11-13-99
5.	49.2 vs. LSU	1-1-05
6.	49.0 vs. Miami (Ohio)	9-7-02

MOST TIME OF POSSESION

1.	41:53 vs. Kent State	9-4-04
2	40:45 vs. North Texas	9-16-17
3.	38:42 vs. Northern Illinois	9-1-12
4.	38:27 vs. Michigan	10-26-02
5.	38:18 vs. Missouri State	9-7-13
6.	38:07 at Indiana	
7.	38:03 at Iowa State	9-14-13
8.	37:56 vs. Arizona	9-19-09
9.	37:37 at Minnesota	11-22-08
10.	37:36 vs. Nebraska	11-28-14
11.	37:22 at Northwestern	10-17-15

Bold denotes 2017





30 Bowl Games 11 Big Ten Championships

25 Consensus All-Americans

14 CFB Hall of Fame Inductees

Iowa 24, Wyoming 3

Sept. 2, 2017, Kinnick Stadium -- Iowa City, Iowa

Wyoming	0	3	0	0	 3
lowa	0	14	7	3	 24

GAME RECAP

lowa scored the final 24 points in a 24-3 season-opening victory over Wyoming in Kinnick Stadium. The Hawkeyes improved to 3-0 all-time against the Cowboys.

Wyoming scored the first points of the game on a Cooper Rothe 49-yard field goal. The Cowboys forced four Hawkeye turnovers, however the field goal was the only points of the day the Iowa defense surrendered.

Iowa closed the half with touchdown passes of two and 27 yards from QB Nate Stanley to TE Noah Fant.

Stanley threw his third touchdown in the third period, connecting with WR Nick Easley on a 45-yard strike to extend Iowa's advantage to 21-3. Easley finished the game with a game-best 77 catches on four receptions.

Miguel Recinos split the uprights from 44 yards in the fourth quarter.

Stanley's three touchdown passes are the most by a Hawkeye in a season opener since Drew Tate had six against Montana in 2006. The sophomore signal caller finished the contest completing 8-of-15 passes for 125 yards.

RB Akrum Wadley rushed 24 times for a game-high 116 yards. The senior tailback topped the 100-yard rushing plateau for the 10th time in his career. Wadley is the second player in the Kirk Ferentz era to rush for 100-plus yards in back-to-back season openers (Fred Russell, 2002-03).

Iowa's defense held Wyoming to 233 total yards, including 59 yards rushing, sacked quarterback Josh Allen seven times, and intercepted him twice. CB Josh Jackson and DL Brady Reiff each recorded their first career interceptions in the fourth quarter. Wyoming did not run a single play in the red zone and was just six of 20 on third and fourth down conversion attempts.

Iowa's linebacking trio of Josey Jewell, Ben Niemann, and Bo Bower combined for 38 tackles. Niemann's 13 stops are a career high, while Jewell had a game-best 14 tackles, including two sacks, and Bower had 11. Jewell was named Walter Camp national and Big Ten Conference Defensive Player of the Week for his efforts.

lowa used nine first-time starters in the season opener, six on offense and three on defense.

SCORING SUMMARY

Second Quarter

WYO -- Cooper Rothe, 49-yard field goal IA -- Noah Fant, 2-yard pass from Nate Stanley (Recinos kick) IA -- Noah Fant, 27-yard pass from Nate Stanley (Recinos kick)

Third Quarter

IA -- Nick Easley, 45-yard pass from Nate Stanley (Recinos)

Fourth Quarter

IA -- Miguel Recinos, 44-yard field goal

Attendance: 68,075

IOWA	TEAM STATS	WYO
16	First Downs	15
41-138	Rushes-Yards	30-59
125	Passing Yards	174
8-15-1	Com-Att-Int	23-40-2
56-263	Total Offense	70-233
4-38.2	Punts-Avg.	7-29.0
4-3	Fumbles-Lost	1-0
3-25	Penalties-Yards	5-40
28:54	Possession Time	31:06

INDIVIDUAL LEADERS

RUSHING:

IOWA: Wadley 24-116; Butler 10-47 WYOMING: Hall 9-30; Overstreet 7-24

PASSING:

IOWA: Stanley 8-15-125, 3 TD, 1 INT WYOMING: Allen 23-40-174, 0 TD, 2 INT

RECEIVING:

IOWA: Easley 4-77; Fant 2-29; VandeBerg 2-19 WYOMING: Conway 7-47; Okwoli 4-41; Johnson 3-22

TACKLES:

IOWA: Jewell 14; Niemann 13; Bower 11 WYOMING: Granderson 10; Wingard 8; Wilson 6; Ortiz 6





30 Bowl Games 11 Big Ten Championships

25 Consensus All-Americans

14 CFB Hall of Fame Inductees

Iowa 44, Iowa State 41 (OT)

Sept. 9, 2017, Jack Trice Stadium, Ames, Iowa

lowa	7	7	7	17	6	 44
Iowa State	7	3	14	14	3	 41

GAME RECAP

Iowa rallied from a 10-point fourth quarter deficit to edge in-state rival Iowa State 44-41 (OT) for the third straight time at Jack Trice Stadium. The Hawkeyes retained possession of the Cy-Hawk Trophy.

Trailing 38-31, QB Nate Stanley drove the Hawkeyes 89 yards in seven plays for the game-tying score with 1:09 remaining in the fourth quarter. Stanley connected with RB Akrum Wadley, who dodged five defenders before reaching the end zone from 46 yards to even the score, 38-38.

Iowa's defense held the Cyclones to a 30-yard field goal on the first possession of overtime before Stanley threw a dart to WR Ihmir Smith-Marsette for a 5-yard TD and the win.

Stanley completed 27-of-41 passes to nine different targets for 333 yards with five touchdowns and no interceptions. He is the first Iowa QB with 300-plus passing yards and five-plus TD passes since Chuck Hartlieb versus Northwestern in 1987. Stanley engineered four touchdown drives over 89 yards, three of which covered 91 yards or more. His efforts earned the sophomore signal caller Big Ten Co-Offensive Player of the Week honors.

Wadley amassed a game-best 260 yards of total offense, rushing the ball 28 times for 118 yards and a score and catching four passes for 72 yards and a touchdown. He added 70 yards on three kickoff returns.

In his first career start, Smith-Marsette had four receptions for 36 yards and two touchdowns, including the gamewinner. He also had one rush for seven yards. WR Nick Easley is the first player under Kirk Ferentz to have a TD reception in each of his first two career games. He had a career and teamhigh seven receptions for 48 yards and one touchdown. WR Matt VandeBerg had three receptions for 42 yards and one touchdown. He is the only player in the Ferentz era to have a receiving TD in three different games against the Cyclones.

Five Hawkeyes set career highs in tackles: DE Parker Hesse (7), FS Jake Gervase (6), DB Josh Jackson (6), DB Michael Ojemudia (4), and DE Sam Brincks (3). Josey Jewell shared the team lead in tackles with seven. In addition to his seven tackles, Hesse intercepted his second career pass at the line of scrimmage, which lead to a field goal to tie the game, 31-31, with 5:16 left in the fourth period.

The game featured three ties and three lead changes. A combined 31 points were scored in the fourth quarter (17 by lowa; 14 by lowa State).

SCORING SUMMARY

First Quarter

ISU -- Allen Lazard, 5-yard pass from Jacob Park (Owens kick) IA -- Nick Easley, 10-yard pass from Nate Stanley (Recinos kick)

Second Quarter

ISU -- Garrett Owens, 24-yard field goal

IA -- Matt VandeBerg, 17-yard pass from Nate Stanley (Recinos kick)

Third Quarter

IA -- Akrum Wadley, 1-yard run (Recinos kick)

ISU -- Allen Lazard, 3-yard pass from Jacob Park (Owens kick)

ISU -- Hakeem Butler, 30-yard pass from Jacob Park (Owens kick)

Fourth Quarter

ISU -- David Montgomery, 7-yard run (Owens kick)

IA -- Ihmir Smith-Marsette, 15-yard pass from Nate Stanley (Owens kick) IA -- Miguel Recinos, 23-yard field goal

ISU -- Hakeem Butler, 74-yard pass from Jacob Park (Owens kick)

IA -- Akrum Wadley, 46-yard pass from Nate Stanley (Recinos kick)

Overtime

ISU -- Garrett Owens, 30-yard field goal

IA -- Ihmir Smith-Marsette, 5-yard pass from Nate Stanley

Attendance: 61,500

IOWA	TEAM STATS	ISU
29	First Downs	22
41-164	Rushes-Yards	26-120
497	Passing Yards	347
27-41-0	Com-Att-Int	25-46-1
82-497	Total Offense	72-467
7-39.7	Punts-Avg.	5-47.2
1-0	Fumbles-Lost	0-0
10-84	Penalties-Yards	2-15
10-84	Penalties-Yards	2-15
37:07	Possession Time	22:53

INDIVIDUAL LEADERS

RUSHING:

IOWA: Wadley 28-118; Butler 10-37 ISU: Montgomery 20-112; Warren 4-15

PASSING:

IOWA: Stanley 27-41-333, 5 TD, 0 INT ISU: Park 25-46-347, 4 TD, 1 INT

RECEIVING:

IOWA: Easley 7-48; Wadley 4-72; Smith-Marsette 4-36 ISU: Lazard 6-23; Butler 5-128; Montogomery 5-53

TACKLES:

IOWA: Hesse 7; Jewell 7; Gervase 6; Jackson 6 ISU: Spears 17; Lanning 11; Edwards 10; Peavy 9





30 Bowl Games 11 Big Ten Championships

25 Consensus All-Americans

14 CFB Hall of Fame Inductees

Iowa 31, North Texas 14

Sept. 16, 2016, Kinnick Stadium, Iowa City, Iowa

North Texas	7	7	0	0 14
lowa	7	3	7	14 31

GAME RECAP

lowa scored 21 unanswered second-half points in registering a 31-14 victory over North Texas inside Kinnick Stadium to remain unbeaten. The Hawkeyes begin the season 3-0 for the seventh time under head coach Kirk Ferentz.

The Hawkeyes' ground attack stifled the Mean Green; lowa rushed 59 times for 238 yards. lowa maintained possession for 40:45, the second most under Ferentz (Kent State, 2004).

North Texas capitalized on two lowa personal foul penalties on its final drive of the first half, resulting in a 13-yard TD pass to take a 14-10 advantage over the home team at half.

It was all Hawkeyes in the second half as Iowa scored touchdowns on its first three possessions, while its fourth possession ended with the Hawkeyes in victory formation at the 2-yard line. All four of Iowa's touchdown drives were 10 plays or more, with its third score covering 87 yards in 8:50.

QB Nate Stanley completed 16-of-27 passes for 197 yards and two touchdowns. The sophomore signal caller has thrown 10 touchdowns over the first three games, the best three-game stretch in the Ferentz era. It is Iowa's best threegame stretch since Chuck Hartlieb threw 11 touchdowns over a three-game stretch in 1987.

lowa had three players rush for 70 yards or more: Toren Young (19 carries, 78 yards), Ivory Kelly-Martin (11 attempts, 74 yards, 2 TDs), and James Butler (16 carries, 74 yards). Kelly-Martin and Young each carried the ball for the first time in their careers. Kelly-Martin is the first true freshman with two rushing touchdowns in a game since Marcus Coker in 2010 (Missouri).

RB Akrum Wadley had two catches for a team-best 80 yards and rushed eight times for 24 yards. His 3-yard rush in the first quarter pushed the senior tailback over 2,000 career yards. Wadley left the game in the second period and did not return due to injury.

Tight ends T.J. Hockensen (8 yards) and Noah Fant (23 yards) caught Iowa's first two touchdowns.

Defensively, Josh Jackson blocked a field goal, intercepted his second pass of the season, had two pass break-ups and was credited with three tackles.

SCORING SUMMARY

First Quarter

UNT -- Jeffery Wilson, 41-yard run (Moore kick) IA -- T.J. Hockenson, 8-yard pass from Nate Stanley (Recinos kick)

Second Quarter

IA -- Miguel Recinos, 42-yard field goal UNT -- Jalen Guyton, 13-yard pass from Quinn Shanbour (Moore kick)

Third Quarter

IA -- Noah Fant, 23-yard pass from Nate Stanley (Recinos kick)

Fourth Quarter

IA -- Ivory Kelly-Martin, 2-yard run (Recinos kick) IA -- Ivory Kelly Martin, 6-yard run (Recinos kick)

Attendance: 65,668

N. TEXAS	TEAM STATS	IOWA
17	First Downs	28
17-112	Rushes-Yards	59-238
193	Passing Yards	197
18-29-1	Com-Att-Int	16-27-0
46-305	Total Offense	86-435
5-30.4	Punts-Avg.	1-47.0
2-1	Fumbles-Lost	2-2
13-119	Penalties-Yards	6-63
19:15	Possession Time	40:45

INDIVIDUAL LEADERS

RUSHING:

IOWA: Young 19-78; Kelly-Martin 11-74; Butler 16-74 UNT: Wilson 12-96; Shanbour 1-12

PASSING:

IOWA: Stanley 16-27-197, 2 TD, 0 INT UNT: Fine 16-26-167, 1 TD, 1 INT; Shanbour 2-2-26, 1 TD, 0 INT

RECEIVING:

IOWA: Easley 5-37; Hockenson 3-29; VandeBerg 3-19 UNT: Smiley 4-74; Wilson 4-17; Darden 3-30

TACKLES:

IOWA: Taylor 6; Rugamba 5; Jewell 5; Hesse 4 UNT: Muhammad 13; McDonald 10





IOWA FOOTBALL

2017 Iowa Football Numerical Roster

No).	Name	Pos.	
1		Wes Dvorak	DB	
2		Ryan Gersonde	P	
2		Peyton Mansell		
2		Brandon Bishop		
3	*	Keith Duncan [/]		
3		Trey Creamer		
4		Nate Stanley ^		
4		Josh Turner		
5	*	Manny Rugamba ^	DB	
6		Ihmir Smith-Marsette		
6		Max Duchow	DB	
7		Colten Rastetter		
7		Tom Herion	QB	
8	*	Tyler Wiegers	QB	
8		Matt Hankins		
9		Geno Stone	DB	
10		Camron Harrell	DB	
11	*	Michael Ojemudia	DB	
11		Ryan Boyle	QB	
12		Brandon Smith	WR	
13		Henry Marchese	WR	
15	**	Josh Jackson	DB	
16		Kyshaun Bryan	RB	
17		Cedric Boswell	DB	
17		Ryan Schmidt	QB	
18		Drew Cook	TE	
18		John Milani	DB	
19	***	Miles Taylor ^		
19		Max Cooper	WR	
20		James Butler		
21		Ivory Kelly-Martin	RB	
22		Toks Akinribade ^	RB	
23		Dominique Dafney		
25	**	Akrum Wadley		
26	**	Kevin Ward		
26		Marcel Joly		
27	*	Amani Hooker ^		
28		Toren Young		
28		Jack Koerner		
29		Nate Wieland		
30	*	Jake Gervase	DB	

No.	NamePos.
51	Aaron MendsLB
32	Djimon ColbertDB
33	Noah Clayberg ^DB
34 *	Kristian Welch ^LB
35	Barrington Wade LB
36 *	Brady RossFB
37 **	Brandon SnyderDB
38	T.J. HockensonTE
39 *	Nate WietingTE
40 **	Parker HesseDE
41 ***	Bo BowerLB
41	Drew ThomasWR
42	Shaun BeyerTE
42	Joe LudwigLB
43 ***	Josey JewellLB
44 ***	Ben Niemann ^ OLB
45 *	Drake KulickFB
45	Ben Campos LB
46 *	Austin KellyFB
46	Tommy KujawaTE
47	Lane Akre FB
48 *	Jack Hockaday ^ LB
48	Bryce Schulte TE
49	Nick NiemannLB
50	Jacob Sobotka LB
50	Jackson Subbert LS
51	Will Anthony DL
52 ***	Boone MyersOL
52 *	Amani Jones ^LB
53 *	Garret Jansen DL
55	Kyle TaylorLB
57	Chauncey GolstonDE
58	Jake Newborg DL
59 *	Ross Reynolds OL
61	Cole BanwartOL
63	Spencer WilliamsOL
64	Kyler SchottOL
65	Marshall ColuzziLS
66 *	Levi PaulsenOL
66	Dalles JacobusDL

No.	Name Pos.
67	Levi DuwaDE
68	Landan PaulsenOL
69 **	Keegan Render OL
70 *	Lucas LeGrandOL
71	Mark KallenbergerOL
72	Coy KirkpatrickOL
74	Austin Schulte DL
74	Tristan WirfsOL
75 ***	Ike BoettgerOL
76 **	Dalton FergusonOL
77	Alaric Jackson OL
77	Daniel Gaffey DL
78 **	James Daniels ^OL
79 ***	Sean WelshOL
80 *	Devonte Young ^WR
81	Jon WisnieskiTE
82 **	Adrian Falconer ^WR
82	Jack Kallenberger DL
83	Matt QuarellsWR
84	Austin SpiewakLS
84	Nick EasleyWR
85 *	Nate VejvodaTE
86 *	Peter Pekar TE
87 *	Noah Fant ^TE
88 *	Jake Hulett DL
88	Jacob CoonsTE
89 ***	Matt VandeBergWR
90 **	Sam BrincksDE
91 *	Miguel RecinosK
91	Brady Reiff DL
92	Kyle GroenewegWR
93	Brandon SimonDE
94	A.J. EpenesaDE
94	Caleb ShudakPK
95 *	Cedrick Lattimore ^ DL
96 **	Matt NelsonDE
97	Romeo McKnightDE
97 ***	Tyler Kluver LS
98 *	Anthony NelsonDE
99 **	Nathan BazataDL

Game #4 vs. #4 Penn State

@HawkeyeFootball Game Notes



0.66							
<u>Offense</u>							
PosNo.	***	Name	Ht.	Wt.	Yr.		ometown (Previous School)
SE 89	* * *	Matt VandeBerg	6-1	195	Sr.		andon, S.D. (Brandon Valley)
12	*	Brandon Smith ^	6-3	205	Fr.		ke Cormorant, Miss. (Lake Cormorant)
TE 87	*	Noah Fant ^	6-5	232	So.		maha, Neb. (Omaha South)
39 LT 77		Nate Wieting	6-4	250	So.		ockford, Ill. (Lutheran)
LI	***	Alaric Jackson	6-7	320	#Fr.		etroit, Mich. (Renaissance)
52 LG 52	***	Boone Myers	6-5	310	Sr.		ebster City, Iowa (Webster City)
LG 52 59	*	Boone Myers	6-5 6-4	310 300	Sr. Jr.		ebster City, Iowa (Webster City)
C 78	**	Ross Reynolds James Daniels ^	6-4	295	Jr.		'aukee, Iowa (Waukee) 'arren, Ohio (Harding)
63		Spencer Williams	6-3	295	#Fr.		edar Falls, Iowa (Cedar Falls)
RG 69	**	Keegan Render	6-4	310	Jr.		dianola, Iowa (Indianola)
66	*	Levi Paulsen	6-5	305	So.	M	oville, Iowa (Woodbury Central)
RT 79	***	Sean Welsh	6-3	295	Sc.		pringboro, Ohio (Springboro)
74		Tristan Wirfs ^	6-5	315	Fr.		ount Vernon, Iowa (Mount Vernon)
TE 38		T.J. Hockenson	6-5	243	#Fr.		nariton, Iowa (Chariton)
86	*	Peter Pekar	6-4	252	Sr.		reendale, Wis. (Greendale)
WR 84		Nick Easley	5-11	203	Jr.		ewton, Iowa (Iowa Western CC)
6		Ihmir Smitt-Marset		175	Fr.		ewark, N.J. (Weequahic)
QB4		Nathan Stanley ^	6-5	235	So.		enomonie, Wis. (Menomonie)
8	*	Tyler Wiegers	6-4	225	Jr.		ke Orion, Mich. (Detroit Country Day)
RB 25	**	Akrum Wadley	5-11	195	Sr.		ewark, N.J. (Weequahic)
28		Toren Young	5-11	220	#Fr.		adison, Wisc. (Monona Grove)
OR 21		Ivory Kelly-Martin /		195	Fr.		ainfield, Ill. (Oswego East)
FB 36	*	Brady Ross	6-1	245	So.		umboldt, Iowa (Humboldt)
45	*	, Drake Kulick	6-1	240	Sr.		uscatine, Iowa (Muscatine)
РК 91	*	Miguel Recinos	6-1	192	Jr.	M	ason City, Iowa (Mason City)
3	*	Keith Duncan ^	5-11	173	So.	W	eddington, N.C. (Weddington)
<u>Defense</u> PosNo.		Nama	114	14/4	V.		amataur (Draviaus Sahaal)
LE 98	*	Name Anthony Nelson	Ht. 6-7	Wt. 260	Yr. So.		o metown (Previous School) rbandale, Iowa (Waukee)
LE	**	Sam Brincks					, , ,
90 LT 95	*	Cedrick Lattimore ^	6-5 6-5	275 295	Jr. So.		arroll, Iowa (Kuemper)
LI		Brady Reiff	6-3	295	So.		edford, Mich. (East English Village) Irkston, S.D. (Parkston)
91 RT 99	**	Nathan Bazata	6-2	280	50. Sr.		owells, Neb. (Howells-Dodge)
96	**	Matt Nelson	6-8	285	Jr.		edar Rapids, Iowa (Xavier)
RE 40	**	Parker Hesse	6-3	257	Jr.		aukon, Iowa (Waukon)
94		A.J. Epenesa ^	6-5	270	Fr.		lwardsville, Ill. (Edwardsville)
OLB 44	***	Ben Niemann ^	6-3	233	Sr.		camore, Illinois (Sycamore)
26	**	Kevin Ward	6-1	217	Sr.		omer Glen, Ill. (Providence Catholic)
MLB 43	***	Josey Jewell	6-2	236	Sr.		ecorah, Iowa (Decorah)
34	*	Kristian Welch ^	6-3	232	So.		la, Wis. (Iola-Scandinavia)
WLB 41	***	Bo Bower	6-1	235	Sr.		est Branch, Iowa (West Branch)
31	**	Aaron Mends	6-0	227	Jr.		ansas City, Mo. (Winnetonka)
LC 15	**	Josh Jackson	6-1	192	Jr.		printh, Texas (Lake Dallas)
8		Matt Hankins ^	6-1	175	Fr.		wisville, Texas (Marcus)
SS 19	***	Miles Taylor ^	5-10	203	Sr.		lver Spring, Md. (Gonzaga College HS)
30	*	Jake Gervase	6-1	210	Jr.		avenport, Iowa (Assumption)
FS 27	*	Amani Hooker ^	6-0	210	So.		inneapolis, Minn. (Park Center)
9		Geno Stone ^	6-0	195	Fr.	Ne	ew Castle, Pa. (Senior)
RC 5	*	Manny Rugamba ^	6-0	185	So.	Na	aperville, III. (Naperville Central)
11	*	Michael Ojemudia	6-2	200	So.		rmington Hills, Mich. (Harrison)
РТ7		Colten Rastetter	6-2	210	So.	Gu	uttenberg, Iowa (Clayton Ridge)
2		Ryan Gersonde ^	6-4	185	Fr.	Μ	ilwaukee, Wisc. (Marquette)
Punt Returns:	15	Josh Jackson		Kicko	f Returns:	21	Kelly-Martin
	89	Matt VandeBerg				25	Akrum Wadley
Deep Snaps:	97	Tyler Kluver		Holde	r:	7	Colten Rastetter
acch anaba	50	Jackson Subbert		noide		2	Ryan Gersonde
	*.	Letters won	^ Redshirt year stil	l available		# -	Indicates redshirt freshman

