

University of lova Women & Basketball

Game 30 February 26, 2007

2006-07 Schedule/Results 14-15 Overall, 6-10 Big Ten

11/11	vs. Missouri State [^]	W, 79-70
11/12	vs. Kansas^	W, 63-49
11/15	Indiana State	W, 88-83
11/17	Quinnipiac#	W, 99-73
11/18	Florida International#	W, 72-62
11/21	Louisiana Tech	L, 59-77
11/26	at Creighton	W, 75-69
11/30	Iowa State\$	L, 74-80
12/3	Samford	W, 66-60
12/7	at UW-Green Bay	L, 43-67
12/16	at Rutgers	L, 53-70
12/19	Northern Iowa	L, 62-83
12/22	at Drake	W, 77-70
12/28	at Minnesota	W, 58-56
12/31	#7 Ohio State	L, 67-73
1/3	#10 Purdue	L, 58-68
1/7	at Northwestern	W, 63-61
1/11	at Indiana	W, 71-67
1/14	#20 Michigan State	L, 63-83
1/21	at #21 Michigan State	L, 57-67
1/25	Minnesota (OT)	L, 78-80
1/28	at Penn State	L, 71-78
2/4	at #5 Ohio State	L, 49-85
2/8	Michigan	W, 66-49
2/11	at Wisconsin	L, 73-84
2/15	Illinois	L, 69-74
2/18	Penn State	W, 79-72
2/22	at #15 Purdue	L, 52-76
2/25	Wisconsin	W, 103-93
3/1	vs. Indiana*	7:00 p.m.

- ^ -- WBCA Classic, Kansas City, MO
- # -- KCRG-TV9 Hawkeye Challenge, Iowa City
- \$ -- Hy-Vee Cy-Hawk Series
- * -- Big Ten Tournament, Indianapolis, IN

Iowa Sports Information

WBB SID:	Matthew Weitzel
E-Mail:matthew	v-weitzel@uiowa.edu
Office Phone:	(319) 335-6590
Cell Phone:	(319) 621-0991
Fax:	(319) 335-9417
Press Row:	(319) 335-7284
Website:	.hawkeyesports.com

Indiana (17-12, 6-10) at Iowa (14-15, 6-10)

March 1, 2007 • 7 p.m. (CST)
Indianapolis, IN • Conseco Fieldhouse

Radio: AM-800 KXIC, AM-600 WMT, AM-1040 WHO

TV: Comcast SportsNet Chicago • Live Stats: hawkeyesports.com Series Record: IOWA leads, 37-13 (Last Meeting, IOWA 71-67, January 11, 2007)

The Setting • Eighth-seeded Iowa (14-15, 6-10) will meet No. 9 seed Indiana (17-12, 6-10) Thursday at 7 p.m. (CST) in the first round of the Big Ten Tournament presented by Xbox 360 at Conseco Fieldhouse in Indianapolis, IN. Both Iowa and Indiana won two of its last three regular season games.

The winner will advance to face top-seeded Ohio State (26-2, 15-1) in the quarterfinals Friday (5 p.m., CST). Iowa defeated Indiana 71-67 on Jan.11, 2007, in Bloomington, IN, in the only regular season meeting between the two teams.

lowa has reached the Big Ten Tournament semifinals five times and captured the tournament title in 1997 and 2001. The Hoosiers have reached the semifinals three times, including capturing the tournament title once (2002). Indiana is 5-4 in first round contests, while lowa is 3-2. Ohio State is the defending tournament champion after topping Purdue (63-60) last year.

Big Ten Tournament Presented by Xbox 360 Ticket Information • Fans can purchase tickets at the Conseco Fieldhouse box office. Single game tickets range from \$12-\$16. An all-session ticket (10 games) is \$65. Fans interested in sitting in the lowa section can call the UI Ticket Office at 1-800-IA-HAWKS.

On the Tube • All tournament games leading up to the championship game will be televised live to a regional cable audience on Comcast SportsNet Chicago. Dave Eanet, Suzie McConnell Serio and Chris Boden will call the action. The championship contest will air on ESPN2.

On the Radio • Brent Balbinot and Shelley Till will call the action for the Hawkeye Radio Network. Hawkeye fans can listen to Iowa's Big Ten Tournament games on WHO 1040-AM in Des Moines, WMT 600-AM in Cedar Rapids and KXIC 800-AM in Iowa City.

The game can also be heard live over the Internet at <u>hawkeyesports.com</u>. Just click "Hawkeye All-Access" at the top right of the page. "Hawkeye All-Access" is a subscription service.

Iowa History • lowa has played 937 games since beginning basketball in 1974. Overall, lowa's record is 568-369 (.606). That includes a 283-141 (.667) mark in Big Ten games and a 259-78 (.769) record in Carver-Hawkeye Arena.

Iowa Big Ten Tournament History • The Hawkeyes won their second Big Ten Tournament title in dramatic fashion six years ago when they upset the defending tournament champion Purdue Boilermakers (75-70) in Grand Rapids, Ml. lowa holds an overall record of 12-10 in Big Ten Tournaments. lowa and Indiana have played each other three times in Big Ten Tournament history, twice in the quarterfinals and once in the semifinals. lowa bounced Indiana 87-53 in the 1997 semifinals and 81-76 in the 2001 quarterfinals, but lost 78-76 (OT) in the 2002 quarterfinals.

This marks the second time lowa has garnered a No. 8 seed. No. 8 lowa lost to No. 9 Northwestern, 75-71, in 1999. The No. 8 seed has posted an 8-12 overall record in tournament play. Furthermore, the No. 8 seed is 7-5 in games against the No. 9 seed. The No. 8 seed is only 1-6 in contests against the No. 1 seed, with that lone victory coming by Indiana in a 61-54 upset over top-seeded Purdue in the 1997 quarterfinals.

Series Records at Big Ten Tournament • The Hawkeyes are 3-0 against Illinois (1996, 1997 and 2001); 2-1 vs. Indiana (1997, 2001 and 2002); 2-0 against Minnesota (1995 and 2003); 1-0 vs. Ohio State (1998) and Michigan (2005); 2-2 vs. Northwestern (1997, 1999, 2000 and 2003); and 1-3 vs. Purdue (1996, 1998, 2001 and 2003); 0-1 against Wisconsin (1982); 0-2 vs. Penn State (1995 and 2005) and Michigan State (2004 and 2006).



Probable Starters

Iowa Hawkeyes (14-15, 6-10)

NO.	Player	Ht.	Yr.	Pos.	PPG	RPG
11	Kristi Smith	5-6	So.	G	13.6	2.3
24	Jeneé Graham	5-10	Jr.	F	5.1	7.8
32	Wendy Ausdemore	6-2	So.	F	13.1	4.6
51	Krista VandeVenter	6-2	Jr.	F	7.6	6.3
43	Nicole VanderPol	6-1	So.	С	4.9	2.7
Ноэг	d Coach: Lisa Bluder (Mortha	rn low	2 108	3)	

7th Season at Iowa (127-86); 23rd Season Overall (483-228)

Indiana Hoosiers (17-12, 6-10)

No.	Player	Ht.	Yr.	Pos.	PPG	RPG			
4	Nikki Smith	5-9	Jr.	G	12.2	2.3			
31	Leah Enterline	5-9	Sr.	G	8.4	2.3			
11	Whitney Thomas	6-0	So.	F	8.1	8.6			
23	Jamie Braun	5-8	Fr.	G	11.0	5.4			
32	Sarah McKay 6-7 Sr. C 11.4 5.6								
Hea	Head Coach: Felisha Legette-Jack (Syracuse, 1989)								
1ct S	Soason at III (17 12): 6	th Soos	on Ou	orall /71	75)				

Inside the Numbers

	IOWA	IND
Scoring Average	68.3	67.8
Scoring Defense	71.8	65.3
Scoring Margin	-3.5	+2.4
FG%	.430	.406
FG% Defense	.447	.388
FT%	.788	.675
3-PT FG%	.411	.326
3-PT FG% Defense	.355	.343
Rebound Margin	+0.7	-1.8
Assists Per Game	16.2	12.1
Turnovers Per Game	17.2	16.7
Steals Per Game	6.2	10.0
Blocks Per Game	2.7	3.7

Indiana vs. lowa Series History

lowa leads series, 37-13 (last 10 meetings)

Date	Score	Site
Jan. 11, 2007	W, 71-67	Bloomington
Feb. 26, 2006	W, 78-70	Iowa City
Dec. 29, 2005	L, 53-65	Bloomington
Feb. 27, 2005	W, 56-53	Bloomington
Dec, 30, 2004	W, 62-51	Iowa City
Feb. 15, 2004	W, 78-69	Bloomington
Jan. 15, 2004	W, 72-65	Iowa City
Feb. 13, 2003	L, 68-89	Bloomington
Jan. 30, 2003	W, 78-62	Iowa City
Mar. 1, 2002	L, 76-78 (ot)	Indianapolis

Iowa Pronunciation Guide

Wendy Ausdemore	AUS-de-more
Lisa Bluder	BLUE-dir
Lindsey Nyenhuis	NINE-hice
Zoraa Quoie	. QWOY (like BOY)
Stacy Schlapkohl	Shh-LOP-cole
Megan Skouby	SKO-bee
Nicole VanderPol	VANDER-pole

Iowa Travel and Practice Schedule • The Hawkeyes will depart for the Big Ten Tournament Wednesday afternoon following an early afternoon practice in Carver-Hawkeye Arena. Iowa and Purdue will be housed in the Hilton Indianapolis located on 120 West Market Street. Iowa will have its shoot around from 12-12:30 p.m. (EST) Thursday. All shoot arounds are closed to the media. If Iowa advances to Sunday's semifinals, a press opportunity with the four remaining coaches and selected players will take place at the Indianapolis Artsgarden from 2:30-4 p.m. (EST). The second annual "Talk of the Town" is open to both the media and public. The event is located next to the Circle Centre Mall food court.

Big Ten Tournament History • This year marks the 13th time that the Big Ten Conference will be hosting a conference tournament. This will be the seventh year that Conseco Fieldhouse will host the Big Ten Tournament. Five year's ago, the tournament was held in Grand Rapids, MI, which was a first for the conference tournament. Prior to the 2001 tournament, the seven other tournaments were held in Indianapolis, IN. Only six teams have won the conference tournament. Purdue has won the most with five, followed by Iowa and Penn State with two. Ohio State, Michigan State and Indiana have each won one. The Boilermakers boast the best winning percentage (.759) in the tournament, while the Hawkeyes rank fourth (.545). The lowest seed to capture a tournament title was fifth-seeded Indiana in 2002 and the top seed has won the tournament only once since 2000 (Ohio State in 2006).

A record-setting attendance total of nearly 39,000 watched in 2006 as the Buckeyes captured its first title.

Iowa Holds Tournament Records • lowa holds Big Ten Tournament records for field goals in a single-game (37), free throw percentage in a single-game (1.000, 13-13), fewest turnovers in a single-game (5) and average points per game (80.7).

All-Time Series Record • Thursday will be the 51st meeting between Iowa and Indiana, with the Hawkeyes leading the series 37-13. Iowa is 3-1 in games played against Indiana on a neutral floor.

The Hawkeyes have won six of the last seven in the series, including three of the last four at Assembly Hall. Iowa defeated Indiana 71-67 on Jan. 11, at Bloomington, IN, in the only regular season meeting between the two teams this season.

Scouting Indiana • Indiana advanced to the semifinals of last year's conference tournament as the No. 6 seed. The Hoosiers collected wins over 11th-seeded Michigan (68-52) and No. 3 Minnesota (61-46), before falling to second-seeded Purdue (67-41).

Indiana finished the 2007 regular season winning its last four home games, but losing its last three road contests. The Hoosiers were 11-3 at Assembly Hall and 6-9 in games away from Bloomington.

Junior Nikki Smith and senior Sarah McKay pace the Hoosiers. Smith ranks first in team scoring (12.2), 3-pointers made (61), attempted (174) and percentage (.351) and free throws made (81) and percentage (.794). McKay ranks second in team scoring (11.4) and rebounding (5.6) and first in blocks (52).

As a team, Indiana ranks first in Big Ten 3-pointers made (5.83), second in turnover margin (+1.93) and steals (10.0) and fourth in offensive rebounding (13.31).

Indiana went 11-2 in non-conference play, including big road wins by the same score of 54-51 at 15th-ranked Kentucky and Notre Dame. Both Iowa and Indiana defeated Kansas this season by nearly the same score; the Hawkeyes downed the Jayhawks 63-49, while the Hoosiers won 63-48.

Indiana is coached by Felisha Legette-Jack, who is her first season (17-12, .586) as the Hoosiers' head coach and her sixth (71-75, .486) as a collegiate head coach.

2006-07 Iowa Hawkeye Roster							
School/College)							
odbury)							
erset)							
zon)							
lingbrook)							
er)							
ke Zurich)							
·							
Grundy Center)							
r)							
rield/Kansas State)							
Forest Hills Northern)							
)							



IOWA CAPTAINS

lowa captains this season are juniors Stacy Schlapkohl and Krista VandeVender.

RPI Ratings • lowa ranks 78th, while Indiana is 59th in the RPI rankings published on February 26, on <u>collegerpi.com/women</u>. lowa's strength of schedule ranks 24th, while Indiana's 40th. Currently, the Big Ten is the fourth rated conference behind the SEC, Big XII and ACC.

Iowa, Indiana Notes • lowa recorded its largest comeback in school history, erasing a 19-point second-half deficit to bounce seventh-seeded Indiana, 81-76, in the 2001 Big Ten Tournament quarterfinals at Grand Rapids, MI. The Hawkeyes ultimately won the tournament.

- Iowa is 6-5 in Big Ten Tournament contests under seventh-year Head Coach Lisa Bluder. The Hawkeyes are 3-5 in tournament games played at Conseco Fieldhouse the last five years.
- Iowa finished with a 6-10 league mark for the second time under Coach Bluder (2002-03). Iowa and Illinois had the toughest schedule amongst Big Ten teams, having to play the top-three ranked teams twice each. If Iowa would have defeated Illinois, there would have been a five-way tie for fourth.
- lowa's five-member sophomore class is responsible for 69 percent of its offense (1,375 of 1,981 points).
- Indiana senior Sarah McKay is one of only two Big Ten women's basketball players who stand taller than Iowa's 6-6 sophomore Megan Skouby. McKay stands 6-7, while Michigan State freshman Alyssa DeHaan is 6-9.
- Indiana has attempted 146 more 3-pointers than lowa. The Hoosiers sank 169-519 (.326), compared to only 153-372 (.411) for the Hawkeyes.
- lowa ranks second in the country in 3-point field goal percentage, fourth in free
 throw percentage and 31st in assists per game. Kristi Smith ranks 28th in free
 throw percentage and Megan Skouby ranks 32nd in foul shooting and Wendy
 Ausdemore ranks 18th in 3-point field goal percentage and 94th in triples made.
- Kristi Smith eclipsed 200 career assists with her six dimes vs. Wisconsin in the regular season finale. Smith is sitting on 599 career points.
- Iowa's current free throw percentage (.788, 456-579) and 3-point field goal percentage (.411, 153-372) both rank first in Iowa single-season history. Furthermore, the Hawkeyes rank second in the country in 3-point field goal percentage and fourth in free throw percentage this season.
- Indiana ranked first in 3-pointers made (6.06), while lowa ranked second (5.94), during Big Ten play.
- Iowa pulled down a season-high 46 rebounds at Indiana on Jan. 11. Additionally, junior Krista VandeVenter cleared a career-high 15 rebounds in the victory at Assembly Hall.
- Wendy Ausdemore has made two or more 3-pointers 19 times this season, including in 12-of-16 Big Ten contests. Additionally, Ausdemore has made at least one trey in 16 consecutive games. Kristi Smith has drained at least one triple in 14 of the last 15 games.
- Iowa's 103-point outburst vs. Wisconsin marked the first time a Big Ten team totaled over 100 points since Michigan State overwhelmed Northwestern 101-40 on Feb. 3, 2005.
- Iowa is 102-12 when leading at the half in seven years under Coach Bluder. Iowa is 82-14 when holding opponents to 69 points or less, including a 34-1 mark when opponents score 59 points or less.
- Iowa is 13-0 when having a higher field goal percentage, 11-4 when opponents shoot less than 40 percent from 3-point range this season. The Hawkeyes are also 12-3 when having more assists.
- The Hawkeyes have lost all six of its games against ranked opponents this season (No. 5 and No. 7 Ohio State, No. 10 and No. 15 Purdue, No. 20 and No. 21 Michigan State).
- Krista VandeVenter has grabbed 627 career rebounds and ranks 11th in lowa career rebounding. She is 26 rebounds from tying Shanda Berry (653) and cracking the top ten.
- Iowa is 4-4 in games played on March 1, 5-3 in contests played on March 2 and March 4 and 1-2 in games competed on March 5.

Head Coach Lisa Bluder

Lisa Bluder (pronounced BLUE-dir) is in her seventh season as head coach at the University of lowa and her 23rd season as a college head coach. Bluder, 44, has a career record of 483-228 (.679), including a 127-86 (.596) record at lowa, a 187-106 (.638) record in 10 seasons (1990-2000) at Drake and a six-year mark (1984-90) of 169-36 (.824) at St. Ambrose. Bluder is lowa's second all-time winningest coach and trails only C. Vivian Stringer. She has guided the Hawkeyes to six post-season



tournaments (4 NCAA, 2 WNIT) and four upper division finishes in the Big Ten Conference.

In her first season with the Hawkeyes, Bluder transformed a struggling program into a 21-game winner. Iowa finished second in the Big Ten, won the conference tournament and advanced to the second round of the NCAA Tournament. Bluder became lowa's third coach to be named Big Ten Coach of the Year. She was also honored as the College Coach of the Year by the Women's Basketball News Service and was named the WBCA District 6 Coach of the Year. Iowa's 2001-02 squad finished fourth in the Big Ten and advanced to the second round of the NCAA Tournament for the second consecutive year. In 2003, Bluder guided the Hawkeyes to its first-ever WNIT appearance. Iowa, which had nine underclassmen on its roster, advanced to the quarterfinals before falling to Creighton. In 2004-05, Iowa finished 23-10, starting the year 13-0 and were the last Division I undefeated team standing. Last season, Bluder mentored a team plagued by injuries to a fifth-place Big Ten finish and an NCAA Tournament berth.

In her 10 years at Drake, Bluder brought great success and tradition to the Bulldog program and established herself as one of the top coaches in the country. She led Drake to five 20-plus win seasons in the last six years, including five post-season appearances. She guided the Bulldogs to eight Missouri Valley Conference Tournament appearances, reaching the semifinals six times and winning the tournament four times. Bluder was also named the Conference Coach of the Year three times as Drake.

Bluder began her coaching career at St. Ambrose, where she coached six successful seasons building the Bees into a NAIA powerhouse. During her tenure at St. Ambrose, Bluder guided the Bees to four straight national tournaments, including two consecutive Final Four appearances. The 1990 St. Ambrose team was ranked No. 1 and Bluder was named the NAIA Converse Coach of the Year.

A graduate of Linn-Mar High School in Marion, IA, Bluder was a three-year starter at Northern Iowa. She graduated from UNI in 1983 with a bachelor's degree in marketing.

Bluder and her husband David have two daughters, Hannah (9) and Emma (6) and one son, David (4).

Ausdemore Receives Academic Honor • Wendy Ausdemore earned CoSIDA/ESPN The Magazine District VII academic all-America recognition on Feb. 8. Ausdemore, who was the only sophomore named to either the first or second team in District VII, has a 3.83 cumulative GPA and is majoring in pre-business.

Tough Sledding • Winning on the road was a difficult task for teams during the Big Ten Conference season. Not including the top three teams (Ohio State, Michigan State and Purdue) in the league, lowa and Illinois had the highest number of road victories with three, followed by Wisconsin (2), Minnesota (2) and Indiana (1). Penn State, Michigan and Northwestern finished conference play winless on the road.



2006-07 Big Ten Standings

		Overal	ı	Big Ten			
	W	L	PCT	W	L	PCT	
Ohio State	26	2	.929	15	1	.938	
Purdue	25	5	.833	14	2	.875	
Michigan State	22	7	.759	13	3	.813	
Illinois	18	10	.643	8	8	.500	
Wisconsin	18	11	.621	7	9	.438	
Minnesota	15	14	.517	7	9	.438	
Penn State	14	15	.483	7	9	.438	
Indiana	17	12	.586	6	10	.375	
IOWA	14	15	.483	6	10	.375	
Michigan	10	19	.345	3	13	.188	
Northwestern	8	21	.276	2	14	.125	

Thursday, March 1

Game 1: #7 Wisconsin vs. #10 Michigan, 2 p.m.

Game 2: #6 Minnesota vs. #11 Northwestern, 4:30 p.m.

Game 3: #8 Iowa vs. #9 Indiana, 7 p.m.

Friday, March 2

Game 4: #2 Purdue vs. Game 1 Winner, 11 a.m.

Game 5: #3 Michigan State vs. Game 2 Winner, 1:30 p.m.

Game 6: #1 Ohio State vs. Game 3 Winner, 5 p.m.

Game 7: #4 Illinois vs. #5 Penn State, 7:30 p.m.

all times listed central

Last Meeting • lowa's Kristi Smith and Wendy Ausdemore combined to make all six of their free throw attempts in the final seconds to propel the Hawkeyes to another come-from-behind road victory in the Big Ten, 71-67 at Indiana. Lisa Bluder and the Hawkeyes collected the win in her 700th career game as a head coach.

Trailing 55-46 with eight minutes remaining, the Hawkeyes staged another furious second-half comeback. Iowa outscored Indiana 25-12 the final eight minutes to come away with its fourth consecutive road win.

The Hawkeyes had four players score in double figures en route to victory. Ausdemore led all scorers with 22. Sophomore Megan Skouby netted 14 of her 15 points in the second half, while Smith tallied 14 points, with four of her points coming at the foul line in the final seconds to help seal the victory.

Leading by only one (65-64), Smith drained two free throws, in a one-and-one situation, with 19 seconds remaining to give lowa a three-point advantage (67-64). After a timeout, Smith stole the inbounds pass and then drained another pair of free throws to give the Hawkeyes a five-point lead (69-64) with 17 seconds left. Ausdemore made two additional foul shots in the final seconds. Indiana made an insignificant 3-pointer at the buzzer to make the final score. 71-67.

lowa missed 10 straight field goal attempts, failing to score for eight and a half minutes spanning halves. Indiana took advantage of the Hawkeyes' scoring drought, closing the first half on a 16-3 run to claim an eight-point halftime advantage (34-26).

The Hoosiers also had four players in double figures, led by Sarah McKay. The senior posted a double-double (17 points, 10 rebounds) and blocked a game-high five shots. Jamie Braun contributed 12 points, Kim Roberson tallied 11 points and Nikki Smith added 10.

lowa shot 83 percent (19-23) at the foul line, compared to Indiana's 59 percent (13-22). Additionally, the Hawkeyes outrebounded the Hoosiers by nine (46-37). Helping lowa clear a season-high 46 rebounds was junior Krista VandeVenter and Skouby. VandeVenter pulled down a career-high 15 rebounds, while Skouby equaled a career best with nine boards.

Last Time Out • Five Hawkeyes scored in double figures as lowa outlasted Wisconsin, 103-93 at Carver-Hawkeye Arena last Sunday.

The 103-point outburst by lowa is the second-highest scoring output in school history and is an arena record. The Hawkeyes reached the century mark for the first time in 18 years and only the fifth time in school history.

Sophomores Wendy Ausdemore, Kristi Smith and Nicole VanderPol combined for 65 of the 103 points. Ausdemore and Smith shared team high honors with 24 points, while VanderPol netted a career-high 17 points and hauled in a career-high eight rebounds in only her fourth start of the year.

Ausdemore drained four consecutive 3-pointers the first 5:07 of the second half to fuel the Hawkeye offense. In fact, the sophomore finished the contest 6-8 from behind the arc. The six treys is an arena record by an lowa player. Smith tallied 11 of her 24 points from the foul line.

The Black and Gold led by as many as 18 points and led by double digits for most of the second half. The Badgers were able to cut the deficit to seven (90-83) with 4:25 left, but lowa was able to hold on for the victory.

Wisconsin was led by Jolene Anderson and Mariah Dunham. Anderson led all scorers with 26 points, while Dunham chipped in with 25. Both shared team high honors with seven rebounds.

lowa and Wisconsin combined for 72 free throw attempts and both made the most of their attempts. The Hawkeyes made their first 17 attempts and concluded the game shooting 81.6 percent (31-38). The Badgers shot at a 85.3 percent clip (29-34). Fifty-two fouls were called in the contest, 35 of which came in the second period.

Final Game Notes • Iowa improved to 31-20 in games against Wisconsin, including a 19-8 edge in contests played in Iowa City.

- Iowa and Wisconsin combined for 196 points, which is the highest scoring game in Iowa school history, besting 195 points in Iowa State's 101-94 double overtime victory over Iowa on December 3, 2003.
- lowa's 103 points is the second highest scoring output in school history and is an lowa record in Carver-Hawkeye Arena (Penn State scored 110 vs. Howard on Nov. 26, 1989 in the Hawkeye Classic). The Hawkeyes posted 106 points twice before; first in a 106-61 triumph over Northern Iowa in Nov. 27, 1978 and again in a 106-81 victory over North Carolina on Dec. 29, 1989.
- The 103 points is a season high for a Big Ten team, besting 98 points scored by Indiana (vs. Dayton) and Ohio State (vs. Alabama A&M).
- Iowa converted 31-38 from the charity stripe. The Hawkeyes, who rank fourth in the country in free throw percentage, has shot at above 80 percent from the charity stripe 13 times this season. Both free throws made and attempted numbers by Iowa rank second in school and Carver-Hawkeye Arena history. The Hawkeyes were 38-43 (.884) from the foul line vs. Indiana State on Nov. 15, 2006, earlier this season.
- Iowa scored 56 second-half points, an arena record. The previous best was 55 established vs. Western Illinois (11/25/00) and Illinois (1/1/06).
- Wendy Ausdemore drained six 3-pointers, shooting at a .750-clip (6-8). The six triples are a new arena record by an lowa player, besting a mark established 11 times before, including once by Ausdemore. The sophomore made five treys vs. Quinnipiac on Nov. 17, 2006, earlier this season. She was only one trey shy of the school record set by Lindsey Meder, also against Wisconsin. Meder sank seven triples at Wisconsin on Dec. 31, 2000.
- Wendy Ausdemore netted 24 points, shooting 6-10 from the field, including 6-8 from 3-point range, and a perfect 6-6 from the free throw line. Ausdemore scored a combined 54 points in two games against Wisconsin this season. On Feb. 11, Ausdemore poured in 27 against the Badgers.
- Kristi Smith scored 24 points, one shy of a career high. The native of Thornton, CO, was 6-9 from the field, including 1-1 from behind the arc, and 11-13 from the foul line. The 11 free throws made, equals a career high, while the 13 attempts is a career best. Smith also collected a game-high four steals and a team-high six assists.
- lowa, a team that ranks second nationally in 3-point field goal percentage shot at a 61.5 percent clip, draining 8-13, bolstered by 6-8 from sophomore Wendy Ausdemore.



Big Ten Overall Individual Stats								
Megan Skouby Free Throw Percentage Blocked Shots Scoring	Rank 4th 7th 12th	Avg. .851 1.44 13.5	Kristi Smith 3-Point FG Percentage Free Throw Percentage Assists	Rank 1st 2nd 4th	Avg .517 .857 4.17			
Field Goal Percentage Wendy Ausdemore	12th	.465 Avg .	Minutes Played Assist/Turnover Ratio 3-Pointers Made	6th 7th 10th	33.93 1.25 1.55			
3-point FG Percentage 3-pointers Made Minutes Played Field Goal Percentage	2nd 3rd 12th 13th	.431 2.14 32.21 .452	Scoring Steals Field Goal Percentage	10th 13th 15th	13.6 1.66 .444			
Scoring Krista VandeVenter	13th	13.1 Avg.	Jenee Graham Assist/Turnover Ratio Defensive Rebounds	Rank 2nd 4th	Avg. 1.53 5.34			
Rebounding Offensive Rebounds Defensive Rebounds	13th 13th 15th	6.3 2.36 3.91	Rebounding Offensive Rebounds Assists	4th 8th 13th	7.8 2.48 3.1			
			Lindsey Nyenhuis 3-pointers Made	Rank 12th	Avg. 1.32			

Trio • Three Hawkeyes have had great finishes to the regular season campaign. Wendy Ausdemore averaged 19.6 points and 4.4 rebounds the last five games, Nicole VanderPol averaged 11.4 points and 4.6 rebounds the last five games and Kristi Smith averaged 15.8 points and 5.2 assists the last six contests.

Raining Threes • lowa finished the season on fire from behind the 3-point arc. The Hawkeyes sank 48-93 (.516) from 3-point range the last seven games of the regular season. For the season, lowa ranks second in the nation, making 153-372 (.411). lowa's 41.1 percent shooting behind the arc ranks second in Big Ten single-season history. Northwestern converted 41.8 percent (132-316) in 1991-92.

lowa is the only Big Ten team who has three student-athletes make 35 or more treys (Wendy Ausdemore, 62; Kristi Smith, 45; Lindsey Nyenhuis, 37). Ausdemore has made 14 of her last 24 (.583) 3-point attempts, while Smith has made 32 of her last 50 (.640).

lowa was 7-8 (.875) from 3-point range in its 79-72 triumph over Penn State on Feb. 18. The 87.5 percent shooting from behind the arc broke a Carver-Hawkeye Arena record and tied a Big Ten singlegame mark. Northwestern made 7-8 (.875) against lowa on March 2, 2000, at the Big Ten Tournament.

Wendy Ausdemore is Iowa's single-season leader in sophomore 3-pointers made, eclipsing Lindsey Meder's mark of 60 set during the 1999-2000 campaign. Ausdemore's six triples in the regular season finale vs. Wisconsin raised her season total to 62. The 62 treys rank third in a single-season at Iowa. Lindsey Meder drained a school-record 84 in 2001-02 and 68 in 2000-01. Kristi Smith (45) and Lindsey Nyenhuis (37) rank third and fourth, respectively, in Iowa's single-season sophomore rankings for 3-pointers made.

Skouby Returns • Center Megan Skouby fractured a bone in her non-shooting hand during practice on Feb. 3. The starting sophomore missed four conference games before returning to action in a limited capacity on Feb. 18. Skouby, who wears a soft cast on her left hand, came off the bench and collected seven points, four assists and two blocks vs. Penn State. The 6-6 center, started her first game since the injury at 15th-ranked Purdue on Feb. 22 and played 21 minutes, scoring six points. Skouby played only 11 minutes, off the bench, in the regular season finale vs. Wisconsin, scoring seven points.

Prior to the injury, she played in 51 consecutive contests, including 40 starts. Skouby ranks second in team scoring (13.5), first in blocked shots (36) and third in rebounding (4.6).

Hawkeyes Approaching Big Ten Record • lowa is approaching a Big Ten single-season record. The Hawkeyes are currently shooting at a .788 (456-579) clip at the free throw line, which ranks fourth nationally. The Big Ten Conference single-season record is .783 (390-498) established by Michigan State in 2002-03.

lowa's 2003-04 team (.769) and 2005-06 squad (.760) currently rank fifth and seventh, respectively, in Big Ten single-season free throw percentage rankings.

The Hawkeyes will shatter the previous single-season school record of .769 (433-563) set during the 2003-04 season.

Inside-Outside Threat • Wendy Ausdemore can score both inside and outside the 3-point arc. The 6-2 sophomore has made 70-148 (.473) of her two-point attempts and 62-144 (.431) from behind the 3-point arc.

Big Ten Overall Stats Scoring Offense Ohio State ____ 4. lowa Scoring Defense 52.5 Purdue 11. lowa Scoring Margin 1. Ohio State __ 9. lowa Free Throw Percentage .788 1. lowa _____ Field Goal Percentage Ohio State _____ 3. lowa .430Field Goal Percentage Defense 341 11. lowa _ .447 3-Point Field Goals Made 5.83 1. Indiana 4. lowa _ 5.28 3-Point Field Goal Percentage .411 3-Point Field Goal Percentage Defense 1. Illinois 262 11. lowa _ .355 Rebounding 1. Illinois _ 35.0 10. lowa _ Offensive Rebounds Minnesota _____ 16.69 8. lowa ___ **Defensive Rebounds** 1. Illinois _____ 29.04 11. lowa ___ Rebounding Allowed Ohio State 32.1 lowa ___ Rebounding Margin +6.8 8. lowa _ +0.7 **Blocked Shots** 6.24 Michigan State 11. Iowa 17.39 2. lowa _ 16.17 10.50 10. lowa _ 6.17 Turnover Margin +3.50 Assist/Turnover Ratio Ohio State _____ 1 11 3. Iowa



Big Ten League Stats **Scoring Offense** Ohio State ____ 3. lowa **Scoring Defense** 51.3 Purdue_____ 11. lowa Scoring Margin Purdue_____ 9. lowa Free Throw Percentage Michigan State_____ 2. lowa **Field Goal Percentage** 1. Ohio State _____ 505 4. lowa ____ **Field Goal Percentage Defense** 1. Purdue____ 3-Point Field Goals Made Indiana_____ 3-Point Field Goal Percentage 1. lowa _____ 3-Point Field Goal Percentage Defense 1. Michigan State_____ 7. lowa ____ Rebounding 39.6 Michigan State 10. lowa _____ Offensive Rebounds 1. Wisconsin _____ 12.44 6. lowa _____ **Defensive Rebounds** Rebounding Allowed Ohio State 6. lowa _____ Rebounding Margin 1. Illinois _____ 8. lowa ____ **Blocked Shots** Michigan State 9. lowa ___ **Assists** 12 00 1 Purdue 9. lowa ____ **Turnover Margin** +4.81 1. Purdue Assist/Turnover Ratio 1 09 Ohio State 0.97

Big Ten League Only Individual Stats								
Wendy Ausdemore	Rank	Avg.	Kristi Smith	Rank	Avg			
Free Throw Percentage	1st	.975	3-point FG Percentage	1st	.593			
3-point FG Percentage	2nd	.519	Assists	2nd	4.69			
3-pointers Made	2nd	2.5	Minutes Played	4th	35.62			
Scoring	5th	15.2	Assist/Turnover Ratio	4th	1.44			
Field Goal Percentage	7th	.494	3-point FG Made	5th	2.0			
Minutes Played	13th	33.38	Free Throw Percentage	5th	.862			
			Scoring	7th	15.0			
Jenee Graham	Rank	Avg.	Field Goal Percentage	13th	.439			
Defensive Rebounds	12th	3.94						
Assists	12th	2.94	Krista VandeVenter	Rank	Avg.			
Rebounding	16th	5.9	Offensive Rebounds	6th	2.81			
			Rebounding	8th	7.1			
Megan Skouby	Rank	Avg.	Defensive Rebounds	10th	4.31			
Free Throw Percentage	6th	.857	Minutes Played	12th	33.56			
Blocked Shots	8th	1.25	Assists	13th	2.69			
Field Goal Percentage	14th	.439	Steals	15th	1.57			
Scoring	15th	12.5						

Smith Lighting it Up Behind the Arc • Kristi Smith has been shooting lights-out from 3-point range. Smith sank 13 triples in lowa's first 14 games, but since has drained 32 in only 50 attempts (.640) in the last 15 contests -- she made all four attempts from behind the arc vs. Michigan on Feb. 8. Smith ranks first in 3-point field goal percentage (.593) and fourth in treys made (2.0) in league games.

For the season, her 3-point field goal percentage (.517, 45-87) ranks second-best in school history. The 5-6 guard shot .415 (22-53) last season from behind the arc. Additionally, her free throw percentage of .857 (108-126) ranks fourth-best in lowa single-season history.

Coming on Strong! • Wendy Ausdemore has been terrific down the stretch, posting career numbers. The sophomore poured in a career-high 27 points on 9-15 shooting from the field, including 3-6 from 3-point range, and a perfect 6-6 from the free throw line at Wisconsin Feb. 11. Four days later, Ausdemore bested her career highs by netting 29 points on 9-16 shooting from the field, including 3-5 from behind the arc, and a perfect 8-8 from the foul line vs. Illinois. In lowa's win vs. Penn State, she tied a career high with three blocks to go along with 13 points. At 15th-ranked Purdue, she cleared a teamhigh seven rebounds. Against Wisconsin, in the regular season finale, she shared team high honors, scoring 24 points, bolstered by 6-8 shooting from behind the 3-point arc.

Ausdemore's offensive explosion has vaulted her to fifth in Big Ten Conference scoring (15.2). The native of Neola, IA, also ranks first in league free throw percentage (.975, 39-40) and second in 3-pointers made (2.5) and 3-point field goal percentage (.519, 40-77).

Jackson Five • lowa has had five players score 20 points or more in a single game this season. Kristi Smith has accomplished the feat a team-best seven times, Wendy Ausdemore six times, Megan Skouby three times, Krista VandeVenter twice and Stacy Schlapkohl once. The Hawkeyes have had a player score 20 points or more 12 of the last 17 games.

Solverson Update • Senior Johanna Solverson will sit out the remainder of the 2006-07 season and apply for a sixth year of eligibility.

Solverson, a fifth-year senior, suffered a second tear of the anterior cruciate ligament on her right knee during a Game Time League contest last June in North Liberty. Solverson sustained her first ACL injury in July 2005 in a "pick-up" game in Chicago.

Solverson played in all but one game her first three seasons. The only game she missed was vs. Kansas State on December 12, 2003 due to an ankle injury. One of lowa's most versatile players, she boasts a career average of 8.5 points, 4.3 rebounds, 3.02 assists and 1.67 steals in 94 games.

During the 2004-05 campaign, Solverson became only the second lowa player to amass over 350 points, 125 assists and rebounds and 70 steals in a single season (Michelle Edwards). She averaged 10.9 points, 3.9 rebounds, 4.12 assists and 2.12 steals in 33 contests.

The native of Lake Zurich, IL, ranks ninth in Iowa career assists (284), 12th in steals (157), 20th in rebounding (408) and 29th in scoring (802).

Quoie Out • Freshman Zoraa Quoie is from Woodbury, MN, and has been declared academically ineligible for the remainder of the season. She will remain in school and attempt to regain her academic standing for the 2007-08 campaign. Quoie will be able to practice with the team, but will be unable to play in games or travel with the team. The 5-6 guard played sparingly in three games, averaging 2.0 points, 1.3 steals and 1.0 assists.



Smith Joining Iowa Point Guard Elite • Kristi Smith's numbers resemble a previous Hawkeye point guard who was an honorable mention all-American honoree, Cara Consuegra.

Smith has amassed 203 assists so far her first two seasons, 82 her freshman year and 121 this year. The native of Thornton, CO, scored 206 points her freshman campaign and 393 this season for a total of 599.

Consuegra started her career with 94 assists her freshman year and 153 her sophomore season. She netted 97 points as a freshman and 309 as a sophomore for a total of 406. Below is a comparison between the two point guards.

Cara Consuegra (1997-99)

			,							
Year	FG-FGA	Pct	3-FG-FGA	Pct	FT-FTA	Pct.	Ast	Stl	Pts	Avg
Fresh	36-101	.356	3-13	.231	22-35	.629	94	13	97	4.0
Soph	121-265	.457	9-28	.321	58-85	.682	153	38	309	11.4
Totals	157-366	.429	12-41	.293	80-120	.667	247	51	406	7.9
Kristi S	Smith (2005	5-07)								
Year	FG-FGA	Pct	3-FG-FGA	Pct	FT-FTA	Pct.	Ast	Stl	Pts	Avg
Fresh	74-156	.474	22-53	.415	36-43	.837	82	29	206	7.1
Soph	120-270	.444	45-87	.517	108-126	.857	121	48	393	13.6
Totals	194-426	.455	67-140	.479	144-169	.852	203	77	599	10.3

Did You Know? • Kristi Smith is the first Hawkeye freshman or sophomore to amass more than 100 assists and 375 points in a single-season. She has 393 points and 121 assists in 2006-07.

The feat has been accomplished only six times by four players throughout their respective careers. Listed below are the players and the year the achievement was accomplished:

Player (Year)	Statistics
Kristi Smith (2006-07)	
Cara Consuegra (1999-00)	
Jolette Law (1989-90)	424 points and 122 assists
Jolette Law (1988-89)	445 points and 132 assists
Michelle Edwards (1987-88)	621 points and 140 assists
Michelle Edwards (1986-87)	

No Sophomore Slump • Wendy Ausdemore, Kristi Smith and Megan Skouby have cracked the top-five in sophomore records for 3-pointers made, assists and blocks, respectively.

Ausdemore's 62 triples rank first among sophomores, besting previous record-holder Lindsey Meder (60).

Smith's 121 assists rank her third among Hawkeye sophomores. The record is 153 shared by Cara Consuegra (1998-99) and April Calhoun (2002-03).

Skouby's 36 rejections rank third. She is four blocks from tying Toni Foster (1990-91) for second place. Tangela Smith (1996-97) is the record holder with 69. Furthermore, Skouby has 83 career blocks, which tie Lisa Becker (1983-87) for sixth-best in Iowa career annals. She needs only three more to equal Cathy Marx's (1990-94) total of 86 for fifth place.

Double Trouble • Sophomores Wendy Ausdemore and Kristi Smith really raised their level of play during conference season. In conference games only stats, Ausdemore ranked first in free throw percentage (.975), second in 3-point field goal percentage (.519) and 3-pointers made (2.5), fifth in scoring (15.2), seventh in field goal percentage (.494) and 13th in minutes played (33.38). Smith ranked first in 3-point field goal percentage (.593), second in assists (4.69), fourth in minutes played (35.62) and assist/turnover ratio (1.44), fifth in 3-pointers made (2.0) and free throw percentage (.862), seventh in scoring (15.0) and 13th in field goal percentage (.439).

Attendance Rankings • lowa ranks 26th nationally in attendance, averaging 4,132 fans. lowa has ranked in the top-25, 15 of the last 17 seasons

Freebies • lowa has made free throws when it counted -- in the last five minutes of games. The Hawkeyes are 118-149 (.792) in the last five minutes, 56-76 (.737) under two minutes and 51-66 (.773) under a minute to play. Iowa made all six of its free throw attempts in the final 20 seconds, leading by single digits, at Indiana on Jan. 11.

lowa has made 456-579 from the foul line this year. The Hawkeyes' 78.8 percent shooting from the free throw line is tops in the Big Ten and fourth nationally. Iowa opponents are only 392-549 (.714) from the charity stripe.

The Hawkeyes are well on their way to shattering the school free throw percentage record of .769 (433-563) established in 2002-03.

Wendy Ausdemore missed only one attempt (39-40) during the 16-game conference season. Her .975 free throw percentage ranks second-best in league play history behind Indiana's Cyndi Valentin (.977, 42-43), who established the record during the 2004 season.

Smith Leads • Kristi Smith has done a great job leading the Hawkeye offense as point guard. Smith ranks first in team scoring (13.6), assists (121) and free throws made (97) and attempted (126.

Smith has led the team in scoring 12 times, including scoring 20-plus points a team-best seven times, led the team in steals 16 times and assists 13 times.

The native of Thornton, CO, was on fire during conference play. She ranked high in eight statistical categories in league games only rankings: first in 3-point field goal percentage (.593), second in assists (4.69), fourth in minutes played (35.62) and assist/turnover ratio (1.44), fifth in 3-pointers made (2.0) and free throw percentage (.862), seventh in scoring (15.0) and 13th in field goal percentage (.439).

Home, Away Comparisons • lowa has a higher free throw percentage on the road than at home. The Hawkeyes have converted 82.4 percent (215-261) of its road foul shots, compared to 75.8 percent (241-318) at home. lowa averages 10.0 more points per game, 4.8 more assists and 2.2 more rebounds at home than on the road. Here are the home and away comparisons:

	FG%	3-P1%	FI%	KEB	ASI	10	PIS
Home	.443	.429	.758	36.1	18.5	16.1	73.1
Away	.415	.392	.824	33.9	13.7	18.4	63.1

Wins, Losses Comparisons • There are big differentials in the stats between lowa's wins and losses. The Hawkeyes score an average of 13.3 more points and shoot 7.4 percent better from the field, including 8.8 percent better from 3-point range, in their victories. lowa averages 5.5 more rebounds and 3.8 more assists in wins than losses. Here are the wins and losses comparisons:

	FG%	3-PT%	FT%	REB	AST	TO	PTS
Wins	.468	.468	.782	37.9	18.1	15.9	75.2
Losses	.394	.380	.795	32.4	14.3	18.4	61.9

Reaching Double Figures • Following are lowa's number of double figure games in scoring and rebounding, both for the 2005-06 season and career:

	Po	ints	Reb	ounds
	'06-07	Career	'06-07	Career
Megan Skouby	18	40	0	0
Krista VandeVenter	7	26	4	18
Kristi Smith	23	29	0	0
Wendy Ausdemore	21	27	1	1
Stacy Schlapkohl	8	14	0	0
Jeneé Graham	5	6	11	11
Nicole VanderPol	4	5	0	0
Lindsey Nyenhuis	3	4	0	0
Abby Emmert	1	1	0	0



Records • Below is a list of school record	s achieved in 2006-07.
Free Throw Percentage (Season)	456-579 (.788)
3-Point Field Goal Percentage (Season)	153-372 (.411)
Free Throws Made (Game)	33 vs. Indiana State, 11/15/06
Free Throws Attempted (CHA)	43, vs. Indiana State, 11/15/06
Free Throws Attempted (Big Ten Game)	
Second Half Points (CHA Record)	56 vs. Wisconsin, 2/25/07
3-Pointers Made (CHA Record by Iowa Player)6,	Wendy Ausdemore vs. Wisc., 2/25/07
3-Pointers Made (Sophomore Season)	62, Wendy Ausdemore

Iowa vs. Ranked Teams • lowa is 0-6 against ranked opponents this season. lowa recorded at least one victory over a ranked opponent in each of Coach Bluder's first six years on the Hawkeye sidelines. lowa has lost five games to ranked opponents this season (No. 5 and No. 7 Ohio State, No. 10 and No. 15 Purdue, No. 20 Michigan State and No. 21 Michigan State). These are lowa's most recent wins vs. nationally ranked opponents:

At Home: 77-71 (OT) over 8th-ranked Purdue, 2/2/06
On the Road: 78-67 over 18th-ranked Michigan State, 2/1/04
Neutral Court: 54-47 over 21st-ranked Oklahoma, 11/27/04

Graham Steps Up • With lowa's leading rebounder (Krista Vande-Venter) sidelined for the first seven contests, Jenee Graham stepped up and filled the rebounding void. She has grabbed double-digit rebounds 11 times and has been lowa's leading rebounder in 15 games. Graham corralled a career-high 14 rebounds against Indiana State and Louisiana Tech.

Graham averages 5.1 points, 7.8 rebounds and 3.1 assists. The native of Bolingbrook, IL, ranks fourth in Big Ten rebounding (7.8). The junior also ranks second in Big Ten assist/turnover ratio (1.53). Graham equaled a career high with seven assists and no turnover vs. Michigan on Feb. 8. Graham has dished out four dimes or more 14 times this year.

Graham led lowa in scoring for the first time in her career when she netted a career-high 14 points vs. Northern lowa.

Hawkeyes Honored • Sophomores Wendy Ausdemore and Megan Skouby were named to the KCRG-TV9 Hawkeye Challenge All-Tournament team. Skouby was recognized as the tournament's Most Valuable Player.

Trifecta • The Hawkeyes had three sophomores recognized on the WBCA Classic All-Tournament team. Wendy Ausdemore, Megan Skouby and Kristi Smith all earned all-tournament laurels. Skouby was honored as the tournament's Most Valuable Player.

Skouby averaged 16.0 points, 7.0 rebounds, 3.0 assists and 2.0 blocks in the two contests. Smith averaged 15.0 points, 4.0 assists, 2.5 steals and 2.5 rebounds. Ausdemore averaged 13.5 points, 6.0 rebounds and 3.5 assists.

Hawkeyes Win WBCA Classic • lowa opened the season with two quality road wins, defeating Missouri State (79-70) and Kansas (63-49) to capture the fifth-annual WBCA Classic in Kansas City, MO.

20-Year Anniversary • This season marks the 20-year anniversary of lowa's first Big Ten regular season championship. Iowa's 1986-87 team finished the league campaign 17-1 and shared the title with Ohio State. The squad advanced to the Elite Eight in the NCAA Tournament before falling to eventual NCAA runner-up Louisiana Tech. Michelle Edwards earned all-America honors, while Franthea Price was named Big Ten Freshman of the Year.

Bluder Hits Milestones • After garnering her 300th Division I victory in lowa's regular season finale vs. Indiana last season, Bluder reached two additional coaching milestones in 2007. She coached in her 700th career game and 200th on the lowa sidelines, both during conference play. The Marion, IA, native has coached in 711 career games (483-228, .679) and 213 contests (127-86, .596) on the Hawkeye sidelines.

No Senior Starters • For the first time under Coach Bluder, Iowa does not have a senior in the starting lineup. Iowa's starting lineup includes three sophomores (Wendy Ausdemore, Kristi Smith and Megan Skouby) and two juniors (Jenee Graham and Krista VandeVenter).

The last time lowa did not have a senior starter was the 1999-00 season (two juniors, three sophomores). Iowa has had at least two senior starters every year under Bluder, except the 2002-03 season (center Tracy Schrupp).

Hy-Vee Cy-Hawk Series • lowa currently leads the third annual Hy-Vee Cy-Hawk Series 11-4 with only three events remaining. lowa was victorious in women's soccer (1-0, OT), football (27-17), wrestling (24-6) men's basketball (77-59) and women's swimming (181.5-117.5). lowa State won volleyball (3-2) and women's basketball (80-74).

The nine-sport series awards two points (except football, which is worth three) to the winning school in each head-to-head match-up between the two institutions. Additionally, two points are awarded to an institution if the graduation rate of its student-athletes is greater than the national average as reported each fall by the NCAA.

Hawkeyes Traveling Overseas in May • The women's basketball team will be traveling overseas for 11 days to Greece, May 23-June 2, to play exhibition games.

Hawkeyes Ink Two • Kachine Alexander and Kelsey Cermak signed National Letters of Intent to attend the University of Iowa.

Alexander, a native of Minneapolis, is a three-time all-conference honoree. She earned the Best Defensive Player Award at Benilde-St. Margaret's High School her freshman and sophomore years. Her team was three-time conference champions and won the Minnesota State AAA Championship in 2006. The 5-9 forward was named state tournament MVP and earned honorable mention all-state honors her junior year. She averaged 12.8 points, 8.0 rebounds, 3.5 steals and 3.0 assists in 29 starts her junior season.

Cermak, who hails from Norwalk, IA, is a two-time first team all-state honoree and a three-time first team all-conference and all-district selection. She was the Norwalk High School MVP her first three years. The 6-1 guard holds her school's single-season record for steals (90). She averaged 17.2 points, 7.4 rebounds and 2.8 steals in 26 starts on a team that won the lowa state and conference championship her junior season. Cermak averaged 18.9 points, 7.0 rebounds and 3.6 steals her sophomore campaign. Norwalk placed second in its conference her freshman and sophomore seasons.

Jensen Receives Drake Double D Award • lowa Associate Head Coach Jan Jensen was one of four former Drake student-athletes to receive the Drake Double D Award on Feb. 17 in Des Moines. The award is presented annually to Drake letterwinners for achievements in their chosen field or endeavor and/or community service since leaving Drake. The Double D Award is the highest honor Drake bestows on its student-athletes. Since its inception in 1968, the Double D honor has been presented to 221 former Drake letterwinners.

Jensen graduated from Drake in 1991 with a degree in public relations, while earning her Masters in Higher Education in 1996. She is one of only two Drake players to have their number retired in the Knapp Center. Jensen ranks fourth on Drake's all-time scoring list, third in field goal percentage and fifth in steals and rebounds. As a senior in 1990-91, she led the nation in scoring (29.6) and was named Academic All-American National Player of the Year by GTE/CoSIDA.

Credits • This Big Ten Tournament guide was compiled and edited by the University of Iowa Sports Information Office to assist the media in their coverage of the 2006-07 Iowa Hawkeyes in the upcoming conference tournament. It is intended to supplement, not duplicate, the 2006-07 Iowa Women's Basketball Media Guide. Special thanks go to those writers whose work appears in this booklet.





University of love Women & Basketball

Updated Iowa Player Bio



Wendy Ausdemore

So., 6-2, Forward Neola, IA Tri-Center HS

- Named to the WBCA Classic and Hawkeye Challenge All-Tournament teams
- · Named to the Academic All-District second team
- Netted double figures in 21-29 contests
- · Ranks 16th in the country in 3-point field goal percentage
- Broke the lowa sophomore single-season 3-pointers made record (62), previously held by Lindsey Meder (60); the 62 treys rank third in a single-season at lowa
- · Posted career highs in back-to-back contests (Wisconsin and Illinois)
- Posted team highs in blocks and scoring eight times, assists and rebounds four times and steals three
 times
- Averaged 19.6 points and 4.4 rebounds the last five games of the regular season
- Led lowa in scoring during conference play (243 points)
- Missed only one free throw (39-40) during the 16-game conference season, a percentage that ranks second-best in Big Ten history during league play
- · Made at least one triple in 16 consecutive games
- Made two 3-pointers or more 19 times this season, including in 12-of-16 Big Ten contests
- Ranks second in 3-point field goal percentage (.431), third in 3-pointers made (2.14), 12th in minutes
 played (32.21) and 13th in field goal percentage (.452) and scoring (13.1) in Big Ten all games rankings
- Ranks first in free throw percentage (.975), second in 3-point field goal percentage (.519) and 3-pointers
 made (2.5), fifth in scoring (15.2), seventh in field goal percentage (.494) and 13th in minutes played
 (33.38) in Big Ten Conference games only rankings
- Tied the Carver-Hawkeye Arena record for most 3-pointers made (5) by an lowa player vs. Quinning
- Bested her five triples by draining six on eight attempts in the regular season finale vs. Wisconsin to break the Carver-Hawkeye Arena record by an lowa player
- Tallied 15 points, grabbed six rebounds and collected three assists in season-opening win vs. Missouri State
- Scored 12 points and collected six rebounds and four assists in victory over Kansas
- Netted 19 points and collected eight rebounds and a game-high five assists in win over Indiana State
- Scored 23 points, bolstered by 5-7 shooting from 3-point range and also collected five rebounds and five assists in triumph over Quinnipiac
- Registered 10 points, eight rebounds and a career-high three blocks in victory over Florida International
- Recorded seven points and five rebounds in loss to Louisiana Tech
- Collected 12 points, three assists, three rebounds and a game-high two blocks in win at Creighton
- Recorded five points, three rebounds and four assists in loss to lowa State
- Tallied seven points and four rebounds in victory over Samford
- · Scored 10 points and grabbed four rebounds in loss at UW-Green Bay
- Grabbed a team-high six rebounds and scored 15 points and collected three assists in loss at Rutgers
- Registered two points, two rebounds and two assists in win at Drake
- Netted 23 points on 7-9 shooting from the field, including 4-5 from 3-point range, and 5-5 from the foul line and grabbed five rebounds in victory at Minnesota
- Tallied 10 points, two steals, one rebound and one assist in home loss to #7 Ohio State
- Scored 12 points and collected six rebounds and two assists in home loss to #10 Purdue
- Recorded 13 points, five rebounds and three assists in win at Northwestern
- Netted a game-high 22 points and cleared six rebounds, playing a career-high 39 minutes in victory at Indiana
- Scored a team-high 12 points, grabbed six rebounds and equaled a career high with a game-high five assists in home loss to #20 Michigan State
- Registered six points and four assists in road loss at #21 Michigan State
- Posted her first career double-double, scoring 14 points and grabbing a game-high 11 rebounds, and dished out four assists in playing a career-high 44 minutes in home overtime defeat to Minnesota

<u> Ausdemore. Game-by-Game</u>

Орр.	S	FG	3-PT	FT	O-D/RE	PF	TP	Α	Т	В	s	M
vs. Mizz. St.	Υ	6-13	3-10	0-0	1-5-6	1	15	3	2	0	1	37
vs. Kansas	Υ	5-12	2-5	0-0	2-4-6	1	12	4	4	1	1	35
Indiana State	Υ	7-17	2-8	3-3	2-6-8	1	19	5	0	1	0	38
Quinnipiac	Υ	8-12	5-7	2-2	3-2-5	3	23	5	2	0	1	30
Florida Int'l	Υ	3-11	0-2	4-6	2-6-8	4	10	1	4	3	1	33
La Tech	Υ	2-8	0-4	3-4	1-4-5	2	7	2	4	0	0	36
at Creighton	Υ	5-11	2-4	0-0	1-2-3	4	12	3	2	2	1	37
Iowa State	Υ	1-8	1-4	2-2	1-2-3	2	5	4	1	0	0	27
Samford	Υ	3-9	1-6	0-0	0-4-4	4	7	1	1	0	0	22
at UWGB	Υ	4-11	2-9	0-0	1-3-4	2	10	1	5	1	0	27
at Rutgers	Υ	5-8	4-6	1-2	3-3-6	1	15	3	5	1	1	36
UNI	Υ	0-3	0-2	1-2	1-0-1	5	1	1	1	0	0	20
at Drake	Υ	1-3	0-0	0-0	0-2-2	2	2	2	2	0	0	22
at Minnesota	Υ	7-9	4-5	5-5	0-5-5	0	23	0	5	0	1	32
Ohio State	Υ	4-5	2-3	0-0	0-1-1	2	10	1	4	0	2	31
Purdue	Υ	5-9	2-4	0-0	3-3-6	1	12	2	2	0	0	35
at N'western	Υ	5-7	2-3	1-2	0-5-5	1	13	3	3	0	0	30
at Indiana	Υ	7-15	4-7	4-4	2-4-6	2	22	2	0	0	0	39
Mich. State	Υ	3-11	1-4	5-5	2-4-6	4	12	5	2	0	0	35
at Mich. State	Υ	2-11	2-5	0-0	0-1-1	1	6	4	6	0	0	33
Minnesota	Υ	4-9	2-6	4-4	5-6-11	0	14	4	2	0	0	44
at Penn State	Υ	4-12	4-8	0-0	3-2-5	2	12	1	2	0	1	36
at Ohio State	Υ	5-12	2-5	0-0	1-0-1	3	12	2	2	1	1	31
Michigan	Υ	4-8	1-3	0-0	2-2-4	0	9	3	3	1	2	31
at Wisconsin	Υ	9-15	3-6	6-6	0-1-1	5	27	1	5	0	1	27
Illinois	Υ	9-16	3-5	8-8	0-5-5	3	29	3	5	0	3	39
Penn State	Υ	6-10	1-1	0-0	2-2-4	5	13	0	3	3	0	27
at Purdue	Υ	2-7	1-4	0-0	1-6-7	1	5	1	6	0	1	31
Wisconsin	Υ	6-10	6-8	6-6	2-3-5	4	24	3	0	1	1	33

- Tallied 12 points, on 4-8 shooting from behind the 3-point arc, and corralled five rebounds in road loss at Penn State
- Netted a team-high 12 points and collected two assists in road defeat at #5 Ohio State
- Scored all nine points in the second half and collected four rebounds, three assists and two steals in home win over Michigan
- Posted a then-career high in points (27) and equaled career highs in free throws made (6) and attempted (6) and field goals made (9) in road loss at Wisconsin
- Recorded career highs in points (29) and free throws made (8) and attempted (8), matched a career high in steals (3) and also collected five rebounds in loss to Illinois
- Collected 13 points, four rebounds and matched a career high with three blocks in home victory over Penn State
- Grabbed a team-high seven rebounds and scored five points in loss at #15 Purdue
- Shared a team-high of 24 points, bolstered by 6-8 shooting from behind the arc and 6-6 from the foul line, and collected five rebounds and three assists in home win over Wisconsin

Personal Bests

 Points:
 29, vs. Illinois, 2/15/07

 Rebounds:
 11, vs. Minnesota, 1/25/07

 FGM:
 9, twice, last vs. Illinois, 2/15/07

 FGA:
 17, vs. Indiana State, 11/15/06

 FTM
 8, vs. Illinois, 2/15/07

 FTA:
 8, vs. Illinois, 2/15/07

Assists: 5, three times, last vs. Michigan State, 1/14/07
Steals: 3, twice, last vs. Illinois, 2/15/07
Blocks: 3, twice, last vs. Penn State, 2/18/07

Minutes: 44, Minnesota, 1/25/07

CAREER	STATIST	ICS														
YEAR	G/GS	FG-A	PCT	3-PT	PCT	FT-A	PCT	RB	AVG	PF-FO	AS	TO	BK	ST	PTS	AVG
Fresh.	29/0	69-155	.445	20-58	.345	38-40	.950	74	2.6	42-0	42	59	8	19	196	6.8
Soph.	29/29	132-292	.452	62-144	.431	55-61	.902	134	4.6	66-3	70	83	15	19	381	13.1
TOTALS	58/29	201-447	.450	82-202	.406	93-101	.921	208	3.6	108-3	112	142	23	38	577	9.9





University of lova Women & Sasketball

Updated Iowa Player Bio



Abby Emmert

Jr., 5-9, Guard Winterset, IA Winterset HS



- Collected two assists in six of the last nine games
- Tallied eight points (4-5 FG), two rebounds and two assists in season-opening win over Missouri State
- · Recorded two points and one assist in victory over Kansas
- · Netted seven points and had an assist in win over Indiana State
- Collected eight points, six assists and two rebounds in triumph over Quinnipiac
- Scored all of her career-high 10 points in the second half and snagged four rebounds in win at Creighton
- Posted a career-high 17 points (4-6 FG, 6-6 FT) in loss to lowa State
- · Tallied four points, four rebounds and three assists in victory over Samford
- · Recorded two points and two rebounds in loss at UW-Green Bay
- · Registered two points and two rebounds in loss at Rutgers
- Collected nine points, two rebounds and one assist in win at Drake
- Tallied three assists, two rebounds and two points in victory at Minnesota
- Dished out four assists in home loss to #7 Ohio State
- · Tallied two points, an assist and a rebound in victory at Indiana
- Recorded three points, two rebounds and an assist in home loss to #20 Michigan State
- · Recorded four points and two assists in home overtime loss to Minnesota
- Registered two points and two assists in road loss at Penn State
- Posted three points, a rebound and an assist in road defeat at #5 Ohio State
- · Netted six points and dished out two assists in home win over Michigan
- Collected four points, two rebounds and two steals in road loss at Wisconsin
- · Scored six points and dished out two assists in loss to Illinois
- · Recorded two assists and two rebounds in home victory over Penn State
- · Registered three points, two rebounds and a steal in loss at #15 Purdue
- Tallied three points, three assists and a rebound in home win over Wisconsin

Personal Bests

Points: 17, vs. Iowa State, 11/30/06 **Rebounds:** 8, vs. Northern Iowa, 12/5/04

FGM: 4, three times, last vs. lowa State, 11/30/06

FGA: 9, at Creighton, 11/26/06

FTM 6, three times, last vs. lowa State, 11/30/06

 FTA:
 7, vs. Indiana State, 11/15/06

 Assists:
 7, vs. Rider, 11/26/05

 Steals:
 4, at Northwestern, 2/10/05

Blocks: 1, four times, last at lowa State, 12/8/05

Minutes: 38, at Louisiana Tech, 11/22/05

Emmert. Game-by-Game

Орр.	S	FG	3-PT	FT	O-D/RE	PF	TP	Α	Т	В	s	М
vs. Mizz. St.	N	4-5	0-0	0-0	1-1-2	2	8	2	2	0	0	17
vs. Kansas	Ν	1-2	0-0	0-0	0-0-0	0	2	1	0	0	1	13
Indiana State	Ν	1-2	1-2	4-7	0-1-1	3	7	1	1	0	0	20
Quinnipiac	Ν	2-6	0-1	4-4	1-1-2	1	8	6	3	0	1	24
Florida Int'l	Ν	0-2	0-0	0-0	0-1-1	4	0	0	3	0	0	15
La Tech	Ν	0-5	0-1	0-0	0-0-0	4	0	1	2	0	0	22
at Creighton	Ν	4-9	0-0	2-3	1-3-4	0	10	1	1	0	1	24
Iowa State	Ν	4-6	3-4	6-6	1-0-1	0	17	1	1	0	0	21
Samford	Ν	1-2	0-1	2-2	2-2-4	0	4	3	3	0	0	18
at UWGB	Ν	1-3	0-0	0-0	0-2-2	0	2	0	2	0	0	13
at Rutgers	Ν	0-2	0-0	2-2	0-2-2	3	2	0	2	0	0	10
UNI	Ν	0-2	0-0	0-0	0-0-0	2	0	0	1	0	0	12
at Drake	Ν	3-4	1-1	2-5	0-2-2	2	9	1	0	0	0	18
at Minnesota	Ν	1-6	0-3	0-0	0-2-2	4	2	3	1	0	0	17
Ohio State	Ν	0-2	0-1	0-0	0-0-0	1	0	4	0	0	0	13
Purdue	Ν	0-4	0-3	0-0	0-0-0	0	0	1	3	0	1	7
at N'western	Ν	0-1	0-0	0-0	0-0-0	2	0	2	2	0	0	14
at Indiana	Ν	1-5	0-1	0-0	1-0-1	1	2	1	0	0	0	13
Mich. State	Ν	1-4	1-2	0-0	1-1-2	4	3	1	2	0	0	14
at Mich. State	Ν	0-1	0-1	0-0	0-0-0	2	0	0	3	0	1	10
Minnesota	Ν	2-4	0-2	0-1	0-0-0	3	4	2	1	0	0	12
at Penn State	Ν	0-3	0-1	2-2	0-0-0	0	2	2	0	0	0	11
at Ohio State	Ν	1-3	0-0	1-2	0-1-1	2	3	1	2	0	0	14
Michigan	Ν	2-7	1-2	1-2	0-0-0	1	6	2	2	0	0	19
at Wisconsin	Ν	1-4	0-0	2-2	1-1-2	2	4	1	1	0	2	16
Illinois	Ν	3-4	0-0	0-0	0-1-1	1	6	2	3	0	0	19
Penn State	Ν	0-2	0-0	0-2	0-2-2	3	0	2	1	0	0	22
at Purdue	Ν	1-2	1-1	0-0	0-2-2	2	3	0	3	0	1	13
Wisconsin	Ν	1-3	0-2	1-2	1-0-1	2	3	3	1	0	0	14

CAREER	STATIST	ICS														
YEAR	G/GS	FG-A	PCT	3-PT	PCT	FT-A	PCT	RB	AVG	PF-FO	AS	TO	BK	ST	PTS	AVG
Fresh.	32/14	17-50	.340	3-6	.500	12-18	.667	58	1.8	30-0	37	41	3	15	49	1.5
Soph.	29/8	26-80	.325	6-21	.286	32-40	.800	29	1.0	33-1	58	43	1	15	90	3.1
Junior	29/0	35-105	.333	8-29	.276	29-42	.690	35	1.2	51-0	44	46	0	8	107	3.7
TOTALS	90/22	78-235	.332	17-56	.304	73-100	.730	122	1.4	114-1	139	130	4	38	246	2.7





University of loyva Women & Basketball

Updated Iowa Player Bio



in loss to lowa State

Jeneé Graham

Jr., 5-10, Forward Bolingbrook, IL Bolingbrook HS

- Pulled down double-digit rebounds 11 times this season
- Posted double figures in points five times this season
- · Dished our four or more assists 14 times this year
- Posted team highs in rebounding 16 times, assists 12 times, steals seven times, blocks four times and scoring once
- Posted two double-doubles (Iowa State and Northern Iowa)
- Ranks second in assist/turnover ratio (1.53), fourth in defensive rebounding (5.34) and rebounding (7.8), eighth in offensive rebounding (2.48) and 13th in assists (3.1) in Big Ten all games rankings
- Ranks 12th in defensive rebounding (3.94) and assists (2.94) and 16th in rebounding (5.9) in Big Ten Conference games only rankings
- Played all 40 minutes and scored seven points, grabbed a game-high 10 rebounds and also collected three steals, two blocks and two assists in season-opening win over Missouri State
- Grabbed a game-high 10 rebounds and registered three points and four assists in victory over Kansas
- Corralled a game and career-high 14 rebounds and netted eight points in win over Indiana State
- Snagged a game-high 10 rebounds, dished out a career-high seven assists and score four points in only 23 minutes in triumph over Quinnipiac
- · Registered five rebounds, two points and two assists in victory over Florida International
- Pulled down a game-high 14 rebounds, scored seven points and dished out four assists in loss to Louisiana Tech
- to Louisiana lech
- Tallied 10 points and posted game highs in rebounds (9) and assists (4) in win at Creighton
 Notched her first career double-double (10 points, 10 rebounds) and also dished out five assists
- Recorded game highs in rebounds (12) and assists (5) and netted eight points in victory over Samford
- Snagged a game-high 12 rebounds and collected five points and two assists in loss at UW-Green Bay
- Registered five rebounds and a game-high four assists in loss at Rutgers
- Netted a career-igh 14 points and corralled a game-high 11 rebounds in collecting her second career double-double in loss to Northern Iowa
- · Tallied seven points and collected a game-high 11 rebounds in win at Drake
- Pulled down a team-high seven rebounds and collected three points, two assists and two steals in victory at Minnesota
- Recorded four assists, five rebounds and a steal in home loss to #7 Ohio State
- Corralled a game-high nine rebounds and had an assist in home loss to #10 Purdue
- Registered seven rebounds, four points, two steals and two assists in win at Northwestern
- Cleared seven rebounds, collected a game-high five assists and scored three points in victory at Indiana
- Scored 10 of her 11 points in the first half and collected three rebounds, an assist and a steal in home loss to #20 Michigan State
- Collected six rebounds, two points and two steals in road loss at #21 Michigan State
- Recorded four points, three rebounds and a game-high five assists in home overtime defeat to Minnesota
- Posted 11 rebounds, six points and a game-high four assists in road loss at Penn State

Graham, Game-by-Game

Орр.	S	FG	3-PT	FT	O-D/RE	PF	TP	Α	Т	В	S	M
vs. Mizz. St.	Υ	2-6	0-1	3-4	4-6-10	4	7	2	1	2	3	40
vs. Kansas	Υ	0-1	0-0	3-4	2-8-10	3	3	4	2	0	1	34
Indiana State	Υ	3-4	0-0	2-2	6-8-14	1	8	2	4	0	1	34
Quinnipiac	Υ	1-2	0-0	2-4	4-6-10	3	4	7	1	0	0	23
Florida Int'l	Υ	1-2	0-0	0-0	1-4-5	1	2	2	3	0	0	27
La Tech	Υ	3-7	0-0	1-2	3-11-14	1	7	4	5	0	0	39
at Creighton	Υ	4-8	0-0	2-2	3-6-9	0	10	4	3	0	1	32
Iowa State	Υ	5-5	0-0	0-0	2-8-10	2	10	5	0	1	1	36
Samford	Υ	3-6	0-1	2-3	4-8-12	2	8	5	0	0	1	32
at UWGB	Υ	1-6	0-0	3-4	6-6-12	3	5	2	3	0	1	36
at Rutgers	Υ	0-1	0-0	0-0	1-4-5	4	0	4	1	0	0	33
UNI	Υ	6-9	0-0	2-2	4-7-11	4	14	2	5	1	1	34
at Drake	Υ	2-5	0-0	3-4	1-10-11	2	7	0	2	0	0	33
at Minnesota	Υ	1-5	0-0	1-2	1-6-7	3	3	2	1	0	2	32
Ohio State	Υ	0-2	0-0	0-2	2-3-5	2	0	4	2	0	1	35
Purdue	Υ	0-2	0-0	0-0	4-5-9	0	0	1	6	1	0	24
at N'western	Υ	2-6	0-0	0-0	1-6-7	4	4	2	3	0	2	33
at Indiana	Υ	1-4	0-0	1-2	3-4-7	2	3	5	2	0	1	33
Mich. State	Υ	4-5	0-0	3-4	1-2-3	3	11	1	3	0	1	29
at Mich. State	Υ	1-2	0-0	0-2	1-5-6	4	2	1	2	0	2	27
Minnesota	Υ	2-5	0-0	0-0	1-2-3	3	4	5	1	0	1	34
at Penn State	Υ	1-4	0-0	4-4	2-9-11	2	6	4	0	0	1	32
at Ohio State	Υ	0-4	0-0	0-0	2-4-6	4	0	1	1	0	0	26
Michigan	Υ	1-4	0-0	0-0	3-2-5	3	2	7	0	0	1	32
at Wisconsin	Υ	0-3	0-0	0-0	3-3-6	3	0	4	2	1	0	31
Illinois	Υ	3-7	0-1	0-0	1-3-4	3	6	1	0	1	2	26
Penn State	Υ	1-3	0-0	2-2	2-3-5	3	4	3	1	0	2	23
at Purdue	Υ	3-6	0-2	0-0	1-4-5	1	6	2	3	0	0	24
Wisconsin	Υ	4-6	0-0	4-5	3-2-5	4	12	4	2	0	1	30

- Equaled a career high with seven assists, grabbed five rebounds and scored two points in home win over Michigan
- Grabbed a team-high six rebounds and collected four points and four assists in road loss at
 Wisconsin
- · Tallied six points, four rebounds and two steals in loss to Illinois
- Collected five rebounds, four points, three assists and two steals in home victory over Penn State
- Registered six points, five rebounds and two assists in loss at #15 Purdue
- Netted 12 points, grabbed five rebounds and dished out four assists in home win over Wisconsin.

Personal Bests

 Points:
 14, vs. Northern lowa, 12/19/06

 Rebounds:
 14, twice, last vs. Louisiana Tech, 11/21/06

 FGM:
 6, vs. Northern lowa, 12/19/06

 FGA:
 9, vs. Northern lowa, 12/19/06

 FTM
 3, five times, last vs. Kansas, 11/12/06

 FTA:
 6, vs. Penn State, 1/6/06

 Assists:
 7, twice, last vs. Michigan, 2/8/07

 Steals:
 3, twice, last vs. Missouri State, 11/11/06

Blocks: 2, vs. Missouri State, 11/11/06 **Minutes:** 40, vs. Missouri State, 11/11/06

CAREER	STATIST	ICS														
YEAR	G/GS	FG-A	PCT	3-PT	PCT	FT-A	PCT	RB	AVG	PF-FO	AS	TO	BK	ST	PTS	AVG
Fresh.	30/4	22-44	.500	0-1	.000	17-27	.630	77	2.6	31-0	24	25	3	21	61	2.0
Soph.	19/0	4-14	.286	0-0	.000	1-3	.333	38	2.0	10-0	22	10	0	7	9	0.5
Junior	29/29	55-130	.423	0-5	.000	38-54	.704	227	7.8	74-0	90	59	7	27	148	5.1
TOTALS	78/33	81-188	.431	0-6	.000	56-84	.667	342	4.4	115-0	136	94	10	55	218	2.8





iversity o

Updated Iowa Player Bio



Lindsey Nyenhuis

So., 5-7, Guard **Grand Rapids, MI** Forest Hills Northern HS

- Made two 3-pointers or more 13 times this season, including five of the last seven contests
- Averaged 7.3 points in lowa's last seven regular season games
- Ranks 12th in 3-pointers made (1.32) in Big Ten all games rankings
- Scored eight points and collected two rebounds and two assists in seasonopening win over Missouri State
- Tallied six points in 2-2 shooting from 3-point range and collected two steals in victory over Kansas
- Grabbed three rebounds and had an assist in win over Indiana State
- Netted 12 points on 4-5 shooting from beyond the arc and also collected three asissts and four rebounds in triumph over Quinnipiac
- Scored nine points, draining all three of her second half 3-point attempts, and collected three rebounds and two assists in victory over Florida Inter-
- Recorded six points and two assists in loss to Louisiana Tech
- Collected four rebounds and two points in win at Creighton
- Registered six points and three offensive rebounds in victory over Samford
- Matched a career high with three assists in loss at Rutgers
- Netted three points and grabbed four rebounds in loss to Northern Iowa
- Scored eight points and collected three rebounds ans two assists in win at
- Had three points in home loss to #7 Ohio State
- Scored six points and dished out a career-high four assists in home loss to #10 Purdue
- Recorded five points, two rebounds and a steal in home loss to #20 Michigan
- Tallied two points and one assist in road loss at #21 Michigan State
- Registered three points and a steal in home overtime defeat to Minnesota
- Posted 11 points and collected a team-best two steals in road defeat at #5 Ohio State
- Scored eight points and had a rebound and an assist in home win at Michi-
- Drained both 3-point attempts for six points and added an assist and a steal in road loss at Wisconsin

Nyenhuis, Game-by-Game

Орр.	S	FG	3-PT	FT	O-D/RE	PF	TP	Α	Т	В	S	M
vs. Mizz. St.	Ν	3-11	2-8	0-0	0-2-2	1	8	2	0	0	0	19
vs. Kansas	Ν	2-2	2-2	0-0	0-2-2	0	6	0	1	0	2	9
Indiana State	Ν	0-5	0-4	0-0	2-1-3	1	0	1	0	0	0	18
Quinnipiac	Ν	4-6	4-5	0-0	1-3-4	2	12	3	0	0	1	29
Florida Int'l	Ν	3-3	3-3	0-0	0-3-3	1	9	2	1	0	0	15
La Tech	Ν	2-7	2-7	0-0	0-0-0	0	6	2	0	0	1	20
at Creighton	Ν	1-3	0-1	0-0	1-3-4	1	2	0	2	0	0	9
Iowa State	Ν	0-5	0-5	0-0	1-2-3	0	0	2	1	0	0	12
Samford	Ν	2-4	2-4	0-0	3-0-3	2	6	0	0	0	0	11
at UWGB	Ν	0-5	0-5	1-2	0-0-0	0	1	0	0	0	1	15
at Rutgers	Ν	0-2	0-2	0-0	0-0-0	0	0	3	0	0	0	14
UNI	Ν	1-3	1-2	0-0	1-3-4	1	3	1	0	0	0	13
at Drake	Ν	3-5	2-4	0-0	1-2-3	2	8	2	0	0	0	13
at Minnesota	Ν	0-1	0-1	0-0	0-0-0	2	0	0	0	0	0	3
Ohio State	Ν	1-2	1-2	0-0	0-0-0	0	3	0	0	0	0	4
Purdue	Ν	2-6	2-6	0-0	1-1-2	0	6	4	2	0	0	16
at N'western	Ν	0-1	0-1	0-0	0-1-1	0	0	1	0	0	0	5
at Indiana					DNP							
Mich. State	Ν	2-7	1-5	0-0	1-1-2	0	5	0	0	0	1	11
at Mich. State	Ν	1-4	0-2	0-0	0-0-0	1	2	1	0	0	0	12
Minnesota	Ν	1-2	1-2	0-0	0-0-0	1	3	0	1	0	1	5
at Penn State	Ν	0-3	0-3	0-0	0-0-0	0	0	0	1	0	0	4
at Ohio State	Ν	4-8	3-7	0-0	0-3-3	0	11	0	1	0	2	20
Michigan	Ν	3-7	2-6	0-0	0-1-1	1	8	1	0	0	0	8
at Wisconsin	Ν	2-2	2-2	0-0	0-0-0	0	6	1	0	0	1	9
Illinois	Ν	2-6	0-3	0-0	0-0-0	1	4	1	0	0	0	13
Penn State	Ν	4-5	4-4	1-2	0-0-0	1	13	0	2	0	0	16
at Purdue	Ν	2-6	2-6	0-0	2-0-2	0	6	3	1	0	0	16
Wisconsin	Ν	1-3	1-2	0-0	1-0-1	0	3	1	1	0	0	6

- Tallied four points and an assist in loss to Illinois
- Netted a career-high 13 points, bolstered by a perfect 4-4 shooting from 3-point range, in home victory over Penn State
- Collected three points and a rebound and an assist in home win over Wisconsin

Personal Bests

Points: 13, vs. Penn State, 2/18/07

Rebounds: 4, three times, last vs. Northern Iowa, 12/19/06 FGM: 4, three times, last vs. Penn State, 2/18/07

FGA: 11, vs. Missouri State, 11/11/06 FTM 2, at Northwestern, 1/15/06

FTA: 2, twice, last vs. Penn State, 2/18/07

Assists: 4, vs. Purdue, 1/3/07

Steals: 2, twice, last at Ohio State, 2/4/07

Blocks:

Minutes: 29, vs. Quinnipiac, 11/17/06

CAREER	STATIST	ICS														
YEAR	G/GS	FG-A	PCT	3-PT	PCT	FT-A	PCT	RB	AVG	PF-FO	AS	TO	BK	ST	PTS	AVG
Fresh.	14/0	10-25	.400	8-21	.381	2-2	1.000	6	0.4	4-0	6	4	0	3	30	2.1
Soph.	28/0	46-125	.368	37-104	.356	2-4	.500	43	1.5	18-0	31	14	0	10	131	4.7
TOTALS	42/0	56-150	.373	45-125	.360	4-6	.667	49	1.2	22-0	37	18	0	13	161	3.8





University of lova Women & Basketball

Updated Iowa Player Bio



Stacy Schlapkohl

Jr., 6-3, Center Durant, IA Durant HS

- · Team co-captain
- Scored double figures seven times this season
- Started her first game of the season at #5 Ohio State (Feb. 4) after starting center, Megan Skouby, broke a bone in her non-shooting hand
- Tallied six points (3-5 FG) in Iowa's season-opening win over Missouri State
- Registered 11 points (3-5 FG, 5-6 FT), including two key baskets late in the game, and grabbed four rebounds in victory over Kansas
- Netted a game and career-high 24 points and also corralled five rebounds in win over Indiana State
- Posted 16 points, two steals and two rebounds in triumph over Quinnipiac
- Scored seven points and collected six rebounds and two assists in victory over Florida International
- Recorded 11 points and seven rebounds in loss to Louisiana Tech
- Tallied 12 points and collected two assists in win at Creighton
- Collected 15 points, two rebounds and two assists in loss to lowa State
- · Registered eight points and five rebounds in victory over Samford
- Scored six points and grabbed three rebounds in loss at UW-Green Bay
- · Grabbed three rebounds and had two points in loss at Rutgers
- · Scored four points and collected a rebound and a block in win at Drake
- Tallied two points, two assists and a block in home loss to #10 Purdue
- · Recorded 10 points and two rebounds in victory at Indiana
- Registered three points, a rebound, an assist and a steal in home loss to #20 Michigan State
- Collected five points, two rebounds and one steal in road loss at #21 Michigan State
- Grabbed four rebounds, blocked one shot and scored one point in home overtime defeat to Minnesota
- Posted nine points and a game-high six rebounds in her first start of the season in road defeat at #5 Ohio State

Schlapkohl. Game-by-Game

Орр.	S	FG	3-PT	FT	O-D/RE	PF	TP	Α	Т	В	s	M
vs. Mizz. St.	Ν	3-5	0-0	0-0	0-1-1	0	6	0	2	0	0	14
vs. Kansas	Ν	3-5	0-0	5-6	1-3-4	2	11	1	1	0	0	21
Indiana State	Υ	9-15	0-0	6-10	2-3-5	2	24	2	2	0	1	27
Quinnipiac	Υ	8-15	0-0	0-0	0-2-2	0	16	1	7	0	2	28
Florida Int'l	Υ	3-8	0-0	1-2	1-5-6	0	7	2	1	0	0	27
La Tech	Υ	4-9	0-0	3-5	1-6-7	3	11	1	3	0	0	27
at Creighton	Υ	5-6	0-0	2-2	0-1-1	4	12	2	3	0	0	18
Iowa State	Υ	6-12	0-0	3-5	2-0-2	3	15	2	3	0	0	35
Samford	Υ	2-6	0-0	4-6	2-3-5	2	8	1	1	1	0	25
at UWGB	Υ	1-5	0-0	4-4	2-1-3	3	6	0	3	0	0	23
at Rutgers	Υ	1-3	0-0	0-0	1-2-3	1	2	0	2	0	0	13
UNI	Υ	0-3	0-0	0-0	0-3-3	1	0	0	2	0	0	17
at Drake	Ν	1-2	0-0	2-4	0-1-1	0	4	0	1	1	0	11
at Minnesota	Ν	0-0	0-0	0-0	0-1-1	0	0	0	1	0	0	5
Ohio State	Ν	0-1	0-0	0-0	0-2-2	1	0	0	2	0	0	8
Purdue	Ν	0-2	0-0	2-2	0-0-0	2	2	2	1	1	0	12
at N'western	Ν	1-4	0-0	1-2	0-0-0	2	3	0	1	0	0	12
at Indiana	Ν	4-7	0-0	2-3	1-1-2	1	10	0	0	0	0	13
Mich. State	Ν	1-3	0-0	1-2	0-1-1	0	3	1	0	0	1	12
at Mich. State	Ν	2-4	0-0	1-2	1-1-2	0	5	0	1	0	1	12
Minnesota	Ν	0-3	0-0	1-3	0-4-4	0	1	1	0	1	0	18
at Penn State	Ν	0-0	0-0	0-0	1-0-1	1	0	0	1	0	0	5
at Ohio State	Υ	4-12	0-0	1-1	1-5-6	4	9	1	3	0	0	28
Michigan	Υ	4-11	0-0	3-5	1-7-8	3	11	0	1	0	2	31
at Wisconsin	Υ	3-8	0-0	1-2	0-2-2	2	7	1	1	0	2	17
Illinois	Υ	1-5	0-0	0-0	0-0-0	2	2	1	0	1	1	17
Penn State	Ν	0-0	0-0	0-0	0-0-0	0	0	0	1	0	0	5
at Purdue	Ν	0-1	0-0	0-0	1-1-2	1	0	0	2	0	0	4
Wisconsin	Ν	1-2	0-0	0-0	0-0-0	1	2	1	0	0	0	5

- Scored 11 points, collected two steals and equaled a career high with eight rebounds in home win over Michigan
- Recorded seven points, two rebounds and matched a career high with two steals in road loss at Wisconsin

Personal Bests

Points: 24, vs. Indiana State, 11/15/06
Rebounds: 8, twice, last vs. Michigan, 2/8/07
FGM: 9, vs. Indiana State, 11/15/06
FGA: 15, vs. Indiana State, 11/15/06

FTM: 6, twice, last vs. Indiana State, 11/15/06 **FTA:** 10, vs. Indiana State, 11/15/06

FTA: 10, vs. Indiana State, 11/15/06
Assists: 2, five times, last at Creighton, 11/26/06
Steals: 2, six times, last at Wisconsin, 2/11/07
Blocks: 1, twelve times, last vs. Creighton, 12/23/05

Minutes: 35, vs. lowa State, 11/30/06

CAREER	STATIST	ICS														
YEAR	G/GS	FG-A	PCT	3-PT	PCT	FT-A	PCT	RB	AVG	PF-FO	AS	TO	BK	ST	PTS	AVG
Fresh.	31/0	28-60	.467	0-0	.000	30-39	.769	34	1.1	22-0	6	25	7	6	86	2.8
Soph.	11/11	30-58	.517	0-0	.000	16-26	.615	42	3.8	22-1	9	17	4	4	76	6.9
Junior	29/14	67-157	.427	0-0	.000	43-66	.652	74	2.6	41-0	20	46	5	10	177	6.1
TOTALS	71/25	125-275	.455	0-0	.000	89-131	.679	150	2.1	85-1	35	88	16	20	339	4.8





University of love Women & Basketball

Updated Iowa Player Bio



Megan Skouby

So., 6-6, Center Mentor, OH Mentor HS

- Only sophomore named to the pre-season all-Big Ten team
- Named Most Valuable Player of the WBCA Classic
- · Named Most Valuable Player of the KCRG-TV9 Hawkeye Challenge
- Named to Naismith Trophy Watch List
- Missed four Big Ten games after suffering a broken bone in her non-shooting hand during practice on Feb. 3
- Tied for sixth in Iowa career blocks (83)
- · Has scored double figures 18 times this season
- Netted 20 points or more three times this season
- Posted team highs in blocks 17 times, scoring six times, steals four times and rebounds twice
- Ranks fourth in free throw percentage (.851), seventh in blocks (1.44), 12th in scoring (13.5) and field goal percentage (.465) in Big Ten all games rankings
- Ranks sixth in free throw percentage (.857), eighth in blocks (1.25), 14th in field goal percentage (.439) and 15th in scoring (12.5) in Big Ten Conference games only rankings
- Tallied 15 points, dished out a career-high five assists and collected six rebounds and four blocks in season-opening win over Missouri State
- Registered a game-high 17 points and pulled down eight rebounds in victory over Kan Registered a game-high 17 points and pulled down eight rebounds in victory over Kan Registered a game-high 17 points and pulled down eight rebounds in victory over Kan Registered a game-high 17 points and pulled down eight rebounds in victory over Kan Registered a game-high 17 points and pulled down eight rebounds in victory over Kan Registered a game-high 18 points and pulled down eight rebounds in victory over Kan Registered a game-high 18 points and pulled down eight rebounds in victory over Kan Registered a game-high 18 points and pulled down eight rebounds in victory over Kan Registered a game-high 18 points and pulled down eight rebounds in victory over Kan Registered a game-high 18 points and pulled down eight rebounds in victory over Kan Registered a game-high 18 points and pulled down eight rebounds in victory over Kan Registered a game-high 18 points and pulled down eight rebounds in victory over Kan Registered a game-high 18 points and pulled down eight rebounds in victory over Kan Registered a game-high 18 points and pulled down eight rebounds in victory over Kan Registered a game-high 18 points and pulled down eight rebounds in victory over Kan Registered a game-high 18 points and pulled down eight rebounds in victory over the pulled down
- · Netted 11 of her 17 points from the foul line in win over Indiana State
- Posted 22 points and five rebounds in triumph over Quinnipiac
- Recorded 21 points, two steals, two blocks and two rebounds in victory over Florida International
- Collected team highs in points (16) and blocks (4) and also grabbed nine rebounds in loss to Louisiana Tech
- Tallied eight points and seven defensive rebounds in win at Creighton
- Scored 12 points, snagged seven rebounds and collected two assists ans two blocks in loss to lowa State
- Registered a game-high 14 points and collected four assists, two blocks and two rebounds in victory over Samford
- · Scored a game-high 19 points and corralled four rebounds in loss at Rutgers
- Recorded 10 points, six rebounds and a block in loss to Northern Iowa
- Tallied 16 points and collected three rebounds and a game-high three blocks in win at Drake
- Netted nine points, pulled down a team-high seven rebounds, blocked three shots and collected a game and career-high three steals in victory at Minnesota
- Registered 19 points and four rebounds in home loss to #7 Ohio State
- Scored 10 points and grabbed two rebounds in home loss to #10 Purdue
- Recorded a game and season-high 25 points and tied a career high with nine rebounds in only 29 minutes of action in win at Northwestern
- Scored 14 of her 15 points in the second half, blocked a team-high two shots and equaled a career high with nine rebounds in victory at Indiana
- Posted 11 points, six rebounds, a block, an assist and a steal in home loss to #20 Michigan State

Skouby, Game-by-Game

ı													
ĺ	Орр.	S	FG	3-PT	FT	O-D/RE	PF	TP	Α	Т	В	S	M
ĺ	vs. Mizz. St.	Υ	5-11	0-0	5-5	2-4-6	2	15	5	3	4	1	33
l	vs. Kansas	Υ	5-12	0-0	7-7	0-8-8	2	17	1	4	0	0	37
l	Indiana State	Υ	3-7	0-0	11-13	1-2-3	4	17	1	0	1	0	23
l	Quinnipiac	Υ	8-14	0-0	6-10	0-5-5	0	22	0	0	1	1	29
l	Florida Int'l	Υ	9-17	0-0	3-4	2-0-2	3	21	1	1	2	2	34
l	La Tech	Υ	7-13	0-0	2-2	3-6-9	5	16	1	3	4	0	28
l	at Creighton	Υ	2-3	0-0	4-4	0-7-7	4	8	1	2	0	0	33
l	Iowa State	Υ	5-14	0-0	2-4	1-6-7	3	12	2	2	2	0	26
l	Samford	Υ	7-12	0-0	0-0	0-2-2	4	14	4	3	2	1	25
l	at UWGB	Υ	0-1	0-0	0-0	0-0-0	1	0	0	1	0	1	21
l	at Rutgers	Υ	5-9	0-0	9-10	1-3-4	3	19	0	2	1	0	25
l	UNI	Υ	4-8	0-0	2-2	5-1-6	3	10	0	4	1	0	19
l	at Drake	Υ	6-14	0-0	4-4	1-2-3	4	16	0	0	3	0	29
l	at Minnesota	Υ	3-10	0-0	3-3	2-5-7	3	9	0	0	3	3	35
l	Ohio State	Υ	7-13	0-0	5-5	2-2-4	3	19	1	1	1	1	31
l	Purdue	Υ	4-13	0-0	2-2	2-0-2	1	10	1	3	1	0	28
l	at N'western	Υ	10-17	0-0	5-5	2-7-9	2	25	0	0	1	0	29
l	at Indiana	Υ	6-13	0-0	3-4	3-6-9	5	15	1	2	2	0	27
l	Mich. State	Υ	4-8	0-0	3-4	3-3-6	3	11	1	2	1	1	28
l	at Mich. State	Υ	2-8	0-0	4-4	2-2-4	0	8	3	1	0	1	28
l	Minnesota	Υ	5-10	0-0	4-4	0-5-5	5	14	0	1	0	0	27
l	at Penn State	Υ	6-13	0-0	7-10	3-1-4	3	19	3	5	2	0	36
l	at Ohio State					DNP							
l	Michigan					DNP							
l	at Wisconsin					DNP							
l	Illinois					DNP							
١	Penn State	Ν	2-6	0-0	3-4	1-0-1	1	7	4	3	2	1	19
۱	at Purdue	Υ	3-6	0-0	0-0	0-1-1	2	6	1	2	0	0	21
١	Wisconsin	Ν	2-6	0-0	3-4	0-1-1	2	7	0	0	2	0	11
1													

- Collected eight points, four rebounds and three assists in road loss at #21 Michigan State
- Tallied 14 points and five rebounds in home overtime defeat to Minnesota
- Netted 19 points, grabbed four rebounds and collected three assists and a game-high two blocks in road loss at Penn State
- Returned to action, with a soft cast on her non-shooting hand, scoring seven points and collecting four assists and two blocks coming off the bench in home victory over Penn
- Scored seven points and rejected two shots in limited action in home win over Wisconsin

Personal Bests

Points:27, Michigan State, 1/9/06Rebounds:9, five times, last at Indiana, 1/11/07FGM:12, vs. Michigan State, 1/9/06FGA:20, vs. Michigan State, 1/9/06

FTM 11, twice, last vs. Indiana State, 11/15/06 FTA: 13, twice, last vs. Indiana State, 11/15/06

 Assists:
 5, vs. Missouri State, 11/11/06

 Steals:
 3, at Minnesota, 12/28/06

 Blocks:
 5, twice, last vs. Purdue, 2/2/06

 Minutes:
 42, vs. Purdue, 2/2/06

CAREER	STATIST	ICS														
YEAR	G/GS	FG-A	PCT	3-PT	PCT	FT-A	PCT	RB	AVG	PF-FO	AS	TO	BK	ST	PTS	AVG
Fresh.	29/18	161-292	.551	0-0	.000	92-123	.748	146	5.0	89-4	23	44	47	14	414	14.3
Soph.	25/23	120-258	.465	0-0	.000	97-114	.851	115	4.6	68-3	31	45	36	13	337	13.5
TOTALS	54/41	281-550	.511	0-0	.000	189-237	.797	261	4.8	157-7	54	89	83	27	751	13.9





University of lova Women & Sasketball

Updated Iowa Player Bio



Kristi Smith

So., 5-6, Guard Thornton, CO Horizon HS

- · Named to the WBCA Classic All-Tournament team
- First lowa freshman or sophomore to amass over 300 points and 100 assists in a single-season -- she has recorded 393 points and 121 assists this season
- · Averaged 15.8 points and 5.2 assists the last six games of the regular season
- Has made 32 of her last 50 (.640) 3-point field goal attempts
- Has made at least one 3-pointer in 14 of the last 15 contests
- Ranks third in assists in a single-season (121) by an lowa sophomore
- · Posted double figures in 23-29 games this year
- Posted team highs in steals 16 times, assists 13 times, scoring 12 times, blocks twice and rebounds once
- Ranks high in nine statistical categories in Big Ten all games rankings: first in 3-point field goal
 percentage (.517), second in free throw percentage (.857), fourth in assists (4.17), sixth in minutes
 played (33.93), seventh in assist/turnover ratio (1.25), 10th in 3-pointers made (1.55) and scoring
 (13.2), 13th in steals (1.66) and 15th in field goal percentage (.444)
- Ranks high in eight statistical categories in Big Ten Conference games only rankings: first in 3-point field
 goal percentage (.593), second in assists (4.69), fourth in minutes played (35.62) and assist/turnover
 ratio (1.44), fifth in 3-pointers made (2.0) and free throw percentage (.862), seventh in scoring (15.0)
 and 13th in field goal percentage (.439)
- Netted 20 points, bolstered by a career-best 11-12 from the foul line, and collected two steals and a game-high six assists in season-opening win over Missouri State
- · Registered 10 points, three steals, two assists and two rebounds in victory over Kansas
- Tallied seven of her 11 points from the foul line and collected four assists in win over Indiana State
- Posted four points, three steals and five assists in triumph over Quinnipiac
- Scored a career-high 21 points, bolstered by 7-10 shooting from the field and 7-7 from the foul line, and also dished out a career-high nine assists in victory over Florida International
- Collected 10 points and two assists in loss to Louisiana Tech
- Recorded a game-high 15 points and snagged four defensive rebounds in win at Creighton
- Netted 15 points and two steals in loss to lowa State
- Registered nine points, three rebounds and two assists in victory over Samford
- Scored 12 of her team-high 16 points in the second half and also grabbed four rebounds in loss at UW-Green Bay
- Tallied eight points, three assists, two steals and two rebounds in loss at Rutgers
- · Collected 10 points, four rebounds, four assists and two steals in loss to Northern Iowa
- Posted four points, three rebounds, four assists and had no turnovers in win at Drake
- Dished out a career-high 10 assists, scored seven points and collected a game-high three steals in victory at Minnesota
- Tallied a team-high 21 points, collected a career-high five steals and dished out a game-high seven assists in home loss to #7 Ohio State
- Scored a team-high 24 points, grabbed five rebounds and had seven assists and only one turnover in home loss to #10 Purdue
- · Recorded 11 points, five assists, three rebounds and two steals in win at Northwestern
- Netted 12 of her 14 points in the second half and collected four assists and two rebounds in victory at Indiana
- Posted 10 points, two assists and a steal in home loss to #20 Michigan State
- Collected a team-high 13 points and grabbed a team and career-high seven rebounds in road loss at #21 Michigan State
- Registered a team and career-high 25 points, scoring 21 points after the first half, and grabbed four rebounds in 40 minutes of action in home overtime defeat to Minnesota
- Tallied 12 points, three assists and a team-high two steals in road loss at Penn State

Smith. Game-by-Game

Орр.	S	FG	3-PT	FT	O-D/RE	PF	TP	Α	Т	В	s	M
vs. Mizz. St.	Υ	4-7	1-3	11-12	1-2-3	2	20	6	3	0	2	30
vs. Kansas	Υ	3-5	0-0	4-6	1-1-2	2	10	2	7	0	3	36
Indiana State	Υ	2-5	0-2	7-8	0-1-1	4	11	4	1	0	1	27
Quinnipiac	Υ	2-4	0-0	0-1	0-1-1	5	4	5	5	0	3	20
Florida Int'l	Υ	7-10	0-0	7-7	0-2-2	2	21	9	2	0	2	39
La Tech	Υ	2-8	1-2	5-6	1-0-1	5	10	2	1	0	1	25
at Creighton	Υ	2-5	2-2	9-10	0-4-4	2	15	2	5	0	0	34
Iowa State	Υ	6-11	3-5	0-0	0-1-1	4	15	1	3	0	2	29
Samford	Υ	4-8	1-4	0-0	0-3-3	3	9	2	5	0	1	32
at UWGB	Υ	4-7	2-4	6-7	1-3-4	3	16	1	4	0	1	34
at Rutgers	Υ	3-10	2-7	0-0	0-2-2	4	8	3	5	0	2	38
UNI	Υ	3-10	1-3	3-4	1-3-4	2	10	4	4	0	2	36
at Drake	Υ	2-7	0-1	0-0	0-3-3	2	4	4	0	0	0	34
at Minnesota	Υ	3-12	0-4	1-3	1-0-1	1	7	10	4	0	3	36
Ohio State	Υ	7-13	2-3	5-5	1-1-2	0	21	7	2	0	5	37
Purdue	Υ	9-14	4-6	2-2	0-5-5	4	24	7	1	0	2	38
at N'western	Υ	5-10	1-2	0-0	0-3-3	0	11	5	3	1	2	37
at Indiana	Υ	3-4	2-2	6-6	0-2-2	4	14	4	2	0	1	35
Mich. State	Υ	2-9	2-2	4-4	0-0-0	3	10	2	6	0	1	31
at Mich. State	Υ	5-11	1-1	2-2	0-7-7	4	13	2	3	0	0	38
Minnesota	Υ	7-16	4-6	7-8	1-3-4	1	25	1	5	1	0	40
at Penn State	Υ	4-12	2-6	2-2	0-0-0	5	12	3	2	0	2	36
at Ohio State	Υ	2-5	2-3	2-2	0-1-1	2	8	3	6	0	1	33
Michigan	Υ	6-12	4-4	0-0	0-2-2	1	16	5	4	0	1	31
at Wisconsin	Υ	5-11	0-1	2-3	1-1-2	4	12	5	3	0	1	37
Illinois	Υ	2-12	2-4	5-6	0-1-1	3	11	6	1	0	0	35
Penn State	Υ	7-15	2-3	5-7	0-2-2	2	21	4	1	0	2	35
at Purdue	Υ	3-8	3-6	2-2	0-1-1	1	11	5	7	0	3	35
Wisconsin	Υ	6-9	1-1	11-13	1-1-2	4	24	6	2	0	4	36

- Scored eight points and dished out a team-high three assists in road defeat at #5 Ohio State
- Recorded a team-high 16 points, bolstered by 4-4 shooting from behind the 3-point arc, and collected five assists and two rebounds in home win over Michigan
- Netted 12 points and collected a team-high five assists in road loss at Wisconsin
- Posted 11 points and dished out a team-high six assists in loss to Illinois
- Netted a team-high 21 points and collected four assists and two steals in home victory over Penn State
- Scored all of her team-high 11 points in the first half and also collected team highs in steals (3) and assists (5) in loss at #15 Purdue
- Shared a team-high with 24 points, tied a career high with 11 free throws made and attempted a career-high 13 foul shots, and collected a game-high four steals and a team-high six assists in win over Wisconsin

Personal Bests

25, vs. Minnesota, 1/25/07 Points: Rebounds: 7, at Michigan State, 1/21/07 FGM: 9, vs. Purdue, 1/3/07 FGA: 14, vs. Purdue, 1/3/07 FTM 11, vs. Missouri State, 11/11/06 12, vs. Missouri State, 11/11/06 FTA: Assists: 10. at Minnesota, 12/28/06 Steals: 5, vs. Ohio State, 12/31/06 1, vs. Indiana, 2/26/06 Blocks: Minutes: 42, vs. Purdue, 2/2/06

CAREER	STATIST	ICS														
YEAR	G/GS	FG-A	PCT	3-PT	PCT	FT-A	PCT	RB	AVG	PF-FO	AS	TO	BK	ST	PTS	AVG
Fresh.	29/21	74-156	.474	22-53	.415	36-43	.837	61	2.1	45-0	82	73	1	29	206	7.1
Soph.	29/29	120-270	.444	45-87	.517	108-126	.857	66	2.3	79-3	121	97	2	48	393	13.6
TOTALS	58/50	194-426	.455	67-140	.479	144-169	.852	127	2.2	124-3	203	170	3	77	599	10.3





University of lova Women & Basketball

Updated Iowa Player Bio



Nicole VanderPol

So., 6-1, Forward Grundy Center, IA Grundy Center HS

- Averaged 11.4 points and 4.6 rebounds in last five games of the regular season
- Started her first collegiate game and collected a steal in season-opening win over Missouri State
- Registered two points and one steal in victory over Kansas
- Grabbed three rebounds, scored two points and collected one assist and one steal in win over Indiana State
- Posted four points and recorded career highs in steals (3), rebounds (6) and assists (2) in triumph over Quinnipiac
- Snagged six rebounds and scored two points in victory over Florida International
- · Tallied two points and one assist in loss to Louisiana Tech
- Scored six points and snagged a defensive rebound in win at Creighton
- Netted six points and corralled five rebounds in victory over Samford
- Matched a career-high 10 points and grabbed two rebounds in loss to Northern lowa
- · Recorded four points, two rebounds and a steal in win at Drake
- Tallied four points (2-2 FG), four rebounds, two steals and an assist in victory at Minnesota
- Scored three points in home loss to #7 Ohio State
- Netted two points and had two rebounds in home loss to #10 Purdue
- Registered five points and two offensive rebounds in win at Northwestern
- Posted two points and a rebound in home loss to #20 Michigan State
- Collected eight points, three rebounds and a block in road loss at #21 Michigan State
- Recorded four points and four rebounds in home overtime defeat to Minnesota
- Scored five points, including making her first career 3-pointer, and collected two assists and two rebounds in road defeat at #5 Ohio State
- Netted six points and corralled four rebounds in home win over Michigan
- Posted then-career highs in points (15) and field goals attempted (9), recorded career highs in free throws made (5) and attempted (6) and minutes played (26) and also collected five rebounds in road loss at Wisconsin
- · Registered four points, five rebounds, a block and an assist in loss to Illinois
- Started her third game of the season, matching a then-career high with 15 points (6-8 FG, 3-4 FT) and collecting three rebounds and two steals in home victory over Penn State

VanderPol. Game-by-Game

	Орр.	S	FG	3-PT	FT	O-D/RE	PF	TP	Α	Т	В	S	M
	vs. Mizz. St.	Υ	0-2	0-1	0-0	0-0-0	3	0	0	0	0	1	10
	vs. Kansas	Υ	1-3	0-0	0-0	0-0-0	2	2	0	0	0	1	15
	Indiana State	Ν	1-4	0-0	0-0	1-2-3	4	2	1	1	0	1	13
	Quinnipiac	Ν	2-4	0-0	0-0	1-5-6	1	4	2	1	0	3	17
	Florida Int'l	Ν	1-3	0-0	0-1	1-5-6	1	2	0	2	0	0	10
	La Tech	Ν	1-1	0-0	0-0	0-0-0	0	2	1	1	0	0	3
ı	at Creighton	Ν	1-4	0-0	4-4	0-1-1	4	6	0	2	0	0	13
ı	Iowa State					DNP							
ı	Samford	Ν	3-6	0-0	0-0	3-2-5	1	6	1	1	0	0	15
ı	at UWGB	Ν	0-1	0-0	0-0	0-1-1	0	0	0	1	0	0	5
ı	at Rutgers					DNP							
ı	UNI	Ν	4-7	0-0	2-4	1-1-2	2	10	0	0	0	0	13
ı	at Drake	Ν	1-4	0-0	2-2	1-1-2	3	4	0	1	0	1	10
ı	at Minnesota	Ν	2-2	0-0	0-0	2-2-4	0	4	1	0	0	2	11
ı	Ohio State	Ν	1-3	0-0	1-1	0-0-0	1	3	0	1	0	0	4
ı	Purdue	Ν	1-1	0-0	0-0	0-2-2	1	2	0	0	0	0	6
ı	at N'western	Ν	1-2	0-0	3-4	2-0-2	2	5	0	2	0	0	8
ı	at Indiana	Ν	0-3	0-0	0-0	0-1-1	0	0	0	3	0	0	5
ı	Mich. State	Ν	1-2	0-0	0-1	0-1-1	3	2	0	0	0	0	10
	at Mich. State	Ν	3-6	0-0	2-3	1-2-3	1	8	0	1	1	0	11
	Minnesota	Ν	2-2	0-0	0-0	2-2-4	2	4	0	2	0	0	11
	at Penn State	Ν	0-1	0-0	0-0	0-0-0	3	0	0	0	0	0	5
	at Ohio State	Ν	1-3	1-1	1-2	1-1-2	5	4	2	3	0	1	15
	Michigan	Ν	2-5	0-0	2-2	3-1-4	3	6	0	1	0	0	14
	at Wisconsin	Ν	5-9	0-0	5-6	1-4-5	3	15	0	1	0	0	26
	Illinois	Ν	2-5	0-0	0-0	3-2-5	4	4	1	1	1	0	15
	Penn State	Υ	6-8	0-0	3-4	1-2-3	4	15	1	2	0	2	21
	at Purdue	Ν	3-4	0-0	0-0	0-2-2	2	6	0	1	0	0	23
	Wisconsin	Υ	7-11	0-0	3-4	5-3-8	3	17	1	2	0	0	28
-													

- Tallied six points and two rebounds in loss at #15 Purdue
- Started her fourth game of the year, and posted career highs in points (17), rebounds (8) and field goals made (7) and attempted (11) in home win over Wisconsin

Personal Bests

Points: 17, vs. Wisconsin, 2/25/07 Rebounds: 8, vs. Wisconsin, 2/25/07 FGM: 7, vs. Wisconsin, 2/25/07 FGA: 11, vs. Wisconsin, 2/25/07 FTM 5, at Wisconsin, 2/11/07 FTA: 6, at Wisconsin, 2/11/07 Assists: 2, vs. Quinnipiac, 11/17/06 Steals: 3, vs. Quinnipiac, 11/17/06

Blocks: 1, three times, last at Michigan State, 1/21/07

Minutes: 26, at Wisconsin, 2/11/07

CAREER	STATIST	ICS														
YEAR	G/GS	FG-A	PCT	3-PT	PCT	FT-A	PCT	RB	AVG	PF-FO	AS	TO	BK	ST	PTS	AVG
Fresh.	18/0	15-27	.556	0-0	.000	16-21	.762	33	1.9	17-0	4	7	2	2	46	2.6
Soph.	27/4	52-106	.491	1-2	.500	28-38	.737	72	2.7	58-1	11	30	2	12	133	4.9
TOTALS	45/4	67-133	.504	1-2	.500	44-59	.746	106	2.4	75-1	15	37	4	14	179	4.0





University of lova Women & Basketball

Updated Iowa Player Bio



Krista VandeVenter

Jr., 6-2, Forward Osseo, MN Osseo HS

- Team co-captain
- · Ranks 11th in career rebounds at Iowa (627)
- Posted team highs in steals eight times, rebounds seven times, blocks four times and scoring three times
- Ranks 13th in rebounding (6.4), defensive rebounding (4.0) and offensive rebounding (2.38) in Big Ten all games rankings
- Ranks sixth in offensive rebounding (2.81), eighth in rebounding (7.1), 10th in defensive rebounding (4.31), 12th in minutes played (33.56), 13th in assists (2.69) and 15th in steals (1.57) in Big Ten Conference games only rankings
- Ranks 13th in rebounding (6.3) and offensive rebounding (2.36) and 15th in defensive rebounding (3.91) in Big Ten all games rankings
- Dislocated her right shoulder in Iowa's first exhibition game on Nov. 1 and missed Iowa's first seven games
- Snagged three rebounds and one steal in first game action of the year in loss to lowa State
- Corralled five rebounds and scored two points in limited minutes in victory over Samford
- Collected three points, three rebounds and a block in loss at UW-Green Bay
- Tallied seven points, two rebounds and two assists in loss at Rutgers
- Netted 10 points and collected four rebounds, three steals and a block in loss to Northern lowa
- Started her first game of the season and scored a game and career-high 23 points on a perfect 8-8 shooting from the field and 7-9 from the foul line and also collected seven rebounds, two assists and a steal in win at Drake
- Recorded 10 points, three rebounds, two blocks and a steal in victory at Minnesota
- Netted 11 points, grabbed a team-high seven rebounds and matched a career high with six assists in home loss to #7 Ohio State
- Registered eight rebounds, three assists, two steals and two points in home loss to #10 Purdue
- Tallied six rebounds, two points, three assists and a team-high three steals in win at Northwestern
- · Cleared a career-high 15 rebounds and netted five points in victory at Indiana
- Grabbed a game-high nine rebounds and scored six points in home loss to #20 Michigan State
- Collected a team-high 13 points, five rebounds and two steals in road loss at #21 Michigan State
- Recorded nine points, seven rebounds, three assists and two steals in home overtime defeat to Minnesota
- Posted her first double-double of the season and seventh of her career, recording game highs in points (20) and rebounds (13) in road loss at Penn State
- Registered two points, four rebounds and two assists in road defeat at #5 Ohio State

<u> VandeVenter. Game-bv-Game</u>

Opp. vs. Mizz. St. vs. Kansas Indiana State Quinnipiac Florida Int'l La Tech at Creighton	S	FG	3-PT	FT	O-D/RE DNP DNP DNP DNP DNP DNP DNP DNP	PF	TP	Α	Т	В	S	M
Iowa State	Ν	0-1	0-0	0-0	0-3-3	1	0	0	1	0	1	14
Samford	Ν	0-3	0-0	2-2	4-1-5	1	2	1	1	1	0	13
at UWGB	Ν	1-2	0-0	1-2	1-2-3	1	3	0	1	1	0	26
at Rutgers	Ν	2-6	0-0	3-3	0-2-2	1	7	2	4	0	0	31
UNI	Ν	3-5	0-0	4-4	1-3-4	0	10	0	2	1	3	27
at Drake	Υ	8-8	0-0	7-9	1-6-7	4	23	2	4	0	1	30
at Minnesota	Υ	5-8	0-0	0-0	2-1-3	1	10	0	8	2	1	29
Ohio State	Υ	5-14	0-0	1-5	4-3-7	4	11	6	0	0	1	37
Purdue	Υ	1-6	0-0	0-0	2-6-8	1	2	3	3	1	2	34
at N'western	Υ	0-8	0-0	2-2	2-4-6	2	2	3	1	0	3	32
at Indiana	Υ	1-6	0-0	3-4	4-11-15	3	5	3	6	1	1	35
Mich. State	Υ	3-6	0-0	0-3	2-7-9	1	6	1	3	1	1	30
at Mich. State	Υ	5-9	0-0	3-4	3-2-5	1	13	1	2	0	2	29
Minnesota	Υ	2-8	0-0	5-7	3-4-7	2	9	3	4	0	2	34
at Penn State	Υ	6-12	0-0	8-9	7-6-13	4	20	1	3	0	0	35
at Ohio State	Υ	0-3	0-0	2-2	3-1-4	1	2	2	4	0	0	33
Michigan	Υ	2-7	0-0	4-5	5-9-14	2	8	4	4	0	2	34
at Wisconsin	Υ	1-6	0-0	0-0	0-1-1	2	2	3	2	0	1	37
Illinois	Υ	3-9	0-0	1-1	4-6-10	2	7	1	0	0	2	36
Penn State	Υ	2-4	0-0	2-3	2-3-5	3	6	6	5	1	4	32
at Purdue	Υ	3-7	0-0	3-3	0-3-3	4	9	2	2	0	0	33
Wisconsin	Υ	4-10	0-0	3-4	2-2-4	3	11	4	3	1	1	37

- Hauled in a game-high 14 rebounds and collected eight points, four assists and two steals in home win over Michigan
- Cleared a game-high 10 rebounds and collected seven points and two steals in loss to Illinois
- Tallied six points, five rebounds, four steals and equaled a career high with six assists in home victory over Penn State
- Recorded nine points, three rebounds and two assists in loss at #15 Purdue
- Posted 11 points, four assists and four rebounds in home win over Wisconsin

Personal Bests

 Points:
 23, at Drake, 12/22/06

 Rebounds:
 15, at Indiana, 1/11/07

 FGM:
 9, vs. Creighton, 12/23/05

FGA: 14, three times, last vs. Ohio State, 12/31/06

FTM 8, at Purdue, 1/23/05 FTA: 10, at Purdue, 1/23/05

Assists: 6, five times, last vs. Penn State, 2/18/07

Steals: 6, vs. Creighton, 12/23/05

Blocks: 3, twice, last vs. Michigan State, 2/17/05 **Minutes:** 45, at Louisiana Tech, 11/22/05

CAREER	STATIST	ICS														
YEAR	G/GS	FG-A	PCT	3-PT	PCT	FT-A	PCT	RB	AVG	PF-FO	AS	TO	BK	ST	PTS	AVG
Fresh.	33/33	86-191	.450	0-0	.000	70-106	.660	252	7.6	52-0	66	78	16	36	242	7.3
Soph.	29/29	104-225	.462	0-0	.000	50-82	.610	237	8.2	52-1	84	73	18	61	258	8.9
Junior	22/17	57-148	.385	0-0	.000	54-72	.750	138	6.3	44-0	48	63	10	28	168	7.6
TOTALS	84/79	247-564	.438	0-0	.000	174-260	.669	627	7.5	148-1	198	214	44	125	668	8.0

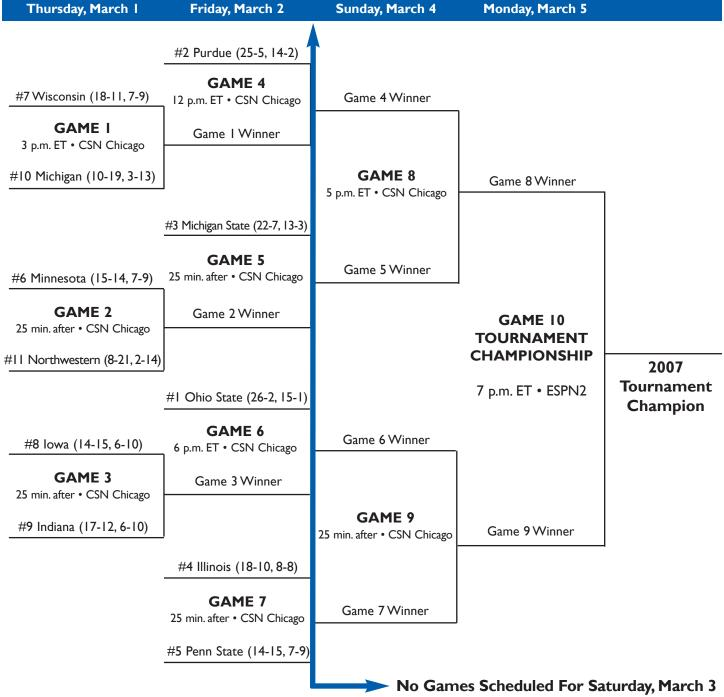




2007 BIG TEN WOMEN'S BASKETBALL TOURNAMENT PRESENTED BY XBOX 360

MARCH I • MARCH 2 • MARCH 4 • MARCH 5 CONSECO FIELDHOUSE • INDIANAPOLIS, INDIANA





Iowa Hawkeye Basketball Iowa Combined Team Statistics (as of Feb 25, 2007) All games

RECORD: ALL GAMES CONFERENCE NON-CONFERENCE	(14 (6-1	•	HOME (7-8) (3-5) (4-3)	AWAY (5-7) (3-5) (2-2)	NEUTRAL (2-0) (0-0) (2-0)	
"" - 7		AL 3-P	1	REBOUNDS	1	
## Player GP-GS	MinAvg FG-FG				vg PF FO A TO	Blk Stl Pts Avg
11 Smith, Kristi 29-29	984 33.9 120-270	.444 45-87	.517 108-126	.857 10 56 66 2	.3 79 3 121 97	2 48 393 13.6
44 Skouby, Megan 25-23	681 27.2 120-258	3 .465 0-0	.000 97-114	.851 36 79 115 4	.6 68 3 31 45	36 13 337 13.5
32 Ausdemore, Wendy 29-29	934 32.2 132-292	.452 62-144	.431 55-61	.902 41 93 134 4	.6 66 3 70 83	15 19 381 13.1
51 VandeVenter, Krista 22-17	678 30.8 57-148	3 .385 0-0	.000 54-72	.750 52 86 138 6	.3 44 0 48 63	10 28 168 7.6
40 Schlapkohl, Stacy 29-14	490 16.9 67-157	.427 0-0	.000 43-66	.652 18 56 74 2	.6 41 0 20 46	5 10 177 6.1
24 Graham, Jenee 29-29	904 31.2 55-130		.000 38-54		.8 74 0 90 59	7 27 148 5.1
43 VanderPol, Nicole 27-4	337 12.5 52-106	.491 1-2	.500 28-38		.7 58 1 11 30	2 12 133 4.9
50 Nyenhuis, Lindsey 28-0	345 12.3 46-125				.5 18 0 31 14	0 10 131 4.7
03 Emmert, Abby 29-0	455 15.7 35-105		.276 29-42	.690 10 25 35 1		0 8 107 3.7
02 Quoie, Zoraa 3-0	17 5.7 2-4	.500 0-1	.000 2-2		.7 1 0 3 2	0 4 6 2.0
Team				56 54 110 3	.8 0 14	
Total		5 .430 153-372				77 179 1981 68.3
Opponents 29	5825 760-170	1 .447 171-482	.355 392-549	.714 354 643 997 34	.4 554 16 434 422	104 259 2083 71.8
TEAM STATISTICS	IOWA	OPP	DATE	OPPONENT	W/L	SCORE ATTEND
SCORING	1981	2083	^11/11/06	vs Missouri State	W	79-70 3523
Points per game	68.3	71.8	^11/12/06	vs Kansas	W	63-49 1700
Scoring margin	-3.5	-	11/15/06	INDIANA STATE	W	88-83 2404
FIELD GOALS-ATT	686-1595	60-1701	#11/17/06	QUINNIPIAC	W	93-77 2420
Field goal pct	.430	.447	#11/18/06	FLORIDA INTERNATIO		72-62 2417
3 POINT FG-ATT	153-372	171-482	11/21/06	LOUISIANA TECH	L	59-77 5035
3-point FG pct	.411	.355	11/26/06	at Creighton	W	75-69 1678
3-pt FG made per game	5.3	5.9	11/30/06	IOWA STATE	Т	74-80 5865
FREE THROWS-ATT	456-579	392-549	12/03/06	SAMFORD	W	66-60 2914
Free throw pct	.788	.714	12/07/06	at UW-Green Bay	L	43-67 1344
REBOUNDS	1016	997	12/16/06	at Rutgers	L	53-70 2284
Rebounds per game	35.0	34.4	12/19/06	NORTHERN IOWA	L	62-83 3192
Rebounding margin	+0.7	-	12/22/06	at Drake	W	77-70 2620
ASSISTS	469	434	*12/28/06	at Minnesota	W	58-56 6028
Assists per game	16.2 499	15.0 422	*12/31/06	#7 OHIO STATE #10 PURDUE	L L	67-73 3667 58-68 3096
TURNOVERS Turnovers per game	17.2	14.6	*01/02/07 *01/07/07	at Northwestern	M.	63-61 3121
Turnover margin	-2.7	-	*01/07/07	at Indiana	W	71-67 1161
Assist/turnover ratio	0.9	1.0	*01/11/07	#20 MICHIGAN STATE		63-83 4370
STEALS	179	259	*01/21/07	at #21 Michigan State		57-67 6924
Steals per game	6.2	8.9	*01/25/07	MINNESOTA	LO'	
BLOCKS	77	104	*01/28/07	at Penn State	L	71-78 5757
Blocks per game	2.7	3.6	*02/04/07	at #5 Ohio State	_ L	49-85 9799
WINNING STREAK	1	-	*02/08/07	MICHIGAN	W	66-49 3159
Home win streak	2	_	*02/11/07	at Wisconsin	L	73-84 5580
ATTENDANCE	61987	59473	*02/15/07	ILLINOIS	L	69-74 13688
Home games-Avg/Game	15-4132	12-4521	*02/18/07	PENN STATE	W	79-72 4246
Neutral site-Avg/Game	-	2-2612	*02/22/07	at #15 Purdue	L	52-76 7954
5.			*02/25/07	WISCONSIN	W	103-93 2537
SCORE BY PERIODS:	1st 2nd	OT Total				
				sic, Kansas City, MO		
Iowa		6 - 1981		Hawkeye Challenge, Iowa	City, IA	
Opponents	967 1108	8 - 2083	-	onference Game		
			% - Big Ten To	ournament, Indianapolis	, IN	

Iowa Hawkeye Basketball Iowa Combined Team Statistics (as of Feb 25, 2007) Conference games

RECORD: ALL GAMES CONFERENCE NON-CONFERENCE	OVER (6-1 (6-1 (0-0	.0)	HOME (3-5) (3-5) (0-0)			AWAY (3-5) (3-5) (0-0)				((NEUTRAL (0-0) (0-0) (0-0)								
## Player GP-GS	MinAvg		Pct	3FG-FGA	Pct	FT-FTA						PF	FO	A	TO	Blk	Stl	Pts	Avg
32 Ausdemore, Wendy 16-16 11 Smith, Kristi 16-16 44 Skouby, Megan 12-10 51 VandeVenter, Krista 16-16 43 VanderPol, Nicole 16-2 50 Nyenhuis, Lindsey 15-0 24 Graham, Jenee 16-16 40 Schlapkohl, Stacy 16-4 03 Emmert, Abby 16-0 TEAM	570 35.6 320 26.7 537 33.6 213 13.3 148 9.9 471 29.4 204 12.8 228 14.3	82-166 76-173 54-123 43-123 37-67 25-63 24-68 21-63	.494 .439 .439 .350	40-77 32-54 0-0 0-0 1-1 19-52 0-3 0-0 3-19	.519 .593 .000 .000 1.000 .365 .000 .000	39-40 56-65 42-49 37-52 20-27 1-2 15-23 13-22 7-13	.975 .862 .857 .712 .741 .500 .652 .591	23 5 20 45 21 5 31 6 4 39	50 30 33 69 25 7 63 25 10 26	73 35 53 114 46 12 94 31 14	4.6 2.2 4.4 7.1 2.9 0.8 5.9 1.9 0.9	39 30 36 37 7 44 20 30	2 1 2 0 1 0 0 0	35 75 15 43 6 13 47 8 27	50 52 20 50 20 9 29 15 25 8	6 2 15 7 2 0 3 3	13 28 7 23 5 5 17 7	240 150 123 95 70 63 55	5.9
	3225	376-901 420-909		95-206 83-241		230-293 243-334	.785 .728				33.6								67.3 72.9
TEAM STATISTICS	IOW		OPP		DATE	3		PONEN							V/L		ORE	ATT	
Points per game Scoring margin FIELD GOALS-ATT Field goal pct 3 POINT FG-ATT 3-point FG pct 3-pt FG made per game. FREE THROWS-ATT. Free throw pct Rebounds per game Rebounding margin ASSISTS Assists per game TURNOVERS Turnovers per game Turnovers per game Turnover margin Assist/turnover ratio. STEALS. Steals per game BLOCKS. Blocks per game WINNING STREAK.	107 67. -5. 376-90 .41 95-20 .78 53 33. -1. 26 16. 27 17. -2. 1. 11	3 6 1 7 6 1 9 3 3 5 7 6 6 2 9 8 8 8 4 1 0 0 0 9 9 8 8 8 8 8 8 8 8 8 8 8 8 8 8 8	1166 72.9 - 420-909 .462 83-241 .344 5.2 243-334 .728 .557 34.8 - 261 16.3 245 15.3 - 1.1 148 9.3 69 4.3		*12/3 *01/0 *01/1 *01/1 *01/1 *01/2 *01/2 *02/0 *02/1 *02/2 *02/2 *02/2 *02/2 *02/2 *02/2 *02/2	02/07 07/07 11/07 14/07 25/07 25/07 28/07 04/07 08/07 11/07 15/07 18/07 22/07	#7 #1 at No at In #2 at #2 at #3 MI at Pe at #5 MI at Wi UI PE at #1 WI sic, Ka Hawkeye	Chal ce Ga	STA DUE ster: HIGA higa TA ate Sta N in S ATE due IN City leng me	n N STA n Sta te , MO e, Io	ate owa C:	_	IA	р р р	L L LOT L L L V	67 58 63 71 63 57 78 71 49 66 73 69	-56 -73 -68 -61 -67 -83 -67 -80 -78 -49 -84 -74 -72 -76 -93	3 3 1 4 6 2 5 9 3 5 13 4	028 667 096 121 161 924 977 757 799 159 580 688 246 954 537
Home win streak ATTENDANCE Home games-Avg/Game Neutral site-Avg/Game		2 0	46324 8-5790 0-0																
SCORE BY PERIODS:	1st	2nd	от т	otal															
IowaOpponents		599 622		1077 1166															

Iowa Hawkeye Basketball Iowa Category Leaders (as of Feb 25, 2007) All games

Quoie, Zoraa	FG PERCENTAGE		ATT	Pct	FIELD GOAL ATTEMPTS G Att	Att/G
VanderPol, Nicole 52 106 .491 Skouby, Megan 120 258 .465 Skouby, Megan 25 258 10.3 Ausdemore, Wendy 132 292 .452 Skohlapkohl, Stacy 29 .157 5.427 Schlapkohl, Stacy 67 157 .427 Graham, Jenee 55 130 .423 VandeVenter, Krista 21 86 6.7 Nyenhuis, Lindsey 46 125 .368 Emmert, Abby 35 105 .333 Smith, Kristi 29 120 .4.1 Skouby, Megan 25 120 .4.8 Schlapkohl, Stacy 29 .67 2.3 VandeVenter, Krista 29 .67 2.3 VandeVenter, Vendy 29 .62 2.1 Smith, Kristi 29 .67 2.3 VandeVenter, Krista 29 .67 2.3 VandeVenter, Vendy 2			4			
Skouby, Megan	-					
Smith, Kristi						
Smith						
Schlapkohl, Stacy. 67 157 .427 Graham, Jenee 55 130 .423 Vandeventer, Krista. 57 148 .385 Nyenhuis, Lindsey. 46 125 .368 Emmert, Abby 35 105 .333 Smith, Kristi 29 120 4.1 Skouby, Megan 25 120 4.8 Schlapkohl, Stacy 29 67 2.3 Vandeventer, Krista. 22 57 2.6 3-POINT PERCENTAGE 3FG ATT Pct 3-POINT FG ATTEMPTS G Att Att/G Smith, Kristi 45 87 .517 Ausdemore, Wendy 29 144 5.0 Nyenhuis, Lindsey 28 104 3.7 Ausdemore, Wendy 29 144 5.0 Nyenhuis, Lindsey 28 104 3.7 Ausdemore, Wendy 29 150 2.2 Cuoie, Zoraa 0 1 0.00 Graham, Jenee 0 5 .000 Graham, Jenee 0 5 .000 Graham, Jenee 0 5 .000 FT PERCENTAGE FT ATT Pct FREE THROW ATTEMPTS G Att Att/G Quoie, Zoraa 2 2 1.000 Ausdemore, Wendy 29 80 3.0 Ausdemore, Wendy 29 80 3.0 Ausdemore, Wendy 29 80 3.0 Ausdemore, Wendy 29 66 2.1 Smith, Kristi 29 88 3.7 Ausdemore, Wendy 29 66 2.1 Smith, Kristi 29 88 3.7 Ausdemore, Wendy 29 62 2.1 Smith, Kristi 29 88 3.7 Ausdemore, Wendy 29 66 2.3 Ausdemore, Wendy 29 67 2.1 Ausdemore, Wendy 29 68 2.1 Ausdemore, Wendy 29 8 0.3 Ausdemore, Wendy 29 108 3.7 Ausdewore, Wendy 29 55 1.9 Ausdewore, Wendy 29 55 1.9 Ausdewore, Wendy 29 108 3.7 Ausdewore, Krista 29 37 1.3 Brith, Kristi	-		_		<u> </u>	
Graham, Jenee	_				vandeventer, Krista. 22 148	6.7
Vandeventer, Krista. 57 148 .385 Nyenhuis, Lindsey. 46 125 .368 Emmert, Abby 35 105 .333 Smith, Kristi 29 120 4.1 Skouby, Megan 25 .7 2.6 3-POINT PERCENTAGE 3FG ATT Pct 3-POINT FG ATTEMPTS G Att Att/G Smith, Kristi 45 87 .517 Vandeventer, Krista 45 87 .517 VanderPol, Nicole. 1 2 .500 Nyenhuis, Lindsey. 29 144 5.0 Nyenhuis, Lindsey. 37 104 .356 Emmert, Abby 8 29 .276 Graham, Jenee 0 5 .000 3-POINT FGS MADE G Made Made/G Graham, Jenee 2 2 1.000 Ausdemore, Wendy 29 87 3.0 Ausdemore, Wendy 29 87 3.0 Ausdemore, Wendy 29 62 2.1 Smith, Kristi 29 45 1.6 Nyenhuis, Lindsey. 37 104 .356 Emmert, Abby 8 29 .776 Graham, Jenee 0 5 .000 3-POINT FGS MADE G Made Made/G Ausdemore, Wendy 29 62 2.1 Smith, Kristi 29 45 1.6 Nyenhuis, Lindsey. 28 104 .37 Nyenhuis, Lindsey. 28 104 .37 Nyenhuis, Lindsey. 28 104 .37 Nyenhuis, Lindsey. 28 .37 1.3 Emmert, Abby 29 8 0.3 VanderPol, Nicole 27 1 0.0 FT PERCENTAGE FT ATT Pct FREE THROW ATTEMPTS G Att Att/G Guoie, Zoraa 2 2 1.000 Smith, Kristi 29 126 4.3 Nyenhuis, Lindsey 28 .75 Nyenhuis, Lindsey 28 .75 Nyenhuis, Lindsey 29 .77 Nyenhuis, Lindsey				.427		
Nyenhuis, Lindsey. 46 125 .368 Emmert, Abby 35 105 .333 Smith, Kristi 29 120 4.1 Skouby, Megan 25 120 4.8 Schlapkohl, Stacy 29 67 2.3 VandeVenter, Krista. 22 57 2.6 3-POINT PERCENTAGE 3FG ATT Pct 3-POINT FG ATTEMPTS G Att Att/G Smith, Kristi 45 87 .517 VanderPol, Nicole. 1 2 .500 Nyenhuis, Lindsey 28 104 3.7 Nyenhuis, Lindsey 28 104 3.7 Nyenhuis, Lindsey 28 104 3.7 Nyenhuis, Lindsey 29 126 Graham, Jenee 0 1 .000 Graham, Jenee 0 5 .000 3-POINT FG ATTEMPTS G Att Att/G Smith, Kristi 29 45 1.6 Nyenhuis, Lindsey 28 104 3.7 Smith, Kristi 29 45 1.6 Nyenhuis, Lindsey 28 104 3.7 Smith, Kristi 29 45 1.6 Nyenhuis, Lindsey 29 50 2.2 Quoie, Zoraa 0 1 .000 Graham, Jenee 0 5 .000 3-POINT FG MADE G Made Made/G Ausdemore, Wendy 29 62 2.1 Smith, Kristi 29 45 1.6 Nyenhuis, Lindsey 28 104 3.7 Smith, Kristi 29 46 2.1 Smith, Kristi 29 16 2.1 Smith, Kristi 29 16 2.3 Nandewore, Wendy 29 6 2.1 Smith, Kristi 29 16 2.3 Nandewore, Wendy 29 6 2.2 Nandewore, Wendy 29 6 3.3 Nandewore, Wendy 29 6 3.3 Nandewore, Wendy 29 6 3.3 Nandewore, Krista 29 126 4.3 Nyenhuis, Lindsey 28 38 .73 FGraham, Jenee 38 54 .704 Emmert, Abby 29 6 12.1 Nandewore, Krista 29 126 2.3 Nyenhuis, Lindsey 28 131 3.1 Skouby, Megan 25 51 3.9 Nyenhuis, Lindsey 29 383 13.6 Smith, Kristi 29 383 13.6 Schlapkohl, Stacy 29 177 6.1 Vandewore, Krista	Graham, Jenee	55	130	.423	FIELD GOALS MADE G Made	Made/G
Emmert, Abby	VandeVenter, Krista.	57	148	.385		
Emmert, Abby	Nyenhuis, Lindsey	46	125	.368	Ausdemore, Wendy 29 132	4.6
Skouby, Megan			105	.333	Smith, Kristi 29 120	4.1
Schlapkohl, Stacy 29 67 2.3 VandeVenter, Krista 22 57 2.6 3-POINT PERCENTAGE 3FG ATT Pct 3-POINT FG ATTEMPTS G Att Att/G Smith, Kristi 45 87 .517 Ausdemore, Wendy 29 144 5.0 Nyenhuis, Lindsey 28 104 3.7 Nyenhuis, Lindsey 28 104 3.7 Nyenhuis, Lindsey 29 87 3.0 Nyenhuis, Lindsey 29 87 3.0 Nyenhuis, Lindsey 29 87 3.0 Quoie, Zoraa 0 1 .000 Graham, Jenee 0 5 .000 3-POINT FGS MADE G Made Made/G Nyenhuis, Lindsey 29 62 2.1 Smith, Kristi 29 45 1.6 Nyenhuis, Lindsey 29 8 0.3 Vandewore, Wendy 29 62 2.1 Smith, Kristi 29 45 1.6 Nyenhuis, Lindsey 29 8 0.3 VanderPol, Nicole 27 1 0.0 FT PERCENTAGE FT ATT Pct FREE THROW ATTEMPTS G Att Att/G Quoie, Zoraa 2 2 1.000 Ausdemore, Wendy 29 26 2 2.1 Smith, Kristi 29 126 4.3 Ausdemore, Wendy 29 62 2.1 Smith, Kristi 29 126 4.3 Skouby, Megan 25 114 4.6 Nyenhuis, Lindsey 29 8 0.3 VandeVenter, Krista 29 126 4.3 Skouby, Megan 25 114 4.6 Smith, Kristi 29 126 4.3 Schlapkohl, Stacy 29 42 690 Schlapkohl, Stacy 43 66 652 Nyenhuis, Lindsey 29 43 1.5 FOINTS G Pts Pts/G Scoring Average G Pts Avg/G Smith, Kristi 29 393 13.6 Ausdemore, Wendy 29 381 13.1 Schlapkohl, Stacy 29 381 13.1 Schlapkohl, Stacy 29 381 13.1 Schlapkohl, Stacy 29 37 13.5 Skouby, Megan 25 37 13.5 Schlapkohl, Stacy 29 37 6.1 VandeVenter, Krista 22 168 7.6 Smith, Kristi 29 393 13.6 Schlapkohl, Stacy 29 381 13.1 Schlapkohl, Stacy 29 381 13.1 Schlapkohl, Stacy 29 381 13.1 Schlapkohl, Stacy 29 37 6.1 VandeVenter, Krista 22 168 7.6 Schlapkohl, Stacy 29 177 6.1 VandeVenter, Krista 22 168 7.6 Schlapkohl, Stacy 29 177 6.1 VandeVenter, Krista 22 168 7.6 Schlapkohl, Stacy 29 177 6.1 VandeVenter, Krista 22 168 7.6 Schlapkohl, Stacy 29 177 6.1 VandeVenter, Krista 22 168 7.6 Schlapkohl, Stacy 29 177 6.1 VandeVenter						
VandeVenter, Krista. 22 57 2.6 3-POINT PERCENTAGE 3FG ATT Pct 3-POINT FG ATTEMPTS Att Att/G Smith, Kristi						
Smith, Kristi					-	
Smith, Kristi 45 87 .517 VanderPol, Nicole 1 2 .500 Nyenhuis, Lindsey 28 104 3.7 Auademore, Wendy 62 144 .431 Smith, Kristi 29 87 3.0 Nyenhuis, Lindsey 28 104 3.7 Auademore, Wendy 62 144 .431 Smith, Kristi 29 87 3.0 Emmert, Abby 8 29 .276 Graham, Jenee 0 1 .000 Graham, Jenee 0 5 .000 Graham, Jenee 0 5 .000 Graham, Jenee 0 5 .000 FT PERCENTAGE FT ATT Pct FREE THROW ATTEMPTS Auademore, Wendy 29 8 0.3 VanderPol, Nicole 27 1 0.0 FT PERCENTAGE FT ATT Pct FREE THROW ATTEMPTS Auademore, Wendy 29 62 2.1 Smith, Kristi 29 45 1.6 Nyenhuis, Lindsey 28 37 1.3 Emmert, Abby 29 8 0.3 VanderPol, Nicole 27 1 0.0 Smith, Kristi 29 45 1.6 Smith, Kristi 29 42 1.6 Vandeventer, Krista 29 126 4.3 Vandeventer, Krista 29 127 Vandeventer, Krista 29 128 1.3 Skouby, Megan 25 37 13.5 Skouby, Megan 25 337 13.5 Skouby, Megan 25 3					vandeventer, Krista. 22 3,	2.0
Smith, Kristi						Att/G
VanderPol, Nicole 1 2 500 Nyenhuis, Lindsey. 28 104 3.7 Ausdemore, Wendy 62 144 431 Smith, Kristi 29 87 3.0 Nyenhuis, Lindsey. 37 104 356 Emmert, Abby 29 29 1.0 Octoward Scorea 0 1 000 Graham, Jenee 0 5 000 3-POINT FGS MADE G Made Made/Graham, Jenee 29 5 0.2 Ausdemore, Wendy 29 62 2.1 Smith, Kristi 29 45 1.6 Nyenhuis, Lindsey 28 37 1.3 Emmert, Abby 29 8 0.3 VanderPol, Nicole 27 1 0.0 Smith, Kristi 29 126 4.3 Ausdemore, Wendy 29 8 0.3 VanderPol, Nicole 27 1 0.0 Smith, Kristi 29 126 4.3 Ausdemore, Wendy 29 126 4.3 Skouby, Megan 25 114 4.6 Smith, Kristi 29 126 4.3 Skouby, Megan 25 114 4.6 Smith, Kristi 29 126 4.3 Skouby, Megan 27 12 0.0 Vandeventer, Krista 29 126 4.3 Skouby, Megan 25 114 4.6 Smith, Kristi 29 126 4.3 Skouby, Megan 25 114 4.6 Smith, Kristi 29 126 4.3 Skouby, Megan 25 114 4.6 Smith, Kristi 29 126 4.3 Skouby, Megan 25 114 4.6 Smith, Kristi 29 126 4.3 Skouby, Megan 25 12 3.3 Skouby, Megan 25 32 32 32 32 32 32 32 32 32 32 32 32 32						
Nyenhuis, Lindsey. 37 104 356 Emmert, Abby. 29 29 1.0					-	
Nyenhuis, Lindsey. 37 104 .356					<u>-</u>	
Emmert, Abby	-				•	
Quoie, Zoraa						
Ausdemore, Wendy. 29 62 2.1	Emmert, Abby	8	29		Graham, Jenee 29 5	0.2
Ausdemore, Wendy 29 62 2.1 Smith, Kristi 29 45 1.6 Nyenhuis, Lindsey. 28 37 1.3 Emmert, Abby 29 8 6.3 VanderPol, Nicole 27 1 0.0 FT PERCENTAGE FT ATT Pct FREE THROW ATTEMPTS G Att Att/G Quoie, Zoraa 2 2 1.000 Smith, Kristi 29 126 4.3 Ausdemore, Wendy 55 61 .902 Skouby, Megan 25 114 4.6 Smith, Kristi 108 126 .857 VandeVenter, Krista. 22 72 3.3 Skouby, Megan 97 114 .851 Schlapkohl, Stacy 29 66 2.3 VandeVenter, Krista. 54 72 .750 Ausdemore, Wendy 29 66 2.3 VandeVenter, Krista. 54 72 .750 Ausdemore, Wendy 29 61 2.1 VanderPol, Nicole 28 38 .737 Graham, Jenee 38 54 .704 FREE THROWS MADE G Made Made/G Emmert, Abby 29 42 .690 Schlapkohl, Stacy 43 66 .652 Smith, Kristi 29 108 3.7 Nyenhuis, Lindsey 2 4 .500 Skouby, Megan 25 97 3.9 VandeVenter, Krista. 22 54 2.5 Schlapkohl, Stacy 43 66 .652 Smith, Kristi 29 108 3.7 Nyenhuis, Lindsey 2 4 .500 Skouby, Megan 25 54 2.5 Schlapkohl, Stacy 43 .66 .652 Smith, Kristi 29 393 13.6 Ausdemore, Wendy 29 37 3.9 VandeVenter, Krista 29 37 3.5 Skouby, Megan 25 337 13.5 Skouby, Megan 29 107 6.1 Skouby, Megan 29 107 6.1 Skouby, Megan 29 107 6.	Quoie, Zoraa	0	1	.000		
Ausdemore, Wendy 29 62 2.1 Smith, Kristi 29 45 1.6 Nyenhuis, Lindsey 28 37 1.3 Emmert, Abby 29 8 0.3 VanderPol, Nicole 27 1 0.0 FT PERCENTAGE FT ATT Pct FREE THROW ATTEMPTS G Att Att/G Quoie, Zoraa 2 2 1.000 Smith, Kristi 29 126 4.3 Ausdemore, Wendy. 55 61 .902 Skouby, Megan 25 114 4.6 Smith, Kristi 108 126 .857 VandeVenter, Krista. 22 72 3.3 Skouby, Megan 97 114 .851 Schlapkohl, Stacy 29 66 2.3 Vandeventer, Krista. 54 72 .750 Ausdemore, Wendy 29 66 2.3 Vandeventer, Krista. 54 72 .750 Ausdemore, Wendy 29 61 2.1 VanderPol, Nicole 28 38 .737 Graham, Jenee 38 54 .704 FREE THROWS MADE G Made Made/G Emmert, Abby 29 42 .690 Schlapkohl, Stacy 43 66 .652 Smith, Kristi 29 108 3.7 Nyenhuis, Lindsey 2 4 .500 Skouby, Megan 25 97 3.9 Ausdemore, Wendy 29 55 1.9 VandeVenter, Krista. 22 54 2.5 Schlapkohl, Stacy 43 66 .652 Smith, Kristi 29 393 13.6 Ausdemore, Wendy 29 37 3.5 Skouby, Megan 25 37 13.5 Skouby, Megan 25 37 13.5 Skouby, Megan 25 337 13.5 Skouby, Megan 27 133 4.9 Skouby, Megan 29 107 3.7 Skouby	Graham, Jenee	0	5	.000		•
Smith, Kristi						
Nyenhuis, Lindsey 28 37 1.3						
Emmert, Abby						
VanderPol, Nicole 27 1 0.00 FT PERCENTAGE FT ATT Pct FREE THROW ATTEMPTS G Att Att/G Quoie, Zoraa						
FT PERCENTAGE FT ATT Pct FREE THROW ATTEMPTS G Att Att/Gramman Commerce (1) (1) (1) (1) (1) (1) (1) (1) (1) (1)						
Quoie, Zoraa					VanderPol, Nicole 27 1	0.0
Quoie, Zoraa		FT	ATT	Pct	FREE THROW ATTEMPTS G Att	Att/G
Ausdemore, Wendy 55 61 .902 Skouby, Megan 25 114 4.6 Smith, Kristi 108 126 .857 VandeVenter, Krista. 22 72 3.3 Skouby, Megan 97 114 .851 Schlapkohl, Stacy 29 66 2.3 VandeVenter, Krista. 54 72 .750 Ausdemore, Wendy 29 61 2.1 VanderPol, Nicole 28 38 .737 Graham, Jenee 38 54 .704 FREE THROWS MADE G Made Made/G Emmert, Abby 29 42 .690 Schlapkohl, Stacy 43 66 .652 Smith, Kristi 29 108 3.7 Nyenhuis, Lindsey 2 4 .500 Skouby, Megan 25 97 3.9 Ausdemore, Wendy 29 55 1.9 VandeVenter, Krista. 22 54 2.5 Schlapkohl, Stacy 29 43 1.5 Skouby, Megan 25 37 13.5 Skouby, Megan 25 337 13.5 Schlapkohl, Stacy 29 177 6.1 VandeVenter, Krista 22 168 7.6 Schlapkohl, Stacy 29 148 5.1 Graham, Jenee 29 148 5.1 WanderPol, Nicole 27 133 4.9 Nyenhuis, Lindsey 28 131 4.7 Nyenhuis, Lindsey 28 131 4.7 Semmert, Abby 29 107 3.7 Quoie, Zoraa 3 6 2.0 Quoie, Zoraa 3 6 2.0						
Smith, Kristi					-	
Skouby, Megan	Ausdemore, Wendy	55	61	.902	Skouby, Megan 25 114	4.6
VandeVenter, Krista. 54 72 .750 VanderPol, Nicole 28 38 .737 Graham, Jenee 38 54 .704 Emmert, Abby 29 42 .690 Schlapkohl, Stacy 43 66 .652 Nyenhuis, Lindsey 2 4 .500 POINTS G Pts Pts/G Smith, Kristi 29 393 13.6 Ausdemore, Wendy 29 55 1.9 VandeVenter, Krista. 22 54 2.5 Schlapkohl, Stacy 29 43 1.5 Skouby, Megan 25 337 13.5 Skouby, Megan 29 381 13.1 Skouby, Megan 25 337 13.5 Skouby, Megan 29 381 33.1 Skouby, Megan 29 381 33.1 Skouby, Megan 29 381 33.5 Skouby, Megan 29 381 33.1 Skouby, Megan 29 381 33.5 Schlapkohl, Stacy 29 177 6.1 VandeVenter, Krista. 22 168 7.6 Schlapkohl, Stacy 29 177 6.1 Graham, Jenee 29 148 5.1 VanderPol, Nicole 27 133 4.9 VanderPol, Nicole 27 133 4.9 Nyenhuis, Lindsey 28 131 4.7 Emmert, Abby 29 107 3.7 Quoie, Zoraa 3 6 2.0	Smith, Kristi	108	126	.857	VandeVenter, Krista. 22 72	3.3
VanderPol, Nicole 28 38 .737 Graham, Jenee 38 54 .704 Emmert, Abby 29 42 .690 Schlapkohl, Stacy 43 66 .652 Nyenhuis, Lindsey 2 4 .500 FREE THROWS MADE Skouby, Megam 25 97 3.9 Ausdemore, Wendy 29 55 1.9 VandeVenter, Krista. 22 54 2.5 Schlapkohl, Stacy 29 43 1.5 FOINTS G Pts Pts/G Scoring Average G Pts Avg/G Smith, Kristi 29 393 13.6 Ausdemore, Wendy 29 393 13.6 Smith, Kristi 29 393 13.6 Smith, Kristi 29 393 13.6 Swouby, Megan 25 337 13.5 Skouby, Megan 25 337 13.5 Skouby, Megan 25 337 13.5 Schlapkohl, Stacy 29 177 6.1 VandeVenter, Krista 22 168 7.6 Graham, Jenee 29 148 5.1 VanderPol, Nicole 27 133 4.9 VanderPol, Nicole 27 133 4.9 Nyenhuis, Lindsey 28 131 4.7 Emmert, Abby 29 107 3.7	Skouby, Megan	97	114	.851	Schlapkohl, Stacy 29 66	2.3
VanderPol, Nicole 28 38 .737 Graham, Jenee 38 54 .704 Emmert, Abby 29 42 .690 Schlapkohl, Stacy 43 66 .652 Nyenhuis, Lindsey 2 4 .500 FREE THROWS MADE Skouby, Megam 25 97 3.9 Ausdemore, Wendy 29 55 1.9 VandeVenter, Krista. 22 54 2.5 Schlapkohl, Stacy 29 43 1.5 FOINTS G Pts Pts/G Scoring Average G Pts Avg/G Smith, Kristi 29 393 13.6 Ausdemore, Wendy 29 393 13.6 Smith, Kristi 29 393 13.6 Smith, Kristi 29 393 13.6 Swouby, Megan 25 337 13.5 Skouby, Megan 25 337 13.5 Skouby, Megan 25 337 13.5 Schlapkohl, Stacy 29 177 6.1 VandeVenter, Krista 22 168 7.6 Graham, Jenee 29 148 5.1 VanderPol, Nicole 27 133 4.9 VanderPol, Nicole 27 133 4.9 Nyenhuis, Lindsey 28 131 4.7 Emmert, Abby 29 107 3.7		54	72	.750	-	2.1
Graham, Jenee					· · · · · · · · · · · · · · · · · · ·	
Emmert, Abby					EDEE TUDONG MADE C Mada	Mada/a
Schlapkohl, Stacy 43 66 .652 Smith, Kristi					FACE INCOME G MADE G MADE	Made/G
Nyenhuis, Lindsey 2 4 .500 Skouby, Megan 25 97 3.9 Ausdemore, Wendy 29 55 1.9 VandeVenter, Krista. 22 54 2.5 Schlapkohl, Stacy 29 43 1.5 POINTS G Pts Pts/G SCORING AVERAGE G Pts Avg/G Smith, Kristi 29 393 13.6 Ausdemore, Wendy 29 381 13.1 Skouby, Megan 25 337 13.5 Skouby, Megan 25 337 13.5 Ausdemore, Wendy 29 177 6.1 VandeVenter, Krista. 22 168 7.6 VandeVenter, Krista. 22 168 7.6 Graham, Jenee 29 148 5.1 Graham, Jenee 29 148 5.1 VanderPol, Nicole 27 133 4.9 Nyenhuis, Lindsey 28 131 4.7 Emmert, Abby 29 107 3.7 Quoie, Zoraa 3 6 2.0 Quoie, Zoraa 3 6 2.0	_					
Ausdemore, Wendy 29 55 1.9 VandeVenter, Krista. 22 54 2.5 Schlapkohl, Stacy 29 43 1.5 POINTS G Pts Pts/G SCORING AVERAGE G Pts Avg/G Smith, Kristi 29 393 13.6 Ausdemore, Wendy 29 381 13.1 Skouby, Megan 25 337 13.5 Schlapkohl, Stacy 29 177 6.1 VandeVenter, Krista. 22 168 7.6 VandeVenter, Krista. 22 168 7.6 Graham, Jenee 29 148 5.1 VanderPol, Nicole 27 133 4.9 Nyenhuis, Lindsey 28 131 4.7 Emmert, Abby 29 107 3.7 Quoie, Zoraa 3 6 2.0 Ausdemore, Wendy 29 107 3.7 Emmert, Abby 29 107 3.7 Emmert, Abby 29 107 3.7 Quoie, Zoraa 3 6 2.0						
VandeVenter, Krista. 22 54 2.5 Schlapkohl, Stacy 29 43 1.5 POINTS G Pts Pts/G SCORING AVERAGE G Pts Avg/G Smith, Kristi 29 393 13.6 Smith, Kristi 29 393 13.6 Ausdemore, Wendy 29 381 13.1 Skouby, Megan 25 337 13.5 Skouby, Megan 25 337 13.5 Schlapkohl, Stacy 29 177 6.1 VandeVenter, Krista. 22 168 7.6 VandeVenter, Krista. 22 168 7.6 Schlapkohl, Stacy 29 176 6.1 Graham, Jenee 29 148 5.1 Graham, Jenee 29 148 5.1 VanderPol, Nicole 27 133 4.9 Nyenhuis, Lindsey 28 131 4.7 Semmert, Abby 29 107 3.7 Quoie, Zoraa 3 6 2.0 Quoie, Zoraa 3 6 2.0	Nyenhuis, Lindsey	2	4	.500	_ ·	3.9
POINTS G Pts Pts/G SCORING AVERAGE G Pts Avg/G Smith, Kristi					Ausdemore, Wendy 29 55	1.9
POINTS G Pts Pts/G SCORING AVERAGE G Pts Avg/G Smith, Kristi					VandeVenter, Krista. 22 54	2.5
Smith, Kristi						1.5
Smith, Kristi	POINTS	G	Pts	Pts/G	SCORING AVERAGE G Pts	Avg/G
Ausdemore, Wendy 29 381 13.1 Skouby, Megan 25 337 13.5 Skouby, Megan 25 337 13.5 Ausdemore, Wendy 29 381 13.1 Schlapkohl, Stacy 29 177 6.1 VandeVenter, Krista. 22 168 7.6 VandeVenter, Krista. 22 168 7.6 Schlapkohl, Stacy 29 177 6.1 Graham, Jenee 29 148 5.1 Graham, Jenee 29 148 5.1 VanderPol, Nicole 27 133 4.9 VanderPol, Nicole 27 133 4.9 Nyenhuis, Lindsey 28 131 4.7 Nyenhuis, Lindsey 28 131 4.7 Emmert, Abby 29 107 3.7 Quoie, Zoraa 3 6 2.0 Quoie, Zoraa 3 6 2.0						
Skouby, Megan	-					
Schlapkohl, Stacy 29 177 6.1 VandeVenter, Krista. 22 168 7.6 VandeVenter, Krista. 22 168 7.6 Schlapkohl, Stacy 29 177 6.1 Graham, Jenee 29 148 5.1 Graham, Jenee 29 148 5.1 VanderPol, Nicole 27 133 4.9 VanderPol, Nicole 27 133 4.9 Nyenhuis, Lindsey 28 131 4.7 Nyenhuis, Lindsey 28 131 4.7 Emmert, Abby 29 107 3.7 Emmert, Abby 29 107 3.7 Quoie, Zoraa 3 6 2.0 Quoie, Zoraa 3 6 2.0					_ _ _	
VandeVenter, Krista. 22 168 7.6 Schlapkohl, Stacy 29 177 6.1 Graham, Jenee 29 148 5.1 Graham, Jenee 29 148 5.1 VanderPol, Nicole 27 133 4.9 VanderPol, Nicole 27 133 4.9 Nyenhuis, Lindsey 28 131 4.7 Nyenhuis, Lindsey 28 131 4.7 Emmert, Abby 29 107 3.7 Emmert, Abby 29 107 3.7 Quoie, Zoraa 3 6 2.0 Quoie, Zoraa 3 6 2.0	Skouby, Megan	25	337	13.5	Ausdemore, Wendy 29 381	13.1
VandeVenter, Krista. 22 168 7.6 Schlapkohl, Stacy 29 177 6.1 Graham, Jenee 29 148 5.1 Graham, Jenee 29 148 5.1 VanderPol, Nicole 27 133 4.9 VanderPol, Nicole 27 133 4.9 Nyenhuis, Lindsey 28 131 4.7 Nyenhuis, Lindsey 28 131 4.7 Emmert, Abby 29 107 3.7 Emmert, Abby 29 107 3.7 Quoie, Zoraa 3 6 2.0 Quoie, Zoraa 3 6 2.0	Schlapkohl, Stacy	29	177	6.1	VandeVenter, Krista. 22 168	7.6
Graham, Jenee						
VanderPol, Nicole 27 133 4.9 VanderPol, Nicole 27 133 4.9 Nyenhuis, Lindsey 28 131 4.7 Nyenhuis, Lindsey 28 131 4.7 Emmert, Abby 29 107 3.7 Emmert, Abby 29 107 3.7 Quoie, Zoraa 3 6 2.0 Quoie, Zoraa 3 6 2.0						
Nyenhuis, Lindsey 28 131 4.7 Emmert, Abby 29 107 3.7 Quoie, Zoraa 3 6 2.0 Quoie, Zoraa 3 6 2.0						
Emmert, Abby 29 107 3.7 Emmert, Abby 29 107 3.7 Quoie, Zoraa 3 6 2.0 Quoie, Zoraa 3 6 2.0						
Quoie, Zoraa 3 6 2.0 Quoie, Zoraa 3 6 2.0						
	_				-	
Team	Quoie, Zoraa	3	6	2.0		
					Team	0.0

Iowa Hawkeye Basketball Iowa Category Leaders (as of Feb 25, 2007) All games

REBOUNDS	G	Reb	Reb/G	ASSISTS G	No.	A/G
Graham, Jenee		227	7.8	Smith, Kristi 29	121	4.2
VandeVenter, Krista.		138	6.3	Graham, Jenee 29		3.1
Ausdemore, Wendy		134	4.6	Ausdemore, Wendy 29		2.4
		115				2.2
Skouby, Megan			4.6	VandeVenter, Krista. 22		
Schlapkohl, Stacy	29	74	2.6	Emmert, Abby 29	44	1.5
REBOUND AVERAGE	G	Reb	Avg/G	STEALS G	No.	S/G
Graham, Jenee	29	227	7.8	Smith, Kristi 29	48	1.7
VandeVenter, Krista.	22	138	6.3	VandeVenter, Krista. 22	28	1.3
Ausdemore, Wendy		134	4.6	Graham, Jenee 29		0.9
Skouby, Megan		115	4.6	Ausdemore, Wendy 29		0.7
VanderPol, Nicole		72	2.7	Skouby, Megan 25		0.5
vanderror, Nicole	21	72	2.7	Skouby, Megan 23	13	0.5
OFFENSIVE REBOUNDS	G	No.	Avg/G	BLOCKED SHOTS G		Blk/G
Graham, Jenee		72	2.5	Skouby, Megan 25		1.4
VandeVenter, Krista.		52	2.4	Ausdemore, Wendy 29		0.5
Ausdemore, Wendy		41	1.4	VandeVenter, Krista. 22		0.5
Skouby, Megan		36	1.4	Graham, Jenee 29		0.2
VanderPol, Nicole	27	29	1.1	Schlapkohl, Stacy 29	5	0.2
DEFENSIVE REBOUNDS	G	No.	Avg/G	MINUTES G		Min/G
Graham, Jenee	29	155	5.3	Smith, Kristi 29	984	33.9
Ausdemore, Wendy	29	93	3.2	Ausdemore, Wendy 29	934	32.2
VandeVenter, Krista.		86	3.9	Graham, Jenee 29		31.2
Skouby, Megan		79	3.2	Skouby, Megan 25		27.2
Schlapkohl, Stacy		56	1.9	VandeVenter, Krista. 22		30.8
Smith, Kristi		56		vandeventer, Krista. 22	070	50.0
Smith, Kristi	23	36	1.9			
FOULS	G	No.	Per/G	TURNOVERS G	No.	TO/G
Smith, Kristi		79	2.7	Smith, Kristi 29	97	3.3
Graham, Jenee		74	2.6	Ausdemore, Wendy 29		2.9
Skouby, Megan		68	2.7	VandeVenter, Krista. 22		2.9
Ausdemore, Wendy		66	2.3	Graham, Jenee 29		2.0
-						
VanderPol, Nicole	4/	58	2.1	Emmert, Abby 29		1.6
FOULOUTS	G	No.		Schlapkohl, Stacy 29	46	1.6
Skouby, Megan	25	3				
Smith, Kristi						
	29	3				
Ausdemore, Wendy VanderPol, Nicole	29	3 3				

Iowa Hawkeye Basketball Iowa Overall/Conference Statistics (as of Feb 25, 2007) All games

				177 T D A T.T	. стат	ידפיידרים					1		CON	FFDFN	ירד כידי	ATISTI	.cg			1
SUMMARY	GP-GS I			3PT%		R/G					GP-GS			3PT%		% R/G				
DOMMAKI				3110				. 511						JI 1 0						
Smith, Kristi	29-29	33.9	.444	.517	.857	2.3	4.2	48	2	13.6	16-16	35.6	.439	.593	.86	2 2.2	4.	7 28	3 2	15.0
Skouby, Megan		27.2	.465	.000	.851		1.2		36	13.5	12-10	26.7	.439	.000						12.5
Ausdemore, Wendy		32.2	.452	.431	.902		2.4			13.1	16-16	33.4	.494	.519						15.2
VandeVenter, Krista.		30.8	.385	.000	.750		2.2			7.6	16-16	33.6	.350	.000						7.7
Schlapkohl, Stacy		16.9	.427	.000	.652		0.7		5	6.1	16-4	12.8	.333	.000						3.4
Graham, Jenee		31.2	.423	.000	.704		3.1		7	5.1	16-16	29.4	.353	.000					_	3.9
VanderPol, Nicole		12.5	.491	.500	.737		0.4		2	4.9	16-2	13.3		1.000					_	5.9
Nyenhuis, Lindsey		12.3	.368	.356	.500		1.1		0	4.7	15-0	9.9	.397	.365						4.7
Emmert, Abby		15.7	.333	.276	.690		1.5		0	3.7	16-0	14.3	.255	.158						2.4
Quoie, Zoraa		5.7	.500		1.000		1.0		0	2.0	10 0			. 150		0.5		,	, ,	
Total		3.,	.430	.411		35.0		_	77	68.3	16		.417	.461	78	5 33.6	16	g 110	38	67.3
Opponents			.447	.355		34.4				71.8	16		.462	.344		8 34.8				72.9
opponents	2,5			. 3 3 3	. / 1 3	31.1	13.0	233	101	71.0	10		.402	.511	.,2	0 54.0		J 140	, 05	12.5
			0	WERAT.I	. стат	ידפידרפ	3				1		CON	FEREN	CE ST	ATISTI	.cs			1
SCORING	FG-F			'G-FGA		FT-E		FT%		PTS/G	FG-FG			-FGA		FT-F		FT%	PTS	PTS/G
Smith, Kristi	120-2	70 .44	14 4	5-87	.517	108-1	L26	.857	393	13.6	76-17	3 .439	32	-54	.593	56-6	5	.862	240	15.0
Skouby, Megan	120-2	58 .46	55	0-0	.000	97-1	L14	.851	337	13.5	54-12	3 .43	9 0	- 0	.000	42-4	9	.857	150	12.5
Ausdemore, Wendy	132-2			2-144		55-6		.902	381	13.1	82-16			-77	.519	39-4		.975	243	15.2
VandeVenter, Krista.	57-14			0-0	.000	54-7	72	.750		7.6	43-12			-0	.000	37-5		.712	123	7.7
Schlapkohl, Stacy	67-1			0-0	.000	43-6		.652		6.1	21-63				.000	13-2		.591	55	3.4
Graham, Jenee	55-13			0-5	.000	38-5		.704		5.1	24-68			-3	.000	15-2		.652	63	3.9
VanderPol, Nicole	52-10			1-2	.500	28-3		.737	133	4.9	37-67				.000	20-2		.741	95	5.9
Nyenhuis, Lindsey	46-12			7-104		2-4		.500		4.7	25-63				.365	1-2		.500	70	4.7
Emmert, Abby	35-1			8-29	.276	29-4		.690		3.7	14-55				.158	7-1		.538	38	2.4
Quoie, Zoraa				0-1	.000	2-2		.000	6	2.0										
Total		595 .43		3-372		456-5			1981	68.3	376-90	1 .41	7 95	-206	.461	230-2	93	.785	1077	67.3
Opponents		701 .44		1-482		392-5			2083	71.8	420-90			-241		243-3			1166	72.9
																	-			
			o	VERALI	L STAT	ISTICS	3						CON	FEREN	CE ST	ATISTI	CS			
TOTALS	O-REB I			PF				/TO 1	Hi Pts	s		D-REB :			FO				Hi Pt	
																				_
Smith, Kristi	10	56	66	79	3 1	.21 9	97	1.2	2!	5	5	30	35	39	1	75	52	1.4	2	:5
Skouby, Megan	36	79	115	68	3	31 4	15	0.7	2	5	20	33	53	30	2	15	20	0.8	2	:5
Ausdemore, Wendy	41	93	134	66	3	70 8	33	0.8	29	9	23	50	73	34	2	35	50	0.7	2	9
VandeVenter, Krista.	52	86	138	44	0	48 6	53	0.8	23	3	45	69	114	36	0	43	50	0.9	2	0
Schlapkohl, Stacy	18	56	74	41	0	20 4	16	0.4	24	4	6	25	31	20	0	8	15	0.5	1	.1
Graham, Jenee	72	155	227	74	0	90 5	59	1.5	14	4	31	63	94	44	0	47	29	1.6	1	.2
VanderPol, Nicole	29	43	72	58	1	11 3	30	0.4	17	7	21	25	46	37	1	6	20	0.3	1	.7
Nyenhuis, Lindsey	15	28	43	18	0	31 1	L4	2.2	13	3	5	7	12	7	0	13	9	1.4	1	.3
Emmert, Abby	10	25	35	51	0	44 4	16	1.0	1	7	4	10	14	30	0	27	25	1.1		6
Quoie, Zoraa	0	2	2	1	0	3	2	1.5	4	4										
Total	339	677	1016	500	10 4	69 49	9	0.9	103	3	199	338	537	277	6	269 2	78	1.0	10	3
Opponents	354	643	997	554	16 4	34 42	22	1.0	93	3	199	358	557	295	8 :	261 2	45	1.1	9	3

BIG TEN TOURNAMENT CAREER STATISTICS FOR ACTIVE PLAYERS

Wendy Ausdemore														
Opponent	Min.	FG-FGA	PCT	3-PT. FG	PCT	FT-FTA	PCT	REB	PF	Α	TO	BLK	STL	PTS
vs. Michigan State ('06)	20	5-8	.625	1-4	.250	1-1	1.000	3	1	0	6	0	1	12
Abby Emmert														
Opponent	Min.	FG-FGA	PCT	3-PT. FG	PCT	FT-FTA	PCT	REB	PF	Α	то	BLK	STL	PTS
vs. Michigan ('05)	15	1-3	.333	0-2	.000	6-6	1.000	3	0	3	3	0	1	8
vs. Penn State ('05)	3	0-0	.000	0-0	.000	0-0	.000	0	0	1	1	0	0	0
vs. Michigan State ('06)	5	0-1	.000	0-0	.000	0-0	.000	0	0	0	1	0	0	0
Jenee Graham														
Opponent	Min.	FG-FGA	PCT	3-PT. FG	PCT	FT-FTA	PCT	REB	PF	Α	то	BLK	STL	PTS
vs. Michigan ('05)	17	0-1	.000	0-0	.000	2-2	1.000	2	1	1	0	0	0	2
Lindsey Nyenhuis														
Opponent	Min.	FG-FGA	PCT	3-PT. FG	PCT	FT-FTA	PCT	REB	PF	Α	то	BLK	STL	PTS
vs. Michigan State ('06)	4	0-2	.000	0-2	.000	0-0	.000	0	0	0	0	0	0	0
Stacy Schlapkohl														
Opponent	Min.	FG-FGA	PCT	3-PT. FG	PCT	FT-FTA	PCT	REB	PF	Α	то	BLK	STL	PTS
vs. Michigan ('05)	9	0-1	.000	0-0	.000	2-2	1.000	0	0	0	0	0	0	2
Megan Skouby														
Opponent	Min.	FG-FGA	PCT	3-PT. FG	PCT	FT-FTA	PCT	REB	PF	Α	то	BLK	STL	PTS
vs. Michigan State ('06)	31	3-5	.600	0-0	.000	7-8	.875	7	4	0	2	1	1	13
Kristi Smith														
Opponent	Min.	FG-FGA	PCT	3-PT. FG	PCT	FT-FTA	PCT	REB	PF	Α	то	BLK	STL	PTS
vs. Michigan State ('06)	35	3-6	.500	2-3	.667	1-2	.500	3	3	4	5	0	2	9
Nicole VanderPol														
Opponent	Min.	FG-FGA	PCT	3-PT. FG	PCT	FT-FTA	PCT	REB	PF	Α	то	BLK	STL	PTS
vs. Michigan State ('06)	1	0-0	.000	0-0	.000	0-0	.000	0	0	0	0	0	0	0
Krista VandeVenter														
Opponent	Min.	FG-FGA	PCT	3-PT. FG	PCT	FT-FTA	PCT	REB	PF	Α	то	BLK	STL	PTS
vs. Michigan ('05)	29	2-5	.400	0-0	.000	1-2	.500	6	2	1	2	0	1	5
vs. Penn State ('05)	36	1-2	.500	0-0	.000	1-2	.500	8	3	1	3	0	1	3
vs. Michigan State ('06)	31	2-3	.667	0-0	.000	4-6	.667	3	2	2	2	0	2	8



University of lova Women & Basketball

Iowa Post-Season Records

IOWA NCAA TOURNAMENT RECORDS

IOWA NC	AA TOURNAMENT RECORDS
<u>Individual</u>	
	_32, Tangela Smith vs. UMass, 1998
FG	_13, Michelle Edwards vs. S.F. Austin, 1988
FGA	_22, Michelle Edwards vs. S.F. Austin, 1988
3pt. FG	_5, Arneda Yarbrough vs. Mount St. Mary's, 1994
	5, Arneda Yarbrough vs. Alabama, 1994
3pt. FGA	_13, Arneda Yarbrough vs. Mount St. Mary's, 1994
FT	_8, Lisa Long vs. Louisiana Tech, 1987
	8, Tangela Smith vs. UMass, 1998
	8, Laurie Aaron vs. Ohio State, 1993
FTA	_12, Tangela Smith vs. UMass, 1998
Rebounds	17, Shanda Berry vs. Southern California, 1988
Assists	11, Jolette Law vs. Southern California, 1988
Blocks	5, Tangela Smith vs. Butler, 1996
Steals	7, Laurie Aaron vs. Old Dominion, 1993
<u>Team</u>	
Points	_89 vs. Oregon, 2001
FG	_34 vs. S.F. Austin, 1988
	34 vs. Tennessee Tech, 1989
FGA	_75 vs. Alabama, 1994
FG%	_61.8% vs. Tennessee Tech (34-of-55), 1989
3pt. FG	_9 vs. Alabama, 1994
3pt. FGA	_20 vs. Alabama, 1994
FT	_28 vs. Tennessee, 1993
FTA	_34 vs. Tennessee, 1993
FT%	88.2% vs. Virginia Tech (15-of-17), 2004
Rebounds	_48 vs. Southern California, 1988
A ! - 4 -	04 0


IOWA BIG TEN TOURNAMENT RECORDS

Assists _____24 vs. Southern California, 1988
Blocks ____8 vs. Virginia Tech, 2004
Steals _____18 vs. S.F. Austin, 1988

<u>inaiviauai</u>	
Points	28, Tangela Smith vs. Ohio State, 1998
FG	12, Tangela Smith vs. Ohio State, 1998
FGA	21, Lindsey Meder vs. Northwestern, 2000
3pt. FG	5, Leah Magner vs. Illinois, 2001
3pt. FGA	11, Leah Magner vs. Northwestern, 2000
FT	11, Cara Consuegra vs. Purdue, 2001
FTA	14, Cara Consuegra vs. Purdue, 2001
Rebounds	15, Randi Peterson vs. Indiana, 2001
Assists	9, Cara Consuegra vs. Illinois, 2001
Blocks	5, Jamie Cavey vs. Penn State, 2005
Steals	6, Randi Peterson vs. Northwestern, 2000
<u>Team</u>	
Points	87 vs. Indiana, 1997
FG	31 vs. Illinois, 2001
FGA	67 vs. Northwestern, 1999
	67 vs. Indiana, 2001
FG%	58.3% vs. Minnesota (28-of-48), 2003
3pt. FG	10 vs. Illinois, 2001
3pt. FGA	21 vs. Northwestern, 2000
	21 vs. Illinois, 2001
FT	28 vs. Indiana, 2001
	35 vs. Indiana, 2001
FT%	1.000 vs. Purdue (12-of-12), 1998
	52 vs. Northwestern, 2003
Assists	22 vs. Illinois, 2001
Blocks	7 vs. Northwestern, 1997
Steals	15 vs. Illinois, 1997

IOWA WNIT RECORDS

	I KLOOKDS
<u>Individual</u>	
Points	_23, Jamie Cavey vs. Creighton, 2005
FG	9, Jamie Cavey vs. Marquette, 2003
	9, Jamie Cavey at SMS, 2005
FGA	_19, Crystal Smith vs. Arkansas State, 2005
	19, Jamie Cavey at SMS, 2005
3pt. FG	_4, Jenna Armstrong at SMS, 2005
	6, Kristi Faulkner vs. Marquette, 2003
	6, Johanna Solverson vs. Marquette, 2003
FT	7, Kristi Faulkner vs. Marquette, 2003
	8, Jamie Cavey vs. Arkansas State, 2005
	_13, Jamie Cavey at SMS, 2005
	8, Johanna Solverson, at SMS, 2005
	_4, Jennie Lillis vs. Marquette, 2003
	5, Crystal Smith vs Creighton, 2005
	_0, 0.7000 0 10 0.0.9, 2000
Team	
	93 vs. Saint Louis, 2003
	35 vs. Saint Louis, 2003
	68 vs. Saint Louis, 2003
	52.9% at Nebraska (27-of-51), 2005
	_9 at SMS, 2005
	_20 vs. Marquette, 2003
	19 vs. Saint Louis, 2003
	22 vs. Saint Louis, 2003
	88.2% vs. Marquette (15-of-17), 2003
	57 vs. Saint Louis, 2003
	26 at SMS, 2005
Blocks	4 vs. Saint Louis, 2003
DIJON3	4 vs. Marquette, 2003
Stoals	_12 vs. Creighton, 2005
Jicais	_ 12 vs. Oreignion, 2005





Individual



University of loyva

Updated Individual and Team Top

INI	DIVIDUAL TOP	10		
SCC	RING			
	Player	Pts	Avg	Year
1	Cindy Haugejorde	672	23.2	79-80
2	Franthea Price	614	21.2	89-90 77-78
4	Michelle Edwards	621	20.1	87-88
5	Tangela Smith	577	19.9	97-98
6	Lindsey Meder	516	19.1	99-00
8	Affly Herrig Cindy Haugeiorde	504 539	18.7	78-79
9.	Crystal Smith	499	17.2	05-06
10.	Player Cindy Haugejorde Franthea Price Cindy Haugejorde Franthea Price Cindy Haugejorde Michelle Edwards Tangela Smith Lindsey Meder Amy Herrig Cindy Haugejorde Crystal Smith Crystal Smith Jamie Cavey	556	16.8	04-05
DEE	BOUNDING	407	10.0	03-04
	Blover	Reb	Avg.	Year
1	Cindy Haugejorde Cindy Haugejorde Amy Herrig Cindy Haugejorde Lisa Long Jerica Watson	300	13.0	77-78
2	Cindy Haugejorde	237	11.9	76-77
3	Amy Herrig Cindy Haugeiorde	30b 295	11.3	79-80
5.	Lisa Long	267	9.5	84-85
6.	Jerica Watson	264	9.4	01-02
7	Jenni Mayer	196	9.3	75-76
9	Shanda Berry	276 282	9.2 9.1	86-87
10.	Jenni Mayer Shanda Berry Lisa Long Randi Peterson	273	8.8	00-01
ASS	SISTS			
1	PlayerCara Consuegra	Ast	Avg	Year
2	Cara Consuegra Cara Consuegra	191	b.2	UU-U1 gg_gg
3.	Cara Consuegra	138	5.1	99-00
4.	Lisa Anderson	128	4.7	83-84
5	April Calhoun	153	4.6	02-03
6	Nadine Domond	135	4.5	96-97
8	Karen Clavton	113	4.3	95-96
o	Jolette Law	132	4.3	88-89
10	Kristi Smith	121	4.2	06-07
	Jolette Law	122	4.2	89-90
	Cara Consuegra Cara Consuegra Lisa Anderson April Calhoun Nadine Domond Michelle Edwards Karen Clayton Jolette Law Kristi Smith Jolette Law Steph Schueler Laurie Aaron	122	4.2 4.2	91-92
STE	214			
	Player Laurie Aaron	Steals	Avg	Year
1	Laurie Aaron	122	3.9	92-93
2	Laurie Aaron	101	3.5	91-92
3	Laurie Aaron Franthea Price Franthea Price Michelle Edwards Lynn Kennedy Jerica Watson Steph Schueler Crystal Smith	95	3.0	89-99
4.	Michelle Edwards	89	2.9	87-88
6.	Lynn Kennedy	79	2.7	85-86
7	Jerica Watson	72	2.6	01-02
a	Crystal Smith	/b	2.6	90-91
10	Crystal Smith Crystal Smith	80	2.4	03-04
FG I	PERCENTAGE			
	PlayerCathy MarxJamie Cavey	FG-FGA	Pct	Year
1	Cathy Marx	71-106	670	91-92
4.	Michelle Edwards Jamie Cavey Tangela Smith Shanda Berry Toni Foster Cathy Marx Cathy Marx	265-457	.580	87-88
5.	Jamie Cavey	190-338	.562	03-04
6	Tangela Smith	240-429	559	97-98
8	Snanda Berry	205-368	55/	88-89 90-91
0	Cathy Marx	139-251	.554	93-94
10	Cathy Marx Cindi Gaule	80-145	.552	92-93
3-P1	FG PERCENTAGE Player Franthea Price Kristi Smith Franthea Price Lindsey Meder Kristi Faulkner Lindsey Meder Wendy Ausdemore Kristi Faulkner Lindsey Indise Lindsey Meder Wendy Ausdemore Lindsey Meder Wendy Ausdemore Lindsey Meder	(min. 45 att.)	Dct	Voor
1.	Franthea Price	28-46	.608	rear 87-88
2.	Kristi Smith	45-87	.517	06-07
3.	Franthea Price	47-108	.451	89-90
4	Lindsey Meder	49-114	449	98-99
5	Kristi Faulkner	57-129	442	03-04
ö	Wendy Ausdemore	84-194	433	01-02
8.	Kristi Smith	22-53	.415	05-06
9.	Nicole Tunsil	23-56	.411	93-94
10	Leah Magner	48-121	397	00-01
FT I	PERCENTAGE (min. Player Lindsey Meder Kristi Faulkner Kristi Faulkner Kristi Faulkner Kristi Faulkner Kristi Smith Megan Skouby Crystal Smith Lynn Oberbilling Lisa Anderson Amy Herrig Cara Consuegra	65 att.)	Pct	Voar
1.	Lindsev Meder	101-113	.894	00-01
2.	Kristi Faulkner	145-165	.879	02-03
3.	Kristi Faulkner	92-106	.868	03-04
4	Kristi Smith	108-126	.857	06-07
5	megan Skouby	9/-114	851	06-07
7	L vnn Oherhilling	123-147 56-66	030	77-78
8.	Lisa Anderson	71-84	.845	80-81
9.	Amy Herrig	103-125	.824	97-98
10	Cara Consuegra	122-149	819	99-00

TEAM TOP 10 SCORING

sco	RING		
١,	Year	Pts	Avg
1	1987-88	2406	77.6
2. —	2000-01	2220	76.7
] <u>4</u> ——	1989-90	2210	76.3
	2001-02	2209	76.2
6	1988-89	2406 1927 2220 2210 2209 2409 2129 2258	75.3
7	2003-04	2129	73.4
8	1992-93	2258	72.8
9	1980-81	1816 2097	72.6
l .		2097	12.3
REB	OUNDING Year	Reb. 965 1298 1297 11144 1173 1131 1167 1105 1067 983 1210	Ava
1.	1977-78	965	41.9
	1995-96	1298	41.9
3	1992-93	1297	41.8
4	1994-95	1144	40.9
5	1978-79	11/3	40.4
7	2001-02	1167	40.3
8.	1984-85	1105	39.5
	1999-00	1067	39.5
10	1980-81	983	39.0
		1210	39.0
ASS	ISTS Year	Ast. 287 572 518 567 490 486 485	Ava
1	1981-82	287	19.1
2.	2000-01	572	18.5
3	2001-02	518	17.9
4	2002-03	567	17.2
5	1991-92	490	16.9
0	2003-06	400	10.0 16.7
9. —	1986-87	512	16.5
	1990-91	432 512 494	16.5
	1995-96	428	16.5
STE			
	Year	Steals	Avg
1. —	1988-89	414	12.9
3	1991-99	393 365	12.7
4.	1989-90	349	12.0
5.	1992-93	345	11.1
6.	1986-87	328	10.6
7	1985-86	298	10.2
8	1990-91	301	10.0
9	1983-84 2000-01	Steals 414 393 365 349 345 328 298 301 258 299	9.6
	FG PERCENTAC		
	Year	3PT-3PTA	Pct.
1	2006-07	153-372	411
2	1989-90	80-200	.400
3	1907-00	33-60 93 247	
5. —	2000-01	175-473	.370
6.	1993-94	51-139	.367
7.	2003-04	176-483	.364
8	2005-06	142-395	.359
10	2001-02	163-372 80-200 33-86 93-247 175-473 51-139 176-483 142-395 199-554 35-100	359 350
		05-100	550
	PERCENTAGE Year	FG-FGA	Pct.
1		007 2000	406
2.	1985-86	040-1131	.407
3	1988-89	977-2018	.484
5	1990-91	822-1732	.475
7. —	2004-05	858-1831	.470
8.	1989-90	893-1922	.465
	1996-97	801-1721	.465
10	1997-98	928-1919 977-2018 822-1732 842-1793 858-1831 893-1922 801-1721 769-1662	463
FT P	PERCENTAGE	ET_ETA	Dot
1.	2006-07	FT-FTA_ 456-579 433-563 447-588 338-455 512-689 510-709	.788
2.	2003-04	433-563	.769
3.	2005-06	447-588	.760
4.	1980-81	338-455	.744
5.	2002-03	512-689	.743
6	2000-01	510-709	.719
/	1999-00	396-557	.711
o	1981-82	309-440	./04
J	1996-97	510-709 396-557 433-615 309-440 342-487	702
	.000 0.		., 02





University of Joyva

Updated Iowa Sophomore and Junior Records

SCORING SCORING Kristi Faulkner (2002-03) ______ 539 1 Michelle Edwards (1086-87) 2. Lindsey Meder (1999-00)_____ 516 3. Cindy Haugejorde (1977-78) ______484 4. Tiffany Gooden (1995-96) ______481 5. 475 429 6. 7. Franthea Price (1987-88) ______423 8. Tangela Smith (1995-96) ______422 9. Kristi Smith (2006-07) 393 10. Wendy Ausdemore (2006-07) _____ 381 **BLOCKS BLOCKS** 1. Tangela Smith (1996-97) Toni Foster (1990-91) 40 3. Megan Skouby (2006-07) 36 4. Jennie Lillis (2001-02) 22 Cathy Marx (1992-93) ______21 Jenny Noll (1994-95) _____ 21 **REBOUNDS REBOUNDS** 1. Cindy Haugejorde (1997-78) _____ 300 Lisa Long (1984-85) Toni Foster (1990-91) 267 247 4. Krista VandeVenter (2005-06) 237 Tanglea Smith (1995-96) _____ 218 6. Jenee Graham (2006-07) ___ **3-POINTERS MADE 3-POINTERS MADE** 1. Wendy Ausdemore (2006-07) 62 2. Lindsey Meder (1999-00)_____ 60 3. Kristi Smith (2006-07) ______45 4. Lindsey Nyenhuis (2006-07) ______37

ASSISTS

1.	Cara Consuegra (1998-99)	153
	April Calhoun (2002-03)	153
3.	Kristi Smith (2006-07)	121
4.	Steph Schuler (1988-89)	105
5.	Michelle Edwards (1985-86)	98

Nadine Domond (1995-96) 34

SOPHOMORE LEADERS

STEALS

1.	Krista VandeVenter (2005-06)	61
2.	Toni Foster (1990-91)	56
3.	Karen Clayton (1993-94)	55
4.	Nadine Domond (1995-96)	49
	Crystal Smith (2003-04)	49
6.	Kristi Smith (2006-07)	48

JUNIOR LEADERS

561

١.	Michelle Edwards (1986-87)	504
2.	Crystal Smith (2004-05)	556
3.	Kristi Faulkner (2002-03)	539
	Cindy Haugejorde (1978-79)	539
5.	Jennie Lillis (2002-03)	537
6.	Lindsey Meder (2000-01)	523
7.	Jamie Cavey (2003-04)	487
8.	Tiffany Gooden (1996-97)	481
9.	Franthea Price (1988-89)	459
10.	Shanda Berry (1978-88)	449

1.	Toni Foster (1991-92)	47
2.	Jennie Lillis (2002-03)	40
3.	Tangela Smith (1996-97)	39
4.	Lisa Becker (1985-86)	28
5	Jamie Cavey (2003-04)	22

	BOOMBO	
1.	Shanda Berry (1987-88)	263
2.	Toni Foster (1991-92)	243
3.	Lisa Long (1985-86)	240
4.	Jennie Lillis (2002-03)	239
5.	Cindy Haugejorde (1978-79)	235
6	Jenee Graham (2006-07)	227

1.	Lindsey Meder (2000-01)	68
2.	Kristi Faulkner (2002-03)	52
3.	Crystal Smith (2004-05)	49
4.	Leah Magner (2000-01)	48
5.	Nadine Domond (1996-97)	38

ASSISTS

1.	Cara Consuegra (1999-00)	138
2.	Johanna Solverson (2004-05)	136
3.	Nadine Domond (1996-97)	135
4.	Jolette Law (1988-89)	132
5.	Laurie Aaron (1991-92)	123
	Michelle Edwards (1986-87)	123

STEALS

1.	Laurie Aaron (1991-92)	101
2.	Franthea Price (1988-89)	95
3.	Shanda Berry (1988-89)	89
4.	Crystal Smith (2004-05)	80
5.	Michelle Edwards (1986-87)	70
	Johanna Solverson (2004-05)	70

Bold denotes active statistic





University of Joyra Women & Basketball

Updated Iowa Career Leaders

SCOR	ING		
Rank _	_ Pts	Player	Years
1	2080	Cindy Haugejorde	76-80
2.	1906	Lindsey Meder	98-02
3.	1821	Michelle Edwards	84-88
4.	1762	Jennie Lillis	00-04
5.	1742	Franthea Price	86-90
6.	1606	Toni Foster	89-93
7.	 1598	Tangela Smith	94-98
8.	1335	Lisa Becker	83-87
9.	 1319	Amy Herrig	95-99
10.	1283	Necole Tunsil	90-94
11.	1265	Jamie Cavey	01-05
12.	1242	Kristi Faulkner	01-04
13.	1230	Lisa Long	83-87
14.	1193	Crystal Smith	02-06
15.	1160	Tia Jackson	90-95
16.	1147	Cara Consuegra	97-01
17	1137	Cara Consuegra Jolette Law	86-90
18	1129	Lisa Anderson	80-84
10	_ 1100	Shanda Berry	85-89
20	1048	Kim Howard	78-82
21	_ 1046	Pohin Anderson	80-85
21	1040	Robin Anderson	00-03
22	1024	Tiffany Gooden Randi Peterson	94-90
24	_ 930	Sue Reckwith	77.80
25	_ 904	Sue Beckwith	77-00 97.01
26	902	Steph Schueler Lynn Kennedy	07-91
27	001	Look Magner	00-07
		Leah Magner	
20	009	Laurie Aaron	o9-93
29	002	Johanna Solverson	02-
3U	/ 00	Angela Hamblin	95-96
24	751	Magan Skauby	05
31	751	Megan Skouby	05-
31		Megan Skouby	05-
STEAL Rank _	LS Stls	Player	05- Years
STEAL Rank _	L S Stls 321	Player Franthea Price	05- Years 86-90
STEA Rank _ 1 2	LS _Stls _321 _248	Player Franthea Price Laurie Aaron	05- Years 86-90 89-93
STEA I Rank _ 1 2 3	LS _ Stls _ 321 _ 248 _ 235	Player Franthea Price Laurie Aaron Michelle Edwards	95- Years 86-90 89-93 84-88
STEA I Rank _ 1 2 3 4	LSStls	Player Franthea Price Laurie Aaron Michelle Edwards Steph Schueler	Years 86-90 89-93 84-88 87-91
STEAI Rank _ 1 2 3 4 5	LS	Player Franthea Price Laurie Aaron Michelle Edwards Steph Schueler Crystal Smith	Years 86-90 89-93 84-88 87-91 02-06
STEA I Rank _ 1	LS	Player Franthea Price Laurie Aaron Michelle Edwards Steph Schueler Crystal Smith Jolette Law	Years 86-90 89-93 84-88 87-91 02-06 86-90
STEAN Rank 1 2 3 4 5 6 7	LS	Player Franthea Price Laurie Aaron Michelle Edwards Steph Schueler Crystal Smith Jolette Law Jennie Lillis	Years 86-90 89-93 84-88 87-91 02-06 86-90 00-04
STEAI Rank 1 2 3 4 5 6 7 8	LS	Player Franthea Price Laurie Aaron Michelle Edwards Steph Schueler Crystal Smith Jolette Law Jennie Lillis Nadine Domond	Years 86-90 89-93 84-88 87-91 02-06 86-90 00-04 94-98
STEAN Rank _ 1 2 3 4 5 6 7 8	LS	PlayerFranthea Price	Years 86-90 89-93 84-88 87-91 02-06 86-90 00-04 94-98 80-84
STEAN Rank _ 1 2 3 4 5 6 7 8	LS	PlayerFranthea Price	Years 86-90 89-93 84-88 87-91 02-06 86-90 00-04 94-98 80-84
31	LS	PlayerFranthea Price	Years 86-90 89-93 84-88 87-91 02-06 86-90 00-04 94-98 80-84 90-95 89-93
31	LS	PlayerFranthea Price	Years 86-90 89-93 84-88 87-91 02-06 86-90 00-04 94-98 80-84 90-95 89-93 97-01
31	LS	Player	Years 86-90 89-93 84-88 87-91 02-06 86-90 00-04 94-98 80-84 90-95 89-93 97-01 02-
\$TEAI Rank _ 1 2 3 4 55 66 7 88 101 112 13 14 14.	LS	Player	Years 86-90 89-93 84-88 87-91 02-06 86-90 00-04 94-98 80-84 90-95 89-93 97-01 02- 83-87
\$TEAI Rank _ 1 2 3 4 55 66 7 88 101 112 13 14 14.	LS	PlayerFranthea Price	Years 86-90 89-93 84-88 87-91 02-06 86-90 00-04 94-98 80-84 90-95 89-93 97-01 02- 83-87
STEAI Rank _ 1 2 3 4 5 6 7 8 111 112 113 114 115 1	LS	Player Franthea Price Laurie Aaron Michelle Edwards Steph Schueler Crystal Smith Jolette Law Jennie Lillis Nadine Domond Lisa Anderson Tia Jackson Toni Foster Cara Consuegra Johanna Solverson Lynn Kennedy Shanda Berry	Years 86-90 89-93 84-88 87-91 02-06 86-90 00-04 94-98 80-84 90-95 89-93 97-01 02- 83-87
\$TEAI Rank _ 1 2 3 4 55 66 77 88 101 111 121 131 141 155 53-POII \$\$	LS	Player	Years 86-90 89-93 84-88 87-91 02-06 86-90 00-04 94-98 80-84 90-95 89-93 97-01 02- 83-87 85-89
\$TEAI Rank _ 1 2 3 4 5 6 7 8 10 11 12 13 14 15 5 8 7 8 10 11 12 13 14 15 15 8 15 16 17 17 18 17 18	LS	Player Franthea Price Laurie Aaron Michelle Edwards Steph Schueler Crystal Smith Jolette Law Jennie Lillis Nadine Domond Lisa Anderson Tia Jackson Toni Foster Cara Consuegra Johanna Solverson Lynn Kennedy Shanda Berry GOALS MADE Player	Years 86-90 89-93 84-88 87-91 02-06 86-90 00-04 94-98 80-84 90-95 89-93 97-01 02- 83-87 85-89 Years
\$TEAI Rank _ 1 2 3 4 5 6 7 10 11 12 13 14 15 \$3-POII Rank _ 1 1.	LS	Player Franthea Price Laurie Aaron Michelle Edwards Steph Schueler Crystal Smith Jolette Law Jennie Lillis Nadine Domond Lisa Anderson Tia Jackson Toni Foster Cara Consuegra Johanna Solverson Lynn Kennedy Shanda Berry GOALS MADE Player Lindsey Meder	Years 86-90 89-93 84-88 87-91 02-06 86-90 00-04 94-98 80-84 90-95 89-93 97-01 02- 83-87 85-89 Years 98-02
\$TEAI Rank _ 1 2 3 4 5 6 7 10 11 12 13 14 15 \$3-POII Rank _ 1 1.	LS	Player Franthea Price Laurie Aaron Michelle Edwards Steph Schueler Crystal Smith Jolette Law Jennie Lillis Nadine Domond Lisa Anderson Tia Jackson Toni Foster Cara Consuegra Johanna Solverson Lynn Kennedy Shanda Berry GOALS MADE Player Lindsey Meder	Years 86-90 89-93 84-88 87-91 02-06 86-90 00-04 94-98 80-84 90-95 89-93 97-01 02- 83-87 85-89 Years 98-02
\$TEAI Rank _ 1 2 3 4 5 6 7 8 10 11 12 13 15 15 8 \$3-POII Rank _ 1 2 3 2 3 2 3 2 2.	LS	Player Franthea Price Laurie Aaron Michelle Edwards Steph Schueler Crystal Smith Jolette Law Jennie Lillis Nadine Domond Lisa Anderson Tia Jackson Toni Foster Cara Consuegra Johanna Solverson Lynn Kennedy Shanda Berry GOALS MADE Player Lindsey Meder Leah Magner Kristi Faulkner	Years 86-90 89-93 84-88 87-91 02-06 86-90 00-04 94-98 80-84 90-95 89-93 97-01 02- 83-87 85-89 Years 98-02 98-02 01-04
\$TEAI Rank _ 1 2 3 4 5 6 7 8 10 11 12 13 14 15 \$TEAI Rank _ 1 2 3 4 15 2 3 4 15 12 3 4.	LSStls	Player Franthea Price Laurie Aaron Michelle Edwards Steph Schueler Crystal Smith Jolette Law Jennie Lillis Nadine Domond Lisa Anderson Tia Jackson Toni Foster Cara Consuegra Johanna Solverson Lynn Kennedy Shanda Berry GOALS MADE Player Lindsey Meder Leah Magner Kristi Faulkner Nadine Domond	Years 86-90 89-93 84-88 87-91 02-06 86-90 00-04 94-98 80-84 90-95 89-93 97-01 02- 83-87 85-89 Years 98-02 98-02 01-04 94-98
\$TEAI Rank _ 1 2 3 4 5 10 111 12 13 14 15 2 3 4 5 5 6 17 6 17 6 17 6 17 6 17 6 6 17 6 6 17 6 6 17 6 6 17 6 6 6 6 6 6 6	LS	Player Franthea Price Laurie Aaron Michelle Edwards Steph Schueler Crystal Smith Jolette Law Jennie Lillis Nadine Domond Lisa Anderson Tia Jackson Toni Foster Cara Consuegra Johanna Solverson Lynn Kennedy Shanda Berry GOALS MADE Player Lindsey Meder Leah Magner Kristi Faulkner Nadine Domond Crystal Smith	Years 86-90 89-93 84-88 87-91 02-06 86-90 00-04 94-98 80-84 90-95 89-93 97-01 02- 83-87 85-89 Years 98-02 98-02 01-04 94-98 02-06
\$TEAI Rank _ 1 2 3 4 5 6 111 12 133 144 15 2 3 4 5 6 2 6 5 6	LS	Player Franthea Price Laurie Aaron Michelle Edwards Steph Schueler Crystal Smith Jolette Law Jennie Lillis Nadine Domond Lisa Anderson Tia Jackson Toni Foster Cara Consuegra Johanna Solverson Lynn Kennedy Shanda Berry GOALS MADE Player Lindsey Meder Leah Magner Kristi Faulkner Nadine Domond Crystal Smith Jenna Armstrong	Years 86-90 89-93 84-88 87-91 02-06 86-90 00-04 94-98 80-84 90-95 89-93 97-01 02- 83-87 85-89 Years 98-02 98-02 01-04 94-98 02-06 01-05
\$TEAI Rank _ 1 2 3 4 5 6 111 12 133 144 15 2 3 4 5 6 7 6 7 6 7 6 7 7 9.	LS	Player Franthea Price Laurie Aaron Michelle Edwards Steph Schueler Crystal Smith Jolette Law Jennie Lillis Nadine Domond Lisa Anderson Tia Jackson Toni Foster Cara Consuegra Johanna Solverson Lynn Kennedy Shanda Berry GOALS MADE Player Lindsey Meder Leah Magner Kristi Faulkner Nadine Domond Crystal Smith	Years 86-90 89-93 84-88 87-91 02-06 86-90 00-04 94-98 80-84 90-95 89-93 97-01 02- 83-87 85-89 Years 98-02 98-02 01-04 94-98 02-06 01-05 02-06

Rank	Reb.	Player	Years
_	998		
		Toni Foster	89-93
		Tangela Smith	
		Lisa Long	
		Jennie Lillis	
6	789	Amy Herrig	95-99
7	745	Randi Peterson	97-01
8	726	Franthea Price	86-90
		Lisa Becker	
		Shanda Berry	86-89
11	627	Krista VandeVenter	04-
12.	614	Lynn Kennedy	
		Necole Tunsil	
		Kim Howard	
		Tia Jackson	
16	506	Jamie Cavey	01-05
	489		
18	482	Michelle Edwards	
19.	436	Virgie Dillingham	90-94
	408	Johanna Solverson	

ASSISTS Rank __Ast.

Rank _	ASt	_ Player	_ rears
1	576	Cara Consuegra	97-01
2	431	Michelle Edwards	84-88
3	387	Franthea Price	86-90
4	367	Steph Schueler	87-91
5	357	Nadine Domond	94-98
6	353	Jolette Law	86-90
7	322	Lisa Anderson	80-84
8	297	Jennie Lillis	00-04
9	284	Johanna Solverson	02-
10	280	Tricia Blair	83-87
11	279	Laurie Aaron	89-93
	279	Necole Tunsil	90-94
13	262	Leah Magner	98-02
14	252	Kristi Faulkner	01-04
15	242	Lindsey Meder	98-02
			_

BLOCKS

Rank	Blks.	Player	Years
1.	_		94-98
2.	145	Toni Foster	89-93
3.	114	Jennie Lillis	02-03
4.	94	Jamie Cavey	01-05
5	86	Cathy Marx	90-94
6	83	Megan Skouby	05-
	83	Lisa Becker	83-87
8	82	Jerica Watson	98-02
9	78	Lisa Long	83-87
10	66	Amy Herrig	95-99
11	56	Randi Peterson	97-01

Active players in BOLD





iversity of J

Game-by-Game Results

(Overall:	14-15	Big Ten:	6-10	Home:	7-8	Away:	5-7	Neutral:	2-0
	Date	Opponent		Result	Attend.		Top Scorer		Top Rebo	under
#	Nov. 11	vs. Missouri State	W	79-70	3,523		20, Kristi Smith		10, Jenee	Graham
#	Nov. 12	vs. Kansas	W	63-49	1,700		17, Megan Skouby		10, Jenee	Graham
	Nov. 15	Indiana State	W	88-83	2,404		24, Stacy Schlapkoh	I	14, Jenee	Graham
٨	Nov. 17	Quinnipiac	W	93-77	2,420		23, Wendy Ausdemo	re	10, Jenee	Graham
٨	Nov. 18	Florida Internation	al W	72-62	2,417		21, Smith, Skouby		8, Wendy	Ausdemore
	Nov. 21	Louisiana Tech	L	59-77	5,035		16, Megan Skouby		14, Jenee	Graham
	Nov. 26	at Creighton	W	75-69	1,678		15, Kristi Smith		9, Jenee G	Graham
	Nov. 30	Iowa State	L	74-80	5,865		17, Abby Emmert		10, Jenee	Graham
	Dec. 3	Samford	W	66-60	2,914		14, Megan Skouby		12, Jenee	Graham
	Dec. 7	at UW-Green Bay	L	43-67	1,344		16, Kristi Smith		12, Jenee	Graham
	Dec. 16	at Rutgers	L	53-70	2,284		19, Megan Skouby		6, Wendy	Ausdemore
	Dec. 19	Northern Iowa	L	62-83	3,192		14, Jenee Graham		11, Jenee	Graham
	Dec. 22	at Drake	W	77-70	2,620		23, Krista VandeVen	ter	11, Jenee	Graham
*	Dec. 28	at Minnesota	W	58-56	6,028		23, Wendy Ausdemo	re	7, Graham	, Skouby
*	Dec. 31	#7 Ohio State	L	67-73	3,667		21, Kristi Smith		7, Krista V	andeVenter
*	Jan. 3	#10 Purdue	L	58-68	3,069		24, Kristi Smith		9, Jenee G	Graham
*	Jan. 7	at Northwestern	W	63-61	3,121		25, Megan Skouby		9, Megan S	Skouby
*	Jan. 11	at Indiana	W	71-67	1,161		22, Wendy Ausdemo	ore	15, Krista '	√andeVenter
*	Jan. 14	#20 Michigan Stat	e L	63-83	4,370		12, Wendy Ausdemo	ore	9, Krista V	andeVenter
*	Jan. 21	at #21 Michigan S	tate L	57-67	6,924		13, Smith, VandeVer	nter	7, Kristi Sr	nith
*	Jan. 25	Minnesota	L	78-80 (OT)	2,977		25, Kristi Smith		11, Wendy	Ausdemore
*	Jan. 28	at Penn State	L	71-78	5,757		20, Krista VandeVen	ter	13, Krista '	√andeVenter
*	Feb. 4	at #5 Ohio State	L	49-85	9,799		12, Wendy Ausdemo	ore	6, Graham	, Schlapkohl
*	Feb. 8	Michigan	W	66-49	3,159		16, Kristi Smith		14, Krista '	VandeVenter
*	Feb. 11	at Wisconsin	L	73-84	5,580		27, Wendy Ausdemo	ore	6, Jenee G	Graham
*	Feb. 15	Illinois	L	69-74	13,688		29, Wendy Ausdemo	ore	10, Krista '	√andeVenter
*	Feb. 18	Penn State	W	79-72	4,246		21, Kristi Smith		5, VandeV	enter, Graham
*	Feb. 22	at #15 Purdue	L	52-76	7,954		11, Kristi Smith		7, Wendy	Ausdemore
*	Feb. 25	Wisconsin	W	103-93	2,537		24, Ausdemore, Smi	th	8, Nicole V	anderPol

^{* -} Big Ten Conference Game

Attendance Summary	Games	Totals	Average
Home	15	61,987	4,132
Away	12	54,250	4,521
Neutral	2	5,223	2,612
Totals	29	124,433	4,291



^{# -} WBCA Classic, Kansas City, MO ^ - KCRG-TV9 Hawkeye Challenge, lowa City, IA



University of lowa Women & Basketball

			Ga	me-by-	Game	Stati	stics						
Team	Score	FG-A	PCT	3-PT. FG	PCT	FT-A	PCT	REB	PF	AS	то	BS	ST
lowa	79	27-60	.450	6-23	.261	19-21	.905	38	15	20	13	6	8
vs. Missouri State	70	25-62	.403	10-27	.370	10-12	.833	34	20	12	16	0	7
lowa	63	20-42	.476	4-7	.571	19-23	.826	34	12	13	19	1	9
vs. Kansas	49	22-67	.328	1-13	.077	4-5	.800	35	18	7	17	0	8
at Iowa	88	26-59	.441	3-16	.188	33-43	.767	41	20	17	9	2	4
Indiana State	83	29-60	.483	8-18	.444	17-26	.654	35	32	12	14	3	6
at Iowa	93	35-63	.556	9-13	.692	14-21	.667	39	15	29	19	1	12
Quinnipiac	77	28-65	.431	7-24	.292	14-16	.875	32	18	12	17	5	<u>8</u> 5
at lowa	72	27-56	.482	3-5	.600	15-20	.750	39	16	17	18	5	
Florida International	62	24-64	.375	1-9	.111	13-21	.619	38	20	13	15	4	9
at Iowa	59	21-58	.362	3-14	.214	14-19	.737	42	20	14	19	4	2
Louisiana Tech	77	28-69	.406	7-13	.538	14-23	.609	45	20	16	<u>11</u> 21	6	9
lowa at Creighton	75 69	24-49 26-63	.490 .413	4-7 4-20	.571 .200	23-25 13-18	.920 .722	36 32	19 23	13 12	13	2 3	3 10
at lowa	<u>69</u> 74	27-62	.435	7-18	.389	13-16	.765	34	<u>25</u> 15	17	13	3	4
lowa State	80	29-60	.483	10-24	.309	12-16	.750	37	15	16	13	6	5 5
at lowa	66	26-58	.448	4-17	.235	10-13	.769	44	20	21	16	4	5
Samford	60	18-53	.340	7-26	.269	17-20	.850	26	18	11	11	0	
lowa	43	12-41	.293	4-18	.222	15-19	.789	32	13	4	22	2	<u>9</u>
at UW-Green Bay	67	28-60	.467	9-22	.409	2-3	.667	34	17	16	11	2	12
lowa	53	16-41	.390	6-15	.400	15-17	.882	25	17	15	22	2	3
at Rutgers	70	27-53	.509	5-9	.556	11-13	.846	27	17	15	16	5	13
at lowa	62	22-52	.423	2-7	.286	16-20	.800	37	20	9	20	3	8
Northern Iowa	83	28-51	.549	14-25	.560	13-19	.684	24	20	19	13	0	11
lowa	77	27-53	.509	3-6	.500	20-28	.714	38	21	11	10	4	2
at Drake	70	28-65	.431	5-11	.455	9-23	.391	41	21	12	10	1	4
lowa	58	22-53	.415	4-13	.308	10-13	.769	37	14	16	22	5	12
at Minnesota	56	22-69	.319	5-18	.278	7-9	.778	44	18	11	19	4	13
at lowa	67	25-55	.455	5-9	.556	12-18	.667	25	14	23	13	1	10
#7 Ohio State	73	28-48	.583	7-15	.467	10-13	.769	31	17	18	16	4	6
at lowa	58	22-57	.386	8-19	.421	6-6	1.000	36	10	21	21	4	5
#10 Purdue	68	26-52	.500	8-18	.444	8-10	.800	26	12	14	14	2	13
lowa	63	24-56	.429	3-6	.500	12-15	.800	37	15	16	15	2	7
at Northwestern	61	24-62	.387	3-17	.176	10-14	.714	38	17	19	<u> 15</u>	5	9
lowa	71	23-57	.404	6-10	.600	19-23	.826	46	18	16	15	3	
at Indiana	67	24-65	.369	6-23	.261	13-22	.591	37	17	13	7	5	4
at lowa	63	21-55	.382	5-13	.385	16-23	.696	33	21	12	20	2	6
#20 Michigan State	83	30-56	.536	2-9	.222	21-27	.778	34	22	19	15	8	<u>15</u>
lowa at #21 Michigan State	57 67	21-56	.375	3-9	.333	12-17	.706	31	14	12	19	1	7
at howa	<u>67</u> 78	28-56 25-59	.500 .424	3-12 7-16	.250 .438	8-12 21-27	<u>.667</u> .778	37 39	20 17	<u>19</u> 16	21 17	<u>7</u> 2	9 4
Minnesota (OT)	76 80	25-59 28-59	.424 .475	7-16 7-13	.436 .538	17-28	.607	39 36	24	16	14	0	<u>7</u>
lowa	71	21-60	.350	6-18	.333	23-27	.852	40	20	14	14	2	4
at Penn State	78	27-56	.482	7-15	.467	17-24	.708	32	20	16	9	1	
lowa	49	17-50	.340	8-16	.500	7-9	.778	28	21	12	23	1	<u>8</u> 5
at #5 Ohio State	85	30-52	.577	5-15	.333	20-29	.690	35	11	22	12	6	<u>11</u>
at lowa	66	24-61	.393	8-15	.533	10-14	.714	44	14	22	16	1	8
Michigan	49	19-53	.358	4-23	.174	7-13	.538	33	17	13	17	1	7
lowa	73	26-58	.448	5-9	.556	16-19	.842	24	21	16	15	<u>.</u>	8
at Wisconsin	84	26-52	.500	8-13	.615	24-32	.750	38	18	20	21	5	
at Iowa	69	25-64	.391	5-13	.385	14-15	.933	31	19	16	11	3	<u>8</u> 8
Illinois	74	27-56	.482	6-15	.400	14-17	.824	37	15	19	15	6	4
at Iowa	79	28-53	.528	7-8	.875	16-24	.667	27	22	20	19	6	11
Penn State	72	21-49	.429	5-14	.357	25-32	.781	36	26	10	25	5	
lowa	52	20-47	.426	7-19	.368	5-5	1.000	29	14	14	27	0	<u>9</u> 5
at #15 Purdue	76	30-62	.484	3-11	.273	13-18	.722	28	12	18	9	7	20
at Iowa	103	32-60	.533	8-13	.615	31-38	.816	30	23	23	11	4	7
Wisconsin	93	30-62	.484	4-10	.400	29-34	.853	35	29	14	16	3	5





University of lova Women & Basketball

Season & Career Bests

Season Bests

<u>Player</u>	Points	Rebounds	Assists	Blocks	<u>Steals</u>
Wendy Ausdemore	29, Illinois	11, Minnesota	5, three times	3, twice	3, Illinois
Abby Emmert	17, Iowa State	4, twice	6, Quinnipiac		1, twice
Jeneé Graham	14, Northern Iowa	14, twice	7, twice	2, Missouri State	3, Missouri State
Lindsey Nyenhuis	13, Penn State	4, twice	4, Purdue		2, twice
Zoraa Quoie	4, Northern Iowa	1, twice	2, Samford		2, twice
Stacy Schlapkohl	24, Indiana State	8, Michigan	2, four times	1, twice	2, three times
Megan Skouby	25, Northwestern	9, three times	5, Missouri State	4, twice	3, Minnesota
Kristi Smith	25, Minnesota	7, Michigan State	10, Minnesota	1, Northwestern	5, Ohio State
Nicole VanderPol	17, Wisconsin	8, Wisconsin, '07	2, Quinnipiac	1, twice	3, Quinnipiac
Krista VandeVenter	23, Drake	15, Indiana	6, twice	2, Minnesota	4, Penn State

Career Bests

<u>Player</u>	Points	Rebounds	Assists	Blocks	<u>Steals</u>
Wendy Ausdemore	29, Illinois, '07	11, Minnesota	5, three times	3, twice	3, twice
Abby Emmert	17, Iowa State, '06	8, UNI, '04	7, Rider, '05	1, four times	4, Northwestern, '05
Jeneé Graham	14, Northern Iowa, '06	14, twice	7, twice	2, Missouri State, '06	3, twice
Lindsey Nyenhuis	13, Penn State, '07	4, twice	4, Purdue, '07		2, twice
Zoraa Quoie	4, Northern Iowa, '06	1, twice	2, Samford, '06		2, twice
Stacy Schlapkohl	24, Indiana State, '06	8, twice	2, six times	1, thirteen times	2, six times
Megan Skouby	27, Michigan State, '06	9, five times	5, Kansas, '06	5, twice	3, Minnesota, '06
Kristi Smith	25, Minnesota, '07	7, Michigan State, '07	10, Minnesota, '06	1, twice	5, Ohio State, '06
Nicole VanderPol	17, Wisconsin, '07	8, Wisconsin, '07	2, Quinnipiac, '06	1, five times	3, Quinnipiac, '06
Krista VandeVenter	23, Drake, '06	15, Indiana, '07	6, five times	3, twice	6, Creighton, '05





University of lova Women & Basketball

Miscellaneous Records and Statistics

GAME-BY-GAME, POINTS-REBOUNDS-ASSISTS-STEALS

				2	3	11	24	32	34	40	43	44	50	51
# starte	er			Quoie	Emmert	Smith	Graham	Ausdemore	Solverson	Schlapkohl	VanderPol	Skouby	Nyenhuis	VandeVenter
Date	Opponent	Time/W-L	Attend.	P-R-A-S	P-R-A-S	P-R-A-S	P-R-A-S	P-R-A-S	P-R-A-S	P-R-A-S	P-R-A-S	P-R-A-S	P-R-A-S	P-R-A-S
11/11	vs. Missouri State	W, 79-70	3,523		8-2-2-0	20-3-6-2	7-10-2-3	15-6-3-1		6-1-0-0	0-0-0-1	15-6-5-1	8-2-2-0	
11/12	vs. Kansas	W, 63-49	1,700		2-0-1-1	10-2-2-3	3-10-4-1	12-6-4-1		11-4-1-0	2-0-0-1	17-8-1-0	6-2-0-2	
11/15	Indiana State	W, 88-83	2,404		7-1-1-0	11-1-4-1	8-14-2-1	19-8-5-0		24-5-2-1	2-3-1-1	17-3-1-0	0-3-1-0	
11/17	Quinnipiac	W, 93-77	2,420		8-2-6-1	4-1-5-3	4-10-7-0	23-5-5-1		16-2-1-2	4-6-2-3	22-5-0-1	12-4-3-1	
11/18	Florida International	W, 72-62	2,417		0-1-0-0	21-2-9-2	2-5-2-0	10-8-1-1		7-6-2-0	2-6-0-0	21-2-1-2	9-3-2-0	
11/21	Louisiana Tech	L, 59-77	5,035		0-0-1-0	10-1-2-1	7-14-4-0	7-5-2-0		11-7-1-0	2-0-1-0	16-9-1-0	6-0-2-1	
11/26	at Creighton	W, 75-69	1,678		10-4-1-1	15-4-2-0	10-9-4-1	12-3-3-1		12-1-2-0	6-1-0-0	8-7-1-0	2-4-0-0	
11/30	Iowa State	L, 74-80	5,865	0-0-0-0	17-1-1-0	15-1-1-2	10-10-5-1	5-3-4-0		15-2-2-0		12-7-2-0	0-3-2-0	0-3-0-1
12/3	Samford	W, 66-60	2,914	2-1-2-2	4-4-3-0	9-3-3-1	8-12-5-1	7-4-1-0		8-5-1-0	6-5-1-0	14-2-4-1	6-3-0-0	2-5-1-0
12/7	at UW-Green Bay	L, 43-67	1,344		2-2-0-0	16-4-1-1	5-12-2-1	10-4-1-0		6-3-0-0	0-1-0-0	0-0-0-1	1-0-0-1	3-3-0-0
12/16	at Rutgers	L, 53-70	2,284		2-2-0-0	8-2-3-2	0-5-4-0	15-6-3-1		2-3-0-0		19-4-0-0	0-0-3-0	7-2-2-0
12/19	Northern Iowa	L, 62-83	3,192	4-1-1-2	0-0-0-0	10-4-4-2	14-11-2-1	1-1-1-0		0-3-0-0	10-2-0-0	10-6-0-0	3-4-1-0	10-4-0-3
12/22	at Drake	W, 77-70	2,620		9-2-1-0	4-3-4-0	7-11-0-0	2-2-2-0		4-1-0-0	4-2-0-1	16-3-0-0	8-3-2-0	23-7-2-1
12/28	at Minnesota	W, 58-56	6,028		2-2-3-0	7-1-10-3	3-7-2-2	23-5-0-1		0-1-0-0	4-4-1-2	9-7-0-3	0-0-0-0	10-3-0-1
12/31	#7 Ohio State	L, 67-73	3,667		0-0-4-0	21-2-7-5	0-5-4-1	10-1-1-2		0-2-0-0	3-0-0-0	19-4-1-1	3-0-0-0	11-7-6-1
1/3	#10 Purdue	L, 58-68	3,069		0-0-1-1	24-5-7-2	0-9-1-0	12-6-2-0		2-0-2-0	2-2-0-0	10-2-1-0	6-2-4-0	2-8-3-2
1/7	at Northwestern	W, 63-61	3,121		0-0-0-0	11-3-5-2	4-7-2-2	13-5-3-0		3-0-0-0	5-2-0-0	25-9-0-0	0-1-0-0	2-6-3-3
1/11	at Indiana	W, 71-67	1,161		2-1-1-0	14-2-4-1	3-7-5-1	22-6-2-0		10-2-0-0	0-1-0-0	15-9-1-0		5-15-3-1
1/14	#20 Michigan State	L, 63-83	4,370		3-2-1-0	10-0-2-1	11-3-1-1	12-6-5-0		3-1-1-1	2-1-0-0	11-6-1-1	5-2-0-1	6-9-1-1
1/21	at #21 Michigan State	L, 57-67	6,924		0-0-0-1	13-7-2-0	2-6-1-2	6-1-4-0		5-2-0-1	8-3-0-0	8-4-3-1	2-0-1-0	13-5-1-2
1/25	Minnesota (OT)	L, 78-80	2,977		4-0-2-0	25-4-1-0	4-3-5-1	14-11-4-0		1-4-1-0	4-4-0-0	14-5-0-0	3-0-0-1	9-7-3-2
1/28	at Penn State	L, 71-78	5,757		2-0-2-0	12-0-3-2	6-11-4-1	12-5-1-1		0-1-0-0	0-0-0-0	19-4-3-0	0-0-0-0	20-13-1-0
2/4	at #5 Ohio State	L, 49-85	9,799		3-1-1-0	8-1-3-1	0-6-1-0	12-1-2-1		9-6-1-0	4-2-2-1		11-3-0-2	2-4-2-0
2/8	Michigan	W, 66-49	3,159		6-0-2-0	16-2-5-1	2-5-7-1	9-4-3-2		11-8-0-2	6-4-0-0		8-1-1-0	8-14-4-2
2/11	at Wisconsin	L, 73-84	5,580		4-2-1-2	12-2-5-1	0-6-4-0	27-1-1-1		7-2-1-2	15-5-0-0		6-0-1-1	2-1-3-1
2/15	Illinois	L, 69-74	13,688		6-1-2-0	11-1-6-0	6-4-1-2	29-5-3-3		2-0-1-1	4-5-1-0		4-0-1-0	7-10-1-2
2/18	Penn State	W, 79-72	4,246		0-2-2-0	21-2-4-2	4-5-3-2	13-4-0-0		0-0-0-0	15-3-1-2	7-1-4-1	13-0-0-0	6-5-6-4
2/22	at #15 Purdue	L, 52-76	7,954		3-2-0-1	11-1-5-3	6-5-2-0	5-7-1-1		0-2-0-0	6-2-0-0	6-1-1-0	6-2-3-0	9-3-2-0
2/25	Wisconsin	W, 103-93	2,537		3-1-3-0	24-2-6-4	12-5-4-1	24-5-3-1		2-0-1-0	17-8-1-0	7-1-0-0	3-1-1-0	11-4-4-1

IOWA RECORD WHEN...

	OVERALL	BIG TEN		OVERALL	BIG TEN
Playing at home:	7-8	3-5	lowa has more assists:	12-3	5-2
Playing on the road:	5-7	3-5	Opponent has more assists:	2-10	1-7
Playing on a neutral floor:	2-0	0-0	Assists are equal:	0-2	0-1
Leading at the half:	11-3	4-2	lowa has fewer turnovers:	5-4	3-4
Trailing at the half:	2-12	2-8	Opponent has fewer turnovers:	7-10	2-6
Tied at the half:	1-0	0-0	Turnovers are equal:	2-1	1-0
Wearing white:	6-6	3-3	lowa has more steals:	6-2	3-2
Wearing black:	6-6	3-4	Opponent has more steals:	8-12	3-7
Wearing gold:	2-3	0-3	Steals are equal:	0-1	0-1
Scoring 80 points or more:	3-0	1-0	Game is decided by 1-4 points:	3-1	3-1
Scoring 70-79 points:	6-4	2-3	Game is decided by 5-10 points	8-6	2-5
Scoring 60-69 points:	4-4	2-3	Game is decided by 11 points or more:	3-8	1-4
Scoring 50-59 points:	1-5	1-3	Bench outscores opponent bench:	5-5	1-3
Scoring fewer than 50 points:	0-2	0-1	Playing on Sunday:	6-6	3-6
Allowing 80 points or more:	2-6	1-4	Playing on Monday:	0-0	0-0
Allowing 70-79 points:	4-6	1-4	Playing on Tuesday:	0-2	0-0
Allowing 60-69 points:	5-3	2-2	Playing on Wednesday:	1-1	0-1
Allowing 50-59 points:	1-0	1-0	Playing on Thursday:	3-5	3-3
Allowing fewer than 50 points:	2-0	1-0	Playing on Friday:	2-0	0-0
Shooting 50% or better FG:	4-0	2-0	Playing on Saturday:	2-1	0-0
Shooting less than 50% FG:	10-15	4-10	Playing on Comcast Chicago:	1-2	1-2
Opponent shoots 50% FG or better:	0-7	0-5	Playing on KCRG-TV9:	1-3	1-1
Opponent shoots less than 50% FG:	14-8	6-5	Playing on opp. television:	1-2	0-1
Iowa has higher FG%:	13-0	6-0	Playing on no television:	10-8	4-6
Opponent has higher FG%:	1-15	0-10	Biggest Iowa lead:26, in	second half vs. S	amford, 12/3/06
FG% is equal:	0-0	0-0	Biggest Iowa deficit:36, in		
lowa outrebounds opponent:	8-5	2-4	Biggest lead in a loss:	12, in first half vs.	Illinois, 2/15/07
Opponent has more rebounds:	6-10	4-6	Biggest deficit in a win: 17, in se	cond half at Minn	esota, 12/26/06
Rebounds are equal:	0-0	0-0	Biggest halftime lead:	19, vs. S	amford, 12/3/06
Shoots at least 80% FT:	6-7	3-5	Biggest halftime deficit:	23, at UW-Gre	en Bay, 12/7/06
Shoots less than 80% FT:	8-8	3-5	Best Iowa 1st half FG%:60.0	0% (15-25), vs. S	amford, 12/3/06
Opponent shoots at least 80% FT:	5-3	1-2	Worst Iowa 1st half FG%: 16.7% (4-24), at UW Gre	en Bay, 12/7/06
Opponent shoots less than 80% FT:	9-12	5-8	Best Iowa 2nd half FG%: 60.7% (17	7-28), vs. FIU/Min	nesota, 1/25/07
lowa shoots more FT:	11-7	5-3	Worst 2nd half FG%: 21	.7% (5-23), at Oh	nio State, 2/4/07
Opponent shoots more FT:	3-8	1-7	Best Opp. 1st half FG%:61.	5% (16-26), at Oh	nio State, 2/4/07
FT attempts are equal:	0-0	0-0	Worst Opp. 1st half FG%:21	.9% (7-32), vs. S	amford, 12/3/06
lowa has higher FT%:	9-13	3-8	Best Opp. 2nd half FG%:66.7%		
Opponent has higher FT%:	5-2	3-2	Worst Opp. 2nd half FG%:30.0	0% (12-40), vs. K	ansas, 11/12/06
FT% is equal:	0-0	0-0	Most points by Iowa in 1st half:	47, vs. Wis	consin, 2/25/07
Shoots at least 40% 3-pt:	10-6	5-5	Least points by Iowa in 1st half:	13, at UW-Gre	en Bay, 12/7/06
Shoots less than 40% 3-pt:	4-9	1-5	Most points by opp. in 1st half:	45, at Oh	nio State, 2/4/07
Opponent shoots at least 40% 3-pt:	3-11	1-6	Least points by opp. in 1st half:		
Opponent shoots less than 40% 3-pt:	11-4	5-4	Most points by Iowa in 2nd half:	56, vs. Wis	consin, 2/25/07
lowa has higher 3-pt%:	11-5	6-5	Least points by Iowa in 2nd half:		
Opponent has higher 3-pt%:	3-10	0-5	Most points by opp. in 2nd half:	54, vs. Wis	consin, 2/25/07
3-pt% is equal:	0-0	0-0	Least points by opp. in 2nd half:	29, vs. K	ansas, 11/12/06

_				
ı	<u>STATISTI</u>	CAL CAT	EGORY LE	<u>ADERS</u>
	LED IN SCORING: REACHED DOUBLE 30+ POINT GAMES: 20+ POINT GAMES: 20+ POINT GAMES: LED IN REBOUNDIN DOUBLE-FIGURE R DOUBLE-DOUBLES LED IN ASSISTS: LED IN STEALS: LED IN BLOCKS: 5+ FTA GAMES:	FIGURES:		Smith (23)noneSmith (7)Graham (16)Graham (11)Graham (2)Smith (13)Smith (16)Shouby (17)
	LATE GAME C	LUTCH FR	EE THROW	SHOOTING
	IN FINAL FIVE MINU Player	TES OF GAME FTM	<u> </u>	Pct.

Player	FTM	FTA	Pct.
Zoraa Quoie	2	2	1.000
Wendy Ausdemore	23	24	.958
Megan Skouby	21	22	.955
Kristi Smith	38	46	.826
Krista VandeVenter	11	16	.688
Stacy Schlapkohl	6 3 7	10	.600
Nicole VanderPol	3	5	.600
Jenee Graham	7	12	.583
Abby Emmert	7	14	.500
TOTALS	118	149	.792
IN FINAL TWO MINUT			
Player	FTM	FTA	Pct.
Wendy Ausdemore	10	10	1.000
Megan Skouby	6	6	1.000
Kristi Smith	20	25	.800
Krista VandeVenter	3	4	.750
Stacy Schlapkohl	3 4 6 6	6	.667
Jenee Graham	6	10	.600
Abby Emmert	6	12	.500
Nicole VanderPol	1	3	.333
TOTALS	56	76	.737
IN FINAL ONE MINUT	F OF GAME		
Player	FTM	FTA	Pct.
Megan Skouby	6	6	1.000
Wendy Ausdemore	6	6	1.000
Krista VandeVenter	3	4	.750
Stacy Schlapkohl	6 3 3	6 4 4	.750
Kristi Smith	21	26	.808
Jenee Graham		8	.625
Abby Emmert	5 6 1	12	.500
Nicole VanderPol	1	2	.500
TOTALC	EA	00	772





University of lova Women & Sasketball

Season Highs And Lows/Speciality Statistics

CATEGORY			IOWA		OPPONENTS	GA	ME-BY-GAM	IE SP	ECIA	TV S	TATS
<u>Points</u>	High	103	Wisconsin	93	Wisconsin	<u>UA</u>	WE-DI-GAW	LJI	LUIA	<u> </u>	IAIS
	Low	43	UW-Green Bay	49	Kansas/Michigan			Pts. Off	Pts. in	2nd	Fast
FG Made	High	35	Quinnipiac	30	MSU/OSU/Purdue/Wisconsin			TO's	Paint	Chance	Break
	Low	12	UW-Green Bay	18	Samford	Doto	0				
FG Att.	High	64	Illinois	69	La Tech/Minnesota	<u>Date</u>	<u>Opponent</u>	IA-Opp.	IA-Opp.	IA-Opp.	IA-Opp.
	Low	41	UW-Green Bay/Rutgers	48	Ohio State	11/11	vs. Missouri State	23-15	24-16	12-14	6-13
FG%	High	.556	Quinnipiac	.583	Ohio State	11/12	vs. Kansas	15-20	20-32	3-14	4-9
	Low	.293	UW-Green Bay	.319	Minnesota	11/15	Indiana State	12-13	36-24	15-12	2-14
3FG Made	High	9	Quinnipiac	14	Northern Iowa	11/17	Quinnipiac	22-16	28-24	10-8	19-4
	Low	2	Northern Iowa	1	Kansas/Florida Int'l	11/18	Florida International	11-17	30-34	5-9	4-16
3FG Att.	High	23	Missouri State	27	Missouri State	11/21	Louisiana Tech	1-20	20-28	4-18	6-2
	Low	5	Florida Int'l	9	Florida Int'l/Rutgers/Michigan State	11/26	at Creighton	14-15	28-28	11-12	10-5
3FG%	High	.875	Penn State	.615	Wisconsin	11/30	Iowa State	14-8	22-28	10-7	2-14
	Low	.188	Indiana State	.077	Kansas	12/3	Samford	19-11	22-14	17-11	4-4
<u>FTM</u>	High	33	Indiana State	29	Wisconsin	12/7	at UW-Green Bay	12-27	10-36	11-5	0-6
	Low	5	Purdue	2	UW-Green Bay	12/16	at Rutgers	19-29	10-32	5-7	0-10
<u>FTA</u>	High	43	Indiana State	34	Wisconsin	12/19	Northern Iowa	14-27	28-16	15-3	4-11
	Low	5	Purdue	3	UW-Green Bay	12/22	at Drake	9-6	26-38	10-12	2-7
FT% (min. 10)	High	.933	Illinois	.875	Quinnipiac	12/28	at Minnesota	16-19	18-22	11-14	6-4
	Low	.667	Quinnipiac	.391	Drake	12/31	#7 Ohio State	11-12	18-28	12-13	2-2
Off. Reb.	High	19	Penn State	23	Minnesota	1/3	#10 Purdue	16-18	10-28	8-5	4-13
	Low	5	Drake	4	Northern Iowa					9-10	
Def. Reb.	High	33	Drake	28	La Tech/Iowa State/Michigan State	1/7	at Northwestern	8-17	22-18		6-8
	Low	13	Ohio State	16	Samford/Wisconsin	1/11	at Indiana	8-12	16-22	24-22	6-4
Total Reb.	High	46	Indiana	45	La Tech	1/14	#20 Michigan State	10-30	10-36	11-11	4-10
	Low	24	Wisconsin	24	Northern Iowa	1/21	at #21 Michigan State		24-42	12-9	2-6
<u>Assists</u>	High	29	Quinnipiac	22	Ohio State	1/25	Minnesota	21-21	16-22	13-9	3-8
	Low	4	UW-Green Bay	7	Kansas	1/28	at Penn State	7-17	18-28	18-13	7-8
<u>Steals</u>	High	12	Quinnipiac/Minnesota	20	Purdue	2/4	at #5 Ohio State	17-41	4-38	8-9	0-16
	Low	2	La Tech/Drake	4	Drake/Indiana/Illinois	2/8	Michigan	19-20	24-22	12-18	7-4
<u>Blocks</u>	High	6	Missouri State/Penn State	8	Michigan State	2/11	at Wisconsin	22-19	30-30	11-10	4-8
	Low	0	Purdue	0	Five teams	2/15	Illinois	14-8	28-36	13-13	0-2
<u>Turnovers</u>	High	27	Purdue	25	Penn State	2/18	Penn State	29-15	36-26	11-19	5-8
	Low	9	Indiana State	7	Indiana	2/22	at #15 Purdue	3-36	14-40	4-9	6-12
<u>Fouls</u>	High	23	Wisconsin	32	Indiana State	2/25	Wisconsin	23-11	36-30	19-27	11-10
	Low	10	Purdue	11	Ohio State						

IOWA AND OPPONENT INDIVIDUAL HIGH PERFORMANCES

CATEGORY		IOWA		OPPONENTS
<u>Points</u>	29	Wendy Ausdemore vs. Illinois	33	Tyra Grant (Penn State)
Field Goals Made	9	Five times, last by Wendy Ausdemore vs. Illin	nois 11	LaQuetta Ferguson (Florida International)
Field Goals Attempted	17	Twice by two different players	24	Tyra Grant (Penn State)
Field Goal Percentage (min. 5 made)	.778 (7-9)	Wendy Ausdemore at Minnesota	.727 (8-11)	Nicole Soulis (UW-Green Bay)
3-Point Field Goals Made	6 (6-8)	Wendy Ausdemore vs. Wisconsin	5	Six times by six different players
3-Point Field Goals Attempted	10 (3-10)	Wendy Ausdemore vs. Missouri State	11 (4-11)	Kelly Roysland (Minnesota)
3-Point Field Goals Percentage (min. 4 made)	1.000 (4-4)	Lindsey Nyenhuis vs. Penn State	1.000 (4-4)	Traci Ollendieck (Northern Iowa)
Free Throws Made	11 (11-13)	Three times, last by Kristi Smith vs. Wisc.	12 (12-14)	Tyra Grant (Penn State)
Free Throws Attempted	13 (11-13)	Three times, last by Kristi Smith vs. Wisc.	14 (12-14)	Tyra Grant (Penn State)
Free Throw Percentage (min. 7 made)	1.000 (7-7)	Megan Skouby vs. Kansas	1.000 (7-7)	Monique Lee (Quinnipiac)
Offensive Rebounds	7	Krista VandeVenter (Penn State)	7	Lasma Jekabsone (Florida International)
Defensive Rebounds	11	Twice, last by Krista VandeVenter at Indiana	11	Amanda Brown (Penn State)
Total Rebounds	15	Krista VandeVenter at Indiana	14	Lasma Jekabsone (Florida International)
<u>Assists</u>	10	Kristi Smith at Minnesota	11	Rae Lin D'Alie (Wisconsin)
<u>Steals</u>	5	Kristi Smith vs. Ohio State	6	Epiphanny Prince (Rutgers)
Blocks	4	Megan Skouby vs Missouri State/La Tech	7	Allyssa DeHaan (Michigan State)
Turnovers	8	Krista VandeVenter at Minnesota	6	Three times, last Tyra Grant (Penn State)





iversitu o

Game Summaries

Game 1 Iowa 79, Missouri State 70 Nov. 11, 2006, Municipal Auditorium

KANSAS CITY, MO - - lowa started its season with a win for the seventh time under seventh-year Head Coach Lisa Bluder with a 79-70 victory over Missouri State in the first round of the WBCA Classic.

lowa had three sophomores score double figures to lead the Hawkeyes to victory. Kristi Smith had a great game directing the Hawkeye offense. The point guard netted a team-high 20 points and collected six assists and two steals. Smith was 11-12 from the foul line, including sinking all eight of her free throw attempts in the final three minutes of the contest. Wendy Ausdemore and Megan Skouby scored 15 and grabbed six rebounds each. The duo also had eight combined assists.

The Hawkeyes grabbed a 12-point advantage (24-12) with 7:10 left in the first half, but Missouri State went on a 20-7 run the next six minutes sparked by 15 points by freshman Melissa Busby on 5-5 shooting from 3-point range. Iowa withstood the Lady Bears' charge and led by three at the break (35-32).

lowa led the entire second half. Each time Missouri State closed the gap, the Hawkeyes had an answer, including two key triples by Ausdemore in the final minutes to keep lowa in front by a comfortable margin.

lowa shot a blistering 90.5 percent (19-21) from the free throw line, including making 11-12 the final three minutes to seal the victory. The Hawkeyes also did an excellent job distributing and possessing the ball; lowa had 20 assists and only

Defensively, Iowa held Missouri State's leading scorer Tiff Terwelp to five points and two turnovers. Busby, who knocked down five straight treys in the first half, was held scoreless and had two turnovers in the second stanza by the Hawkeyes.

Junior Jenee Graham was a spark defensively for the Hawkeyes, collecting career highs in rebounds (10), blocks (2) and steals (3). She also chipped in with seven points.

iowa (1-0)											
Player	FG	3-PT	FT	REB	PF	TP	Α	TO	BLK	S	MIN
Graham, Jenee	2-6	0-1	3-4	4-6-10	4	7	2	1	2	3	40
Ausdemore, Wendy	6-13	3-10	0-0	1-5-6	1	15	3	2	0	1	37
VanderPol, Nicole	0-2	0-1	0-0	0-0-0	3	0	0	0	0	1	10
Skouby, Megan	5-11	0-0	5-5	2-4-6	2	15	5	3	4	1	33
Smith, Kristi	4-7	1-3	11-12	1-2-3	2	20	6	3	0	2	30
Emmert, Abby	4-5	0-0	0-0	1-1-2	2	8	2	2	0	0	17
Schlapkphl, Stacy	3-5	0-0	0-0	0-1-1	0	6	0	2	0	0	14
Nyenhuis, Lindsey	3-11	2-8	0-0	0-2-2	1	8	2	0	0	0	19
TEAM				5-3-8							
TOTALS	27-60	6-23	19-21	14-24-38	15	79	20	13	6	8	200
Missouri State (0-1)											
	FG	3.DT	FT	REB	DF	TD	Δ	TΩ	RI K	S	MIN
Player	FG 2-4	3-PT 0-0	FT 2-2	REB 3-4-7	PF 2	TP 6	A	TO 3	BLK ∩	S	MIN 30
Player Johnson, Brandi	2-4	0-0	2-2	3-4-7	2	6	1	3	0	0	30
Player Johnson, Brandi Terwelp, Tiff	2-4 1-6	0-0 0-1	2-2 3-4	3-4-7 2-5-7	2 5	6 5	1	3		-	30 33
Player Johnson, Brandi Terwelp, Tiff Lord, Ashley	2-4 1-6 2-5	0-0 0-1 0-0	2-2 3-4 0-0	3-4-7 2-5-7 2-4-6	2 5 4	6 5 4	1 0 0	3 2 2	0 0 0	0 0 1	30 33 24
Player Johnson, Brandi Terwelp, Tiff Lord, Ashley Morris, Tag	2-4 1-6 2-5 3-6	0-0 0-1 0-0 2-3	2-2 3-4 0-0 1-2	3-4-7 2-5-7 2-4-6 1-0-1	2 5 4 2	6 5 4 9	1 0 0 0	3 2 2 1	0	0 0 1 4	30 33 24 25
Player Johnson, Brandi Terwelp, Tiff Lord, Ashley Morris, Tag Balerio, Tahnee	2-4 1-6 2-5 3-6 8-22	0-0 0-1 0-0 2-3 3-10	2-2 3-4 0-0 1-2 4-4	3-4-7 2-5-7 2-4-6 1-0-1 1-2-3	2 5 4	6 5 4 9 23	1 0 0 0 9	3 2 2 1 2	0 0 0	0 0 1	30 33 24 25 38
Player Johnson, Brandi Terwelp, Tiff Lord, Ashley Morris, Tag Balerio, Tahnee Silas, Taylor	2-4 1-6 2-5 3-6 8-22 0-1	0-0 0-1 0-0 2-3 3-10 0-1	2-2 3-4 0-0 1-2 4-4 0-0	3-4-7 2-5-7 2-4-6 1-0-1 1-2-3 0-0-0	2 5 4 2 3	6 5 4 9 23 0	1 0 0 0 9	3 2 2 1 2 0	0 0 0 0 0	0 0 1 4 2	30 33 24 25 38 6
Player Johnson, Brandi Terwelp, Tiff Lord, Ashley Morris, Tag Balerio, Tahnee Silas, Taylor Busby, Melissa	2-4 1-6 2-5 3-6 8-22 0-1 5-12	0-0 0-1 0-0 2-3 3-10 0-1 5-10	2-2 3-4 0-0 1-2 4-4 0-0 0-0	3-4-7 2-5-7 2-4-6 1-0-1 1-2-3 0-0-0 1-3-4	2 5 4 2	6 5 4 9 23 0 15	1 0 0 0 9	3 2 2 1 2 0 3	0 0 0 0	0 0 1 4 2	30 33 24 25 38 6 25
Player Johnson, Brandi Terwelp, Tiff Lord, Ashley Morris, Tag Balerio, Tahnee Silas, Taylor Busby, Melissa Stiles, Roxanne	2-4 1-6 2-5 3-6 8-22 0-1 5-12 4-6	0-0 0-1 0-0 2-3 3-10 0-1 5-10 0-2	2-2 3-4 0-0 1-2 4-4 0-0 0-0 0-0	3-4-7 2-5-7 2-4-6 1-0-1 1-2-3 0-0-0 1-3-4 0-1-1	2 5 4 2 3 1	6 5 4 9 23 0	1 0 0 0 9 0	3 2 2 1 2 0	0 0 0 0 0	0 0 1 4 2 0	30 33 24 25 38 6
Player Johnson, Brandi Terwelp, Tiff Lord, Ashley Morris, Tag Balerio, Tahnee Silas, Taylor Busby, Melissa	2-4 1-6 2-5 3-6 8-22 0-1 5-12	0-0 0-1 0-0 2-3 3-10 0-1 5-10	2-2 3-4 0-0 1-2 4-4 0-0 0-0	3-4-7 2-5-7 2-4-6 1-0-1 1-2-3 0-0-0 1-3-4	2 5 4 2 3 1 3 0	6 5 4 9 23 0 15 8	1 0 0 0 9 0 2	3 2 2 1 2 0 3 3	0 0 0 0 0 0	0 0 1 4 2 0 0	30 33 24 25 38 6 25 15
Player Johnson, Brandi Terwelp, Tiff Lord, Ashley Morris, Tag Balerio, Tahnee Silas, Taylor Busby, Melissa Stiles, Roxanne Burgess, Whitney	2-4 1-6 2-5 3-6 8-22 0-1 5-12 4-6	0-0 0-1 0-0 2-3 3-10 0-1 5-10 0-2	2-2 3-4 0-0 1-2 4-4 0-0 0-0 0-0	3-4-7 2-5-7 2-4-6 1-0-1 1-2-3 0-0-0 1-3-4 0-1-1 0-0-0	2 5 4 2 3 1 3 0	6 5 4 9 23 0 15 8	1 0 0 0 9 0 2	3 2 2 1 2 0 3 3	0 0 0 0 0 0	0 0 1 4 2 0 0	30 33 24 25 38 6 25 15
Player Johnson, Brandi Tenwelp, Tiff Lord, Ashley Morris, Tag Balerio, Tahnee Silas, Taylor Busby, Melissa Stiles, Roxanne Burgess, Whitney TEAM	2-4 1-6 2-5 3-6 8-22 0-1 5-12 4-6 0-0	0-0 0-1 0-0 2-3 3-10 0-1 5-10 0-2	2-2 3-4 0-0 1-2 4-4 0-0 0-0 0-0 0-0	3.4-7 2-5-7 2-4-6 1-0-1 1-2-3 0-0-0 1-3-4 0-1-1 0-0-0 3-2-5	2 5 4 2 3 1 3 0	6 5 4 9 23 0 15 8	1 0 0 0 9 0 2 0	3 2 2 1 2 0 3 3 0	0 0 0 0 0 0 0	0 0 1 4 2 0 0 0	30 33 24 25 38 6 25 15

TOTAL

79 70

38

Game 2 Iowa 63, Kansas 49 Nov. 12, 2006, Municipal Auditorium

KANSAS CITY, MO - - lowa captured the fifth-annual WBCA Classic championship with a 63-49 victory over Kansas.

Three Hawkeye sophomores earned all-tournament accolades, Wendy Ausdemore, Megan Skouby and Kristi Smith. Skouby was recognized as the tournament's Most Valuable Player.

lowa had four players post double figures. Skouby netted 11 of her game-high 17 points in the second half. Ausdemore tallied 12 points, while Smith scored 10 and Stacy Schlapkohl contributed 11 off the bench. Skouby also corralled eight rebounds, all of which were defensive.

Kansas started the game making six of its first eight field goal attempts, but lowa limited the Jayhawks to only 4-19 shooting the final 15 minutes of the half. Trailing 12-10, lowa closed the half on a 24-8 run to claim a 34-20 advantage.

The Jayhawks cut lowa's lead to 36-32, going on a 12-2 run the first seven minutes of the second half. The Hawkeyes made only one of its eight field goal attempts during that span.

Leading by only four points (48-44) midway through the second half, lowa scored nine straight points to build a 13-point cushion (57-44). For the second consecutive game the Hawkeyes converted their free throws down the stretch, making 4-6 the final four minutes.

For the game, lowa converted 82.6 percent of its foul shots, making 19-23 attempts. Kansas was only 4-5 from the charity stripe.

Jenee Graham pulled down a game-high 10 rebounds for the second consecutive game.

lowa shot 47.6 percent (20-42) from the field, bolstered by 57.1 percent (4-7) shooting from behind the 3-point arc. The Hawkeye defense held the Jayhawks to only 7.7 percent (1-13) from 3-point range.

lowa (2-0)											
Player	FG	3-PT	FT	REB	PF	TP	Α	TO	BLK	S	MIN
Graham, Jenee	0-1	0-0	3-4	2-8-10	3	3	4	2	0	1	34
Ausdemore, Wendy	5-12	2-5	0-0	2-4-6	1	12	4	4	1	1	35
VanderPol, Nicole	1-3	0-0	0-0	0-0-0	2	2	0	0	0	1	15
Skouby, Megan	5-12	0-0	7-7	0-8-8	2	17	1	4	0	0	37
Smith, Kristi	3-5	0-0	4-6	1-1-2	2	10	2	7	0	3	36
Emmert, Abby	1-2	0-0	0-0	0-0-0	0	2	1	0	0	1	13
Schlapkphl, Stacy	3-5	0-0	5-6	1-3-4	2	11	1	1	0	0	21
Nyenhuis, Lindsey	2-2	2-2	0-0	0-2-2	0	6	0	1	0	2	9
TEAM				1-1-2							
TOTALS	20-42	4-7	19-23	7-27-34	12	63	13	19	1	9	200
Kansas (1-1)											
Player	FG	3-PT	FT	REB	PF	TP	Α	TO	BLK	s	MIN
Zinic, Marija	8-14	0-0	0-0	2-3-5	3	16	0	3	0	1	32
Morris, Sade	3-7	0-2	0-0	2-1-3	3	6	1	1	0	1	21
Kohn, Kelly	2-12	0-3	0-0	0-2-2	1	4	2	4	n	0	28
McIntosh, Taylor	2-8	0-0	0-0	6-4-10	3	4	1	1	0	3	28
Mosley, Shaquina	0-2	0-0	2-2	1-1-2	1	2	2	3	0	0	23
Jacobs, LeChelda	1-3	0-0	0-0	0-2-2	4	2	0	0	0	0	8
Catic, Ivana	0-0	0-0	0-0	0-2-2	0	0	1	2	0	1	13
McCray, Danielle	3-13	0-3	1-1	2-1-3	2	7	0	2	0	0	21
Boyd, Jamie	1-2	0-0	1-2	3-0-3	1	3	0	1	0	1	13
Ballweg, Lindsay	1-5	1-5	0-0	0-0-0	0	3	Ō	0	0	0	7
Weddington, Porscha	1-1	0-0	0-0	1-0-1	0	2	0	0	0	1	6
TEAM				1-1-2							
TOTALS	22-67	1-13	4-5	18-17-35	18	49	7	17	0	8	200
Attendance: 1,700											
Officials: Amy Bonne	er, Jeff S	tromgre	n, Paula I	Ross							

SCORE BY PERIODS 2nd TOTAL 34 20 29 29 63 49 Kansas



Missouri State

SCORE BY PERIODS

Officials: Jeff Stromgren, Amy Bonner, Scott Fruehlias

lowa (1-0)



iversi

Game Summaries

Game 3 Iowa 88, Indiana State 83 Nov. 15, 2006, Carver-Hawkeye Arena

IOWA CITY - - Iowa outscored Indiana State 11-2 in the final 3:30 to escape with a thrilling 88-83 victory over the Sycamores in its home opener. The Hawkeyes improved to 7-0 in home openers under Coach Lisa Bluder.

Like its first two games, lowa needed clutch free throw shooting down the stretch to come away with a win. The Hawkeyes converted nine of their last 10 foul shots en route to victory.

lowa, who attempted 44 free throws in its first two contests, attempted 43 against Indiana State - making 33-43 (.767).

Stacy Schlapkohl netted career-high 24 points and also corralled five rebounds to lead the Hawkeyes. Wendy Ausdemore tallied a season-best 19 points and dished out a career-high five assists.

Jenee Graham had a big contribution defensively, pulling down a career-high 14 rebounds. She posted double-digit rebounds in Iowa's first three games.

lowa did a good job of handling Indiana State's full-court pressure, recording only nine turnovers in the contest.

The Sycamores had five players score double figures. Laura Rudolphi posted team highs in points (17) and rebounds (8), while Rachel Maenpaa added 14 points

With Iowa trailing 81-77 with just over three minutes remaining, Skouby scored six straight points to give the Hawkeyes an 83-81 advantage with 2:30 left. Iowa did not trail again in the contest. The close game included six ties and 12 lead

Megan Skouby netted 11 of her 17 points from the foul line, while Kristi Smith added 11 and four assists for the Hawkeyes.

The 171 combined points was the highest scoring game in Carver-Hawkeye Arena since a 94-83 loss to Minnesota in 2001.

Indiana State (0-1)											
Player	FG	3-PT	FT	REB	PF	TP	Α	TO	BLK	S	MIN
Maenpaa, Rachel	6-10	0-0	2-2	1-0-1	4	14	0	2	1	0	21
Rudolphi, Laura	8-13	0-0	1-3	2-6-8	5	17	0	0	2	1	22
Phillips, Angela	4-10	2-4	3-3	0-4-4	3	13	5	4	0	1	35
Bankhead, Annie	0-6	0-2	2-2	0-1-1	5	2	2	1	0	1	24
Phillips, Leah	3-6	2-4	5-6	0-1-1	2	13	3	1	0	0	34
Luna, Kelsey	3-7	3-6	1-3	2-1-3	5	10	2	1	0	2	21
Olsthoorn, Maria	3-4	1-2	1-3	1-2-3	4	8	0	3	0	0	12
Paul, Sarah	0-0	0-0	0-0	0-1-1	0	0	0	0	0	0	7
Schilli, Kara	2-3	0-0	2-4	2-4-6	1	6	0	1	0	1	19
Rivest, Laurence	0-1	0-0	0-0	0-3-3	3	0	0	1	0	0	5
TEAM				2-2-4							
TOTALS	29-60	8-18	17-26	10-25-35	32	83	12	14	3	6	200
lowa (3-0)											
lowa (3-0) Player	FG	3-PT	FT	REB	PF	TP	Α	то	BLK	s	MIN
	FG 3-4	3-PT 0-0	FT 2-2	REB 6-8-14	PF 1	TP 8	A 2	TO 4	BLK 0	S	MIN 34
Player							2			-	
Player Graham, Jenee	3-4	0-0	2-2	6-8-14	1	8	2 5 2	4	0	1	34 38 27
Player Graham, Jenee Ausdemore, Wendy	3-4 7-17	0-0 2-8	2-2 3-3	6-8-14 2-6-8	1 1	8 19	2	4 0	0	1	34 38 27 23
Player Graham, Jenee Ausdemore, Wendy Schlapkohl, Stacy	3-4 7-17 9-15	0-0 2-8 0-0	2-2 3-3 6-10	6-8-14 2-6-8 2-3-5	1 1 2 4 4	8 19 24 17 11	2 5 2	4 0 2	0 1 0	1 0 1	34 38 27
Player Graham, Jenee Ausdemore, Wendy Schlapkohl, Stacy Skouby, Megan	3-4 7-17 9-15 3-7	0-0 2-8 0-0 0-0	2-2 3-3 6-10 11-13	6-8-14 2-6-8 2-3-5 1-2-3	1 1 2 4	8 19 24 17 11 7	2 5 2 1	4 0 2 0	0 1 0 1	1 0 1 0	34 38 27 23
Player Graham, Jenee Ausdemore, Wendy Schlapkohl, Stacy Skouby, Megan Smith, Kristi	3-4 7-17 9-15 3-7 2-5	0-0 2-8 0-0 0-0 0-2	2-2 3-3 6-10 11-13 7-8	6-8-14 2-6-8 2-3-5 1-2-3 0-1-1	1 1 2 4 4	8 19 24 17 11 7	2 5 2 1 4 1	4 0 2 0 1 1	0 1 0 1 0	1 0 1 0	34 38 27 23 27
Player Graham, Jenee Ausdemore, Wendy Schlapkohl, Stacy Skouby, Megan Smith, Kristi Emmert, Abby	3-4 7-17 9-15 3-7 2-5 1-2	0-0 2-8 0-0 0-0 0-2 1-2	2-2 3-3 6-10 11-13 7-8 4-7	6-8-14 2-6-8 2-3-5 1-2-3 0-1-1 0-1-1 1-2-3 2-1-3	1 1 2 4 4 3	8 19 24 17 11 7	2 5 2 1 4	4 0 2 0 1	0 1 0 1 0	1 0 1 0 1 0	34 38 27 23 27 20
Player Graham, Jenee Ausdemore, Wendy Schlapkohl, Stacy Skouby, Megan Smith, Kristi Emmert, Abby VanderPol, Nicole Nyenhuis, Lindsey TEAM	3-4 7-17 9-15 3-7 2-5 1-2 1-4	0-0 2-8 0-0 0-0 0-2 1-2 0-0 0-4	2-2 3-3 6-10 11-13 7-8 4-7 0-0 0-0	6-8-14 2-6-8 2-3-5 1-2-3 0-1-1 0-1-1 1-2-3 2-1-3 0-3-3	1 1 2 4 4 3 4	8 19 24 17 11 7 2	2 5 2 1 4 1 1	4 0 2 0 1 1 1 0	0 1 0 1 0 0 0	1 0 1 0 1 0	34 38 27 23 27 20 13
Player Graham, Jenee Ausdemore, Wendy Schlapkohl, Stacy Skouby, Megan Smith, Kristi Emmert, Abby VanderPol, Nicole Nyenhuis, Lindsey TEAM TOTALS	3-4 7-17 9-15 3-7 2-5 1-2 1-4	0-0 2-8 0-0 0-0 0-2 1-2 0-0	2-2 3-3 6-10 11-13 7-8 4-7 0-0	6-8-14 2-6-8 2-3-5 1-2-3 0-1-1 0-1-1 1-2-3 2-1-3	1 1 2 4 4 3 4	8 19 24 17 11 7	2 5 2 1 4 1	4 0 2 0 1 1	0 1 0 1 0 0 0	1 0 1 0 1 0	34 38 27 23 27 20 13
Player Graham, Jenee Ausdemore, Wendy Schlapkohl, Stacy Skouby, Megan Smith, Kristi Emmert, Abby VanderPol, Nicole Nyenhuis, Lindsey TEAM	3-4 7-17 9-15 3-7 2-5 1-2 1-4 0-5	0-0 2-8 0-0 0-0 0-2 1-2 0-0 0-4 3-16	2-2 3-3 6-10 11-13 7-8 4-7 0-0 0-0	6-8-14 2-6-8 2-3-5 1-2-3 0-1-1 0-1-1 1-2-3 2-1-3 0-3-3 14-27-41	1 1 2 4 4 3 4	8 19 24 17 11 7 2	2 5 2 1 4 1 1	4 0 2 0 1 1 1 0	0 1 0 1 0 0 0	1 0 1 0 1 0 1 0	34 38 27 23 27 20 13

Officials: Joe Cunningham, John Whitson, Bruce Morris

SCORE BY PERIODS	1st	2nd	TOTAL
Indiana State	39	44	83
lowa	42	46	88

Game 4 Iowa 93, Quinnipiac 77

Nov. 17, 2006, Carver-Hawkeye Arena

IOWA CITY - - Four Hawkeyes scored in double figures en route to a 93-77 victory over Quinnipiac in the first round of the 21st annual KCRG-TV9 Hawkeye Challenge in Carver-Hawkeye Arena. The 93 points is lowa's highest output since scoring 93 vs. Saint Louis in March 2003.

The Hawkeyes shot a blistering 55.6 percent (35-63) from the field, bolstered by 69.2 percent (9-13) from behind the 3-point arc. Iowa had a better shooting percentage from 3-point range (.692, 9-13) than the free throw line (.667, 14-21). The Hawkeyes shot a season-best 60.6 percent (20-33) from the floor in the second

Iowa was led by Wendy Ausdemore, who tied a career high with 23 points on an efficient 8-12 shooting from the field and 2-2 from the foul line, including a careerhigh 5-7 from 3-point range. The five triples match the Carver-Hawkeye Arena record by an lowa player.

Megan Skouby tallied 22 points, while front court mate Stacy Schlapkohl added 16 points. Lindsey Nyenhuis netted a career-high 12 points on 4-5 shooting from 3-point range.

lowa did an excellent job of distributing the basketball . The Hawkeyes assisted on 29 of their 35 field goals. Iowa had four players dish out five assists or more. Posting career highs in assists were Jenee Graham (7), Nyenhuis (3) and Nicole VanderPol (2). Ausdemore tied a career high with five dimes.

With Iowa trailing 18-14 in the first half last night, Wendy Ausdemore delivered her own 10-0 run with two 3-pointers, a base-line jumper and a pair of free throws. lowa concluded the half on a 15-6 run to claim a 44-41 halftime advantage.

Graham snagged a game-high 10 rebounds in only 23 minutes of action after being whistled for two quick fouls in the first minute of the contest. Graham has posted double-digit rebounds in lowa's first four games.

Iowa out-scored the Bobcats 19-4 in fast break points and out-rebounded Quinnipiac 39-22 in victory.

Quinnipiac (1-1) Player Lee, Monique Pervan, Hannalee Kerner, Erin Rooney, Brianna Pennewell, Mandy Duperron, Nicole Barnum, Megan Lazos, Krystal	FG 9-17 2-5 7-18 1-4 4-7 1-3 2-7 1-1	3-PT 0-2 0-0 3-8 1-4 1-3 0-0 2-7 0-0	FT 7-7 0-0 2-3 4-4 0-0 0-0 0-0	REB 2-5-7 2-2-4 1-5-6 0-0-0 2-0-2 1-3-4 0-3-3 1-0-1	PF 1 4 3 4 2 2 2 2 0	TP 25 4 19 7 9 2 6 2	A 1 2 1 0 1 1 4 0	TO 4 1 5 1 1 0 3 0	BLK 2 2 0 0 0 0	\$ 0 2 1 2 2 0 0 0 0	MIN 35 16 30 22 31 15 25 7
Kaminski, Courtney McGowan, Sarah	0-0 1-2	0-0 0-0 0-0	0-0 0-0 1-2	0-1-1 0-1-1	0	0	0	0 2	1	1	7 6
Steele, Charmaine TEAM	0-1	0-0	0-0	1-0-1 1-1-2	0	0	1	0	0	0	6
TOTALS	28-65	7-24	14-16	11-21-32	18	77	12	17	5	8	200
Iowa (4-0)											
Player	FG	3-PT	FT	REB	PF	TP	Α	TO	BLK	S	MIN
Graham, Jenee	1-2	0-0	2-4	4-6-10	3	4	7	1	0	0	23
Ausdemore, Wendy	8-12	5-7	2-2	3-2-5	3	23	5	2	0	1	30
Schlapkohl, Stacy	8-15 8-14	0-0 0-0	0-0 6-10	0-2-2 0-5-5	0	16 22	1	7 0	0 1	2	28 29
Skouby, Megan Smith, Kristi	0-14 2-4	0-0	0-10	0-5-5 0-1-1	5	4	5	5	0	3	29
Emmert, Abby	2-4	0-0	4-4	1-1-2	1	8	6	3	0	1	24
VanderPol. Nicole	2-4	0-0	0-0	1-5-6	i	4	2	1	0	3	17
Nyenhuis, Lindsey TEAM	4-6	4-5	0-0	1-3-4 2-2-4	2	12	3	0	0	1	29
TOTALS Attendance: 2,420 Officials: Ron Dress	35-63 ander, M	9-13 ark Zent	14-21 tz, Tim Da	12-27-39 iley	15	93	29	19	1	12	200

SCORE BY PERIODS	1st	2nd	TOTAL
Quinnipiac	41	36	77
owa	44	49	93





University of lova Women's Basketball

Game Summaries

lowa

Game 5 Iowa 72, Florida International 62 Nov. 15, 2006, Carver-Hawkeye Arena

IOWA CITY - - lowa captured the 21st annual KCRG-TV9 Hawkeye Challenge with a come-from-behind 72-62 victory over Florida International in Carver-Hawkeye Arena. The win marked the 17th time the Hawkeyes won the tournament.

Megan Skouby and Wendy Ausdemore were honored on the all-tournament team, with Skouby being named Most Valuable Player.

Kristi Smith and Skouby each scored 21 points to help lead the Hawkeyes to the championship. Smith was a perfect 7-7 from the foul line and only missed three of her field goal attempts (7-10). In addition to netting 21 points, Smith dished out a game and career-high nine assists.

lowa trailed by as many as nine in the first half, but Smith rallied her teammates by scoring the Hawkeyes' last nine points of the first half to even the score at 29-29 at the half.

The Hawkeyes carried that momentum into the second half, as they made 60.7 percent (17-28) of their field goals to pull away from the Golden Panthers. Sparking the Hawkeyes in the second stanza was Lindsey Nyenhuis. The sharp-shooter drained all three of her 3-point attempts, including banking in her first from the wing, to give lowa the lead with 10 minutes remaining. Iowa would not trail the rest of the contest.

Florida International was led by LaQuetta Ferguson and Lasma Jekabsone, both of whom were named to the all-tournament team. Ferguson scored a game-high 24 points, while Jekabsone recorded a double-double (17 points, 14 rebounds).

lowa was able to score inside and outside in the second half. The Hawkeyes' offense generated a lot of high percentage shoots. lowa out-scored Florida International 22-12 in the paint in the second half.

Ausdemore added 10 points and a team-high eight rebounds and three blocks in the winning effort.

Player	FG	3-PT	FT	REB	PF	TP	Α	TO	BLK	S	MIN
Bernsone, Liene	3-5	0-0	5-6	1-5-6	1	11	3	0	1	0	24
Jekabsone, Lasma	6-16	0-0	5-8	7-7-14	3	17	1	2	2	2	39
Ciglar, Iva	0-10	0-4	1-2	0-1-1	3	1	6	1	0	3	35
Bosilj, Monika	1-2	0-1	0-0	0-1-1	2	2	1	2	0	0	20
Ferguson, LaQuetta	11-20	1-3	1-3	0-1-1	2	24	2	5	1	2	40
Zeigler, Antonia	0-1	0-1	0-0	0-0-0	1	0	0	2	0	0	5
Carey, Elisa	0-0	0-0	0-0	0-0-0	0	0	0	0	0	0	1
Adley, Marquita	2-3	0-0	0-0	0-2-2	3	5	0	2	0	2	13
Neal, Asha	0-5	0-0	0-0	1-0-1	3	0	0	1	0	0	16
Bedalov, Gordana	1-2	0-0	0-0	1-3-4	2	2	0	0	0	0	7
TEAM				4-4-8							
TOTALS	24-64	1-9	13-21	14-24-38	20	62	13	15	4	9	200
lowa (5-0)											
lowa (5-0) Player	FG	3-PT	FT	REB	PF	TP	Α	то	BLK	s	MIN
	FG 1-2	3-PT 0-0	FT 0-0	REB 1-4-5	PF 1	TP 2	A 2	TO 3	BLK 0	S	MIN 27
Player										-	
Player Graham, Jenee	1-2	0-0	0-0	1-4-5	1	2	2	3	0	0	27
Player Graham, Jenee Ausdemore, Wendy	1-2 3-11	0-0 0-2	0-0 4-6	1-4-5 2-6-8	1 4	2 10	2	3	0	0	27 33
Player Graham, Jenee Ausdemore, Wendy Schlapkohl, Stacy	1-2 3-11 3-8	0-0 0-2 0-0	0-0 4-6 1-2	1-4-5 2-6-8 1-5-6	1 4 0	2 10 7	2 1 2	3 4 1	0 3 0	0 1 0	27 33 27
Player Graham, Jenee Ausdemore, Wendy Schlapkohl, Stacy Skouby, Megan	1-2 3-11 3-8 9-17	0-0 0-2 0-0 0-0	0-0 4-6 1-2 3-4	1-4-5 2-6-8 1-5-6 2-0-2	1 4 0 3	2 10 7 21	2 1 2 1	3 4 1 1	0 3 0 2	0 1 0 2	27 33 27 34
Player Graham, Jenee Ausdemore, Wendy Schlapkohl, Stacy Skouby, Megan Smith, Kristi	1-2 3-11 3-8 9-17 7-10	0-0 0-2 0-0 0-0 0-0	0-0 4-6 1-2 3-4 7-7	1-4-5 2-6-8 1-5-6 2-0-2 0-2-2	1 4 0 3 2	2 10 7 21 21	2 1 2 1 9	3 4 1 1 2	0 3 0 2 0	0 1 0 2 2	27 33 27 34 39
Player Graham, Jenee Ausdemore, Wendy Schlapkohl, Stacy Skouby, Megan Smith, Kristi Emmert, Abby	1-2 3-11 3-8 9-17 7-10 0-2	0-0 0-2 0-0 0-0 0-0 0-0	0-0 4-6 1-2 3-4 7-7 0-0	1-4-5 2-6-8 1-5-6 2-0-2 0-2-2 0-1-1	1 4 0 3 2 4	2 10 7 21 21 0	2 1 2 1 9	3 4 1 1 2 3	0 3 0 2 0	0 1 0 2 2 0	27 33 27 34 39 15
Player Graham, Jenee Ausdemore, Wendy Schlapkohl, Stacy Skouby, Megan Smith, Kristi Emmert, Abby VanderPol, Nicole	1-2 3-11 3-8 9-17 7-10 0-2 1-3	0-0 0-2 0-0 0-0 0-0 0-0 0-0	0-0 4-6 1-2 3-4 7-7 0-0 0-1	1-4-5 2-6-8 1-5-6 2-0-2 0-2-2 0-1-1 1-5-6	1 4 0 3 2 4	2 10 7 21 21 0 2	2 1 2 1 9 0	3 4 1 1 2 3	0 3 0 2 0 0	0 1 0 2 2 0 0	27 33 27 34 39 15
Player Graham, Jenee Ausdemore, Wendy Schlapkohl, Stacy Skouby, Megan Smith, Kristi Emmert, Abby VanderPol, Nicole Nyenhuis, Lindsey	1-2 3-11 3-8 9-17 7-10 0-2 1-3	0-0 0-2 0-0 0-0 0-0 0-0 0-0	0-0 4-6 1-2 3-4 7-7 0-0 0-1	1-4-5 2-6-8 1-5-6 2-0-2 0-2-2 0-1-1 1-5-6 0-3-3	1 4 0 3 2 4	2 10 7 21 21 0 2	2 1 2 1 9 0	3 4 1 1 2 3	0 3 0 2 0 0	0 1 0 2 2 0 0	27 33 27 34 39 15
Player Graham, Jenee Ausdemore, Wendy Schlapkohl, Stacy Skouby, Megan Smith, Kristi Emmert, Abby VanderPol, Nicole Nyenhuis, Lindsey TEAM	1-2 3-11 3-8 9-17 7-10 0-2 1-3 3-3	0-0 0-2 0-0 0-0 0-0 0-0 0-0 3-3	0-0 4-6 1-2 3-4 7-7 0-0 0-1 0-0	1-4-5 2-6-8 1-5-6 2-0-2 0-2-2 0-1-1 1-5-6 0-3-3 1-5-6	1 4 0 3 2 4 1	2 10 7 21 21 0 2 9	2 1 2 1 9 0 0 2	3 4 1 1 2 3 2 1	0 3 0 2 0 0 0	0 1 0 2 2 2 0 0	27 33 27 34 39 15 10

Officials: Tina Napier, Ron Dressander, Mark Zentz

SCORE BY PERIODS 1st 2nd TOTAL Florida International 29 33 62 lowa 29 43 72

Game 6 Louisiana Tech 77, Iowa 59 Nov. 21, 2006, Carver-Hawkeye Arena

IOWA CITY - - lowa lost its first game of the year, dropping a 77-59 decision to Louisiana Tech in front of 5,035 fans in Carver-Hawkeye Arena. The win was the Lady Techsters' 900th victory.

Louisiana Tech led start-to-finish. The Lady Techsters used a 23-6 run and raced out to a 20-point first half advantage. Louisiana Tech, who entered the game shooting only 31.6 percent from 3-point range, shot 66.7 percent (6-9) from behind the arc in the first half.

lowa trimmed the deficit to 12 a couple times in the second half, but would get no closer.

Louisiana Tech held lowa to season lows in points (59), field goals made (21), steals (2), offensive rebounds (13) and free throws made (14). The Hawkeyes did pull down a season-best 42 rebounds.

The Lady Techsters had two players record double-doubles: Shan Moore (24 points, 10 rebounds) and JoKierra Sneed (12 points, 10 rebounds).

The Hawkeyes were led by Megan Skouby, who tallied 16 points, nine rebounds and four blocks. Stacy Schlapkohl contributed 11 points and seven rebounds, while Kristi Smith added 10 points.

The Lady Techsters attempted 11 more field goals than the Hawkeyes. Iowa yielded 17 offensive rebounds, which turned into 18 points for Louisiana Tech. The Lady Techsters also forced 19 Hawkeye miscues and out-scored Iowa 20-1 in points off turnovers.

lowa's Jenee Graham scored seven points, pulled down a game and careerhigh 14 rebounds and dished out four assists in defeat.

Louisiana Tech (1-2)	FG	3-PT	FT	REB	PF	TP	Α	то	BLK	s	MIN
Player Metoyer, Amber	2-8	3-P1 1-3	7-4	2-3-5	4	7	0	2	0	ა 1	29
Moore, Ty	7-10	0-0	0-1	4-6-10	3	14	0	2	2	1	28
	1-10	0-0	0-0	2-2-4	4	2	0	0	1	1	12
Kursh, Tamika Moore, Shan	9-18	0-0 4-8	2-2	1-2-3	1	24	2	2	0	2	30
	3-12	4-o 0-0	2-2 1-4	1-2-3	2	24 7	9	2	0	2	31
Mangum, Eboni Levingston, Nastassi	3-12 1-2	1-1	0-1	0-1-1	0	3	1	1	0	0	8
	2-2	1-1	0-0	0-0-0	0	5	1	1	0	1	8
Pringle, Tiawana Sneed, JoKierra	2-2	0-0	8-9	5-5-10	4	12	0	1	1	1	26
Nixon, Sierra	0-4	0-0	0-9 1-2	0-0-0	1	1	2	0	2	0	20 15
Dowdell, Shanavia	1-3	0-0	0-0	0-0-0	1	2	1	0	0	0	12
Lawson, Tia	0-0	0-0	0-0	0-2-2	0	0	0	0	0	0	12
TEAM	0-0	0-0	0-0	2-4-6	U	U	U	U	U	U	
TOTALS	28-69	7-13	14-23	17-28-45	20	77	16	11	6	9	200
TOTALS	20-09	7-13	14-23	17-20-43	20	11	10	"	0	9	200
Iowa (5-1)											
Player	FG	3-PT	FT	REB	PF	TP	Α	TO	BLK	S	MIN
Graham, Jenee	3-7	0-0	1-2	3-11-14	1	7	4	5	0	0	39
Ausdemore, Wendy	2-8	0-4	3-4	1-4-5	2	7	2	4	0	0	36
Schlapkohl, Stacy	4-9	0-0	3-5	1-6-7	3	11	1	3	0	0	27
Skouby, Megan	7-13	0-0	2-2	3-6-9	5	16	1	3	4	0	28
Smith, Kristi	2-8	1-2	5-6	1-0-1	5	10	2	1	0	1	25
Emmert, Abby	0-5	0-1	0-0	0-0-0	4	0	1	2	0	0	22
VanderPol, Nicole	1-1	0-0	0-0	0-0-0	0	2	1	1	0	0	3
Nyenhuis, Lindsey	2-7	2-7	0-0	0-0-0	0	6	2	0	0	1	20
TEAM				4-2-6							
TOTALS	21-58	3-14	14-19	13-29-42	20	59	14	19	4	2	200
Attendance: 5,035											
Officials: Sally Bell, J	lune Co	urteau, A	my Boni	ner							
SCORE BY PERIODS		1st	2nd	TOTAL							
Louisiana Tech		44	33	77							



Florida International (2-1)



Game Summaries

Game 7 Iowa 75, Creighton 69 Nov. 26, 2006, Omaha Civic Auditorium

OMAHA, NE - - For the first time this year, lowa had five players score double figures en route to a 75-69 victory over Creighton at the Omaha Civic Auditorium. The win was lowa's fourth-straight over the Bluejays.

Creighton led by as many as six points in the first half, but lowa was able to climb back into the game thanks to excellent free throw shooting. The Hawkeyes made their first 22 free throw attempts and finished the game 23-25 (.920) from the charity stripe.

lowa led by one (33-32) at the half and opened the second stanza on a 15-6 run to build its biggest lead 48-37 with 13:30 left in the contest. The Hawkeyes maintained their cushion by attacking Creighton's full court press and creating and sinking high percentage baskets in the second half. Iowa shot 53.8 percent from the field in the second half and finished the game shooting 49.0 percent.

Sparking the Hawkeyes were guards Kristi Smith and Abby Emmert. Smith scored nine of her game-high 15 points at the foul line. Emmert tallied all of her career-high 10 points in the second half.

The Bluejays' Michelle Kaus was 4-8 from the behind the 3-point arc in the first half, but did not attempt another triple the rest of the game. In fact, lowa's perimeter defense intensified and held Creighton to 0-9 shooting from behind the arc in the second half.

Wendy Ausdemore and Stacy Schlapkohl each contributed 12 points, while Jenee Graham added 10 points and a game-high nine rebounds for the Hawkeyes.

Creighton also had five players score double figures, led by Kaus' 14 and Ally Thrall's 12. The Bluejays forced 21 lowa turnovers and collected 10 steals in defeat.

lowa also shot a high percentage from 3-point range, making four of its seven attempts (.571).

lowa (6-1)											
Player	FG	3-PT	FT	REB	PF	TP	Α	TO	BLK	S	MIN
Graham, Jenee	4-8	0-0	2-2	3-6-9	0	10	4	3	0	1	32
Ausdemore, Wendy	5-11	2-4	0-0	1-2-3	4	12	3	2	2	1	37
Schlapkohl, Stacy	5-6	0-0	2-2	0-1-1	4	12	2	3	0	0	18
Skouby, Megan	2-3	0-0	4-4	0-7-7	4	8	1	2	0	0	33
Smith, Kristi	2-5	2-2	9-10	0-4-4	2	15	2	5	0	0	34
Emmert, Abby	4-9	0-0	2-3	1-3-4	0	10	1	1	0	1	24
VanderPol, Nicole	1-4	0-0	4-4	0-1-1	4	6	0	2	0	0	13
Nyenhuis, Lindsey	1-3	0-1	0-0	1-3-4	1	2	0	2	0	0	9
TEAM				0-3-3				1			
TOTALS	24-49	4-7	23-25	6-30-36	19	75	13	21	2	3	200
Creighton (0-5)											
Player	FG	3-PT	FT	REB	PF	TP	Α	TO	BLK	S	MIN
	FG 4-7	3-PT 0-0	FT 3-4	REB 2-1-3	PF 4	TP 11	A 1	TO 4	BLK 0	S	MIN 26
Player											
Player Neuvirth, Megan	4-7	0-0	3-4	2-1-3	4	11	1	4	0	3	26
Player Neuvirth, Megan Cain, Sara	4-7 4-10	0-0 0-0	3-4 3-4	2-1-3 0-3-3	4	11 11	1 1	4 1 0 2	0	3	26 25
Player Neuvirth, Megan Cain, Sara Voss, Kristina	4-7 4-10 4-5	0-0 0-0 0-0	3-4 3-4 3-6	2-1-3 0-3-3 3-4-7	4 0 3	11 11 11	1 1 1	4 1 0	0 0 1	3 2 1	26 25 24
Player Neuvirth, Megan Cain, Sara Voss, Kristina Herring, Chevelle	4-7 4-10 4-5 0-6	0-0 0-0 0-0 0-3	3-4 3-4 3-6 0-0	2-1-3 0-3-3 3-4-7 0-1-1 0-1-1 1-3-4	4 0 3 5 3 4	11 11 11 0 12 4	1 1 1 1 2 3	4 1 0 2 2 1	0 0 1 0	3 2 1 0	26 25 24 17 38 14
Player Neuvirth, Megan Cain, Sara Voss, Kristina Herring, Chevelle Thrall, Ally	4-7 4-10 4-5 0-6 5-11	0-0 0-0 0-0 0-3 0-3	3-4 3-4 3-6 0-0 2-2	2-1-3 0-3-3 3-4-7 0-1-1 0-1-1	4 0 3 5 3	11 11 11 0 12	1 1 1 1 2	4 1 0 2 2	0 0 1 0	3 2 1 0	26 25 24 17 38
Player Neuvirth, Megan Cain, Sara Voss, Kristina Herring, Chevelle Thrall, Ally Schuett, Sam	4-7 4-10 4-5 0-6 5-11 1-4	0-0 0-0 0-0 0-3 0-3 0-2	3-4 3-4 3-6 0-0 2-2 2-2	2-1-3 0-3-3 3-4-7 0-1-1 0-1-1 1-3-4	4 0 3 5 3 4	11 11 11 0 12 4	1 1 1 1 2 3	4 1 0 2 2 1	0 0 1 0 1	3 2 1 0 0	26 25 24 17 38 14
Player Neuvirth, Megan Cain, Sara Voss, Kristina Herring, Chevelle Thrall, Ally Schuett, Sam Crites, Kelsey	4-7 4-10 4-5 0-6 5-11 1-4 3-9	0-0 0-0 0-0 0-3 0-3 0-2 0-2	3-4 3-6 0-0 2-2 2-2 0-0	2-1-3 0-3-3 3-4-7 0-1-1 0-1-1 1-3-4 1-4-5	4 0 3 5 3 4 2	11 11 11 0 12 4 6	1 1 1 2 3 2	4 1 0 2 2 1 1	0 0 1 0 1 0	3 2 1 0 0 1	26 25 24 17 38 14
Player Neuvirth, Megan Cain, Sara Voss, Kristina Herring, Chevelle Thrall, Ally Schuett, Sam Crites, Kelsey Kaus, Michelle	4-7 4-10 4-5 0-6 5-11 1-4 3-9 5-9	0-0 0-0 0-0 0-3 0-3 0-2 0-2 4-8	3-4 3-6 0-0 2-2 2-2 0-0 0-0	2-1-3 0-3-3 3-4-7 0-1-1 0-1-1 1-3-4 1-4-5 1-2-3	4 0 3 5 3 4 2	11 11 11 0 12 4 6 14	1 1 1 2 3 2	4 1 0 2 2 1 1	0 0 1 0 1 0 0	3 2 1 0 0 1 0 2	26 25 24 17 38 14 19 28
Player Neuvirth, Megan Cain, Sara Voss, Kristina Herring, Chevelle Thrall, Ally Schuett, Sam Crites, Kelsey Kaus, Michelle Bronson, Tyrai	4-7 4-10 4-5 0-6 5-11 1-4 3-9 5-9 0-2	0-0 0-0 0-0 0-3 0-3 0-2 0-2 4-8 0-2	3-4 3-6 0-0 2-2 2-2 0-0 0-0	2-1-3 0-3-3 3-4-7 0-1-1 0-1-1 1-3-4 1-4-5 1-2-3 1-0-1	4 0 3 5 3 4 2 1	11 11 11 0 12 4 6 14 0	1 1 1 1 2 3 2 0	4 1 0 2 2 2 1 1 1	0 0 1 0 1 0 0 1	3 2 1 0 0 1 0 2	26 25 24 17 38 14 19 28 8
Player Neuvirth, Megan Cain, Sara Voss, Kristina Herring, Chevelle Thrall, Ally Schuett, Sam Crites, Kelsey Kaus, Michelle Bronson, Tyrai Frank, Katie	4-7 4-10 4-5 0-6 5-11 1-4 3-9 5-9 0-2	0-0 0-0 0-0 0-3 0-3 0-2 0-2 4-8 0-2	3-4 3-6 0-0 2-2 2-2 0-0 0-0	2-1-3 0-3-3 3-4-7 0-1-1 0-1-1 1-3-4 1-4-5 1-2-3 1-0-1 0-0-0	4 0 3 5 3 4 2 1	11 11 11 0 12 4 6 14 0	1 1 1 1 2 3 2 0	4 1 0 2 2 2 1 1 1	0 0 1 0 1 0 0 1	3 2 1 0 0 1 0 2	26 25 24 17 38 14 19 28 8

Officials: Greg Small, Doug Knight, Rich Choponis

 SCORE BY PERIODS
 1st
 2nd
 TOTAL

 lowa
 33
 42
 75

 Creighton
 32
 37
 69

Game 8 Iowa State 80, Iowa 74 Nov. 30, 2006, Carver-Hawkeye Arena

IOWA CITY - - lowa State recorded an 80-74 win at lowa Thursday night in front of a season-high 5,865 fans to trim the Hawkeyes' lead in the Hy-Vee Cy-Hawk Series to 5-4 after four events. The Cyclone victory marked the first time the visiting team has won in six games.

The Hawkeyes raced out to an 11-0 lead in the first 4:30 of the game. Iowa State chipped its way back into the game and trailed by only three at the half (38-35).

The second half was a see-saw affair that saw five ties and seven lead changes. Ultimately, is was Iowa State's hot shooting down the stretch that doomed the Hawkeyes. The Cyclones made nine of last 10 shots from the field in the last 8:30 minutes of the game to pull away. Iowa State shot 57.1 percent (16-28) from the field in the second half.

lowa State was led by senior Lyndsey Medders, who posted game highs in points (21) and assists (8).

The Hawkeyes had five players score figures, paced by junior Abby Emmert. Emmert was 4-6 from the field and a perfect 6-6 from the foul line, netting a career-high 17 points. Junior Stacy Schlapkohl and sophomore Kristi Smith each contributed 15 points, while Megan Skouby tallied 12 and Jenee Graham 10. Graham also grabbed a game-high 10 rebounds in collecting her first career double-double.

The Cyclones hurt the Hawkeyes in transition, out-scoring lowa 14-2 in fast break points.

The game also marked the first time Krista VandeVenter (shoulder) and Zoraa Quoie (knee) saw game action after missing the first seven games to injury. VandeVenter played 14 minutes, while Quoie saw the court for a minute.

Iowa State (4-1)		0 DT		RFB	DE	TD		Τ0	DLK	•	MINI
Player	FG 1-3	3-PT 0-0	FT 1-2	2-4-6	PF 4	TP 3	A 0	TO 1	BLK	S	MIN 21
Wieben, Nicky	1-3 6-13	0-0 5-9	2-2	2-4-0 3-4-7	4	ა 19	1	3	5 0	0	28
Ronhovde, Megan			2-2 5-6	3-4-7 1-3-4			1	3	-	1	
Ross, Toccara	5-10	0-0		0-3-3	2	15			0	1	24
Medders, Lyndsey	8-15	1-3	4-6		1	21	8	5	0	0	33
Ezell, Heather	4-7	2-4	0-0	1-3-4	1	10	4	0	0	3	32
Pierson, Rachel	2-3	0-0	0-0	1-6-7	3	4	0	1	1	0	24
Lacey, Alison	1-4	1-4	0-0	0-2-2	0	3	0	0	0	0	17
Florzak, Anna	1-2	1-2	0-0	0-2-2	0	3	0	0	0	0	7
Mosman, Shellie	0-0	0-0	0-0	0-0-0	0	0	0	0	0	0	4
Nisleit, Amanda	1-3	0-2	0-0	0-1-1	0	2	2	0	0	0	10
TEAM				1-0-1							
TOTALS	29-60	10-24	12-16	9-28-37	15	80	16	13	6	5	200
lowa (6-2)											
Player	FG	3-PT	FT	REB	PF	TP	Α	TO	BLK	S	MIN
Graham, Jenee	5-5	0-0	0-0	2-8-10	2	10	5	0	1	1	36
Ausdemore, Wendy	1-8	1-4	2-2	1-2-3	2	5	4	1	0	0	27
Schlapkohl, Stacy	6-12	0-0	3-5	2-0-2	3	15	2	3	0	0	35
Skouby, Megan	5-14	0-0	2-4	1-6-7	3	12	2	2	2	0	26
Smith, Kristi	6-11	3-5	0-0	0-1-1	4	15	1	3	0	2	29
Quoie, Zoraa	0-0	0-0	0-0	0-0-0	0	0	0	0	0	0	1
Emmert, Abby	4-6	3-4	6-6	1-0-1	0	17	1	1	0	0	21
Nyenhuis, Lindsey	0-5	0-5	0-0	1-2-3	0	0	2	1	0	0	12
VandeVenter, Krista	0-1	0-0	0-0	0-3-3	1	0	0	1	0	1	14
TEAM				2-2-4			-	1			-
TOTALS	27-62	7-18	13-17	10-24-34	15	74	17	13	3	4	200
Attendance: 5.865	0_			0-	.0				•	•	_30
Officials: Lisa Mattin	alv Rev	erly Roh	erts Amy	/ Ronner							
Liou muttin	.g.,, Dor	, 1100	o, /	,							

2nd

45

35

TOTAL

SCORE BY PERIODS

Iowa State





Game Summaries

Game 9 Iowa 66, Samford 60 Dec. 3, 2006, Carver-Hawkeye Arena

IOWA CITY - - lowa rebounded from its loss to lowa State with a 66-60 triumph over Samford at Carver-Hawkeye Arena. lowa led from start-to-finish en route to its seventh win of the year.

For the second consecutive contest, lowa sprinted out to a double-digit advantage in the first four minutes, scoring the first 10 points of the game. The Hawkeyes shot a blistering 60.0 percent (15-25) in the first half enabling lowa to take a 19-point lead into half (27-18). Iowa's 2-3 zone limited the Bulldogs to 21.9 percent (7-32) shooting from the field in the first stanza, including 12.5 percent (2-16) from the 3-point arc.

lowa built a 25-point (52-27) advantage with just over 12 minutes remaining, but went cold from the field. The Hawkeyes missed nine straight field goal attempts and didn't score a point in five minutes. Samford took advantage going on an 18-0 run to cut the lowa deficit to seven (52-45) with eight minutes remaining. The Bulldogs were 5-6 from the field and 7-7 from the free throw line during the scoring run.

Samford continued to chip away at the Hawkeyes' lead and trailed by only two points (62-60) with just over a minute left. Up two, Megan Skouby drained a turnaround jumper to put lowa up four with just under a minute to play. After a defensive stop, Abby Emmert sank a pair of free throws to for the game's final points.

Skouby finished the game netting a game-high 14 points. Jenee Graham corralled a game-high 12 rebounds. Graham, who is the Big Ten's leading rebounder, has grabbed double figure rebounds in seven of nine games this season. Graham also scored eight points and dished out a game-high five assists.

lowa out-rebounded the Bulldogs by 18 (44-26). The 44 rebounds are the highest total of the season for the Hawkeyes.

Samford had three players post double figures. Reserves Megan Wilderotter and Monica Maxwell scored 13 and 10 points, respectively, all in the second half. Alex Munday added 11 points for the Bulldogs.

lowa point guard Kristi Smith contributed nine points and three assists, while forward Stacy Schlapkohl added eight points and pulled down five boards.

Samford (4-3)											
Player	FG	3-PT	FT	REB	PF	TP	Α	TO	BLK	S	MIN
Pike, Veronica	1-3	0-0	0-0	1-0-1	3	2	0	2	0	1	16
Munday, Alex	3-11	1-4	4-4	2-1-3	2	11	1	0	0	1	31
Towns, Taryn	2-5	2-4	2-2	0-0-0	1	8	0	1	0	1	21
Pilkerton, Tish	0-1	0-0	0-0	2-0-2	3	0	0	1	0	0	10
Insell, Chelsee	2-8	0-4	0-1	0-4-4	5	4	4	2	0	0	31
Okoli, Chika	1-1	0-0	2-2	1-1-2	0	4	0	0	0	1	12
Wilderotter, Megan	4-9	1-3	4-5	0-1-1	1	13	3	2	0	2	24
Maxwell, Monica	3-7	2-6	2-2	1-4-5	0	10	2	1	0	0	29
Smith, Karen	2-8	1-5	3-4	1-2-3	3	8	1	1	0	3	26
TEAM				2-3-5				1			
TOTALS	18-53	7-26	17-20	10-16-26	18	60	11	11	0	9	200
Iowa (7-2)											
Player	FG	3-PT	FT	REB	PF	TP	Α	TO	BLK	S	MIN
Graham, Jenee	3-6	0-1	2-3	4-8-12	2	8	5	0	0	1	32
Ausdemore, Wendy	3-9	1-6	0-0	0-4-4	4	7	1	1	0	0	22
Schlapkohl, Stacy	2-6	0-0	4-6	2-3-5	2	8	1	1	1	0	25
Skouby, Megan	7-12	0-0	0-0	0-2-2	4	14	4	3	2	1	25
Smith, Kristi	4-8	1-4	0-0	0-3-3	3	9	3	5	0	1	32
Quoie, Zoraa	1-2	0-1	0-0	0-1-1	1	2	2	1	0	2	7
Emmert, Abby	1-2	0-1	2-2	2-2-4	0	4	3	3	0	0	18
Nyenhuis, Lindsey	2-4	2-4	0-0	3-0-3	2	6	0	0	0	0	11
VandeVenter, Krista	0-3	0-0	2-2	4-1-5	1	2	1	1	1	0	13
TEAM				0-0-0							
TOTALS	26-58	4-17	10-13	18-26-44	20	66	21	16	4	5	200
Attendance: 2,914											

Officials: Teresa Dahlem, Denise Brooks-Clauser, Tim Daley

 SCORE BY PERIODS
 1st
 2nd
 TOTAL

 Samford
 18
 42
 60

 Iowa
 38
 27
 66

Game 10 UW-Green Bay 67, Iowa 43 Dec. 6, 2006, Phoenix Sports Center

GREEN BAY, WI - - lowa was about as cold as the temperature outside the Phoenix Sports Complex, falling to UW-Green Bay by a 67-43 score after making only 12 field goals and shooting just 29 percent from the field.

The Phoenix, who have now won 69 of their last 78 home games with their second win of the season over a team from the Big Ten Conference, took advantage of an eight-minute stretch in the middle of the first half that it outscored the Hawkeyes 16-0 to take a commanding 26-10 lead. Jenee Graham's two free throws with 5:19 broke lowa's drought, but the home team then went on a 10-1 run to take a 36-13 lead into intermission. Iowa missed its last 14 shots from the field in the first stanza.

The Hawkeyes pulled to within 11 at 45-34 when Kristi Smith knocked down a pair of free throws with 8:36 left to play. However, lowa's offense stalled and the Phoenix outscored Lisa Bluder's squad 22-9 down the stretch. UW-Green Bay led start-to-finish en route to victory.

The Hawkeyes made just 12-41 field goal attempts and only 4-18 attempts from behind the arc. Iowa failed to make a field goal in a 16-minute period of time that spanned both halves. They also committed 22 turnovers that UW-Green Bay converted into 27 points.

Smith paced Iowa with 16 points. Wendy Ausdemore added 10. Graham led all rebounders with 12, but Iowa was outrebounded in the game, 34-32.

UW-Green Bay attempted 19 more shots from the field than lowa - 60 - and made 28, including nine triples. Forward Nicole Soulis scored a game-high 17 to lead the Phoenix.

lowa's 43 points is its second-lowest scoring output under Coach Bluder.

Iowa (7-3)											
Player	FG	3-PT	FT	REB	PF	TP	Α	TO	BLK	S	MIN
Graham, Jenee	1-6	0-0	3-4	6-6-12	3	5	2	3	0	1	36
Ausdemore, Wendy	4-11	2-9	0-0	1-3-4	2	10	1	5	1	0	27
Schlapkohl, Stacy	1-5	0-0	4-4	2-1-3	3	6	0	3	0	0	23
Skouby, Megan	0-1	0-0	0-0	0-0-0	1	0	0	1	0	1	21
Smith, Kristi	4-7	2-4	6-7	1-3-4	3	16	1	4	0	1	34
Emmert, Abby	1-3	0-0	0-0	0-2-2	0	2	0	2	0	0	13
VanderPol, Nicole	0-1	0-0	0-0	0-1-1	0	0	0	1	0	0	5
Nyenhuis, Lindsey	0-5	0-5	1-2	0-0-0	0	1	0	0	0	1	15
VandeVenter, Krista	1-2	0-0	1-2	1-2-3	1	3	0	1	1	0	26
TEAM				1-2-3				2			
TOTALS	12-41	4-18	15-19	12-20-32	13	43	4	22	2	4	200
UW-Green Bay (4-3)											
	FG	3-PT	FT	REB	PF	TP	Α	TO	BLK	s	MIN
Player Soulis, Nicole	FG 8-11	3-PT 1-1	FT 0-0	REB 0-4-4	PF 4	TP 17	A 0	TO 2	BLK 0	S	MIN 19
Player											
Player Soulis, Nicole	8-11	1-1	0-0	0-4-4	4	17	0	2	0	2	19
Player Soulis, Nicole Popp, Amanda	8-11 4-10	1-1 1-4	0-0 0-0	0-4-4 3-1-4	4	17 9	0	2	0	2	19 33
Player Soulis, Nicole Popp, Amanda Groh, Kayla	8-11 4-10 4-9	1-1 1-4 0-1	0-0 0-0 2-2	0-4-4 3-1-4 3-1-4	4 1 3	17 9 10	0 3 1	2 2 0	0 1 0	2 2 3	19 33 34
Player Soulis, Nicole Popp, Amanda Groh, Kayla Berglin, Natalie	8-11 4-10 4-9 2-9	1-1 1-4 0-1 2-9	0-0 0-0 2-2 0-1	0-4-4 3-1-4 3-1-4 1-3-4	4 1 3 1	17 9 10 6	0 3 1 8	2 2 0 2	0 1 0 0	2 2 3 2	19 33 34 39
Player Soulis, Nicole Popp, Amanda Groh, Kayla Berglin, Natalie Porath, Rachel	8-11 4-10 4-9 2-9 5-6	1-1 1-4 0-1 2-9 4-4	0-0 0-0 2-2 0-1 0-0	0-4-4 3-1-4 3-1-4 1-3-4 1-5-6	4 1 3 1	17 9 10 6 14	0 3 1 8 0	2 2 0 2 2	0 1 0 0 1	2 2 3 2 2	19 33 34 39 26
Player Soulis, Nicole Popp, Amanda Groh, Kayla Berglin, Natalie Porath, Rachel Harty, Kati	8-11 4-10 4-9 2-9 5-6 1-3	1-1 1-4 0-1 2-9 4-4 1-1	0-0 0-0 2-2 0-1 0-0 0-0	0-4-4 3-1-4 3-1-4 1-3-4 1-5-6 1-1-2	4 1 3 1 1 2	17 9 10 6 14 3	0 3 1 8 0 2	2 2 0 2 2	0 1 0 0 1 0	2 2 3 2 2 0	19 33 34 39 26 13 21 0+
Player Soulis, Nicole Popp, Amanda Groh, Kayla Berglin, Natalie Porath, Rachel Harty, Kati Glover, Lavesa	8-11 4-10 4-9 2-9 5-6 1-3 4-6	1-1 1-4 0-1 2-9 4-4 1-1 0-0	0-0 0-0 2-2 0-1 0-0 0-0 0-0	0-4-4 3-1-4 3-1-4 1-3-4 1-5-6 1-1-2 2-1-3	4 1 3 1 1 2 3	17 9 10 6 14 3 8	0 3 1 8 0 2	2 2 0 2 2 1	0 1 0 0 0 1 0	2 2 3 2 2 0 1	19 33 34 39 26 13 21
Player Soulis, Nicole Popp, Amanda Groh, Kayla Berglin, Natalie Porath, Rachel Harty, Kati Glover, Lavesa Legois, Trisha	8-11 4-10 4-9 2-9 5-6 1-3 4-6 0-0	1-1 1-4 0-1 2-9 4-4 1-1 0-0 0-0	0-0 0-0 2-2 0-1 0-0 0-0 0-0	0-4-4 3-1-4 3-1-4 1-3-4 1-5-6 1-1-2 2-1-3 0-1-1	4 1 3 1 1 2 3 0	17 9 10 6 14 3 8 0	0 3 1 8 0 2 1	2 2 0 2 2 1 1 0	0 1 0 0 1 0 1 0 0	2 2 3 2 2 0 1	19 33 34 39 26 13 21 0+
Player Soulis, Nicole Popp, Amanda Groh, Kayla Berglin, Natalie Porath, Rachel Harty, Kati Glover, Lavesa Legois, Trisha Webster, Alex	8-11 4-10 4-9 2-9 5-6 1-3 4-6 0-0 0-2	1-1 1-4 0-1 2-9 4-4 1-1 0-0 0-0	0-0 0-0 2-2 0-1 0-0 0-0 0-0 0-0	0-4-4 3-1-4 3-1-4 1-3-4 1-5-6 1-1-2 2-1-3 0-1-1 0-0-0	4 1 3 1 1 2 3 0 1	17 9 10 6 14 3 8 0	0 3 1 8 0 2 1 0	2 2 0 2 2 1 1 0 0	0 1 0 0 1 0 0 0 0 0 0 0	2 2 3 2 2 0 1 0 0	19 33 34 39 26 13 21 0+ 3
Player Soulis, Nicole Popp, Amanda Groh, Kayla Berglin, Natalie Porath, Rachel Harty, Kati Glover, Lavesa Legois, Tisha Webster, Alex Templin, Erin	8-11 4-10 4-9 2-9 5-6 1-3 4-6 0-0 0-2	1-1 1-4 0-1 2-9 4-4 1-1 0-0 0-0	0-0 0-0 2-2 0-1 0-0 0-0 0-0 0-0	0-4-4 3-1-4 3-1-4 1-3-4 1-5-6 1-1-2 2-1-3 0-1-1 0-0-0	4 1 3 1 1 2 3 0 1	17 9 10 6 14 3 8 0	0 3 1 8 0 2 1 0	2 2 0 2 2 1 1 0 0	0 1 0 0 1 0 0 0 0 0 0 0	2 2 3 2 2 0 1 0 0	19 33 34 39 26 13 21 0+ 3
Player Soulis, Nicole Popp, Amanda Groh, Kayla Berglin, Natalie Porath, Rachel Harty, Kati Glover, Lavesa Legois, Trisha Webster, Alex Templin, Erin TEAM	8-11 4-10 4-9 2-9 5-6 1-3 4-6 0-0 0-2 0-4	1-1 1-4 0-1 2-9 4-4 1-1 0-0 0-0 0-1	0-0 0-0 2-2 0-1 0-0 0-0 0-0 0-0 0-0 0-0	0-4-4 3-1-4 1-3-4 1-5-6 1-1-2 2-1-3 0-1-1 0-0-0 0-1-1 2-3-5	4 1 3 1 1 2 3 0 1 1	17 9 10 6 14 3 8 0 0	0 3 1 8 0 2 1 0 1	2 2 0 2 2 2 1 1 0 0 1	0 1 0 0 1 0 0 0 0 0 0	2 2 3 2 2 0 1 0 0	19 33 34 39 26 13 21 0+ 3

TOTAL

75

69

1st 2nd

SCORE BY PERIODS

Creighton





Game Summaries

Game 11 Rutgers 70, Iowa 53 Dec. 16, 2006, Louis Brown Athletic Center

PISCATAWAY, NJ - - Rutgers topped Iowa, 70-53, at the Louis Brown Athletic Center. The Scarlet Knights shot 51 percent (27-53) from the field en route to victory

Rutgers jumped out to a 24-6 advantage in the first 11 minutes and never looked back. Iowa went on an 11-2 run to trim its deficit to eight (30-22) with three minutes left in the first stanza, but that was as close as the Hawkeyes would get.

Rutgers' defensive pressure hurt the Hawkeyes, as the Scarlet Knights forced an lowa season-high 22 turnovers, which they converted into 29 points, 10 of which came in transition. Rutgers was also able to score in the post, outscoring lowa 32-10 in the paint.

The Hawkeyes were led by Megan Skouby and Wendy Ausdemore. Skouby, whose family made the trip from Ohio to watch their daughter, scored nine of her game-high 19 points from the free throw line. Ausdemore, who made her first three 3-point attempts, tallied 15 points and collected a team-high six rebounds.

lowa's Krista VandeVenter posted season highs at Rutgers. The junior, who was playing in only her fourth game after returning from a shoulder injury, posted highs in minutes (31), points (7) and assists (2).

After going to the free throw line only once in the first half, the Hawkeyes were able to attempt 16 in the second half and finished the game 15-17 (.882). Rutgers, a team that averaged 62 percent from the foul line entering the contest made 11-13 (.846).

Both teams shot the ball extremely well from behind the 3-point arc. The Scarlet Knights made 5-9 (.556), while the Hawkeyes drained 6-15 (.400).

The contest was lowa's first in nine days, coming off of final exams.

10Wa (7-4)											
Player	FG	3-PT	FT	REB	PF	TP	Α	TO	BLK	S	MIN
Graham, Jenee	0-1	0-0	0-0	1-4-5	4	0	4	1	0	0	33
Ausdemore, Wendy	5-8	4-6	1-2	3-3-6	1	15	3	5	1	1	36
Schlapkohl, Stacy	1-3	0-0	0-0	1-2-3	1	2	0	2	0	0	13
Skouby, Megan	5-9	0-0	9-10	1-3-4	3	19	0	2	1	0	25
Smith, Kristi	3-10	2-7	0-0	0-2-2	4	8	3	5	0	2	38
Emmert, Abby	0-2	0-0	2-2	0-2-2	3	2	0	2	0	0	10
Nyenhuis, Lindsey	0-2	0-2	0-0	0-0-0	0	0	3	0	0	0	14
VandeVenter, Krista	2-6	0-0	3-3	0-2-2	1	7	2	4	0	0	31
TEAM				1-0-1				1			
TOTALS	16-41	6-15	15-17	7-18-25	17	53	15	22	2	3	200
Rutgers (5-4)											
Player	FG	3-PT	FT	REB	PF	TP	Α	TO	BLK	S	MIN
Zurich, Heather	3-5	0-0	0-0	1-1-2	1	6	2	2	1	1	34
McCurdy, Myia	3-5	0-0	0-2	1-5-6	3	6	3	1	2	2	26
Vaughn, Kia	6-13	0-0	4-4	1-4-5	1	16	1	2	2	0	28
Prince, Epiphanny	6-12	1-4	5-5	2-4-6	4	18	4	3	0	6	39
Ray, Brittany	4-8	4-5	2-2	0-1-1	2	14	2	4	0	2	39
Adams, Katie	0-0	0-0	0-0	0-0-0	0	0	0	0	0	0	4
Ajavon, Mataa	3-7	0-0	0-0	0-1-1	1	6	3	2	0	2	18
Junaid, Rashidat	2-3	0-0	0-0	3-1-4	5	4	0	2	0	0	12
TEAM				1-1-2							
TOTALS	27-53	5-9	11-13	9-18-27	17	70	15	16	5	13	200
						10					

70

35

Game 12 Northern Iowa 83, Iowa 62 Dec. 19, 2006, Carver-Hawkeye Arena

IOWA CITY - - Northern lowa sank a Carver-Hawkeye Arena record 14 triples en route to an 83-62 victory over lowa.

The victory was only the second win in 12 games all-time in the series for UNI and the first in school history in Iowa City.

The Panthers were in command from start-to-finish in good measure as a result of their hot shooting. The visitors drained 28-51 from the field, including a school-record 14-25 (.560) from behind the arc. UNI's previous record for triples in a game was 11. The previous record for treys by a team in Carver-Hawkeye Arena was 11. Iowa nailed 11 against Colorado during the 2000-01 season.

The Hawkeyes committed 20 turnovers in the game, but 12 came in the first half alone when the visitors were racing to leads that often reached the mid-20s. lowa managed to trim the margin to 42-27 at intermission.

However, the Panthers went right back to the well in the second stanza, taking a 47-27 lead at the 18:22 mark of the second half when Tara King knocked down a three. The Panthers' lead surpassed 30 five minutes later when King followed a 3-pointer by Megan Keefe with one of her own to put UNI ahead 66-35.

Keefe paced a group of four Panthers who scored double figures with 19 points. Sarah Larsen added 15, Jessie Biggs 12 and Traci Ollendieck 12.

Ollendieck, who was a perfect 4-4 from behind the arc, was one of seven different Panthers who made 3-point baskets: King, Larsen, Biggs and Nicole Clausen each had two.

lowa was led in scoring by Jenee Graham's career-high 14 points. The small forward also grabbed a game-high 11 rebounds to register her second double-double as a Hawkeye. Megan Skouby, Kristi Smith, Krista VandeVenter and Nicole VanderPol each scored 10 points for the Hawkeyes.

Northern lowa (5-5) FG 3-PT FT REB PF TP A TO BLK S MIN Keefe, Megan 8-14 1-5 2-3 0-2-2 2 19 2 0 0 1 22 King, Tara 3-10 2-4 1-2 0-6-6 4 9 3 1 0 1 34 Biggs, Jessie 4-5 2-3 3-6 0-3-3 2 13 4 1 0 1 33 Larsen, Sarah 6-9 2-4 1-2 2-3-5 4 15 5 4 0 2 29 Clausen, Nicole 2-5 2-4 2-2 0-1-1 2 8 2 1 0 1 10 3 26 Ferris, Kristvn 1-1 1-1 1-1 2-2 0-1-1 2 5 0 1 0 1 1 1	
Keefe, Megan 8-14 1-5 2-3 0-2-2 2 19 2 0 0 1 22 King, Tara 3-10 24 1-2 0-6-6 4 9 3 1 0 1 34 Biggs, Jessie 4-5 2-3 3-6 0-3-3 2 13 4 1 0 1 33 Larsen, Sarah 6-9 2-4 1-2 2-3-5 4 15 5 4 0 2 29 Clausen, Nicole 2-5 2-4 2-2 0-1-1 2 8 2 1 0 3 26	Plaver
King, Tara 3-10 2-4 1-2 0-6-6 4 9 3 1 0 1 34 Biggs, Jessie 4-5 2-3 3-6 0-3-3 2 13 4 1 0 1 33 Larsen, Sarah 6-9 2-4 1-2 2-3-5 4 15 5 4 0 2 29 Clausen, Nicole 2-5 2-4 2-2 0-1-1 2 8 2 1 0 3 26	
Biggs, Jessie 4-5 2-3 3-6 0-3-3 2 13 4 1 0 1 33 Larsen, Sarah 6-9 2-4 1-2 2-3-5 4 15 5 4 0 2 29 Clausen, Nicole 2-5 2-4 2-2 0-1-1 2 8 2 1 0 3 26	
Larsen, Sarah 6-9 2-4 1-2 2-3-5 4 15 5 4 0 2 29 Clausen, Nicole 2-5 2-4 2-2 0-1-1 2 8 2 1 0 3 26	
Clausen, Nicole 2-5 2-4 2-2 0-1-1 2 8 2 1 0 3 26	
Ferris Kristyn 1-1 1-1 2-2 0-1-1 2 5 0 1 0 1 10	Clausen, Nicole
	Ferris, Kristyn
Norton, Jackie 0-0 0-0 0-0 0-0 0 0 0 0 1 0 0 1	Norton, Jackie
lehl, Kristin 0-0 0-0 0-0 0-0 0 0 0 0 0 6	lehl, Kristin
Mennen, Alexa 0-1 0-0 0-0 0-1-1 1 0 0 0 0 1 11	Mennen, Alexa
Wubbens, Danielle 0-0 0-0 2-2 1-0-1 0 2 0 0 0 2	Wubbens, Danielle
Ollendieck, Traci 4-4 4-4 0-0 0-0-0 3 12 3 2 0 1 22	Ollendieck, Traci
Swanson, Lindsey 0-2 0-0 0-0 0-1-1 0 0 0 1 0 0 4	Swanson, Lindsey
TEAM 1-2-3 1	TEAM
TOTALS 28-51 14-25 13-19 4-20-24 20 83 19 13 0 11 200	TOTALS
lowa (7-5)	Iowa (7-5)
Player FG 3-PT FT REB PF TP A TO BLK S MIN	
Graham, Jenee 6-9 0-0 2-2 4-7-11 4 14 2 5 1 1 34	Graham, Jenee
Ausdemore Wendy 0-3 0-2 1-2 1-0-1 5 1 1 1 0 0 20	Ausdemore, Wendy
Schlapkohl, Stacy 0-3 0-0 0-0 0-3-3 1 0 0 2 0 0 17	
Skouby, Megan 0-3 0-0 0-0 5-1-6 3 10 0 4 1 0 19	
Smith, Kristi 3-10 1-3 3-4 1-3-4 2 10 4 4 0 2 36	
Quoie, Zoraa 1-2 0-0 2-2 0-1-1 0 4 1 1 0 2 9	
Emmert, Abby 0-2 0-0 0-0 0-0-0 2 0 0 1 0 0 12	
VanderPol. Nicole 4-7 0-0 2-4 1-1-2 2 10 0 0 0 13	
Nyenhuis, Lindsey 1-3 1-2 0-0 1-3-4 1 3 1 0 0 0 13	
VandeVenter, Krista 3-5 0-0 4-4 1-3-4 0 10 0 2 1 3 27	
TEAM 0-1-1	
TOTALS 22-52 2-7 16-20 14-23-37 20 62 9 20 3 8 200	
Attendance: 3.192	Attendance: 3.192
Officials: June Courteau, Lisa Mattingly, Shannon Feck	
, v ,	

TOTAL

62

2nd

27 35

SCORE BY PERIODS

Northern Iowa



Rutaers

SCORE BY PERIODS

Officials: Bill Titus, Bonita Spence, Jack Plunkett

22 31

Iowa (7-4)



Game Summaries

Game 13 lowa 77, Drake 70 Dec. 22, 2006, Knapp Center

DES MOINES, IA - - Krista VandeVenter sparked the Iowa Hawkeyes scoring a game and career-high 23 points en route to a 77-70 win at Drake, snapping a three-game losing skid.

VandeVenter, who returned to the starting lineup for the first time season, made all eight of her field goal attempts and was 7-9 from the foul line in leading the Hawkeyes to their fifth consecutive win over the Bulldogs. In addition to her offensive production, VandeVenter grabbed seven rebounds and collected a steal.

lowa, who led start-to-finish, started the game on an 18-9 run in the first nine minutes to gain control of the contest. lowa had good balanced scoring as eight Hawkeyes scored four points or more in its non-conference finale.

lowa led by as much as 15 (31-16) in the first half, but Drake rallied with a 12-3 run to trim the deficit to six (34-28) with just over a minute remaining. However, the Hawkeyes scored the last five points of the half and reestablished an 11-point advantage (39-28) at intermission.

Drake opened the second stanza on a 10-4 run in the first three minutes to cut lowa's lead to five (43-38). Iowa withstood the Bulldog early push and rebuilt a 10-point lead (60-50) midway through the half.

Drake was plagued by horrendous free throw shooting, making only 39 percent (9-23) from the charity stripe. Iowa, the nation's fourth-best free throw shooting squad, drained 71 percent (20-28) of its attempts.

Megan Skouby contributed 16 points, eight of which came in the first even minutes of the game. Abby Emmert netted nine points and sophomore Lindsey Nyenhuis added eight. Jenee Graham continued her dominance on the glass, pulling down a game-high 11 rebounds.

The Bulldogs were led by its two leading scorers, Brandy Dahir and Lindsay Whorton. Dahir scored 22 points and grabbed eight rebounds, while Whorton netted 17 points.

lowa shot 51 percent (27-53) from the field and had only 10 turnovers.

Iowa (8-5)											
Player	FG	3-PT	FT	REB	PF	TP	Α	TO	BLK	S	MIN
Graham, Jenee	2-5	0-0	3-4	1-10-11	2	7	0	2	0	0	33
VandeVenter, Krista	8-8	0-0	7-9	1-6-7	4	23	2	4	0	1	30
Ausdemore, Wendy	1-3	0-0	0-0	0-2-2	2	2	2	2	0	0	22
Skouby, Megan	6-14	0-0	4-4	1-2-3	4	16	0	0	3	0	29
Smith, Kristi	2-7	0-1	0-0	0-3-3	2	4	4	0	0	0	34
Emmert, Abby	3-4	1-1	2-5	0-2-2	2	9	1	0	0	0	18
Schlapkohl, Stacy	1-2	0-0	2-4	0-1-1	0	4	0	1	1	0	11
VanderPol, Nicole	1-4	0-0	2-2	1-1-2	3	4	0	1	0	1	10
Nyenhuis, Lindsey	3-6	2-4	0-0	1-2-3	2	8	2	0	0	0	13
TEAM				0-4-4							
TOTALS	27-53	3-6	20-28	5-33-38	21	77	11	10	4	2	200
D 1 (5.5)											
Drake (5-5)										_	
Player	FG	3-PT	FT	REB	PF	TP	Α	TO	BLK	S	MIN
Dahir, Brandy	9-22	0-0	4-6	4-4-8	3	22	4	3	0	0	39
Jones, Monique	5-6	0-0	0-2	5-4-9	1	10	1	2	0	0	28
Runner, Tori	2-3	0-0	1-5	2-3-5	4	5	1	2	0	1	22
Whorton, Lindsay	5-14	4-8	3-5	2-4-6	5	17	0	0	0	1	36
Agee, Kaneisha	2-7	0-0	0-2	1-4-5	1	4	3	0	0	1	28
Brady, Ashleigh	3-6	0-1	1-2	0-0-0	1	7	0	0	0	1	16
Keizer, Kelsey	1-3	0-1	0-1	1-4-5	1	2	1	1	1	0	11
Dybing, Lauren	1-2	1-1	0-0	1-1-2	4	3	1	0	0	0	13
Anderson, Michelle	0-2	0-0	0-0	0-0-0	1	0	1	0	0	0	7
TEAM				0-1-1				2			
TOTALS	28-65	5-11	9-23	16-25-41	21	70	12	10	1	4	200
Attendance: 2,620		_									

Officials: John Whitson, Amy Bonner, Scott Fruehling

 SCORE BY PERIODS
 1st
 2nd
 TOTAL

 Iowa
 39
 38
 77

 Drake
 28
 42
 70

Game 14 Iowa 58, Minnesota 56

Dec. 28, 2006, Williams Arena

MINNEAPOLIS, MN - - lowa erased a 17-point second half deficit and held on to a thrilling 58-56 triumph over Minnesota in the Big Ten opener in front of 6,028 fans at Williams Arena. The win is lowa's first in four tries at Williams Arena under Coach Bluder.

The 17-point rally marked lowa's second largest second-half comeback under Coach Bluder. The Hawkeyes previously expunged a 19-point deficit vs. Indiana in the 2001 Big Ten Tournament quarterfinals.

lowa was led by Wendy Ausdemore, who had a tremendous game sparking the Hawkeyes. Ausdemore scored 15 of her game-high 23 points in the second half. The 23 points matched a career high. Ausdemore was 7-9 from the field, including 4-5 from 3-point range, and 5-5 from the foul line.

In addition to Ausdemore's heroics, Kristi Smith collected a career-high 10 assists to go along with her seven points, all scored in the second half, and Krista VandeVenter added 10 points.

After a sluggish first half, Iowa stormed back in the second half. The Hawkeyes opened the second stanza on a 22-6 run to reclaim a one-point advantage (40-39) with 11:00 left and never looked back. Iowa out-scored Minnesota 40-23 in the second half to rally for the win.

lowa started the game making three of its first four shots from the field, but closed the half making only four of 17. A Kelly Roysland fade-away 3-pointer at the buzzer gave Minnesota a 33-18 halftime cushion. The Gophers limited lowa to only three points the last seven minutes of the half.

Minnesota was led by Roysland, who scored a team-high 16 points. Brittany McCoy and Korinne Campbell each contributed 10 points in defeat. The Gophers shot only 32 percent (22-69) from the field for the game.

Iowa (9-5, 1-0)										_	
Player	FG	3-PT	FT	REB	PF	TP	Α	TO	BLK	S	MIN
Ausdemore, Wendy	7-9	4-5	5-5	0-5-5	0	23	0	5	0	1	32
VandeVenter, Krista	5-8	0-0	0-0	2-1-3	1	10	0	8	2	1	29
Skouby, Megan	3-10	0-0	3-3	2-5-7	3	9	0	0	3	3	35
Smith, Kristi	3-12	0-4	1-3	1-0-1	1	7	10	4	0	3	36
Graham, Jenee	1-5	0-0	1-2	1-6-7	3	3	2	1	0	2	32
Emmert, Abby	1-6	0-3	0-0	0-2-2	4	2	3	1	0	0	17
Schlapkohl, Stacy	0-0	0-0	0-0	0-1-1	0	0	0	1	0	0	5
VanderPol, Nicole	2-2	0-0	0-0	2-2-4	0	4	1	0	0	2	11
Nyenhuis, Lindsey	0-1	0-1	0-0	0-0-0	2	0	0	0	0	0	3
TEAM				3-4-7				2			
TOTALS	22-53	4-13	10-13	11-26-37	14	58	16	22	5	12	200
Minnesota (8-5, 0-1)											
Player	FG	3-PT	FT	REB	PF	TP	Α	TO	BLK	S	MIN
Ellis-Milan, Ashley	1-8	0-1	1-2	5-5-10	2	3	1	3	0	3	35
Knight, Leslie	3-7	0-0	0-0	2-2-4	1	6	0	3	0	0	16
Roysland, Kelly	5-15	4-11	2-2	2-5-7	4	16	3	5	0	2	36
Fox. Emily	3-12	0-3	0-0	1-1-2	2	6	3	4	0	4	28
McCoy, Brittany	3-8	0-0	4-5	0-1-1	5	10	3	2	1	2	30
Campbell, Korinne	5-13	0-0	0-0	6-1-7	1	10	0	1	3	1	24
Salley, Breanna	0-1	0-0	0-0	0-0-0	0	0	0	0	0	0	5
Harper, Zoe	0-1	0-0	0-0	1-2-3	1	0	0	0	0	1	5
Barnes, Jordan	0-0	0-0	0-0	1-1-2	0	0	1	0	0	0	5
Ohm, Katie	2-4	1-3	0-0	1-0-1	2	5	0	1	0	0	16
TEAM	2 7	10	0 0	4-3-7	-	0	•		•	•	10
TOTALS	22-69	5-18	7-9	23-21-44	18	56	11	19	4	13	200
Attendance: 2.620	22-03	J-10	1-3	25-21-44	.0	50	- 11	13	-	13	200
Officials: Art Bomen	aon Bar	h Smith	Laura Sr	mith							
Omerais. Art Bomen	gen, Dai	o ominui,	, Laula Ol	111611							

TOTAL

56

18 33

SCORE BY PERIODS

lowa Minnesota





Game Summaries

Game 15 #7 Ohio State 73, Iowa 67 Dec. 31, 2006, Carver-Hawkeye Arena

IOWA CITY - - Jessica Davenport scored 24 points and Marscilla Packer added 23 as Ohio State staved off an upset bid and beat lowa 73-67 on Sunday in Carver-Hawkeye Arena. The win was the Buckeyes' seventh straight over the Hawkeyes.

The No. 7 Buckeyes trailed 32-31 at halftime of their Big Ten opener, but Davenport scored 16 points after the break to help them outlast the Hawkeyes.

lowa pulled within a point with just under 10 minutes left, but a 7-0 run by the Buckeyes - which included a layup and 3-pointer by Packer - made it 61-53.

Kristi Smith answered with a 3-point play, but Packer hit another triple to push Ohio State's lead to 64-56. The Hawkeyes got within three when Smith curled around the right baseline and made a long jumper to bring the home fans to their feet. But Packer responded again with a deep shot of her own with less than two minutes remaining.

Smith sank a 3-pointer from near the top of the key with just 90 seconds to go, but Davenport caught a lob pass and put in a layup to answer. Iowa didn't score again.

Davenport, the senior center, who came up just two points shy of tying a season high, led the Buckeyes in their first game back from an 11-day layoff after topping then-No. 3 Oklahoma on Dec. 20.

lowa had four players in double-figures, led by Smith with 21, and Megan Skouby with a season-high 19. In addition to her 21 points, Smith had seven assists and a career-high five steals.

Player	FG	3-PT	FT	REB	PF	TP	Α	TO	BLK	S	MIN
Allen, Star	1-2	0-0	0-0	0-4-4	4	2	3	4	0	0	13
Davenport, Jessica	9-13	0-0	6-7	5-6-11	4	24	3	2	2	1	37
Hoskins, Brandie	7-10	2-2	2-2	0-1-1	0	18	3	1	0	0	33
Moeller, Maria	0-0	0-0	0-0	0-0-0	3	0	4	3	0	0	20
Packer, Marscilla	9-13	5-9	0-0	1-1-2	1	23	1	1	0	2	32
Treilcock, Ashlee	0-1	0-1	0-0	0-1-1	0	0	0	0	0	1	7
Little, Shavelle	1-2	0-0	2-3	0-2-2	3	4	0	1	0	0	20
Blanton, Stephanie	0-3	0-3	0-0	1-0-1	0	0	1	0	0	0	8
Riley, Tamarah	0-1	0-0	0-0	2-2-4	0	0	1	2	1	0	12
Walker, Andrea	1-3	0-0	0-1	0-0-0	2	2	2	2	1	2	18
TEAM				0-5-5							
TOTALS	28-48	7-15	10-13	9-22-31	17	73	18	16	4	6	200
lowa (9-6, 1-1)											
	EG	2.DT	ET	DEB	DE	TD	٨	TΩ	DIK	9	MIN
Player	FG 4-5	3-PT	FT 0-0	REB 0-1-1	PF	TP	A	TO	BLK 0	S	MIN 31
Player Ausdemore, Wendy	4-5	2-3	0-0	0-1-1	2	10	1	4	0	2	31
Player Ausdemore, Wendy VandeVenter, Krista	4-5 5-14	2-3 0-0	0-0 1-5	0-1-1 4-3-7	2	10 11	1 6	4 0	0	2	31 37
Player Ausdemore, Wendy VandeVenter, Krista Skouby, Megan	4-5 5-14 7-13	2-3 0-0 0-0	0-0 1-5 5-5	0-1-1 4-3-7 2-2-4	2 4 3	10 11 19	1 6 1	4 0 1	0 0 1	2 1 1	31 37 31
Player Ausdemore, Wendy VandeVenter, Krista Skouby, Megan Smith, Kristi	4-5 5-14 7-13 7-13	2-3 0-0 0-0 2-3	0-0 1-5 5-5 5-5	0-1-1 4-3-7 2-2-4 1-1-2	2 4 3 0	10 11 19 21	1 6 1 7	4 0 1 2	0 0 1	2 1 1 5	31 37 31 37
Player Ausdemore, Wendy VandeVenter, Krista Skouby, Megan Smith, Kristi Graham, Jenee	4-5 5-14 7-13 7-13 0-2	2-3 0-0 0-0 2-3 0-0	0-0 1-5 5-5 5-5 0-2	0-1-1 4-3-7 2-2-4 1-1-2 2-3-5	2 4 3 0 2	10 11 19 21 0	1 6 1 7 4	4 0 1 2 2	0 0 1 0	2 1 1 5	31 37 31 37 35
Player Ausdemore, Wendy VandeVenter, Krista Skouby, Megan Smith, Kristi Graham, Jenee Emmert, Abby	4-5 5-14 7-13 7-13 0-2 0-2	2-3 0-0 0-0 2-3 0-0 0-1	0-0 1-5 5-5 5-5 0-2 0-0	0-1-1 4-3-7 2-2-4 1-1-2 2-3-5 0-0-0	2 4 3 0 2	10 11 19 21 0	1 6 1 7 4 4	4 0 1 2 2 0	0 0 1 0 0	2 1 1 5 1 0	31 37 31 37 35 13
Player Ausdemore, Wendy VandeVenter, Krista Skouby, Megan Smith, Kristi Graham, Jenee Emmert, Abby Schlapkohl, Stacy	4-5 5-14 7-13 7-13 0-2 0-2 0-1	2-3 0-0 0-0 2-3 0-0 0-1 0-0	0-0 1-5 5-5 5-5 0-2 0-0 0-0	0-1-1 4-3-7 2-2-4 1-1-2 2-3-5 0-0-0 0-2-2	2 4 3 0 2 1	10 11 19 21 0 0	1 6 1 7 4 4 0	4 0 1 2 2 0 2	0 0 1 0 0 0	2 1 1 5 1 0	31 37 31 37 35 13
Player Ausdemore, Wendy VandeVenter, Krista Skouby, Megan Smith, Kristi Graham, Jenee Emmert, Abby Schlapkohl, Stacy VanderPol, Nicole	4-5 5-14 7-13 7-13 0-2 0-2 0-1 1-3	2-3 0-0 0-0 2-3 0-0 0-1 0-0 0-0	0-0 1-5 5-5 5-5 0-2 0-0 0-0 1-1	0-1-1 4-3-7 2-2-4 1-1-2 2-3-5 0-0-0 0-2-2 0-0-0	2 4 3 0 2 1 1	10 11 19 21 0 0 0	1 6 1 7 4 4	4 0 1 2 2 0 2	0 0 1 0 0 0 0	2 1 1 5 1 0	31 37 31 37 35 13 8
Player Ausdemore, Wendy VandeVenter, Krista Skouby, Megan Smith, Kristi Graham, Jenee Emmert, Abby Schlapkohl, Stacy	4-5 5-14 7-13 7-13 0-2 0-2 0-1	2-3 0-0 0-0 2-3 0-0 0-1 0-0	0-0 1-5 5-5 5-5 0-2 0-0 0-0	0-1-1 4-3-7 2-2-4 1-1-2 2-3-5 0-0-0 0-2-2	2 4 3 0 2 1	10 11 19 21 0 0	1 6 1 7 4 4 0	4 0 1 2 2 0 2	0 0 1 0 0 0	2 1 1 5 1 0 0	31 37 31 37 35 13
Player Ausdemore, Wendy VandeVenter, Krista Skouby, Megan Smith, Kristi Graham, Jenee Emmert, Abby Schlapkohl, Stacy VanderPol, Nicole Nyenhuis, Lindsey	4-5 5-14 7-13 7-13 0-2 0-2 0-1 1-3	2-3 0-0 0-0 2-3 0-0 0-1 0-0 0-0	0-0 1-5 5-5 5-5 0-2 0-0 0-0 1-1	0-1-1 4-3-7 2-2-4 1-1-2 2-3-5 0-0-0 0-2-2 0-0-0 0-0-0	2 4 3 0 2 1 1	10 11 19 21 0 0 0	1 6 1 7 4 4 0	4 0 1 2 2 0 2	0 0 1 0 0 0 0	2 1 1 5 1 0 0	31 37 31 37 35 13 8
Player Ausdemore, Wendy VandeVenter, Krista Skouby, Megan Smith, Kristi Graham, Jenee Emmert, Abby Schlapkohl, Stacy VanderPol, Nicole Nyenhuis, Lindsey TEAM	4-5 5-14 7-13 7-13 0-2 0-2 0-1 1-3 1-2 25-55	2-3 0-0 0-0 2-3 0-0 0-1 0-0 0-0 1-2	0-0 1-5 5-5 5-5 0-2 0-0 0-0 1-1 0-0	0-1-1 4-3-7 2-2-4 1-1-2 2-3-5 0-0-0 0-2-2 0-0-0 0-0-0 3-1-4 12-13-25	2 4 3 0 2 1 1 1	10 11 19 21 0 0 0 3 3	1 6 1 7 4 4 0 0	4 0 1 2 2 0 2 1 0 1	0 0 1 0 0 0 0	2 1 1 5 1 0 0 0	31 37 31 37 35 13 8 4

 SCORE BY PERIODS
 1st
 2nd
 TOTAL

 #7 Ohio State
 31
 42
 73

 lowa
 32
 35
 67

Game 16 #10 Purdue 68, Iowa 58 Jan. 3, 2007, Carver-Hawkeye Arena

IOWA CITY - - Purdue senior Katie Gearlds scored a game-high 27 points to help lift the 10th-ranked Boilermakers to their seventh straight victory with a 68-58 triumph over Iowa in Carver-Hawkeye Arena. The loss spoiled Lisa Bluder's 200th game as Iowa's head coach.

Gearlds shot 9-18 from the field, including 5-8 from behind the 3-point arc, and was a perfect 4-4 from the foul line. Freshman FahKara Malone contributed 12 points and a team-high six assists, while senior Erin Lawless added 11 points and five rebounds.

lowa went on a 9-0 run midway through the first half to grab a 21-19 advantage with 5:05 left. The Hawkeyes' lead was short-lived, however, as Purdue closed the half on a 13-3 run to take an eight-point lead (32-24) into intermission.

Purdue's lead swelled to as many as 14, but lowa's sophomore class fought back. Lead by point guard Kristi Smith and small forward Wendy Ausdemore, the Hawkeyes clawed back to within five points (61-56) after four straight points by Smith with 2:36 remaining in the game. But, the Boilermakers answered with seven consecutive points to rebuild their lead and hold on for the victory.

Smith posted career highs in points (24), field goals made (9) and attempted (14) and 3-pointers made (4). She also grabbed five rebounds and dished out a game-high seven assists and had only one turnover.

Ausdemore netted 12 points and corralled six rebounds, while sophomore Megan Skouby added 10 points in defeat.

Purdue's half-court trap appeared to give the Hawkeyes problems as it forced 21 Hawkeye turnovers, including 14 in the first half. The Boilermakers scored 18 points off lowa's miscues, including 14 in the first stanza.

lowa did record its second-largest rebounding of the season, outrebounding Purdue by 10 (36-26). The Hawkeyes pulled down 14 offensive boards, while limiting the Boilermakers to only five.

#10 Purdue (14-2, 3-0))										
Player	FG	3-PT	FT	REB	PF	TP	Α	TO	BLK	S	MIN
Gearlds, Katie	9-18	5-8	4-4	0-2-2	0	27	3	2	0	2	40
Lawless, Erin	5-11	1-1	0-0	1-4-5	3	11	1	4	0	0	36
Wisdom-Hylton, L.	4-6	0-0	0-0	1-6-7	2	8	1	2	2	3	31
Howell, Jodi	1-6	1-6	2-2	0-4-4	0	5	2	0	0	0	26
Malone, FahKara	5-8	1-3	1-2	0-0-0	5	12	6	6	0	4	35
Mioton, Lauren	0-0	0-0	0-0	0-0-0	0	0	1	0	0	0	3
Campbell, Danielle	1-1	0-0	0-0	0-0-0	1	2	0	0	0	1	13
Freeman, Lakisha	1-2	0-0	1-2	1-3-4	1	3	0	0	0	3	16
TEAM				2-2-4							
TOTALS	26-52	8-18	8-10	5-21-26	12	68	14	14	2	13	200
Iowa (9-7, 1-2)											
10Wa (5-7, 1-2)											
	FG	3-PT	FT	REB	PF	TP	Α	то	BLK	s	MIN
Player Ausdemore, Wendy	FG 5-9	3-PT 2-4	FT 0-0	REB 3-3-6	PF 1	TP 12	A 2	TO 2	BLK 0	S	MIN 35
Player										-	
Player Ausdemore, Wendy	5-9	2-4	0-0	3-3-6	1	12	2	2	0	0	35
Player Ausdemore, Wendy VandeVenter, Krista	5-9 1-6	2-4 0-0	0-0 0-0	3-3-6 2-6-8	1	12	2	2	0	0	35 34
Player Ausdemore, Wendy VandeVenter, Krista Skouby, Megan	5-9 1-6 4-13	2-4 0-0 0-0	0-0 0-0 2-2	3-3-6 2-6-8 2-0-2	1 1 1	12 2 10	2 3 1	2 3 3	0 1 1	0 2 0	35 34 28
Player Ausdemore, Wendy VandeVenter, Krista Skouby, Megan Smith, Kristi	5-9 1-6 4-13 9-14	2-4 0-0 0-0 4-6	0-0 0-0 2-2 2-2	3-3-6 2-6-8 2-0-2 0-5-5	1 1 1 4	12 2 10 24	2 3 1 7	2 3 3 1	0 1 1 0	0 2 0 2	35 34 28 38
Player Ausdemore, Wendy VandeVenter, Krista Skouby, Megan Smith, Kristi Graham, Jenee	5-9 1-6 4-13 9-14 0-2	2-4 0-0 0-0 4-6 0-0	0-0 0-0 2-2 2-2 0-0	3-3-6 2-6-8 2-0-2 0-5-5 4-5-9	1 1 1 4 0	12 2 10 24 0	2 3 1 7	2 3 3 1 6	0 1 1 0	0 2 0 2 0	35 34 28 38 24
Player Ausdemore, Wendy VandeVenter, Krista Skouby, Megan Smith, Kristi Graham, Jenee Emmert, Abby	5-9 1-6 4-13 9-14 0-2 0-4	2-4 0-0 0-0 4-6 0-0 0-3	0-0 0-0 2-2 2-2 0-0 0-0	3-3-6 2-6-8 2-0-2 0-5-5 4-5-9 0-0-0	1 1 1 4 0	12 2 10 24 0	2 3 1 7 1	2 3 3 1 6 3	0 1 1 0 1	0 2 0 2 0 1	35 34 28 38 24 7
Player Ausdemore, Wendy VandeVenter, Krista Skouby, Megan Smith, Kristi Graham, Jenee Emmert, Abby Schlapkohl, Stacy	5-9 1-6 4-13 9-14 0-2 0-4 0-2	2-4 0-0 0-0 4-6 0-0 0-3 0-0	0-0 0-0 2-2 2-2 0-0 0-0 2-2	3-3-6 2-6-8 2-0-2 0-5-5 4-5-9 0-0-0 0-0-0	1 1 1 4 0 0	12 2 10 24 0 0	2 3 1 7 1 1 2	2 3 3 1 6 3 1	0 1 1 0 1 0	0 2 0 2 0 1	35 34 28 38 24 7
Player Ausdemore, Wendy VandeVenter, Krista Skouby, Megan Smith, Kristi Graham, Jenee Emmert, Abby Schlapkohl, Stacy VanderPol, Nicole	5-9 1-6 4-13 9-14 0-2 0-4 0-2 1-1	2-4 0-0 0-0 4-6 0-0 0-3 0-0 0-0	0-0 0-0 2-2 2-2 2-2 0-0 0-0 2-2 0-0	3-3-6 2-6-8 2-0-2 0-5-5 4-5-9 0-0-0 0-0-0	1 1 1 4 0 0 2	12 2 10 24 0 0 2	2 3 1 7 1 1 2 0	2 3 3 1 6 3 1 0	0 1 1 0 1 0 1 0	0 2 0 2 0 1 0	35 34 28 38 24 7 12 6
Player Ausdemore, Wendy VandeVenter, Krista Skouby, Megan Smith, Kristi Graham, Jenee Emmert, Abby Schlapkohl, Stacy VanderPol, Nicole Nyenhuis, Lindsey	5-9 1-6 4-13 9-14 0-2 0-4 0-2 1-1	2-4 0-0 0-0 4-6 0-0 0-3 0-0 0-0	0-0 0-0 2-2 2-2 2-2 0-0 0-0 2-2 0-0	3-3-6 2-6-8 2-0-2 0-5-5 4-5-9 0-0-0 0-0-0 0-2-2 1-1-2	1 1 1 4 0 0 2	12 2 10 24 0 0 2	2 3 1 7 1 1 2 0	2 3 3 1 6 3 1 0	0 1 1 0 1 0 1 0	0 2 0 2 0 1 0	35 34 28 38 24 7 12 6
Player Ausdemore, Wendy VandeVenter, Krista Skouby, Megan Smith, Kristi Graham, Jenee Emmert, Abby Schlapkohl, Stacy VanderPol, Nicole Nyenhuis, Lindsey TEAM	5-9 1-6 4-13 9-14 0-2 0-4 0-2 1-1 2-6	2-4 0-0 0-0 4-6 0-0 0-3 0-0 0-0 2-6	0-0 0-0 2-2 2-2 0-0 0-0 2-2 0-0 0-0	3-3-6 2-6-8 2-0-2 0-5-5 4-5-9 0-0-0 0-0-0 0-2-2 1-1-2 2-0-2	1 1 1 4 0 0 2 1	12 2 10 24 0 0 2 2 2 6	2 3 1 7 1 1 2 0 4	2 3 3 1 6 3 1 0 2	1 1 0 1 0 1 0 1 0	0 2 0 2 0 1 0 0	35 34 28 38 24 7 12 6 16

SCORE BY PERIODS 1st 2nd TOTAL

 SCORE BY PERIODS
 1st
 2nd
 TOTA

 #10 Purdue
 32
 36
 68

 lowa
 24
 34
 58



#7 Ohio State (11-1, 1-0)



Game Summaries

Game 17 Iowa 63, Northwestern 61 Jan. 7, 2007, Welsh-Ryan Arena

EVANSTON, IL - - Iowa's Megan Skouby scored Iowa's final eight points in the final 3:08 as the Hawkeyes held on to win their 12th straight over Northwestern with a 63-61 win at Welsh-Ryan Arena.

lowa led 63-61, but Northwestern had an opportunity to tie the score, but Beth Marshall's baseline jumper with four seconds left missed iron and lowa's Jenee Graham corralled her seventh rebound to secure the victory.

Skouby had her best game of the season scoring a game and season-high 25 points on 10-17 shooting from the field and 5-5 from the foul line, and tied a career high with nine rebounds.

lowa trailed 23-19 late in the first half, but went on a 12-2 run spanning halves to grab a six-point advantage (31-25). Leading 39-36, the Hawkeyes went on a 7-0 run to stretch their lead to 10 (46-36) midway through the second half. The Wildcats answered later in the half going on a 9-0 run to take a one-point advantage (56-55) with 3:15 left, before Skouby took over.

Kristi Smith tallied 11 points and five assists and Wendy Ausdemore added 13 points and five rebounds in helping lift lowa to its third consecutive road victory.

Northwestern had two players post double figures. A.J. Glasauer scored 12 of her team-high 17 points in the first half, while Melissa Miller netted 16 points and had eight rebounds. Kaitlin McInerney grabbed a game-high 10 rebounds in defeat

After making only two trips to the free throw line in the first half, lowa was 11-13 (.846) from the charity stripe in the second stanza.

lowa's defense limited Northwestern to only 3-17 (.176) shooting from 3-point range in the victory. The Hawkeyes attempted only six triples, but made three (.500).

10wa (10-1, 2-2)											
Player	FG	3-PT	FT	REB	PF	TP	Α	TO	BLK	S	MIN
Ausdemore, Wendy	5-7	2-3	1-2	0-5-5	1	13	3	3	0	0	30
VandeVenter, Krista	0-8	0-0	2-2	2-4-6	2	2	3	1	0	3	32
Skouby, Megan	10-17	0-0	5-5	2-7-9	2	25	0	0	1	0	29
Smith, Kristi	5-10	1-2	0-0	0-3-3	0	11	5	3	1	2	37
Graham, Jenee	2-6	0-0	0-0	1-6-7	4	4	2	3	0	2	33
Emmert, Abby	0-1	0-0	0-0	0-0-0	2	0	2	2	0	0	14
Schlapkohl, Stacy	1-4	0-0	1-2	0-0-0	2	3	0	1	0	0	12
VanderPol, Nicole	1-2	0-0	3-4	2-0-2	2	5	0	2	0	0	8
Nyenhuis, Lindsey	0-1	0-1	0-0	0-1-1	0	0	1	0	0	0	5
TEAM				3-1-4							
TOTALS	24-56	3-6	12-15	10-27-37	15	63	16	15	2	7	200
Northwestern (6-10,	0-3)										
Player	FG	3-PT	FT	REB	PF	TP	Α	TO	BLK	S	MIN
Miller, Melissa	7-10	0-1	2-3	3-5-8	3	16	1	3	1	0	27
McInerney, Kaitlin	2-8	0-0	0-1	5-5-10	4	4	7	0	1	1	30
Bibbs, Nadia	0-3	0-1	2-2	0-1-1	2	2	3	2	0	4	20
Glasauer, A.J.	7-16	1-3	2-3	0-2-2	0	17	4	1	1	1	33
Stutz, Sara	1-5	0-4	0-0	1-1-2	0	2	2	3	1	1	24
Dickerson, Erin	0-0	0-0	0-0	0-0-0	1	0	0	1	0	0	2
Bielawski, Julie	1-3	0-0	3-4	0-3-3	4	5	0	2	1	0	19
Marshall, Beth	3-8	2-5	0-0	0-1-1	1	8	1	9	9	2	21
Cartwright, Kristin	3-9	0-3	1-1	1-3-4	2	7	1	2	0	0	24
TEAM				4-3-7							
TOTALS	22-69	5-18	7-9	23-21-44	18	56	11	19	4	13	200
Attendance: 3.121											

Officials: June Courteau, Dennis Mayer, Jerry Gibbons

 SCORE BY PERIODS
 1st
 2nd
 TOTAL

 lowa
 29
 34
 63

 Northwestern
 25
 36
 61

Game 18 Iowa 71, Indiana 67 Jan. 11, 2007, Assembly Hall

BLOOMINGTON, IN - - Iowa's Kristi Smith and Wendy Ausdemore combined to make all six of their free throw attempts in the final seconds to propel the Hawkeyes to another come-from-behind road victory in the Big Ten, 71-67 at Indiana. Lisa Bluder and the Hawkeyes collected the win in her 700th career game as a head coach.

Trailing 55-46 with eight minutes remaining, the Hawkeyes staged another furious second-half comeback. Iowa outscored Indiana 25-12 the final eight minutes to come away with its fourth consecutive road win.

The Hawkeyes had four players score in double figures en route to victory. Ausdemore led all scorers with 22. Sophomore Megan Skouby netted 14 of her 15 points in the second half, while Smith tallied 14 points, with four of her points coming at the foul line in the final seconds to help seal the victory.

Leading by only one (65-64), Smith drained two free throws, in a one-and-one situation, with 19 seconds remaining to give lowa a three-point advantage (67-64). After a timeout, Smith stole the inbounds pass and then drained another pair of free throws to give the Hawkeyes a five-point lead (69-64) with 17 seconds left. Ausdemore made two additional foul shots in the final seconds. Indiana made an insignificant 3-pointer at the buzzer to make the final score, 71-67.

lowa missed 10 straight field goal attempts, failing to score for 8:30 minutes spanning halves. Indiana took advantage of the Hawkeyes' scoring drought, closing the first half on a 16-3 run to claim an eight-point halftime advantage (34-26).

The Hoosiers also had four players in double figures, led by Sarah McKay. The senior posted a double-double (17 points, 10 rebounds) and blocked a game-high five shots. Jamie Braun contributed 12 points, Kim Roberson tallied 11 points and Nikki Smith added 10.

lowa shot 83 percent (19-23) at the foul line, compared to Indiana's 59 percent (13-22). Additionally, the Hawkeyes outrebounded the Hoosiers by nine (46-37). Helping lowa clear a season-high 46 rebounds was junior Krista VandeVenter and Skouby. VandeVenter pulled down a career-high 15 rebounds, while Skouby equaled a career best with nine boards.

Iowa (11-7, 3-2)											
Player	FG	3-PT	FT	REB	PF	TP	Α	TO	BLK	S	MIN
Ausdemore, Wendy	7-15	4-7	4-4	2-4-6	2	22	2	0	0	0	39
VandeVenter, Krista	1-6	0-0	3-4	4-11-15	3	5	3	6	1	1	35
Skouby, Megan	6-13	0-0	3-4	3-6-9	5	15	1	2	2	0	27
Smith, Kristi	3-4	2-2	6-6	0-2-2	4	14	4	2	0	1	35
Graham, Jenee	1-4	0-0	1-2	3-4-7	2	3	5	2	0	1	33
Emmert, Abby	1-5	0-1	0-0	1-0-1	1	2	1	0	0	0	13
Schlapkohl, Stacy	4-7	0-0	2-3	1-1-2	1	10	0	0	0	0	13
VanderPol, Nicole	0-3	0-0	0-0	0-1-1	0	0	0	3	0	0	5
TEAM				1-2-3							
TOTALS	23-57	6-10	19-23	15-31-46	18	71	16	15	3	3	200
Indiana (13-5, 2-3)											
Player	FG	3-PT	FT	REB	PF	TP	Α	TO	BLK	S	MIN
Thomas, Whitney	2-8	0-0	5-8	4-3-7	4	9	1	1	0	0	27
Roberson, Kim	4-12	2-7	1-2	2-2-4	4	11	3	2	0	2	28
McKay, Sarah	7-14	0-1	3-4	3-7-10	4	17	1	1	5	1	36
Smith, Nikki	3-11	2-9	2-5	0-3-3	1	10	4	0	0	0	35
Enterline, Leah	1-4	0-2	0-1	0-3-3	3	2	2	2	0	0	36
Braun, Jamie	5-12	2-4	0-0	2-1-3	1	12	2	0	0	1	24
Smart, Vanita	2-4	0-0	2-2	0-1-1	0	6	0	1	0	0	14
TEAM				4-2-6							
TOTALS	24-65	6-23	13-22	15-22-37	17	67	13	7	5	4	200
Attendance: 1,161											

Officials: Art Bomengen, Laura Morris, Felicia Grinter

 SCORE BY PERIODS
 1st
 2nd
 TOTAL

 lowa
 26
 45
 71

 Indiana
 34
 33
 67



lowa (10-7, 2-2)



Game Summaries

Game 19 #20 Michigan State 83, Iowa 63 Jan. 14, 2007, Carver-Hawkeye Arena

IOWA CITY -- No. 20 Michigan State had five players score in double figures en route to an 83-63 triumph in front of 4,370 fans at lowa's Carver-Hawkeye Arena. The win was the Spartans third straight and snapped the Hawkeyes' two-game winning streak.

Spartan freshman Allyssa DeHaan netted 16 of her game-high 20 points in the second half and also cleared six rebounds. Victoria Lucas-Perry scored 16 points and Aisha Jefferson added 13.

Michigan State closed the first half on a 19-6 run. Iowa was only able to make one field goal in the last 10:30 of the first stanza. The Spartans stretched their lead to as many as 27 points in the second half.

lowa had four players scoring double figures. Wendy Ausdemore led Iowa in scoring for the second straight game, netting 12 points. Jenee Graham and Megan Skouby each registered 11, while Kristi Smith contributed 10.

The Spartans dominated the post, as they outscored the Hawkeyes 36-10 in the paint. Michigan State also forced 20 lowa turnovers and converted the Hawkeye miscues into 30 points.

The Spartans posted lowa-opponent season highs in blocks (8), steals (15) and field goals made (30). Michigan State also made 78 percent (21-27) of its free throws in the victory.

lowa was limited to 38 percent (21-55) shooting from the field and 70 percent (16-23) from the foul line.

lowa's Krista VandeVenter pulled down a game-high nine rebounds in defeat. It was lowa's third straight home game against a ranked opponent.

Game 20 #21 Michigan State 67, Iowa 57 Jan. 21, 2007, Breslin Center

EAST LANSING, MI - - For the second time in eight days, the lowa Hawkeyes came up on the short end of a meeting with nationally-ranked Michigan State. This time by a 67-57 score at the Breslin Center. Lisa Bluder's squad was an 83-63 victim of the Spartans on Jan. 14, at Carver-Hawkeye Arena in Iowa City.

In each game, the difference was Michigan State's Allyssa DeHaan. The freshman center scored 16 points to lead all scorers. More impressive, however, was her seven blocked shots and the fact that she held lowa's Megan Skouby to just eight points, four of which came from the free throw line.

Iowa was led in scoring by point guard Kristi Smith and forward Krista Vande-Venter, who both netted 13 points. The Hawkeyes' Wendy Ausdemore struggled from the field, hitting just 2-11 field goal attempts. Iowa shot just 38 percent from the field as a team.

Aisha Jefferson and Mia Johnson each scored 10 points for the Spartans. Victoria Lucas-Perry was credited with nine rebounds. Michigan State shot an even 50 percent from the field.

The Spartans used an 11-2 run capped by a Rene Haynes layup with 14:09 left in the second half to break the game open. The Hawkeyes never got any closer than seven points in the game's final 10 minutes.

Michigan State outrebounded lowa by seven (37-30) and dominated the Hawkeyes again in the post, outscoring lowa 42-24 in the paint.

The loss, lowa's first in four Big Ten Conference road games to date, dropped the Hawkeyes to 11-9 overall and 3-4 in league action. The win pushed Michigan State to 15-4 overall and 6-1 in Big Ten play.

#20 Michigan Gtate (
Player	FG	3-PT	FT	REB	PF	TP	Α	TO	BLK	S	MIN
Haynes, Rene	4-6	0-1	2-2	0-3-3	2	10	4	4	0	3	30
Bannister, Myisha	6-6	0-0	0-0	0-7-7	4	12	0	1	4	2	25
DeHaan, Allyssa	8-16	0-0	4-4	2-4-6	3	20	1	1	3	0	21
Johnson, Mia	0-2	0-2	6-9	1-1-2	2	6	4	1	0	3	30
Lucas-Perry, Victoria	7-15	2-5	0-0	1-3-4	2	16	3	0	0	4	27
Piechowski, Mandy	0-0	0-0	0-0	0-0-0	0	0	0	0	0	0	4
Davidson, Courtney	0-0	0-0	2-2	0-0-0	0	2	3	3	0	1	12
Jefferson, Aisha	3-7	0-0	7-10	3-3-6	4	13	1	1	1	1	15
Fortner, Takeya	0-0	0-0	0-0	0-0-0	0	0	1	0	0	0	9
Wulff, Alisa	2-4	0-1	0-0	0-1-1	2	4	0	2	0	0	9
Grantham, Katrina	0-0	0-0	0-0	1-2-3	3	0	2	2	0	1	18
TEAM				0-2-2							
TOTALS	30-56	2-9	21-27	8-26-34	22	83	19	15	8	15	200
lowa (11-8, 3-3)											
lowa (11-8, 3-3) Player	FG	3-PT	FT	REB	PF	TP	Α	то	BLK	s	MIN
	FG 3-11	3-PT 1-4	FT 5-5	REB 2-4-6	PF 4	TP 12	A 5	TO 2	BLK 0	S	MIN 35
Player											
Player Ausdemore, Wendy	3-11	1-4	5-5	2-4-6	4 1 3	12	5	2	0		35
Player Ausdemore, Wendy VandeVenter, Krista	3-11 3-6	1-4 0-0	5-5 0-3	2-4-6 2-7-9	4	12 6	5 1	2	0		35 30
Player Ausdemore, Wendy VandeVenter, Krista Skouby, Megan	3-11 3-6 4-8	1-4 0-0 0-0	5-5 0-3 3-4	2-4-6 2-7-9 3-3-6	4 1 3	12 6 11	5 1 1	2 3 2	0 1 1		35 30 28
Player Ausdemore, Wendy VandeVenter, Krista Skouby, Megan Smith, Kristi	3-11 3-6 4-8 2-9	1-4 0-0 0-0 2-2	5-5 0-3 3-4 4-4	2-4-6 2-7-9 3-3-6 0-0-0	4 1 3 3	12 6 11 10 11 3	5 1 1 2	2 3 2 6	0 1 1 0	0 1 1 1	35 30 28 31
Player Ausdemore, Wendy VandeVenter, Krista Skouby, Megan Smith, Kristi Graham, Jenee	3-11 3-6 4-8 2-9 4-5	1-4 0-0 0-0 2-2 0-0	5-5 0-3 3-4 4-4 3-4	2-4-6 2-7-9 3-3-6 0-0-0 1-2-3	4 1 3 3 3	12 6 11 10	5 1 1 2	2 3 2 6 3	0 1 1 0 0	0 1 1 1 1	35 30 28 31 29
Player Ausdemore, Wendy VandeVenter, Krista Skouby, Megan Smith, Kristi Graham, Jenee Emmert, Abby	3-11 3-6 4-8 2-9 4-5 1-4	1-4 0-0 0-0 2-2 0-0 1-2	5-5 0-3 3-4 4-4 3-4 0-0	2-4-6 2-7-9 3-3-6 0-0-0 1-2-3 1-1-2	4 1 3 3 3 4	12 6 11 10 11 3 3	5 1 1 2 1	2 3 2 6 3 2	0 1 1 0 0	0 1 1 1 1 0	35 30 28 31 29
Player Ausdemore, Wendy VandeVenter, Krista Skouby, Megan Smith, Kristi Graham, Jenee Emmert, Abby Schlapkohl, Stacy	3-11 3-6 4-8 2-9 4-5 1-4 1-3	1-4 0-0 0-0 2-2 0-0 1-2 0-0	5-5 0-3 3-4 4-4 3-4 0-0 1-2	2-4-6 2-7-9 3-3-6 0-0-0 1-2-3 1-1-2 0-1-1 0-1-1	4 1 3 3 3 4 0	12 6 11 10 11 3	5 1 1 2 1 1	2 3 2 6 3 2 0	0 1 1 0 0 0	0 1 1 1 1 0 1	35 30 28 31 29 14
Player Ausdemore, Wendy VandeVenter, Krista Skouby, Megan Smith, Kristi Graham, Jenee Emmert, Abby Schlapkohl, Stacy VanderPol, Nicole	3-11 3-6 4-8 2-9 4-5 1-4 1-3 1-2	1-4 0-0 0-0 2-2 0-0 1-2 0-0 0-0	5-5 0-3 3-4 4-4 3-4 0-0 1-2 0-1	2-4-6 2-7-9 3-3-6 0-0-0 1-2-3 1-1-2 0-1-1 0-1-1	4 1 3 3 3 4 0 3	12 6 11 10 11 3 3	5 1 1 2 1 1 1 0 0	2 3 2 6 3 2 0 0 0	0 1 1 0 0 0 0 0	0 1 1 1 1 0 1 0	35 30 28 31 29 14 12
Player Ausdemore, Wendy VandeVenter, Krista Skouby, Megan Smith, Kristi Graham, Jenee Emmert, Abby Schlapkohl, Stacy VanderPol, Nicole Nyenhuis, Lindsey	3-11 3-6 4-8 2-9 4-5 1-4 1-3 1-2	1-4 0-0 0-0 2-2 0-0 1-2 0-0 0-0	5-5 0-3 3-4 4-4 3-4 0-0 1-2 0-1	2-4-6 2-7-9 3-3-6 0-0-0 1-2-3 1-1-2 0-1-1 0-1-1	4 1 3 3 3 4 0 3	12 6 11 10 11 3 3	5 1 2 1 1 1 0	2 3 2 6 3 2 0 0	0 1 1 0 0 0 0	0 1 1 1 1 0 1 0	35 30 28 31 29 14 12
Player Ausdemore, Wendy VandeVenter, Krista Skouby, Megan Smith, Kristi Graham, Jenee Emmert, Abby Schlapkohl, Stacy VanderPol, Nicole Nyenhuis, Lindsey TEAM	3-11 3-6 4-8 2-9 4-5 1-4 1-3 1-2 2-7	1-4 0-0 0-0 2-2 0-0 1-2 0-0 0-0 1-5	5-5 0-3 3-4 4-4 3-4 0-0 1-2 0-1 0-0	2.4-6 2.7-9 3.3-6 0.0-0 1.2-3 1.1-2 0.1-1 0.1-1 1.1-2 3.0-3	4 1 3 3 3 4 0 3 0	12 6 11 10 11 3 3 2 5	5 1 1 2 1 1 1 0 0	2 3 2 6 3 2 0 0 0	0 1 1 0 0 0 0 0	0 1 1 1 1 0 1 0	35 30 28 31 29 14 12 10

lowa (11-9, 3-4)											
Player	FG	3-PT	FT	REB	PF	TP	Α	TO	BLK	S	MIN
Ausdemore, Wendy	2-11	2-5	0-0	0-1-`	1	6	4	6	0	0	33
VandeVenter, Krista	5-9	0-0	3-4	3-2-5	1	13	1	2	0	2	29
Skouby, Megan	2-8	0-0	4-4	2-2-4	0	8	3	1	0	1	28
Smith, Kristi	5-11	1-1	2-2	0-7-7	4	13	2	3	0	0	38
Graham, Jenee	1-2	0-0	0-2	1-5-6	4	2	1	2	0	2	27
Emmert, Abby	0-1	0-1	0-0	0-0-0	2	0	0	3	0	1	10
Schlapkohl, Stacy	2-4	0-0	1-2	1-1-2	0	5	0	1	0	1	12
VanderPol, Nicole	3-6	0-0	2-3	1-2-3	1	8	0	1	1	0	11
Nyenhuis, Lindsey	1-4	0-2	0-0	0-0-0	1	2	1	0	0	0	12
TEAM				2-1-3							
TOTALS	21-56	3-9	12-17	10-21-31	14	57	12	19	1	7	200
#21 Michigan State (15-4, 6-1)									
Player	FG	3-PT	FT	REB	PF	TP	Α	TO	BLK	S	MIN
Haynes, Rene	2-7	0-3	3-5	0-4-4	3	7	6	4	0	2	33
Bannister, Myisha	2-2	0-0	2-3	2-3-5	2	6	1	2	0	1	23
Darii ii stor, ivi y isria	2-2	0-0		2-0-0	~				U		
DeHaan, Allyssa	2-2 8-13	0-0	0-0	1-4-5	3	16	1	2	7	1	27
						16 10					27 24
DeHaan, Allyssa	8-13	0-0	0-0	1-4-5	3		1	2	7	1	
DeHaan, Allyssa Johnson, Mia	8-13 4-7	0-0 1-4	0-0 1-2	1-4-5 0-2-2	3 3 3 2	10	1 3 2 3	2	7 0	1	24
DeHaan, Allyssa Johnson, Mia Lucas-Perry, Victoria	8-13 4-7 4-15	0-0 1-4 0-3	0-0 1-2 0-0	1-4-5 0-2-2 4-5-9	3 3 3	10	1 3 2	2 2 6	7 0 0	1 0 3	24 32
DeHaan, Allyssa Johnson, Mia Lucas-Perry, Victoria Davidson, Courtney	8-13 4-7 4-15 3-5	0-0 1-4 0-3 2-2	0-0 1-2 0-0 0-0	1-4-5 0-2-2 4-5-9 0-0-0	3 3 3 2	10 8 8	1 3 2 3	2 2 6 3	7 0 0 0	1 0 3 0	24 32 17
DeHaan, Allyssa Johnson, Mia Lucas-Perry, Victoria Davidson, Courtney Jefferson, Aisha	8-13 4-7 4-15 3-5 4-5	0-0 1-4 0-3 2-2 0-0	0-0 1-2 0-0 0-0 2-2	1-4-5 0-2-2 4-5-9 0-0-0 1-3-4	3 3 2 3	10 8 8 10	1 3 2 3 2	2 2 6 3 1	7 0 0 0	1 0 3 0 2	24 32 17 24
DeHaan, Allyssa Johnson, Mia Lucas-Perry, Victoria Davidson, Courtney Jefferson, Aisha Wulff, Alisa	8-13 4-7 4-15 3-5 4-5 0-0	0-0 1-4 0-3 2-2 0-0 0-0	0-0 1-2 0-0 0-0 2-2 0-0	1-4-5 0-2-2 4-5-9 0-0-0 1-3-4 0-1-1	3 3 2 3 1	10 8 8 10 0	1 3 2 3 2 0	2 2 6 3 1	7 0 0 0 0	1 0 3 0 2 0	24 32 17 24 11
DeHaan, Allyssa Johnson, Mia Lucas-Perry, Victoria Davidson, Courtney Jefferson, Aisha Wulff, Alisa Grantham, Katrina	8-13 4-7 4-15 3-5 4-5 0-0	0-0 1-4 0-3 2-2 0-0 0-0	0-0 1-2 0-0 0-0 2-2 0-0	1-4-5 0-2-2 4-5-9 0-0-0 1-3-4 0-1-1 0-2-2	3 3 2 3 1	10 8 8 10 0	1 3 2 3 2 0	2 2 6 3 1	7 0 0 0 0	1 0 3 0 2 0	24 32 17 24 11
DeHaan, Allyssa Johnson, Mia Lucas-Perry, Victoria Davidson, Courtney Jefferson, Aisha Wulff, Alisa Grantham, Katrina TEAM	8-13 4-7 4-15 3-5 4-5 0-0 1-2	0-0 1-4 0-3 2-2 0-0 0-0 0-0	0-0 1-2 0-0 0-0 2-2 0-0 0-0	1-4-5 0-2-2 4-5-9 0-0-0 1-3-4 0-1-1 0-2-2 1-4-5	3 3 2 3 1 0	10 8 8 10 0 2	1 3 2 3 2 0 1	2 6 3 1 0	7 0 0 0 0 0	1 0 3 0 2 0	24 32 17 24 11 9
DeHaan, Allyssa Johnson, Mia Lucas-Perry, Victoria Davidson, Courtney Jefferson, Aisha Wulff, Alisa Grantham, Katrina TEAM TOTALS	8-13 4-7 4-15 3-5 4-5 0-0 1-2 28-56	0-0 1-4 0-3 2-2 0-0 0-0 0-0	0-0 1-2 0-0 0-0 2-2 0-0 0-0 8-12	1-4-5 0-2-2 4-5-9 0-0-0 1-3-4 0-1-1 0-2-2 1-4-5 9-28-37	3 3 2 3 1 0	10 8 8 10 0 2	1 3 2 3 2 0 1	2 6 3 1 0	7 0 0 0 0 0	1 0 3 0 2 0	24 32 17 24 11 9

2nd

TOTAL 57 67

SCORE BY PERIODS

#21 Michigan State



SCORE BY PERIODS

#20 Michigan State

Officials: Teresa Dahlem, John Whitson, Dave Rittmar

24 39

2nd

TOTAL

63

#20 Michigan State (13-4, 4-1)



Game Summaries

Game 21 Minnesota 80, Iowa 78 (OT) Jan. 14, 2007, Carver-Hawkeye Arena

IOWA CITY -- lowa overcame a 24-point second-half deficit against Minnesota to force overtime, but ultimately succumbed 80-78 Thursday night in Carver-Hawkeye Arena. The loss was lowa's third consecutive and fifth straight home setback.

Minnesota used a strong shooting performance the first 29 minutes to build the 24-point cushion. Down by 22 with 11:30 left in regulation, lowa made nine of its last 14 field goal attempts and 11-13 from the foul line to outscore the Gophers 34-12 to force the extra session. Sparking the Hawkeye rally was Kristi Smith, who scored 19 points the last 11 minutes of regulation. The sophomore was 6-7 from the field, including 4-4 from behind the arc, and 3-3 from the foul line down the stretch.

lowa trailed 71-68 with under a minute to play in regulation, and Smith drained her fourth straight triple to tie the game 71-71 with 41 seconds left. Minnesota's Emily Fox sank a free throw with 26 seconds left to give the Gophers a one-point edge. Iowa's Krista VandeVenter was fouled with 11 seconds remaining and was able to split the pair of free throws to even the game at 72-72. Fox's 10-foot jumper with three seconds left was off the mark and sent the game into overtime.

lowa took its first and only lead of the game (76-74) on a Wendy Ausdemore 3-pointer with 2:34 left, but the Gophers finished the game on a 6-2 run to escape with the victory. Smith had an opportunity to tie the game at the buzzer, but her lean-in jumper in the paint didn't drop.

Smith scored a team and career-high 25 points, while Ausdemore and Megan Skouby each contributed 14 points in defeat.

All five Minnesota players posted double figures. Fox led all scorers with a career-high 30 points, bolstered by 5-6 shooting from 3-point range. Leslie Knight netted 12 points, while Brittany McCoy, Kelly Roysland and Ashley Ellis-Milan each tallied 10.

Minnesota (13-8, 5-3)	1										
Player	FG	3-PT	FT	REB	PF	TP	Α	TO	BLK	S	MIN
McCoy, Brittany	4-8	0-0	2-4	0-2-2	4	10	2	2	0	2	33
Ellis-Milan, Ashley	3-9	0-0	4-8	2-2-4	3	10	0	1	0	0	38
Knight, Leslie	4-6	0-0	4-4	3-5-8	4	12	3	3	0	0	30
Roysland, Kelly	4-7	2-4	0-0	2-0-2	1	10	4	1	0	1	23
Fox, Emily	10-18	5-6	5-6	0-4-4	3	30	5	2	0	3	44
Campbell, Korinne	2-7	0-0	1-4	3-4-7	5	5	0	4	0	1	15
Harper, Zoe	0-0	0-0	0-0	1-1-2	2	0	0	0	0	0	7
Barnes, Jordan	1-1	0-0	0-0	0-2-2	0	2	1	0	0	0	11
Ohm, Katie	0-3	0-3	1-2	0-2-2	2	1	1	0	0	0	24
TEAM				0-3-3				1			
TOTALS	28-59	7-13	17-28	11-25-36	24	80	16	14	0	7	225
lowa (11-10, 3-5)											
Player	FG	3-PT	FT	REB	PF	TP	Α	TO	BLK	S	MIN
Ausdemore, Wendy	4-9	2-6	4-4	5-6-11	0	14	4	2	0	0	44
VandeVenter, Krista	2-8	0-0	5-7	3-4-7	2	9	3	4	0	2	34
Skouby, Megan	5-10	0-0	4-4	0-5-5	5	14	0	1	0	0	27
Smith, Kristi	7-16	4-6	7-8	1-3-4	1	25	1	5	1	0	40
Graham, Jenee	2-5	0-0	0-0	1-2-3	3	4	5	1	0	1	34
Emmert, Abby	2-4	0-2	0-1	0-0-0	3	4	2	1	0	0	12
Schlapkohl, Stacy	0-3	0-0	1-3	0-4-4	0	1	1	0	1	0	18
VanderPol, Nicole	2-2	0-0	0-0	2-2-4	2	4	0	2	0	0	11
Nyenhuis, Lindsey	1-2	1-2	0-0	0-0-0	1	3	0	1	0	1	5
TEAM				1-0-1							
TOTALS Attendance: 2,977	25-59	7-16	21-27	13-26-39	17	78	16	17	2	4	225

Officials: Lisa Mattingly, Dennis Mayer, Kathleen Lynch

SCORE BY PERIODS	1st	2nd	OT	TOTAL
Minnesota	40	32	8	80
lowa	20	52	6	78

Game 22 Penn State 78, Iowa 71 Jan. 28, 2007, Bryce Jordan Center

UNIVERSITY PARK, PA - - Five Penn State players scored double figures en route to a 78-71 victory over lowa at the Bryce Jordan Center. The win was the Lady Lions' sixth straight over the Hawkeyes.

lowa took command of the game early on the shoulders of Megan Skouby and Wendy Ausdemore. The duo scored 16 of lowa's first 20 points.

The Hawkeyes built a 15-point advantage (34-19) with 6:01 left in the first half. However, lowa's double-digit lead evaporated by halftime as the Hawkeyes missed their last seven field goal attempts of the half and Penn State took advantage of lowa's scoring drought, closing the half on a 17-0 run and taking a slim two-point advantage (36-34) into the half.

A Kristi Smith 3-pointer at the 13:27 mark of the second half gave the Hawkeyes its only lead of the second half (50-49). The Lady Lions responded by going on a 22-9 run to give them their largest lead 71-59 with 4:42 left. Iowa trimmed the deficit to five in the final minute, but would get no closer.

Junior Kam Gissendanner scored a team-high 18 points to lead the Lady Lions to their ninth home win of the year. Senior Amanda Brown posted her ninth double-double of the season, collecting 14 points and 12 rebounds. Brianne O'Rourke tallied 15 points, Tyra Grant contributed 12 and Rashida Mark added 11 for the home squad.

lowa junior Krista VandeVenter netted a game-high 20 points on 6-12 shooting from the field and 8-9 from the foul line. The native of Osseo, MN, also grabbed a game-high 13 rebounds, to register her first double-double of the season and seventh of her career.

Skouby scored 19 points, while Ausdemore and Smith each netted 12. All 12 of Ausdemore's points came in the first ten minutes of the contest when she was 4-5 from 3-point range; she missed her last seven shot attempts from the field.

lowa out-rebounded Penn State by eight (40-32) and pulled down a season-high 19 offensive rebounds in defeat.

lowa (11-11, 3-6)											
Player	FG	3-PT	FT	REB	PF	TP	Α	TO	BLK	S	MIN
Ausdemore, Wendy	4-12	4-8	0-0	3-2-5	2	12	1	2	0	1	36
VandeVenter, Krista	6-12	0-0	8-9	7-6-13	4	20	1	3	0	0	35
Skouby, Megan	6-13	0-0	7-10	3-1-4	3	19	3	5	2	0	36
Smith, Kristi	4-12	2-6	2-2	0-0-0	5	12	3	2	0	2	36
Graham, Jenee	1-4	0-0	4-4	2-9-11	2	6	4	0	0	1	32
Emmert, Abby	0-3	0-1	2-2	0-0-0	0	2	2	0	0	0	11
Schlapkohl, Stacy	0-0	0-0	0-0	1-0-1	1	0	0	1	0	0	5
VanderPol, Nicole	0-1	0-0	0-0	0-0-0	3	0	0	0	0	0	5
Nyenhuis, Lindsey	0-3	0-3	0-0	0-0-0	0	0	0	1	0	0	4
TEAM				3-3-6							
TOTALS	21-60	6-18	23-27	19-21-40	20	71	14	14	2	4	200
D 01-1- (44 44 4	5)										
Penn State (11-11, 4-	FG	3-PT	FT	REB	PF	TP	Α	то	BLK	s	MIN
Player Renfro, Charity	2-3	0-0	0-1	1-3-4	4	4	2	1	0	0	29
Brown, Amanda	2-3 4-4	0-0	6-7	1-3-4	4	14	2	2	0	2	30
	4-4	2-5	2-6	2-1-3	3	12	1	2	1	1	29
Grant, Tyra O'Rourke, Brianne	4-13 4-8	2-5 3-6	2-0 4-5	0-0-0	3	15	4	1	0	4	31
	4-o 6-18	2-3	4-5 4-4	1-3-4	3	18	2	1	0	0	37
Gissendanner, Kam	0-10	2-3 0-0	0-0	1-3-4	0	0	0	0	0	0	5
Molinaro, Courtney	2-3	0-0	0-0	0-1-1	1	4	4	1	0	1	23
Quinn, Meggan		0-0	1-1	1-3-4	2	11	1	1	0	0	
											16
Mark, Rashida	5-7	0-0	1-1		2	111	- 1		U	U	
TEAM				3-0-3	_				-	-	
TEAM TOTALS	27-56	7-15	17-24		20	78	16	9	1	8	200
TEAM TOTALS Attendance: 5,757	27-56	7-15	17-24	3-0-3 10-22-32	_				-	-	
TEAM TOTALS	27-56	7-15	17-24	3-0-3 10-22-32	_				-	-	

34 37 36 42

Penn State

71 78





ivers,;

Game Summaries

Michigan

Game 23 #5 Ohio State 85, Iowa 49 Feb. 4, 2007, Value City Arena

COLUMBUS, OH - - No. 5 Ohio State topped Iowa 85-49 at Value City Arena. lowa was without 6-6 Megan Skouby, who broke her hand in practice a day before the game.

The win was the Buckeyes' 26th in a row at home to tie a school record. It was also Ohio State's 14th straight win since falling 75-51 at No. 9 LSU on Dec. 10, and 27th in a row against Big Ten teams.

Jessica Davenport, the conference's top scorer and rebounder, also became only the second Big Ten player with 2,000 points and 1,000 rebounds.

She hit 6-7 shots from the field, 10-11 free throws and also had five rebounds, four blocked shots and three steals in 29 minutes.

She received a standing ovation in the second half after it was announced to the crowd that she had reached 1,000 rebounds.

Brandie Hoskins added 16 points, six assists and four rebounds, Star Allen had 11 points and Marscilla Packer 10 for the Buckeyes, off to their best start ever. They have won 36 of their past 37 regular-season games.

Wendy Ausdemore had 12 points and Lindsey Nyenhuis 11 for the Hawkeyes. Skouby is one of the few post players in the Big Ten who can match up with Davenport. She was replaced in the starting lineup by 6-3 Stacy Schlapkohl, who started her 22nd career contest.

The Hawkeyes scored first but the Buckeyes then ran off the next 16 points -- Davenport scoring seven points on the inside.

lowa recovered from that early drought of nearly six minutes to pull to 25-18 before Stephanie Blanton hit a triple from the right corner and Allen made a short shot off an assist from Maria Moeller.

Up 45-32 at the half. Ohio State went on a 14-0 run to start the second half.

The Buckeyes converted lowa's 23 turnovers into 41 points and held a 38-4 upper hand in scoring in the paint.

Player	FG	3-PT	FT	REB	PF	TP	Α	TO	BLK	S	MIN
Ausdemore, Wendy	5-12	2-5	0-0	1-0-1	3	12	2	2	1	1	31
VandeVenter, Krista	0-3	0-0	2-2	3-1-4	1	2	2	4	0	0	33
Schlapkohl, Stacy	4-12	0-0	1-1	1-5-6	4	9	1	3	0	0	28
Smith, Kristi	2-5	2-3	2-2	0-1-1	2	8	3	6	0	1	33
Graham, Jenee	0-4	0-0	0-0	2-4-6	4	0	1	1	0	0	26
Emmert, Abby	1-3	0-0	1-2	0-1-1	2	3	1	2	0	0	14
VanderPol, Nicole	1-3	1-1	1-2	1-1-2	5	4	2	3	0	1	15
Nyenhuis, Lindsey	4-8	3-7	0-0	0-3-3	0	11	0	1	0	2	20
TEAM				2-2-4				1			
TOTALS	17-50	8-16	7-9	10-18-28	21	49	12	23	1	5	200
#5 Ohio State (21-1,	10-0)										
Player	FG	3-PT	FT	REB	PF	TP	Α	TO	BLK	S	MIN
Allen, Star	4-6	0-0	3-4	1-1-2	0	11	1	1	0	1	22
Davenport, Jessica	6-7	0-0	10-11	3-2-5	1	22	2	1	4	3	29
Hoskins, Brandie	8-12	0-0	0-2	2-2-4	3	16	6	2	0	0	27
Moeller, Maria	2-3	1-1	0-0	3-2-5	2	5	4	1	0	0	24
Packer, Mascilla	3-8	2-7	2-3	0-0-0	0	10	3	2	0	2	25
Trebilcock, Ashlee	1-4	0-1	0-0	1-3-4	0	2	0	1	0	0	12
Little, Shavelle	0-0	0-0	0-0	0-3-3	0	0	2	0	0	2	16
Daniel, Cherise	2-4	0-2	0-0	0-1-1	0	4	1	1	0	1	5
Jamen, Alice	0-1	0-0	0-0	0-0-0	1	0	1	1	0	0	5
Blanton, Stephanie	2-4	2-4	2-2	0-3-3	2	8	2	1	0	0	11
Riley, Tamarah	0-0	0-0	0-1	0-2-2	1	0	0	1	0	0	13
Walker, Andrea	2-3	0-0	3-6	0-3-3	1	7	0	0	2	2	11
TEAM				0-3-3							
TOTALS	30-52	5-15	20-29	10-25-35	11	85	22	12	6	11	200
Attendance: 9,799											
Officials: Bob Tramn	nell, Ron	Dressa	nder, Barl	b Smith							

SCORE BY PERIODS	1st	2nd	TOTAL
lowa	32	17	49
#5 Ohio State	45	40	85

Game 24 Iowa 66, Michigan 49 Feb. 8, 2007, Carver-Hawkeye Arena

IOWA CITY - - lowa snapped a five-game losing skid with a 66-49 triumph over Michigan Thursday night in Iowa City. The win was the Hawkeyes' eighth consecutive over the Wolverines.

Kristi Smith and Stacy Schlapkohl scored double figures to lead the Hawkeyes. Smith tallied a game-high 16 points, bolstered by a perfect 4-4 shooting performance from behind the arc, while Schlapkohl contributed 11. Smith also dished out five assists, while teammate Jenee Graham matched a career high with seven dimes and had no turnovers.

lowa led start-to-finish and took an eight-point cushion into intermission. Michigan shaved the Hawkeye advantage to just one (32-31) three minutes into the second half. The Hawkeyes responded with a 17-1 run to take a commanding 49-32 lead with 11 minutes to play. Smith sparked the Hawkeye run, netting eight of the 17 points.

Michigan was led by reserve Ta'Shia Walker, who scored 10 points. Jessica Minnfield and Krista Phillips each added eight for the visitors.

For the first time in six games, lowa had a better shooting percentage than its opponent. The Hawkeyes made 39 percent (24-61) of their field goal attempts, while the Wolverines sank 36 percent (19-53). Iowa shot 53 percent (8-15) from 3-point range, including 75 percent (6-8) in the second stanza.

lowa dominated the glass, outrebounding Michigan by 11 (44-33). VandeVenter cleared 10 of her game-high 14 rebounds in the first half. Schlapkohl equaled a career high with eight boards.

Michigan (10-15, 3-9)											
Player	FG	3-PT	FT	REB	PF	TP	Α	TO	BLK	S	MIN
Whitfield, LeQuisha	2-6	1-3	0-0	2-1-3	4	5	0	4	0	1	21
Skrba, Stepany	2-3	0-0	0-0	0-1-1	2	4	1	2	0	0	16
Benson, Carly	1-8	0-5	0-0	1-2-3	3	2	1	0	0	1	24
Minnfield, Jessica	3-10	2-7	0-0	0-1-1	1	8	4	3	0	0	32
Cooper, Janelle	1-6	1-3	1-2	1-5-6	1	4	4	2	0	2	30
Jones, Ashley	0-0	0-0	0-0	0-0-0	0	0	0	0	0	0	6
McPherson, Kalyn	2-5	0-0	0-0	0-2-2	0	4	1	0	0	2	15
Clement, Krista	0-1	0-1	0-0	0-0-0	0	0	0	0	0	0	8
Phillips, Krista	4-6	0-1	0-0	1-1-2	5	8	0	2	1	1	11
Hlevey, Kelly	0-0	0-0	0-0	0-2-2	0	0	0	0	0	0	3
Walker, Ta'Shia	3-7	0-3	4-7	3-4-7	0	10	0	1	0	0	20
Queen, Melinda	1-1	0-0	2-4	2-2-4	1	4	2	3	0	0	14
TEAM				1-1-2							
TOTALS	19-53	4-23	7-13	11-22-33	17	49	13	17	1	7	200
Iowa (12-12, 4-7)											
Player	FG	3-PT	FT	REB	PF	TP	Α	TO	BLK	S	MIN
Ausdemore, Wendy	4-8	1-3	0-0	2-2-4	0	9	3	3	1	2	31
VandeVenter, Krista	2-7	0-0	4-5	5-9-14	2	8	4	4	0	2	34
Schlapkohl, Stacy	4-11	0-0	3-5	1-7-8	3	11	0	1	0	2	31
Smith, Kristi	6-12	4-4	0-0	0-2-2	1	16	5	4	0	1	31
Graham, Jenee	1-4	0-0	0-0	3-2-5	3	2	7	0	0	1	32
Emmert, Abby	2-7	1-2	1-2	0-0-0	1	6	2	2	0	0	19
VanderPol, Nicole	2-5	0-0	2-2	3-1-4	3	6	0	1	0	0	14
Nyenhuis, Lindsey	3-7	2-6	0-0	0-1-1	1	8	1	0	0	0	8
TEAM				3-3-6				1			
TOTALS	24-61	8-15	10-14	17-27-44	14	66	22	16	1	8	200
Attendance: 3,159											
Officials: Tina Napier	, David	Stewart,	Laura M	orris							
SCORE BY PERIODS		1st	2nd	TOTAL							



lowa (11-12, 3-7)



Game Summaries

Game 25 Wisconsin 84, Iowa 73 Feb. 11, 2007, Kohl Center

MADISON, **WI - -** Jolene Anderson tied a career high with 29 points to lead Wisconsin to an 84-73 triumph over lowa at the Kohl Center. The win was the Badgers first over lowa in Madison since 2000.

Anderson was 9-13 from the field, including 5-6 from behind the 3-point arc, and 6-8 from the foul line. The Big Ten leading scorer, also contributed six rebounds and five assists.

With lowa trailing 9-8, Wisconsin went on a 13-0 run to take a 22-8 early advantage at the 10:10 mark. lowa missed six field goals and had two turnovers during the 5:30-minute Badger surge. The Hawkeyes cut the early 14-point deficit to six at intermission (35-29).

The Black and Gold were able to get within two points twice in the second half, but the Badgers responded with runs of 11-4 and 6-0 to re-establish a comfortable cushion and ultimately register the 11-point victory.

A pair of Hawkeye sophomores had career nights, but it was not enough to overtake the Badgers -- a team that improved to 13-2 in home contests. Wendy Ausdemore poured in a team and career-high 27 points, 21 of which came in the second half. Nicole VanderPol came off the bench and netted a career-high 15 points and grabbed five rebounds in a career-high 26 minutes of action.

Badger freshman point guard Rae Lin D'Alie tallied 12 points and dished out a game and career-high 11 assists. Janese Banks contributed 16 points and Danielle Ward added 15 points and a game-high nine rebounds.

Wisconsin dominated the glass, outrebounding lowa by 14 (38-24).

lowa was 5-9 (.556) from behind the arc, marking the third consecutive game the Black and Gold shot over a 50-percent clip from 3-point range.

The Badgers sealed the victory with excellent free throw shooting down the stretch, sinking all 10 attempts in the final 1:30 of the contest.

lowa (12-13, 4-8) MIN 3-PT REB TO BLK Plaver S 9-15 Ausdemore, Wendy 0-1-1 27 3-6 VandeVenter, Krista 1-6 0-0 0-0 0-1-1 2 2 37 n Schlapkohl, Stacy 3-8 0-0 1-2 17 37 Smith, Kristi 5-11 0-1 2-3 1-1-2 Graham, Jenee 0-0 0-0 31 Emmert, Abby 1-4 0-0 2-2 1-1-2 2 0 16 VanderPol. Nicole 5-9 0-0 5-6 1-4-5 15 0 26 9 Nyenhuis, Lindsey 2-2 0-0 0-0-0 0 TΕΔΜ 3-2-5 21 73 TOTAL S 26-58 5-9 16-19 9-15-24 16 15 8 200 Wisconsin (18-8, 7-6) FG REB TO BLK S MIN Player Heins, Brittany 1-1 0-0 0-0 0-0-0 20 Gibson, Caitlin 0-0 0-0 0-0 0-4-4 0 0 0 0 12 Banks, Janese 3-4-7 D'Alie. Rae Lin 2-6 2-2 6-8 0-2-2 12 29 11 6 0 40 Anderson, Jolene 9-13 5-6 6-8 3-3-6 0 31 Ingison, Sarah 0-1 0-0-0 1-2 0-0 2-2 0-1-1 14 0 Dunham, Mariah 2-8 0-3 2-2 1-3 4-2-6 0 0 0 20 27 Ward, Danielle 3-6-9 0 TEAM **TOTALS** 26-52 8-13 24-32 15-23-38 18 84 20 21 5 8 200 Attendance: 5.580

Officials: June Courteau, Carol Comanita, Cameron Inouye

 SCORE BY PERIODS
 1st
 2nd
 TOTAL

 lowa
 29
 44
 73

 Wisconsin
 35
 49
 84

Game 26 Illinois 74, Iowa 69 Feb. 15, 2007, Carver-Hawkeye Arena

IOWA CITY - - Four Illinois starters scored in double figures en route to a 74-69 come-from-behind victory over lowa at Carver-Hawkeye Arena. The game was part of a men/women doubleheader after the Northwestern at lowa men's game, originally scheduled one day earlier, was postponed due to severe weather and dangerous driving conditions.

lowa led by as many as 12 points in the first half on the shoulders of Wendy Ausdemore, who netted 18 of her game and career-high 29 points in the first period. The Illini closed the gap to five (34-29) by halftime.

A Lori Bjork 3-pointer at the 10:07 mark of the second half gave Illinois its first lead of the game. The last 10 minutes of the game featured nine ties and four lead changes.

A pair of Ausdemore free throws gave lowa a two-point advantage (67-65) with 1:32 remaining. Following an Illinois timeout, the Illini found Bjork on the baseline, who sank her fourth triple of the night to give Illinois a one-point lead (68-67). The Illini expanded their lead to five by the end of the contest. Illinois shot 37 percent from the field in the first half, but was able to convert a number of high-percentage shots in the second half and shot at a 62 percent clip in the second stanza.

Illinois exploited lowa's lack of depth in the post as it scored 38 paint points, 24 in the second half. Illinois' post duo of Danyel Crutcher (17 points, 10 rebounds) and Jenna Smith (15 points, 10 rebounds) both posted double-doubles. Bjork finished the contest with 20 points to lead Illinois in scoring, while Lacey Simpson added 18 points and seven assists.

lowa's Kristi Smith contributed 11 points and a team-high six assists, while Krista VandeVenter pulled down 10 rebounds.

Both teams excelled at the free throw stripe as lowa shot a season-high .933 (14-15) and Illinois converted .824 (14-17).

The win was only Illinois third in Carver-Hawkeye Arena in 23 tries.

Illinois (17-8, 7-6)											
Player	FG	3-PT	FT	REB	PF	TP	Α	TO	BLK	S	MIN
Crutcher, Danyel	8-11	0-0	1-2	2-8-10	3	17	3	3	1	0	35
Gordon, Chelsea	0-4	0-2	2-2	1-2-3	2	2	4	3	0	0	24
Smith, Jenna	6-10	0-0	3-4	3-7-10	1	15	2	1	2	1	31
Bjork, Lori	5-12	4-9	6-7	0-0-0	2	20	0	3	1	0	38
Simpson, Lacey	7-13	2-4	2-2	3-5-8	2	18	7	3	2	3	37
McCarthy, Erin	0-1	0-0	0-0	0-0-0	0	0	0	0	0	0	4
Harris, Rebecca	1-2	0-0	0-0	1-1-2	1	2	1	0	0	0	11
Wigley, Erin	0-2										
TEAM				1-1-2							
TOTALS	19-53	4-23	7-13	11-22-33	17	49	13	17	1	7	200
lowa (12-14, 4-9)											
Player	FG	3-PT	FT	REB	PF	TP	Α	TO	BLK	S	MIN
Ausdemore, Wendy	9-16	3-5	8-8	0-5-5	3	29	3	5	0	3	39
VandeVenter, Krista	3-9	0-0	1-1	4-6-10	2	7	1	0	0	2	36
Schlapkohl, Stacy	1-5	0-0	0-0	0-0-0	2	2	1	0	1	1	17
Smith, Kristi	2-12	2-4	5-6	0-1-1	3	11	6	1	0	0	35
Graham, Jenee	3-7	0-1	0-0	1-3-4	3	6	1	0	1	2	26
Emmert, Abby	3-4	0-0	0-0	0-1-1	1	6	2	3	0	0	19
VanderPol, Nicole	2-5	0-0	0-0	3-2-5	4	4	1	1	1	0	15
Nyenhuis, Lindsey	2-6	0-3	0-0	0-0-0	1	4	1	0	0	0	13
TEAM				5-0-5				1			
TOTALS	25-64	5-13	14-15	13-18-31	19	69	16	11	3	8	200
Attendance: 13,688											
Officials: Marvin Syl	ces, Tim	Daley, A	my Bonne	er							

TOTAL

74

29

34

45

35 69

SCORE BY PERIODS

Illinois

lowa





Game Summaries

Game 27 Iowa 79, Penn State 72 Feb. 18, 2007, Carver-Hawkeye Arena

IOWA CITY - - lowa snapped a six-game losing skid to Penn State with a 79-72 win over the Lady Lions at Carver-Hawkeye Arena.

The Hawkeyes broke an arena record and tied the Big Ten single-game mark for 3-point field goal percentage. lowa made 7-8 (.875) from behind the arc, sparked by sophomore Lindsey Nyenhuis' perfect 4-4 effort from behind the arc.

Nyenhuis finished with a career-high 13 points, while classmate Nicole Vander-Pol matched a career high with 15 points in only her third start of the season.

lowa trailed by as many as nine points in the first half, but went on a 10-2 run to get back into the contest. The Hawkeyes took a two-point lead (40-38) into halftime.

A 12-2 lowa run late in the second half, bolstered by eight points by Kristi Smith, helped build the Hawkeyes' largest lead of eight (75-67) with 2:57 left. Smith finished the contest with a team-high 21 points.

Penn State was led by freshman Tyra Grant, who led all scorers with 33 points. Senior Amanda Brown collected her 12th double-double of the season (14 points, 11 rebounds) for the visitors.

The Black and Gold forced a season-high 25 turnovers and converted the Lady Lion errors into a season-high 29 points. Junior Krista VandeVenter was a force defensively for the Hawkeyes, collecting a game-high four steals and collecting a team-high five rebounds.

A bright spot for Iowa was the return of center Megan Skouby. The sophomore, who suffered a broken bone in her non-shooting hand 15 days prior, played limited minutes off the bench and posted seven points and four assists for the home team.

The game featured eight ties and 11 lead changes.

Penn State (13-14, 6-											
Player	FG	3-PT	FT	REB	PF	TP	Α	TO	BLK	S	MIN
Gissendanner, Kam	2-5	2-3	0-0	0-1-1	5	6	0	3	0	1	30
Renfro, Charity	2-2	0-0	2-2	2-2-4	5	6	1	3	1	0	21
Brown, Amanda	3-6	0-0	8-10	4-7-11	4	14	2	5	3	1	36
O'Rourke, Brianne	1-4	0-1	0-0	0-3-3	3	2	4	3	0	1	33
Williams, Mashea	1-3	0-0	3-6	0-2-2	3	5	0	1	0	3	21
Grant, Tyra	9-24	3-10	12-14	1-2-3	3	33	3	6	0	2	37
Molinaro, Courtney	1-2	0-0	0-0	3-1-4	1	2	0	2	0	1	7
Mark, Rashida	2-3	0-0	0-0	2-0-2	2	4	0	2	1	0	15
TEAM				5-1-6							
TOTALS	21-49	5-14	25-32	17-19-36	26	71	10	25	5	9	200
lowa (13-14, 5-9)											
Player	FG	3-PT	FT	REB	PF	TP	Α	TO	BLK	S	MIN
Ausdemore, Wendy	6-10	1-1	0-0	2-2-4	5	13	0	3	3	0	27
					0					0	
VanderPol, Nicole	6-8	0-0	3-4	1-2-3	4	15	1	2	0	2	21
VanderPol, Nicole VandeVenter, Krista	6-8 2-4	0-0 0-0	3-4 2-3			15 6	1	2	0	-	21 32
				1-2-3	4 3 2		6		-	2	
VandeVenter, Krista	2-4	0-0	2-3	1-2-3 2-3-5	4	6	6	5	1	2	32
VandeVenter, Krista Smith, Kristi	2-4 7-15	0-0 2-3	2-3 5-7	1-2-3 2-3-5 0-2-2	4 3 2	6 21	6	5 1	1	2 4 2	32 35
VandeVenter, Krista Smith, Kristi Graham, Jenee	2-4 7-15 1-3	0-0 2-3 0-0	2-3 5-7 2-2	1-2-3 2-3-5 0-2-2 2-3-5	4 3 2 3	6 21 4	6 4 3	5 1 1	1 0 0	2 4 2 2	32 35 23
VandeVenter, Krista Smith, Kristi Graham, Jenee Emmert, Abby	2-4 7-15 1-3 0-2	0-0 2-3 0-0 0-0	2-3 5-7 2-2 0-2	1-2-3 2-3-5 0-2-2 2-3-5 0-2-2	4 3 2 3 3	6 21 4 0	6 4 3 2	5 1 1 1	1 0 0 0	2 4 2 2 0	32 35 23 22
VandeVenter, Krista Smith, Kristi Graham, Jenee Emmert, Abby Schlapkohl, Stacy	2-4 7-15 1-3 0-2 0-0	0-0 2-3 0-0 0-0 0-0	2-3 5-7 2-2 0-2 0-0	1-2-3 2-3-5 0-2-2 2-3-5 0-2-2 0-0-0	4 3 2 3 3 0	6 21 4 0	6 4 3 2 0	5 1 1 1 1	1 0 0 0	2 4 2 2 0 0	32 35 23 22 5
VandeVenter, Krista Smith, Kristi Graham, Jenee Emmert, Abby Schlapkohl, Stacy Skouby, Megan	2-4 7-15 1-3 0-2 0-0 2-6	0-0 2-3 0-0 0-0 0-0 0-0	2-3 5-7 2-2 0-2 0-0 3-4	1-2-3 2-3-5 0-2-2 2-3-5 0-2-2 0-0-0 1-0-1	4 3 2 3 3 0 1	6 21 4 0 0 7	6 4 3 2 0 4	5 1 1 1 1 3	1 0 0 0 0	2 4 2 2 0 0	32 35 23 22 5
VandeVenier, Krista Smith, Kristi Graham, Jenee Emmert, Abby Schlapkohl, Stacy Skouby, Megan Nyenhuis, Lindsey	2-4 7-15 1-3 0-2 0-0 2-6	0-0 2-3 0-0 0-0 0-0 0-0	2-3 5-7 2-2 0-2 0-0 3-4	1-2-3 2-3-5 0-2-2 2-3-5 0-2-2 0-0-0 1-0-1 0-0-0	4 3 2 3 3 0 1	6 21 4 0 0 7	6 4 3 2 0 4	5 1 1 1 1 3	1 0 0 0 0	2 4 2 2 0 0	32 35 23 22 5

Officials: Sue Blauch, Bill Titus, John Whitson

 SCORE BY PERIODS
 1st
 2nd
 TOTAL

 Penn State
 38
 34
 71

 Iowa
 40
 39
 79

Game 28 #15 Purdue 76, Iowa 52 Feb. 22, 2007, Mackey Arena

WEST LAFAYETTE, IN - - lowa lost its seventh consecutive game at Mackey Arena with a 76-52 setback against 15th-ranked Purdue.

A pair of seniors led the Boilermakers on their "Senior Night". Katie Gearlds, who is the co-Big Ten Player of the Week, led all scorers with 28 points. Classmate Erin Lawless posted her second double-double of the season scoring 18 points and grabbing a career-high 13 rebounds. Lawless also collected a career-high five steals.

With lowa trailing 26-10 midway through the first half, the Hawkeyes went on a 17-6 run in 6:34 to cut the 16-point deficit to five (32-27) at the 3:46 mark. Purdue took a 38-29 lead into halftime.

lowa sophomore Kristi Smith scored all of her team-high 11 points in the first 12:30 of the contest. She made three of her first four 3-point field goal attempts and both free throw attempts. Smith also finished the contest with a game-high five assists and a team-high three steals.

Gearlds put her team on her back and went on her own 10-2 run to stretch Purdue's lead to 15 (53-38) midway through the second period.

The Boilermakers were able to work their offense and find high-percentage shots, as 20 of their 30 field goals came in the paint.

Purdue forced 27 Hawkeye turnovers and converted the Hawkeye errors to 36 points. The Boilermakers collected a Big Ten-season-high 20 steals en route to victory.

lowa junior Krista VandeVenter contibuted nine points. Four other Hawkeyes added six points each (Jenee Graham, Nicole VanderPol, Lindsey Nyenhuis and Megan Skouby).

lowa (13-15, 5-10)											
Player	FG	3-PT	FT	REB	PF	TP	Α	TO	BLK	S	MIN
Ausdemore, Wendy	2-7	1-4	0-0	1-6-7	1	5	1	6	0	1	31
VandeVenter, Krista	3-7	0-0	3-3	0-3-3	4	9	2	2	0	0	33
Megan Skouby	3-6	0-0	0-0	0-1-1	2	6	1	2	0	0	21
Smith, Kristi	3-8	3-6	2-2	0-1-1	1	11	5	7	0	3	35
Graham, Jenee	3-6	0-2	0-0	1-4-5	1	6	2	3	0	0	24
Emmert, Abby	1-2	1-1	0-0	0-2-2	2	3	0	3	0	1	13
Schlapkohl, Stacy	0-1	0-0	0-0	1-1-2	1	0	0	2	0	0	4
VanderPol, Nicole	3-4	0-0	0-0	0-2-2	2	6	0	1	0	0	23
Nyenhuis, Lindsey	2-6	2-6	0-0	2-0-2	0	6	3	1	0	0	16
TEAM				3-1-4							
TOTALS	20-47	7-19	5-5	8-21-29	14	52	14	27	0	5	200
#15 Purdue (23-5, 13-	.2)										
Player	FG	3-PT	FT	REB	PF	TP	Α	TO	BLK	s	MIN
Wisdom-Hylton, L.	5-9	0-0	0-0	0-1-1	1	10	1	2	3	4	30
Lawless, Erin	6-12	0-0	6-7	7-6-13	3	18	2	1	2	5	35
Howell, Jodi	2-5	0-2	0-0	2-2-4	1	4	2	Ó	0	1	19
Gearlds, Katie	11-20	2-6	4-5	0-2-2	0	28	3	1	0	4	35
Malone, FahKara	2-7	1-3	1-2	0-3-3	2	6	5	3	0	4	31
Mioton, Lauren	1-1	0-0	1-2	1-0-1	1	3	1	1	0	0	9
Dildine, Brittany	0-1	0-0	0-0	0-0-0	2	0	0	0	0	1	2
Campbell, Danielle	1-2	0-0	0-0	0-0-0	2	2	0	1	1	1	13
Feeeman, Lakisha	2-4	0-0	0-0	1-0-1	0	4	3	0	0	0	17
					-		-	-	-	-	
France, Kalika	0-1	0-0	0-0	0-0-0	0	0	0	0	1	0	7
Garriga, Laura TEAM	0-0	0-0	1-2	0-0-0 1-1-2	0	1	1	0	0	0	2
TOTALS	30-62	3-11	13-18	12-16-28	12	76	18	9	7	20	200
Attendance: 7.954				20				-	•		
Officials: Lisa Mattin	alv. I au	re Morris	Roy Gu	lhevan							
Oo.a.o. Liou muttiii	g.,, Luui		,,, ou								

SCORE BY PERIODS

#15 Purdue

1st

29 23

38 38

2nd

TOTAL

52

76





Game Summaries

Game 29 Iowa 103, Wisconsin 93 Feb. 25, 2007, Carver-Hawkeye Arena

IOWA CITY - - Five Hawkeyes scored in double figures as Iowa outlasted Wisconsin, 103-93 at Carver-Hawkeye Arena last Sunday.

The 103-point outburst by Iowa is the second-highest scoring output in school history and is an arena record. The Hawkeyes reached the century mark for the first time in 18 years and only the fifth time in school history.

Sophomores Wendy Ausdemore, Kristi Smith and Nicole VanderPol combined for 65 of the 103 points. Ausdemore and Smith shared team high honors with 24 points, while VanderPol netted a career-high 17 points and hauled in a career-high eight rebounds in only her fourth start of the year.

Ausdemore drained four consecutive 3-pointers the first 5:07 of the second half to fuel the Hawkeye offense. In fact, the sophomore finished the contest 6-8 from behind the arc. The six treys is an arena record by an lowa player.

Smith tallied 11 of her 24 points from the foul line.


The Black and Gold led by as many as 18 points and led by double digits for most of the second half. The Badgers were able to cut the deficit to seven (90-83) with 4:25 left, but lowa was able to hold on for the victory.

Wisconsin was led by Jolene Anderson and Mariah Dunham. Anderson led all scorers with 26 points, while Dunham chipped in with 25. Both shared team high honors with seven rebounds.

lowa and Wisconsin combined for 72 free throw attempts and both made the most of their attempts. The Hawkeyes made their first 17 attempts and concluded the game shooting 81.6 percent (31-38). The Badgers shot at a 85.3 percent clip (29-34). Fifty-two fouls were called in the contest, 35 of which came in the second period.

	Wendy Ausdemore
FI	
(a)	

Wisconsin (18-11, 7-	9)										
Player	FG	3-PT	FT	REB	PF	TP	Α	TO	BLK	S	MIN
Dunham, Mariah	9-16	3-5	4-4	6-1-7	4	25	1	4	0	0	24
Anderson, Jolene	9-18	1-3	7-8	2-5-7	4	26	4	2	0	1	38
Ward, Danielle	1-1	0-0	0-0	1-1-2	3	2	0	2	0	1	14
Banks, Janese	3-9	0-0	6-8	4-1-5	4	12	2	3	0	1	32
D'Alie, Rae Lin	3-7	0-2	8-9	1-4-5	4	14	7	4	0	2	35
Injison, Sarah	0-1	0-0	0-0	1-0-1	0	0	0	0	0	0	2
Gant, Teah	0-1	0-0	0-0	1-0-1	2	0	0	0	0	0	16
Heins, Brittany	3-3	0-0	0-0	1-0-1	5	6	0	1	0	0	18
Gibson, Caitlin	2-6	0-0	4-5	1-4-5	3	8	0	0	3	0	21
TEAM				1-0-1							
TOTALS	30-62	4-10	29-34	19-16-35	29	93	14	16	3	5	200
lowa (14-15, 6-10)											
Player	FG	3-PT	FT	REB	PF	TP	Α	TO	BLK	S	MIN
Ausdemore, Wendy	6-10	6-8	6-6	2-3-5	4	24	3	0	1	1	33
VanderPol, Nicole	7-11	0-0	3-4	5-3-8	3	17	1	2	0	0	28
VandeVenter, Krista	4-10	0-0	3-4	2-2-4	3	11	4	3	1	1	37
Smith, Kristi	6-9	1-1	11-13	1-1-2	4	24	6	2	0	4	36
Graham, Jenee	4-6	0-0	4-5	3-2-5	4	12	4	2	0	1	30
Emmert, Abby	1-3	0-2	1-2	1-0-1	2	3	3	1	0	0	14
Schlapkohl, Stacy	1-2	0-0	0-0	0-0-0	1	2	1	0	0	0	5
Skouby, Megan	2-6	0-0	3-4	0-1-1	2	7	0	0	2	0	11
Nyenhuis, Lindsey	1-3	1-2	0-0	1-0-1	3	1	1	0	0	6	
TEAM				0-3-3							
TOTALS	32-60	8-13	31-38	15-15-30	23	103	23	11	4	7	200
Attendance: 2,537											
Officials: Ron Dressander, Marvin Sykes, Scott Fruehling											
SCORE BY PERIODS		1et	2nd	ΤΟΤΔΙ							





Wisconsin