

11-3 Overall, 0-3 Big Ten

3 FINAL FOURS | 8 BIG TEN CHAMPIONSHIPS | 2 BIG TEN TOURNAMENT TITLES | 25 NCAA TOURNAMENTS

#24/23 NEBRASKA (11-3, 1-2) vs. #25/20 IOWA (11-3, 0-3) Jan. 6, 2019 // Iowa City, Iowa // Carver-Hawkeye Arena (15,056) // 4:31 p.m. CT

NEBRASKA CORNHUSKERS No. Name Ht. Wt. Yr. Hometown **Statistical Summary** Pos. Glynn Watson, Jr. 6-0 180 Sr. Bellwood, Illinois 13.5 ppg, 4.3 rpg, 4.1 apg G 12 Thomas Allen 6-1 184 Raleigh, N.C. 8.6 ppg, 2.2 rpg, 1.2 apg So. G 24 James Palmer Jr. 6-6 207 Sr. Upper Marlboro, Md. 20.1 ppg, 4.1 rpg, 2.9 apg Raleigh, N.C. 14.1 ppg, 5.4 rpg, 1.2 spg Isaac Copeland 225 15 Isaiah Roby 6-8 230 Jr. Dixon. III. 10.2 ppg. 6.1 rpg. 1.5 bpg Head Coach: Tim Miles (University of Mary, 1989); Seventh Season at Nebraska (108-100); 24th Season Overall (391-320)

IOWA HAWKEYES

Pos.	No.	Name	Ht.	Wt.	Yr.	Hometown	Statistical Summary		
G	3	Jordan Bohannon	6-1	185	Jr.	Marion, Iowa	10.4 ppg, 2.4 rpg, 2.8 apg		
G	4	Isaiah Moss	6-5	208	RS-Jr.	Chicago, III.	8.9 ppg, 2.2 rpg, 2.1 apg		
G	10	Joe Wieskamp	6-6	205	Fr.	Muscatine, Iowa	11.0 ppg, 4.6 rpg, 0.85 apg		
F	51	Nicholas Baer	6-7	218	RS-Sr.	Bettendorf, Iowa	6.9 ppg, 4.6 rpg, 1.4 bpg		
F	25	Tyler Cook	6-9	250	Jr.	St. Louis, Mo.	17.4 ppg, 8.4 rpg, 2.85 apg		
Head Coach: Fran McCaffery (Penn, 1979); Ninth Season at Iowa (162-123); 23rd Season Overall (413-300)									

GAME #15 STORYLINES

- Iowa is 1-2 against nationally-ranked teams, beating No. 13 Oregon in New York City, and losing to No. 22 Wisconsin on in Iowa City and No. 10 Michigan State in East Lansing.
- Sunday's game features two of the Big Ten's top scoring and free throw shooting teams. lowa ranks second in scoring (82.2) and free throw accuracy (.746), while Nebraska is third in scoring (79.6) and free throw percentage (.727).
- The Hawkeyes have been nationally ranked in both major polls each of the last seven weeks (Nov. 19-present), ranked as high as No. 14 in the Associated Press Poll on Nov. 26.
- Tyler Cook has scored 15 or more points in each of the last eight outings. Cook is the only Hawkeye in the Fran McCaffery era to total 15+ points and 5+ rebounds in eight straight games.
- Jordan Bohannon is closing in on career point No. 1,000. The junior guard has netted 962 points, 38 shy of becoming the 48th Hawkeye to achieve the scoring milestone.
- Iowa's Fran McCaffery and Nebraska's Tim Miles each rank third in wins at their respective schools. McCaffery has won 162 at Iowa, while Miles has won 108.
- lowa won all 11 of its non-conference games. The last time an lowa team won all of its nonconference games was the 1986-87 season.
- Tyler Cook surpassed Glen Worley, Mike Gesell, and Pierre Pierce in Iowa's last game at Purdue on Thursday, to move into 39th place on Iowa's all-time scoring chart.
- Nicholas Baer is 20 rebounds from becoming the fifth player in program history to total 500 points, 500 rebounds, 100 blocked shots, and 100 steals.
- The Hawkeyes rank first in the country in free throw makes per game (21.6) and is third in attempts (28.9). Iowa has made 19 or more free throws in ten of 14 contests.
- Four of Iowa's next six Big Ten games will be played at home inside Carver-Hawkeye Arena.
- Iowa is 14-3 in games in which Connor McCaffery has played, dating back to last season. McCaffery is fifth in the Big Ten in assist-to-turnover ratio (2.9), 11th in free throw percentage (.820, 50-of-61), and 14th in assists (3.3).
- Tyler Cook has led the Hawkeyes in scoring in seven of the last eight games: Wisconsin (19 points), Michigan State (15 points), Iowa State (26 points), Northern Iowa (17 points), Western Carolina (18 points), Bryant (19 points), and Purdue (24 points).

2019-19 SCHEDULE/RESULTS

ı			
	<u>Date</u>	Opponent (TV)	<u>Time</u>
	Nov. 8	UMKC^	W, 77-63
	Nov. 11	Green Bay^	W, 93-82
	Nov. 15	vs. #13 Oregon#	W, 77-69
	Nov. 16	vs. Connecticut#	W, 91-72
	Nov. 21	Alabama State	W, 105-78
	Nov. 27	Pitt%	W, 69-68
	Nov. 30	#22/22 Wisconsin	L, 66-72
	Dec. 3	at #9/8 Michigan State	L, 68-90
	Dec. 6	Iowa State+	W, 98-84
	Dec. 15	vs. Northern Iowa*	W, 77-54
	Dec. 18	Western Carolina	W, 78-60
	Dec. 22	Savannah State	W, 110-64
	Dec. 29	Bryant	W, 72-67
	Jan. 3	at Purdue	L, 70-86
	Jan. 6	#24/23 Nebraska (BTN)	4:31 p.m.
	Jan. 9	at Northwestern (BTN)	8 p.m.
	Jan. 12	Ohio State (BTN)	1:30 p.m.
	Jan. 16	at Penn State (BTN)	6 p.m.
	Jan. 20	Illinois (BTN)	Noon
	Jan. 24	Michigan State (FS1)	6 p.m.
	Jan. 27	at Minnesota (FS1)	4 p.m.
	Feb. 1	Michigan (FS1)	6 p.m.
	Feb. 7	at Indiana (ESPN/2)	8 p.m.
	Feb. 10	Northwestern (BTN)	5:30 p.m.
	Feb. 16	at Rutgers (FS1)	5 p.m.
	Feb. 19	Maryland (BTN)	7 p.m.
	Feb. 22	Indiana (FS1)	8 p.m.
	Feb. 26	at Ohio State (BTN)	6 p.m.
	March 2	Rutgers (BTN)	4 p.m.
	March 7	at Wisconsin (ESPN/2)	6 p.m.
	March 10	at Nebraska (BTN)	1 p.m.
ı			

all times listed are central

^ -- 2K Empire Classic Preliminary Game

-- 2K Empire Classic - New York City

% -- ACC/Big Ten Challenge

+ -- Iowa Corn Cy-Hawk Series

* -- The Hy-Vee Classic - Des Moines, Iowa

PRONUNCIATION GUIDE

Kirk Speraw	SPEAR-awe
Michael/Nicholas Baer	BAY-IR
Maishe Dailey	MAY-she
Luka Garza	LOU-kah
Ryan Kriener	KREEN-ir
Jack NungeNONE-gee (rhyme	es with bungee)
Cordell Pemsl	PEM-sul
Joe Wieskamp	WEEZ-camp

MULTIMEDIA GAME INFORMATION

TELEVISION

BTN

Kevin Kugler (PxP) Shon Morris (analyst)

MOBILE APPS/ONLINE BTN2GO

- Hawkeye Radio Network
- Sirius 135; XM 195

Gary Dolphin (PxP) Bob Hansen (analyst)

LIVE STATISTICS

StatBroadcast

hawkeyesports.com









INSIDE THE NUMBERS								
	IOWA	NEB						
Scoring Average	82.2	79.6						
Scoring Defense	72.1	59.0						
Scoring Margin	+10.1	+20.6						
FG%	.472	.474						
FG% Defense	.440	.381						
FT%	.746	.727						
3-PT FG%	.355	.378						
3-PT FG% Defense	.306	.270						
Rebound Margin	+3.4	+1.6						
Assists Per Game	16.2	14.7						
Turnovers Per Game	12.7	10.5						
Steals Per Game	6.3	8.5						
Blocks Per Game	3.9	4.9						

Steals Per Game		6.3			8.5							
Blocks Per Game	9	3.9		4	4.9							
MISCE	,L,E,	ANO	US S	TAT	5							
Double-Figure Sco	ring G	mes										
		16-17	17-18	18-19	Career							
Tyler Cook		19	25	12	56							
Jordan Bohannon Isaiah Moss		17 9	22 19	8 5	47 33							
Luka Garza			20	7	27							
Nicholas Baer	5	10	5	4	24							
Cordell Pemsl		15	8		23							
Joe Wieskamp Jack Nunge			7	8	8 7							
Rvan Kriener		2	2	2	6							
Maishe Dailey			4	1	5							
Connor McCaffery				3 1	3 1							
Riley Till				1	1							
20-Point Scoring Games Player 15-16 16-17 17-18 18-19 Career												
Player Tyler Cook	15-16	16-17	17-18 9	18-19 3	Career 14							
Jordan Bohannon		5	8		13							
Luka Garza			4	2	6							
Isaiah Moss		1	3	1 2	5 2							
Joe Wieskamp				2	2							
Double-Figure Reb	oundi	ng Game	es	40.40								
Player Tyler Cook	15-16	16-17	7	18-19 5	Career 15							
Nicholas Baer		6	3		9							
Luka Garza			5		5							
Cordell Pemsl Joe Wieskamp		2	1	1	3 1							
JOC WICSKAIIIP				_	_							
Double-Doubles		45.47	47.40	40.40								
Player Tyler Cook	15-16	16-17 2	17-18 7	18-19 4	Career 13							
Jordan Bohannon		3	3		6							
		3	1		4							
Luka Garza Cordell Pemsl		1	4		4 1							
Joe Wieskamp				1	1							
A. Thurs Daintsu												
4+ Three-Pointer (Player		 16-17	17-18	18-19	Career							
Jordan Bohannon		8	14	2	24							
Isaiah Moss		2	5	1	8							
Nicholas Baer Joe Wieskamp	1	3		1 2	5 2							
				_	_							
5+ Assists Games.		16-17	17-18	18-19	Career							
Player Jordan Bohannon	15-16	20	22	4	46							
Tyler Cook			2	3	5							
Connor McCaffery				4	4							
Nicholas Baer Isaiah Moss		2 1	1 2		3							
Cordell Pemsl		1	1		2							
Maishe Dailey			1		1							
Joe Wieskamp				1	1							
3+ Steals Games												
Player	15-16	16-17	17-18	18-19	Career							
Nicholas Baer Jordan Bohannon			8	1 1	9 4							
Tyler Cook			2	1	3							
Cordell Pemsl			2		2							
Jack Nunge Isaiah Moss			2		2							
Luka Garza			1		1							
2+ Placks Com-												
3+ Blocks Games Player	15-16	16-17	17-18	18-19	Career							
Nicholas Baer	1	6	1	3	11							
Luka Garza			4	1	5							
Ryan Kriener Jack Nunge		2	2		2 2							
Cordell Pemsl		1			1							
Tyler Cook				1	1							
		b a a w	. –	fac	sahaa							

MARGIN OF VICTORY/DEFEAT												
Points	1	2	3	4	5	6	7	8	9	10+	15+	20+
Wins	1	0	0	0	1	0	0	1	0	3	2	3
Losses	0	0	0	0	0	1	0	0	0	0	1	1

THE SETTING

No. 25/20 Iowa (11-3, 0-3) will meet No. 24/23 Nebraska (11-3, 1-2) in the first of two regular season contests on Sunday in Iowa City. Tipoff is slated for 4:31 p.m. (CT) on Mediacom Court at Carver-Hawkeye Arena (15,056). Tickets are available for \$35 for adults and \$20 for UI students and youth at hawkeyesports.com/tickets.

Radio: Iowa games are broadcast on the Hawkeye Radio Network. Gary Dolphin handles the play-by-play, along with color commentator Bob Hansen. The network includes more than 40 stations that blanket the state of Iowa and include portions of Illinois, Nebraska, Minnesota, Missouri and Wisconsin. The Hawkeye Radio Network coverage includes a 60-minute pregame show.

TV: Sunday's contest will be televised nationally on BTN (BTN2GO). Kevin Kugler and Shon Morris will call the action.

HAWKEYES FALL ON THE ROAD AT PURDUE

Purdue shot 53 percent from the field, including 63 percent in the first half, in an 86-70 win over the visiting Hawkeyes Thursday at Mackey Arena in West Lafayette, Indiana.

- Thursday's contest was the only regular season meeting between the two teams.
- The loss snapped lowa's five-game win streak, dating back to Dec. 6.
- Tyler Cook led Iowa in scoring for the seventh time in eight games, netting 24 points. Cook reached the 20-point plateau for the third time this season and 14th time in his career. Cook's point total from tonight moved the junior into the top 40 on Iowa's alltime scoring chart.
- Also scoring double figures for the Hawkeyes was Isaiah Moss (13) and Ryan Kriener (10). Kriener's 10 points was one point shy of tying a season best (11 versus Oregon).
- Starting center Luka Garza missed his third straight game (sprained ankle).
- Iowa made 16 of its 19 free throw attempts (.842), while Purdue was 11-of-12 (.917) from the free throw line. Iowa and Purdue rank 1-2 in the conference, respectively, in free throw percentage.
- Thursday was only lowa's second setback of the season by double figures.
- Nicholas Baer, earning his third start of the season, blocked two shots to move past Greg Brunner and into ninth place on Iowa's all-time blocks list with 105.
- · Big Ten leading scorer, Carsen Edwards, tallied 21 points and five rebounds to lead the Boilermakers. All ten Boilermakers who played scored at least three points.

2N1R_1	a to	TATA I	TA WI	5 RA	STER

No.	Name	Pos.	Ht.	Wt.	Yr.	Hometown (High School)
0	Michael Baer	F	6-6	200	So.	Bettendorf, Iowa (Bettendorf)
1	Maishe Dailey	G	6-7	200	Jr.	Beachwood, Ohio (Beachwood)
2	Jack Nunge	F	6-11	235	So.	Newburgh, Ind. (Castle)
3	Jordan Bohannon	G	6-1	185	Jr.	Marion, Iowa (Linn-Mar)
4	Isaiah Moss	G	6-5	208	RS-Jr.	Chicago, III. (Simeon)
5	CJ Fredrick	G	6-3	190	Fr.	Cincinnati, Ohio (Covington Catholic)
10	Joe Wieskamp	G	6-6	205	Fr.	Muscatine, Iowa (Muscatine)
13	Austin Ash	G	6-2	170	RS-Fr.	Cedar Rapids, Iowa (Mount Vernon)
15	Ryan Kriener	F	6-9	255	Jr.	Spirit Lake, Iowa (Spirit Lake)
20	Riley Till	F	6-7	205	RS-So.	Dubuque, Iowa (Wahlert)
24	Nicolas Hobbs	G	6-2	200	So.	Chicago, III. (Fenwick)
25	Tyler Cook	F	6-9	250	Jr.	St. Louis, Mo. (Chaminade Prep)
30	Connor McCaffery	G	6-5	205	RS-Fr.	Iowa City, Iowa (West)
35	Cordell Pemsl	F	6-8	230	Jr.	Dubuque, Iowa (Wahlert)
51	Nicholas Baer	F	6-7	218	Sr.^	Bettendorf, Iowa (Bettendorf)
55	Luka Garza	F	6-11	245	So.	Washington, D.C. (Maret)

Head Coach: Fran McCaffery

Assistant Coaches: Kirk Speraw, Sherman Dillard, Andrew Francis



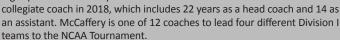


HEAD COACH FRAN McCAFFERY

Fran McCaffery, who is signed through the 2023 season, is in his ninth season as the head basketball coach at the University of Iowa and his 23rd year overall as a college head coach. McCaffery has reached the 20-win plateau eight of the last 12 seasons, including four of the last six years.

McCaffery spent five seasons (2005-10) as the head coach at Siena, six years at UNC-Greensboro (1999-2005) and three seasons at Lehigh (1985-88) before joining the Hawkeyes.

McCaffery has three decades of Division I coaching experience. He completed his 36th season as a



McCaffery, 59, holds a career mark of 413-300 (.579) and guided his teams to 11 postseason appearances (seven NCAA & four NIT). He is 162-123 (.568) at Iowa; the third winningest coach in program history. McCaffery led Iowa to NCAA Tournament wins in two of the last four years (2015 & 2016), the first time Hawkeye teams have won tournament games in consecutive seasons since 1996-97.

Since taking over the Iowa program in 2010, the Hawkeyes have earned six postseason tournament berths (3 NCAA, 3 NIT). McCaffery coached Iowa to 25 victories in 2013, equaling the second-most win total in program history. McCaffery has guided five different Hawkeyes to all-conference honors, including four straight first team honorees. The last time Iowa had four consecutive first-team all-league honorees was 1945-48.

McCaffery has posted upper division finishes in five of the last six seasons at Iowa and 17 of 22 seasons as a head coach. He has posted 20 wins or more eight of the last 12 seasons, including four of the last six years at lowa (2013, 2014, 2015, and 2016).

McCaffery and the Hawkeyes have made Carver-Hawkeye Arena one of the most feared arenas to play nationally. Fans have embraced McCaffery and his team's style of play with attendance increasing by more than 50 percent since 2010. The Hawkeyes boast a 82-23 (.781) home record the last six seasons, which includes a school-record 18 wins in 2014.

McCaffery's five years at Siena were the best in its 70-year history. He led the Saints on an incredible run that ended with three straight Metro Atlantic Athletic Conference championships and NCAA Tournament appearances.

McCaffery's Saints owned a 112-51 (.687) record in his five years with the program. He guided the Saints to four consecutive 20-win seasons. McCaffery's achievements earned the head coach Siena Hall of Fame recognition in 2017.

The 2009 MAAC Coach of the Year and 2010 District I Coach of the Year is the third winningest coach, by percentage, in league history (68-22, .756). He is the only coach to guide a MAAC program to two NCAA Tournament wins. McCaffery led his 2008 and 2009 teams to first round NCAA Tournament victories over Vanderbilt and Ohio State, respectively.

In his final two seasons at Siena, he coached the Saints to back-to-back 27-win campaigns and boasted a combined 39-3 (.929) record against MAAC opponents, which included MAAC Tournament contests.

McCaffery began his coaching career as an assistant at Penn (1982-83) and Lehigh (1983-85). After three seasons as head coach at Lehigh, he spent 11 seasons as an assistant at Notre Dame (1988-99).

McCaffery played basketball at Wake Forest his freshman year (1977-78) and then concluded his collegiate playing career at Penn his final three seasons (1979-82).

He earned his B.S. degree in Economics from The Wharton School (Penn) in 1982. McCaffery also earned a Master of Education from Lehigh in 1985.

COACHING HONORS

NABC District I Coach of the Year, 2009-10 MAAC Coach of the Year, 2008-09

HEAD COACHING EXPERIENCE

Lehigh (1985-88):	49-39 (.557); 8-6 (.571) League
UNC-Greensboro (1999-05)	90-87 (.508); 49-47 (.510) League
Siena (2005-10)	112-51 (.687); 68-22 (.756) League
Iowa (2010-present):	162-123 (.568); 68-79 (.462) League

THE McGAFFERY FILE

Born: May 23, 1959

Philadelphia, Pennsylvania Hometown:

High School: LaSalle, 1977

College: B.S. in Economics, The Wharton School (Penn), 1982

Master of Education, Lehigh, 1985

Family: Wife, Margaret

Sons, Connor, Patrick and Jonathan Francis

Daughter, Marit Katherine

Brother, Jack (sportswriter in Philadelphia area)

Coaching Honors

MAAC Coach of the Year, 2009

NABC District I Coach of the Year, 2009-10

Coaching History (36 years)

1982-83	Assistant Coach, Penn
1983-85	Assistant Coach, Lehigh
1985-88	Head Coach, Lehigh

1988-99 Assistant Coach, Notre Dame 1999-05 Head Coach, UNC-Greensboro

2005-10 Head Coach, Siena

2010-present Head Coach, University of Iowa

Coaching Chart

Overall (23 seasons): 413-300 (.579) At Iowa (nine seasons): 162-123 (.568) At Siena (five seasons): 112-51 (.688) At UNCG (six seasons): 90-87 (.508) At Lehigh (three seasons): 49-40 (.551) NCAA Tournament (eight appearances*): 4-8

NIT (four appearances): 6-4

*McCaffery is the first coach to bring three different programs from one-bid leagues to the NCAA Tournament (conferences that sent just one team the year his program advanced).

McCaffery in Postseason Play

1988	NCAA Tournament Lehigh
1989	NCAA Tournament Notre Dame
1990	NCAA Tournament Notre Dame

1992 NIT - - Notre Dame 1997 NIT - - Notre Dame

2001 NCAA Tournament -- UNC-Greensboro

NIT - - UNC-Greensboro 2002 NCAA Tournament -- Siena 2008 2009 NCAA Tournament -- Siena 2010 NCAA Tournament -- Siena

NIT -- Iowa 2012 2013 NIT -- Iowa

2014 NCAA Tournament -- Iowa 2015 NCAA Tournament -- Iowa 2016 NCAA Tournament -- Iowa

2017 NIT -- Iowa

Playing Experience

Wake Forest, 1977-78 Penn, 1979-82







Big Ten Standings/Schedule

Team	Big Ten	Pct.	Overall	Pct.
Michigan	3-0	1.000	14-0	1.000
Indiana	3-0	1.000	12-2	.857
Michigan State	e 3-0	1.000	12-2	.857
Ohio State	2-0	1.000	12-1	.923
Minnesota	2-1	.667	12-2	.857
Maryland	2-1	.667	11-3	.786
Wisconsin	2-1	.667	10-4	.714
Purdue	2-1	.667	9-5	.643
Nebraska	1-2	.333	11-3	.786
Rutgers	0-2	.000	7-5	.583
IOWA	0-3	.000	11-3	.786
Northwestern	0-3	.000	9-5	.643
Penn State	0-3	.000	7-7	.500
Illinois	0-3	.000	4-10	.286

Saturday, Jan. 5

Michigan State at Ohio State, 11 a.m. Maryland at Rutgers, 1 p.m.

Sunday, Jan. 6

Illinois at Northwestern, Noon Indiana at Michigan, 3:30 p.m. Nebraska at IOWA, 4:30 p.m.

Wisconsin at Penn State, 6:30 p.m.

Tuesday, Jan. 8

Maryland at Minnesota, 6 p.m. Purdue at Michigan State, 8 p.m.

Wednesday, Jan. 9

Ohio State at Rutgers, 6 p.m.

IOWA at Northwestern, 8 p.m.

All times are central

	National Kankings											
AP I Dec	•	USA Dec 1.	a Today Poll . <i>31</i> Duke Virginia									
3.	Tennessee Virginia	3. 4.	Tennessee									
5.	Kansas Nevada	5.										
	Gonzaga	7. 8.										
	Florida State Virginia Tech		Florida State Virginia Tech									
	Texas Tech Auburn		Texas Tech Ohio State									
14.	Kentucky Ohio State	14.	Auburn Kentucky									
16.	North Carolina Marquette	16.	North Carolina Mississippi St.									
18.	Mississippi St. N.C. State Houston		Houston Marquette N.C. State									
20.	Buffalo Indiana	20.										
22.	Wisconsin Oklahoma		Indiana Wisconsin									
24.	Nebraska IOWA	25.	Nebraska									

2018-19 IOWA CAPTAINS

Iowa captains are senior Nicholas Baer, and juniors Jordan Bohannon and Tyler Cook.

ALL-TIME SERIES RECORDS

lowa holds a 19-11 advantage in the series that began with a 27-17 Husker win in 1907. The Hawkeyes have won seven of the 11 meetings since Nebraska joined the Big Ten in 2011, including six of the last eight. Iowa dropped last season's only meeting, 98-84, in Lincoln, Nebraska, on Jan. 27, 2018.

The Hawkeyes have won 15 of the last 22 and 10 of the last 14 in the series.

Iowa is 13-3 in games played between the two schools in Iowa City. Sunday will be Nebraska's seventh-ever game played in Carver-Hawkeye Arena. The Hawkeyes have won ten of the last 11 contests in the series played in Iowa City, dating back to 1943.

SCOUTING NEBRASKA

- Nebraska will be playing its second straight road game since Big Ten play resumed this week. The Cornhuskers lost a nail-bitter, 74-72, at Maryland on Wednesday.
- Nebraska is 3-3 in games away from home, including a 1-2 mark in true road contests.
- James Palmer (26), Glynn Watson Jr. (12), and Isaiah Roby (11) combined for 49 of Nebraska's 72 points in its 74072 setback at Maryland last Wednesday. Only seven players played nine minutes or more in the contest. Tanner Borchardt was the only reserve to score for Nebraska. The game featured nine ties and 11 lead changes. The Terrapins out-rebounded the Huskers by 10 (38-28).
- Four Husker starters average in double figures: James Palmer (20.1), Isaac Copeland (14.1), Glynn Watson Jr. (13.5), and Isaiah Roby (10.2). Nebraska has scored 75 points or more in six of its last seven games.
- Nebraska ranks near the top of Big Ten statistics in a number of categories. The Huskers are first in steals (8.5), turnover margin (+4.8), and 3-point field goal percentage defense (.270), second in scoring defense (59.0) and field goal percentage defense (.381); third in scoring offense (79.6), free throw percentage (.727), blocked shots (4.9), and 3-point accuracy (.378), and fourth in 3-pointers made (8.9). James Palmer Jr. ranks second in the league in scoring (20.1). Thomas Allen ranks third in the Big Ten in steals (1.6).
- The Huskers earned its first national ranking since November, 2014, earlier this month when the Huskers were ranked 24th in the Associated Press Poll on Dec. 3.
- Nebraska went 2-0 in conference challenges, beating Seton Hall (80-57) in the Gavitt Games and Clemson (68-66) in the ACC Challenge.
- Tim Miles is in his 24th season as a head coach and his seventh season at Nebraska. Miles, who's 108 wins at Nebraska is third most in program history, guided the Huskers to the 2014 NCAA Tournament and 2018 NIT.

LAST MEETING

Nebraska topped Iowa, 98-84, at Pinnacle Bank Arena in Lincoln, Nebraska, on Jan. 27, 2018, in the only regular meeting between the two teams last season.

- Tyler Cook (24) and Jordan Bohannon (24) combined for 48 of Iowa's 84 points.
- Tyler Cook posted his sixth double-double of his career (24 points and 10 rebounds). Bohannon, who played all 40 minutes, equaled a season best with six 3-pointers made.
- In addition to his 24 points, Bohannon dished out a game-best seven assists to go along with zero turnovers.
- lowa shot 50 percent from the field (33-of-66) and 43 percent from 3-point range (9-of-21), while Nebraska shot 58 percent from both the field (30-of-52) and 3-point range (11-of-19).
- Nebraska (36) attempted 22 more free throws than Iowa (14). The Huskers made 75 percent of its attempts from the charity stripe, making 27.
- Iowa forward Ryan Kriener (concussion) did not play in this contest.
- Four Huskers scored double figures: James Palmer Jr. (28), Isaac Copeland (23), Isaiah Roby (15), and Jordy Tshimanga (11).



IOWA IN THE BIG TEN STATISTICS

Iowa ranks second in the Big Ten in free throw percentage (.746) and scoring offense (82.2); first in free throw makes (302) and attempted (405); third in assists (16.2); fifth in 3-pointers made (8.4); sixth in 3-point percentage defense (.306); and seventh in steals (6.3). Individually, Luka Garza ranks fourth in the league in free throw percentage (.842, 32-of-38), Tyler Cook is tied for sixth in rebounding (8.4) and seventh in scoring (17.4), Connor McCaffery ranks fifth in assist-to-turnover ratio (2.9) and 14th in assists (3.3), while Nicholas Baer is eighth in blocks (1.4) and 14th in steals (1.2).

COOK ELEVATING HIS GAME

Tyler Cook has posted double-doubles in four of the last eight games, leading the Hawkeyes in scoring seven of the last eight games and leading the squad in rebounding in five of the eight. Cook recorded career point No. 1,000, in Iowa's win over Northern lowa on Dec. 15. He has netted 15+ points and 5+ rebounds in each of Iowa's last eight contests, the first Hawkeye to accomplish the feat in the Fran McCaffery era.

Cook is one of three Big Ten student-athletes to average better than 17 points and eight rebounds per game, joining Wisconsin's Ethan Happ and Lamar Stevens of Penn State. Cook ranks in the top seven in the league in both scoring and rebounding.

MILESTONES APPROACHING FOR BOHANNON, COOK

Jordan Bohannon is closing in on joining classmate Tyler Cook in the 1,000-point club. Bohannon is 38 points and 108 assists from becoming the sixth Hawkeye to amass 1,000 points and 500 assists. Cook is 16 rebounds from becoming the 26th Hawkeye to total 1,000 points and 500 rebounds.

BAER APPROACHING ELITE COMPANY

Redshirt senior Nicholas Baer is 20 rebounds from becoming the fifth Hawkeye in program history to amass 500 points, 500 rebounds, 100 blocked shots, and 100 steals. The four other players who have accomplished that feat include Greg Stokes, Acie Earl, Michael Payne, and Ryan Bowen.

BOHANNON RECEIVED MUSIAL AWARD

Jordan Bohannon was one of the honorees at the 2018 Musial Awards, which celebrated the greatest moments of sportsmanship and those in sports who embody class and character.

Last February, Bohannon, an Iowa sophomore, was approaching the Hawkeyes' consecutive free throws made record. The record was held by the late Chris Street, an Iowa basketball legend who died in a car accident in 1993 at age 20. With a chance to break the record, Bohannon intentionally -- and selflessly -- missed a free throw to honor Street and keep the record in his name.

The awards ceremony took place in St. Louis on Nov. 17. Bohannon traveled with the Street family from New York to St. Louis after Iowa's two games in New York City.

Other honorees included recently-inducted Baseball Hall of Famer Jim Thome, Loyola men's basketball team chaplain Sister Jean Dolores Schmidt, Florida State softball head coach Lonni Alameda, Minnesota high school pitcher Ty Koehn, and Hall of Fame shortstop Ozzie Smith.

The event is named for Stan Musial, the late St. Louis Cardinals legend who was beloved for his approach on and off the field. The mission of the Musial Awards is to encourage selflessness, integrity and civility in sports and society -- and to inspire people across the country to be good sports.

HAWKEYES RETURN EXPERIENCE

lowa returns 90.5 percent of minutes played a year ago, a percentage that is fourth most in the country: Washington (95.2 percent), Wisconsin (93.9 percent), and Syracuse (90.8 percent). Returning Iowa players scored 94.9 percent (2,496 of 2,630) of its offense a year ago and a combined 4,246 career points entering the 2018-19 season.

lowa is one of four schools nationally to have all five starters return with all five being its top five scorers in 2017-18 (Syracuse, Brown, Harvard).

MEASURING THE HAWKEYES

Iowa has four players with wingspans over seven feet: Ryan Kriener (7-3), Jack Nunge (7-2), Luka Garza (7-1.5), and Tyler Cook (7-1). Guards Maishe Dailey (6-11) and Joe Wieskamp (6-11) have longest wingspans among backcourt players.

	LAST THREE GAMES STATISTICS																					
					Tota	I	3-Poi	nt	F-Thre	ow	ı	Rebou	nds									
##	Player	gp-gs	min	avg	fg-fga	fg%	3fg-fga	3fg%	ft-fta	ft%	off	def	tot	avg	pf	dq	а	to	blk	stl	pts	avg
25	Tyler Cook	3-3	91	30.3	20-32	.625	0-0	.000	19-26	.731	12	11	23	7.7	6	0	10	7	3	1	59	19.7
03	Jordan Bohannon	3-3	97	32.3	13-31	.419	12-29	.414	5-6	.833	1	7	8	2.7	3	0	11	3	0	2	43	14.3
10	Joe Wieskamp	3-3	74	24.7	14-25	.560	9-18	.500	6-10	.600	6	7	13	4.3	4	0	2	2	0	1	43	14.3
04	Isaiah Moss	3-3	82	27.3	14-26	.538	4-11	.364	3-4	.750	1	7	8	2.7	6	0	10	5	1	2	35	11.7
13	Austin Ash	1-0	19	19.0	3-9	.333	3-8	.375	0-0	.000	0	1	1	1.0	0	0	2	0	0	1	9	9.0
51	Nicholas Baer	3-3	77	25.7	7-15	.467	3-7	.429	5-8	.625	0	12	12	4.0	4	0	7	0	8	4	22	7.3
20	Riley Till	2-0	22	11.0	4-5	.800	0-0	.000	2-5	.400	1	2	3	1.5	5	0	2	1	0	2	10	5.0
24	Nicolas Hobbs	1-0	7	7.0	2-3	.667	1-2	.500	0-0	.000	0	1	1	1.0	0	0	2	1	0	0	5	5.0
15	Ryan Kriener	3-0	38	12.7	4-5	.800	0-0	.000	6-7	.857	1	12	13	4.3	5	0	6	6	0	2	14	4.7
00	Michael Baer	1-0	7	7.0	1-1	1.000	1-1	1.000	0-0	.000	1	1	2	2.0	0	0	0	1	0	0	3	3.0
01	Maishe Dailey	3-0	56	18.7	2-11	.182	1-7	.143	1-2	.500	0	9	9	3.0	2	0	4	1	0	1	6	2.0
30	Connor McCaffery	2-0	30	15.0	0-3	.000	0-1	.000	3-4	.750	1	2	3	1.5	3	0	5	2	1	1	3	1.5
	Team										2	4	6									
	Total	3	600		84-166	.506	34-84	.405	50-72	.694	26	76	102	34.0	38	0	61	29	13	17	252	84.0
	Opponents	3	600		83-188	.441	28-83	.337	23-33	.697	32	64	96	32.0	58	1	48	36	4	10	217	72.3





<u>IOWA'S STATISTICAL COMPARISONS</u>

	All Games	Big Ten	Home Games	Away Games	Iowa Wins	lowa Losses
Record	11-3	0-3	8-1	3-2	11-0	0-3
Points	82.2	68.0	85.3	76.6	86.1	68.0
Opp. Pts	72.1	82.7	70.9	74.2	69.2	82.7
FG%	.472	.393	.490	.440	.495	.393
FG Def.	.440	.511	.440	.439	.421	.511
3-PT%	.355	.286	.362	.340	.371	.286
3-pt. Def.	.306	.333	.332	.255	.300	.333
FT%	.746	.735	.732	.774	.748	.735
REB	36.6	33.3	36.3	37.2	37.5	33.3
AST	16.2	12.3	17.1	14.6	17.3	12.3
TO	12.7	12.0	12.1	13.8	12.9	12.0
STL	6.3	4.0	6.8	5.4	6.9	4.0
BLK	3.9	3.7	4.7	2.6	4.0	3.7

McCAFFERY REACHES MILESTONES

Iowa's regular season opener against UMKC was Fran McCaffery's 700th career game as a head coach. The 2018-19 season is McCaffery's ninth as Iowa's head coach and 23rd overall as a collegiate head coach. McCaffery has 413 overall wins and 162 victories while on the Iowa sidelines. He is third on Iowa's coaching win chart and seven victories from surpassing Lute Olson for second. Tom Davis is lowa's all-time winningest coach with 269 wins.

FAST START FOR WIESKAMP

Joe Wieskamp is off to a fast start for the Hawkeyes as a freshman. The shooting guard ranks third on the team in scoring (11 ppg) and fourth in rebounding (4.6 rpg). Wieskamp is shooting at a 43.6 percent clip from 3-point range (24-of-55) and 49.5 percent overall from the field (50-of-101).

Wieskamp posted his first career double-double versus Pittsburgh on Nov. 27, totaling a team-best in points (18) and rebounds (11).

BREAKING DOWN IOWA'S BIG TEN SCHEDULE

Of the 10 Big Ten homes games played in Iowa City, eight will be played on weekends: three on Friday nights (Wisconsin, Michigan, Indiana), two on Saturday afternoons (Ohio State, Rutgers), three on Sunday afternoons (Nebraska, Illinois, Northwestern).

Other than playing two straight Big Ten road games one month apart (Michigan State on Dec. 3 and Purdue on Jan. 3), Iowa has only one other back-to-back road game sequence (Wisconsin on March 7 and Nebraska on March 10).

This season will mark the seventh time in nine years that the Hawkeyes will open league play at home and just the second time in nine years that Iowa will play its regular season finale on the road under head coach Fran McCaffery.

FAMILY AFFAIR

In addition to brothers Nicholas and Michael Baer on the Iowa men's basketball team, the Baers have two cousins competing on other sports at the University of Iowa. Molly Kelly is a senior on the volleyball team, while Joe Kelly is a freshman on the Iowa wrestling team. Additionally, cousin Kristin Baer is a senior on the Notre Dame volleyball team.

<u>IOWA VS. RANKED TEAMS</u>

Sunday will be Iowa's third game against a nationally-ranked opponent this season. The Hawkeyes are 1-2 against nationallyranked teams, beating No. 13 Oregon in New York City, and losing to No. 22 Wisconsin on in Iowa City and No. 10 Michigan State in East Lansing.

Below are Iowa's most recent results versus nationally-ranked opponents:

At Home:	72-66 loss to 22nd-ranked Wisconsin, 11/30/18 96-93 loss to 4th-ranked Michigan State, 2/6/18 87-64 loss to 3rd-ranked Purdue, 1/20/18 84-76 loss to 25th-ranked Maryland, 1/19/17 83-78 win over 17th-ranked Purdue, 1/12/17 78-64 win over 25th-ranked lowa State, 12/8/16 83-71 win over 22nd-ranked Purdue, 1/24/16 83-70 win over 1st-ranked Michigan State, 12/29/15
On the Road:	90-68 loss to 10th-ranked Michigan State, 12/3/18 74-59 loss to 21st-ranked Michigan, 2/14/18 82-64 loss to 14th-ranked Ohio State, 2/10/18 59-57 win over 21st-ranked Wisconsin, 3/2/17 83-69 win over 24th-ranked Maryland, 2/25/17 89-67 loss to 15th-ranked Purdue, 12/28/16 83-82 loss to 2nd-ranked lowa State, 12/10/15 76-59 win over 4th-ranked Michigan State, 1/14/16
Neutral Court:	77-69 win over 13th-ranked Oregon, 11/15/18 77-71 (OT) loss to 15th-ranked Michigan, 3/1/18 74-41 loss to 6th-ranked Virginia, 11/25/16 87-68 loss to 6th-ranked Villanova, 3/20/16 68-62 loss to 17th-ranked Notre Dame, 11/27/15 84-61 win over 20th-ranked Wichita State, 11/29/15

IOWA HISTORY

Iowa has played 2,787 games since beginning basketball in 1902. lowa's overall record is 1,637-1,150 (.587). lowa's 1,637 wins are 41st most among Division I programs. That includes a 1,047-367 (.740) record in home games, a 584-780 (.428) record in contests away from Iowa City, a 766-781 (.495) mark in Big Ten games and a 452-141 (.762) record in Carver-Hawkeye Arena.

PEMSL HAS SEASON ENDING SURGERY

Junior forward Cordell Pemsl underwent season-ending surgery on Dec. 18.

"Cordell's procedure removed hardware near his knee from a previous surgery when he was in high school," said McCaffery.

Pemsl (6-foot-8, 230 pounds) has seen action in only two games this season, playing 13 minutes against UMKC (Nov. 8) and 18 minutes versus Iowa State (Dec. 6).

"I tried to give playing this season another shot in the Iowa State game, but after a week of rest and recovery, the chronic irritation caused by the hardware has remained resulting in my inability to play in Saturday's game versus UNI. After further discussions with the medical staff, we determined that the best course of action is to correct the problem at this time."

The native of Dubuque, Iowa, has played in 68 career games, averaging 7.2 points and 4.7 rebounds per game.

NUNGE. FREDRICK TO REDSHIRT

Sophomore forward Jack Nunge and freshman guard CJ Fredrick plan to redshirt the 2018-19 season. Nunge, one of seven forwards on this season's roster, saw action in all 33 games a year ago, ranking second on the team in blocked shots (25), fourth in steals (21), and fifth in scoring (5.7). Fredrick was the 2018 Kentucky Gatorade Player of the Year his senior year at Covington Catholic High School.



IOWA SIGNS 2 PREP STANDOUTS

Joe Toussaint and Patrick McCaffery signed a National Letter of Intent to attend the University of Iowa on Nov. 14, 2018.

Joe Toussaint (pronounced TOO-saunt)

Guard, 6-foot, 165 pounds Bronx, New York (Cardinal Hayes High School)

- Averaged 22.5 points, 5.3 assists, 4.7 rebounds, and 1.7 assists helping lead Cardinal Hayes High School to a 21-8 record and a berth in the Catholic High School Athletic Association (CHSAA) semifinals
- Helped lead Cardinal Hayes HS to its first CHSAA city championship on the "AA" level since 1990 in 2017, earning MVP honors as a sophomore
- Enters his senior year with 1,059 points, 279 assists, 202 rebounds, 112 steals
- No. 5 ranked player in the state of New York, according to 247Sports
- Competed on varsity all four years
- Played with the PSA Cardinals on the Nike EYBL circuit, averaging 5.7 points and 4.2 assists per game helping lead the team to a berth at the 2018 Nike
- Averaged 5.4 points, 3.4 assists, and three rebounds in five games at the Nike Peach Jam
- Selected to participate in the Pangos All-American Camp and the NBPA Top 100 Camp along with Iowa recruit Patrick McCaffery

FRAN McCAFFERY ON JOE TOUSSAINT

"I love Joe's game. Joe can score, he's quick, defends, and loves moving the ball. His speed is at another level. He's special. Joe can really push the tempo and is incredibly unselfish, but he can also score. He'll impact the game in a variety of ways, not the least of which is his ability to pressure the ball. Joe has a great temperament; he's a terrific young man and has a great family. We are thrilled to have somebody of his ability, but more importantly his character join the program."

Patrick McCaffery

Forward, 6-foot-9, 190 pounds Iowa City, Iowa (West High School)

- First team all-state, first team all-conference, and first team all-sub state as a junior
- Second team all-state, first team all-conference, and first team all-sub state
- Helped lead West High School to the 2017 4A State Championship; state runner-up finishes in 2016 and 2018
- Ranked as the 49th-best recruit in the nation according to ESPN.com
- Two-time team captain (2018, 2019)
- Played on teams that won 20 or more games each of the last three years: 21 (2016), 23 (2017), and 21 (2018)
- Shooting the basketball better than 50 percent during his prep career at West High School
- Averaged 19.9 points and six rebounds per game as a junior, and 13.8 points and five rebounds as a sophomore
- Invited for USA Basketball U18 Trials
- Member of the USA Basketball 3-on-3 Youth Olympics team that competed in Brazil in October, 2018
- Three-year starter and four-year letterwinner
- Competed on D1 Minnesota's AAU team last year
- Will join older brother, Connor, on Iowa's 2019-20 roster

FRAN McCAFFERY ON PATRICK McCAFFERY

"I'm really excited to have Patrick join our team. I think he's a great fit. He has grown up being in the locker room, at practice and games, and traveling with the team. To finally be able to put the Hawkeye jersey on is exciting for our entire family. His game continues to mature. Patrick had a terrific summer. He has had some great opportunities with USA Basketball, his AAU program, and West High School. One of his strengths is his versatility. He's doing so much more off the dribble and his 3-point shot is getting better. I think his complete skill set is going to be beneficial to our team."

CONNOR MCCAFFERY RETURNS HEALTHY

Guard Connor McCaffery received a medical redshirt following last season. McCaffery (6-foot-5, 205 pounds) has four years of men's basketball eligibility remaining after averaging 13.3 minutes in only four games last December as a true freshman. The native of Iowa City missed two games due to a sprained ankle, eight contests due to mononucleosis, and 19 games after undergoing a tonsillectomy in December.

McCaffery is the son of head coach Fran McCaffery. Iowa is one of nine Division I teams in which the head coach has a son on the 2018-19 roster (Cal State Bakersfield, Central Connecticut State, Central Florida, Detroit Mercy, Kentucky, Portland, Syracuse, Tennessee Martin).

McCaffery is believed to be one of three Division I men's basketball student-athletes who are dual-sport athletes in 2018-19. Mc-Caffery (basketball and baseball), joins South Carolina junior Evan Hinson (football and basketball) and Buffalo sophomore Dominic Johnson (football and basketball).

Iowa is 14-3 in games in which Connor McCaffery has played, dating back to last season. McCaffery is first on the team in assists (43) and is seventh in scoring (6.5 ppg). The redshirt freshman is shooting 82 percent (50-of-61) from the free throw line, and ranks fifth in the league in assist-to-turnover ratio (2.9), 11th in free throw percentage (.820, 50-of-61), and 14th in and assists (3.3).

COOK ATTENDS NIKE BASKETBALL ACADEMY

Tyler Cook attended the prestigious Nike Basketball Academy this past summer in California. The camp provided Cook the opportunity to train alongside some of the best NBA players and coaches. The prestigious skills development camp was limited to 25 of the nation's top collegiate players, which included a combine experience, drills, off-court workouts, film sessions, and competition.

Cook is the fourth Hawkeye in five years to be invited to this elite basketball camp, joining Aaron White (2014), Jarrod Uthoff (2015), and Peter Jok (2016).

FANS FLOCK TO CARVER-HAWKEYE ARENA

Iowa ranked 28th in the country in average home attendance (12,026) in 2017-18. The Hawkeyes have ranked in the top 30 nationally in attendance each of the past six seasons, including ranking in the top 25 five of the last six years.

Iowa's Big Ten opener versus No. 22 Wisconsin was its first sellout of the 2018-19 season.

COACHING EXPERIENCE

Fran McCaffery has the most experienced coaching staffs in the country. The Iowa men's basketball staff has 58 years of combined collegiate head coaching experience and more than 125 years of collegiate coaching under their belts. Listed below are the number of years of head coaching experience on the Iowa staff.

Coach	Years
Fran McCaffery	22 years
Kirk Speraw	20 years
Sherman Dillard	10 years
Andrew Francis	2 years
Al Seibert	5 years



UI ATHLETIC COMMUNICATIONS

S300 Carver-Hawkeye Arena, Iowa City, IA 52242 <u>hawkeyesports.com</u> • <u>hawkeyebasketball.com</u>

MBB CONTACT: MATTHEW WEITZEL

office: 319-335-6590 • cell: 319-430-8176 email: matthew-weitzel@hawkeyesports.com Twitter: @BigWeitz

UI IN THE RANKINGS

NCAA NET	35
KenPom	44
Sagarin	50
BPI	42

UI CAREER 3-POINT FGM

1. 2. 3. 4. 5. 6.	262 239 226 216 215 214	Jeff Horner Matt Gatens Chris Kingsbury Peter Jok Jordan Bohannon Kent McCausland	2003-06 2009-12 1994-96 2013-17 2016 - 1996-99
7.	212	Adam Haluska	2005-07

UI CAREER SCORING

22	1 110	Malaaha Dasaha	2011 14
32.	1,119	Melsahn Basabe	2011-14
33.	1,118	Chris Kingsbury	1994-96
	1,118	Michael Payne	1982-85
35.	1,112	Kenny Arnold	1979-82
36.	1,094	Charles Darling	1950-52
37.	1,091	Fred Brown	1970-71
38.	1,090	Ryan Bowen	1995-98
39.	1,080	Tyler Cook	2016-
40.	1,072	Pierre Pierce	2002, '04-05
	1,072	Mike Gesell	2013-16
42.	1,060	Glen Worley	2001-04
43.	1,054	Carl Cain	1954-56
	1,054	Reggie Evans	2001-02
45.	1,038	Gerry Jones	1965-67
46.	1,037	Steve Carfino	1981-84

UI CAREER BLOCKED SHOTS

1.	365	Acie Earl	1990-93
2.	229	Greg Stokes	1982-85
3.	212	Erek Hansen	2004-06
4.	177	Jarrod Uthoff	2013-16
5.	148	Melsahn Basabe	2011-14
6.	141	Gabriel Olaseni	2011-15
7.	124	Ryan Bowen	1995-98
8.	120	Michael Payne	1982-85
9.	105	Nicholas Baer	2015-
10.	104	Greg Brunner	2003-06

UI CAREER BIG COACHING WINS

1.	125	Tom Davis	1986-99
2.	92	Lute Olson	1975-83
3.	71	Bucky O'Connor	1950, 52-58
4.	69	Rollie Williams	1930-42, 51
5.	68	Fran McCaffery	2010-

UI CAREER COACHING WINS

3. 162 Fran	McCaffery 2010-
2. 168 Lute	Olson 1975-83
1. 269 Tom	Davis 1986-99

HAWKEYE FASTBREAKS

- Junior Tyler Cook is one of 21 players in Iowa history to have 10 or more double-doubles.
- Iowa is one of 20 schools nationally to have five or more redshirts on their roster. Iowa's five redshirts are tied for second most in the B1G with Michigan State (Wisconsin, 8).
- Two Hawkeyes were named to the 2K Empire Classic All-Tournament Team: Luka Garza (MVP) and Tyler Cook. Cook averaged 16.5 points and nine rebounds, while Garza averaged 16 points and 6.5 rebounds in the two victories. Iowa trailed for only two minutes in the two victories over No. 13 Oregon and Connecticut.
- lowa is 81-19 when scoring 80 points or more, the last eight seasons. The Hawkeyes are 69-2 when holding opponents to fewer than 61 points, the last eight years.
- lowa has won 59 of its last 63 non-conference home games, dating back to 2012.
- lowa made a school record with 19 3-pointers made versus Savannah State on Dec. 22, besting the previous mark of 18 previously set in 2016 against Savannah State.
- lowa posted 98 points in its 14-point win over lowa State on Dec. 6. The last time lowa scored 90 points or more against Iowa State was Dec. 10, 1988, in Iowa City (Iowa won 91-71).
- lowa improved to 6-1 all-time in The Hy-Vee Classic with its 77-54 win over Northern Iowa on Dec. 15 in Des Moines. In the seven-year history of four-team Hy-Vee Classic, Nicholas Baer is the only player to win four games in four years. Baer averaged 10 points, nine rebounds, 2.75 assists, 2.5 blocked shots, and two steals in four games played.
- Iowa's 105 points versus Alabama State, equaled the fourth highest point total by the Hawkeyes in a single-game in the Fran McCaffery era.
- Iowa torched Alabama State for 68 first-half points, the most points scored by Iowa in a half in the Fran McCaffery era besting a 63-point outburst in the second half at Minnesota a year ago.
- Fran McCaffery and his coaching staff are the first in program history to win 18 games or more in six straight seasons (2013-18).
- Fran McCaffery has guided lowa to upper division finishes in the Big Ten in five of the last six seasons. McCaffery has accumulated 17 first division finishes in 22 years as a head coach.

RECENT GRADUATES PLAYING PROFESSIONAL BASKETBALL

A number of recent Iowa basketball graduates are playing professionally: Devyn Marble (Italy), Anthony Clemmons (Kazakhstan), Gabriel Olaseni (Germany), Jarrod Uthoff (Russia), Melsahn Basabe (Israel), Peter Jok (NBA G League: Northern Arizona Suns), Adam Woodbury (NBA G League: Stockton Kings), and Aaron White (Lithuania).

IOWA, CINCINNATI TO PLAY IN CHICAGO IN 2019

Iowa has signed a contract to play the University of Cincinnati as part of the Chicago Legends next season.

The Hawkeyes and Bearcats will play on a neutral court at the United Center in Chicago on Dec. 21, 2019, as part of a four-team men's college basketball doubleheader. Dayton will face Colorado in the other contest.

Iowa and Cincinnati have played eight previous times, with the last contest coming in the 2005 NCAA Tournament in Indianapolis.

Each of the 2019 teams has advanced to the NCAA Tournament at least twice in the past four seasons. Tickets will go on sale to the general public in 2019.

WEEKLY NEWS CONFERENCE SCHEDULE

Head coach Fran McCaffery will hold a weekly news conference and teleconferences to discuss his team preview upcoming games. Below are the upcoming dates:

Upcoming News Conference Schedule

Jan. 4 (Fri., 2 pm) Jan. 11 (Fri., 1 pm) Jan. 18 (Fri., 2 pm)

Upcoming Teleconferences

Jan. 15 (Tues., 10:30 am) Jan. 8 (Tues., 10:30 am)

ON THE HORIZON


Iowa will hit the road for another midweek road game traveling to Evanston, Illinois, for a contest against Northwestern. Tipoff is set for 8 p.m. inside Welsh-Ryan Arena.

The Hawkeyes will be on home court again on Saturday, Jan. 12, versus Ohio State.









2018-19 GAME-BY-GAME STATS

				Tota	.	3-Point	ters	Free th	rows		Rebou	nds								
Opponent	Date	gs	min	fg-fga	pct	3fg-fga	pct	ft-fta	pct	off	def	tot	avg	pf	а	t/o	blk	stl	pts	avg
UMKC	11/08/18		15	1-2	.500	0-1	.000	1-4	.250	0	6	6	6.0	1	0	1	1	2	3	3.0
GREEN BAY	11/11/18		19	3-5	.600	1-2	.500	5-8	.625	1	5	6	6.0	2	0	1	1	1	12	7.5
vs Oregon	11/15/18		16	1-7	.143	1-7	.143	4-4	1.000	2	2	4	5.3	2	0	0	0	1	7	7.3
vs Connecticut	11/16/18		20	1-4	.250	0-0	.000	0-0	.000	3	5	8	6.0	0	1	4	1	1	2	6.0
ALABAMA STATE	11/21/18		11	0-3	.000	0-2	.000	0-0	.000	0	3	3	5.4	0	1	0	1	1	0	4.8
PITTSBURGH	11/27/18		18	4-7	.571	3-5	.600	5-7	.714	2	3	5	5.3	2	0	2	0	1	16	6.7
WISCONSIN	11/30/18		23	2-4	.500	2-4	.500	2-4	.500	3	3	6	5.4	1	1	2	3	1	8	6.9
at Michigan State	12/03/18		11	2-4	.500	0-1	.000	0-0	.000	0	1	1	4.9	4	0	0	0	0	4	6.5
IOWA STATE	12/06/18		24	5-6	.833	4-5	.800	0-0	.000	4	3	7	5.1	2	3	2	0	1	14	7.3
vs Northern Iowa	12/15/18		20	2-5	.400	1-4	.250	0-0	.000	1	3	4	5.0	2	1	0	1	1	5	7.1
WESTERN CAROLINA	12/18/18		24	1-2	.500	1-2	.500	1-2	.500	1	1	2	4.7	1	1	0	4	3	4	6.8
SAVANNAH STATE	12/22/18	*	17	1-2	.500	0-0	.000	2-2	1.000	0	5	5	4.8	1	3	0	1	1	4	6.6
BRYANT	12/29/18	*	34	4-9	.444	2-4	.500	2-4	.500	0	4	4	4.7	1	2	0	5	2	12	7.0
at Purdue	01/03/19	*	26	2-4	.500	1-3	.333	1-2	.500	0	3	3	4.6	2	2	0	2	1	6	6.9
Totals		3	278	29-64	.453	16-40	.400	23-37	.622	17	47	64	4.6	21	15	12	20	17	97	6.9

POINTS

SEASON: 16 vs. PITTSBURGH (11/27/18) CAREER: 20 VS. PENN STATE (3/5/17)

SEASON: 8 vs. CONNECTICUT (11/16/18) CAREER: 14 VS. DRAKE (12/16/17)

SEASON: 3, 2x, LAST VS. SAVANNAH ST. (12/22/18) CAREER: 6 VS. SAVANNAH STATE (11/13/16)

BLOCKS

SEASON: 5 VS. BRYANT (12/29/18) CAREER: 6, 2x, LAST AT NEBRASKA (1/5/17)

SEASON: 3 VS. WESTERN CARO. (12/18/18) CAREER: 5 VS. DRAKE (12/16/17)

SEASON: 34 vs. BRYANT (12/29/18) CAREER: 35 VS. INDIANA (2/21/17)

FIELD GOALS MADE

SEASON: 5 VS. IOWA STATE (12/6/18) CAREER: 8 vs. Tennessee Tech (12/22/15)

FIELD GOALS ATTEMPTED

SEASON: 7, 2x, LAST VS. PITTSBURGH (11/27/18) CAREER: 13 VS. VILLANOVA (3/20/16)

3-POINT FIELD GOALS MADE

SEASON: 4 vs. IOWA STATE (12/6/18) CAREER: 4, 5x, LAST VS. IOWA STATE (12/6/18)

3-POINT FIELD GOALS ATTEMPTED

SEASON: 7 vs. CONNECTICUT (11/16/18) CAREER: 7, 3x, LAST VS. CONNECTICUT (11/16/18)

FREE THROWS MADE

SEASON: 5, 2x, LAST VS. PITTSBURGH (11/11/18) CAREER: 6 VS. IOWA STATE (12/8/16)

FREE THROWS ATTEMPTED

SEASON: 8 VS. GREEN BAY (11/11/18) CAREER: 8 VS. GREEN BAY (11/11/18)

- First Hawkeye to lead the team in steals in back-to-back seasons (1.3 spg in 2017 and 1.0 spg in 2018) since Jeff Horner in 2005 and 2006
- Only player to win all four games in the seven-year history of the four-team Hy-Vee Classic
- 20 rebounds from surpassing 500, points, 500 rebounds, 100 steals, and 100 career blocks
- Leads team in blocks (1.4) and steals (1.2), and tied for third in rebounding (4.6) as a reserve
- Scored 14 of his season-high 16 points in the second half to help lowa edge Pitt in the ACC/Big Ten Challenge
- Made a season-high four 3-pointers in win over Iowa State
- Shooting 50 percent (14-of-28) from 3-point range over last nine games and ranks second on the team in 3-point field goal accuracy (.400)
- Recorded at least one blocked shot over last five games
- Swatted a season-high five shots in win over Bryant to surpass 100 career blocks
- Blocked two shots at Purdue to move past Greg Brunner into ninth place on Iowa's all-time blocks list with 105

	Season	Career
Scored 10+ Points:	4	25
Scored 15+ Points:	1	5
Scored 20+ Points:	0	1
Had 5+ Assists:	0	4
Had 3+ Blocks:	2	10
Had 3+ Steals:	1	9
Made 3+ 3-Pointers:	2	13
Led Team in Scoring:	0	2
Led Team in Rebounding:	1	20
Led Team in Assists:	0	1
Led Team in Steals:	5	29
Led Team in Blocks:	7	41
Double-Double:	0	4



CAREER	STATS															
YEAR	G/GS	FG-A	PCT	3-PT	PCT	FT-A	PCT	RB	AVG	PF-FO	AS	то	ВК	ST	PTS	AVG
Fresh.	33/0	61-123	.496	26-66	.394	10-15	.667	85	2.6	49-0	17	17	19	23	158	4.8
Soph.	34/10	91-203	.448	46-116	.397	27-44	.614	197	5.8	78-1	59	27	43	48	255	7.5
Junior	27/17	53-132	.402	23-75	.307	13-22	.591	134	5.0	54-1	49	29	23	27	142	5.3
Senior	14/3	29-64	.453	16-40	.400	23-37	.622	64	4.6	21-0	15	12	20	17	97	6.9
TOTALS	108/30	234-522	.448	111-297	.374	73-118	.619	480	4.4	202-2	140	85	105	115	652	6.0





Totals



2018-19 GAME-BY-GAME STATS 3-Pointers Total Free throws Rebounds Opponent Date min fa-faa 3fq-fqa ft-fta def tot ava 11/08/18 25 **UMKC** 12 12.0 2-6 .333 1-5 .200 7-8 .875 4 4 4.0 3 3 4 0 0 11/11/18 * GREEN BAY 667 13 12 5 36 4-8 500 3-6 500 2-3 4 40 1 3 0 0 vs Oregon 11/15/18 34 3-8 .375 1-5 .200 9-10 .900 4 4.0 8 4 0 2 16 13.7 vs Connecticut 11/16/18 23 1-4 .250 0-2 000 5-6 833 3.3 2 0 0 7 12.0 ALABAMA STATE 11/21/18 20 0-2 .000 0-1 .000 .000 3.0 9.6 PITTSBURGH 11/27/18 37 4-12 333 3-9 333 1-2 500 28 12 10 0 WISCONSIN 11/30/18 33 3-12 .250 3-8 .375 1.000 2.9 0 0 0 0 11 10.1 at Michigan State 12/03/18 25 4-12 .333 2-7 .286 1-2 .500 2.6 0 0 0 12/06/18 **IOWA STATE** .286 2 vs Northern Iowa 12/15/18 23 3-6 .500 3-5 .600 0-0 .000 2.5 WESTERN CAROLINA 12/18/18 1-3 .333 SAVANNAH STATE 12/22/18 26 6-14 .429 6-14 .429 0-0 .000 3 3 2.4 1 4 0 0 0 18 10.0 **BRYANT** 12/29/18 .417 5-12 .417 2 2.4 2 2 0 0 38 5-12 2-2 1.000 17 10.5 at Purdue 01/03/19 33 .400 1-3 .333 .750

.353 35-43 .814

POINTS

SEASON: 18 VS. SAVANNAH STATE (12/22/18) CAREER: 30 VS. UAB (11/22/17)

REBOUNDS

SEASON: 4, 3x, LAST VS. OREGON (11/15/18) CAREER: 6, 2x, LAST VS. NORTHWESTERN (2/25/18)

SEASON: 8 VS. CONNECTICUT (11/16/18) CAREER: 13 VS. TCU (3/19/17)

BLOCKS

SEASON: --

CAREER: 1, 2x, LAST AT MINNESOTA (2/8/17)

SEASON: 6 VS. PITTSBURGH (11/27/18) CAREER: 6 VS. PITTSBURGH (11/27/18)

SEASON: 38 VS. BRYANT (12/29/18) CAREER: 45 AT MINNESOTA (2/8/17)

FIELD GOALS MADE

SEASON: 6 VS. SAVANNAH STATE (12/22/18) CAREER: 9 VS. UAB (11/22/17)

FIELD GOALS ATTEMPTED

SEASON: 14 VS. SAVANNAH STATE (12/22/18) CAREER: 18 AT NOTRE DAME (11/29/16)

3-POINT FIELD GOALS MADE

SEASON: 6 VS. SAVANNAH STATE (12/22/18) CAREER: 8 AT MARYLAND (2/25/17)

3-POINT FIELD GOALS ATTEMPTED

SEASON: 14 VS. SAVANNAH STATE (12/22/18) CAREER: 15 AT NOTRE DAME (11/29/16)

FREE THROWS MADE

SEASON: 9 vs. OREGON (11/15/18) CAREER: 10 AT ILLINOIS (1/11/18)

FREE THROWS ATTEMPTED

SEASON: 10 VS. OREGON (11/15/18) CAREER: 10, 3x, LAST VS. OREGON (11/15/18)

- Received the Musial Award for sportsmanship on Nov. 17 recognizing his FT miss honoring the late Chris Street
- 38 points from reaching 1,000 career points
- His six career double-doubles in points/assists are the most in program history
- Only player nationally to post 150+ assists & 80+ 3-pointers as a freshman and sophomore over the last 25 years
- Ranks fourth on the team in scoring (10.4) and third in assists (2.8)
- Sunk his 200th career 3-pointer in win over UNI, becoming the seventh Hawkeye to do so in program history
- Dished out a game-high eight assists and led team in scoring in win over No. 13 Oregon at 2K Empire Classic
- Recorded a career-high six steals in win over Pittsburgh in ACC/Big Ten Challenge
- Made at least one 3-pointer in all but two games this season

405

40-112

.357 30-85

- Drained a season-best six 3-pointers for a season-high 18 points in win over Savannash State
- Leads team in 3-point field goals made (30) and attempted (85)

	Season	Career
Scored 10+ Points:	8	48
Scored 15+ Points:	3	27
Scored 20+ Points:	0	13
Had 5+ Assists:	3	41
Had 3+ Blocks:	0	0
Had 3+ Steals:	1	4
Made 3+ 3-Pointers:	6	36
Led Team in Scoring:	1	16
Led Team in Rebounding:	0	0
Led Team in Assists:	4	54
Led Team in Steals:	3	58
Led Team in Blocks:	0	0
Double-Double:	0	6



CAREER STATS																
YEAR	G/GS	FG-A	PCT	3-PT	PCT	FT-A	PCT	RB	AVG	PF-FO	AS	то	ВК	ST	PTS	AVG
Fresh.	34/28	118-304	.388	89-214	.416	47-55	.855	76	2.2	55-0	175	76	2	29	372	10.9
Soph.	33/33	137-324	.423	96-223	.430	75-83	.904	74	2.2	59-0	178	68	0	22	445	13.5
Junior	14/14	40-112	.357	30-85	.353	35-43	.814	34	2.4	22-0	39	20	0	11	145	10.4
TOTALS	81/75	295-740	.399	215-522	.412	157-181	.867	184	2.3	136-0	392	164	2	62	962	11.9









2018-19 GAME-BY-GAME STATS

				Total		3-Point	ers	Free throws Rebounds												
Opponent	Date	gs	min	fg-fga	pct	3fg-fga	pct	ft-fta	pct	off	def	tot	avg	pf	а	t/o	blk	stl	pts	avg
UMKC	11/08/18	*	30	4-7	.571	0-1	.000	4-7	.571	3	5	8	8.0	3	5	2	3	0	12	12.0
GREEN BAY	11/11/18	*	25	4-6	.667	0-0	.000	9-11	.818	1	5	6	7.0	2	1	6	0	3	17	14.5
vs Oregon	11/15/18	*	29	3-8	.375	0-0	.000	3-4	.750	2	8	10	8.0	3	0	4	0	1	9	12.7
vs Connecticut	11/16/18	*	38	10-14	.714	0-0	.000	6-10	.600	3	5	8	8.0	1	2	2	0	1	26	16.0
ALABAMA STATE	11/21/18	*	22	6-11	.545	0-2	.000	4-4	1.000	0	2	2	6.8	0	3	3	0	0	16	16.0
PITTSBURGH	11/27/18	*	31	1-5	.200	0-1	.000	7-12	.583	5	3	8	7.0	1	3	0	1	0	9	14.8
WISCONSIN	11/30/18	*	37	8-15	.533	0-0	.000	3-4	.750	6	9	15	8.1	3	4	4	0	0	19	15.4
at Michigan State	12/03/18	*	37	6-13	.462	0-0	.000	3-5	.600	1	7	8	8.1	4	3	2	0	2	15	15.4
IOWA STATE	12/06/18	*	36	12-16	.750	0-0	.000	2-4	.500	7	4	11	8.4	0	2	4	0	0	26	16.6
vs Northern Iowa	12/15/18	*	28	6-7	.857	0-0	.000	5-6	.833	2	11	13	8.9	2	5	3	0	0	17	16.6
WESTERN CAROLINA	12/18/18	*	33	6-12	.500	0-0	.000	6-8	.750	2	3	5	8.5	2	2	4	1	2	18	16.7
SAVANNAH STATE	12/22/18	*	18	6-8	.750	0-0	.000	4-6	.667	3	2	5	8.3	1	4	1	0	1	16	16.7
BRYANT	12/29/18	*	40	5-8	.625	0-0	.000	9-13	.692	6	6	12	8.5	2	6	4	1	0	19	16.8
at Purdue	01/03/19	*	33	9-16	.563	0-0	.000	6-7	.857	3	3	6	8.4	3	0	2	2	0	24	17.4
Totals		14	437	86-146	.589	0-4	.000	71-101	.703	44	73	117	8.4	27	40	41	8	10	243	17.4

POINTS

SEASON: 26, 2x, LAST VS. IOWA STATE (12/6/18) CAREER: 29 vs. UAB (11/22/17)

REBOLINDS

SEASON: 15 VS. WISCONSIN (11/30/18) CAREER: 15 VS. WISCONSIN (11/30/18)

SEASON: 6 VS. BRYANT (12/29/18) CAREER: 6, 2x, LAST VS. BRYANT (12/29/18)

SEASON: 3 vs. UMKC (11/8/18) CAREER: 3 VS. UMKC (11/8/18)

SEASON: 3 VS. GREEN BAY (11/11/18) CAREER: 3, 3x, LAST VS. GREEN BAY (11/11/18)

SEASON: 40 VS. BRYANT (12/29/18) SEASON: 40 VS. BRYANT (12/29/18)

FIELD GOALS MADE

SEASON: 12 VS. IOWA STATE (12/6/18) CAREER: 12 VS. IOWA STATE (12/6/18)

FIELD GOALS ATTEMPTED

SEASON: 16, 2x, LAST AT PURDUE (1/3/19) CAREER: 22 VS. MICHIGAN STATE (2/6/18)

3-POINT FIELD GOALS MADE

SEASON: --

CAREER: 1, 3x, LAST AT INDIANA (12/4/17)

3-POINT FIELD GOALS ATTEMPTED

SEASON: 2 VS. ALABAMA STATE (11/21/18) CAREER: 3 vs. SETON HALL (11/17/16)

FREE THROWS MADE

SEASON: 9, 2x, LAST VS. BRYANT (12/29/18) CAREER: 13 vs. UAB (11/22/17)

FREE THROWS ATTEMPTED

SEASON: 13 VS. BRYANT (12/29/18) CAREER: 16 VS. UAB (11/22/17)

- Recorded at least 15 points and five rebounds in eight straight games, while shooting 61 percent (58-of-95) in that eight-game span
- Led Iowa in scoring for the seventh time in last eight games, netting 24 points at Purdue to reach the 20-point plateau the third time this season and to move into the top 40 on lowa's all-time scoring chart
- Named to the 2K Empire Classic All-Tournament Team, averaging 17.5 points and 9.0 rebounds in two wins
- Leads team in scoring (17.4) and rebounding (8.4), which both rank top 10 in the conference
- Shooting a team-best 58.9 (86-of-146) percent from the floor, which ranks eighth best in the Big Ten
- Attempted a team-best 101 free throws (7.2 per game)
- Scored a game and season-high 26 points in win over Connecticut in 2K Empire Classic Championship Game
- Scored 19 points and grabbed a career-high 15 rebounds against #22 Wisconsin to record his first double-double of the season and 10th of his career
- Posted his second double-double of the season in win over Iowa State (26 points, 11 rebounds)

RODUCTION TRACKER

	Season	Career
Scored 10+ Points:	12	56
Scored 15+ Points:	11	35
Scored 20+ Points:	3	14
Had 5+ Assists:	3	5
Had 3+ Blocks:	1	1
Had 3+ Steals:	1	3
Made 3+ 3-Pointers:	0	0
Led Team in Scoring:	7	17
Led Team in Rebounding:	8	33
Led Team in Assists:	5	8
Led Team in Steals:	2	12
Led Team in Blocks:	2	20
Double-Double:	4	13



CAREER	STATS															
YEAR	G/GS	FG-A	PCT	3-PT	PCT	FT-A	PCT	RB	AVG	PF-FO	AS	то	ВК	ST	PTS	AVG
Fresh.	27/26	128-231	.554	2-8	.250	73-122	.598	143	5.3	67-0	26	65	11	18	331	12.3
Soph.	33/33	192-339	.566	1-7	.143	121-183	.661	224	6.8	87-2	58	82	20	21	506	15.3
Junior	14/14	86-146	.589	0-4	.000	71-101	.703	117	8.4	27-0	40	41	8	10	243	17.4

265-406 .653

3-19

.158

406-716 .567



484

6.5

181-2

124

39

188

74/73


TOTALS

1,080 14.6

49

MAISHE DAILEY

Junior • Guard • 6-7 • 200 Beachwood, Ohio • Beachwood HS



2018-19 GAME-BY-GAME STATS

				Tota	.	3-Pointers Free throws		Rebounds												
Opponent	Date	gs	min	fg-fga	pct	3fg-fga	pct	ft-fta	pct	off	def	tot	avg	pf	а	t/o	blk	stl	pts	avg
UMKC	11/08/18		21	3-6	.500	1-4	.250	4-4	1.000	0	0	0	0.0	0	2	2	0	0	11	11.0
GREEN BAY	11/11/18		14	0-2	.000	0-1	.000	2-2	1.000	0	2	2	1.0	1	3	2	0	0	2	6.5
vs Oregon	11/15/18		14	1-2	.500	1-2	.500	0-1	.000	0	3	3	1.7	2	1	0	0	1	3	5.3
vs Connecticut	11/16/18		13	0-1	.000	0-1	.000	0-0	.000	0	0	0	1.3	0	2	1	0	0	0	4.0
ALABAMA STATE	11/21/18		20	2-5	.400	1-4	.250	3-3	1.000	0	3	3	1.6	0	1	0	0	0	8	4.8
PITTSBURGH	11/27/18		18	1-5	.200	1-4	.250	1-1	1.000	0	1	1	1.5	0	0	1	0	0	4	4.7
WISCONSIN	11/30/18		9	0-0	.000	0-0	.000	0-0	.000	0	1	1	1.4	0	0	0	0	0	0	4.0
at Michigan State	12/03/18		14	2-4	.500	1-3	.333	0-0	.000	0	0	0	1.3	1	0	0	0	1	5	4.1
IOWA STATE	12/06/18		4	0-0	.000	0-0	.000	0-0	.000	0	2	2	1.3	2	1	0	0	0	0	3.7
vs Northern Iowa	12/15/18		16	3-7	.429	1-4	.250	0-0	.000	0	0	0	1.2	2	3	1	0	1	7	4.0
WESTERN CAROLINA	12/18/18		16	1-3	.333	0-2	.000	2-4	.500	0	0	0	1.1	0	1	1	0	0	4	4.0
SAVANNAH STATE	12/22/18		24	1-6	.167	1-5	.200	1-2	.500	0	5	5	1.4	0	2	0	0	0	4	4.0
BRYANT	12/29/18		20	1-3	.333	0-1	.000	0-0	.000	0	3	3	1.5	0	1	0	0	1	2	3.8
at Purdue	01/03/19		12	0-2	.000	0-1	.000	0-0	.000	0	1	1	1.5	2	1	1	0	0	0	3.6
Totals	-	0	215	15-46	.326	7-32	.219	13-17	.765	0	21	21	1.5	10	18	9	0	4	50	3.6

SEASON: 11 vs. UMKC (11/8/18) CAREER: 16 VS. COLORADO (12/22/17)

REBOLINDS

SEASON: 5 VS. SAVANNAH STATE (12/22/18) CAREER: 7 VS. DELAWARE STATE (12/22/16)

SEASON: 3, 2x, LAST VS. UNI (12/15/18) CAREER: 6 AT MINNESOTA (2/21/18)

BLOCKS

SEASON: ---

CAREER: 1, 3x, LAST VS. ILLINOIS (2/28/18)

SEASON: 1, 3x, LAST VS. BRYANT (12/29/18) CAREER: 2, 2x, LAST VS. ALABAMA ST (11/12/17)

SEASON: 24 VS. SAVANNAH STATE (12/22/18) CAREER: 28 AT MINNESOTA (2/21/18)

FIELD GOALS MADE

SEASON: 3, 2x, LAST VS. UNI (12/15/18) CAREER: 5, 2x, LAST VS. MICH STATE (2/6/18)

FIELD GOALS ATTEMPTED

SEASON: 7 vs. UNI (12/15/18) CAREER: 10, 2x, LAST VS. OHIO STATE (1/4/18)

3-POINT FIELD GOALS MADE

SEASON: 1, 7x, LAST VS. SAVANNAH ST. (12/22/18) CAREER: 3, 2x, LAST VS. MICH STATE (2/6/18)

3-POINT FIELD GOALS ATTEMPTED

SEASON: 5 VS. SAVANNAH STATE (12/22/18) CAREER: 7 VS. DELAWARE STATE (12/22/16)

FREE THROWS MADE

SEASON: 4 vs. UMKC (11/8/18) CAREER: 4, 3x, LAST VS. UMKC (11/8/18)

FREE THROWS ATTEMPTED

SEASON: 4, 2x, LAST VS. WESTERN CARO. (12/18/18) CAREER: 6 VS. COLORADO (12/22/17)

- Netted a season-best 11 points and had two assists in season opening victory over UMKC
- Scored seven points, all in the second half in win over Northern Iowa
- Grabbed a season-high five rebounds in win over Savannah State

PRODUCTION TRACKER


	Season	Career
Scored 10+ Points:	1	5
Scored 15+ Points:	0	1
Scored 20+ Points:	0	0
Had 5+ Assists:	0	1
Had 3+ Blocks:	0	0
Had 3+ Steals:	0	0
Made 3+ 3-Pointers:	0	2
Led Team in Scoring:	0	1
Led Team in Rebounding:	0	1
Led Team in Assists:	1	5
Led Team in Steals:	0	5
Led Team in Blocks:	0	2
Double-Double:	0	0



CAREER STATS

YEAR	G/GS	FG-A	PCT	3-PT	PCT	FT-A	PCT	RB	AVG	PF-FO	AS	TO	BK	ST	PTS	AVG
Fresh.	12/0	10-22	.455	4-12	.333	3-6	.500	19	1.6	6-0	5	5	1	4	27	2.3
Soph.	33/0	58-136	.426	28-72	.389	19-33	.576	64	1.9	23-0	52	29	2	10	163	4.9
Junior	14/0	15-46	.326	7-32	.219	13-17	.765	21	1.5	10-0	18	9	0	4	50	3.6
TOTALS	59/0	83-204	.407	39-116	.336	35-56	.625	104	1.8	39-0	75	43	3	18	240	4.1





2018-19 GAME-BY-GAME STATS

				Tota	al	3-Poin	ters	Free throws					Rebou	nds								
Opponent	Date	gs	min	fg-fga	pct	3fg-fga	pct	ft-fta	pct	off	def	tot	avg	pf	а	t/o	blk	stl	pts	avg		
UMKC	11/08/18	*	17	2-5	.400	0-2	.000	4-4	1.000	1	2	3	3.0	2	0	1	0	0	8	8.0		
GREEN BAY	11/11/18	*	26	8-12	.667	0-1	.000	1-3	.333	1	4	5	4.0	2	2	1	3	2	17	12.5		
vs Oregon	11/15/18	*	25	3-5	.600	2-2	1.000	4-4	1.000	2	5	7	5.0	3	0	1	0	0	12	12.3		
vs Connecticut	11/16/18	*	31	7-14	.500	2-5	.400	6-6	1.000	3	3	6	5.3	1	0	2	1	0	22	14.8		
ALABAMA STATE	11/21/18	*	21	8-8	1.000	1-1	1.000	5-6	.833	2	2	4	5.0	2	1	1	2	2	22	16.2		
PITTSBURGH	11/27/18	*	17	2-4	.500	1-1	1.000	0-0	.000	0	2	2	4.5	2	2	1	0	0	5	14.3		
WISCONSIN	11/30/18	*	24	4-8	.500	0-3	.000	3-4	.750	1	2	3	4.3	4	2	1	0	0	11	13.9		
at Michigan State	12/03/18	*	22	1-10	.100	1-3	.333	4-4	1.000	6	3	9	4.9	3	3	2	1	0	7	13.0		
IOWA STATE	12/06/18	*	16	2-6	.333	0-1	.000	0-0	.000	1	3	4	4.8	2	0	2	0	0	4	12.0		
vs Northern Iowa	12/15/18	*	26	7-14	.500	2-5	.400	1-2	.500	2	2	4	4.7	2	1	2	0	0	17	12.5		
WESTERN CARO.	12/18/18	*	22	5-9	.556	1-3	.333	4-5	.800	2	4	6	4.8	3	0	0	0	2	15	12.7		
Totals		11	247	49-95	.516	10-27	.370	32-38	.842	21	32	53	4.8	26	11	14	7	6	140	12.7		

SEASON: 22, 2x, LAST VS. ALABAMA STATE (11/21/18) CAREER: 25 vs. NORTHERN ILLINOIS (12/29/17)

SEASON: 9 AT MICHIGAN STATE (12/3/18) CAREER: 16 VS. WISCONSIN (1/23/17)

SEASON: 3 AT MICHIGAN STATE (12/3/18) CAREER: 3, 5x, AT MICHIGAN STATE (12/3/18)

SEASON: 3 vs. GREEN BAY (11/11/18) CAREER: 5 VS. NORTHERN ILLINOIS (12/29/17)

SEASON: 2, 3x, LAST VS. WESTERN CARO. (12/18/18) CAREER: 3 VS. DRAKE (12/16/17)

SEASON: 31 VS. CONNECTICUT (11/16/18) CAREER: 31, 2x, LAST VS. CONNECTICUT (11/16/18)

FIELD GOALS MADE

SEASON: 8, 2x, LAST VS. ALABAMA STATE (11/21/18) CAREER: 10 AT MICHIGAN (2/14/18)

FIELD GOALS ATTEMPTED

SEASON: 14, 2x, LAST VS. UNI (12/15/18) CAREER: 16 AT MICHIGAN (2/14/18)

3-POINT FIELD GOALS MADE

SEASON: 2, 4x, LAST VS. UNI (12/15/18) CAREER: 3 VS. NORTHERN ILLINOIS (12/29/17)

3-POINT FIELD GOALS ATTEMPTED

SEASON: 5, 2x, vs. UNI (12/15/18) CAREER: 5, 3x, LAST VS. UNI (12/15/18)

FREE THROWS MADE

SEASON: 6 vs. CONNECTICUT (11/16/18) CAREER: 9 AT ILLINOIS (1/11/18)

FREE THROWS ATTEMPTED

SEASON: 6 vs. CONNECTICUT (11/16/18) CAREER: 11 VS. ALABAMA STATE (11/12/17)

- Did not play in Iowa's last three games due to a sprained ankle sustained in practice of Dec. 21
- Named to the 2K Empire Classic MVP, averaging 17 points & 6.5 rebounds in two wins
- Ranks second on the team in scoring (12.7), second in blocks (0.6), and second in rebounding (4.8)
- Ranks fourth in the Big Ten in free throw percentage (.842, 32-of-38)
- Netted 22 points in back-to-back games against Connecticut and Alabama State
- Scored a season-high 22 points -- 18 in the first half -- in win over UConn in 2K Empire Classic Championship
- Made two 3-pointers in both 2K Empire Classic games in New York City (#13 Oregon and Connecticut)
- Tied a season-best 22 points in 21 minutes (8-8 FG, 1-1 3-pt FG, 5-6 FT) in win over Alabama State
- Grabbed a season-high nine rebounds and tied a career-high three assists at #10 Michigan State


	Season	Career
Scored 10+ Points:	7	27
Scored 15+ Points:	5	18
Scored 20+ Points:	2	6
Had 5+ Assists:	0	0
Had 3+ Blocks:	1	5
Had 3+ Steals:	0	1
Made 3+ 3-Pointers:	0	0
Led Team in Scoring:	2	8
Led Team in Rebounding:	2	14
Led Team in Assists:	1	3
Led Team in Steals:	1	4
Led Team in Blocks:	4	16
Double-Double:	0	4



CAREER	R STATS															
YEAR	G/GS	FG-A	PCT	3-PT	PCT	FT-A	PCT	RB	AVG	PF-FO	AS	то	ВК	ST	PTS	AVG
Fresh.	33/26	146-262	.557	16-46	.348	92-135	.681	211	6.4	80-2	35	35	32	11	400	12.1
Soph.	11/11	49-95	.516	10-27	.370	32-38	.842	53	4.8	26-0	11	14	7	6	140	12.7
TOTALS	44/37	195-357	.546	26-73	.356	124-173	.717	264	6.0	106-2	46	49	39	17	540	12.3



Totals



2018-19 GA	WF-P	I-UA	ME :	77:4	19														
			Tota	al	3-Poin	ters	Free th	nrows		Rebou	nds								
Opponent	Date	gs min	fg-fga	pct	3fg-fga	pct	ft-fta	pct	off	def	tot	avg	pf	а	t/o	blk	stl	pts	avg
UMKC	11/08/18	16	2-5	.400	0-3	.000	2-4	.500	1	7	8	8.0	0	0	2	1	0	6	6.0
GREEN BAY	11/11/18	8	3-5	.600	1-2	.500	1-2	.500	0	1	1	4.5	1	0	0	0	0	8	7.0
vs Oregon	11/15/18	17	4-8	.500	1-3	.333	2-2	1.000	0	3	3	4.0	0	0	0	1	1	11	8.3
vs Connecticut	11/16/18	10	3-4	.750	0-0	.000	0-0	.000	2	0	2	3.5	2	1	1	0	0	6	7.8
ALABAMA STATE	11/21/18	16	3-4	.750	1-1	1.000	1-1	1.000	1	2	3	3.4	2	1	0	2	1	8	7.8
PITTSBURGH	11/27/18	9	0-0	.000	0-0	.000	0-0	.000	0	1	1	3.0	2	0	1	0	2	0	6.5
WISCONSIN	11/30/18	7	0-1	.000	0-1	.000	1-2	.500	0	0	0	2.6	1	0	2	0	0	1	5.7
at Michigan State	12/03/18	12	0-3	.000	0-2	.000	1-2	.500	0	1	1	2.4	2	0	0	1	1	1	5.1
IOWA STATE	12/06/18	4	0-1	.000	0-0	.000	0-0	.000	0	1	1	2.2	1	0	0	0	0	0	4.6
vs Northern Iowa	12/15/18	18	2-3	.667	0-0	.000	1-2	.500	0	4	4	2.4	1	1	1	0	1	5	4.6
WESTERN CAROLINA	12/18/18	12	2-3	.667	0-1	.000	1-1	1.000	0	4	4	2.5	2	1	1	1	1	5	4.6
SAVANNAH STATE	12/22/18	18	1-2	.500	0-0	.000	0-1	.000	1	8	9	3.1	3	4	1	0	1	2	4.4
BRYANT	12/29/18	3	0-0	.000	0-0	.000	2-2	1.000	0	1	1	2.9	0	0	1	0	0	2	4.2
at Purdue	01/03/19	17	3-3	1.000	0-0	.000	4-4	1.000	0	3	3	2.9	2	2	4	0	1	10	4.6

POINTS

SEASON: 11 vs. OREGON (11/15/18) CAREER: 15 AT MINNESOTA (2/21/18)

REBOUNDS

SEASON: 9 VS. SAVANNAH STATE (12/22/18) CAREER: 9 VS. SAVANNAH STATE (12/22/18)

SEASON: 4 VS. SAVANNAH STATE (12/22/18) CAREER: 4, 2x, LAST VS. SAVANNAH ST. (12/22/18)

SEASON: 2 VS. ALABAMA STATE (11/21/18) CAREER: 3, 2x, LAST VS. INDIANA (2/21/17)

SEASON: 2 VS. PITTSBURGH (11/27/18) CAREER: 2, 5x, LAST VS. PITTSBURGH (11/27/18)

SEASON: 18, 2x, LAST VS. SAVANNAH ST. (12/22/18) CAREER: 26 VS. LOUISIANA (11/20/17)

FIELD GOALS MADE

SEASON: 4 VS. OREGON (11/15/18) CAREER: 7 AT MINNESOTA (2/21/18)

FIELD GOALS ATTEMPTED

SEASON: 8 VS. OREGON (11/15/18) CAREER: 11 AT MINNESOTA (2/21/18)

3-POINT FIELD GOALS MADE

SEASON: 1, 3x, LAST VS. ALABAMA STATE (11/21/18) CAREER: 1, 6x, vs. Alabama State (11/21/18)

3-POINT FIELD GOALS ATTEMPTED

SEASON: 3, 2x, LAST VS. OREGON (11/15/18) CAREER: 3, 2x, LAST VS. OREGON (11/15/18)

FREE THROWS MADE

SEASON: 4 AT PURDUE (1/3/19) CAREER: 4 AT PURDUE (1/3/19)

FREE THROWS ATTEMPTED

SEASON: 4, 2x, LAST AT PURDUE (1/3/19) CAREER: 4, 3x, LAST AT PURDUE (1/3/19)

- Registered a season-high 11 points in Iowa's win over #13 Oregon in New York City
- Grabbed a career-high eight rebounds in season opening victory over UMKC
- Led team in rebounding for the first time in his career in win over Savannah State, grabbing a career-best nine boards to go along with a season-high four assists
- Reached double figures for the second time this season with 10 points on a perfect shooting night (3-3 FG, 4-4 FT) at Purdue

PRODUCTION TRACKER

	Season	Caree
Scored 10+ Points:	4	6
Scored 15+ Points:	1	1
Scored 20+ Points:	0	0
Had 5+ Assists:	0	0
Had 3+ Blocks:	0	2
Had 3+ Steals:	0	0
Made 3+ 3-Pointers:	0	0
Led Team in Scoring:	1	2
Led Team in Rebounding:	1	1
Led Team in Assists:	0	0
Led Team in Steals:	7	7
Led Team in Blocks:	6	9
Double-Double:	0	0



.231 16-23 .696 5 36 41 2.9 19 10 14 6 9 65 4.6

CAREE	R STATS															
YEAR	G/GS	FG-A	PCT	3-PT	PCT	FT-A	PCT	RB	AVG	PF-FO	AS	то	ВК	ST	PTS	AVG
Fresh.	28/0	38-69	.551	1-5	.200	9-15	.600	61	2.2	39-0	11	18	9	6	86	3.1
Soph.	27/0	43-78	.551	2-10	.200	8-21	.381	52	1.9	48-1	26	20	7	13	96	3.6
Junior	14/0	23-42	.548	3-13	.231	16-23	.696	41	2.9	19-0	10	14	6	9	65	4.6
TOTALS	69/0	104-189	.550	6-28	.214	33-59	.559	154	2.2	106-1	47	52	22	28	247	3.6



2018-19 GAME-BY-GAME STATS

				Tota	al	3-Poin	ters	Free th	rows		Rebou	nds								
Opponent	Date	gs	min	fg-fga	pct	3fg-fga	pct	ft-fta	pct	off	def	tot	avg	pf	а	t/o	blk	stl	pts	avg
UMKC	11/08/18		19	1-2	.500	0-1	.000	5-5	1.000	0	0	0	0.0	1	3	0	0	0	7	7.0
GREEN BAY	11/11/18		25	2-4	.500	0-1	.000	7-8	.875	0	1	1	0.5	3	3	1	0	2	11	9.0
vs Oregon	11/15/18		15	1-3	.333	1-1	1.000	4-4	1.000	0	1	1	0.7	4	1	1	0	0	7	8.3
vs Connecticut	11/16/18		29	5-8	.625	0-1	.000	9-11	.818	1	2	3	1.3	3	5	1	0	0	19	11.0
ALABAMA STATE	11/21/18		22	3-4	.750	0-0	.000	3-4	.750	0	1	1	1.2	2	7	2	0	1	9	10.6
PITTSBURGH	11/27/18		20	0-3	.000	0-1	.000	1-2	.500	0	2	2	1.3	3	4	0	0	0	1	9.0
WISCONSIN	11/30/18		22	2-3	.667	0-1	.000	2-2	1.000	0	1	1	1.3	1	1	1	0	0	6	8.6
at Michigan State	12/03/18		19	0-5	.000	0-2	.000	1-3	.333	3	1	4	1.6	3	3	1	0	0	1	7.6
IOWA STATE	12/06/18		21	2-5	.400	0-0	.000	8-8	1.000	1	2	3	1.8	3	5	2	1	0	12	8.1
vs Northern Iowa	12/15/18		19	0-1	.000	0-0	.000	0-0	.000	0	3	3	1.9	0	1	2	0	2	0	7.3
WESTERN CAROLINA	12/18/18		23	1-1	1.000	0-0	.000	7-10	.700	0	3	3	2.0	0	5	2	0	1	9	7.5
BRYANT	12/29/18		12	0-0	.000	0-0	.000	3-4	.750	0	0	0	1.8	3	2	1	1	1	3	7.1
at Purdue	01/03/19		18	0-3	.000	0-1	.000	0-0	.000	1	2	3	1.9	0	3	1	0	0	0	6.5
Totals		0	264	17-42	.405	1-9	.111	50-61	.820	6	19	25	1.9	26	43	15	2	7	85	6.5

SEASON: 19 VS. CONNECTICUT (11/16/18) CAREER: 19 VS. CONNECTICUT (11/16/18)

SEASON: 4 AT MICHIGAN STATE (12/3/18) CAREER: 4 AT MICHIGAN STATE (12/3/18)

SEASON: 7 VS. ALABAMA STATE (11/21/18) CAREER: 7 VS. ALABAMA STATE (11/21/18)

SEASON: 1, 2x, LAST VS. BRYANT (12/29/18) CAREER: 1, 2x, LAST VS. BRYANT (12/29/18)

SEASON: 2, 2x, LAST VS. UNI (12/15/18) CAREER: 2, 2x, LAST VS. UNI (12/15/18)

SEASON: 29 VS. CONNECTICUT (11/16/18) CAREER: 29 VS. CONNECTICUT (11/16/18)

FIELD GOALS MADE

SEASON: 5 vs. CONNECTICUT (11/16/18) CAREER: 5 VS. CONNECTICUT (11/16/18)

FIELD GOALS ATTEMPTED

SEASON: 8 vs. CONNECTICUT (11/16/18) CAREER: 8 VS. CONNECTICUT (11/16/18)

3-POINT FIELD GOALS MADE

SEASON: 1 VS. OREGON (11/15/18) CAREER: 1, 2x, LAST VS. OREGON (11/15/18)

3-POINT FIELD GOALS ATTEMPTED

SEASON: 2 AT MICHIGAN STATE (12/3/18) CAREER: 2 AT MICHIGAN STATE (12/3/18)

FREE THROWS MADE

SEASON: 9 vs. CONNECTICUT (11/16/18) CAREER: 9 vs. CONNECTICUT (11/16/18)

FREE THROWS ATTEMPTED

SEASON: 11 vs. CONNECTICUT (11/16/18) CAREER: 11 VS. CONNECTICUT (11/16/18)

- Iowa is 14-3 in games in which Connor McCaffery has played, dating back to last season
- Leads team in assists (3.0)
- Ranks fifth in the Big Ten in assist-to-turnover-ratio (2.9)
- Made and attempted the second most free throws of any player on the team (50-of-61)
- Tallied a season-best 19 points, bolstered by 9-of-11 at the FT line, in 2K Empire Classic title game vs. Connecticut
- Recorded a personal-high seven assists in victory over Alabama State
- Grabbed a personal-best four rebounds at #10 Michigan State
- Made 8-of-8 free throws down the stretch in win over instate rival Iowa State

	Season	Caree
Scored 10+ Points:	3	3
Scored 15+ Points:	1	1
Scored 20+ Points:	0	0
Had 5+ Assists:	3	3
Had 3+ Blocks:	0	0
Had 3+ Steals:	0	0
Made 3+ 3-Pointers:	0	0
Led Team in Scoring:	0	0
Led Team in Rebounding:	0	0
Led Team in Assists:	6	6
Led Team in Steals:	1	1
Led Team in Blocks:	1	1
Double-Double:	0	0



CAREER	STATS															
YEAR	G/GS	FG-A	PCT	3-PT	PCT	FT-A	PCT	RB	AVG	PF-FO	AS	то	ВК	ST	PTS	AVG
Fresh.	4/0	2-3	.667	1-2	.500	3-4	.750	4	1.0	2-0	7	4	0	2	8	2.0
RS-Fresh.	13/0	17-42	.405	1-9	.111	50-61	.820	25	1.9	26-0	43	15	2	7	85	6.5
TOTALS	17/0	19-45	.422	2-11	.182	53-65	.815	29	1.7	28-0	50	19	2	9	93	5.5





ISAIAH MOSS

RS-Junior • Guard • 6-5 • 208 Chicago, Illinois • Simeon HS



2018-19 GAME-BY-GAME STATS

				1	- 1		1		1				- 1							
				Tota	ı	3-Point	ters	Free th	rows		Rebou	nds								
Opponent	Date	gs	min	fg-fga	pct	3fg-fga	pct	ft-fta	pct	off	def	tot	avg	pf	а	t/o	blk	stl	pts	avg
UMKC	11/08/18	*	15	1-4	.250	1-2	.500	0-0	.000	0	2	2	2.0	1	0	1	0	1	3	3.0
GREEN BAY	11/11/18	*	16	0-5	.000	0-3	.000	3-4	.750	0	1	1	1.5	1	2	2	0	1	3	3.0
vs Oregon	11/15/18	*	17	2-5	.400	2-5	.400	2-2	1.000	0	3	3	2.0	2	2	1	0	0	8	4.7
vs Connecticut	11/16/18	*	17	2-6	.333	2-3	.667	2-2	1.000	0	1	1	1.8	3	0	2	0	1	8	5.5
ALABAMA STATE	11/21/18	*	20	6-9	.667	3-4	.750	0-0	.000	0	2	2	1.8	0	0	0	0	2	15	7.4
PITTSBURGH	11/27/18	*	16	0-3	.000	0-2	.000	4-4	1.000	1	0	1	1.7	4	1	4	1	1	4	6.8
WISCONSIN	11/30/18	*	12	1-5	.200	0-3	.000	0-0	.000	0	1	1	1.6	2	1	1	0	0	2	6.1
at Michigan State	12/03/18	*	33	4-8	.500	2-3	.667	3-3	1.000	1	0	1	1.5	1	3	2	0	1	13	7.0
IOWA STATE	12/06/18	*	31	8-12	.667	4-5	.800	0-0	.000	0	7	7	2.1	3	2	1	0	2	20	8.4
vs Northern Iowa	12/15/18	*	21	1-4	.250	0-3	.000	2-2	1.000	0	4	4	2.3	1	4	0	0	1	4	8.0
WESTERN CAROLINA	12/18/18	*	24	3-8	.375	1-4	.250	2-2	1.000	0	0	0	2.1	3	4	1	2	0	9	8.1
SAVANNAH STATE	12/22/18	*	25	6-10	.600	2-5	.400	1-2	.500	1	3	4	2.3	2	6	1	1	1	15	8.7
BRYANT	12/29/18	*	26	3-7	.429	1-3	.333	0-0	.000	0	4	4	2.4	2	2	1	0	1	7	8.5
at Purdue	01/03/19	*	31	5-9	.556	1-3	.333	2-2	1.000	0	0	0	2.2	2	2	3	0	0	13	8.9
Totals		14	304	42-95	.442	19-48	.396	21-23	.913	3	28	31	2.2	27	29	20	4	12	124	8.9

POINTS

SEASON: 20 VS. IOWA STATE (12/6/18) CAREER: 32 AT MINNESOTA (2/21/18)

REBOUNDS

SEASON: 7 vs. IOWA STATE (12/6/18) CAREER: 7 vs. IOWA STATE (12/6/18)

SEASON: 6 VS. SAVANNAH STATE (12/22/18) CAREER: 6 VS. SAVANNAH STATE (12/22/18)

SEASON: 2 VS. WESTERN CARO. (12/18/18) CAREER: 2, 4x, LAST VS. WESTERN CARO. (12/18/18)

SEASON: 2, 2x, LAST VS. IOWA STATE (12/6/18) CRAEER: 5 VS. INDIANA (3/9/17)

SEASON: 33 AT MICHIGAN STATE (12/3/18) CAREER: 37 AT NEBRASKA (1/5/17)

FIELD GOALS MADE

SEASON: 8 VS. IOWA STATE (12/6/18) CAREER: 12 AT MINNESOTA (2/21/18)

FIELD GOALS ATTEMPTED

SEASON: 12 VS. IOWA STATE (12/6/18) CAREER: 18 AT MINNESOTA (2/21/18)

3-POINT FIELD GOALS MADE

SEASON: 4 vs. IOWA STATE (12/618) CAREER: 5 vs. STETSON (12/5/16)

3-POINT FIELD GOALS ATTEMPTED

SEASON: 5, 3x, LAST VS. SAVANNAH ST. (12/22/18) CAREER: 9, 3x, LAST VS. SOUTHERN (12/10/17)

FREE THROWS MADE

SEASON: 4 VS. PITTSBURGH (11/27/18) CAREER: 10 VS. LOUISIANA (11/20/17)

FREE THROWS ATTEMPTED

SEASON: 4, 2x, LAST VS. PITTSBURGH (11/11/18) CAREER: 10 VS. LOUISIANA (11/20/17)

- Missed only two free throws this season (21-of-23)
- Scored eight points in each of Iowa's two victories at 2K Empire Classic in New York City
- Scored 18 first-half points en route to a season-high 20 points with four 3-pointers made in win over Iowa State
- Grabbed a career-high seven rebounds in win over Iowa State
- Third on team with .396 (19-of-48) 3-point field goal percentage
- Dished out a career-high six assists in win over Savannah State

	Season	Career
Scored 10+ Points:	5	33
Scored 15+ Points:	3	16
Scored 20+ Points:	1	5
Had 5+ Assists:	1	4
Had 3+ Blocks:	0	0
Had 3+ Steals:	0	2
Made 3+ 3-Pointers:	2	13
Led Team in Scoring:	0	5
Led Team in Rebounding:	0	0
Led Team in Assists:	2	5
Led Team in Steals:	2	13
Led Team in Blocks:	1	13
Double-Double:	0	0



CAREER	STATS															
YEAR	G/GS	FG-A	PCT	3-PT	PCT	FT-A	PCT	RB	AVG	PF-FO	AS	то	ВК	ST	PTS	AVG
Fresh.	34/28	84-204	.412	29-81	.358	23-31	.742	55	1.6	42-1	29	36	13	19	220	6.5
Soph.	33/33	129-307	.420	49-127	.386	58-66	.879	74	2.2	46-0	62	41	7	22	365	11.1
Junior	14/14	42-95	.442	19-48	.396	21-23	.913	31	2.2	27-0	29	20	4	12	124	8.9
TOTALS	81/75	255-606	.421	97-256	.379	102-120	.850	160	2.0	115-1	120	97	24	53	709	8.8







2018-19 GAME-BY-GAME STATS

				Tota		3-Point	ers	Free th	rows		Rebou	nds								
Opponent	Date	gs	min	fg-fga	pct	3fg-fga	pct	ft-fta	pct	off	def	tot	avg	pf	а	t/o	blk	stl	pts	avg
UMKC	11/08/18		1	0-0	.000	0-0	.000	0-0	.000	0	0	0	0.0	0	0	0	1	0	0	0.0
vs Oregon	11/15/18		6	0-0	.000	0-0	.000	0-0	.000	3	0	3	1.5	0	1	0	1	0	0	0.0
ALABAMA STATE	11/21/18		16	0-3	.000	0-2	.000	1-2	.500	0	2	2	1.7	3	0	1	0	0	1	0.3
at Michigan State	12/03/18		4	0-0	.000	0-0	.000	3-4	.750	1	0	1	1.5	2	0	0	0	0	3	1.0
vs Northern Iowa	12/15/18		6	0-0	.000	0-0	.000	0-0	.000	0	0	0	1.2	0	0	1	0	0	0	8.0
SAVANNAH STATE	12/22/18		20	4-5	.800	0-0	.000	2-5	.400	1	2	3	1.5	2	2	1	0	2	10	2.3
at Purdue	01/03/19		2	0-0	.000	0-0	.000	0-0	.000	0	0	0	1.3	3	0	0	0	0	0	2.0
Totals		0	55	4-8	.500	0-2	.000	6-11	.545	5	4	9	1.3	10	3	3	2	2	14	2.0

POINTS

SEASON: 10 VS. SAVANNAH STATE (12/22/18) CAREER: 10 VS. SAVANNAH STATE (12/22/18)

SEASON: 3, 2x, LAST VS. SAVANNAH ST. (12/22/18) CAREER: 3, 2x, LAST VS. SAVANNAH ST. (12/22/18)

SEASON: 2 VS. SAVANNAH STATE (12/22/18) CAREER: 2 VS. SAVANNAH STATE (12/22/18)

SEASON: 1, 2x, LAST VS. OREGON (11/15/18) CAREER: 1, 2x, LAST VS. OREGON (11/15/18)

SEASON: 2 VS. SAVANNAH STATE (12/22/18) CAREER: 2 VS. SAVANNAH STATE (12/22/18)

SEASON: 20 VS. SAVANNAH STATE (12/22/18) CAREER: 20 VS. SAVANNAH STATE (12/22/18)

FIELD GOALS MADE

SEASON: 4 VS. SAVANNAH STATE (12/22/18) CAREER: 4 vs. SAVANNAH STATE (12/22/18)

FIELD GOALS ATTEMPTED

SEASON: 5 VS. SAVANNAH STATE (12/22/18) CAREER: 5 VS. SAVANNAH STATE (12/22/18)

3-POINT FIELD GOALS MADE

SEASON: ---CAREER: ---

3-POINT FIELD GOALS ATTEMPTED

SEASON: 2 VS. ALABAMA STATE (11/21/18) CAREER: 2, 2x, LAST VS. ALABAMA STATE (11/21/18)

FREE THROWS MADE

SEASON: 3 AT MICHIGAN STATE (12/3/18) CAREER: 3 AT MICHIGAN STATE (12/3/18)

FREE THROWS ATTEMPTED

SEASON: 5 VS. SAVANNAH STATE (12/22/18) CAREER: 5 VS. SAVANNAH STATE (12/22/18)

- Non-scholarship athlete
- Played six meaningful minutes, grabbing three offensive rebounds, blocking one shot and collecting an assist in win over #13 Oregon at 2K Empire Classic game in New York City
- Posted career highs in minutes (20), points (10), assists (2), steals (2), and field goals made and attempted (4of-5) in win over Savannah State

	Season	Caree
Scored 10+ Points:	0	0
Scored 15+ Points:	0	0
Scored 20+ Points:	0	0
Had 5+ Assists:	0	0
Had 3+ Blocks:	0	0
Had 3+ Steals:	0	0
Made 3+ 3-Pointers:	0	0
Led Team in Scoring:	0	0
Led Team in Rebounding:	0	0
Led Team in Assists:	0	0
Led Team in Steals:	1	1
Led Team in Blocks:	1	1
Double-Double:	0	0



CAREER STATS																
YEAR	G/GS	FG-A	PCT	3-PT	PCT	FT-A	PCT	RB	AVG	PF-FO	AS	то	ВК	ST	PTS	AVG
Fresh.	8/0	1-5	.200	0-4	.000	0-0	.000	1	0.1	2-0	0	1	0	2	2	0.3
Soph.	7/0	4-8	.500	0-2	.000	6-11	.545	9	1.3	10-0	3	3	2	2	14	2.0
TOTALS	15/0	5-13	.385	0-6	.000	6-11	.545	10	0.7	12-0	3	4	2	4	16	1.1





BRYANT

at Purdue

Totals

Rebounds Total 3-Pointers Free throws Opponent Date fa-faa 3fq-fqa ft-fta 11/08/18 **UMKC** 28 15 15.0 5-10 .500 4-6 .667 1-2 .500 4 4.0 0 0 11/11/18 * **GREEN BAY** 10 12.5 31 3-6 .500 0-2 .000 4-4 1.000 5.5 vs Oregon 11/15/18 27 1-6 .167 1-4 .250 1-2 .500 3 4.7 0 3 0 9.7 vs Connecticut 11/16/18 19 0-2 .000 0-1 000 1-2 500 4.8 1 7.5 ALABAMA STATE 11/21/18 20 6-7 857 2-3 667 6-7 857 48 3 0 0 20 10.0 **PITTSBURGH** 11/27/18 34 7-13 .538 4-8 500 0-0 000 5.8 18 11.3 WISCONSIN 11/30/18 3-11 .273 1-4 .250 1.000 at Michigan State 12/03/18 23 2-5 .400 0-1 .000 4-7 .571 8 10.5 IOWA STATE 12/06/18 2-5 .400 vs Northern Iowa 12/15/18 18 4-5 .800 2-3 .667 0-1 .000 0 WESTERN CAROLINA 12/18/18 3-6 .500 1-3 1.000 24 11.3 SAVANNAH STATE 12/22/18 19 8-10 .800 5-7 .714 3-4 .750 3 4 4.6 0 1 0 0 1

.200 3-6

.500 0-0

.436 30-44 .500

.000

.682

2

5 4.6

4.6

2 0 0

0

64 4.6 26 12 20 5 9 154 11.0

10 11.2

SEASON: 24 VS. SAVANNAH STATE (12/22/18)

REBOUNDS

SEASON: 11 vs. PITTSBURGH (11/27/18)

ASSISTS

SEASON: 3 VS. ALABAMA STATE (11/21/18)

SEASON: 2 VS. PITTSBURGH (11/27/18)

SEASON: 2, 2x, LAST AT MICHIGAN STATE (12/3/18)

SEASON: 34 vs. PITTSBURGH (11/27/18)

FIELD GOALS MADE

SEASON: 8 vs. SAVANNAH STATE (12/22/18)

FIELD GOALS ATTEMPTED

SEASON: 13 vs. PITTSBURGH (11/27/18)

3-POINT FIELD GOALS MADE

SEASON: 5 VS. SAVANNAH STATE (12/22/18)

3-POINT FIELD GOALS ATTEMPTED

SEASON: 8 VS. PITTSBURGH (11/27/18)

FREE THROWS MADE

SEASON: 6 VS. ALABAMA STATE (11/21/18)

FREE THROWS ATTEMPTED

SEASON: 7, 2x, LAST AT MICHIGAN STATE (12/3/18)

- Reached double figures in eight of nine home games
- Scored a team-best 15 points, bolstered by 4-of-6 shooting from 3-point range, in season opening win over UMKC
 - Recorded first career double-double (18 points, 11 rebounds) on 7-of-13 shooting (4-8 3-pt FG) in win over Pittsburgh in ACC/Big Ten Challenge
 - Scored a personal-best 24 points (8-10 FG, 5-7 3-pt FG, 3-4 FT) in 19 minutes in win over Savannah State
 - Leads team in 3-point field goal percentage (.436, 24-of-55)
 - Tied for third on the team in rebounding (4.6)

12/29/18

01/03/19

27

347

3-7

50-101

.429 1-5

375

.495 24-55

PRODUCTION TRACKER

	Season	Career
Scored 10+ Points:	8	8
Scored 15+ Points:	4	4
Scored 20+ Points:	2	2
Had 5+ Assists:	0	0
Had 3+ Blocks:	0	0
Had 3+ Steals:	0	0
Made 3+ 3-Pointers:	3	3
Led Team in Scoring:	3	3
Led Team in Rebounding:	3	3
Led Team in Assists:	0	0
Led Team in Steals:	3	3
Led Team in Blocks:	2	2
Double-Double:	0	0



CAREER STATS

																_
YEAR	G/GS	FG-A	PCT	3-PT	PCT	FT-A	PCT	RB	AVG	PF-FO	AS	то	ВК	ST	PTS	AVG
Fresh	1/1/1/	50-101	105	24-55	136	30-44	682	64	16	26-0	12	20	5	a	15/	11 0







GAME-BY-GAME RESULTS

(Overall:	11-3	Big Ten:	0-3	Home:	8-1	Away:	0-2	Neutral:	3-0
	Date	Opponent		Result	Attend.	Top Scor	er		Top Rebounder	
	Nov. 8	UMKC		W, 77-63	9,317	Joe Wies	skamp, 15		Tyler Cook, 9	
	Nov. 11	Green Bay		W, 93-82	10,597	Garza/Co	ook, 17		Joe Wieskamp, 7	
٨	Nov. 15	vs. #13 Orego	on	W, 77-69	14,417	Jordan B	ohannon, 16		Tyler Cook, 10	
٨	Nov. 16	vs. Connection	cut	W, 91-72	10,909	Tyler Co	ok, 26		Cook, Baer, 8	
	Nov. 21	Alabama State		W, 105-78	12,939	Luka Garza, 22			Joe Wieskamp, 5	
\$	Nov. 27	Pittsburgh		W, 69-68	10,158	Joe Wies	skamp, 18		Joe Wieskamp,11	
*	Nov. 30	#22 Wiscons	in	L, 66-72	15,056	Tyler Co	ok, 19		Tyler Cook, 15	
*	Dec. 3	at #10 Michig	gan State	L, 68-90	14,797	Tyler Co	ok, 15		Luka Garza, 15	
+	Dec. 6	Iowa State		W, 98-84	13,414	Tyler Co	ok, 26		Tyler Cook, 11	
#	Dec. 15	vs. Northern	Iowa	W, 77-54	12,236	Garza/Co	ook, 17		Tyler Cook, 13	
	Dec. 18	Western Card	olina	W, 78-60	9,642	Tyler Co	ok, 18		Luka Garza, 6	
	Dec. 22	Savannah Sta	ate	W, 110-64	13,444	Joe Wies	skamp, 24		Ryan Kriener, 9	
	Dec. 29	Bryant		W, 72-67	13,726	Tyler Co	ok, 19		Tyler Cook, 12	
*	Jan. 3	at Purdue		L, 70-86	13,701	Tyler Co	ok, 24		Tyler Cook, 6	

^{^ - 2}K Empire Classic -- New York City

^{% -} Big Ten Tournament -- Chicago

Attendance Summary	Games	Totals	Average
Home	9	108,293	12,033
Away	2	28, 498	14,249
Neutral	3	37,472	12,491
Totals	14	160,562	12,447





^{\$ -} ACC/Big Ten Challenge

^{+ -} Iowa Corn Cy-Hawk Series

^{# -} The Hy-Vee Classic -- Des Moines, Iowa

^{* -} Big Ten Conference Game



GAME-BY-GAME STATISTICS

Team	Score	FG-A	PCT	3-PT. FG	PCT	FT-FTA	PCT	REB	PF	AST	то	BLK	STL
at Iowa	77	21-47	.447	7-25	.280	28-38	.737	38	15	15	16	6	3
UMKC	63	23-64	.359	9-27	.333	8-12	.667	36	27	10	12	0	11
at Iowa	93	27-53	,509	5-18	.278	34-45	.756	38	15	16	17	4	10
Green Bay	82	32-69	.464	7-26	.269	11-16	.688	32	30	17	20	2	9
Iowa	77	19-52	.365	10-29	.345	29-33	.879	45	20	13	14	3	6
vs. #13 Oregon	69	23-64	.359	6-19	.316	17-24	.708	35	24	14	9	6	<u>8</u> 5
Iowa	91	29-57	.509	4-13	.308	29-37	.784	43	15	14	18	2	5
vs. Connecticut	72	29-69	.420	4-26	.154	10-15	.667	31	24	10	15	0	11
at Iowa	105	36-61	.590	9-23	.391	24-29	.828	30	13	20	8	5	8
Alabama State	78	33-73	.452	10-29	.345	2-8	.250	40	19	19	18	1	3
at Iowa	69	19-52	.365	12-31	.387	19-28	.679	36	18	12	14	4	11
Pitt	68	26-55	.473	8-19	.421	8-13	.615	37	23	13	17	2	<u>5</u>
at Iowa	66	23-59	.390	6-24	.250	14-19	.737	38	16	9	11	4	2
#22 Wisconsin	72	27-56	.482	8-24	.333	10-14	.714	32	24	13	9	1	<u>5</u>
Iowa	68	21-64	.328	6-22	.273	20-30	.667	37	23	13	11	3	7
at #10 Michigan Sta	te 90	31-60	.517	3-12	.250	25-32	.781	44	25	28	8	6	7
at Iowa	98	35-61	.574	9-18	.500	19-23	.826	44	21	21	18	2	3
Iowa State	84	30-64	.469	6-23	.261	18-29	.621	24	21	14	11	2	11
Iowa	77	29-54	.537	10-25	.400	9-14	.643	36	14	18	12	1	6
vs. Northern Iowa	54	20-55	.364	6-29	.207	8-15	.533	28	16	12	12	0	3
at Iowa	78	23-49	.469	5-18	.278	27-37	.730	26	13	15	10	8	10
Western Carolina	60	21-43	.488	7-16	.438	11-18	.611	30	24	11	26	0	4
at Iowa	110	39-70	.557	19-42	.452	13-22	.591	45	10	30	6	2	8
Savannah State	64	25-68	.368	9-33	.273	5-9	.556	36	17	16	16	1	3
at Iowa	72	21-46	.457	9-25	.360	21-31	.677	32	13	16	9	7	6
Bryant	67	25-58	.431	10-26	.385	7-12	.583	32	23	10	13	0	3
Iowa	70	24-50	.480	6-17	.353	16-19	.842	25	15	15	14	4	3
at Purdue	86	33-62	.532	9-24	.375	11-12	.917	28	18	22	7	3	4







SEASON & CAREER BESTS/THE LAST TIME...

Season Bests

Player	Points	3-Pointers	Rebounds	Assists	Blocks	Steals
Austin Ash	9, Savannah State	3, Savannah State	1, three times	2, Savannah State		1, Savannah State
Michael Baer	3, twice	1, Savannah State	2, Savannah State			
Nicholas Baer	16, Pitt	4, Iowa State	8, UConn	3, twice	5, Bryant	3, Western Carolina
Jordan Bohannon	18, Savannah State	6, Savannah State	4, three times	8, Oregon		6, Pitt
Tyler Cook	26, twice		15, Wisconsin	6, Bryant	3, UMKC	3, Green Bay
Maishe Dailey	11, UMKC	1, six times	5, Savannah State	3, twice		1, four times
Luka Garza	22, twice	2, three times	9, Michigan State	3, Michigan State	3, Green Bay	2, three times
Niko Hobbs	5, Savannah State	1, Savannah State	1, Savannah State	2, Savannah State		
Ryan Kriener	11, Oregon	1, three times	9, Savannah State	4, Savannah State	2, Alabama State	2, Pitt
Connor McCaffery	19, UConn	1, Oregon	4, Michigan State	7, Alabama State	1, twice	2, Green Bay
Isaiah Moss	20, Iowa State	4, Iowa State	7, Iowa State	6, Savannah State	2, Western Carolina	2, twice
Cordell Pemsl	8, Iowa State		6, Iowa State	1, twice	1, Iowa State	
Riley Till	10, Savannah State		3, twice	2, Savannah State	1, twice	2, Savannah State
Joe Wieskamp	24, Savannah State	5, Savannah State	11, Pitt	3, Alabama State	2, Pitt	2, twice

Career Bests

Player	Points	3-Pointers	Rebounds	Assists	Blocks	<u>Steals</u>
Austin Ash	9, Savannah St., '18	3, Savannah St., '18	3 1, three times	2, Savannah St., '18		1, Savannah St., '18
Michael Baer	3, twice	1, Savannah St., '18	3 2, Savannah St., '18			
Nicholas Baer	20, Penn State, '17	4, four times	14, Drake, '17	6, Savannah St, '16	6, twice	5, Drake, '17
Jordan Bohannon	30, UAB, '17	8, Maryland, '17	6, Colorado, '17	13, TCU, '17	1, Nebraska '17	6, Pitt, '18
Tyler Cook	29, UAB, '17	1, three times	15, Wisconsin '18	6, twice	3, twice	3, three times
Maishe Dailey	16, Colorado, '17	3, twice	7, Delaware St, '16	6, Minnesota, '18	1, three times	2, twice
Luka Garza	25, NIU, '17	3, NIU, '17	16, Wisconsin, '18	3, five times	5, NIU, '17	3, Drake, '17
Niko Hobbs	5, Savannah St., '18	1, Savannah St., '18	3 1, Savannah St., '18	2, Savannah St., '18		
Ryan Kriener	15, Minnesota, 18'	1, six times	9, Savannah St., '18	4, twice	3, twice	2, five times
Connor McCaffery	19, UConn, '18	1, twice	4, Michigan St., '18	7, Alabama St., '18	1, twice	2, Green Bay, '18
Isaiah Moss	32, Minnesota, '18	5, Stetson, '16	7, Iowa State, '18	6, Savannah St., '18	2, four times	5, Indiana, '17
Jack Nunge	18, Ohio State, '18	3, Grambling St, '17	8, Iowa State, '17	4, twice	4, Southern, '17	4, Chicago St, '17
Cordell Pemsl	21, Stetson, '16		14, Virginia Tech, '17	6, Virginia Tech, '17	3, Rutgers, '17	4, South Dakota, '17
Riley Till	10, Savannah St., '18	3	3, twice	2, Savannah St., '18	1, three times	2, Savannah St., '18
Joe Wieskamp	24, Savannah St., '18	3 5, Savannah St., '18	3 11, Pitt, '18	3, Alabama St., '18	2, Pitt, '18	2, twice

The Last Time a Player . . .

Had 30 or more points

Iowa -- 32, Isaiah Moss at Minnesota, 2/21/18 Opponent -- 31, Kipper Nichols, Illinois, 2/28/18

Made at least 90% of his FGA (10 att.)

Iowa -- .900 (9-10), Aaron White vs. Md.-Eastern Shore, 11/14/13 Opponent -- .900 (9-10), Mike Watkins, Penn State, 2/3/18

Made 100% of his FTA (10 att.)

Iowa -- 1.000 (10-10), Jordan Bohannon at Illinois 1/11/18 Opponent -- 1.000 (12-12), Bonzie Colson, Notre Dame, 11/29/16

Had 15 or more rebounds

Iowa -- 15, Tyler Cook vs. Wisconsin, 11/30/18 Opponent --17, Jordan Murphy, Minnesota 1/30/18

Had 10 or more assists

Iowa -- 10, Jordan Bohannon vs. Minnesota, 1/30/18 Opponent -- 10, Nick Weiler-Babb, Iowa State, 12/7/17

Had 5 or more blocks

Iowa -- 5, Nicholas Baer vs. Bryant, 12/29/18 Opponent -- 5, Bol Bol, Oregon, 11/15/18

Had 5 or more steals

Iowa -- 6, Jordan Bohannon vs. Pitt, 11/27/18 Opponent -- 5, Jordan Murphy, Minnesota, 2/21/18

The Last Time a Team . . .

Scored 100 or more points

Iowa -- 110 vs. Savannah St., 12/22/18 Opponent -- 101 by Minnesota, 2/8/17

Scored 40 or fewer points

Iowa -- 40 at Wisconsin, 3/3/10 Opponent -- 39 by UNC Wilmington, 11/8/13

Won an overtime game

Iowa -- 104-97 (OT) at Illinois, 1/11/18 Opponent -- 77-71 (OT) by Michigan, 3/1/18

Made at least 60% of its FGA (20 att.)

Iowa -- .600 (30-50) vs. UAB, 11/22/17 Opponent -- .603 (35-58) by Indiana, 3/9/17

Made at least 50% of its 3-pt. FGA (8 att.)

Iowa -- .500 (9-18) vs. Iowa State, 12/6/18 Opponent -- .520 (13-25) by Northwestern, 2/25/18

Made at least 90% of its FTA (10 att.)

Iowa -- 1.000 (13-13) at Purdue, 12/28/16 Opponents -- .917 (11-12) by Purdue, 1/3/18







SEASON HIGHS & LOWS/SPECIALITY STATS

CATEGORY			IOWA		OPPONENTS
<u>Points</u>	High	110	Savannah State	90	Michigan State
	Low	66	Wisconsin	54	Northern Iowa
FG Made	High	39	Savannah State	33	Alabama State/Purdue
	Low	19	Oregon/Pitt	20	Northern Iowa
FG Att.	High	70	Savannah State	73	Alabama State
	Low	46	Bryant	43	Western Carolina
FG%	High	.590	Alabama State	.532	Purdue
	Low	.328	Michigan State	.359	UMKC/Oregon
3FG Made	High	19	Savannah State	10	Alabama State/Bryant
	Low	4	UConn	3	Michigan State
3FG Att.	High	42	Savannah State	33	Savannah State
	Low	13	UConn	12	Michigan State
3FG%	High	.500	Iowa State	.438	Western Carolina
	Low	.250	Green Bay	.154	UConn
<u>FTM</u>	High	34	Green Bay	25	Michigan State
	Low	9	Northern Iowa	2	Alabama State
<u>FTA</u>	High	45	Green Bay	32	Michigan State
	Low	14	Northern Iowa	8	Alabama State
FT% (min. 10)	High	.879	Oregon	.917	Purdue
	Low	.591	Savannah State	.250	Alabama State
Off. Reb.	High	21	Michigan State	17	Alabama State
	Low	4	Alabama State	5	Wisconsin
Def. Reb.	High	35	Savannah State	30	Pitt
	Low	16	Michigan State	11	Iowa State
Total Reb.	High	45	Oregon/Savannah State	44	Michigan State
	Low	25	Purdue	24	Iowa State
<u>Assists</u>	High	30	Savannah State	28	Michigan State
	Low	9	Wisconsin	10	UMKC/UConn/Bryant
<u>Steals</u>	High	11	Pitt	11	UMKC/UConn/Iowa State
	Low	2	Wisconsin	3	four teams
<u>Blocks</u>	High	8	Western Carolina	6	Oregon/Michigan State
	Low	1	Northern Iowa	0	five teams
<u>Turnovers</u>	High	18	UConn/Iowa State	26	Western Carolina
	Low	6	Savannah State	7	Purdue
<u>Fouls</u>	High	23	Michigan State	30	Green Bay
	Low	10	Savannah State	16	Northern Iowa

		Pts. Off	Pts. in	2nd	Bench
		TO's	Paint	Chance	Point
<u>Date</u>	Opponent				
11/8	UMKC	11	22	12	27
11/11	Green Bay	17	42	16	33
11/15	vs. #13 Oregon	8	16	16	28
11/16	vs. Connecticut	13	44	20	27
11/21	Alabama State	29	52	6	32
11/27	Pitt	9	14	9	21
11/30	#22 Wisconsin	7	26	15	15
12/3	at #10 Mich State	11	20	16	14
12/6	Iowa State	11	42	21	34
12/15	vs. Northern Iowa	13	26	11	20
12/18	Western Carolina	28	34	10	22
12/22	Savannah State	23	34	13	33
12/29	Bryant	17	22	15	7
1/3	at Purdue	4	30	11	10
AVG.		14.4	31.0	13.6	16.6

IOWA AND OPPONENT INDIVIDUAL HIGH PERFORMANCES

CATEGORY		IOWA		OPPONENTS
<u>Points</u>	26	Tyler Cook vs. UConn/Iowa State	26	Nick Ward (Michigan State)
Field Goals Made	12 (12-16)	Tyler Cook vs. Iowa State	10 (10-10)	Jalen Adams (UConn)
Field Goals Attempted	16	Tyler Cook vs. Iowa State/Purdue	20 (9-20)	Adam Grant (Bryant)
Field Goal Percentage (min. 5 made)	1.000 (8-8)	Luka Garza vs. Alabama State	1.000 (10-10)	Nick Ward (Michigan State)
3-Point Field Goals Made	6	Jordan Bohannon vs. Savannah State	5	Ehab Amin (Oregon)/Adam Grant (Bryant)
3-Point Field Goals Attempted	14 (6-14)	Jordan Bohannon vs. Savannah State	12	Adam Grant (Bryant)
3-Point Field Goals Pct. (min. 5 made)	.429 (6-14)	Jordan Bohannon vs. Savannah State	.625 (5-8)	Ehab Amin (Oregon)
Free Throws Made	9	four times	7 (7-8)	Kenny Goins (Michigan State)
Free Throws Attempted	13 (9-13)	Tyler Cook vs. Bryant	11 (6-11)	Nick Ward (Michigan State)
Free Throw Pct. (min. 7 made)	1.000 (8-8)	Connor McCaffery vs. Iowa State	.875 (7-8)	Kenny Goins (Michigan State)
Offensive Rebounds	7	Tyler Cook vs. Iowa State	10	Fausto Pichardo (Alabama State)
Defensive Rebounds	11	Tyler Cook vs. UNI	12	Kenny Goins (Michigan State)
Total Rebounds	15	Tyler Cook vs. Wisconsin	14	Goins (Michigan State) / Dotson (Savannah State)
<u>Assists</u>	7	Two players	12	Cassius Winston (Michigan State)
<u>Steals</u>	6	Jordan Bohannon vs. Pitt	4	Tarin Smith (UConn)
Blocks	5	Nicholas Baer vs. Bryant	4	Bol (Oregon)/Tillman (Michigan State)
Turnovers	6	Tyler Cook vs. Green Bay	6	Johnson (Pitt)/Dotson (Western Carolina)





2018-19 IOWA RECORD WHEN...

When playing at home: When playing on the road: When playing on a neutral court:	0-2 When	leading at the h trailing at the hatied at the half:	alf: 1-2	When wearing When wearing When wearing When wearing	Black: Gold:	7-0 1-2 1-1 2-0
When lowa scores 100 points or more When lowa scores 90-99 points: When lowa scores 80-89 points: When lowa scores 70-79 points: When lowa scores under 70 points:	:	2-0 3-0 0-0 5-1 1-2	lowa field goal per lowa 3-point per lowa 3-point per lowa free throw p		244-498 122-277 82-224 36-106 199-272 103-133	.490 .440 .366 .340 .732
When opponent scores 100 points or When opponent scores 90-99 points: When opponent scores 80-89 points: When opponent scores 70-79 points:	more:	0-0 0-1 2-1 2-1	On Sunday: On Monday: On Tuesday:	1-0 0-1 2-0		
When opponent scores 60-69 points: When opponent scores fewer than 60		6-0 1-0	On Wednesday: On Thursday: On Friday:	1-0 3-1 1-1		
When lowa shoots at least 50% from the When lowa shoots less than 50% from When opponent shoots at least 50% for When opponent shoots less than 50% When lowa has higher FG% than oppound the opponent has higher FG%: When FG% is equal:	n the field: rom the field: ofrom the field:	6-0 5-3 0-2 11-1 9-0 2-3 0-0	On Saturday: On BTN: On CBS: On ESPN: On ESPN2: On ESPNU: On BTN Plus: On FS1 On CBS SN:	3-0 3-2 0-0 0-0 2-0 2-0 3-0 1-1 0-0		
When lowa outrebounds opponent: When opponent has more rebounds: When rebounds are equal:		7-1 3-2 1-0	On NBC SN: truTV:	0-0 0-0		
When lowa shoots at least 80% from the When lowa shoots less than 80% from When opponent shoots at least 80% for When opponent shoots less than 80% When lowa shoots more free throws the When opponent shoots more free throws attempts are equal When lowa has higher FT% than opponent has higher FT%: When FT% is equal:	n the line: rom the line: from the line: than opponent: ows:	2-1 9-2 0-1 11-2 9-2 2-1 0-0 11-1 0-2 0-0	Fewest Points, Fir Most Points Allow Fewest Points, Second Fewest Points, Second Fewest Points Allow Fewest Points Allow Fewest Points Allow Largest Halftime A	Half: 68 vs. Alabama S est Half: 27 vs. Wiscon ved, First Half: 46 by G wed, First Half: 18 by N and Half: 53 vs. Iowa S cond Half: 29 vs. Pitt/ ved, Second Half: 47 b bwed, Second Half: 22 advantage: 31 vs. Alaba Deficit: 10 vs. Michiga	sin Green Bay/Pit Jorthern Iowa State 'Bryant oy Michigan S 2 by Pitt ama State	1
When Iowa shoots at least 50% from 3 When Iowa shoots less than 50% from When opponent shoots at least 50% f When opponent shoots less than 50% When Iowa has a higher 3-point FG% When opponent has a higher 3-point When 3-point FG% is equal:	n 3-point range: rom 3-point range: from 3-point rang than opponent:		1-0 10-3 0-0 11-3 7-1 4-2 0-0			
When lowa has more assists than opp When opponent has more assists: When assists are equal:	onent:		8-0 3-3 0-0			
When Iowa has fewer turnovers than When opponent has fewer turnovers: When turnovers are equal: When Iowa has more steals than oppowent has more steals: When steals are equal:			6-0 4-3 1-0 7-0 4-2 0-1			









UNDER McCAFFERY... IOWA RECORD WHEN...

When playing at home: When playing on the road: When playing on a neutral court:	29-58 Whe	en leading at the en trailing at the en tied at the ha	half: 19-86	When wearing When wearing When wearing When wearing	Black: Gold:	105-38 37-75 18-9 2-0
When Iowa scores 100 points or mo When Iowa scores 90-99 points: When Iowa scores 80-89 points: When Iowa scores 70-79 points: When Iowa scores under 70 points:	re:	9-0 29-5 46-13 52-33 26-72	Iowa field goal p Iowa 3-point per Iowa 3-point per Iowa free throw	ercentage at home: ercentage on road: centage at home: centage on road: percentage at home: percentage on road:	4017-8678 3386-7876 1010-2794 834-2467 2627-3677 1893-2647	.463 .430 .361 .338 .714
When opponent scores 100 points of When opponent scores 90-99 points when opponent scores 80-89 points When opponent scores 70-79 points When opponent scores 60-69 points When opponent scores fewer than 60 points of the few points when opponent scores fewer than 60 points of the few poin	: : : :	0-4 3-19 7-32 40-43 54-23 58-2	On Sunday: On Monday: On Tuesday: On Wednesday: On Thursday:	29-20 10-5 25-18 17-20 23-27		
When Iowa shoots at least 50% from When Iowa shoots less than 50% from When opponent shoots at least 50% When opponent shoots less than 50% When Iowa has higher FG% than opp When opponent has higher FG%:	m the field: from the field: % from the field:	54-13 108-110 3-51 17-72 18-21 19-99	On Friday: On Saturday: On BTN: On CBS: On ESPN: On ESPN2:	18-11 38-21 65-62 1-2 10-16 15-16		
When FG% is equal: When lowa outrebounds opponent: When opponent has more rebounds When rebounds are equal:	:	2-2 121-50 37-67 4-6	On ESPNU: On FS1 On Mediacom: On CBS SN: ON NBC SN: truTV:	16-9 3-2 12-0 1-3 2-1 1-0		
When lowa shoots at least 80% from When lowa shoots less than 80% from When opponent shoots at least 80% When opponent shoots less than 80 When lowa shoots more free throws When opponent shoots more free the When free throws attempts are equal when lowa has higher FT% than opponent has higher FT%: When FT% is equal:	m the line: from the line: % from the line: s than opponent: nrows: al:	40-24 122-97 29-25 134-97 134-53 22-66 6-4 109-54 50-66 3-3	Fewest Points, Fi Most Points Allo Fewest Points, Sec Fewest Points, Se Most Points Allo Fewest Points All Largest Halftime	t Half: 68 vs. Alabama S rst Half: 14 vs. Indiana wed, First Half: 55 vs. owed, First Half: 12 vs. ond Half: 63 at Minne econd Half: 15 vs. Nor wed, Second Half: 61 lowed, Second Half: 10 Advantage: 37 vs. Ark Deficit: 31 vs. Purdue	a, '13 Michigan Stat UNC Wilming sota, '18 thern Iowa, '1 at Oregon, '12 6 vs. UNI, '10 ansas-Pine Blu	gton, '13 14 2
When lowa shoots at least 50% from When lowa shoots less than 50% from When opponent shoots at least 50% When opponent shoots less than 50% When lowa has a higher 3-point FG% When opponent has a higher 3-point When 3-point FG% is equal:	m 3-point range: from 3-point rang % from 3-point rang 6 than opponent:	ge: nge: 10	22-8 39-116 3-22 60-101 115-39 42-86 0-1			
When lowa has more assists than op When opponent has more assists: When assists are equal:	pponent:	:	122-32 35-80 5-10			
When lowa has fewer turnovers that When opponent has fewer turnovers When turnovers are equal: When lowa has more steals than op When opponent has more steals: When steals are equal:	s:	:	105-40 47-72 11-11 98-40 48-71 16-11			









IOWA SUPERLATIVES UNDER McCAFFERY

Most Points Scored

- 1. 116 -- Savannah State (11/13/16)
- 111 -- SIU Edwardsville (11/26/10)
- 3. 110 -- Savannah State (12/22/18)
- 4. 109 -- Md. Eastern Shore (11/14/13)
- 5. 105 -- Alabama State (11/21/18)
 - 105 Central Arkansas (12/19/11)

Fewest Points Allowed

- 1. 36 -- Howard (11/15/12)
- 39 -- UNC Wilmington (11/8/13)
- 39 -- Northern Iowa (12/7/10)
- 4. 40 Louisiana Monroe (11/16/10)
- 5. 41 -- Abilene Christian (11/17/13)

Field Goals Made

- 1. 42 -- Savannah State (11/13/16)
 - 42 -- Central Arkansas (12/19/11)
- 3. 40 -- Coppin State (11/15/15)
- 4. 39 -- Savannah State (12/22/18) 5. 38 -- Abilene Christian (11/17/13)

Field Goals Attempted

- 1. 87 -- Savannah State (11/13/16)
- 77 -- Nebraska (1/5/17)
 - 79 -- Oregon (3/18/12)
- 76 -- Central Arkansas (12/19/11)
- 76 -- South Dakota (12/4/12)

Field Goal Percentage (20 Made)

- .643 -- Maryland (2/8/15)
- .630 Indiana (1/29/12)
- 3. .627 -- Michigan (2/5/15)
- 4. .623 -- Abilene Christian (11/17/13)
- 5. .617 -- Arkansas-Pine Bluff (12/22/13)

3-Point Field Goals Made

- 1. 19 -- Savannah State (12/22/18)*
- 2. 18 -- Savannah State (11/13/16)
- 16 -- Maryland (2/25/17) 16 -- TCU (3/19/17)
- 4. 14 -- Omaha (12/3/16)
- 13 -- Southern (12/10/17)
 - 13 -- Northern Illinois (11/17/11)

3-Point Field Goals Attempted

- 1. 43 -- Savannah State (11/13/16) *
- 2. 42 -- Savannah State (12/22/18)
- 36 -- Iowa State (12/7/17)
- 4. 35 -- Notre Dame (11/29/16)
- 5. 34 -- Omaha (12/3/16)

3-Point FG Percentage (10 Made)

- 1. .619 (13-21) Northern Illinois (11/17/11)
- .615 (16-26) Maryland (2/25/17)
- 3. .611 (11-18) Rutgers (1/31/17)
- 4. .588 (10-17) Arkansas-Pine Bluff (12/22/13) .588 (10-17) Michigan (2/1/14)

Free Throws Made

- 1. 39 -- Indiana (2/21/17)
- 38 -- Omaha (11/10/13)
- **34 -- Green Bay (11/11/18)** 34 -- Illinois (2/28/18)
- 5. 33 -- Illinois (1/11/18)
- 32 -- Md. Eastern Shore (11/14/13)

Free Throws Attempted

- 1. 49 -- Omaha (11/10/13)
- 2. 47 -- Indiana (2/21/17)
- 3. 45 -- Green Bay (11/11/18)
- 4. 43 -- UM Eastern Shore (11/14/13)
 - 43 -- Michigan State (1/28/14) 41 -- Illinois (2/28/18) 40 -- Illinois (1/11/18)

- 40 -- Penn State (2/15/14)

Free Throw Percentage (10 Made)

- 1.000 (15-15) Virginia (3/27/13) 1.000 (13-13) Purdue (12/28/16)
- .929 (26-28) North Florida (12/22/14)
- .926 (25-27) Penn State (2/28/15) .923 (12-13) Iowa State (12/12/14) .917 (11-12) Michigan St (3/15/13)

Most Rebounds

- 57 -- Md. Eastern Shore (11/14/13)
- 56 -- UNC Wilmington (11/8/13)
- 56 -- UNC Willington (11/6/13) 56 -- Brown (12/3/11) 56 -- SC State (12/19/12) 54 -- Fairleigh Dickinson (12/9/13) 54 -- Coppin State (12/22/12)

Most Assists

- ost Assists
 34 -- Northern Illinois (12/29/17)
 33 -- Savannah State (11/13/16)
 32 -- Central Arkansas (12/19/11)
 31 -- Coppin State (11/15/15)
 30 -- Savannah State (12/22/18)
 26 -- Northern Illinois (11/17/11)

- 26 -- TCU (3/19/17)
- 8. 25 -- Southern Utah (12/19/17)

Most Steals

- 1. 19 SIU Edwardsville (11/26/10) 2. 16 UMBC (12/6/14)
- 3. 15 -- Rutgers (1/31/17
- 4. 14 -- Maryland (1/19/17) 14 -- Marquette (11/19/15)
 - 14 -- Penn (11/22/13)
 - 14 Idaho St (12/4/10)
- 14 Chicago St (11/11/11) 13 -- Rutgers (2/19/15) 13 IPFW (11/26/11)
 - 13 -- UT-Pan American (11/9/12)

Most Blocked Shots

- 1. 14 -- Drake (12/19/15) * 2. 13 -- Illinois (3/5/13)
- 12 -- UNC Wilmington (11/8/13) 12 -- Northern Illinois (11/26/14)
- 5. 11 -- Michigan State (12/29/15) 6. 10 -- Penn State (2/15/14)
- 10 -- UT-Pan American (11/9/12)

- Fewest Turnovers

 1. 3 -- Temple (3/18/16)
 3 -- Drake (12/19/15)

 3. 4 -- Michigan (1/17/16)
 4 -- Northwestern (2/15/15)

 5. 5 -- Stetson (12/5/16)
 5 -- Davidson (3/20/15)
 - 5 -- Davidson (3/20/15) 5 -- Abilene Christian (11/17/13) 5 -- Drake (12/7/13) 5 -- UTEP (11/29/13)

 - 5 -- Purdue (3/2/14) 5 - Boise St (12/22/11)
- * -- denotes school record

INDIVIDUAL

- 1. 42 -- Peter Jok vs. Memphis (11/26/16)
- 2. 35 -- Peter Jok vs. Indiana (2/21/17)
- 3. 34 -- Peter Jok vs. Nebraska (1/5/17) 33 -- Peter Jok vs. Omaha (12/3/16)
- 33 -- Matt Gatens vs. Wisconsin (2/23/12)
- 32 -- Isaiah Moss at Minnesota (2/21/18) 32 -- Jarrod Uthoff vs. Iowa State (12/10/15)
- 8. 31 -- Devyn Marble vs. Oregon (3/18/12)

Field Goals Made

- eld Goals Made

 12 -- Isaiah Moss at Minnesota (2/21/18)

 12 -- Jarrod Uthoff vs. Iowa State (12/10/15)

 12 -- Matt Gatens vs Wisconsin (2/23/12)

 12 -- Peter Jok vs. Nebraska (1/5/17)

 11 -- Tyler Cook vs. Michigan State (2/6/18)

 11 -- Tyler Cook at Nebraska (1/27/18)

 11 -- Jarrod Uthoff vs. Michigan (3/5/16)

 11 -- Aaron White vs. Davidson (3/20/15)

 11 -- Aaron White vs. Iowa State (12/13/13)

 11 -- Peter Jok vs. Memphis (11/26/16)

 - 11 -- Peter Jok vs. Memphis (11/26/16) 11 -- Peter Jok vs. Seton Hall (11/17/16)
- Field Goals Attempted 24 -- Devyn Marble vs. Wisconsin (1/5/14)

- 24 -- Devyn Marble vs. Wisconsin (1/5/14)
 24 -- Peter Jok vs. Nebraska (1/5/17)
 23 -- Devyn Marble vs. Xavier (11/28/13)
 23 -- Devyn Marble vs. Villanova (11/30/13)
 22 -- Tyler Cook vs. Michigan State (2/6/18)

3-Point FG Made

- 8 -- Peter Jok vs. Memphis (11/26/16) 8 -- Jordan Bohannon vs. Maryland (2/25/17) 7 -- Jordan Bohannon vs. N'western (2/25/18)
- 7 -- Jordan Bohannon vs Notre Dame (11/29/16)

- 7 Jordan Bohannon vs Notle Barile (11/25) 7 Jordan Bohannon vs TCU (3/19/17) 7 Devyn Marble vs Oregon (3/18/12) 7 Matt Gatens vs Wisconsin (2/23/12) 7 Matt Gatens vs Indiana (2/19/12)

- 3-Point Field Goals Attempted
- 15 Jordan Bohannon at Notre Dame (12/3/16)
 14 Jordan Bohannon vs. Savannah St. (12/22/18)
 14 Jordan Bohannon vs. N'western (2/25/18)
 12 Jordan Bohannon at Illinois (1/11/18)
- 12 -- Jordan Bohannon vs. Omaha (12/3/16)

- Free Throws Made
 1. 22 -- Peter Jok vs. Indiana (2/21/17) *
 2. 14 -- Roy Devyn Marble vs. UNI (12/15/12) 14 -- Aaron White vs. Texas (11/20/14)
 4. 13 -- Tyler Cook vs. UAB (11/22/17) 13 -- Aaron White vs. Wisconsin (1/19/13)

- Most Rebounds: ost Rebounds:

 18 -- Adam Woodbury vs. Wisconsin (2/24/16)
 17 -- Aaron White vs. Iowa State (12/13/13)
 16 -- Luka Garza vs. Wisconsin (1/23/18)
 16 -- Gabriel Olaseni at Purude (1/24/15)
 15 -- Tyler Cook vs. Wisconsin (11/30/18)
 15 -- Jarrod Uthoff vs. Minnesota (2/14/16)

- 15 -- Adam Woodbury vs. Indiana (2/11/16) 15 -- Adam Woodbury vs. Penn State (2/3/16) 15 -- Aaron White vs. Omaha (11/10/13)

- Most Assists

 1. 13 -- Jordan Bohannon vs. TCU (3/19/17)

 2. 12 -- Mike Gesell vs. Minnesota (2/14/16)
 12 -- Mike Gesell vs. Coppin State (11/15/15)

 4. 11 -- Jordan Bohannon vs. Wisconsin (1/23/18)
 11 -- Jordan Bohannon vs. South Dakota (3/15/17)
 11 -- Mike Gesell vs. Michigan (3/5/16)
 11 -- Devyn Marble vs. Wisconsin (2/22/14)
 11 -- Bryce Cartwright vs. Dayton (3/13/12)

 9. 10 -- Jordan Bohannon vs. Minnesota (1/30/18)
 10 -- Jordan Bohannon vs. Ohio State (1/4/18)
 10 -- Jordan Bohannon vs. Indiana (3/9/17)

 - 10 -- Jordan Bohannon vs. Indiana (3/9/17)

10 -- Mike Gesell vs. Nebraska (1/5/16) 10 -- Mike Gesell vs. Tenn. Tech (12/22/15)

- **Most Steals**
- ost Steals
 7 -- Eric May vs. SIUE (11/26/10)
 6 -- Jordan Bohannon vs. Pitt (11/27/18)
 6 -- Roy Devyn Marble vs. Penn (11/22/13)
 6 -- Eric May at Wake Forest (11/30/10)
 5 -- Nicholas Baer vs. Drake (12/16/17)
 5 -- Isaiah Moss vs. Indiana (3/9/17)
 5 -- Jarryd Cole at Mich St (3/2/11)
 5 -- Matt Gatens vs. Idaho St (12/4/10)
 5 -- Aaron White vs. North Florida (12/22/14)
 5 -- Mike Georal at Penn State (2/38/15)

- 5 -- Mike Gesell at Penn State (2/28/15)
- **Most Blocks**

- ost Blocks
 7 -- Melsahn Basabe vs. Iowa St (12/10/10)
 7 -- Gabriel Olaseni vs. Illinois (3/5/13)
 6 -- Nicholas Baer at Nebraska (1/5/17)
 6 -- Jarrod Uthoff vs. Minnesota (2/14/16)
 6 -- Jarrod Uthoff vs. Michigan State (12/29/15)
 6 -- Nicholas Baer vs. Drake (12/19/15)
 6 -- Melsahn Basabe vs. Ohio St (1/4/11)

Game 1 - Iowa 77, UMKC 63

Official Basketball Box Score -- Game Totals -- Final Statistics UMKC vs Iowa 11/08/18 7:00 p.m. at Carver-Hawkeye Arena - Iowa City, IA

UMKC 63 • 0-2

		Total	3-Ptr		Reb	ooun	ds							
##	Player	FG-FGA	FG-FGA	FT-FTA	Off	Def	Tot	PF	TP	Α	TO	Blk	Stl	Min
04	Danny Dixon f	1-2	0-0	3-4	1	1	2	5	5	0	0	0	1	12
05	Jordan Giles f	2-6	1-3	0-0	0	3	3	3	5	1	1	0	1	26
30	Aleer Leek f	2-4	1-1	0-1	3	3	6	1	5	0	1	0	1	19
00	Xavier Bishop g	6-17	2-7	0-0	1	3	4	5	14	4	1	0	1	30
03	Brandon McKissic g	5-13	2-4	2-2	1	4	5	4	14	2	1	0	0	30
02	Rob Whitfield	3-13	2-8	0-0	0	2	2	3	8	1	2	0	3	31
12	Kaleb Roy	0-0	0-0	0-0	0	1	1	0	0	0	0	0	0	4
13	Jamel Allen	2-4	1-3	1-3	0	2	2	2	6	1	1	0	0	18
22	Brandon Suggs	0-0	0-0	0-0	1	1	2	2	0	0	2	0	3	18
25	Steve Dulley	1-3	0-1	2-2	1	0	1	1	4	0	0	0	1	4
33	Marvin Nesbitt Jr.	1-2	0-0	0-0	1	1	2	1	2	1	0	0	0	8
	Team				3	3	6				3			
	Totals	23-64	9-27	8-12	12	24	36	27	63	10	12	0	11	200

FG % 1st Half: 10-32 31.3% 2nd half: 13-32 40.6% Game: 23-64 35.9% 3FG % 1st Half: 3-14 21.4% 2nd half: 6-13 46.2% Game: 9-27 33.3% FT % 1st Half: 3-5 60.0% 2nd half: 5-7 71.4% Game: 8-12 66.7%

Deadball Rebounds 5

Towa 77 • 1-0

		lotai	3-Ptr		. Kei	ooun	ıas į							
##	Player	FG-FGA	FG-FGA	FT-FTA	Off	Def	Tot	PF	TP	Α	TO	Blk	Stl	Min
55	Luka Garza f	2-5	0-2	4-4	1	2	3	2	8	0	1	0	0	17
25	Tyler Cook	4-7	0-1	4-7	3	5	8	3	12	5	2	3	0	30
03	Jordan Bohannon	2-6	1-5	7-8	0	4	4	3	12	3	4	0	0	25
04	Isaiah Moss	1-4	1-2	0-0	0	2	2	1	3	0	1	0	1	15
10	Joe Wieskamp	5-10	4-6	1-2	1	3	4	2	15	1	1	0	0	28
01	Maishe Dailey	3-6	1-4	4-4	0	0	0	0	11	2	2	0	0	21
15	Ryan Kriener	2-5	0-3	2-4	1	7	8	0	6	0	2	1	0	16
20	Riley Till	0-0	0-0	0-0	0	0	0	0	0	0	0	1	0	1
30	Connor McCaffery	1-2	0-1	5-5	0	0	0	1	7	3	0	0	0	19
35	Cordell Pemsl	0-0	0-0	0-0	1	1	2	2	0	1	2	0	0	13
51	Nicholas Baer	1-2	0-1	1-4	0	6	6	1	3	0	1	1	2	15
	Team				0	1	1							
	Totals	21-47	7-25	28-38	7	31	38	15	77	15	16	6	3	200

D-1-----

FG % 1st Half: 8-25 32.0% 2nd half: 13-22 59.1% Game: 21-47 44.7% 3FG % 1st Half: 5-17 29.4% 2nd half: 2-8 25.0% Game: 7-25 28.0% FT % 1st Half: 13-16 81.3% 2nd half: 15-22 68.2% Game: 28-38 73.7%

Officials: Terry Oglesby, Rob Riley, John Floyd Technical fouls: UMKC-None. Iowa-None. Attendance: 9317

Attendance: 9317
2K Empire Classic - Iowa City Regional Round - Game 1

Score by periods	1st	2nd	Total
UMKC	26	37	63
Iowa	34	43	77

Game 2 - Iowa 93, Green Bay

Official Basketball Box Score -- Game Totals -- Final Statistics Green Bay vs Iowa 11/11/18 2:00 pm at Carver-Hawkeye Arena - Iowa City, IA

_ . . _ _ .

Green Bay 82 • 1-2

			Total	3-Ptr		Reb	ooun	ds							
##	Player		FG-FGA	FG-FGA	FT-FTA	Off	Def	Tot	PF	TP	Α	TO	Blk	Stl	Min
10	ShanQuan Hemphill	f	4-5	0-0	0-1	3	1	4	3	8	0	0	0	1	20
01	Sandy Cohen III	g	7-12	2-6	1-2	0	6	6	3	17	8	3	1	3	37
21	Kameron Hankerson	g	2-6	1-4	2-2	1	1	2	2	7	1	3	0	1	20
24	Jevon Smith	g	0-0	0-0	1-2	0	2	2	3	1	2	2	0	0	12
33	Cody Schwartz	g	1-6	1-4	0-0	1	2	3	4	3	1	3	0	1	22
00	TJ Parham		0-3	0-2	0-0	1	0	1	0	0	0	0	0	1	6
02	Pj Pipes		2-8	0-4	2-2	0	0	0	4	6	0	2	0	1	14
11	JayQuan McCloud		3-10	2-5	0-0	1	1	2	2	8	3	2	1	0	25
12	Josh McNair		2-3	0-0	1-1	0	3	3	1	5	1	1	0	0	11
13	Trevian Bell		4-4	1-1	1-3	1	0	1	4	10	0	1	0	0	9
15	Manny Patterson		7-12	0-0	3-3	3	2	5	3	17	1	1	0	0	21
30	Hunter Crist		0-0	0-0	0-0	0	0	0	1	0	0	2	0	1	3
	Team					0	3	3							
	Totals		32-69	7-26	11-16	11	21	32	30	82	17	20	2	9	200

FG % 1st Half: 18-40 45.0% 2nd half: 14-29 48.3% Game: 32-69 46.4% 3FG % 1st Half: 5-16 31.3% 2nd half: 2-10 20.0% Game: 7-26 26.9% FT % 1st Half: 5-9 55.6% 2nd half: 6-7 85.7% Game: 11-16 68.2%

Iowa 93 • 2-0

		Total	3-PLF		Rei	Journ	us							
##	Player	FG-FGA	FG-FGA	FT-FTA	Off	Def	Tot	PF	TP	Α	TO	Blk	Stl	Min
55	Luka Garza f	8-12	0-1	1-3	1	4	5	2	17	2	1	3	2	26
25	Tyler Cook c	4-6	0-0	9-11	1	5	6	2	17	1	6	0	3	25
03	Jordan Bohannon g	4-8	3-6	2-3	0	4	4	1	13	3	0	0	1	36
04	Isaiah Moss g	0-5	0-3	3-4	0	1	1	1	3	2	2	0	1	16
10	Joe Wieskamp g	3-6	0-2	4-4	3	4	7	2	10	2	4	0	0	31
01	Maishe Dailey	0-2	0-1	2-2	0	2	2	1	2	3	2	0	0	14
15	Ryan Kriener	3-5	1-2	1-2	0	1	1	1	8	0	0	0	0	8
30	Connor McCaffery	2-4	0-1	7-8	0	1	1	3	11	3	1	0	2	25
51	Nicholas Baer	3-5	1-2	5-8	1	5	6	2	12	0	1	1	1	19
	Team				2	3	5							
	Totals	27-53	5-18	34-45	8	30	38	15	93	16	17	4	10	200

FG % 1st Half: 14-28 50.0% 2nd half: 13-25 52.0% Game: 27-53 50.9% 3FG % 1st Half: 1-8 12.5% 2nd half: 4-10 40.0% Game: 5-18 27.8% FT % 1st Half: 18-24 75.0% 2nd half: 16-21 76.2% Game: 34-45 75.0%

Officials: Paul Szelc, Rob Kueneman, Kelly Pfeifer Technical fouls: Green Bay-None. Iowa-None. Attendance: 10597 2K Empire Classic - Iowa City Regional Round - Game 2

Score by periods	1st	2nd	Total
Green Bay	46	36	82
Iowa	47	46	93

Game 3 - Iowa 77, #13 Oregon 69

Official Basketball Box Score -- Game Totals -- Final Statistics Iowa vs Oregon 11/15/18 9:35 p.m. at Madison Square Garden - New York, NY

Iowa 77 • 3-0

			Total	3-Ptr		Reb	oun	ds							
##	Player		FG-FGA	FG-FGA	FT-FTA	Off	Def	Tot	PF	TP	Α	TO	Blk	StI	Min
03	Bohannon, Jordan	f	3-8	1-5	9-10	0	4	4	2	16	8	4	0	2	34
04	Moss, Isaiah	f	2-5	2-5	2-2	0	3	3	2	8	2	1	0	0	17
10	Joe Wieskamp	f	1-6	1-4	1-2	0	3	3	2	4	0	3	1	0	27
55	Luka Garza	f	3-5	2-2	4-4	2	5	7	3	12	0	1	0	0	25
25	Tyler Cook	g	3-8	0-0	3-4	2	8	10	3	9	0	4	0	1	29
01	Dailey, Maishe		1-2	1-2	0-1	0	3	3	2	3	1	0	0	1	14
15	Ryan Kriener		4-8	1-3	2-2	0	3	3	0	11	0	0	1	1	17
20	Riley Till		0-0	0-0	0-0	3	0	3	0	0	1	0	1	0	6
30	Connor McCaffery		1-3	1-1	4-4	0	1	1	4	7	1	1	0	0	15
51	Nicholas Baer		1-7	1-7	4-4	2	2	4	2	7	0	0	0	1	16
	Team					3	1	4							
	Totals		19-52	10-29	29-33	12	33	45	20	77	13	14	3	6	200

FG % 1st Half: 15-31 48.4% 2nd half: 4-21 19.0% Game: 19-52 36.5% 3FG % 1st Half: 8-17 47.1% 2nd half: 2-12 16.7% Game: 19-52 34.5% FT % 1st Half: 1-3 33.3% 2nd half: 28-30 93.3% Game: 29-93 87.9%

Oregon 69 • 2-1

			Total	3-Ptr		Reb	oun	ds .							
##	Player		FG-FGA	FG-FGA	FT-FTA	Off	Def	Tot	PF	TP	Α	TO	Blk	Stl	Min
13	WHITE,PAUL	f	3-13	0-4	1-2	1	6	7	1	7	2	0	1	1	35
14	WOOTEN,KENNY	f	1-4	0-0	0-0	2	4	6	4	2	0	1	0	0	14
01	BOL,BOL	С	5-11	0-1	4-6	3	4	7	1	14	1	0	4	0	25
03	PRITCHARD, PAYTON	g	1-9	0-4	3-6	1	5	6	5	5	5	2	0	0	35
04	AMIN,EHAB	g	7-16	5-8	6-7	1	0	1	2	25	1	3	1	3	29
00	RICHARDSON, WILL		0-1	0-0	0-0	0	1	1	2	0	1	2	0	2	18
10	BAILEY JR, VICTOR		4-8	1-2	3-3	1	1	2	4	12	1	0	0	1	20
24	KIGAB,ABU		2-2	0-0	0-0	2	0	2	3	4	4	0	0	1	18
33	OKORO,FRANCIS		0-0	0-0	0-0	1	0	1	2	0	0	0	0	0	6
	Team					0	2	2							
	Totals		23-64	6-19	17-24	12	23	35	24	69	15	8	6	8	200

FG % 1st Half: 8-33 24.2% 2nd half: 15-31 48.4% Game: 23-64 35.9% 3FG % 1st Half: 2-11 18.2% 2nd half: 4-8 50.0% Game: 6-19 31.6% FT% 1st Half: 10-13 76.9% 2nd half: 7-11 63.6% Game: 17-24 70.8%

Officials: Larry Scirotto, Bill Ek, Lewis Garrison Technical fouls: Iowa-None. Oregon-None. Attendance: 14417 2K Empire Classic

Score by periods
 1st
 2nd
 Total

 39
 38
 77

 28
 41
 69
 Iowa

Oregon

Official Basketball Box Score Game Totals Final Statistics

Connecticut vs Iowa 11/16/18 7 p.m. at Madison Square Garden - New York, NY

Connecticut 72 • 3-1

			Total	3-Ptr		Rei	oour	ıds							
##	Player		FG-FGA	FG-FGA	FT-FTA	Off	Def	Tot	PF	TP	Α	то	Blk	Stl	Min
12	POLLEY,TYLER	f	2-7	0-1	0-0	2	1	3	4	4	0	1	0	1	20
25	CARLTON, JOSH	f	0-2	0-0	2-2	1	1	2	1	2	0	1	0	0	10
01	VITAL,CHRISTIAN	g	3-7	1-3	3-5	0	0	0	5	10	1	2	0	1	23
03	GILBERT, ALTERIQUE	g	5-14	1-9	1-2	0	5	5	2	12	4	4	0	2	33
04	ADAMS, JALEN	g	8-18	2-6	2-2	1	1	2	2	20	2	3	0	1	37
00	COBB,ERIC		7-8	0-0	2-3	6	1	7	4	16	0	1	0	2	23
02	SMITH,TARIN		2-9	0-6	0-1	0	2	2	1	4	1	2	0	4	29
05	WHALEY,ISAIAH		0-0	0-0	0-0	0	0	0	2	0	0	0	0	0	3
10	ADAMS, BRENDAN		1-2	0-1	0-0	1	1	2	0	2	2	0	0	0	10
14	YAKWE,KASSOUM		1-2	0-0	0-0	1	1	2	3	2	0	0	0	0	10
22	WILLIAMS,KWINTIN		0-0	0-0	0-0	0	0	0	0	0	0	0	0	0	1
45	AIYEGBUSI,TEMI		0-0	0-0	0-0	0	0	0	0	0	0	0	0	0	1
	Team					4	2	6				1			
	Totals	Ī	29-69	4-26	10-15	16	15	31	24	72	10	15	0	11	200

Game 4 - Iowa 91, Connecticut

FG % 1st Half: 11-30 36.7% 2nd half: 18-39 46.2% Game: 29-69 42.0% 3FG % 1st Half: 0-8 0.0% 2nd half: 4-18 22.2% Game: 4-26 15.4% FT % 1st Half: 5-8 62.5% 2nd half: 5-7 71.4% Game: 10-15 66.7%

Iowa 91 • 4-0

			Total	3-Ptr		Reb	oun	ds							
##	Player		FG-FGA	FG-FGA	FT-FTA	Off	Def	Tot	PF	TP	Α	TO	Blk	Stl	Min
03	BOHANNON, JORDAN	f	1-4	0-2	5-6	0	1	1	3	7	2	1	0	0	23
04	MOSS,ISAIAH	f	2-6	2-3	2-2	0	1	1	3	8	0	2	0	1	17
10	Joe Wieskamp	f	0-2	0-1	1-2	1	4	5	2	1	1	3	0	2	19
55	Luka Garza	f	7-14	2-5	6-6	3	3	6	1	22	0	2	1	0	31
25	Tyler Cook	g	10-14	0-0	6-10	3	5	8	1	26	2	2	0	1	38
01	DAILEY, MAISHE		0-1	0-1	0-0	0	0	0	0	0	2	1	0	0	13
15	Ryan Kriener		3-4	0-0	0-0	2	0	2	2	6	1	1	0	0	10
30	Connor McCaffery		5-8	0-1	9-11	1	2	3	3	19	5	1	0	0	29
51	Nicholas Baer		1-4	0-0	0-0	3	5	8	0	2	1	4	1	1	20
	Team					3	6	9				1			
	Totals		29-57	4-13	29-37	16	27	43	15	91	14	18	2	- 5	200

FG % 1st Half: 14-31 45.2% 2nd half: 15-26 57.7% Game: 29-57 50.9% 3FG % 1st Half: 4-10 40.0% 2nd half: 0-3 0.0% Game: 4-13 30.8% FT % 1st Half: 11-17 64.7% 2nd half: 18-20 90.0% Game: 29-37 78.4%

Officials: Terry Oglesby, Bo Boroski, Brandon Cruz Technical fouls: Connecticut-TEAM. Iowa-TEAM. Attendance: 10909 2K EMPIRE CLASSIC-CHAMPIONSHIP CLASSIC

All Tournament Team- Jalen Carey Syracuse, Bol Bol Oregon, Eric Cobb UConn Tyler Cook Iowa, Luka Garza -MVP-Iowa

Score by periods 1st 2nd Total



Last FG - UCONN 2nd-00:31, IOWA 2nd-00:04. Largest lead - UCONN by 2 1st-19:01, IOWA by 25 2nd-07:04. UCONN led for 01:57. IOWA led for 36:25. Game was tied for 01:38.

Deadball Rebounds

Game 5 - Iowa 105, Alabama State 78

Official Basketball Box Score -- Game Totals -- Final Statistics Alabama St. vs Iowa

11/21/18 7:37 p.m. at Carver-Hawkeye Arena - Iowa City, IA

Alahama St. 78 ● 2-3

		Total	3-Ptr		Ret	ooun	ıds							
##	Player	FG-FGA	FG-FGA	FT-FTA	Off	Def	Tot	PF	TP	Α	TO	Blk	Stl	Min
15	Fausto Pichardo	5-9	0-0	2-5	10	3	13	5	12	0	3	0	1	17
24	Branden Johnson	3-5	0-0	0-2	1	5	6	2	6	0	2	0	0	23
10	Jacoby Ross	5-10	4-7	0-0	0	1	1	1	14	5	4	0	1	25
11	Austin Rogers	1-5	0-2	0-1	0	0	0	0	2	5	0	0	0	18
12	Reginald Gee	6-12	4-7	0-0	1	2	3	2	16	2	1	0	0	30
01	Therrell Gosier	0-0	0-0	0-0	0	0	0	1	0	0	0	0	0	5
02	Kevin Holston	1-1	0-0	0-0	0	0	0	0	2	0	2	0	0	2
03	Gene Davis	1-2	0-1	0-0	0	2	2	4	2	4	2	0	0	16
04	Leon Daniels	1-6	1-4	0-0	1	1	2	0	3	1	2	0	0	13
05	Tobi Ewuosho	2-8	0-3	0-0	2	3	5	0	4	1	1	1	1	22
13	AJ Farrar	2-4	1-3	0-0	1	2	3	0	5	0	0	0	0	7
14	Ed Jones	6-11	0-2	0-0	0	2	2	4	12	1	1	0	0	22
	Team				1	2	3							
	Totals	33-73	10-29	2-8	17	23	40	19	78	19	18	1	3	200

FG % 1st Half: 16-34 47.1% 2nd half: 17-39 43.6% Game: 33-73 45.2% 3FG % 1st Half: 4-13 30.8% 2nd half: 6-16 37.5% Game: 10-29 34.5% FT % 1st Half: 1-3 33.3% 2nd half: 1-5 20.0% Game: 28 25.0%

Total 3-Ptr

Deadball Rebounds

Iowa 105 • 5-0

		iotai	J-F (I		I/CI	Journ	us							
##	Player	FG-FGA	FG-FGA	FT-FTA	Off	Def	Tot	PF	TP	Α	TO	Blk	Stl	Min
55	Luka Garza f	8-8	1-1	5-6	2	2	4	2	22	1	1	2	2	21
25	Tyler Cook c	6-11	0-2	4-4	0	2	2	0	16	3	3	0	0	22
03	Jordan Bohannon g	0-2	0-1	0-0	0	2	2	0	0	3	1	0	0	20
04	Isaiah Moss g	6-9	3-4	0-0	0	2	2	0	15	0	0	0	2	20
10	Joe Wieskamp g	6-7	2-3	6-7	1	4	5	2	20	3	0	0	1	20
00	Michael Baer	1-2	0-0	1-2	0	1	1	1	3	0	0	0	0	3
01	Maishe Dailey	2-5	1-4	3-3	0	3	3	0	8	1	0	0	0	20
13	Austin Ash	1-3	1-3	0-0	0	1	1	1	3	0	0	0	0	7
15	Ryan Kriener	3-4	1-1	1-1	1	2	3	2	8	1	0	2	1	16
20	Riley Till	0-3	0-2	1-2	0	2	2	3	1	0	1	0	0	16
24	Nicolas Hobbs	0-0	0-0	0-0	0	0	0	0	0	0	0	0	0	2
30	Connor McCaffery	3-4	0-0	3-4	0	1	1	2	9	7	2	0	1	22
51	Nicholas Baer	0-3	0-2	0-0	0	3	3	0	0	1	0	1	1	11
	Team				0	1	1							
	Totals	36-61	9-23	24-29	4	26	30	13	105	20	8	- 5	8	200

Rehounds

FG % 1st Half: 23-35 65.7% 2nd half: 13-26 50.0% Game: 36-61 59.0% 3FG % 1st Half: 8-15 53.3% 2nd half: 1-8 12.5% Game: 9-23 39.1% FT % 1st Half: 14-15 93.3% 2nd half: 10-14 71.4% Game: 24-29 82.8%

Officials: Edwin Young, Brandon Cruz, Chris Beaver Technical fouls: Alabama St.-None. Iowa-None. Attendance: 12939

Score by periods	1st	2nd	Total
Alabama St.	37	41	78
Iowa	68	37	105

Last FG - ASU 2nd-00:21, IOWA 2nd-01:49. Largest lead - ASU None, IOWA by 38 2nd-04:17. ASU led for 00:00. IOWA led for 39:46. Game was tied for 00:14.

	In	Off	2nd	Fast	
Points	Paint	T/O	Chance	Break	Bench
ASU	42	0	14	9	28
IOWA	52	29	6	25	32

Score tied - 0 times. Lead changed - 0 times.

Game 7 - Wisconsin 72, Iowa 66

Official Basketball Box Score -- Game Totals -- Final Statistics 11/30/18 7:11 p.m. at Carver-Hawkeye Arena - Iowa City, IA

Wisconsin 72 • 7-1, 1-0

			Total	3-Ptr		Re	boun	ıds							
##	Player		FG-FGA	FG-FGA	FT-FTA	Off	Def	Tot	PF	TP	Α	TO	Blk	Stl	Min
22	Ethan Happ	f	6-10	0-0	1-4	0	7	7	5	13	5	2	1	2	32
35	Nate Reuvers	f	1-3	0-2	0-0	0	2	2	4	2	0	1	0	0	12
00	D'Mitrik Trice	g	6-14	4-8	4-4	0	7	7	3	20	1	3	0	1	36
21	Khalil Iverson	g	2-3	0-0	3-4	1	2	3	3	7	2	1	0	1	23
34	Brad Davison	g	3-8	1-4	2-2	1	3	4	3	9	1	1	0	0	27
01	Brevin Pritzl		5-9	2-6	0-0	1	3	4	1	12	0	0	0	1	29
02	Aleem Ford		2-4	0-1	0-0	1	0	1	4	4	1	0	0	0	11
12	Trevor Anderson		1-1	0-0	0-0	0	0	0	0	2	0	0	0	0	3
13	Tai Strickland		0-0	0-0	0-0	0	0	0	1	0	0	1	0	0	1
15	Charles Thomas IV		0-0	0-0	0-0	0	1	1	0	0	0	0	0	0	3
23	Kobe King		1-4	1-3	0-0	0	2	2	0	3	3	0	0	0	23
	Team					1	0	1							
	Totals		27-56	8-24	10-14	-5	27	32	24	72	13	9	1	- 5	200

FG % 1st Half: 11-25 44.0% 2nd half: 16-31 51.6% Game: 27-56 48.2% 3FG % 1st Half: 3-11 27.3% 2nd half: 5-13 38.5% Game: 8-24 33.3% FT % 1st Half: 2-5 40.0% 2nd half: 8-9 88.9% Game: 10-14 71.4%

Deadball Rebounds

Iowa 66 • 6-1, 0-1

	-		Total	3-Ptr		Rel	boun	ds							
##	Player		FG-FGA	FG-FGA	FT-FTA	Off	Def	Tot	PF	TP	Α	TO	Blk	Stl	Min
55	Luka Garza	f	4-8	0-3	3-4	1	2	3	4	11	2	1	0	0	24
25	Tyler Cook	С	8-15	0-0	3-4	6	9	15	3	19	4	4	0	0	37
03	Jordan Bohannon	g	3-12	3-8	2-2	0	3	3	1	11	0	0	0	0	33
04	Isaiah Moss	g	1-5	0-3	0-0	0	1	1	2	2	1	1	0	0	12
10	Joe Wieskamp	g	3-11	1-4	1-1	1	7	8	3	8	0	0	1	1	33
01	Maishe Dailey		0-0	0-0	0-0	0	1	1	0	0	0	0	0	0	9
15	Ryan Kriener		0-1	0-1	1-2	0	0	0	1	1	0	2	0	0	7
30	Connor McCaffery		2-3	0-1	2-2	0	1	1	1	6	1	1	0	0	22
51	Nicholas Baer		2-4	2-4	2-4	3	3	6	1	8	1	2	3	1	23
	Team					0	0	0							
	Totals		23-59	6-24	14-19	11	27	38	16	66	9	11	4	2	200

FG % 1st Half: 11-30 36.7% 2nd half: 12-29 41.4% Game: 23-59 39.0% 3FG % 1st Half: 2-12 16.7% 2nd half: 4-12 33.3% Game: 6-24 25.0% FT % 1st Half: 3-4 75.0% 2nd half: 11-15 73.3% Game: 14-19 73.7%

Officials: Steve McJunkins,Bill Ek,Bo Boroski Technical fouls: Wisconsin-None. Iowa-None. Attendance: 15056

Score by periods	1st	2nd	Total
Wisconsin	27	45	72
Iowa	27	39	66

Last FG - WISC 2nd-00:20, IOWA 2nd-00:16. Largest lead - WISC by 6 1st-06:32, IOWA by 8 2nd-12:56. WISC led for 19:31. IOWA led for 16:02. Game was tied for 04:27.

Off 2nd Fast T/O Chance Break Bench 13 4 8 21 7 15 18 15

Game 6 - Iowa 69, Pittsburgh 68

Official Basketball Box Score -- Game Totals -- Final Statistics 11/27/18 8:05 p.m. at Carver-Hawkeye Arena - Iowa City, IA

T-4-1 2 Dt...

Pittsburgh 68 • 6-1

			rotai	3-PLF		Rei	ooun	ius							
##	Player		FG-FGA	FG-FGA	FT-FTA	Off	Def	Tot	PF	TP	Α	TO	Blk	Stl	Min
15	Kene Chukwuka	f	4-5	1-2	0-0	2	1	3	4	9	0	0	1	0	23
01	Xavier Johnson	9	6-14	2-5	4-5	0	4	4	5	18	6	6	0	1	40
02	Trey McGowens	ا و	3-6	2-3	2-2	0	5	5	2	10	1	3	0	1	31
03	Malik Ellison	9	2-4	0-1	0-0	1	2	3	3	4	1	2	0	0	19
05	Au'diese Toney	9	2-3	0-0	0-0	0	3	3	3	4	0	2	0	0	11
04	Jared Wilson-Frame		3-6	1-2	0-0	0	5	5	3	7	0	3	0	1	19
11	Sidy N'Dir		3-11	2-5	1-4	2	3	5	1	9	3	0	0	1	32
13	Khameron Davis		1-2	0-1	0-0	0	1	1	1	2	0	0	0	1	8
21	Terrell Brown		2-4	0-0	1-2	1	5	6	1	5	2	1	1	0	17
	Team					1	1	2							
	Totals	\neg	26-55	8-19	8-13	7	30	37	23	68	13	17	2	5	200

FG % 1st Half: 19-31 61.3% 2nd half: 7-24 29.2% 3FG % 1st Half: 5-11 45.5% 2nd half: 3-8 37.5% FT % 1st Half: 3-3 100.0 2nd half: 5-10 50.0% Game: 8-19 42.1% Game: 8-13 61.5%

Deadball Rebounds

Iowa 69 • 6-0

		Total	3-Ptr		Rel	ooun	ıds							
##	Player	FG-FGA	FG-FGA	FT-FTA	Off	Def	Tot	PF	TP	Α	TO	Blk	Stl	Min
55	Luka Garza f	2-4	1-1	0-0	0	2	2	2	5	2	1	0	0	17
25	Tyler Cook c	1-5	0-1	7-12	5	3	8	1	9	3	0	1	0	31
03	Jordan Bohannon g	4-12	3-9	1-2	0	2	2	3	12	2	3	0	6	37
04	Isaiah Moss g	0-3	0-2	4-4	1	0	1	4	4	1	4	1	1	16
10	Joe Wieskamp g	7-13	4-8	0-0	2	9	11	1	18	0	1	2	1	34
01	Maishe Dailey	1-5	1-4	1-1	0	1	1	0	4	0	1	0	0	18
15	Ryan Kriener	0-0	0-0	0-0	0	1	1	2	0	0	1	0	2	9
30	Connor McCaffery	0-3	0-1	1-2	0	2	2	3	1	4	0	0	0	20
51	Nicholas Baer	4-7	3-5	5-7	2	3	5	2	16	0	2	0	1	18
	Team				0	3	3				1			
	Totals	19-52	12-31	19-28	10	26	36	18	69	12	14	4	11	200

FG % 1st Half: 11-26 42.3% 2nd half: 8-26 30.8% 3FG % 1st Half: 8-15 53.3% 2nd half: 4-16 25.0% FT % 1st Half: 10-13 76.9% 2nd half: 9-15 60.0%

Deadball Rebounds

Officials: Courtney Green,Rob Kueneman,Larry Scirotto Technical fouls: Pittsburgh-None. Iowa-None. Attendance: 10158
ACC/Big Ten Challenge

Score by periods	1	st	2nd	Total
Pittsburgh	4	6	22	68
Iowa	4	0	29	69

Last FG - PITT 2nd-01:09, IOWA 2nd-04:47. Largest lead - PITT by 7 1st-00:56, IOWA by 4 1st-16:41. PITT led for 20:26. IOWA led for 14:23. Game was tied for 04:52.

Off 2nd Fast T/O Chance Break Bench 21 6 13 23 9 9 11 21

Score tied - 9 times. Lead changed - 14 times.

Game 8 - Michigan State 90, Iowa 68

Official Basketball Box Score -- Game Totals -- Final Statistics Iowa State vs Iowa 12/06/18 7:00 p.m. at Carver-Hawkeye Arena - Iowa City, IA

Iowa State 84 • 7-2

			Total	3-Ptr		Rel	ooun	ds .							
##	Player		FG-FGA	FG-FGA	FT-FTA	Off	Def	Tot	PF	TP	Α	TO	Blk	Stl	Min
12	Michael Jacobson	f	4-8	1-2	3-5	2	0	2	4	12	1	1	0	1	24
01	Nick Weiler-Babb	g	2-5	1-3	3-7	1	1	2	2	8	3	1	0	0	40
03	Marial Shayok	g	7-15	1-5	4-6	2	1	3	3	19	2	4	0	3	37
11	Talen Horton-Tucker	g	9-19	0-4	3-4	2	4	6	4	21	2	3	0	2	28
22	Tyrese Haliburton	g	3-6	2-5	2-3	0	1	1	1	10	5	1	0	3	36
02	Cameron Lard		1-3	0-0	1-2	2	1	3	5	3	1	0	1	0	11
04	George Conditt		0-0	0-0	2-2	1	1	2	1	2	0	0	1	1	7
23	Zoran Talley Jr.		2-4	0-1	0-0	0	1	1	0	4	0	0	0	1	11
24	Terrence Lewis		2-4	1-3	0-0	0	0	0	1	5	0	0	0	0	6
	Team					3	1	4				1			
	Totals		30-64	6-23	18-29	13	11	24	21	84	14	11	2	11	200

FG % 1st Half: 14-33 42.4% 2nd half: 16-31 51.6% Game: 30-64 46.9% 3FG % 1st Half: 4-13 30.8% 2nd half: 2-10 20.0% Game: 6-23 26.1% FT% 1st Half: 6-9 66.7% 2nd half: 12-20 60.0% Game: 18-29 62.1%

Iowa 98 • 7-2

		Tota	3-Ptr		Rel	oour	nds							
##	Player	FG-FG	A FG-FGA	FT-FTA	Off	Def	Tot	PF	TP	Α	TO	Blk	Stl	Min
55	Luka Garza	2-6	0-1	0-0	1	3	4	2	4	0	2	0	0	16
25	Tyler Cook	12-1	6 0-0	2-4	7	4	11	0	26	2	4	0	0	36
03	Jordan Bohannon	2-7	1-5	2-2	1	1	2	3	7	5	2	0	0	26
04	Isaiah Moss	8-12	4-5	0-0	0	7	7	3	20	2	1	0	2	31
10	Joe Wieskamp	2-5	0-2	3-5	1	0	1	2	7	2	2	0	0	22
01	Maishe Dailey	0-0	0-0	0-0	0	2	2	2	0	1	0	0	0	4
15	Ryan Kriener	0-1	0-0	0-0	0	1	1	1	0	0	0	0	0	4
30	Connor McCaffery	2-5	0-0	8-8	1	2	3	3	12	5	2	1	0	21
35	Cordell Pemsl	2-3	0-0	4-4	2	4	6	3	8	1	3	1	0	16
51	Nicholas Baer	5-6	4-5	0-0	4	3	7	2	14	3	2	0	1	24
	Team				0	0	0							
	Totals	35-6	1 9-18	19-23	17	27	44	21	98	21	18	2	3	200

FG % 1st Half: 17-30 56.7% 2nd half: 18-31 58.1% Game: 35-61 57.4% 3FG % 1st Half: 6-10 60.0% 2nd half: 3-8 37.5% Game: 9-18 50.0% FT % 1st Half: 5-6 83.3% 2nd half: 14-17 82.4% Game: 19-23 82.6%

Deadball Rebounds

Officials: Mike Eades,Keith Kimble,Terry Wymer Technical fouls: Iowa State-Michael Jacobson. Iowa-Connor McCaffery; Cordell Pemsl. Attendance: 13414 Iowa Corn Cy-Hawk Series

 1st
 2nd
 Total

 38
 46
 84

 45
 53
 98
 Score by periods Iowa State

Last FG - ISU 2nd-00:07, IOWA 2nd-00:12. Largest lead - ISU by 4 1st-18:53, IOWA by 20 2nd-11:59. ISU led for 05:50. IOWA led for 32:35. Game was tied for 01:35.

Score tied - 2 times. Lead changed - 3 times.







Game 9 - Iowa 98, Iowa State 84

Official Basketball Box Score -- Game Totals -- Final Statistics Iowa State vs Iowa 12/06/18 7:00 p.m. at Carver-Hawkeye Arena - Iowa City, IA

Iowa State 84 • 7-2

		Total	3-Ptr		Rel	ooun	ıds							
##	Player	FG-FGA	FG-FGA	FT-FTA	Off	Def	Tot	PF	TP	Α	TO	Blk	Stl	Min
12	Michael Jacobson f	4-8	1-2	3-5	2	0	2	4	12	1	1	0	1	24
01	Nick Weiler-Babb	2-5	1-3	3-7	1	1	2	2	8	3	1	0	0	40
03	Marial Shayok g	7-15	1-5	4-6	2	1	3	3	19	2	4	0	3	37
11	Talen Horton-Tucker g	9-19	0-4	3-4	2	4	6	4	21	2	3	0	2	28
22	Tyrese Haliburton g	3-6	2-5	2-3	0	1	1	1	10	5	1	0	3	36
02	Cameron Lard	1-3	0-0	1-2	2	1	3	5	3	1	0	1	0	11
04	George Conditt	0-0	0-0	2-2	1	1	2	1	2	0	0	1	1	7
23	Zoran Talley Jr.	2-4	0-1	0-0	0	1	1	0	4	0	0	0	1	11
24	Terrence Lewis	2-4	1-3	0-0	0	0	0	1	5	0	0	0	0	6
	Team				3	1	4				1			
	Totals	30-64	6-23	18-29	13	11	24	21	84	14	11	2	11	200

FG % 1st Half: 14-33 42.4% 2nd half: 16-31 51.6% Game: 30-64 46.9% 3FG % 1st Half: 4-13 30.8% 2nd half: 2-10 20.0% Game: 6-23 26.1% FT % 1st Half: 6-9 66.7% 2nd half: 12-20 60.0% Game: 18-29 62.1%

Total 3-Ptr

Iowa 98 • 7-2

##	Player	FG-FGA	FG-FGA	FT-FTA	Off	Def	Tot	PF	TP	Α	TO	Blk	Stl	Min
55	Luka Garza f	2-6	0-1	0-0	1	3	4	2	4	0	2	0	0	16
25	Tyler Cook c	12-16	0-0	2-4	7	4	11	0	26	2	4	0	0	36
03	Jordan Bohannon g	2-7	1-5	2-2	1	1	2	3	7	5	2	0	0	26
04	Isaiah Moss g	8-12	4-5	0-0	0	7	7	3	20	2	1	0	2	31
10	Joe Wieskamp g	2-5	0-2	3-5	1	0	1	2	7	2	2	0	0	22
01	Maishe Dailey	0-0	0-0	0-0	0	2	2	2	0	1	0	0	0	4
15	Ryan Kriener	0-1	0-0	0-0	0	1	1	1	0	0	0	0	0	4
30	Connor McCaffery	2-5	0-0	8-8	1	2	3	3	12	5	2	1	0	21
35	Cordell Pemsl	2-3	0-0	4-4	2	4	6	3	8	1	3	1	0	16
51	Nicholas Baer	5-6	4-5	0-0	4	3	7	2	14	3	2	0	1	24
	Team				0	0	0							
	Totals	35-61	9-18	19-23	17	27	44	21	98	21	18	2	3	200

Rebounds

FG % 1st Half: 17-30 56.7% 2nd half: 18-31 58.1% Game: 35-61 57.4% 3FG % 1st Half: 6-10 60.0% 2nd half: 3-8 37.5% Game: 9-18 50.0% FT % 1st Half: 5-6 83.3% 2nd half: 14-17 82.4% Game: 19-23 82.6%

Officials: Mike Eades, Keith Kimble, Terry Wymer Technical fouls: Iowa State-Michael Jacobson. Iowa-Connor McCaffery; Cordell Pemsl.

Attendance: 13414 Iowa Corn Cy-Hawk Series

Score by periods	1st	2na	lotai
Iowa State	38	46	84
Iowa	45	53	98

Last FG - ISU 2nd-00:07, IOWA 2nd-00:12. Largest lead - ISU by 4 1st-18:53, IOWA by 20 2nd-11:59. ISU led for 05:50. IOWA led for 32:35. Game was tied for 01:35.

2nd Fast Chance Break Bench 13 8 14 21 18 34

Game 10 - Iowa 77, Northern Iowa 54

Official Basketball Box Score -- Game Totals -- Final Statistics Iowa vs Northern Iowa 12/15/18 6:04 p.m. at Wells Fargo Arena - Des Moines, Iowa

Towa 77 • 8-2

				lotal	3-Ptr		Rei	ooun	ds							
_1	##	Player		FG-FGA	FG-FGA	FT-FTA	Off	Def	Tot	PF	TP	Α	TO	Blk	Stl	Min
-	03	Jordan Bohannon	*	3-6	3-5	0-0	0	2	2	1	9	1	0	0	0	23
	04	Isaiah Moss	*	1-4	0-3	2-2	0	4	4	1	4	4	0	0	1	21
	10	Joe Wieskamp	*	4-5	2-3	0-1	1	0	1	3	10	0	2	0	0	18
- :	25	Tyler Cook	*	6-7	0-0	5-6	2	11	13	2	17	5	3	0	0	28
	55	Luka Garza	*	7-14	2-5	1-2	2	2	4	2	17	1	2	0	0	26
	00	Michael Baer		0-0	0-0	0-0	0	0	0	0	0	0	0	0	0	2
	01	Maishe Dailey		3-7	1-4	0-0	0	0	0	2	7	3	1	0	1	16
	13	Austin Ash		1-1	1-1	0-1	0	1	1	0	3	0	0	0	0	2
	15	Ryan Kriener		2-3	0-0	1-2	0	4	4	1	5	1	1	0	1	18
	20	Riley Till		0-0	0-0	0-0	0	0	0	0	0	0	1	0	0	6
	24	Nicolas Hobbs		0-1	0-0	0-0	0	0	0	0	0	1	0	0	0	1
:	30	Connor McCaffery		0-1	0-0	0-0	0	3	3	0	0	1	2	0	2	19
	51	Nicholas Baer		2-5	1-4	0-0	1	3	4	2	5	1	0	1	1	20
		Team					0	0	0							
		Totals		29-54	10-25	9-14	6	30	36	14	77	18	12	1	6	200

FG % 1st Half: 14-26 53.8% 2nd half: 15-28 53.6% 3FG % 1st Half: 5-11 45.5% 2nd half: 5-14 35.7% FT % 1st Half: 6-9 66.7% 2nd half: 3-5 60.0% Game: 29-54 53.7% Game: 10-25 40.0% Game: 9-14 64.3%

Total 3-Ptr

Northern Iowa 54 • 4-6

			Total	J-FU		. IVE	Journ	us .							
##	Player		FG-FGA	FG-FGA	FT-FTA	Off	Def	Tot	PF	TP	Α	TO	Blk	Stl	Min
04	Green, AJ	*	1-8	0-4	0-2	0	3	3	0	2	2	1	0	0	31
11	Berhow, Trae	*	3-8	0-4	1-1	0	5	5	3	7	1	4	0	0	23
22	Lohaus, Wyatt	*	5-7	2-3	3-6	0	2	2	3	15	1	2	0	1	27
24	Brown, Isaiah	*	3-8	3-5	0-0	0	2	2	1	9	3	1	0	0	29
34	McDonnell, Luke	*	1-2	0-0	0-0	3	0	3	3	2	0	1	0	1	7
03	Pickford, Tywhon		1-3	0-2	0-0	0	2	2	0	2	0	1	0	0	16
10	Wentzien, Miles		2-3	0-1	1-2	1	1	2	2	5	2	0	0	1	12
12	Conrey, Lincoln		0-0	0-0	0-0	0	0	0	0	0	0	0	0	0	1
15	Dahl, Justin		0-1	0-0	0-0	1	1	2	1	0	0	0	0	0	6
20	Goldman, Shandon		4-9	1-4	1-2	1	5	6	3	10	1	1	0	0	29
30	Haldeman, Spencer		0-6	0-6	2-2	0	0	0	0	2	2	0	0	0	19
	Team					0	1	1				1			
	Totals		20-55	6-29	8-15	6	22	28	16	54	12	12	0	3	200

Rehounds

FG % 1st Half: 6-28 21.4% 2nd half: 14-27 51.9% Game: 20-55 36.4% 3FG % 1st Half: 2-15 13.3% 2nd half: 4-14 28.6% Game: 6-29 20.7% FT% 1st Half: 4-6 66.7% 2nd half: 4-9 44.4% Game: 8-15 53.3%

Officials: Tyler Kumpf, Steve Honacki, Brian McNutt Technical fouls: Iowa-None. Northern Iowa-None. Attendance: 12236

2018 Hy-Vee Classic AP Rankings: UI #22 Fouled Out: none

Score by periods	1st	2nd	Total
Iowa	39	38	77
Northern Iowa	18	36	54

Game 11 - Iowa 78, Western Carolina 60

Official Basketball Box Score -- Game Totals -- Final Statistics Western Carolina vs Iowa

12/18/18 8:07 p.m. at Carver-Hawkeye Arena - Iowa City, IA

Western Carolina 60 • 3-10, 0-1

			Total	3-Ptr		Rel	ooun	ds							
##	Player		FG-FGA	FG-FGA	FT-FTA	Off	Def	Tot	PF	TP	Α	TO	Blk	Stl	Min
04	Carlos Dotson	f	5-11	0-0	0-1	0	8	8	5	10	0	6	0	0	30
12	Marc Gosselin	f	5-7	2-4	5-6	5	1	6	3	17	0	3	0	1	29
33	Onno Steger	f	1-3	1-2	0-0	1	3	4	2	3	3	5	0	1	27
02	Matt Halvorsen	g	5-9	2-6	4-4	0	2	2	3	16	3	3	0	1	34
14	Kameron Gibson	g	5-8	2-2	0-2	0	2	2	3	12	2	1	0	0	29
03	Jason McMillan		0-1	0-1	0-0	0	1	1	2	0	1	2	0	1	14
05	D.J. Myers		0-1	0-0	0-0	0	4	4	2	0	0	1	0	0	13
15	Josh Cottrell		0-1	0-1	2-3	0	0	0	2	2	1	0	0	0	8
21	Marcus Thomas		0-1	0-0	0-0	0	0	0	1	0	1	1	0	0	7
44	Adam Sledd		0-1	0-0	0-2	0	0	0	1	0	0	1	0	0	9
	Team					1	2	3				3			
	Totals		21-43	7-16	11-18	7	23	30	24	60	11	26	0	4	200

FG % 1st Half: 11-17 64.7% 2nd half: 10-26 38.5% Game: 21-43 48.8% 3FG % 1st Half: 46 65.7% 2nd half: 3-10 30.0% Game: 7-16 43.8% FT % 1st Half: 3-7 42.9% 2nd half: 8-11 72.7% Game: 11-18 61.1%

Total 3-Ptr

Deadball Rebounds

Iowa 78 • 9-2, 0-2

		· IOCAI	. J-ru		. IVE	Jouri	us							
##	Player	FG-FGA	FG-FGA	FT-FTA	Off	Def	Tot	PF	TP	Α	TO	Blk	Stl	Min
55	Luka Garza f	5-9	1-3	4-5	2	4	6	3	15	0	0	0	2	22
25	Tyler Cook c	6-12	0-0	6-8	2	3	5	2	18	2	4	1	2	33
03	Jordan Bohannon g	1-4	1-3	1-2	0	1	1	1	4	1	1	0	0	26
04	Isaiah Moss g	3-8	1-4	2-2	0	0	0	3	9	4	1	2	0	24
10	Joe Wieskamp g	3-6	1-3	3-3	1	1	2	1	10	0	0	0	1	18
00	Michael Baer	0-0	0-0	0-0	0	0	0	0	0	0	0	0	0	1
01	Maishe Dailey	1-3	0-2	2-4	0	0	0	0	4	1	1	0	0	16
13	Austin Ash	0-1	0-0	0-0	0	0	0	0	0	0	0	0	0	1
15	Ryan Kriener	2-3	0-1	1-1	0	4	4	2	5	1	1	1	1	12
24	Nicolas Hobbs	0-0	0-0	0-0	0	0	0	0	0	0	0	0	0	0+
30	Connor McCaffery	1-1	0-0	7-10	0	3	3	0	9	5	2	0	1	23
51	Nicholas Baer	1-2	1-2	1-2	1	1	2	1	4	1	0	4	3	24
	Team				2	_1	3							
	Totals	23-49	5-18	27-37	8	18	26	13	78	15	10	8	10	200

FG % 1st Half: 16-28 57.1% 2nd half: 7-21 33.3% Game: 23-49 46.9% 3FG % 1st Half: 4-8 50.0% 2nd half: 1-10 10.0% Game: 5-18 27.8% FT % 1st Half: 12-15 80.0% 2nd half: 15-22 68.2% Game: 27-37 73.0%

Deadball Rebounds

Officials: Brian Dorsey, Kelly Pfeifer, Larry Scirotto Technical fouls: Western Carolina-None. Iowa-None. Attendance: 9642

Score by periods	1st	2nd	Total
Western Carolina	29	31	60
Iowa	48	30	78

In Off 2nd Fast
Paint T/O Chance Break Bench
28 7 12 7 2
34 28 10 19 22

Game 12 - Iowa 110, Savannah State 64

Official Basketball Box Score -- Game Totals -- Final Statistics Savannah State vs Iowa 12/22/18 12:00 p.m. at Carver-Hawkeye Arena - Iowa City, IA

Savannah State 64 • 3-11

			Total	3-Ptr		Ret	ooun	ds							
##	Player		FG-FGA	FG-FGA	FT-FTA	Off	Def	Tot	PF	TP	Α	TO	Blk	Stl	Min
00	Tyrel Harper	f	3-7	0-3	1-3	0	7	7	3	7	8	4	0	1	34
01	Zaquavian "Qua" Smit	g	1-10	1-6	0-0	1	0	1	0	3	1	1	0	1	30
03	Zach Sellers	g	7-17	4-8	0-0	0	2	2	2	18	4	2	0	1	35
10	Adam Saeed	g	2-3	0-0	1-2	0	0	0	3	5	0	1	0	0	17
11	Jaquan Dotson	g	5-14	2-9	1-1	5	9	14	3	13	2	4	1	0	38
02	Collins Joseph		2-5	2-4	2-3	0	1	1	1	8	1	3	0	0	18
04	John Grant Jr.		0-3	0-2	0-0	1	1	2	1	0	0	0	0	0	8
05	Romani Hansen		5-9	0-1	0-0	3	5	8	4	10	0	1	0	0	20
	Team					0	1	1							
	Totals		25-68	9-33	5-9	10	26	36	17	64	16	16	1	3	200

FG % 1st Half: 10-35 28.6% 2nd half: 15-33 45.5% Game: 25-68 36.8% 3FG % 1st Half: 5-18 27.8% 2nd half: 4-15 26.7% Game: 9-33 27.3% FT % 1st Half: 3-6 50.0% 2nd half: 2-3 66.7% Game: 5-9 55.0% 2nd half: 2-3 66.7% Game: 5-9 55.0%

Deadball Rebounds 2

Iowa 110 • 10-2

TO	Wa 110 9 10-2														
			Total	3-Ptr		Rel	ooun	ds							
##	Player		FG-FGA	FG-FGA	FT-FTA	Off	Def	Tot	PF	TP	Α	TO	Blk	Stl	Min
51	Nicholas Baer	f	1-2	0-0	2-2	0	5	5	1	4	3	0	1	1	17
25	Tyler Cook	С	6-8	0-0	4-6	3	2	5	1	16	4	1	0	1	18
03	Jordan Bohannon	g	6-14	6-14	0-0	0	3	3	1	18	4	0	0	0	26
04	Isaiah Moss	g	6-10	2-5	1-2	1	3	4	2	15	6	1	1	1	25
10	Joe Wieskamp	g	8-10	5-7	3-4	1	3	4	0	24	1	0	0	1	19
00	Michael Baer		1-1	1-1	0-0	1	1	2	0	3	0	1	0	0	7
01	Maishe Dailey		1-6	1-5	1-2	0	5	5	0	4	2	0	0	0	24
13	Austin Ash		3-9	3-8	0-0	0	1	1	0	9	2	0	0	1	19
15	Ryan Kriener		1-2	0-0	0-1	1	8	9	3	2	4	1	0	1	18
20	Riley Till		4-5	0-0	2-5	1	2	3	2	10	2	1	0	2	20
24	Nicolas Hobbs		2-3	1-2	0-0	0	1	1	0	5	2	1	0	0	7
	Team					2	1	3							
	Totals		39-70	19-42	13-22	10	35	45	10	110	30	6	2	8	200

FG % 1st Half: 20-37 54.1% 2nd half: 19-33 57.6% Game: 39-70 55.7% 3FG % 1st Half: 9-21 42.9% 2nd half: 10-21 47.6% Game: 19-42 45.2% FT % 1st Half: 9-14 64.3% 2nd half: 4-8 50.0% Game: 13-22 59.1%

Officials: Luke Schumer,Brian McNutt,Lewis Garrisor Technical fouls: Savannah State-None. Iowa-None. Attendance: 13444

Score by periods
 1st
 2nd
 Total

 28
 36
 64

 58
 52
 110

Last FG - SSU 2nd-00:16, IOWA 2nd-00:29. Largest lead - SSU None, IOWA by 51 2nd-07:51. SSU led for 00:00. IOWA led for 39:42. Game was tied for 00:18.

Score tied - 0 times. Lead changed - 0 times.







Game 13 - Iowa 72, Bryant 67

Official Basketball Box Score -- Game Totals -- Final Statistics

12/29/18 7:05 p.m. at Carver-Hawkeye Arena - Iowa City, IA

Bryant 67 • 3-8

			Total	3-Ptr		Rel	ooun	ds							
##	Player		FG-FGA	FG-FGA	FT-FTA	Off	Def	Tot	PF	TP	Α	TO	Blk	Stl	Min
54	Sabastian Townes	f	2-7	0-1	1-2	4	1	5	5	5	2	0	0	0	24
03	Byron Hawkins	g	2-4	1-1	2-2	0	7	7	4	7	1	3	0	1	34
10	Taylor McHugh	g	1-4	0-2	0-1	1	3	4	0	2	1	1	0	1	24
11	Adam Grant	g	9-20	5-12	0-0	2	0	2	2	23	1	0	0	1	38
21	Tanner Johnson	g	5-10	4-9	2-3	1	4	5	4	16	1	0	0	0	36
02	Brandon Carroll		0-0	0-0	0-0	1	0	1	2	0	0	1	0	0	4
22	Joe Kasperzyk		6-12	0-1	1-2	1	3	4	2	13	2	5	0	0	25
25	Patrick Harding		0-1	0-0	1-2	1	1	2	4	1	2	0	0	0	15
	Team					2	0	2				3			
	Totals		25-58	10-26	7-12	13	19	32	23	67	10	13	0	3	200

FG % 1st Half: 13-28 46.4% 2nd half: 12-30 40.0% Game: 25-58 43.1% 3FG % 1st Half: 6-14 42.9% 2nd half: 4-12 33.3% Game: 10-26 38.5% FT % 1st Half: 2-5 40.0% 2nd half: 5-7 71.4% Game: 7-12 58.5% Deadball Rebounds 2

		rotai	3-Ptr		Ke	bour	ıas							
##	Player	FG-FGA	FG-FGA	FT-FTA	Off	Def	Tot	PF	TP	Α	TO	Blk	Stl	Min
51	Nicholas Baer f	4-9	2-4	2-4	0	4	4	1	12	2	0	5	2	34
25	Tyler Cook c	5-8	0-0	9-13	6	6	12	2	19	6	4	1	0	40
03	Jordan Bohannon g	5-12	5-12	2-2	0	2	2	2	17	2	0	0	1	38
04	Isaiah Moss g	3-7	1-3	0-0	0	4	4	2	7	2	1	0	1	26
10	Joe Wieskamp g	3-7	1-5	3-6	3	2	5	3	10	1	2	0	0	27
01	Maishe Dailey	1-3	0-1	0-0	0	3	3	0	2	1	0	0	1	20
15	Ryan Kriener	0-0	0-0	2-2	0	1	1	0	2	0	1	0	0	3
30	Connor McCaffery	0-0	0-0	3-4	0	0	0	3	3	2	1	1	1	12
	Team				0	1	1							
	Totals	21-46	9-25	21-31	9	23	32	13	72	16	9	7	6	200

FG % 1st Half: 13-27 48.1% 2nd half: 8-19 42.1% Game: 21-46 45.7% 3FG % 1st Half: 5-14 35.7% 2nd half: 4-11 36.4% Game: 9-25 36.0% FT % 1st Half: 12-14 85.7% 2nd half: 9-17 52.9% Game: 21-31 67.7%

Deadball Rebounds 7

Officials: Rob Sneddon,Bill McCarthy,Rob Kueneman Technical fouls: Bryant-None. Iowa-None. Attendance: 13726

Score by periods	1st	2nd	Total
Bryant	34	33	67
Iowa	43	29	72

Last FG - BRY 2nd-03:08, IOWA 2nd-02:23. Largest lead - BRY by 3 1st-19:10, IOWA by 12 1st-03:28. BRY led for 00:49. IOWA led for 33:49. Game was tied for 05:22.

Points	In Paint	Off T/O	2nd Chance	Fast Break	Bench
BRY	24	11	7	9	14
IOWA	22	15	15	14	7

Game 14 - Purdue 86, Iowa 70

Official Basketball Box Score -- Game Totals -- Final Statistics 01/03/19 7:00 p.m. at Mackey Arena - West Lafayette, IN

Towa 70 • 11-3, 0-3

			Total	3-Ptr	Rebounds										
##	Player		FG-FGA	FG-FGA	FT-FTA	Off	Def	Tot	PF	TP	Α	TO	Blk	Stl	Min
51	Nicholas Baer	f	2-4	1-3	1-2	0	3	3	2	6	2	0	2	1	26
25	Tyler Cook	С	9-16	0-0	6-7	3	3	6	3	24	0	2	2	0	33
03	Jordan Bohannon	g	2-5	1-3	3-4	1	2	3	0	8	5	3	0	1	33
04	Isaiah Moss	g	5-9	1-3	2-2	0	0	0	2	13	2	3	0	0	31
10	Joe Wieskamp	g	3-8	3-6	0-0	2	2	4	1	9	0	0	0	0	28
01	Maishe Dailey		0-2	0-1	0-0	0	1	1	2	0	1	1	0	0	12
15	Ryan Kriener		3-3	0-0	4-4	0	3	3	2	10	2	4	0	1	17
20	Riley Till		0-0	0-0	0-0	0	0	0	3	0	0	0	0	0	2
30	Connor McCaffery		0-3	0-1	0-0	1	2	3	0	0	3	1	0	0	18
	Team					0	2	2							
	Totals		24-50	6-17	16-19	7	18	25	15	70	15	14	4	3	200

FG % 1st Half: 11-25 44.0% 2nd half: 13-25 52.0% Game: 24-50 48.0% 3FG % 1st Half: 6-10 60.0% 2nd half: 0-7 0.0% Game: 6-17 35.3% FG % 1st Half: 7-8 87.5% 2nd half: 9-11 81.8% Game 16-19 84.2%

Total 3-Dtr

Purdue 86 • 9-5, 2-1

		Total	3-Ptr		Rei	ooun	ius .							
##	Player	FG-FGA	FG-FGA	FT-FTA	Off	Def	Tot	PF	TP	Α	TO	Blk	Stl	Min
12	Evan Boudreaux f	4-7	0-0	0-0	2	3	5	2	8	1	0	0	0	19
24	Grady Eifert f	1-2	1-1	0-0	2	2	4	3	3	4	0	0	0	25
03	Carsen Edwards g	8-17	3-9	2-2	0	5	5	1	21	2	1	0	1	29
14	Ryan Cline g	2-6	2-4	0-0	0	0	0	3	6	6	0	0	0	34
20	Nojel Eastern g	4-7	0-0	1-2	2	1	3	2	9	4	3	0	0	21
01	Aaron Wheeler	4-5	2-2	0-0	0	1	1	1	10	1	0	1	0	15
02	Eric Hunter Jr.	2-6	0-4	2-2	0	1	1	2	6	1	2	0	1	19
32	Matt Haarms	4-6	0-1	6-6	2	3	5	2	14	1	0	2	0	15
50	Trevion Williams	2-2	0-0	0-0	1	0	1	1	4	0	0	0	0	5
55	Sasha Stefanovic	2-4	1-3	0-0	0	1	1	1	5	2	1	0	2	18
	Team				0	2	2							
	Totals	33-62	9-24	11-12	9	19	28	18	86	22	7	3	4	200

FG % 1st Half: 19-30 63.3% 2nd half: 14-32 43.8% Game: 33-62 53.2% 3FG % 1st Half: 5-10 50.0% 2nd half: 4-14 28.6% Game: 9-24 37.5% FT % 1st Half: 9-10 90.0% 2nd half: 2-2 100.0 Game: 11-12 91.7%

Officials: Brian Dorsey,Bill Ek,D.J. Carstensen Technical fouls: Iowa-None. Purdue-None. Attendance: 13701

Score by periods	1st	2nd	Total
Iowa	35	35	70
Purdue	52	34	86

Last FG - IOWA 2nd-01:39, PUR 2nd-02:29. Largest lead - IOWA by 1 1st-14:37, PUR by 26 2nd-07:36. IOWA led for 01:34. PUR led for 37:19. Game was tied for 01:07.

In Paint 30 42 Off 2nd Fast T/O Chance Break Bench 4 11 2 10 23 9 10 39





2018-19 IOWA HAWKEYES RADIO/TV ROSTER



#0 MICHAEL BAER F, 6-6, 200, So.



#1 MAISHE DAILEY G, 6-7, 200, Jr.



JACK NUNGE F, 6-11, 235, So.



#3 JORDAN BOHANNON G, 6-1, 185, Jr.



#4 ISAIAH MOSS G, 6-5, 208, RS-Jr.



#5 CJ FREDRICK G, 6-3, 190, Fr.



#10 JOE WIESKAMP G, 6-6, 205, Fr.



#13 AUSTIN ASH G, 6-2, 170, RS-Fr.



#15 RYAN KRIENER F, 6-9, 255, Jr.



#20 RILEY TILL F, 6-7, 205, RS-So.



#24 NICOLAS HOBBS G, 6-2, 200, So.



#25 TYLER COOK F, 6-9, 250, Jr.



#30 CONNOR MCCAFFERY G, 6-5, 205, RS-Fr.



#35 CORDELL PEMSL F, 6-8, 230, Jr.



#51 NICHOLAS BAER F, 6-7, 218, RS-Sr.



#55 LUKA GARZA F, 6-11, 245, So.



FRAN MCCAFFERY Head Coach



KIRK SPERAW Assistant Coach



SHERMAN DILLARD
Assistant Coach



ANDREW FRANCIS
Assistant Coach

IOWA HAWKEYE BASKETBALL Iowa Combined Team Statistics (as of Jan 04, 2019) Conference games only

RECORD:	OVERALL	HOME	AWAY	NEUTRAL
ALL GAMES	0-3	0-1	0-2	0-0
CONFERENCE	0-3	0-1	0-2	0-0
NON-CONFERENCE	0-0	0-0	0-0	0-0

					Total		3-Poi	nt	F-Thre	ow	ı	Rebou	nds									
##	Player	gp-gs	min	avg	fg-fga	fg%	3fg-fga	3fg%	ft-fta	ft%	off	def	tot	avg	pf	dq	а	to	blk	stl	pts	avg
25	Tyler Cook	3-3	107	35.7	23-44	.523	0-0	.000	12-16	.750	10	19	29	9.7	10	0	7	8	2	2	58	19.3
03	Jordan Bohannon	3-3	91	30.3	9-29	.310	6-18	.333	6-8	.750	1	6	7	2.3	2	0	5	4	0	1	30	10.0
04	Isaiah Moss	3-3	76	25.3	10-22	.455	3-9	.333	5-5	1.000	1	1	2	0.7	5	0	6	6	0	1	28	9.3
55	Luka Garza	2-2	46	23.0	5-18	.278	1-6	.167	7-8	.875	7	5	12	6.0	7	0	5	3	1	0	18	9.0
10	Joe Wieskamp	3-3	84	28.0	8-24	.333	4-11	.364	5-8	.625	5	11	16	5.3	6	0	1	2	2	3	25	8.3
51	Nicholas Baer	3-1	60	20.0	6-12	.500	3-8	.375	3-6	.500	3	7	10	3.3	7	0	3	2	5	2	18	6.0
15	Ryan Kriener	3-0	36	12.0	3-7	.429	0-3	.000	6-8	.750	0	4	4	1.3	5	0	2	6	1	2	12	4.0
30	Connor McCaffery	3-0	59	19.7	2-11	.182	0-4	.000	3-5	.600	4	4	8	2.7	4	0	7	3	0	0	7	2.3
01	Maishe Dailey	3-0	35	11.7	2-6	.333	1-4	.250	0-0	.000	0	2	2	0.7	3	0	1	1	0	1	5	1.7
20	Riley Till	2-0	6	3.0	0-0	.000	0-0	.000	3-4	.750	1	0	1	0.5	5	0	0	0	0	0	3	1.5
	Team										7	2	9					1				
	Total	3	600		68-173	.393	18-63	.286	50-68	.735	39	61	100	33.3	54	0	37	36	11	12	204	68.0
	Opponents	3	600		91-178	.511	20-60	.333	46-58	.793	30	74	104	34.7	67	1	63	24	10	16	248	82.7

TEAM STATISTICS	IOWA	OPP
SCORING	204	248
Points per game	68.0	82.7
Scoring margin	-14.7	-
FIELD GOALS-ATT	68-173	91-178
Field goal pct	.393	.511
3 POINT FG-ATT	18-63	20-60
3-point FG pct	.286	.333
3-pt FG made per game	6.0	6.7
FREE THROWS-ATT	50-68	46-58
Free throw pct	.735	.793
F-Throws made per game	16.7	15.3
REBOUNDS	100	104
Rebounds per game	33.3	34.7
Rebounding margin	-1.3	-
ASSISTS	37	63
Assists per game	12.3	21.0
TURNOVERS	36	24
Turnovers per game	12.0	8.0
Turnover margin	-4.0	-
Assist/turnover ratio	1.0	2.6
STEALS	12	16
Steals per game	4.0	5.3
BLOCKS	11	10
Blocks per game	3.7	3.3
ATTENDANCE	15056	28498
Home games-Avg/Game	1-15056	2-14249
Neutral site-Avg/Game	-	0-0

Score by Periods	1st	2nd	Totals
lowa	95	109	204
Opponents	122	126	248

	Date	Opponent		Score	Att.
*	11/30/18	WISCONSIN	L	66-72	15056
*	12/03/18	at Michigan State	L	68-90	14797
*	01/03/19	at Purdue	L	70-86	13701

^{^ = 2}K Empire Classic - New York, NY * = Conference game

IOWA HAWKEYE BASKETBALL Iowa Combined Team Statistics (as of Jan 04, 2019) All games

RECORD:	OVERALL	HOME	AWAY	NEUTRAL
ALL GAMES	11-3	8-1	0-2	3-0
CONFERENCE	0-3	0-1	0-2	0-0
NON-CONFERENCE	11-0	8-0	0-0	3-0

					Total		3-Poir	nt	F-Thro	W		Rebou	ınds									
##	Player	gp-gs	min	avg	fg-fga	fg%	3fg-fga	3fg%	ft-fta	ft%	off	def	tot	avg	pf	dq	а	to	blk	stl	pts	avg
25	Tyler Cook	14-14	437	31.2	86-146	.589	0-4	.000	71-101	.703	44	73	117	8.4	27	0	40	41	8	10	243	17.4
55	Luka Garza	11-11	247	22.5	49-95	.516	10-27	.370	32-38	.842	21	32	53	4.8	26	0	11	14	7	6	140	12.7
10	Joe Wieskamp	14-14	347	24.8	50-101	.495	24-55	.436	30-44	.682	20	44	64	4.6	26	0	12	20	5	9	154	11.0
03	Jordan Bohannon	14-14	405	28.9	40-112	.357	30-85	.353	35-43	.814	2	32	34	2.4	22	0	39	20	0	11	145	10.4
04	Isaiah Moss	14-14	304	21.7	42-95	.442	19-48	.396	21-23	.913	3	28	31	2.2	27	0	29	20	4	12	124	8.9
51	Nicholas Baer	14-3	278	19.9	29-64	.453	16-40	.400	23-37	.622	17	47	64	4.6	21	0	15	12	20	17	97	6.9
30	Connor McCaffery	13-0	264	20.3	17-42	.405	1-9	.111	50-61	.820	6	19	25	1.9	26	0	43	15	2	7	85	6.5
15	Ryan Kriener	14-0	167	11.9	23-42	.548	3-13	.231	16-23	.696	5	36	41	2.9	19	0	10	14	6	9	65	4.6
35	Cordell Pemsl	2-0	29	14.5	2-3	.667	0-0	.000	4-4	1.000	3	5	8	4.0	5	0	2	5	1	0	8	4.0
13	Austin Ash	4-0	29	7.3	5-14	.357	5-12	.417	0-1	.000	0	3	3	8.0	1	0	2	0	0	1	15	3.8
01	Maishe Dailey	14-0	215	15.4	15-46	.326	7-32	.219	13-17	.765	0	21	21	1.5	10	0	18	9	0	4	50	3.6
20	Riley Till	7-0	55	7.9	4-8	.500	0-2	.000	6-11	.545	5	4	9	1.3	10	0	3	3	2	2	14	2.0
00	Michael Baer	4-0	13	3.3	2-3	.667	1-1	1.000	1-2	.500	1	2	3	0.8	1	0	0	1	0	0	6	1.5
24	Nicolas Hobbs	4-0	10	2.5	2-4	.500	1-2	.500	0-0	.000	0	1	1	0.3	0	0	3	1	0	0	5	1.3
	Team										19	20	39					3				
	Total	14	2800		366-775	.472	117-330	.355	302-405	.746	146	367	513	36.6	221	0	227	178	55	88	1151	82.2
	Opponents	14	2800		378-860	.440	102-333	.306	151-229	.659	154	311	465	33.2	315	10	210	192	24	87	1009	72.1

TEAM STATISTICS	IOWA	OPP
SCORING	1151	1009
Points per game	82.2	72.1
Scoring margin	+10.1	-
FIELD GOALS-ATT	366-775	378-860
Field goal pct	.472	.440
3 POINT FG-ATT	117-330	102-333
3-point FG pct	.355	.306
3-pt FG made per game	8.4	7.3
FREE THROWS-ATT	302-405	151-229
Free throw pct	.746	.659
F-Throws made per game	21.6	10.8
REBOUNDS	513	465
Rebounds per game	36.6	33.2
Rebounding margin	+3.4	-
ASSISTS	227	210
Assists per game	16.2	15.0
TURNOVERS	178	192
Turnovers per game	12.7	13.7
Turnover margin	+1.0	-
Assist/turnover ratio	1.3	1.1
STEALS	88	87
Steals per game	6.3	6.2
BLOCKS	55	24
Blocks per game	3.9	1.7
ATTENDANCE	108293	66060
Home games-Avg/Game	9-12033	2-14249
Neutral site-Avg/Game	-	3-12521

Score by Periods	1st	2nd	Totals
lowa	599	552	1151
Opponents	479	530	1009

	Date	Opponent		Score	Att.
	11/08/18	UMKC	W	77-63	9317
	11/11/18	GREEN BAY	W	93-82	10597
٨	11/15/18	vs Oregon	W	77-69	14417
٨	11/16/18	vs Connecticut	W	91-72	10909
	11/21/18	ALABAMA STATE	W	105-78	12939
	11/27/18	PITTSBURGH	W	69-68	10158
*	11/30/18	WISCONSIN	L	66-72	15056
*	12/03/18	at Michigan State	L	68-90	14797
	12/06/18	IOWA STATE	W	98-84	13414
	12/15/18	vs Northern Iowa	W	77-54	12236
	12/18/18	WESTERN CAROLINA	W	78-60	9642
	12/22/18	SAVANNAH STATE	W	110-64	13444
	12/29/18	BRYANT	W	72-67	13726
*	01/03/19	at Purdue	L	70-86	13701

^{^ = 2}K Empire Classic - New York, NY * = Conference game