

3 FINAL FOURS | 8 BIG TEN CHAMPIONSHIPS | 2 BIG TEN TOURNAMENT TITLES | 25 NCAA TOURNAMENTS

IOWA (12-3, 1-3) vs. NORTHWESTERN (10-5, 1-3)

Jan. 12, 2019 // Evanston, Illinois // Welsh-Ryan Arena (7,039) // 8:07 p.m. CT

IOWA HAWKEYES	
----------------------	--

Pos.	No.	Name	Ht.	Wt.	Yr.	Hometown	Statistical Summary
G	3	Jordan Bohannon	6-1	185	Jr.	Marion, Iowa	11.3 ppg, 2.5 rpg, 2.9 apg
G	4	Isaiah Moss	6-5	208	RS-Jr.	Chicago, III.	9.1 ppg, 2.7 rpg, 2.2 apg
G	10	Joe Wieskamp	6-6	205	Fr.	Muscatine, Iowa	10.9 ppg, 4.7 rpg, 0.9 apg
F	15	Ryan Kriener	6-9	255	Jr.	Spirit Lake, Iowa	5.3 ppg, 2.9 rpg, 0.7 apg
F	25	Tyler Cook	6-9	250	Jr.	St. Louis, Mo.	17.3 ppg, 8.3 rpg, 2.7 apg
Head Coach: Fran McCaffery (Penn, 1979); Ninth Season at Iowa (163-123); 23rd Season Overall (414-300)							

NORTHWESTERN WILDCATS

Pos.	No.	Name	Ht.	Wt.	Yr.	Hometown	Statistical Summary
G	14	Ryan Taylor	6-6	195	Sr.	Gary, Ind.	12.5 ppg, 1.8 rpg, 1.4 apg
F	4	Vic Law	6-7	200	RS-Sr.	South Holland, III.	17.6 ppg, 6.3 rpg, 2.8 apg
F	10	Miller Kopp	6-7	210	Fr.	Houston, Texas	5.1 ppg, 2.3 rpg, 1.2 apg
F	21	A.J. Turner	6-7	188	RS-Jr.	Mt. Clemens, Mich.	9.5 ppg, 3.0 rpg, 3.3 apg
С	5	Dererk Pardon	6-8	235	Sr.	Cleveland, Ohio	13.9 ppg, 8.3 rpg, 1.3 bpg
Head Coach: Chris Collins (Duke, 1996): Sixth Season at Northwestern (98-82): Sixth Season Overall (98-82)							

GAME #16 STORYLINES

- The Hawkeyes have won six of their last seven games dating back to Dec. 6.
- This season marks the first time since 2014-15 that Iowa and Northwestern will play twice during the regular season.
- Tyler Cook is the first Hawkeye in 25 years to total 15+ points and 5+ rebounds in nine straight games. James Winters accomplished the feat the first ten games of the 1993-94 season.
- lowa improved to 2-2 against nationally-ranked teams with its nine-point win over Nebraska Sunday afternoon in Iowa City.
- The Hawkeyes are 4-1 in games decided by nine points or less, including 2-0 in games decided by five points or less this season.
- The Hawkeyes have been nationally ranked in the Coaches Poll the last eight weeks (Nov. 19-present).
- Jordan Bohannon is closing in on career point No. 1,000. The junior guard has netted 987 points, 13 shy of becoming the 48th Hawkeye to achieve the scoring milestone.
- Iowa has two student-athetes from Chicago on its roster: Isaiah Moss and Nicolas Hobbs. Moss prepped at Simeon HS, while Hobbs attended Fenwick HS.
- lowa won all 11 of its non-conference games. The last time an lowa team won all of its nonconference games was the 1986-87 season.
- Tyler Cook surpassed Ryan Bowen, Fred Brown, and Charles Darling in Iowa's last game versus Nebraska on Sunday, to move into 36th place on Iowa's all-time scoring chart.
- Nicholas Baer is 19 rebounds from becoming the fifth player in program history to total 500 points, 500 rebounds, 100 blocked shots, and 100 steals.
- The Hawkeyes rank first in the country in free throw makes per game (22.1) and is second in attempts (29.1). Iowa has made 19 or more free throws in 11 of 15 contests.
- lowa is 15-3 in games in which Connor McCaffery has played, dating back to last season. McCaffery is fifth in the Big Ten in assist-to-turnover ratio (2.9), 11th in free throw percentage (.820, 50-of-61), and 14th in assists (3.3).
- Tyler Cook has led the Hawkeyes in scoring in seven of the last nine games.
- Iowa's win over Nebraska on Sunday moved Fran McCaffery into a tie with Rollie Williams for fourth in Big Ten wins as Iowa head coach with 69.

2019-19 SCHEDULE/RESULTS

<u>Date</u>	Opponent (TV)	<u>Time</u>
Nov. 8	UMKC^	W, 77-63
Nov. 11	Green Bay^	W, 93-82
Nov. 15	vs. #13 Oregon#	W, 77-69
Nov. 16	vs. Connecticut#	W, 91-72
Nov. 21	Alabama State	W, 105-78
Nov. 27	Pitt%	W, 69-68
Nov. 30	#22/22 Wisconsin	L, 66-72
Dec. 3	at #9/8 Michigan State	L, 68-90
Dec. 6	Iowa State+	W, 98-84
Dec. 15	vs. Northern Iowa*	W, 77-54
Dec. 18	Western Carolina	W, 78-60
Dec. 22	Savannah State	W, 110-64
Dec. 29	Bryant	W, 72-67
Jan. 3	at Purdue	L, 70-86
Jan. 6	#24/23 Nebraska	W, 93-84
Jan. 9	at Northwestern (BTN)	8:07 p.m.
Jan. 12	Ohio State (BTN)	1:30 p.m.
Jan. 16	at Penn State (BTN)	6 p.m.
Jan. 20	Illinois (BTN)	Noon
Jan. 24	Michigan State (FS1)	6 p.m.
Jan. 27	at Minnesota (FS1)	4 p.m.
Feb. 1	Michigan (FS1)	6 p.m.
Feb. 7	at Indiana (ESPN/2)	8 p.m.
Feb. 10	Northwestern (BTN)	5:30 p.m.
Feb. 16	at Rutgers (FS1)	5 p.m.
Feb. 19	Maryland (BTN)	7 p.m.
Feb. 22	Indiana (FS1)	8 p.m.
Feb. 26	at Ohio State (BTN)	6 p.m.
March 2	Rutgers (BTN)	4 p.m.
March 7	at Wisconsin (ESPN/2)	6 p.m.
March 10	at Nebraska (BTN)	1 p.m.

all times listed are central

^ -- 2K Empire Classic Preliminary Game

-- 2K Empire Classic - New York City

% -- ACC/Big Ten Challenge

+ -- Iowa Corn Cy-Hawk Series

* -- The Hy-Vee Classic - Des Moines, Iowa

PRONUNCIATION GUIDE

Kirk Speraw	SPEAR-awe
Michael/Nicholas Baer	BAY-IR
Maishe Dailey	MAY-she
Luka Garza	LOU-kah
Ryan Kriener	KREEN-ir
Jack NungeNONE-gee (rhym	nes with bungee)
Cordell Pemsl	PEM-sul
Joe Wieskamp	WEEZ-camp

MULTIMEDIA GAME INFORMATION

TELEVISION

• BTN

Kevin Kugler (PxP) Jon Crispin (analyst)

MOBILE APPS/ONLINE BTN2GO

- Hawkeye Radio Network
- Sirius 81; XM 81

Gary Dolphin (PxP) Bob Hansen (analyst)

LIVE STATISTICS

StatBroadcast

hawkeyesports.com







INSIDE TH	ie numi	BERS
	IOWA	NW
Scoring Average	82.9	71.9
Scoring Defense	72.9	63.2
Scoring Margin	+10.1	+8.7
FG%	.471	.432
FG% Defense	.441	.426
FT%	.757	.727
3-PT FG%	.361	.340
3-PT FG% Defense	.298	.276
Rebound Margin	+3.8	+0.7
Assists Per Game	16.2	15.9
Turnovers Per Game	12.7	11.8
Steals Per Game	6.3	5.5
Blocks Per Game	4.1	4.5

Blocks Per Gam	4.1		4.5		
MISCE	I,I,E,	ANO	US S	TAT	5
Double-Figure Sco	oring Ga	mes			
Player	15-16	16-17	17-18	18-19	Career
Tyler Cook Jordan Bohannon		19 17	25 22	13 9	57 48
Isaiah Moss		9	19	6	34
Luka Garza		10	20	7 4	27
Nicholas Baer Cordell Pemsl	5	10 15	5 8		24 23
Joe Wieskamp				9	9
Jack Nunge Ryan Kriener		2	7 2	3	7 7
Maishe Dailey			4	1	5
Connor McCaffery	/			3	3
Riley Till				1	1
20-Point Scoring (Games 15-16	16-17	17-18	18-19	Career
Player Tyler Cook		2	9	3	14
Jordan Bohannon		5	8	1	14
Luka Garza Isaiah Moss		1	4	2 1	6 5
Joe Wieskamp				2	2
Double-Figure Re	boundir	ng Game	es		
Player Tyler Cook	15-16	16-17	17-18 7	18-19 5	Career 15
Nicholas Baer		6	3		9
LUKA Garza			5		5
Cordell Pemsl Joe Wieskamp		2	1	1	3 1
Isaiah Moss				1	1
Double-Doubles					
Player	15-16	16-17	17-18		Career
Tyler Cook Jordan Bohannon		2	7 3	4	13 6
Nicholas Baer		3	1		4
Luka Garza			4		4
Cordell Pemsl Joe Wieskamp		1		1	1
Isaiah Moss				1	1
4+ Three-Pointer					
Player Jordan Bohannon		16-17	17-18 14	18-19 3	Career 25
Isaiah Moss		2	5	1	8
Nicholas Baer	1	3		1	5
Joe Wieskamp				2	2
5+ Assists Games Player	 15-16	16-17	17-18	18-19	Career
Jordan Bohannon		20	22	5	47
Tyler Cook			2	3	5
Connor McCaffery Isaiah Moss		1	2	4 1	4
Nicholae Baor		2	1		3
Cordell Pemsl		1	1		2
Maishe Dailey Joe Wieskamp			1	1	1 1
				-	-
3+ Steals Games Player	15-16	16-17	17-18	18-19	Career
Nicholas Baer			8	2	10
Jordan Bohannon			3	1	4
Tyler Cook Cordell Pemsl			2	1	3 2
Jack Nunge			2		2
Isaiah Moss Luka Garza			2 1		2 1
3+ Blocks Games.					
Player	 15-16	16-17	17-18	18-19	Career
Nicholas Baer	1	6	1	3	11
Luka Garza Ryan Kriener		2	4	1 1	5 3
Jack Nunge			2		2
Cordell Pemsl		1			1
Tyler Cook				1	1

MARGIN OF VICTORY/DEFEAT												
Points	1	2	3	4	5	6	7	8	9	10+	15+	20+
Wins	1	0	0	0	1	0	0	1	1	3	2	3
Losses	0	0	0	0	0	1	0	0	0	0	1	1

THE SETTING

Iowa (12-3, 1-3) will face Northwestern (10-5, 1-3) in the first of two regular season meetings Wednesday at Evanston, Illinois. Tipoff is slated for 8:07 p.m. (CT) at Welsh-Ryan Arena (7,039).

ON THE AIR

Radio: Iowa games are broadcast on the Hawkeye Radio Network. Gary Dolphin handles the play-by-play, along with color commentator Bob Hansen. The network includes more than 40 stations that blanket the state of Iowa and include portions of Illinois, Nebraska, Minnesota, Missouri and Wisconsin. The Hawkeye Radio Network coverage includes a 60-minute pregame show.

TV: Wednesday's game will be televised nationally on BTN (BTN2GO). Kevin Kugler and Jon Crispin will call the action.

HAWKEYES OUTLAST NEBRASKA IN IOWA CITY

All five Iowa starters scored in double figures en route to a 93-84 win over No. 24/23 Nebraska Sunday afternoon in Iowa City.

- Iowa made six more 3-pointers than Nebraska, limiting the Cornhuskers to 4-of-23 (.174) shooting beyond the 3-point arc.
- Junior Jordan Bohannon scored a game and season-best 25 points, 22 of which came in the second half. Bohannon's first basket of the game came on a 30-foot buzzer beater at the end of the first half.
- Junior Ryan Kriener earned his first career start, netting a season-best 14 points, one point shy of a career best. Kriener also rejected a game-best three shots, equaling a career high.
- Junior Isaiah Moss posted his first career double-double, scoring 12 points and snagging a game and career-best 10 rebounds.
- Iowa was white-hot shooting from the free throw line, making 29 of its 32 attempts (.906). Jordan Bohannon made all ten of his free throw attempts.
- Iowa improved to 9-1 in homes games this season.
- All but seven of Nebraska's 83 points were scored by its starting five. Isaac Copeland led the Huskers with 24 points, while James Palmer netted 14 of his 20 points in the second half.

MEASURING THE HAWKEYES

Iowa has four players with wingspans over seven feet: Ryan Kriener (7-3), Jack Nunge (7-2), Luka Garza (7-1.5), and Tyler Cook (7-1). Guards Maishe Dailey (6-11) and Joe Wieskamp (6-11) have longest wingspans among backcourt players.

	2018-19 IOWA HAWKEYES ROSTER						
No.	Name	Pos.	Ht.	Wt.	Yr.	Hometown (High School)	
0	Michael Baer	F	6-6	200	So.	Bettendorf, Iowa (Bettendorf)	
1	Maishe Dailey	G	6-7	200	Jr.	Beachwood, Ohio (Beachwood)	
2	Jack Nunge	F	6-11	235	So.	Newburgh, Ind. (Castle)	
3	Jordan Bohannon	G	6-1	185	Jr.	Marion, Iowa (Linn-Mar)	
4	Isaiah Moss	G	6-5	208	RS-Jr.	Chicago, III. (Simeon)	
5	CJ Fredrick	G	6-3	190	Fr.	Cincinnati, Kentucky (Covington Catholic)	
10	Joe Wieskamp	G	6-6	205	Fr.	Muscatine, Iowa (Muscatine)	
13	Austin Ash	G	6-2	170	RS-Fr.	Cedar Rapids, Iowa (Mount Vernon)	
15	Ryan Kriener	F	6-9	255	Jr.	Spirit Lake, Iowa (Spirit Lake)	
20	Riley Till	F	6-7	205	RS-So.	Dubuque, Iowa (Wahlert)	
24	Nicolas Hobbs	G	6-2	200	So.	Chicago, III. (Fenwick)	
25	Tyler Cook	F	6-9	250	Jr.	St. Louis, Mo. (Chaminade Prep)	
30	Connor McCaffery	G	6-5	205	RS-Fr.	Iowa City, Iowa (West)	
35	Cordell Pemsl	F	6-8	230	Jr.	Dubuque, Iowa (Wahlert)	
51	Nicholas Baer	F	6-7	218	Sr.^	Bettendorf, Iowa (Bettendorf)	
55	Luka Garza	F	6-11	245	So.	Washington, D.C. (Maret)	

Head Coach: Fran McCaffery

Assistant Coaches: Kirk Speraw, Sherman Dillard, Andrew Francis



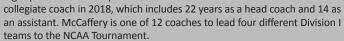


HEAD COACH FRAN McCAFFERY

Fran McCaffery, who is signed through the 2023 season, is in his ninth season as the head basketball coach at the University of Iowa and his 23rd year overall as a college head coach. McCaffery has reached the 20-win plateau eight of the last 12 seasons, including four of the last six years.

McCaffery spent five seasons (2005-10) as the head coach at Siena, six years at UNC-Greensboro (1999-2005) and three seasons at Lehigh (1985-88) before joining the Hawkeyes.

McCaffery has three decades of Division I coaching experience. He completed his 36th season as a



McCaffery, 59, holds a career mark of 414-300 (.580) and guided his teams to 11 postseason appearances (seven NCAA & four NIT). He is 163-123 (.570) at lowa; the third winningest coach in program history. McCaffery led Iowa to NCAA Tournament wins in two of the last four years (2015 & 2016), the first time Hawkeye teams have won tournament games in consecutive seasons since 1996-97.

Since taking over the Iowa program in 2010, the Hawkeyes have earned six postseason tournament berths (3 NCAA, 3 NIT). McCaffery coached Iowa to 25 victories in 2013, equaling the second-most win total in program history. McCaffery has guided five different Hawkeyes to all-conference honors, including four straight first team honorees. The last time Iowa had four consecutive first-team all-league honorees was 1945-48.

McCaffery has posted upper division finishes in five of the last six seasons at Iowa and 17 of 22 seasons as a head coach. He has posted 20 wins or more eight of the last 12 seasons, including four of the last six years at lowa (2013, 2014, 2015, and 2016).

McCaffery and the Hawkeyes have made Carver-Hawkeye Arena one of the most feared arenas to play nationally. Fans have embraced McCaffery and his team's style of play with attendance increasing by more than 50 percent since 2010. The Hawkeyes boast a 82-23 (.781) home record the last six seasons, which includes a school-record 18 wins in 2014.

McCaffery's five years at Siena were the best in its 70-year history. He led the Saints on an incredible run that ended with three straight Metro Atlantic Athletic Conference championships and NCAA Tournament appearances.

McCaffery's Saints owned a 112-51 (.687) record in his five years with the program. He guided the Saints to four consecutive 20-win seasons. McCaffery's achievements earned the head coach Siena Hall of Fame recognition in 2017.

The 2009 MAAC Coach of the Year and 2010 District I Coach of the Year is the third winningest coach, by percentage, in league history (68-22, .756). He is the only coach to guide a MAAC program to two NCAA Tournament wins. McCaffery led his 2008 and 2009 teams to first round NCAA Tournament victories over Vanderbilt and Ohio State, respectively.

In his final two seasons at Siena, he coached the Saints to back-to-back 27-win campaigns and boasted a combined 39-3 (.929) record against MAAC opponents, which included MAAC Tournament contests.

McCaffery began his coaching career as an assistant at Penn (1982-83) and Lehigh (1983-85). After three seasons as head coach at Lehigh, he spent 11 seasons as an assistant at Notre Dame (1988-99).

McCaffery played basketball at Wake Forest his freshman year (1977-78) and then concluded his collegiate playing career at Penn his final three seasons (1979-82).

He earned his B.S. degree in Economics from The Wharton School (Penn) in 1982. McCaffery also earned a Master of Education from Lehigh in 1985.

COACHING HONORS

NABC District I Coach of the Year, 2009-10 MAAC Coach of the Year, 2008-09

HEAD COACHING EXPERIENCE

Lehigh (1985-88):	49-39 (.557); 8-6 (.571) League
UNC-Greensboro (1999-05)	90-87 (.508); 49-47 (.510) League
Siena (2005-10)	112-51 (.687); 68-22 (.756) League
Iowa (2010-present):	163-123 (.570); 69-79 (.466) League

THE McGAFFERY FILE

Born: May 23, 1959

Philadelphia, Pennsylvania Hometown:

High School: LaSalle, 1977

College: B.S. in Economics, The Wharton School (Penn), 1982

Master of Education, Lehigh, 1985

Family: Wife, Margaret

Sons, Connor, Patrick and Jonathan Francis

Daughter, Marit Katherine

Brother, Jack (sportswriter in Philadelphia area)

Coaching Honors

MAAC Coach of the Year, 2009

NABC District I Coach of the Year, 2009-10

Coaching History (36 years)

1982-83	Assistant Coach, Penn
1983-85	Assistant Coach, Lehigh
1985-88	Head Coach, Lehigh

1988-99 Assistant Coach, Notre Dame 1999-05 Head Coach, UNC-Greensboro

2005-10 Head Coach, Siena

2010-present Head Coach, University of Iowa

Coaching Chart

Overall (23 seasons): 414-300 (.580) At Iowa (nine seasons): 163-123 (.570) At Siena (five seasons): 112-51 (.688) At UNCG (six seasons): 90-87 (.508) At Lehigh (three seasons): 49-40 (.551) NCAA Tournament (eight appearances*): 4-8

NIT (four appearances): 6-4

*McCaffery is the first coach to bring three different programs from one-bid leagues to the NCAA Tournament (conferences that sent just one team the year his program advanced).

McCaffery in Postseason Play

1988	NCAA Tournament Lehigh
1989	NCAA Tournament Notre Dame
1990	NCAA Tournament Notre Dame

1992 NIT - - Notre Dame 1997 NIT - - Notre Dame

2001 NCAA Tournament -- UNC-Greensboro

NIT - - UNC-Greensboro 2002 2008 NCAA Tournament -- Siena 2009 NCAA Tournament -- Siena 2010 NCAA Tournament -- Siena

NIT -- Iowa 2012 2013 NIT -- Iowa

2014 NCAA Tournament -- Iowa 2015 NCAA Tournament -- Iowa 2016 NCAA Tournament -- Iowa

2017 NIT -- Iowa

Playing Experience

Wake Forest, 1977-78 Penn, 1979-82







Big Ten Standings/Schedule

Team	Big Ten	Pct.	Overall	Pct.
Michigan	4-0	1.000	15-0	1.000
Michigan State	4-0	1.000	13-2	.867
Indiana	3-1	.750	12-3	.800
Maryland	3-1	.750	12-3	.800
Wisconsin	3-1	.750	11-4	.733
Minnesota	2-1	.667	12-2	.857
Ohio State	2-1	.667	12-2	.857
Purdue	2-1	.667	9-5	.643
IOWA	1-3	.250	12-3	.800
Nebraska	1-3	.250	11-4	.733
Northwestern	1-3	.250	10-5	.667
Rutgers	0-3	.000	7-6	.538
Penn State	0-4	.000	7-8	.467
Illinois	0-4	.000	4-11	.267

Tuesday, Jan. 8

Maryland at Minnesota, 6 p.m. Purdue at Michigan State, 8 p.m.

Wednesday, Jan. 9

Ohio State at Rutgers, 6 p.m.

IOWA at Northwestern, 8:07 p.m.

Thursday, Jan. 10

Michigan at Illinois, 7 p.m. Penn State at Nebraska, 8 p.m.

Friday, Jan. 11

Indiana at Maryland, 6 p.m. Purdue at Wisconsin, 8 p.m.

Saturday, Jan. 12

Rutgers at Minnesota, 11:30 a.m.

Ohio State at IOWA, 1:30 p.m.

All times are central

National Rankings

_			
AP I	Poll	USA	Today Poll
Jan.	7	Jan.	7
1.	Duke	1.	Virginia
2.	Michigan	2.	Duke
3.	Tennessee	3.	Tennessee
4.	Virginia	4.	Michigan
5.	Gonzaga	5.	Michigan State
6.	Michigan State	6.	Gonzaga
7.	Kansas	7.	Virginia Tech
8.	Texas Tech	8.	Texas Tach
9.	Virginia Tech	9.	Kansas
10.	Nevada	10.	Auburn
11.	Auburn	11.	Nevada
12.	North Carolina	12.	North Carolina
13.	Florida State	13.	Florida State
14.	Mississippi St.	14.	Mississippi St.
15.	N.C. State	15.	Houston
16.	Ohio State	16.	N.C. State
17.	Houston	17.	Ohio State
18.	Kentucky	18.	Kentucky
19.	Buffalo	19.	Marquette
	Iowa State	20.	Buffalo
21.	Marquette	21.	Iowa State
22.	Indiana	22.	Oklahoma
23.	Oklahoma	23.	St. John's
24.	St. John's	24.	Indiana
25.	TCU	25.	IOWA

2018-19 IOWA CAPTAINS

Iowa captains are senior Nicholas Baer, and juniors Jordan Bohannon and Tyler Cook.

ALL-TIME SERIES RECORDS

lowa holds a 116-60 advantage over Northwestern in the series. The Hawkeyes have won eight of the last 11 meetings. This season marks the first time since the 2014-15 season that Iowa and Northwestern will meet twice during the regular season. Iowa and Northwestern have played each other once each of the past three seasons.

Iowa won last year's only meeting, 77-70, in the regular season finale in Iowa City on Feb. 25, 2018.

Iowa holds a 46-41 edge in games played in Evanston. Sunday will be Iowa's first visit to Evanston, Illinois, since an 89-54 loss on Jan. 15, 2017. The two teams have split the last four meetings in Evanston, dating back to 2013. Iowa's last victory at Northwestern was a 76-50 triumph on Jan. 25, 2014.

SCOUTING NORTHWESTERN

- Like Iowa, Northwestern notched its first Big Ten win of the season on Sunday, recording a 68-66 win over in-state rival Illinois at Welsh-Ryan Arena.
- Three of Northwestern's four Big Ten games played this season have been by two-point margins. The Wildcats beat Illinois (68-66), but lost to Michigan (62-60) and Indiana (68-66).
- Three Wildcats average double figures in scoring: Vic Law (17.6), Dererk Pardon (13.9), and Ryan Taylor (12.5). Taylor (36) and Law (32) are Northwestern's two main 3-point threats, combining for 68 of the team's 115 triples. Pardon leads the Wildcats in rebounding (8.3) and blocked shots (1.3).
- Northwestern ranks first in the Big Ten in 3-point field goal percentage defense (.276); fourth in scoring defense (63.2), assists (15.9) and free throw percentage (.727), and fifth in blocked shots (4.5). Individually, Vic Law ranks seventh in the league in scoring (17.6) and sixth in minutes played (32.9). Dererk Pardon ranks sixth in field goal percentage (.614), while A.J. Turner is fifth in free throw accuracy (.843).
- Redshirt junior A.J. Turner made the game-winning basket, a second-chance 3-pointer with 11 seconds left to lift the Wildcats to a 68-66 win in its last outing. Turner had 12 points -- including six-of-eight from the line -- and finished with a plus/minus of +18. Senior forward Vic Law finished with a double-double, registering 13 points and 10
- The Wildcats are 8-2 in home games this season, losing by two points to nationallyranked Michigan (68-66) and by seven in overtime to Oklahoma (76-69).
- Chris Collins is in his sixth season as a head coach, all at Northwestern (98-82, .544). Collins led the Wildcats to their first-ever NCAA Tournament in 2017.

Four Hawkeyes netted double figures in a 77-70 win over Northwestern on Feb. 25, 2018, in Iowa City.

- Jordan Bohannon made his first two free throw attempts to tie Chris Street's consecutive free throw record (34) before missing the potential record-breaking shot on purpose.
- Both teams shot the ball extremely well from 3-point range, making a combined 23 triples. Scottie Lindsey of Northwestern equaled a Carver-Hawkeye Arena record, making nine of his 11 attempts (.818), while Iowa's Jordan Bohannon drained a season-high seven treys, six of which came in the first half.
- Jordan Bohannon scored a team-best 25 points, followed by Luka Garza's 18-point effort, 14 points by Tyler Cook, and 12 by Isaiah Moss.
- In addition to his 14 points, Cook grabbed a game-high 11 rebounds. Cook was also credited with a career-high six assists.
- The Hawkeyes owned the glass, outrebounding the Wildcats by 12 (41-29). Iowa scored 20 second-chance points after snagging 17 offensive rebounds.
- Iowa was 17-of-23 (.739) from the charity stripe, making 14 more free throws than the visitors from Northwestern.
- Scottie Lindsey was Northwestern's only player in double figures, leading all scorers with 32 points, bolstered by his 9-of-11 shooting from 3-point territory. Vic Law did not play due to injury and starting point guard Bryant McIntosh played only seven minutes.



COOK ELEVATING HIS GAME

Tyler Cook has posted double-doubles in four of the last nine games, leading the Hawkeyes in scoring seven of the last nine games and leading the squad in rebounding in five of the nine. Cook recorded career point No. 1,000, in Iowa's win over Northern Iowa on Dec. 15. He has netted 15+ points and 5+ rebounds in each of lowa's last nine contests, the first Hawkeye to accomplish the feat in the Fran McCaffery era.

Cook is one of three Big Ten student-athletes to average better than 17 points and eight rebounds per game, joining Wisconsin's Ethan Happ and Lamar Stevens of Penn State. Cook ranks in the top seven in the league in both scoring and rebounding.

MILESTONES APPROACHING FOR BOHANNON, COOK

Jordan Bohannon is closing in on joining classmate Tyler Cook in the 1,000-point club. Bohannon is 13 points and 103 assists from becoming the sixth Hawkeye to amass 1,000 points and 500 assists. Cook is nine rebounds from becoming the 26th Hawkeye to total 1,000 points and 500 rebounds.

BAER APPROACHING ELITE COMPANY

Redshirt senior Nicholas Baer is 19 rebounds from becoming the fifth Hawkeye in program history to amass 500 points, 500 rebounds, 100 blocked shots, and 100 steals. The four other players who have accomplished that feat include Greg Stokes, Acie Earl, Michael Payne, and Ryan Bowen.

MAKING THE FREEBIES

Iowa has made 69 more free throws than any other Big Ten team. The Hawkeyes have made 331 fouls shots, while Minnesota is second behind Iowa with 262 makes.

The Hawkeyes are the only team with three players ranked in the top 10 in the league free throw percentage. Luka Garza is third (.850), followed by Jordan Bohannon (.849) and Connor McCaffery (.820).

IOWA HISTORY

Iowa has played 2,788 games since beginning basketball in 1902. lowa's overall record is 1,638-1,150 (.587). Iowa's 1,638 wins are 41st most among Division I programs. That includes a 1,048-367 (.740) record in home games, a 584-780 (.428) record in contests away from Iowa City, a 767-781 (.495) mark in Big Ten games and a 453-141 (.762) record in Carver-Hawkeye Arena.

BOHANNON RECEIVED MUSIAL AWARD

Jordan Bohannon was one of the honorees at the 2018 Musial Awards, which celebrated the greatest moments of sportsmanship and those in sports who embody class and character.

Last February, Bohannon, an Iowa sophomore, was approaching the Hawkeyes' consecutive free throws made record. The record was held by the late Chris Street, an Iowa basketball legend who died in a car accident in 1993 at age 20. With a chance to break the record, Bohannon intentionally -- and selflessly -- missed a free throw to honor Street and keep the record in his name.

The awards ceremony took place in St. Louis on Nov. 17. Bohannon traveled with the Street family from New York to St. Louis after Iowa's two games in New York City.

Other honorees included recently-inducted Baseball Hall of Famer Jim Thome, Loyola men's basketball team chaplain Sister Jean Dolores Schmidt, Florida State softball head coach Lonni Alameda, Minnesota high school pitcher Ty Koehn, and Hall of Fame shortstop Ozzie Smith.

The event is named for Stan Musial, the late St. Louis Cardinals legend who was beloved for his approach on and off the field. The mission of the Musial Awards is to encourage selflessness, integrity and civility in sports and society -- and to inspire people across the country to be good sports.

HAWKEYES RETURN EXPERIENCE

lowa returns 90.5 percent of minutes played a year ago, a percentage that is fourth most in the country: Washington (95.2 percent), Wisconsin (93.9 percent), and Syracuse (90.8 percent). Returning Iowa players scored 94.9 percent (2,496 of 2,630) of its offense a year ago and a combined 4,246 career points entering the 2018-19 season.

lowa is one of four schools nationally to have all five starters return with all five being its top five scorers in 2017-18 (Syracuse, Brown, Harvard).

McCAFFERY REACHES MILESTONES

Iowa's regular season opener against UMKC was Fran McCaffery's 700th career game as a head coach. The 2018-19 season is McCaffery's ninth as Iowa's head coach and 23rd overall as a collegiate head coach. McCaffery has 414 overall wins and 163 victories while on the Iowa sidelines. He is third on Iowa's coaching win chart and six victories from surpassing Lute Olson for second. Tom Davis is Iowa's all-time winningest coach with 269 wins.

						LAS	T THR	EE G	AMES :	STATI	STI	: 5										
					Total	l	3-Poi	nt	F-Thre	ow	ı	Rebou	nds									
##	Player	gp-gs	min	avg	fg-fga	fg%	3fg-fga	3fg%	ft-fta	ft%	off	def	tot	avg	pf	dq	а	to	blk	stl	pts	avg
25	Tyler Cook	3-3	103	34.3	18-30	.600	0-0	.000	23-29	.793	11	14	25	8.3	9	0	7	11	3	1	59	19.7
03	Jordan Bohannon	3-3	106	35.3	12-28	.429	11-23	.478	15-16	.938	1	7	8	2.7	4	0	12	5	0	2	50	16.7
04	Isaiah Moss	3-3	88	29.3	11-26	.423	3-10	.300	7-8	.875	3	11	14	4.7	4	0	9	5	1	2	32	10.7
10	Joe Wieskamp	3-3	84	28.0	10-25	.400	6-15	.400	3-6	.500	8	8	16	5.3	5	0	3	3	1	0	29	9.7
15	Ryan Kriener	3-1	46	15.3	8-11	.727	1-1	1.000	9-9	1.000	1	6	7	2.3	6	0	3	5	3	1	26	8.7
55	Luka Garza	1-0	10	10.0	3-6	.500	0-1	.000	2-2	1.000	1	1	2	2.0	2	0	1	1	0	0	8	8.0
51	Nicholas Baer	3-2	74	24.7	7-17	.412	4-10	.400	4-8	.500	0	8	8	2.7	5	0	4	0	8	7	22	7.3
01	Maishe Dailey	3-0	45	15.0	3-8	.375	0-3	.000	0-0	.000	0	6	6	2.0	4	0	2	3	0	1	6	2.0
30	Connor McCaffery	3-0	42	14.0	0-4	.000	0-1	.000	3-4	.750	2	4	6	2.0	7	0	6	3	1	1	3	1.0
20	Riley Till	2-0	2	1.0	0-0	.000	0-0	.000	0-0	.000	0	0	0	0.0	4	0	0	0	0	0	0	0.0
	Team										1	4	5									
	Total	3	600		72-155	.465	25-64	.391	66-82	.805	28	69	97	32.3	50	0	47	36	17	15	235	78.3
	Opponents	3	600		88-185	.476	23-73	.315	38-50	.760	31	60	91	30.3	66	1	49	28	6	15	237	79.0





IOWA IN BIG TEN STATISTICS

	All G	ames	Conf	Only	NO	CAA
Category	Stat	Rank	Stat	Rank	Stat	Rank
Free Throw %	.757	1st	.790	2nd	.757	29th
Scoring Offense	82.9	2nd	74.3	4th	82.9	30th
Assists	16.2	2nd	13.3	5th	16.2	42nd
3-Pt. FG Per Game	8.5	5th	7.0	T-2nd	8.5	106th
3-PT FG Defense	.298	5th	.289	6th	.298	40th
Rebound Margin	+3.8	6th	+1.3	4th	+3.8	99th
Steals	6.3	7th	4.5	11th	6.3	194th
3-Pt. Field Goal %	.361	7th	.329	6th	.361	102nd
Field Goal %	.471	7th	.409	10th	.471	76th
Assist/TO Ratio	1.3	8th	1.1	9th	1.3	58th
Turnover Margin	+0.7	9th	-4.3	14th	+0.7	155th
Scoring Margin	+10.1	9th	-8.8	T-11th	+10.1	66th
Blocked Shots	4.1	T-9th	4.3	3rd	4.1	105th
FG% Defense	.441	12th	.498	14th	.441	227th
Scoring Defense	72.9	13th	83.0	14th	72.9	216th

		All G	ames	NCA	AA
Category	Player	Stat	Rank	Stat	Rank
FG%	Tyler Cook	.592	8th	.592	35th
Rebounding	Tyler Cook	8.3	T-5th	8.3	83rd
Scoring	Tyler Cook	17.3	8th	17.3	138th
Assists	Connor McCaffery	3.1	T-16th		
3-point FG%	Joe Wieskamp	.441	9th		
Steals	Nicholas Baer	1.4	T-6th		
3-pointers	Jordan Bohannon	2.3	9th	2.3	198th
FT%	Luka Garza	.850	3rd	.850	81st
	Jordan Bohannon	.849	4th	.849	84th
	Connor McCaffery	.820	9th	.820	141st
Blocked Shots	Nicholas Baer	1.4	9th	1.4	120th
Assist/TO Ratio	Connor McCaffery	2.8	T-5th	2.75	53rd

FAST START FOR WIESKAMP

Joe Wieskamp is off to a fast start for the Hawkeyes as a freshman. The shooting guard ranks third on the team in scoring (10.9 ppg) and second in rebounding (4.7 rpg). Wieskamp is shooting at a 44 percent clip from 3-point range (26-of-59) and 48 percent overall from the field (54-of-111). His shooting percentage from 3-point range is ninth best in the Big Ten.

Wieskamp posted his first career double-double versus Pittsburgh on Nov. 27, totaling a team-best in points (18) and rebounds (11).

FANS FLOCK TO CARVER-HAWKEYE ARENA

Iowa ranked 28th in the country in average home attendance (12,026) in 2017-18. The Hawkeyes have ranked in the top 30 nationally in attendance each of the past six seasons, including ranking in the top 25 five of the last six years.

Iowa's Big Ten opener versus No. 22 Wisconsin was its first sellout of the 2018-19 season.

COACHING EXPERIENCE

Fran McCaffery has the most experienced coaching staffs in the country. The Iowa men's basketball staff has 58 years of combined collegiate head coaching experience and more than 125 years of collegiate coaching under their belts. Listed below are the number of years of head coaching experience on the Iowa staff.

Coach	Years
Fran McCaffery	22 years
Kirk Speraw	20 years
Sherman Dillard	10 years
Andrew Francis	2 years
Al Seibert	5 years

<u>IOWA'S STATISTICAL COMPARISONS</u>

	All	Big	Home	Away	Iowa	Iowa
	Games	Ten	Games	Games	Wins	Losses
Record	12-3	1-3	9-1	3-2	12-0	0-3
Points	82.9	74.2	86.1	76.6	86.7	68.0
Opp. Pts	72.9	83.0	72.2	74.2	70.4	82.7
FG%	.471	.409	.487	.440	.492	.393
FG Def.	.441	.498	.442	.439	.424	.511
3-PT%	.361	.329	.370	.340	.377	.286
3-pt. Def.	.298	.289	.317	.255	.291	.333
FT%	.757	.790	.750	.774	.762	.735
REB	36.9	35.0	36.7	37.2	37.8	33.3
AST	16.2	13.3	17.0	14.6	17.2	12.3
TO	12.7	12.3	12.2	13.8	12.9	12.0
STL	6.3	4.5	6.7	5.4	6.8	4.0
BLK	4.1	4.3	4.8	2.6	4.2	3.7

FAMILY AFFAIR

In addition to brothers Nicholas and Michael Baer on the Iowa men's basketball team, the Baers have two cousins competing on other sports at the University of Iowa. Molly Kelly is a senior on the volleyball team, while Joe Kelly is a freshman on the Iowa wrestling team. Additionally, cousin Kristin Baer is a senior on the Notre Dame volleyball team.

IOWA VS. RANKED TEAMS

The Hawkeyes are 2-2 against nationally-ranked teams, beating No. 13 Oregon in New York City and No. 24 Nebraska in Iowa City, and losing to No. 22 Wisconsin on in Iowa City and No. 10 Michigan State in East Lansing.

Below are Iowa's most recent results versus nationally-ranked opponents:

At Home:	93-84 win over 24th-ranked Nebraska, 1/6/19
	72-66 loss to 22nd-ranked Wisconsin, 11/30/18
	96-93 loss to 4th-ranked Michigan State, 2/6/18
	87-64 loss to 3rd-ranked Purdue, 1/20/18
	84-76 loss to 25th-ranked Maryland, 1/19/17
	83-78 win over 17th-ranked Purdue, 1/12/17
	78-64 win over 25th-ranked Iowa State, 12/8/16
	83-71 win over 22nd-ranked Purdue, 1/24/16
	83-70 win over 1st-ranked Michigan State, 12/29/15
On the Road:	90-68 loss to 10th-ranked Michigan State, 12/3/18
	74-59 loss to 21st-ranked Michigan, 2/14/18
	82-64 loss to 14th-ranked Ohio State, 2/10/18
	59-57 win over 21st-ranked Wisconsin, 3/2/17
	83-69 win over 24th-ranked Maryland, 2/25/17
	89-67 loss to 15th-ranked Purdue, 12/28/16
	83-82 loss to 2nd-ranked Iowa State, 12/10/15
	76-59 win over 4th-ranked Michigan State, 1/14/16
Neutral Court:	77-69 win over 13th-ranked Oregon, 11/15/18
	77-71 (OT) loss to 15th-ranked Michigan, 3/1/18
	74-41 loss to 6th-ranked Virginia, 11/25/16
	87-68 loss to 6th-ranked Villanova, 3/20/16
	68-62 loss to 17th-ranked Notre Dame, 11/27/15
	84-61 win over 20th-ranked Wichita State, 11/29/15

COOK ATTENDS NIKE BASKETBALL ACADEMY

Tyler Cook attended the prestigious Nike Basketball Academy this past summer in California. The camp provided Cook the opportunity to train alongside some of the best NBA players and coaches. The prestigious skills development camp was limited to 25 of the nation's top collegiate players, which included a combine experience, drills, off-court workouts, film sessions, and competition.

Cook is the fourth Hawkeye in five years to be invited to this elite basketball camp, joining Aaron White (2014), Jarrod Uthoff (2015), and Peter Jok (2016).





IOWA SIGNS 2 PREP STANDOUTS

Joe Toussaint and Patrick McCaffery signed a National Letter of Intent to attend the University of Iowa on Nov. 14, 2018.

Joe Toussaint (pronounced TOO-saunt)

Guard, 6-foot, 165 pounds Bronx, New York (Cardinal Hayes High School)

- Averaged 22.5 points, 5.3 assists, 4.7 rebounds, and 1.7 assists helping lead Cardinal Hayes High School to a 21-8 record and a berth in the Catholic High School Athletic Association (CHSAA) semifinals
- Helped lead Cardinal Hayes HS to its first CHSAA city championship on the "AA" level since 1990 in 2017, earning MVP honors as a sophomore
- Enters his senior year with 1,059 points, 279 assists, 202 rebounds, 112 steals
- No. 5 ranked player in the state of New York, according to 247Sports
- Competed on varsity all four years
- Played with the PSA Cardinals on the Nike EYBL circuit, averaging 5.7 points and 4.2 assists per game helping lead the team to a berth at the 2018 Nike
- Averaged 5.4 points, 3.4 assists, and three rebounds in five games at the Nike Peach Jam
- Selected to participate in the Pangos All-American Camp and the NBPA Top 100 Camp along with Iowa recruit Patrick McCaffery

FRAN McCAFFERY ON JOE TOUSSAINT

"I love Joe's game. Joe can score, he's quick, defends, and loves moving the ball. His speed is at another level. He's special. Joe can really push the tempo and is incredibly unselfish, but he can also score. He'll impact the game in a variety of ways, not the least of which is his ability to pressure the ball. Joe has a great temperament; he's a terrific young man and has a great family. We are thrilled to have somebody of his ability, but more importantly his character join the program."

Patrick McCaffery

Forward, 6-foot-9, 190 pounds Iowa City, Iowa (West High School)

- First team all-state, first team all-conference, and first team all-sub state as a junior
- Second team all-state, first team all-conference, and first team all-sub state as a sophomore
- Helped lead West High School to the 2017 4A State Championship; state runner-up finishes in 2016 and 2018
- Ranked as the 49th-best recruit in the nation according to ESPN.com
- Two-time team captain (2018, 2019)
- Played on teams that won 20 or more games each of the last three years: 21 (2016), 23 (2017), and 21 (2018)
- Shooting the basketball better than 50 percent during his prep career at West High School
- Averaged 19.9 points and six rebounds per game as a junior, and 13.8 points and five rebounds as a sophomore
- Invited for USA Basketball U18 Trials
- Member of the USA Basketball 3-on-3 Youth Olympics team that competed in Brazil in October, 2018
- Three-year starter and four-year letterwinner
- Competed on D1 Minnesota's AAU team last year
- Will join older brother, Connor, on Iowa's 2019-20 roster

FRAN McCAFFERY ON PATRICK McCAFFERY

"I'm really excited to have Patrick join our team. I think he's a great fit. He has grown up being in the locker room, at practice and games, and traveling with the team. To finally be able to put the Hawkeye jersey on is exciting for our entire family. His game continues to mature. Patrick had a terrific summer. He has had some great opportunities with USA Basketball, his AAU program, and West High School. One of his strengths is his versatility. He's doing so much more off the dribble and his 3-point shot is getting better. I think his complete skill set is going to be beneficial to our team."

PEMSL HAS SEASON ENDING SURGERY

Junior forward Cordell Pemsl underwent season-ending surgery on Dec. 18.

"Cordell's procedure removed hardware near his knee from a previous surgery when he was in high school," said McCaffery.

Pemsl (6-foot-8, 230 pounds) has seen action in only two games this season, playing 13 minutes against UMKC (Nov. 8) and 18 minutes versus Iowa State (Dec. 6).

"I tried to give playing this season another shot in the Iowa State game, but after a week of rest and recovery, the chronic irritation caused by the hardware has remained resulting in my inability to play in Saturday's game versus UNI. After further discussions with the medical staff, we determined that the best course of action is to correct the problem at this time."

The native of Dubuque, Iowa, has played in 68 career games, averaging 7.2 points and 4.7 rebounds per game.

NUNGE. FREDRICK TO REDSHIRT

Sophomore forward Jack Nunge and freshman guard CJ Fredrick plan to redshirt the 2018-19 season. Nunge, one of seven forwards on this season's roster, saw action in all 33 games a year ago, ranking second on the team in blocked shots (25), fourth in steals (21), and fifth in scoring (5.7). Fredrick was the 2018 Kentucky Gatorade Player of the Year his senior year at Covington Catholic High School.

CONNOR MCCAFFERY RETURNS HEALTHY

Guard Connor McCaffery received a medical redshirt following last season. McCaffery (6-foot-5, 205 pounds) has four years of men's basketball eligibility remaining after averaging 13.3 minutes in only four games last December as a true freshman. The native of Iowa City missed two games due to a sprained ankle, eight contests due to mononucleosis, and 19 games after undergoing a tonsillectomy in December.

McCaffery is the son of head coach Fran McCaffery. Iowa is one of nine Division I teams in which the head coach has a son on the 2018-19 roster (Cal State Bakersfield, Central Connecticut State, Central Florida, Detroit Mercy, Kentucky, Portland, Syracuse, Tennessee Martin).

McCaffery is believed to be one of three Division I men's basketball student-athletes who are dual-sport athletes in 2018-19. Mc-Caffery (basketball and baseball), joins South Carolina junior Evan Hinson (football and basketball) and Buffalo sophomore Dominic Johnson (football and basketball).

Iowa is 15-3 in games in which Connor McCaffery has played, dating back to last season. McCaffery is tied for first on the team in assists (44) and is seventh in scoring (6.1 ppg). The redshirt freshman is shooting 82 percent (50-of-61) from the free throw line, and is tied for fifth in the league in assist-to-turnover ratio (2.8), ninth in free throw percentage (.820, 50-of-61), and 16th in assists (3.1).

RECENT GRADUATES PLAYING PROFESSIONAL BASKETBALL

A number of recent lowa basketball graduates are playing professionally: Devyn Marble (Italy), Anthony Clemmons (Kazakhstan), Gabriel Olaseni (Germany), Jarrod Uthoff (Russia), Melsahn Basabe (Israel), Peter Jok (NBA G League: Northern Arizona Suns), Adam Woodbury (NBA G League: Stockton Kings), and Aaron White (Lithuania).





UI ATHLETIC COMMUNICATIONS

S300 Carver-Hawkeye Arena, Iowa City, IA 52242 <u>hawkeyesports.com</u> • <u>hawkeyebasketball.com</u>

MBB CONTACT: MATTHEW WEITZEL

office: 319-335-6590 • cell: 319-430-8176 email: matthew-weitzel@hawkeyesports.com Twitter: @BigWeitz

UI IN THE RANKINGS

NCAA NET	35
KenPom	43
Sagarin	43
BPI	41

UI CAREER 3-POINT FGM

1.	262	Jeff Horner	2003-06
2.	239	Matt Gatens	2009-12
3.	226	Chris Kingsbury	1994-96
5.	220	Jordan Bohannon	2016-
4.	216	Peter Jok	2013-17
6.	214	Kent McCausland	1996-99
7.	212	Adam Haluska	2005-07

UI CAREER SCORING

28.	1.172	John Johnson	1969-70
29.	1,168	Chad Calabria	1968-70
30.	1,145	Kevin Kunnert	1971-73
	1,145	Bob Hansen	1980-83
32.	1,119	Melsahn Basabe	2011-14
33.	1,118	Chris Kingsbury	1994-96
	1,118	Michael Payne	1982-85
35.	1,112	Kenny Arnold	1979-82
36.	1,096	Tyler Cook	2016-
37.	1,094	Charles Darling	1950-52
38.	1,091	Fred Brown	1970-71
39.	1,090	Ryan Bowen	1995-98
40.	1,072	Pierre Pierce	2002, '04-05
	1,072	Mike Gesell	2013-16
42.	1,060	Glen Worley	2001-04
43.	1,054	Carl Cain	1954-56
	1,054	Reggie Evans	2001-02
45.	1,038	Gerry Jones	1965-67
46.	1,037	Steve Carfino	1981-84

UI CAREER BLOCKED SHOTS

1.	365	Acie Earl	1990-93
2.	229	Greg Stokes	1982-85
3.	212	Erek Hansen	2004-06
4.	177	Jarrod Uthoff	2013-16
5.	148	Melsahn Basabe	2011-14
6.	141	Gabriel Olaseni	2011-15
7.	124	Ryan Bowen	1995-98
8.	120	Michael Payne	1982-85
9.	106	Nicholas Baer	2015-
10.	104	Greg Brunner	2003-06

UI CAREER BIG COACHING WINS

1.	125	Tom Davis	1986-99
2.	92	Lute Olson	1975-83
3.	71	Bucky O'Connor	1950, 52-58
4.	69	Rollie Williams	1930-42, 51
	69	Fran McCaffery	2010-

UI CAREER COACHING WINS

1.	269	Tom Davis	1986-99
2.	168	Lute Olson	1975-83
3.	163	Fran McCaffery	2010-

HAWKEYE FASTBREAKS

- lowa is a perfect 4-0 against Northwestern when playing the Wildcats on Jan. 9, dating back to 1937. The Hawkeyes last defeated Northwestern on Jan. 9, in 2014 (93-67).
- lowa has reached the midway point of the season, having played 15 games with 16 regular season contests remaining beginning Wednesday night.
- Junior Tyler Cook is one of 21 players in Iowa history to have 10 or more double-doubles.
- Iowa is one of 20 schools nationally to have five or more redshirts on their roster. Iowa's five redshirts are tied for second most in the B1G with Michigan State (Wisconsin, 8).
- Two Hawkeyes were named to the 2K Empire Classic All-Tournament Team: Luka Garza (MVP) and Tyler Cook. Cook averaged 16.5 points and nine rebounds, while Garza averaged 16 points and 6.5 rebounds in the two victories. Iowa trailed for only two minutes in the two victories over No. 13 Oregon and Connecticut.
- Iowa is 82-19 when scoring 80 points or more, the last eight seasons. The Hawkeyes are 69-2 when holding opponents to fewer than 61 points, the last eight years.
- lowa has won 59 of its last 63 non-conference home games, dating back to 2012.
- lowa made a school record with 19 3-pointers made versus Savannah State on Dec. 22, besting the previous mark of 18 previously set in 2016 against Savannah State.
- lowa posted 98 points in its 14-point win over lowa State. The last time lowa scored 90 points or more against Iowa State was Dec. 10, 1988, in Iowa City (Iowa won 91-71).
- lowa improved to 6-1 all-time in The Hy-Vee Classic with its 77-54 win over Northern lowa on Dec. 15 in Des Moines. In the seven-year history of four-team Hy-Vee Classic, Nicholas Baer is the only player to win four games in four years. Baer averaged 10 points, nine rebounds, 2.75 assists, 2.5 blocked shots, and two steals in four games played.
- Iowa's 105 points versus Alabama State, equaled the fourth highest point total by the Hawkeyes in a single-game in the Fran McCaffery era.
- Iowa torched Alabama State for 68 first-half points, the most points scored by Iowa in a half in the Fran McCaffery era besting a 63-point outburst in the second half at Minnesota a year ago.
- Fran McCaffery and his coaching staff are the first in program history to win 18 games or more in six straight seasons (2013-18).
- Fran McCaffery has guided lowa to upper division finishes in the Big Ten in five of the last six seasons. McCaffery has accumulated 17 first division finishes in 22 years as a head coach.

IOWA, CINCINNATI TO PLAY IN CHICAGO IN 2019

Iowa has signed a contract to play the University of Cincinnati as part of the Chicago Legends next season.

The Hawkeyes and Bearcats will play on a neutral court at the United Center in Chicago on Dec. 21, 2019, as part of a four-team men's college basketball doubleheader. Dayton will face Colorado in the other contest.

Iowa and Cincinnati have played eight previous times, with the last contest coming in the 2005 NCAA Tournament in Indianapolis.

Each of the 2019 teams has advanced to the NCAA Tournament at least twice in the past four seasons. Tickets will go on sale to the general public in 2019.

WEEKLY NEWS CONFERENCE SCHEDULE

Head coach Fran McCaffery will hold a weekly news conference and teleconferences to discuss his team preview upcoming games. Below are the upcoming dates:

Upcoming News Conference Schedule

Jan. 11 (Fri., 1 pm) Jan. 18 (Fri., 2 pm)

Upcoming Teleconferences


Jan. 8 (Tues., 11 am) Jan. 15 (Tues., 10:30 am)

ON THE HORIZON

The Hawkeyes will return to home court on Saturday versus No. 16/17 Ohio State. Tipoff is scheduled for 1:30 p.m. (CT) on Mediacom Court at Carver-Hawkeye Arena.







2018-19 GAME-BY-GAME STATS

				Tota	.	3-Point	ters	Free th	rows		Rebou	nds								
Opponent	Date	gs	min	fg-fga	pct	3fg-fga	pct	ft-fta	pct	off	def	tot	avg	pf	а	t/o	blk	stl	pts	avg
UMKC	11/08/18		15	1-2	.500	0-1	.000	1-4	.250	0	6	6	6.0	1	0	1	1	2	3	3.0
GREEN BAY	11/11/18		19	3-5	.600	1-2	.500	5-8	.625	1	5	6	6.0	2	0	1	1	1	12	7.5
vs Oregon	11/15/18		16	1-7	.143	1-7	.143	4-4	1.000	2	2	4	5.3	2	0	0	0	1	7	7.3
vs Connecticut	11/16/18		20	1-4	.250	0-0	.000	0-0	.000	3	5	8	6.0	0	1	4	1	1	2	6.0
ALABAMA STATE	11/21/18		11	0-3	.000	0-2	.000	0-0	.000	0	3	3	5.4	0	1	0	1	1	0	4.8
PITTSBURGH	11/27/18		18	4-7	.571	3-5	.600	5-7	.714	2	3	5	5.3	2	0	2	0	1	16	6.7
WISCONSIN	11/30/18		23	2-4	.500	2-4	.500	2-4	.500	3	3	6	5.4	1	1	2	3	1	8	6.9
at Michigan State	12/03/18		11	2-4	.500	0-1	.000	0-0	.000	0	1	1	4.9	4	0	0	0	0	4	6.5
IOWA STATE	12/06/18		24	5-6	.833	4-5	.800	0-0	.000	4	3	7	5.1	2	3	2	0	1	14	7.3
vs Northern Iowa	12/15/18		20	2-5	.400	1-4	.250	0-0	.000	1	3	4	5.0	2	1	0	1	1	5	7.1
WESTERN CAROLINA	12/18/18		24	1-2	.500	1-2	.500	1-2	.500	1	1	2	4.7	1	1	0	4	3	4	6.8
SAVANNAH STATE	12/22/18	*	17	1-2	.500	0-0	.000	2-2	1.000	0	5	5	4.8	1	3	0	1	1	4	6.6
BRYANT	12/29/18	*	34	4-9	.444	2-4	.500	2-4	.500	0	4	4	4.7	1	2	0	5	2	12	7.0
at Purdue	01/03/19	*	26	2-4	.500	1-3	.333	1-2	.500	0	3	3	4.6	2	2	0	2	1	6	6.9
NEBRASKA	01/06/19		14	1-4	.250	1-3	.333	1-2	.500	0	1	1	4.3	2	0	0	1	4	4	6.7
Totals		3	292	30-68	.441	17-43	.395	24-39	.615	17	48	65	4.3	23	15	12	21	21	101	6.7

POINTS

SEASON: 16 vs. PITTSBURGH (11/27/18) CAREER: 20 VS. PENN STATE (3/5/17)

SEASON: 8 VS. CONNECTICUT (11/16/18) CAREER: 14 VS. DRAKE (12/16/17)

SEASON: 3, 2x, LAST VS. SAVANNAH ST. (12/22/18) CAREER: 6 VS. SAVANNAH STATE (11/13/16)

BLOCKS

SEASON: 5 VS. BRYANT (12/29/18) CAREER: 6, 2x, LAST AT NEBRASKA (1/5/17)

SEASON: 4 VS. NEBRASKA (1/6/19) CAREER: 5 VS. DRAKE (12/16/17)

SEASON: 34 vs. BRYANT (12/29/18) CAREER: 35 VS. INDIANA (2/21/17)

FIELD GOALS MADE

SEASON: 5 VS. IOWA STATE (12/6/18) CAREER: 8 vs. Tennessee Tech (12/22/15)

FIELD GOALS ATTEMPTED

SEASON: 7, 2x, LAST VS. PITTSBURGH (11/27/18) CAREER: 13 VS. VILLANOVA (3/20/16)

3-POINT FIELD GOALS MADE

SEASON: 4 vs. IOWA STATE (12/6/18) CAREER: 4, 5x, LAST VS. IOWA STATE (12/6/18)

3-POINT FIELD GOALS ATTEMPTED

SEASON: 7 VS. CONNECTICUT (11/16/18) CAREER: 7, 3x, LAST VS. CONNECTICUT (11/16/18)

FRFF THROWS MADE

SEASON: 5, 2x, LAST VS. PITTSBURGH (11/11/18) CAREER: 6 VS. IOWA STATE (12/8/16)

FREE THROWS ATTEMPTED

SEASON: 8 VS. GREEN BAY (11/11/18) CAREER: 8 VS. GREEN BAY (11/11/18)

- First Hawkeye to lead the team in steals in back-to-back seasons (1.3 spg in 2017 and 1.0 spg in 2018) since Jeff Horner in 2005 and 2006
- Only player to win all four games in the seven-year history of the four-team Hy-Vee Classic
- 19 rebounds from surpassing 500, points, 500 rebounds, 100 steals, and 100 career blocks
- Leads team in blocks (1.4) and steals (1.4), and fourth in rebounding (4.6) as a reserve
- Leading scorer off the bench (6.7)
- Scored 14 of his season-high 16 points in the second half to help lowa edge Pitt in the ACC/Big Ten Challenge
- Made a season-high four 3-pointers in win over Iowa State
- Shooting 48.3 percent (15-of-31) from 3-point range over last ten games and ranks second on the team in 3-point field goal percentage (.395)
- Recorded at least one block and one steal over last six games
- Swatted a season-high five shots in win over Bryant to surpass 100 career blocks
- Blocked two shots at Purdue to move past Greg Brunner into ninth place on Iowa's all-time blocks list with 105
- Recorded a season-high four steals in win over Nebraska

	Season	Career
Scored 10+ Points:	4	25
Scored 15+ Points:	1	5
Scored 20+ Points:	0	1
Had 5+ Assists:	0	4
Had 3+ Blocks:	2	10
Had 3+ Steals:	1	9
Made 3+ 3-Pointers:	2	13
Led Team in Scoring:	0	2
Led Team in Rebounding:	1	20
Led Team in Assists:	0	1
Led Team in Steals:	6	30
Led Team in Blocks:	7	41
Double-Double:	0	4



CAREER	STATS															
YEAR	G/GS	FG-A	PCT	3-PT	PCT	FT-A	PCT	RB	AVG	PF-FO	AS	то	вк	ST	PTS	AVG
Fresh.	33/0	61-123	.496	26-66	.394	10-15	.667	85	2.6	49-0	17	17	19	23	158	4.8
Soph.	34/10	91-203	.448	46-116	.397	27-44	.614	197	5.8	78-1	59	27	43	48	255	7.5
Junior	27/17	53-132	.402	23-75	.307	13-22	.591	134	5.0	54-1	49	29	23	27	142	5.3
Senior	15/3	30-68	.441	17-43	.395	24-39	.615	65	4.3	23-0	15	12	21	21	101	6.7
TOTALS	109/30	235-526	.447	112-300	.373	74-120	.617	481	4.4	204-2	140	85	106	119	656	6.0









ZU10-13 UA	ME-E	1	UA.	MIE 2	LA	5														
				Tota		3-Point	ers	Free th	rows		Rebou	nds	-							
Opponent	Date	gs	min	fg-fga	pct	3fg-fga	pct	ft-fta	pct	off	def	tot	avg	pf	а	t/o	blk	stl	pts	avg
UMKC	11/08/18	*	25	2-6	.333	1-5	.200	7-8	.875	0	4	4	4.0	3	3	4	0	0	12	12.0
GREEN BAY	11/11/18	*	36	4-8	.500	3-6	.500	2-3	.667	0	4	4	4.0	1	3	0	0	1	13	12.5
vs Oregon	11/15/18	*	34	3-8	.375	1-5	.200	9-10	.900	0	4	4	4.0	2	8	4	0	2	16	13.7
vs Connecticut	11/16/18	*	23	1-4	.250	0-2	.000	5-6	.833	0	1	1	3.3	3	2	1	0	0	7	12.0
ALABAMA STATE	11/21/18	*	20	0-2	.000	0-1	.000	0-0	.000	0	2	2	3.0	0	3	1	0	0	0	9.6
PITTSBURGH	11/27/18	*	37	4-12	.333	3-9	.333	1-2	.500	0	2	2	2.8	3	2	3	0	6	12	10.0
WISCONSIN	11/30/18	*	33	3-12	.250	3-8	.375	2-2	1.000	0	3	3	2.9	1	0	0	0	0	11	10.1
at Michigan State	12/03/18	*	25	4-12	.333	2-7	.286	1-2	.500	0	1	1	2.6	1	0	1	0	0	11	10.3
IOWA STATE	12/06/18	*	26	2-7	.286	1-5	.200	2-2	1.000	1	1	2	2.6	3	5	2	0	0	7	9.9
vs Northern Iowa	12/15/18	*	23	3-6	.500	3-5	.600	0-0	.000	0	2	2	2.5	1	1	0	0	0	9	9.8
WESTERN CAROLINA	12/18/18	*	26	1-4	.250	1-3	.333	1-2	.500	0	1	1	2.4	1	1	1	0	0	4	9.3
SAVANNAH STATE	12/22/18	*	26	6-14	.429	6-14	.429	0-0	.000	0	3	3	2.4	1	4	0	0	0	18	10.0
BRYANT	12/29/18	*	38	5-12	.417	5-12	.417	2-2	1.000	0	2	2	2.4	2	2	0	0	1	17	10.5
at Purdue	01/03/19	*	33	2-5	.400	1-3	.333	3-4	.750	1	2	3	2.4	0	5	3	0	1	8	10.4
NEBRASKA	01/06/19	*	35	5-11	.455	5-8	.625	10-10	1.000	0	3	3	2.5	2	5	2	0	0	25	11.3
Totals		15	440	45-123	.366	35-93	.376	45-53	.849	2	35	37	2.5	24	44	22	0	11	170	11.3

POINTS

SEASON: 25 VS. NEBRASKA (1/6/19) CAREER: 30 vs. UAB (11/22/17)

REBOUNDS

SEASON: 4, 3x, LAST VS. OREGON (11/15/18) CAREER: 6, 2x, LAST VS. NORTHWESTERN (2/25/18)

SEASON: 8 VS. CONNECTICUT (11/16/18) CAREER: 13 VS. TCU (3/19/17)

BLOCKS

SEASON: --

CAREER: 1, 2x, LAST AT MINNESOTA (2/8/17)

SEASON: 6 VS. PITTSBURGH (11/27/18) CAREER: 6 VS. PITTSBURGH (11/27/18)

SEASON: 38 VS. BRYANT (12/29/18) CAREER: 45 AT MINNESOTA (2/8/17)

FIELD GOALS MADE

SEASON: 6 VS. SAVANNAH STATE (12/22/18) CAREER: 9 vs. UAB (11/22/17)

FIELD GOALS ATTEMPTED

SEASON: 14 VS. SAVANNAH STATE (12/22/18) CAREER: 18 AT NOTRE DAME (11/29/16)

3-POINT FIELD GOALS MADE

SEASON: 6 VS. SAVANNAH STATE (12/22/18) CAREER: 8 AT MARYLAND (2/25/17)

3-POINT FIELD GOALS ATTEMPTED

SEASON: 14 VS. SAVANNAH STATE (12/22/18) CAREER: 15 AT NOTRE DAME (11/29/16)

FREE THROWS MADE

SEASON: 10 VS. NEBRASKA (1/6/19) CAREER: 10, 2x, LAST VS. NEBRASKA (1/6/19)

FREE THROWS ATTEMPTED

SEASON: 10, 2x, LAST VS. NEBRASKA (1/7/19) CAREER: 10, 4x, LAST VS. NEBRASKA (1/7/19)

- Received the Musial Award for sportsmanship on Nov. 17 recognizing his FT miss honoring the late Chris Street
- 13 points from reaching 1,000 career points
- His six career double-doubles in points/assists are the most in program history
- Only player nationally to post 150+ assists & 80+ 3-pointers as a freshman and sophomore over the last 25 years
- Made five or more 3-pointers in three of last four games
- Ranks third on the team in scoring (11.3) and tied for the team lead in assists (2.9)
- Leads team in 3-point field goals made (35) and attempted (93)
- Ranks fourth in the Big Ten in free throw percentage (.849, 45-of-53)
- Dished out a game-high eight assists and led team in scoring in win over No. 13 Oregon at 2K Empire Classic
- Recorded a career-high six steals in win over Pittsburgh in ACC/Big Ten Challenge
- Made at least one 3-pointer in all but two games this season
- Drained a season-best six 3-pointers for a season-high 18 points in win over Savannash State
- Notched a season-high and game-best 25 points (22 in the second half) in win over Nebraska on 5-of-8 3-pt shooting and a perfect 10-of-10 from the free throw line

	Season	Career
Scored 10+ Points:	9	49
Scored 15+ Points:	4	28
Scored 20+ Points:	1	14
Had 5+ Assists:	4	42
Had 3+ Blocks:	0	0
Had 3+ Steals:	1	4
Made 3+ 3-Pointers:	7	37
Led Team in Scoring:	2	17
Led Team in Rebounding:	0	0
Led Team in Assists:	5	55
Led Team in Steals:	3	58
Led Team in Blocks:	0	0
Double-Double:	0	6



CAREER	STATS															
YEAR	G/GS	FG-A	PCT	3-PT	PCT	FT-A	PCT	RB	AVG	PF-FO	AS	то	ВК	ST	PTS	AVG
Fresh.	34/28	118-304	.388	89-214	.416	47-55	.855	76	2.2	55-0	175	76	2	29	372	10.9
Soph.	33/33	137-324	.423	96-223	.430	75-83	.904	74	2.2	59-0	178	68	0	22	445	13.5
Junior	15/15	45-123	.366	35-93	.376	45-53	.849	37	2.5	24-0	44	22	0	11	170	11.3
TOTALS	82/76	300-751	399	220-530	.415	167-191	874	187	2.3	138-0	397	166	2	62	987	12.0



2018-19 GAME-BY-GAME STATS

				Total		3-Point	ers	Free th	rows		Rebou	nds								
Opponent	Date	gs	min	fg-fga	pct	3fg-fga	pct	ft-fta	pct	off	def	tot	avg	pf	а	t/o	blk	stl	pts	avg
UMKC	11/08/18	*	30	4-7	.571	0-1	.000	4-7	.571	3	5	8	8.0	3	5	2	3	0	12	12.0
GREEN BAY	11/11/18	*	25	4-6	.667	0-0	.000	9-11	.818	1	5	6	7.0	2	1	6	0	3	17	14.5
vs Oregon	11/15/18	*	29	3-8	.375	0-0	.000	3-4	.750	2	8	10	8.0	3	0	4	0	1	9	12.7
vs Connecticut	11/16/18	*	38	10-14	.714	0-0	.000	6-10	.600	3	5	8	8.0	1	2	2	0	1	26	16.0
ALABAMA STATE	11/21/18	*	22	6-11	.545	0-2	.000	4-4	1.000	0	2	2	6.8	0	3	3	0	0	16	16.0
PITTSBURGH	11/27/18	*	31	1-5	.200	0-1	.000	7-12	.583	5	3	8	7.0	1	3	0	1	0	9	14.8
WISCONSIN	11/30/18	*	37	8-15	.533	0-0	.000	3-4	.750	6	9	15	8.1	3	4	4	0	0	19	15.4
at Michigan State	12/03/18	*	37	6-13	.462	0-0	.000	3-5	.600	1	7	8	8.1	4	3	2	0	2	15	15.4
IOWA STATE	12/06/18	*	36	12-16	.750	0-0	.000	2-4	.500	7	4	11	8.4	0	2	4	0	0	26	16.6
vs Northern Iowa	12/15/18	*	28	6-7	.857	0-0	.000	5-6	.833	2	11	13	8.9	2	5	3	0	0	17	16.6
WESTERN CAROLINA	12/18/18	*	33	6-12	.500	0-0	.000	6-8	.750	2	3	5	8.5	2	2	4	1	2	18	16.7
SAVANNAH STATE	12/22/18	*	18	6-8	.750	0-0	.000	4-6	.667	3	2	5	8.3	1	4	1	0	1	16	16.7
BRYANT	12/29/18	*	40	5-8	.625	0-0	.000	9-13	.692	6	6	12	8.5	2	6	4	1	0	19	16.8
at Purdue	01/03/19	*	33	9-16	.563	0-0	.000	6-7	.857	3	3	6	8.4	3	0	2	2	0	24	17.4
NEBRASKA	01/06/19	*	30	4-6	.667	0-0	.000	8-9	.889	2	5	7	8.3	4	1	5	0	1	16	17.3
Totals		15	467	90-152	.592	0-4	.000	79-110	.718	46	78	124	8.3	31	41	46	8	11	259	17.3

POINTS

SEASON: 26, 2x, LAST VS. IOWA STATE (12/6/18) CAREER: 29 vs. UAB (11/22/17)

REBOLINDS

SEASON: 15 VS. WISCONSIN (11/30/18) CAREER: 15 VS. WISCONSIN (11/30/18)

SEASON: 6 VS. BRYANT (12/29/18) CAREER: 6, 2x, LAST VS. BRYANT (12/29/18)

SEASON: 3 VS. UMKC (11/8/18) CAREER: 3 VS. UMKC (11/8/18)

SEASON: 3 VS. GREEN BAY (11/11/18) CAREER: 3, 3x, LAST VS. GREEN BAY (11/11/18)

SEASON: 40 VS. BRYANT (12/29/18) SEASON: 40 VS. BRYANT (12/29/18)

FIELD GOALS MADE

SEASON: 12 VS. IOWA STATE (12/6/18) CAREER: 12 VS. IOWA STATE (12/6/18)

FIELD GOALS ATTEMPTED

SEASON: 16, 2x, LAST AT PURDUE (1/3/19) CAREER: 22 VS. MICHIGAN STATE (2/6/18)

3-POINT FIELD GOALS MADE

SEASON: --

CAREER: 1, 3x, LAST AT INDIANA (12/4/17)

3-POINT FIELD GOALS ATTEMPTED

SEASON: 2 VS. ALABAMA STATE (11/21/18) CAREER: 3 vs. SETON HALL (11/17/16)

FREE THROWS MADE

SEASON: 9, 2x, LAST VS. BRYANT (12/29/18) CAREER: 13 vs. UAB (11/22/17)

FREE THROWS ATTEMPTED

SEASON: 13 VS. BRYANT (12/29/18) CAREER: 16 VS. UAB (11/22/17)

- Recorded at least 15 points and five rebounds in nine straight games, while shooting 61.3 percent (62-of-101) in that nine-game span
- Led Iowa in scoring in seven of the last nine games
- Scored 16 points in win over Nebraska to move past Ryan Bowen, Fred Brown, and Charles Darling into 36th place on Iowa's all-time scoring chart
- Named to the 2K Empire Classic All-Tournament Team, averaging 17.5 points and 9.0 rebounds in two wins
- Leads team in scoring (17.3) and rebounding (8.3), which both rank top 10 in the conference
- Shooting a team-best 59.2 (90-of-152) percent from the floor, which ranks eighth best in the Big Ten
- Attempted a team-best 110 free throws (7.3 per game), the fifth most in the Big Ten
- Scored a game and season-high 26 points in win over Connecticut in 2K Empire Classic Championship Game
- Scored 19 points and grabbed a career-high 15 rebounds against #22 Wisconsin to record his first double-double of the season and 10th of his career

	Season	Career
Scored 10+ Points:	13	57
Scored 15+ Points:	12	36
Scored 20+ Points:	3	14
Had 5+ Assists:	3	5
Had 3+ Blocks:	1	1
Had 3+ Steals:	1	3
Made 3+ 3-Pointers:	0	0
Led Team in Scoring:	7	17
Led Team in Rebounding:	8	33
Led Team in Assists:	5	8
Led Team in Steals:	2	12
Led Team in Blocks:	2	20
Double-Double:	4	13



CAREER	STATS															
YEAR	G/GS	FG-A	PCT	3-PT	PCT	FT-A	PCT	RB	AVG	PF-FO	AS	то	ВК	ST	PTS	AVG
Fresh.	27/26	128-231	.554	2-8	.250	73-122	.598	143	5.3	67-0	26	65	11	18	331	12.3
Soph.	33/33	192-339	.566	1-7	.143	121-183	.661	224	6.8	87-2	58	82	20	21	506	15.3
Junior	15/15	90-152	.592	0-4	.000	79-110	.718	124	8.3	31-0	41	46	8	11	259	17.3
TOTALS	75/74	410-722	.568	3-19	.158	273-415	.658	491	6.5	185-2	125	193	39	50	1,096	14.6



MAISHE DAILEY

Junior • Guard • 6-7 • 200 Beachwood, Ohio • Beachwood HS



2018-19 GAME-BY-GAME STATS 3-Pointers Rebounds Total Free throws Opponent Date fg-fga 3fg-fga ft-fta def tot UMKC 11/08/18 21 3-6 .500 1-4 250 4-4 1 000 0 0 0 0.0 0 2 2 0 0 11 11.0 GREEN BAY 11/11/18 14 0-2 .000 0-1 .000 2-2 1.000 2 2 1.0 1 3 2 0 0 2 6.5 vs Oregon 11/15/18 1-2 .500 1-2 .500 .000 0 0 5.3 vs Connecticut 11/16/18 13 0-1 .000 0-1 000 0-0 000 0 Ω 1.3 0 2 0 0 0 4.0 4.8 ALABAMA STATE 11/21/18 2-5 .400 1-4 .250 1.000 1.6 0 0 0 20 PITTSBURGH 11/27/18 .200 1-4 .250 1.000 18 WISCONSIN 11/30/18 0-0 .000 0-0 .000 at Michigan State 12/03/18 14 2-4 .500 1-3 .333 0-0 .000 1.3 0 4.1 IOWA STATE 12/06/18 .000 0-0 .000 3.7 0-0 .000 0-0 1.3 vs Northern Iowa 12/15/18 16 .429 1-4 .250 0-0 .000 0 1.2 2 3 1 0 1 4.0 3-7 WESTERN CAROLINA 12/18/18 .333 0-2 .000 .500 0 0 0 4.0 16 1-3 2-4 0 1.1 0 SAVANNAH STATE 12/22/18 1-6 .167 1-5 .200 1-2 .500 1.4 0 2 0 0 0 4 4.0 24 **BRYANT** 12/29/18 20 1-3 .333 0-1 .000 0-0 .000 3 1.5 0 1 0 0 3.8 at Purdue 01/03/19 12 0-2 .000 0-1 .000 0-0 .000 0 1 1 1.5 2 1 1 0 0 0 3.6 **NEBRASKA** 01/06/19 13 667 0-1 000 0-0 .000

.212 13-17

POINTS

SEASON: 11 vs. UMKC (11/8/18) CAREER: 16 vs. COLORADO (12/22/17)

REBOLINDS

SEASON: 5 VS. SAVANNAH STATE (12/22/18) CAREER: 7 VS. DELAWARE STATE (12/22/16)

SEASON: 3, 2x, LAST VS. UNI (12/15/18) CAREER: 6 AT MINNESOTA (2/21/18)

BLOCKS

SEASON: ---

CAREER: 1, 3x, LAST VS. ILLINOIS (2/28/18)

SEASON: 1, 3x, LAST VS. BRYANT (12/29/18) CAREER: 2, 2x, LAST VS. ALABAMA ST (11/12/17)

SEASON: 24 VS. SAVANNAH STATE (12/22/18) CAREER: 28 AT MINNESOTA (2/21/18)

FIELD GOALS MADE

SEASON: 3, 2x, LAST VS. UNI (12/15/18) CAREER: 5, 2x, LAST VS. MICH STATE (2/6/18)

FIELD GOALS ATTEMPTED

SEASON: 7 vs. UNI (12/15/18) CAREER: 10, 2x, LAST VS. OHIO STATE (1/4/18)

3-POINT FIELD GOALS MADE

SEASON: 1, 7x, LAST VS. SAVANNAH ST. (12/22/18) CAREER: 3, 2x, LAST VS. MICH STATE (2/6/18)

3-POINT FIELD GOALS ATTEMPTED

SEASON: 5 VS. SAVANNAH STATE (12/22/18) CAREER: 7 VS. DELAWARE STATE (12/22/16)

FREE THROWS MADE

SEASON: 4 VS. UMKC (11/8/18) CAREER: 4, 3x, LAST VS. UMKC (11/8/18)

FREE THROWS ATTEMPTED

SEASON: 4, 2x, LAST VS. WESTERN CARO. (12/18/18) CAREER: 6 VS. COLORADO (12/22/17)

- Netted a season-best 11 points and had two assists in season opening victory over UMKC
- Scored seven points, all in the second half in win over Northern Iowa
- Grabbed a season-high five rebounds in win over Savannah State

0 228

17-49

.347 7-33

PRODUCTION TRACKER

Totals

	Season	Career
Scored 10+ Points:	1	5
Scored 15+ Points:	0	1
Scored 20+ Points:	0	0
Had 5+ Assists:	0	1
Had 3+ Blocks:	0	0
Had 3+ Steals:	0	0
Made 3+ 3-Pointers:	0	2
Led Team in Scoring:	0	1
Led Team in Rebounding:	0	1
Led Team in Assists:	1	5
Led Team in Steals:	0	5
Led Team in Blocks:	0	2
Double-Double:	0	0



0 23 23 1.5 12 18 11 0 4 54 3.6

CAREER STATS

YEAR	G/GS	FG-A	PCT	3-PT	PCT	FT-A	PCT	RB	AVG	PF-FO	AS	TO	BK	ST	PTS	AVG
Fresh.	12/0	10-22	.455	4-12	.333	3-6	.500	19	1.6	6-0	5	5	1	4	27	2.3
Soph.	33/0	58-136	.426	28-72	.389	19-33	.576	64	1.9	23-0	52	29	2	10	163	4.9
Junior	15/0	17-49	.347	7-33	.212	13-17	.765	23	1.5	12-0	18	11	0	4	54	3.6
TOTALS	60/0	85-207	.411	39-117	.333	35-56	.625	106	1.8	41-0	75	45	3	18	244	4.1





2018-19 GAME-BY-GAME ST	V.	VI):
--------------------------------	----	------

				Tota	al	3-Poin	ters	Free th	rows		Rebou	nds								
Opponent	Date	gs	min	fg-fga	pct	3fg-fga	pct	ft-fta	pct	off	def	tot	avg	pf	а	t/o	blk	stl	pts	avg
UMKC	11/08/18	*	17	2-5	.400	0-2	.000	4-4	1.000	1	2	3	3.0	2	0	1	0	0	8	8.0
GREEN BAY	11/11/18	*	26	8-12	.667	0-1	.000	1-3	.333	1	4	5	4.0	2	2	1	3	2	17	12.5
vs Oregon	11/15/18	*	25	3-5	.600	2-2	1.000	4-4	1.000	2	5	7	5.0	3	0	1	0	0	12	12.3
vs Connecticut	11/16/18	*	31	7-14	.500	2-5	.400	6-6	1.000	3	3	6	5.3	1	0	2	1	0	22	14.8
ALABAMA STATE	11/21/18	*	21	8-8	1.000	1-1	1.000	5-6	.833	2	2	4	5.0	2	1	1	2	2	22	16.2
PITTSBURGH	11/27/18	*	17	2-4	.500	1-1	1.000	0-0	.000	0	2	2	4.5	2	2	1	0	0	5	14.3
WISCONSIN	11/30/18	*	24	4-8	.500	0-3	.000	3-4	.750	1	2	3	4.3	4	2	1	0	0	11	13.9
at Michigan State	12/03/18	*	22	1-10	.100	1-3	.333	4-4	1.000	6	3	9	4.9	3	3	2	1	0	7	13.0
IOWA STATE	12/06/18	*	16	2-6	.333	0-1	.000	0-0	.000	1	3	4	4.8	2	0	2	0	0	4	12.0
vs Northern Iowa	12/15/18	*	26	7-14	.500	2-5	.400	1-2	.500	2	2	4	4.7	2	1	2	0	0	17	12.5
WESTERN CAROLINA	12/18/18	*	22	5-9	.556	1-3	.333	4-5	.800	2	4	6	4.8	3	0	0	0	2	15	12.7
NEBRASKA	01/06/19		10	3-6	.500	0-1	.000	2-2	1.000	1	1	2	4.6	2	1	1	0	0	8	12.3
Totals		11	257	52-101	.515	10-28	.357	34-40	.850	22	33	55	4.6	28	12	15	7	6	148	12.3

SEASON: 22, 2x, LAST VS. ALABAMA STATE (11/21/18) CAREER: 25 vs. NORTHERN ILLINOIS (12/29/17)

SEASON: 9 AT MICHIGAN STATE (12/3/18) CAREER: 16 VS. WISCONSIN (1/23/17)

SEASON: 3 AT MICHIGAN STATE (12/3/18) CAREER: 3, 5x, AT MICHIGAN STATE (12/3/18)

SEASON: 3 vs. GREEN BAY (11/11/18) CAREER: 5 VS. NORTHERN ILLINOIS (12/29/17)

SEASON: 2, 3x, LAST VS. WESTERN CARO. (12/18/18) CAREER: 3 VS. DRAKE (12/16/17)

SEASON: 31 VS. CONNECTICUT (11/16/18) CAREER: 31, 2x, LAST VS. CONNECTICUT (11/16/18)

FIELD GOALS MADE

SEASON: 8, 2x, LAST VS. ALABAMA STATE (11/21/18) CAREER: 10 AT MICHIGAN (2/14/18)

FIELD GOALS ATTEMPTED

SEASON: 14, 2x, LAST VS. UNI (12/15/18) CAREER: 16 AT MICHIGAN (2/14/18)

3-POINT FIELD GOALS MADE

SEASON: 2, 4x, LAST VS. UNI (12/15/18) CAREER: 3 VS. NORTHERN ILLINOIS (12/29/17)

3-POINT FIELD GOALS ATTEMPTED

SEASON: 5, 2x, vs. UNI (12/15/18) CAREER: 5, 3x, LAST VS. UNI (12/15/18)

FREE THROWS MADE

SEASON: 6 vs. CONNECTICUT (11/16/18) CAREER: 9 AT ILLINOIS (1/11/18)

FREE THROWS ATTEMPTED

SEASON: 6 vs. CONNECTICUT (11/16/18) CAREER: 11 VS. ALABAMA STATE (11/12/17)


- Scored eight points (3-6 FG, 2-2 FT) in 10 minutes against Nebraska in first game since spraining ankle on
- Named to the 2K Empire Classic MVP, averaging 17 points $\&\,6.5$ rebounds in two wins
- Ranks second on the team in scoring (12.3) and third in rebounding (4.6)
- Ranks third in the Big Ten in free throw percentage (.850, 34-of-40)
- Netted 22 points in back-to-back games against Connecticut and Alabama State
- Scored a season-high 22 points -- 18 in the first half -- in win over UConn in 2K Empire Classic Championship
- Made two 3-pointers in both 2K Empire Classic games in New York City (#13 Oregon and Connecticut)
- Tied a season-best 22 points in 21 minutes (8-8 FG, 1-1 3-pt FG, 5-6 FT) in win over Alabama State Grabbed a season-high nine rebounds and tied a career-high three assists at #10 Michigan State

	Season	Career
Scored 10+ Points:	7	27
Scored 15+ Points:	5	18
Scored 20+ Points:	2	6
Had 5+ Assists:	0	0
Had 3+ Blocks:	1	5
Had 3+ Steals:	0	1
Made 3+ 3-Pointers:	0	0
Led Team in Scoring:	2	8
Led Team in Rebounding:	2	14
Led Team in Assists:	1	3
Led Team in Steals:	1	4
Led Team in Blocks:	4	16
Double-Double:	0	4



CAREE	R STATS															
YEAR	G/GS	FG-A	PCT	3-PT	PCT	FT-A	PCT	RB	AVG	PF-FO	AS	то	ВК	ST	PTS	AVG
Fresh.	33/26	146-262	.557	16-46	.348	92-135	.681	211	6.4	80-2	35	35	32	11	400	12.1
Soph.	12/11	52-101	.515	10-28	.357	34-40	.850	55	4.6	28-0	12	15	7	6	148	12.3
TOTALS	45/37	198-363	.545	26-74	.351	126-175	.720	266	5.9	108-2	47	50	39	17	548	12.2





				l _{Tota}	al	3-Poin	tors	Free th	rows		Rebou	nde	1							
Opponent	Date	gs	min	fg-fga	pct	3fg-fga	pct	ft-fta	pct	off	def	tot	avg	pf	а	t/o	blk	stl	pts	avg
UMKC	11/08/18	_	16	2-5	.400	0-3	.000	2-4	.500	1	7	8	8.0	0	0	2	1	0	6	6.0
GREEN BAY	11/11/18		8	3-5	.600	1-2	.500	1-2	.500	0	1	1	4.5	1	0	0	0	0	8	7.0
vs Oregon	11/15/18		17	4-8	.500	1-3	.333	2-2	1.000	0	3	3	4.0	0	0	0	1	1	11	8.3
vs Connecticut	11/16/18		10	3-4	.750	0-0	.000	0-0	.000	2	0	2	3.5	2	1	1	0	0	6	7.8
ALABAMA STATE	11/21/18		16	3-4	.750	1-1	1.000	1-1	1.000	1	2	3	3.4	2	1	0	2	1	8	7.8
PITTSBURGH	11/27/18		9	0-0	.000	0-0	.000	0-0	.000	0	1	1	3.0	2	0	1	0	2	0	6.5
WISCONSIN	11/30/18		7	0-1	.000	0-1	.000	1-2	.500	0	0	0	2.6	1	0	2	0	0	1	5.7
at Michigan State	12/03/18		12	0-3	.000	0-2	.000	1-2	.500	0	1	1	2.4	2	0	0	1	1	1	5.1
IOWA STATE	12/06/18		4	0-1	.000	0-0	.000	0-0	.000	0	1	1	2.2	1	0	0	0	0	0	4.6
vs Northern Iowa	12/15/18		18	2-3	.667	0-0	.000	1-2	.500	0	4	4	2.4	1	1	1	0	1	5	4.6
WESTERN CAROLINA	12/18/18		12	2-3	.667	0-1	.000	1-1	1.000	0	4	4	2.5	2	1	1	1	1	5	4.6
SAVANNAH STATE	12/22/18		18	1-2	.500	0-0	.000	0-1	.000	1	8	9	3.1	3	4	1	0	1	2	4.4
BRYANT	12/29/18		3	0-0	.000	0-0	.000	2-2	1.000	0	1	1	2.9	0	0	1	0	0	2	4.2
at Purdue	01/03/19		17	3-3	1.000	0-0	.000	4-4	1.000	0	3	3	2.9	2	2	4	0	1	10	4.6
NEBRASKA	01/06/19	*	26	5-8	.625	1-1	1.000	3-3	1.000	1	2	3	2.9	4	1	0	3	0	14	5.3
Totals		1	193	28-50	.560	4-14	.286	19-26	.731	6	38	44	2.9	23	11	14	9	9	79	5.3

POINTS

SEASON: 14 VS. NEBRASKA (1/6/19) CAREER: 15 AT MINNESOTA (2/21/18)

REBOUNDS

SEASON: 9 VS. SAVANNAH STATE (12/22/18) CAREER: 9 VS. SAVANNAH STATE (12/22/18)

SEASON: 4 VS. SAVANNAH STATE (12/22/18) CAREER: 4, 2x, LAST VS. SAVANNAH ST. (12/22/18)

SEASON: 3 VS. NEBRASKA (1/6/19) CAREER: 3, 3x, LAST VS. NEBRASKA (1/6/19)

SEASON: 2 VS. PITTSBURGH (11/27/18) CAREER: 2, 5x, LAST VS. PITTSBURGH (11/27/18)

SEASON: 26 VS. NEBRASKA (1/6/19) CAREER: 26, 2x, LAST VS. NEBRASKA (1/6/19)

FIELD GOALS MADE

SEASON: 5 VS. NEBRASKA (1/6/19) CAREER: 7 AT MINNESOTA (2/21/18)

FIELD GOALS ATTEMPTED

SEASON: 8, 2x, LAST VS. NEBRASKA (1/6/19) CAREER: 11 AT MINNESOTA (2/21/18)

3-POINT FIELD GOALS MADE

SEASON: 1, 4x, LAST VS. NEBRASKA (1/6/19) CAREER: 1, 7x, LAST VS. NEBRASKA (1/6/19)

3-POINT FIELD GOALS ATTEMPTED

SEASON: 3, 2x, LAST VS. OREGON (11/15/18) CAREER: 3, 2x, LAST VS. OREGON (11/15/18)

FREE THROWS MADE

SEASON: 4 AT PURDUE (1/3/19) CAREER: 4 AT PURDUE (1/3/19)

FREE THROWS ATTEMPTED

SEASON: 4, 2x, LAST AT PURDUE (1/3/19) CAREER: 4, 3x, LAST AT PURDUE (1/3/19)

- Grabbed a career-high eight rebounds in season opening victory over UMKC
- Led team in rebounding for the first time in his career in win over Savannah State, grabbing a career-best nine boards to go along with a season-high four assists
- Recorded season highs in points (14), field goals made (5), and blocks (3) in first career start in win over Nebraska
- Reached double figures in back-to-back games

Season	Career
5	7
1	1
0	0
0	0
1	3
0	0
0	0
1	2
1	1
0	0
7	7
7	10
0	0
	5 1 0 0 1 0 0 1 1 0



CAREE	R STATS															
YEAR	G/GS	FG-A	PCT	3-PT	PCT	FT-A	PCT	RB	AVG	PF-FO	AS	то	ВК	ST	PTS	AVG
Fresh.	28/0	38-69	.551	1-5	.200	9-15	.600	61	2.2	39-0	11	18	9	6	86	3.1
Soph.	27/0	43-78	.551	2-10	.200	8-21	.381	52	1.9	48-1	26	20	7	13	96	3.6
Junior	15/1	28-50	.560	4-14	.286	19-26	.731	44	2.9	23-0	11	14	9	9	79	5.3
TOTALS	70/1	109-197	.553	7-29	.241	36-62	.581	157	2.2	110-1	48	52	25	28	261	3.7









2018-19 GAME-BY-GAME STATS

				Tota	al l	3-Poin	ters	Free th	rows		Rebou	nds								
Opponent	Date	gs	min	fg-fga	pct	3fg-fga	pct	ft-fta	pct	off	def	tot	avg	pf	а	t/o	blk	stl	pts	avg
UMKC	11/08/18		19	1-2	.500	0-1	.000	5-5	1.000	0	0	0	0.0	1	3	0	0	0	7	7.0
GREEN BAY	11/11/18		25	2-4	.500	0-1	.000	7-8	.875	0	1	1	0.5	3	3	1	0	2	11	9.0
vs Oregon	11/15/18		15	1-3	.333	1-1	1.000	4-4	1.000	0	1	1	0.7	4	1	1	0	0	7	8.3
vs Connecticut	11/16/18		29	5-8	.625	0-1	.000	9-11	.818	1	2	3	1.3	3	5	1	0	0	19	11.0
ALABAMA STATE	11/21/18		22	3-4	.750	0-0	.000	3-4	.750	0	1	1	1.2	2	7	2	0	1	9	10.6
PITTSBURGH	11/27/18		20	0-3	.000	0-1	.000	1-2	.500	0	2	2	1.3	3	4	0	0	0	1	9.0
WISCONSIN	11/30/18		22	2-3	.667	0-1	.000	2-2	1.000	0	1	1	1.3	1	1	1	0	0	6	8.6
at Michigan State	12/03/18		19	0-5	.000	0-2	.000	1-3	.333	3	1	4	1.6	3	3	1	0	0	1	7.6
IOWA STATE	12/06/18		21	2-5	.400	0-0	.000	8-8	1.000	1	2	3	1.8	3	5	2	1	0	12	8.1
vs Northern Iowa	12/15/18		19	0-1	.000	0-0	.000	0-0	.000	0	3	3	1.9	0	1	2	0	2	0	7.3
WESTERN CAROLINA	12/18/18		23	1-1	1.000	0-0	.000	7-10	.700	0	3	3	2.0	0	5	2	0	1	9	7.5
BRYANT	12/29/18		12	0-0	.000	0-0	.000	3-4	.750	0	0	0	1.8	3	2	1	1	1	3	7.1
at Purdue	01/03/19		18	0-3	.000	0-1	.000	0-0	.000	1	2	3	1.9	0	3	1	0	0	0	6.5
NEBRASKA	01/06/19		12	0-1	.000	0-0	.000	0-0	.000	1	2	3	2.0	4	1	1	0	0	0	6.1
Totals		0	276	17-43	.395	1-9	.111	50-61	.820	7	21	28	2.0	30	44	16	2	7	85	6.1

SEASON: 19 VS. CONNECTICUT (11/16/18) CAREER: 19 VS. CONNECTICUT (11/16/18)

SEASON: 4 AT MICHIGAN STATE (12/3/18) CAREER: 4 AT MICHIGAN STATE (12/3/18)

SEASON: 7 VS. ALABAMA STATE (11/21/18) CAREER: 7 VS. ALABAMA STATE (11/21/18)

SEASON: 1, 2x, LAST VS. BRYANT (12/29/18) CAREER: 1, 2x, LAST VS. BRYANT (12/29/18)

SEASON: 2, 2x, LAST VS. UNI (12/15/18) CAREER: 2, 2x, LAST VS. UNI (12/15/18)

SEASON: 29 VS. CONNECTICUT (11/16/18) CAREER: 29 VS. CONNECTICUT (11/16/18)

FIELD GOALS MADE

SEASON: 5 vs. CONNECTICUT (11/16/18) CAREER: 5 VS. CONNECTICUT (11/16/18)

FIELD GOALS ATTEMPTED

SEASON: 8 vs. CONNECTICUT (11/16/18) CAREER: 8 VS. CONNECTICUT (11/16/18)

3-POINT FIELD GOALS MADE

SEASON: 1 VS. OREGON (11/15/18) CAREER: 1, 2x, LAST VS. OREGON (11/15/18)

3-POINT FIELD GOALS ATTEMPTED

SEASON: 2 AT MICHIGAN STATE (12/3/18) CAREER: 2 AT MICHIGAN STATE (12/3/18)

FREE THROWS MADE

SEASON: 9 vs. CONNECTICUT (11/16/18) CAREER: 9 vs. CONNECTICUT (11/16/18)

FREE THROWS ATTEMPTED

SEASON: 11 vs. CONNECTICUT (11/16/18) CAREER: 11 VS. CONNECTICUT (11/16/18)

- Iowa is 15-3 in games in which Connor McCaffery has played, dating back to last season
- Tied for team lead in assists (2.9)
- Ranks fifth in the Big Ten in assist-to-turnover-ratio (3.1)
- Ranks eighth in the Big Ten in free throw percentage (.820, 50-of-61)
- Made and attempted the second most free throws of any player on the team (50-of-61)
- Tallied a season-best 19 points, bolstered by 9-of-11 at the FT line, in 2K Empire Classic title game vs. Connecticut
- Recorded a personal-high seven assists in victory over Alabama State
- Grabbed a personal-best four rebounds at #10 Michigan State
- Made 8-of-8 free throws down the stretch in win over instate rival Iowa State

	Season	Caree
Scored 10+ Points:	3	3
Scored 15+ Points:	1	1
Scored 20+ Points:	0	0
Had 5+ Assists:	3	3
Had 3+ Blocks:	0	0
Had 3+ Steals:	0	0
Made 3+ 3-Pointers:	0	0
Led Team in Scoring:	0	0
Led Team in Rebounding:	0	0
Led Team in Assists:	6	6
Led Team in Steals:	1	1
Led Team in Blocks:	1	1
Double-Double:	0	0



CAREER	STATS															
YEAR	G/GS	FG-A	PCT	3-PT	PCT	FT-A	PCT	RB	AVG	PF-FO	AS	то	ВК	ST	PTS	AVG
Fresh.	4/0	2-3	.667	1-2	.500	3-4	.750	4	1.0	2-0	7	4	0	2	8	2.0
RS-Fresh.	14/0	17-43	.395	1-9	.111	50-61	.820	28	2.0	30-0	44	16	2	7	85	6.1
TOTALS	18/0	19-46	.413	2-11	.182	53-65	.815	32	1.8	32-0	51	20	2	9	93	5.2





ISAIAH MOSS

RS-Junior • Guard • 6-5 • 208 Chicago, Illinois • Simeon HS



2018-19 GAME-BY-GAME STATS

				l	. 1		. 1		1				- 1							
				Tota	'	3-Point	ers	Free th	rows		Rebou	nds								
Opponent	Date	gs	min	fg-fga	pct	3fg-fga	pct	ft-fta	pct	off	def	tot	avg	pf	а	t/o	blk	stl	pts	avg
UMKC	11/08/18	*	15	1-4	.250	1-2	.500	0-0	.000	0	2	2	2.0	1	0	1	0	1	3	3.0
GREEN BAY	11/11/18	*	16	0-5	.000	0-3	.000	3-4	.750	0	1	1	1.5	1	2	2	0	1	3	3.0
vs Oregon	11/15/18	*	17	2-5	.400	2-5	.400	2-2	1.000	0	3	3	2.0	2	2	1	0	0	8	4.7
vs Connecticut	11/16/18	*	17	2-6	.333	2-3	.667	2-2	1.000	0	1	1	1.8	3	0	2	0	1	8	5.5
ALABAMA STATE	11/21/18	*	20	6-9	.667	3-4	.750	0-0	.000	0	2	2	1.8	0	0	0	0	2	15	7.4
PITTSBURGH	11/27/18	*	16	0-3	.000	0-2	.000	4-4	1.000	1	0	1	1.7	4	1	4	1	1	4	6.8
WISCONSIN	11/30/18	*	12	1-5	.200	0-3	.000	0-0	.000	0	1	1	1.6	2	1	1	0	0	2	6.1
at Michigan State	12/03/18	*	33	4-8	.500	2-3	.667	3-3	1.000	1	0	1	1.5	1	3	2	0	1	13	7.0
IOWA STATE	12/06/18	*	31	8-12	.667	4-5	.800	0-0	.000	0	7	7	2.1	3	2	1	0	2	20	8.4
vs Northern Iowa	12/15/18	*	21	1-4	.250	0-3	.000	2-2	1.000	0	4	4	2.3	1	4	0	0	1	4	8.0
WESTERN CAROLINA	12/18/18	*	24	3-8	.375	1-4	.250	2-2	1.000	0	0	0	2.1	3	4	1	2	0	9	8.1
SAVANNAH STATE	12/22/18	*	25	6-10	.600	2-5	.400	1-2	.500	1	3	4	2.3	2	6	1	1	1	15	8.7
BRYANT	12/29/18	*	26	3-7	.429	1-3	.333	0-0	.000	0	4	4	2.4	2	2	1	0	1	7	8.5
at Purdue	01/03/19	*	31	5-9	.556	1-3	.333	2-2	1.000	0	0	0	2.2	2	2	3	0	0	13	8.9
NEBRASKA	01/06/19	*	31	3-10	.300	1-4	.250	5-6	.833	3	7	10	2.7	0	5	1	1	1	12	9.1
Totals		15	335	45-105	.429	20-52	.385	26-29	.897	6	35	41	2.7	27	34	21	5	13	136	9.1

POINTS

SEASON: 20 VS. IOWA STATE (12/6/18) CAREER: 32 AT MINNESOTA (2/21/18)

REBOUNDS

SEASON: 10 VS. NEBRASKA (1/6/19) CAREER: 10 VS. NEBRASKA (1/6/19)

SEASON: 6 VS. SAVANNAH STATE (12/22/18) CAREER: 6 VS. SAVANNAH STATE (12/22/18)

SEASON: 2 VS. WESTERN CARO. (12/18/18) CAREER: 2, 4x, LAST VS. WESTERN CARO. (12/18/18)

SEASON: 2, 2x, LAST VS. IOWA STATE (12/6/18) CRAEER: 5 VS. INDIANA (3/9/17)

SEASON: 33 AT MICHIGAN STATE (12/3/18) CAREER: 37 AT NEBRASKA (1/5/17)

FIELD GOALS MADE

SEASON: 8 VS. IOWA STATE (12/6/18) CAREER: 12 AT MINNESOTA (2/21/18)

FIELD GOALS ATTEMPTED

SEASON: 12 VS. IOWA STATE (12/6/18) CAREER: 18 AT MINNESOTA (2/21/18)

3-POINT FIELD GOALS MADE

SEASON: 4 vs. IOWA STATE (12/618) CAREER: 5 vs. STETSON (12/5/16)

3-POINT FIELD GOALS ATTEMPTED

SEASON: 5, 3x, LAST VS. SAVANNAH ST. (12/22/18) CAREER: 9, 3x, LAST VS. SOUTHERN (12/10/17)

FREE THROWS MADE

SEASON: 5 VS. NEBRASKA (1/6/19) CAREER: 10 VS. LOUISIANA (11/20/17)

FREE THROWS ATTEMPTED

SEASON: 6 VS. NEBRASKA (1/6/19) CAREER: 10 vs. LOUISIANA (11/20/17)

- Recorded first career double-double (12 points, 10 rebounds) and five assists in win over Nebraska
- Missed only three free throws this season (26-of-29)
- Scored eight points in each of Iowa's two victories at 2K Empire Classic in New York City
- Scored 18 first-half points en route to a season-high 20 points with four 3-pointers made in win over Iowa State
- Dished out a career-high six assists in win over Savannah State
- Third on team with .385 (20-of-52) 3-point field goal percentage

	Season	Career
Scored 10+ Points:	6	34
Scored 15+ Points:	3	16
Scored 20+ Points:	1	5
Had 5+ Assists:	2	5
Had 3+ Blocks:	0	0
Had 3+ Steals:	0	2
Made 3+ 3-Pointers:	2	13
Led Team in Scoring:	0	5
Led Team in Rebounding:	1	1
Led Team in Assists:	2	5
Led Team in Steals:	2	13
Led Team in Blocks:	1	13
Double-Double:	1	1



CAREER	R STATS															
YEAR	G/GS	FG-A	PCT	3-PT	PCT	FT-A	PCT	RB	AVG	PF-FO	AS	то	ВК	ST	PTS	AVG
Fresh.	34/28	84-204	.412	29-81	.358	23-31	.742	55	1.6	42-1	29	36	13	19	220	6.5
Soph.	33/33	129-307	.420	49-127	.386	58-66	.879	74	2.2	46-0	62	41	7	22	365	11.1
Junior	15/15	45-105	.429	20-52	.385	26-29	.897	41	2.7	27-0	34	21	5	13	136	9.1
TOTALS	82/76	258-616	.419	98-260	.377	107-126	.849	170	2.1	115-1	125	98	25	54	721	8.8



2018-19 GAME-BY-GAME STATS

				Tota	ı	3-Point	ters	Free th	rows		Rebou	nds								
Opponent	Date	gs	min	fg-fga	pct	3fg-fga	pct	ft-fta	pct	off	def	tot	avg	pf	а	t/o	blk	stl	pts	avg
UMKC	11/08/18		1	0-0	.000	0-0	.000	0-0	.000	0	0	0	0.0	0	0	0	1	0	0	0.0
vs Oregon	11/15/18		6	0-0	.000	0-0	.000	0-0	.000	3	0	3	1.5	0	1	0	1	0	0	0.0
ALABAMA STATE	11/21/18		16	0-3	.000	0-2	.000	1-2	.500	0	2	2	1.7	3	0	1	0	0	1	0.3
at Michigan State	12/03/18		4	0-0	.000	0-0	.000	3-4	.750	1	0	1	1.5	2	0	0	0	0	3	1.0
vs Northern Iowa	12/15/18		6	0-0	.000	0-0	.000	0-0	.000	0	0	0	1.2	0	0	1	0	0	0	0.8
SAVANNAH STATE	12/22/18		20	4-5	.800	0-0	.000	2-5	.400	1	2	3	1.5	2	2	1	0	2	10	2.3
at Purdue	01/03/19		2	0-0	.000	0-0	.000	0-0	.000	0	0	0	1.3	3	0	0	0	0	0	2.0
NEBRASKA	01/06/19		0	0-0	.000	0-0	.000	0-0	.000	0	0	0	1.1	1	0	0	0	0	0	1.8
Totals		0	55	4-8	.500	0-2	.000	6-11	.545	5	4	9	1.1	11	3	3	2	2	14	1.8

POINTS

SEASON: 10 VS. SAVANNAH STATE (12/22/18) CAREER: 10 VS. SAVANNAH STATE (12/22/18)

SEASON: 3, 2x, LAST VS. SAVANNAH ST. (12/22/18) CAREER: 3, 2x, LAST VS. SAVANNAH ST. (12/22/18)

SEASON: 2 VS. SAVANNAH STATE (12/22/18) CAREER: 2 VS. SAVANNAH STATE (12/22/18)

SEASON: 1, 2x, LAST VS. OREGON (11/15/18) CAREER: 1, 2x, LAST VS. OREGON (11/15/18)

SEASON: 2 VS. SAVANNAH STATE (12/22/18) CAREER: 2 VS. SAVANNAH STATE (12/22/18)

SEASON: 20 VS. SAVANNAH STATE (12/22/18) CAREER: 20 VS. SAVANNAH STATE (12/22/18)

FIELD GOALS MADE

SEASON: 4 VS. SAVANNAH STATE (12/22/18) CAREER: 4 vs. SAVANNAH STATE (12/22/18)

FIELD GOALS ATTEMPTED

SEASON: 5 VS. SAVANNAH STATE (12/22/18) CAREER: 5 VS. SAVANNAH STATE (12/22/18)

3-POINT FIELD GOALS MADE

SEASON: ---CAREER: ---

3-POINT FIELD GOALS ATTEMPTED

SEASON: 2 VS. ALABAMA STATE (11/21/18) CAREER: 2, 2x, LAST VS. ALABAMA STATE (11/21/18)

FREE THROWS MADE

SEASON: 3 AT MICHIGAN STATE (12/3/18) CAREER: 3 AT MICHIGAN STATE (12/3/18)

FREE THROWS ATTEMPTED

SEASON: 5 VS. SAVANNAH STATE (12/22/18) CAREER: 5 VS. SAVANNAH STATE (12/22/18)

- Non-scholarship athlete
- Played six meaningful minutes, grabbing three offensive rebounds, blocking one shot and collecting an assist in win over #13 Oregon at 2K Empire Classic game in New York City
- Posted career highs in minutes (20), points (10), assists (2), steals (2), and field goals made and attempted (4of-5) in win over Savannah State

	Season	Career
Scored 10+ Points:	0	0
Scored 15+ Points:	0	0
Scored 20+ Points:	0	0
Had 5+ Assists:	0	0
Had 3+ Blocks:	0	0
Had 3+ Steals:	0	0
Made 3+ 3-Pointers:	0	0
Led Team in Scoring:	0	0
Led Team in Rebounding:	0	0
Led Team in Assists:	0	0
Led Team in Steals:	1	1
Led Team in Blocks:	1	1
Double-Double:	0	0



CAREER	R STATS	•														
YEAR	G/GS	FG-A	PCT	3-PT	PCT	FT-A	PCT	RB	AVG	PF-FO	AS	то	ВК	ST	PTS	AVG
Fresh.	8/0	1-5	.200	0-4	.000	0-0	.000	1	0.1	2-0	0	1	0	2	2	0.3
Soph.	8/0	4-8	.500	0-2	.000	6-11	.545	9	1.1	11-0	3	3	2	2	14	1.8
TOTALS	16/0	5-13	.385	0-6	.000	6-11	.545	10	0.6	13-0	3	4	2	4	16	1.0







				1									1							
				Tota	.	3-Point	ters	Free th	irows		Rebou	nds								
Opponent	Date	gs	min	fg-fga	pct	3fg-fga	pct	ft-fta	pct	off	def	tot	avg	pf	а	t/o	blk	stl	pts	avg
UMKC	11/08/18	*	28	5-10	.500	4-6	.667	1-2	.500	1	3	4	4.0	2	1	1	0	0	15	15.0
GREEN BAY	11/11/18	*	31	3-6	.500	0-2	.000	4-4	1.000	3	4	7	5.5	2	2	4	0	0	10	12.5
vs Oregon	11/15/18	*	27	1-6	.167	1-4	.250	1-2	.500	0	3	3	4.7	2	0	3	1	0	4	9.7
vs Connecticut	11/16/18	*	19	0-2	.000	0-1	.000	1-2	.500	1	4	5	4.8	2	1	3	0	2	1	7.5
ALABAMA STATE	11/21/18	*	20	6-7	.857	2-3	.667	6-7	.857	1	4	5	4.8	2	3	0	0	1	20	10.0
PITTSBURGH	11/27/18	*	34	7-13	.538	4-8	.500	0-0	.000	2	9	11	5.8	1	0	1	2	1	18	11.3
WISCONSIN	11/30/18	*	33	3-11	.273	1-4	.250	1-1	1.000	1	7	8	6.1	3	0	0	1	1	8	10.9
at Michigan State	12/03/18	*	23	2-5	.400	0-1	.000	4-7	.571	2	2	4	5.9	2	1	2	1	2	8	10.5
IOWA STATE	12/06/18	*	22	2-5	.400	0-2	.000	3-5	.600	1	0	1	5.3	2	2	2	0	0	7	10.1
vs Northern Iowa	12/15/18	*	18	4-5	.800	2-3	.667	0-1	.000	1	0	1	4.9	3	0	2	0	0	10	10.1
WESTERN CAROLINA	12/18/18	*	18	3-6	.500	1-3	.333	3-3	1.000	1	1	2	4.6	1	0	0	0	1	10	10.1
SAVANNAH STATE	12/22/18	*	19	8-10	.800	5-7	.714	3-4	.750	1	3	4	4.6	0	1	0	0	1	24	11.3
BRYANT	12/29/18	*	27	3-7	.429	1-5	.200	3-6	.500	3	2	5	4.6	3	1	2	0	0	10	11.2
at Purdue	01/03/19	*	28	3-8	.375	3-6	.500	0-0	.000	2	2	4	4.6	1	0	0	0	0	9	11.0
NEBRASKA	01/06/19	*	29	4-10	.400	2-4	.500	0-0	.000	3	4	7	4.7	1	2	1	1	0	10	10.9

 $15 \quad 376 \quad 54\text{-}111 \quad .486 \quad 26\text{-}59 \quad .441 \quad 30\text{-}44 \quad .682 \quad 23 \quad 48 \quad 71 \quad 4.7 \quad 27 \quad 14 \quad 21 \quad 6 \quad 9 \quad 164 \quad 10.9$

SEASON: 24 VS. SAVANNAH STATE (12/22/18)

REBOUNDS

SEASON: 11 VS. PITTSBURGH (11/27/18)

ASSISTS

SEASON: 3 VS. ALABAMA STATE (11/21/18)

SEASON: 2 VS. PITTSBURGH (11/27/18)

SEASON: 2, 2x, LAST AT MICHIGAN STATE (12/3/18)

SEASON: 34 vs. PITTSBURGH (11/27/18)

FIELD GOALS MADE

SEASON: 8 VS. SAVANNAH STATE (12/22/18)

FIELD GOALS ATTEMPTED

SEASON: 13 vs. PITTSBURGH (11/27/18)

3-POINT FIELD GOALS MADE

SEASON: 5 VS. SAVANNAH STATE (12/22/18)

3-POINT FIELD GOALS ATTEMPTED

SEASON: 8 VS. PITTSBURGH (11/27/18)

FREE THROWS MADE

SEASON: 6 VS. ALABAMA STATE (11/21/18)

FREE THROWS ATTEMPTED

SEASON: 7, 2x, LAST AT MICHIGAN STATE (12/3/18)

Reached double figures in nine of 10 home games

2018-19 GAME-RY-GAME STATS

- Scored a team-best 15 points, bolstered by 4-of-6 shooting from 3-point range, in season opening win over UMKC
 - Recorded first career double-double (18 points, 11 rebounds) on 7-of-13 shooting (4-8 3-pt FG) in win over Pittsburgh in ACC/Big Ten Challenge
 - Scored a personal-best 24 points (8-10 FG, 5-7 3-pt FG, 3-4 FT) in 19 minutes in win over Savannah State
 - Leads team in 3-point field goal percentage (.441, 26-of-59), which ranks ninth best in the conference
 - Fourth on the team in scoring (10.9) and second in rebounding (4.7)

	Season	Career
Scored 10+ Points:	9	9
Scored 15+ Points:	4	4
Scored 20+ Points:	2	2
Had 5+ Assists:	0	0
Had 3+ Blocks:	0	0
Had 3+ Steals:	0	0
Made 3+ 3-Pointers:	3	3
Led Team in Scoring:	3	3
Led Team in Rebounding:	3	3
Led Team in Assists:	0	0
Led Team in Steals:	3	3
Led Team in Blocks:	2	2
Double-Double:	0	0



YEAR	G/GS	FG-A	PCT	3-PT	PCT	FT-A	PCT	RB	AVG	PF-FO	AS	то	ВК	ST	PTS	AVG
Fresh	15/15	5/1_111	186	26-59	111	30-44	682	71	17	27-0	1/	21	6	a	164	10.0







GAME-BY-GAME RESULTS

	Overall:	12-3 Big Ten:	1-3	Home:	9-1 Away:	0-2	Neutral:	3-0
	Date	Opponent	Result	Attend.	Top Scorer		Top Rebounder	
	Nov. 8	UMKC	W, 77-63	9,317	Joe Wieskamp, 15		Tyler Cook, 9	
	Nov. 11	Green Bay	W, 93-82	10,597	Garza/Cook, 17		Joe Wieskamp, 7	
۸	Nov. 15	vs. #13 Oregon	W, 77-69	14,417	Jordan Bohannon, 16		Tyler Cook, 10	
۸	Nov. 16	vs. Connecticut	W, 91-72	10,909	Tyler Cook, 26		Cook, Baer, 8	
	Nov. 21	Alabama State	W, 105-78	12,939	Luka Garza, 22		Joe Wieskamp, 5	
\$	Nov. 27	Pittsburgh	W, 69-68	10,158	Joe Wieskamp, 18		Joe Wieskamp,11	
*	Nov. 30	#22 Wisconsin	L, 66-72	15,056	Tyler Cook, 19		Tyler Cook, 15	
*	Dec. 3	at #10 Michigan State	L, 68-90	14,797	Tyler Cook, 15		Luka Garza, 15	
+	Dec. 6	Iowa State	W, 98-84	13,414	Tyler Cook, 26		Tyler Cook, 11	
#	Dec. 15	vs. Northern Iowa	W, 77-54	12,236	Garza/Cook, 17		Tyler Cook, 13	
	Dec. 18	Western Carolina	W, 78-60	9,642	Tyler Cook, 18		Luka Garza, 6	
	Dec. 22	Savannah State	W, 110-64	13,444	Joe Wieskamp, 24		Ryan Kriener, 9	
	Dec. 29	Bryant	W, 72-67	13,726	Tyler Cook, 19		Tyler Cook, 12	
*	Jan. 3	at Purdue	L, 70-86	13,701	Tyler Cook, 24		Tyler Cook, 6	
*	Jan. 6	Nebraska	W, 93-84	11,782	Jordan Bohannon, 25		Isaiah Moss, 10	

^{^ - 2}K Empire Classic -- New York City

^{% -} Big Ten Tournament -- Chicago

Attendance Summary	Games	Totals	Average
Home	10	120,075	12,007
Away	2	28, 498	14,249
Neutral	3	37,472	12,491
Totals	15	172,344	11,490





^{\$ -} ACC/Big Ten Challenge

^{+ -} Iowa Corn Cy-Hawk Series

^{# -} The Hy-Vee Classic -- Des Moines, Iowa

^{* -} Big Ten Conference Game



GAME-BY-GAME STATISTICS

Team	Score	FG-A	PCT	3-PT. FG	PCT	FT-FTA	PCT	REB	PF	AST	TO	BLK	STL
at Iowa	77	21-47	.447	7-25	.280	28-38	.737	38	15	15	16	6	3
UMKC	63	23-64	.359	9-27	.333	8-12	.667	36	27	10	12	0	11
at Iowa	93	27-53	,509	5-18	.278	34-45	.756	38	15	16	17	4	10
Green Bay	82	32-69	.464	7-26	.269	11-16	.688	32	30	17	20	2	9
Iowa	77	19-52	.365	10-29	.345	29-33	.879	45	20	13	14	3	6
vs. #13 Oregon	69	23-64	.359	6-19	.316	17-24	.708	35	24	14	9	6	8
Iowa	91	29-57	.509	4-13	.308	29-37	.784	43	15	14	18	2	5
vs. Connecticut	72	29-69	.420	4-26	.154	10-15	.667	31	24	10	15	0	11
at Iowa	105	36-61	.590	9-23	.391	24-29	.828	30	13	20	8	5	8
Alabama State	78	33-73	.452	10-29	.345	2-8	.250	40	19	19	18	1	3
at Iowa	69	19-52	.365	12-31	.387	19-28	.679	36	18	12	14	4	11
Pitt	68	26-55	.473	8-19	.421	8-13	.615	37	23	13	17	2	5
at Iowa	66	23-59	.390	6-24	.250	14-19	.737	38	16	9	11	4	2
#22 Wisconsin	72	27-56	.482	8-24	.333	10-14	.714	32	24	13	9	1	5
Iowa	68	21-64	.328	6-22	.273	20-30	.667	37	23	13	11	3	7
at #10 Michigan State	e 90	31-60	.517	3-12	.250	25-32	.781	44	25	28	8	6	7
at Iowa	98	35-61	.574	9-18	.500	19-23	.826	44	21	21	18	2	3
Iowa State	84	30-64	.469	6-23	.261	18-29	.621	24	21	14	11	2	11
Iowa	77	29-54	.537	10-25	.400	9-14	.643	36	14	18	12	1	6
vs. Northern Iowa	54	20-55	.364	6-29	.207	8-15	.533	28	16	12	12	0	3
at Iowa	78	23-49	.469	5-18	.278	27-37	.730	26	13	15	10	8	10
Western Carolina	60	21-43	.488	7-16	.438	11-18	.611	30	24	11	26	0	4
at Iowa	110	39-70	.557	19-42	.452	13-22	.591	45	10	30	6	2	8
Savannah State	64	25-68	.368	9-33	.273	5-9	.556	36	17	16	16	1	3
at Iowa	72	21-46	.457	9-25	.360	21-31	.677	32	13	16	9	7	6
Bryant	67	25-58	.431	10-26	.385	7-12	.583	32	23	10	13	0	3
Iowa	70	24-50	.480	6-17	.353	16-19	.842	25	15	15	14	4	3
at Purdue	86	33-62	.532	9-24	.375	11-12	.917	28	18	22	7	3	4
at Iowa	93	27-59	.458	10-22	.455	29-32	.906	40	22	16	13	6	6
Nebraska	84	30-65	.462	4-23	.174	20-26	.769	31	25	17	8	3	8







SEASON & CAREER BESTS/THE LAST TIME...

Season Bests

Player	Points	3-Pointers	Rebounds	Assists	Blocks	Steals
Austin Ash	9, Savannah State	3, Savannah State	1, three times	2, Savannah State		1, Savannah State
Michael Baer	3, twice	1, Savannah State	2, Savannah State			
Nicholas Baer	16, Pitt	4, Iowa State	8, UConn	3, twice	5, Bryant	4, Nebraska
Jordan Bohannon	25, Nebraska	6, Savannah State	4, three times	8, Oregon		6, Pitt
Tyler Cook	26, twice		15, Wisconsin	6, Bryant	3, UMKC	3, Green Bay
Maishe Dailey	11, UMKC	1, six times	5, Savannah State	3, twice		1, four times
Luka Garza	22, twice	2, three times	9, Michigan State	3, Michigan State	3, Green Bay	2, three times
Niko Hobbs	5, Savannah State	1, Savannah State	1, Savannah State	2, Savannah State		
Ryan Kriener	14, Nebraska	1, four times	9, Savannah State	4, Savannah State	3, Nebraska	2, Pitt
Connor McCaffery	19, UConn	1, Oregon	4, Michigan State	7, Alabama State	1, twice	2, Green Bay
Isaiah Moss	20, Iowa State	4, Iowa State	10, Nebraska	6, Savannah State	2, Western Carolina	2, twice
Cordell Pemsl	8, Iowa State		6, Iowa State	1, twice	1, Iowa State	
Riley Till	10, Savannah State		3, twice	2, Savannah State	1, twice	2, Savannah State
Joe Wieskamp	24, Savannah State	5, Savannah State	11, Pitt	3, Alabama State	2, Pitt	2, twice

Career Bests

Player	Points	3-Pointers	Rebounds	Assists	Blocks	<u>Steals</u>
Austin Ash	9, Savannah St., '18	3, Savannah St., '18	3 1, three times	2, Savannah St., '18		1, Savannah St., '18
Michael Baer	3, twice	1, Savannah St., '18	3 2, Savannah St., '18			
Nicholas Baer	20, Penn State, '17	4, four times	14, Drake, '17	6, Savannah St, '16	6, twice	5, Drake, '17
Jordan Bohannon	30, UAB, '17	8, Maryland, '17	6, Colorado, '17	13, TCU, '17	1, Nebraska '17	6, Pitt, '18
Tyler Cook	29, UAB, '17	1, three times	15, Wisconsin '18	6, twice	3, twice	3, three times
Maishe Dailey	16, Colorado, '17	3, twice	7, Delaware St, '16	6, Minnesota, '18	1, three times	2, twice
Luka Garza	25, NIU, '17	3, NIU, '17	16, Wisconsin, '18	3, five times	5, NIU, '17	3, Drake, '17
Niko Hobbs	5, Savannah St., '18	1, Savannah St., '18	3 1, Savannah St., '18	2, Savannah St., '18		
Ryan Kriener	15, Minnesota, 18'	1, seven times	9, Savannah St., '18	4, twice	3, twice	2, five times
Connor McCaffery	19, UConn, '18	1, twice	4, Michigan St., '18	7, Alabama St., '18	1, twice	2, Green Bay, '18
Isaiah Moss	32, Minnesota, '18	5, Stetson, '16	10, Nebraska, '19	6, Savannah St., '18	2, four times	5, Indiana, '17
Jack Nunge	18, Ohio State, '18	3, Grambling St, '17	8, Iowa State, '17	4, twice	4, Southern, '17	4, Chicago St, '17
Cordell Pemsl	21, Stetson, '16		14, Virginia Tech, '17	6, Virginia Tech, '17	3, Rutgers, '17	4, South Dakota, '17
Riley Till	10, Savannah St., '18	3	3, twice	2, Savannah St., '18	1, three times	2, Savannah St., '18
Joe Wieskamp	24, Savannah St., '18	3 5, Savannah St., '18	3 11, Pitt, '18	3, Alabama St., '18	2, Pitt, '18	2, twice

The Last Time a Player . . .

Had 30 or more points

Iowa -- 32, Isaiah Moss at Minnesota, 2/21/18 Opponent -- 31, Kipper Nichols, Illinois, 2/28/18

Made at least 90% of his FGA (10 att.)

Iowa -- .900 (9-10), Aaron White vs. Md.-Eastern Shore, 11/14/13 Opponent -- .900 (9-10), Mike Watkins, Penn State, 2/3/18

Made 100% of his FTA (10 att.)

Iowa -- 1.000 (10-10), Jordan Bohannon vs. Nebraska 1/6/19 Opponent -- 1.000 (12-12), Bonzie Colson, Notre Dame, 11/29/16

Had 15 or more rebounds

Iowa -- 15, Tyler Cook vs. Wisconsin, 11/30/18 Opponent --17, Jordan Murphy, Minnesota 1/30/18

Had 10 or more assists

Iowa -- 10, Jordan Bohannon vs. Minnesota, 1/30/18 Opponent -- 10, Nick Weiler-Babb, Iowa State, 12/7/17

Had 5 or more blocks

Iowa -- 5, Nicholas Baer vs. Bryant, 12/29/18 Opponent -- 5, Bol Bol, Oregon, 11/15/18

Had 5 or more steals

Iowa -- 6, Jordan Bohannon vs. Pitt, 11/27/18 Opponent -- 5, Jordan Murphy, Minnesota, 2/21/18

The Last Time a Team . . .

Scored 100 or more points

Iowa -- 110 vs. Savannah State, 12/22/18 Opponent -- 101 by Minnesota, 2/8/17

Scored 40 or fewer points

Iowa -- 40 at Wisconsin, 3/3/10 Opponent -- 39 by UNC Wilmington, 11/8/13

Won an overtime game

Iowa -- 104-97 (OT) at Illinois, 1/11/18 Opponent -- 77-71 (OT) by Michigan, 3/1/18

Made at least 60% of its FGA (20 att.)

Iowa -- .600 (30-50) vs. UAB, 11/22/17 Opponent -- .603 (35-58) by Indiana, 3/9/17

Made at least 50% of its 3-pt. FGA (8 att.)

Iowa -- .500 (9-18) vs. Iowa State, 12/6/18 Opponent -- .520 (13-25) by Northwestern, 2/25/18

Made at least 90% of its FTA (10 att.)

Iowa -- .906 (29-32) vs. Nebraska, 1/6/19 Opponents -- .917 (11-12) by Purdue, 1/3/18







SEASON HIGHS & LOWS/SPECIALITY STATS

CATEGORY			IOWA		OPPONENTS
<u>Points</u>	High	110	Savannah State	90	Michigan State
	Low	66	Wisconsin	54	Northern Iowa
FG Made	High	39	Savannah State	33	Alabama State/Purdue
	Low	19	Oregon/Pitt	20	Northern Iowa
FG Att.	High	70	Savannah State	73	Alabama State
	Low	46	Bryant	43	Western Carolina
FG%	High	.590	Alabama State	.532	Purdue
	Low	.328	Michigan State	.359	UMKC/Oregon
3FG Made	High	19	Savannah State	10	Alabama State/Bryant
	Low	4	UConn	3	Michigan State
3FG Att.	High	42	Savannah State	33	Savannah State
	Low	13	UConn	12	Michigan State
3FG%	High	.500	Iowa State	.438	Western Carolina
	Low	.250	Green Bay	.154	UConn
FTM	High	34	Green Bay	25	Michigan State
	Low	9	Northern Iowa	2	Alabama State
<u>FTA</u>	High	45	Green Bay	32	Michigan State
	Low	14	Northern Iowa	8	Alabama State
FT% (min. 10)	High	.906	Nebraska	.917	Purdue
	Low	.591	Savannah State	.250	Alabama State
Off. Reb.	High	21	Michigan State	17	Alabama State
	Low	4	Alabama State	5	Wisconsin
Def. Reb.	High	35	Savannah State	30	Pitt
	Low	16	Michigan State	11	Iowa State
Total Reb.	High	45	Oregon/Savannah State	44	Michigan State
	Low	25	Purdue	24	Iowa State
<u>Assists</u>	High	30	Savannah State	28	Michigan State
	Low	9	Wisconsin	10	UMKC/UConn/Bryant
<u>Steals</u>	High	11	Pitt	11	UMKC/UConn/Iowa State
	Low	2	Wisconsin	3	four teams
<u>Blocks</u>	High	8	Western Carolina	6	Oregon/Michigan State
	Low	1	Northern Iowa	0	five teams
<u>Turnovers</u>	High	18	UConn/Iowa State	26	Western Carolina
	Low	6	Savannah State	7	Purdue
<u>Fouls</u>	High	23	Michigan State	30	Green Bay
	Low	10	Savannah State	16	Northern Iowa

TO's Paint Chance Point Date Opponent 11/8 UMKC 11 22 12 27 11/11 Green Bay 17 42 16 33 11/15 vs. #13 Oregon 8 16 16 28 11/16 vs. Connecticut 13 44 20 27 11/21 Alabama State 29 52 6 32 11/27 Pitt 9 14 9 21 11/30 #22 Wisconsin 7 26 15 15 12/3 at #10 Mich State 11 20 16 14 12/6 lowa State 11 42 21 34 12/15 vs. Northern lowa 13 26 11 20 12/18 Western Carolina 28 34 10 22 12/22 Savannah State 23 34 13 33 12/29 Bryant			Pts. Off	Pts. in	2nd	Bench
11/8 UMKC 11 22 12 27 11/11 Green Bay 17 42 16 33 11/15 vs. #13 Oregon 8 16 16 28 11/16 vs. Connecticut 13 44 20 27 11/21 Alabama State 29 52 6 32 11/27 Pitt 9 14 9 21 11/30 #22 Wisconsin 7 26 15 15 12/3 at #10 Mich State 11 20 16 14 12/6 Iowa State 11 42 21 34 12/15 vs. Northern Iowa 13 26 11 20 12/18 Western Carolina 28 34 10 22 12/22 Savannah State 23 34 13 33 12/29 Bryant 17 22 15 7 1/3 at Purdue 4 30 11 10 1/6 Nebraska 7 34 18 16			TO's	Paint	Chance	Point
11/11 Green Bay 17 42 16 33 11/15 vs. #13 Oregon 8 16 16 28 11/16 vs. Connecticut 13 44 20 27 11/21 Alabama State 29 52 6 32 11/27 Pitt 9 14 9 21 11/30 #22 Wisconsin 7 26 15 15 12/3 at #10 Mich State 11 20 16 14 12/6 Iowa State 11 42 21 34 12/15 vs. Northern Iowa 13 26 11 20 12/18 Western Carolina 28 34 10 22 12/22 Savannah State 23 34 13 33 12/29 Bryant 17 22 15 7 1/3 at Purdue 4 30 11 10 1/6 Nebraska 7 34 18 16	<u>Date</u>	<u>Opponent</u>				
11/15 vs. #13 Oregon 8 16 16 28 11/16 vs. Connecticut 13 44 20 27 11/21 Alabama State 29 52 6 32 11/27 Pitt 9 14 9 21 11/30 #22 Wisconsin 7 26 15 15 12/3 at #10 Mich State 11 20 16 14 12/6 lowa State 11 42 21 34 12/15 vs. Northern Iowa 13 26 11 20 12/18 Western Carolina 28 34 10 22 12/22 Savannah State 23 34 13 33 12/29 Bryant 17 22 15 7 1/3 at Purdue 4 30 11 10 1/6 Nebraska 7 34 18 16	11/8	UMKC	11	22	12	27
11/16 vs. Connecticut 13 44 20 27 11/21 Alabama State 29 52 6 32 11/27 Pitt 9 14 9 21 11/30 #22 Wisconsin 7 26 15 15 12/3 at #10 Mich State 11 20 16 14 12/6 lowa State 11 42 21 34 12/15 vs. Northern Iowa 13 26 11 20 12/18 Western Carolina 28 34 10 22 12/22 Savannah State 23 34 13 33 12/29 Bryant 17 22 15 7 1/3 at Purdue 4 30 11 10 1/6 Nebraska 7 34 18 16	11/11	Green Bay	17	42	16	33
11/21 Alabama State 29 52 6 32 11/27 Pitt 9 14 9 21 11/30 #22 Wisconsin 7 26 15 15 12/3 at #10 Mich State 11 20 16 14 12/6 Iowa State 11 42 21 34 12/15 vs. Northern Iowa 13 26 11 20 12/18 Western Carolina 28 34 10 22 12/22 Savannah State 23 34 13 33 12/29 Bryant 17 22 15 7 1/3 at Purdue 4 30 11 10 1/6 Nebraska 7 34 18 16	11/15	vs. #13 Oregon	8	16	16	28
11/27 Pitt 9 14 9 21 11/30 #22 Wisconsin 7 26 15 15 12/3 at #10 Mich State 11 20 16 14 12/6 lowa State 11 42 21 34 12/15 vs. Northern Iowa 13 26 11 20 12/18 Western Carolina 28 34 10 22 12/22 Savannah State 23 34 13 33 12/29 Bryant 17 22 15 7 1/3 at Purdue 4 30 11 10 1/6 Nebraska 7 34 18 16	11/16	vs. Connecticut	13	44	20	27
11/30 #22 Wisconsin 7 26 15 15 12/3 at #10 Mich State 11 20 16 14 12/6 lowa State 11 42 21 34 12/15 vs. Northern Iowa 13 26 11 20 12/18 Western Carolina 28 34 10 22 12/22 Savannah State 23 34 13 33 12/29 Bryant 17 22 15 7 1/3 at Purdue 4 30 11 10 1/6 Nebraska 7 34 18 16	11/21	Alabama State	29	52	6	32
12/3 at #10 Mich State 11 20 16 14 12/6 Iowa State 11 42 21 34 12/15 vs. Northern Iowa 13 26 11 20 12/18 Western Carolina 28 34 10 22 12/22 Savannah State 23 34 13 33 12/29 Bryant 17 22 15 7 1/3 at Purdue 4 30 11 10 1/6 Nebraska 7 34 18 16	11/27	Pitt	9	14	9	21
12/6 lowa State 11 42 21 34 12/15 vs. Northern Iowa 13 26 11 20 12/18 Western Carolina 28 34 10 22 12/22 Savannah State 23 34 13 33 12/29 Bryant 17 22 15 7 1/3 at Purdue 4 30 11 10 1/6 Nebraska 7 34 18 16	11/30	#22 Wisconsin	7	26	15	15
12/15 vs. Northern Iowa 13 26 11 20 12/18 Western Carolina 28 34 10 22 12/22 Savannah State 23 34 13 33 12/29 Bryant 17 22 15 7 1/3 at Purdue 4 30 11 10 1/6 Nebraska 7 34 18 16	12/3	at #10 Mich State	11	20	16	14
12/18 Western Carolina 28 34 10 22 12/22 Savannah State 23 34 13 33 12/29 Bryant 17 22 15 7 1/3 at Purdue 4 30 11 10 1/6 Nebraska 7 34 18 16	12/6	Iowa State	11	42	21	34
12/22 Savannah State 23 34 13 33 12/29 Bryant 17 22 15 7 1/3 at Purdue 4 30 11 10 1/6 Nebraska 7 34 18 16	12/15	vs. Northern Iowa	13	26	11	20
12/29 Bryant 17 22 15 7 1/3 at Purdue 4 30 11 10 1/6 Nebraska 7 34 18 16	12/18	Western Carolina	28	34	10	22
1/3 at Purdue 4 30 11 10 1/6 Nebraska 7 34 18 16	12/22	Savannah State	23	34	13	33
1/6 Nebraska 7 34 18 16	12/29	Bryant	17	22	15	7
	1/3	at Purdue	4	30	11	10
AVG. 13.8 31.2 13.9 22.6	1/6	Nebraska	7	34	18	16
	AVG.		13.8	31.2	13.9	22.6

IOWA AND OPPONENT INDIVIDUAL HIGH PERFORMANCES

CATEGORY		IOWA		OPPONENTS
<u>Points</u>	26	Tyler Cook vs. UConn/Iowa State	26	Nick Ward (Michigan State)
Field Goals Made	12 (12-16)	Tyler Cook vs. Iowa State	10 (10-10)	Jalen Adams (UConn)
Field Goals Attempted	16	Tyler Cook vs. Iowa State/Purdue	20 (9-20)	Adam Grant (Bryant)
Field Goal Percentage (min. 5 made)	1.000 (8-8)	Luka Garza vs. Alabama State	1.000 (10-10)	Nick Ward (Michigan State)
3-Point Field Goals Made	6	Jordan Bohannon vs. Savannah State	5	Ehab Amin (Oregon)/Adam Grant (Bryant)
3-Point Field Goals Attempted	14 (6-14)	Jordan Bohannon vs. Savannah State	12	Adam Grant (Bryant)
3-Point Field Goals Pct. (min. 5 made)	.625 (5-8)	Jordan Bohannon vs. Nebraska	.625 (5-8)	Ehab Amin (Oregon)
Free Throws Made	10	Jordan Bohannon vs. Nebraska	8 (8-11)	James Palmer (Nebraska)
Free Throws Attempted	13 (9-13)	Tyler Cook vs. Bryant	11	Ward (Michigan State)/Palmer (Nebraska)
Free Throw Pct. (min. 7 made)	1.000	Two players	.875 (7-8)	Goins (Michigan State)/Copeland (Nebraska)
Offensive Rebounds	7	Tyler Cook vs. Iowa State	10	Fausto Pichardo (Alabama State)
<u>Defensive Rebounds</u>	11	Tyler Cook vs. UNI	12	Kenny Goins (Michigan State)
Total Rebounds	15	Tyler Cook vs. Wisconsin	14	Goins (Michigan State) / Dotson (Savannah State)
<u>Assists</u>	7	Two players	12	Cassius Winston (Michigan State)
<u>Steals</u>	6	Jordan Bohannon vs. Pitt	4	Tarin Smith (UConn)
Blocks	5	Nicholas Baer vs. Bryant	4	Bol (Oregon)/Tillman (Michigan State)
Turnovers	6	Tyler Cook vs. Green Bay	6	Johnson (Pitt)/Dotson (Western Carolina)





2018-19 IOWA RECORD WHEN...

When playing at home: When playing on the road: When playing on a neutral court:	0-2 When	leading at the h trailing at the h tied at the half:	alf: 1-2	When wearing When wearing When wearing When wearing	Black: Gold:	7-0 1-2 1-1 3-0
When lowa scores 100 points or more When lowa scores 90-99 points: When lowa scores 80-89 points: When lowa scores 70-79 points: When lowa scores under 70 points:	::	2-0 4-0 0-0 5-1 1-2	Iowa field goal per Iowa 3-point perc Iowa 3-point perc Iowa free throw p		271-557 122-277 92-246 36-106 219-298 103-133	.487 .440 .374 .340 .735 .774
When opponent scores 100 points or When opponent scores 90-99 points: When opponent scores 80-89 points: When opponent scores 70-79 points: When opponent scores 60-69 points:	more:	0-0 0-1 3-1 2-1 6-0	On Sunday: On Monday: On Tuesday: On Wednesday:	2-0 0-1 2-0 1-0		
When opponent scores fewer than 60 When lowa shoots at least 50% from the When lowa shoots less than 50% from the shoots less	the field:	1-0 6-0 6-3	On Thursday: On Friday: On Saturday:	3-1 1-1 3-0		
When lowa shoots less than 50% from When opponent shoots at least 50% f When opponent shoots less than 50% When lowa has higher FG% than oppowhen opponent has higher FG%: When FG% is equal:	rom the field: from the field:	0-2 12-1 9-0 3-3 0-0	On BTN: On CBS: On ESPN: On ESPN2: On ESPNU: On BTN Plus: On FS1 On CBS SN:	4-2 0-0 0-0 2-0 2-0 3-0 1-1 0-0		
When lowa outrebounds opponent: When opponent has more rebounds: When rebounds are equal:		8-1 3-2 1-0	On NBC SN: truTV:	0-0 0-0		
When lowa shoots at least 80% from the When lowa shoots less than 80% from When opponent shoots at least 80% for When opponent shoots less than 80% When lowa shoots more free throws the When opponent shoots more free throws attempts are equal When lowa has higher FT% than opponent has higher FT%: When FT% is equal:	n the line: rom the line: from the line: chan opponent: ows:	3-1 9-2 0-1 12-2 10-2 2-1 0-0 12-1 0-2 0-0	Fewest Points, Fir Most Points Allow Fewest Points, Seco Fewest Points, Seco Most Points Allow Fewest Points Allow Fewest Points Allow Largest Halftime A	Half: 68 vs. Alabama S st Half: 27 vs. Wiscon yed, First Half: 46 by G wed, First Half: 18 by N and Half: 53 vs. Iowa S cond Half: 29 vs. Pitt/ yed, Second Half: 47 b bwed, Second Half: 42 dvantage: 31 vs. Alaba Deficit: 10 vs. Michiga	sin Green Bay/Pit Jorthern Iowa State 'Bryant oy Michigan S 2 by Pitt ama State	1
When Iowa shoots at least 50% from 3 When Iowa shoots less than 50% from When opponent shoots at least 50% f When opponent shoots less than 50% When Iowa has a higher 3-point FG% When opponent has a higher 3-point When 3-point FG% is equal:	n 3-point range: rom 3-point range: from 3-point rang than opponent:		1-0 11-3 0-0 12-3 8-1 4-2 0-0			
When lowa has more assists than opp When opponent has more assists: When assists are equal:	onent:		8-0 4-3 0-0			
When Iowa has fewer turnovers than When opponent has fewer turnovers: When turnovers are equal: When Iowa has more steals than oppowent has more steals: When steals are equal:			6-0 5-3 1-0 7-0 5-2 0-1			







UNDER McCAFFERY... IOWA RECORD WHEN...

When playing at home: When playing on the road: When playing on a neutral court:	29-58 Whe	en leading at the en trailing at the en tied at the ha	half: 19-86	When wearing	Black: 37-75 Gold: 18-9	5 9
When Iowa scores 100 points or more When Iowa scores 90-99 points: When Iowa scores 80-89 points: When Iowa scores 70-79 points: When Iowa scores under 70 points:	re:	9-0 30-5 46-13 52-33 26-72	Iowa field goa Iowa 3-point Iowa 3-point Iowa free thro	al percentage at home: al percentage on road: percentage at home: percentage on road: ow percentage at home: ow percentage on road:	4044-8737 .463 3386-7876 .430 1020-2816 .362 834-2467 .338 2656-3709 .716 1893-2647 .715	0 2 8 6
When opponent scores 100 points o When opponent scores 90-99 points When opponent scores 80-89 points When opponent scores 70-79 points When opponent scores 60-69 points When opponent scores fewer than 6	:: :: :: ::	0-4 3-19 8-32 40-43 54-23 58-2	On Sunday: On Monday: On Tuesday: On Wednesday: On Thursday: On Friday:	30-20 10-5 25-18 ay: 17-20		
When lowa shoots at least 50% from When lowa shoots less than 50% from When opponent shoots at least 50% When opponent shoots less than 50 When lowa has higher FG% than opp When opponent has higher FG%: When FG% is equal:	om the field: from the field: % from the field:	54-13 109-110 3-51 18-72 18-21 20-99 2-2	On Saturday: On BTN: On CBS: On ESPN: On ESPN2: On ESPNU:	38-21 66-62 1-2 10-16 15-16 16-9		
When Iowa outrebounds opponent: When opponent has more rebounds When rebounds are equal: When Iowa shoots at least 80% from	the line:	122-50 37-67 4-6 41-24		1-3 2-1 1-0 First Half: 68 vs. Alabama		
When Iowa shoots less than 80% fro When opponent shoots at least 80% When opponent shoots less than 80 When Iowa shoots more free throws When opponent shoots more free th When free throws attempts are equal when Iowa has higher FT% than opponent has higher FT%: When FT% is equal:	from the line: % from the line: s than opponent: nrows: al:	122-97 29-25 135-97 135-53 22-66 6-4 110-54 50-66 3-3	Most Points A Fewest Points, S Most Points, S Fewest Points Most Points A Fewest Points Largest Halftin	s, First Half: 14 vs. Indianallowed, First Half: 55 vs. Allowed, First Half: 12 vs. Second Half: 63 at Minnes, Second Half: 15 vs. Nor Allowed, Second Half: 61 S Allowed, Second Half: 15 Me Advantage: 37 vs. Ark Me Deficit: 31 vs. Purdue	Michigan State, '12 . UNC Wilmington, '1 sota, '18 thern lowa, '14 at Oregon, '12 6 vs. UNI, '10 ansas-Pine Bluff, '13	
When lowa shoots at least 50% from When lowa shoots less than 50% from When opponent shoots at least 50% When opponent shoots less than 50 When lowa has a higher 3-point FG% When opponent has a higher 3-poin When 3-point FG% is equal:	om 3-point range: from 3-point rang from 3-point rang than opponent:	1 ge: nge: 1	22-8 40-116 3-22 61-101 116-39 42-86 0-1		, =0	
When lowa has more assists than op When opponent has more assists: When assists are equal:	pponent:		122-32 36-80 5-10			
When lowa has fewer turnovers that When opponent has fewer turnovers When turnovers are equal: When lowa has more steals than opponent has more steals: When steals are equal:	s:		105-40 48-72 11-11 98-40 49-71 16-11			









IOWA SUPERLATIVES UNDER McCAFFERY

Most Points Scored

- 1. 116 -- Savannah State (11/13/16)
- 111 -- SIU Edwardsville (11/26/10)
- 3. 110 -- Savannah State (12/22/18)
- 4. 109 -- Md. Eastern Shore (11/14/13)
- 5. 105 -- Alabama State (11/21/18)
 - 105 Central Arkansas (12/19/11)

Fewest Points Allowed

- 1. 36 -- Howard (11/15/12)
- 39 -- UNC Wilmington (11/8/13)
- 39 -- Northern Iowa (12/7/10)
- 4. 40 Louisiana Monroe (11/16/10)
- 5. 41 -- Abilene Christian (11/17/13)

Field Goals Made

- 1. 42 -- Savannah State (11/13/16)
 - 42 -- Central Arkansas (12/19/11)
- 3. 40 -- Coppin State (11/15/15)
- 4. 39 -- Savannah State (12/22/18) 5. 38 -- Abilene Christian (11/17/13)

Field Goals Attempted

- 1. 87 -- Savannah State (11/13/16)
- 77 -- Nebraska (1/5/17)
 - 79 -- Oregon (3/18/12)
- 76 -- Central Arkansas (12/19/11)
- 76 -- South Dakota (12/4/12)

Field Goal Percentage (20 Made)

- .643 -- Maryland (2/8/15)
- .630 Indiana (1/29/12)
- 3. .627 -- Michigan (2/5/15)
- 4. .623 -- Abilene Christian (11/17/13)
- 5. .617 -- Arkansas-Pine Bluff (12/22/13)

3-Point Field Goals Made

- 1. 19 -- Savannah State (12/22/18)*
- 2. 18 -- Savannah State (11/13/16)
- 16 -- Maryland (2/25/17) 16 -- TCU (3/19/17)
- 4. 14 -- Omaha (12/3/16)
- 13 -- Southern (12/10/17)
 - 13 -- Northern Illinois (11/17/11)

3-Point Field Goals Attempted

- 1. 43 -- Savannah State (11/13/16) *
- 2. 42 -- Savannah State (12/22/18)
- 36 -- Iowa State (12/7/17)
- 4. 35 -- Notre Dame (11/29/16)
- 5. 34 -- Omaha (12/3/16)

3-Point FG Percentage (10 Made)

- 1. .619 (13-21) Northern Illinois (11/17/11)
- .615 (16-26) Maryland (2/25/17)
- 3. .611 (11-18) Rutgers (1/31/17)
- 4. .588 (10-17) Arkansas-Pine Bluff (12/22/13) .588 (10-17) Michigan (2/1/14)

Free Throws Made

- 1. 39 -- Indiana (2/21/17)
- 38 -- Omaha (11/10/13)
- **34 -- Green Bay (11/11/18)** 34 -- Illinois (2/28/18)
- 5. 33 -- Illinois (1/11/18)
- 32 -- Md. Eastern Shore (11/14/13)

Free Throws Attempted

- 1. 49 -- Omaha (11/10/13)
- 2. 47 -- Indiana (2/21/17)
- 3. 45 -- Green Bay (11/11/18)
- 4. 43 -- UM Eastern Shore (11/14/13)
- 43 -- Michigan State (1/28/14) 41 -- Illinois (2/28/18) 40 -- Illinois (1/11/18)

- 40 -- Penn State (2/15/14)

Free Throw Percentage (10 Made)

- 1.000 (15-15) Virginia (3/27/13) 1.000 (13-13) Purdue (12/28/16)
- .929 (26-28) North Florida (12/22/14)
- .926 (25-27) Penn State (2/28/15) .923 (12-13) Iowa State (12/12/14) .917 (11-12) Michigan St (3/15/13)

Most Rebounds

- 57 -- Md. Eastern Shore (11/14/13)
- 56 -- UNC Wilmington (11/8/13)
- 56 -- UNC Willington (11/6/13) 56 -- Brown (12/3/11) 56 -- SC State (12/19/12) 54 -- Fairleigh Dickinson (12/9/13) 54 -- Coppin State (12/22/12)

Most Assists

- ost Assists
 34 -- Northern Illinois (12/29/17)
 33 -- Savannah State (11/13/16)
 32 -- Central Arkansas (12/19/11)
 31 -- Coppin State (11/15/15)
 30 -- Savannah State (12/22/18)
 26 -- Northern Illinois (11/17/11)

- 26 -- TCU (3/19/17)
- 8. 25 -- Southern Utah (12/19/17)

Most Steals

- 1. 19 SIU Edwardsville (11/26/10) 2. 16 UMBC (12/6/14)
- 3. 15 -- Rutgers (1/31/17
- 4. 14 -- Maryland (1/19/17) 14 -- Marquette (11/19/15)

 - 14 -- Penn (11/22/13) 14 – Idaho St (12/4/10)
- 14 Chicago St (11/11/11) 13 -- Rutgers (2/19/15) 13 IPFW (11/26/11)
 - 13 -- UT-Pan American (11/9/12)

Most Blocked Shots

- 1. 14 -- Drake (12/19/15) * 2. 13 -- Illinois (3/5/13)

- 12 -- UNC Wilmington (11/8/13) 12 -- Northern Illinois (11/26/14)
- 5. 11 -- Michigan State (12/29/15) 6. 10 -- Penn State (2/15/14)
- 10 -- UT-Pan American (11/9/12)

- Fewest Turnovers

 1. 3 -- Temple (3/18/16)
 3 -- Drake (12/19/15)

 3. 4 -- Michigan (1/17/16)
 4 -- Northwestern (2/15/15)

 5. 5 -- Stetson (12/5/16)
 5 -- Davidson (3/20/15)
- - 5 -- Davidson (3/20/15) 5 -- Abilene Christian (11/17/13) 5 -- Drake (12/7/13) 5 -- UTEP (11/29/13)

 - 5 -- Purdue (3/2/14) 5 - Boise St (12/22/11)
- * -- denotes school record

INDIVIDUAL

- 1. 42 -- Peter Jok vs. Memphis (11/26/16)
- 2. 35 -- Peter Jok vs. Indiana (2/21/17)
- 3. 34 -- Peter Jok vs. Nebraska (1/5/17) 33 -- Peter Jok vs. Omaha (12/3/16)
- 33 -- Matt Gatens vs. Wisconsin (2/23/12)
- 32 -- Isaiah Moss at Minnesota (2/21/18) 32 -- Jarrod Uthoff vs. Iowa State (12/10/15)
- 8. 31 -- Devyn Marble vs. Oregon (3/18/12)

Field Goals Made

- eld Goals Made

 12 -- Isaiah Moss at Minnesota (2/21/18)

 12 -- Jarrod Uthoff vs. Iowa State (12/10/15)

 12 -- Matt Gatens vs Wisconsin (2/23/12)

 12 -- Peter Jok vs. Nebraska (1/5/17)

 11 -- Tyler Cook vs. Michigan State (2/6/18)

 11 -- Tyler Cook at Nebraska (1/27/18)

 11 -- Jarrod Uthoff vs. Michigan (3/5/16)

 11 -- Aaron White vs. Davidson (3/20/15)

 11 -- Aaron White vs. Iowa State (12/13/13)

 11 -- Peter Jok vs. Memphis (11/26/16)

 - 11 -- Peter Jok vs. Memphis (11/26/16) 11 -- Peter Jok vs. Seton Hall (11/17/16)
- Field Goals Attempted 24 -- Devyn Marble vs. Wisconsin (1/5/14)
- 24 -- Devyn Marble vs. Wisconsin (1/5/14)
 24 -- Peter Jok vs. Nebraska (1/5/17)
 23 -- Devyn Marble vs. Xavier (11/28/13)
 23 -- Devyn Marble vs. Villanova (11/30/13)
 22 -- Tyler Cook vs. Michigan State (2/6/18)

3-Point FG Made

- 8 -- Peter Jok vs. Memphis (11/26/16) 8 -- Jordan Bohannon vs. Maryland (2/25/17) 7 -- Jordan Bohannon vs. N'western (2/25/18)
- 7 -- Jordan Bohannon vs Notre Dame (11/29/16)

- 7 Jordan Bohannon vs Notle Barile (11/25) 7 Jordan Bohannon vs TCU (3/19/17) 7 Devyn Marble vs Oregon (3/18/12) 7 Matt Gatens vs Wisconsin (2/23/12) 7 Matt Gatens vs Indiana (2/19/12)

- 3-Point Field Goals Attempted
- 15 Jordan Bohannon at Notre Dame (12/3/16)
 14 Jordan Bohannon vs. Savannah St. (12/22/18)
 14 Jordan Bohannon vs. N'western (2/25/18)
 12 Jordan Bohannon at Illinois (1/11/18)
- 12 -- Jordan Bohannon vs. Omaha (12/3/16)

- Free Throws Made
 1. 22 -- Peter Jok vs. Indiana (2/21/17) *
 2. 14 -- Roy Devyn Marble vs. UNI (12/15/12) 14 -- Aaron White vs. Texas (11/20/14)
 4. 13 -- Tyler Cook vs. UAB (11/22/17) 13 -- Aaron White vs. Wisconsin (1/19/13)

- Most Rebounds:

- ost Rebounds:

 18 -- Adam Woodbury vs. Wisconsin (2/24/16)
 17 -- Aaron White vs. Iowa State (12/13/13)
 16 -- Luka Garza vs. Wisconsin (1/23/18)
 16 -- Gabriel Olaseni at Purude (1/24/15)
 15 -- Tyler Cook vs. Wisconsin (11/30/18)
 15 -- Jarrod Uthoff vs. Minnesota (2/14/16)
- 15 -- Adam Woodbury vs. Indiana (2/11/16) 15 -- Adam Woodbury vs. Penn State (2/3/16) 15 -- Aaron White vs. Omaha (11/10/13)

- Most Assists

 1. 13 -- Jordan Bohannon vs. TCU (3/19/17)

 2. 12 -- Mike Gesell vs. Minnesota (2/14/16)
 12 -- Mike Gesell vs. Coppin State (11/15/15)

 4. 11 -- Jordan Bohannon vs. Wisconsin (1/23/18)
 11 -- Jordan Bohannon vs. South Dakota (3/15/17)
 11 -- Mike Gesell vs. Michigan (3/5/16)
 11 -- Devyn Marble vs. Wisconsin (2/22/14)
 11 -- Bryce Cartwright vs. Dayton (3/13/12)

 9. 10 -- Jordan Bohannon vs. Minnesota (1/30/18)
 10 -- Jordan Bohannon vs. Ohio State (1/4/18)
 10 -- Jordan Bohannon vs. Indiana (3/9/17)

 - 10 -- Jordan Bohannon vs. Indiana (3/9/17)

10 -- Mike Gesell vs. Nebraska (1/5/16) 10 -- Mike Gesell vs. Tenn. Tech (12/22/15)

- **Most Steals** ost Steals
 7 -- Eric May vs. SIUE (11/26/10)
 6 -- Jordan Bohannon vs. Pitt (11/27/18)
 6 -- Roy Devyn Marble vs. Penn (11/22/13)
 6 -- Eric May at Wake Forest (11/30/10)
 5 -- Nicholas Baer vs. Drake (12/16/17)
 5 -- Isaiah Moss vs. Indiana (3/9/17)
 5 -- Jarryd Cole at Mich St (3/2/11)
 5 -- Matt Gatens vs. Idaho St (12/4/10)
 5 -- Aaron White vs. North Florida (12/22/14)
 5 -- Mike Georal at Penn State (2/38/15)

- 5 -- Mike Gesell at Penn State (2/28/15)
- **Most Blocks**
- ost Blocks
 7 -- Melsahn Basabe vs. Iowa St (12/10/10)
 7 -- Gabriel Olaseni vs. Illinois (3/5/13)
 6 -- Nicholas Baer at Nebraska (1/5/17)
 6 -- Jarrod Uthoff vs. Minnesota (2/14/16)
 6 -- Jarrod Uthoff vs. Michigan State (12/29/15)
 6 -- Nicholas Baer vs. Drake (12/19/15)
 6 -- Melsahn Basabe vs. Ohio St (1/4/11)

- twitter.com/iowahoops 👧 facebook.com/hawkeyehoops 👧 hawkeyebasketball.com 👧 hawkeyesports.com

Game 1 - Iowa 77, UMKC 63

Official Basketball Box Score -- Game Totals -- Final Statistics UMKC vs Iowa 11/08/18 7:00 p.m. at Carver-Hawkeye Arena - Iowa City, IA

UMKC 63 • 0-2

		Total	3-Ptr		Reb	ooun	ds							
##	Player	FG-FGA	FG-FGA	FT-FTA	Off	Def	Tot	PF	TP	Α	TO	Blk	Stl	Min
04	Danny Dixon f	1-2	0-0	3-4	1	1	2	5	5	0	0	0	1	12
05	Jordan Giles f	2-6	1-3	0-0	0	3	3	3	5	1	1	0	1	26
30	Aleer Leek f	2-4	1-1	0-1	3	3	6	1	5	0	1	0	1	19
00	Xavier Bishop g	6-17	2-7	0-0	1	3	4	5	14	4	1	0	1	30
03	Brandon McKissic g	5-13	2-4	2-2	1	4	5	4	14	2	1	0	0	30
02	Rob Whitfield	3-13	2-8	0-0	0	2	2	3	8	1	2	0	3	31
12	Kaleb Roy	0-0	0-0	0-0	0	1	1	0	0	0	0	0	0	4
13	Jamel Allen	2-4	1-3	1-3	0	2	2	2	6	1	1	0	0	18
22	Brandon Suggs	0-0	0-0	0-0	1	1	2	2	0	0	2	0	3	18
25	Steve Dulley	1-3	0-1	2-2	1	0	1	1	4	0	0	0	1	4
33	Marvin Nesbitt Jr.	1-2	0-0	0-0	1	1	2	1	2	1	0	0	0	8
	Team				3	3	6				3			
	Totals	23-64	9-27	8-12	12	24	36	27	63	10	12	0	11	200

FG % 1st Half: 10-32 31.3% 2nd half: 13-32 40.6% Game: 23-64 35.9% 3FG % 1st Half: 3-14 21.4% 2nd half: 6-13 46.2% Game: 9-27 33.3% FT % 1st Half: 3-5 60.0% 2nd half: 5-7 71.4% Game: 8-12 66.7%

Deadball Rebounds

Deadball Rebounds

Towa 77 • 1-0

	Iotal 3-Ptr Rebounds													
##	Player	FG-FGA	FG-FGA	FT-FTA	Off	Def	Tot	PF	TP	Α	TO	Blk	Stl	Min
55	Luka Garza f	2-5	0-2	4-4	1	2	3	2	8	0	1	0	0	17
25	Tyler Cook	4-7	0-1	4-7	3	5	8	3	12	5	2	3	0	30
03	Jordan Bohannon	2-6	1-5	7-8	0	4	4	3	12	3	4	0	0	25
04	Isaiah Moss	1-4	1-2	0-0	0	2	2	1	3	0	1	0	1	15
10	Joe Wieskamp	5-10	4-6	1-2	1	3	4	2	15	1	1	0	0	28
01	Maishe Dailey	3-6	1-4	4-4	0	0	0	0	11	2	2	0	0	21
15	Ryan Kriener	2-5	0-3	2-4	1	7	8	0	6	0	2	1	0	16
20	Riley Till	0-0	0-0	0-0	0	0	0	0	0	0	0	1	0	1
30	Connor McCaffery	1-2	0-1	5-5	0	0	0	1	7	3	0	0	0	19
35	Cordell Pemsl	0-0	0-0	0-0	1	1	2	2	0	1	2	0	0	13
51	Nicholas Baer	1-2	0-1	1-4	0	6	6	1	3	0	1	1	2	15
	Team				0	1	1							
	Totals	21-47	7-25	28-38	7	31	38	15	77	15	16	6	3	200

D-1-----

FG % 1st Half: 8-25 32.0% 2nd half: 13-22 59.1% Game: 21-47 44.7% 3FG % 1st Half: 5-17 29.4% 2nd half: 2-8 25.0% Game: 7-25 28.0% FT % 1st Half: 13-16 81.3% 2nd half: 15-22 68.2% Game: 28-38 73.7%

Officials: Terry Oglesby, Rob Riley, John Floyd Technical fouls: UMKC-None. Iowa-None. Attendance: 9317

Technical fouls: UMKC-Notile, 10wa-Notile.

Attendance: 9317
2K Empire Classic - Iowa City Regional Round - Game 1

Score by periods	1st	2nd	Total
UMKC	26	37	63
Iowa	34	43	77

Game 2 - Iowa 93, Green Bay

Official Basketball Box Score -- Game Totals -- Final Statistics Green Bay vs Iowa 11/11/18 2:00 pm at Carver-Hawkeye Arena - Iowa City, IA

_ . . _ _ .

Green Bay 82 • 1-2

			Total	3-Ptr		Reb	ooun	ds							
##	Player		FG-FGA	FG-FGA	FT-FTA	Off	Def	Tot	PF	TP	Α	TO	Blk	Stl	Min
10	ShanQuan Hemphill	f	4-5	0-0	0-1	3	1	4	3	8	0	0	0	1	20
01	Sandy Cohen III	g	7-12	2-6	1-2	0	6	6	3	17	8	3	1	3	37
21	Kameron Hankerson	g	2-6	1-4	2-2	1	1	2	2	7	1	3	0	1	20
24	Jevon Smith	g	0-0	0-0	1-2	0	2	2	3	1	2	2	0	0	12
33	Cody Schwartz	g	1-6	1-4	0-0	1	2	3	4	3	1	3	0	1	22
00	TJ Parham		0-3	0-2	0-0	1	0	1	0	0	0	0	0	1	6
02	Pj Pipes		2-8	0-4	2-2	0	0	0	4	6	0	2	0	1	14
11	JayQuan McCloud		3-10	2-5	0-0	1	1	2	2	8	3	2	1	0	25
12	Josh McNair		2-3	0-0	1-1	0	3	3	1	5	1	1	0	0	11
13	Trevian Bell		4-4	1-1	1-3	1	0	1	4	10	0	1	0	0	9
15	Manny Patterson		7-12	0-0	3-3	3	2	5	3	17	1	1	0	0	21
30	Hunter Crist		0-0	0-0	0-0	0	0	0	1	0	0	2	0	1	3
	Team					0	3	3							
	Totals		32-69	7-26	11-16	11	21	32	30	82	17	20	2	9	200

FG % 1st Half: 18-40 45.0% 2nd half: 14-29 48.3% Game: 32-69 46.4% 3FG % 1st Half: 5-16 31.3% 2nd half: 2-10 20.0% Game: 7-26 26.9% FT% 1st Half: 5-9 55.6% 2nd half: 6-7 85.7% Game: 11-16 68.2%

Iowa 93 • 2-0

		Total	3-PLF		Rei	Journ	us							
##	Player	FG-FGA	FG-FGA	FT-FTA	Off	Def	Tot	PF	TP	Α	TO	Blk	Stl	Min
55	Luka Garza f	8-12	0-1	1-3	1	4	5	2	17	2	1	3	2	26
25	Tyler Cook c	4-6	0-0	9-11	1	5	6	2	17	1	6	0	3	25
03	Jordan Bohannon g	4-8	3-6	2-3	0	4	4	1	13	3	0	0	1	36
04	Isaiah Moss g	0-5	0-3	3-4	0	1	1	1	3	2	2	0	1	16
10	Joe Wieskamp g	3-6	0-2	4-4	3	4	7	2	10	2	4	0	0	31
01	Maishe Dailey	0-2	0-1	2-2	0	2	2	1	2	3	2	0	0	14
15	Ryan Kriener	3-5	1-2	1-2	0	1	1	1	8	0	0	0	0	8
30	Connor McCaffery	2-4	0-1	7-8	0	1	1	3	11	3	1	0	2	25
51	Nicholas Baer	3-5	1-2	5-8	1	5	6	2	12	0	1	1	1	19
	Team				2	3	5							
	Totals	27-53	5-18	34-45	8	30	38	15	93	16	17	4	10	200

FG % 1st Half: 14-28 50.0% 2nd half: 13-25 52.0% Game: 27-53 50.9% 3FG % 1st Half: 1-8 12.5% 2nd half: 4-10 40.0% Game: 5-18 27.8% FT % 1st Half: 18-24 75.0% 2nd half: 16-21 76.2% Game: 34-45 75.0%

Officials: Paul Szelc, Rob Kueneman, Kelly Pfeifer Technical fouls: Green Bay-None. Iowa-None. Attendance: 10597 2K Empire Classic - Iowa City Regional Round - Game 2

Score by periods	1st	2nd	Total
Green Bay	46	36	82
Iowa	47	46	93

Game 3 - Iowa 77, #13 Oregon 69

Official Basketball Box Score -- Game Totals -- Final Statistics Iowa vs Oregon 11/15/18 9:35 p.m. at Madison Square Garden - New York, NY

Iowa 77 • 3-0

			Total	3-Ptr		Reb	oun	ds							
##	Player		FG-FGA	FG-FGA	FT-FTA	Off	Def	Tot	PF	TP	Α	TO	Blk	StI	Min
03	Bohannon, Jordan	f	3-8	1-5	9-10	0	4	4	2	16	8	4	0	2	34
04	Moss, Isaiah	f	2-5	2-5	2-2	0	3	3	2	8	2	1	0	0	17
10	Joe Wieskamp	f	1-6	1-4	1-2	0	3	3	2	4	0	3	1	0	27
55	Luka Garza	f	3-5	2-2	4-4	2	5	7	3	12	0	1	0	0	25
25	Tyler Cook	g	3-8	0-0	3-4	2	8	10	3	9	0	4	0	1	29
01	Dailey, Maishe		1-2	1-2	0-1	0	3	3	2	3	1	0	0	1	14
15	Ryan Kriener		4-8	1-3	2-2	0	3	3	0	11	0	0	1	1	17
20	Riley Till		0-0	0-0	0-0	3	0	3	0	0	1	0	1	0	6
30	Connor McCaffery		1-3	1-1	4-4	0	1	1	4	7	1	1	0	0	15
51	Nicholas Baer		1-7	1-7	4-4	2	2	4	2	7	0	0	0	1	16
	Team					3	1	4							
	Totals		19-52	10-29	29-33	12	33	45	20	77	13	14	3	6	200

FG % 1st Half: 15-31 48.4% 2nd half: 4-21 19.0% Game: 19-52 36.5% 3FG % 1st Half: 8-17 47.1% 2nd half: 2-12 16.7% Game: 29-33 87.9% FT % 1st Half: 1-3 33.3% 2nd half: 28-30 93.3% Game: 29-33 87.9%

Oregon 69 • 2-1

			Total	3-Ptr		Reb	oun	ds .							
##	Player		FG-FGA	FG-FGA	FT-FTA	Off	Def	Tot	PF	TP	Α	TO	Blk	Stl	Min
13	WHITE,PAUL	f	3-13	0-4	1-2	1	6	7	1	7	2	0	1	1	35
14	WOOTEN, KENNY	f	1-4	0-0	0-0	2	4	6	4	2	0	1	0	0	14
01	BOL,BOL	С	5-11	0-1	4-6	3	4	7	1	14	1	0	4	0	25
03	PRITCHARD, PAYTON	g	1-9	0-4	3-6	1	5	6	5	5	5	2	0	0	35
04	AMIN,EHAB	g	7-16	5-8	6-7	1	0	1	2	25	1	3	1	3	29
00	RICHARDSON, WILL		0-1	0-0	0-0	0	1	1	2	0	1	2	0	2	18
10	BAILEY JR, VICTOR		4-8	1-2	3-3	1	1	2	4	12	1	0	0	1	20
24	KIGAB,ABU		2-2	0-0	0-0	2	0	2	3	4	4	0	0	1	18
33	OKORO,FRANCIS		0-0	0-0	0-0	1	0	1	2	0	0	0	0	0	6
	Team					0	2	2							
	Totals		23-64	6-19	17-24	12	23	35	24	69	15	8	6	8	200

FG % 1st Half: 8-33 24.2% 2nd half: 15-31 48.4% Game: 23-64 35.9% 3FG % 1st Half: 2-11 18.2% 2nd half: 4-8 50.0% Game: 6-19 31.6% FT % 1st Half: 10-13 76.9% 2nd half: 7-11 63.6% Game: 17-24 70.8%

Officials: Larry Scirotto, Bill Ek, Lewis Garrison Technical fouls: Iowa-None. Oregon-None. Attendance: 14417 2K Empire Classic

Score by periods
 1st
 2nd
 Total

 39
 38
 77

 28
 41
 69
 Iowa

Oregon

Official Basketball Box Score Game Totals Final Statistics

Connecticut vs Iowa 11/16/18 7 p.m. at Madison Square Garden - New York, NY

Connecticut 72 • 3-1

			Total	3-Ptr		Rei	oour	ıds							
##	Player		FG-FGA	FG-FGA	FT-FTA	Off	Def	Tot	PF	TP	Α	то	Blk	Stl	Min
12	POLLEY,TYLER	f	2-7	0-1	0-0	2	1	3	4	4	0	1	0	1	20
25	CARLTON, JOSH	f	0-2	0-0	2-2	1	1	2	1	2	0	1	0	0	10
01	VITAL,CHRISTIAN	g	3-7	1-3	3-5	0	0	0	5	10	1	2	0	1	23
03	GILBERT, ALTERIQUE	g	5-14	1-9	1-2	0	5	5	2	12	4	4	0	2	33
04	ADAMS, JALEN	g	8-18	2-6	2-2	1	1	2	2	20	2	3	0	1	37
00	COBB,ERIC		7-8	0-0	2-3	6	1	7	4	16	0	1	0	2	23
02	SMITH,TARIN		2-9	0-6	0-1	0	2	2	1	4	1	2	0	4	29
05	WHALEY,ISAIAH		0-0	0-0	0-0	0	0	0	2	0	0	0	0	0	3
10	ADAMS, BRENDAN		1-2	0-1	0-0	1	1	2	0	2	2	0	0	0	10
14	YAKWE,KASSOUM		1-2	0-0	0-0	1	1	2	3	2	0	0	0	0	10
22	WILLIAMS,KWINTIN		0-0	0-0	0-0	0	0	0	0	0	0	0	0	0	1
45	AIYEGBUSI,TEMI		0-0	0-0	0-0	0	0	0	0	0	0	0	0	0	1
	Team					4	2	6				1			
	Totals	Ī	29-69	4-26	10-15	16	15	31	24	72	10	15	0	11	200

Game 4 - Iowa 91, Connecticut

FG % 1st Half: 11-30 36.7% 2nd half: 18-39 46.2% Game: 29-69 42.0% 3FG % 1st Half: 0-8 0.0% 2nd half: 4-18 22.2% Game: 4-26 15.4% FT % 1st Half: 5-8 62.5% 2nd half: 5-7 71.4% Game: 10-15 66.7%

Iowa 91 • 4-0

			Total	3-Ptr		Reb	oun	ds							
##	Player		FG-FGA	FG-FGA	FT-FTA	Off	Def	Tot	PF	TP	Α	TO	Blk	Stl	Min
03	BOHANNON, JORDAN	f	1-4	0-2	5-6	0	1	1	3	7	2	1	0	0	23
04	MOSS,ISAIAH	f	2-6	2-3	2-2	0	1	1	3	8	0	2	0	1	17
10	Joe Wieskamp	f	0-2	0-1	1-2	1	4	5	2	1	1	3	0	2	19
55	Luka Garza	f	7-14	2-5	6-6	3	3	6	1	22	0	2	1	0	31
25	Tyler Cook	g	10-14	0-0	6-10	3	5	8	1	26	2	2	0	1	38
01	DAILEY, MAISHE		0-1	0-1	0-0	0	0	0	0	0	2	1	0	0	13
15	Ryan Kriener		3-4	0-0	0-0	2	0	2	2	6	1	1	0	0	10
30	Connor McCaffery		5-8	0-1	9-11	1	2	3	3	19	5	1	0	0	29
51	Nicholas Baer		1-4	0-0	0-0	3	5	8	0	2	1	4	1	1	20
	Team					3	6	9				1			
	Totals		29-57	4-13	29-37	16	27	43	15	91	14	18	2	- 5	200

FG % 1st Half: 14-31 45.2% 2nd half: 15-26 57.7% Game: 29-57 50.9% 3FG % 1st Half: 4-10 40.0% 2nd half: 0-3 0.0% Game: 4-13 30.8% FT % 1st Half: 11-17 64.7% 2nd half: 18-20 90.0% Game: 29-37 78.4%

Officials: Terry Oglesby, Bo Boroski, Brandon Cruz Technical fouls: Connecticut-TEAM. Iowa-TEAM. Attendance: 10909 2K EMPIRE CLASSIC-CHAMPIONSHIP CLASSIC

All Tournament Team- Jalen Carey Syracuse, Bol Bol Oregon, Eric Cobb UConn Tyler Cook Iowa, Luka Garza -MVP-Iowa

Score by periods	1st	2nd	Total
Connecticut	27	45	72
Iowa	43	48	91

Last FG - UCONN 2nd-00:31, IOWA 2nd-00:04. Largest lead - UCONN by 2 1st-19:01, IOWA by 25 2nd-07:04. UCONN led for 01:57. IOWA led for 36:25. Game was tied for 01:38.



Deadball Rebounds



Game 5 - Iowa 105, Alabama State 78

Official Basketball Box Score -- Game Totals -- Final Statistics Alabama St. vs Iowa

11/21/18 7:37 p.m. at Carver-Hawkeye Arena - Iowa City, IA

Alahama St. 78 ● 2-3

		Total	3-Ptr		Ret	ooun	ıds							
##	Player	FG-FGA	FG-FGA	FT-FTA	Off	Def	Tot	PF	TP	Α	TO	Blk	Stl	Min
15	Fausto Pichardo	5-9	0-0	2-5	10	3	13	5	12	0	3	0	1	17
24	Branden Johnson	3-5	0-0	0-2	1	5	6	2	6	0	2	0	0	23
10	Jacoby Ross	5-10	4-7	0-0	0	1	1	1	14	5	4	0	1	25
11	Austin Rogers	1-5	0-2	0-1	0	0	0	0	2	5	0	0	0	18
12	Reginald Gee	6-12	4-7	0-0	1	2	3	2	16	2	1	0	0	30
01	Therrell Gosier	0-0	0-0	0-0	0	0	0	1	0	0	0	0	0	5
02	Kevin Holston	1-1	0-0	0-0	0	0	0	0	2	0	2	0	0	2
03	Gene Davis	1-2	0-1	0-0	0	2	2	4	2	4	2	0	0	16
04	Leon Daniels	1-6	1-4	0-0	1	1	2	0	3	1	2	0	0	13
05	Tobi Ewuosho	2-8	0-3	0-0	2	3	5	0	4	1	1	1	1	22
13	AJ Farrar	2-4	1-3	0-0	1	2	3	0	5	0	0	0	0	7
14	Ed Jones	6-11	0-2	0-0	0	2	2	4	12	1	1	0	0	22
	Team				1	2	3							
	Totals	33-73	10-29	2-8	17	23	40	19	78	19	18	1	3	200

FG % 1st Half: 16-34 47.1% 2nd half: 17-39 43.6% Game: 33-73 45.2% 3FG % 1st Half: 4-13 30.8% 2nd half: 6-16 37.5% Game: 10-29 34.5% FT% 1st Half: 1-3 33.3% 2nd half: 1-5 20.0% Game: 2-8 25.0%

Total 3-Ptr

Deadball Rebounds

Iowa 105 • 5-0

		iotai	J-F (I		I/CI	Journ	us							
##	Player	FG-FGA	FG-FGA	FT-FTA	Off	Def	Tot	PF	TP	Α	TO	Blk	Stl	Min
55	Luka Garza f	8-8	1-1	5-6	2	2	4	2	22	1	1	2	2	21
25	Tyler Cook c	6-11	0-2	4-4	0	2	2	0	16	3	3	0	0	22
03	Jordan Bohannon g	0-2	0-1	0-0	0	2	2	0	0	3	1	0	0	20
04	Isaiah Moss g	6-9	3-4	0-0	0	2	2	0	15	0	0	0	2	20
10	Joe Wieskamp g	6-7	2-3	6-7	1	4	5	2	20	3	0	0	1	20
00	Michael Baer	1-2	0-0	1-2	0	1	1	1	3	0	0	0	0	3
01	Maishe Dailey	2-5	1-4	3-3	0	3	3	0	8	1	0	0	0	20
13	Austin Ash	1-3	1-3	0-0	0	1	1	1	3	0	0	0	0	7
15	Ryan Kriener	3-4	1-1	1-1	1	2	3	2	8	1	0	2	1	16
20	Riley Till	0-3	0-2	1-2	0	2	2	3	1	0	1	0	0	16
24	Nicolas Hobbs	0-0	0-0	0-0	0	0	0	0	0	0	0	0	0	2
30	Connor McCaffery	3-4	0-0	3-4	0	1	1	2	9	7	2	0	1	22
51	Nicholas Baer	0-3	0-2	0-0	0	3	3	0	0	1	0	1	1	11
	Team				0	1	1							
	Totals	36-61	9-23	24-29	4	26	30	13	105	20	8	- 5	8	200

Rehounds

FG % 1st Half: 23-35 65.7% 2nd half: 13-26 50.0% Game: 36-61 59.0% 3FG % 1st Half: 8-15 53.3% 2nd half: 1-8 12.5% Game: 9-23 39.1% FT % 1st Half: 14-15 93.3% 2nd half: 10-14 71.4% Game: 24-29 82.8%

Officials: Edwin Young, Brandon Cruz, Chris Beaver Technical fouls: Alabama St.-None. Iowa-None. Attendance: 12939

Score by periods	1st	2nd	Total
Alabama St.	37	41	78
Iowa	68	37	105

Last FG - ASU 2nd-00:21, IOWA 2nd-01:49. Largest lead - ASU None, IOWA by 38 2nd-04:17. ASU led for 00:00. IOWA led for 39:46. Game was tied for 00:14.

	In	Off	2nd	Fast	
Points	Paint	T/O	Chance	Break	Bench
ASU	42	0	14	9	28
IOWA	52	29	6	25	32

Score tied - 0 times. Lead changed - 0 times.

Game 7 - Wisconsin 72, Iowa 66

Official Basketball Box Score -- Game Totals -- Final Statistics 11/30/18 7:11 p.m. at Carver-Hawkeye Arena - Iowa City, IA

Wisconsin 72 • 7-1, 1-0

			Total	3-Ptr		Re	boun	ıds							
##	Player		FG-FGA	FG-FGA	FT-FTA	Off	Def	Tot	PF	TP	Α	TO	Blk	Stl	Min
22	Ethan Happ	f	6-10	0-0	1-4	0	7	7	5	13	5	2	1	2	32
35	Nate Reuvers	f	1-3	0-2	0-0	0	2	2	4	2	0	1	0	0	12
00	D'Mitrik Trice	g	6-14	4-8	4-4	0	7	7	3	20	1	3	0	1	36
21	Khalil Iverson	g	2-3	0-0	3-4	1	2	3	3	7	2	1	0	1	23
34	Brad Davison	g	3-8	1-4	2-2	1	3	4	3	9	1	1	0	0	27
01	Brevin Pritzl		5-9	2-6	0-0	1	3	4	1	12	0	0	0	1	29
02	Aleem Ford		2-4	0-1	0-0	1	0	1	4	4	1	0	0	0	11
12	Trevor Anderson		1-1	0-0	0-0	0	0	0	0	2	0	0	0	0	3
13	Tai Strickland		0-0	0-0	0-0	0	0	0	1	0	0	1	0	0	1
15	Charles Thomas IV		0-0	0-0	0-0	0	1	1	0	0	0	0	0	0	3
23	Kobe King		1-4	1-3	0-0	0	2	2	0	3	3	0	0	0	23
	Team					1	0	1							
	Totals		27-56	8-24	10-14	-5	27	32	24	72	13	9	1	- 5	200

FG % 1st Half: 11-25 44.0% 2nd half: 16-31 51.6% Game: 27-56 48.2% 3FG % 1st Half: 3-11 27.3% 2nd half: 5-13 38.5% Game: 8-24 33.3% FT % 1st Half: 2-5 40.0% 2nd half: 8-9 88.9% Game: 10-14 71.4%

Deadball Rebounds

Iowa 66 • 6-1, 0-1

	-		Total	3-Ptr		Rel	boun	ds							
##	Player		FG-FGA	FG-FGA	FT-FTA	Off	Def	Tot	PF	TP	Α	TO	Blk	Stl	Min
55	Luka Garza	f	4-8	0-3	3-4	1	2	3	4	11	2	1	0	0	24
25	Tyler Cook	С	8-15	0-0	3-4	6	9	15	3	19	4	4	0	0	37
03	Jordan Bohannon	g	3-12	3-8	2-2	0	3	3	1	11	0	0	0	0	33
04	Isaiah Moss	g	1-5	0-3	0-0	0	1	1	2	2	1	1	0	0	12
10	Joe Wieskamp	g	3-11	1-4	1-1	1	7	8	3	8	0	0	1	1	33
01	Maishe Dailey		0-0	0-0	0-0	0	1	1	0	0	0	0	0	0	9
15	Ryan Kriener		0-1	0-1	1-2	0	0	0	1	1	0	2	0	0	7
30	Connor McCaffery		2-3	0-1	2-2	0	1	1	1	6	1	1	0	0	22
51	Nicholas Baer		2-4	2-4	2-4	3	3	6	1	8	1	2	3	1	23
	Team					0	0	0							
	Totals		23-59	6-24	14-19	11	27	38	16	66	9	11	4	2	200

FG % 1st Half: 11-30 36.7% 2nd half: 12-29 41.4% Game: 23-59 39.0% 3FG % 1st Half: 2-12 16.7% 2nd half: 4-12 33.3% Game: 6-24 25.0% FT % 1st Half: 3-4 75.0% 2nd half: 11-15 73.3% Game: 14-19 73.7%

Officials: Steve McJunkins,Bill Ek,Bo Boroski Technical fouls: Wisconsin-None. Iowa-None. Attendance: 15056

Score by periods	1st	2nd	Total
Wisconsin	27	45	72
Iowa	27	39	66

Last FG - WISC 2nd-00:20, IOWA 2nd-00:16. Largest lead - WISC by 6 1st-06:32, IOWA by 8 2nd-12:56. WISC led for 19:31. IOWA led for 16:02. Game was tied for 04:27.

Off 2nd Fast T/O Chance Break Bench 13 4 8 21 7 15 18 15

Game 6 - Iowa 69, Pittsburgh 68

Official Basketball Box Score -- Game Totals -- Final Statistics 11/27/18 8:05 p.m. at Carver-Hawkeye Arena - Iowa City, IA

T-4-1 2 Dt-

Pittsburgh 68 • 6-1

			rotai	3-PLF		Rei	ooun	ius							
##	Player		FG-FGA	FG-FGA	FT-FTA	Off	Def	Tot	PF	TP	Α	TO	Blk	Stl	Min
15	Kene Chukwuka	f	4-5	1-2	0-0	2	1	3	4	9	0	0	1	0	23
01	Xavier Johnson	9	6-14	2-5	4-5	0	4	4	5	18	6	6	0	1	40
02	Trey McGowens	ا و	3-6	2-3	2-2	0	5	5	2	10	1	3	0	1	31
03	Malik Ellison	9	2-4	0-1	0-0	1	2	3	3	4	1	2	0	0	19
05	Au'diese Toney	9	2-3	0-0	0-0	0	3	3	3	4	0	2	0	0	11
04	Jared Wilson-Frame		3-6	1-2	0-0	0	5	5	3	7	0	3	0	1	19
11	Sidy N'Dir		3-11	2-5	1-4	2	3	5	1	9	3	0	0	1	32
13	Khameron Davis		1-2	0-1	0-0	0	1	1	1	2	0	0	0	1	8
21	Terrell Brown		2-4	0-0	1-2	1	5	6	1	5	2	1	1	0	17
	Team					1	1	2							
	Totals	\neg	26-55	8-19	8-13	7	30	37	23	68	13	17	2	5	200

FG % 1st Half: 19-31 61.3% 2nd half: 7-24 29.2% 3FG % 1st Half: 5-11 45.5% 2nd half: 3-8 37.5% FT % 1st Half: 3-3 100.0 2nd half: 5-10 50.0% Game: 26-55 47.3% Game: 8-19 42.1% Game: 8-13 61.5%

Deadball Rebounds

Iowa 69 • 6-0

		Total	3-Ptr		Rel	ooun	ıds							
##	Player	FG-FGA	FG-FGA	FT-FTA	Off	Def	Tot	PF	TP	Α	TO	Blk	Stl	Min
55	Luka Garza f	2-4	1-1	0-0	0	2	2	2	5	2	1	0	0	17
25	Tyler Cook c	1-5	0-1	7-12	5	3	8	1	9	3	0	1	0	31
03	Jordan Bohannon g	4-12	3-9	1-2	0	2	2	3	12	2	3	0	6	37
04	Isaiah Moss g	0-3	0-2	4-4	1	0	1	4	4	1	4	1	1	16
10	Joe Wieskamp g	7-13	4-8	0-0	2	9	11	1	18	0	1	2	1	34
01	Maishe Dailey	1-5	1-4	1-1	0	1	1	0	4	0	1	0	0	18
15	Ryan Kriener	0-0	0-0	0-0	0	1	1	2	0	0	1	0	2	9
30	Connor McCaffery	0-3	0-1	1-2	0	2	2	3	1	4	0	0	0	20
51	Nicholas Baer	4-7	3-5	5-7	2	3	5	2	16	0	2	0	1	18
	Team				0	3	3				1			
	Totals	19-52	12-31	19-28	10	26	36	18	69	12	14	4	11	200

FG % 1st Half: 11-26 42.3% 2nd half: 8-26 30.8% 3FG % 1st Half: 8-15 53.3% 2nd half: 4-16 25.0% FT % 1st Half: 10-13 76.9% 2nd half: 9-15 60.0%

Deadball Rebounds

Officials: Courtney Green,Rob Kueneman,Larry Scirotto Technical fouls: Pittsburgh-None. Iowa-None. Attendance: 10158
ACC/Big Ten Challenge

Score by periods	1st	2nd	Total
Pittsburgh	46	22	68
Iowa	40	29	69

Last FG - PITT 2nd-01:09, IOWA 2nd-04:47. Largest lead - PITT by 7 1st-00:56, IOWA by 4 1st-16:41. PITT led for 20:26. IOWA led for 14:23. Game was tied for 04:52.

Off 2nd Fast T/O Chance Break Bench 21 6 13 23 9 9 11 21

Score tied - 9 times. Lead changed - 14 times.

Game 8 - Michigan State 90, Iowa 68

Official Basketball Box Score -- Game Totals -- Final Statistics Iowa State vs Iowa 12/06/18 7:00 p.m. at Carver-Hawkeye Arena - Iowa City, IA

Iowa State 84 • 7-2

			Total	3-Ptr		Rel	ooun	ds .							
##	Player		FG-FGA	FG-FGA	FT-FTA	Off	Def	Tot	PF	TP	Α	TO	Blk	Stl	Min
12	Michael Jacobson	f	4-8	1-2	3-5	2	0	2	4	12	1	1	0	1	24
01	Nick Weiler-Babb	g	2-5	1-3	3-7	1	1	2	2	8	3	1	0	0	40
03	Marial Shayok	g	7-15	1-5	4-6	2	1	3	3	19	2	4	0	3	37
11	Talen Horton-Tucker	g	9-19	0-4	3-4	2	4	6	4	21	2	3	0	2	28
22	Tyrese Haliburton	g	3-6	2-5	2-3	0	1	1	1	10	5	1	0	3	36
02	Cameron Lard		1-3	0-0	1-2	2	1	3	5	3	1	0	1	0	11
04	George Conditt		0-0	0-0	2-2	1	1	2	1	2	0	0	1	1	7
23	Zoran Talley Jr.		2-4	0-1	0-0	0	1	1	0	4	0	0	0	1	11
24	Terrence Lewis		2-4	1-3	0-0	0	0	0	1	5	0	0	0	0	6
	Team					3	1	4				1			
	Totals		30-64	6-23	18-29	13	11	24	21	84	14	11	2	11	200

FG % 1st Half: 14-33 42.4% 2nd half: 16-31 51.6% Game: 30-64 46.9% 3FG % 1st Half: 4-13 30.8% 2nd half: 2-10 20.0% Game: 6-23 26.1% FT% 1st Half: 6-9 66.7% 2nd half: 12-20 60.0% Game: 18-29 62.1%

Iowa 98 • 7-2

		Tota	3-Ptr		Rel	oour	nds							
##	Player	FG-FG	A FG-FGA	FT-FTA	Off	Def	Tot	PF	TP	Α	TO	Blk	Stl	Min
55	Luka Garza	2-6	0-1	0-0	1	3	4	2	4	0	2	0	0	16
25	Tyler Cook	12-1	6 0-0	2-4	7	4	11	0	26	2	4	0	0	36
03	Jordan Bohannon	2-7	1-5	2-2	1	1	2	3	7	5	2	0	0	26
04	Isaiah Moss	8-12	4-5	0-0	0	7	7	3	20	2	1	0	2	31
10	Joe Wieskamp	2-5	0-2	3-5	1	0	1	2	7	2	2	0	0	22
01	Maishe Dailey	0-0	0-0	0-0	0	2	2	2	0	1	0	0	0	4
15	Ryan Kriener	0-1	0-0	0-0	0	1	1	1	0	0	0	0	0	4
30	Connor McCaffery	2-5	0-0	8-8	1	2	3	3	12	5	2	1	0	21
35	Cordell Pemsl	2-3	0-0	4-4	2	4	6	3	8	1	3	1	0	16
51	Nicholas Baer	5-6	4-5	0-0	4	3	7	2	14	3	2	0	1	24
	Team				0	0	0							
	Totals	35-6	1 9-18	19-23	17	27	44	21	98	21	18	2	3	200

FG % 1st Half: 17-30 56.7% 2nd half: 18-31 58.1% Game: 35-61 57.4% 3FG % 1st Half: 6-10 60.0% 2nd half: 3-8 37.5% Game: 9-18 50.0% FT % 1st Half: 5-6 83.3% 2nd half: 14-17 82.4% Game: 19-23 82.6%

Deadball Rebounds

Officials: Mike Eades,Keith Kimble,Terry Wymer Technical fouls: Iowa State-Michael Jacobson. Iowa-Connor McCaffery; Cordell Pemsl. Attendance: 13414 Iowa Corn Cy-Hawk Series

 1st
 2nd
 Total

 38
 46
 84

 45
 53
 98
 Score by periods Iowa State

Last FG - ISU 2nd-00:07, IOWA 2nd-00:12. Largest lead - ISU by 4 1st-18:53, IOWA by 20 2nd-11:59. ISU led for 05:50. IOWA led for 32:35. Game was tied for 01:35.

Score tied - 2 times. Lead changed - 3 times.









Game 9 - Iowa 98, Iowa State 84

Official Basketball Box Score -- Game Totals -- Final Statistics Iowa State vs Iowa 12/06/18 7:00 p.m. at Carver-Hawkeye Arena - Iowa City, IA

Iowa State 84 • 7-2

		Total	3-Ptr		Rel	ooun	ıds							
##	Player	FG-FGA	FG-FGA	FT-FTA	Off	Def	Tot	PF	TP	Α	TO	Blk	Stl	Min
12	Michael Jacobson f	4-8	1-2	3-5	2	0	2	4	12	1	1	0	1	24
01	Nick Weiler-Babb	2-5	1-3	3-7	1	1	2	2	8	3	1	0	0	40
03	Marial Shayok g	7-15	1-5	4-6	2	1	3	3	19	2	4	0	3	37
11	Talen Horton-Tucker g	9-19	0-4	3-4	2	4	6	4	21	2	3	0	2	28
22	Tyrese Haliburton g	3-6	2-5	2-3	0	1	1	1	10	5	1	0	3	36
02	Cameron Lard	1-3	0-0	1-2	2	1	3	5	3	1	0	1	0	11
04	George Conditt	0-0	0-0	2-2	1	1	2	1	2	0	0	1	1	7
23	Zoran Talley Jr.	2-4	0-1	0-0	0	1	1	0	4	0	0	0	1	11
24	Terrence Lewis	2-4	1-3	0-0	0	0	0	1	5	0	0	0	0	6
	Team				3	1	4				1			
	Totals	30-64	6-23	18-29	13	11	24	21	84	14	11	2	11	200

FG % 1st Half: 14-33 42.4% 2nd half: 16-31 51.6% 3FG % 1st Half: 4-13 30.8% 2nd half: 2-10 20.0% FT % 1st Half: 6-9 66.7% 2nd half: 12-20 60.0% Game: 30-64 46.9% Game: 6-23 26.1% Game: 18-29 62.1%

Total 3-Ptr

Iowa 98 • 7-2

##	Player	FG-FGA	FG-FGA	FT-FTA	Off	Def	Tot	PF	TP	Α	TO	Blk	Stl	Min
55	Luka Garza f	2-6	0-1	0-0	1	3	4	2	4	0	2	0	0	16
25	Tyler Cook c	12-16	0-0	2-4	7	4	11	0	26	2	4	0	0	36
03	Jordan Bohannon g	2-7	1-5	2-2	1	1	2	3	7	5	2	0	0	26
04	Isaiah Moss g	8-12	4-5	0-0	0	7	7	3	20	2	1	0	2	31
10	Joe Wieskamp g	2-5	0-2	3-5	1	0	1	2	7	2	2	0	0	22
01	Maishe Dailey	0-0	0-0	0-0	0	2	2	2	0	1	0	0	0	4
15	Ryan Kriener	0-1	0-0	0-0	0	1	1	1	0	0	0	0	0	4
30	Connor McCaffery	2-5	0-0	8-8	1	2	3	3	12	5	2	1	0	21
35	Cordell Pemsl	2-3	0-0	4-4	2	4	6	3	8	1	3	1	0	16
51	Nicholas Baer	5-6	4-5	0-0	4	3	7	2	14	3	2	0	1	24
	Team				0	0	0							
	Totals	35-61	9-18	19-23	17	27	44	21	98	21	18	2	3	200

Rebounds

FG % 1st Half: 17-30 56.7% 2nd half: 18-31 58.1% Game: 35-61 57.4% 3FG % 1st Half: 6-10 60.0% 2nd half: 3-8 37.5% Game: 9-18 50.0% FT % 1st Half: 5-6 83.3% 2nd half: 14-17 82.4% Game: 19-23 82.6%

Officials: Mike Eades, Keith Kimble, Terry Wymer Technical fouls: Iowa State-Michael Jacobson. Iowa-Connor McCaffery; Cordell Pemsl.

Attendance: 13414 Iowa Corn Cy-Hawk Series

Score by periods	1st	2na	lotai
Iowa State	38	46	84
Iowa	45	53	98

Last FG - ISU 2nd-00:07, IOWA 2nd-00:12. Largest lead - ISU by 4 1st-18:53, IOWA by 20 2nd-11:59. ISU led for 05:50. IOWA led for 32:35. Game was tied for 01:35.

2nd Fast Chance Break Bench 13 8 14 21 18 34

Score tied - 2 times. Lead changed - 3 times.

Game 10 - Iowa 77, Northern Iowa 54

Official Basketball Box Score -- Game Totals -- Final Statistics Iowa vs Northern Iowa 12/15/18 6:04 p.m. at Wells Fargo Arena - Des Moines, Iowa

Towa 77 • 8-2

				lotal	3-Ptr		Rei	ooun	ds							
_1	##	Player		FG-FGA	FG-FGA	FT-FTA	Off	Def	Tot	PF	TP	Α	TO	Blk	Stl	Min
-	03	Jordan Bohannon	*	3-6	3-5	0-0	0	2	2	1	9	1	0	0	0	23
	04	Isaiah Moss	*	1-4	0-3	2-2	0	4	4	1	4	4	0	0	1	21
	10	Joe Wieskamp	*	4-5	2-3	0-1	1	0	1	3	10	0	2	0	0	18
- :	25	Tyler Cook	*	6-7	0-0	5-6	2	11	13	2	17	5	3	0	0	28
	55	Luka Garza	*	7-14	2-5	1-2	2	2	4	2	17	1	2	0	0	26
	00	Michael Baer		0-0	0-0	0-0	0	0	0	0	0	0	0	0	0	2
	01	Maishe Dailey		3-7	1-4	0-0	0	0	0	2	7	3	1	0	1	16
	13	Austin Ash		1-1	1-1	0-1	0	1	1	0	3	0	0	0	0	2
	15	Ryan Kriener		2-3	0-0	1-2	0	4	4	1	5	1	1	0	1	18
	20	Riley Till		0-0	0-0	0-0	0	0	0	0	0	0	1	0	0	6
	24	Nicolas Hobbs		0-1	0-0	0-0	0	0	0	0	0	1	0	0	0	1
:	30	Connor McCaffery		0-1	0-0	0-0	0	3	3	0	0	1	2	0	2	19
	51	Nicholas Baer		2-5	1-4	0-0	1	3	4	2	5	1	0	1	1	20
		Team					0	0	0							
		Totals		29-54	10-25	9-14	6	30	36	14	77	18	12	1	6	200

FG % 1st Half: 14-26 53.8% 2nd half: 15-28 53.6% 3FG % 1st Half: 5-11 45.5% 2nd half: 5-14 35.7% FT % 1st Half: 6-9 66.7% 2nd half: 3-5 60.0% Game: 29-54 53.7% Game: 10-25 40.0% Game: 9-14 64.3%

Total 3-Ptr

Northern Iowa 54 • 4-6

			Total	J-FU		. IVE	Journ	us .							
##	Player		FG-FGA	FG-FGA	FT-FTA	Off	Def	Tot	PF	TP	Α	TO	Blk	Stl	Min
04	Green, AJ	*	1-8	0-4	0-2	0	3	3	0	2	2	1	0	0	31
11	Berhow, Trae	*	3-8	0-4	1-1	0	5	5	3	7	1	4	0	0	23
22	Lohaus, Wyatt	*	5-7	2-3	3-6	0	2	2	3	15	1	2	0	1	27
24	Brown, Isaiah	*	3-8	3-5	0-0	0	2	2	1	9	3	1	0	0	29
34	McDonnell, Luke	*	1-2	0-0	0-0	3	0	3	3	2	0	1	0	1	7
03	Pickford, Tywhon		1-3	0-2	0-0	0	2	2	0	2	0	1	0	0	16
10	Wentzien, Miles		2-3	0-1	1-2	1	1	2	2	5	2	0	0	1	12
12	Conrey, Lincoln		0-0	0-0	0-0	0	0	0	0	0	0	0	0	0	1
15	Dahl, Justin		0-1	0-0	0-0	1	1	2	1	0	0	0	0	0	6
20	Goldman, Shandon		4-9	1-4	1-2	1	5	6	3	10	1	1	0	0	29
30	Haldeman, Spencer		0-6	0-6	2-2	0	0	0	0	2	2	0	0	0	19
	Team					0	1	1				1			
	Totals		20-55	6-29	8-15	6	22	28	16	54	12	12	0	3	200

Rehounds

FG % 1st Half: 6-28 21.4% 2nd half: 14-27 51.9% Game: 20-55 36.4% 3FG % 1st Half: 2-15 13.3% 2nd half: 4-14 28.6% Game: 62-29 20.7% FT% 1st Half: 4-6 66.7% 2nd half: 4-9 44.4% Game: 8-15 53.3%

Officials: Tyler Kumpf, Steve Honacki, Brian McNutt Technical fouls: Iowa-None. Northern Iowa-None. Attendance: 12236

2018 Hy-Vee Classic AP Rankings: UI #22 Fouled Out: none

Score by periods	1st	2nd	Total
Iowa	39	38	77
Northern Iowa	18	36	54

Game 11 - Iowa 78, Western Carolina 60

Official Basketball Box Score -- Game Totals -- Final Statistics Western Carolina vs Iowa

12/18/18 8:07 p.m. at Carver-Hawkeye Arena - Iowa City, IA

Western Carolina 60 • 3-10, 0-1

			Total	3-Ptr		Rel	ooun	ds							
##	Player		FG-FGA	FG-FGA	FT-FTA	Off	Def	Tot	PF	TP	Α	TO	Blk	Stl	Min
04	Carlos Dotson	f	5-11	0-0	0-1	0	8	8	5	10	0	6	0	0	30
12	Marc Gosselin	f	5-7	2-4	5-6	5	1	6	3	17	0	3	0	1	29
33	Onno Steger	f	1-3	1-2	0-0	1	3	4	2	3	3	5	0	1	27
02	Matt Halvorsen	g	5-9	2-6	4-4	0	2	2	3	16	3	3	0	1	34
14	Kameron Gibson	g	5-8	2-2	0-2	0	2	2	3	12	2	1	0	0	29
03	Jason McMillan		0-1	0-1	0-0	0	1	1	2	0	1	2	0	1	14
05	D.J. Myers		0-1	0-0	0-0	0	4	4	2	0	0	1	0	0	13
15	Josh Cottrell		0-1	0-1	2-3	0	0	0	2	2	1	0	0	0	8
21	Marcus Thomas		0-1	0-0	0-0	0	0	0	1	0	1	1	0	0	7
44	Adam Sledd		0-1	0-0	0-2	0	0	0	1	0	0	1	0	0	9
	Team					1	2	3				3			
	Totals		21-43	7-16	11-18	7	23	30	24	60	11	26	0	4	200

FG % 1st Half: 11-17 64.7% 2nd half: 10-26 38.5% Game: 21-43 48.8% 3FG % 1st Half: 4-6 65.7% 2nd half: 3-10 30.0% Game: 7-16 43.8% FT % 1st Half: 3-7 42.9% 2nd half: 8-11 72.7% Game: 11-18 61.7%

Total 3-Ptr

Deadball Rebounds

Iowa 78 • 9-2, 0-2

			local	. 3-PU		. Kei	Jour	ius							
##	Player		FG-FGA	FG-FGA	FT-FTA	Off	Def	Tot	PF	TP	Α	TO	Blk	Stl	Min
55	Luka Garza	f	5-9	1-3	4-5	2	4	6	3	15	0	0	0	2	22
25	Tyler Cook	С	6-12	0-0	6-8	2	3	5	2	18	2	4	1	2	33
03	Jordan Bohannon	g	1-4	1-3	1-2	0	1	1	1	4	1	1	0	0	26
04	Isaiah Moss	g	3-8	1-4	2-2	0	0	0	3	9	4	1	2	0	24
10	Joe Wieskamp	g	3-6	1-3	3-3	1	1	2	1	10	0	0	0	1	18
00	Michael Baer		0-0	0-0	0-0	0	0	0	0	0	0	0	0	0	1
01	Maishe Dailey		1-3	0-2	2-4	0	0	0	0	4	1	1	0	0	16
13	Austin Ash		0-1	0-0	0-0	0	0	0	0	0	0	0	0	0	1
15	Ryan Kriener		2-3	0-1	1-1	0	4	4	2	5	1	1	1	1	12
24	Nicolas Hobbs		0-0	0-0	0-0	0	0	0	0	0	0	0	0	0	0+
30	Connor McCaffery		1-1	0-0	7-10	0	3	3	0	9	5	2	0	1	23
51	Nicholas Baer		1-2	1-2	1-2	1	1	2	1	4	1	0	4	3	24
	Team					2	1	3							
	Totals		23-49	5-18	27-37	8	18	26	13	78	15	10	8	10	200

FG % 1st Half: 16-28 57.1% 2nd half: 7-21 33.3% Game: 23-49 46.9% 3FG % 1st Half: 4-8 50.0% 2nd half: 1-10 10.0% Game: 51-8 27.8% FT % 1st Half: 12-15 80.0% 2nd half: 15-22 68.2% Game: 27-37 73.0%

Deadball Rebounds

Officials: Brian Dorsey, Kelly Pfeifer, Larry Scirotto Technical fouls: Western Carolina-None. Iowa-None. Attendance: 9642

Score by periods	1st	2nd	Total
Western Carolina	29	31	60
Iowa	48	30	78

Off 2nd Fast T/O Chance Break Bench 7 12 7 2 28 10 19 22

Game 12 - Iowa 110, Savannah State 64

Official Basketball Box Score -- Game Totals -- Final Statistics Savannah State vs Iowa 12/22/18 12:00 p.m. at Carver-Hawkeye Arena - Iowa City, IA

Savannah State 64 • 3-11

			Total	3-Ptr		Reb	ooun	ds .							
##	Player		FG-FGA	FG-FGA	FT-FTA	Off	Def	Tot	PF	TP	Α	TO	Blk	Stl	Min
00	Tyrel Harper	f	3-7	0-3	1-3	0	7	7	3	7	8	4	0	1	34
01	Zaquavian "Qua" Smit	g	1-10	1-6	0-0	1	0	1	0	3	1	1	0	1	30
03	Zach Sellers	g	7-17	4-8	0-0	0	2	2	2	18	4	2	0	1	35
10	Adam Saeed	g	2-3	0-0	1-2	0	0	0	3	5	0	1	0	0	17
11	Jaquan Dotson	g	5-14	2-9	1-1	5	9	14	3	13	2	4	1	0	38
02	Collins Joseph		2-5	2-4	2-3	0	1	1	1	8	1	3	0	0	18
04	John Grant Jr.		0-3	0-2	0-0	1	1	2	1	0	0	0	0	0	8
05	Romani Hansen		5-9	0-1	0-0	3	5	8	4	10	0	1	0	0	20
	Team					0	1	1							
	Totals		25-68	9-33	5-9	10	26	36	17	64	16	16	1	3	200

FG % 1st Half: 10-35 28.6% 2nd half: 15-33 45.5% 3FG % 1st Half: 5-18 27.8% 2nd half: 4-15 26.7% FT % 1st Half: 3-6 50.0% 2nd half: 2-3 66.7% Game: 25-68 36.8% Game: 9-33 27.3% Game: 5-9 55.6%

Total 3-Ptr

Deadball Rebounds

Iowa 110 • 10-2

##	Player	FG-FGA	FG-FGA	FT-FTA	Off	Def	Tot	PF	TP	Α	TO	Blk	Stl	Min
51	Nicholas Baer f	1-2	0-0	2-2	0	5	5	1	4	3	0	1	1	17
25	Tyler Cook	6-8	0-0	4-6	3	2	5	1	16	4	1	0	1	18
03	Jordan Bohannon	6-14	6-14	0-0	0	3	3	1	18	4	0	0	0	26
04	Isaiah Moss	6-10	2-5	1-2	1	3	4	2	15	6	1	1	1	25
10	Joe Wieskamp	8-10	5-7	3-4	1	3	4	0	24	1	0	0	1	19
00	Michael Baer	1-1	1-1	0-0	1	1	2	0	3	0	1	0	0	7
01	Maishe Dailey	1-6	1-5	1-2	0	5	5	0	4	2	0	0	0	24
13	Austin Ash	3-9	3-8	0-0	0	1	1	0	9	2	0	0	1	19
15	Ryan Kriener	1-2	0-0	0-1	1	8	9	3	2	4	1	0	1	18
20	Riley Till	4-5	0-0	2-5	1	2	3	2	10	2	1	0	2	20
24	Nicolas Hobbs	2-3	1-2	0-0	0	1	1	0	5	2	1	0	0	7
	Team				2	1	3							
	Totals	39-70	19-42	13-22	10	35	45	10	110	30	6	2	8	200

Rebounds

FG % 1st Half: 20-37 54.1% 2nd half: 19-33 57.6% Game: 39-70 55.7% 3FG % 1st Half: 9-21 42.9% 2nd half: 10-21 47.6% Game: 19-42 45.2% FT % 1st Half: 9-14 64.3% 2nd half: 4-8 50.0% Game: 13-22 59.1%

Officials: Luke Schumer,Brian McNutt,Lewis Garrisor Technical fouls: Savannah State-None. Iowa-None. Attendance: 13444

Score by periods
 1st
 2nd
 Total

 28
 36
 64

 58
 52
 110

Last FG - SSU 2nd-00:16, IOWA 2nd-00:29. Largest lead - SSU None, IOWA by 51 2nd-07:51. SSU led for 00:00. IOWA led for 39:42. Game was tied for 00:18.

Score tied - 0 times. Lead changed - 0 times.







Game 13 - Iowa 72, Bryant 67

Official Basketball Box Score -- Game Totals -- Final Statistics

12/29/18 7:05 p.m. at Carver-Hawkeye Arena - Iowa City, IA

Bryant 67 • 3-8

			Total	3-Ptr		Rel	ooun	ds							
##	Player		FG-FGA	FG-FGA	FT-FTA	Off	Def	Tot	PF	TP	Α	TO	Blk	Stl	Min
54	Sabastian Townes	f	2-7	0-1	1-2	4	1	5	5	5	2	0	0	0	24
03	Byron Hawkins	g	2-4	1-1	2-2	0	7	7	4	7	1	3	0	1	34
10	Taylor McHugh	g	1-4	0-2	0-1	1	3	4	0	2	1	1	0	1	24
11	Adam Grant	g	9-20	5-12	0-0	2	0	2	2	23	1	0	0	1	38
21	Tanner Johnson	g	5-10	4-9	2-3	1	4	5	4	16	1	0	0	0	36
02	Brandon Carroll		0-0	0-0	0-0	1	0	1	2	0	0	1	0	0	4
22	Joe Kasperzyk		6-12	0-1	1-2	1	3	4	2	13	2	5	0	0	25
25	Patrick Harding		0-1	0-0	1-2	1	1	2	4	1	2	0	0	0	15
	Team					2	0	2				3			
	Totals		25-58	10-26	7-12	13	19	32	23	67	10	13	0	3	200

FG % 1st Half: 13-28 46.4% 2nd half: 12-30 40.0% Game: 25-58 43.1% 3FG % 1st Half: 6-14 42.9% 2nd half: 4-12 33.3% Game: 10-26 38.5% FT% 1st Half: 2-5 40.0% 2nd half: 5-7 71.4% Game: 7-12 58.5% Deadball Rebounds

		lotai	3-Ptr		. Ke	oour	as .							
##	Player	FG-FGA	FG-FGA	FT-FTA	Off	Def	Tot	PF	TP	Α	TO	Blk	Stl	Min
51	Nicholas Baer f	4-9	2-4	2-4	0	4	4	1	12	2	0	5	2	34
25	Tyler Cook	5-8	0-0	9-13	6	6	12	2	19	6	4	1	0	40
03	Jordan Bohannon	5-12	5-12	2-2	0	2	2	2	17	2	0	0	1	38
04	Isaiah Moss	3-7	1-3	0-0	0	4	4	2	7	2	1	0	1	26
10	Joe Wieskamp	3-7	1-5	3-6	3	2	5	3	10	1	2	0	0	27
01	Maishe Dailey	1-3	0-1	0-0	0	3	3	0	2	1	0	0	1	20
15	Ryan Kriener	0-0	0-0	2-2	0	1	1	0	2	0	1	0	0	3
30	Connor McCaffery	0-0	0-0	3-4	0	0	0	3	3	2	1	1	1	12
	Team				0	1	1							
	Totals	21-46	9-25	21-31	9	23	32	13	72	16	9	7	6	200

FG % 1st Half: 13-27 48.1% 2nd half: 8-19 42.1% Game: 21-46 45.7% 3FG % 1st Half: 5-14 35.7% 2nd half: 4-11 36.4% Game: 9-25 36.0% FT % 1st Half: 12-14 85.7% 2nd half: 9-17 52.9% Game: 21-31 67.7%

Officials: Rob Sneddon,Bill McCarthy,Rob Kueneman Technical fouls: Bryant-None. Iowa-None. Attendance: 13726

Score by periods	1st	2nd	Total
Bryant	34	33	67
Iowa	43	29	72

Last FG - BRY 2nd-03:08, IOWA 2nd-02:23. Largest lead - BRY by 3 1st-19:10, IOWA by 12 1st-03:28. BRY led for 00:49. IOWA led for 33:49. Game was tied for 05:22.

Deadball Rebounds

Game 15 - Iowa 93, Nebraska 84

Official Basketball Box Score -- Game Totals -- Final Statistics

01/06/19 4:31 p.m. at Carver-Hawkeye Arena - Iowa City, IA

Nebraska 84 • 11-4, 1-3

			Total	3-Ptr		Rel	ooun	ds .							
##	Player		FG-FGA	FG-FGA	FT-FTA	Off	Def	Tot	PF	TP	Α	TO	Blk	Stl	Min
14	Isaac Copeland	f	8-16	1-4	7-8	4	2	6	4	24	2	0	1	2	30
15	Isaiah Roby	f	8-10	1-1	0-0	2	7	9	4	17	0	0	1	0	23
00	James Palmer	g	6-15	0-5	8-11	0	2	2	3	20	4	5	0	3	39
05	Glynn Watson Jr.	g	3-10	0-5	0-0	0	2	2	4	6	5	1	0	1	30
12	Thomas Allen	g	3-8	1-4	3-4	2	2	4	2	10	4	1	0	1	35
20	Tanner Borchardt		0-0	0-0	0-0	0	0	0	4	0	0	0	1	0	14
25	Nana Akenten		2-6	1-4	2-3	0	5	5	3	7	1	0	0	1	21
34	Thorir Thorbjarnarso		0-0	0-0	0-0	0	0	0	0	0	0	0	0	0	0+
45	Brady Heiman		0-0	0-0	0-0	0	0	0	1	0	1	0	0	0	8
	Team					1	2	3				1			
	Totals	Ī	30-65	4-23	20-26	9	22	31	25	84	17	8	3	8	200

FG % 1st Half: 15-31 48.4% 2nd half: 15-34 44.1% Game: 30-65 46.2% 3FG % 1st Half: 3-13 23.1% 2nd half: 1-10 10.0% Game: 4-23 17.4% FT % 1st Half: 7-9 77.8% 2nd half: 13-17 76.5% Game: 20-26 76.9% Deadball Rebounds

Iowa 93 • 12-3, 1-3

	•		Total	3-Ptr		Rel	ooun	ds							
##	Player		FG-FGA	FG-FGA	FT-FTA	Off	Def	Tot	PF	TP	Α	TO	Blk	Stl	Min
15	Ryan Kriener	f	5-8	1-1	3-3	1	2	3	4	14	1	0	3	0	26
25	Tyler Cook	с	4-6	0-0	8-9	2	5	7	4	16	1	5	0	1	30
03	Jordan Bohannon	g	5-11	5-8	10-10	0	3	3	2	25	5	2	0	0	35
04	Isaiah Moss	g	3-10	1-4	5-6	3	7	10	0	12	5	1	1	1	31
10	Joe Wieskamp	g	4-10	2-4	0-0	3	4	7	1	10	2	1	1	0	29
01	Maishe Dailey		2-3	0-1	0-0	0	2	2	2	4	0	2	0	0	13
20	Riley Till		0-0	0-0	0-0	0	0	0	1	0	0	0	0	0	0+
30	Connor McCaffery		0-1	0-0	0-0	1	2	3	4	0	1	1	0	0	12
51	Nicholas Baer		1-4	1-3	1-2	0	1	1	2	4	0	0	1	4	14
55	Luka Garza		3-6	0-1	2-2	1	1	2	2	8	1	1	0	0	10
	Team					1	1	2							
	Totals		27-59	10-22	29-32	12	28	40	22	93	16	13	6	6	200

FG % 1st Half: 15-32 46.9% 2nd half: 12-27 44.4% Game: 27-59 45.8% 3FG % 1st Half: 4-9 44.4% 2nd half: 6-13 46.2% Game: 10-22 45.5% FT % 1st Half: 10-11 90.9% 2nd half: 19-21 90.5% Game: 29-32 90.6% Deadball Rebounds

Officials: Earl Walton,Bill Ek,Larry Scirotto Technical fouls: Nebraska-None. Iowa-None. Attendance: 11782

Score by periods	1st	2nd	Total
Nebraska	40	44	84
Iowa	44	49	93

Last FG - NEB 2nd-00:07, IOWA 2nd-02:03. Largest lead - NEB by 4 1st-14:48, IOWA by 11 2nd-13:14. NEB led for 05:34. IOWA led for 33:11. Game was tied for 01:15.

Off 2nd Fast T/O Chance Break Bench 19 9 16 7 7 18 29 16

Score tied - 2 times. Lead changed - 10 times.

Game 14 - Purdue 86, Iowa 70

Official Basketball Box Score -- Game Totals -- Final Statistics 01/03/19 7:00 p.m. at Mackey Arena - West Lafayette, IN

Towa 70 • 11-3, 0-3

			Total	3-Ptr		Rel	ooun	ds							
##	Player		FG-FGA	FG-FGA	FT-FTA	Off	Def	Tot	PF	TP	Α	TO	Blk	Stl	Min
51	Nicholas Baer	f	2-4	1-3	1-2	0	3	3	2	6	2	0	2	1	26
25	Tyler Cook	C	9-16	0-0	6-7	3	3	6	3	24	0	2	2	0	33
03	Jordan Bohannon	g	2-5	1-3	3-4	1	2	3	0	8	5	3	0	1	33
04	Isaiah Moss	g	5-9	1-3	2-2	0	0	0	2	13	2	3	0	0	31
10	Joe Wieskamp	g	3-8	3-6	0-0	2	2	4	1	9	0	0	0	0	28
01	Maishe Dailey		0-2	0-1	0-0	0	1	1	2	0	1	1	0	0	12
15	Ryan Kriener		3-3	0-0	4-4	0	3	3	2	10	2	4	0	1	17
20	Riley Till		0-0	0-0	0-0	0	0	0	3	0	0	0	0	0	2
30	Connor McCaffery		0-3	0-1	0-0	1	2	3	0	0	3	1	0	0	18
	Team					0	2	2							
	Totals		24-50	6-17	16-19	7	18	25	15	70	15	14	4	3	200

FG % 1st Half: 11-25 44.0% 2nd half: 13-25 52.0% Game: 24-50 48.0% 3FG % 1st Half: 6-10 60.0% 2nd half: 0-7 0.0% Game: 6-17 35.3% FT % 1st Half: 7-8 87.5% 2nd half: 9-11 81.8% Game 16-19 84.2% Deadball Rebounds 2,2

Purdue 86 • 9-5, 2-1

		Total	3-Ptr		Rei	Dour	ius							
##	Player	FG-FGA	FG-FGA	FT-FTA	Off	Def	Tot	PF	TP	Α	TO	Blk	Stl	Min
12	Evan Boudreaux f	4-7	0-0	0-0	2	3	5	2	8	1	0	0	0	19
24	Grady Eifert f	1-2	1-1	0-0	2	2	4	3	3	4	0	0	0	25
03	Carsen Edwards g	8-17	3-9	2-2	0	5	5	1	21	2	1	0	1	29
14	Ryan Cline g	2-6	2-4	0-0	0	0	0	3	6	6	0	0	0	34
20	Nojel Eastern g	4-7	0-0	1-2	2	1	3	2	9	4	3	0	0	21
01	Aaron Wheeler	4-5	2-2	0-0	0	1	1	1	10	1	0	1	0	15
02	Eric Hunter Jr.	2-6	0-4	2-2	0	1	1	2	6	1	2	0	1	19
32	Matt Haarms	4-6	0-1	6-6	2	3	5	2	14	1	0	2	0	15
50	Trevion Williams	2-2	0-0	0-0	1	0	1	1	4	0	0	0	0	5
55	Sasha Stefanovic	2-4	1-3	0-0	0	1	1	1	5	2	1	0	2	18
	Team				0	2	2							
	Totals	33-62	9-24	11-12	9	19	28	18	86	22	7	3	4	200

Total 3-Dtr

FG % 1st Half: 19-30 63.3% 2nd half: 14-32 43.8% Game: 33-62 53.2% 3FG % 1st Half: 9-10 90.0% 2nd half: 4-14 28.6% Game: 91-42 37.5% Game: 11-12 91.7%

Officials: Brian Dorsey,Bill Ek,D.J. Carstensen Technical fouls: Iowa-None. Purdue-None. Attendance: 13701

Score by periods	1st :	2nd	Total
Iowa		35	70
Purdue	52	34	86

Last FG - IOWA 2nd-01:39, PUR 2nd-02:29. Largest lead - IOWA by 1 1st-14:37, PUR by 26 2nd-07:36. IOWA led for 01:34. PUR led for 37:19. Game was tied for 01:07.





2018-19 IOWA HAWKEYES RADIO/TV ROSTER



#0 MICHAEL BAER F, 6-6, 200, So.



#1 MAISHE DAILEY G, 6-7, 200, Jr.



JACK NUNGE F, 6-11, 235, So.



#3 JORDAN BOHANNON G, 6-1, 185, Jr.



#4 ISAIAH MOSS G, 6-5, 208, RS-Jr.



#5 CJ FREDRICK G, 6-3, 190, Fr.



#10 JOE WIESKAMP G, 6-6, 205, Fr.



#13 AUSTIN ASH G, 6-2, 170, RS-Fr.



#15 RYAN KRIENER F, 6-9, 255, Jr.



#20 RILEY TILL F, 6-7, 205, RS-So.



#24 NICOLAS HOBBS G, 6-2, 200, So.



#25 TYLER COOK F, 6-9, 250, Jr.




#30 CONNOR MCCAFFERY G, 6-5, 205, RS-Fr.



#35 CORDELL PEMSL F, 6-8, 230, Jr.



#51 NICHOLAS BAER F, 6-7, 218, RS-Sr.



#55 LUKA GARZA F, 6-11, 245, So.



FRAN MCCAFFERY Head Coach



KIRK SPERAW Assistant Coach



SHERMAN DILLARD
Assistant Coach



ANDREW FRANCIS
Assistant Coach

IOWA HAWKEYE BASKETBALL Iowa Combined Team Statistics (as of Jan 06, 2019) Conference games only

RECORD:	OVERALL	HOME	AWAY	NEUTRAL
ALL GAMES	1-3	1-1	0-2	0-0
CONFERENCE	1-3	1-1	0-2	0-0
NON-CONFERENCE	0-0	0-0	0-0	0-0

					Total		3-Poi	nt	F-Thro	w	F	Rebou	nds									
##	Player	gp-gs	min	avg	fg-fga	fg%	3fg-fga	3fg%	ft-fta	ft%	off	def	tot	avg	pf	dq	а	to	blk	stl	pts	avg
25	Tyler Cook	4-4	137	34.2	27-50	.540	0-0	.000	20-25	.800	12	24	36	9.0	14	0	8	13	2	3	74	18.5
03	Jordan Bohannon	4-4	126	31.5	14-40	.350	11-26	.423	16-18	.889	1	9	10	2.5	4	0	10	6	0	1	55	13.8
04	Isaiah Moss	4-4	107	26.8	13-32	.406	4-13	.308	10-11	.909	4	8	12	3.0	5	0	11	7	1	2	40	10.0
10	Joe Wieskamp	4-4	113	28.3	12-34	.353	6-15	.400	5-8	.625	8	15	23	5.8	7	0	3	3	3	3	35	8.8
55	Luka Garza	3-2	56	18.7	8-24	.333	1-7	.143	9-10	.900	8	6	14	4.7	9	0	6	4	1	0	26	8.7
15	Ryan Kriener	4-1	62	15.5	8-15	.533	1-4	.250	9-11	.818	1	6	7	1.8	9	0	3	6	4	2	26	6.5
51	Nicholas Baer	4-1	74	18.5	7-16	.438	4-11	.364	4-8	.500	3	8	11	2.8	9	0	3	2	6	6	22	5.5
01	Maishe Dailey	4-0	48	12.0	4-9	.444	1-5	.200	0-0	.000	0	4	4	1.0	5	0	1	3	0	1	9	2.3
30	Connor McCaffery	4-0	71	17.8	2-12	.167	0-4	.000	3-5	.600	5	6	11	2.8	8	0	8	4	0	0	7	1.8
20	Riley Till	3-0	6	2.0	0-0	.000	0-0	.000	3-4	.750	1	0	1	0.3	6	0	0	0	0	0	3	1.0
	Team										8	3	11					1				
	Total	4	800		95-232	.409	28-85	.329	79-100	.790	51	89	140	35.0	76	0	53	49	17	18	297	74.2
	Opponents	4	800		121-243	.498	24-83	.289	66-84	.786	39	96	135	33.8	92	1	80	32	13	24	332	83.0

TEAM STATISTICS	IOWA	OPP
SCORING	297	332
Points per game	74.2	83.0
Scoring margin	-8.7	-
FIELD GOALS-ATT	95-232	121-243
Field goal pct	.409	.498
3 POINT FG-ATT	28-85	24-83
3-point FG pct	.329	.289
3-pt FG made per game	7.0	6.0
FREE THROWS-ATT	79-100	66-84
Free throw pct	.790	.786
F-Throws made per game	19.8	16.5
REBOUNDS	140	135
Rebounds per game	35.0	33.8
Rebounding margin	+1.3	-
ASSISTS	53	80
Assists per game	13.3	20.0
TURNOVERS	49	32
Turnovers per game	12.3	8.0
Turnover margin	-4.2	-
Assist/turnover ratio	1.1	2.5
STEALS	18	24
Steals per game	4.5	6.0
BLOCKS	17	13
Blocks per game	4.3	3.3
ATTENDANCE	26838	28498
Home games-Avg/Game	2-13419	2-14249
Neutral site-Avg/Game	-	0-0

Score by Periods	1st	2nd	Totals
lowa	139	158	297
Opponents	162	170	332

	Date	Opponent		Score	Att.
*	11/30/18	WISCONSIN	L	66-72	15056
*	12/03/18	at Michigan State	L	68-90	14797
*	01/03/19	at Purdue	L	70-86	13701
*	01/06/19	NEBRASKA	W	93-84	11782

^{^ = 2}K Empire Classic - New York, NY * = Conference game

IOWA HAWKEYE BASKETBALL Iowa Combined Team Statistics (as of Jan 06, 2019) All games

RECORD:	OVERALL	HOME	AWAY	NEUTRAL
ALL GAMES	12-3	9-1	0-2	3-0
CONFERENCE	1-3	1-1	0-2	0-0
NON-CONFERENCE	11-0	8-0	0-0	3-0

					Total		3-Poir	nt	F-Thro	W		Rebou	nds									
##	Player	gp-gs	min	avg	fg-fga	fg%	3fg-fga	3fg%	ft-fta	ft%	off	def	tot	avg	pf	dq	а	to	blk	stl	pts	avg
25	Tyler Cook	15-15	467	31.1	90-152	.592	0-4	.000	79-110	.718	46	78	124	8.3	31	0	41	46	8	11	259	17.3
55	Luka Garza	12-11	257	21.4	52-101	.515	10-28	.357	34-40	.850	22	33	55	4.6	28	0	12	15	7	6	148	12.3
03	Jordan Bohannon	15-15	440	29.3	45-123	.366	35-93	.376	45-53	.849	2	35	37	2.5	24	0	44	22	0	11	170	11.3
10	Joe Wieskamp	15-15	376	25.1	54-111	.486	26-59	.441	30-44	.682	23	48	71	4.7	27	0	14	21	6	9	164	10.9
04	Isaiah Moss	15-15	335	22.3	45-105	.429	20-52	.385	26-29	.897	6	35	41	2.7	27	0	34	21	5	13	136	9.1
51	Nicholas Baer	15-3	292	19.5	30-68	.441	17-43	.395	24-39	.615	17	48	65	4.3	23	0	15	12	21	21	101	6.7
30	Connor McCaffery	14-0	276	19.7	17-43	.395	1-9	.111	50-61	.820	7	21	28	2.0	30	0	44	16	2	7	85	6.1
15	Ryan Kriener	15-1	193	12.9	28-50	.560	4-14	.286	19-26	.731	6	38	44	2.9	23	0	11	14	9	9	79	5.3
35	Cordell Pemsl	2-0	29	14.5	2-3	.667	0-0	.000	4-4	1.000	3	5	8	4.0	5	0	2	5	1	0	8	4.0
13	Austin Ash	4-0	29	7.3	5-14	.357	5-12	.417	0-1	.000	0	3	3	8.0	1	0	2	0	0	1	15	3.8
01	Maishe Dailey	15-0	228	15.2	17-49	.347	7-33	.212	13-17	.765	0	23	23	1.5	12	0	18	11	0	4	54	3.6
20	Riley Till	8-0	55	6.9	4-8	.500	0-2	.000	6-11	.545	5	4	9	1.1	11	0	3	3	2	2	14	1.8
00	Michael Baer	4-0	13	3.3	2-3	.667	1-1	1.000	1-2	.500	1	2	3	8.0	1	0	0	1	0	0	6	1.5
24	Nicolas Hobbs	4-0	10	2.5	2-4	.500	1-2	.500	0-0	.000	0	1	1	0.3	0	0	3	1	0	0	5	1.3
	Team										20	21	41					3				
	Total	15	3000		393-834	.471	127-352	.361	331-437	.757	158	395	553	36.9	243	0	243	191	61	94	1244	82.9
	Opponents	15	3000		408-925	.441	106-356	.298	171-255	.671	163	333	496	33.1	340	10	227	200	27	95	1093	72.9

TEAM STATISTICS	IOWA	OPP
SCORING	1244	1093
Points per game	82.9	72.9
Scoring margin	+10.1	-
FIELD GOALS-ATT	393-834	408-925
Field goal pct	.471	.441
3 POINT FG-ATT	127-352	106-356
3-point FG pct	.361	.298
3-pt FG made per game	8.5	7.1
FREE THROWS-ATT	331-437	171-255
Free throw pct	.757	.671
F-Throws made per game	22.1	11.4
REBOUNDS	553	496
Rebounds per game	36.9	33.1
Rebounding margin	+3.8	-
ASSISTS	243	227
Assists per game	16.2	15.1
TURNOVERS	191	200
Turnovers per game	12.7	13.3
Turnover margin	+0.6	-
Assist/turnover ratio	1.3	1.1
STEALS	94	95
Steals per game	6.3	6.3
BLOCKS	61	27
Blocks per game	4.1	1.8
ATTENDANCE	120075	66060
Home games-Avg/Game	10-12008	2-14249
Neutral site-Avg/Game	-	3-12521

Score by Periods	1st	2nd	Totals
lowa	643	601	1244
Opponents	519	574	1093

	Date	Opponent		Score	Att.
	11/08/18	UMKC	W	77-63	9317
	11/11/18	GREEN BAY	W	93-82	10597
٨	11/15/18	vs Oregon	W	77-69	14417
٨	11/16/18	vs Connecticut	W	91-72	10909
	11/21/18	ALABAMA STATE	W	105-78	12939
	11/27/18	PITTSBURGH	W	69-68	10158
*	11/30/18	WISCONSIN	L	66-72	15056
*	12/03/18	at Michigan State	L	68-90	14797
	12/06/18	IOWA STATE	W	98-84	13414
	12/15/18	vs Northern Iowa	W	77-54	12236
	12/18/18	WESTERN CAROLINA	W	78-60	9642
	12/22/18	SAVANNAH STATE	W	110-64	13444
	12/29/18	BRYANT	W	72-67	13726
*	01/03/19	at Purdue	L	70-86	13701
*	01/06/19	NEBRASKA	W	93-84	11782

^{^ = 2}K Empire Classic - New York, NY * = Conference game