9/1

9/8

9/15

9/22

10/6

11/3

8/30

9/8

9/15

9/22

10/6

11/3

@HawkeyeFootball Game Notes







RB

# 4 NATE STANLEY | JR | 6-4 | 242

- Menomonie, Wisconsin (Menomonie) • 17 career starts/24 career games played
- 11-6 as a starter
- Manning and Maxwell Awards Preseason Watch Lists
- 31 career TDs, 10th all-time (3 behind J. Rudock for 9th)
- 3,338 career passing yards, 12th all-time

#### 21 IVORY KELLY-MARTIN | SO | 5-10 | 200 Plainfield, Illinois (Oswego East)

- 2 career starts/15 career games played
- Made first career start Week 1 vs. NIU
- DNP Week 2-3 (injury)
- Returned to starting lineup Week 4 (14 carries, 72 yds) • Led Iowa with 9.2 yards per carry in 2017



# 28 TOREN YOUNG | SO | 5-11 | 221

- Madison, Wisconsin (Monona Grove) • 3 career starts/11 career games played • Iowa's leading rusher (49 carries, 268 yards) • Career-high 84 yards rushing Week 1 vs. NIU • 2018 Leadership Group
- · Leads Iowa with 270 all-purpose yards



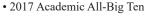
LG

C

RG

# 77 ALARIC JACKSON | SO | 6-7 | 320

- Detroit, Michigan (Renaissance) • 15 career starts/15 career games played
- 15 career starts, all at LT
- 2017 FWAA Freshman All-American
- 2017 BTN.com All-Freshman Team



#### 59 ROSS REYNOLDS | SR | 6-4 | 295 Waukee, Iowa (Waukee)

• 5 career starts/22 career games played

- Started Weeks 1-4 at LG
- Appeared in all 13 games last year at LG
- Attended the same high school as DE Anthony Nelson • Business major



# 69 KEEGAN RENDER | SR | 6-4 | 307

- Indianola, Iowa (Indianola)
- 24 career starts/43 career games played • Started Weeks 1-4 at C (5 career starts at C)
- · Rimington Trophy Preseason Watch List
- Preseason Third team All-Big Ten by Athlon Sports
- Played in every game since 2015 opener

# 76 DALTON FERGUSON | SR | 6-4 | 308

Solon, Iowa (Solon)

- 3 career starts/27 career games played
- First career start Week 1 at LT, started Weeks 3-4 at RG
- Redshirted in 2014 after joining program as a walk-on · Awarded scholarship in 2018
- Missed first nine games of '17 with injury



- 74 TRISTAN WIRFS | SO | 6-5 | 315 Mount Vernon, Iowa (Mount Vernon)
  - 11 career starts/13 career games played
- 10 career starts at RT
- Started Weeks 6-12 at RT, started bowl game at LT in '17
- 1st true freshman in Ferentz era to start at o-tackle
- 1 of 4 true freshmen in Ferentz era to start on OL





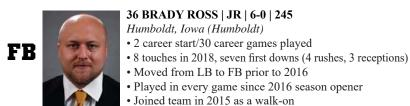


















- Mason City, Iowa (Mason City) • 21 career games played | Joined team in 2014 as a walk-on
- Preseason third-team All-Big Ten by Athlon Sports
- 109 career points, 32nd all-time
- 7-for-8 career in 4th quarter (lone miss was blocked by PSU)
- 58-for-58 in career extra point attempts

#### 2 PEYTON MANSELL | R-FR | 6-2 | 210 Belton, Texas (Belton)

- 0 career starts/2 career games played
- 1st career appearance Week 1 (2-2, 35 yards, 1-yd rush TD)
- Played fourth quarter Week 3 (2-3, 29 yards, 1 INT)
- 2017 Team Leader Award, offense
- Pre-medicine major

# 84 NICK EASLEY | SR | 5-11 | 205

- Newton, Iowa (Newton/Iowa Western CC)
- 13 career starts/17 career games played
- Career highs in rec. (10) and rec. yards (103) in Week 3
- First Hawkeye with 10 receptions in a game since '11 (K. Davis)
- Led team in receptions 9 times in 2017
- NJCAA All-American in 2016

# 12 BRANDON SMITH | SO | 6-3 | 219

- Lake Cormorant, Mississippi (Lake Cormorant)
- 4 career starts/14 career games played
- Started Weeks 1-4, 5 rec., 78 yards
- 30-yard reception Week 2 was a career long
- 3 receptions in 2017 (15 yards)
- 1 of 10 true freshmen to see action in 2017

# 6 IHMIR SMITH-MARSETTE | SO | 6-1 | 175

Newark, New Jersey (Weequahic)

- 4 career starts/15 career games played
- 7 receptions (131 yards) in 3 games, DNP Week 3
- Averaging 18.7 yards on 7 receptions, third in Big Ten
- 45-vard reception in Week 2 was a career long
- BTN.com honorable mention All-Freshman team in '17

• Preseason first-team All-American (6 publications)

• 11 TDs in the last 11 games at Kinnick Stadium

• Walter Camp and Mackey Award Preseason Watch Lists

# 87 NOAH FANT | JR | 6-4 |241

Chariton, Iowa (Chariton)

- Omaha, Nebraska (Omaha South)
- 10 career starts/28 career games played • 16 career TD receptions, most ever by Iowa TE (5th all-time)

38 T.J. HOCKENSON | SO | 6-5 | 250

• 16 career starts/17 career games played

• 15 receptions ties for team-high (Fant)

Mackey Award Preseason Watch List

• Team leading 238 yards receiving

• Career-high six receptions Week 2

# @HawkeyeFootball Game Notes



# 98 ANTHONY NELSON | JR | 6-7 | 271

- Waukee, Iowa (Waukee)
- 18 career starts/30 career games played • Preseason second-team All-Big Ten
- · Hendricks, Nagurski, Bednarik, Lott Preseason Watch Lists • 2017 first-team Academic All-American
- Father Jeff Nelson played DL at Iowa (1990-92)

## 90 SAM BRINCKS | SR | 6-5 | 275

Carroll, Iowa (Kuemper)

- 4 career starts/42 career games played
- Started Weeks 1-4 at DT (first career starts)
- 2017 Academic All-Big Ten
- Career-high 19 tackles in 2017 (27 career tackles)
- Redshirted after joining team as a walk-on in 2014



DT

DE

# 96 MATT NELSON | SR | 6-8 | 295

- Cedar Rapids, Iowa (Xavier)
- 24 career starts/43 career games played
- 9 tackles, 1 sack (9 yards) in 2018
- · Started last 11 games at DT
- Tallest player on the team
- 2015 and 2017 Academic All-Big Ten

# 40 PARKER HESSE | SR | 6-3 | 261

- Waukon, Iowa (Waukon)
- 38 career starts/43 career games played
- 27 consecutive starts
- 2 sacks Week 1 (13 yards), tied a career-high
- Preseason Allstate AFCA Good Works Team
- Preseason fourth-team All-Big Ten by Athlon Sports



# 94 A.J. EPENESA | SO | 6-5 | 277

Glen Carbon, Illinois (Edwardsville)

- 0 career starts/17 career games played
- Big Ten co-Defensive Player of the Week (Sept. 10) • 4 sacks, tied for first in Big Ten
- 2 forced fumbles, tied for eigth in NCAA
- Father Epenesa Epenesa played DL at Iowa (1997)



# 49 NICK NIEMANN | SO | 6-4 | 232

- Sycamore, Illinois (Sycamore)
- 4 career starts/17 career games played • Started Weeks 1-4 at LB (first career starts)

48 JACK HOCKADAY | SR | 6-1 | 235

• 3 career starts/32 career games played

Forsyth, Illinois (Maroa-Forsyth)

• First career starts Week 2-4

- Career high 10 tackles Week 4
- Brother of former Hawkeye LB Ben Niemann (Chiefs) • Father Jay is an assistant coach at Rutgers



LB

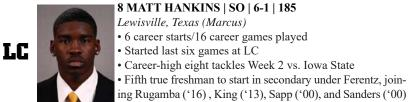


• Team-high 28 tackles

- Iola, Wisconsin (Iola-Scandinavia)
- 3 career starts/27 career games played
- Led team in tackles weeks Weeks 1 (11) and 3 (8)

• Career-high nine tackles Week 4 vs. Wisconsin

- First career sack Week 1 (15 yards)
- No. 2 on the team in tackles (26)
- 1 of 10 true freshmen to see action in 2016







RC

# 11 MICHAEL OJEMUDIA | JR | 6-1 | 199

32 DJIMON COLBERT | R-FR | 6-1 | 234 Shawnee Mission, Kansas (Bishop Miege)

• Career-high 5 tackles in first career start Week 2 • Moved from DB to LB prior to 2018 spring practice

57 CHAUNCEY GOLSTON | SO | 6-5 | 265

Detroit, Michigan (East English Village Prep)

• 0 career starts/16 career games played

• 2 fumble recoveries in 2018

• Played WR and DB as an all-state honoree in Kansas

Farmington Hills, Michigan (Harrison)

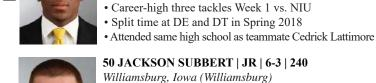
- 7 career starts/17 career games played
- Started Weeks 1-4 at RC
- First career INT in Week 3 (29 yards)

• 1 career start/4 career games played

- Two career pass breakups
- Mechanical engineering major









P



- Handled all long-snapping duties in 2018
- Redshirted in 2015, joined program as a walk-on
- 2017 Academic All-Big Ten
- Business major

# 7 COLTEN RASTETTER | JR | 6-1 | 213

- *Guttenberg*. *Iowa* (*Clavton Ridge*)
- 21 career games played
- 43.7 yards per punt, third in Big Ten
- 4 punts 50+ (55, 57, 69, 51) -- 5 all of last season
- 2-for-2 career passing (FG fakes, 15 yds and 18 yds)
- Joined program as a walk-on and redshirted in 2015



# 27 AMANI HOOKER | JR | 6-0 | 210

- Minneapolis, Minnesota (Park Center)
- 10 career starts/27 career games played
- 25 tackles ranks third on the team
- 3rd career INT in Week 1 vs. NIU
- 2 INT in '17, one returned 30 yards for TD vs. Ohio State
- Career-high 13 tackles in first career start vs. PSU

# 30 JAKE GERVASE | SR | 6-1 | 212

- Davenport, Iowa (Assumption)
- 14 career starts/35 career games played
- Started Weeks 1-4 at free safety, 10 consecutive starts
- Started 10-of-13 games of '17 at free safety
- Joined team as a walk-on and redshirted in 2014 • 2016 Academic All-Big Ten

• Redshirted in 2017

# **GENERAL INFORMATION**

Location: Iowa City, Iowa Founded: 1847 Enrollment: 32,948 President: Bruce Harreld Director of Athletics: Gary Barta Conference: Big Ten (West Division) Nickname: Hawkeyes Mascot: Herky Colors: Black and Gold (PMS 116) First Year of Football: 1889 All-Time Record: 644-554-39 All-Time Bowl Record: 15-15-1 National Champions: 1921, '56, '58, '60

# STADIUM INFORMATION

Stadium: Kinnick Stadium Opened: 1929 Capacity: 69,250 Playing Surface: Field Turf All-Time Record: 287-185-15

# TEAM INFORMATION

Basic Offense: Multiple Basic Defense: 4-3 Lettermen Returning in 2018: 43 (21 offense, 19 defense, 3 specialist) Letterman Lost: 25 (13 offense, 11 defense, 1 specialist) Starters Returning/Lost: 15/10

## **UI ATHLETIC COMMUNICATIONS**

Office: (319) 335-9411

Director (Contact): Steve Roe

E-Mail: ...... steven-roe@uiowa.edu Associate (Secondary Contact): Matt Weitzel E-Mail: ..... matthew-weitzel@uiowa.edu

Associate: Chris Brewer

E-Mail: ... christopher-brewer@uiowa.edu Associate: James Allan

E-Mail: .....james-allan@uiowa.edu Administrative Assistant: Rhonda Wetjen

E-Mail: .....rhonda-wetjen@uiowa.edu

## Mailing Address:

S300 Carver-Hawkeye Arena Iowa City, IA 52242-1020

# FOLLOW THE #HAWKEYES

Hawkeye fans join the twitter conversation during each game by following **@IowaFBLive** and **@TheIowaHawkeyes**. Also, fans are encouraged to include **#Hawkeyes** in your tweets. Get insider information about the Iowa football team at **@HawkeyeFootball**.

# HOLD IT RIGHT THERE

The Hawkeyes lead the Big Ten and rank fifth in the country in scoring defense (13.0). The Hawkeyes allowed 24 points through the first three games before surrendering 28 points to No. 18 Wisconsin in Week 4.

Iowa ranks second in the Big Ten in total defense (260.5) and rushing defense (84.0). The Hawkeyes have allowed 260.5 yards per game, third in the country. The 84 rushing yards allowed per game ranks fourth in the country. The Hawkeyes allow 2.7 yards per carry, tied for eighth in the country, and are one of two defenses in the country to have allowed only one rushing touchdown (Auburn).

The Hawkeyes limited Iowa State to just 19 yards rushing in Week 2, and held Northern Iowa to six rushing yards in Week 3 – a total that ranks second all-time in the Ferentz era (20 years).

Iowa's pass defense (176.5) ranks fifth in the Big Ten.

Iowa has allowed just 59 first downs, second in the Big Ten and seventh in the country.

# POCKET PROTECTION

Senior C Keegan Render leads an offensive line that has allowed four quarterback sacks, fewest in the Big Ten.

The Hawkeyes start two sophomore offensive tackles (LT Alaric Jackson and RT Tristan Wirfs) and rotate starting guards who have a combined 10 career starts (RG Cole Banwart, RG Dalton Ferguson, and LG Ross Reynolds). QB Nate Stanley has increased his completion percentage from 55.8 in 2017 to 62.7 through four games in 2018.

# YOUR ATTENTION PLEASE

TE Noah Fant has 16 career touchdown receptions, more than any other tight end in program history and tying Ed Hinkel and Robert Smith for seventh all-time in program history. He has four touchdowns in 2018, tied for third in the Big Ten and tied for the most among all FBS tight ends (Jace Sternberger, Texas A&M).

Fant had two touchdown receptions against No. 18 Wisconsin in Week 4. It was the fourth multi-touchdown game of his career. Since 2000, the only Big Ten tight ends with four multi-touchdown games are Fant (4) and former Penn State TE Mike Gesicki (4).

Fifteen of Fant's touchdown receptions have come from QB Nate Stanley over the Hawkeyes' last 17 games. His first career touchdown reception came from QB C.J. Beathard (5 yards, at Purdue on Oct. 15, 2016).

His 16 career touchdowns have come from near and far, listed in chronological order: 5, 2, 27, 23, 7, 45, 25, 3, 6, 4, 69, 8, 1, 5, 20, 1.

Fant was one of 10 conference players named to the Big Ten Preseason Honors List. He had 30 receptions last season, including a team-high 11 touchdowns, tied for most in the country among FBS tight ends and the most by a Hawkeye since Marvin McNutt caught 12 touchdown passes in 2012. Fant led Iowa and all FBS tight ends with 16.5 yards per catch in 2017.

# <u>6 THROUGH THE AIR</u>

QB Nate Stanley has five touchdown passes this season, raising his career total to 31. Stanley ranks 10th all-time in program history. He is three shy of tying Jake Rudock for ninth all-time. Four of Stanley's five touchdown passes this season have gone to TE Noah Fant. He and Fant have connected for touchdowns 15 times over the last 17 games.

Stanley threw 26 touchdowns last year, one shy of tying the single-season record held by Chuck Long (27, 1985). Of those 26 touchdown passes, Fant caught a team-high 11 touchdown passes, followed by Nick Easley (4). In total, 20 of Stanley's 26 touchdown targets return in 2018. TE T.J. Hockenson caught three touchdowns from Stanley in 2017, and WR Ihmir Smith-Marsette pulled in two touchdown receptions.

Stanley threw for a season-high 309 yards (second career 300-yard game) in Week 3's win against Northern Iowa. He became the 13th player in program history to pass for at least 3,000 yards. His 3,338 career passing yards rank 12th all-time.



# HEAD COACH KIRK FERENTZ

Kirk Ferentz (pronounced FAIR-rintz, rhymes with parents) is in his 20th season as head coach at Iowa. He is the dean of NCAA Division I football coaches and is Iowa's all-time winningest coach, surpassing Hayden Fry earlier this year. His contract runs through the 2025 season.

- Named Big Ten Coach of the Year for the fourth time in his career (2002, 2004, 2009, 2015). Only Michigan's Bo Schembechler (6) has more conference coach of the year awards.
- Guided Iowa to Big Ten titles in 2002 and 2004, and the Big Ten West Division title in 2015.
- Named Woody Hayes, Eddie Robinson, and Bobby Dodd Coach of the Year in 2015. Was a finalist for the Maxwell Football Club, Paul "Bear" Bryant Coach of the Year award.
- Ferentz is fifth all-time with 146 overall wins as a member of the Big Ten Conference. He has 86 Big Ten wins, which ranks sixth all-time.
- Named the 2002 Associated Press and Walter Camp National Coach of the Year and AFCA Regional Coach of the Year.
- Iowa has made two BCS bowl appearances, including a 24-14 win in the 2010 FedEx Orange Bowl, and one CFP Bowl (2016).
- Iowa has played in 10 January bowl games with four January bowl victories (2004 Outback Bowl, 2005 Capital One Bowl, 2009 Outback Bowl and 2010 FedEx Orange Bowl).
- Iowa has posted a 137-77 (.640) overall mark and a 82-55 (.599) Big Ten record since 2001. Ferentz has placed in the top one-half of the conference 12 times, including Big Ten titles in 2002 and 2004, a second-place finish in 2009, and a West Division title in 2015.
- At Iowa, Ferentz holds an overall record of 146-98 (.598) and an 86-69 (.555) mark in Big Ten games. He is Iowa's all-time winningest football coach with 146 wins. In 22 seasons as a college head coach, he holds a career mark of 158-119 (.570).
- The only Division I head coach to coach three sons at the same college. Brian, an assistant coach since 2012 and Iowa's offensive coordinator, was a Hawkeye letterman from 2003-05. James was a three-year starter on the Hawkeye offensive line before graduating in May, 2013. Steven was a senior offensive lineman in 2016.

#### FERENTZ COACHING RECORD AT IOWA (20 YEARS)

YEAR	OVERALL	(PCT)	BIG TEN	(PCT)	BOWL
2018	3-1	.750	0-1	.000	
2017	8-5	.615	4-5	.444	Pinstripe
2016	8-5	.615	6-3	.667	Outback
2015	12-2	.857	8-0	1.000	Rose
2014	7-6	.538	4-4	.500	TaxSlayer
2013	8-5	.615	5-3	.625	Outback
2012	4-8	.333	2-6	.250	
2011	7-6	.538	4-4	.500	Insight
2010	8-5	.615	4-4	.500	Insight
2009	11-2	.846	6-2	.750	Orange
2008	9-4	.692	5-3	.625	Outback
2007	6-6	.500	4-4	.500	
2006	6-7	.462	2-6	.250	Alamo
2005	7-5	.583	5-3	.625	Outback
2004	10-2	.833	7-1	.875	Capital One
2003	10-3	.769	5-3	.625	Outback
2002	11-2	.846	8-0	1.000	Orange
2001	7-5	.583	4-4	.500	Alamo
2000	3-9	.250	3-5	.375	
<u>1999</u>	1-10	.091	0-8	.000	
Overall	146-98	.598	86-69	.555	

## FERENTZ BECOMES IOWA'S ALL-TIME WINNINGEST COACH, MOVES UP BIG TEN CHARTS

Head coach Kirk Ferentz (146-98) became Iowa's all-time winningest coach on Sept. 1, 2018. The Hawkeyes defeated Northern Illinois, 33-7. It was Ferentz's 144th win as Iowa's head coach, one more than his predecessor, Hayden Fry (143-89-6). Fry coach Iowa for 20 years (1979-98). Ferentz is in his 20th season.

Ferentz's 146 wins in all games coached as a member of the Big Ten Conference rank fifth in league history. Iowa has at least eight wins in three straight seasons and owns a 31-13 mark since 2015.

Ferentz has 86 Big Ten wins as Iowa's head coach. The 86 conference wins rank sixth among the conference's all-time winningest coaches in Big Ten games.

Both Ferentz (146, 86) and Fry (143, 96) rank in the top six in overall wins and Big Ten wins. Only Iowa and Michigan have two coaches ranked in the top 10 of both win categories (Bo Schembechler 194, 143; and Lloyd Carr 122, 81).

lowa is the only school in the country to have just two head football coaches since 1979.

#### FERENTZ TOPS IN LONGEVITY

Kirk Ferentz is in his 20th season as Iowa's head football coach. He is the longest tenured active head coach in college football. Ferentz was named Iowa head coach on Dec. 2, 1998. Gary Patterson of TCU is No. 2 in coaching tenure. Patterson's first year with the Horned Frogs was 2001. Among Big Ten coaches, only Pat Fitzgerald (2006) and Mark Dantonio (2007) have been at their current schools for 10 seasons or more. Iowa is the only school to have just two head football coaches since 1979.

Defensive coordinator Phil Parker and strength and conditioning coach Chris Doyle are also in their 20th seasons on Iowa's staff. Defensive line coach Reese Morgan joined the staff in 1999 and is in his 19th season. Quarterbacks coach Ken O'Keefe was on Ferentz's original coaching staff before he left for the NFL following the 2011 season. He returned to Iowa in 2017 to coach Iowa's quarterbacks.

Ferentz is the only Division I coach to coach three sons. Brian Ferentz, a former Hawkeye letterman and captain (2003-05), is in his seventh season on Iowa's coaching staff. James Ferentz was a three-year starter on the Hawkeye offensive line and a team captain before graduating in 2013. Steven was an offensive lineman and letterwinner in 2015 and 2016.

#### HAWKEYE HISTORY

Iowa has played 1,237 games since beginning football in 1889. Iowa's overall record is 644-554-39 (.537). That includes a 403-220-16 (.643) record in home games, a 241-334-23 (.421) record in games away from Iowa City, a 324-375-25 (.465) mark in Big Ten games and a 287-185-15 (.607) record in Kinnick Stadium.



# **2018 BIG TEN STANDINGS**

WEST DIVISION						
Team E	<u>Big Ten</u>	Pct.	<u>Overall</u>	Pct.		
Wisconsin	1-0	1.000	3-1	.750		
Northwestern	1-1	.500	1-3	.250		
Purdue	1-1	.500	2-3	.400		
Minnesota	0-1	.000	3-1	.750		
Illinois	0-1	.000	2-2	.500		
Iowa	0-1	.000	3-1	.750		
Nebraska	0-2	.000	0-4	.000		
EAST DIVISION						

Team	Big Ten	Pct.	<b>Overall</b>	Pct.
Ohio State	2-0	1.000	5-0	1.000
Michigan	2-0	1.000	4-1	.800
Michigan State	e 1-0	1.000	3-1	.750
Maryland	1-0	1.000	3-1	.750
Indiana	1-1	.500	4-1	.800
Penn State	1-1	.500	4-1	.800
Rutgers	0-2	.000	1-4	.200

# NATIONAL RANKINGS

AP Poll		A	mv	way Coaches Poll
Sept	. 30	Se	ept	. 30
1.	Alabama	1.		Alabama
2.	Georgia	2.		Georgia
3.	Ohio State			
4.	Clemson	4.		Clemson
5.	LSU	5.		Oklahoma
6.	Notre Dame	6.		LSU
7.	Oklahoma	7.		Notre Dame
8.	Auburn	8.		West Virginia
9.	West Virginia	9.		Auburn
10.	Washington	1	0.	Washington
11.	Penn State	1	1.	Penn State
12.	Central Florida	1	2.	Wisconsin
13.	Kentucky	1	3.	Central Florida
14.	Stanford	14	4.	Stanford
15.	Michigan	1	5.	Kentucky
16.	Wisconsin	1	6.	Michigan
17.	Miami	1	7.	Miami
18.	Oregon	1	8.	Oregon
19.	Texas	19	9.	Michigan State
20.	Michigan State	20	0.	Texas
21.	Colorado	2	1.	Oklahoma State
22.	Florida	2	2.	Colorado
23.	N.C. State	2	3.	Virginia Tech
24.	Virginia Tech	24	4.	Boise State
25.	Oklahoma State	2	5.	N.C. State
			_	

# HAWKEYES IN THE POLLS

Date	AP	СР	<b>S16</b>	CFP
Pre.	RV	RV	NR	NR
9/4	RV	RV	NR	NR
9/9	RV	RV	NR	NR
9/16	RV	RV	NR	NR
9/23	RV	RV	NR	NR
9/30	RV	RV	NR	NR

AP=Associated Press; CP=Coaches; S16=Super 16; CFP=College Football Poll

# THE SERIES

Saturday will be the 112th meeting between Iowa and Minnesota.

Minnesota holds a 62-47-2 advantage in a series that began with a 42-4 Gopher victory in 1891. The Golden Gophers won the first 12 games in the series before Iowa earned a 6-0 win in 1918.

Iowa has won three in a row and 13 of the last 17 meetings, including its last visit to Minneapolis, a 14-7 win in 2016.

C						
2	*11/2/1891	L	4-42	*11/09/63	W	27-13
C	10/26/01	L	0-16	11/07/64	L	13-14
	*10/25/02	L	0-34	*10/16/65	L	3-14
<u>.</u>	10/17/03	L	0-75	10/15/66	L	0-17
C	*11/24/04	L	0-11	*11/04/67	L	0-10
) )	10/21/05	L	0-39	11/02/68	W	35-28
5	10/02/09	L	0-41	*11/01/69	L	8-35
C	10/28/11	L	6-24	10/31/70	Т	14-14
C	10/26/12	L	7-56	*10/16/71	L	14-19
C	*10/24/14	L	0-7	10/21/72	L	14-43
	10/23/15	L	13-51	*10/20/73	L	23-31
	11/04/16	L	0-67	10/19/74	L	17-23
	*11/02/18	W	6-0	*10/25/75	L	7-31
	10/25/19	W	9-6	10/23/76	W	22-12
	*11/13/20	W	28-7	*10/08/77	W	18-6
	11/05/21	W	41-7	10/14/78	L	20-22
	*11/11/22	W	28-14	*10/20/79	L	7-24
	11/17/23	L	7-20	10/25/80	L	6-24
	*10/25/24	W	13-0	*10/14/81	L	10-12
	11/14/25	L	0-33	10/23/82	W	21-16
	*11/06/26	L	0-41	*10/19/83	W	61-10
	10/22/27	L	0-38	11/17/84	L	17-23
	*10/24/28	W	7-6	*11/23/85	W	31-9
	*11/09/29	W	9-7	11/22/86	W	30-27
	10/24/31	L	0-34	*11/21/87	W	34-20
	*10/22/32	L	6-21	11/19/88	W	31-22
	10/28/33	L	7-19	*11/25/89	L	7-43
	*10/28/34	L	12-48	11/24/90	L	24-31
	*11/09/35	L	6-13	*11/23/91	W	23-8
	11/07/36	L	0-52	11/21/92	L	13-28
	*11/06/37	L	10-35	*11/20/93	W	21-3
	11/05/38	L	0-28	11/19/94	W	49-42
	*11/18/39	W	13-9	*11/25/95	W	45-3
	10/26/40	L	6-34	11/23/96	W	43-24
	*11/15/41	L	13-34	*11/22/97	W	31-0
	11/14/42	L	7-27	11/21/98	L	7-49
	11/13/43	L	14-33	*11/20/99	L	21-25
	*11/18/44	L	0-46	11/18/00	L	24-27
	*11/17/45	W	20-19	*11/17/01	W	42-24
	11/16/46	L	6-16	11/16/02	W	45-21
	*11/15/47	W	13-7	*11/15/03	W	40-22
	*11/13/48	L	21-28	11/13/04	W	29-27
	11/05/49	L	7-55	*11/19/05	W	52-28
	11/04/50	W	13-0	11/18/06	L	24-34
	*11/13/51	Т	20-20	*11/10/07	W	21-16
	11/11/52	L	7-17	11/22/08	W	55-0
	*11/14/53	W	27-0	*11/21/09	W	12-0
	11/13/54	L	20-22	11/27/10	L	24-27
	*11/05/55	W	26-0	10/29/11	L	21-22
	, -,		-	, -,		



# IOWA AT MINNESOTA

2018 STATISTICAL COMPARISON					
	IOWA	MINNESOTA			
Scoring Average	25.2	27.0			
Scoring Defense	13.0	17.3			
Rushing Yards	167.2	159.8			
Passing Yards	225.8	187.0			
Total Offense	393.0	346.8			
Rushing Defense	84.0	132.8			
Passing Defense	225.8	167.5			
Defense	260.5	300.3			
Punt Return Average	6.9	38.5			
KO Return Average	23.0	21.9			
Turnover Margin	-1	+4			

#### PRONUNCIATION GUIDE

Head Coach Kirk Ferentz_	FAIR-ints
Asst. Coach Brian Ferentz	FAIR-ints
Asst. Coach Tim Polasek _	PAWL-uh-seck
	CAMP-os
Djimon Colbert	JYE-mun
Dallas Craddieth	CRAD-ith
Trey Creamer	CREAM-ir
A.J. Epenesa	EPP-uh-NESS-uh
Henry Geil	GILE
Ryan Gersonde	gir-SAUN-day
	JIR-voss
Kyle Groeneweg	GROWN-uh-weg
	HESS-ee
Alaric Jackson	AH-lair-ick
Dalles Jacobus	DALLAS juh-COE-bus
Connor Kapisak	KAP-uh-sak
Jack Koerner	KERN-ir
Tommy Kujawa	KOO-yah-vuh
Henry Marchese	mar-CASE
Kaevon Merriweather	KAY-vohn
John Milani	muh-LON-ee
Nick Niemann	KNEE-mun
Daviyon Nixon	DAVE-ee-un
	oh-jay-MOO-dee-uh
	PAL-is-ard
Spencer Petras	PEE-tris
Monte Pottebaum	POT-uh-bomb
Nico Ragaini	ruh-GAIN-ee
Colten Rastatter	RASS-tet-ir
Miguel Recinos	muh-GEL ray-SEE-nos
	REEF
Kyler Schott	SHOT
Austin Schulte	SHUL-tee
Ihmir Smith-Marsette	_ AH-meer Smith MAR-set
	SPEE-wack
Ben Subbert	SUE-birt
Jackson Subbert	SUE-birt
	vay-VO-duh
	WHEAT-ing
<u> </u>	

#### 11/10/56 W 7-0 \*9/29/12 W 31-13 \*11/09/57 44-20 W 9/28/13 23-7 W 11/08/58 28-6 11/8/14 14-51 W L \*11/07/59 W 33-0 \*11/14/15 W 40-35 11/05/60 L 10-27 10/8/16 W 14-7 \*11/11/61 L 11-16 \*10/28/17 W 17-10 11/10/62 L 0-10

@HawkeyeFootball Game Notes

#### \* - - at Iowa City

#### LAST MEETING: IOWA 17, MINNESOTA 10 (Oct. 28, 2017 - Iowa City, Iowa)

lowa led start to finish and retained possession of Floyd of Rosedale with a 17-10 victory over Minnesota inside Kinnick Stadium. The win marked Iowa's eighth straight over the Golden Gophers in Iowa City since 2001.

The Hawkeyes drove 80 yards in five plays on the opening possession of the game. RB Akrum Wadley rushed 12 yards for the game's first score. The senior tailback finished the contest with a team-best 70 rushing yards.

After a scoreless second period, Iowa extended its advantage to 14-0 on a TE Noah Fant career-long 45-yard touchdown reception from QB Nate Stanley.

Minnesota cut the deficit in half with a RB Kobe McCrary 1-yard scoring run. Iowa and Minnesota traded field goals later in the fourth quarter. The Golden Gophers had a final opportunity to even the score, but only gained three yards deep inside their own territory and turned the ball over on downs with under one minute to play. DE Anthony Nelson ended Minnesota's final drive with a sack, Iowa's fourth of the night.

Stanley completed 15-of-27 passes for 190 yards and one touchdown, while WR Nick Easley had a team-best five receptions for 49 yards for the Hawkeyes.

Minnesota QB Demry Croft completed 9-of-29 passes for 139 yards. WR Tyler Johnson had a game-high 92 receiving yards on four catches for the visitors.

Defensively, Iowa held Minnesota to a season low in points. Iowa's defense pitched a first-half shutout for the second straight week. It was the first time this year that the Golden Gophers were shutout in the first half.

LB Josey Jewell led the team with 11 tackles. FS Jake Gervase recorded a career-high eight stops, and recorded his first career interception.

## TROPHY GAMES

Three of Iowa's first five games of the season are trophy games. The Hawkeyes defeated Iowa State, 13-3, to win the Cy-Hawk trophy in Week 2, and lost to No. 18 Wisconsin, 28-17, in a battle for the Heartland Trophy in Week 4. The Hawkeyes travel to Minnesota on Oct. 6 to defend Floyd of Rosedale. Iowa is 11-3 in its last 14 trophy games, with all three losses coming to Wisconsin.

The Hawkeyes defend the Heroes Trophy, their fourth of four trophy games, on Nov. 23 against Nebraska at Kinnick Stadium.

#### FLOYD OF ROSEDALE

As a result of a bet between the governors of the two states in 1935, possession of Floyd of Rosedale is at stake Saturday. The trophy is currently in possession of Iowa. Minnesota holds a 42-39-2 advantage in the series with Floyd of Rosedale on the line. Iowa has won 13 of the last 17 meetings.

The Floyd of Rosedale contest is one of four trophy games on Iowa's 2017 schedule. Iowa is 1-1 in Trophy Games this season.

# 12

#### HAWKEYE FOOTBALL BY THE NUMBERS

146	Ferentz's career win total as lowa's head
	coach, becoming Iowa's all-time
	winningest football coach
100	Ferentz became the 12th coach to
	win 100 games at a Big Ten school
	(at MSU, 19-16 2OT, 10/13/12)
66	NFL Draft picks under Kirk Ferentz

- 62 Calvin Jones' retired number, one of two in school history
- 44 Hawkeyes who have played in the Super Bowl
- **31** Bowl games (15-15-1)
- 29 All-America honors under Ferentz
- 27 Players have combined to earn
- Academic All-America honors 25 Consensus All-Americans
- (10 under Kirk Ferentz)
- 24 Heisman Trophy winner (1939) Nile Kinnick's retired number
- 23 Times finished a season ranked
- **15** Bowl wins, CFB Hall of Famers
- 16 First or second round NFL draft picks under Kirk Ferentz
- **12** School record 12 wins in 2015
- **11** Big Ten Championships
- 9 Former players recognized on Kinnick Stadium Wall of Honor
- 8 Players under Ferentz who have won national awards
- 7 Bowl wins under Kirk Ferentz
- 5 Five times finished the year ranked
- in top 10 over the past 13 seasons 4 Kirk Ferentz has been named B1G
- Coach of the Year
- 3 Three times won 11 games or more under Kirk Ferentz (2002, 2009, 2015)

#### **ON THE AVERAGE**

PLAYS	AVG.
118	5.5
88	6.5
59	5.9
7	0.7
	118 88

IOWA	BY QU	ARTERS

QUARTER First	IOWA 7	OPPONENTS 3			
Second	27	7			
Third	44	7			
Fourth	23	35			
ОТ	0	0			
POINTS OFF TURNOVERS					
	T/O Gained	Pts Scored			
lowa	5	14			

## DOWN, DOWN, DOWN IN FRONT

The Hawkeyes average 3.3 sacks per game, second best in the Big Ten. DE A.J. Epenesa leads the team and is tied for the Big Ten lead with four sacks. Epenesa is one of eight Hawkeyes with sacks. DE Parker Hesse and DE Anthony Nelson have two, and DT Cedrick Lattimore, DT Brady Reiff, DT Matt Nelson, LB Nick Niemann, and LB Kristian Welch each have one.

## EPENESA NAMED B1G CO-DEFENSIVE PLAYER OF THE WEEK

DE A.J. Epenesa was named Big Ten Conference Co-Defensive Player of the Week following Iowa's 13-3 win over Iowa State in the Iowa Corn Cy-Hawk Series on Sept. 8. Epenesa was also named the league's defensive Player of the Week by College Sports Madness.

The Big Ten honor was the first of Epenesa's career. The native of Glen Carbon, Illinois (Edwardsville HS), recorded a career-best two sacks against Iowa State, causing a fourth quarter fumble that was recovered by teammate Chauncey Golston. Epenesa had five tackles in the game, and added a pass break-up.

## FOSTER INHERITS FRESH LEGS

Running backs coach Derrick Foster is in his first season on Iowa's staff in charge of a position group that graduated 75 percent of its rushing yards in 2017, and entered 2018 with one combined career start (Toren Young).

RB Ivory Kelly-Martin made his first career-start and had a team and career-high 16 carries for 62 yards and one touchdown in Week 1. He missed Weeks 2-3 with an injury, but returned to the starting lineup and led Iowa with 72 yards on 14 carries in Week 4.

Young got the start in Weeks 2 and 3 rushed for a team-high both games. He is Iowa's top rusher with 49 carries for 268 yards.

RB Mehki Sargent set career highs in rushing attempts (15), rushing yards (72), rushing touchdowns (2), and receiving yards (48) in Week 3. The junior college transfer ranks second on the team in rushes (44) and rushing yards (151).

The committee has combined for six rushing touchdowns, three by Sargent, two by Young and one by Kelly-Martin.

The Hawkeye do not have a junior or senior among the position group. Sophomores Kelly-Martin, Sargent, and Young are the elder statesmen of the group. Henry Geil is a true freshman (15 carries, 37 yards).

lowa graduated running backs Akrum Wadley (1,109 yards) and James Butler (396 yards) in 2017. The duo combined for 1,505 rushing yards in 2017.

## NEW FACES IN THE CROWD

Five different Hawkeye linebackers have made their first career starts in 2018. Iowa has used three different starting linebacker combinations through the first four weeks.

Week 1 starting linebackers Amani Jones, Kristian Welch, and Nick Niemann started for the first time in their careers in Iowa's 33-7 win over Northern Illinois.

Niemann started Week 2 alongside Jack Hockaday and Djimon Colbert in Iowa's 13-3 win over Iowa State.

Welch returned to the lineup in Week 3, starting alongside Niemann and Hockaday. The same trio started Week 4.

Niemann is the only linebacker to start each game, but he suffered an injury in the fourth quarter against Wisconsin and is expected to miss 1-2 weeks.

Hockaday (28) and Welch (26) lead the team in tackles.

The 2018 season is the first in Kirk Ferentz's 20 years that the Hawkeyes opened the season without a linebacker with a single career start.

The five linebackers entered the season with a combined 40 career tackles, 832 fewer career tackles than Iowa's three starting linebackers in 2017 (Josey Jewell 437; Bo Bower, 234; Ben Niemann, 201).

The last time Ferentz had this little starting experience at the linebacker position was in 2014. That year, Quinton Alston, Bo Bower, and Reggie Spearman were Iowa's starting linebackers in the season opener. Only Alston had a previous career start (2012



#### CAREER RECEIVING TOUCHDOWNS

	Name	TDs	Years
1.	Marvin McNutt, WR	28	2008-11
2.	Danan Hughes, WR	21	1989-92
	Tim Dwight, WR	21	1994-97
4.	Derrell Johnson-Koulianos, WR	17	2007-10
5.	Ed Hinkel, WR	16	2002-05
	Robert Smith, WR	16	1983-86
	Noah Fant, TE	16	2016-pr.
7.	Kahlil Hill, WR	15	1998-01
	Maurice Brown, WR	15	2000-03
9.	Clinton Solomon, WR	14	2002-05
10.	Quinn Early, WR	13	1984-87
	Mike Flagg, TE	13	1984-87

at Michigan).

In Ferentz's first season in 1999, the opening day starting linebackers -- LeVar Woods, Aaron Kampman, and Derrick Davison had two career starts combined. Both starts belonged to Kampman, who started the final two games in 1998.

**BIG TEN PERFECTION** 

University of Iowa head coach Kirk Ferentz has twice navigated the Big Ten regular season schedule with an undefeated record. The Hawkeyes were 8-0 in 2002 and shared the Big Ten championship with Ohio State. The Hawkeyes were 8-0 in 2015, winning the Big Ten West Division title.

Since 1954, when the conference schedule expanded to seven games, only six Big Ten coaches, including Ferentz, have multiple undefeated Big Ten seasons.

Coach (School)	Record	Year
Duffy Daugherty (MSU)	7-0	1965
Duffy Daugherty (MSU)	7-0	1966
Kirk Ferentz (Iowa)	8-0	2002
Kirk Ferentz (Iowa)	8-0	2015
Woody Hayes (OSU)	7-0	1954
Woody Hayes (OSU)	7-0	1957
Woody Hayes (OSU)	7-0	1968
Woody Hayes (OSU)	7-0	1970
Woody Hayes (OSU)	8-0	1975
Urban Meyer (OSU)	8-0	2012
Urban Meyer (OSU)	8-0	2013
Urban Meyer (OSU)	8-0	2014
Bo Schembechler (Michigan)	8-0	1971
Bo Schembechler (Michigan)	8-0	1980
Bo Schembechler (Michigan)	8-0	1989
Jim Tressel (OSU)	8-0	2002
Jim Tressel (OSU)	8-0	2006

#### TIGERHAWK ADDED TO WATER TOWER

For the second time in as many years, a Tigerhawk has found a home at Kinnick Stadium. In June 2018, a Tigerhawk logo and block IOWA lettering were added to the water tower that sits outside the northeast corner of Kinnick Stadium.

The Tigerhawk faces southwest, overlooking Kinnick Stadium, and stretches 24 feet wide and measures 15 feet, 5.75 inches in height. The block IOWA lettering is on the northwest side of the water tower and measures 24 feet by 9 1/8 feet. The height of the water tower tank is 70 feet.

The images were added one year after a Tigerhawk logo was placed at midfield at Kinnick Stadium.

#### CAREER 100-YARD PERFORMANCES | 2018 HAWKEYES

T.J. HOCKENSON	N (1)					
DATE	OPP	REC.	YDS.	TDs	LONG	
9/22/18	vs. Wisconsin	3	125	0	46	
NICK EASLEY (1)						
DATE	OPP	REC.	YDS.	TDs	LONG	
9/15/18	vs. Northern Iowa	10	103	1	23	
NOAH FANT (1)						
DATE	OPP	REC.	YDS.	TDs	LONG	
11/24/17	at Nebraska	3	116	2	68	

#### IOWA IN OVERTIME

lowa holds a 7-5 record in overtime games. Iowa won its first overtime contest, defeating Penn State 26-23 on Nov. 4, 2000, in State College, Pa. The Hawkeyes are 3-4 in single overtime, 3-0 in double overtime and 1-1 in triple overtime. Iowa is 2-2 in overtime in Kinnick Stadium and 5-3 in overtime road games. Following are Iowa's overtime games:

Date	Result	OT's	Opponent
11/4/00	W, 26-23	Double	at Penn State
9/28/02	W, 42-35	Single	at Penn State
10/22/05	L, 23-20	Single	vs. Michigan
9/09/06	W, 20-13	Triple	at Syracuse
10/27/07	W, 34-27	Double	vs. Michigan St.
11/14/09	L, 27-24	Single	at Ohio State
9/10/11	L, 44-41	Triple	at Iowa State
10/13/12	W, 19-16	Double	at Michigan St.
10/26/13	W, 17-10	Single	vs. Northwestern
11/28/14	L, 37-34	Single	vs. Nebraska
9/9/17	W, 44-41	Single	at Iowa State
10/21/17	L, 17-10	Single	at Northwestern



# **2018 IOWA STATISTICS**

INDIVIDUAL	CATEGORY		BIG TEN	NCAA
A.J. Epensa	Forced Fumbles Fumbles Recovered	0.5 2	1 1	10 3
Chauncey Golston A.J. Epensa	Sacks	2	1	3 16
Noah Fant	Receiving TDs	4	3	28
Ihmir Smith-Marsette	Yards per Reception	18.71	3	35
Nathan Stanley	Passing Yards/Completic	on 13.11	4	43
Kyle Groeneweg	Punt Returns	7.6	4	45
Kristian Welch	Total Tackles	8.7	4	52
Nathan Stanley Miguel Recinos	Yards per Pass Attempt Field Goals Per Game	8.23 1.25	4 5	39 34
Nathan Stanley	Passing Efficiency	142.1	5	55
Nathan Stanley	Completions Per Game	16	6	69
Nathan Stanley	Passing Yards Per Game	209.8	6	60
Nathan Stanley	Passing TDs	5	7	82
Miguel Recinos	Field Goal Percentage	0.625	8	68
Nathan Stanley	Passing Yards	839	8	77
Nathan Stanley Nathan Stanley	Total Offense Completion Percentage	212.8 0.627	8 9	75 59
Amani Hooker	Total Interceptions	0.027	9	76
Michael Ojemudia	Total Interceptions	1	9	76
Toren Young	Rush Yards Per Carry	5.47	11	52
Amani Hooker	Interceptions Per Game	0.3	12	86
Michael Ojemudia	Interceptions Per Game	0.3	12	86
T.J. Hockenson	Receiving Yards Per Gam		13	114
Mekhi Sargent	Rushing TDs	3	13	105
Noah Fant	Total Touchdowns	4 238	13 14	101 150
T.J. Hockenson Kyle Groeneweg	Receiving Yards Combined Kick Returns	238 95	14	130
Toren Young	Rushing Yards Per Game		15	90
Toren Young	Rushing Yards	268	16	118
Noah Fant	Receptions Per Game	3.8	17	164
T.J. Hockenson	Receptions Per Game	3.8	17	164
TEAM 4th Down Conversion Pct	STAT		<u>TEN</u>	<u>NCAA</u> 1
Sacks Allowed	1		1	15
Scoring Defense	13		1	5
First Downs Defense	59		2	4
Passing Yards per Comple	etion 13.28		2	43
Rushing Defense	84		2	4
Tackles for Loss Allowed	4		2 2	10
Team Sacks Total Defense	3.25 260.5		2	13 3
Fewest Penalties	200.5		2 3	32
Fewest Penalty Yards	214		4	33
Fewest Penalty Yards Per	Game 53.5		4	56
Fumbles Recovered	3		4	56
Fewest Penalties Per Gan			5	59
Fumbles Lost	2 176.5		5 5	24
Passing Yards Allowed Time of Possession	31:55		5	27 31
Winning Percentage	0.75		5	34
3rd Down Conversion Pct			6	35
Punt Return Defense	6.67		6	52
Team Passing Efficiency	142.39		6	51
4th Down Conversion Pct			7	58
Completion Percentage	0.636		7	35
Kickoff Return Defense Passing Offense	19.17 225.8		7 7	41 72
Red Zone Offense	0.833		/ 7	69
Turnovers Lost	6		, 7	53
Passes Had Intercepted	4		8	69
Red Zone Defense	0.875		8	85
			0	57
3rd Down Conversion Pct			9	
Team Passing Efficiency D	efense 125.73	1	9	60
Team Passing Efficiency D Turnover Margin	efense 125.73 -0.25	1	9 9	60 84
Team Passing Efficiency D Turnover Margin Rushing Offense	Defense 125.73 -0.25 167.3	1	9 9 .0	60 84 78
Team Passing Efficiency D Turnover Margin Rushing Offense Total Offense	Defense 125.73 -0.25 167.3 393	1	9 9 .0 .0	60 84 78 82
Team Passing Efficiency D Turnover Margin Rushing Offense	Defense 125.73 -0.25 167.3	1 1 1	9 9 .0	60 84 78
Team Passing Efficiency D Turnover Margin Rushing Offense Total Offense Scoring Offense	Defense 125.73 -0.25 167.3 393 25.3	1 1 1 1 1	9 9 .0 .0 .1	60 84 78 82 94

# IN THE RANKINGS

Iowa's schedule includes two schools ranked in the AP top 25. The Hawkeyes fell to No. 18 Wisconsin, 27-17, on Sept. 22, and travel to No. 11 Penn State Oct. 27.

These are Iowa's most recent wins versus nationally-ranked opponents:

1.1	
Home:	55-24 over #3 Ohio State, 11/4/17
	40-10 over #15 Nebraska, 11/25/16
	14-13 over #2 Michigan, 11/12/16
Road:	40-10 over #20 Northwestern, 10/17/15
	10-6 over #18 Wisconsin, 10/3/15
	38-28 over #24 Michigan, 10/16/10
Neutral:	27-24 over #12 Missouri, Insight Bowl, 12/28/10
	24-14 over #9 Georgia Tech, Orange Bowl, 1/5/10
	30-25 over #11 LSU, Capital One Bowl, 1/1/05

# FILLING HOLES IN TAKEAWAYS

Iowa had one interception in its 33-7 win against Northern Illinois Week 1 (Amani Hooker) and one by Michael Ojemudia in its 38-14 win against Northern Iowa in Week 3. The Hawkeyes led the nation with 21 interceptions in 2017. The Hawkeyes return nine of the 21 thefts, led by safeties Jake Gervase (3) and Hooker (2). Returners DE Parker Hesse, S Geno Stone, LB Kristian Welch, and DL Brady Reiff also recorded interceptions last season. Iowa lost the nation's leader in interceptions, Josh Jackson (8), and Big Ten Defensive Player of the Year, Josey Jewell (2), to the NFL. Both players were consensus All-Americans.

lowa has at least one interception return for a touchdown in each of the last 10 seasons, and 15 of the last 17 seasons.

# IOWA LEADERSHIP GROUP

The University of Iowa football program has 12 players among its 2018 Leadership Group. The group includes six seniors, five juniors, and one sophomore. The Leadership Group votes on the weekly game day captains, is involved in team decision-making throughout the season, and provides feedback to the head coach. Players were selected by team vote.

The group consists of seniors WR Nick Easley, DB Jake Gervase, DE Parker Hesse, LB Aaron Mends, DL Matt Nelson, and OL Keegan Renders, juniors DB Amani Hooker, LB Amani Jones, DL Anthony Nelson, FB Brady Ross, and QB Nate Stanley, and sophomore RB Toren Young.

# BACK ON CAMPUS

Four former players are on the University of Iowa football staff in 2018. Brian Ferentz, a three-year letterman from 2003-05, is in his seventh year on staff, his second as offensive coordinator.

LeVar Woods, a three-year letterman from 1998-2000, enters his 11th year on the Iowa staff. Woods was named Special Teams Coordinator in 2017. He coached tight ends from 2015-17 and linebackers from 2012-14. He rejoined the program as an administrative assistant in 2008.

Kelvin Bell joined the lowa program as a defensive lineman in 2000, but had his career cut short due to injury. He returned to the program as a graduate assistant and served as director of on-campus recruiting from 2012-13, before being named recruiting coordinator and defensive assistant coach in February, 2016.



Passes Intercepted

2

13

98

	CAREER PASSING TOUCHDOWNS								
	Name Career Years Single-Season								
1.	Chuck Long	74	1981-85	27-1985					
2.	Drew Tate	61	2003-06	22-2005					
3.	Ricky Stanzi	56	2007-10	25-2010					
4.	Matt Sherman	43	1994-97	14-1995					
5.	Matt Rodgers	41	1988-91	15-1990					
6.	C.J. Beathard	40	2013-16	17-2015,16					
7.	Chuck Hartlieb	37	1986-88	19-1987					
8.	J. Vandenberg	35	2009-12	25-2011					
9.	Jake Rudock	34	2012-14	18-2013					
10.	Nate Stanley	31	2016-18	26-2017					

**CAREER PASSING YARDS** 

Yards

10.461

8,292

7,377

6,934

6,725

6,399

5.786

5,562

4,819

4.349

3,738

3,338

Years

1981-85

2003-06

2007-10

1986-88

1988-91

1994-97

2009-12

2013-16

2012-14

1998-01

1963-65

2016-pr.

Name

Chuck Long

Drew Tate

**Ricky Stanzi** 

**Chuck Hartlieb** 

Matt Rodgers

Matt Sherman

C.J. Beathard

Jake Rudock

10. Kyle McCann

11. Gary Snook

12. Nate Stanley

James Vandenberg

1.

2.

3.

4.

5.

6.

7.

8.

9

Broderick Binns, a four-year letterman from 2008-11, was named director of player development in April, 2016. Binns previously served as a graduate assistant in 2014 and 2015, working with Hawkeye special teams.

#### BIG TEN BOWL GAMES SINCE 2001

The Hawkeyes have been bowl eligible 16 times in the last 17 seasons. Iowa has posted a 7-8 bowl record under head coach Kirk Ferentz, most recently defeating Boston College, 27-20, at the 2017 Pinstripe Bowl. Since the 2001 season, only Ohio State and Wisconsin have won more bowl games (including the FBS championship game), than Iowa. The following is the record for Big Ten teams in bowl games since 2001:

Team	Record	Pct.	Team	Record	Pct.
Ohio State	9-7 .563 Maryland		5-5	.500	
Wisconsin	8-8	.500	00 Minnesota		.417
IOWA	7-8	.467	Purdue	4-5	.445
Penn State	7-7	.500	Michigan	4-10	.286
Rutgers	6-3	.667	Northwestern	3-7	.300
Michigan State	6-6	.500	Illinois	2-3	.400
Nebraska	6-8	.429	Indiana	0-3	.000

## HAWKEYE LEGACIES

Iowa has six players on its roster whose father played for the Hawkeyes: TE Drew Cook (Marv in 1985-88), DL A.J. Epenesa (Epenesa in 1997), WR Henry Marchese (John in 1985), DE Anthony Nelson and DE Nathan Nelson (Jeff in 1990-92), and QB Ryan Schmidt (Rick 1984-85).

Iowa has four sets of the brothers on the team: DL Jack Kallenberger and OL Mark Kallenberger, DL Anthony Nelson and DL Nathan Nelson, OL Landan Paulsen and OL Levi Paulsen, and TE Ben Subbert and LS Jackson Subbert.

Iowa has two players whose brothers played at Iowa: LB Nick Niemann (Ben in 2014-17) and DL Brady Reiff (Riley in 2008-11). Both older brothers are currently playing in the NFL.

LS Austin Spiewak is the grandson of Gary Grouwinkel, who played for Iowa in the 1957 and 1959 Rose Bowl Games.

OL Trey Winters is the son of James Winters, a former All-Big Ten basketball player who led the Hawkeyes in scoring in 1994.

LB Dillon Doyle is the son of head strength and conditioning coach Chris Doyle.

## **CAREER TOTAL OFFENSE**

	Name	Rush	Pass	Yards
1.	Chuck Long	(-207)	10,461	10,254
2.	Drew Tate	135	8,292	8,427
3.	Ricky Stanzi	(-4)	7,377	7,373
4.	Matt Rodgers	130	6,725	6,855
5.	Chuck Hartlieb	(-364)	6,934	6,570
6.	C.J. Beathard	429	5,562	5,991
7.	Matt Sherman	(-451)	6,399	5,948
8.	James Vandenberg	67	5,786	5,853
9.	Jake Rudock	394	4,819	5,213
<u>10.</u>	Kyle McCann	(-134)	4,349	4,215
12.	Ed Podolak	1,710	2,316	4,026
13.	Gary Snook	79	3,738	3,817
14.	Brad Banks	574	3,155	3,729
15.	Ladell Betts	3,686	23	3,709
16.	Larry Lawrence	567	2,987	3,554
17.	Nate Stanley	(-103)	3,338	3,235

# **TRUE FRESHMEN STARTERS SINCE 1999**

Since 1999, Kirk Ferentz's first year as Iowa head coach, 22 true freshmen have started for the Hawkeyes.

2017 Matt Hankins, FS (2 games) 2017 Ihmir Smith-Marsette, WR (3 games) 2017 Tristan Wirfs, OL (7 RT, 1 LT)	2010 Marcus Coker, RB (2 Games) 2010 James Morris, LB (4 Games)
	2009 Brandon Wegher, RB (2 Games)
2016 Manny Rugamba, CB (3 Games)	
	2007 Bryan Bulaga, LG (5 games)
2015 Jerminic Smith, WR (2 Games)	
2015 James Daniels, LG (2 Games)	2006 Dominique Douglas, WR (11 Games) 2006 A.J. Edds, LB (1 Game)
2013 Matt VandeBerg, WR (2 Games)	
2013 Desmond King, CB (12 Games)	2003 Mike Jones, LG (7 Games)
	2003 Champ Davis, FB (1 Game)
2012 Greg Garmon, RB (1 Game)	
	2000 Benny Sapp, CB (8 Games)
2011 Jordan Canzeri, RB (1 Game)	2000 Bob Sanders, SS (4 Games)
	2000 Jonathan Babineaux, FB (3 Games)
	1999 Fred Barr, LB (6 Games)



# IOWA AT MINNESOTA

#### OVERALL WINS (all games played as member of B1G)

	Coach, Team	Wins	Seasons	Years
1.	Woody Hayes, OSU	205	28	1951-78
2.	Amos Alonzo Stagg, CHI	199	37	1896-32
3.	Bo Schembechler, MICH	194	21	1969-89
4.	Joe Paterno, PSU	162	19	1993-11
5.	Kirk Ferentz, IOWA	146	20	1999-pr.
6.	Hayden Fry, IOWA	143	20	1979-98
7.	Henry Williams, MINN	136	22	1900-21
8.	Robert Zuppke, ILL	131	29	1913-41
9.	Lloyd Carr, MICH	122	13	1995-07
10.	Barry Alvarez, WIS	119	18	1990-05

#### **BIG TEN CONFERENCE WINS**

	Coach, Team	Wins	Seasons	Years
1.	Woody Hayes, OSU	153	28	1951-78
2.	Bo Schembechler, MICH	143	21	1969-89
3.	Amos Alonzo Stagg, CHI	115	37	1896-32
4.	Hayden Fry, IOWA	96	20	1979-98
5.	Joe Paterno, PSU	95	19	1993-11
6.	Kirk Ferentz, IOWA	86	19	1999-pr.
7.	Lloyd Carr, MICH	81	13	1995-07
8.	Robert Zuppke, ILL	76	29	1913-41
9.	Duffy Daugherty, MSU	72	19	1954-72
10.	John Cooper	70	13	1988-00

# HAWKEYES UNDER FERENTZ

Overall .....146-98 vs. ranked teams.....26-42 vs. unranked teams .....119-56 vs. Big Ten teams ......86-70 vs. Big Ten teams (home).....48-27 vs. Big Ten teams (away)......38-42 vs. Big Ten teams (neutral) .....0-1 When rushing for 150 yards or more ......94-17 When rushing for 200 yards or more ......59-6 When passing for 250 yards or more ......43-21 When passing for 300 yards or more ......12-8 When Iowa player rushes for 100 yards .......86-25 When opponent has 100-yard rusher ......21-44 When opponent has 300-yard passer ......16-12 When scoring 30 points or more......81-8 When scoring 20 points or more.....110-39 When opponent scores 25 points or more.....17-60 When holding opponent to 10 pts or less .......57-1 When Iowa scores first ......109-31 When Iowa leads at halftime.....117-25 When Iowa trails at halftime ......22-69 When game is tied at halftime ......8-4 When Iowa leads after 3 quarters ......123-17 When Iowa trails after 3 quarters.....16-76 When game is tied after 3 quarters.....7-5 Games decided by 11 points or more ......85-35 Games decided by 10 points or less ......51-53 Games decided by 3 points or less ......18-31 When Iowa has a positive turnover margin ...85-22 When opponent has a positive turnover margin ... 23-55 When the turnover margin is equal ......34-20 When returning a punt/kickoff for a score ......9-6 Overtime games .....7-5 When temperature is 50 degrees or above....102-72 When temperature is below 50 degrees .......41-23 When temperature is over 90 degrees......4-4 When raining:.....11-8

## SEEING DOUBLE

Junior offensive linemen Landan and Levi Paulsen are the sixth set of twins to play football at the University of Iowa. The offensive linemen from Woodbury High School in Northwest Iowa join the company of Leo and Lloyd Jensvold (1929-30), Harold and Herbert Shoener (1946-47), Kent and Kevin Ellis (1977-80), Aaron and Evan Kooiker (1992), and Shane and Shaun Prater (2008).

The last brothers to start in the same game for the Hawkeyes were James and LeShun Daniels. James was Iowa's starting center in the 2016 season opener against Miami (Ohio), and LeShun was Iowa's starting running back.

The last twins to start for the Hawkeyes were SS Kent Ellis and CB Kevin Ellis in 1980.

#### IOWA PROGRAM NOTES

- The Hawkeyes sold out Kinnick Stadium in three of its first four games in 2018.
- Iowa is 9-0 since the start of the 2017 season when scoring 20 points or more.
- The Hawkeyes have earned bowl eligibility in 16 of the last 17 seasons.
- Iowa is the only school to have two head football coaches since 1979. Hayden Fry took over prior to the 1979 season and coached through the 1998 season, posting a record of 143-89-6. Current coach Kirk Ferentz replaced Fry and is in his 20th season. Ferentz also served as Iowa's offensive line coach from 1981-89 under Fry.
- Iowa is one of 19 teams to have played in at least 15 bowl games since 2001.
- Iowa has appeared in 15 bowl games since 2001. Among Big Ten schools, only Ohio State and Wisconsin have appeared in more (16).
- Iowa played in the Big Ten title game for the first time in program history on Dec. 5, 2015. Iowa earned Big Ten Conference championships in 2002 and 2004 and placed second in 2009. Iowa (8-0, 2002; 8-0, 2015) is one of three Big Ten teams to post a perfect mark in conference play since 1998 (BCS era), joining Michigan State (1) and Ohio State (5).
- Iowa has ranked in the top 10 in the final Associated Press and CNN/USA Today coaches polls five times since 2002, including a ranking of seventh in both polls at the conclusion of the 2009 season. Iowa ranked eighth in 2002, 2003 and 2004. The Hawkeyes finished 2015 ranked ninth in the AP poll and 10th in the USA Today Coaches Poll. In the Big Ten, only Ohio State has more top 10 finishes since 2002.
- Since 1936 when the first AP poll was released, Iowa has appeared in the poll 313 times, the fifth highest total in the Big Ten (Ohio State, Michigan, Wisconsin, and MSU). Iowa has been the top-ranked team in the country 11 times.
- lowa set a school record with 12 wins in 2015. The Hawkeyes won 11 games in 2002 (11-2), and 2009 (11-2). In 2009, lowa started 9-0 and won 10 regular season games for just the fourth time in school history.
- lowa won 10 or more games in three consecutive years (2002-04) for the first time in school history.
- Kirk Ferentz has been named Big Ten Coach of the Year four times (2002, 2004, 2009, 2015) and was named National Coach of the Year in 2002 and 2015. Only Michigan's Bo Schembechler (6) has more conference coach of the year honors. Iowa's Hayden Fry and Penn State's Joe Paterno both won the award three times.
- Iowa has had nine individual national award winners under head coach Kirk Ferentz. They include Brad Banks (2002 Davey O'Brien, Top Quarterback; 2002 Associated Press National Player of the Year); Dallas Clark (2002 Mackey, Top Tight End); Nate Kaeding (2002 Groza, Top Kicker); Robert Gallery (2003 Outland, Top Lineman); Shonn Greene (2008 Doak Walker, Top Running Back); Brandon Scherff (2014 Outland, Top Lineman), Desmond King (2015 Jim Thorpe), Josey Jewell (2017 Lott IMPACT).
- Iowa's offensive line earned the Joe Moore Award in 2016, an honor bestowed upon the top offensive line unit in the country.
- Iowa's football record in the 2000 decade was 80-45 (.640), a record that ranks as the best decade in Iowa football history, based on total wins. Iowa posted a record of 77-40-4 (.652) during the 1980's and the Hawkeyes were 62-53-2 (.538) in the 1990's. Iowa is 65-43 (.607) since 2010.



#### CAPTAINS BY WEEK

#### CONSECUTIVE GAMES, NOT SHUTOUT

School	Games	Last Shutout
Nebraska	271	Sept. 21, 1996
	(26-0 at Arizona State	)
IOWA	210	Oct. 14, 2000
	(31-0 at Illinois)	
Indiana	200	Oct. 14, 2000
	(58-0 at Michigan)	
Penn State	199	Oct. 6, 2001
	(20-0 vs. Michigan)	
Purdue	57	Nov. 2, 2013
	(56-0 vs. Ohio State)	
Michigan	53	Sept. 6, 2014
	(31-0 at Notre Dame)	)
Wisconsin	44	Dec. 6, 2014
	(59-0 vs. Ohio State)	
Northwest	ern 36	Oct. 10, 2015
	(38-0 at Michigan)	
Maryland	35	Oct. 3, 2015
	(28-0 vs. Michigan)	
Michigan S	itate 28	Dec. 31, 2015
(38-0	vs. Alabama, CFP Serr	nifinal)
Ohio State	17	Dec. 31, 2016
(31-0	vs. Clemson, CFP Sem	nifinal)
Illinois	16	Nov. 19, 2016
	(28-0 vs. Iowa)	
Rutgers	11	Sept. 30, 2017
	(56-0 vs. Ohio State)	
Minnesota	4	Nov. 25, 2017
	(31-0 vs. Wisconsin)	

#### IOWA FOOTBALL AND THE NFL

- The Hawkeyes have had 170 former players in the NFL since 1999, Kirk Ferentz's first year as head coach (66 draft picks/104 free agents).
- At least one Iowa Hawkeye has been selected in every NFL Draft since 1978. Iowa's streak of 41 consecutive years with at least one selection ties as the seventh longest among all programs.
- DB Micah Hyde (Buffalo), DL Mike Daniels (Green Bay), and OL Brandon Scherff (Washington) were named to the 2018 NFL Pro Bowl.
- Over the past 16 years, 143-of-165 (89 percent) of Iowa's senior starters have been drafted in the NFL or signed NFL free agent contracts.
- Over the past 11 years, Iowa has had 40 NFL Draft picks, tied for third most in the Big Ten -- Ohio State (63), Wisconsin (41), and Michigan (40). Since 2010, Iowa has had 33 players drafted in the NFL, tied for second most in the Big Ten – Ohio State (53), Penn State (33), and Wisconsin (33).
- Iowa has had four first round picks in the last nine NFL drafts -- OL Bryan Bulaga, 2010; DE Adrian Clayborn, 2011; OL Riley Reiff, 2012; OL Brandon Scherff, 2015.
- Iowa had six players drafted in the 2012 NFL Draft, which tied for the most in the Big Ten and tied for fourth in the country.
- Former Hawkeye Marshal Yanda (Baltimore OL) is a six-time Pro-Bowler (2011-16) and was named NFL All-Pro in 2012, 2013, 2014, 2015, and 2016.
- In NFL 2011 regular season statistics, former Hawkeye linebackers Chad Greenway (Minnesota) and Pat Angerer (Indianapolis) finished third and fourth, respectively, in tackles. Greenway was named to the Pro Bowl in 2012 and 2013.
- Three former Hawkeyes were involved in the 2012 Super Bowl. DB Tyler Sash played for the Super Bowl champion New York Giants, while LB Jeff Tarpinian was on the injured reserve roster of the New England Patriots. Former Iowa center Brian Ferentz, now is his sixth year on staff and first as Iowa's offensive coordinator, was New England's tight ends coach.
- Former Iowa DB Sean Considine and OL Marshal Yanda won Super Bowl rings with the 2012 Baltimore Ravens in the 2013 Super Bowl.
- Former Iowa LB James Morris (injured reserve) earned a Super Bowl ring with the New England Patriots in 2015. Former TE Tony Moeaki played for the Seattle Seahawks in the same game.
- Former center James Ferentz was a member of the 2016 Super Bowl champion Denver Broncos.
- Former DT Jonathan Babineaux played for the Atlanta Falcons in Super Bowl LI. Former DE Adrian Clayborn and former DB Charles Godfrey were on the Atlanta injured reserve roster.
- Former OL Cole Croston was on the New England Patriots roster in Super Bowl LII. Former C James Ferentz and WR Riley McCarron were on the Patriots practice squad.
- Entering the 2018 season, every lowa senior starting tight end (12) under Kirk Ferentz has been drafted in the NFL or made an NFL team. The NFL has employed 14 lowa tight ends since 1999 (9 drafted/5 free agents).
- All 11 members of Iowa's starting defensive unit in 2008 were either drafted or signed to NFL free agent contracts following the draft.

#### HAWK TALK WITH KIRK FERENTZ

Head Coach Kirk Ferentz is featured on "Hawk Talk with Kirk Ferentz" each week during the regular season. The radio call-in show is hosted by Gary Dolphin, the play-by-play voice of the Iowa Hawkeyes. The show airs live each Wednesday at 6:30 p.m. from Carlos O'Kelly's in Iowa City. The first show is Aug. 29.



# 2018 HONORS

#### A.J. Epenesa

Big Ten Co-Defensive Player of the Week vs. Iowa State Big Ten Defensive Player of the Week vs. Iowa State by College Sports Madness

Polynesian College Player of the Year Award Watch List Preseason fourth-team All-Big Ten by Athlon Sports

#### **Noah Fant**

Walter Camp Player of the Year Preseason Watch List Mackey Award Preseason Watch List Big Ten Conference Preseason Watch List Preseason first-team All-America by Associated Press Preseason first-team All-America by ESPN.com Preseason first-team All-America by NFLDraftScout.com Preseason first-team All-America by Sporting News Preseason first-team All-America by Athlon Sports Preseason first-team All-Big Ten by NFLDraftScout.com

#### **Parker Hesse**

Named to preseason Allstate AFCA Good Works Team Preseason fourth-team All-Big Ten by Athlon Sports

T.J. Hockenson Mackey Award Preseason Watch List

## **Anthony Nelson**

Ted Hendricks Award Preseason Watch List Nagurski Trophy Preseason Watch List Bednarik Trophy Preseason Watch List Lott IMPACT Trophy preseason Watch List Preseason second-team All-Big Ten by Athlon Sports

#### **Miguel Recinos**

Preseason third-team All-Big Ten by Athlon Sports

#### **Keegan Render**

Rimington Trophy Preseason Watch List Preseason third-team All-Big Ten by Athlon Sports

#### **Nate Stanley**

Manning Award Preseason Watch List Maxwell Award Preseason Watch List

## FIND THE NFL-ER

The Hawkeyes have had NFL talent on their offensive line in each of Kirk Ferentz's 19 completed seasons. Seventeen Iowa offensive linemen have been selected in the NFL Draft, including four in the first round. Former Hawkeye linemen under Ferentz have combined for nine Pro Bowl appearances. Below is a list of players, by year, that played on the Hawkeyes' offensive line prior to joining the NFL.

Year	Player N	IFL Service	Year	Player N	IFL Service
1999	Bruce Nelson	2003-05	2008	Bryan Bulaga	2010-pr.
1999	Eric Steinbach	2003-11	2008	Kyle Calloway	2010
2000	Sam Aiello	2004	2008	Seth Olsen	2009-12
2000	Robert Gallery	2004-11	2008	Julian Vanderve	elde2011-16
2000	Bruce Nelson	2003-05	2009	Bryan Bulaga	2010-pr.
2000	David Porter	2003-04	2009	Kyle Calloway	2010
2000	Eric Steinbach	2003-11	2009	Adam Gettis	2012-pr.
2001	Robert Gallery	2004-11	2009	Riley Reiff	2012-pr.
2001	Bruce Nelson	2003-05	2009	Julian Vanderve	elde2011-16
2001	David Porter	2003-04	2010	James Ferentz	2014-pr.
2001	Eric Steinbach	2003-11	2010	Adam Gettis	2012-pr.
2002	Robert Gallery	2004-11		Riley Reiff	2012-pr.
2002	Bruce Nelson	2003-05	2010	Julian Vanderve	elde2011-16
2002	David Porter	2003-04	2010	Markus Zusevic	s 2012-13
2002	Eric Steinbach	2003-11	2011	James Ferentz	2014-pr.
2003	Sam Aiello	2004	2011	Adam Gettis	2012-pr.
2003	Brian Ferentz	2007		Riley Reiff	2012-pr.
2003	Roberty Gallery	2004-11	2011	Brandon Scherf	f 2015-pr.
2003	Mike Jones	2007-08	2011	Matt Tobin	2013-pr.
	Pete McMahon	2005-06	2011	Markus Zusevic	s 2012-13
	Eric Rothwell	2004	2012	Connor Boffeli	2014-15
2004	Mike Elgin	2007-08	-	James Ferentz	2014-pr.
2004	Brian Ferentz	2007	2012	Austin Blythe	2016-pr.
2004	Mike Jones	2007-08	2012	Andrew Donna	
2004	Pete McMahon	2005-06	2012	Brandon Scherf	f 2015-pr.
2005	Mike Elgin	2007-08		Matt Tobin	2013-pr.
2005	Brian Ferentz	2007	2013	Austin Blythe	2016-pr.
	Mike Jones	2007-08		Connor Boffeli	2014-15
	Seth Olsen	2009-12		Brandon Scherf	
	Marshal Yanda	2007-pr.		Austin Blythe	2016-pr.
2006	- 0	2007-08	-	Andrew Donna	1-
	Mike Jones	2007-08		Brandon Scherf	I
	Seth Olsen	2009-12	1	Austin Blythe	2016-pr.
	Marshal Yanda	2007-pr.		Cole Croston	2017-pr.
2007	1	2010-pr.		James Daniels	2018-pr.
2007	1 1	2010		Cole Croston	2017-pr.
2007		2009-12		James Daniels	2018-pr.
2007				James Daniels	2018-pr.
2008	Rob Bruggemar	1 2009-11	2017	Ike Boettger	2018-pr.



#### **INSTANT REPLAY**

Listed below are all the plays that have been reviewed in an Iowa game in 2018.

#### Game (Rvs) Reviewed Play (Confirmed/Reversed)

- NIU (2)
   NIU first-down reception (confirmed) Non-NIU safety (reversed)

   ISU (4)
   Iowa fumble (reversed) ISU short of line to gain (confirmed)
- Iowa short of line to gain (overruled) ISU lost fumble (confirmed)
- UNI (1) Iowa incomplete pass (confirmed)
- WIS (2) Iowa short of line to gain (confirmed) Iowa player down by contact (reversed)

# 2018 BIG TEN COACHES TELECONFERENCE

The Big Ten coaches teleconferences are held each Tuesday beginning Aug. 28, with the final weekly call scheduled for Nov. 20. Media wishing to participate in the teleconference can contact the Big Ten Office at 866-392-7674 to obtain the call-in information. All times listed below are central time:

te

11:00	Chris Ash, Rutgers
11:08	Jim Harbaugh, Michigan
11:16	Paul Chryst, Wisconsin
11:24	Scott Frost, Nebraska
11:32	Mark Dantonio, Michigan Stat
11:40	Kirk Ferentz, Iowa
11:48	P.J. Fleck, Minnesota
11:56	Pat Fitzgerald, Northwestern
12:04	Lovie Smith, Illinois
12:12	DJ Durkin, Maryland
12:20	Jeff Brohm, Purdue
12:28	James Franklin, Penn State
12:36	Urban Meyer, Ohio State
12:44	Tom Allen, Indiana

#### IOWA FOOTBALL TICKET ACCESS UPDATE

The University of Iowa announced Oct. 1 a mobile ticketing update as a part of the ongoing effort to enhance the in-venue fan experience. Iowa fans can now download tickets to Apple Wallet, allowing for mobile access to purchased tickets for home events in the sports of football, volleyball, men's and women's basketball, wrestling, and men's and women's gymnastics.

Fans will be able to have their tickets scanned at either Kinnick Stadium or Carver-Hawkeye Arena on their Apple iPhone or Watch. The back of the mobile ticket will have new interactive capabilities, including a clickable venue address to receive driving or walking directions. It will also include clickable telephone numbers to contact the box office with just one tap.

"As we have watched our online numbers, they show 67 percent of all users of hawkeyesports.com use Apple devices and 61 percent viewed content and purchased tickets on mobile phones or tablets in the last year," said Charlie Taylor, associate athletics director, strategic communications and marketing. "The usage of the Fight for Iowa mobile pass is in the 90 percent range each of the first four football games this season. While we will continue to provide traditional paper tickets, these indicators show Hawkeye fans initial movement to a mobile experience. It is our goal to deliver content, ticketing, or in-venue entertainment on platforms our fans are using. The Apple Wallet activation is another innovation to provide an easy and fun experience for fans attending our games."

Iowa also announced that it is quickly approaching the fourth football sellout of the season, as approximately 1,000 tickets remaining for the Homecoming contest on Saturday, Oct. 20 (Maryland, 11 a.m.). Plenty of tickets remain for the final two home games against Northwestern (Nov. 10, TBA) and Nebraska (Nov. 23, 11 a.m.).

Hawkeye fans are also warned to beware of purchasing counterfeit tickets for any of the three remaining home football games. Iowa tickets should only be purchased through the UI Athletics Ticket Office, hawkeyesports.com, or Stubhub, the official ticket partner for UI athletics. Several fans purchased counterfeit tickets to the Wisconsin at Iowa contest via Craigslist. Fans who purchase fraudulent tickets should report it to the police jurisdiction in which the sale occurred.





			Overall	Conference		
Date	Opponent	Score	Record	Record	Time	Attend
Sept. 1	Northern Illinois	W, 33-7	1-0	0-0	3:11	67,510
Sept. 8	\$ Iowa State	W, 13-3	2-0	0-0	3:12	69,250
Sept. 15	Northern Iowa	W, 38-14	3-0	0-0	3:06	69,250
Sept. 22	* #18/16 Wisconsin	L, 17-28	3-1	0-1	3:15	69,250
Oct. 6	*at Minnesota					
Oct. 13	*at Indiana					
Oct. 20	*Maryland					
Oct. 27	*at Penn State					
Nov. 3	*at Purdue					
Nov. 10	*Northwestern					
Nov. 17	*at Illinois					
Nov. 23	*Nebraska					

\* -- Big Ten Conference game

\$ Iowa Corn Cy-Hawk Series

# **ALL PURPOSE YARDS**

All Purpose	g	rush	rcv	pr	kr	ir	total	avg/g
Young,Toren	4	268	2	0	0	0	270	67.5
Hockenson, T.J.	4	0	238	0	0	0	238	59.5
Sargent,Mekhi	4	151	55	0	0	0	206	51.5
Smith-Marsette	3	25	131	0	27	0	183	61.0
Fant,Noah	4	0	169	0	0	0	169	42.2
Kelly-Martin,I.	2	134	7	0	0	0	141	70.5
Easley,Nick	4	9	132	0	0	0	141	35.2
Groeneweg,Kyle	4	14	5	76	19	0	114	28.5
Smith,Brandon	4	0	78	0	0	0	78	19.5
Ross,Brady	4	15	25	0	0	0	40	10.0
Geil,Henry	2	37	0	0	0	0	37	18.5
Wieting,Nate	4	0	30	0	0	0	30	7.5
Ojemudia,M.	4	0	0	0	0	29	29	7.2
Tracy, Tyrone	1	0	22	0	0	0	22	22.0
Cooper,Max	4	0	15	0	0	0	15	3.8
Ragaini,Nico	2	0	7	0	0	0	7	3.5
Mansell,Peyton	2	7	0	0	0	0	7	3.5
Stanley,Nate	4	12	-13	0	0	0	-1	-0.2
Hooker, Amani	4	0	0	0	0	-3	-3	-0.8
Team	1	-3	0	0	0	0	-3	-3.0
Total	4	669	903	76	46	26	1720	430.0
Opponents	4	336	706	20	115	22	1199	299.8





# IOWA HAWKEYE FOOTBALL IOWA Overall Team Statistics (as of Sep 22, 2018) All games



Team Statistics	IOWA	OPP
SCORING	101	52
Points Per Game	25.2	13.0
Points Off Turnovers	14	21
FIRST DOWNS	78	59
Rushing	31	25
Passing	39	30
Penalty	8	4
RUSHING YARDAGE	669	336
Yards gained rushing	725	469
Yards lost rushing	56	133
8		133
Rushing Attempts	165	
Average Per Rush	4.1	2.7
Average Per Game	167.2	84.0
TDs Rushing	7	1
PASSING YARDAGE	903	706
Comp-Att-Int	68-107-4	72-117-2
Average Per Pass	8.4	6.0
Average Per Catch	13.3	9.8
Average Per Game	225.8	176.5
TDs Passing	5	6
TOTAL OFFENSE	1572	1042
Total Plays	272	243
Average Per Play	5.8	4.3
Average Per Game	393.0	260.5
KICK RETURNS: #-Yards	2-46	6-115
PUNT RETURNS: #-Yards	11-76	3-20
INT RETURNS: #-Yards	2-26	4-22
KICK RETURN AVERAGE	23.0	19.2
PUNT RETURN AVERAGE	6.9	6.7
INT RETURN AVERAGE	13.0	5.5
FUMBLES-LOST	4-2	5-3
PENALTIES-Yards	25-214	25-233
Average Per Game	53.5	58.2
PUNTS-Yards	15-593	26-1042
	39.5	40.1
Average Per Punt		
Net punt average	38.2	37.2
KICKOFFS-Yards	21-1343	13-803
Average Per Kick	64.0	61.8
Net kick average	41.8	39.0
TIME OF POSSESSION/Game	31:55	28:05
3RD-DOWN Conversions	26/59	20/54
3rd-Down Pct	44%	37%
4TH-DOWN Conversions	4/7	0/3
4th-Down Pct	57%	0%
SACKS BY-Yards	13-100	4-28
MISC YARDS	0	0
TOUCHDOWNS SCORED	12	7
FIELD GOALS-ATTEMPTS	5-8	1-4
ON-SIDE KICKS	0-0	0-0
RED-ZONE SCORES	(15-18) 83%	(7-8) 88%
RED-ZONE TOUCHDOWNS	(12-18) 67%	(6-8) 75%
PAT-ATTEMPTS	(12-12) 100%	(7-7) 100%
ATTENDANCE	275260	0
Games/Avg Per Game	4/68815	0/0
Neutral Site Games	+/00013	0/0
		0/0
Score by Quarters 1st 2nd 3rd 4th OT To	otal	

Score by Quarters	1st	2nd	3rd	4th	от	Total
IOWA	7	27	44	23	0	101
Opponents	3	7	7	35	0	52



# **IOWA HAWKEYE FOOTBALL** IOWA Overall Individual Statistics (as of Sep 22, 2018) All games



Rushing	gp	att	gain	loss	net	avg	td	lg	avg	
Young,Toren	4	49	272	4	268	5.5	2	40	67	.0
Sargent,Mekhi	4	44	162	11	151	3.4	3	11	37	.8
Kelly-Martin,I.	2	30	141	7	134	4.5	1	19	67	.0
Geil,Henry	2	15	40	3	37	2.5	0	7	18	.5
Smith-Marsette	3	2	25	0	25	12.5	0	20	8	.3
Ross,Brady	4	5	15	0	15	3.0	0	4	3	.8
Groeneweg,Kyle	4	2	14	0	14	7.0	0	11	3	.5
Stanley, Nate	4	13	33	21	12	0.9	0	11	3	.0
Easley, Nick	4	1	9	0	9	9.0	0	9	2	.2
Mansell, Peyton	2	3	14	7	7	2.3	1	13	3	.5
Team	1	1	0	3	-3	-3.0	0	0	-3	.0
Total	4	165	725	56	669	4.1	7	40	167	.2
Opponents	4	126	469	133	336	2.7	1	33	84	.0
Passing	gp	effic	com	p-att-int	t p	ct	yds	td	lg	avg/g
Stanley, Nate	4	142.13	64	-102-3	62	.7	839	5	48	209.8
Mansell, Peyton	2	147.52	2 4	4-5-1	80	.0	64	0	30	32.0
Total	4	142.39	68	-107-4	63	.6	903	5	48	225.8
Opponents	4	125.73	72	-117-2	61	.5	706	6	40	176.5
Receiving	gp	no.	yds	avg	td	lg	avg	/g		
Hockenson, T.J.	4	15	238	15.9	0	46	59			
Fant,Noah	4	15	169	11.3	4	43	42	.2		
Easley,Nick	4	12	132	11.0	1	23	33	.0		
Smith-Marsette	3	7	131	18.7	0	45	43	.7		
Smith,Brandon	4	5	78	15.6	0	30	19	.5		
Ross,Brady	4	3	25	8.3	0	11	6	.2		
Cooper,Max	4	3	15	5.0	0	7	3	.8		
Sargent,Mekhi	4	2	55	27.5	0	48	13	.8		
Wieting, Nate	4	1	30	30.0	0	30	7	.5		
Tracy, Tyrone	1	1	22	22.0	0	22	22	.0		
Kelly-Martin,I.	-	1	7	7.0	0	7	3	.5		
ittery marting is	2	1	7	7.0	0					
Ragaini,Nico	2 2	1	7	7.0	0	7	3	.5		
Ragaini,Nico Groeneweg,Kyle	2	1	7	7.0	0	7	1	.5		
Ragaini,Nico Groeneweg,Kyle Young,Toren	2 4	1 1	7 5	7.0 5.0	0 0	7 5	1 0	.5 .2 .5		
Ragaini,Nico Groeneweg,Kyle	2 4 4	1 1 1	7 5 2	7.0 5.0 2.0	0 0 0	7 5 2	1 0	.5 .2 .5 . <u>2</u>		
Ragaini,Nico Groeneweg,Kyle Young,Toren Stanley,Nate	2 4 4 4	1 1 1 0	7 5 2 -13	7.0 5.0 2.0 0.0	0 0 0 0	7 5 2 0	1 0 -3	.5 .2 .5 . <u>2</u> .8		

Punt Returns	no.	yds	avg	td	lg
Groeneweg,Kyle	10	76	7.6	0	23
Beyer, Shaun	1	0	0.0	0	0
Total	11	76	6.9	0	23
Opponents	3	20	6.7	0	5
Interceptions	no.	yds	avg	td	lg
Ojemudia,M.	1	29	29.0	0	29
Hooker, Amani	1	-3	-3.0	0	0
Total	2	26	13.0	0	29
Opponents	4	22	5.5	0	11
Kick Returns	no.	yds	avg	td	lg
	<b>no</b> . 1	<b>yds</b> 27	<b>avg</b> 27.0	td 0	<b>lg</b> 27
Kick Returns	-				
Kick Returns Smith-Marsette	1	27 19	27.0	0	27
Kick Returns Smith-Marsette Groeneweg,Kyle	1 1	27 19 46	27.0 19.0	0 0	27 19
Kick Returns Smith-Marsette Groeneweg,Kyle Total	1 1 2	27 19 46	27.0 19.0 23.0	0 0 0	27 19 27
Kick Returns Smith-Marsette Groeneweg,Kyle Total	1 1 2	27 19 46	27.0 19.0 23.0	0 0 0	27 19 27 24
Kick Returns Smith-Marsette Groeneweg,Kyle Total Opponents	1 1 2 6	27 19 46 115	27.0 19.0 23.0 19.2	0 0 0 0	27 19 27 24 <b>Ig</b> 7
Kick Returns Smith-Marsette Groeneweg,Kyle Total Opponents Fumble Returns	1 1 2 6 no.	27 19 46 115 yds	27.0 19.0 23.0 19.2 avg	0 0 0 0 td	27 19 27 24 Ig
Kick Returns Smith-Marsette Groeneweg,Kyle Total Opponents Fumble Returns Golston,C	1 1 2 6 <b>no.</b>	27 19 46 115 yds 7	27.0 19.0 23.0 19.2 <b>avg</b> 7.0	0 0 0 0 td	27 19 27 24 <b>Ig</b> 7



# IOWA HAWKEYE FOOTBALL IOWA Overall Individual Statistics (as of Sep 22, 2018) All games



				PAT			
Scoring	td	fg	kick	rush	rcv pass	dxp sa	<u>f pts</u>
Recinos,Miguel	-	5-8	12-12	-		-	- 27
Fant,Noah	4	-	-	-		-	- 24
Sargent,Mekhi	3	-	-	-		-	- 18
Young, Toren	2	-	-	-		-	- 12
Easley,Nick	1	-	-	-		-	- 6
Mansell, Peyton	1	-	-	-		-	- 6
Kelly-Martin, I.	1	-	-	-		-	- 6
Hooker, Amani	-	-	-	-		- '	1 2
Total	12	5-8	12-12	-		- '	1 101
Opponents	7	1-4	7-7	-		-	- 52

Total Offense	g	plays	rush	pass	total	avg/g
Stanley,Nate	4	115	12	839	851	212.8
Young, Toren	4	49	268	0	268	67.0
Sargent, Mekhi	4	44	151	0	151	37.8
Kelly-Martin,I.	2	30	134	0	134	67.0
Mansell, Peyton	2	8	7	64	71	35.5
Geil,Henry	2	15	37	0	37	18.5
Smith-Marsette	3	2	25	0	25	8.3
Ross,Brady	4	5	15	0	15	3.8
Groeneweg,Kyle	4	2	14	0	14	3.5
Easley,Nick	4	1	9	0	9	2.2
Team	1	1	-3	0	-3	-3.0
Total	4	272	669	903	1572	393.0
Opponents	4	243	336	706	1042	260.5

Field Goals	fg	pct. 01-19	20-29	30-39	40-49	50-99	lg blk	Punting	no.	yds	avg	lg	tb	fc	i20 5	50+	blk
Recinos,Miguel	5-8	62.5 0-0	1-1	2-4	2-2	0-1	48 1	Rastetter,C.	13	568	43.7	69	0	4	6	4	1
								Team	1	0	0.0	0	0	0	0	0	0
FG Sequence	IOWA			Орро	nents			Stanley, Nate	1	25	25.0	25	0	0	1	0	0
NIU	(33)			33,49				Total	15	593	39.5	69	0	4	7	4	1
ISU	38,(31)	),(48),50		(23)				Opponents	26	1042	40.1	58	0	6	10	5	0
Northern Iowa	30,(42)	)		45													
Wisconsin	(24)			-				Kickoffs	no.	yds	avg	tb	ob	retr	n n	et y	dln

Numbers in (parentheses) indicate field goal was made.

15	593	39.5	69	0	4	7	4 1
26	1042	40.1	58	0	6	10	50
no.	yds	avg	tb	ob	retn	net	ydIn
21	1343	64.0	14	1			
21	1343	64.0	14	1	19.2	41.8	23
13	803	61.8	10	1	23.0	39.0	26
	26 no. 21 21	26 1042 no. yds 21 1343 21 1343	no.         yds         avg           21         1343         64.0           21         1343         64.0	26         1042         40.1         58           no.         yds         avg         tb           21         1343         64.0         14           21         1343         64.0         14	26         1042         40.1         58         0           no.         yds         avg         tb         ob           21         1343         64.0         14         1           21         1343         64.0         14         1	26         1042         40.1         58         0         6           no.         yds         avg         tb         ob         retn           21         1343         64.0         14         1           21         1343         64.0         14         1	15       593       39.5       69       0       4       7         26       1042       40.1       58       0       6       10         no.       yds       avg       tb       ob       retn       net         21       1343       64.0       14       1       1         21       1343       64.0       14       1       19.2       41.8         13       803       61.8       10       1       23.0       39.0



# IOWA HAWKEYE FOOTBALL IOWA Overall Defensive Statistics (as of Sep 22, 2018) All games



			Та	ckles		Sacks	Pass	defens	e	Fumble	5	blkd	
# Defensive Leaders	gp	ua	а	tot	tfl/yds	no-yds	int-yds	brup	qbh	rcv-yds	ff	kick	saf
48 Hockaday, Jack	4	5	23	28	1.0-1			1					
34 Welch, Kristian	3	14	12	26	1.0-15	1.0-15				1-0	1		
27 Hooker, Amani	4	7	18	25	1.0-1		13	2					1
49 Niemann, Nick	4	10	12	22	2.5-17	1.0-9							
30 Gervase, Jake	4	9	11	20				1			1		
11 Ojemudia,M.	4	9	10	19	0.5-2		1-29	1					
8 Hankins, Matt	4	10	8	18				1					
40 Hesse, Parker	4	4	13	17	2.0-13	2.0-13		1	1				
32 Colbert, Djimon	4	5	8	13									
98 Nelson, Anthony	4	4	9	13	2.0-21	2.0-21			1				
94 Epenesa, A.J.	4	5	8	13	4.0-24	4.0-24		1	4		2		
96 Nelson,Matt	4	4	5	9	1.0-9	1.0-9		1					
57 Golston,C	4	5	4	9	1.0-3				1	2-7			
52 Jones, Amani	4	6	3	9									
95 Lattimore,C.	3	3	3	6	1.0-5	1.0-5							
1C Milani, John	4	2	2	4									
90 Brincks,Sam	4	1	3	4					1				
20 Brents, Julius	4	2	2	4									
91 Reiff, Brady	2	1	1	2	1.0-4	1.0-4							
9 Stone,Geno	4	1	1	2				1					
53 Jansen,Garret	4		2	2									
4A Turner, Josh	4	2		2									
50 Subbert,J.	4	1		1									
19 Cooper,Max	4	1		1									
2 Mansell, Peyton	2	1		1									
33 Moss, Riley	4	1		1									
26 Merriweather,K.	2	1		1								•	<u> </u>
Total	4	114	158	272	18-115	13-100	2-26	10	8	3-7	4		1
Opponents	4	174	108	282	16-53	4-28	4-22	10	5	2-0	3	2	



# IOWA HAWKEYE FOOTBALL IOWA Red-Zone Results (as of Sep 22, 2018) All games



# IOWA Inside Opponent Red-Zone

				Times	Times	Total		Rush	Pass	FGs		Failed	to sco	re inside	RZ	
Date	Opponent		Score	In RZ	Scored	Pts	TDs	TDs	TDs	Made	FGA	Down	Int	Fumb	Half	Game
Sep 01, 2018	NIU	W	33-7	5	5	31	4	3	1	1	0	0	0	0	0	0
Sep 08, 2018	ISU	W	13-3	3	2	10	1	1	0	1	1	0	0	0	0	0
Sep 15, 2018	NORTHERN IOWA	W	38-14	6	5	35	5	3	2	0	1	0	0	0	0	0
Sep 22, 2018	WISCONSIN	L	17-28	4	3	17	2	0	2	1	0	1	0	0	0	0
	Totals			18	15	93	12	7	5	3	2	1	0	0	0	0
	15 of 18 (83.3%)															

# Opponents Inside IOWA Red-Zone

				Times	Times	Total		Rush	Pass	FGs		Failed	to sco	re inside	RZ	
Date	Opponent		Score	In RZ	Scored	Pts	TDs	TDs	TDs	Made	FGA	Down	Int	Fumb	Half	Game
Sep 01, 2018	NIU	W	33-7	2	1	7	1	0	1	0	1	0	0	0	0	0
Sep 08, 2018	ISU	W	13-3	1	1	3	0	0	0	1	0	0	0	0	0	0
Sep 15, 2018	NORTHERN IOWA	W	38-14	2	2	14	2	0	2	0	0	0	0	0	0	0
Sep 22, 2018	WISCONSIN	L	17-28	3	3	21	3	0	3	0	0	0	0	0	0	0
	Totals			8	7	45	6	0	6	1	1	0	0	0	0	0
	7 of 8 (87.5%)															

# IOWA HAWKEYE FOOTBALL IOWA Combined Team Statistics (as of Sep 24, 2018) Conference games

<b>Date</b> * Sep 22, 2018	<b>Opponent</b> WISCONSIN		<b>Score</b> L 17-28	<b>Att.</b> 69250
Rushing Kelly-Martin,I. Young,Toren Smith-Marsette Sargent,Mekhi Groeneweg,Kyle Ross,Brady Stanley,Nate Total Opponents	gp         att           1         14           1         6           1         1           1         6           1         1           1         2           1         31           1         44	gain         loss           79         7           36         2           20         0           17         3           3         0           2         0           160         12           230         20	net         avg         td           72         5.1         0           34         5.7         0           20         20.0         0           14         2.3         0           3         3.0         0           2         1.0         0           14         4.8         0           210         4.8         1	lg         avg/g           19         72.0           10         34.0           20         20.0           5         14.0           3         3.0           2         2.0           20         148.0           33         210.0
<b>Passing</b> Stanley,Nate Total Opponents	<b>gp effic</b> 1 174.37 1 174.37 1 200.55	14-23-1 14-23-1	pctyds60.925660.925677.3205	td         lg         avg/g           2         46         256.0           2         46         256.0           3         33         205.0
Receiving Hockenson, T.J. Smith-Marsette Fant, Noah Smith, Brandon Easley, Nick Ross, Brady Kelly-Martin, I. Sargent, Mekhi Total Opponents	gp         no.           1         3           1         3           1         2           1         1           1         1           1         1           1         1           1         1           1         1           1         1           1         1           1         1           1         1           1         1           1         1           1         14           1         17	ydsavg12541.75819.3299.72412.01414.01111.077.010.025618.320512.1		i.ō i.0 i.0 i.0 i.0 i.0 i.0 i.0
Field Goals Recinos,Miguel	<b>fg po</b> 1-1 100		0-0 0-0	9 50-99 lg blk 0-0 24 0
Scoring Fant, Noah Recinos, Miguel Total Opponents Score by Quarte IOWA Opponents	td fg 2 - - 1-1 2 1-1 4 - rs 1st 0 0		PAT sh rcv pass    4th OT Te 0 0 14 0	dxp saf pts 12 5 17 - 28 otal 17 28
Opponents	U	1 1	14 U	20

<b>Sco</b> i 17-2		<b>Att</b> 69250		<b>Record:</b> All games Conference	2	(	<b>verall</b> 0-1 0-1	0	• <b>me</b> -1 -1	<b>Aw</b> 0. 0.			<b>eutral</b> 0-0 0-0
	d lg	avg		Non-Confe			D-0		-0	0-			0-0
5.1 5.7 0.0 2.3 3.0 3.0 1.0 4.8	$\begin{array}{cccccccc} 0 & 19 \\ 0 & 10 \\ 0 & 20 \\ 0 & 5 \\ 0 & 3 \\ 0 & 3 \\ 0 & 2 \\ 0 & 20 \\ 1 & 33 \end{array}$	72 34 20 14 3 2 148 210	0 0 0 0 0 0 0 0 0 0	Rushing Average	WNS YARDAGI Attempts	E				IOWA 19 5 11 3 148 31 4.8 148.0			<b>OPP</b> 19 11 8 0 210 44 4.8 210.0
t yd 25 25 25 20 1g a	62 62	<b>Ig</b> 46 46 33	avg/g 256.0 256.0 205.0	TDs Rus PASSING Comp-At Average Average	ning YARDAGE I-Int	=			1	0 256 4-23-1 11.1 18.3 256.0		17	1 205 7-22-0 9.3 12.1 205.0
46 1 13 20 14 22 11 7 0 46 2	25.0 58.0 29.0 24.0 14.0 11.0 7.0 1.0 56.0 05.0			TDs Pass TOTAL OF Average KICK RET PUNT RETU FUMBLES PENALTIE PUNTS-A	sing FENSE Per Play Per Game URNS: #-Y FURNS: #-Ya RNS: #-Yards S-Yards	Yarc irds	ls	2		2 404 7.5 404.0 1-19 3-35 0-0 2-2 1-5 3-38.0 24:47			3 415 6.3 415.0 2-42 1-5 1-0 0-0 8-68 7-37.1 35:13
	- <b>49 50</b> - -0 0-	-	<b>lg blk</b> 24 0	3RD-DOW 4TH-DOW						5/11 0/1			7/14 0/0
	e dyn	cof	nte	Interception	IS		no.	yds	avg	td	lg		
cv pas  	s dxp - -	- - -	pts 12 5 17	<b>Punting</b> Rastetter,C	2.		<b>no.</b> 3	<b>yds a</b> 114 38	<b>vg lg</b> 3.0 46		fc i 2	20 50+ 2 (	
от О О	- <u>Total</u> 17 28	-	28	Punt Return Groenewee Beyer,Sha Total Opponents	g,Kyle un		no. 2 1 3 1	yds 35 0 35 5	avg 17.5 0.0 11.7 5.0	<b>td</b> 0 0 0 0	lg 23 0 23 5		
				Kick Return Groeneweg Total Opponents	g,Kyle		no. 1 2	<b>yds</b> 19 19 42	<b>avg</b> 19.0 19.0 21.0	<b>td</b> 0 0	lg 19 19 22		
				All Purpose Hockensor Kelly-Marti Smith-Mars Groeneweg Young,Toro Total Opponents	n,T.J. n,I. sette g,Kyle en	1 1 1 1 1	rush 0 72 20 34 148 210	rcv 125 7 58 0 0 256 205	pr 0 0 35 0 35 5	kr 0 0 19 0 19 42	ir 0 0 0 0 0 0		avg/g 125.0 79.0 78.0 57.0 34.0 458.0 462.0
				Total Offen Stanley,Na Kelly-Marti Young,Toro Smith-Mars Sargent,Me	te n,I. en sette		<b>g</b> 1 1 1 1	plays 25 14 6 1 6	<b>rush</b> 2 72 34 20 14	<b>pass</b> 256 0 0 0 0		58 25 72 7 34 3 20 2	<b>/g/g</b> (8.0) (2.0) (4.0) (0.0) (4.0)
Tackles				Total Opponents			1 1	54 66	148 210	256 205		)4 40 15 41	

				Та	ckles		Sacks	Pass d	lefense		Fumbles		blkd	
##	Defensive Leaders	gp	ua	а	tot	tfl/yds	no-yds	int-yds	brup	qbh	rcv-yds	ff	kick	saf
27	Hooker,Amani	1	2	9	11				1					
49	Niemann,Nick	1	3	7	10	0.5-2								
48	Hockaday,Jack	1	1	8	9									
30	Gervase, Jake	1	4	4	8									
34	Welch,Kristian	1	3	4	7									
	Total	1	31	56	87	3-20	1-13		2	1				
	Opponents	1	35	20	55	4-12	0-0	1-0	3		2-0	1		

# IOWA HAWKEYE FOOTBALL IOWA Overall Defensive Statistics (as of Sep 24, 2018) Conference games

				Та	ckles		Sacks	Pass	defens	e	Fumbles		blkd	
#	Defensive Leaders	gp	ua	а	tot	tfl/yds	no-yds	int-yds	brup	qbh	rcv-yds	ff	kick	saf
27	Hooker, Amani	1	2	9	11				1					
49	Niemann,Nick	1	3	7	10	0.5-2								
48	Hockaday,Jack	1	1	8	9									
30	Gervase, Jake	1	4	4	8									
34	Welch,Kristian	1	3	4	7									
11	Ojemudia, M.	1	3	4	7	0.5-2								
98	Nelson, Anthony	1	2	5	7	1.0-13	1.0-13							
40	Hesse,Parker	1	2	5	7									
32	Colbert, Djimon	1	2	3	5									
20	Brents, Julius	1	2	2	4									
57	Golston,C	1	3		3	1.0-3								
52	Jones, Amani	1	1	1	2									
8	Hankins,Matt	1	1	1	2									
95	Lattimore,C.	1		1	1									
96	Nelson,Matt	1	1		1									
50	Subbert, J.	1	1		1									
94	Epenesa, A.J.	1		1	1					1				
90	Brincks,Sam	1		1	1									
9	Stone,Geno	1							1					
	Total	1	31	56	87	3-20	1-13		2	1				
	Opponents	1	35	20	55	4-12	0-0	1-0	3		2-0	1		

Game-By-Game Statistics

	Ι	OV	VA			TZ	<b>BA</b>	<b>[</b> _]	
31 Bowl Gam	es 11	Big Ten Cha	mpionships	27 Cor	sensus All-Ame	ricans 14	CFB Hall of F	ame Inde	uctees
		First	Rushing	Pass.	Passing	Total	Punts-	Fum	Pen.
Game	Score	Downs	Att-Net	Yards	ComAttInt	Offense	Avg.	Lost	Yds.
Northern Illinois	7	15	36-101	110	15-26-1	211	6-47.2	2-1	7-65
<u>at Iowa</u>	33	18	48-209	143	13-25-1	352	5-43.0	1-0	8-66
Iowa State	3	11	25-19	169	19-31-0	188	8-36.6	1-1	7-65
at Iowa	13	14	36-105	166	16-28-0	271	6-38.8	0-0	6-55
Northern Iowa	14	14	21-6	222	21-38-1	228	5-41.2	2-1	3-35
at Iowa	38	27	50-207	338	25-31-2	545	2-35.0	1-0	10-88
Wisconsin	28	19	44-210	205	17-22-0	415	7-37.1	0-0	8-68
at lowa	17	19	31-148	256	14-23-1	404	3-38.0	2-2	1-5



WA FOOTB

**11 Big Ten Championships** 

31 Bowl Games

27 Consensus All-Americans

84 (8 att.), Toren Young vs. Northern Illinois, 9/1/18

23 (28 att.), Nate Stanley vs. Northern Iowa, 9/15/18

309 (23-of-28), Nate Stanley vs. Northern Iowa, 9/15/18

28 (23 comp.), 2X, last Nate Stanley vs. Northern Iowa, 9/15/18

12, Noah Fant vs. Wisconsin, 9/22/18

21, Toren Young vs. Iowa State, 9/8/18

10, Nick Easley vs. Northern Iowa, 9/15/18

125, T.J. Hockenson vs. Wisconsin, 9/22/18

125, T.J. Hockenson vs. Wisconsin, 9/22/18

2, Miguel Recinos vs. Iowa State, 9/8/18

309, Nate Stanley vs. Northern Iowa, 9/15/18

5, Miguel Recinos vs. Northern Iowa, 9/15/18

11, 2X, last Amani Hooker vs. Wisconsin, 9/22/18

2.0, 2X, last A.J. Epenesa vs. Iowa State, 9/8/18

2, 2X, last A.J. Epenesa vs. Iowa State, 9/8/18

209 (48 att.) vs. Northern Illinois, 9/1/18

31 (25 comp.) vs. Northern Iowa, 9/15/18

25 (31 att.) vs. Northern Iowa, 9/15/18

38 vs. Northern Iowa, 9/15/18

50 vs. Northern Iowa, 9/15/18

338 vs. Northern Iowa, 9/15/18

545 vs. Northern Iowa, 9/15/18

81 vs. Northern Iowa, 9/15/18

27 vs. Northern Iowa, 9/15/18

21 vs. Northern Iowa, 9/15/18

110 vs. Northern Illinois, 9/1/18

188 vs. Iowa State, 9/8/18

56 vs. Iowa State, 9/8/18

11 vs. Iowa State, 9/8/18

6 (21 att.) vs. Northern Iowa, 9/15/18 22 (17 comp.) vs. Wisconsin, 9/22/18

15 (26 att.) vs. Northern Illinois, 9/1/18

3 vs. Iowa State, 9/8/18

42, Kyle Groeneweg vs. Northern Illinois, 9/1/18

27, Ihmir Smith-Marsette vs. Northern Illinois, 9/1/18

1, 2X, last Michael Ojemudia vs. Northern Iowa, 9/15/18

14 CFB Hall of Fame Inductees

# Individual

Points **Rushing Attempts** Yards Rushing Pass Attempts Pass Completions Yards Passing Receptions Yards Receiving Yards Total Offense All-Purpose Yards Yards Punt Returns Yards Kickoff Returns Field Goals Made Extra Points Interceptions Tackles Sacks TFL's

# Team Offense (Iowa highs)

Points Rushing Attempts Net Yards Rushing Pass Attempts Pass Completions Yards Passing Yards Total Offense Total Plays First Downs

# Team Defense (Opponents lows)

Points Rushing Attempts Net Yards Rushing Pass Attempts Pass Completions Yards Passing Yards Total Offense Total Plays First Downs

# **Longest Plays**

Scoring drive Non-scoring drive

Interception Return Fumble Return Punt Return Kickoff Return

Run Reception Field Goal

40	Toren Young vs. Northern Illinois, 9/1/18
48	Mekhi Sargent vs. Northern Iowa, 9/15/18
48	Miguel Recinos vs. Iowa State, 9/8/18
29	Michael Ojemudia vs. Northern Iowa, 9/15/18
7	Chauncey Golston vs. Iowa State, 9/8/18
23	Kyle Groeneweg vs. Wisconsin, 9/22/18
27	Ihmir Smith-Marsette vs. Northern Illinois, 9/1/18
92 (10 plays, 4:39)	vs. Northern Iowa, 9/15/18
80 (11 plays, 5:48)	vs. Wisconsin, 9/22/18





A kickoff was returned for a TD . . . by Iowa - - Jordan Cotton (92 yards), vs. Penn State, 10/21/12 by an opponent - - Will Likely (100 yards), Maryland, 10/31/15

A punt was returned for a TD... by lowa - - Riley McCarron (returned 55 yards on PR), at Illinois, 11/19/16 by lowa - - Paki O'Meara (returned 42 yards after block), vs. Eastern Illinois, 9/4/10 by an opponent - - Christian McCaffrey (63 yards), Stanford, 1/1/16 by an opponent - - Tremaine McCollum (returned six yards after block), Florida, 1/2/06

Two punts were returned for a TD ... by Iowa - - Kevonte Martin-Manley (83 and 63 yards), vs. Western Michigan, 9/21/13

A punt was blocked . . . by lowa - - Aaron Mends vs. Maryland, 10/31/15 by an opponent - - Jauan Wesley vs. Northern Illinois, 9/1/18

A punt was blocked and returned for a TD... by lowa -- Ben Niemann vs. Northwestern, 11/1/14 by an opponent -- Ryan Lewis (block), Pat Amara, Jr., return (TD) vs. Pittsburgh, 9/19/15

A field goal was blocked... by Iowa - - Anthony Nelson vs. Penn State, 9/23/17 by an opponent - - Rickey Neal vs. Northern Iowa, 9/15/18

An interception was returned for a TD . . . by Iowa - - Brandon Snyder (89 yards) vs. Illinois, 10/7/17 by an opponent - - Chauncey Gardner, Jr., (58 yards), vs. Florida, 1/2/17

Two interceptions were returned for a TD ... by Iowa (individual) - - Josh Jackson (43 yards, 52 yards) at Wisconsin, 11/11/17 by Iowa (team) -- Josey Jewell (34 yards), Bo Bower (88 yards) vs. North Texas, 9/26/15

A fumble was returned for a TD... by Iowa - - Christian Kirksey (52 yards), vs. Northern Illinois, 8/31/13 by an opponent - - Blake Dueitt (35 yards), vs. Ball State, 9/6/14

A blocked PAT attempt was returned for a score ... by lowa - - D.J. Johnson (99 yards), at Penn State, 9/28/02 by an opponent - - Jason Simmons (85 yards), at Ohio State, 11/2/91

A safety was scored . . . by Iowa - - Amani Hooker TFL on Jordan Nettles rush vs. Northern Illinois, 9/1/18 by an opponent - - Shareef Miller TFL on Akrum Wadley rush vs. Penn State, 9/23/17

A player rushed for over 200 yards . . . by lowa - - Akrum Wadley (26-204), at Northwestern, 10/17/15 by an opponent - - Saquon Barkley (28-211), Penn State, 9/23/17

Iowa had two 100 yard receivers... Keenan Davis (10-129), Marvin McNutt (8-112) vs. Pittsburgh, 9/17/11

A player passed for over 300 yards . . . by Iowa - - Nate Stanley (309), Northern Iowa, 9/15/18 by an opponent - - Jacob Park (347), Iowa State, 9/9/17

A player scored four TDs . . . by Iowa - - Akrum Wadley (4 rush), at Northwestern, 10/17/15 by an opponent - - Darnell Autry (3 rush, 1 rec.), Northwestern, 11/9/96

A team rushed for over 400 yards . . . by lowa - - vs. Tulsa (408 yards), 9/13/97 by an opponent - - Indiana (433 yards), 9/30/00

A team passed for over 400 yards ... by lowa - - vs. Indiana (426 yards), 10/23/99 by an opponent - - Purdue (458 yards), 10/15/16

A team gained over 600 yards of total offense . . . by lowa - - vs. Minnesota (613 yards), 11/19/05 by an opponent - - Wisconsin (604 yards), 11/13/99

A team scored over 50 points . . . by lowa - - at Nebraska (56 points), 11/24/17 by an opponent - - at Minnesota (51 points), 11/8/14

A team was held under 75 yards rushing . . . by Iowa - - vs. Northern Iowa (21-6), 9/15/18 by an opponent - - at Wisconsin (26-25 yards), 11/11/17

A team was held under 100 yards passing . . . by lowa - - at Nebraska (97 yards), 11/27/15 by an opponent - - vs. Boston College (99 yards), 12/27/17

A team was held at/under 200 yards of total offense . . . by Iowa - - vs. Iowa State (188 yards), 9/8/18 by an opponent - - vs. Boston College (200 yards), 12/27/17

lowa scored 3 or more non-offensive touchdowns . . . by lowa - - vs. Western Michigan (2 punts, 2 interceptions), 9/21/13

**Iowa recovered an onside kick . . .** by Iowa - - first quarter vs. Illinois, 10/7/17



# LARGEST MARGINS

# Iowa Victories

Opponent, Year	Score	Mar
Iowa Teachers, 1914	95-0	95
Coe, 1908	92-0	92
Iowa Wesleyan, 1890	91-0	91
Cornell, 1904		88
Cornell, 1913		76
Des Moines, 1905		72
Northwestern, 1913		72
Grinnell, 1904		69
Iowa Teachers, 1900	68-0	68
Northern Iowa, 1997	66-0	66
Northwestern, 1981	64-0	64
Cornell, 1920		63
Indiana, 1997		62
UTEP, 1986		62
Grinnell, 1900	63-2	61
Washington (Mo.), 1902.	61-0	61
Knox, 1922	61-0	61
Cornell, 1894	60-0	60
Indiana, 1913	60-0	60
North Dakota St., 1947		59
Illinois, 1985		59
Cornell, 1891	64-6	58
Illinois, 1899	58-0	58
Drake, 1985		58
Upper Iowa, 1900	57-0	57
Western Michigan, 2013.	59-3	56
Ball State, 2005	56-0	56
Coe, 1893	56-0	56
Purdue, 1922	56-0	56
Utah State, 1957	70-14	56
Minnesota, 2008	55-0	55
Ripon, 1928	61-6	55
lowa State, 1985	57-3	54
Northern Illinois, 1986	57-3	54
Cincinnati, 1990	63-10	53
Kansas State, 1959		53
Northwestern, 2002		52
Kent State, 2001		51
Minnesota, 1983	61-10	51
Northern Illinois, 1991		51
		51

# Iowa Defeats

Opponent, year	Score	Mar.
Michigan, 1902	0-107	107
Illinois, 1902	0-80	80
Minnesota, 1903	0-75	75
Minnesota, 1916		67
Ohio State, 1950	21-83	62
Denver A.C., 1893	0-58	58
Nebraska, 1980	0-57	57
Michigan, 1971	7-63	56
Michigan, 1970	0-55	55
USC, 1976	0-55	55
Kansas, 1895	0-54	54
Minnesota, 1936	0-52	52
Notre Dame, 1967	6-56	50
Illinois, 1973	0-50	50



# **OFFENSE**

<b>Opponent</b> Northern Illinois Iowa State UNI Wisconsin at Minnesota at Indiana Maryland at Penn State at Purdue Northwestern at Illinois Nebraska	WR Smith Smith Smith Smith	TE/WR Smith-Marsette Fant Easley Easley	<b>LT</b> Ferguson Jackson Jackson	LG Reynolds Reynolds Reynolds	C Render Render Render	RG Banwart Banwart Ferguson Ferguson	<b>RT</b> Levi Paulsen Wirfs Wirfs Wirfs	<b>QB</b> Stanley Stanley Stanley	RB Kelly-Martin Young Young Kelly-Martin	FB/TE Ross Wieting Fant Fant	TE Hockenson Hockenson Hockenson
Consec. Starts Career Starts	4 4	2 13	3 15	4 5	17 24	2 3	3 11	17 17	1 2	3 10	15 16
<b>DEFENSE</b>											
<b>Opponent</b> Northern Illinois Iowa State UNI Wisconsin at Minnesota at Indiana Maryland at Penn State at Purdue Northwestern at Illinois Nebraska	<b>RE</b> A. Nelsor A. Nelsor A. Nelsor A. Nelsor	n Brincks n Brincks	DT M. Nelson M. Nelson M. Nelson	LE Hesse Hesse Hesse	Niemann	MLB Jones Hockaday Hockaday	WLB Welch Welch Welch	<b>CB</b> Hankins Hankins Hankins	<b>CB</b> Ojemudia Ojemudia Ojemudia	Hooker Hooker	FS Gervase Gervase Gervase
Consec. Starts Career Starts	17 18	4 4	11 24	28 38	4 4	3 3	2 3	6 6	4 7	5 10	11 14

Offense Ca	reer Starts	Offensive Line	Cole Banwart (2) Dalton Ferguson (3)	Linebacker	Djimon Colbert (1) Jack Hockaday (3)
Quarterback	Nate Stanley (17)		Alaric Jackson (15) Levi Paulsen (3)		Amani Jones (1) Nick Niemann (4)
Wide Receiver	Nick Easley (13) Brandon Smith (4) Ihmir Smith-Marsette (4)		Keegan Render (24) Ross Reynolds (5)		Kristian Welch (3)
			Tristian Wirfs (11)	Defensive Back	Jake Gervase (14) Matt Hankins (6)
Running Back	lvory Kelly-Martin (2) Toren Young (3)	Defense Ca	reer Starts		Amani Hooker (10) Michael Ojemudia (7)
Fullback	Brady Ross (1)	Defensive End	Parker Hesse (38) Anthony Nelson (18)		
Tight End	Noah Fant (10) T.J. Hockenson (16) Nate Wieting (6)	Defensive Line	Sam Brincks (4) Cedrick Lattimore (6) Matt Nelson (24)		





Opponent	Plays	Yards	т.о.р.	Result	Qtr.	Play
No. Illinois (5)	7	40	3:19	FG	2	Recinos 33-yd. FG
	7	58	4:13	TD	3	Fant, 1 yd. reception from Stanley
	5	46	2:21	TD	3	Kelly-Martin, 2-yd. run
	6 3	26	2:45	TD	4	Young, 6-yd. run
	3	35	1:07	TD	4	Mansell, 1-yd. run
<u>lowa Avg. Drive</u>	5.6	41.0	<u>3:01</u>			
	<i>c</i>					
lowa State (3)	6	15	2:16	FG	2	Recinos, 31-yd. FG
	6	40	2:32	FG	3	Recinos, 48-yd. FG
	13	83	6:30	TD	4	Sargent, 2-yd. run
<u>Iowa Avg. Drive</u>	8.3	46.0	<u>3:59</u>			
UNI (6)	10	92	4:39	TD	1	Fant, 5-yd. reception from Stanley
	12	68	5:41	TD	2	Sargent, 2-yd. run
	14	67	6:26	TD	2	Sargent, 10-yd. run
	10	52	4:20	FG	3	Recinos, 42-yd. FG
	4	41	1:43	TD	3	Easley, 14-yd. reception from Stanley
	3	72	1:21	TD	3	Young, 15-yd run.
<u>lowa Avg. Drive</u>	8.8	65.3	4:22			
<u>10110 / 10 / 10 / 10 / 10 / 10 / 10 / 1</u>	0.0	00.0				
Wisconsin (3)	4	77	1:27	TD	2	Fant, 20-yd. reception from Stanley
	10	69	4:48	FG	3	Recinos, 24-yd FG
	8	75	3:35	TD	3	Fant, 1-yd. reception from Stanley
<u>Iowa Avg. Drive</u>	7.3	73.7	<u>3:03</u>			
Season Avg. (17)	7.5	56.2	3:28			

#### LONGEST DRIVES

Plays: 14 vs. Northern Iowa (67 yards, 6:26) Yards: 92 vs. Northern Iowa (10 plays, 4:39) Time of Possession: 6:30 vs. Iowa State (13 plays, 83 yards)

Distance	IOW	d	Oppor	ient
Length	TD	FG	TD	FG
(minus)				
0-9	0	0	0	0
10-19	0	1	1	0
20-29	1	0	0	1
30-39	1	0	1	0
40-49	2	2	0	0
50-59	1	1	0	0
60-69	2	1	1	0
70-79	3	0	2	0
80-89	1	0	1	0
90-99	1	0	1	0

**DRIVE ANALYSIS** 

Distance

# GAME OPENING DRIVES

		lowa	1	O	opone	ent
Game	Pts	Plys	Yds	Pts	Plys	Yds
NIU	0	3	4	0	4	7
lowa St.	0	3	6	3	13	66
UNI	0	6	16	0	3	5
Wisconsin	0	11	80	0	8	31
at Minn.						
at Indiana						
Maryland						
at Penn St.						
at Purdue						
N'western						
at Illinois						
Nebraska						

## SECOND HALF OPENING DRIVES

		lowa	1	Op	pone	ent
Game	Pts	Plys	Yds	Pts	Plys	Yds
NIU	0	3	6	0	3	9
lowa St.	0	3	6	0	4	17
UNI	3	10	52	0	3	2
Wisconsin	3	10	69	0	6	28
at Minn.						
at Indiana						
Maryland						
at Penn St.						
at Purdue						
N'western						
at Illinois						
Nebraska						

	3rd Down and																											
IowA	IOWA OPPONENTS																											
YARDS	N	IU	ISU	UNI	UW	MINN	I IU	MD	PSU	PUR	NW	ILL	NEB TOTAL		YARDS	NIU	ISU	UNI	UW	MINN	IU	MD	PSU	PUR	NW	ILL	NEB	TOTAL
1-3	6	-7	2-2	2-4	2-4	0-0	0-0	0-0	0-0	0-0	0-0	0-0	0-0 12-17		1-4	2-6	1-2	3-3	3-6	0-0	0-0	0-0	0-0	0-0	0-0	0-0	0-0	9-17
4-6	1	-4	2-5	3-7	1-4	0-0	0-0	0-0	0-0	0-0	0-0	0-0	0-0 7-20		4-6	1-2	2-6	1-2	2-3	0-0	0-0	0-0	0-0	0-0	0-0	0-0	0-0	6-13
7-9	1	-3	2-8	2-2	2-3	0-0	0-0	0-0	0-0	0-0	0-0	0-0	0-0 7-16		7-9	0-1	1-3	1-4	1-2	0-0	0-0	0-0	0-0	0-0	0-0	0-0	0-0	3-10
10-14	0	-0	0-1	0-0	0-0	0-0	0-0	0-0	0-0	0-0	0-0	0-0	0-0 0-1		10-14	0-2	0-1	1-3	1-2	0-0	0-0	0-0	0-0	0-0	0-0	0-0	0-0	2-8
15+	0	-2	0-1	0-2	0-0	0-0	0-0	0-0	0-0	0-0	0-0	0-0	0-0 0-5		15+	0-1	0-2	0-2	0-1	0-0	0-0	0-0	0-0	0-0	0-0	0-0	0-0	0-6
TOTAL	8-	16 (	5-17	7-15	5-11	0-0	0-0	0-0	0-0	0-0	0-0	0-0	0-0 26-59		TOTAL	3-12	4-14	6-14	7-14	0-0	0-0	0-0	0-0	0-0	0-0	0-0	0-0	20-54





<u>Yards</u>	Туре	Player(s)	Opponent		BY LENGTH		BY PLAY	TVDE	
48	Pass	Nate Stanley to Mekhi Sargent	UNI						
46	Pass	Nate Stanley to T.J. Hockenson	Wisconsin	Yards	No.	TD	Туре	No.	TD
45	Pass	Nate Stanley to T.J. Hockenson	Wisconsin	20-29 30-39	13 2	1	Rushing	3	0
45	Pass	Nate Stanley to Ihmir Smith-Marsette	Iowa State	40-49	6	0	Passing	15	1
43	Pass	Nate Stanley to Noah Fant	UNI	50-59	0	0	Punt Returns	1	0
40	Run	Toren Young	N. Illinois	60-69	0	0	Kick Returns	1	0
30	Pass	Nate Stanley to Brandon Smith	Iowa State	70-79	0	0	Int. Returns	1	0
30	Pass	Peyton Mansell to Nate Wieting	N. Illinois	80-89	0	0	Fumble Returns		0
29	Pass	Nate Stanley to Noah Fant	UNI	90+	0	0	Other	0	0
29	Int. Return	Michael Ojemudia	UNI	TOTAL	21	1	TOTAL	21	1
27	Kick Return	Ihmir Smith-Marsette	N. Illinois						
24					LOI	NGEST PL	LAYS OF 2017		
	Pass	Nate Stanley to T.J. Hockenson	Wisconsin	RUSHIN	G				
24	Pass	Nate Stanley to T.J. Hockenson	N. Illinois	40, Tore	n Young vs. No	orthern Illin	ois, 9/1/18		
24	Run	Toren Young	N. Illinois		-				
23	Punt Return	Kyle Groeneweg	Wisconsin		G TOUCHDOW				
23	Pass	Nate Stanley to Nick Easley	UNI	15, Tore	n Young vs. UN	II, 9/16/18			
22	Pass	Nate Stanley to Nick Easley	Wisconsin	RECEIVI	NG				
22	Pass	Peyton Mansell to Tyrone Tracy	UNI		thi Sargent vs. I	UNI 9/16/	18		
21	Pass	Nate Stanley to T.J. Hockenson	N. Illinois	,	an ourgene for	0111) 07 207 1			
20	Pass	Nate Stanley to Noah Fant	Wisconsin	RECEIVI	NG TOUCHDO	WN			
20	Run	Ihmir Smith-Marsette	Wisconsin	20, Noa	h Fant vs. Wisc	onsin, 9/22	2/18		

BOLD plays note touchdowns

**PUNT RETURN** 23, Kyle Groeneweg vs. Wisconsin, 9/22/18

KICK RETURN 27, Ihmir Smith-Marsette vs. Northern Illinois, 9/1/18

INTERCEPTION RETURN 29, Michael Ojemudia vs. UNI, 9/16/18

FUMBLE RETURN 7, Chauncey Golston vs. Iowa State, 9/8/18

**PUNT** 69, Colten Rastetter vs. Northern Illinois, 9/1/18

FIELD GOAL 48, Miguel Recinos vs. Iowa State, 9/8/18

# IOWA

# Yds Opponent

- 40 Northern Illinois
- 45 Iowa State
- 48 UNI
- 46 Wisconsin

Player(s) Toren Young (run) Ihmir Smith-Marsette (reception) Mekhi Sargent (reception) T.J. Hockenson (reception)

#### GAME-BY-GAME LONGEST PLAYS

40

33

# OPPONENT

YdsOpponent23Northern Illinois31Iowa State

- lowa State UNI
- Wisconsin

Player(s) D.J. Brown (kick return) Deshaunte Jones (reception) Jalen Rima (reception) Alec Ingold (reception & run (TD))





	Rushir	ng		Passing				Special Tea	ams	
Opponent	20-29	30-39	40+	20-29	30-39	40-49	50+	FG BLK	ΧΡΤ Βικ	PUNT BLK
Northern Illinois	1	0	1	2	1	0	0	0	0	0
lowa State	0	0	0	0	1	1	0	0	0	0
Northern Iowa	0	0	0	3	0	2	0	0	0	0
Wisconsin	1	0	0	3	0	2	0	0	0	0
at Minnesota	0	0	0	0	0	0	0	0	0	0
at Indiana	0	0	0	0	0	0	0	0	0	0
Maryland	0	0	0	0	0	0	0	0	0	0
at Penn State	0	0	0	0	0	0	0	0	0	0
at Purdue	0	0	0	0	0	0	0	0	0	0
Northwestern	0	0	0	0	0	0	0	0	0	0
at Illinois	0	0	0	0	0	0	0	0	0	0
Nebraska	0	0	0	0	0	0	0	0	0	0
TOTALS	2	0	1	8	2	5	0	0	0	0

# **OPPONENT BIG PLAYS**

Rushing				Passing				Special Teams			
OPPONENT	20-29	30-39	40+	20-29	30-39	40-49	50+	FG BLK	ΧΡΤ Βικ	PUNT BLK	
Northern Illinois	0	0	0	1	0	0	0	0	0	1	
Iowa State	0	0	0	1	1	0	0	0	0	0	
Northern Iowa	0	0	0	2	0	1	0	0	0	0	
Wisconsin	0	1	0	2	1	0	0	1	0	0	
at Minnesota	0	0	0	0	0	0	0	0	0	0	
at Indiana	0	0	0	0	0	0	0	0	0	0	
Maryland	0	0	0	0	0	0	0	0	0	0	
at Penn State	0	0	0	0	0	0	0	0	0	0	
at Purdue	0	0	0	0	0	0	0	0	0	0	
Northwestern	0	0	0	0	0	0	0	0	0	0	
at Illinois	0	0	0	0	0	0	0	0	0	0	
Nebraska	0	0	0	0	0	0	0	0	0	0	
TOTALS	0	1	0	6	2	1	0	1	0	1	

# **TURNOVERS FORCED**

	Iowa			Opponent									
OPPONENT	FUM	INT	Тот	PTS OFF	MARGIN	FUM	INT	Тот	PTS OFF				
Northern Illinois	1	1	2	7	+1	0	1	1	0				
Iowa State	1	0	1	0	+1	0	0	0	0				
Northern Iowa	1	1	2	7	0	0	2	2	7				
Wisconsin	0	0	0	0	-3	2	1	3	14				
at Minnesota	0	0	0	0	0	0	0	0	0				
at Indiana	0	0	0	0	0	0	0	0	0				
Maryland	0	0	0	0	0	0	0	0	0				
at Penn State	0	0	0	0	0	0	0	0	0				
at Purdue	0	0	0	0	0	0	0	0	0				
Northwestern	0	0	0	0	0	0	0	0	0				
at Illinois	0	0	0	0	0	0	0	0	0				
Nebraska	0	0	0	0	0	0	0	0	0				
Totals	3	2	5	14	-1	2	4	6	21				





31 Bowl Games

11 Big Ten Championships

27 Consensus All-Americans

14 CFB Hall of Fame Inductees

IOWA DRIVE CHARTS				OPPONENT DRIVE CHARTS							
Norti	HERN ILLIN	IOIS				NORTH	IERN İLLIN	IOIS			
QTR.	START	Тіме	PLAYS-YDS	TOP	RESULT	QTR.	START	Тіме	PLAYS-YDS	ТОР	RESULT
1st	IA 29	15:00	3-4	0:58	Punt	1st	IA 23	14:02	4-7	1:04	Missed FG
	IA 20	12:58	3-3	1:28	Punt		NIU 22	11:30	4-14	2:09	Punt
	IA 23	9:21	10-38	4:43	Interception		NIU 7	4:38	10-48	3:59	Downs
	IA 45	0:39	7-40	3:19	FIELD GOAL		NIU 25	12:20	6-16	3:04	Punt
2nd	IA 13	9:16	11-48	5:27	Downs		NIU 39	3:49	6-38	2:23	Interception
	IA 4	1:26	3-7	1:03	Punt		IA 45	0:23	4-13	0:21	Missed FG
3rd	IA 17	13:51	3-6	1:25	Punt		NIU 35	15:00	3-9	1:09	Punt
	IA 42	11:33	7-58	4:13	TOUCHDOWN		NIU 20	12:26	3-7	0:53	Punt
	NIU 46	5:02	5-46	2:21	TOUCHDOWN		NIU 28	7:20	3-(-19)	2:18	Punt
	NIU 26	0:47	6-26	2:45	TOUCHDOWN		NIU 25	2:41	5-1	1:54	Fumble
4th	IA 24	12:15	6-6	3:42	Punt		NIU 25	13:02	3-4	0:47	Punt
	NIU 35	7:59	3-35	1:07	TOUCHDOWN		NIU 1	8:33	2-(-1)	0:34	Safety
	IA 25	2:12	6-23	2:12	Half		NIU 25	6:52	11-75	4:40	TOUCHDOWN
IOWA	STATE					Iowa	STATE				
QTR.	START	TIME	PLAYS-YDS	TOP	RESULT	QTR.	START	TIME	PLAYS-YDS	TOP	RESULT
1st	IA 25	15:00	3-6	1:29	Punt	1st	ISU 28	13:31	13-66	6:49	FIELD GOAL
	IA 25	6:42	6-9	3:20	Punt		ISU 15	3:22	3-(-8)	1:14	Punt
	ISU 21	2:08	4-1	1:05	Missed FG		ISU 20	1:03	4-14	1:56	Punt
2nd	IA 29	14:07	8-38	4:21	Punt	2nd	ISU 8	9:46	3-7	2:12	Punt
	ISU 28	7:34	6-15	2:16	FIELD GOAL		ISU 25	5:18	6-11	3:53	Punt
	IA 6	1:25	3-9	1:25	Half	3rd	ISU 25	15:00	3-6	1:33	Punt
3rd	IA 34	13:27	4-17	2:41	Punt		ISU 9	10:46	3-5	1:40	Punt
	IA 30	9:06	6-40	2:32	FIELD GOAL		ISU 25	6:34	9-32	4:36	Downs
	IA 43	1:58	9-25	3:02	Missed FG	4th	ISU 32	13:56	7-15	2:39	Punt
4th	IA 17	11:17	13-83	6:30	TOUCHDOWN		ISU 26	4:47	3-0	1:14	Punt
	IA 46	3:33	3-2	1:01	Punt		ISU 20	2:32	3-20	0:39	Fumble
	ISU 40	1:53	3-13	1:53	Half						
	HERN IOW				_		IERN IOW				_
QTR.	START	TIME	PLAYS-YDS	TOP	RESULT	QTR.	START	TIME	PLAYS-YDS	TOP	RESULT
1st	IA 25	15:00	6-16	2:42	Punt	1st	UNI 22	12:18	3-5	1:32	Punt
	IA 8	10:46	10-92	4:39	TOUCHDOWN		UNI 16	6:07	4-11	1:17	Punt
2	IA 32	4:50	12-68	5:41	TOUCHDOWN	2nd	UNI 25	14:09	9-4	5:34	Punt
2nd	IA 33	8:35	14-67	6:26	TOUCHDOWN		UNI 31	2:09	3-0	0:32	Punt
	IA 36	1:37	7-25	1:08	Interception	Qued	UNI 28	0:29	1-0 3-2	0:17	Interception
2rd	UNI 35 IA 24	0:12 14:10	2-23 10-52	0:12 4:20	Missed FG FIELD GOAL	3rd	UNI 25 UNI 25	15:00 9:50	3-2 3-16	0:50 1:04	Punt Fumble
3rd	UNI 41	8:46	4-41	4.20 1:43	TOUCHDOWN		UNI 25	9.50 7:03	10-47	3:43	Missed FG
	IA 28	3:20	3-72	1:43	TOUCHDOWN		UNI 25	1:59	14-75	5:45 5:47	TOUCHDOWN
4th	IA 25	11:12	7-45	3:33	Interception	4th	UNI 35	7:39	6-65	2:14	TOUCHDOWN
401	IA 25	5:25	4-(-2)	2:32	Punt	401	IA 49	2:53	4-8	0:36	Downs
	IA 43	2:17	4-6	2:17	Downs		17 45	2.55	40	0.50	DOWINS
Wisco	ONSIN					Wisco	NSIN				
QTR.	START	Тіме	PLAYS-YDS	TOP	RESULT	QTR.	START	TIME	PLAYS-YDS	TOP	RESULT
1st	IA 15	10:29	11-80	5:48	Downs	1st	W 25	15:00	8-31	4:31	Punt
2nd	IA 25	14:31	6-33	3:42	Punt		W 5	4:41	11-95	5:10	TOUCHDOWN
	IA 23	6:42	4-77	1:27	TOUCHDOWN	2nd	W 11	10:49	7-43	4:07	Punt
	IA 3	00:56	3-26	0:56	Half		W 22	5:15	3-2	1:44	Punt
3rd	IA 25	15:00	10-69	4:48	FIELD GOAL		W 45	3:31	3-3	2:35	Punt
	IA 25	5:12	8-75	3:35	TOUCHDOWN	3rd	W 25	10:12	6-28	3:27	Punt
4th	IA 12	11:25	3-7	0:56	Punt		IA 10	6:45	3-10	1:33	TOUCHDOWN
	IA 15	8:34	6-32	2:54	Punt		W 10	1:37	9-46	5:12	Punt
	IA 24	0:57	3-6	0:19	Interception	4th	W 44	10:29	3-7	1:55	Punt
	IA 25	0:22	1-27	0:22	Half		W 12	5:40	10-88	4:43	TOUCHDOWN
							IA 37	0:38	3-37	0:16	TOUCHDOWN





31 Bowl Games

11 Big Ten Championships

**27** Consensus All-Americans

14 CFB Hall of Fame Inductees

#### PASSING

#### Peyton Mansell (RS Fr.)

Att: 3 vs. UNI (9/15/18) Comp: 2, 2X, last vs. UNI (9/15/18) Yards: 35 vs. Northern Illinois (9/1/18) Long: 30 vs. Northern Illinois (9/1/18)

#### Nate Stanley (Jr.)

Att: 41 at Iowa State (9/9/17) Comp: 27 at Iowa State (9/9/17) Yards: 333 at Iowa State (9/9/17) TDs: 5, 2X, last vs. Ohio State (11/4/17) Long: 70 vs. Penn State (9/23/17)

#### Colten Rastetter (RS So.)

Att: 1, 2X, last vs. Ohio State (11/4/17 Comp: 1, 2X, last vs. Ohio State (11/4/17) Yards: 18 vs. Ohio State (11/4/17)

## RUSHING

Nick Easley (Sr.) Att: 1, 3X, last vs. UNI (9/15/18) Yards: 9 vs. UNI (9/15/18) Long: 9 vs. UNI (9/15/18)

Noah Fant (Jr.) Att: 1, 2X, last vs. Illinois (10/7/17) Yards: 3 vs. Illinois (10/7/17) Lont: 3 vs. Illinois (10/7/17)

Henry Geil (Fr.) Att: 10 vs. UNI (9/15/18) Yards: 24 vs. UNI (9/15/18) Long: 7 vs. UNI (9/15/18)

Kyle Groeneweg (Sr.) Att: 1, 2X, last vs. Wisconsin (9/22/18) Yards: 11 vs. UNI (9/15/18) Long: 11 vs. UNI (9/15/18)

Amani Hooker (Jr.) Att: 1 vs. Illinois (10/7/17) Yards: 18 vs. Illinois (10/7/17) Long: 18 vs. Illinois (10/7/17)

#### Ivory Kelly-Martin (So.)

Att: 16 vs. Northern Illinois (9/1/18) Yards: 90 at Nebraska (11/24/17) Long: 57 at Nebraska (11/24/17) TD: 2 vs. North Texas (9/16/17)

## Peyton Mansell (RS Fr.)

Att: 2 vs. UNI (9/15/18) Yards: 6 vs. UNI (9/15/18) TD: 1 vs. Northern Illinois (9/1/18) Long: 13 vs. UNI (9/15/18)

#### Colton Rastetter (RS So.)

Att: 1 vs. Ohio State (11/4/17 Yards: 7 vs. Ohio State (11/4/17) Long: 7 vs. Ohio State (11/4/17)

#### Brady Ross (Jr.)

Att: 2 vs. Iowa State (9/8/18) Yards: 5 vs. Iowa State (9/8/18) Long: 4, 2X, last vs. Iowa State (9/8/18)

#### Mekhi Sargent (So.)

Att: 15 vs. UNI (9/15/18) Yards: 72 vs. UNI (9/15/18) Long: 11, 2X, last vs. UNI (9/15/18) TD: 2 vs. UNI (9/15/18)

#### Ihmir Smith-Marsette (So.)

Att: 2 at Northwestern (10/21/17) Yards: 20 vs. Wisconsin (9/22/18) Long: 20 vs. Wisconsin (9/22/18)

#### Nate Stanley (Jr.)

Att: 8 vs. Purdue (11/18/17) Yards: 15 vs. Minnesota (10/28/17) Long: 11 vs. UNI (9/15/18)

#### Toren Young (RS So.)

Att: 21 vs. Iowa State (9/8/18) Yards: 84 vs. Northern Illinois (9/1/18) Long: 40 vs. Northern Illinois (9/1/18) TD: 1, 4X, last vs. UNI (9/15/18)

# RECEIVING

Max Cooper (So.)

Catches: 1, 3X, last vs. UNI (9/15/18) Yards: 7 vs. UNI (9/15/18) Long: 7 vs. UNI (9/15/18)

Nick Easley (Sr.) Catches: 10 vs. UNI (9/15/18) Yards: 103 vs. UNI (9/15/18) TD: 1, 5X, last vs. UNI (9/15/18) Long: 45 vs. Wyoming (9/2/17)

A.J. Epenesa (So.) Catches: 1 at Michigan State (9/30/17) Yards: 15 at Michigan State (9/30/17) Long: 15 at Michigan State (9/30/17)

#### Noah Fant (Jr.)

Catches: 5 vs. UNI (9/15/18) Yards: 116 at Nebraska (11/24/17) Long: 68 at Nebraska (11/24/17) TD: 2, 4X, last vs. Wisconsin (9/22/18)

#### T.J. Hockenson (RS So.)

Catches: 6 vs. Iowa State (9/8/18) Yards: 125 vs. Wisconsin (9/22/18) Long: 46 vs. Wisconsin (9/22/18) TD: 2 vs. Ohio State (11/4/17)

#### Austin Kelly (Sr.)

Catches: 1 at Purdue (10/15/16) Yards: 5 at Purdue (10/15/16) Long: 5 at Purdue (10/15/16)

# Ivory Kelly-Martin (So.)

Catches: 2 vs. Penn State (9/23/17) Yards: 12 vs. Penn State (9/23/17) TD: 1 vs. Illinois (10/7/17) Long: 10 at Michigan State (9/30/17)

# Nico Ragaini (Fr.)

Catches: 1 vs. UNI (9/15/18) Yards: 7 vs. UNI (9/15/18) Long: 7 vs. UNI (9/15/18)

#### Brady Ross (Jr.)

Catches: 1, 5X, last vs. Wisconsin (9/22/18) Yards: 11 vs. Wisconsin (9/22/18) Long: 11 vs. Wisconsin (9/22/18)

#### Mekhi Sargent (So.)

Catches: 1, 2X, last vs. UNI (9/15/18) Yards: 48 vs. UNI (9/15/18) Long: 48 vs. UNI (9/15/18)

#### Brandon Smith (So.)

Catches: 2, 2X, last vs. Wisconsin (9/22/18) Yards: 30 vs. Iowa State (9/8/18) Long: 30 vs. Iowa State (9/8/18)

#### Ihmir Smith-Marsette (So.)

Catches: 4 at Iowa State (9/9/17) Yards: 58 vs. Wisconsin (9/22/18) TD: 2 at Iowa State (9/9/17) Long: 45 vs. Iowa State (9/8/18)

**Tyrone Tracy (Fr.)** Catches: 1 vs. UNI (9/15/18) Yards: 22 vs. UNI (9/15/18) Long: 22 vs. UNI (9/15/18)

# Nate Wieting (Jr.)

Catches: 1, 2X, last vs. No. Illinois (9/1/18) Yards: 30 vs. Northern Illinois (9/1/18) Long: 30 vs. Northern Illinois (9/1/18)

# Toren Young (RS So.)

Catches: 1, 2X, last vs. UNI (9/15/18) Yards: 23 at Northwestern (10/21/17) Long: 23 at Northwestern (10/21/17)

# DEFENSE

#### Sam Brincks (Sr.)

Tackles: 4 at Wisconsin (11/11/17) Solo: 1, 4X, last vs. Iowa State (9/8/18) Asst: 3, 2X, last at Wisconsin (11/11/17) TFL: 1 vs. Penn State (9/23/17) PB: 1, 2X, last at Northwestern (10/21/17) FR: 1 vs. Miami (Ohio) (9/3/16) QH: 1, 3X, last vs. UNI (9/15/18)

Julius Brents (Fr.) Tackles: 4 vs. Wisconsin (9/22/18) Solo: 2 vs. Wisconsin (9/22/18) Asst: 2 vs. Wisconsin (9/22/18)

#### Djimon Colbert (RS Fr.)

Tackles: 5, 2X, last vs. Wisconsin (9/22/18) Solo: 3 vs. Iowa State (9/8/18) Asst: 3 vs. Wisconsin (9/22/18)

Max Cooper (So.) Tackles: 1 vs. UNI (9/15/18) Solo: 1 vs. UNI (9/15/18)

#### Wes Dvorak (RS So.)

Tackles: 1, 2X, last at Nebraska (11/24/17) Solo: 1 vs. Ohio State (11/4/17) Asst: 1 at Nebraska (11/24/17)





#### A.J. Epenesa (So.)

Tackles: 5 vs. lowa State (9/8/18) Solo: 3 vs. Iowa State (9/8/18) Asst: 3 vs. Northern Illinois (9/1/18) Sacks: 2 vs. Iowa State (9/8/18) TFL: 2 vs. Iowa State (9/8/18) FF: 1, 3X, last vs. Iowa State (9/8/18) QH: 3 vs. Penn State (9/23/17) PB: 1, 2X, last vs. Iowa State (9/8/18)

#### Jake Gervase (Sr.)

Tackles: 8, 3X, last vs. Wisconsin (9/22/18) Solo: 5, 2X, last vs. Minnesota (10/28/17) Asst: 5 at Wisconsin (11/11/17) INT: 1, 4X, last vs. Boston College (12/27/17) TFL: 1, 2X, last vs. Boston College (12/27/17) PB: 2 vs. Illinois (10/7/17) FF: 1 vs. UNI (9/15/18)

#### Chauncey Golston (RS So.)

Tackles: 3, 2X, last vs. Wisconsin (9/22/18) Solo: 3 vs. Wisconsin (9/22/18) Asst: 3 vs. Northern Illinois (9/1/18) TFL: 1 vs. Wisconsin (9/22/18) FR: 1, 2X, last vs. Iowa State (9/8/18) QH: 1 vs. Northern Illinois (9/1/18)

#### Matt Hankins (So.)

Tackles: 8 vs. Iowa State (9/8/18) Solo: 5 vs. Iowa State (9/8/18) Asst: 4 vs. Boston College (12/27/17) PB: 1, 3X, last vs. Northern Illinois (9/1/18)

Parker Hesse (Sr.) Tackles: 7, 2X, last vs. Wisconsin (9/22/18) Solo: 5 at Iowa State (9/9/17) Assists: 5, 2X, last vs. Wisconsin (9/22/18) Sacks: 2, 2X, last vs. Northern Illinois (9/1/18) TFL: 2.5 at Rutgers (9/24/16) INT: 1, 2X, last at Iowa State (9/9/17) QH: 1, 7X, last vs. Iowa State (9/8/18) FR: 1, 3X, last vs. Boston College (12/27/17) FF: 1, 4X, last vs. Penn State (9/23/17) PB: 1, 9X, last vs. Iowa State (9/8/18)

#### Jack Hockaday (Sr.)

Tackles: 9 vs. Wisconsin (9/22/18) Solo: 3, 2X, last vs. Iowa State (9/8/18) Asst: 8 vs. Wisconsin (9/22/18) TFL: 1 vs. Northern Illinois (9/1/18) FF: 1, 2X, last vs. Michigan (11/12/16) PB: 1, 2X, last vs. Iowa State (9/8/18) QH: 1 vs. Illinois (10/7/17)

#### Amani Hooker (Jr.)

Tackles: 13 vs. Penn State (9/23/17) Solo: 11 vs. Penn State (9/23/17) Asst: 4, 2X, last vs. Iowa State (9/8/18) TFL: 1 vs. Northern Illinois (9/1/18) Int: 1, 3X, last vs. Northern Illinois (9/1/18) PB: 1, 4X, last vs. Wisconsin (9/22/18)

#### Garret Jansen (Jr.)

Tackles: 3 vs. Iowa State (9/10/16) Solo: 2, 2X, last at Northwestern (10/21/17) Asst: 2 vs. Northern Illinois (9/1/18) PB: 1 vs. Ohio State (11/4/17 QH: 1 vs. Ohio State (11/4/17)

#### Amani Jones (Jr.)

Tackles: 6 vs. Northern Illinois (9/1/18) Solo: 4 vs. Northern Illinois (9/1/18) Asst: 2 vs. Northern Illinois (9/1/18) PB: 1 at Purdue (10/15/16)

#### Ivory Kelly-Martin (So.)

Tackles: 1, 4X, last at Wisconsin (11/11/17) Solo: 1, 2X, last at Wisconsin (11/11/17) Asst: 1, 2X, last vs. Minnesota (10/28/17)

#### Cedrick Lattimore (Jr.)

Tackles: 4 vs. UNI (9/15/18) Solo: 3, 2X, last vs. UNI (9/15/18) Ast: 3 vs. Boston College (12/27/17) Sack: 1, 3X, last vs. UNI (9/15/18) TFL: 1, 3X, last vs. UNI (9/15/18) FF: 1 at Illinois (11/19/16) QH: 1, 2X, last at Northwestern (10/21/17)

#### Peyton Mansell (RS Fr.)

Tackles: 1 vs. UNI (9/15/18) Solo: 1 vs. UNI (9/15/18)

#### Aaron Mends (Sr.)

Tackles: 2, 4X, last vs. Ohio State (11/4/17) Solo: 1, 5X, last vs. Ohio State (11/4/17) Assts. 2 vs. Illinois St. (9/5/15) Asia: 2 vs. hindis 3t. (7/3/15) QH: 1 at Nebraska (11/27/15) Sack: 1, 2X, last vs. Florida (1/2/17) TFL: 1 vs. Florida (1/2/17) Punt Block: 1 vs. Maryland (10/31/15)

Kaevon Merriweather (RS Fr.) Tackles: 1 vs. Northern Illinois (9/1/18) Solo: 1 vs. Northern Illinois (9/1/18)

#### John Milani (Jr.)

Tackles: 2 vs. UNI (9/15/18) Solo: 1, 2X, last vs. UNI (9/15/18) Asst: 1, 3X, last vs. UNI (9/15/18)

**Riley Moss (Fr.)** Tackles: 1 vs. UNI (9/15/18) Solo: 1 vs. UNI (9/15/18)

#### Anthony Nelson (Jr.)

Tackles: 7 vs. Wisconsin (9/22/18) Solo: 4, 3X, last at Northwestern (10/21/17) Assts: 5 vs. Wisconsin (9/22/18) Sacks: 2.5, 2X, last vs. Penn State (9/23/17) TFL: 2.5, 2X, last vs. Penn State (9/23/17) FF: 2 vs. Miami (Ohio) (9/3/16) PB: 2, 2X, last at Nebraska (11/24/17) QH: 3 at Northwestern (10/21/17) Block FG: 1 vs. Penn State (9/23/17)

#### Matt Nelson (Sr.)

Tackles: 6 at Rutgers (9/24/16) Solo: 4 at Rutgers (9/24/16) Asst: 5, 2X, last vs. Boston College (12/27/17) Sack: 2 at Rutgers (9/24/16) TFL: 3 at Rutgers (9/24/16) FR: 1, 3X, last vs. Northwestern (10/1/16) QH: 1, 2X, last vs. Boston College (12/27/17) PB: 1, 4X, last vs. Northern Illinois (9/1/18)

#### Nick Niemann (So.)

Tackles: 10 vs. Wisconsin (9/22/18) Solo: 4 vs. Northern Illinois (9/1/18) Asst: 7 vs. Wisconsin (9/22/18) Sack: 1 vs. Iowa State (9/8/18) TFL: 1, 2X, last vs. Iowa State (9/8/18)

#### Michael Ojemudia (Jr.)

Tackles: 8 at Michigan State (9/30/17) Solo: 6 vs. Illinois (10/7/17) Ast: 4, 2X, last vs. Wisconsin (9/22/18) TFL: 0.5 vs. Wisconsin (9/22/18) INT: 1 vs. UNI (9/15/18) PB: 1, 3X, last vs. Iowa State (9/8/18)

# Miguel Recinos (Sr.)

Tackles: 1 vs. Boston College (12/27/17) Asst: 1 vs. Boston College (12/27/17)

#### Brady Reiff (Jr.)

Tackles: 4 at Wisconsin (11/11/17) Solo: 1, 5X, last vs. UNI (9/15/18) Asst: 3 at Wisconsin (11/11/17) Sack: 1, 2X, last vs. UNI (9/15/18) TFL: 1, 2X, last vs. UNI (9/15/18) INT: 1 vs. Wyoming (9/2/17) QH: 1 at Iowa State (9/9/17) PB: 1, 3X, last vs. Purdue (11/18/17) FF: 1 vs. Ohio State (11/4/17)

#### Brady Ross (Jr.)

Tackles: 2 vs. Boston College (12/27/17) Solo: 1, 6X, last vs. Boston College (12/27/17) Asst: 1 vs. Boston College (12/27/17) FR: 1 vs. Michigan (11/12/16)

Geno Stone (So.) Tackles: 8 at Nebraska (11/24/17) Solo: 2 at Nebraska (11/24/17) Asst: 6 at Nebraska (11/24/17) INT: 1 vs. Illinois (10/7/17) PB: 1 vs. Wisconsin (9/22/18)

#### Jackson Subbert (Jr.)

Tackles: 1 vs. Wisconsin (9/22/18) Solo: 1 vs. Wisconsin (9/22/18)

#### Josh Turner (RS Fr.)

Tackles: 2 vs. Northern Illinois (9/1/18) Solo: 2 vs. Northern Illinois (9/1/18)

Kristian Welch (Jr.) Tackles: 11 vs. Northern Illinois (9/1/18) Solo: 7 vs. Northern Illinois (9/1/18) Asst: 4, 3X, last vs. Wisconsin (9/22/18) Sacks: 1 vs. Northern Illinois (9/1/18) TFL: 1 vs. Northern Illinois (9/1/18) FF: 1 vs. Northern Illinois (9/1/18) INT: 1 at Nebraska (11/24/17) FR: 1 vs. UNI (9/15/18)

#### Devonte Young (Jr.)

Tackles: 1, 3X, last vs. North Texas (9/16/17) Solo: 1, 2X, last vs. North Texas (9/16/17) Asst: 1 at Iowa State (9/9/17)





31 Bowl Games

11 Big Ten Championships

27 Consensus All-Americans

14 CFB Hall of Fame Inductees

## **PUNT RETURNS**

#### Max Cooper (So.)

Returns: 1 at Nebraska (11/24/17) Yards: 12 at Nebraska (11/24/17) Long: 12 at Nebraska (11/24/17)

#### Kyle Groeneweg (Sr.)

Réturns: 5 vs. Northérn Illinois (9/1/18) Yards: 42 vs. Northern Illinois (9/1/18) Long: 23 vs. Wisconsin (9/22/18)

## **KICKOFF RETURNS**

## Kyle Groeneweg (Sr.)

Returns: 1 vs. Wisconsin (9/22/18) Yards: 19 vs. Wisconsin (9/22/18) Long: 19 vs. Wisconsin (9/22/18)

#### Amani Jones (Jr.)

Returns: 1 at Michigan State (9/30/17) Yards: 15 at Michigan State (9/30/17) Long: 15 at Michigan State (9/30/17)

#### Austin Kelly (Sr.)

Returns: 1 at Michigan State (9/30/17) Yards: 7 at Michigan State (9/30/17) Long: 7 at Michigan State (9/30/17)

#### Ivory Kelly-Martin (So.)

Returns: 3, 3X, last at Wisconsin (11/11/17) Yards: 67 vs. Penn State (9/23/17) Long: 35 at Michigan State (9/30/17)

#### Brady Ross (Jr.)

Returns: 1, 2X, last at Purdue (10/15/16) Yards: 13 vs. North Dakota St. (9/17/16) Long: 13 vs. North Dakota St. (9/17/16)

#### Ihmir Smith-Marsette (So.)

Returns: 2 at Nebraska (11/24/17) Yards: 75 at Nebraska (11/24/17) Long: 74 at Nebraska (11/24/17)

#### SPECIALISTS

# Keith Duncan (Jr.)

FG: 2, 3X, last vs. Michigan (11/12/16) FGA: 3 vs. Wisconsin (10/22/16) PAT: 7 at Purdue (10/15/16) Long: 41 vs. Wisconsin (10/22/16)

#### Ryan Gersonde (So.)

Punts: 5, 2X, last vs. Minnesota (10/28/17) Yards: 263 at Northwestern (10/21/17) Avg.: 52.6 at Northwestern (10/21/17) Long: 61 at Northwestern (10/21/17)

#### Colten Rastetter (Jr.)

Punts: 9 at Wisconsin (11/11/17) Yards: 362 at Wisconsin (11/11/17) Avg.: 55.0 at Northwestern (10/21/17) Long: 69 vs. Northern Illinois (9/1/18)

#### Nate Stanley (Jr.)

Punts: 1, 4X, last vs. Iowa State (9/8/18) Yards: 47 vs. Ohio State (11/4/17) Avg. 47.0 vs. Ohio State (11/4/17) Long: 47 vs. Ohio State (11/4/17)

#### Miguel Recinos (Sr.)

FG: 2, 3X, last vs. Iowa State (9/8/18) FGA: 4 vs. Iowa State (9/8/18) PAT: 8 at Nebraska (11/24/17) Long: 48, 2X, last vs. Iowa State (9/8/18)





	ST POINTS	№
1.	62 vs. North Texas	1
•	62 vs. Northwestern	2
3.	59 vs. Western Michigan	Ι.
-	59 vs. Northwestern	4
5. 6.	57 vs. Akron	5
6.	56 at Nebraska	7
	56 vs. Ball State	8
	50 vs. bullalo	9
FFW	EST POINTS ALLOWED	1
1.	0 at Illinois	1
1.	0 vs. Ball State	I FI
	0 vs. Minnesota	1
	0 at Minnesota11-22-08	2
	0 vs. Florida International9-6-08	3
	0 vs. Syracuse9-8-07	4
	0 vs. Ball State9-3-05	5
	0 vs. Kent State9-1-01	6
	0 vs. Northern Illinois9-18-99	
	ST FIRST DOWNS	
1. 2.	30 vs. Kent State	1
Ζ.	29 at Iowa State	3
	29 vs. Indiana	3
5.	29 vs. North Texas	5
5.	28 vs. North Texas	6
	28 vs. Louisiana-Monroe	7
	28 vs. Ball State	8
	28 at Indiana	Ĩ
	28 vs. Minnesota11-19-05	1
	28 vs. Buffalo9-6-03	
	EST FIRST DOWNS ALLOWED	N
1.	5 vs. Syracuse	1
2.	6 vs. Eastern Illinois9-4-10	2
	6 at Minnesota	3
-	6 vs. Penn State	_
5.	8 vs. Ball State	5
7.	8 vs. Arizona	7
7.	9 vs. Western Michigan	8
	9 vs. Georgia Tech	9
	9 vs. Penn State	
	5 V5. 1 Chill State	I FI
MO	ST RUSHING ATTEMPTS	1
1.	60 at Iowa State9-14-13	2
	60 vs. Kent State9-4-04	3
3.	59 vs. North Texas9-16-17	
	59 vs. Northwestern11-10-01	5
5.	58 vs. Western Michigan9-21-13	
	58 vs. Missouri State9-7-13	
7.	56 vs. Minnesota11-16-02	
8.	55 at Illinois11-15-14	9
9.	53 at Purdue	1
11	53 vs. Minnesota11-17-01	
11.	52 at Purdue11-9-13	FI
FFW	EST RUSHING ATT., OPPONENT	1
1.		1 ÷
		2
1.	17 by North Texas9-16-17	2
3.		2
	17 by North Texas	
3.	17 by North Texas9-16-17 17 by Miami (Ohio)9-7-02	

MOS	MOST RUSHING YARDS				
1.	376 vs. Akron	8-31-02			
2.	365 at Purdue	10-15-16			
	365 vs. Minnesota	11-16-02			
4.	318 at Purdue	11-9-13			
5.	313 at Nebraska	11-24-17			
6.	304 at Illinois	11-15-14			
7.	301 vs. Illinois	10-1-05			
8.	300 vs. Utah State	9-21-02			
9.	298 vs. Missouri State	9-7-13			
10.	294 at Northwestern	10-17-15			

#### FEWEST RUSHING YARDS ALLOWED

1.	-13 vs. Kent State	9-4-04
2.	6 vs. Northern Iowa	9-15-18
3.	7 at Minnesota	11-22-08
4.	10 vs. Montana	9-2-06
5.	14 vs. Miami (Ohio)	9-7-02
6.	19 vs. Iowa State	
	19 vs. Wisconsin	10-12-05

#### MOST PASSES ATTEMPTED

1	61 vs. Indiana	
2.	56 at Maryland	
3.	55 vs. Ball State	
	55 vs. Florida	1-1-06
5.	51 vs. Minnesota	
6.	48 vs. Pittsburgh	9-17-11
7.	47 vs. Michigan State	
8.	46 vs. Michigan State	
	46 vs. Purdue	
10.	45 vs. Oklahoma	
	45 vs. Ohio State	

#### MOST PASSES COMPLETED

1.	36 vs. Indiana	9-30-99
2.	35 vs. Ball State	
3.	32 at Maryland	
	32 vs. Florida	1-1-06
5.	31 vs. Northern Iowa	
	31 vs. Pittsburgh	9-17-11
7.	30 vs. Indiana	9-30-00
8.	29 vs. Ohio State	
9.	28 vs. Minnesota	11-20-99

#### FEWEST PASSES ATT., OPPONENT

1.	9 by Georgia Tech	1-5-10
2.	10 by Northwestern	10-27-12
3.	13 by Nebraska	9-23-00
	13 by Iowa State	9-11-99
5.	14 by Wisconsin	11-22-14
	14 by Minnesota	11-8-14
	14 by Northwestern	10-26-13
	14 by Nebraska	11-23-12
9.	15 by Nebraska	9-4-99
10.	16 by Northern Illinois	9-1-12
	16 by Wisconsin	11-13-99

#### FEWEST PASSES COMP., OPPONENT

1.	2 by Georgia Tech	1-5-10
2.	6 by Northern Illinois	9-1-12
	6 by Iowa State	9-11-99
4.	7 by LSU	1-1-14
	7 by Indiana	
	7 by Northwestern	10-27-12
	7 by Syracuse	9-8-07
	7 by Buffalo	9-6-03
9.	8 by Nebraska	11-23-12
	8 by Ball State	9-26-10

9 by Minnesota	10-28-17
9 by Northwestern	11-1-14
9 by Maine	8-30-08
9 by Penn State	11-13-04
9 by Minnesota	10-23-04

#### MOST PASSING YARDS

11

10-23-99
.9-17-11
.9-30-00
11-19-05
11-18-06
.10-8-05

#### FEWEST PASSING YARDS ALLOWED

1.	12 vs. Georgia Tech	1-5-10
2.	54 vs. Northern Illinois	9-1-12
3.	56 vs. Ball State	9-26-10
4.	58 vs. Buffalo	9-6-03
5.	63 vs. Nebraska	11-23-12
6.	72 at Purdue	9-27-14
7.	73 vs. Minnesota	11-20-04
8.	74 vs. Maryland	10-31-15
9.	75 vs. Northwestern	11-1-14
10.	79 vs. Syracuse	9-8-07

#### MOST TOTAL OFFENSE

8.	545 vs. Northern Iowa	9-15-18
7.	546 at Minnesota	
6.	552 vs. Indiana	10-23-99
5.	562 vs. Ball State	9-26-10
4.	587 at Illinois	11-14-14
3.	593 vs. Akron	8-31-02
2.	602 vs. Northwestern	11-10-01
1.	613 vs. Minnesota	11-19-05

#### FEWEST TOTAL YARDS ALLOWED

1.	103 vs. Syracuse	
2.	110 vs. Kent State	9-4-04
3.	112 vs. Ball State	9-26-10
4.	134 at Minnesota	11-22-08
5.	144 vs. Montana	9-2-06
	144 vs. Ball State	9-3-05

#### PUNTING AVERAGE (MIN. OF 4)

1.	53.0 at Northwestern	10-21-17
2.	51.5 vs. Western Michigan	9-9-00
3.	51.0 vs. Arizona	9-19-09
4.	50.2 vs. Penn State	11-4-00
5.	50.0 vs. Wisconsin	11-13-99
6.	49.2 vs. LSU	1-1-05
7.	49.0 vs. Miami (Ohio)	9-7-02

#### MOST TIME OF POSSESION

1.	41:53 vs. Kent State	9-4-04
2	40:45 vs. North Texas	9-16-17
3.	38:42 vs. Northern Illinois	9-1-12
4.	38:27 vs. Michigan	10-26-02
5.	38:18 vs. Missouri State	9-7-13
6.	38:07 at Indiana	10-11-08
7.	38:03 at Iowa State	9-14-13
8.	37:56 vs. Arizona	9-19-09
9.	37:37 at Minnesota	11-22-08
10.	37:36 vs. Nebraska	11-28-14

#### Bold denotes 2018



20 by Michigan.....10-26-02

20 by Utah State ......9-21-02 20 by Texas Tech......11-29-01



**25** Consensus All-Americans

14 CFB Hall of Fame Inductees

# Iowa 33, Northern Illinois 7

Sept. 1, 2018, Kinnick Stadium -- Iowa City, Iowa

Northern Illinois	0	0	0	7	7
lowa	0	3	14	16	33

# GAME RECAP

lowa scored the game's first 33 points en route to a 33-7 season opening victory over Northern Illinois inside Kinnick Stadium. The win was a historic one for Kirk Ferentz as the head coach, as he surpassed Hayden Fry as the program's all-time winningest coach with 144 career wins.

The Hawkeyes, leading 3-0 at halftime, broke the game open in the second half, scoring touchdowns on four of their six drives while also registering a defensive safety in the fourth quarter.

Three of Iowa's four touchdowns came on the ground, while QB Nate Stanley connected with TE Noah Fant for a 1-yard score for the game's first touchdown midway through the third quarter. Running backs Ivory Kelly-Martin (two yards) and Toren Young (six yards), and QB Peyton Mansell (one yard) accounted for Iowa's rushing touchdowns.

Young (84 yards), Kelly-Martin (62 yards), and Mekhi Sargent (40 yards) combined for 186 rushing yards. Stanley and Mansell combined to complete 13-of-25 passes for 143 yards, with eight of the 13 targets (104 yards) going to tight ends. T.J. Hockenson caught a team-best four balls for 64 yards, Fant had three receptions for 10 yards, while Nate Wieting had one catch for 30 yards.

lowa's defense amassed eight tackles for loss, including five sacks, and two takeaways (one interception and one fumble recovery). Defensive end Parker Hesse equaled a career best with two sacks. All three lowa linebackers started their first game, with each registering career bests in tackles: Kristian Welch (11), Amani Jones (6), and Nick Niemann (4). The Hawkeyes limited the Huskies to 65 second-half yards, with 64 of the yards gained coming on NIU's final drive of the game.

On special teams, punter Colten Rastetter averaged 53.8 yards on four punts, including a personal-best 69-yard punt, and Miguel Recinos made all four PAT's and his only field goal attempt (33 yards).

lowa started an all-lowa native offensive and defensive line (nine players), marking the first time under Ferentz that four lowa natives started on the defensive line and the first time since 2016 (week 3) that five lowa natives started on the offensive line.

# SCORING SUMMARY

#### Second Quarter

IA -- Miguel Recinos, 33-yard field goal

#### Third Quarter

- IA -- Noah Fant, 1-yard pass from Nate Stanley (Recinos)
- IA -- Ivory Kelly-Martin, 2-yard run (Recinos)

## Fourth Quarter

- IA -- Toren Young, 6-yard run (Recinos)
- IA -- Team safety
- IA -- Peyton Mansell, 1-yard run (Recinos)

NIU -- Jauan Wesley, 10-yard pass from Marcus Childers (Gantz kick)

## Attendance: 68,075

NIU	TEAM STATS	IOWA
15	First Downs	18
36-101	Rushes-Yards	48-209
110	Passing Yards	143
15-26-1	Com-Att-Int	13-25-1
62-211	Total Offense	73-352
6-47.2	Punts-Avg.	5-43.0
2-1	Fumbles-Lost	1-0
7-65	Penalties-Yards	8-66
25:15	Possession Time	34:45

# INDIVIDUAL LEADERS

# **RUSHING:**

IOWA: Young 8-84; Kelly-Martin 16-62 NIU: Nettles 13-74; Harbison 6-41

# PASSING:

IOWA: Stanley 11-23-108, 1 TD, 1 INT NIU: Childers 14-25-105, 1 TD, 1 INT

# **RECEIVING:**

IOWA: Hockenson 4-64; Smith-Marsette 3-28 NIU: Brown 5-38; Wesley 4-43

# TACKLES:

IOWA: Welch 11; Jones 6; Hooker 5; Hockaday 5; Gervase 5 NIU: Pugh 9; Williams 8; Jones-Davis 7; Foster 6; Leroy 6





**25** Consensus All-Americans

14 CFB Hall of Fame Inductees

# Iowa 13, Iowa State 3

Sept. 8, 2018, Kinnick Stadium, Iowa City, Iowa

Iowa State	3	0	0	0	 3
lowa	0	3	3	7	 13

# GAME RECAP

lowa retained possession of the Cy-Hawk Trophy as a result of a 13-3 win over lowa State at a sold out Kinnick Stadium. The victory was the Hawkeyes' fourth straight in the series, their longest streak over their instate rivals since winning 15 in a row from 1983-87.

After allowing a field goal on Iowa State's opening drive, Iowa's defense yielded only 122 total yards and no points on the Cyclones' remaining 10 possessions.

lowa placekicker Miguel Recinos connected on field goals of 31 and 48 yards in the second and third quarters, respectively, to give the Hawkeyes a narrow 6-3 margin going into the fourth quarter. The 48-yard kick matched a career long for Recinos.

In the Hawkeyes' first possession of the fourth quarter, Iowa QB Nate Stanley threw a strike to WR Brandon Smith for 30 yards to the Iowa State 2-yard line, which lead to a Mekhi Sargent 2-yard touchdown on the next play. It was the game's only touchdown. The scoring drive covered 83 yards in 13 plays, with Iowa converting three third downs on the touchdown drive.

lowa allowed only 19 rushing yards on 25 attempts, which ties for the fifth fewest single-game total allowed in the Kirk Ferentz era. Iowa State's 188 total yards are its fewest in 52 games, since totaling 174 yards versus Baylor in 2013. Iowa's defense totaled four sacks, forced and recovered a fumble, and forced five three-and-outs.

Five Hawkeyes recorded career bests in tackles: DB Matt Hankins (8), LB Jack Hockaday (8), LB Nick Niemann (7), LB Djimon Colbert (5), and DE A.J. Epenesa (5). Two of Epenesa's tackles were sacks. He also forced a fumble and had one pass breakup. Epenesa's efforts earned the sophomore Big Ten co-Defensive Player of the Week accolades.

Stanley finished the contest completing 16-of-28 passes for 166 yards. RB Toren Young amassed a game-high 68 yards on a career-high 21 carries. TE T.J. Hockenson caught a game and career-best six passes for 33 yards.

Iowa State has managed just six points in its last two trips to Kinnick Stadium (one field goal in 2016 and one field goal in 2018).

# **SCORING SUMMARY**

#### **First Quarter**

ISU -- Connor Assalley, 23-yard field goal

#### Second Quarter

IA -- Miguel Recinos, 31-yard field goal

#### Third Quarter

IA -- Miguel Recinos, 48-yard field goal

IA -- Mekhi Sargent, 2-yard run (Recinos kick)

## Attendance: 69,250

ISU	TEAM STATS	IOWA
11	First Downs	14
5-19	Rushes-Yards	36-105
69	Passing Yards	166
27-41-0	Com-Att-Int	16-28-0
56-188	Total Offense	64-271
8-36.6	Punts-Avg.	5-38.8
1-1	Fumbles-Lost	0-0
7-65	Penalties-Yards	6-55
28:25	Possession Time	31:35

# INDIVIDUAL LEADERS

# **RUSHING:**

ISU: Montgomery 17-44; Croney 3-3 IOWA: Young 21-68; Sargent 11-25

# PASSING:

ISU: Kempt 15-21-126, 0 TD, 0 INT; Noland 4-10-43, 0 TD, 0 INT IOWA: Stanley 16-28-166, 0 TD, 0 INT

# **RECEIVING:**

ISU: Butler 3-35; Milton 3-31; Allen 3-18; Eaton 3-18 IOWA: Hockenon 6-33; Fant 4-31; Smith-Marsette 1-45

# TACKLES:

ISU: Rose 11; Harvey 9; Spears 7; Payne 7 IOWA: Hankins 8; Hockaday 8; Hooker 7; Niemann 7





**25** Consensus All-Americans

14 CFB Hall of Fame Inductees

# Iowa 38, Northern Iowa 14

Sept. 15, 2018, Kinnick Stadium, Iowa City, Iowa

Northern Iowa	0	0	0	14	14
lowa	7	14	17	0	38

# **GAME RECAP**

lowa scored the game's first 38 points and cruised to a 38-14 victory over Northern Iowa in Kinnick Stadium. The Hawkeyes improved to 3-0 for the eighth time under Kirk Ferentz, including the third time in four years.

Iowa's offense totaled 545 yards while its defense held the Panthers to 228, including six yards rushing.

TE Noah Fant's 5-yard touchdown catch in the first quarter was the 14th of his career. He has more touchdown receptions than any other Hawkeye tight end in program history.

RB Mekhi Sargent scored two second-quarter touchdowns, scoring on two and 10-yard runs to give lowa a 21-0 advantage at halftime.

The Hawkeyes posted 17 points in the third period on their first three possessions. Miguel Recinos converted a 42-yard field goal to become the 40th Hawkeye to score 100 or more points in a career. WR Nick Easley caught a 14-yard pass from QB Nate Stanley and RB Toren Young crossed the goal line on a 15-yard run.

Sargent and Young combined for 154 yards and two touchdowns on the ground. Easley led the Hawkeye receiving corps, hauling in 10 catches for 103 yards. Fant had five receptions for 99 yards. Easley's 10 receptions are the most by a Hawkeye since WR Kennan Davis had 10 catches for 129 yards and a touchdown against Pitt in 2011. Stanley finished the contest completing 23-of-28 passes for 309 yards and two touchdowns, marking the second time in his career that the junior signal caller has topped 300 yards passing.

The six rushing yards allowed are the second fewest by a Hawkeye defense in the Ferentz era. Iowa's defense collected three sacks, two takeaways (one interception, one fumble). The Hawkeyes held the Panthers to 20 yards on 20 plays in the first half and did not allow Northern Iowa into Iowa territory until 5:53 of the third quarter. LB Kristian Welch led the Iowa defense with eight tackles and a fumble recovery. Michael Ojemudia recorded his first career interception.

Northern Iowa scored two passing touchdowns in the fourth quarter. Its first score with 11:12 remaining was the first touchdown allowed by Iowa's defense in 111:00 of game time, dating back to the season opener against Northern Illinois.

The win was Iowa's 17th straight over Northern Iowa.

# SCORING SUMMARY

#### **First Quarter**

IA -- Noah Fant, 5-yard pass from Nate Stanley (Recinos kick)

#### Second Quarter

IA -- Mekhi Sargent, 2-yard run (Recinos kick)

IA -- Mekhi Sargent, 10-yard run (Recinos kick)

## **Third Quarter**

IA -- Miguel Recinos, 42-yard field goal

IA -- Nick Easley, 14-yard pass from Nate Stanley (Recinos kick)

IA -- Toren Young, 15-yard run (Recinos kick)

## Fourth Quarter

UNI -- Briley Moore, 4-yard pass from Eli Dunne (Errthum kick) UNI -- Elias Nissen, 5-yard pass from Eli Dunne (Errthum kick)

# Attendance: 69,250

UNI	TEAM STATS	IOWA
14	First Downs	27
21-6	Rushes-Yards	50-207
222	Passing Yards	338
21-38-1	Com-Att-Int	25-31-2
59-228	Total Offense	81-545
5-41.2	Punts-Avg.	2-35.0
2-1	Fumbles-Lost	1-0
3-35	Penalties-Yards	10-88
23:26	Possession Time	36:34

# INDIVIDUAL LEADERS

# **RUSHING:**

UNI: Allen 13-27; Weymiller 2-5 IOWA: Young 14-82; Sargent 15-72

# PASSING:

UNI: Dunne 18-28-200, 2 TD, 0 INT; Howell 3-10-22, 0 TD, 1 INT IOWA: Stanley 23-28-309, 2 TD, 1 INT; Mansell 2-3-29, 0 TD, 1 INT

# **RECEIVING:**

UNI: Moore 5-32; James 4-34; Allen 4-34 IOWA: Easley 10-103; Fant 5-99; Smith 2-24

# TACKLES:

UNI: Kolarevic 15; Allen 10; Korby 10; Ferch 10 IOWA: Welch 8; Hankins 6; Hockaday 6





**25** Consensus All-Americans

14 CFB Hall of Fame Inductees

# #18/16 Wisconsin 28, Iowa 17

Sept. 22, 2018, Kinnick Stadium, Iowa City, Iowa

Wisconsin	0	7	7	14	28
Iowa	0	7	10	0	17

# GAME RECAP

Nationally-ranked Wisconsin scored two fourth-quarter touchdowns to rally past Iowa in the Big Ten opener, 28-17, inside a sold out Kinnick Stadium to retain possession of the Heartland Trophy.

Each team scored a touchdown in the first half. After a Wisconsin touchdown early in the second quarter, Iowa answered with a TE Noah Fant 20-yard touchdown catch, his first of two scores on the night. The Wisconsin score marked the first time in the first four games of the season that Iowa's defense surrendered a first-half touchdown.

K Miguel Recinos converted a 24-yard field goal to give the Hawkeyes a 10-7 advantage with 10:12 remaining in the third quarter. The two teams then traded touchdowns later in the third period. Alex Hornibrook completed a 12-yard TD pass to Danny Davis with 5:12 left in the third quarter, one of three touchdown passes for the Wisconsin quarterback. Fant caught his second touchdown on a 1-yard pass from QB Nate Stanley to give Iowa a narrow 17-14 lead heading into the fourth quarter.

WR A.J. Taylor caught a 17-yard touchdown pass and FB Alec Ingold scored on a 33-yard run in the fourth quarter to seal the win for the Badgers.

Wisconsin capitalized on three lowa turnovers (two fumbles, one interception), scoring 14 points off Hawkeye miscues.

RB Ivory Kelly-Martin returned to action after missing the previous two games due to injury. He led the Hawkeye running attack, carrying the ball 14 times for 72 yards.

lowa tight ends combined for six catches and 154 yards receiving. T.J. Hockenson had three receptions for a careerbest 125 yards, while Fant had 29 yards receiving and two touchdowns on three catches. Fant now has 16 career touchdowns and four multi-touchdown games.

Stanley completed 14-of-23 passes for 256 yards, two touchdowns, and one interception.

Defensively, safety Amani Hooker had a game-high 11 tackles. LB Nick Niemann (10), LB Jack Hockaday (9), and DE Anthony Nelson (7) had personal bests in tackles.

# SCORING SUMMARY

## Second Quarter

WIS -- Jake Ferguson, 6-yard pass from Alex Hornibrook (Gaglianone kick) IA -- Noah Fant, 20-yard pass from Nate Stanley (Recinos kick)

## Third Quarter

IA -- Miguel Recinos, 24-yard field goal

WIS -- Danny Davis, 12-yard pass from Alex Hornibrook (Gaglanone kick) IA -- Noah Fant, 1-yard pass from Nate Stanley (Recinos kick)

# Fourth Quarter

WIS -- A.J. Taylor, 17-yard pass from Alex Hornibrook (Gaglianone kick) WIS -- Alec Ingold, 33-yard run (Gaglianone kick)

# Attendance: 69,250

WIS	TEAM STATS	IOWA
19	First Downs	19
44-210	Rushes-Yards	31-148
205	Passing Yards	256
17-22-0	Com-Att-Int	14-23-1
66-415	Total Offense	54-404
7-37.1	Punts-Avg.	3-38.0
0-0	Fumbles-Lost	2-2
8-68	Penalties-Yards	1-5
35:13	Possession Time	24:47

# INDIVIDUAL LEADERS

# **RUSHING:**

WIS: Taylor 25-113; Deal 6-42; Ingold 2-37 IOWA: Kelly-Martin 14-72; Young 6-34

# PASSING:

WIS: Honribrook 17-22-205, 3 TD, 0 INT IOWA: Stanley 14-23-256, 2 TD, 1 INT

# **RECEIVING:**

WIS: Ferguson 4-58; Taylor 3-44; Pryor 3-33 IOWA: Hockenson 3-125; Smith-Marsette 3-58; Fant 3-29

# TACKLES:

WIS: Connelly 6; Dixon 6; Edwards 5 IOWA: Hooker 11; Niemann 10; Hockaday 9; Gervase 8





# IOWA FOOTBALL

2018 Numerical Roster

No.		Name	.Pos.
1	*	Keith Duncan	PK
1	*	Wes Dvorak	DB
2		Peyton Mansell	QB
2		Ryan Gersonde ^	
3		Trey Creamer	DB
3		Tyrone Tracy, Jr	
4	*	Nate Stanley ^	
4		Josh Turner	DB
6	*	Ihmir Smith-Marsette ^	WR
7	*	Colten Rastetter	P
7		Spencer Petras	QB
8	*	Matt Hankins ^	DB
8		Kordell Stillmunkes	RB
9	*	Geno Stone ^	
10		Mekhi Sargent	RB
11	**	Michael Ojemudia	
11		Connor Kapisak	
12		Brandon Smith ^	
12		D.J. Johnson	
13		Henry Marchese	
13		Joe Evans	
14		Kyle Groeneweg	
15		Dallas Craddieth	
16		Terry Roberts	
17		Ryan Schmidt	
18		Drew Cook	
18		John Milani	
19		Max Cooper ^	
19		Mike Timm	
20		Julius Brents	
21	*	· ) · · ·	RB
22		Samson Evans	
23	*	Dominique Dafney	
25		Jayden McDonald	
26	. اد بلد	Kaevon Merriweather	
27	**	Amani Hooker ^	
28	*	Toren Young	
28	. اد بلد	Jack Koerner	
30	**	Jake Gervase	
30		Henry Geil	KB

No.	NamePos.
31 ***	Aaron MendsLB
32	Djimon Colbert LB
33	Riley MossDB
34 **	Kristian Welch ^LB
35	Barrington Wade LB
36 **	Brady RossFB
36	Mitch Riggs LB
38 *	T.J. HockensonTE
38	Monte PottebaumLB
39 **	Nate WietingTE
39	John Carlson LB
40 ***	Parker HesseDE
40	Turner PallissardFB
41	Drew ThomasWR
41	Colton DinsdaleLB
42 *	Shaun Beyer TE
43	Dillon Doyle LB
44	Seth BensonLB
45	Ben Campos LB
45	Joe Ludwig FB
46 **	Austin Kelly FB
46	Tommy KujawaTE
46	Logan Klemp LB
47	Nick Anderson LB
48 **	Jack Hockaday ^ LB
48	Bryce Schulte TE
49 *	Nick NiemannLB
50	Jackson Subbert LS
52 **	Amani Jones ^LB
53 **	Garret Jansen DL
54	Matt FaganOL
54	Daviyon NixonDT
55	Luke EmpenOL
56	Brian SadlerOL
57	Chauncey GolstonDL
58	Jake NewborgOL
59 **	Ross Reynolds OL
59	Nathan NelsonDE
60	Jake MorrisonDE
61 *	Cole BanwartOL

No.	Name Pos.
64	Kyler SchottOL
65	Tyler Linderbaum DL
66 **	Levi PaulsenOL
66	Dalles JacobusDL
67	
-	Levi DuwaOL
68 60 ***	Landan PaulsenOL
09	Keegan Render OL
70	Kyle SorensenOL
71	Mark KallenbergerOL
72	Coy KirkpatrickOL
73	Cody InceOL
74 *	Tristan Wirfs ^OL
74	Austin Schulte DL
75	Jeff JenkinsOL
76 ***	Dalton FergusonOL
77 *	Alaric Jackson OL
78	Trey WintersOL
79	Jack PlumbOL
80 **	Devonte Young ^WR
81	Ben SubbertTE
82	Calvin LockettWR
83	Blair BrooksWR
84 *	Nick EasleyWR
84	Austin SpiewakLS
85 *	Nate VejvodaTE
86	Noah FeldmanTE
87 **	Noah Fant ^TE
89	Nico RagainiWR
90 ***	Sam BrincksDE
91 **	Miguel RecinosK
91 *	Brady Reiff DL
92	
92 93	John WaggonerDL
	Brandon SimonDE
54	A.J. Epenesa <sup>^</sup> DE
94 05 **	Caleb ShudakPK
30	Cedrick Lattimore ^ DL
90	Matt NelsonDE
97	Jack Kallenberger DL
98 **	Anthony NelsonDE
99	Noah Shannon DL

\* - - indicates letters won

^ - - Redshirt year still available

		TOTA	7/1			
	Ĵ	<u>IU W</u>				<b>TBALL</b>
31 Bowl Go	ames	11 Big Ten Champio	onships	27 Conse	nsus All-A	mericans 14 CFB Hall of Fame Inductees
<u>Offense</u>						
PosNo.		Name	Ht.	Wt.	Yr.	Hometown (Previous School)
SE 12 14		Brandon Smith ^ Kyle Groeneweg	6-3 5-10	219 186	So. Sr.	Lake Cormorant, Miss. (Lake Cormorant) Inwood, Iowa (Univ. of Sioux Falls)
TE 87	**	Noah Fant ^	6-5	241	Jr.	Omaha, Neb. (Omaha South)
42	*	Shaun Beyer	6-5	240	So.	Shellsburg, Iowa (Cedar Rapids Kennedy)
LT 77	*	Alaric Jackson	6-7	320	So.	Detroit, Mich. (Renaissance)
71		Mark Kallenberger	6-6	282	#Fr.	Bettendorf, Iowa (Bettendorf)
LG 59	**	Ross Reynolds	6-4	295	Sr.	Waukee, Iowa (Waukee)
68 C 69	***	Landan Paulsen	6-5 6-4	305 307	Jr. Sr.	Moville, Iowa (Woodbury Central) Indianola, Iowa (Indianola)
61	*	Keegan Render Cole Banwart	6-4	296	So.	Ottosen, Iowa (Algona)
RG76	***	Dalton Ferguson	6-4	308	Sr.	Solon, Iowa (Solon)
61	*	Cole Banwart	6-4	296	So.	Ottosen, Iowa (Algona)
RT74	*	Tristan Wirfs ^	6-5	320	So.	Mount Vernon, Iowa (Mount Vernon)
66	**	Levi Paulsen	6-5	305	Jr.	Moville, Iowa (Woodbury Central)
TE 38	*	T.J. Hockenson	6-5	250	So.	Chariton, Iowa (Chariton)
39 WR 84	**	Nate Wieting Nick Easley	6-4 5-11	250 205	Jr. Sr.	Rockford, Ill. (Lutheran)
vvк64	*	Ihmir Smith-Marsette ^	6-1	175	So.	Newton, Iowa (Iowa Western CC) Newark, N.J. (Weeguahic)
QB4	*	Nate Stanley ^	6-4	242	Jr.	Menomonie, Wis. (Menomonie)
2		Peyton Mansell	6-2	210	#Fr.	Belton, Texas (Belton)
RB 21	*	Ivory Kelly-Martin ^	5-10	200	So.	Plainfield, Ill. (Oswego East)
28	*	Toren Young	5-11	221	So.	Madison, Wis. (Monona Grove)
OR 10	**	Mekhi Sargent	5-10	210	So.	Key West, Fla. (Key West/Iowa Western)
FB 36 46	**	Brady Ross Austin Kelly	6-0 5-11	245 245	Jr. Sr.	Humboldt, Iowa (Humboldt) Hickory Hills, III. (Stagg)
PK 91	**	Miguel Recinos	6-1	193	Sr.	Mason City, Iowa (Mason City)
94		Caleb Shudak	5-8	179	So.	Council Bluffs, Iowa (Lewis Central)
<b>Defense</b>						
PosNo.		Name	Ht.	Wt.	Yr.	Hometown (Previous School)
LE 98	**	Anthony Nelson	6-7	271	Jr.	Urbandale, Iowa (Waukee)
57 LT 90	***	Chauncey Golston Sam Brincks	6-5	265	So.	Detroit, Mich. (East English Village) Carroll, Iowa (Kuemper)
LI	**	Cedrick Lattimore ^	6-5 6-3	275 295	Sr. Jr.	Redford, Mich. (East English Village)
RT	***	Matt Nelson	6-8	295	Sr.	Cedar Rapids, Iowa (Xavier)
91	*	Brady Reiff	6-3	272	Jr.	Parkston, S.D. (Parkston)
RE 40	***	Parker Hesse	6-3	261	Sr.	Waukon, Iowa (Waukon)
94	*	A.J. Epenesa ^	6-5	277	So.	Glen Carbon, Ill. (Edwardsville)
OLB 35	**	Barrington Wade	6-1	233	So.	Skokie, III. (Niles North)
34 MLB 48	**	Kristian Welch ^ Jack Hockaday ^	6-3 6-1	238	Jr.	Iola, Wis. (Iola-Scandinavia)
52	**	Amani Jones ^	6-0	235 238	Sr. Jr.	Forsyth, III. (Maroa-Forsyth) Chicago, III. (Phillips)
WLB 32		Djimon Colbert	6-1	234	#Fr.	Shawnee Mission, Kan. (Bishop Miege)
34	**	Kristian Welch ^	6-3	238	Jr.	Iola, Wis. (Iola-Scandinavia)
LC 8	*	Matt Hankins ^	6-1	185	So.	Lewisville, Texas (Marcus)
20	.44.	Julius Brents ^	6-2	180	Fr.	Indianapolis, Ind. (Warren Central)
SS 27	**	Amani Hooker ^	6-0	210	Jr.	Minneapolis, Minn. (Park Center)
18 FS 30	**	John Milani Jake Gervase	6-0 6-1	201 212	Jr. Sr.	Iowa City, Iowa (West) Davenport, Iowa (Assumption)
9	*	Geno Stone ^	5-11	209	So.	New Castle, Pa. (Senior)
RC 11	**	Michael Ojemudia	6-1	199	Jr.	Farmington Hills, Mich. (Harrison)
4		Josh Turner	5-11	188	#Fr.	Delray Beach, Fla. (American Heritage)
<b>OR</b> 33		Riley Moss ^	6-0	185	Fr.	Ankeny, Iowa (Centennial)
PT7 2	*	Colten Rastetter Ryan Gersonde ^	6-1 6-4	213 198	Jr. So.	Guttenberg, Iowa (Clayton Ridge) Milwaukee, Wisc. (Marquette)
Punt Returns:	14	Kyle Groeneweg		Kicko	ff Returns:	6 Ihmir Smith-Marsette
	6	Ihmir Smith-Marsette				14 Kyle Groeneweg
Deep Snaps:	50	Jackson Subbert		Holde	r:	7 Colten Rastetter
	85	Nate Vejvoda				2 Ryan Gersonde
	* _	Letters won ^ Red	lshirt year sti	ll available		# Indicates redshirt freshman

Game #5 at Minnesota

youtube.com/gohawkstv

@HawkeyeFootball Game Notes

