

Feb	o. 25, 2006			#2	0/22	Iowa at #8/8 Illinois		Asse	mbly	Hall
Iowa	a Hawkeyes (20-7	, 9-4)					Pts.	Reb.	FG%	FT%
44	Greg Brunner	F	6-7	240	Sr.	Charles City, IA (Charles City)	14.3	10.0	.447	.708
34	Erek Hansen	C	6-11	220	Sr.	Bedford, TX (Kirkwood, IA CC)	6.6	3.9	.571	.673
1	Adam Haluska	G	6-5	210	Jr.	Carroll, IA (Carroll)	14.6	4.7	.419	.847
2	Jeff Horner	G	6-3	185	Sr.	Mason City, IA (Mason City)	13.1	3.6	.359	.745
35	Mike Henderson	G	6-2	190	Jr.	Waterloo, IA (East)	7.6	4.2	.473	.701
Illin	ois Fighting Illini	(22-5,	8-5)							
40	James Augustine	C	6-10	235	Sr.	Mokena, IL (Lincoln-Way Central)	13.0	9.1	.617	.647
42	Brian Randle	F	6-8	215	So.	Peoria, IL (Notre Dame)	8.3	5.8	.503	.526
55	Shaun Pruitt	C	6-10	240	So.	Aurora, IL (West Aurora)	5.9	5.5	.496	.442
11	Dee Brown	G	6-0	185	Sr.	Maywood, IL (Proviso East)	14.9	3.1	.377	.753
33	Rich McBride	G	6-3	205	Jr.	Springfield, IL (Lanphier)	9.8	1.8	.400	.867

THE SETTING

Iowa (20-7, 9-4) plays its final road game of the regular season Saturday, Feb. 25, visiting Illinois (22-5, 8-5). Game time is 5:05 p.m. at Assembly Hall (16,618). Iowa dropped a 74-61 contest at Minnesota last Saturday before having a mid-

week bye. Illinois dropped a 72-64 contest at Michigan Tuesday night.

ON THE AIR

Radio: Iowa games are broadcast on the Hawkeye Radio Network. Gary Dolphin handles the play-by-play with color commentator Bob Hansen. The Hawkeye Radio Network coverage includes a 60-minute pre-game show.

Television: ESPN will carry the game to a national cable audience. Dave O'Brien and Rick Majerus will call the action.

IOWA HISTORY

Iowa has played 2,370 games since beginning basketball in 1902. Overall Iowa's record is 1,416-954 (.597). That includes an 886-306 (.743) record in home games, a 529-648 (.449) record in games away from Iowa City, a 673-657 (.506) mark in Big Ten games and a 292-80 (.785) record in Carver-Hawkeye Arena.

IN THE RANKINGS

Iowa is ranked 20th by the Associated Press and 22nd in the ESPN/USA Today coaches poll. Iowa has been ranked as high as 12th (AP, 12/5/05), its highest ranking since early in the 2001-02 season. Iowa, that season, moved as high as seventh (Nov. 26) in the Associated Press rankings and eighth (Nov. 19) in the coaches poll.

Illinois is ranked eighth in both polls.

IOWA STRENGTH OF SCHEDULE

Iowa is 11th in the RPI Index and 20th in the Sagarin Ratings. Iowa's strength of schedule is 26th in the RPI Index and 21st by Sagarin. Iowa has posted an 8-4 record while playing 12 games against top 50 teams in the RPI Index.

Iowa joins Connecticut, Duke, Michigan State and West Virginia as one of five Division I teams with 12 games against top 50 teams, with only Duke and Connecticut having more than eight wins against top 50 teams.

Schedule/Results

Record: 20-7, 9-4							
* Nov. 14	MD-Eastern Shore	W	86-41				
* Nov. 15	Colgate	W	73-51				
&Nov. 21	Kentucky	W	67-63				
&Nov. 22	Texas	L	59-68				
Nov. 26	Texas-San Antonio	W	79-46				
Nov. 30	N.C. State	W	45-42				
+ Dec. 2	Fairfield	W	75-59				
+Dec. 3	Valparaiso	W	72-59				
Dec. 6	at No. Iowa (OT)	L	63-67				
Dec. 9	at Iowa State	L	60-72				
Dec. 17	Arizona State	W	62-43				
Dec. 20	Drake	W	65-60				
Dec. 22	Robert Morris	W	73-51				
Dec. 30	at Saint Louis	W	60-50				
Jan. 5	at Wisconsin	L	52-66				
Jan. 7	Illinois	W	63-48				
Jan. 14	at Penn State	W	80-76				
Jan. 18	Minnesota (3 OT)	W	76-72				
Jan. 21	at Michigan State	L	55-85				
Jan. 24	Indiana	W	73-60				
Jan. 28	Ohio State	W	67-62				
Feb. 1	at Purdue	W	77-68				
Feb. 4	Michigan	W	94-66				
Feb. 8	at Northwestern	L	48-51				
Feb. 11	at Indiana	W	70-67				
Feb. 14	Michigan State	W	66-54				
Feb. 18	at Minnesota	L	61-74				
Feb. 25	at Illinois, 5:05 pm						
Mar. 1	Penn State, 7:05 pn	n					
Mar. 4	Wisconsin, 11:05/3	:35					
Mar. 9-12	Big Ten Tournamen	ıt					
* Guardiana Classia, Iowa City IA							

* - - Guardians Classic, Iowa City, IA

& - - Guardians Classic, Kansas City, MO

+ - - Hawkeye Challenge

All times listed are Central Time

Coach Steve Alford

Steve Alford (pronounced ALL-ford) is in his seventh season as the head coach at the University of Iowa and his 15th season as a college head coach. Alford holds a career record of 286-167 (.631), including a 130-90 (.591) record at Iowa, a 78-29 (.729) record in four seasons (1992-95) at Div. III Manchester College and a four-year record (1996-99) of 78-48 (.619) at Southwest Missouri State. He has led Iowa to six straight winning seasons and three seasons of 20 or more wins.



Alford ranks fourth among Iowa's head basketball coaches in total wins. He is 50-59 (.459) in Big Ten games. Alford is 8-6 in the NCAA Tournament (3-3 in Division I and 5-3 in Division III) and 2-4 in the NIT. His record in the Big Ten Tournament is 10-5 in six seasons and his 10 wins rank as the most among all Big Ten coaches in the event. Iowa won the tournament in 2001, returned to the title game in 2002 and just missed the championship game in 2005.

Alford led Iowa into the second round of the 2001 NCAA Tournament in his second season and the Hawkeyes returned to the NCAA Tournament in 2005. Iowa advanced to the NIT in 2002, 2003 and 2004.

Alford led Southwest Missouri State to the NCAA Sweet 16 in 1999 and in 1995 Manchester advanced to the NCAA championship game before suffering its first defeat of the season.

Alford is a 1987 graduate of Indiana, where he led the Hoosiers to the 1987 NCAA title. Alford was a member of the 1984 U. S. Olympic team that earned the Gold Medal and he was the 26th player selected in the NBA Draft following his senior season. Alford played four seasons in the NBA before beginning his coaching career.

At Indiana, Alford started 120 of 125 games in four seasons. He served as team captain in 1987 when the Hoosiers were 30-4. Steve concluded his college career as Indiana's all-time scoring leader with 2,438 points and he holds the Indiana record for career steals with 178. He was a consensus first team All-American and the Big Ten MVP as a senior.

Alford is a member of the Manchester College M Association Hall of Fame and the Indiana University Athletics Hall of Fame. In 2001 he was named one of the "Top 50 Athletes" in the history of the state of Indiana and was selected as a member of the 15-man Indiana University all-Century team. In 2004 he was one of five players selected to ESPN's Big Ten Conference Silver Anniversary team.

Alford is 3-8 vs. Illinois and 3-4 vs. Illini Coach Bruce Weber.

HAWKEYES VS. RANKED FOES

Iowa has posted an 8-3 record against teams in the top 25 rankings at the time of the game, including a 2-1 mark against top 10 teams. The eight wins vs. ranked foes is the most ever for a Hawkeye basketball team in one season.

The eight wins is the highest total for a Steve Alford-coached Hawkeye team and the most since Iowa posted a 6-2 record vs. ranked teams in 1990-91.

Iowa Quick Facts

Location: Iowa City, IA

Founded: 1847 **Enrollment:** 29,697

President: David Skorton
Athletic Director: Bob Bowlsby
Conference: Big Ten

Home Arena: Carver-Hawkeye (15,500)

All-Time Record: 1,416-954 (.597) **All-Time Big Ten Record:** 673-657 (.506)

NCAAAppearances: 21 NCAATournament Record: 27-23

Head Coach: Steve Alford

Record At Iowa: 130-90, .591 (7th season) **Career Record:** 286-167, .631 (15th season)

Big Ten Record: 50-59 (.459)

Associate Head Coach:
Craig Neal (Georgia Tech)
Assistant Coaches:
Greg Lansing (South Dakota)
Brian Jones (Northern Iowa)

Dir. of Basketball Operations: Rich Walker (Bowling Green)

Trainer: John Streif

Sports Information: Phil Haddy/Steve Roe

Sports Info. Telephone: 319-335-9411 **Sports Info. FAX:** 319-335-9417

Internet Address: www.hawkeyesports.com

With wins over 21st-ranked Indiana and 16th-ranked Michigan State in the last two weeks, Iowa has defeated ranked teams in consecutive games on four occasions under the direction of Coach Steve Alford. Earlier this season, Iowa defeated No. 11 Indiana and No. 16 Ohio State in consecutive games. A year ago, Iowa defeated 11th-ranked Louisville and 13th-ranked Texas in the first two rounds of the Maui Invitational. In 2002-03, Iowa recorded back-to-back wins over 20th-ranked Michigan State and 8th-ranked Illinois.

TICKETS GOING FAST FOR FINAL HOME GAMES

Iowa's March 4 contest against Wisconsin is sold out, while roughly 2,000 remain for the March 1 contest vs. Penn State. Iowa has had four sellouts (15,500) in six Big Ten Conference home games. A special youth ticket for high school age and below, is available for \$10 for the Penn State game.

Iowa basketball tickets may be purchased in person at the athletic ticket office at the north entrance of Carver-Hawkeye Arena or at the Iowa City/Coralville Convention and Visitors Bureau information desk inside Coral Ridge Mall. Tickets may also be purchased online at www.hawkeyesports.com, or by calling 1-800-IA-HAWKS.

HAWKEYES IN NATIONAL STATS

In NCAA statistical rankings, Iowa is 10th in field goal defense (38.8), 12th in fouls per game (15.1), 26th in scoring defense (60.0) and 35th in blocked shots (5.0).

Individually, Jeff Horner is 15th in assists per game (6.0), Erek Hansen is 17th in blocked shots per game (2.8) and Greg Brunner is 18th in rebounds per game (10.0).

Iowa Basketball Roster

No.	Name	Pos	Ht.	Wt.	Yr.	Hometown (High School)	The Latest Scoop
1 *	Adam Haluska	G	6-5	210	Jr.	Carroll, IA (Carroll)	9 points at Minnesota
2 ***	Jeff Horner	G	6-3	185	Sr.	Mason City, IA (Mason City)	13 points & 5 assists at Minnesota
4 *	J.R. Angle	G/F	6-7	205	So.	Franklin, IN (Indian Creek)	Redshirting in 2005-06
5 *	Alex Thompson	F	6-9	225	So.	Ames, IA (Ames)	7 points & 3 rebounds in win over Michigan
11	Tony Freeman	G	6-1	185	Fr.	Maywood, IL (St. Joseph's)	3 points & 3 assists at Minnesota
13 *	Justin Wieck	F	6-6	185	Sr.	North Liberty, IA (Kirkwood CC)	One rebound & one assist in win over Mich.
14	Brett Wessels	G	6-3	190	Fr.	Bettendorf, IA (Bettendorf)	2 assists in win over Michigan
15	Dan Bohall	G	6-4	185	Fr.	Sioux City, IA (East)	Redshirting in 2005-06
20	Ryan Kennedy	F	6-7	210	Jr.	Des Moines, IA (Roosevelt)	In second year as a walk-on
23 *	Doug Thomas	F	6-8	245	Sr.	Pasadena, CA (Southeastern CC)	4 points & 3 rebounds at Minnesota
25 *	Carlton Reed	G	6-4	180	So.	Waterloo, IA (East)	3 points in win over Michigan
34 **	Erek Hansen	C	6-11	220	Sr.	Bedford, TX (Kirkwood CC)	13 points, 5 rebounds & 3 blocks vs. MSU
35 **	Mike Henderson	G	6-2	190	Jr.	Waterloo, IA (East)	8 points, 5 rebounds & 3 steals at Minn.
44 ***	Greg Brunner	F	6-7	245	Sr.	Charles City, IA (Charles City)	17 points & 7 rebounds at Minnesota
52	Kurt Looby	F/C	6-10	210	Jr.	St. John's, Antigua (Tyler, TX CC)	Slated to redshirt in 2005-06
53 *	Seth Gorney	C	7-0	245	So.	Vandalia, OH (Butler)	4 points at Minnesota

ILLINOIS COACH BRUCE WEBER

Bruce Weber is in his third season as the head coach at Illinois, but he is no stranger to Big Ten basketball. Weber was an assistant coach at Purdue from 1981-98 before taking over as the head coach at Southern Illinois prior to the 1998-99 season. Weber is now in his eighth year as a head coach and his career mark stands at 188-68, including an 85-14 record at Illinois and a 103-54 mark in his five seasons at Southern Illinois. Weber also served as an assistant coach for one season at Western Kentucky (under Gene Keady) before his stint at Purdue.

Weber guided Illinois to the Big Ten regular season title in his first year in Champaign. Last season Illinois swept the regular season and tournament titles while advancing to the NCAA title game, concluding the year with a 37-2 record.

Weber led Southern Illinois to three post-season appearances in his five years, including NCAA Tournament invitations in 2002 and 2003. The Salukis earned Missouri Valley Conference titles in both 2002 and 2003 and advanced to the NCAA Sweet 16 in 2002.

Weber is 4-1 against Iowa and he holds a 4-3 record vs. Hawkeye Coach Steve Alford.

ALFORD MOVES TO FOURTH

Coach Steve Alford has collected 130 victories as Iowa's head coach, a total that ranks fourth on Iowa's list of coaches in career wins. Alford, earlier this season, moved past Bucky O'Connor, Iowa's head coach from 1952-58 (he also was Iowa's head coach for 11 games in 1950), who earned 114 wins as Iowa's basketball coach.

Iowa's top three coaches in career wins are Tom Davis (269), Lute Olson (168) and Rollie Williams (139). Following is a list of Alford's significant career victories:

No.	Opponent, result	Date
1	Manchester 82, Denison 63	12/29/91
50	Manchester 87, Huntington 63	11/22/94
100	SW MO State 75, NW State 73	12/10/96
150	SW MO State 89, Wichita State 58	1/31/99
200	Iowa 78, Iowa State 53	12/08/01
250	Iowa 88, Centenary 53	12/03/04
256	Iowa 73, Air Force 63	12/28/04
	(No. 100 as Iowa's head coach)	
286	Iowa 66, Michigan State 54	2/14/06
	(Win No. 130 as Iowa's head coacl	n)

THE SERIES

Illinois holds a 72-65 advantage in the series that began with a 46-36 Iowa win in 1908. Iowa won 63-48 Jan. 7 in Iowa City in the first meeting this year. The Fighting Illini won both meetings in 2005, 73-68 in overtime Jan. 20 in Champaign and 75-65 Feb. 19 in Iowa City. In 2004, Illinois defeated Iowa 88-82 in Champaign and 78-59 in Iowa City. Illinois has won eight of the last 11 meetings. The teams met just once in 2002 and 2003, with Illinois winning at home in 2002 and Iowa winning at home in 2003. Prior to 2001-02, Iowa and Illinois had met at least twice in every season since 1974.

Illinois has been ranked in the top 25 in 10 of the 11 meetings since Steve Alford has been Iowa's head coach, including No. 1 for both meetings in 2005.

Illinois holds a 55-14 advantage in games played in Champaign, where they have won five straight over Iowa and 16 of the last 17 meetings. Iowa's last win at Assembly Hall came by a 78-72 margin during the 1998-99 season.

GAME NOTES

- In Big Ten games, Illinois leads the Big Ten in scoring defense and field goal defense, while Iowa is third in field goal defense and fifth in scoring defense. In league play, Illinois and Iowa rank first and third, respectively, in rebound margin. For all games, Iowa is first in field goal defense and Illinois is second.
- In individual rebounding, Iowa's Greg Brunner leads the league for all games (10.0) and Big Ten games (10.1), while James Augustine of Illinois is second in league games (9.2) and third for all games (9.3). Brunner and Augustine each rank as the career rebounding leader at their school.
- Both Iowa Coach Steve Alford and Illinois Coach Bruce Weber were head coaches in the Missouri Valley Conference before taking their current positions in the Big Ten. Alford was the head coach at Southwest Missouri State for four seasons and Weber was the head coach at Southern Illinois for five years. The two coaches met twice during the 1998-99 season, with Alford's team winning 76-62 and 72-68 (OT).
- Illinois Coach Bruce Weber was an assistant coach at Purdue when Iowa Coach Steve Alford was a player at Indiana. Purdue won five of eight meetings against Indiana during Alford's playing career.
- Iowa freshman guard Tony Freeman and Illinois senior guard Dee Brown are both from Maywood, IL, although they did not attend the same high school.
- Tracy Webster is in his second season on the Illinois staff.
 Webster played at Wisconsin and was an assistant coach at Purdue before joining the Illini staff.
- Illinois is the only team Iowa has not played at least once in the Big Ten Conference post-season tournament.

IOWA WON FIRST MEETING

Iowa shot 52.6% from the field in the second half and used a solid defensive performance to take a 63-48 win over sixth-ranked Illinois. Both teams struggled to score in the first half, as Illinois shot 29.6% and Iowa just 25% from the field. The Hawkeyes held Illinois scoreless for the final four minutes of the period and scored the final four points to take a 21-19 lead at the break.

The Hawkeyes scored the first basket of the second half and never trailed in the final 20 minutes. Iowa led by 10 with 12 minutes to play before Illinois rallied within three points with 8:18 remaining. Two free throws by Adam Haluska and a basket by Mike Henderson gave Iowa a 45-38 cushion with six minutes remaining and Illinois could get no closer than six points the rest of the way. Iowa made all eight of its free throw attempts in the final minute to secure the win over the team that advanced to the 2005 NCAA title game.

Iowa ended the contest shooting 35.3% from the field and 75% (24-32) from the free throw line. The Hawkeyes also held a 45-32 rebounding advantage. Illinois shot just 34.6% from the field and made just 5-26 (19.2%) three-point attempts and 7-15 (46.7%) free throws.

History & Record Book Online

Iowa's History and Record Book, the supplement to the 2005-06 basketball media guide, is available online at hawkeyesports.com, the official website of the University of Iowa athletic department. After opening the Iowa website, click on Men's Basketball on the left side of the page. Once at the basketball site, click on the History and Record Book on the right side of the page under the Stats and More heading. Copies of the History and Record Book are also available through the UI Sports Information office.

Jeff Horner led Iowa with 16 points, six rebounds, six assists and three steals. Haluska added 15 points and Henderson scored 10. Greg Brunner led all players with 12 rebounds and scored eight points. Erek Hansen added eight points, four rebounds and two blocked shots.

Illinois was led by James Augustine with 14 points and nine rebounds

IOWA SETS ARENA WIN STREAK

Iowa has won 16 straight games in Carver-Hawkeye Arena, setting a school record for consecutive wins in the facility, which opened in 1983. Iowa won its final home contest last season vs. Ohio State and all 15 home dates this season. Iowa's last home loss was a 75-65 decision to Illinois on Feb. 19, 2005. Iowa closes the season with home games vs. Penn State and Wisconsin.

Iowa's initial 15-game win streak in the arena began Jan. 25, 1986 with a 79-69 win over Indiana and ended with an 80-76 loss to Ohio State on Jan. 24, 1987. The streak began with Coach George Raveling and ended with Coach Tom Davis. The current 16-game win streak includes nine non-conference and seven conference wins.

Iowa's current streak ranks as the longest in the Big Ten and eighth-longest in the nation. Iowa's record of 24 consecutive home wins began in the 1946-47 season and ended during the 1948-49 campaign.

HOME WIN STREAK IS BEST EVER

For the only time in its basketball history, Iowa has posted 15 consecutive home wins in a single season. Iowa's last undefeated home season was in 1965-66 when the Hawkeyes won all 12 home games. Iowa has won 15 home games or more in four seasons, and never the initial 15 games. The record of 16 home wins in a single season was set in 1985, while Iowa also won 15 home games in 1989 and 1993.

Iowa has never completed a perfect record in Carver-Hawkeye Arena, which opened in January, 1983. Iowa lost just one home game in 1993 (15-1) and 1996 (14-1).

LOFTY POSITION FOR FEBRUARY

With a 9-4 Big Ten record, Iowa remains at the top of the league standings. This marks the first time Iowa has been in first place in February since 1981-82. Iowa began that season with a 10-1 league record before suffering its second conference loss on Feb. 11. Minnesota (14-4) won the 1982 Big Ten title, while Iowa (12-6) tied for second. Iowa has held the top spot in the standings since Jan. 30.

This is the first season Iowa has won nine of its first 13 league games since 1988, when Iowa posted a 12-6 league record and tied for third.

Iowa's 20-7 record through 27 games marks the best start for an Iowa team under Steve Alford, as the Hawkeyes were 18-9 in 2001. This is Iowa's best record through 27 games since the 1989 Hawkeyes started the season with a 21-6 mark. This is the earliest date Iowa has reached the 20-win plateau since 1987, when win No. 20 took place on Feb. 4.

Iowa's recent four-game win streak is its longest in Big Ten regular season games since the Hawkeyes won their first four league games in 1999. Iowa won five straight games against Big Ten teams last season, including the final three regular season games and two in the Big Ten Tournament. Iowa won four straight games against Big Ten teams in 2001 when it won the Big Ten Tournament.

In Big Ten play, Iowa and Michigan State are the only teams to remain undefeated at home, while Iowa, Ohio State and Penn State are the only teams that have won as many as three road games. Iowa and Ohio State are the only teams that have not suffered consecutive losses in conference play.

IOWA DEFENSIVE SO FAR

Iowa's defense has led the way in winning 20 of 27 games. Iowa opponents are averaging just 60 points per game, shooting 38.8% from the field and 32.3% from three-point range. Iowa has collected 183 steals and forced 413 turnovers while collecting 134 blocked shots. The Hawkeyes have held 21 opponents under 70 points and have won the rebounding battle in 19 games. Iowa ranks high nationally in scoring defense, field goal defense and fewest fouls per game.

IOWA PROGRAM REACHES 1,400 WINS

The Iowa basketball program reached 1,400 wins (now at 1,416) with a 79-46 victory over Texas-San Antonio on Nov. 26. Iowa is one of 34 NCAA Division I programs with as many as 1,400 wins. Iowa's basketball history includes 72 winning seasons and 23 years in which the Hawkeyes have won 20 or more games. Iowa (with 21) is one of 31 programs to earn more than 20 invitations into the NCAA Tournament.

SI.COM LIKES IOWA BACKCOURT

SI.com, in a vivid online photo gallery, has named Iowa's backcourt of Jeff Horner and Adam Haluska as one of the best, ranking the Hawkeye duo ninth best in the nation.

Haluska averages 14.6 points and 4.7 rebounds per game, while Horner averages 13.1 points, 6.0 assists and 3.6 rebounds. Horner is one of 16 finalists for the 2006 Bob Cousy Award.

BRUNNER & HALUSKA EARN ACADEMIC HONOR

Senior forward Greg Brunner and junior guard Adam Haluska have been selected to the CoSIDA/ESPN The Magazine District VII academic all-America team. Both players will now be placed on the national ballot for academic all-America honors.

Iowa Featured on "The Season"

The University of Iowa's men's basketball program is one of five college programs to be featured on ESPN2's acclaimed series, The Season: College Basketball presented by Capital One.

During the 10 week series, fans will get an inside look into the lives of the players and the team dynamics of Iowa, Bucknell, Florida Atlantic, Memphis and Washington. The current series marks the third season in which selected college basketball programs have been featured.

During the taping of these shows, The Season captured Iowa as the Hawkeyes defeated previously undefeated Illinois, won at Penn State and defeated Minnesota in three overtimes.

Haluska is a finance and marketing major with a 3.41 grade point average. He has been named to the District team for the second consecutive season. The Carroll, IA native has started all 25 games, scoring double figures in 22 games. He is averaging 14.9 points and 4.8 rebounds, shooting 42.3% from the field and 84.5% from the foul line.

Brunner, a Charles City native, is a communications studies major with a 3.25 GPA. He is a two-time academic all-Big Ten selection. Brunner has 928 career rebounds to become Iowa's all-time leader. He also ranks 10th in career scoring (1,388), ninth in free throw attempts (507) and sixth in blocked shots (95).

NABC RECOGNIZED BRUNNER & HALUSKA

The National Association of Basketball Coaches (NABC) has recognized senior Greg Brunner and junior Adam Haluska. Brunner was named to the District 12 first team, while Haluska was a second team selection.

Brunner leads Iowa and the Big Ten Conference with an average of 10 rebounds per game. He is scoring 14.3 points and has recorded 11 scoring and rebounding double-doubles this season. He is Iowa's career rebounding leader (945) and he ranks 11th in career scoring (1,420).

Haluska leads the team with a 14.6 scoring average and he is averaging 4.7 rebounds per game. He had a career-high 29 points at Penn State and has scored in double figures in 23 of 27 games.

HORNER IS COUSY FINALIST

Senior guard Jeff Horner is one of 16 players named as a finalist for the 2006 Bob Cousy Award. The list of finalists includes 12 Division I players and two each from Division II and III. The winner will be announced at the Final Four in Indianapolis.

Horner, a native of Mason City, IA, has played in all but four games throughout his career, missing four games earlier this season with a knee injury. Horner is averaging 13.1 points, 6.0 assists and 3.6 rebounds per game. He has scored over 1,300 career points and has over 500 career assists and 500 rebounds, the only player in Iowa history to surpass those totals. Horner and his teammates have posted a 20-7 record, securing a winning season for the fourth time in his career.

National Rankings

Rankings of 2/20/06

	Rankings of 2/20/06							
ESPI	N/USA Today	Asso	Associated Press					
1.	Duke	1.	Duke					
2.	Villanova	2.	Villanova					
3.	Memphis	3.	Connecticut					
4.	Connecticut	4.	Memphis					
5.	Gonzaga	5.	Gonzaga					
6.	George Washington	6.	George Washington					
7.	Texas	7.	Texas					
8.	Illinois	8.	Illinois					
9.	Florida	9.	Pittsburgh					
10.	Pittsburgh	10.	Tennessee					
11.	Tennessee	11.	Boston College					
12.	Ohio State	12.	Florida					
13.	Boston College	13.	Ohio State					
14.	North Carolina State	14.	West Virginia					
15.	West Virginia	15.	North Carolina State					
16.	Michigan State	16.	Kansas					
17.	UCLA	17.	Washington					
18.	Kansas	18.	Michigan State					
19.	Washington	19.	UCLA					
20.	Oklahoma	20.	IOWA					
21.	North Carolina	21.	North Carolina					
22.	IOWA	22.	Oklahoma					
23.	Georgetown	23.	Georgetown					
24.	Louisiana State	24.	Louisiana State					
25.	George Mason	25.	Northern Iowa					
			Nevada					

BRUNNER NAMED NAISMITH CANDIDATE

Senior forward Greg Brunner is one of 30 players named as a mid-season candidate for the Naismith Trophy, presented annually to the Player of the Year. The winner of the award will be named at the Final Four in Indianapolis.

Brunner is averaging 14.3 points and 10 rebounds per game and recently became Iowa's career rebounding leader.

HAWKEYES HOT IN WIN OVER MICHIGAN

In Iowa's 94-66 win over Michigan, the Hawkeyes shot a season-best 65.3% from the field, including 68.4% from three-point range. Iowa started slow, hitting just seven of its first 17 field goal attempts. That all changed midway through the first half. Over the final 7:14 of the first half and the first 7:15 of the second half, Iowa connected on 14 straight field goal attempts. Iowa trailed 25-20 when the streak began and led 61-43 when it ended with 12:45 left in the game. Iowa made 13-19 treys in the contest, including eight straight during one stretch.

The 68.4% shooting from three-point range ranks as the sixth best single game effort for Iowa and the best for the Hawkeyes under Steve Alford. The overall field goal percentage is the best for Iowa since shooting 67.5% (27-40) in a win over Air Force early in the 2004-05 season. The 94 points is the most by Iowa during a regular season Big Ten game under Steve Alford.

IOWA SECURES WINNING SEASON

Iowa has clinched its sixth consecutive winning season. The current streak ranks as the second longest in the history of Iowa basketball. Iowa's record for consecutive winning seasons is seven, from 1950 through 1956. Pops Harrison, Bucky O'Connor and Rollie Williams all coached the Hawkeyes during those years. Only a 10-10 record in 1949 kept Iowa from 13 consecutive winning seasons (1944-56).

Harrison coached Iowa to five straight winning seasons from 1944-48, Lute Olson coached Iowa to winning seasons from 1979-83, George Raveling and Tom Davis combined to coach Iowa to winning seasons from 1985-89 and Davis coached Iowa to winning seasons from 1995-99. Iowa had five consecutive winning seasons on three occasions, 1979-83, 1985-89 and 1995-99.

Iowa is one of four Big Ten teams to post a winning season in each of the last six seasons, joining Illinois, Michigan State and Wisconsin. Iowa advanced to post-season play for the fifth straight season a year ago, returning to the NCAA Tournament.

HORNER IS CAREER ASSIST LEADER

Senior guard Jeff Horner became Iowa's career assist leader in the win over Michigan State, collecting 15 points and six assists against the Spartans. Horner's pass to Erek Hansen for Iowa's first basket of the second half moved Horner past Andre Woolridge (575, 1995-97) on Iowa's career list. His career total now stands at 582.

With seven three-point field goals in Iowa's 77-68 win at Purdue, Horner became Iowa's career leader in made three-pointers. Horner has 244 treys, moving past Chris Kingsbury, who had 226 during his career (1994-96). Horner is also first in three-point attempts (660). Horner made 7-10 treys while scoring a career-high 32 points against the Boilermakers. The seven three-pointers tie as the third best single-game performance in school history. Horner's previous scoring high of 27 points came a year ago vs. Texas in a semi-final win at the Maui Invitational. Horner added 14 points in a home win over Michigan, 10 points at Northwestern and 17 points in the win at Indiana.

He was named co-Player of the Week in the Big Ten for his play vs. Purdue and Michigan. The Big Ten honor is the first for Horner this season and the fourth of his career.

Horner is 11th in career scoring (1,396) and tied for eighth in career steals (154).

HORNER AMONG BIG TEN BEST

Senior Jeff Horner ranks among the best in the Big Ten Conference in three statistical categories. Horner ranks seventh in career three-point field goal attempts (660) and eighth in career assists (582) and three-point field goals (244).

BRUNNER IS CAREER REBOUND LEADER

Senior forward Greg Brunner has raised his career rebounding total to 945 to become Iowa's all-time leading rebounder. With 11 rebounds at Northwestern, Brunner moved past Kevin Kunnert (914 rebounds, 1971-73) to take over as Iowa's career leader.

Among the career leaders at each of the Big Ten Conference schools, Brunner joins Michigan State's Greg Kelser, both listed at 6-7, as the shortest players in the league to lead their school in career rebounds.

Brunner is 10th in career scoring (1,420), eighth in free throw attempts (517) and sixth in blocked shots (96). Brunner has 31 career double-doubles, most among active players in the Big Ten Conference and sixth most ever at Iowa. Brunner has 11 scoring and rebounding double-doubles this season while scoring in double figures in 20 games and collecting 10 or more rebounds in 14 outings. He leads the Big Ten in rebounding (10.0) and is averaging 14.3 points per game.

Brunner established a Carver-Hawkeye Arena record with 23 rebounds in a win over Minnesota. The previous mark of 21 was set by Dwayne Scholten of Washington State on 12/6/86. The previous best in the Arena by an Iowa player was 19 by Ryan Bowen vs. Long Island on 11/29/98.

The 23 rebounds are the most by any player in the Big Ten Conference and the second most in Division I this season. Rashad Jones of Arkansas-Little Rock had 30 rebounds earlier in the year.

The Iowa record for single game rebounds is 30, set by Chuck Darling vs. Wisconsin on 3/3/52. Brunner's 23 rebounds tie as the fourth highest total in school history and it is the most by a Hawkeye player since Kunnert had 23 rebounds vs. Drake on 12/27/72.

COMPARING THE STATS

	Iowa (20-7)	Illinois (22-5)
Scoring	67.4	70.2
Scoring Defense	60.0	57.3
FG%	.425	.455
FG% Defense	.388	.392
FT%	.709	.628
3-PT FG%	.333	.360
3-PT FG% Defense	.323	.307
Rebound Margin	+3.5	+7.0
Assists	15.2	14.8
TO Margin	+0.4	+1.8
Steals Margin	- 0.9	+0.7

HAWKEYE TIDBITS

• Iowa's field goal percentage of 65.3% (32-49) against Michigan is the second best for an Iowa team in 220 games under Coach Steve Alford. Iowa shot 67.5% (27-40) in a win over Air Force in 2004-05 and 60% (27-45) in a win over Northwestern in 2001-02 in the only other contests in which Iowa has shot at least 60% from the field under Alford.

Iowa Results on Feb. 25

13 wins, 7 losses								
1913		Iowa State	W	21-13				
1924	*	Michigan	L	25-27				
1930	*	St. Louis	L	24-31				
1933	*	Ohio State	W	37-29				
1935		Michigan	W	37-25				
1946	*	Indiana	L	46-49				
1950		Indiana	W	59-53				
1956		Minnesota#	W	83-73				
1957		Minnesota	L	81-102				
1961		Minnesota	W	61-43				
1962		Michigan	L	70-78				
1967		Indiana#	W	75-74				
1969	*	Illinois	W	74-53				
1978		Michigan	L	76-82				
1982	*	Wisconsin	W	79-55				
1984		Minnesota	W	62-50				
1992		Minnesota	W	79-64				
1998		Northwestern	W	75-55				
2003		Ohio State	W	71-64				
2004	*	Illinois	L	59-78				
	*	at Iowa City						

- Iowa recently shot over 60% from the field in each of three consecutive halves. Iowa shot 64% in the second half of a 77-68 win at Purdue, rallying from a 33-25 half-time deficit. The Hawkeyes then shot 61.5% in the first half against Michigan and 69.6% in the second half of the 94-66 win over the Wolverines. In those 60 minutes, Iowa also made 21-30 (70%) three-point attempts, including 8-11 (72.7%) in the second half at Purdue, 7-9 (77.8%) in the first half vs. Michigan and 60% (6-10) in the second half. Iowa has shot 60% or better from the field in five different halves this season, including 68.8% in the second half of a 73-60 win over Indiana and 60% in the second half of an 86-41 win over Maryland-Eastern Shore.
- Iowa scored 52 points in the second half of wins over Purdue and Michigan. The 52 points are the most scored by Iowa in a half this season. Iowa trailed 33-25 at halftime at Purdue before using a 52-35 advantage in the second half for the 77-68 win. Iowa held a 42-34 advantage at halftime of the 94-66 win over Michigan. Iowa then scored just 48 total points in the 51-48 loss at Northwestern in the most recent outing.
- Iowa has posted an 8-3 record vs. ranked teams. The Hawkeyes defeated 7th-ranked Kentucky (67-63), 21st-ranked North Carolina State (45-42), 6th-ranked Illinois (63-48), 11th-ranked Indiana (73-60), 16th-ranked Ohio State (67-62), 20th-ranked Michigan (94-66), 21st-ranked Indiana (70-67) and 16th-ranked Michigan State (66-54). Iowa has lost to 2nd-ranked Texas (59-68), 24th-ranked Wisconsin (52-66) and 11th-ranked Michigan State (55-85).

- Iowa's 70-67 win at Indiana marks Iowa's first win on the home floor of a ranked opponent since a 67-63 win at 20th-ranked Tulsa on Dec. 28, 2002.
- Iowa has made more free throws (409) than its opponents have attempted (396).
- Iowa is 3-0 when scoring 80 points or more, 9-0 when scoring between 70-80 points, 7-1 when scoring between 60-70 points and 1-6 when scoring less than 60 points.
- Iowa is 11-1 when holding its opponent to less than 60 points, 7-3 when holding its opponent between 60-70 points and 2-3 when the opponent scores over 70 points.
- Iowa is 14-1 when collecting more assists than the opponent, 3-6 when the opponent has more assists and 3-0 when assists are equal.
- Iowa is 12-2 when having fewer turnovers than its opponent, 8-4 when the opponent has fewer turnovers and 0-1 when turnovers are even.
- Iowa is 6-1 when collecting more steals than its opponent, 13-6 when the opponent has more steals and 1-0 when steals are equal.
- Iowa has had four players or more score in double figures in nine games, with a season-best five players in wins over Maryland-Eastern Shore and Michigan. Iowa is 2-0 when five players score 10 points or more, 8-0 when four reach double figures, 7-2 with three in double figures and 3-5 when two are in double figures.
- Iowa is 19-4 when leading at halftime, 1-3 when trailing at intermission and 0-0 when tied at halftime. Iowa has trailed at halftime in road games at Iowa State, Michigan State, Purdue and Minnesota.
- Iowa is 16-3 when controlling the opening tip and 4-4 when not controlling the tip.
- Iowa is 9-3 in games decided by 10 points or less, 7-2 in games decided by five points or less and 1-1 in overtime.
- Iowa has held six opponents to 50 points or less and 11 to under 60 points. Only 13 Iowa opponents have shot as well as 40% from the field.
- Iowa has won at least 11 games before the start of Big Ten play four times in seven years under Coach Steve Alford. Along with the 11 wins this season, the Hawkeyes won 12 games prior to Big Ten play last season and 11 games in both 2001 and 2002.
- Under Steve Alford, Iowa is 37-6 when shooting at least 50% from the field, including 4-0 in 2005-06.
- Michigan State (away), Purdue (away) and Minnesota (away) are the only Iowa opponents to shoot 50% or better from the field, and Iowa was 1-2 in those games. Iowa allowed just four opponents to shoot at least 50% from the field last season, and Iowa was 3-1 in those games. Iowa was 0-5 when its opponent shot at least 50% from the field in 2004.

Iowa Adds Three Recruits

Iowa has signed three student-athletes who will join the men's basketball program for the 2006-07 season.

Players announcing their plans to attend Iowa include Cyrus Tate, Justin Johnson and Jamie Vanderbeken.

Tate is a 6-8, 240-pound forward attending Northeast Community College in Norfolk, NE. Tate is in his first season at Northeast and will have three years of eligibility at Iowa. In three games this season he is averaging 19 points and eight rebounds.

Tate is a native of Homewood, IL. As a prep senior at Homewood-Flossmoor HS he averaged 15 points and nine rebounds per game.

Johnson is a 6-6, 190-pound guard who attends Tyler Community College in Tyler, TX. He averaged 14.5 points as a freshman and will have two years of eligibility at Iowa. Johnson has started this season on a positive note, averaging 22 points, six rebounds, three assists and four blocked shots per game.

Johnson, a native of Tyler who attended John Tyler HS, received pre-season All-America recognition in the October issue of *Basketball Times*. His coach at Tyler is Mike Marquis.

Vanderbeken, 6-10, 235, attends Quinte Secondary School in Belleville, Ontario, Canada. As a prep junior he averaged 25 points, 12 rebounds and five blocked shots per game. He played well this past summer at the Nike All-American Camp and the Las Vegas Main Event.

"We feel this is an excellent start to a good recruiting class," said Alford. "We've added size and athleticism. We hope to finish strong during the spring period. It's a plus that two of these three players will join our program with junior college experience."

Along with the three additions, Iowa plans to redshirt forward Kurt Looby, a 6-10 junior who is in his first year with the Iowa program after attending Tyler Community College. Iowa has five seniors on its 2005-06 roster and two scholarships remaining for next season.

OVERCOMING DEFICITS

The biggest deficit Iowa has overcome to get a victory is 11 points. The Hawkeyes trailed at Purdue by 11 points late in the first half before collecting a 77-68 win. The Purdue game marks the only contest Iowa has overcome a double figure deficit to record a victory.

Three Iowa opponents have overcome nine point deficits to defeat the Hawkeyes. Iowa led by nine points in the first half against Texas before falling 68-58 and the Hawkeyes lost at Northern Iowa (67-63) in overtime after leading by nine points in the first half. Northwestern defeated Iowa 51-48 after the Hawkeyes held a nine point lead in the second half.

IOWA FALLS AT MINNESOTA

Minnesota shot 51% from the field and held an advantage in nearly all statistical categories as the Gophers took a 74-61 win over Iowa, earning a season split. Minnesota used its inside scoring strength to take a 38-29 advantage at halftime, scoring the most point allowed by Iowa in the first half this season. The Hawkeyes trailed 28-27 with 3:16 left in the half before the Gophers used a 10-2 run to end the period. Minnesota shot 60.7% from the field in the first half, compared to 40.9% for Iowa.

The Gophers led by nine points with 12:47 remaining when Iowa used a 10-0 scoring run to take the lead. Three free throws by Adam Haluska gave Iowa a 51-50 advantage with 10 minutes to play. Minnesota led by three points with 3:13 remaining when free throw shooting took over the game. Iowa missed the front end of consecutive one and one opportunities as Minnesota built a seven point advantage. The Gophers then connected on 11-13 free throws in the final two minutes to keep a comfortable margin.

Along with shooting 51%, Minnesota held a 36-25 rebounding advantage and was guilty of just 10 turnovers. Iowa shot 41.3% from the field and 75% from the foul line, despite missing three of four free throws in the final four minutes.

Greg Brunner led Iowa with 17 points and seven rebounds, while Jeff Horner added 13 points and five assists. Mike Henderson scored eight points and led the Hawkeyes with three steals.

MICHIGAN GETS PAST ILLINOIS

Michigan shot 48.9% from the field and 94.4% from the free throw line in earning a 72-64 win over Illinois Tuesday night in Ann Arbor. Illinois shot 48.4% from the field in the first half, leading most of the way while taking a 34-30 lead at the break. The Illini built the advantage to seven points early in the second half before Michigan rallied. After gaining the advantage, Michigan led most of the second half and kept the lead by making all 15 of its second half free throws. Daniel Horton led the Wolverines with 39 points, including 8-8 free throws.

Illinois was led by James Augustine with 23 points and 14 rebounds, while Dee Brown added 20 points and six assists. Shaun Pruitt added 10 points as the five starters scored all 64 Illinois points. The Illini shot 46.6% from the field, but just 28.6% (4-14) from three-point range and 66.7% (6-9) from the free throw line.

ASU HELD TO A DOZEN

Iowa held Arizona State to just 12 first half points in a 62-43 win in Iowa City. That marks the lowest first half total scored by an Iowa opponent in 207 games under Coach Steve Alford. The previous low of 15 points was scored by Northwestern in Iowa's 72-55 win in the first round of the 2001 Big Ten Tournament in Chicago.

Arizona State made 6-23 (26.1%) field goal attempts in the first half, missing three three-point attempts and two free throws.

Hy-Vee Cy-Hawk Series

Iowa State leads the second annual Hy-Vee Cy-Hawk Series 11-4. Iowa State recorded a 2-1 victory in women's soccer and a 23-3 win in football, while Iowa defeated Iowa State 20-15 in wrestling.

Iowa State won the women's basketball contest 77-61 and the men's game by a 72-60 margin. Iowa won the women's swimming and diving meet, 156-144 before ISU won the first women's gymnastics meet, 195.70-193.375.

Iowa claimed the initial Cy-Hawk Series (13-8) in 2004-05.

A point system will track each institution's performance and will culminate in one institution winning the annual trophy for the Hy-Vee Cy-Hawk Series. Intercollegiate athletic teams from Iowa and Iowa State will square off in head-to-head competition eight different times during the 2005-06 academic year. The competition this season is in men's basketball, women's basketball, wrestling, women's gymnastics (2), women's soccer and softball. Additional points will be available for each school based on successful performance in the classroom by its student-athletes.

Mar. 17 W. Gymnastics 2 points April 4 Softball 2 points

Two points for an institution if the student-athlete graduation rate for all student-athletes is greater than the national average for all student-athletes.

LOW TOTAL FOR A WIN

The 45 points scored by Iowa in a win over North Carolina State marks the fewest points scored by Iowa since the Hawkeyes scored 49 in a 49-51 loss at Northwestern on March 3, 2004.

The point total is the lowest for Iowa in a winning effort since a 50-49 win at Drake on Nov. 11, 2002. The 45 points are the fewest by an Iowa team in a winning effort in Carver-Hawkeye Arena since a 42-39 win over Northwestern on Jan. 12, 1984. The 45 points match the lowest total scored by Iowa under the direction of Steve Alford, as the Hawkeyes lost a 45-54 contest at Wisconsin on Feb. 23, 2000.

HAWKEYES STEAL THE SHOW

In its season opening win over Maryland-Eastern Shore, Iowa collected 17 steals while forcing 25 turnovers. The 17 steals are the most by a Steve Alford coached Hawkeye team. Iowa had not had as many as 17 steals in a game since collecting 18 steals in an 84-74 win over Penn State on Jan. 27, 1999, a string of 205 games. Tony Freeman, Adam Haluska, Jeff Horner and Doug Thomas led the way with three steals each, while eight of the 12 Hawkeyes who played collected at least one steal. Iowa added eight steals in the win over Colgate.

Iowa's record for steals in a game is 23. The 25 turnovers are the most by an Iowa opponent since Liberty University was guilty of 24 turnovers on Dec. 22, 2002. Iowa forced 23 turnovers by Texas-San Antonio in a recent 79-46 win and North Carolina State was guilty of 24 turnovers.

OVERTIME NOTES

- With the 76-72 triple overtime win over Minnesota in January, Iowa is now 2-4 all-time in triple overtime games, with three of the six games being played vs. Minnesota.
- Iowa had lost four straight triple overtime games and had not won a triple overtime game since a 112-111 win over Purdue on Feb. 11, 1974.
- Iowa has played just one four overtime game (83-80 win over Cal in 1960-61) and its overall record in all overtime games now stands at 46-50. Iowa lost at Northern Iowa in single overtime earlier this season.
- The win over Minnesota was the first triple overtime game ever in Carver-Hawkeye Arena, where the Hawkeyes began playing home games during the 1983 season. Iowa's most recent triple overtime game in Iowa City was a 57-55 loss to Minnesota on Feb. 27, 1982 in the last Big Ten Conference game played in the Iowa Fieldhouse.

BRUNNER & HORNER SEE DOUBLE, AGAIN

Forward Greg Brunner and guard Jeff Horner both registered double-doubles in Iowa's home win over Minnesota. Brunner collected 17 points and 23 rebounds and Horner had 10 points and 10 rebounds. The Minnesota game marks the fourth time during their careers that Brunner and Horner have posted a double-double in the same game.

Earlier this season, Brunner had 23 points and 11 rebounds in a win over Fairfield, while Horner added 12 points and 10 assists. In an 88-75 win over Western Carolina on 12/18/04, Brunner had 11 points and 11 rebounds and Horner collected 20 points and 10 assists. In an 84-82 double overtime win at Indiana on 2/7/04, Brunner had 23 points and 13 rebounds and Horner had 17 points and 10 rebounds.

HORNER HITS 500, AGAIN

Senior guard Jeff Horner, just the fourth Iowa player ever to total over 500 assists, collected career rebound No. 500 in Iowa's home win over Indiana. Horner is Iowa's career assist leader with 582 and he has 522 career rebounds. Horner ranks 11th in career scoring (1,396). In other career stats, Horner is Iowa's career leader in three-point field goals (244) and three-point attempts (660) and he is eighth in steals (154).

Horner missed four games in December with a partially torn posterior cruciate ligament in his left knee, stopping his consecutive games streak at 102. The injury occurred during Iowa's game at Northern Iowa Dec. 6.

Horner made a solid return in Iowa's 60-50 win at Saint Louis, collecting 17 points and six assists in 36 minutes. In a road win at Purdue, Horner had a career-high 32 points. He had 14 points and six assists in a win over Michigan, 17 points in the win at Indiana, 15 points and six assists in a win over Michigan State and 15 points and five rebounds at Minnesota. He is averaging 13.1 points, 6.0 assists and 3.6 rebounds per game.

Iowa to Recognize "Heros"

Is there a hero among you, your friends, your family? Coach Steve Alford and the Iowa Hawkeyes are looking for heroes, people who have gone above and beyond to help others.

"There are wonderful things being done each day in every community across the state of Iowa by outstanding people," said Hawkeye Coach Steve Alford. "Our basketball staff feels the "Heroes Among Us" program is an easy way to salute the friends and neighbors of ours who are making a different in the lives of their friends and neighbors."

Nomination forms for the "Heroes Among Us" program are available online at hawkeyesports.com, the official web site of the Iowa Hawkeyes. Fans can print their nomination form by visiting the men's basketball home page and clicking on the "Heroes Among Us" line under the "Features" heading.

The UI will select one here to be saluted at each Hawkeye home game throughout the remainder of the season. The hero, and the individual who nominated them, will be provided pairs of tickets to the game and a \$10 gift certificate to the Official Iowa Hawk Shop. The hero will also be recognized when they are in attendance.

HALUSKA OVER 1,000 POINTS

Junior guard Adam Haluska surpassed 1,000 career points with his career-high 29-point performance in a win at Penn State. He has 1,144 points in his career, with 284 of those coming in his freshman season at Iowa State, and joins teammates Jeff Horner and Greg Brunner as 1,000-point scorers.

Haluska hit 6-10 three-pointers at PSU and 5-6 free throws and he had 12 points and four rebounds in a home win over Minnesota, scoring Iowa's first four points in the decisive third overtime. He added 19 points at Michigan State, 20 points and 10 rebounds vs. Indiana (home) and 18 points and seven rebounds vs. Ohio State. The double-double vs. Indiana is the first for Haluska as a Hawkeye. He did record one doubledouble during his freshman season at Iowa State, collecting 10 points and 11 rebounds in a win over Arkansas-Pine Bluff. He added 11 points in a win at Purdue and 18 points in the home win over Michigan. Against the Wolverines, he hit 5-6 FGs, 4-5 treys and 4-5 free throws, while also collecting five assists. Haluska had 13 points and seven rebounds in the win at Indiana, hitting 3-4 free throws in the final 11 seconds to assure the win, and he added 11 points, five rebounds, three rebounds and two steals in a win over Michigan State.

He has scored in double figures in 23 of 27 games and was named co-Big Ten Player of the Week for his play in wins over Indiana and Ohio State. He leads Iowa in scoring at 14.6 points per game, he is averaging 4.7 rebounds and he has led Iowa in steals in 10 games.

Haluska has started all 91 games he has played in his career. His consecutive starts streak ranks 10th longest among all Division I players, according to STATS — Chicago.

HANSEN CONTRIBUTES AT BOTH ENDS

Center Erek Hansen is making key plays on both offense and defense in his senior season. Hansen scored a careerhigh 20 points in a home win over Minnesota, hitting 7-12 FGs and 6-6 free throws. He connected on two free throws to tie the score at the end of the second half and added two more to force a third overtime. Hansen also had six rebounds and five blocked shots while playing a career-high 38 minutes. Hansen added 11 points (4-5 FGs) and six blocks in Iowa's home win over Indiana and he had six rebounds and five blocks in the win in Bloomington. Hansen had eight points vs. Ohio State, including two free throws to give Iowa the lead for good late in the contest. In the win over Michigan State he contributed 13 points, five rebounds, three blocks and two steals. Hansen ranks third in career blocked shots with 198 and his 75 blocks this year ranks sixth best for a single season

Hansen matched his career-high with seven blocked shots in a win over Fairfield and he had 14 points at Iowa State. He has collected three blocked shots or more in 15 games. Hansen had seven points, six rebounds and six blocked shots at Penn State, converting a three-point play on offense and a key blocked shot on defense in the final minutes.

Hansen is averaging 6.6 points and 3.9 rebounds. He leads the Big Ten and ranks 14th nationally with 2.8 blocked shots per game and he is shooting 57.1% from the field.

HENDERSON NUMBERS IMPROVED

Junior guard Mike Henderson has played a key role in Iowa's success, as he has improved his numbers in several categories from a year ago. Henderson matched his career scoring high with 17 points in the win at Purdue. He sparked an 11-0 scoring run in the second half that led to Iowa's win as he hit 7-10 field goals and added three steals. He added 11 points and four assists against Michigan, hitting all three of his three-point attempts, and he had 10 points in the win at Indiana. He scored 10 points vs. Arizona State and had 12 points, eight rebounds and four assists vs. Drake. Henderson played a solid defensive game in Iowa's home win over Illinois and also had 10 points and eight rebounds.

Henderson is averaging 7.6 points and 4.2 rebounds per outing, improving his shooting to 47.3% from the field and 70.1% from the free throw line. Henderson has scored in double figures in nine games this year after scoring 10 or more points just three times in his first two seasons.

TWO NOMINATED FOR SENIOR CLASS AWARD

Iowa seniors Greg Brunner and Jeff Horner are two of 30 seniors from Division I basketball programs around the nation who have been named as candidates for the Bayer Advantage Senior CLASS Award. The award, now in its fifth year, is presented annually to the nation's senior player-of-the-year.

CLASS is an acronym for Celebrating Loyalty and Achievement for Staying in School. The award was launched during the 2001-02 season in response to the trend of college players leaving college early to turn professional.

The nomination of Brunner, from Charles City, and Horner, from Mason City, make Iowa one of seven programs to have two candidates among the list of 30 players.

Iowa In Big Ten Stats

	All (All Games Big Ten			
Category	Stat	Rank	Stat	Rank	
Blocked Shots	5.0	1st	4.3	1st	
FG% Defense	.388	1st	.420	3rd	
Rebounds per Game	38.5	1st	36.7	1st	
Scoring Defense	60.0	3rd	65.3	5th	
FT Percentage	.709	4th	.711	3rd	
Rebounding Margin	+3.5	4th	+2.9	3rd	
Steals	6.8	4th	6.2	7th	
3-PT FG Defense	.323	5th	.347	6th	
Scoring Margin	+7.4	5th	+2.5	5th	
Turnover Margin	+0.4	7th	-0.8	8th	
Assists	15.2	7th	14.9	3th	
Scoring Offense	67.4	8th	67.8	5th	
Ast./TO Ratio	1.0	9th	1.0	7th	
3-Pt. FG Percentage	.333	9th	.357	5th	
3-Pt. FG Per Game	5.6	10th	5.8	9th	
FG%	.425	11th	.430	8th	

INDIVIDUAL STATISTICS

		All Game		Big Ten	
Category	Player	Stat	Rank	Stat	Rank
Assists	Jeff Horner	6.0	1st	5.8	2nd
Blk. Shots	Erek Hansen	2.8	1st	2.6	1st
	Doug Thomas	0.9	8th	0.5	
Free Throw %	Adam Haluska	.847	4th	.866	4th
	Jeff Horner	.745	12th	.656	
	Greg Brunner	.708	15th	.723	14th
Ast/TO Ratio	Jeff Horner	2.1	3rd	1.8	8th
Rebounding	Greg Brunner	10.0	1st	10.1	1st
	Adam Haluska	4.7	20th	4.4	
	Doug Thomas	4.6		4.1	
Scoring	Adam Haluska	14.6	12th	15.0	11th
	Greg Brunner	14.3	13th	14.5	13th
	Jeff Horner	13.1	17th	13.5	16th
FG Percentage	Erek Hansen	.571		.583	
3-pt. FG Per Gm	Jeff Horner	2.3	8th	2.6	3rd
	Adam Haluska	1.9	14th	1.8	14th
3-pt. FG%	Jeff Horner	.351		.374	
	Adam Haluska	.347		.348	
Steals	Jeff Horner	1.3	15th	1.0	

1,000 POINT CLUB ADDS MEMBERS

Seniors Greg Brunner and Jeff Horner joined Iowa's 1,000 Point Club as juniors a year ago and junior Adam Haluska surpassed 1,000 career points in Iowa's win at Penn State.

Brunner ranks 10th in career scoring with 1,420 points, while Horner is 11th with 1,396. Brunner has ranked second in Big Ten rebounding in each of the past two seasons. He was named second team all-Big Ten last season and earned a gold medal at the World University Games last summer.

Horner is the only Iowa player ever to score over 1,000 points, grab over 500 rebounds (522) and distribute over 500 assists (582). Horner was honorable mention all-Big Ten a year ago.

Haluska has 1,144 career points, with 284 of those coming during his freshman season at Iowa State. He has scored 860 points at Iowa. He leads Iowa in scoring (14.6 ppg) and has scored in double figures in 23 of 27 games.

This is the fifth time Iowa has had three 1,000 point scorers on the same team, but the first time they have all three been native Iowans. In happened in 2005 (Brunner, Horner and Pierre Pierce), 1996 (Jess Settles, Kenyon Murray and Chris Kingsbury), 1989 (Roy Marble, B.J. Armstrong and Ed Horton) and 1988 (Marble, Armstrong and Jeff Moe).

SHARING THE HONORS

Iowa's players have shared the honors. Senior forward Greg Brunner was named the Most Outstanding Player as Iowa opened the season with two wins in the regional rounds of the Guardians Classic. At the Classic finals, where Iowa defeated Kentucky before losing to Texas in the championship game, junior guard Adam Haluska was named to the all-Tournament team after scoring 23 points vs. the Longhorns.

Senior guard Jeff Horner was named MVP of Iowa's Hawkeye Challenge, while Brunner and Haluska were named to the all-tournament team. Horner recorded a scoring and assist (12-10) double-double vs. Fairfield and added 19 points against Valparaiso. Brunner had 23 points and 11 rebounds vs. Fairfield and nine points and 13 rebounds vs. Valparaiso. Haluska, in the two games, had 25 points and 11 rebounds.

Haluska was co-Player of the Week in the Big Ten on Jan. 30 and Horner earned the award Feb. 6.

IOWA EARNS KEY NOVEMBER WINS

Iowa Coach Steve Alford has led five of his Hawkeye teams to key wins over ranked opponents in November. Those victories have included:

- Iowa defeated top-ranked Connecticut 70-68 in the semifinals of the 1999 Coaches vs. Cancer event in New York's Madison Square Garden in Alford's first game as the Hawkeye head coach. The Huskies were the defending NCAA national champions. The Hawkeyes fell to Stanford in the title game.
- Iowa defeated 12th-ranked Memphis 75-71 in the semifinals of the 2001 Guardians Classic at Kansas City's Kemper Arena. After losing to fifth-ranked Missouri (77-78) in the finals, the Hawkeyes later that season defeated the Tigers (ranked second at the time) 83-65 in Columbia.
- Iowa defeated 16th-ranked Louisville 70-69 in overtime in the 2003 Wooden Classic in Indianapolis.
- Iowa defeated 11th-ranked Louisville (76-71) and 13th-ranked Texas (82-80) on back-to-back days at the Maui Invitational a year ago. The Hawkeyes fell to North Carolina, the eventual NCAA champion, in the finals.
- After two opening round wins in Iowa City, Iowa defeated seventh-ranked Kentucky 67-63 in the semi-finals of the 2005 Guardians Classic in Kansa City. The Hawkeyes fell to second-ranked Texas in the finals.

 As part of the Big Ten/ACC Challenge, Iowa defeated 21st-ranked North Carolina State 45-42 Nov. 30, 2005 in Carver-Hawkeye Arena, giving the Hawkeyes their second win over a ranked opponent in the first six games of the season.

IOWA VS. RANKED TEAMS

These are Iowa's most recent wins vs. nationally ranked opponents, all taking place this season:

At Home: 66-54 over 16th-ranked Mich. State, 2/14/06

94-66 over 20th-ranked Michigan, 2/04/06 67-62 over 16th-ranked Ohio State, 1/28/06 73-60 over 11th-ranked Indiana, 1/24/06 63-48 over 6th-ranked Illinois, 1/07/06 45-42 over 21st-ranked NC State, 11/30/05

On the Road: 70-67 over 21st-ranked Indiana, 2/11/06 Neutral Court: 67-63 over 7th-ranked Kentucky, 11/21/05,

in semi-finals of Guardians Classic

IOWA VS. RANKED FOES

Steve Alford has posted a 26-33 record against ranked opponents as Iowa's head coach, including an 8-3 mark in 2005-06. The Hawkeyes defeated seventh-ranked Kentucky (67-63), 21st-ranked North Carolina State (45-42), sixth-ranked Illinois (63-48), 11th-ranked Indiana (73-60), 16th-ranked Ohio State (67-62), 20th-ranked Michigan (94-66), 21st-ranked Indiana (70-67) and 16th-ranked Michigan State (66-54). Iowa dropped a 68-59 decision to second-ranked Texas, fell 66-52 at 24th-ranked Wisconsin and was defeated 85-55 at 11th-ranked Michigan State.

Alford's Hawkeye teams are 8-13 when playing teams ranked in the top 10, including wins over top-ranked Connecticut (70-68 in 1999-00), second-ranked Missouri (83-65 in 2001-02), fifth-ranked Ohio State (67-64 in 1999-00), sixth-ranked Illinois (63-48 in 2006), seventh-ranked Kentucky (67-63 in 2005-06), seventh-ranked Illinois (78-62 in 2000-01), eighth-ranked Illinois (68-61 in 2002-03) and 10th-ranked Michigan State (71-69 in 2005).

The 13 losses to top 10 teams have been three times to No. 1 (Duke, 2001-02 and Illinois twice in 2004-05), once to second-ranked (Texas, 2005-06), once to third-ranked (Illinois, 2000-01), twice to fourth-ranked (Michigan State, 1999-00 and 2000-01), twice to fifth-ranked (Tennessee, 2000-01 and Missouri, 2001-02), once to ninth-ranked (Kentucky, 2000-01) and three times to 10th-ranked (Michigan State, 2000, Illinois, 2002 and Michigan State, 2005).

In the 59 games against ranked teams, Alford and his Iowa team are 12-9 in home games, 10-11 at neutral sites and 4-13 when playing ranked teams in their home arena.

SCORING BY HALVES

Iowa has outscored its opponents 886-735 in the first half and 910-861 in the second half. Iowa has led at halftime in 23 games and the Hawkeyes have outscored their opponent in the second half in 16 games. The second half scoring was even (20-20) vs. NC State. Iowa and its opponents have both scored 25 points in two overtime games, a single overtime loss at Northern Iowa and a triple overtime win vs. Minnesota.

LEADING THE TEAM

Following is the number of times a player had led Iowa in scoring, rebounding, assists and steals. If two or more players tied for the lead, all have been credited for that game:

Player	Scoring	Rebounding	Assists	Steals
Greg Brunner	10	22	1	2
Tony Freeman			2	3
Adam Haluska	13	1		10
Erek Hansen	1	2		1
Mike Henderson			3	7
Jeff Horner	7		22	8
Carlton Reed				1
Doug Thomas		3		2
Alex Thompson				1

REACHING DOUBLE FIGURES

Following are Iowa's number of double figure games in scoring and rebounding, for this season and for their career:

	P	oints	Rebounds		
	'05-06	Career	'05-06	Career	
Greg Brunner	20	71	13	35	
Tony Freeman	1	1	0	0	
Seth Gorney	1	1	0	0	
Erek Hansen	5	9	0	0	
Adam Haluska	23	65	1	1	
Mike Henderson	9	12	0	0	
Jeff Horner	18	76	0	3	
Carlton Reed	0	1	0	0	
Doug Thomas	5	7	1	4	
Alex Thompson	1	1	0	0	

HOME, AWAY COMPARISONS

In its 15 home games, Iowa has outscored its opponents by a 71.3-54.3 margin, shooting 44.9% from the field while holding its opponent to 35.2% shooting. Iowa holds a 41.3-34.4 rebounding advantage.

In 12 games away from Carver-Hawkeye Arena (two neutral site games), Iowa has been outscored 62.7-67.2. The Hawkeyes are shooting 39.4% from the field while opponents are shooting 43.5%. The opponents also hold a 35.8-35.1 rebounding advantage.

IOWA'S STATISTICAL COMPARISONS

	All Games	Big Ten	Home Games	Away Games	IA Wins	IA Losses
Record	20-7	9-4	15-0	5-7	20-0	0-7
Pts	67.4	67.8	71.3	62.7	71.2	56.9
Opp. Pts	60 .0	65.3	54.3	67.2	56.9	69.0
FG%	.425	.430	.449	.394	.448	.357
FG Def.	.388	.420	.352	.435	.365	.447
3-PT%	.333	.357	.317	.352	.348	.291
3-pt. Def.	.323	.347	.289	.367	.303	.386
FT%	.709	.711	.726	.686	.713	.696
REB	38.5	36.7	41.3	35.1	39.3	36.1
AST	15.2	14.9	16.9	13.0	16.2	12.4
TO	14.9	14.4	15.6	14.0	15.0	14.7
STL	6.8	6.2	7.8	5.5	7.6	4.6
BLK	5.0	4.3	5.3	4.6	5.4	3.9

IOWA FROM THE FREE THROW LINE

Iowa had made over 80% of its free throws in four games and at least 70% of its free throws in 17 of 27 games, with a season-best 83.3% (20-24) in a win over Fairfield. Iowa has posted a 13-4 record when shooting at least 70% from the free throw line. Following is Iowa's won-loss breakdown based on free throw percentage:

Iowa FT%	W-L	Iowa FT%	W-L
50-60%	2-1	80-90%	4-0
60-70%	5-2	90-100%	0-0
70-80%	9-4		

OFF THE BENCH

The Iowa reserves are averaging 12.9 points and 9.9 rebounds per game, compared to 11.4 points and 8.4 rebounds for the opponent reserves.

Iowa is 10-2 when the reserves outscore the opponent's reserves, 8-4 when the opponent reserves score more points and 2-1 when the reserve scoring is even.

Iowa is 13-4 when the Hawkeye reserves have more rebounds than the opponent reserves, 6-3 when the opponent reserves have more rebounds and 1-0 when the reserve rebounding is even. Following is a game-by-game comparison with opponents:

	Io	wa	Орр	Opponent		
Opponent	Pts.	Rebs.	Pts.	Rebs.		
MD-Eastern Shore	37	26	4	5		
Colgate	19	11	8	16		
Kentucky (n)	15	10	27	12		
Texas (n)	14	9	4	7		
TX-San Antonio	25	18	17	12		
NC State	3	11	7	7		
Fairfield	13	8	8	3		
Valparaiso	9	3	12	7		
at Northern Iowa	12	8	6	4		
at Iowa State	6	12	6	13		
Arizona State	13	12	11	11		
Drake	19	11	19	8		
Robert Morris	21	14	4	3		
at Saint Louis	11	7	1	3		
at Wisconsin	16	17	21	14		
Illinois	6	10	14	8		
at Penn State	11	12	16	9		
Minnesota	8	5	19	21		
at Mich. State	11	12	13	14		
Indiana	3	5	14	9		
Ohio State	14	9	8	6		
at Purdue	5	4	22	10		
Michigan	26	12	15	6		
at Northwestern	4	7	6	5		
at Indiana	9	6	9	4		
Mich. State	8	4	1	4		
at Minnesota	11	4	15	7		
Totals	349	267	307	228		
Average	12.9	9.9	11.4	8.4		

STARTING LINE-UPS

Iowa has used two starting line-ups in 2005-06. Following is Iowa's record by line-up, with the most recent starting unit in bold:

Brunner, Hansen, Haluska, Horner, Henderson	17-6
(UMES, Colgate, KY, TX, UTSA, NC State,	
Fairfield, Valpo, UNI, SLU, WISC, ILL,	
PSU, MINN, MSU, IND, OSU, PUR, MICH,	
NW, IND, MSU, MINN)	
Brunner, Hansen, Haluska, Freeman, Henderson	3-1
(ISU, ASU, Drake, RMU)	

IOWA RECORD BY CONFERENCE

During non-conference action Iowa played one team from the Atlantic Coast Conference, Atlantic 10, Metro Atlantic, Mid-Continent, Northeast, Pac-10, Patriot League, Southeastern and Southland, along with two teams from the Big 12 and Missouri Valley and one independent. Following is a breakdown of Iowa's record by conference:

Atlantic Coast	1-0	Missouri Valley	1-1
Atlantic 10	1-0	Northeast	1-0
Big 12	0-2	Pac-10	1-0
Independents	1-0	Patriot League	1-0
Metro Atlantic	1-0	Southeastern	1-0
Mid-Continent	1-0	Southland	1-0

CRUNCH TIME FREE THROWS

Iowa has made 72-101 (71.3%) free throws in the final four minutes and overtime of its 12 games that have been decided by 10 points or less. Iowa's opponents in those games have made 38-53 (71.7%) of their free throw attempts in the final four minutes and overtime periods. Iowa is 9-3 in those games. Following are Iowa's individual attempts:

Erek Hansen	5-5	1.000
Tony Freeman	2-2	1.000
Adam Haluska	14-18	.778
Mike Henderson	9-12	.750
Jeff Horner	24-35	.686
Greg Brunner	17-27	.630
Doug Thomas	1-2	.500
Iowa	72-101	.713
Opponents	38-53	.717

IOWA WINS OWN CHALLENGE

Iowa won its own Hawkeye Challenge in early December with victories over Fairfield (75-59) and Valparaiso (72-59). The Hawkeyes have won their own tournament 23 times in the 24-year history of the event. Seniors Greg Brunner and Jeff Horner, along with junior Adam Haluska, were named to the all-tournament team, with Horner earned the Most Valuable Player award.

IOWA SECOND IN GUARDIANS CLASSIC

Iowa made its second appearance in the Guardians Classic and was runner-up for the second time in five seasons. This season the Hawkeyes defeated Maryland-Eastern Shore, Colgate and Kentucky before falling to Texas in the title game. Junior Adam Haluska was named to the all-tournament team in Kansas City, while senior Greg Brunner was named the Outstanding Player in the Iowa City regional portion of the event.

IOWA OPPONENTS RANKED

Six teams on Iowa's 2005-06 schedule were in the initial national rankings, including both opponents who reached the semi-finals of the Guardians Classic. Texas was ranked second by the AP and third by the coaches, Michigan State fourth by the AP and fifth by the coaches, Kentucky ninth and 10th, Illinois 17th in both, Indiana 23rd and 22nd and Iowa State 25th and 23rd.

Additionally, five Hawkeye opponents were listed among teams receiving votes, including North Carolina State (ranked 21st at the time of Iowa's win on 11/30/05), Ohio State, Wisconsin, Michigan and Northern Iowa. The Hawkeyes will play 10 games against the six rated opponents and a total of 16 games against opponents who were either ranked or receiving votes in the pre-season rankings.

2006 CAPTAINS

Iowa's captains are seniors Greg Brunner and Jeff Horner. Brunner, a native of Charles City, has started 108-120 games in his career and ranks among Iowa's career leaders in scoring, rebounds, free throw attempts and blocked shots. He earned second team all-Big Ten honors in 2005 and placed second in the league in rebounding in each of the past two seasons.

Horner, a Mason City native, has started 115 of 116 games in his career, missing four games in December due to an injury. He has led the team in assists in each of the last three seasons and ranks among Iowa's career leaders in scoring, assists, three-point field goals, three-point attempts and steals.

IOWA IN TOURNAMENT PLAY

Iowa has faired well while taking part in regular-season tournaments over the past 24 years. In that time Iowa has won the Great Alaska Shootout (1986-87), the Cal-Irvine Anteater Classic (1986-87), the Maui Classic (1987-88), the San Juan Thanksgiving Shootout (1992-93), the San Juan Christmas Shootout (1997-98), the Big Ten Conference Tournament in 2001 and its own invitational 23 times.

In addition, Iowa was runner-up in the 1985-86 Far West Classic, the 1987-88 All-College Tournament, the 1988-89 Chaminade Classic, the 1991-92 Tampa Tribune Holiday Invitational, the 1994-95 Rainbow Classic, the 1995-96 Great Alaska Shootout, the 1999-00 Coaches vs. Cancer Classic, the 2001-02 Guardians Classic, the 2002 Big Ten Conference Tournament, the 2004 Maui Invitational and the 2005 Guardians Classic.

IOWA IN THE NCAA TOURNAMENT

Iowa made its 21st appearance in the NCAA Tournament in 2005, falling to Cincinnati in the opening round at the RCA Dome in Indianapolis. Iowa earned the bid after posting a 21-win season, including wins over Purdue and 10th-ranked Michigan State in the 2005 Big Ten Tournament.

The Hawkeyes hold an overall record of 27-23 in the tournament, advancing to the Final Four in 1955 (fourth), 1956 (second) and 1980 (fourth). Iowa had advanced to at least the second round in its last 10 tournament appearances before last season. Iowa reached the regional championship in 1987 and lost in the regional semi-final in 1988 and 1999.

IOWA ON THE TUBE

Every Iowa game throughout the 2005-06 season will be televised. Iowa will appear on national cable television (ESPN and ESPN2) as many as 11 times. Hawkeye games not selected for national coverage will be televised regionally by ESPN Plus, while several conference games will be televised throughout the Big Ten Conference viewing area as part of the Big Ten regional network agreement with ESPN Plus.

ANOTHER STRONG SCHEDULE

Iowa's non-conference schedule saw the Hawkeyes meeting teams from nearly every major conference in the nation. The Hawkeyes participated in the Guardians Classic to begin the season, advancing to the championship game, defeating seventh-ranked Kentucky before falling to second-ranked Texas.

Iowa's non-conference home schedule was highlighted by games vs. Arizona State of the Pac 10 Conference and North Carolina State of the Atlantic Coast Conference. Iowa also hosted Fairfield, Tulane and Valparaiso in the Hawkeye Challenge and Maryland-Eastern Shore, Colgate and Utah Valley State in the first round of the Guardians Classic. Additional non-conference home games were against Drake and Robert Morris. The schedule included non-conference road games at Northern Iowa, Iowa State and Saint Louis.

Iowa's schedule includes 16 games against teams that advanced to post-season play a year ago, including 14 games against teams that were in the NCAA Tournament. That includes two games against Illinois (NCAA), Indiana (NIT), Michigan State (NCAA), Minnesota (NCAA), and Wisconsin (NCAA), single games vs. Arizona State (NIT), Iowa State (NCAA), North Carolina State (NCAA), Northern Iowa (NCAA), Kentucky (NCAA) and Texas (NCAA).

HORNER NEAR TRIPLE FIGURES, AGAIN

Senior guard Jeff Horner is the only player in Iowa basketball history to record over 200 points, 100 rebounds and 100 assists in three different seasons. Horner is one of two players to accomplish the feat as a freshman and he is closing in on that feat for the fourth straight season. Following is the list of players who have reached these totals in a single season:

Player, year	Points	Rebounds	Assists
Bobby Hansen, 1983	476	166	114
Pierre Pierce, 2004	468	164	107
Jeff Horner, 2005	463	148	180
Kenny Arnold, 1980	444	114	142
Bill Jones, 1988	442	203	101
Andre Woolridge, 1996	419	103	193
Jeff Horner, 2004	377	155	123
Dean Oliver, 1999	357	106	136
Jeff Horner, 2003	255	137	140
Pierre Pierce, 2002	248	114	114
Michael Payne, 1985	220	235	102
Jeff Horner, 2006	301	82	139

NO THREE-POINTERS

Since the three-point shot became part of the college game, Iowa has played 14 games in which it has failed to make a three-point attempt. Iowa had made at least one three-point basket in 53 straight games before missing all five attempts in a 71-61 home win over Purdue in 2004. The five three-point attempts are the fewest attempted by a Steve Alford team at Iowa. Iowa's current streak includes at least one three-point basket in 80 straight games.

Following is a list of games in which Iowa did not make a three-point basket (11-3 record). During the 1982-83 season, when the three-point shot was first added, the number of three-point attempts in some games is unavailable.

Date	Opponent	3-pt.	Result
1/7/04	Purdue	0-5	W, 71-61
2/13/02	Penn State	0-9	L,65-71
12/8/92	Northern Iowa	0-5	W, 64-44
12/6/91	Army	0-8	W, 74-39
12/12/88	Jackson State	0-3	W, 86-71
12/19/87	Iowa State	0-7	L, 100-102
2/10/83	Purdue	0-1	W, 55-46
12/29/82	Seton Hall	0	W, 85-63
12/28/82	James Madison	0	W, 55-47
12/18/82	UCLA	0	L,66-75
12/11/82	Southern Cal	0	W, 66-55
12/8/82	Marquette	0	W, 87-66
12/3/82	Navy	0	W, 76-65
11/27/82	Brigham Young	0	W, 91-80

IOWA INFORMATION ON THE WEB

Iowa basketball information is available on the University of Iowa's web site, hawkeyesports.com. Once you have entered the web site, you may obtain game notes, game stories and box scores from all games throughout the season, plus team and individual cumulative stats and a pdf version of Iowa's History and Record book.

Members of the media who wish to have this information forwarded via e-mail throughout the season may do so by contacting the Iowa Sports Information office with your email address.

WEEKLY NEWS CONFERENCES

Following is a list of dates for basketball press conferences with Coach Steve Alford. They are held in the Press Room at Carver-Hawkeye Arena, beginning at 2:30 p.m. Players are available for interviews at approximately 3 p.m., following the sessions with Coach Alford. Daily practice begins at 3:30 p.m. Following are the news conference dates:

February Thu, 23rd Mon, 27th

March Mon, 6th

FINAL IN-SEASON TELE-CONFERENCE

Coach Steve Alford will have his final tele-conference of the season Friday, March 3. The call will begin at 10:30 a.m. CT. Please call a couple of minutes early and identify yourself to the operator. If you are interested in joining the teleconference, please contact the Iowa Sports Information office for details.

Coach Alford is also available on the Big Ten tele-conference calls, which take place each Monday during the Big Ten season.

HIGHLIGHTS AND SOUND BITES ON SATELLITE

Sound bites with coaches and athletes from Iowa's winter sports teams are available each Wednesday throughout the winter. The video sound bites are available from 3:30-3:45 p.m. CT and include all winter sports, including men's and women's basketball and wrestling. The coordinates are satellite INTELSAT A-5 (C), transponder 15.

The highlights will be available March 1 and 8.

HAWK TALK WITH STEVE ALFORD

Fans of the University of Iowa basketball program may join Iowa Coach Steve Alford and radio announcer Gary Dolphin each week during the season for the "Hawk Talk with Steve Alford" radio call-in show. The show takes place each week at Carlos O'Kelly's Mexican Café in Iowa City from 7-8:30 p.m. and the dates are: Feb. 27 and March 6, 13 and 20.

BIG TEN TELECONFERENCES

The Big Ten Conference office has scheduled tele-conferences with men's basketball coaches each week during the Big Ten portion of the 2005-06 season. The tele-conferences are held each Monday from 9-11 a.m. CT and are scheduled through March 7. The calls will be available for play-back for 24 hours. Contact the Big Ten office or the Iowa Sports Information office for the tele-conference and play-back phone numbers. Following is the coaches order of appearance:

9:00	Mike Davis, Indiana	10:00	Tom Izzo, Michigan State
9:10	Steve Alford, Iowa	10:10	Bo Ryan, Wisconsin
9:20	Dan Monson, Minnesota	10:20	Tommy Amaker, Michigan
9:30	Bill Carmody, Northwestern	10:30	Thad Matta, Ohio State
9:40	Ed DeChellis, Penn State	10:40	Bruce Weber, Illinois
9:50	Matt Painter, Purdue	10:50	Player of the Week

AFTER THIS

Iowa closes the regular season by hosting Penn State March 1 (7:05 p.m.) and Wisconsin March 4 (TBA). The Big Ten Tournament in Indianapolis is March 9-12.

		Iow	a's Caree	r Scor	ing Lead	ers				
Rank	Player	GP	FG-FGA	FG%	FT-FTA	FT%	Reb	Avg.	Pts.	Avg
1.	Roy Marble (1986-89)	134	787-1459	.539	516-707	.729	668	4.9	2,116	15.8
2.	Acie Earl (1990-93)	116	642-1265	.508	493-725	.680	811	6.9	1,779	15.3
3.	Greg Stokes (1982-85)	120	705-1294	.545	358-554	.646	807	6.7	1,768	14.7
4.	B.J. Armstrong (1986-89)	130	583-1185	.492	403-485	.831	258	1.9	1,705	13.1
5.	Ronnie Lester (1977-80)	99	622-1321	.471	431-557	.774	226	2.3	1,675	16.9
6.	Jess Settles (1994-97, '99)	116	581-1186	.490	336-429	.783	747	6.4	1,611	13.9
7.	Dean Oliver (1998-01)	126	466-1212	.384	468-621	.751	369	2.9	1,561	12.4
8.	Andre Woolridge (1995-97)	97	519-1112	.467	383-510	.751	272	2.8	1,525	15.7
9.	Don Nelson (1960-62)	72	530-1045	.507	462-687	.672	784	10.9	1,522	21.2
10.	Greg Brunner (2003-pr)	120	521-1034	.504	336-517	.650	945	7.9	1,420	11.8
11.	Jeff Horner (2003-pr)	116	420-1085	.387	312-393	.794	522	4.5	1,396	12.0
12.	Ed Horton (1986-89)	131	560-1086	.516	251-450	.558	876	6.7	1,372	10.5
13.	Bruce King (1975-77)	80	573-1195	.479	215-282	.762	852	10.7	1,361	17.0
14.	James Moses (1989-92)	123	480-1205	.398	274-376	.729	349	2.8	1,343	10.9
15.	Jeff Moe (1985-88)	131	445-927	.480	227-291	.780	201	1.5	1,248	9.5

Current Hawkeyes Among Iowa's Career Leaders

Several current Hawkeye players rank among Iowa's top 10 in several statistical categories. Following are the categories and the players' current standing:

Three	-pt. Field G	Goals, Season
1.	117	Chris Kingsbury, 1995
2.	92	Luke Recker, 2002
3.	86	Jeff Horner, 2005
4.	74	Kent McCausland, 1998
5.	71	Jeff Moe, 1988
6.	70	Kent McCausland, 1997
7.	65	Jeff Horner, 2004
	65	Dean Oliver, 2001
4.0	65	Chris Kingsbury, 1996
10.	62	B.J. Armstrong, 1988
Three	-pt. FGAtt	empts, Season
1.	297	Chris Kingsbury, 1995
2.	223	Luke Recker, 2002
3.	211	Jeff Horner, 2005
	211	Chris Kingsbury, 1996
5.	179	Dean Oliver, 2001
6.	178	Brody Boyd, 2003
	178	Jeff Moe, 1988
8.	161	Kent McCausland, 1998
9.	159	Brody Boyd, 2004
10.	153	Jeff Horner, 2004
Three	-nt. Field G	Goals, Career
1.	244	Jeff Horner, 2003-pr.
2.	226	Chris Kingsbury, 1994-96
3.	214	Kent McCausland, 1996-99
4.	193	Brody Boyd, 2001-04
5.	161	Dean Oliver, 1998-01
6.	139	Luke Recker, 2001-02
7.	136	B.J. Armstrong, 1986-89
8.	131	Jeff Moe, 1985-88
9.	121	Jim Bartels, 1991-95
10.	113	Jess Settles, 1994-99
Three	-nt. Field G	Soal Attempts, Career
1.	660	Jeff Horner, 2003-pr.
2.	645	Chris Kingsbury, 1994-96
3.	544	Brody Boyd, 2001-04
4.	472	Kent McCausland, 1996-99
5.	465	Dean Oliver, 1998-01
6.	374	James Moses, 1989-92
7.	332	Luke Recker, 2001-02
8.	324	Jim Bartels, 1991-95
9.	321	Jess Settles, 1994-99
10.	314	Jeff Moe, 1985-88
A scist	s, Season	
1.	193	Andre Woolridge (6.0 avg.), 1996
2.	192	Andre Woolridge (6.0 avg.), 1997
3.	191	Cal Wulfsberg (6.6 avg.), 1976
4.	190	Andre Woolridge (5.8 avg.), 1995
5.	180	Jeff Horner (5.5 avg.), 2005
6.	173	B.J. Armstrong (5.4 avg.), 1989
7.	168	Dean Oliver (5.3 avg.), 2001
8.	163	Ronnie Lester (6.0 avg.), 1978
9.	155	B.J. Armstrong (4.6 avg.), 1988
10.	148	B.J. Armstrong (4.2 avg.), 1987
	139	Jeff Horner (6.0 avg.), 2006

	s, Career	
1.	582	Jeff Horner (5.0 avg.), 2003-pr.
2.	575	Andre Woolridge (5.9 avg.), 1995-97
3.		
	561	Dean Oliver (4.5 avg.), 1998-01
4.	517	B.J. Armstrong (4.0 avg.), 1986-89
5.	480	Ronnie Lester (4.8 avg.), 1977-80
6.	358	Mon'ter Glasper (2.9 avg.), 1993-96
7.	352	Kenny Arnold (3.2 avg.), 1979-82
8.	389	Andre Banks (2.9 avg.), 1983-86
9.	335	Kevin Boyle (2.8 avg.), 1979-82
10.	325	Steve Carfino (2.8 avg.), 1981-84
Single	-Season Rl	locked Shots
1.	121	Acie Earl (4.0 avg.), 1992
2.	106	Acie Earl (3.3 avg.), 1991
3.	88	Acie Earl (2.8 avg.), 1993
4.	83	Erek Hansen (2.6), 2005
5.	79	Greg Stokes (2.5 avg.), 1983
6.	75	Erek Hansen (2.9 avg.), 2006
7.	62	Greg Stokes (1.9 avg.), 1985
8.	58	Greg Stokes (2.1 avg.), 1984
9.	52	Michael Payne (1.7 avg.), 1983
10.	50	Acie Earl (1.8 avg.), 1990
Caree	r Blocked S	Shots
1.	365	
		Acie Earl (3.1 avg.), 1990-93
2.	229	Greg Stokes (1.9 avg.), 1982-85
3.	198	Erek Hansen (2.3 avg.), 2004-pr.
4.	124	Ryan Bowen (1.0 avg.), 1995-98
5.	120	Michael Payne (1.0 avg.), 1982-85
6.	96	Greg Brunner (0.9 avg.), 2003-pr.
7.	92	Glen Worley (0.7 avg.), 2001-04
	92	J.R. Koch (0.7 avg.), 1996-99
9.	90	Jared Reiner (0.8 avg.), 2001-04
10.	84	Guy Rucker (0.9 avg.), 1997-99
C	. D . l	-
	Rebounds	
1.	0.45	
•	945	Greg Brunner (7.9 avg.), 2003-present
2.	914	Kevin Kunnert (12.7 avg.), 1971-73
3.	914 877	Kevin Kunnert (12.7 avg.), 1971-73 Ed Horton (6.6 avg.), 1986-89
3. 4.	914	Kevin Kunnert (12.7 avg.), 1971-73 Ed Horton (6.6 avg.), 1986-89 Michael Payne (7.3 avg.), 1982-85
3.	914 877	Kevin Kunnert (12.7 avg.), 1971-73 Ed Horton (6.6 avg.), 1986-89
3. 4. 5. 6.	914 877 857	Kevin Kunnert (12.7 avg.), 1971-73 Ed Horton (6.6 avg.), 1986-89 Michael Payne (7.3 avg.), 1982-85 Bruce King (10.7 avg.), 1975-77 Acie Earl (7.0 avg.), 1990-93
3. 4. 5.	914 877 857 852	Kevin Kunnert (12.7 avg.), 1971-73 Ed Horton (6.6 avg.), 1986-89 Michael Payne (7.3 avg.), 1982-85 Bruce King (10.7 avg.), 1975-77
3. 4. 5. 6.	914 877 857 852 811 807	Kevin Kunnert (12.7 avg.), 1971-73 Ed Horton (6.6 avg.), 1986-89 Michael Payne (7.3 avg.), 1982-85 Bruce King (10.7 avg.), 1975-77 Acie Earl (7.0 avg.), 1990-93 Greg Stokes (6.7 avg.), 1982-85
3. 4. 5. 6. 7. 8.	914 877 857 852 811 807 804	Kevin Kunnert (12.7 avg.), 1971-73 Ed Horton (6.6 avg.), 1986-89 Michael Payne (7.3 avg.), 1982-85 Bruce King (10.7 avg.), 1975-77 Acie Earl (7.0 avg.), 1990-93 Greg Stokes (6.7 avg.), 1982-85 Ryan Bowen (6.7 avg.), 1995-98
3. 4. 5. 6. 7.	914 877 857 852 811 807	Kevin Kunnert (12.7 avg.), 1971-73 Ed Horton (6.6 avg.), 1986-89 Michael Payne (7.3 avg.), 1982-85 Bruce King (10.7 avg.), 1975-77 Acie Earl (7.0 avg.), 1990-93 Greg Stokes (6.7 avg.), 1982-85
3. 4. 5. 6. 7. 8. 9. 10.	914 877 857 852 811 807 804 794	Kevin Kunnert (12.7 avg.), 1971-73 Ed Horton (6.6 avg.), 1986-89 Michael Payne (7.3 avg.), 1982-85 Bruce King (10.7 avg.), 1975-77 Acie Earl (7.0 avg.), 1990-93 Greg Stokes (6.7 avg.), 1982-85 Ryan Bowen (6.7 avg.), 1995-98 Reggie Evans (11.5 avg.), 2001-02
3. 4. 5. 6. 7. 8. 9. 10.	914 877 857 852 811 807 804 794 784	Kevin Kunnert (12.7 avg.), 1971-73 Ed Horton (6.6 avg.), 1986-89 Michael Payne (7.3 avg.), 1982-85 Bruce King (10.7 avg.), 1975-77 Acie Earl (7.0 avg.), 1990-93 Greg Stokes (6.7 avg.), 1982-85 Ryan Bowen (6.7 avg.), 1995-98 Reggie Evans (11.5 avg.), 2001-02 Don Nelson (10.9 avg.), 1960-62
3. 4. 5. 6. 7. 8. 9. 10. Steals 1.	914 877 857 852 811 807 804 794 784	Kevin Kunnert (12.7 avg.), 1971-73 Ed Horton (6.6 avg.), 1986-89 Michael Payne (7.3 avg.), 1982-85 Bruce King (10.7 avg.), 1975-77 Acie Earl (7.0 avg.), 1990-93 Greg Stokes (6.7 avg.), 1982-85 Ryan Bowen (6.7 avg.), 1995-98 Reggie Evans (11.5 avg.), 2001-02 Don Nelson (10.9 avg.), 1960-62
3. 4. 5. 6. 7. 8. 9. 10. Steals 1. 2.	914 877 857 852 811 807 804 794 784	Kevin Kunnert (12.7 avg.), 1971-73 Ed Horton (6.6 avg.), 1986-89 Michael Payne (7.3 avg.), 1982-85 Bruce King (10.7 avg.), 1975-77 Acie Earl (7.0 avg.), 1990-93 Greg Stokes (6.7 avg.), 1982-85 Ryan Bowen (6.7 avg.), 1995-98 Reggie Evans (11.5 avg.), 2001-02 Don Nelson (10.9 avg.), 1960-62
3. 4. 5. 6. 7. 8. 9. 10. Steals 1. 2. 3.	914 877 857 852 811 807 804 794 784	Kevin Kunnert (12.7 avg.), 1971-73 Ed Horton (6.6 avg.), 1986-89 Michael Payne (7.3 avg.), 1982-85 Bruce King (10.7 avg.), 1975-77 Acie Earl (7.0 avg.), 1990-93 Greg Stokes (6.7 avg.), 1982-85 Ryan Bowen (6.7 avg.), 1995-98 Reggie Evans (11.5 avg.), 2001-02 Don Nelson (10.9 avg.), 1960-62 Ryan Bowen (1.7 avg.), 1995-98 Dean Oliver (1.6 avg.), 1998-01 Kenyon Murray (1.6 avg.), 1993-96
3. 4. 5. 6. 7. 8. 9. 10. Steals 1. 2. 3. 4.	914 877 857 852 811 807 804 794 784 208 205 200 183	Kevin Kunnert (12.7 avg.), 1971-73 Ed Horton (6.6 avg.), 1986-89 Michael Payne (7.3 avg.), 1982-85 Bruce King (10.7 avg.), 1975-77 Acie Earl (7.0 avg.), 1990-93 Greg Stokes (6.7 avg.), 1982-85 Ryan Bowen (6.7 avg.), 1995-98 Reggie Evans (11.5 avg.), 2001-02 Don Nelson (10.9 avg.), 1960-62 Ryan Bowen (1.7 avg.), 1995-98 Dean Oliver (1.6 avg.), 1998-01 Kenyon Murray (1.6 avg.), 1993-96 Roy Marble (1.4 avg.), 1986 89
3. 4. 5. 6. 7. 8. 9. 10. Steals 1. 2. 3. 4. 5.	914 877 857 852 811 807 804 794 784 208 205 200 183 182	Kevin Kunnert (12.7 avg.), 1971-73 Ed Horton (6.6 avg.), 1986-89 Michael Payne (7.3 avg.), 1982-85 Bruce King (10.7 avg.), 1975-77 Acie Earl (7.0 avg.), 1990-93 Greg Stokes (6.7 avg.), 1982-85 Ryan Bowen (6.7 avg.), 1995-98 Reggie Evans (11.5 avg.), 2001-02 Don Nelson (10.9 avg.), 1960-62 Ryan Bowen (1.7 avg.), 1995-98 Dean Oliver (1.6 avg.), 1998-01 Kenyon Murray (1.6 avg.), 1993-96 Roy Marble (1.4 avg.), 1986 89 Steve Carfino (1.6 avg.), 1981 84
3. 4. 5. 6. 7. 8. 9. 10. Steals 1. 2. 3. 4.	914 877 857 852 811 807 804 794 784 208 205 200 183 182 178	Kevin Kunnert (12.7 avg.), 1971-73 Ed Horton (6.6 avg.), 1986-89 Michael Payne (7.3 avg.), 1982-85 Bruce King (10.7 avg.), 1975-77 Acie Earl (7.0 avg.), 1990-93 Greg Stokes (6.7 avg.), 1982-85 Ryan Bowen (6.7 avg.), 1995-98 Reggie Evans (11.5 avg.), 2001-02 Don Nelson (10.9 avg.), 1960-62 Ryan Bowen (1.7 avg.), 1995-98 Dean Oliver (1.6 avg.), 1998-01 Kenyon Murray (1.6 avg.), 1993-96 Roy Marble (1.4 avg.), 1986 89
3. 4. 5. 6. 7. 8. 9. 10. Steals 1. 2. 3. 4. 5.	914 877 857 852 811 807 804 794 784 208 205 200 183 182	Kevin Kunnert (12.7 avg.), 1971-73 Ed Horton (6.6 avg.), 1986-89 Michael Payne (7.3 avg.), 1982-85 Bruce King (10.7 avg.), 1975-77 Acie Earl (7.0 avg.), 1990-93 Greg Stokes (6.7 avg.), 1982-85 Ryan Bowen (6.7 avg.), 1995-98 Reggie Evans (11.5 avg.), 2001-02 Don Nelson (10.9 avg.), 1960-62 Ryan Bowen (1.7 avg.), 1995-98 Dean Oliver (1.6 avg.), 1998-01 Kenyon Murray (1.6 avg.), 1993-96 Roy Marble (1.4 avg.), 1986 89 Steve Carfino (1.6 avg.), 1981 84
3. 4. 5. 6. 7. 8. 9. 10. Steals 1. 2. 3. 4. 5. 6.	914 877 857 852 811 807 804 794 784 208 205 200 183 182 178	Kevin Kunnert (12.7 avg.), 1971-73 Ed Horton (6.6 avg.), 1986-89 Michael Payne (7.3 avg.), 1982-85 Bruce King (10.7 avg.), 1975-77 Acie Earl (7.0 avg.), 1990-93 Greg Stokes (6.7 avg.), 1992-85 Ryan Bowen (6.7 avg.), 1995-98 Reggie Evans (11.5 avg.), 2001-02 Don Nelson (10.9 avg.), 1960-62 Ryan Bowen (1.7 avg.), 1995-98 Dean Oliver (1.6 avg.), 1998-01 Kenyon Murray (1.6 avg.), 1993-96 Roy Marble (1.4 avg.), 1986 89 Steve Carfino (1.6 avg.), 1981 84 B.J. Armstrong (1.4 avg.), 1986 89 Jim Bartels (1.6 avg.), 1991-95
3. 4. 5. 6. 7. 8. 9. 10. Steals 1. 2. 3. 4. 5. 6. 7.	914 877 857 852 811 807 804 794 784 208 205 200 183 182 178 155	Kevin Kunnert (12.7 avg.), 1971-73 Ed Horton (6.6 avg.), 1986-89 Michael Payne (7.3 avg.), 1982-85 Bruce King (10.7 avg.), 1975-77 Acie Earl (7.0 avg.), 1990-93 Greg Stokes (6.7 avg.), 1995-98 Reggie Evans (11.5 avg.), 2001-02 Don Nelson (10.9 avg.), 1960-62 Ryan Bowen (1.7 avg.), 1995-98 Dean Oliver (1.6 avg.), 1998-01 Kenyon Murray (1.6 avg.), 1998-01 Kenyon Murray (1.6 avg.), 1986 89 Steve Carfino (1.6 avg.), 1981 84 B.J. Armstrong (1.4 avg.), 1986 89 Jim Bartels (1.6 avg.), 1991-95 Jeff Horner (1.3 avg.), 2003-present
3. 4. 5. 6. 7. 8. 9. 10. Steals 1. 2. 3. 4. 5. 6. 7. 8.	914 877 857 852 811 807 804 794 784 208 205 200 183 182 178 155 154	Kevin Kunnert (12.7 avg.), 1971-73 Ed Horton (6.6 avg.), 1986-89 Michael Payne (7.3 avg.), 1982-85 Bruce King (10.7 avg.), 1975-77 Acie Earl (7.0 avg.), 1990-93 Greg Stokes (6.7 avg.), 1982-85 Ryan Bowen (6.7 avg.), 1995-98 Reggie Evans (11.5 avg.), 2001-02 Don Nelson (10.9 avg.), 1960-62 Ryan Bowen (1.7 avg.), 1995-98 Dean Oliver (1.6 avg.), 1998-01 Kenyon Murray (1.6 avg.), 1998-01 Kenyon Murray (1.6 avg.), 1986 89 Steve Carfino (1.6 avg.), 1986 89 Jim Bartels (1.6 avg.), 1991-95 Jeff Horner (1.3 avg.), 2003-present Mon'ter Glasper (1.3 avg.), 1993-96
3. 4. 5. 6. 7. 8. 9. 10. Steals 1. 2. 3. 4. 5. 6. 7.	914 877 857 852 811 807 804 794 784 208 205 200 183 182 178 155 154	Kevin Kunnert (12.7 avg.), 1971-73 Ed Horton (6.6 avg.), 1986-89 Michael Payne (7.3 avg.), 1982-85 Bruce King (10.7 avg.), 1975-77 Acie Earl (7.0 avg.), 1990-93 Greg Stokes (6.7 avg.), 1995-98 Reggie Evans (11.5 avg.), 2001-02 Don Nelson (10.9 avg.), 1960-62 Ryan Bowen (1.7 avg.), 1995-98 Dean Oliver (1.6 avg.), 1998-01 Kenyon Murray (1.6 avg.), 1998-01 Kenyon Murray (1.6 avg.), 1986 89 Steve Carfino (1.6 avg.), 1981 84 B.J. Armstrong (1.4 avg.), 1986 89 Jim Bartels (1.6 avg.), 1991-95 Jeff Horner (1.3 avg.), 2003-present

Official Basketball Box Score -- GAME TOTALS -- FINAL STATISTICS

Illinois vs Iowa Hawkeyes

01/07/06 1:05 p.m. at Carver-Hawkeye Arena, Iowa City, IA

VISITORS: Illinois 15-1 ((1-1)												
	TOT-FG	3-PT		RE	вои	NDS							
## Player Name	FG-FGA	FG-FGA	FT-FTA	OF	DE	TOT	PF	TР	A	то	BLK	s	MIN
40 Augustine, James 1	5-7	0-0	4-6	2	7	9	4	14	0	2	0	1	25
42 Randle, Brian f	2-3	0-0	0-0	0	2	2	5	4	1	3	1	0	25
55 Pruitt, Shaun o	3-4	0-0	1-4	3	5	8	2	7	0	1	2	0	27
11 Brown, Dee g	y 2-13	1-10	1-2	0	2	2	2	6	3	5	0	3	39
33 McBride, Rich	1-7	1-6	0-0	0	2	2	2	3	2	1	0	1	28
03 Frazier, Chester	1-3	0-2	0-0	0	0	0	4	2	0	2	0	0	11
31 Smith, Jamar	3-11	3-8	0-0	1	1	2	2	9	0	1	0	1	20
41 Carter, Warren	1-3	0-0	1-3	1	3	4	3	3	2	0	1	0	14
44 Arnold, Marcus	0-1	0-0	0-0	0	2	2	3	0	0	1	0	0	11
TEAM					1	1							
Totals	18-52	5-26	7-15	7	25	32	27	48	8	16	4	6	200
TOTAL FG% 1st Half: 8-27	7 29.6%	2nd H	alf: 10	-25	40	.0%	Ga	me:	34.	. 6%	DEZ	ADI	3
3-Pt. FG% 1st Half: 1-12	2 8.3%	2nd H	alf: 4	-14	28	.6%	Ga	me:	19.	. 2%	RI	EBS	3
F Throw % 1st Half: 2-5	40.0%	2nd H	Talf: 5	-10	50	.0%	Ga	me:	46	.7%		3	
HOME TEAM: Iowa Hawkeyes	12-4 (1	 -1)											
	TOT-FG			RE	вои	NDS							
## Player Name	FG-FGA	FG-FGA	FT-FTA	OF	DE	TOT	PF	TP	А	то	BLK	s	MIN
44 Brunner, Greg i	3-11	0-0	2-4	4	8	12	4	8	1	1	0	1	31
34 Hansen, Erek		0-0	0-1	0	4	4	2	8	0	1	2	0	21
01 Haluska, Adam g		2-3	9-10	0	3	3	1	15	1	3	0	1	35
02 Horner, Jeff	-	1-6	7-8	3	3	6	0	16	6	3	0	3	36
35 Henderson, Mike	-	0-0	4-4	3	5	8	1	10	2	4	0	0	30
05 Thompson, Alex	0-0	0-0	1-4	1	2	3	2	1	1	1	0	0	10
11 Freeman, Tony	0-3	0-2	0-0	0	1	1	1	0	0	2	0	0	16
13 Wieck, Justin	0-0	0-0	0-0	0	0	0	0	0	0	0	0	0	0+
23 Thomas, Doug	2-4	0-0	1-1	1	3	4	2	5	0	0	0	0	18
25 Reed, Carlton	0-0	0-0	0-0	0	2	2	0	0	0	0	0	0	3
53 Gorney, Seth	0-0	0-0	0-0	0	0	0	0	0	0	0	0	0	0+
TEAM				1	1	2							
Totals	18-51	3-11	24-32	13	32	45	13	63	11	15	2	5	200
TOTAL FG% 1st Half: 8-32	2 25.0%	2nd H	alf: 10	-19	52	.6%	Ga	me:	35.	. 3%	DEZ	ADI	3
	16.7%		Ialf:2					me:			RI	EBS	3
F Throw % 1st Half: 6-11			alf: 18					me:			:	3	
Officials: Ed Hightower; Technical fouls: Illinois					a .								
Attendance: 15500				_,,	- •								
Score by Periods		lst 2n	d Tot	al									
Illinois				48									
Iowa Hawkeyes				- 0									
TOWA HAWKEYED	· • • • • • · · · · · · · · · · · · · ·			J J									

Points in the paint-ILL 20, IOWA 26. Points off turnovers-ILL 6, IOWA 18.

2nd chance points-ILL 7, IOWA 12. Fast break points-ILL 2, IOWA 2.

Bench points-ILL 14, IOWA 6. Score tied-5 times. Lead changed-6 times.

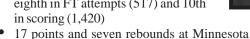
Last FG-ILL 2nd-00:33, IOWA 2nd-01:28.

Largest lead-ILL by 2 1st-18:56, IOWA by 15 2nd-00:07.



***44 - - Greg Brunner, F, 6-7, 245, Sr., Charles City, IA (Charles City HS)

- One of 30 players named as midseason candidate for the Naismith Trophy
- Named to CoSIDA District VII Academic all-American team
- Named to NABC District 12 all-District first team
- Iowa's all-team leading rebounder (945), sixth in blocked shots (96), eighth in FT attempts (517) and 10th in scoring (1,420)



- 15 points, 10 rebounds and three assists in win over Michigan State for 11th double-double of the year
- 19 points (8-12 FGs), eight rebounds and career-high five steals at Indiana
- Team highs with 13 points and 11 rebounds at Northwestern
- 17 points and nine rebounds in win over Michigan
- 10 points (8-10 FT's) and seven rebounds in win at Purdue
- Named to all-tournament team in Hawkeye Challenge
- 17 points and game-high nine rebounds in win over Ohio State
- 17 points and eight rebounds in win over Indiana
- 17 points and 11 rebounds at Michigan State
- Carver-Hawkeye Arena record with career-high 23 rebounds in win over Minnesota while also adding 17 points
- 13 points and six rebounds in win at Penn State
- Eight points and game-high 12 rebounds in win over Illinois
- Eight points, 10 rebounds and three assists at Wisconsin
- 15 points and team-high 10 rebounds vs. Robert Morris
- Team-highs with 17 points and 12 rebounds in win over Drake
- 12 points and 15 rebounds in win over Arizona State
- 11 points and 12 rebounds at Iowa State
- 26 points and 10 rebounds at Northern Iowa
- Nine points and team-high 13 rebounds in win over Valparaiso
- Team-highs with 23 points and 11 rebounds vs. Fairfield
- Nine points and six rebounds in win over North Carolina State
- 14 points and six rebounds in win over Texas-San Antonio
- 17 points and 12 rebounds in win over Kentucky
- Named Guardians Classic Iowa City Regional MVP
- Team-highs of 16 points and eight rebounds vs. Colgate
- 16 points and seven rebounds in win over MD-Eastern Shore
- One of 12 members of USA's 2005 World University Games team that won gold medal with perfect 8-0 record

Career Bests

Points: 28 vs. Northwestern, 1/26/05 **Rebounds:** 23 vs. Minnesota, 1/18/06 FGM: 12 at Wisconsin, 2/9/05 FGA: 22 at Northern Iowa, 12/06/05 FIM: 9, twice, last at Northwestern, 2/8/06

FTA: 15 at Michigan, 3/5/05

5, twice, last vs. W. Carolina, 12/18/04 **Assists:**

5 at Indiana, 2/11/06 Steals: **Blocks:** 4 vs. Michigan, 3/12/04 **Minutes:** 50 vs. Minnesota, 1/18/06

Brunner, Game-by-Game

Opp.	S	\mathbf{FG}	3-PT	FΓ	O-D-RE	PF	TP	A	T	В	\mathbf{S}	\mathbf{M}
MD-E. Shore	Y	6-11	0-1	4-5	1-6-7	0	16	2	2	1	1	25
Colgate	Y	6-10	1-2	3-4	5-3-8	3	16	2	2	1	1	32
Kentucky	Y	6-12	1-2	4-7	4-8-12	4	17	2	4	1	1	33
Texas	Y	2-10	0-1	2-5	4-4-8	3	6	1	2	0	0	29
TX-San Ant.	Y	3-5	0-0	8-10	2-4-6	3	14	3	2	0	1	25
NC State	Y	4-14	1-2	0-0	3-3-6	3	9	3	2	0	2	30
Fairfield	Y	8-8	0-0	7-8	1-10-11	1	23	2	2	2	0	32
Valpo	Y	3-11	1-2	2-2	3-10-13	1	9	1	6	0	0	33
at No. Iowa	Y	10-22	3-5	3-4	3-7-10	2	26	2	1	0	0	39
at IA State	Y	2-8	0-0	7-8	3-9-12	4	11	1	2	0	2	32
AZ State	Y	5-10	0-1	2-7	2-13-15	2	12	2	3	0	0	31
Drake	Y	6-13	1-2	4-7	5-7-12	2	17	0	4	0	1	33
Rob. Morris	Y	6-10	0-1	3-4	5-5-10	2	15	2	1	1	0	28
at St. Louis	Y	3-9	0-1	0-0	3-5-8	2	6	2	4	0	1	31
at Wisconsin	Y	2-8	0-0	4-6	10	3	8	3	1	0	0	28
Illinois	Y	3-11	0-0	2-4	4-8-12	4	8	1	1	0	1	31
at Penn State	Y	4-7	0-0	5-7	1-5-6	3	13	1	2	0	0	24
Minnesota	Y	6-17	0-4	5-9	7-16-23	2	17	2	5	1	1	50
at Mich. St.	Y	6-13	0-1	5-7	5-6-11	3	17	2	3	1	2	30
Indiana	Y	8-11	1 - 1	0-1	2-6-8	2	17	2	3	0	2	38
Ohio State	Y	6-15	0-1	5-6	2-7-9	3	17	3	1	1	0	32
at Purdue	Y	1-6	0-1	8-10	3-4-7	3	10	0	2	0	2	32
Michigan	Y	5-7	0-0	7-9	2-7-9	4	17	3	3	0	2	27
at N'western	Y	2-11	0-1	9-10	3-8-11	2	13	2	3	1	0	34
at Indiana	Y	8-12	1-2	2-4	2-6-8	1	19	1	2	1	5	33
Mich. St.	Y	6-14	1-3	2-3	2-8-10	2	15	3	3	0	1	34
at Minn.	Y	5-10	1-2	6-7	0-7-7	4	17	2	2	1	0	36
at Illinois												
Penn State												
Wisconsin												

YEAR	G/GS	FG-A	PCT	3-PT	PCT	FT-A	PCT	O-D-RB	AVG	PF-DI	AS	TO	BK	ST	PTS	AVG
Fresh.	31/23	91-173	.526	7-32	.219	45-77	.584	55-107-162	5.2	78-2	46	52	20	23	234	7.5
Soph.	29/26	123-224	.549	6-17	.353	64-115	.557	80-159-239	8.2	81-3	44	54	32	20	316	10.9
Jun.	33/32	175-342	.512	17-48	.354	118-171	.690	90-185-275	8.3	100-5	62	80	32	38	485	14.7
Sen.	27/27	132-295	.447	12-36	.333	109-154	.708	81-188-269	10.0	68-0	50	68	12	26	385	14.3
Career	120/108	521-1034	.504	42-133	.316	336-517	.650	306-639-945	7.9	327-10	202	254	96	107	1420	11.8



11 - Tony Freeman, G, 6-1, 185, Fr., Maywood, IL (St. Joseph's HS)

- Missed first career game against Ohio State due to injury
- Three points and three assists at Minnesota
- Five points and two steals in win at Indiana
- Four points at Northwestern
- Career high 10 points and four assists in win over Michigan
- Three points and two rebounds at Michigan State
- Three points in win at Penn State
- Three points, two rebounds and two assists at Wisconsin
- Seven points, four rebounds, four assists and two steals in win over Robert Morris
- Six points in win over Drake
- Six points and career-high seven assists in win over Arizona State
- Eight points and three steals in first career start at Iowa State
- Eight points and three rebounds at Northern Iowa
- Five points in win over Valparaiso
- Eight points in win over Fairfield
- Four assists and three rebounds in win over Texas-San Antonio
- Three assists vs. Texas
- Five points and two rebounds in win over Kentucky
- Seven points, five rebounds, six assists and three steals in win over Maryland-Eastern Shore

Freeman, Game-by-Game

Opp.	S	\mathbf{FG}	3-PT	FT	O-D-RE	PF	TP	A	T	В	S	\mathbf{M}
MD-E. Shore	N	3-8	1-3	0-1	2-3-5	0	7	6	1	0	3	22
Colgate	N	0-2	0-1	0-0	0-1-1	1	0	1	0	0	0	16
Kentucky	N	2-4	1-2	0-0	0-2-2	2	5	1	1	0	1	16
Texas	N	0-3	0-3	0-0	0-1-1	2-0	0	3	0	0	0	14
TX-San Ant.	N	0-2	0-1	1-2	3-0-3	1	1	4	2	0	0	22
NC State	N	0-3	0-1	0-0	1-1-2	1	0	0	2	0	0	11
Fairfield	N	3-5	2-4	0-0	0-1-1	2	8	2	4	0	0	22
Valpo	N	2-5	1-2	0-0	0-0-0	1	5	0	2	0	0	14
at No. Iowa	N	3-6	2-5	0-0	0-3-3	2	8	1	1	0	0	26
at IA State	Y	3-8	2-6	0-0	0-1-1	5	8	2	5	0	3	30
AZ State	Y	2-7	0-4	2-4	0-1-1	1	6	7	4	0	0	25
Drake	Y	2-5	2-4	0-0	0-1-1	1	6	2	2	0	0	21
Rob. Morris	Y	3-4	1-2	0-0	0-2-2	2	7	4	6	0	2	29
at St. Louis	N	0-3	0-2	2-2	0-1-1	0	2	0	0	0	0	17
at Wisconsin	N	1-3	1-3	0-0	0-2-2	1	3	2	0	0	0	14
Illinois	N	0-3	0-2	0-0	0-1-1	1	0	0	2	0	0	16
at Penn State	N	1-4	0-3	1-2	0-1-1	1	3	0	0	0	0	17
Minnesota	N	1-3	0-2	0-0	0-1-1	1	2	0	1	0	1	11
at Mich. St.	N	1-4	1-2	0-0	0-2-2	4	3	1	3	0	1	21
Indiana	N	0-3	0-1	0-0	0-0-0	0	0	0	2	0	0	7
Ohio State					INJ							
at Purdue	N	0-1	0-1	0-0	0-0-0	1	0	1	0	0	1	13
Michigan	N	3-4	2-3	2-2	0-2-2	1	10	4	3	0	2	16
at N'western	N	1 - 1	0-0	2-3	2-0-2	1	4	1	3	0	0	14
at Indiana	N	2-3	1 - 1	0-0	0-0-0	3	5	0	2	0	2	13
Mich. St.	N	1-2	0-1	0-0	0-1-1	3	2	2	1	0	1	14
at Minn.	N	1-4	1-2	0-0	0-0-0	0	3	3	0	0	0	15
at Illinois												
Penn State												
Wisconsin												

Career Bests

Points: 10 vs. Michigan, 2/4/06

Rebounds: 5 vs. Maryland-Eastern Shore, 11/14/05

FGM: 5 vs. Michigan, 2/4/06 **FGA:** 10 vs. Michigan, 2/4/06

FTM: 2, four times, last vs. Michigan, 2/4/06 FTA: 4, twice, last vs. Drake, 12/20/05 Assists: 7 vs. Arizona State, 12/17/05

Steals: 3, twice, last at Iowa State, 12/9/05

Blocks:

Minutes: 30 at Iowa State, 12/9/05

YEAR	G/GS	FG-A	PCT	3-PT	PCT	FT-A	PCT	O-D-RB	AVG	PF-DI	AS	TO	BK	ST	PTS	AVG
Fresh.	26/4	35-100	.350	18-61	.295	10-16	.625	8-28-36	1.4	38-1	47	47	0	17	98	3.8



*53 - - Seth Gorney, C, 7-0, 245, So., Vandalia, OH (Butler HS)

- Four points at Minnesota
- Two points and career-high two assists in win over Michigan
- Two points and career-high six rebounds at Michigan State
- One point, one rebound, one assist and one blocked shot at Wisconsin
- One assist in win at Saint Louis
- Four points in win over Texas-San Antonio
- 10 points (5-5 FGs) and five rebounds in win over Maryland-Eastern Shore
- Seven points and five rebounds in exhibition win vs. Brock University
- Saw action in 21 games in 2005, with no starts



Points: 10 vs. Maryland-Eastern Shore, 11/14/05

Rebounds: 6 at Michigan State, 1/21/06

FGM: 5 vs. Maryland-Eastern Shore, 11/14/05
FGA: 5 vs. Maryland-Eastern Shore, 11/14/05
FTM: 1 vs. Centenary, 12/3/04; at Wisconsin, 1/5/06
FTA: 2 vs. Centenary, 12/3/04; at Wisconsin, 1/5/06
Assists: 1, five times, last at Michigan State, 1/21/06
Steals: 1, six times, last vs. Texas-San Antonio, 11/26/05

Blocks: 1 three times, last at Wisconsin, 1/5/06

Minutes: 12 at Penn State, 2/26/05

Gorney, Game-by-Game

Opp.	S	FG	3-PT	FΓ	O-D-RE	PF	TP	A	T	В	S	M
MD-E. Shore	N	5-5	0-0	0-0	1-4-5	1	10	0	0	1	0	11
Colgate	N	2-3	0-0	0-0	1-0-1	0	4	0	0	0	0	5
Kentucky	N	0-1	0-0	0-0	0-0-0	1	0	0	0	0	0	3
Texas					DNP							
TX-San Ant.	N	2-2	0-0	0-0	0-1-1	0	4	0	0	0	1	9
NC State	N	0-0	0-0	0-0	0-2-2	0	0	0	1	0	0	3
Fairfield					DNP							
Valpo					DNP							
at No. Iowa					DNP							
at IA State	N	0-0	0-0	0-0	0-1-1	1	0	0	0	0	0	2
AZ State	N	0-0	0-0	0-0	0-0-0	0	0	0	0	0	0	6
Drake					DNP							
Rob. Morris	N	0-1	0-0	0-0	0-0-00	0	0	0	0	0	0	2
at St. Louis	N	0-0	0-0	0-0	0-0-0	1	0	1	0	0	0	4
at Wisconsin	N	0-0	0-0	1-2	1-0-1	1	1	0	1	1	0	6
Illinois	N	0-0	0-0	0-0	0-0-0	0	0	0	0	0	0	0+
at Penn State	e N	0-0	0-0	0-0	0-0-0	2	0	0	0	0	0	2
Minnesota					DNP							
at Mich. St.	N	1-4	0-0	0-0	1-5-6	2	2	1	2	0	0	11
Indiana					DNP							
Ohio State	N	0-1	0-0	0-0	0-1-1	1	0	0	0	0	0	3
at Purdue	N	0-0	0-0	0-0	0-0-0	0	0	0	0	0	0	1
Michigan	N	1 - 1	0-0	0-0	0-0-0	1	2	0	0	0	0	3
at N'western					DNP							
at Indiana	N	0-0	0-0	0-0	0-0-0	0	0	0	0	0	0	2
Mich. St.					DNP							
at Minn.	N	2-2	0-0	0-0	1-0-1	1	4	0	1	0	0	5
at Illinois												
Penn State												
Wisconsin												

YEAR	G/GS	FG-A	PCT	3-PT	PCT	FT-A	PCT	O-D-RB	AVG	PF-DI	AS	ТО	BK	ST	PTS	AVG
Fresh.	21/0	5-7	.714	0-0	.000	4-7	.571	8-14-22	1.0	15-0	3	5	1	5	14	0.7
Soph.	18/0	13-20	.650	0-0	.000	1-2	.500	5-14-19	1.1	12-0	2	5	2	1	27	1.5
Career	39/0	18-27	.667	0-0	.000	5-9	.556	13-28-41	1.1	27-0	5	10	3	6	41	1.1



*1 - Adam Haluska, G, 6-5, 210, Jr., Carroll, IA (Carroll HS)

- Named to CoSIDA District VII Academic all-American team
- Named to NABC District 12 all-District second team
- Co-Big Ten Player of the Week for his play in wins over Indiana and Ohio State
- Named to all-tournament team in Hawkeye Challenge and Guardians Classic
- Career point total stands at 1,144, including 860 while at Iowa
- Nine points and two blocked shots at Minnesota
- 11 points, five rebounds and three assists in win over Michigan State
- 13 points and seven rebounds in win at Indiana, including 3-4 FTs in final 11 seconds
- Nine points, four rebounds and three steals at Northwestern
- Game-high 18 points and five assists in win over Michigan
- 11 points, six rebounds and four assists in win at Purdue
- 18 points and seven rebounds in win over Ohio State
- Game-highs with 20 points (9-9 FT's) and 10 rebounds in win over Indiana for first double-double at Iowa
- Game-high 19 points and three rebounds at Michigan State
- 12 points and four rebounds in win over Minnesota
- Career-high 29 points and three rebounds in win at Penn State
- 15 points (9-10 FTs) and three rebounds in win over Illinois
- 11 points at Wisconsin
- 17 points (6-10 FGs) and 5 rebounds in win at Saint Louis
- Team-high 18 points (4-7 treys) nine rebounds and four assists in win over Robert Morris
- 11 points, six assists and three steals vs. Drake
- Team-high 17 points and five rebounds in win over Ariz. State
- 16 points, four rebounds and four assists at Iowa State
- 14 points and six rebounds in win over Valparaiso
- 11 points, five rebounds and four assists in win over Fairfield
- Team-high 18 points and six rebounds in win over NC State
- 15 points and seven rebounds in win over Texas-San Antonio
- Team-high 23 points and seven rebounds vs. Texas
- Nine points and four rebounds in win over Kentucky
- 14 points, three rebounds and four assist in win over Colgate
- 12 points and four rebounds in win over MD-Eastern Shore

Career Bests

Points: 29 at Penn State, 1/14/06

Rebounds: 11 vs. Arkansas-Pine Bluff, 12/8/02

FGM: 10 at Penn State, 2/26/05 **FGA:** 23 vs. Texas, 11/22/05

FTM: 11 vs. North Carolina, 11/24/04 **FTA:** 13 vs. North Carolina, 11/24/04

Assists: 6 vs. Drake, 12/20/05 **Steals:** 4 vs. Northwestern, 2/15/05

Blocks: 2, four times, last at Minnesota, 2/18/06

Minutes: 51 vs. Minnesota, 1/18/06

Haluska, Game-by-Game

Opp.	\mathbf{S}	FG	3-PT	FΓ	O-D-RE	PF	TP	A	T	В	S	\mathbf{M}
MD-E. Shore	Y	3-9	2-5	4-4	1-3-4	1	12	4	1	0	3	26
Colgate	Y	5-12	2-7	2-3	0-3-3	1	14	4	2	0	2	33
Kentucky	Y	2-9	1-5	4-5	1-3-4	1	9	2	0	0	0	34
Texas	Y	9-23	4-12	1-2	2-5-7	3	23	1	1	0	0	39
TX-San Ant.	Y	6-10	1-2	2-3	0-7-7	1	15	1	1	0	1	27
NC State	Y	7-17	0-4	4-5	2-4-6	2	18	1	2	0	3	32
Fairfield	Y	4-9	1-5	2-2	0-5-5	0	11	4	3	0	0	31
Valpo	Y	5-11	2-3	2-2	2-4-6	0	14	0	1	0	1	36
at No. Iowa	Y	1-7	1-4	0-0	0-2-2	2	3	3	3	1	3	42
at IA State	Y	4-13	0-4	8-10	1-3-4	1	16	4	3	0	1	38
AZ State	Y	4-8	3-6	6-6	1-4-5	0	17	3	0	0	2	37
Drake	Y	4-12	3-11	0-0	0-3-3	3	11	6	2	1	3	36
Rob. Morris	Y	7-14	4-7	0-0	2-7-9	1	18	4	0	1	0	33
at St. Louis	Y	6-10	4-6	1-2	1-4-5	2	17	2	1	0	0	30
at Wisconsin	Y	3-11	1-7	4-4	0-2-2	5	11	1	3	0	1	27
Illinois	Y	2-7	2-3	9-10	0-3-3	1	15	1	3	0	1	35
at Penn State	Υ	9-17	6-10	5-6	0-3-3	2	29	2	2	0	1	37
Minnesota	Y	5-12	0-5	2-2	0-4-4	3	12	2	3	0	1	51
at Mich. St.	Y	7-15	3-8	2-2	1-2-3	0	19	2	3	0	0	32
Indiana	Y	5-9	1-4	9-9	1-9-10	1	20	1	2	0	0	38
Ohio State	Y	6-13	2-5	4-5	1-6-7	0	18	2	3	0	0	37
at Purdue	Y	4-9	2-6	1-2	0-6-6	1	11	4	2	0	0	34
Michigan	Y	5-6	4-5	4-5	0-2-2	2	18	5	3	0	1	33
at N'western	Y	3-9	1-2	2-2	1-3-4	2	9	1	4	0	3	35
at Indiana	Y	4-12	1-6	4-6	1-6-7	2	13	1	3	0	0	34
Mich. St.	Y	3-6	0-3	5-7	0-5-5	2	11	3	0	0	2	36
at Minn.	Y	1-6	0-2	7-7	0-1-1	4	9	1	2	2	1	34
at Illinois												
Penn State												
Wisconsin												

YEAR	G/GS	FG-A	PCT	3-PT	PCT	FT-A	PCT	O-D-RB	AVG	PF-DI	AS	TO	BK	ST	PTS	AVG
Fresh.	31/31	103-259	.398	40-119	.336	38-50	.760	21-91-112	3.6	83-2	30	39	13	23	284	9.2
Soph.	33/33	152-318	.478	58-149	.389	105-130	.808	25-106-131	4.0	75-3	52	46	9	35	467	14.2
Jun.	27/27	124-296	.419	51-147	.347	94-111	.847	18-109-127	4.7	43-1	65	53	5	30	393	14.6
Career	91/91	379-873	.434	149-415	.359	237-291	.814	64-306-370	4.1	201-6	147	138	27	88	1144	12.6



**34 - - Erek Hansen, C, 6-11, 220, Sr., Bedford, TX (Kirkwood, IA CC)

- Ranks third in career blocked shots with 197
- 75 blocked shots this year is sixth best single season total at Iowa
- 13 points, five rebounds and three blocks in win over Michigan State
- Six rebounds and five blocked shots in win at Indiana
- Six points at Northwestern
- Eight points and four rebounds in win over Michigan
- Eight points and two rebounds in win over Ohio State
- 11 points, three rebounds, six blocks and two steals in win
- Career-high 20 points, six rebounds and five blocks in win over Minnesota
- Seven points, six rebounds and six blocks in win at Penn State
- Eight points (4-5 FGs) and four rebounds in win over Illinois
- Four points, five rebounds and three blocks at Wisconsin
- Six points (3-3 FGs) and four rebounds in win at Saint Louis
- Five rebounds and four blocks in win over Robert Morris
- Three blocks in win over Drake
- Four points and three blocks in win over Arizona State
- 14 points, seven rebounds and four blocks at Iowa State
- Eight points and four blocked shots at Northern Iowa
- Six points, five rebounds and three blocks vs. Valparaiso
- Eight points, six rebounds and matched a career-high with seven blocks in win over Fairfield
- Eight rebounds and three blocks in win over NC State
- Eight points and four rebounds in win over Texas-San Antonio
- Five points and five rebounds vs. Texas
- Six points and five blocks in win over Kentucky
- 11 points and game-high eight rebounds in win over Colgate
- Five points and two blocks vs. MD-Eastern Shore
- 83 blocked shots in 2005 ranks fourth best for a single season
- Led Big Ten in blocked shots (2.6) for all games and ranked third in conference games only (1.9)

Career Bests

Points: 20 vs. Minnesota, 1/18/06

8, twice, last vs. North Carolina State, 11/30/05

Rebounds: FGM: 7 vs. Minnesota, 1/18/06 FGA: 12 vs. Minnesota, 1/18/06 6 vs. Minnesota, 1/18/06 FIM: FTA: 6 vs. Minnesota, 1/18/06

2, six times, last vs. Wisconsin, 2/9/05 **Assists:** 2, twice, last vs. Indiana, 1/24/06 Steals: Blocks: 7, three times, last vs. Fairfield, 12/2/05

Minutes: 38 vs. Minnesota, 1/18/06

Hansen, Game-by-Game

Opp.	S	FG	3-PT	FΓ	O-D-RE	PF	TP	A	Т	В	S	M
MD-E. Shore	Y	2-3	0-0	1-2	0-2-2	3	5	0	2	2	1	13
Colgate	Y	4-5	0-0	3-3	2-6-8	2	11	1	1	1	0	20
Kentucky	Y	3-5	0-0	0-0	2-1-3	3	6	0	2	5	0	15
Texas	Y	2-4	0-0	1-2	2-3-5	4	5	1	3	1	1	23
TX-San Ant.	Y	3-9	0-0	2-3	4-0-4	1	8	1	1	1	1	20
NC State	Y	1-2	0-0	0-0	3-5-8	4	2	0	1	3	2	23
Fairfield	Y	3-4	0-0	2-2	1-5-6	2	8	1	1	7	1	22
Valpo	Y	3-7	0-0	0-0	2-3-5	4	6	0	0	3	0	25
at No. Iowa	Y	4-8	0-0	0-0	0-1-1	2	8	0	2	4	0	21
at IA State	Y	6-7	0-0	2-5	4-3-7	2	14	0	1	4	0	22
AZ State	Y	2-3	0-0	0-0	0-0-0	3	4	0	0	3	1	17
Drake	Y	0-1	0-0	0-0	0-0-0	2	0	0	3	3	0	15
Rob. Morris	Y	1-5	0-0	2-3	3-2-5	2	4	0	2	4	0	15
at St. Louis	Y	3-3	0-0	0-1	1-3-4	4	6	1	1	0	1	22
at Wisconsin	Y	2-5	0-0	0-0	1-4-5	2	4	0	1	3	0	11
Illinois	Y	4-5	0-0	0-1	0-4-4	2	8	0	1	2	0	21
at Penn State	Y	3-5	0-0	1 - 1	2-4-6	4	7	0	2	6	0	21
Minnesota	Y	7-12	0-0	6-6	4-2-6	4	20	0	1	5	1	38
at Mich. St.	Y	0-2	0-0	0-0	1-1-2	3	0	0	1	2	1	8
Indiana	Y	4-5	0-0	3-4	0-3-3	3	11	0	2	6	2	26
Ohio State	Y	3-4	0-0	2-2	0-2-2	2	8	0	0	0	0	14
at Purdue	Y	1-3	0-0	0-0	0-1-1	1	2	0	0	1	0	23
Michigan	Y	3-5	0-0	2-3	4-0-4	3	8	0	1	1	0	22
at N'western	Y	2-2	0-0	2-5	1-1-2	4	6	0	0	0	0	19
at Indiana	Y	0-2	0-0	2-2	3-3-6	5	2	1	2	5	1	16
Mich. St.	Y	5-9	0-0	3-4	3-2-5	2	13	1	1	3	2	20
at Minn.	Y	1 - 1	0-0	1-3	1-0-1	3	3	0	0	0	0	15
at Illinois												
Penn State												

Career Statistics

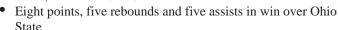
YEAR	G/GS	FG-A	PCT	3-PT	PCT	FT-A	PCT	O-D-RB	AVG	PF-DI	AS	TO	BK	ST	PTS	AVG
Soph.	22/0	22-53	.415	0-0	.000	2-8	.250	18-28-46	2.1	43-1	7	16	40	2	46	2.1
Jun.	32/28	56-127	.441	3-6	.500	39-54	.722	40-45-85	2.7	107-6	18	36	83	14	154	4.8
Sen.	27/27	72-126	.571	0-0	.000	35-52	.673	44-61-105	3.9	76-1	7	32	75	15	179	6.6
Career	81/56	150-306	.490	3-6	.500	76-114	.667	102-134-236	2.9	226-8	32	84	198	31	379	4.7

Wisconsin



**35 - - Mike Henderson, G, 6-2, 190, Jr., Waterloo, IA (East HS)

- Eight points (4-5 FGs), five rebounds and three steals at Minnesota
- Four points and six rebounds in win over Michigan State
- 10 points, three rebounds and three assists in win at Indiana
- Six points at Northwestern
- 11 points (3-3 treys) and four assists in win over Michigan
- Matched career-high with 17 points, along with three rebounds and three steals, in win at Purdue



- Nine points, five rebounds and three steals in win over Indiana
- Nine points and seven rebounds in win over Minnesota
- Three points and four assists in win at Penn State
- 10 points and tied a career-high with eight rebounds in win over Illinois
- Eight points, career-high six assists, four rebounds and four steals in win over Robert Morris
- 12 points, career-high eight rebounds and four assists in win over Drake
- 10 points, five rebounds and three assists in win over Arizona State
- 15 points, six rebounds and matched career high with five assists in win over Valparaiso
- Eight points and three rebounds in win over Fairfield
- Matched career-high with seven rebounds vs. Texas
- 15 points, seven rebounds and four steals in win over Kentucky
- Nine points and four rebounds in win over Colgate
- 10 points, four rebounds and three assists in win over Maryland-Eastern Shore

Career Bests

Points: 17, twice, last at Purdue, 2/1/06 Rebounds: 8, twice, last vs. Illinois, 1/7/06 FGM: 7 at Purdue, 2/1/06

FGA: 11 vs. Robert Morris, 12/22/05 **FIM:** 7 vs. Kentucky, 11/21/05 **FTA:** 9 vs. Kentucky, 11/21/05 **Assists:** 6 vs. Robert Morris, 12/22/05

Steals: 5 at Michigan, 3/5/05

Blocks: 1, twice, last vs. Fairfield, 12/2/05 **Minutes:** 50 vs. Minnesota, 1/18/06

Henderson, Game-by-Game

Opp.	S	FG	3-PT	FΓ	O-D-RE	PF	TP	A	Т	В	S	M
MD-E. Shore		2-6	0-0	6-7	2-2-4	1	10	3	1	0	2	22
Colgate	Y	4-7	1-1	0-1	2-2-4	1	9	1	2	0	2	25
Kentucky	Y	4-9	0-0	7-9	2-5-7	2	15	0	1	0	4	31
Texas	Y	0-2	0-0	2-2	4-3-7	1	2	0	3	0	1	27
TX-San Ant.	Y	1-2	0-0	2-2	1-0-1	0	4	1	2	0	1	16
NC State	Y	0-2	0-0	2-2	1-2-3	0	2	0	4	0	2	30
Fairfield	Y	3-5	0-0	2-4	1-2-3	1	8	0	3	1	0	23
Valpo	Y	5-6	1-2	4-5	2-4-6	3	15	5	1	0	0	26
at No. Iowa	Y	1-3	0-2	2-2	1-2-3	3	4	2	1	0	1	17
at IA State	Y	1-6	0-2	3-4	0-5-5	1	5	0	5	1	1	31
AZ State	Y	3-10	1-4	3-4	1-4-5	0	10	3	4	0	0	31
Drake	Y	4-6	0-0	4-4	2-6-8	3	12	4	3	0	1	37
Rob. Morris	Y	4-11	0-0	0-0	2-2-4	3	8	6	1	0	4	33
at St. Louis	Y	1-2	1 - 1	0-0	0-3-3	0	3	0	2	0	0	22
at Wisconsin	Y	1 - 1	0-0	0-0	0-2-2	0	2	1	1	0	0	26
Illinois	Y	3-7	0-0	4-4	3-5-8	1	10	2	4	0	0	30
at Penn State	Y	1-4	1-3	0-2	0-1-1	1	3	4	1	0	1	24
Minnesota	Y	2-5	0-1	5-6	3-4-7	1	9	2	2	0	1	50
at Mich. St.	Y	1-4	0-0	0-1	1-2-3	1	2	1	1	0	0	19
Indiana	Y	3-5	0-0	3-5	1-4-5	1	9	2	2	1	3	33
Ohio State	Y	4-7	0-0	0-0	2-3-5	1	8	5	2	0	0	31
at Purdue	Y	7-10	1-2	2-4	2-1-3	2	17	2	3	0	3	32
Michigan	Y	4-6	3-3	0-2	0-2-2	3	11	4	2	0	1	29
at N'western	Y	3-7	0-0	0-0	1-0-1	1	6	0	3	0	1	31
at Indiana	Y	3-7	1 - 1	3-5	0-3-3	2	10	3	1	0	0	36
Mich. St.	Y	2-5	0-0	0-1	2-4-6	1	4	0	3	0	0	32
at Minn.	Y	4-5	0-0	0-1	2-3-5	4	8	2	3	0	3	33
at Illinois												
Penn State												

Career Statistics

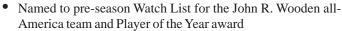
YEAR	G/GS	FG-A	PCT	3-PT	PCT	FT-A	PCT	O-D-RB	AVG	PF-DI	AS	TO	BK	ST	PTS	AVG
Fresh.	10/0	11-29	.379	0-1	.000	10-19	.526	4-14-18	1.8	11-0	13	8	0	6	32	3.2
Soph.	33/14	59-144	.410	5-16	.313	40-61	.656	17-53-70	2.1	55-1	39	59	3	26	163	4.9
Jun.	27/27	71-150	.473	10-22	.455	54-77	.701	37-76-113	4.2	36-0	53	62	3	31	206	7.6
Career	70/41	141-323	.436	15-39	.385	104-157	.662	58-143-201	2.9	102-1	105	129	6	63	401	5.7

Wisconsin



***2 - - Jeff Horner, G, 6-3, 185, Sr., Mason City, IA (Mason City HS)

- Missed four games in December due to injury, ending streak of 102 consecutive games played
- Co-Big Ten Player of the Week for his play in wins over Purdue and Michigan
- One of 16 finalists for the 2006 Bob Cousy Award
- Named Hawkeye Challenge MVP
- One of 50 players named as preseason candidate for Naismith Trophy



- Career leader in three-pointers (244), three-point attempts (660) and assists (582), 11th in points (1,396) and also has 522 career rebounds
- In Big Ten career statistics, ranks seventh in three-point attempts (660) and eighth in assists (582) and three-point field goals (244)
- 15 points and five assists at Minnesota
- 15 points (4-6 treys), six assists and three steals in win over Michigan State
- 17 points, three assists and three rebounds in win at Indiana
- 10 points, three rebounds and five assists at Northwestern
- 14 points, four rebounds and six assists in win over Michigan
- Career-high 32 points (7-10 treys), four rebounds, four assists and three steals in win at Purdue
- 13 points, three rebounds and eight assists in win over Indiana
- 10 points, five rebounds and 10 assists in win over Minnesota
- 17 points, four rebounds and nine assists in win at Penn State
- Game-high 16 points, six rebounds and six assists vs. Illinois
- 11 points and three assists at Wisconsin
- 17 points and six assists in win at Saint Louis in first game since Dec. 6
- 10 points at Northern Iowa before leaving with injury
- Team-high 19 points and six assists in win over Valparaiso
- 12 points, 8 rebounds, 10 assists and two steals vs. Fairfield
- 11 points, four rebounds and six assists in win over NC State
- 13 points and four assists in win over Texas-San Antonio
- Five points and eight assists in win over Kentucky
- 13 points, six rebounds and eight assists in win over Colgate
- 16 points and seven assists in win over MD-Eastern Shore
- One of 14 players to participate in 2005 World University Games Trials

Career Best

 Points:
 32 at Purdue, 2/1/06

 Rebounds:
 11 vs. Illinois, 1/15/03

 FGM:
 10 at Purdue, 2/1/06

 FGA:
 19 at Wisconsin, 2/9/05

 FTM:
 10 at Minnesota, 1/13/04

FTA: 11 twice, last at Minnesota, 1/13/04
Assists: 11 vs. UNC Greensboro, 12/4/04
Steals: 7 vs. Western Illinois, 11/19/04
Blocks: 2 vs. Michigan State, 3/11/05
Minutes: 51 vs. Minnesota, 1/18/06

Horner, Game-by-Game

Opp.	S	FG	3-PT	FT	O-D-RE	PF	TP	A	Т	В	S	M
MD-E. Shore	Y	7-11	2-4	0-0	1-1-2	1	16	7	3	1	3	28
Colgate	Y	4-12	3-7	2-2	3-3-6	1	13	8	5	0	2	33
Kentucky	Y	1-10	1-6	2-2	0-1-1	2	5	8	2	0	0	36
Texas	Y	2-12	1-8	4-4	1-2-3	4	9	7	0	0	0	28
TX-San Ant.	Y	4-10	1-4	4-4	2-1-3	2	13	4	1	1	1	26
NC State	Y	4-11	1-4	2-2	0-4-4	1	11	6	5	0	2	38
Fairfield	Y	3-10	2-7	4-4	2-6-8	1	12	10	2	1	2	34
Valpo	Y	4-13	2-7	9-12	1-2-3	2	19	6	2	0	2	39
at No. Iowa	Y	3-5	2-4	2-2	0-3-3	0	10	2	2	0	2	35
at IA State					INJ							
AZ State					INJ							
Drake					INJ							
Rob. Morris					INJ							
at St. Louis	Y	5-13	3-6	4-5	0-2-2	2	17	6	2	0	2	36
at Wisconsin	Y	4-12	3-7	0-0	1-2-3	2	11	3	3	0	1	37
Illinois	Y	4-14	1-6	7-8	3-3-6	0	16	6	3	0	3	36
at Penn State	Y	5-11	4-10	3-4	1-3-4	1	17	9	3	0	0	39
Minnesota	Y	3-13	1-8	3-6	0-5-5	3	10	10	2	0	0	51
at Mich. St.	Y	2-7	2-6	0-0	2-2-4	2	6	5	3	0	0	27
Indiana	Y	2-10	2-9	7-9	0-3-3	2	13	8	3	0	0	38
Ohio State	Y	0-8	0-5	2-2	1-5-6	0	2	5	2	0	0	37
at Purdue	Y	10-15	7-10	5-6	0-4-4	0	32	4	3	0	3	39
Michigan	Y	5-10	2-5	2-3	0-4-4	1	14	6	5	0	1	35
at N'western	Y	2-6	2-3	4-7	0-3-3	4	10	5	2	0	1	40
at Indiana	Y	5-11	3-7	4-9	0-3-3	1	17	3	5	0	1	37
Mich. St.	Y	5-9	4-6	1-3	0-1-1	2	15	6	3	0	3	38
at Minn.	Y	4-12	3-9	2-4	0-1-1	1	13	5	5	0	0	37
at Illinois												
Penn State												
Wisconsin												

YEAR	G/GS	FG-A	PCT	3-PT	PCT	FT-A	PCT	O-D-RB	AVG	PF-DI	AS	TO	BK	ST	PTS	AVG
Fresh.	31/31	79-238	.332	41-148	.277	56-73	.767	22-115-137	4.4	64-0	140	77	5	40	255	8.2
Soph.	29/29	107-243	.440	65-153	.425	98-114	.860	16-139-155	5.3	58-1	123	75	3	38	377	13.0
Jun.	33/32	146-359	.407	86-211	.408	85-108	.787	23-125-148	4.5	59-0	180	84	6	47	463	14.0
Sen.	23/23	88-245	.359	52-148	.351	73-98	.745	18-64-82	3.6	35-0	139	66	3	29	301	13.1
Career	116/115	420-1085	.387	244-660	.370	312-393	.794	79-443-522	4.5	216-1	582	302	17	154	1396	12.0



20 - Ryan Kennedy, F, 6-7, 210, Jr., Des Moines, IA (Roosevelt HS)

- Joined team as a walk-on in 2005 but did not see any game action
- One rebound in first career action vs. Maryland-Eastern Shore
- Earned honorable mention allconference recognition as a senior
- Team captain and MVP as a senior
- Earned three letters in basketball and also lettered in track and field while competing in the high jump



Career Bests

Points:

Rebounds: 1 vs. Maryland-Eastern Shore, 11/04/05

FGM: FGA: FTM:

FTA: Assists:

Steals: Blocks:

Minutes: 2 vs. Maryland-Eastern Shore, 11/14/05

Kennedy, Game-by-Game

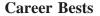
Opp. S MD-E. Shore N Colgate Kentucky Texas	FG 0-0	3-PT 0-0	FT 0-0	O-D-RE 0-1-0 DNP DNP DNP	PF 0	TP 0	A 0	 B 0	S 0	M 0
TX-San Ant.				DNP						
NC State				DNP						
Fairfield				DNP						
Valpo				DNP						
at No. Iowa				DNP						
at IA State				DNP						
AZ State				DNP						
Drake				DNP						
Rob. Morris				DNP						
at St. Louis				DNP						
at Wisconsin				DNP						
Illinois				DNP						
at Penn State				DNP						
Minnesota				DNP						
at Mich. St.				DNP						
Indiana				DNP						
Ohio State				DNP						
at Purdue				DNP						
Michigan				DNP						
at N'western				DNP						
at Indiana				DNP						
Mich. St.				DNP						
at Minn.				DNP						
at Illinois										
Penn State										
Wisconsin										

YEAR	G/GS	FG-A	PCT	3-PT	PCT	FT-A	PCT	O-D-RB	AVG	PF-DI	AS	TO	BK	ST	PTS	AVG
Jun.	1/0	0-0	.000	0-0	.000	0-0	.000	0-1-1	1.0	0-0	0	1	0	0	0	0.0



*25 - - Carlton Reed, F, 6-4, 180, So., Waterloo, IA (East HS)

- Three points in win over Michigan
- Six points and two rebounds in win at Saint Louis
- Four points and three rebounds in win over Robert Morris
- Six points, two rebounds and two steals in win over Drake
- Nine points in win over Arizona State
- Six points, three assists and matched a career-high with three steals in win over Texas-San Antonio
- Scored two points vs. Texas in first action of the season
- Did not play in opening two wins due to injury
- Played in 32 games in 2005, with one start



Points: 14 at Drake, 11/30/04

Rebounds: 3, three times, last at Michigan, 3/5/05

 FGM:
 4 at Drake, 11/30/04

 FGA:
 7 vs. Drake, 12/20/05

 FIM:
 4 at Drake, 11/30/04

 FTA:
 4 at Drake, 11/30/04

 Assists:
 5 vs. Purdue, 1/22/05

Steals: 3, twice, last vs. Texas-San Antonio, 11/26/05

Blocks: 1 at Ohio State, 1/8/05 **Minutes:** 23 at Drake, 11/30/04

Reed, Game-by-Game

Opp.	S	FG	3-PT	FT	O-D-RE	PF	TP	A	T	В	S	M
MD-E. Shore	,				INJ							
Colgate					INJ							
Kentucky					DNP							
Texas	N	1-1	0-0	0-0	0-1-1	2	2	1	0	0	0	0
TX-San Ant.	N	3-7	0-4	0-0	0-0-0	0	6	3	0	0	3	17
NC State	N	0-1	0-1	0-0	0-1-1	0	0	0	1	0	0	8
Fairfield	N	0-4	0-2	1-2	0-2-2	0	1	2	2	0	0	11
Valpo	N	0-0	0-0	0-0	0-0-0	0	0	0	1	0	0	4
at No. Iowa	N	0-0	0-0	0-0	0-1-1	0	0	0	0	0	0	4
at IA State	N	0-4	0-2	0-2	1-1-2	0	0	0	0	0	0	9
AZ State	N	3-5	1-2	2-3	1-1-2	1	9	0	2	0	1	22
Drake	N	2-7	0-4	2-2	1-1-2	0	6	1	1	0	2	20
Rob. Morris	N	1-6	1-5	1-2	0-3-3	0	4	1	1	0	0	17
at St. Louis	N	2-4	2-3	0-0	0-2-2	0	6	1	1	0	1	15
at Wisconsin	N	0-0	0-0	0-0	0-0-0	1	0	0	1	0	0	5
Illinois	N	0-0	0-0	0-0	0-2-2	0	0	0	0	0	0	3
at Penn State	e N	0-2	0-2	0-0	0-0-0	1	0	0	1	0	0	3
Minnesota					DNP							
at Mich. St.	N	0-1	0-0	0-0	0-1-1	0	0	1	0	0	0	17
Indiana	N	0-0	0-0	0-0	0-0-0	0	0	0	1	0	0	4
Ohio State	N	0-0	0-0	0-0	0-0-0	1	0	1	0	0	0	2
at Purdue					DNP							
Michigan	N	1-1	1-1	0-0	0-0-0	0	3	0	0	0	0	3
at N'western					DNP							
at Indiana					DNP							
Mich. St.					DNP							
at Minn.					DNP							
at Illinois												
Penn State												
Wisconsin												

YEAR	G/GS	FG-A	PCT	3-PT	PCT	FT-A	PCT	O-D-RB	AVG	PF-DI	AS	ТО	BK	ST	PTS	AVG
Fresh.	32/1	24-65	.369	13-40	.325	21-30	.700	9-26-35	1.1	18-0	25	23	2	8	82	2.6
Soph.	18/0	13-43	.302	5-26	.192	6-11	.545	3-16-19	1.1	6-0	11	12	0	7	37	2.1
Career	50/1	37-108	.343	18-66	.273	27-41	.659	12-42-54	1.1	24-0	36	35	2	15	119	2.4



*23 - - Doug Thomas, F, 6-8, 245, Sr., Pasadena, CA (Southeastern, IA CC)

- Four points and three rebounds at Minnesota
- Six points and two rebounds in win over Michigan State
- Four points and four rebounds in win at Indiana
- Four rebounds at Northwestern
- Four points and six rebounds in win over Michigan
- Five points and three rebounds in win at Purdue
- 10 points and five rebounds in win over Ohio State
- Six points at Michigan State
- Four points and game-high seven rebounds in win at Penn State
- Five points and four rebounds in win over Illinois
- 10 points, eight rebounds and two assists at Wisconsin
- Three points and four rebounds in win at Saint Louis
- 10 points, four rebounds and three steals in win over Robert Morris
- 11 points, eight rebounds and four blocks in win over Drake
- Four points and four rebounds in win over Arizona State
- Four points and three rebounds at Iowa State
- Three points and five rebounds in win over NC State
- Four points and game-high eight rebounds in win over Texas-San Antonio
- 12 points (6-7 FGs) and five rebounds vs. Texas
- Six points, seven rebounds and three blocks vs. Kentucky
- Four points, game-high 10 rebounds and three steals in win over Maryland-Eastern Shore



Career Bests

Points: 14, twice, last vs. Purdue, 1/22/05 **Rebounds:** 11 vs. Michigan State, 3/11/05

FGM: 7 vs. Purdue, 1/22/05

FGA: 13 vs. Purdue, 1/22/05; at Wisconsin, 1/5/06

FTM: 6 vs. Western Illinois, 11/19/04 FTA: 6, twice, last vs. Texas, 11/23/04

Assists: 2 at Wisconsin, 1/5/06

Steals: 3, twice, last vs. Robert Morris, 12/22/05

Blocks: 4 vs. Drake, 12/20/05 **Minutes:** 27 at Wisconsin, 1/5/06

Thomas, Game-by-Game

Opp.	S	FG	3-PT	FT	O-D-RE	PF	TP	A	T	В	\mathbf{S}	\mathbf{M}
MD-E. Shore	N	2-2	0-0	0-0	2-8-10	4	4	0	1	2	3	19
Colgate	N	2-3	0-0	0-2	0-5-5	2	4	0	1	0	1	21
Kentucky	N	3-6	0-0	0-0	2-5-7	2	6	1	3	3	0	21
Texas	N	6-7	0-0	0-0	2-3-5	1	12	0	1	1	0	21
TX-San Ant.	N	1-3	0-0	1-5	2-6-8	4	3	0	2	2	1	17
NC State	N	1-4	0-0	1-2	1-4-5	0	3	0	1	2	0	12
Fairfield	N	0-1	0-0	0-0	1-3-4	3	0	0	2	0	0	12
Valpo	N	1-4	0-0	0-0	3-0-3	2	2	0	2	2	1	13
at No. Iowa	N	0-1	0-0	0-0	0-1-1	3	0	0	2	0	0	14
at IA State	N	1-4	0-0	2-4	2-1-3	3	4	0	1	0	1	15
AZ State	N	2-4	0-0	0-1	2-2-4	2	4	0	0	0	0	15
Drake	N	4-7	0-0	3-5	3-5-8	4	11	1	1	4	0	22
Rob. Morris	N	4-5	0-0	2-4	2-2-4	1	10	1	3	1	3	19
at St. Louis	N	1-3	0-0	1-2	1-3-4	4	3	1	0	0	0	14
at Wisconsin	N	4-13	0-0	2-3	3-5-8	2	10	2	0	1	0	27
Illinois	N	2-4	0-0	1 - 1	1-3-4	2	5	0	0	0	0	18
at Penn State	N	2-4	0-0	0-0	0-7-7	2	4	1	1	2	0	19
Minnesota	N	1-4	0-0	0-0	1-2-3	2	2	0	0	0	0	14
at Mich. St.	N	3-5	0-0	0-0	1-0-1	3	6	0	1	0	0	12
Indiana	N	1-2	0-0	1-2	1-2-3	1	3	1	1	1	2	12
Ohio State	N	5-8	0-0	0-0	0-5-5	2	10	0	0	0	2	24
at Purdue	N	2-4	0-0	1-2	1-2-3	3	5	0	0	0	2	15
Michigan	N	2-4	0-0	0-0	1-5-6	4	4	1	1	0	0	14
at N'western	N	0-0	0-0	0-0	0-4-4	1	0	0	1	1	0	17
at Indiana	N	2-5	0-0	0-0	1-3-4	3	4	1	1	1	0	18
Mich. St.	N	2-5	0-0	2-2	1-1-2	1	6	0	1	0	1	20
at Minn.	N	1-4	0-0	2-2	0-3-3	0	4	1	0	0	1	17
at Illinois												
Penn State												

Career Statistics

YEAR	G/GS	FG-A	PCT	3-PT	PCT	FT-A	PCT	O-D-RB	AVG	PF-DI	AS	TO	BK	ST	PTS	AVG
Jun.	32/2	54-102	.529	0-0	.000	38-61	.623	55-98-153	4.8	90-2	10	26	13	16	146	4.6
Sen.	27/0	55-116	.474	0-0	.000	19-37	.514	34-90-124	4.6	61-0	11	27	23	18	129	4.8
Career	59/2	109-218	.500	0-0	.000	57-98	.582	89-188-277	4.7	151-2	21	53	36	34	275	4.7

Wisconsin



*5 - - Alex Thompson, F, 6-9, 225, So., Ames, IA (Ames HS)

- Seven points and three rebounds in win over Michigan
- Three points and two rebounds in win over Ohio State
- Two rebounds and career-high four assists at Michigan State
- Four points and two steals in win over Minnesota
- Four points and four rebounds in win at Penn State
- Five rebounds at Wisconsin
- Four points and three rebounds in win over Robert Morris
- Six rebounds in win over Arizona State
- Six rebounds at Iowa State
- Four points, three rebounds and two assists at Northern Iowa
- Four points in win over Fairfield
- Career-high 11 points and six rebounds in win over Texas-San Antonio
- Four points in win over Kentucky
- Six points and five rebounds in win over Maryland-Eastern Shore

Career Bests

Points: 11 vs. Texas-San Antonio, 11/26/05

Rebounds: 9 at Minnesota, 2/23/05

FGM: 4 vs. Texas-San Antonio, 11/26/05 **FGA:** 6, twice, last vs. Robert Morris, 12/22/05

FTM: 2 vs. Michigan State, 2/5/05 FTA: 3 vs. Western Carolina, 12/18/04 Assists: 4 at Michigan State, 1/21/06

Steals: 1, nine times, last at Northern Iowa, 12/6/05

Blocks: 2, three times, last vs. Colgate, 11/15/05

Minutes: 27 vs. Northwestern, 2/12/05

Thompson, Game-by-Game

Opp.	\mathbf{S}	FG	3-PT	FΓ	O-D-RE	PF	TP	A	T	В	\mathbf{S}	\mathbf{M}
MD-E. Shore	N	3-9	0-2	0-2	1-4-5	3	6	1	2	1	1	22
Colgate	N	1-3	0-0	0-0	0-0-0	0	2	1	1	2	0	15
Kentucky	N	2-4	1-2	0-0	0-1-1	2	4	0	1	0	0	11
Texas	N	0-3	0-1	0-0	1-1-2	0	0	1	0	0	0	10
TX-San Ant.	N	4-6	1-2	2-2	2-4-6	1	11	0	2	0	1	18
NC State	N	0-3	0-0	0-0	0-1-1	1	0	0	0	0	0	13
Fairfield	N	1-2	0-0	2-2	1-0-1	1	4	0	1	0	0	13
Valpo	N	1 - 1	0-0	0-0	0-0-0	0	2	1	1	1	1	10
at No. Iowa	N	2-4	0-0	0-2	1-2-3	3	4	2	1	0	1	17
at IA State	N	1-3	0-1	0-0	2-4-6	1	2	0	3	0	0	19
AZ State	N	0-5	0-0	0-1	3-3-6	2	0	0	0	0	0	16
Drake	N	1-3	0-2	0-0	0-1-1	2	2	0	1	0	0	16
Rob. Morris	N	2-6	0-0	0-0	0-3-3	1	4	1	0	0	0	16
at St. Louis	N	0-2	0-0	0-0	0-0-0	0	0	1	0	1	0	9
at Wisconsin	N	0-3	0-0	0-0	1-4-5	1	0	0	0	0	0	17
Illinois	N	0-0	0-0	1-4	1-2-3	2	1	1	1	0	0	10
at Penn State	N	2-2	0-0	0-0	0-4-4	0	4	1	0	0	0	14
Minnesota	N	2-4	0-0	0-0	1-0-1	0	4	1	2	0	2	10
at Mich. St.	N	0-6	0-1	0-2	2-0-2	0	0	4	1	1	0	19
Indiana	N	0-0	0-0	0-0	0-2-2	1	0	0	0	0	0	4
Ohio State	N	1-3	1-2	0-0	0-2-2	1	3	0	1	1	1	14
at Purdue	N	0-3	0-0	0-0	0-1-1	2	0	1	1	1	1	9
Michigan	N	3-4	1 - 1	0-0	0-3-3	2	7	1	0	1	0	13
at N'western	N	0-1	0-0	0-0	1-0-1	0	0	1	1	0	0	10
at Indiana	N	0-1	0-0	0-0	1-1-2	1	0	0	0	1	0	11
Mich. St.	N	0-1	0-0	0-0	0-1-1	1	0	1	1	0	1	6
at Minn.	N	0-2	0-0	0-0	0-0-0	2	0	0	0	1	0	7
at Illinois												
Penn State												

Career Statistics

YEAR	G/GS	FG-A	PCT	3-PT	PCT	FT-A	PCT	O-D-RB	AVG	PF-DI	AS	TO	BK	ST	PTS	AVG
Fresh.	32/3	22-54	.407	0-0	.000	7-14	.500	26-38-64	2.0	40-0	18	15	15	5	51	1.6
Soph.	27/0	26-84	.310	3-12	.250	5-15	.333	18-44-62	2.3	30-0	19	21	11	9	60	2.2
Career	59/3	48-138	.348	3-12	.250	12-29	.414	44-82-126	2.1	70-0	37	36	26	14	111	1.9

Wisconsin



14 - - Brett Wessels, G, 6-3, 190, Fr., Bettendorf, IA (Bettendorf HS)

- Career-high two assists in win over Michigan
- Three points in win over Robert Morris
- One assist in first action of career in win over Maryland-Eastern Shore
- Two points, two assists and two steals in Blowout
- Earned first team all-state honors as a senior after leading team to Class 4-A state title
- Named to all-tournament team at state tournament
- Named conference Player of the Year as a senior and was first team selection in final two seasons
- Scored 27 points in state championship game victory
- Averaged 16 points, six rebounds, 2.8 steals and 2.3 assists per game as a senior, helping team post 25-1 overall record

Career Bests

Points: 3 vs. Robert Morris, 12/22/05

Rebounds:

FGM: 1 vs. Robert Morris, 12/22/05 FGA: 1 vs. Robert Morris, 12/22/05

FTM:

FTA:

Assists: 2 vs. Michigan, 2/4/06

Steals:

Blocks:

Minutes: 4 vs. Maryland-Eastern Shore, 11/14/05

Wessels, Game-by-Game

Opp. S	FG	3-PT	FT	O-D-RE	PF	TP	A	Т	В	S	M
MD-E. Shore N	0-0	0-0	0-0	0-0-0	0	0	1	1	0	0	4
Colgate				DNP							
Kentucky				DNP							
Texas				DNP							
TX-San Ant.				DNP							
NC State				DNP							
Fairfield				DNP							
Valpo				DNP							
at No. Iowa				DNP							
at IA State				DNP							
AZ State				DNP							
Drake				DNP							
Rob. Morris N	1 - 1	1 - 1	0-0	0-0-0	0	3	0	0	0	0	2
at St. Louis				DNP							
at Wisconsin N	0-0	0-0	0-0	0-0-0	0	0	0	0	0	0	1
Illinois				DNP							
at Penn State				DNP							
Minnesota				DNP							
at Mich. St. N	0-0	0-0	0-0	0-0-0	0	0	0	0	0	0	1
Indiana				DNP							
Ohio State				DNP							
at Purdue				DNP							
Michigan N	0-0	0-0	0-0	0-0-0	1	0	2	0	0	0	2
at N'western				DNP							
at Indiana				DNP							
Mich. St.				DNP							
at Minn.				DNP							
at Illinois											
Penn State											
Wisconsin											

YEAR	G/GS	FG-A	PCT	3-PT	PCT	FT-A	PCT	O-D-RB	AVG	PF-DI	AS	TO	BK	ST	PTS	AVG
Fresh.	5/0	1-1	1.000	1-1	1.000	0-0	.000	0-0-0	0.0	1-0	3	1	0	0	3	0.6



*13 - - Justin Wieck, F, 6-6, 185, Sr., North Liberty, IA (Kirkwood, IA CC)

- Earned scholarship for senior season after joining the team as a walk-on as a junior
- One assist and one rebound in win over Michigan
- Two points and one rebound at Wisconsin
- Career-high four rebounds and one assist in win over Robert Morris
- One assist in opening win over Maryland-Eastern Shore
- Two points in exhibition win over Wartburg
- Saw action in nine games in 2005, with no starts



Career Bests

Points: 2 vs. N. Carolina, 11/24/04; at Wisconsin, 1/5/06

Rebounds: 4 vs. Robert Morris, 12/22/05

FGM:

FGA: 1 four times, last at Wisconsin, 1/5/06

FTM: 2 vs. N. Carolina, 11/24/04; at Wisconsin, 1/5/06 **FTA:** 2 vs. N. Carolina, 11/24/04; at Wisconsin, 1/5/06

Assists: 1, four times, last vs. Michigan, 2/4/06

Steals:

Blocks: 1 vs. Centenary, 12/3/04

Minutes: 6, three times, last vs. Ohio State, 1/28/06

Wieck, Game-by-Game

Opp.	S	FG	3-PT	FT	O-D-RE	PF	TP	A	Т	В	S	M
MD-E. Shore	N	0-1	0-1	0-0	0-0-0	0	0	1	1	0	0	6
Colgate					DNP							
Kentucky					DNP							
Texas					DNP							
TX-San Ant.	N	0-1	0-0	0-0	0-0-0	0	0	0	0	0	0	3
NC State					DNP							
Fairfield					DNP							
Valpo					DNP							
at No. Iowa					DNP							
at IA State	N	0-0	0-0	0-0	0-0-0	1	0	0	0	0	0	2
AZ State					DNP							
Drake					DNP							
Rob. Morris	N	0-1	0-0	0-0	1-3-4	0	0	1	2	0	0	6
at St. Louis					DNP							
at Wisconsin	N	0-1	0-0	2-2	1-0-1	0	2	0	0	0	0	1
Illinois	N	0-0	0-0	0-0	0-0-0	0	0	0	0	0	0	0+
at Penn State					DNP							
Minnesota					DNP							
at Mich. St.	N	0-1	0-1	0-0	0-0-0	0	0	0	0	0	0	3
Indiana					DNP							
Ohio State	N	0-0	0-0	1-2	0-1-1	0	1	0	0	0	0	6
at Purdue	N	0-0	0-0	0-0	0-0-0	0	0	0	0	0	0	2
Michigan	N	0-1	0-1	0-0	0-1-1	0	0	1	0	0	0	3
at N'western					DNP							
at Indiana					DNP							
Mich. St.					DNP							
at Minn.	N	0-0	0-0	0-0	0-0-0	0	0	0	0	0	0	1
at Illinois												
Penn State												
Wisconsin												

YEAR	G/GS	FG-A	PCT	3-PT	PCT	FT-A	PCT	O-D-RB	AVG	PF-DI	AS	TO	BK	ST	PTS	AVG
Jun.	9/0	0-1	.000	0-0	.000	2-2	1.000	0-1-1	0.1	1-0	1	1	1	0	2	0.2
Sen.	11/0	0-5	.000	0-3	.000	3-4	.750	2-5-7	0.6	1-0	3	3	0	0	3	0.3
Career	20/0	0-6	.000	0-3	.000	5-6	.833	2-6-8	0.4	2-0	4	4	1	0	5	0.3

THE STAT CREW SYSTEM For Basketball Iowa Hawkeyes Combined Team Statistics (as of Feb 18, 2006) All games

RECORD: ALL GAMES CONFERENCE NON-CONFERENCE	• • • •	OVERALL HOME (20-7) (15-0) (9-4) (6-0) (11-3) (9-0)			(4-6) (3-4) (3-4)				EU 1- 0- 1-	1) 0)	AL							
## Player GP-GS	 MinAvg	TOTAL FG-FGA Pct	•		FT-FTA	Pct	 Off				PF	FO	A	TO	Blk	stl	Pts	Avg
01 Haluska, Adam 27-27	027 24 7 1	24 206 410	E1 147	247	04 111	017	10	109	127	4.7	42	1	 65	 53		30	202	14.6
44 Brunner, Greg 27-27			12-36		109-154			188		10.0	68	0	50	68	12			14.3
02 Horner, Jeff 23-23					73-98	.745	18	64	82	3.6	35	0 :		66	3			13.1
35 Henderson, Mike 27-27			10-22		54-77	.701	37	76	113	4.2	36	0	53	62	3		206	7.6
34 Hansen, Erek 27-27			0-0		35-52	.673	44	61	105	3.9	76	1	7		75	15	179	6.6
23 Thomas, Doug 27-0	462 17.1		0-0		19-37	.514		90	124	4.6	61	0	11	27	23	18	129	4.8
11 Freeman, Tony 26-4	456 17.5	35-100 .350	18-61	.295	10-16	.625	8	28	36	1.4	38	1	47	47	0	17	98	3.8
05 Thompson, Alex 27-0	349 12.9	26-84 .310	3-12	.250	5-15	.333	18	44	62	2.3	30	0	19	21	11	9	60	2.2
25 Reed, Carlton 18-0	173 9.6	13-43 .302	5-26	.192	6-11	.545	3	16	19	1.1	6	0	11	12	0	7	37	2.1
53 Gorney, Seth 18-0	78 4.3	13-20 .650	0-0	.000	1-2	.500	5	14	19	1.1	12	0	2	5	2	1	27	1.5
14 Wessels, Brett 5-0	10 2.0	1-1 1.000	1-1	1.000	0-0	.000	0	0	0	0.0		0	3	1	0	0	3	0.6
13 Wieck, Justin 11-0	33 3.0	0-5 .000	0-3	.000	3-4	.750	2	5		0.6		0	3	3	0	0		0.3
20 Kennedy, Ryan 1-0	2 2.0	0-0 .000	0-0	.000	0-0	.000	0	1	_	1.0	0	0	0	1	0	0	0	0.0
TEAM							40	36	76	2.8	1			4				
m-1-1									1040		400			400	124	100	1001	
Total		30-1481 .425																
Opponents 27	5500 5	99-1544 .388	10/-51/	.323	250-390	.040	296	649	945	35.0	52I		333	413	91	209	1021	60.0
TEAM STATISTICS	IOWA		•	DATE	3 	OPPONENT								V/L				END
SCORING	1821	1621		%11/1	L4/05	MZ	ARYLAN	D-EA	STER	I SHO	RE		V	₹	86	5-41	85	553
Points per game	67.4	60.0		%11/1	L5/05	CC	DLGATE	:					V	v.	73	3-51	85	526
Scoring margin	+7.4			^11/2	21/05	vs Kentucky						V	₹	6	7-63	60	091	
FIELD GOALS-ATT	630-1481	. 599-1544		^11/2	22/05	vs Te	exas							L	59	9-68	63	357
Field goal pct	.425	.388		11/2	26/05	TH	EXAS-S	AN A	NTON	0			V	V.	79	9-46	96	683
3 POINT FG-ATT	152-456			11/3	30/05	NO	ORTH C	AROL	INA	STATE			V		45	5-42	130	
3-point FG pct	.333			+12/0			AIRFIE						V	-		5-59	100	
3-pt FG made per game	5.6			+12/0			ALPARA						V	٧ .		2-59		804
FREE THROWS-ATT	409-577				06/05		orther		wa					LOI		3-67	132	
Free throw pct	.709				09/05		owa St						_	L		0-72	140	
REBOUNDS	1040				L7/05		RIZONA			,				V		2-43	109	
Rebounds per game	38.5				20/05		RAKE U			4			V	V		5-60		732 985
Rebounding margin ASSISTS	+3.5 410				22/05 30/05		OBERT aint I						-	v V		3-51 0-50	104	
Assists per game	15.2			*01/0			iscons		,				,	L		2-66	171	
TURNOVERS	402			*01/0			LINOI						V	_		3-48	159	
Turnovers per game	14.9			*01/1			enn St						V			0-76		293
Turnover margin	+0.4			*01/1			INNESC							v 03	3 76	5-72	105	
Assist/turnover ratio	1.0	0.9		*01/2	21/06	at Mi	ichiga	n St	ate					L	55	5-85	147	759
STEALS	183	3 209		*01/2			NDIANA						V	₹	73	3-60	118	325
Steals per game	6.8	7.7		*01/2	28/06	OI	io si	'ATE					V	₹	6	7-62	155	500
BLOCKS	134	91		*02/0	1/06	at P	JRDUE						V	₹	7	7-68	105	514
Blocks per game	5.0	3.4		*02/0	04/06	M	CHIGA	N					V	V	94	4-66	155	500
WINNING STREAK	0	-		*02/0	08/06	at No	orthwe	ster	'n					L	48	8-51	57	764
Home win streak	15			*02/1			ndiana						V			0-67	172	
ATTENDANCE	174590			*02/1	L4/06		CHIGA						V	₹		5-54	155	500
Home games-Avg/Game	15-11639			*02/1	L8/06	at Mi	innesc	ta G	older	ı Gopl	hers			L	61	1-74	143	308
Neutral site-Avg/Game	-	2-6224				e:=		_										
		OT2 OT3 T	otal		Guardian													
SCORE BY PERIODS: 1st	2nd OT		Guardian						MO									
	010 10	010 10 6 0 1001			+ Hawkeye Challenge, Iowa City, IA * Big Ten Conference Game													
-	910 10 861 14		1821 1621		Big Ten Big Ten					nt, I	ndiar	napo	lis,	, IN				

THE STAT CREW SYSTEM For Basketball Iowa Hawkeyes Combined Team Statistics (as of Feb 18, 2006) Conference games

RECORD:		OVERALL HOME				AWAY N					NEUTRAL								
ALL GAMES		(9-4	(9-4) (6))	(3-4)				(0 –	0)						
CONFERENCE		(9-4)		(6-0)		(3-	4)			(0 –	0)					
NON-CONFERENCE		(0-0	-		(0-0	-		(0-	_			_		0)					
NON-CONFERENCE:	• • • •	(0-0)	,		(0-0	<i>,</i>		(0-	0,			•	0 –	0,					
		TOTA	LI	3-P	rsI			REBOUNDS											
## Player GP-GS	MinAvg	•		3FG-FGA		FT-FTA	Pct	•				PF	FO	A	TO I	31k S	tl	Pts	Avg
01 Haluska, Adam 13-13		57-132	.432	23-66	.348	58-67	.866	5	52		4.4		1	26	33		11	195	
44 Brunner, Greg 13-13		62-142	.437	4-16	.250	60-83	.723	37	94		10.1	36	0	25	31		16	188	
02 Horner, Jeff 13-13 35 Henderson, Mike 13-13	491 37.8 406 31.2	51-138	.370 .521	34-91 6-10	.374 .600	40-61 17-31	.656 .548	8 17	39 34	47 51	3.6 3.9	19 19	0	75 28	42 28		13 13	176	7.6
34 Hansen, Erek 13-13		35-60	.583	0-10	.000	22-31	.710	20	27	47	3.6	38	1	20	12	34	7		7.1
23 Thomas, Doug 13-0	227 17.5		.435	0-0	.000	9-12	.750	11	42	53	4.1	26	0	7	7	6	8	63	4.8
11 Freeman, Tony 12-0		12-35	.343	6-21	.286	5-7	.714	2	10	12	1.0	17	0	14	17	0	8		2.9
05 Thompson, Alex 13-0	144 11.1	8-30	.267	2-4	.500	1-6	.167	7	20	27	2.1	13	0	11	8	6	5	19	1.5
53 Gorney, Seth 9-0	33 3.7	4-8	.500	0-0	.000	1-2	.500	3	6	9	1.0	8	0	1	4	1	0	9	1.0
25 Reed, Carlton 7-0	37 5.3	1-4	.250	1-3	.333	0-0	.000	0	3		0.4	3	0	2	3	0	0	3	0.4
13 Wieck, Justin 7-0	16 2.3	0-2	.000	0-2	.000	3-4	.750	1	2		0.4	0	0	1	0	0	0	3	0.4
14 Wessels, Brett 3-0	4 1.3	0-0	.000	0-0	.000	0-0	.000	0	0	0	0.0	1 1	0	2	0 2	0	0	0	0.0
TEAM								23	14		2.8								
	2675	295-686	.430	76-213	.357	216-304	.711	134	343	477	36.7	206	2	194	187	56	81	882	67.8
		308-733		95-274		138-212	.651									41 1			
TEAM STATISTICS	IOW	<i>I</i> A	OPP		DATE	3	OP	PONEN	T					W	/L	SCC	RE	ATTE	ND
														-					
SCORING	88		849		*01/0			scons							L	52-		1714	
Points per game Scoring margin	67. +2.		65.3		*01/0 *01/1			LINOI nn St						W		63- 80-		1550 829	
FIELD GOALS-ATT	295-68		- 08-733		*01/1			NNESO						W				105	
Field goal pct	.43		.420		*01/2			chiga		ate				"	L	55-		147	
3 POINT FG-ATT	76-21		95-274		*01/2			DIANA						W		73-		118	
3-point FG pct	.35	57	.347		*01/2	28/06	OH	IO ST	'ATE					W	•	67-	62	155	00
3-pt FG made per game	5.	8	7.3		*02/0	1/06	at PU	RDUE						W	ľ	77-	-68	105	14
FREE THROWS-ATT	216-30		38-212		*02/0			CHIGA						W	•	94-		155	
Free throw pct	.71		.651		*02/0			rthwe		n					L	48-		570	
REBOUNDS	47		439		*02/1			diana		3.00				W		70-		172	
Rebounds per game Rebounding margin	36. +2.		33.8		*02/1 *02/1			CHIGA nneso			Conl	hard		W	L	66- 61-		1550 1430	
ASSISTS	19		185		02/1	20/00	ac Mi	inieso	ica G	Order	i GODI	TET 5			ш	01-	7-1	1,13	00
Assists per game	14.		14.2		%	Guardian	s Clas	sic,	Iowa	City	, IA								
TURNOVERS	18		176			Guardian				_		MO							
Turnovers per game	14.	4	13.5		+	Hawkeye	Challe	nge,	Iowa	City	, IA								
Turnover margin	-0.	8	-		*	Big Ten	Confer	ence	Game										
Assist/turnover ratio	1.		1.1		&	Big Ten	Confer	ence	Tour	namer	nt, In	ndian	apo	lis,	IN				
STEALS		81	109																
Steals per game	6.		8.4																
Blocks per game	4.	36 3	41 3.2																
WINNING STREAK		0	J. 2 -																
Home win streak		6	_																
ATTENDANCE	8436		88058																
Home games-Avg/Game	6-1406	50 7	-12580																
Neutral site-Avg/Game		-	0-0																
SCORE BY PERIODS: 1st	2nd OT	OT2 OT		otal															
Iowa Hawkeyes 413	451 3	6	- 9 -	882															
-	444 3		5 -	849															



Feb. 25, 2006 Game-By-Game Results Includes 27 Games

	Overall:	20-7; Big	g Ten: 9-4;	Home:	15-0; Away: 4	1-6; Neutral: 1-1
	Date	Opponent	Result	Attend.	Top Scorer	Top Rebounder
%	Nov. 14	Maryland-Eastern Shore	w, 86-41	8,553	Brunner/Horner,	Doug Thomas, 10
%	Nov. 15	Colgate	W, 73-51	8,526	Greg Brunner, 16	Brunner/Hansen, 8
٨	Nov. 21	Kentucky (n)	W, 67-63	6,091	Greg Brunner, 17	Greg Brunner, 12
٨	Nov. 22	Texas (n)	L,59-68	6,357	Adam Haluska, 2	Greg Brunner, 8
	Nov. 26	Texas-San Antonio	W, 79-46	9,683	Adam Haluska, 1	5 Doug Thomas, 8
	Nov. 30	North Carolina State	W, 45-42	13,043	Adam Haluska, 1	8 Erek Hansen, 8
+	Dec. 2	Fairfield	W, 75-59	10,002	Greg Brunner, 23	Greg Brunner, 11
+	Dec. 3	Valparaiso	W, 72-59	9,804	Jeff Horner, 19	Greg Brunner, 13
	Dec. 6	at Northern Iowa	L, 63-67 (OT)	13,288	Greg Brunner, 26	Greg Brunner, 10
	Dec. 9	at Iowa State	L, 60-72	14,092	Adam Haluska, 1	6 Greg Brunner, 12
	Dec. 17	Arizona State	W, 62-43	10,902	Adam Haluska, 1	7 Greg Brunner, 15
	Dec. 20	Drake	W, 65-60	9,732	Greg Brunner, 17	Greg Brunner, 12
	Dec. 22	Robert Morris	W, 73-51	9,985	Adam Haluska, 1	8 Greg Brunner, 10
	Dec. 30	at Saint Louis	W, 60-50	10,489	Haluska/Horner,	17 Greg Brunner, 8
*	Jan. 5	at Wisconsin	L,52-66	17,142	Haluska/Horner,	11 Greg Brunner, 10
*	Jan. 7	Illinois	W, 63-48	15,500	Jeff Horner, 16	Greg Brunner, 12
*	Jan. 14	at Penn State	W, 80-76	8,293	Adam Haluska, 2	e e e e e e e e e e e e e e e e e e e
*	Jan. 18	Minnesota	W, 76-72 (3OT)	10,535	Erek Hansen, 20	Greg Brunner, 23
*	Jan. 21	at Michigan State	L,55-85	14,759	Adam Haluska, 19	9 Greg Brunner, 11
*	Jan. 24	Indiana	W, 73-60	11,825	Adam Haluska, 2	0 Adam Haluska, 10
*	Jan. 28	Ohio State	W, 67-62	15,500	Adam Haluska, 1	8 Greg Brunner, 9
*	Feb. 1	at Purdue	W, 77-68	10,514	Jeff Horner, 32	Greg Brunner, 7
*	Feb. 4	Michigan	W, 94-66	15,500	Adam Haluska, 1	8 Greg Brunner, 9
*	Feb. 8	at Northwestern	L,48-51	5,764	Greg Brunner, 13	Greg Brunner, 11
*	Feb. 11	at Indiana	W, 70-67	17,128	Greg Brunner, 17	Greg Brunner, 8
*	Feb. 14	Michigan State	W, 66-54	15,500	Brunner/Horner,	15 Greg Brunner, 10
*	Feb. 18	at Minnesota	L,61-74	14,308	Greg Brunner, 17,	Greg Brunner, 7
*	Feb. 25	at Illinois				
*	iviai. i	Penn State				
*	Iviai.	Wisconsin				
	Mar. 9-13	Big Ten Tournament, Inc	lianapolis, IN			

% - - Guardians Classic, Iowa City, IA

- ^ - Guardians Classic, Kansas City, MO
- + - Hawkeye Challenge, Iowa City, IA
- * - Big Ten Conference Game

Attendance Summary	Games	Totals	Average
Home	15	174,590	11,639
Away	10	125,927	12,593
Neutral	2	12,448	6,224
Totals	27	312,965	11,591



Feb. 25, 2006			(Game-By	-Game	In	Includes 27 Games						
Team	Score	FG-A	PCT	3-PT.FG	PCT	FT-A	PCT	REB	PF	AS	ТО	BS	ST
at Iowa	86	33-65	.508	5-16	.313	15-21	.714	47	14	25	16	8	17
MD-Eastern Shore	41	16-59	.271	1-9	.111	8-14	.571	36	17	6	25	1	5
at Iowa	73	28-57	.491	7-18	.389	10-15	.667	36	11	18	14	4	8
Colgate	51	21-50	.420	5-16	.313	4-9	.444	29	16	16	18	1	6
Iowa (n)	67	23-60	.383	4-15	.267	17-23	.739	39	19	14	15	9	6
Kentucky	63	20-61	.328	9-20	.450	14-21	.667	45	21	14	17	3	6
Iowa (n)	59	22-65	.338	5-25	.200	10-15	.667	41	20	15	10	2	2
Texas	68	23-55	.418	6-16	.375	16-20	.800	38	18	11	12	6	5
at Iowa	79	27-57	.474	3-13	.231	22-31	.710	42	13	17	13	4	11
Texas-San Antonio	46	20-56	.357	4-14	.286	2-5	.400	34	22	13	23	3	8
at Iowa	45	17-57	.298	2-12	.167	8-11	.818	40	12	10	19	5	11
N.C. State	42	17-50	.340	3-18	.167	5-10	.500	38	15	11	24	7	6
at Iowa	75	25-48	.521	5-18	.278	20-24	.833	42	11	21	20	11	3
Fairfield	59	18-67	.269	12-29	.414	11-15	.733	35	19	15	13	0	9
at Iowa	72	24-58	.414	7-16	.438	17-21	.810	42	13	13	17	6	5
Valparaiso	59	25-64	.391	3-18	.167	6-11	.545	35	22	13	13	4	7
Iowa	63	24-56	.429	8-20	.400	7-10	.700	32	15	12	14	5	6
at Northern Iowa (O7	(i) 67	25-56	.446	8-22	.364	9-12	.750	36	10	16	17	5	4
Iowa	60	18-53	.340	2-15	.133	22-33	.667	44	19	7	20	5	8
at Iowa State	72	28-66	.424	6-20	.300	10-10	.526	39	20	15	15	5	13
at Iowa	62	21-52	.404	5-17	.294	15-26	.577	41	11	15	13	3	4
Arizona State	43	18-53	.340	3-13	.231	4-8	.500	35	23	10	17	4	5
at Iowa	65	23-54	.426	6-23	.261	13-18	.722	39	17	14	17	8	7
Drake	60	23-62	.371	6-15	.400	8-10	.800	35	19	15	16	0	9
at Iowa	73	29-64	.453	7-16	.438	8-13	.615	46	12	20	16	7	9
Robert Morris	51	19-62	.306	4-20	.200	9-10	.900	36	15	5	17	4	11
Iowa	60	21-49	.429	10-19	.526	8-12	.667	32	15	15	11	1	5
at Saint Louis	50	18-50	.360	2-13	.154	12-20	.600	35	13	8	10	5	7
Iowa	52	17-56	.304	5-17	.294	13-17	.765	41	18	12	11	5	2
at Wisconsin	66	28-60	.467	7-17	.412	3-8	.375	36	14	20	6	5	9



Feb. 25, 200	96			Game-By	-Gam	Includes 27 Games							
Team	Score	FG-A	PCT	3-PT.FG	PCT	FT-A	PCT	REB	PF	AS	ТО	BS	ST
at Iowa	63	18-51	.353	3-11	.273	24-32	.720	45	13	11	15	4	5
Illinois	48	18-52	.346	5-26	.192	7-15	.467	32	27	8	16	2	6
Iowa	80	27-56	.482	11-28	.393	15-22	.682	36	17	18	12	8	2
at Penn State	76	26-64	.406	9-25	.360	15-21	.714	40	19	17	9	2	11
at Iowa	76	27-70	.386	1-20	.005	21-29	.724	54	16	17	16	6	7
Minnesota	72	26-74	.351	7-19	.368	13-24	.542	50	24	11	19	4	8
Iowa	55	21-62	.339	6-19	.316	7-12	.583	39	18	17	18	4	4
at Mich. State	85	30-60	.500	9-19	.474	16-18	.889	36	18	26	10	4	11
at Iowa	60	23-45	.511	4-15	.267	23-30	.761	35	11	14	17	8	9
Indiana	73	22-60	.367	13-31	.419	3-8	.375	30	26	11	15	2	11
at Iowa	67	25-59	.424	3-13	.231	14-17	.824	43	11	16	9	2	3
Ohio State	62	20-57	.351	9-24	.375	13-16	.813	30	20	11	8	5	6
Iowa	77	25-51	.490	10-20	.500	17-24	.708	26	13	12	11	2	12
at Purdue	68	29-56	.518	5-19	.263	5-7	.714	28	18	12	15	1	5
at Iowa	94	32-49	.653	13-19	.684	17-24	.708	34	22	27	18	2	7
Michigan	66	22-53	.415	6-22	.273	16-28	.571	27	21	15	16	2	9
Iowa	48	13-37	.351	3-6	.500	19-27	.704	31	15	10	17	2	5
at Northwestern	51	17-39	.436	9-20	.450	8-12	.667	25	23	13	17	6	9
Iowa	70	24-53	.453	7-17	.412	15-26	.577	35	19	10	16	8	9
at Indiana	67	23-56	.411	9-22	.409	12-18	.667	35	25	13	17	3	10
at Iowa	66	24-51	.471	5-13	.385	13-20	.650	33	14	16	14	3	11
Mich. State	54	21-51	.412	3-17	.176	9-14	.643	33	21	9	18	0	8
Iowa	61	19-46	.413	5-15	.333	18-24	.750	25	19	14	13	4	5
at Minnesota	74	26-51	.510	4-13	.308	18-23	.783	36	15	19	10	3	6

Iowa

at Illinois

at Iowa

Penn State

at Iowa

Wisconsin



Feb. 25, 2006 Season & Career Bests Includes 27 Games

Season Bests

Player	Points	Rebounds	Assists	Blocks	Steals
J.R. Angle	Redshirting				
Dan Bohall	Redshirting				
Greg Brunner	26 at No. IA	23 vs. Minnesota	3, six times	2 vs. Fairfield	5 at Indiana
Tony Freeman	10 vs. Michigan	5 vs. UMES	7 vs. ASU		3 vs. UMES/ISU
Seth Gorney	10 vs. UMES	6 at Mich. St.	1, at St. Louis/at MSU	1, at Wisconsin	
Adam Haluska	29 at Penn State	10 vs. Indiana	6 vs. Drake	2 at Minnesota	3, five times
Erek Hansen	20 vs. Minnesota	8 vs. Colgate/NC. St.	1, seven times	7 vs. Fairfield	2, three times
Mike Henderson	17 at Purdue	8 vs. Drake/Illinois	6 vs. Rob. Morris	1, at IA State	4 vs. KY/RMU
Jeff Horner	32 at Purdue	8 vs. Fairfield	10 vs. Fairfield/Minn.	1, three times	3, three times
Ryan Kennedy		1 vs. UMES			
Kurt Looby	Redshirting				
Carlton Reed	9 vs. ASU	3 vs. Rob. Morris	3 vs. UTSA		2 vs. Drake
Doug Thomas	12 vs. Texas	10 vs. UMES	2 at Wisconsin	4 vs. Drake	3 vs. UMES/RMU
Alex Thompson	11 vs. UTSA	6, three times	4 at Mich. St.	2 vs. Colgate	1, four times
Brett Wessels	3 vs. Rob. Morris		2 vs. Michigan		
Justin Wieck	2 at Wisconsin	4 vs. Rob. Morris	1, three times		

Career Bests

Player	Points	Rebounds	Assists
J.R. Angle	3 vs. Western IL/N. Carolina,'05	2 at Drake, '05	1 vs. Centenary, '05
Dan Bohall			
Greg Brunner	28 at Northwestern, '05	23 vs. Minnesota	5, three times, last at Penn St., '05
Tony Freeman	10 vs. Michigan	7 vs. UMES	7 vs. Arizona State
Seth Gorney	10 vs. Maryland-Eastern Shore	6 at Michigan State	1, five times, last at Michigan St.
Adam Haluska	29 at Penn State	11 vs. ARK-Pine Bluff, '03	6 vs. Drake
Erek Hansen	12 vs. Minnesota	8 vs. Colgate/NC State	2, six times, last at Wisconsin, '05
Mike Henderson	17 vs. Michigan St., '05	8 vs. Drake/Illinois	6 vs. Robert Morris
Jeff Horner	32 at Purdue	11 vs. Illinois, '03	11 vs. Greensboro, '05
Ryan Kennedy		1 vs. Maryland-Eastern Shore	
Carlton Reed	14 at Drake, '05	3, four times, last vs. Rob. Morris	5 vs. Purdue, '05
Doug Thomas	14 vs. Western IL/Purdue, '05	11 vs. Michigan St., '05	2 at Wisconsin
Alex Thompson	11 vs. UTSA	9 at Minnesota, '05	4 at Michigan State
Brett Wessels	3 vs. Robert Morris		2 vs. Michigan
Justin Wieck	2 vs. N. Car., '05/at Wisconsin	4 vs. Robert Morris	1, three times, last vs. Michigan

NOTE: Career bests occurred in 2005-06 unless otherwise noted.



Feb. 25, 2006				Indi	vidual	Poin	ts/Re	boun	ds		In	clude	es 27	Gan	nes
	A N G L E	B R U N N E R	F R E E M A	G O R N E Y	H A L U S K A	H A N S E N	H E N D E R S O N	H O R N E R	K E N N E D	L O O B Y	R E E D	T H O M A S	T H O M P S O N	W E S S E L L S	W I E C K
% MD-Eastern Shore % Colgate ^ Kentucky ^ Texas TX-San Antonio N.C. State + Fairfield + Valparaiso at No. Iowa at Iowa State Arizona State Drake Robert Morris at Saint Louis * at Wisconsin ! Illinois * at Penn State * Minnesota * at Mich. State ! Indiana * Ohio State * at Purdue * Michigan * at Northwestern	R E D S H I R T	16#7 16#8 17#12 6#8 14#6 11#6 23#11 9#13 26#10 11#12 12#15 17#12 15#10 6#8 8#10 8#12 13#6 17#23 17#11 17#8 17#9 10#7 17#9 13#11	9-5 0-1 5-2 0-1 1-3 0-2 8-1 5-0 8-3 8#1 6#1 7#2 2-1 3-2 0-1 3-1 2-1 3-2 0-0 INJ 0-0 10-2 4-2	10-5 4-1 0-0 DNP 4-1 0-2 DNP DNP DNP 0-1 0-0 DNP 0-0 0-0 1-1 0-0 DNP 2-6 DNP 0-1 0-0 DNP 0-1 DNP 0-1 DNP 0-1 DNP 0-1 DNP	16#4 14#3 9#4 23#7 15#7 18#6 11#5 14#6 3#23 16#4 17#5 11#3 18#9 17#5 11#2 15#3 29#3 12#4 19#3 20#10 18#7 11#6 18#2 9#4	5#2 11#8 6#3 5#5 8#4 2#8 8#6 6#5 8#1 14#7 4#0 0#0 4#5 6#4 7#6 0#2 9#5 8#2 2#1 8#4 6#2	10#4 9#4 15#7 2#7 4#1 2#3 8#3 15#6 4#2 5#5 10#5 12#8 8#4 3#1 9#7 2#3 9#5 8#5 17#3 11#2 6#1	16#2 13#6 5#1 9#3 13#3 13#4 12#8 19#3 10#3 INJ INJ INJ INJ INJ INJ 17#2 11#3 16#6 17#4 10#5 6#4 13#3 2#6 32#4 14#4 10#3	0-1 DNP	R E D S H I R T	INJ INJ DNP 2-1 6-0 0-1 1-2 0-0 0-1 0-2 9-2 6-2 4-3 6-2 0-0 0-2 0-0 DNP 0-1 0-0 0-0 DNP 3-0 DNP	4-10 4-5 6-7 12-5 3-8 3-5 0-4 2-3 0-1 4-3 4-4 11-8 10-4 3-4 10-8 5-4 4-7 2-3 6-1 3-3 10-5 5-3 4-6 0-4	6-5 2-0 4-1 0-2 11-6 0-1 4-1 2-0 4-3 2-6 0-6 2-1 4-3 0-0 0-5 1-3 4-4 4-1 0-2 0-2 3-2 0-1 7-3 0-1	0-0 DNP	0-0 DNP DNP 0-0 DNP DNP DNP 0-0 DNP 0-4 DNP 2-1 0-0 DNP DNP 0-0 DNP DNP 0-0 DNP DNP 0-0 DNP

^{*} at Illinois

- % - Guardians Classic, Iowa City, IA
- ^ - Guardians Classic, Kansas City, MO
- + - Hawkeye Challenge, Iowa City, IA
- * - Big Ten Conference Game
- & -Big Ten Conference Tournament, Chicago, IL
- # - Denotes starting line-up

^{*} Penn State

^{*} Wisconsin

[&]amp; Big Ten Tournament



Feb. 25, 2006 The Last Time . . . Includes 27 Games

The Last Time a Player . . .

Had 30 or more points

Iowa - - 32, Jeff Horner at Purdue, 2/1/06 Opponent - - 32, Vedran Vukusic, Northwestern, 1/26/05

Made at least 90% of his FGA (10 att.)

Iowa - - .909 (9-10), Luke Recker vs. Purdue, 3/07/02 Opponent - - .900 (9-10), Willie Simms, Wisconsin, 1/11/90

Made 100% of his FTA (10 att.)

Iowa - - 1.000 (11-11), Luke Recker vs. Minnesota, 2/09/02 Opponent - - 1.000 (10-10), Vincent Grier, Minnesota, 2/18/06

Had 15 or more rebounds

Iowa - - 23, Greg Brunner vs. Minnesota, 1/18/06 Opponent - -17, Marco Killingsworth, Indiana, 2/11/06

Had 10 or more assists

Iowa - - 10, Jeff Horner vs. Minnesota, 1/18/06 Opponent - - 10, Bernard Robinson, Jr., Michigan, 3/12/04

Had 5 or more blocks

Iowa - - 5, Erek Hansen at Indiana, 2/11/06 Opponent - - 6, Cedric Simmons, North Carolina State, 11/30/05

Had 5 or more steals

Iowa - - 5, Greg Brunner at Indiana, 2/11/06 Opponent - - 5, Vedran Vukusic, Northwestern, 2/12/05

The Last Time A Team . . .

Scored 100 or more points

Iowa - - 107 vs. UNC-Asheville, 11/23/03 Opponent - - 106, North Carolina, 11/24/04

Scored 40 or fewer points

Iowa - - 39 vs. Indiana, 1/10/49 Opponent - - 37, Puerto Rico-Mayaguez, 12/21/97

Won an overtime game

Iowa - - 76-72 (3OT) vs. Minnesota, 1/18/06 Opponent - - 63-67 (1 OT), at Northern Iowa, 12/6/05

Made at least 60% of its FGA (20 att.)

Iowa - - .653 (32-44) vs. Michigan, 2/4/06 Opponent - - .615 (24-39), Wisconsin, 3/5/99

Made at least 50% of its 3-pt. FGA (8 att.)

Iowa - - .684 (13-19) vs. Michigan, 2/4/06 Opponent - - .500 (9-18), Cincinnati, 3/17/05

Made at least 90% of its FTA (10 att.)

*Iowa - - 1.000 (20-20) vs. Western Illinois, 11/19/04 Opponents - - .900 (9-10), Robert Morris, 12/22/05



Opponent

Opponent

85 by Michigan State

Season Highs & Lows Includes 27 Games Feb. 25, 2006

Individual Highs

Points: 32 Jeff Horner at Purdue

10 (22/15 att.) Greg Brunner at Northern Iowa/Jeff Horner at Purdue Field Goals:

Field Goal Attempts: Adam Haluska vs. Texas 23 (9 made) Field Goal Percentage (8 att.): 1.000 (8-8) Greg Brunner vs. Fairfield Jeff Horner at Purdue 3-pt. Field Goals: 7 (10 att.) 3-pt. Field Goal Attempts: 12 (4 made) Adam Haluska vs. Texas

3-pt. Field Goal Percentage (4 att.): .700 (7-10) Jeff Horner at Purdue

Free Throws: 10 (12/10 att.) Horner vs. Valparaiso/Haluska vs. Illinois/Brunner at Northwestern

Points

Free Throw Attempts: 12 (9 made) Jeff Horner vs. Valparaiso Adam Haluska vs. Indiana Free Throw Percentage (6 att): 1.000 (9-9) Greg Brunner vs. Minnesota **Rebounds:** 23 **Assists:** 10 Jeff Horner vs. Fairfield/Minnesota

Blocked Shots: 7 Erek Hansen vs. Fairfield 5 Greg Brunner at Indiana **Steals:**

Team Highs

94 vs. Michigan

33 (65 att.) vs. MD-Eastern Shore **Field Goals**

30 (60 att.) by Michigan State 70 (27 made) vs. Minnesota **FGAttempts** 74 (26 made) by Minnesota .653 (32-49) vs. Michigan **FG** Percentage .518 (29-56) by Purdue 13 (19 att.) vs. Michigan 3-pt. Field Goals 13 (31 att.) by Indiana

28 (11 made) at Penn State 3-pt. FGAttempts 31 (13 made) by Indiana .684 (13-19) vs. Michigan 3-pt. FG Percentage .474 (9-19) by Michigan State 24 (32 att.) vs. Illinois Free Throws 18 (23 att.) at Minnesota 33 (22 made) at Iowa State **FT** Attempts 28 (16 made) by Michigan

.900 (9-10) by Robert Morris .833 (20-24) vs. Fairfield **FT Percentage** 50 by Minnesota 54 vs. Minnesota Rebounds 26 by Michigan State 27 vs. Michigan Assists

11 vs. Fairfield **Blocked Shots** 7 by North Carolina State 17 vs. MD-Eastern Shore 13 by Iowa State Steals 20 vs. Fairfield & at Iowa State 25 by MD-Eastern Shore **Turnovers**

27 by Illinois 22 vs. Michigan **Fouls**

Team Lows

Points 45 vs. North Carolina State 41 by MD-Eastern Shore 13 (37 att.) at Northwestern 17 (50/51 att.) by Northwestern Field Goals

39 by Northwestern 45 (23 made) vs. Indiana **FGAttempts**

.269 (18-67) by Fairfield .298 (17-57) vs. North Carolina State **FG** Percentage 1 (20 att.) vs. Minnesota 1 (9 att.) by MD-Eastern Shore 3-pt. Field Goals 6 (3 made) at Northwestern 3-pt. FGAttempts 9 (1 made) by MD-Eastern Shore 3-pt. FG Percentage .111 (1-9) by MD-Eastern Shore .005 (1-20) vs. Minnesota

7 (10 att.) at No. Iowa/ (12 att.) at Mich. St. 2 (5 att.) by Texas-San Antonio **Free Throws** 5 (2 made) by Texas-San Antonio 10 (7 made) at Northern Iowa **FT** Attempts

.577 (15-26) vs. Arizona State & at Indiana **FT Percentage** .375 (3-8) by Wisconsin/Indiana 25 at Minnesota Rebounds 25 by Northwestern

7 at Iowa State Assists 5 by Robert Morris **Blocked Shots** 1 at Saint Louis

0 by Fairfield/Drake/Michigan State

2 vs. Texas; at Wisconsin; at Penn State Steals 4 by Northern Iowa 6 by Wisconsin 9 vs. Ohio State Turnovers 11 vs. Colgate/Fairfield/Arizona State/Indiana **Fouls** 10 by Northern Iowa



Feb. 25, 2006	Iowa's	Record	When	ı	Incl	udes 27 (Games
When playing at home: 15-0		eading at the		19-4	When wearing		14-1
When playing on the road: 4-6 When playing on a neutral court: 1-1		ailing at the l ed at the half		1-3 0-0	When wearir When wearir		4-6 2-0
When Iowa scores 100 points or more:		0-0	Iowa	field goal ner	centage at home:	376-837	.449
When Iowa scores 90-99 points:		1-0			centage at nome.	254-644	.394
When Iowa scores 80-89 points:		2-0			ntage at home:	76-240	.316
When Iowa scores 70-79 points:		9-0			ntage at nome:	76-216	.352
When Iowa scores under 70 points:		8-7	Iowa	free throw pe	rcentage at home: rcentage on road:	241-332	.726 .686
When opponent scores 100 points or more:		0-0	10 wa	nee throw pe	reentage on road.	100 243	.000
When opponent scores 90-99 points:		0-0	On Sur	ıdav.		0-0	
When opponent scores 80-89 points:		0-1	On Mo			2-0	
When opponent scores 70-79 points:		2-2	On Tue			4-2	
When opponent scores 60-69 points:		6-3		dnesday:		3-1	
When opponent scores fewer than 60 points:		12-1	On Th			1-1	
when opponent scores rewer than oo points.		12-1	On Frid			2-1	
When Iowa shoots at least 50% from the field:		4-0	On Sat			8-2	
			On Sai	uruay.		0-2	
When Iowa shoots less than 50% from the fiel		16-7 1-2	On CBS	z.		0-0	
When opponent shoots at least 50% from the		1-2 19-5	On ESF			4-1	
When Java has higher EC04 then appearant	e Heid:	19-3 18-0	On ESF			3-1	
When Iowa has higher FG% than opponent:							
When opponent has higher FG%:		2-7		PN Plus:	1	13-3	
When FG% is equal:		0-0		onent Netwo	OTK:	0-2 0-0	
When Iowa outrebounds opponent:		14-5	NO ICI	VISIOII.		0-0	
When opponent has more rebounds:		4-2	Most P	oints, First H	alf·	44 vs. M-Eas	tern Shore
When rebounds are equal:		2-0		Points, First		22 at Northw	
When resounds are equal.		20		oints Allowe		38 at Minnes	
When Iowa shoots at least 80% from the line:		4-0			ed, First Half:	12 vs. Arizon	
When Iowa shoots less than 80% from the line.	۸٠	16-7	1 CWCSt	1 Omts / thow	ca, i nst man.	12 vs. / MIZOII	a State
When opponent shoots at least 80% from the		3-2	Most P	oints, Second	l Half.	52 at Purdue/	vs Mich
When opponent shoots less than 80% from th		17-5		Points, Second		18 at Wiscon	
When Iowa shoots more free throws than opp		19-4			d, Second Half:	48 at Michiga	
When opponent shoots more free throws:	onent.	1-3			ved, Second Half:		
When free throws attempts are equal:		0-0	1 CWCSt	1 OIIIts Allow	ca, second Hair.	20 VS. IVC 5ta	ite
When Iowa has higher FT% than opponent:		15-3	Larges	t Halftime Ad	vantage:	24 vs. M-Eas	tern Shore
When opponent has higher FT%:		5-4	Larges	Halftime De	ficit	9 at Michigan	
When FT% is equal:		0-0	Larges	. Hantine De	neit.) at whenight	1 State
-							
When Iowa shoots at least 50% from three-po			3-1				
When Iowa shoots less than 50% from three-p			17-6				
When opponent shoots at least 50% from thre			1-0				
When opponent shoots less than 50% from the		ige:	19-7				
When Iowa has a higher three-point FG% than			12-3				
When opponent has a higher three-point FG%	:		7-4				
When three-point FG% is equal:			1-0				
When Iowa has more assists than opponent:			15-1				
When opponent has more assists:			3-6				
When assists are equal:			2-0				
When Iowa has fewer turnovers than opponer	nt.		12-1				
When opponent has fewer turnovers:	11.		8-5				
When turnovers are equal:			0-1				
When Iowa has more steals than opponent:			6-1				
When opponent has more steals:			13-6				
When steals are equal:			1-0				
			- 0				



Feb. 25, 2006	Iowa Un	der Steve	e Alford .	Incl	udes 27 (Games
		eading at the l				64-19 30-51
		ied at the half				36-20
When Iowa scores 100 points or more:		2-0	Iowa field goa	al percentage at home:	2,615-5,947	.440
When Iowa scores 90-99 points:		6-2		al percentage on road:	2,538-5,914	.429
When Iowa scores 80-89 points:		31-5		percentage at home:	568-1,755	.324
When Iowa scores 70-79 points:		53-18		percentage on road:	636-1,843	.345
When Iowa scores under 70 points:		38-65		ow percentage at home: ow percentage on road:		.698 .692
When opponent scores 100 points or mo	ore:	0-1		1 0		
When opponent scores 90-99 points:		1-6	On Sunday:		7-3	
When opponent scores 80-89 points:		5-21	On Monday:		4-3	
When opponent scores 70-79 points:		25-39	On Tuesday:		25-12	
When opponent scores 60-69 points:		50-17	On Wednesday	y:	18-27	
When opponent scores fewer than 60 pc	oints:	49-6	On Thursday:		10-5	
			On Friday:		16-6	
When Iowa shoots at least 50% from the	field:	37-6	On Saturday:		50-34	
When Iowa shoots less than 50% from the	ne field:	93-84	•			
When opponent shoots at least 50% from	n the field:	6-28	On CBS:		5-6	
When opponent shoots less than 50% from		124-62	On ESPN:		15-20	
When Iowa has higher FG% than oppon		107-18	On ESPN2:		11-5	
When opponent has higher FG%:		22-70	On ESPN Plus	:	91-54	
When FG% is equal:		1-2	On Opponent No Television:	Network:	6-5 2-0	
When Iowa outrebounds opponent:		88-46	1 to Tele vision.		20	
When opponent has more rebounds:		34-43	Most Points, Fi	irst Half:	56 vs. UNC-A	A. 11/23/03
When rebounds are equal:		8-1	Fewest Points,		16 at Mich. St 59 by N. Car.,	t., 3/5/03
When Iowa shoots at least 80% from the	line:	17-13		Allowed, First Half:	12 by ASU, 12	
When Iowa shoots less than 80% from the	ne line:	113-77			•	
When opponent shoots at least 80% from	n the line:	22-15	Most Points, S	econd Half:	56 vs. W. Car.	
When opponent shoots less than 80% from	om the line:	108-75	Fewest Points,	Second Half:	20 at Wiscons	sin, 1/5/06
When Iowa shoots more free throws that	n opponent:	107-40	Most Points Al	lowed, Second Half:	56, twice (MS	SU/KSU)
When opponent shoots more free throw	s:	20-49	Fewest Points	Allowed, Second Half:	19 by Liberty,	, 12/22/02
When free throws attempts are equal:		2-1				
When Iowa has higher FT% than oppon	ent:	76-34	Largest Halftin	ne Advantage:	27 at Penn Sta	ate, 2/26/05
When opponent has higher FT%:		52-55			27 vs. UMES	, 11/13/01
When FT% is equal:		1-1	Largest Halftim	ne Deficit:	33 at Mich. S	St., 3/5/03
When Iowa shoots at least 50% from thr	ee-point range:		27-6			
When Iowa shoots less than 50% from the			103-84			
When opponent shoots at least 50% from			5-14			
When opponent shoots less than 50% fr			125-76			
When Iowa has a higher three-point FG		8	85-21			
When opponent has a higher three-point			44-67			
When three-point FG% is equal:			1-2			
When Iowa has more assists than oppor	nent:		88-15			
When opponent has more assists:			35-72			
When assists are equal:			7-3			
When lowa has fewer turnovers than op	ponent:		74-21 48-61			
When turnovers are equal:			48-61 8-8			
When Love has more steels then enpoye	nnt.					
When opponent has more steals than oppone	5111.		65-30 57-52			
When steels are equal:			57-52			
When steals are equal:			8-8			



2005-06 Iowa Game Summaries

(1) IOWA 85, MARYLAND-EASTERN SHORE 41 November 14, 2004, Carver-Hawkeye Arena, Iowa City, IA

Iowa had too much experience and too much depth for a young Maryland-Eastern Shore team as the Hawkeyes opened the season with an 86-41 win over the Hawks. UMES, with three freshmen and a transfer in the starting line-up, never led and trailed 44-20 at half-time. Iowa jumped to a fast start, shooting 45% from the field in the first half while holding UMES to 33.3% shooting.

Iowa improved its shooting touch to 60% in the second half and ended the night shooting 50.8% from the field and 71.4% from the free throw line. The Hawkeyes also held a 47-36 rebounding advantage and forced 25 turnovers while collecting 17 steals.

Five Iowa players scored in double figures, with seniors Greg Brunner and Jeff Horner leading the way with 16 points each. Adam Haluska added 12 points and Mike Henderson and Seth Gorney each scored 10. Doug Thomas led Iowa with 10 rebounds and Brunner had seven. Gorney was 5-5 from the field and added five rebounds.

MARYLAN	ND-EAST	ERN S	HORE	41	L						
Name	FG	3-PT	FT	RB	PF	TP	A	TO	BK	S	\mathbf{M}
Parham	5-14	0-0	1-2	11	1	11	1	4	0	0	34
McMillion	4-16	0-2	6-6	5	2	14	0	5	0	0	32
Waddell	2-4	0-0	0-0	7	2	4	1	2	1	0	28
Tyson	3-13	0-1	0-1	2	3	6	1	6	0	2	30
Brooks	1-4	0-2	0-1	1	1	2	2	1	0	1	27
Pierce	0-2	0-1	1-4	2	1	1	1	0	0	1	8
Valentine	0-1	0-0	0-0	0	4	0	0	1	0	0	7
Jackson	1-3	1-2	0-0	2	2	3	0	4	0	0	13
Harris	0-2	0-1	0-0	1	1	0	0	0	0	0	5
Warrick	0-0	0-0	0-0	0	0	0	0	0	0	1	2
Cohen	0-0	0-0	0-0	0	0	0	0	0	0	0	7
Leak	0-0	0-0	0-0	0	0	0	0	2	0	0	3
Moore	0-0	0-0	0-0	0	0	0	0	0	0	0	4
Team				5	0						
Totals	16-59	1-9	8-14	36	17	41	6	25	1	5	200
	FG%:	.271	3PT%	6 :	.111		FT%	6 :	.571		
IOWA 8	86										
Name	FG	3-PT	FT	RB	PF	TP	A	TO	BK	S	MN
Brunner	6-11	0-1	4-5	7	0	16	2	2	1	1	25
Hansen	2-3	0-0	1-2	2	3	5	0	2	2	1	13
Haluska	3-9	2-5	4-4	4	1	12	4	1	0	3	26
Horner	7-11	2-4	0-0	2	1	16	7	3	1	3	28
Henderson	2-6	0-0	6-7	4	1	10	3	1	0	2	22
Thompson	3-9	0-2	0-2	5	3	6	1	2	1	1	22
Freeman	3-8	1-3	0-1	5	0	7	6	1	0	3	22
Wieck	0-1	0-1	0-0	0	0	0	1	1	0	0	6
Wessels	0-0	0-0	0-0	0	0	0	1	1	0	0	4
Kennedy	0-0	0-0	0-0	1	0	0	0	1	0	0	2
Thomas	2-2	0-0	0-0	10	4	4	0	1	2	3	19
Gorney	5-5	0-0	0-0	5	1	10	0	0	1	0	11
Team				2							
Totals	33-65	5-16	15-21	47	14	86	25	16	8	17	200
	FG%:	.508	3PT%	6 :	.313		FT%	6 :	.714	ļ	
Score by Peri	ods:							Af	tendaı	nce: S	R 553

Maryland-Eastern Shore

Iowa

41

(2) IOWA 85, COLGATE 41 November 15, 2005, Carver-Hawkeye Arena, Iowa City, IA

Iowa used a 24-4 scoring run midway through the second half to regain control in taking a 73-51 win over Colgate in the second round of the Guardians Classic. After leading 42-24 at halftime, Iowa saw the Raiders close to within six points, 49-43 with 13 minutes, before regaining control. Jeff Horner scored on a lay-up and added two free throws to start Iowa's scoring spurt, while Greg Brunner added a lay-up and a pair of free throws to stretch the margin to 57-45 with nine minutes remaining.

The Hawkeyes shot 51.5% from the field in the first half, racing to a 23-6 advantage in the opening nine minutes. Iowa shot 49.1% for the game, compared to 42% for Colgate. Iowa held a 36-29 rebounding advantage and forced 18 turnovers.

Brunner led Iowa with 16 points, while Adam Haluska added 14 and Horner 13. Brunner and Erek Hansen each had eight rebounds, while Horner added eight assists and six rebounds.

COLGATE	- 51										
Name	FG	3-РТ	FT	RB	PF	TP	Α	то	ВK	S	MN
Chones	9-15	0-0	2-4	8	4	20	0	3	0	0	33
Daniels	0-0	0-0	0-0	0	1	0	1	1	1	1	17
Roemer	5-8	2-5	0-0	2	2	12	0	3	0	1	31
Simon	0-3	0-3	0-0	1	1	0	1	0	0	0	8
Reed	4-11	3-7	0-0	0	1	11	4	2	0	1	34
Chones	0-6	0-0	0-1	4	2	0	5	1	0	0	22
Checovich	0-0	0-0	0-0	2	1	0	3	1	0	1	14
Foss	1-3	0-0	0-0	2	0	2	1	1	0	0	10
Gentile	1-3	0-1	0-1	3	2	2	1	4	0	2	22
Minchella	1-1	0-0	2-3	5	2	4	0	2	0	0	9
Team				2							
Totals	21-50	5-16	4-9	29	16	51	16	18	1	6	200
	FG%:	.420	FT%:		.313		3PT	%:	.444		
IOWA 7	3										
Name	FG	3-PT	FT	RB	PF	TP	A	TO	BK	S	MN
Brunner	6-10	1-2	3-4	8	3	16	2	2	1	1	32
Hansen	4-5	0-0	2 2	0	_	11	1	1	1		20
Hansen	4-5	0-0	3-3	8	2	11	1	1	1	0	20
Haluska	5-12	2-7	2-3	3	1	14	4	2	0	2	33
Haluska Horner	5-12 4-12	2-7 3-7	2-3 2-2	3	1	14 13	4	2 5	0	2	33 33
Haluska	5-12 4-12 4-7	2-7	2-3 2-2 0-1	3 6 4	1 1 1	14 13 9	4	2	0 0 0	2 2 2	33
Haluska Horner	5-12 4-12 4-7 1-3	2-7 3-7 1-1 0-0	2-3 2-2 0-1 0-0	3 6 4 0	1 1 1 0	14 13 9 2	4 8 1 1	2 5 2 1	0 0 0 2	2 2 2 0	33 33 25 15
Haluska Horner Henderson Thompson Freeman	5-12 4-12 4-7 1-3 0-2	2-7 3-7 1-1 0-0 0-1	2-3 2-2 0-1 0-0 0-0	3 6 4 0 1	1 1 1 0 1	14 13 9 2 0	4 8 1 1 1	2 5 2 1 0	0 0 0 2 0	2 2 2 0 0	33 33 25 15 16
Haluska Horner Henderson Thompson	5-12 4-12 4-7 1-3 0-2 2-3	2-7 3-7 1-1 0-0 0-1 0-0	2-3 2-2 0-1 0-0 0-0 0-2	3 6 4 0 1 5	1 1 1 0 1 2	14 13 9 2 0 4	4 8 1 1 1 0	2 5 2 1 0 1	0 0 0 2 0 0	2 2 2 0 0 1	33 33 25 15 16 21
Haluska Horner Henderson Thompson Freeman Thomas Gorney	5-12 4-12 4-7 1-3 0-2 2-3 2-3	2-7 3-7 1-1 0-0 0-1 0-0 0-0	2-3 2-2 0-1 0-0 0-0 0-2 0-0	3 6 4 0 1 5	1 1 1 0 1 2 0	14 13 9 2 0 4 4	4 8 1 1 1 0 0	2 5 2 1 0 1 0	0 0 0 2 0 0	2 2 2 0 0 1 0	33 33 25 15 16 21 5
Haluska Horner Henderson Thompson Freeman Thomas	5-12 4-12 4-7 1-3 0-2 2-3 2-3 28-57	2-7 3-7 1-1 0-0 0-1 0-0 0-0 7-18	2-3 2-2 0-1 0-0 0-0 0-2 0-0 10-15	3 6 4 0 1 5 1 36	1 1 1 0 1 2 0 11	14 13 9 2 0 4	4 8 1 1 1 0 0 18	2 5 2 1 0 1 0 14	0 0 0 2 0 0 0 0 4	2 2 2 0 0 1	33 33 25 15 16 21
Haluska Horner Henderson Thompson Freeman Thomas Gorney	5-12 4-12 4-7 1-3 0-2 2-3 2-3	2-7 3-7 1-1 0-0 0-1 0-0 0-0	2-3 2-2 0-1 0-0 0-0 0-2 0-0	3 6 4 0 1 5 1 36	1 1 1 0 1 2 0	14 13 9 2 0 4 4	4 8 1 1 1 0 0	2 5 2 1 0 1 0 14	0 0 0 2 0 0	2 2 2 0 0 1 0	33 33 25 15 16 21 5
Haluska Horner Henderson Thompson Freeman Thomas Gorney	5-12 4-12 4-7 1-3 0-2 2-3 2-3 28-57	2-7 3-7 1-1 0-0 0-1 0-0 0-0 7-18	2-3 2-2 0-1 0-0 0-0 0-2 0-0 10-15	3 6 4 0 1 5 1 36	1 1 1 0 1 2 0 11	14 13 9 2 0 4 4	4 8 1 1 1 0 0 18	2 5 2 1 0 1 0 14	0 0 0 2 0 0 0 0 4	2 2 2 0 0 1 0	33 33 25 15 16 21 5
Haluska Horner Henderson Thompson Freeman Thomas Gorney	5-12 4-12 4-7 1-3 0-2 2-3 2-3 28-57 FG%:	2-7 3-7 1-1 0-0 0-1 0-0 0-0 7-18	2-3 2-2 0-1 0-0 0-0 0-2 0-0 10-15	3 6 4 0 1 5 1 36	1 1 1 0 1 2 0 11	14 13 9 2 0 4 4	4 8 1 1 1 0 0 18	2 5 2 1 0 1 0 14	0 0 0 2 0 0 0 0 4	2 2 2 0 0 1 0 8	33 33 25 15 16 21 5 200
Haluska Horner Henderson Thompson Freeman Thomas Gorney Totals	5-12 4-12 4-7 1-3 0-2 2-3 2-3 28-57 FG%:	2-7 3-7 1-1 0-0 0-1 0-0 0-0 7-18	2-3 2-2 0-1 0-0 0-0 0-2 0-0 10-15	3 6 4 0 1 5 1 36	1 1 1 0 1 2 0 11 .389	14 13 9 2 0 4 4	4 8 1 1 0 0 18 FT%	2 5 2 1 0 1 0 14	0 0 0 2 0 0 0 4	2 2 2 0 0 1 0 8	33 33 25 15 16 21 5 200



2005-06 Iowa Game Summaries

(3) IOWA 67, KENTUCKY 63 November 21, 2005, Municipal Auditorium, Kansas City, MO

Iowa converted six of eight free throws in the final 40 seconds to defeat seventh-ranked Kentucky 67-63 in the semi-finals of the Guardians Classic in Kansas City.

Senior forward Greg Brunner converted a three-point play with 3:55 remaining to give Iowa a 59-56 advantage and junior guard Mike Henderson scored from the lane to give Iowa a 61-58 lead with 1:29 to play. After a three-point basket by the Wildcats, junior guard Adam Haluska made one of two free throws to put Iowa on top for good (62-61) with 40 seconds remaining. Henderson came up with a key rebound in the final minute and freshman guard Tony Freeman came up with a steal to help protect Iowa's advantage as Horner, Henderson and Haluska all added free throws in the final seconds.

The game was close throughout, as Iowa shot 43.3% from the field in the opening half in taking a 34-31 halftime advantage. Iowa shot 38.3% for the game, but connected on 17-23 (73.9%) free throws. Iowa also forced 17 Kentucky turnovers and held the Wildcats to 32.8% shooting from the field.

Brunner led Iowa with 17 points and 12 rebounds, while Henderson added 15 points, seven rebounds and four steals.

KENTUCK	XY 63										
Name	FG	3-PT	FT	RB	PF	TP	A	TO	BK	S	MN
Sims	8-15	4-6	2-4	7	5	22	0	2	0	0	26
Alleyne	0-0	0-0	0-0	1	0	0	0	0	0	0	5
Rondo	1-9	0-1	3-4	19	2	5	5	5	1	2	33
Sparks	2-5	2-4	1-2	0	2	7	2	3	0	1	24
Crawford	1-6	0-0	0-0	3	3	2	4	0	1	0	11
Moss	2-5	1-3	0-0	3	1	5	1	1	0	1	25
Bradley	2-5	1-3	2-3	2	1	7	1	3	1	0	20
Obrzut	1-1	0-0	0-0	1	2	2	0	1	0	0	10
Perry	3-8	1-3	5-6	3	3	1	0	1	0	1	20
Thomas	0-6	0-0	1-2	3	3	1	0	1	0	1	20
Carter	0-1	0-0	0-0	0	1	0	0	0	0	0	02
Team				3							
Totals	20-61	9-20	14-21	45	21	63	14	17	3	6	200
	FG%:	.328	FT%	:	.450		3PT	%:	.667		
IOWA	67										
Name	FG	3-PT	FT	RB	PF	TP	Α	TO	BK	S	MN
Brunner	6-12	1-2	4-7	12	4	17	2	4	1	1	33
Hansen	3-5	0-0	0-0	3	3	6	0	2	5	0	15
Haluska	2-9	1-5	4-5	4	1	9	2	0	0	0	34
Horner	1-10	1-6	2-2	1	2	5	8	2	0	0	36
Henderson	4-9	0-0	7-9	7	2	15	0	1	0	4	31
Thompson	2-4	0-0	0-0	1	2	4	0	1	0	0	11
Freeman	2-4	1-2	0-0	2	2	5	1	1	0	1	16
Thomas	3-6	0-0	0-0	7	2	6	1	3	3	0	21
Gorney	0-1	0-0	0-0	0	1	0	0	0	0	0	3
Team				2							
Totals	23-60	4-15	17-23	39	19	67	14	15	9	6	200
	FG%:	.383	3PT%	6 :	.267		FT%	ó:	.739		
Score by Peri	ods:							Δt	tendan	ice: (6.091
Sesie by I cit	· · · · · · · · · · · · · · · · · · ·							411			·, · · ·

Iowa

(4) TEXAS 68, IOWA 59 November 22, 2005, Municipal Auditorium, Kansas City, MO

Iowa led for the majority of the contest, but second-ranked Texas rallied in the final 10 minutes to defeat Iowa 68-59 in the champion-ship game of the Guardians Classic in Kansas City.

Iowa led 31-24 at halftime, controlling the tempo and keeping the Longhorns off balance on offense. Texas used a zone defense in the second half to slow Iowa's offense as Iowa's shooting suffered in the final 20 minutes. Texas rallied for a three-point advantage with just over six minutes to play, but a tip-in basket by Greg Brunner and two free throws by Jeff Horner put the Hawkeyes back on top with 5:29 to play. Texas then scored six straight points over the next two minutes to gain control.

Iowa shot just 33.8% from the field, compared to 41.8% for the Longhorns. Texas made 16-20 free throws, including 14-17 in the final 20 minutes. Iowa won the rebounding battle 41-38 and was guilty of just 10 turnovers while forcing 12 Texas mistakes.

Junior Adam Haluska led Iowa with 23 points, earning a spot on the all-tournament team. Doug Thomas came off the bench to score 12 points by hitting 6-7 field goals. Brunner led Iowa with eight rebounds, while Haluska and Mike Henderson each had seven.

TEXAS	68										
Name	FG	3-PT	FT	RB	PF	TP	A	TO	BK	S	MN
Tucker	2-10	0-0	4-4	7	4	8	1	2	0	0	34
Buckman	4-7	2-4	4-5	6	3	14	1	1	1	1	22
Aldridge	8-14	0-0	2-3	12	5	18	0	5	3	3	37
Gibson	5-11	3-6	3-3	2	2	16	3	2	0	1	38
Paulino	3-7	1-3	1-2	3	1	8	5	1	2	0	32
Lewis	0-0	0-0	0-0	0	0	0	0	0	0	0	1
Abrams	0-2	0-1	2-3	1	1	2	1	0	0	0	16
Winder	0-1	0-1	0-0	0	0	0	0	0	0	0	2
Atchley	0-2	0-1	0-0	1	1	0	0	1	0	0	3
Williams	1-1	0-0	0-0	5	1	2	0	0	0	0	15
Team				1							
Totals	23-55	6-16	16-20	38	18	68	11	12	6	5	200
	FG%:	.418	FT%:	:	.375		3PT	%:	.800		
IOWA 5	59										
Name	FG	3-PT	FT	RB	PF	TP	A	TO	BK	S	MN
Name Brunner	FG 2-10	3-PT 0-1	FT 2-5	RB 8	PF 3	TP 6	A 1	2	BK 0	S 0	MN 29
- 100											
Brunner	2-10	0-1	2-5	8 5 7	3	6	1	2	0	0	29
Brunner Hansen	2-10 2-4	0-1 0-0	2-5 1-2	8 5 7 3	3	6	1	2	0	0	29 23
Brunner Hansen Haluska	2-10 2-4 9-23	0-1 0-0 4-12	2-5 1-2 1-2	8 5 7 3 7	3 4 3	6 5 23	1 1 1	2 3 1	0 1 0	0 1 0	29 23 39
Brunner Hansen Haluska Horner	2-10 2-4 9-23 2-12	0-1 0-0 4-12 1-8	2-5 1-2 1-2 4-4	8 5 7 3	3 4 3 4	6 5 23 9	1 1 1 7	2 3 1 0	0 1 0 0	0 1 0 0	29 23 39 28
Brunner Hansen Haluska Horner Henderson	2-10 2-4 9-23 2-12 0-2	0-1 0-0 4-12 1-8 0-0	2-5 1-2 1-2 4-4 2-2	8 5 7 3 7 2	3 4 3 4 1	6 5 23 9 2	1 1 1 7 0	2 3 1 0 3	0 1 0 0 0	0 1 0 0 1	29 23 39 28 27
Brunner Hansen Haluska Horner Henderson Thompson	2-10 2-4 9-23 2-12 0-2 0-3	0-1 0-0 4-12 1-8 0-0 0-1	2-5 1-2 1-2 4-4 2-2 0-0	8 5 7 3 7 2	3 4 3 4 1 0	6 5 23 9 2 0	1 1 1 7 0	2 3 1 0 3 0	0 1 0 0 0	0 1 0 0 1 0	29 23 39 28 27 10
Brunner Hansen Haluska Horner Henderson Thompson Freeman	2-10 2-4 9-23 2-12 0-2 0-3 0-3	0-1 0-0 4-12 1-8 0-0 0-1 0-3	2-5 1-2 1-2 4-4 2-2 0-0 0-0	8 5 7 3 7 2 1 5	3 4 3 4 1 0 2	6 5 23 9 2 0 0	1 1 1 7 0 1 3	2 3 1 0 3 0 0	0 1 0 0 0 0	0 1 0 0 1 0 0	29 23 39 28 27 10 14
Brunner Hansen Haluska Horner Henderson Thompson Freeman Thomas	2-10 2-4 9-23 2-12 0-2 0-3 0-3 6-7	0-1 0-0 4-12 1-8 0-0 0-1 0-3 0-0	2-5 1-2 1-2 4-4 2-2 0-0 0-0 0-0 0-0	8 5 7 3 7 2 1 5 1 2	3 4 3 4 1 0 2 1 2	6 5 23 9 2 0 0 12 2	1 1 1 7 0 1 3 0	2 3 1 0 3 0 0 1 0	0 1 0 0 0 0 0 0	0 1 0 0 1 0 0 0 0	29 23 39 28 27 10 14 21 9
Brunner Hansen Haluska Horner Henderson Thompson Freeman Thomas Reed	2-10 2-4 9-23 2-12 0-2 0-3 0-3 6-7	0-1 0-0 4-12 1-8 0-0 0-1 0-3 0-0	2-5 1-2 1-2 4-4 2-2 0-0 0-0 0-0	8 5 7 3 7 2 1 5	3 4 3 4 1 0 2	6 5 23 9 2 0 0	1 1 1 7 0 1 3 0	2 3 1 0 3 0 0	0 1 0 0 0 0 0	0 1 0 0 1 0 0 0	29 23 39 28 27 10 14 21
Brunner Hansen Haluska Horner Henderson Thompson Freeman Thomas Reed	2-10 2-4 9-23 2-12 0-2 0-3 0-3 6-7 1-1	0-1 0-0 4-12 1-8 0-0 0-1 0-3 0-0 0-0	2-5 1-2 1-2 4-4 2-2 0-0 0-0 0-0 0-0	8 5 7 3 7 2 1 5 1 2 41	3 4 3 4 1 0 2 1 2	6 5 23 9 2 0 0 12 2	1 1 1 7 0 1 3 0	2 3 1 0 3 0 0 1 0	0 1 0 0 0 0 0 0	0 1 0 0 1 0 0 0 0	29 23 39 28 27 10 14 21 9
Brunner Hansen Haluska Horner Henderson Thompson Freeman Thomas Reed	2-10 2-4 9-23 2-12 0-2 0-3 0-3 6-7 1-1	0-1 0-0 4-12 1-8 0-0 0-1 0-3 0-0 0-0	2-5 1-2 1-2 4-4 2-2 0-0 0-0 0-0 0-0	8 5 7 3 7 2 1 5 1 2 41	3 4 3 4 1 0 2 1 2	6 5 23 9 2 0 0 12 2	1 1 1 7 0 1 3 0 1	2 3 1 0 3 0 0 1 0	0 1 0 0 0 0 0 0 0	0 1 0 0 1 0 0 0 0	29 23 39 28 27 10 14 21 9
Brunner Hansen Haluska Horner Henderson Thompson Freeman Thomas Reed	2-10 2-4 9-23 2-12 0-2 0-3 0-3 6-7 1-1 22-65 FG%:	0-1 0-0 4-12 1-8 0-0 0-1 0-3 0-0 0-0	2-5 1-2 1-2 4-4 2-2 0-0 0-0 0-0 0-0	8 5 7 3 7 2 1 5 1 2 41	3 4 3 4 1 0 2 1 2	6 5 23 9 2 0 0 12 2	1 1 1 7 0 1 3 0 1	2 3 1 0 3 0 0 1 0	0 1 0 0 0 0 0 0 0	0 1 0 0 1 0 0 0 0	29 23 39 28 27 10 14 21 9
Brunner Hansen Haluska Horner Henderson Thompson Freeman Thomas Reed Team Totals	2-10 2-4 9-23 2-12 0-2 0-3 0-3 6-7 1-1 22-65 FG%:	0-1 0-0 4-12 1-8 0-0 0-1 0-3 0-0 0-0	2-5 1-2 1-2 4-4 2-2 0-0 0-0 0-0 0-0	8 5 7 3 7 2 1 5 1 2 41	3 4 3 4 1 0 2 1 2 2 .200	6 5 23 9 2 0 0 12 2	1 1 1 7 0 1 3 0 1 1 15 FT%	2 3 1 0 3 0 0 1 0	0 1 0 0 0 0 0 0 1 0	0 1 0 0 1 0 0 0 0	29 23 39 28 27 10 14 21 9



2005-06 Iowa Game Summaries

(5) IOWA 79, TEXAS-SAN ANTONIO 46 November 26, 2005, Carver-Hawkeye Arena, Iowa City, IA

After a sluggish start, Iowa dominated the final 30 minutes in taking a 79-46 win over Texas-San Antonio in Carver-Hawkeye Arena. Leading by a single point midway through the first half, Iowa used a 15-1 scoring run over the final seven minutes of the half to take a 36-21 lead at intermission. Iowa dominated the second half by a 43-25 margin to put the game away midway through the second period. The Hawkeyes shot 47.4% from the field, held a 42-34 rebounding advantage and made 22-31 (71%) free throws.

The Iowa defense had another strong outing, as UTSA shot just 35.7% from the field and 28.6% from three-point range. The Hawkeyes forced 23 turnovers while collecting 11 steals while no Iowa player saw more than 27 minutes of action.

Junior Adam Haluska led Iowa's balanced scoring attack with 15 points, while Greg Brunner added 14, Jeff Horner 13 and sophomore Alex Thompson a career-high 11. Doug Thomas led Iowa with eight rebounds and Haluska added seven, while Horner and freshman Tony Freeman each had four assists.

TEXAS-SA											
Name	FG	3-PT	FT	RB	PF	TP	A	TO	BK	S	MN
Rodgers	1-5	0-0	0-0	3	4	2	1	2	0	3	13
Ojougboh	2-6	0-0	1-3	1	1	5	3	3	2	1	29
Owens	7-15	1-2	0-0	5	3	15	1	5	0	0	28
Attaway	0-4	0-2	1-2	4	1	1	5	5	0	2	32
Young	3-5	0-1	0-0	3	4	6	0	1	0	0	18
Byrd	2-5	0-1	0-0	2	1	4	1	4	0	0	25
Reynolds	0-1	0-1	0-0	1	1	0	2	0	0	1	7
Maiden	0-1	0-0	0-0	0	1	0	0	0	0	0	8
Thompson	1-2	0-1	0-0	4	1	2	0	1	0	0	9
Bernard	4-9	3-4	0-0	1	3	11	0	1	1	1	20
Donlon	0-3	0-1	0-0	4	2	0	0	1	0	0	11
Team				6							
Totals	20-56	4-14	2-5	34	22	46	13	23	3	8	200
	FG%:	.357	FT%	:	.286		3PT	%:	.400		
IOWA 7	79										
Name	FG	3-PT	FT	RB	PF	TP	Α	ТО	BK	S	MN
Brunner	3-5	0-0	8-10	6	3	14	3	2	0	1	25
Hansen	3-9	0-0	2-3	4	1	8	1	1	1	1	20
Haluska	6-10	1-2	2-3	7	1	15	1	1	0	1	27
Horner	4-10	1-4	4-4	3	2	13	4	1	1	1	26
Henderson	1-2	0-0	2-2	1	0	4	1	2	0	1	16
Thompson	4-6	1-2	2-2	6	1	11	0	2	0	1	18
Freeman	0-2	0-1	1-2	3	1	1	4	2	0	0	22
Wieck	0-1	0-0	0-0	0	0	0	0	0	0	0	3
Thomas	1-3	0-0	1-5	8	4	3	0	2	2	1	17
Reed	3-7	0-4	0-0	0	0	6	3	0	0	3	17
Gorney	2-2	0-0	0-0	1	0	4	0	0	0	1	9
Team				3							
Totals	27-57	3-13	22-31	42	13	79	17	13	4	11	200
	FG%:	.474	3PT%	6:	.231		FT%	6:	.710		
Score by Perio	ods:							At	tendar	ice: 9	9,683
Texas-San Ant			21	25	5	4	6				,
Iowa			36	43	3	7	9				

(6) IOWA 45, NORTH CAROLINA STATE 42 November 30, 2005, Carver-Hawkeye Arena, Iowa City, IA

Iowa used a 10-0 scoring run over a six minute period late in the game to defeat 21st-ranked North Carolina State 45-42 in Iowa City as part of the Big Ten/ACC Challenge. Trailing 35-31 with 9:52 to play, Iowa began its scoring run with a jumper by Erek Hansen and tied the game on two free throws by Mike Henderson. Iowa took the lead for good on a basket by Greg Brunner with five minutes to play. Adam Haluska scored two baskets after turnovers to increase the advantage to 41-35 with 3:55 remaining. NC State cut the margin in half on a three-point basket before Brunner added another basket and Jeff Horner scored Iowa's final points on a jumper with 1:17 to play. The Wolfpack cut the margin to 45-42 with 56 seconds left and got the ball back after an Iowa miss with 20 seconds to play. A final three-point attempt by NC State in the last two seconds was off target and Iowa had the hard fought win.

Iowa's defense was outstanding once again, as NC State shot just 34% from the field and 16.7% from three point range. Iowa collected 11 steals while forcing 24 turnovers and blocked five shots.

Haluska led Iowa's scoring with 18 points and Horner added 11. Erek Hansen led the Hawkeyes with eight rebounds and Haluska and Brunner each collected six. Horner added six assists and Haluska had three steals.

NC STATE	42										
Name	FG	3-PT	FT	RB	PF	TP	A	TO	BK	S	MN
Evtimov	3-12	2-9	0-0	4	2	8	2	0	0	0	35
Brackman	2-7	0-1	1-3	7	3	5	1	4	1	1	30
Simmons	5-8	0-0	3-5	13	2	13	5	4	6	1	36
Grant	2-7	0-1	1-2	3	1	5	3	5	0	0	24
Atsur	2-4	0-2	0-0	1	3	4	0	5	0	1	25
Bennerman	2-7	0-2	0-0	3	1	4	0	1	0	1	29
Bethel	1-5	1-3	0-0	4	3	3	0	3	0	2	21
Team				3				2			
Totals	17-50	3-18	5-10	38	15	42	11	24	7	6	200
	FG%:	.340	FT%	:	.167		3PT	%:	.500)	
IOWA 4	5										
Name	FG	3-РТ	FT	RB	PF	TP	Α	то	ВK	S	MN
Brunner	4-14	1-2	0-0	6	3	9	3	2	0	2	30
Hansen	1-2	0-0	0-0	8	4	2	0	1	3	2	23
Haluska	7-17	0-4	4-5	6	2	18	1	2	0	3	32
Horner	4-11	1-4	2-2	4	1	11	6	5	0	2	38
Henderson	0-2	0-0	2-2	3	0	2	0	4	0	2	30
Thompson	0-3	0-0	0-0	1	1	0	0	0	0	0	13
Freeman	0-3	0-1	0-0	2	1	0	0	2	0	0	11
Thomas	1-4	0-0	1-2	5	0	3	0	1	2	0	12
Reed	0-1	0-1	0-0	1	0	0	0	1	0	0	8
Gorney	0-0	0-0	0-0	2	0	0	0	1	0	0	3
Team				2							
Totals	17-57	2-12	9-11	40	12	45	10	19	5	11	200
	FG%:	.298	3PT%	6 :	.167		FT%	ó:	.818	3	
Score by Perio								Atte	endan	ce: 13	3,043
North Carolina	State		22	20)	4	2				



2005-06 Iowa Game Summaries

(7) IOWA 75, FAIRFIELD 59 December 2, 2005, Carver-Hawkeye Arena, Iowa City, IA

Greg Brunner recorded his second double-double of the season to lead Iowa's offensive attack in a 75-59 win over Fairfield in the first round of the Hawkeye Challenge. Brunner connected on all eight of his field goal attempts and 7-8 free throws, scoring a season-high 23 points and grabbing 11 rebounds. Jeff Horner joined Brunner in the double-double column, adding 12 points and 10 assists, while also gabbing eight rebounds and leading the team with two steals.

Fairfield stayed in the game by connecting on 12-29 three point attempts and forcing 20 Hawkeye turnovers. Iowa shot 52% from the field in each half and led 32-29 at the break. The Hawkeyes led throughout the final 20 minutes, but a pair of three-pointers allowed Fairfield to cut the Iowa advantage to five points with 3:32 remaining. Iowa then scored the next 12 points over the final three minutes to secure the win.

The Hawkeye defense held Fairfield to 26.9% shooting from the field, as the Stags made just 6-38 (15.8%) of their two-point field goal attempts. Iowa also blocked 11 shots, just one shy of the school record for blocks in a game.

Iowa won the rebounding battle by a 42-35 margin and shot 52.1% from the field and 83.3% from the free throw line. Adam Haluska scored 11 points to join Brunner and Horner in double figures and he added five rebounds. Center Erek Hansen led Iowa's interior defense, matching his career-best with seven blocks while also adding eight points and six rebounds.

EATDELET E	. 50										
FAIRFIELD		2 DT	TTE	n n	TOTO	TTD.		TO	D IZ	a	3.007
Name	FG	3-PT	FT	RB	PF	TP	A	TO	BK	S	MN
Bell	4-10	3-8	0-0	6 7	3	11 17	2	3	0	0	33
Van Schaick	4-11	3-7	6-6		1		1	2	0	2	34
Carter	0-5	0-1	2-2	3	4	2	1	3	0	2	33
Todd	3-15	0-0	0-0	5 5	1	6	2	0	0	2	32
Han	4-13	4-9	3-7	-	4	15		3	0	2	35
Oglesby	3-10	2-3	0-0	2	2	8	2	0	0	1	21
Allen	0-2	0-0	0-0	0	0	0	0	0	0	0	3
Reedal	0-1	0-1	0-0	0	2	0	0	1	0	0	3
Middleton	0-0	0-0	0-0	1	2	0	0	0	0	0	6
Team	10.75	12.20	11 15	6	10		1	12			200
Totals	18-67	12-29	11-15	35	19	59	15	13	0	9	200
	FG%:	.269	FT%	:	.414		3PT	%:	.733		
IOWA 7	5										
Name	\mathbf{FG}	3-PT	FT	RB	PF	TP	A	TO	BK	S	MN
Brunner	8-8	0-0	7-8	11	1	23	2	2	2	0	32
Hansen	3-4	0-0	2-2	6	2	8	1	1	7	1	22
Haluksa	4-9	1-5	2-2	5	0	11	4	3	0	0	31
Horner	3-10	2-7	4-4	8	1	12	10	2	1	2	34
Henderson	3-5	0-0	2-4	3	1	8	0	3	1	0	23
Thompson	1-2	0-0	2-2	1	1	4	0	1	0	0	13
Freeman	3-5	2-4	0-0	1	2	8	2	4	0	0	22
Thomas	0-1	0-0	0-0	4	3	0	0	2	0	0	12
Reed	0-4	0-2	1-2	2	0	1	2	2	0	0	11
Team				1							
Totals	25-48	5-18	20-24	42	11	75	21	20	11	3	200
	FG%:	.521	3PT%	o:	.278		FT%	6 :	.833		
Score by Perio	ods:		29	30)	5	0	Atte	endanc	e: 10	,001

Iowa

(8) IOWA 72, VALPARAISO 59 December 3, 2005, Carver-Hawkeye Arena, Iowa City, IA

Senior guard Jeff Horner scored a season-high 19 points and handed out six assists in leading Iowa to a 72-59 win over Valparaiso in the Hawkeye Challenge, giving Iowa its fourth straight win. Horner received scoring support from Mike Henderson (15) and Adam Haluska (14), while fellow senior Greg Brunner led Iowa with 13 rebounds.

Iowa led by as many as 11 points in the first half before taking a 34-27 halftime advantage. Valparaiso cut the deficit to three points early in the second half before Henderson scored seven straight points to stretch Iowa's advantage to eight at the 14-minute mark. Two free throws and a lay-up on the break by Horner gave Iowa a 58-47 advantage with 6:47 to play and the Hawkeyes led by 10 or more points the rest of the way.

The Hawkeyes shot 41.4% from the field and 81% from the free throw line, while winning the rebounding battle 43-35 and holding Valpo to 38.5% shooting.

Horner earned tournament MVP honors while Haluska and Brunner were also named to the all-tournament team. Horner had 16 assists in the two games, while Brunner collected 24 rebounds in the tournament.

VALPARAI	SO 5	59									
Name	FG	3-PT	FT	RB	PF	TP	A	TO	BK	\mathbf{S}	MN
Howard	3-9	0-0	0-0	4	4	6	1	3	1	1	30
Oppland	11-19	1-5	0-1	7	3	23	0	2	0	1	38
Kone	3-14	1-4	3-6	10	3	10	3	0	3	0	34
Miles	2-8	0-3	0-0	1	3	4	2	2	0	0	17
Loyd	2-5	0-2	0-0	3	4	4	4	4	0	3	20
Igbavboa	0-1	0-0	0-0	0	0	0	0	1	0	0	3
Colclasure	1-2	0-1	2-2	1	1	4	1	0	0	0	15
Berdiel	1-3	1-3	1-2	4	4	4	2	1	0	2	23
Huff	2-3	0-0	0-0	2	0	4	0	0	0	0	20
Team				2							
Totals	25-64	3-18	6-11	34	22	59	13	13	4	7	200
	FG%:	.385	FT%:		.158		3PT	%:	.545		
IOWA 72	2										
Name	FG	3-PT	FT	RB	PF	TP	A	TO	\mathbf{BK}	\mathbf{S}	MN
Brunner	3-11	1-2	2-2	13	1	9	1	6	0	0	33
Hansen	3-7	0-0	0-0	5	4	6	0	0	3	0	25
Haluska	5-12	2-4	2-2	6	0	14	0	1	0	1	36
Horner	4-13	2-7	9-12	3	2	19	6	2	0	2	39
Henderson	5-6	1-2	4-5	6	3	15	5	1	0	0	26
Thompson	1-1	0-0	0-0	0	0	2	1	1	1	1	10
Freeman	2-5	1-2	0-0	0	1	5	0	2	0	0	14
Thomas	1-4	0-0	0-0	3	2	2	0	2	2	1	13
Reed	0-0	0-0	0-0	0	0	0	0	1	0	0	4
Team				8			1				
Totals	14-59	7-17	17-21	44	13	72	13	17	6	5	200
	FG%:	.414	3PT%	:	.438		FT%	·:	.810		
Score by Period	de.							Δfi	tendan	ra• (804
Valparaiso	u.o.		37	32)	5	9	AL	cnudli		,504
Iowa			34	38		7					



2005-06 Iowa Game Summaries

(9) NORTHERN IOWA 67, IOWA 63 (OT) December 6, 2005, UNI-Dome, Cedar Falls, IA

Northern Iowa outscored the Hawkeyes 11-7 in overtime, taking a 67-63 win at the UNI-Dome. The game was even throughout, especially in the second half. Iowa led by as many as nine points in the opening half and held a 31-24 halftime advantage. Northern Iowa closed the gap early in the second half, but never took the lead until the last few minutes. Iowa's Greg Brunner gave his team a 54-53 lead with 1:56 to play before the Panthers took a 56-54 advantage on a three-point basket. Brunner added two free throws with 41 seconds to play to knot the score at 56 and the teams headed to overtime after UNI missed two potential game-winning shots in the final seconds.

Mike Henderson scored Iowa's first four points in the overtime period, giving the Hawkeyes a 60-59 advantage. After UNI took the lead on another three-point basket, the Hawkeyes were unable to score again until the Panthers had built a 65-60 margin. Brunner added a three-pointer with 14 seconds to play to cut the margin to two, but the Panthers made their final two free throws to secure the win.

Brunner led Iowa with his third double-double of the season, collecting a season-high 26 points and 10 rebounds. Jeff Horner added 10 points before leaving the game late in regulation with an injury. Adam Haluska led Iowa with three assists and three steals, while Erek Hansen added eight points and four blocked shots.

IOWA 6	3										
Name	FG	3-PT	FT	RB	PF	TP	A	TO	$\mathbf{B}\mathbf{K}$	\mathbf{S}	MN
Brunner	10-22	3-5	3-4	10	2	26	2	1	0	0	39
Hansen	4-8	0-0	0-0	1	2	8	0	2	4	0	21
Haluska	1-7	1-4	0-0	2	2	3	3	3	1	3	42
Horner	3-5	2-4	2-2	3	0	10	2	2	0	2	35
Henderson	1-3	0-2	2-2	2	1	4	2	2	0	0	27
Thompson	2-4	0-0	0-2	3	3	4	2	1	0	1	17
Freeman	3-6	2-5	0-0	3	2	8	1	1	0	0	26
Thomas	0-1	0-0	0-0	1	3	0	0	2	0	0	14
Reed	0-0	0-0	0-0	1	0	0	0	0	0	0	4
Team				6							
Totals	24-56	8-20	7-10	32	15	63	12	14	5	6	225
	FG%:	.429	FT%:		.400		3PT	%:	.700		
NORTHER	N IOWA	67									
Name	FG	3-PT	FT	RB	PF	TP	Α	TO	BK	S	MN
Stout	e 11	1-4	0-0	9	4	11	2	-		0	35
Stout	5-11	1-4	0-0	9	4	11		3	4	0	33
Coleman	5-11 8-14	0-0	3-4	6	1	19	2	3	4	1	41
				-	-					-	
Coleman	8-14	0-0	3-4	6	1	19	2	3	1	1	41
Coleman Crawford	8-14 2-8	0-0 1-3	3-4 4-4	6	1	19 9	2 5	3	1	1	41 37
Coleman Crawford Jacobson	8-14 2-8 6-14	0-0 1-3 3-8	3-4 4-4 1-2	6 4 7	1 0 1	19 9 16	2 5 3	3 4	1 0 0	1 1 0	41 37 41
Coleman Crawford Jacobson McKowen	8-14 2-8 6-14 2-5	0-0 1-3 3-8 2-5	3-4 4-4 1-2 0-0	6 4 7 5	1 0 1 3	19 9 16 6	2 5 3 3	3 3 4 3	1 0 0 0	1 1 0 2	41 37 41 40 21 5
Coleman Crawford Jacobson McKowen Little	8-14 2-8 6-14 2-5 1-2	0-0 1-3 3-8 2-5 1-2	3-4 4-4 1-2 0-0 1-2	6 4 7 5 3	1 0 1 3	19 9 16 6 4	2 5 3 3	3 3 4 3 1	1 0 0 0 0	1 1 0 2 0	41 37 41 40 21
Coleman Crawford Jacobson McKowen Little Josten	8-14 2-8 6-14 2-5 1-2 0-1	0-0 1-3 3-8 2-5 1-2 0-0	3-4 4-4 1-2 0-0 1-2 0-0	6 4 7 5 3 0	1 0 1 3 1 0	19 9 16 6 4 0	2 5 3 1 0	3 3 4 3 1 0	1 0 0 0 0	1 1 0 2 0 0	41 37 41 40 21 5
Coleman Crawford Jacobson McKowen Little Josten Santos	8-14 2-8 6-14 2-5 1-2 0-1	0-0 1-3 3-8 2-5 1-2 0-0	3-4 4-4 1-2 0-0 1-2 0-0 0-0	6 4 7 5 3 0 1 1 1 36	1 0 1 3 1 0 0	19 9 16 6 4 0	2 5 3 3 1 0 0	3 3 4 3 1 0 0	1 0 0 0 0 0 0	1 1 0 2 0 0	41 37 41 40 21 5
Coleman Crawford Jacobson McKowen Little Josten Santos Team	8-14 2-8 6-14 2-5 1-2 0-1 1-1	0-0 1-3 3-8 2-5 1-2 0-0 0-0	3-4 4-4 1-2 0-0 1-2 0-0 0-0	6 4 7 5 3 0 1 1 1 36	1 0 1 3 1 0	19 9 16 6 4 0 2	2 5 3 3 1 0 0	3 3 4 3 1 0 0	1 0 0 0 0 0	1 1 0 2 0 0	41 37 41 40 21 5
Coleman Crawford Jacobson McKowen Little Josten Santos Team Totals	8-14 2-8 6-14 2-5 1-2 0-1 1-1 25-56 FG%:	0-0 1-3 3-8 2-5 1-2 0-0 0-0	3-4 4-4 1-2 0-0 1-2 0-0 0-0	6 4 7 5 3 0 1 1 1 36	1 0 1 3 1 0 0	19 9 16 6 4 0 2	2 5 3 3 1 0 0	3 3 4 3 1 0 0	1 0 0 0 0 0 0 0	1 1 0 2 0 0 0	41 37 41 40 21 5 5
Coleman Crawford Jacobson McKowen Little Josten Santos Team Totals	8-14 2-8 6-14 2-5 1-2 0-1 1-1 25-56 FG%:	0-0 1-3 3-8 2-5 1-2 0-0 0-0 8-22	3-4 4-4 1-2 0-0 1-2 0-0 0-0 9-12 3PT%	6 4 7 5 3 0 1 1 1 36	1 0 1 3 1 0 0	19 9 16 6 4 0 2	2 5 3 3 1 0 0 16 FT %	3 3 4 3 1 0 0	1 0 0 0 0 0 0	1 1 0 2 0 0 0	41 37 41 40 21 5 5
Coleman Crawford Jacobson McKowen Little Josten Santos Team Totals	8-14 2-8 6-14 2-5 1-2 0-1 1-1 25-56 FG%:	0-0 1-3 3-8 2-5 1-2 0-0 0-0	3-4 4-4 1-2 0-0 1-2 0-0 0-0	6 4 7 5 3 0 1 1 36	1 0 1 3 1 0 0	19 9 16 6 4 0 2	2 5 3 3 1 0 0 16 FT %	3 3 4 3 1 0 0	1 0 0 0 0 0 0 0	1 1 0 2 0 0 0	41 37 41 40 21 5 5

(10) IOWA STATE 72, IOWA 60 December 9, 2005, Hilton Coliseum, Ames, IA

Playing without senior guard Jeff Horner for the first time in 103 games, Iowa was guilty of 20 turnovers in a 72-60 loss at Iowa State. ISU collected 13 steals and scored 12 fast break points to Iowa's two. Iowa played well in the early going, building as much as a six point advantage, 16-10, with 11 minutes left in the half. The Hawkeyes still led by two, 29-27, with 2:50 remaining in the opening period before ISU closed the half with an 8-1 scoring run.

Trailing 35-30 at halftime, Iowa saw the Cyclones take advantage of turnovers and quick shots in building a large lead in the first 10 minutes of the second half. Iowa found its inside game in the late going, but could get no closer than 11 points in the final five minutes.

The Hawkeyes shot just 34% from the field and 13.3% (2-15) from three-point range. Iowa won the rebounding battle, 44-39, but had just seven assists and eight steals.

Adam Haluska led Iowa's scoring attack with 16 points and he also added four rebounds and four assists. Greg Brunner recorded his fourth double-double of the season with 11 points and 12 rebounds. Erek Hansen matched his career scoring high with 14 points, while also collecting seven rebounds and four blocked shots.

IOWA 6	50										
Name	FG	3-PT	FT	RB	PF	TP	A	TO	BK	\mathbf{S}	MN
Haluska	4-13	0-4	8-10	4	1	16	4	3	0	1	38
Freeman	3-8	2-6	0-0	1	5	8	2	5	0	3	30
Hansen	6-7	0-0	2-5	7	2	14	0	1	4	0	22
Henderson	1-6	0-2	3-4	5	1	5	0	5	1	1	31
Brunner	2-8	0-0	7-8	12	4	11	1	2	0	2	32
Wieck	0-0	0-0	0-0	0	1	0	0	0	0	0	2
Thomas	1-4	0-0	2-4	3	3	4	0	1	0	1	15
Reed	0-4	0-2	0-2	2	0	0	0	0	0	0	9
Thompson	1-3	0-1	0-0	6	1	2	0	3	0	0	19
Gorney	0-0	0-0	0-0	1	1	0	0	0	0	0	2
Team				3							
Totals	18-53	2-15	22-33	44	19	60	7	20	5	8	200
	FG%:	.340	FT%	:	.133		3PT	%:	.667		
IOWA STAT	ГЕ 72										
NT	EC	2 DE	TTE	D D	PF	TP	Α	TO	TO 77	a	MN
Name	FG	3-PT	FT	RB	IT	IP	A	TO	\mathbf{BK}	S	IVIIN
Name Stinson	8-17	2-5	2-5	KB 5	3	20	A 5	5	0 BK	4	38
Stinson	8-17	2-5	2-5	5	3	20	5	5	0	4	38
Stinson Blalock	8-17 4-12	2-5 1-3	2-5 2-3	5	3	20 11	5	5 4	0	4	38 33
Stinson Blalock Clark	8-17 4-12 6-12	2-5 1-3 3-7	2-5 2-3 2-2	5 4 3 5 8	3 1 2 2 5	20 11 17	5 8 1	5 4 0	0 0 1	4 1 3	38 33 26
Stinson Blalock Clark Davis	8-17 4-12 6-12 1-5	2-5 1-3 3-7 0-1	2-5 2-3 2-2 3-4	5 4 3 5	3 1 2 2 5 2	20 11 17 5	5 8 1 0	5 4 0 3	0 0 1 0	4 1 3 0	38 33 26 24
Stinson Blalock Clark Davis Hubalek	8-17 4-12 6-12 1-5 6-10	2-5 1-3 3-7 0-1 0-2	2-5 2-3 2-2 3-4 1-1	5 4 3 5 8	3 1 2 2 5	20 11 17 5 13	5 8 1 0	5 4 0 3 1	0 0 1 0 3	4 1 3 0 3	38 33 26 24 28
Stinson Blalock Clark Davis Hubalek Taggart	8-17 4-12 6-12 1-5 6-10 0-1	2-5 1-3 3-7 0-1 0-2 0-0	2-5 2-3 2-2 3-4 1-1 0-0	5 4 3 5 8 3	3 1 2 2 5 2 5 2 3 0	20 11 17 5 13 0	5 8 1 0 1 0	5 4 0 3 1 1	0 0 1 0 3 0	4 1 3 0 3 0	38 33 26 24 28 7
Stinson Blalock Clark Davis Hubalek Taggart Carr	8-17 4-12 6-12 1-5 6-10 0-1 3-9	2-5 1-3 3-7 0-1 0-2 0-0 0-2	2-5 2-3 2-2 3-4 1-1 0-0 0-2	5 4 3 5 8 3 4	3 1 2 2 5 2 3	20 11 17 5 13 0 6	5 8 1 0 1 0 0	5 4 0 3 1 1	0 0 1 0 3 0	4 1 3 0 3 0 2	38 33 26 24 28 7 22
Stinson Blalock Clark Davis Hubalek Taggart Carr Neal	8-17 4-12 6-12 1-5 6-10 0-1 3-9 0-0	2-5 1-3 3-7 0-1 0-2 0-0 0-2 0-0 0-0	2-5 2-3 2-2 3-4 1-1 0-0 0-2 0-0 0-2	5 4 3 5 8 3 4 0 6	3 1 2 2 5 2 5 2 3 0 2	20 11 17 5 13 0 6 0	5 8 1 0 1 0 0 0	5 4 0 3 1 1 1 0 0	0 0 1 0 3 0 0 0	4 1 3 0 3 0 2 0	38 33 26 24 28 7 22 1 21
Stinson Blalock Clark Davis Hubalek Taggart Carr Neal Marsden	8-17 4-12 6-12 1-5 6-10 0-1 3-9 0-0 0-0	2-5 1-3 3-7 0-1 0-2 0-0 0-2 0-0 0-0	2-5 2-3 2-2 3-4 1-1 0-0 0-2 0-0 0-2	5 4 3 5 8 3 4 0 6 1 39	3 1 2 2 5 2 5 2 3 0 2	20 11 17 5 13 0 6	5 8 1 0 1 0 0 0 0	5 4 0 3 1 1 1 0 0	0 0 1 0 3 0 0 0 1	4 1 3 0 3 0 2 0 0	38 33 26 24 28 7 22 1
Stinson Blalock Clark Davis Hubalek Taggart Carr Neal Marsden Team	8-17 4-12 6-12 1-5 6-10 0-1 3-9 0-0 0-0	2-5 1-3 3-7 0-1 0-2 0-0 0-2 0-0 0-0	2-5 2-3 2-2 3-4 1-1 0-0 0-2 0-0 0-2	5 4 3 5 8 3 4 0 6 1 39	3 1 2 2 5 2 5 2 3 0 2	20 11 17 5 13 0 6 0	5 8 1 0 1 0 0 0	5 4 0 3 1 1 1 0 0	0 0 1 0 3 0 0 0	4 1 3 0 3 0 2 0 0	38 33 26 24 28 7 22 1 21
Stinson Blalock Clark Davis Hubalek Taggart Carr Neal Marsden Team Totals	8-17 4-12 6-12 1-5 6-10 0-1 3-9 0-0 0-0 28-66 FG%:	2-5 1-3 3-7 0-1 0-2 0-0 0-2 0-0 0-0	2-5 2-3 2-2 3-4 1-1 0-0 0-2 0-0 0-2	5 4 3 5 8 3 4 0 6 1 39	3 1 2 2 5 2 5 2 3 0 2	20 11 17 5 13 0 6 0	5 8 1 0 1 0 0 0 0	5 4 0 3 1 1 1 0 0	0 0 1 0 3 0 0 0 1 5	4 1 3 0 3 0 2 0 0	38 33 26 24 28 7 22 1 21
Stinson Blalock Clark Davis Hubalek Taggart Carr Neal Marsden Team Totals Score by Perio	8-17 4-12 6-12 1-5 6-10 0-1 3-9 0-0 0-0 28-66 FG%:	2-5 1-3 3-7 0-1 0-2 0-0 0-2 0-0 0-0	2-5 2-3 2-2 3-4 1-1 0-0 0-2 0-0 0-2 10-19 3PT°	5 4 3 5 8 3 4 0 6 1 39	3 1 2 2 5 2 5 2 3 0 2 2 20.300	20 11 17 5 13 0 6 0 0	5 8 1 0 1 0 0 0 0 0	5 4 0 3 1 1 1 0 0	0 0 1 0 3 0 0 0 1	4 1 3 0 3 0 2 0 0	38 33 26 24 28 7 22 1 21
Stinson Blalock Clark Davis Hubalek Taggart Carr Neal Marsden Team Totals	8-17 4-12 6-12 1-5 6-10 0-1 3-9 0-0 0-0 28-66 FG%:	2-5 1-3 3-7 0-1 0-2 0-0 0-2 0-0 0-0	2-5 2-3 2-2 3-4 1-1 0-0 0-2 0-0 0-2	5 4 3 5 8 3 4 0 6 1 39	3 1 2 2 5 2 5 2 3 0 2 2 20.300	20 11 17 5 13 0 6 0	5 8 1 0 1 0 0 0 0 0 1 5 FT ?	5 4 0 3 1 1 1 0 0	0 0 1 0 3 0 0 0 1 5	4 1 3 0 3 0 2 0 0	38 33 26 24 28 7 22 1 21



2005-06 Iowa Game Summaries

(11) IOWA 62, ARIZONA STATE 43 December 17, 2005, Carver-Hawkeye Arena, Iowa City, IA

Iowa used another solid defensive performance in taking a 62-43 win over Arizona State, snapping a two-game losing streak. The Hawkeyes held the Sun Devils to just 12 points in the first half, building a 28-12 halftime advantage. ASU shot just 26.1% from the field in the opening 20 minutes and just 34% for the game. ASU entered the game as one of the top three-point teams in the nation, but Iowa held the visitors to 23.1% (3-13) from behind the line.

Iowa started slow on offense as well while playing its second straight game without senior guard Jeff Horner. Iowa led 13-8 when Adam Haluska, Mike Henderson and Carlton Reed each hit a three-point basket during a three minute stretch that saw Iowa increase the margin to 24-10 with four minutes left in the half.

ASU was able to close the margin to 10 points at just one point in the second half, but Iowa responded with a 14-2 scoring run and eventually led by as many as 22 points in the closing minutes. Iowa won the rebounding battle 41-35 and forced 17 ASU turnovers.

Haluska led Iowa's scoring attack with 17 points, as he hit 4-8 field goals, 3-6 treys and 6-6 free throws. Greg Brunner added 12 points and a career-high 15 rebounds and Henderson scored 10. Freshman Tony Freeman added a career-best seven assists, Carlton Reed had a season-high nine points and Alex Thompson had six rebounds.

Name	STATE - FG	3-PT	FT	RB	PF	TP	Α	TO	BK	S	MN
Atuahene	2-2	0-0	0-0	4	3	4	2	3	0	0	25
Angounou	4-10	0-0	0-0	6	4	8	0	1	0	2	27
Pendergraph	3-9	0-0	0-1	5	2	6	0	3	1	0	17
Kruger	3-13	2-8	4-5	3	3	12	6	2	0	2	36
Jackson	1-5	0-2	0-0	4	2	2	1	0	0	0	29
Morill	0-1	0-0	0-0	0	0	0	0	0	0	0	4
Krueger	4-11	1-3	0-0	2	4	9	0	3	1	1	30
Seay	1-1	0-0	0-0	1	0	2	0	0	0	0	1
Claudino	0-0	0-0	0-0	0	1	0	0	0	0	0	7
Austin	0-0	0-0	0-0	3	0	0	0	0	1	0	9
Goldstein	0-0	0-0	0-2	5	4	0	1	4	1	0	15
Team	0-0	0-0	0-0	2	7	U	1	1	1	U	13
Totals	18-53	3-13	4-8	35	23	43	10	17	4	5	200
iotais	FG%:	.340	FT%		.231	43	3PT		.500	3	200
	2070.		/ 0					,			
IOWA 6	2										
Name	FG	3-PT	FT	RB	PF	TP	A	TO	BK	S	MN
Brunner	5-10	0-1	2-7	15	2	12	2	3	0	0	31
Hansen	2-3	0-0	0-0	0	3	4	0	0	3	1	17
Haluska	4-8	3-6	6-6	5	0	17	3	0	0	2	37
Freeman	2-7	0-4	2-4	1	1	6	7	4	0	0	25
Henderson	3-10	1-4	3-4	5	0	10	3	4	0	0	31
							_	0	0	0	16
Thompson	0-5	0-0	0-1	6	2	0	0	0	U	U	
		0-0 0-0	0-1 0-1	6 4	2 2	0 4	0	0	0	0	15
Thomas	0-5			-		-	-	-	-	-	
Thomas Reed	0-5 2-4	0-0	0-1	4	2	4	0	0	0	0	15
Thomas Reed Gorney	0-5 2-4 3-5	0-0 1-2	0-1 2-3	4 2	2	4	0	0 2	0	0	15 22
Thomas Reed Gorney Team	0-5 2-4 3-5	0-0 1-2	0-1 2-3	4 2 0	2	4	0	0 2	0	0	15 22
Thomas Reed Gorney Team	0-5 2-4 3-5 0-0	0-0 1-2 0-0	0-1 2-3 0-0	4 2 0 3 41	2 1 0	4 9 0	0 0 0	0 2 0	0 0 0	0 1 0	15 22 6
Thompson Thomas Reed Gorney Team Totals	0-5 2-4 3-5 0-0 21-52	0-0 1-2 0-0 5-17	0-1 2-3 0-0 15-26	4 2 0 3 41	2 1 0	4 9 0	0 0 0	0 2 0	0 0 0 0	0 1 0	15 22 6
Thomas Reed Gorney Team Totals	0-5 2-4 3-5 0-0 21-52 FG%:	0-0 1-2 0-0 5-17	0-1 2-3 0-0 15-26	4 2 0 3 41	2 1 0	4 9 0	0 0 0	0 2 0 13	0 0 0 3 .577	0 1 0 4	15 22 6 200
Thomas Reed Gorney Team	0-5 2-4 3-5 0-0 21-52 FG%:	0-0 1-2 0-0 5-17	0-1 2-3 0-0 15-26	4 2 0 3 41	2 1 0 11 .294	4 9 0	0 0 0 15 FT%	0 2 0 13	0 0 0 0	0 1 0 4	15 22 6 200

(12) IOWA 65, DRAKE 60 December 20, 2005, Carver-Hawkeye Arena, Iowa City, IA

Iowa rallied from a three-point deficit in the final three minutes to score a 65-60 win over Drake in Carver-Hawkeye Arena. The Hawkeyes got off to a slow start, trailing 11-2 after five minutes. The Hawkeyes were able to settle down and finally moved ahead with nine minutes left in the first half. Iowa used a 9-3 scoring spurt in the final five minutes of the half for a 29-25 lead at intermission.

The Hawkeyes started fast in the second half, moving to a 34-25 advantage in the first minute of the period. Drake rallied from there, finally taking a one-point lead with 7:41 remaining. The teams remained even the rest of the way before Drake took a 58-55 advantage with 3:10 remaining. Doug Thomas scored on a dunk with three minutes to play and Adam Haluska hit a three-pointer to give Iowa a 60-58 advantage with 1:36 remaining. After Drake again tied the score, Haluska hit a second three-point basket with 32 seconds to play. Greg Brunner grabbed a defensive rebound on Drake's next miss and added one of two free throws with 17 seconds left. Following another Drake miss, Thomas scored the final point of the game on a free throw and Iowa had its 27th straight win over the Bulldogs.

Brunner led Iowa with 17 points and 12 rebounds, collecting his fourth consecutive double-double. Mike Henderson added 12 points and eight rebounds and Thomas had 11 points, eight rebounds and four blocked shots. Haluska scored 11 points and led Iowa with six assists and three steals. Iowa held Drake to 37.1% field goal shooting and won the rebounding battle 39-35.

DRAKE	60										
Name	FG	3-PT	FT	RB	PF	TP	A	TO	BK	S	MN
Calvin	3-12	0-0	0-0	3	2	6	0	1	0	1	25
Keita	7-13	0-0	1-1	7	1	15	0	2	0	0	26
Stewart	2-7	0-1	0-0	2	4	4	9	3	0	2	29
Grant	1-6	0-0	1-1	3	3	3	2	1	0	3	20
Brooks	4-6	2-4	3-3	6	1	13	0	4	0	0	25
Bryant	3-7	3-6	2-2	1	0	11	1	2	0	0	20
Hemmskerk	2-3	1-1	0-1	2	3	5	0	1	0	0	13
Houston	0-1	0-1	0-0	2	2	0	1	1	0	1	11
Baryenbruch	0-0	0-0	0-0	0	0	0	0	1	0	2	5
Emmenecker	0-0	0-0	0-0	0	0	0	1	0	0	0	6
Tracy	0-2	0-0	0-0	1	2	0	0	0	0	0	4
Cox	1-5	0-2	1-2	2	1	3	1	0	0	0	16
Team				6							
Totals	23-62	6-15	8-10	35	19	60	15	16	0	9	200
Totals									-	-	-00
Totals	FG%:	.371	FT%		.400		3PT		.800		-00
	FG%:						3PT		-		-00
IOWA 6	FG%:	.371	FT%	:	.400	TD		%:	.800	c	
IOWA 6 Name	FG%: FG	.371 3-PT	FT%	RB	.400 PF	TP	A	%:	.800 BK	S	MN
IOWA 6 Name Brunner	FG%: 5 FG 6-13	.371 3-PT 1-2	FT% FT 4-7	RB 12	.400 PF 2	17	A 0	%: TO 4	.800 BK	1	MN 33
IOWA 6 Name Brunner Hansen	FG%: 5 FG 6-13 0-1	.371 3-PT 1-2 0-0	FT% FT 4-7 0-0	RB 12 0	.400 PF 2 2	17 0	A 0 0	%: TO 4 3	.800 BK 0 3	1	MN 33 15
IOWA 6 Name Brunner Hansen Haluska	FG%: FG 6-13 0-1 4-12	.371 3-PT 1-2 0-0 3-11	FT% FT 4-7 0-0 0-0	RB 12 0 3	.400 PF 2 2 3	17 0 11	A 0 0 6	%: TO 4 3 2	.800 BK 0 3	1 0 3	MIN 33 15 36
IOWA 6 Name Brunner Hansen Haluska Freeman	FG%: FG 6-13 0-1 4-12 2-5	.371 3-PT 1-2 0-0 3-11 2-4	FT% FT 4-7 0-0 0-0 0-0	RB 12 0 3 1	.400 PF 2 2 3 1	17 0 11 6	A 0 0 6 2	TO 4 3 2 2	.800 BK 0 3 1 0	1 0 3 0	MN 33 15 36 21
IOWA 6 Name Brunner Hansen Haluska Freeman Henderson	FG%: FG 6-13 0-1 4-12 2-5 4-6	3-PT 1-2 0-0 3-11 2-4 0-0	FT% FT 4-7 0-0 0-0 0-0 4-4	RB 12 0 3 1 8	.400 PF 2 2 3 1 3	17 0 11 6 12	A 0 0 6 2 4	TO 4 3 2 2 3	.800 BK 0 3 1 0 0	1 0 3 0 1	MIN 33 15 36 21 37
IOWA 6 Name Brunner Hansen Haluska Freeman Henderson Thompson	FG%: FG 6-13 0-1 4-12 2-5 4-6 1-3	3-PT 1-2 0-0 3-11 2-4 0-0 0-2	FT% FT 4-7 0-0 0-0 0-0 4-4 0-0	RB 12 0 3 1 8 1	.400 PF 2 2 3 1 3 2	17 0 11 6 12 2	A 0 0 6 2 4 0	TO 4 3 2 2 3 1	.800 BK 0 3 1 0 0 0	1 0 3 0 1 0	MN 33 15 36 21 37 16
IOWA 6 Name Brunner Hansen Haluska Freeman Henderson Thompson Thomas	FG%: FG 6-13 0-1 4-12 2-5 4-6 1-3 4-7	3-PT 1-2 0-0 3-11 2-4 0-0 0-2 0-0	FT% FT 4-7 0-0 0-0 0-0 4-4 0-0 3-5	RB 12 0 3 1 8 1 8	.400 PF 2 2 3 1 3 2 4	17 0 11 6 12 2	A 0 0 6 2 4 0 1	TO 4 3 2 2 3 1 1	.800 BK 0 3 1 0 0 4	1 0 3 0 1 0 0	MN 33 15 36 21 37 16 22
IOWA 6 Name Brunner Hansen Haluska Freeman Henderson Thompson Thomas Reed	FG%: FG 6-13 0-1 4-12 2-5 4-6 1-3	3-PT 1-2 0-0 3-11 2-4 0-0 0-2	FT% FT 4-7 0-0 0-0 0-0 4-4 0-0	RB 12 0 3 1 8 1 8 2	.400 PF 2 2 3 1 3 2	17 0 11 6 12 2	A 0 0 6 2 4 0	TO 4 3 2 2 3 1	.800 BK 0 3 1 0 0 0	1 0 3 0 1 0	MN 33 15 36 21 37 16
IOWA 6 Name Brunner Hansen Haluska Freeman Henderson Thompson Thomas Reed Team	FG%: FG 6-13 0-1 4-12 2-5 4-6 1-3 4-7 2-7	3-PT 1-2 0-0 3-11 2-4 0-0 0-2 0-0 0-4	FT% FT 4-7 0-0 0-0 0-0 4-4 0-0 3-5 2-2	RB 12 0 3 1 8 1 8 2 4	.400 PF 2 2 3 1 3 2 4 0	17 0 11 6 12 2 11 6	A 0 0 6 2 4 0 1 1	%: TO 4 3 2 2 3 1 1	.800 BK 0 3 1 0 0 4 0	1 0 3 0 1 0 0 2	MN 33 15 36 21 37 16 22 20
IOWA 6 Name Brunner Hansen Haluska Freeman Henderson Thompson Thomas Reed	FG%: 5 FG 6-13 0-1 4-12 2-5 4-6 1-3 4-7 2-7	3-PT 1-2 0-0 3-11 2-4 0-0 0-2 0-0 0-4	FT% FT 4-7 0-0 0-0 0-0 4-4 0-0 3-5 2-2	RB 12 0 3 1 8 1 8 2 4 39	.400 PF 2 2 3 1 3 2 4 0	17 0 11 6 12 2	A 0 0 6 2 4 0 1 1	%: TO 4 3 2 2 3 1 1 1 17	.800 BK 0 3 1 0 0 4 0	1 0 3 0 1 0 0	MN 33 15 36 21 37 16 22
IOWA 6 Name Brunner Hansen Haluska Freeman Henderson Thompson Thomas Reed Team	FG%: FG 6-13 0-1 4-12 2-5 4-6 1-3 4-7 2-7	3-PT 1-2 0-0 3-11 2-4 0-0 0-2 0-0 0-4	FT% FT 4-7 0-0 0-0 0-0 4-4 0-0 3-5 2-2	RB 12 0 3 1 8 1 8 2 4 39	.400 PF 2 2 3 1 3 2 4 0	17 0 11 6 12 2 11 6	A 0 0 6 2 4 0 1 1	%: TO 4 3 2 2 3 1 1 1 17	.800 BK 0 3 1 0 0 4 0	1 0 3 0 1 0 0 2	MN 33 15 36 21 37 16 22 20

Score by Periods:				Attendance: 9,732
Drake	25	35	60	
Iowa	29	36	65	



2005-06 Iowa Game Summaries

(13) IOWA 73, ROBERT MORRIS 51
December 22, 2005, Carver-Hawkeye Arena, Iowa City, IA

Iowa used an 18-5 scoring run over the final eight minutes of the first half to take complete control, and the Hawkeyes went on to a 73-51 win over Robert Morris in their final non-conference home game of the season.

Leading 23-17, Iowa picked up the pace late in the first half to build a 41-22 margin by intermission. Iowa shot 45.7% from the field in the first half, while Robert Morris shot just 25%. The visitors improved to 36.7% shooting over the final 20 minutes as Iowa picked up in the second half where it ended the first. Robert Morris was never able to get closer than 15 points, and that came with just under four minutes left to play.

Iowa used a balanced attack and strong play from its reserves to win its third straight game. Adam Haluska led the Iowa scoring with 18 points, as he hit 7-14 field goal attempts and 4-7 three-pointers. Greg Brunner added 15 points and 10 rebounds, recording his fifth straight double-double. Doug Thomas added 10 points and four rebounds and Mike Henderson added eight points, four rebounds, six assists and four steals. Along with his 18 points, Haluska added nine rebounds and four assists.

Iowa shot 45.3% from the field for the game and won the rebounding battle 46-26. Iowa also collected nine steals and seven blocked shots while forcing 17 turnovers.

ROBERT	MORRIS	51									
Name	FG	3-PT	FT	RB	PF	TP	\mathbf{A}	TO	BK	\mathbf{S}	MN
Jackson	1-10	0-2	0-0	5	5	2	0	2	0	0	29
Boston	4-12	1-6	0-0	4	4	9	2	3	0	1	36
Coleman	3-9	2-6	0-0	3	1	8	0	3	0	5	38
Chappell	5-10	1-3	0-0	12	1	11	1	2	3	2	36
Lee	4-12	0-1	9-10	9	1	17	2	2	0	2	36
Lancaster	0-3	0-1	0-0	3	0	0	0	1	0	0	9
Clark	1-2	0-1	0-0	0	0	2	0	2	0	1	11
Senat	0-1	0-0	0-0	0	0	0	0	0	0	0	4
Palmer	1-3	0-0	0-0	0	3	2	0	1	1	0	10
Team								1			
Totals	19-62	4-20	9-10	36	15	51	5	17	4	11	200
	FG%:	.306	FT%	:	.200		3PT	%:	.900)	
IOWA	73										
Name	FG	3-PT	FT	RB	PF	TP	Α	TO	BK	S	MN
Brunner	6-10	0-1	3-4	10	2	15	2	1	1	0	28
Hansen	1-5	0-0	2-3	5	2	4	0	2	4	0	15
Haluska	7-14	4-7	0-0	9	1	18	4	0	1	0	33
Freeman	3-4	1-2	0-0	2	2	7	4	6	0	2	29
Henderson	4-11	0-0	0-0	4	3	8	6	1	0	4	33
Thompson	2-6	0-0	0-0	3	1	4	1	0	0	0	16
Wieck	0-1	0-0	0-0	4	0	0	1	2	0	0	6
Wessels	1-1	1-1	0-0	0	0	3	0	0	0	0	2
Thomas	4-5	0-0	2-4	4	1	10	1	3	1	3	19
Reed	1-6	1-5	1-2	3	0	4	1	1	0	0	17
Gorney	0-1	0-0	0-0	0	0	0	0	0	0	0	2
Team				2							
Totals	29-64	7-16	8-13	46	12	73	20	16	7	9	200
	FG%:	.453	3PT%	6:	.438		FT%	6 :	.615	5	
Score by Peri	ode.							Δt	tenda	nco. (0 085
Robert Morri			22	29		5	1	Al	tenual	ice.	,,703

Iowa

(14) IOWA 60, SAINT LOUIS 50 December 30, 2005, Savvis Center, St. Louis, MO

Iowa closed the non-conference portion of the schedule with a 60-50 win at Saint Louis, earning its fourth straight win. The Hawkeyes used a 15-5 scoring run over the final five minutes of the first half to take a 36-28 advantage at the break. Iowa maintained its advantage throughout the second half, but led by just five after two Billiken free throws with two minutes remaining. Jeff Horner connected on a three-point basket to beat the shot clock with 1:22 remaining to give Iowa some breathing room. Saint Louis was never closer than six the rest of the way. Both Horner and freshman Tony Freeman added a pair of free throws in the final minute to secure the win.

Horner returned to action for the first time since suffering a knee injury on Dec. 6. He collected 17 points, six assists and two steals in 36 minutes. Junior Adam Haluska hit 4-6 three-pointers and matched Horner with 17 points. Greg Brunner led Iowa with eight rebounds and Carlton Reed scored six points, hitting two key three-point baskets in the first half to key Iowa's flurry at the end of the period.

Iowa shot 42.9% from the field and a season-best 52.6% (10-19) from three-point range. The Hawkeyes held Saint Louis to 36% shooting, including 2-13 (15.4%) from three-point range.

IOWA 6	0										
Name	FG	3-PT	FT	RB	PF	TP	A	TO	BK	\mathbf{S}	MN
Brunner	3-9	0-1	0-0	8	2	6	2	4	0	1	31
Hansen	3-3	0-0	0-1	4	4	6	1	1	0	1	22
Haluska	6-10	4-6	1-2	5	2	17	2	1	0	0	30
Hornere	5-13	3-6	4-5	2	2	17	6	2	0	2	36
Henderson	1-2	1-1	0-0	3	0	3	0	2	0	0	22
Thompson	0-2	0-0	0-0	0	0	0	1	0	1	0	9
Freeman	0-3	0-2	2-2	1	0	2	0	0	0	0	17
Thomas	1-3	0-0	1-2	4	4	3	1	0	0	0	14
Reed	2-4	2-3	0-0	2	0	6	1	1	0	1	15
Gorney	0-0	0-0	0-0	0	1	0	1	0	0	0	4
Team				3							
Totals	21-49	10-19	8-12	32	15	60	15	11	1	5	200
	FG%:	.429	3PT%	:	.526		FT%	o:	.667		
SAINT LOU	TIS 5	n									
DIMINI LOC	JIG J	U									
Name	FG	3-PT	FT	RB	PF	TP	A	то	BK	S	MN
			FT 0-0	6	4	TP 4	0	2	1	S 0	MN 23
Name	FG	3-PT			4 2			2 2			
Name Johnson	FG 2-6	3-PT 0-0	0-0 9-12 1-2	6 12 2	4	4	0	2	1	0	23
Name Johnson Vouyoukas	FG 2-6 4-10	3-PT 0-0 0-0	0-0 9-12 1-2 1-2	6 12 2 2	4 2	4 17	0	2 2	1 3	0 0 1 4	23 37
Name Johnson Vouyoukas Polk	FG 2-6 4-10 2-8	3-PT 0-0 0-0 1-4	0-0 9-12 1-2	6 12 2	4 2 3	4 17 6	0 2 4	2 2 2	1 3 0	0 0 1	23 37 34
Name Johnson Vouyoukas Polk Lisch	FG 2-6 4-10 2-8 4-11 6-12 0-1	3-PT 0-0 0-0 1-4 1-7	0-0 9-12 1-2 1-2	6 12 2 2	4 2 3 1	4 17 6 10	0 2 4 0	2 2 2 0	1 3 0 0	0 0 1 4	23 37 34 32
Name Johnson Vouyoukas Polk Lisch Liddell	FG 2-6 4-10 2-8 4-11 6-12	3-PT 0-0 0-0 1-4 1-7 0-1	0-0 9-12 1-2 1-2 0-2	6 12 2 2 8 1	4 2 3 1 1 1	4 17 6 10 12	0 2 4 0 2	2 2 2 0 4	1 3 0 0	0 0 1 4 2	23 37 34 32 40 14 17
Name Johnson Vouyoukas Polk Lisch Liddell Brown	FG 2-6 4-10 2-8 4-11 6-12 0-1	3-PT 0-0 0-0 1-4 1-7 0-1 0-0	0-0 9-12 1-2 1-2 0-2 0-0	6 12 2 2 8 1	4 2 3 1 1	4 17 6 10 12 0	0 2 4 0 2 0	2 2 2 0 4 0	1 3 0 0 1	0 0 1 4 2	23 37 34 32 40 14
Name Johnson Vouyoukas Polk Lisch Liddell Brown Newborne	FG 2-6 4-10 2-8 4-11 6-12 0-1 0-2	3-PT 0-0 0-0 1-4 1-7 0-1 0-0 0-1	0-0 9-12 1-2 1-2 0-2 0-0 1-2	6 12 2 2 8 1 1 1	4 2 3 1 1 1 1 0	4 17 6 10 12 0 1	0 2 4 0 2 0 0 0	2 2 2 0 4 0 0	1 3 0 0 1 0 0	0 0 1 4 2 0 0	23 37 34 32 40 14 17
Name Johnson Vouyoukas Polk Lisch Liddell Brown Newborne Husak	FG 2-6 4-10 2-8 4-11 6-12 0-1 0-2 0-0	3-PT 0-0 0-0 1-4 1-7 0-1 0-0 0-1 0-0 2-13	0-0 9-12 1-2 1-2 0-2 0-0 1-2 0-0	6 12 2 2 8 1 1	4 2 3 1 1 1 1 0	4 17 6 10 12 0	0 2 4 0 2 0 0 0	2 2 2 2 0 4 0 0 0	1 3 0 0 1 0 0 0 0	0 0 1 4 2 0 0	23 37 34 32 40 14 17
Name Johnson Vouyoukas Polk Lisch Liddell Brown Newborne Husak Team	FG 2-6 4-10 2-8 4-11 6-12 0-1 0-2 0-0	3-PT 0-0 0-0 1-4 1-7 0-1 0-0 0-1 0-0	0-0 9-12 1-2 1-2 0-2 0-0 1-2 0-0	6 12 2 2 8 1 1 1	4 2 3 1 1 1 1 0	4 17 6 10 12 0 1	0 2 4 0 2 0 0 0	2 2 2 2 0 4 0 0 0	1 3 0 0 1 0 0	0 0 1 4 2 0 0	23 37 34 32 40 14 17 3
Name Johnson Vouyoukas Polk Lisch Liddell Brown Newborne Husak Team	FG 2-6 4-10 2-8 4-11 6-12 0-1 0-2 0-0	3-PT 0-0 0-0 1-4 1-7 0-1 0-0 0-1 0-0 2-13	0-0 9-12 1-2 1-2 0-2 0-0 1-2 0-0	6 12 2 2 8 1 1 1	4 2 3 1 1 1 1 0	4 17 6 10 12 0 1	0 2 4 0 2 0 0 0	2 2 2 2 0 4 0 0 0	1 3 0 0 1 0 0 0 0	0 0 1 4 2 0 0	23 37 34 32 40 14 17 3
Name Johnson Vouyoukas Polk Lisch Liddell Brown Newborne Husak Team	FG 2-6 4-10 2-8 4-11 6-12 0-1 0-2 0-0 18-50 FG%:	3-PT 0-0 0-0 1-4 1-7 0-1 0-0 0-1 0-0 2-13	0-0 9-12 1-2 1-2 0-2 0-0 1-2 0-0	6 12 2 2 8 1 1 1	4 2 3 1 1 1 1 0	4 17 6 10 12 0 1	0 2 4 0 2 0 0 0	2 2 2 0 4 0 0 0	1 3 0 0 1 0 0 0 0	0 0 1 4 2 0 0 0	23 37 34 32 40 14 17 3
Name Johnson Vouyoukas Polk Lisch Liddell Brown Newborne Husak Team	FG 2-6 4-10 2-8 4-11 6-12 0-1 0-2 0-0 18-50 FG%:	3-PT 0-0 0-0 1-4 1-7 0-1 0-0 0-1 0-0 2-13	0-0 9-12 1-2 1-2 0-2 0-0 1-2 0-0	6 12 2 2 8 1 1 1	4 2 3 1 1 1 0 13 .154	4 17 6 10 12 0 1	0 2 4 0 2 0 0 0 0 8 3PT	2 2 2 0 4 0 0 0	1 3 0 0 1 0 0 0 5	0 0 1 4 2 0 0 0	23 37 34 32 40 14 17 3
Name Johnson Vouyoukas Polk Lisch Liddell Brown Newborne Husak Team Totals	FG 2-6 4-10 2-8 4-11 6-12 0-1 0-2 0-0 18-50 FG%:	3-PT 0-0 0-0 1-4 1-7 0-1 0-0 0-1 0-0 2-13	0-0 9-12 1-2 1-2 0-2 0-0 1-2 0-0 1-2 0-0 FT%:	6 12 2 2 8 1 1 1 2 35	4 2 3 1 1 1 1 0 13 .154	4 17 6 10 12 0 1 0	0 2 4 0 2 0 0 0 0 8 3PT	2 2 2 0 4 0 0 0	1 3 0 0 1 0 0 0 5	0 0 1 4 2 0 0 0	23 37 34 32 40 14 17 3



2005-06 Iowa Game Summaries

(15) WISCONSIN 66, IOWA 52 January 5, 2006, The Kohl Center, Madison, WI

Poor shooting from the field in the second half proved to be the difference as Iowa dropped a 66-52 decision at Wisconsin. The Hawkeyes shot 46.2% from the field while building a 34-32 halftime advantage, including 57.1% (4-7) from three-point range. But that changed in the final 20 minutes. The Hawkeyes misfired on their first 13 field goal attempts of the second half before Jeff Horner connected on a three-pointer with 11:46 to play. By that time, the Badgers had built a seven point advantage and, after Wisconsin answered with a three-pointer with 11:04 remaining, Iowa was never closer than 10 points the rest of the way.

The Hawkeyes made just 5-30 (16.7%) of their field goal attempts in the second half and shot 30.4% for the game. The 18 points in the second half is the lowest second half total for a Steve Alford coached Iowa team. Iowa made just 1-10 treys in the second half.

Iowa stayed in the contest by hitting 13-17 free throws, by holding a 41-36 rebounding advantage and by committing just 11 turnovers. Wisconsin shot 46.7% from the field in the game, becoming just the fifth Iowa opponent to shoot 40% or better from the field.

Horner and Adam Haluska led Iowa's scoring attack with 11 points each, while Doug Thomas came off the bench to add 10 points and eight rebounds. Greg Brunner scored eight points and led both teams with 10 rebounds.

IOWA 5	52										
Name	FG	3-PT	FT	RB	PF	TP	A	TO	$\mathbf{B}\mathbf{K}$	S	MN
Brunner	2-8	0-0	4-6	10	3	8	3	1	0	0	28
Hansen	2-5	0-0	0-0	5	2	4	0	1	3	0	11
Haluska	3-11	1-7	4-4	2	5	11	1	3	0	1	27
Horner	4-12	3-7	0-0	3	2	11	3	3	0	1	37
Henderson	1-1	0-0	0-0	2	0	2	1	1	0	0	26
Thompson	0-3	0-0	0-0	5	1	0	0	0	0	0	17
Freeman	1-3	1-3	0-0	2	1	3	2	0	0	0	14
Wieck	0-0	0-0	2-2	1	0	2	0	0	0	0	1
Wessels	0-0	0-0	0-0	0	0	0	0	0	0	0	1
Thomas	4-13	0-0	2-3	8	2	10	2	0	1	0	27
Reed	0-0	0-0	0-0	0	1	0	0	1	0	0	5
Gorney	0-0	0-0	1-2	1	1	1	0	1	1	0	6
Team				2							
Totals	17-56	5-17	13-17	41	18	52	12	11	5	2	200
	FG%:	.304	FT%	:	.294		3PT	%:	.765		
WISCONS											
Name	FG	3-PT	FT	RB	PF	TP	A	TO	BK	S	MN
Manic	10										
Chappell	0-0	0-0	0-0	3	4	0	4	1	0	0	13
						0 27	4	1			13 35
Chappell Tucker Butch	0-0 12-22 3-9	0-0 2-3 1-3	0-0 1-5 0-0	3	4 0 2	27 7		1	0	0 2 1	35 28
Chappell Tucker	0-0 12-22	0-0 2-3	0-0 1-5	3 5 8 1	4	27	1	1 0 0	0	0	35
Chappell Tucker Butch	0-0 12-22 3-9	0-0 2-3 1-3	0-0 1-5 0-0	3 5 8	4 0 2	27 7	1	1	0 0 0	0 2 1	35 28
Chappell Tucker Butch Nixon	0-0 12-22 3-9 0-2	0-0 2-3 1-3 0-2	0-0 1-5 0-0 0-0	3 5 8 1	4 0 2 0	27 7 0	1 0 4	1 0 0	0 0 0 0	0 2 1 0	35 28 20
Chappell Tucker Butch Nixon Taylor	0-0 12-22 3-9 0-2 5-14	0-0 2-3 1-3 0-2 1-4	0-0 1-5 0-0 0-0 0-0	3 5 8 1 4	4 0 2 0 0	27 7 0 11	1 0 4 4	1 0 0 2	0 0 0 0	0 2 1 0 1	35 28 20 37
Chappell Tucker Butch Nixon Taylor Landry	0-0 12-22 3-9 0-2 5-14 3-5	0-0 2-3 1-3 0-2 1-4 1-1	0-0 1-5 0-0 0-0 0-0 0-0	3 5 8 1 4	4 0 2 0 0 2	27 7 0 11 7	1 0 4 4 1	1 0 0 2 1	0 0 0 0 0	0 2 1 0 1	35 28 20 37 19
Chappell Tucker Butch Nixon Taylor Landry Barry	0-0 12-22 3-9 0-2 5-14 3-5 0-0	0-0 2-3 1-3 0-2 1-4 1-1 0-0	0-0 1-5 0-0 0-0 0-0 0-0 0-0	3 5 8 1 4 1	4 0 2 0 0 2 0	27 7 0 11 7 0	1 0 4 4 1 0	1 0 0 2 1 0	0 0 0 0 0 0	0 2 1 0 1 1 0	35 28 20 37 19
Chappell Tucker Butch Nixon Taylor Landry Barry Bronson	0-0 12-22 3-9 0-2 5-14 3-5 0-0 0-0	0-0 2-3 1-3 0-2 1-4 1-1 0-0 0-0	0-0 1-5 0-0 0-0 0-0 0-0 0-0 0-0	3 5 8 1 4 1 1	4 0 2 0 0 2 0 0	27 7 0 11 7 0 0	1 0 4 4 1 0	1 0 0 2 1 0 0	0 0 0 0 0 0 0	0 2 1 0 1 1 0 0	35 28 20 37 19 1
Chappell Tucker Butch Nixon Taylor Landry Barry Bronson Cain	0-0 12-22 3-9 0-2 5-14 3-5 0-0 0-0	0-0 2-3 1-3 0-2 1-4 1-1 0-0 0-0	0-0 1-5 0-0 0-0 0-0 0-0 0-0 0-0 0-0	3 5 8 1 4 1 1 0	4 0 2 0 0 0 2 0 0 0	27 7 0 11 7 0 0	1 0 4 4 1 0 0	1 0 0 2 1 0 0	0 0 0 0 0 0 0 0	0 2 1 0 1 1 0 0 0	35 28 20 37 19 1
Chappell Tucker Butch Nixon Taylor Landry Barry Bronson Cain Flowers	0-0 12-22 3-9 0-2 5-14 3-5 0-0 0-0 0-0 3-6	0-0 2-3 1-3 0-2 1-4 1-1 0-0 0-0 0-0 1-3	0-0 1-5 0-0 0-0 0-0 0-0 0-0 0-0 0-0 0-0	3 5 8 1 4 1 1 0 0 8	4 0 2 0 0 0 2 0 0 0 0	27 7 0 11 7 0 0 0 7	1 0 4 4 1 0 0 0	1 0 0 2 1 0 0 0	0 0 0 0 0 0 0 0	0 2 1 0 1 1 0 0 0	35 28 20 37 19 1 1 1 22
Chappell Tucker Butch Nixon Taylor Landry Barry Bronson Cain Flowers Stiemsma	0-0 12-22 3-9 0-2 5-14 3-5 0-0 0-0 0-0 3-6 0-0	0-0 2-3 1-3 0-2 1-4 1-1 0-0 0-0 0-0 1-3 0-0	0-0 1-5 0-0 0-0 0-0 0-0 0-0 0-0 0-0 0-0 0-0	3 5 8 1 4 1 1 0 0 8 4	4 0 2 0 0 0 2 0 0 0 0 1 4	27 7 0 11 7 0 0 0 7	1 0 4 4 1 0 0 0 2 4	1 0 0 2 1 0 0 0 0	0 0 0 0 0 0 0 0 0 0	0 2 1 0 1 1 0 0 0 0 1 3	35 28 20 37 19 1 1 1 22 17
Chappell Tucker Butch Nixon Taylor Landry Barry Bronson Cain Flowers Stiemsma Gullikson	0-0 12-22 3-9 0-2 5-14 3-5 0-0 0-0 0-0 3-6 0-0 0-0	0-0 2-3 1-3 0-2 1-4 1-1 0-0 0-0 0-0 1-3 0-0 0-0	0-0 1-5 0-0 0-0 0-0 0-0 0-0 0-0 0-0 0-1 2-2	3 5 8 1 4 1 1 0 0 8 4 0	4 0 2 0 0 2 0 0 0 0 1 4 1	27 7 0 11 7 0 0 0 7 0 2	1 0 4 4 1 0 0 0 2 4 0	1 0 0 2 1 0 0 0 0 0	0 0 0 0 0 0 0 0 0 0 0 0 0 0	0 2 1 0 1 1 0 0 0 0 1 3 0	35 28 20 37 19 1 1 1 22 17
Chappell Tucker Butch Nixon Taylor Landry Barry Bronson Cain Flowers Stiemsma Gullikson Krabbenhoft	0-0 12-22 3-9 0-2 5-14 3-5 0-0 0-0 0-0 3-6 0-0 0-0	0-0 2-3 1-3 0-2 1-4 1-1 0-0 0-0 0-0 1-3 0-0 0-0	0-0 1-5 0-0 0-0 0-0 0-0 0-0 0-0 0-0 0-1 2-2	3 5 8 1 4 1 1 0 0 8 4 0	4 0 2 0 0 2 0 0 0 0 1 4 1	27 7 0 11 7 0 0 0 7 0 2	1 0 4 4 1 0 0 0 2 4 0	1 0 0 2 1 0 0 0 0 0	0 0 0 0 0 0 0 0 0 0 0 0 0 0	0 2 1 0 1 1 0 0 0 0 1 3 0	35 28 20 37 19 1 1 1 22 17
Chappell Tucker Butch Nixon Taylor Landry Barry Bronson Cain Flowers Stiemsma Gullikson Krabbenhoft	0-0 12-22 3-9 0-2 5-14 3-5 0-0 0-0 0-0 3-6 0-0 0-0 2-2	0-0 2-3 1-3 0-2 1-4 1-1 0-0 0-0 0-0 1-3 0-0 1-1	0-0 1-5 0-0 0-0 0-0 0-0 0-0 0-0 0-0 0-1 2-2 0-0	3 5 8 1 4 1 1 0 0 8 4 0 0 1 3 6	4 0 2 0 0 0 2 0 0 0 0 1 4 1	27 7 0 11 7 0 0 0 7 0 2 5	1 0 4 4 1 0 0 0 2 4 0 0	1 0 0 2 1 0 0 0 0 1 0 0	0 0 0 0 0 0 0 0 0 0 0 0	0 2 1 0 1 1 1 0 0 0 0 1 3 0 0	35 28 20 37 19 1 1 1 22 17 1 5
Chappell Tucker Butch Nixon Taylor Landry Barry Bronson Cain Flowers Stiemsma Gullikson Krabbenhoft	0-0 12-22 3-9 0-2 5-14 3-5 0-0 0-0 0-0 3-6 0-0 0-0 2-2	0-0 2-3 1-3 0-2 1-4 1-1-1 0-0 0-0 0-0 1-3 0-0 0-0 1-1	0-0 1-5 0-0 0-0 0-0 0-0 0-0 0-0 0-0 0-1 2-2 0-0	3 5 8 1 4 1 1 0 0 8 4 0 0 1 3 6	4 0 2 0 0 0 2 0 0 0 0 1 4 1 0	27 7 0 11 7 0 0 0 7 0 2 5	1 0 4 4 1 0 0 0 2 4 0 0	1 0 0 2 1 0 0 0 0 1 0 0	0 0 0 0 0 0 0 0 0 0 0 0 0 0 0 0 0 0 0	0 2 1 0 1 1 1 0 0 0 0 1 3 0 0	35 28 20 37 19 1 1 1 22 17 1 5

Score by Periods:				Attendance: 17,142
Iowa	34	18	52	
Wisconsin	32	34	66	

(16) IOWA 63, ILLINOIS 48 January 7, 2006, Carver-Hawkeye Arena, Iowa City, IA

Iowa shot 52.6% from the field in the second half and used a solid defensive performance to take a 63-48 win over sixth-ranked Illinois. Both teams struggled to score in the first half, as Illinois shot 29.6% and Iowa just 25% from the field. The Hawkeyes held Illinois scoreless for the final four minutes of the period and scored the final four points to take a 21-19 lead at the break.

The Hawkeyes scored the first basket of the second half and never trailed in the final 20 minutes. Iowa led by 10 with 12 minutes to play before Illinois rallied within three points with 8:18 remaining. Two free throws by Adam Haluska and a basket by Mike Henderson gave Iowa a 45-38 cushion with six minutes remaining and Illinois could get no closer than six points the rest of the way. Iowa made all eight of its free throw attempts in the final minute to secure the win over the team that advanced to the 2005 NCAA title game.

Iowa ended the contest shooting 35.3% from the field and the Hawkeyes made 24-32 (75%) of their free throw attempts. The Hawkeyes also held a 45-32 rebounding advantage. Illinois shot just 34.6% from the field and made just 5-26 (19.2%) three-point attempts and 7-15 (46.7%) free throws.

Jeff Horner led Iowa with 16 points, six rebounds, six assists and three steals. Haluska added 15 points and Henderson scored 10. Greg Brunner led all players with 12 rebounds and he scored eight points. Erek Hansen added eight points, four rebounds and two blocked shots.

ILLINOIS -	48										
Name	FG	3-PT	FT	RB	PF	TP	A	TO	BK	\mathbf{S}	MN
Augustine	5-7	0-0	4-6	9	4	14	0	2	0	1	25
Randle	2-3	0-0	0-0	2	5	4	1	3	1	0	25
Pruitt	3-4	0-0	1-4	8	2	7	0	1	2	0	27
Brown	2-13	1-10	1-2	2	2	6	3	5	0	3	39
McBride	1-7	1-6	0-0	2	2	3	2	1	0	1	28
Frazier	1-3	0-2	0-0	0	4	2	0	2	0	0	11
Smith	3-11	3-8	0-0	2	2	9	0	1	0	1	20
Carter	1-3	0-0	1-3	4	3	3	2	0	1	0	14
Arnold	0-1	0-0	0-0	2	3	0	0	1	0	0	11
Team				1							
Totals	18-52	5-26	7-15	32	27	48	8	16	4	6	200
	FG%:	.346	FT%	:	.192		3PT	%:	.467		
	_										
IOWA 6	-									_	
Name	FG	3-PT	FT	RB	PF	TP	A	TO	BK	S	MN
Brunner	3-11	0-0	2-4	12	4	8	1	1	0	1	31
Hansen	4-5	0-0	0-1	4	2	8	0	1	2	0	21
Haluska	2-7	2-3	9-10	3	1	15	1	3	0	1	35
Horner	4-14	1-6	7-8	6	0	16	6	3	0	3	36
Henderson	3-7	0-0	4-4	8	1	10	2	4	0	0	30
Thompson	0-0	0-0	1-4	3	2	1	1	1	0	0	10
Freeman	0-3	0-2	0-0	1	1	0	0	2	0	0	16
Wieck	0-0	0-0	0-0	0	0	0	0	0	0	0	0+
Thomas	2-4	0-0	1-1	4	2	5	0	0	0	0	18
Reed	0-0	0-0	0-0	2	0	0	0	0	0	0	3
Gorney	0-0	0-0	0-0	0	0	0	0	0	0	0	0+
Team				2							
Totals	18-51	3-11	24-32	45	13	63	11	15	2	5	200
	FG%:	.353	3PT%	6 :	.273		FT%	ó:	.750		
Score by Perio	ds:							Atte	endanc	e: 15	5,500

2.9

Illinois

48



2005-06 Iowa Game Summaries

(17) IOWA 80, PENN STATE 76 January 14, 2006, Bryce Jordan Center, State College, PA

Despite holding the upper hand throughout most of the contest, Iowa had to come from behind in the closing minutes to take an 80-76 win at Penn State. Iowa shot 51.9% from the field in the first half, leading by as many as 10 points. The Hawkeyes led 40-34 at intermission after Adam Haluska scored 21 points in the opening half. Iowa made 9-18 three-point attempts in the opening 20 minutes.

Iowa maintained control in the early portion of the second half, holding a 66-59 advantage with six minutes to play. From there Penn State scored nine straight points to take a 68-66 advantage with 3:52 left. The teams traded baskets until Erek Hansen converted a rebound basket and added a free throw, giving Iowa a 72-70 advantage with 1:51 to play. Two free throws by Greg Brunner gave Iowa a 74-73 advantage with 48 seconds remaining and Jeff Horner added a pair of free shots after a Penn State turnover. Hansen came up big on the defensive end, collecting his sixth blocked shot of the game with 25 seconds left and Iowa leading by three points. Haluska added a pair of foul shots and Horner hit a free throw in the final seconds to secure the road win.

Haluska ended the contest with a career-best 29 points, surpassing 1,000 career points. He hit 6-10 treys and 5-6 free throws. Horner added 17 points and nine assists and Brunner had 13 points. Hansen, who made key plays at both ends in the closing minutes, had seven points and six rebounds to go with his six blocks. Reserve Doug Thomas led the Hawkeyes with seven rebounds.

IOWA 8	80										
Name	FG	3-PT	FT	RB	PF	TP	A	TO	BK	\mathbf{S}	MN
Brunner	4-7	0-0	5-7	6	3	13	1	2	0	0	24
Hansen	3-5	0-0	1-1	6	4	7	0	2	6	0	21
Haluska	9-17	6-10	5-6	3	2	29	2	2	0	1	37
Horner	5-11	4-10	3-4	4	1	17	9	2	0	0	39
Henderson	1-4	1-3	0-2	1	1	3	4	1	0	1	24
Thompson	2-2	0-0	0-0	4	0	4	1	0	0	0	14
Freeman	1-4	0-3	1-2	1	1	3	0	0	0	0	17
Thomas	2-4	0-0	0-0	7	2	4	1	1	2	0	19
Reed	0-2	0-2	0-0	0	1	0	0	1	0	0	3
Gorney	0-0	0-0	0-0	0	2	0	0	0	0	0	2
Team				4							
Totals	27-56	11-28	15-22	36	17	80	18	12	8	2	200
	FG%:	.482	FT%:		.393		3PT	%:	.682		
PENN STAT	ΓE 76										
Name	FG	3-PT	FT	RB	PF	TP	Α	TO	BK	S	MN
Cornley	6-12	0-0	8-11	5	2	20	0	2	0	0	29
Claxton	5-15	1-3	1-2	7	4	12	3	0	1	3	38
Parker	7-13	1-5	4-5	10	5	19	1	2	0	3	35
Luber	2-7	2-5	0-0	5	3	6	6	2	0	0	31
Jackson	1-4	1-3	0-0	1	3	3	2	0	1	2	24
Walker	4-10	4-8	2-2	3	1	14	5	0	0	2	26
Hassell	0-0	0-0	0-0	0	0	0	0	0	0	0	2
Bogetic	1-2	0-0	0-1	6	1	2	0	2	0	0	13
McSweeney	0-1	0-1	0-0	0	0	0	0	1	0	1	2
Team				3							
Totals	26-64	9-25	15-21	40	19	76	17	9	2	11	200
	FG%:	.406	3PT%	:	.360		FT%	o:	.714		
Score by Perio	ods:		40	40		8		At	tendaı	ıce: 8	3,293

Penn State

(18) IOWA 76, MINNESOTA 72 (3 OT) January 18, 2006, Carver-Hawkeye Arena, Iowa City, IA

Iowa outlasted Minnesota 76-72 in three overtimes to win its 12th straight home game and improve to 3-1 in Big Ten play. The Hawkeyes controlled most of the first half, leading 30-20 with three minutes left in the period. Minnesota used a 16-2 scoring run from late in the first half to early in the second, taking a 36-32 advantage with 17 minutes to play. The game was tied seven times in the second half, the last at 58-58 with 1:34 remaining on two free throws by Erek Hansen. Minnesota had a shot to win at the end of regulation and at the end of the first extra session. Greg Brunner made one of two free throws with 35 seconds remaining to tie the score in the first overtime. The Gophers led by four points in the second overtime before Mike Henderson scored from the paint and Hansen added two free throws with 51 seconds to play. Minnesota missed two free throws and Iowa had a turnover in the final 20 seconds.

Iowa took a four point advantage in the third overtime on a basket and two free throws by Adam Haluska with three minutes to play. Following a Minnesota free throw, Henderson and Jeff Horner each made two free shots to give Iowa some breathing room and the Gophers were never closer than four points in the final 40 seconds.

Brunner led Iowa with 17 points and a Carver-Hawkeye Arena record 23 rebounds. Hansen had a career-high 20 points to go with six rebounds and five blocks. Haluska added 12 points and Horner 10 points and 10 assists.

MINNESOT	A 72										
Name	FG	3-PT	FT	RB	PF	TP	A	TO	BK	S	MN
Grier	5-17	2-4	3-4	10	3	15	3	5	0	2	52
Stamper	0-3	0-0	0-0	5	5	0	1	2	0	0	14
Tollackson	4-7	0-0	0-0	4	2	8	1	2	1	0	22
Hargrove	5-14	1-2	5-11	6	2	16	2	1	0	1	47
Boone	5-13	4-11	0-0	1	2	14	2	2	1	3	47
Coleman	2-9	0-1	0-0	8	3	4	1	4	0	0	40
Tucker	1-4	0-1	2-2	2	3	4	0	2	0	1	14
Williams	4-7	0-0	3-7	10	4	11	0	1	2	1	33
Abu-Shamala	0-0	0-0	0-0	1	0	0	1	0	0	0	6
Team				4							
Totals	26-74	7-19	13-24	51	24	72	11	19	4	8	275
	FG%:	.351	FT%	:	.368		3PT	%:	.542		
IOWA 7	6										
Name	\mathbf{FG}	3-PT	FT	RB	PF	TP	A	TO	BK	S	MN
Brunner	6-17	0-4	5-9	23	2	17	2	5	1	1	50
Hansen	7-12	0-0	6-6	6	4	20	0	1	5	1	38
Haluska	5-12	0-5	2-2	4	3	12	2	3	0	1	51
Horner	3-13	1-8	3-6	5	3	10	10	2	0	0	51
Henderson	2-5	0-1	5-6	7	1	9	2	2	0	1	50
Thompson	2-4	0-0	0-0	1	0	4	1	2	0	2	10
Freeman	1-3	0-2	0-0	1	1	2	0	1	0	1	11
Thomas	1-4	0-0	0-0	3	2	2.	0	0	0	0	14
	1-4	0-0	0-0		_	_	0	0			
Team				3	_	_					
Team Totals	27-70	1-20	21-29	3 53	16	76	17	16	6	7	275
				3 53	_	76		16		7	275
Totals	27-70 FG%:	1-20	21-29	3 53	16	76	17	16	6 .724		
Totals Score by Perio	27-70 FG%:	1-20 .386	21-29 3PT%	3 53 6:	16 .05		17 FT%	16 6:	6		
Totals	27-70 FG%:	1-20	21-29 3PT%	3 53 6:	16		17	16	6 .724		



2005-06 Iowa Game Summaries

(19) MICHIGAN STATE 85, IOWA 55 January 21, 2006, Breslin Center, East Lansing, MI

Michigan State shot 50% from the field for the game, including 60.7% in the second half, in handing Iowa an 85-55 defeat in East Lansing. Despite early foul problems, Iowa stayed close and trailed by a 37-28 margin at intermission. Greg Brunner had 11 points and eight rebounds in the opening half and Adam Haluska added 10 points to keep Iowa within striking distance. Starting center Erek Hansen and reserve center Doug Thomas each collected two quick fouls, with Hansen playing three minutes and Thomas five in the first half.

MSU opened the second period with a 10-2 run and shot 75% from the field in the first 10 minutes of the half, never giving the Hawkeyes a chance to get back in the game. The Spartans made 9-19 (47.4%) of their three-point attempts and added 16-18 (88.9%) free throws while collecting 26 assists on their 30 field goals.

Iowa shot 33.9% from the field and won the rebounding battle (39-36), but shot just 58.3% from the foul line and had 18 turnovers, 13 in the second half.

Haluska led with Iowa with 19 points, while Brunner added 17 points and 11 rebounds. Jeff Horner added five assists and Seth Gorney collected a career-best six rebounds.

IOWA 5:	5										
Name	FG	3-PT	FT	RB	PF	TP	A	TO	BK	S	MN
Haluska	7-15	3-8	2-2	3	0	19	2	3	0	0	32
Horner	2-7	2-6	0-0	4	2	6	5	3	0	0	27
Hansen	0-2	0-0	0-0	2	3	0	0	1	2	1	8
Henderson	1-4	0-0	0-1	3	1	2	1	1	0	0	19
Brunner	6-13	0-1	5-7	11	3	17	2	3	1	2	30
Thompson	0-6	0-1	0-2	2	0	0	4	1	1	0	19
Freeman	1-4	1-2	0-0	2	4	3	1	3	0	1	21
Wieck	0-1	0-1	0-0	0	0	0	0	0	0	0	3
Wessels	0-0	0-0	0-0	0	0	0	0	0	0	0	1
Thomas	3-5	0-0	0-0	1	3	6	0	1	0	0	12
Reed	0-1	0-0	0-0	1	0	0	1	0	0	0	17
Gorney	1-4	0-0	0-0	6	2	2	1	2	0	0	11
Team				4							
Totals	21-62	6-19	7-12	39	18	55	17	18	4	4	200
	FG%:	.339	FT%:	:	.316		3PT	%:	.583		
MICHIGAN											
Name	FG	3-PT	FT	RB	PF	TP	A	TO	BK	S	MN
Brown	7-12	1-4	2-2	2	3	17	6	2	0	2	31
Neitzel	4-8	1-2	2-2	2	0	11	6	1	0	0	27
Ager	8-15	5-8	4-6	2	3	25	3	1	0	2	31
Trannon	0-1	0-0	0-0	3	3	0	4	0	0	1	13
Davis	6-10	1-1	6-6	12	3	19	3	2	1	1	26
Ibok	0-0	0-0	0-0	0	0	0	0	1	0	1	5
Darnton	0-0	0-0	0-0	0	0	0	0	0	0	0	1
Tibaldi	0-0	0-0	0-0	0	0	0	0	0	0	0	1
Walton	2-2	1-1	2-2	2	1	7	3	0	0	1	20
Aerts	0-0	0-0	0-0	0	0	0	0	0	0	0	1
Suton	1-4	0-1	0-0	2	2	2	1	1	1	1	14
Ducre	0-0	0-0	0-0	0	0	0	0	1	0	0	2
Hamo	0-1	0-0	0-0	2	0	0	0	0	0	0	3
Joseph	0-3	0-2	0-0	1	0	0	0	0	0	1	5
Gray	2-4	0-0	0-0	5	2	4	0	1	2	1	13
Hannon	0-0	0-0	0-0	1	0	0	0	0	0	0	1
Rowley	0-0	0-0	0-0	1	1	0	0	0	0	0	6
Team				1							
Totals	30-60	9-19	16-18	36	18	85	26	10	4	11	200
	FG%:	.500	3PT%	o:	.474		FT%	o:	.889		

Score by Periods: Iowa Michigan State Attendance: 14,759

(20) IOWA 73, INDIANA 60 January 24, 2006, Carver-Hawkeye Arena, Iowa City, IA

Iowa featured one of its most balanced attacks of the season in taking a 73-60 home win over 11th-ranked Indiana. The Hawkeyes never trailed and led by as many as 10 points in the first half before holding just a 30-27 margin at the break. Iowa started fast in the second half, using a 14-3 scoring run in the first five minutes to increase the advantage to 44-30. The Hawkeyes would lead by as many as 16 points before Indiana's three-point shooting kicked in. Indiana cut the margin to seven points in the final two minutes, but could get no closer.

Iowa shot 68.8% from the field in the second half, its best shooting half of the season, and also made 18-25 (72%) in the final 20 minutes. Those points were needed, as Indiana hit 9-20 three-pointers in the second half and 13-31 (41.9%) for the game.

Overall, Iowa shot 51.1% from the field, compared to 36.7% for the visitors. Iowa won the rebounding battle (36-30) and collected eight blocked shots.

Adam Haluska led Iowa's attack with 20 points and 10 rebounds, collecting the first double-double of his Hawkeye career. Greg Brunner added 17 points and eight rebounds, Jeff Horner had 13 points and eight assists, Erek Hansen added 11 points and six blocked shots and Mike Henderson had nine points, five rebounds and three steals.

INDIANA -	- 60										
Name	FG	3-PT	FT	RB	PF	TP	A	TO	BK	\mathbf{S}	MN
Killingsworth	5-14	0-1	0-4	6	2	10	1	4	0	0	25
Calloway	2-8	2-4	0-0	2	2	6	3	3	0	3	26
Ratliff	1-2	0-0	0-0	4	5	2	0	0	0	2	9
Vaden	8-15	8-12	2-2	3	2	26	1	5	0	2	38
Monroe	1-5	0-4	0-0	3	3	2	3	1	0	0	30
Wilmont	2-9	2-6	1-2	5	4	7	0	0	0	3	31
Suhr	1-2	1-2	0-0	2	5	3	3	0	0	1	21
Allen	1-4	0-2	0-0	1	1	2	0	1	0	0	9
Kline	1-1	0-0	0-0	1	2	2	0	0	2	0	11
Team				3				1			
Totals	22-60	13-31	3-8	30	26	60	11	15	2	11	200
	FG%:	.367	FT%	:	.419		3PT	%:	.375		
10114 5											
IOWA 7.	-	2 P/F	***	D D		ann.		TI O	D. 7.7		
Name	FG	3-PT	FT	RB	PF	TP	A	TO	BK	S	MN
Brunner	8-11	1-1	0-1	8	2	17	2	3	0	2	38
Hansen	4-5	0-0	3-4	3	3	11	0	2	6	_	26
Haluska	5-9	1-4	9-9	9	1	20	1	2	0	0	38
Horner	2-10	2-9	7-9	3	2	13	8	3	0	0	38
Henderson	3-5	0-0	3-5	5	1	9	2	2	1	3	33
Thompson	0-0	0-0	0-0	2	1	0	0	0	0	0	4
Freeman	0-3	0-1	0-0	0	0	0	0	2	0	0	7
Thomas	1-2	0-0	1-2	3	1	3	1	1	1	2	12
Reed	0-0	0-0	0-0	0	0	0	0	1	0	0	4
Team	22.45		22.20	2				1			200
Totals	23-45	4-15	23-30	35	11	73	14	17	8	9	200
	FG%:	.511	3PT%	o :	.267		FT%	o:	.767		
a											
Score by Period	1S:		27	~	,	_	0	Atte	endan	e: 11	1,825
Indiana			27	33		6	-				
Iowa			30	43	3	7	3				



2005-06 Iowa Game Summaries

(21) IOWA 67, OHIO STATE 62 January 28, 2006, Carver-Hawkeye Arena, Iowa City, IA

Iowa held Ohio State to a single free throw over the final 6:34 and went on to take a 67-62 win over the Buckeyes in Iowa City in the only meeting of the season between the two teams.

Iowa trailed 61-58 after Ohio State connected on a three-pointer with 6:34 remaining. Greg Brunner scored on a lay-up with six minutes remaining to move Iowa within a point and Erek Hansen gave Iowa a 62-61 advantage with two free throws at the 5:32 mark. Both teams converted one of two free throws to leave Iowa's margin at 63-62 with 33 seconds remaining. Two free throws by Adam Haluska gave Iowa a 65-62 margin with 24 seconds to play before OSU turned the ball over on its next possession. Jeff Horner's two free throws with 16 seconds remaining sealed the Iowa victory.

Iowa shot 42.4% from the field, including 51.5% in the opening half. The Hawkeyes led by as many as nine points in the opening half before holding a 40-36 margin at the break. OSU led by as many as four points midway though the second half before Iowa rallied. Iowa held OSU to 35.1% shooting from the field. Both teams shot over 80% from the free throw line and both were guilty of less than 10 turnovers.

Haluska led Iowa with 18 points, with 16 of those coming in the first half, and Brunner scored 17 points for the fourth straight game. Brunner led Iowa with nine rebounds and Haluska had seven. Reserve Doug Thomas gave the Hawkeyes a big lift with 10 points, five rebounds and two steals, while Horner and Mike Henderson each added five assists.

OHIO STAT	FF 62										
Name	FG	3-PT	FT	RB	PF	TP	Α	то	BK	S	MN
Foster	3-11	2-7	0-0	5	3	8	6	2	0	3	35
Dials	6-14	0-0	4-4	8	2	16	0	1	1	0	36
Sullinger	2-6	1-1	3-4	5	4	8	0	0	1	0	22
Lewis	6-11	4-8	3-4	3	4	19	1	3	1	1	30
Butler	0-3	0-1	3-4	3	2	3	3	1	1	0	34
Harris	1-2	1-2	0-0	1	0	3	0	0	0	0	8
Mayes	0-4	0-2	0-0	3	1	0	0	1	0	2	13
Sylvester	2-6	1-3	0-0	2	4	5	1	0	1	0	18
Terwilliger	0-0	0-0	0-0	0	0	0	0	0	0	0	4
Team				0							
Totals	20-57	9-24	13-16	30	20	62	11	8	5	6	200
	FG%:	.351	FT%	:	.375		3PT	%:	.813		
IOWA 6'	7										
Name	, FG	3-РТ	FT	RB	PF	TP	Α	то	ВK	S	MN
Brunner	6-15	0-1	5-6	9	3	17	3	1	1	0	32
Hansen	3-4	0-0	2-2	2	2	8	0	0	0	0	14
Haluska	6-13	2-5	4-5	7	0	18	2	3	0	0	37
Horner	0-8	0-5	2-2	6	0	2	5	2	0	0	37
Henderson	4-7	0-0	0-0	5	1	8	5	2	0	0	31
Thompson	1-3	1-2	0-0	2	1	3	0	1	1	1	14
Wieck	0-0	0-0	1-2	1	0	1	0	0	0	0	6
Thomas	5-8	0-0	0-0	5	2	10	0	0	0	2	24
Reed	0-0	0-0	0-0	0	1	0	1	0	0	0	2
Gorney	0-1	0-0	0-0	1	1	0	0	0	0	0	3
Team				5							
Totals	25-59	3-13	14-17	43	11	67	16	9	2	3	200
	FG%:	.424	3PT%	6 :	.231		FT%	6 :	.824		
Carra has Danie	a							A 44.		14	500
Score by Perio Ohio State	us:		36	2	6	6	2	Atte	endanc	e: 1:	5,500

Iowa

(22) IOWA 77, PURDUE 68 February 1, 2006, Mackey Arena, West Lafayette, IN

Iowa rallied from a 33-25 halftime deficit to defeat Purdue at West Lafayette. The Hawkeyes trailed the entire opening half and were down by as many as 11 points before Jeff Horner converted a three-point play in the final seconds of the half to cut the deficit to eight. Iowa shot just 34% from the field in the first half, compared to 50% for the Boilermakers, and Iowa had 10 turnovers at the break.

The Hawkeyes found their shooting touch at halftime and responded by scoring a season-high 52 points in the second half. Iowa shot 64% from the field in the final 20 minutes, including 72.7% (8-11) from three-point range. The Hawkeyes were guilty of just one turnover in the second half.

Trailing 46-39 with 15:52 to play, Iowa used an 11-0 scoring run over a five minute period to take a 50-46 advantage. Mike Henderson keyed the rally, hitting a three-pointer and a lay-up while collecting two steals. Once the Hawkeyes led at 47-46, they never trailed again. Iowa led by as many as nine points, but didn't seal the win until Horner gave his team a 72-66 lead on a three-pointer with 1:29 to play.

Horner scored a career-high 32 points, hitting 7-10 treys while becoming Iowa's career leader in that category. Henderson matched his career-high with 17 points and Henderson and Horner each collected three of Iowa's 12 steals. Adam Haluska added 11 points and six rebounds and Greg Brunner had 10 points and seven rebounds.

IOWA 7	7										
Name	FG	3-PT	FT	RB	PF	TP	A	TO	BK	S	MN
Haluska	4-9	2-6	1-2	6	1	11	4	2	0	0	34
Brunner	1-6	0-1	8-10	7	3	10	0	2	0	2	32
Hansen	1-3	0-0	0-0	1	1	2	0	0	1	0	33
Horner	10-15	7-10	5-6	4	0	32	4	3	0	3	39
Henderson	7-10	1-2	2-4	3	2	17	2	3	0	3	32
Thomas	2-4	0-0	1-2	3	3	5	0	0	0	2	15
Thompson	0-3	0-0	0-0	1	2	0	1	1	1	1	9
Freeman	0-1	0-1	0-0	0	1	0	1	0	0	1	13
Wieck	0-0	0-0	0-0	0	0	0	0	0	0	0	2
Gorney	0-0	0-0	0-0	0	0	0	0	0	0	0	1
Team				1							
Totals	25-51	10-20	17-24	26	13	77	12	11	2	13	200
	FG%:	.490	FT%:		.500		3PT	%:	.708	3	
PURDUE -	- 68										
Name	FG	3-PT	FT	RB	PF	TP	Α	TO	BK	S	MN
Hartley	0-0	0-0	0-0	0	5	0	0	0	0	0	15
Dillon	4-8	0-2	1-1	5	0	9	3	1	0	0	38
Kiefer	7-11	2-5	1-1	6	0	17	2	2	1	3	33
Lutz	3-12	2-9	0-0	3	3	8	1	4	0	1	38
White	5-10	0-0	2-2	4	4	12	3	0	0	0	23
Ware	8-9	0-0	1-3	7	4	17	1	2	0	1	24
Green	1-4	0-1	0-0	1	1	2	1	4	0	0	18
Riddell	1-2	1-2	0-0	0	1	3	1	2	0	0	11
Team				2							
Totals	29-56	5-19	5-7	28	18	68	12	15	1	5	200
	FG%:	.518	3PT%	:	.263		FT%	6 :	.714	ļ	
Score by Perio								Atte	endan	ce: 10),514
Iowa	25	52	77								
Purdue	33	35	68								



2005-06 Iowa Game Summaries

(23) IOWA 94, MICHIGAN 66 February 4, 2006, Carver-Hawkeye Arena, Iowa City, IA

Iowa used its best shooting performance of the season to take a 94-66 home win over 20th-ranked Michigan. After a slow start that saw the Hawkeyes trail by as many as eight points in the first seven minutes, Iowa found its touch and never looked back. Two three-point baskets by Mike Henderson got Iowa back in the game and Greg Brunner's lay-up with three minutes left in the half gave Iowa a 30-29 advantage.

Iowa made 14 consecutive field goal attempts over a 14-minute span in the middle of the game. The Hawkeyes trailed 25-20 when the streak began and led 63-41 with 11:45 left in the game when the consecutive streak ended. Iowa, which also made eight straight three-point attempts, shot a season-best 65.3% from the field, including 68.4% from three-point range. Iowa made a season-best 13 three-point field goals and added 17-24 (70.8%) free throws.

After Michigan shot an even 50% in the first half the Iowa defense controlled the action in the second half. Michigan shot just 32% in the second half and 41.5% for the game. Iowa held a 34-27 rebounding advantage and the Hawkeyes had a season-high 27 assists.

Iowa featured a balanced attack as five Hawkeyes scored in double figures. Adam Haluska led the way with 18 points, hitting 5-6 field goals (4-5 treys) and 4-5 free throws. Brunner had 17 points for the fifth time in six games, Jeff Horner scored 14, Henderson 11 and Tony Freeman a career-best 10. Brunner led Iowa's rebounding efforts with nine, while Doug Thomas added six rebounds and Horner collected six assists.

MICHIGAN 66													
Name	FG	3-PT	FT	RB	PF	TP	\mathbf{A}	TO	$\mathbf{B}\mathbf{K}$	S	MN		
Coleman	1-11	1-6	0-2	5	3	3	3	3	0	3	32		
Brown	2-4	0-0	0-0	6	3	4	1	2	0	0	17		
Sims	4-6	0-0	4-7	6	2	12	1	4	0	1	27		
Horton	5-10	1-4	8-9	0	2	19	3	2	0	2	31		
Harris	4-10	3-7	2-6	3	3	13	3	0	0	2	32		
Grooms	1-3	1-2	0-0	2	1	3	3	4	0	1	16		
Shepherd	0-1	0-1	1-2	2	0	1	0	0	0	0	5		
Harrell	0-0	0-0	0-0	0	2	0	0	0	0	0	7		
Petway	3-4	0-0	1-2	2	2	7	1	1	2	0	21		
Hunter	2-4	0-2	0-0	0	3	4	0	0	0	0	12		
Team				1									
Totals	22-53	6-22	16-28	27	21	66	15	16	2	9	200		
	FG%:	.415	FT%:		.273		3PT	%:	.571				
IOWA 9	4												
Name	4 FG	3-РТ	FT	RB	PF	TP	Α	то	BK	S	MN		
Brunner	5-7	0-0	7-9	9	4	17	A. 3	3	DK	2	27		
Hansen	3-7	0-0	2-3	4	3	8	0	1	1	0	22		
Haluska	5-5 5-6	4-5	4-5	2	2	18	5	3	0	1	33		
Horner	5-10	2-5	2-3	4	1	14	6	5 5	0	1	35		
Henderson	3-10 4-6	3-3	0-2	2	3	11	4	2	0	1	29		
Thompson	3-4	1-1	0-2	3	2	7	1	0	1	0	13		
Freeman	3-4	2-3	2-2	2	1	10	4	3	0	2	16		
Wieck	0-1	0-1	0-0	1	0	0	1	0	0	0	3		
Wessels	0-0	0-0	0-0	0	1	0	2	0	0	0	2		
Thomas	2-4	0-0	0-0	6	4	4	1	1	0	0	14		
Reed	1-1	1-1	0-0	0	0	3	0	0	0	0	3		
Gorney	1-1	0-0	0-0	0	1	2	0	0	0	0	3		
Team	1-1	0-0	0-0	1	1	-	U	J	U	U	5		
Totals	32-49	13-19	17-24	34	22	94	27	18	2	7	200		
	FG%:	.653	3PT%	:	.684		FT%	o:	.708				

Attendance: 15,500

Score by Periods:

Michigan

(24) NORTHWESTERN 51, IOWA 48 February 8, 2006, Welsh-Ryan Arena, Evanston, IL

Northwestern used a 17-6 scoring advantage over the final minutes in taking a 51-48 win over Iowa in Evanston, snapping Iowa's four-game win streak.

The Hawkeyes led by six points (42-34) with 6:26 to play before the Wildcats used some hot shooting down the stretch to earn the win. Northwestern, which had just two field goals in the first eight minutes of the second half, shot 62.5% (10-16) over the final 20 minutes, including 85.7% (6-7) from three-point range.

Greg Brunner's free throw gave Iowa a 48-46 advantage with 50 seconds remaining before Vedran Vukusic converted a three-point play with 29 seconds left to give the Wildcats their first lead since the six minute mark of the first half. Iowa's Adam Haluska missed a baseline jumper in the closing seconds before the Wildcats added a pair of free throws with six seconds left for the final margin.

Iowa shot just 35.1% from the field and was guilty of 17 turnovers. The Hawkeyes held a 31-25 rebounding advantage.

Brunner led Iowa with 13 points and 11 rebounds, collecting his 10th double-double of the season. Brunner raised his career rebounding total to 920 to become Iowa's all-time rebounding leader. Jeff Horner added 10 points and five assists.

IOWA 48	8										
Name	FG	3-PT	FT	RB	PF	TP	A	TO	\mathbf{BK}	S	MN
Brunner	2-11	0-1	9-10	11	2	13	2	3	1	0	34
Hansen	2-2	0-0	2-5	2	4	6	0	0	0	0	19
Haluska	3-9	1-2	2-2	4	2	9	1	4	0	3	35
Horner	2-6	2-3	4-7	3	4	10	5	2	0	1	40
Henderson	3-7	0-0	0-0	1	1	6	0	3	0	1	31
Freeman	1-1	0-0	2-3	2	1	4	1	3	0	0	14
Thomas	0-0	0-0	0-0	4	1	0	0	1	1	0	17
Thompson	0-1	0-0	0-0	1	0	0	1	1	0	0	10
Team				3							
Totals	13-37	3-6	19-27	31	15	48	10	17	2	5	200
	FG%:	.351	FT%	:	.500		3PT	%:	.704		
NORTHWE	STERN	51									
Name	FG	3-PT	FT	RB	PF	TP	A	TO	$\mathbf{B}\mathbf{K}$	S	MN
Vukusic	9-16	5-9	3-3	8	3	26	3	3	3	2	40
Cote	1-3	1-2	1-2	1	4	4	0	1	0	4	18
Hachad	1-2	0-0	2-4	4	4	4	3	5	1	0	30
Doyle	3-6	0-1	2-2	2	4	8	2	2	0	0	36
Moore	1-4	1-4	0-0	2	2	3	3	3	0	1	26
Seacat	1-1	1-1	0-1	0	1	3	0	0	0	0	5
Williams	0-2	0-0	0-0	1	0	0	1	0	0	1	6
Jenkins	1-3	1-2	0-0	2	3	3	1	1	0	1	27
Scott	0-2	0-1	0-0	2	2	0	0	2	2	0	12
Team				3							
Totals	17-39	9-20	8-12	25	23	51	13	17	6	9	200
	FG%:	.436	3PT%	6 :	.450		FT%	ó:	.667		
Coone by Dowie	da.							A 4	tondon		761
Score by Perio	us.		22	26	:	4	0	Αι	tendan	ice: 3	5,704
Northwestern			18	33		5					
normwestern			10	33	,	3	1				



2005-06 Iowa Game Summaries

(25) IOWA 70, INDIANA 67 February 11, 2006, Assembly Hall, Bloomington, IN

Iowa led from start to finish and made just enough free throws down the stretch in taking a 70-67 win at Indiana. The Hawkeyes started fast, leading 15-7 in the first five minutes. The Hawkeyes got a three-point basket from Greg Brunner in the final seconds of the period to hold a 38-30 margin at halftime. Iowa shot 48.3% from the field, 54.5% from three-point range and 80% from the free throw line in the opening 20 minutes.

Iowa increased its advantage in the early stages of the second half and held its biggest advantage, 57-41, with 8:21 remaining after a driving lay-up by Mike Henderson. The Hoosiers stayed in the game and made a run at the end, thanks to Iowa's failure to put the game away from the free throw line.

Iowa led by nine, 62-53, with 1:54 to play. From there the Hawkeyes made just eight of their final 14 free throw attempts. Iowa led 67-65 with 11 seconds to play before Adam Haluska hit two free shots for a four point lead. After an Indiana basket Haluska hit one of two free throws for a 70-67 advantage with five seconds to play. The Hoosiers missed a hurried three-point attempt in the final seconds and Iowa had its second straight win at Assembly Hall.

Iowa ended the game shooting 45.3% from the field, compared to 41.1% for Indiana. The rebounding was even at 35 and the Hawkeyes collected nine steals and eight blocked shots.

Brunner led Iowa's balanced attack with 19 points and eight rebounds. Jeff Horner added 17 points, Haluska 13 and Henderson 10. Haluska added seven rebounds, Brunner collected a careerbest five steals and Erek Hansen added six rebounds and five blocked shots.

IOWA 70)										
Name	FG	3-РТ	FT	RB	PF	TP	Α	TO	ВK	S	MN
Brunner	8-12	1-2	2-4	8	1	19	1	2	1	5	33
Hansen	0-2	0-0	2-2	6	5	2	1	2	5	1	16
Haluska	4-12	1-6	4-6	7	2	13	1	3	0	0	34
Horner	5-11	3-7	4-9	3	1	17	3	5	0	1	37
Henderson	3-7	1-1	3-5	3	2	10	3	1	0	0	36
Thompson	0-1	0-0	0-0	2	1	0	0	0	1	0	11
Freeman	2-3	1-1	0-0	0	3	5	0	2	0	2	13
Thomas	2-5	0-0	0-0	4	3	4	1	1	1	0	18
Gorney	0-0	0-0	0-0	0	0	0	0	0	0	0	2
Team				2	1						
Totals	24-53	7-17	15-26	35	19	70	10	16	8	9	200
	FG%:	.453	FT%	:	.412		3PT	%:	.577	'	
INDIANA -	- 67										
Name	FG	3-РТ	FT	RB	PF	TP	Α	то	ВK	S	MN
Killingsworth	10-21	0-0	1-4	17	4	21	4	4	0	2	34
Vaden	3-7	2-5	1-2	4	5	9	2	5	1	1	30
Wilmont	0-5	0-2	0-0	6	2	0	1	3	0	0	24
Strickland	4-9	2-5	8-8	0	4	18	0	0	0	2	38
Calloway	3-5	2-3	2-4	2	2	10	4	3	0	3	23
Suhr	2-2	2-2	0-0	0	2	6	0	0	0	1	13
Ratliff	0-2	0-2	0-0	1	2	0	0	0	2	0	15
Allen	1-3	1-3	0-0	3	2	3	2	1	0	1	17
Kline	0-0	0-0	0-0	0	1	0	0	0	0	0	1
	0.1	0-0	0-0	0	1	0	0	0	0	0	5
Monroe	0-1	0-0	0-0								
Monroe Team	0-1	0-0	0-0	2				1			
	23-56	9-22	12-18	2 35	25	67	13	1 17	3	10	200
Team	-			35	25 .409	67	13 FT%	17	3 .667		200
Team	23-56	9-22	12-18	35		67		17	-		200

Score by Periods: Iowa Indiana (26) IOWA 66, MICHIGAN STATE 54 February 14, 2006, Carver-Hawkeye Arena, Iowa City, IA

Iowa rallied from a seven point deficit in the early stages of the game and went on to defeat Michigan State 66-54 in Iowa City. The Hawkeyes trailed 15-7 as MSU hit its first five shots from the field. Iowa rallied to lead by seven (28-21) later in the first half before maintaining a 30-26 margin at the midway point.

Trailing 37-35 in the second half, Iowa used an 8-0 scoring run to take the lead for good. Erek Hansen and Greg Brunner each scored four points in that stretch. Jeff Horner then hit three of his four three-pointers over a three minute stretch as Iowa improved its lead to 58-47 with eight minutes to play. Michigan State closed within eight points (58-50) with five minutes left before Iowa expanded the margin to as many as 15 in the final minutes.

Both teams had 11 turnovers at halftime, but the Hawkeyes had just three turnovers in the second half. Iowa went over 14 minutes without a turnover and its final turnover came in the closing seconds. MSU was guilty of seven second half miscues.

Iowa shot 47.1% from the field, including 53.8% in the second half, while Michigan State shot 41.2% for the game. Both teams collected 33 rebounds and Iowa held a 13-9 scoring advantage from the free throw line.

Horner, who became Iowa's career assist leader in the game, and Brunner each had 15 points to lead Iowa, while Hansen added 13 and Haluska scored 11. Brunner had 10 rebounds, Mike Henderson had six and Hansen and Haluska five each. Horner added six assists and three steals and Hansen had three blocked shots.

MICHIGAN STATE 54													
			****	D D		TTD.		TI O	D. 7.7				
Name	FG	3-PT	FT	RB	PF	TP	A	TO	BK	S	MN		
Trannon	2-3	0-0	0-0	3	4	4	1	0	0	1	24		
Davis	6-9	0-0	5-6	11	4	17	1	6	0	2	31		
Brown	6-16	0-5	0-0	8	4	12	2	3	0	0	37		
Neitzel	4-10	1-5	2-2	0	3	11	3	2	0	0	34		
Ager	3-11	2-7	1-2	5	3	9	1	5	0	0	38		
Walton	0-0	0-0	0-0	0	0	0	1	1	0	3	14		
Suton	0-0	0-0	0-0	0	0	0	0	0	0	0	3		
Joseph	0-0	0-0	0-0	0	0	0	0	0	0	0	0 +		
Gray	0-1	0-0	1-4	2	1	1	0	0	0	0	8		
Rowley	0-1	0-0	0-0	2	2	0	0	0	0	2	10		
Team				2				1					
Totals	21-51	3-17	9-14	33	21	54	8	18	0	8	200		
	FG%:	.412	FT%:		.176		3PT	%:	.643	3			
IOWA 6	66												
Name	FG	3-PT	FT	RB	PF	TP	Α	TO	BK	S	MN		
Brunner	6-14	1-3	2-3	10	2	15	3	3	0	1	34		
Hansen	5-9	0-0	3-4	5	2	13	1	1	3	2	20		
Haluska	3-6	0-3	5-7	5	2	11	3	0	0	2	36		
Horner	5-9	4-6	1-3	1	2	15	6	3	0	3	38		
Henderson	2-5	0-0	0-1	6	1	4	0	3	0	0	32		
Thompson	0-1	0-0	0-0	1	1	0	1	1	0	1	6		
Freeman	1-2	0-1	0-0	1	3	2	2	1	0	1	14		
Thomas	2-5	0-0	2-2	2	1	6	0	2	0	2	20		
Team	2-3	0-0	2-2	2	1	0	O	1	U		20		
Totals	24-51	5-13	13-20	33	14	66	16	14	3	11	200		
iotais	FG%:	.471	3PT%		.385	UU	FT%		.650		200		
	FG70:	.4/1	3F 1 70		.305		F1 7	0.	.050	'			
Score by Perio	ods:							Atte	endan	ce: 15	5.500		
Michigan State			26	28	3	5	4				,		
Iowa			30	30	5	6	6						



2005-06 Iowa Game Summaries

(27) MINNESOTA 74, IOWA 61 February 18, 2006, Williams Arena, Minneapolis, MN

Minnesota shot 51% from the field and held an advantage in nearly all statistical categories as the Gophers took a 74-61 win over Iowa, earning a season split. Minnesota used its inside scoring strength to take a 38-29 advantage at halftime, scoring the most point allowed by Iowa in the first half this season. The Hawkeyes trailed 28-27 with 3:16 left in the half before the Gophers used a 10-2 run to end the period. Minnesota shot 60.7% from the field in the first half, compared to 40.9% for Iowa.

The Gophers led by nine points with 12:47 remaining when Iowa used a 10-0 scoring run to take the lead. Three free throws by Adam Haluska gave Iowa a 51-50 advantage with 10 minutes to play. Minnesota led by three points with 3:13 remaining when free throw shooting took over the game. Iowa missed the front end of consecutive one and one opportunities as Minnesota built a seven point advantage. The Gophers then connected on 11-13 free throws in the final two minutes to keep a comfortable margin.

Along with shooting 51%, Minnesota held a 36-25 rebounding advantage and was guilty of just 10 turnovers. Iowa shot 41.3% from the field and 75% from the foul line, despite missing three of four free throws in the final four minutes.

Greg Brunner led Iowa with 17 points and seven rebounds, while Jeff Horner added 13 points and five assists. Mike Henderson scored eight points and led the Hawkeyes with three steals.

IOWA 6	1										
Name	FG	3-PT	FT	RB	PF	TP	A	TO	BK	S	MN
Brunner	5-10	1-2	6-7	7	4	17	2	2	1	0	36
Hansen	1-1	0-0	1-3	1	3	3	0	0	0	0	15
Haluska	1-6	0-2	7-7	1	4	9	1	2	2	1	34
Henderson	4-5	0-0	0-1	5	4	8	2	3	0	3	33
Horner	4-12	3-9	2-4	1	1	13	5	5	0	0	37
Thomas	1-4	0-0	2-2	3	0	4	1	0	0	1	17
Thompson	0-2	0-0	0-0	0	2	0	0	0	1	0	7
Freeman	1-4	1-2	0-0	0	0	3	3	0	0	0	15
Gorney	2-2	0-0	0-0	1	1	4	0	1	0	0	5
Wieck	0-0	0-0	0-0	0	0	0	0	0	0	0	1
Team				6							
Totals	19-46	5-15	18-24	25	19	61	14	13	4	5	200
	FG%:	.413	FT%	:	.333		3PT	%:	.750		
MINNESOT						_				_	
Name	FG	3-PT	FT	RB	PF	TP	A	TO	BK	S	MN
Stamper	4-6	0-0	0-0	6	5	8	0	2	0	1	17
Puchtel	5-6	0-0	0-0	8	2	10	3	0	2	1	33
Grier	4-10	0-1	10-10	6	1	18	3	1	0	1	37
Abu-Shamala	2-9	2-6	5-6	4	0	11	1	1	0	2	27
Boone	4-9	2-6	2-3	1	2	12	7	4	0	1	38
Coleman	0-0	0-0	0-0	2	1	0	0	1	1	0	10
Tollackson	5-8	0-0	0-2	1	3	10	2	0	0	0	18
Hargrove	2-3	0-0	1-2	4	1	5	2	1	0	0	14
Tucker	0-0	0-0	0-0	0	0	0	1	0	0	0	4
Saunders	0-0	0-0	0-0	0	0	0	0	0	0	0	1
Williams	0-0	0-0	0-0	0	0	0	0	0	0	0	1
Team	26.51	4.12	10.22	4	1.5		10	10		,	200
Totals	26-51	4-13	18-23	36	15	74	19	10	3	6	200
	FG%:	.510	3PT%	o:	.308		FT%	o:	.783		
Score by Perio	ds:							Atte	endanc	e: 1	4,308
Iowa			29	32	2	6	1				
Minnesota			38	36	5	7	4				

Big Ten Standings, Schedule and Results

	В	ig Ten Games				All Gar	nes	Saturday, February 11	
7	W	L	PC	Т	\mathbf{W}	L	PCT	Michigan State at Minnesota	MINN, 69-55
Iowa	9	4	.69		20	7	.741	Michigan at Purdue	PUR, 84-70
Ohio State	8	4	.66		19	4	.826	Wisconsin at Penn State	WISC, 82-62
			.66		18	7	.720	Iowa at Indiana	IA, 70-67
Wisconsin	8	4						IPFW at Northwestern	NW, 83-49
Illinois	8	5	.61		22	5	.815		
Michigan State	7	5	.58		19	7	.731	Sunday, February 12	0.011 40 50
Michigan	8	6	.57		18	7	.720	Illinois at Ohio State	OSU, 69-53
Indiana	5	7	.41	7	13	10	.565	_ , _ , _ , _ , _ , _ , _ , _ , _ , _ ,	
Penn State	5	8	.38	34	13	11	.542	Tuesday, February 14	TA 66.54
Minnesota	4	8	.33	33	13	10	.565	Michigan State at Iowa	IA, 66-54
Northwestern	4	8	.33		12	12	.500	Wadaaadaa Esharaara 15	
Purdue	3	10	.23		9	15	.375	Wednesday, February 15 Northwestern at Illinois	ILL, 63-47
Turduc	5	10	.2.	,1	,	13	.515	Ohio State at Wisconsin	WISC, 78-73
m 1 1 2				G 4 1		14		Minnesota at Michigan	MICH, 72-50
Tuesday, January 3		DID 70.63	- 1		January 2		OGII 75 (4	Indiana at Penn State	PSU, 71-68
Michigan at Indiana		IND, 70-63	- 1		e at Penn St	ate	OSU, 75-64	indiana at i cini State	130, 71-00
117. 11			- 1	Purdue at			IND, 62-49	Saturday, February 18	
Wednesday, January 4		NW 66 50	- 1		Northweste		ILL, 58-47	Penn State at Purdue	PSU, 69-61
Purdue at Northwesterr	1	NW, 66-53	- 1		ichigan Sta		MSU, 85-55	Northwestern at Ohio State	OSU, 61-52
7D1 1 T 7			- 1		at Minneso		MICH, 71-55	Iowa at Minnesota	MINN, 74-61
Thursday, January 5		WHO 66 50	- 1	N. Dakota	State at W	isconsin	NDSU, 62-55	Michigan at Michigan State	MSU, 90-71
Iowa at Wisconsin		WIS, 66-52			т о			Wilchigan at Wilchigan State	MISO, 90-71
Michigan State at Illinoi		ILL, 60-50			January 24	,	T. 70 (0	Sunday, February 19	
Penn State at Ohio State	e	OSU, 104-69	- 1	Indiana at	Iowa		IA, 73-60	Indiana at Illinois	ILL, 70-58
G . 1 T . 5			- 1	*** 1 1	-	25		indiana at filliois	ILL, 70-36
Saturday, January 7		T. (2.40	- 1		ay, January	725	H. I. 55 50	Tuesday, February 21	
Illinois at Iowa		IA, 63-48			at Illinois		ILL, 77-53	Illinois at Michigan	MICH, 72-64
Northwestern at Minne	esota	NW, 57-49			at Wiscon		WISC, 72-43	inniois at whengan	МПСП, 72-04
Purdue at Michigan		MICH, 68-65			tern at Purd		NW, 78-76	Wadnasday Fahmany 22	
Ohio State at Indiana		IND, 81-79	- 1	Michigan	State at Mic	chigan	MICH, 72-67	Wednesday, February 22 Penn State at Indiana	
			- 1	~ .				Purdue at Minnesota	
Sunday, January 8		WHG 02 62	- 1		January 2		1 fg11 60 60		
Michigan State at Wisco	onsın	WIS, 82-63	- 1		at Michiga		MSU, 69-60	Ohio State at Michigan State	
m 1 7 10			- 1		at Michiga	n	MICH, 85-76	Thursday, February 23	
Tuesday, January 10		WWG 64 60	- 1	Purdue at			ILL, 76-58	Wisconsin at Northwestern	
Wisconsin at Minnesota	a	WIS, 64-62	- 1	Ohio State	e at Iowa		IA, 67-62	wisconsin at Northwestern	
TT 1 1 T			- 1	a				Saturday, February 25	
Wednesday, January 1		DOI: 67.61	- 1		January 29		MDD1 (1.40	Michigan at Ohio State	
Penn State at Northwes		PSU, 65-61		Indiana at	Minnesota		MINN, 61-42	Northwestern at Penn State	
Indiana at Michigan Stat	te	MSU, 87-73		M 1	T 20			Iowa at Illinois	
Ohio State at Purdue		OSU, 80-64	- 1	Monday,		G	0011 05 50	lowa at lilliois	
C 4 1 T 14			- 1	Florida A	&M at Ohio	State	OSU, 95-53	Sunday, February 26	
Saturday, January 14		WHO 60 50	- 1	T1	T	1		Minnesota at Wisconsin	
Northwestern at Wiscon	nsın	WIS, 68-52			January 31		H.I. 66 51	Michigan State at Indiana	
Iowa at Penn State		IA, 80-76		Illinois at	Wisconsin		ILL, 66-51	Wilcingan State at Indiana	
Michigan at Illinois		ILL, 79-74		Wadaaad	Esh	1		Tuesday, February 28	
Minnesota at Purdue		PUR, 72-55	- 1	Vieunesus	ay, Februa i tern at India	ry 1	INID 70 (2	Illinois at Minnesota	
C Jan. Tanana 15			- 1				IND, 72-63	innois at winnesota	
Sunday, January 15	(2 OT)	MCII 62 50	- 1	Iowa at Pu	at Penn Sta	te	MICH, 71-65	Wednesday, March 1	
Michigan St. at Ohio St	. (201)	MSU, 62-59	- 1	Iowa at Pt	iraue		IA, 77-68	Penn State at Iowa	
T			- 1	C-4	Fab	4		Ohio State at Northwestern	
Tuesday, January 17 Illinois at Indiana		INID 62.60	- 1		, February a at Ohio St		OCII 67.52	Indiana at Purdue	
minois at maiana		IND, 62-60	- 1	Michigan		ate	OSU, 67-53	Indiana at 1 arac	
W.d.,	0		- 1				IA, 94-66	Thursday, March 2	
Wednesday, January 1		14 76 70	- 1		State at No	rınwestern		Wisconsin at Michigan State	
Minnesota at Iowa (3 C		IA, 76-72			at Illinois		PSU, 66-65	Wisconsin at Wienigan State	
Northwestern at Michig	gan	MICH, 68-51			at Purdue	_ т	PUR, 70-62	Saturday, March 4	
Purdue at Penn State		PSU, 74-54		Connectic	ut at Indian	a c	JCONN, 88-80	Wisconsin at Iowa	
Wisconsin at Ohio State	2	OSU, 77-67	- 1	Wadaaad	Esh	0		Minnesota at Northwestern	
					ay, Februai	туб	WIICO 70 54	Illinois at Michigan State	
					Wisconsin		WISC, 72-54	Indiana at Michigan	
					orthwestern		NW, 51-48	morana at iviicingali	
					at Penn St		MINN, 77-66	Sunday, March 5	
				ruruue at	Michigan S	iale	MSU, 77-52	Purdue at Ohio State	
				Thursdo-	, February	0		1 arade at onto blate	
					, rebruary e at Michiga		OSU, 94-85		
			•	Onio State	at micinga	ш	030, 94-03	-	