

March **3-7, 200**5

Iowa at Big Ten Tournament

Conseco Fieldhouse

Iowa Hawkeyes (19-8, 8-8)

12	Jenna Armstrong	G	5-9	Sr.	Stockton, MO (Stockton HS)
10	Crystal Smith	G	5-6	Jr.	Haughton, LA (Haughton HS)
34	Johanna Solverson	F	6-2	Jr.	Lake Zurich, IL (Lake Zurich HS)
51	Krista VandeVenter	F	6-2	Fr.	Osseo, MN (Osseo HS)
52	Jamie Cavey	С	6-3	Sr.	Mechanicsville, IA (North Cedar HS)

Iowa Hawkeye Reserves

42	Tiffany Reedy	F	6-0	Jr.	Dysart, IA (Union HS)
24	Jenee Graham	G/F	5-10	Fr.	Bolingbrook, IL (Bolingbrook HS)
40	Stacy Schlapkohl	F	6-3	Fr.	Durant, IA (Durant HS)
45	Morgan Kasperek	F	6-2	Jr.	Hinsdale, IL (Hinsdale Central HS)
3	Abby Emmert	G	5-9	Fr.	Winterset, IA (Winterset HS)

THE SETTING

The sixth-seeded Iowa Hawkeyes (19-8, 8-8) open Big Ten Tournament play against 11th-seeded Michigan (5-22, 1-15) in the first round Thursday at approximately 7 p.m. (CST) in the Conseco Fieldhouse in Indianapolis, IN. The winner advances to the quarterfinals to face third-seeded Penn State (18-9, 13-3) at 7:30 p.m. (CST). Iowa won its regular season finale at Indiana (56-53), while Michigan fell at Illinois (65-56).

Thursday will be the first-ever meeting between the Hawkeyes and Wolverines in a Big Ten Tournament contest. Iowa has reached the semifinals five times and won the conference tournament in 1997 and 2001. Michigan has reached the semifinals three times. Furthermore, the Wolverines have not lost a Big Ten Tournament opener since 1997.

BIG TEN TOURNAMENT TICKET INFORMATION

Fans can purchase tickets at the Conseco Fieldhouse box office. Single game tickets range from \$10-\$14. An all-session ticket (10 games) costs \$55. Fans interested in sitting in the Iowa section can call the Iowa Ticket Office at 1-800-IA-HAWKS.

ON THE TUBE

FSN Chicago will televise all Big Ten Tournament contests with the exception of the championship game, which will be shown on ESPN2. Dave Eanet and Toni Roesch will call the action for the games carried on FSN Chicago. Pam Ward and Nancy Lieberman will be on hand to call the championship contest on ESPN2.

ON THE AIR AND THE INTERNET

All Iowa post-season games are broadcast on the Hawkeye Radio Network. Listen to Iowa women's basketball games on KXIC-AM 800 in Iowa City, WHO-AM 1040 in Des Moines and WMT-AM 600 in Cedar Rapids. Brent Balbinot and Karen Schulte call the action.

Fans can also follow the progress of all Big Ten Tournament games with up-to-the-minute stats and play-by-play by clicking on the "Gametracker" link on the front of www.bigten.org. All Hawkeye contests can be found on the front page of www.hawkeyesports.com.

IOWA HISTORY

Iowa has played 873 games since beginning basketball in 1974. Overall, Iowa's record is 533-340 (.611). That includes a 284-152 (.651) mark in Big Ten games and a 237-58 (.803) record in Carver-Hawkeye Arena.

IOWA BIG TEN TOURNAMENT HISTORY

The Hawkeyes won their second Big Ten Tournament title in dramatic fashion four years ago when Iowa upset the defending tournament champion Purdue Boilermakers (75-70) in Grand Rapids, MI. Iowa holds an overall record of 11-9 in Big Ten Tournaments. The Hawkeyes have never faced Michigan in a conference tournament game.

This is the 11th modern day conference tournament and this year marks the first time Iowa has ever garnered a No. 6 seed.

<u>Pts.</u>	Reb.	FG%	<u>FT%</u>
6.3	2.5	.354	.593
16.5	3.5	.498	.814
10.7	3.9	.427	.704
7.4	7.4	.446	.670
16.4	6.8	.563	.722
<u>Pts.</u>	<u>Reb.</u>	FG%	F <u>T%</u>
4.3	2.3	.396	.727
2.3	2.8	.512	.565
2.7	1.2	.449	.757
2.2	2.2	.431	.667
1.3	1.9	.325	.625

2004-05 Iowa Schedule/Results Record: 19-8, 8-8

Nove	mb	er	
		Southern Illinois	W, 66-50
		Missouri	W, 75-54
	*		W, 65-62
27	*	vs. #21 Oklahoma	W, 54-47
21		vs. #21 Oktanolila	11, 54 47
Decer	nbe		
1		Iowa State	W, 89-80
5		Northern Iowa	W, 77-50 W, 78-72 W, 91-82
8		Marquette	W, 78-72
10		at Creighton (OT)	W. 91-82
18		at Drake	W, 80-69
21		Western Illinois	W, 76-69
28		at UW-Milwaukee	W, 59-51
30	\wedge	Indiana	W, 62-51
		marana	W, 02-51
<u>Janua</u> 2	<u> </u>	at Illinois	W 72 59
	^		W, 72-58 L, 71-77
6 9	~	Penn State	L, /1-//
	^	at #6 Michigan State	L, 56-68
13	^	at #5 Ohio State	L, 57-80
16	~	Northwestern	W, 81-76 L, 75-79
23	~	at #23 Purdue	L, /5-/9
27	~	Michigan	W, 71-63
Febru	ıar	<u>v</u>	
3	~ `	at #14 Minnesota	L, 50-81
6	\wedge	Wisconsin	L, 78-88
10	$^{\wedge}$	at Northwestern	W, 60-40
13	$^{\sim}$	#2 Ohio State	L, 60-67
17	\wedge	#9 Michigan State	L, 60-67
19	$^{\sim}$	at Michigan	L, 60-67 W, 78-59
24	$^{\sim}$	Illinois	W, 87-63
27	^	at Indiana	W, 56-53
Marc	h		
3	<u>"</u> \$	vs. Michigan	7 p.m.
4		vs. Penn State (if advance)	7:30 p.m.
6	\$ \$	vs. TBD (if advance)	5 p.m.
7	Š	vs. TBD (if advance)	6 p.m.
	Ψ	(in automotion)	o puilt.

All times listed are central standard time

KCRG-TV9 Hawkeye Challenge, Iowa City, IA

- Junkanoo Jam, Freeport, Bahamas
- [^] Big Ten Conference game^{\$} Big Ten Tournament, Indianapolis, IN

Coach Lisa Bluder

Lisa Bluder (pronounced BLUE-dir) is in her fifth season as head coach at the University of Iowa and her 20th season as a college head coach. Bluder, 42, has a career record of 448-199 (.692), including a 92-57 (.617) record at Iowa, a 187-106 (.638) record in 10 seasons (1990-2000) at Drake and a sixyear mark (1984-90) of 169-36 (.824) at St. Ambrose. Bluder is Iowa's second all-time winningest coach and trails only C. Vivian Stringer. She has guided the Hawkeyes to



four post-season tournaments (3 NCAA, 1 WNIT) and three upper division finishes in the Big Ten Conference.

In her first season with the Hawkeyes, Bluder transformed a struggling program into a 21-game winner. Iowa finished second in the Big Ten, won the conference tournament and advanced to the second round of the NCAA Tournament. Bluder became Iowa's third coach to be named Big Ten Coach of the Year. She was also honored as the College Coach of the Year by the Women's Basketball News Service and was named the WBCA District 6 Coach of the Year. Iowa's 2001-02 squad finished fourth in the Big Ten and advanced to the second round of the NCAA Tournament for the second consecutive year. In 2003, Bluder guided the Hawkeyes to its first-ever WNIT appearance. Iowa, which had nine underclassmen on its roster, advanced to the quarterfinals before falling to Creighton.

In her 10 years at Drake, Bluder brought great success and tradition to the Bulldog program and established herself as one of the top coaches in the country. She led Drake to five 20-plus win seasons in the last six years, including five post-season appearances. She guided the Bulldogs to eight Missouri Valley Conference Tournament appearances, reaching the semifinals six times and winning the tournament four times. Bluder was also named the Conference Coach of the Year three times as Drake.

Bluder began her coaching career at St. Ambrose, where she coached six successful seasons building the Bees into a NAIA powerhouse. During her tenure at St. Ambrose, Bluder guided the Bees to four straight national tournaments, including two consecutive Final Four appearances. The 1990 St. Ambrose team was ranked No. 1 and Bluder was named the NAIA Converse Coach of the Year.

A graduate of Linn-Mar High School in Marion, IA, Bluder was a three-year starter at Northern Iowa. She graduated from UNI in 1983 with a bachelor's degree in marketing.

Bluder and her husband David have two daughters, Hannah (7) and Emma (4) and one son, David (2).

Bluder is 5-3 in Big Ten Tournament games the last four years. Bluder and the Hawkeyes captured the tournament title her first season as Iowa's head coach in 2001.

IOWA TRAVEL AND PRACTICE SCHEDULE

The Hawkeyes will depart for the Big Ten Tournament early Wednesday afternoon following a morning practice in Carver-Hawkeye Arena. Iowa, along with Ohio State and the Big Ten staff, will be housed in the Westin Hotel in downtown Indianapolis. <u>All shoot arounds are closed to the media</u>. If Iowa advances to Sunday's semifinals, a press conference with the four remaining coaches and selected players will take place at the NCAA Headquarters starting at 11:30 a.m. (EST).

SERIES RECORDS AT BIG TEN TOURNAMENT

The Hawkeyes are 3-0 against Illinois (1996, 1997 and 2001); 2-1 vs. Indiana (1997, 2001 and 2002); 2-0 against Minnesota (1995 and 2003) and Ohio State (1998); 2-2 vs. Northwestern (1997, 1999, 2000 and 2003); 0-1 against Michigan State (2004), Penn State (1995) and Wisconsin (1982); and 1-3 vs. Purdue (1996, 1998, 2001 and 2003).

IOWA CAPTAINS

Iowa captains for the season include senior Jamie Cavey and juniors Tiffany Reedy and Crystal Smith.

BIG TEN TOURNAMENT HISTORY

This year marks the 12th time that the Big Ten Conference will be hosting a conference tournament. This year's tournament will be the fifth year that the Conseco Fieldhouse will host the Big Ten Tournament. Four year's ago, the tournament was held in Grand Rapids, MI, which was a first for the conference tournament. Prior to the 2001 tournament, the seven other tournaments have been held in Indianapolis, IN. Only five teams have won the conference tournament. Purdue has won the most conference tournaments with five, followed by Iowa and Penn State with two. Ohio State and Indiana have each won one. The lowest seed to capture a tournament title was fifth-seeded Indiana in 2002 and the top seed has not won the tournament since 1999 (Purdue). The three most recent editions of the tournament have posted the highest attendance in the event's history, surpassing the 30,000patron mark each year. The 2004 tournament set records for total attendance (37,635), single-session (9,417) and session average (7,527).

SIXTH SEED NOTES

This year marks the first time in the tournament's history that Iowa will be a No. 6 seed. A sixth seed has never won a Big Ten Tournament. A sixth seed has advanced to the semifinals four times (Michigan State, 1995; Ohio State, 1996; Illinois, 2001; Wisconsin, 2002) but were unable to reach the championship game. In fact, second-seeded Iowa bounced sixth-seeded Illinois (86-79) from the 2001 tournament.

IOWA ALL-TIME RECORD VS. THE BIG TEN

Last Meeting:
W, 87-63, on Feb. 24 in Iowa City
W, 56-53, on Feb. 27 in Bloomington
W, 78-59, on Feb. 19 in Ann Arbor
L, 60-67, on Feb. 17 in Iowa City
L, 50-81, on Feb. 3 in Minneapolis
W, 60-40, on Feb. 10 in Evanston
L, 60-67, on Feb. 13 in Iowa City
L, 71-77, on Jan. 6 in Iowa City
L, 75-79, on Jan. 23 in West Lafayette
L, 78-88, on Feb. 6 in Iowa City

RPI RANKINGS

Iowa ranks No. 34 in the RPI ranking and No. 69 in strength of schedule. Michigan ranks No. 173 in the RPI and No. 19 in strength of schedule. The Big Ten ranks third in conference RPI, behind the ACC and SEC. Ohio State (5) is the highest Big Ten team ranked in the RPI, followed by Michigan State (6), Minnesota (16), Penn State (23), Iowa (34) and Purdue (40).

The rankings are updated daily on: http://www.wbca.org

RAINING THREES

Iowa has made at least one 3-pointer in 204 consecutive contests. It is a streak that has occurred over a span of seven seasons. The last time the Hawkeyes did not make a 3-pointer was against Purdue in the Big Ten Tournament on March 1, 1998.

ON THIS DATE

Iowa is 4-3 in games played on March 3; 5-2 on March 4; 3-1 on March 6; 4-1 on March 7. The Hawkeyes bounced Purdue to capture the 2001 Big Ten Tournament on March 4, 2001.

HAWKEYES RANK HIGH NATIONALLY

As of games played through Feb. 14, Iowa ranks eighth nationally in least fouls per game (13.7), 12th in field goal percentage (.463), 44th in rebounding margin (+5.0) and 49th in scoring offense (69.7). Individually, Jamie Cavey ranks 14th in field goal percentage (.577).

<u>NUMBER OF THE WEEK - - 1</u>

Indiana attempted only one free throw in the last regular season game of on Feb. 27 in Bloomington. The one attempt is believed to be an Iowa school record for an opponent in a single game.

LAST TIME OUT

In their final Big Ten regular season game, the Hawkeyes defeated the Indiana Hoosiers, 56-53, in Bloomington. Iowa used a clutch 9-0 run late in the second half to finish 19-8 overall and 8-8 in Big Ten Conference play.

Indiana went on a 10-2 run late in the first half to give them a 24-22 lead. The Hawkeyes responded with a Jamie Cavey layup and a 3-pointer by Jenna Armstrong with four seconds left in the half. Iowa led 27-24 at halftime.

In the second stanza, Crystal Smith and Tiffany Reedy combined to score 11 points in 6:50 to give Iowa a 39-35 lead. After an Indiana layup at the 5:53 mark, Smith nailed a triple from the deep corner to put the Hawkeyes up 44-42 and they never looked back.

Jamie Cavey recorded her fifth double-double, scoring 16 points and grabbing 10 rebounds. Cavey also added two assists, two blocks and two steals. Smith also scored 19 points and had four assists.

Iowa out-scored the Hoosiers 8-0 at the charity stripe. The Hawkeyes attempted 12 more free throws than Indiana (13-1). In fact, the one free throw attempt by Indiana is an Iowa school record for fewest free throw attempts by an opponent in a single game.

Indiana was led by Jamie Gathing and Jamey Chapman. Gathing tallied 13 points, while Chapman posted a double-double with 12 points and a game-high 11 rebounds.

The Hawkeyes made two less field goals than the Hoosiers, but still came away with the win. The last time an opponent made more field goals than Iowa and still lost was February 15, 2004, also at Indiana (28-26).

FINAL GAME NOTES

• For the first time in school history, Iowa finished conference play with an even 8-8 record

- The win was Iowa's fourth straight over the Hoosiers.
- Crystal Smith matched a career high with one block.
- Morgan Kasperek equaled a career high with two steals.
- Indiana's bench out-scored Iowa 25-9.

SCOUTING MICHIGAN

Michigan lost its final two Big Ten games on the road at Michigan State (77-34) and Illinois (65-56). Ta'Shia Walker and Tabitha Pool paced the Wolverines in Michigan's last loss at Illinois. Walker netted 18 points, while Pool added 13 points and nine rebounds. Jessica Starling contributed eight points and a career-high 11 rebounds.

Pool ranks fourth in the Big Ten in overall rebounding (8.9) and fifth in scoring (16.6). Walker ranks 20th in scoring (12.3), while Krista Clement ranks seventh in assist/turnover ratio (1.4). Michigan ranks fourth in the lague in 3-point field goals made (5.19).

Michigan is coached by Cheryl Burnett, who is in her second season with the Wolverines. Prior to coaching at Michigan, Burnett mentored 15 seasons at Southwest Missouri State. She guided the Bears to 10 NCAA Tournament berths, including one Final Four (2001). Burnett's overall record stands at 338-175 (.659) and 19-41 (.317) with Michigan.

IOWA, MICHIGAN GAME NOTES

• A No. 11 seed has won only two tournament games. No. 11 Michigan upset No. 6 Illinois (83-59) in 2003, while No. 11 Minnesota bounced No. 6 Wisconsin (80-75) in 1997.

• Thursday's game will be Lisa Bluder's 150th on the Iowa sidelines.

• The last time Iowa competed in the first round of the Big Ten Tournament, the seventh-seeded Hawkeyes dropped 10th-seeded Northwestern (70-58), then upset second-seeded Minnesota (80-77) in the 2003 tournament.

• Michigan does not have any juniors on its squad, while Iowa does not have any sophomores.

• The Wolverines' roster is loaded with freshmen. Seven of their 10-person roster are freshmen, one is a sophomore and two are seniors.

• Iowa ranks third in the Big Ten in overall scoring offense (69.8), while Michigan ranks ninth in scoring defense (68.1). The Hawkeyes rank third in field goal percentage (.463), while the Wolverines rank 11th in field goal percentage defense (.447).

• Iowa and Michigan share only one non-conference opponent: Drake. The Hawkeyes defeated the Bulldogs (80-69) on Dec. 18 in Des Moines, while the Wolverines dropped a 61-60 heart-breaker on Nov. 30 in Ann Arbor.

• Iowa does not have any student-athletes on its roster from the state of Michigan. Lindsey Nyenhuis, a 5-7 guard from Gran Rapids, Michigan, will join the Hawkeye roster next season. The Wolverines do not have any Iowans on their roster.

Iowa Quick Facts

Location: Founded: Enrollment: President: Athletic Director: Conference: Home Arena: All-Time Record: All-Time Big Ten Record: NCAA Appearances: NCAA Tournament Record: WNIT Appearances: WNIT Record:

Head Coach: Record At Iowa: Career Record: Big Ten Record: Associate Head Coach: Assistant Coaches:

Dir. of BBall Operations: Trainer: Sports Information: Sports Info. Telephone: Sports Info. FAX: Internet Address: Iowa City, IA 1847 29,697 David Skorton Bob Bowlsby Big Ten Carver-Hawkeye (15,500) 533-340 (.611) 284-152 (.651) 15 16-15 1 2-1

Lisa Bluder 92-57, .617 (5 years) 448-199, .692 (20 years) 46-34, .575 (5 years) Jan Jensen (Drake) Jenni Fitzgerald (Drake) Michael Morgan (Iowa) Shannon Gage (SMS) Jennie Hartgrave Matthew Weitzel 319-335-9411 319-335-9417 www.hawkeyesports.com

ALL-TIME SERIES RECORDS

Iowa boasts a 32-10 advantage in games played against Michigan, including winning the last four contests. The Hawkeyes defeated Michigan in Iowa City (71-63) and Ann Arbor (78-59) this season. The Wolverines' last victory over Iowa came in Iowa City (91-80) in 2002.

Iowa Head Coach Lisa Bluder is 5-3 against Michigan and 12-19 vs. Wolverine Head Coach Cheryl Burnett (Bluder was 8-18 against Burnett when the duo coached against each other in the Missori Valley Conference).

There has been only one overtime contest played in the series. Michigan escaped with a 69-65 overtime victory over the Hawkeyes in Ann Arbor in 1998.

COMPARING THE STATS

	Iowa	Michigan
Scoring	69.8	57.6
Scoring Defense	65.0	68.1
FG%	.463	.380
FG% Defense	.414	.447
FT%	.714	.671
3-PT FG%	.328	.304
3-PT FG% Defense	.359	.313
Rebound Margin	+4.7	-4.9
Assists	15.9	12.2
Turnovers	18.6	18.2
Steals	8.4	7.2

COMPARING GAME STATS

	FG%	3-PT%	FT%	REB	AST	то	PTS
Iowa	.463	.338	.714	37.7	15.9	18.6	69.8
Opp.	.414	.359	.721	32.7	14.1	16.4	65.0

IOWA'S RECORD IN GAMES DECIDED BY ...

The Hawkeyes are 5-1 in games decided by 11-20 points. Here is a glance at Iowa's record in games decided by...

. 10114	5 100010	in guines a	ceraca og			
ОТ	1-5	6-10	11-15	16-20	21+	Total
1-0	3-1	6-4	3-1	3-0	3-2	19-8

2004-05 Big Ten Standings

		Big Te	en		All Games			
	W	Ĺ	PCT	W	L	РСТ		
Ohio State	14	2	.875	27	3	.900		
Michigan State	14	2	.875	25	3	.893		
Penn State	13	3	.812	18	9	.667		
Minnesota	12	4	.750	22	6	.786		
Purdue	9	7	.562	16	11	.593		
IOWA	8	8	.500	19	8	.704		
Illinois	7	9	.438	16	11	.593		
Wisconsin	5	11	.312	11	15	.423		
Indiana	3	13	.188	10	17	.370		
Northwestern	2	14	.125	5	24	.172		
Michigan	1	15	.062	5	22	.185		

Thursday, March 3 -- Big Ten Tournament First Round

No. 8 Wisconsin vs. No. 9 Indiana	2 p.m.
No. 7 Illinois vs. No. 10 Northwestern	4:30 p.m.
No. 6 Iowa vs. No. 11 Michigan	7 p.m.

Friday, March 4 -- Big Ten Tournament Quarterfinals

Winner 8/9 vs. No. 1 Ohio State No. 4 Minnesota vs. No. 5 Purdue Winner 7/10 vs. No. 2 Michigan State	11 a.m.
No. 4 Minnesota vs. No. 5 Purdue	1:30 p.m.
Winner 7/10 vs. No. 2 Michigan State	5 p.m.
Winner 6/11 vs. No. 3 Penn State	7:30 p.m.

all times listed are central

LAST MEETING

Iowa scored 51 second half points en route to a comeback victory at Michigan in Crisler Arena on Feb. 19.

The Hawkeyes trailed by as many as 13 points in the first half (29-16), but rallied and closed the half on an 11-2 run to trim their deficit to four (31-27).

The second half featured 11 lead changes and the Hawkeyes grabbed the lead for good on a Jenna Armstrong 3-pointer (57-55) with 5:28 left in the game. The Hawkeyes finished strong, closing the game on a 26-4 run. The Wolverines missed their last seven field goal attempts and their last four points came at the foul line.

Iowa had four players score double figures. The Hawkeyes were led by Jamie Cavey, who posted her fifth double-double of the season. The senior scored a team-high 19 points and grabbed a game and career-high 14 rebounds. Johanna Solverson scored 15 of her 18 points in the second half, pulled down seven rebounds and also dished out a game and career-high 10 assists. The 10 assists tie three other Big Ten players for the most in a game this season. Crystal Smith contributed 12 points, while Krista VandeVenter added 10.

Iowa was only 1-13 (.077) from 3-point range in the first half, but heated up from beyond the arc in the second. The Hawkeyes made 6-11 (.545) triples in the second stanza, including four of their last five attempts during the final eight minutes of the contest.

The Hawkeyes dominated the boards, out-rebounding the Wolverines by 21 (50-29). Iowa yielded only three offensive rebounds in the second half.

Michigan was led by seniors Tabitha Pool and BreAnne McPhilamy. The duo celebrated their senior night's by scoring 20 and 11, respectively.

SCORING BY HALVES

Iowa has out-scored its opponents 891-816 in the first half, 979-935 in the second half and 14-5 in overtime. The Hawkeyes have led at halftime in 16-of-27 contests. Iowa has out-scored its opponent in the second half in 13-of-27 games.

HOME, AWAY COMPARISONS

In 14 home games, Iowa out-scored its opponents 1,031-927 (+7.4 margin), shooting 47.4 percent from the field and holding opponents to a 42.5 shooting percentage. Iowa also posted 244 assists to its opponents' 184 and attempted 98 more free throws (278-180). Iowa converted 75.5 percent of its free throws at home, while only 66.8 percent on the road. The Hawkeyes' free throw percentage is 9.0 percent better at home than on the road.

In 13 games away from Iowa City, Iowa has out-scored its opponents 853-829 (+1.8 margin). Opponents have recorded 135 steals to Iowa's 108 (-2.08 margin) on the road. Also, the Hawkeyes have recorded 47 blocks to their opponents 40 away from Carver-Hawkeye Arena. Iowa has posted 3.62 more turnovers per game than its opponents on the road. Here are the home and away comparisons:

	FG%	3-PT%	FT%	REB	AST	то	PTS
Home	.474	.359	.755	37.6	17.4	17.6	73.6
Away	.450	.311	.665	37.9	14.2	19.8	65.6

WINS, LOSSES COMPARISONS

In Iowa's 19 wins, the Hawkeyes boasted a +12.0 scoring margin. Iowa averaged 72.5 ppg in its victories. The Hawkeyes also shot the ball well from the field (.481), while Hawkeye opponents have not (.379). Iowa out-rebounded its opponents 755-624 in its triumphs (+6.9 margin). Iowa attempted 150 more free throws (+7.89 margin) in its victories.

In the Hawkeyes' eight defeats, Iowa converted only 41.6 percent of their field goal attempts and scored only 63.4 ppg. In addition, Iowa turned the ball over 20.8 times in the eight setbacks. Opponents collected 91 steals to Iowa's 52. Here are the wins and losses comparisons:

	FG%	3-PT%	FT%	REB	AST	ТО	PTS
Wins	.481	.336	.718	39.7	16.5	17.7	72.5
Losses	.416	.341	.705	33.0	14.4	20.8	63.4

FRESHMAN AMONG ELITE GROUP

Krista VandeVenter leads the Hawkeyes in rebounding (7.4) through 27 games. The last time a true freshman led Iowa in rebounding was Tangela Smith (1994-95). In fact, only four other Hawkeyes have led the team in rebounding as freshman (Tangela Smith, 1994-95; Lynn Kennedy, 1983-84; Cindy Haugejorde, 1976-77; Jenni Mayer, 1975-76).

Furthermore, VandeVenter currently ranks second in rebounding for an Iowa freshman (201). She is 36 rebounds behind Haugejorde for first (237).

VandeVenter has pulled down 201 rebounds in 27 games, which eclipses Iowa's team-leader Jennie Lillis' 180 in 29 games last season.

CAVEY CLIMBS CAREER CHARTS

Senior Jamie Cavey has amassed 443 points through 27 contests this season. The senior has totaled 1,165 career points, which ranks 13th at Iowa. Cavey is 66 points from passing Lisa Long (1983-87) for 12th.

The Mechanicsville, IA, native has also collected 85 career blocks, which ranks fifth on Iowa's career chart. Forty-nine of her 85 blocks have come this season. Jennie Lillis was the last Hawkeye player to collect 40 rejections or more in a season when she blocked 40 during the 2002-03 season. Cavey is only one swat from moving into fourth place.

Cavey also cracked the top 20 in career rebounding at Michigan State. She has totaled 457 rebounds, which ranks 17th. Cavey is 26 boards from passing Michelle Edwards (1984-88) for 16th.

IOWA VS. RANKED TEAMS

Iowa has recorded at least one victory over a ranked opponent in each of the five years under Coach Bluder. These are Iowa's most recent wins vs. nationally ranked opponents:

At Home:	81-61 over 11th-ranked Minnesota, 2/19/04
On the Road:	78-67 over 18th-ranked Michigan State, 2/1/04
Neutral Court:	54-47 over 21st-ranked Oklahoma, 11/27/04

2004-05 Iowa Roster

No.	Name	Yr.	Ht.	Pos.	Hometown (High School)
3	Abby Emmert	Fr.	5-9	G	Winterset, IA (Winterset)
10	Crystal Smith	Jr.	5-6	G	Haughton, LA (Haughton)
12	Jenna Armstrong	Sr.	5-9	G	Stockton, MO (Stockton)
15	Ebone Pope	Jr.	5-9	G	Ottumwa, IA (HS)
20	Lindsay Richards	Jr.	5-9	G	Barrington, IL (Barrington)
24	Jeneé Graham	Fr.	5-10	G/F	Bolingbrook, IL (Bolingbrook)
34	Johanna Solverson	Jr.	6-2	F	Lake Zurich, IL (Lake Zurich)
40	Stacy Schlapkohl	Fr.	6-3	F	Durant, IA (Durant)
42	Tiffany Reedy	Jr.	6-0	F	Dysart, IA (Union)
45	Morgan Kasperek	Jr.	6-2	F	Hinsdale, IL (Hinsdale Central)
51	Krista VandeVenter	Fr.	6-2	F	Osseo, MN (Osseo)
52	Jamie Cavey	Sr.	6-3	С	Mechanicsville, IA (North Cedar)

The Latest Scoop

netted a career-high 9 points (3-3 3pt) vs. Illinois tallied 12 points and 3 steals at Michigan drained at least one triple in each of the last five games played in six games this season as a walk-on redshirting this season due to knee injury grabbed 2 rebounds or more in 22-of-25 games played dished out a career-high 10 assists at Michigan tallied two points and two rebounds vs. Ohio State netted 9 points and grabbed 4 rebounds at Michigan saw limited action her first two Big Ten Tournaments recorded 10 points and 8 rebounds at Michigan three double-doubles the last five games

Head Coach: Lisa Bluder

Associate Head Coach: Jan Jensen Assistant Coaches: Jenni Fitzgerald and Michael Morgan Director of Basketball Operations: Shannon Gage

REACHING DOUBLE FIGURES

Following are Iowa's number of double figure games in scoring and rebounding, both for the 2004-05 season and for career:

	Points		Rebo	ounds
	'04-05	Career	'04-05	Career
Jamie Cavey	25	60	5	6
Johanna Solverson	13	30	0	3
Crystal Smith	24	29	0	0
Tiffany Reedy	2	8	0	1
Jenna Armstrong	6	9	0	0
Lindsay Richards	0	4	0	0
Krista VandeVenter	6	6	3	3
Stacy Schlapkohl	1	1	0	0
Jeneé Graham	1	1	0	0
Morgan Kasperek	1	1	0	0

IOWA SCORING RUNS

Here is alook at some of Iowa's best scoring runs this season in both the first and second halves:

Opponent	Run	Half
Southern Illinois		
Missouri	12-2	First & Second
Florida	9-2	First
Oklahoma	16-3	First
Iowa State		First
Northern Iowa		
Marquette		
Creighton	15-3	Second
Drake	11-2	First
Western Illinois	10-2	First
UW-Milwaukee	9-0	Second
Indiana	17-4	First
Illinois	13-3	First
Penn State	21-4	Second
Michigan State	8-1	Second
Ohio State	9-2	Second
Northwestern	17-2	Second
Purdue	10-0	First
Michigan	10-0	First
Minnesota	6-0	Second
Wisconsin	13-2	Second
Northwestern		Second
Ohio State	14-2	First
Michigan State	11-2	Second
Michigan		
Illinois		
Indiana	12-2	Second

HEAD OF THE CLASS

Jamie Cavey leads Big Ten seniors in field goal percentage (.563). Crystal Smith leads conference juniors in scoring (16.4) and field goal percentage (.498), while Johanna Solverson leads league juniors in assists (4.11). Krista VandeVenter leads league freshman in rebounding (7.4).

QUALITY WINS

One of the key factors that the NCAA Tournament selection committee looks at when selecting teams and seeding teams for the tournament is "quality wins".

Iowa's quality wins include: Iowa State (31), Florida (35), Oklahoma (39), Marquette (66) and Creighton (74).

The numbers in parentheses represent the respective team's RPI ranking.

BLOCK PARTY

Senior Jamie Cavey has rejected 49 shots this season, a total that ranks fifth in a single-season at Iowa. She is only five blocks from moving past Tangela Smith (1997-98) for fourth place (54).

ARMSTRONG MAKES MOST OF STARTING OPPORTUNITY

Senior Jenna Arnstrong has started the last nine games and has averaged 8.14 ppg the last seven starts, including posting 11 points vs. No. 2 Ohio State and 10 against Illinois.

She started her first collegiate game vs. Michigan on Jan. 27. Armstrong scored three points, grabbed four rebounds and collected two assists in the victory.

She equaled a career high playing 29 minutes at Purdue on Jan. 23. Against the Boilermakers, she scored all 12 Iowa bench points and they all were scored from beyond the arc. Armstrong also hauled in five defensive rebounds against the Boilermakers, four in the first half.

Armstrong has drained 32 field goals the last 13 games, with 24 of the 32 coming from beyond the arc. The 5-9 guard has drained at least one triple in six of the last eight contests, including the last five. She tallied eight points at Michigan State, nine vs. Northwestern, 13 vs. Wisconsin, seven at Northwestern, 11 vs. No. 2 Ohio State and netted all eight of her points in the second half in Iowa's comeback victory at Michigan.

The native of Stockton, MO, ranks 11th in Big Ten 3-point field goals made (1.37) and 3-point field goal percentage (.339).

SOLVERSON CRACKS CAREER LISTS

Johanna Solverson ranks 20th in Iowa career rebounding (385), 14th in career steals (144) and 13th in assists (259). She is nine rebounds from moving into 19th place, two thefts from moving into 13th and only three helpers from moving into 12th.

Iowa Signs Five

Head Coach Lisa Bluder received National Letters of Intent from Megan Skouby, Lindsey Nyenhuis, Wendy Ausdemore, Nicole VanderPol and Kristi Smith to attend the University of Iowa.

"We feel this is a tremendous class that will add depth and height to our team," said Bluder about her fourth Iowa recruiting class.

Megan Skouby is a 6-6 center from Mentor, Ohio. As a junior, she led Mentor High School to a 24-2 record, averaging 17.9 points and pulling down 12.0 rebounds per contest, while shooting 63 percent from the field and 78 percent from the foul line. In her three years, the Cardinals posted a 66-10 record, including two district Division I championships. Skouby was an AP all-state honorable mention her freshman year. She was a *Street & Smith* all-America honorable mention and AP third team all-State her sophomore season. Last year, Skouby earned AP first team all-State laurels.

Wendy Ausdemore is a 6-2 forward from Neola, Iowa. She was named MVP of Tri-Center High School's basketball and volleyball teams the last three years. Ausdemore earned 2003 first team allstate and all-conference laurels in basketball. She was named the Southwest Iowa Volleyball Player of the Year, earned second team all-state and first team all-conference accolades in 2003. Ausdemore was named the 2004 AAU 17-and under Outstanding Amateur Athlete.

Kristi Smith, a 5-6 point guard from Thornton, Colorado, competes for Horizon High School. She has been a three-year starter and earned first team all-conference accolades. Last year, Smith was named to the Class 5A all-tournament team and also was recognized on the all-state team. As a junior, she helped advance her high school team to the Class 5A Final Four.

Lindsey Nyenhuis, a 5-7 guard from Grand Rapids, Michigan, competes for Forest Hills Northern High School. A two-year team captain and all-conference selection, she became the first girl to reach 1,000 points at her high school. Nyenhuis was also an all-state and all-area honorable mention selection. She also played for the Western Lakers AAU team for eight years. The Lakers won six-of-seven AAU state championships and finished in the "Sweet 16" three times at AAU nationals.

Nicole VanderPol is a 6-1 forward from Grundy Center, Iowa. Competing for Grundy Center High School, VanderPol is a threetime all-conference selection and was named Most Valuable Player in her conference as a sophomore and junior. As a junior, VanderPol averaged 19.1 ppg and 9.7 rpg in leading the Spartans to a runner-up finish at the Class 2A state tournament, where she earned all-tournament accolades. She was named first team all-State by the *Des Moines Register*, the Iowa Newspaper Association and North Central District.

This is the second time Bluder has put together a five-player recruiting class. Bluder inked Lindsay Richards, Johanna Solverson, Morgan Kasperek, Crystal Smith and Tiffany Reedy in the fall of 2001, which was her first recruiting class at Iowa.

CAVEY ON PACE TO BREAK FG PERCENTAGE RECORD

Jamie Cavey is on pace to break the school's career field goal percentage record. Currently, Cavey is shooting .577 (457-792) for her career. Michelle Edwards holds the career mark (.535, 777-1451).

CAVEY REACHES THE CHARITY STRIPE

Senior Jamie Cavey has attempted at least one free throw in 66 of her last 68 games, dating back to the 2002-03 season. She failed to reach the free throw line vs. Indiana (1/15/04) and vs. Marquette (12/8/04).

ATTENDANCE RANKINGS

Iowa's home attendance average (4,083) ranks 25th nationally in the latest attendance rankings released Feb. 21. The Hawkeyes are the seventh-highest ranked Big Ten team behind No. 5 Minnesota (8,799), No. 6 Penn State State (8,665), No. 7 Purdue (8,456), No. 14 Wisconsin (6,100), No. 15 Michigan State (5,913) and No. 23 Ohio State (4,369).

The Hawkeyes averaged 4,134 fans for 13 games last season.

VANDEVENTER CLEANS THE GLASS

Krista VandeVenter has been Iowa's leading rebounder in 14 of its 27 games, including the first five contests of the season. VandeVenter pulled down 11 rebounds vs. Oklahoma (11/27) and Illinois (2/24) and a career-high 14 at Creighton (12/10). The freshman averages 7.4 boards per game and ranks fifth in the Big Ten. She also ranks third in the Big Ten in offensive rebounds (2.85). The last time an Iowa player led the team in rebounding five consecutive games was Jerica Watson in the last five games of the 2001-02 season.

The Osseo, MN, native has also done a good job offensively. VandeVenter scored all of her nine points in the second half against the Sooners. She also tallied 10 points vs. Iowa State and at Michigan, 12 vs. Illinois and at Purdue and a career-best 19 on 8-11 FG and 3-5 from the charity stripe at Creighton. VandeVenter averages 7.4 ppg. The post player also ranks fourth in assists (57). She has also recorded two steals in nine games.

SHARING THE WEALTH

Iowa's triangle offense generates many assists. The Hawkeyes have three players who average 2.26 assists or more. Small forward Johanna Solverson (4.11) leads the team, followed by shooting guard Crystal Smith (2.62) and center Jamie Cavey (2.26).

IOWA'S BIG TEN SCHEDULE

Iowa's Big Ten portion of its schedule included home-and-away contests against Illinois, Indiana, Michigan, Michigan State, Northwestern and Ohio State.

The Hawkeyes had single games with Penn State, Minnesota, Purdue and Wisconsin. Iowa traveled to Minneapolis and West Lafayette, while the Lady Lions and Badgers visited Iowa City. Iowa went 0-4 vs. the teams it played only once.

IOWA BENCH PRODUCES

Iowa's bench play has been one of the keys to its 19-8 record. Iowa's bench has outscored and out-rebounded its opponents 409-359 and 267-190, respectively. The Hawkeyes average 15.1 ppg and 9.9 rpg from their bench players. Iowa has out-scored 14-of-27 opponents in bench points.

Following is a game-by-game comparison with opponents:

	Iowa		Opponent	
	Pts.	Rebs.	Pts.	Rebs.
Southern Illinois	18	19	6	6
Missouri	18	8	16	11
Florida	23	16	12	7
Oklahoma	12	11	12	11
Iowa State	28	13	19	11
Northern Iowa	31	10	15	9
Marquette	20	10	5	3
Creighton	16	7	17	4
Drake	9	11	8	8
Western Illinois	13	6	11	0
UW-Milwaukee	3	10	8	3
Indiana	10	8	16	16
Illinois	26	16	17	7
Penn State	30	14	5	8
Michigan State	13	9	4	5
Ohio State	4	4	23	9
Northwestern	14	7	0	2
Purdue	12	6	16	1
Michigan	23	17	11	5
Minnesota	5	3	19	3
Wisconsin	18	11	44	7
Northwestern	11	17	11	9
Ohio State	5	8	10	8
Michigan State	6	4	13	7
Michigan	11	9	18	7
Illinois	21	8	3	9
Indiana	9	5	25	15
Totals	409	267	359	190
Average	15.1	9.9	13.3	7.0

EMMERT MAKES HISTORY

Abby Emmert became only the second Iowa freshman to start at point guard. Prior to this season, Cara Consuegra was Iowa's only freshman to start at point guard (1997).

COMEBACK KIDS

Iowa has posted two substantial second half comebacks this season and nearly pulled off a third.

The Hawkeyes trailed by 17 points with 16 minutes remaining vs. Northwestern on Jan. 16. Iowa rallied to win 81-76 in Carver-Hawkeye Arena.

Iowa erased a 15-point second half deficit with 13 minutes left in regulation at Creighton on Dec. 10. The Hawkeyes won 91-82 in overtime in the Omaha Civic Auditorium.

The Hawkeyes trailed by as many as 20 points with 11:30 remaining vs. Penn State on Jan. 6. Iowa trimmed the Lady Lion advantage to two points with 3:30 left, but were unable to tie or take the lead down the stretch. Penn State won the contest 77-71 in Carver-Hawkeye Arena.

The Hawkeyes' biggest comeback under Coach Bluder was a 19-point second half rally with 19 minutes remaining to bounce Indiana (81-76) from the 2001 Big Ten Tournament quarterfinals in Grand Rapids, Michigan.

IOWA FAST BREAKS

• The Hawkeyes knew that if they wanted a realistic chance to earn an atlarge berth into the NCAA Tournament they would have to win their final three contests, which Iowa accomplished. Iowa enters this week's tournament winners of three straight and four of its last six.

• Iowa and Michigan State are the only schools to have two student-athletes rank in the top ten in overall rebounding in the Big Ten (MSU: Liz Shimek and Kelli Roehrig; IOWA: Krista VandeVenter and Jamie Cavey).

• The Hawkeyes are one of only four conference teams to have three or more players average double figures in scoring (Michigan State, Ohio State, Penn State and Iowa).

• Iowa has controlled the opening tip in 17-of-27 games.

• Iowa is 10-0 when yielding 59 points or less, 17-0 when the Hawkeyes have a higher field goal percentage than their opponent and 11-0 when collecting more steals.

• Iowa yielded a school record two offensive rebounds the entire game to No. 2 Ohio State on Feb. 13.

• Indiana only attempted one free throw in Iowa's 56-63 victory in Bloomington on Feb. 27. The one attempt from the foul line is a school record for an Iowa opponent in a single game.

• Iowa finished the regular season with 19 victories. The last time a Hawkeye team posted 19 wins or more was when the 2000-01 Iowa Hawkeyes finished with a 21-10 record (Head Coach Lisa Bluder's first year). That squad advanced to the second round of the NCAA Tournament.

• Iowa finished the regular season making 125 triples (125-370, .338). The last time a Hawkeye team made fewer than 125 treys was the 1999-00 season (122-388, .314).

• Iowa has recorded 10 top 100 wins, including three top 50 victories. Nine of the Hawkeyes' 19 triumphs have come vs. teams over 100 in the RPI.

• The Hawkeyes have attempted 514 free throws compared to their opponents' 333. Iowa has attempted 181 more free throws than its opponents, attempting 6.7 more free throws per game than its opponent.

• Iowa's single-game season high in attendance is 5,753 (Northwestern).

• Jamie Cavey has scored double figures in 25-of-27 games this year and 51 of the last 53 contests dating back to last season.

• Iowa has held five teams to 53 points or less (Indiana -- 51; UW-Mil-waukee --51; Southern Illinois -- 50; Northern Iowa -- 50; Oklahoma -- 47; Northwestern -- 40, Indiana -- 53).

• Twenty-two of Iowa's 27 opponents have shot less than 50 percent from the field. Ohio State shot 54.2 percent on Jan. 13 and 57.1 percent on Feb. 13 against the Hawkeyes.

• Iowa has had more assists than its opponents in 19-of-27 games and have shot more free throws in 24-of-27 contests.

• The Hawkeyes posted season highs in field goal percentage (.615, 32-52) and 3-pointers made (11) vs. Illinois on Feb. 24.

• Iowa was 3-0 against teams from the Big XII (Iowa State, Missouri, Oklahoma) and 4-0 vs. Missouri Valley Conference teams (Drake, Southern Illinois, Creighton, Northern Iowa).

• The victory over No. 21 Oklahoma marked Iowa's first win over a ranked opponent on a neutral floor since dropping Minnesota (80-77) on March 3, 2003 in the Big Ten Tournament.

• Iowa is 3-5 in overtime games under Coach Bluder.

• Iowa's 54-47 victory over then-No. 21 Oklahoma in the championship game of the Junkanoo Jam marked the first time the Hawkeyes won a game scoring 54 points or less since a 50-47 triumph over Michigan State on Feb. 22, 2001, in Carver-Hawkeye Arena.

FRESHMEN START FOR HAWKEYES

Power forward Krista VandeVenter has started all 27 games, while point guard Abby Emmert started 14 contests.

Emmert and VandeVenter became the first Iowa freshmen duo to start since the 1994-95 season where newcomers Tiffany Gooden and Tangela Smith started 17 and 15 games, respectively.

FAST START

Iowa enjoyed its best start in 17 years. The Hawkeyes' 13-0 is their second-best start in school history. Only the 1987-88 Iowa team, which won its first 22 games, started better than these Hawkeyes. In addition, Iowa was the last Division I team to be beaten.

Iowa's 13-0 start, matched Coach Bluder's best start at a Division I school. The native of Marion, Iowa, guided the Drake Bulldogs to a 13-0 start in 1994 and eventually advanced to the second round of the NCAA Tournament.

THUNDER AND LIGHTNING

Guard Crystal Smith has been one of league's top offensive and defensive player through nine games. The junior was named MVP of the KCRG-TV9 Hawkeye Challenge and Junkanoo Jam. Smith ranks first on the team and sixth in Big Ten in scoring (16.5), first on the team and eighth in conference free throw percentage (.814) and first on the team and fifth in league steals (2.19). The native of Haughton, LA, netted 20 points or more eight times, which ranks seventh in the Big Ten. She netted a career-high 33 points at Drake on Dec. 18. Smith's performances has turned some heads around the nation.

"Crystal is just an outstanding player," said Iowa State Head Coach Bill Fennelly. "She's an impact player on both ends of the floor. I hope we don't have to play a guard as good as her the rest of the season."

"I've been around the game a long time and Crystal is as good a player I've ever seen," said Northern Iowa Head Coach Tony DiCecco. "She has a lot of tools. She's extremely difficult to defend because at a split second she's at full speed. She's lightning quick and I tip my hat to her."

"She's so lighting fast. She has to be the most improved player in the Big Ten," said Penn State Head Coach Rene Portland.

Center Jamie Cavey has been a force down in the post. The senior tri-captain, ranks second on the team and eighth in the Big Ten in scoring (16.4) and first on the team and third in the conference in field goal percentage (.562).

Cavey has scored double figures in 25-of-27 contests. Furthermore, she has scored double digits in 67 of her last 69 games, dating back to the 2002-03 season. Cavey has led Iowa in scoring nine of the last 12 contests. She was named to the KCRG-TV9 Hawkeye Challenge and Junkanoo Jam all-Tournament teams.

<u>RICHARDS TO REDSHIRT</u>

Iowa Head Coach Lisa Bluder on Jan. 11, announced that junior point guard Lindsay Richards will redshirt this season.

"Lindsay has decided to take the redshirt this year," said Bluder. "I think it's a great decision. For us to have her healthy for two full years will be a great benefit to our program."

The junior has recovered and has been participating in practices.

"There's a big difference between being able to participate and being able to compete," commented Richards. "At this time I don't feel I'm at the level I need to be at."

Richards underwent successful surgery on July 7 to repair a torn anterior cruciate ligament in her right knee. The native of Barrington, IL, sustained the injury during practice with the Big Ten All-Stars before the team left for Australia in June, 2004. This was the second time in as many years she underwent surgery to repair a damaged ACL in her right knee. Richards' first ACL injury came in a home game against Denver on December 12, 2002.

Richards started all 29 games for the Hawkeyes last year. She ranked fifth on the team in scoring (5.4 ppg) and free throw percentage (39-51, .765), second in assists (85) and fourth in steals (27). Her 2.93 assists average ranked 11th in the Big Ten. Richards was also an academic all-Big Ten selection last year.

Before injuring her knee as a freshman, she played in eight games as a reserve, averaging 4.5 ppg, 1.6 rpg and dishing out 29 assists. Richards will not receive a medical redshirt for her freshman season.

HAWKEYES CAPTURE MYTHICAL STATE TITLE

Iowa captured its second mythical state title in three years. The Hawkeyes first defeated Iowa State (89-80) on Dec. 1, followed by victories over and Northern Iowa (77-50) on Dec. 8 and Drake (80-69) on Dec. 18.

NCAA TOURNAMENT PROJECTIONS

Projections have begun for the NCAA Tournament and <u>www.collegerpi.</u> <u>com</u> has the Hawkeyes as a No. 11 seed in the Tempe Region in its fourth bracket projection. The web site has Iowa playing No. 6 Georgia in the first round, with the game being played in Dallas, TX.

Iowa is one of six Big Ten teams (Ohio State, Michigan State, Penn State, Purdue and Minnesota) projected, while the web site projects the ACC (7) and Big XII (7) to lead the pack. The web site also projects six squads from the SEC and four from the Big East and Pac 10.

The web site projects a new bracket every Friday night.

JANE MEYER APPOINTED TO NCAA BASKETBALL COMMITTEE

University of Iowa Senior Associate Athletic Director Jane Meyer has been appointed by the NCAA Championships/Competition Cabinet to the 10-member Division I Women's Basketball Committee. Meyer's five-year term begins Sept., 2005 and continues through Sept., 2010. Meyer joins Jacki Silar of Duke and Tina Cheatham of the Southland Conference as new additions to the committee.

The basketball committee is responsible for the administration of the NCAA Basketball Championship Tournament. One of its primary functions is the selection of teams and creation of the bracket for the annual tournament. The committee also selects sites for future tournaments and assigns crews of officials.

"With my background in basketball, I have always had an interest in serving on this committee," said Meyer. "This is a good opportunity to represent our institution and conference."

Meyer's appointment marks the first time an Iowa athletic director has been chosen to the Women's Basketball Committee. Bob Bowlsby has been on the Men's Basketball Committee the past five seasons, serving as chair the last two.

HAWKEYES ADD WALK-ON

Head Coach Lisa Bluder announced that Ebone Pope has been added to the 2004-05 roster as a walk-on. The 5-9 guard will wear No. 15.

Pope was a two-year starter at Marshalltown Community College. Pope averaged a team-best 11.3 ppg, 6.0 rpg and 2.7 apg last year. She was team captain, earned first team all-conference and first team all-tournament honors last season. The native of Ottumwa, IA, averaged 9.0 ppg and earned all-region honorable mention accolades her freshman year.

She graduated from Ottumwa High School in 2002, where she averaged 14.5 ppg, 3.5 apg and 3.3 rpg. Pope earned second team all-conference laurels her junior and senior years. Her high school team competed in the state tournament her senior season.

Pope joins Kristi Faulkner (2001-04) as the only walk-ons to make a Hawkeye roster under Coach Bluder.

HAWKEYES WIN TOURNAMENTS

Iowa won two holiday tournaments this season. The Hawkeyes opened the season with wins over Southern Illinois (66-50) and Missouri (75-54) to claim its 16th KCRG-TV9 Hawkeye Challenge championship.

One week later, the Hawkeyes defeated Florida (65-62) and then-No. 21 Oklahoma (54-47) to capture the Junkanoo Jam in the Bahamas.

Crystal Smith was named MVP of both tournaments. Smith averaged 12.0 ppg and was the defensive star of the Junkanoo Jam. The junior averaged 17.5 ppg and 3.5 spg in the KCRG-TV9 Hawkeye Challenge. The native of Haughton, LA, scored 26 points in the championship game vs. Missouri, shattering her previous career high (10 points). Furthermore, Smith was a perfect 7-7 from the foul line, setting new career highs in free throws made and attempted.

Jamie Cavey joined Smith on both all-tournament teams. Cavey averaged 15.5 ppg and 5.0 rpg in the Junkanoo Jam and 12.5 ppg in the KCRG-TV9 Hawkeye Challenge. Johanna Solverson joined Smith and Cavey on the KCRG-TV9 Hawkeye Challenge all-tournament team. Solverson averaged 12.5 ppg in the two games and was a perfect 6-6 shooting from the field, including 4-4 from beyond the arc in Iowa's first round 66-50 win over Southern Illinois. The four 3-pointers is a career high, as is her game-high six steals against the Salukis.

CAVEY NAMED TO "WATCH LIST"

Senior Jamie Cavey is one of 36 female student-athletes named to the Collegiate Basketball Award of Excellence "Watch List".

The award honors college seniors for their athletic and academic achievement as well as their community involvement. The award will be presented at the end of the 2004-05 season on April 12, in Albuquerque, NM.

HOME GROWN HAWKEYES

Iowa's roster features five players from the state of Iowa (Jamie Cavey, Abby Emmert, Ebone Pope, Tiffany Reedy and Stacy Schlapkohl). The Hawkeyes also have four players from the state of Illinois (Lindsay Richards, Johanna Solverson, Jeneé Graham and Morgan Kasperek). Iowa's 12-person roster also features players from Missouri (Jenna Armstrong), Minnesota (Krista VandeVenter) and Louisiana (Crystal Smith).

PLAYER AND STAFF HEADSHOTS

Media can download color headshots of the Iowa Hawkeye players and coaching staff at:

http://women.hawkeyebasketball.com

NUTHIN' BUT NET

Catch all the University of Iowa women's basketball games over the Internet at <u>www.hawkeyesports.com</u>. Fans can listen to live or replay previously played games. Just click on the "Multimedia" link near the top of the page. There is a cost for the service.

IOWA INFORMATION ON THE WEB

Statistics and play-by-play accounts of all Iowa home games and most road contests will be available live on the internet. The statistical program allows viewers to read the play-by-play action just moments after it takes place, and to view all individual and team statistics while the game is in progress.

The program can be accessed through <u>www.hawkeyesports.com</u> and then clicking on the Gametracker link.

HY-VEE CY-HAWK SERIES

Iowa leads the inaugural Hy-Vee Cy-Hawk Series 9-8. Iowa has recorded victories in football (17-10), women's basketball (89-80), women's swimming and diving (214-85) and men's basketball (70-63). Iowa State won in women's soccer (6-1), wrestling (19-16) and



women's gymnastics twice (195.575-192.4 and 195.85-194.15).

A point system will track each institution's performance and will culminate in one institution winning the annual trophy for the Hy-Vee Cy-Hawk Series. Intercollegiate athletic teams from Iowa and Iowa State will square off in head-to-head competition nine different times during the 2004-05 academic year. The competition this year is in men's basketball, women's basketball, wrestling, women's gymnastics, women's soccer, softball and women's swimming and diving. Additional points will be available for each school to secure based on successful performance in the classroom by its studentathletes. Listed below is the upcoming competition schedule:

Apr. 19Softball2 points2 points for an institution if the student-athlete graduation rate for all student-
athletes is greater than the national average for all student-athletes.

<u>CREDITS</u>

The Big Ten Tournament guide was compiled and edited by the University of Iowa Sports Information Office to assist the media in their coverage of the 2004-05 Iowa Hawkeyes in the upcoming conference tournament. It is intended to supplement, not duplicate, the 2004-05 Iowa Women's Basketball Media Guide. Special thanks go to those writers whose work appear in this booklet.

Iowa Career Leaders

0000			
SCOR		B I	Maria
Rank 1.	Pts. 2080	Player Cindy Haugejorde	Years 76-80
2.	1906	Lindsey Meder	98-02
3.	1821	Michelle Edwards	90-02 84-88
9.	1762	Jennie Lillis	00-04
4.	1742	Franthea Price	86-90
ч. 5.	1606	Toni Foster	89-93
6.	1598	Tangela Smith	94-98
7.	1335	Lisa Becker	83-87
8	1319	Amy Herrig	95-99
10.	1283	Necole Tunsil	90-94
11.	1242	Kristi Faulkner	01-04
12.	1230	Lisa Long	83-87
13.	1,165	Jamie Cavey	01-
14.	1160	Tia Jackson	90-95
15.	1147	Cara Consuegra	97-01
16.	1137	Jolette Law	86-90
17.	1129	Lisa Anderson	80-84
18.	1100	Shanda Berry	85-89
19.	1048	Kim Howard	78-82
20. 21.	1046 1024	Robin Anderson	80-85
21.	936	Tiffany Gooden Randi Peterson	94-98 97-00
22.	904	Sue Beckwith	97-00 77-80
23.	902	Steph Schueler	87-91
25.	851	Lynn Kennedy	83-87
26.	819	Leah Magner	98-02
27.	809	Laurie Aaron	89-93
28.	780	Angela Hamblin	95-98
	743	Cathy Marx	90-94
30.	742	Robin Christian	85-89
31.	732	Johanna Solverson	02-
STEAL	6		
Rank	Stls.	Player	Years
1.	321	Franthea Price	86-90
2.	248	Laurie Aaron	89-93
3.	235	Michelle Edwards	84-88
4.	222	Steph Schueler	87-91
5.	205	Jolette Law	86-90
6.	190	Jennie Lillis	00-04
7.	177	Nadine Domond	94-98
	177	Lisa Anderson	80-84
9.	168	Tia Jackson	90-95
10.	167	Toni Foster	89-93
11.	166	Cara Consuegra	97-01
12.	154	Lynn Kennedy	83-87
13.	146	Shanda Berry	85-89
14.	144	Johanna Solverson	02-
15.	130	Jerica Watson	98-02
17.	130 122	Lisa Long Crystal Smith	83-87 02-
17.	122		02-
3-POIN	IT FIELD GOA	LS MADE	
Rank	3-pters	Player	Years
1.	261	Lindsey Meder	98-02
2.	156	Leah Magner	98-02
3.	138	Kristi Faulkner	01-04
4.	118	Nadine Domond	94-98
5.	98	Jenna Armstrong	01-
6.	97	Franthea Price	87-90

Rank	Reb.	Player	Years
1.	998	Cindy Haugejorde	76-80
2.	887	Toni Foster	89-93
3.	859	Tangela Smith	94-98
4.	848	Lisa Long	83-87
5.	827	Jennie Lillis	00-04
6	789	Amy Herrig	95-99
7.	745	Randi Peterson	97-01
8.	726	Franthea Price	86-90
9.	691	Lisa Becker	83-87
10.	653	Shanda Berry	86-89
11.	614	Lynn Kennedy	83-87
12.	564	Necole Tunsil	90-94
13.	536	Kim Howard	78-82
14.	507	Tia Jackson	90-95
15.	489	Jerica Watson	98-02
16.	482	Michelle Edwards	84-88
17.	457	Jamie Cavey	01-
18.	436	Virgie Dillingham	90-94
19.	394	Lindsey Meder	98-02
20.	385	Johanna Solverson	02-
21.	383	Felicia Hall	87-91
22.	361	Tiffany Gooden	94-98
		,	
ASSIS	STS		
Rank	Ast.	Player	Years
1.	576	Cara Consuegra	97-01
2.	431	Michelle Edwards	84-88
3.	387	Franthea Price	86-90
4.	367	Steph Schueler	87-91
5.	357	Nadine Domond	94-98
6.	353	Jolette Law	86-90
7.	322	Lisa Anderson	80-84
8.	297	Jennie Lillis	00-04
9.	280	Tricia Blair	83-87
10.	279	Laurie Aaron	89-93
12.	279	Necole Tunsil	90-94
12.	262	Leah Magner	98-02
13.	259 252	Johanna Solverson Kristi Faulkner	02- 01-04
14.	232	Lindsey Meder	98-02
16.	242	LaTonya Tate	88-92
10.	240	Euronya late	00 02
BLOC	KS		
Rank	Blks.	Player	Years
1.	235	Tangela Smith	94-98
2.	145	Toni Foster	89-93
3.	114	Jennie Lillis	02-03
4.	86	Cathy Marx	90-94
5.	85	Jamie Cavey	01-
6.	83	Lisa Becker	83-87
7.	82	Jerica Watson	98-02
8.	78	Lisa Long	83-87
9.	66	Amy Herrig	95-99
10.	56	Randi Peterson	97-01
11.	46	Jenny Noll	93-97
*Current players in BOLD			

Illinois	199 199
The Series: Iowa leads, 38-15	19
1974-75at Iowa, W 62-46	199
1975-76 at Illinois, W 63-54 1976-77 Neutral, L 40-53	199
1976-77at Illinois, L 54-58	199
1977-78at Iowa, L 60-62	199
1978-79at Illinois, L 53-60	199
1979-80at Iowa, W 71-44	199
1980-81at Illinois, L 76-78	199
1981-82 at Iowa, L 51-76	199
1982-83 at Iowa, L 69-71	199
1982-83at Illinois, L 69-71	200
1983-84at Illinois, L 55-64	200
1983-84at Iowa, W 74-65	200
1984-85 at Illinois, W 66-61	200 200
1984-85at Iowa, W 79-66	200
1985-86at Iowa, W 74-57	200
1985-86at Illinois, L 68-78	200
1986-87at Iowa, W 80-53 1986-87at Illinois, W 70-64	200
1980-87 at Illinois, W 90-63	200
1987-88at Iowa W 87-36	
1988-89 at Illinois, W 82-64	
1988-89at Iowa, W 82-50	Μ
1989-90at Iowa, W 85-51	Th
1989-90 at Illinois, W 59-51	19
1990-91at Iowa, W 63-47	198
1990-91 at Illinois, W 63-43	198
1991-92at Iowa, W 68-42	198
1991-92 at Illinois, W 56-36	19
1992-93 at Illinois, W 65-57	198 198
1992-93at Iowa, W 77-58	19
1993-94at Iowa, W 53-37	198
1993-94 at Illinois, W 55-52	198
1994-95at Iowa, W 59-51	198
1994-95 at Illinois, W 69-61	198
1995-96at Iowa, W 73-55	198
1995-96 at Big Ten, W 74-56 1996-97at Illinois, L 75-83	198
1996-97 at Big Ten, W 63-56	198
1997-98at lowa, W 82-71	198
1998-99at Iowa, W 89-86	198
1988-99at Illinois, L 73-86	199
1999-00at Illinois, L 60-86	199
1999-00at Iowa, W 80-73	199
2000-01 at Illinois, W 75-64	199
2000-01 at Big Ten, W 86-79	199
2001-02at Iowa, W 79-71	199 199
2002-03 at Iowa, L 72-82	19
2002-03at Illinois, L 58-73	19
2003-04at Iowa, W 91-73	199
2003-04 at Illinois, W 89-64	199
2004-05at Illinois, W, 72-58	199
2004-05at Iowa, W, 87-63	199
	199
Indiana	199
The Series: Iowa leads, 35-12	199
1974-75 at lowa, L 58-86	199
1982-83 at IU, L 51-68	199
1982-83 at Iowa, L 59-65	200
1983-84at Iowa, W 54-50	200
1983-84 at IU, L 62-68	200
1984-85at Iowa, W 69-49	200 200
1984-85 at IU, L 48-63	200
1985-86at IU, W 47-46	200
1985-86at Iowa, W 63-47	200
1986-87Neutral, W 63-56	
1986-87at IU, W 60-49	
1986-87at Iowa W 71-50 1987-88at Iowa, W 72-48	Μ
1987-88at IU, W 71-47	Th
1988-89at Iowa, W 77-61	19
1988-89 at IU, W 70-63 (ot)	19
1989-90at IU, W 63-52	198
1989-90at Iowa, W 85-47	198
1990-91 at IU, L 59-74	19
1990-91at Iowa, W 86-55	19
1991-92at Iowa, W 80-71	198
1991-92at IU, W 59-57	19
1992-93at Iowa, W 79-50	198 198
1992-93at IU, W 68-46	198
1993-94 at IU, L 58-82	1.00

1993-94	at Iowa, L 59-63
1994-95	at Iowa, W 60-55
100105	
1995-96	at IU, L 49-57 at IU, W 64-56 at lowa, W 77-51 at UI, W 78-58 at Big Ten, W 87-53 at lowa, W 82-71 at lowa, W 82-71 at lowa, W 66-58 at IU, W 73-69 at lowa, W 82-68 at lowa, W 82-68 at lowa, W 82-68 at lowa, W 82-68
1995-96	at Iowa, W 77-51
1996-97	at UI, W 78-58
1996-97	at Big Ten, W 87-53
1997-98	at Iowa, W 82-71
1998-99	at Iowa, W 66-58
1998-99	at IU, W 73-69
1999-00	at Iowa, W 82-68
2000-01	at Iowa, W 83-56 at Big Ten, W 81-76 at IU, W 73-65
2000-01	
2001-02	at Dig Top 1 70 70 (at)
2001-02	at Big Ten, L 76-78 (ot) at Iowa, W 78-62
2002-03	at IU, L 68-89
2002-03 2003-04	at Jowa W 72-65
2003-04 2003-04	at Iowa, W 72-65 at IU, W 78-69
2000 04 2004-05	at Iowa W 62-51
2004-05	at Iowa, W, 62-51 at IU, W, 56-53
2001 00	
Michiga	an
The Series	: Iowa leads, 32-10
1978-79	Neutral, W 79-70
1982-83	at Michigan, L 62-83
1902-03	at lowa, W 72-50 at lowa, W 70-51 at Michigan, W 71-54 at lowa, W 70-45 at Michigan, W 79-49
1083 84	at Michigan W 71 54
1984_85	at Iowa W 70-45
1984-85	at Michigan W 79-49
1985-86	at Michigan, L 56-58
1985-86	at Iowa. W 63-42
1986-87	at Iowa, W 75-54
1986-87	at Michigan, W 78-54
1987-88	at Michigan, W 89-54
1987-88	at Iowa, W 76-55
1988-89	at Iowa, W 82-42
1988-89	at Michigan, W 79-61
1989-90	at Michigan, W 65-54
1989-90	at Iowa, W 78-47
1990-91	at Iowa, W 79-60
1990-91	at Michigan, W 76-64
1991-92	at Michigan, W 73-61
1991-92	at Iowa, W 81-45
1992-93	at Michigan, W 84-54
1992-93 1002 04	at Michigan, L 56-58
1993-94	at Michigan W 65 55
1993-94	at lowe W 52 26
1994-90 1004_05	at Michigan W 71 42
1005_06	at Michigan, W 65-55 at lowa, W 53-36 at Michigan, W 71-43 at Michigan, W 74-53 at Michigan, W 69-53 at lowa, W 74-52
1995-96	at Iowa W 74-52
1996-97	at Iowa, L 63-75
1997-98.	at Michigan. L 65-69 (ot)

1994-95at Michigan, W 71-43
1995-96at Michigan, W 69-53
1995-96at Iowa, W 74-52
1996-97 at Iowa, L 63-75
1997-98 at Michigan, L 65-69 (ot)
1998-99 at Iowa, L 67-83
1998-99at Michigan, W 78-75
1999-00 at Michigan, L 78-82
1999-00 at Iowa, L 61-78
2000-01at Iowa, W 79-58
2000-01 at Michigan, L 78-80
2001-02 at Michigan, L 74-82
2001-02 at Iowa, L 80-91
2002-03at Michigan, W 65-57
2003-04at Iowa, W 66-46
2004-05 at Iowa, W, 71-63
2004-05 at Michigan, W, 78-59

Michigan State The Series: Iowa leads, 28-17

The Series. Iowa i	eaus, 20-17
1975-76	Neutral, L 54-83
1979-80	Neutral, W 63-58
1982-83	at MSU, L 56-64
1982-83	at Iowa, L 62-70
1983-84	at Iowa, W 70-62
1983-84	. at MSU, W 72-62
1984-85	at Iowa, W 53-36
1984-85	. at MSU, W 77-55
1985-86	. at MSU, W 60-57
1985-86	at Iowa, W 61-48
1986-87	at Iowa, W 83-61

1986-87 at MSU, W 71-49 1987-88 at MSU, W 77-52 1987-88 at lowa, W 52-46 1988-89 at lowa, W 89-49 1988-89 at MSU, W 74-63 1989-90 at MSU, L 61-62 1989-90 at lowa, W 86-58 1990-91 at lowa, L 54-64 1990-91 at MSU, L 48-49 1991-92 at MSU, W 71-64 1992-93 at lowa, W 70-47 1992-93 at lowa, W 76-46 1993-94 at lowa, W 75-56 1994-95 at lowa, W 75-56 1995-96 at lowa, W 75-56 1995-96 at lowa, W 75-56 1995-96 at lowa, W 71-65 1995-96 at lowa, W 71-65 1996-97 at lowa, U 62-66 1997-98 at MSU, L 64-70 1998-99 at lowa, U 52-62 1997-98 at MSU, L 64-74 2000-01 at lowa, W 75-55 2009-00 at
2001-02 at MSU, W 69-59
2003-04 at MSU, W 78-67
2003-04at Big Ten, L 54-81
2004-05at MSU, L, 56-68
2004-05 at Iowa, L, 60-67
Minnesota The Series: Iowa leads, 36-18

winneso	
	lowa leads, 36-18
	at Iowa, W 55-33
	at Iowa, L 79-84
1978-79	at Iowa, W 91-82
1978-79	at Minnesota, L 79-90
	Neutral, L 64-86
	at Iowa, W 70-68
1979-80	at Minnesota, L 67-72
	at Iowa, L 71-94
1080-81	at Minnesota, L 52-71
	at Iowa, L 52-77
1081_82	at Minnesota, L 43-90
	at Iowa, L 62-73
1002-00	at Minnesota, L 53-78
1902-03	at Minnesota, L 55-57
1903-04	at lowa, W 79-58
1983-84	at Iowa, VV 79-58
1984-85	at Iowa, W 60-38
1984-85	at Minnesota, W 66-58
1985-86	at Minnesota, W 66-63
1985-86	at Iowa, W 61-51 at Iowa, W 81-40
1986-87	at Iowa, W 81-40
1986-87	at Minnesota, W 78-60 at Minnesota, W 84-41
1987-88	at Minnesota, W 84-41
1987-88	at Iowa, W 100-51
1988-89	at Iowa, W 97-54
1988-89	at Minnesota, W 87-73
1989-90	at Minnesota. W 79-43
1989-90	at Iowa, W 87-58
1990-91	at Iowa, W 70-51
1990-91	at Minnesota, W 70-46
1991-92	at Iowa, W 85-68 at Minnesota, W 65-47
1991-92	at Minnesota, W 65-47
1992-93	at Minnesota, W 75-47
1992-93	at Iowa, W 83-59
1993-94	at Iowa, W 69-59
1993-94	at Minnesota, L 58-64
	at Minnesota, L 56-70
	at Big Ten, W 57-44
1994-90	at lowa, W 94-51
1995-90	at Minnopoto W/61 49
1990-97	at Minnesota, W 61-48 at Iowa, W 78-42
1996-97	at Iowa, w 78-42
1997-98	at Iowa, W 91-55 at Minnesota, W 71-59
1997-98	ai winnesota, vv /1-59
1998-99	at Minnesota, W 66-58
	at Iowa, W 79-62
1999-00	at Iowa, W 80-51
1999-00	at Minnesota, W 77-53

2000-01.	at Minnesota, W 82-71
2001-02.	at Iowa, L 83-94
2002-03.	at Minnesota, L 65-94
2002-03.	at Iowa, L 60-77
2002-03.	at Big Ten, W 80-77
2003-04.	at Minnesota, L 61-75
2003-04.	at Iowa, W 81-61
2004-05.	at Minnesota, L, 50-81

Northwestern

	Vestern
	s: Iowa leads, 35-12
	Neutral, L 66-69
	at N'western, L 63-85
	at Iowa, L 80-92
	at Iowa, L 56-71
1982-83	at N'western, L 54-81
1983-84	at N'western, L 51-59
1983-84	at Iowa, W 72-61
1984-85	at N'western, W 70-51
1984-85	at Iowa, W 71-61
1985-86	at Iowa, W 72-58
1985-86	at N'western, W 69-66 (ot)
1986-87	at N'western, W 72-61
1986-87	at Iowa, W 70-53
1987-88	at Iowa, W 81-43
1987-88	at N'western. W 76-66
1988-89	at N'western, W 63-53
1988-89	at Iowa, W 77-46
	at Iowa, L 63-64
1989-90	at N'western, W 64-43
1990-91	at N'western, W 64-60
1990-91	at Iowa, W 67-58
	at N'western, W 90-72
1991-92	at Iowa, W 73-65
1992-93	at N'western, W 60-55
1992-93	at Iowa, W 68-62
1993-94	at Iowa, W 67-59
1993-94	at N'western, L 47-55
	at Iowa, L 57-58
1995-96	at N'western. W 64-51
1996-97	at N'western, W 73-61 at Iowa, W 80-56
1996-97	at Iowa, W 80-56
1996-97	at Big Ten, W 78-68
1997-98	at Iowa, W 65-58
1997-98	at N'western, W 74-71
1998-99	at N'western, W 74-71 at Iowa, W 86-69
1998-99	at Neutral, L 71-75
1999-00	at N'western, L 52-53
	at Big Ten, L 59-68
	at Iowa, W 95-61
2000-01	at N'western W 92-52
	at N'western, W 74-47
	at Iowa, W 82-68
2002-03	at Iowa, W 72-60
2002-03	at Big Ten, W 70-58
2003-04	at N'western, W 76-61
2004-05	at N'western, W 76-61 at Iowa, W, 81-76
2004-05	at N'western, W, 60-40
	, ,

Ohio State

The Series: lowa	leads, 24-19
1979-80	Neutral, W 61-60
	at OSU, L 57-77
1982-83	at lowa, L 57-72
1983-84	at Iowa, L 56-64
1983-84	at OSU, L 60-82
1984-85	at Iowa, L 47-56
1984-85	at OSU, L 41-64
1985-86	at OSU, L 54-70
1985-86	at Iowa, W 75-64
1986-87	at OSU, L 54-67
1986-87	at Iowa, W 66-54
	at Iowa, W 75-64
1987-88	at OSU, L 56-58
1988-89	at Iowa, W 84-70
1988-89	at OSU, L 57-66
1989-90	at OSU, W 71-48
1989-90	at Iowa, W 94-51
1990-91	at OSU, W 88-68
1990-91	at Iowa, W 70-47
1991-92	at Iowa, W 73-56
1991-92	at OSU, W 68-59

1992-93 at Iowa, W 79-62 1992-93 at OSU, L 60-72 1993-94 at OSU, W 64-61 1993-94 at OSU, W 64-61 1993-94 at OSU, W 64-61 1993-94 at OSU, W 82-57 1994-95 at OSU, W 82-75 1995-96 at OSU, W 82-75 1996-97 at OSU, W 80-59 1997-98 at Iowa, W 80-59 1997-98 at OSU, W 74-71 1997-98 at OSU, W 74-71 1997-98 at OSU, L 66-70 2000-01 at OSU, L 52-79 2000-01 at OSU, L 52-79 2001-02 at OSU, L 63-82 2001-02 at OSU, L 63-82 2001-02 at OSU, L 63-82 2001-02 at OSU, L 59-74 2003-04 at Iowa, W 70-65 2002-03 at OSU, L 59-74	
	L

Penn State

The Series: Penn St. leads, 16-11
1984-85 at PSU, L 47-87
1985-86at Iowa, W 65-63
1986-87 Neutral, L 74-78 (ot)
1990-91 at PSU, L 62-82
1991-92at Iowa, W 61-53
1992-93at Iowa, W 84-59
1992-93 at PSU, L 64-70
1993-94 at PSU, L 61-63
1993-94at Iowa, W 78-68
1994-95 at PSU, L 62-73
1994-95at Big Ten, L 62-69
1995-96at Iowa, W 81-69
1996-97 at Iowa, L 60-61
1996-97at PSU, W 66-63
1997-98at PSU, W 78-69
1997-98at Iowa, W 73-49
1998-99 at Iowa, L 60-66
1998-99 at PSU, L 64-88
1999-00 at PSU, L 63-80
1999-00 at Iowa, L 64-78
2000-01at Iowa, W 79-64
2001-02at PSU, W 96-81
2002-03 at PSU, L 52-86
2002-03at Iowa, W 80-75
2003-04 at PSU, L 64-92
2003-04 at Iowa, L 58-70
2004-05 at Iowa, L, 71-77


Purdue


The Series: Purdue leads, 26-22	
1975-76 Neutral, L 42-53	;
1976-77 at Purdue, L 63-67	,
1977-78 at Purdue, L 63-72	2
1982-83at Iowa, W 76-70)
1982-83 at Purdue, L 53-63	6
1983-84at Purdue, W 49-39)
1983-84at Iowa, W 78-40)
1984-85at Purdue, W 68-54	ł.
1984-85at Iowa, W 85-61	
1985-86at Iowa, W 79-52	2
1985-86at Purdue, W 80-63	5
1986-87at Iowa, W 68-54	-
1986-87at Purdue, W 86-68	5
1987-88at Purdue, W 67-57	,
1987-88at Iowa, W 66-52	
1988-89 at Purdue, L 56-67	'
1988-89at Iowa, W 66-64	ł.
1989-90 at Iowa, L 63-66	
1989-90 at Purdue, W 70-67 (ot))
1990-91at Iowa, L 75-84 (ot)	
1990-91at Purdue, W 56-53	5
1991-92at Iowa, W 65-64	-
1991-92 at Purdue, L 64-72	2
1992-93at Purdue, W 63-55	;
1993-94at Iowa, W 62-48	
1994-95 at Purdue, L 45-63	
1994-95 at Iowa, L 55-62	

1995-96 at Big Ten, L 68-76 1996-97 at Purdue, L 52-62 1996-97 at lowa, L 48-53 1997-98 at lowa, L 66-75 (ot) 1997-98 at Big Ten, L 60-61 1998-99 at Big Ten, L 60-71 (ot) 1999-00 at Purdue, L 59-73 2000-01 at Big Ten, W 75-70 2000-01 at Big Ten, W 75-70 2001-02 at Purdue, L 68-82 2002-03 at Purdue, L 64-83 2002-03 at Big Ten, L 67-84 2002-03 at Purdue, L 57-84 2002-03 at Purdue, L 57-84 2003-04 at Purdue, L 55-84 2004-05 at Purdue, L 57-84

Wisconsin

	lowa leads 29-19
1974-75	at Iowa, L 49-65
1978-79	at Iowa, W 75-68
1979-80	at Iowa, W 68-51
1980-81	at Wisconsin, L 69-73
1980-81	Neutral, L 67-88
1981-82	Iowa, L 64-78
1981-82	at Iowa, L 64-78
1982-83	at Iowa, L 47-68
1982-83	at Wisconsin, L 44-68
1983-84	at Wisconsin, L 49-50
1983-84	at Iowa, W 46-37
1984-85	at Wisconsin, L 54-65
1984-85	at Iowa, W 64-52
1985-86	at Iowa, W 68-32
1985-86	at Wisconsin, W 64-47
1986-87	at Wisconsin, W 83-44
1986-87	at Iowa W 78-56
1987-88	at Wisconsin, W 79-59
1987-88	at Iowa, W 98-50
1988-89	at Wisconsin, W 67-57
	at Iowa, W 78-52
1989-90	at Iowa, W 84-52
1989-90	at Wisconsin, W 79-60
1990-91	at Wisconsin, L 67-78
1990-91	at Iowa, W 85-76 (ot)
1991-92	at Wisconsin, L 58-74
1991-92	at Iowa, W 63-36
1992-93	at Iowa, W 65-39
1993-94	at Wisconsin, W 74-67
1994-95	at Wisconsin, L 62-72
1994-95	at Iowa, L 55-62
1995-96	at Iowa, W 68-48
1995-96	at Wisconsin, W 67-63
1996-97	at Iowa, L 63-69
1996-97	at Wisconsin, L 56-59
1997-98	at Wisconsin, W 66-63
1997-98	at Iowa, W 87-76
	at Wisconsin, L 72-79
1999-00	at Iowa, W 66-62
2000-01	at Wisconsin, L 91-94
2000-01	at Iowa, W 74-68
2001-02	at Iowa, L 61-68
2001-02	at Wisconsin, W 76-64
2002-03	at Iowa, W 77-60
2002-03	at Wisconsin, W 76-59
2003-04	at Iowa, W 66-46 t Wisconsin, W 87-82 (ot)
2003-04a	t Wisconsin, W 87-82 (ot)
2004-05	at lowa, L, 78-88







Armstrong, Game-by-Game

Iowa Player Updated Bios



Jenna Armstrong

Sr., 5-9, Guard Stockton, MO Stockton HS

- Started first collegiate game vs. Michigan (Jan. 27)
- Played in career game No. 100 vs. Northwestern on Jan. 16
- Averaged 8.14 ppg the last seven contests
- Drained at least one triple in six of the last seven games, including the last five
 Ranks 11th in Big Ten 3-point field goals made (1.37) and 3-point field goal percent-
- age (.339)
- Scored double figures seven times, including three of the last seven games
- Netted six points or more 15 times
- Dished out a career-high six assists vs. Southern Illinois
- Tallied 11 points, collected three assists and grabbed five rebounds vs. Florida
 Collected two points, two rebounds, one assist and one steal vs. No. 21 Okla-
- Posted career highs in points (15) and 3-pointers made (5) and matched a career best in rebounds (5) in win over Iowa State
- Registered six points and two rebounds in win over UNI
- Scored 12 points, including a key 3-pointer late in the game, coralled a career-high six rebounds and dished out three assists in win over Marquette
- · Tallied seven points and two rebounds in overtime road win at Creighton
- Collected two rebounds and one steal at Drake
- Netted six points and collected one assist vs. Western Illinois
- Tallied one steal and one rebound at UW-Milwaukee
- · Recorded two points, three assists and one rebound in home win over Indiana
- Posted seven points, two rebounds and one steal in victory at Illinois
- Tallied one rebound and one assist vs. Penn State
 Netted eight points, bolstered by two 3-pointers, and dished out one assist at #6 Michigan State
- Scored three points and dished out two assists at #5 Ohio State
- · Registered nine points and four rebounds in home win vs. Northwestern
- Scored all 12 points from beyond the arc and equaled a career-high playing 29 minutes at #23 Purdue
- Tallied three points, four rebounds, two assists and one steal in first career start in home win over Michigan
- · Collected three points, three rebounds and one assist at #14 Minnesota
- Netted 13 points and grabbed five rebounds in a career-high 31 minutes of action vs. Wisconsin
- Registered seven points, three rebounds and equaled a career high with two steals in win at Northwestern

	UI		ame	-D y	-Uam							
Орр.	S	FG	3-PT	FT	O-D/RE	PF	ТР	A	Т	В	S	М
S. Illinois	Ν	0-3	0-2	2-3	0-2-2	0	2	6	3	0	0	25
Missouri	Ν	2-5	0-0	0-0	0-1-1	3	4	1	2	0	0	20
vs. Florida	Ν	4-8	2-6	1-1	1-4-5	0	11	3	2	0	0	19
vs. Oklahoma	Ν	1-6	0-3	0-0	2-0-2	0	2	1	1	0	1	17
Iowa State	Ν	5-13	5-12	0-0	0-5-5	0	15	3	2	0	0	26
UNI	Ν	3-8	0-1	0-1	0-2-2	0	6	0	1	0	1	19
Marquette	Ν	4-10	3-8	1-2	2-4-6	1	12	3	0	0	0	29
at Creighton	Ν	2-5	1-3	2-3	1-1-2	0	7	0	0	0	0	15
at Drake	Ν	0-3	0-2	0-0	1-1-2	1	0	0	1	0	1	19
W. Illinois	Ν	2-3	1-1	1-2	0-0-0	0	6	1	1	0	0	12
at UWM	Ν	0-3	0-2	0-0	0-1-1	1	0	0	1	0	1	6
Indiana	Ν	1-4	0-2	0-0	0-1-1	0	2	3	2	0	0	18
at Illinois	Ν	2-7	1-5	2-2	0-2-2	0	7	0	2	0	1	16
Penn State	Ν	0-3	0-2	0-0	0-1-1	0	0	1	0	0	0	12
at Mich. St.	Ν	3-5	2-4	0-0	0-0-0	2	8	1	2	0	0	16
at Ohio St.	Ν	1-3	1-2	0-0	0-0-0	0	3	2	1	0	0	9
N'western	Ν	3-4	3-4	0-0	1-3-4	0	9	1	3	0	0	17
at Purdue	Ν	4-9	4-6	0-0	0-5-5	0	12	1	1	0	0	29
Michigan	Y	1-8	1-7	0-0	2-2-4	0	3	2	2	0	1	26
at Minnesota	Y	1-4	1-3	0-0	1-2-3	3	3	1	3	0	0	31
Wisconsin	Y	4-16	3-10	2-5	1-4-5	1	13	0	0	0	0	31
at N'western	Y	2-3	0-0	3-3	0-3-3	1	7	1	2	0	2	21
Ohio State	Y	3-8	3-8	2-5	2-2-4	1	11	1	2	0	0	28
Mich St.	Y	1-7	1-6	0-0	1-0-1	2	3	0	1	0	0	26
at Michigan	Y	3-6	2-4	0-0	2-3-5	0	8	4	1	0	0	27
Illinois	Y	4-6	2-3	0-0	0-0-0	2	10	3	0	0	0	21
at Indiana	Y	2-4	1-3	0-0	1-0-1	0	5	0	1	0	0	28

• Recorded 11 points, four rebounds and one assist in home loss to #2 Ohio State

 Collected five rebounds and four assists and scored all eight points in the second half in comeback win at Michigan

Scored 10 points and dished out three assists in home win vs. Illinois

Netted five points and hauked in one rebound in road victory at Indiana

Points:	15, vs. Iowa State, 12/1/04
Rebounds:	6, vs. Marquette, 12/8/04
FGM:	5, vs. Iowa State, 12/1/04
FGA:	13, twice, last vs. Iowa State, 12/1/04
FTM	5, vs. Texas-Pan American, 12/7/01
FTA:	6, vs. Texas-Pan American, 12/7/01
Assists:	6, vs. Southern Illinois, 11/19/04
Steals:	2, five times, last at Northwestern, 2/10/05
Blocks:	1, vs. Michigan, 1/31/02
Minutes:	31, vs. Wisconsin, 2/6/05

CAREER S	STATIST	ICS														
YEAR	G/GS	FG-A	РСТ	3-PT	РСТ	FT-A	PCT	RB	AVG	PF-FO	AS	ТО	BK	ST	PTS	AVG
Fresh.	29/0	28-107	.262	22-81	.272	13-21	.619	46	1.6	31-0	18	23	1	8	91	3.1
Soph.	30/0	41-112	.366	29-84	.345	10-14	.714	34	1.2	27-0	17	28	0	5	121	4.0
Junior	24/0	11-35	.314	10-26	.385	4-6	.667	29	1.2	8-0	13	15	0	3	36	1.5
Senior	27/9	58-164	.354	37-109	.339	16-27	.593	67	2.5	18-0	39	37	0	8	169	6.3
TOTALS	110/9	138-418	.330	98-300	.327	43-68	.632	180	1.6	84-0	87	103	1	24	417	3.8
BIG TEN T	FOURNA	MENT ST	FATISTI	CS												
	GP/GS	FG-A	РСТ	3-PT	PCT	FT-A	РСТ	RB	AVG	PF-FO	AS	ТО	BL	ST	PTS	AVG
Fresh.	1/0	2-5	.400	2-4	.500	0-0	.000	3	3.0	1-0	1	1	0	0	6	6.0
Soph.	4/3	0-2	.000	0-2	.000	1-2	.500	2	0.5	4-0	1	1	0	0	1	0.3
TOTALS	5/3	2-7	.286	2-6	.333	1-2	.500	5	1.0	5-0	2	2	0	0	7	1.4



Iowa Player Updated Bios



Jamie Cavev

Jr., 6-3, Center Mechanicsville, IA **North Cedar HS**

- One of 36 female student-athletes named to the Collegiate Basketball Award of Excellence 'Watch List'
- Scored career point No. 1,000 in career game No. 100 at Purdue on Jan. 23
- Ranks third in Iowa senior blocks (49) in a single season
- Scored double figures in 25-of-27 games
- Led Iowa in rebounding in nine of the last 13 games
- Averaged 9.8 rpg the last five games
- Netted 20 points or more five times
- Attempted at least one free throw in 67 of the last 69 games, dating back to the 2002-03 season Recorded five double-doubles (Creighton, Drake, Indiana, Ohio State, Michigan, Indiana), including
- accomplishing the feat in three of the last five contests Named to the Hawkeye Challenge and Junkanoo Jam all-Tournament Teams
- Ranks eighth in Big Ten scoring (16.4) and rebounding (6.8), third in field goal percentage (.562) and fourth in blocked shots (1.81)
- Ranks 13th in Iowa career scoring (1,165), 17th in rebounding (457) and fifth in blocks (85)
- Tallied 12 points and four assists vs. Southern Illinois
- Collected 13 points, three rebounds and four blocks vs. Missouri Scored a team-high 19 points and corralled four rebounds vs. Florida
- Registered 12 points and six rebounds vs. #2 Oklahoma
- Netted 19 points, bolstered by a perfect 9-9 shooting from the foul line and grabbed a season-high seven rebounds in win over Iowa State Tallied 14 points and collected four assists and two blocks vs. UNI
- Scored 14 points, grabbed five of her six rebounds in the second half and dished out four assists in
- win over Marquette Posted her second career double-double in Iowa's overtime win at Creighton (20 points, 10 rebounds) and also posted career highs in assists (7) and minutes played (41)
- Recorded her third career double-double and second of the season in win at Drake (16 points, 13 rebounds) and also rejected a career-high seven shots
- Netted 15 points and posted game highs in assists (5) and rebounds (9) and a blocked a team-high four shots vs. Western Illinois
- Scored 18 points, hauled in six rebounds and rejected two shots at UW-Milwaukee
- Registered her third double-double of the season (13 points, 10 rebounds) and also collected four assists and three blocks in home win over Indiana
- Scored 17 of her game-high 19 points in the second half and also grabbed five rebounds in victory at Illinois
- Tallied six points and grabbed a game-high nine rebounds vs. Penn State
- Posted game highs in points (21) and blocks (6) and grabbed a team-high eight rebounds at #6 Michigan State
- Tallied team highs in points (17) and rebounds (5) and also collected two assists and one block at #5 Ohio State
- Collected 29 points, eight rebounds, four assists and five steals in home win vs. Northwestern Scored a game-high 22 points (7-12 FG, 8-8 FT), hauled in six rebounds and dished out three assists at #23 Purdue
- Netted 14 points, grabbed four rebounds and collected three assists and three blocks in home win over Michigan
- Posted team highs in scoring (18) and rebounding (7) at #14 Minnesota

Curcy	0.0				10							
Opp.	S	FG	3-PT	FT	O-D/RE	PF	ТР	A	Т	В	S	М
S. Illinois	Y	5-8	0-0	2-4	1-2-3	2	12	4	2	1	0	27
Missouri	Y	5-7	0-0	3-3	0-3-3	3	13	0	3	4	2	27
vs. Florida	Y	7-14	0-0	5-6	3-1-4	4	19	0	3	0	0	25
vs. Oklahoma	Y	4-9	0-0	4-7	3-3-6	3	12	2	4	1	1	28
Iowa State	Y	5-8	0-0	9-9	2-5-7	2	19	2	1	2	1	33
UNI	Y	6-11	0-0	2-3	1-1-2	1	14	4	3	2	0	24
Marquette	Y	7-9	0-0	0-0	1-5-6	5	14	4	4	0	0	30
at Creighton	Y	9-15	0-0	2-4	2-8-10	3	20	7	3	2	1	41
at Drake	Y	8-10	0-0	0-2	4-9-13	3	16	2	0	7	2	31
W. Illinois	Y	7-13	0-0	1-1	5-4-9	4	15	5	1	4	0	31
at UWM	Y	7-11	0-0	4-6	2-4-6	2	18	0	2	2	1	31
Indiana	Y	5-9	0-0	3-3	2-8-10	2	13	4	5	3	1	36
at Illinois	Y	9-12	0-0	1-1	0-5-5	3	19	1	4	1	0	24
Penn State	Y	3-10	0-0	0-1	2-7-9	4	6	0	3	0	1	26
at Mich. St.	Y	8-13	0-0	5-8	3-5-8	5	21	1	3	6	1	29
at Ohio St.	Y	7-12	0-0	3-6	1-4-5	2	17	2	1	1	0	30
N'western	Y	11-21	0-0	7-9	4-4-8	4	29	4	0	0	5	36
at Purdue	Y	7-12	0-0	8-8	2-4-6	5	22	3	6	0	1	36
Michigan	Y	6-8	0-0	2-2	3-1-4	3	14	3	1	3	1	29
at Minnesota	Y	7-13	0-0	4-8	0-7-7	4	18	2	6	0	0	31
Wisconsin	Y	3-6	0-0	3-3	2-0-2	5	9	4	5	1	0	25
at N'western	Y	7-15	0-0	1-1	1-1-2	0	15	0	2	1	1	31
Ohio State	Y	11-21	0-0	0-1	6-4-10	5	22	0	2	1	0	35
Mich. St.	Y	5-15	0-0	6-7	2-5-7	2	16	1	6	3	1	36
at Michigan	Y	8-15	0-0	3-4	4-10-14	4	19	0	6	1	1	37
Illinois	Y	7-10	0-0	1-2	3-5-8	2	15	4	5	1	0	31
at Indiana	Y	6-13	0-0	4-6	2-8-10	3	16	2	3	2	2	37

Tallied nine points and four assists vs. Wisconsin

Scored a game-high 15 points and hauled in two rebounds in win at Northwestern

Posted game highs in points (22) and rebounds (10) in home loss to #2 Ohio State

Collected 16 points, seven rebounds and three blocks in home loss to #9 Michigan State Posted her fifth double-double of the season when she scored a team-high 19 points and grabbed a game and career-high 14 rebounds in comeback win at Michigan

• Registered 15 points, eight rebounds and four assists in home win over Illinois

Posted her fifth double-double of the season (16 points, 10 rebounds) and also collected two blocks. two steals and two assists in road victory at Indiana

Personal Bests

Points:	33, vs. Ohio State, 2/5/04
Rebounds:	14, at Michigan, 2/19/05
FGM:	14, vs. Ohio State, 2/5/04
FGA:	25, vs. Ohio State, 2/5/04
FTM	9, twice, last vs. Iowa State, 12/1/04
FTA:	11, vs. Illinois, 1/2/04
Assists:	7, at Creighton, 12/10/04
Steals:	6, at Indiana, 2/15/04
Blocks:	7, at Drake, 12/18/04
Minutes:	41, at Creighton, 12/10/04

CAREEF	STATI	STICS														
YEAR	G/GS	FG-A	PCT	3-PT	РСТ	FT-A	РСТ	RB	AVG	PF-FO	AS	ТО	BK	ST	PTS	AVG
Fresh.	20/0	14-20	.700	0-0	.000	23-40	.575	37	1.9	13-0	13	14	3	3	51	2.6
Soph.	33/0	73-114	.640	0-0	.000	38-72	.528	98	3.0	73-2	25	44	11	10	184	5.6
Junior	29/29	190-338	.562	0-0	.000	107-141	.759	138	4.8	103-8	57	74	22	23	487	16.8
Senior	27/27	180-320	.563	0-0	.000	83-115	.722	184	6.8	85-5	61	84	49	23	443	16.4
TOTALS	109/56	457-792	.577	0-0	.000	251-368	.682	457	4.2	274-15	156	216	85	59	1,165	10.7
BIG TEN	TOUR	NAMEN	T STA	TISTIC	5											
	GP/GS	FG-A	РСТ	3-PT	PCT	FT-A	PCT	RB	AVG	PF-FO	AS	ТО	BL	ST	PTS	AVG
Fresh.	1/0	0-0	.000	0-0	.000	0-0	.000	0	0.0	2-0	0	1	0	0	0	0.0
Soph.	3/0	6-8	.750	0-0	.000	8-16	.500	12	4.0	10-1	0	6	3	1	20	6.7
Junior	1/1	4-7	.571	0-0	.000	3-4	.750	5	5.0	5-1	1	2	0	1	11	11.0
TOTALS	5/1	10-15	.667	0-0	.000	11-20	.550	17	3.4	17-1	1	9	3	2	31	6.2

Cavey, Game-by-Game



Emmert, Game-by-Game

Iowa Player Updated Bios



Abby Emmert

Fr., 5-9, Guard Winterset, IA Winterset HS

- Started the first 14 games of the season at guard
- Grabbed two or more rebounds 13 times
- Ranks sixth on the team in assists (31)
- · Collected four rebounds, four assists and two points vs. S. Illinois
- Recorded four points, four assists and two rebounds vs. Missouri
- Registered three rebounds and corralled five rebounds vs. Oklahoma
- Dished out three assists and pulled down a career and game-high eight rebounds in win over UNI
- Grabbed four rebounds and scored two points in win over Marquette
- Collected three rebounds, two steals and two assists in overtime win at Creighton
- Scored four points and collected two assists and two rebounds at Drake
- Netted three points and collected three rebounds and one steal vs. Western Illinois
- Recorded two rebounds, one assist and one steal at UW-Milwaukee
- Pulled down two rebounds at #6 Michigan State
- Collected one defensive rebound at #5 Ohio State
- Netted a career-high five points and grabbed one rebound in home win over Michigan
- Dished out three assists and collected a career-high four steals in win at Northwestern
- Tallied one rebound and one assist in home loss to #2 Ohio State
- Collected two rebounds and one steal in home loss to #9 Michigan State

			•									
Opp.	S	FG	3-PT	FT	O-D/RE	PF	ТР	А	Т	B	S	Μ
S. Illinois	Y	1-3	0-0	0-0	2-2-4	0	2	4	1	0	0	23
Missouri	Υ	1-2	0-0	2-2	0-2-2	1	4	4	3	0	1	25
vs. Florida	Υ	1-2	0-0	0-0	0-2-2	0	2	3	0	0	0	24
vs. Oklahoma	Y	0-2	0-0	0-0	1-4-5	3	0	3	2	1	0	27
Iowa State	Υ	1-3	0-0	1-2	0-1-1	4	3	1	2	0	1	20
UNI	Y	0-1	0-0	0-0	0-8-8	1	0	3	1	1	0	26
Marquette	Υ	1-1	0-0	0-0	1-3-4	2	2	1	1	1	0	15
at Creighton	Υ	0-0	0-0	0-0	0-3-3	1	0	2	1	0	2	21
at Drake	Υ	2-4	0-0	0-0	0-2-2	1	4	2	4	0	0	17
W. Illinois	Υ	1-2	0-0	1-2	1-2-3	2	3	0	1	0	1	25
at UWM	Y	0-2	0-0	0-0	0-2-2	1	0	1	1	0	1	23
Indiana	Y	0-0	0-0	0-0	0-1-1	3	0	0	2	0	0	18
at Illinois	Y	0-3	0-0	0-0	0-0-0	0	0	2	1	0	0	12
Penn State	Υ	0-0	0-0	0-0	0-0-0	0	0	0	4	0	0	9
at Mich. St.	Ν	0-0	0-0	0-0	0-2-2	0	0	0	2	0	0	4
at Ohio St.	Ν	0-0	0-0	0-0	0-1-1	0	0	0	1	0	0	9
N'western	Ν	0-1	0-0	0-0	0-0-0	0	0	0	0	0	0	3
at Purdue					DNP							
Michigan	Ν	2-4	0-0	1-2	0-1-1	1	5	0	1	0	0	10
at Minnesota	Ν	0-1	0-0	0-0	0-0-0	1	0	0	1	0	1	6
at N'western	Ν	0-2	0-0	0-0	0-2-2	0	0	3	0	0	4	15
Ohio State	Ν	0-0	0-0	0-0	0-1-1	0	0	1	1	0	0	13
Mich. St.	Ν	0-1	0-0	0-0	1-1-2	2	0	0	0	0	1	14
at Michigan	Ν	0-1	0-0	0-0	0-1-1	1	0	1	1	0	1	15
Illinois	Ν	3-4	3-3	0-0	0-1-1	2	9	0	0	0	1	16
at Indiana	Ν	0-0	0-0	0-0	0-1-1	0	0	0	1	0	0	3

- Registered one steal, one assist and one rebound in comeback win at Michigan
- Scored a career-high nine points on a perfect 3-3 shooting from beyond the arc and also collected one steal in home win over Illinois

Points:	9, vs. Illinois, 2/24/05
Rebounds:	8, vs. Northern Iowa, 12/5/04
FGM:	3, vs. Illinois, 2/24/05
FGA:	4, three times, last vs. Illinois, 2/24/05
FTM	2, vs. Missouri, 11/20/04
FTA:	2, three times, last vs. Michigan, 1/27/05
Assists:	4, twice, last vs. Missouri, 11/20/04
Steals:	4, at Northwestern, 2/10/05
Blocks:	1, vs. Oklahoma, 11/27/04
Minutes:	27, vs. Oklahoma, 11/27/04

CAREEF	R STAT	ISTICS														
YEAR	G/GS	FG-A	PCT	3-PT	РСТ	FT-A	PCT	RB	AVG	PF-FO	AS	ТО	BK	ST	PTS	AVG
Fresh.	26/14	13-40	.325	3-4	.750	5-8	.625	50	1.9	27-0	31	33	3	14	34	1.3



Graham Game-hy-Game

lowa Player Updated Bios



Jeneé Graham

Fr., 5-10, Guard/Forward Bolingbrook, IL Bolingbrook HS

- Grabbed two or more rebounds in 22-of-25 games played
- Started her first collegiate game at Michigan State (1/9/05)
- Collected two rebounds and two points vs. Southern Illinois
- Collected two rebounds, one point and one assist vs. Missouri
- Grabbed three rebounds and registered two points vs. Oklahoma
- Scored three points and dished out two assists in win over UNI
- Grabbed four rebounds, scord five points and blocked one shot in overtime win at Creighton
- Pulled down five rebounds in win at Drake
- · Corralled two rebounds and collected one steal vs. Western Illinois
- Hauled in two rebounds and dished out one assist at UW-Milwaukee
- Netted four points and corralled three rebounds in home win over Indiana
- Scored two points, grabbed three rebounds amd collected a careerhigh two steals in victory at Illinois
- Posted career bests in points (11), rebounds (7), field goals made (4) and attempted (6), free throws made (3) and attempted (6) and also dished out two assists vs. Penn State
- Collected three rebounds, one point, one steal and a career-high three assists at #6 Michigan State
- Tallied four points, four rebounds and two assists while playing a career-high 29 minutes at #5 Ohio State
- Registered nine points, six rebounds and two steals in home win vs. Northwestern
- Hauled in two rebounds and collected an assist and a steal at #23 Purdue
- Recorded three rebounds, two points, one assist and one steal in home win over Michigan
- Tallied two points, two rebounds and two steals at #10 Minnesota
- Scored three points, grabbed two rebounds and rejected one shot vs. Wisconsin
- Matched a career high with seven rebounds, recorded two points and attempted first career 3-pointer in win at Northwestern

Granan	LI,	Gall	ie-b	- G	ame							
Орр.	S	FG	3-PT	FT	O-D/RE	PF	ТР	A	Т	В	S	М
S. Illinois	Ν	1-1	0-0	0-0	0-2-2	1	2	0	2	0	1	12
Missouri	Ν	0-1	0-0	1-2	2-0-2	1	1	1	1	0	0	4
vs. Florida	Ν	1-1	0-0	0-0	0-2-2	0	2	0	0	0	0	8
vs. Oklahoma	Ν	1-1	0-0	0-0	1-2-3	2	2	0	0	0	0	6
Iowa State					DNP							
UNI	Ν	1-2	0-0	1-2	0-2-2	1	3	2	1	0	1	16
Marquette					DNP							
at Creighton	Ν	2-2	0-0	1-2	2-2-4	2	5	0	1	1	1	20
at Drake	Ν	0-2	0-0	0-0	3-2-5	0	0	0	1	0	0	11
W. Illinois	Ν	0-2	0-0	0-0	0-2-2	0	0	0	1	0	1	10
at UWM	Ν	0-0	0-0	0-0	0-2-2	1	0	1	0	0	0	12
Indiana	Ν	2-2	0-0	0-0	2-1-3	0	4	0	0	0	0	9
at Illinois	Ν	1-1	0-0	0-2	0-3-3	0	2	0	0	0	2	14
Penn State	Ν	4-6	0-0	3-6	6-1-7	1	11	2	0	1	1	20
at Mich. St.	Y	0-3	0-0	1-2	2-1-3	1	1	3	2	0	1	24
at Ohio St.	Y	2-3	0-0	0-0	1-3-4	2	4	2	4	0	0	29
N'western	Y	3-5	0-0	3-3	2-4-6	2	9	1	2	0	2	24
at Purdue	Y	0-0	0-0	0-0	0-2-2	4	0	1	2	0	1	15
Michigan	Ν	0-1	0-0	0-0	1-2-3	2	0	1	1	0	1	14
at Minnesota	Ν	1-2	0-0	0-0	1-1-2	1	2	0	0	0	2	10
Wisconsin	Ν	0-0	0-0	3-4	1-1-2	1	3	0	3	1	0	8
at N'western	Ν	1-4	0-1	0-0	4-3-7	1	2	2	1	0	0	15
Ohio State	Ν	0-0	0-0	0-0	0-0-0	1	0	0	0	0	0	4
Mich. St.	Ν	0-0	0-0	0-0	0-0-0	0	0	1	0	0	1	3
at Michigan	Ν	1-2	0-0	0-0	1-1-2	0	2	1	0	0	0	5
Illinois	Ν	1-1	0-0	0-0	0-2-2	0	2	1	0	0	0	13
at Indiana	Ν	0-1	0-0	0-0	1-0-1	1	0	0	1	0	0	3

- Collected one assist and one steal in home loss to #9 Michigan State
- Registered two rebounds, two points and one assist in comeback win at Michigan
- Recorded two points, two rebounds and one assist in home win over Illinois

, vs. Penn State, 1/6/05
twice, last at Northwestern, 2/10/05
vs. Penn State, 1/6/05
vs. Penn State, 1/6/05
vs. Penn State, 1/6/05
vs. Penn State, 1/6/06
at Michigan State, 1/9/05
three times, last at Minnesota, 2/3/05
three times, last vs. Wisconsin, 2/6/05
, at Ohio State, 1/13/05

CAREE	R STAT	ISTICS														
YEAR	G/GS	FG-A	РСТ	3-PT	PCT	FT-A	РСТ	RB	AVG	PF-FO	AS	ТО	BK	ST	PTS	AVG
Fresh.	25/4	22-43	.512	0-1	.000	13-23	.565	71	2.8	25-0	19	23	3	15	57	2.3



Kasnerek, Game-hy-Game

Iowa Player Updated Bios



Morgan Kasperek

Jr., 6-2, Forward Hinsdale, IL Hinsdale Central HS

- Pulled down two or more rebounds 16 times
- Scored four or more points nine times
- Has attempted two 3-pointers in her career, making both
- Scored a career-high eight points and grabbed six rebounds vs. S. Illinois
- Tallied four points and collected two rebounds and two assists vs. Missouri
- Registered six points and four rebounds vs. No. 21/23 Oklahoma
- Registered four points and two rebounds in win over UNI
- Scored four points on a perfect 2-2 shooting from the field in win over Marquette
- Hauled in two rebounds and blocked a career-high two shots at UW-Milwaukee
- · Collected one assist and one rebound in home win over Indiana
- Netted two points and collected one rebound and one assist in victory at Illinois
- Scored a career-high 11 points (4-6 FG, 3-5 FT) and pulled down four rebounds vs. Penn State
- Registered three rebounds and two points at #6 Michigan State
- Collected one defensive rebound at #5 Ohio State
- Tallied one rebound and one steal at #23 Purdue
- Grabbed a team and career-high eight rebounds in home win over Michigan
- Netted five points, grabbed three rebounds and matched career bests in assists (2) and blocks (2) playing in a career-high 21 minutes of action vs. Wisconsin
- Recorded two points, two rebounds and one assist in win at Northwestern
- Grabbed four rebounds in home loss to #2 Ohio State
- Collected two rebounds, one block and one steal in comeback win at Michigan
- Tallied two points, three rebounds and one assist in home win over Illinois

Kasper	CK	, Ua		<u>Jy-</u>	Jame							
Орр.	S	FG	3-PT	FT	O-D/RE	PF	ТР	А	Т	В	S	М
S. Illinois	Ν	3-9	0-0	2-2	3-3-6	0	8	0	1	0	1	15
Missouri	Ν	2-4	0-0	0-0	2-0-2	1	4	2	1	0	0	12
vs. Florida	Ν	0-0	0-0	0-0	2-1-3	1	0	0	3	0	0	10
vs. Oklahoma	Ν	3-5	0-0	0-1	1-3-4	3	6	0	0	1	0	15
Iowa State	Ν	2-3	0-0	0-0	0-2-2	1	4	1	0	0	1	10
UNI	Ν	2-2	0-0	0-0	0-2-2	1	4	1	2	0	1	19
Marquette	Ν	2-2	0-0	0-0	0-1-1	1	4	0	1	0	0	12
at Creighton	Ν	0-0	0-0	0-0	0-1-1	0	0	0	1	0	1	6
at Drake	Ν	0-2	0-0	0-0	1-0-1	3	0	0	1	0	0	8
W. Illinois	Ν	0-1	0-0	0-0	1-0-1	2	0	1	3	0	0	8
at UWM	Ν	0-0	0-0	1-2	0-2-2	0	1	0	3	2	0	10
Indiana	Ν	0-0	0-0	0-0	0-1-1	0	0	1	0	0	0	13
at Illinois	Ν	0-1	0-0	2-2	0-1-1	1	2	1	0	0	0	11
Penn State	Ν	4-6	0-0	3-5	0-4-4	0	11	0	0	0	0	17
at Mich. St.	Ν	1-2	0-0	0-0	0-3-3	1	2	0	0	0	0	14
at Ohio St.	Ν	0-4	0-0	0-0	0-1-1	0	0	0	1	0	0	11
N'western	Ν	0-0	0-0	0-0	0-0-0	0	0	0	0	0	0	4
at Purdue	Ν	0-0	0-0	0-0	0-1-1	0	0	1	0	0	1	13
Michigan	Ν	0-1	0-0	0-0	4-4-8	1	0	0	2	0	0	11
at Minnesota	Ν	0-1	0-0	0-0	0-0-0	2	0	0	0	0	0	6
Wisconsin	Ν	2-4	1-1	0-0	2-1-3	0	5	2	3	2	0	21
at N'western	Ν	1-4	0-0	0-0	2-0-2	2	2	1	1	0	0	11
Ohio State	Ν	0-1	0-0	0-0	1-3-4	1	0	0	1	0	0	5
Mich. St.	Ν	0-1	0-0	0-0	0-0-0	0	0	0	0	0	0	3
at Michigan	Ν	0-0	0-0	0-0	0-2-2	0	0	0	1	1	1	5
Illinois	Ν	1-2	0-0	0-0	0-3-3	2	2	1	0	0	0	11
at Indiana	Ν	2-3	0-0	0-0	0-2-2	0	4	0	1	0	2	15

Posted four points (2-3 FG), hauled in two rebounds and matched a careerhigh with two steals in road victory at Indiana

Personal Bests

•

Points:	11, vs. Penn State, 1/6/05
Rebounds:	8, vs. Michigan, 1/27/05
FGM:	4, vs. Penn State, 1/6/05
FGA:	9, vs. Southern Illinois, 11/19/04
FTM	4, vs. Saint Louis, 3/20/03
FTA:	4, vs. Saint Louis, 3/20/03
Assists:	2, three times, last vs. Wisconsin, 2/6/05
Steals:	2, at Purdue, 2/26/04
Blocks:	2, three times, last at Indiana, 2/27/05
Minutes:	21, vs. Wisconsin, 2/6/05

CAREER	STATI	STICS														
YEAR	G/GS	FG-A	РСТ	3-PT	PCT	FT-A	РСТ	RB	AVG	PF-FO	AS	ТО	BK	ST	PTS	AVG
Fresh.	21/0	8-18	.444	0-0	.000	5-10	.500	22	1.0	8-0	5	7	1	2	21	1.0
Soph.	25/0	14-29	.483	1-1	1.000	5-10	.500	27	1.1	19-0	5	15	3	9	34	1.4
Junior	27/0	25-58	.431	1-1	1.000	8-12	.667	59	2.2	23-0	12	26	6	8	59	2.2
TOTALS	73/0	47-105	.448	2-2	1.000	18-32	.563	108	1.5	50-0	22	48	10	19	114	1.6
BIG TEN	TOUR	NAMEN	NT STA	FISTIC	S											
YEAR	GP/GS	FG-A	PCT	3-PT	PCT	FT-A	PCT	RB	AVG	PF-FO	AS	то	BK	ST	PTS	AVG
Fresh.	2/0	1-3	.333	0-0	.000	0-0	.000	1	0.5	1-0	0	0	0	0	2	1.0
Soph.	1/0	0-1	.000	0-0	.000	0-0	.000	0	0.0	0-0	0	1	1	0	0	0.0
TOTALS	3/0	1-4	.250	0-0	.000	0-0	.000	1	0.3	1-0	0	1	1	0	2	0.7



Pone, Game-by-Game

lowa Player Updated Bios



Ebone Pope

Jr., 5-9, Guard Ottumwa, IA Ottumwa HS

- Joined team as a walk-on after playing two seasons at Marshall-town CC
- Played in six games
- · Collected two rebounds and one assist vs. Southern Illinois
- Played two minutes vs. Missouri and had no statistics
- Collected a steal in two minutes of action in win over UNI
- Played three minutes in win at Northwestern

Points:	none
Rebounds:	2, vs. Missouri, 11/20/04
FGM:	none
FGA:	2, vs. Southern Illinois, 11/19/04
FTM	none
FTA:	none
Assists:	1, vs. Southern Illinois, 11/19/04
Steals:	1, twice, last at Minnesota, 2/3/05
Blocks:	none
Minutes:	3, vs. Southern Illinois, 11/19/04

Tope, C	141	IIC-I	<u> </u>		C							
Opp.	S	FG	3-PT	FT	O-D/RE	PF	ТР	A	Т	В	S	М
S. Illinois	Ν	0-2	0-0	0-0	2-0-2	1	0	1	1	0	0	3
Missouri	Ν	0-0	0-0	0-0	0-0-0	0	0	0	0	0	0	2
vs. Florida					DNP							
vs. Oklahoma	L				DNP							
Iowa State					DNP							
UNI	Ν	0-0	0-0	0-0	0-0-0	0	0	0	0	0	1	2
Marquette					DNP							
at Creighton					DNP							
at Drake					DNP							
W. Illinois					DNP							
at UWM					DNP							
Indiana					DNP							
at Illinois					DNP							
Penn State					DNP							
at Mich. St.					DNP							
at Ohio St.					DNP							
N'western					DNP							
at Purdue					DNP							
Michigan					DNP							
at Minnesota	Ν	0-1	0-0	0-0	0-0-0	0	0	0	0	0	1	1
Wisconsin					DNP							
at N'western	Ν	0-0	0-0	0-0	0-0-0	0	0	0	2	0	0	3
Ohio State					DNP							
Mich. St.					DNP							
at Michigan					DNP							
Illinois	Ν	0-1	0-0	0-0	0-0-0	0	0	0	0	0	0	1
at Indiana					DNP							

CAREEF	R STAT	ISTICS														
YEAR	G/GS	FG-A	PCT	3-PT	PCT	FT-A	PCT	RB	AVG	PF-FO	AS	ТО	BK	ST	PTS	AVG
Fresh.	6/0	0-4	.000	0-0	.000	0-0	.000	2	0.3	1-0	1	3	0	2	0	0.0



Reedv. Game-by-Game

Iowa Player Updated Bios



Tiffany Reedy Jr., 6-0, Forward Dysart, IA Union HS

- Pulled down three or more rebounds 11 times
- Scored two points or more 22 times
- · Tallied four points and a season-high five rebounds vs. S. Illinois
- Registered four points, one rebound and one steal vs. Missouri
- · Scored two points and pulled down four rebounds vs. Florida
- Matched a season high in rebounds (5) and tallied four points in win over Iowa State
- Drained both free throw attempts in win over Marquette
- Tallied four points on a perfect 2-2 shooting from the field and collected one assist in overtime win at Creighton
- Collected all three rebounds and all of her season-high nine points in the first half at Drake
- Netted three points and grabbed three rebounds all in the first half vs. Western Illinois
- · Hauled in four rebounds and dished out one assist at UW-Milwaukee
- Converted all four free throw attempts, dished out one assist and grabbed two rebounds in home win over Indiana
- Netted 10 points and matched a season high with five rebounds in victory at Illinois
- Tallied seven points, two rebounds and one assist vs. Penn State
- Registered three rebounds, one point and one assist at #6 Michigan State
- Collected one point and one assist at #5 Ohio State
- Recorded five points, two rebounds and two steals in home win vs. Northwestern
- Netted a season-high 12 points and grabbed four rebounds in home win over Michigan
- Tallied three points, two assists and one rebound at #14 Minnesota
- · Scored seven points and collected one rebound and one assist vs. Wisconsin
- Registered two points and matched a season high with five rebounds in win at Northwestern
- · Recorded three points and three assists in home loss to #2 Ohio State
- Collected two assists and matched a career high with three steals in home loss to #9 Michigan State
- Netted nine points, grabbed four rebounds and collected one steal in comeback win at Michigan

Opp.	S	FG	3-PT	FT	O-D/RE	PF	ТР	А	Т	В	S	Μ
S. Illinois	Ν	2-3	0-0	0-0	1-4-5	1	4	0	1	0	0	16
Missouri	Ν	1-2	0-0	2-4	0-1-1	0	4	0	1	0	1	9
vs. Florida	Ν	1-3	0-0	0-0	2-2-4	1	2	2	2	0	0	14
vs. Oklahoma	Ν	1-1	0-0	0-2	0-1-1	0	2	0	0	0	0	6
Iowa State	Ν	1-4	0-0	2-2	3-2-5	0	4	0	1	0	0	11
UNI	Ν	0-1	0-0	0-0	1-0-1	0	0	2	1	0	0	15
Marquette	Ν	0-3	0-0	2-2	0-1-1	0	2	0	0	0	0	8
at Creighton	Ν	2-2	0-0	0-0	0-0-0	0	4	1	1	0	0	8
at Drake	Ν	4-5	1-1	0-0	0-3-3	1	9	1	1	0	0	10
W. Illinois	Ν	1-2	1-1	0-0	0-3-3	0	3	0	0	0	0	7
at UWM	Ν	0-4	0-2	0-0	2-2-4	1	0	1	2	0	0	15
Indiana	Ν	0-2	0-1	4-4	1-1-2	1	4	1	1	0	0	10
at Illinois	Ν	4-6	2-3	0-0	1-4-5	3	10	0	2	1	0	18
Penn State	Ν	2-5	1-4	2-2	0-2-2	0	7	1	1	0	0	16
at Mich. St.	Ν	0-1	0-0	1-2	1-2-3	1	1	1	3	0	0	8
at Ohio St.	Ν	0-0	0-0	1-2	0-0-0	1	1	0	1	0	0	12
N'western	Ν	2-5	0-2	1-1	1-1-2	0	5	0	2	0	2	20
at Purdue	Ν	0-1	0-1	0-0	0-0-0	0	0	1	0	0	0	7
Michigan	Ν	4-8	2-5	2-2	1-3-4	0	12	0	2	0	0	18
at Minnesota	Ν	0-3	0-1	3-4	0-1-1	2	3	2	1	0	0	16
Wisconsin	Ν	2-5	2-4	1-2	0-1-1	2	7	1	1	0	0	16
at N'western	Ν	2-6	1-4	0-0	3-2-5	2	5	1	1	1	0	16
Ohio State	Ν	1-5	1-5	0-0	0-1-1	0	3	3	0	0	0	17
Mich. St.	Ν	1-5	1-4	0-0	0-1-1	2	3	2	1	0	3	21
at Michigan	Ν	3-8	1-4	2-2	3-1-4	1	9	0	3	0	1	13
Illinois	Ν	2-3	2-3	0-0	0-2-2	2	6	1	0	0	0	17
at Indiana	Ν	2-3	0-0	1-2	1-0-1	1	5	0	0	0	2	14

 Scored all six points in the second half on 2-3 shooting from beyond the arc and also recorded one assist in home win over Illinois

 Posted five points (2-3 FG, 1-2 FT) and collected one rebound and two steals in road victory at Indiana

Points:	18, vs. IUPUI, 11/23/02
Rebounds:	16, at Missouri, 12/30/03
FGM:	5, twice, last vs. Charlotte, 11/24/02
FGA:	9, vs. IUPUI, 11/23/02
FTM	6, vs. IUPUI, 11/23/02
FTA:	6, vs. IUPUI, 11/23/02
Assists:	5, vs. Saint Louis, 3/20/03
Steals:	3, three times, last vs. Michigan State, 2/17/05
Blocks:	2, vs. Saint Louis, 3/20/03
Minutes:	35, vs. IUPUI, 11/23/02

CAREER	STATI	STICS														
YEAR	G/GS	FG-A	РСТ	3-PT	РСТ	FT-A	PCT	RB	AVG	PF-FO	AS	ТО	BK	ST	PTS	AVG
Fresh.	32/6	41-124	.331	19-60	.317	13-15	.867	74	2.3	39-0	23	30	7	17	114	3.6
Soph.	27/8	36-96	.375	15-48	.313	21-34	.618	88	3.3	48-0	23	27	3	18	108	4.0
Junior	27/0	38-96	.396	15-45	.333	24-33	.727	62	2.3	22-0	21	29	2	9	115	4.3
TOTALS	88-14	121-327	.370	53-160	.331	62-86	.721	228	2.6	111-0	67	87	12	46	357	4.1
BIG TEN	TOUR	NAMEN	T STA	FISTICS												
YEAR	GP/GS	FG-A	PCT	3-PT	РСТ	FT-A	PCT	RB	AVG	PF-FO	AS	ТО	BK	ST	PTS	AVG
Fresh.	3/0	4-8	.500	1-1	1.000	0-0	.000	6	2.0	4-0	2	1	0	0	9	3.0
Soph.	1/0	3-8	.375	3-6	.500	4-4	1.000	1	1.0	1-0	0	0	0	1	13	13.0
TOTALS	4/0	7-16	.438	4-7	.571	4-4	1.000	7	1.8	5-0	2	1	0	1	24	6.0



Schlankohl, Game-by-Game

Iowa Player Updated Bios



Stacy Schlapkohl

Fr., 6-3, Forward Durant, IA Durant HS

- Grabbed two or more rebounds nine times
- Tallied two points, two rebounds and one steal vs. S. Illinois
- · Scored five points and pulled down two rebounds vs. Missouri
- Scored eight points on a perfect 4-4 shooting from the field, corralled two rebounds and had one assist and one steal vs. Florida
- Registered five points, including a three from the free throw line in win over Iowa State
- Scored a career-high 18 points on 6-7 shooting from the field and 6-6 from the foul line and collected two steals and three rebounds in win over UNI
- Tallied two points, two rebounds, one assist and one block in win over Marquette
- Netted four points on 2-3 shooting from the field vs. Western Illinois
- Recorded two points, one block and one rebound at UW-Milwaukee
- Scored five points, blocked one shot and pulled down a career-high five rebounds in victory at Illinois
- Registered two points, one assist and one rebound at #6 Michigan State
- Recorded two defensive rebounds and one block at #5 Ohio State
- Netted six points (2-2 FG, 2-3 FT) and blocked one shot in home win over Michigan
- Scored three points and corralled four rebounds vs. Wisconsin
- Collected two points, one steal, one rebound and one assist in win at Northwestern

		anne	-U Y	-Uam							
S	FG	3-PT	FT	O-D/RE	PF	ТР	A	Т	В	S	М
Ν	1-3	0-0	0-0	2-0-2	1	2	0	0	0	1	13
Ν	1-2	0-0	3-4	1-1-2	0	5	0	1	0	0	15
Ν	4-4	0-0	0-0	1-1-2	0	8	1	1	0	1	15
Ν	0-0	0-0	0-0	0-1-1	2	0	0	3	0	0	8
Ν	1-1	0-0	3-3	0-1-1	3	5	0	0	0	0	7
Ν	6-7	0-0	6-6	1-2-3	2	18	0	2	1	2	16
Ν	0-1	0-0	2-4	0-2-2	0	2	1	2	1	0	10
Ν	0-1	0-0	0-0	0-0-0	2	0	0	0	1	0	4
Ν	0-2	0-0	0-0	0-0-0	0	0	0	0	0	1	9
Ν	2-3	0-0	0-0	0-0-0	1	4	0	1	0	0	9
Ν	1-4	0-0	0-0	1-0-1	1	2	0	0	1	0	9
Ν	0-2	0-0	0-0	0-1-1	0	0	0	0	0	0	4
Ν	1-3	0-0	3-4	3-2-5	0	5	0	2	1	0	15
Ν	0-2	0-0	1-2	0-0-0	2	1	0	0	0	0	13
Ν	0-2	0-0	2-4	0-1-1	0	2	1	0	0	0	11
Ν	0-0	0-0	0-0	0-2-2	0	0	0	2	1	0	10
Ν	0-0	0-0	0-0	0-1-1	0	0	0	2	0	0	4
Ν	0-1	0-0	0-0	0-0-0	0	0	0	0	0	0	3
Ν	2-2	0-0	2-3	0-1-1	0	6	0	0	1	0	11
Ν	0-1	0-0	0-0		1	0	0	0	0	0	6
Ν	0-2	0-0	3-4	2-2-4	1	3	0	1	0	0	13
Ν	1-2	0-0	0-0				1		0	1	9
Ν	0-1	0-0	2-2	1-1-2	0	_	1	0	0	0	5
Ν	1-1	0-0	1-1		0	3	0	1	0	0	4
Ν	0-0	0-0	0-0	0-0-0	0	0	0	0	0	0	3
Ν	1-1	0-0	0-0	0-0-0	1	2	0	1	0	0	8
Ν	0-1	0-0	0-0	0-0-0	0	0	0	0	0	0	4
	s	$\begin{array}{cccc} {\bf S} & {\bf FG} \\ {\bf N} & 1-3 \\ {\bf N} & 1-2 \\ {\bf N} & 4-4 \\ {\bf N} & 0-0 \\ {\bf N} & 1-1 \\ {\bf N} & 0-1 \\ {\bf N} & 0-2 \\ {\bf N} & 0-0 \\ {\bf N} & 0-1 \\ {\bf N} & 0-2 \\ {\bf N} & 0-1 \\ {\bf N} & 1-1 \\ {\bf N} & 0-0 \\ {\bf N} & 1-1 \end{array}$	S FG 3-PT N 1-3 0-0 N 1-2 0-0 N 4-4 0-0 N 0-0 0-0 N 0-0 0-0 N 0-1 0-0 N 0-1 0-0 N 0-1 0-0 N 0-1 0-0 N 0-2 0-0 N 0-1 0-0 N 0-2 0-0 N 0-1 0-0 N 0-1 0-0 N 0-2 0-0 N 0-1<	$\begin{array}{cccccccccccccccccccccccccccccccccccc$	S FG 3-PT FT O-D/RE N 1-3 0-0 0-0 2-0-2 N 1-2 0-0 3-4 1-1-2 N 4-4 0-0 0-0 1-1-2 N 0-0 0-0 0-1 1-1-2 N 0-0 0-0 0-1-1 1-1-2 N 0-0 0-0 0-1 1-12 N 0-0 0-0 0-1-1 N N 1-1 0-0 3-3 0-1-1 N 6-7 0-0 6-6 1-2-3 N 0-1 0-0 0-0 0-00 N 0-1 0-0 0-0 0-00 N 0-2 0-0 0-0 0-01 N 0-2 0-0 0-0 0-01 N 0-2 0-0 0-0 0-1-1 N 0-2 0-0 0-1-2 0-00 N 0-2 0-0					S FG 3-PT FT O-D/RE PF TP A T B N 1-3 0-0 0-0 2-0-2 1 2 0 0 0 N 1-2 0-0 3-4 1-1-2 0 5 0 1 0 N 4-4 0-0 0-0 1-1-2 0 8 1 1 0 N 0-0 0-0 0-1-1 2 0 0 3 0 N 0-0 0-0 0-1-1 3 5 0 0 0 N 0-1 0-0 2-4 0-2-2 0 2 1 2 1 N 0-1 0-0 0-0 0-0 0	S FG 3-PT FT O-D/RE PF TP A T B S N 1-3 0-0 0-0 2-0-2 1 2 0 0 0 1 N 1-2 0-0 3-4 1-1-2 0 5 0 1 0 0 N 4-4 0-0 0-0 1-1-2 0 8 1 1 0 1 N 0-0 0-0 0-1-1 2 0 0 3 0 0 N 1-1 0-0 3-3 0-1-1 3 5 0

- Tallied two points, two rebounds and one assist in home loss to #2 Ohio State
- Registered three points and one rebound in home loss to #9 Michigan State
- Scored two points (1-1 FG) in home win over Illinois

Points:	18, vs. Northern Iowa, 12/5/04
Rebounds:	5, at Illinois, 1/2/05
FGM:	6, vs. Northern Iowa, 12/5/04
FGA:	7, vs. Northern Iowa, 12/5/04
FTM	6, vs. Northern Iowa, 12/5/04
FTA:	6, vs. Northern Iowa, 12/5/04
Assists:	1, five times, last vs. Ohio State, 2/13/05
Steals:	2, vs. Northern Iowa, 12/5/04
Blocks:	1, seven times, last vs. Michigan, 1/27/05
Minutes:	16, vs. Northern Iowa, 12/5/04

CAREEF	R STAT	ISTICS														
YEAR	G/GS	FG-A	PCT	3-PT	PCT	FT-A	РСТ	RB	AVG	PF-FO	AS	ТО	BK	ST	PTS	AVG
Fresh.	27/0	22-49	.449	0-0	.000	28-37	.757	33	1.2	19-0	5	22	7	6	72	2.7



Smith, Game-by-Game

Iowa Player Updated Bios



Crystal Smith Jr., 5-6, Guard Haughton, LA

Haughton HS

- · Named MVP of the Hawkeye Challenge and Junkanoo Jam
- Named Big Ten Player of the Week (Dec. 20)
- Ranks sixth in Big Ten scoring (16.5), eighth in field goal percentage (.498), eighth in free throw percentage (.814) and fifth in steals (2.19)
- Scored double figures in 24-of-27 games, including totaling 20 points or more eight times
- Ranks sixth in the conference in 20-point games scored (8)
- Ranks first in Big Ten juniors in overall field goal percentage (.498)
- Collected two or more steals 18 times
- Collected six steals in back-to-back games (UW-Milwaukee and Indiana)
- Tallied nine points, five rebounds and three steals vs. S. Illinois
- Posted career highs in points (26), free throws made (7) and attempted (7), field goals made (9) and attempted (14) vs. Missouri
- Scored 13 points and collected three steals and three rebounds vs. Florida
- Registered 11 points and grabbed seven rebounds vs. #21 Oklahoma
 Posted career highs in rebounds (8) and assists (8) and scored 17 points in win over Iowa State
- Scored a game-high 21 points and collected two steals and two assists in win over UNI
 Tulied to reject disk does to take high for exists with does size the address of all other to take the state to take
- Tallied 15 points, dished out a team-high five assists, pulled down six rebounds and collected a team-high two steals in win over Marquette
 Totaled a team-high 23 points (9-12 FG, 5-5 FT), collected three rebounds and five assists,
- Totaled a team-high 25 points (9-12 FG, 5-5 FT), collected three rebounds and five assists, playing in a career-high 40 minutes in overtime win at Creighton
- Poured in a game and career-high 33 points (12-16 FG, 7-8 FT) and grabbed six rebounds in win at Drake
- Netted 18 points and collected two steals, three rebounds and one block vs. Western Illinois
- Scored all 13 points in the second half, grabbed three rebounds and collected a game and career-best six steals at UW-Milwaukee
- Tallied a game-high 24 points, collected two rebounds and two assists and matched a careerhigh with six steals in home win over Indiana
- · Collected 12 points, two rebounds, three assists and two steals in victory at Illinois
- Recorded nine points, four assists and three rebounds vs. Penn State
- · Registered 11 points, three rebounds, two assists and one steal at #6 Michigan State
- Netted 10 points on a perfect 3-3 shooting from the field, including 2-2 from beyond the arc and, and 2-2 from the foul line at #5 Ohio State
- · Collected 18 points, two rebounds and two steals in home win vs. Northwestern
- Posted 21 points (7-17 FG, 5-6 FT), five rebounds, two steals and six assists at #23 Purdue
- Posted team highs in points (19) and steals (4) and grabbed two rebounds in home win at Michigan
- · Tallied 12 points, four rebounds, one block and two steals at #14 Minnesota
- · Netted a team-high 20 points and collected a game-high three steals vs. Wisconsin
- Registered nine points, five rebounds and three assists in win at Northwestern
- Recorded 12 points, two rebounds, three assists and two steals in home loss to #2 Ohio State

Opp.	S	FG	3-PT	FT	O-D/RE	PF	ТР	А	Т	В	S	Μ
S. Illinois	Y	4-8	1-2	0-0	1-4-5	3	9	1	2	0	3	20
Missouri	Y	9-14	1-4	7-7	1-1-2	3	26	2	3	0	4	33
vs. Florida	Y	4-10	1-3	4-4	0-3-3	1	13	1	4	0	3	36
vs. Oklahoma	Y	3-9	2-5	3-6	1-6-7	1	11	0	4	0	1	33
Iowa State	Y	7-15	1-3	2-3	3-5-8	1	17	8	2	0	4	34
UNI	Y	9-13	1-1	2-2	2-1-3	1	21	2	1	0	2	27
Marquette	Υ	6-16	2-8	1-1	5-1-6	1	15	5	1	0	2	35
at Creighton	Y	9-12	0-0	5-5	0-3-3	3	23	5	4	0	0	40
at Drake	Υ	12-16	2-4	7-8	3-3-6	2	33	1	3	0	0	33
W. Illinois	Y	6-10	1-3	5-5	0-3-3	1	18	1	2	1	2	34
at UWM	Υ	6-12	1-6	0-0	2-1-3	1	13	1	3	0	6	31
Indiana	Y	9-16	1-3	5-7	1-1-2	1	24	2	2	0	6	35
at Illinois	Υ	4-10	1-4	3-4	0-2-2	2	12	3	1	0	2	35
Penn State	Y	4-9	0-1	1-2	2-1-3	3	9	4	4	0	1	38
at Mich. St.	Y	5-12	1-3	0-1	2-1-3	3	11	2	2	0	1	36
at Ohio St.	Υ	3-3	2-2	2-2	0-0-0	1	10	1	5	0	0	35
N'western	Y	5-13	1-5	7-8	1-1-2	1	18	5	6	0	2	37
at Purdue	Υ	7-17	2-7	5-6	3-2-5	2	21	6	5	0	2	36
Michigan	Y	8-15	3-5	0-2	0-2-2	1	19	2	4	0	4	30
at Minnesota	Y	5-11	1-3	1-2	2-2-4	4	12	0	7	1	2	34
Wisconsin	Υ	7-16	2-6	4-4	1-1-2	4	20	2	4	0	3	37
at N'western	Y	2-6	2-3	3-5	1-4-5	1	9	3	2	0	0	26
Ohio State	Υ	4-10	2-6	2-2	1-1-2	2	12	3	3	0	2	35
Mich. St.	Y	7-12	3-6	2-2	3-0-3	4	19	2	4	0	1	38
at Michigan	Y	4-13	0-7	4-4	1-1-2	4	12	2	1	0	3	33
Illinois	Y	7-13	4-6	4-5	0-6-6	1	22	3	0	0	2	32
at Indiana	Y	7-16	2-5	0-0	1-1-2	2	16	4	4	1	1	37

 Scored a team-high 19 points and collected three rebounds and two assists in home loss to #9 Michigan State

 Collected 12 points, two rebounds, three steals and two assists in comeback win at Michigan

 Netted a game-high 22 points, hauled in six rebounds and collected two steals and three assists in home win over Illinois

 Posted 16 points and collected two rebounds, one block, one steal and a game-high four assists in road victory at Indiana

Points:	33, at Drake, 12/18/04
Rebounds:	8, last vs. Iowa State, 12/1/04
FGM:	12, at Drake, 12/18/04
FGA:	16, twice, last at Drake, 12/18/04
FTM	7, twice, last at Drake, 12/18/04
FTA:	8, at Drake, 12/18/04
Assists:	8, vs. Iowa State, 12/1/04
Steals:	6, twice, last vs. Indiana, 12/30/04
Blocks:	1, five times, last at Indiana, 2/27/05
Minutes:	40, at Creighton, 12/10/04

CAREER	R STATI	STICS														
YEAR	G/GS	FG-A	РСТ	3-PT	РСТ	FT-A	PCT	RB	AVG	PF-FO	AS	ТО	BK	ST	PTS	AVG
Fresh.	21/0	6-24	.250	2-13	.154	10-12	.833	16	0.8	16-0	3	14	0	13	24	1.1
Soph.	29/0	44-110	.400	15-49	.306	11-14	.786	65	2.2	52-0	33	31	2	49	114	3.9
Junior	27/27	163-327	.498	40-111	.360	79-97	.814	94	3.5	54-0	71	83	3	59	445	16.5
TOTALS	77/27	213-461	.462	57-173	.329	100-123	.813	175	2.3	122-0	107	128	5	122	583	7.6
BIG TEN	TOUR	NAMEN	T STA	TISTICS	5											
YEAR	GP/GS	FG-A	РСТ	3-PT	PCT	FT-A	PCT	RB	AVG	PF-FO	AS	ТО	BK	ST	PTS	AVG
Fresh.	3/0	0-0	.000	0-0	.000	2-2	1.000	1	0.3	3-0	0	4	0	3	2	0.7
Soph.	1/0	1-3	.333	1-3	.333	4-6	.667	2	2.0	3-0	0	2	0	2	7	7.0
TOTALS	4/0	1-3	.333	1-3	.333	6-8	0.8	3	1.3	6-0	0	6	0	5	9	2.3



Solverson, Game-by-Game

Iowa Player Updated Bios



Johanna Solverson

Jr., 6-2, Forward Lake Zurich, IL Lake Zurich HS

- · Led Iowa in scoring five times
- · Dished out five assists or more eight of the last 11 contests
- Named to the Hawkeye Challenge all-Tournament Team
- Tied Carver-Hawkeye Arena record for 3-point field goal percentage in a game (4-4) vs. S. Illinois
- Ranks second on the team and seventh in Big Ten steals (2.11)
- Ranks fourth in Big Ten and leads league juniors in assists (4.11)
- Ranks third on the team in scoring (10.7) and fourth in rebounding (3.9)
- Ranks 24th in Big Ten scoring (10.7)
- Ranks 14th in Iowa career steals (144), 13th in assists (259) and 20th in rebounding (385)
 Grabbed three or more rebounds in 22-of-27 contests
- Scored a team-high 16 points on a perfect 6-6 shooting from the field, including 4-4 from beyond the arc vs. S. Illinois
- · Tallied nine points, five rebounds, three assists and three steals vs. Missouri
- Registered 10 points, six rebounds, four assists and two steals vs. #21 Oklahoma
- Scored six points and collected a game-high four steals in win over Northern Iowa
- Tied a career high with 21 points, bolstered by 12 points beyond the arc, grabbed four rebounds an dished out two assists in win over Marquette
- Totaled 13 points, four rebounds, three assists and two steals in overtime win at Creighton
- Tallied 10 points, three rebounds, two assists and a game-high six assists in win at Drake
 Netted a team-high 19 points, bolstered by a career night at the foul line (11-13), and col-
- lected five rebounds and team highs in assists (5) and blocks (4) vs. Western Illinois
 Posted career bests in points (23), field goals made (10) and attempted (21) and steals (6)
- at UW-Milwaukee
 Registered 13 points, five rebounds, three assists and three steals in home win over Indiana
- Posted seven points, five rebounds, two steals and dished out a game-high seven assists in victory at Illinois
- Tallied a team-high 18 points and grabbed four rebounds vs. Penn State
- · Collected four rebounds, four points, five assists and three steals at #6 Michigan State
- Recorded 15 points, three rebounds, two assists and one steal at #5 Ohio State
- Registered three points, five assists, two steals and two rebounds in home win vs. Northwestern
- · Posted eight points, five assists, two steals and two rebounds at #23 Purdue
- Grabbed a team-high eight rebounds, scored six points and collected a game-high five assists
 in home win over Michigan
- Tallied four points, two rebounds, six assists, one block and one steal at #14 Minnesota
 Collected seven points, four rebounds, two steals and a game-high five assists vs. Wisconsin
- Recorded 14 points, three rebounds, three assists and two steals in win at Northwestern

		<u>. Uu</u>	IIIC		Jame							
Opp.	S	FG	3-PT	FT	O-D/RE	PF	ТР	A	Т	В	S	М
S. Illinois	Y	6-6	4-4	0-0	0-3-3	1	16	4	3	0	6	21
Missouri	Y	4-6	1-1	0-0	0-5-5	1	9	3	2	1	3	25
vs. Florida	Y	2-9	0-1	0-2	0-3-3	3	4	2	2	1	1	18
vs. Oklahoma	Y	4-11	1-5	1-4	2-4-6	2	10	4	6	0	2	30
Iowa State	Y	5-10	1-5	1-2	0-6-6	3	12	3	3	0	1	29
UNI	Y	3-6	0-0	0-0	1-2-3	2	6	1	3	0	4	15
Marquette	Y	8-15	4-8	1-2	1-3-4	2	21	2	2	1	0	32
at Creighton	Y	5-13	0-2	3-4	0-4-4	2	13	3	2	0	2	31
at Drake	Y	5-14	0-4	0-0	1-2-3	3	10	6	3	1	2	30
W. Illinois	Y	4-11	0-1	11-13	2-3-5	1	19	5	6	0	4	32
at UWM	Y	10-21	1-7	2-4	4-1-5	1	23	3	0	0	6	33
Indiana	Y	5-11	1-3	2-2	0-5-5	1	13	3	1	0	3	30
at Illinois	Y	2-7	0-4	3-4	2-3-5	4	7	7	5	0	2	25
Penn State	Y	6-11	2-5	4-5	2-2-4	2	18	1	2	0	0	26
at Mich. St.	Y	1-9	1-2	1-2	1-3-4	3	4	5	5	0	3	32
at Ohio St.	Y	5-8	2-4	3-3	0-3-3	1	15	2	5	0	1	26
N'western	Y	0-1	0-1	3-4	1-1-2	1	3	5	6	0	2	19
at Purdue	Y	3-6	1-2	1-2	0-2-2	1	8	5	7	1	2	33
Michigan	Y	2-8	0-5	2-3	0-8-8	2	6	5	3	1	1	22
at Minnesota	Y	1-4	0-3	2-2	1-1-2	4	4	6	6	1	1	22
Wisconsin	Y	3-8	1-5	0-0	1-3-4	5	7	5	2	1	2	23
at N'western	Y	6-10	2-3	0-0	0-3-3	2	14	3	1	0	2	24
Ohio State	Y	2-8	2-7	0-0	0-3-3	3	6	6	3	0	2	23
Mich. St.	Y	2-7	0-2	4-4	0-1-1	2	8	5	6	0	2	18
at Michigan	Y	6-15	4-9	2-4	3-4-7	2	18	10	7	0	3	27
Illinois	Y	3-6	0-3	1-2	0-3-3	1	7	4	3	0	0	21
at Indiana	Y	2-5	1-3	3-3	0-2-2	1	8	3	6	0	0	26

Recorded six points, three rebounds, two steals and a game-high six assists in home loss to #2 Ohio State

 Scored eight points and collected two steals and a team-high five assists in home loss to #9 Michigan State

Grabbed seven rebounds, collected three steals, dished out a game and career-high 10 assists and netted 15 of her 18 points in the second half in comeback win at Michigan

Tallied seven points, four assists and three rebounds in home win over Illinois

Posted eight points, three assists and two rebounds in road victory at Indiana

Points:	23, at UW-Milwaukee, 12/28/04
Rebounds:	13, vs. Saint Joseph's, 11/28/03
FGM:	10, at UW-Milwaukee, 12/28/04
FGA:	21, at UW-Milwaukee, 12/28/04
FTM	11, vs. Western Illinois, 12/21/04
FTA:	13, vs. Western Illinois, 12/21/04
Assists:	10, at Michigan, 2/19/05
Steals:	6, at UW-Milwaukee, 12/28/04
Blocks:	4, vs. Wisconsin, 1/18/04
Minutes:	36, twice, last at Iowa State, 12/3/03
	, ,

CAREEF	R STATI	STICS														
YEAR	G/GS	FG-A	PCT	3-PT	РСТ	FT-A	РСТ	RB	AVG	PF-FO	AS	ТО	BK	ST	PTS	AVG
Fresh.	33/27	106-279	.380	30-107	.280	43-56	.768	134	4.1	83-1	66	98	17	57	285	8.6
Soph.	28/21	57-173	.329	17-64	.266	27-33	.818	146	5.2	78-2	82	87	14	30	158	5.6
Junior	27/27	105-246	.427	29-99	.293	50-71	.704	105	3.9	56-1	111	100	8	57	289	10.7
TOTALS	88/75	268-698	.384	76-270	.281	120-160	.750	385	4.4	217-4	259	285	39	144	732	8.3
BIG TEN	TOUR	NAMEN	T STA	TISTICS												
YEAR	GP/GS	FG-A	РСТ	3-PT	PCT	FT-A	PCT	RB	AVG	PF-FO	AS	ТО	BK	ST	PTS	AVG
Fresh.	3/3	13-31	.419	5-11	.455	9-14	.643	20	6.7	7-0	8	13	3	5	40	13.3
Soph.	1/1	1-6	.167	1-3	.333	3-4	.750	3	3.0	3-0	1	2	0	0	6	6.0
TOTALS	4/4	14-37	.378	6-18	.333	12-18	.667	23	5.8	10-0	9	15	3	5	46	11.5



VandeVenter, Game-hv-Game

Iowa Player Updated Bios



Krista VandeVenter

Fr., 6-2, Forward Osseo, MN Osseo HS

- Ranks first in Big Ten Freshman rebounding in overall (7.4) and conference (6.8) games
- Ranks first on the team and fifth in the Big Ten in rebounding (7.4)
- Ranks second in Iowa freshman rebounding (201) in a single season
- Ranks third in Big Ten offensive rebounds (2.85)
- Ranks fourth on the team in assists (57)
- Led Iowa in rebounding 14 times
- Scored double figures six times
- Recorded two steals in nine games
- Recorded two double-doubles this season (Creighton and Illinois)
- Registered nine points and a team-high seven rebounds vs. S. Illinois
- · Tallied five points, two steals and a game-high nine rebounds vs. Missouri
- Grabbed a team-high six rebounds and collected three assists and four points vs. Florida
- Matched a season-high in points and grabbed a season and game-high 11 rebounds vs. #21 Oklahoma
- Posted 10 points, eight rebounds, two blocks and two steals in win over Iowa State
- · Scored five points and grabbed six rebounds in win over UNI
- Recorded six points, three assists and a game-high eight rebounds in win over Marquette
- Posted career bests in points (19), rebounds (14), field goals made (8) and attempted (11) and minutes played (39) in overtime win at Creighton
- Contributed eight points, nine rebounds, two steals and three assists in win at Drake
- Netted six of her eight points from the foul line, collected seven rebounds and two assists vs. Western Illinois
- Hauled in eight rebounds, scored two points and collected one assist and one block in win at UW-Milwaukee
- Grabbed six rebounds, scored two points and tallied two assists and one steal in home win vs. Indiana
- · Collected eight points and eight rebounds in victory at Illinois
- Scored eight points for the second straight game, dished out two assists and also pulled down five rebounds vs. Penn State
- Registered six points, five rebounds, one steal and one assist at #6 Michigan State
- Tallied seven points and five rebounds at #5 Ohio State
- Collected eight points, a game-high nine rebounds and matched a career high with six assists in home win vs. Northwestern
- Posted six points, six rebounds, three assists and a career-high three blocks in home win over Michigan
- Registered eight points, four rebounds, two assists and collected a career-high four steals at #14 Minnesota
- Scored eight of her 11 points in the first 2:32 and also grabbed a game-high nine boards vs. Wisconsin

vanuev	el	llel,	Gal	ue-u	y-Gai	пе						
Opp.	S	FG	3-PT	FT	O-D/RE	PF	ТР	А	Т	В	S	М
S. Illinois	Y	3-8	0-0	3-5	3-4-7	1	9	2	4	0	0	25
Missouri	Y	2-8	0-0	1-2	3-6-9	2	5	6	1	0	2	28
vs. Florida	Y	1-6	0-0	2-4	4-2-6	1	4	3	3	0	1	31
vs. Oklahoma	Y	4-7	0-0	1-4	3-8-11	2	9	1	3	1	2	30
Iowa State	Y	2-6	0-0	6-8	5-3-8	1	10	1	3	2	2	30
UNI	Y	2-5	0-0	1-4	4-2-6	2	5	1	2	1	1	21
Marquette	Y	2-6	0-0	2-4	4-4-8	0	6	3	1	0	0	29
at Creighton	Y	8-11	0-0	3-5	6-8-14	2	19	2	6	0	2	39
at Drake	Y	4-10	0-0	0-0	3-6-9	0	8	3	2	1	2	32
W. Illinois	Y	1-2	0-0	6-6	1-6-7	2	8	2	2	0	0	32
at UWM	Y	1-5	0-0	0-0	4-4-8	2	2	1	3	1	0	30
Indiana	Y	1-5	0-0	0-0	1-5-6	2	2	2	2	0	1	27
at Illinois	Y	2-5	0-0	4-6	4-4-8	1	8	0	1	0	0	30
Penn State	Y	4-6	0-0	0-0	2-3-5	1	8	2	1	1	0	23
at Mich. St.	Y	3-6	0-0	0-1	2-3-5	0	6	1	1	0	1	26
at Ohio St.	Y	3-9	0-0	1-2	0-5-5	0	7	0	0	0	0	29
N'western	Y	4-6	0-0	0-0	5-4-9	2	8	6	1	0	0	36
at Purdue	Y	2-2	0-0	8-10	3-3-6	3	12	0	1	1	0	28
Michigan	Y	2-2	0-0	2-2	3-3-6	2	6	3	4	3	1	29
at Minnesota	Y	2-6	0-0	4-4	2-2-4	1	8	2	2	0	4	37
Wisconsin	Y	4-6	0-0	3-4	3-6-9	4	11	1	2	0	0	22
at N'western	Y	1-4	0-0	2-2	1-6-7	0	4	1	1	1	0	29
Ohio State	Y	1-5	0-0	2-2	3-3-6	1	4	4	4	0	2	35
Mich. St.	Y	4-5	0-0	0-0	1-4-5	3	8	4	4	3	3	37
at Michigan	Y	3-6	0-0	4-6	3-5-8	2	10	2	1	0	2	35
Illinois	Y	3-5	0-0	6-8	3-8-11	2	12	3	4	0	0	29
at Indiana	Y	1-5	0-0	0-2	1-7-8	1	2	1	1	0	1	25

- Hauled in a game-high seven rebounds, scored four points and blocked one shot in win at Northwestern
- Collected six rebounds, four points, four assists and two steals in home loss to #2 Ohio State
- Scored eight points, grabbed five rebounds, collected three steals and matched a career high with three blocks in home loss to #9 Michigan State
- Netted 10 points, grabbed eight rebounds and collected two assists and two steals in comeback win at Michigan
- Posted her second career double-double when scored 12 points and hauled in a game-high 11 rebounds in home win over Illinois
- Corralled eight rebounds and collected one steal, one assist and two points in road victory at Indiana

Points:	19, at Creighton, 12/10/04
Rebounds:	14, at Creighton, 12/10/04
FGM:	8, at Creighton, 12/10/04
FGA:	11, at Creighton, 12/10/04
FTM	8, at Purdue, 1/23/05
FTA:	10, at Purdue, 1/23/05
Assists:	6, twice, last vs. Northwestern, 1/16/05
Steals:	4, at Minnesota, 2/3/05
Blocks:	3, twice, last vs. Michigan State, 2/17/05
Minutes:	39, at Creighton, 12/10/04

CAREE	R STAT	ISTICS														
YEAR	G/GS	FG-A	РСТ	3-PT	РСТ	FT-A	РСТ	RB	AVG	PF-FO	AS	ТО	BK	ST	PTS	AVG
Fresh.	27/27	70-157	.446	0-0	.000	61-91	.670	201	7.4	40-0	57	60	15	27	201	7.4

Iowa Hawkeye Basketball Iowa Combined Team Statistics (as of Feb 27, 2005) All games

	~~~~		0.07	21.72.17										
RECORD:	OVERA		OME	AWAY		UTRAL								
ALL GAMES			0-4)	(7-4)	(2-0)									
CONFERENCE	(8-8)	(4	-4)	(4-4)	(0-0)									
NON-CONFERENCE	(11-0	) (6	-0)	(3-0)	(2-0)									
## D]		AL   3-P			UNDS									
## Player GP-GS	MinAvg FG-FGA	Pct 3FG-FGA	Pct FT-FTA	Pct Off Def	TOL AVG PF	FO A TO P	31k Stl Pts Avg							
10 Smith, Crystal 27-27	910 33.7 163-327	.498 40-111	.360 79-97	.814 37 57	94 3.5 54	0 71 83	3 59 445 16.5							
52 Cavey, Jamie 27-27	837 31.0 180-320	.563 0-0	.000 83-115	.722 61 123	184 6.8 85	5 61 84	49 23 443 16.4							
34 Solverson, Johanna. 27-27	693 25.7 105-246	.427 29-99	.293 50-71	.704 22 83	105 3.9 56	1 111 100	8 57 289 10.7							
51 VandeVenter, Krista 27-27	804 29.8 70-157	.446 0-0	.000 61-91	.670 77 124	201 7.4 40	0 57 60	15 27 201 7.4							
12 Armstrong, Jenna 27-9	563 20.9 58-164		.339 16-27	.593 18 49	67 2.5 18	0 39 37	0 8 169 6.3							
42 Reedy, Tiffany 27-0	358 13.3 38-96	.396 15-45	.333 24-33	.727 21 41	62 2.3 22	0 21 29	2 9 115 4.3							
40 Schlapkohl, Stacy 27-0	238 8.8 22-49	.449 0-0	.000 28-37	.757 12 21	33 1.2 19	0 5 22	7 6 72 2.7							
24 Graham, Jenee 25-4	309 12.4 22-43	.512 0-1	.000 13-23	.565 30 41	71 2.8 25	0 19 23	3 15 57 2.3							
45 Kasperek, Morgan 27-0	296 11.0 25-58	.431 1-1	1.000 8-12	.667 18 41	59 2.2 23	0 12 26	6 8 59 2.2							
03 Emmert, Abby 26-14	405 15.6 13-40	.325 3-4 .000 0-0	.750 5-8 .000 0-0	.625 6 44 .000 2 0	50 1.9 27 2 0.3 1	0 31 33 0 1 3	3 14 34 1.3 0 2 0 0.0							
15 Pope, Ebone 6-0 Team	12 2.0 0-4	.000 0-0	.000 0-0	49 42	2 0.3 1 91 3.4 0	0 I 3 3	0 2 0 0.0							
1eam					91 3.4 0	د 								
Total	5425 696-150	4 .463 125-370	.338 367-514	.714 353 666	1019 37.7 370	6 428 503	96 228 1884 69.8							
				.721 345 539			94 260 1756 65.0							
TEAM STATISTICS	IOWA	OPP	DATE	OPPONENT		W/L	SCORE ATTEND							
SCORING	1884	1756	^11/19/04	SOUTHERN IL		 W	66-50 3233							
Points per game	69.8	65.0	^11/20/04	MISSOURI		W	75-54 3017							
Scoring margin	+4.7	-	#11/26/04	vs Florida		W	65-62 237							
FIELD GOALS-ATT	696-1504 6	77-1636	#11/27/04	vs #21 Oklahom	a	W	54-47 338							
Field goal pct	.463	.414	12/01/04	IOWA STATE		W	89-80 4435							
3 POINT FG-ATT	125-370	162-451	12/05/04	NORTHERN IC	WA	W	77-50 4682							
3-point FG pct	.338	.359	12/08/04	MARQUETTE		W	78-72 2903							
3-pt FG made per game	4.6	6.0	12/10/04	at Creighton		W OT	91-82 1161							
FREE THROWS-ATT	367-514	240-333	12/18/04	at Drake		W	80-69 3992							
Free throw pct	.714	.721	12/21/04	WESTERN ILL		W	76-69 3232							
REBOUNDS	1019	884	12/28/04	at UW-Milwauke	e	W	59-51 813							
Rebounds per game	37.7	32.7	*12/30/04	INDIANA		W	62-51 4912							
Rebounding margin	+5.0	-	*01/02/05	at Illinois		W	72-58 1843							
ASSISTS	428	380	*01/06/05	PENN STATE	<b>6</b> 1 - 1 -	L	71-77 3732							
Assists per game TURNOVERS	15.9 503	14.1 443	*01/09/05 *01/13/05	at #6 Michigan at #5 Ohio Sta		L	56-68 8512 57-80 2979							
Turnovers per game	18.6	16.4	*01/16/05	NORTHWESTER		W	81-76 5753							
Turnover margin	-2.2	-	*01/23/05	at #23 Purdue	14	" г	75-79 8867							
Assist/turnover ratio	0.9	0.9	*01/27/05	MICHIGAN		w	71-63 3432							
STEALS	228	260	*02/03/05	at #14 Minnesc	ta	 L	50-81 8031							
Steals per game	8.4	9.6	*02/06/05	WISCONSIN		L	78-88 5127							
BLOCKS	96	94	*02/10/05	at Northwester	n	W	60-40 743							
Blocks per game	3.6	3.5	*02/13/05	#2 OHIO STA		L	60-67 4963							
WINNING STREAK	3	-	*02/17/05	#9 MICHIGAN	STATE	L	60-67 3659							
Home win streak	1	-	*02/19/05	at Michigan		W	78-59 2054							
ATTENDANCE	57091	41133	*02/24/05	ILLINOIS		W	87-63 4011							
Home games-Avg/Game	14-4078	11-3687	*02/27/05	at Indiana		W	56-53 1563							
Neutral site-Avg/Game	-	2-288		Territoria Challer	Tauna Giltar									
SCORE BY PERIODS:	1st 2nd	OT Total		Hawkeye Challen Mam, Freeport, E	- · · ·	, 1A								
SCORE BI FERIODS:			* - Big Ten Co											
Iowa	891 979	14 - 1884	5 0											
Opponents	816 935	5 - 1756												

# Iowa Hawkeye Basketball Iowa Combined Team Statistics (as of Feb 27, 2005) Conference games

RECORD:	o	VERALL	н	OME		AW	AV			NEU	rr R	ΔТ.						
ALL GAMES	-	8-8)		-4)		(4-				(0-								
	•	-	•			•				•								
CONFERENCE	()	8-8)	•	-4)		(4-	4)			(0-	-0)							
NON-CONFERENCE	(	0-0)	(0)	-0)		(0-	0)			(0-	-0)							
## D] avrom		TOTAL	•			Dat			UNDS-		שת	<b>P</b> 0	,	ΠO	<b>D1</b> - 4	<b>~</b> ⊾1	Dha	1
## Player GP-GS	MinAvg	FG-FGA FCL	3FG-FGA		FT-FTA		Off	Der					A		DIK .			Avg
52 Cavey, Jamie 16-16	509 31.8 1	110-205 .537	0-0	.000	51-70	.729	37	78	115	7.2	53	4	31	58	24	15	271	16.9
		88-192 .458	27-72	.375	43-56	.768	19	26	45	2.8	36	0	44	54	2	32		15.4
34 Solverson, Johanna. 16-16			17-61	.279	31-40	.775	11	47	58	3.6	35	1	75	68	4	26	146	9.1
•		40-83 .482	0-0	.000	36-49	.735	37	71	108	6.8	25	0	32	30	9	15	116	7.3
12 Armstrong, Jenna 16-9		35-97 .361		.362	9-15	.600	11	28	39	2.4	12	0	21	23	0	4	104	6.5
42 Reedy, Tiffany 16-0		25-66 .379	13-41	.317	18-23	.783	12	22	34	2.1	18	0	14	19	2	8	81	5.1
24 Graham, Jenee 16-4	210 13.1		0-1	.000	10-17	.588	22	25	47		17	0	15	16	2	11	42	2.6
45 Kasperek, Morgan 16-0	171 10.7		1-1	1.000	5-7	.714	8	26	34		10	0	7	10	3	4	28	1.8
40 Schlapkohl, Stacy 16-0	123 7.7	6-21 .286	0-0	.000		.700	6	13	19	1.2	7	0	3 7	12	3 0	1		1.6
03 Emmert, Abby 15-3	159 10.6 5 1.7	5-18 .278 0-2 .000	3-4 0-0	.750	1-2 0-0	.500	1 0	13 0	14 0	0.9 0.0	11 0	0 0	0	16 2	0	8 1	14 0	0.9 0.0
15 Pope, Ebone 3-0 Team	5 1.7	0-2 .000	0-0	.000	0-0	.000	38	27		4.1	0	U	U	2	U	T	0	0.0
Total 16	3200 3	385-869 .443	86-249	.345	218-299	.729	202	376	578	36.1	224	5	249	310	49	125	1074	67.1
			86-225	.382	152-211	.720												66.9
					_		_						_					
TEAM STATISTICS	IOWZ	A OPP		DATI	s 		PONE							I/L		ORE	ATTI	SND
SCORING	1074	4 1070	)	*12/3	30/04	IN	DIAN	A					W	1	62-	-51	4	912
Points per game	67.1	1 66.9	1	*01/0	02/05	at Il	lino	İs					v	1	72-	-58	18	843
Scoring margin	+0.3	3 -		*01/0	06/05	PE	INN ST	TATE						L	71.	-77	3'	732
FIELD GOALS-ATT	385-869	9 416-942	1	*01/0	09/05	at #6	5 Mich	nigan	Stat	:e				L	56	-68	8	512
Field goal pct	.443	3.442		*01/1	13/05	at #5	6 Ohio	o Sta	te					L	57.	-80	2	979
3 POINT FG-ATT	86-249	9 86-225	i	*01/1	16/05	NC	RTHW	STER	N				V	1	81.	-76	5'	753
3-point FG pct	.345	5.382		*01/2	23/05	at #2	23 Pui	due						L	75	-79	81	867
3-pt FG made per game	5.4				27/05		CHIG						V	1		-63		432
FREE THROWS-ATT	218-299				03/05	at #1			ta					L		-81		031
Free throw pct	.729				06/05		SCONS							L		-88		127
REBOUNDS	578				10/05	at No							V			-40		743
Rebounds per game	36.1				13/05		OHIC							L		-67		963
Rebounding margin	+3.9				17/05		) MICI		STAI	ΓE.				. L		-67		559
ASSISTS	249				19/05	at Mi	-						N T			-59		054
Assists per game	15.6				24/05	at In	LINO						N N			-63		
TURNOVERS Turnovers per game	310 19.4			~0Z/2	27/05	at II	larana	1					v		20.	-53	1:	563
Turnover margin	-2.9			^ <b>- K</b> (	CRG-TV 9	Hawkov	re Cha	110n	ت مم	owa (	7i+v	т۵						
Assist/turnover ratio	0.8				unkanoo J	-					STCY,	, 17						
STEALS	125				ig Ten Co		-		anamo	10								
Steals per game	7.8			2.	-y 1011 00													
BLOCKS	49																	
Blocks per game	3.1																	
WINNING STREAK		3 -																
Home win streak	1	1 -																
ATTENDANCE	35589	9 34592	1															
Home games-Avg/Game	8-4449	9 8-4324																
Neutral site-Avg/Game	-	- 0-0	)															
SCORE BY PERIODS:	1st	2nd Total																
 Iowa	493	581 - 1074																
Opponents																		

#### Iowa Hawkeye Basketball Iowa Category Leaders (as of Feb 27, 2005) All games

FG PERCENTAGE	FG	ATT	Pct
Cavey, Jamie	180	320	.563
Graham, Jenee	22	43	.512
Smith, Crystal	163		.498
Schlapkohl, Stacy VandeVenter, Krista.	22	49 157	.449 .446
Kasperek, Morgan		157 58	.440
Solverson, Johanna		246	.427
Reedy, Tiffany	38	96	.396
Armstrong, Jenna		164	
Emmert, Abby Pope, Ebone		40 4	.325
	U	-	.000
3-POINT PERCENTAGE	3FG	ATT	Pct
Kasperek, Morgan	1	1	1.000
Emmert, Abby	3	4	.750
Smith, Crystal		111	
Armstrong, Jenna		109	
Reedy, Tiffany Solverson, Johanna		45 99	.333 .293
Graham, Jenee	0	1	.000
FT PERCENTAGE	FT	ATT	Pct
Smith, Crystal	79	97	.814
Schlapkohl, Stacy	28		.757
Reedy, Tiffany	24	33	.727
Cavey, Jamie		115	.722
Solverson, Johanna VandeVenter, Krista.	50 61		.704 .670
Kasperek, Morgan		12	
Emmert, Abby	5	8	.625
Armstrong, Jenna		27	.593
Graham, Jenee	13	23	.565
POINTS	G	Pts	Pts/G
Smith, Crystal	27	445	16.5
Cavey, Jamie	27	443	16.4
Solverson, Johanna VandeVenter, Krista.		289 201	10.7 7.4
Armstrong, Jenna		201 169	7.4 6.3
Reedy, Tiffany		115	
Schlapkohl, Stacy	27	72	2.7
Kasperek, Morgan Graham, Jenee			
		59 57	2.2 2.3

FIELD GOAL ATTEMPTS G	Att	Att/G
Smith, Crystal 27	327	12.1
Cavey, Jamie 27	320	
Solverson, Johanna 27		9.1
Armstrong, Jenna 27		
VandeVenter, Krista. 27	157	5.8
		Made/G
Cavey, Jamie 27		6.7
Smith, Crystal 27	163	6.0
Solverson, Johanna 27	105	3.9
VandeVenter, Krista. 27	70	2.6
Armstrong, Jenna 27	58	2.1
3-POINT FG ATTEMPTS G	Att	Att/G
Smith, Crystal 27	111	4.1
Armstrong, Jenna 27	109	4.0
Solverson, Johanna 27	99	3.7
Reedy, Tiffany 27		1.7
Emmert, Abby 26	4	0.2
3-point FGS MADE G	Made :	Made/G
Smith, Crystal 27	40	1.5
Armstrong, Jenna 27	37	1.4
Solverson, Johanna 27	29	1.1
Reedy, Tiffany 27	15	0.6
Emmert, Abby 26	3	0.1
FREE THROW ATTEMPTS G	Att	Att/G
FREE THROW ATTEMPTS G Cavey, Jamie 27	Att 115	Att/G 
Cavey, Jamie 27		
Cavey, Jamie 27 Smith, Crystal 27	115 97	4.3 3.6
Cavey, Jamie 27 Smith, Crystal 27 VandeVenter, Krista. 27	115 97 91	4.3 3.6 3.4
Cavey, Jamie 27 Smith, Crystal 27 VandeVenter, Krista. 27 Solverson, Johanna 27	115 97 91 71	4.3 3.6 3.4 2.6
Cavey, Jamie 27 Smith, Crystal 27 VandeVenter, Krista. 27	115 97 91 71	4.3 3.6 3.4 2.6
Cavey, Jamie 27 Smith, Crystal 27 VandeVenter, Krista. 27 Solverson, Johanna 27	115 97 91 71 37	4.3 3.6 3.4 2.6 1.4
Cavey, Jamie 27 Smith, Crystal 27 VandeVenter, Krista. 27 Solverson, Johanna 27 Schlapkohl, Stacy 27	115 97 91 71 37	4.3 3.6 3.4 2.6 1.4
Cavey, Jamie 27 Smith, Crystal 27 VandeVenter, Krista. 27 Solverson, Johanna 27 Schlapkohl, Stacy 27 FREE THROWS MADE G	115 97 91 71 37 Made	4.3 3.6 3.4 2.6 1.4 Made/G
Cavey, Jamie 27 Smith, Crystal 27 VandeVenter, Krista. 27 Solverson, Johanna 27 Schlapkohl, Stacy 27 FREE THROWS MADE G I Cavey, Jamie 27	115 97 91 71 37 Made 1	4.3 3.6 3.4 2.6 1.4 Made/G 3.1
Cavey, Jamie 27 Smith, Crystal 27 VandeVenter, Krista. 27 Solverson, Johanna 27 Schlapkohl, Stacy 27 FREE THROWS MADE G I Cavey, Jamie 27 Smith, Crystal 27 VandeVenter, Krista. 27	115 97 91 71 37 Made 2 83 79	4.3 3.6 3.4 2.6 1.4 Made/G 3.1 2.9
Cavey, Jamie 27 Smith, Crystal 27 VandeVenter, Krista. 27 Solverson, Johanna 27 Schlapkohl, Stacy 27 FREE THROWS MADE G I Cavey, Jamie 27 Smith, Crystal 27	115 97 91 71 37 Made 3 83 79 61 50	4.3 3.6 3.4 2.6 1.4 Made/G 3.1 2.9 2.3
Cavey, Jamie 27 Smith, Crystal 27 VandeVenter, Krista. 27 Solverson, Johanna 27 Schlapkohl, Stacy 27 FREE THROWS MADE G I Cavey, Jamie 27 Smith, Crystal 27 VandeVenter, Krista. 27 Solverson, Johanna 27 Schlapkohl, Stacy 27	115 97 91 71 37 Made 3 83 79 61 50 28	4.3 3.6 3.4 2.6 1.4 Made/G 3.1 2.9 2.3 1.9 1.0
Cavey, Jamie 27 Smith, Crystal 27 VandeVenter, Krista. 27 Solverson, Johanna 27 Schlapkohl, Stacy 27 FREE THROWS MADE G I Cavey, Jamie 27 Smith, Crystal 27 VandeVenter, Krista. 27 Solverson, Johanna 27	115 97 91 71 37 Made 3 83 79 61 50 28	4.3 3.6 3.4 2.6 1.4 Made/G 3.1 2.9 2.3 1.9
Cavey, Jamie27 Smith, Crystal27 VandeVenter, Krista. 27 Solverson, Johanna 27 Schlapkohl, Stacy 27 FREE THROWS MADE G Cavey, Jamie27 Smith, Crystal27 VandeVenter, Krista. 27 Solverson, Johanna 27 Schlapkohl, Stacy 27 SCORING AVERAGE G	115 97 91 71 37 Made 2 83 79 61 50 28 Pts 2	4.3 3.6 3.4 2.6 1.4 Made/G 3.1 2.9 2.3 1.9 1.0
Cavey, Jamie27 Smith, Crystal27 VandeVenter, Krista. 27 Solverson, Johanna 27 Schlapkohl, Stacy 27 FREE THROWS MADE G T Cavey, Jamie27 Smith, Crystal27 VandeVenter, Krista. 27 Solverson, Johanna 27 Schlapkohl, Stacy 27 Scoring AVERAGE G Smith, Crystal27	115 97 91 71 37 Made 3 61 50 28 Pts 2 445	4.3 3.6 3.4 2.6 1.4 Made/G 3.1 2.9 2.3 1.9 1.0 Avg/G  16.5
Cavey, Jamie 27 Smith, Crystal 27 VandeVenter, Krista. 27 Solverson, Johanna 27 Schlapkohl, Stacy 27 FREE THROWS MADE G Cavey, Jamie 27 Smith, Crystal 27 Solverson, Johanna 27 Schlapkohl, Stacy 27 SCORING AVERAGE G Smith, Crystal 27 Cavey, Jamie 27	115 97 91 71 37 Made 2 83 79 61 50 28 Pts 2 445 443	4.3 3.6 3.4 2.6 1.4 Made/G 3.1 2.9 2.3 1.9 1.0 Avg/G 16.5 16.4
Cavey, Jamie27 Smith, Crystal27 VandeVenter, Krista. 27 Solverson, Johanna 27 Schlapkohl, Stacy 27 FREE THROWS MADE G Cavey, Jamie27 Smith, Crystal27 Solverson, Johanna 27 Schlapkohl, Stacy 27 SCORING AVERAGE G Smith, Crystal27 Cavey, Jamie27 Solverson, Johanna 27 Solverson, Johanna27 Solverson, Johanna27	115 97 91 71 37 Made 2 83 79 61 50 28 Pts 2 445 443 289	4.3 3.6 3.4 2.6 1.4 Made/G 3.1 2.9 2.3 1.9 1.0 Avg/G 16.5 16.4 10.7
Cavey, Jamie27 Smith, Crystal27 VandeVenter, Krista. 27 Solverson, Johanna 27 Schlapkohl, Stacy 27 FREE THROWS MADE G Cavey, Jamie27 Smith, Crystal27 Solverson, Johanna 27 Schlapkohl, Stacy 27 SCORING AVERAGE G Smith, Crystal27 Solverson, Johanna 27 Solverson, Johanna 27 Solverson, Johanna 27 Solverson, Johanna 27 VandeVenter, Krista. 27	115 97 91 71 37 Made 2 83 79 61 50 28 Pts 2 445 443 289 201	4.3 3.6 3.4 2.6 1.4 Made/G 3.1 2.9 2.3 1.9 1.0 Avg/G 16.5 16.4 10.7 7.4
Cavey, Jamie 27 Smith, Crystal 27 VandeVenter, Krista. 27 Solverson, Johanna 27 Schlapkohl, Stacy 27 FREE THROWS MADE G Cavey, Jamie 27 Smith, Crystal 27 VandeVenter, Krista. 27 Schlapkohl, Stacy 27 SCORING AVERAGE G Smith, Crystal 27 Scovery, Jamie 27 Solverson, Johanna 27 Solverson, Johanna 27 VandeVenter, Krista. 27 NandeVenter, Krista. 27 VandeVenter, Krista. 27	115 97 91 71 37 Made 2 83 79 61 50 28 Pts 2 445 443 289 201 169	4.3 3.6 3.4 2.6 1.4 Made/G 3.1 2.9 2.3 1.9 1.0 Avg/G 16.5 16.4 10.7 7.4 6.3
Cavey, Jamie27 Smith, Crystal27 VandeVenter, Krista. 27 Solverson, Johanna 27 Schlapkohl, Stacy 27 FREE THROWS MADE G Cavey, Jamie27 Smith, Crystal27 VandeVenter, Krista. 27 Schlapkohl, Stacy 27 SCORING AVERAGE G Smith, Crystal27 Scoverson, Johanna 27 Solverson, Johanna 27 Solverson, Johanna 27 VandeVenter, Krista. 27 VandeVenter, Krista. 27 VandeVenter, Krista. 27 NandeVenter, Krista. 27 Armstrong, Jenna27	115 97 91 71 37 Made 2 83 79 61 50 28 Pts 2 445 443 289 201 169 115	4.3 3.6 3.4 2.6 1.4 Made/G 3.1 2.9 2.3 1.9 1.0 Avg/G 16.5 16.4 10.7 7.4 6.3 4.3
Cavey, Jamie 27 Smith, Crystal 27 VandeVenter, Krista. 27 Solverson, Johanna 27 Schlapkohl, Stacy 27 FREE THROWS MADE G Cavey, Jamie 27 Smith, Crystal 27 VandeVenter, Krista. 27 Schlapkohl, Stacy 27 SCORING AVERAGE G Smith, Crystal 27 Sclverson, Johanna 27 Solverson, Johanna 27 Solverson, Johanna 27 Solverson, Johanna 27 VandeVenter, Krista. 27 NandeVenter, Krista. 27 Armstrong, Jenna 27 Schlapkohl, Stacy 27	115 97 91 71 37 Made 2 83 79 61 50 28 Pts 2 445 443 289 201 169 115 72	4.3 3.6 3.4 2.6 1.4 Made/G 3.1 2.9 2.3 1.9 1.0 Avg/G 16.5 16.4 10.7 7.4 6.3 4.3 2.7
Cavey, Jamie 27 Smith, Crystal 27 VandeVenter, Krista. 27 Solverson, Johanna 27 Schlapkohl, Stacy 27 FREE THROWS MADE G Cavey, Jamie 27 Smith, Crystal 27 VandeVenter, Krista. 27 Schlapkohl, Stacy 27 SCORING AVERAGE G Smith, Crystal 27 Schlapkohl, Stacy 27 Solverson, Johanna 27 Solverson, Johanna 27 Solverson, Johanna 27 VandeVenter, Krista. 27 NandeVenter, Krista. 27 Armstrong, Jenna 27 Schlapkohl, Stacy 27 Schlapkohl, Stacy 27	115 97 91 71 37 Made 2 83 79 61 50 28 Pts 2 445 443 289 201 169 115 72 57	4.3 3.6 3.4 2.6 1.4 Made/G 
Cavey, Jamie 27 Smith, Crystal 27 VandeVenter, Krista. 27 Solverson, Johanna 27 Schlapkohl, Stacy 27 FREE THROWS MADE G I Cavey, Jamie 27 Smith, Crystal 27 VandeVenter, Krista. 27 Solverson, Johanna 27 Schlapkohl, Stacy 27 Scorring AVERAGE G Smith, Crystal 27 Solverson, Johanna 27 Solverson, Johanna 27 Solverson, Johanna 27 Solverson, Johanna 27 VandeVenter, Krista. 27 Armstrong, Jenna 27 Schlapkohl, Stacy 27 Schlapkohl, Stacy 27 Schlapkohl, Stacy 27 Schlapkohl, Stacy 27 Graham, Jenee 25 Kasperek, Morgan 27	115 97 91 71 37 83 79 61 50 28 Pts 2 445 443 289 201 169 115 72 57 59	4.3 3.6 3.4 2.6 1.4 Made/G 3.1 2.9 2.3 1.9 1.0 Avg/G 16.5 16.4 10.7 7.4 6.3 4.3 2.7 2.3 2.2
Cavey, Jamie27 Smith, Crystal27 VandeVenter, Krista. 27 Solverson, Johanna 27 Schlapkohl, Stacy 27 FREE THROWS MADE G I Cavey, Jamie27 Smith, Crystal27 VandeVenter, Krista. 27 Solverson, Johanna 27 Schlapkohl, Stacy 27 SCORING AVERAGE G Smith, Crystal27 Solverson, Johanna 27 Solverson, Johanna 27 VandeVenter, Krista. 27 VandeVenter, Krista. 27 Armstrong, Jenna 27 Schlapkohl, Stacy 27 Schlapkohl, Stacy 27 Schlapkohl, Stacy 27 Schlapkohl, Stacy 27 Schlapkohl, Stacy 27 Graham, Jenee 25 Kasperek, Morgan 27 Emmert, Abby 26	115 97 91 71 37 83 79 61 50 28 Pts 2 445 443 289 201 169 115 72 57 59 34	4.3 3.6 3.4 2.6 1.4 Made/G 3.1 2.9 2.3 1.9 1.0 Avg/G 16.5 16.4 10.7 7.4 6.3 4.3 2.7 2.3 2.2 1.3
Cavey, Jamie27 Smith, Crystal27 VandeVenter, Krista. 27 Solverson, Johanna 27 Schlapkohl, Stacy 27 FREE THROWS MADE G I Cavey, Jamie27 Smith, Crystal27 VandeVenter, Krista. 27 Solverson, Johanna 27 Schlapkohl, Stacy 27 SCORING AVERAGE G Smith, Crystal27 Solverson, Johanna 27 Solverson, Johanna 27 Solverson, Johanna 27 VandeVenter, Krista. 27 NandeVenter, Krista. 27 Armstrong, Jenna27 Schlapkohl, Stacy27 Schlapkohl, Stacy27 Graham, Jenee25 Kasperek, Morgan27 Emmert, Abby26 Pope, Ebone6	115 97 91 71 37 83 79 61 50 28 Pts 2 445 443 289 201 169 115 72 57 59 34 0	4.3 3.6 3.4 2.6 1.4 Made/G 3.1 2.9 2.3 1.9 1.0 Avg/G 16.5 16.4 10.7 7.4 6.3 4.3 2.7 2.3 2.2 1.3 0.0
Cavey, Jamie27 Smith, Crystal27 VandeVenter, Krista. 27 Solverson, Johanna 27 Schlapkohl, Stacy 27 FREE THROWS MADE G I Cavey, Jamie27 Smith, Crystal27 VandeVenter, Krista. 27 Solverson, Johanna 27 Schlapkohl, Stacy 27 SCORING AVERAGE G Smith, Crystal27 Solverson, Johanna 27 Solverson, Johanna 27 VandeVenter, Krista. 27 VandeVenter, Krista. 27 Armstrong, Jenna 27 Schlapkohl, Stacy 27 Schlapkohl, Stacy 27 Schlapkohl, Stacy 27 Schlapkohl, Stacy 27 Schlapkohl, Stacy 27 Graham, Jenee 25 Kasperek, Morgan 27 Emmert, Abby 26	115 97 91 71 37 83 79 61 50 28 Pts 2 445 443 289 201 169 115 72 57 59 34 0	4.3 3.6 3.4 2.6 1.4 Made/G 3.1 2.9 2.3 1.9 1.0 Avg/G 16.5 16.4 10.7 7.4 6.3 4.3 2.7 2.3 2.2 1.3

#### Iowa Hawkeye Basketball Iowa Category Leaders (as of Feb 27, 2005) All games

REBOUNDS	G	Reb	Reb/G
VandeVenter, Krista.	27	201	7.4
Cavey, Jamie	27	184	6.8
Solverson, Johanna	27	105	3.9
Smith, Crystal	27	94	3.5
Graham, Jenee	25	71	2.8
REBOUND AVERAGE	G	Reb	Avg/G
VandeVenter, Krista.		201	7.4
Cavey, Jamie		184	6.8
Solverson, Johanna		105	3.9
Smith, Crystal	27	94	3.5
Graham, Jenee	25	71	2.8
OFFENSIVE REBOUNDS	G	No.	Avg/G
VandeVenter, Krista.	27	77	2.9
Cavey, Jamie	27	61	2.3
Smith, Crystal	27	37	1.4
Graham, Jenee	25	30	1.2
Solverson, Johanna	27	22	0.8
,,			
DEFENSIVE REBOUNDS	G	No.	Avg/G
VandeVenter, Krista.	27	124	4.6
Cavey, Jamie		123	4.6
Solverson, Johanna	27	83	3.1
Smith, Crystal	27	57	2.1
Armstrong, Jenna	27	49	1.8
Amberong, Jenna	27	17	1.0
FOULS	G	No.	Per/G
Cavey, Jamie	27	85	3.1
Solverson, Johanna	27	56	2.1
Smith, Crystal	27	54	2.0
VandeVenter, Krista.	27	40	1.5
Emmert, Abby	26	27	1.0
Hanner C, Hoby	20	27	1.0
FOULOUTS	G	No.	
Cavey, Jamie	27	5	
Solverson, Johanna		5	
sorverson, Jonanna	21	Т	

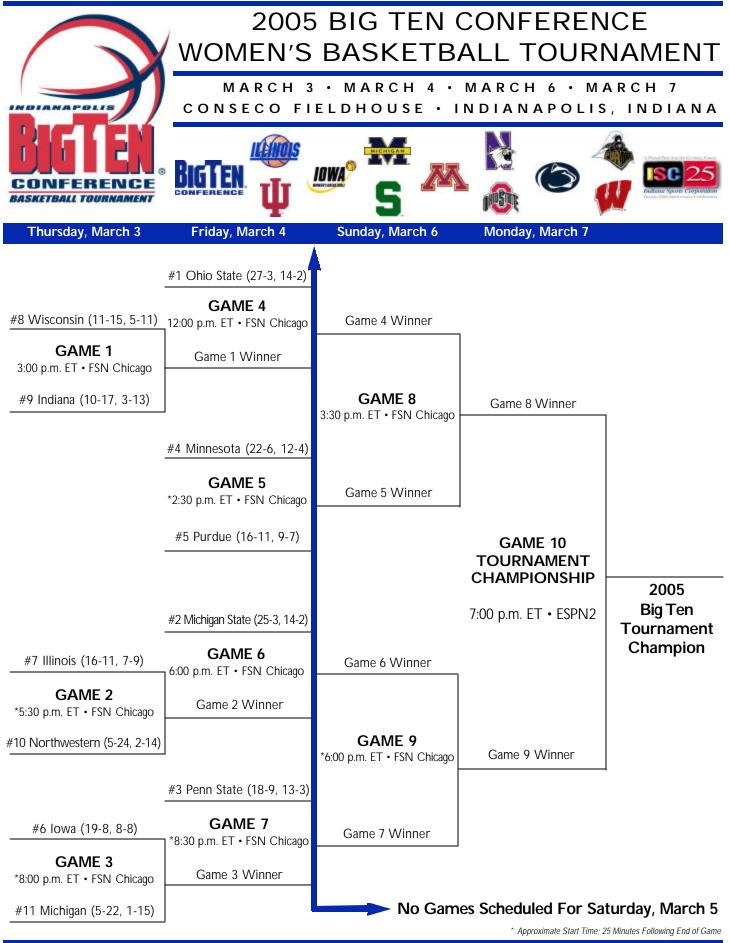
Solverson,	Johanna	27
SOLVELSOIL,	oonanna	21

ASSISTS	G	No.	A/G
Solverson, Johanna	27	111	4.1
Smith, Crystal	27	71	2.6
Cavey, Jamie	27	61	2.3
VandeVenter, Krista.	27	57	2.1
Armstrong, Jenna	27	39	1.4
STEALS	G	No.	S/G
Smith, Crystal	27	59	2.2
Solverson, Johanna	27	57	2.1
VandeVenter, Krista.	27	27	1.0
Cavey, Jamie	27	23	0.9
Graham, Jenee	25	15	0.6
BLOCKED SHOTS	G	No.	Blk/G
Cavey, Jamie	27	49	1.8
VandeVenter, Krista.	27	15	0.6
Solverson, Johanna	27	8	0.3
Schlapkohl, Stacy	27	7	0.3
Kasperek, Morgan	27	6	0.2
MINUTES	G	No.	Min/G
Smith, Crystal	27	910	33.7
Cavey, Jamie	27	837	31.0
VandeVenter, Krista.	27	804	29.8
Solverson, Johanna	27	693	25.7
Armstrong, Jenna	27	563	20.9
TURNOVERS	G	No.	TO/G
Solverson, Johanna	27	100	3.7
Cavey, Jamie	27	84	3.1
Smith, Crystal	27	83	3.1
VandeVenter, Krista.	27	60	2.2
Armstrong, Jenna	27	37	1.4

# Iowa Hawkeye Basketball Iowa Game-by-Game Points-Rebounds-Assists (as of Feb 27, 2005) All games

				03	10	12	15	24	34	40	42	45
Opponent	Date	Score	WL E	MMERT, AB	SMITH, CRY	ARMSTRONG	POPE, EBON	GRAHAM, JE	SOLVERSON	SCHLAPKOH	REEDY,TIF	KASPEREK,
SOUTHERN ILLINOIS	11/19/04	66-50	W	2-4-4	9- 5- 1	2-2-6	0- 2- 1	2-2-0	16- 3- 4	2-2-0	4- 5- 0	8- 6- 0
MISSOURI	11/20/04	75-54	W	4-2-4	26- 2- 2	4- 1- 1	0- 0- 0	1- 2- 1	9-5-3	5-2-0	4- 1- 0	4-2-2
vs Florida	11/26/04	65-62	W	2-2-3	13- 3- 1	11- 5- 3	DNP	2-2-0	4-3-2	8- 2- 1	2-4-2	0-3-0
vs #21 Oklahoma	11/27/04	54-47	W	0- 5- 3	11- 7- 0	2- 2- 1	DNP	2-3-0	10- 6- 4	0- 1- 0	2- 1- 0	6-4-0
IOWA STATE	12/01/04	89-80	W	3- 1- 1	17- 8- 8	15- 5- 3	DNP	DNP	12- 6- 3	5- 1- 0	4-5-0	4- 2- 1
NORTHERN IOWA	12/05/04	77-50	W	0-8-3	21- 3- 2	6- 2- 0	0- 0- 0	3-2-2	6- 3- 1	18- 3- 0	0- 1- 2	4- 2- 1
MARQUETTE	12/08/04	78-72	W	2- 4- 1	15- 6- 5	12- 6- 3	DNP	DNP	21- 4- 2	2- 2- 1	2- 1- 0	4- 1- 0
at Creighton	12/10/04	91-82	WO	0-3-2	23- 3- 5	7-2-0	DNP	5-4-0	13- 4- 3	0- 0- 0	4- 0- 1	0- 1- 0
at Drake	12/18/04	80-69	W	4-2-2	33- 6- 1	0-2-0	DNP	0- 5- 0	10- 3- 6	0- 0- 0	9- 3- 1	0- 1- 0
WESTERN ILLINOIS	12/21/04	76-69	W	3-3-0	18- 3- 1	6- 0- 1	DNP	0-2-0	19- 5- 5	4-0-0	3- 3- 0	0- 1- 1
at UW-Milwaukee	12/28/04	59-51	W	0- 2- 1	13- 3- 1	0- 1- 0	DNP	0- 2- 1	23- 5- 3	2- 1- 0	0- 4- 1	1- 2- 0
INDIANA	12/30/04	62-51	W	0- 1- 0	24- 2- 2	2-1-3	DNP	4-3-0	13- 5- 3	0- 1- 0	4-2-1	0- 1- 1
at Illinois	01/02/05	72-58	W	0- 0- 2	12- 2- 3	7-2-0	DNP	2-3-0	7-5-7	5- 5- 0	10- 5- 0	2-1-1
PENN STATE	01/06/05	71-77	L	0-0-0	9-3-4	0- 1- 1	DNP	11- 7- 2	18- 4- 1	1- 0- 0	7-2-1	11- 4- 0
at #6 Michigan State	01/09/05	56-68	L	0-2-0	11- 3- 2	8- 0- 1	DNP	1- 3- 3	4-4-5	2- 1- 1	1- 3- 1	2-3-0
at #5 Ohio State	01/13/05	57-80	L	0- 1- 0	10- 0- 1	3- 0- 2	DNP	4-4-2	15- 3- 2	0-2-0	1- 0- 0	0- 1- 0
NORTHWESTERN	01/16/05	81-76	W	0-0-0	18- 2- 5	9- 4- 1	DNP	9- 6- 1	3-2-5	0- 1- 0	5-2-0	0- 0- 0
at #23 Purdue	01/23/05	75-79	L	DNP	21- 5- 6	12- 5- 1	DNP	0- 2- 1	8-2-5	0- 0- 0	0- 0- 1	0- 1- 1
MICHIGAN	01/27/05	71-63	W	5- 1- 0	19- 2- 2	3-4-2	DNP	0- 3- 1	6-8-5	6- 1- 0	12- 4- 0	0-8-0
at #14 Minnesota	02/03/05	50-81	L	0-0-0	12- 4- 0	3- 3- 1	0- 0- 0	2-2-0	4-2-6	0- 0- 0	3-1-2	0- 0- 0
WISCONSIN	02/06/05	78-88	L	0- 1- 0	20- 2- 2	13- 5- 0	DNP	3-2-0	7-4-5	3-4-0	7- 1- 1	5-3-2
at Northwestern	02/10/05	60-40	W	0-2-3	9-5-3	7-3-1	0- 0- 0	2-7-2	14- 3- 3	2-1-1	5- 5- 1	2- 1- 1
#2 OHIO STATE	02/13/05	60-67	L	0- 1- 1	12- 2- 3	11- 4- 1	DNP	0- 0- 0	6-3-6	2-2-1	3-1-3	0-4-0
<b>#9 MICHIGAN STATE</b>	02/17/05	60-67	L	0-2-0	19- 3- 2	3- 1- 0	DNP	0- 0- 1	8-1-5	3- 1- 0	3-1-2	0- 0- 0
at Michigan	02/19/05	78-59	W	0- 1- 1	12- 2- 2	8-5-4	DNP	2- 2- 1	18- 7-10	0-0-0	9-4-0	0-2-0
ILLINOIS	02/24/05	87-63	W	9-1-0	22- 6- 3	10- 0- 3	0- 0- 0	2-2-1	7-3-4	2- 0- 0	6- 2- 1	2-3-1
at Indiana	02/27/05	56-53	W	0- 1- 0	16- 2- 4	5- 1- 0	DNP	0- 1- 0	8-2-3	0- 0- 0	5- 1- 0	4- 2- 0

				51	52
Opponent	Date	Score	WL	VANDEVENT	CAVEY, JAM
SOUTHERN ILLINOIS	11/19/04	66-50	W	9-7-2	12- 3- 4
MISSOURI	11/20/04	75-54	W	5-9-6	13- 3- 0
vs Florida	11/26/04	65-62	W	4-6-3	19- 4- 0
vs #21 Oklahoma	11/27/04	54-47	W	9-11- 1	12- 6- 2
IOWA STATE	12/01/04	89-80	W	10- 8- 1	19- 7- 2
NORTHERN IOWA	12/05/04	77-50	W	5- 6- 1	14- 2- 4
MARQUETTE	12/08/04	78-72	W	6-8-3	14- 6- 4
at Creighton	12/10/04	91-82	WO	19-14- 2	20-10- 7
at Drake	12/18/04	80-69	W	8-9-3	16-13- 2
WESTERN ILLINOIS	12/21/04	76-69	W	8-7-2	15- 9- 5
at UW-Milwaukee	12/28/04	59-51	W	2-8-1	18- 6- 0
INDIANA	12/30/04	62-51	W	2-6-2	13-10- 4
at Illinois	01/02/05	72-58	W	8-8-0	19- 5- 1
PENN STATE	01/06/05	71-77	L	8-5-2	6-9-0
at #6 Michigan State	01/09/05	56-68	L	6- 5- 1	21- 8- 1
at #5 Ohio State	01/13/05	57-80	L	7-5-0	17- 5- 2
NORTHWESTERN	01/16/05	81-76	W	8-9-6	29- 8- 4
at #23 Purdue	01/23/05	75-79	L	12- 6- 0	22- 6- 3
MICHIGAN	01/27/05	71-63	W	6-6-3	14- 4- 3
at #14 Minnesota	02/03/05	50-81	L	8-4-2	18- 7- 2
WISCONSIN	02/06/05	78-88	L	11- 9- 1	9-2-4
at Northwestern	02/10/05	60-40	W	4- 7- 1	15- 2- 0
#2 OHIO STATE	02/13/05	60-67	L	4-6-4	22-10- 0
<b>#9 MICHIGAN STATE</b>	02/17/05	60-67	L	8-5-4	16- 7- 1
at Michigan	02/19/05	78-59	W	10- 8- 2	19-14- 0
ILLINOIS	02/24/05	87-63	W	12-11- 3	15- 8- 4
at Indiana	02/27/05	56-53	W	2-8-1	16-10- 2



BIG TEN CONFERENCE • INDIANA SPORTS CORPORATION • CONSECO FIELDHOUSE



# Game-by-Game Results

Overall:	<b>19-8</b> Big Ten:		8-8	Home:	10-4	Away: 7-4	Neutral: 2-0
Date	Opponent		Result	Attend.		Top Scorer	Top Rebounder
# Nov. 19	Southern Illinois	W	66-50	3,233		Johanna Solverson, 16	Krista VandeVenter, 7
# Nov. 20	Missouri	W	75-54	3,017		Crystal Smith, 26	Krista VandeVenter, 9
^ Nov. 26	vs. Florida	W	65-62	237		Jamie Cavey, 19	Krista VandeVenter, 6
^ Nov. 27	vs. #21 Oklahoma	W	54-47	338		Jamie Cavey, 12	Krista VandeVenter, 11
Dec. 1	Iowa State	W	89-80	4,435		Jamie Cavey, 19	Krista VandeVenter, 8 Crystal Smith, 8
Dec. 5	Northern Iowa	W	77-50	4,682		Crystal Smith, 21	Abby Emmert, 8
Dec. 8	Marquette	W	78-72	2,903		Johanna Solverson, 21	Krista VandeVenter, 8
Dec. 10	at Creighton	W	91-82 (OT)	1,161		Crystal Smith, 23	Krista VandeVenter, 14
Dec. 18	at Drake	W	80-69	3,992		Crystal Smith, 33	Jamie Cavey, 13
Dec. 21	Western Illinois	W	76-69	3,232		Johanna Solverson, 19	Jamie Cavey, 9
Dec. 28	at UW-Milwaukee	W	59-51	813		Johanna Solverson, 23	Krista VandeVenter, 8
Dec. 30	Indiana	W	62-51	4,912		Crystal Smith, 24	Jamie Cavey, 10
Jan. 2	at Illinois	W	78-52	1,843		Jamie Cavey, 19	Krista VandeVenter, 8
Jan. 6	Penn State	L	71-77	3,732		Johanna Solverson, 19	Jamie Cavey, 9
Jan. 9	at #6 Michigan State	L	56-68	8,512		Jamie Cavey, 21	Jamie Cavey, 8
Jan. 13	at #5 Ohio State	L	57-80	2,979		Jamie Cavey, 17	Jamie Cavey, 5
							Krista VandeVenter, 5
Jan. 16	Northwestern	W	81-76	5,753		Jamie Cavey, 29	Krista VandeVenter, 9
Jan. 23	at #23 Purdue	L	75-79	8,867		Jamie Cavey, 22	Krista VandeVenter, 6 Jamie Cavey, 6
Jan. 27	Michigan	W	71-63	3,432		Crystal Smith, 19	Johanna Solverson, 8 Morgan Kasperek, 8
Feb. 3	at #14 Minnesota	L	50-81	8,031		Jamie Cavey, 18	Jamie Cavey, 7
Feb. 6	Wisconsin	L	78-88	5,127		Crystal Smith, 20	Krista VandeVenter, 9
Feb. 10	at Northwestern	W	60-40	743		Jamie Cavey, 15	Krista VandeVenter, 7 Jeneé Graham, 7
Feb. 13	#2 Ohio State	L	60-67	4,963		Jamie Cavey, 22	Jamie Cavey, 10
Feb. 17	#9 Michigan State	L	60-67	3,659		Crystal Smith, 19	Jamie Cavey, 7
Feb. 19	at Michigan	W	78-59	2,054		Jamie Cavey, 19	Jamie Cavey, 14
Feb. 24	Illinois	W	87-63	4,011		Crystal Smith, 22	Krista VandeVenter, 11
Feb. 27	at Indiana	W	56-53	1,563		Crystal Smith, 16 Jamie Cavey, 16	Jamie Cavey, 10

# # - - KCRG-TV 9 Hawkeye Challenge, Iowa City, IA ^ - - Junkanoo Jam, Freeport, Bahamas

Attendance Summary	Games	Totals	Average
Home	14	57,091	4,078
Away	11	40,558	3,687
Neutral	2	575	288
Totals	27	98,224	3,638



# Game-by-Game Statistics

at Iowa 66 26-54 .481 5-8 .625 9-14 .643 42 11 22 20 1 12 Southern Illinois 50 19-59 322 7-29 .241 5-7 .714 32 15 13 19 4 6 at Iowa 75 27-51 529 2-5 .400 19-24 .792 32 15 13 20 12 25 4 12 Iowa 65 25-57 .439 3-10 300 12-17 .706 39 11 15 20 1 6 .58. Forda 62 26-69 .377 .5-19 2.68 7-11 .666 .33 .51 4 13 12 6 15 Iowa 64 21.51 .412 3-13 .231 9-24 .375 47 18 11 24 4 7 .58. Forda 82 92-63 .460 7-20 .350 24-29 .823 43 19 9 17 4 16 at Iowa 81 29-63 .400 9-25 .360 11-15 .733 43 21 19 .19 14 4 10 Iowa 3tate 80 .30-75 .400 9-25 .360 11-15 .733 43 21 19 .19 14 4 10 Iowa 3tate 80 .30-75 .400 9-25 .360 11-15 .733 43 21 12 .15 .5 .8 at Iowa 77 .32.66 .71 1-2 .500 12-18 .667 35 11 16 17 5 13 Northern Iowa 78 .30-63 .476 9-24 .375 9-15 .600 40 12 19 12 .3 .2 Iowa 78 .30-63 .476 9-24 .375 9-15 .600 40 12 19 12 .3 .2 Iowa 78 .30-63 .476 9-24 .375 9-15 .600 40 12 .19 12 .3 .2 Iowa 78 .30-63 .476 9-24 .353 .91-1 .0700 46 14 15 Io 5 .8 Iowa 76 .276 .378 .91-6 .14 .429 .10-14 .714 .27 15 18 10 5 .8 Iowa 76 .276 .435 6-17 .353 .9-11 .818 .24 .13 .9 12 .1 .2 Is .8 Iowa 76 .276 .435 6-17 .353 .9-11 .818 .24 .13 .9 12 .1 .2 Iowa 76 .276 .435 6-17 .353 .9-11 .818 .24 .13 .9 12 .1 .8 at Iowa 76 .276 .435 6-17 .353 .9-11 .818 .24 .13 .9 12 .1 .8 at Iowa 76 .276 .435 6-17 .353 .9-11 .818 .24 .13 .9 12 .1 .8 at Iowa 76 .276 .435 6-17 .353 .5.7 .714 .39 .7 .10 .10 .4 .9 Io .2 .2 .9 at Iowa 62 .235 I .455 .415 .20 .0 12-2 .24 .436 .13 .18 F .8 .5 .8 Iowa 76 .276 .433 .411 .278 .5.7 .714 .39 .7 .10 .5 .6 .7 .5 Iowa .51 .256 .500 .4-12 .520 .20 .27 .2 .9 .2 .41 .46 .875 .35 .0 .1 .16 .5 .6 .10 .2 .2 .2 .9 .9 .10 .44 .44 .8 .7 .2 .2 .2 .9 .4 .44 .44 .5 .2 .2 .2 .9 .4 .44 .43 .13 .10 .10 .2 .2 .2 .9 .4 .40 .40 .30 .5 .5 .5 .7 .714 .39 .7 .10 .5 .6 .7 .5 .10 .40 .41 .44 .18 .5 .45 .41 .3 .7 .41 .44 .44 .45 .41 .3 .7 .41 .44 .44 .45 .41 .3 .7 .41 .44 .44 .45 .41 .45 .44 .45 .41 .45 .41 .45 .41 .45 .41 .45 .41 .45 .41 .45 .41 .45 .41 .45 .41 .45 .41 .45 .41 .45 .41 .45 .41 .45 .41 .45 .41 .45 .41 .45 .41 .45 .41 .45 .41 .45 .41 .45 .41 .45 .41 .45 .41		core	FG-A	РСТ	3-PT. FG	РСТ	FT-A	РСТ	REB	PF	AS	ТО	BS	ST
													-	
$ \begin{array}{cccccccccccccccccccccccccccccccccccc$													· · · · ·	
													-	
ys. #21 Oklahoma 47 16-67 239 4-25 160 11-15 733 43 19 9 17 4 16 10 lowa State 80 30-75 400 9-25 3.60 11-15 733 43 21 12 15 5 8 at lowa 77 32-56 571 1-2 5.00 12-18 6.67 35 11 16 17 5 13 ratio 20-53 377 7.15 467 3-6 5.00 26 16 14 21 4 5 at lowa 78 30-63 476 9-24 375 9-15 6.00 40 12 19 12 9 12 3 2 at lowa 78 30-63 476 9-24 375 9-15 6.00 40 12 19 12 19 12 3 2 at lowa 91 37-61 6.07 1-5 2.00 16-23 696 42 15 2.0 19 4 9 at Creighton (OT) 82 31-80 388 11-21 5.24 9-15 6.00 37 17 19 11 2 12 12 lowa 80 35-68 5.15 3-11 2.73 7-10 .700 46 14 15 16 9 8 at lowa 76 24-49 490 3-6 5.00 25-29 .862 36 13 15 18 5 8 Western Illinois 69 27-62 433 6-17 353 9-11 8.18 24 13 9 12 1 8 lowa 59 25-62 403 2-17 118 7-12 583 39 11 6.22 2 2 9 at lowa 62 23-51 4.41 2-9 222 14-16 .875 31 0 16 15 3 11 lota 7 5 13 at lowa 59 25-62 4.03 2-17 .118 7.12 .583 9 11 6 12 22 2 9 at lowa 51 25-55 4.55 4-16 2.524 9-12 -8.875 41 16 12 222 2 9 at lowa 52 23-55 4.55 4-16 2.59 18-25 .720 41 14 14 18 3 7 1 11 at lowa 71 25-55 4.65 1-17 353 5-7 .714 39 17 10 16 15 3 11 lota 1 10 at lowa 71 27-58 4.66 10-21 2.476 (31-2) 2.22 14-16 .875 35 10 16 15 3 41 lowa 71 27-58 4.66 10-21 2.476 (31-2) 5.00 36 16 15 20 6 7 at at lowa 71 27-58 4.66 10-21 476 13-16 8.13 0 19 10 12 4 9 lowa 56 21-53 3.96 4-9 444 10-20 500 36 16 15 20 6 7 at at lowa 71 27-58 4.66 10-21 476 13-16 8.13 0 19 10 12 4 9 lowa 71 27-58 4.66 10-21 476 13-16 8.13 0 19 10 12 4 9 lowa 71 27-58 4.66 10-21 476 13-16 8.13 0 19 10 12 4 9 lowa 71 27-58 4.66 10-21 476 13-16 8.13 0 19 10 12 4 9 lowa 71 27-58 4.66 10-21 476 13-16 8.13 0 19 10 12 4 9 lowa 71 27-58 4.66 10-21 476 13-16 8.13 0 19 10 12 4 9 lowa 81 28-56 5.00 4-22 2.77 at 14 16 18 3 7 1 12 5 15 lowa 71 27-58 4.66 10-21 476 13-16 8.13 0 19 10 12 4 9 lowa 10 20 2.22 0 13 lowa 81 28-56 5.00 4-12 2.20 142 3.00 41 2.2 12 10 12 1 11 16 2 3 11 10 16 2 3 11 10 16 2 3 11 10 16 2 3 11 10 16 2 3 11 10 16 2 3 11 10 16 15 3 11 10 16 15 3 11 10 16 15 3 11 10 10 11 10 12 3.55 5.55 5.55 5.55 5.55 5.55 5.55 5.5														
at lowa 89 29-63 460 7-20 350 24-29 828 43 15 19 14 4 10 lowa State 80 30-75 400 9-25 360 11-15 733 43 21 12 15 5 8 at lowa 77 32-56 571 1-2 500 12-18 667 35 11 16 17 5 13 Northern lowa 50 20-53 377 7-15 467 3-6 500 26 16 14 21 4 5 13 Northern lowa 78 30-63 476 9-24 375 9-15 600 40 12 19 12 3 2 Marquette 72 28-57 491 6-14 429 10-14 714 27 15 18 10 5 8 10wa 91 37-61 6.07 1-5 200 16-23 696 42 15 20 19 4 9 at Creighton (OT) 82 31-80 388 11-21 524 9-15 600 37 17 19 11 2 12 10wa 80 35-68 515 3-11 273 7-10 700 46 14 15 16 9 8 at Drake 69 27-62 435 6-17 353 9-11 818 24 13 9 12 1 8 at Drake 69 27-62 443 4-13 308 11-14 786 27 23 7 16 7 5 10wa 76 24-49 490 3-6 500 25-29 862 36 13 15 18 5 8 western Illinois 69 27-66 443 4-13 308 11-14 786 27 23 7 16 7 5 10wa 59 25-62 403 2-17 118 7-12 583 39 11 8 15 6 15 3 11 10dana 51 20-64 31 6-17 353 5-7 714 39 17 10 16 5 6 15 3 11 10dana 51 20-64 313 6-17 353 5-7 714 39 17 10 16 5 6 15 3 11 10dana 51 20-64 33 6-12 205 18-25 720 41 14 4 14 18 3 7 7 at Illinois 58 23-61 377 0-12 000 12-17 706 32 18 7 16 3 4 at lowa 77 22 585 455 4-16 250 18-25 720 41 14 14 14 18 3 7 1 at Ilwa 77 2758 466 3-12 250 18-25 720 41 14 14 14 18 3 7 1 6 12 22 2 0 13 Northwestern 77 2758 466 3-12 250 18-25 720 41 14 14 14 18 3 7 1 6 10wa 71 27-58 466 3-12 250 18-25 720 41 14 14 14 18 3 7 1 6 12 4 9 10wa 71 27-58 466 3-12 250 18-25 720 41 14 14 14 18 3 7 1 6 3 41 lowa 71 27-58 466 10-21 476 13-16 813 30 19 10 12 2 4 9 10wa 71 27-58 466 3-12 250 18-25 720 41 14 14 14 18 3 7 1 16 3 41 lowa 71 27-58 466 10-21 270 12 50 18-22 7 7 9 21 2 1 14 16 20 3 10wa 73 22-55 542 5-9 19 71 44 7-7 100 25 17 22 19 5 15 10wa 73 22-55 542 5-9 19 71 42 50 15 667 22 7 9 92 12 2 1 14 16 30 10 22 12 0 13 100 25 17 22 19 5 15 10wa 73 22-55 542 5-9 19 71 47 7-10 15 56 12 20 6 7 14 29 10 10 12 2 4 9 11 10 12 2 9 11 11 25 15 10wa 73 22-55 542 5-9 19 71 41 25 15 10wa 74 12 55 5 54 52 50 54 2-9 19 71 5 467 9-15 600 39 16 15 18 22 2 7 1 14 500 5-8 12-50 15 667 12-12 1000 25 17 22 19 5 15 10wa 73 22-50 54 2-9 19 71 41 20 20 50 17 12 5 15 10wa 7														
at lowa 77 32-56 571 1-2 500 12-18 667 35 11 16 17 5 13 Northern lowa 78 30-63 476 9-24 375 9-15 600 40 12 19 12 3 2 Marquette 72 28-57 491 6-14 429 10-14 714 71 27 15 18 10 5 8 10 av 91 37-61 607 1-5 200 16-23 696 42 15 20 19 4 9 at Creighton (OT) 82 31-80 388 11-21 524 9-15 600 37 17 19 11 2 12 12 lowa 80 35-68 515 3-11 273 7-10 700 46 14 15 16 9 8 at Drake 69 27-62 435 6-17 353 9-11 818 24 13 9 12 1 8 at Drake 69 27-62 435 6-17 353 9-11 818 24 13 9 12 1 8 at Drake 69 27-62 435 0-17 353 9-11 818 24 13 9 12 1 8 at Drake 69 27-62 435 0-17 353 9-11 818 24 13 9 12 1 8 at Drake 69 27-62 435 0-17 353 9-11 818 24 13 9 12 1 8 to 4 10 au Drake 69 27-62 435 0-17 353 9-11 818 24 13 9 12 1 8 to 4 0 at Drake 69 27-62 433 0-17 353 9-11 818 24 13 9 12 1 8 to 6 7 5 10 au Drake 62 23-51 451 2-9 222 14-16 875 35 10 16 15 3 11 Indiana 51 20-64 313 6-17 353 5-7 714 39 17 10 16 5 6 15 at UW-Milwaukee 51 27-63 304 10-29 345 7-8 875 41 16 12 22 2 9 9 10 at Iowa 71 27-58 466 10-21 476 13-16 813 30 19 10 16 15 3 11 Indiana 51 20-64 313 2-12 000 12-17 706 32 18 7 16 3 4 at Iowa 71 27-58 466 10-21 476 13-16 813 30 19 10 12 4 9 10 at Iowa 57 21-42 500 5-8 625 10-15 667 22 7 9 9 21 2 1 at Iowa 56 21-53 396 4-9 444 10-20 500 36 16 15 20 6 7 at 376 0-15 600 39 18 17 12 5 15 10 at Iowa 75 21-42 500 5-8 625 10-15 667 22 7 9 21 2 1 at 30 0 42 63 37 -15 467 9-15 600 39 18 17 12 5 15 10 at 10wa 75 21-42 500 5-8 625 10-15 667 22 7 9 21 2 1 at 30 0 at 00 32 16 7 21-53 396 4-9 474 7-7 1000 28 16 23 113 10 0 at Dowa 75 21-42 500 5-8 625 10-15 667 22 7 9 21 2 1 at 30 0 at 00 32 57 21-42 500 4-2 8 62 50 10-15 667 23 17 2 9 23 12 2 10 at 50 0 0 32 18 7 16 3 42 22 7 7 at 32 3 Purdue 79 32-59 542 9-19 474 7-7 1000 28 16 23 11 3 10 0 at Dowa 75 21-42 500 5-8 625 10-15 667 37 1 4 19 16 1 6 13 10 at Dowa 60 23-59 390 8-19 421 -9-15 667 37 14 19 16 1 5 12 1 10 at Dowa 60 23-56 411 5-11 455 9-11 818 42 11 6 16 13 10 at Dowa 60 23-56 410 -21 700 13-17 75 33 2 18 11 7 7 - 7 10 10 10 10 10 10 10 10 10 10 10 10 10														
$\begin{array}{l c c c c c c c c c c c c c c c c c c c$														
$ \begin{array}{c c c c c c c c c c c c c c c c c c c $														
$\begin{array}{c c c c c c c c c c c c c c c c c c c $														
$ \begin{array}{c c c c c c c c c c c c c c c c c c c $														
$ \begin{array}{ c c c c c c c c c c c c c c c c c c c$														
$ \begin{array}{cccccccccccccccccccccccccccccccccccc$										1/		11		
$ \begin{array}{cccccccccccccccccccccccccccccccccccc$													9	
$\begin{array}{c ccccccccccccccccccccccccccccccccccc$													5	
$ \begin{array}{cccccccccccccccccccccccccccccccccccc$														
$\begin{array}{c ccccccccccccccccccccccccccccccccccc$											/			
$ \begin{array}{c ccccccccccccccccccccccccccccccccccc$														
$ \begin{array}{ c c c c c c c c c c c c c c c c c c c$														
$ \begin{array}{ c c c c c c c c c c c c c c c c c c c$														
$\begin{array}{c ccccccccccccccccccccccccccccccccccc$														
$\begin{array}{cccccccccccccccccccccccccccccccccccc$														
$\begin{array}{c ccccccccccccccccccccccccccccccccccc$											/			
$ \begin{array}{c ccccccccccccccccccccccccccccccccccc$														
$\begin{array}{c ccccccccccccccccccccccccccccccccccc$														
Iowa5721-42.5005-8.62510-15.66722792121at #5 Ohio State80 $32-59$ .5429-19.4747-71.00028162311310at lowa8128-56.5004-12.33321-25.84036102222013Northwestern7630-60.5004-6.66712-121.00025172219515Iowa7523-48.4797-16.43822-26.846301518222749at #23 Purdue7932-59.542.5-8.62510-15.6672618221749at lowa7127-57.4746-22.27311-16.6884212162089Michigan6323-59.3908-19.4219-12.7503218111717Iowa5017-47.3622-10.20014-20.70029231326211at #14 Minnesota8128-59.4758-17.47117-23.73937211917111at lowa6023-56.4115-11.4559-11.81842111616310at mow														
$\begin{array}{c ccccccccccccccccccccccccccccccccccc$														
$\begin{array}{c ccccccccccccccccccccccccccccccccccc$											-			
$\begin{array}{c ccccccccccccccccccccccccccccccccccc$														
$\begin{array}{c ccccccccccccccccccccccccccccccccccc$														
$\begin{array}{c ccccccccccccccccccccccccccccccccccc$														
at Iowa7127-57.474 $6-22$ .27311-16.6884212162089Michigan6323-59.390 $8-19$ .421 $9-12$ .750.3218111717Iowa5017-47.3622-10.20014-20.70029231326211at #14 Minnesota8128-59.475 $8-17$ .47117-23.73937211917111at lowa7825-64.391 $9-27$ .33319-26.731.3824152255Wisconsin8833-64.516 $8-12$ .66714-21.667.39211819311Iowa6023-56.4115-11.4559-11.81842111616310at Northwestern4018-54.3332-10.2002-8.250.3315152115at Iowa6022-59.373 $8-26$ .308 $8-12$ .667.3714191616#2 Ohio State6727-55.4910-7.00013-17.765.35181423214Iowa7828-66.4247-24.29215-20.75050142022212at Iowa <td></td>														
Michigan6323-593908-194219-127503218111717Iowa5017-47.3622-10.20014-20.70029231326211at #14 Minnesota8128-594758-17.47117-23.73937211917111at was7825-64.3919-27.33319-26.7313824152255Wisconsin8833-64.5168-12.66714-21.66739211819311Iowa6023-56.4115-11.4559-11.81842111616310at Northwestern4018-54.3332-10.2002-8.2503315152115at Iowa6022-59.3738-26.3088-12.6673714191616#2 Ohio State6728-49.5714-12.3337-11.63626141612412at Iowa6021-54.3895-18.27813-14.92930171523612#2 Ohio State6727-55.4910-7.00013-17.76535181423214Iowa7828-6														
Iowa $50$ $17-47$ $.362$ $2-10$ $.200$ $14-20$ $.700$ $29$ $23$ $13$ $26$ $2$ $11$ at #14 Minnesota $81$ $28-59$ $475$ $8-17$ $471$ $17-23$ $.739$ $37$ $21$ $19$ $17$ $1$ $11$ at lowa $78$ $25-64$ $.391$ $9-27$ $.333$ $19-26$ $.731$ $38$ $24$ $15$ $22$ $5$ Wisconsin $88$ $33-64$ $.516$ $8-12$ $.667$ $14-21$ $.667$ $39$ $21$ $18$ $19$ $3$ $11$ lowa $60$ $23-56$ $.411$ $5-11$ $.455$ $9-11$ $.818$ $42$ $11$ $16$ $16$ $3$ $10$ at Northwestern $40$ $18-54$ $.333$ $2-10$ $.200$ $2-8$ $.250$ $33$ $15$ $15$ $21$ $1$ at Iowa $60$ $22-59$ $.373$ $8-26$ $.308$ $8-12$ $.667$ $37$ $14$ $19$ $16$ $1$ at Iowa $60$ $21-54$ $.389$ $5-18$ $.278$ $13-14$ $.929$ $30$ $17$ $15$ $23$ $6$ $12$ at Iowa $60$ $21-54$ $.389$ $5-18$ $.278$ $13-14$ $.929$ $30$ $17$ $15$ $23$ $6$ $12$ $\#$ Michigan $59$ $22-59$ $.373$ $5-17$ $.294$ $10-12$ $.833$ $29$ $16$ $16$ $21$ $6$ $11$ <td></td> <td>1</td> <td>-</td>													1	-
at #14 Minnesota81 $28-59$ $.475$ $8-17$ $.471$ $17-23$ $.739$ $37$ $21$ $19$ $17$ $1$ $11$ at Iowa78 $25-64$ $.391$ $9-27$ $.333$ $19-26$ $.731$ $38$ $24$ $15$ $22$ $5$ $5$ Wisconsin88 $33-64$ $.516$ $8-12$ $.667$ $14-21$ $.667$ $39$ $21$ $18$ $19$ $3$ $11$ Iowa60 $23-56$ $.411$ $5-11$ $.455$ $9-11$ $.818$ $42$ $11$ $16$ $16$ $3$ $10$ at Northwestern40 $18-54$ $.333$ $2-10$ $200$ $2-8$ $.250$ $33$ $15$ $15$ $21$ $1$ $5$ at Iowa $60$ $22-59$ $.373$ $8-26$ $.308$ $8-12$ $.667$ $37$ $14$ $19$ $16$ $1$ $6$ #2 Ohio State $67$ $28-49$ $.571$ $4-12$ $.333$ $7-11$ $.636$ $26$ $14$ $16$ $12$ $4$ $12$ at Iowa $60$ $21-54$ $.389$ $5-18$ $.278$ $13-14$ $.929$ $30$ $17$ $15$ $23$ $6$ $12$ #9 Michigan State $67$ $27-55$ $.491$ $0-7$ $.000$ $13-17$ $.765$ $35$ $18$ $14$ $23$ $2$ $14$ Iowa $78$ $28-66$ $.424$ $7-24$ $.292$ $15-20$ $.750$ $50$ $14$ $20$ <													2	
at Iowa7825-64.3919-27.33319-26.7313824152255Wisconsin8833-64.5168-12.66714-21.66739211819311Iowa6023-56.4115-11.4559-11.81842111616310at Northwestern4018-54.3332-10.2002-8.2503315152115at Iowa6022-59.3738-26.3088-12.6673714191616#2 Ohio State6728-49.5714-12.3337-11.63626141612412at Iowa6021-54.3895-18.27813-14.92930171523612#9 Michigan State6727-55.4910-7.00013-17.76535181423214Iowa7828-66.4247-24.29215-20.75050142022212at Michigan5922-59.3735-17.29410-12.83329161621611at Iowa8732-52.61511-18.61112-17.7063815201313Illinois63 <td></td> <td>1</td> <td></td>													1	
Wisconsin8833-64.5168-12.66714-21.66739211819311Iowa6023-56.4115-11.4559-11.81842111616310at Northwestern4018-54.3332-10.2002-8.2503315152115at Iowa6022-59.3738-26.3088-12.6673714191616#2 Ohio State6728-49.5714-12.3337-11.63626141612412at Iowa6021-54.3895-18.27813-14.92930171523612#9 Michigan State6727-55.4910-7.00013-17.76535181423214Iowa7828-66.4247-24.29215-20.75050142022212at Michigan5922-59.3735-17.29410-12.83329161621611at Iowa8732-52.61511-18.61112-17.7063815201313Illinois6323-66.3485-18.27812-17.70632157917													5	
Iowa $60$ $23-56$ $.411$ $5-11$ $.455$ $9-11$ $.818$ $42$ $11$ $16$ $16$ $3$ $10$ at Northwestern $40$ $18-54$ $.333$ $2-10$ $200$ $2-8$ $250$ $33$ $15$ $15$ $21$ $1$ $5$ at Iowa $60$ $22-59$ $.373$ $8-26$ $.308$ $8-12$ $.667$ $37$ $14$ $19$ $16$ $1$ $6$ #2 Ohio State $67$ $28-49$ $.571$ $4-12$ $.333$ $7-11$ $.636$ $26$ $14$ $16$ $12$ $4$ $12$ at Iowa $60$ $21-54$ $.389$ $5-18$ $.278$ $13-14$ $.929$ $30$ $17$ $15$ $23$ $6$ $12$ #9 Michigan State $67$ $27-55$ $.491$ $0-7$ $.000$ $13-17$ $.765$ $35$ $18$ $14$ $23$ $2$ $14$ Iowa $78$ $28-66$ $.424$ $7-24$ $.292$ $15-20$ $.750$ $50$ $14$ $20$ $22$ $2$ $12$ at Michigan $59$ $22-59$ $.373$ $5-17$ $.294$ $10-12$ $.833$ $29$ $16$ $16$ $21$ $6$ $11$ at Iowa $87$ $32-52$ $.615$ $11-18$ $.611$ $12-17$ $.706$ $38$ $15$ $20$ $13$ $1$ $3$ Illinois $63$ $23-66$ $.348$ $5-18$ $.278$ $12-17$ $.706$ $32$ $15$ $7$ <td></td>														
$\begin{array}{c ccccccccccccccccccccccccccccccccccc$														
at Iowa6022-59.3738-26.3088-12.6673714191616#2 Ohio State6728-49.5714-12.3337-11.63626141612412at Iowa6021-54.3895-18.27813-14.92930171523612#9 Michigan State6727-55.4910-7.00013-17.76535181423214Iowa7828-66.4247-24.29215-20.75050142022212at Michigan5922-59.3735-17.29410-12.83329161621611at Iowa8732-52.61511-18.61112-17.7063815201313Illinois6323-66.3485-18.27812-17.70632157917													1	
#2 Ohio State       67       28-49       .571       4-12       .333       7-11       .636       26       14       16       12       4       12         at Iowa       60       21-54       .389       5-18       .278       13-14       .929       30       17       15       23       6       12         #9 Michigan State       67       27-55       .491       0-7       .000       13-17       .765       35       18       14       23       2       14         Iowa       78       28-66       .424       7-24       .292       15-20       .750       50       14       20       22       2       12         at Michigan       59       22-59       .373       5-17       .294       10-12       .833       29       16       16       21       6       11         at Iowa       87       32-52       .615       11-18       .611       12-17       .706       38       15       20       13       1       3         Illinois       63       23-66       .348       5-18       .278       12-17       .706       32       15       7       9       1       7 <td></td> <td>1</td> <td></td>													1	
at Iowa6021-54.3895-18.27813-14.92930171523612#9 Michigan State6727-55.4910-7.00013-17.76535181423214Iowa7828-66.4247-24.29215-20.75050142022212at Michigan5922-59.3735-17.29410-12.83329161621611at Iowa8732-52.61511-18.61112-17.7063815201313Illinois6323-66.3485-18.27812-17.70632157917														
#9 Michigan State6727-55.4910-7.00013-17.76535181423214Iowa7828-66.4247-24.29215-20.75050142022212at Michigan5922-59.3735-17.29410-12.83329161621611at Iowa8732-52.61511-18.61112-17.7063815201313Illinois6323-66.3485-18.27812-17.70632157917							13-14					23	6	
Iowa7828-66.4247-24.29215-20.75050142022212at Michigan5922-59.3735-17.29410-12.83329161621611at Iowa8732-52.61511-18.61112-17.7063815201313Illinois6323-66.3485-18.27812-17.70632157917														
at Michigan5922-59.3735-17.29410-12.83329161621611at Iowa8732-52.61511-18.61112-17.7063815201313Illinois6323-66.3485-18.27812-17.70632157917													2	
at Iowa       87       32-52       .615       11-18       .611       12-17       .706       38       15       20       13       1       3         Illinois       63       23-66       .348       5-18       .278       12-17       .706       32       15       7       9       1       7														
Illinois 63 23-66 .348 5-18 .278 12-17 .706 32 15 7 9 1 7														
													1	
$0 \ J \ 0 \ J \ 0 \ J \ 0 \ J \ 0 \ J \ 0 \ J \ 0 \ J \ 0 \ J \ 0 \ J \ 0 \ J \ 0 \ J \ 0 \ J \ 0 \ J \ 0 \ J \ 0 \ J \ 0 \ J \ 0 \ J \ 0 \ J \ 0 \ J \ 0 \ J \ 0 \ J \ 0 \ J \ 0 \ J \ 0 \ J \ 0 \ J \ 0 \ J \ 0 \ J \ 0 \ J \ 0 \ J \ 0 \ J \ 0 \ J \ 0 \ J \ 0 \ J \ 0 \ J \ 0 \ J \ 0 \ J \ 0 \ J \ 0 \ J \ 0 \ J \ 0 \ J \ 0 \ J \ 0 \ J \ 0 \ J \ 0 \ J \ 0 \ J \ 0 \ J \ 0 \ J \ 0 \ J \ 0 \ J \ 0 \ J \ 0 \ J \ 0 \ J \ 0 \ J \ 0 \ J \ 0 \ J \ 0 \ J \ 0 \ J \ 0 \ J \ 0 \ J \ 0 \ J \ 0 \ J \ 0 \ J \ 0 \ J \ 0 \ 0$	Iowa	56	22-51	.431	4-11	.364	8-13	.615	31	9	10	18	3	8
at Indiana 53 24-56 429 5-15 333 0-1 000 34 17 15 21 2 10														



# Season & Career Bests

# **Season Bests**

Player	Points	Rebounds	Assists	Blocks	Steals
Jenna Armstrong	15, Iowa State	6, Marquette	6, S. Illinois		2, Northwestern
Jamie Cavey	21, Michigan State	14, Michigan	7, Creighton	7, Drake	5, Northwestern
Abby Emmert	9, Illinois	8, UNI	4, twice	1, three times	4, Northwestern
Jeneé Graham	11, Penn State	7, twice	3, Michigan St.	1, three times	2, three times
Morgan Kasperek	11, Penn State	8, Michigan	2, twice	2, twice	2, Indiana
Ebone Pope		2, S. Illinois	1, S. Illinois		1, twice
Tiffany Reedy	12, Michigan	5, four times	3, Ohio State	1, twice	3, Michigan State
Lindsay Richards					
Stacy Schlapkohl	18, UNI	5, Illinois	1, five times	1, seven times	2, UNI
Crystal Smith	33, Drake	8, Iowa State	8, Iowa State	1, three times	6, twice
Johanna Solverson	23, UW-Milwaukee	8, Michigan	10, Michigan	1, eight times	6, twice
Krista VandeVenter	19, Creighton	14, Creighton	6, twice	3, twice	4, Minnesota

# **Career Bests**

Player	Points	Rebounds	Assists	Blocks	Steals
Jenna Armstrong	15, Iowa State, '04	6, Marquette, '04	6, S. Illinois, '04		2, four times
Jamie Cavey	33, Ohio State, '04	14, Michigan, '05	7, Creighton, '04	7, Drake, '04	6, Indiana, '04
Abby Emmert	9, Illinois, '05	8, UNI, '04	4, twice	1, three times	2, Northwestern, '05
Jeneé Graham	11, Penn State, '05	7, twice	3, Mich. St., '05	1, three times	2, three times
Morgan Kasperek	11, Penn State, '05	8, Michigan, '05	2, three times	2, twice	2, Indiana, '05
Ebone Pope		2, S. Illinois, '04	1, S. Illinois, '04		1, twice
Tiffany Reedy	18, IUPUI, '02	16, Missouri, '03	5, Saint Louis, '03	2, Saint Louis, '03	3, three times
Lindsay Richards	12, Iowa State, '03	4, nine times	7, twice	1, three times	4, Illinois, '04
Stacy Schlapkohl	18, UNI, '04	5, Illinois, '05	1, five times	1, seven times	2, UNI, '04
Crystal Smith	33, Drake, '04	8, Iowa State, '04	8, Iowa State, '04	1, five times	6, twice
Johanna Solverson	23, UWM, '04	13, St. Joe's, '03	10, Michigan, '05	4, Wisconsin, '04	6, twice
Krista VandeVenter	19, Creighton, '04	14, Creighton, '04	6, twice	3, twice	4, Minnesota, '05



# The Last Time...

# The Last Time a Player . . .

Had 30 or more points

Iowa - - 33, Crystal Smith at Drake, 12/18/04 Opponent - - 34, Shereka Wright, Purdue, 2/10/04

*Made at least 80% of her FGA (10 att.)* Iowa - - .846 (11-13), Johanna Solverson vs. Western Illinois, 12/21/04 Opponent - - .818 (9-11), Andrea Cszszar, Kent State, 12/8/01

*Made 100% of her FTA (10 att.)* Iowa - - 1.000 (12-12), Lindsey Meder vs. Indiana, 2/4/01 Opponent - - 1.000 (12-12), Katie Douglas, Purdue, 2/27/00

*Had 15 or more rebounds* Iowa - - 16, Tiffany Reedy at Missouri, 12/30/03 Opponent - - 17, Reicina Russell, Penn State, 2/22/04

*Had 10 or more assists* Iowa - - 10, Johanna Solverson, at Michigan, 2/19/05 Opponent - - 12, Erika Valek, Purdue, 2/26/04

*Had 5 or more blocks* Iowa - - 6, Jamie Cavey at Michigan State, 1/9/05 Opponent - - 7, Zane Teilane, Western Illinois, 12/21/04

*Had 5 or more steals* Iowa - - 6, Jamie Cavey, Northwestern, 1/16/05 Opponent - - 8, Kim Wilburn, Ohio State, 2/13/05

# <u>The Last Time A Team . . .</u>

*Scored 100 or more points* Iowa - - 100 vs. Minnesota, 2/12/88 Opponent - - 101, Iowa State, 12/3/03

*Scored 40 or fewer points* Iowa - - 40, vs. Illinois, 2/10/77 Opponent - - 39, Iowa State, 12/4/02

*Won an overtime game* Iowa - - 91-82 (OT), at Creighton, 12/10/04 Opponent - - 84-72 (OT), Creighton, 12/28/03

*Made at least 60% of its FGA (20 att.)* Iowa - - .615 (32-52), vs. Illinois, 2/24/05 Opponent - - .645 (40-62), Kansas State, 1/5/03

*Made at least 50% of its 3-pt. FGA (8 att.)* Iowa - - .611 (11-18), vs. Illinois, 2/24/05 Opponent - - .667 (8-12), Wisconsin, 2/6/05

*Made at least 90% of its FTA (10 att.)* Iowa - - .929 (13-14), vs. Michigan State, 2/17/05 Opponents - - 1.000 (12-12), Northwestern, 1/16/05



# lowa's Record When...

V	Vhen playing at home: Vhen playing on the road:	10-4 7-4	When t	trailing a	t the half t the half	: 4-7	When	wearing white: wearing black:	9-4
V	When playing on a neutral floor:	2-0	When t	tied at th	e half:	0-0	When	wearing gold:	5-3
V	When Iowa scores 80 points or mor When Iowa scores 70-79 points:	e:		5-( 7-3	5	On Sunday: On Monday:		4-4 0-0	
	When Iowa scores 60-69 points: When Iowa scores 50-59 points:			4-2 3-3		On Tuesday: On Wednesda	<b>N</b> 7.	2-0 2-0	
	When Iowa scores fewer than 50 pc	oints:		0-0		On Thursday:		4-4	
	When opponent scores 80 points or			2-3		On Friday: On Saturday:		3-0 4-0	
	when opponent scores 70-79 points			2-2		O FON OL:		1.0	
	When opponent scores 60-69 points			5-3		On FSN Chic	ago:	1-0	
	When opponent scores 50-59 points			8-( 2-(		ESPN2: On KCRG-T	20.	0-0 4-0	
v	When opponent scores fewer than 5	o points:		2-0	)	Opponent TV		4-0 1-2	
V	When Iowa shoots at least 50% from	n the field:		6-1		No Television	n:	14-5	
	When Iowa shoots less than 50% fr			13					
	When opponent shoots at least 50%			1-4					
	when opponent shoots less than 50°		e field:	18	-4				
	When Iowa has higher FG% than op	pponent:		17					
	When opponent has higher FG%:			1-7					
V	When FG% is equal:			1-1					
	when Iowa out-rebounds opponent			14					
	when opponent has more rebounds			4-3					
V	when rebounds are equal:			1-(	)				
	When Iowa shoots at least 80% from			5-2					
	When Iowa shoots less than 80% fr			14					
	When opponent shoots at least 80%			5-2					
	when opponent shoots less than 80			14					
	when Iowa shoots more free throws		onent:	18					
	when opponent shoots more free th			0-2					
	When free throw attempts are equal			1-(					
	When Iowa has higher FT% than op	oponent:		9-4 9-4					
	When opponent has higher FT%: When FT% is equal:			9-2 1-(					
v	ilell F 1 70 IS equal.			1-(	)				
	When Iowa shoots at least 40% from				6-3				
	When Iowa shoots less than 40% from appropriate shoots at least 40%				13 5-0				
	When opponent shoots at least 40% When opponent shoots less than 40°				14				
	When Iowa has a higher 3-point FG	1		ige.	8-3				
	When opponent has a higher three-				11				
	When three-point FG% is equal:	Joint I O /0	•		0-0				
•	inen tillee politi i G70 is equal.				0-0	0			
	When Iowa has more assists than op When opponent has more assists:	oponent:			16 2-:				
	When assists are equal:				2 1-(				
	When Iowa has fewer turnovers that	n onnonen	t.		7-0				
	When opponent has fewer turnovers that				12				
	When turnovers are equal:				0-1				
	When Iowa has more steals than op	ponent.			11				
	When opponent has more steals:	r ,			7-				
	When steals are equal:				1-1				
,	1								



# Season Highs & Lows

# Individual Highs

Points: Field Goals: Field Goal Attempts:

Field Goal Percentage (7 att.): 3-pt. Field Goals: 3-pt. Field Goal Attempts: 3-pt. Field Goal Percentage (4 att.): Free Throws: Free Throw Attempts: Free Throw Percentage (6 att.):

### **Rebounds:**

Assists: Blocked Shots: Steals:

# <u>Team Highs</u>

Iowa 91 at Creighton 37 (att. 61) at Creighton 68 (made 35) at Drake .615 (32-52) vs. Illinois 11 (att. 18) vs. Illinois 27 (made 9) vs. Wisconsin .625 (5-8/5-8) vs. Southern Illinois/Ohio State 25 (att. 29) vs. Western Illinois 29 (made 24/25) vs. Iowa State/W. Illinois .929 (13-14) vs. Michigan State 50 at Michigan 22 vs. Southern Illinois/Northwestern 9 at Drake 15 at UW-Milwaukee 26 at Minnesota 24 vs. Wisconsin

# <u>Team Lows</u>

Iowa 50 at Minnesota 17 (att. 47) at Minnesota 42 (made 21) vs. Ohio State .362 (17-47) at Minnesota 1 (att. 2/5) vs. Northern Iowa/Creighton 2 (made 1) vs. Northern Iowa .118 (2-17) at UW-Milwaukee 7 (att. 12) at UW-Milwaukee 10 (made 7) at Drake .375 (9-24) vs. Oklahoma 22 at Ohio State 8 at UW-Milwaukee 0 vs. Northwestern 1 at Ohio State 12 vs. Marquette 7 at Ohio State

- 33, Crystal Smith at Drake, 12/18/04 12, Crystal Smith at Drake, 12/18/04 21, Johanna Solverson at UW-Milwaukee, 12/28/04 21, Jamie Cavey vs. Northwestern, 1/16/05 21, Jamie Cavey vs. Ohio State, 2/13/05 .857 (6-7), Stacy Schlapkohl vs. Northern Iowa, 12/5/04 5, Jenna Armstrong vs. Iowa State, 12/1/04 12, Jenna Armstrong vs. Iowa State, 12/1/04 1.000 (4-4), Johanna Solverson vs. Southern Illinois, 11/19/04 11, Johanna Solverson vs. Western Illinois, 12/21/04 13, Johanna Solverson vs. Western Illinois, 12/21/04 1.000 (9-9), Jamie Cavey vs. Iowa State, 12/1/04 1.000 (8-8), Jamie Cavey at Purdue, 1/23/05 1.000 (7-7), Crystal Smith vs. Missouri, 11/20/04 1.000 (6-6), Stacy Schlapkohl vs. Northern Iowa, 12/5/04 1.000 (6-6), Krista VandeVenter vs. Western Illinois, 12/21/04 14, Krista VandeVenter at Creighton, 12/10/04 14, Jamie Cavey at Michigan, 2/19/05 10, Johanna Solverson at Michigan, 2/19/05 7, Jamie Cavey at Drake, 12/18/04 6, Johanna Solverson vs. Southern Illinois, 11/19/04 6, Johanna Solverson at UW-Milwaukee, 12/28/04 6, Crystal Smith at UW-Milwaukee, 12/28/04
- 6, Crystal Smith vs. Indiana, 12/30/04

**Points Field Goals FG** Attempts **FG** Percentage **3-pt. Field Goals** 3-pt. FG Attempts **3-pt. FG Percentage** Free Throws FT Attempts **FT** Percentage Rebounds Assists **Blocked Shots** Steals Turnovers Fouls

**Points Field Goals FG** Attempts **FG** Percentage 3-pt. Field Goals 3-pt. FG Attempts **3-pt. FG Percentage** Free Throws **FT** Attempts FT Percentage Rebounds Assists **Blocked Shots** Steals Turnovers Fouls

### Opponent

88 by Wisconsin 33 (att. 64) by Wisconsin 80 (made 31) by Creighton .571 (28-49) by Ohio State 11 (att. 21) by Creighton 29 (made 7/10) by S. Illinois/UW-Milwaukee .667 (8-12) by Wisconsin 17 (att. 23) by Minnesota 23 (made 17) by Minnesota 1.000 (7-7/12-12) by Ohio State/Northwestern 43 by Oklahoma/Iowa State 23 by Ohio State 7 by Western Illinois 16 by Oklahoma 25 by Missouri 23 by Western Illinois

#### Opponent

40 by Northwestern 16 (att. 67) by Oklahoma 49 (made 28) by Ohio State .239 (16-67) by Oklahoma 0 (att. 12/7) by Illinois/Michigan State 7 (made 0) by Michigan State .000 (0-12/0-7) by Illinois/Michigan State 0 (att. 1) by Indiana 1 (made 0) by Indiana .000 (0-1) by Indiana 24 by Drake 7 by Western Illinois/Illinois 1 by Drake/Mich./Minn./Northwestern/Illinois 4 by Illinois 10 by Marquette 13 by Drake



## **Game Summaries**

# Game 1 Iowa 66, Southern Illinois 50 Nov. 19, 2004, Carver-Hawkeye Arena

Game 2 Iowa 75, Missouri 54 Nov. 20, 2004, Carver-Hawkeye Arena

**IOWA CITY** -- Iowa won its 16th Hawkeye Challenge with a dominating performance in a 75-54 victory over Missouri in Carver-Hawkeye Arena. Crystal Smith, Johanna Solverson and Jamie Cavey were named to the all-tournament team, while Smith was tabbed as the MVP.

Smith had a career day scoring 26 points, shattering her previous career high by 16 points. The Haughton, LA, native converted a career-high 7-7 from the foul line and also collected a game-high four steals. Solverson scored nine points, grabbed five rebounds and collected three steals. Cavey tallied 13 points and two steals. Cavey was the only Iowa player to score in double figures in both tournament contests.

The Hawkeyes led from start to finish to claim their second win of the season. Iowa built a 12-point halftime lead and extended its lead to a gamehigh 21 in the second half. Iowa dominated the paint, out-scoring the Tigers 42-16 in the paint. The Hawkeyes also took advantage of 25 Missouri miscues, turning them into 29 points. Iowa also out-scored Missouri 19-7 at the charity stripe.

Another bright spot for the Hawkeyes was the play of freshman Krista VandeVenter. VandeVenter, who replaced all-Big Ten performer Jennie Lillis, tallied five points, but collected game highs in rebounds (9) and assists (6).

**IOWA CITY** - - Iowa opened its 2004-05 season on a high note, winning its first round game 66-50 over Southern Illinois in the KCRG-TV 9 Hawkeye Challenge.

Ten of Iowa's 11 players scored two points or more en route to a season opening victory. Leading by 10 at halftime (26-16), the Hawkeyes went on a 23-8 run in the first seven minutes of the second half to stretch their lead to 25 points (49-24). The Salukis outscored the Hawkeyes 19-7 in the final 6:30 to close the gap to 16 (66-50) by games end.

Iowa was led by Johanna Solverson. The native of Lake Zurich, IL, shot a prefect 6-6 from the field, including 4-4 from three-point range. The 4-4 shooting from beyond the arc tied a Carver-Hawkeye Arena record for 3-point field goal percentage. Solverson also collected four assists and a career-high six steals. Tri-captain Jamie Cavey tallied 12 points and four assists. Tri-captain Crystal Smith recorded nine points, five rebounds and three assists. Morgan Kasperek posted career highs in points (8) and rebounds (6), while Jenna Armstrong dished out a career-high six assists.

Iowa's defense didn't allow for many easy baskets down low for Southern Illinois. The Salukis scored only 10 points in the paint and were forced to score a majority of their points from the perimeter. In fact, Southern Illinois converted 7-29 three-pointers, which broke the arena record for three-point attempts.

Iowa improved to 5-0 in season opening games under Coach Bluder.

Southern Illinois (0	-1)										
Player	FG	3-PT	FT	REB	PF	TP	Α	то	BLK	S	MIN
Goodman, Wendy	0-0	0-0	0-0	2-2-4	4	0	0	3	0	1	19
Jones, Danette	7-19	5-16	3-3	3-1-4	1	22	1	3	0	0	37
Hayden, Amy	1-12	1-8	0-0	1-2-3	1	3	5	1	0	2	38
Morris, Elyse	3-4	0-1	1-2	1-4-5	2	7	2	4	1	0	31
Desmours, Daphney	5-19	1-4	1-2	4-2-6	3	12	2	4	0	3	37
Grayer, Bernettra	2-3	0-0	0-0	2-4-6	3	4	3	2	3	0	18
Akines, Lecretia	1-2	0-0	0-0	0-0-0	1	2	0	2	0	0	20
TEAM				2-2-4							
TOTALS	19-59	7-29	5-7	15-17-32	15	50	13	19	4	6	200
Iowa (1-0)											
Player	FG	3-PT	FT	REB	PF	ТР	Α	то	BLK	s	MIN
Solverson, Johanna	6-6	4-4	0-0	0-3-3	1	16	4	3	0	6	21
VandeVenter, Krista	3-8	0-0	3-5	3-4-7	1	9	2	4	0	0	25
Cavey, Jamie	5-8	0-0	2-4	1-2-3	2	12	4	2	1	0	27
Emmert, Abby	1-3	0-0	0-0	2-2-4	0	2	4	1	0	0	23
Smith, Crystal	4-8	1-2	0-0	1-4-5	3	9	1	2	0	3	20
Armstrong, Jenna	0-3	0-2	2-3	0-2-2	0	2	6	3	0	0	25
Pope, Ebone	0-2	0-0	0-0	2-0-2	1	0	1	1	0	0	3
Graham, Jeneé	1-1	0-0	0-0	0-2-2	1	2	0	2	0	1	12
Schlapkohl, Stacy	1-3	0-0	0-0	2-0-2	1	2	0	0	0	1	13
Reedy, Tiffany	2-3	0-0	0-0	1-4-5	1	4	0	1	0	0	16
Kasperek, Morgan	3-9	0-0	2-2	3-3-6	0	8	0	1	0	1	15
TEAM				0-1-1							
TOTALS	26-54	5-8	9-14	15-27-42	11	66	22	20	1	12	200
Attendance: 3,233											
Officials: Dennis M	ayer, B	ryan Ei	ıterline,	Cameron In	ouye						
SCORE BY PERIO	DS	1st	2nd	TOTAL							
Southern Illinois		16	34	50							
Iowa		26	40	66							

Missouri (1-1)											
Player	FG	3-PT	FT	REB	PF	TP	Α	то	BLK	S	MIN
Roney, Megan	2-5	1-2	0-0	2-3-5	3	5	1	2	1	0	25
Riddle, EeTisha	1-5	1-2	0-0	1-3-4	3	3	2	4	0	1	32
N.Garsanet, C.	5-11	0-0	0-2	4-2-6	5	10	1	6	3	1	26
Bond, LaToya	6-13	0-4	2-3	0-2-2	3	14	4	2	0	4	36
Drew, Kassie	2-7	2-5	0-0	0-2-2	1	6	1	1	0	1	24
Hardiek, Blair	1-3	1-1	2-2	2-0-2	4	5	1	1	0	2	19
Howard, Crystal	3-6	2-3	1-2	2-2-4	1	9	0	4	0	2	17
Savant, Carlynn	0-3	0-2	2-2	2-2-4	0	2	2	3	0	0	13
Mack, Cherice	0-2	0-0	0-0	1-0-1	0	0	0	1	0	1	8
TEAM				1-2-3				1			
TOTALS	20-55	7-19	7-11	15-18-33	20	54	12	25	4	12	200
Iowa (2-0)	R.G.					-		-		~	
Player	FG	3-PT	FT	REB	PF	TP	A	то	BLK	S	MIN
Solverson, Johanna	4-6	1-1	0-0	0-5-5	1	9	3	2	1	3	25
VandeVenter, Krista		0-0	1-2	3-6-9	2	5	6	1	0	2	28
Cavey, Jamie	5-7	0-0	3-3	0-3-3	3	13	0	3	4	2	27
Emmert, Abby	1-2	0-0	2-2	0-2-2	1	4	4	3	0	1	25
Smith, Crystal	9-14	1-4	7-7	1-1-2	3	26	2	3	0	4	33
Armstrong, Jenna	2-5	0-0	0-0	0-1-1	3	4	1	2	0	0	20
Pope, Ebone	0-0	0-0	0-0	0-0-0	0	0	0	0	0	0	2
Graham, Jeneé	0-1	0-0	1-2	2-0-2	1	1	1	1	0	0	4
Schlapkohl, Stacy	1-2	0-0	3-4	1-1-2	0	5	0	1	0	0	15
Reedy, Tiffany	1-2	0-0	2-4	0-1-1	0	4	0	1	0	1	9
Kasperek, Morgan	2-4	0-0	0-0	2-0-2	1	4	2	1	0	0	12
TEAM				0-3-3							
TOTALS	27-51	2-5	19-24	9-23-32	15	75	19	18	5	13	200
Attendance: 3,017											
Officials: Sally Bell	, Art B	omenge	n, Bryar	n Enterline							
SCORE BY PERIO	)DS	1st	2nd	TOTAL							
Missouri	103	31	23	54							
		43	32	54 75							
Iowa		43	32	15							



of the Southeastern Conference.

to complete a traditional three-point play.

# University of Iowa Women's Basketball

# **Game Summaries**

# Game 3 Iowa 65, Florida 62 Nov. 26, 2004, St. Georges HS Gym

Game 4 Jowa 54 #21 Okl

# Iowa 54, #21 Oklahoma 47 Nov. 27, 2004, St. Georges HS Gym

**FREEPORT, BAHAMAS -** The Iowa women's basketball team won its division at the Junkanoo Jam and began the season 4-0 for the first time since 1995-96.

Jamie Cavey scored seven of her 12 points in the last eight minutes, and Crystal Smith added 11 points and seven rebounds, leading Iowa to a 54-47 victory over No. 21/23 Oklahoma in the Lucaya Division championship game.

Smith, who was named tournament MVP, also played a strong defensive game for the Hawkeyes, limiting Oklahoma standout Dionnah Jackson to just 12 points.

Krista VandeVenter scored all nine of her points in the second half and grabbed a career and game-high 11 rebounds, and Johanna Solverson added 10 points and four assists.

Lauren Shoush scored 12 points for the Sooners, who missed several jumpers from close range in the second half.

The Hawkeyes used an early 14-3 run to take a 23-10 lead and led 30-22 at halftime. Oklahoma drew to 41-38 with 8:14 left, but Iowa netted the next six points and held off the Sooners down the stretch.

Iowa won despite shooting 9-for-24 (37.5 percent) on free throws and committing 24 turnovers.

But Oklahoma shot only 23.9 percent from the field, including 4-for-25 (16 percent) on 3-pointers.

Cavey, who has scored in double figures all four games, had six rebounds and was named to the all-tournament team.

Iowa (3-0)											
Player	FG	3-PT	FT	REB	PF	ТР	Α	то	BLK	S	MIN
Solverson, Johanna	2-9	0-1	0-2	0-3-3	3	4	2	2	1	1	18
VandeVenter, Krista	1-6	0-0	2-4	4-2-6	1	4	3	3	0	1	31
Cavey, Jamie	7-14	0-0	5-6	3-1-4	4	19	0	3	0	0	25
Emmert, Abby	1-2	0-0	0-0	0-2-2	0	2	3	0	0	0	24
Smith, Crystal	4-10	1-3	4-4	0-3-3	1	13	1	4	0	3	36
Armstrong, Jenna	4-8	2-6	1-1	1-4-5	0	11	3	2	0	0	19
Graham, Jeneé	1-1	0-0	0-0	0-2-2	0	2	0	0	0	0	8
Schlapkohl, Stacy	4-4	0-0	0-0	1-1-2	0	8	1	1	0	1	15
Reedy, Tiffany	1-3	0-0	0-0	2-2-4	1	2	2	2	0	0	14
Kasperek, Morgan	0-0	0-0	0-0	2-1-3	1	0	0	3	0	0	10
TEAM				3-2-5							
TOTALS	25-57	3-10	12-17	16-23-39	11	65	15	20	1	6	200
Florida (0-2)											
Player	FG	3-PT	FT	REB	PF	TP	Α	то	BLK	S	MIN
Davis, Brittany	1-2	0-0	0-0	3-2-5	3	2	0	1	1	2	26
Mosby, Bernice	7-24	0-4	4-4	2-4-6	2	18	1	1	2	4	33
Gregory, Tishona	3-6	1-2	0-0	1-2-3	2	7	3	1	0	1	27
Lowe, Sarah	0-4	0-1	0-0	3-3-6	2	0	6	1	0	1	32
Santos, Danielle	9-18	4-9	1-2	3-2-5	1	23	1	4	0	2	35
Bowden, Depree	0-3	0-0	0-0	1-1-2	0	0	0	1	0	1	10
Williams, Tamia	4-9	0-2	0-0	1-0-1	2	8	2	1	0	1	18
Eshe, Dalila	1-1	0-0	0-0	0-3-3	2	2	0	2	3	2	13
Morehead, Tashia	0-1	0-1	0-0	0-0-0	0	0	0	0	0	0	0+
Phillips, Briana	1-1	0-0	0-0	1-0-1	0	2	0	0	0	1	6
Kasperek, Morgan	3-9	0-0	2-2	3-3-6	0	8	0	1	0	1	15
TEAM				2-1-3							
TOTALS	26-69	5-19	5-6	17-18-35	14	62	13	12	6	15	200
Attendance:											
Officials: Rachelle Jones, Denise Brooks-Clauser, Bryan Enterline											
SCORE BY PERIODS		1st	2nd	TOTAL							
Iowa		34	31	65							

36

62

Florida

Iowa (4-0)											
Player	FG	3-PT	FT	REB	PF	TP	Α	то	BLK	S	MIN
Solverson, Johanna	4-11	1-5	1-4	2-4-6	1	10	4	6	0	2	30
VandeVenter, Krista	4-7	0-0	1-4	3-8-11	2	9	1	3	1	2	30
Cavey, Jamie	4-9	0-0	4-7	3-3-6	3	12	2	4	1	1	28
Emmert, Abby	0-2	0-0	0-0	1-4-5	3	0	3	2	1	0	27
Smith, Crystal	3-9	2-5	3-6	1-6-7	1	11	0	4	0	1	33
Armstrong, Jenna	1-6	0-3	0-0	2-0-2	0	2	1	1	0	1	17
Graham, Jeneé	1-1	0-0	0-0	1-2-3	2	2	0	0	0	0	6
Schlapkohl, Stacy	0-0	0-0	0-0	0-1-1	2	0	0	3	0	0	8
Reedy, Tiffany	1-1	0-0	0-2	0-1-1	0	2	0	0	0	0	6
Kasperek, Morgan	3-5	0-0	0-1	1-3-4	3	6	0	0	1	0	15
TEAM				0-1-1							
TOTALS	21-51	3-13	9-24	14-33-47	18	54	11	24	4	7	200
#21/23 Oklahoma (3-1)											
Player	FG	3-PT	FT	REB	PF	ТР	А	то	BLK	s	MIN
Rush, Leah	3-11	0-1	1-1	3-4-7	3	7	1	4	1	5	32
Higgins, Erin	3-13	1-6	0-0	0-4-4	1	7	0	1	1	0	37
Preston, Beky	2-4	0-0	2-4	5-4-9	3	6	2	4	1	1	24
Welch, Chelsi	1-9	1-8	0-0	0-2-2	1	3	1	1	0	1	21
Jackson, Dionnah	4-8	0-1	4-5	3-2-5	4	12	3	5	1	9	37
Andrews, Laura	0-3	0-2	0-0	2-1-3	1	0	2	2	0	0	14
Shoush, Lauren	3-9	2-7	4-4	2-0-2	4	12	0	0	0	0	20
Wadsworth, Antoinett	0-4	0-0	0-1	2-2-4	0	0	0	0	0	0	3
Sanchez, Krista	0-4	0-0	0-0	0-0-0	0	0	0	0	0	0	2
Brown, Britney	0-2	0-0	0-0	1-0-1	1	ő	0	0	0	0	3
Walker, Casey	0-2	0-0	0-0	1-0-1	1	0	0	0	0	0	7
TEAM	0.5	00	00	1-4-5	1	0	0	0	0	0	,
TOTALS	16-67	4-25	11-15	20-23-43	19	47	9	17	4	16	200
Attendance: 338									-		
Officials: Bryan En	terline,	Camer	on Inou	ye, Denise B	rooks-	Clauser	r				
SCORE BY PERIC	ns	1st	2nd	TOTAL							
Iowa		30	24 24	101AL 54							
10wa #21 Oklahoma		30 22	24 25	54 47							
#21 Okiahoma		22	25	4/							

for Iowa. The Hawkeyes' senior point guard scored seven of Iowa's final
 13 points to secure the victory.
 Iowa's bench was terrific, outscoring the Gators, 23-12. Freshman Stacy
 Schlapkohl tallied a season-high eight points on a perfect 4-4 shooting from

FREEPORT, BAHAMAS - - Iowa travelled to the Bahamas for the

Jamie Cavey scored a team-high 19 points, Crystal Smith added 13 --

Iowa's defense was outstanding for the third straight game. Florida shot

Iowa took an eight-point lead into the lockerroom at intermission. The

The Hawkeyes then watched Florida trim their lead to just one at 53-52

when Santos sank a 3-pointer. It was then, however, that Smith took over

just 37 percent from the field. Danielle Santos scored a game-high 23 points

Hawkeyes stretched that margin to 14 when Cavey dropped a free throw

including seven in the final seven minutes, and Jenna Armstrong 11 for the

Hawkeyes. Krista VandeVenter grabbed a team-high six reounds.

for the Gators, who also got 18 points from Bernice Mosby.

first time and opened the Junkanoo Jam with a 65-62 victory over Florida

the field. The Hawkeyes out-scored the Gators, 12-5 at the foul line. In addition, nine of Iowa's 10 players scored two points or more en route to victory.

The victory was Iowa's first over Florida in two tries.



#### **Game Summaries**

### Game 5 Iowa 89, Iowa State 80 Dec. 1, 2004, Carver-Hawkeye Arena

**IOWA CITY - -** The Hawkeyes jumped on intra-state rival Iowa State early and it was too much to overcome as Iowa defeated the Cyclones 89-80 in Carver-Hawkeye Arena.

Solid defense and good shooting enabled the Hawkeyes to build a 19point (45-26) halftime advantage. The 45 points are the most Iowa has scored in a half this season.

Five players scored in double figures for the first time this season. Jamie Cavey fueled the Hawkeye offense, scoring a game-high 19 points, bolstered by a perfect 9-9 shooting from the foul line. Crystal Smith tallied 17 points and grabbed a career-high eight rebounds. Jenna Armstrong came off the bench and posted career highs in points (15) and 3-pointers made (5) and attempted (12). Johanna Solverson contributed 12 points and six rebounds, while Krista VandeVenter added 10 points and eight rebounds.

Iowa's depth proved to be a factor as the Hawkeye bench out-scored the Cyclones 28-19. Iowa also dominated in transition, out-scoring Iowa State 14-0 in fast break points.

Anne O'Neil paced the Cyclones with 17 points and four assists. The Cyclones were out-scored 24-11 at the charity stripe in the loss.

#### Game 6

## Iowa 77, Northern Iowa 50 Dec. 5, 2004, Carver-Hawkeye Arena

**IOWA CITY - -** After a slightly sloppy first half of play that saw the home team play perhaps a little too generous a host, Coach Lisa Bluder's Iowa Hawkeyes got serious about protecting their home court and their unblemished record, and ran away from the Northern Iowa Panthers en route to a 77-50 victory at Carver-Hawkeye Arena.

The win pushed the record for Bluder's Bunch to a perfect 6-0 -- the best start for the Iowa Hawkeyes since the 1995-96 season when Iowa won its first seven games.

The Hawkeyes turned a 40-28 halftime lead into a 21-point margin by outscoring Northern Iowa 14-5 during the first 10 minutes of the second stanza. Iowa never led by less than 20 during the last 10 minutes of the second half. That was in sharp contrast to the first half when Iowa built a double-digit lead only to see UNI trim it to six, 27-21, when Tara King dropped a jumper with 6:10 to play.

Iowa was led in scoring by Crystal Smith who scored a game-high 21 points. Stacy Schlapkohl added 18 and Jamie Cavey 14. Hawkeye guard Abby Emmert paced Iowa's rebounding attack with eight - all coming on the defensive end of the floor.

Defense again proved big for the Hawkeyes. In addition to outrebounding their visitors by nine, Iowa limited the Panthers to just 38 percent shooting from the field and forced 21 turnovers.

Iowa also again enjoyed big-time contributions from its bench, getting 31 points from its non-starters.

Iowa State (3-1)											
Player	FG	3-PT	FT	REB	PF	ТР	Α	то	BLK	s	MIN
Robinette, Katie	6-11	0-0	1-2	2-6-8	5	13	4	4	0	3	30
Ronhovde, Megan	4-14	2-8	0-1	5-4-9	2	10	2	1	2	0	37
Kriener, Lisa	1-2	0-0	3-3	0-1-1	5	5	0	1	0	0	11
Fox, Mary	6-13	3-5	1-2	2-4-6	2	16	3	1	2	1	36
O'Neil, Anne	6-19	2-7	3-4	2-1-3	1	17	4	3	0	0	36
Medders, Lyndsey	4-7	2-4	2-2	0-2-2	2	12	2	3	0	3	24
Paustian, Tracy	1-5	0-1	0-0	3-1-4	0	2	0	1	1	0	10
Wilkins, Brittany	2-4	0-0	1-1	1-4-5	4	5	0	1	0	1	16
TEAM				3-2-5							
TOTALS	30-75	9-25	11-15	18-25-43	21	80	12	15	5	8	200
Iowa (5-0)											
Player	FG	3-PT	FT	REB	PF	ТР	Α	то	BLK	s	MIN
Solverson, Johanna	5-10	1-5	1-2	0-6-6	3	12	3	3	0	1	29
VandeVenter, Krista		0-0	6-8	5-3-8	1	10	1	3	2	2	30
Cavey, Jamie	5-8	0-0	9-9	2-5-7	2	19	2	1	2	1	33
Emmert, Abby	1-3	0-0	1-2	0-1-1	4	3	1	2	0	1	20
Smith, Crystal	7-15	1-3	2-3	3-5-8	1	17	8	2	0	4	34
Armstrong, Jenna	5-13	5-12	0-0	0-5-5	0	15	3	2	0	0	26
Schlapkohl, Stacy	1-1	0-0	3-3	0-1-1	3	5	0	0	0	0	7
Reedy, Tiffany	1-4	0-0	2-2	3-2-5	0	4	0	1	0	0	11
Kasperek, Morgan	2-3	0-0	0-0	0-2-2	1	4	1	0	0	1	10
TEAM				0-0-0							
TOTALS	29-63	7-20	24-29	13-30-43	15	89	19	14	4	10	200
Attendance: 4,211											
Officials: Dee Kant	er, Car	ol Com	anita, M	ary Stuckho	ff						
SCORE BY PERIC	DDS	1st	2nd	TOTAL							
Iowa State		26	54	80							
Iowa		45	44	89							

Northern Iowa (4-2)         FG         3-PF         FT         REB         PF         TP         A         TO         BLK         S         MIN           Cook, Alex         4-11         0-0         0-0         2-6-8         3         8         3         6         0         0         28           Hager, Cassie         5-13         1-3         0-2         4-1-5         4         11         0         2         4         1         20           Biggs, Jessie         0-6         0-2         0-0         1-0-1         1         0         2         2         0         1         26           Faas, Amanda         0-2         0-1         0-0-1         0         2         1         0         0         10           Berry, Emily         5-6         5-6         1-2         0-0-0         3         16         3         3         0         0         33
Hager, Cassie         5-13         1-3         0-2         4-1-5         4         11         0         2         4         1         20           Biggs, Jessie         0-6         0-2         0-0         1-0-1         1         0         2         2         0         1         26           Faas, Amanda         0-2         0-1         0-0         0-1-1         0         2         1         1         0         0         10
Biggs, Jessie         0-6         0-2         0-0         1-0-1         1         0         2         2         0         1         26           Faas, Amanda         0-2         0-1         0-0         0-1-1         0         2         1         1         0         0         10
Faas, Amanda 0-2 0-1 0-0 0-1-1 0 2 1 1 0 0 10
Berry, Emily 5-6 5-6 1-2 0-0-0 3 16 3 3 0 0 33
Norton, Jackie 1-1 0-0 0-0 0-1-1 0 2 1 1 0 0 10
Larsen, Sarah 0-1 0-0 0-0 0-0-0 0 0 0 2 0 1 7
Keefe, Megan 2-2 1-1 0-0 2-1-3 0 5 0 0 0 0 8
Ollendieck, Traci 1-3 0-1 0-0 0-0-0 4 2 0 1 0 0 13
Kautzky, Rachel 0-2 0-0 0-0 1-0-1 0 0 0 1 0 1 9
King, Tera 2-6 0-1 2-2 1-3-4 0 6 3 1 0 1 20
Lund, Kelly 0-0 0-0 0-0 0-0 0 0 0 0 0 0 0 2
Helle, Amy 0-0 0-0 0-0 0-0 0 0 0 1 0 0 0 3
<i>TEAM</i> 0-2-2
TOTALS         19-59         7-29         5-7         15-17-32         15         50         13         19         4         6         200
Iowa (6-0) Plaver FG 3-PT FT REB PF TP A TO BLK S MIN
Solverson, Johanna 3-6 0-0 0-0 1-2-3 2 6 1 3 0 4 15 VandeVenter, Krista 2-5 0-0 1-4 4-2-6 2 5 1 2 1 1 21
Reedy, Tiffany 0-1 0-0 0-0 1-0-1 0 0 2 1 0 0 15
Kasperek, Morgan 2-2 0-0 0-0 0-2-2 1 4 1 2 0 1 19
<i>TEAM</i> 0-1-1 TOTALS 32-56 1-2 12-18 12-23-35 11 77 16 17 5 13 200
Attendance: 4,682
Officials: Teresa Dahlem, Sue Blauch, Steve Martin
SCORE BY PERIODS 1st 2nd TOTAL
Northern Iowa 28 22 50
Iowa 40 37 77



# University of Iowa Women's Basketball

#### **Game Summaries**

## Game 7 Iowa 78, Marquette 72 Dec. 8, 2004, Carver-Hawkeye Arena

IOWA CITY - - Iowa recorded its fifth consecutive victory over Marquette with a 78-72 triumph in Carver-Hawkeye Arena. The Hawkeyes have started the season 7-0 and matches their best start in nine years.

Marquette jumped out to a quick 7-0 lead. However, Iowa erased the early deficit with sharp-shooting from the perimeter. The Hawkeyes drained 7-15 from beyond the arc in the first half. Iowa out-scored Marquette the final two minutes of the half.

The Hawkeyes were led by Johanna Solverson. The junior had one of the best games of her career. Solverson tied a career high with 21 points, bolstered by 4-8 shooting from 3-point range. She also collected four rebounds, two assists and one block. Crystal Smith tallied 15 points and six rebounds. Jenna Armstrong had another brilliant outing, scoring nine of her 12 points from beyond the arc and grabbing a career-high six rebounds. Jamie Cavey added 14 points and six boards in the winning effort.

Iowa out-scored Marquette 16-6 in second-chance points and 20-5 in bench points.

The Hawkeyes finished the game shooting 37.5 percent (9-24) from 3point range. The nine triples are a season high.

Danielle Kamm, Christina Quaye and Carolyn Keiger led Marquette. Kamm scored a team-high 18 points, while Quaye and Keiger each scored 17. Kieger also dished out a game-high eight assists, while Quaye corralled a team-high seven rebounds.

### Game 8 Iowa 91, Creighton 82 (OT) Dec. 10, 2004, Omaha Civic Auditorium

OMAHA, NE - - Forget about what happened in the first 27 minutes of Iowa's first true road game of the season at Creighton. It's what happened in the final 13 minutes of regulation and overtime that's important. The Hawkeves went from being left for dead and handed its first loss of the season to registering a thrilling 91-82 victory over the Bluejays.

The home team took its largest lead of the game (15 points) at the 13:19 mark of the second half. Iowa responded by going on a 28-12 run over the next nine minutes to take a 71-70 lead.

Leading the charge for the Hawkeyes was Crystal Smith, who scored seven of her team-high 23 points during the run. Iowa also got six points from Krista VandeVenter and four points and a handful of rebounds from Jamie Cavey.

The lead changed hands three times and there were three ties in the final four minutes. The last tie came after Smith gave Iowa a 77-75 lead on a lay-up with 41 seconds to play. Creighton's Laura Spanheimer made a pair of free throws with 25 ticks left to play to send the game into overtime.

Supercharged by their comeback, the Hawkeyes out-scored Creighton 11-5 in the first three minutes of overtime thanks to six points by Solverson. Iowa successfully snatched victory from the jaws of defeat.

Iowa scored a season-high 91 points, 58 of which coming in the paint where Iowa claimed a slim 42-37 edge on the glass thanks to huge nights by VandeVenter and Cavey, who took down a career-high 14 and 10 rebounds, respectively.

Smith was one of four Hawkeyes to score in double-figures. Cavey added 20, VandeVenter a career-high 19, and Solverson 13 for the victors, who shot a blistering 70 percent from the field in the second half and 83 percent in overtime.

Marquette (5-2)											
Player	FG	3-PT	FT	REB	PF	ТР	Α	то	BLK	s	MIN
Kamm, Danielle	7-12	3-5	1-2	1-5-6	3	18	0	3	3	õ	34
Osagie, Efueko	4-7	0-0	1-2	3-1-4	3	9	3	1	0	3	28
McCullough, Jasmine	2-7	0-0	2-3	0-1-1	1	6	1	0	2	0	32
Quaye, Christina	6-14	0-1	5-6	2-5-7	2	17	3	Ő	0	3	33
Kieger, Carolyn	7-11	2-5	1-1	0-4-4	4	17	8	5	0	2	37
Shirley, Tierra	1-1	0-0	0-0	1-0-1	0	2	2	0	0	0	9
Kovalenko, Svetlna	0-1	0-0	0-0	0-2-2	1	0	1	0	0	0	12
Juedes, Lesley	1-4	1-3	0-0	0-0-0	1	3	0	1	0	0	15
TEAM				1-1-2							
TOTALS	28-57	6-14	10-14	8-19-27	15	72	18	10	5	8	200
Iowa (7-0)											
Player	FG	3-PT	FT	REB	PF	ТР	Α	то	BLK	S	MIN
Solverson, Johanna	8-15	4-8	1-2	1-3-4	2	21	2	2	1	0	32
VandeVenter, Krista		0-0	2-4	4-4-8	0	6	3	1	0	0	29
Cavey, Jamie	7-9	0-0	0-0	1-5-6	5	14	4	4	0	0	30
Emmert, Abby	1-1	0-0	0-0	1-3-4	2	2	1	1	1	0	15
Smith, Crystal	6-16	2-8	1-1	5-1-6	1	15	5	1	0	2	35
Armstrong, Jenna	4-10	3-8	1-2	2-4-6	1	12	3	0	0	0	29
Schlapkohl, Stacy	0-1	0-0	2-4	0-2-2	0	2	1	2	1	0	10
Reedy, Tiffany	0-3	0-0	2-2	0-1-1	0	2	0	0	0	0	8
Kasperek, Morgan	2-2	0-0	0-0	0-1-1	1	4	0	1	0	0	12
TEAM				1-1-2							
TOTALS	30-63	9-24	9-15	15-25-40	12	78	19	12	3	2	200
Attendance: 2,903											
Officials: June Cou	rteau, A	Art Bon	nengen,	Jerry Gibbo	ns						
SCORE BY PERIO	NDC 1	1st	2nd	TOTAL							
Marquette	005	32	40	72							
Iowa		32 41	37	72							
1011.d		41	51	/0							

Iowa (8-0)											
Player	FG	3-PT	FT	REB	PF	ТР	Α	то	BLK	s	MIN
Solverson, Johanna	5-13	0-2	3-4	0-4-4	2	13	3	2	0	2	31
VandeVenter, Krista		0-0	3-5	6-8-14	2	19	2	6	0	2	39
Cavey, Jamie	9-15	0-0	2-4	2-8-10	3	20	7	3	2	1	41
Emmert, Abby	0-0	0-0	0-0	0-3-3	1	0	2	1	0	2	21
Smith, Crystal	9-12	0-0	5-5	0-3-3	3	23	5	4	0	0	40
Armstrong, Jenna	2-5	1-3	2-3	1-1-2	0	7	0	0	0	0	15
Graham, Jeneé	2-2	0-0	1-2	2-2-4	2	5	0	1	1	1	20
Schlapkohl, Stacy	0-1	0-0	0-0	0-0-0	2	0	0	0	1	0	4
Reedy, Tiffany	2-2	0-0	0-0	0-0-0	0	4	1	1	0	Ő	8
Kasperek, Morgan	0-0	0-0	0-0	0-1-1	Ő	0	0	1	Ő	1	6
TEAM	0 0	00	00	0-1-1	Ū.	0	0		0		0
TOTALS	37-61	1-5	16-23	11-31-42	2 15	91	20	19	4	9	225
									-	-	
Creighton (4-3)											
Player	FG	3-PT	FT	REB	PF	TP	Α	то	BLK	S	MIN
Erickson, Christy	1-4	1-3	0-0	0-1-1	3	3	7	1	0	0	31
Janis, Angie	6-14	2-2	2-2	3-5-8	1	16	2	6	0	1	31
Woodard, Kristi	6-18	2-3	1-2	5-6-11	2	15	3	0	0	1	44
Spanheimer, Laura	12-28	3-8	2-3	4-3-7	3	29	3	1	0	5	45
Walker, Codi	1-5	0-0	0-2	1-0-1	0	2	2	1	0	1	16
Rochelle, Jen	1-1	1-1	0-0	0-0-0	0	3	0	0	0	1	4
Bush, Brandy	0-0	0-0	0-0	0-0-0	0	0	0	0	0	0	0+
Thrall, Ally	3-6	2-4	4-5	1-0-1	3	12	0	0	0	0	29
Hoffman, Amy	1-3	0-0	0-0	2-0-2	3	2	2	1	2	2	20
Cain, Sara	0-1	0-0	0-1	1-0-1	2	0	0	0	0	1	5
TEAM				4-1-5							
TOTALS	31-80	11-21	9-15	21-16-3	7 17	82	19	11	2	12	225
Attendance: 1,161											
Officials: Gregg Sm	all, Ro	bert Sti	rong, Co	nnie Pard	ue						
SCORE BY PERIC	nns.	1st	2nd	от	TOTAL						
Iowa	105	31	46		91						
Creighton		44	33		82						



#### **Game Summaries**

## Game 9 #23 Iowa 80, Drake 69 Dec. 18, 2004, Knapp Center

**DES MOINES, IA (AP) - -** Crystal Smith scored a career-high 33 points and Jamie Cavey added 16 points, 13 rebounds and seven blocks, leading No. 23 Iowa to an 80-69 victory over Drake in the Knapp Center.

Iowa, who joined the Top 25 for the first time prior to this game, scored the first six points and never trailed. The Hawkeyes led by as many as 20 in the second half before going scoreless for nearly six minutes.

Iowa coach Lisa Bluder picked up her third straight victory over Drake, where she coached for 10 years before taking the Iowa job in 2000.

Erin Dohrmann led Drake with a career-high 25 points, Lindsay Whorton scored 14 and Linda Sayavongchanh 13.

Drake trailed 54-34 midway through the second half, then went on a 19-6 run to cut the lead to 60-53 on Dohrmann's 3-pointer with 5:05 remaining. Another 3 by Dohrmann brought the Bulldogs to 69-61 with 1:33 left, but they got no closer.

Smith, who was 12-for-16 from the field, answered with a layup, then made 7-of-8 free throws in the final 51 seconds. Smith's performance garnered her co-Big Ten Player of the Week accolades.

Also contributing for the Hawkeyes was freshman Krista VandeVenter and senior Tiffany Reedy. VandeVenter netted eight points and pulled down nine rebounds, while Reedy collected all three rebounds and her seasonhigh nine points in the first half.

Iowa outrebounded Drake 46-24, including grabbing more offensive boards (18) than Drake's defensive rebounds (17).

Game 10
#18 Iowa 76, Western Illinois 69
Dec. 21, 2004, Carver-Hawkeye Arena

**IOWA CITY (AP)** -- Johanna Solverson scored 19 points and converted a key 3-point play in the closing minute to secure 18th-ranked Iowa's 76-69 victory over Western Illinois.

Solverson fought for an offensive rebound over two Westerwinds, somehow muscled up a shot and hit the free throw to extend the Iowa lead to seven points with 1:14 left. Iowa made six of seven free throws in the final two minutes, hitting a season-best 86 percent for the game.

Crystal Smith added 18 points and Jamie Cavey 15 points and nine rebounds for the Hawkeyes (10-0). Jessica Cook scored 16 of her 22 points in the second half for Western Illinois (4-5), and Zane Teilane had 20 points, eight rebounds and blocked seven shots.

Rita Castans added 14 points for Western Illinois.

Smith scorched the Hawkeyes on 7-of-9 shooting after the break. The aggressive guard made jump shots from every angle on the court, sinking turnarounds and fadeaways.

Iowa was flustered by Western Illinois' matchup defense in the second half, slowing penetration and forcing outside jumpers.

A once-comfortable lead slipped away, sinking to four points four times in the last nine minutes.

Iowa (9-0)											
Player	FG	3-PT	FT	REB	PF	TP	Α	то	BLK	S	MIN
Solverson, Johanna	4-11	1-5	1-4	2-4-6	1	10	4	6	0	2	30
VandeVenter, Krista	4-7	0-0	1-4	3-8-11	2	9	1	3	1	2	30
Cavey, Jamie	4-9	0-0	4-7	3-3-6	3	12	2	4	1	1	28
Emmert, Abby	0-2	0-0	0-0	1-4-5	3	0	3	2	1	0	27
Smith, Crystal	3-9	2-5	3-6	1-6-7	1	11	0	4	0	1	33
Armstrong, Jenna	1-6	0-3	0-0	2-0-2	0	2	1	1	0	1	17
Graham, Jeneé	1-1	0-0	0-0	1-2-3	2	2	0	0	0	0	6
Schlapkohl, Stacy	0-0	0-0	0-0	0-1-1	2	0	0	3	0	0	8
Reedy, Tiffany	1-1	0-0	0-2	0-1-1	0	2	0	0	0	0	6
Kasperek, Morgan	3-5	0-0	0-1	1-3-4	3	6	0	0	1	0	15
TEAM				0-1-1							
TOTALS	21-51	3-13	9-24	14-33-47	18	54	11	24	4	7	200
Drake (3-1)											
Player	FG	3-PT	FT	REB	PF	TP	Α	то	BLK	S	MIN
Rush, Leah	3-11	0-1	1-1	3-4-7	3	7	1	4	1	5	32
Higgins, Erin	3-13	1-6	0-0	0-4-4	1	7	0	1	1	0	37
Preston, Beky	2-4	0-0	2-4	5-4-9	3	6	2	4	1	1	24
Welch, Chelsi	1-9	1-8	0-0	0-2-2	1	3	1	1	0	1	21
Jackson, Dionnah	4-8	0-1	4-5	3-2-5	4	12	3	5	1	9	37
Andrews, Laura	0-3	0-2	0-0	2-1-3	1	0	2	2	0	0	14
Shoush, Lauren	3-9	2-7	4-4	2-0-2	4	12	0	0	0	0	20
Wadsworth, Antoinett	0-4	0-0	0-1	2-2-4	0	0	0	0	0	0	3
Sanchez, Krista	0-1	0-0	0-0	0-0-0	0	0	0	0	0	0	2
Brown, Britney	0-2	0-0	0-0	1-0-1	1	0	0	0	0	0	3
Walker, Casey	0-3	0-0	0-0	1-0-1	1	0	0	0	0	0	7
TEAM				1-4-5							
TOTALS	16-67	4-25	11-15	20-23-43	19	47	9	17	4	16	200
Attendance: 338											
Officials: Bryan En	terline,	Camer	on Inou	ye, Denise B	rooks-	Clauser					
SCORE BY PERIO	DDS	1st	2nd	TOTAL							
#23 Iowa		30	24	54							

Drake

22 25

47

Western Illinois (4-	5)										
Player	FG	3-PT	FT	REB	PF	ТР	Α	то	BLK	S	MIN
Cook, Jessica	10-17	0-0	2-4	1-2-3	4	22	3	2	0	0	37
Bergvalde, Liga	0-3	0-0	0-0	4-3-7	2	0	1	0	0	1	32
Teilane, Zane	9-14	0-0	2-2	2-6-8	3	20	0	4	7	1	34
Reed, Rachel	1-2	0-0	0-0	1-0-1	2	2	1	1	0	1	22
Castans, Rita	4-10	1-4	5-6	0-3-3	4	14	1	3	0	1	23
Kavaliauskaite, O	1-7	1-5	2-2	0-0-0	4	5	0	0	0	1	20
Reeves, Laura	1-3	1-3	0-0	0-0-0	2	3	0	0	0	0	17
Shafer, Nicole	1-1	1-1	0-0	0-0-0	0	3	1	2	0	0	2
Lovingood, Stephanie	0-0	0-0	0-0	0-0-0	0	0	0	0	0	0	2
Greer, Samantha	0-4	0-0	0-0	0-0-0	2	0	0	1	0	0	11
TEAM				3-2-5				3			
TOTALS	27-61	4-13	11-14	11-16-27	23	69	7	16	7	5	200
Iowa (10-0)											
Player	FG	3-PT	FT	REB	PF	ТР	Α	то	BLK	S	MIN
Solverson, Johanna	4-11	0-1	11-13	2-3-5	1	19	5	6	0	4	32
VandeVenter, Krista	1-2	0-0	6-6	1-6-7	2	8	2	2	0	0	32
Cavey, Jamie	7-13	0-0	1-1	5-4-9	4	15	5	1	4	0	31
Emmert, Abby	1-2	0-0	1-2	1-2-3	2	3	0	1	0	1	25
Smith, Crystal	6-10	1-3	5-5	0-3-3	1	18	1	2	1	2	34
Armstrong, Jenna	2-3	1-1	1-2	0-0-0	0	6	1	1	0	0	12
Pope, Ebone	0-0	0-0	0-0	0-0-0	0	0	0	0	0	1	2
Graham, Jeneé	0-2	0-0	0-0	0-2-2	0	0	0	1	0	1	10
Schlapkohl, Stacy	2-3	0-0	0-0	0-0-0	1	4	0	1	0	0	9
Reedy, Tiffany	1-2	1-1	0-0	0-3-3	0	3	0	0	0	0	7
Kasperek, Morgan	0-1	0-0	0-0	1-0-1	2	0	1	3	0	0	8
TEAM				1-2-3							
TOTALS	24-49	3-6	25-29	11-25-36	13	76	15	18	5	8	200
Attendance: 3,232											
Officials: Bob Tran	ımell, J	oe Cun	ninghan	ı, Marvin Sy	kes						
SCORE BY PERIO	DDS	1st	2nd	TOTAL							
Western Illinois		29	40	69							
#18 Iowa		41	35	76							



#### **Game Summaries**

## Game 11 #23 Iowa 59, UW-Milwaukee 51 Dec. 28, 2004, Klotsche Center

**MILWAUKEE, WI (AP)** - Johanna Solverson led the way with a career-high 23 points as 18th-ranked Iowa wiped out a five-point halftime deficit and beat Wisconsin-Milwaukee 59-51.

The Hawkeyes shot only 28.1 percent in the first half, which ended with the Panthers leading 30-25.

But the Hawkeyes made 53.3 percent after the break while holding the Panthers to 29.2 percent for the half and 30.4 percent for the game.

Jamie Cavey added 18 points and six rebounds and Crystal Smith had 13 points and a career-high six steals for Iowa. Like Smith, Solverson also totaled six assists to equal a career high.

Aubrey Hampton scored 11 points and Teri Huff 10 to lead the Panthers.

The Hawkeyes did not yield a single point in the final 3:08 and scored the final nine points en route to victory.

Iowa dominated the post, out-scoring UW-Milwauke 44-6 in the paint. Ten of the Panthers's 17 field goals were 3-pointers. UW-Milwaukee outscore the Hawkeyes 30-6 from beyond the arc. Iowa shot a season-low 11.8 percent (2-17) from 3-point range. The Hawkeyes forced 22 turnovers and scored 24 points off the miscues.

## Game 12

## #18 Iowa 62, Indiana 51 Dec. 30, 2004, Carver-Hawkeye Arena

**IOWA CITY (AP)** - - Crystal Smith scored 24 points and No. 18 Iowa extended its best start in 17 years, beating Indiana 62-51 in the teams' Big Ten opener.

Jamie Cavey added 13 points and 10 rebounds for the Hawkeyes (12-0), while Johanna Solverson finished with 13 points, five rebounds, three assists and three steals.

Only the 1987-88 Iowa team, which won its first 22 games, has started better than these Hawkeyes.

Iowa had trouble shaking Indiana early, then took control with a 29-9 run at the end of the first half and start of the second.

Cyndi Valentin led Indiana (7-4) with 15 points, and Leah Enterline scored 14. The Hoosiers shot just 26.7 percent (8-for-30) in the first half and 31.3 percent overall.

Playing aggressive defense, Iowa came up with 11 steals, including six by Smith.

Smith's driving layup with 8 seconds left in the half made it 35-23, and Iowa outscored Indiana 14-5 in the first four minutes of the second half to increase its lead to 21.

Indiana closed within 51-43 on Valentin's basket midway through the second half, but Tiffany Reedy made four straight free throws and Smith hit a layup to put the Hawkeyes back in control.

EC	2 DT	1000	DED	DE	TD		TO	DI 1/		
										MIN
				-						33
						-		-	-	30
				-		0			-	31
				-		-	-		-	23
				-		-				31
				-			-		-	6
				-		-				12
				-						9
				-		-				15
0-0	0-0	1-2		0	1	0	3	2	0	10
25-62	2-17	7-12	17-22-39	11	59	8	15	6	15	200
										MIN
	0-1	0-0				-	-	1	1	19
1-12	1-6	5-6	4-5-9		8		4	0	2	37
2-4	2-3	0-0	2-7-9		6	2	4	0	3	35
2-8	2-4	2-2	2-6-8	3	8	1	1	1	1	40
4-6	3-5	0-0	0-1-1	2	11	1	4	0	2	33
1-5	1-4	0-0	1-0-1	0	3	0	1	0	0	7
1-4	0-2	0-0	0-1-1	1	2	2	3	0	0	18
0-1	0-1	0-0	0-0-0	0	0	1	0	0	0	5
1-8	1-3	0-0	0-1-1	1	3	2	2	0	0	6
			8-2-10				2			
17-56	10-29	7-8	17-24-41	16	51	12	22	2	9	200
Becky	Blank,	Jerry Gi	bbons							
·	,	·								
DS	1st	2nd	TOTAL							
	25	34	59							
	30	21	51							
	6) FG 5-8 1-12 2-4 2-8 4-6 1-5 1-4 0-1 1-8 17-56 , Becky	10-21       1-7         1-5       0.0         7-11       0-0         0-2       0.0         6-12       1-6         0-3       0-2         0-0       0.0         1-4       0-0         0-4       0-2         0-0       0-0         25-62       2-17         6)       FG       3-PT         5-8       0-1       1-12         1-12       1-6       2-4       2-3         2-8       2-4       4-6       3-5         1-5       1-4       1-4       0-2         0-1       0-1       1-8       1-3         17-56       10-29       Becky Blank,.       DS         1st       25       25       15	$\begin{array}{cccccccccccccccccccccccccccccccccccc$	$\begin{array}{cccccccccccccccccccccccccccccccccccc$	$\begin{array}{cccccccccccccccccccccccccccccccccccc$	$\begin{array}{cccccccccccccccccccccccccccccccccccc$	$\begin{array}{cccccccccccccccccccccccccccccccccccc$	10-21       1-7       2.4       4-1-5       1       23       3       0         1-5       0.0       0.0       4.4.8       2       2       1       3         7-11       0.0       4.6       2.4.6       2       18       0       2         0-2       0.0       0.0       0.2-2       1       1       1       1         6-12       1-6       0.0       2-1-3       1       13       1       3         0-3       0-2       0.0       0-0       0-1-1       1       0       1       0         1-4       0-0       0-0       1-0-1       1       2       0       0       0         0-4       0-2       0.0       2-2-4       1       0       1       2         0-0       0-0       1-2       0-2-2       0       1       0       3       2-3-5         25-62       2-17       7-12       17-22-39       11       59       8       15         6       3       0-1       1       1       1       1       1       1       1       1       1       1       1       1       1       1 <td< td=""><td>10-21       1-7       2-4       4-1-5       1       23       3       0       0         1-5       0-0       0-0       4-4.8       2       2       1       3       1         7-11       0-0       4-6       2-4-6       2       18       0       2       2         0-2       0-0       0-0       0-2-2       1       1       1       0         6-12       1-6       0-0       2-1-3       1       13       1       3       0         0-3       0-2       0-0       0-1-1       1       0       0       1       0       0         0-0       0-0       0-0       1-0-1       1       2       0       0       1         0-4       0-2       0-0       2-24       1       0       1       2       0         0-4       0-2       0-0       2-24       1       0       1       2       0       0         0-4       0-2       0-0       2-24       1       0       1       2       0       2         0-0       0-1-2       0-2-2       0       1       1       1       1       1</td><td>10-21       1-7       2-4       4-1-5       1       23       3       0       0       6         1-5       0-0       0-0       4-4.8       2       2       1       3       1       0         7-11       0-0       4-6       2-4-6       2       18       0       2       2       1         0-2       0-0       0-0       0-2-2       1       0       1       1       0       1         6-12       1-6       0-0       2-1-3       1       13       1       3       0       6         0-3       0-2       0-0       0-1-1       1       0       1       0       0       1         0-0       0-0       0-0       0-2-2       1       0       1       2       0       0         1-4       0-0       0-0       1-0-1       1       2       0       0       1       0         0-4       0-2       0-0       2-2-4       1       0       1       2       0       0         0-0       0-12       0-2-2       0       1       0       3       2       0         0-0       0-1-2</td></td<>	10-21       1-7       2-4       4-1-5       1       23       3       0       0         1-5       0-0       0-0       4-4.8       2       2       1       3       1         7-11       0-0       4-6       2-4-6       2       18       0       2       2         0-2       0-0       0-0       0-2-2       1       1       1       0         6-12       1-6       0-0       2-1-3       1       13       1       3       0         0-3       0-2       0-0       0-1-1       1       0       0       1       0       0         0-0       0-0       0-0       1-0-1       1       2       0       0       1         0-4       0-2       0-0       2-24       1       0       1       2       0         0-4       0-2       0-0       2-24       1       0       1       2       0       0         0-4       0-2       0-0       2-24       1       0       1       2       0       2         0-0       0-1-2       0-2-2       0       1       1       1       1       1	10-21       1-7       2-4       4-1-5       1       23       3       0       0       6         1-5       0-0       0-0       4-4.8       2       2       1       3       1       0         7-11       0-0       4-6       2-4-6       2       18       0       2       2       1         0-2       0-0       0-0       0-2-2       1       0       1       1       0       1         6-12       1-6       0-0       2-1-3       1       13       1       3       0       6         0-3       0-2       0-0       0-1-1       1       0       1       0       0       1         0-0       0-0       0-0       0-2-2       1       0       1       2       0       0         1-4       0-0       0-0       1-0-1       1       2       0       0       1       0         0-4       0-2       0-0       2-2-4       1       0       1       2       0       0         0-0       0-12       0-2-2       0       1       0       3       2       0         0-0       0-1-2

Indiana (7-4, 0-1)											
Player	FG	3-PT	FT	REB	PF	TP	Α	то	BLK	S	MIN
Enterline, Leah	4-10	4-6	2-2	0-5-5	4	14	0	2	0	0	36
Gathing, Jamie	2-8	0-0	2-2	4-1-5	0	6	0	2	0	1	22
Hawkins, Angela	0-5	0-0	0-0	3-3-6	2	0	0	0	0	1	14
Valentin, Cyndi	7-20	1-5	0-0	4-0-4	2	15	1	2	0	1	39
Stephenson, LeeAnn	0-2	0-2	0-0	0-0-0	2	0	2	1	0	1	17
Smith, Nikki	0-1	0-1	0-0	0-0-0	1	0	1	0	0	0	4
Boyd, Annika	2-10	1-3	1-1	2-2-4	1	6	4	2	0	0	23
McKay, Sarah	4-7	0-0	0-2	3-5-8	3	8	0	4	4	1	27
Branson. Brigett	1-1	0-0	0-0	2-2-4	2	2	2	3	1	1	18
TEAM				0-3-3							
TOTALS	20-64	6-17	5-7	18-21-39	17	51	10	16	5	6	200
#18 Iowa (12-0, 1-0)											
Player	FG	3-PT	FT	REB	PF	TP	Α	то	BLK	S	MIN
Solverson, Johanna	5-11	1-3	2-2	0-5-5	1	13	3	1	0	3	30
VandeVenter, Krista	1-5	0-0	0-0	1-5-6	2	2	2	2	0	1	27
Cavey, Jamie	5-9	0-0	3-3	2-8-10	2	13	4	5	3	1	36
Emmert, Abby	0-0	0-0	0-0	0-1-1	3	0	0	2	0	0	18
Smith, Crystal	9-16	1-3	5-7	1-1-2	1	24	2	2	0	6	35
Armstrong, Jenna	1-4	0-2	0-0	0-1-1	0	2	3	2	0	0	18
Graham, Jeneé	2-2	0-0	0-0	2-1-3	0	4	0	0	0	0	9
Schlapkohl, Stacy	0-2	0-0	0-0	0-1-1	0	0	0	0	0	0	4
Reedy, Tiffany	0-2	0-1	4-4	1-1-2	1	4	1	1	0	0	10
Kasperek, Morgan	0-0	0-0	0-0	0-1-1	0	0	1	0	0	0	13
TEAM				1-2-3							
TOTALS	23-51	2-9	14-16	8-27-35	10	62	16	15	3	11	200
Attendance: 4,912											
Officials: Bob Tran	nmell, C	Carol Co	omanita,	Denise Broo	oks-Cla	auser					
SCORE BY PERIC	DDS	1st	2nd	TOTAL							
Indiana		23	28	51							
#18 Iowa		35	27	62							



#### **Game Summaries**

## Game 13 #18 Iowa 72, Illinois 58 Jan. 2, 2005, Assembly Hall

CHAMPAIGN, IL (AP) - - Jamie Cavey scored seven of her 19 points during a 14-7 second-half run to lead No. 18 Iowa past Illinois 72-58.

Cavey had only two points at halftime after spending several minutes on the bench with an ankle injury, but she was 8-of-10 from the field and 1-for-1 from the free-throw line after the break.

The Hawkeyes (13-0, 2-0 Big Ten), playing their third game in six days, also got 12 points from Crystal Smith and 10 from Tiffany Reedy. Iowa is off to its best start since the 1987-88 team won its first 22 games.

Illinois (9-3, 1-1) led only briefly in the first half but was down by only seven, 41-34, at the break. An 8-5 Illinois run to start the second half closed the gap to 46-41, but Cavey's 3-point play with 15:28 to go started Iowa's decisive run.

Tiffanie Guthrie led Illinois with 18 points, who were 0-12 from 3-point range. Erin Wigley scored 14 and Angelina Williams had 12 as the Illini had their five-game winning streak snapped.

#18 Iowa (13-0, 2-0)												
Player	FG	3-PT	FT	REB	PF	TP	Α	то	BLK	S	MIN	
Solverson, Johanna	2-7	0-4	3-4	2-3-5	4	7	7	5	0	2	25	
VandeVenter, Krista	2-5	0-0	4-6	4-4-8	1	8	0	1	0	0	30	
Cavey, Jamie	9-12	0-0	1-1	0-5-5	3	19	1	4	1	0	24	
Emmert, Abby	0-3	0-0	0-0	0-0-0	0	0	2	1	0	0	12	
Smith, Crystal	4-10	1-4	3-4	0-2-2	2	12	3	1	0	2	35	
Armstrong, Jenna	2-7	1-5	2-2	0-2-2	0	7	0	2	0	1	16	
Graham, Jeneé	1-1	0-0	0-2	0-3-3	0	2	0	0	0	2	14	
Schlapkohl, Stacy	1-3	0-0	3-4	3-2-5	0	5	0	2	1	0	15	
Reedy, Tiffany	4-6	2-3	0-0	1-4-5	3	10	0	2	1	0	18	
Kasperek, Morgan	0-1	0-0	2-2	0-1-1	1	2	1	0	0	0	11	
TEAM				3-2-5								
TOTALS	25-55	4-16	18-25	13-28-41	14	72	14	18	3	7	200	
Illinois (9-3, 1-1)												
Player	FG	3-PT	FT	REB	PF	TP	Α	то	BLK	S	MIN	
Crutcher, Danyel	1-1	0-0	1-2	1-3-4	2	3	0	0	0	0	19	
Williams, Angelina	5-15	0-4	2-2	2-0-2	1	12	1	3	1	0	33	
Daugherty, Brittney		0-1	2-2	1-5-6	4	8	0	2	2	0	26	
Acuna, Maggie	0-2	0-0	0-0	1-5-6	3	0	3	5	0	2	33	
Guthrie, Tiffanie	7-18	0-1	4-5	2-3-5	2	18	3	4	0	0	34	
Hughes, Janelle	0-3	0-1	0-0	0-2-2	1	0	0	0	0	0	8	
Issenmann, Jere	1-6	0-4	0-0	0-0-0	0	2	0	1	0	0	12	
Wigley, Erin	6-12	0-1	2-4	2-3-5	4	14	0	1	0	2	28	
Chelleen, Stephanie	0-0	0-0	1-2	0-0-0	1	1	0	0	0	0	7	
TEAM				2-0-2								
TOTALS	23-61	0-12	12-17	11-21-32	18	58	7	16	3	4	200	
Attendance: 1,843												
Officials: John Mor	ningsta	ır, Ray	Bomeli, S	Sue Kennedy	Ý							
SCORE BY PERIC	DC	1st	2nd	TOTAL								
	105	1st 41		101AL 72								
#18 Iowa			31	. –								
Illinois		34	24	58								

#### Game 14

## Penn State 77, #17 Iowa 71 Jan. 6, 2005, Carver-Hawkeye Arena

**IOWA CITY (AP) - -** Jess Strom and Penn State saw to it that Iowa's stint as the nation's only unbeaten team was short.

Strom scored nine of her career-high 29 points in the final 2:18 and Penn State held on after blowing most of a 20-point lead to beat Iowa 77-71.

Iowa had been left as the nation's lone unbeaten Division I team after top-ranked LSU lost at Rutgers on Jan. 5. But the Hawkeyes couldn't quite make it all the way back after trailing 59-39 with less than 12 minutes to play.

Tanisha Wright and Jennifer Harris each scored 18 points for Penn State, which has played a brutal schedule and pulled off its third major upset. The Lady Lions also knocked off then-No. 2 North Carolina and No. 9 Ohio State, both at home.

Iowa got 18 points from Johanna Solverson and a huge lift from reserves Jenee Graham and Morgan Kasperek, with each finishing with 11 points.

With Graham and Kasperek providing the spark, Iowa outscored Penn State 10-3 to cut the lead to 62-49. Solverson's 3-pointer capped a 13-0 run that drew the Hawkeyes to 64-62 with 3:50 to play and they trailed 66-64 after Kasperek's layup with 2:47 remaining.

But Iowa couldn't get the defensive stop it needed to tie or take the lead and Strom took over down the stretch, scoring on a driving layup and making seven of eight free throws to keep Penn State on top.

Penn State kept Iowa's leading scorer, the ultra-quick Crystal Smith, bottled up most of the game. Smith was scoreless in the first half and finished with nine points, half her average. Iowa center Jamie Cavey, averaging 15.7 points, scored only six on 3-for-10 shooting.

Penn State finished with a season-high 10 3-pointers in 21 attempts.

Penn State (7-6, 2-0)											
Player	FG	3-PT	FT	REB	PF	ТР	Α	то	BLK	S	MIN
Schwab, Ashli	2-4	0-0	0-0	4-3-7	3	4	0	1	0	1	26
Harris, Jennifer	7-14	4-10	0-0	0-4-4	1	18	1	1	0	2	32
Brown, Amanda	1-1	0-0	1-3	0-3-3	5	3	0	2	1	2	30
Strom, Jess	8-17	5-8	8-9	1-4-5	3	29	2	3	1	4	40
Wright, Tanisha	7-16	0-0	4-4	0-1-1	4	18	5	2	0	0	37
Brenden, Jennifer	1-1	1-1	0-0	0-2-2	1	3	0	0	0	0	9
Squire, Adrienne	0-1	0-1	0-0	1-0-1	0	0	0	1	0	0	2
Joseph, Hazel	0-0	0-0	0-0	1-2-3	2	0	0	2	2	0	15
Bland, Amber	1-4	0-1	0-0	2-0-2	0	2	2	0	0	0	9
TEAM				2-0-2							
TOTALS	27-58	10-21	13-16	11-19-30	19	77	10	12	4	9	200
#17 Iowa (13-1, 2-1)	)										
Player	FG	3-PT	FT	REB	PF	ТР	Α	то	BLK	S	MIN
Solverson, Johanna	6-11	2-5	4-5	2-2-4	2	18	1	2	0	0	26
VandeVenter, Krista	4-6	0-0	0-0	2-3-5	1	8	2	1	1	0	23
Cavey, Jamie	3-10	0-0	0-1	2-7-9	4	6	0	3	0	1	26
Emmert, Abby	0-0	0-0	0-0	0-0-0	0	0	0	4	0	0	9
Smith, Crystal	4-9	0-1	1-2	2-1-3	3	9	4	4	0	1	38
Armstrong, Jenna	0-3	0-2	0-0	0-1-1	0	0	1	0	0	0	12
Graham, Jeneé	4-6	0-0	3-6	6-1-7	1	11	2	0	1	1	20
Schlapkohl, Stacy	0-2	0-0	1-2	0-0-0	2	1	0	0	0	0	13
Reedy, Tiffany	2-5	1-4	2-2	0-2-2	0	7	1	1	0	0	16
Kasperek, Morgan	4-6	0-0	3-5	0-4-4	0	11	0	0	0	0	17
TEAM				6-1-7							
TOTALS	27-58	3-12	14-23	20-22-42	13	71	11	16	2	3	200
Attendance: 3,732											
Officials: Sue Blauc	ch, Joe	Cunnin	gham, K	athleen Lyn	ch						
SCORE BY PERIC	DDS	1st	2nd	TOTAL							
Penn State		32	45	77							
#17 Iowa		24	47	71							



#### **Game Summaries**

## Game 15 #6 Michigan State 68, #17 Iowa 56 Jan. 9, 2005, Breslin Center

**EAST LANSING, MI (AP)** -- Victoria Lucas-Perry scored seven points during a 19-0 run late in the first half that helped the No. 6 Spartans avoid consecutive Big Ten losses with a 68-56 win over Iowa.

The Spartans trailed 15-12 before Lucas-Perry got them going on both ends. Michigan State forced 20 turnovers and Lucas-Perry had four of the Spartans' 15 steals. She finished with 13 points.

Lindsay Bowen had 17 points and Liz Shimek added 16 points and 10 rebounds.

Before 8,512 fans, the fourth-largest home crowd in the program's history, the Spartans out-shot and out-scrapped the Hawkeyes for most of the final 32 minutes.

The Hawkeyes were led by Jamie Cavey, who returned to the game after suffering a bloody nose. Cavey finished with a season-high 21 points before fouling out with 4:02 left. The senior also posted team highs in blocks (6) and rebounds (8). Crystal Smith added 11 points and three rebounds.

The win was Michigan State's fourth in five matchups with ranked opponents and prevented an 0-2 week, following a 68-54 loss at No. 9 Ohio State.

The Hawkeyes, who entered the game with their best start in 17 years, have lost two straight.

Iowa shot a season-low 39.6 percent (21-53) from the field and also converted only 50 percent (10-20) from the foul line in the loss.

#17 Iowa (13-2, 2-2)											
Player	FG	3-PT	FT	REB	PF	TP	Α	то	BLK	S	MIN
Solverson, Johanna	1-9	1-2	1-2	1-3-4	3	4	5	5	0	3	32
VandeVenter, Krista	3-6	0-0	0-1	2-3-5	0	6	1	1	0	1	26
Cavey, Jamie	8-13	0-0	5-8	3-5-8	5	21	1	3	6	1	29
Smith, Crystal	5-12	1-3	0-1	2-1-3	3	11	2	2	0	1	36
Graham, Jeneé	0-3	0-0	1-2	2-1-3	1	1	3	2	0	1	24
Emmert, Abby	0-0	0-0	0-0	0-2-2	0	0	0	2	0	0	4
Armstrong, Jenna	3-5	2-4	0-0	0-0-0	2	8	1	2	0	0	16
Schlapkohl, Stacy	0-2	0-0	2-4	0-1-1	0	2	1	0	0	0	11
Reedy, Tiffany	0-1	0-0	1-2	1-2-3	1	1	1	3	0	0	8
Kasperek, Morgan	1-2	0-0	0-0	0-3-3	1	2	0	0	0	0	14
TEAM				3-1-4							
TOTALS	21-53	4-9	10-20	14-22-36	16	56	15	20	6	7	200
#6 Michigan State											
Player	FG	3-PT	FT	REB	PF	TP	Α	то	BLK	S	MIN
Haynie, Kristin	3-8	1-2	0-0	2-3-5	1	7	4	2	0	2	30
Bowen, Lindsey	6-12	3-6	2-4	0-4-4	2	17	2	0	0	1	36
Lucas-Perry, V.	5-8	1-4	2-2	1-4-5	3	13	3	1	0	4	30
Roehrig, Kelli	4-11	0-0	3-6	2-3-5	4	11	1	0	2	0	22
Shimek, Liz	6-12	2-2	2-2	4-6-10	2	16	3	3	2	5	37
Doneth, Danielle	0-0	0-0	0-0	0-0-0	0	0	0	0	0	0	0+
Haynes, Rene	1-3	0-1	0-0	2-1-3	0	2	1	5	0	0	16
Dwyer, Maggie	0-0	0-0	0-0	0-0-0	0	0	0	0	0	0	8
Small, Melanie	0-0	0-0	0-0	0-0-0	0	0	0	0	0	0	1
Grantham, Katrina	1-4	0-0	0-0	1-0-1	1	2	2	1	0	2	13
Bannister, Myisha	0-2	0-0	0-1	0-1-1	5	0	1	0	1	1	7
TEAM				3-2-5							
TOTALS	26-60	7-15	9-15	15-24-39	18	68	17	12	5	15	200
Attendance: 8,512											
Officials: Lisa Mat	tingly, O	Carol C	omanita	Steve Mart	in						
SCORE BY PERIC	DDS	1st	2nd	TOTAL							
#21 Iowa		20	36	56							
#6 Michigan State		33	35	68							

#### Game 16

## #5 Ohio State 80, #21 Iowa 57 Jan. 6, 2005, Carver-Hawkeye Arena

**COLUMBUS, OH (AP) - -** Two overlooked players finally got some attention for fifth-ranked Ohio State.

Marscilla Packer and Michelle Munoz -- the Buckeyes' ninth- and seventh-leading scorers -- had all of the points in an 11-0 first-half run to power Ohio State to an 80-57 win over Iowa.

Jessica Davenport led Ohio State, which won its fifth consecutive game, with 19 points. Matter and Brandie Hoskins each had 13 points, and Munoz scored 12. Packer hit her first three 3-pointers and finished with nine points.

Jamie Cavey had 17 points, Johanna Solverson added 15 and Crystal Smith had 10 for the Hawkeyes, who had as many turnovers (21) as field goals.

Ohio State led 15-13 midway through the half before going on an 8-3 run, with Davenport scoring the first four points in the spurt.

After the Hawkeyes' Smith hit a layup to end a two-minute scoring drought, the Buckeyes ran off 11 points in a row. Packer, just in from the bench, hit two 3-pointers and Munoz scored on a layup and a three of her own to push the lead to 34-18.

Down 39-24 at halftime, Iowa drew to 54-42 with a 9-2 run -- the last five points by Solverson. But Ohio State pounded the ball inside to Davenport and her three-point play at the 11:31 mark preceded another 3-pointer by Packer, touching off a 12-0 streak.

Iowa was scoreless for more than four minutes as the lead climbed. The Buckeyes hit 54 percent of their shots from the field and were 9-of-

19 from behind the arc. They converted Iowa turnovers into 25 points.

The Hawkeyes posted season lows in field goal attempts (42), steals (1) and rebounds (22).

#21 Iowa (13-3, 2-3	)										
Player	FG	3-PT	FT	REB	PF	TP	Α	то	BLK	S	MIN
Solverson, Johanna	5-8	2-4	3-3	0-3-3	1	15	2	5	0	1	26
VandeVenter, Krista	3-9	0-0	1-2	0-5-5	0	7	0	0	0	0	20
Cavey, Jamie	7-12	0-0	3-6	1-4-5	2	17	2	1	1	0	30
Smith, Crystal	3-3	2-2	2-2	0-0-0	1	10	1	5	0	0	35
Graham, Jeneé	2-3	0-0	0-0	1-3-4	2	4	2	4	0	0	29
Emmert, Abby	0-0	0-0	0-0	0-1-1	0	0	0	1	0	0	9
Armstrong, Jenna	1-3	1-2	0-0	0-0-0	0	3	2	1	0	0	9
Schlapkohl, Stacy	0-0	0-0	0-0	0-2-2	0	0	0	2	1	0	10
Reedy, Tiffany	0-0	0-0	1-2	0-0-0	1	1	0	1	0	0	12
Kasperek, Morgan	0-4	0-0	0-0	0-1-1	0	0	0	1	0	0	11
TEAM				1-0-1							
TOTALS	21-42	5-8	10-15	3-19-22	7	57	9	21	2	1	200
#5 Ohio State (16-2											
Player	FG	3-PT	FT	REB	PF	TP	Α	то	BLK	S	MIN
Matter, Caity	5-9	3-6	0-0	0-2-2	3	13	2	0	0	1	26
Munoz, Michelle	5-8	2-4	0-0	2-0-2	1	12	0	1	0	2	22
Davenport, Jessica	9-16	0-0	1-1	1-8-9	2	19	1	0	2	0	27
Hoskins, Brandie	5-8	1-2	2-2	0-0-0	2	13	5	2	0	1	28
Allen, Ashley	0-4	0-2	0-0	1-2-3	1	0	9	1	1	1	27
Howe, Beth	1-1	0-0	0-0	0-1-1	0	2	2	1	0	0	9
Wilburn, Kim	0-2	0-0	2-2	1-2-3	3	2	3	2	0	3	15
Packer, Marschilla	3-4	3-4	0-0	0-1-1	1	9	0	1	0	0	10
Dark, Candace	1-1	0-0	0-0	1-0-1	0	2	0	0	0	0	5
Jamen, Alice	1-1	0-0	0-0	0-0-0	2	2	0	0	0	0	4
Blanton, Stephanie	2-4	0-1	2-2	0-1-1	0	6	1	0	0	2	14
Riley, Tamarah	0-1	0-0	0-0	1-1-2	1	0	0	3	0	0	13
TEAM				0-3-3							
TOTALS	32-59	9-19	7-7	7-21-28	16	80	23	11	3	10	200
Attendance: 2,979											
Officials: Dennis D	eMayo,	Bonita	Spence,	John Whits	on						
SCODE DV DEDIG	DC	1.4	21	TOTAL							
SCORE BY PERIC	005	1st	2nd								
#21 Iowa		24	33	57							
#5 Ohio State		39	41	80							



#### **Game Summaries**

## Game 17 #21 Iowa 81, Northwestern 76 Jan. 16, 2005, Carver-Hawkeye Arena

**IOWA CITY - -** Senior Jamie Cavey scored 29 points and Iowa overcame a 17-point second half deficit to beat Northwestern (81-76) in Carver-Hawkeye Arena. The win snapped a three-game losing streak for the Hawkeyes.

The Hawkeyes rallied to score 54 second half points, one point shy of the Carver-Hawkeye Arena record set vs. Western Illinois in 2000.

Cavey scored 16 of her team-high 29 points in the second half, 12 in the first 10 minutes, to tie the game at 54 with 9:33 to play. Junior Crystal Smith added 18 points and Krista VandeVenter contributed eight points and nine rebounds for Iowa.

Ifeoma Okonkwo led Northwestern with a game-high 30 points. Sarah Kwasinski had 17 and Sara Stutz added 13.

The Wildcats scored 16 points off 15 Iowa turnovers in the first half. After a Tiffany Reed layup gave Iowa its first lead of the half, Northwestern went on a 19-4 run with seven steals to take a 41-27 halftime lead.

Iowa rebounded with a 17-2 run midway through the second half. Senior Jenna Armstrong was 2-2 from 3-point range during the stretch and 3-4 for the game, finishing with nine points.

The Hawkeye bench out-scored the Wildcat reserves 14-0.

Iowa out-rebounded Northwestern 36-25 and shot exactly 50 percent from the field for the second consecutive contest.

Northwestern (4-15	, 1-5)										
Player	FG	3-PT	FT	REB	PF	TP	Α	то	BLK	S	MIN
Glasauer, A.J.	2-4	0-0	2-2	0-3-3	3	6	6	6	1	2	28
Okonkwo, Ifeoma	12-21	1-1	5-5	1-2-3	4	30	1	2	0	3	35
Kwasinski, Sarah	7-19	0-0	3-3	3-4-7	2	17	2	2	3	3	33
McComb, Samantha	3-4	2-3	0-0	2-1-3	4	8	8	3	0	3	38
Stutz, Sara	5-9	1-1	2-2	0-2-2	2	13	2	4	0	3	39
Smilie, Breanne	0-0	0-0	0-0	0-1-1	1	0	0	0	0	0	3
Culver, Melissa	0-1	0-1	0-0	0-0-0	1	0	1	0	0	0	7
Miller, Melissa	0-1	0-0	0-0	1-0-1	0	0	2	0	1	1	17
TEAM				4-1-5				2			
TOTALS	30-60	4-6	12-12	11-14-25	17	76	22	19	5	15	200
#21 Iowa (14-3, 3-3)				DED		-					
Player	FG	3-PT	FT	REB	PF	ТР	A	то	BLK	S	MIN
Solverson, Johanna	0-1	0-1	3-4	1-1-2	1	3	5	6	0	2	19
VandeVenter, Krista		0-0	0-0	5-4-9	2	8	6	1	0	0	36
Cavey, Jamie	11-21	0-0	7-9	4-4-8	4	29	4	0	0	5	36
Smith, Crystal	5-13	1-5	7-8	1-1-2	1	18	5	6	0	2	37
Graham, Jeneé	3-5	0-0	3-3	2-4-6	2	9	1	2	0	2	24
Emmert, Abby	0-1	0-0	0-0	0-0-0	0	0	0	0	0	0	3
Armstrong, Jenna	3-4	3-4	0-0	1-3-4	0	9	1	3	0	0	17
Schlapkohl, Stacy	0-0	0-0	0-0	0-1-1	0	0	0	2	0	0	4
Reedy, Tiffany	2-5	0-2	1-1	1-1-2	0	5	0	2	0	2	20
Kasperek, Morgan	0-0	0-0	0-0	0-0-0	0	0	0	0	0	0	4
TEAM				2-0-2							
TOTALS	28-56	4-12	21-25	17-19-36	10	81	22	22	0	13	200
Attendance: 5,753											
Officials: David Ste	wart, L	aura M	lorris, B	ruce Morris							
SCORE BY PERIO	DS	1st	2nd	TOTAL							
Northwestern		41	35	76							
#21 Iowa		27	54	81							
1121 IONA			54	01							

## Game 18 #23 Purdue 79, #22 Iowa 75 Jan. 23, 2005, Mackey Arena

**WEST LAFAYETTE, IN - -** Iowa dropped its seventh straight game to Purdue and its seventh consecutive contest in West Lafayette, with a heart-breaking 79-75 loss in Mackey Arena.

The game was a back-and-forth affair that saw 26 lead changes and eight ties. Iowa took a three-point halftime advantage (34-31) into the locker-room, holding Purdue to 39.4 percent (13-33) shooting from the field.

The Boilermakers were a different team in the second half. Purdue shot a blazing 73.1 percent (19-26) in the second stanza to lift the home team to its 11th victory of the season. Iowa led 51-50 with 9:37 to play in the game and then Purdue scored on 10 of its next 11 possessions to take the lead and hold on down the stretch.

The Hawkeyes allowed 42 points in the paint and 21 points off turnovers. Iowa almost collected as many turnovers (22) as field goals made (23).

Jamie Cavey and Crystal Smith fueled Iowa's offense. Cavey, who netted career point No. 1,000 in the first half, tallied a game-high 22 points (7-12 FG, 8-8 FT), while Smith amassed 21 points (7-17 FG, 5-6 FT). Jenna Armstrong scored all 12 Iowa bench points on 4-6 shooting from beyond the arc, while Krista VandeVenter netted eight of her 12 points at the foul line in defeat.

Purdue's Katie Geralds scored 17 of her team-high 19 points in the second half. She converted 6-9 from the field, including 3-3 from 3-point range and 2-2 from the charity stripe in the second stanza. Lindsay Wisdom-Hylton also netted 19 points, while Aya Traore added a career-high 16 points.

Iowa converted 84.6 percent from the foul line (22-26) in the loss. In addition, the loss was Iowa's first when leading at the half this season (11-1) and first in 20 games dating back to last season. The 75 points Iowa scored were the most the Hawkeyes scored in Mackey Arena since 1987.

Iowa (14-4, 3-4)										_	
Player	FG	3-PT	FT	REB	PF	TP	A	то	BLK	S	MIN
Solverson, Johanna	3-6	1-2	1-2	0-2-2	1	8	5	7	1	2	33
VandeVenter, Krista		0-0	8-10	3-3-6	3	12	0	1	1	0	28
Cavey, Jamie	7-12	0-0	8-8	2-4-6	5	22	3	6	0	1	36
Smith, Crystal	7-17	2-7	5-6	3-2-5	2	21	6	5	0	2	36
Graham, Jeneé	0-0	0-0	0-0	0-2-2	4	0	1	2	0	1	15
Armstrong, Jenna	4-9	4-6	0-0	0-5-5	0	12	1	1	0	0	29
Schlapkohl, Stacy	0-1	0-0	0-0	0-2-2	0	0	0	2	1	0	3
Reedy, Tiffany	0-1	0-1	0-0	0-0-0	0	0	1	0	0	0	7
Kasperek, Morgan	0-0	0-0	0-0	0-1-1	0	0	1	0	0	1	13
TEAM				2-1-3							
TOTALS	23-48	7-16	22-26	10-20-30	15	75	18	22	2	7	200
#23 Purdue (11-7, 4	-3)										
Player	FG	3-PT	FT	REB	PF	ТР	Α	то	BLK	s	MIN
Wisdom-Hylton, L	9-15	0-0	1-4	3-3-6	2	19	4	5	2	1	34
Lawless, Erin	6-9	1-2	4-5	5-4-9	2	17	1	2	0	2	38
Heikes, Emily	3-6	0-0	0-0	3-3-6	5	6	2	1	0	1	23
Gearlds, Brina	7-16	3-3	2-2	0-2-2	2	19	6	2	0	3	37
Pollack, Brina	1-3	0-0	0-0	0-2-2	1	2	1	0	0	1	17
Traore, Aya	6-7	1-2	3-4	0-0-0	2	16	4	1	0	1	19
Mays, Ashley	0-0	0-0	0-0	0-0-0	0	0	4	0	0	0	19
			0-0	0-0-0	0		1	0	0	0	2
Jackson, Tye	0-0	0-0	0-0	0-0-0	3	0	0	2	0	0	2
Duncan, Carol	0-1	0-0				0		-			
Webb, Sharika	0-2	0-1	0-0	0-0-0	1	0	3	4	2	0	22
TEAM				0-2-2	10	-					
TOTALS	32-59	5-8	10-15	11-15-26	18	79	22	17	4	9	200
Attendance: 8,867											
Officials: June Cou			,		en						
SCORE BY PERIC	DDS	1st	2nd	TOTAL							
#22 Iowa		34	41	75							
#23 Purdue		31	48	79							



#### **Game Summaries**

## Game 19 Iowa 71, Michigan 63 Jan. 27, 2005, Carver-Hawkeye Arena

**IOWA CITY - -** After losing four of their previous five games, the Hawkeyes got back on the winning track with a 71-63 victory over Michigan in Carver-Hawkeye Arena. Iowa led start-to-finish to claim its ninth home triumph of the season.

Crystal Smith paced the Hawkeyes, scoring a team-high 19 points (8-15 FG, 0-2 FT) and collecting a game-high four steals. Jamie Cavey tallied 14 points (6-8 FG, 2-2 FT) and four rebounds, while Tiffany Reedy came off the bench and scored a season-high 12 points (4-8 FG, 2-2 FT). Morgan Kasperek did not score, but did haul in a career-high eight rebounds.

Iowa led by just eight points (26-18) with 7:30 remaining in the first half before a 10-0 run balloooned the Hawkeyes' lead to 18 (36-18) with 4:29 left in the half. The Hawkeyes would take a 16-point (39-23) advantage into the lockerroom.

Michigan's Tabitha Pool tallied 15 or her game-high 21 points in the second half, to lead the Wolverines on a late rally. Pool drained her third 3-pointer of the night with 47 seconds left to trim Iowa's lead to five (68-63), but Michigan would get no closer. Kelly Helvey contributed 14 points on 7-8 shooting from the field in defeat.

Iowa's bench out-scored Michigan (23-11) and the Hawkeyes out-scored the Wolverines in the paint (32-22).

For the first time this season, all 10 Hawkeyes that played saw double digit minutes of action.

### Game 20 #14 Minnesota 81, #25 Iowa 50 Feb. 3, 2005, Williams Arena

MINNEAPOLIS, MN - - Iowa lost its fourth straight road game, falling 81-50 at No. 14 Minnesota.

The Hawkeyes led 10-9 early, before Minnesota went on a 10-0 run in 4:45 to take a 20-10 advantage with 11:03 left in the half. Later, Iowa trailed 31-23 with 4:39 left in the half, but managed to score only one field goal the remainder of the half and the Golden Gophers took a 14-point halftime lead (41-27). Minnesota all-American Janel McCarville was in foul trouble in the first stanza and scored four points in only 10 minutes, but the Hawkeyes were unable to trim the Golden Gopher advantage.

Iowa looked to gain some momentum in the second half, but McCarville and the Golden Gophers came out firing, out-scoring Iowa 22-6 the first 7:58 to take a commanding 32-point lead (65-32).

Jamie Cavey led all Iowa scorers with 18 points and also grabbed a team-high seven rebounds. Crystal Smith added 12 points, while Johanna Solverson distributed a game-high six assists.

Jamie Broback paced the Golden Gophers posting game highs in points (21) and rebounds (9). McCarville scored 12 of her 16 points in the second half and also hauled in eight boards. Shannon Schonrock tallied 12 of her 14 points on the first half on 4-5 shooting from beyond the arc. As a team, the Golden Gophers drained eight triples to the Hawkeyes' two.

Minnesota forced a season-high 26 Iowa turnovers and scored 24 points off Hawkeye miscues. Iowa recorded more turnovers (26) than field goals (17). The Golden Gophers out-scored the Hawkeyes 19-5 in bench points.

Michigan (5-14, 1-7	0										
Player	FG	3-PT	FT	REB	PF	ТР	Α	то	BLK	S	MIN
Pool, Tabitha	8-24	3-7	2-2	3-6-9	3	21	2	7	1	3	39
Helvey, Kelly	7-8	0-0	0-2	0-2-2	3	14	4	2	0	2	28
Walker, Ta'Shia	1-9	0-1	7-8	4-3-7	3	9	1	2	0	0	31
Starling, Jessica	1-6	1-4	0-0	1-3-4	3	3	0	2	0	0	22
Clement, Krista	2-2	1-1	0-0	0-2-2	1	5	1	1	0	1	27
Flippin, Becky	3-7	3-6	0-0	0-3-3	1	9	2	3	0	0	31
Cooper, Janelle	1-1	0-0	0-0	1-0-1	1	2	1	0	0	1	9
McPhilamy, B.	0-2	0-0	0-0	0-1-1	3	0	0	0	0	0	13
TEAM				2-1-3							
TOTALS	23-59	8-19	9-12	11-21-32	18	63	11	17	1	7	200
1 (15 / / /)											
Iowa (15-4, 4-4)	EC	3-PT	FT	REB	PF	ТР		то	BLK	5	MIN
Player Solverson, Johanna	FG 2-8	0-5	F I 2-3	кев 0-8-8	2 2	1 <b>P</b> 6	A 5	3	BLK 1	<b>S</b> 1	22
VandeVenter, Krista		0-0	2-3	3-3-6	2	6	3	4	3	1	22
· · · · · ·	2-2 6-8	0-0	2-2	3-3-0	3	14	3	4	3	1	29
Cavey, Jamie	0-8 8-15	3-5	2-2 0-2	3-1-4 0-2-2	3	14	2	4	5 0	4	29 30
Smith, Crystal	8-15	3-5 1-7	0-2	2-2-4	0	3	2	2	0	4	30 26
Armstrong, Jenna	2-4	0-0	1-2	2-2-4 0-1-1	1	5	2	1	0	0	20 10
Emmert, Abby	2-4 0-1	0-0	0-0	1-2-3	2	5 0	1	1	0	1	10
Graham, Jeneé					-	~	-	-		-	
Schlapkohl, Stacy	2-2	0-0	2-3 2-2	0-1-1 1-3-4	0	6 12	0	0 2	1	0	11 18
Reedy, Tiffany	4-8 0-1	2-5 0-0	2-2 0-0	4-4-8	1	0	0	2	0	0	18
Kasperek, Morgan TEAM	0-1	0-0	0-0	4-4-8 0-1-1	1	0	0	2	0	0	11
TOTALS	27-57	6-22	11-16	0-1-1 14-28-42	12	71	16	20	8	9	200
	21-31	0-22	11-10	14-20-42	12	/1	10	20	0	9	200
Attendance: 3,432	е <b>т</b>			C							
Officials: Lisa Mat	tingly, F	con Dre	ssander	Cameron II	iouye						
SCORE BY PERIC	DDS	1st	2nd	TOTAL							
Michigan		23	40	63							
Iowa		39	32	71							

#25 Iowa (15-5, 4-5											
Player	FG	3-PT	FT	REB	PF	ТР	Α	то	BLK	S	MIN
Solverson, Johanna	1-4	0-3	2-2	1-1-2	4	4	6	6	1	1	22
VandeVenter, Krista		0-0	4-4	2-2-4	1	8	2	2	0	4	37
Cavey, Jamie	7-13	0-0	4-8	0-7-7	4	18	2	6	0	0	31
Smith, Crystal	5-11	1-3	1-2	2-2-4	4	12	0	7	1	2	34
Armstrong, Jenna	1-4	1-3	0-0	1-2-3	3	3	1	3	0	0	31
Emmert, Abby	0-1	0-0	0-0	0-0-0	1	0	0	1	0	1	6
Pope, Ebone	0-1	0-0	0-0	0-0-0	0	0	0	0	0	1	1
Graham, Jeneé	1-2	0-0	0-0	1-1-2	1	2	0	0	0	2	10
Schlapkohl, Stacy	0-1	0-0	0-0	0-0-0	1	0	0	0	0	0	6
Reedy, Tiffany	0-3	0-1	3-4	0-1-1	2	3	2	1	0	0	16
Kasperek, Morgan	0-1	0-0	0-0	0-0-0	2	0	0	0	0	0	6
TEAM				1-5-6							
TOTALS	17-47	2-10	14-20	8-21-29	23	50	13	26	2	11	200
#14 Minnesota (17-	4, 7-2)										
Player	FG	3-PT	FT	REB	PF	ТР	Α	то	BLK	s	MIN
Bolden, Shannon	1-3	0-1	1-2	0-1-1	0	3	4	2	0	õ	26
Broback, Jamie	7-15	2-4	5-7	4-5-9	2	21	3	3	0	5	29
McCarville, Janel	8-11	0-1	0-0	2-6-8	5	16	3	0	0	0	21
Calhoun, April	2-5	2-3	2-2	0-1-1	4	8	2	5	0	2	28
Shonrock, Shannon	5-9	4-7	0-1	0-0-0	2	14	1	3	0	3	33
Roysland, Kelly	2-8	0-1	3-3	3-4-7	3	7	5	0	0	0	21
Garry, Hannah	0-0	0-0	0-0	0-0-0	1	0	0	0	0	0	1
Alsdurf, Katie	1-2	0-0	0-0	0-1-1	0	2	1	1	0	0	10
Lacey, Lauren	1-3	0-0	0-0	0-1-1	1	2	0	2	0	1	9
Knight, Leslie	0-0	0-0	1-2	0-0-0	0	1	0	1	0	0	1
Collison, Christina	0-0	0-0	0-0	0-0-0	0	0	0	0	0	0	1
Podominick, Liz	1-3	0-0	5-6	1-2-3	3	7	0	0	1	0	20
TEAM				1-5-6							
TOTALS	27-57	6-22	11-16	14-28-42	12	71	16	20	8	9	200
Attendance: 8,031											
Officials: Teresa Da	hlem, l	Beverly	Roberts	, John White	son						
SCORE BY PERIO	DDS	1st	2nd	TOTAL							
#25 Iowa		27	23	50							
#14 Minnesota		41	40	81							
		••		· ·							



#### **Game Summaries**

### Game 21 Wisconsin 88, #25 Iowa 78 Feb. 6, 2005, Carver-Hawkeye Arena

**IOWA CITY --** Close wasn't good enough for the Hawkeyes Sunday as Wisconsin downed the Hawkeyes (88-78) inside Carver-Hawkeye Arena.

The same storylines repeated themselves for the Hawkeyes, who felt they needed a win to stay competitive in the Big Ten. They've won two of their last eight games in a difficult stretch of the schedule.

But Iowa's defense let go of the perimeter, its offense had 22 turnovers, and two starters fouled out while two more were perilously close with four by the end of the game.

Iowa took early control of the contest building up a 15-point lead in the opening eight minutes with strong post play by Krista VandeVenter and Jamie Cavey. VandeVenter, an all-Big Ten freshman contender, scored the Hawkeyes' first eight points and had 11 for the game.

But the Badgers answered with a 13-0 charge of their own, getting the score to within three with nine minutes to play in the half. Kjersten Bakke tied the game (26-26) on a 3-point play.

While Iowa benefited from the Badgers' poor defense in the opening minutes, Wisconsin struck back at the perimeter, taking advantage of Iowa's weakness. For the game, Wisconsin hit 8-of-12 triples.

Ashley Josephson nailed 5-of-6 from beyond the arc and scored a careerhigh 29 points for the Badgers.

Iowa came out of the intermission and rallied with a 13-2 run that gave the Hawkeyes their largest lead since the 15-pointer they gave up in the first, 53-47.

The Badgers answered and after they tied the contest, they held the Hawkeyes scoreless for the next 7 minutes and 14 seconds. Wisconsin out-scored the Hawkeyes by six in the stretch.

The Hawkeyes closed the game by sending Anderson and Rich to the line, who turned around four straight free throws.

Wisconsin (9-11, 3-	7)										
Player	FG	3-PT	FT	REB	PF	ТР	Α	то	BLK	S	MIN
Gebisa, Ebba	3-7	0-1	0-0	1-2-3	3	6	1	5	1	2	18
Nelson, Annie	3-5	0-0	1-4	0-6-6	5	7	2	0	0	1	25
Banks, Janese	2-7	0-0	1-4	4-2-6	3	5	2	3	1	2	28
Rich, Stephanie	2-9	2-4	3-4	1-7-8	1	9	8	3	1	1	33
Anderson, Jolene	6-11	1-1	4-4	1-5-6	1	17	4	2	0	1	33
Josephson, Ashley	11-16	5-6	2-2	0-0-0	3	29	1	2	0	2	30
Wilson, Jordan	0-1	0-0	0-0	2-0-2	0	0	0	1	0	1	9
Bakke, Kjersten	3-3	0-0	3-3	1-0-1	1	9	0	1	0	1	15
Ward, Danielle	3-5	0-0	0-0	2-2-4	4	6	0	2	0	0	9
TEAM				1-2-3							
TOTALS	33-64	8-12	14-21	13-26-39	21	88	18	19	3	11	200
#25 Iowa (15-6, 4-6	)										
Player	FG	3-PT	FT	REB	PF	ТР	Α	то	BLK	S	MIN
Solverson, Johanna	3-8	1-5	0-0	1-3-4	5	7	5	2	1	2	23
VandeVenter, Krista	4-6	0-0	3-4	3-6-9	4	11	1	2	0	0	22
Cavey, Jamie	3-6	0-0	3-3	2-0-2	5	9	4	5	1	0	25
Smith, Crystal	7-16	2-6	4-4	1-1-2	4	20	2	4	0	3	37
Armstrong, Jenna	4-16	3-10	2-5	1-4-5	1	13	0	0	0	0	31
Emmert, Abby	0-1	0-1	0-0	0-1-1	1	0	0	1	0	0	4
Graham, Jeneé	0-0	0-0	3-4	1-1-2	1	3	0	3	1	0	8
Schlapkohl, Stacy	0-2	0-0	3-4	2-2-4	1	3	0	1	0	0	13
Reedy, Tiffany	2-5	2-4	1-2	0-1-1	2	7	1	1	0	0	16
Kasperek, Morgan	2-4	1-1	0-0	2-1-3	0	5	2	3	2	0	21
TEAM				3-2-5							
TOTALS	25-64	9-27	19-26	16-22-38	24	78	15	22	5	5	200
Attendance: 5,127											
Officials: Art Bome	engen, I	David St	tewart, F	Ron Dressan	der						
SCORE BY PERIC	DDS	1st	2nd	TOTAL							
Wisconsin		43	45	88							
#25 Iowa		37	41	78							

#### Game 22

## Iowa 60, Northwestern 40 Feb. 10, 2005, Welsh-Ryan Arena

**EVANSTON, IL -** Iowa cruised to a 60-40 triumph over Northwestern in Welsh-Ryan Arena. The 40 points are a season low for an Iowa opponent this season. The Hawkeyes led by as many as 31 points and led start-tofinish.

The Hawkeyes were led by junior Johanna Solverson, who played prep ball at nearby Lake Zurich High School. Solverson, who had been in a funk her previous five games, snapped out of it by scoring 14 points, collecting three rebounds, two steals and posting only one turnover. Senior Jamie Cavey led all scorers with 15 points, while a pair of freshmen led the Hawkeyes in rebounding. Krista VandeVenter and Jeneé Graham each pulled down seven boards.

Iowa jumped out to a quick 10-0 advantage and stretched its lead to 26-9 with 7:05 left. However, the Hawkeyes made only one field goal the rest of the half and the Wildcats closed the half on an 8-2 run to trim Iowa's lead to 11 points (28-17).

Northwestern would get no closer as Iowa's offense and defensive intensity increased and the Hawkeyes opened the second stanza on a 26-6 run to build their lead to 31 points (54-23). Iowa led 60-30 with 4:12 left before Northwestern scored the contest's last 10 points.

The Wildcats were led by Sara Stutz and Suzanne Morrison. Stutz tallied a team-high 10 points, while Morrison netted six points and seven rebounds. Sarah Kwasinsky, who entered the game as Northwestern's leading scorer (12.6), was limited to only six points (3-9 FG, 0-1 FT).

Iowa out-rebounded Northwestern by nine (42-33) and held the Wildcats to 33.3 percent (18-54) shooting from the field.

After posting 20 turnovers or more the previous seven games, Iowa recorded 16 at Northwestern, with four of the 16 coming in the final 2:30 minutes with Iowa's reserves on the floor.

1 (16670)											
Iowa (16-6, 5-6) Player	FG	3-PT	FT	REB	PF	ТР	А	то	BLK	s	MIN
Solverson, Johanna	6-10	2-3	0-0	0-3-3	2	14	3	1	0	2	24
VandeVenter, Krista		0-0	2-2	1-6-7	0	4	1	1	1	0	29
Cavey, Jamie	7-15	0-0	1-1	1-0-7	0	15	0	2	1	1	31
Smith, Crystal	2-6	2-3	3-5	1-1-2	1	9	3	2	0	0	26
Armstrong, Jenna	2-0	2-3 0-0	3-3	0-3-3	1	7	1	2	0	2	20
Pope, Ebone	2-5 0-0	0-0	0-0	0-0-0	0	0	0	2	0	0	3
	0-0	0-0	0-0	0-0-0	0	0	3	2	0	4	5 15
Emmert, Abby					1			1		4	15
Graham, Jeneé	1-4	0-1	0-0	4-3-7	-	2	2	-	0		
Schlapkohl, Stacy	1-2	0-0	0-0	0-1-1	2	2	1	3	0	1	9
Reedy, Tiffany	2-6	1-4	0-0	3-2-5	2	5	1	1	1	0	16
Kasperek, Morgan	1-3	0-0	0-0	2-0-2	2	2	1	1	0	0	11
TEAM				4-1-5					_		
TOTALS	23-55	5-11	9-11	16-26-42	11	60	16	16	3	10	200
Northwestern (5-19	, 2-9)										
Player	FG	3-PT	FT	REB	PF	ТР	Α	то	BLK	S	MIN
Okonkwo, Ifeoma	4-15	1-2	0-4	1-3-4	2	9	2	3	0	2	29
Miller, Melissa	1-3	0-0	0-0	1-2-3	3	2	1	1	0	0	18
Kwasinski, Sarah	3-9	0-0	0-1	2-1-3	2	6	3	2	1	1	27
McComb, Samantha	1-4	0-3	0-0	0-2-2	2	2	4	2	0	0	33
Stutz, Sara	5-10	0-1	0-1	1-3-4	2	10	0	3	0	0	31
Smilie, Breanne	1-1	1-1	0-0	0-0-0	1	3	1	1	0	0	7
Culver, Melissa	0-3	0-2	0-0	1-1-2	1	0	0	4	0	0	12
Glasauer, A.J.	1-5	0-1	0-0	0-0-0	0	2	2	2	0	1	22
Morrison, Suzanne	2-4	0-0	2-2	5-2-7	2	6	2	2	0	1	22
TEAM				3-5-8				1			
TOTALS	18-54	2-10	2-8	14-19-33	15	40	15	21	1	5	200
Attendance: 643									-		
Officials: June Cou	rteau, l	Ray Bo	meli, Be	verly Robert	s						
CODE DU DEDIG	DC			TOTAL							
SCORE BY PERIO	DS	1st	2nd	TOTAL							
Iowa		28	32	60							
Northwestern		17	23	40							



#### Game Summaries

### Game 23 #2 Ohio State 67, Iowa 60 Feb. 13, 2005, Carver-Hawkeye Arena

**IOWA CITY (AP)** - - Jessica Davenport scored 21 points and converted a key 3-point play late in the game that enabled No. 2 Ohio State to hold off Iowa 67-60 for its 13th straight victory.

Caity Matter added 18 points for the Buckeyes and hit a 3-pointer with just under five minutes left to break the game's final tie. Ohio State used a 16-0 run to erase a 12-point Iowa advantage in the first half, then went on a 13-2 second-half run to take the lead for good.

Iowa led 53-47 when Krista VandeVenter scored on a putback with 11:47 remaining, then made only two baskets the rest of the way. Jamie Cavey led the Hawkeyes with 22 points, 14 in the second half and 10 rebounds.

Beth Howe started Ohio State's decisive rally with a jumper and Davenport, who had been scoreless the first 13 minutes of the half, hit consecutive shots inside to tie it at 53. Then, with the score tied at 55, Iowa's Jenna Armstrong lost the ball driving into the lane and Kim Wilburn hit Matter for a wide open 3 on the right wing. Tamarah Riley followed with a basket inside to complete the run, making it 60-55.

Cavey's final basket cut the lead to three with four minutes to play, but the Hawkeyes came up empty on their next three possessions and the Buckeyes finally got the ball to Davenport on the low block.

The 6-foot-4 sophomore was fouled by Cavey as she hit a turnaround and sank the free throw, making it 63-57 with 1:15 remaining.

Brandie Hoskins added 14 points for Ohio State, while Wilburn finished with eight steals and six assists. Crystal Smith scored 12 for Iowa and Armstrong had 11.

Iowa made seven 3-pointers, three by Armstrong, and got four baskets inside from Cavey in zooming to its early lead. Iowa went on a 14-2 run to open a 34-22 lead with 6:07 left in the first half.

Iowa didn't score again in the half, missing eight straight shots.

#2 Ohio State (24-2	, 11-1)										
Player	FG	3-PT	FT	REB	PF	ТР	Α	то	BLK	S	MIN
Blanton, Stephanie	1-4	0-2	2-2	0-2-2	5	4	1	1	0	0	17
Davenport, Jessica	10-15	0-0	1-4	1-8-9	3	21	1	4	4	0	40
Hoskins, Brandie	6-10	0-2	2-2	0-2-2	2	14	4	2	0	1	23
Allen, Ashley	0-2	0-1	0-0	0-1-1	1	0	1	1	0	1	15
Matter, Caity	6-10	4-7	2-2	1-2-3	1	18	2	1	0	0	34
Howe, Beth	2-3	0-0	0-0	0-0-0	0	4	0	0	0	0	9
Wilburn, Kim	0-2	0-0	0-1	0-2-2	1	0	6	2	0	8	31
Battle, Tia	0-0	0-0	0-0	0-1-1	0	0	0	0	0	0	7
Packer, Marscilla	0-0	0-0	0-0	0-0-0	0	0	1	0	0	0	1
Jamen, Alice	0-0	0-0	0-0	0-4-4	0	0	0	0	0	1	11
Riley, Tamarah	3-3	0-0	0-0	0-1-1	1	6	0	1	0	1	12
TEAM				0-1-1							
TOTALS	28-49	4-12	7-11	2-24-26	14	67	16	12	4	12	200
Iowa (16-7, 5-7)											
Player	FG	3-PT	FT	REB	PF	TP	Α	то	BLK	S	MIN
Solverson, Johanna	2-8	2-7	0-0	0-3-3	3	6	6	3	0	2	23
VandeVenter, Krista	1-5	0-0	2-2	3-3-6	1	4	4	4	0	2	35
Cavey, Jamie	11-21	0-0	0-1	6-4-10	5	22	0	2	1	0	35
Smith, Crystal	4-10	2-6	2-2	1-1-2	2	12	3	3	0	2	35
Armstrong, Jenna	3-8	3-8	2-5	2-2-4	1	11	1	2	0	0	28
Emmert, Abby	0-0	0-0	0-0	0-1-1	0	0	1	1	0	0	13
Graham, Jeneé	0-0	0-0	0-0	0-0-0	1	0	0	0	0	0	4
Schlapkohl, Stacy	0-1	0-0	2-2	1-1-2	0	2	1	0	0	0	5
Reedy, Tiffany	1-5	1-5	0-0	0-1-1	0	3	3	0	0	0	17
Kasperek, Morgan	0-1	0-0	0-0	1-3-4	1	0	0	1	0	0	5
TEAM				1-3-4							
TOTALS	22-59	8-26	8-12	15-22-37	14	60	19	16	1	6	200
Attendance: 4,963											
Officials: Dennis M	ayer, D	on Gre	en, Mar	vin Sykes							
SCORE BY PERIC	DDS	1st	2nd	TOTAL							
#2 Ohio State		38	29	67							
Iowa		34	26	60							

#### Game 24

## #9 Michigan State 67, Iowa 60 Feb. 17, 2005, Carver-Hawkeye Arena

**IOWA CITY (AP)** - - Michigan State posted 23 turnovers, but the ninthranked Spartans survived, beating Iowa 67-60 on Thursday night behind Liz Shimek's 20 points and 13 rebounds.

The other half of Michigan State's inside duo, Kelli Roehrig, hit two key baskets during a late 12-2 run that wiped out Iowa's only lead and gave the Spartans their seventh straight victory.

Iowa played its second consecutive strong game against a top-ten opponent but couldn't stay with the Spartans down the stretch. The Hawkeyes lost to Ohio State 67-60 last Sunday.

Crystal Smith led Iowa with 19 points and Jamie Cavey scored 16, though Cavey shot just 5-for-15. She was a 57.7 percent shooter coming in.

Roehrig was limited to 15 minutes because of foul trouble but still contributed 10 points for Michigan State, including six in the final 4:34. She fouled out with 47.8 seconds remaining.

Michigan State trailed for a total of 24 seconds during the first six games of its winning streak and was behind for just 19 seconds in this one. That happened when Smith hit back-to-back 3-pointers to give Iowa a 50-48 lead with 5:19 to play.

Shimek sank two free throws to tie it at 50 with five minutes remaining; after Smith missed a jumper, Roehrig scored on a follow to put Michigan State back in the lead. Iowa then threw the ball away and the 6-foot-4 Roehrig beat the defense down the floor for a layup, making it 54-50.

The Spartans built their lead to 60-52 before Iowa made a final run, drawing to 62-58 on Smith's two free throws with 47.8 seconds left. But Michigan State made five-of-six free throws to secure the win.

Michigan State led 40-29 early in the second half before Iowa rallied, getting a 3-pointer from Tiffany Reedy and the two from Smith to take its brief lead.

#9 Michigan State (	23-2, 1	2-2)									
Player	FG	3-PT	FT	REB	PF	TP	Α	то	BLK	S	MIN
Shimek, Liz	8-17	0-1	4-5	9-4-13	1	20	0	2	1	2	38
Roehrig, Kelli	5-6	0-0	0-0	1-0-1	5	10	1	4	0	2	15
Haynie, Kristen	4-7	0-0	0-0	3-3-6	3	8	6	2	0	2	36
Bowen, Lindsay	4-11	0-3	1-2	0-0-0	0	9	2	1	0	0	37
Lucas-Perry, Victoria	2-4	0-1	3-3	1-4-5	1	7	1	6	0	2	26
Haynes, Rene	2-6	0-2	5-5	0-3-3	4	9	2	2	0	4	22
Grantham, Katrina	2-4	0-0	0-2	2-2-4	1	4	1	4	1	1	21
Hall, Laura	0-0	0-0	0-0	0-0-0	3	0	1	1	0	1	5
TEAM				1-2-3							
TOTALS	27-55	0-7	13-17	17-18-35	18	67	14	23	2	14	200
Iowa (16-8, 5-8)											
Player	FG	3-PT	FT	REB	PF	TP	Α	то	BLK	S	MIN
Solverson, Johanna	2-7	0-2	4-4	0-1-1	2	8	5	6	0	2	18
VandeVenter, Krista	4-5	0-0	0-0	1-4-5	3	8	4	4	3	3	37
Cavey, Jamie	5-15	0-0	6-7	2-5-7	2	16	1	6	3	1	36
Smith, Crystal	7-12	3-6	2-2	3-0-3	4	19	2	4	0	1	38
Armstrong, Jenna	1-7	1-6	0-0	1-0-1	2	3	0	1	0	0	26
Emmert, Abby	0-1	0-0	0-0	1-1-2	2	0	0	0	0	1	14
Graham, Jeneé	0-0	0-0	0-0	0-0-0	0	0	1	0	0	1	3
Schlapkohl, Stacy	1-1	0-0	1-1	0-1-1	0	3	0	1	0	0	4
Reedy, Tiffany	1-5	1-4	0-0	0-1-1	2	3	2	1	0	3	21
Kasperek, Morgan	0-1	0-0	0-0	0-0-0	0	0	0	0	0	0	3
TEAM				8-1-9							
TOTALS	21-54	5-18	13-14	16-14-30	17	60	15	23	6	12	200
Attendance: 3,659											
Officials: Bob Tran	ımell, V	Villiam	Titus, Bo	onita Spence							
				-							

SCORE BY PERIODS	1st	2nd	TOTAI
#9 Michigan State	29	38	67
Iowa	22	38	60



#### **Game Summaries**

## Game 25 Iowa 78, Michigan 59 Feb. 19, 2005, Crisler Arena

**ANN ARBOR, MI - -** Iowa scored 51 second half points en route to a comeback victory at Michigan Saturday night in Crisler Arena.

The Hawkeyes trailed by as many as 13 points in the first half (29-16), but rallied and closed the half on an 11-2 run to trim their deficit to four (31-27).

The second half featured 11 lead changes and the Hawkeyes grabbed the lead for good on a Jenna Armstrong 3-pointer (57-55) with 5:28 left in the game. The Hawkeyes finished strong, closing the game on a 26-4 run. The Wolverines missed their last seven field goal attempts and their last four points came at the foul line.

Iowa had four players score double figures. The Hawkeyes were led by Jamie Cavey, who posted her fifth double-double of the season. The senior scored a team-high 19 points and grabbed a game and career-high 14 rebounds. Johanna Solverson scored 15 of her 18 points in the second half, pulled down seven rebounds and also dished out a game and careerhigh 10 assists. The 10 assists tie three other Big Ten players for the most in a game this season. Crystal Smith contributed 12 points, while Krista VandeVenter added 10.

Iowa was only 1-13 (.077) from 3-point range in the first half, but heated up from beyond the arc in the second. The Hawkeyes made 6-11 (.545) triples in the second stanza, including four of their last five attempts during the final eight minutes of the contest.

The Hawkeyes dominated the boards, out-rebounding the Wolverines by 21 (50-29). Iowa yielded only three offensive rebounds in the second half.

Michigan was led by seniors Tabitha Pool and BreAnne McPhilamy. The duo celebrated their senior night's by scoring 20 and 11, respectively.

Iowa (17-8, 6-8)											
Player	FG	3-PT	FT	REB	PF	ТР	Α	то	BLK	S	MIN
Solverson, Johanna	6-15	4-9	2-4	3-4-7	2	18	10	7	0	3	27
VandeVenter, Krista	3-6	0-0	4-6	3-5-8	2	10	2	1	0	2	35
Cavey, Jamie	8-15	0-0	3-4	4-10-14	4	19	0	6	1	1	37
Smith, Crystal	4-13	0-7	4-4	1-1-2	4	12	2	1	0	3	33
Armstrong, Jenna	3-6	2-4	0-0	2-3-5	0	8	4	1	0	0	27
Emmert, Abby	0-1	0-0	0-0	0-1-1	1	0	1	1	0	1	15
Graham, Jeneé	1-2	0-0	0-0	1-1-2	0	2	1	0	0	0	5
Schlapkohl, Stacy	0-0	0-0	0-0	0-0-0	0	0	0	0	0	0	3
Reedy, Tiffany	3-8	1-4	2-2	3-1-4	1	9	0	3	0	1	13
Kasperek, Morgan	0-0	0-0	0-0	0-2-2	0	0	0	1	1	1	5
TEAM				2-3-5				1			
TOTALS	28-66	7-24	15-20	19-31	14	78	20	22	2	12	200
Michigan (5-20, 1-1	3)										
Player	FG	3-PT	FT	REB	PF	TP	Α	то	BLK	S	MIN
Pool, Tabitha	7-17	0-5	6-6	2-7-9	1	20	5	1	1	6	37
Cooper, Janelle	0-1	0-0	0-0	0-0-0	1	0	0	3	0	1	20
McPhilamy, B.	5-10	1-1	0-0	0-3-3	0	11	0	1	1	0	28
Flippin, Becky	1-3	0-2	2-3	0-3-3	1	4	2	6	0	0	27
Helvey, Kelly	2-5	0-0	2-2	1-5-6	4	6	6	7	4	2	37
Clement, Krista	0-0	0-0	0-0	0-1-1	0	0	0	1	0	2	13
Starling, Jessica	4-11	3-7	0-0	2-1-3	4	11	3	0	0	0	25
Walker, Ta'Shia	3-12	1-2	0-1	3-0-3	5	7	0	2	0	0	13
TEAM				0-1-1							
TOTALS	22-59	5-17	10-12	8-21-29	16	59	16	21	6	11	200
Attendance: 2,054											
Officials: Dee Kant	er, Johi	1 Morni	ingstar, l	Mary Struck	choff						
SCORE BY PERIC	DDS	1st	2nd	TOTAL							
Iowa		27	51	78							
Michigan		31	28	59							

### Game 26 Iowa 87, Illinois 63 Feb. 24, 2005, Carver-Hawkeye Arena

**IOWA CITY - -** Iowa won its second straight conference game for the first time since the Hawkeyes won its first two league contests with a 24-point victory (87-63) over Illinois in Carver-Hawkeye Arena. The triumph was Iowa's largest during conference play and secured the Hawkeyes the sixth seed in the Big Ten Tournament.

The Hawkeyes were led by a pair of seniors, who played their final regular season home game in Carver-Hawkeye Arena. Jamie Cavey tallied 15 points and eight rebounds, while Jenna Arnstrong netted 10 points and dished out three assists. The senior duo combined to shoot 78.6 percent (11-14) from the field in helping the Hawkeyes shoot a season-high 61.5 percent (32-52) from the floor. Iowa also drained a season-high 11 triples, including four by junior Crystal Smith who finished with a game-high 22 points.

Both teams exchanged early baskets before the Hawkeyes took command. Iowa led 22-15 with 12:49 left before Iowa went on a 30-10 run to close the first half and start the second to grab a commfortable 27-point cushion (52-25). The Hawkeyes led by as many as 28 points twice in the second half.

In addition to Iowa's two seniors, a pair of freshmen also helped propel Iowa to victory. Krista VandeVenter notched her second career doubledouble, netting 12 points and hauling in a game-high 11 rebounds. Abby Emmert scored a career-high nine points on a perfect 3-3 shooting from beyond the arc. The nine points are four more than she had combined in the previous 13 conference games played. In addition, she had only attempted one 3-pointer all season prior to her 3-3 performance.

Illinois was led by Tiffanie Guthrie, who tallied 21 points and seven rebounds. Angelina Williams netted 17 points, but was only 7-24 shooting from the field and 3-10 from beyond the arc.

Illinois (15-11, 6-9)											
Player	FG	3-PT	FT	REB	PF	ТР	Α	то	BLK	S	MIN
Crutcher, Danyel	2-4	0-0	0-0	2-1-3	2	4	0	0	0	1	23
Williams, Angelina	7-24	3-10	0-0	4-2-6	1	17	3	1	0	3	39
Wigley, Erin	5-12	0-1	6-7	4-1-5	4	16	0	2	0	0	31
Acuna, Maggie	1-2	0-0	0-0	0-1-1	0	2	1	1	0	0	9
Guthrie, Tiffanie	7-14	1-2	6-10	4-3-7	2	21	1	2	1	1	37
Hughes, Janelle	0-6	0-2	0-0	0-3-3	3	0	2	2	0	1	14
Tabon, Audrey	0-1	0-0	0-0	1-4-5	1	0	0	0	0	0	11
Issenmann, Jere	1-3	1-3	0-0	0-0-0	0	3	0	0	0	0	21
Daugherty, Brittany	0-0	0-0	0-0	0-1-1	2	0	0	1	0	1	14
Chelleen, Stepahnie	0-0	0-0	0-0-	0-0-0	0	0	0	0	0	0	1
TEAM				1-0-1							
TOTALS	23-66	5-18	12-17	16-16-32	15	63	7	9	1	7	200
Iowa (18-8, 7-9)											
Player	FG	3-PT	FT	REB	PF	ТР	А	то	BLK	s	MIN
Solverson, Johanna	3-6	0-3	1-2	0-3-3	1	7	4	3	0	0	21
VandeVenter, Krista		0-0	6-8	3-8-11	2	12	3	4	0	0	29
Cavey, Jamie	7-10	0-0	1-2	3-5-8	2	15	4	5	1	0	31
Smith, Crystal	7-13	4-6	4-5	0-6-6	1	22	3	0	0	2	32
Armstrong, Jenna	4-6	2-3	0-0	0-0-0	2	10	3	0	0	0	21
Emmert, Abby	3-4	3-3	0-0	0-1-1	2	9	0	0	0	1	16
Pope, Ebone	0-1	0-0	0-0	0-0-0	0	Ó	ő	0	0	0	1
Graham, Jeneé	1-1	0-0	0-0	0-2-2	0	2	1	0	0	0	13
Schlapkohl, Stacy	1-1	0-0	0-0	0-0-0	1	2	0	1	Ő	0	8
Reedy, Tiffany	2-3	2-3	0-0	0-2-2	2	6	1	0	0	0	17
Kasperek, Morgan	1-2	0-0	0-0	0-3-3	2	2	1	Ő	0	Ő	11
TEAM	. 2	00	0 0	1-1-2	~	~	•	0	0	0	
TOTALS	32-52	11-18	12-17	7-31-38	15	87	20	13	1	3	200
Attendance: 4.011									-	-	
Officials: Bryan En	terline.	Dennis	Mayer.	Denise Broo	ks-Cla	user					
	- /		•••								
SCORE BY PERIC	DDS	1st	2nd	TOTAL							
TIP											
Illinois		25	38	63							

87



#### Game Summaries

### Game 27 Iowa 56. Indiana 53 Feb. 27, 2005, Assembly Hall

**BLOOMINGTON, IN -** In their final Big Ten regular season game, the Hawkeyes defeated the Indiana Hoosiers, 56-53. Iowa used a clutch 9-0 run late in the second half to finish 19-8 overall and 8-8 in Big Ten Conference play.

Indiana went on a 10-2 run late in the first half to give them a 24-22 lead. The Hawkeyes responded with a Jamie Cavey layup and a 3-pointer by Jenna Armstrong with four seconds left in the half. Iowa led 27-24 at halftime.

In the second stanza, Crystal Smith and Tiffany Reedy combined to score 11 points in 6:50 to give Iowa a 39-35 lead. After an Indiana layup at the 5:53 mark, Smith nailed a triple from the deep corner to put the Hawkeyes up 44-42 and they never looked back.

Jamie Cavey recorded her fifth double-double, scoring 16 points and grabbing 10 rebounds. Cavey also added two assists, two blocks and two steals. Smith also scored 19 points and had four assists.

Iowa out-scored the Hoosiers 8-0 at the charity stripe. The Hawkeyes attempted 12 more free throws than Indiana (13-1). In fact, the one free throw attempt by Indiana is an Iowa school record for fewest free throw attempts by an opponent in a single game.

Indiana was led by Jamie Gathing and Jamey Chapman. Gathing tallied 13 points, while Chapman posted a double-double with 12 points and a game-high 11 rebounds.

The Hawkeyes made two less field goals than the Hoosiers, but still came away with the win. The last time an opponent made more field goals than Iowa and still lost was February 15, 2004, also at Indiana (28-26).

Iowa (19-8, 8-8)											
Player	FG	3-PT	FT	REB	PF	TP	Α	то	BLK	S	MIN
Solverson, Johanna	2-5	1-3	3-3	0-2-2	1	8	3	6	0	0	26
VandeVenter, Krista	1-5	0-0	0-2	1-7-8	1	2	1	1	0	1	25
Cavey, Jamie	6-13	0-0	4-6	2-8-10	3	16	2	3	2	2	37
Smith, Crystal	7-16	2-5	0-0	1-1-2	2	16	4	4	1	1	37
Armstrong, Jenna	2-4	1-3	0-0	1-0-1	0	5	0	1	0	0	28
Emmert, Abby	0-0	0-0	0-0	0-1-1	0	0	0	1	0	0	11
Graham, Jeneé	0-1	0-0	0-0	1-0-1	1	0	0	1	0	0	3
Schlapkohl, Stacy	0-1	0-0	0-0	0-0-0	0	0	0	0	0	0	4
Reedy, Tiffany	2-3	0-0	1-2	1-0-1	1	5	0	0	0	2	14
Kasperek, Morgan	2-3	0-0	0-0	0-2-2	0	4	0	1	0	2	15
TEAM				0-3-3							
TOTALS	22-51	4-11	8-13	7-24-31	9	56	10	18	3	8	200
Indiana (10-17, 3-13)											
Player	FG	3-PT	FT	REB	PF	TP	Α	то	BLK	S	MIN
Valentine, Cyndi	1-6	1-4	0-0	0-3-3	3	3	1	1	0	1	19
Boyd, Annika	4-11	2-5	0-0	0-1-1	2	10	2	1	0	2	34
Stephenson, LeeAnn	1-8	0-2	0-0	0-5-5	2	2	4	3	0	1	34
Hawkins, Angela	0-2	0-0	0-0	1-1-2	1	0	0	2	0	0	8
Gathing, Jamie	6-9	1-1	0-0	1-2-3	4	13	2	4	0	2	27
Kullberg, Kali	3-6	1-2	0-0	1-1-2	0	7	3	3	0	2	25
Enterline, Leah	1-2	0-1	0-0	0-0-0	0	2	0	4	0	0	7
McKay, Sarah	2-4	0-0	0-0	1-0-1	0	4	1	0	0	1	11
Smith, Carrie	0-0	0-0	0-0	0-1-1	1	0	1	2	0	0	2
Branson, Brigett	0-0	0-0	0-0	0-0-0	1	0	0	0	0	1	5
Chapman, Jamey	6-8	0-0	0-1	3-8-11	3	12	1	1	2	0	28
TEAM				2-3-5							
TOTALS	24-56	5-15	0-1	9-25-34	17	53	15	21	2	10	200
Attendance: 1,563											
Officials: June Cou	rteau, V	William	s Titus,	Barbara Jo S	Smith						
SCORE BY PERIODS		1st	2nd	TOTAL							
Iowa		27	29	56							
Indiana		24	29	53							

