

22-11 Overall, 10-10 Big Ten

3 FINAL FOURS | 8 BIG TEN CHAMPIONSHIPS | 2 BIG TEN TOURNAMENT TITLES | 25 NCAA TOURNAMENTS

IOWA (22-11) vs. #22/24 CINCINNATI (28-6)

March 22, 2019 // Columbus, Ohio // Nationwide Arena // 11:15 a.m. CT

IOW	A HAW	KEYES					
Pos.	No.	Name	Ht.	Wt.	Yr.	Hometown	Statistical Summary
G	3	Jordan Bohannon	6-1	185	Jr.	Marion, Iowa	11.3 ppg, 2.2 rpg, 3.4 apg
G	4	Isaiah Moss	6-5	208	RS-Jr.	Chicago, III.	9.1 ppg, 2.8 rpg, 1.8 apg
G	10	Joe Wieskamp	6-6	205	Fr.	Muscatine, Iowa	10.8 ppg, 4.8 rpg, 1.1 apg
F	25	Tyler Cook	6-9	250	Jr.	St. Louis, Mo.	14.9 ppg, 7.9 rpg, 2.4 apg
F	55	Luka Garza	6-11	245	So.	Washington, D.C.	12.9 ppg, 4.4 rpg, 0.9 apg
F	51	Nicholas Baer	6-7	218	RS-Sr.	Bettendorf, Iowa	6.7 ppg, 4.6 rpg, 1.3 apg
F	15	Ryan Kriener	6-9	255	Jr.	Spirit Lake, Iowa	5.8 ppg, 3.1 rpg, 0.7 apg
G	30	Connor McCaffery	6-5	205	RS-Fr.	Iowa City, Iowa	4.6 ppg, 1.5 rpg, 3.1 apg
G	1	Maishe Dailey	6-7	200	Ir.	Beachwood Ohio	2.6 nng 1.5 rng 0.9 ang

NCAA TOURNAMENT FIRST & SECOND ROUND STORYLINES

- Iowa has qualified for four NCAA tournaments over the last six years (2014, 2015, 2016, 2019) and seven postseason tournaments over the last eight seasons (4 NCAA; 3 NIT).
- Cincinnati is 6-2 all-time against Iowa, with the most recent meeting being a 76-64 Bearcats win in the first round of the 2005 NCAA Tournament in Indianapolis.
- Iowa is scheduled to play Cincinnati in a nonconference game next season on Dec. 21, 2019, at the United Center in Chicago.
- lowa was nationally-ranked for 16 straight weeks in either the Associated Press or Coaches Poll (Nov. 19, 2018 - Feb. 25, 2019).
- Iowa won four games over NCAA Tournament teams (Iowa State, Michigan, Ohio State, and Oregon) this season. Additionally, the Hawkeyes had two victories over conference tournament champions (Iowa State and Oregon).
- Iowa is 4-1 in games contested on neutral courts this season.
- Fran McCaffery has guided Iowa to 20 wins or more in five of the last seven seasons and upper division finishes in the Big Ten six of the last seven seasons. Only Michigan State (7) has more first division finishes than Iowa (6) and Wisconsin (6) since the 2013 season.
- lowa went undefeated in regular season nonconference play for the first time since the 1986-87 season, winning all 11 games by a margin of 16.9 points.
- lowa has improved its win total by eight games after winning 14 contests a year ago. Additionally, Iowa (10) more than doubled its Big Ten win total from last season (4).
- Jordan Bohannon became the seventh Hawkeye to register three 100-assist seasons (Dean Oliver, Jeff Horner, B.J. Armstrong, Andre Woolridge, Mike Gesell, Devyn Marble).
- Jordan Bohannon (260) is three 3-pointers from surpassing Jeff Horner (262) to become Iowa's all-time leader in 3-point field goals made.
- Iowa posted back-to-back buzzer beaters for the first time since 2002. Both of Iowa's buzzer beaters over Northwestern (Bohannon) and Rutgers (Wieskamp) were 3-pointers. Both buzzer beaters in 2002 were made by Luke Recker in the Big Ten Tournament.
- Jordan Bohannon has led the Big Ten in free throw percentage each of the last two seasons. The junior guard missed only seven free throws in 20 games this season (64of-71, .901). Bohannon was 37-of-39 (.949) a year ago.
- Jordan Bohannon (1,191 points) has surpassed brother Matt (1,092 at UNI) and Jason (1,170 at Wisconsin) for most points scored in a career by a Bohannon.
- Senior Nicholas Baer is the only player in program history to total 750 points, 500 rebounds, 100 blocked shots, 100 assists, 100 steals, and 100 3-pointers.

2019-19 SCHEDULE/RESULTS

<u>Date</u>	Opponent (TV)	<u>Time</u>
Nov. 8	UMKC ^	W, 77-63
Nov. 11	Green Bay ^	W, 93-82
Nov. 15	vs. #13 Oregon #	W, 77-69
Nov. 16	vs. Connecticut #	W, 91-72
Nov. 21	Alabama State	W, 105-78
Nov. 27	Pitt %	W, 69-68
Nov. 30	#22/22 Wisconsin	L, 66-72
Dec. 3	at #9/8 Michigan State	L, 68-90
Dec. 6	Iowa State +	W, 98-84
Dec. 15	vs. Northern Iowa *	W, 77-54
Dec. 18	Western Carolina	W, 78-60
Dec. 22	Savannah State	W, 110-64
Dec. 29	Bryant	W, 72-67
Jan. 3	at Purdue	L, 70-86
Jan. 6	#24/23 Nebraska	W, 93-84
Jan. 9	at Northwestern	W, 73-63
Jan. 12	#16/17 Ohio State	W, 72-62
Jan. 16	at Penn State	W, 89-82
Jan. 20	Illinois	W, 95-71
Jan. 24	#6/5 Michigan State	L, 67-82
Jan. 27	at Minnesota	L, 87-92
Feb. 1	#5/5 Michigan	W, 74-59
Feb. 7	at Indiana	W, 77-72
Feb. 10	Northwestern	W, 80-79
Feb. 16	at Rutgers	W, 71-69
Feb. 19	#24/25 Maryland	L, 65-66
Feb. 22	Indiana	W, 76-70
Feb. 26	at Ohio State	L, 70-90
March 2	Rutgers	L, 72-86
March 7	at #21/21 Wisconsin	L, 45-65
March 10	at Nebraska	L, 91-93 (OT)
March 14	vs. Illinois \$	W, 83-62
March 15	vs. #10/11 Michigan \$	L, 53-74
March 22	vs. #22/24 Cincinnati ~	11:15 a.m.

all times listed are central

- ^ -- 2K Empire Classic Preliminary Game
- # -- 2K Empire Classic New York City
- % -- ACC/Big Ten Challenge
- + -- Iowa Corn Cy-Hawk Series
- * -- The Hy-Vee Classic Des Moines, Iowa
- \$ -- Big Ten Tournament Chicago
- NCAA Tournament Columbus, Ohio

PRONUNCIATION GUIDE

Kirk Speraw	SPEAR-awe
Michael/Nicholas Baer	BEAR
Maishe Dailey	MAY-she
Luka Garza	LOU-kah
Ryan Kriener	KREEN-ir
Jack NungeNONE-gee (rhyme	es with bungee)
Cordell Pemsl	PEM-sul
Joe Wieskamp	WEEZ-camp

MULTIMEDIA GAME INFORMATION

TELEVISION

CBS

Brian Anderson (PxP) Chris Webber (analyst) Allie LaForce (sideline)

MOBILE APPS/ONLINE MARCHMADNESS

- Hawkeye Radio Network
- Sirius 135; XM 201

Jim Albracht (PxP) Bob Hansen (analyst)

LIVE STATISTICS

StatBroadcast

hawkeyesports.com







INSIDE TH	E NUMI	BERS
	IOWA	CIN
Scoring Average	78.3	71.7
Scoring Defense	73.6	62.2
Scoring Margin	+4.7	+9.5
FG%	.455	.432
FG% Defense	.448	.406
FT%	.740	.704
3-PT FG%	.361	.350
3-PT FG% Defense	.326	.351
Rebound Margin	+1.1	+5.2
Assists Per Game	15.7	13.4
Turnovers Per Game	12.1	10.5
Steals Per Game	6.2	6.2
Blocks Per Game	3.3	4.5
2676677777		mamc

Blocks Per Game		3.3			5.2 4.5
MISCEI	997	ANO	US 5	TAT	5
Double-Figure Sco	ring Ga 15-16		17-18	18-19	Career
Tyler Cook		19	25	24	68
Jordan Bohannon Isaiah Moss		17 9	22 19	18 14	57 42
			20	18	38
Nicholas Baer Cordell Pemsl	5	10 15	5 8	7	27 23
Joe Wieskamp Ryan Kriener		2	2	19	19 11
lack Nilinge			7 4	7	7
Maishe Dailey Connor McCaffery			4	1	5 3
Riley Lill				1	1
20-Point Scoring G Player Jordan Bohannon	ames				
Player Jordan Bohannon	15-16	16-17 5	17-18 8	18-19 3	Career 16
Tyler Cook Luka Garza		2	9	4	15
Isaiah Moss		1	4 3	7 3	11 7
Joe Wieskamp				4	4
Double-Figure Rek	oundir	ng Game	2S	10 10	Caraa
Player Tyler Cook	12-10	3	7 3	7	17
Nicholas Baer Luka Garza		6	3 5	2 1	11 6
Cordell Pemsl Isaiah Moss		2	1		3
Isaiah Moss Joe Wieskamp				2 1	2 1
Ryan Kriener				1	1
Double-Doubles Player Tyler Cook	45.46	46.47	47.40	40.40	
Tyler Cook	12-10	2	17-18 7	18-19 6	Career 15
Jordan Bohannon		3	3 4	1	6 5
Luka Garza Nicholas Baer		3	1		4
Isaiah Moss Cordell Pemsl		1		2	2 1
Joe Wieskamp				1	1
Ryan Kriener				1	1
4+ Three-Pointer (Player	15-16	16-17	17-18	18-19	Career
Jordan Bohannon Isaiah Moss		8	14 5	7 4	29
Nicholas Baer	1	3		3 5	11 7 5
Joe Wieskamp				5	5
5+ Assists Games. Player	 15-16	16-17	17-18	18-19	Career
Jordan Bohannon		20	22	11	53
Connor McCaffery Tyler Cook				9 4	9 6
		1	2 2 1	2	5 3 2
Cordell Pemsl		2 1	1		2
Cordell Pemsl Maishe Dailey Joe Wieskamp			1	1	1
Ryan Kriener				1	1
3+ Steals Games	15.16	16 17	17.10	10.10	C
Player Nicholas Baer	15-16	16-17	17-18 8	18-19 2	Career 10
Jordan Bohannon			3 2	1 1	4 3
Tyler Cook Isaiah Moss			2	1	3
Cordell Pemsl Jack Nunge			2 2 2		3 2 2 1
Luka Garza			1		1
Joe Wieskamp Connor McCaffery				1	1 1
3+ Blocks Games					
Player	15-16	16-17	17-18	18-19	Career 12
Nicholas Baer Luka Garza		6 	1 4	4 1	
Ryan Kriener Jack Nunge		2	2	1	5 3 2
Cordell Pemsl		1			1
Tyler Cook				1	1
			_		
twitter.com/i	owa	noop	s 🐼	🔽 fac	eboo

MARGIN OF VICTORY/DEFEAT												
Points	1	2	3	4	5	6	7	8	9	10+	15+	20+
Wins	2	1	0	0	2	1	1	1	1	5	3	5
Losses	1	1	0	0	1	1	0	0	0	1	2	4

THE SETTING

Iowa (22-11) earned the No. 10 seed in the South Region in the 2019 NCAA Tournament and will square-off against seventh-seeded and 22nd-ranked Cincinnati (28-6) on Friday in Columbus, Ohio (11:15 a.m. CT). Second-seeded Tennessee will play Colgate in the same afternoon session Friday, with the two winners meeting on Sunday (time TBD).

Radio: Iowa games at the NCAA Tournament are broadcast on the Hawkeye Radio Network, Sirius/XM, and Westwood One Sports. Jim Albracht (play-by-play) and Bob Hansen (analysis) will call the action. The network includes more than 40 stations that blanket the state of Iowa and include portions of Illinois, Nebraska, Minnesota, Missouri and Wisconsin. The Hawkeye Radio Network coverage includes a 60-minute pregame show.

TV: Friday's first round game will be televised nationally on CBS. Brian Anderson, Chris Webber, and Allie LaForce will call the action.

HAWKEYES SPLIT TWO GAMES AT BIG TEN TOURNAMENT

Iowa registered an 83-62 win over Illinois in the first round before falling to 10th-ranked Michigan, 74-53, in the quarterfinals of the Big Ten Tournament in Chicago last weekend.

- Nicholas Baer led the Hawkeyes against Illinois on Thursday, tying a season high with 17 points. Baer drained a career-high five 3-point field goals made (5-of-6). As a team, Iowa made 12 3-pointers against the Illini, the most by the Hawkeyes in a Big Ten Tournament game.
- Iowa shot 52 percent from 3-point range (12-of-23) against Illinois marking the fifth time this season that the Hawkeyes shot 50 percent or better from long distance.
- lowa assisted on 25 field of its 31 field goals versus Illinois; the 25 assists are the most by an Iowa team at the Big Ten Tournament (previous record was 21 set versus Purdue on March 10, 2005). Connor McCaffery (8) and Tyler Cook (6) each tied career highs in assists.
- Jordan Bohannon finished the Illinois game with eight points, moving into the top 25 in all-time scoring at Iowa surpassing Bill Logan, Dave Gunther, and Kevin Boyle for 24th.
- Luka Garza and Tyler Cook each netted 14 points in Iowa's loss to nationally-ranked Michigan on Friday.
- lowa was held to a season-low 6.3 percent (1-of-16) from 3-point range against the Wolverines.

DOUBLE THE EXCITEMENT

Iowa is one of nine schools from Power 5 conferences to have its men's and women's basketball teams with 22 wins or more. Joining Iowa are Kentucky, Auburn, and Mississippi State from the SEC; Florida State and N.C. State from the ACC; Maryland from the Big Ten; Iowa State from the Big 12; and Oregon from the Pac-12.

r. - -	H /.1/	J . L / L 1	71-171-	 STER

No.	Name	Pos.	Ht.	Wt.	Yr.	Hometown (High School)
0	Michael Baer	F	6-6	200	So.	Bettendorf, Iowa (Bettendorf)
1	Maishe Dailey	G	6-7	200	Jr.	Beachwood, Ohio (Beachwood)
2	Jack Nunge	F	6-11	235	So.	Newburgh, Ind. (Castle)
3	Jordan Bohannon	G	6-1	185	Jr.	Marion, Iowa (Linn-Mar)
4	Isaiah Moss	G	6-5	208	RS-Jr.	Chicago, Ill. (Simeon)
5	CJ Fredrick	G	6-3	190	Fr.	Cincinnati, Kentucky (Covington Catholic)
10	Joe Wieskamp	G	6-6	205	Fr.	Muscatine, Iowa (Muscatine)
13	Austin Ash	G	6-2	170	RS-Fr.	Cedar Rapids, Iowa (Mount Vernon)
15	Ryan Kriener	F	6-9	255	Jr.	Spirit Lake, Iowa (Spirit Lake)
20	Riley Till	F	6-7	205	RS-So.	Dubuque, Iowa (Wahlert)
24	Nicolas Hobbs	G	6-2	200	So.	Chicago, Ill. (Fenwick)
25	Tyler Cook	F	6-9	250	Jr.	St. Louis, Mo. (Chaminade Prep)
30	Connor McCaffery	G	6-5	205	RS-Fr.	Iowa City, Iowa (West)
35	Cordell Pemsl	F	6-8	230	Jr.	Dubuque, Iowa (Wahlert)
51	Nicholas Baer	F	6-7	218	Sr.^	Bettendorf, Iowa (Bettendorf)
55	Luka Garza	F	6-11	245	So.	Washington, D.C. (Maret)

Head Coach: Fran McCaffery

Assistant Coaches: Kirk Speraw, Sherman Dillard, Andrew Francis



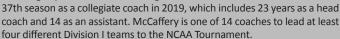


HEAD COACH FRAN McCAFFERY

Fran McCaffery, who is signed through the 2023 season, is in his ninth season as the head basketball coach at the University of Iowa and his 23rd year overall as a college head coach. McCaffery has reached the 20-win plateau eight of the last 12 seasons, including four of the last six years.

McCaffery spent five seasons (2005-10) as the head coach at Siena, six years at UNC-Greensboro (1999-2005) and three seasons at Lehigh (1985-88) before joining the Hawkeyes.

McCaffery has three decades of Division I coaching experience. He is nearing the end of his



McCaffery, 59, holds a career mark of 423-308 (.579) and guided his teams to 12 postseason appearances (eight NCAA & four NIT). He is 173-131 (.569) at Iowa; the second winningest coach in program history. Mc-Caffery led Iowa to NCAA Tournament wins in two of the last four years (2015 & 2016), the first time Hawkeye teams have won tournament games in consecutive seasons since 1996-97.

Since taking over the Iowa program in 2010, the Hawkeyes have earned seven postseason tournament berths (4 NCAA, 3 NIT). McCaffery coached lowa to 25 victories in 2013, equaling the second-most win total in program history. McCaffery has guided seven different Hawkeyes to all-conference honors, including four straight first team honorees (2014-17). The last time Iowa had four consecutive first-team all-league honorees was 1945-48.

McCaffery has posted upper division finishes in six of the last seven seasons at Iowa and 18 of 23 seasons as a head coach. He has posted 20 wins or more nine of the last 13 seasons, including five of the last seven years at lowa (2013, 2014, 2015, 2016, and 2019).

McCaffery and the Hawkeyes have made Carver-Hawkeye Arena one of the most feared arenas to play nationally. Fans have embraced McCaffery and his team's style of play with attendance increasing by more than 50 percent since 2010. The Hawkeyes boast a 96-27 (.780) home record the last seven seasons, which includes a school-record 18 wins in 2014.

McCaffery's five years at Siena were the best in its 70-year history. He led the Saints on an incredible run that ended with three straight Metro Atlantic Athletic Conference championships and NCAA Tournament appearances.

McCaffery's Saints owned a 112-51 (.687) record in his five years with the program. He guided the Saints to four consecutive 20-win seasons. McCaffery's achievements earned the head coach Siena Hall of Fame recognition in 2017.

The 2009 MAAC Coach of the Year and 2010 District I Coach of the Year is the third winningest coach, by percentage, in league history (68-22, .756). He is the only coach to guide a MAAC program to two NCAA Tournament wins. McCaffery led his 2008 and 2009 teams to first round NCAA Tournament victories over Vanderbilt and Ohio State, respectively.

In his final two seasons at Siena, he coached the Saints to back-to-back 27-win campaigns and boasted a combined 39-3 (.929) record against MAAC opponents, which included MAAC Tournament contests.

McCaffery began his coaching career as an assistant at Penn (1982-83) and Lehigh (1983-85). After three seasons as head coach at Lehigh, he spent 11 seasons as an assistant at Notre Dame (1988-99).

McCaffery played basketball at Wake Forest his freshman year (1977-78) and then concluded his collegiate playing career at Penn his final three sea-

He earned his B.S. degree in Economics from The Wharton School (Penn) in 1982. McCaffery also earned a Master of Education from Lehigh in 1985.

COACHING HONORS

NABC District I Coach of the Year, 2009-10 MAAC Coach of the Year, 2008-09

HEAD COACHING EXPERIENCE

Lehigh (1985-88):	49-39 (.557); 8-6 (.571) League
UNC-Greensboro (1999-05)	90-87 (.508); 49-47 (.510) League
Siena (2005-10)	112-51 (.687); 68-22 (.756) League
Iowa (2010-present):	173-131 (.569); 78-86 (.476) League

THE McCAFFERY FILE

Born: May 23, 1959

Philadelphia, Pennsylvania Hometown:

High School: LaSalle, 1977

College: B.S. in Economics, The Wharton School (Penn), 1982

Master of Education, Lehigh, 1985

Family: Wife, Margaret

Sons, Connor, Patrick and Jonathan Francis

Daughter, Marit Katherine

Brother, Jack (sportswriter in Philadelphia area)

Coaching Honors

MAAC Coach of the Year, 2009

NABC District I Coach of the Year, 2009-10

Coaching History (36 years)

1982-83	Assistant Coach, Penn
1983-85	Assistant Coach, Lehigh
1985-88	Head Coach, Lehigh

1988-99 Assistant Coach, Notre Dame Head Coach, UNC-Greensboro 1999-05

2005-10 Head Coach, Siena

2010-present Head Coach, University of Iowa

Coaching Chart

Overall (23 seasons): 423-308 (.579) At lowa (nine seasons): 173-131 (.569) At Siena (five seasons): 112-51 (.688) At UNCG (six seasons): 90-87 (.508) At Lehigh (three seasons): 49-40 (.551) NCAA Tournament (eight appearances*): 4-8

NIT (four appearances): 6-4

*McCaffery is the first coach to bring three different programs from one-bid leagues to the NCAA Tournament (conferences that sent just one team the year his program advanced).

McCaffery in Postseason Play

1988	NCAA Tournament Lehigh
1989	NCAA Tournament Notre Dame
1990	NCAA Tournament Notre Dame

1992 NIT - - Notre Dame NIT - - Notre Dame 1997

2001 NCAA Tournament -- UNC-Greensboro

2002 NIT - - UNC-Greensboro 2008 NCAA Tournament -- Siena 2009 NCAA Tournament -- Siena 2010 NCAA Tournament -- Siena

2012 NIT -- Iowa 2013 NIT -- Iowa

2014 NCAA Tournament -- Iowa 2015 NCAA Tournament -- Iowa 2016 NCAA Tournament -- Iowa

2017 NIT -- Iowa

2019 NCAA Tournament -- Iowa

Playing Experience

Wake Forest, 1977-78 Penn, 1979-82







Big Ten Standings/Schedule

Team	Big Ten	Pct.	Overall	Pct.
Michigan State	e 16-4	.800	28-6	.824
Purdue	16-4	.800	23-9	.719
Michigan	15-5	.750	28-6	.824
Wisconsin	14-6	.700	23-10	.697
Maryland	13-7	.650	22-10	.688
IOWA	10-10	.500	22-11	.667
Minnesota	9-11	.450	21-13	.618
Ohio State	8-12	.400	19-14	.576
Indiana	8-12	.400	17-15	.531
Penn State	7-13	.350	14-18	.438
Illinois	7-13	.350	12-21	.364
Rutgers	7-13	.350	14-17	.452
Nebraska	6-14	.300	18-16	.529
Northwestern	4-16	.200	13-19	.406

Tuesday, March 19 (NIT)

St. Francis (PA) at Indiana, 6 p.m. (ESPN)

Wednesday, March 20 (NIT)

Butler at Nebraska, 8 p.m. (ESPN2)

Thursday, March 21 (NCAA Tournament)

- (7) Louisville vs. (10) Minnesota, 11:15 a.m. (CBS)
- (2) Michigan State vs. (15) Bradley, 1:45 p.m. (CBS)
- (11) Temple/Belmont vs. (6) Maryland, 2:10 p.m. (truTV)
- (2) Michigan vs. (15) Montana, 8:20 p.m. (TNT)
- (3) Purdue vs. (14) Old Dominion, 8:50 p.m. (TBS)

Friday, March 22 (NCAA Tournament)

- (7) Cincinnati vs. (10) IOWA, 11:15 a.m. (CBS)
- (5) Wisconsin vs. (12) Oregon, 3:30 p.m. (TBS)
- (6) Iowa State vs. (11) Ohio State, 8:50 p.m. (TBS)

National Rankings

AP Poll **USA Today Poll** March 18 March 18 Duke 1. Duke Virginia Virginia 2. 2. 3. North Carolina 3. Gonzaga 4. North Carolina Gonzaga 5. 5. Michigan State Tennessee 6. Tennessee 6. Michigan State 7. Kentucky 7. Kentucky 8. Michigan 8. Michigan 9. Texas Tech 9. Houston 10. Florida State 10. Texas Tech 11. Houston 11. Florida State 12. LSU 12. LSU 13. Purdue 13. Purdue 14. Auburn 14. Kansas State 15. Buffalo 15. Virginia Tech 16. Virginia Tech 16. Buffalo 17. Kansas 17. Kansas 18. Kansas State 18. Auburn 19. Wofford 19. Wofford 20. Nevada 20. Nevada 21. Wisconsin 21. Wisconsin 22. Cincinnati 22. Villanova 23. Villanova 23. Iowa State 24. Iowa State 24. Cincinnati

2018-19 IOWA CAPTAINS

Iowa captains are senior Nicholas Baer, and juniors Jordan Bohannon and Tyler Cook.

4 HAWKEYES GARNER POSTSEASON CONFERENCE RECOGNITION

Tyler Cook (15.0 ppg & 8.1 rpg) was a second-team All-Big Ten honoree by the media and third-team pick by the coaches. Jordan Bohannon (11.8 ppg & 2.3 rpg) was a third-team honoree by the coaches and honorable mention by the media. Luka Garza (13.0 ppg & 4.6 rpg) earned honorable mention recognition by the media, while Joe Wieskamp (11.0 ppg & 4.8 rpg) was voted to the five-player All-Big Ten Freshman Team by the league coaches.

ALL-TIME SERIES RECORDS

Cincinnati holds a 6-2 advantage in the series, with the most recent meeting being a 76-64 Cincinnati win in 2005, in the first round of the NCAA Tournament in Indianapolis. Three of the eight meetings have taken place at neutral sites, but the 2005 meeting was the only game contested in the NCAA Tournament. Iowa is 1-3 in games in Cincinnati, 1-2 in the neutral site games and 0-1 in the only meeting in Iowa City.

NCAA TOURNAMENT NOTEABLES

- Fran McCaffery is taking his fourth Iowa team to the NCAA Tournament. Among Iowa's head basketball coaches McCaffery ranks third in tournament appearance behind Tom Davis (9) and Lute Olson (5). Davis is Iowa's all-time winningest coach, while McCaffery moved past Olson into second place earlier this season.
- The Big Ten leads all conferences with eight teams in the NCAA Tournament, while the ACC and SEC both placed seven teams. Cincinnati is one of four American Athletic Conference teams in the tournament (Central Florida, Houston, and Temple).
- Iowa is making its 26th NCAA Tournament appearance, only 17 schools playing in this tournament have competed in more. The Hawkeyes are the overall 37th seed.
- Iowa is 19-11 against current members of the American Athletic Conference. Iowa defeated Connecticut, 91-72, back in November in the championship game of the 2K Empire Classic at Madison Square Garden.

SCOUTING CINCINNATI

- Cincinnati (28-6) won the American Athletic Conference Tournament with a win over Houston (69-57). The Bearcats starting lineup includes one senior, one sophomore and
- Cincinnati (25 NET Ranking) averages 71.7 points per game, while allowing 62.2 points, and holds a +5.2 rebounding advantage. The Bearcats shoot 43.2 percent from the field, 35 percent from three-point range and 70.4 percent from the foul line.
- Cincinnati and Iowa played two common opponents during the season in Ohio State and Connecticut. Iowa split two games with the Buckeyes, while Ohio State defeated Cincinnati (64-56) in their only meeting in Cincinnati's first game of the season. Iowa defeated Connecticut in the championship game of the Empire 2K Classic, while the Bearcats hold two narrow decisions over Connecticut.
- Cincinnati is led by guard Jarron Cumberland (6-foot-5), who averages 18.8 points per game. The junior has started every game and averages 3.7 assists as well. Cumberland was named American Athletic Conference Player of the Year and was a unanimous firstteam all-conference selection.
- Sophomore guard Keith Williams (6-5) averages 10.1 points, while junior forward Trevon Scott (6-8) averages 6.9 rebounds to lead the team in that category.
- In NCAA statistics, Cincinnati ranks 12th in scoring defense (71.7), 18th in fewest turnovers per game (10.5), and 20th in offensive rebounds per game (12.8).
- Cincinnati is making its ninth straight appearance in the NCAA Tournament.

IOWA HAS PLAYED WELL AT NEUTRAL SITE GAMES THIS SEASON

lowa is 4-1 in games contested on a neutral court this season. The Hawkeyes won two games at Madison Square Garden in November, beating Oregon (77-69) and Connecticut (91-71) in the 2K Empire Classic.

Iowa downed Northern Iowa (77-54) at Wells Fargo Arena in Des Moines, Iowa in December, which is one of the eight first/second round NCAA Tournament sites this week.

The Hawkeyes split two games at the Big Ten Tournament played at the United Center in Chicago. Iowa posted an 83-62 triumph over Illinois and fell to No. 10 Michigan, 74-53.



25. Utah State



25. Utah State

IOWA IN THE NCAA TOURNAMENT

Iowa is participating in the NCAA Tournament for the 26th time, including making its fourth appearance in the past six seasons. Iowa, as a No. 7 seed, beat Temple (72-70, OT) in its opening game in the 2016 tournament in its last appearance in the tournament. The Hawkeyes lost to eventual national champion Villanova (87-67) in the following round.

lowa earned a No. 10 seed this season for the second time in program history. The Hawkeyes were a No. 10 seed in 2005. Iowa lost to Cincinnati (76-64) in the first round in 2005 in Indianapolis.

Iowa is playing an NCAA Tournament game in Ohio for the third time (1-2). Iowa split two games in 1970, losing to Jacksonville in the first round and defeating Notre Dame in a consolation game. Those games were also played in Columbus, but this will be Iowa's first appearance at Nationwide Arena. In 2014 Iowa lost to Tennessee in overtime in Dayton in a First Four contest.

The Hawkeyes hold an overall record of 29-27 in the tournament, advancing to the Final Four in 1955, 1956, and 1980. The Hawkeyes reached the regional championship in 1987 and lost in the regional semifinal in 1983, 1988, and 1999. Below is a listing of Iowa's seeding in the tournament and the results. Iowa was 6-4 in the tournament before seeding began with lowa's 1979 appearance:

Seed	Record	Seed	Record
#2	3-1	#7	6-5
#3	0-2	#8	1-2
#4	2-3	#9	1-1
#5	8-4	#10	0-1
#6	2-2	#11	0-2

COOK. BOHANNON JOIN 1.000-POINT CLUB

Jordan Bohannon joined classmate Tyler Cook in the 1,000-point club on Jan. 12. Bohannon is 34 assists from becoming the sixth Hawkeye to amass 1,000 points and 500 assists. Bohannon also surpassed Matt Gatens for second in career triples made as a Hawkeye with his three treys in Iowa's road victory at Rutgers.

Cook became the ninth Hawkeye to total 1,200 points and 600 rebounds with his rebounding totals in Iowa's regular season finale at Nebraska. Cook is one of 15 players in Iowa history to have 15 or more double-doubles.

FRAN	McCAFFER	Y IN NG	AA TOUR	NAMENT
Year 1987-88 Lehigh	Opponent Temple	W/L L	Score 73-87	Site Hartford, CT
2000-01 UNCG	Stanford	L	60-89	San Diego, CA
2007-08	Vanderbilt	W	83-62	Tampa, FL
Siena	Villanova	L	72-84	Tampa, FL
2008-09	Ohio State	W	74-72	Dayton, OH
Siena	Louisville	L	72-79	Dayton, OH
2009-10 Siena	Purdue	L	64-72	Spokane, WA
2013-14 lowa	Tennessee	L	65-78 (OT)	Dayton, OH
2014-15	Davidson	W	83-52	Seattle, WA
Iowa	Gonzaga	L	68-87	Seattle, WA
2015-6	Temple	W	72-70 (OT)	Brooklyn, NY
lowa	Villanova	L	68-87	Brooklyn, NY
NCAA:	4-8 in eight ap	pearances		

AGAINST THE NCAA FIELD

During the regular season, Iowa posted a 4-9 record against teams in the NCAA Tournament. The Hawkeyes played nine different opponents who were selected for the NCAA Tournament, including seven Big Ten opponents and four nonconference opponents (Oregon and Iowa State).

Seven other Big Ten teams will compete in this year's tournament: Maryland, Michigan, Michigan State, Minnesota, Ohio State, Purdue, and Wisconsin. The Hawkeyes went 2-9 in contests against those teams. Iowa split games with Michigan and Ohio State, lost single games to Maryland, Minnesota, and Purdue, and lost twice to both Michigan State and Wisconsin.

Iowa defeated Oregon and Iowa State in nonconference play. Both Oregon and Iowa State won their respective conference tournaments, as did Cincinnati (American Athletic Conference).

	LAST THREE GAMES STATISTICS																					
					Total	l	3-Poi	nt	F-Thr	ow	F	Rebou	nds									
##	Player	gp-gs	min	avg	fg-fga	fg%	3fg-fga	3fg%	ft-fta	ft%	off	def	tot	avg	pf	dq	а	to	blk	stl	pts	avg
55	Luka Garza	3-3	82	27.3	19-34	.559	1-7	.143	7-10	.700	7	5	12	4.0	3	0	3	4	0	0	46	15.3
25	Tyler Cook	3-3	79	26.3	14-34	.412	0-0	.000	7-16	.438	5	15	20	6.7	7	1	10	6	3	2	35	11.7
10	Joe Wieskamp	3-3	102	34.0	10-22	.455	4-11	.364	6-8	.750	9	11	20	6.7	4	0	5	0	1	2	30	10.0
03	Jordan Bohannon	3-3	93	31.0	8-20	.400	6-17	.353	6-6	1.000	1	5	6	2.0	6	0	13	7	0	2	28	9.3
04	Isaiah Moss	3-3	87	29.0	9-24	.375	2-8	.250	7-10	.700	2	10	12	4.0	4	0	5	6	0	1	27	9.0
15	Ryan Kriener	3-0	48	16.0	9-20	.450	1-3	.333	3-4	.750	3	7	10	3.3	4	0	0	2	1	0	22	7.3
51	Nicholas Baer	3-0	41	13.7	7-14	.500	5-7	.714	0-1	.000	3	8	11	3.7	5	0	4	0	3	2	19	6.3
30	Connor McCaffery	3-0	56	18.7	4-11	.364	2-7	.286	2-4	.500	0	2	2	0.7	5	0	12	6	0	2	12	4.0
24	Nicolas Hobbs	2-0	3	1.5	1-1	1.000	1-1	1.000	0-0	.000	0	1	1	0.5	0	0	0	0	0	0	3	1.5
20	Riley Till	2-0	4	2.0	0-1	.000	0-0	.000	2-2	1.000	0	0	0	0.0	0	0	0	0	0	0	2	1.0
01	Maishe Dailey	3-0	24	8.0	1-4	.250	1-2	.500	0-0	.000	1	2	3	1.0	1	0	0	0	0	1	3	1.0
00	Michael Baer	2-0	3	1.5	0-1	.000	0-0	.000	0-0	.000	0	1	1	0.5	0	0	0	0	0	0	0	0.0
13	Austin Ash	2-0	3	1.5	0-2	.000	0-2	.000	0-0	.000	0	1	1	0.5	0	0	1	0	0	0	0	0.0
	Team										4	3	7					1				
	Total	3	625		82-188	.436	23-65	.354	40-61	.656	35	71	106	35.3	39	1	53	32	8	12	227	75.7
	Opponents	3	625		89-180	.494	31-80	.388	20-36	.556	24	86	110	36.7	57	3	60	34	15	22	229	76.3





IOWA IN BIG TEN STATISTICS

	All G	ames	Conf	Only	NCAA		
Category	Stat	Rank	Stat	Rank	Stat	Rank	
Scoring Offense	78.3	2nd	75.1	1st	78.3	48th	
Assists	15.7	2nd	14.7	2nd	15.7	28th	
Free Throw %	.740	3rd	.740	3rd	.740	67th	
3-Pt. FG Per Game	8.1	3rd	7.8	2nd	8.1	136th	
Field Goal %	.455	3rd	.436	4th	.455	108th	
3-Pt. Field Goal %	.361	4th	.358	4th	.361	97th	
Assist/TO Ratio	1.3	6th	1.2	4th	1.3	48th	
3-PT FG Defense	.326	6th	.339	10th	.326	81st	
Steals	6.2	7th	6.1	T-7th	6.2	181st	
Scoring Margin	+4.7	7th	-1.6	7th	+4.7	100th	
Rebound Margin	+1.1	9th	-0.7	7th	+1.1	152nd	
Turnover Margin	+1.0	8th	+0.2	T-7th	+1.0	121st	
Blocked Shots	3.3	12th	2.9	12th	3.3	181st	
FG% Defense	.448	13th	.461	13th	.448	238th	
Scoring Defense	73.6	13th	76.7	14th	73.6	238th	

		All G	ames	NCA	AA
Category	Player	Stat	Rank	Stat	Rank
FG%	Tyler Cook	.528	11th	.528	68th
	Luka Garza	.524	12th		
	Joe Wieskamp	.496	15th		
Rebounding	Tyler Cook	7.9	6th	8.0	104th
Scoring	Tyler Cook	14.9	12th		
	Luka Garza	12.8	23rd		
	Jordan Bohannon	11.7	30th		
Assists	Jordan Bohannon	3.4	7th	3.4	233rd
	Connor McCaffery	3.1	11th		
3-point FG%	Joe Wieskamp	.422	T-3rd		
	Isaiah Moss	.415	T-9th		
3-pointers	Jordan Bohannon	2.3	T-4th	2.3	171st
FT%	Jordan Bohannon	.880	1st	.880	17th
	Luka Garza	.806	6th	.806	138th
Blocked Shots	Nicholas Baer	1.1	T-13th	1.1	209th
Assist/TO Ratio	Connor McCaffery	2.3	5th	2.3	55th
	Jordan Bohannon	2.1	6th	2.1	80th

LAST TIME IN THE NCAA TOURNAMENT

- Iowa defeated Temple 72-70 in overtime in the 2016 event in Brooklyn, New York. Iowa led by as many as 12 points before winning in overtime.
- Adam Woodbury recovered an offensive rebound and scored the winning basket as time expired. The win was Iowa's first buzzerbeater since Cyrus Tate scored at the buzzer in a 65-63 win over Kansas State on Nov. 29, 2008, in Las Vegas.
- Three Hawkeyes scored in double figures: Jarrod Uthoff (23), Peter Jok (16), and Adam Woodbury (10).
- Iowa was 17-of-22 (.773) from the free throw line, while Temple was 6-of-9 (.667).
- After shooting 55 percent (16-of-29) from the field in the first half, the Hawkeyes held Temple to 34 percent (11-of-32) shooting in the second half. Both teams made just one 3-pointer the last 25 minutes of the game (second half and overtime).
- lowa was guilty of just three turnovers, which equaled a season low (Drake). It also marked its lowest turnover total in an NCAA Tournament game since having three against Virginia in 1997.
- Iowa was held without a field goal the last 5:08 of regulation. Temple's Quenton Decosey made three free throws with two seconds left to send the game in overtime.

HAWKEYES FELL TO VILLANOVA IN SECOND ROUND

- Villanova shot 59 percent from the floor, including 53 percent from 3-point range, in an 87-68 win over lowa in the second round of the 2016 NCAA Tournament.
- Iowa lost by the exact score (87-68) the previous year to secondseeded Gonzaga in the second round of the NCAA Tournament in Seattle, Washington.
- Jarrod Uthoff (16), Nicholas Baer (15), and Peter Jok (11) led the Hawkeyes in scoring.
- Villanova ultimately went on to win the national championship, beating North Carolina. Iowa has lost to four teams in NCAA tournaments who eventually went on to win the title: Duke in 1991 and 1992; Connecticut in 1999; Villanova in 2016.

McCAFFERY RECORDS WIN NO. 20

Fran McCaffery and the Iowa Hawkeyes reached the 20-win plateau for the fifth time in seven seasons with its win at Rutgers. McCaffery joins Lute Olson (6) and Tom Davis (10) as the only Iowa head coaches to win 20 or more games in at least five seasons. Both Olson and Davis had 20+ wins over a span of six of seven seasons.

SHOOTING FOR PERFECTION

Iowa had a player make all his 3-point attempts in the first half (min. four attempts) four times this season.

Joe Wieskamp made all four of his 3-point attempts at Indiana (Feb. 7) and was 4-of-4 vs. Illinois (Jan. 20). Junior Isaiah Moss was 4-of-4 at Penn State (Jan. 16) and was 5-of-5 vs. Illinois (Jan. 20).

MR. CLUTCH

Jordan Bohannon, who was tabbed third-team All-Big Ten by the coaches and an honorable mention selection by the media this season, has scored when it matters most down the stretch. The junior guard is averaging 4.2 points in the first half and 7.1 points in the second half this season.

There have been four games (Green Bay, Wisconsin, Northwestern, and Indiana) where he has been held scoreless in the first half but finished in double figures. In 18-of-33 games, Bohannon has scored more points in the second half than the first. He has scored 10 or more points in the second half 11 times this season.

Bohannon is five triples from surpassing Jeff Horner (2003-06) to become lowa's all-time leader in 3-pointers made. Additionally, Bohannon has 105 assists this year, becoming just the seventh Hawkeye to register three 100-assist seasons, joining Dean Oliver, Mike Gesell, Andre Woolridge, Devyn Marble, B.J. Armstrong, and Jeff Horner.

Bohannon ranks among the nation's best in most points in the final two minutes of regulation and final two minutes of overtime this season with 81 points. In the final two minutes of games, Bohannon is shooting 53.3 percent (16-of-30) from the field, 47.6 percent (10-of-21) from 3-point range, and 88.6 percent from the foul line (39-of-44).

RYAN KRIENER TAKING THE NEXT STEP

Junior Ryan Kriener posted his first career double-double in Iowa's 15-point win over No. 5 Michigan on Feb. 1.

The native of Spirit Lake, Iowa, has registered single-season bests in nearly every statistical category as a junior. His scoring (5.8) and rebounding (3.1) averages have improved, along with his shooting percentages.

Kriener has tallied double figures six times this season.







IOWA SIGNS 2 PREP STANDOUTS

Joe Toussaint and Patrick McCaffery signed a National Letter of Intent to attend the University of Iowa on Nov. 14, 2018.

Joe Toussaint (pronounced TOO-saunt)

Guard, 6-foot, 165 pounds

Bronx, New York (Cardinal Hayes High School)

- Averaged 22.5 points, 5.3 assists, 4.7 rebounds, and 1.7 assists helping lead Cardinal Hayes High School to a 21-8 record and a berth in the Catholic High School Athletic Association (CHSAA) semifinals
- Helped lead Cardinal Hayes HS to its first CHSAA city championship on the "AA" level since 1990 in 2017, earning MVP honors as a sophomore
- Enters his senior year with 1,059 points, 279 assists, 202 rebounds, 112 steals
- No. 5 ranked player in the state of New York, according to 247Sports
- Competed on varsity all four years
- Played with the PSA Cardinals on the Nike EYBL circuit, averaging 5.7 points and 4.2 assists per game helping lead the team to a berth at the 2018 Nike
- Averaged 5.4 points, 3.4 assists, and three rebounds in five games at the Nike Peach Jam
- Selected to participate in the Pangos All-American Camp and the NBPA Top 100 Camp along with Iowa recruit Patrick McCaffery

FRAN McCAFFERY ON JOE TOUSSAINT

"I love Joe's game. Joe can score, he's quick, defends, and loves moving the ball. His speed is at another level. He's special. Joe can really push the tempo and is incredibly unselfish, but he can also score. He'll impact the game in a variety of ways, not the least of which is his ability to pressure the ball. Joe has a great temperament; he's a terrific young man and has a great family. We are thrilled to have somebody of his ability, but more importantly his character join the program."

Patrick McCaffery

Forward, 6-foot-9, 190 pounds Iowa City, Iowa (West High School)

- Became Iowa City West High School's all-time leading scorer last week.
- First team all-state, first team all-conference, and first team all-sub state as a junior
- Second team all-state, first team all-conference, and first team all-sub state as a sophomore
- Helped lead West High School to the 2017 4A State Championship; state runner-up finishes in 2016 and 2018
- Ranked as the 58th-best recruit in the nation according to ESPN.com
- Two-time team captain (2018, 2019)
- Played on teams that won 20 or more games each of the last three years: 21 (2016), 23 (2017), and 21 (2018)
- Shooting the basketball better than 50 percent during his prep career
- Averaged 19.9 points and six rebounds per game as a junior, and 13.8 points and five rebounds as a sophomore
- Invited for USA Basketball U18 Trials
- Member of the USA Basketball 3-on-3 Youth Olympics team that competed in Brazil in October, 2018
- Three-year starter and four-year letterwinner
- Competed on D1 Minnesota's AAU team last year
- Will join older brother, Connor, on Iowa's 2019-20 roster

FRAN McCAFFERY ON PATRICK McCAFFERY

"I'm really excited to have Patrick join our team. I think he's a great fit. He has grown up being in the locker room, at practice and games, and traveling with the team. To finally be able to put the Hawkeye jersey on is exciting for our entire family. His game continues to mature. Patrick had a terrific summer. He has had some great opportunities with USA Basketball, his AAU program, and West High School. One of his strengths is his versatility. He's doing so much more off the dribble and his 3-point shot is getting better. I think his complete skill set is going to be beneficial to our team."

<u>IOWA'S STATISTICAL COMPARISONS</u>

	All Games	Big Ten	Home Games	Away Games	Iowa Wins	lowa Losses
Record	22-11	10-10	14-4	8-7	22-0	0-11
Points	78.3	75.1	81.2	74.8	83.2	68.5
Opp. Pts	73.6	76.7	72.1	75.5	69.7	81.5
FG%	.455	.436	.465	.444	.486	.397
FG Def.	.448	.461	.437	.462	.427	.493
3-PT%	.361	.358	.366	.355	.395	.292
3-pt. Def.	.326	.339	.333	.317	.302	.379
FT%	.740	.740	.741	.739	.753	.709
REB	35.7	35.2	36.6	34.7	36.5	34.1
AST	15.7	14.7	16.2	15.1	17.0	13.2
TO	12.1	11.9	12.1	12.1	12.1	12.0
STL	6.2	6.1	6.4	5.9	6.6	5.4
BLK	3.3	2.9	4.1	2.3	3.6	2.5

COOK ELEVATING HIS GAME

Tyler Cook has led the Hawkeyes in rebounding in 14 of Iowa's last 25 games. Cook recorded career point No. 1,000, in Iowa's win over Northern Iowa on Dec. 15. He netted 15+ points and 5+ rebounds in ten straight contests played, dating back to the Michigan State road game on Dec. 3. He is the first Hawkeye to accomplish the feat since James Winters 25 years ago (1993-94).

Cook was tabbed second-team All-Big Ten by the media and third-team by the coaches this season. He was also voted to the 11-player All-District VI team by the United States Basketball Writers Association (USBWA). Cook's honor marks the fifth time is six seasons that a Hawkeye has garnered all-district recognition (Devyn Marble in 2014; Aaron White in 2015; Jarrod Uthoff and Peter Jok in 2016; Jok in 2017; Cook in 2019).

Cook is one of nine Hawkeyes in program history to total 1,200 points and 600 rebounds.

Cook ranks in the top 15 in the league in scoring (12th), rebounding (sixth), and field goal percentage (11th). The St. Louis native registered his team-leading sixth double-double of the season at Ohio State on Feb. 26.

IMPROVING HAWKEYES

Last season, Iowa was 14-19 overall, including a 4-14 mark in conference play. The Hawkeyes more than doubled its Big Ten win total from a year ago and have eight more overall victories than last season.

lowa's overall win total improvement and conference improvement from a year ago both rank among the best in the country among schools in Power 5 conferences.

Iowa's all-time winning coach, Tom Davis (1987-1999), had his lowest win total as a lowa's coach in his eighth season (11 wins) and rebounded in his ninth year with 21 victories. Fran McCaffery also had his lowest win total as Iowa's coach in his eighth year (14 wins) and has rebounded this season with 22 wins.

McCAFFERY REACHES MILESTONES

Iowa's regular season opener against UMKC was Fran McCaffery's 700th career game as a head coach. The 2018-19 season is McCaffery's ninth as Iowa's head coach and 23rd overall as a collegiate head coach. McCaffery has 423 overall wins and 173 victories while on the Iowa sidelines. He surpassed Lute Olson for second on Iowa's coaching win chart with Iowa's win at Indiana on Feb. 7. Tom Davis is Iowa's all-time winningest coach with 269 wins.





UI ATHLETIC COMMUNICATIONS

S300 Carver-Hawkeye Arena, Iowa City, IA 52242 <u>hawkeyesports.com</u> • <u>hawkeyebasketball.com</u>

MBB CONTACT: MATTHEW WEITZEL

office: 319-335-6590 • cell: 319-430-8176 email: matthew-weitzel@hawkeyesports.com Twitter: @BigWeitz

UI IN THE RANKINGS

NCAA NET	43
KenPom	36
Sagarin	42
BPI	37

UI CAREER 3-POINT FGM

1.	262	Jeff Horner	2003-06
2.	260	Jordan Bohannon	2016-
3.	239	Matt Gatens	2009-12
4.	226	Chris Kingsbury	1994-96

UI CAREER SCORING

18.	1,361	Bruce King	1975-77
19.	1,343	James Moses	1989-92
20.	1,299	Tyler Cook	2016-
21.	1,298	Jarrod Uthoff	2014-16
22.	1,248	Jeff Moe	1985-88
23.	1,230	Kenyon Murray	1993-96
24.	1,191	Jordan Bohannon	2016-
25.	1,189	Kevin Boyle	1979-82
26.	1,188	Dave Gunther	1957-59
27.	1,188	Bill Logan	1954-56
28.	1,181	Val Barnes	1991-93
29.	1,176	Sam Williams	1967-68
30.	1,172	John Johnson	1969-70
31.	1,168	Chad Calabria	1968-70
32.	1,145	Kevin Kunnert	1971-73
	1,145	Bob Hansen	1980-83
34.	1,119	Melsahn Basabe	2011-14
35.	1,118	Chris Kingsbury	1994-96
	1,118	Michael Payne	1982-85
37.	1,112	Kenny Arnold	1979-82
38.	1,094	Charles Darling	1950-52

UI CAREER ASSISTS

612	Jeff Horner	2003-06
575	Andre Woolridge	1995-97
561	Dean Oliver	1998-01
557	Mike Gesell	2012-16
517	B.J. Armstrong	1986-89
480	Ronnie Lester	1977-80
466	Jordan Bohannon	2016-
	575 561 557 517 480	575 Andre Woolridge 561 Dean Oliver 557 Mike Gesell 517 B.J. Armstrong 480 Ronnie Lester

UI CAREER BLOCKED SHOTS

1.	365	Acie Earl	1990-93
2.	229	Greg Stokes	1982-85
3.	212	Erek Hansen	2004-06
4.	177	Jarrod Uthoff	2013-16
5.	148	Melsahn Basabe	2011-14
6.	141	Gabriel Olaseni	2011-15
7.	124	Ryan Bowen	1995-98
8.	120	Michael Payne	1982-85
	120	Nicholas Baer	2015-

UI CAREER BIG COACHING WINS

3.	78	Fran McCaffery	2010-
2.	92	Lute Olson	1975-83
1.	125	Tom Davis	1986-99

UI CAREER COACHING WINS

1.	269	Tom Davis	1986-99
2.	173	Fran McCaffery	2010-
3.	168	Lute Olson	1975-83

RELIVING BACK-TO-BACK BUZZER BEATERS

Iowa won consecutive games in thrilling fashion, upending Northwestern and Rutgers in mid-February on last-second 3-pointers. The last time the Hawkeyes won back-to-back games at the buzzer was 2002. Luke Recker sank game-winning baskets over Wisconsin (58-56) and Indiana (62-60) at the Big Ten Tournament in Indianapolis.

- Junior Jordan Bohannon scored the game-winning 3-pointer with 0.6 seconds remaining to lift the Hawkeyes to an 80-79 win over Northwestern on Feb. 10. Bohannon scored all 15 of his points in the second half, including 13 points in the final 3:20. Northwestern led lowa by 15 points (72-57) with 4:30 left in the game and 11 points (76-65) with 2:09 remaining. Iowa out-scored Northwestern 23-7 to rally for the victory.
- Freshman Joe Wieskamp made his first 3-pointer of the game on a banked 3-pointer with 0.2 seconds left to propel the visiting Hawkeyes to a 71-69 win at Rutgers on Feb. 16. Iowa led the Scarlet Knights by two points in the closing seconds before Geo Baker rattled home a 3-pointer with 3.3 seconds remaining to give Rutgers a one-point advantage before Wieskamp's heroics.

BOHANNON'S WEEK

Bohannon led Iowa to a pair of victories over Indiana (Feb. 7) and Northwestern (Feb. 10), averaging 20 points, 4.5 assists and one steal, while shooting 66.7 percent (8-12) from 3-point range and 54.5 percent (12-22) from the field.

The native of Marion, Iowa, tied a season best with 25 points and also dished out a team-best six assists with no turnovers in a 77-72 win at Indiana. Bohannon scored Iowa's final 11 points, including going 5-of-6 from the free throw line, over the final 90 seconds to preserve the win at Assembly Hall.

Bohannon netted all 15 of his points over the final 5:28 of Sunday's win over Northwestern to cap a 15-point lowa comeback over the final 4:30, including sinking the gamewinning 3-pointer with 0.6 seconds remaining. The last second win was lowa's first since Adam Woodbury's last second game-winner over Temple on March 18, 2016, in the first round of the NCAA Tournament. Bohannon made two treys in the final 25 seconds against the Wildcats.

MAKING THE FREEBIES

Iowa has made 44 more free throws than any other Big Ten team. The Hawkeyes have made 593 fouls shots, while Minnesota is second behind Iowa with 549 makes. Iowa has made more free throws than six Big Ten teams have attempted (Maryland, Northwestern, Purdue, Illinois, Michigan, and Wisconsin). The Hawkeyes rank fourth in the country in free throw makes (593) and 12th nationally in free throw attempts (801).

Individually, Jordan Bohannon ranks first in the conference and is 17th nationally in free throw accuracy (.880, 95-of-108), while Luka Garza is sixth in the Big Ten (.819, 77-of-94). Bohannon enters Friday's game versus Cincinnati having made 24 consecutive free throws, dating back to the Maryland home game on Feb. 19.

Bohannon led the Big Ten in free throw percentage each of the last two seasons. The native of Marion, Iowa, missed only seven free throws in 20 games this season (64-of-71, .901). Bohannon was 37-of-39 (.949) a year ago.

CONSISTENT PLAY OUT OF FRESHMAN WIESKAMP

Joe Wieskamp has been a consistent contributor for the Hawkeyes as a freshman, earning recognition on the five-player All-Big Ten Freshman Team. The shooting guard ranks fourth on the team in scoring (10.8 ppg); second in rebounding (4.8 rpg); third in steals (29). Wieskamp is shooting 42.2 percent clip from 3-point range (54-of-128) and 49 percent overall from the field (118-of-241). His 42.2 percentage from 3-point range is tied for third in the Big Ten and currently ranks second all-time among Iowa freshmen behind Jake Kelly (.435, 30-of-69). Additionally, his 54 triples is second among Iowa rookies behind Jordan Bohannon's 89 in 2017.

Wieskamp has twice earned Big Ten Freshman of the Week honors. The native of Muscatine, Iowa, sank his first 3-pointer of the game with 0.2 seconds left and Iowa trailing by one point to propel the Hawkeyes to a 71-69 thrilling win at Rutgers on Feb. 16.

Wieskamp matched a personal-best with 24 points in Iowa's win over Illinois. His efforts in Iowa's victories over Illinois and at Penn State in mid-January earned Wieskamp, Big Ten Freshman of the Week accolades on Jan. 21. The rookie helped Iowa set a Carver-Hawkeye Arena team record for field goal percentage, making 68 percent of its attempts (34-of-50) versus the Fighting Illini. He also helped the Hawkeyes total 89 points at Penn State, its highest point total ever at State College, dating back to 1955.



<u>IOWA NCAA TOURNAMENT RECORDS</u>

Individual

Points 36, Bill Logan vs. Temple, 3/22/56 FG 15, Chad Calabria vs. Notre Dame, 3/14/70

FGA 31, John Johnson vs. Notre Dame, 3/14/70 3pt. FG 6, Dean Oliver vs. Kentucky, 3/17/01

6, B.J. Armstrong vs. Rutgers, 3/17/89

3pt. FGA 9, Adam Haluska vs. Northwestern St., 3/17/06

9, Dean Oliver vs. Kentucky, 3/17/01 9, Kent McCausland vs. Arkansas, 3/13/99 9, B.J. Armstrong vs. Rutgers, 3/17/89

FT 16, B.J. Armstrong, vs. Florida State, 3/18/88 **FTA** 20, B.J. Armstrong vs. Florida State, 3/18/88

Rebounds 18, Bill Schoof vs. Temple, 3/22/56 **Assists** 10, Andre Woolridge vs. Virginia, 3/13/97

10, B.J. Armstrong vs. Oklahoma, 3/20/87

Blocks 8, Acie Earl vs. Duke, 3/21/92

Steals 5, Chris Street vs. East Tennessee St., 3/14/91

5, Steve Carfino vs. Utah State, 3/17/83

Team

Steals

Points 121 vs. Notre Dame, 3/14/70 Pts/Half 75 vs. Notre Dame, 3/14/70 FG 52 vs. Notre Dame, 3/14/70 **FGA** 100 vs. Morehead State, 3/16/56 FG% 63.5% vs. Rutgers (33 of 52), 3/17/89 12 vs. Alabama-Birmingham, 3/11/99 3pt. FG 23 vs. Alabama-Birmingham, 3/11/99 3pt. FGA 3pt. FG% 70% vs. East Tennessee St. (7-of-10), 3/14/91

FT 35 vs. Morehead State, 3/16/56 **FTA** 52 vs. Morehead State, 3/16/56

FT% 95.2% vs. N.C. State (20-of-21), 3/19/89 Rebounds 60 vs. Morehead State, 3/16/56

13 vs. Santa Clara, 3/13/87

Assists 25 vs. Virginia Commonwealth, 3/6/80 **Blocks** 10 vs. Duke, 3/21/92

Wieskamp earned Big Ten Freshman of the Week laurels for the second time after totaling 16 points, seven rebounds, five steals, and two assists in Iowa's 15-point win over No. 5 Michigan. The five steals are the most by a Hawkeye in a Big Ten game in two years. Wieskamp became the fourth freshman nationally to register 16+ points, 7+ rebounds and 5+ steals versus a ranked opponent in the last five seasons (LSU's Ben Simmons; NC State's Dennis Smith, Jr.; Pitt's Trey McGowens).

Wieskamp had a 13-point effort in Iowa's win at Indiana -- making all four of his 3-point attempts in the first half -- and scored a team-best 21 points in the comeback victory over Northwestern.

Wieskamp posted his first career double-double versus Pittsburgh on Nov. 27, totaling a team-best in points (18) and rebounds (11).

FAMILY AFFAIR

In addition to brothers Nicholas and Michael Baer on the Iowa men's basketball team, the Baers have two cousins competing on other sports at the University of Iowa. Molly Kelly is a senior on the volleyball team, while Joe Kelly is a freshman on the Iowa wrestling team. Additionally, cousin Kristin Baer is a senior on the Notre Dame volleyball team.

COACHING EXPERIENCE

Fran McCaffery has the most experienced coaching staffs in the country. The Iowa men's basketball staff has 58 years of combined collegiate head coaching experience and more than 125 years of collegiate coaching under their belts. Listed below are the number of years of head coaching experience on the Iowa staff.

Coach	Years
Fran McCaffery	22 years
Kirk Speraw	20 years
Sherman Dillard	10 years
Andrew Francis	2 years
Al Seibert	5 years

CONNOR MCCAFFERY RETURNS HEALTHY

Connor McCaffery received a medical redshirt following last season. McCaffery (6-foot-5, 205 pounds) has four years of men's basketball eligibility remaining after averaging 13.3 minutes in only four games last December as a true freshman. The native of Iowa City missed two games due to a sprained ankle, eight contests due to mononucleosis, and 19 games after undergoing a tonsillectomy.

McCaffery is the son of head coach Fran McCaffery. Iowa is one of 12 Division I teams in which the head coach has a son on the 2018-19 roster (Alabama, Cal State Bakersfield, Central Connecticut State, Central Florida, Detroit Mercy, Kentucky, Oregon State, Portland, Syracuse, Southern Illinois, Tennessee Martin).

McCaffery is believed to be one of three Division I men's basketball student-athletes who are dual-sport athletes in 2018-19. Mc-Caffery (basketball and baseball), joins South Carolina junior Evan Hinson (football and basketball) and Buffalo sophomore Dominic Johnson (football and basketball).

After Iowa lost in the Big Ten Tournament last weekend, McCaffery went to Duane Banks Field and saw action in three baseball games against Cal State Northridge. McCaffery pinch hit in the first two games of the series, before starting game three in left field. He went 3-for-4 with two doubles against the Matadors.

LIST OF HISTORIC COMEBACKS IN PROGRAM HISTORY

Iowa rallied from a 15-point deficit with 4:15 remaining to win 80-79 over Northwestern on Feb. 10, 2019. Below is a list of some other historic comebacks by the Hawkeyes over the years:

vs. Gardner-Webb (Nov. 17, 2012): Trailed 38-15 (23 points) with 13 seconds left in first half; won 65-56

at Illinois (Jan. 14, 1987): Trailed 61-39 (22 points) with approximately 16 minutes left; won 91-88 (OT)

at Illinois (Jan. 11, 2018): Trailed 49-29 (20 points) with 3:53 remaining in the first half; won 104-97 (OT)

at Purdue (Jan. 2, 2016): Trailed 37-18 (19 points) with 2:21 remaining in the first half; won 70-63

at Kansas (Dec. 8, 1988): Trailed 59-41 (18 points) with 12:52 left in the second half; won 85-81

at Michigan State (Jan. 28, 1993): Trailed by 17 points with 5:32 left; won 96-90 (OT)

vs. George Washington (March 15, 1996): Trailed 73-56 (17 points) with 8:21 remaining, won 81-79 (NCAA Tournament game)

vs. Northwestern (Feb. 10, 2019): Trailed 72-57 (15 points) with 4:15 remaining, won 80-79







IOWA IN COLUMBUS (NCAA FIRST ROUND)

Schedule of Events (All Eastern Time)

Thurs., March 21 **Practice News Conference** 10:20-10:50 a.m. Iowa 11-11:40 a.m. Colgate 11:45 a.m.-12:25 p.m. 11:05-11:35 a.m. Cincinnati 12:30-1:10 p.m. 11:50 a.m.-12:20 p.m. Tennessee 1:15-1:55 p.m. 12:35-1:05 p.m.

Fri., March 22

12:15 p.m. (10) Iowa vs. (7) Cincinnati 30 minutes after (15) Colgate vs. (2) Tennessee

Media Coordinator

Jerry Emig

Office: 614-688-0343 Cell: 614-203-2766 Email: Emig.2@osu.edu

Media Headquarters

Le Meridian Columbus, The Joseph Telephone: (614) 227-0100

Iowa Team Headquarters

DoubleTree Suites by Hilton Columbus Downtown

Telephone: (614) 228-4600

COOK ATTENDS NIKE BASKETBALL ACADEMY

Tyler Cook attended the prestigious Nike Basketball Academy last summer in California. The camp provided Cook the opportunity to train alongside some of the best NBA players and coaches. The prestigious skills development camp was limited to 25 of the nation's top collegiate players, which included a combine experience, drills, off-court workouts, film sessions, and competition.

Cook is the fourth Hawkeye in five years to be invited to this elite basketball camp, joining Aaron White (2014), Jarrod Uthoff (2015), and Peter Jok (2016).

HAWKEYE FASTBREAKS

- Iowa won all of its non-conference games for the first time since the 1986-87 season.
- Iowa won 21 games in the regular season, matching the highest total in 13 seasons (2015 and 2016).
- Iowa recorded its first regular season sweep over Indiana since the 2010-11 season.
- Riley Till and Michael Baer earned Dean's List recognition for their academic achievements in the Fall of 2018.
- Iowa started the year 16-3, matching its best start in the Fran McCaffery era (2015-16).
- Iowa posted back-to-back wins over Michigan and Indiana for the first time since 2007.
- Iowa established a Carver-Hawkeye Arena field goal percentage record, making 68 percent of its attempts (34-of-50) in a 95-71 convincing victory over Illinois on Jan. 20.
- Iowa's 89 points in a seven-point win at Penn State on Jan. 16, are the most scored by the Hawkeyes in State College, dating back to 1955. The previous high was 86 on Jan. 6, 2001.

- Iowa has scored 94 points or more in the last three games versus Illinois (104 at Illinois on Jan. 11, 2018; 96 in New York on Feb. 28, 2018; 95 in Iowa City on Jan. 20, 2019).
- Iowa is one of 20 schools nationally to have five or more redshirts on their roster. Iowa's five redshirts are tied for second most in the B1G with Michigan State (Wisconsin, 8).
- Two Hawkeyes were named to the 2K Empire Classic All-Tournament Team: Luka Garza (MVP) and Tyler Cook. Cook averaged 16.5 points and nine rebounds, while Garza averaged 16 points and 6.5 rebounds in the two victories. Iowa trailed for only two minutes in the two victories over No. 13 Oregon and Connecticut.
- Iowa won the 2K Empire Classic in New York City with wins over Oregon and Connecticut. The last time Iowa won an in-season tournament outside of the state of Iowa was the 1998 San Juan Christmas Shootout.
- Iowa is 86-21 when scoring 80 points or more, the last nine seasons. The Hawkeyes are 70-2 when holding opponents to fewer than 61 points, the last eight years.
- Iowa has won 59 of its last 63 nonconference home games, dating back to 2012.
- lowa made a school record with 19 3-pointers made versus Savannah State on Dec. 22.
- Iowa posted 98 points in its 14-point win over Iowa State. The last time Iowa scored 90 points or more against Iowa State was Dec. 10, 1988, in Iowa City (Iowa won 91-71).
- Iowa improved to 6-1 all-time in The Hy-Vee Classic with its 77-54 win over UNI on Dec. 15 in Des Moines. In the seven-year history of four-team Hy-Vee Classic, Nicholas Baer is the only player to win four games in four years. Baer averaged 10 points, nine rebounds, 2.75 assists, 2.5 blocked shots, and two steals in four games played.
- Iowa's 105 points versus Alabama State, equaled the fourth highest point total in a single-game in the Fran McCaffery era.
- Iowa torched Alabama State for 68 first-half points, the most points scored by Iowa in a half in the Fran McCaffery era besting a 63-point outburst in the second half at Minnesota a year ago.
- Fran McCaffery has guided Iowa to upper division finishes in the Big Ten in six of the last seven seasons. McCaffery has accumulated 18 first division finishes in 23 years as a head coach.

IOWA VS. RANKED TEAMS

Friday will be Iowa's 11th contest against a ranked opponent. The Hawkeyes are 4-6 against ranked teams this season, beating No. 13 Oregon in New York City, No. 24 Nebraska, No. 16 Ohio State, and No. 5 Michigan in Iowa City. Iowa lost to No. 22 Wisconsin in Iowa City, No. 10 Michigan State in East Lansing, No. 6 Michigan State in Iowa City, No. 24 Maryland in Iowa City, No. 21 Wisconsin in Madison, and No. 10 Michigan in Chicago.

Iowa's 15-point win over No. 5 Michigan is its highest win over a ranked opponent since beating No. 4 Michigan State on Jan. 14, 2016. Additionally, it marked the first time an unranked lowa team (AP Poll) beat an AP Top 5 team by 15+ points since beating then-No. 5 Purdue, 88-69, on Feb. 18, 1998.

Below are Iowa's most recent victories over nationally-ranked opponents:

At Home: 74-59 win over 5th-ranked Michigan, 2/1/19

72-62 win over 16th-ranked Ohio State, 1/12/19 93-84 win over 24th-ranked Nebraska, 1/6/19

83-78 win over 17th-ranked Purdue, 1/12/17 78-64 win over 25th-ranked Iowa State, 12/8/16

On the Road: 59-57 win over 21st-ranked Wisconsin, 3/2/17 83-69 win over 24th-ranked Maryland, 2/25/17

76-59 win over 4th-ranked Michigan State, 1/14/16 77-69 win over 13th-ranked Oregon, 11/15/18 84-61 win over 20th-ranked Wichita State, 11/29/15





Neutral Court:



IOWA HISTORY

lowa has played 2,806 games since beginning basketball in 1902. lowa's overall record is 1,648-1,156 (.587). Iowa's 1,648 wins are 36th most among Division I programs. That includes a 1,053-370 (.740) record in home games, a 589-785 (.429) record in contests away from Iowa City, a 776-788 (.496) mark in Big Ten games and a 458-144 (.761) record in Carver-Hawkeye Arena.

PEMSL HAS SEASON ENDING SURGERY

Junior Cordell Pemsl underwent season-ending surgery on Dec. 18. "Cordell's procedure removed hardware near his knee from a previous surgery when he was in high school," said McCaffery.

Pemsl saw action in only two games this season, playing 13 minutes against UMKC (Nov. 8) and 18 minutes versus Iowa State (Dec. 6).

"I tried to give playing this season another shot in the Iowa State game, but after a week of rest and recovery, the chronic irritation caused by the hardware has remained resulting in my inability to play in Saturday's game versus UNI. After further discussions with the medical staff, we determined that the best course of action is to correct the problem at this time."

The native of Dubuque, Iowa, has played in 68 career games, averaging 7.2 points and 4.7 rebounds per game.

NUNGE. FREDRICK TO REDSHIRT

Sophomore forward Jack Nunge and freshman guard CJ Fredrick plan to redshirt the 2018-19 season. Nunge, one of seven forwards on this season's roster, saw action in all 33 games a year ago, ranking second on the team in blocked shots (25), fourth in steals (21), and fifth in scoring (5.7). Fredrick was the 2018 Kentucky Gatorade Player of the Year his senior year at Covington Catholic High School.

RECENT GRADUATES PLAYING PROFESSIONAL BASKETBALL

A number of recent Iowa basketball graduates are playing professionally: Devyn Marble (Italy), Anthony Clemmons (Kazakhstan), Gabriel Olaseni (Germany), Jarrod Uthoff (Russia), Melsahn Basabe (Israel), Peter Jok (NBA G League: Northern Arizona Suns), Adam Woodbury (NBA G League: Stockton Kings), and Aaron White (Lithuania).

MEASURING THE HAWKEYES

Iowa has four players with wingspans over seven feet: Ryan Kriener (7-3), Jack Nunge (7-2), Luka Garza (7-1.5), and Tyler Cook (7-1). Guards Maishe Dailey (6-11) and Joe Wieskamp (6-11) have longest wingspans among backcourt players.









IOWA'S NCAA TOURNAMENT HISTORY

- 25 previous NCAA Tournament appearances
- 29-27 all-time NCAA Tournament record
- 3 Final Four appearanaces (1955, 1956, 1980)
- Iowa has advanced to the Sweet 16 eight times, with its last Sweet 16 appearance coming in 1999
- Iowa has advanced to the Elite Eight four times, with its last Elite Eight appearance coming in 1987

10WA NCAA TOURNAMENT	r RESU	<u>LTS</u>
1954-55, Mideast Region, Evanston, IL Penn State	W	82-53
Marquette	W	86-81
Final Four, Kansas City, MO	VV	00 01
LaSalle	L	73-76
Colorado	Ĺ	54-75
Colorado	_	54 75
1955-56, Mideast Region, Iowa City, IA		
Morehead State	W	97-83
Kentucky	W	89-77
Final Four, Evanston, IL		
Temple	W	83-76
San Francisco	L	71-83
1969-70, Mideast Region, Columbus, OH		
Jacksonville	L	103-104
Notre Dame	W	121-106
1978-79, Mideast Region, Bloomington, IN	l (#4 Seed)	
Toledo	L	72-74
1979-80, East Region, Greensboro, NC (#5		
VA Commonwealth	W	86-72
N.C. State	W	77-64
Philadelphia, PA		
Syracuse	W	88-77
Georgetown	W	81-80
Final Four, Indianapolis, IN		
Louisville	L	72-80
Purdue	L	58-75
1000 01 Midwest Begins Wishits VC (#2	Cood)	
1980-81, Midwest Region, Wichita, KS (#3		F6 60
Wichita State	L	56-60
1981-82, West Region, Pullman, WA (#6 Se	od)	
Northeast Louisiana	W	70-63
Idaho	L	67-69 (OT)
ladilo	_	07 03 (01)
1982-83, Midwest Region, Louisville, KY (#	7 Seed)	
Utah State	W	64-59
Missouri	W	77-63
Kansas City, MO	••	., 00
Villanova	L	54-55
		-
1984-85, West Region, Salt Lake City, UT (#	8 Seed)	
Arkansas	L	54-63
1985-86, Midwest Region, Minneapolis, M	IN (#11 Se	ed)

1986-87, West Region, Tucson, AZ (#2 Seed	1	
Santa Clara Texas-El Paso	W W	99-76 84-82
Seattle, WA Oklahoma Nevada-Las Vegas	W L	93-91 81-84
1987-88, West Region, Los Angeles, CA (#5		
Florida State Nevada-Las Vegas Seattle, WA	W W	102-98 104-86
Arizona	L	79-99
1988-89, East Region, Providence, RI (#4 Se	ed)	
Rutgers North Carolina State	W L	87-83 96-102 (2 OT)
1990-91, Midwest Region, Minneapolis, MI		
East Tennessee State Duke	W L	76-73 70-85
1991-92, East Region, Greensboro, NC (#9 S	eed)	
Texas Duke	W L	98-92 62-75
1992-93, Southeast Region, Nashville, TN (#		
Northeast Louisiana	W	82-69
Wake Forest	L	78-84
1995-96, West Region, Tempe, AZ (#6 Seed) George Washington	W	81-79
Arizona	L	73-87
1996-97, West Region, Salt Lake City, UT (#8	3 Seed)	
Virginia Kentucky	W L	73-60 69-75
1998-99, West Region, Denver, CO (#5 Seed	1	
Alabama-Birmingham	W	77-64
Arkansas Phoenix, AZ	W	82-72
Connecticut	L	68-78
2000-01, East Region, Long Island, NY (#7 So	•	
Creighton Kentucky	W L	69-56 79-92
2004-05, Austin Region, Indianapolis, IN (#3	LO seed)	64-76
2005-06, Atlanta Region, Auburn Hills, MI (a Northwestern State	#3 seed) L	63-64
2013-14, Midwest Region, Dayton, OH (#11 Tennessee	seed) L	65-78 (OT)
2014-15, South Region, Seattle, WA (#7 see	•	
Davidson Gonzaga	W L	83-52 68-87
2015-16, South Region, Brooklyn, NY (#7 se	ed)	
Temple Villanova	W L	72-70 (OT) 68-87
vinatiova	L	00-07






64-66

NC State

2019 NCAA Division I Men's Basketball Championship



First- and second-round sites for March 21 and 23 include Des Moines, Hartford, Jacksonville and Salt Lake City. First- and second-round sites for March 22 and 24 include Columbia, Columbus, San Jose and Tulsa. Regional sites for March 28 and 30 are Anaheim and Louisville. Regional sites for March 29 and 31 are Kansas City and Washington, D.C.

2018-19 GAME-BY-GAME STATS

				Tota	al	3-Poin	ters	Free th	rows		Rebou	nds								
Opponent	Date	gs	min	fg-fga	pct	3fg-fga	pct	ft-fta	pct	off	def	tot	avg	pf	а	t/o	blk	stl	pts	avg
ALABAMA STATE	11/21/18		7	1-3	.333	1-3	.333	0-0	.000	0	1	1	1.0	1	0	0	0	0	3	3.0
vs Northern Iowa	12/15/18		2	1-1	1.000	1-1	1.000	0-1	.000	0	1	1	1.0	0	0	0	0	0	3	3.0
WESTERN CAROLINA	12/18/18		1	0-1	.000	0-0	.000	0-0	.000	0	0	0	0.7	0	0	0	0	0	0	2.0
SAVANNAH STATE	12/22/18		19	3-9	.333	3-8	.375	0-0	.000	0	1	1	8.0	0	2	0	0	1	9	3.8
ILLINOIS	01/20/19		2	0-1	.000	0-1	.000	0-0	.000	0	1	1	8.0	0	0	0	0	1	0	3.0
at Ohio State	02/26/19		1	0-1	.000	0-1	.000	0-0	.000	0	0	0	0.7	0	0	0	0	0	0	2.5
at Wisconsin	03/07/19		2	0-0	.000	0-0	.000	0-0	.000	0	0	0	0.6	0	1	0	0	1	0	2.1
vs Illinois	03/14/19		1	0-0	.000	0-0	.000	0-0	.000	0	0	0	0.5	0	0	0	0	0	0	1.9
vs Michigan	03/15/19		2	0-2	.000	0-2	.000	0-0	.000	0	1	1	0.6	0	1	0	0	0	0	1.7
Totals		0	37	5-18	.278	5-16	.313	0-1	.000	0	5	5	0.6	1	4	0	0	3	15	1.7

SEASON: 9 VS. SAVANNAH STATE (12/22/18)

REBOUNDS

SEASON: 1, 4x, LAST VS. MICHIGAN (3/15/19)

ASSISTS

SEASON: 2 VS. SAVANNAH STATE (12/22/18)

BLOCKS

SEASON: - - -

STEALS

SEASON: 1, 2x, LAST AT WISCONSIN (3/7/19)

SEASON: 19 VS. SAVANNAH STATE (12/22/18)

FIELD GOALS MADE

SEASON: 3 VS. SAVANNAH STATE (12/22/18)

FIELD GOALS ATTEMPTED

SEASON: 9 VS. SAVANNAH STATE (12/22/18)

3-POINT FIELD GOALS MADE

SEASON: 3 VS. SAVANNAH STATE (12/22/18)

3-POINT FIELD GOALS ATTEMPTED

SEASON: 8 VS. SAVANNAH STATE (12/22/18)

FREE THROWS MADE

SEASON: - - -

FREE THROWS ATTEMPTED

SEASON: - - -

- Non-scholarship athlete
- Saw limited action and scored first career points in win over Alabama State
- Scored a personal-best nine points (3-of-9 3-pt FG) in a personal-best 19 minutes in win over Savannah State
- Saw limited action in both of Iowa's Big Ten Tournament games

PRODUCTION TRACKER

	Season	Career
Scored 10+ Points:	0	0
Scored 15+ Points:	0	0
Scored 20+ Points:	0	0
Had 5+ Assists:	0	0
Had 3+ Blocks:	0	0
Had 3+ Steals:	0	0
Made 3+ 3-Pointers:	1	1
Led Team in Scoring:	0	0
Led Team in Rebounding:	0	0
Led Team in Assists:	0	0
Led Team in Steals:	1	1
Led Team in Blocks:	0	0
Double-Double:	0	0



CAREER STATS

YEAR	G/GS	FG-A	PCT	3-PT	PCT	FT-A	PCT	REB	AVG	PF-FO	AST	TO	BLK	STL	PTS	AVG
Fresh.	9/0	5-18	.278	5-16	.313	0-1	.000	5	0.6	1-0	4	0	0	3	15	1.7





2018-19	GAME-BY-	GAME STATS

				Tota	al	3-Poin	ters	Free th	rows		Rebou	nds								
Opponent	Date	gs	min	fg-fga	pct	3fg-fga	pct	ft-fta	pct	off	def	tot	avg	pf	а	t/o	blk	stl	pts	avg
ALABAMA STATE	11/21/18		3	1-2	.500	0-0	.000	1-2	.500	0	1	1	1.0	1	0	0	0	0	3	3.0
vs Northern Iowa	12/15/18		2	0-0	.000	0-0	.000	0-0	.000	0	0	0	0.5	0	0	0	0	0	0	1.5
WESTERN CAROLINA	12/18/18		1	0-0	.000	0-0	.000	0-0	.000	0	0	0	0.3	0	0	0	0	0	0	1.0
SAVANNAH STATE	12/22/18		7	1-1	1.000	1-1	1.000	0-0	.000	1	1	2	8.0	0	0	1	0	0	3	1.5
ILLINOIS	01/20/19		2	0-0	.000	0-0	.000	0-2	.000	0	0	0	0.6	0	0	0	0	0	0	1.2
at Ohio State	02/26/19		1	0-0	.000	0-0	.000	0-0	.000	0	0	0	0.5	0	0	0	0	0	0	1.0
RUTGERS	03/02/19		1	0-0	.000	0-0	.000	0-0	.000	0	0	0	0.4	0	0	0	0	0	0	0.9
vs Illinois	03/14/19		1	0-1	.000	0-0	.000	0-0	.000	0	1	1	0.5	0	0	0	0	0	0	0.8
vs Michigan	03/15/19		2	0-0	.000	0-0	.000	0-0	.000	0	0	0	0.4	0	0	0	0	0	0	0.7
Totals		0	20	2-4	.500	1-1	1.000	1-4	.250	1	3	4	0.4	1	0	1	0	0	6	0.7

SEASON: 3, 2x, LAST VS. SAVANNAH ST. (12/22/18)

REBOUNDS

SEASON: 2 VS. SAVANNAH STATE (12/22/18)

ASSISTS

SEASON: - - -

BLOCKS

SEASON: - - -

SEASON: - - -

MINUTES

SEASON: 7 VS. SAVANNAH STATE (12/22/18)

FIELD GOALS MADE

SEASON: 1, 2x, LAST VS. SAVANNAH ST. (12/22/18)

FIELD GOALS ATTEMPTED

SEASON: 2 VS. ALABAMA STATE (11/21/18)

3-POINT FIELD GOALS MADE

SEASON: 1 VS. SAVANNAH STATE (12/22/18)

3-POINT FIELD GOALS ATTEMPTED

SEASON: 1 VS. SAVANNAH STATE (12/22/18)

FREE THROWS MADE

SEASON: 1 VS. ALABAMA STATE (11/21/18)

FREE THROWS ATTEMPTED

SEASON: 2 VS. ALABAMA STATE (11/21/18)

- Non-scholarship athlete
- Saw limited action in wins over Alabama State and UNI
- Made lowa's record-breaking 19th 3-pointer in win over Savannah State, which were the most in school history
- Saw limited action in both of Iowa's Big Ten Tournament games

PRODUCTION TRACKER

	Season	Caree
Scored 10+ Points:	0	0
Scored 15+ Points:	0	0
Scored 20+ Points:	0	0
Had 5+ Assists:	0	0
Had 3+ Blocks:	0	0
Had 3+ Steals:	0	0
Made 3+ 3-Pointers:	0	0
Led Team in Scoring:	0	0
Led Team in Rebounding:	0	0
Led Team in Assists:	0	0
Led Team in Steals:	0	0
Led Team in Blocks:	0	0
Double-Double:	0	0



CAREER STATS

YEAR	G/GS	FG-A	PCT	3-PT	PCT	FT-A	PCT	REB	AVG	PF-FO	AST	TO	BLK	STL	PTS	AVG
Fresh.	9/0	2-4	.500	1-1	1.000	1-4	.250	4	0.4	1-0	0	1	0	0	6	0.7







SEASON: 17, 2x, LAST VS. ILLINOIS (3/14/19) CAREER: 20 VS. PENN STATE (3/5/17)

SEASON: 10, 2x, LAST VS. INDIANA (2/22/19) CAREER: 14 VS. DRAKE (12/16/17)

SEASON: 3, 4x, LAST VS. MICHIGAN STATE (1/24/19) CAREER: 6 VS. SAVANNAH STATE (11/13/16)

BLOCKS

SEASON: 5 VS. BRYANT (12/29/18) CAREER: 6, 2x, LAST AT NEBRASKA (1/5/17)

SEASON: 4 VS. NEBRASKA (1/6/19) CAREER: 5 VS. DRAKE (12/16/17)

SEASON: 34 VS. BRYANT (12/29/18) CAREER: 35 VS. INDIANA (2/21/17)

FIELD GOALS MADE

SEASON: 6 vs. ILLINOIS (3/14/19) CAREER: 8 vs. TENNESSEE TECH (12/22/15)

FIELD GOALS ATTEMPTED

SEASON: 14 vs. RUTGERS (3/2/19) CAREER: 14 vs. RUTGERS (3/2/19)

3-POINT FIELD GOALS MADE

SEASON: 5 VS. ILLINOIS (3/14/19) CAREER: 5 vs. ILLINOIS (3/14/19)

3-POINT FIELD GOALS ATTEMPTED

SEASON: 12 VS. RUTGERS (3/2/19) CAREER: 12 VS. RUTGERS (3/2/19)

FREE THROWS MADE

SEASON: 5, 2x, LAST VS. PITTSBURGH (11/11/18) CAREER: 6 VS. IOWA STATE (12/8/16)

FREE THROWS ATTEMPTED

SEASON: 8 VS. GREEN BAY (11/11/18) CAREER: 8 VS. GREEN BAY (11/11/18)

2018-19 GAME-BY-GAME STATS

				Tota	ı	3-Poin	ters	Free th	rows		Rebou	nds								
Opponent	Date	gs	min	fg-fga	pct	3fg-fga	pct	ft-fta	pct	off	def	tot	avg	pf	а	t/o	blk	stl	pts	avg
UMKC	11/08/18		15	1-2	.500	0-1	.000	1-4	.250	0	6	6	6.0	1	0	1	1	2	3	3.0
GREEN BAY	11/11/18		19	3-5	.600	1-2	.500	5-8	.625	1	5	6	6.0	2	0	1	1	1	12	7.5
vs Oregon	11/15/18		16	1-7	.143	1-7	.143	4-4	1.000	2	2	4	5.3	2	0	0	0	1	7	7.3
vs Connecticut	11/16/18		20	1-4	.250	0-0	.000	0-0	.000	3	5	8	6.0	0	1	4	1	1	2	6.0
ALABAMA STATE	11/21/18		11	0-3	.000	0-2	.000	0-0	.000	0	3	3	5.4	0	1	0	1	1	0	4.8
PITTSBURGH	11/27/18		18	4-7	.571	3-5	.600	5-7	.714	2	3	5	5.3	2	0	2	0	1	16	6.7
WISCONSIN	11/30/18		23	2-4	.500	2-4	.500	2-4	.500	3	3	6	5.4	1	1	2	3	1	8	6.9
at Michigan State	12/03/18		11	2-4	.500	0-1	.000	0-0	.000	0	1	1	4.9	4	0	0	0	0	4	6.5
IOWA STATE	12/06/18		24	5-6	.833	4-5	.800	0-0	.000	4	3	7	5.1	2	3	2	0	1	14	7.3
vs Northern Iowa	12/15/18		20	2-5	.400	1-4	.250	0-0	.000	1	3	4	5.0	2	1	0	1	1	5	7.1
WESTERN CAROLINA	12/18/18		24	1-2	.500	1-2	.500	1-2	.500	1	1	2	4.7	1	1	0	4	3	4	6.8
SAVANNAH STATE	12/22/18	*	17	1-2	.500	0-0	.000	2-2	1.000	0	5	5	4.8	1	3	0	1	1	4	6.6
BRYANT	12/29/18	*	34	4-9	.444	2-4	.500	2-4	.500	0	4	4	4.7	1	2	0	5	2	12	7.0
at Purdue	01/03/19	*	26	2-4	.500	1-3	.333	1-2	.500	0	3	3	4.6	2	2	0	2	1	6	6.9
NEBRASKA	01/06/19		14	1-4	.250	1-3	.333	1-2	.500	0	1	1	4.3	2	0	0	1	4	4	6.7
at Northwestern	01/09/19	*	27	3-6	.500	2-4	.500	1-1	1.000	1	9	10	4.7	2	2	0	0	2	9	6.9
OHIO STATE	01/12/19		16	2-8	.250	0-4	.000	0-0	.000	2	3	5	4.7	0	3	1	0	1	4	6.7
at Penn State	01/16/19	*	21	1-4	.250	0-2	.000	1-2	.500	0	5	5	4.7	0	2	2	0	2	3	6.5
ILLINOIS	01/20/19		14	2-3	.667	2-3	.667	0-0	.000	0	3	3	4.6	1	1	1	1	0	6	6.5
MICHIGAN STATE	01/24/19		20	4-10	.400	2-7	.286	0-0	.000	3	0	3	4.6	1	3	0	0	1	10	6.7
at Minnesota	01/27/19		16	3-4	.750	1-1	1.000	2-2	1.000	3	2	5	4.6	3	2	1	1	1	9	6.8
MICHIGAN	02/01/19		19	1-2	.500	1-2	.500	2-2	1.000	0	6	6	4.6	0	1	0	2	0	5	6.7
at Indiana	02/07/19		25	2-7	.286	1-6	.167	0-0	.000	3	3	6	4.7	3	1	1	1	1	5	6.6
NORTHWESTERN	02/10/19		20	1-3	.333	0-1	.000	1-2	.500	0	2	2	4.6	1	2	2	0	0	3	6.5
at Rutgers	02/16/19		18	2-4	.500	2-4	.500	0-0	.000	1	3	4	4.6	3	0	1	2	0	6	6.4
MARYLAND	02/19/19		20	3-6	.500	3-6	.500	0-1	.000	1	4	5	4.6	1	1	0	0	0	9	6.5
INDIANA	02/22/19		25	1-5	.200	1-5	.200	2-2	1.000	1	9	10	4.8	3	2	1	3	0	5	6.5
at Ohio State	02/26/19		16	2-2	1.000	1-1	1.000	0-0	.000	0	2	2	4.7	3	1	1	0	0	5	6.4
RUTGERS	03/02/19		21	5-14	.357	4-12	.333	3-4	.750	3	3	6	4.7	5	1	0	0	0	17	6.8
at Wisconsin	03/07/19		17	2-6	.333	1-4	.250	1-2	.500	1	4	5	4.7	4	1	1	1	2	6	6.8
at Nebraska	03/10/19		10	1-1	1.000	0-0	.000	0-1	.000	0	2	2	4.6	3	1	0	1	0	2	6.6
vs Illinois	03/14/19		17	6-10	.600	5-6	.833	0-0	.000	2	2	4	4.6	1	2	0	0	0	17	6.9
vs Michigan	03/15/19		14	0-3	.000	0-1	.000	0-0	.000	1	4	5	4.6	1	1	0	2	2	0	6.7
Totals		5	628	71-166	.428	43-112	.384	37-58	.638	39	114	153	4.6	58	42	24	35	33	222	6.7

- Three-time Big Ten Sportsmanship Award honoree for the Iowa men's basketball team
- First Hawkeye to lead the team in steals in back-to-back seasons (1.3 spg in 2017 and 1.0 spg in 2018) since Jeff Horner in 2005 and 2006
- Only player in program history to surpass 750 points, 500 rebounds, 100 assists, 100 steals, 100 blocks, and 100 3-point field goals
- Only player to win all four games in the seven-year history of the four-team Hy-Vee Classic
- Leads team in blocks (1.0) and steals (1.0), and third in rebounding (4.6) as a reserve
- Leading scorer off the bench (6.6)
- Directed the ball to Joe Wieskamp in the corner to assist lowa's buzzer-beating win at Rutgers
- Led Iowa in scoring for the first time this year netting a season-high 17 points with four 3-pointers made on Senior Day versus Rutgers at home
- Set a new career-high with five 3-pointers made in Iowa's Big Ten Tournament win over Illinois

	Season	Career
Scored 10+ Points:	7	28
Scored 15+ Points:	3	7
Scored 20+ Points:	0	1
Had 5+ Assists:	0	4
Had 3+ Blocks:	2	10
Had 3+ Steals:	1	9
Made 3+ 3-Pointers:	5	16
Led Team in Scoring:	2	4
Led Team in Rebounding:	3	22
Led Team in Assists:	0	1
Led Team in Steals:	10	34
Led Team in Blocks:	14	48
Double-Double:	0	4



CAREE	CAREER STATS															
YEAR	G/GS	FG-A	PCT	3-PT	PCT	FT-A	PCT	REB	AVG	PF-FO	AST	то	BLK	STL	PTS	AVG
Fresh.	33/0	61-123	.496	26-66	.394	10-15	.667	85	2.6	49-0	17	17	19	23	158	4.8
Soph.	34/10	91-203	.448	46-116	.397	27-44	.614	197	5.8	78-1	59	27	43	48	255	7.5
Junior	27/17	53-132	.402	23-75	.307	13-22	.591	134	5.0	54-1	49	29	23	27	142	5.3
Senior	33/5	71-166	.428	43-112	.384	37-58	.638	153	4.6	58-1	42	24	35	33	222	6.7
TOTALS	127/32	276-624	.442	138-369	.374	87-139	.626	569	4.5	239-3	167	97	120	131	777	6.1





POINTS

SEASON: 25, 2x, LAST AT INDIANA (2/7/19) CAREER: 30 VS. UAB (11/22/17)

REBOUNDS

SEASON: 4, 5x, LAST VS. RUTGERS (3/2/19) CAREER: 6, 2x, LAST VS. NORTHWESTERN (2/25/18)

SEASON: 8, 2x, LAST VS. OHIO STATE (1/12/19) CAREER: 13 VS. TCU (3/19/17)

BLOCKS

SEASON: ---

CAREER: 1, 2x, LAST AT MINNESOTA (2/8/17)

SEASON: 6 VS. PITTSBURGH (11/27/18) CAREER: 6 VS. PITTSBURGH (11/27/18)

SEASON: 40 AT NEBRASKA (3/10/19) CAREER: 45 AT MINNESOTA (2/8/17)

FIELD GOALS MADE

SEASON: 7 AT INDIANA (2/7/19) CAREER: 9 vs. UAB (11/22/17)

FIELD GOALS ATTEMPTED

SEASON: 14 VS. SAVANNAH STATE (12/22/18) CAREER: 18 AT NOTRE DAME (11/29/16)

3-POINT FIELD GOALS MADE

SEASON: 6 VS. SAVANNAH STATE (12/22/18) CAREER: 8 AT MARYLAND (2/25/17)

3-POINT FIELD GOALS ATTEMPTED

SEASON: 14 VS. SAVANNAH STATE (12/22/18) CAREER: 15 AT NOTRE DAME (11/29/16)

FREE THROWS MADE

SEASON: 10 VS. NEBRASKA (1/6/19) CAREER: 10, 2x, LAST VS. NEBRASKA (1/6/19)

FREE THROWS ATTEMPTED

SEASON: 10, 2x, LAST VS. NEBRASKA (1/7/19) CAREER: 10, 4x, LAST VS. NEBRASKA (1/7/19)

2018-19 GAME-BY-GAME STATS

				Total		3-Point	ters	Free th	rows		Rebou	nds								
Opponent	Date	gs	min	fg-fga	pct	3fg-fga	pct	ft-fta	pct	off	def	tot	avg	pf	а	t/o	blk	stl	pts	avg
UMKC	11/08/18	*	25	2-6	.333	1-5	.200	7-8	.875	0	4	4	4.0	3	3	4	0	0	12	12.0
GREEN BAY	11/11/18	*	36	4-8	.500	3-6	.500	2-3	.667	0	4	4	4.0	1	3	0	0	1	13	12.5
vs Oregon	11/15/18	*	34	3-8	.375	1-5	.200	9-10	.900	0	4	4	4.0	2	8	4	0	2	16	13.7
vs Connecticut	11/16/18	*	23	1-4	.250	0-2	.000	5-6	.833	0	1	1	3.3	3	2	1	0	0	7	12.0
ALABAMA STATE	11/21/18	*	20	0-2	.000	0-1	.000	0-0	.000	0	2	2	3.0	0	3	1	0	0	0	9.6
PITTSBURGH	11/27/18	*	37	4-12	.333	3-9	.333	1-2	.500	0	2	2	2.8	3	2	3	0	6	12	10.0
WISCONSIN	11/30/18	*	33	3-12	.250	3-8	.375	2-2	1.000	0	3	3	2.9	1	0	0	0	0	11	10.1
at Michigan State	12/03/18	*	25	4-12	.333	2-7	.286	1-2	.500	0	1	1	2.6	1	0	1	0	0	11	10.3
IOWA STATE	12/06/18	*	26	2-7	.286	1-5	.200	2-2	1.000	1	1	2	2.6	3	5	2	0	0	7	9.9
vs Northern Iowa	12/15/18	*	23	3-6	.500	3-5	.600	0-0	.000	0	2	2	2.5	1	1	0	0	0	9	9.8
WESTERN CAROLINA	12/18/18	*	26	1-4	.250	1-3	.333	1-2	.500	0	1	1	2.4	1	1	1	0	0	4	9.3
SAVANNAH STATE	12/22/18	*	26	6-14	.429	6-14	.429	0-0	.000	0	3	3	2.4	1	4	0	0	0	18	10.0
BRYANT	12/29/18	*	38	5-12	.417	5-12	.417	2-2	1.000	0	2	2	2.4	2	2	0	0	1	17	10.5
at Purdue	01/03/19	*	33	2-5	.400	1-3	.333	3-4	.750	1	2	3	2.4	0	5	3	0	1	8	10.4
NEBRASKA	01/06/19	*	35	5-11	.455	5-8	.625	10-10	1.000	0	3	3	2.5	2	5	2	0	0	25	11.3
at Northwestern	01/09/19	*	32	2-7	.286	0-4	.000	4-4	1.000	0	1	1	2.4	1	1	0	0	0	8	11.1
OHIO STATE	01/12/19	*	34	1-7	.143	1-3	.333	3-4	.750	1	3	4	2.5	2	8	2	0	2	6	10.8
at Penn State	01/16/19	*	34	6-10	.600	5-8	.625	2-2	1.000	1	2	3	2.5	2	6	1	0	0	19	11.3
ILLINOIS	01/20/19	*	22	3-4	.750	2-2	1.000	2-2	1.000	0	3	3	2.5	1	4	1	0	1	10	11.2
MICHIGAN STATE	01/24/19	*	34	1-7	.143	1-7	.143	0-0	.000	1	1	2	2.5	1	3	1	0	0	3	10.8
at Minnesota	01/27/19	*	21	1-3	.333	0-0	.000	0-0	.000	0	0	0	2.4	2	5	3	0	0	2	10.4
MICHIGAN	02/01/19	*	28	2-6	.333	2-4	.500	2-2	1.000	0	1	1	2.3	1	2	2	0	0	8	10.3
at Indiana	02/07/19	*	36	7-13	.538	5-8	.625	6-7	.857	0	0	0	2.2	1	6	0	0	1	25	10.9
NORTHWESTERN	02/10/19	*	29	5-9	.556	3-4	.750	2-2	1.000	0	0	0	2.1	3	3	1	0	1	15	11.1
at Rutgers	02/16/19	*	36	5-11	.455	3-7	.429	5-7	.714	0	2	2	2.1	3	5	3	0	2	18	11.4
MARYLAND	02/19/19	*	31	2-11	.182	2-7	.286	8-9	.889	0	3	3	2.2	1	4	2	0	0	14	11.5
INDIANA	02/22/19	*	34	5-11	.455	5-9	.556	2-2	1.000	1	2	3	2.2	2	3	2	0	0	17	11.7
at Ohio State	02/26/19	*	32	2-8	.250	0-5	.000	4-4	1.000	0	2	2	2.2	1	2	2	0	0	8	11.5
RUTGERS	03/02/19	*	37	4-12	.333	3-9	.333	4-4	1.000	3	1	4	2.2	3	2	3	0	2	15	11.7
at Wisconsin	03/07/19	*	34	3-11	.273	2-8	.250	0-0	.000	1	1	2	2.2	2	2	3	0	0	8	11.5
at Nebraska	03/10/19	*	40	6-12	.500	4-10	.400	4-4	1.000	0	3	3	2.3	2	5	3	0	1	20	11.8
vs Illinois	03/14/19	*	26	2-6	.333	2-5	.400	2-2	1.000	0	0	0	2.2	2	5	2	0	1	8	11.7
vs Michigan	03/15/19	*	27	0-2	.000	0-2	.000	0-0	.000	1	2	3	2.2	2	3	2	0	0	0	11.3
Totals		33	1007	102-273	.374	75-195	.385	95-108	.880	11	62	73	2.2	56	113	55	0	22	374	11.3

- Third-team All-Big Ten honoree by the coaches and an honorable mention selection by the media
- Netted 81 points over the final 2 minutes of regulation & 2 minutes of overtime to rank among the nation's best
- Three 3-pointers from surpassing Jeff Horner (2003-06) to become Iowa's all-time leader in 3-pointers made
- Made 24 straight free throws, dating back to the Maryland game at home
- Leads team in assists (3.4) and third on the team in scoring (11.3)
- Leads the Big Ten and ranks 17th nationally in free throw accuracy (.880, 95-of-108),
- Tied for fourth in the Big Ten with a team-leading 75 3-pointers made, fifth in assist-to-turnover-ratio (2.1), and seventh in assists (3.4)
- Scored lowa's last 11 points in the final 90 seconds in road win over Indiana to tie a season-high 25 points
- Completed Iowa's comeback home win over Northwestern by nailing a game-winning 3-pointer with 0.6 left on the clock after scoring all of his 15 points in the final 5:28
- Scored 17 points, all in the second half with three triples in overtime, to lead lowa's overtime comeback home victory over Indiana

PRODUCTION TRACKER

	Season	Career
Scored 10+ Points:	18	57
Scored 15+ Points:	11	35
Scored 20+ Points:	3	16
Had 5+ Assists:	10	48
Had 3+ Blocks:	0	0
Had 3+ Steals:	1	4
Made 3+ 3-Pointers:	14	44
Led Team in Scoring:	5	20
Led Team in Rebounding:	0	0
Led Team in Assists:	15	65
Led Team in Steals:	8	63
Led Team in Blocks:	0	0
Double-Double:	0	6



CAREER STATS

YEAR	G/GS	FG-A	PCT	3-PT	PCT	FT-A	PCT	REB	AVG	PF-FO	AST	то	BLK	STL	PTS	AVG
Fresh.	34/28	118-304	.388	89-214	.416	47-55	.855	76	2.2	55-0	175	76	2	29	372	10.9
Soph.	33/33	137-324	.423	96-223	.430	75-83	.904	74	2.2	59-0	178	68	0	22	445	13.5
Junior	33/33	102-273	.374	75-195	.385	95-108	.880	73	2.2	56-0	113	55	0	22	374	11.3
TOTALS	100/94	357-901	.396	260-632	.411	217-246	.882	223	2.2	170-0	466	199	2	73	1,191	11.9









SEASON: 26, 2x, LAST VS. IOWA STATE (12/6/18) CAREER: 29 vs. UAB (11/22/17)

REBOLINDS

SEASON: 15 VS. WISCONSIN (11/30/18) CAREER: 15 vs. WISCONSIN (11/30/18)

SEASON: 6, 2x, LAST VS. ILLINOIS (3/14/19) CAREER: 6, 3x, LAST VS. ILLINOIS (3/14/19)

SEASON: 3 vs. UMKC (11/8/18) CAREER: 3 VS. UMKC (11/8/18)

SEASON: 3 VS. GREEN BAY (11/11/18) CAREER: 3, 3x, LAST VS. GREEN BAY (11/11/18)

SEASON: 40 VS. BRYANT (12/29/18) SEASON: 40 VS. BRYANT (12/29/18)

FIELD GOALS MADE

SEASON: 12 VS. IOWA STATE (12/6/18) CAREER: 12 VS. IOWA STATE (12/6/18)

FIELD GOALS ATTEMPTED

SEASON: 17, 2x, LAST AT INDIANA (2/7/19) CAREER: 22 VS. MICHIGAN STATE (2/6/18)

3-POINT FIELD GOALS MADE

SEASON: ---

CAREER: 1, 3x, LAST AT INDIANA (12/4/17)

3-POINT FIELD GOALS ATTEMPTED

SEASON: 2, 2x LAST AT OHIO STATE (2/26/19) CAREER: 3 vs. SETON HALL (11/17/16)

FREE THROWS MADE

SEASON: 9, 3x, LAST VS. NORTHWESTERN (2/10/19) CAREER: 13 vs. UAB (11/22/17)

FREE THROWS ATTEMPTED

SEASON: 13, 2x, LAST VS. NORTHWESTERN (2/10/19) CAREER: 16 VS. UAB (11/22/17)

2018-19 GAME-BY-GAME STATS

				Tota		3-Point	ers	Free th	rows		Rebou	nds								
Opponent	Date	gs	min	fg-fga	pct	3fg-fga	pct	ft-fta	pct	off	def	tot	avg	pf	а	t/o	blk	stl	pts	avg
UMKC	11/08/18	*	30	4-7	.571	0-1	.000	4-7	.571	3	5	8	8.0	3	5	2	3	0	12	12.0
GREEN BAY	11/11/18	*	25	4-6	.667	0-0	.000	9-11	.818	1	5	6	7.0	2	1	6	0	3	17	14.5
vs Oregon	11/15/18	*	29	3-8	.375	0-0	.000	3-4	.750	2	8	10	8.0	3	0	4	0	1	9	12.7
vs Connecticut	11/16/18	*	38	10-14	.714	0-0	.000	6-10	.600	3	5	8	8.0	1	2	2	0	1	26	16.0
ALABAMA STATE	11/21/18	*	22	6-11	.545	0-2	.000	4-4	1.000	0	2	2	6.8	0	3	3	0	0	16	16.0
PITTSBURGH	11/27/18	*	31	1-5	.200	0-1	.000	7-12	.583	5	3	8	7.0	1	3	0	1	0	9	14.8
WISCONSIN	11/30/18	*	37	8-15	.533	0-0	.000	3-4	.750	6	9	15	8.1	3	4	4	0	0	19	15.4
at Michigan State	12/03/18	*	37	6-13	.462	0-0	.000	3-5	.600	1	7	8	8.1	4	3	2	0	2	15	15.4
IOWA STATE	12/06/18	*	36	12-16	.750	0-0	.000	2-4	.500	7	4	11	8.4	0	2	4	0	0	26	16.6
vs Northern Iowa	12/15/18	*	28	6-7	.857	0-0	.000	5-6	.833	2	11	13	8.9	2	5	3	0	0	17	16.6
WESTERN CAROLINA	12/18/18	*	33	6-12	.500	0-0	.000	6-8	.750	2	3	5	8.5	2	2	4	1	2	18	16.7
SAVANNAH STATE	12/22/18	*	18	6-8	.750	0-0	.000	4-6	.667	3	2	5	8.3	1	4	1	0	1	16	16.7
BRYANT	12/29/18	*	40	5-8	.625	0-0	.000	9-13	.692	6	6	12	8.5	2	6	4	1	0	19	16.8
at Purdue	01/03/19	*	33	9-16	.563	0-0	.000	6-7	.857	3	3	6	8.4	3	0	2	2	0	24	17.4
NEBRASKA	01/06/19	*	30	4-6	.667	0-0	.000	8-9	.889	2	5	7	8.3	4	1	5	0	1	16	17.3
OHIO STATE	01/12/19	*	30	5-10	.500	0-0	.000	5-9	.556	2	6	8	8.3	1	0	5	2	2	15	17.1
ILLINOIS	01/20/19	*	29	2-2	1.000	0-0	.000	3-4	.750	0	7	7	8.2	2	4	5	1	0	7	16.5
MICHIGAN STATE	01/24/19	*	35	8-17	.471	0-0	.000	1-1	1.000	2	4	6	8.1	2	2	1	0	1	17	16.6
at Minnesota	01/27/19	*	31	8-14	.571	0-0	.000	2-7	.286	0	9	9	8.1	2	4	5	0	0	18	16.6
MICHIGAN	02/01/19	*	26	2-9	.222	0-0	.000	3-6	.500	1	7	8	8.1	2	0	2	1	0	7	16.2
at Indiana	02/07/19	*	37	9-17	.529	0-0	.000	3-4	.750	1	6	7	8.0	3	4	2	0	2	21	16.4
NORTHWESTERN	02/10/19	*	37	5-13	.385	0-0	.000	9-13	.692	2	9	11	8.2	3	0	2	0	0	19	16.5
at Rutgers	02/16/19	*	37	4-7	.571	0-0	.000	4-5	.800	2	5	7	8.1	1	4	2	1	1	12	16.3
MARYLAND	02/19/19	*	37	3-4	.750	0-0	.000	0-0	.000	2	3	5	8.0	3	2	1	1	2	6	15.9
INDIANA	02/22/19	*	34	7-12	.583	0-0	.000	4-9	.444	3	5	8	8.0	3	2	3	1	0	18	16.0
at Ohio State	02/26/19	*	32	6-14	.429	0-2	.000	0-0	.000	1	9	10	8.1	1	0	4	0	2	12	15.8
RUTGERS	03/02/19	*	31	6-9	.667	0-0	.000	4-7	.571	2	6	8	8.1	4	1	3	0	0	16	15.8
at Wisconsin	03/07/19	*	24	0-6	.000	0-0	.000	0-0	.000	0	7	7	8.0	4	0	1	0	1	0	15.3
at Nebraska	03/10/19	*	27	2-8	.250	0-0	.000	5-11	.455	1	8	9	8.1	5	4	2	0	1	9	15.0
vs Illinois	03/14/19	*	23	5-10	.500	0-0	.000	2-3	.667	2	3	5	8.0	1	6	2	2	0	12	14.9
vs Michigan	03/15/19	*	29	7-16	.438	0-0	.000	0-2	.000	2	4	6	7.9	1	0	2	1	1	14	14.9
Totals		31	966	169-320	.528	0-6	.000	124-191	.649	69	176	245	7.9	69	74	88	18	24	462	14.9

- Second-team All-Big Ten honoree by the media and a third team selection by the media
- One of nine players in program history to total more than 1,200 points and 600 rebounds
- Recorded at least 15 points and five rebounds over 10-game span from Nov. 30 (vs. Wisconsin) to Jan. 12 (vs. Ohio State), becoming the first Hawkeye to do so in 10 straight games since James Winters (1993-94)
- Named to the 2K Empire Classic All-Tournament Team, averaging 17.5 points and 9.0 rebounds in two wins
- Leads team in scoring (14.9), rebounding (7.9) and FG% (.528), all ranking top 12 in the conference
- Attempted a team-best 186 free throws (6.1 per game), the sixth best average among Big Ten players
- Recorded a team-best six double-doubles (Wisconsin, Iowa State, Northern Iowa, Bryant, Northwestern, and Ohio State) this season
- Cook's 1,299 career points are the 20th most in Iowa history, passing Jarrod Uthoff; his 15 career double-doubles ties for 15th

	Season	Career
Scored 10+ Points:	24	68
Scored 15+ Points:	19	43
Scored 20+ Points:	4	15
Had 5+ Assists:	4	6
Had 3+ Blocks:	1	1
Had 3+ Steals:	1	3
Made 3+ 3-Pointers:	0	0
Led Team in Scoring:	8	18
Led Team in Rebounding:	19	44
Led Team in Assists:	5	8
Led Team in Steals:	7	17
Led Team in Blocks:	4	22
Double-Double:	6	15



AREER STAT

YEAR	G/GS	FG-A	PCT	3-PT	PCT	FT-A	PCT	REB	AVG	PF-FO	AST	то	BLK	STL	PTS	AVG
Fresh.	27/26	128-231	.554	2-8	.250	73-122	.598	143	5.3	67-0	26	65	11	18	331	12.3
Soph.	33/33	192-339	.566	1-7	.143	121-183	.661	224	6.8	87-2	58	82	20	21	506	15.3
Junior	31/31	169-320	.528	0-6	.000	124-191	.649	245	7.9	69-1	74	88	18	24	462	14.9
TOTALS	91/90	489-890	.549	3-21	.143	318-496	.641	612	6.7	223-3	158	235	49	63	1,299	14.3







MAISHE DAILEY

Junior • Guard • 6-7 • 200 Beachwood, Ohio • Beachwood HS

Total

2018-19 GAME-BY-GAME STATS

02/07/19

02/10/19

02/16/19

02/19/19

02/22/19

02/26/19

03/02/19

03/07/19

03/10/19

03/14/19

03/15/19

at Indiana

at Rutgers

INDIANA

MARYLAND

at Ohio State

at Wisconsin

at Nebraska

vs Illinois

vs Michigan

RUTGERS

NORTHWESTERN

13

7

9

15

15

11

17

4

13

423

2-3

0-0

0-0

2-5

0-2

3-4

0-3

1-5

0-2

1-2

0-0

31-87

.667 0-1

.000

.000

.400 1-2

000 0-2

.750 0-0

.000 0-2

.200 0-0

.000 0-0

.500 1-2

.000

.356 10-47

0-0

0-0



POINTS

SEASON: 11 vs. UMKC (11/8/18) CAREER: 16 vs. COLORADO (12/22/17)

REBOLINDS

SEASON: 5 VS. SAVANNAH STATE (12/22/18) CAREER: 7 VS. DELAWARE STATE (12/22/16)

SEASON: 3, 2x, LAST VS. UNI (12/15/18) CAREER: 6 AT MINNESOTA (2/21/18)

BLOCKS

SEASON: ---

CAREER: 1, 3x, LAST VS. ILLINOIS (2/28/18)

SEASON: 2 AT WISCONSIN (3/7/19) CAREER: 2, 3x, LAST AT WISCONSIN (3/7/19)

SEASON: 24 VS. SAVANNAH STATE (12/22/18) CAREER: 28 AT MINNESOTA (2/21/18)

FIELD GOALS MADE

SEASON: 3, 3x, LAST AT OHIO STATE (2/26/19) CAREER: 5, 2x, LAST VS. MICH STATE (2/6/18)

FIELD GOALS ATTEMPTED

SEASON: 7 VS. UNI (12/15/18)

CAREER: 10, 2x, LAST VS. OHIO STATE (1/4/18)

3-POINT FIELD GOALS MADE

SEASON: 1, 10x, LAST VS. ILLINOIS (3/14/19) CAREER: 3, 2x, LAST VS. MICH STATE (2/6/18)

3-POINT FIELD GOALS ATTEMPTED

SEASON: 5 VS. SAVANNAH STATE (12/22/18) CAREER: 7 VS. DELAWARE STATE (12/22/16)

FREE THROWS MADE

SEASON: 4 VS. UMKC (11/8/18) CAREER: 4, 3x, LAST VS. UMKC (11/8/18)

FREE THROWS ATTEMPTED

SEASON: 4, 2x, LAST VS. W. CAROLINA (12/18/18) CAREER: 6 VS. COLORADO (12/22/17)

Opponent	Date	gs	min	fg-fga	pct	3fg-fga	pct	ft-fta	pct	off	def	tot	avg	pf	а	t/o	blk	stl	pts	avg
UMKC	11/08/18		21	3-6	.500	1-4	.250	4-4	1.000	0	0	0	0.0	0	2	2	0	0	11	11.0
GREEN BAY	11/11/18		14	0-2	.000	0-1	.000	2-2	1.000	0	2	2	1.0	1	3	2	0	0	2	6.5
vs Oregon	11/15/18		14	1-2	.500	1-2	.500	0-1	.000	0	3	3	1.7	2	1	0	0	1	3	5.3
vs Connecticut	11/16/18		13	0-1	.000	0-1	.000	0-0	.000	0	0	0	1.3	0	2	1	0	0	0	4.0
ALABAMA STATE	11/21/18		20	2-5	.400	1-4	.250	3-3	1.000	0	3	3	1.6	0	1	0	0	0	8	4.8
PITTSBURGH	11/27/18		18	1-5	.200	1-4	.250	1-1	1.000	0	1	1	1.5	0	0	1	0	0	4	4.7
WISCONSIN	11/30/18		9	0-0	.000	0-0	.000	0-0	.000	0	1	1	1.4	0	0	0	0	0	0	4.0
at Michigan State	12/03/18		14	2-4	.500	1-3	.333	0-0	.000	0	0	0	1.3	1	0	0	0	1	5	4.1
IOWA STATE	12/06/18		4	0-0	.000	0-0	.000	0-0	.000	0	2	2	1.3	2	1	0	0	0	0	3.7
vs Northern Iowa	12/15/18		16	3-7	.429	1-4	.250	0-0	.000	0	0	0	1.2	2	3	1	0	1	7	4.0
WESTERN CAROLINA	12/18/18		16	1-3	.333	0-2	.000	2-4	.500	0	0	0	1.1	0	1	1	0	0	4	4.0
SAVANNAH STATE	12/22/18		24	1-6	.167	1-5	.200	1-2	.500	0	5	5	1.4	0	2	0	0	0	4	4.0
BRYANT	12/29/18		20	1-3	.333	0-1	.000	0-0	.000	0	3	3	1.5	0	1	0	0	1	2	3.8
at Purdue	01/03/19		12	0-2	.000	0-1	.000	0-0	.000	0	1	1	1.5	2	1	1	0	0	0	3.6
NEBRASKA	01/06/19		13	2-3	.667	0-1	.000	0-0	.000	0	2	2	1.5	2	0	2	0	0	4	3.6
at Northwestern	01/09/19		17	1-1	1.000	0-0	.000	0-0	.000	0	3	3	1.6	3	2	1	0	1	2	3.5
OHIO STATE	01/12/19		8	0-1	.000	0-0	.000	0-0	.000	0	2	2	1.6	1	1	1	0	1	0	3.3
at Penn State	01/16/19		14	1-4	.250	1-4	.250	0-0	.000	0	2	2	1.7	1	1	0	0	0	3	3.3
ILLINOIS	01/20/19		12	2-2	1.000	0-0	.000	0-0	.000	0	0	0	1.6	0	0	0	0	0	4	3.3
MICHIGAN STATE	01/24/19		8	1-3	.333	0-1	.000	0-0	.000	0	0	0	1.5	1	0	0	0	0	2	3.3
at Minnesota	01/27/19		11	0-1	.000	0-0	.000	0-0	.000	1	0	1	1.5	3	1	0	0	1	0	3.1
MICHIGAN	02/01/19		12	0-0	.000	0-0	.000	0-0	.000	0	2	2	1.5	1	2	0	0	0	0	3.0

.000

.000

.000

.500 0-0

000 0-0

000 2-3

.000

.000 0-0

000 0-0

.500 0-0

.000

.213 15-20

0-0

0-0

.000

.000

.000

000

667

.000

.000

.000

.000 0 0 0

.000

1.5

1.4 0 0

1.5

1.5 1 0 0 0 0

1.6 0

1.6

1.5

0

2 0 0 0

0 0 0

1.5 29 30 20 0 11

1.5 0 0 0 0

0

0

0

0 1.4

0

43 50 2.9

2.8

2.8

27

2.8

2.7

3-Pointers Free throws

Rebounds

- Netted a season-best 11 points and had two assists in season opening victory over UMKC
- Scored seven points, all in the second half in win over Northern Iowa
- Grabbed a season-high five rebounds in win over Savannah State
- Scored eight points in his home state at Ohio State, his highest scoring output since Nov. 21

PRODUCTION TRACKER

	Season	Career
Scored 10+ Points:	1	5
Scored 15+ Points:	0	1
Scored 20+ Points:	0	0
Had 5+ Assists:	0	1
Had 3+ Blocks:	0	0
Had 3+ Steals:	0	0
Made 3+ 3-Pointers:	0	2
Led Team in Scoring:	0	1
Led Team in Rebounding:	0	1
Led Team in Assists:	2	6
Led Team in Steals:	2	7
Led Team in Blocks:	0	2
Double-Double:	0	0



CAREER STATS

YEAR	G/GS	FG-A	PCT	3-PT	PCT	FT-A	PCT	REB	AVG	PF-FO	AST	то	BLK	STL	PTS	AVG
Fresh.	12/0	10-22	.455	4-12	.333	3-6	.500	19	1.6	6-0	5	5	1	4	27	2.3
Soph.	33/0	58-136	.426	28-72	.389	19-33	.576	64	1.9	23-0	52	29	2	10	163	4.9
Junior	33/0	31-87	.356	10-47	.213	15-20	.750	50	1.5	29-0	30	20	0	11	87	2.6
TOTALS	78/0	99-245	.404	42-131	.321	37-59	.627	133	1.7	58-0	87	54	3	25	277	3.6





Total



SEASON: 25, 2X LAST AT NEBRASKA (3/10/19) CAREER: 25, 3x, LAST AT NEBRASKA (3/10/19)

SEASON: 12 AT PENN STATE (1/16/19) CAREER: 16 VS. WISCONSIN (1/23/17)

SEASON: 3 AT MICHIGAN STATE (12/3/18) CAREER: 3, 5x, AT MICHIGAN STATE (12/3/18)

BLOCKS

SEASON: 3 vs. GREEN BAY (11/11/18) CAREER: 5 vs. NORTHERN ILLINOIS (12/29/17)

SEASON: 2, 3x, LAST VS. WESTERN CARO. (12/18/18) CAREER: 3 VS. DRAKE (12/16/17)

SEASON: 35 AT NEBRASKA (3/10/19) CAREER: 35 AT NEBRASKA (3/10/19)

FIELD GOALS MADE

SEASON: 10 AT NEBRASKA (3/10/19) CAREER: 10, 2x, LAST AT NEBRASKA (3/10/19)

FIELD GOALS ATTEMPTED

SEASON: 16 AT NEBRASKA (3/10/19) CAREER: 16, 2x, LAST AT NEBRASKA (3/10/19)

3-POINT FIELD GOALS MADE

SEASON: 3 AT MINNESOTA (1/27/19) CAREER: 3, 2x, LAST AT MINNESOTA (1/27/19)

3-POINT FIELD GOALS ATTEMPTED

SEASON: 5, 2x, vs. UNI (12/15/18) CAREER: 5, 3x, LAST VS. UNI (12/15/18)

FREE THROWS MADE

SEASON: 10 AT NORTHWESTERN (1/9/19) CAREER: 10 AT NORTHWESTERN (1/9/19)

FREE THROWS ATTEMPTED

SEASON: 11 AT NORTHWESTERN (1/9/19) CAREER: 11, 2x, LAST AT NORTHWESTERN (1/9/19)

Opponent	Date	yə	1111111	iy-iya	pci	Jig-iga	pci	II-IIa	pci	OII	uei	ιοι	avy	Ρı	а	uo	אוע	อน	pta	avy
UMKC	11/08/18	*	17	2-5	.400	0-2	.000	4-4	1.000	1	2	3	3.0	2	0	1	0	0	8	8.0
GREEN BAY	11/11/18	*	26	8-12	.667	0-1	.000	1-3	.333	1	4	5	4.0	2	2	1	3	2	17	12.5
vs Oregon	11/15/18	*	25	3-5	.600	2-2	1.000	4-4	1.000	2	5	7	5.0	3	0	1	0	0	12	12.3
vs Connecticut	11/16/18	*	31	7-14	.500	2-5	.400	6-6	1.000	3	3	6	5.3	1	0	2	1	0	22	14.8
ALABAMA STATE	11/21/18	*	21	8-8	1.000	1-1	1.000	5-6	.833	2	2	4	5.0	2	1	1	2	2	22	16.2
PITTSBURGH	11/27/18	*	17	2-4	.500	1-1	1.000	0-0	.000	0	2	2	4.5	2	2	1	0	0	5	14.3
WISCONSIN	11/30/18	*	24	4-8	.500	0-3	.000	3-4	.750	1	2	3	4.3	4	2	1	0	0	11	13.9
at Michigan State	12/03/18	*	22	1-10	.100	1-3	.333	4-4	1.000	6	3	9	4.9	3	3	2	1	0	7	13.0
IOWA STATE	12/06/18	*	16	2-6	.333	0-1	.000	0-0	.000	1	3	4	4.8	2	0	2	0	0	4	12.0
vs Northern Iowa	12/15/18	*	26	7-14	.500	2-5	.400	1-2	.500	2	2	4	4.7	2	1	2	0	0	17	12.5
WESTERN CAROLINA	12/18/18	*	22	5-9	.556	1-3	.333	4-5	.800	2	4	6	4.8	3	0	0	0	2	15	12.7
NEBRASKA	01/06/19		10	3-6	.500	0-1	.000	2-2	1.000	1	1	2	4.6	2	1	1	0	0	8	12.3
at Northwestern	01/09/19		25	3-9	.333	0-3	.000	10-11	.909	2	3	5	4.6	3	0	2	0	0	16	12.6
OHIO STATE	01/12/19	*	27	6-7	.857	1-2	.500	3-4	.750	1	3	4	4.6	3	1	1	1	1	16	12.9
at Penn State	01/16/19	*	30	9-17	.529	0-2	.000	4-5	.800	3	9	12	5.1	3	0	4	0	0	22	13.5
ILLINOIS	01/20/19	*	30	9-15	.600	0-3	.000	2-2	1.000	0	2	2	4.9	0	2	1	2	0	20	13.9
MICHIGAN STATE	01/24/19	*	26	8-14	.571	1-2	.500	3-3	1.000	0	3	3	4.8	2	0	1	0	1	20	14.2
at Minnesota	01/27/19	*	28	9-13	.692	3-4	.750	4-4	1.000	1	2	3	4.7	4	1	2	0	0	25	14.8

333 2-4

000 2-2 1.000

.000

.250

.000

.000

.000

.500 3-6

.000

.000 5-6

.333 0-0

.000 2-4

.279 79-98

0-0

0-0

500 2 6 8 4.8 3 0 1 2 0

.000

.000

1.000

.000

.500

.000

.833

.000

.500

.806

3-Pointers

Rebounds

5 49 5 Ω

0

4.7

4.7

4.7

4.5

4.4

4

2 4.6

19 15.1

0 13.8

7 13.5

6 12.6

7 12.8

1 0 0

1 1 0 0 0 10 12.8

0

0 0

0

0 0

3

7 4.6 2 1 1 0 0 25 13.0

2 0 0 0

0

2

4.4 0 0 2 0 0

79 133 4.4 69 28 40 15 10 386 12.9

Honorable Mention All-Big Ten honoree by the media

02/01/19

02/07/19

02/10/19

02/16/19

02/19/19

02/22/19

02/26/19

03/02/19

03/07/19

03/10/19

03/14/19

03/15/19

21

13

17

31

19

24

13

35

23

24

28 692

8-12

1-4

0-4

3-10

7-13

3-6

3-5

3-4

10-16

3-7

6-11

144-275

667 1-3

250 0-0

.000 0-2

.300 1-4

.538 0-2

.500 0-1

.600 1-2

.750 0-1

.625 0-2

429 1-3

.545 0-2

.524 19-68

- Named to the 2K Empire Classic MVP, averaging 17 points & 6.5 rebounds in two wins
- Reached 20 or more points a team-best seven times, including four straight games (at Penn State, Illinois, #6 Michigan State, at Minnesota), becoming the first Hawkeye to do so since Aaron White in 2015
- Ranks second on the team in scoring (12.9) and fourth in rebounding (4.4)
- Sixth in the Big Ten in free throw percentage (.806, 79-of-98)
- Tied for 12th in the conference in field goal percentage (.524, 144-of-275)
- Posted first double-double of the season (22 points, 12 rebounds) in win at Penn State
- Scored a game-high 19 points (8-of-12 FG) in home win over #5 Michigan
- Reached 20+ points for the seventh time this season, tying a season-high 25 points (10-of-16 FG) at Nebraska

PRODUCTION TRACKER

MICHIGAN

at Indiana

at Rutgers

INDIANA

MARYLAND

at Ohio State

RUTGERS

at Wisconsin

at Nebraska

vs Michigan

vs Illinois

Totals

NORTHWESTERN

	Season	Career
Scored 10+ Points:	18	38
Scored 15+ Points:	13	26
Scored 20+ Points:	7	11
Had 5+ Assists:	0	0
Had 3+ Blocks:	1	5
Had 3+ Steals:	0	1
Made 3+ 3-Pointers:	1	1
Led Team in Scoring:	8	14
Led Team in Rebounding:	4	16
Led Team in Assists:	1	3
Led Team in Steals:	1	4
Led Team in Blocks:	7	19
Double-Double:	1	5



CAREER	STATS															
YEAR	G/GS	FG-A	PCT	3-PT	PCT	FT-A	PCT	REB	AVG	PF-FO	AST	то	BLK	STL	PTS	AVG
Fresh.	33/26	146-262	.557	16-46	.348	92-135	.681	211	6.4	80-2	35	35	32	11	400	12.1
Soph.	30/28	144-275	.524	19-68	.279	79-98	.806	133	4.4	69-1	28	40	15	10	386	12.9
TOTALS	63/54	290-537	.540	35-114	.307	171-233	.734	344	5.5	149-3	63	75	47	21	786	12.5





24 NICOLAS HOBBS

Sophomore • Guard • 6-2 • 200 Chicago, Illinois • Fenwick HS



2018-19 GAME-BY-GAME STATS

				Tota	al	3-Poin	ters	Free th	rows		Rebou	nds								
Opponent	Date	gs	min	fg-fga	pct	3fg-fga	pct	ft-fta	pct	off	def	tot	avg	pf	а	t/o	blk	stl	pts	avg
ALABAMA STATE	11/21/18		2	0-0	.000	0-0	.000	0-0	.000	0	0	0	0.0	0	0	0	0	0	0	0.0
vs Northern Iowa	12/15/18		1	0-1	.000	0-0	.000	0-0	.000	0	0	0	0.0	0	1	0	0	0	0	0.0
WESTERN CAROLINA	12/18/18		0	0-0	.000	0-0	.000	0-0	.000	0	0	0	0.0	0	0	0	0	0	0	0.0
SAVANNAH STATE	12/22/18		7	2-3	.667	1-2	.500	0-0	.000	0	1	1	0.3	0	2	1	0	0	5	1.3
vs Illinois	03/14/19		1	0-0	.000	0-0	.000	0-0	.000	0	0	0	0.2	0	0	0	0	0	0	1.0
vs Michigan	03/15/19		2	1-1	1.000	1-1	1.000	0-0	.000	0	1	1	0.3	0	0	0	0	0	3	1.3
Totals		0	13	3-5	.600	2-3	.667	0-0	.000	0	2	2	0.3	0	3	1	0	0	8	1.3

SEASON: 5 VS. SAVANNAH STATE (12/22/18)

REBOUNDS

SEASON: 1 VS. SAVANNAH STATE (12/22/18)

ASSISTS

SEASON: 2 VS. SAVANNAH STATE (12/22/18)

BLOCKS

SEASON: - - -

STEALS

SEASON: - - -

MINUTES

SEASON: 7 VS. SAVANNAH STATE (12/22/18)

FIELD GOALS MADE

SEASON: 2 VS. SAVANNAH STATE (12/22/18)

FIELD GOALS ATTEMPTED

SEASON: 3 VS. SAVANNAH STATE (12/22/18)

3-POINT FIELD GOALS MADE

SEASON: 1, 2x, LAST VS. MICHIGAN (3/15/19)

3-POINT FIELD GOALS ATTEMPTED

SEASON: 2 VS. SAVANNAH STATE (12/22/18)

FREE THROWS MADE

SEASON: - - -

FREE THROWS ATTEMPTED

SEASON: - - -

- Saw limited action in wins over Alabama State and UNI
- Recorded personal bests in minutes (7), points (5), rebounds (1), assists (2), and field goals made and attempted (2-of-3) in win over Savannah State
- Saw limited action in both of Iowa's Big Ten Tournament games
- Made Iowa's only three-pointer against Michigan in Big Ten Tournament Quarterfinals

PRODUCTION TRACKER

	Season	Career
Scored 10+ Points:	0	0
Scored 15+ Points:	0	0
Scored 20+ Points:	0	0
Had 5+ Assists:	0	0
Had 3+ Blocks:	0	0
Had 3+ Steals:	0	0
Made 3+ 3-Pointers:	0	0
Led Team in Scoring:	0	0
Led Team in Rebounding:	0	0
Led Team in Assists:	0	0
Led Team in Steals:	0	0
Led Team in Blocks:	0	0
Double-Double:	0	0



CAREER STATS

YEAR	G/GS	FG-A	PCT	3-PT	PCT	FT-A	PCT	REB	AVG	PF-FO	AST	то	BLK	STL	PTS	AVG
Fresh.	6/0	3-5	.600	2-3	.667	0-0	.000	2	0.3	0-0	3	1	0	0	8	1.3





2018-19 GAME-BY-GAME STATS



POINTS

SEASON: 15, 2x, LAST VS. MICHIGAN (2/1/19) CAREER: 15, 3x, LAST VS. MICHIGAN (2/1/19)

REBOUNDS

SEASON: 10 VS. MICHIGAN (2/1/19) CAREER: 10 VS. MICHIGAN (2/1/19)

SEASON: 5 AT PENN STATE (1/16/19) CAREER: 5 AT PENN STATE (1/16/19)

SEASON: 3 VS. NEBRASKA (1/6/19) CAREER: 3, 3x, LAST VS. NEBRASKA (1/6/19)

SEASON: 2, 2x, LAST AT PENN STATE (1/16/19) CAREER: 2, 6x, LAST AT PENN STATE (1/16/19)

SEASON: 26 VS. NEBRASKA (1/6/19) CAREER: 26, 2x, LAST VS. NEBRASKA (1/6/19)

FIELD GOALS MADE

SEASON: 6, 2x, LAST VS. MICHIGAN (2/1/19) CAREER: 7 AT MINNESOTA (2/21/18)

FIELD GOALS ATTEMPTED

SEASON: 9 VS. MICHIGAN (2/1/19) CAREER: 11 AT MINNESOTA (2/21/18)

3-POINT FIELD GOALS MADE

SEASON: 2 AT PENN STATE (1/16/19) CAREER: 2 AT PENN STATE (1/16/19)

3-POINT FIELD GOALS ATTEMPTED

SEASON: 3, 3x, LAST AT PENN STATE (1/16/19) CAREER: 3, 3x, LAST AT PENN STATE (1/16/19)

FREE THROWS MADE

SEASON: 4, 2x, LAST VS. RUTGERS (3/2/19) CAREER: 4, 2x, LAST VS. RUTGERS (3/2/19)

FREE THROWS ATTEMPTED

SEASON: 4, 5x, LAST AT NEBRASKA (3/10/19) CAREER: 4, 6x, LAST AT NEBRASKA (3/10/19)

				Tota	ıl	3-Poin	ters	Free th	irows		Rebou	nds	- 1							
Opponent	Date	gs	min	fg-fga	pct	3fg-fga	pct	ft-fta	pct	off	def	tot	avg	pf	а	t/o	blk	stl	pts	avg
UMKC	11/08/18		16	2-5	.400	0-3	.000	2-4	.500	1	7	8	8.0	0	0	2	1	0	6	6.0
GREEN BAY	11/11/18		8	3-5	.600	1-2	.500	1-2	.500	0	1	1	4.5	1	0	0	0	0	8	7.0
vs Oregon	11/15/18		17	4-8	.500	1-3	.333	2-2	1.000	0	3	3	4.0	0	0	0	1	1	11	8.3
vs Connecticut	11/16/18		10	3-4	.750	0-0	.000	0-0	.000	2	0	2	3.5	2	1	1	0	0	6	7.8
ALABAMA STATE	11/21/18		16	3-4	.750	1-1	1.000	1-1	1.000	1	2	3	3.4	2	1	0	2	1	8	7.8
PITTSBURGH	11/27/18		9	0-0	.000	0-0	.000	0-0	.000	0	1	1	3.0	2	0	1	0	2	0	6.5
WISCONSIN	11/30/18		7	0-1	.000	0-1	.000	1-2	.500	0	0	0	2.6	1	0	2	0	0	1	5.7
at Michigan State	12/03/18		12	0-3	.000	0-2	.000	1-2	.500	0	1	1	2.4	2	0	0	1	1	1	5.1
IOWA STATE	12/06/18		4	0-1	.000	0-0	.000	0-0	.000	0	1	1	2.2	1	0	0	0	0	0	4.6
vs Northern Iowa	12/15/18		18	2-3	.667	0-0	.000	1-2	.500	0	4	4	2.4	1	1	1	0	1	5	4.6
WESTERN CAROLINA	12/18/18		12	2-3	.667	0-1	.000	1-1	1.000	0	4	4	2.5	2	1	1	1	1	5	4.6
SAVANNAH STATE	12/22/18		18	1-2	.500	0-0	.000	0-1	.000	1	8	9	3.1	3	4	1	0	1	2	4.4
BRYANT	12/29/18		3	0-0	.000	0-0	.000	2-2	1.000	0	1	1	2.9	0	0	1	0	0	2	4.2
at Purdue	01/03/19		17	3-3	1.000	0-0	.000	4-4	1.000	0	3	3	2.9	2	2	4	0	1	10	4.6
NEBRASKA	01/06/19	*	26	5-8	.625	1-1	1.000	3-3	1.000	1	2	3	2.9	4	1	0	3	0	14	5.3
at Northwestern	01/09/19	*	15	1-6	.167	0-1	.000	0-0	.000	2	2	4	3.0	1	0	1	0	0	2	5.1
OHIO STATE	01/12/19		13	5-7	.714	1-1	1.000	0-0	.000	1	1	2	2.9	1	0	2	1	0	11	5.4
at Penn State	01/16/19		21	6-8	.750	2-3	.667	1-3	.333	1	2	3	2.9	2	5	1	0	2	15	5.9
ILLINOIS	01/20/19		10	0-1	.000	0-0	.000	0-0	.000	1	0	1	2.8	3	1	3	0	0	0	5.6
MICHIGAN STATE	01/24/19		11	0-0	.000	0-0	.000	0-0	.000	1	3	4	2.9	3	0	0	0	0	0	5.4
at Minnesota	01/27/19		17	3-6	.500	0-0	.000	0-0	.000	3	0	3	2.9	1	3	1	0	0	6	5.4
MICHIGAN	02/01/19		22	6-9	.667	1-1	1.000	2-4	.500	3	7	10	3.2	2	1	2	0	1	15	5.8
at Indiana	02/07/19		13	1-4	.250	0-2	.000	0-0	.000	0	1	1	3.1	3	2	1	1	1	2	5.7
NORTHWESTERN	02/10/19		9	1-2	.500	0-0	.000	1-2	.500	0	0	0	3.0	1	0	1	0	1	3	5.5
at Rutgers	02/16/19		11	0-1	.000	0-0	.000	0-0	.000	3	1	4	3.0	1	0	0	0	0	0	5.3
MARYLAND	02/19/19		13	2-3	.667	0-0	.000	2-2	1.000	1	2	3	3.0	2	0	2	0	0	6	5.3
INDIANA	02/22/19		18	3-5	.600	0-1	.000	2-2	1.000	1	2	3	3.0	2	1	0	0	0	8	5.4
at Ohio State	02/26/19		18	4-7	.571	0-0	.000	1-2	.500	2	3	5	3.1	1	0	0	0	0	9	5.6
RUTGERS	03/02/19		8	0-0	.000	0-0	.000	4-4	1.000	0	2	2	3.1	0	0	0	0	0	4	5.5
at Wisconsin	03/07/19		18	4-7	.571	0-1	.000	0-0	.000	1	2	3	3.1	4	0	1	0	1	8	5.6

Has posted single-season bests in nearly every statistical category 33 games into his junior season

.200

.625 1-2

73-136

Led team in rebounding for the first time in his career in win over Savannah State, grabbing a then career-best nine boards to go along with a season-high four assists

.000

.500 0-0 .000

- Scored 14 points and swatted a career-high three shots in first career start in win over Nebraska
- Posted first career double-double in home win over #5 Michigan, tying a career-high 15 points and grabbing a career-high and team-high 10 rebounds

PRODUCTION TRACKER

03/10/19

03/14/19

16 5-8

at Nebraska

vs Michigan

vs Illinois

Totals

	Season	Career
Scored 10+ Points:	7	11
Scored 15+ Points:	2	3
Scored 20+ Points:	0	0
Had 5+ Assists:	1	1
Had 3+ Blocks:	1	3
Had 3+ Steals:	0	0
Made 3+ 3-Pointers:	0	0
Led Team in Scoring:	2	3
Led Team in Rebounding:	2	2
Led Team in Assists:	0	0
Led Team in Steals:	8	8
Led Team in Blocks:	8	11
Double-Double:	1	1




3.1

0 0

2 1 3 3.1 0 0 0 0 0 11 5.8

CAREE	R STATS															
YEAR	G/GS	FG-A	PCT	3-PT	PCT	FT-A	PCT	REB	AVG	PF-FO	AST	то	BLK	STL	PTS	AVG
Fresh.	28/0	38-69	.551	1-5	.200	9-15	.600	61	2.2	39-0	11	18	9	6	86	3.1
Soph.	27/0	43-78	.551	2-10	.200	8-21	.381	52	1.9	48-1	26	20	7	13	96	3.6
Junior	33/2	73-136	.537	9-27	.333	35-49	.714	102	3.1	54-0	24	31	12	15	190	5.8
TOTALS	88/2	154-283	.544	12-42	.286	52-85	.612	215	2.4	141-1	61	69	28	34	372	4.2





POINTS

SEASON: 19 VS. CONNECTICUT (11/16/18) CAREER: 19 VS. CONNECTICUT (11/16/18)

SEASON: 4 AT MICHIGAN STATE (12/3/18) CAREER: 4 AT MICHIGAN STATE (12/3/18)

SEASON: 8, 2x, LAST VS. ILLINOIS (3/14/19) CAREER: 8, 2x, LAST VS. ILLINOIS (3/14/19)

SEASON: 1, 3x, LAST AT OHIO STATE (2/26/19) CAREER: 1, 3x, LAST AT OHIO STATE (2/26/19)

SEASON: 3 AT INDIANA (2/7/19) CAREER: 3 AT INDIANA (2/7/19)

SEASON: 29 VS. CONNECTICUT (11/16/18) CAREER: 29 vs. CONNECTICUT (11/16/18)

FIELD GOALS MADE

SEASON: 5 vs. CONNECTICUT (11/16/18) CAREER: 5 VS. CONNECTICUT (11/16/18)

FIELD GOALS ATTEMPTED

SEASON: 8 VS. CONNECTICUT (11/16/18) CAREER: 8 VS. CONNECTICUT (11/16/18)

3-POINT FIELD GOALS MADE

SEASON: 1, 5x, LAST VS. ILLINOIS (3/14/19) CAREER: 1, 6x, LAST VS. ILLINOIS (3/14/19)

3-POINT FIELD GOALS ATTEMPTED

SEASON: 3, 3x, LAST VS. MICHIGAN (3/15/19) CAREER: 3, 3x, LAST VS. MICHIGAN (3/15/19)

FREE THROWS MADE

SEASON: 9 vs. CONNECTICUT (11/16/18) CAREER: 9 vs. CONNECTICUT (11/16/18)

FREE THROWS ATTEMPTED

SEASON: 11 VS. CONNECTICUT (11/16/18) CAREER: 11 VS. CONNECTICUT (11/16/18)

2018-19 GAME-BY-GAME STATS

				Tota	al	3-Poin	iters	Free th	rows		Rebou	nds								
Opponent	Date	gs	min	fg-fga	pct	3fg-fga	pct	ft-fta	pct	off	def	tot	avg	pf	а	t/o	blk	stl	pts	avg
UMKC	11/08/18		19	1-2	.500	0-1	.000	5-5	1.000	0	0	0	0.0	1	3	0	0	0	7	7.0
GREEN BAY	11/11/18		25	2-4	.500	0-1	.000	7-8	.875	0	1	1	0.5	3	3	1	0	2	11	9.0
vs Oregon	11/15/18		15	1-3	.333	1-1	1.000	4-4	1.000	0	1	1	0.7	4	1	1	0	0	7	8.3
vs Connecticut	11/16/18		29	5-8	.625	0-1	.000	9-11	.818	1	2	3	1.3	3	5	1	0	0	19	11.0
ALABAMA STATE	11/21/18		22	3-4	.750	0-0	.000	3-4	.750	0	1	1	1.2	2	7	2	0	1	9	10.6
PITTSBURGH	11/27/18		20	0-3	.000	0-1	.000	1-2	.500	0	2	2	1.3	3	4	0	0	0	1	9.0
WISCONSIN	11/30/18		22	2-3	.667	0-1	.000	2-2	1.000	0	1	1	1.3	1	1	1	0	0	6	8.6
at Michigan State	12/03/18		19	0-5	.000	0-2	.000	1-3	.333	3	1	4	1.6	3	3	1	0	0	1	7.6
IOWA STATE	12/06/18		21	2-5	.400	0-0	.000	8-8	1.000	1	2	3	1.8	3	5	2	1	0	12	8.1
vs Northern Iowa	12/15/18		19	0-1	.000	0-0	.000	0-0	.000	0	3	3	1.9	0	1	2	0	2	0	7.3
WESTERN CAROLINA	12/18/18		23	1-1	1.000	0-0	.000	7-10	.700	0	3	3	2.0	0	5	2	0	1	9	7.5
BRYANT	12/29/18		12	0-0	.000	0-0	.000	3-4	.750	0	0	0	1.8	3	2	1	1	1	3	7.1
at Purdue	01/03/19		18	0-3	.000	0-1	.000	0-0	.000	1	2	3	1.9	0	3	1	0	0	0	6.5
NEBRASKA	01/06/19		12	0-1	.000	0-0	.000	0-0	.000	1	2	3	2.0	4	1	1	0	0	0	6.1
at Northwestern	01/09/19		18	2-6	.333	0-0	.000	1-1	1.000	0	2	2	2.0	1	4	1	0	1	5	6.0
OHIO STATE	01/12/19		14	0-1	.000	0-0	.000	1-2	.500	1	0	1	1.9	1	0	1	0	1	1	5.7
at Penn State	01/16/19		25	1-4	.250	0-2	.000	1-2	.500	0	2	2	1.9	1	2	1	0	2	3	5.5
ILLINOIS	01/20/19		21	1-2	.500	0-0	.000	1-2	.500	0	1	1	1.9	2	8	2	0	0	3	5.4
MICHIGAN STATE	01/24/19		21	1-5	.200	0-0	.000	2-2	1.000	2	0	2	1.9	2	5	0	0	1	4	5.3
at Minnesota	01/27/19		19	0-1	.000	0-1	.000	1-2	.500	0	1	1	1.9	3	3	0	0	1	1	5.1
MICHIGAN	02/01/19		17	1-2	.500	0-0	.000	2-2	1.000	0	1	1	1.8	3	0	1	0	1	4	5.0
at Indiana	02/07/19		15	1-1	1.000	0-0	.000	1-2	.500	0	1	1	1.8	0	0	1	0	3	3	5.0
NORTHWESTERN	02/10/19		18	1-2	.500	1-2	.500	0-0	.000	0	2	2	1.8	2	5	1	0	1	3	4.9
at Rutgers	02/16/19		16	0-2	.000	0-1	.000	2-2	1.000	0	0	0	1.7	1	0	1	0	0	2	4.8
MARYLAND	02/19/19		17	2-3	.667	0-1	.000	2-3	.667	1	1	2	1.7	0	4	4	0	0	6	4.8
INDIANA	02/22/19		24	0-0	.000	0-0	.000	1-2	.500	0	1	1	1.7	2	5	1	0	1	1	4.7
at Ohio State	02/26/19		18	1-3	.333	0-1	.000	0-0	.000	0	1	1	1.7	4	3	1	1	1	2	4.6
RUTGERS	03/02/19		17	1-3	.333	0-0	.000	3-6	.500	0	1	1	1.6	3	2	2	0	0	5	4.6
at Wisconsin	03/07/19		17	1-6	.167	1-3	.333	3-4	.750	1	0	1	1.6	1	1	3	0	0	6	4.6
at Nebraska	03/10/19		16	2-4	.500	1-3	.333	1-2	.500	0	1	1	1.6	2	2	3	0	1	6	4.7
vs Illinois	03/14/19		20	1-2	.500	1-1	1.000	0-1	.000	0	0	0	1.5	2	8	1	0	1	3	4.6
vs Michigan	03/15/19		20	1-5	.200	0-3	.000	1-1	1.000	0	1	1	1.5	1	2	2	0	0	3	4.6
Totals		0	609	34-95	.358	5-27	.185	73-97	.753	12	37	49	1.5	61	98	42	3	22	146	4.6

- Iowa is 25-11 in games in which Connor McCaffery has played, dating back to last season
- Second on team in assists (3.1)
- Ranks fourth in the Big Ten and 55th nationally in assist-to-turnover ratio (2.33)
- Has been the assist man on Iowa's three clutchest moments of the year (vs. Northwestern, at Rutgers, vs. Indiana)
- Tallied a season-best 19 points, bolstered by 9-of-11 at the FT line, in 2K Empire Classic title game vs. Connecticut
- Made 8-of-8 free throws down the stretch in win over instate rival Iowa State
- Registered a career-high three steals in road win over Indiana
- Registered a team-high five assists in comeback home win over Northwestern, including the game-winning inbounds pass to Jordan Bohannon in the final second
- Recorded a career-high eight assists against Illinois for the second time this season in Iowa's first game of the Big Ten Tournament

	Season	Career
Scored 10+ Points:	3	3
Scored 15+ Points:	1	1
Scored 20+ Points:	0	0
Had 5+ Assists:	8	8
Had 3+ Blocks:	0	0
Had 3+ Steals:	0	0
Made 3+ 3-Pointers:	0	0
Led Team in Scoring:	0	0
Led Team in Rebounding:	0	0
Led Team in Assists:	14	14
Led Team in Steals:	5	5
Led Team in Blocks:	2	2
Double-Double:	0	0



CAREER	STATS															
YEAR	G/GS	FG-A	PCT	3-PT	PCT	FT-A	PCT	REB	AVG	PF-FO	AST	то	BLK	STL	PTS	AVG
Fresh.	4/0	2-3	.667	1-2	.500	3-4	.750	4	1.0	2-0	7	4	0	2	8	2.0
RS-Fresh.	32/0	34-95	.358	5-27	.185	73-97	.753	49	1.5	61-0	98	42	3	22	146	4.6
TOTALS	36/0	36-98	.367	6-29	.207	76-101	.752	53	1.5	63-0	105	46	3	24	154	4.3





ISAIAH MOSS

RS-Junior • Guard • 6-5 • 208 Chicago, Illinois • Simeon HS



POINTS

SEASON: 23 AT MINNESOTA (1/27/19) CAREER: 32 AT MINNESOTA (2/21/18)

REBOUNDS

SEASON: 10, 2x, LAST VS. MARYLAND (2/19/19) CAREER: 10, 2x, LAST VS. MARYLAND (2/19/19)

SEASON: 6, 2x, LAST VS. ILLINOIS (1/20/19) CAREER: 6, 2x, LAST VS. ILLINOIS (1/20/19)

SEASON: 2 VS. WESTERN CARO. (12/18/18) CAREER: 2, 4x, LAST VS. WESTERN CARO. (12/18/18)

SEASON: 3 AT RUTGERS (2/16/19) CRAEER: 5 VS. INDIANA (3/9/17)

SEASON: 36 AT NEBRASKA (3/10/19) CAREER: 37 AT NEBRASKA (1/5/17)

FIELD GOALS MADE

SEASON: 8, 2x, LAST AT MINNESOTA (1/27/19) CAREER: 12 AT MINNESOTA (2/21/18)

FIELD GOALS ATTEMPTED

SEASON: 14, 2x, LAST VS. MARYLAND (2/19/19) CAREER: 18 AT MINNESOTA (2/21/18)

3-POINT FIELD GOALS MADE

SEASON: 6 AT MINNESOTA (1/27/19) CAREER: 6 AT MINNESOTA (1/27/19)

3-POINT FIELD GOALS ATTEMPTED

SEASON: 10 AT MINNESOTA (1/27/19) CAREER: 10 AT MINNESOTA (1/27/19)

FREE THROWS MADE

SEASON: 5 VS. NEBRASKA (1/6/19) CAREER: 10 VS. LOUISIANA (11/20/17)

FREE THROWS ATTEMPTED

SEASON: 6 VS. NEBRASKA (1/6/19) CAREER: 10 vs. LOUISIANA (11/20/17)

2018-19 GAME-BY-GAME STATS

				Total		3-Poin	ters	Free th	rows		Rebou	nds								
Opponent	Date	gs	min	fg-fga	pct	3fg-fga	pct	ft-fta	pct	off	def	tot	avg	pf	а	t/o	blk	stl	pts	avg
UMKC	11/08/18	*	15	1-4	.250	1-2	.500	0-0	.000	0	2	2	2.0	1	0	1	0	1	3	3.0
GREEN BAY	11/11/18	*	16	0-5	.000	0-3	.000	3-4	.750	0	1	1	1.5	1	2	2	0	1	3	3.0
vs Oregon	11/15/18	*	17	2-5	.400	2-5	.400	2-2	1.000	0	3	3	2.0	2	2	1	0	0	8	4.7
vs Connecticut	11/16/18	*	17	2-6	.333	2-3	.667	2-2	1.000	0	1	1	1.8	3	0	2	0	1	8	5.5
ALABAMA STATE	11/21/18	*	20	6-9	.667	3-4	.750	0-0	.000	0	2	2	1.8	0	0	0	0	2	15	7.4
PITTSBURGH	11/27/18	*	16	0-3	.000	0-2	.000	4-4	1.000	1	0	1	1.7	4	1	4	1	1	4	6.8
WISCONSIN	11/30/18	*	12	1-5	.200	0-3	.000	0-0	.000	0	1	1	1.6	2	1	1	0	0	2	6.1
at Michigan State	12/03/18	*	33	4-8	.500	2-3	.667	3-3	1.000	1	0	1	1.5	1	3	2	0	1	13	7.0
IOWA STATE	12/06/18	*	31	8-12	.667	4-5	.800	0-0	.000	0	7	7	2.1	3	2	1	0	2	20	8.4
vs Northern Iowa	12/15/18	*	21	1-4	.250	0-3	.000	2-2	1.000	0	4	4	2.3	1	4	0	0	1	4	8.0
WESTERN CAROLINA	12/18/18	*	24	3-8	.375	1-4	.250	2-2	1.000	0	0	0	2.1	3	4	1	2	0	9	8.1
SAVANNAH STATE	12/22/18	*	25	6-10	.600	2-5	.400	1-2	.500	1	3	4	2.3	2	6	1	1	1	15	8.7
BRYANT	12/29/18	*	26	3-7	.429	1-3	.333	0-0	.000	0	4	4	2.4	2	2	1	0	1	7	8.5
at Purdue	01/03/19	*	31	5-9	.556	1-3	.333	2-2	1.000	0	0	0	2.2	2	2	3	0	0	13	8.9
NEBRASKA	01/06/19	*	31	3-10	.300	1-4	.250	5-6	.833	3	7	10	2.7	0	5	1	1	1	12	9.1
at Northwestern	01/09/19	*	34	5-12	.417	0-0	.000	2-4	.500	2	2	4	2.8	2	4	1	0	1	12	9.3
OHIO STATE	01/12/19	*	26	3-7	.429	1-4	.250	2-2	1.000	0	1	1	2.7	4	0	0	0	1	9	9.2
at Penn State	01/16/19	*	21	4-6	.667	4-4	1.000	0-0	.000	0	0	0	2.6	0	2	1	0	1	12	9.4
ILLINOIS	01/20/19	*	23	7-12	.583	5-6	.833	2-2	1.000	0	3	3	2.6	1	6	0	1	0	21	10.0
MICHIGAN STATE	01/24/19	*	18	1-7	.143	0-2	.000	0-0	.000	0	0	0	2.5	1	0	1	0	2	2	9.6
at Minnesota	01/27/19	*	33	8-14	.571	6-10	.600	1-2	.500	1	5	6	2.6	3	3	1	0	2	23	10.2
MICHIGAN	02/01/19	*	23	0-7	.000	0-1	.000	0-0	.000	0	2	2	2.6	0	2	0	0	0	0	9.8
at Indiana	02/07/19	*	14	0-4	.000	0-2	.000	0-0	.000	1	1	2	2.6	2	0	2	0	0	0	9.3
NORTHWESTERN	02/10/19	*	31	6-12	.500	2-3	.667	2-2	1.000	1	2	3	2.6	0	0	1	0	2	16	9.6
at Rutgers	02/16/19	*	26	7-12	.583	1-2	.500	2-4	.500	1	1	2	2.6	2	0	3	1	3	17	9.9
MARYLAND	02/19/19	*	32	4-14	.286	2-5	.400	2-2	1.000	5	5	10	2.8	1	0	1	0	1	12	10.0
INDIANA	02/22/19	*	26	1-8	.125	1-3	.333	3-5	.600	0	2	2	2.8	2	0	0	0	2	6	9.9
at Ohio State	02/26/19	*	22	0-4	.000	0-2	.000	3-3	1.000	1	1	2	2.8	2	1	0	0	1	3	9.6
RUTGERS	03/02/19	*	17	0-3	.000	0-1	.000	0-0	.000	0	0	0	2.7	1	1	3	0	0	0	9.3
at Wisconsin	03/07/19	*	24	2-8	.250	0-1	.000	0-0	.000	1	3	4	2.7	1	2	3	0	0	4	9.1
at Nebraska	03/10/19	*	36	4-11	.364	2-5	.400	0-0	.000	2	4	6	2.8	2	2	4	0	1	10	9.1
vs Illinois	03/14/19	*	27	3-6	.500	0-1	.000	3-3	1.000	0	2	2	2.8	1	2	1	0	0	9	9.1
vs Michigan	03/15/19	*	24	2-7	.286	0-2	.000	4-7	.571	0	4	4	2.8	1	1	1	0	0	8	9.1
Totals		33	792	102-259	.394	44-106	.415	52-65	.800	21	73	94	2.8	53	60	44	7	30	300	9.1

- Tied for ninth in the Big Ten in 3-point field goal percentage (.415, 44-of-106)
- Sank four straight 3-point field goals in three games this season (Penn State, Illinois, Minnesota)
- Recorded first career double-double (12 points, 10 rebounds) and added five assists in win over Nebraska
- Scored 18 first-half points en route to 20 points with four 3-pointers made in win over Iowa State
- Sank 5-of-6 3-point attempts, netting a then season-best 21 points, while tying a career-high six assists with zero turnovers versus Illinois
- Scored a season-best 23 points on a career-best six 3-point field goals made at Minnesota
- Posted second career double-double (12 points, 10 rebounds) against Maryland

	Season	Career
Scored 10+ Points:	14	42
Scored 15+ Points:	7	20
Scored 20+ Points:	3	7
Had 5+ Assists:	3	6
Had 3+ Blocks:	0	0
Had 3+ Steals:	1	3
Made 3+ 3-Pointers:	5	16
Led Team in Scoring:	0	5
Led Team in Rebounding:	2	2
Led Team in Assists:	5	8
Led Team in Steals:	8	19
Led Team in Blocks:	1	13
Double-Double:	2	2



CAREER	STATS															
YEAR	G/GS	FG-A	PCT	3-PT	PCT	FT-A	PCT	REB	AVG	PF-FO	AST	то	BLK	STL	PTS	AVG
Fresh.	34/28	84-204	.412	29-81	.358	23-31	.742	55	1.6	42-1	29	36	13	19	220	6.5
Soph.	33/33	129-307	.420	49-127	.386	58-66	.879	74	2.2	46-0	62	41	7	22	365	11.1
Junior	33/33	102-259	.394	44-106	.415	52-65	.800	94	2.8	53-0	60	44	7	30	300	9.1
TOTALS	100/94	315-770	.409	122-314	.389	133-162	.821	223	2.2	141-1	151	121	27	71	885	8.9







20 RILEY TILL



2018-19 GAME-BY-GAME STATS

				Tota	al	3-Point	ers	Free th	rows		Rebou	nds								
Opponent	Date	gs	min	fg-fga	pct	3fg-fga	pct	ft-fta	pct	off	def	tot	avg	pf	а	t/o	blk	stl	pts	avg
UMKC	11/08/18		1	0-0	.000	0-0	.000	0-0	.000	0	0	0	0.0	0	0	0	1	0	0	0.0
vs Oregon	11/15/18		6	0-0	.000	0-0	.000	0-0	.000	3	0	3	1.5	0	1	0	1	0	0	0.0
ALABAMA STATE	11/21/18		16	0-3	.000	0-2	.000	1-2	.500	0	2	2	1.7	3	0	1	0	0	1	0.3
at Michigan State	12/03/18		4	0-0	.000	0-0	.000	3-4	.750	1	0	1	1.5	2	0	0	0	0	3	1.0
vs Northern Iowa	12/15/18		6	0-0	.000	0-0	.000	0-0	.000	0	0	0	1.2	0	0	1	0	0	0	0.8
SAVANNAH STATE	12/22/18		20	4-5	.800	0-0	.000	2-5	.400	1	2	3	1.5	2	2	1	0	2	10	2.3
at Purdue	01/03/19		2	0-0	.000	0-0	.000	0-0	.000	0	0	0	1.3	3	0	0	0	0	0	2.0
NEBRASKA	01/06/19		0	0-0	.000	0-0	.000	0-0	.000	0	0	0	1.1	1	0	0	0	0	0	1.8
at Penn State	01/16/19		3	1-1	1.000	0-0	.000	0-0	.000	0	0	0	1.0	0	0	0	0	0	2	1.8
ILLINOIS	01/20/19		2	0-0	.000	0-0	.000	0-0	.000	0	0	0	0.9	0	0	0	0	0	0	1.6
MICHIGAN STATE	01/24/19		2	1-1	1.000	0-0	.000	2-2	1.000	0	0	0	8.0	0	0	0	0	1	4	1.8
at Minnesota	01/27/19		4	0-1	.000	0-1	.000	0-0	.000	0	0	0	0.8	0	0	0	0	1	0	1.7
at Ohio State	02/26/19		1	0-0	.000	0-0	.000	0-0	.000	0	0	0	0.7	0	0	0	0	0	0	1.5
at Wisconsin	03/07/19		4	0-0	.000	0-0	.000	0-0	.000	0	0	0	0.6	1	2	0	0	1	0	1.4
vs Illinois	03/14/19		2	0-1	.000	0-0	.000	0-0	.000	0	0	0	0.6	0	0	0	0	0	0	1.3
vs Michigan	03/15/19		2	0-0	.000	0-0	.000	2-2	1.000	0	0	0	0.6	0	0	0	0	0	2	1.4
Totals		0	75	6-12	.500	0-3	.000	10-15	.667	5	4	9	0.6	12	5	3	2	5	22	1.4

POINTS

SEASON: 10 VS. SAVANNAH STATE (12/22/18) CAREER: 10 vs. SAVANNAH STATE (12/22/18)

SEASON: 3, 2x, LAST VS. SAVANNAH ST. (12/22/18) CAREER: 3, 2x, LAST VS. SAVANNAH ST. (12/22/18)

SEASON: 2, 2x, LAST AT WISCONSIN (3/7/19) CAREER: 2, 2x, LAST AT WISCONSIN (3/7/19)

SEASON: 1, 2x, LAST VS. OREGON (11/15/18) CAREER: 1, 2x, LAST VS. OREGON (11/15/18)

SEASON: 2 VS. SAVANNAH STATE (12/22/18) CAREER: 2 VS. SAVANNAH STATE (12/22/18)

SEASON: 20 VS. SAVANNAH STATE (12/22/18) CAREER: 20 VS. SAVANNAH STATE (12/22/18)

FIELD GOALS MADE

SEASON: 4 VS. SAVANNAH STATE (12/22/18) CAREER: 4 vs. SAVANNAH STATE (12/22/18)

FIELD GOALS ATTEMPTED

SEASON: 5 VS. SAVANNAH STATE (12/22/18) CAREER: 5 VS. SAVANNAH STATE (12/22/18)

3-POINT FIELD GOALS MADE

SEASON: ---CAREER: ---

3-POINT FIELD GOALS ATTEMPTED

SEASON: 2 VS. ALABAMA STATE (11/21/18) CAREER: 2, 2x, LAST VS. ALABAMA STATE (11/21/18)

FREE THROWS MADE

SEASON: 3 AT MICHIGAN STATE (12/3/18) CAREER: 3 AT MICHIGAN STATE (12/3/18)

FREE THROWS ATTEMPTED

SEASON: 5 VS. SAVANNAH STATE (12/22/18) CAREER: 5 vs. SAVANNAH STATE (12/22/18)


- Non-scholarship athlete
- Played six meaningful minutes, grabbing three offensive rebounds, blocking one shot and collecting an assist in win over #13 Oregon at 2K Empire Classic game in New York City
- Posted career highs in minutes (20), points (10), assists (2), steals (2), and field goals made and attempted (4of-5) in win over Savannah State
- Scored two meaningful points during Iowa's second half comeback at Penn State
- Saw limited action in both of Iowa's Big Ten Tournament games

	Season	Career
Scored 10+ Points:	0	0
Scored 15+ Points:	0	0
Scored 20+ Points:	0	0
Had 5+ Assists:	0	0
Had 3+ Blocks:	0	0
Had 3+ Steals:	0	0
Made 3+ 3-Pointers:	0	0
Led Team in Scoring:	0	0
Led Team in Rebounding:	0	0
Led Team in Assists:	1	1
Led Team in Steals:	1	1
Led Team in Blocks:	1	1
Double-Double:	0	0



CAREEI	R STATS															
YEAR	G/GS	FG-A	PCT	3-PT	PCT	FT-A	PCT	REB	AVG	PF-FO	AST	то	BLK	STL	PTS	AVG
Fresh.	8/0	1-5	.200	0-4	.000	0-0	.000	1	0.1	2-0	0	1	0	2	2	0.3
Soph.	16/0	6-12	.500	0-3	.000	10-15	.667	9	0.6	12-0	5	3	2	5	22	1.4
TOTALS	24/0	7-17	.412	0-7	.000	10-15	.667	10	0.4	14-0	5	4	2	7	24	1.0





SEASON: 24, 2x, LAST VS. ILLINOIS (1/20/19)

REBOUNDS

SEASON: 11 vs. PITTSBURGH (11/27/18)

ASSISTS

SEASON: 3, 4x, LAST AT NEBRASKA (3/10/19)

SEASON: 2, 4x, LAST AT WISCONSIN (3/7/19)

SEASON: 5 VS. MICHIGAN (2/1/19)

MINUTES

SEASON: 40 AT NEBRASKA (3/10/19)

FIELD GOALS MADE

SEASON: 8, 2x, LAST VS. ILLINOIS (1/20/19)

FIELD GOALS ATTEMPTED

SEASON: 13 vs. PITTSBURGH (11/27/18)

3-POINT FIELD GOALS MADE

SEASON: 6 VS. ILLINOIS (1/20/19)

3-POINT FIFID GOALS ATTEMPTED

SEASON: 8 VS. PITTSBURGH (11/27/18)

FREE THROWS MADE

SEASON: 6 VS. ALABAMA STATE (11/21/18)

FREE THROWS ATTEMPTED

SEASON: 7, 2x, LAST AT MICHIGAN STATE (12/3/18)

2018-19 GAME-BY-GAME STATS

				Tota		3-Point	ters	Free th	rows		Rebou	nds								
Opponent	Date	gs	min	fg-fga	pct	3fg-fga	pct	ft-fta	pct	off	def	tot	avg	pf	а	t/o	blk	stl	pts	avg
UMKC	11/08/18	*	28	5-10	.500	4-6	.667	1-2	.500	1	3	4	4.0	2	1	1	0	0	15	15.0
GREEN BAY	11/11/18	*	31	3-6	.500	0-2	.000	4-4	1.000	3	4	7	5.5	2	2	4	0	0	10	12.5
vs Oregon	11/15/18	*	27	1-6	.167	1-4	.250	1-2	.500	0	3	3	4.7	2	0	3	1	0	4	9.7
vs Connecticut	11/16/18	*	19	0-2	.000	0-1	.000	1-2	.500	1	4	5	4.8	2	1	3	0	2	1	7.5
ALABAMA STATE	11/21/18	*	20	6-7	.857	2-3	.667	6-7	.857	1	4	5	4.8	2	3	0	0	1	20	10.0
PITTSBURGH	11/27/18	*	34	7-13	.538	4-8	.500	0-0	.000	2	9	11	5.8	1	0	1	2	1	18	11.3
WISCONSIN	11/30/18	*	33	3-11	.273	1-4	.250	1-1	1.000	1	7	8	6.1	3	0	0	1	1	8	10.9
at Michigan State	12/03/18	*	23	2-5	.400	0-1	.000	4-7	.571	2	2	4	5.9	2	1	2	1	2	8	10.5
IOWA STATE	12/06/18	*	22	2-5	.400	0-2	.000	3-5	.600	1	0	1	5.3	2	2	2	0	0	7	10.1
vs Northern Iowa	12/15/18	*	18	4-5	.800	2-3	.667	0-1	.000	1	0	1	4.9	3	0	2	0	0	10	10.1
WESTERN CAROLINA	12/18/18	*	18	3-6	.500	1-3	.333	3-3	1.000	1	1	2	4.6	1	0	0	0	1	10	10.1
SAVANNAH STATE	12/22/18	*	19	8-10	.800	5-7	.714	3-4	.750	1	3	4	4.6	0	1	0	0	1	24	11.3
BRYANT	12/29/18	*	27	3-7	.429	1-5	.200	3-6	.500	3	2	5	4.6	3	1	2	0	0	10	11.2
at Purdue	01/03/19	*	28	3-8	.375	3-6	.500	0-0	.000	2	2	4	4.6	1	0	0	0	0	9	11.0
NEBRASKA	01/06/19	*	29	4-10	.400	2-4	.500	0-0	.000	3	4	7	4.7	1	2	1	1	0	10	10.9
at Northwestern	01/09/19	*	32	7-11	.636	2-5	.400	3-5	.600	2	5	7	4.9	2	1	1	0	1	19	11.4
OHIO STATE	01/12/19	*	32	3-7	.429	0-2	.000	4-4	1.000	1	6	7	5.0	2	2	1	2	2	10	11.4
at Penn State	01/16/19	*	31	3-10	.300	0-3	.000	4-4	1.000	2	5	7	5.1	2	0	1	1	2	10	11.3
ILLINOIS	01/20/19	*	33	8-8	1.000	6-6	1.000	2-2	1.000	0	5	5	5.1	1	3	1	0	1	24	11.9
MICHIGAN STATE	01/24/19	*	25	2-6	.333	1-5	.200	0-0	.000	1	2	3	5.0	3	0	1	0	2	5	11.6
at Minnesota	01/27/19	*	20	0-2	.000	0-1	.000	3-4	.750	0	3	3	4.9	2	1	0	0	1	3	11.2
MICHIGAN	02/01/19	*	32	6-10	.600	1-3	.333	3-4	.750	1	6	7	5.0	2	2	1	0	5	16	11.4
at Indiana	02/07/19	*	34	4-7	.571	4-6	.667	1-2	.500	0	2	2	4.9	1	1	0	0	0	13	11.5
NORTHWESTERN	02/10/19	*	32	7-10	.700	3-5	.600	4-4	1.000	1	3	4	4.8	1	0	1	0	1	21	11.9
at Rutgers	02/16/19	*	23	4-7	.571	1-3	.333	0-0	.000	1	2	3	4.8	2	2	1	0	0	9	11.8
MARYLAND	02/19/19	*	20	0-5	.000	0-3	.000	2-2	1.000	1	2	3	4.7	3	0	2	1	2	2	11.4
INDIANA	02/22/19	*	21	2-6	.333	0-3	.000	1-1	1.000	2	1	3	4.6	0	1	0	0	0	5	11.1
at Ohio State	02/26/19	*	25	5-6	.833	5-6	.833	2-2	1.000	0	3	3	4.6	3	1	2	0	0	17	11.4
RUTGERS	03/02/19	*	33	1-7	.143	0-3	.000	3-5	.600	0	9	9	4.7	4	3	1	2	0	5	11.1
at Wisconsin	03/07/19	*	30	2-6	.333	1-4	.250	0-0	.000	1	2	3	4.7	2	0	1	2	1	5	10.9
at Nebraska	03/10/19	*	40	4-10	.400	3-6	.500	3-4	.750	4	4	8	4.8	2	3	0	0	0	14	11.0
vs Illinois	03/14/19	*	30	5-7	.714	1-3	.333	2-2	1.000	3	4	7	4.8	1	0	0	0	1	13	11.1
vs Michigan	03/15/19	*	32	1-5	.200	0-2	.000	1-2	.500	2	3	5	4.8	1	2	0	1	1	3	10.8
Totals		33	901	118-241	.490	54-128	.422	68-91	.747	45	115	160	4.8	61	36	35	15	29	358	10.8

- One of five players voted to the All-Big Ten Freshman Team
- Two-time Big Ten Freshman of the Week (Jan. 21 & Feb. 4)
- Tied for third in the Big Ten in 3-point field goal percentage (.422, 54-of-128)
- Fourth on the team in scoring (10.8) and second in rebounding (4.8)
- Made five or more 3-pointers three times (vs. Savannah State, vs. Illinois, at Ohio State)
- Recorded first career double-double (18 points, 11 rebounds) in win over Pittsburgh in ACC/Big Ten Challenge
- Tied a personal-best 24 points (8-8 FG, 6-6 3FG, 2-2 FT), tying Jeff Horner (2004, vs. Penn State) and Jim Bartles (1995, at Ohio State) for Iowa's program record for 3-point percentage in a single game versus Illinois
- Joined Michigan's Nik Stauskas (2012-13) and Ohio State's D'Angelo Russell (2014-15), who are currently in the NBA, as the only Big Ten freshmen to go 6-of-6 or better from 3-point range in a game over the last 10 seasons
- Became one of five freshmen in the last five seasons to record 16 or more points, seven or more rebounds, and five or more steals versus a ranked opponent in home win over #5 Michigan
- Banked in a buzzer-beating corner 3-pointer to win at Rutgers

	Season	Career
Scored 10+ Points:	19	19
Scored 15+ Points:	9	9
Scored 20+ Points:	4	4
Had 5+ Assists:	0	0
Had 3+ Blocks:	0	0
Had 3+ Steals:	0	0
Made 3+ 3-Pointers:	8	8
Led Team in Scoring:	6	6
Led Team in Rebounding:	5	5
Led Team in Assists:	2	2
Led Team in Steals:	10	10
Led Team in Blocks:	5	5
Double-Double:	1	1



CAREE	R STATS															
YEAR	G/GS	FG-A	PCT	3-PT	PCT	FT-A	PCT	REB	AVG	PF-FO	AS	то	BLK	STL	PTS	AVG
Fresh.	33/33	118-241	.490	54-128	.422	68-91	.747	160	4.8	61-0	36	35	15	29	358	10.8







GAME-BY-GAME RESULTS

	Overall:	22-11	Big Ten:	11-11	Home:	14-4	Away:	4-6	Neutral:	4-1
	Date	Opponent		Result	Attend.	Top Score	er		Top Rebounder	
	Nov. 8	UMKC		W, 77-63	9,317	Joe Wiesk	kamp, 15		Tyler Cook, 9	
	Nov. 11	Green Bay		W, 93-82	10,597	Garza/Co	ok, 17		Joe Wieskamp, 7	
٨	Nov. 15	vs. #13 Ore	gon	W, 77-69	14,417	Jordan Bo	hannon, 16		Tyler Cook, 10	
٨	Nov. 16	vs. Connect	ticut	W, 91-72	10,909	Tyler Coo	k, 26		Cook, Baer, 8	
	Nov. 21	Alabama St	ate	W, 105-78	12,939	Luka Garz	a, 22		Joe Wieskamp, 5	
\$	Nov. 27	Pittsburgh		W, 69-68	10,158	Joe Wiesk	kamp, 18		Joe Wieskamp,11	
*	Nov. 30	#22 Wiscor	nsin	L, 66-72	15,056	Tyler Coo	k, 19		Tyler Cook, 15	
*	Dec. 3	at #10 Mich	nigan State	L, 68-90	14,797	Tyler Coo	k, 15		Luka Garza, 15	
+	Dec. 6	Iowa State		W, 98-84	13,414	Tyler Coo	k, 26		Tyler Cook, 11	
#	Dec. 15	vs. Norther	n Iowa	W, 77-54	12,236	Garza/Co	ok, 17		Tyler Cook, 13	
	Dec. 18	Western Ca	arolina	W, 78-60	9,642	Tyler Coo	k, 18		Luka Garza, 6	
	Dec. 22	Savannah S	state	W, 110-64	13,444	Joe Wiesk	kamp, 24		Ryan Kriener, 9	
	Dec. 29	Bryant		W, 72-67	13,726	Tyler Coo	k, 19		Tyler Cook, 12	
*	Jan. 3	at Purdue		L, 70-86	13,701	Tyler Coo	k, 24		Tyler Cook, 6	
*	Jan. 6	Nebraska		W, 93-84	11,782	Jordan Bo	hannon, 25		Isaiah Moss, 10	
*	Jan. 9	at Northwe	estern	W, 73-63	7,039	Joe Wiesk	kamp, 19		Nicholas Baer, 10	
*	Jan. 12	#16 Ohio St	tate	W, 72-62	14,528	Luka Garz	a, 16		Joe Wieskamp, 7	
*	Jan. 16	at Penn Sta	te	W, 89-82	7,733	Luka Garz	a, 22		Luka Garza, 12	
*	Jan. 20	Illinois		W, 95-71	13,589	Joe Wiesk	kamp, 24		Tyler Cook, 7	
*	Jan. 24	#5 Michiga	n State	L, 67-82	14,416	Luka Garz	a, 20		Tyler Cook, 6	
*	Jan. 27	at Minneso	ta	L, 87-92	11,582	Luka Garz	a, 25		Tyler Cook, 9	
*	Feb. 1	#5 Michiga	n	W, 74-59	15,056	Luka Garz			Ryan Kriener, 10	
*	Feb. 7	at Indiana		W, 77-72	17,222		hannon, 25		Tyler Cook, 7	
*	Feb. 10	Northwest	ern	W, 80-79	11,888	Joe Wiesk			Tyler Cook, 11	
*	160.10	at Rutgers		W, 71-69	8,000	Jordan Bo	hannon, 18		Garza/Cook, 7	
*	160.15	#24 Maryla	ınd	L, 65-66	11,986	Jordan Jo	hannon, 14		Isaiah Moss, 10	
*	Feb. 22	at Indiana		W, 76-70 (OT)	15,056	Tyler Coo	k, 18		Nicholas Baer, 10	
*	Feb. 26	at Ohio Sta	te	L, 70-90	14,118	Joe Wiesk	kamp, 17		Tyler Cook, 10	
*	IVIAI CII Z	Rutgers		L, 72-86	15,056	Nicholas I			Joe Wieskamp, 9	
*	March 7	at #21 Wisc	consin	L, 45-65	17,287		ohannon, 8		Tyler Cook, 7	
*	March 10		a	L, 91-93 (OT)	15,821	Luka Garz			Tyler Cook, 9	
%	6 March 14	l vs. Illinois		W, 83-62	16,535	Nicholas I			Joe Wieskamp, 7	
%	6 March 15	s vs. #10 Mic	higan	L, 53-74	18,575	Cook/Gar	za, 14		Tyler Cook, 6	


^{^ - 2}K Empire Classic -- New York City

^{% -} Big Ten Tournament -- Chicago

Attendance Summary	Games	Totals	Average
Home	18	231,650	12,869
Away	10	127,300	12,730
Neutral	5	72,692	14,538
Totals	33	431,642	13,080







^{\$ -} ACC/Big Ten Challenge

^{+ -} Iowa Corn Cy-Hawk Series

^{# -} The Hy-Vee Classic -- Des Moines, Iowa

^{* -} Big Ten Conference Game



GAME-BY-GAME STATISTICS

Team	Score	FG-A	PCT	3-PT. FG	PCT	FT-FTA	PCT	REB	PF	AST	то	BLK	STL
at Iowa	77	21-47	.447	7-25	.280	28-38	.737	38	15	15	16	6	3
UMKC at lowa	63 93	23-64 27-53	.359 ,509	9-27 5-18	.333 .278	8-12 34-45	<u>.667</u> .756	<u>36</u> 38	27 15	10 16	12 17	<u> </u>	11 10
at Iowa Green Bay	82	32-69	,309 .464	7-26	.269	11-16	.688	32	30	17	20	2	9
lowa	77	19-52	.365	10-29	.345	29-33	.879	45	20	13	14	3	6
vs. #13 Oregon	69	23-64	.359	6-19	.316	17-24	.708	35	24	14	9	6	8
lowa	91	29-57	.509	4-13	.308	29-37	.784	43	15	14	18	2	5
vs. Connecticut	72	29-69	.420	4-26	.154	10-15	.667	31	24	10	15	0	11
at lowa	105	36-61	.590	9-23	.391	24-29	.828	30	13	20	8	5	8
Alabama State at Iowa	<u>78</u> 69	33-73 19-52	.452 .365	10-29 12-31	.345 .387	2-8 19-28	.250 .679	40 36	19 18	19 12	18 14	<u>1</u> 4	3 11
Pitt	68	26-55	.473	8-19	.367 .421	8-13	.615	37	23	13	17	2	<u> </u>
at Iowa	66	23-59	.390	6-24	.250	14-19	.737	38	16	9	11	4	
#22 Wisconsin	72	27-56	.482	8-24	.333	10-14	.714	32	24	13	9	1	<u>5</u>
lowa	68	21-64	.328	6-22	.273	20-30	.667	37	23	13	11	3	7
at #10 Michigan Sta		31-60	.517	3-12	.250	25-32	.781	44	25	28	8	6	7
at Iowa	98	35-61	.574	9-18	.500	19-23	.826	44	21	21	18	2	3
<u>Iowa State</u>	84	30-64	.469	6-23	.261	18-29	.621	24	21	14	11	2	11
lowa	77 54	29-54	.537	10-25	.400 .207	9-14 8-15	.643	36	14	18 12	12 12	1	6
vs. Northern Iowa at Iowa	<u>54</u> 78	20-55 23-49	.364 .469	6-29 5-18	.207	27-37	.533 .730	28 26	16 13	15	10	<u>0</u> 8	<u>3</u> 10
Western Carolina	60	21-43	.488	7-16	.438	11-18	.611	30	24	11	26	0	
at Iowa	110	39-70	.557	19-42	.452	13-22	.591	<u> </u>	10	30	6	2	<u>4</u> 8
Savannah State	64	25-68	.368	9-33	.273	5-9	.556	36	17	16	16	1	3
at Iowa	72	21-46	.457	9-25	.360	21-31	.677	32	13	16	9	7	6
Bryant	67	25-58	.431	10-26	.385	7-12	.583	32	23	10	13	0	3
lowa	70	24-50	.480	6-17	.353	16-19	.842	25	15	15	14	4	3
at Purdue	86	33-62	.532	9-24	.375	11-12	.917	28	18	22	7	3	4
at lowa	93	27-59	.458	10-22	.455	29-32	.906	40	22	16	13	6	6
<u>Nebraska</u> Iowa	84 73	30-65 24-58	.462 .414	4-23 4-17	.174 .235	20-26 21-26	<u>.769</u> .808	31 40	25 15	<u>17</u> 14	<u>8</u> 7	<u>3</u> 0	<u>8</u>
at Northwestern	63	22-57	.386	7-27	.259	12-16	.750	32	21	13	8	4	4
at Iowa	72	25-55	.455	4-16	.250	18-25	.720	37	15	15	14	6	11
#16 Ohio State	62	22-59	.373	10-25	.400	8-11	.727	37	23	14	21	1	9
lowa	89	32-64	.500	12-28	.429	13-18	.722	37	11	18	11	1	9
at Penn State	82	30-64	.469	12-35	.343	10-13	.769	35	20	23	12	5	6
at Iowa	95	34-50	.680	15-21	.714	12-16	.750	29	11	29	15	5	3
Illinois	71	27-69	.391	11-32	.344	6-9	.667	30	18	15	12	3	9
at Iowa #5 Michigan State	67 82	27-70 27-51	.386 .529	5-24 8-19	.208 .421	8-8 20-21	1.000 .952	26 42	16 13	13 16	7 19	0 2	9 3
lowa	87	32-59	.542	10-18	.556	13-21	.619	34	23	23	13	1	<u></u>
at Minnesota	92	32-56	.571	7-18	.389	21-31	.677	26	17	25	9	3	, 7
at Iowa	74	26-57	.456	6-14	.429	16-24	.667	48	14	10	10	5	7
#5 Michigan	59	21-65	.323	8-33	.242	9-12	.750	36	20	11	8	3	<u>5</u>
lowa	77	27-60	.450	10-25	.400	13-17	.765	30	18	14	9	2	8
at Indiana	72	26-53	.491	7-21	.333	13-18	.722	33	15	17	12	3	<u>7</u>
at lowa	80 79	26-55 29-56	.473	9-17	.529	19-25 13-18	.760	26	15	13 13	11	0	6
Northwestern Iowa		25-54	.518 .463	8-23 8-21	.348 .381	13-18	.722 .722	37 33	23 15	12	<u>15</u> 15	<u> </u>	<u>5</u>
at Rutgers	69	26-57	.456	7-20	.350	10-18	.556	34	18	14	13	2	10
at Iowa	65	19-58	.328	8-26	.308	19-24	.792	40	12	12	14	3	6
#24 Maryland	66	22-53	.415	12-28	.429	10-12	.833	34	22	16	16	5	7
at Iowa (OT)	76	26-62	.419	7-25	.280	17-25	.680	46	18	18	12	4	4
<u>Indiana</u>	70	26-63	.413	6-27	.222	12-22	.545	38	21	10	11	8	9
lowa	70	26-55	.473	6-19	.316	12-14	.857	26	18	10	10	1	4
at Ohio State	90	28-58	.483	12-32	.375	22-24	.917	36	12	19	11	3	7
at Iowa Rutgers	72 86	20-56 30-59	.357 .508	8-29 11-29	.276 .276	24-36 24-36	.667 .577	39 39	21 27	12 21	13 12	2 1	3
lowa	45	18-59	.305	5-22	.227	<u>24-36</u> 4-6	.667	<u>39</u>	25	10	15	<u>1</u> 4	<u>8</u> 9
at #21 Wisconsin	65	22-54	.407	4-20	.200	17-27	.630	49	13	10	17	5	
lowa (OT)	91	30-69	.435	10-26	.385	21-32	.656	44	21	18	13	2	<u>7</u> 5
at Nebraska	93	35-68	.515	13-26	.500	10-20	.500	44	25	18	12	7	7 3
lowa	83	31-60	.517	12-23	.522	9-11	.818	25	9	8	2	3	
vs. Illinois	62	26-50	.520	8-24	.333	2-4	.500	26	18	18	15	4	<u>6</u> 4
lowa	53	21-59	.356	1-16	.063	10-18	.556	37	9	10	11	4	
vs. #10 Michigan	74	28-62	.452	10-30	.333	8-12	.750	40	14	24	7	4	9









SEASON & CAREER BESTS/THE LAST TIME...

Season Bests

Player	Points	3-Pointers	Rebounds	Assists	Blocks	Steals
Austin Ash	9, Savannah State	3, Savannah State	1, four times	2, Savannah State		1, three times
Michael Baer	3, twice	1, Savannah State	2, Savannah State			
Nicholas Baer	17, twice	5, Illinois	10, twice	3, four times	5, Bryant	4, Nebraska
Jordan Bohannon	25, twice	6, Savannah State	4, five times	8, twice		6, Pitt
Tyler Cook	26, twice		15, Wisconsin	6, twice	3, UMKC	3, Green Bay
Maishe Dailey	11, UMKC	1, eight times	5, Savannah State	3, twice		2, Wisconsin
Luka Garza	25, twice	3, Minnesota	12, Penn State	3, Michigan State	3, Green Bay	2, three times
Niko Hobbs	5, Savannah State	1, twice	1, twice	2, Savannah State		
Ryan Kriener	15, twice	2, Penn State	10, Michigan	5, Penn State	3, Nebraska	2, twice
Connor McCaffery	19, UConn	1, four times	4, Michigan State	8, twice	1, twice	3, Indiana
Isaiah Moss	23, Minnesota	6, Minnesota	10, twice	6, twice	2, Western Carolina	2, six times
Cordell Pemsl	8, Iowa State		6, Iowa State	1, twice	1, Iowa State	
Riley Till	10, Savannah State		3, twice	2, twice	1, twice	2, Savannah State
Joe Wieskamp	24, twice	6, Illinois	11, Pitt	3, three times	2, three times	5, Michigan

Career Bests

Player	Points	3-Pointers	Rebounds	Assists	Blocks	<u>Steals</u>
Austin Ash	9, Savannah St., '18	3, Savannah St., '18	3 1, four times	2, Savannah St., '18		1, three times
Michael Baer	3, twice	1, Savannah St., '18	3 2, Savannah St., '18			
Nicholas Baer	20, Penn State, '17	5, Illinois, '19	14, Drake, '17	6, Savannah St, '16	6, twice	5, Drake, '17
Jordan Bohannon	30, UAB, '17	8, Maryland, '17	6, Colorado, '17	13, TCU, '17	1, Nebraska '17	6, Pitt, '18
Tyler Cook	29, UAB, '17	1, three times	15, Wisconsin '18	6, three times	3, twice	3, three times
Maishe Dailey	16, Colorado, '17	3, twice	7, Delaware St, '16	6, Minnesota, '18	1, three times	2, three times
Luka Garza	25, three times	3, twice	16, Wisconsin, '18	3, five times	5, NIU, '17	3, Drake, '17
Niko Hobbs	5, Savannah St., '18	1, Savannah St., '18	3 1, Savannah St., '18	2, Savannah St., '18		
Ryan Kriener	15, three times	2, Penn State, '19	10, Michigan, '19	5, Penn State, '19	3, twice	2, six times
Connor McCaffery	19, UConn, '18	1, five times	4, Michigan St., '18	8, twice	1, twice	3, Indiana, '19
Isaiah Moss	32, Minnesota, '18	6, Minnesota, '19	10, twice, '19	6, twice	2, four times	5, Indiana, '17
Jack Nunge	18, Ohio State, '18	3, Grambling St, '17	8, Iowa State, '17	4, twice	4, Southern, '17	4, Chicago St, '17
Cordell Pemsl	21, Stetson, '16		14, Virginia Tech, '17	6, Virginia Tech, '17	3, Rutgers, '17	4, South Dakota, '17
Riley Till	10, Savannah St., '18	3	3, twice	2, twice	1, three times	2, Savannah St., '18
Joe Wieskamp	24, twice	6, Illinois, '18	11, Pitt, '18	3, three times	2, three times	5, Michigan, '19

The Last Time a Player . . .

Had 30 or more points

Iowa -- 32, Isaiah Moss at Minnesota, 2/21/18 Opponent -- 31, Kipper Nichols, Illinois, 2/28/18

Made at least 90% of his FGA (10 att.)

Iowa -- .900 (9-10), Aaron White vs. Md.-Eastern Shore, 11/14/13 Opponent -- .900 (9-10), Mike Watkins, Penn State, 2/3/18

Made 100% of his FTA (10 att.)

Iowa -- 1.000 (10-10), Jordan Bohannon vs. Nebraska 1/6/19 Opponent -- 1.000 (12-12), Bonzie Colson, Notre Dame, 11/29/16

Had 15 or more rebounds

Iowa -- 15, Tyler Cook vs. Wisconsin, 11/30/18 Opponent --17, Jordan Murphy, Minnesota 1/30/18

Had 10 or more assists

Iowa -- 10, Jordan Bohannon vs. Minnesota, 1/30/18 Opponent -- 11, Zavier Simpson, Michigan, 3/16/19

Had 5 or more blocks

Iowa -- 5, Nicholas Baer vs. Bryant, 12/29/18 Opponent -- 6, Juwan Morgan, Indiana, 2/22/19

Had 5 or more steals

Iowa -- 5, Joe Wieskamp vs. Michigan, 2/1/19 Opponent -- 5, Geo Baker, Rutgers, 2/16/19

The Last Time a Team . . .

Scored 100 or more points

Iowa -- 110 vs. Savannah State, 12/22/18 Opponent -- 101 by Minnesota, 2/8/17

Scored 40 or fewer points

Iowa -- 40 at Wisconsin, 3/3/10 Opponent -- 39 by UNC Wilmington, 11/8/13

Won an overtime game

Iowa -- 76-70 (OT) at Indiana, 2/22/19 Opponent -- 93-91 (OT) by Nebraska, 3/10/19

Made at least 60% of its FGA (20 att.)

Iowa -- .680 (34-50) vs. Illinois, 1/20/19 Opponent -- .603 (35-58) by Indiana, 3/9/17

Made at least 50% of its 3-pt. FGA (8 att.)

Iowa -- .522 (12-23) vs. Illinois, 3/14/19 Opponent -- .500 (13-26) by Nebraska, 3/10/19

Made at least 90% of its FTA (10 att.)

Iowa -- .906 (29-32) vs. Nebraska, 1/6/19 Opponents -- .917 (22-24) by Ohio State, 2/26/19









SEASON HIGHS & LOWS/SPECIALITY STATS

CATEGORY			IOWA		OPPONENTS	GAI	/IE-BY-GAM	E SP	ECIA	LTY S	TATS
<u>Points</u>	High	110	Savannah State	93	Nebraska	<u> </u>		Pts. Off	Pts. in	2nd	Bench
	Low	45	Wisconsin	54	Northern Iowa			TO's	Paint	Chance	Points
FG Made	High	39	Savannah State	35	Nebraska	<u>Date</u>	Opponent				
	Low	18	Wisconsin	20	Northern Iowa	11/8	UMKC	11	22	12	27
FG Att.	High	70	Savannah St/Michigan St	73	Alabama State	11/11	Green Bay	17	42	16	33
	Low	46	Bryant	43	Western Carolina	11/15	vs. #13 Oregon	8	16	16	28
FG%	High	.680	Illinois	.571	Minnesota		vs. Connecticut	13	44	20	27
	Low	.305	Wisconsin	.323	Michigan		Alabama State	29	52	6	32
3FG Made	High	19	Savannah State	13	Nebraska	11/27		9	14	9	21
	Low	1	Michigan	3	Michigan State	11/30	#22 Wisconsin at #10 Mich State	7 11	26 20	15 16	15 14
3FG Att.	High	42	Savannah State	35	Penn State	12/5	lowa State	11	42	21	34
	Low	13	UConn	12	Michigan State		vs. Northern Iowa		26	11	20
3FG%	High	.714	Illinois	.500	Nebraska		Western Carolina	28	34	10	22
	Low	.063	Michigan	.154	UConn	12/22	Savannah State	23	34	13	33
<u>FTM</u>	High	34	Green Bay	25	Michigan State	12/29	Bryant	17	22	15	7
	Low	4	Wisconsin	2	Alabama State/Illinois	1/3	at Purdue	4	30	11	10
<u>FTA</u>	High	45	Green Bay	32	Michigan State	1/6	Nebraska	7	34	18	16
	Low	6	Wisconsin	4	Illinois	1/9	at Northwestern	9	30	15	23
FT% (min. 10)	High	.906	Nebraska	.952	Michigan State	1/12	#16 Ohio State	18	36	10	16
	Low	.556	Michigan	.500	Nebraska/Illinois	1/16	at Penn State	18	40	11	23
Off. Reb.	High	21	Michigan State	17	Alabama State/Illinois	1/20 1/24	Illinois #5 Michigan State	20 9	32 40	5 14	13 20
	Low	3	Illinois	5	Wisconsin	1/24	at Minnesota	10	38	16	20 16
Def. Reb.	High	41	Michigan	34	Wisconsin/Nebraska	2/1	#5 Michigan	7	40	11	24
	Low	14	Illinois	11	Iowa State	2/7	at Indiana	19	32	2	14
Total Reb.	High	48	Michigan	49	Wisconsin	2/10	Northwestern	18	30	5	9
	Low	25	Purdue/Illinois	24	Iowa State	2/16	at Rutgers	20	34	12	8
<u>Assists</u>	High	30	Savannah State	28	Michigan State	2/19	#24 Maryland	10	20	16	26
	Low	9	Wisconsin	10	UMKC/UConn/Bryant/Indiana	2/22	Indiana	6	38	20	14
<u>Steals</u>	High	11	Pitt/Ohio State	11	UMKC/UConn/Iowa State	2/26	at Ohio State	10	38	7	24
	Low	2	Wisconsin	3	five teams	3/2	Rutgers	6	18	14	26
<u>Blocks</u>	High	8	Western Carolina	8	Indiana	3/7	at #21 Wisconsin	17	18	7	22
	Low	0	Mich St, Northwestern (2x)	0	six teams	3/10	at Nebraska	12	30	16	13
<u>Turnovers</u>	High	18	UConn/Iowa State	26	Western Carolina	3/14	vs. Illinois vs. #10 Michigan	24 3	34 34	14 12	34 1 <u>4</u>
	Low	6	Savannah State	7	Purdue/Michigan	3/15 AVG.	vs. #10 Michigan	13.5	31.5	12.6	20.5
<u>Fouls</u>	High	25	Wisconsin	30	Green Bay	AVO.		13.3		11.0	20.5
	Low	9	Illinois/Michigan	12	Ohio State						

IOWA AND OPPONENT INDIVIDUAL HIGH PERFORMANCES

CATEGORY		IOWA		OPPONENTS
<u>Points</u>	26	Tyler Cook vs. UConn/Iowa State	29	Justin Ahrens (Ohio State)
Field Goals Made	12 (12-16)	Tyler Cook vs. Iowa State	10 (10-10)	Jalen Adams (UConn)
Field Goals Attempted	17	3 times, last by Cook at Indiana	24 (10-24)	James Palmer Jr. (Nebraska)
Field Goal Percentage (min. 5 made)	1.000 (8-8)	Garza vs. Ala. St/Wieskamp vs. Illinois	1.000	twice, last Justin Ahrens (Ohio State)
3-Point Field Goals Made	6	3 players, last by Moss at Minnesota	7 (7-12)	Glynn Watson Jr. (Nebraska)
3-Point Field Goals Attempted	14 (6-14)	Jordan Bohannon vs. Savannah State	12	Adam Grant (Bryant)/Glynn Watson (Nebraska)
3-Point Field Goals Pct. (min. 5 made)	1.000 (6-6)	Joe Wieskamp vs. Illinois	.625 (5-8)	Ehab Amin (Oregon)/Vic Law (Northwestern)
Free Throws Made	10	Bohannon vs. Nebraska/Garza at N'western	11 (11-18)	Ethan Happ (Wisconsin)
Free Throws Attempted	13 (9-13)	Tyler Cook vs. Bryant/Northwestern	18 (11-18)	Ethan Happ (Wisconsin)
Free Throw Pct. (min. 7 made)	1.000 (10-10)	Jordan Bohannon vs. Nebraska	1.000 (8-8)	Cassius Winston (Michigan State)
Offensive Rebounds	7	Tyler Cook vs. Iowa State	10	Fausto Pichardo (Alabama State)
Defensive Rebounds	11	Tyler Cook vs. UNI	12	Kenny Goins (Michigan State)
Total Rebounds	15	Tyler Cook vs. Wisconsin	14	3 players, last by Ethan Happ (Wisconsin)
<u>Assists</u>	8	3 times, last by McCaffery vs. Illinois	12	Cassius Winston (Michigan State)
<u>Steals</u>	6	Jordan Bohannon vs. Pitt	5	Geo Baker (Rutgers)
<u>Blocks</u>	5	Nicholas Baer vs. Bryant	6	Juwan Morgan (Indiana)
<u>Turnovers</u>	6	Tyler Cook vs. Green Bay	6	4 players, last by Vic Law (Northwestern)





2018-19 IOWA RECORD WHEN...

When playing on the road:	1-6 When tr	ading at the h ailing at the h ed at the half:	alf: 5	-2 -8 -1	When wearing When wearing When wearing When wearing	Black: Gold:	12-3 6-6 1-1 3-1
When lowa scores 100 points or more: When lowa scores 90-99 points: When lowa scores 80-89 points: When lowa scores 70-79 points: When lowa scores under 70 points:		2-0 5-1 3-1 11-3 1-6	Iowa field g Iowa 3-poir Iowa 3-poir Iowa free tl	goal percent nt percentag nt percentag hrow perce	tage at home: tage on road: ge at home: ge on road: ntage at home: ntage on road:	472-1024 388-874 154-392 114-321 352-481 232-314	.461 .444 .393 .355 .732
When opponent scores 100 points or mo	ore.	0-0	iowa iree ti	now percei	intage on road.	232-314	.733
When opponent scores 90-99 points:	510.	0-4	On Sunday:	!	4-2		
When opponent scores 80-89 points:		4-3	On Monday		0-1		
When opponent scores 70-79 points:		6-2	On Tuesday		2-2		
When opponent scores 60-69 points:		10-2	On Wednes		3-0		
When opponent scores fewer than 60 po	oints:	2-0	On Thursda On Friday:		5-3 4-1		
When Iowa shoots at least 50% from the	e field:	9-2	On Saturda	v:	4-2		
When Iowa shoots less than 50% from the		13-9		,			
When opponent shoots at least 50% from	m the field:	2-6	On BTN:		10-7		
When opponent shoots less than 50% fr		20-5	On CBS:		0-0		
When Iowa has higher FG% than oppone	ent:	16-0	On ESPN:		1-1		
When opponent has higher FG%:		6-11	On ESPN2:		2-0		
When FG% is equal:		0-0	On ESPNU:		2-0		
			On BTN Plu	s:	3-0		
			On FS1		4-3		
			On CBS SN:		0-0		
When Iowa outrebounds opponent:		12-3	On NBC SN	:	0-0		
When opponent has more rebounds:		8-6	truTV:		0-0		
When rebounds are equal:		2-2					
When lowa shoots at least 80% from the When lowa shoots less than 80% from the When opponent shoots at least 80% from When opponent shoots less than 80% from When lowa shoots more free throws that When opponent shoots more free throw When free throws attempts are equal: When lowa has higher FT% than opponent when opponent has higher FT%:	ne line: m the line: om the line: in opponent: vs:	5-3 17-8 0-4 22-7 18-6 3-5 1-0 19-5 3-6	Fewest Point Most Points Fewest Point Most Points Fewest Point Most Points Fewest Point Largest Half	nts, First Ha s Allowed, F ts Allowed, I s, Second H nts, Second a Allowed, Se nts Allowed time Advan	68 vs. Alabama S If: 22 at Wiscons First Half: 55 by N alf: 56 vs. Illinois Half: 23 at Wisc econd Half: 54 by , Second Half: 23 tage: 31 vs. Alab	sin Minnesota Northern Iowa s consin o Ohio State 2 by Pitt ama State	
When FT% is equal:		0-0	Largest Hal	ftime Defici	t: 10 vs. Michiga	an State	
When Iowa shoots at least 50% from 3-p When Iowa shoots less than 50% from 3 When opponent shoots at least 50% from When opponent shoots less than 50% from When Iowa has a higher 3-point FG% that When opponent has a higher 3-point FG When 3-point FG% is equal:	-point range: m 3-point range: om 3-point range: an opponent:		4-1 8-10 0-2 22-9 16-3 6-8 0-0				
When Iowa has more assists than oppor	ent.		13-0				
When opponent has more assists:	iciit.		8-10				
When assists are equal:			1-1				
When Iowa has fewer turnovers than op When opponent has fewer turnovers: When turnovers are equal: When Iowa has more steals than opponent has more steals:			11-4 10-7 1-0 13-2 9-7				
When steals are equal:			0-2				









UNDER McCAFFERY... IOWA RECORD WHEN...

When playing at home: 118-40 When playing on the road: 33-62 When playing on a neutral court: 22-27	When leading at When trailing at When tied at the	the half: 24-92	When wearing When wearing When wearing When wearing	Black: 42-79 Gold: 18-9
When Iowa scores 100 points or more: When Iowa scores 90-99 points: When Iowa scores 80-89 points: When Iowa scores 70-79 points: When Iowa scores under 70 points:	9-0 31-6 49-14 58-35 26-76	Iowa field goal per Iowa 3-point per Iowa 3-point per Iowa free throw p	ercentage at home: ercentage on road: centage at home: centage on road: percentage at home: percentage on road:	4247-9200 .462 3634-8414 .432 1082-2990 .362 907-2660 .341 2789-3892 .717 2018-2722 .741
When opponent scores 100 points or more:	0-4	iowa iree tiirow j	Dercentage on road.	2010-2722 .741
When opponent scores 90-99 points:	3-22	On Sunday:	32-22	
When opponent scores 80-89 points:	9-34	On Monday:	10-5	
When opponent scores 70-79 points:	44-44	On Tuesday:	25-20	
When opponent scores 60-69 points:	58-25	On Wednesday:	19-20	
When opponent scores fewer than 60 points	: 59-2	On Thursday:	25-29	
		On Friday:	21-11	
When lowa shoots at least 50% from the field		On Saturday:	39-23	
When lowa shoots less than 50% from the fie		On BTN:	72.67	
When opponent shoots at least 50% from the When opponent shoots less than 50% from t		On CBS:	72-67 1-2	
When lowa has higher FG% than opponent:	25-21	On ESPN:	11-17	
When opponent has higher FG%:	23-107	On ESPN2:	15-16	
When FG% is equal:	2-2	On ESPNU:	16-9	
•		On FS1	6-4	
		On Mediacom:	12-0	
When Iowa outrebounds opponent:	126-52	On CBS SN:	1-3	
When opponent has more rebounds:	42-71	ON NBC SN:	2-1	
When rebounds are equal:	5-8	truTV:	1-0	
When lowa shoots at least 80% from the line When lowa shoots less than 80% from the line When opponent shoots at least 80% from the When opponent shoots less than 80% from the When lowa shoots more free throws than op When opponent shoots more free throws: When free throws attempts are equal: When lowa has higher FT% than opponent: When opponent has higher FT%: When FT% is equal:	ne: 130-103 e line: 29-28 he line: 145-102	Fewest Points, Fi Most Points Allow Fewest Points Allo Most Points, Sec Fewest Points, Se Most Points Allow Fewest Points All Largest Halftime		a, '13 e, last at Minnesota, '19 d. UNC Wilmington, '13 sota, '18 thern lowa, '14 at Oregon, '12 6 vs. UNI, '10 ansas-Pine Bluff, '13
When Iowa shoots at least 50% from 3-point	range:	25-9		
When Iowa shoots less than 50% from 3-poir		147-123		
When opponent shoots at least 50% from 3-		3-23		
When opponent shoots less than 50% from 3		171-108		
When lowa has a higher 3-point FG% than or	ponent:	124-41		
When opponent has a higher 3-point FG%: When 3-point FG% is equal:		44-92 0-1		
when 5-point i d70 is equal.		0-1		
When lowa has more assists than opponent:		127-32		
When opponent has more assists:		40-87		
When assists are equal:		6-11		
When Iowa has fewer turnovers than oppone	ent:	111-44		
When opponent has fewer turnovers:		52-76		
When turnovers are equal:		11-11		
When lowa has more steals than opponent:		104-42		
When opponent has more steals:		53-76		
When steals are equal:		16-12		









IOWA SUPERLATIVES UNDER McCAFFERY

Most Points Scored

- 116 -- Savannah State (11/13/16)
- 111 -- SIU Edwardsville (11/26/10)
- 3. 110 -- Savannah State (12/22/18)
- 4. 109 -- Md. Eastern Shore (11/14/13)
 5. 105 -- Alabama State (11/21/18)
- 105 Central Arkansas (12/19/11)

Fewest Points Allowed

- 36 -- Howard (11/15/12)
- 39 -- UNC Wilmington (11/8/13) 39 -- Northern Iowa (12/7/10)
- 4. 40 -- Louisiana Monroe (11/16/10)
- 5. 41 -- Abilene Christian (11/17/13)

Field Goals Made

- 42 -- Savannah State (11/13/16)
- 42 -- Central Arkansas (12/19/11)
- 40 -- Coppin State (11/15/15)
- 39 -- Savannah State (12/22/18) 5. 38 -- Abilene Christian (11/17/13)
- **Field Goals Attempted**
- 1. 87 -- Savannah State (11/13/16)
- 79 -- Oregon (3/18/12)
- 3. 77 -- Nebraska (1/5/17)
- 76 -- Central Arkansas (12/19/11)
- 76 -- South Dakota (12/4/12)

Field Goal Percentage (20 Made)

- 1. .680 -- Illinois (1/20/19)
- .643 -- Maryland (2/8/15)
- 3. .630 Indiana (1/29/12)
- .627 -- Michigan (2/5/15)
- 5. .623 -- Abilene Christian (11/17/13)
- .617 -- Arkansas-Pine Bluff (12/22/13)

3-Point Field Goals Made

- 1. 19 -- Savannah State (12/22/18)*
 2. 18 -- Savannah State (11/13/16)
- 3. 16 -- Maryland (2/25/17) 16 -- TCU (3/19/17)

- 5. **15** -- Illinois (1/20/19) 6. 14 -- Omaha (12/3/16) 5. 13 -- Southern (12/10/17)
 - 13 -- Northern Illinois (11/17/11)

3-Point Field Goals Attempted

- 43 -- Savannah State (11/13/16) *
 42 -- Savannah State (12/22/18)
- 36 -- Iowa State (12/7/17)
- 35 -- Notre Dame (11/29/16)
- 5. 34 -- Omaha (12/3/16)

3-Point FG Percentage (10 Made)

- 1. .714 (15-21) Illinois (1/20/19)
- .619 (13-21) Northern Illinois (11/17/11)
- .615 (16-26) Maryland (2/25/17)
- .611 (11-18) Rutgers (1/31/17)
- .588 (10-17) Arkansas-Pine Bluff (12/22/13) .588 (10-17) Michigan (2/1/14)

Free Throws Made

- 1. 39 -- Indiana (2/21/17)
- 38 -- Omaha (11/10/13)
- 34 -- Green Bay (11/11/18) 34 -- Illinois (2/28/18)
- 33 -- Illinois (1/11/18)
- 6. 32 -- Md. Eastern Shore (11/14/13)

Free Throws Attempted

- 49 -- Omaha (11/10/13)
 47 -- Indiana (2/21/17)
- 3. 45 -- Green Bay (11/11/18) 43 -- UM Eastern Shore (11/14/13)
- 43 -- Michigan State (1/28/14) 6. 41 -- Illinois (2/28/18) 7. 40 -- Illinois (1/11/18)

- 40 -- Penn State (2/15/14)

Free Throw Percentage (10 Made)

- 1.000 (15-15) Virginia (3/27/13) 1.000 (13-13) Purdue (12/28/16)
- .929 (26-28) North Florida (12/22/14)
- .926 (25-27) Penn State (2/28/15) .923 (12-13) Iowa State (12/12/14)
- .917 (11-12) Michigan St (3/15/13)

- 57 -- Md. Eastern Shore (11/14/13) 56 -- UNC Wilmington (11/8/13)
 - 56 Brown (12/3/11)
- 56 -- SC State (12/19/12) 54 -- Fairleigh Dickinson (12/9/13)
- 54 -- Coppin State (12/22/12)

Most Assists

- 34 -- Northern Illinois (12/29/17)
- 33 -- Savannah State (11/13/16) 32 -- Central Arkansas (12/19/11)

- 31 -- Central Alkansas (12/19/11) 31 -- Coppin State (11/15/15) 30 -- Savannah State (12/22/18) 29 -- Illinois (1/20/19) 26 -- Northern Illinois (11/17/11) 26 -- TCU (3/19/17)

- 9. 25 -- Southern Utah (12/19/17)

- 1. 19 SIU Edwardsville (11/26/10)
- 2. 16 -- UMBC (12/6/14)
- 3. 15 -- Rutgers (1/31/17) 4. 14 -- Maryland (1/19/17)
 - 14 -- Marquette (11/19/15)
 - 14 -- Penn (11/22/13)
 - 14 Idaho St (12/4/10)

 - 14 Chicago St (11/11/11) 13 -- Rutgers (2/19/15) 13 IPFW (11/26/11)

 - 13 -- UT-Pan American (11/9/12)

Most Blocked Shots

- 1. 14 -- Drake (12/19/15) *
- 13 -- Illinois (3/5/13)
- 12 -- UNC Wilmington (11/8/13)
- 12 -- Northern Illinois (11/26/14)
- 11 -- Michigan State (12/29/15) 10 -- Penn State (2/15/14)
- 10 -- UT-Pan American (11/9/12)

Fewest Turnovers

- Fewest Turnovers

 1. 3 -- Temple (3/18/16)
 3 -- Drake (12/19/15)

 3. 4 -- Michigan (1/17/16)
 4 -- Northwestern (2/15/15)

 5. 5 -- Stetson (12/5/16)
 5 -- Davidson (3/20/15)
 5 -- Abilene Christian (11/17/13)
 5 -- Drake (12/7/13)
 5 -- UTEP (11/29/13)
 5 -- Purdue (3/2/14)

 - 5 -- Purdue (3/2/14) 5 Boise St (12/22/11)
- * -- denotes school record

INDIVIDUAL

Most Points:

- 1. 42 -- Peter Jok vs. Memphis (11/26/16)
- 35 -- Peter Jok vs. Indiana (2/21/17)
- 34 -- Peter Jok vs. Nebraska (1/5/17) 33 -- Peter Jok vs. Omaha (12/3/16)
- 33 -- Matt Gatens vs. Wisconsin (2/23/12) 32 -- Isaiah Moss at Minnesota (2/21/18)

32 -- Jarrod Uthoff vs. Iowa State (12/10/15)

31 -- Devyn Marble vs. Oregon (3/18/12)

Field Goals Made

- eld Goals Made

 12 -- Isaiah Moss at Minnesota (2/21/18)

 12 -- Jarrod Uthoff vs. Iowa State (12/10/15)

 12 -- Matt Gatens vs Wisconsin (2/23/12)

 12 -- Peter Jok vs. Nebraska (1/5/17)

 11 -- Tyler Cook vs. Michigan State (2/6/18)

 11 -- Tyler Cook at Nebraska (1/27/18)

 11 -- Jarrod Uthoff vs. Michigan (3/5/16)

 11 -- Aaron White vs. Davidson (3/20/15)

 11 -- Aaron White vs. Iowa State (12/13/13)

 11 -- Peter Jok vs. Memphis (11/26/16)

- 11 -- Peter Jok vs. Memphis (11/26/16) 11 -- Peter Jok vs. Seton Hall (11/17/16)
- Field Goals Attempted 24 -- Devyn Marble vs. Wisconsin (1/5/14)

- 24 -- Devyn Marble vs. Wisconsin (1/5/14)
 24 -- Peter Jok vs. Nebraska (1/5/17)
 23 -- Devyn Marble vs. Xavier (11/28/13)
 23 -- Devyn Marble vs. Villanova (11/30/13)
 22 -- Tyler Cook vs. Michigan State (2/6/18)

3-Point FG Made

- 8 -- Peter Jok vs. Memphis (11/26/16) 8 -- Jordan Bohannon vs. Maryland (2/25/17) 7 -- Jordan Bohannon vs. N'western (2/25/18)
- 7 -- Jordan Bohannon vs Notre Dame (11/29/16)

- 7 Jordan Bohannon vs Notle Barile (11/25) 7 Jordan Bohannon vs TCU (3/19/17) 7 Devyn Marble vs Oregon (3/18/12) 7 Matt Gatens vs Wisconsin (2/23/12) 7 Matt Gatens vs Indiana (2/19/12)

- 3-Point Field Goals Attempted
- 15 Jordan Bohannon at Notre Dame (12/3/16) 14 Jordan Bohannon vs. Savannah St. (12/22/18) 14 Jordan Bohannon vs. N'western (2/25/18) 12 Jordan Bohannon at Illinois (1/11/18)
- 12 -- Jordan Bohannon vs. Omaha (12/3/16)

- Free Throws Made
 1. 22 -- Peter Jok vs. Indiana (2/21/17) *
 2. 14 -- Roy Devyn Marble vs. UNI (12/15/12) 14 -- Aaron White vs. Texas (11/20/14)
 4. 13 -- Tyler Cook vs. UAB (11/22/17) 13 -- Aaron White vs. Wisconsin (1/19/13)

- Most Rebounds: ost Rebounds:

 18 -- Adam Woodbury vs. Wisconsin (2/24/16)
 17 -- Aaron White vs. Iowa State (12/13/13)
 16 -- Luka Garza vs. Wisconsin (1/23/18)
 16 -- Gabriel Olaseni at Purude (1/24/15)
 15 -- Luka Garza at Michigan State (12/3/18)
 15 -- Tyler Cook vs. Wisconsin (11/30/18)
 15 -- Jarrod Uthoff vs. Minnesota (2/14/16)
 15 -- Adam Woodbury vs. Indiana (2/11/16)
 15 -- Adam Woodbury vs. Penn State (2/3/16)
 15 -- Aaron White vs. Omaha (11/10/13)

- **Most Assists**
- ost Assists

 13 -- Jordan Bohannon vs. TCU (3/19/17)

 12 -- Mike Gesell vs. Minnesota (2/14/16)

 12 -- Mike Gesell vs. Coppin State (11/15/15)

 11 -- Jordan Bohannon vs. Wisconsin (1/23/18)

 11 -- Jordan Bohannon vs. South Dakota (3/15/17)

 11 -- Mike Gesell vs. Michigan (3/5/16)

 11 -- Devyn Marble vs. Wisconsin (2/22/14)

 11 -- Bryce Cartwright vs. Dayton (3/13/12)

 10 -- Jordan Bohannon vs. Minnesota (1/30/18)

 10 -- Jordan Boahnnon vs. Ohio State (1/4/18)

- 10 -- Jordan Boahnnon vs. Millesta (1/4/18) 10 -- Jordan Boahnnon vs. Ohio State (1/4/18) 10 -- Mike Gesell vs. Nebraska (1/5/16) 10 -- Mike Gesell vs. Tenn. Tech (12/22/15)

- Most Steals
 1. 7 -- Eric May vs. SIUE (11/26/10)
 2. 6 -- Jordan Bohannon vs. Pitt (11/27/18)
 6 -- Roy Devyn Marble vs. Penn (11/22/13)
 6 -- Eric May at Wake Forest (11/30/10)
 4. 5 -- Nicholas Baer vs. Drake (12/16/17)
 5 -- Isaiah Moss vs. Indiana (3/9/17)
 5 -- Jarryd Cole at Mich St (3/2/11)
 5 -- Matt Gatens vs. Idaho St (12/4/10)
 5 -- Aarrn White vs. North Florida (12/22/14)

- -- Aaron White vs. North Florida (12/22/14) 5 -- Mike Gesell at Penn State (2/28/15)
- **Most Blocks**
- ost Blocks
 7 -- Melsahn Basabe vs. Iowa St (12/10/10)
 7 -- Gabriel Olaseni vs. Illinois (3/5/13)
 6 -- Nicholas Baer at Nebraska (1/5/17)
 6 -- Jarrod Uthoff vs. Minnesota (2/14/16)
 6 -- Jarrod Uthoff vs. Michigan State (12/29/15)
 6 -- Nicholas Baer vs. Drake (12/19/15)
- -- Melsahn Basabe vs. Ohio St (1/4/11)

Game 1 - Iowa 77, UMKC 63

Official Basketball Box Score -- Game Totals -- Final Statistics UMKC vs Iowa 11/08/18 7:00 p.m. at Carver-Hawkeye Arena - Iowa City, IA

UMKC 63 • 0-2

		Total	3-Ptr		Reb	ooun	ds							
##	Player	FG-FGA	FG-FGA	FT-FTA	Off	Def	Tot	PF	TP	Α	TO	Blk	Stl	Min
04	Danny Dixon f	1-2	0-0	3-4	1	1	2	5	5	0	0	0	1	12
05	Jordan Giles f	2-6	1-3	0-0	0	3	3	3	5	1	1	0	1	26
30	Aleer Leek f	2-4	1-1	0-1	3	3	6	1	5	0	1	0	1	19
00	Xavier Bishop g	6-17	2-7	0-0	1	3	4	5	14	4	1	0	1	30
03	Brandon McKissic g	5-13	2-4	2-2	1	4	5	4	14	2	1	0	0	30
02	Rob Whitfield	3-13	2-8	0-0	0	2	2	3	8	1	2	0	3	31
12	Kaleb Roy	0-0	0-0	0-0	0	1	1	0	0	0	0	0	0	4
13	Jamel Allen	2-4	1-3	1-3	0	2	2	2	6	1	1	0	0	18
22	Brandon Suggs	0-0	0-0	0-0	1	1	2	2	0	0	2	0	3	18
25	Steve Dulley	1-3	0-1	2-2	1	0	1	1	4	0	0	0	1	4
33	Marvin Nesbitt Jr.	1-2	0-0	0-0	1	1	2	1	2	1	0	0	0	8
	Team				3	3	6				3			
	Totals	23-64	9-27	8-12	12	24	36	27	63	10	12	0	11	200

FG % 1st Half: 10-32 31.3% 2nd half: 13-32 40.6% Game: 23-64 35.9% 3FG % 1st Half: 3-14 21.4% 2nd half: 6-13 46.2% Game: 9-27 33.3% FT % 1st Half: 3-5 60.0% 2nd half: 5-7 71.4% Game: 8-12 66.7%

Deadball Rebounds

Deadball

Towa 77 • 1-0

		lotai	3-Ptr		. Kei	ooun	ıas į							
##	Player	FG-FGA	FG-FGA	FT-FTA	Off	Def	Tot	PF	TP	Α	TO	Blk	Stl	Min
55	Luka Garza f	2-5	0-2	4-4	1	2	3	2	8	0	1	0	0	17
25	Tyler Cook	4-7	0-1	4-7	3	5	8	3	12	5	2	3	0	30
03	Jordan Bohannon	2-6	1-5	7-8	0	4	4	3	12	3	4	0	0	25
04	Isaiah Moss	1-4	1-2	0-0	0	2	2	1	3	0	1	0	1	15
10	Joe Wieskamp	5-10	4-6	1-2	1	3	4	2	15	1	1	0	0	28
01	Maishe Dailey	3-6	1-4	4-4	0	0	0	0	11	2	2	0	0	21
15	Ryan Kriener	2-5	0-3	2-4	1	7	8	0	6	0	2	1	0	16
20	Riley Till	0-0	0-0	0-0	0	0	0	0	0	0	0	1	0	1
30	Connor McCaffery	1-2	0-1	5-5	0	0	0	1	7	3	0	0	0	19
35	Cordell Pemsl	0-0	0-0	0-0	1	1	2	2	0	1	2	0	0	13
51	Nicholas Baer	1-2	0-1	1-4	0	6	6	1	3	0	1	1	2	15
	Team				0	1	1							
	Totals	21-47	7-25	28-38	7	31	38	15	77	15	16	6	3	200

D-1-----

FG % 1st Half: 8-25 32.0% 2nd half: 13-22 59.1% Game: 21-47 44.7% 3FG % 1st Half: 5-17 29.4% 2nd half: 2-8 25.0% Game: 7-25 28.0% FT % 1st Half: 13-16 81.3% 2nd half: 15-22 68.2% Game: 28-38 73.7%

Officials: Terry Oglesby, Rob Riley, John Floyd Technical fouls: UMKC-None. Iowa-None. Attendance: 9317

Technical fouls: UMKC-Notile, 10wa-Notile.

Attendance: 9317
2K Empire Classic - Iowa City Regional Round - Game 1

Score by periods	1st	2nd	Total
UMKC	26	37	63
Iowa	34	43	77

Game 2 - Iowa 93, Green Bay

Official Basketball Box Score -- Game Totals -- Final Statistics Green Bay vs Iowa 11/11/18 2:00 pm at Carver-Hawkeye Arena - Iowa City, IA

- . . . - . .

Green Bay 82 • 1-2

			Total	3-Ptr		Reb	ooun	ds							
##	Player		FG-FGA	FG-FGA	FT-FTA	Off	Def	Tot	PF	TP	Α	TO	Blk	Stl	Min
10	ShanQuan Hemphill	f	4-5	0-0	0-1	3	1	4	3	8	0	0	0	1	20
01	Sandy Cohen III	g	7-12	2-6	1-2	0	6	6	3	17	8	3	1	3	37
21	Kameron Hankerson	g	2-6	1-4	2-2	1	1	2	2	7	1	3	0	1	20
24	Jevon Smith	g	0-0	0-0	1-2	0	2	2	3	1	2	2	0	0	12
33	Cody Schwartz	g	1-6	1-4	0-0	1	2	3	4	3	1	3	0	1	22
00	TJ Parham		0-3	0-2	0-0	1	0	1	0	0	0	0	0	1	6
02	Pj Pipes		2-8	0-4	2-2	0	0	0	4	6	0	2	0	1	14
11	JayQuan McCloud		3-10	2-5	0-0	1	1	2	2	8	3	2	1	0	25
12	Josh McNair		2-3	0-0	1-1	0	3	3	1	5	1	1	0	0	11
13	Trevian Bell		4-4	1-1	1-3	1	0	1	4	10	0	1	0	0	9
15	Manny Patterson		7-12	0-0	3-3	3	2	5	3	17	1	1	0	0	21
30	Hunter Crist		0-0	0-0	0-0	0	0	0	1	0	0	2	0	1	3
	Team					0	3	3							
	Totals		32-69	7-26	11-16	11	21	32	30	82	17	20	2	9	200

FG % 1st Half: 18-40 45.0% 2nd half: 14-29 48.3% Game: 32-69 46.4% 3FG % 1st Half: 5-16 31.3% 2nd half: 2-10 20.0% Game: 7-26 26.9% FT% 1st Half: 5-9 55.6% 2nd half: 6-7 85.7% Game: 11-16 68.2%

Iowa 93 • 2-0

		Total	3-PLF		Rei	Journ	us							
##	Player	FG-FGA	FG-FGA	FT-FTA	Off	Def	Tot	PF	TP	Α	TO	Blk	Stl	Min
55	Luka Garza f	8-12	0-1	1-3	1	4	5	2	17	2	1	3	2	26
25	Tyler Cook c	4-6	0-0	9-11	1	5	6	2	17	1	6	0	3	25
03	Jordan Bohannon g	4-8	3-6	2-3	0	4	4	1	13	3	0	0	1	36
04	Isaiah Moss g	0-5	0-3	3-4	0	1	1	1	3	2	2	0	1	16
10	Joe Wieskamp g	3-6	0-2	4-4	3	4	7	2	10	2	4	0	0	31
01	Maishe Dailey	0-2	0-1	2-2	0	2	2	1	2	3	2	0	0	14
15	Ryan Kriener	3-5	1-2	1-2	0	1	1	1	8	0	0	0	0	8
30	Connor McCaffery	2-4	0-1	7-8	0	1	1	3	11	3	1	0	2	25
51	Nicholas Baer	3-5	1-2	5-8	1	5	6	2	12	0	1	1	1	19
	Team				2	3	5							
	Totals	27-53	5-18	34-45	8	30	38	15	93	16	17	4	10	200

FG % 1st Half: 14-28 50.0% 2nd half: 13-25 52.0% Game: 27-53 50.9% 3FG % 1st Half: 1-8 12.5% 2nd half: 4-10 40.0% Game: 5-18 27.8% FT % 1st Half: 18-24 75.0% 2nd half: 16-21 76.2% Game: 34-45 75.0%

Officials: Paul Szelc, Rob Kueneman, Kelly Pfeifer Technical fouls: Green Bay-None. Iowa-None. Attendance: 10597 2K Empire Classic - Iowa City Regional Round - Game 2

Score by periods	1st	2nd	Total
Green Bay	46	36	82
Iowa	47	46	93

Game 3 - Iowa 77, #13 Oregon 69

Official Basketball Box Score -- Game Totals -- Final Statistics Iowa vs Oregon 11/15/18 9:35 p.m. at Madison Square Garden - New York, NY

Iowa 77 • 3-0

			Total	3-Ptr		ds									
##	Player		FG-FGA	FG-FGA	FT-FTA	Off	Def	Tot	PF	TP	Α	TO	Blk	StI	Min
03	Bohannon, Jordan	f	3-8	1-5	9-10	0	4	4	2	16	8	4	0	2	34
04	Moss, Isaiah	f	2-5	2-5	2-2	0	3	3	2	8	2	1	0	0	17
10	Joe Wieskamp	f	1-6	1-4	1-2	0	3	3	2	4	0	3	1	0	27
55	Luka Garza	f	3-5	2-2	4-4	2	5	7	3	12	0	1	0	0	25
25	Tyler Cook	g	3-8	0-0	3-4	2	8	10	3	9	0	4	0	1	29
01	Dailey, Maishe		1-2	1-2	0-1	0	3	3	2	3	1	0	0	1	14
15	Ryan Kriener		4-8	1-3	2-2	0	3	3	0	11	0	0	1	1	17
20	Riley Till		0-0	0-0	0-0	3	0	3	0	0	1	0	1	0	6
30	Connor McCaffery		1-3	1-1	4-4	0	1	1	4	7	1	1	0	0	15
51	Nicholas Baer		1-7	1-7	4-4	2	2	4	2	7	0	0	0	1	16
	Team					3	1	4							
	Totals		19-52	10-29	29-33	12	33	45	20	77	13	14	3	6	200

FG % 1st Half: 15-31 48.4% 2nd half: 4-21 19.0% Game: 19-52 36.5% 3FG % 1st Half: 8-17 47.1% 2nd half: 24-21 16.7% Game: 10-29 34.5% FT % 1st Half: 1-3 33.3% 2nd half: 28-30 33.3% Game: 29-33 87.9%

Deadball Rebounds

Oregon 69 • 2-1

			Total	3-Ptr		Reb	oun	ds .							
##	Player		FG-FGA	FG-FGA	FT-FTA	Off	Def	Tot	PF	TP	Α	TO	Blk	Stl	Min
13	WHITE,PAUL	f	3-13	0-4	1-2	1	6	7	1	7	2	0	1	1	35
14	WOOTEN, KENNY	f	1-4	0-0	0-0	2	4	6	4	2	0	1	0	0	14
01	BOL,BOL	С	5-11	0-1	4-6	3	4	7	1	14	1	0	4	0	25
03	PRITCHARD, PAYTON	g	1-9	0-4	3-6	1	5	6	5	5	5	2	0	0	35
04	AMIN,EHAB	g	7-16	5-8	6-7	1	0	1	2	25	1	3	1	3	29
00	RICHARDSON, WILL		0-1	0-0	0-0	0	1	1	2	0	1	2	0	2	18
10	BAILEY JR, VICTOR		4-8	1-2	3-3	1	1	2	4	12	1	0	0	1	20
24	KIGAB,ABU		2-2	0-0	0-0	2	0	2	3	4	4	0	0	1	18
33	OKORO,FRANCIS		0-0	0-0	0-0	1	0	1	2	0	0	0	0	0	6
	Team					0	2	2							
	Totals		23-64	6-19	17-24	12	23	35	24	69	15	8	6	8	200

FG % 1st Half: 8-33 24.2% 2nd half: 15-31 48.4% Game: 23-64 35.9% 3FG % 1st Half: 2-11 18.2% 2nd half: 4-8 50.0% Game: 6-19 31.6% FT% 1st Half: 10-13 76.9% 2nd half: 7-11 63.6% Game: 17-24 70.8%

Officials: Larry Scirotto, Bill Ek, Lewis Garrison Technical fouls: Iowa-None. Oregon-None. Attendance: 14417 2K Empire Classic

Score by periods	1st	2nd	Total
Iowa	39	38	77
Oregon	28	41	69

Game 4 - Iowa 91, Connecticut 72

Official Basketball Box Score -- Game Totals -- Final Statistics Connecticut vs Iowa 11/16/18 7 p.m. at Madison Square Garden - New York, NY

Connecticut 72 • 3-1

			lotal	3-Ptr		Rei	oour	ds .							
##	Player		FG-FGA	FG-FGA	FT-FTA	Off	Def	Tot	PF	TP	Α	то	Blk	Stl	Min
12	POLLEY,TYLER	f	2-7	0-1	0-0	2	1	3	4	4	0	1	0	1	20
25	CARLTON, JOSH	f	0-2	0-0	2-2	1	1	2	1	2	0	1	0	0	10
01	VITAL, CHRISTIAN	g	3-7	1-3	3-5	0	0	0	5	10	1	2	0	1	23
03	GILBERT, ALTERIQUE	g	5-14	1-9	1-2	0	5	5	2	12	4	4	0	2	33
04	ADAMS, JALEN	g	8-18	2-6	2-2	1	1	2	2	20	2	3	0	1	37
00	COBB,ERIC		7-8	0-0	2-3	6	1	7	4	16	0	1	0	2	23
02	SMITH,TARIN		2-9	0-6	0-1	0	2	2	1	4	1	2	0	4	29
05	WHALEY,ISAIAH		0-0	0-0	0-0	0	0	0	2	0	0	0	0	0	3
10	ADAMS, BRENDAN		1-2	0-1	0-0	1	1	2	0	2	2	0	0	0	10
14	YAKWE,KASSOUM		1-2	0-0	0-0	1	1	2	3	2	0	0	0	0	10
22	WILLIAMS,KWINTIN		0-0	0-0	0-0	0	0	0	0	0	0	0	0	0	1
45	AIYEGBUSI,TEMI		0-0	0-0	0-0	0	0	0	0	0	0	0	0	0	1
	Team					4	2	6				1			
	Totals		29-69	4-26	10-15	16	15	31	24	72	10	15	0	11	200

FG % 1st Half: 11-30 36.7% 2nd half: 18-39 46.2% Game: 29-69 42.0% 3FG % 1st Half: 0-8 0.0% 2nd half: 4-18 22.2% Game: 4-26 15.4% FT % 1st Half: 5-8 62.5% 2nd half: 5-7 71.4% Game: 10-15 66.7%

Iowa 91 • 4-0

			Total	3-Ptr		Reb	oun	ds							
##	Player		FG-FGA	FG-FGA	FT-FTA	Off	Def	Tot	PF	TP	Α	TO	Blk	Stl	Min
03	BOHANNON, JORDAN	f	1-4	0-2	5-6	0	1	1	3	7	2	1	0	0	23
04	MOSS,ISAIAH	f	2-6	2-3	2-2	0	1	1	3	8	0	2	0	1	17
10	Joe Wieskamp	f	0-2	0-1	1-2	1	4	5	2	1	1	3	0	2	19
55	Luka Garza	f	7-14	2-5	6-6	3	3	6	1	22	0	2	1	0	31
25	Tyler Cook	g	10-14	0-0	6-10	3	5	8	1	26	2	2	0	1	38
01	DAILEY, MAISHE		0-1	0-1	0-0	0	0	0	0	0	2	1	0	0	13
15	Ryan Kriener		3-4	0-0	0-0	2	0	2	2	6	1	1	0	0	10
30	Connor McCaffery		5-8	0-1	9-11	1	2	3	3	19	5	1	0	0	29
51	Nicholas Baer		1-4	0-0	0-0	3	5	8	0	2	1	4	1	1	20
	Team					3	6	9				1			
	Totals		29-57	4-13	29-37	16	27	43	15	91	14	18	2	- 5	200

FG % 1st Half: 14-31 45.2% 2nd half: 15-26 57.7% Game: 29-57 50.9% 3FG % 1st Half: 4-10 40.0% 2nd half: 0-3 0.0% Game: 4-13 30.8% FT % 1st Half: 11-17 64.7% 2nd half: 18-20 90.0% Game: 29-37 78.4%

Officials: Terry Oglesby, Bo Boroski, Brandon Cruz Technical fouls: Connecticut-TEAM. Iowa-TEAM. Attendance: 10909 2K EMPIRE CLASSIC-CHAMPIONSHIP CLASSIC

All Tournament Team- Jalen Carey Syracuse, Bol Bol Oregon, Eric Cobb UConn Tyler Cook Iowa, Luka Garza -MVP-Iowa

Score by periods	1st	2nd	Total
Connecticut	27	45	72
Iowa	43	48	91

Last FG - UCONN 2nd-00:31, IOWA 2nd-00:04. Largest lead - UCONN by 2 1st-19:01, IOWA by 25 2nd-07:04. UCONN led for 01:57. IOWA led for 36:25. Game was tied for 01:38.









Game 5 - Iowa 105, Alabama State 78

Official Basketball Box Score -- Game Totals -- Final Statistics Alabama St. vs Iowa

11/21/18 7:37 p.m. at Carver-Hawkeye Arena - Iowa City, IA

Alahama St. 78 ● 2-3

		Total	3-Ptr		Reb	ooun	ds .							
##	Player	FG-FGA	FG-FGA	FT-FTA	Off	Def	Tot	PF	TP	Α	TO	Blk	Stl	Min
15	Fausto Pichardo f	5-9	0-0	2-5	10	3	13	5	12	0	3	0	1	17
24	Branden Johnson o	3-5	0-0	0-2	1	5	6	2	6	0	2	0	0	23
10	Jacoby Ross q	5-10	4-7	0-0	0	1	1	1	14	5	4	0	1	25
11	Austin Rogers	1-5	0-2	0-1	0	0	0	0	2	5	0	0	0	18
12	Reginald Gee	6-12	4-7	0-0	1	2	3	2	16	2	1	0	0	30
01	Therrell Gosier	0-0	0-0	0-0	0	0	0	1	0	0	0	0	0	5
02	Kevin Holston	1-1	0-0	0-0	0	0	0	0	2	0	2	0	0	2
03	Gene Davis	1-2	0-1	0-0	0	2	2	4	2	4	2	0	0	16
04	Leon Daniels	1-6	1-4	0-0	1	1	2	0	3	1	2	0	0	13
05	Tobi Ewuosho	2-8	0-3	0-0	2	3	5	0	4	1	1	1	1	22
13	AJ Farrar	2-4	1-3	0-0	1	2	3	0	5	0	0	0	0	7
14	Ed Jones	6-11	0-2	0-0	0	2	2	4	12	1	1	0	0	22
	Team				1	2	3							
	Totals	33-73	10-29	2-8	17	23	40	19	78	19	18	1	3	200

FG % 1st Half: 16-34 47.1% 2nd half: 17-39 43.6% Game: 33-73 45.2% 3FG % 1st Half: 41-3 30.8% 2nd half: 61-6 37.5% Game: 10-29 34.5% FT % 1st Half: 1-3 33.3% 2nd half: 1-5 20.0% Game: 2-8 25.0%

Deadball Rebounds

Iowa 105 • 5-0

			lotal	3-Ptr		Ret	ooun	ds							
##	Player		FG-FGA	FG-FGA	FT-FTA	Off	Def	Tot	PF	TP	Α	TO	Blk	Stl	Min
55	Luka Garza	f	8-8	1-1	5-6	2	2	4	2	22	1	1	2	2	21
25	Tyler Cook	С	6-11	0-2	4-4	0	2	2	0	16	3	3	0	0	22
03	Jordan Bohannon	g	0-2	0-1	0-0	0	2	2	0	0	3	1	0	0	20
04	Isaiah Moss	g	6-9	3-4	0-0	0	2	2	0	15	0	0	0	2	20
10	Joe Wieskamp	g	6-7	2-3	6-7	1	4	5	2	20	3	0	0	1	20
00	Michael Baer		1-2	0-0	1-2	0	1	1	1	3	0	0	0	0	3
01	Maishe Dailey		2-5	1-4	3-3	0	3	3	0	8	1	0	0	0	20
13	Austin Ash		1-3	1-3	0-0	0	1	1	1	3	0	0	0	0	7
15	Ryan Kriener		3-4	1-1	1-1	1	2	3	2	8	1	0	2	1	16
20	Riley Till		0-3	0-2	1-2	0	2	2	3	1	0	1	0	0	16
24	Nicolas Hobbs		0-0	0-0	0-0	0	0	0	0	0	0	0	0	0	2
30	Connor McCaffery		3-4	0-0	3-4	0	1	1	2	9	7	2	0	1	22
51	Nicholas Baer		0-3	0-2	0-0	0	3	3	0	0	1	0	1	1	11
	Team					0	1	1							
	Totals		36-61	9-23	24-29	4	26	30	13	105	20	8	5	8	200

FG % 1st Half: 23-35 65.7% 2nd half: 13-26 50.0% Game: 36-61 59.0% 3FG % 1st Half: 8-15 53.3% 2nd half: 18-15 12.5% Game: 9-23 39.1% FT % 1st Half: 14-15 93.3% 2nd half: 10-14 71.4% Game: 24-29 82.8%

Officials: Edwin Young,Brandon Cruz,Chris Beaver Technical fouls: Alabama St.-None. Iowa-None. Attendance: 12939

Score by periods	1st	2nd	Total
Alabama St.	37	41	78
Iowa	68	37	105

Last FG - ASU 2nd-00:21, IOWA 2nd-01:49. Largest lead - ASU None, IOWA by 38 2nd-04:17. ASU led for 00:00. IOWA led for 39:46. Game was tied for 00:14.

Off 2nd Fast T/O Chance Break Bench 0 14 9 28 29 6 25 32

Score tied - 0 times. Lead changed - 0 times.

Game 7 - #22 Wisconsin 72, Iowa 66

Official Basketball Box Score -- Game Totals -- Final Statistics

11/30/18 7:11 p.m. at Carver-Hawkeye Arena - Iowa City, IA

Wisconsin 72 • 7-1, 1-0

			Total	3-Ptr		Rel	ooun	ıds							
##	Player		FG-FGA	FG-FGA	FT-FTA	Off	Def	Tot	PF	TP	Α	TO	Blk	Stl	Min
22	Ethan Happ	f	6-10	0-0	1-4	0	7	7	5	13	5	2	1	2	32
35	Nate Reuvers	f	1-3	0-2	0-0	0	2	2	4	2	0	1	0	0	12
00	D'Mitrik Trice	g	6-14	4-8	4-4	0	7	7	3	20	1	3	0	1	36
21	Khalil Iverson	g	2-3	0-0	3-4	1	2	3	3	7	2	1	0	1	23
34	Brad Davison	g	3-8	1-4	2-2	1	3	4	3	9	1	1	0	0	27
01	Brevin Pritzl		5-9	2-6	0-0	1	3	4	1	12	0	0	0	1	29
02	Aleem Ford		2-4	0-1	0-0	1	0	1	4	4	1	0	0	0	11
12	Trevor Anderson		1-1	0-0	0-0	0	0	0	0	2	0	0	0	0	3
13	Tai Strickland		0-0	0-0	0-0	0	0	0	1	0	0	1	0	0	1
15	Charles Thomas IV		0-0	0-0	0-0	0	1	1	0	0	0	0	0	0	3
23	Kobe King		1-4	1-3	0-0	0	2	2	0	3	3	0	0	0	23
	Team					1	0	1							
	Totals		27-56	8-24	10-14	5	27	32	24	72	13	9	1	- 5	200

FG % 1st Half: 11-25 44.0% 2nd half: 16-31 51.6% Game: 27-56 48.2% 3FG % 1st Half: 3-11 27.3% 2nd half: 5-13 38.5% Game: 8-24 33.3% FT % 1st Half: 2-5 40.0% 2nd half: 8-9 88.9% Game: 10-14 71.4%

Deadball Rebounds

Iowa 66 • 6-1, 0-1

			Total	3-Ptr		Rel	ooun	ds							
##	Player		FG-FGA	FG-FGA	FT-FTA	Off	Def	Tot	PF	TP	Α	TO	Blk	Stl	Min
55	Luka Garza	f	4-8	0-3	3-4	1	2	3	4	11	2	1	0	0	24
25	Tyler Cook	С	8-15	0-0	3-4	6	9	15	3	19	4	4	0	0	37
03	Jordan Bohannon	g	3-12	3-8	2-2	0	3	3	1	11	0	0	0	0	33
04	Isaiah Moss	g	1-5	0-3	0-0	0	1	1	2	2	1	1	0	0	12
10	Joe Wieskamp	g	3-11	1-4	1-1	1	7	8	3	8	0	0	1	1	33
01	Maishe Dailey		0-0	0-0	0-0	0	1	1	0	0	0	0	0	0	9
15	Ryan Kriener		0-1	0-1	1-2	0	0	0	1	1	0	2	0	0	7
30	Connor McCaffery		2-3	0-1	2-2	0	1	1	1	6	1	1	0	0	22
51	Nicholas Baer		2-4	2-4	2-4	3	3	6	1	8	1	2	3	1	23
	Team					0	0	0							
	Totals		23-50	6-24	1/1_10	11	27	38	16	66		11	- 1	2	200

FG % 1st Half: 11-30 36.7% 2nd half: 12-29 41.4% Game: 23-59 39.0% 3FG % 1st Half: 2-12 16.7% 2nd half: 4-12 33.3% Game: 6-24 25.0% FT % 1st Half: 3-4 75.0% 2nd half: 11-15 73.3% Game: 14-19 73.7%

Officials: Steve McJunkins,Bill Ek,Bo Boroski Technical fouls: Wisconsin-None. Iowa-None. Attendance: 15056

Score by periods	1st	2nd	Total
Wisconsin	27	45	72
Iowa	27	30	66

Last FG - WISC 2nd-00:20, IOWA 2nd-00:16. Largest lead - WISC by 6 1st-06:32, IOWA by 8 2nd-12:56. WISC led for 19:31. IOWA led for 16:02. Game was tied for 04:27.

Off 2nd Fast T/O Chance Break Bench 13 4 8 21 7 15 18 15

Score tied - 7 times. Lead changed - 7 times.

Game 6 - Iowa 69, Pittsburgh 68

Official Basketball Box Score -- Game Totals -- Final Statistics 11/27/18 8:05 p.m. at Carver-Hawkeye Arena - Iowa City, IA

T-4-1 2 Dt-

Pittsburgh 68 • 6-1

			rotai	3-PLF		Rebounds									
##	Player		FG-FGA	FG-FGA	FT-FTA	Off	Def	Tot	PF	TP	Α	TO	Blk	Stl	Min
15	Kene Chukwuka	F	4-5	1-2	0-0	2	1	3	4	9	0	0	1	0	23
01	Xavier Johnson	,	6-14	2-5	4-5	0	4	4	5	18	6	6	0	1	40
02	Trey McGowens	,	3-6	2-3	2-2	0	5	5	2	10	1	3	0	1	31
03	Malik Ellison	,	2-4	0-1	0-0	1	2	3	3	4	1	2	0	0	19
05	Au'diese Toney	,	2-3	0-0	0-0	0	3	3	3	4	0	2	0	0	11
04	Jared Wilson-Frame		3-6	1-2	0-0	0	5	5	3	7	0	3	0	1	19
11	Sidy N'Dir		3-11	2-5	1-4	2	3	5	1	9	3	0	0	1	32
13	Khameron Davis		1-2	0-1	0-0	0	1	1	1	2	0	0	0	1	8
21	Terrell Brown		2-4	0-0	1-2	1	5	6	1	5	2	1	1	0	17
	Team					1	1	2							
	Totals	T	26-55	8-19	8-13	7	30	37	23	68	13	17	2	5	200

FG % 1st Half: 19-31 61.3% 2nd half: 7-24 29.2% Game: 26-55 47.3% 3FG % 1st Half: 5-11 45.5% 2nd half: 3-8 37.5% Game: 8-19 42.1% FT % 1st Half: 3-3 10.00 2nd half: 5-10 50.0% Game: 8-13 61.5%

Deadball Rebounds

Iowa 69 • 6-0

			Total	3-Ptr		Rel	ooun	ıds							
#	#	Player	FG-FGA	FG-FGA	FT-FTA	Off	Def	Tot	PF	TP	Α	TO	Blk	Stl	Min
5	5	Luka Garza f	2-4	1-1	0-0	0	2	2	2	5	2	1	0	0	17
2	5	Tyler Cook c	1-5	0-1	7-12	5	3	8	1	9	3	0	1	0	31
0	3	Jordan Bohannon g	4-12	3-9	1-2	0	2	2	3	12	2	3	0	6	37
0	4	Isaiah Moss g	0-3	0-2	4-4	1	0	1	4	4	1	4	1	1	16
1	0	Joe Wieskamp g	7-13	4-8	0-0	2	9	11	1	18	0	1	2	1	34
0	1	Maishe Dailey	1-5	1-4	1-1	0	1	1	0	4	0	1	0	0	18
1	5	Ryan Kriener	0-0	0-0	0-0	0	1	1	2	0	0	1	0	2	9
3	0	Connor McCaffery	0-3	0-1	1-2	0	2	2	3	1	4	0	0	0	20
5	1	Nicholas Baer	4-7	3-5	5-7	2	3	5	2	16	0	2	0	1	18
		Team				0	3	3				1			
		Totals	19-52	12-31	19-28	10	26	36	18	69	12	14	4	11	200

FG % 1st Half: 11-26 42.3% 2nd half: 8-26 30.8% 3FG % 1st Half: 8-15 53.3% 2nd half: 4-16 25.0% FT % 1st Half: 10-13 76.9% 2nd half: 9-15 60.0%

Deadball Rebounds

Officials: Courtney Green,Rob Kueneman,Larry Scirotto Technical fouls: Pittsburgh-None. Iowa-None. Attendance: 10158
ACC/Big Ten Challenge

Score by periods	1st	2nd	Total
Pittsburgh	46	22	68
Iowa	40	29	69

Last FG - PITT 2nd-01:09, IOWA 2nd-04:47. Largest lead - PITT by 7 1st-00:56, IOWA by 4 1st-16:41. PITT led for 20:26. IOWA led for 14:23. Game was tied for 04:52.

Off 2nd Fast T/O Chance Break Bench 21 6 13 23 9 9 11 21

Score tied - 9 times. Lead changed - 14 times.

Game 8 - #9 Michigan State 90, Iowa 68

Official Basketball Box Score -- Game Totals -- Final Statistics IOWA vs Michigan State 12/03/18 6:30 PM ET at East Lansing, Mich. // Breslin Center

IOWA 68 • 6-2, 0-2 Big Ten

		Total	3-Ptr	1 1										
##	Player	FG-FGA	FG-FGA	FT-FTA	Off	Def	Tot	PF	TP	Α	TO	Blk	Stl	Min
10	Wieskamp, Joe f	2-5	0-1	4-7	2	2	4	2	8	1	2	1	2	23
25	Cook,Tyler f	6-13	0-0	3-5	1	7	8	4	15	3	2	0	2	37
55	Garza,Luka	1-10	1-3	4-4	6	3	9	3	7	3	2	1	0	22
03	Bohannon, Jordan g	4-12	2-7	1-2	0	1	1	1	11	0	1	0	0	25
04	Moss,Isaiah g	4-8	2-3	3-3	1	0	1	1	13	3	2	0	1	33
01	Dailey,Maishe	2-4	1-3	0-0	0	0	0	1	5	0	0	0	1	14
15	Kriener,Ryan	0-3	0-2	1-2	0	1	1	2	1	0	0	1	1	12
20	Till,Riley	0-0	0-0	3-4	1	0	1	2	3	0	0	0	0	4
30	McCaffery,Connor	0-5	0-2	1-3	3	1	4	3	1	3	1	0	0	19
51	Baer, Nicholas	2-4	0-1	0-0	0	1	1	4	4	0	0	0	0	11
	Team				7	0	7				1			
	Totals	21-64	6-22	20-30	21	16	37	23	68	13	11	3	7	200

FG % 1st Half: 11-27 40.7% 2nd half: 10-37 27.0% Game: 21-64 32.8% 3FG % 1st Half: 2-6 33.3% 2nd half: 4-16 25.0% Game: 6-22 27.3% FT % 1st Half: 9-16 56.3% 2nd half: 11-14 78.6% Game: 20-30 66.7%

Michigan State 90 • 7-2, 2-0 Big Ten

##	Player		FG-FGA	FG-FGA	FT-FTA	Off	Def	Tot	PF	TP	Α	TO	Blk	Stl	Min
00	Kyle Ahrens	f	0-3	0-2	0-0	2	1	3	4	0	1	0	0	3	19
25	Kenny Goins	f	6-11	0-2	7-8	2	12	14	3	19	7	1	0	2	30
44	Nick Ward	f	10-10	0-0	6-11	4	5	9	4	26	0	3	2	0	23
01	Joshua Langford	g	5-13	2-4	2-2	0	1	1	2	14	5	1	0	1	31
05	Cassius Winston	g	2-9	1-3	3-4	0	0	0	1	8	12	1	0	1	30
03	Foster Loyer		0-0	0-0	0-0	0	0	0	1	0	1	1	0	0	8
10	Jack Hoiberg		0-1	0-0	0-0	0	0	0	0	0	0	0	0	0	2
11	Aaron Henry		2-3	0-0	1-1	0	0	0	3	5	0	0	0	0	20
13	Gabe Brown		0-0	0-0	2-2	0	0	0	0	2	0	0	0	0	8
15	Thomas Kithier		0-1	0-0	0-0	3	0	3	1	0	0	1	0	0	3
23	Xavier Tillman		5-6	0-0	4-4	1	7	8	4	14	1	0	4	0	18
30	Marcus Bingham Jr.		0-1	0-1	0-0	0	0	0	0	0	1	0	0	0	4
40	Braden Burke		1-2	0-0	0-0	1	0	1	1	2	0	0	0	0	2
41	Conner George		0-0	0-0	0-0	0	0	0	1	0	0	0	0	0	2
	Team					3	2	5							
	Totals		31-60	3-12	25-32	16	28	44	25	Э	28	8	6	7	200

3-Ptr

FG % 1st Half: 16-33 48.5% 2nd half: 15-27 55.6% Game: 31-60 51.7% 3F6 % 1st Half: 2-7 28.6% 2nd half: 1-5 20.0% Game: 3-12 25.0% FT % 1st Half: 9-13 69.2% 2nd half: 16-19 84.2% Game: 25-32 78.1%

Officials: D.J. Carstensen, Paul Szelc, Rob Kueneman Technical fouls: IOWA-None. Michigan State-None. Attendance: 14797

Score by periods	1st	2nd	Total
IOWA	33	35	68
Michigan State	43	47	90

Last FG - IOWA 2nd-00:09, MSU 2nd-00:50. Largest lead - IOWA by 6 1st-16:24, MSU by 33 2nd-08:35. IOWA led for 06:25. MSU led for 30:11. Game was tied for 02:38.





Rebounds

Game 9 - Iowa 98, Iowa State 84

Official Basketball Box Score -- Game Totals -- Final Statistics Iowa State vs Iowa 12/06/18 7:00 p.m. at Carver-Hawkeye Arena - Iowa City, IA

Iowa State 84 • 7-2

		Total	3-Ptr		Rel	ooun	ıds							
##	Player	FG-FGA	FG-FGA	FT-FTA	Off	Def	Tot	PF	TP	Α	TO	Blk	Stl	Min
12	Michael Jacobson f	4-8	1-2	3-5	2	0	2	4	12	1	1	0	1	24
01	Nick Weiler-Babb	2-5	1-3	3-7	1	1	2	2	8	3	1	0	0	40
03	Marial Shayok g	7-15	1-5	4-6	2	1	3	3	19	2	4	0	3	37
11	Talen Horton-Tucker g	9-19	0-4	3-4	2	4	6	4	21	2	3	0	2	28
22	Tyrese Haliburton g	3-6	2-5	2-3	0	1	1	1	10	5	1	0	3	36
02	Cameron Lard	1-3	0-0	1-2	2	1	3	5	3	1	0	1	0	11
04	George Conditt	0-0	0-0	2-2	1	1	2	1	2	0	0	1	1	7
23	Zoran Talley Jr.	2-4	0-1	0-0	0	1	1	0	4	0	0	0	1	11
24	Terrence Lewis	2-4	1-3	0-0	0	0	0	1	5	0	0	0	0	6
	Team				3	1	4				1			
	Totals	30-64	6-23	18-29	13	11	24	21	84	14	11	2	11	200

FG % 1st Half: 14-33 42.4% 2nd half: 16-31 51.6% Game: 30-64 46.9% 3FG % 1st Half: 4-13 30.8% 2nd half: 2-10 20.0% Game: 6-23 26.1% FT % 1st Half: 6-9 66.7% 2nd half: 12-20 60.0% Game: 18-29 62.1%

Total 3-Ptr

Iowa 98 • 7-2

##	Player	FG-FGA	FG-FGA	FT-FTA	Off	Def	Tot	PF	TP	Α	TO	Blk	Stl	Min
55	Luka Garza f	2-6	0-1	0-0	1	3	4	2	4	0	2	0	0	16
25	Tyler Cook c	12-16	0-0	2-4	7	4	11	0	26	2	4	0	0	36
03	Jordan Bohannon g	2-7	1-5	2-2	1	1	2	3	7	5	2	0	0	26
04	Isaiah Moss g	8-12	4-5	0-0	0	7	7	3	20	2	1	0	2	31
10	Joe Wieskamp g	2-5	0-2	3-5	1	0	1	2	7	2	2	0	0	22
01	Maishe Dailey	0-0	0-0	0-0	0	2	2	2	0	1	0	0	0	4
15	Ryan Kriener	0-1	0-0	0-0	0	1	1	1	0	0	0	0	0	4
30	Connor McCaffery	2-5	0-0	8-8	1	2	3	3	12	5	2	1	0	21
35	Cordell Pemsl	2-3	0-0	4-4	2	4	6	3	8	1	3	1	0	16
51	Nicholas Baer	5-6	4-5	0-0	4	3	7	2	14	3	2	0	1	24
	Team				0	0	0							
	Totals	35-61	9-18	19-23	17	27	44	21	98	21	18	2	3	200

Rebounds

FG % 1st Half: 17-30 56.7% 2nd half: 18-31 58.1% Game: 35-61 57.4% 3FG % 1st Half: 6-10 60.0% 2nd half: 3-8 37.5% Game: 9-18 50.0% FT % 1st Half: 5-6 83.3% 2nd half: 14-17 82.4% Game: 19-23 82.6%

Officials: Mike Eades, Keith Kimble, Terry Wymer Technical fouls: Iowa State-Michael Jacobson. Iowa-Connor McCaffery; Cordell Pemsl.

Attendance: 13414 Iowa Corn Cy-Hawk Series

Score by periods	1st	2na	lotai
Iowa State	38	46	84
Iowa	45	53	98

Last FG - ISU 2nd-00:07, IOWA 2nd-00:12. Largest lead - ISU by 4 1st-18:53, IOWA by 20 2nd-11:59. ISU led for 05:50. IOWA led for 32:35. Game was tied for 01:35.

2nd Fast Chance Break Bench 13 8 14 21 18 34

Game 10 - Iowa 77, Northern Iowa 54

Official Basketball Box Score -- Game Totals -- Final Statistics Iowa vs Northern Iowa 12/15/18 6:04 p.m. at Wells Fargo Arena - Des Moines, Iowa

Towa 77 • 8-2

			Total	3-Ptr		Ret	ooun	ds .							
#1	# Player		FG-FGA	FG-FGA	FT-FTA	Off	Def	Tot	PF	TP	Α	TO	Blk	Stl	Min
03	Jordan Bohannon	*	3-6	3-5	0-0	0	2	2	1	9	1	0	0	0	23
04	Isaiah Moss	*	1-4	0-3	2-2	0	4	4	1	4	4	0	0	1	21
10	Joe Wieskamp	*	4-5	2-3	0-1	1	0	1	3	10	0	2	0	0	18
25	Tyler Cook	*	6-7	0-0	5-6	2	11	13	2	17	5	3	0	0	28
55	Luka Garza	*	7-14	2-5	1-2	2	2	4	2	17	1	2	0	0	26
00	Michael Baer		0-0	0-0	0-0	0	0	0	0	0	0	0	0	0	2
01	Maishe Dailey		3-7	1-4	0-0	0	0	0	2	7	3	1	0	1	16
13	Austin Ash		1-1	1-1	0-1	0	1	1	0	3	0	0	0	0	2
15	Ryan Kriener		2-3	0-0	1-2	0	4	4	1	5	1	1	0	1	18
20	Riley Till		0-0	0-0	0-0	0	0	0	0	0	0	1	0	0	6
24	Nicolas Hobbs		0-1	0-0	0-0	0	0	0	0	0	1	0	0	0	1
30	Connor McCaffery		0-1	0-0	0-0	0	3	3	0	0	1	2	0	2	19
51	Nicholas Baer		2-5	1-4	0-0	1	3	4	2	5	1	0	1	1	20
	Team					0	0	0							
	Totals		29-54	10-25	9-14	6	30	36	14	77	18	12	1	6	200

FG % 1st Half: 14-26 53.8% 2nd half: 15-28 53.6% 3FG % 1st Half: 5-11 45.5% 2nd half: 5-14 35.7% FT % 1st Half: 6-9 66.7% 2nd half: 3-5 60.0% Game: 29-54 53.7% Game: 10-25 40.0% Game: 9-14 64.3%

Total 3-Ptr

Deadball Rebounds

Northern Iowa 54 • 4-6

			. 1000			INCL	Journ	us .							
##	Player		FG-FGA	FG-FGA	FT-FTA	Off	Def	Tot	PF	TP	Α	TO	Blk	Stl	Min
04	Green, AJ	*	1-8	0-4	0-2	0	3	3	0	2	2	1	0	0	31
11	Berhow, Trae	*	3-8	0-4	1-1	0	5	5	3	7	1	4	0	0	23
22	Lohaus, Wyatt	*	5-7	2-3	3-6	0	2	2	3	15	1	2	0	1	27
24	Brown, Isaiah	*	3-8	3-5	0-0	0	2	2	1	9	3	1	0	0	29
34	McDonnell, Luke	*	1-2	0-0	0-0	3	0	3	3	2	0	1	0	1	7
03	Pickford, Tywhon		1-3	0-2	0-0	0	2	2	0	2	0	1	0	0	16
10	Wentzien, Miles		2-3	0-1	1-2	1	1	2	2	5	2	0	0	1	12
12	Conrey, Lincoln		0-0	0-0	0-0	0	0	0	0	0	0	0	0	0	1
15	Dahl, Justin		0-1	0-0	0-0	1	1	2	1	0	0	0	0	0	6
20	Goldman, Shandon		4-9	1-4	1-2	1	5	6	3	10	1	1	0	0	29
30	Haldeman, Spencer		0-6	0-6	2-2	0	0	0	0	2	2	0	0	0	19
	Team					0	1	1				1			
	Totals		20-55	6-29	8-15	6	22	28	16	54	12	12	0	3	200

Rebounds

FG % 1st Half: 6-28 21.4% 2nd half: 14-27 51.9% Game: 20-55 36.4% 3FG % 1st Half: 2-15 13.3% 2nd half: 4-14 28.6% Game: 62-29 20.7% FT% 1st Half: 4-6 66.7% 2nd half: 4-9 44.4% Game: 8-15 53.3%

Officials: Tyler Kumpf, Steve Honacki, Brian McNutt Technical fouls: Iowa-None. Northern Iowa-None. Attendance: 12236

2018 Hy-Vee Classic AP Rankings: UI #22 Fouled Out: none

Score by periods	1st	2nd	Total
Iowa	39	38	77
Northern Iowa	18	36	54

Game 11 - Iowa 78, Western Carolina 60

Official Basketball Box Score -- Game Totals -- Final Statistics Western Carolina vs Iowa

12/18/18 8:07 p.m. at Carver-Hawkeye Arena - Iowa City, IA

Western Carolina 60 • 3-10, 0-1

		Total	3-Ptr		Rel	ooun	ıds							
##	Player	FG-FGA	FG-FGA	FT-FTA	Off	Def	Tot	PF	TP	Α	TO	Blk	Stl	Min
04	Carlos Dotson	5-11	0-0	0-1	0	8	8	5	10	0	6	0	0	30
12	Marc Gosselin	5-7	2-4	5-6	5	1	6	3	17	0	3	0	1	29
33	Onno Steger	1-3	1-2	0-0	1	3	4	2	3	3	5	0	1	27
02	Matt Halvorsen	5-9	2-6	4-4	0	2	2	3	16	3	3	0	1	34
14	Kameron Gibson	5-8	2-2	0-2	0	2	2	3	12	2	1	0	0	29
03	Jason McMillan	0-1	0-1	0-0	0	1	1	2	0	1	2	0	1	14
05	D.J. Myers	0-1	0-0	0-0	0	4	4	2	0	0	1	0	0	13
15	Josh Cottrell	0-1	0-1	2-3	0	0	0	2	2	1	0	0	0	8
21	Marcus Thomas	0-1	0-0	0-0	0	0	0	1	0	1	1	0	0	7
44	Adam Sledd	0-1	0-0	0-2	0	0	0	1	0	0	1	0	0	9
	Team				1	2	3				3			
	Totals	21-43	7-16	11-18	7	23	30	24	60	11	26	0	4	200

FG % 1st Half: 11-17 64.7% 2nd half: 10-26 38.5% Game: 21-43 48.8% 3FG % 1st Half: 46 65.7% 2nd half: 3-10 30.0% Game: 7-16 43.8% FT % 1st Half: 3-7 42.9% 2nd half: 8-11 72.7% Game: 11-18 61.1%

Deadball Rebounds

Iowa 78 • 9-2, 0-2

			Total	3-Ptr		Rel	ooun	ds							
##	Player		FG-FGA	FG-FGA	FT-FTA	Off	Def	Tot	PF	TP	Α	TO	Blk	Stl	Min
55	Luka Garza	f	5-9	1-3	4-5	2	4	6	3	15	0	0	0	2	22
25	Tyler Cook	С	6-12	0-0	6-8	2	3	5	2	18	2	4	1	2	33
03	Jordan Bohannon	g	1-4	1-3	1-2	0	1	1	1	4	1	1	0	0	26
04	Isaiah Moss	g	3-8	1-4	2-2	0	0	0	3	9	4	1	2	0	24
10	Joe Wieskamp	g	3-6	1-3	3-3	1	1	2	1	10	0	0	0	1	18
00	Michael Baer		0-0	0-0	0-0	0	0	0	0	0	0	0	0	0	1
01	Maishe Dailey		1-3	0-2	2-4	0	0	0	0	4	1	1	0	0	16
13	Austin Ash		0-1	0-0	0-0	0	0	0	0	0	0	0	0	0	1
15	Ryan Kriener		2-3	0-1	1-1	0	4	4	2	5	1	1	1	1	12
24	Nicolas Hobbs		0-0	0-0	0-0	0	0	0	0	0	0	0	0	0	0+
30	Connor McCaffery		1-1	0-0	7-10	0	3	3	0	9	5	2	0	1	23
51	Nicholas Baer		1-2	1-2	1-2	1	1	2	1	4	1	0	4	3	24
	Team					2	1	3							
	Totals		23-49	5-18	27-37	8	18	26	13	78	15	10	8	10	200

FG % 1st Half: 16-28 57.1% 2nd half: 7-21 33.3% Game: 23-49 46.9% 3FG % 1st Half: 4-8 50.0% 2nd half: 1-10 10.0% Game: 51-8 27.8% FT % 1st Half: 12-15 80.0% 2nd half: 15-22 68.2% Game: 27-37 73.0%

Deadball Rebounds

Officials: Brian Dorsey, Kelly Pfeifer, Larry Scirotto Technical fouls: Western Carolina-None. Iowa-None. Attendance: 9642

Score by periods	1st	2nd	Total
Western Carolina	29	31	60
Iowa	48	30	78

Off 2nd Fast T/O Chance Break Bench 7 12 7 2 28 10 19 22

Game 12 - Iowa 110, Savannah State 64

Official Basketball Box Score -- Game Totals -- Final Statistics Savannah State vs Iowa 12/22/18 12:00 p.m. at Carver-Hawkeye Arena - Iowa City, IA

Savannah State 64 • 3-11

			Total	3-Ptr		Rel	ooun	ds							
##	Player		FG-FGA	FG-FGA	FT-FTA	Off	Def	Tot	PF	TP	Α	TO	Blk	Stl	Min
00	Tyrel Harper	f	3-7	0-3	1-3	0	7	7	3	7	8	4	0	1	34
01	Zaquavian "Qua" Smit	g	1-10	1-6	0-0	1	0	1	0	3	1	1	0	1	30
03	Zach Sellers	g	7-17	4-8	0-0	0	2	2	2	18	4	2	0	1	35
10	Adam Saeed	g	2-3	0-0	1-2	0	0	0	3	5	0	1	0	0	17
11	Jaquan Dotson	g	5-14	2-9	1-1	5	9	14	3	13	2	4	1	0	38
02	Collins Joseph		2-5	2-4	2-3	0	1	1	1	8	1	3	0	0	18
04	John Grant Jr.		0-3	0-2	0-0	1	1	2	1	0	0	0	0	0	8
05	Romani Hansen		5-9	0-1	0-0	3	5	8	4	10	0	1	0	0	20
	Team					0	1	1							
	Totals		25-68	9-33	5-9	10	26	36	17	64	16	16	1	3	200

FG % 1st Half: 10-35 28.6% 2nd half: 15-33 45.5% 3FG % 1st Half: 5-18 27.8% 2nd half: 4-15 26.7% FT % 1st Half: 3-6 50.0% 2nd half: 2-3 66.7%

Total 3-Ptr

Iowa 110 • 10-2

##	Player	FG-FGA	FG-FGA	FT-FTA	Off	Def	Tot	PF	TP	Α	TO	Blk	Stl	Min
51	Nicholas Baer f	1-2	0-0	2-2	0	5	5	1	4	3	0	1	1	17
25	Tyler Cook	6-8	0-0	4-6	3	2	5	1	16	4	1	0	1	18
03	Jordan Bohannon	6-14	6-14	0-0	0	3	3	1	18	4	0	0	0	26
04	Isaiah Moss	6-10	2-5	1-2	1	3	4	2	15	6	1	1	1	25
10	Joe Wieskamp	8-10	5-7	3-4	1	3	4	0	24	1	0	0	1	19
00	Michael Baer	1-1	1-1	0-0	1	1	2	0	3	0	1	0	0	7
01	Maishe Dailey	1-6	1-5	1-2	0	5	5	0	4	2	0	0	0	24
13	Austin Ash	3-9	3-8	0-0	0	1	1	0	9	2	0	0	1	19
15	Ryan Kriener	1-2	0-0	0-1	1	8	9	3	2	4	1	0	1	18
20	Riley Till	4-5	0-0	2-5	1	2	3	2	10	2	1	0	2	20
24	Nicolas Hobbs	2-3	1-2	0-0	0	1	1	0	5	2	1	0	0	7
	Team				2	1	3							
	Totals	39-70	19-42	13-22	10	35	45	10	110	30	6	2	8	200

Rebounds

FG % 1st Half: 20-37 54.1% 2nd half: 19-33 57.6% Game: 39-70 55.7% 3FG % 1st Half: 9-21 42.9% 2nd half: 10-21 47.6% Game: 19-42 45.2% FT % 1st Half: 9-14 64.3% 2nd half: 4-8 50.0% Game: 13-22 59.1%

Officials: Luke Schumer,Brian McNutt,Lewis Garrisor Technical fouls: Savannah State-None. Iowa-None. Attendance: 13444

Score by periods
 1st
 2nd
 Total

 28
 36
 64

 58
 52
 110

Last FG - SSU 2nd-00:16, IOWA 2nd-00:29. Largest lead - SSU None, IOWA by 51 2nd-07:51. SSU led for 00:00. IOWA led for 39:42. Game was tied for 00:18.

Score tied - 0 times. Lead changed - 0 times.





Game 13 - Iowa 72, Bryant 67

Official Basketball Box Score -- Game Totals -- Final Statistics

12/29/18 7:05 p.m. at Carver-Hawkeye Arena - Iowa City, IA

Bryant 67 • 3-8

			Total	3-Ptr		Rel	ooun	ds							
##	Player		FG-FGA	FG-FGA	FT-FTA	Off	Def	Tot	PF	TP	Α	TO	Blk	Stl	Min
54	Sabastian Townes	f	2-7	0-1	1-2	4	1	5	5	5	2	0	0	0	24
03	Byron Hawkins	g	2-4	1-1	2-2	0	7	7	4	7	1	3	0	1	34
10	Taylor McHugh	g	1-4	0-2	0-1	1	3	4	0	2	1	1	0	1	24
11	Adam Grant	g	9-20	5-12	0-0	2	0	2	2	23	1	0	0	1	38
21	Tanner Johnson	g	5-10	4-9	2-3	1	4	5	4	16	1	0	0	0	36
02	Brandon Carroll		0-0	0-0	0-0	1	0	1	2	0	0	1	0	0	4
22	Joe Kasperzyk		6-12	0-1	1-2	1	3	4	2	13	2	5	0	0	25
25	Patrick Harding		0-1	0-0	1-2	1	1	2	4	1	2	0	0	0	15
	Team					2	0	2				3			
	Totals		25-58	10-26	7-12	13	19	32	23	67	10	13	0	3	200

FG % 1st Half: 13-28 46.4% 2nd half: 12-30 40.0% Game: 25-58 43.1% 3FG % 1st Half: 6-14 42.9% 2nd half: 4-12 33.3% Game: 10-26 38.5% FT% 1st Half: 2-5 40.0% 2nd half: 5-7 71.4% Game: 7-12 58.5% Deadball Rebounds

			Total	3-Ptr		Rel	ooun	ds							
##	Player		FG-FGA	FG-FGA	FT-FTA	Off	Def	Tot	PF	TP	Α	TO	Blk	Stl	Min
51	Nicholas Baer	f	4-9	2-4	2-4	0	4	4	1	12	2	0	5	2	34
25	Tyler Cook	С	5-8	0-0	9-13	6	6	12	2	19	6	4	1	0	40
03	Jordan Bohannon	g	5-12	5-12	2-2	0	2	2	2	17	2	0	0	1	38
04	Isaiah Moss	g	3-7	1-3	0-0	0	4	4	2	7	2	1	0	1	26
10	Joe Wieskamp	g	3-7	1-5	3-6	3	2	5	3	10	1	2	0	0	27
01	Maishe Dailey		1-3	0-1	0-0	0	3	3	0	2	1	0	0	1	20
15	Ryan Kriener		0-0	0-0	2-2	0	1	1	0	2	0	1	0	0	3
30	Connor McCaffery		0-0	0-0	3-4	0	0	0	3	3	2	1	1	1	12
	Team					0	1	1							
	Totals		21-46	9-25	21-31	9	23	32	13	72	16	9	7	6	200

FG % 1st Half: 13-27 48.1% 2nd half: 8-19 42.1% Game: 21-46 45.7% 3FG % 1st Half: 5-14 35.7% 2nd half: 4-11 36.4% Game: 9-25 36.0% FT % 1st Half: 12-14 85.7% 2nd half: 9-17 52.9% Game: 21-31 67.7% Deadball Rebounds

Officials: Rob Sneddon,Bill McCarthy,Rob Kueneman Technical fouls: Bryant-None. Iowa-None. Attendance: 13726

Score by periods	1st	2nd	Total
Bryant	34	33	67
Iowa	43	29	72

Last FG - BRY 2nd-03:08, IOWA 2nd-02:23. Largest lead - BRY by 3 1st-19:10, IOWA by 12 1st-03:28. BRY led for 00:49. IOWA led for 33:49. Game was tied for 05:22.

Game 14 - Purdue 86, Iowa 70

Official Basketball Box Score -- Game Totals -- Final Statistics 01/03/19 7:00 p.m. at Mackey Arena - West Lafayette, IN

Towa 70 • 11-3, 0-3

			Total	3-Ptr		Reb	oour	ds .							
##	Player		FG-FGA	FG-FGA	FT-FTA	Off	Def	Tot	PF	TP	Α	TO	Blk	Stl	Min
51	Nicholas Baer	f	2-4	1-3	1-2	0	3	3	2	6	2	0	2	1	26
25	Tyler Cook	с	9-16	0-0	6-7	3	3	6	3	24	0	2	2	0	33
03	Jordan Bohannon	g	2-5	1-3	3-4	1	2	3	0	8	5	3	0	1	33
04	Isaiah Moss	g	5-9	1-3	2-2	0	0	0	2	13	2	3	0	0	31
10	Joe Wieskamp	g	3-8	3-6	0-0	2	2	4	1	9	0	0	0	0	28
01	Maishe Dailey		0-2	0-1	0-0	0	1	1	2	0	1	1	0	0	12
15	Ryan Kriener		3-3	0-0	4-4	0	3	3	2	10	2	4	0	1	17
20	Riley Till		0-0	0-0	0-0	0	0	0	3	0	0	0	0	0	2
30	Connor McCaffery		0-3	0-1	0-0	1	2	3	0	0	3	1	0	0	18
	Team					0	2	2							
	Totals		24-50	6-17	16-19	7	18	25	15	70	15	14	4	3	200

FG % 1st Half: 11-25 44.0% 2nd half: 13-25 52.0% 3FG % 1st Half: 6-10 60.0% 2nd half: 0-7 0.0% FT % 1st Half: 7-8 87.5% 2nd half: 9-11 81.8% Game: 24-50 48.0% Game: 6-17 35.3% Game: 16-19 84.2%

Purdue 86 • 9-5, 2-1

##	Player	FG-FGA	FG-FGA	FT-FTA	Off	Def	Tot	PF	TP	Α	TO	Blk	Stl	Min
12	Evan Boudreaux f	4-7	0-0	0-0	2	3	5	2	8	1	0	0	0	19
24	Grady Eifert f	1-2	1-1	0-0	2	2	4	3	3	4	0	0	0	25
03	Carsen Edwards g	8-17	3-9	2-2	0	5	5	1	21	2	1	0	1	29
14	Ryan Cline g	2-6	2-4	0-0	0	0	0	3	6	6	0	0	0	34
20	Nojel Eastern g	4-7	0-0	1-2	2	1	3	2	9	4	3	0	0	21
01	Aaron Wheeler	4-5	2-2	0-0	0	1	1	1	10	1	0	1	0	15
02	Eric Hunter Jr.	2-6	0-4	2-2	0	1	1	2	6	1	2	0	1	19
32	Matt Haarms	4-6	0-1	6-6	2	3	5	2	14	1	0	2	0	15
50	Trevion Williams	2-2	0-0	0-0	1	0	1	1	4	0	0	0	0	5
55	Sasha Stefanovic	2-4	1-3	0-0	0	1	1	1	5	2	1	0	2	18
	Team				0	2	2							
	Totals	33-62	9-24	11-12	9	19	28	18	86	22	7	3	4	200

FG % 1st Half: 19-30 63.3% 2nd half: 14-32 43.8% Game: 33-62 53.2% 3FG % 1st Half: 5-10 50.0% 2nd half: 4-14 28.6% Game: 9-24 37.5% FT% 1st Half: 9-10 90.0% 2nd half: 2-2 10.0.0 Game i1-12 91.75%

Officials: Brian Dorsey,Bill Ek,D.J. Carstensen Technical fouls: Iowa-None. Purdue-None. Attendance: 13701

Score by periods	1st	2nd	Total
Iowa	35	35	70
Purdue	52	34	86

Last FG - IOWA 2nd-01:39, PUR 2nd-02:29. Largest lead - IOWA by 1 1st-14:37, PUR by 26 2nd-07:36. IOWA led for 01:34. PUR led for 37:19. Game was tied for 01:07.

In Paint 30 42 Off 2nd Fast T/O Chance Break Bench 4 11 2 10 23 9 10 39

Game 15 - Iowa 93, Nebraska 84

Official Basketball Box Score -- Game Totals -- Final Statistics

01/06/19 4:31 p.m. at Carver-Hawkeye Arena - Iowa City, IA

Total 3-Dtr

Nebraska 84 • 11-4, 1-3

			TOLAI	3-PU		. Rei	Doui	ius							
##	Player		FG-FGA	FG-FGA	FT-FTA	Off	Def	Tot	PF	TP	Α	TO	Blk	Stl	Min
14	Isaac Copeland	f	8-16	1-4	7-8	4	2	6	4	24	2	0	1	2	30
15	Isaiah Roby	f	8-10	1-1	0-0	2	7	9	4	17	0	0	1	0	23
00	James Palmer	g	6-15	0-5	8-11	0	2	2	3	20	4	5	0	3	39
05	Glynn Watson Jr.	g	3-10	0-5	0-0	0	2	2	4	6	5	1	0	1	30
12	Thomas Allen	g	3-8	1-4	3-4	2	2	4	2	10	4	1	0	1	35
20	Tanner Borchardt		0-0	0-0	0-0	0	0	0	4	0	0	0	1	0	14
25	Nana Akenten		2-6	1-4	2-3	0	5	5	3	7	1	0	0	1	21
34	Thorir Thorbjarnarso		0-0	0-0	0-0	0	0	0	0	0	0	0	0	0	0+
45	Brady Heiman		0-0	0-0	0-0	0	0	0	1	0	1	0	0	0	8
	Team					1	2	3				1			
	Totals		30-65	4-23	20-26	9	22	31	25	84	17	8	3	8	200

FG % 1st Half: 15-31 48.4% 2nd half: 15-34 44.1% Game: 30-65 46.2% 3FG % 1st Half: 3-13 23.1% 2nd half: 1-10 10.0% Game: 4-23 17.4% FT % 1st Half: 7-9 77.8% 2nd half: 13-17 76.5% Game: 20-26 76.9%

Deadball Rebounds

Iowa 93 • 12-3, 1-3

			Total	3-Ptr		Rel	ooun	ds .							
##	Player		FG-FGA	FG-FGA	FT-FTA	Off	Def	Tot	PF	TP	Α	TO	Blk	Stl	Min
15	Ryan Kriener	f	5-8	1-1	3-3	1	2	3	4	14	1	0	3	0	26
25	Tyler Cook	С	4-6	0-0	8-9	2	5	7	4	16	1	5	0	1	30
03	Jordan Bohannon	g	5-11	5-8	10-10	0	3	3	2	25	5	2	0	0	35
04	Isaiah Moss	g	3-10	1-4	5-6	3	7	10	0	12	5	1	1	1	31
10	Joe Wieskamp	g	4-10	2-4	0-0	3	4	7	1	10	2	1	1	0	29
01	Maishe Dailey		2-3	0-1	0-0	0	2	2	2	4	0	2	0	0	13
20	Riley Till		0-0	0-0	0-0	0	0	0	1	0	0	0	0	0	0+
30	Connor McCaffery		0-1	0-0	0-0	1	2	3	4	0	1	1	0	0	12
51	Nicholas Baer		1-4	1-3	1-2	0	1	1	2	4	0	0	1	4	14
55	Luka Garza		3-6	0-1	2-2	1	1	2	2	8	1	1	0	0	10
	Team					1	1	2							
	Totals		27-59	10-22	29-32	12	28	40	22	93	16	13	6	6	200

FG % 1st Half: 15-32 46.9% 2nd half: 12-27 44.4% Game: 27-59 45.8% 3FG % 1st Half: 4-9 44.4% 2nd half: 6-13 46.2% Game: 10-22 45.5% FT % 1st Half: 10-11 90.9% 2nd half: 19-21 90.5% Game: 29-32 90.6%

Deadball Rebounds

Officials: Earl Walton,Bill Ek,Larry Scirotto Technical fouls: Nebraska-None. Iowa-None. Attendance: 11782

Score by periods	1st	2nd	Total
Nebraska	40	44	84
Iowa	44	49	93

Last FG - NEB 2nd-00:07, IOWA 2nd-02:03. Largest lead - NEB by 4 1st-14:48, IOWA by 11 2nd-13:14. NEB led for 05:34. IOWA led for 33:11. Game was tied for 01:15.

Off 2nd Fast T/O Chance Break Bench 19 9 16 7 7 18 29 16

Score tied - 2 times. Lead changed - 10 times.

Game 16 - Iowa 73, Northwestern 63

Official Basketball Box Score -- Game Totals -- Final Statistics Iowa vs Northwestern 01/09/19 8:12 p.m. at Carver-Hawkeye Arena - Iowa City, IA

Iowa 73 • 13-3, 2-3

		Total	3-Ptr		Rel	ooun	ds							
##	Player	FG-FGA	FG-FGA	FT-FTA	Off	Def	Tot	PF	TP	Α	TO	Blk	Stl	Min
15	Ryan Kriener f	1-6	0-1	0-0	2	2	4	1	2	0	1	0	0	15
51	Nicholas Baer f	3-6	2-4	1-1	1	9	10	2	9	2	0	0	2	27
03	Jordan Bohannon g	2-7	0-4	4-4	0	1	1	1	8	1	0	0	0	32
04	Isaiah Moss g	5-12	0-0	2-4	2	2	4	2	12	4	1	0	1	34
10	Joe Wieskamp g	7-11	2-5	3-5	2	5	7	2	19	1	1	0	1	32
01	Maishe Dailey	1-1	0-0	0-0	0	3	3	3	2	2	1	0	1	17
30	Connor McCaffery	2-6	0-0	1-1	0	2	2	1	5	4	1	0	1	18
55	Luka Garza	3-9	0-3	10-11	2	3	5	3	16	0	2	0	0	25
	Team				2	2	4							
	Totals	24-58	4-17	21-26	11	29	40	15	73	14	7	0	6	200

FG % 1st Half: 14-32 43.8% 2nd half: 10-26 38.5% Game: 24-58 41.4% 3FG % 1st Half: 2-11 18.2% 2nd half: 2-6 33.3% Game: 4-17 23.5% FT% 1st Half: 4-7 57.1% 2nd half: 17-19 89.5% Game: 21-26 80.2%

Northwestern 63 • 10-6, 1-4

		Total	3-Ptr		Rel	bour	ıds							
##	Player	FG-FGA	FG-FGA	FT-FTA	Off	Def	Tot	PF	TP	Α	TO	Blk	Stl	Min
04	Vic Law f	4-13	0-5	5-6	0	10	10	4	13	2	1	0	3	33
10	Miller Kopp f	1-3	1-2	0-0	0	1	1	0	3	1	2	0	0	11
21	A.J. Turner f	4-12	2-6	0-2	2	3	5	1	10	6	1	0	0	39
05	Dererk Pardon c	3-5	0-1	0-1	3	2	5	5	6	1	1	1	0	29
14	Ryan Taylor g	4-11	3-7	0-0	0	2	2	4	11	2	0	3	1	31
02	Ryan Greer	1-3	0-1	0-0	0	0	0	0	2	0	1	0	0	8
11	Anthony Gaines	3-3	0-0	7-7	2	4	6	2	13	1	1	0	0	29
22	Pete Nance	2-7	1-5	0-0	0	1	1	1	5	0	0	0	0	9
25	Barret Benson	0-0	0-0	0-0	0	0	0	4	0	0	1	0	0	11
	Team				0	2	2							
	Totals	22-57	7-27	12-16	7	25	32	21	63	13	8	4	4	200

Officials: Lewis Garrison,Terry Oglesby,Terry Wymer Technical fouls: Iowa-None. Northwestern-None. Attendance: 7039 Score by periods 1st 2nd Total

34 39 **73** 34 29 **63**

Last FG - IOWA 2nd-01:16, NW 2nd-02:41. Largest lead - IOWA by 10 2nd-00:35, NW by 7 2nd-16:18. IOWA led for 30:09. NW led for 05:26. Game was tied for 04:25.

2nd Fast Chance Break 15 20 4 10

Score tied - 3 times. Lead changed - 2 times.





Game 17 - Iowa 72, #16 Ohio State 62

Official Basketball Box Score -- Game Totals -- Final Statistics

01/12/19 1:42 p.m. at Carver-Hawkeye Arena - Iowa City, IA

Ohio State 62 • 12-4, 2-3

			Total	3-Ptr		Rel	ooun	ds							
##	Player		FG-FGA	FG-FGA	FT-FTA	Off	Def	Tot	PF	TP	Α	TO	Blk	Stl	Min
24	Andre Wesson	f	4-7	2-3	3-4	3	0	3	4	13	4	1	1	1	19
25	Kyle Young	f	3-5	0-1	0-0	1	4	5	3	6	2	1	0	0	26
34	Kaleb Wesson	f	1-5	0-2	0-0	3	3	6	4	2	3	5	0	2	23
01	Luther Muhammad	g	2-9	1-5	2-2	0	1	1	0	7	2	1	0	1	28
32	Keyshawn Woods	g	1-5	0-1	0-0	0	5	5	0	2	0	3	0	0	18
02	Musa Jallow		3-6	2-3	0-0	2	2	4	1	8	0	2	0	3	21
03	C.J. Jackson		3-7	3-4	1-2	0	4	4	5	10	3	4	0	1	22
04	Duane Washington Jr.		1-4	0-2	0-0	0	1	1	2	2	0	3	0	0	14
10	Justin Ahrens		2-3	2-3	0-0	0	3	3	1	6	0	0	0	1	10
23	Jaedon LeDee		2-8	0-1	2-3	2	2	4	3	6	0	0	0	0	19
	Team					1	0	1				1			
	Totals		22-59	10-25	8-11	12	25	37	23	62	14	21	1	9	200

FG % 1st Half: 10-27 37.0% 2nd half: 12-32 37.5% 3FG % 1st Half: 4-11 36.4% 2nd half: 6-14 42.9% FT % 1st Half: 2-3 66.7% 2nd half: 6-8 75.0% Game: 22-59 37.3% Game: 10-25 40.0% Game: 8-11 72.7%

Total 3-Ptr

Iowa 72 • 14-3, 3-3

		· Iotai				Jour	ius .							
##	Player	FG-FGA	FG-FGA	FT-FTA	Off	Def	Tot	PF	TP	Α	TO	Blk	Stl	Min
55	Luka Garza f	6-7	1-2	3-4	1	3	4	3	16	1	1	1	1	27
25	Tyler Cook	5-10	0-0	5-9	2	6	8	1	15	0	5	2	2	30
03	Jordan Bohannon	1-7	1-3	3-4	1	3	4	2	6	8	2	0	2	34
04	Isaiah Moss	3-7	1-4	2-2	0	1	1	4	9	0	0	0	1	26
10	Joe Wieskamp	3-7	0-2	4-4	1	6	7	2	10	2	1	2	2	32
01	Maishe Dailey	0-1	0-0	0-0	0	2	2	1	0	1	1	0	1	8
15	Ryan Kriener	5-7	1-1	0-0	1	1	2	1	11	0	2	1	0	13
30	Connor McCaffery	0-1	0-0	1-2	1	0	1	1	1	0	1	0	1	14
51	Nicholas Baer	2-8	0-4	0-0	2	3	5	0	4	3	1	0	1	16
	Team				0	3	3							
	Totals	25-55	4-16	18-25	9	28	37	15	72	15	14	6	11	200

Rebounds

FG % 1st Half: 10-28 35.7% 2nd half: 15-27 55.6% Game: 25-55 45.5% 3FG % 1st Half: 2-10 20.0% 2nd half: 2-6 33.3% Game: 4-16 25.0% FT% 1st Half: 2-5 40.0% 2nd half: 16-20 80.0% Game: 18-25 72.0%

Deadball Rebounds 3

Officials: Kelly Pfeifer,Rob Riley,Paul Szelc Technical fouls: Ohio State-None. Iowa-None. Attendance: 14528

Score by periods	1st	2nd	Total
Ohio State	26	36	62
Iowa	24	48	72

Last FG - OSU 2nd-00:39, IOWA 2nd-00:52. Largest lead - OSU by 4 1st-10:13, IOWA by 16 2nd-05:14. OSU led for 13:04. IOWA led for 24:03. Game was tied for 02:53.

Score tied - 5 times. Lead changed - 13 times

Game 18 - Iowa 89, Penn State 82

Official Basketball Box Score -- Game Totals -- Final Statistics Towa vs Penn State 01/16/19 7:00 p.m. at Bryce Jordan Center, University Park, PA

Iowa 89 • 15-3, 4-3

		Total	3-Ptr		Rel	ooun	ids							
##	Player	FG-FGA	FG-FGA	FT-FTA	Off	Def	Tot	PF	TP	Α	TO	Blk	Stl	Min
51	Nicholas Baer f	1-4	0-2	1-2	0	5	5	0	3	2	2	0	2	21
55	Luka Garza f	9-17	0-2	4-5	3	9	12	3	22	0	4	0	0	30
03	Jordan Bohannon g	6-10	5-8	2-2	1	2	3	2	19	6	1	0	0	34
04	Isaiah Moss g	4-6	4-4	0-0	0	0	0	0	12	2	1	0	1	21
10	Joe Wieskamp g	3-10	0-3	4-4	2	5	7	2	10	0	1	1	2	31
01	Maishe Dailey	1-4	1-4	0-0	0	2	2	1	3	1	0	0	0	14
15	Ryan Kriener	6-8	2-3	1-3	1	2	3	2	15	5	1	0	2	21
20	Riley Till	1-1	0-0	0-0	0	0	0	0	2	0	0	0	0	3
30	Connor McCaffery	1-4	0-2	1-2	0	2	2	1	3	2	1	0	2	25
	Team				1	2	3							
	Totals	32-64	12-28	13-18	8	29	37	11	89	18	11	1	9	200
	Totals	32-64	12-28	13-18	8	29	37	11	89	18	11		1	1 9

FG % 1st Half: 13-31 41.9% 2nd half: 19-33 57.6% Game: 32-64 50.0% 3FG % 1st Half: 9-19 47.4% 2nd half: 3-9 33.3% Game: 12-28 42.9% FT % 1st Half: 5-6 83.3% 2nd half: 8-12 66.7% Game: 13-18 72.2%

Deadball Rebounds

Penn State 82 • 7-11, 0-7

		Total	3-Ptr		Rel	ooun	ıds							
##	Player	FG-FGA	FG-FGA	FT-FTA	Off	Def	Tot	PF	TP	Α	TO	Blk	Stl	Min
11	Stevens, Lamar f	4-18	0-5	0-0	1	7	8	2	8	4	1	1	0	37
24	Watkins, Mike f	5-5	0-0	1-4	2	9	11	2	11	2	0	4	2	26
02	Dread, Myles g	5-10	4-9	0-0	0	2	2	3	14	1	2	0	0	33
05	Wheeler, Jamari g	1-4	1-3	2-2	0	4	4	3	5	7	1	0	0	21
23	Reaves, Josh g	6-12	4-9	0-0	0	1	1	4	16	7	5	0	4	31
01	Zemgulis, Deivis	1-1	1-1	0-0	0	0	0	0	3	0	1	0	0	3
10	McCloskey, Kyle	1-2	1-2	0-0	0	0	0	0	3	0	0	0	0	8
13	Bolton, Rasir	5-10	1-6	5-5	0	1	1	3	16	2	2	0	0	27
21	Harrar, John	2-2	0-0	2-2	2	3	5	3	6	0	0	0	0	14
	Team				2	1	3							
	Totals	30-64	12-35	10-13	7	28	35	20	82	23	12	5	6	200

FG % 1st Half: 18-36 50.0% 2nd half: 12-28 42.9% 3FG % 1st Half: 7-19 36.8% 2nd half: 5-16 31.3% FT % 1st Half: 2-2 100.0 2nd half: 8-11 72.7%

Deadball Rebounds

Officials: Bo Boroski, Steve McJunkins, Chris Beaver Technical fouls: Iowa-Luka Garza. Penn State-None Attendance: 7733

Score by	/ perioas	1st	2nd	lotai
Iowa		40	49	89
Penn Sta	te	45	37	82

Last FG - IOWA 2nd-00:36, PSU 2nd-02:19. Largest lead - IOWA by 9 1st-07:34, PSU by 8 1st-18:49. IOWA led for 11:56. PSU led for 24:31. Game was tied for 03:33.

Score tied - 6 times. Lead changed - 11 times.

Game 19 - Iowa 95, Illinois 71

Official Baskethall Box Score -- Game Totals -- Final Statistics 01/20/19 12:00 pm at Carver-Hawkeye Arena - Iowa City, IA

Illinois 71 • 5-13, 1-6

		Total	3-Ptr											
##	Player	FG-FGA	FG-FGA	FT-FTA	Off	Def	Tot	PF	TP	Α	TO	Blk	Stl	Min
02	Kipper Nichols	0-1	0-0	0-2	1	0	1	3	0	1	0	0	0	11
15	Giorgi Bezhanishvili	5-9	0-0	1-1	6	1	7	5	11	0	6	0	0	24
01	Trent Frazier	4-18	3-11	1-2	0	2	2	1	12	2	1	0	1	34
11	Ayo Dosunmu	6-15	1-6	2-2	2	2	4	0	15	6	1	0	2	32
20	Da'Monte Williams	1-4	1-3	0-0	2	0	2	0	3	1	0	0	1	27
00	Alan Griffin	3-4	2-3	0-0	0	1	1	0	8	0	1	0	1	7
04	Zach Griffith	0-0	0-0	0-0	0	1	1	0	0	0	0	0	0	3
05	Tevian Jones	1-3	1-3	0-0	1	0	1	3	3	1	0	0	2	16
10	Andres Feliz	1-4	0-0	2-2	0	1	1	0	4	0	1	0	2	14
23	Aaron Jordan	4-9	3-6	0-0	2	2	4	5	11	3	1	0	0	19
32	Tyler Underwood	0-0	0-0	0-0	0	0	0	0	0	0	0	0	0	2
34	Samba Kane	2-2	0-0	0-0	0	0	0	0	4	1	0	3	0	8
35	Samson Oladimeji	0-0	0-0	0-0	1	0	1	1	0	0	0	0	0	3
	Team				2	3	5				1			
	Totals	27-69	11-32	6-9	17	13	30	18	71	15	12	3	9	200

FG % 1st Half: 8-28 28.6% 2nd half: 19-41 46.3% Game: 27-69 39.1% BFG % 1st Half: 5-18 27.8% 2nd half: 6-14 42.9% Game: 11-32 34.4% FT % 1st Half: 3-6 50.0% 2nd half: 3-3 100.0 Game: 6-9 66.7%

Total 3-Ptr

Iowa 95 • 16-3, 5-3

##	Player		FG-FGA	FG-FGA	FT-FTA	Off	Def	Tot	PF	TP	Α	то	Blk	Stl	Min
55	Luka Garza	f	9-15	0-3	2-2	0	2	2	0	20	2	1	2	0	30
25	Tyler Cook	c	2-2	0-0	3-4	0	7	7	2	7	4	5	1	0	29
03	Jordan Bohannon	9	3-4	2-2	2-2	0	3	3	1	10	4	1	0	1	22
04	Isaiah Moss	9 l	7-12	5-6	2-2	0	3	3	1	21	6	0	1	0	23
10	Joe Wieskamp	9	8-8	6-6	2-2	0	5	5	1	24	3	1	0	1	33
00	Michael Baer		0-0	0-0	0-2	0	0	0	0	0	0	0	0	0	2
01	Maishe Dailey		2-2	0-0	0-0	0	0	0	0	4	0	0	0	0	12
13	Austin Ash		0-1	0-1	0-0	0	1	1	0	0	0	0	0	1	2
15	Ryan Kriener		0-1	0-0	0-0	1	0	1	3	0	1	3	0	0	10
20	Riley Till		0-0	0-0	0-0	0	0	0	0	0	0	0	0	0	2
30	Connor McCaffery		1-2	0-0	1-2	0	1	1	2	3	8	2	0	0	21
51	Nicholas Baer		2-3	2-3	0-0	0	3	3	1	6	1	1	1	0	14
	Team					2	1	3				1			
	Totals	П	34-50	15-21	12-16	3	26	29	11	95	29	15	5	3	200

Rebounds

FG % 1st Half: 13-19 68.4% 2nd half: 21-31 67.7% Game: 34-50 68.0% 3FG % 1st Half: 5-6 83.3% 2nd half: 19-15 66.7% Game: 15-21 71.4% FT % 1st Half: 8-10 80.0% 2nd half: 4-6 66.7% Game: 12-16 75.0%

Deadball Rebounds

Officials: Rob Kueneman,Lamont Simpson,Larry Scirotto Technical fouls: Illinois-None. Iowa-None. Attendance: 13589 2018-19 Men's Basketball. Round: 0. Illinois vs Iowa. Played at .

Score by periods	1st	2nd	Total
Illinois	24	47	71
Iowa	39	56	95

Last FG - ILL 2nd-00:19, IOWA 2nd-02:47. Largest lead - ILL None, IOWA by 27 2nd-02:47. ILL led for 00:00. IOWA led for 38:49. Game was tied for 01:11.

Off 2nd F T/O Chance Br 14 13 : 20 5 : Fast Break Bench 15 30 18 13 Points

Score tied - 1 time. Lead changed - 0 times.

Game 20 - #6 Michigan State 82, Iowa 67

Official Basketball Box Score -- Game Totals -- Final Statistics 01/24/19 6:00 pm at Carver-Hawkeye Arena - Iowa City, IA

Michigan State 82 • 18-2, 9-0

			i otai	3-PLF		Rei	ouri	us							
##	Player	FC	G-FGA	FG-FGA	FT-FTA	Off	Def	Tot	PF	TP	Α	TO	Blk	Stl	Min
11	Aaron Henry		2-3	0-0	2-3	1	3	4	2	6	2	3	0	2	24
25	Kenny Goins	:	3-6	1-4	0-0	2	6	8	3	7	2	2	0	0	31
44	Nick Ward	: 7	7-10	0-0	7-7	1	9	10	2	21	0	3	1	0	28
05	Cassius Winston	1 6	6-14	3-5	8-8	0	1	1	1	23	7	3	1	0	35
20	Matt McQuaid	1 3	3-12	3-9	0-0	1	2	3	0	9	3	1	0	1	34
00	Kyle Ahrens		2-2	1-1	0-0	1	2	3	0	5	0	1	0	0	13
03	Foster Loyer		0-0	0-0	0-0	0	2	2	1	0	2	1	0	0	4
10	Jack Hoiberg		0-0	0-0	0-0	0	0	0	0	0	0	1	0	0	1
13	Gabe Brown		0-0	0-0	0-0	0	1	1	0	0	0	0	0	0	4
14	Brock Washington		0-0	0-0	0-0	0	0	0	0	0	0	0	0	0	1
15	Thomas Kithier		2-2	0-0	2-2	3	2	5	0	6	0	0	0	0	9
23	Xavier Tillman		2-2	0-0	1-1	2	2	4	3	5	0	1	0	0	13
30	Marcus Bingham Jr.		0-0	0-0	0-0	0	0	0	1	0	0	0	0	0	2
41	Conner George		0-0	0-0	0-0	0	0	0	0	0	0	0	0	0	1
	Team					0	1	1				3			
	Totals	2	7-51	8-19	20-21	11	31	42	13	82	16	19	2	3	200

FG % 1st Half: 9-24 37.5% 2nd half: 18-27 66.7% Game: 27-51 52.9% 3FG % 1st Half: 2-9 22.2% 2nd half: 6-10 60.0% Game: 8-19 42.1% FT % 1st Half: 11-11 10.00 2nd half: 9-10 90.0% Game: 20-21 95.2%

Deadball Rebounds

Iowa 67 • 16-4, 5-4

			Total	3-Ptr											
##	Player		FG-FGA	FG-FGA	FT-FTA	Off	Def	Tot	PF	TP	Α	TO	Blk	Stl	Min
55	Luka Garza	f	8-14	1-2	3-3	0	3	3	2	20	0	1	0	1	26
25	Tyler Cook	С	8-17	0-0	1-1	2	4	6	2	17	2	1	0	1	35
03	Jordan Bohannon	g	1-7	1-7	0-0	1	1	2	1	3	3	1	0	0	34
04	Isaiah Moss	g	1-7	0-2	0-0	0	0	0	1	2	0	1	0	2	18
10	Joe Wieskamp	g	2-6	1-5	0-0	1	2	3	3	5	0	1	0	2	25
01	Maishe Dailey		1-3	0-1	0-0	0	0	0	1	2	0	0	0	0	8
15	Ryan Kriener		0-0	0-0	0-0	1	3	4	3	0	0	0	0	0	11
20	Riley Till		1-1	0-0	2-2	0	0	0	0	4	0	0	0	1	2
30	Connor McCaffery		1-5	0-0	2-2	2	0	2	2	4	5	0	0	1	21
51	Nicholas Baer		4-10	2-7	0-0	3	0	3	1	10	3	0	0	1	20
	Team					2	1	3				2			
	Totals		27-70	5-24	8-8	12	14	26	16	67	13	7	0	9	200

FG % 1st Half: 14-35 40.0% 2nd half: 13-35 37.1% Game: 27-70 38.6% 3FG % 1st Half: 4-13 30.8% 2nd half: 1-11 91.1% Game: 5-24 20.8% FT% 1st Half: 3-3 10.00 2nd half: 5-5 10.00 6ame: 8-8 100.0

Officials: Bill Ek,Kelly Pfeifer,Paul Szelc Technical fouls: Michigan State-None. Iowa-None. Attendance: 14416 2018-19 Men's Basketball. Round: 0. Iowa vs Michigan St., Played at .

1st 2nd Total Score by periods 31 51 **82** 35 32 **67** Michigan State

Last FG - MSU 2nd-00:46, IOWA 2nd-00:27. Largest lead - MSU by 19 2nd-02:23, IOWA by 8 2nd-19:09. MSU led for 25:01. IOWA led for 11:40. Game was tied for 03:13.

Score tied - 3 times. Lead changed - 5 times.



Game 21 - Minnesota 92, Iowa 87

Official Basketball Box Score -- Game Totals -- Final Statistics Minnesota

01/27/19 4:05 p.m. at Williams Arena - Minneapolis, MN

Iowa 87 • 16-5, 5-5

			Total	3-Ptr		Rel	ooun	ds							
##	Player		FG-FGA	FG-FGA	FT-FTA	Off	Def	Tot	PF	TP	Α	TO	Blk	Stl	Min
55	Luka Garza	f	9-13	3-4	4-4	1	2	3	4	25	1	2	0	0	28
25	Tyler Cook	С	8-14	0-0	2-7	0	9	9	2	18	4	5	0	0	31
03	Jordan Bohannon	g	1-3	0-0	0-0	0	0	0	2	2	5	3	0	0	21
04	Isaiah Moss	g	8-14	6-10	1-2	1	5	6	3	23	3	1	0	2	33
10	Joe Wieskamp	g	0-2	0-1	3-4	0	3	3	2	3	1	0	0	1	20
01	Maishe Dailey		0-1	0-0	0-0	1	0	1	3	0	1	0	0	1	11
15	Ryan Kriener		3-6	0-0	0-0	3	0	3	1	6	3	1	0	0	17
20	Riley Till		0-1	0-1	0-0	0	0	0	0	0	0	0	0	1	4
30	Connor McCaffery		0-1	0-1	1-2	0	1	1	3	1	3	0	0	1	19
51	Nicholas Baer		3-4	1-1	2-2	3	2	5	3	9	2	1	1	1	16
	Team					1	2	3							
	Totals		32-59	10-18	13-21	10	24	34	23	87	23	13	1	7	200

FG % 1st Half: 18-30 60.0% 2nd half: 14-29 48.3% Game: 32-59 54.2% 3FG % 1st Half: 6-9 66.7% 2nd half: 4-9 44.4% Game: 10-18 55.6% FT % 1st Half: 4-6 66.7% 2nd half: 9-15 60.0% Game: 13-21 61.7%

Deadball Rebounds 5

Minnesota 92 • 15-5, 5-4

		Total	3-Ptr											
##	Player	FG-FG	A FG-FGA	FT-FTA	Off	Def	Tot	PF	TP	Α	TO	Blk	Stl	Min
03	Jordan Murphy	7-9	1-1	8-11	5	6	11	3	23	6	1	2	0	34
24	Eric Curry	3-4	0-0	2-4	0	2	2	1	8	3	2	0	1	28
01	Dupree McBrayer	1-4	0-2	4-7	0	4	4	4	6	7	1	0	2	31
05	Amir Coffey	8-15	2-4	5-7	0	3	3	2	23	5	3	0	1	36
22	Gabe Kalscheur	7-16	3-10	2-2	0	1	1	1	19	3	0	1	2	36
11	Isaiah Washington	3-4	1-1	0-0	0	0	0	1	7	0	2	0	0	13
21	Jarvis Omersa	0-0	0-0	0-0	0	0	0	2	0	0	0	0	0	2
31	Brock Stull	0-0	0-0	0-0	0	0	0	0	0	1	0	0	0	4
35	Matz Stockman	3-4	0-0	0-0	1	1	2	3	6	0	0	0	1	16
	Team				0	3	3							
	Totals	32-56	7-18	21-31	6	20	26	17	92	25	9	3	7	200
	lotals	32-56	o /-18	21-31	6	20	26	1/	92	25	9	3	/	200

FG % 1st Half: 21-32 65.6% 2nd half: 11-24 45.8% 3FG % 1st Half: 5-11 45.5% 2nd half: 2-7 28.6% FT % 1st Half: 8-8 100.0 2nd half: 13-23 56.5% Game: 32-56 57.1% Game: 7-18 38.9% Game: 21-31 67.7% Deadball Rebounds

Officials: Rob Kueneman,Steve McJunkins,Terry Wymer Technical fouls: Iowa-None. Minnesota-None. Attendance: 11582

Score by periods	1st	2nd	Total
Iowa	46	41	87
Minnesota	55	37	92

Last FG - IOWA 2nd-00:01, MINN 2nd-00:35. Largest lead - IOWA by 1 1st-16:53, MINN by 16 2nd-05:50. IOWA led for 02:02. MINN led for 36:20. Game was tied for 01:38.

	In	Off	2nd	Fast	
Points	Paint	T/O	Chance	Break	Bench
IOWA	38	10	16	13	16
MINN	40	16	9	18	13

Score tied - 2 times. Lead changed - 8 times.

Game 22 - Iowa 74, #5 Michigan 59

Official Basketball Box Score -- Game Totals -- Final Statistics 02/01/19 6:00 p.m. at Carver-Hawkeye Arena - Iowa City, IA

Michigan 59 • 20-2, 9-2

MIG	cnigan 59 • 20-2, 9-2														
			Total	3-Ptr		Re	boun	ds .							
##	Player		FG-FGA	FG-FGA	FT-FTA	Off	Def	Tot	PF	TP	Α	TO	Blk	Stl	Min
13	Ignas Brazdeikis	f	6-15	2-4	2-4	1	5	6	3	16	1	2	0	3	35
15	Jon Teske	С	4-7	0-1	0-1	4	4	8	5	8	1	0	1	0	13
01	Charles Matthews	g	2-12	2-7	0-0	0	7	7	2	6	1	0	0	0	36
02	Jordan Poole	g	5-12	3-9	3-3	0	2	2	3	16	1	3	0	1	27
03	Zavier Simpson	g	3-8	0-5	4-4	0	8	8	1	10	7	3	0	0	38
00	David DeJulius		0-1	0-1	0-0	1	0	1	0	0	0	0	0	0	4
04	Isaiah Livers		1-4	1-4	0-0	0	1	1	4	3	0	0	1	0	14
05	Adrien Nunez		0-0	0-0	0-0	0	0	0	0	0	0	0	0	0	1
11	Colin Castleton		0-1	0-1	0-0	0	2	2	0	0	0	0	1	0	3
23	Brandon Johns Jr.		0-1	0-0	0-0	0	0	0	1	0	0	0	0	0	10
51	Austin Davis		0-1	0-0	0-0	0	0	0	0	0	0	0	0	0	5
55	Eli Brooks		0-3	0-1	0-0	0	0	0	1	0	0	0	0	1	14
	Team					0	1	1							
	Totals		21-65	8-33	9-12	6	30	36	20	59	11	8	3	5	200

FG % 1st Half: 9-28 32.1% 2nd half: 12-37 32.4% 3FG % 1st Half: 4-13 30.8% 2nd half: 4-20 20.0% FT % 1st Half: 7-9 77.8% 2nd half: 2-3 66.7% Game: 21-65 32.3% Game: 8-33 24.2% Game: 9-12 75.0%

Total 3-Ptr

Deadball Rebounds 0

Iowa 74 • 17-5, 6-5

		Total	3-FU		I.C.	Journ	ius .							
##	Player	FG-FGA	FG-FGA	FT-FTA	Off	Def	Tot	PF	TP	Α	TO	Blk	Stl	Min
55	Luka Garza f	8-12	1-3	2-4	2	6	8	3	19	0	1	2	0	21
25	Tyler Cook c	2-9	0-0	3-6	1	7	8	2	7	0	2	1	0	26
03	Jordan Bohannon g	2-6	2-4	2-2	0	1	1	1	8	2	2	0	0	28
04	Isaiah Moss g	0-7	0-1	0-0	0	2	2	0	0	2	0	0	0	23
10	Joe Wieskamp g	6-10	1-3	3-4	1	6	7	2	16	2	1	0	5	32
01	Maishe Dailey	0-0	0-0	0-0	0	2	2	1	0	2	0	0	0	12
15	Ryan Kriener	6-9	1-1	2-4	3	7	10	2	15	1	2	0	1	22
30	Connor McCaffery	1-2	0-0	2-2	0	1	1	3	4	0	1	0	1	17
51	Nicholas Baer	1-2	1-2	2-2	0	6	6	0	5	1	0	2	0	19
	Team				0	3	3				1			
	Totals	26-57	6-14	16-24	7	41	48	14	74	10	10	5	7	200

FG % 1st Half: 15-31 48.4% 2nd half: 11-26 42.3% Game: 26-57 45.6% 3FG % 1st Half: 4-7 57.1% 2nd half: 2-7 28.6% Game: 6-14 42.9% FT % 1st Half: 8-11 72.7% 2nd half: 8-15.5% Game: 16-24 67.9%

Officials: Lewis Garrison,D.J. Carstensen,Terry Wymer Technical fouls: Michigan-None. Iowa-None. Attendance: 15056

Score by periods	1st	2nd	Total
Michigan	29	30	59
Iowa	42	32	74

Last FG - MICHIGAN 2nd-02:22, IOWA 2nd-02:34. Largest lead - MICHIGAN by 5 1st-10:48, IOWA by 16 2nd-05:18. MICHIGAN led for 03:39. IOWA led for 30:46. Game was tied for 05:35.

Score tied - 7 times. Lead changed - 6 times.

Game 23 - Iowa 77, Indiana 72

Official Basketball Box Score -- Game Totals -- Final Statistics 02/07/19 9:05 p.m. at Assembly Hall - Bloomington, IN

Iowa 77 • 18-5, 7-5

			Total	3-Ptr		Ret	ooun	ds .							
##	Player		FG-FGA	FG-FGA	FT-FTA	Off	Def	Tot	PF	TP	Α	TO	Blk	Stl	Min
55	Luka Garza	f	1-4	0-0	2-2	4	1	5	5	4	0	1	0	0	13
25	Tyler Cook	С	9-17	0-0	3-4	1	6	7	3	21	4	2	0	2	37
03	Jordan Bohannon	g	7-13	5-8	6-7	0	0	0	1	25	6	0	0	1	36
04	Isaiah Moss	g	0-4	0-2	0-0	1	1	2	2	0	0	2	0	0	14
10	Joe Wieskamp	g	4-7	4-6	1-2	0	2	2	1	13	1	0	0	0	34
01	Maishe Dailey		2-3	0-1	0-0	0	3	3	0	4	0	1	0	0	13
15	Ryan Kriener		1-4	0-2	0-0	0	1	1	3	2	2	1	1	1	13
30	Connor McCaffery		1-1	0-0	1-2	0	1	1	0	3	0	1	0	3	15
51	Nicholas Baer		2-7	1-6	0-0	3	3	6	3	5	1	1	1	1	25
	Team					1	2	3							
	Totals		27-60	10-25	13-17	10	20	30	18	77	14	q	2	8	200

FG % 1st Half: 17-35 48.6% 2nd half: 10-25 40.0% Game: 27-60 45.0% 3FG % 1st Half: 7-16 43.8% 2nd half: 3-9 33.3% Game: 10-25 40.0% FT% 1st Half: 5-6 83.3% 2nd half: 8-11 72.7% Game: 13-17 76.5%

Deadball Rebounds 2,3

Indiana 72 • 13-10, 4-8

			Total	3-Ptr		Reb	ooun	ds .							
##	Player		FG-FGA	FG-FGA	FT-FTA	Off	Def	Tot	PF	TP	Α	TO	Blk	Stl	Min
03	Justin Smith	f	3-6	0-0	0-0	0	2	2	1	6	2	2	0	1	28
13	Juwan Morgan	f	7-9	1-2	2-3	3	1	4	4	17	1	1	0	1	22
00	Romeo Langford	g	7-12	3-7	5-7	1	4	5	2	22	2	1	0	0	38
01	Aljami Durham	g	3-8	2-5	4-4	0	2	2	1	12	1	1	2	0	35
10	Rob Phinisee	g	4-9	0-2	0-0	0	5	5	3	8	4	1	0	2	28
04	Jake Forrester		0-0	0-0	0-2	0	2	2	2	0	0	0	0	0	3
11	Devonte Green		1-5	1-3	0-0	1	2	3	0	3	0	4	1	3	17
20	De'Ron Davis		1-2	0-0	2-2	3	2	5	2	4	7	0	0	0	22
23	Damezi Anderson		0-1	0-1	0-0	0	0	0	0	0	0	1	0	0	2
55	Evan Fitzner		0-1	0-1	0-0	0	2	2	0	0	0	1	0	0	5
	Team					0	3	3							
	Totals		26-53	7-21	13-18	8	25	33	15	72	17	12	3	7	200

FG % 1st Half: 13-26 50.0% 2nd half: 13-27 48.1% Game: 26-53 49.1% 3FG % 1st Half: 4-12 33.3% 2nd half: 3-9 33.3% Game: 7-21 33.3% FT % 1st Half: 6-7 85.7% 2nd half: 7-11 63.6% Game: 13-18 7.2.8

Deadball Rebounds

Officials: Rob Riley,Courtney Green,Bill Ek Technical fouls: Iowa-None. Indiana-None. Attendance: 17222

Score by periods	1st	2nd	Total
Iowa	46	31	77
Indiana	36	36	72

Last FG - IOWA 2nd-00:43, IND 2nd-00:06. Largest lead - IOWA by 11 1st-06:27, IND by 4 1st-14:33. IOWA led for 36:55. IND led for 02:48. Game was tied for 00:17.

2nd Fast Chance Break Bench 2 8 14 14 14 7 In Paint 32 36

Score tied - 0 times. Lead changed - 6 times.

Game 24 - Iowa 80, Northwestern 79

Official Basketball Box Score -- Game Totals -- Final Statistics Northwestern vs Iowa 02/10/19 5:30 p.m. at Carver-Hawkeye Arena - Iowa City, IA

Northwestern 79 • 12-11, 3-9

			Total	3-Ptr		Rel	oun	ds							
##	Player		FG-FGA	FG-FGA	FT-FTA	Off	Def	Tot	PF	TP	Α	TO	Blk	Stl	Min
04	Vic Law	f	9-14	5-8	1-2	4	6	10	2	24	3	6	0	1	36
05	Dererk Pardon	С	4-8	0-1	5-8	3	4	7	4	13	2	3	0	1	34
25	Barret Benson	С	1-4	0-1	0-0	0	5	5	4	2	0	0	0	0	12
11	Anthony Gaines	g	3-7	0-2	3-3	0	3	3	4	9	2	1	0	1	33
14	Ryan Taylor	g	6-11	2-7	2-2	2	1	3	3	16	3	1	0	1	33
02	Ryan Greer		0-2	0-0	0-0	1	0	1	1	0	1	0	0	0	2
10	Miller Kopp		0-0	0-0	0-0	0	2	2	0	0	1	1	0	0	3
21	A.J. Turner		6-8	1-2	2-3	0	2	2	3	15	1	2	0	1	35
35	Aaron Falzon		0-2	0-2	0-0	0	1	1	2	0	0	0	0	0	12
	Team					0	3	3				1			
	Totals		29-56	8-23	13-18	10	27	37	23	79	13	15	0	- 5	200

FG % 1st Half: 15-30 50.0% 2nd half: 14-26 53.8% Game: 29-56 51.8% 3FG % 1st Half: 7-15 46.7% 2nd half: 1-8 12.5% Game: 8-23 34.8% FT % 1st Half: 4-6 66.7% 2nd half: 9-12 75.0% Game: 13-18 72.2%

Iowa 80 • 19-5, 8-5

			Total	3-Ptr		Rel	our	ıds							
##	Player		FG-FGA	FG-FGA	FT-FTA	Off	Def	Tot	PF	TP	Α	TO	Blk	Stl	Min
55	Luka Garza	f	0-4	0-2	0-0	1	0	1	4	0	2	0	0	0	17
25	Tyler Cook	2	5-13	0-0	9-13	2	9	11	3	19	0	2	0	0	37
03	Jordan Bohannon	او	5-9	3-4	2-2	0	0	0	3	15	3	1	0	1	29
04	Isaiah Moss	او	6-12	2-3	2-2	1	2	3	0	16	0	1	0	2	31
10	Joe Wieskamp	9	7-10	3-5	4-4	1	3	4	1	21	0	1	0	1	32
01	Maishe Dailey		0-0	0-0	0-0	0	0	0	0	0	1	2	0	0	7
15	Ryan Kriener		1-2	0-0	1-2	0	0	0	1	3	0	1	0	1	9
30	Connor McCaffery		1-2	1-2	0-0	0	2	2	2	3	5	1	0	1	18
51	Nicholas Baer		1-3	0-1	1-2	0	2	2	1	3	2	2	0	0	20
	Team					2	1	3							
	Totals	T	26-55	9-17	19-25	7	19	26	15	80	13	11	0	6	200

Officials: Brian Dorsey,D.J. Carstensen,Larry Scirotto Technical fouls: Northwestern-None. Iowa-None. Attendance: 11888

Score by periods	1st	2nd	Total
Northwestern	41	38	79
Iowa	35	45	80

Last FG - NW 2nd-02:09, IOWA 2nd-00:01. Largest lead - NW by 15 2nd-04:30, IOWA by 3 1st-14:08. NW led for 34:56. IOWA led for 03:33. Game was tied for 01:31.

Points Paint NW 30 IOWA 30 Off 2nd Fast T/O Chance Break Bench 11 12 9 15 18 5 19 9

Score tied - 2 times. Lead changed - 9 times.

Deadball Rebounds









Game 25 - Iowa 71, Rutgers 69

Official Basketball Box Score -- Game Totals -- Final Statistics 02/16/19 6:00 p.m. at The RAC - Piscataway, NJ

Iowa 71 • 20-5, 9-5

		Total	3-Ptr		Rel	ooun	ıds							
##	Player	FG-FGA	FG-FGA	FT-FTA	Off	Def	Tot	PF	TP	Α	TO	Blk	Stl	Min
55	Luka Garza f	3-10	1-4	0-0	2	5	7	1	7	1	3	1	0	31
25	Tyler Cook	4-7	0-0	4-5	2	5	7	1	12	4	2	1	1	37
10	Joe Wieskamp	4-7	1-3	0-0	1	2	3	2	9	2	1	0	0	23
03	Jordan Bohannon *	5-11	3-7	5-7	0	2	2	3	18	5	3	0	2	36
04	Isaiah Moss *	7-12	1-2	2-4	1	1	2	2	17	0	3	1	3	26
01	Maishe Dailey	0-0	0-0	0-0	0	0	0	1	0	0	1	0	0	2
15	Ryan Kriener	0-1	0-0	0-0	3	1	4	1	0	0	0	0	0	11
30	Connor McCaffery	0-2	0-1	2-2	0	0	0	1	2	0	1	0	0	16
51	Nicholas Baer	2-4	2-4	0-0	1	3	4	3	6	0	1	2	0	18
	Team				2	2	4							
	Totals	25-54	8-21	13-18	12	21	33	15	71	12	15	5	6	200

Rutgers 69 • 12-13, 5-10

FG % 1st Half: 13-30 43.3% 2nd half: 12-24 50.0% 3FG % 1st Half: 3-12 25.0% 2nd half: 5-9 55.6% FT % 1st Half: 3-5 60.0% 2nd half: 10-13 76.9%

		Total	3-Ptr		Rel	ooun	ids							
##	Player	FG-FGA	FG-FGA	FT-FTA	Off	Def	Tot	PF	TP	Α	TO	Blk	Stl	Min
05	Eugene Omoruyi f	3-7	0-0	4-4	3	8	11	3	10	2	2	0	1	33
02	Shaquille Doorson	3-4	0-0	0-2	2	1	3	1	6	1	1	1	0	24
00	Geo Baker g	5-13	2-8	1-2	0	6	6	3	13	6	2	0	5	35
23	Montez Mathis	3-11	1-2	1-4	1	1	2	2	8	0	1	0	1	25
24	Ron Harper Jr.	6-10	4-7	0-0	0	1	1	2	16	2	1	0	0	31
13	Matt Bullock	1-1	0-0	2-2	1	1	2	0	4	0	1	0	0	7
15	Myles Johnson	4-4	0-0	2-4	6	0	6	3	10	1	2	1	2	16
22	Caleb McConnell	1-5	0-2	0-0	0	0	0	4	2	1	1	0	1	17
32	Peter Kiss	0-2	0-1	0-0	0	0	0	0	0	1	0	0	0	8
35	Issa Thiam	0-0	0-0	0-0	0	0	0	0	0	0	0	0	0	4
	Team				1	2	3				2			
	Totals	26-57	7-20	10-18	14	20	34	18	69	14	13	2	10	200

Officials: Eric Curry,Rob Kueneman,D.J. Cartstensen Technical fouls: Iowa-None. Rutgers-None. Attendance: 8000

 1st
 2nd
 Total

 32
 39
 71

 33
 36
 69
 Score by periods Iowa Rutgers

Last FG - IOWA 2nd-00:00, RUTGERS 2nd-00:03. Largest lead - IOWA by 5 2nd-09:51, RUTGERS by 6 1st-04:23. IOWA led for 10:43. RUTGERS led for 23:24. Game was tied fo

Score tied - 8 times. Lead changed - 15 times.

Game 26 - #24 Maryland 66, Iowa 65

Official Basketball Box Score -- Game Totals -- Final Statistics 02/19/19 7:05 p.m. at Carver-Hawkeye Arena - Iowa City, IA

Maryland 66 • 20-7, 11-5

		Total	3-Ptr		Rel	ooun	ıds							
##	Player	FG-FGA	FG-FGA	FT-FTA	Off	Def	Tot	PF	TP	Α	TO	Blk	Stl	Min
23	Bruno Fernando f	2-5	0-0	7-8	5	6	11	3	11	2	3	2	1	30
25	Jalen Smith	2-4	0-1	0-0	1	3	4	3	4	0	3	2	0	14
01	Anthony Cowan	5-15	5-10	2-2	0	3	3	4	17	8	1	1	1	40
05	Eric Ayala	4-8	3-6	0-0	0	4	4	2	11	4	1	0	1	34
11	Darryl Morsell	4-8	0-2	1-2	1	2	3	2	9	1	4	0	1	33
00	Joshua Tomaic	0-0	0-0	0-0	1	1	2	3	0	0	0	0	0	6
02	Aaron Wiggins	3-10	3-7	0-0	0	2	2	2	9	1	0	0	1	29
10	Serrel Smith Jr.	1-2	1-2	0-0	0	1	1	2	3	0	0	0	0	6
14	Ricky Lindo Jr.	1-1	0-0	0-0	0	1	1	1	2	0	1	0	2	8
	Team				2	1	3				3			
	Totals	22-53	12-28	10-12	10	24	34	22	66	16	16	5	7	200

FG % 1st Half: 8-26 30.8% 2nd half: 14-27 51.9% Game: 22-53 41.5% 3FG % 1st Half: 6-17 35.3% 2nd half: 6-11 54.5% Game: 12-28 42.9% FT % 1st Half: 5-6 83.3% 2nd half: 5-6 83.3% Game: 10-12 83.7%

Deadball Rebounds 1,1

Iowa 65 • 20-6, 9-6

Deadball Rebounds

Rebounds

		Total	3-PLF		Rei	our	ius .							
##	Player	FG-FGA	FG-FGA	FT-FTA	Off	Def	Tot	PF	TP	Α	TO	Blk	Stl	Min
55	Luka Garza f	1-7	0-2	3-5	3	0	3	1	5	1	1	1	1	21
25	Tyler Cook c	3-4	0-0	0-0	2	3	5	3	6	2	1	1	2	37
03	Jordan Bohannon g	2-11	2-7	8-9	0	3	3	1	14	4	2	0	0	31
04	Isaiah Moss g	4-14	2-5	2-2	5	5	10	1	12	0	1	0	1	32
10	Joe Wieskamp g	0-5	0-3	2-2	1	2	3	3	2	0	2	1	2	20
01	Maishe Dailey	2-5	1-2	0-0	1	0	1	0	5	0	1	0	0	9
15	Ryan Kriener	2-3	0-0	2-2	1	2	3	2	6	0	2	0	0	13
30	Connor McCaffery	2-3	0-1	2-3	1	1	2	0	6	4	4	0	0	17
51	Nicholas Baer	3-6	3-6	0-1	1	4	5	1	9	1	0	0	0	20
	Team				3	2	5							
	Totals	19-58	8-26	19-24	18	22	40	12	65	12	14	3	6	200

Officials: Lewis Garrison,Terry Oglesby,Paul Szelc Technical fouls: Maryland-None. Iowa-None. Attendance: 11986

Score by periods	1st	2nd	Total
Maryland	27	39	66
Iowa	23	42	65

Last FG - MARYLAND 2nd-00:07, IOWA 2nd-01:49. Largest lead - MARYLAND by 12 2nd-13:44, IOWA by 5 1st-11:26. MARYLAND led for 25:42. IOWA led for 12:37. Game was tied for 01:41.

Score tied - 5 times. Lead changed - 14 times.

Game 27 - Iowa 76, Indiana 70 (OT)

Official Basketball Box Score -- Game Totals -- Final Statistics 02/22/19 8:15 p.m. at Carver-Hawkeye Arena - Iowa City, IA

FG % 1st Half: 13-31 41.9% 2nd half: 13-26 50.0% Game: 26-57 45.6% 3FG % 1st Half: 5-13 38.5% 2nd half: 2-7 28.6% Game: 7-20 35.0% FT % 1st Half: 2-4 50.0% 2nd half: 8-14 57.1% Game: 10-18 55.6%

Indiana 70 • 13-14, 4-12

			Total	3-Ptr		Rel	oour	ıds							
##	Player		FG-FGA	FG-FGA	FT-FTA	Off	Def	Tot	PF	TP	Α	TO	Blk	Stl	Min
13	Juwan Morgan	f	6-11	1-4	2-3	2	3	5	3	15	0	1	6	3	29
20	De'Ron Davis	f	4-6	0-0	2-4	1	2	3	3	10	1	1	1	0	24
00	Romeo Langford	g	4-12	2-6	4-5	2	5	7	4	14	2	4	1	0	44
01	Aljami Durham	g	0-3	0-3	0-2	0	2	2	3	0	2	0	0	0	25
10	Rob Phinisee	g	4-12	2-5	3-4	0	7	7	2	13	2	1	0	4	32
03	Justin Smith		1-1	0-0	0-0	1	1	2	0	2	1	2	0	0	6
04	Jake Forrester		0-2	0-0	0-0	0	1	1	0	0	0	0	0	1	4
11	Devonte Green		2-8	0-5	1-4	1	2	3	2	5	2	2	0	1	31
15	Zach McRoberts		0-0	0-0	0-0	0	0	0	2	0	0	0	0	0	5
25	Race Thompson		0-0	0-0	0-0	3	1	4	1	0	0	0	0	0	11
55	Evan Fitzner		5-8	1-4	0-0	2	0	2	1	11	0	0	0	0	14
	Team					1	1	2							
	Totals		26-63	6-27	12-22	13	25	38	21	70	10	11	8	9	225

FG % 1st Half: 11-27 40.7% 2nd half: 13-30 43.3% OT: 2-6 33.3% Game: 26-63 41.3% Deadball 3FG % 1st Half: 2-13 15.4% 2nd half: 4-12 33.3% OT: 0-2 0.0% Game: 6-27 22.2% Rebounds FT % 1st Half: 4-9 44.4% 2nd half: 5-9 55.6% OT: 3-4 75.0% Game: 12-22 5.5% 3

Iowa 76 • 21-6, 10-6

		Total	3-Ptr		. Re	Dour	ius							
##	Player	FG-FG/	FG-FGA	FT-FTA	Off	Def	Tot	PF	TP	Α	TO	Blk	Stl	Min
55	Luka Garza	7-13	0-2	2-2	4	5	9	3	16	2	3	0	1	28
25	Tyler Cook	7-12	0-0	4-9	3	5	8	3	18	2	3	1	0	34
03	Jordan Bohannon	5-11	5-9	2-2	1	2	3	2	17	3	2	0	0	34
04	Isaiah Moss	1-8	1-3	3-5	0	2	2	2	6	0	0	0	2	26
10	Joe Wieskamp	2-6	0-3	1-1	2	1	3	0	5	1	0	0	0	21
01	Maishe Dailey	0-2	0-2	0-0	0	4	4	1	0	2	0	0	0	15
15	Ryan Kriener	3-5	0-1	2-2	1	2	3	2	8	1	0	0	0	18
30	Connor McCaffery	0-0	0-0	1-2	0	1	1	2	1	5	1	0	1	24
51	Nicholas Baer	1-5	1-5	2-2	1	9	10	3	5	2	1	3	0	25
	Team				3	0	3				2			
	Totals	26-62	7-25	17-25	15	31	46	18	76	18	12	4	4	225

FG % 1st Half: 10-25 40.0% 2nd half: 12-30 40.0% OT: 4-7 57.1% Game: 26-62 41.9% Deadball FG % 1st Half: 0-8 0.0% 2nd half: 4-12 33.3% OT: 3-5 60.0% Game: 7-25 28.0% Rebounds FT % 1st Half: 8-11 72.7% 2nd half: 7-10 70.0% OT: 2-4 50.0% Game: 17-25 68.0% 4

Officials: Courtney Green,Lamont Simpson,Larry Scirotto Technical fouls: Indiana-None. Iowa-None. Attendance: 15056

Score by periods	1st	2nd	ОТ	Total
Indiana	28	35	7	70
Iowa	28	35	13	76

Last FG - INDIANA OT-00:45, IOWA OT-00:20. Largest lead - INDIANA by 8 1st-18:05, IOWA by 6 OT-00:03. INDIANA led for 28:48. IOWA led for 08:05. Game was tied for 08:07.

	In	Off	2nd	Fast	
Points	Paint	T/O	Chance	Break	Bench
INDIANA	38	13	16	13	18
IOWA	38	6	20	12	14

Score tied - 8 times. Lead changed - 7 times.

Game 28 - Ohio State 90, Iowa 70

Official Basketball Box Score -- Game Totals -- Final Statistics Towa vs Ohio State 02/26/19 7:00 p.m. at Value City Arena - Columbus, OH

Iowa 70 • 21-7, 10-7

			Total	3-Ptr		Reb	ooun	ds							
##	Player		FG-FGA	FG-FGA	FT-FTA	Off	Def	Tot	PF	TP	Α	TO	Blk	Stl	Min
55	Luka Garza	f	3-6	0-1	0-0	0	0	0	2	6	2	0	0	0	19
25	Tyler Cook	С	6-14	0-2	0-0	1	9	10	1	12	0	4	0	2	32
03	Jordan Bohannon	g	2-8	0-5	4-4	0	2	2	1	8	2	2	0	0	32
04	Isaiah Moss	g	0-4	0-2	3-3	1	1	2	2	3	1	0	0	1	22
10	Joe Wieskamp	g	5-6	5-6	2-2	0	3	3	3	17	1	2	0	0	25
00	Michael Baer		0-0	0-0	0-0	0	0	0	0	0	0	0	0	0	1
01	Maishe Dailey		3-4	0-0	2-3	0	0	0	1	8	0	0	0	0	15
13	Austin Ash		0-1	0-1	0-0	0	0	0	0	0	0	0	0	0	1
15	Ryan Kriener		4-7	0-0	1-2	2	3	5	1	9	0	0	0	0	18
20	Riley Till		0-0	0-0	0-0	0	0	0	0	0	0	0	0	0	1
30	Connor McCaffery		1-3	0-1	0-0	0	1	1	4	2	3	1	1	1	18
51	Nicholas Baer		2-2	1-1	0-0	0	2	2	3	5	1	1	0	0	16
	Team					0	1	1							
	Totals		26-55	6-19	12-14	4	22	26	18	70	10	10	1	4	200

FG % 1st Half: 14-30 46.7% 2nd half: 12-25 48.0% Game: 26-55 47.3% 3FG % 1st Half: 3-11 27.3% 2nd half: 3-8 37.5% Game: 6-19 31.6% FT % 1st Half: 2-3 66.7% 2nd half: 10-11 90.9% Game: 12-14 85.7%

Ohio State 90 • 18-10, 8-9

			rotar	3-Ptr		Kei	ooun	as							
##	Player		FG-FGA	FG-FGA	FT-FTA	Off	Def	Tot	PF	TP	Α	TO	Blk	Stl	Min
10	Justin Ahrens	f	7-11	6-10	9-9	0	3	3	2	29	2	2	0	1	30
24	Andre Wesson	f	4-9	2-6	1-1	4	1	5	1	11	3	0	2	0	40
34	Kaleb Wesson	f	6-11	0-1	6-7	4	7	11	2	18	4	3	1	3	26
01	Luther Muhammad	g	0-2	0-2	0-0	0	1	1	2	0	0	1	0	0	8
32	Keyshawn Woods	g	4-8	0-3	5-5	0	1	1	1	13	2	1	0	0	29
02	Musa Jallow		0-0	0-0	0-0	0	0	0	0	0	1	0	0	0	3
03	C.J. Jackson		2-8	2-6	0-0	0	5	5	3	6	6	1	0	2	34
04	Duane Washington Jr.		4-8	2-4	0-0	0	3	3	0	10	1	1	0	1	13
14	Joey Lane		0-0	0-0	0-0	0	0	0	0	0	0	0	0	0	1
25	Kyle Young		1-1	0-0	1-2	0	3	3	1	3	0	1	0	0	14
40	Danny Hummer		0-0	0-0	0-0	0	0	0	0	0	0	0	0	0	1
42	Harrison Hookfin		0-0	0-0	0-0	0	1	1	0	0	0	0	0	0	1
	Team					1	2	3				1			
	Totals		28-58	12-32	22-24	9	27	36	12	90	19	11	3	7	200

FG % 1st Half: 13-32 40.6% 2nd half: 15-26 57.7% Game: 28-58 48.3% FG % 1st Half: 4-17 23.5% 2nd half: 8-15 53.3% Game: 12-32 37.5% FT % 1st Half: 6-7 85.7% 2nd half: 16-17 94.1% Game: 22-24 91.7%

Officials: Steve McJunkins, Brian Dorsey, Paul Szeld Technical fouls: Iowa-Connor McCaffery; TEAM. Ohio State-TEAM. Attendance: 14118

Score by periods	1st	2na	iotai
Iowa	33	37	70
Ohio State	36	54	90

Last FG - IOWA 2nd-03:14, OSU 2nd-01:01. Largest lead - IOWA by 7 1st-17:45, OSU by 21 2nd-01:01. IOWA led for 06:30. OSU led for 27:44. Game was tied for 05:46.





Game 29 - Rutgers 86, Iowa 72

Official Basketball Box Score -- Game Totals -- Final Statistics Rutgers vs Iowa 03/02/19 4:05 p.m. at Carver-Hawkeye Arena - Iowa City, IA

Rutgers 86 • 14-14, 7-11

			Total	3-Ptr		Rel	ooun	ds							
##	Player		FG-FGA	FG-FGA	FT-FTA	Off	Def	Tot	PF	TP	Α	TO	Blk	Stl	Min
05	Eugene Omoruyi	f	1-4	0-0	0-0	1	1	2	4	2	5	1	0	2	22
02	Shaquille Doorson	С	2-4	0-0	3-5	2	2	4	3	7	0	0	0	0	20
00	Geo Baker	g	3-9	2-4	1-2	0	6	6	2	9	9	3	0	2	36
23	Montez Mathis	g	5-8	0-3	0-4	1	2	3	2	10	3	0	0	1	27
24	Ron Harper Jr.	g	9-13	4-7	5-5	0	5	5	3	27	1	2	1	0	30
13	Matt Bullock		2-2	0-0	1-2	0	1	1	5	5	0	0	0	0	11
15	Myles Johnson		0-2	0-0	0-2	2	4	6	4	0	2	1	0	1	18
22	Caleb McConnell		3-6	1-2	4-4	1	4	5	3	11	1	2	0	2	19
32	Peter Kiss		1-2	0-1	0-0	1	0	1	0	2	0	0	0	0	7
35	Issa Thiam		4-9	4-6	1-2	1	0	1	1	13	0	1	0	0	10
	Team					2	3	5				2			
	Totals		30-59	11-23	15-26	11	28	39	27	86	21	12	1	8	200
													_	- 1	

FG % 1st Half: 14-32 43.8% 2nd half: 16-27 59.3% 3FG % 1st Half: 7-15 46.7% 2nd half: 4-8 50.0% FT % 1st Half: 4-5 80.0% 2nd half: 11-21 52.4% Game: 30-59 50.8% Game: 11-23 47.8% Game: 15-26 57.7% Deadball Rebounds

Iowa 72 • 21-8, 10-8

			Total	3-Ptr		Rel	ooun	ds							
##	Player		FG-FGA	FG-FGA	FT-FTA	Off	Def	Tot	PF	TP	Α	TO	Blk	Stl	Min
55	Luka Garza	f	3-5	1-2	3-6	2	0	2	1	10	1	0	0	0	24
25	Tyler Cook	С	6-9	0-0	4-7	2	6	8	4	16	1	3	0	0	31
03	Jordan Bohannon	g	4-12	3-9	4-4	3	1	4	3	15	2	3	0	2	37
04	Isaiah Moss	g	0-3	0-1	0-0	0	0	0	1	0	1	3	0	0	17
10	Joe Wieskamp	g	1-7	0-3	3-5	0	9	9	4	5	3	1	2	0	33
00	Michael Baer		0-0	0-0	0-0	0	0	0	0	0	0	0	0	0	1
01	Maishe Dailey		0-3	0-2	0-0	3	1	4	0	0	1	1	0	1	11
15	Ryan Kriener		0-0	0-0	4-4	0	2	2	0	4	0	0	0	0	8
30	Connor McCaffery		1-3	0-0	3-6	0	1	1	3	5	2	2	0	0	17
51	Nicholas Baer		5-14	4-12	3-4	3	3	6	5	17	1	0	0	0	21
	Team					2	1	3							
	Totals		20-56	8-29	24-36	15	24	39	21	72	12	13	2	3	200

FG % 1st Half: 9-24 37.5% 2nd half: 11-32 34.4% Game: 20-56 35.7% 3FG % 1st Half: 3-10 30.0% 2nd half: 5-19 26.3% Game: 8-29 27.6% FT % 1st Half: 9-15 60.0% 2nd half: 15-21 71.4% Game: 24-36 67.2%

Deadball Rebounds 5

Officials: Earl Walton,Rob Kueneman,Lamont Simpson Technical fouls: Rutgers-None. Iowa-None. Attendance: 15056

Score by periods	1st	2nd	Total
Rutgers	39	47	86
Iowa	30	42	72

Last FG - RU 2nd-02:36, IOWA 2nd-00:43. Largest lead - RU by 21 2nd-06:32, IOWA by 4 1st-16:24. RU led for 34:38. IOWA led for 02:51. Game was tied for 02:28.

2nd F Chance Br 4 14 Points RU IOWA

Score tied - 0 times. Lead changed - 4 times.

Game 31 - Nebraska 93, Iowa 91 (OT)

Official Basketball Box Score -- Game Totals -- Final Statistics Iowa vs Nebraska 03/10/19 1:07 p.m. at Pinnacle Bank Arena - Lincoln, NE

Iowa 91 • 21-9, 10-10

			Total	3-Ptr											
##	Player		FG-FGA	FG-FGA	FT-FTA	Off	Def	Tot	PF	TP	Α	TO	Blk	Stl	Min
55	Luka Garza	f	10-16	0-2	5-6	5	2	7	2	25	1	1	0	0	35
25	Tyler Cook	С	2-8	0-0	5-11	1	8	9	5	9	4	2	0	1	27
03	Jordan Bohannon	g	6-12	4-10	4-4	0	3	3	2	20	5	3	0	1	40
04	Isaiah Moss	g	4-11	2-5	0-0	2	4	6	2	10	2	4	0	1	36
10	Joe Wieskamp	g	4-10	3-6	3-4	4	4	8	2	14	3	0	0	0	40
01	Maishe Dailey		0-2	0-0	0-0	1	0	1	1	0	0	0	0	1	4
15	Ryan Kriener		1-5	0-0	3-4	0	4	4	2	5	0	0	1	0	17
30	Connor McCaffery		2-4	1-3	1-2	0	1	1	2	6	2	3	0	1	16
51	Nicholas Baer		1-1	0-0	0-1	0	2	2	3	2	1	0	1	0	10
	Team					1	2	3							
	Totals		30-69	10-26	21-32	14	30	44	21	91	18	13	2	5	225
FC	10/ 1at Half: 12 2E 27 10/ 2			25 56 6	n/ OT-		, ,	2 20			20	60	42 E0	, .	

Nebraska 93 • 15-15, 6-14

			Total	3-Ptr		Reb	ooun	ds							
##	Player		FG-FGA	FG-FGA	FT-FTA	Off	Def	Tot	PF	TP	Α	TO	Blk	Stl	Min
15	Isaiah Roby	f	9-12	4-4	1-2	2	6	8	5	23	0	2	3	0	37
20	Tanner Borchardt	f	4-5	0-0	0-0	5	3	8	5	8	0	0	1	0	33
00	James Palmer	g	10-24	2-8	5-11	0	3	3	4	27	6	2	0	3	39
01	Amir Harris	g	3-5	0-0	2-2	1	9	10	3	8	2	2	1	0	23
05	Glynn Watson Jr.	g	7-15	7-12	2-2	0	4	4	3	23	3	1	0	1	42
04	Johnny Trueblood		0-2	0-1	0-3	0	6	6	1	0	4	2	0	2	26
34	Thorir Thorbjarnarso		2-4	0-1	0-0	0	0	0	3	4	3	0	2	1	17
45	Brady Heiman		0-1	0-0	0-0	0	1	1	1	0	0	0	0	0	8
	Team					2	2	4				3			
	Totals		35-68	13-26	10-20	10	34	44	25	93	18	12	7	7	225

FG % 1st Half: 13-28 46.4% 2nd half: 17-34 50.0% OT: 5-6 83.3% Game: 35-68 51.5% Deadball 3FG % 1st Half: 3-7 42.9% 2nd half: 9-18 50.0% OT: 1-1 100.0 Game: 13-26 50.0% Rebounds FT % 1st Half: 2-5 40.0% 2nd half: 7-11 63.6% OT: 1-4 25.0% Game: 10-20 50.0% 3

Officials: Kelly Pfeifer,DJ Carstenen,Paul Szelc Technical fouls: Iowa-None. Nebraska-None. Attendance: 15821

Score by periods	1st	2nd	OT	Total
Iowa	37	44	10	91
Nebraska	31	50	12	93

Last FG - IOWA OT-01:15, UNL OT-00:10. Largest lead - IOWA by 16 2nd-17:05, UNL by 2 1st-19:25. IOWA led for 39:09. UNL led for 02:59. Game was tied for 02:52.

Score tied - 7 times. Lead changed - 10 times.

Game 30 - #21 Wisconsin 65, Iowa 45

Official Basketball Box Score -- Game Totals -- Final Statistics Iowa vs Wisconsin 03/07/19 6:00 p.m. at Kohl Center - Madison, WI

Iowa 45 • 21-9, 10-9

			Lotal	3-Ptr		Rei	ooun	ds							
##	Player		FG-FGA	FG-FGA	FT-FTA	Off	Def	Tot	PF	TP	Α	TO	Blk	Stl	Min
55	Luka Garza	f	3-4	0-1	0-0	0	2	2	3	6	0	1	1	0	13
25	Tyler Cook	С	0-6	0-0	0-0	0	7	7	4	0	0	1	0	1	24
03	Jordan Bohannon	g	3-11	2-8	0-0	1	1	2	2	8	2	3	0	0	34
04	Isaiah Moss	g	2-8	0-1	0-0	1	3	4	1	4	2	3	0	0	24
10	Joe Wieskamp	g	2-6	1-4	0-0	1	2	3	2	5	0	1	2	1	30
01	Maishe Dailey		1-5	0-0	0-0	1	1	2	3	2	1	1	0	2	17
13	Austin Ash		0-0	0-0	0-0	0	0	0	0	0	1	0	0	1	2
15	Ryan Kriener		4-7	0-1	0-0	1	2	3	4	8	0	1	0	1	18
20	Riley Till		0-0	0-0	0-0	0	0	0	1	0	2	0	0	1	4
30	Connor McCaffery		1-6	1-3	3-4	1	0	1	1	6	1	3	0	0	17
51	Nicholas Baer		2-6	1-4	1-2	1	4	5	4	6	1	1	1	2	17
	Team					0	0	0							
	Totals		18-59	5-22	4-6	7	22	29	25	45	10	15	4	9	200

FG % 1st Half: 8-27 29.6% 2nd half: 10-32 31.3% 3FG % 1st Half: 3-10 30.0% 2nd half: 2-12 16.7% FT % 1st Half: 3-4 75.0% 2nd half: 1-2 50.0%

Wisconsin 65 • 21-9, 13-6

			rotar	3-PLF		Rei	ooun	ius ,							
##	Player		FG-FGA	FG-FGA	FT-FTA	Off	Def	Tot	PF	TP	Α	TO	Blk	Stl	Min
22	Ethan Happ	f	5-11	0-0	11-18	8	6	14	2	21	3	3	2	2	30
35	Nate Reuvers	f	3-7	0-2	0-1	2	0	2	1	6	0	0	0	0	15
00	D'Mitrik Trice	9	2-9	1-6	0-0	0	5	5	0	5	4	2	0	2	31
21	Khalil Iverson	9	4-7	0-0	3-3	2	9	11	0	11	1	2	2	1	28
34	Brad Davison	9	2-4	1-3	0-0	0	0	0	3	5	1	1	0	1	27
01	Brevin Pritzl		2-6	1-4	0-0	0	3	3	2	5	1	2	0	0	21
02	Aleem Ford		4-6	1-3	0-0	1	4	5	3	9	0	1	0	0	19
03	Walt McGrory		0-0	0-0	0-0	0	1	1	0	0	0	1	0	0	2
13	Tai Strickland		0-0	0-0	0-0	0	0	0	0	0	0	1	0	0	2
15	Charles Thomas IV		0-1	0-0	0-1	2	0	2	2	0	0	1	1	0	6
23	Kobe King		0-3	0-2	3-4	0	2	2	0	3	0	1	0	1	17
31	Michael Ballard		0-0	0-0	0-0	0	1	1	0	0	0	0	0	0	2
	Team					0	3	3				2			
	Totals		22-54	4-20	17-27	15	34	49	13	65	10	17	5	7	200

FG % 1st Half: 10-28 35.7% 2nd half: 12-26 46.2% 3FG % 1st Half: 2-11 18.2% 2nd half: 2-9 22.2% FT % 1st Half: 9-14 64.3% 2nd half: 8-13 61.5%

Officials: Courtney Green, Brian Dorsey, Terry Wymer Technical fouls: Iowa-None. Wisconsin-None. Attendance: 17287

Score by periods	1st	2nd	Total
Iowa	22	23	45
Wisconsin	31	34	65

Last FG - IOWA 2nd-00:00, WISC 2nd-03:27. Largest lead - IOWA by 3 1st-12:49, WISC by 28 2nd-02:25. IOWA led for 03:02, WISC led for 33:55, Game was tied for 03:03.

Chance 7 21

Score tied - 4 times. Lead changed - 6 times.

Game 32 - Iowa 83, Illinois 62 (B1G Tourney

Official Basketball Box Score -- Game Totals -- Final Statistics Illinois vs Iowa 03/14/19 8:57 p.m. at United Center - Chicago, IL

Illinois 62 • 12-21

T	11111015 02 • 12-21														
			Total	3-Ptr		Reb	oun	ds							
##	Player		FG-FGA	FG-FGA	FT-FTA	Off	Def	Tot	PF	TP	Α	TO	Blk	Stl	Min
15	Giorgi Bezhanishvili	f	6-7	0-0	0-2	2	4	6	5	12	2	1	2	0	26
01	Trent Frazier	g	4-10	1-6	2-2	0	1	1	1	11	3	3	0	1	32
11	Ayo Dosunmu	g	5-10	0-3	0-0	1	1	2	1	10	6	2	0	3	29
20	Da'Monte Williams	g	1-3	1-2	0-0	0	5	5	0	3	1	0	0	1	23
23	Aaron Jordan	g	2-4	2-3	0-0	0	0	0	4	6	0	0	0	0	14
00	Alan Griffin		1-3	1-3	0-0	0	0	0	0	3	1	1	1	0	6
02	Kipper Nichols		2-3	0-1	0-0	0	0	0	1	4	0	1	0	0	14
03	Drew Cayce		0-0	0-0	0-0	0	0	0	0	0	0	0	0	0	2
04	Zach Griffith		0-0	0-0	0-0	0	0	0	0	0	0	0	0	0	2
05	Tevian Jones		4-6	3-5	0-0	3	0	3	2	11	0	0	0	0	18
10	Andres Feliz		1-3	0-1	0-0	0	4	4	2	2	4	4	0	0	18
12	Adonis De La Rosa		0-0	0-0	0-0	0	1	1	1	0	0	0	0	1	8
32	Tyler Underwood		0-0	0-0	0-0	0	1	1	0	0	1	0	0	0	2
34	Samba Kane		0-1	0-0	0-0	0	0	0	1	0	0	1	1	0	4
35	Samson Oladimeji		0-0	0-0	0-0	0	1	1	0	0	0	0	0	0	2
	Team					1	1	2				2			
	Totals		26-50	8-24	2-4	7	19	26	18	62	18	15	4	6	200

FG % 1st Half: 13-24 54.2% 2nd half: 13-26 50.0% 3FG % 1st Half: 5-11 45.5% 2nd half: 3-13 23.1% FT % 1st Half: 0-2 0.0% 2nd half: 2-2 100.0 Game: 26-50 52.0% Game: 8-24 33.3% Game: 2-4 50.0%

Iowa 83 • 22-11

			Total	3-Ptr		Reb	ooun	ds .							
##	Player		FG-FGA	FG-FGA	FT-FTA	Off	Def	Tot	PF	TP	Α	TO	Blk	Stl	Min
55	Luka Garza	f	3-7	1-3	0-0	0	1	1	1	7	2	1	0	0	23
25	Tyler Cook	С	5-10	0-0	2-3	2	3	5	1	12	6	2	2	0	23
03	Jordan Bohannon	g	2-6	2-5	2-2	0	0	0	2	8	5	2	0	1	26
04	Isaiah Moss	g	3-6	0-1	3-3	0	2	2	1	9	2	1	0	0	27
10	Joe Wieskamp	g	5-7	1-3	2-2	3	4	7	1	13	0	0	0	1	30
00	Michael Baer		0-1	0-0	0-0	0	1	1	0	0	0	0	0	0	1
01	Maishe Dailey		1-2	1-2	0-0	0	0	0	0	3	0	0	0	0	13
13	Austin Ash		0-0	0-0	0-0	0	0	0	0	0	0	0	0	0	1
15	Ryan Kriener		5-8	1-2	0-0	2	1	3	0	11	0	0	0	0	16
20	Riley Till		0-1	0-0	0-0	0	0	0	0	0	0	0	0	0	2
24	Nicolas Hobbs		0-0	0-0	0-0	0	0	0	0	0	0	0	0	0	1
30	Connor McCaffery		1-2	1-1	0-1	0	0	0	2	3	8	1	0	1	20
51	Nicholas Baer		6-10	5-6	0-0	2	2	4	1	17	2	0	0	0	17
	Team					2	0	2				1			
	Totals		31-60	12-23	9-11	11	14	25	9	83	25	8	2	3	200

FG % 1st Half: 13-28 46.4% 2nd half: 18-32 56.3% 3FG % 1st Half: 6-13 46.2% 2nd half: 6-10 60.0% FT % 1st Half: 5-5 100.0 2nd half: 4-6 66.7%

Deadball Rebounds 1.4

Officials: Courtney Green, Kelly Pfeifer, D.J. Carstensen Technical fouls: Illinois-Andres Feliz. Iowa-None. Attendance: 16535

Score by periods	1st	2nd	Total
Illinois	31	31	62
Iowa	37	46	83

Points ILL IOWA









Game 33 - #10 Michigan 74, Iowa 53 (B1G Tourney

Official Basketball Box Score -- Game Totals -- Final Statistics Iowa vs Michigan

03/15/19 8:30 p.m. at United Center - Chicago, IL

Iowa 53 • 22-11

			Total	3-Ptr		Reb	oun	ds							
##	Player		FG-FGA	FG-FGA	FT-FTA	Off	Def	Tot	PF	TP	Α	TO	Blk	Stl	Min
55	Luka Garza	f	6-11	0-2	2-4	2	2	4	0	14	0	2	0	0	24
25	Tyler Cook	С	7-16	0-0	0-2	2	4	6	1	14	0	2	1	1	29
03	Jordan Bohannon	g	0-2	0-2	0-0	1	2	3	2	0	3	2	0	0	27
04	Isaiah Moss	g	2-7	0-2	4-7	0	4	4	1	8	1	1	0	0	24
10	Joe Wieskamp	g	1-5	0-2	1-2	2	3	5	1	3	2	0	1	1	32
00	Michael Baer		0-0	0-0	0-0	0	0	0	0	0	0	0	0	0	2
01	Maishe Dailey		0-0	0-0	0-0	0	2	2	0	0	0	0	0	0	7
13	Austin Ash		0-2	0-2	0-0	0	1	1	0	0	1	0	0	0	2
15	Ryan Kriener		3-7	0-1	0-0	1	2	3	2	6	0	2	0	0	15
20	Riley Till		0-0	0-0	2-2	0	0	0	0	2	0	0	0	0	2
24	Nicolas Hobbs		1-1	1-1	0-0	0	1	1	0	3	0	0	0	0	2
30	Connor McCaffery		1-5	0-3	1-1	0	1	1	1	3	2	2	0	0	20
51	Nicholas Baer		0-3	0-1	0-0	1	4	5	1	0	1	0	2	2	14
	Team					1	1	2							
	Totals		21-59	1-16	10-18	10	27	37	9	53	10	11	4	4	200

FG % 1st Half: 13-31 41.9% 2nd half: 8-28 28.6% Game: 21-59 35-6% 3FG % 1st Half: 0-8 0.0% 2nd half: 1-8 12.5% Game: 1-16 6.3% FT % 1st Half: 1-1 100.0 2nd half: 9-17 52.9% Game: 10-18 55.6%

Total 3-Ptr

Michigan 74 • 27-5

		· IOCai	. J-FU		. INC	Jour	ius .							
##	Player	FG-FGA	FG-FGA	FT-FTA	Off	Def	Tot	PF	TP	Α	TO	Blk	Stl	Min
13	Ignas Brazdeikis	5-12	2-5	3-5	2	1	3	1	15	2	1	0	1	33
15	Jon Teske	5-7	0-2	2-2	0	10	10	3	12	3	1	2	0	24
01	Charles Matthews	1-9	1-5	2-4	1	3	4	3	5	2	0	0	1	25
02	Jordan Poole	4-8	2-4	1-1	0	4	4	3	11	1	1	0	2	25
03	Zavier Simpson	4-4	2-2	0-0	0	4	4	1	10	11	1	0	2	32
00	David DeJulius	0-1	0-1	0-0	0	0	0	0	0	1	0	0	0	3
04	Isaiah Livers	6-10	1-3	0-0	1	4	5	1	13	1	1	1	1	26
05	Adrien Nunez	0-0	0-0	0-0	0	1	1	1	0	0	0	0	0	2
11	Colin Castleton	0-0	0-0	0-0	0	1	1	0	0	0	0	1	0	3
23	Brandon Johns Jr.	0-2	0-1	0-0	1	1	2	0	0	0	0	0	0	3
24	CJ Baird	0-2	0-2	0-0	0	0	0	0	0	0	0	0	0	2
32	Luke Wilson	0-0	0-0	0-0	0	0	0	0	0	0	0	0	0	1
51	Austin Davis	1-1	0-0	0-0	0	0	0	0	2	0	0	0	0	3
55	Eli Brooks	2-6	2-5	0-0	0	3	3	1	6	3	1	0	2	18
	Team				2	1	3				1			
	Totals	28-62	10-30	8-12	7	33	40	14	74	24	7	4	9	200

Rebounds

FG % 1st Half: 15-30 50.0% 2nd half: 13-32 40.6% Game: 28-62 45.2% 3FG % 1st Half: 7-16 43.8% 2nd half: 3-14 21.4% Game: 10-30 33.3% FT % 1st Half: 3-6 50.0% 2nd half: 5-6 83.3% Game: 8-12 66.7%

Officials: Rob Kueneman,Larry Scirotto,Bo Boroski Technical fouls: Iowa-None. Michigan-None. Attendance: 18575

Score by periods	1st	2nd	Total
Iowa	27	26	53
Michigan	40	34	74

Last FG - IOWA 2nd-01:08, MICH 2nd-00:50. Largest lead - IOWA by 2 1st-19:42, MICH by 26 2nd-04:25. IOWA led for 01:30. MICH led for 37:41. Game was tied for 00:49.



Iowa fans rushed the court at Carver-Hawkeye Arena following a 74-59 win over No. 5 Michigan on Feb. 1, 2019.





2018-19 IOWA HAWKEYES RADIO/TV ROSTER



#0 MICHAEL BAER F, 6-6, 200, So.



#1 MAISHE DAILEY G, 6-7, 200, Jr.



JACK NUNGE F, 6-11, 235, So.



JORDAN BOHANNON G, 6-1, 185, Jr.



#4 ISAIAH MOSS G, 6-5, 208, RS-Jr.



#5 CJ FREDRICK G, 6-3, 190, Fr.



#10 JOE WIESKAMP G, 6-6, 205, Fr.



#13 AUSTIN ASH G, 6-2, 170, RS-Fr.



#15 RYAN KRIENER F, 6-9, 255, Jr.



#20 RILEY TILL F, 6-7, 205, RS-So.



#24 NICOLAS HOBBS G, 6-2, 200, So.



#25 TYLER COOK F, 6-9, 250, Jr.



#30 CONNOR MCCAFFERY G, 6-5, 205, RS-Fr.



#35 CORDELL PEMSL F, 6-8, 230, Jr.



#51 NICHOLAS BAER F, 6-7, 218, RS-Sr.



#55 LUKA GARZA F, 6-11, 245, So.



FRAN MCCAFFERY Head Coach



KIRK SPERAW Assistant Coach



SHERMAN DILLARD
Assistant Coach



ANDREW FRANCIS
Assistant Coach

IOWA HAWKEYE BASKETBALL Iowa Combined Team Statistics (as of Mar 16, 2019) Games lost

RECORD:	OVERALL	HOME	AWAY	NEUTRAL
ALL GAMES	0-11	0-4	0-6	0-1
CONFERENCE	0-10	0-4	0-6	0-0
NON-CONFERENCE	0-1	0-0	0-0	0-1

					Total		3-Poi	nt	F-Thro	w		Rebou	nds									
##	Player	gp-gs	min	avg	fg-fga	fg%	3fg-fga	3fg%	ft-fta	ft%	off	def	tot	avg	pf	dq	а	to	blk	stl	pts	avg
25	Tyler Cook	11-11	353	32.1	63-132	.477	0-2	.000	24-44	.545	20	69	89	8.1	32	1	20	27	4	10	150	13.6
55	Luka Garza	10-10	236	23.6	48-94	.511	6-22	.273	27-36	.750	20	16	36	3.6	22	0	11	11	3	2	129	12.9
03	Jordan Bohannon	11-11	347	31.5	28-95	.295	18-66	.273	26-29	.897	7	19	26	2.4	16	0	31	23	0	4	100	9.1
04	Isaiah Moss	11-11	282	25.6	31-90	.344	13-37	.351	15-19	.789	11	23	34	3.1	17	0	16	20	0	8	90	8.2
10	Joe Wieskamp	11-11	309	28.1	23-71	.324	14-41	.341	19-27	.704	14	39	53	4.8	26	0	11	9	8	10	79	7.2
51	Nicholas Baer	11-1	194	17.6	26-58	.448	15-40	.375	9-16	.563	15	28	43	3.9	28	1	14	5	10	8	76	6.9
15	Ryan Kriener	11-0	153	13.9	20-42	.476	0-5	.000	16-20	.800	9	22	31	2.8	20	0	5	12	2	3	56	5.1
30	Connor McCaffery	11-0	204	18.5	11-41	.268	2-16	.125	16-25	.640	8	10	18	1.6	20	0	29	18	1	4	40	3.6
24	Nicolas Hobbs	1-0	2	2.0	1-1	1.000	1-1	1.000	0-0	.000	0	1	1	1.0	0	0	0	0	0	0	3	3.0
01	Maishe Dailey	11-0	117	10.6	9-29	.310	2-9	.222	2-3	.667	7	6	13	1.2	12	0	4	4	0	6	22	2.0
20	Riley Till	7-0	19	2.7	1-2	.500	0-1	.000	7-8	.875	1	0	1	0.1	6	0	2	0	0	3	9	1.3
13	Austin Ash	3-0	5	1.7	0-3	.000	0-3	.000	0-0	.000	0	1	1	0.3	0	0	2	0	0	1	0	0.0
00	Michael Baer	3-0	4	1.3	0-0	.000	0-0	.000	0-0	.000	0	0	0	0.0	0	0	0	0	0	0	0	0.0
	Team										17	12	29					3				
	Total	11	2225		261-658	.397	71-243	.292	161-227	.709	129	246	375	34.1	199	2	145	132	28	59	754	68.5
	Opponents	11	2225		315-639	.493	97-256	.379	169-231	.732	109	305	414	37.6	210	4	212	127	40	71	896	81.5

TEAM STATISTICS	IOWA	OPP
SCORING	754	896
Points per game	68.5	81.5
Scoring margin	-12.9	-
FIELD GOALS-ATT	261-658	315-639
Field goal pct	.397	.493
3 POINT FG-ATT	71-243	97-256
3-point FG pct	.292	.379
3-pt FG made per game	6.5	8.8
FREE THROWS-ATT	161-227	169-231
Free throw pct	.709	.732
F-Throws made per game	14.6	15.4
REBOUNDS	375	414
Rebounds per game	34.1	37.6
Rebounding margin	-3.5	-
ASSISTS	145	212
Assists per game	13.2	19.3
TURNOVERS	132	127
Turnovers per game	12.0	11.5
Turnover margin	-0.5	-
Assist/turnover ratio	1.1	1.7
STEALS	59	71
Steals per game	5.4	6.5
BLOCKS	28	40
Blocks per game	2.5	3.6
ATTENDANCE	56514	105881
Home games-Avg/Game	4-14128	6-14551
Neutral site-Avg/Game	-	1-18575

Score by Periods	1st	2nd	OT	Totals
lowa	348	396	10	754
Opponents	412	472	12	896

	Date	Opponent		Score	Att.
*	11/30/18	WISCONSIN	L	66-72	15056
*	12/03/18	at Michigan State	L	68-90	14797
*	01/03/19	at Purdue	L	70-86	13701
*	01/24/19	MICHIGAN STATE	L	67-82	14416
*	01/27/19	at Minnesota	L	87-92	11582
*	02/19/19	MARYLAND	L	65-66	11986
*	02/26/19	at Ohio State	L	70-90	14118
*	03/02/19	RUTGERS	L	72-86	15056
*	03/07/19	at Wisconsin	L	45-65	17287
*	03/10/19	at Nebraska	Lot	91-93	15821
#	03/15/19	vs Michigan	L	53-74	18575

^{^ = 2}K Empire Classic - New York, NY * = Conference game % = The Hy-Vee Classic - Des Moines, IA # = Big Ten Tournament - Chicago, IL

IOWA HAWKEYE BASKETBALL Iowa Combined Team Statistics (as of Mar 16, 2019) Games won

RECORD:	OVERALL	HOME	AWAY	NEUTRAL
ALL GAMES	22-0	14-0	4-0	4-0
CONFERENCE	10-0	6-0	4-0	0-0
NON-CONFERENCE	12-0	8-0	0-0	4-0

					Total		3-Poir	nt	F-Thro	W		Rebou	ınds									
##	Player	gp-gs	min	avg	fg-fga	fg%	3fg-fga	3fg%	ft-fta	ft%	off	def	tot	avg	pf	dq	а	to	blk	stl	pts	avg
25	Tyler Cook	20-20	613	30.7	106-188	.564	0-4	.000	100-147	.680	49	107	156	7.8	37	0	54	61	14	14	312	15.6
55	Luka Garza	20-18	456	22.8	96-181	.530	13-46	.283	52-62	.839	34	63	97	4.9	47	1	17	29	12	8	257	12.9
10	Joe Wieskamp	22-22	592	26.9	95-170	.559	40-87	.460	49-64	.766	31	76	107	4.9	35	0	25	26	7	19	279	12.7
03	Jordan Bohannon	22-22	660	30.0	74-178	.416	57-129	.442	69-79	.873	4	43	47	2.1	40	0	82	32	0	18	274	12.5
04	Isaiah Moss	22-22	510	23.2	71-169	.420	31-69	.449	37-46	.804	10	50	60	2.7	36	0	44	24	7	22	210	9.5
51	Nicholas Baer	22-4	434	19.7	45-108	.417	28-72	.389	28-42	.667	24	86	110	5.0	30	0	28	19	25	25	146	6.6
15	Ryan Kriener	22-2	305	13.9	53-94	.564	9-22	.409	19-29	.655	20	51	71	3.2	34	0	19	19	10	12	134	6.1
30	Connor McCaffery	21-0	405	19.3	23-54	.426	3-11	.273	57-72	.792	4	27	31	1.5	41	0	69	24	2	18	106	5.0
35	Cordell Pemsl	2-0	29	14.5	2-3	.667	0-0	.000	4-4	1.000	3	5	8	4.0	5	0	2	5	1	0	8	4.0
01	Maishe Dailey	22-0	306	13.9	22-58	.379	8-38	.211	13-17	.765	0	37	37	1.7	17	0	26	16	0	5	65	3.0
13	Austin Ash	6-0	32	5.3	5-15	.333	5-13	.385	0-1	.000	0	4	4	0.7	1	0	2	0	0	2	15	2.5
20	Riley Till	9-0	56	6.2	5-10	.500	0-2	.000	3-7	.429	4	4	8	0.9	6	0	3	3	2	2	13	1.4
24	Nicolas Hobbs	5-0	11	2.2	2-4	.500	1-2	.500	0-0	.000	0	1	1	0.2	0	0	3	1	0	0	5	1.0
00	Michael Baer	6-0	16	2.7	2-4	.500	1-1	1.000	1-4	.250	1	3	4	0.7	1	0	0	1	0	0	6	1.0
	Team										28	35	63					7				
	Total	22	4425		601-1236	.486	196-496	.395	432-574	.753	212	592	804	36.5	330	1	374	267	80	145	1830	83.2
	Opponents	22	4425		572-1340	.427	170-563	.302	220-338	.651	234	496	730	33.2	470	15	312	303	50	149	1534	69.7

TEAM STATISTICS	IOWA	OPP
SCORING	1830	1534
Points per game	83.2	69.7
Scoring margin	+13.5	-
FIELD GOALS-ATT	601-1236	572-1340
Field goal pct	.486	.427
3 POINT FG-ATT	196-496	170-563
3-point FG pct	.395	.302
3-pt FG made per game	8.9	7.7
FREE THROWS-ATT	432-574	220-338
Free throw pct	.753	.651
F-Throws made per game	19.6	10.0
REBOUNDS	804	730
Rebounds per game	36.5	33.2
Rebounding margin	+3.4	-
ASSISTS	374	312
Assists per game	17.0	14.2
TURNOVERŠ	267	303
Turnovers per game	12.1	13.8
Turnover margin	+1.6	-
Assist/turnover ratio	1.4	1.0
STEALS	145	149
Steals per game	6.6	6.8
BLOCKS	80	50
Blocks per game	3.6	2.3
ATTENDANCE	175136	94091
Home games-Avg/Game	14-12510	4-9998
Neutral site-Avg/Game	-	4-13524

Score by Periods	1st	2nd	OT	Totals
lowa	905	912	13	1830
Opponents	724	803	7	1534

	Date	Opponent		Score	Att.
	11/08/18	UMKC	W	77-63	9317
	11/11/18	GREEN BAY	W	93-82	10597
٨	11/15/18	vs Oregon	W	77-69	14417
٨	11/16/18	vs Connecticut	W	91-72	10909
	11/21/18	ALABAMA STATE	W	105-78	12939
	11/27/18	PITTSBURGH	W	69-68	10158
	12/06/18	IOWA STATE	W	98-84	13414
%	12/15/18	vs Northern Iowa	W	77-54	12236
	12/18/18	WESTERN CAROLINA	W	78-60	9642
	12/22/18	SAVANNAH STATE	W	110-64	13444
	12/29/18	BRYANT	W	72-67	13726
*	01/06/19	NEBRASKA	W	93-84	11782
*	01/09/19	at Northwestern	W	73-63	7039
*	01/12/19	OHIO STATE	W	72-62	14528
*	01/16/19	at Penn State	W	89-82	7733
*	01/20/19	ILLINOIS	W	95-71	13589
*	02/01/19	MICHIGAN	W	74-59	15056
*	02/07/19	at Indiana	W	77-72	17222
*	02/10/19	NORTHWESTERN	W	80-79	11888
*	02/16/19	at Rutgers	W	71-69	8000
*	02/22/19	INDIANA	Wot	76-70	15056
#	03/14/19	vs Illinois	W	83-62	16535

^{^ = 2}K Empire Classic - New York, NY

^{* =} Conference game

^{% =} The Hy-Vee Classic - Des Moines, IA # = Big Ten Tournament - Chicago, IL

IOWA HAWKEYE BASKETBALL Iowa Combined Team Statistics (as of Mar 16, 2019) Away games

RECORD:	OVERALL	HOME	AWAY	NEUTRAL
ALL GAMES	8-7	0-0	4-6	4-1
CONFERENCE	4-6	0-0	4-6	0-0
NON-CONFERENCE	4-1	0-0	0-0	4-1

					Total		3-Poir	nt	F-Thro	W		Rebou	nds									
##	Player	gp-gs	min	avg	fg-fga	fg%	3fg-fga	3fg%	ft-fta	ft%	off	def	tot	avg	pf	dq	а	to	blk	stl	pts	avg
25	Tyler Cook	13-13	405	31.2	75-150	.500	0-2	.000	39-64	.609	20	85	105	8.1	31	1	32	33	6	12	189	14.5
55	Luka Garza	14-13	345	24.6	68-140	.486	12-37	.324	42-48	.875	32	40	72	5.1	33	1	11	24	4	0	190	13.6
03	Bohannon, Jordan	15-15	456	30.4	47-118	.398	28-79	.354	45-52	.865	4	23	27	1.8	25	0	56	28	0	8	167	11.1
04	Moss, Isaiah	15-15	380	25.3	49-116	.422	20-46	.435	26-34	.765	10	31	41	2.7	25	0	28	25	1	12	144	9.6
10	Joe Wieskamp	15-15	412	27.5	45-97	.464	23-54	.426	25-37	.676	21	44	65	4.3	28	0	13	16	6	11	138	9.2
15	Ryan Kriener	15-1	235	15.7	40-80	.500	4-15	.267	13-19	.684	17	29	46	3.1	24	0	14	13	4	8	97	6.5
51	Nicholas Baer	15-3	274	18.3	30-71	.423	16-44	.364	10-14	.714	18	50	68	4.5	33	0	17	11	12	14	86	5.7
30	Connor McCaffery	15-0	284	18.9	16-54	.296	4-20	.200	25-35	.714	6	18	24	1.6	26	0	38	20	1	12	61	4.1
01	Dailey, Maishe	15-0	182	12.1	15-38	.395	5-18	.278	2-4	.500	3	15	18	1.2	20	0	12	7	0	8	37	2.5
24	Nicolas Hobbs	3-0	4	1.3	1-2	.500	1-1	1.000	0-0	.000	0	1	1	0.3	0	0	1	0	0	0	3	1.0
20	Riley Till	10-0	34	3.4	1-3	.333	0-1	.000	5-6	.833	4	0	4	0.4	6	0	3	1	1	2	7	0.7
13	Austin Ash	5-0	8	1.6	1-4	.250	1-4	.250	0-1	.000	0	2	2	0.4	0	0	2	0	0	1	3	0.6
00	Michael Baer	4-0	6	1.5	0-1	.000	0-0	.000	0-0	.000	0	1	1	0.3	0	0	0	0	0	0	0	0.0
	Team										24	23	47					3				
	Total	15	3025		388-874	.444	114-321	.355	232-314	.739	159	362	521	34.7	251	2	227	181	35	88	1122	74.8
	Opponents	15	3025		411-889	.462	115-363	.317	196-281	.698	149	372	521	34.7	280	6	268	166	55	103	1133	75.5

TEAM STATISTICS	IOWA	OPP
SCORING	1122	1133
Points per game	74.8	75.5
Scoring margin	-0.7	-
FIELD GOALS-ATT	388-874	411-889
Field goal pct	.444	.462
3 POINT FG-ATT	114-321	115-363
3-point FG pct	.355	.317
3-pt FG made per game	7.6	7.7
FREE THROWS-ATT	232-314	196-281
Free throw pct	.739	.698
F-Throws made per game	15.5	13.1
REBOUNDS	521	521
Rebounds per game	34.7	34.7
Rebounding margin	+0.0	-
ASSISTS	227	268
Assists per game	15.1	17.9
TURNOVERS	181	166
Turnovers per game	12.1	11.1
Turnover margin	-1.0	-
Assist/turnover ratio	1.3	1.6
STEALS	88	103
Steals per game	5.9	6.9
BLOCKS	35	55
Blocks per game	2.3	3.7
ATTENDANCE	0	199972
Home games-Avg/Game	0-0	10-12730
Neutral site-Avg/Game	-	5-14534

Score by Periods	1st	2nd	OT	Totals
lowa	543	569	10	1122
Opponents	540	581	12	1133

	Date	Opponent		Score	Att.
٨	11/15/18	vs Oregon	W	77-69	14417
٨	11/16/18	vs Connecticut	W	91-72	10909
*	12/03/18	at Michigan State	L	68-90	14797
%	12/15/18	vs Northern Iowa	W	77-54	12236
*	01/03/19	at Purdue	L	70-86	13701
*	01/09/19	at Northwestern	W	73-63	7039
*	01/16/19	at Penn State	W	89-82	7733
*	01/27/19	at Minnesota	L	87-92	11582
*	02/07/19	at Indiana	W	77-72	17222
*	02/16/19	at Rutgers	W	71-69	8000
*	02/26/19	at Ohio State	L	70-90	14118
*	03/07/19	at Wisconsin	L	45-65	17287
*	03/10/19	at Nebraska	Lot	91-93	15821
#	03/14/19	vs Illinois	W	83-62	16535
#	03/15/19	vs Michigan	L	53-74	18575
		•			

^{^ = 2}K Empire Classic - New York, NY * = Conference game

^{% =} The Hy-Vee Classic - Des Moines, IA # = Big Ten Tournament - Chicago, IL

IOWA HAWKEYE BASKETBALL Iowa Combined Team Statistics (as of Mar 08, 2019) Home games

RECORD:	OVERALL	HOME	AWAY	NEUTRAL
ALL GAMES	14-4	14-4	0-0	0-0
CONFERENCE	6-4	6-4	0-0	0-0
NON-CONFERENCE	8-0	8-0	0-0	0-0

					Total		3-Poir	nt	F-Thro	W		Rebou	nds									
##	Player	gp-gs	min	avg	fg-fga	fg%	3fg-fga	3fg%	ft-fta	ft%	off	def	tot	avg	pf	dq	а	to	blk	stl	pts	avg
25	Tyler Cook	18-18	561	31.2	94-170	.553	0-4	.000	85-127	.669	49	91	140	7.8	38	0	42	55	12	12	273	15.2
55	Luka Garza	16-15	347	21.7	76-135	.563	7-31	.226	37-50	.740	22	39	61	3.8	36	0	17	16	11	10	196	12.3
10	Joe Wieskamp	18-18	489	27.2	73-144	.507	31-74	.419	43-54	.796	24	71	95	5.3	33	0	23	19	9	18	220	12.2
03	Jordan Bohannon	18-18	551	30.6	55-155	.355	47-116	.405	50-56	.893	7	39	46	2.6	31	0	57	27	0	14	207	11.5
04	Isaiah Moss	18-18	412	22.9	53-143	.371	24-60	.400	26-31	.839	11	42	53	2.9	28	0	32	19	6	18	156	8.7
51	Nicholas Baer	18-2	354	19.7	41-95	.432	27-68	.397	27-44	.614	21	64	85	4.7	25	1	25	13	23	19	136	7.6
15	Ryan Kriener	18-1	223	12.4	33-56	.589	5-12	.417	22-30	.733	12	44	56	3.1	30	0	10	18	8	7	93	5.2
30	Connor McCaffery	17-0	325	19.1	18-41	.439	1-7	.143	48-62	.774	6	19	25	1.5	35	0	60	22	2	10	85	5.0
35	Cordell Pemsl	2-0	29	14.5	2-3	.667	0-0	.000	4-4	1.000	3	5	8	4.0	5	0	2	5	1	0	8	4.0
13	Austin Ash	4-0	29	7.3	4-14	.286	4-12	.333	0-0	.000	0	3	3	8.0	1	0	2	0	0	2	12	3.0
01	Maishe Dailey	18-0	241	13.4	16-49	.327	5-29	.172	13-16	.813	4	28	32	1.8	9	0	18	13	0	3	50	2.8
20	Riley Till	6-0	41	6.8	5-9	.556	0-2	.000	5-9	.556	1	4	5	8.0	6	0	2	2	1	3	15	2.5
24	Nicolas Hobbs	3-0	9	3.0	2-3	.667	1-2	.500	0-0	.000	0	1	1	0.3	0	0	2	1	0	0	5	1.7
00	Michael Baer	5-0	14	2.8	2-3	.667	1-1	1.000	1-4	.250	1	2	3	0.6	1	0	0	1	0	0	6	1.2
	Team										21	24	45					7				
	Total	18	3625		474-1020	.465	153-418	.366	361-487	.741	182	476	658	36.6	278	1	292	218	73	116	1462	81.2
	Opponents	18	3625		476-1090	.437	152-456	.333	193-288	.670	194	429	623	34.6	400	13	256	264	35	117	1297	72.1

TEAM STATISTICS	IOWA	OPP
SCORING	1462	1297
Points per game	81.2	72.1
Scoring margin	+9.2	-
FIELD GOALS-ATT	474-1020	476-1090
Field goal pct	.465	.437
3 POINT FG-ATT	153-418	152-456
3-point FG pct	.366	.333
3-pt FG made per game	8.5	8.4
FREE THROWS-ATT	361-487	193-288
Free throw pct	.741	.670
F-Throws made per game	20.1	10.7
REBOUNDS	658	623
Rebounds per game	36.6	34.6
Rebounding margin	+1.9	-
ASSISTS	292	256
Assists per game	16.2	14.2
TURNOVERS	218	264
Turnovers per game	12.1	14.7
Turnover margin	+2.6	-
Assist/turnover ratio	1.3	1.0
STEALS	116	117
Steals per game	6.4	6.5
BLOCKS	73	35
Blocks per game	4.1	1.9
ATTENDANCE	231650	0
Home games-Avg/Game	18-12869	0-0
Neutral site-Avg/Game	-	0-0

Score by Periods	1st	2nd	OT	Totals
lowa	710	739	13	1462
Opponents	596	694	7	1297

	Date	Opponent		Score	Att.
	11/08/18	UMKC	W	77-63	9317
	11/11/18	GREEN BAY	W	93-82	10597
	11/21/18	ALABAMA STATE	W	105-78	12939
	11/27/18	PITTSBURGH	W	69-68	10158
*	11/30/18	WISCONSIN	L	66-72	15056
	12/06/18	IOWA STATE	W	98-84	13414
	12/18/18	WESTERN CAROLINA	W	78-60	9642
	12/22/18	SAVANNAH STATE	W	110-64	13444
	12/29/18	BRYANT	W	72-67	13726
*	01/06/19	NEBRASKA	W	93-84	11782
*	01/12/19	OHIO STATE	W	72-62	14528
*	01/20/19	ILLINOIS	W	95-71	13589
*	01/24/19	MICHIGAN STATE	L	67-82	14416
*	02/01/19	MICHIGAN	W	74-59	15056
*	02/10/19	NORTHWESTERN	W	80-79	11888
*	02/19/19	MARYLAND	L	65-66	11986
*	02/22/19	INDIANA	Wot	76-70	15056
*	03/02/19	RUTGERS	L	72-86	15056

^{^ = 2}K Empire Classic - New York, NY * = Conference game % = The Hy-Vee Classic - Des Moines, IA

IOWA HAWKEYE BASKETBALL Iowa Combined Team Statistics (as of Mar 10, 2019) Non-conference games

RECORD:	OVERALL	HOME	AWAY	NEUTRAL
ALL GAMES	11-0	8-0	0-0	3-0
CONFERENCE	0-0	0-0	0-0	0-0
NON-CONFERENCE	11-0	8-0	0-0	3-0

					Total		3-Poi	nt	F-Thro	w	ļ	Rebou	nds									
##	Player	gp-gs	min	avg	fg-fga	fg%	3fg-fga	3fg%	ft-fta	ft%	off	def	tot	avg	pf	dq	а	to	blk	stl	pts	avg
25	Tyler Cook	11-11	330	30.0	63-102	.618	0-4	.000	59-85	.694	34	54	88	8.0	17	0	33	33	6	8	185	16.8
55	Luka Garza	9-9	201	22.3	44-77	.571	9-21	.429	25-30	.833	14	27	41	4.6	19	0	6	11	6	6	122	13.6
10	Joe Wieskamp	11-11	263	23.9	42-77	.545	20-44	.455	25-36	.694	15	33	48	4.4	20	0	11	18	3	6	129	11.7
03	Jordan Bohannon	11-11	314	28.5	31-83	.373	24-67	.358	29-35	.829	1	26	27	2.5	20	0	34	16	0	10	115	10.5
04	Isaiah Moss	11-11	228	20.7	32-73	.438	16-39	.410	16-18	.889	2	27	29	2.6	22	0	23	14	4	11	96	8.7
30	Connor McCaffery	10-0	205	20.5	15-31	.484	1-5	.200	47-56	.839	2	15	17	1.7	22	0	36	12	2	7	78	7.8
51	Nicholas Baer	11-2	218	19.8	23-52	.442	13-32	.406	20-31	.645	14	40	54	4.9	14	0	12	10	15	15	79	7.2
15	Ryan Kriener	11-0	131	11.9	20-35	.571	3-10	.300	10-15	.667	5	32	37	3.4	14	0	8	8	5	7	53	4.8
01	Maishe Dailey	11-0	180	16.4	13-40	.325	6-28	.214	13-17	.765	0	19	19	1.7	7	0	17	8	0	3	45	4.1
35	Cordell Pemsl	2-0	29	14.5	2-3	.667	0-0	.000	4-4	1.000	3	5	8	4.0	5	0	2	5	1	0	8	4.0
13	Austin Ash	4-0	29	7.3	5-14	.357	5-12	.417	0-1	.000	0	3	3	8.0	1	0	2	0	0	1	15	3.8
20	Riley Till	5-0	49	9.8	4-8	.500	0-2	.000	3-7	.429	4	4	8	1.6	5	0	3	3	2	2	11	2.2
00	Michael Baer	4-0	13	3.3	2-3	.667	1-1	1.000	1-2	.500	1	2	3	8.0	1	0	0	1	0	0	6	1.5
24	Nicolas Hobbs	4-0	10	2.5	2-4	.500	1-2	.500	0-0	.000	0	1	1	0.3	0	0	3	1	0	0	5	1.3
	Team										12	18	30					2				
	Total	11	2200		298-602	.495	99-267	.371	252-337	.748	107	306	413	37.5	167	0	190	142	44	76	947	86.1
	Opponents	11	2200		287-682	.421	82-273	.300	105-171	.614	124	237	361	32.8	248	9	147	168	14	71	761	69.2

IOWA	OPP
947	761
86.1	69.2
+16.9	-
298-602	287-682
.495	.421
99-267	82-273
.371	.300
9.0	7.5
252-337	105-171
.748	.614
22.9	9.5
413	361
37.5	32.8
+4.7	-
190	147
17.3	13.4
142	168
12.9	15.3
+2.4	-
1.3	0.9
76	71
6.9	6.5
44	14
4.0	1.3
93237	37562
8-11655	0-0
-	3-12521
	947 86.1 +16.9 298-602 .495 99-267 .371 9.0 252-337 .748 22.9 413 37.5 +4.7 190 17.3 142 12.9 +2.4 1.3 76 6.9 44 4.0 93237

Score by Periods	1st	2nd	Totals
lowa	504	443	947
Opponents	357	404	761

	Date	Opponent		Score	Att.
	11/08/18	UMKC	W	77-63	9317
	11/11/18	GREEN BAY	W	93-82	10597
٨	11/15/18	vs Oregon	W	77-69	14417
٨	11/16/18	vs Connecticut	W	91-72	10909
	11/21/18	ALABAMA STATE	W	105-78	12939
	11/27/18	PITTSBURGH	W	69-68	10158
	12/06/18	IOWA STATE	W	98-84	13414
%	12/15/18	vs Northern Iowa	W	77-54	12236
	12/18/18	WESTERN CAROLINA	W	78-60	9642
	12/22/18	SAVANNAH STATE	W	110-64	13444
	12/29/18	BRYANT	W	72-67	13726

^{^ = 2}K Empire Classic - New York, NY * = Conference game % = The Hy-Vee Classic - Des Moines, IA

IOWA HAWKEYE BASKETBALL Iowa Combined Team Statistics (as of Mar 10, 2019) Conference games only

RECORD:	OVERALL	HOME	AWAY	NEUTRAL
ALL GAMES	10-10	6-4	4-6	0-0
CONFERENCE	10-10	6-4	4-6	0-0
NON-CONFERENCE	0-0	0-0	0-0	0-0

					Total		3-Poir	nt	F-Thro	W		Rebou	ınds									
##	Player	gp-gs	min	avg	fg-fga	fg%	3fg-fga	3fg%	ft-fta	ft%	off	def	tot	avg	pf	dq	а	to	blk	stl	pts	avg
25	Tyler Cook	18-18	584	32.4	94-192	.490	0-2	.000	63-101	.624	31	115	146	8.1	50	1	35	51	9	15	251	13.9
55	Luka Garza	19-17	444	23.4	91-180	.506	9-42	.214	52-64	.813	38	49	87	4.6	49	1	20	26	9	4	243	12.8
03	Jordan Bohannon	20-20	640	32.0	69-182	.379	49-121	.405	64-71	.901	9	34	43	2.2	32	0	71	35	0	11	251	12.6
10	Joe Wieskamp	20-20	576	28.8	70-152	.461	33-79	.418	40-51	.784	25	75	100	5.0	39	0	23	17	11	21	213	10.7
04	Isaiah Moss	20-20	513	25.7	65-173	.376	28-64	.438	29-37	.784	19	40	59	3.0	29	0	34	28	3	19	187	9.4
51	Nicholas Baer	20-3	379	19.0	42-101	.416	25-73	.342	17-27	.630	22	68	90	4.5	42	1	27	14	18	16	126	6.3
15	Ryan Kriener	20-2	296	14.8	45-86	.523	5-14	.357	25-34	.735	21	38	59	3.0	38	0	16	21	7	8	120	6.0
30	Connor McCaffery	20-0	364	18.2	17-57	.298	3-18	.167	25-39	.641	10	21	31	1.6	36	0	52	27	1	14	62	3.1
01	Maishe Dailey	20-0	223	11.2	17-45	.378	3-17	.176	2-3	.667	7	22	29	1.5	22	0	13	12	0	8	39	2.0
20	Riley Till	9-0	22	2.4	2-3	.667	0-1	.000	5-6	.833	1	0	1	0.1	7	0	2	0	0	3	9	1.0
00	Michael Baer	3-0	4	1.3	0-0	.000	0-0	.000	0-2	.000	0	0	0	0.0	0	0	0	0	0	0	0	0.0
13	Austin Ash	3-0	5	1.7	0-2	.000	0-2	.000	0-0	.000	0	1	1	0.3	0	0	1	0	0	2	0	0.0
	Team										30	28	58					7				
	Total	20	4050		512-1173	.436	155-433	.358	322-435	.740	213	491	704	35.2	344	3	294	238	58	121	1501	75.1
	Opponents	20	4050		546-1185	.461	167-492	.339	274-382	.717	205	512	717	35.8	400	9	335	240	68	134	1533	76.7

TEAM STATISTICS	IOWA	OPP
SCORING	1501	1533
Points per game	75.1	76.7
Scoring margin	-1.6	-
FIELD GOALS-ATT	512-1173	546-1185
Field goal pct	.436	.461
3 POINT FG-ATT	155-433	167-492
3-point FG pct	.358	.339
3-pt FG made per game	7.8	8.4
FREE THROWS-ATT	322-435	274-382
Free throw pct	.740	.717
F-Throws made per game	16.1	13.7
REBOUNDS	704	717
Rebounds per game	35.2	35.8
Rebounding margin	-0.6	-
ASSISTS	294	335
Assists per game	14.7	16.8
TURNOVERS	238	240
Turnovers per game	11.9	12.0
Turnover margin	+0.1	-
Assist/turnover ratio	1.2	1.4
STEALS	121	134
Steals per game	6.1	6.7
BLOCKS	58	68
Blocks per game	2.9	3.4
ATTENDANCE	138413	127300
Home games-Avg/Game	10-13841	10-12730
Neutral site-Avg/Game	-	0-0

Score by Periods	1st	2nd	OT	Totals
lowa	685	793	23	1501
Opponents	708	806	19	1533

	Date	Opponent		Score	Att.
*	11/30/18	WISCONSIN	L	66-72	15056
*	12/03/18	at Michigan State	L	68-90	14797
*	01/03/19	at Purdue	L	70-86	13701
*	01/06/19	NEBRASKA	W	93-84	11782
*	01/09/19	at Northwestern	W	73-63	7039
*	01/12/19	OHIO STATE	W	72-62	14528
*	01/16/19	at Penn State	W	89-82	7733
*	01/20/19	ILLINOIS	W	95-71	13589
*	01/24/19	MICHIGAN STATE	L	67-82	14416
*	01/27/19	at Minnesota	L	87-92	11582
*	02/01/19	MICHIGAN	W	74-59	15056
*	02/07/19	at Indiana	W	77-72	17222
*	02/10/19	NORTHWESTERN	W	80-79	11888
*	02/16/19	at Rutgers	W	71-69	8000
*	02/19/19	MARYLAND	L	65-66	11986
*	02/22/19	INDIANA	Wot	76-70	15056
*	02/26/19	at Ohio State	L	70-90	14118
*	03/02/19	RUTGERS	L	72-86	15056
*	03/07/19	at Wisconsin	L	45-65	17287
*	03/10/19	at Nebraska	Lot	91-93	15821

^{^ = 2}K Empire Classic - New York, NY * = Conference game % = The Hy-Vee Classic - Des Moines, IA

IOWA HAWKEYE BASKETBALL Iowa Combined Team Statistics (as of Mar 16, 2019) All games

RECORD:	OVERALL	HOME	AWAY	NEUTRAL
ALL GAMES	22-11	14-4	4-6	4-1
CONFERENCE	10-10	6-4	4-6	0-0
NON-CONFERENCE	12-1	8-0	0-0	4-1

					Total		3-Poir	nt	F-Thro	w		Rebou	ınds									
##	Player	gp-gs	min	avg	fg-fga	fg%	3fg-fga	3fg%	ft-fta	ft%	off	def	tot	avg	pf	dq	а	to	blk	stl	pts	avg
25	Tyler Cook	31-31	966	31.2	169-320	.528	0-6	.000	124-191	.649	69	176	245	7.9	69	1	74	88	18	24	462	14.9
55	Luka Garza	30-28	692	23.1	144-275	.524	19-68	.279	79-98	.806	54	79	133	4.4	69	1	28	40	15	10	386	12.9
03	Jordan Bohannon	33-33	1007	30.5	102-273	.374	75-195	.385	95-108	.880	11	62	73	2.2	56	0	113	55	0	22	374	11.3
10	Joe Wieskamp	33-33	901	27.3	118-241	.490	54-128	.422	68-91	.747	45	115	160	4.8	61	0	36	35	15	29	358	10.8
04	Isaiah Moss	33-33	792	24.0	102-259	.394	44-106	.415	52-65	.800	21	73	94	2.8	53	0	60	44	7	30	300	9.1
51	Nicholas Baer	33-5	628	19.0	71-166	.428	43-112	.384	37-58	.638	39	114	153	4.6	58	1	42	24	35	33	222	6.7
15	Ryan Kriener	33-2	458	13.9	73-136	.537	9-27	.333	35-49	.714	29	73	102	3.1	54	0	24	31	12	15	190	5.8
30	Connor McCaffery	32-0	609	19.0	34-95	.358	5-27	.185	73-97	.753	12	37	49	1.5	61	0	98	42	3	22	146	4.6
35	Cordell Pemsl	2-0	29	14.5	2-3	.667	0-0	.000	4-4	1.000	3	5	8	4.0	5	0	2	5	1	0	8	4.0
01	Maishe Dailey	33-0	423	12.8	31-87	.356	10-47	.213	15-20	.750	7	43	50	1.5	29	0	30	20	0	11	87	2.6
13	Austin Ash	9-0	37	4.1	5-18	.278	5-16	.313	0-1	.000	0	5	5	0.6	1	0	4	0	0	3	15	1.7
20	Riley Till	16-0	75	4.7	6-12	.500	0-3	.000	10-15	.667	5	4	9	0.6	12	0	5	3	2	5	22	1.4
24	Nicolas Hobbs	6-0	13	2.2	3-5	.600	2-3	.667	0-0	.000	0	2	2	0.3	0	0	3	1	0	0	8	1.3
00	Michael Baer	9-0	20	2.2	2-4	.500	1-1	1.000	1-4	.250	1	3	4	0.4	1	0	0	1	0	0	6	0.7
	Team										45	47	92					10				
	Total	33	6650		862-1894	.455	267-739	.361	593-801	.740	341	838	1179	35.7	529	3	519	399	108	204	2584	78.3
	Opponents	33	6650		887-1979	.448	267-819	.326	389-569	.684	343	801	1144	34.7	680	19	524	430	90	220	2430	73.6

IOWA	OPP
2584	2430
78.3	73.6
+4.7	-
862-1894	887-1979
.455	.448
267-739	267-819
.361	.326
8.1	8.1
593-801	389-569
.740	.684
18.0	11.8
1179	1144
35.7	34.7
+1.1	-
519	524
15.7	15.9
399	430
12.1	13.0
+0.9	-
1.3	1.2
204	220
6.2	6.7
108	90
3.3	2.7
231650	199972
18-12869	10-12730
-	5-14534
	2584 78.3 +4.7 862-1894 .455 267-739 .361 8.1 593-801 .740 18.0 1179 35.7 +1.1 519 15.7 399 12.1 +0.9 1.3 204 6.2 108 3.3 231650

Score by Periods	1st	2nd	ОТ	Totals
lowa	1253	1308	23	2584
Opponents	1136	1275	19	2430

_	Date	Opponent		Score	Att.
	11/08/18	UMKC	W	77-63	9317
	11/11/18	GREEN BAY	W	93-82	10597
٨	11/15/18	vs Oregon	W	77-69	14417
٨	11/16/18	vs Connecticut	W	91-72	10909
	11/21/18	ALABAMA STATE	W	105-78	12939
	11/27/18	PITTSBURGH	W	69-68	10158
*	11/30/18	WISCONSIN	L	66-72	15056
*	12/03/18	at Michigan State	L	68-90	14797
	12/06/18	IOWA STATE	W	98-84	13414
%	12/15/18	vs Northern Iowa	W	77-54	12236
	12/18/18	WESTERN CAROLINA	W	78-60	9642
	12/22/18	SAVANNAH STATE	W	110-64	13444
	12/29/18	BRYANT	W	72-67	13726
*	01/03/19	at Purdue	L	70-86	13701
*	01/06/19	NEBRASKA	W	93-84	11782
*	01/09/19	at Northwestern	W	73-63	7039
*	01/12/19	OHIO STATE	W	72-62	14528
*	01/16/19	at Penn State	W	89-82	7733
*	01/20/19	ILLINOIS	W	95-71	13589
*	01/24/19	MICHIGAN STATE	L	67-82	14416
*	01/27/19	at Minnesota	L	87-92	11582
*	02/01/19	MICHIGAN	W	74-59	15056
*	02/07/19	at Indiana	W	77-72	17222
*	02/10/19	NORTHWESTERN	W	80-79	11888
*	02/16/19	at Rutgers	W	71-69	8000
*	02/19/19	MARYLAND	L	65-66	11986
*	02/22/19	INDIANA	Wot	76-70	15056
*	02/26/19	at Ohio State	L	70-90	14118
*	03/02/19	RUTGERS	L	72-86	15056
*	03/07/19	at Wisconsin	L	45-65	17287
*	03/10/19	at Nebraska	Lot	91-93	15821
#	03/14/19	vs Illinois	W	83-62	16535
#	03/15/19	vs Michigan	L	53-74	18575
	017 -	01 . 11 . 17 . 1 . 11 . 11 . 11 . 11 . 1			

^{^ = 2}K Empire Classic - New York, NY

^{* =} Conference game
% = The Hy-Vee Classic - Des Moines, IA
= Big Ten Tournament - Chicago, IL