

NEBRASKA OFFENSE

NEBRASKA DEFENSE

Bell, 88 Evans

Qvale, 71 Sirles

Long, 69 Nickens

Cotton/25 Reed

Sirles, 63 Rodriguez

Enunwa, 21 Osborne

Burkhead/8 Abdullah

Turner, 6 Marlowe

Martinez, 12 Kellogg III

Hoon Choi, 62 Pensick

Jackson, 62 Pensick/56 Pelini

Zimmerer/35 Janovich/19 Marrow

WR.....80

LT.....76

LG.....77

C.....72

RG61

RT.....71

TE81

WR18

QB.....3

RB.....22

FB.....31

WR.....10

26 Bowl Games

IOWA OFFENSE

10 mil of 1 Li	
WR 6	Davis, 81 Smith
LT60	Tobin, 76 MacMillan
LG59	Boffeli, 65 Walsh
C53	Ferentz, 59 Boffeli
RG 63	Blythe, 50 Clark
RT70	Van Sloten, 76 MacMillan
TE86	Fiedorowicz, 82 Hamilton
WR11	Martin-Manley, 83 Staggs
QB16	Vandenberg, 15 Rudock
RB45	Weisman, 4 Garmon
FB92	Gimm, 41 Reisen
TE85	Derby, 80 Kreiger Coble

IOWA DEFENSE

IO WA DEFENSE		NEDRASKA DEFENSE		
DE99	Gaglione, 95 Ott	DE46	Martin/9 Ankrah	
DT 54	Bigach, 71 Davis	DT53	Randle/97 Rome/34 Meredith	
DT90	Trinca-Pasat, 97 Cooper	DT55	Steinkuhler, 92 Williams	
DE 79	Alvis, 49 Spears	DE34	Meredith, 7 Carter	
OLB 20	Kirksey, 39 Perry	LB42	Fisher, 45 Whaley/40 Pirman	
MLB 44	Morris, 52 Alston	MLB51	Compton, 42 Fisher	
WLB 31	Hitchens, 36 Fisher	WLB45	Whaley/41 Santos	
LC19	Lowery, 2 Castillo	CB11	Green/16 Jean-Baptiste	
SS21	Law, 13 Donatell	S13	Smith, 1 Jackson	
FS 5	Miller, 37 Lowdermilk	S3	Stafford, 12 Osborne	
RC 18	Hyde, 7 Draper	CB5	Mitchell, 4 Seisay	
PT98	Kornbrath, 14 Wienke	PT96	Maher, 37 Bondi	
РК96	Meyer, 1 Koehn	РК96	Maher, 37 Bondi	

TIME & PLACE - - 11:07 a.m., Friday, Nov. 23, Kinnick Stadium (70,585), Iowa City, Iowa.

TICKETS - - Very limited tickets remain, including some standing room only. Call 1-800-IAHAWKS or visit online at hawkeyesports. com.

RADIO - - (Originating Network): Learfield Communications with a network of over 40 stations. Gary Dolphin and Ed Podolak will call the action, along with sideline reporter Rob Brooks. The game can also be heard on KRUI (89.7 FM) and Sirius (93) and XM (193) satellite radio.

TELEVISION - - The game will be televised by ABC. The announcers are Mike Patrick, Ed Cunningham and Jeannine Edwards.

THE RECORDS - - Iowa is 4-7, 2-5. Iowa opened the season with an 18-17 neutral site win over Northern Illinois before a 9-6 loss to Iowa State. The Hawkeyes defeated Northern Iowa 27-16 and lost to Central Michigan 32-31. Iowa opened Big Ten play with a 31-13 home win over Minnesota before a 19-16 double-overtime win at Michigan State. Iowa lost to Penn State 38-14 at home and lost 28-17 at Northwestern. Iowa lost at Indiana 24-21, lost at home to Purdue, 27-24 and lost at Michigan 42-17 last Saturday.

Nebraska is 9-2, 6-1. In non-conference play the Cornhuskers defeated Southern Mississippi (49-20), lost at UCLA (36-30), defeated Arkansas State (42-13) and Idaho State (73-7). In Big Ten play, Nebraska defeated Wisconsin (30-27), lost at Ohio State (63-38), won at Northwestern (29-28), defeated Michigan (23-9), won at Michigan State (28-24), defeated Penn State (32-23) and Minnesota (38-14).

THE SERIES - - Nebraska holds a 27-12-3 advantage in the series that began with a 22-0 lowa victory in 1891. The Cornhuskers have won the last four meetings, including a 20-7 win a year ago in Lincoln in the first meeting as Big Ten rivals. Iowa's last win in the series came in 1981 (10-7) in Iowa City.

Nebraska holds an 8-6 advantage in games played in Iowa City, recording a 42-7 victory in 1999 on its last visit to Kinnick Stadium. That contest marked the first game for Kirk Ferentz as Iowa's head coach.

COACHING RECORDS - - Kirk Ferentz is in his 17th year as a college head coach and his 14th year as Iowa's head coach. His career record is 112-94 and he is 100-73 at Iowa. He is the 12th Big Ten Conference coach to win 100 games.

Bo Pelini is in his fifth year as a college head coach, all at Nebraska. Pelini, a former graduate assistant coach at Iowa, holds a record of 48-18.





Offense

<u>Offense</u>							
PosNo.		Name	Ht.	Wt.	Yr.	Ho	ometown (High School)
SE 6	***	Keenan Davis	6-3	215	Sr.	Ce	edar Rapids, Iowa (Washington)
81		Tevaun Smith ^	6-2	190	Fr.	То	pronto, Ontario (Kent School, Conn.)
LT 60	*	Matt Tobin	6-6	290	Sr.	Dy	yersville, Iowa (Beckman)
76	*	Nolan MacMillan	6-6	290	Jr.	To	pronto, Ontario (The Hun School, NJ)
LG 59		Conor Boffeli	6-5	290	Jr.		'est Des Moines, Iowa (Valley)
65		Jordan Walsh	6-4	270	#Fr.		endale Heights, Ill. (Glenbard West)
C 53	**	James Ferentz	6-2	284	Sr.		wa City, Iowa (Iowa City)
59		Conor Boffeli	6-5	290	Jr.		'est Des Moines, Iowa (Valley)
RG 63		Austin Blythe	6-3	275	#Fr.		'illiamsburg, Iowa (Williamsburg)
50		Drew Clark	6-4	288	Jr.		arion, Iowa (Marion)
RT	**	Brett Van Sloten	6-7	292	Jr.		ecorah, Iowa (Decorah)
76	*		6-6	292	Jr.		pronto, Ontario (The Hun School, NJ)
76 TE 86	**	Nolan MacMillan					
	*	C.J. Fiedorowicz ^	6-7	265	Jr.		hnsburg, Ill. (Johnsburg)
82	***	Ray Hamilton	6-5	248	So.		rongsville, Ohio (Strongsville)
QB 16	* * *	James Vandenberg	6-3	212	Sr.		eokuk, Iowa (Keokuk)
15		Jake Rudock	6-3	200	#Fr.		eston, Fla. (St. Thomas Aquinas)
WR11	*	Kevonte Martin-Manley	6-0	205	So.		ontiac, Mich. (Brother Rice)
83	*	Steven Staggs	6-3	195	Sr.		skaloosa, Iowa (Oskaloosa)
RB 45		Mark Weisman	6-0	225	So.		uffalo Grove, III. (Stevenson)
4		Greg Garmon ^	6-1	200	Fr.	Er	ie, Pa. (McDowell)
FB 92	**	Jonathan Gimm	6-3	240	Sr.	Ho	ouston, Texas (Westfield)
41		Jacob Reisen	6-2	231	Jr.	lo	wa City, Iowa (Regina)
РК 96	**	Mike Meyer ^	6-2	185	Jr.	Du	ubuque, Iowa (Wahlert)
1		Marshall Koehn	6-0	160	#Fr.		olon, Iowa (Solon)
Defense							
PosNo.		Name	Ht.	Wt.	Yr.	н	ometown (High School)
LE 99		Joe Gaglione	6-4	264	Sr.		ovelty, Ohio (Lake Catholic)
95 EL		÷	0-4 6-4	245	Fr.		
	*	Drew Ott					iltner, Neb. (Giltner)
LT 54		Steve Bigach	6-3	282	Sr.		eveland, Ohio (St. Ignatius)
71		Carl Davis	6-5	310	So.		erling Heights, Mich. (Stevenson)
RT 90		Louis Trinca-Pasat	6-3	270	So.		nicago, III. (Lane Tech)
97		Darian Cooper	6-2	280	#Fr.		kridge, Md. (DeMatha Catholic)
RE 79	*	Dominic Alvis	6-4	265	Jr.		ogan, Iowa (Logan-Magnolia)
49		Melvin Spears	6-2	255	#Fr.		len, Texas (Allen)
OLB 20	**	Christian Kirksey ^	6-2	220	Jr.	St	. Louis, Mo. (Hazelwood East)
39		Travis Perry	6-3	230	#Fr.	Ur	rbandale, Iowa (Urbandale)
MLB 44	**	James Morris ^	6-2	230	Jr.	So	olon, Iowa (Solon)
52	*	Quinton Alston ^	6-1	224	So.	Sic	cklerville, N.J. (Timber Creek Reg.)
WLB 31	**	Anthony Hitchens ^	6-1	224	Jr.	Lo	orain, Ohio (Clearview)
		Cole Fisher	6-2	218	#Fr.		maha, Neb. (Millard North)
LC 19	**	B.J. Lowery ^	5-11	188	Jr.		ncinnati, Ohio (Hughes)
2	***	Greg Castillo	5-11	187	Sr.		ount Laurel, N.J. (St. Joseph's Prep, PA)
SS 21	*	Nico Law ^	6-1	195	So.		inton, Md. (Bishop McNamara)
13	**	Tom Donatell	6-2	205	Sr.		uluth, Ga. (Peachtree Ridge)
FS 5	**	Tanner Miller ^	6-2	201	Jr.		alona, Iowa (Mid-Prairie)
37	*	John Lowdermilk ^	6-2	201	So.		ensington, Ohio (Carrollton)
RC 18	***	Micah Hyde ^	6-1	190	Sr.		ostoria, Ohio (Fostoria)
7		Sean Draper ^	6-0	190	Fr.		eveland, Ohio (Glenville)
		•					
PT98	*	Connor Kornbrath ^	6-6	215	Fr.		idgeport, W. Va. (Bridgeport)
14	-	John Wienke	6-5	220	Sr.	iu	iscola, III. (Tuscola)
Punt Returns:	18	Micah Hyde		Kickof	f Returns:	23 81	Jordan Cotton Tevaun Smith
Deep Snaps:	61 54	Casey Kreiter Steve Bigach		Holde	r:	14	John Wienke
	*	Letters won ^ Reds	shirt year still	available	# Indic	ates red	dshirt freshman





9/1	vs. Northern Illinois	W, 18-17
9/8	Iowa State	L, 6-9
9/15	UNI	W, 27-16
9/22	Central Michigan	L, 31-32
9/29	Minnesota *	W, 31-13
10/13	at Michigan State *	W, 19-16 (2OT
10/20	Penn State *	L, 14-38
10/27	at Northwestern *	L, 17-28
11/3	at Indiana *	L, 21-24
11/10	Purdue *	L, 24-27
11/17	at #21 Michigan *	L, 17-42
11/23	# 14 Nebraska *	11:07 a.m./ABC
* Big 7	Ten Conference game	

NEBRASKA RESULTS/SCHEDULE 9-2, 6-1 BIG TEN

	·	
9/1	Southern Miss	W, 49-20
9/8	at UCLA	L, 30-36
9/15	Arkansas State	W, 42-13
9/22	Idaho State	W, 73-7
9/29	#23 Wisconsin *	W, 30-27
10/6	at #12 Ohio State *	L, 38-63
10/20	at Northwestern *	W, 29-28
10/27	#23 Michigan *	W, 23-9
11/3	at Michigan State *	W, 28-24
11/10	Penn State *	W, 32-23
11/17	Minnesota *	W, 38-14
11/23	at Iowa *	11:07 a.m./ABC
*		

* -- Big Ten Conference game

IOWA COACHES (Game Location)

OFFENSE

Greg Davis (booth)	Offensive Coordinator
Brian Ferentz (field)	Offensive Line
Lester Erb (booth)	RB's/Special Teams
Erik Campbell (field)	Wide Receivers
David Raih (field)	Tight Ends
Austin Showalter (boot	th) Graduate Assistant
Matt O'Donnell (booth) Office Assistant

DEFENSE

Phil Parker (booth) Eric Johnson (booth) Reese Morgan (field) Darrell Wilson (field) LeVar Woods (field) Chris Polizzi (booth) Tyler Anderson (booth) Chic Ejiasi (booth) Player Development

Defensive Coordinator Recruit. Coord./Ast. DL Defensive Line DB's/Special Teams Linebackers Graduate Assistant Office Assistant



CORNHUSKERS Record: 8-3, 6-1 Ranking: 14 (BCS) Head Coach: Bo Pelini Alma Mater: Ohio State Overall Record: 48-18 (5 yrs) Record at UN: 48-18 (5 yrs)

Mike Patrick, play-by-play Ed Cunningham, color analyst Jeannine Edwards, sideline reporter Radio: Hawkeye Radio Network & KRUI Radio Gary Dolphin, play-by-play Ed Podolak, color analyst Rob Brooks, sideline reporter Satellite Radio: Sirius Channel 93, XM Channel 193 Live Audio: hawkeyesports.com (Hawkeye All-Access) Live Stats: hawkeyesports.com Twitter: @ThelowaHawkeyes / @IowaFBLive

REGULAR SEASON FINALE STORY LINES

- Friday is Iowa's second straight game against a ranked opponent.
- Iowa leads the country with six games decided by three points or less (2-4), including two contests decided by one point (1-1). This season marks the first time in school history that six games have been decided by three points or less; Iowa had five (4-1) in 2009. Iowa has lost two home games (Central Michigan and Purdue) this year on the final play of the game (field goal).
- Iowa's defense has collected at least one takeaway in 10 of 11 games this season and 75 of its last 86 games, dating back to 2006. The Hawkeye defense has posted defensive scores in two of its last three games. DB Micah Hyde returned a fumble nine yards against Purdue (Nov. 10), while LB Christian Kirksey returned an interception 18 yards at Indiana (Nov. 3).
- lowa is tied for second in the country in fewest fumbles lost (3) and tied for fourth in fewest turnovers lost (9). The Hawkeyes have played turnover-free football six times this season.
- Iowa has recovered 11 opposing fumbles, a total that ranks third in the Big Ten and 33rd nationally. The 11 fumble recoveries are the most by a Hawkeye team since 2004 (15).
- Eighteen Hawkeyes have started for the first time in their career this season. That total ranks 11th in the country.
- LB Christian Kirksey has had two interception returns for touchdowns this season (68) and 18 yards). He is one of eight players in the country with two or more interception returns for touchdowns. Kirksey is the first Hawkeye since Micah Hyde, in 2010, to have two interceptions for scores. Hyde had a 66-yarder vs. Michigan State and a 72-yarder vs. Missouri at the Insight Bowl.
- The Hawkeyes have had one or more interception returns for a touchdown in each of the last five years, including two in 2012. Iowa has had an interception return for a score in 10 of the last 12 seasons and 10 of 14 seasons under Kirk Ferentz.

IOWA HOSTS NEBRASKA IN HOME FINALE

Iowa (4-7, 2-5) returns home to host No. 14 Nebraska (9-2, 6-1) on Friday in its season finale. Kickoff is set for 11:07 a.m. at Kinnick Stadium (70,585) in Iowa City. Friday is a Big Ten Legends Division contest.



GENERAL INFORMATION

Location: Iowa City, Iowa Founded: 1847 Enrollment: 30,893 President: Sally Mason Director of Athletics: Gary Barta Conference: Big Ten (Legends Division) Nickname: Hawkeyes Mascot: Herky Colors: Black and Gold (PMS 116) First Year of Football: 1889 All-Time Record: 598-529-39 All-Time Bowl Record: 14-11-1 National Champions: 1921, '56, '58, '60

STADIUM INFORMATION

Stadium: Kinnick Stadium Opened: 1929 Capacity: 70,585 Playing Surface: Field Turf All-Time Record: 261-170-15

TEAM INFORMATION

Basic Offense: Multiple Basic Defense: 4-3 2011 Bowl Game: Insight Bowl Lettermen Returning: 39 (19 offense, 17 defense, 3 specialists) Letterman Lost: 23 (10 offense, 12 defense, 1 specialist) Starters Returning/Lost: 12/12

UI ATHLETIC COMMUNICATIONS

Office: (319) 335-9411

Director (Contact): Steve Roe

E-Mail:steven-roe@uiowa.edu Associate (Secondary Contact): Matt Weitzel

E-Mail: matthew-weitzel@uiowa.edu Assistant: Aaron Blau

E-Mail:aaron-blau@uiowa.edu Assistant: Chris Brewer

E-Mail: ...christopher-brewer@uiowa.edu Administrative Assistant: Theresa Walenta E-Mail:theresa-walenta@uiowa.edu

Mailing Address:

S300 Carver-Hawkeye Arena Iowa City, IA 52242-1020

#HAWKEYES AND TWITTER

Hawkeye fans join the twitter conversation during each game by following **@IowaFBLive** and **@TheIowaHawkeyes**. Also, fans are encouraged to include **#Hawkeyes** in your tweets... in addition to showing your Hawkeye Pride you will help the **#Hawkeyes** trend. Get more in-depth information about the Iowa football team during the week at **@HawkeyeFootball**.

ON THE TUBE

ABC (HD) will televise Friday's contest. Mike Patrick, Ed Cunningham, and Jeannine Edwards will call the action.

RADIO BROADCAST

Iowa games are broadcast on the Hawkeye Radio Network. Gary Dolphin handles the play-by-play, with color commentator Ed Podolak and sideline reporter Rob Brooks. The Hawkeye Radio Network includes more than 40 stations throughout the state.

Fans can also listen to the broadcast on KRUI (89.7 FM) locally in Iowa City, and on Sirius satellite radio 93 and XM 193.

HOME FINALE FOR IOWA SENIORS

Senior members of the Iowa football program will be introduced Friday during pregame ceremonies.

The Iowa seniors include DL Steve Bigach, DB Greg Castillo, WR Keenan Davis, TE Zach Derby, SS Tom Donatell, OL James Ferentz, DE Joe Gaglione, FB Jon Gimm, CB Micah Hyde, OL Casey McMillan, PK Trent Mossbrucker, WR Nick Nielsen, FB Jacob Reisen, DB Collin Sleeper, WR Steven Staggs, DB Jack Swanson, OL Matt Tobin, QB James Vandenberg, and P John Wienke.

Additional senior members of the program include senior student managers Spencer Bieri, Ben Morrow, Dan Pease and Tanner Butler; senior athletic training students Nick Rains, Jessica Novack and Samantha Fehlhafer; and senior student videographers Shane Adams, Tad Hall and Andre Matzen.

BATTLE FOR HEROES TROPHY

lowa and Nebraska are playing "The Heroes Game" Friday, with the winner claiming the Heroes Trophy. The trophy game between the Hawkeyes and Cornhuskers is the latest trophy game for the Hawkeyes, who also play trophy games with Iowa State (Cy-Hawk Trophy), Minnesota (Floyd of Rosedale) and Wisconsin (Heartland Trophy). Nebraska currently has possession of the traveling trophy as a result of last season's 20-7 victory in Lincoln.

HEROES TO BE RECOGNIZED FRIDAY

One hero from both Iowa and Nebraska will be honored when the teams meet in the second annual Heroes Game presented by Hy-Vee, on Friday in Iowa City.

One person from both Iowa and Nebraska will be selected to represent each state at the Heroes Game. Those to be recognized will be announced Wednesday. They will receive four tickets to Friday's game, participate in an on-field presentation, and have their name and hometown inscribed on the Heroes Game trophy. Nominations were accepted earlier this fall. All nominees must be at least 18 years of age and live, work or go to school in either Iowa or Nebraska. However, the act of heroism or good deed need not have occurred in either state.

Nominees not recognized at the Heroes Game will be considered for recognition at American Red Cross Heroes of the Heartland events in selected Iowa and Nebraska cities and towns in March, 2013.

IN THE RANKINGS

Following are Iowa's most recent wins vs. nationally-ranked opponents:

Home:	37-6 over fifth-ranked Michigan State, 10/30/10
	24-3 over 20th-ranked Penn State, 10/02/10
	24-23 over third-ranked Penn State, 11/8/08
Road:	38-28 over 24th-ranked Michigan, 10/16/10
	21-10 over fourth-ranked Penn State, 9/26/09
Neutral:	24-14 over ninth-ranked Georgia Tech, Orange Bowl, 1/5/10
	30-25 over 11th-ranked LSU, Capital One Bowl, 1/1/05



BIG TEN STANDINGS

LEGENDS D	IVISION			
<u>Team</u>	Big Ten	Pct.	Overall	Pct.
Nebraska	6-1	.857	9-2	.818
Michigan	6-1	.857	8-3	.727
Northwester	m 4-3	.571	8-3	.727
Minnesota	2-5	.286	6-5	.545
Michigan St	2-5	.286	5-6	.455
IOWA	2-5	.286	4-7	.364
LEADERS D	IVISION			
<u>Team</u>	<u>Big Ten</u>	Pct.	<u>Overall</u>	Pct.
Ohio State	7-0	1.000	11-0	1.000
Penn State	5-2	.714	7-4	.636
Wisconsin	4-3	.571	7-4	.636
Purdue	2-5	.286	5-6	.455
Indiana	2-5	.286	4-7	.364
Illinois	0-7	.000	2-9	.182

THIS WEEK IN THE BIG TEN

Friday, Nov. 23

Nebraska at Iowa, 11:07 a.m. (ABC)

Saturday, Nov. 24

Michigan at Ohio State, 11 a.m. (ABC) Illinois at Northwestern, 11 a.m. (BTN) Indiana at Purdue, 11 a.m. (BTN) Wisconsin at Penn State, 2:30 p.m. (ABC) Michigan State at Minnesota, 2:30 p.m. (BTN)

NATIONAL RANKINGS

AP Poll		USA	Today Poll
Nov	. 18	Nov	. 18
1.	Notre Dame (60)	1.	Notre Dame (56)
2.	Alabama	2.	Alabama (2)
3.	Georgia	3.	Georgia (1)
	Ohio State	4.	Oregon
	Oregon	5.	Florida State
	Florida	6.	Florida
	Kansas State	7.	LSU
	LSU	8.	Kansas State
	Texas A&M	9.	Clemson
	Florida State	10.	Texas A&M
	Stanford	11.	Stanford
	Clemson	12.	South Carolina
	South Carolina	13.	Oklahoma
	Oklahoma UCLA	14.	Nebraska
	Oregon State	15.	Texas
	Nebraska	16.	UCLA
	Texas	17.	Oregon State
	Louisville	18.	Louisville
	Michigan	19.	Rutgers
21.	0	20.	Michigan
	Oklahoma State	21.	Oklahoma State
	Kent State	22.	Boise State
	Northern Illinois	23.	Northern Illinois
	Mississippi State	24.	Mississippi State
	Utah State	25.	Kent State
	Bold denotes lov	va 201	2 opponents

LEGENDS DIVISION LEADERS DIVISION 👁 M 🐔 🎮 N 👌 ک 🙆

CLOSE GAMES THE NORM FOR IOWA

Iowa leads the country with six games decided by three points or less (2-4), including two contests decided by one point (1-1). This season marks the first time in school history that six Hawkeye games in a single-season have been decided by three points or less; Iowa had five (4-1) in 2009. Iowa has lost two home games (Central Michigan and Purdue) this year on the final play of the game (field goal).

Iowa has played 17 games decided by three points or less since 2009. The Hawkeyes went 4-1 in those games in 2009, 1-3 in 2010, 0-2 in 2011 and 2-4 in 2012.

Iowa ranks among the nation's best in fourth quarter comebacks since 2009. The Hawkeyes mounted their ninth comeback when trailing in the fourth quarter, since 2009, at Michigan State on Oct. 13, winning in double overtime. Iowa ties Minnesota, Michigan State, Ohio and Wyoming with the most comeback wins (9) when trailing at any point in the fourth period, since 2009, in the country.

FIRST TIME STARTERS

Eighteen Hawkeyes have started for the first time in their careers this season, a total that ties as 11th highest in the country.

Earning the first start of their career in the season-opening victory over Northern IIlinois were OL Austin Blythe, OL Brett Van Sloten, RB Damon Bullock, FB Mark Weisman, DL Darian Cooper, DL Louis Trinca-Pasat, LB Anthony Hitchens, and DB B.J. Lowery. True freshman Connor Kornbrath was Iowa's starting punter. RG Andrew Donnal started his first career contest in Iowa's Big Ten opener against Minnesota; RB Greg Garmon started his first career contest against Penn State, while LG Jordan Walsh and WR Jordan Cotton started their first career games at Northwestern. Safety Nico Law earned his first career start at Indiana, Conor Boffeli started at left guard vs. Purdue, while TE Henry Krieger Coble, and linebackers Travis Perry and Quinton Alston started at Michigan.

Boffeli, Cotton, Hitchens and Van Sloten are juniors; Alston, Bullock, Donnal, Lowery, Law, Trinca-Pasat and Weisman are sophomores; Blythe, Cooper, Kreiger Coble, Perry and Walsh are redshirt freshmen; Garmon and Kornbrath are true freshmen.

WEISMAN RETURNS TO ACTION

Sophomore RB Mark Weisman returned to action at Michigan after missing two full games (Indiana and Purdue) and not playing in the second half of games against Penn State and Northwestern. Weisman led Iowa's rushing game with 16 carries for 63 yards at Michigan and he also had three receptions for 11 yards. Weisman scored his first receiving touchdown of the season on a 13-yard reception in the fourth quarter against the Wolverines.

Despite missing time due to injuries, Weisman leads Iowa's rushing attack for the season with 130 attempts for 724 yards and eight touchdowns. He ranks eighth in the Big Ten and 57th nationally in rushing yards per game (80.4). He also has 15 receptions for 90 yards and one score.

After running backs Damon Bullock and Greg Garmon left the UNI game (Sept. 15) with injuries, Weisman was forced into full-time running back duties against UNI and Central



collegepressbox.com is the official media website for Big Ten Conference football. Access and download weekly game notes, quotes, statistics, media guides, headshots, logos and more for the conference and each of its member schools. Login information will be distributed to accredited media, or you can apply for a password by sending an e-mail to password@collegepressbox.com.



THE SERIES: BY THE NUMBERS

Series Record: UI trails, 27-12-3 at Iowa City: UI trails, 8-6 Last Iowa Win: 1981 (10-7 in Iowa City) Last Nebraska Win: 2011 (20-7 in Lincoln) Largest Margin in UI Victory: 30-0 (1899) Largest Margin in UN Win: 57-0 (1980) Highest Scoring Game: UN, 51-7, in 1915 Lowest Scoring Game: Tie, 0-0, in 1896

STATISTICAL COMPARISON

	IOWA	NEB
Record	4-7, 2-5	9-2, 6-1
Scoring Average	20.4	37.5
Scoring Defense	26.9	24.0
Rushing Yards	106.4	256.9
Passing Yards	192.7	222.0
Total Offense	299.1	478.9
Rushing Defense	184.6	171.5
Passing Defense	249.7	157.6
Total Defense	434.3	329.1
Punt Return Average	6.3	10.4
KO Return Average	27.3	21.5
Turnover Margin	+12	-8

PRONUNCIATION GUIDE

Head Coach Kirk Ferentz	EAID into
C.J. Beathard	RFTH-urd
Steve Bigach	BIG-ack
Austin Blythe	BIVTH
Conor Boffeli	
Torrey Campbell	
Jordan Canzeri	CAN-zear-ee
Greg Castillo	kas-TEE-oh
Tom Donatell	DON-uh-tell
Andrew Donnal	duh-NELL
Jake Duzey	DEW-zee
Faith Ekakitie	ee-KACK-uh-tee
Faith Ekakitie James Ferentz C.J. Fiedorowicz	FAIR-ints
C.J. Fiedorowicz	feh-DOR-uh-wits
Joe Gaglione	GAG-lee-own
Jonathan Gimm	GIM
Jacob Hillyer	HILL-yir
Micah Hyde	MY-kuh
Christian Kirksey George Krieger Kittle	KIRK-see
George Krieger Kittle	KRAG-ir KITT-ul
Marshall Koehn	CANE
Marshall Koehn Connor Kornbrath	KORN-brath
Henry Krieger-Coble	KRAG-ir CO-bull
Nico Law	NEE-ko
Jordan Lomax	LOW-max
John Lowdermilk	LOUD-ir-milk
B.J. Lowrey	LOW-rey
Kevonte Wartin-Wanley	KEY-VOD-TAV
Greg Mabin	MAY-bin
Greg Mabin Nate Meier	MYER
Trent Mossbrucker	MOSS-bruk-ir
Macon Plewa	PLEV-uh
Jim Poggi	POE-jee
Jake Rudock	RU-doc
Brandon Scherff	SHERF
Tavaun Smith	tae-VOHN
Laron Taylor	luh-RON
Laron Taylor Louis Trinca-Pasat	_ TRIN-kuh puh-sot
Dean Tsopanides Brett Van Sloten	_ so-puh-NYE-dees
Brett Van Sloten	van-SLOW-tin
Daumantas Venckus-Cucchiara	
DOE-mahn-tis VINS	
John Wienke	WINK-ee

Michigan. The walk-on fullback delivered before sustaining an injury, rushing for 661 yards and eight touchdowns on 114 attempts (5.8 avg.).

Weisman ranks eighth in Big Ten rushing (80.4 avg.). His 5.6 average per carry ranks second among league running backs.

Weisman saw limited action vs. Penn State and Northwestern, but did not play against Indiana and Purdue. The sophomore suffered an ankle injury, in overtime, at Michigan State. He rushed only five times for nine yards vs. Penn State and 21 yards on nine carries at Northwestern, playing in just the first two quarters in each contest.

Weisman rushed for 113 yards and three scores against UNI and a career-best 217 yards and three touchdowns versus Central Michigan. The 217 yards tie for the eighth-best rushing total in Iowa single-game history. In the Big Ten opener against Minnesota, he carried the ball 21 times for 177 yards (8.4 avg.) and a score. Weisman rushed 26 times for 116 yards and a score at Michigan State.

Weisman, who earned honorable mention CFPA honors against Central Michigan and Minnesota, is one of only six Big Ten players to rush for 100+ yards in four games in 2012.

Weisman scored all three of Iowa's touchdowns against UNI; two 1-yard scores and one 2-yard run. It marked the first time a Hawkeye rushed for three touchdowns in a game since Adam Robinson against Eastern Illinois (Sept. 4, 2010). Weisman tallied three of Iowa's four touchdowns against Central Michigan, scoring from five, 12 and 34 yards out. He added an 8-yard scoring run against Minnesota and a 5-yarder at Michigan State.

FIEDOROWICZ LEAD RECEIVERS

Junior TE C.J. Fiedorowicz led Iowa's receivers in the loss at Michigan, reaching career-high marks with eight receptions for 99 yards. For his efforts he earned tight end honorable mention recognition from the College Football Performance Awards. Fiedorowicz previously had five receptions in two different games, including earlier this season against Penn State.

The eight receptions are the most by a Hawkeye since Keenan Davis had 10 receptions in a win over Pittsburgh in 2011. The eight catches are the most by an Iowa tight end since Tony Moeaki had 10 for 83 yards in a 2009 win over Northern Iowa. Fiedorowicz had four receptions for 27 yards on Iowa's first touchdown drive of the day.

On the season, Fiedorowicz is third on the team with 39 receptions for 377 yards and one touchdown to lead Iowa's tight ends. Last season, he had 16 catches for 167 yards and three TD's.

HYDE GETS FIRST THEFT

Senior cornerback Micah Hyde came up with his first interception of the season in the loss at Michigan, accounting for the only turnover of the game. Hyde shared the Iowa team lead with eight tackles, including five solo stops, against Michigan and he added one pass break-up and a 14-yard punt return.

The theft by Hyde is the eighth of his career, which ties for 18th best at Iowa. The previous week he recorded 11 tackles, returned a fumble nine yards for a touchdown and deflected a pass vs. Purdue.

Hyde has solidified himself as one of the nation's best cornerbacks. The senior eclipsed the 200-tackle plateau at Michigan State and enters his final career game Friday with 237 stops, a total that ties for 35th at Iowa. He also has 28 career pass break-ups and three defensive touchdowns (two interceptions, one fumble). The 28 pass break-ups rank seventh in the country among active players.

Hyde has registered single-season career bests in TFL's (4), forced fumbles (2), fumble recoveries (2) and passes defended (13). The 13 pass deflections rank fifth in the Big Ten and 19th in the country. The native of Fostoria, Ohio, ranks fourth on the team in tackles this year (75), leading the Hawkeye secondary.

Hyde is also the team's punt returner, having returned 15 punts for 90 yards (6.0 avg.) in 2012.



HEAD COACH KIRK FERENTZ

Kirk Ferentz (pronounced FAIR-rintz, rhymes with parents) is in his 14th season as head football coach at Iowa and is the dean of Big Ten Conference football coaches. His latest contract extension runs through the 2020 season.

Ferentz was named the 2009 Dave Mc-Clain Big Ten Conference Coach of the Year. He was one of 15 semi-finalists for the 2009 George Munger Award, presented by the Maxwell Football Club to



the College Coach of the Year. He was the 2009 AFCA Region Three Coach of the Year and one of 10 finalists for the Liberty Mutual national Coach of the Year.

Ferentz was honored as the 2002 Associated Press and Walter Camp National Coach of the Year and was the AFCA Regional Coach of the Year in 2002 as well. He was named Big Ten Conference Coach of the Year in 2002, 2004 and 2009. Ferentz guided Iowa to Big Ten titles in 2002 and 2004.

Iowa has made two BCS bowl appearances, including a 24-14 win in the 2010 FedEx Orange Bowl. Iowa has played in six January bowl games and has four January bowl victories (2004 Outback Bowl, 2005 Capital One Bowl, 2009 Outback Bowl and 2010 FedEx Orange Bowl). Iowa has posted a 96-54 (.640) overall mark and a 56-39 (.589) Big Ten record the last 10-plus seasons. Ferentz has guided Iowa to nine first division finishes, including a second-place finish in 2009. Iowa was bowl eligible for 11 straight seasons (2001-2011).

The Hawkeyes are 6-4 in bowl games under Ferentz. His six bowl wins tie as third most among all-time Big Ten coaches and he has led Iowa to bowl victories in three of the last four seasons.

At Iowa, Ferentz holds an overall record of 100-73 (.578) and a 59-52 (.532) mark in Big Ten games. In his 17th season as a college head coach, he holds a career mark of 112-94 (.544).

Sixty-six of Iowa's 173 games under Ferentz have been decided by seven points or less (29-37) and 50 were played against opponents who were ranked in the top 25 at the time (21-29).

Ferentz joined the lowa staff after serving as assistant head coach and offensive line coach of the NFL's Baltimore Ravens. He was part of the Baltimore (Cleveland Browns prior to the move) staff for six years.

Ferentz was named head coach of the Maine Bears in 1990 and held that position for three years. Ferentz was a member of Hayden Fry's Iowa staff for nine years as offensive line coach (1981-89). He coordinated Iowa's running game during his first coaching stint at Iowa. Iowa appeared in eight bowl games while Ferentz was an Iowa assistant.

Ferentz was born in Royal Oak, Mich., and attended high school in Pittsburgh, Pa. He earned his bachelor's degree in English Education from Connecticut in 1978, where he was a football captain. Kirk received the Distinguished Alumnus Award from the Neag School of Education at the University of Connecticut in May, 2009. He was inducted into the Upper St. Clair High School Hall of Fame in September, 2002 and the Western Chapter of the Pennsylvania Sports Hall of Fame in May, 2003.

<u>IOWA NOTES</u>

- The Hawkeyes are tied for second in the country in fewest fumbles lost (3), tied for fourth in fewest turnovers lost (9) and rank 13th in turnover margin (+1.1).
- Kirk Ferentz has amassed a record of 100-73 in 14 years as lowa's head coach, collecting win No. 100 at Michigan State on Oct. 13.
- Iowa has sold out Kinnick Stadium 61 of the last 63 games, including the first six games of 2012.
- Iowa ranks ninth in the country in consecutive contests without a missed or blocked PAT (29 games).
- The Hawkeyes are tied for 18th in the nation with seven different defenders with an interception in 2012.
- The Hawkeyes mounted their ninth comeback when trailing in the fourth quarter, since 2009, at Michigan State on Oct. 13. Iowa ties Minnesota, Michigan State, Ohio and Wyoming with the most comeback wins (9) when trailing at any point in the fourth period since 2009.
- WR Kevonte Martin-Manley has caught 24 passes for 289 yards the last five games combined (4.8 catches for 57.8 yards avg.), including a career-best seven catches in road games at Northwestern and Indiana. Martin-Manley had a career-high 131 yards receiving on seven receptions at Indiana.
- Iowa's defense has collected 11 interceptions in 11 games in 2012, after recording 10 interceptions in 13 games in 2011. Seven different Hawkeyes have intercepted at least one pass this season, with Christian Kirksey, Tom Donatell and Greg Castillo collecting two each.
- LB Anthony Hitchens has recorded six games with double-digit tackles this year. Hitchens ranks fifth in the country in tackles (11.4). Hitchens did not see action at Michigan due to injury.
- QB James Vandenberg has a 32:13 touchdown-to-interception ratio the last two seasons.
- LB Christian Kirksey's eight tackles at Michigan put him at 200 career tackles. He became the third Hawkeye this year (James Morris, Micah Hyde) and the 68th player to accomplish the feat in school history. Morris has 280 career tackles to rank 17th and Hyde has 237 to tie for 35th.
- Iowa has played two games decided by one point, beating Northern Illinois (18-17) in its season opener, while falling to Central Michigan (32-31) on Sept. 22. In fact, six of Iowa's 11 games have been decided by three points or less (2-4), the most in the country.
- Mark Weisman rushed for a combined 334 yards and six TD's against UNI and Central Michigan. He became the first Hawkeye to rush for 300+ yards and score 6+ times in a two-game span since Tavian Banks in 1997. Banks had a combined 517 yards and six TD's against UNI and Tulsa and 441 yards and eight TD's vs. Tulsa and Iowa State.
- The Hawkeyes have played seven true freshmen: P Connor Kornbrath, CB Kevin Buford, CB Sean Draper, WR Tevaun Smith, LB Nate Meier, RB Greg Garmon and DL Drew Ott.
- The Hawkeyes are 7-3 over the past two years when QB James Vandenberg throws for 219 yards or more.



HAWKEYE FOOTBALL BY THE NUMBERS 100 Ferentz became the 12th coach to win 100 games at a Big Ten school 86 Wins the last 10 years rank 16th best in the country 67 Micah Hyde became Iowa's 67th player to record 200 career tackles 66 James Morris became Iowa's 66th player to record 200 career tackles 53 NFL Draft picks under Kirk Ferentz 33 Former Hawkeyes active in the NFL 26 Bowl games 30 Hawkeyes who have played in the Super Bowl 24 Heisman trophy winner's (1939) Nile Kinnick's retired number 22 Times finished a season ranked 21 **Consensus All-Americans** (six under Kirk Ferentz) 20 Players have combined to earn Academic All-America honors on 38 occasions under Ferentz 16 All-Americans under Ferentz Bowl wins 14 13 First or second round NEL Draft picks under Kirk Ferentz 12 Consecutive season-opening wins 11 Straight seasons bowl eligible 6 Bowl wins under Kirk Ferentz 5 Players under Ferentz who have won national awards 4 Four times finished the year ranked in top 10 over the past 10 seasons 3 Kirk Ferentz has been named B1G Coach of the Year 2 Twice won 11 games under Kirk Ferentz (2002 & 2009) 1 Only one Iowa coach ranks above Kirk Ferentz in career wins, Hayden Fry (143) 0 Did not lose a B1G game in 2002, one of only two B1G teams to post a perfect mark in league play since 1998 (BCS era) ON THE AVERAGE

ON THE AVERAGE					
DOWN First Down Second Dow Third Down Fourth Dowr	161	AVG. 5.0 4.9 4.7 4.1			
	IOWA BY QUART	ERS			
QUARTER First Second Third Fourth OT	IOWA 54 47 38 80 6	OPPONENTS 71 84 69 35 3			
PC	POINTS OFF TURNOVERS				
lowa Opponents	T/O Gained 21 (11 fum, 10 int) 9 (3 fum, 6 int)	Pts Scored 48 24			

- lowa has had 15 different players catch at least one pass this season, as redshirt freshman Henry Kreiger Coble had three receptions for 24 yards and a touchdown at Michigan, his first receptions of the year.
- Iowa has utilized two punters this season: freshman Connor Kornbrath and senior John Wienke. Wienke, who is mainly used on short-field punts, has had nine of his 12 punts downed inside the 20, including three on the 1-yard line (Northern Illinois, Central Michigan and Northwestern). Kornbrath has punted 48 times for 1,811 yards (37.7 avg.). He had a career long 60 yard punt in the most recent loss at Michigan. Kornbrath is one of two rookie punters in the Big Ten this season (Drew Meyer, Wisconsin).
- lowa is 0-1 on two-point conversions this season. The Hawkeyes failed to score on their only attempt, late in the fourth quarter in their 18-17 victory over NIU.
- Tom Donatell's father, Ed Donatell, is the defensive secondary coach for the San Francisco 49'ers.
- Iowa is the only team to have beaten Northern Illinois (10-1) this season. The Hawkeyes defeated the Huskies, 18-17, on Sept. 1 at Soldier Field in Chicago to snap the longest winning streak in the nation.

NEBRASKA COACH BO PELINI

Bo Pelini is in his fifth year as a college head coach, all at Nebraska. He has a 48-18 record. Pelini has guided Nebraska to nine or more wins in each of his five seasons, including 10 wins in both 2009 and 2010. Last season, Pelini guided Nebraska to nine wins and a Capital One Bowl berth in its inaugural season in the Big Ten. The Huskers played in the Big 12 championship game in both 2009 and 2010 and won or shared their division title from 2008-10.

Pelini began his college coaching career as a graduate assistant coach at Iowa in 1991, helping lowa post a 10-1-1 record. After coaching in the high school ranks, Pelini was an NFL assistant coach with the San Francisco 49ers (1994-96), New England Patriots (1997-99) and Green Bay Packers (2000-02). He served as defensive coordinator at Nebraska in 2003 and was co-defensive coordinator at Oklahoma in 2004. He was the defensive coordinator at LSU from 2005-07 before taking his current position.

Pelini is a 1990 Ohio State graduate and was a four-year letterman as a Buckeye defensive back (1987-90), serving as co-captain as a senior.

THE SERIES

Nebraska holds a 27-12-3 advantage in the series that began with a 22-0 lowa victory in 1891. The Huskers have won the last four meetings, including last season (20-7) in Lincoln in the first Big Ten football game between the two schools.

Nebraska holds an 8-6 advantage in games played in Iowa City. The 1999 contest in Kinnick Stadium marked Coach Kirk Ferentz's first game as Iowa's head coach. Iowa's most recent win in the series was a 10-7 victory at Iowa City in 1981. That game marked the first game in which Ferentz served as an Iowa assistant, being named Iowa's offensive line coach prior to the season.

The first 10 games in the series were played in either Omaha (eight games) or Council Bluffs (two games). The series was even at 4-4-2 in those 10 meetings. Here are the series results:

hawkeyesports.com

youtube.com/qohawkstv

WEEKLY FOOTBALL PRESS CONFERENCE

Iowa Head Coach Kirk Ferentz holds his weekly press conferences every Tuesday throughout the season.

The press conferences are held in the auditorium of the Hayden Fry Football Complex. Coach Ferentz addresses the media at 12:30 p.m. and requested players are available following the press conference.

Media need to submit their Tuesday player interview requests to Steve Roe, via e-mail, by 10 a.m. CT each Sunday. True freshmen are not available for interviews.

Media can access video highlights of Ferentz's weekly press conference, plus player clips and highlights via satellite. The time is from 3:30 to 3:45 p.m. (CT).

The satellite feed is available on Galaxy 19C Transponder 15 (UL: 6225 (H); DL: 4000 (V). Sym Rate: 21.0, FEC 3/4. The highlights are in HD (1080i).

All press conferences can be viewed on the official world wide web site of the Iowa Athletic Department at hawkeyesports.com (subscription service). Each press conference is archived.

WEEKLY TELECONFERENCES

The Big Ten coaches teleconferences are held each Tuesday. The teleconference begins at 11 a.m. (CT) and each coach is available for 10 minutes. Media wishing to participate in the teleconference can contact the Big Ten Office at 847-696-1010 to obtain the call-in information. All times listed below are central time:

11:00	Pat Fitzgerald, Northwestern
11:10	Brady Hoke, Michigan
11:20	Bo Pelini, Nebraska
11:30	Mark Dantonio, Mich. State
11:40	Kirk Ferentz, Iowa
11:50	Jerry Kill, Minnesota
Noon	Tim Beckman, Illinois
12:10	Danny Hope, Purdue
12:20	Tom Bradley, Penn State
12:30	Bret Bielema, Wisconsin
12:40	Urban Meyer, Ohio State
12:50	Kevin Wilson, Indiana

HAWKEYE INJURY UPDATES

• Sophomore LT Brandon Scherff suffered a lower leg injury vs. Penn State and will miss the remainder of the 2012 season.

• Sophomore **OL Andrew Donnal** suffered a leg injury vs. Penn State and will miss the remainder of the 2012 season.

• Freshman **RB Barkley Hill** suffered a torn ACL in preseason camp and will miss the 2012 season.

- Freshman **DB Ruben Lile** suffered a torn ACL in preseason camp and will miss the 2012 season.
- Sophomore **DB Jordan Lomax** will miss the
- 2012 season after sustaining a shoulder injury.

• Sophomore **RB Jordan Canzeri** suffered a torn ACL in March. He is currently practicing with the team but has not played in 2012.

• LB Dakota Getz and LB Shane DiBona on medical scholarships and will no longer compete.

11/04/1899	W	30-0 (n)	*09/26/1942	W	27-0
*10/31/1903	L	6-17	11/20/1943	W	33-13
11/05/1904	L	6-17	*11/04/1944	W	27-6
*10/31/1908	L	8-11	11/24/1945	L	6-13
10/23/1909	Т	6-6	*10/12/1946	W	21-7
11/22/1913	L	0-12	*9/22/1979	L	21-24
*11/21/1914	L	7-16	9/20/1980	L	0-57
11/20/1915	L	7-52	*9/12/1981	W	10-7
*11/25/1916	L	17-34	9/11/1982	L	7-42
10/13/1917	L	0-47	*9/04/1999	L	7-42
10/05/1918	W	12-0	9/23/2000	L	13-42
*10/04/1919	W	18-0	11/25/11	L	7-20

* - - at Iowa City

IOWA/NEBRASKA NOTES

- Iowa has posted a 7-4-2 record when playing on Nov. 23.
- Iowa has three players on its roster from the state of Nebraska, including LB Jeremy Nelson (Jackson), LB Cole Fisher (Omaha), and DL Drew Ott (Giltner). Nebraska has two lowans on its roster.
- Iowa redshirt freshman linebacker Cole Fisher and Nebraska senior linebacker Sean Fisher are brothers.
- Nebraska has posted four second-half comebacks this season, including three rallies of 12 points or more. Prior to this year, Nebraska had just six 12-point or more second-half comebacks in school history.
- Nebraska has limited Iowa to 14 points or fewer the last six meetings.
- Nebraska has scored 30 points or more eight times, while its defense has surrendered 20 points or more seven times this season.
- Since losing its first two road games (UCLA and Ohio State), Nebraska has won its last two away from home (Northwestern and Michigan State).
- This marks the 10th time Nebraska has been in the top 25 rankings the week of the lowa game, while lowa has never been ranked the week it plays Nebraska. Nebraska has won eight of the previous nine games when playing lowa while ranked.
- Along with serving as a graduate assistant coach at Iowa in 1991, Nebraska Coach Bo Pelini helped Ohio State post a 2-1-1 record against Iowa during his playing career (1987-90).
- James Dobson, Nebraska's head strength coach, was a member of the strength training staff for Iowa football from 1999-07. Nebraska assistant strength coach Tyler Clarke also was previously a member of Iowa's strength training staff.
- Nebraska assistant Rick Kaczenski was an Iowa graduate assistant for two years (2005-06) working with the offensive line, then served as Iowa's full-time defensive line coach from 2007-11.
- Nebraska assistant Ron Brown was on the Husker staff when Nebraska defeated Iowa in 1999 and 2000.
- Nebraska associate head coach Barney Cotton was an assistant coach at Iowa State from 2004-06, helping the Cyclones win one of three meetings with the Hawkeyes.
- Iowa and Nebraska each have a coaching and playing family combination. At Iowa, head coach Kirk Ferentz has three sons in the program, including offensive line coach Brian, senior center James and freshman TE Steve. Nebraska associate head coach Barney Cotton has three sons in the program, including senior TE Ben, sophomore OL Jake and freshman TE Ben Cotton.
- Nebraska assistant Rich Fisher played at Colorado when the Buffalos defeated Iowa 24-21 in 1988 in Iowa City and 28-12 in 1992 in Boulder. He was a member of Colorado's national championship team in 1990.
- Nebraska defensive coordinator John Papuchis was a graduate assistant coach at LSU when Iowa defeated the Tigers in the 2005 Capital One Bowl.



HAWKEYES UNDER FERENTZ

Overall	
vs. ranked teams21-29	
vs. unranked teams79-44	
vs. Big Ten teams59-52	
vs. Big Ten teams (home)35-17	
vs. Big Ten teams (away)24-35	
When rushing for 150 yards or more57-15	
When rushing for 200 yards or more35-4	
When passing for 250 yards or more35-17	
When passing for 300 yards or more9-6	
When Iowa player rushes for 100 yards59-22	
When opponent has 100-yard rusher14-31	
When opponent has 300-yard passer12-12	
When scoring 30 points or more55-5	
When scoring 20 points or more73-31	
When opponent scores 25 points or more12-45	
When holding opponent to 10 pts or less40-1	
When Iowa scores first75-22	
When Iowa leads at halftime79-13	
When Iowa trails at halftime16-55	
When game is tied at halftime5-3	
When Iowa leads after 3 quarters83-11	
When Iowa trails after 3 quarters12-57	
When game is tied after 3 quarters5-3	
Games decided by 11 points or more59-26	
Games decided by 10 points or less34-38	
Games decided by 7 points or less29-37	
Games decided by 3 points or less15-23	
When Iowa has a positive turnover margin59-19	
When opponent has a positive turnover margin 16-35	
When the turnover margin is equal25-17	
When returning a punt/kickoff for a score7-5	
Overtime games5-3	

2012 IOWA LEADERSHIP GROUP

This group helps formulate policies and enter into team decision-making matters regarding the program.

Seniors

DL Steve Bigach DB Greg Castillo OL James Ferentz DB Micah Hyde QB James Vandenberg

Juniors

LS Casey Kreiter LB James Morris FB Brad Rogers OL Brett Van Sloten

Sophomores

LB Quinton Alston WR Kevonte Martin-Manley OL Brandon Scherff

Redshirt Freshmen OL Austin Blythe QB Jake Rudock

True Freshman Ryan Ward

NEBRASKA STOPS MINNESOTA

Nebraska built a 38-0 advantage through three quarters and went on to a 38-14 home win over Minnesota last Saturday. The Cornhuskers scored on their first two possessions to take a 10-0 advantage two touchdowns in the second quarter on short runs (3 yards and 1 yard) by Imani Cross. WR Kenny Bell, who scored Nebraska's first touchdown on a 36-yard reception, added a 30-yard touchdown in the third period. Nebraska added its final points on a 48-yard interception return later in the third period before Minnesota scored two touchdowns in the final period.

Nebraska held a 444-177 advantage in total offense, as QB Taylor Martinez completed 21-29 pass attempts for 308 yards, with two touchdowns and no interceptions. Bell led all receivers with 136 yards and two scores on nine receptions.

The Cornhusker defense held the Golden Gophers to 87 net rushing yards and collected two interceptions. Will Compton led Nebraska with 10 tackles, while Stanley Jean-Baptiste had the interception return of 48 yards for a touchdown.

LAST MEETING

Nebraska used a solid defensive performance and a ball control offense in taking a 20-7 win over Iowa in the inaugural Heroes Game in Lincoln a year ago.

The Cornhuskers held just a 3-0 advantage before a 15-play, 80-yard drive ended in a short touchdown pass with just 32 seconds remaining in the first half for a 10-0 advantage at the break. Prior to the Nebraska touchdown drive, Iowa had driven to the Husker 35-yard line before its drive stalled.

Nebraska added another field goal in the third quarter, capping an 82-yard drive to take a 13-0 advantage with 4:42 remaining in the period. The Huskers added their final touchdown on a 2-yard run with 11:25 left in the game, again capping an 80-yard drive.

IOWA NEB Score 7 20 First Downs 18 25 Rushes-Yds. 24-88 61-222 Passing Yds. 182 239 Passes (C-A-I) 16-35-1 12-22-0 **Total Offense** 59-270 83-385 Punts-Avg. 7-41.1 7-41.9 **Fumbles-Lost** 1-1 2-0 Penalties-Yards 5-50 9-74 Time of Possession 22:13 37:47

lowa's only scoring drive came late in the fourth period, with the Hawkeyes driving 80 yards in 10 plays. RB Marcus Coker scored on a 2-yard run with 3:26 remaining. Iowa's offense was hampered in the second half by a lost fumble and a pass inter-

ception, but the Hawkeye defense allowed no points following each of the turnovers.

Coker led Iowa's offense with 87 rushing yards on 18 attempts. QB James Vandenberg completed 16-35 pass attempts for 182 yards, with no scores and an interception. Keenan Davis (4-41) and Marvin McNutt, Jr. (4-29) led Iowa with four receptions each, while TE Brad Herman's 22-yard catch led to Iowa's only touchdown.

Iowa's defense was led by DT Tom Nardo with a career-best 14 tackles, including two tackles for loss. Safety Jordan Bernstine and LB James Morris each added 13 tackles, while LB Tyler Nielsen had 11 and LB Christian Kirksey 10.

Nebraska had a 15 minute advantage in time of possession and outgained the Hawkeyes 385-270 in total offense.

MEYER GETTING HIS KICKS

Junior PK Mike Meyer has earned Big Ten Special Teams Player and Lou Groza Star of the Week accolades twice this season. He first was recognized after his performance against NIU in the opener and second, in Iowa's win at Michigan State. Meyer has also earned CFPA honorable mention weekly recognition after the NIU, Central Michigan and Michigan State contests.

Meyer has made 17-of-20 field goal attempts this season. His streak of 13 consecutive field goals made was snapped vs. Penn State (Oct. 20), missing kicks from 49 and 37 yards.

Meyer's 50-yarder against Northern Illinois, tied his career long (at Iowa State, 2011). He made four treys against NIU and Michigan State, which matches his career high (at Iowa State, 2011 and at Indiana, 2010). His five attempts vs. NIU ties Iowa's single-game record, which he also shares (at Indiana in 2010).



INSTANT REPLAY

Listed below are all the plays that have been reviewed in an Iowa game in 2012.

Game (Rvs N. Illinois) Reviewed Play (Upheld/Reversed) NIU TD run (Upheld) NIU Spot of ball on IA punt (Upheld)
Iowa State	IA touchdown (Reversed)
UNI	UNI fumble, recovered by IA (Reversed)
C. Mich.	CMU legal pass (Upheld)
Minnesota	
	UM possession on punt return (Upheld) UM incomplete pass (Upheld)
	IA rushing touchdown (Reversed)
Mich. St.	IA backwards pass (Reversed)
	MSU pass reception (Upheld) *
	MSU spot of the ball (Reversed) *
Penn St.	PSU touchdown (Upheld)
NUMBER	PSU fumble, recovered by IA (Upheld) *
N'western	NU rushing touchdown (Upheld) IA pass reception (Reversed)
Indiana	IU pass reception on sidelines (Upheld)
manana	IU incomplete pass in end zone (Reversed)
	IU spot of the ball (Reversed)
	IA spot of the ball (Upheld)
Purdue	PU incomplete forward pass (Reversed)
	PU touchdown pass was (Upheld) PU spot of the ball (Upheld) *
	PU fumble lost (Reversed)
Michigan	UM touchdown (Reversed)
* - challen	

IOWA IN OVERTIME

lowa holds a 5-3 record in overtime games. Iowa won its first overtime contest, defeating Penn State 26-23 on Nov. 4, 2000, in State College, Pa. The Hawkeyes are 1-2 in single overtime, 3-0 in double overtime and 1-1 in triple overtime. Iowa is 1-1 in overtime in Kinnick Stadium and 4-2 in overtime road games. Following are Iowa's overtime games:

	i ou a Barricor i orionni B ar c roma o orientine Barr				
Date		Result	OT's	Opponent	
	11/4/00	W, 26-23	Double	Penn State	
	9/28/02	W, 42-35	Single	at Penn State	
	10/22/05	L, 23-20	Single	vs. Michigan	
	9/09/06	W, 20-13	Triple	at Syracuse	
	10/27/07	W, 34-27	Double	vs. Michigan St.	
	11/14/09	L, 27-24	Single	at Ohio State	
	9/10/11	L, 44-41	Triple	at Iowa State	
	10/13/12	W. 19-16	Double	at Michigan St.	

CONSECUTIVE GAMES, NOT SHUTOUT

School	Games	Last Shutout
Michigan	349	Oct. 20, 1984
Ŭ	(26-0 at Iowa)	
Ohio State	240	Nov. 20, 1993
	(28-0 at Michigan)	
Nebraska	216	Sept. 21, 1996
('26-0 at Arizona State	2)
Wisconsin	203	Aug. 24, 1997
	(34-0 vs. Syracuse)	
IOWA	155	Oct. 14, 2000
	(31-0 at Illinois)	
Michigan St		Oct. 21, 2000
	(14-0 at Michigan)	
Indiana	147	Oct. 14, 2000
	(58-0 at Michigan)	
Penn State	144	Oct. 6, 2001
	(20-0 vs. Michigan)	
Northweste		Sept. 27, 2003
	(20-0 at Ohio State)	
Purdue	29	Oct. 23, 2010
	(49-0 at Ohio State)	
Minnesota	18	Oct. 1, 2011
	(58-0 at Michigan)	
Illinois	4	Oct. 13, 2012
	(45-0 at Michigan)	

Meyer, one of 20 semifinal candidates for the 2011 Lou Groza Award, is tied for fifth in Big Ten kick scoring (6.8) and ranks 17th in the country in field goals made per game (1.55). He ranks fifth on Iowa's career scoring list with 234 points. He has made 45-57 (.789) career field goal attempts. Meyer is 33-38 (.868) from kicks 39 yards and closer; 10-15 (.667) from attempts 40-49 yards; and 2-4 (.500) from kicks 50 yards or farther.

The native of Dubuque, Iowa, has made 80 consecutive PAT attempts, which is a school record. His four straight PAT's against Central Michigan helped him surpass All-Pro Nate Kaeding's previous record of 60 straight. Meyer's last PAT miss was in a 37-6 win over Michigan State on Oct. 30, 2010 in Iowa City.

Yardage	Made-Att.
19-29	23-25
30-39	10-13
40-49	10-15
50+	2-4

BULLOCK MISSES MICHIGAN GAME

Sophomore RB Damon Bullock missed his fifth game of the season at Michigan (Central Michigan, Minnesota, Michigan State and Penn State) due to injury. Bullock led the Hawkeye offense the first three games before missing four games.

Bullock returned to action against Northwestern, Indiana and Purdue. Against the Wildcats, Bullock rushed 22 times for 107 yards, while also catching five passes for 41 yards. At Indiana, he amassed 83 yards rushing and 24 yards receiving. Bullock had 43 yards rushing and one touchdown, and caught one pass for 15 yards, vs. Purdue.

He has amassed 680 all-purpose yards, averaging a team-best 113.3 yards per game. Bullock has eclipsed the 100-yard rushing plateau twice this season (Northern Illinois and Northwestern).

Bullock led Iowa's offense in the opening win, rushing 30 times for 150 yards and his first career touchdown. He scored on a 23-yard run with 2:15 remaining in the game as Iowa rallied for an 18-17 win. He also had three receptions for 26 yards. Bullock started for the first time in his career after collecting just 10 rushing attempts for 20 yards and one pass reception for 11 yards as a true freshman in 2011.

The 150 rushing yards are the most for an Iowa running back in a season-opening game since 2003, when Fred Russell rushed 22 times for 167 yards in a 21-3 win over Miami, Ohio. It is also the most yards gained by a player in their first career start since Russell gained 170 yards on just 14 carries in a 57-21 win over Akron in the opening game of the 2002 season.

Against UNI (Sept. 15), Bullock had 77 yards rushing, including 53 yards on Iowa's opening drive, but left the game in the second quarter due to injury and did not return. He also had one reception for five yards.

Against Iowa State (Sept. 8), Bullock totaled 109 all-purpose yards (56 receiving and 53 rushing). He had five receptions, which was a team and career best.

FERENTZ FOURTH IN LONGEVITY

Now in his 14th season as Iowa's head football coach, Kirk Ferentz ranks fourth in longevity among FBS head coaches. Ferentz is first among Big Ten coaches and ranks nationally behind Virginia Tech's Frank Beamer, Larry Blakeney of Troy and Mack Brown of Texas.

HAWKEYES FALL AT MICHIGAN

Michigan scored 28 unanswered points to defeat Iowa, 42-17 last Saturday. It was Michigan's first win over Iowa in four meetings, dropping the Hawkeyes to 4-7 overall and 2-5 in Big Ten play.

The Wolverines recorded 513 yards of total offense behind QB Devin Gardner's 314 passing yards. Gardner was responsible for all six Michigan touchdowns, throwing for three and rushing for three.





The Cy-Hawk Series is in its ninth season in 2012-13, being sponsored for the second time by Iowa Corn.

Iowa State leads this season's series, 9-2. The Cyclone volleyball team notched a 3-2 win in Ames, while the football team edged the Hawkeyes 9-6 in Iowa City. In addition, Iowa State's men's and women's cross country teams both defeated the Hawkeyes at the NCAA Midwest Regional in Springfield, Mo. Iowa women's soccer team registered a 3-1 victory in Ames.

Each school has won the in-state competition four times in a series that began in 2004-05. Iowa State captured the Cy-Hawk Series a year ago by a 18-12 margin.

lowa captured the inaugural Cy-Hawk Series (13-8) in 2004-05 and won again in 2006-07 (13-8), 2008-09 (21-4) and 2010-11 (15-11). Iowa State won the competition in 2005-06 (13-8), 2007-08 (18-9), 2009-10 (16-11) and 2011-12 (18-12).

The 12-event series awards two points (except football, which is worth three) to the winning school in each head-to-head match-up between the two institutions. Additionally, one point is awarded to an institution if the graduation rate of its student-athletes is greater than the national average as reported each fall by the NCAA.

A commemorative Cy-Hawk Series Cup, which stands 31 inches tall and weighs 19 pounds, is displayed on the winning team's campus for an entire year after a victory. Replica cups are also presented as "traveling trophies" for individual victorious teams in the headto-head competition.

This season's Iowa Corn Cy-Hawk Series schedule is listed below. All events are worth two points, except football, which is worth three points:

Date	Event	Site/Result
8/31	Women's Soccer	W, 3-1
9/7	Volleyball	L, 2-3
9/8	Football	L, 6-9
11/9	Men's Cross Country	L, 392-227
11/9	Women's Cross Country	L, 220-63
12/1	Wrestling	Iowa City
12/6	Women's Basketball	Iowa City
12/7	Men's Basketball	Iowa City
12/7	Women's Swimming & Diving	Iowa City
1/26	Women's Tennis	Ames
3/8	Women's Gymnastics	Iowa City
5/1	Softball	Iowa City

CANADIANS ON FBS ROSTERS

lowa is one of six FBS teams who have three or more Canadians on their respective roster.

Eastern Michigan Virginia	4
IOWA	3
Buffalo	3
Connecticut	3
Rice	3

Michigan took an early 7-0 lead with 8:27 left in the first quarter, but the Hawkeyes tied the game at the end of the first period. Senior QB James Vandenberg engineered a 14-play, 75-yard drive that ended with a 16-yard scoring strike to tight end Henry Krieger Coble. The touchdown was the first of Krieger Coble's career.

Gardner tallied his first passing touchdown of the game with 13:05 left in the second quarter, converting on a 3rd and 17 for a 37-yard score to Roy Roundtree. Iowa tacked on three points with a Mike Meyer 27-yard field goal, making the score 14-10. The Wolverines then put the game out of reach, recording two touchdowns in the second quarter and adding two more in the third for a 42-10 advantage.

	IOWA	MICH
Score	17	42
First Downs	17	23
Rushes-Yds.	34-128	39-199
Passing Yds.	181	314
Passes (C-A-I)	19-26-0	18-23-1
Total Offense	60-309	62-513
Punts-Avg.	4-41.2	1-43.0
Fumbles-Lost	1-0	1-0
Penalties-Yards	3-21	3-35
Time of Possession	29:37	30:23

Iowa added a score late in the fourth quarter, when Vandenberg hit Mark Weisman for a 13-yard

touchdown pass. The score was Weisman's ninth touchdown of the season and his first career receiving touchdown.

Weisman had 16 carries for 63 yards to lead Iowa on the ground. Vandenberg finished 19-of-26 with 181 yards and two touchdowns. C.J. Fiedorowicz registered career highs in receptions (8) and receiving yards (99).

Micah Hyde and Christian Kirksey each had eight tackles. Hyde intercepted his first pass of the season, and the eighth of his career, while adding a pass breakup.

IOWA POSTGAME NOTES

- PK Mike Meyer made a 27-yard field goal in the second quarter. Meyer is 17-of-20 this season and 45-of-57 for his career. He extended his school record PAT streak to 80. Meyer, who ranks fifth in Iowa career scoring, increased his career scoring total to 234 points. Meyer's five points at Michigan increased his single-season scoring total to 75 points, surpassing his freshman total of 73 points. His single-season high in scoring is 86 points (2011).
- Iowa was 3-4 in the red zone, scoring two touchdowns and a field goal, and turning the ball over on downs. The Hawkeyes have scored on 170 of their last 199 red-zone possessions (117 TDs and 54 FGs), dating back to the Michigan State game in 2008. Michigan was 4-4 in the red zone, scoring four touchdowns.
- CB Micah Hyde intercepted his first pass of the season and eighth of his career in the fourth quarter. Iowa was unable to convert the Wolverine turnover into points. The eight career thefts tie eight others for 18th in Iowa history. The Hawkeye defense has collected at least one takeaway in 10-of-11 contests this season and 75 of its last 86 games, dating back to 2006. Iowa's offense did not have a turnover for the fifth time this season. The Hawkeyes improved their turnover margin to +12 this season.
- TE C.J. Fiedorowicz caught a career-high eight passes for a career-high 99 yards. The eight catches are the most by a Hawkeye since Keenan Davis had 10 against Pittsburgh a year ago. The eight catches are the most by a Hawkeye tight end since Scott Slutzker had eight for 167 yards against Penn State on Oct. 21, 1995. Fiedorowicz had four receptions for 27 yards on Iowa's first-quarter scoring drive.
- LB Christian Kirksey recorded eight stops to become Iowa's third player to top 200 career tackles this season (CB Micah Hyde and LB James Morris). Kirksey entered Saturday's game with 192 tackles.
- Ten of Iowa's 11 first-half receptions were caught by tight ends; C.J. Fiedorowicz had seven, while Henry Kreiger Coble caught three.
- Starting for the first time in their careers were linebackers Quinton Alston and Travis Perry, and tight end Henry Krieger Coble. Iowa entered the game with 15 different first-time starters this season. Alston and Perry had two and one tackles, respectively. Krieger Coble had a personal-high three catches for 24 yards and a 16-yard touchdown reception. He had the first reception of his career in the first quarter. Iowa has had 15 different players catch at least one pass this season.



	IOWA CAREER INTERCEPTIONS				
	Name	No-Yds	Avg.	TD	Years
1.	Devon Mitchell	18-202	11.2	0	1982-85
	Nile Kinnick	18-91	5.0	0	1937-39
3.	Jovon Johnson	17-183	10.8	0	2002-05
4.	Damien Robinson	14-196	14.0	0	1993-96
5.	Tyler Sash	13-392	30.2	1	2008-10
6.	Steve Wilson	12-118	9.8	0	1966-68
7.	B. Greenwood	11-83	7.5	0	2007-pr.
	Plez Atkins	11-153	13.9	2	1994-97
	Brad Quast	11-217	19.7	1	1986-89
10.	Tom Knight	10-237	23.7	3	1993-96
	Merton Hanks	10-78	7.8	0	1987-90
	Kerry Burt	10-46	4.6	0	1984-87
	Lou King	10-90	9.0	0	1978-81
14.	Mike Stoops	9-194	21.6	0	1981-84
	Scott Plate	9-60	6.7	0	1990-93
	Rod Sears	9-166	18.4	1	1975-77
	Craig Clemons	9-23	2.6	0	1969-71
18.	Micah Hyde	8-142	17.8	2	2009-pr.
	Antwan Allen	8-78	9.8	0	2002-05
	Tarig Holman	8-36	4.5	0	1996-99
	Jason Olejniczak	8-43	5.4	1	1990-93
	Nate Creer	8-60	7.5	0	1982-85
	Bobby Stoops	8-80	10.0	0	1979-82
	Jim Caldwell	8-68	8.5	0	1973-76
	Rick Penney	8-100	12.5	0	1972-75

HAWKEYES ON WATCH LISTS

Keenan Davis, Sr., WR Biletnikoff Award CFPA Wide Receiver Trophy Senior Bowl

James Ferentz, Sr., OL Outland Trophy Rimington Trophy Senior Bowl

C.J. Fiedorowicz, Jr., TE John Mackey Award CFPA Tight End Trophy

Micah Hyde, Sr., DB Bednarik Award Bronko Nagurski Award Senior Bowl

Mike Meyer, Jr., PK Lou Groza Award (semifinalist) CFPA Kickoff Special Teams Trophy

James Morris, Jr., LB Bednarik Award Butkus Award Rotary Lombardi Award

James Vandenberg, Sr., QB Maxwell Award Manning Award Davey O'Brien Award CFPA Quarterback Trophy Senior Bowl Iowa had a 14-play, 75-yard touchdown drive in the first period. The 14-play drive is the Hawkeyes' longest scoring drive (in terms of plays) since the opening drive of the year vs. Northern Illinois (14 plays, 58 yards, resulting in a field goal). Iowa has had three 14-play drives this season (field goal vs. Northern Illinois; non-scoring drive vs. UNI; touchdown vs. Michigan).

- Linebackers James Morris and Anthony Hitchens did not start due to injury, snapping starting streaks of 16 and 10 games, respectively. Morris did enter the game in the second quarter; he finished the contest with four tackles. Hitchens did not see action.
- RB Mark Weisman returned to the starting lineup, starting his fifth contest of the season. Weisman finished the contest with 16 carries for 63 yards. He also tied his career high with three receptions, including the first touchdown reception of his career, a 13-yard score in the fourth quarter.
- Freshman punter Connor Kornbrath had a career-long 60 yard punt in the second quarter, besting his previous long of 53 yards at Indiana two weeks ago.
- Michigan won the toss and elected to defer. The Hawkeyes have started on offense eight times this season. The Hawkeyes have started on offense in 143-of-173 games under Kirk Ferentz and have posted a 16-14 record in the games it has started on defense.
- Iowa did not score on its opening possession. The Hawkeyes have failed to score on their opening possession five times this season. Michigan scored a touchdown on its opening drive. The Wolverines are the sixth Hawkeye opponent to score on their first possession.
- Instant replay was used once. A Michigan touchdown run in the first quarter was reversed following replay. Replay showed the runner's knee was down on the half-yard line. The Wolverines scored on the following play.
- Iowa played in front of the largest road crowd in program history, 113,061. The previous largest crowd was 112,784 at Michigan Stadium in 2010.

DEPTH CHART INCLUDES 7 WALK-ONS. 5 TRUE FRESHMEN

lowa's depth chart includes seven players who originally joined the program as a walk-on. That includes three on offense (OL Matt Tobin, WR Steven Staggs and RB Mark Weisman), two on defense (SS Tom Donatell and LB Travis Perry), and two specialists (PK Mike Meyer and LS Casey Kreiter).

True freshmen on the depth chart include defensive back Sean Draper, running back Greg Garmon, punter Connor Kornbrath, defensive lineman Drew Ott and wide receiver Tevaun Smith.

STANDING STRONG

lowa's defense has posted solid numbers this season. The Hawkeyes rank 13th in the country in turnover margin (+12); 33rd in fumbles recovered (11); 40th in scoring defense (23.8); 40th in turnovers gained (21); and 48th in passes intercepted (10).

lowa's defense has amassed 40 tackles for loss and forced 20 turnovers the last 10 games combined. Seven of the 21 overall takeaways have been collected inside the red zone. Also, CB Greg Castillo picked off Michigan State QB Andrew Maxwell on the 14-yard line (Michigan State had not yet reached the red zone) in double-overtime to

IN-SEASON BIRTHDAYS

Oct. 7	Jonathan Gimm (1989)	Nov. 1	Jacob Reisen (1989)	Nov. 29	John Wienke (1989)	Dec. 17	Jacob Hillyer (1991)
Oct. 9	George Kittle (1993)	Nov. 2	Brett Van Sloten (1990)	Dec. 4	Gavin Smith (1990)	Dec. 26	Brandon Scherff (1991)
Oct. 13	Jordan Lomax (1993)	Nov. 6	Melvin Spears (1992)	Dec. 6	Maurice Fleming (1993)		Greg Garmon (1992)
Oct. 18	Brad Rogers (1990)	Nov. 16	C.J. Beathard (1993)		Laron Taylor (1993)	Dec. 21	Nolan MacMillan (1990)
Oct. 22	C.J. Fiedorowicz (1991)	Nov. 20	James Morris (1991)	Dec. 8	Nick Nielsen (1989)	Dec. 31	Micah Hyde (1990)
	Kevonte Martin-Manley (1992)	Nov. 22	Reid Sealby (1993)	Dec. 11	Andre Dawson (1991)		
Oct. 28	Ray Hamilton (1992)	Nov. 23	James Vandenberg (1989)		Jordan Walsh (1992)		
	Mark Weisman (1991)	Nov. 27	Torrey Campbell (1992)	Dec. 15	Tanner Miller (1991)		
			Barkley Hill (1993)				



	IOWAC	AREER	SCOF	RING	
	Name	Pts	TD-PA	T-FG	Years
1.	Nate Kaeding	373	1-166	-67	2000-03
2.	Rob Houghtlin	290	0-128	-54	1985-87
3.	Tom Nichol	277	0-142	-45	1981-84
4.	Kyle Schlicher	260	0-107	-51	2004-06
5.	Mike Meyer	234	0-99-4	45	2010-pr.
	IOWA (CAREER	PASS	SING	
	Name	Comp-At	t Yds	TD	s Years
1.	Chuck Long	782-1,20	3 10,4	61 74	1981-85
2.	Drew Tate	665-1,09	0 8,29	2 61	2003-06
3.	Ricky Stanzi	542-907	7,37	7 56	2007-10
4.	Chuck Hartlieb	512-802	6,93	4 37	1986-88
5.	Matt Rodgers	550-905	6,72	5 41	1988-91
6.	Matt Sherman	448-776	6,39	9 43	1994-97
7.	J. Vandenberg	496-864	5,69	4 35	2009-pr.
	IOWA (CAREER	TAC	(LES	
	Name	Total	Solo	Ast.	Years
	Bobby Diaco	334	175	159	1992-95
14.	George Davis	330	216	114	1983-86
15.	Mike Wells	313	185	128	1990-93
16.	Damien Robinso	on 291	183	108	1993-96
17.	James Morris	280	121	159	2010-pr.
31.	Dan LaFleur	247	152	95	1972-74
32.	Jim Johnson	245	145	100	1987-90
33.	Mel Cole	244	144	100	1978-81
34.	Leven Weiss	240	158	82	1976-79
35.	Micah Hyde	237	153	84	2009-pr.
	Vernon Rollins	237	128	109	1995-97
37.	Antwan Allan	235	174	61	2002-05
	Kevin Spitzig	235	146	89	1980-84
39.	Matt Kroul	234	84	150	2005-08
40.	Dave Brooks	232	124	98	1969-70
	John Harty	232	136	96	1977-80
		y 200	100	100	2010-pr.

IOWA CONSECUTIVE PAT'S MADE

	Name	No.	Seasons
1.	Mike Meyer	80	2011-pr.
2.	Nate Kaeding	60	2001-02

2012 ANNIVERSARIES

10 Years

2002 team that went 11-2 overall, a perfect 8-0 in Big Ten play, and earned an Orange Bowl berth

25 Years

1987 team that posted a 10-3 overall record, a 6-2 B1G mark, and beat Wyoming in the Holiday Bowl

30 Years

1982 team that posted an 8-4 overall record, a 6-2 B1G mark, and beat Tennessee in the Peach Bowl

90 Years

1922 was lowa's second team to ever post an undefeated overall record, winning all seven games preserve a Hawkeye victory. The Hawkeye defense has collected at least one takeaway in 74 of its last 85 games, dating back to 2006.

LINEBACKER DUO LEADS TEAM IN TACKLES

Iowa's linebacker duo of Anthony Hitchens and James Morris rank second in the country behind Houston's Trevon Stewart and Phillip Steward in total tackles. Hitchens and Morris have combined for 214 total stops.

Hitchens ranks fifth in the nation in tackles per game (11.4). Hitchens was tabbed CollegeSportsMadness' Big Ten Defensive Player of the Week on Oct. 14 after his performance at Michigan State. He did not play at Michigan in Iowa's most recent outing.

Hitchens has posted double-digit tackles six times this season. He notched tackle No. 100 for the season at Indiana. Hitchens ranks first in the Big Ten in tackles, leading second-place Ryan Shazier of Ohio State by 14 total tackles.

Hitchens was credited with eight stops vs. Purdue. The junior amassed 19 tackles, including one for loss, against Iowa State. The 19 tackles are the most by a Hawkeye since LB Abdul Hodge had 22 vs. Illinois on Oct. 1, 2005. He shared game-high tackle honors with 14 against Central Michigan, while he amassed a game-high 12 stops in Iowa's win over Minnesota. Hitchens registered a game-high 15 tackles at Michigan State.

LB James Morris, who is on the preseason Bednarik, Butkus and Rotary Lombardi award watch lists, earned honorable mention recognition from the College Football Performance Awards (CFPA) for his play vs. Iowa State.

Morris ranks six in the Big Ten and 40th nationally in tackles (9.1) after seeing limited action due to injury and collecting four tackles at Michigan. He began the 2012 season with eight tackles in the win over NIU, including one tackle for loss, and had eight stops in lowa's win over UNI. Morris has registered double-digit tackles six times in 2012 (Iowa State, Central Michigan, Minnesota, Michigan State, Penn State and Purdue), including five of the last eight contests. He had 12 tackles against Central Michigan, Iowa State and Penn State; 11 against Purdue; and 10 vs. Minnesota and Michigan State.

Morris is the 66th Iowa player to reach the 200-tackle plateau. His 280 tackles (121 solo, 159 assists) ranks 17th in school history. His 11 tackles vs. Purdue moved him past five former Hawkeyes and into the top 20 in career tackles at Iowa. He is 11 tackles from equaling Damien Robinson (291) for 16th.

Against the Cyclones, the Solon, Iowa, native totaled 12 tackles, including one for loss, intercepted his second career pass at the goal line (49 yard return) and recovered his first career fumble. He also broke-up one pass.

Morris earned honorable mention All-Big Ten honors from both league coaches and media in 2011. He tied for the team lead in tackles (110 in 12 games) and ranked fifth in the Big Ten and 37th in the nation. Morris recorded 52 solo stops and 58 assists, along with one pass interception, in 12 games.

KIRKSEY RANKS AMONG NATION LEADERS

LB Christian Kirksey ranks third on the team in tackles (84), first in fumbles recovered (4), and shares the team lead with two interceptions. The four fumbles recovered ties as second best in the country. Also, he returned his two interceptions for touchdowns (68 and 18 yards). He is one of only eight players in the country to have returned two or more interceptions for scores this season. Kirksey is the first Hawkeye since Micah Hyde to accomplish the feat. Hyde returned two picks for scores in 2010 (72 vs. Missouri and 66 vs. Michigan State).

DAVIS. MARTIN-MANLEY LEAD HAWKEYE RECEIVING CORPS

Senior Keenan Davis and sophomore Kevonte Martin-Manley lead Iowa's receivers, as both have over 40 receptions and over 500 receiving yards.

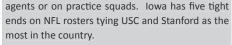
Davis became the 35th Hawkeye wide receiver to eclipse 1,000 receiving yards when his 75 yards on four catches against Iowa State pushed him over 1,000. Davis has caught 111 passes for 1,459 yards in his career. He caught his 100th career pass in the third period against Penn State on Oct. 20.



hawkeyesports.com youtube.com/gohawkstv

HAWKEYES IN THE NFL

Iowa football players have a long tradition of being well prepared for professional football, following their college playing careers. As of Nov. 18, 34 former Hawkeyes were on NFL rosters, while others with NFL experience are current free



Former Hawkeye, Current NFL Team

Pat Angerer, Indianapolis Colts Jonathan Babineaux, Atlanta Falcons Christian Ballard, Minnesota Vikings Jordan Bernstine, Washington Redskins (IR) Bryan Bulaga, Green Bay Packers Scott Chandler, Buffalo Bills Dallas Clark, Tampa Bay Buccaneers Adrian Clayborn, Tampa Bay Buccaneers (IR) Sean Considine, Baltimore Ravens Mike Daniels, Green Bay Packers A.J. Edds, Indianapolis Colts (IR) Bradley Fletcher, St. Louis Rams Adam Gettis, Washington Redskins Charles Godfrey, Carolina Panthers Shonn Greene, New York Jets Chad Greenway, Minnesota Vikings Brad Herman, New England Patriots (IR) Nate Kaeding, Free Agent Karl Klug, Tennessee Titans Bryan Mattison, Kansas City Chiefs Marvin McNutt, Philadelphia Eagles Tony Moeaki, Kansas City Chiefs Brandon Myers, Oakland Raiders Seth Olsen, Indianapolis Colts (IR) Shaun Prater, Cincinnati Bengals (IR) **Rilev Reiff. Detroit Lions** Allen Reisner, Minnesota Vikings Tyler Sash, New York Giants Amari Spievey, Detroit Lions Ricky Stanzi, Kansas City Chiefs Jeff Tarpinian, New England Patriots Julian Vandervelde, Philadelphia Eagles Marshal Yanda, Baltimore Ravens Markus Zusevics, New England Patriots

CAPTAINS BY WEEK

Game Players N. Illinois Vandenberg, Ferentz, Hyde, Morris Iowa State Vandenberg, Ferentz, Hyde, Morris UNI Vandenberg, Ferentz, Hyde, Morris

UNI	vanuenberg, referitz, nyue, worns
C. Michigan	Vandenberg, Ferentz, Hyde, Morris
Minnesota	Vandenberg, Ferentz, Hyde, Morris
Mich. State	Vandenberg, Ferentz, Morris, Kirksey
Penn State	Vandenberg, Ferentz, Morris, Kirksey
N'western	Vandenberg, Ferentz, Morris, Kirksey
Indiana	Vandenberg, Ferentz, Morris, Kirksey
Purdue	Vandenberg, Ferentz, Hyde, Morris
Michigan	Vandenberg, Ferentz, Hyde, Morris
Nebraska	

Davis ranks 20th in career receiving yards at Iowa. He is only eight yards from Scott Chandler (1,467) for 19th, 19 from Karl Noonan (1,478) for 18th, and 56 from Maurice Brown (1,515) for 17th.

For the season, Davis leads the team with 560 receiving yards and is second in receptions (46); he ranks seventh in the Big Ten in receptions (4.2) and receiving yards (50.9). Davis is on the preseason Biletnikoff, Senior Bowl and CFPA award watch lists.

Martin-Manley has caught 24 passes for 289 yards the last five games combined (4.8 catches for 57.8 avg.), including catching a career-best seven catches in Iowa's road games at Northwestern and Indiana. Martin-Manley had a career-high 131 yards receiving on seven receptions at Indiana.

Martin-Manley ranks first on the team in receptions (49) and second in receiving yards (552). He ranks first on the squad in receiving touchdowns (2). Martin-Manley ranks sixth in Big Ten receptions per game (4.5).

BEST IN THE BIG TEN

Iowa has posted a 6-4 bowl record under Coach Kirk Ferentz. Since the 2001 season, no Big Ten team has won more bowl games or has a higher winning percentage in bowl games than Iowa. Following is the record for Big Ten teams in bowl games since 2001:

	BCS				BCS		
Team	Record	Pct.	Record	Team	Record	Pct.	Record
lowa	6-4	.600	1-1	Purdue	3-4	.429	0-1
Ohio State	5-5	.500	5-3	Wisconsin	4-6	.400	2-2
Penn State	5-5	.500	1-1	Michigan	3-6	.333	2-3
Illinois	2-2	.500	0-2	Mich. State	2-5	.286	0-0
Nebraska	4-5	.444	1-1	Northwestern	0-6	.000	0-0
Minnesota	3-4	.429	0-0	Indiana	0-1	.000	0-0

GAGLIONE HAS CAREER GAME

Joe Gaglione led the Hawkeye defensive line in the team's 19-16 double-overtime win at Michigan State. The senior amassed a career-high 11 tackles, which includes 1.5 TFL's and a sack.

The defensive end leads Hawkeye defensive linemen with 51 tackles, nine TFL's and five sacks. He also shares the team lead with two forced fumbles (Micah Hyde and Steve Bigach).

Gaglione ranks 14th in Big Ten TFL's (0.8); tied for ninth in forced fumbles (0.18); and ranks seventh in sacks (0.5).

He earned honorable mention honors from CFPA for his efforts in week one's win over NIU. Gaglione played a key role for the lowa defense that held NIU to just 201 yards of total offense. Gaglione recorded six tackles, including three tackles for loss and a sack. He forced an NIU fumble that was recovered by Iowa and led directly to a Hawkeye field goal in the third quarter.

IOWA LIKES STARTING ON OFFENSE

Iowa has started the game on offense in 143-of-173 games under Kirk Ferentz. The Hawkeyes started on offense eight times, including the last three games, in 2012: Northern Illinois, Central Michigan, Minnesota, Michigan State, Penn State, Indiana, Purdue and Michigan; Iowa started on defense against Iowa State, UNI and Northwestern. Iowa is 16-14 in the games it has started on defense under Ferentz.



Iowa Hawkeye Game Notes

IOWA IN 2012 STATISTICS

Player Anthony Hitchens Jordan Cotton Christian Kirksey Mike Meyer Micah Hyde James Vandenberg Mike Meyer James Worris Micah Hyde Kevonte Martin-Manley Mark Weisman James Vandenberg Joe Gaglione Keenan Davis Mark Weisman Christian Kirksey Connor Kornbrath Keenan Davis Mark Weisman Christian Kirksey Joe Gaglione Mark Weisman	Category Tackles Kick Return Avg. Fumbles Recovered PAT Kicking Pct. Field Goals/Game Passes Defended Passing Scoring (Kick) Tackles Punt Return Avg. Receptions/Game Scoring (TDs) Total Offense QB Sacks Receptions/Game Rushing Interceptions Punting Receiving Yards All-Purpose Yards Tackles Tackles for Loss Tackles	Stats 11.4 28.2 4 100.0 1.55 1.27 196.1 6.8 9.1 6.0 4.5 6.0 197.7 5.0 4.2 80.4 2 37.7 50.9 91.7 7.6 9.0 6.8	Big Ten 1st 1st T-1st T-1st 2nd T-4th T-5th 6th 6th 6th 6th 7th T-7th 8th T-7th 8th T-9th 10th 10th 10th 11th T-14th T-19th	NCAA 5th 17th T-2nd T-17th T-19th 44th T-40th 57th T-94th 81st T-98th 57th 87th 87th 57th 57th
Team Statistics Category Turnover Margin Turnovers Lost Turnovers Gained PAT Kicking KO Coverage Fewest Yards Penalized KO Returns Field Goal Pct. Punt Return Defense Fewest Penalties/Gam Interceptions Fourth Down Defense Red Zone Defense Rushing Defense Rushing Defense Rushing Defense Red Zone Offense Scoring Defense Red Zone Offense Third Down Conversio First Downs Allowed Total Defense Time of Possession Punt Returns Passing Defense Pass Efficiency Defense Fourth Down Conversi First Downs Scoring Offense Pass Efficiency Defense Fourth Down Conversi First Downs Total Offense Pass Efficiency Third Down Defense Rushing Offense Rushing Offense Rushing Offense Rushing Offense Rushing Offense QB Sacks	22.8 .850 4.85 4.85 10 41.7 80.0 158.6 21 196.1 23.8 80.6 ns 36.6 20.1 392.4 29:41 6.0 233.7 e 137.1 35.0 20.5	Big Ter 1st 1st T-1st T-1st 2nd 2nd 2nd 3rd 3rd 3rd 3rd 5th 7th 7th 7th 8th 8th 9th 9th 9th 10th 10th 10th 11th 11th 12th 12th	1	NCAA 13th 4th 40th 7-31st 34th 42nd 23rd 33rd T-48th 35th T-43rd 61st 65th 97th 40th T-63rd 88th 50th 60th 70th 90th 58th 79th 102nd 105th T-98th 103rd 110th 110th 93rd 100th 116th

COLLECTING INTERCEPTIONS

lowa's defense has ranked among national leaders in causing turnovers in recent seasons. Since the start of the 2008 season, lowa has collected 83 interceptions, a total that ranks among the best in the nation over that span. Iowa had 10 interceptions in 2011, with two of those being returned for touchdowns (89 yards by DB Shaun Prater and 98 yards by DB Tanner Miller). Iowa's defense has registered 10 interceptions this season (two vs. Iowa State; one against UNI, Northwestern, Michigan State, Michigan and Indiana; three vs. Minnesota). The 10 passes intercepted ranks 48th in the country.

Two of the 10 thefts have been returned for touchdowns, both by linebacker Christian Kirksey. Kirksey has posted interception returns of 68 (Minnesota) and 18 yards (Indiana) in 2012. The interception return against Minnesota is the third longest in school history.

The Hawkeyes have had an interception return for a touchdown in each of the last five years, including four in 2010. Iowa has had an interception return for a score in 10 of the last 12 seasons and 10 of 14 seasons under Kirk Ferentz.

IOWA AMONG TOP 25 IN WINS. 2002-12

lowa has posted 89 wins since the start of the 2002 season, which ranks as the 21st highest total in Division I football. The list includes the following: Boise State (126); USC (116); Ohio State (116); Oklahoma (116); LSU (115); Texas (111); TCU (109); Georgia (108); Virginia Tech (106); Florida (105); Wisconsin (101); Alabama (101); West Virginia (100); Oregon (100); Auburn (97); Utah (96); Florida State (95); Texas Tech (91); Nebraska (91); Michigan (90); Iowa (89); Miami, FL (89); Hawai'i (85); Boston College (85).

IOWA PROGRAM NOTES

- Iowa defeated a team ranked in the top five in the nation, in the Associated Press rankings, in 2008 (Penn State), 2009 (Penn State) and 2010 (Michigan State), along with defeating 13th-ranked Michigan in 2011.
- Iowa earned Big Ten Conference championships in 2002 and 2004 and placed second in 2009. Iowa (8-0, 2002) is one of two Big Ten teams to post a perfect mark in conference play since 1998 (BCS era).
- Iowa has ranked in the top 10 in the final Associated Press and CNN/USA Today coaches polls in four of the past 10 seasons, including a ranking of seventh in both polls at the conclusion of the 2009 season. Iowa ranked eighth in 2002, 2003 and 2004.
- Iowa established a school record with 11 wins in 2002 (11-2) and matched that record in 2009. In 2009, Iowa won 10 regular season games for just the fourth time in school history.
- lowa won 10 or more games in three consecutive years (2002-04) for first time in school history.
- Iowa compiled an eight-year record of 85-42 (.669), 2002-11, including a 50-30 Big Ten record. The 85 victories tie as the 17th best total in the nation.



- Kirk Ferentz has been named Big Ten Coach of the Year three times (2002, 2004 & 2009) and he was named National Coach of the Year in 2002. Ferentz joins Michigan's Bo Schembechler (four), Iowa's Hayden Fry (three) and Penn State's Joe Paterno (three) as the only coaches to be honored in more than two seasons.
- Iowa has had national award winners in: Robert Gallery (2003 Outland, Top Lineman); Brad Banks (2002 Davey O'Brien, Top Quarterback; 2002 Associated Press National Player of the Year); Dallas Clark (2002 Mackey, Top Tight End); Nate Kaeding (2002 Groza, Top Kicker); Shonn Greene (2008 Doak Walker, Top Running Back).
- Iowa has appeared in the final Associated Press poll 21 times in program history, a total that ranks 25th best in the country.

IOWAN CALLING THE SIGNALS

Senior QB James Vandenberg has started all 11 games this season, 13 games a year ago and 26 overall in his career.

Vandenberg is on four preseason watch lists (Davey O'Brien, Maxwell Award, Manning Award and CFPA Quarterback Trophy) and was also ranked as the No. 2 quarterback in the Big Ten by **ESPN.com**. He was recently named a Capital One District Six Academic All-American for the second straight year and is a two-time Academic All-Big Ten honoree.

Vandenberg has completed 212-365 passes for 2,157 yards and seven TD's in 2012. His 196.1 yards per game average ranks fifth in the Big Ten. Vandenberg has also rushed for three scores, including two at Northwestern (Oct. 29). Last week at Michigan, the senior completed 19-26 passes for 181 yards and two touchdowns. He has completed 19 passes in each of his last two games (Purdue and Michigan).

Vandenberg has completed 496-864 passes for 5,694 yards and 35 career touchdowns. He ranks seventh at lowa in career passing yards and touchdowns. He is two scoring throws from tying Chuck Hartlieb (37) for sixth.

Vandenberg completed 237-of-404 pass attempts for 3,022 yards and 25 touchdowns in 2011. He ranked third in the Big Ten in passing yards per game (232.5), fourth in total offense (237.2) and fifth in pass efficiency (138.5).

Vandenberg is a native of Keokuk and is the second quarterback from the state of Iowa under Coach Kirk Ferentz. Kyle McCann (Creston) led Iowa to victory in the 2001 Alamo Bowl, the first bowl win for Coach Kirk Ferentz.

Two native lowans have led the Hawkeyes to Rose Bowl wins, including Kenny Ploen (Clinton) during the 1956 season and Randy Duncan (Des Moines) during the 1958 season. Both were first team All-Americans.

St. Ansgar native Matt Sherman led Iowa to a pair of bowl wins (1996 Alamo and 1997 Sun Bowl), while Iowa City native Paul Burmeister was Iowa's quarterback in the 1993 Alamo Bowl.

Additional Iowa natives who passed for over 1,500 yards, but never led Iowa in a bowl game, include Gary Snook (Iowa City, 1963-65), Ed Podolak (Atlantic, 1966-68, who ended his Iowa career as a prolific running back), Phil Suess (Des Moines, 1977-80), Randy Reiners (Ft. Dodge, 1996-99), Tom McLaughlin (Dubuque, 1975-77), Al DeMarco (Mason City, 1947-48) and Glen Drahn (Elkader, 1948-50).

VANDENBERG NAMED SEMIFINALST FOR CAMPBELL TROPHY

QB James Vandenberg was named a semifinalist for the National Football Foundation's William V. Campbell Trophy.

Selected as the best and brightest from college football, the Campbell Trophy, named in honor of Bill Campbell, former player and head coach at Columbia University and the recipient of the NFF's Gold Medal in 2004, recognizes an individual as the absolute best scholar-athlete in the nation.

Candidates for the awards must be a senior or graduate student in their final year of eligibility, have a grade point average of at least 3.2 on a 4.0 scale, have outstanding football ability as a first team player or significant contributor, and have demonstrated strong leadership and citizenship.

BIG PLAY HAWKEYES

lowa has had 23 pass plays and 10 rushing plays, along with 20 KO returns, one punt return, one interception return, one fumble return, and 15 field goals, of at least 20 yards. Jordan Cotton had four kickoff returns of 20 yards or more, averaging 29.3 yards per return, last week at Michigan. The Hawkeyes had a season-best seven offensive plays (three rush and four pass) over 20 yards against Minnesota.

Hawkeye opponents have had 32 passing plays, 10 rushing plays, 13 KO returns, one punt return, one interception return, and 15 field goals of at least 20 yards.

IOWA IN THE RED ZONE

lowa is 29-36 (80.6%) in the red zone, scoring 17 TD's and 12 field goals. The Hawkeyes have gone 6-of-7 in the red zone the last two contests (four touchdowns, two field goals and failed fourth-down attempt).

The Hawkeyes have scored on 173 of the last 202 (.856) red zone possessions (119 TDs and 54 FGs), dating back to the Michigan State game in 2008.

Hawkeye opponents are 36-45 (80%) inside the red zone. Iowa's defense has collected six takeaways (five fumbles and one interception) inside the red zone this season. Iowa has forced and recovered a red-zone fumble in three of the last five contests.

POINTS OFF TURNOVERS

lowa has scored 48 points following 21 defensive takeaways. The 21 turnovers gained ranks 40th in the country. The Hawkeyes collected at least one takeaway in every game this season, except Central Michigan. The Hawkeye defense has posted defensive scores in two of their last three games. DB Micah Hyde returned a fumble nine yards against Purdue (Nov. 10), while LB Christian Kirksey returned an interception 18 yards at Indiana (Nov. 3).

lowa was without a takeaway at Michigan State (Oct. 13) until CB Greg Castillo intercepted QB Andrew Maxwell in the second overtime to preserve the Hawkeye road victory. Iowa's defense has collected at least one takeaway in 75 of its last 86 games, dating back to 2006.



Hawkeye opponents have scored 24 points following nine turnovers (six interceptions and three fumbles). The Hawkeyes are tied for fourth in the nation in fewest turnovers lost (9).

Iowa had no turnovers in six games (Northern Illinois, UNI, Minnesota, Northwestern, Purdue and Michigan). The Hawkeye offense had two interceptions against Iowa State (zero points allowed) and Indiana (touchdown), lost a fumble against Central Michigan (field goal), had an interception at Michigan State (touchdown), and lost a fumble and had two interceptions against Penn State (touchdown).

BEST DECADE FOR IOWA FOOTBALL

Iowa's football record in the 2000 decade was 80-45 (.640), a record that ranks as the best decade in Iowa football history, based on total wins. Iowa posted a record of 77-40-4 (.652) during the 1980's and the Hawkeyes were 62-53-2 (.538) in the 1990's.

Part of the Hawkeye success is due to the stability in the program, as lowa has had just two head coaches since 1979. Hayden Fry took over prior to the 1979 season and coached through the 1998 season, posting a record of 143-89-6. Current Coach Kirk Ferentz replaced Fry, leading the program for the last 13-plus seasons. Ferentz also served as lowa's offensive line coach from 1981-89 under Fry.

HOME GROWN HAWKEYES

Iowa's roster of 116 players includes 45 players from Iowa. The roster includes 13 players from Illinois; 11 from Ohio; six from Michigan; five from Florida and Texas; four from Maryland; three from Nebraska; two from Georgia, Missouri, New Jersey, Pennsylvania, and Wisconsin; one from Arizona, Connecticut, Indiana, Minnesota, Montana, New York, Oklahoma, Tennessee, Washington, and West Virginia; and three from Canada and one from Australia.

MORE THAN ONE

Eleven high schools have contributed more than one player to the current Iowa football roster. The leader is Iowa City High (Iowa), Washington HS in Cedar Rapids, Iowa and Solon, Iowa HS with three each. Those with two include Cass Technical HS in the Detroit area, DeMatha Catholic in the Washington, D.C. area, Dowling HS in West Des Moines, Iowa, Heelan HS in Sioux City, Iowa, Hazelwood East HS in the St. Louis area; Mount Pleasant, Iowa HS, Oskaloosa, Iowa HS, Wahlert HS in Dubuque, Iowa and Regina HS in Iowa City.

ALL IN THE FAMILY

lowa coach Kirk Ferentz has each of his three sons involved in the lowa program this season. Brian, a former Hawkeye letterman (2003-05), is in his first season as lowa's offensive line coach. James is a senior offensive lineman who has started the last 37 games at center. Steven is a tight end who is in his first season in the program as a true freshman.

Ferentz is one of six other FBS head coaches who is coaching a son in 2012, and is the only head coach with two sons on a roster. Nebraska assistant coach Barney Cotton has three sons on the Huskers' roster this season.

IOWA FOOTBALL AND THE NFL

• For the third straight year, Iowa had six players selected in the 2012 NFL Draft, and for the third straight year that list included a first round selection (OL Riley Reiff).

- Over the last three years, only Alabama (20) and USC (19) have had more players selected in the NFL Draft. Iowa has had 18.
- Iowa and Alabama are the only two college football programs to have a first round draft selection in each of the past three years.
- Iowa had six players drafted in the 2012 NFL Draft, which tied for the most in the Big Ten and tied for fourth in the country.
- Iowa was the only program to have three defensive linemen selected in the 2011 NFL Draft, and all three were on NFL rosters in 2011.
- In NFL 2011 regular season statistics, former Hawkeye linebackers Chad Greenway (Minnesota) and Pat Angerer (Indianapolis) finished third and fourth, respectively, in tackles.

• Former Hawkeyes Marshal Yanda (Baltimore OL) and Chad Greenway (Minnesota LB) were named to the Pro Bowl for the first time in their respective NFL careers.

• Three former Hawkeyes were involved in the 2012 Super Bowl. DB Tyler Sash played for the Super Bowl champion New York Giants, while LB Jeff Tarpinian was on the injured reserve roster of the New England Patriots. Former Iowa center Brian Ferentz, now is his first year as Iowa's offensive line coach, was New England's tight ends coach.

- Iowa has had the most offensive linemen drafted in the NFL (13) since the 2003 NFL Draft.
- Every lowa senior starting tight end (nine) under Kirk Ferentz has been drafted in the NFL or made an NFL team in his first year as a rookie.
- The lowa football program was represented by 35 players on opening day NFL rosters in 2011. As many as eight additional former Hawkeyes with NFL experience were listed as free agents, on injured reserve or on practice squads.

 Iowa ranked eighth nationally (second among Big Ten teams) in number former players active in the NFL in 2011, behind Miami (FL), USC, Texas, Tennessee, Ohio State, Georgia and LSU.

• All 11 members of Iowa's starting defensive unit in 2008 were either drafted in the last three NFL drafts or signed to NFL free agent contracts following the drafts.

- Over the past 10 years, 102 of 112 (91%) of Iowa's senior starters have been drafted in the NFL or signed NFL free agent contracts.
- At least one Iowa Hawkeye has been selected in every NFL Draft since 1978.



FATHER'S FOOTSTEPS

Iowa has seven players on its 2012 roster whose father played for the Hawkeyes. WR Jordan Cotton (Marshall in 1984-87), OL Cole Croston (Dave in 1984-86), TE Zach Derby (John in 1988-91), QB Dan Hartlieb (Chuck in 1986-88), OL Mitch Keppy (Myron in 1986-87), ATH George Krieger Kittle (Bruce in 1977-80) and DB Sean Skradis (Bryan in 1977-81).

THE HAWKEYES. SIZE WISE

Freshman QB Dan Hartlieb is the lightest Hawkeye player at 155 pounds. Sophomore DL Carl Davis and sophomore OL Brandon Scherff are the heaviest at 310 pounds. A total of six Hawkeye players are listed at 300 pounds or more.

The tallest players, at 6-7, are sophomore OL Andrew Donnal, junior TE C.J. Fiedorowicz, redshirt freshman DE Riley McMinn and junior OL Brett Van Sloten. The shortest players, at 5-8, are sophomore Jordan Canzeri and freshman Riley McCarron.

The average Hawkeye player is 6-2 and weighs 227 pounds. That is one inch taller and 3.3 pounds lighter than the average lowa player in 2011.

HAWKEYE HISTORY

Iowa has played 1,166 games since beginning football in 1889. Iowa's overall record is 598-529-39 (.530). That includes a 378-206-16 (.643) record in home games, a 220-323-23 (.409) record in games away from Iowa City, a 295-357-25 (.454) mark in Big Ten games and a 261-170-15 (.602) record in Kinnick Stadium.

HAWKEYES THIRD IN BOWL APPEARANCES

lowa ranks third in Big Ten bowl appearances. Ohio State has received a conference-best 42 bowl bids, followed by Michigan (41) and the Hawkeyes (26). Wisconsin ranks fourth with 23.

lowa (14-11-1, .558), Penn State (27-15-2, .636) and Purdue (9-7, .563) are the only Big Ten teams with a winning percentage in bowl games.

Nebraska, competing in the Big Ten for the first time in 2011, holds a 24-24 (.500) record in 48 bowl games.

lowa was one of 10 Big Ten Conference teams to play in a bowl game following the 2011 season. The Big Ten had two teams competing in BCS games for the 11th time in 14 seasons. Since the inception of the BCS in 1998, the Big Ten has qualified 25 teams for BCS bowls, more than any other conference. Seven different Big Ten programs have played in BCS bowl games.

IOWA BOWL NOTES

- In 2011, Iowa was bowl eligible for the 11th straight season under Coach Kirk Ferentz and his staff.
- The Hawkeyes have appeared in 10 bowl games since 2001. Iowa won the Outback Bowl over South Carolina following the 2008 season, concluded the 2009 campaign with a win over Georgia Tech in the Orange Bowl and defeated Missouri in the 2010 Insight Bowl. Iowa's three-game bowl win streak (2008-10) is an Iowa record.
- The Hawkeyes have posted a 6-4 record in bowl games under Ferentz, including wins in four of six January bowl games.
- Since the 2001 season, no Big Ten team has won more bowl games or has a higher winning percentage in bowl games, than lowa.
- Overall, Iowa has posted a 14-11-1 (.558) record in 26 bowl games. The Hawkeyes have competed in the Rose (five times), Alamo (four), Holiday (three), Outback (three), Orange (two), Peach (two), Sun (two), Insight (two), and the Capital One, Gator and Freedom bowls once.
- Iowa (14-11-1, .558), Penn State (27-15-2, .636) and Purdue (9-7, .563) are the only Big Ten teams with a winning percentage in bowl games.
- Iowa was one of 10 Big Ten Conference teams to play in a bowl game following the 2011 season. The Big Ten had two teams competing in BCS games for the 11th time in 14 seasons. Since the inception of the BCS in 1998, the Big Ten has qualified 25 teams for BCS bowls, more than any other conference. Seven different Big Ten programs have played in BCS bowl games. The Big Ten sent 10 teams to bowl games in 2011 for the first time ever.



HAWKEYE RADIO NETWORK AFFILIATES

Atlantic K	JAN-AM	Keokuk WCEZ-FM
Burlington KI	BUR-AM	Manchester KMCH-FM
Cedar Rapids V	VMT-AM	Marshalltown KFJB-AM
Charles City K	CZE-AM	Mason City KGLO-AM
Cherokee K	CHE-AM	Mt. Pleasant KILJ-AM
Clinton K	ROS-AM	Muscatine KWPC-AM
Creston	KSIB-FM	Omaha KXSP-AM
Davenport V	VOC-AM	Oskaloosa KBOE-AM
Decorah K	DEC-FM	Prairie de Chien WPRE-AM
Denison K	DSN-AM	Princeton (IL) WZOE-FM
Des Moines W	VHO-AM	Red Oak KOAK-AM
Dubuque K	DTH-AM	Sioux Center KIHK-AM
Estherville I	KILR-AM	Sioux City KSCJ-AM
Fairfield K	KFD-FM	Spirit Lake KUOO-FM
Fort Dodge k	KIAQ-FM	Waverly KWAY-FM
Harlan Ki	NOD-FM	Webster City KQWC-AM
Iowa City	KXIC-AM	Yankton (SD) KYNT-AM
Iowa Falls	KIFG-AM	

IOWA IN B1G STANDINGS SINCE 2002

	TEAM	W-L
1.	Ohio State	64-15*
2	Michigan	56-31
3.	Wisconsin	54-33
4.	IOWA	52-35
5.	Michigan State	43-44
6.	Northwestern	40-47
7.	Purdue	39-48
8.	Minnesota	30-57
9.	Illinois	23-64
10.	Indiana	15-72
11.	Nebraska	11-4 #
12.	Penn State	5-35 ^
* Oh	io State vacated wir	ns from 2010 season

^ Penn State vacated wins from 2002-11 seasons

Nebraska joined conference in 2011

IOWA IN B1G STANDINGS SINCE 2008

	TEAM	W-L						
1.	Michigan State	26-13						
2.	Wisconsin	25-14						
3.	Ohio State	24-7 *						
4.	IOWA	21-18						
5.	Northwestern	20-19						
6.	Michigan	18-21						
7.	Purdue	14-25						
8.	Minnesota	12-27						
9.	Illinois	11-28						
10.	Nebraska	11-4 #						
11.	Penn State	5-11 ^						
12.	Indiana	5-34						
* Oh	* Ohio State vacated wins from 2010 sea							

nson

- ^ Penn State vacated wins from 2008-11 seasons
- # Nebraska joined conference in 2011

2012 Honors and Awards

Steve Bigach Capital One Academic All-District Six first team

Jordan Cotton

College Football Performance Awards National Kickoff Returner of the Week (Oct. 20)

Keenan Davis

Biletnikoff Award Watch List Senior Bowl Watch List College Football Performance Awards Wide Receiver Trophy List First team all-Big Ten by Phil Steele's College Football Preview Preseason all-Big Ten by Blue Ribbon Preseason all-Big Ten by <u>CBSSports.com</u> Preseason all-Big Ten by Sporting News

James Ferentz Outland Trophy Rimington Trophy Watch List Senior Bowl Watch List Third team all-Big Ten by Phil Steele's College Football Preview

C.J. Fiedorowicz

College Football Performance Awards TE Honorable Mention (Nov. 19) John Mackey Award Watch List College Football Performance Awards TE Honorable Mention (Sept. 29) College Football Performance Awards Tight End Trophy List Third team all-Big Ten by Phil Steele's College Football Preview Preseason all-Big Ten by Sporting News

Joe Gaglione

College Football Performance Awards DL Honorable Mention (Sept. 3)

Anthony Hitchens College Sports Madness Big Ten Defensive Player of the Week (Oct. 15)

Micah Hyde Bednarik Award Watch List Bronko Nagurski Trophy Watch List Senior Bowl Watch List College Football Performance Awards DB Honorable Mention (Nov. 12) First team all-Big Ten by Phil Steele's College Football Preview College Football Performance Awards Defensive Back Trophy List Preseason all-Big Ten by Blue Ribbon Preseason all-Big Ten by Blue Ribbon Preseason all-Big Ten by <u>CBSSports.com</u> Preseason all-Big Ten by *Sporting News*

Christian Kirksey College Football Performance Awards LB Honorable Mention (Sept. 29) College Football Performance Awards LB Honorable Mention (Nov. 4) Fourth team defensive all-Big Ten by Phil Steele's College Football Preview

Mike Meyer

Co-Big Ten Conference Special Teams Player of the Week (Sept. 1) Big Ten Conference Special Teams Player of the Week (Sept. 1) Big Ten Conference Special Teams Player of the Week (Oct. 15) One of five college placekickers named Lou Groza "Stars of the Week" (Sept. 4) One of three college placekickers named Lou Groza "Stars of the Week" (Oct. 15) College Football Performance Awards Specialist Honorable Mention (Sept. 23) College Football Performance Awards National Place kicker of the Week (Oct. 15). College Football Performance Awards Honorable Menion Specialist of the Week (Oct. 15) College Football Performance Awards PK Honorable Mention (Sept. 3) Lou Groza Award Watch List College Football Performance Awards Special Teams Watch List College Football Performance Awards Placekicker Watch List

Tanner Miller

Fourth team defensive all-Big Ten by Phil Steele's College Football Preview College Football Performance Awards Defensive Back Trophy List

James Morris

Capital One Academic All-District Six first team Bednarik Award Watch List Butkus Award Watch List Rotary Lombardi Award Watch List Second team defensive all-Big Ten by Phil Steele's College Football Preview College Football Performance Awards LB Honorable Mention (Sept. 9)

Brandon Scherff

Fourth team defensive all-Big Ten by Phil Steele's College Football Preview

James Vandenberg

Capital One Academic All-District Six first team Maxwell Award Watch List Manning Award Watch List Davey O'Brien Award Watch List Senior Bowl Watch List College Football Performance Awards Quarterback Trophy Watch List

Mark Weisman

College Football Performance Awards RB Honorable Mention (Sept. 23) College Football Performance Awards RB Honorable Mention (Sept. 29)



University of Iowa Football Operations Facility - Phase I

Indoor Athletics Practice Facility and Recreation Facility

- 102,000 square feet (including 6,000 square feet of storage)
- 45-foot high side walls
- 65-foot clear at the peak (roof trusses are 8-feet high)
- Outside height is approximately 73 feet
- 1 divider curtain at the 30-yard line on the south end
- 3 filming platforms in Phase I (4th to be part of Phase II)
- Phase II of Football Operations Facility is to the south of Phase I
- Practice facility completed in August, 2012
- Kenyon practice fields to the north new sod and irrigation system
- Phase II is expected to begin later this fall and is anticipated to be completed in the summer of 2014. The budget for Phase II is \$36.6 million and will be paid for entirely by the UI Athletics Department through the Iowa Football Legacy fund raising campaign and other department revenues. No general University financial support or increased UI student fees will be used as a revenue source for financing the project or to fund its future operation and maintenance.









hawkeyesports.com

youtube.com/gohawkstv

26 Bowl Games 11 Big Ten Championships 21 Consensus All-Americans 14 CFB Hall of Fame Inductees

			Overall	Conference		
Date	Opponent	Score	Record	Record	Time	Attend
Sept. 1	vs. Northern Illinois	W, 18-17	1-0	0-0	3:22	52,117
Sept. 8	Iowa State	L, 6-9	1-1	0-0	3:07	70,585
Sept. 15	Northern Iowa	W, 27-16	2-1	0-0	3:16	70,585
Sept. 22	Central Michigan	L, 31-32	2-2	0-0	3:30	70,585
Sept. 29	Minnesota *	W, 31-13	3-2	1-0	3:15	70,585
Oct. 13	at Michigan State *	W, 19-16 (2OT)	4-2	2-0	3:39	70,211
Oct. 20	Penn State *	L, 14-38	4-3	2-1	3:19	70,585
Oc.t 27	at Northwestern *	L, 17-28	4-4	2-2	3:07	44,121
Nov. 3	at Indiana *	L, 21-24	4-5	2-3	3:08	40,646
Nov. 10	Purdue *	L, 24-27	4-6	2-4	3:24	70,585
Nov. 17	at #21 Michigan *	L, 17-42	4-7	2-5	3:07	113,016
Nov. 23	Nebraska *					

* -- Big Ten Conference Game

All Purpose	g	rush	rcv	pr	kr	ir	total	avg/g
Weisman, Mark	9	724	90	0	11	0	825	91.7
Cotton, Jordan	11	2	172	0	536	0	710	64.5
Bullock, Damon	6	513	167	0	0	0	680	113.3
Davis, Keenan	11	0	560	0	93	0	653	59.4
Martin-Manley,K	11	15	552	0	0	0	567	51.5
Fiedorowicz, CJ	11	0	377	0	0	0	377	34.3
Garmon, Greg	9	103	57	0	118	0	278	30.9
Hyde, Micah	11	0	0	90	0	0	90	8.2
Kirksey, C.	11	0	0	0	0	86	86	7.8
Morris, James	11	0	0	0	0	49	49	4.5
Derby, Zach	11	0	48	0	0	0	48	4.4
Smith, Tevaun	8	0	31	0	0	0	31	3.9
Shumpert, Don	9	0	29	0	0	0	29	3.2
Krieger Coble,H	8	0	24	0	0	0	24	3.0
Hamilton, Ray	10	0	20	0	0	0	20	2.0
Donatell, Tom	11	0	0	0	0	18	18	1.6
Vandenberg, J.	11	18	0	0	0	0	18	1.6
Duzey, Jake	10	0	16	0	0	0	16	1.6
Hillyer, Jacob	11	0	15	0	0	0	15	1.4
Gimm, Jonathan	11	0	0	0	10	0	10	0.9
Reisen, Jacob	3	0	0	0	7	0	7	2.3
Rogers, Brad	8	4	-1	0	0	0	3	0.4
Castillo, Greg	11	0	0	0	0	2	2	0.2
Lowery, B.J.	9	0	0	0	0	-8	-8	-0.9
TEAM	6	-11	0	0	-22	0	-33	-5.5
Total	11	1368	2157	90	753	147	4515	410.5
Opponents	11	1745	2571	97	568	46	5027	457.0

IOWA HAWKEYE FOOTBALL Iowa Hawkeyes Overall Team Statistics (as of Nov 18, 2012) All games

Team Statistics	IOWA	OPP
SCORING	225	262
Points Per Game	20.5	23.8
FIRST DOWNS	196	221
Rushing	89	84
Passing	88	120
Penalty	19	17
RUSHING YARDAGE	1368	1745
Yards gained rushing	1598	1956
Yards lost rushing	230	211
Rushing Attempts	365	420
Average Per Rush	3.7	4.2
Average Per Game	124.4	158.6
TDs Rushing	14	15
PASSING YARDAGE	2157	2571
Comp-Att-Int	212-365-6	216-339-10
Average Per Pass	5.9	7.6
Average Per Catch	10.2	11.9
Average Per Game	196.1	233.7
TDs Passing	7	16
TOTAL OFFENSE	3525	4316
Total Plays	730	759
Average Per Play	4.8	5.7
Average Per Game	320.5	392.4
KICK RETURNS: #-Yards		
	33-753	29-568
PUNT RETURNS: #-Yards	15-90	20-97
INT RETURNS: #-Yards	10-147	6-46
KICK RETURN AVERAGE	22.8	19.6
PUNT RETURN AVERAGE	6.0	4.8
INT RETURN AVERAGE	14.7	7.7
FUMBLES-LOST	13-3	16-11
PENALTIES-Yards	54-486	62-560
Average Per Game	44.2	50.9
PUNTS-Yards	61-2258	52-2059
Average Per Punt	37.0	39.6
Net punt average	34.4	37.1
KICKOFFS-Yards	49-3066	54-3279
Average Per Kick	62.6	60.7
Net kick average	52.4	39.4
TIME OF POSSESSION/Game	29:42	30:18
3RD-DOWN Conversions	59/161	72/161
3rd-Down Pct	37%	45%
4TH-DOWN Conversions	7/19	5/12
4th-Down Pct	37%	42%
SACKS BY-Yards	11-60	21-150
MISC YARDS	0	0
TOUCHDOWNS SCORED	25	31
FIELD GOALS-ATTEMPTS	17-20	16-20
ON-SIDE KICKS	1-2	1-2
RED-ZONE SCORES	(29-36) 81%	(36-45) 80%
RED-ZONE TOUCHDOWNS	(17-36) 47%	(24-45) 53%
PAT-ATTEMPTS	(24-24) 100%	(28-29) 97%
ATTENDANCE	423510	267994
Games/Avg Per Game	6/70585	4/66998
Neutral Site Games		1/52117
Score by Quarters 1st 2nd 3rd 4th	от Total	
Score by Quarters1st2nd3rd4thIowa Hawkeyes54473880	6 225	

Score by Quarters	1st	2nd	3rd	4th	от	lotal
Iowa Hawkeyes	54	47	38	80	6	225
Opponents	71	84	69	35	3	262

IOWA HAWKEYE FOOTBALL Iowa Hawkeyes Overall Individual Statistics (as of Nov 18, 2012) All games

Rushing	gp	att	gain	loss	net	avg	td	lg	avg/g
Weisman, Mark	9	130	741	17	724	5.6	8	44	80.4
Bullock, Damon	6	135	540	27	513	3.8	3	27	85.5
Garmon, Greg	9	33	113	10	103	3.1	0	12	11.4
Vandenberg, J.	11	58	183	165	18	0.3	3	21	1.6
Martin-Manley,K	11	1	15	0	15	15.0	0	15	1.4
Rogers, Brad	8	2	4	0	4	2.0	0	2	0.5
Cotton, Jordan	11	1	2	0	2	2.0	0	2	0.2
TEAM	6	5	0	11	-11	-2.2	0	0	-1.8
Total	11	365	1598	230	1368	3.7	14	44	124.4
Opponents	11	420	1956	211	1745	4.2	15	73	158.6
Passing	gp	eff	ic com	p-att-ir	nt p		yds	td	lg avg/g
Vandenberg, J.	11	110.7		2-365-6			157	7	51 196.1
Total	11	110.7		2-365-6			157	7	51 196.1
Opponents	11	137.1	0 216	-339-1	0 63	.7 2	571	16	77 233.7
Receiving	gp	no.	yds	avg	td	lg	avg	/g	
Martin-Manley,K	11	49	552	11.3	2	51	50	.2	
Davis, Keenan	11	46	560	12.2	1	38	50	.9	
Fiedorowicz, CJ	11	39	377	9.7	1	45	34	.3	
Bullock, Damon	6	18	167	9.3	0	15	27	.8	
Weisman, Mark	9	15	90	6.0	1	21	10	.0	
Cotton, Jordan	11	12	172	14.3	1	47	15	.6	
Garmon, Greg	9	8	57	7.1	0	20	6	.3	
Derby, Zach	11	6	48	8.0	0	26	4	.4	
Shumpert, Don	9	6	29	4.8	0	12	3	.2	
Smith, Tevaun	8	3	31	10.3	0	16	3	.9	
Krieger Coble,H	8	3	24	8.0	1	16	3	.0	
Duzey, Jake	10	3	16	5.3	0	11	1.	.6	
Hamilton, Ray	10	2	20	10.0	0	20	2	.0	
Hillyer, Jacob	11	1	15	15.0	0	15	1.	.4	
Rogers, Brad	8	1	-1	-1.0	0	0	-0	.1	
Total	11	212	2157	10.2	7	51	196	.1	
Opponents	11	216	2571	11.9	16	77	233	.7	

Punt Returns	no.	yds	avg	td	lg
Hyde, Micah	15	90	6.0	0	27
Total	15	90	6.0	0	27
Opponents	20	97	4.8	0	15
Interceptions	no.	yds	avg	td	lg
Donatell, Tom	2	18	9.0	0	18
Kirksey, C.	2	86	43.0	2	68
Castillo, Greg	2	2	1.0	0	2
Morris, James	1	49	49.0	0	49
Lowery, B.J.	1	-8	-8.0	0	0
Miller, Tanner	1	0	0.0	0	0
Hyde, Micah	1	0	0.0	0	0
Total	10	147	14.7	2	68
Opponents	6	46	7.7	0	26
Kick Returns	no.	yds	avg	td	lg
Kick Returns Cotton, Jordan	no. 19		avg 28.2	td 1	lg 92
		536			
Cotton, Jordan	19	536	28.2	1	92
Cotton, Jordan Garmon, Greg	19 5	536 118	28.2 23.6	1 0	92 39
Cotton, Jordan Garmon, Greg Davis, Keenan	19 5 5	536 118 93	28.2 23.6 18.6	1 0 0	92 39 24
Cotton, Jordan Garmon, Greg Davis, Keenan Reisen, Jacob	19 5 5 1	536 118 93 7 11	28.2 23.6 18.6 7.0	1 0 0 0	92 39 24 7
Cotton, Jordan Garmon, Greg Davis, Keenan Reisen, Jacob Weisman, Mark	19 5 5 1 1	536 118 93 7 11 -22	28.2 23.6 18.6 7.0 11.0	1 0 0 0	92 39 24 7 11
Cotton, Jordan Garmon, Greg Davis, Keenan Reisen, Jacob Weisman, Mark TEAM	19 5 5 1 1 1	536 118 93 7 11 -22	28.2 23.6 18.6 7.0 11.0 -22.0 10.0	1 0 0 0 0 0	92 39 24 7 11 0
Cotton, Jordan Garmon, Greg Davis, Keenan Reisen, Jacob Weisman, Mark TEAM Gimm, Jonathan	19 5 1 1 1 1	536 118 93 7 11 -22 10 753	28.2 23.6 18.6 7.0 11.0 -22.0 10.0	1 0 0 0 0 0 0	92 39 24 7 11 0 10
Cotton, Jordan Garmon, Greg Davis, Keenan Reisen, Jacob Weisman, Mark TEAM <u>Gimm, Jonathan</u> Total	19 5 1 1 1 1 33	536 118 93 7 11 -22 10 753	28.2 23.6 18.6 7.0 11.0 -22.0 10.0 22.8	1 0 0 0 0 0 0 1	92 39 24 7 11 0 10 92
Cotton, Jordan Garmon, Greg Davis, Keenan Reisen, Jacob Weisman, Mark TEAM <u>Gimm, Jonathan</u> Total	19 5 1 1 1 1 33	536 118 93 7 11 -22 10 753	28.2 23.6 18.6 7.0 11.0 -22.0 10.0 22.8	1 0 0 0 0 0 0 1	92 39 24 7 11 0 10 92
Cotton, Jordan Garmon, Greg Davis, Keenan Reisen, Jacob Weisman, Mark TEAM <u>Gimm, Jonathan</u> Total Opponents	19 5 1 1 1 33 29	536 118 93 7 11 -22 10 753 568	28.2 23.6 18.6 7.0 11.0 -22.0 10.0 22.8 19.6	1 0 0 0 0 0 1 0	92 39 24 7 11 0 10 92 46
Cotton, Jordan Garmon, Greg Davis, Keenan Reisen, Jacob Weisman, Mark TEAM <u>Gimm, Jonathan</u> Total Opponents Fumble Returns	19 5 1 1 1 1 33 29 no. 1 1	536 118 93 7 11 -22 10 753 568 yds 9	28.2 23.6 18.6 7.0 11.0 -22.0 10.0 22.8 19.6 avg	1 0 0 0 0 1 0 td	92 39 24 7 11 0 10 92 46
Cotton, Jordan Garmon, Greg Davis, Keenan Reisen, Jacob Weisman, Mark TEAM <u>Gimm, Jonathan</u> Total Opponents <u>Fumble Returns</u> Hyde, Micah	19 5 1 1 1 33 29 no. 1	536 118 93 7 11 -22 10 753 568 yds 9	28.2 23.6 18.6 7.0 11.0 -22.0 10.0 22.8 19.6 avg 9.0	1 0 0 0 0 0 1 0 td	92 39 24 7 11 0 10 92 46 Ig 9
Cotton, Jordan Garmon, Greg Davis, Keenan Reisen, Jacob Weisman, Mark TEAM <u>Gimm, Jonathan</u> Total Opponents <u>Fumble Returns</u> Hyde, Micah Kirksey, C.	19 5 1 1 1 1 33 29 no. 1 1	536 118 93 7 11 -22 10 753 568 yds 9 45	28.2 23.6 18.6 7.0 11.0 -22.0 10.0 22.8 19.6 avg 9.0 45.0	1 0 0 0 0 0 0 1 0 0 td 1 0	92 39 24 7 11 0 10 92 46 Ig 9 45

IOWA HAWKEYE FOOTBALL Iowa Hawkeyes Overall Individual Statistics (as of Nov 18, 2012) All games

				PAT				
Scoring	td	fg	kick	rush	rcv pass	dxp	saf	pts
Meyer, Mike	-	17-20	24-24	-		-	-	75
Weisman, Mark	9	-	-	-		-	-	54
Vandenberg, J.	3	-	-	-	- 0-1	-	-	18
Bullock, Damon	3	-	-	-		-	-	18
Kirksey, C.	2	-	-	-		-	-	12
Cotton, Jordan	2	-	-	-		-	-	12
Martin-Manley,K	2	-	-	-		-	-	12
Krieger Coble,H	1	-	-	-		-	-	6
Fiedorowicz, CJ	1	-	-	-		-	-	6
Davis, Keenan	1	-	-	-		-	-	6
Hyde, Micah	1	-	-	-		-	-	6
Total	25	17-20	24-24	-	- 0-1	-	-	225
Opponents	31	16-20	28-29	-	- 0-2	-	-	262

Total Offense	g	plays	rush	pass	total	avg/g
Vandenberg, J.	11	423	18	2157	2175	197.7
Weisman, Mark	9	130	724	0	724	80.4
Bullock, Damon	6	135	513	0	513	85.5
Garmon, Greg	9	33	103	0	103	11.4
Martin-Manley,K	11	1	15	0	15	1.4
Rogers, Brad	8	2	4	0	4	0.5
Cotton, Jordan	11	1	2	0	2	0.2
TEAM	6	5	-11	0	-11	-1.8
Total	11	730	1368	2157	3525	320.5
Opponents	11	759	1745	2571	4316	392.4

Field Goals	fg	pct.	01-19	20-29	30-39	40-49	50-99	lg
Meyer, Mike	17-20	85.0	1-1	10-10	1-2	4-6	1-1	50
FG Sequence	lowa Ha	awkeye	es		Орро	nents		
Northern Illinois	(34),40	,(29),(22),(50	D)	(28)			
Iowa State	(23),(2	1)			(22),5	57		
Northern Iowa	(24),(19	7)			(49),(22),(25)	
Central Michigan	(46)				(33),(25),(20),(47)	
Minnesota	(44)				-			
Michigan State	(23),(28	3),(27)	,(42)		(24),(22),(24)	
Penn State	49,37				(34),4	3		
Northwestern	(40)				-			
Indiana	-				(45),3	88		
Purdue	(24)				20,(3	6),(46)		
Michigan	(27)				-			
Nebraska	-				-			

g blk	Punting	no.	yds	avg	lg	tb	fc	i20 5	50+	blk
0 0	Kornbrath, C.	48	1811	37.7	60	1	18	8	5	0
	Wienke, John	12	447	37.2	43	2	2	9	0	0
	TEAM	1	0	0.0	0	0	0	0	0	1
	Total	61	2258	37.0	60	3	20	17	5	1
	Opponents	52	2059	39.6	70	2	13	18	7	0
	Kickoffs	no.	yds	avg	tb	ob	retr	n n	et y	ydIn
	Meyer, Mike	49	3066	62.6	20	0				
	Total	49	3066	62.6	20	0	19.6	5 42.	8	27
	Opponents	54	3279	60.7	20	1	22.8	3 39.	4	30

Numbers in (parentheses) indicate field goal was made.

IOWA HAWKEYE FOOTBALL Iowa Hawkeyes Overall Defensive Statistics (as of Nov 18, 2012) All games

			Tackles Sacks		Pass d	Pass defense			Fumbles				
# Defensive Leaders	gp	ua	а	tot	tfl/yds	no-yds	int-yds	brup	qbh	rcv-yds	ff	kick	saf
31 Hitchens, A.	10	50	64	114	5.5-15	1.0-5							
44 Morris, James	11	46	54	100	7.0-32	1.5-14	1-49	4	1	1-0	1		
20 Kirksey, C.	11	38	46	84	2.5-5	1.0-3	2-86	2	1	4-45	1		
18 Hyde, Micah	11	42	33	75	4.0-10		1-0	13		2-9	2		
5 Miller, Tanner	11	25	38	63	3.0-9		1-0	4			1		
99 Gaglione, Joe	11	16	35	51	9.0-32	5.0-24			1		2		
13 Donatell, Tom	11	19	24	43	0.5-1		2-18				1		
19 Lowery, B.J.	9	27	14	41	1.0-1		18	3					
90 Trinca-Pasat, L	11	15	21	36	4.0-12			1	2			1	
54 Bigach, Steve	11	14	20	34	1.5-7	0.5-5			2		2		
97 Cooper, Darian	11	15	14	29	2.5-7			2	1	1-0			
79 Alvis, Dominic	11	16	12	28	4.0-13	2.0-9		3	1	1-0	1		
21 Law, Nico	11	16	11	27	2.0-3			1					
2 Castillo, Greg	11	16	10	26			2-2	1	1				
71 Davis, Carl	10	5	8	13	1.5-3					1-0			
10 Sleeper, Collin	9	4	3	7									
61 Kreiter, Casey	10	3	4	7									
23 Cotton, Jordan	11	5	1	6									
7 Draper, Sean	11	5	1	6				1					
98 Hardy, Mike	9	2	4	6									
37 Lowdermilk, J.	10	2	3	5									
29 Nielsen, Nick	11	3	2	5									
52 Alston, Quinton	9	2	3	5									
14 Buford, Kevin	8	1	4	5									
8 Shumpert, Don	9	4		4									
96 Meyer, Mike	11	3	1	4									
94 McMinn, Riley	6	2	2	4									
95 Ott, Drew	4	1	2	3				1					
39 Perry, Travis	10	2	1	3									
55 Collins, Marcus	6		3	3									
17 Hillyer, Jacob	11		2	2									
85 Derby, Zach	11		2	2									·
40 Swanson, Jack	8	•	1	1			•	•		•		•	•
34 Meier, Nate	1	1		1									·
32 Bullock, Damon	6	1	•	1			•	•			·	•	•
86 Fiedorowicz, CJ	11		1	1				•			·		
Total	11	401	444	845	48-150	11-60		. 36	10		11	. 1	•
Opponents	11	401	308	729	59-218	21-150	6-46	41	9	3-0	4	1	·
opponents	11	421	300	127	57-210	21-150	0-40	41	7	3-0	4		•

IOWA HAWKEYE FOOTBALL Iowa Hawkeyes Combined Team Statistics (as of Nov 18, 2012) Conference games

Date * Sep 29, 2012 * Oct 13, 2012 * Oct 20, 2012 * Oct 27, 2012 * Nov 03, 2012 * Nov 10, 2012 * Nov 17, 2012 * Nov 23, 2012	Opponent MINNESOTA at Michigan State PENN STATE at Northwestern at Indiana PURDUE at Michigan NEBRASKA		Score W 31-13 W 19-16 L 14-38 L 21-24 L 24-27 L 17-42	Att. 70585 70211 70585 44121 40646 70585 113016
Rushing Weisman, Mark Bullock, Damon Garmon, Greg Vandenberg, J. Martin-Manley, K Cotton, Jordan Rogers, Brad TEAM Total Opponents	5 77 3 70 6 24 7 41 7 1 7 1 4 1 3 2 7 217	399 13 38 252 19 23 86 9 13 137 102 102 15 0 102 2 0 0 0 5	avg td 86 5.0 2 33 3.3 2 77 3.2 0 35 0.9 3 15 15.0 0 2 2.0 0 2 2.0 0 -5 -2.5 0 45 3.4 7 92 4.5 11	Ig avg/g 44 77.2 14 77.7 12 12.8 21 5.0 15 2.1 2 0.3 2 0.5 0 -1.7 44 106.4 72 184.6
Passing Vandenberg, J. Total Opponents	gp effic 7 110.60 7 110.60 7 144.17	comp-att-int 137-237-4 137-237-4 140-219-7	pctyds57.8134957.8134963.91748	tdlgavg/g647192.7647192.71377249.7
Receiving Martin-Manley, K Davis, Keenan Fiedorowicz, CJ Weisman, Mark Cotton, Jordan Bullock, Damon Garmon, Greg Derby, Zach Smith, Tevaun Krieger Coble, H Duzey, Jake Hamilton, Ray Hillyer, Jacob Rogers, Brad Total Opponents	7 32 7 26 7 26 5 11 7 9 3 9 6 7 7 4 7 3 5 3 6 7 7 4 7 3 6 3 6 2 7 1 4 1 7 137 1	$\begin{array}{rrrrrrrrrrrrrrrrrrrrrrrrrrrrrrrrrrrr$	0 16 4 1 16 4 0 11 2	3 1 4 8 4 7 2 4 4 8 7 3 1 2 7
Field Goals Meyer, Mike	fg pct 8-10 80.0	. 01-19 20-29) 0-0 5-5	30-39 40-49 0-1 3-4	50-99 lg blk 0-0 44 0
Scoring Meyer, Mike Vandenberg, J. Weisman, Mark Bullock, Damon Cotton, Jordan Kirksey, C. Krieger Coble,H Hyde, Micah Fiedorowicz, CJ Davis, Keenan Martin-Manley,K Total Opponents	td fg - 8-10 3 - 3 - 2 - 2 - 2 - 2 - 1 - 1 - 1 - 1 - 1 - 1 - 1 - 1 - 1 - 1 - 17 8-10 24 7-10	kick rush 17-17 - - - - - <		dxp saf pts - - 41 - - 18 - - 18 - - 12 - - 12 - - 12 - - 12 - - 12 - - 6 - - 6 - - 6 - - 6 - - 6 - - 6 - - 6 - - 6 - - 6 - - 143 - - 188
Score by Quarter Iowa Hawkeyes Opponents	rs 1st 27 45	34 21 5	5 6	<u>otal</u> 143 188

Record: All games Conference Non-Conference	Overall 2-5 2-5 0-0	Home 1-2 1-2 0-0	Away 1-3 1-3 0-0	Neutral 0-0 0-0 0-0
Team Statistics FIRST DOWNS			IOWA 114	OPP 150
Rushing			45	63
Passing			55	78
Penalty	_		14	9
RUSHING YARDAGE	1		745 217	1292 285
Rushing Attempts Average Per Rush			3.4	4.5
Average Per Game			106.4	184.6
TDs Rushing			7	11
PASSING YARDAGE			1349	1748
Comp-Att-Int		137	-237-4 5.7	140-219-7 8.0
Average Per Pass Average Per Catch			9.8	0.0 12.5
Average Per Game			192.7	249.7
TDs Passing			6	13
TOTAL OFFENSE			2094	3040
Average Per Play Average Per Game			4.6 299.1	6.0 434.3
KICK RETURNS: #-Y	ards		299.1 19-518	434.3
PUNT RETURNS: #-'			9-57	16-69
INT RETURNS: #-Ya			7-80	4-20
FUMBLES-LOST			8-2	12-8
PENALTIES-Yards PUNTS-AVG			33-241	43-414
TIME OF POSSESSI	ON/Game	4	3-37.1 28:55	31-40.2 31:05
3RD-DOWN Convers			36/104	53/106
4TH-DOWN Convers	ions		4/13	5/10
Interceptions	no. 2	yds avg 2 1.0	td Ig 0 2	
Castillo, Greg Kirksey, C.	2	2 1.0 86 43.0	2 68	
Hyde, Micah	1	0 0.0	0 0	
Miller, Tanner	1	0 0.0	0 0	
Lowery, B.J.	1	-8 -8.0	0 0	
Punting	no. yo	ls avg lo	a tb fc	i20 50+ blk
Kornbrath, C.	34 131		,	6 4 0
Wienke, John	8 28	35.1 42	2 1 2	6 0 0
TEAM	1	0 0.0 0	0 0 0	0 0 1
Punt Returns	no.	yds avg	td Ig	
Hyde, Micah	9	57 6.3	0 27	
Total	9	57 6.3	0 27	
Opponents	16	69 4.3	0 12	
Kick Returns	20	vdc ava	td la	
Cotton, Jordan	no. 18	yds avg 511 28.4	td lg 1 92	
Reisen, Jacob	1	7 7.0	0 7	
Total	19	518 27.3	1 92	
Opponents	18	309 17.2	0 46	
All Purpose g	ı rush	rcv pr	kr ir	total avg/g
All Purpose g Cotton, Jordan 7			511 0	628 89.7
Weisman, Mark 5	386	54 0	0 0	440 88.0
Martin-Manley,K 7		345 0	0 0	360 51.4
Bullock, Damon 3		80 08	0 0	313 104.3
Davis, Keenan 7 Total 7		302 0 349 57	0 0 518 80	302 43.1 2749 392.7
Opponents 7			309 20	3438 491.1
Total Offense		ays rush		otal avg/g
Vandenberg, J. Weisman, Mark	7 2 5	278 35 77 386		384 197.7 386 77.2
Bullock, Damon	э 3	70 233		233 77.7
Cormon Crog	,	24 77		12.0

IOWA HAWKEYE FOOTBALL Iowa Hawkeyes Overall Defensive Statistics (as of Nov 18, 2012) Conference games

	1	10	ckles	1	Sacks		Pass defense		Fumbles	blkd		
# Defensive Leaders gr		а	tot	tfl/yds	no-yds	int-yds	brup	qbh	rcv-yds	ff	kick	saf
31 Hitchens, A.		33	63	3.5-11	1.0-5							
44 Morris, James 7		30	60	4.0-25	1.0-10		3			1		
20 Kirksey, C.		29	59	1.0-3	1.0-3	2-86	2		4-45	1		
18 Hyde, Micah	29	19	48	1.0-4		1-0	11		2-9	1		
5 Miller, Tanner 7		22	41	0.5-0		1-0	2			1		
99 Gaglione, Joe 7	9	21	30	2.5-10	2.0-9			1				
54 Bigach, Steve 7		15	26	1.0-2				1		2		
90 Trinca-Pasat, L	13	12	25	1.0-1			1	1			1	
21 Law, Nico 7		10	25	2.0-3			1					
2 Castillo, Greg 7	14	9	23			2-2						
19 Lowery, B.J.	5 16	5	21	1.0-1		18	1					
97 Cooper, Darian 7	10	10	20	2.0-6			1	1	1-0			
79 Alvis, Dominic 7	11	8	19	2.0-6	1.0-3		3	1		1		
13 Donatell, Tom 7	5	11	16									
71 Davis, Carl 6	3	5	8	0.5-0								
10 Sleeper, Collin 7	4	3	7									
61 Kreiter, Casey 6	3	3	6									
23 Cotton, Jordan 7	5	1	6									
7 Draper, Sean	4	1	5									
98 Hardy, Mike	2	3	5									
8 Shumpert, Don	4		4									
52 Alston, Quinton 5	5 2	2	4									
94 McMinn, Riley	8 2	1	3									
29 Nielsen, Nick 7	2	1	3									
39 Perry, Travis	2	1	3									
14 Buford, Kevin 5	5 1	2	3									
95 Ott, Drew	1	2	3				1					
96 Meyer, Mike 7	2		2									
37 Lowdermilk, J.	2		2									
85 Derby, Zach 7	' .	1	1									
40 Swanson, Jack 5	5 .	1	1									
17 Hillyer, Jacob		1	1									
Total 7	281	262	543	22-72	6-30	7-80	26	5	7-54	7	1	
Opponents 7	258	182	440	42-145	15-93	4-20	25	9	2-0	1	1	

IOWA HAWKEYE FOOTBALL Iowa Hawkeyes Red-Zone Results (as of Nov 18, 2012) All games

Iowa Hawkeyes Inside Opponent Red-Zone

				Times	Times	Total		Rush	Pass	FGs		Failed	to sco	re inside	RZ	
Date	Opponent		Score	In RZ	Scored	Pts	TDs	TDs	TDs	Made	FGA	Down	Int	Fumb	Half	Game
Sep 01, 2012	vs Northern Illinois	W	18-17	4	3	9	0	0	0	3	0	0	0	0	1	0
Sep 8, 2012	IOWA STATE	L	6-9	2	2	6	0	0	0	2	0	0	0	0	0	0
Sep 15, 2012	NORTHERN IOWA	W	27-16	6	5	27	3	3	0	2	0	1	0	0	0	0
Sep 22, 2012	CENTRAL MICHIGAN	L	31-32	3	3	21	3	2	1	0	0	0	0	0	0	0
Sep 29, 2012	MINNESOTA	W	31-13	2	2	14	2	2	0	0	0	0	0	0	0	0
Oct 13, 2012	at Michigan State	W	19-16	4	4	16	1	1	0	3	0	0	0	0	0	0
Oct 20, 2012	PENN STATE	L	14-38	4	1	7	1	0	1	0	1	1	1	0	0	0
Oct 27, 2012	at Northwestern	L	17-28	2	2	14	2	2	0	0	0	0	0	0	0	0
Nov 03, 2012	at Indiana	L	21-24	2	1	7	1	1	0	0	0	0	1	0	0	0
Nov 10, 2012	PURDUE	L	24-27	3	3	17	2	1	1	1	0	0	0	0	0	0
Nov 17, 2012	at Michigan	L	17-42	4	3	17	2	0	2	1	0	1	0	0	0	0
Nov 23, 2012	NEBRASKA									•						
	Totals			36	29	155	17	12	5	12	1	3	2	0	1	0
	20 - 62(100(0))									•						

29 of 36 (80.6%)

Opponents Inside Iowa Hawkeyes Red-Zone

				Times	Times	Total		Rush	Pass	FGs		Failed	to sco	re inside	RZ	
Date	Opponent		Score	In RZ	Scored	Pts	TDs	TDs	TDs	Made	FGA	Down	Int	Fumb	Half	Game
Sep 01, 2012	vs Northern Illinois	W	18-17	2	2	10	1	1	0	1	0	0	0	0	0	0
Sep 8, 2012	IOWA STATE	L	6-9	5	2	9	1	0	1	1	0	0	1	2	0	0
Sep 15, 2012	NORTHERN IOWA	W	27-16	3	3	13	1	1	0	2	0	0	0	0	0	0
Sep 22, 2012	CENTRAL MICHIGAN	L	31-32	5	5	22	2	1	1	3	0	0	0	0	0	0
Sep 29, 2012	MINNESOTA	W	31-13	2	2	13	2	0	2	0	0	0	0	0	0	0
Oct 13, 2012	at Michigan State	W	19-16	4	4	16	1	1	0	3	0	0	0	0	0	0
Oct 20, 2012	PENN STATE	L	14-38	6	5	31	4	3	1	1	0	0	0	1	0	0
Oct 27, 2012	at Northwestern	L	17-28	4	3	21	3	3	0	0	0	0	0	1	0	0
Nov 03, 2012	at Indiana	L	21-24	5	2	14	2	0	2	0	1	1	0	1	0	0
Nov 10, 2012	PURDUE	L	24-27	5	4	24	3	1	2	1	1	0	0	0	0	0
Nov 17, 2012	at Michigan	L	17-42	4	4	28	4	3	1	0	0	0	0	0	0	0
Nov 23, 2012	NEBRASKA															
	Totals			45	36	201	24	14	10	12	2	1	1	5	0	0
	36 of 45 (80.0%)															

Game #12 vs. Nebraska

Game-By-Game Statistics

			NA				BA	L	
26 Bowl Gam	es 1	1 Big Ten Ch	ampionships	21 Cor	nsensus All-Ame	ericans 1	4 CFB Hall of	Fame Inc	luctees
		First	Rushing	Pass.	Passing	Total	Punts-	Fum	Pen.
Game	Score	Downs	Att-Net	Yards	ComAttInt	Offense	Avg.	Lost	Yds.
Iowa	18	23	49-139	129	21-33-0	82-268	4-41.8	2-0	3-30
vs. Northern Illing	ois 17	12	36-147	54	6-16-0	52-201	6-37.7	2-1	5-21
at Iowa	6	15	28-68	236	20-42-2	70-304	8-36.6	0-0	6-69
Iowa State	9	19	41-101	241	24-36-2	77-342	6-36.7	2-2	3-35
at Iowa	27	25	43-201	228	18-28-0	71-429	2-25.5	2-0	3-40
UNI	16	16	24-94	245	20-33-1	57-339	3-58.3	0-0	7-65
at Iowa	31	19	28-215	215	16-25-0	53-430	4-38.2	1-1	9-106
Central Michigan	32	24	34-111	283	26-35-0	69-394	6-32.2	0-0	4-25
at lowa	31	15	25-182	192	18-31-0	56-374	6-36.5	1-1	8-56
Minnesota	13	15	32-102	197	20-33-3	65-299	6-44.5	1-0	4-29
Iowa	19	12	34-123	134	19-36-1	70-257	8-39.2	0-0	7-50
at Michigan State	16	14	39-149	179	12-31-1	70-328	9-40.2	1-0	5-56
at lowa	14	14	20-23	189	17-36-2	59-209	5-36.4	4-1	3-30
Penn State	38	28	52-215	289	26-38-0	90-504	3-29.3	3-2	7-72
lowa	17	23	40-122	214	24-38-0	78-336	4-33.2	1-0	3-15
at Northwestern	28	20	49-349	84	7-10-1	59-433	2-36.5	1-1	7-72
Iowa	21	17	30-96	249	21-34-1	64-345	8-37.4	1-1	7-51
at Indiana	24	24	30-67	406	31-49-1	79-473	5-36.4	1-1	7-50
at lowa	24	16	31-74	110	19-36-0	67-264	7-40.3	0-0	2-18
Purdue	27	26	44-211	279	26-35-0	79-490	5-46.0	3-3	10-100
Iowa	17	17	34-128	181	19-26-0	60-309	4-41.2	1-0	3-21
at #21 Michigan	42	23	39-199	314	18-23-1	62-513	1-43.0	1-0	3-35

at lowa

<u>Nebraska</u>

Top Performances

26 Bowl Games 11 Big Ten Championships

21 Consensus All-Americans

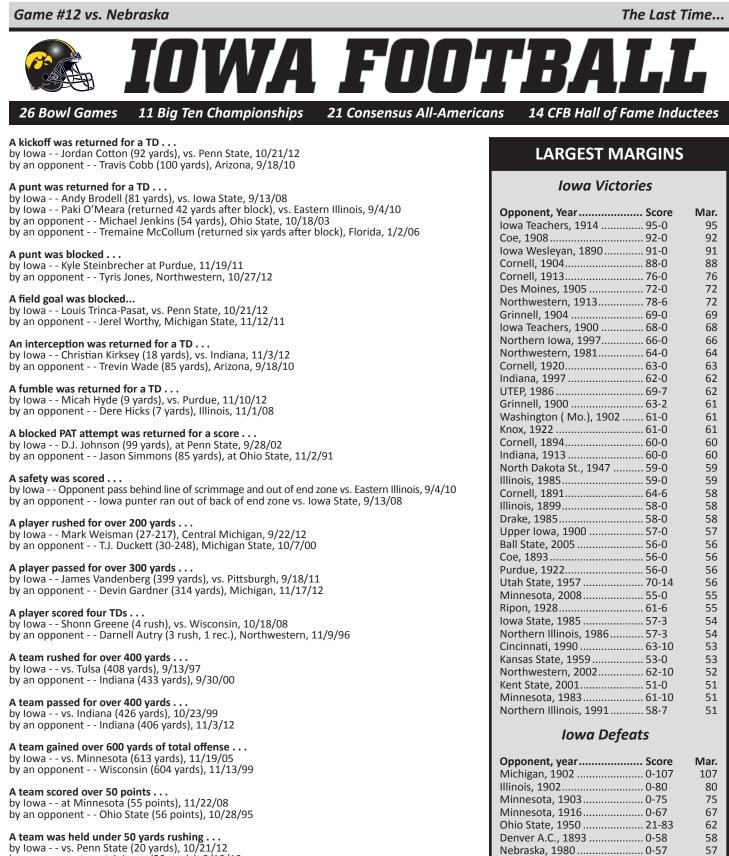
MA FOOTB

14 CFB Hall of Fame Inductees

1

Individual

murvidual		
Points	18	Mark Weisman vs. Northern Iowa/Central Michigan
Rushing Attempts	30 (150 yds.)	Damon Bullock vs. Northern Illinois
Yards Rushing	217 (27 att.)	Mark Weisman vs. Central Michigan
Pass Attempts	42 (20 comp.)	James Vandenberg vs. Iowa State
Pass Completions	24 (38 att.)	James Vandenberg vs. Northwestern
Yards Passing	249 (21-34)	James Vandenberg vs. Indiana
Receptions	8 (99 yds.)	C.J. Fiedorowicz vs. Michigan
Yards Receiving	131 (7 rec.)	Kevonte Martin-Manley vs. Indiana
Yards Total Offense	249	James Vandenberg vs. Indiana
All-Purpose Yards	217	Mark Weisman vs. Central Michigan
Yards Punt Returns	35 (4 ret.)	Micah Hyde vs. Minnesota
Yards Kickoff Returns	152 (4 ret.)	Jordan Cotton vs. Penn State
Field Goals Made	4 (5/4 att.)	Mike Meyer vs. Northern Illinois/at Michigan State
Extra Points	4	Mike Meyer vs. Central Michigan/Minnesota
Interceptions	1	Ten times
Tackles	19	Anthony Hitchens vs. Iowa State
Sacks	1	Eleven times
Team Offense (Iowa highs)		
Points	31	vs. Central Michigan/Minnesota
Rushing Attempts	49 (139 yds.)	vs. Northern Illinois
Net Yards Rushing	215 (28 att.)	vs. Central Michigan
Pass Attempts	42 (20 comp.)	vs. Iowa State
Pass Completions	24 (36 att.)	vs. Northwestern
Yards Passing	249	vs. Indiana
Yards Total Offense	430	vs. Central Michigan
Total Plays	82	vs. Northern Illinois
First Downs	25	vs. Northern Iowa
Team Defense (Opponents lows)		
Points	9	vs. Iowa State
Rushing Attempts	24 (94 yds.)	vs. Northern Iowa
Net Yards Rushing	67 (30 att.)	vs. Indiana
Pass Attempts	10 (7 comp.)	vs. Northwestern
Pass Completions	6 (16 att.)	vs. Northern Illinois
Yards Passing	54	vs. Northern Illinois
Yards Total Offense	201	vs. Northern Illinois
Total Plays	52	vs. Northern Illinois
First Downs	12	vs. Northern Illinois
Longest Plays		
Run	44	Mark Weisman vs. Minnesota
Pass	51	James Vandenberg to Kevonte Martin-Manley vs. UNI
Field Goal	50	Mike Meyer vs. Northern Illinois
Interception Return	68 (TD)	Christian Kirksey vs. Minnesota
Fumble Return	45	Christian Kirksey vs. Penn State
Punt Return	27	Micah Hyde vs. Minnesota
Kickoff Return	92 (TD)	Jordan Cotton vs. Penn State
Scoring drive	88 (10 plays, 5:34 TOP)	vs. Indiana
Non-scoring drive	81 (10 plays, 6:04 TOP)	vs. Michigan



Michigan, 1971 7-63

Michigan, 1970 0-55

USC, 1976...... 0-55

Kansas, 1895 0-54

Minnesota, 1936..... 0-52

Notre Dame, 1967 6-56

Illinois, 1973.....0-50

56

55

55

54

52

50

50

by an opponent - - at Arizona (29 yards), 9/18/10

A team was held under 100 yards passing . .

by Iowa - - vs. Northwestern (84 yards) 10/27/12 by an opponent - - Purdue (72 yards), 11/15/08

A team was held under 200 yards of total offense . . .

by Iowa - - vs. Ball State (112 yards), 9/25/10 by an opponent - - vs. Minnesota (171 yards), 11/21/09

26 Bowl Games 11 Big Ten Championships

21 Consensus All-Americans

WA FOOTB

14 CFB Hall of Fame Inductees

OFFENSE

Opponent	WR	TE	LT	LG	с	RG	RT	QB	RB	FB/WR/TE	FL
Northern Illinois	Davis	Fiedorowicz	Scherff	Tobin	Ferentz	Blythe	Van Sloten	Vandenberg	Bullock	Weisman	Manley
Iowa State	Davis	Fiedorowicz	Scherff	Tobin	Ferentz	Blythe	Van Sloten	Vandenberg	Bullock	Weisman	Manley
UNI	Davis	Fiedorowicz	Scherff	Tobin	Ferentz	Blythe	Van Sloten	Vandenberg	Bullock	Weisman	Manley
Central Michigan	Davis	Fiedorowicz	Scherff	Tobin	Ferentz	Blythe	Van Sloten	Vandenberg	Weisman	Rogers	Manley
Minnesota	Davis	Fiedorowicz	Scherff	Tobin	Ferentz	Donnal	Van Sloten	Vandenberg	Weisman	Rogers	Manley
Michigan State	Davis	Fiedorowicz	Scherff	Tobin	Ferentz	Donnal	Van Sloten	Vandenberg	Weisman	Rogers	Manley
Penn State	Davis	Fiedorowicz	Scherff	Tobin	Ferentz	Donnal	Van Sloten	Vandenberg	Garmon	Rogers	Manley
Northwestern	Davis	Fiedorowicz	Tobin	Walsh	Ferentz	Blythe	Van Sloten	Vandenberg	Weisman	Cotton	Manley
Indiana	Davis	Fiedorowicz	Tobin	MacMillan	Ferentz	Blythe	Van Sloten	Vandenberg	Bullock	Derby	Manley
Purdue	Davis	Fiedorowicz	Tobin	Boffeli	Ferentz	Blythe	Van Sloten	Vandenberg	Bullock	Derby	Manley
Michigan	Davis	Fiedorowicz	Tobin	Boffeli	Ferentz	Blythe	Van Sloten	Vandenberg	Weisman	K. Coble	Manley
Nebraska											
Consec. Starts	16	16	14	2	37	4	11	24	1	1	11
Career Starts	23	16	21	2	37	8	11	26	5	1	12

DEFENSE

Opponent Northern Illinois	RE Bigach	DT Cooper	DT Trinca-Pasat	LE Alvis	OLB Kirksey	MLB Morris	WLB Hitchens	CB Lowery	CB Hyde	SS Donatell	FS Miller
Iowa State	Bigach	Gaglione	Trinca-Pasat	Alvis	, Kirksey	Morris	Hitchens	Lowery	, Hyde	Donatell	Miller
UNI	Gaglione	Bigach	Trinca-Pasat	Alvis	Kirksey	Morris	Hitchens	Lowery	Hyde	Donatell	Miller
Central Michigan	Gaglione	Bigach	Trinca-Pasat	Alvis	Kirksey	Morris	Hitchens	Lowery	Hyde	Donatell	Miller
Minnesota	Gaglione	Bigach	Trinca-Pasat	Alvis	Kirksey	Morris	Hitchens	Castillo	Hyde	Donatell	Miller
Michigan State	Gaglione	Bigach	Trinca-Pasat	Alvis	Kirksey	Morris	Hitchens	Castillo	Hyde	Donatell	Miller
Penn State	Gaglione	Bigach	Trinca-Pasat	Alvis	Kirksey	Morris	Hitchens	Castillo	Hyde	Donatell	Miller
Northwestern	Gaglione	Bigach	Trinca-Pasat	Alvis	Kirksey	Morris	Hitchens	Lowery	Hyde	Donatell	Miller
Indiana	Gaglione	Bigach	Trinca-Pasat	Alvis	Kirksey	Morris	Hitchens	Lowery	Hyde	Law	Miller
Purdue	Gaglione	Bigach	Trinca-Pasat	Alvis	Kirksey	Morris	Hitchens	Lowery	Hyde	Law	Miller
Michigan	Gaglione	Bigach	Trinca-Pasat	Alvis	Perry	Alston	Kirksey	Lowery	Hyde	Law	Miller
Nebraska											
Consec. Starts	10	11	11	4	1	1	24	4	37	3	22
Career Starts	10	13	11	19	1	1	24	8	37	3	22

Game #12 vs. Nebraska

Scoring Drives

				λ		FOOTI	} /	ĻĹ	L
26 Bowl Game	es i	11 Big	Ten Ch	ampion	ships	21 Consensus All-Americans 14	CFB Hal	l of Fame	Inductees
Opponent	Plays	Yards	т.о.р.	Result	Qtr.	Play		DRIVE ANAL	YSIS
Northern Illinois (5)	14	58	6:52	FG	1	Meyer, 34-yd FG			
	11	47	4:04	FG	2	Meyer, 29-yd FG	Distance	lowa	Opponent
	8	11	3:10	FG	3	Meyer, 22-yd FG	Length	TD FG	TD FG
	10	31	5:08	FG	4	Meyer, 50-yd FG	(minus)		
	3	24	1:26	TD	4	Bullock, 23-yd run	0-9	0 0	1 1
NIU Average Drive	9.2	34.2	4:13				10-19	0 1 2 0	1 0 1 2
lowa State (2)	11	77	5:06	FG	1	Meyer, 23-yd FG	20-29 30-39	2 0	1 2 1 0
	12	76	5:11	FG	4	Meyer, 21-yd FG	40-49	2 3	1 0
ISU Average Drive	11.5	76.5	5:08				50-59	5 5	1 3
Northern Iowa (5)	10	60	5:11	TD	1	Weisman, 1-yd run	60-69	4 0	8 3
	11	65	6:04	TD	2	Weisman, 1-yd run	70-79	3 5	9 2
	11	54	4:38	FG	2	Meyer, 24-yd FG	80-89	3 0	6 0
	4	70	1:50	TD	3	Weisman, 2-yd run	90-99	0 0	2 0
	13	72	5:25	FG	4	Meyer, 19-yd FG	_		
UNI Average Drive	<u>9.8</u>	64.2	<u>5:02</u>	TD	4		GA	ME OPENING	i DRIVES
Central Michigan (5)	5	72	2:28	TD	1	Martin-Manley, 10-yd pass from Vandenberg		lowa	Oppopopt
	5	55	2:35	TD	2	Weisman, 34-yd run	Game	lowa Pts Plys Yds	Opponent Pts Plys Yds
	4	54	1:39	TD	3	Weisman, 5-yd run	NIU	3 14 58	0 4 15
	7	52	3:44	FG	4	Meyer, 46-yd FG	Iowa St	3 11 77	7 10 75
	8	57	4:18	TD	4	Weisman, 12-yd run	UNI	7 10 60	7 8 83
CMU Average Drive	5.8	58.0	3:34	50	4	M 44 150	C. Mich	7 5 72	7 8 75
Minnesota (4)	6	49	2:25	FG	1	Meyer, 44-yd FG	Minn.	3 6 49	0 4 21
	6	84	3:06	TD	2	Weisman, 8-yd run	Mich St	0 5 12	7 4 26
	1	47	0:09	TD	2	Cotton, 47-yd pass from Vandenberg	Penn St	0 3 9	0 3 14
Adian Assessed Daise	6	52	2:50	TD	2	Vandenberg, 1-yd run	Nwestern		7 11 75 0 7 25
Minn. Average Drive		58.0	2:02	50	2	NA 22 150	Indiana Purdue	0 4 22 0 3 3	0 7 25 0 3 9
Michigan State (3)*	10	42	4:49	FG	2	Meyer, 23-yd FG	Michigan	0 3 3	0 3 5
	13	76	6:26	FG	4	Meyer, 28-yd FG	Nebraska	0 3 3	0 3 3
	9	68	4:52	TD	4	Weisman, 5-yd run			
MSU Average Drive	10.7	62	4:27	-			SECON	D HALF OPEN	IING DRIVES
Penn State (1)	4	37	1:13	TD	4	Davis, 18-yd pass from Vandenberg			
PSU Average Drive	4.0	<u>37.0</u>	<u>1:13</u>	50	1	Mover 40 vd FC	Came	lowa	Opponent
Northwestern (3)	11	52	6:49 5:04	FG	1	Meyer, 40-yd FG	Game NIU	Pts Plys Yds 3 8 11	Pts Plys Yds 0 3 (-5)
	12 9	59 84	5:04	TD TD	3 4	Vandenberg, 1-yd run	lowa St	0 6 11	0 3 (-3)
NW Average Drive	9 10.7	84 65	2:44 5:29	υ	4	Vandenberg, 1-yd run	UNI	7 4 70	0 3 8
				TD	1	Martin Manloy 24 vd pace from Vanderhere	C. Mich	7 4 54	0 5 3
Indiana (2)	6 10	71 88	2:52 5:34	TD TD	1 4	Martin-Manley, 24-yd pass from Vandenberg Bullock, 4-yd run	Minn.	0 3 0	0 5 30
IU Average Drive	8.0	79.5	3.34 4:22	ID	4	Bullock, 4-yu Tull	Mich St	0 5 14	0 3 5
Purdue (3)	<u>8.0</u> 7	22	2:50	TD	2	Bullock, 1-yd run	Penn St	0 1 0	7 2 45
	12	69	2.50 5:25	TD	2	Fiedorowicz, 5-yd pass from Vandenberg	Nwestern		7 1 4 0 3 7
	12	69 74	5.25 4:32	FG	5 4	Meyer, 24-yd FG	Indiana Purdue	0 9 57 7 12 69	0 3 7 3 9 56
PLL Average Drive				10	+	wicyci, 24-yu i O		7 12 09	7 11 81
PU Average Drive	<u>10.0</u>	55.0 75	<u>4:26</u>	то	1	Krieger Coble, 16-vd pass from Vandonhorg	Nebraska	. 12 70	, 11 01
Michigan (3)	14 °	75 55	6:43 3:39	TD	1	Krieger Coble, 16-yd pass from Vandenberg Mike Meyer, 27-yd FG			
	8 7			FG	2				
MICH Average Drive		45 58.3	3:42	TD	4	Weisman, 13-yd pass from Vandenberg			
MICH Average Drive Season Average (33)		57.9	5:08						
Season Average (33)	8.6	57.9	4:26						

* - Does not include overtime drives

												3	rd Dow	n and	•												
Iowa														OPPON	ENTS												
YARDS	NIU	ISU	UNI	CMU	MN	MSU	PSU	NW	IND	PUR	MICH	NEB	TOTAL	YARDS	NIU	ISU	UNI	CMU	MN	MSU	PSU	NW	IND	PUR	MICH	NEB	TOTAL
1-3	6-7	3-7	2-4	0-0	2-3	0-4	0-2	5-6	2-4	2-5	4-4	0-0	26-46	1-3	4-5	1-3	1-4	3-8	3-5	2-2	3-7	3-3	2-4	3-4	4-6	0-0	29-51
4-6	1-4	1-3	4-5	0-2	2-3	4-6	1-5	1-4	2-3	1-5	1-7	0-0	18-47	4-6	1-3	4-7	0-1	1-2	3-6	1-8	1-1	4-4	2-5	2-4	2-3	0-0	21-44
7-9	1-2	1-4	2-4	1-2	1-3	2-6	0-3	1-4	1-4	1-2	1-1	0-0	12-35	7-9	1-4	1-4	0-1	0-2	0-1	1-3	3-5	1-3	2-4	3-6	1-1	0-0	13-34
10-14	0-3	0-3	0-0	0-2	0-2	0-2	1-2	1-3	0-3	0-3	0-2	0-0	2-23	10-14	0-2	1-3	1-2	0-0	0-3	2-4	1-3	0-1	1-4	1-2	1-1	0-0	8-25
15+	0-2	0-0	1-1	0-2	0-1	0-1	0-0	0-0	0-0	0-1	0-0	0-0	1-8	15+	0-1	0-0	0-2	0-1	0-0	0-1	0-1	0-0	0-0	0-0	1-1	0-0	1-7
TOTAL	8-18	5-17	9-14	1-8	5-12	6-19	2-12	8-17	5-14	4-16	6-14	0-0	59-161	TOTAL	6-15	7-17	2-10	4-13	6-15	6-18	8-17	8-11	7-17	9-16	9-12	0-0	72-161

26 Bowl Games



IOWA FOOTBAI

11 Big Ten Championships

21 Consensus All-Americans


14 CFB Hall of Fame Inductees

Yards 92 68 549 47 45 45 45 45 45 45 45 45 38 37 36 36 36 35 36 36 35 37 36 36 35 37 32 29 20 27 27 27 26 25 24 4 24 24 24 22 22 21 21 21 20 20 20 20	Type	<u>Player(s)</u> Jordan Cotton	Opponent	В	Y LENGTH		BY P	PLAY TYPE	
92 68	Kick Return Int. Return	Christian Kirksov	Penn State Minnesota						
51	Pass	Christian Kirksey James Vandenberg to K. Martin-Manley	Northern Iowa	Yards	No.	TD	Туре	No.	TD
49	Int. Return	James Morris	lowa State	20-29	34	2	Rushing	12	2
47	Pass	James Vandenberg to Jordan Cotton	Minnesota				U		
45	Fum. Return	Christian Kirksey Jordan Cotton	Penn Statw	30-39	17	1	Passing	24	0
45	Kick Return	Jordan Cotton	Michigan State	40-49	6	0	Punt Retur	ns 1	0
45	Pass Rush	James Vandenberg to C.J. Fiedorowicz Mark Weisman	Minnesota Minnesota	50-59	1	0			
29	Kick Return	Greg Garmon	Northern Iowa	60-69	1	1	Kick Return	ns 20	1
38	Pass	James Vandenberg to Keenan Davis	Central Michigan				Int. Return	s 2	1
37	Pass	James Vandenberg to Keenan Davis James Vandenberg to C.J. Fiedorowicz	Michigan	70-79	0	0	Fumble Be	turne 1	0
37	Rush	Mark Weisman	Michigan State	80-89	0	0	Fumble Re		
36	Kick Return	Jordan Cotton	Michigan	90+	1	1	Other	0	0
30	Kick Return	Jordan Cotton	Purdue Control Michigan	TOTAL	60	5	TOTAL	60	5
30	Pass Pass	James Vandenberg to K. Martin-Manley James Vandenberg to Jordan Cotton James Vandenberg to Kevonte Martin-Ma James Vandenberg to Kevonte Martin-Ma	Central Michigan Central Michigan	101/12		2	101/12		
35	Pass	James Vandenberg to Kevonte Martin-Ma	anlev Purdue						
35	Pass	James Vandenberg to Keenan Davis	IVIICIIIgali State		101		AYS OF 2012		
34	Rush	Mark Weisman	Central Michigan					•	
34	Pass	James Vandenberg to Keenan Davis	lowa State			RUS	HING		
32	Rush	Mark Weisman	Central Michigan	44			Veisman	MINN (Sep	+ 20)
3Z 21	Rush Pass	Mark Weisman James Vandenberg to Keenan Davis	Minnesota Penn State	44		IVIALK V	veisinan	winnin (Seb	n. 29)
31	Rush	Mark Weisman	Michigan State						
30	Kick Return	Jordan Cotton	Michigan		R	USHING TO	DUCHDOWN		
29	Kick Return	Jordan Cotton	Purdue	34		Mark V	Veisman	CMU (Sep	ot. 22)
29	Pass	James Vandenberg to Keenan Davis James Vandenberg to Greg Garmon	lowa State	51		interior v	veloman	citic (Sep	//
20	Pass	James Vandenberg to Greg Garmon	Michigan						
2/	Kick Return	Jordan Cotton Damon Bullock	Indiana			PAS	SING		
27	Rush Punt Return	Micah Hyde	Northern Iowa Minnesota	51	Vande	nberg to K	. Martin-Manle	ey UNI (Sep	ot. 15)
27	Rush	Mark Wéisman	Minnesota						
26	Pass	James Vandenberg to Keenan Davis James Vandenberg to C.J. Fiedorowicz	Purdue				UCHDOWN		
26	Pass	James Vandenberg to C.J. Fiedorowicz	Indiana						
26	Pass	James Vandenberg to K. Martin-Manley	Northern Iowa	47	Vand	enberg to J	ordan Cotton	MINN (Sep	ot. 29)
25	Kick Return	Jordan Cotton	Indiana						
25	Kick Return Kick Return	Jordan Cotton Jordan Cotton	Central Michigan Michigan			PUNT F	RETURN		
24	Pass	James Vandenberg to K. Martin-Manley	Indiana	27		Micah			+ 20)
24	Kick Return	Jordan Cotton	Penn State	27		Iviicali	пуше	MINN (Sep	n. 29)
24	Rush	Mark Weisman	Central Michigan						
24	Kick Return	Keenan Davis	Central Michigan			KICK R	ETURN		
23	Rush	Damon Bullock	Northern Illinois	92		Jordan Co	otton (TD)	PSU (Od	ct. 20)
23	Kick Return	Keenan Davis Jordan Cotton	Northern Iowa Michigan				()	(,
22	Kick Return Pass	James Vandenberg to Keenan Davis	Penn State						
22	Kick Return	Greg Garmon	Northern Illinois				ON RETURN		
21	Rush	James Vandenberg	Purdue	68		Christian K	irksey (TD)	MINN (Sep	ot. 29)
21	Kick Return	Jordan Cotton	Indiana						
21	Pass	James Vandenberg to Keenan Davis	Indiana			FUMBLE	RETURN		
21	Kick Return	Jordan Cotton	Northwestern	45					+ 20)
21	Pass Rush	James Vandenberg to Mark Weisman James Vandenberg	Northern Iowa Purdue	45		Christiar	ткігкзеу	PSU (Oc	t. 20)
20	Pass	James Vandenberg to Keenan Davis	Northern Illinois						
20	Kick Return	Greg Garmon	Northern Illinois			PU	NT		
20	Kick Return	Greg Garmon	lowa State	60		Connor	Kornbrath	MICH (No	v 17)
20 20	Pass	James Vandenberg to C.J. Fiedorowicz	lowa State	00		connorr	(or nor at n		
20	Pass	James Vandenberg to Ray Hamilton	Minnesota						
20	Pass	James Vandenberg to Keenan Davis	Minnesota			FIELD	GOAL		
BOID	lays note touch	ndowns		50		Mike	Meyer	NIU (Se	pt. 1)
		idomito							. ,

GAME-BY-GAME LONGEST PLAYS

IOW	/Α		OPI	PONENT	
Yds	Opponent	Player(s)	Yds	Opponent	Player(s)
23	Northern Illinois	Damon Bullock - Rush (TD)	73	Northern Illinois	Jordan Lynch - Rush (TD)
49	Iowa State	James Morris - Interception Return	42	Iowa State	Jantz to White - Pass
51	Northern Iowa	Vandenberg to Martin-Manley - Pass	36	Northern Iowa	Carlos Anderson - Kick Return
38	Central Michigan	Vandenberg to Davis - Pass	32	Central Michigan	Zurlon Tipton - Rush
47	Minnesota	Vandenberg to Cotton - Pass (TD)	27	Minnesota	Shortell to Henry - Pass
45	Michigan State	Jordan Cotton - Kickoff Return	38	Michigan State	Maxwell to Burbridge - Pass
92	Penn State	Jordan Cotton - Kickoff Return (TD)	46	Penn State	Jesse Della Valle - Kick Return
21	Northwestern	Jordan Cotton - Kickoff Return	72	Northwestern	Venric Mark - Run
27	Indiana	Jordan Cotton - Kickoff Return	77	Indiana	Coffman to Latimer - Pass
36	Purdue	Jordan Cotton - Kickoff Return	56	Purdue	Ralph Bolden - Rush
37	Michigan	Vandenberg to Fiedorowicz - Pass	51	Michigan	Gardner to Gallon - Pass

Game #12 vs. Nebraska





Iowa Big Pla	ays									
_	Rushi	ng		Passing				Special Tea	ams	
OPPONENT	20-29	30-39	40+	20-29	30-39	40-49	50+	FG BLK	ΧΡΤ Βικ	PUNT BLK
N. Illinois	1	0	0	1	0	0	0	0	0	0
Iowa State	0	0	0	1	1	0	0	0	0	0
UNI	1	0	0	2	0	0	1	0	0	0
C. Michigan	0	1	0	0	3	0	0	0	0	0
Minnesota	1	1	1	2	0	2	0	0	0	0
Mich. State	0	2	0	0	1	0	0	0	0	0
Penn State	0	0	0	1	1	0	0	1	0	0
N'western	0	0	0	0	0	0	0	0	0	0
Indiana	0	0	0	3	0	0	0	0	0	0
Purdue	2	0	0	1	1	0	0	0	0	0
Michigan	0	0	0	1	1	0	0	0	0	0
Nebraska	0	0	0	0	0	0	0	0	0	0
TOTALS	5	6	2	12	8	2	0	1	0	0

Opponent Big Plays

	Rushi	ng		Passing				Special Tea	ams	
OPPONENT	20-29	30-39	40+	20-29	30-39	40-49	50+	FG BLK	ΧΡΤ ΒΙΚ	PUNT BLK
N. Illinois	0	0	1	1	0	0	0	0	0	0
lowa State	1	0	0	0	0	2	0	0	0	0
UNI	0	0	0	3	1	0	0	0	0	0
C. Michigan	0	1	0	3	0	0	0	0	0	0
Minnesota	0	0	0	2	0	0	0	0	0	0
Mich. State	1	0	0	1	2	0	0	0	0	0
Penn State	1	0	0	0	2	1	0	0	0	0
N'western	1	1	1	0	0	1	0	0	0	1
Indiana	0	0	0	5	1	0	1	0	0	0
Purdue	0	0	1	5	0	0	0	0	0	0
Michigan	0	0	1	2	3	0	1	0	0	0
Nebraska	0	0	0	0	0	0	0	0	0	0
TOTALS	4	2	4	22	9	4	2	0	0	1

Turnovers F	orced										
	Iowa						Орро	nent			
OPPONENT	FUM	ΙΝΤ	Βικ	Τοτ	PTS OFF	MARGIN	FUM	INT	Βικ	Тот	PTS OFF
N. Illinois	1	0	0	1	3	+1	0	0	0	0	0
Iowa State	2	2	0	4	3	+2	0	2	0	2	0
UNI	0	1	0	1	0	+1	0	0	0	0	0
C. Michigan	0	0	0	0	0	-1	1	0	0	1	3
Minnesota	1	3	0	4	7	+4	0	0	0	0	0
Mich. State	0	1	0	1	0	Even	0	1	0	1	7
Penn State	2	0	1	3	7	Even	1	2	0	3	7
N'western	1	1	0	2	7	+1	0	0	1	1	7
Indiana	1	1	0	2	7	Even	1	1	0	2	7
Purdue	3	0	0	3	14	+3	0	0	0	0	0
Michigan	0	1	0	1	0	+1	0	0	0	0	0
Nebraska	0	0	0	0	0	0	0	0	0	0	0
TOTALS	11	10	1	22	48	+12	3	6	1	10	31

Drive Charts



		IOW	A DRIVE CH	IARTS				OPPONE	NT DRIVE C	HART	S
Nort	hern Illiı	nois				North	nern Illin	ois			
QTR.	START	Тіме	PLAYS-YDS	ТОР	RESULT	QTR.	START	Тіме	PLAYS-YDS	ТОР	RESULT
1st	IA 25	15:00	14-58	6:52	FIELD GOAL	1st	N 28	08:08	4-15	1:46	Punt
	IA 19	06:22	3-(-4)	2:01	Punt		N 39	04:21	11-61	4:26	TOUCHDOWN
2nd	IA 37	14:55	10-41	4:54	Missed FG	2nd	N 22	10:01	3-8	1:34	Punt
	IA 42	08:27	11-47	4:04	FIELD GOAL		N 25	04:23	10-64	3:07	FIELD GOAL
	IA 22	01:16	6-24	1:16	End of Half	3rd	N 19	15:00	3-(-5)	0:51	Fumble
3rd	N 14	14:09	8-11	3:10	FIELD GOAL		N 25	10:59	3-75	1:16	TOUCHDOWN
	IA 23	09:43	9-11	5:11	Punt		N 29	04:32	6(-12)	3:26	Punt
	IA 34	01:06	3-1	0:57	Punt		N 29	00:09	3-4	0:28	Punt
4th	IA 37	14:41	10-31	5:08	FIELD GOAL	4th	N 25	09:33	3-16	1:32	Punt
	IA 27	08:01	6-29	2:25	Punt		N 01	05:36	3-0	1:55	Punt
	N 24	03:41	3-24	1:26	TOUCHDOWN		N 21	02:15	4-3	0:57	Downs
lowa	State					Iowa	State				
QTR.	START	Тіме	PLAYS-YDS	ТОР	RESULT	QTR.	START	TIME	PLAYS-YDS	ТОР	RESULT
1st	IA 17	09:55	11-77	5:06	FIELD GOAL	1st	ISU 25	15:00	10-75	5:05	TOUCHDOWN
	IA 10	00:18	3-(-4)	0:35	Punt		ISU 24	04:49	11-66	4:31	Fumble
2nd	IA 27	11:13	6-25	2:54	Punt	2nd	ISU 36	14:43	9-60	3:30	FIELD GOAL
	IA 19	06:25	7-27	2:40	Punt		ISU 25	08:19	5-20	1:54	Punt
	IA 34	01:41	4-12	0:49	Interception		ISU 17	03:45	7-37	2:04	Interception
3rd	IA 17	15:00	6-11	2:47	Punt		IA 43	00:52	4-4	0:52	Missed FG
	IA 10	10:15	3-7	2:09	Punt	3rd	ISU 44	12:13	3-8	1:58	Punt
	IA 16	07:23	3-2	1:00	Punt		IA 43	08:06	3-3	0:43	Punt
	IA 21	04:17	12-76	5:11	FIELD GOAL		ISU 45	06:23	5-34	2:06	Fumble
4th	IA 37	12:42	3-7	1:36	Punt	4th	ISU 24	14:06	3-0	1:24	Punt
	IA 12	08:57	3-7	1:18	Punt		ISU 25	11:06	5-18	2:09	Punt
	IA 49	03:23	4-0	0:21	Downs		IA 49	07:39	9-42	4:16	Interception
	IA 10	01:56	7-58	0:45	Interception		IA 49	03:02	3-1	1:06	Punt
Nort	hern lov	va				North	nern low	а			
Qtr.	Start	Тіме	PLAYS-YDS	ТОР	RESULT	QTR.	Start	Тіме	PLAYS-YDS	ТОР	RESULT
1st	IA 40	10:36	10-60	5:11	TOUCHDOWN	1st	UNI 17	15:00	8-83	4:24	TOUCHDOWN
	IA 35	02:13	11-65	6:04	TOUCHDOWN		UNI 25	05:25	7-43	3:12	FIELD GOAL
2nd	IA 40	07:24	11-54	4:38	FIELD GOAL	2nd	UNI 47	11:09	10-48	3:45	FIELD GOAL
	IA 11	01:11	3-10	1:11	End of Half		UNI 21	02:46	3-7	1:35	Punt
3rd	IA 30	15:00	4-70	1:50	TOUCHDOWN	3rd	UNI 36	13:10	3-8	2:11	Punt
	IA 20	10:59	3-3	0:57	Punt		UNI 37	10:02	3-0	0:18	Interception
	IA 42	09:44	3-7	2:02	Punt		UNI 40	07:42	10-52	4:55	FIELD GOAL
	IA 27	02:47	13-72	5:25	FIELD GOAL	4th	UNI 25	12:22	4-12	2:13	Punt
4th	IA 19	10:09	14-80	7:18	Downs		UNI 01	02:51	12-56	2:28	Downs

Drive Charts



IOWA DRIVE CHARTS

Central Michigan									
QTR.	START	Тіме	PLAYS-YDS	ТОР	RESULT				
1st	IA 28	15:00	5-72	2:28	TOUCHDOWN				
	IA 18	08:04	1-(-2)	0:12	Fumble				
	IA 45	05:45	5-55	2:35	TOUCHDOWN				
	IA 21	00:58	5-42	1:42	Downs				
2nd	IA 24	11:51	6-36	2:21	Punt				
	IA 17	02:00	3-1	0:41	Punt				
3rd	IA 46	10:57	4-54	1:39	TOUCHDOWN				
	IA 32	06:45	4-19	1:23	Punt				
	IA 42	01:16	5-15	2:07	Punt				
4th	IA 19	11:51	7-52	3:44	FIELD GOAL				
	IA 43	06:36	8-57	4:18	TOUCHDOWN				

Minnesota

QTR.	START	Тіме	PLAYS-YDS	ТОР	RESULT	
1st	IA 25	15:00	6-49	2:25	FIELD GOAL	
	IA 20	10:25	6-30	2:36	Punt	
	IA 37	06:56	3-1	1:25	Punt	
	IA 16	03:01	6-84	3:06	TOUCHDOWN	
2nd	MN 47	13:12	1-47	0:09	TOUCHDOWN	
	IA 48	11:40	6-52	2:50	TOUCHDOWN	
	IA 05	06:31	11-45	6:31	End of Half	
3rd	IA 45	13:04	3-0	0:30	Punt	
	IA 25	07:12	5-27	3:14	Punt	
	IA 39	01:03	4-21	2:05	Punt	
4th	MN 43	11:24	5-(-4)	2:23	Punt	

Michigan State

QTR.	Start	ΤΙΜΕ	PLAYS-YDS	ТОР	RESULT
1st	IA 25	15:00	5-12	1:57	Interception
	IA 25	11:11	3-6	1:29	Punt
	MSU 47	07:27	3-8	1:55	Punt
	IA 35	03:23	3-6	2:03	Punt
2nd	IA 31	13:36	3-(-13)	0:51	Punt
	MSU 47	08:58	10-42	4:49	FIELD GOAL
	IA 46	02:18	3-4	1:03	Punt
3rd	IA 31	14:08	5-14	2:22	Punt
	IA 30	09:21	3-7	0:59	Punt
	IA 14	05:34	13-76	6:26	FIELD GOAL
4th	IA 25	07:41	3-5	1:00	Punt
	IA 32	05:47	9-68	4:52	TOUCHDOWN
OT	MSU 25		7-16		FIELD GOAL
20T	MSU 25		4-1		FIELD GOAL

Centra	l Michig	an			
QTR.	START	Тіме	PLAYS-YDS	ТОР	RESULT
1st	CMU 25	12:32	8-75	4:58	TOUCHDOWN
	CMU 16	07:52	4-1	2:07	FIELD GOAL
	CMU 25	03:10	3-6	2:12	Punt
2nd	CMU 37	14:16	5-63	2:25	TOUCHDOWN
	CMU 20	09:30	13-72	7:30	FIELD GOAL
	IA 48	01:19	6-45	1:07	FIELD GOAL
3rd	CMU 25	15:00	5-3	4:03	Punt
	CMU 25	09:18	3-9	2:33	Punt
	CMU 08	05:22	7-28	4:06	Punt
4th	CMU 01	14:09	4-68	2:18	Punt
	CMU 32	08:07	3-2	1:31	Punt
	CMU 36	02:18	7-64	1:33	TOUCHDOWN
	CMU 42	00:45	5-28	0:42	FIELD GOAL
Minne	sota				
QTR.	Start	ΤΙΜΕ	PLAYS-YDS	ТОР	RESULT
1st	MN 10	12:35	4-21	2:10	Interception
	MN 16	07:49	3-4	0:53	Punt
	MN 20	05:31	5-21	2:30	Punt
2nd	MN 04	14:55	3-3	1:43	Punt
	MN 25	13:03	3-7	1:23	Punt
	MN 25	08:50	4-19	2:19	Punt
3rd	MN 25	15:00	5-30	1:56	Fumble
	MN 21	12:34	10-79	5:22	TOUCHDOWN
	MN 16	03:58	5-15	2:55	Interception
4th	MN 16	13:58	3-(-8)	2:34	Punt
	MN 24	09:01	9-39	3:46	Interception
	MN 20	05:15	11-80	4:34	TOUCHDOWN
Michig	an State	•			
ivituilg	an Jidi	-			
QTR.	START	Тіме	PLAYS-YDS	ТОР	RESULT

OPPONENT DRIVE CHARTS

QTR.	START	TIME	PLAYS-YDS	IOP	RESULT
1st	IA 26	13:03	4-26	1:52	TOUCHDOWN
	MSU 35	09:42	4-(-5)	2:15	Punt
	MSU 10	05:32	3-3	2:09	Punt
	MSU 21	01:20	6-10	2:44	Punt
2nd	MSU 41	12:45	7-52	3:32	FIELD GOAL
	MSU 13	04:03	3-2	1:45	Punt
	MSU 08	01:15	6-60	1:15	End of Half
3rd	MSU 24	14:54	3-5	0:46	Punt
	MSU 21	11:46	3-9	2:25	Punt
	MSU 16	08:22	4-36	2:48	Punt
4th	MSU 23	14:02	13-72	6:21	FIELD GOAL
	MSU 20	06:41	3-4	0:54	Punt
	MSU 23	00:50	6-13	0:50	Punt
OT	IA 25		6-19		FIELD GOAL
20T	IA 25		2-1		Interception

Game #12 vs. Nebraska

Drive Charts



26 Bowl Games

11 Big Ten Championships

21 Consensus All-Americans

14 CFB Hall of Fame Inductees

		IOW	a drive ch	IARTS				OPPONEN	T DRIVE C	HARTS	
Penn	State					Penn	State				
QTR.	START	Тіме	PLAYS-YDS	ТОР	RESULT	QTR.	Start	Тіме	PLAYS-YDS	ТОР	RESULT
1st	IA 30	15:00	3-9	1:48	Punt	1st	PSU 25	13:12	3-14	1:45	Punt
150	IA 37	11:27	3-8	1:14	Punt	100	PSU 16	10:12	9-84	2:49	TOUCHDOWN
	IA 25	07:24	6-44	1:48	Missed FG		PSU 31	05:36	9-69	2:53	TOUCHDOWN
	IA 25	02:43	3-5	1:17	Punt		PSU 40	01:26	8-30	1:40	Downs
2nd	IA 30	14:46	10-51	3:41	Missed FG	2nd	PSU 20	11:05	12-63	3:46	FIELD GOAL
	IA 17	07:19	2-(-3)	0:59	Fumble	-	IA 14	06:20	2-14	0:27	TOUCHDOWN
	IA 39	05:53	3-(-9)	1:04	Punt		PSU 28	04:49	8-30	4:30	Punt
3rd	IA 25	14:33	1-0	0:13	Interception	3rd	IA 45	15:00	2-45	0:27	TOUCHDOWN
	IA 20	12:13	5-25	2:21	Punt		IA 14	14:20	5-14	2:07	Fumble
	PSU 36	08:24	7-33	2:32	Downs		PSU 27	09:52	4-9	1:28	Downs
4th	IA 27	10:20	8-19	1:52	Downs		PSU 03	05:52	14-97	6:27	TOUCHDOWN
	PSU 37	05:24	4-37	1:13	TOUCHDOWN	4th	IA 44	14:14	7-17	3:54	Missed FG
	PSU 46	01:51	5-26	1:20	Interception		IA 46	08:28	5-28	3:04	Fumble
							PSU 12	04:11	3-4	2:20	Punt
North	nwesterr	ו									
QTR.	START	TIME	PLAYS-YDS	ТОР	RESULT	North	western				
1st	IA 26	11:26	11-52	6:49	FIELD GOAL	QTR.	START	ΤΙΜΕ	PLAYS-YDS		RESULT
	IA 29	04:06	7-33	4:15	Punt	1st	NW 25	15:00	11-75	3:34	TOUCHDOWN
2nd	IA 23	11:44	7-25	3:36	Punt		NW 25	04:37	2-10	0:31	Interception
	IA 24	04:39	12-47	4:01	Downs	2nd	NW 01	14:51	7-99	3:07	TOUCHDOWN
3rd	IA 25	15:00	3-2	1:58	Punt		NW 15	09:08	6-21	3:29	Punt
	IA 25	12:58	3-5	0:52	Punt	3rd	IA 04	13:02	1-4	0:04	TOUCHDOWN
	IA 25	10:43	5-15	2:27	Punt		NW 43	12:06	4-57	1:23	TOUCHDOWN
	IA 41	05:26	12-59	5:04	TOUCHDOWN		NW 29	08:16	7-30	2:50	Downs
4th	IA 16	09:21	9-84	2:44	TOUCHDOWN		NW 15	00:22	12-69	6:01	Fumble
	IA 43	04:23	10-33	2:39	Downs	4th	NW 25	06:37	3-(-1)	2:14	Punt
							NW 24	01:44	5-42	1:44	End of Half
India		_			_						
QTR.	START	TIME	PLAYS-YDS	ТОР	RESULT	Indiar		_			
1st	IA 25	15:00	4-22	2:38	Punt	QTR.	START	TIME	PLAYS-YDS	-	RESULT
	IA 29	10:12	6-71	2:52	TOUCHDOWN	1st	IU 20	12:22	7-25	2:10	Punt
	IA 25	03:27	3-8	1:58	Punt		IU 16	07:20	1-0	0:12	Interception
2.1	IA 27	00:28	3-3	1:27	Punt		IU 22	07:08	10-50	3:41	FIELD GOAL
2nd	IA 12	10:06	3-0	1:21	Punt	2.1	IU 32	01:29	3-6	1:01	Punt
	IA 21	06:48	9-31	4:35	Punt	2nd	IU 50	14:01	9-38	3:55	Downs
2	IA 30	00:47	2-1	0:47	End of Half		IA 39	08:45	6-19	1:57	Missed FG
3rd	IA 31	14:01	9-57	4:01	Interception	2	IU 13	02:13	6-87 2 7	1:26	TOUCHDOWN
	IA 21	07:28	3-9	2:01	Punt	3rd	IU 13	15:00	3-7	0:59	Punt
1+h	IA 12	02:51	10-88	5:34	TOUCHDOWN		IU 20	10:00	7-80	2:32	TOUCHDOWN
4th	IA 12	10:58	7-22	2:19	Punt	4+1-	IU 29	05:27	9-28	2:36	Punt
	IA 19	06:03	3-9	1:20	Punt	4th	IU 39	12:17	4-61	1:19	TOUCHDOWN
	IA 20	00:18	2-24	0:18	Fumble		IU 23	08:39	8-58 9 1 E	2:36	Fumble
							IU 32	04:43	8-15	4:45	Punt

Game #12 vs. Nebraska

Drive Charts

🙈 IOVA FOOTBA

26 Bowl Games

11 Big Ten Championships

21 Consensus All-Americans

14 CFB Hall of Fame Inductees

IOWA DRIVE CHARTS						OPPONENT DRIVE CHARTS					
Purdu	e					Purdue	}				
QTR.	START	ΤΙΜΕ	PLAYS-YDS	ТОР	RESULT	QTR.	Start	ΤΙΜΕ	PLAYS-YDS	ТОР	RESULT
1st	IA 38	15:00	3-3	1:23	Punt	1st	PU 23	13:37	3-9	1:57	Punt
	IA 15	11:40	4-20	2:23	Punt		PU 32	09:17	6-68	3:47	TOUCHDOWN
	IA 25	05:30	7-40	3:45	Downs		PU 35	01:45	7-9	2:35	Fumble
2nd	PU 44	14:10	3-6	1:32	Punt	2nd	PU 20	12:38	1-2	0:05	Fumble
	PU 22	12:33	7-22	2:50	TOUCHDOWN		PU 25	09:43	11-75	5:00	TOUCHDOWN
	IA 25	04:43	3-8	1:31	Punt		PU 26	03:12	13-71	3:12	Missed FG
3rd	IA 31	10:23	12-69	5:25	TOUCHDOWN	3rd	PU 25	15:00	9-56	4:37	FIELD GOAL
	IA 19	03:02	3-(-3)	0:50	Punt		PU 21	04:58	6-23	1:56	Punt
	IA 31	01:38	3-5	0:48	Punt		PU 34	02:12	2-66	0:34	TOUCHDOWN
4th	IA 01	11:35	4-13	1:30	Punt		PU 08	00:50	2-1	0:40	Fumble
	IA 20	08:04	11-74	4:32	FIELD GOAL		PU 25	00:10	8-40	3:35	Punt
	IA 14	01:08	8-52	0:52	Downs	4th	PU 43	10:05	5-9	2:01	Punt
							PU 22	03:32	3-7	2:24	Punt
Michi	gan						PU 34	00:16	3-37	0:16	FIELD GOAL
QTR.	START	Тіме	PLAYS-YDS	ТОР	RESULT						
1st	IA 25	15:00	3-3	1:52	Punt	Michig	an				
	IA 25	08:27	14-75	6:43	TOUCHDOWN	QTR.	Start	Тіме	PLAYS-YDS	ТОР	RESULT
2nd	IA 36	13:05	8-55	3:39	FIELD GOAL	1st	MICH 30	13:08	12-70	4:41	TOUCHDOWN
	IA 24	05:20	3-3	2:27	Punt		MICH 21	01:44	7-79	3:39	TOUCHDOWN
	IA 32	00:40	3-22	0:40	End of Half	2nd	MICH 25	09:26	8-75	4:06	TOUCHDOWN
3rd	IA 29	08:41	3-5	1:23	Punt		MICH 13	02:53	7-87	2:13	TOUCHDOWN
	IA 34	04:33	3-6	1:36	Punt	3rd	MICH 19	15:00	11-81	6:19	TOUCHDOWN
4th	IA 12	14:15	10-81	6:04	Downs		MICH 40	07:18	6-60	2:45	TOUCHDOWN
	MICH 45	05:54	7-45	3:42	TOUCHDOWN		MICH 23	02:57	7-45	3:42	Interception
	IA 45	02:12	7-19	1:31	Downs	4th	MICH 07	08:11	3-9	2:17	Punt



26 Bowl Games

11 Big Ten Championships

21 Consensus All-Americans

14 CFB Hall of Fame Inductees

PASSING

James Vandenberg

Att: 48 vs. Pitt (Sept. 17, 2011) Completions: 31 vs. Pitt (Sept. 17, 2011) Yards: 399 vs. Pitt (Sept. 17, 2011) TDs: 4 vs. Indiana (Oct. 22, 2011) Long: 88 vs. Tenn. Tech (Sept. 3, 2011)

John Wienke

Att: 1, 2x (last vs. Oklahoma, Dec. 30, 2011)

RUSHING

Damon Bullock

Att: 30 vs. NIU (Sept 1, 2012) Yards: 151 vs. NIU (Sept 1, 2012) TDs: 1, 2x (last vs. Indiana, Nov. 3, 2012) Long: 27 vs. UNI (Sept. 15, 2012)

Jordan Canzeri

Att: 22 vs. Oklahoma (Dec. 30, 2011) Yards: 58 vs. Oklahoma (Dec. 30, 2011) Long: 15 vs. Indiana (Oct. 22, 2011)

Jordan Cotton

Att: 1 vs. PSU (Oct. 20, 2012) Yards: 2 vs. PSU (Oct. 20, 2012) Long: 2 vs. PSU (Oct. 20, 2012)

Keenan Davis

Att: 1, 2x (last at Iowa State, Sept. 10, 2011)

Greg Garmon

Att: 10 at Michigan (Nov. 17, 2012) Yards: 38 at Michigan (Nov. 17, 2012) Long: 12, 2x (last at Michigan, Nov. 17, 2012)

Kevonte Martin-Manley

Att: 1 vs. Indiana (Nov. 3, 2012) Yards: 15 vs. Indiana (Nov. 3, 2012) Long: 15 vs. Indiana (Nov. 3, 2012)

Brad Rogers

Att: 9 vs. Ball State (Sept. 25, 2010) Yards: 66 vs. Ball State (Sept. 25, 2010) Long: 18 vs. Ball State (Sept. 25, 2010)

James Vandenberg

Att: 12, 2x (last vs. NIU, Sept 1, 2012) Yards: 35 at Michigan (Nov. 17, 2012) TDs: 2 at NWestern (Oct. 27, 2012) Long: 21 vs. Purdue (Nov. 10, 2012)

Mark Weisman

Att: 27 vs. CMU (Sept. 23, 2012) Yards: 217 vs. CMU (Sept. 23, 2012) TDs: 3, 2x (last vs. CMU, Sept. 23, 2012) Long: 44 vs. Minn. (Sept. 29, 2012)

RECEIVING

Damon Bullock

Catches: 5, 2x (last at NWestern (Oct. 27, 2012) Yards: 56 vs. Iowa State (Sept. 8, 2012) Long: 15, 3x (last vs. Purdue, Nov. 10, 2012)

Jordan Canzeri

Catches: 6 vs. Oklahoma (Dec. 30, 2011) Yards: 28 vs. Oklahoma (Dec. 30, 2011) TDs: 1 vs. Oklahoma (Dec. 30, 2011) Long: 12 vs. Oklahoma (Dec. 30, 2011)

Jordan Cotton

Catches: 2, 4x (last vs. Purdue, Nov. 10, 2012) Yards: 49 vs. CMU (Sept. 23, 2012) TDs: 1 vs. Minn. (Sept. 29, 2012) Long: 47 vs. Minn. (Sept. 29, 2012)

Keenan Davis

Catches: 10 vs. Pitt (Sept. 17, 2011) Yards: 129 vs. Pitt (Sept. 17, 2011) TD: 1, 6x (last vs. Nwestern, Oct. 15, 2011) Long: 47 vs. Nwestern (Oct. 15, 2011)

Zach Derby

Catches: 4 vs. Purdue (Nov. 10, 2012) Yards: 38 vs. Purdue (Nov. 10, 2012) Long: 26 vs. Purdue (Nov. 10, 2012)

Jake Duzey

Catches: 2 vs. MSU (Oct. 13, 2012) Yards: 14 vs. MSU (Oct. 13, 2012) Long: 11 vs. MSU (Oct. 13, 2012)

C.J. Fiedorowicz

Catches: 8 at Michigan (Nov. 17, 2012) Yards: 99 at Michigan (Nov. 17, 2012) TD: 1, 4x (last vs. Purdue, Nov. 10, 2012) Long: 45 vs. Minn. (Sept. 29, 2012)

Greg Garmon

Catches: 3 at Michigan (Nov. 17, 2012) Yards: 40 at Michigan (Nov. 17, 2012) Long: 20 at Michigan (Nov. 17, 2012)

Ray Hamilton

Catches: 1, 3x (last vs. MSU, Oct. 13, 2012) Yards: 20 vs. Minn. (Sept. 29, 2012) Long: 20 vs. Minn. (Sept. 29, 2012)

Jacob Hillyer

Catches: 1 at NWestern (Oct. 28, 2012) Yards: 15 at NWestern (Oct. 28, 2012) Long: 15 at NWestern (Oct. 28, 2012)

Henry Krieger Coble

Catches: 3 at Michigan (Nov. 17, 2012) Yards: 24 at Michigan (Nov. 17, 2012) TDs: 1 at Michigan (Nov. 17, 2012) Long: 16 at Michigan (Nov. 17, 2012)

Kevonte Martin-Manley

Catches: 7, 2x (last vs. Indiana, Nov. 3, 2012) Yards: 131 vs. Indiana (Nov. 3, 2012) TDs: 2 vs. Pitt (Sept. 17, 2011) Long: 51 vs. UNI (Sept. 15, 2012)

Brad Rogers

Catches: 1, 4x (last vs. Minn., Sept. 29, 2012) Yards: 11 at Michigan (Oct. 16, 2010) Long: 11 at Michigan (Oct. 16, 2010)

Don Shumpert

Catches: 4 vs. Iowa State (Sept. 8, 2012) Yards: 29 vs. Iowa State (Sept. 8, 2012) Long: 12 vs. Iowa State (Sept. 8, 2012)

Tevaun Smith

Catches: 2 vs. Purdue (Nov. 10, 2012) Yards: 16 at NWestern (Oct. 28, 2012) Long: 16 at NWestern (Oct. 28, 2012)

Mark Weisman

Catches: 3, 3x (last at Michigan, Nov. 17, 2012) Yards: 33 vs. UNI (Sept. 15, 2012) TDs: 1 at Michigan (Nov. 17, 2012) Long: 21 vs. UNI (Sept. 15, 2012)

DEFENSE

Quinton Alston

Tackles: 3 vs. Nwestern (Oct. 15, 2011) Solos: 2, 3x (last at Michigan, Nov. 17, 2012) Asst: 2 vs. Purdue (Nov. 10, 2012) TFL: 0.5 vs. Indiana (Oct. 22, 2011)

Dominic Alvis

Tackles: 5, 2x (last vs. Indiana, Oct. 22, 2011) Solos: 4 vs. Purdue (Nov. 10, 2012) Asst: 3, 3x (last vs. Minn., Sept. 29, 2012) TFLs: 2, 2x (last vs. NIU, Sept 1, 2012) Sacks: 1, 4x (last vs. Purdue, Nov. 10, 2012) FF: 1, 2x (last at Michigan, Nov. 17, 2012) FR: 1 vs. Iowa State (Sept. 8, 2012) PB: 1, 4x (last vs. Purdue, Nov. 10, 2012)

Steve Bigach

Tackles: 7 vs. Purdue (Nov. 10, 2012) Solos: 3 vs. Nwestern (Oct. 15, 2011) Asst: 5 vs. Purdue (Nov. 10, 2012) Sacks: 1, 2x (last vs. Nwestern, Oct. 15, 2011) TFL: 1, 3x (last vs. Minn., Sept. 29, 2012) FF: 1, 2x (last vs. Purdue, Nov. 10, 2012) FR: 1 vs. Nwestern (Oct. 15, 2011)

Kevin Buford

Tackles: 2 vs. Indiana (Nov. 3, 2012) Solos: 1 vs. Indiana (Nov. 3, 2012) Asst: 1, 4x (last vs. Indiana, Nov. 3, 2012)

Greg Castillo

Tackles: 9 at Iowa State (Sept. 10, 2011) Solos: 9 at Iowa State (Sept. 10, 2011) Asst: 4 vs. MSU (Oct. 13, 2012) INT: 1, 2x (last vs. MSU, Oct. 13, 2012) PB: 1, 4x (last vs. NIU, Sept 1, 2012)

Marcus Collins

Tackles: 3 vs. Tenn. Tech (Sept. 3, 2011) Solos: 2 vs. Tenn. Tech (Sept. 3, 2011) Asst: 1, 6x (last vs. Iowa State, Sept. 8, 2012)

Darian Cooper

Tackles: 5, 2x (last vs. PSU, Oct. 20, 2012) Solos: 3 at Michigan (Nov. 17, 2012) Asst: 3, 2x (last vs. PSU, Oct. 20, 2012) TFL: 1, 2x (last vs. Purdue, Nov. 10, 2012) FR: 1 vs. Purdue (Nov. 10, 2012) PB: 1, 2x (last vs. Purdue, Nov. 10, 2012)



26 Bowl Games

11 Big Ten Championships

21 Consensus All-Americans

14 CFB Hall of Fame Inductees

Jordan Cotton

Tackles: 3 vs. Purdue (Nov. 10, 2012) Solos: 2 vs. Purdue (Nov. 10, 2012) Asst: 1 vs. Purdue (Nov. 10, 2012)

Carl Davis

Tackles: 3 vs. PSU (Oct. 20, 2012) Solos: 2 vs. PSU (Oct. 20, 2012) Asst: 2, 2x (last vs. Purdue, Nov. 10, 2012) TFL: 1 vs. CMU (Sept. 23, 2012) FR: 1 vs. NIU (Sept 1, 2012)

Zach Derby

Tackles: 1 vs. Minn. (Sept. 29, 2012) Asst: 1 vs. Minn. (Sept. 29, 2012)

Tom Donatell

Tackles: 8 vs. CMU (Sept. 23, 2012) Solos: 7 vs. Nwestern (Oct. 15, 2011) Asst: 7 vs. CMU (Sept. 23, 2012) INT: 1, 2x (last vs. UNI, Sept. 15, 2012) TFL: 1 vs. Nwestern (Oct. 15, 2011) FF: 1 vs. NIU (Sept 1, 2012)

Sean Draper

Tackles: 2 vs. MSU (Oct. 13, 2012) Solos: 1, 5x (last vs. Purdue, Nov. 10, 2012) Asst: 1 vs. MSU (Oct. 13, 2012)

Joe Gaglione

Tackles: 11 vs. MSU (Oct. 13, 2012) Solos: 4 vs. MSU (Oct. 13, 2012) Asst: 7 vs. MSU (Oct. 13, 2012) TFL: 3 vs. NIU (Sept 1, 2012) Sacks: 1, 5x (last vs. Indiana, Nov. 3, 2012) FF: 1, 2x (last vs. Iowa State, Sept. 8, 2012)

Mike Hardy

Tackles: 2, 2x (last at Michigan, Nov. 17, 2012) Solos: 1, 2x (last at Michigan, Nov. 17, 2012) Asst: 2 vs. Purdue (Nov. 10, 2012)

Anthony Hitchens

Tackles: 19 vs. Iowa State (Sept. 8, 2012) Solos: 6, 3x (last vs. MSU, Oct. 13, 2012) Asst: 13 vs. Iowa State (Sept. 8, 2012) Sacks: 1 vs. Minn. (Sept. 29, 2012) TFL: 1.5 vs. Indiana (Nov. 3, 2012) FR: 1 at Purdue (Nov. 19, 2011)

Jacob Hillyer

Tackles: 1 vs. Indiana (Nov. 3, 2012) Asst: 1 vs. Indiana (Nov. 3, 2012)

Micah Hyde

Tackles: 14 vs. CMU (Sept. 23, 2012) Solos: 10 at Nwestern (Nov. 13, 2010) Asst: 8 vs. CMU (Sept. 23, 2012) TFL: 1, 4x (last vs. Indiana, Nov. 3, 2012) INT: 2 vs. Pitt (Sept. 17, 2011) TD: 1, 3x (last vs. Purdue, Nov. 10, 2012) FF: 1, 4x (last vs. PSU, Oct. 20, 2012) FR: 1, 2x vs. Purdue (Nov. 10, 2012) PB: 3, 2x (last vs. PSU, Oct. 20, 2012)

Christian Kirksey

Tackles: 13 at Iowa State (Sept. 10, 2011) Solo: 11 at Iowa State (Sept. 10, 2011) Asst: 7, 3x (last vs. Purdue, Nov. 10, 2012) TFL: 2 at Iowa State (Sept. 10, 2011) Sacks: 1, 2x (last vs. MSU, Oct. 13, 2012) INT: 1, 3x (last vs. Indiana, Nov. 3, 2012) TDs: 1, 2x (last vs. Indiana, Nov. 3, 2012) FF: 1, 3x (last vs. MSU, Oct. 13, 2012) FR: 1, 5x (last vs. Purdue, Nov. 10, 2012) PB: 1, 5x (last vs. Purdue, Nov. 10, 2012)

Casey Kreiter

Tackles: 2 vs. MSU (Oct. 13, 2012) Solos: 1, 3x (last vs. Purdue, Nov. 10, 2012) Asst: 2 vs. MSU (Oct. 13, 2012)

Nico Law

Tackles: 8 vs. Indiana (Nov. 3, 2012) Solos: 5, 2x last at Michigan (Nov. 17, 2012) Asst: 5 vs. Indiana (Nov. 3, 2012) TFL: 0.5, 2x (last vs. Purdue, Nov. 10, 2012) PB: 1 vs. Indiana (Nov. 3, 2012)

John Lowdermilk

Tackles: 2 vs. Iowa State (Sept. 8, 2012) Solos: 1, 5x (last vs. Indiana, Nov. 3, 2012) Asst: 2 vs. Iowa State (Sept. 8, 2012)

B.J. Lowery

Tackles: 7 vs. UNI (Sept. 15, 2012) Solos: 5 vs. UNI (Sept. 15, 2012) Asst: 4 vs. NIU (Sept 1, 2012) TFL: 1 vs. Purdue (Nov. 10, 2012) INT: 1 at NWestern (Oct. 27, 2012) PB: 2 vs. Indiana (Oct. 22, 2011)

Riley McMinn

Tackles: 2 vs. Minn. (Sept. 29, 2012) Solos: 1, 2x (last vs. PSU, Oct. 20, 2012) Asst: 1, 2x (last vs. Minn., ept. 29, 2012)

Nate Meier

Tackles: 1 vs. CMU (Sept. 23, 2012) Solos: 1 vs. CMU (Sept. 23, 2012)

Tanner Miller

Tackles: 10 vs. Indiana (Oct. 22, 2011) Solos: 7 vs. Indiana (Oct. 22, 2011) Asst: 6 vs. CMU (Sept. 23, 2012) TFL: 1, 4x (last vs. CMU, Sept. 23, 2012) INT: 2 at Purdue (Nov. 19, 2011) TD: 1 vs. Nwestern (Oct. 15, 2011) FF: 1, 2x (last vs. PSU, Oct. 20, 2012) PB: 2 at Penn State (Oct. 8, 2011)

James Morris

Tackles: 13, 5x (last at Nebraska, Nov. 25, 2011) Solos: 10 at Minn. (Oct. 29, 2011) Asst: 10 at Nebraska (Nov. 25, 2011) Sacks: 1, 2x (last vs. Minn., Sept. 29, 2012) TFL: 2 vs. Indiana (Nov. 3, 2012) INT: 1, 2x (last vs. Iowa State, Sept. 8, 2012) FR: 1 vs. Iowa State (Sept. 8, 2012) PB: 2 at Indiana (Nov. 6, 2010)

Nick Nielsen

Tackles: 3 vs. MSU (Oct. 13, 2012) Solos: 2 vs. MSU (Oct. 13, 2012) Asst: 1, 4x (last vs. MSU, Oct. 13, 2012)

Drew Ott

Tackles: 1, 3x (last at Michigan, Nov. 17, 2012) Solos: 1 at Michigan (Nov. 17, 2012) Asst: 1, 2x (last vs. Purdue, Nov. 10, 2012) PB: 1 vs. Purdue (Nov. 10, 2012)

Travis Perry

Tackles: 1, 3x (last at Michigan, Nov. 17, 2012) Solos: 1, 2x (last at Michigan, Nov. 17, 2012) Asst: 1 vs. PSU (Oct. 20, 2012)

Don Shumpert

Tackles: 2, 3x (last vs. Purdue, Nov. 10, 2012) Solos: 2 vs. Purdue (Nov. 10, 2012) Asst: 2 at Indiana (Nov. 5, 2010)

Collin Sleeper

Tackles: 5 at Iowa State (Sept. 10, 2011) Solos: 4 at Iowa State (Sept. 10, 2011) Asst: 2, 2x (last at Michigan, Nov. 17, 2012)

Jack Swanson

Tackles: 3 vs. Ball State (Sept. 25, 2010) Solos: 2 at Iowa State (Sept. 12, 2009) Asst: 3 vs. Ball State (Sept. 25, 2010)

Louis Trinca-Pasat

Tackles: 7 vs. Minn. (Sept. 29, 2012) Solos: 4 at NWestern (Oct. 27, 2012) Asst: 4, 2x (last vs. PSU, Oct. 20, 2012) TFL: 1.5 vs. Iowa State (Sept. 8, 2012) PB: 1 vs. MSU (Oct. 13, 2012) Blk: 1 vs. PSU (Oct. 20, 2012)



26 Bowl Games

11 Big Ten Championships

21 Consensus All-Americans

14 CFB Hall of Fame Inductees

PUNT RETURNS

Micah Hyde

Returns: 4 vs. Minn. (Sept. 29, 2012) Yards: 43 vs. ULM (Sept. 24, 2011) Long: 30 vs. ULM (Sept. 24, 2011)

KICKOFF RETURNS

Damon Bullock

Returns: 1, 2x (last vs. Oklahoma, Dec. 30, 2011) Yards: 23 vs. Tenn. Tech (Sept. 3, 2011) Long: 23 vs. Tenn. Tech (Sept. 3, 2011)

Jordan Canzeri

Returns: 2 vs. Michigan (Nov. 5, 2011) Yards: 33 vs. Michigan (Nov. 5, 2011) Long: 29 vs. Indiana (Oct. 22, 2011)

Jordan Cotton

Returns: 4, 2x (last at Michigan, Nov. 17, 2012) Yards: 152 vs. PSU (Oct. 20, 2012) Long: 92 vs. PSU (Oct. 20, 2012) TDs: 1 vs. PSU (Oct. 20, 2012)

Keenan Davis

Returns: 3, 2x (last vs. Ohio St. Nov. 20, 2010) Yards: 58, 2x (last vs. Ohio St. Nov. 20, 2010) Long: 26 vs. Missouri (Dec. 28, 2010)

C.J. Fiedorowicz

Returns: 1 at Indiana (Nov. 6, 2010) Yards: 4 at Indiana (Nov. 6, 2010) Long: 4 at Indiana (Nov. 6, 2010)

Greg Garmon

Returns: 2 vs. NIU (Sept 1, 2012) Yards: 39 vs. UNI (Sept. 15, 2012) Long: 39 vs. UNI (Sept. 15, 2012)

Jonathan Gimm

Returns: 1 vs. CMU (Sept. 23, 2012) Yards: 10 vs. CMU (Sept. 23, 2012) Long: 10 vs. CMU (Sept. 23, 2012)

Kevonte Martin-Manley

Returns: 4 at Nebraska (Nov. 25, 2011) Yards: 82 at Nebraska (Nov. 25, 2011) Long: 23 at Nebraska (Nov. 25, 2011)

Jacob Reisen

Returns: 1 at Michigan (Nov. 17, 2012) Yards: 7 at Michigan (Nov. 17, 2012) Long: 7 at Michigan (Nov. 17, 2012)

Mark Weisman

Returns: 1 vs. NIU (Sept. 1,2012) Yards: 11 vs. NIU (Sept. 1 2012) Long: 11 vs. NIU (Sept. 1, 2012)

SPECIALISTS

Connor Kornbrath

Punts: 7 vs. Indiana (Nov. 3, 2012) Yards: 264 vs. Indiana (Nov. 3, 2012) Average: 41.3 vs. NIU (Sept 1, 2012) Long: 60 at Michigan (Nov. 17, 2012) Inside 20: 1, 5x (last at Mich., Nov. 17, 2012)

Mike Meyer

Points: 15 at Iowa State (Sept. 10, 2011) FG Attempts: 5, 2x (last vs. NIU, Sept. 1, 2012) FGs Made: 4, 4x (last vs. MSU, Oct. 13, 2012) PATs: 6, 3x (last vs. Indiana, Oct. 22, 2011) Long FG: 50, 2x (last vs. NIU, Sept. 1, 2012)

Trent Mossbrucker

Points: 10 at Illinois (Nov. 1, 2008) FG Attempts: 4 at Illinois (Nov. 1, 2008) FGs Made: 3 at Illinois (Nov. 1, 2008) PATs: 7 at Minnesota (Nov. 22, 2008) Long FG: 39 at Pittsburgh (Sept. 20, 2008)

John Weinke

Punts: 3, 2x (last vs. Minn., Sept. 29, 2012) Yards: 123 vs. CMU (Sept. 23, 2012) Average: 41.0 vs. CMU (Sept. 23, 2012) Long: 43 vs. NIU (Sept 1, 2012) Inside 20: 2, 3x (last vs. MSU, Oct. 13, 2012)

Game #12 vs. Nebraska

Superlatives Under Coach Ferentz

26 Bowl Games

owa footb.

11 Big Ten Championships 21 Consensus All-Americans 14 CFB Hall of Fame Inductees

MOST POINTS

1.	62 vs. Northwestern 11-9-02	L
2.	59 vs. Northwestern 11-10-01	L
3.	57 vs. Akron 8-31-02	L
4.	56 vs. Ball State 9-3-05	L
	56 vs. Buffalo	L

FEWEST POINTS ALLOWED

1.	0 vs. Minnesota	11-21-09
	0 at Minnesota	11-22-08
	0 vs. FL International	9-6-08
	0 vs. Syracuse	9-8-07
	0 vs. Ball State	9-3-05
	0 vs. Kent State	9-1-01
	0 vs. Northern Illinois	9-18-99
	0 vs. Ball State	9-26-10

MOST FIRST DOWNS

1.	30 vs. Kent State	9-1-01
2.	29 vs. Indiana	9-30-00
	29 vs. Indiana	10-23-99
4.	28 at Indiana	10-11-08
	28 vs. Minnesota	11-19-05
	28 vs. Buffalo	9-6-03
	28 vs. Ball State	9-26-10
	28 vs. ULM	9-24-11

FEWEST FIRST DOWNS ALLOWED

	5 vs. Syracuse	
2.	6 at Minnesota	
	6 vs. Penn State	10-23-04
	6 vs. Eastern Illinois	
5.	8 vs. Arizona	
	8 vs. Ball State	
7.	9 vs. Georgia Tech 9 vs. Penn State	1-5-10
	9 vs. Penn State	10-25-03

MOST RUSHING ATTEMPTS

1.	60 vs. Kent State 9-4-04
2.	59 vs. Northwestern 11-10-01
3.	56 vs. Minnesota 11-16-02
4.	60 vs. Kent State 9-4-04 59 vs. Northwestern 11-10-01 56 vs. Minnesota 11-16-02 53 vs. Minnesota 11-17-01 51 at Indiana 10-11-08
5.	51 at Indiana 10-11-08

51 vs. Penn State...... 10-25-03 FEWEST PASSES COMP., OPPONENT

FEWEST RUSHING ATT., OPPONENT

1.	17 by Miami (OH)	
2.	19 by Kent State	
3.	20 by Michigan	10-26-02
	20 by Utah State	
	20 by Texas Tech	11-29-01
	20 by Michigan State	10-30-10

MOST RUSHING YARDS

1.	376 vs. Akron	8-31-02
2.	365 vs. Minnesota	11-16-02
3.	328 vs. Florida	1-1-04
4.	301 vs. Illinois	10-1-05
5.	300 vs. Utah State	9-21-02

FEWEST RUSHING YARDS ALLOWED

1.	-13 vs. Kent State	
2.	7 at Minnesota	11-22-08
3.	10 vs. Montana	
4.	14 vs. Miami (OH)	
5.	19 vs. Wisconsin	10-12-05

MOST PASSES ATTEMPTED

1.	55 vs. Florida	
2.	51 vs. Minnesota	11-20-99
3.	48 vs. Pittsburgh	
4.	47 vs. Michigan State	11-12-11
5.	46 vs. Purdue	11-6-04
6.	45 vs. Ohio State	10-30-99
	45 vs. Oklahoma	12-30-11
8.	43 at Northwestern	11-13-10
9.	42 vs. Iowa State	
	42 vs. Iowa State	9-8-12

MOST PASSES COMPLETED

1.	36 vs. Indiana	
2.	32 vs. Florida	1-1-06
3.	31 vs. Pittsburgh	
4.	30 vs. Indiana	
5.	29 vs. Ohio State	10-30-99
6.	28 vs. Minnesota	11-20-99

FEWEST PASSES ATT., OPPONENT

1.	9 by Georgia Tech	1-5-10
2.	10 by Northwestern	10-27-12
3.	13 by Nebraska	
	13 by Iowa State	
5.	15 by Nebraska	
6.	16 by Wisconsin	11-13-99
	16 by Northern Illinois	9-1-12

1.	2 by Georgia Tech	1-5-10
2.	6 by Iowa State	9-11-99
	6 by Northern Illinois	9-1-12
4.	7 by Northwestern	10-27-12
	7 by Syracuse	9-8-07
	7 by Buffalo	9-6-03
7.	8 by Ball State	9-26-10
8.	9 by Maine	8-30-08
	9 by Penn State	11-13-04
	9 by Minnesota	10-23-04

MOST PASSING YARDS

1.	426 vs. Indiana	10-23-99
2.	399 vs. Pittsburgh	
2.	380 vs. Indiana	
3.	377 vs. Minnesota	11-19-05
4.	364 at Minnesota	11-18-06
5.	357 vs. Purdue	10-8-05

FEWEST PASSING YARDS ALLOWED

1.	12 vs. Georgia Tech	1-5-10
2.	54 vs. Northern Illinois	9-1-12
3.	56 vs. Ball State	9-26-10
4.	58 vs. Buffalo	
5.	73 vs. Minnesota	11-20-04
6.	79 vs. Syracuse	
7.	83 vs. Maine	8-30-08

MOST TOTAL OFFENSE

. . .

1.	613 vs. Minnesota 11-19-05
2.	602 vs. Northwestern 11-10-01
3.	593 vs. Akron 8-31-02
4.	562 vs. Ball State 9-26-10
5.	552 vs. Indiana 10-23-99
6.	546 at Minnesota 11-18-06

FEWEST TOTAL YARDS ALLOWED

1.	103 vs. Syracuse	9-8-07
2.	110 vs. Kent State	
3.	112 vs. Ball State	9-26-10
4.	134 at Minnesota	11-22-08
5.	144 vs. Montana	
	144 vs. Ball State	9-3-05

PUNTING AVERAGE (MIN. OF 4)

1.	51.5 vs. W. Michigan	
2.	51.0 vs. Arizona	9-19-09
3.	50.2 vs. Penn State	11-4-00
4.	50.0 vs. Wisconsin	11-13-99
5.	49.2 vs. LSU	1-1-05
6.	49.0 vs. Miami (OH)	

MOST TIME OF POSSESION

1.	41:53 vs. Kent State	
2.	38:42 vs. Northern Illinois	9-1-12
3.	38:27 vs. Michigan	10-26-02
4.	38:07 at Indiana	10-11-08
5.	37:56 vs. Arizona	9-19-09
6.	37:37 at Minnesota	11-22-08
7.	36:11 vs. Illinois	11-1-03



Iowa 18, Northern Illinois 17 Sept. 1, 2012, Soldier Field, Chicago

Iowa	3	3	3	9	 18
Northern Illinois	0	10	7	0	 17

GAME RECAP

lowa scored nine unanswered points in the fourth quarter to complete an 18-17, comeback win over Northern Illinois at Soldier Field to open the 2012 season.

The Hawkeyes trailed, 17-9, heading into the final quarter. Iowa's first drive of the frame covered 31 yards in 10 plays and was capped by a Mike Meyer 50-yard field goal, tying his career long. Meyer matched his career best with four field goals and tied Iowa's single game record with five field goal attempts. His efforts earned him co-Big Ten Special Teams Player of the Week accolades.

Senior John Weinke's punt with 5:36 remaining pinned the Huskies at their own one-yard line and the Hawkeye defense forced a three-and-out. Iowa took over on the NIU 24-yard line, trailing by five, with 3:41 left. Sophomore Damon Bullock broke a 23-yard run on third down for Iowa's only touchdown of the game, giving the Hawkeyes an 18-17 advantage. Iowa would hold the Huskies without a first down on their final drive to seal the win.

lowa's first drive of the game was an impressive 14 play, 58-yard march over 6:52 that resulted in the first of Meyer's four field goals. NIU responded in the second quarter with a Keith Harris seven-yard touchdown run. Meyer's 29-yard field goal with 4:23 remaining in the second half made the score 7-6, but NIU's Matthew Sims knocked in a 28-yard field goal for a 10-6 halftime lead.

Joe Gaglione forced an NIU fumble on its first drive of the third quarter, and the Hawkeyes capitalized eight plays later with another Meyer field goal to come within one at 10-9. NIU QB Jordan Lynch gave the Huskies an eight-point cushion with a 73-yard touchdown scamper before Iowa's fourth quarter comeback.

Bullock led Iowa's offensive attack, registering 30 carries for 150 yards and a touchdown. Senior James Vandenberg finished 21-33 for 129 yards, completing passes to six different receivers.

Iowa's defense held the Huskies to just 54 yards passing and 201 yards total offense. Iowa ran 30 more plays than NIU and dominated time of possession, racking up 38:42. James Morris and Anthony Hitchens each had eight tackles for Iowa, while Gaglione had six tackles, including three tackles for loss, one sack and a forced fumble.

SCORING SUMMARY

First Quarter

IA - - Mike Meyer, 34-yard field goal

Second Quarter

NIU - - Keith Harris, 7-yard run IA - - Mike Meyer, 29-yard field goal NIU - - Matthew Sims, 28-yard field goal

Third Quarter

IA - - Mike Meyer, 22-yard field goal NIU - - Jordan Lynch, 73-yard run

Fourth Quarter

IA - - Mike Meyer, 50-yard field goal IA - - Damon Bullock, 23-yard run

Attendance: 52,117

IOWA	TEAM STATS	NIU
18	Score	17
123	First Downs	12
49-139	Rushes-Yards	36-147
129	Passing Yards	54
21-33-0	Passes	6-16-0
82-268	Total Offense	52-201
4-41.8	Punts-Avg.	6-37.7
2-0	Fumbles-Lost	2-1
3-30	Penalties-Yards	5-21
38:42	Possession Time	21:18

INDIVIDUAL LEADERS

RUSHING:

IOWA: Bullock 30-150; Garmon 4-8 NIU: Lynch 18-119; Settle 10-33

PASSING:

IOWA: Vandenberg 21-33-129-0-0 NIU: Lynch 6-16-54-0-0

RECEIVING:

IOWA: Davis 5-41; Martin-Manley 6-31 NIU: Moore 3-39

TACKLES:

IOWA: Morris; Hitchens 8 NIU: War 12; Clark 11





Iowa State 9, Iowa 6

Sept. 8, 2012, Kinnick Stadium, Iowa City, Iowa

Iowa State	6	3	0	0	 9
Iowa	3	0	0	3	 6

GAME RECAP

Iowa forced four Iowa State turnovers, but only managed two field goals in a 9-6, home opening loss to the Cyclones in the annual Iowa Corn Cy-Hawk Series.

lowa State opened the game with a 10-play, 75-yard drive that culminated with a 5-yard TD pass. The PAT was missed, giving the Cyclones an early 6-0 lead. Iowa marched down the field on its first drive, entering the red zone after a 34yard reception by Keenan Davis. The drive stalled and the Hawkeyes settled for a 23-yard field goal from Mike Meyer.

Iowa forced the first turnover in the red zone, as Micah Hyde jarred the ball loose on the 3-yard line and Dominic Alvis recovered the fumble. The Hawkeyes couldn't capitalize, giving the ball back to Iowa State after a threeand-out. The Cyclones increased their lead on the following drive with a 22-yard field goal for a 9-3 advantage.

The teams traded interceptions to end the first half. Iowa State was driving late in the second quarter before Tom Donatell recorded his first career pick to give Iowa the ball at its own 34-yard line with 1:41 remaining. James Vandenberg threw his first pick of the season four plays later, as the score stayed 9-3 at half.

The first five drives of the second half resulted in punts, before Iowa State drove into Iowa territory midway through the third quarter. Cyclone running back James White fumbled at the Iowa 14-yard line and the Hawkeyes rallied with a 12-play drive inside the Iowa State 5-yard line. Iowa once again had to settle for a field goal inside the red zone, trimming the deficit to 9-6.

Iowa State was close to putting the game away in the fourth, with first and goal at the Iowa 3-yard line. The Hawkeye defense once again produced a takeaway in the red zone, as James Morris intercepted a third-down pass at the goal line and returned it to midfield. However, Iowa's drive stalled and the Hawkeyes were forced to punt.

After another solid stop by the Iowa defense, the Hawkeyes took over at their own 10-yard line with 1:56 left in the game. Vandenberg led Iowa down to the Cyclone 32-yard line before throwing his second interception.

Vandenberg finished 20-42 for 236 yards and two interceptions. Bullock had 22 carries for 53 yards, while Davis had four catches for 75 yards.

Anthony Hitchens had a career-high 19 tackles, while Morris added 12. Each player had a tackle for loss, while Morris added a forced fumble and an interception.

SCORING SUMMARY

First Quarter

ISU - - Aaron Horne, 5-yard pass from Steele Jantz (PAT Failed) IA - - Mike Meyer, 23-yard field goal

Second Quarter

ISU - - Edwin Arceo, 22-yard field goal

Fourth Quarter

IA - - Mike Meyer, 21-yard field goal

Attendance: 70,585

ISU	TEAM STATS	IOWA
9	Score	6
19	First Downs	15
41-101	Rushes-Yards	28-68
241	Passing Yards	236
24-36-2	Passes	20-42-2
77-342	Total Offense	70-304
6-36.7	Punts-Avg.	8-36.6
2-2	Fumbles-Lost	0-0
3-35	Penalties-Yards	6-69
32:49	Possession Time	27:11

INDIVIDUAL LEADERS

RUSHING:

IOWA: Bullock 22-53; Vandenberg 4-10 ISU: Jantz 14-40; Johnson 11-36

PASSING:

IOWA: Vandenberg 20-42-236-0-2 ISU: Jantz 24-36-241-1-2

RECEIVING:

IOWA: Davis 4-75; Fiedorowicz 4-61 ISU: Horne 6-73; White 7-65

TACKLES:

IOWA: Hitchens 19; Morris 12 ISU: Givens 9; Klein 8





Iowa 27, Northern Iowa 16

Sept. 15, 2012, Kinnick Stadium, Iowa City, Iowa

Northern Iowa	10	3	3	0	 16
lowa	7	10	7	3	 27

GAME RECAP

lowa recorded its 15th consecutive victory over Northern lowa on Saturday winning 27-16 in Kinnick Stadium.

Both teams were efficient offensively to start the game with each team scoring points on their first three possessions. UNI scored first with an eight-play, 83-yard touchdown drive. The Hawkeyes answered with a 10-play, 60-yard touchdown drive culminating with a Mark Weisman 1-yard run.

Following a UNI field goal to make the score 10-7, Iowa drove the field again and Weisman scored his second touchdown, again from one yard out to give the Hawkeyes a 14-10 advantage. Iowa went into halftime with a 17-13 lead after each team exchanged field goals in the second quarter.

The Hawkeyes pushed their lead to 24-13 on Weisman's third score of the day. The walk-on capped a four-play, 70-yard drive on Iowa's first drive of the second half. Each team made short field goals to finish the game's scoring and give the Hawkeyes the 27-16 win.

After Hawkeye running backs Damon Bullock and Greg Garmon left with injuries, Weisman stepped in a delivered a game and career-high 113 yards rushing and three touchdowns on 24 carries. He also had three catches for 33 yards. It marked the first time a Hawkeye rushed for three touchdowns in a game since Adam Robinson against Eastern Illinois (Sept. 4, 2010).

Before leaving the game in the second quarter with an injury, Bullock rushed 13 times for 77 yards (5.9 avg.). He accounted for 53 of Iowa's 60 yards, including a career-long 27 yards, on its opening scoring drive.

QB James Vandenberg completed 18-28 passes for 228 yards and no interceptions. He distributed the ball to WR Kevonte Martin-Manley and WR Keenan Davis five times each. Martin-Manley had a game and career-best 101 yards, while Davis had 54 yards receiving.

Defensively, Iowa's held UNI to 2-of-10 on third downs and 0-for-1 on fourth downs. LB Anthony Hitchens had doubledigit tackles for the second consecutive game, this time registering 10. SS Tom Donatell equaled a career best with seven stops while also collecting his second interception in as many games.

SCORING SUMMARY

First Quarter

UNI - - David Johnson, 1-yard run IA - - Mark Weisman, 1-yard run UNI - - Tyler Sivertson, 49-yard field goal

Second Quarter

IA - - Mark Weisman, 1-yard run UNI - - Tyler Sivertson, 22-yard field goal IA - - Mike Meyer, 24-yard field goal

Third Quarter

IA - - Mark Weisman, 2-yard run UNI - - Tyler Sivertson, 25-yard field goal

Fourth Quarter

IA - - Mike Meyer, 19-yard field goal

Attendance: 70,585

UNI	TEAM STATS	IOWA
16	Score	27
16	First Downs	25
24-94	Rushes-Yards	43-201
245	Passing Yards	228
20-33-1	Passes	18-28-0
57-339	Total Offense	71-429
3-58.3	Punts-Avg.	3-25.5
0-0	Fumbles-Lost	2-0
7-65	Penalties-Yards	3-40
25:01	Possession Time	34:59

INDIVIDUAL LEADERS

RUSHING:

IOWA: Weisman 24-113; Bullock 13-77 UNI: Johnson 15-77; Anderson 5-13

PASSING:

IOWA: Vandenberg 18-28-228-0-0 UNI: Kollmorgen 20-33-245-0-1

RECEIVING:

IOWA: Martin-Manley 5-101; Davis 5-54 UNI: Johnson 6-77; Owens 5-51

TACKLES:

IOWA: Hitchens 10; Morris 8 UNI: Wellington 15; Gacke 12





Central Michigan 32, Iowa 31 Sept. 22, 2012, Kinnick Stadium, Iowa City, Iowa

Central Michigan	10	13	0	9	32
Iowa	14	0	7	10	31

GAME RECAP

Central Michigan scored nine points in the final 2:18 to edge Iowa, 32-31 on Saturday.

lowa took a 23-21 lead with 2:18 remaining on a 12-yard touchdown by Mark Weisman. Central Michigan responded with a seven-play, 64-yard drive, capped by a Titus Davis touchdown reception to trim the Hawkeye lead to 31-29. The ensuing two-point conversion failed, but the Chippewas recovered an onside kick with 45 seconds left and won the game on 47-yard field with three seconds remaining on the clock.

The Hawkeyes were led offensively by Weisman, who turned in his second three touchdown performance in as many weeks. Weisman finished the contest with 27 carries for 217 yards and scoring runs of five, 12 and 34 yards. The 217 yards tie Shonn Greene and Nick Bell for the seventhmost rushing total in a single game in Iowa history.

lowa jumped out to an early 7-0 lead after recording its first passing touchdown of the season, a 10-yard strike from James Vandenberg to Kevonte Martin-Manley. Weisman's first touchdown of the day allowed Iowa to regain a 14-10 lead late in the first quarter.

Central Michigan put up 13 second-quarter points to take a 23-14 lead into the half. Weisman's second scoring run of the day made it 23-21 and a 46-yard field by Mike Meyer in the fourth quarter gave Iowa a one-point advantage at 24-23.

Vandenberg finished 16-of-25 with 215 yards and one touchdown, while Keenan Davis had six catches for 88 yards.

lowa finished with 430 total yards of offense, including 215 rushing and 215 passing. Penalty yards hurt lowa's chances, as the Hawkeyes were flagged nine times for a total of 106 yards.

Meyer set the Iowa school record for consecutive PAT's made, breaking Nate Kaeding's previous mark of 60.

Micah Hyde and Anthony Hitchens each had 14 tackles to lead the Iowa defense. The Hawkeyes collected eight tackles for loss, with Hyde, Hitchens, Tanner Miller, Joe Gaglione, Louis Trinca-Pasat and Carl Davis each picking up one full TFL.

SCORING SUMMARY

First Quarter

IA - - Kevonte Martin-Manley, 10-yard pass from James Vandenberg CMU - - Zurlon Tipton, 8-yard run CMU - - David Harman, 33-yard field goal IA - - Mark Weisman, 34-yard run

Second Quarter

CMU - - Titus Davis, 29-yard pass from Ryan Radcliff CMU - - David Harman, 25-yard field goal CMU - - David Harman, 20-yard field goal

Third Quarter

IA - - Mark Weisman, 5-yard run

Fourth Quarter

IA - - Mike Meyer, 46-yard field goal

IA - - Mark Weisman, 12-yard run

CMU - - Titus Davis, 13-yard pass from Ryan Radcliff (conv. failed)

CMU - - David Harman, 47-yard field goal

Attendance: 70,585

СМИ	TEAM STATS	IOWA
32	Score	31
24	First Downs	19
34-111	Rushes-Yards	28-215
283	Passing Yards	215
26-35-0	Passes	16-25-0
69-394	Total Offense	53-430
6-32.2	Punts-Avg.	4-38.2
0-0	Fumbles-Lost	1-1
4-25	Penalties-Yards	9-106
36:35	Possession Time	23:25

INDIVIDUAL LEADERS

RUSHING:

IOWA: Weisman 27-217 CMU: Tipton 16-72

PASSING:

IOWA: Vandenberg 16-25-215-1-0 CMU: Radcliff 26-35-283-2-0

RECEIVING:

IOWA: Davis 6-88, Martin-Manley 5-65 CMU: Wilson 8-105, Davis 5-74

TACKLES:

IOWA: Hyde 14, Hitchens 14 CMU: Cherocci 7, Wilson 6





Iowa 31, Minnesota 13

Sept. 29, 2012, Kinnick Stadium, Iowa City, Iowa

Minnesota	0	0	7	6	 13
Iowa	3	21	0	7	 31

GAME RECAP

Iowa outscored Minnesota 24-0 in the first half and never looked back en route to a 31-13 Big Ten-opening victory at Kinnick Stadium on Iowa's Homecoming to regain possession of the Floyd of Rosedale traveling trophy. The win was Iowa's fourth straight on Homecoming.

PK Mike Meyer scored the only points of the first quarter with a 44-yard field goal, his ninth straight make. RB Mark Weisman scored on an 8-yard run, his seventh score in three games, on the first play of the second period to give the Hawkeyes a 10-0 lead. Iowa scored touchdowns on its next two possessions as well. WR Jordan Cotton caught a 47-yard score from QB James Vandenberg on a flea-flicker, followed by a Vandenberg 1-yard QB sneak to give the Hawkeyes a 24-0 halftime cushion.

The Gophers scored their first points on a 9-yard TD pass from QB Max Shortell to WR Isaac Fruechte midway through the third period. Three Minnesota possessions later, LB Christian Kirksey intercepted a Shortell pass attempt and ran the theft back 68 yards for a touchdown. The interception return for a touchdown was the third longest in school history. Iowa has had an interception return for a touchdown in each of the last five years.

Shortell threw his second touchdown pass, this time from 1-yard out, in the final minute but failed the two-point conversion to make the final score 31-13.

Vandenberg completed 18-31 passes for 192 yards, increasing his career total to 4,527 yards and surpassing Kyle McCann for seventh on Iowa's career passing chart.

Weisman finished with 177 yards on 21 carries (8.4 avg.), while WR Keenan Davis (six catches) and TE C.J. Fiedorowicz (two catches) each had 50 yards receiving.

The Hawkeye defense was stellar, collecting four turnovers (three interceptions and one fumble), registering three tackles for loss, including two sacks, and breaking up four passes.

Iowa was led defensively by LB Anthony Hitchens, LB James Morris and Kirksey. The trio combined for 27 tackles, two sacks, one fumble recovery and one interception, which was returned 68 yards for a score by Kirksey.

SCORING SUMMARY

First Quarter

IA - - Mike Meyer, 44-yard field goal

Second Quarter

- IA - Mark Weisman, 8-yard run
- IA - Jordan Cotton, 47-yard pass from James Vandenberg

IA - - James Vandenberg, 1-yard run

Third Quarter

UM - - Isaac Fruechte, 9-yard pass from Max Shortell

Fourth Quarter

IA - - Christian Kirksey, 68-yard interception return UM- - Drew Goodger, 1-yard pass from Max Shortell (conv. failed)

Attendance: 70,585

MINN	TEAM STATS	IOWA
13	Score	31
15	First Downs	15
32-102	Rushes-Yards	25-182
197	Passing Yards	192
20-33-3	Passes	18-31-0
65-299	Total Offense	56-374
6-44.5	Punts-Avg.	6-36.5
1-1	Fumbles-Lost	1-0
4-29	Penalties-Yards	8-56
32:05	Possession Time	27:55

INDIVIDUAL LEADERS

RUSHING:

IOWA: Weisman 21-177 MINN: Shortell 16-46

PASSING:

IOWA: Vandenberg 18-31-192-1-0 MINN: Shortell 20-33-197-2-3

RECEIVING:

IOWA: Davis 6-50, Fiedorowicz 2-50 MINN: Barker 5-74, Goodger 3-14

TACKLES:

IOWA: Hitchens 12, Morris 10 MINN: Stoudermire 6, Rallis 6



Iowa 19, Michigan State 16 (20T) Oct. 13, 2012, Spartan Stadium, East Lansing, Mich.

lowa	0	3	0	10	6	3 19
MSU	7	3	0	3	3	3 16

GAME RECAP

Iowa improved to 2-0 in Big Ten play with a thrilling 19-16, double-overtime win to spoil Michigan State's Homecoming. The victory gave Kirk Ferentz 100 wins at Iowa.

lowa scored 10 fourth-quarter points to force overtime and sealed the win in the extra frame thanks to place kicker Mike Meyer and a strong defensive effort.

Michigan State led, 10-3, heading into the final quarter. Meyer converted his second field goal of the game with 14:08 left in the fourth period to trim the deficit to 10-6. After a Spartan field goal made the score 13-6, the Hawkeyes engineered a nine play, 68-yard drive, capped by a 5-yard touchdown run by Mark Weisman, to tie the game and force overtime.

Iowa won the toss and started on defense, holding the Spartans to a field goal on its first possession. Meyer responded on Iowa's offensive chance, nailing a 27-yard field goal to send the game to double overtime.

The Hawkeyes started on offense and Meyer drilled his fourth field goal, this time from 42 yards, to give Iowa a 19-16 lead. Meyer's four made field goals tied a career best for the Dubuque, Iowa, native.

Spartan quarterback Andrew Maxwell's pass on the second play of their double-overtime drive was tipped at the line by Louis Trinca-Pasat. The ball was then tipped by a Spartan wide receiver and cornerback Greg Castillo came down with the interception to secure the Hawkeye road win.

Michigan State took advantage of a Hawkeye turnover on the first drive of the game to take an early lead. Le'Veon Bell scampered for a 14-yard touchdown run after the Spartan defense recorded an interception in the first stanza.

Weisman went over 100 yards for the fourth consecutive game, finishing with 116 yards and a touchdown. QB James Vandenberg completed 19-of-36 passes for 134 yards.

Three Hawkeyes tallied double-digit tackles; Anthony Hitchens (15), Joe Gaglione (11) and James Morris (10). The Hawkeye defense collected two sacks and six tackles for loss.

SCORING SUMMARY

First Quarter

MSU - - Le'Veon Bell, 14-yard run

Second Quarter

MSU - - Dan Conroy, 24-yard field goal IA - - Mike Meyer, 23-yard field goal

Fourth Quarter

IA - - Mike Meyer, 28-yard field goal MSU - - Dan Conroy, 22-yard field goal IA - - Mark Weisman, 5-yard run

First Overtime

MSU - - Dan Conroy, 24-yard field goal IA - - Mike Meyer, 27-yard field goal

Second Overtime

IA - - Mike Meyer, 42-yard field goal

Attendance: 70,211

IOWA	TEAM STATS	MSU
19	Score	16
12	First Downs	14
34-123	Rushes-Yards	39-149
134	Passing Yards	179
19-36-1	Passes	12-31-1
70-257	Total Offense	70-328
8-39.2	Punts-Avg.	9-40.2
0-0	Fumbles-Lost	1-0
7-50	Penalties-Yards	5-56
30:01	Possession Time	29:59

INDIVIDUAL LEADERS

RUSHING:

IOWA: Weisman 26-116 MSU: Bell 29-140

PASSING:

IOWA: Vandenberg 19-36-134-0-1 MSU: Maxwell 12-31-179-0-1

RECEIVING:

IOWA: Davis 6-65, Martin-Manley 6-42 MSU: Burbridge 5-89, Mumphrey 4-71

TACKLES:

IOWA: Hitchens 15, Gaglione 11 MSU: Allen 13, Bullough 11





Penn State 38, Iowa 14

Oct. 20, 2012, Kinnick Stadium, Iowa City, Iowa

Penn State	14	10	7	7	 38
lowa	0	0	0	14	 14

GAME RECAP

Penn State scored 24 first-half points en route to a 38-14 win over Iowa inside Kinnick Stadium. The win was Penn State's first in Iowa City since 1999.

The Nittany Lions controlled all facets of the game, limiting the Hawkeyes to just 20 yards rushing and 209 yards of total offense. Penn State posted 504 yards of total offense (215 rushing and 289 passing) to hand Iowa its first Big Ten loss of the season.

Two Matt McGloin touchdown passes in the first quarter gave Penn State an early 14-0 advantage. Sam Ficken added a field goal in the second period and Bill Belton collected a rushing touchdown in the second, third and fourth quarters to put the game out of reach.

lowa junior Jordan Cotton put the Hawkeyes on the board with a 92-yard kickoff return for a touchdown in the fourth quarter. It marked Iowa's first kickoff return for a touchdown since Derrell Johnson-Koulianos had an 88-yard return at Minnesota in 2010. The return tied for the 10th-longest in school history.

Senior James Vandenberg tossed his third TD pass of the year late in the fourth period, finding fellow senior Keenan Davis for an 18-yard scoring play. Davis also caught his 100th career pass, collecting four receptions for 83 yards.

Vandenberg finished 17-of-36 for 189 yards. He threw one touchdown and two interceptions. Freshman Greg Garmon had career bests in carries (8) and yards (27) to lead the Hawkeye ground game. Iowa's leading rusher, sophomore Mark Weisman, injured an ankle the previous week against Michigan State. He was limited to just nine yards on five carries.

Junior Christian Kirksey and senior James Morris led Iowa's defense with 12 tackles each. Kirksey added a 45yard fumble return.

SCORING SUMMARY

First Quarter

PSU - - Jesse James, 31-yard pass from Matt McGloin PSU - - Allen Robinson, 8-yard pass from Matt McGloin

Second Quarter

PSU - - Sam Ficken, 34-yard field goal PSU - - Bill Belton, 11-yard run

Third Quarter

PSU - - Bill Belton, 3-yard run

Fourth Quarter

PSU - - Bill Belton, 5-yard run

IA - - Jordan Cotton, 92-yard kickoff return

IA - - Keenan Davis, 18-yard pass from James Vandenberg

Attendance: 70,585

PSU	TEAM STATS	IOWA
38	Score	14
28	First Downs	14
52-215	Rushes-Yards	23-20
289	Passing Yards	189
26-38-0	Passes	17-36-2
90-504	Total Offense	59-209
3-29.3	Punts-Avg.	5-36.4
3-2	Fumbles-Lost	4-1
7-72	Penalties-Yards	3-30
38:08	Possession Time	21:52

INDIVIDUAL LEADERS

RUSHING:

IOWA: Garmon 8-27 PSU: Belton 16-103

PASSING:

IOWA: Vandenberg 17-36-189-1-2 PSU: McGloin 26-38-289-2-0

RECEIVING:

IOWA: Davis 4-83, Martin-Manley 4-42 PSU: Carter 6-85, Moseby-Felder 4-60

TACKLES:

IOWA: Kirksey 12, Morris 12 PSU: Hill 9, Mauti 8





Northwestern 28, Iowa 17 Oct. 27, 2012, Ryan Field, Evanston, Ill.

Iowa	3	0	7	7	 17
Northwestern	7	7	14	0	 28

GAME RECAP

Northwestern gained 433 total yards, including 349 rushing yards, to defeat Iowa, 28-17 in Evanston, III., last Saturday. The Hawkeyes ran 19 more plays and controlled time of possession, but were unable to come away with the victory.

The Wildcats scored on their first possession, converting three third downs, capped by a 5-yard scoring run by Kain Colter. The Hawkeyes managed a field goal on their first drive for a 7-3 score after the first quarter.

Northwestern took a 14-3 lead into halftime after Colter's second rushing score of the day. He added another to begin the third quarter after the Wildcats blocked an Iowa punt and took over at the Hawkeye four-yard line.

A 47-yard pass from Colter to Christian Jones made the score 28-3 in the third quarter. QB James Vandenberg capped a 12-play, 59-yard scoring drive with a 1-yard run. Vandenberg registered his second rushing touchdown with 6:37 left in the game after a nine-play, 84-yard drive to trim the deficit to 28-17. Iowa was unable to get any closer after its final score with 6:37 remaining.

RB Damon Bullock returned to action after missing the previous four games with an injury. Bullock carried the ball 22 times for 107 yards, eclipsing the 100-yard plateau for the second time this season.

Vandenberg finished 24-of-38 with 214 yards and hit eight different receivers, adding to his two rushing touchdowns. It marked the first time in Vandenberg's career he scored multiple rushing touchdowns in a game. WR Kevonte Martin-Manley led the way with seven catches for 46 yards. Freshmen Tevaun Smith and Jacob Hillyer recorded their first career catches in the contest.

CB B.J. Lowery collected his first career interception, picking off a Colter pass in the first quarter. DT Louis Trinca-Pasat and DT Darian Cooper each had a tackle for loss. LB Christian Kirksey led the Hawkeyes with nine tackles.

SCORING SUMMARY

First Quarter

NU - - Kain Colter, 5-yard run IA - - Mike Meyer, 40-yard field goal

Second Quarter

NU - - Kain Colter, 2-yard run

Third Quarter

- NU - Kain Colter, 4-yard run
- NU - Christian Jones, 47-yard pass from Kain Colter
- IA - James Vandenberg, 1-yard run

Fourth Quarter

IA - - James Vandenberg, 1-yard run

Attendance: 44,121

IOWA	TEAM STATS	NW
17	Score	28
23	First Downs	20
40-122	Rushes-Yards	49-349
214	Passing Yards	84
24-38-0	Passes	7-10-1
78-336	Total Offense	59-433
4-33.2	Punts-Avg.	2-36.5
1-0	Fumbles-Lost	1-1
3-15	Penalties-Yards	7-72
34:25	Possession Time	25:35

INDIVIDUAL LEADERS

RUSHING:

IOWA: Bullock 22-107, Weisman 9-21 NW: Colter 26-166, Mark 16-162

PASSING:

IOWA: Vandenberg 24-38-214-0-0 NW: Colter 6-9-80-1-1

RECEIVING:

IOWA: Martin-Manley 7-46, Bullock 5-41 NW: Jones 1-47, Lawrence 2-15

TACKLES:

IOWA: Kirksey 9, Miller 7 NW: Nwabuisi 18, Proby 12





Indiana 24, Iowa 21

Memorial Stadium, Bloomington, Ind.

lowa	14	0	0	7	 21
Indiana	3	7	7	7	 24

GAME RECAP

Indiana rallied from an early 14-0 deficit to upend Iowa, 24-21, at Memorial Stadium in Bloomington.

The Hawkeyes posted two quick scores in the first quarter to take the early advantage. Iowa engineered a six-play, 71-yard drive that was capped by a 24-yard strike from QB James Vandenberg to WR Kevonte Martin-Manley for the opening score of the game. After the ensuing kickoff, LB Christian Kirksey recorded an interception on the first play from scrimmage and returned it 18 yards to the end zone, giving Iowa an early 14-0 lead.

Indiana responded late in the first quarter with a 45-yard field goal to make the score 14-3. The Hoosiers continued their comeback, using a 15-yard pass from QB Cameron Coffman to WR Cody Latimer with 47 seconds remaining in the half, trimming the Hawkeye lead to 14-10 at intermission.

Latimer recorded the second of his three scoring catches with 7:28 remaining the third period, giving Indiana its first lead of the game (21-17). Iowa responded with a 10-play, 88-yard scoring march over 5:34 in the third and fourth quarter to regain the lead. RB Damon Bullock tallied his second rushing touchdown of the season, scoring from four yards to give the Hawkeyes a four-point advantage (24-21). The 88-yard drive was Iowa's longest scoring drive of the season.

Indiana scored the eventual game-winning touchdown on the next drive, going 61 yards in four plays for a 24-21 lead, with Latimer catching his third score of the game. The Hoosiers used a 39-yard kick return for solid starting position and later scored on a 30-yard pass play.

Vandenberg finished with a season-high 249 passing yards on a 21-of-34 performance. Martin-Manley was his favorite target, registering season bests in catches (seven) and yards (131). Bullock led Iowa's ground game with 83 yards on 25 carries.

The Hawkeye defense was once again paced by the linebacker duo of Anthony Hitchens and Kirksey. Hitchens led all players with 14 tackles, including 1.5 tackles for loss. Kirksey had eight tackles, a pick-six and recovered a fumble in the red zone.

SCORING SUMMARY

First Quarter

- IA - Kevonte Martin-Manley, 24-yard pass from James Vandenberg
- IA - Christian Kirksey, 18-yard interception return
- IU - Mitch Ewald, 45-yard field goal

Second Quarter

IU - - Cody Latimer, 15-yard pass from Cameron Coffman

Third Quarter

IU - - Cody Latimer, 6-yard pass from Cameron Coffman

Fourth Quarter

IA - - Damon Bullock, 4-yard run

IU - - Cody Latimer, 30-yard pass from Cameron Coffman

Attendance: 40,646

IOWA	TEAM STATS	IND
21	Score	24
17	First Downs	24
30-96	Rushes-Yards	30-67
249	Passing Yards	406
21-34-1	Passes	31-49-1
64-345	Total Offense	79-473
8-37.4	Punts-Avg.	5-36.4
1-1	Fumbles-Lost	1-1
7-51	Penalties-Yards	7-50
31:11	Possession Time	28:49

INDIVIDUAL LEADERS

RUSHING:

IOWA: Bullock 25-83 IND: Houston 18-52

PASSING:

IOWA: Vandenberg 21-34-249-1-1 IND: Coffman 21-36-315-3-0

RECEIVING:

IOWA: Martin-Manley 7-131, Davis 5-57 IND: Latimer 7-113, Hughes 6-110

TACKLES:

IOWA: Hitchens 14, Kirksey 8 IND: Marshall 7, Replogle 7





Purdue 27, Iowa 24

Kinnick Stadium, Iowa City, Iowa

Purdue	7	7	10	3	 27
Iowa	0	7	14	3	 24

GAME RECAP

Purdue placekicker Paul Griggs hit a 46-yard field goal as time expired to help the Boilermakers knock off Iowa, 27-24 inside Kinnick Stadium on Saturday. The victory was Purdue's first win in Iowa City since 1992.

The Hawkeyes tied the score 24-24 with 3:32 remaining in the game when PK Mike Meyer drilled a 24-yard field goal. After a stop by the Iowa defense, the Hawkeyes took over at their own 14-yard line with 1:08 left. Iowa put together an eight play, 52-yard drive down to the Purdue 35-yard line, but was unable to convert on 4th-and-3, giving the Boilermakers the ball with 16 seconds left.

Purdue QB Robert Marve scrambled for 17 yards on the first play and he hit Antavian Edison for 20 yards on the next play, setting up the game winning 46-yard field goal.

The Boilermakers struck first when Akeem Shavers scored on a 3-yard touchdown run in the first quarter. Iowa responded in the second quarter with a 1-yard scamper by Damon Bullock, but a 9-yard TD pass from Marve to Gabe Holmes gave Purdue a 14-7 lead at the half.

Purdue's Sam McCartney increased the lead to 17-7 with a 36-yard field goal to open the second half. Iowa cut the lead to 17-14 when QB James Vandenberg hit TE C.J. Fiedorowicz for a 5-yard touchdown.

Iowa and Purdue traded scores to end the third quarter. Marve collected his third TD pass of the day, hitting Gary Bush on a 10-yard score with 1:38 left in the third quarter for a 24-14 lead. After an Iowa punt and a Boilermaker penalty, Purdue took over on its own 10-yard line with 50 seconds left in the quarter. Marve fumbled the snap on the second play of the drive and CB Micah Hyde scooped up the loose ball, carrying it into the end zone for a 9-yard score. The score was Hyde's third career defensive touchdown.

Vandenberg was 19-of-36 for 190 yards and one touchdown and also added eight rushes for 31 yards. Bullock had 23 carries for 43 yards. Seven different Hawkeyes had at least one catch, led by WR Kevonte Martin-Manley's 63 yards.

Hyde and James Morris each had a game-high 11 tackles. Hyde added a pass breakup and a fumble recovery, while DE Dominic Alvis had one sack.

SCORING SUMMARY

First Quarter

PU - - Akeem Shavers, 3-yard run

Second Quarter

IA - - Damon Bullock, 1-yard run

PU - - Gabe Holmes, 9-yard pass from Robert Marve

Third Quarter

- PU - Sam McCartney, 36-yard field goal
- IA - C.J. Fiedorowicz, 5-yard pass from James Vandenberg
- PU - Gary Bush, 10-yard pass from Robert Marve
- IA - Micah Hyde, 9-yard fumble recovery

Fourth Quarter

IA - - Mike Meyer, 24-yard field goal

PU - - Paul Griggs, 46-yard field goal

Attendance: 70,585

PUR	TEAM STATS	IOWA
27	Score	24
26	First Downs	16
44-211	Rushes-Yards	31-74
279	Passing Yards	190
26-35-0	Passes	19-36-0
79-490	Total Offense	67-264
5-46.0	Punts-Avg.	7-40.3
3-3	Fumbles-Lost	0-0
10-100	Penalties-Yards	2-18
32:39	Possession Time	27:21

INDIVIDUAL LEADERS

RUSHING:

IOWA: Bullock 23-43 PU: Bolden 14-102

PASSING:

IOWA: Vandenberg 19-36-190-1-0 PU: Marve 25-33-266-2-0

RECEIVING:

IOWA: Martin-Manley 4-63, Derby 4-39 PU: Ross 4-57, Shavers 3-54

TACKLES:

IOWA: Hyde 11, Morris 11 PU: Feichter 10, Johnson 6, Short 6





Michigan 42, Iowa 17

Michigan Stadium, Ann Arbor, Mich.

lowa	7	3	0	7	 17
Michigan	7	21	14	0	 42

GAME RECAP

Michigan scored 28 unanswered points to pull away in defeating Iowa, 42-17. It was Michigan's first win over Iowa in four meetings, dropping the Hawkeyes to 4-7 overall and 2-5 in Big Ten play.

The Wolverines recorded 513 yards of total offense behind Devin Gardner's 314 passing yards. Gardner was responsible for all six Michigan touchdowns, throwing for three and rushing for three.

Michigan took an early 7-0 lead with 8:27 left in the first quarter, but the Hawkeyes tied the game at the end of the first period. Senior QB James Vandenberg engineered a 14 play, 75-yard drive that ended with a 16-yard scoring strike to tight end Henry Krieger Coble. The touchdown was the first of Krieger Coble's career.

Gardner tallied his first passing touchdown of the game with 13:05 left in the second quarter, converting on a 3rd and 17 for a 37-yard score to Roy Roundtree. Iowa tacked on three more points with a Mike Meyer 27-yard field goal, making the score 14-10. The Wolverines then put the game out of reach, recording two touchdowns in the second quarter and adding two more in the third for a 42-10 advantage.

Iowa added a score late in the fourth quarter, when Vandenberg hit Mark Weisman for a 13-yard touchdown pass. The score was Weisman's ninth touchdown of the season and his first career receiving touchdown.

Weisman had 16 carries for 63 yards to lead lowa on the ground. Vandenberg finished 19-of-26 for 181 yards and two touchdowns. TE C.J. Fiedorowicz registered career highs in receptions (8) and receiving yards (99).

Micah Hyde and Christian Kirksey each had eight tackles. Hyde intercepted his first pass of the season, and the eighth of his career, while adding a pass breakup.

SCORING SUMMARY

First Quarter

MICH - - Devin Gardner, 1-yard run IA - - Henry Krieger Coble, 16-yard pass from James Vandenberg

Second Quarter

MICH - - Roy Roundtree, 37-yard pass from Devin Gardner IA - - Mike Meyer, 27-yard field goal MICH - - Devin Gardner, 1-yard run MICH - - Vincent Smith, 18-yard pass from Devin Gardner

Third Quarter

MICH - - Devin Gardner, 3-yard run MICH - - Devin Funchess, 29-yard pass from Devin Gardner

Fourth Quarter

IA - - Mark Weisman, 13-yard pass from James Vandenberg

Attendance: 113,016

IOWA	TEAM STATS	MICH
17	Score	42
17	First Downs	23
34-128	Rushes-Yards	39-199
181	Passing Yards	314
19-26-0	Passes	18-23-1
60-309	Total Offense	62-513
4-41.2	Punts-Avg.	1-43.0
1-0	Fumbles-Lost	1-0
3-21	Penalties-Yards	3-35
29:37	Possession Time	30:23

INDIVIDUAL LEADERS

RUSHING:

IOWA: Weisman 16-63 MICH: Robinson 13-98

PASSING:

IOWA: Vandenberg 16-26-181-2-0 MICH: Gardner 18-23-314-3-0

RECEIVING:

IOWA: Fiedorowicz 8-99, Garmon 3-40 MICH: Gallon 5-133, Roundtree 5-83

TACKLES:

IOWA: Hyde 8, Kirksey 8, Lowery 6 MICH: Ross III 12, Bolden 6, Ryan 6





IOWA FOOTBALL

2012 Iowa Football Roster

No.	Name	Pos.
1	Marshall Koehn	PK
2 ***	Greg Castillo	DB
3	Barkley Hill	
4	Greg Garmon	
5 **		
5	Kyle Anderson	QB
6 ***	Keenan Davis ^	
6	Alex Imming	ATH
7	Sean Draper	DB
8 *	Don Shumpert ^	WR
8 *	Trent Mossbrucker	PK
9	Blake Haluska	WR
10 *	Collin Sleeper	DB
11 *	Kevonte Martin-Manley	WR
11	David Tann	
12	Anthony Gair	DB
13 **	Tom Donatell	DB
14 *	John Wienke	. P/QB
14	Kevin Buford	DB
15	Jake Rudock	QB
15	Jonny Mullings	P
16 ***		
16	C.J. Beathard	QB
17	Jacob Hillyer	WR
17	Dan Hartlieb	QB
18 ***	Micah Hyde ^	DB
19 **		
19	Cody Sokol	QB
20 **		LB
21 *	Nico Law ^	DB
22	Torrey Campbell	DB
23	Jordan Cotton	WR
25	Ruben Lile	DB
26	Michael Malloy	RB
26	Riley McCarron	
27 *	Jordan Lomax ^	
28	Reese Fleming	WR
29 **	Nick Nielsen	WR
29	Dayo Ogundepo	DB

No.	NamePos.
30	Sean SkradisDB
31 **	Anthony Hitchens ^ LB
31	Andre DawsonRB
32 *	Damon Bullock ^RB
32	Jeremy Nelson LB
33 *	
33	Adam CoxFB
34	Nate MeierRB/DB
35	Gavin SmithDB
36	Cole FisherOLB
37 *	
38 **	Brad Rogers FB
38	Dalton ShaullLB
39	Travis PerryLB
40 ***	Jack SwansonDB
40	Berkley GrimmFB
41	Jacob ReisenFB
41	Drez Henfield DL
42	Macon PlewaLB
43	Jim Poggi LB
44 **	James Morris LB
45	Mark Weisman FB
46	George Krieger KittleATH
49	Melvin SpearsDE
50	Drew ClarkOL
50	Palmer Foster OLB
51	Laron Taylor LB
52 *	Quinton Alston ^ LB
53 **	James FerentzOL
54 *	Steve BigachDL
55 *	
56	Faith EkakitieDL
57	Tommy GaulOL
58	Eric SimmonsOL
59	Conor BoffeliOL
60 *	Matt TobinOL
61 *	Casey Kreiter LS
63	Austin BlytheOL
64	Cole CrostonOL

No.	Name Pos.
6 5	Jordan WalshOL
66	Casey McMillanOL
67	Jaleel Johnson DL
68 *	Brandon ScherffOL
69	
70 **	Ryan Kolka LS Brett Van Sloten OL
70	Carl DavisDL
73	Ryan WardOL
73 74	
74 75	Mitch KeppyOL Dean TsopanidesDL
75 76 *	Nolan MacMillanOL
70 77	
77 78	Reid SealbyOL Andrew DonnalOL
70 79 *	
79 79	Dominic AlvisDL
79 80	Jalen Chambers OL
80 81	Henry Krieger-CobleTE
82 *	Tevaun SmithWR
82 83 *	Ray Hamilton ^TE
83 84	Steven StaggsWR
85 **	Steve FerentzTE
86 **	Zach Derby TE C.J. Fiedorowicz ^ TE
87	
87 87	Jake DuzeyTE
	Wil RathjenDL
88	Greg MabinWR
89	Cameron WilsonWR
90 01	Louis Trinca-PasatDL
91	Daumantas Venckus-Cucchiara. DL
92 **	Jonathan GimmFB
92	Will KincartDL
93	Nathan LymanDL
94 05	Riley McMinnDE
95 06 **	Drew OttDL
90	Mike Meyer ^PK
97	Darian CooperDL
98	Mike HardyDL
98	Connor KornbrathP
99	Joe Gaglione DL

* - - indicates letters won

^ - - redshirt year still available