WEEK 4 | LAS VEGAS, NEV.



# IOWA HAWKEYES

ESTABLISHED 1890 | 8 BIG TEN CHAMPIONSHIPS | 5 NCAA REGIONAL APPEARANCES | 1 COLLEGE WORLD SERIES APPEARANCE | 19 ALL-AMERICANS

| 2018 SCHEDULE |             |
|---------------|-------------|
| <u>nent</u>   | <u>Time</u> |
| 1 1           | 14/ 4/2     |

| Date       | Opponent                     | Time        |
|------------|------------------------------|-------------|
| Feb. 16    | \$ vs. Toledo                | W, 4-3      |
| Feb. 17    | \$ vs. Oakland               | W, 8-6      |
| Feb. 18    | \$ vs. Old Dominion          | W, 4-1      |
| Feb. 23    | ! vs. Virginia Tech          | W, 2-1 (10) |
| Feb. 24    | ! vs. Ball State             | L, 6-14     |
| Feb. 25    | ! at New Orleans             | W, 8-2      |
| Feb. 27    | Cornell College              | W, 15-1     |
| March 2    | at UAB                       | W, 4-1      |
| March 3    | at UAB                       | W, 11-3     |
| March 4    | at UAB                       | L, 0-4      |
| March 6    | Maryville (Mo.)              | Cancelled   |
| March 9    | at #23 UNLV                  | 8:05 p.m.   |
| March 10   | at #23 UNLV                  | 4:05 p.m.   |
| March 11   | at #23 UNLV                  | 3:05 p.m.   |
| March 14   | % vs. Missouri State         | 4:05 p.m.   |
| March 16   | Evansville (BTN Plus)        | 4:05 p.m.   |
| March 17   | Evansville (BTN Plus)        | 2:05 p.m.   |
| March 18   | Evansville (BTN Plus)        | 1:05 p.m.   |
| March 20   | Saint Louis (BTN Plus)       | 3:05 p.m.   |
| March 22   | Loras College                | 4:05 p.m.   |
| March 23   | * Indiana (BTN Plus)         | 4:05 p.m.   |
| March 24   | * Indiana (BTN Plus)         | 2:05 p.m.   |
| March 25   | * Indiana (BTN Plus)         | 1:05 p.m.   |
| March 28   | Bradley (BTN Plus)           | 4:05 p.m.   |
| March 30   | * at Illinois                | 6 p.m.      |
| March 31   | * at Illinois                | 3 p.m.      |
| April 1    | * at Illinois (BTN)          | 2 p.m.      |
| April 4    | Grand View (BTN Plus)        | 6:05 p.m.   |
| April 6    | * Ohio State (BTN Plus)      | 6:05 p.m.   |
| April 7    | * Ohio State (BTN Plus)      | 2:05 p.m.   |
| April 8    | * Ohio State (BTN Plus)      | 1:05 p.m.   |
| April 10   | at Bradley                   | 7 p.m.      |
| April 13   | * at Nebraska (BTN Plus)     | 6:35 p.m.   |
| April 14   | * at Nebraska (TBA)          | 6:05 p.m.   |
| April 15   | * at Nebraska (ESPNU)        | 1:05 p.m.   |
| April 17   | Northern Illinois            | 6:05 p.m.   |
| April 20   | * at Minnesota (BTN Plus)    | 6:30 p.m.   |
| April 21   | * at Minnesota (BTN Plus)    | 2 p.m.      |
| April 22   | * at Minnesota (BTN)         | 1 p.m.      |
| April 25   | Milwaukee (BTN Plus)         | 6 p.m.      |
| April 27   | * Michigan (BTN Plus)        | 6:05 p.m.   |
| April 28   | * Michigan (BTN Plus)        | 2:05 p.m.   |
| April 29   | * Michigan (BTN Plus)        | 1:05 p.m.   |
| May 1      | Western Illinois (BTN Plus)  | 6:05 p.m.   |
| May 4      | Oklahoma State (BTN Plus)    | 6:05 p.m.   |
| May 5      | Oklahoma State (BTN Plus)    | 2:05 p.m.   |
| May 6      | Oklahoma State (BTN Plus)    | 1:05 p.m.   |
| May 11     | * at Northwestern (BTN Plus) | 3:30 p.m.   |
| May 12     | * at Northwestern (BTN Plus) | 2 p.m.      |
| May 13     | * at Northwestern (BTN)      | 2 p.m.      |
| May 15     | at Western Illinois          | 4 p.m.      |
| May 17     | * Penn State (BTN Plus)      | 6:05 p.m.   |
| May 18     | * Penn State (BTN Plus)      | 6:05 p.m.   |
| May 19     | * Penn State (ESPNU)         | 6:30 p.m.   |
| May 22, 27 | at Dig Ton Tournament        | TDA         |

All times Central and subject to change | \$ Diamond 9 Sunshine State Classic Series (Kissimmee, Fla.) | ! Allstate Sugar Bowl Baseball Classic (New Orleans, La.) | \* Big Ten Conference contest | @ Big Ten Tournament (Omaha, Neb.) | Big Ten Network (BTN) | BTN Plus on BTN2Go (BTN Plus) | Hawkeye All-Access (HAA)

@ at Big Ten Tournament

May 22-27



# **IOWA HAWKEYES (8-2)**

HEAD COACH | RICK HELLER (5TH SEASON) | CAREER RECORD: 838-656-4



# **#23 UNLV REBELS (12-2)**

HEAD COACH | STAN STOLTE (3RD SEASON) | CAREER RECORD: 56-70

### LEADING OFF

- lowa started the season 4-0 for the first time since 2006 and the Hawkeyes are 8-2 -- their best start since 2015 when the team won nine wins of its first 10 games.
- The Hawkeyes are receiving votes in the NCBWA top-30. lowa has won at least two games in each of the first three weekends.
- This weekend's three-game series is lowa's first against a ranked opponent this season. lowa went 2-1 against ranked foes last season.
- Senior Tyler Cropley has been named to the Johnny Bench Award Watch List. The honor is presented to the top catcher in Division I baseball.
- lowa leads the Big Ten in team ERA, posting a 2.73 ERA in 10 games. The Hawkeyes are also second in the league with 96 strikeouts and opposing batting average (.231).
- The Hawkeyes are also fifth in the conference in fielding percentage (.970) and sixth in team batting average (.266).
- Junior left-hander Nick Allgeyer ranks in the top seven in five different pitching categories. He is third in ERA (0.96), fourth in innings (18.2), tied for fifth in strikeouts (19), tied for sixth in strikeouts looking (5), and seventh in batting average against (.197).
- Following the three-game series at UNLV and a midweek neutral-site matchup against Missouri State in Kansas City, lowa will begin a season-long nine-game homestand.
- Junior outfielder Robert Neustrom was named the preseason Big Ten Player of the Year by both Perfect Game and Baseball America. Neustrom and junior Brady Schanuel were named to PG's preseason all-conference team.
- The Hawkeyes were picked to finish fourth in the Big Ten by Perfect Game, fifth by D1Baseball.com, and sixth in the Big Ten Preseason Coaches poll.
- lowa has won 140 games over the past four seasons under head coach Rick Heller -- the best fouryear stretch in school history. The Hawkeyes have advanced to NCAA Regional play in two of the last three seasons.

### PITCHING PROBABLES

|                | Game 1   |                | Game 2   |                | Game 3   |  |
|----------------|--|----------------|--|----------------|--|--|
| Iowa:<br>UNLV: | LHP Nick Allgeyer<br>(1-0, 0.96 ERA)<br>RHP Alan Strong<br>(2-0, 3.57 ERA) | lowa:<br>UNLV: | RHP Brady Schanuel<br>(2-1, 4.50 ERA)<br>RHP Larry Quaney<br>(2-0, 4.41 ERA) | lowa:<br>UNLV: | RHP Cole McDonald<br>(1-1, 3.60 ERA)<br>RHP Trevor Horn<br>(2-0, 3.78 ERA) |  |

### **MULTIMEDIA GAME INFORMATION**

LIVE STREAMING

livestream.com (FREE)

RADIO

Hawkeye Radio Network: Zach Mackey (PBP)

(600 AM WMT, 107.5 FM WDBQ, AM-800 KXIC, Hawkeye All-Access)

LIVE STATISTICS

hawkeyesports.com

Instagram: UIBaseball



TBA

Twitter: @UIBaseball





### HEAD COACH RICK HELLER 5TH SEASON | IOWA'S 3RD BASE COACH

### **OVERALL RECORD**

- 838-656-4 (31st season)
- At Iowa: 148-91-0 (5th season)
- Signed a seven-year contract extension in 2017, keeping him in lowa City through 2024
- Coaches third base on game days

### **COACHING EXPERIENCE**

- University of Iowa | 2014-present
- Indiana State | 2010-13
- Northern Iowa | 2000-09
- Upper Iowa | 1988-1999

### **EDUCATION**

Upper Iowa, 1986

### **IOWA COACHING HIGHLIGHTS**

- Two NCAA Regional appearances in three seasons (2015, 2017)
- $\bullet$  Led Iowa to first NCAA Tournament victory since 1972
- $\bullet$  2017 Big Ten Tournament champions -- first in school history
- Led USA Team to a silver medal at the 2017 World University Games -- USA's first medal in Universiade history
- $\bullet$  Four straight 30-win seasons... 140 victories in four years, the best four-year stretch in school history
- Coached five All-Americans and 18 All-Big Ten selections in four seasons
- Coached 15 Major League Baseball Draft picks in four seasons
- -- the most in a four-year stretch all-time

### **HELLER'S YEAR-BY-YEAR RECORDS**

| Year | School   | Record  | Pct. | 2004   | No. Iowa   | 25-31 | .446 |
|------|----------|---------|------|--------|------------|-------|------|
| 1988 | Upper IA | 7-30    | .189 | 2005   | No. Iowa   | 26-28 | .481 |
| 1989 | Upper IA | 10-23   | .303 | 2006   | No. Iowa   | 28-27 | .509 |
| 1990 | Upper IA | 19-17   | .527 | 2007   | No. Iowa   | 23-28 | .450 |
| 1991 | Upper IA | 22-13   | .629 | 2008   | No. Iowa   | 30-24 | .556 |
| 1992 | Upper IA | 23-16   | .590 | 2009   | No. Iowa   | 23-26 | .469 |
| 1993 | Upper IA | 21-15-1 | .581 | 2010   | Ind. State | 35-19 | .648 |
| 1994 | Upper IA | 21-18-1 | .538 | 2011   | Ind. State | 29-28 | .509 |
| 1995 | Upper IA | 31-13   | .705 | 2012   | Ind. State | 41-19 | .683 |
| 1996 | Upper IA | 37-14   | .725 | 2013   | Ind. State | 26-25 | .510 |
| 1997 | Upper IA | 30-14   | .682 | 2014   | lowa       | 30-23 | .566 |
| 1998 | Upper IA | 38-8    | .826 | 2015   | lowa       | 41-18 | .695 |
| 1999 | Upper IA | 30-15-1 | .663 | 2016   | lowa       | 30-26 | .536 |
| 2000 | No. Iowa | 23-33   | .411 | 2017   | lowa       | 39-22 | .639 |
| 2001 | No. Iowa | 35-28   | .556 | 2018   | lowa       | 8-2   | .800 |
| 2002 | No. Iowa | 30-25-1 | .545 | Totals | 838-656-4  |       |      |
| 2003 | No. Iowa | 27-28   | .491 |        |            |       |      |

Instagram: UIBaseball

### **ABOUT HEAD COACH RICK HELLER**

Rick Heller has turned the University of Iowa baseball program into a perennial Big Ten Conference and NCAA contender in his first four seasons as the Hawkeyes' head coach.

Heller has injected new life into the lowa program, leading the Hawkeyes to the best four-year stretch in program history, winning 140 games, advancing to two NCAA Regionals, and claiming the first Big Ten Tournament title in program history. It was lowa's first conference title since winning the regular season crown in 1990.

Under Heller's watch, lowa has advanced to the postseason in four consecutive years for the first time in program history, he has coached five All-Americans and at least one first-team All-Big Ten selection each season, and lowa has had 15 Major League Baseball Draft picks in four seasons — the most in a four-year stretch all-time.

Heller has also given the Hawkeyes an international flavor, taking the team to the Dominican Republic in 2016 and Taipei, Taiwan, as the United States representative at the 2017 World University Games. Heller led USA to a silver medal, as the team became the first American squad to medal in Universide history.

The Eldon, Iowa, native became the 20th head coach in program history in 2013 -- his fourth stop as a collegiate head coach. He has enjoyed stints at Iowa (2014-present), Indiana State (2009-13), Northern Iowa (1999-2009), and Upper Iowa (1987-99), leading all four schools to NCAA postseason play. He is one of nine coaches all-time and one of five active coaches to lead three different Division I programs to NCAA Regional play.

Heller guided lowa to an at-large berth into NCAA Regional play in 2015 -- a first for the program since 1990 -- and the team posted the school's first NCAA Tournament win since 1972. It wasn't a fluke; in the two seasons since, lowa was runner-up at the 2016



### **MARTY SUTHERLAND**

- Associate Head Coach
- Recruiting Coordinator
- 5th Season
- Alma Mater: Northern Iowa, 2002



### **DESI DRUSCHEL**

- Assistant Coach
- Pitching Coach
- 4th Season (1st as Pitching Coach)
- · Alma Mater: Mount Mercy, 1998



### **SEAN MOORE**

- Volunteeer Assistant Coach
- Hitting Coach
- 2nd Season
- Alma Mater: University of Iowa, 2015
- · Coaches first base on game days



### **NIC UNGS**

- Director, Baseball Operations
- 1st Season
- Alma Mater: Northern Iowa, 2001

Big Ten Tournament before claiming the program's first tournament title in 2017 to lock up the school's second NCAA Regional appearance in three seasons.

lowa made just three NCAA Tournament appearances in its history prior to Heller's arrival.

Heller led Indiana State to its first outright Missouri Valley Conference title in 2012, and Northern Iowa to the MVC title and into the NCAA Tournament in 2001, the first and only regional appearance for the Panthers as a Division I program.

On the recruiting trail, Heller has turned the Hawkeyes into a major player on the national recruiting scene by keeping the best in-state players at home. lowa had the top-rated class in the Big Ten -- and 18th-best nationally -- in 2015, and the 2016 class was ranked third in the league.

In 30 seasons as a head coach, Heller owns a career record of 830-654-4. He is one of two lowa head coaches to lead the program to the NCAA Tournament.

Twitter: @UIBaseball



### **THIS WEEK**

The University of Iowa baseball team heads to Las Vegas for a three-game weekend series against 23rd-ranked UNLV. All three games will be played at Earl E. Wilson Baseball Stadium. Friday's game will begin at 8:05 p.m. (CT) followed by 4:05 p.m. and 3:05 p.m. starts on Saturday and Sunday.

### **FOLLOW ALONG**

- All three games will be streamed online via livestream.com. The stream is free of charge and the link is available on hawkeyesports.com.
- All lowa games will also be available via the Hawkeye Radio Network with Zach Mackey on the call. The games can be heard on Hawkeye All-Access and on select stations across the state, including WMT-AM 600 (no Sundays) in Cedar Rapids, WDBQ-FM 107.5 (all games) in Dubuque, KXIC-AM 800 in lowa City, KJAN-AM/FM 1220 and 101.1 in Atlantic, KDEC-FM 100.5 in Decorah, and KKFD-FM 95.9 in Fairfield.
- Live statistics are available on hawkeyesports.com and fans can follow along via social media at www. twitter.com/UIBaseball.

### **QUICK HITTERS**

- The Hawkeyes had a stellar crowd for its 2018 home opener on Feb. 27 at Duane Banks Field. lowa had 1,059 in attendance -- its second February straight home opener with more than 1,000 in attendance.
- The Hawkeyes were crowned the team champions at the All-State Sugar Bowl Baseball Classic on Feb. 25 in New Orleans. Iowa and New Orleans both posted 2-1 records, but the Hawkeyes won the head-to-head meeting.
- lowa is 13-of-16 in stolen base attempts in 2018. Sophomore Lorenzo Elion has a team-best three steals in four chances.
- Senior Tyler Cropley and juniors Robert Neustrom and Zach Daniels were named to the Big Ten Preseason Honors List.
- The Hawkeyes return two All-Big Ten selections
   Neustrom and Tyler Cropley -- and Collegiate
   Baseball Freshman All-Americans Kyle Shimp
   and Ben Norman.
- lowa was ranked 44th in the College Sports Madness preseason rankings. The Hawkeyes were also receiving votes in the USBWA preseason rankings.

### **ABOUT UNLV**

- UNLV is 12-2 overall and 3-0 in the Mountain West Conference. The Rebels are ranked 23rd by Collegiate Baseball -- its first ranking since 2014.
- The Rebels won eight straight games to improve to 11-1, which was the program's second-best start in school history. UNLV started 15-1 in 1971.
- Offensively, UNLV is hitting .315 as a team and is averaging 7.4 runs per game. The Rebels

Instagram: UIBaseball

- have 60 extra-base hits (35 doubles, five triples, 20 home runs) and has a .525 team slugging percentage. Five players are hitting .359 or above with Kyle Isbel leading the way with a .458 average with seven doubles, two triples, and four home runs. Isbel also leads the Rebels in runs (18) and RBIs (19).
- On the mound, UNLV has a 3.26 team ERA with 99 strikeouts over 127 innings. Four Rebel pitchers have two wins apiece, including closer Bryan Menendez, who is 2-0 with a 1.74 ERA with four saves.
- Iowa will face RHP Alan Strong (2-0, 3.57 ERA) on Friday, RHP Larry Quaney (2-0, 4.41 ERA) on Saturday, and RHP Trevor Horn (2-0, 3.78 ERA on Sunday.
- The Rebels are led by Lowden, lowa, native Stan Stolte, who is in his third season as UNLV's head coach. Stolte played collegiately at St. Ambrose College before beginning his coaching career at Clarence-Lowden (lowa) High School. Stolte also coached in-state at Muscatine Community College.
   UNLV's volunteer assistant/pitching coach is MLB Hall of Famer Greg Maddux. Maddux's son, Chase, is a redshirt sophomore for the Rebels.

### **SERIES RESULTS**

The Hawkeyes are 3-0 all-time against UNLV, sweeping the three game series last season in lowa City. lowa won the opener 3-0 before sweeping a Saturday doubleheader by the scores of 6-5 and 7-6

- lowa trailed 5-3 in the ninth before scoring three runs in its final at-bat to post its first walk-off victory of the season.
- The Hawkeyes trailed the finale, 6-4, in the eighth before scoring three runs to complete the weekend sweep.

### **LAST SEASON VS. UNLV**

- lowa handed starting pitcher Alan Strong his second loss of the season in game one last season. Strong gave up three runs on six hits over 7 2/3 innings in a 4-0 Hawkeye win.
- Larry Quaney took the loss in game two, entering in relief. The right-hander allowed four runs on four hits in 2 2/3 innings as lowa rallied for a 6-5 walk-off win.
- lowa starter Cole McDonald went four innings in the series finale, but wasn't involved in the decision. He allowed two runs on six hits and had four strikeouts.
- Shane Ritter and Zach Daniels earned two of lowa's three wins in relief on the weekend. Ritter didn't allow a run in two innings of work, while Daniels gave up two runs on three hits in 2 1/3, but earned a game two victory.
- Mitchell Boe paced lowa offensively in the three-game series, hitting .500 (5-for-10) with three doubles, a triple, and five RBIs. He also

### **TEAM COMPARISON**

Below is a look at how lowa stacks up against this week's opponent in overall statistics.

| Overall Record<br>Home/Away/Neutral<br>Conference Record<br>vs. Top 25<br>Last 10 games | 8-2<br>1-0/3-1/4-1<br><br>8-2 | UNLV<br>12-2<br>10-1/2-1/0-0<br>3-0<br><br>9-1 |
|---|-------------------------------|--|
| Batting Avg.  | .266                          | .315   |
| Runs  | 62                            | 104  |
| Hits  | 89                            | 157  |
| 2B-3B-HR  | 10-3-4                        | 35-5-20  |
| RBIs  | 53                            | 95   |
| ERA   | 2.73                          | 3.26   |
| Innings   | 89.0                          | 127.0  |
| Hits  | 76                            | 122  |
| Runs-Earned   | 36-27                         | 60-46  |
| ВВ-К  | 39-96                         | 38-99  |
| Fielding Pct.   | .970                          | .972   |
| Errors  | 11                            | 15   |
| Double Plays  | 9                             | 10   |

### 2018 B1G STANDINGS (As of 3/7)

| Team           | B1G | Pct. | <b>Overall</b> | Pct. |
|----------------|-----|------|----------------|------|
| lowa           | 0-0 | .000 | 8-2            | .800 |
| Purdue         | 0-0 | .000 | 8-2            | .800 |
| Indiana        | 0-0 | .000 | 9-3            | .750 |
| Minnesota      | 0-0 | .000 | 11-4           | .733 |
| Illinois       | 0-0 | .000 | 6-3            | .667 |
| Maryland       | 0-0 | .000 | 7-4            | .636 |
| Ohio State     | 0-0 | .000 | 7-4            | .636 |
| Nebraska       | 0-0 | .000 | 6-5            | .545 |
| Rutgers        | 0-0 | .000 | 5-6            | .455 |
| Penn State     | 0-0 | .000 | 4-5            | .444 |
| Northwestern   | 0-0 | .000 | 3-7            | .300 |
| Michigan       | 0-0 | .000 | 3-8            | .273 |
| Michigan State | 0-0 | .000 | 3-8            | .273 |

### March 9

Ohio State at High Point
Cal Poly at Nebraska
Michigan at Lipscomb
Bryant at Maryland
Furman at Michigan State
Pacific at Indiana
Army vs. Rutgers
Creighton at Minnesota
Purdue at Tulane
Penn State at Grand Canyon
lowa at UNIV

March 10
Ohio State at High Point
Illinois at Furman
Cal Poly at Nebraska
Rutgers vs. Army
Michigan at Lipscomb
Bryant at Maryland
Pacific at Indiana
Ohio State at Coastal Carolina

Creighton at Minnesota MacMurray at Northwestern Penn State at Grand Canyon Michigan State vs. Illinois Cal Poly at Nebraska Purdue at Tulane Iowa at UNLV

### March 11

Ohio State at Coastal Carolina Michigan State at Illinois Michigan at Lipscomb Bryant at Maryland Creighton at Minnesota Army vs. Rutgers Pacific at Indiana Purdue at Tulane Judson at Northwestern Iowa at UNLV

### March 13

G. Washington at Minnesota No. Colorado at Nebraska Maryland at Delaware Ohio State at UNCW Western Illinois at Indiana Milwaukee at Illinois Purdue at SE Louisiana

### March 14

No. Colorado at Nebraska Fla. International at Rutgers Ohio State at UNCW Western Illinois at Indiana Missouri State vs. Iowa Mt. St. Mary's at Penn State Purdue at Nichols State Minnesota at UT Arlington

March 15

Niagara at Michigan State



Twitter: @UIBaseball



| UNIVERSITY QUICK FACTS             |                                     |
|------------------------------------|-------------------------------------|
| Location:                          | lowa City, lowa                     |
| Enrollment:                        | 33,564                              |
| Founded:                           | 1847                                |
| Nickname:                          | Hawkeyes                            |
| Colors                             | Black and Gold                      |
| Conference:                        | Big Ten                             |
| National Affiliation               | NCAA, Division I                    |
| President:                         | Bruce Harreld                       |
| Director of Athletics:             | Gary A. Barta                       |
| Basehall Secretary:                | Kendra Wieditz                      |
| Rasehall Office                    | 232 Carver-Hawkeye Arena            |
|                                    | lowa City, lowa 52242               |
|                                    | 10wa city, 10wa 522 12              |
| BASEBALL INFORMATION               |                                     |
|                                    | Rick Heller/5th season              |
| Alma Mater/Year                    | Upper lowa/1986                     |
| Associate Head Coach/RC            | Marty Sutherland/5th seasor         |
|                                    | Northern Iowa/2002                  |
| Pitching Coach                     | Desi Druschel/1st seasor            |
| Alma Mater/Vear                    | Mount Mercy/1998                    |
| Voluntoer Assistant Coach (Hitting | Coach)Sean Moore/2nd Seasor         |
|                                    | University of lowa/2015             |
|                                    |                                     |
| Alma Mater/Vear                    | ns Nic Ungs<br>Northern Iowa/2001   |
| Allila Mater/ fear                 | NOT LITETTI TOWA/ 200 I             |
| 2018 TEAM INFORMATION              |                                     |
| 2016 Record                        |                                     |
| Home                               |                                     |
| Away                               |                                     |
|                                    | 10-5                                |
| Big Ten Record/Finish              | 15-9/t4th                           |
| Postseason                         | NCAA Regionals                      |
| 2018 OUTLOOK                       |                                     |
| Letterwinners Returning/Lost       | t17/12                              |
| Starters Returning/Lost            | 6 + DH/2                            |
| Pitchers Returning/Lost            | 7/8                                 |
| Newcomers                          | 12                                  |
| STADIUM INFORMATION                |                                     |
| Home Facility                      | Duane Banks Field                   |
| Capacity                           | 3,000                               |
| Opened                             | 1974                                |
|                                    | 329-373-395-373-329                 |
|                                    | AstroTur                            |
| MEDIA INFORMATION                  |                                     |
|                                    | ct James Allar                      |
|                                    | james-allan@uiowa.edu               |
|                                    | (319) 530-5792                      |
|                                    | (519) 530-5792                      |
| Email                              | alex-snyder@uiowa.edu               |
| Call Dhana                         | alex-silyder@ulowa.edt              |
| Cell Phone                         | (563) 554-0852                      |
|                                    | one (319) 335-9411                  |
| Athletic Communications Fax        | (319) 335-9417                      |
| Press Box Phone                    | (319) 335-9520<br>hawkeyesports.com |
| Website                            | hawkeyesports.com                   |

Twitter

Facebook: Instagram:

score four times. Boe went 4-for-8 with three doubles and five RBIs in the doubleheader sweep.

# CROPLEY NAMED TO JOHNNY BENCH AWARD WATCH

Senior Tyler Cropley has been named to the Johnny Bench Award Watch List. The honor is given to the top catcher in Division I baseball. The South Dakota native is hitting .324 with a team-best 12 RBIs. He has four multi-hit games and four multi-RBI games.

- Cropley his hitting a team-best .750 (9-of-12) with runners in scoring position this season.
- He is one of six catchers from the Big Ten Conference to be included on the watch list.

### WHELAN EYES A MID-MARCH RETURN

Junior Chris Whelan, who is recovering from fall Tommy John surgery, is anticipating returning for the three-game series against Evansville. Whelan, who was lowa's lead-off hitter and the Big Ten Tournament Most Outstanding Player, hit .309 with 11 doubles and 25 RBIs last season.

### ON THE OFFENSE

- The Hawkeyes have had 10 or more hits in seven of 10 games this season. Iowa had a season-high 12 hits in the 8-2 victory over New Orleans on Feb. 25.
- lowa scored a season-high 15 runs in the midweek victory over Cornell College on Feb. 27. The Hawkeyes have two games with 10 or more runs.
- The Hawkeyes are out-scoring opponents, 15-2, in the first inning and 27-12 over the first three innings.

### JUNIOR ROBERT NEUSTROM...

- has hit safely in 9-of-10 games this season. He had a nine-game hitting streak to start the year.
- is hitting a team-best .333 with four multi-hit games.
- was the Preseason Big Ten Player of the Year by Baseball America and Perfect Game.

### **CROWL AT SHORT**

Sophomore Kyle Crowl has started nine of lowa's 10 games at shortstop this season, where he is hitting .256 (10-of-39) with a team-best 12 runs and eight RBIs.
• Crowl has three multi-hit games and a team-best two home runs.

### **NEW YEAR, SAME HAWKEYES**

The Hawkeyes rallied from a two-run, eighth-inning deficit to defeat Toledo, 4-3, in the season-opener on Feb. 16 in Kissimmee, Florida. Ben Norman's two-run single in the ninth gave lowa a walk-off victory -- its fifth walk-off in two seasons.

• lowa made a habit of fighting back in 2017 as 21 of their 39 victories resulted in come-from-behind wins. The Hawkeyes have two come-from-behind victories this season.

### ON THE BUMP

- lowa's bullpen has been stout, posting a 3-0 record with a 2.90 ERA early this season. The unit has 49 strikeouts over 40 1/3 innings.
- The Hawkeyes' starting pitchers are 5-2 with a 2.59 ERA in 10 games. lowa starters have 47 strikeouts to 17 walks and opponents are hitting .223.
- After issuing 21 walks in the season's first three games, lowa's pitching staff has walked 18 batters in the last six contests.
- lowa has five games with 10 or more strikeouts, including a season-high 13-strikeout contest at UAB on March
- Sophomore Grant Leonard emerged in a team-best five appearances, going 1-0 with a 0.00 ERA. The right-hander got out of a bases loaded, one-out, eighth-inning jam in lowa's come-from-behind 4-3 victory over Toledo (2/16). The victory was the first of his career.

### **TOSSING BULLETS**

• Junior Zach Daniels is 1-0 with a 0.00 ERA and two saves in four appearances, spanning 8 2/3 innings. He has surrendered just three hits and has nine strikeouts. Daniels

### B1G OVERALL STATS (As of 3/7)

# Batting Average 1. Purdue .313 2. Ohio State .304 3. Minnesota .303 6. IOWA .266

### ERA

@UIBaseball

**UIBaseball** 

facebook.com/iowabaseball

| 1. | IOWA      | 2.73 |
|----|-----------|------|
| 2. | Purdue    | 2.82 |
| 3. | Minnesota | 3.35 |

### **Fielding Percentage**

| 5. | IOWA      | .970 |
|----|-----------|------|
| 3. | Nebraska  | .971 |
| 2. | Minnesota | .976 |
| 1. | Illinois  | .994 |
| 1  | Illinoic  | 00   |

### **B1G-ONLY OVERALL STATS**

**Batting Average** 

ERA

Fielding Percentage

Instagram: UIBaseball Twitter: @UIBaseball



| 2018 WEEKENI        | O IN ST | ATS  |    |    |        |    |    |     |       |      |      |      |     |       |       |      |       |        |       |
|---------------------|---------|------|----|----|--------|----|----|-----|-------|------|------|------|-----|-------|-------|------|-------|--------|-------|
|                     |         |      |    | В  | ATTING | i  |    |     |       |      |      |      | PIT | CHING |       |      | F     | IELDIN | G     |
| SERIES              | W-L     | AVG  | R  | Н  | 2B     | 3B | HR | RBI | BB-SO | SB-A | ERA  | IP   | Н   | R-ER  | BB-SO | BAA  | PO-A  | E      | FLD%  |
| at Diamond 9        | 3-0     | .301 | 16 | 31 | 4      | 0  | 2  | 16  | 13-24 | 6-6  | 2.00 | 27.0 | 25  | 10-6  | 21-28 | .253 | 81-28 | 4      | .965  |
| at Sugar Bowl Class | ic 2-1  | .245 | 16 | 26 | 2      | 0  | 2  | 12  | 18-35 | 4-5  | 4.33 | 27.0 | 23  | 17-13 | 9-30  | .223 | 81-27 | 5      | .956  |
| at UAB              | 2-1     | .232 | 15 | 22 | 3      | 2  | 0  | 11  | 15-28 | 3-4  | 2.42 | 26.0 | 22  | 8-7   | 8-26  | .234 | 78-29 | 2      | .982  |
| at UNLV             |         |      |    |    |        |    |    |     |       |      |      |      |     |       |       |      |       |        |       |
| Evansville          |         |      |    |    |        |    |    |     |       |      |      |      |     |       |       |      |       |        |       |
| Indiana             |         |      |    |    |        |    |    |     |       |      |      |      |     |       |       |      |       |        |       |
| at Illinois         |         |      |    |    |        |    |    |     |       |      |      |      |     |       |       |      |       |        |       |
| Ohio State          |         |      |    |    |        |    |    |     |       |      |      |      |     |       |       |      |       |        |       |
| at Nebraska         |         |      |    |    |        |    |    |     |       |      |      |      |     |       |       |      |       |        |       |
| at Minnesota        |         |      |    |    |        |    |    |     |       |      |      |      |     |       |       |      |       |        |       |
| Michigan            |         |      |    |    |        |    |    |     |       |      |      |      |     |       |       |      |       |        |       |
| Oklahoma State      |         |      |    |    |        |    |    |     |       |      |      |      |     |       |       |      |       |        |       |
| at Northwestern     |         |      |    |    |        |    |    |     |       |      |      |      |     |       |       |      |       |        |       |
| Penn State          |         |      |    |    |        |    |    |     |       |      |      |      |     |       |       |      |       |        |       |
| Midweek             | 1-0     | .313 | 15 | 10 | 1      | 1  | 0  | 14  | 9-6   | 0-1  | 1.00 | 9.0  | 6   | 1-1   | 1-12  | .182 | 27-7  | 0      | 1.000 |
|                     |         |      |    |    |        |    |    |     |       |      |      |      |     |       |       |      |       |        |       |
|                     |         |      |    |    |        |    |    |     |       |      |      |      |     |       |       |      |       |        |       |

earned his first win of the season, tossing three shutout innings against Virginia Tech. Opponents are hitting .125 against Daniels.

• Freshmen Jack Dreyer and Trenton Wallace have been solid early in their lowa careers. Dreyer hasn't allowed an earned run in three appearances, where he is 0-0 with a 0.00 ERA over 4 1/3 innings. Wallace is 1-0 with a 2.45 ERA in three appearances (one start). The southpaw has struck out four in each of his last two games.

### REDSHIRT JUNIOR NICK ALLGEYER...

- is 0-0 with a 0.96 ERA -- an ERA that is third-best in the Big Ten. Allgeyer has 19 strikeouts in three starts, which are tied for fifth in the Big Ten.
- ranks among the top seven in five different pitching categories.
- has allowed five hits or fewer in all three of his starts...
   hasn't allowed more than one earned run in any of his three starts.
- has two quality starts in three outings as lowa's Friday night starter coming in back-to-back starts against Virginia Tech and at UAB.
- recorded his first career win as a starter (third of his career), allowing one run on four hits at UAB (3/2)... had four strikeouts against one walk over 6 2/3 innings.
- notched his first quality start against Virginia Tech (2/23), allowing one run on five hits over seven innings. He had a career-high eight strikeouts in the start without issuing a walk.
- made his first career Friday start -- his second career start -- against Toledo (2/16) -- allowing three unearned runs over five innings and fanning seven.
- is 3-0 with a 2.74 ERA in 35 career appearances, including four starts... has 57 strikeouts in 65 2/3 innings.
- missed the 2017 season recovering from Tommy John surgery suffered during the fall of 2016.

### JUNIOR BRADY SCHANUEL...

- will make his third Saturday start this week at UNLV...he is 2-1 with a 4.50 ERA in three starts with 15 strikeouts over 12 innings.
- is third in the Big Ten with a .178 opposing batting average and is tied for second with two wins.

Instagram: UIBaseball

- went a career-long five innings in the road win at UAB
- -- his second win of the season...allowed one hit and fanned a career-high seven.
- earned his first career victory against Old Dominion (2/18), allowing two hits and fanning four in 3 2/3 innings... was on a predetermined 60-pitch pitch count.
- Two-time MLB Draft pick -- selected in 20th round by Philadelphia in 2017 and 36th round by Oakland in 2015.
- Two-time All-American at Parkland College in Illinois... went 20-4 with 161 strikeouts in 164 innings.

### JUNIOR COLE MCDONALD...

- is 1-1 with a 3.60 ERA in three starts -- one Saturday and two Sunday.
- scattered five hits and allowed one run over five innings at UAB in a 4-0 loss... had four strikeouts to one walk in the game.
- recorded his first career quality start and first win of the season, scattering three hits and allowing two unearned runs in seven innings in a victory over New Orleans. McDonald had four strikeouts to one walk.
- is 7-6 with a 5.27 ERA in 26 appearances, including 22 starts.

### 30 X 4

lowa posted its fourth straight 30-win season in 2017. The program hasn't enjoyed a better stretch since posting seven consecutive 30 win campaigns from 1979-85.

• lowa won 39 games last season -- the fifth-most in a single season in program history. The Hawkeyes won 41 games in 2015, the second-most wins in program history.

### STATISTICAL BREAKDOWN

It's tough to envision the lowa lineup without All-America first baseman Jake Adams (.335, 29 HR, 55 R, 14 2B, 72 RBIs) and All-Big Ten shortstop Mason McCoy (.328, 83 H, 18 2B, 5 HR, 55 R, 34 RBIs), but offensively, the Hawkeyes have a lot returning in 2018.

- lowa has six starters, including its designated hitter, back from an offense that ranked in the top three in the Big Ten in nine categories.
- The Hawkeyes have 70.9 percent (421 of 594) of their hits, 69.9 percent (79 of 113) of their doubles, 67.6 (234

### **2018 QUALITY STARTS LOG**

### Nick Allgeyer (2)

vs. Virginia Tech -- 7 IP, 5 H, 1 ER, 8 K, 0 BB at UAB - 6.2 IP, 4 H, 1 ER, 4K, 1 BB

### Cole McDonald (1)

at New Orleans - 7 IP, 3 H, 2 R (0 ER), 4 K, 1 BB

### **IOWA IN-SEASON ACCOLADES**





of 346) of their RBIs, 66.4 percent (250 of 376) of their runs, and 50.1 percent (36 of 71) of their home runs back in 2018. Iowa also has 80 percent of its stolen bases back (52 of 65).

• On the mound, lowa has seven pitchers returning, but it will be a new-look staff under first-year pitching coach Desi Druschel. The Hawkeyes bring back 43.6 percent (17 of 39) of their wins, 40 percent (6 of 15) of their saves, 39.8 percent (187 of 470) of their strikeouts, and 36.8 percent (200 of 543 2/3) of their innings pitched.

### ROSTER BREAKDOWN

- Of Iowa's 33-man roster, 10 are freshman, eight are sophomores, 11 are juniors, and four are seniors.
- lowa has 20 lowa natives on the roster -- the most of any state. Eight Hawkeyes hail from Illinois, two from Missouri, and one from Indiana, South Dakota, and Canada.
- The Hawkeyes have two sets of junior college teammates on the 2018 roster. Tyler Cropley and Matt Hoeg were teammates for two seasons at Iowa Western Community College, while Chris Whelan and Brady Schanuel were teammates in 2016 at Parkland Community College.
- · lowa has two sets of high school teammates; Zach Daniels and Matt Berst (Cedar Rapids Kennedy High School) and Connor Lindaman and Trenton Wallace (Davenport Assumption High School).

### **TEAM CAPTAINS**

lowa's team captains for the 2018 season are senior Tyler Cropley, redshirt junior Nick Allgeyer, junior Robert Neustrom, and redshirt sophomore Kyle Shimp.

### SILVER MEDALISTS IN TAIWAN

lowa made history when it represented the United States at the 2017 World University Games in Taiwan. Competing as the USA Team, Iowa claimed the silver medal, becoming the first American team to medal in Universiade history. Iowa went 5-2 during the two-week stretch before falling to Japan in the gold medal game.

### **DEFENDING B1G TOURNEY CHAMPS**

- lowa went 4-1 during a four-day stretch to claim the program's first Big Ten Tournament title in school history in 2017. It was the second straight year the team advanced to the title game.
- The Hawkeyes won three games over higher seeded teams -- fourth-seeded Maryland, top-seeded Nebraska, and third-seeded Minnesota -- to reach the title game. lowa defeated eighth-seeded Northwestern, 13-4, to claim the title.

### **BANKS MAGIC**

- lowa finished 19-4 at home during the 2017 season, running its record to 53-14 at Banks Field since the start of the 2015 season. The 19 wins were the most by the team since winning 1989 (19-2).
- Iowa has 10 walk-off victories at Duane Banks Field since the start of 2015.

### **IOWA'S BACKBONE**

The Hawkeyes have been built on pitching and defense under UI head coach Rick Heller.

- Iowa has ranked in the top 24 nationally in the nation in team fielding percentage in each of the past three seasons. The Hawkeyes have been in the top four in the Big Ten throughout Heller's tenure.
- Iowa has posted team ERA records in 2015 and 2016 (2.95 in 2015, 3.56 in 2016), ranking in the top four in the conference in both seasons. The Hawkeyes set school strikeout records in 2016 and 2017.

### **COACHING STAFF CHANGES**

- Marty Sutherland was promoted to associate head coach in the offseason. He also serves as recruiting coordinator.
- · Desi Drushchel was promoted to an assistant coach after serving as the director of baseball operations for three
- Nic Ungs joins the coaching staff as the director of baseball operations. Ungs played for Rick Heller at Northern lowa and played professional baseball for 11 seasons.

### #HELLERBALL

- UI head coach Rick Heller is one of nine coaches all-time to lead three different NCAA Division I teams to regional play.
- Heller recorded his 800th career win against Lehigh on March 12 at the Snowbird Classic in Florida.
- The Hawkeyes have won 30 or more games in each of Heller's four seasons as the helm of the program. It's a first for the team since winning 30 or more in seven straight seasons from 1979-85.
- Heller has led the Hawkeyes to two NCAA Regional appearances in three seasons; the program had three regional appearances in its history prior to his arrival.
- Heller is fourth in school history in career wins with 140 in his four seasons at lowa, including the second (41) and fifth-most (39) in school history.
- Heller led lowa to its first Big Ten Tournament title in 2017 -- the first conference title since 1990 -- and he guided the Hawkeyes to the Big Ten Tournament title game in consecutive seasons. Iowa has advanced to the league tournament in four straight years for the first time in program history.
- Heller has coached at least one first-team All-Big Ten selection each season, and has 15 Major League Baseball Draft picks in four seasons -- the most in a four-year stretch in school history.
- Iowa had a school-record six All-Big Ten selections in 2015 and five in 2017. The Hawkeyes have had 18 All-Big Ten honorees in four seasons under Heller.
- lowa has posted winning streaks of nine games (in 2015) and eight games (in 2017) -- the longest streaks for the program since 2012.

### **FOLLOW THE HAWKEYES**

lowa baseball fans can follow the Hawkeyes on Facebook/ iowabaseball, Twitter: @UIBaseball, and Instagram/ UIBaseball in addition to coverage on hawkeyesports.com.

### **SEASON TICKETS ON SALE**

Season tickets for the 2018 lowa home schedule are on sale now through the UI Athletics Ticket Office online at hawkeyesports.com or at 800-IA-HAWKS. Reserved and general admission adult tickets are \$75, while general admission youth tickets are \$40. Fans can also purchase a "30-block" season ticket, priced at \$99, where tickets can be used at any game or combination of games throughout the season. lowa will play 27 home games in 2018.





Instagram: UIBaseball Facebook: iowabaseball

# 1 LORENZO ELION

### So. • IF • 6-2 • 185 Chicago, Ill. • Kirkwood CC • Simeon Academy



### **2018 GAME-BY-GAME STATS**

|                |                       |            |         | #1 E          | Elion  | , Lore    | nzo ·    | - 9 ga   | mes     | (All ç       | game     | s)      |           |          |          |           |               |         |               |          |             |
|----------------|-----------------------|------------|---------|---------------|--------|-----------|----------|----------|---------|--------------|----------|---------|-----------|----------|----------|-----------|---------------|---------|---------------|----------|-------------|
| Date<br>Feb 16 | Opponent<br>vs Toledo | Pos<br>*3b | AB<br>4 | <b>R</b><br>1 | Н<br>3 | RBI<br>() | 2B<br>() | 3B<br>() | HR<br>0 | <b>BB</b> () | SB<br>() | cs<br>0 | HBP<br>() | SAC<br>0 | SF<br>() | GDP<br>() | <b>K</b><br>1 | P0<br>1 | <b>A</b><br>1 | <b>E</b> | Avg<br>.750 |
| Feb 17         | vs Oakland            | *3b        | 3       | Ó             | 1      | Ō         | Ō        | Ō        | Ō       | Ō            | 2        | Ō       | 1         | Ō        | Ō        | Ō         | 0             | 3       | 3             | Ō        | .571        |
| Feb 18         | vs Old Dominion       | *3b        | 5       | 1             | 2      | 0         | 0        | 0        | 0       | 0            | 0        | 0       | 0         | 0        | 0        | 0         | 0             | 0       | 1             | 2        | .500        |
| Feb 23         | vs Virginia Tech      | *3b        | 4       | 0             | 0      | 0         | 0        | 0        | 0       | 0            | 0        | 0       | 0         | 0        | 0        | 0         | 2             | 0       | 2             | 0        | .375        |
| Feb 24         | vs Ball St.           | *3b        | 3       | 0             | 1      | 0         | 0        | 0        | 0       | 0            | 0        | 0       | 1         | 0        | 0        | 0         | 2             | 0       | 0             | 1        | .368        |
| Feb 27         | CORNELL COLLEGE       | *3b        | 3       | 1             | 1      | 3         | 0        | 0        | 0       | 0            | 0        | 0       | 0         | 0        | 2        | 0         | 0             | 1       | 1             | 0        | .364        |
| Mar 02         | at UAB                | *3b        | 4       | 0             | 0      | 0         | 0        | 0        | 0       | 0            | 0        | 0       | 0         | 0        | 0        | 0         | 1             | 0       | 3             | 0        | .308        |
| Mar 03         | at UAB                | *3b        | 6       | 0             | 2      | 1         | 0        | 0        | 0       | 0            | 1        | 1       | 0         | 0        | 0        | 0         | 1             | 0       | 2             | 1        | .312        |
| Mar 04         | at UAB                | *3b        | 3       | 0             | 1      | 0         | 0        | 0        | 0       | 0            | 0        | 0       | 0         | 0        | 0        | 0         | 2             | 1       | 1             | 0        | .314        |
| Totals         |                       | 9as        | 35      | 3             | 11     | 4         | 0        | 0        | 0       | 0            | 3        | 1       | 2         | 0        | 2        | 0         | 9             | 6       | 14            | 4        | .314        |

On base pct. .333 • Slugging pct. .314

### **AB:** 6 AT UAB, 3/3/18

H: 3 vs. Toledo, 2/16/18

R: 1, 3X, LAST VS. CORNELL COLLEGE, 2/27/18

2B: --

3B: --

HR: --

RBIs: -- 3 vs. Cornell College, 2/27/18

BB: --

**SB:** 2 vs. Oakland, 2/17/18

### **SEASON HIGHLIGHTS**

- lowa's starting third baseman, starting 9-of-10 games... hitting .314 (11-of-35) with three runs and four RBIs... has hit safely in 7-of-9 games and reached safely in seven contests... has three multi-hit games (two 2-hit, one 3-hit)
- Had a career-high three RBIs in Iowa's midweek win over Cornell (2/27), finishing 1-for-3 in the contest
- Had a pair of multi-hit games at the Diamond 9 Sunshine State Classic... went 3-for-4 with a run scored vs. Toledo (2/16) in his first game as a Hawkeye, including singling and scoring the game-winning run in the bottom of the ninth inning... went 2-for-5 with a run scored against Old Dominion (2/18)... had two steals vs. Oakland (2/17)
- Hit .364 (8-of-22) during lowa's silver medal run at World University Games in Taiwan with hits in five of six games
- Junior college transfer from Kirkwood Community College, where he was an all-region selection as a freshman... hit .347 with 21 extra base hits and 45 RBIs

| CAREE  | CAREER STATS |      |    |   |    |    |    |    |      |    |     |    |      |  |  |
|--------|--------------|------|----|---|----|----|----|----|------|----|-----|----|------|--|--|
| YEAR   | AVG.         | G-GS | AB | R | Н  | 2B | 3B | HR | RBIS | ВВ | НВР | SO | SB-A |  |  |
| 2018   | .314         | 9-9  | 35 | 3 | 11 | 0  | 0  | 0  | 4    | 0  | 2   | 9  | 3-4  |  |  |
| TOTALS | .314         | 9-9  | 35 | 3 | 11 | 0  | 0  | 0  | 4    | 0  | 2   | 9  | 3-4  |  |  |

Instagram: UIBaseball




Twitter: @UIBaseball



# 2 ZACH DANIELS

Jr. • RHP • 5-11 • 160 Robins, Iowa • Cedar Rapids Kennedy HS



# AB: 4, 9X, LAST VS. MINNESOTA, 5/25/16

H: 3 vs. Savannah State, 5/13/16

R: 2, 4X, vs. Maryland, 5/28/16

2B: 1, 2X, LAST AT MINNESOTA, 4/1/16

3B: N/A

HR: N/A

RBIs: 4 vs. Northwestern College, 3/8/16

BB: 3 vs. Maryland, 5/28/16

SB: 1, 6X, LAST VS. AT WESTERN ILLINOIS, 5/17/16

### **PITCHING**

IP: 4.2 vs. Ohio State, 5/14/17

H: 5, 2X, LAST AT ILLINOIS, 5/19/17

R: 4, 2X, LAST AT ILLINOIS, 5/19/17

ER: 4 AT SOUTH FLORIDA, 2/17/17

SO: 8 vs. Ohio State, 5/14/17

BB: 3, 2X, LAST VS. TOLEDO, 2/16/18

### **2018 GAME-BY-GAME STATS**

#2 Daniels, Zach - 4 appearances (All games)

| Date   | Opponent         | GS | IP  | Н | R | ER | BB | SO | 2B | 3B | HR | WP | BK | HBP | IBB | Score | W-L | Sv | ERA  | NP |
|--------|------------------|----|-----|---|---|----|----|----|----|----|----|----|----|-----|-----|-------|-----|----|------|----|
| Feb 16 | vs Toledo        |    | 2.0 | 1 | 0 | 0  | 3  | 3  | 0  | 0  | 0  | 0  | 0  | 0   | 0   | 4-3   | 0-0 | 0  | 0.00 | 44 |
| Feb 18 | vs Old Dominion  |    | 2.0 | 0 | 0 | 0  | 0  | 1  | 0  | 0  | 0  | 0  | 0  | 0   | 0   | 4-1   | 0-0 | 1  | 0.00 | 15 |
| Feb 23 | vs Virginia Tech |    | 3.0 | 1 | 0 | 0  | 1  | 4  | 0  | 0  | 0  | 0  | 0  | 0   | 0   | 2-1   | 1-0 | 1  | 0.00 | 39 |
| Mar 02 | at UAB           |    | 1.2 | 1 | 0 | 0  | 0  | 1  | 0  | 0  | 0  | 0  | 0  | 0   | 0   | 4-1   | 1-0 | 2  | 0.00 | 14 |
| Totals |                  | 0  | 8.2 | 3 | 0 | 0  | 4  | 9  | 0  | 0  | 0  | 0  | 0  | 0   | 0   | 14-6  | 1-0 | 2  | 0.00 | -  |

### **SEASON HIGHLIGHTS**

- Is 1-0 with a 0.00 ERA in four appearances with two saves, which are tied for fifth in the Big Ten... has nine strikeouts in 8 2/3 innings... hasn't allowed more than one hit in any of his four appearances.
- Got the final five outs to record his second save at UAB (3/2)... notched his first save of the season in the 4-1 win over Old Dominion (2/18)... recorded his first win against Virginia Tech (2/23), logging a season-high three innings, surrendering one hit and fanning four
- Named to Big Ten Preseason Honors List... named the 47th-best reliever in college baseball by D1Baseball.com
- Expected to serve as lowa's closer... went 7-3 with a 3.22 ERA in 24 appearances as a sophomore with 55 strikeouts in 50 1/3 innings
- D1Baseball.com says Daniels is a candidate to be a top-10 round selection in 2018 MLB Draft.

| CAREE  | R STAT | 5   |     |    |    |     |    |      |    |    |    |    |    |  |
|--------|--------|-----|-----|----|----|-----|----|------|----|----|----|----|----|--|
| YEAR   | ERA    | W-L | APP | GS | CG | SHO | SV | IP   | Н  | R  | ER | ВВ | so |  |
| 2016   | 1.50   | 1-1 | 16  | 0  | 0  | 0/1 | 5  | 18.0 | 14 | 3  | 3  | 4  | 15 |  |
| 2017   | 3.22   | 7-3 | 24  | 0  | 0  | 0/1 | 1  | 50.1 | 55 | 23 | 18 | 25 | 55 |  |
| 2018   | 0.00   | 1-0 | 4   | 0  | 0  | 0/0 | 2  | 8.2  | 3  | 0  | 0  | 4  | 9  |  |
| TOTALS | 2.45   | 9-4 | 44  | 0  | 0  | 0   | 8  | 77.0 | 72 | 26 | 21 | 33 | 79 |  |

Instagram: UIBaseball




Twitter: @UIBaseball



## 3 MATT HOEG

Sr. • IF • 6-1 • 200 Waukee, Iowa • Iowa Western CC • Waukee HS



### 2018 GAME-BY-GAME STATS

|                |                       |            |             | #3            | Hoe    | g, Ma    | tt - 1         | 0 gar      | nes (   | All ga      | mes         | )       |                 |     |         |          |               |                |               |               |             |
|----------------|-----------------------|------------|-------------|---------------|--------|----------|----------------|------------|---------|-------------|-------------|---------|-----------------|-----|---------|----------|---------------|----------------|---------------|---------------|-------------|
| Date<br>Feb 16 | Opponent<br>vs Toledo | Pos<br>*1b | <b>AB</b> 3 | <b>R</b><br>1 | H<br>2 | RBI<br>0 | <b>2B</b><br>0 | 3 <b>B</b> | HR<br>0 | <b>BB</b> 1 | <b>SB</b> 0 | cs<br>0 | <b>НВР</b><br>0 | SAC | SF<br>0 | GDP<br>0 | <b>K</b><br>0 | <b>PO</b><br>8 | <b>A</b><br>0 | <b>E</b><br>0 | Avg<br>.667 |
| Feb 17         | vs Oakland            | *of        | 2           | 1             | 1      | 0        | 0              | 0          | 0       | 1           | 1           | 0       | _ 1             | 0   | 0       | 0        | - 1           | 4              | 0             | 0             | .600        |
| Feb 18         | vs Old Dominion       | *1b        | 3           | 1             | 2      | 1        | 0              | 0          | 0       | 0           | 0           | 0       | 0               | 0   | - 1     | 0        | 0             | 5              | - 1           | 0             | .625        |
| Feb 23         | vs Virginia Tech      | *1b        | 4           | 0             | 0      | 0        | 0              | 0          | 0       | 0           | 0           | 0       | 0               | 0   | 0       | 0        | 2             | 6              | - 1           | 0             | .417        |
| Feb 24         | vs Ball St.           | *1b        | 4           | 0             | 1      | 0        | 0              | 0          | 0       | 0           | 0           | 0       | 0               | 0   | 0       | 0        | 3             | 3              | 1             | 0             | .375        |
| Feb 25         | at New Orleans        | *3b        | 4           | 0             | 0      | 0        | 0              | 0          | 0       | 1           | 0           | 0       | 0               | 0   | 0       | 0        | 1             | 1              | 4             | 1             | .300        |
| Feb 27         | CORNELL COLLEGE       | *1b        | 1           | 1             | 0      | 0        | 0              | 0          | 0       | 1           | 0           | 0       | 0               | 0   | 0       | 0        | 0             | 7              | 0             | 0             | .286        |
| Mar 02         | at UAB                | *1b        | 3           | 0             | 1      | 0        | 0              | 0          | 0       | 1           | 0           | 0       | 0               | 0   | 0       | 0        | 1             | 11             | 0             | 0             | .292        |
| Mar 03         | at UAB                | *1b        | 2           | 2             | 1      | 0        | 0              | 0          | 0       | 3           | 1           | 0       | 0               | 0   | 0       | 0        | 0             | 7              | 0             | 0             | .308        |
| Mar 04         | at UAB                | *1b        | 3           | 0             | 0      | 0        | 0              | 0          | 0       | 0           | 0           | 0       | 0               | 0   | 0       | 0        | 2             | 10             | 0             | 0             | .276        |
| Totals         |                       | 10gs       | 29          | 6             | 8      | 1        | 0              | 0          | 0       | 8           | 2           | 0       | 1               | 0   | 1       | 0        | 10            | 62             | 7             | 1             | .276        |

On base pct. .436 • Slugging pct. .276

### AB: 5, 4X, LAST AT ILLINOIS, 5/19/17

H: 4 AT ILLINOIS, 5/19/17

R: 4 AT ILLINOIS, 5/19/17

2B: 2, 3X, LAST AT ILLINOIS, 5/19/17

3B: 1 vs. Loras College, 2/22/17

HR: 1, 5X, LAST VS. MINNESOTA, 5/27/17

RBIs: 4 vs. Rutgers, 4/21/17

BB: 3 AT UAB, 3/3/18

SB: 1, 5X, LAST AT UAB, 3/3/18

### **SEASON HIGHLIGHTS**

- lowa's utility player... has started eight games at first base, one in left field, and one at third base... hitting .276 with six runs and one RBI... has hit safely in 6-of-10 games and reached safely in eight contests... tied for eighth in the Big Ten with eight walks
- Was 1-for-2 with two runs and a career-high three walks in a game two win at UAB (3/3)... had a pair of two-hit games at the Diamond 9 Sunshine State Classic... scored the game-tying run in the walk-off victory over Toledo
- Hit .277 with 38 RBIs and 32 runs as a junior... had 16 doubles, one triple, and five home runs... tied for third in the Big Ten in doubles (16)... finished tied for 11th in Big Ten play with 22 RBIs... started 56 games... 55 at third base and one as designated hitter... hit safely in 36 games with 15 multi-hit contests 14 two-hit, one four-hit games ota (5/27), and 1-for-2 with a two-run double in the title game against Northwestern (5/28).
- Junior-college All-American at Iowa Western Community College

| CAREER | R STATS | i     |     |    |    |    |    |    |      |    |     |    |      |
|--------|---------|-------|-----|----|----|----|----|----|------|----|-----|----|------|
| YEAR   | AVG.    | G-GS  | AB  | R  | Н  | 2B | 3B | HR | RBIS | ВВ | НВР | so | SB-A |
| 2017   | .277    | 60-56 | 195 | 32 | 54 | 16 | 1  | 5  | 38   | 24 | 3   | 54 | 3-7  |
| 2018   | .276    | 10-10 | 29  | 6  | 8  | 0  | 0  | 0  | 1    | 8  | 1   | 10 | 2-2  |
| TOTALS | .277    | 70-66 | 224 | 38 | 62 | 16 | 1  | 5  | 39   | 32 | 4   | 64 | 5-9  |

Instagram: UIBaseball




Twitter: @UIBaseball



# 4 MITCHELL BOE

Jr. • IF • 5-10 • 175 Naperville, Ill. • Joilet Catholic HS



### **2018 GAME-BY-GAME STATS**

|                |                       |            |         | π⊶            | DUE,   | WIILC    | ieii -         | a yai           | 1163    | All 9       | aiiies      | ')      |                 |     |         |          |               |           |            |          |             |
|----------------|-----------------------|------------|---------|---------------|--------|----------|----------------|-----------------|---------|-------------|-------------|---------|-----------------|-----|---------|----------|---------------|-----------|------------|----------|-------------|
| Date<br>Feb 16 | Opponent<br>vs Toledo | Pos<br>*2b | AB<br>4 | <b>R</b><br>0 | н<br>1 | RBI<br>0 | <b>2B</b><br>0 | 3 <b>B</b><br>0 | HR<br>0 | <b>BB</b> 0 | <b>SB</b> 0 | cs<br>0 | <b>НВР</b><br>0 | SAC | SF<br>0 | GDP<br>0 | <b>K</b><br>1 | <b>PO</b> | <b>A</b> 2 | <b>E</b> | Avg<br>.250 |
| Feb 17         | vs Oakland            | *2b        | 4       | 0             | 1      | 2        | 1              | 0               | 0       | 0           | 0           | 0       | 0               | 0   | 0       | 0        | 0             | - 1       | 3          | 0        | .250        |
| Feb 18         | vs Old Dominion       | *2b        | 4       | 0             | 1      | 2        | 1              | 0               | 0       | 0           | 0           | 0       | 0               | 0   | 0       | 0        | 1             | 3         | 1          | 0        | .250        |
| Feb 23         | vs Virginia Tech      | *2b        | 3       | 0             | 0      | 0        | 0              | 0               | 0       | 0           | 0           | 0       | 0               | 0   | 0       | 0        | 1             | - 1       | 2          | 0        | .200        |
| Feb 25         | at New Orleans        | *2b        | 4       | 2             | 2      | 0        | 0              | 0               | 0       | 1           | 1           | 0       | 0               | 0   | 0       | 0        | 0             | 1         | 5          | 0        | .263        |
| Feb 27         | CORNELL COLLEGE       | *2b        | 1       | 1             | 0      | 0        | 0              | 0               | 0       | 1           | 0           | 0       | 0               | 0   | 0       | 0        | 1             | 0         | 0          | 0        | .250        |
| Mar 02         | at UAB                | *2b        | 2       | 1             | 0      | 0        | 0              | 0               | 0       | 1           | 0           | 0       | 0               | 1   | 0       | 0        | 2             | 1         | 5          | 0        | .227        |
| Mar 03         | at UAB                | *2b        | 3       | 2             | 2      | 0        | 0              | 0               | 0       | 1           | 0           | 0       | 0               | 1   | 0       | 0        | 1             | 2         | 1          | 0        | .280        |
| Mar 04         | at UAB                | *2b        | 2       | 0             | 0      | 0        | 0              | 0               | 0       | 0           | 0           | 0       | 0               | 0   | 0       | 0        | 1_            | 1_        | 3          | 0        | .259        |
| Totals         |                       | 9gs        | 27      | 6             | 7      | 4        | 2              | 0               | 0       | 4           | 1           | 0       | 0               | 2   | 0       | 0        | 8             | 11        | 22         | 0        | .259        |

On base pct. .355 • Slugging pct. .333

### AB: 5, 4X, LAST VS. NORTHWESTERN, 5/28/17

H: 3 AT OHIO STATE, 5/7/16

R: 3, 2X, LAST AT OHIO STATE, 5/7/16

2B: 1, 13X, LAST VS. OLD DOMINION, 2/18/18

3B: 1, 2X, LAST VS. PENN STATE, 4/28/17

HR: --

RBIs: 3, 2X, LAST VS. PENN STATE, 4/28/17

BB: 4 vs. Air Force, 4/13/16

SB: 1, 8X, LAST AT NEW ORLEANS, 2/25/18

### **SEASON HIGHLIGHTS**

- lowa's starting second baseman... started 9-of-10 games at second base...hitting .259 with four RBIs, two doubles, and six runs scored... has hit safely in five games and reached safely in 7-of-9 contests... has two multi-hit games
- Two-year starter at second base... was part of lowa's most potent double-play combination in school history with Mason McCoy... ranked second nationally and broke the lowa school record.
- Started 59 games -- all at second base... hit .244 with 29 runs and 26 RBIs... had 23 walks.

| CAREE  | R STATS | ,      |     |    |    |    |    |    |      |    |     |    |      |
|--------|---------|--------|-----|----|----|----|----|----|------|----|-----|----|------|
| YEAR   | AVG.    | G-GS   | AB  | R  | Н  | 2B | 3B | HR | RBIS | ВВ | НВР | so | SB-A |
| 2016   | .190    | 33-18  | 58  | 12 | 11 | 1  | 0  | 0  | 4    | 13 | 0   | 13 | 2-2  |
| 2017   | .244    | 61-59  | 197 | 29 | 48 | 10 | 2  | 0  | 26   | 23 | 1   | 28 | 5-7  |
| 2018   | .259    | 9-9    | 27  | 6  | 7  | 2  | 0  | 0  | 4    | 4  | 0   | 8  | 1-1  |
| TOTALS | .234    | 103-86 | 282 | 47 | 66 | 13 | 2  | 0  | 34   | 40 | 1   | 49 | 8-10 |








## 5 TYLER CROPLEY

Sr. • C • 5-11 • 185 McCook Lake, S.D. • Iowa Western CC • Bishop Heelan HS



| 201            | 18 GAME-BY-           | GAME      | ST      | ΑŢ            | 5      |          |                |         |         |         |             |         |                 |          |                |          |               |              |               |          |             |
|----------------|-----------------------|-----------|---------|---------------|--------|----------|----------------|---------|---------|---------|-------------|---------|-----------------|----------|----------------|----------|---------------|--------------|---------------|----------|-------------|
|                |                       |           |         | #5 C          | ropl   | ey, Ty   | /ler -         | 10 g    | ames    | (All    | game        | es)     |                 |          |                |          |               |              |               |          |             |
| Date<br>Feb 16 | Opponent<br>vs Toledo | Pos<br>*C | AB<br>3 | <b>R</b><br>0 | н<br>1 | RBI<br>1 | <b>2B</b><br>0 | 3B<br>0 | HR<br>0 | вв<br>1 | <b>SB</b> 0 | cs<br>0 | <b>НВР</b><br>0 | SAC<br>0 | <b>SF</b><br>0 | GDP<br>0 | <b>K</b><br>1 | <b>PO</b> 12 | <b>A</b><br>1 | <b>E</b> | Avg<br>.333 |
| Feb 17         | vs Oakland            | *c        | 5       | 1             | 2      | 2        | 0              | 0       | 1       | 0       | 1           | 0       | 0               | 0        | 0              | 0        | 2             | 7            | 1             | 0        | .375        |
| Feb 18         | vs Old Dominion       | *c        | 4       | 0             | 1      | 0        | 0              | 0       | 0       | 1       | 0           | 0       | 0               | 0        | 0              | 0        | 0             | 10           | 0             | 0        | .333        |
| Feb 23         | vs Virginia Tech      | *c        | 3       | 0             | 0      | 0        | 0              | 0       | 0       | 1       | 0           | 0       | 0               | 0        | 0              | 1        | 2             | 11           | 1             | 0        | .267        |
| Feb 24         | vs Ball St.           | *c        | 4       | 0             | 1      | 1        | 0              | 0       | 0       | 0       | 0           | 0       | 0               | 0        | 0              | 0        | - 1           | 11           | 0             | 0        | .263        |
| Feb 25         | at New Orleans        | *c        | 4       | 0             | 2      | 3        | 1              | 0       | 0       | 2       | 0           | - 1     | 0               | 0        | 0              | 0        | 0             | 7            | 0             | 1        | .304        |
| Feb 27         | CORNELL COLLEGE       | *dh       | 3       | 1             | 1      | 2        | 1              | 0       | 0       | 0       | 0           | 0       | 0               | 0        | 0              | 0        | 1             | 0            | 0             | 0        | .308        |
| Mar 02         | at UAB                | *c        | 4       | 0             | 0      | 0        | 0              | 0       | 0       | 0       | 0           | 0       | 0               | 0        | 0              | 0        | 0             | 7            | 0             | 0        | .267        |
| Mar 03         | at UAB                | *c        | 4       | 1             | 2      | 3        | 1              | 0       | 0       | 1       | 0           | 0       | 1               | 0        | 0              | 0        | 0             | 13           | 0             | 0        | .294        |
| Mar 04         | at UAB                | *c        | 3       | 0             | 2      | 0        | 0              | 0       | 0       | 0       | 0           | 0       | 1               | 0        | 0              | 0        | 0             | 6            | 1             | 0        | .324        |
| Totals         |                       | 10gs      | 37      | 3             | 12     | 12       | 3              | 0       | 1       | 6       | 1           | 1       | 2               | 0        | 0              | 1        | 7             | 84           | 4             | 1        | .324        |

On base pct. .444 • Slugging pct. .486

### AB: 6 vs. Minnesota, 5/27/17

H: 3, 2X, LAST VS. RUTGERS, 4/22/17

R: 3 vs. Maryland, 5/25/17

2B: 2 vs. UNLV, 3/31/17

3B: 1, 2X, LAST AT HOUSTON, 6/4/17

HR: 2 vs. MINNESOTA, 5/27/17

RBIs: 4, 2X, LAST AT MICHIGAN STATE, 5/7/17

BB: 3 AT ILLINOIS, 5/19/17

SB: 2 vs. UNLV, 4/1/17

### **SEASON HIGHLIGHTS**

- Named to the Johnny Bench Award Watch List, an award given to the top catcher in Division I baseball... named to the Big Ten Preseason Honors List... lowa's starting 9-of-10 contests... hitting .324 with a team-high 12 RBIs and three runs scored... has hit safely in 8-of-10 games and reached safely in 9-of-10 contests... has at least one RBI in six games and four games with two or more RBIs... tied for seventh in the Big Ten in RBIs and 13th in on-base percentage (.444)
- Went 2-for-4 with three RBIs in Iowa's 8-2 victory at New Orleans (2/25)... hit a two-run home run in Iowa's 8-6 victory over Oakland (2/17)... finished 2-for-5 with two RBIs
- Second-team All-Big Ten selection at catcher as a junior... started 59 games -- 56 behind the plate and three in left field... had 15 multi-hit games (13 two-hit, two three-hit)... had 13 of his multi-hit games since March 31
- Named to the Big Ten All-Tournament team after hitting a team-best .412 (7-of-17) with three home runs, seven runs, and five RBIs... hit the go-ahead solo home run in the top of the 13th in the semifinal elimination game against Minnesota (5/27)... finished game 2-for-6 with two home runs, two runs, and two RBIs
- Strong defensive catcher... gunned down 19 would-be base stealers in 2017 -- tops in the Big Ten
- Ranked as the 20th best draft prospect in the Big Ten by D1Baseball.com
- One of four team captains for the 2018 season.
- First-team all-region selection at Iowa Western Community College in 2016

| CAREER | STATS |       |     |    |    |    |    |    |      |    |     |    |      |
|--------|-------|-------|-----|----|----|----|----|----|------|----|-----|----|------|
| YEAR   | AVG.  | G-GS  | AB  | R  | Н  | 2B | 3B | HR | RBIS | ВВ | НВР | so | SB-A |
| 2017   | .268  | 61-59 | 205 | 41 | 55 | 8  | 2  | 9  | 36   | 28 | 6   | 41 | 6-10 |
| 2018   | .324  | 10-10 | 37  | 3  | 12 | 3  | 0  | 1  | 12   | 6  | 2   | 7  | 1-2  |
| TOTALS | .277  | 71-69 | 242 | 44 | 67 | 11 | 2  | 10 | 48   | 34 | 8   | 48 | 7-12 |

Instagram: UIBaseball




Twitter: @UIBaseball



# 6 JUSTIN JENKINS

So. • OF • 5-10 • 185 Terre Haute, Ind. • Terre Haute South HS



### **2018 GAME-BY-GAME STATS**

|                |                          |            |         | #0 J          | enki   | iis, Ji  | ısıın          | - o y       | ames    | (AII        | yanne   | S)      |              |          |             |          |               |         |               |               |             |
|----------------|--------------------------|------------|---------|---------------|--------|----------|----------------|-------------|---------|-------------|---------|---------|--------------|----------|-------------|----------|---------------|---------|---------------|---------------|-------------|
| Date<br>Feb 18 | Opponent vs Old Dominion | Pos<br>*of | AB<br>4 | <b>R</b><br>0 | Н<br>1 | RBI<br>0 | <b>2B</b><br>0 | <b>3B</b> 0 | HR<br>0 | <b>BB</b> 0 | SB<br>1 | cs<br>0 | <b>НВР</b> 0 | SAC<br>0 | <b>SF</b> 0 | GDP<br>0 | <b>K</b><br>1 | P0<br>2 | <b>A</b><br>0 | <b>E</b><br>0 | Avg<br>.250 |
| Feb 23         | vs Virginia Tech         | *of        | 2       | 0             | 0      | 0        | 0              | 0           | 0       | 2           | 0       | 0       | 0            | 0        | 0           | 0        | 2             | 2       | 0             | 0             | .167        |
| Feb 24         | vs Ball St.              | *of        | 2       | 1             | 1      | 0        | 0              | 0           | 0       | 2           | 0       | 0       | 0            | 0        | 0           | 0        | 1             | 2       | 0             | 0             | .250        |
| Feb 25         | at New Orleans           | *of        | 5       | 1             | 2      | 2        | 0              | 0           | 0       | 0           | 0       | 0       | 1            | 0        | 0           | 0        | 1             | 1       | 0             | 0             | .308        |
| Feb 27         | CORNELL COLLEGE          | *of        | 5       | 0             | 1      | 3        | 0              | 0           | 0       | 0           | 0       | 0       | 0            | 1        | 0           | 0        | 1             | 1       | 0             | 0             | .278        |
| Mar 02         | at UAB                   | *of        | 4       | 2             | 1      | 0        | 0              | 0           | 0       | - 1         | 0       | 0       | 0            | 0        | 0           | 0        | 1             | 1       | 0             | 0             | .273        |
| Mar 03         | at UAB                   | *of        | 2       | 2             | 0      | 0        | 0              | 0           | 0       | 2           | 0       | 0       | 0            | 1        | 0           | 0        | 1             | 1       | 0             | 0             | .250        |
| Mar 04         | at UAB                   | *of        | 3       | 0             | 0      | 0        | 0              | 0           | 0       | 0           | 0       | 0       | 0            | 0        | 0           | 1        | 1             | 3       | 0             | 0             | .222        |
| Totals         |                          | 8gs        | 27      | 6             | 6      | 5        | 0              | 0           | 0       | 7           | 1       | 0       | 1            | 2        | 0           | 1        | 9             | 13      | 0             | 0             | .222        |

On base pct. .400 • Slugging pct. .222

### AB: 5, 2X, LAST VS. CORNELL COLLEGE, 2/27/18

H: 2 AT NEW ORLEANS, 2/25/18

R: 2, 3X, LAST AT UAB, 3/3/18

2B: 1, 2X, LAST VS. MILWAUKEE, 4/25/17

3B: N/A

HR: N/A

RBIs: 3 vs. Cornell College, 2/27/18

BB: 2, 3X, LAST AT UAB, 3/3/18

SB: 1, 3X, LAST VS. OLD DOMINION, 2/18/18

### **SEASON HIGHLIGHTS**

- Has started eight games -- all in center field... lowa's leadoff hitter... hitting .222 (6-of-27) with five RBIs and six runs... has hit safely in 5-of-8 games and reached safely in all seven contests
- Scored two runs in back-to-back games at UAB (3/2-4)... went 2-for-5 with two RBIs in win at New Orleans (2/25) and had a career-high three RBIs in the win over Cornell College (2/27)
- Strong defensive outfielder... appeared in 41 games as a freshman, primarily as a defensive replacement

| CAREE  | R STATS |       |    |    |    |    |    |    |      |    |     |    |      |
|--------|---------|-------|----|----|----|----|----|----|------|----|-----|----|------|
| YEAR   | AVG.    | G-GS  | AB | R  | Н  | 2B | 3B | HR | RBIS | ВВ | НВР | so | SB-A |
| 2017   | .148    | 41-6  | 27 | 7  | 4  | 2  | 0  | 0  | 3    | 5  | 3   | 10 | 2-2  |
| 2018   | .222    | 8-8   | 27 | 6  | 6  | 0  | 0  | 0  | 5    | 7  | 1   | 9  | 1-1  |
| TOTALS | .185    | 49-14 | 54 | 13 | 10 | 2  | 0  | 0  | 8    | 12 | 4   | 19 | 3-3  |

Instagram: UIBaseball




Twitter: @UIBaseball



# 7 GRANT JUDKINS

So. • RHP/IF • 6-3 • 190 Pella, Iowa • Pella HS



### **2018 GAME-BY-GAME STATS**

| #7 | Judkins, | Grant - | 5 | games | (All | games) |  |
|----|----------|---------|---|-------|------|--------|--|
|----|----------|---------|---|-------|------|--------|--|

| Date   | Opponent         | Pos | AB | R | Н | RBI | 2B | 3B | HR | BB | SB | CS | HBP | SAC | SF | GDP | K   | PO | Α   | Ε | Avg  |
|--------|------------------|-----|----|---|---|-----|----|----|----|----|----|----|-----|-----|----|-----|-----|----|-----|---|------|
| Feb 16 | vs Toledo        | ph  | 0  | 0 | 0 | 0   | 0  | 0  | 0  | 1  | 0  | 0  | 0   | 0   | 0  | 0   | 0   | 0  | 0   | 0 | .00Ŏ |
| Feb 17 | vs Oakland       | *1b | 3  | 1 | 1 | 1   | 0  | 0  | 0  | 1  | 1  | 0  | 0   | 0   | 0  | 0   | 2   | 9  | 0   | 0 | .333 |
| Feb 18 | vs Old Dominion  | *dh | 3  | 0 | 0 | - 1 | 0  | 0  | 0  | 2  | 0  | 0  | 0   | 0   | 0  | 0   | - 1 | 0  | 0   | 0 | .167 |
| Feb 23 | vs Virginia Tech | *dh | 2  | 0 | 0 | 0   | 0  | 0  | 0  | 0  | 0  | 0  | 0   | 0   | 0  | 0   | 1   | 0  | 0   | 0 | .125 |
| Feb 25 | at New Orleans   | *1b | 3  | 0 | 0 | 0   | 0  | 0  | 0  | 2  | 0  | 0  | 0   | 0   | 0  | 0   | 0   | 14 | - 1 | 0 | .091 |
| Totals |                  | 4gs | 11 | 1 | 1 | 2   | 0  | 0  | 0  | 6  | 1  | 0  | 0   | 0   | 0  | 0   | 4   | 23 | 1   | 0 | .091 |

On base pct. .412 • Slugging pct. .091

### #7 Judkins, Grant - 1 appearance (All games)

| Date   | Opponent    | GS | IP  | H   | Ŗ  |   | ВВ |   | 2B |   | HR | WP |    | HBP | IBB | Score | W-L | Sv | ERA  | NP |
|--------|-------------|----|-----|-----|----|---|----|---|----|---|----|----|----|-----|-----|-------|-----|----|------|----|
| Feb 24 | vs Ball St. |    | 2.0 | _1_ | 1_ | 0 | 0  | 2 | 0  | 0 | 0  | 0  | 1_ | - 0 | 0   | 6-14  | 0-0 | 0  | 0.00 | 30 |
| Totals |             | n  | 2.0 | 1   | 1  | Λ | 0  | 2 | Λ  | 0 | Λ  | 0  | 1  | 0   | 0   | 6-14  | 0-0 | 0  | 0.00 |    |

### AB: 6 vs. MINNESOTA, 5/27/17

H: 2, 7X, LAST VS. MINNESOTA, 5/27/17

R: 2 vs. Northwestern, 5/28/17

2B: 1 vs. Ohio State, 5/13/17

3B: N/A

HR: 1, 2X, LAST AT WESTERN ILLINOIS, 5/2/17

RBIs: 3 vs. Northern Illinois, 3/7/17

BB: 3 vs. BUCKNELL, 3/11/17

SB: 1, 2X, LAST VS. OAKLAND, 2/17/18

### **PITCHING**

IP: 4.0 vs. Lehigh, 3/12/17

H: 5, 2X, LAST AT KANSAS STATE, 3/19/17

R: 5 vs. Northern Illinois, 3/7/17

ER: 5 vs. Northern Illinois, 3/7/17

SO: 5, 2X, LAST VS. LEHIGH, 3/12/17

BB: 2, 2X, LAST VS. OMAHA, 5/16/17

### **SEASON HIGHLIGHTS**

- Has started four games -- two at first base and two at designated hitter... hitting .091 with two RBIs and six walks... is 0-0 with a 0.00 ERA in one appearance
- Made his season debut on the mound against Ball State (2/24), allowing one unearned run and fanning two in two innings
- Hit .270 with 11 runs and 16 RBIs... went 1-0 with a 7.59 ERA in 10 appearances (five starts) as a freshman.

| CAREE  | R STATS | 5     |     |    |    |     |    |      |      |    |     |    |      |
|--------|---------|-------|-----|----|----|-----|----|------|------|----|-----|----|------|
| YEAR   | AVG.    | G-GS  | AB  | R  | Н  | 2B  | 3B | HR   | RBIS | ВВ | НВР | so | SB-A |
| 2017   | .270    | 37-31 | 111 | 11 | 30 | 1   | 0  | 2    | 16   | 19 | 4   | 27 | 1-3  |
| 2018   | .091    | 5-4   | 11  | 1  | 1  | 0   | 0  | 0    | 2    | 6  | 0   | 4  | 1-1  |
| TOTALS | .254    | 42-35 | 122 | 12 | 31 | 1   | 0  | 2    | 18   | 25 | 4   | 31 | 2-4  |
| YEAR   | ERA     | W-L   | APP | GS | CG | SHO | sv | IP   | н    | R  | ER  | ВВ | so   |
| 2017   | 7.59    | 1-0   | 10  | 5  | 0  | 0/0 | 0  | 21.1 | 28   | 20 | 18  | 10 | 23   |
| 2018   | 0.00    | 0-0   | 1   | 0  | 0  | 0/0 | 0  | 2.0  | 1    | 1  | 0   | 0  | 2    |
| TOTALS | 6.94    | 1-0   | 11  | 5  | 0  | 0   | 0  | 23.1 | 29   | 21 | 18  | 10 | 25   |
|        |         |       |     |    | _  |     |    |      |      | _  |     |    |      |

Instagram: UIBaseball



Twitter: @UIBaseball



# 8 LUKE FARLEY

Jr. • OF • 6-0 • 215 Denver, Iowa • Waterloo Columbus HS

# BIG

### 2018 GAME-BY-GAME STATS

#8 Farley, Luke - 4 games (All games)

| Date   | Opponent        | Pos   | AB | R | н | RBI | 2B | 3B | HR | BB | SB | CS | HBP | SAC | SF | GDP | K  | PO | Α | Е | Avg  |
|--------|-----------------|-------|----|---|---|-----|----|----|----|----|----|----|-----|-----|----|-----|----|----|---|---|------|
| Feb 17 | vs Oakland      | ph    | 1  | 0 | 0 | 0   | 0  | 0  | 0  | 0  | 0  | 0  | 0   | 0   | 0  | 0   | 1  | 0  | 0 | 0 | .000 |
| Feb 24 | vs Ball St.     | ph/of | 1  | 1 | 1 | 1   | 0  | 0  | 0  | 1  | 0  | 0  | 0   | 0   | 0  | 0   | 0  | 0  | 0 | 0 | .500 |
| Feb 27 | CORNELL COLLEGE | of    | 1  | 1 | 0 | 0   | 0  | 0  | 0  | 0  | 0  | 0  | 1   | 0   | 0  | 0   | 0  | 2  | 0 | 0 | .333 |
| Mar 04 | at UAB          | ph/of | 1  | 0 | 0 | 0   | 0  | 0  | 0  | 0  | 0  | 0  | 0   | 0   | 0  | 0   | 1_ | 0  | 0 | 0 | .250 |
| Totals |                 | 0as   | 4  | 2 | 1 | 1   | 0  | 0  | 0  | 1  | 0  | 0  | 1   | 0   | 0  | 0   | 2  | 2  | 0 | 0 | .250 |

On base pct. .500 • Slugging pct. .250

### AB: 4 vs. UNLV, 3/31/17

H: 2, 2X, LAST VS. NORTHWESTERN COLLEGE, 3/8/16

R: 2, 3X, LAST VS. SAVANNAH STATE, 3/13/16

2B: 14X, LAST VS. PURDUE, 3/25/17

3B: N/A

HR: 1 vs. Michigan, 4/23/16

RBIs: 4 vs. Northwestern College, 3/8/16

BB: 2, 2X, vs. Michigan, 4/24/16

SB: 1 vs. UNLV, 3/31/17

### **SEASON HIGHLIGHTS**

- Has appeared in four games... hitting .250 (1-for-4) with two runs and an RBI
- Hit .235 with three runs and one RBI as a sophomore... one of lowa's top pinch hitter

| CAREE  | R STATS | 5     |    |    |    |    |    |    |      |    |     |    |      |
|--------|---------|-------|----|----|----|----|----|----|------|----|-----|----|------|
| YEAR   | AVG.    | G-GS  | AB | R  | Н  | 2B | 3B | HR | RBIS | ВВ | НВР | so | SB-A |
| 2016   | .239    | 29-14 | 46 | 10 | 11 | 3  | 0  | 1  | 12   | 13 | 2   | 16 | 1-1  |
| 2017   | .235    | 22-7  | 34 | 3  | 8  | 1  | 0  | 0  | 1    | 7  | 1   | 18 | 1-2  |
| 2018   | .250    | 4-0   | 4  | 2  | 1  | 0  | 0  | 0  | 1    | 1  | 1   | 2  | 0-0  |
| TOTALS | .238    | 55-21 | 84 | 15 | 20 | 4  | 0  | 1  | 14   | 21 | 4   | 36 | 2-3  |









## 9 BEN NORMAN

So. • OF • 6-2 • 190
Des Moines, Iowa • Roosevelt HS



### **2018 GAME-BY-GAME STATS**

|                  |                                     |              |          | #9 1          | iorm   | ıan, E   | sen -          | iu ga          | ımes    | (All Ç      | game        | S)      |                 |          |         |          |               |             |               |            |             |
|------------------|-------------------------------------|--------------|----------|---------------|--------|----------|----------------|----------------|---------|-------------|-------------|---------|-----------------|----------|---------|----------|---------------|-------------|---------------|------------|-------------|
| Date<br>Feb 16   | Opponent<br>vs Toledo               | Pos<br>*Of   | AB<br>4  | <b>R</b><br>0 | Н<br>1 | RBI<br>2 | <b>2B</b><br>0 | <b>3B</b><br>0 | HR<br>0 | <b>BB</b> 1 | <b>SB</b> 0 | cs<br>0 | <b>НВР</b><br>0 | SAC<br>0 | SF<br>0 | GDP<br>0 | <b>K</b><br>1 | <b>PO</b> 1 | <b>A</b><br>0 | <b>E</b> 0 | Avg<br>.250 |
| Feb 17           | vs Oakland                          | *of          | 5        | 2             | 2      | 0        | 0              | 0              | 0       | 0           | 0           | 0       | 0               | 0        | 0       | 0        | 2             | 3           | 0             | 0          | .333        |
| Feb 18<br>Feb 23 | vs Old Dominion<br>vs Virginia Tech | *of<br>*of   | 4        | 0             | 0      | 0        | 0              | 0              | 0       | 1           | 0           | 0       | 0               | 0        | 0       | 0        | 4             | 4           | 0             | 0          | .231        |
| Feb 24           | vs Ball St.                         | *of          | 3        | Ö             | 1      | 1        | ő              | ő              | 0       | ő           | Ö           | 0       | ő               | Ö        | 0       | Ö        | 2             | 3           | Ö             | Ö          | .238        |
| Feb 25           | at New Orleans                      | *of          | 3        | 1             | 0      | 0        | 0              | 0              | 0       | 1           | 0           | 0       | 0               | 1        | 0       | 0        | 1             | 0           | 0             | 0          | .208        |
| Feb 27<br>Mar 02 | CORNELL COLLEGE at UAB              | ph/of<br>*of | 1        | 0             | 0      | 1        | 0              | 0              | 0       | 1           | 0           | 0       | 0               | 0        | 0       | 0        | 0             | 0           | 0             | 0          | .200        |
| Mar 03           | at UAB                              | *of          | 5        | 0             | 1      | 1        | 0              | 1              | 0       | 0           | 1           | 0       | 1               | 0        | 0       | 1        | 2             | 0           | 0             | 0          | .207        |
| Mar 04           | at UAB                              | *of/of       | <u>ž</u> | Ŏ             | Ó      | Ó        | Ŏ              | Ó              | Ŏ       | Ŏ           | Ó           | Ŏ       | i               | Ŏ        | Ŏ       | Ó        | ō             | _1_         | Ŏ             | Ŏ          | .194        |
| Totals           |                                     | 9gs          | 36       | 4             | 7      | 5        | 0              | 2              | 0       | 4           | 1           | 0       | 2               | 1        | 0       | 1        | 13            | 15          | 0             | 0          | .194        |

On base pct. .310 • Slugging pct. .306

### AB: 6 AT KANSAS STATE, 3/19/17

H: 4 AT KANSAS STATE, 3/19/17

R: 3 vs. Northern Illinois, 3/7/17

2B: 2 AT KANSAS STATE, 3/19/17

3B: 1, 3X, LAST AT UAB, 3/3/18

HR: 1 vs. Oral Roberts, 3/4/17

RBIs: 3, 2X, LAST VS. NORTHWESTERN, 5/28/17

BB: 2, 4X, LAST AT ILLINOIS, 5/19/17

SB: 2 vs. Hawaii, 3/3/17

### **SEASON HIGHLIGHTS**

- Has started 9-of-10 games -- seven in left field and two in center field... has hit safely in 6-of-9 games and reached base safely in all 10 contests... hitting .194 with five RBIs and four runs scored... has two triples on the season, which are tied for third in the Big Ten
- Became the first Hawkeye since 2014 to triple in consecutive games (at UAB)
- Had the a walk-off, two-run single in lowa's 4-3 victory over Toledo (2/16) in the season opener... reached on an E5, allowing the game-winning run to score in the walk-off victory against Virginia Tech (2/23)
- Collegiate Baseball Freshman All-American... hit .296 with 34 runs and 20 RBIs... had 12 doubles, one triple, and one home run... lowa's top base stealer with 14 swipes in 19 chances, which tied for 11th in the Big Ten... hit safely in 35 games with 18 multi-hit games (11 two-hit, six three-hit, and one four-hit)... started 56 games -- 55 in center field and one in left field
- Will play in the summer of 2018 in the Cape Cod League for the Harwich Mariners

| CAREE  | R STATS | 5     |     |    |    |    |    |    |      |    |     |    |       |
|--------|---------|-------|-----|----|----|----|----|----|------|----|-----|----|-------|
| YEAR   | AVG.    | G-GS  | AB  | R  | Н  | 2B | 3B | HR | RBIS | ВВ | НВР | SO | SB-A  |
| 2017   | .296    | 59-56 | 206 | 34 | 61 | 12 | 1  | 1  | 20   | 29 | 6   | 33 | 14-19 |
| 2018   | .194    | 10-9  | 36  | 4  | 7  | 0  | 2  | 0  | 5    | 4  | 2   | 13 | 1-1   |
| TOTALS | .281    | 69-65 | 242 | 38 | 68 | 12 | 3  | 1  | 25   | 33 | 8   | 46 | 15-20 |

Instagram: UIBaseball



Twitter: @UIBaseball



# 10 DEREK LIEURANCE

RS So. • RHP • 6-0 • 200 Cascade, Iowa • NIACC • Cascade HS



### 2018 GAME-BY-GAME STATS

#10 Lieurance, Derek - 1 appearance (All games)

Table Opponent GS IP H R ER BB SO 2B 3B HR WP BK HBP IBB Score W-L SV ERA NP GE DZ CORNELL COLLEGE 1.0 0 0 0 0 1 0 0 0 0 0 15-1 0-0 0 0.00 - otals 0 1.0 0 0 0 0 1 0 0 0 0 0 15-1 0-0 0 0.00 -

# IP: 1.0 vs. Cornell College, 2/27/18 H: - R: - ER: - SO: 1 vs. Cornell College, 2/27/18 BB: --

### **SEASON HIGHLIGHTS**

- Is 0-0 with a 0.00 ERA in one appearance
- Made his Hawkeye debut against Cornell College (2/27), tossing a perfect inning, fanning one
- Missed the 2017 season because of injury

| CAREER | STATS | 5   |     |    |    |     |    |     |   |   |    |    |    |
|--------|-------|-----|-----|----|----|-----|----|-----|---|---|----|----|----|
| YEAR   | ERA   | W-L | APP | GS | CG | SHO | SV | IP  | Н | R | ER | ВВ | so |
| 2018   | 0.00  | 0-0 | 1   | 0  | 0  | 0/0 | 0  | 1.0 | 0 | 0 | 0  | 0  | 1  |
| TOTALS | 0.00  | 0-0 | 1   | 0  | 0  | 0/0 | 0  | 1.0 | 0 | 0 | 0  | 0  | 1  |










# 11 COLE MCDONALD

Jr. • RHP • 6-1 • 205 New Hampton, Iowa • New Hampton HS



### **2018 GAME-BY-GAME STATS**

|     |         | #         | 11 M   | cDo    | nald,   | Cole    | - 3 ap  | opeara         | inces   | (All    | games   | 5)        |           |          |              |                   |         |              |          |
|-----|---------|-----------|--------|--------|---------|---------|---------|----------------|---------|---------|---------|-----------|-----------|----------|--------------|-------------------|---------|--------------|----------|
|     | GŞ<br>* | IP<br>3.0 | H<br>7 | R<br>5 | ER<br>5 | BB<br>1 | SO<br>1 | <b>2B</b><br>∩ | 3B<br>0 | HR<br>1 | WP<br>0 | <b>BK</b> | HBP<br>() | IBB<br>0 | Score<br>8-6 | <b>W-L</b><br>0-0 | Sv<br>0 | ERA<br>15.00 | NP<br>51 |
| ans | *       | 7.0       | 3      | 2      | Ŏ       | 1       | 4       | Ŏ              | Ŏ       | Ó       | Ŏ       | Ŏ         | 1         | Ŏ        | 8-2          | 1-0               | Ŏ       | 4.50         | 88       |
|     | *       | 5.0       | 5      | - 1    | 1       | - 1     | 4       | 0              | 0       | 0       | 0       | 0         | 0         | 0        | 0-4          | 1-1               | 0       | 3.60         | 82       |
|     | 2       | 15 0      | 15     | 0      | -       | 2       | 0       | 0              | _       | - 1     | 0       | 0         | 1         | 0        | 16 10        | 1 1               | 0       | 2 60         |          |

| 45       | IP: 7.0 AT NEW ORLEANS, 2/25/18     |
|----------|-------------------------------------|
| <u>.</u> | H: 7, 2X, last vs. Oakland, 2/17/18 |
| 17.6     | R: 5 vs. Oakland, 2/17/18           |
| RE       | ER: 5 vs. Oakland, 2/17/18          |
| Ξ        | SO: 6 vs. Western Illinois, 5/17/16 |
|          | BB: 4 vs. Rutgers, 4/23/17          |
|          |                                     |
|          |                                     |
|          |                                     |
|          |                                     |

### **SEASON HIGHLIGHTS**

- Is 1-1 with a 3.60 ERA in three starts... has nine strikeouts in 15.0 innings
- Allowed one run on five hits over five innings and had four strikeouts to one walk in a loss at UAB (3/4)... notched his first career quality start and first victory of the season against New Orleans (2/25)... allowed two unearned runs over seven innings and scattered three hits... had four strikeouts to one walk... started game two of the season against Oakland (2/16)
- Went 2-4 with a 6.96 ERA as a sophomore
- Tossed a nine-inning no-hitter during lowa's victory over the Czech Republic at the World University Games in Taiwan... finished with seven strikeouts to three walks and faced two batters over the minimun... needed just 97 pitches... it was lowa's first nine-inning no-hitter since 1965.

| CAREE  | R STAT | 5   |     |    |    |     |    |      |    |    |    |    |    |
|--------|--------|-----|-----|----|----|-----|----|------|----|----|----|----|----|
| YEAR   | ERA    | W-L | APP | GS | CG | SHO | sv | IP   | Н  | R  | ER | ВВ | so |
| 2016   | 3.33   | 4-1 | 10  | 8  | 0  | 0/2 | 0  | 24.1 | 23 | 9  | 9  | 6  | 29 |
| 2017   | 6.96   | 2-4 | 13  | 11 | 0  | 0/0 | 0  | 42.2 | 52 | 34 | 33 | 22 | 39 |
| 2018   | 3.60   | 1-1 | 3   | 3  | 0  | 0/0 | 0  | 12.0 | 8  | 7  | 6  | 3  | 9  |
| TOTALS | 5.27   | 7-6 | 26  | 22 | 0  | 0/0 | 0  | 82.0 | 90 | 51 | 48 | 31 | 77 |

Instagram: UIBaseball




Twitter: @UIBaseball



# 12 NICK NELSEN

# Sr. • RHP • 6-2 • 180 West Des Moines, Iowa • Johnson County CC • Valley HS



### 2018 GAME-BY-GAME STATS

#12 Nelsen, Nick - 3 appearances (All games)

Date Opponent GS IP H R ER BB SO 2B 3B HR WP BK HBP IBB Score W-L Sv ERA N
Feb 17 vs Oakland 2.2 1 0 0 1 4 0 0 0 0 1 0 0 8-6 1-0 0 0.00 4
Feb 24 vs Ball St. 0.2 3 2 2 0 2 0 0 1 0 0 1 0 6-14 1-0 0 5.40 2
Mar 03 at UAB 0.1 0 0 0 0 1 0 0 1.3 1-0 0 4.91
Totals 0 3.2 4 2 2 1 7 0 0 1 0 1 0 25-23 1-0 0 4.91

# IP: 4.0 vs. Alabama State, 2/25/17 H: 5 at Northwestern, 4/7/17 R: 5 vs. Rutgers, 4/23/17 ER: 5 vs. Rutgers, 4/23/17 SO: 4, 2X, last vs. Oakland, 2/17/18 BB: 1, 11X, last vs. Oakland, 2/17/18

### **SEASON HIGHLIGHTS**

- Is 1-0 wtih a 4.91 ERA in three appearances... has allowed four hits and two runs over 3 2/3 innings
- Earned his first career victory in the win over Oakland (2/17)... allowed one hit over 2 2/3 innings and tied a career-high with four strikeouts
- Submarine style pitcher... went 0-3 with a 6.35 ERA in 26 appearances as a junior... had 20 strikeouts in 28 1/3 innings

| CAREE  | R STAT | 5   |     |    |    |     |    |      |    |    |    |    |    |
|--------|--------|-----|-----|----|----|-----|----|------|----|----|----|----|----|
| YEAR   | ERA    | W-L | APP | GS | CG | SHO | sv | IP   | Н  | R  | ER | ВВ | so |
| 2017   | 6.35   | 0-3 | 26  | 0  | 0  | 0/0 | 0  | 28.1 | 36 | 24 | 20 | 10 | 20 |
| 2018   | 4.91   | 1-0 | 3   | 0  | 0  | 0/0 | 0  | 3.2  | 4  | 2  | 2  | 1  | 7  |
| TOTALS | 6.19   | 1-3 | 29  | 0  | 0  | 0/0 | 0  | 32.0 | 40 | 26 | 22 | 11 | 27 |











# 13 MATT BERST

Fr. • C • 6-0 • 200 Cedar Rapids, Iowa • Cedar Rapids Kennedy HS

2018 GAME-BY-GAME STATS





### **SEASON HIGHLIGHTS**

• Reserve catcher... prepped at Cedar Rapids Kennedy High School where he was a teammate of closer Zach Daniels.

|  | 1.4 |  | ķ | R | 5 | П | 1 | Т | 5 |
|--|-----|--|---|---|---|---|---|---|---|
|--|-----|--|---|---|---|---|---|---|---|

| YEAR   | AVG. | G-GS | AB | R | Н | 2B | 3B | HR | RBIs | BB | HBP | SO | SB-A |
|--------|------|------|----|---|---|----|----|----|------|----|-----|----|------|
| 2018   |      |      |    |   |   |    |    |    |      |    |     |    |      |
| TOTALS |      |      |    |   |   |    |    |    |      |    |     |    |      |

Instagram: UIBaseball




Twitter: @UIBaseball



# 14 ZION PETTIGREW

Fr. • IF • 6-1 • 170 Chicago, Ill. • Mount Carmel HS



### **2018 GAME-BY-GAME STATS**

#14 Pettigrew, Zion - 2 games (All games)

On base pct. .333 • Slugging pct. .333

AB: 3 vs. Cornell College, 2/27/18

H: 1 vs. Cornell College, 2/27/18

R: 1 vs. Cornell College, 2/27/18

2B: --

3B: --

HR: --

RBIs: 1 vs. Cornell College, 2/27/18

BB: --

SB: --

### **SEASON HIGHLIGHTS**

• Hitting .333 with one run and one RBI... made his lowa debut against Cornell College (2/27), finishing 1-for-3 with a run and RBI

| CAREE  | R STATS |      |    |   |   |    |    |    |      |    |     |    |      |
|--------|---------|------|----|---|---|----|----|----|------|----|-----|----|------|
| YEAR   | AVG.    | G-GS | AB | R | н | 2B | 3B | HR | RBIS | ВВ | НВР | SO | SB-A |
| 2018   | .333    | 2-0  | 3  | 1 | 1 | 0  | 0  | 0  | 1    | 0  | 0   | 1  | 0-0  |
| TOTALS | .333    | 2-0  | 3  | 1 | 1 | 0  | 0  | 0  | 1    | 0  | 0   | 1  | 0-0  |








# 16 TANNER WETRICH

Jr. • IF • 6-0 • 180 Moberly, Mo. • Mineral Area CC • Moberly



### 2018 GAME-BY-GAME STATS

#16 Wetrich, Tanner - 7 games (All games)

| Date   | Opponent         | Pos   | AB | R | Н | RBI | 2B | 3B | HR | BB | SB | CS | HBP | SAC | SF | GDP | K | PO | Α | Е | Avg  |
|--------|------------------|-------|----|---|---|-----|----|----|----|----|----|----|-----|-----|----|-----|---|----|---|---|------|
| Feb 16 | vs Toledo        | *of   | 3  | 0 | 0 | 0   | 0  | 0  | 0  | 0  | 0  | 0  | 0   | 0   | 0  | 0   | 1 | 0  | 0 | 1 | .000 |
| Feb 23 | vs Virginia Tech | ph/dh | 2  | 0 | 0 | 0   | 0  | 0  | 0  | 0  | 0  | 0  | 0   | 0   | 0  | 0   | 1 | 0  | 0 | 0 | .000 |
| Feb 24 | vs Ball St.      | *SS   | 4  | 2 | 2 | 0   | 0  | 0  | 0  | 0  | 1  | 0  | 0   | 0   | 0  | 0   | 2 | 1  | 2 | 1 | .222 |
| Feb 25 | at New Orleans   | ph/dh | 2  | 0 | 2 | 0   | 1  | 0  | 0  | 0  | 0  | 0  | 0   | 0   | 0  | 0   | 0 | 0  | 0 | 0 | .364 |
| Feb 27 | CORNELL COLLEGE  | *of   | 2  | 2 | 1 | 0   | 0  | 1  | 0  | 1  | 0  | 0  | 0   | 0   | 0  | 0   | 1 | 2  | 0 | 0 | .385 |
| Mar 02 | at UAB           | *dh   | 3  | 0 | 0 | 0   | 0  | 0  | 0  | 0  | 0  | 0  | 0   | 0   | 0  | 1   | 1 | 0  | 0 | 0 | .312 |
| Mar 04 | at UAB           | ph    | 2  | 0 | 0 | 0   | 0  | 0  | 0  | 0  | 0  | 0  | 0   | 0   | 0  | 0   | 0 | 0  | 0 | 0 | .278 |
| Totals |                  | 4gs   | 18 | 4 | 5 | 0   | 1  | 1  | 0  | 1  | 1  | 0  | 0   | 0   | 0  | 1   | 6 | 3  | 2 | 2 | .278 |

On base pct. .316 • Slugging pct. .444

### AB: 4 vs. Ball State, 2/24/18

H: 2, 2X, LAST AT NEW ORLEANS, 2/25/18

R: 2, 2X, LAST VS. CORNELL COLLEGE, 2/27/18

2B: 1 AT NEW ORLEANS, 2/25/18

3B: 1 vs. Cornell College, 2/27/18

HR: --

RBIs: --

BB: 1 vs. Cornell College, 2/27/18

SB: 1 vs. Ball State, 2/24/18

### **SEASON HIGHLIGHTS**

- Has started four games -- two in left field, one at designated hitter, and one at shortstop... hitting .278 (5-of-18) with four runs... has hit safely in three games with two multi-hit contests
- Went 2-for-4 with two runs against Ball State (2/24) for his first career hit... had a triple and scored twice against Cornell College (2/27)
- Was in the starting lineup in left field during the regular season opener against Toledo (2/16)
- Junior-college transfer from Mineral Area Community College, where he was a first-team all-region and all-conference selection

| C. | AREER | STATS |      |    |   |   |    |    |    |      |    |     |    |      |
|----|-------|-------|------|----|---|---|----|----|----|------|----|-----|----|------|
| YE | AR    | AVG.  | G-GS | AB | R | Н | 2B | 3B | HR | RBIs | ВВ | HBP | SO | SB-A |
| 20 | 18    | .278  | 7-4  | 18 | 4 | 5 | 1  | 1  | 0  | 0    | 1  | 0   | 6  | 1-1  |
| TO | TALS  | .278  | 7-4  | 18 | 4 | 5 | 1  | 1  | 0  | 0    | 1  | 0   | 6  | 1-1  |

Instagram: UIBaseball




Twitter: @UIBaseball



# 18 SHANE RITTER

Jr. • RHP • 6-4 • 205 Plainfield, Ill. • Plainfield South HS



### **2018 GAME-BY-GAME STATS**

# IP: 4.0 vs. Air Force, 4/12/16 H: 6 vs. Air Force, 4/12/16 R: 4 vs. Air Force, 4/12/16 ER: 4, 2X, last vs. Michigan, 4/23/16 SO: 6 vs. Air Force, 4/12/16 BB: 3, 2X, last vs. Penn State, 4/28/17

### **SEASON HIGHLIGHTS**

- Expected to be one of lowa's top right-handed reliever options... is 0-0 with a 2.70 ERA in three appearances
- Went 2-2 with a 5.33 ERA in 22 appearances (one start) as a junior... had five saves, which tied for 13th in Big Ten

| CAREE  | R STAT | 5   |     |    |    |     |    |      |    |    |    |    |    |
|--------|--------|-----|-----|----|----|-----|----|------|----|----|----|----|----|
| YEAR   | ERA    | W-L | APP | GS | CG | SHO | SV | IP   | н  | R  | ER | ВВ | so |
| 2016   | 3.00   | 2-1 | 13  | 2  | 0  | 0/2 | 0  | 27.0 | 26 | 10 | 9  | 14 | 19 |
| 2017   | 5.33   | 2-2 | 22  | 1  | 0  | 0/0 | 5  | 27.0 | 30 | 16 | 16 | 22 | 24 |
| 2018   | 2.70   | 0-0 | 3   | 0  | 0  | 0/0 | 0  | 3.1  | 4  | 1  | 1  | 2  | 1  |
| TOTALS | 4.08   | 4-3 | 38  | 3  | 0  | 0   | 5  | 57.1 | 60 | 27 | 26 | 38 | 44 |






Twitter: @UIBaseball



# 19 BEN PROBST

### Fr. • RHP • 6-1 • 185 Urbandale, Iowa • Dowling Catholic HS



### **2018 GAME-BY-GAME STATS**

#19 Probst, Ben - 3 appearances (All games)

late Opponent GS IP H R ER BB SO 2B 3B HR WP BK HBP IBB Score W-L Sv ERA N
feb 24 vs Ball St. 1.0 4 3 3 0 3 1 0 1 0 0 0 0 6-14 0-0 0 27.00 3
feb 27 CORNELL COLLEGE 0.1 0 0 0 0 1 0 0 0 0 0 0 15-1 0-0 0 20.25
lar 03 at UAB 1.0 3 2 1 0 1 0 0 0 0 0 0 0 11-3 0-0 0 15.43 2
fotals 0 2.1 7 5 4 0 5 1 0 1 0 0 0 0 32-18 0-0 0 15.43

| ā   | IP: 1.0, 2X, LAST AT UAB, 3/3/18 |
|-----|----------------------------------|
| 프   | H: 4 vs. Ball State, 2/24/18     |
| FR  | R: 3 vs. Ball State, 2/24/18     |
| RRE | ER: 3 vs. Ball State, 2/24/18    |
| E   | SO: 3 vs. Ball State, 2/24/18    |
|     | BB:                              |
|     |                                  |
|     |                                  |
|     |                                  |
|     |                                  |

### **SEASON HIGHLIGHTS**

- Is 0-0 with a 15.43 ERA in three appearances... right-handed reliever... sits in the mid-90s
- Made his Iowa debut against Ball State (2/24)
- 2017 Rawlings-Perfect Game honorable-mention All-American.

| CAREE  | R STATS | ;   |     |    |    |     |    |     |   |   |    |    |    |
|--------|---------|-----|-----|----|----|-----|----|-----|---|---|----|----|----|
| YEAR   | ERA     | W-L | APP | GS | CG | SHO | sv | IP  | Н | R | ER | ВВ | SO |
| 2018   | 15.43   | 0-0 | 3   | 0  | 0  | 0/0 | 0  | 2.1 | 7 | 5 | 4  | 0  | 5  |
| TOTALS | 15.43   | 0-0 | 3   | 0  | 0  | 0/0 | 0  | 2.1 | 7 | 5 | 4  | 0  | 5  |








# 20 AUSTIN GUZZO

Sr. • C/3B • 6-2 • 200 Brooklin, Ontario • All Saints Catholic HS



### **2018 GAME-BY-GAME STATS**

#20 Guzzo, Austin - 6 games (All games)

| Date   | Opponent         | Pos   | AB | R | Н   | RBI | 2B | 3B | HR | BB | SB | CS | HBP | SAC | SF | GDP | K | PO | Α | Е | Avg  |
|--------|------------------|-------|----|---|-----|-----|----|----|----|----|----|----|-----|-----|----|-----|---|----|---|---|------|
| Feb 23 | vs Virginia Tech | ph    | 0  | 0 | 0   | 0   | 0  | 0  | 0  | 0  | 0  | 0  | 1   | 0   | 0  | 0   | 0 | 0  | 0 | 0 | .00Ŏ |
| Feb 24 | vs Ball St.      | *dh   | 5  | 0 | 1   | 0   | 0  | 0  | 0  | 0  | 0  | 0  | 0   | 0   | 0  | 0   | 0 | 0  | 0 | 0 | .200 |
| Feb 25 | at New Orleans   | *dh   | 3  | 0 | - 1 | 1   | 0  | 0  | 0  | 0  | 0  | 0  | 0   | 0   | 0  | 0   | 1 | 0  | 0 | 0 | .250 |
| Feb 27 | CORNELL COLLEGE  | ph/1b | 3  | 1 | 1   | 0   | 0  | 0  | 0  | 0  | 0  | 0  | 0   | 0   | 0  | 0   | 1 | 1  | 0 | 0 | .273 |
| Mar 03 | at UAB           | ph    | 2  | 1 | - 1 | 1   | 1  | 0  | 0  | 0  | 0  | 0  | 0   | 0   | 0  | 0   | 0 | 0  | 0 | 0 | .308 |
| Mar 04 | at UAB           | *dh   | 2  | 0 | 0   | 0   | 0  | 0  | 0  | 0  | 0  | 0  | 0   | 0   | 0  | 0   | 2 | 0  | 0 | 0 | .267 |
| Totals |                  | Suc   | 15 | 2 | 4   | 2   | 1  | Λ  | Λ  | Λ  | Λ  | Λ  | 1   | Λ   | Λ  | Λ   | 4 | 1  | Λ | Λ | 267  |

On base pct. .312 • Slugging pct. .333

### AB: 5, 8X, LAST VS. BALL STATE, 2/24/18

H: 3, 4X, LAST VS. RUTGERS, 4/21/17

R: 5 vs. Northwestern College, 3/8/16

2B: 2 vs. Maryland, 3/25/16

3B: 1 vs. AIB, 3/11/15

HR: 1, 5X, LAST VS. GRAND VIEW, 3/28/17

RBIs: 3, 2X, LAST VS. ALABAMA STATE, 2/24/17

BB: 2, 7X, LAST VS. BRADLEY, 3/22/17

SB: 1, 4X, LAST AT NORTHWESTERN, 4/8/17

### **SEASON HIGHLIGHTS**

- $\bullet \ \text{Has started three games as the designated hitter...} \ \text{hitting .267 (4-for-15) with two runs and two RBIs}$
- Had a pinch-hit RBI double in the game two victory at UAB (3/3)
- One of four seniors on the 2018 roster... hit .225 with 14 runs and 10 RBIs as a junior... had two home runs... started 22 games -- 18 at DH and four as catcher
- Big Ten All-Tournament team honoree as a sophomore

| CAREER | STATS | j      |     |    |    |    |    |    |      |    |     |    |      |
|--------|-------|--------|-----|----|----|----|----|----|------|----|-----|----|------|
| YEAR   | AVG.  | G-GS   | AB  | R  | Н  | 2B | 3B | HR | RBIS | ВВ | НВР | SO | SB-A |
| 2015   | .217  | 26-15  | 60  | 7  | 13 | 3  | 1  | 0  | 7    | 5  | 1   | 15 | 1-1  |
| 2016   | .264  | 43-30  | 106 | 18 | 28 | 4  | 0  | 3  | 25   | 20 | 1   | 36 | 0-2  |
| 2017   | .225  | 32-22  | 71  | 14 | 16 | 1  | 0  | 2  | 10   | 15 | 1   | 21 | 3-4  |
| 2018   | .267  | 6-3    | 15  | 2  | 4  | 1  | 0  | 0  | 2    | 0  | 1   | 4  | 0-0  |
| TOTALS | .242  | 107-70 | 252 | 41 | 61 | 9  | 1  | 5  | 44   | 40 | 4   | 76 | 4-7  |

Instagram: UIBaseball




Twitter: @UIBaseball



# 22 KOLE KAMPEN

RS Fr. • LHP • 6-1 • 230 Fort Dodge, Iowa • Fort Dodge HS



### 2018 GAME-BY-GAME STATS

#22 Kampen, Kole - 1 appearance (All games)

tate Opponent GS IP H R ER BB SO 2B 3B HR WP BK HBP IBB Score W-L SV ERA NP (eb 27 CORNELL COLLEGE 1.0 0 0 0 0 1 0 0 0 0 0 15-1 0-0 0 0.00 15 otals 0 1.0 0 0 0 0 1 0 0 0 0 0 15-1 0-0 0 0.00 5 otals

# IP: 1.0 vs. CORNELL COLLEGE, 2/27/18 H: - R: - ER: - SO: 1 vs. Cornell College, 2/27/18 BB: --

### **SEASON HIGHLIGHTS**

- Is 0-0 with a 0.00 ERA in one appearance.
- Made his lowa debut against Cornell College (2/27), striking out one in a perfect inning of relief

| CARE   | R STAT | 5   |     |    |    |     |    |     |   |   |    |    |    |  |
|--------|--------|-----|-----|----|----|-----|----|-----|---|---|----|----|----|--|
| YEAR   | ERA    | W-L | APP | GS | CG | SHO | SV | IP  | н | R | ER | ВВ | so |  |
| 2018   | 0.00   | 0-0 | 1   | 0  | 0  | 0/0 | 0  | 1.0 | 0 | 0 | 0  | 0  | 1  |  |
| TOTALS | 0.00   | 0-0 | 1   | 0  | 0  | 0/0 | 0  | 1.0 | 0 | 0 | 0  | 0  | 1  |  |










## 23 KYLE CROWL

### So. • IF • 6-2 • 200 Council Bluffs, Iowa • Abraham Lincoln HS



### **2018 GAME-BY-GAME STATS**

|                  |                               |            |         | #23           | Cro    | wl, Ky   | /le - ′   | 10 ga   | mes     | (All g      | ame       | s)      |            |     |           |          |               |         |        |        |             |
|------------------|-------------------------------|------------|---------|---------------|--------|----------|-----------|---------|---------|-------------|-----------|---------|------------|-----|-----------|----------|---------------|---------|--------|--------|-------------|
| Date<br>Feb 16   | Opponent<br>vs Toledo         | Pos<br>*SS | AB<br>4 | <b>R</b><br>0 | Н<br>0 | RBI<br>0 | <b>2B</b> | 3B<br>0 | HR<br>0 | <b>BB</b> 0 | <b>SB</b> | cs<br>0 | <b>HBP</b> | SAC | <b>SF</b> | GDP<br>0 | <b>K</b><br>1 | PO<br>1 | A<br>3 | E<br>0 | Avg<br>.000 |
| Feb 17<br>Feb 18 | vs Oakland<br>vs Old Dominion | *ss<br>*ss | 5       | 1             | 2      | 0        | 0         | 0       | 0       | 0           | 0         | 0       | 0          | 0   | 0         | 1        | 1             | 3       | 3      | 0      | .125        |
| Feb 23           | vs Virginia Tech              | *SS        | 4       | 1             | 1      | 1        | 0         | 0       | 1       | 0           | 0         | 0       | 0          | 0   | 0         | 0        | 3             | 4       | 3      | 1      | .235        |
| Feb 24<br>Feb 25 | vs Ball St.<br>at New Orleans | *2b<br>*ss | 4       | 3             | 1      | 2        | 0         | 0       | 1       | 1           | 0         | 0       | 1          | 0   | 0         | 0        | 2             | 0       | 2      | 0      | .200        |
| Feb 27           | CORNELL COLLEGE               | *ss        | 3       | 2             | 1      | 1        | Ŏ         | Ŏ       | Ó       | 1           | Ŏ         | Ŏ       | 1          | Ŏ   | Õ         | Ŏ        | Ō             | Ŏ       | 4      | Ŏ      | .222        |
| Mar 02<br>Mar 03 | at UAB<br>at UAB              | *ss<br>*ss | 4       | 1             | 2      | 2        | 0         | 0       | 0       | 1           | 0         | 0       | 0          | 0   | 1         | 0        | 1             | 2       | 2      | 1      | .258        |
| Mar 04           | at UAB                        | *SS        | 4       | Ó             | 2      | Ó        | 1         | Ö       | ő       | Ő           | Ö         | Ö       | Ó          | ő   | Ó         | Ö        | Ő             | 1       | 2      | Ó      | .256        |
| Totals           |                               | 10gs       | 39      | 12            | 10     | 8        | 2         | 0       | 2       | 6           | 0         | 0       | 3          | 0   | - 1       | 1        | 11            | 13      | 24     | 2      | .256        |

On base pct. .388 • Slugging pct. .462

### AB: 5 vs. Old Dominion, 2/18/18

H: 2, 3X, LAST AT UAB, 3/4/18

R: 3 AT NEW ORLEANS, 2/25/18

2B: 1, 3X, LAST AT UAB, 3/4/18

3B: N/A

HR: 1, 3X, LAST AT NEW ORLEANS, 2/25/18

RBIs: 2, 3X, LAST AT UAB, 3/2/18

BB: 2 vs. BALL STATE, 2/24/18

SB: N/A

### **SEASON HIGHLIGHTS**

- lowa's starting shortstop, starting 9-of-10 games... is the first underclassman to start at the position since 2013 (Jake Yacinich)... hitting .256 (10-of-39) with a team-best 12 runs and eight RBIs... has scored at least one run in 7-of-10 games
- Tied for fourth in the Big Ten in runs scored (12) and tied for fourth in hit by pitches (4)
- Had a pair of multi-hit games and drove in three runs in the three-game series at UAB (3/2-4)... hit two home runs at the All-State Sugar Bowl Baseball Classic, connecting on a solo shot against Virginia Tech (2/23) and a two-run shot against New Orleans (2/25)... tallied his first career multi-hit game against Old Dominion, finishing 2-for-5 with a run scored
- Started seven games at the World University Games in Taiwan... hit .333 (7-of-21) with five runs and an RBI... played 20 games as a freshman with six starts (one at shortstop)
- Three-sport athlete at Abraham Lincoln High School -- tennis, basketball, and baseball

| CAREER | STATS |       |    |    |    |    |    |    |      |    |     |    |      |
|--------|-------|-------|----|----|----|----|----|----|------|----|-----|----|------|
| YEAR   | AVG.  | G-GS  | AB | R  | Н  | 2B | 3B | HR | RBIS | ВВ | HBP | SO | SB-A |
| 2017   | .061  | 20-6  | 33 | 1  | 2  | 1  | 0  | 1  | 4    | 3  | 2   | 12 | 1-2  |
| 2018   | .256  | 10-10 | 39 | 12 | 10 | 2  | 0  | 2  | 8    | 6  | 3   | 11 | 0-0  |
| TOTALS | .167  | 30-16 | 72 | 13 | 12 | 3  | 0  | 3  | 12   | 9  | 5   | 23 | 1-2  |

Instagram: UIBaseball



Twitter: @UIBaseball



# 24 NICK ALLGEYER

RS Jr. • LHP • 6-3 • 225 St. Louis, Mo. • St. John Vianney HS



### 2018 GAME-BY-GAME STATS

|    |                       |         | i         | #24 /  | Allge  | yer, I  | Nick -  | 3 ap    | pearar         | ices    | (All g  | ames)       |                |              |          |              |                   |         |             |          |
|----|-----------------------|---------|-----------|--------|--------|---------|---------|---------|----------------|---------|---------|-------------|----------------|--------------|----------|--------------|-------------------|---------|-------------|----------|
| 16 | Opponent<br>vs Toledo | GŞ<br>* | IP<br>5.0 | Н<br>4 | R<br>3 | ER<br>0 | вв<br>3 | so<br>7 | <b>2B</b><br>0 | 3B<br>0 | HR<br>0 | <b>WP</b> 0 | <b>вк</b><br>0 | <b>HBP</b> 0 | IBB<br>0 | Score<br>4-3 | <b>W-L</b><br>0-0 | Sv<br>0 | ERA<br>0.00 | NP<br>90 |
| 23 | vs Virginia Tech      | *       | 7.0       | 5      | 1      | 1       | 0       | 8       | 0              | 0       | 1       | 0           | 0              | 0            | 0        | 2-1          | 0-0               | 0       | 0.75        | 91       |
| 02 | at UAB                | *       | 6.2       | 4      | 1      | 1       | 1       | 4       | 1              | 0       | 0       | 0           | - 1            | 1            | 0        | 4-1          | 1-0               | 0       | 0.96        | 90       |
| ls |                       | 3       | 18.2      | 13     | 5      | 2       | 4       | 19      | 1              | 0       | 1       | 0           | 1              | 1            | 0        | 10-5         | 1-0               | 0       | 0.96        | -        |

| <b>F</b> 2 | IP: 7.0 vs. Virginia Tech, 2/23/18  |
|------------|-------------------------------------|
| 百百         | H: 5 vs. Virginia Tech, 2/23/18     |
| 7.2        | R: 3, 3X, LAST VS. TOLEDO, 2/16/18  |
| A K B      | ER: 3 AT SOUTHERN ILLINOIS, 3/6/16  |
| Ξ          | SO: 8 vs. Virginia Tech, 2/23/18    |
|            | BB: 3, 2X, last vs. Toledo, 2/16/18 |
|            |                                     |
|            |                                     |
|            |                                     |
|            |                                     |

### **SEASON HIGHLIGHTS**

- lowa's Friday night starter... missed the 2017 season recovering from Tommy John surgery... is 1-0 with a 0.96 ERA in three starts with 19 strikeouts in 18 2/3 innings
- Ranks in the top-seven in the Big Ten in five categories -- ranks third in ERA (0.96), fourth in innings (18.2), tied for fifth in strikeouts (19), tied for sixth in strikeouts looking (five), and seventh in batting average against (.197)
- Notched his first victory as a starter, allowing one run on four hits over 6 2/3 innings at UAB (3/2)... had four strikeouts to one walk... tallied his first career quality start, allowing one run on five hits over seven innings against Virginia Tech (2/23)... the seven innings were a career long... had a career-best eight strikeouts without issuing a walk.
- Went five innings, allowing three unearned runs on four hits in his first Friday start against Toledo (2/16)... had seven strikeouts to three walks
- One of four team captains for 2018 season.
- Father, Ken, played football at lowa from 1986-90.

| CAREER | REER STATS |     |     |    |    |     |    |      |    |    |    |    |    |  |  |
|--------|------------|-----|-----|----|----|-----|----|------|----|----|----|----|----|--|--|
| YEAR   | ERA        | W-L | APP | GS | CG | SHO | sv | IP   | Н  | R  | ER | ВВ | so |  |  |
| 2015   | 3.48       | 2-0 | 10  | 0  | 0  | 0/0 | 2  | 10.1 | 8  | 4  | 4  | 6  | 6  |  |  |
| 2016   | 3.44       | 0-0 | 22  | 1  | 0  | 0/1 | 1  | 36.2 | 28 | 16 | 14 | 11 | 32 |  |  |
| 2017   |            |     |     |    |    |     |    |      |    |    |    |    |    |  |  |
| 2018   | 0.96       | 1-0 | 3   | 3  | 0  | 0/0 | 0  | 18.2 | 13 | 5  | 2  | 4  | 19 |  |  |
| TOTALS | 2.74       | 3-0 | 35  | 4  | 0  | 0/1 | 3  | 65.2 | 49 | 25 | 20 | 21 | 57 |  |  |

Instagram: UIBaseball



Twitter: @UIBaseball



# 27 BRADY SCHANUEL

Jr. • RHP • 6-3 • 210 Swansea, Ill. • Parkland College • Belleville East HS



### 2018 GAME-BY-GAME STATS

|                             |         | #2               | 27 Sc  | han           | uel, E  | Brady       | - 3 a   | ppear   | ance    | s (All  | game        | s)             |                 |          |              |                   |                |             |                 |
|-----------------------------|---------|------------------|--------|---------------|---------|-------------|---------|---------|---------|---------|-------------|----------------|-----------------|----------|--------------|-------------------|----------------|-------------|-----------------|
| Opponent<br>vs Old Dominion | GŞ<br>* | <b>ІР</b><br>3.2 | Н<br>2 | <b>R</b><br>0 | ER<br>0 | <b>BB</b> 2 | so<br>4 | 2B<br>1 | 3B<br>0 | HR<br>0 | <b>WP</b> 0 | <b>BK</b><br>0 | <b>нвр</b><br>2 | IBB<br>0 | Score<br>4-1 | <b>W-L</b><br>1-0 | <b>Sv</b><br>0 | ERA<br>0.00 | <b>NP</b><br>61 |
| vs Ball St.                 | *       | 3.1              | 5      | 7             | 6       | 4           | 4       | 0       | 0       | 1       | 1           | 0              | 0               | 0        | 6-14         | 1-1               | 0              | 7.71        | 82              |
| at UAB                      | *       | 5.0              | 1      | 0             | 0       | 4           | 7       | 1       | 0       | 0       | 0           | 0              | 0               | 0        | 11-3         | 2-1               | 0              | 4.50        | 82              |
|                             | 3       | 12.0             | 8      | 7             | 6       | 10          | 15      | 2       | 0       | 1       | 1           | 0              | 2               | 0        | 21-18        | 2-1               | 0              | 4.50        | -               |

# IP: 5.0 at UAB, 3/3/18 H: 5 vs. Ball State, 2/24/18 R: 7 vs. Ball State, 2/24/18 ER: 6 vs. Ball State, 2/24/18 SO: 7 at UAB, 3/3/18 BB: 4, 2X, last at UAB, 3/3/18

### **SEASON HIGHLIGHTS**

- Was lowa's Sunday starter during the opening weekend... was Saturday starter in Week 2 and Week 3... has a mid-90s fastball with a swing-and-miss slider
- Is 2-1 with a 4.50 ERA in three starts... is tied for second in the Big Ten in wins (2) and is third in opposing batting average (.178) and tied for 14th in strikeouts (14)
- Allowed one hit over five innings and struck out seven in a road win at UAB (3/3) -- his second of the season... earned his first career victory, allowing no runs on two hits over 3 2/3 innings against Old Dominion (2/18)... had four strikeouts to two walks before leaving because of a predetermined pitch count
- Preseason All-Big Ten selection by Perfect Game... rated as the 51st-best starting pitcher in college baseball by D1Baseball.com
- · Has twice been drafted in the Major League Baseball First-Year Player Draft... selected in 36th round in 2015 by Oakland and 20th round in 2016 by Philadelphia
- Was a two-time All-American at Parkland College, going 10-1 with a 2.13 ERA and 130 strikeouts over 80 1/3 innings in 2017 and 10-3 with a 1.83 ERA as a freshman with 131 strikeouts over 83 2/3 innings... transferred to Ole Miss following his freshman season before electing to return to Parkland
- Tabbed as the 90th-best prospect in D1Baseball's top-100 college prospects... also is the third-best draft prospect in the Big Ten by D1Baseball.com.

| CAREE  | R STATS | 5   |     |    |    |     |    |      |   |   |    |    |    |
|--------|---------|-----|-----|----|----|-----|----|------|---|---|----|----|----|
| YEAR   | ERA     | W-L | APP | GS | CG | SHO | SV | IP   | н | R | ER | ВВ | so |
| 2018   | 4.50    | 2-1 | 3   | 3  | 0  | 0/0 | 0  | 12.0 | 8 | 7 | 6  | 10 | 15 |
| TOTALS | 4.50    | 2-1 | 3   | 3  | 0  | 0/0 | 0  | 12.0 | 8 | 7 | 6  | 10 | 15 |

Instagram: UIBaseball




Twitter: @UIBaseball



# 28 CHRIS WHELAN

RS Jr. • IF/OF • 6-1 • 190 Naperville, Ill. • Parkland College • Benet

### 2018 GAME-BY-GAME STATS



AB: 6 vs. Northern Illinois, 3/17/17

H: 3, 7X, LAST VS. MARYLAND, 5/25/17

R: 2, 8X, LAST VS. NEBRASKA, 5/26/17

2B: 1, 11X, LAST VS. MINNESOTA, 5/27/17

3B: N/A

HR: 2 vs. Rutgers, 4/22/17

RBIs: 3 vs. Rutgers, 4/22/17

BB: 2, 7X, LAST VS. MINNESOTA, 5/27/17

SB: 1, 6X, LAST AT HOUSTON, 6/2/17

### **SEASON HIGHLIGHTS**

- Will miss the first 2-3 weeks, recovering from Tommy John surgery... suffered the injury during Scout Day in the fall... will be relagated to DH and first base when he returns
- 2017 Big Ten Tournament Most Outstanding Player and Big Ten All-Tournament team selection... hit .333 (6-of-18) with two doubles, two home runs, four runs, and three RBIs in five games ... went 3-for-4 with a double and home run against Maryland (5/25) and 2-for-3 with a solo home run against Nebraska (5/26)... had 17 putouts in left field at the tourney
- Hit .309 with 37 runs and 25 RBIs as a sophomore... had 11 doubles and seven home runs... started 57 games -- 54 in left field, two at second base, and one as the DH
- Started his career at Bradley (2015) before playing at Parkland College in 2016

| CAREER | STATS |       |     |    |    |    |    |    |      |    |     |    |      |
|--------|-------|-------|-----|----|----|----|----|----|------|----|-----|----|------|
| YEAR   | AVG.  | G-GS  | AB  | R  | Н  | 2B | 3B | HR | RBIS | ВВ | НВР | so | SB-A |
| 2017   | .309  | 57-57 | 207 | 37 | 64 | 11 | 0  | 7  | 25   | 32 | 15  | 40 | 6-7  |
| 2018   |       |       |     |    |    |    |    |    |      |    |     |    |      |
| TOTALS | .309  | 57-57 | 207 | 37 | 64 | 11 | 0  | 7  | 25   | 32 | 15  | 40 | 6-7  |

Instagram: UIBaseball




Twitter: @UIBaseball




# **30 CONNOR MCCAFFERY**

Fr. • OF/1B • 6-6 • 205 North Liberty, Iowa • Iowa City West HS







### **SEASON HIGHLIGHTS**

- Two-sport athlete at the University of Iowa, also competing on the men's basketball team
- Will join the baseball team upon the completion of the basketball season
- Son of Iowa head men's basketball coach Fran McCaffery

| CAREE  | R STATS | 5    |    |   |   |    |    |    |      |    |     |    |      |
|--------|---------|------|----|---|---|----|----|----|------|----|-----|----|------|
| YEAR   | AVG.    | G-GS | AB | R | Н | 2B | 3B | HR | RBIS | ВВ | НВР | so | SB-A |
| 2018   |         |      |    |   |   |    |    |    |      |    |     |    |      |
| TOTALS |         |      |    |   |   |    |    |    |      |    |     |    |      |

Instagram: UIBaseball




Twitter: @UIBaseball



# 32 BRETT MCCLEARY

Fr. • C • 6-2 • 215 Iowa City, Iowa • City HS



### **2018 GAME-BY-GAME STATS**

#32 McCleary, Brett - 7 games (All games)

| Da | te    | Opponent        | Pos | AB | R | Н | RBI | 2B | 3B | HR | BB | SB | CS  | HBP | SAC | SF | GDP | K | PO | Α | Е | Avg  |
|----|-------|-----------------|-----|----|---|---|-----|----|----|----|----|----|-----|-----|-----|----|-----|---|----|---|---|------|
| Fe | b 16  | vs Toledo       | *dh | 4  | 0 | 0 | 0   | 0  | 0  | 0  | 0  | 0  | 0   | 0   | 0   | 0  | 0   | 0 | 0  | 0 | 0 | .00Ŏ |
|    | eb 17 | vs Oakland      | *dh | 2  | 0 | 1 | 0   | 0  | 0  | 0  | 1  | 0  | 0   | 0   | 0   | 0  | 0   | 1 | 0  | 0 | 0 | .167 |
|    | b 24  | vs Ball St.     | ph  | 0  | 0 | 0 | 0   | 0  | 0  | 0  | 1  | 0  | 0   | 0   | 0   | 0  | 0   | 0 | 0  | 0 | 0 | .167 |
|    | eb 27 | CORNELL COLLEGE | *c  | 3  | 2 | 2 | 2   | 0  | 0  | 0  | 2  | 0  | 1   | 0   | 0   | 0  | 0   | 0 | 11 | 1 | 0 | .333 |
|    | ar 02 | at UAB          | ph  | 1  | 0 | 0 | 0   | 0  | 0  | 0  | 0  | 0  | 0   | 0   | 0   | 0  | 0   | 1 | 0  | 0 | 0 | .300 |
|    | ar 03 | at UAB          | *dh | 1  | 0 | 0 | 1   | 0  | 0  | 0  | 1  | 0  | 0   | 1   | 0   | 1  | 0   | 0 | 0  | 0 | 0 | .273 |
|    | ar 04 | at UAB          | ph  | 1  | 0 | 0 | 0   | 0  | 0  | 0  | 0  | 0  | 0   | 0   | 0   | 0  | 0   | 1 | 0  | 0 | 0 | .250 |
| To | otals |                 | 4gs | 12 | 2 | 3 | 3   | 0  | 0  | 0  | 5  | 0  | - 1 | 1   | 0   | 1  | 0   | 3 | 11 | 1 | 0 | .250 |

On base pct. .474 • Slugging pct. .250

### AB: 4 vs. Toledo, 2/16/18

H: 2 vs. Cornell College, 2/27/18

R: 2 vs. Cornell College, 2/27/18

2B: --

3B: --

HR: --

RBIs: 2 vs. Cornell College, 2/27/18

BB: 2 vs. Cornell College, 2/27/18

SB: --

### **SEASON HIGHLIGHTS**

- Has started four games -- three at designated hitter and one behind the plate... hitting .250 (3-of-12) with two runs and three RBIs.
- One of two lowa City natives on the Hawkeye roster
- Went 2-for-3 with two runs and two RBIs against Cornell College (2/27) for his first career multi-hit game... had his first career hit against Oakland (2/17)
- Started six games at the World University Games, four at DH and two at catcher... hit .292 (7-of-24) with three doubles, two runs, and two RBIs

| CAREE  | R STATS | 5    |    |   |   |    |    |    |      |    |     |    |      |
|--------|---------|------|----|---|---|----|----|----|------|----|-----|----|------|
| YEAR   | AVG.    | G-GS | AB | R | н | 2B | 3B | HR | RBIS | ВВ | НВР | so | SB-A |
| 2018   | .250    | 7-4  | 12 | 2 | 3 | 0  | 0  | 0  | 3    | 5  | 1   | 3  | 0-1  |
| TOTALS | .250    | 7-4  | 12 | 2 | 3 | 0  | 0  | 0  | 3    | 5  | 1   | 3  | 0-1  |

Instagram: UIBaseball



Twitter: @UIBaseball



# 33 JACK DREYER

Fr. • LHP • 6-2 • 200 Johnston, Iowa • Johnston HS

### **2018 GAME-BY-GAME STATS**

| <del>1</del> 5 | IP: 2.0 vs. Cornell College, 2/27/18 |
|----------------|--------------------------------------|
| 프              | H: 3 vs. Oakland, 2/17/18            |
|                | R: 1 vs. Oakland, 2/17/18            |
| A K B          | ER:                                  |
| -              | SO: 3 vs. Cornell College, 2/27/18   |
|                | BB: 2 vs. Oakland, 2/17/18           |
|                |                                      |
|                |                                      |
|                |                                      |
|                |                                      |

### **SEASON HIGHLIGHTS**

- Left-handed reliever and a candidate to be a weekend starter/midweek starter... is 0-0 with a 0.00 ERA in three appearances and 4 1/3 innings... has six strikeouts to three walks.
- Made his Hawkeye debut against Oakland, allowing one unearned run on three hits in 1 1/3 innings... tossed two innings of relief against Cornell (2/27), allowing one hit and fanning three
- Tabbed as the 11th-best freshman in the Big Ten by D1Baseball.com.
- Will pitch in the summer of 2018 in the Cape Cod League for the Harwich Mariners.
- Father, Steve, played Major League Baseball for the Texas Rangers.

| CAREER | R STATS | 5   |     |    |    |     |    |     |   |   |    |    |    |
|--------|---------|-----|-----|----|----|-----|----|-----|---|---|----|----|----|
| YEAR   | ERA     | W-L | APP | GS | CG | SHO | sv | IP  | Н | R | ER | ВВ | so |
| 2018   | 0.00    | 0-0 | 3   | 0  | 0  | 0/0 | 0  | 4.1 | 4 | 1 | 0  | 3  | 6  |
| TOTALS | 0.00    | 0-0 | 3   | 0  | 0  | 0/0 | 0  | 4.1 | 4 | 1 | 0  | 3  | 6  |

Instagram: UIBaseball



Twitter: @UIBaseball



# 35 *CAM BAUMANN*

Fr. • LHP • 6-2 • 190

Fairfield, Iowa • Fairfield HS

### 2018 GAME-BY-GAME STATS

#35 Baumann, Cam - 2 appearances (All games)

| Date   | Opponent        | GS | IP  | н | R | ER | BB | SO | 2B | 3B | HR | WP | BK | HBP | IBB | Score | W-L | Sv | ERA  | NP |
|--------|-----------------|----|-----|---|---|----|----|----|----|----|----|----|----|-----|-----|-------|-----|----|------|----|
| Feb 18 | vs Old Dominion |    | 0.1 | 2 | 0 | 0  | 1  | 1  | 0  | 0  | 0  | 0  | 0  | 0   | 0   | 4-1   | 0-0 | 0  | 0.00 | 10 |
|        | vs Ball St.     |    | 1.0 | 1 | 1 | 1  | 2  | 0  | 0  | 0  | 0  | 0  | 0  | 0   | 0   | 6-14  | 0-0 | 0  | 6.75 | 25 |
| Totals |                 | 0  | 1.1 | 3 | 1 | 1  | 3  | 1  | 0  | 0  | 0  | 0  | 0  | 0   | 0   | 10-15 | 0-0 | 0  | 6.75 | -  |

# IP: 1.0 vs. Ball State, 2/24/18 H: 2 vs. Old Dominion, 2/18/18 R: 1 vs. Ball State, 2/24/18 ER: 1 vs. Ball State, 2/24/18 SO: 1 vs. Old Dominion, 2/18/18 BB: 2 vs. Ball State, 2/24/18

### **SEASON HIGHLIGHTS**

- Left-handed reliever option... is 0-0 with a 6.75 ERA in two appearances.
- Made his lowa debut against Old Dominion (2/18), allowing two hits in 1/3 of an inning
- Four-time all-state selection at Fairfield High School

| CAREE  | R STAT | 5   |     |    |    |     |    |     |   |   |    |    |    |
|--------|--------|-----|-----|----|----|-----|----|-----|---|---|----|----|----|
| YEAR   | ERA    | W-L | APP | GS | CG | SHO | SV | IP  | Н | R | ER | ВВ | SO |
| 2018   | 6.75   | 0-0 | 2   | 0  | 0  | 0/0 | 0  | 1.1 | 3 | 1 | 1  | 3  | 1  |
| TOTALS | 6.75   | 0-0 | 2   | 0  | 0  | 0/0 | 0  | 1.1 | 3 | 1 | 1  | 3  | 1  |

Instagram: UIBaseball



Twitter: @UIBaseball




# 36 CONNOR LINDAMAN

RS Fr. • 1B • 6-5 • 240 Davenport, Iowa • Davenport Assumption HS







### **SEASON HIGHLIGHTS**

• Redshirted in 2017.

| CA | •   | П  | ī | E  |   | 4 | į | 1 | v | Г |
|----|-----|----|---|----|---|---|---|---|---|---|
|    | 1.1 | E: | - | T. | • | 3 |   | н | • | г |

| YEAR   | AVG. | G-GS | AB | R | Н | 2B | 3B | HR | RBIS | ВВ | HBP | so | SB-A |
|--------|------|------|----|---|---|----|----|----|------|----|-----|----|------|
| 2018   |      |      |    |   |   |    |    |    |      |    |     |    |      |
| TOTALS |      |      |    |   |   |    |    |    |      |    |     |    |      |



# **37 KACE MASSNER**

RS Fr. • OF • 6-6 • 230 Burlington, Iowa • Burlington HS

# EIG

### **2018 GAME-BY-GAME STATS**

#37 Massner, Kace - 3 games (All games)

| Date   | Opponent         | Pos | AB | R | Н | RBI | 2B | 3B | HR | BB | SB | CS | HBP | SAC | SF | GDP | K | PO | Α | Е | Avg  |
|--------|------------------|-----|----|---|---|-----|----|----|----|----|----|----|-----|-----|----|-----|---|----|---|---|------|
| Feb 23 | vs Virginia Tech | pr  | 0  | 1 | 0 | 0   | 0  | 0  | 0  | 0  | 1  | 0  | 0   | 0   | 0  | 0   | 0 | 0  | 0 | 0 | .00Ŏ |
| Feb 24 | vs Ball St.      | ph  | 1  | 0 | 0 | 0   | 0  | 0  | 0  | 0  | 0  | 0  | 0   | 0   | 0  | 0   | 1 | 0  | 0 | 0 | .000 |
| Feb 27 | CORNELL COLLEGE  | ph  | 1  | 1 | 0 | 1   | 0  | 0  | 0  | 1  | 0  | 0  | 0   | 0   | 0  | 0   | 0 | 0  | 0 | 0 | .000 |
| Totals |                  | 0gs | 2  | 2 | 0 | 1   | 0  | 0  | 0  | 1  | 1  | 0  | 0   | 0   | 0  | 0   | 1 | 0  | 0 | 0 | .000 |

On base pct. .333 • Slugging pct. .000

| AB: 1, 2X, LAST VS. CORNE | LL COLLEGE, 2/2//18 |
|---------------------------|---------------------|
|---------------------------|---------------------|

H: --

R: 1, 2X, LAST VS. CORNELL COLLEGE, 2/27/18

2B: --

3B: --

HR: --

RBIs: 1 vs. Cornell College, 2/27/18

BB: 1 vs. Cornell College, 2/27/18

SB: 1 vs. Virginia Tech, 2/23/18

### **SEASON HIGHLIGHTS**

- Has appeared in three games as a reserve
- Made his lowa debut against Virginia Tech (2/23)... scored the game-winning run via walk-off in the bottom of the 10th after entering as a pinch runner.
- Redshirted in 2017.

| CAREER | R STATS |      |    |   |   |    |    |    |      |    |     |    |      |
|--------|---------|------|----|---|---|----|----|----|------|----|-----|----|------|
| YEAR   | AVG.    | G-GS | AB | R | Н | 2B | 3B | HR | RBIS | ВВ | НВР | SO | SB-A |
| 2018   | .000    | 3-0  | 2  | 2 | 0 | 0  | 0  | 0  | 1    | 1  | 0   | 1  | 1-1  |
| TOTALS | .000    | 3-0  | 2  | 2 | 0 | 0  | 0  | 0  | 1    | 1  | 0   | 1  | 1-1  |

Instagram: UIBaseball




Twitter: @UIBaseball



# 38 TRENTON WALLACE

Fr. • LHP/OF • 6-1 • 200 Rock Island, Ill. • Davenport Assumption HS



### 2018 GAME-BY-GAME STATS

| #20 | Wallago   | Trantan  | 4 games   | / A II | aamac) |
|-----|-----------|----------|-----------|--------|--------|
| #38 | vvallace. | renton - | · 4 dames | (AII   | dames) |

| Date   | Opponent        | Pos   | AB | R | Н | RBI | 2B | 3B | HR | BB | SB | CS | HBP | SAC | SF | GDP | K | PO | Α | Ε | Avg  |
|--------|-----------------|-------|----|---|---|-----|----|----|----|----|----|----|-----|-----|----|-----|---|----|---|---|------|
| Feb 16 | vs Toledo       | pr    | 0  | 0 | 0 | 0   | 0  | 0  | 0  | 0  | 0  | 0  | 0   | 0   | 0  | 0   | 0 | 0  | 0 | 0 | .00Ō |
| Feb 18 | vs Old Dominion | p     | 0  | 0 | 0 | 0   | 0  | 0  | 0  | 0  | 0  | 0  | 0   | 0   | 0  | 0   | 0 | 0  | 1 | 0 | .000 |
| Feb 24 | vs Ball St.     | 1b/ph | 1  | 0 | 0 | 0   | 0  | 0  | 0  | 0  | 0  | 0  | 0   | 0   | 0  | 0   | 0 | 0  | 0 | 0 | .000 |
| Feb 27 | CORNELL COLLEGE | *p    | 0  | 0 | 0 | 0   | 0  | 0  | 0  | 0  | 0  | 0  | 0   | 0   | 0  | 0   | 0 | 1  | 1 | 0 | .000 |
| Totals |                 | 1ġs   | 1  | 0 | 0 | 0   | 0  | 0  | 0  | 0  | 0  | 0  | 0   | 0   | 0  | 0   | 0 | 1  | 2 | 0 | .000 |

On base pct. .000 • Slugging pct. .000

### #38 Wallace, Trenton - 3 appearances (All games)

| Date<br>Feb 18 | Opponent<br>vs Old Dominion | GS | IP<br>1.2 | H<br>1 | <b>R</b><br>1 | ER<br>1 | BB<br>3 | <b>so</b><br>2 | <b>2B</b><br>0 | 3B<br>0 | HR<br>0 | WP<br>0 | <b>BK</b><br>0 | <b>HBP</b> 0 | IBB<br>0 | Score<br>4-1 | <b>W-L</b><br>0-0 | Sv<br>0 | ERA<br>5.40 | NP<br>41 |
|----------------|-----------------------------|----|-----------|--------|---------------|---------|---------|----------------|----------------|---------|---------|---------|----------------|--------------|----------|--------------|-------------------|---------|-------------|----------|
| Feb 27         | CORNELL COLLEGE             | *  | 3.0       | 4      | 0             | Ó       | Ō       | 4              | Ō              | Ō       | Ö       | Ō       | Ō              | Ō            | Ō        | 15-1         | 1-0               | Ö       | 1.93        | 15       |
| Mar 03         | at UAB                      |    | 2.2       | 2      | - 1           | 1       | 1       | 4              | 1              | 0       | 0       | 0       | 0              | 2            | 0        | 11-3         | 1-0               | 0       | 2.45        | 47       |
| Totale         |                             | 1  | 7.1       | 7      | 2             | 2       | 1       | 10             | 1              | Λ       | Λ       | n       | Λ              | 2            | Λ        | 30_5         | 1.0               | Λ       | 2.45        |          |

### AB: 1 vs. Ball State, 2/24/18

щ.

...

R

2B:

3B:

HR:

RBIs:

BB:

SB:

### **PITCHING**

IP: 3.0 vs. Cornell College, 2/27/18

H: 4 vs. Cornell College, 2/27/18

R: 1, 2X, LAST AT UAB, 3/3/18

ER: 1, 2X, LAST AT UAB, 3/3/18

SO: 4, 2X, LAST AT UAB, 3/3/18

BB: 3 vs. OLD DOMINION, 2/18/18

### **SEASON HIGHLIGHTS**

- Is a two-way player as a left-handed pitcher and outfielder... is 0-0 with a 2.45 ERA in three appearances (one start)
- Earned his first career win in his first career start, scattering four hits and not allowing a run in three innings against Cornell College (2/27)... had four strikeouts to zero walks
- Made his lowa debut against Old Dominion (2/18), allowing one run on one hit... fanned two, but issued three walks
- Named the 29th-best freshman in the Big Ten by D1Baseball.com

| CAREE  | R STATS | 5    |     |    |    |     |    |     |      |    |     |    |      |
|--------|---------|------|-----|----|----|-----|----|-----|------|----|-----|----|------|
| YEAR   | AVG.    | G-GS | AB  | R  | Н  | 2B  | 3B | HR  | RBIS | ВВ | HBP | so | SB-A |
| 2018   | .000    | 2-0  | 1   | 0  | 0  | 0   | 0  | 0   | 0    | 0  | 0   | 0  | 0-0  |
| TOTALS | .000    | 2-0  | 1   | 0  | 0  | 0   | 0  | 0   | 0    | 0  | 0   | 0  | 0-0  |
| YEAR   | ERA     | W-L  | APP | GS | CG | SHO | sv | IP  | н    | R  | ER  | ВВ | so   |
| 2018   | 2.45    | 1-0  | 3   | 1  | 0  | 0/0 | 0  | 7.1 | 7    | 2  | 2   | 4  | 10   |
| TOTALS | 2.45    | 1-0  | 3   | 1  | 0  | 0/0 | 0  | 7.1 | 7    | 2  | 2   | 4  | 10   |

Instagram: UIBaseball




Twitter: @UIBaseball



# 43 GRANT LEONARD

So. • RHP • 5-11 • 170 Mokena, Ill • Lincoln Way HS



#### **2018 GAME-BY-GAME STATS**

#43 Leonard, Grant - 1 game (All games)

 Date
 Opponent
 Pos
 AB
 R
 H
 RBI
 SB
 CS
 SBP
 SRC
 GPP
 R
 PO
 A
 E
 AV

 Mar 04
 at UAB
 D
 0
 0
 0
 0
 0
 0
 0
 0
 0
 0
 0
 0
 0
 0
 0
 0
 0
 0
 0
 0
 0
 0
 0
 0
 0
 0
 0
 0
 0
 0
 0
 0
 0
 0
 0
 0
 0
 0
 0
 0
 0
 0
 0
 0
 0
 0
 0
 0
 0
 0
 0
 0
 0
 0
 0
 0
 0
 0
 0
 0
 0
 0
 0
 0
 0
 0
 0
 0
 0
 0
 0
 0
 0
 0
 0
 0
 0
 0
 0
 0
 0
 0
 0
 0

On base pct. .000 • Slugging pct. .000

#### #43 Leonard, Grant - 5 appearances (All games)

| Date           | Opponent        | GS | IP  | Н | R | ER | BB | SO | 2B | 3B | HR | WP | BK | HBP | IBB | Score | W-L | Sv | ERA  | NP |
|----------------|-----------------|----|-----|---|---|----|----|----|----|----|----|----|----|-----|-----|-------|-----|----|------|----|
| Date<br>Feb 16 | vs Toledo       |    | 0.2 | 0 | 0 | 0  | 0  | 1  | 0  | 0  | 0  | 0  | 0  | 0   | 0   | 4-3   | 1-0 | 0  | 0.00 | 8  |
| Feb 18         | vs Old Dominion |    | 1.1 | 1 | 0 | 0  | 0  | 1  | 0  | 0  | 0  | 0  | 0  | 0   | 0   | 4-1   | 1-0 | 0  | 0.00 | 25 |
| Feb 27         | CORNELL COLLEGE |    | 0.2 | 0 | 0 | 0  | 0  | 2  | 0  | 0  | 0  | 0  | 0  | 0   | 0   | 15-1  | 1-0 | 0  | 0.00 | 7  |
| Mar 02         | at UAB          |    | 0.2 | 1 | 0 | 0  | 1  | 2  | 0  | 0  | 0  | 0  | 0  | 0   | 0   | 4-1   | 1-0 | 0  | 0.00 | 17 |
| Mar 04         | at UAB          |    | 0.2 | 1 | 0 | 0  | 0  | 0  | 0  | 0  | 0  | 0  | 0  | 0   | 0   | 0-4   | 1-0 | 0  | 0.00 | 3  |
| Totals         |                 | 0  | 4.0 | 3 | 0 | 0  | 1  | 6  | 0  | 0  | 0  | 0  | 0  | 0   | 0   | 27-10 | 1-0 | 0  | 0.00 |    |

#### IP: 1.1 vs. Old Dominion, 2/18/18

H: 2 vs. VILLANOVA, 3/10/17

R: 1 vs. VILLANOVA, 3/10/17

ER: 1 vs. VILLANOVA, 3/10/17

SO: 2, 2X, LAST AT UAB, 3/2/18

BB: 1, 2X, LAST AT UAB, 3/2/18

### **SEASON HIGHLIGHTS**

- Is 1-0 with a 0.00 ERA in a team-high five appearances... has six strikeouts in four innings of relief... tied for sixth in the Big Ten with his five appearances
- Picked up his first career win against Toledo (2/16), getting two outs with the bases loaded in the top of the ninth inning in an eventual walk-off Hawkeye victory
- Made two appearances in 2017...joined team as a walk-on.

| CAREE  | R STAT | 5   |     |    |    |     |    |     |   |   |    |    |    |
|--------|--------|-----|-----|----|----|-----|----|-----|---|---|----|----|----|
| YEAR   | ERA    | W-L | APP | GS | CG | SHO | SV | IP  | Н | R | ER | ВВ | SO |
| 2017   | 4.50   | 0-0 | 2   | 0  | 0  | 0/0 | 0  | 2.0 | 3 | 1 | 1  | 1  | 0  |
| 2018   | 0.00   | 1-0 | 5   | 0  | 0  | 0/0 | 0  | 4.0 | 3 | 0 | 0  | 1  | 6  |
| TOTALS | 1.50   | 1-0 | 7   | 0  | 0  | 0/0 | 0  | 6.0 | 6 | 1 | 1  | 2  | 6  |










# 44 ROBERT NEUSTROM

#### Jr. • OF • 6-3 • 210 Sioux City, Iowa • Sioux City North HS



#### **2018 GAME-BY-GAME STATS**

|                | #44 Neustrolli, Robert - To games (All games) |            |         |            |        |          |         |         |         |             |             |         |              |          |         |          |               |         |               |        |             |
|----------------|---|------------|---------|------------|--------|----------|---------|---------|---------|-------------|-------------|---------|--------------|----------|---------|----------|---------------|---------|---------------|--------|-------------|
| Date<br>Feb 16 | Opponent<br>vs Toledo                         | Pos<br>*of | AB<br>4 | <b>R</b> 2 | Н<br>2 | RBI<br>1 | 2B<br>0 | 3B<br>0 | HR<br>1 | <b>BB</b> 0 | <b>SB</b> 0 | cs<br>0 | <b>НВР</b> 0 | SAC<br>0 | SF<br>0 | GDP<br>0 | <b>K</b><br>1 | P0<br>3 | <b>A</b><br>0 | E<br>1 | Avg<br>.500 |
| Feb 17         | vs Oakland                                    | *of        | 4       | 1          | 1      | 2        | 1       | 0       | 0       | 0           | 0           | 0       | 0            | 0        | 1       | 0        | 0             | 0       | 0             | 0      | .375        |
| Feb 18         | vs Old Dominion                               | *of        | 4       | 1          | 1      | 0        | 0       | 0       | 0       | - 1         | 0           | 0       | 0            | 0        | 0       | 0        | 0             | 0       | 0             | 0      | .333        |
| Feb 23         | vs Virginia Tech                              | *of        | 4       | 0          | 2      | 0        | 0       | 0       | 0       | 0           | 0           | 0       | 0            | 0        | 0       | 0        | 1             | 4       | 0             | 0      | .375        |
| Feb 24         | vs Ball St.                                   | *of        | 5       | 0          | 1      | 0        | 0       | 0       | 0       | 0           | 0           | 0       | 0            | 0        | 0       | 0        | 1             | 2       | 0             | 0      | .333        |
| Feb 25         | at New Orleans                                | *of        | 5       | 1          | 2      | 0        | 0       | 0       | 0       | - 1         | - 1         | 0       | 0            | 0        | 0       | 0        | 0             | 2       | 0             | 0      | .346        |
| Feb 27         | CORNELL COLLEGE                               | *of        | 2       | 1          | 1      | 0        | 0       | 0       | 0       | 1           | 0           | 0       | 0            | 0        | 0       | 0        | 0             | 0       | 0             | 0      | .357        |
| Mar 02         | at UAB  | *of        | 3       | 0          | - 1    | 0        | 0       | 0       | 0       | - 1         | 0           | 0       | 0            | 0        | 0       | 0        | 1             | 3       | 0             | 0      | .355        |
| Mar 03         | at UAB  | *of        | 4       | 2          | 2      | 1        | 0       | 0       | 0       | 2           | 0           | 0       | 0            | 0        | 0       | 0        | 1             | 3       | 0             | 0      | .371        |
| Mar 04         | at UAB  | *of        | 4       | 0          | 0      | 0        | 0       | 0       | 0       | 0           | 0           | 0       | 0            | 0        | 0       | 1_       | 0             | 1_      | 0             | 0      | .333        |
| Totals         |   | 10as       | 39      | 8          | 13     | 4        | 1       | 0       | 1       | 6           | 1           | 0       | 0            | 0        | 1       | 1        | 5             | 18      | 0             | 1      | .333        |

On base pct. .413 • Slugging pct. .436

#### AB: 6, 2X, LAST VS. MINNESOTA, 5/27/17

H: 4 vs. Lehigh, 3/12/17

R: 2, 16X, LAST AT UAB, 3/3/18

2B: 2, 2X, LAST AT NEBRASKA, 4/15/17

3B: 1, 4X, LAST VS. PURDUE, 3/26/17

HR: 2 AT ILLINOIS, 5/18/17

RBIs: 5 vs. Lehigh, 3/12/17

BB: 2, 3X, LAST AT UAB, 3/3/18

SB: 2, 2X, LAST VS. PENN STATE, 4/29/17

#### **SEASON HIGHLIGHTS**

- lowa's starting right fielder and three-hole hitter... hitting .333 (13-of-39) with eight runs and four RBIs... has hit safely in 9-of-10 games and reached safely in 9-of-10 contests... has four multi-hit games (four 2-hit)... batting average ranks 14th in the Big Ten
- Had a pair of hits, including a solo home run in the 4-3 victory over Toledo (2/16)
- Preseason Big Ten Player of the Year by Baseball America and Perfect Game... preseason All-Big Ten selection by Perfect Game and named to the Big Ten Preseason Honors List... named the 26th-best outfielder in college baseball by D1Baseball.com.
- Second-team All-Big Ten as an outfielder as a junior... started all 61 games where he hit .310 with 79 hits, 41 runs, and 55 RBIs... had 16 doubles, one triple, and nine home runs
- Ranked third in the Big Ten in hits (79), third in total bases (124), fourth in RBIs (55), tied for eighth in doubles (16), tied for 10th in home runs (9), and 14th in slugging percentage (.486)
- Has started 63 straight games dating back to the 2016 season... has started 99 of 117 possible games in his lowa career
- One of lowa's four team captains.
- Rated as the second-best MLB Draft prospect in the Big Ten and 74th-best nationally... ranked as the 26th-best outfielder in the nation by D1Baseball.com... was a Cape Cod League All-Star in 2017... was one of top players in the field at the World University Games, hitting .387 (12-of-31) with six runs, six RBIs, and seven extra base hits.

| CAREE  | R STATS | •       |     |    |     |    |    |    |      |    |     |    |       |
|--------|---------|---------|-----|----|-----|----|----|----|------|----|-----|----|-------|
| YEAR   | AVG.    | G-GS    | AB  | R  | Н   | 2B | 3B | HR | RBIS | ВВ | НВР | so | SB-A  |
| 2016   | .307    | 52-38   | 153 | 24 | 47  | 6  | 3  | 1  | 21   | 17 | 4   | 34 | 4-6   |
| 2017   | .310    | 61-61   | 255 | 41 | 79  | 16 | 1  | 9  | 55   | 19 | 2   | 36 | 10-14 |
| 2018   | .333    | 10-10   | 39  | 8  | 13  | 1  | 0  | 1  | 4    | 6  | 0   | 5  | 1-1   |
| TOTALS | .311    | 123-109 | 447 | 73 | 139 | 23 | 4  | 11 | 80   | 42 | 6   | 75 | 15-21 |

Instagram: UIBaseball




Twitter: @UIBaseball



# 45 KYLE SHIMP

### RS So. • LHP • 6-7 • 225 Yorkville, Ill • Yorkville HS



### **2018 GAME-BY-GAME STATS**

| Date   | Opponent | Pos | AB | R | Н | RBI | 2B | 3B | HR | BB | SB | CS | HBP | SAC | SF | GDP | K | PO | Α | Е | Avg  |
|--------|----------|-----|----|---|---|-----|----|----|----|----|----|----|-----|-----|----|-----|---|----|---|---|------|
| Mar 04 | at UAB   | р   | 0  | 0 | 0 | 0   | 0  | 0  | 0  | 0  | 0  | 0  | 0   | 0   | 0  | 0   | 0 | 0  | 1 | 0 | .00Ŏ |
| Totals |          | 0gs | 0  | 0 | 0 | 0   | 0  | 0  | 0  | 0  | 0  | 0  | 0   | 0   | 0  | 0   | 0 | 0  | 1 | 0 | .000 |

On base pct. .000 • Slugging pct. .000

#### #45 Shimp, Kyle - 3 appearances (All games)

| Date   | Opponent       | GS | IP  | Н | R | ER | BB | SO | 2B | 3B | HR | WP | BK | HBP | IBB | Score | W-L | Sv | ERA  | NP |
|--------|----------------|----|-----|---|---|----|----|----|----|----|----|----|----|-----|-----|-------|-----|----|------|----|
| Feb 17 | vs Oakland     |    | 2.0 | 1 | 0 | 0  | 3  | 1  | 0  | 0  | 0  | 0  | 0  | 0   | 0   | 8-6   | 0-0 | 1  | 0.00 | 48 |
| Feb 25 | at New Orleans |    | 2.0 | 0 | 0 | 0  | 1  | 3  | 0  | 0  | 0  | 0  | 0  | 0   | 0   | 8-2   | 0-0 | 1  | 0.00 | 29 |
| Mar 04 | at UAB         |    | 0.1 | 3 | 3 | 3  | 0  | 0  | 1  | 0  | 0  | 0  | 0  | 0   | 0   | 0-4   | 0-0 | 1  | 6.23 | 12 |
| Totals |                | 0  | 4.1 | 4 | 3 | 3  | 4  | 4  | 1  | 0  | 0  | 0  | 0  | 0   | 0   | 16-12 | 0-0 | 1  | 6.23 | -  |

### IP: 3.0 vs. Minnesota, 5/27/17

H: 3, 2X, LAST AT UAB, 3/4/18

R: 4 AT ILLINOIS, 5/19/17

ER: 3, 2X, LAST AT UAB, 3/4/18

SO: 3, 4X, LAST AT NEW ORLEANS, 2/25/18

BB: 3, 2X, LAST VS. OAKLAND, 2/17/18

### **SEASON HIGHLIGHTS**

- One of lowa's top relief options... has a low 90s fastball... is 0-0 with a 6.23 ERA in three appearances with one save
- Earned his first career save, allowing one hit in two shutout innings against Oakland (2/17)
- Collegiate Baseball Freshman All-American... went 5-1 with a 3.18 ERA over 18 appearances in 2017... allowed just 18 hits over 28 1/3 innings and had 26 strikeouts, but 23 walks... holding opponents to a .186 batting average
- One of four team captains for 2018 season
- Rated as the 30th-best MLB Draft prospect in the Big Ten by D1Baseball.com

| CAREE  | R STAT | 5   |     |    |    |     |    |      |    |    |    |    |    |
|--------|--------|-----|-----|----|----|-----|----|------|----|----|----|----|----|
| YEAR   | ERA    | W-L | APP | GS | CG | SHO | SV | IP   | Н  | R  | ER | ВВ | so |
| 2017   | 3.18   | 5-1 | 18  | 0  | 0  | 0/0 | 0  | 28.1 | 18 | 15 | 10 | 23 | 26 |
| 2018   | 6.23   | 0-0 | 3   | 0  | 0  | 0/0 | 1  | 4.1  | 4  | 3  | 3  | 4  | 4  |
| TOTALS | 3.58   | 5-1 | 21  | 0  | 0  | 0/0 | 1  | 32.2 | 22 | 18 | 13 | 27 | 30 |

Instagram: UIBaseball



Twitter: @UIBaseball



### **STARTING LINEUPS BY GAME**

| Date | Opp.           | C        | 1B      | 2B    | 3B    | SS      | LF      | CF      | RF       | DH/P     |
|------|----------------|----------|---------|-------|-------|---------|---------|---------|----------|----------|
| 2/16 | Toledo         | Cropley  | Hoeg    | Boe   | Elion | Crowl   | Wetrich | Norman  | Neustrom | McCleary |
| 2/17 | <b>Oakland</b> | Cropley  | Judkins | Boe   | Elion | Crowl   | Hoeg    | Norman  | Neustrom | McCleary |
| 2/18 | Old Dom.       | Cropley  | Hoeg    | Boe   | Elion | Crowl   | Norman  | Jenkins | Neustrom | Judkins  |
| 2/23 | Va. Tech       | Cropley  | Hoeg    | Boe   | Elion | Crowl   | Norman  | Jenkins | Neustrom | Judkins  |
| 2/24 | Ball State     | Cropley  | Hoeg    | Crowl | Elion | Wetrich | Norman  | Jenkins | Neustrom | Guzzo    |
| 2/25 | UN0            | Cropley  | Judkins | Boe   | Hoeg  | Crowl   | Norman  | Jenkins | Neustrom | Guzzo    |
| 2/27 | Cornell        | McCleary | Hoeg    | Boe   | Elion | Crowl   | Wetrich | Jenkins | Neustrom | Cropley  |
| 3/2  | at UAB         | Cropley  | Hoeg    | Boe   | Elion | Crowl   | Norman  | Jenkins | Neustrom | Wetrich  |
| 3/3  | at UAB         | Cropley  | Hoeg    | Boe   | Elion | Crowl   | Norman  | Jenkins | Neustrom | McCleary |
| 3/4  | at UAB         | Cropley  | Hoeg    | Boe   | Elion | Crowl   | Norman  | Jenkins | Neustrom | Guzzo    |

### **STARTING LINEUPS - BATTING ORDER**

- 1. Norman (5), Jenkins (5)
- 2. Crowl (8), Elion (2)
- 3. Neustrom (10)
- 4. Cropley (10)
- 5. Judkins (3), Guzzo (3), McCleary (2), Wetrich (2)
- 6. Elion (4), Hoeg (3), Wetrich (1), Crowl (1), McCleary (1)
- 7. Norman (3), Hoeg (3), Elion (2), Boe (1), Judkins (1)
- 8. Hoeg (4), Elion (1), Boe (1), McCleary (1), Crowl (1), Wetrich (1), Norman (1)
- 9. Boe (7), Jenkins (3)

### **CAREER MULTI-HIT GAMES**

| Player          | 2015 | 2016 | 2017 | 2018 | Total |
|-----------------|------|------|------|------|-------|
| Mitchell Boe    |      | 2    | 12   | 2    | 16    |
| Tyler Cropley   |      |      | 15   | 4    | 19    |
| Kyle Crowl      |      |      |      | 3    | 3     |
| Zach Daniels    |      | 4    |      |      | 4     |
| Lorenzo Elion   |      |      |      | 3    | 3     |
| Luke Farley     |      | 2    |      |      | 2     |
| Austin Guzzo    | 2    | 6    | 4    |      | 12    |
| Matt Hoeg       |      |      | 15   | 2    | 17    |
| Justin Jenkins  |      |      |      | 1    | 1     |
| Grant Judkins   |      |      | 7    |      | 7     |
| Brett McCleary  |      |      |      | 1    | 1     |
| Robert Neustrom |      | 12   | 25   | 4    | 41    |
| Ben Norman      |      |      | 18   | 1    | 19    |
| Tanner Wetrich  |      |      |      | 2    | 2     |
| Chris Whelan    |      |      | 22   |      | 22    |

### **CAREER MULTI-RBI GAMES**

| Player          | 2015 | 2016 | 2017 | 2018 | Total |
|-----------------|------|------|------|------|-------|
| Mitchell Boe    |      |      | 6    | 2    | 8     |
| Tyler Cropley   |      |      | 9    | 4    | 13    |
| Kyle Crowl      |      |      | 1    | 2    | 3     |
| Zach Daniels    |      | 1    |      |      | 1     |
| Lorenzo Elion   |      |      |      | 1    | 1     |
| Luke Farley     |      | 3    |      |      | 3     |
| Austin Guzzo    | 1    | 6    | 1    |      | 8     |
| Matt Hoeg       |      |      | 12   |      | 12    |
| Justin Jenkins  |      |      | 1    | 2    | 3     |
| Grant Judkins   |      |      | 4    | 1    | 5     |
| Brett McCleary  |      |      |      | 1    | 1     |
| Robert Neustrom |      | 5    | 12   | 1    | 18    |
| Ben Norman      |      |      | 7    | 1    | 8     |
| Chris Whelan    |      |      | 6    |      | 6     |

### **HITTING/ON-BASE STREAKS**

| Player          | Hitting | Career | On-Base | Career |
|-----------------|---------|--------|---------|--------|
| Mitchell Boe    |         | 8      |         | 14     |
| Tyler Cropley   | 2       | 7      | 2       | 9      |
| Kyle Crowl      | 1       | 3      | 9       | 9      |
| Zach Daniels    |         | 5      |         | 5      |
| Lorenzo Elion   | 2       | 3      | 2       | 3      |
| Luke Farley     |         | 3      | 2       | 6      |
| Matt Hoeg       |         | 8      |         | 12     |
| Austin Guzzo    |         | 5      |         | 11     |
| Justin Jenkins  |         | 4      |         | 7      |
| Grant Judkins   |         | 6      | 1       | 15     |
| Kace Massner    |         |        | 1       | 1      |
| Brett McCleary  |         | 2      |         | 3      |
| Robert Neustrom |         | 14     |         | 16     |
| Ben Norman      |         | 5      | 14      | 14     |
| Zion Pettigrew  | 1       | 1      | 1       | 1      |
| Tanner Wetrich  |         | 3      |         | 3      |
| Chris Whelan    |         | 7      | 1       | 14     |
|                 |         |        |         |        |

### PINCH-HITTING BREAKDOWN

|                 |      |          | _        |           |
|-----------------|------|----------|----------|-----------|
| Player          | Avg. | AB-H-RBI | 2B-3B-HR | BB-HBP-SO |
| Luke Farley     | .000 | 2-0-0    | 0-0-0    | 1-0-2     |
| Austin Guzzo    | .500 | 2-1-1    | 1-0-0    | 0-1-0     |
| Grant Judkins   | .000 | 0-0-0    | 0-0-0    | 1-0-0     |
| Kace Massner    | .000 | 2-0-0    | 0-0-0    | 0-0-1     |
| Brett McCleary  | .000 | 2-0-0    | 0-0-0    | 1-0-2     |
| Ben Norman      | .000 | 1-0-0    | 0-0-0    | 0-0-0     |
| Zion Pettigrew  | .000 | 1-0-0    | 0-0-0    | 0-0-0     |
| Trenton Wallace | .000 | 1-0-0    | 0-0-0    | 0-0-0     |
| Tanner Wetrich  | .333 | 3-1-0    | 1-0-0    | 0-0-1     |

Instagram: UIBaseball



Twitter: @UIBaseball



## **STARTING PITCHERS**

| Pitcher  | Date | Opp.              | Dec. | IP  | н | R | ER | ВВ | SO | NP | Score | Final |
|----------|------|-------------------|------|-----|---|---|----|----|----|----|-------|-------|
| Allgeyer | 2/16 | vs. Toledo        | ND   | 5.0 | 4 | 3 | 0  | 3  | 7  | 90 | 1-3   | 4-3   |
| McDonald | 2/17 | vs. Oakland       | ND   | 3.0 | 7 | 5 | 5  | 1  | 1  | 51 | 5-5   | 8-6   |
| Schanuel | 2/18 | vs. Old Dom.      | W    | 3.2 | 2 | 0 | 0  | 2  | 4  | 61 | 3-0   | 4-1   |
| Allgeyer | 2/23 | vs. Virginia Tech | ND   | 7.0 | 5 | 1 | 1  | 0  | 8  | 91 | 1-1   | 2-1   |
| Schanuel | 2/24 | vs. Ball State    | L    | 3.1 | 5 | 7 | 6  | 4  | 4  | 82 | 2-7   | 6-14  |
| McDonald | 2/25 | at New Orleans    | W    | 7.0 | 3 | 2 | 0  | 1  | 4  | 88 | 6-2   | 8-2   |
| Wallace  | 2/27 | Cornell College   | W    | 3.0 | 4 | 0 | 0  | 0  | 4  | 42 | 8-0   | 15-1  |
| Allgeyer | 3/2  | at UAB            | W    | 6.2 | 4 | 1 | 1  | 1  | 4  | 90 | 3-1   | 4-1   |
| Schanuel | 3/3  | at UAB            | W    | 5.0 | 1 | 0 | 0  | 4  | 7  | 82 | 3-0   | 11-3  |
| McDonald | 3/4  | at UAB            | L    | 5.0 | 5 | 1 | 1  | 1  | 4  | 82 | 0-1   | 0-4   |

## **STARTING PITCHER RECORDS**

| Pitcher         | 2018 | Career |
|-----------------|------|--------|
| Nick Allgeyer   | 1-0  | 1-0    |
| Grant Judkins   |      | 1-0    |
| Cole McDonald   | 1-1  | 7-5    |
| Shane Ritter    |      | 0-1    |
| Brady Schanuel  | 2-1  | 2-1    |
| Trenton Wallace | 1-0  | 1-0    |

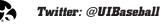
### **STARTING PITCHER STATS**

| Pitcher         | Starts | IP   | W-L | R-ER  | BB-K  | ERA  | B/AVG. |
|-----------------|--------|------|-----|-------|-------|------|--------|
| Nick Allgeyer   | 3      | 18.2 | 1-0 | 5-2   | 4-19  | 0.96 | .197   |
| Cole McDonald   | 3      | 15.0 | 1-1 | 8-6   | 3-9   | 3.60 | .273   |
| Brady Schanuel  | 3      | 12.0 | 2-1 | 7-6   | 10-15 | 4.50 | .178   |
| Trenton Wallace | 1      | 3.0  | 1-0 | 0-0   | 0-4   | 0.00 | .308   |
| TOTALS          | 10     | 48.2 | 5-2 | 20-14 | 17-47 | 2.59 | .223   |

# **RUN SUPPORT**

|  | Starts          | Total Runs | Avg. |
|--|-----------------|------------|------|
| Nick Allgeyer High: 4, 2X, last at UAB, 3/2 Low: 2 vs. Virginia Tech, 2/2: |                 | 10         | 3.3  |
| Cole McDonald  High: 8, 2X, last vs. New Orl  Low: 0 at UAB, 3/4           | 3<br>eans, 2/25 | 16         | 5.3  |
| Brady Schanuel High: 11 at UAB, 3/3 Low: 4 vs. Old Dominion, 2/            | 3               | 21         | 7.0  |
| Trenton Wallace High: 15 vs. Cornell College,                              |                 | 15         | 15.0 |







## **BULLPEN STATISTICS**

| Pitcher         | W-L-S | App. | ERA   | IP   | Н  | R  | ER | ВВ | K  | B/Avg. |
|-----------------|-------|------|-------|------|----|----|----|----|----|--------|
| Cam Baumann     | 0-0-0 | 2    | 6.75  | 1.1  | 3  | 1  | 1  | 3  | 1  | .429   |
| Zach Daniels    | 1-0-2 | 4    | 0.00  | 8.2  | 3  | 0  | 0  | 4  | 9  | .125   |
| Jack Dreyer     | 0-0-0 | 3    | 0.00  | 4.1  | 4  | 1  | 0  | 3  | 6  | .235   |
| Grant Judkins   | 0-0-0 | 1    | 0.00  | 2.0  | 1  | 1  | 0  | 0  | 2  | .143   |
| Grant Leonard   | 1-0-0 | 5    | 0.00  | 4.0  | 3  | 0  | 0  | 1  | 6  | .214   |
| Nick Nelsen     | 1-0-0 | 3    | 4.91  | 3.2  | 4  | 2  | 2  | 1  | 7  | .267   |
| Ben Probst      | 0-0-0 | 3    | 15.43 | 2.1  | 7  | 5  | 4  | 0  | 5  | .467   |
| Shane Ritter    | 0-0-0 | 3    | 2.70  | 3.1  | 4  | 1  | 1  | 2  | 1  | .308   |
| Kyle Shimp      | 0-0-1 | 3    | 6.23  | 4.1  | 4  | 3  | 3  | 4  | 4  | .250   |
| Trenton Wallace | 0-0-0 | 2    | 4.15  | 4.1  | 3  | 2  | 2  | 4  | 6  | .188   |
| TOTALS          | 3-0-3 |      | 2.90  | 40.1 | 36 | 16 | 13 | 22 | 49 | .240   |

### **BULLPEN STATISTICS**

| Opponent          | Date | W-L-S | Pitchers   | lnn. | _ н | R-ER | BB-SO |
|-------------------|------|-------|--|------|-----|------|-------|
| vs. Toledo        | 2/16 | 1-0-0 | Ritter, Daniels, Leonard                           | 4.0  | 3   | 0-0  | 5-5   |
| vs. Oakland       | 2/17 | 1-0-1 | Dreyer, Nelsen, Shimp                              | 6.0  | 5   | 1-0  | 6-6   |
| vs. Old Dom.      | 2/18 | 0-0-1 | Wallace, Leonard, Baumann, Daniels                 | 5.1  | 4   | 1-1  | 4-5   |
| vs. Virginia Tech | 2/23 | 1-0-0 | Daniels  | 3.0  | 1   | 0-0  | 1-4   |
| vs. Ball State    | 2/24 | 0-0-0 | Nelsen, Baumann, Judkins, Probst                   | 5.2  | 9   | 7-6  | 2-7   |
| at New Orleans    | 2/25 | 0-0-0 | Shimp  | 2.0  | 0   | 0-0  | 1-3   |
| Cornell College   | 2/27 | 0-0-0 | Ritter, Dreyer, Lieurance, Kampen, Leonard, Probst | 6.0  | 2   | 1-1  | 1-8   |
| at UAB            | 3/2  | 0-0-1 | Leonard, Daniels                                   | 2.1  | 2   | 0-0  | 1-3   |
| at UAB            | 3/3  | 0-0-0 | Wallace, Nelsen, Probst                            | 4.0  | 5   | 3-3  | 1-6   |
| at UAB            | 3/4  | 0-0-0 | Shimp, Leonard, Ritter, Dreyer                     | 4.0  | 5   | 3-3  | 0-2   |
|                   |      |       |  |      |     |      |       |

## **SAVE OPPORTUNITIES**

| Pitcher       | 2018 | Career |
|---------------|------|--------|
| Nick Allgeyer |      | 3/3    |
| Zach Daniels  | 2/2  | 8/10   |
| Shane Ritter  |      | 5/5    |
| Kyle Shimp    | 1/1  | 1/1    |

### **INHERITED RUNNERS**

| Pitcher         | 2018 | Career |
|-----------------|------|--------|
| Nick Allgeyer   |      | 14/3   |
| Cam Baumann     | 1/0  | 1/0    |
| Zach Daniels    | 5/0  | 51/15  |
| Jack Dreyer     | 0/0  | 0/0    |
| Grant Judkins   | 3/1  | 5/1    |
| Kole Kampen     | 0/0  | 0/0    |
| Grant Leonard   | 8/2  | 8/2    |
| Derek Lieurance | 0/0  | 0/0    |
| Cole McDonald   |      | 0/0    |
| Nick Nelsen     | 8/3  | 35/13  |
| Shane Ritter    | 0/0  | 21/12  |
| Kyle Shimp      | 0/0  | 12/1   |
| Trenton Wallace | 2/0  | 2/0    |
|                 |      |        |





Twitter: @UIBaseball Instagram: UIBaseball

#### **2018 IOWA BASEBALL OVERALL STATISTICS**

Record: 8-2 Home: 1-0 Away: 3-1 Neutral: 4-1 B1G: 0-0

| Player              | avg  | gp-gs | ab  | r  | h  | 2b | 3b | hr | rbi | tb  | slg% | bb | hp | so | gdp | ob%  | sf | sh | sb-att | ро  | а  | е  | fld%  |
|---------------------|------|-------|-----|----|----|----|----|----|-----|-----|------|----|----|----|-----|------|----|----|--------|-----|----|----|-------|
| 44 Neustrom, Robert | .333 | 10-10 | 39  | 8  | 13 | 1  | 0  | 1  | 4   | 17  | .436 | 6  | 0  | 5  | 1   | .413 | 1  | 0  | 1-1    | 18  | 0  | 1  | .947  |
| 5 Cropley, Tyler    | .324 | 10-10 | 37  | 3  | 12 | 3  | 0  | 1  | 12  | 18  | .486 | 6  | 2  | 7  | 1   | .444 | 0  | 0  | 1-2    | 84  | 4  | 1  | .989  |
| 1 Elion, Lorenzo    | .314 | 9-9   | 35  | 3  | 11 | 0  | 0  | 0  | 4   | 11  | .314 | 0  | 2  | 9  | 0   | .333 | 2  | 0  | 3-4    | 6   | 14 | 4  | .833  |
| 23 Crowl, Kyle      | .256 | 10-10 | 39  | 12 | 10 | 2  | 0  | 2  | 8   | 18  | .462 | 6  | 3  | 11 | 1   | .388 | 1  | 0  | 0-0    | 13  | 24 | 2  | .949  |
| 9 Norman, Ben       | .194 | 10-9  | 36  | 4  | 7  | 0  | 2  | 0  | 5   | 11  | .306 | 4  | 2  | 13 | 1   | .310 | 0  | 1  | 1-1    | 15  | 0  | 0  | 1.000 |
|                     |      |       |     |    |    |    |    |    |     |     |      |    |    |    |     |      |    |    |        |     |    |    |       |
| 14 Pettigrew, Zion  | .333 | 2-0   | 3   | 1  | 1  | 0  | 0  | 0  | 1   | 1   | .333 | 0  | 0  | 1  | 0   | .333 | 0  | 0  | 0-0    | 1   | 0  | 0  | 1.000 |
| 16 Wetrich, Tanner  | .278 | 7-4   | 18  | 4  | 5  | 1  | 1  | 0  | 0   | 8   | .444 | 1  | 0  | 6  | 1   | .316 | 0  | 0  | 1-1    | 3   | 2  | 2  | .714  |
| 3 Hoeg, Matt        | .276 | 10-10 | 29  | 6  | 8  | 0  | 0  | 0  | 1   | 8   | .276 | 8  | 1  | 10 | 0   | .436 | 1  | 0  | 2-2    | 62  | 7  | 1  | .986  |
| 20 Guzzo, Austin    | .267 | 6-3   | 15  | 2  | 4  | 1  | 0  | 0  | 2   | 5   | .333 | 0  | 1  | 4  | 0   | .313 | 0  | 0  | 0-0    | 1   | 0  | 0  | 1.000 |
| 4 Boe, Mitchell     | .259 | 9-9   | 27  | 6  | 7  | 2  | 0  | 0  | 4   | 9   | .333 | 4  | 0  | 8  | 0   | .355 | 0  | 2  | 1-1    | 11  | 22 | 0  | 1.000 |
| 32 McCleary, Brett  | .250 | 7-4   | 12  | 2  | 3  | 0  | 0  | 0  | 3   | 3   | .250 | 5  | 1  | 3  | 0   | .474 | 1  | 0  | 0-1    | 11  | 1  | 0  | 1.000 |
| 8 Farley, Luke      | .250 | 4-0   | 4   | 2  | 1  | 0  | 0  | 0  | 1   | 1   | .250 | 1  | 1  | 2  | 0   | .500 | 0  | 0  | 0-0    | 2   | 0  | 0  | 1.000 |
| 6 Jenkins, Justin   | .222 | 8-8   | 27  | 6  | 6  | 0  | 0  | 0  | 5   | 6   | .222 | 7  | 1  | 9  | 1   | .400 | 0  | 2  | 1-1    | 13  | 0  | 0  | 1.000 |
| 7 Judkins, Grant    | .091 | 5-4   | 11  | 1  | 1  | 0  | 0  | 0  | 2   | 1   | .091 | 6  | 0  | 4  | 0   | .412 | 0  | 0  | 1-1    | 23  | 1  | 0  | 1.000 |
| 37 Massner, Kace    | .000 | 3-0   | 2   | 2  | 0  | 0  | 0  | 0  | 1   | 0   | .000 | 1  | 0  | 1  | 0   | .333 | 0  | 0  | 1-1    | 0   | 0  | 0  | .000  |
| 38 Wallace, Trenton | .000 | 2-0   | 1   | 0  | 0  | 0  | 0  | 0  | 0   | 0   | .000 | 0  | 0  | 0  | 0   | .000 | 0  | 0  | 0-0    | 1   | 2  | 0  | 1.000 |
| Totals              | .266 | 10    | 335 | 62 | 89 | 10 | 3  | 4  | 53  | 117 | .349 | 55 | 14 | 93 | 6   | .385 | 6  | 5  | 13-16  | 267 | 91 | 11 | .970  |
| Opponents           | .231 | 10    | 329 | 36 | 76 | 9  | 0  | 5  | 31  | 100 | .304 | 39 | 9  | 96 | 5   | .328 | 1  | 8  | 5-7    | 264 | 75 | 14 | .960  |

LOB - Team (90), Opp (83). DPs turned - Team (9), Opp (7). CI - Team (0), Opp (1). Picked off - Neustrom 1, McCleary 1, Cropley 1, Elion 1.

### (All games Sorted by Earned run avg)

| Player              | era   | w-l | арр д | js | cg | sho | sv | ip   | h  | r  | er | bb | so | 2b | 3b | hr | b/avg | wp | hp | bk s | sfa s | sha_ |
|---------------------|-------|-----|-------|----|----|-----|----|------|----|----|----|----|----|----|----|----|-------|----|----|------|-------|------|
| 24 Allgeyer, Nick   | 0.96  | 1-0 | 3     | 3  | 0  | 0/0 | 0  | 18.2 | 13 | 5  | 2  | 4  | 19 | 1  | 0  | 1  | .197  | 0  | 1  | 1    | 0     | 3    |
| 11 McDonald, Cole   | 3.60  | 1-1 | 3     | 3  | 0  | 0/0 | 0  | 15.0 | 15 | 8  | 6  | 3  | 9  | 0  | 0  | 1  | .273  | 0  | 1  | 0    | 0     | 1    |
| 27 Schanuel, Brady  | 4.50  | 2-1 | 3     | 3  | 0  | 0/0 | 0  | 12.0 | 8  | 7  | 6  | 10 | 15 | 2  | 0  | 1  | .178  | 1  | 2  | 0    | 0     | 0    |
| 2 Daniels, Zach     | 0.00  | 1-0 | 4     | 0  | 0  | 0/0 | 2  | 8.2  | 3  | 0  | 0  | 4  | 9  | 0  | 0  | 0  | .125  | 0  | 0  | 0    | 0     | 1    |
| 33 Dreyer, Jack     | 0.00  | 0-0 | 3     | 0  | 0  | 0/0 | 0  | 4.1  | 4  | 1  | 0  | 3  | 6  | 2  | 0  | 0  | .235  | 1  | 0  | 0    | 0     | 0    |
| 43 Leonard, Grant   | 0.00  | 1-0 | 5     | 0  | 0  | 0/0 | 0  | 4.0  | 3  | 0  | 0  | 1  | 6  | 0  | 0  | 0  | .214  | 0  | 0  | 0    | 0     | 1    |
| 7 Judkins, Grant    | 0.00  | 0-0 | 1     | 0  | 0  | 0/0 | 0  | 2.0  | 1  | 1  | 0  | 0  | 2  | 0  | 0  | 0  | .143  | 0  | 0  | 1    | 1     | 0    |
| 22 Kampen, Kole     | 0.00  | 0-0 | 1     | 0  | 0  | 0/0 | 0  | 1.0  | 0  | 0  | 0  | 0  | 1  | 0  | 0  | 0  | .000  | 0  | 0  | 0    | 0     | 0    |
| 10 Lieurance, Derek | 0.00  | 0-0 | 1     | 0  | 0  | 0/0 | 0  | 1.0  | 0  | 0  | 0  | 0  | 1  | 0  | 0  | 0  | .000  | 0  | 0  | 0    | 0     | 0    |
| 38 Wallace, Trenton | 2.45  | 1-0 | 3     | 1  | 0  | 0/0 | 0  | 7.1  | 7  | 2  | 2  | 4  | 10 | 1  | 0  | 0  | .241  | 0  | 2  | 0    | 0     | 1    |
| 18 Ritter, Shane    | 2.70  | 0-0 | 3     | 0  | 0  | 0/0 | 0  | 3.1  | 4  | 1  | 1  | 2  | 1  | 1  | 0  | 0  | .308  | 2  | 2  | 0    | 0     | 0    |
| 12 Nelsen, Nick     | 4.91  | 1-0 | 3     | 0  | 0  | 0/0 | 0  | 3.2  | 4  | 2  | 2  | 1  | 7  | 0  | 0  | 1  | .267  | 0  | 1  | 1    | 0     | 0    |
| 45 Shimp, Kyle      | 6.23  | 0-0 | 3     | 0  | 0  | 0/0 | 1  | 4.1  | 4  | 3  | 3  | 4  | 4  | 1  | 0  | 0  | .250  | 0  | 0  | 0    | 0     | 1    |
| 35 Baumann, Cam     | 6.75  | 0-0 | 2     | 0  | 0  | 0/0 | 0  | 1.1  | 3  | 1  | 1  | 3  | 1  | 0  | 0  | 0  | .429  | 0  | 0  | 0    | 0     | 0    |
| 19 Probst, Ben      | 15.43 | 0-0 | 3     | 0  | 0  | 0/0 | 0  | 2.1  | 7  | 5  | 4  | 0  | 5  | 1  | 0  | 1  | .467  | 0  | 0  | 0    | 0     | 0    |
| Totals              | 2.73  | 8-2 | 10 1  | 10 | 0  | 0/0 | 3  | 89.0 | 76 | 36 | 27 | 39 | 96 | 9  | 0  | 5  | .231  | 4  | 9  | 3    | 1     | 8    |
| Opponents           | 4.70  | 2-8 | 10 1  | 10 | 0  | 1/1 | 0  | 88.0 | 89 | 62 | 46 | 55 | 93 | 10 | 3  | 4  | .266  | 11 | 14 | 1    | 6     | 5    |

PB - Team (2), Cropley 2, Opp (3). Pickoffs - Team (1), Cropley 1, Opp (4). SBA/ATT - Cropley (5-7), McDonald (2-3), Shimp (1-1), Schanuel (1-1), Dreyer (1-1), Ritter (0-1).

**123** 

130

#### **2018 IOWA BASEBALL GAME SUMMARY**

| Score by i<br>Iowa<br>Opponents | nnings  | 15<br>2   | <b>2</b><br>6<br>0                     | <b>3</b><br>6<br>10  | <b>4</b><br>3<br>10  | <b>5</b><br>3<br>2 | <b>6</b> 5 5 | <b>7</b><br>10<br>1 | <b>8</b><br>5<br>4      | <b>9</b><br>8<br>2           | E                         | <b>X</b><br>1<br>0  |  |
|---------------------------------|---|---|--|--|--|--------------------|--------------|---------------------|-------------------------|------------------------------|---------------------------|---|--|
|                                 | Non-Co<br>Hom<br>Awa<br>Nei<br>Da<br>Nigh<br>vs Lei<br>vs Righ<br>1-Ru<br>2-Ru<br>5+Ru<br>Extra | Overa<br>nferend<br>nferend<br>e game<br>y game<br>utral sit<br>y game<br>tt game | all ce ce ce ces te ces er er er es gs | 8-<br>0-<br>8-<br>1-<br>3-<br>4-<br>7-<br>1-<br>3-<br>1-<br>3- | 0<br>2<br>0<br>1<br>1<br>2<br>0<br>0<br>2<br>0<br>0<br>1<br>0<br>0 |                    | Onn          |                     | After<br>After          | to                           | rai eac rai eac rai e r   | iling<br>tied<br>ding<br>iling<br>tied<br>ding<br>iling<br>tied<br>runs<br>runs |  |
|                                 | Scoring<br>   |   | ns<br>ns<br>ns                         | 1-<br>3-<br>2-<br>2-   | 1<br>0<br>1  |                    | Opp          |                     | 1<br><br>Mad            | hom<br>2 <sup>.</sup><br>e 0 | ne<br>+<br>er             | run<br>HRs<br>rors<br>rror  |  |
|                                 |   | 3-5 rur<br>6-9 rur  | าร<br>าร                               | 5-<br>2-<br>1-<br>0-   | 1<br>0   |                    | (            | •                   | . mad                   | e 0<br>1                     | errors<br>error<br>errors |   |  |
| :                               | Scored in 1<br>Opp. scor<br>Sco<br>Opp. sco   | ed in 1:<br>ores fin  | st<br>st                               | 3-<br>1-<br>6-<br>2-   | 0<br>1   |                    | C            |                     | ut-hit<br>hit by<br>Hit | opp                          | or                        |   |  |
| Record when Runs 0<br>W-L 0-    |   | 2<br>1-0  | 3<br>0-0                               |  | 1<br>-0  | 5<br>0-0           | 6<br>0-      |                     | 7<br>0-0                |                              | 3<br>-0                   | 0-  |  |
| Record when Runs 0 W-L 0-       | 1   | ent sc<br>2<br>1-0  | ores:<br>3<br>2-0                      |  | 1<br>-1  | 5<br>0-0           | 6<br>1-      | 0                   | 7<br>0-0                |                              | 3<br>-0                   | 0-  |  |
| Record wh<br>Inn. 1<br>W-L 3-   | _   | <b>g afte</b><br>3<br>5-0   | 4<br>4-0                               |  | 5<br>-0  | 6<br>6-0           | 7<br>6-      |                     | 8<br>6-0                |                              |                           | DEFICI  |  |
| Record wh<br>Inn. 1<br>W-L 0-   |   | <b>g after</b><br>3<br>1-0  | "<br>4<br>2-1                          | 2.   | 5<br>-2  | 6<br>1-2           | 7<br>1-      |                     | 8<br>1-2                |                              |                           | *Trailed<br>Trailed 6<br>* Walko  |  |
| Record wh<br>Inn. 1<br>W-L 5-   | _   | <b>ter:</b><br>3<br>2-2   | 4<br>2-1                               | 1.   | 5<br>-0  | 6<br>1-0           | 7<br>1-      | 0                   | 8<br>1-0                |                              |                           | Tuno  |  |
|                                 | ing streak:   |   |  |  |  |                    |              |                     |                         |                              |                           |   |  |

### **DEFICITS OVERCOME**

\*Trailed 3-1 through 7 and 3-2 through 8 vs. Toledo (2/16) W, 4-3 Trailed 6-5 through 5 vs. Oakland (2/17) W, 8-6

\* Walkoff wins

0-0

0-0

Total

62 36

6-0

1-2 1-0

6-0

1-2 1-0 6-0

1-2 1-0

4-2

4-0

0-0 6-1

2-0

0-1

1-0

4-1 3-1

1-1 4-0

5-0 2-2

1-0

10+

2-0

10+

0-1

Longest winning streak: 4 Longest losing streak: 1

Home attendance : 1059 ( 1 dates avg = 1059 ) Away attendance : 2318 ( 9 dates avg = 257 ) Total attendance: 3377 ( 10 dates avg = 337 )





## **2018 IOWA BASEBALL HITTING STATS**

| Date   | Opponent         | ab | r  | h  | rbi | 2b | 3b | hr | tb | bb | ibb | sb | cs | hbp | sac | sf | gdp | k  | ро | а  | е | lob | avg  |
|--------|------------------|----|----|----|-----|----|----|----|----|----|-----|----|----|-----|-----|----|-----|----|----|----|---|-----|------|
| Feb 16 | vs Toledo        | 33 | 4  | 10 | 4   | 0  | 0  | 1  | 13 | 4  | 0   | 0  | 0  | 0   | 0   | 0  | 0   | 7  | 27 | 10 | 2 | 8   | .303 |
| Feb 17 | vs Oakland       | 33 | 8  | 11 | 8   | 3  | 0  | 1  | 17 | 4  | 0   | 5  | 0  | 2   | 0   | 1  | 0   | 9  | 27 | 10 | 0 | 8   | .318 |
| Feb 18 | vs Old Dominion  | 36 | 4  | 10 | 4   | 1  | 0  | 0  | 11 | 5  | 0   | 1  | 0  | 0   | 0   | 1  | 1   | 8  | 27 | 8  | 2 | 11  | .304 |
| Feb 23 | vs Virginia Tech | 33 | 2  | 4  | 1   | 0  | 0  | 1  | 7  | 3  | 0   | 1  | 0  | 1   | 0   | 0  | 1   | 15 | 30 | 11 | 1 | 6   | .259 |
| Feb 24 | vs Ball St.      | 36 | 6  | 10 | 3   | 0  | 0  | 0  | 10 | 6  | 0   | 1  | 0  | 1   | 0   | 0  | 0   | 14 | 24 | 3  | 2 | 10  | .263 |
| Feb 25 | at New Orleans   | 37 | 8  | 12 | 8   | 2  | 0  | 1  | 17 | 9  | 0   | 2  | 1  | 2   | 1   | 0  | 0   | 6  | 27 | 13 | 2 | 14  | .274 |
| Feb 27 | CORNELL COLLEGE  | 32 | 15 | 10 | 14  | 1  | 1  | 0  | 13 | 9  | 0   | 0  | 1  | 2   | 1   | 2  | 0   | 6  | 27 | 7  | 0 | 7   | .279 |
| Mar 02 | at UAB           | 32 | 4  | 6  | 2   | 0  | 1  | 0  | 8  | 5  | 0   | 0  | 0  | 0   | 1   | 0  | 1   | 10 | 27 | 12 | 0 | 7   | .268 |
|        |                  |    |    |    | _   | _  |    | _  |    |    | _   | _  |    |     | _   | _  |     | _  |    | _  | _ |     |      |





### **2018 IOWA BASEBALL PITCHING SUMMARY**

### Team Game-by-Game for Iowa (as of Mar 05, 2018) Pitching (All games)

| Date   | Opponent         | ip   | h  | r  | er | bb | so | 2b | 3b | hr | wp | bk | hbp | dp | ibb | score | w-l | sv | era  |
|--------|------------------|------|----|----|----|----|----|----|----|----|----|----|-----|----|-----|-------|-----|----|------|
| Feb 16 | vs Toledo        | 9.0  | 7  | 3  | 0  | 8  | 12 | 0  | 0  | 0  | 0  | 0  | 1   | 1  | 0   | 4-3   | 1-0 | 0  | 0.00 |
| Feb 17 | vs Oakland       | 9.0  | 12 | 6  | 5  | 7  | 7  | 1  | 0  | 1  | 1  | 1  | 0   | 1  | 0   | 8-6   | 2-0 | 1  | 2.50 |
| Feb 18 | vs Old Dominion  | 9.0  | 6  | 1  | 1  | 6  | 9  | 1  | 0  | 0  | 0  | 0  | 2   | 2  | 0   | 4-1   | 3-0 | 2  | 2.00 |
| Feb 23 | vs Virginia Tech | 10.0 | 6  | 1  | 1  | 1  | 12 | 0  | 0  | 1  | 0  | 0  | 0   | 2  | 0   | 2-1   | 4-0 | 2  | 1.70 |
| Feb 24 | vs Ball St.      | 8.0  | 14 | 14 | 12 | 6  | 11 | 1  | 0  | 3  | 1  | 1  | 1   | 0  | 0   | 6-14  | 4-1 | 2  | 3.80 |
| Feb 25 | at New Orleans   | 9.0  | 3  | 2  | 0  | 2  | 7  | 0  | 0  | 0  | 0  | 0  | 1   | 1  | 0   | 8-2   | 5-1 | 2  | 3.17 |
| Feb 27 | CORNELL COLLEGE  | 9.0  | 6  | 1  | 1  | 1  | 12 | 1  | 0  | 0  | 2  | 0  | 1   | 0  | 0   | 15-1  | 6-1 | 2  | 2.86 |
| Mar 02 | at UAB           | 9.0  | 6  | 1  | 1  | 2  | 7  | 1  | 0  | 0  | 0  | 1  | 1   | 2  | 0   | 4-1   | 7-1 | 3  | 2.62 |
| Mar 03 | at UAB           | 9.0  | 6  | 3  | 2  | 5  | 13 | 2  | 0  | 0  | 0  | 0  | 2   | 0  | 0   | 11-3  | 8-1 | 3  | 2.56 |
| Mar 04 | at UAB           | 8.0  | 10 | 4  | 4  | 1  | 6  | 2  | 0  | 0  | 0  | 0  | 0   | 0  | 0   | 0-4   | 8-2 | 3  | 2.73 |
| Totals |                  | 89.0 | 76 | 36 | 27 | 39 | 96 | 9  | 0  | 5  | 4  | 3  | 9   | 9  | 0   | 62-36 | 8-2 | 3  | 2.73 |



### **2018 IOWA BASEBALL MISCELLANEOUS STATS**

| Multiple Hit Games  | 2  | 3 | 4 | 5+ | Total | Multiple RBI Games  | 2  | 3 | 4 | 5+ | Total |
|---------------------|----|---|---|----|-------|---------------------|----|---|---|----|-------|
| 44 Neustrom, Robert | 4  | - | - | -  | 4     | 5 Cropley, Tyler    | 2  | 2 | - | -  | 4     |
| 5 Cropley, Tyler    | 4  | - | - | -  | 4     | 4 Boe, Mitchell     | 2  | - | - | -  | 2     |
| 1 Elion, Lorenzo    | 2  | 1 | - | -  | 3     | 23 Crowl, Kyle      | 2  | - | - | -  | 2     |
| 23 Crowl, Kyle      | 3  | - | - | -  | 3     | 6 Jenkins, Justin   | 1  | 1 | - | -  | 2     |
| 3 Hoeg, Matt        | 2  | - | - | -  | 2     | 32 McCleary, Brett  | 1  | - | - | -  | 1     |
| 4 Boe, Mitchell     | 2  | - | - | -  | 2     | 1 Elion, Lorenzo    | -  | 1 | - | -  | 1     |
| 16 Wetrich, Tanner  | 2  | - | - | -  | 2     | 9 Norman, Ben       | 1  | - | - | -  | 1     |
| 32 McCleary, Brett  | 1  | - | - | -  | 1     | 44 Neustrom, Robert | 1  | - | - | -  | 1     |
| 6 Jenkins, Justin   | 1  | - | - | -  | 1     | TEAM                | 10 | 4 | 0 | 0  | 14    |
| 9 Norman, Ben       | 1  | - | - | -  | 1     |                     |    |   |   |    |       |
| TEAM                | 22 | 1 | 0 | 0  | 23    |                     |    |   |   |    |       |

| Hitting Streaks     | Longest | Current | Reached Base Streaks | Longest | Current |
|---------------------|---------|---------|----------------------|---------|---------|
| 44 Neustrom, Robert | 9       | -       | 9 Norman, Ben        | 10      | 10      |
| 20 Guzzo, Austin    | 4       | -       | 23 Crowl, Kyle       | 9       | 9       |
| 6 Jenkins, Justin   | 4       | -       | 44 Neustrom, Robert  | 9       | -       |
| 5 Cropley, Tyler    | 3       | 2       | 5 Cropley, Tyler     | 7       | 2       |
| 1 Elion, Lorenzo    | 3       | 2       | 6 Jenkins, Justin    | 7       | -       |
| 23 Crowl, Kyle      | 3       | 1       | 3 Hoeg, Matt         | 5       | -       |
| 16 Wetrich, Tanner  | 3       | -       | 20 Guzzo, Austin     | 5       | -       |
| 3 Hoeg, Matt        | 3       | -       | 4 Boe, Mitchell      | 4       | -       |
| 4 Boe, Mitchell     | 3       | -       | 32 McCleary, Brett   | 3       | -       |
| 32 McCleary, Brett  | 2       | -       | 7 Judkins, Grant     | 3       | 1       |
| 9 Norman, Ben       | 2       | -       | 1 Elion, Lorenzo     | 3       | 2       |
| 14 Pettigrew, Zion  | 1       | 1       | 16 Wetrich, Tanner   | 3       | -       |
| 8 Farley, Luke      | 1       | -       | 8 Farley, Luke       | 2       | -       |
| 7 Judkins, Grant    | 1       | -       | 14 Pettigrew, Zion   | 1       | 1       |
| -                   |         |         | 37 Massner, Kace     | 1       | 1       |





### THE LAST TIME...

| Hitting Categories:  |   |
|--|---|
| A Hawkeye hit a walk-off home run                            |   |
| A Hawkeye hit a lead-off home run                            |   |
| A Hawkeye hit a grand slam                                   |   |
| A Hawkeye hit for the cycle                                  |   |
| A Hawkeye had 8 or more at-bats                              |   |
| A Hawkeye hit four home runs in a game                       | Bill Heinz, April 20, 1988 at Minnesota (W, 17-3)                                   |
| A Hawkeye hit three home runs in a game                      | Jake Adams, May 19, 2017, at Kansas State (3-for-4, 7 RBIs), 12-11 win (10 innings) |
| A Hawkeye hit two home runs in a game                        |   |
| A Hawkeye had five hits in a game                            | ^Mason McCoy, April 13, 2016 vs. Air Force (W, 22-2), (5-for-7, 6 RBIs)             |
| A Hawkeye had three doubles in a game                        |   |
| A Hawkeye hit two triples in a game                          |   |
| A Hawkeye had six RBIs in a game                             |   |
| A Hawkeye stole five bases in a game                         |   |
| A Hawkeye stole home   |   |
| A Hawkeye walked four times in a game                        |   |
| A Hawkeye had three sacrifice hits in a game                 |   |
| A Hawkeye scored five runs in a game                         |   |
| A Hawkeye was hit by three pitches in a game                 |   |
| A Hawkeye hit a home run in five consecutive games           |   |
| A Hawkeye hit triples in consecutive games                   |   |
| The Hawkeyes hit back-to-back triples in a game              |   |
| The Hawkeyes hit five or more home runs in a game            |   |
| The Hawkeyes hit four home runs in a game                    |   |
| The Hawkeyes hit two grand slams in the same game            |   |
| The Hawkeyes hit back-to-back-to-back home runs in same game |   |
| The Hawkeyes left 15 or more people on base                  |   |
| The Hawkeyes hit into five double plays                      |   |
| The Hawkeyes lift lifto live double plays                    |   |
| Pitching Categories:   |   |
| A Hawkeye pitcher threw a no-hitter (7 innings)              | Rill Drambal 1070 vs. Kansas Stato  |
| A Hawkeye pitcher threw a no-hitter (9 innings)              |   |
| A Hawkeye pitcher threw a no-initer (2 innings)              |   |
| A Hawkeye pitcher threw a one-hitter (9 innings)             |   |
|  |   |
| A Hawkeye pitcher threw a two-hitter (7 innings)             |   |
| lowa was one hit   |   |
| lowa was no-hit  |   |
| A Hawkeye pitcher threw a complete game (7 innings)          |   |
| A Hawkeye pitcher threw a complete game (9 innings)          |   |
| A Hawkeye pitcher threw a complete game shutout (9 innings)  |   |
| The Hawkeyes were shut out                                   |   |
| A Hawkeye pitcher recorded nine or more wins in a season     |   |
| A Hawkeye closer recorded 10 or more saves in a season       |   |
| A Hawkeye pitcher recorded 10 or more strikeouts             |   |
| Fielding Cotonsider  |   |
| Fielding Categories:   | A 120 2002 All ( // 0.5)  |
| The Hawkeyes committed five errors or more in a game         |   |
| A Hawkeye had 20 or more putouts                             |   |
| A Hawkeye had 15 or more putouts                             |   |
| A Hawkeye had eight or more assists in a game                |   |
| The Hawkeyes turned five double plays in a game              | 2003 vs. Ohio State^  |
|  |   |
| Scoring and Misc. Categories:                                | 20 (01) (1) (1) (1) (1) (1)   |
| The Hawkeyes recorded 20 or more hits                        |   |
| The Hawkeyes scored 20 or more runs                          |   |
| lowa swept a four-game Big Ten series                        |   |
| lowa swept a three-game Big Ten series                       |   |
| lowa swept consecutive three-game Big Ten series             |   |
| lowa was swept in a Big Ten three-game series                |   |
| lowa defeated a ranked team                                  |   |
| lowa swept a series over a ranked opponent                   |   |
| lowa defeated a top-10 team                                  | vs. No. 7 Vanderbilt, Mar. 1, 2008 (W, 6-3)   |
| The Hawkeyes played 14 or more innings                       | vs. Sacramento State, 4/28/15 (W, 4-3, 18 innings)                                  |
| lowa played a game over four and a half hours                |   |
| Longest game in school history                               |   |
|  | <del>-</del>  |

<sup>^</sup>Tied school record \* Bolded items are from the 2018 season





#### 2018 IOWA BASEBALL ROSTER

| No. | Name             | Pos.   | Ht.  | Wt  | Yr.    | B/T | Hometown/High School (Last School)                | ALPH/ | BETICAL ROSTER          |
|-----|------------------|--------|------|-----|--------|-----|---|-------|-------------------------|
| 1   | Lorenzo Elion    | IF     | 6-2  | 185 | So.    | R/R | Chicago, III./Simeon Academy (Kirkwood CC)        | 24    | <b>ALLGEYER</b> , Nick  |
| 2   | Zach Daniels     | RHP    | 5-11 | 160 | Jr.    | L/R | Robins, Iowa/Cedar Rapids Kennedy                 | 35    | BAUMANN, Cam            |
| 3   | Matt Hoeg        | IF     | 6-1  | 200 | Sr.    | R/R | Waukee, Iowa/Waukee (Iowa Western CC)             | 13    | BERST, Matt             |
| 4   | Mitchell Boe     | IF     | 5-10 | 175 | Jr.    | L/R | Naperville, III./Joilet Catholic                  | 4     | BOE, Mitchell           |
| 5   | Tyler Cropley    | C/OF   | 5-11 | 185 | Sr.    | R/R | McCook Lake, S.D./Bishop Heelan (Iowa Western CC) | 5     | CROPLEY, Tyler          |
| 6   | Justin Jenkins   | 0F     | 5-10 | 185 | So.    | L/L | Terre Haute, Ind./Terre Haute South               | 23    | CROWL, Kyle             |
| 7   | Grant Judkins    | IF/RHP | 6-3  | 190 | So.    | L/R | Pella, Iowa/Pella                                 | 2     | <b>DANIELS</b> , Zach   |
| 8   | Luke Farley      | 0F     | 6-0  | 215 | Jr.    | R/R | Denver, Iowa/Waterloo Columbus                    | 33    | <b>DREYER</b> , Jack    |
| 9   | Ben Norman       | OF     | 6-2  | 190 | So.    | L/R | Des Moines, Iowa/Roosevelt                        | 1     | ELION, Lorenzo          |
| 10  | Derek Lieurance  | RHP    | 6-0  | 200 | RS So. | R/R | Cascade, Iowa/NIACC                               | 8     | FARLEY, Luke            |
| 11  | Cole McDonald    | RHP    | 6-1  | 205 | Jr.    | L/R | New Hampton, Iowa/New Hampton                     | 20    | GUZZO, Austin           |
| 12  | Nick Nelsen      | RHP    | 6-2  | 185 | Sr.    | S/R | West Des Moines, Iowa/Valley (Johnson County CC)  | 3     | HOEG, Matt              |
| 13  | Matt Berst       | C      | 6-0  | 200 | Fr.    | R/R | Cedar Rapids, Iowa/Cedar Rapids Kennedy           | 6     | <b>JENKINS</b> , Justin |
| 14  | Zion Pettigrew   | IF     | 6-1  | 170 | Fr.    | R/R | Chicago, III./Mount Carmel                        | 7     | JUDKINS, Grant          |
| 16  | Tanner Wetrich   | SS     | 6-0  | 180 | Jr.    | R/R | Moberly, Mo./Moberly (Mineral Area CC)            | 22    | KAMPEN, Kole            |
| 18  | Shane Ritter     | RHP    | 6-4  | 205 | Jr.    | R/R | Plainfield, III./Plainfield South                 | 43    | <b>LEONARD</b> , Grant  |
| 19  | Ben Probst       | RHP    | 6-1  | 185 | Fr.    | R/R | Urbandale, Iowa/Dowling Catholic                  | 10    | LIEURANCE, Dere         |
| 20  | Austin Guzzo     | C/3B   | 6-2  | 200 | Sr.    | L/R | Brooklin, Ontario, Canada/All Saints Catholic     | 17    | LINDAMANN, Cor          |
| 22  | Kole Kampen      | LHP    | 6-1  | 230 | RS Fr. | S/L | Fort Dodge, Iowa/Fort Dodge                       | 37    | MASSNER, Kace           |
| 23  | Kyle Crowl       | IF     | 6-2  | 200 | So.    | R/R | Council Bluffs, Iowa/Abraham Lincoln              | 30    | MCCAFFERY, Con          |
| 24  | Nick Allgeyer    | LHP    | 6-3  | 225 | RS Jr. | L/L | St. Louis, Mo./St. John Vianney                   | 32    | MCCLEARY, Brett         |
| 27  | Brady Schanuel   | RHP    | 6-3  | 210 | Jr.    | R/R | Swansea, III./Belleville East (Parkland College)  | 11    | MCDONALD, Cole          |
| 28  | Chris Whelan     | IF/OF  | 6-1  | 190 | RS Jr. | R/R | Naperville, III./Benet (Parkland College)         | 12    | NELSEN, Nick            |
| 30  | Connor McCaffery | 0F/1B  | 6-6  | 205 | Fr.    | L/L | North Liberty, Iowa/Iowa City West                | 44    | NEUSTROM, Robe          |
| 32  | Brett McCleary   | C      | 6-2  | 215 | Fr.    | R/R | lowa City, lowa/City High                         | 9     | NORMAN, Ben             |
| 33  | Jack Dreyer      | LHP    | 6-2  | 200 | Fr.    | R/L | Johnston, Iowa/Johnston                           | 14    | PETTIGREW, Zion         |
| 35  | Cam Baumann      | LHP    | 6-2  | 190 | Fr.    | L/L | Fairfield, Iowa/Fairfield                         | 19    | PROBST, Ben             |
| 36  | Connor Lindaman  | 1B     | 6-5  | 240 | RS Fr. | R/R | Davenport, Iowa/Davenport Assumption              | 18    | RITTER, Shane           |
| 37  | Kace Massner     | 0F     | 6-5  | 230 | RS Fr. | L/R | Burlington, Iowa/Burlington                       | 27    | SCHANUEL, Brady         |
| 38  | Trenton Wallace  | LHP/OF | 6-1  | 200 | Fr.    | L/L | Rock Island, III./Davenport Assumption            | 45    | SHIMP, Kyle             |
| 41  | Grant Walker     | C      | 6-0  | 200 | Jr.    | R/R | Centerville, Iowa/Centerville (Indian Hills CC)   | 41    | WALKER, Grant           |
| 43  | Grant Leonard    | RHP    | 5-11 | 170 | So.    | R/R | Mokena, III./Lincoln Way                          | 38    | WALLACE, Trentor        |
| 44  | Robert Neustrom  | 0F     | 6-3  | 210 | Jr.    | L/L | Sioux City, Iowa/Sioux City North                 | 16    | <b>WETRICH</b> , Tanner |
| 45  | Kyle Shimp       | LHP    | 6-7  | 225 | RS So. | R/L | Yorkville, III./Yorkville                         | 28    | WHELAN, Chris           |
|     | •                |        |      |     |        |     |   |       |                         |

| 0 | A | C | Н | II | N | G | S | T/ | ۱I | F |  |
|---|---|---|---|----|---|---|---|----|----|---|--|
|   |   |   |   |    |   |   |   |    |    |   |  |

**Head Coach:** #21 Rick Heller (Upper Iowa, '86, 5th year at Iowa)

Associate Head Coach/Recruiting Coordinator: #15 Marty Sutherland (Northern Iowa, '02, 5th Year at Iowa)

Assistant Coach (Pitching): #42 Desi Druschel (Mount Mercy, '98, 3rd year at lowa) **Volunteer Assistant Coach (Hitting):** #40 Sean Moore (lowa, '15, 2nd year at lowa) **Graduate Assistant:** #38 Shane Schmidt (Truman State, '16, 2nd year at lowa) **Director of Baseball Operations:** Nic Ungs (Northern Iowa, '01, 1st year at Iowa)

SUPPORT STAFF

Strength & Conditioning Coach: Zach Walrod

**Equipment Manager:** Kevin Foor Academic Advisor: Troy Wulf

**Baseball Communication Contact:** James Allan

**Baseball Communication Secondary Contact:** Alex Snyder

**Nutritionist:** Nicole White

Baseball Secretary: Kendra Wieditz

Student Managers: Jake Stone, Sam Bornstein, T.J. Feldman, Walker Gentz, Ryan Gorman, Zachary Parle, Cooper Rettinger, Adam Schuck, Adam Strang

**SQUAD ANALYSIS** 

**Position Starters Returning/Lost:** 6+DH/2 **Letterwinners Returning/Lost:** 17/12 **Total Players/Newcomers:** 34/12 **Total Pitchers Returning/Lost:** 7/8

Class Breakdown: 34 (11 - Freshman, 8 - Sophomores, 11 -

Juniors, 4 - Seniors)

Newcomer Breakdown: 12 (8 Freshman, 4 Transfers) **States:** Iowa - 20, Illinois - 9, Missouri - 2, Indiana - 1, South

Dakota - 1, Canada - 1

How they hit: Right - 19, Left - 13, Switch - 2 How they throw: Right - 25, Left - 9 How they pitch: Right - 9, Left - 6

AUMANN, Cam ERST, Matt DE, Mitchell ROPLEY, Tyler ROWL, Kyle ANIELS. Zach REYER, Jack .ION, Lorenzo RLEY, Luke **JZZO**, Austin OEG, Matt NKINS, Justin **IDKINS**, Grant AMPEN, Kole ONARD, Grant **EURANCE**, Derek NDAMANN, Connor ASSNER, Kace **CCAFFERY**, Connor CCLEARY, Brett CDONALD, Cole ELSEN, Nick EUSTROM, Robert ORMAN, Ben TTIGREW, Zion ROBST, Ben TTER, Shane **CHANUEL**, Brady HIMP, Kyle **ALKER**, Grant ALLACE, Trenton **ETRICH**, Tanner **HELAN**, Chris

#### PRONUNCIATION GUIDE

Nick Allgeyer: All-guy-ur Cam Baumann: Bow-man **Kyle Crowl:** (Rhymes with Growl) Desi Druschel: Drew-shull Lorenzo Elion: E-Lon Austin Guzzo: Goo-zoh Matt Hoeg: Hoy-g

Derek Lieurance: La -rahn-ce Kace Massner: Mazzner **Zion Pettigrew:** Zy-on **Brady Schanuel:** Shan-you-EL Chris Whelan: Way-lin Tanner Wetrich: We-trich

