

IOWA HAWKEYES

14-11 Overall, 6-6 Big Ten

3 FINAL FOURS | 8 BIG TEN CHAMPIONSHIPS | 2 BIG TEN TOURNAMENT TITLES | 25 NCAA TOURNAMENTS

IOWA (14-11, 6-5) at MICHIGAN STATE (14-10, 6-5) Feb. 11, 2017 // East Lansing, Michigan // Breslin Center (14,797) // 5:06 p.m. CT

Iowa	Iowa Hawkeyes										
Pos.	No.	Name	Ht.	Wt.	Yr.	Hometown	Statistical Summary				
G	3	Jordan Bohannon	6-0	182	Fr.	Marion, Iowa	9.5 ppg, 2.4 rpg, 4.7 apg				
G	4	Isaiah Moss	6-5	205	RS-Fr.	Chicago, Illinois	7.2 ppg, 1.6 rpg, 0.8 apg				
F	14	Peter Jok	6-6	205	Sr.	West Des Moines, Iowa	20.9 ppg, 6.0 rpg, 2.5 apg				
F	0	Ahmad Wagner	6-7	235	So.	Yellow Springs, Ohio	5.1 ppg, 3.3 rpg, 1.5 apg				
F	5	Tyler Cook	6-9	253	Fr.	St. Louis, Missouri	11.5 ppg, 4.7 rpg, 1.0 apg				
Head Coach: Fran McCaffery (Penn, 1979); Seventh Season at Iowa (132-97); 21st Season Overall (383-274)											

Michigan State Spartans

Pos.	No.	Name	Ht.	Wt.	Yr.	Hometown	Statistical Summary		
G	11	Lourawls Nairn, Jr.	5-10	175	Jr.	Nassau, Bahamas	3.9 ppg, 2.5 rpg, 3.7 apg		
G	14	Eron Harris	6-3	190	Sr.	Indianapolis, Ind.	11.5 ppg, 3.0 rpg, 1.6 apg		
G	1	Joshua Langford	6-5	210	Fr.	Huntsville, Ala.	5.8 ppg, 2.0 rpg, 1.0 apg		
F	22	Miles Bridges	6-7	230	Fr.	Flint, Mich.	16.2 ppg, 8.1 rpg, 1.0 bpg		
F	44	Nick Ward	6-8	250	Fr.	Gahanna, Ohio	13.0 ppg, 6.0 rpg, 1.9 bpg		
Head	Head Coach: Tom Izzo (Northern Michigan, 1977): 22nd Season at Michigan St (538-215): 22nd Season Overall (538-215)								

GAME #26 STORYLINES

- Iowa, which won 76-59 in East Lansing a year ago, seeks its first two-game win streak at Michigan State since 1988-89.
- Both Iowa and Michigan State have three freshmen in their respective starting lineups.
- Peter Jok has made 25 straight free throws, nine shy of the school record (34 by Chris Street).
- Five of lowa's final seven conference games, including both games this week, are one-plays; games against teams the Hawkeyes will face only once during the regular season.
- Nicholas Baer is one of only two Division I men's basketball players this season to amass 150+ points, 35+ blocked shots, 35+ steals, and 20+ 3-pointers (Memphis' Dedrick Lawson).
- lowa is 8-0 when allowing 70 points or fewer and 6-0 when committing 12 turnovers or less.
- Jordan Bohannon is the reigning Big Ten Freshman of the Week after averaging 16 points, three assists, 2.5 rebounds, and one steal in victories last week over Rutgers and Nebraska.
- Jordan Bohannon is one of two freshmen nationally this season with 55 3-pointers and 115
 assists (UCLA's Lonzo Ball). Also, Bohannon's two 3-pointers at Minnesota on Wednesday
 boosted his single-season total to 56, which increases his lowa freshman single-season record.
- Sophomore Brady Ellingson has recorded 20 assists and only two turnovers the last nine games, including 15 assists and two turnovers in lowa's last four games.
- Ahmad Wagner has started ten games this year, including Iowa's last four games. The Hawkeyes are 8-2 in games in which he has started.
- Big Ten leading scorer Peter Jok (20.9 ppg) returned to the lineup in lowa's last two games
 after missing the previous two contests due to injury (back).
- After scoring in double figures once in 27 games last year, Brady Ellingson has netted double
 digits six times this season, including netting 11 points in Iowa's win over Nebraska on Sunday.
- Three of lowa's top four scorers this season are true freshmen. Tyler Cook is second (11.5), followed by Jordan Bohannon (9.5), and Cordell Pemsl (9.1).
- Peter Jok has scored 25+ points nine times this year, a total that ties for the eighth most nationally.
 Jok ranks 21st in country fourth among players from Power 5 conferences in points per game (20.9). He also ranks fourth nationally in free throw accuracy (.928) and 53rd in 3-pointers (2.8).
- Peter Jok, the Big Ten's leading scorer, is currently averaging 20.9 points per game, including 18.7 per contest in conference play. The last Big Ten player to average at least 21 points per game was Minnesota's Kris Humphries (21.7) in the 2003-04 campaign.

2016-17 SCHEDULE/RESULTS

<u>Date</u>	Opponent (TV)	<u>Time</u>
Nov. 11	Kennesaw State	W, 91-74
Nov. 13	Savannah State	W, 116-84
Nov. 17	Seton Hall ^	L, 83-91
Nov. 20	UT Rio Grande Valley	W, 95-67
Nov. 25	vs. #6/7 Virginia #	L, 41-74
Nov. 26	vs. Memphis #	L, 92-100
Nov. 29	at Notre Dame %	L, 78-92
Dec. 3	Omaha	L, 89-98
Dec. 5	Stetson	W, 95-68
Dec. 8	#25/25 Iowa State +	W, 78-64
Dec. 17	vs. Northern Iowa *	W, 69-46
Dec. 20	North Dakota	W, 84-73
Dec. 22	Delaware State	W, 89-57
Dec. 28	at #15/15 Purdue	L, 67-89
Jan. 1	Michigan	W, 86-83 (OT)
Jan. 5	at Nebraska	L, 90-93 (2OT)
Jan. 8	Rutgers	W, 68-62
Jan. 12	#17/19 Purdue	W, 83-78
Jan. 15	at Northwestern	L, 54-89
Jan. 19	#25/25 Maryland	L, 76-84
Jan. 25	at Illinois	L, 64-76
Jan. 28	Ohio State	W, 85-72
Jan. 31	at Rutgers	W, 83-63
Feb. 5	Nebraska	W, 81-70
Feb. 8	at Minnesota	L, 89-101 (2OT)
Feb. 11	at Michigan State (BTN)	5:06 p.m.
Feb. 18	Illinois (BTN)	1 p.m.
Feb. 21	Indiana (ESPN/2)	8 p.m.
Feb. 25	at Maryland (ESPN/2)	5 p.m.
March 2	at Wisconsin (ESPN/2)	8 p.m.
March 5	Penn State (BTN)	noon
all times l	isted are control	

all times listed are central

^ -- Gavitt Games

-- Emerald Coast Classic - Niceville, Florida

% -- ACC/Big Ten Challenge

+ -- Iowa Corn Cy-Hawk Series

* -- The Hy-Vee Classic - Des Moines, Iowa

PRONUNCIATION GUIDE

Kirk Speraw	SPEAR-awe
Nicholas Baer	BAYER
Maishe Dailey	MAY-she
Ryan Kriener	KREEN-ir
Peter Jok	JOCK
Cordell Pemsl	PEM-sul
Dom Uhl	YULE

MULTIMEDIA GAME INFORMATION

TELEVISION

BTN

Kevin Kugler (PxP)
Jon Crispin (analyst)

MOBILE APPS/ONLINE • BTN2GO

RADIO

- Hawkeye Radio Network
- Sirius 135 / XM 195

Gary Dolphin (PxP)
Bob Hansen (analyst)

LIVE STATISTICS

StatBroadcast

hawkeyesports.com











INSIDE THE NUMBERS							
	IOWA	MSU					
Scoring Average	81.0	71.5					
Scoring Defense	77.9	68.7					
Scoring Margin	+3.1	+2.8					
FG%	.453	.478					
FG% Defense	.434	.407					
FT%	.683	.641					
3-PT FG%	.366	.388					
3-PT FG% Defense	.356	.354					
Rebound Margin	0.0	+2.3					
Assists Per Game	17.7	17.2					
Turnovers Per Game	13.8	14.5					
Steals Per Game	7.2	4.7					
Blocks Per Game	4.2	5.0					

Pouble-Figure Scoring Game	MISCELLEANOUS STATS								
Peter Jok 7	Double-Figure Sco	ring Ga	mes						
Tyler Cook	Player	13-14	14-15						
Cordell Pems 11 11 11 11 11									
Dom Uhl									
Domubl									
Brady Ellingson 1 6 7 Isalah Moss 7 7 7 7 7 7 7									
Saiah Moss 7 7 7 7 7 7 7									
Ryan Kriener Color Color Color	Isaiah Moss								
Dale Jones									
Player 13-14 14-15 15-16 16-17 Career Peter Jok 11 11 22 22 23 24 25 27 27 27 27 27 27 27									
Player 13-14 14-15 15-16 16-17 Career Peter Jok 11 11 22 2 2 2 2 2 2									
Peter Jok			14-15	15-16	16-17	Career			
Brady Ellingson									
Tyler Cook									
Name					_	_			
Nicholas Baer Nicholas Bae									
Nicholas Baer Nicholas Bae	Double Figure Pol	a o u n di i	a Came						
Peter Jok					16-17	Career			
Dom Uhl Cordel Pems Cord									
Tyler Cook	Dom Hhl			1					
Double-Doubles Player 13-14 14-15 15-16 16-17 Career Peter Jok 1 1 1 1 Nicholas Baer 1 1 1 1 1 1 1 1	Tyler Cook								
Player 13-14 14-15 15-16 16-17 Career Peter Jok Dom Uhl Nicholas Baer 13-14 14-15 15-16 16-17 Career Peter Jok Dom Uhl Player 13-14 14-15 15-16 16-17 Career Peter Jok Dom Uhl Player 13-14 14-15 15-16 16-17 Career Peter Jok Dom Uhl Player 13-14 14-15 15-16 16-17 Career Dom Uhl	Cordell Pemsl				1	1			
Player 13-14 14-15 15-16 16-17 Career Peter Jok Dom Uhl Nicholas Baer 13-14 14-15 15-16 16-17 Career Peter Jok Dom Uhl Player 13-14 14-15 15-16 16-17 Career Peter Jok Dom Uhl Player 13-14 14-15 15-16 16-17 Career Peter Jok Dom Uhl Player 13-14 14-15 15-16 16-17 Career Dom Uhl	Double-Doubles								
Dom Uhl Nicholas Baer 1 1 1 Nicholas Baer 1 1 1 Player 13-14 14-15 15-16 16-17 Career Peter Jok 1 9 7 17 Jordan Bohannon 5 5 5 Brady Ellingson 1 1 Nicholas Baer 1 1 1 Isaiah Moss 1 1 1 Isaiah Moss 1 1 1 S+Assists Games			14-15	15-16	16-17	Career			
Nicholas Baer 1 1 1 1 1 1 1									
Player 13-14 14-15 15-16 16-17 Career									
Peter Jok 13-14 14-15 15-16 16-17 17 17 17 17 17 17 17					_	_			
Peter Jok 1 9 7 17 Jordan Bohannon 5 5 Brady Ellingson 1 1 Dale Jones 1 1 Nicholas Baer 1 1 Isaiah Moss 13 13 Peter Jok 13 13 Peter Jok 2 2 Brady Ellingson 2 2 Isaiah Moss 1 1 Christian Williams 1 1 Ahmad Wagner 1 1 Cordell Pemsl 2 5 2 9 Nicholas Baer 2 5 2 9 Nicholas Baer <td< td=""><td></td><td></td><td></td><td>15-16</td><td>16-17</td><td>Career</td></td<>				15-16	16-17	Career			
Dordan Bohannon									
Dale Jones 1 1 Nicholas Baer 1 1 Isaiah Moss 1 1 5+ Assists Games 1 1 Player 13-14 14-15 15-16 16-17 Career Jordan Bohannon 13									
Nicholas Baer Saiah Moss Saiah Mosh Saiah Mosh Saiah Mosh Saiah Mosh Saiah Moss Saiah Mo									
5+ Assists Games Player 13-14 14-15 15-16 16-17 Career Jordan Bohannon 13 13 Peter Jok 3 3 Nicholas Baer 2 2 Brady Ellingson 2 2 2 Isaiah Moss 1 1 1 Christian Williams 1 1 1 Ahmad Wagner 1 1 1 Cordell Pemsl 2 5 2 9 Nicholas Baer 6 6 6 Christian Williams 2 5 2 9 Nicholas Baer 1 1 2 Dom Uhl 1 1 1 Ahmad Wagner 1 1 1 1 <td< td=""><td></td><td></td><td></td><td></td><td></td><td></td></td<>									
Name	Isaiah Moss				1	1			
Name	5+ Assists Games.								
Peter Jok	Player	13-14	14-15	15-16					
Nicholas Baer 2 2 2 2 2 3 4 4 4 5 5 6 6 6 5 5 6 6 6									
Brady Ellingson 2 2 2 1 3 4 4 5 5 6 6 1 1 1 2 4 4 5 5 6 6 6 7 6 6 7 6 6 7 6 6									
Christian Williams 1 1 1 Ahmad Wagner 1 1 1 Cordell Pemsl 1 1 1 Dom Uhl 1 1 1 3+ Steals Games Player 13-14 14-15 15-16 16-17 Career Peter Jok 2 5 2 9 Nicholas Baer 6 6 6 Christian Williams 1 2 Dom Uhl 1 1 1 Ahmad Wagner 1 1 1 Jordan Bohannon 1 1 1 Jordan Bohannon 1 1 1 Tyler Cook 1 1 1 3+ Blocks Games Player 13-14 14-15 15-16 16-17 Career Nicholas Baer 1 5 6 Dom Uhl 1 5 6 Ahmad Wagner 1 5 6 Ahmad Wagner 1 1 2	Brady Ellingson				2	2			
Ahmad Wagner Cordell Pemsl 1 1 Dom Uhl 1 1 3+ Steals Games 13-14 14-15 15-16 16-17 Career Peter Jok Peter Jok 2 5 2 9 Nicholas Baer 6 6 Christian Williams 1 2 Dom Uhl 1 1 1 Ahmad Wagner 1 1 1 1 Cordell Pemsl 1 1 1 Jordan Bohannon 1 1 1 Tyler Cook 1 1 1 3+ Blocks Games Player 13-14 14-15 15-16 16-17 Career Nicholas Baer 1 5									
Cordell Pemsi									
3+ Steals Games Player 13-14 14-15 15-16 16-17 Career Peter Jok 2 5 2 9 Nicholas Baer 6 6 Christian Williams 1 2 Dom Uhl 1 1 Ahmad Wagner 1 1 1 Lordell Pemsl 1 1 1 1 Jordan Bohannon 1 1 1 Tyler Cook 1 1 1 3+ Blocks Games 1 1 1 Player 13-14 14-15 15-16 16-17 Career Nicholas Baer 1 5 6 Dom Uhl 1 <td< td=""><td></td><td></td><td></td><td></td><td></td><td></td></td<>									
Player 13-14 14-15 15-16 16-17 Career	Dom Uhl				1	1			
Peter Jok 2 5 2 9 Nicholas Baer 6 6 Christian Williams 1 2 Dom Uhl 1 1 Ahmad Wagner 1 1 1 Jordan Bohannon 1 1 1 Tyler Cook 1 1 1 3+ Blocks Games Player 13-14 14-15 15-16 16-17 Career Nicholas Baer 1 5 6 Dom Uhl 1 1 2 Ahmad Wagner 1 1 1 Ryan Kriener 1 1 1	3+ Steals Games								
Nicholas Baer 6 6 Christian Williams 1 2 Dom Uhl 1 1 Ahmad Wagner 1 1 Cordell Pemsl 1 1 1 Jordan Bohannon 1 1 1 Tyler Cook 1 1 1 3+ Blocks Games Player 13-14 14-15 15-16 16-17 Career Nicholas Baer 1 5 6 Dom Uhl 1 1 2 Ahmad Wagner 1 1 1 Ryan Kriener 1 1									
Christian Williams									
Dom Uhl 1 1 Ahmad Wagner 1 1 Cordell Pemsl 1 1 1 Jordan Bohannon 1 1 1 3+ Blocks Games Player 13-14 14-15 15-16 16-17 Career Nicholas Baer 1 5 6 Dom Uhl 1 1 2 Ahmad Wagner 1 1 1 Ryan Kriener 1 1 1									
Cordell Pems	Dom Uhl								
Jordan Bohannon 1 1 Tyler Cook 1 1 3+ Blocks Games Player 13-14 14-15 15-16 16-17 Career Nicholas Baer 1 5 6 Dom Uhl 1 1 2 Ahmad Wagner 1 1 1 Ryan Kriener 1 1 1				1					
Tyler Cook 1 1 3+ Blocks Games Player 13-14 14-15 15-16 16-17 Career Nicholas Baer 1 5 6 Dom Uhl 1 1 2 Ahmad Wagner 1 1 1 Ryan Kriener 1 1 1									
Player 13-14 14-15 15-16 16-17 Career Nicholas Baer 1 5 6 Dom Uhl 1 1 2 Ahmad Wagner 1 1 1 Ryan Kriener 1 1 1									
Player 13-14 14-15 15-16 16-17 Career Nicholas Baer 1 5 6 Dom Uhl 1 1 2 Ahmad Wagner 1 1 1 Ryan Kriener 1 1 1	3+ Blocks Games.								
Dom Uhl 1 1 2 Ahmad Wagner 1 1 Ryan Kriener 1 1	Player	13-14							
Ahmad Wagner 1 1 Ryan Kriener 1 1									
Ryan Kriener 1 1									
Cordell Pemsl 1 1	Ryan Kriener				1	1			
	Cordell Pemsl				1	1			

2016-17 MARGIN OF VICTORY/DEFEAT												
Points	1	2	3	4	5	6	7	8	9	10+	15+	20+
Wins	0	0	1	0	1	1	0	0	0	4	1	6
Losses	0	0	1	0	0	0	0	2	1	3	0	3

THE SETTING

Iowa (14-11, 6-6) concludes a two-game road trip Saturday at Michigan State (14-10, 6-5). Tipoff is slated for 5:06 p.m. (CT) at the Breslin Center (14,797) in East Lansing, Michigan. The Hawkeyes enter this weekend's action in sixth place in the Big Ten standings, while Michigan State is fifth.

Saturday concludes a stretch of three games in seven days, two of which are on the road for Iowa.

ON THE AIR

Radio: lowa games are broadcast on the Hawkeye Radio Network. Gary Dolphin handles the play-by-play, while Bob Hansen provides expert analysis. The network includes more than 40 stations that blanket the state of Iowa and portions of Illinois, Nebraska, Minnesota, Missouri, and Wisconsin. The Hawkeye Radio Network coverage includes a 60-minute pregame show.

TV: Kevin Kugler and Jon Crispin will call the action on BTN (BTN2GO).

BOHANNON NAMED BIG TEN FRESHMAN OF THE WEEK

Point guard Jordan Bohannon was named Big Ten Freshman of the Week, it was announced Monday by the conference office.

Bohannon (6-foot, 182 pounds) led Iowa to a pair of victories last week over Rutgers (83-63) and Nebraska (81-70). The native of Marion, Iowa, averaged 16 points, three assists, 2.5 rebounds, and one steal in the two games. He shot a blistering 69 percent from 3-point range, making nine of his 13 attempts. Bohannon's 3-point barrage helped him break lowa's single-season 3-point field goal record by a freshman. He has made 56 this season, breaking the previous mark of 52 by Matt Gatens in 2009.

Bohannon helped engineer lowa's offense at Rutgers, posting the Hawkeyes' first true road victory of the season. Bohannon had a game-best 17 points, making 5-of-7 from long distance, and dished out four assists with no turnovers.

In Iowa's win over Nebraska last Sunday in Iowa City, he tallied a team-best 15 points, making 4-of-6 from 3-point range, and equaled a personal-best five rebounds to go along with two assists and one steal.

The honor is the first of Bohannon's career and marks the fourth time a Hawkeye men's basketball player has earned weekly praise by the Big Ten Conference this season.

SHARING IS CARING

Iowa has assisted on 66 of its 87 field goals the last two games (76 percent). The Hawkeyes assisted on 24-of-30 field goals at Rutgers, 22-of-27 field goals versus Nebraska, and 20of-30 baskets at Minnesota on Wednesday evening.

The Hawkeyes rank second in the Big Ten and fifth nationally in assists per game, averaging 17.7 per contest.

	2016-17 IOWA HAWKEYES ROSTER									
No.	Name	Pos.	Ht.	Wt.	Yr.	Hometown (High School/College)				
0	Ahmad Wagner	F	6-7	235	So.	Yellow Springs, Ohio (Wayne)				
1	Maishe Dailey	G	6-6	183	Fr.	Beachwood, Ohio (Beachwood)				
3	Jordan Bohannon	G	6-0	182	Fr.	Marion, Iowa (Linn-Mar)				
4	Isaiah Moss	G	6-5	205	Fr.^	Chicago, III. (Simeon)				
5	Tyler Cook	F	6-9	253	Fr.	St. Louis, Mo. (Chaminade Prep)				
10	Christian Williams	G	6-5	200	So.	Decatur, III. (St. Teresa)				
11	Charlie Rose	G	6-4	185	Jr.	Elmhurst, Ill. (York Community)				
14	Peter Jok	G	6-6	205	Sr.	West Des Moines, Iowa (Valley)				
15	Ryan Kriener	F	6-9	247	Fr.	Spirit Lake, Iowa (Spirt Lake)				
20	Riley Till	F	6-6	192	Fr.	Dubuque, Iowa (Wahlert)				
23	Dale Jones	F	6-7	227	Sr.	Waterloo, Iowa (Waterloo West/Tyler JC, Texas)				
24	Brady Ellingson	G	6-4	193	So.^	Menomonee Falls, Wis. (Hamilton)				
25	Dom Uhl	F	6-9	217	Jr.	Frankfurt, Germany (Point Pleasant Beach, N.J.)				
35	Cordell Pemsl	F	6-8	249	Fr.	Dubuque, Iowa (Wahlert)				
51	Nicholas Baer	F	6-7	200	So.^	Bettendorf, Iowa (Bettendorf)				

Head Coach: Fran McCaffery

Assistant Coaches: Kirk Speraw, Sherman Dillard, Andrew Francis



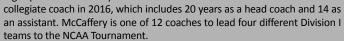


HEAD COACH FRAN McCAFFERY

Fran McCaffery, who is signed through the 2020 season, is in his seventh season as the head basketball coach at the University of Iowa and his 20th year overall as a college head coach. McCaffery has reached the 20-win plateau eight of the last 10 seasons, including the last four years.

McCaffery spent five seasons (2005-10) as the head coach at Siena, six years at UNC-Greensboro (1999-2005) and three seasons at Lehigh (1985-88) before joining the Hawkeyes.

McCaffery has three decades of Division I coaching experience. He completed his 34th season as a



McCaffery, 57, holds a career mark of 383-274 (.583) and guided his teams to 10 postseason appearances (seven NCAA and three NIT). He is 132-97 (.576) at Iowa. McCaffery has led Iowa to NCAA Tournament victories in each of the past two seasons, the first time Hawkeye teams have won tournament games in consecutive seasons since 1996-97.

Since taking over the Iowa program in 2010, the Hawkeyes have earned five postseason tournament berths (3 NCAA, 2 NIT). McCaffery coached Iowa to 25 victories in 2013, equaling the second-most win total in program history. McCaffery has guided five different Hawkeyes to all-conference honors, including three straight first team honorees. The last time Iowa had three consecutive first-team all-league honorees was 1946-48.

McCaffery has posted upper division finishes in each of the past four seasons at Iowa and 16 of 20 seasons as a head coach. He has posted 20 wins or more eight of the last 10 seasons, including the last four at Iowa (2013, 2014, 2015, and 2016).

McCaffery and the Hawkeyes have made Carver-Hawkeye Arena one of the most feared arenas to play nationally. Fans have embraced McCaffery and his team's style of play with attendance increasing by more than 50 percent since 2010. The Hawkeyes boast a 58-12 home record the last four seasons, which includes a school-record 18 wins in 2014.

McCaffery's five years at Siena were the best in its 70-year history. He led the Saints on an incredible run that ended with three straight Metro Atlantic Athletic Conference championships and NCAA Tournament appearances. In so doing, Siena became the only program in the country to win its regular season and postseason title 2008-10.

McCaffery's Saints owned a 112-51 (.687) record in his five years with the program. He guided the Saints to four consecutive 20-win seasons.

The 2009 MAAC Coach of the Year and 2010 District I Coach of the Year is the third winningest coach, by percentage, in league history (68-22, .756). He is the only coach to guide a MAAC program to two NCAA Tournament wins. McCaffery led his 2008 and 2009 teams to first round NCAA Tournament victories over Vanderbilt and Ohio State, respectively.

In his final two seasons at Siena, he coached the Saints to back-to-back 27-win campaigns and boasted a combined 39-3 (.929) record against MAAC opponents, which included MAAC Tournament contests.

McCaffery began his coaching career as an assistant at Penn (1982-83) and Lehigh (1983-85). After three seasons as head coach at Lehigh, he spent 11 seasons as an assistant at Notre Dame (1988-99).

McCaffery played basketball at Wake Forest his freshman year (1977-78) and then concluded his collegiate playing career at Penn his final three seasons (1979-82).

He earned his B.S. degree in Economics from The Wharton School (Penn) in 1982. McCaffery also earned a Master of Education from Lehigh in 1985.

COACHING HONORS

NABC District I Coach of the Year, 2009-10 MAAC Coach of the Year, 2008-09

HEAD COACHING EXPERIENCE

Lehigh (1985-88):	.49-39 (.557); 8-6 (.571) League
UNC-Greensboro (1999-05)	.90-87 (.508); 49-47 (.510) League
Siena (2005-10)	.112-51 (.687); 68-22 (.756) League
Iowa (2010-present):	.132-97 (.576); 48-54 (.470) League

THE McCAFFERY FILE

May 23, 1959 Born: Philadelphia, Pa. Hometown: **High School:** LaSalle, 1977

B.S. in Economics, The Wharton School (Penn), 1982 College:

Master of Education, Lehigh, 1985

Family: Wife, Margaret

Sons, Connor, Patrick and Jonathan Francis

Daughter, Marit Katherine

Brother, Jack (sportswriter in Philadelphia area)

Coaching Honors

MAAC Coach of the Year, 2009

NABC District I Coach of the Year, 2009-10

Coaching History (30 years)

1982-83	Assistant Coach, Penn
1983-85	Assistant Coach, Lehigh
1985-88	Head Coach, Lehigh

1988-99 Assistant Coach, Notre Dame 1999-05 Head Coach, UNC-Greensboro

2005-10 Head Coach, Siena

2010-present Head Coach, University of Iowa

Coaching Chart

Overall (21 seasons): 383-274 (.583) At Iowa (seven seasons): 132-97 (.576) At Siena (five seasons): 112-51 (.688) At UNCG (six seasons): 90-87 (.508) At Lehigh (three seasons): 49-40 (.551) NCAA Tournament (eight appearances*): 4-8

NIT (three appearances): 5-3

*McCaffery is the first coach to bring three different programs from one-bid leagues to the NCAA Tournament (conferences that sent just one team the year his program advanced).

McCaffery in Postseason Play

1988	NCAA Tournament Lehigh
1989	NCAA Tournament Notre Dame
1990	NCAA Tournament Notre Dame

1992 NIT - - Notre Dame NIT - - Notre Dame 1997

2001 NCAA Tournament -- UNC-Greensboro

NIT - - UNC-Greensboro 2002 2008 NCAA Tournament -- Siena 2009 NCAA Tournament -- Siena 2010 NCAA Tournament -- Siena

2012 NIT -- Iowa 2013 NIT -- Iowa

2014 NCAA Tournament -- Iowa 2015 NCAA Tournament -- Iowa NCAA Tournament -- Iowa 2016

Playing Experience

Wake Forest, 1977-78 Penn, 1979-82







2016-17 B1G Standings/Schedule

Team	Big Ten	Pct.	Overall	Pct.
Wisconsin	10-1	.909	21-3	.875
Purdue	9-3	.750	20-5	.800
Maryland	8-3	.727	20-4	.833
Northwestern	7-4	.636	18-6	.750
Michigan State	e 6-5	.545	14-10	.583
IOWA	6-6	.500	14-11	.560
Minnesota	5-6	.455	17-7	.708
Michigan	5-6	.455	15-9	.625
Indiana	5-7	.417	15-10	.600
Ohio State	5-7	.417	15-10	.600
Penn State	5-7	.417	13-12	.520
Illinois	4-8	.333	14-11	.560
Nebraska	4-8	.333	10-14	.417
Rutgers	2-10	.167	13-12	.520

Saturday, Feb. 11

Minnesota at Rutgers, 11 a.m. Penn State at Illinois, 1 p.m. Ohio State at Maryland, 3 p.m. IOWA at Michigan State, 5 p.m.

Sunday, Feb. 12

Michigan at Indiana, Noon Northwestern at Wisconsin, 5:30 p.m.

Tuesday, Feb. 14

Rutgers at Purdue, 6 p.m. Ohio State at Michigan State, 8 p.m. Penn State at Nebraska, 8 p.m.

Wednesday, Feb. 15

Maryland at Northwestern, 6 p.m. Indiana at Minnesota, 8 p.m.

All times are central

National Rankings								
AP F	Poll	USA	A Today Poll					
Feb.	. 6	Feb	. 6					
1.	Gonzaga	1.	Gonzaga					
2.	Villanova	2.	Villanova					
3.	Kansas	3.	Kansas					
4.	Lousiville	4.	Lousiville					
5.	Oregon	5.	Wisconsin					
6.	Baylor	6.	Oregon					
7.	Wisconsin	7.	North Carolina					
8.	North Carolina	8.	Baylor					
9.	Arizona	9.	UCLA					
10.	UCLA	10.	Arizona					
11.	Cincinnati	11.	Cincinnati					
12.	Virginia	12.	Kentucky					
13.	West Virginia	13.	Virginia					
14.	Florida State	14.	West Virginia					
15.	Kentucky	15.	Florida State					
16.	Purdue	16.	South Carolina					
17.	Florida	17.	Florida					
18.	Duke	18.	Purdue					
19.	South Carolina	19.	Duke					
20.	Saint Mary's	20.	Saint Mary's					
21.	Maryland	21.	Butler					
22.	Butler		Maryland					
23.	Creighton	23.	Creighton					
24.	Xavier	24.	Notre Dame					
25.	SMU	25.	Xavier					

2016-17 IOWA CAPTAINS

Iowa captains are seniors Peter Jok and Dale Jones.

HAWKEYES FALL IN DOUBLE OVERTIME AT MINNESOTA

lowa rallied from a 14-point second-half deficit to force overtime, but the Hawkeyes ultimately fell, 101-89, in double overtime Wednesday night at Williams Arena in Minneapolis.

- Three Hawkeyes scored in double digits: Peter Jok (28), Isaiah Moss (19), and Jordan Bohannon (12).
- lowa assisted on 20 of its 30 field goals (67 percent), paced by Bohannon's eight assists.
- Minnesota was paced by Akeem Springs and Jordan Murphy, each scoring 25 points.
- Each team has won four games in the last eight meetings between the two teams.
- Overtime again for lowa, which played their third extra session(s) game of the season.
- Uhl posted four points and five rebounds off the bench for the Hawkeyes.
- The 190 total points are the most scored in a game between lowa-Minnesota since 1994 (203).

SCOUTING MICHIGAN STATE

- Saturday will be Iowa's tenth game of the season against an RPI Top-50 team (Michigan State is ranked 50th in the RPI).
- Michigan State is 3-3 in Big Ten games decided by nine points or fewer.
- Michigan snapped the Spartans' two-game win streak on Tuesday in Ann Arbor with an 86-57 win. The Wolverines shot a scorching 75 percent (21-of-28) from the field in the first half, including 73 percent (8-of-11) from 3-point range. Miles Bridges (15), Nick Ward (13), and Eron Harris (10) led Michigan State in scoring.
- Michigan State is 10-2 in home games this season, with the two setbacks coming to nationally-ranked Purdue (84-73) and Northeastern (81-73).
- Three Spartans average double figures: Miles Bridges (16.2 ppg), Nick Ward (13.0 ppg), and Eron Harris (11.5 ppg).
- Eron Harris (41-of-101, .406), Miles Bridges (32-of-79, .405), Joshua Langford (24-of-52, .462), and Alvin Ellis III (28-of-70, .400) are the Spartans' main 3-point threats.
- Michigan State ranks 14th in the country in assists per game (17.2), 35th in 3-point accuracy (.388), 37th in field goal percentage (.478), and 43rd in field goal percentage defense (.407). Individually, Lourawls Nairn, Jr. ranks tenth in the country in assist-toturnover ratio (3.3), Cassius Winston ranks 47th in assists per game (5.2), while Nick Ward is 102nd in total free throw attempts (135).
- Tom Izzo is in his 22nd season as head coach at Michigan State (538-215, .714).

ALL-TIME SERIES RECORDS

Michigan State holds a 71-55 advantage over Iowa in the series that began with a Spartan victory in 1938. After losing nine straight games to the Spartans, the Hawkeyes won both regular season meetings against Michigan State last season. It marked Iowa's first regular season sweep over the Spartans since 1993.

The Spartans hold a 43-18 advantage in games played in East Lansing. Iowa snapped an 18-game losing streak at East Lansing, Michigan, with an impressive 76-59 win on Jan. 14, 2016, inside the Breslin Center last season. Iowa is 3-20 at the Breslin Center, which opened in 1989-90.

LAST MEETING

- lowa completed the season sweep over MSU for the first time since 1993 with a dominating, 76-59, victory over the fourth-ranked Spartans in East Lansing on Jan. 14, 2016.
- lowa outscored Michigan State 35-14 the last 16:07 of the first half to build a 22-point halftime advantage (47-25). The 22-point deficit was Michigan State's largest at home since at least the 1996-97 season and its biggest anywhere in the regular season since trailing at Michigan by 23 points at halftime in 1997.
- lowa's 17-point win over Michigan State was its largest victory over the Spartans in East Lansing since a 75-57 win March 12, 1983.
- Jarrod Uthoff (15 points, 10 rebounds) recorded his fifth career double-double. Peter Jok led the Hawkeyes, offensively, with 23 points, while Lansing native Anthony Clemmons tied a season high with 13 points.
- lowa made 10 treys, nine in the first half, while holding the Spartans to 19 percent (4-of-21) from 3-point range.
- The Hawkeyes only turned the ball over nine times, once in the second half.
- Sixteen of the 17 Hawkeyes on last year's roster were not born the last time Iowa won at Michigan State (Okey Ukah).





ROOKIE FLOOR GENERAL

After having two veteran point guards graduate last spring (Mike Gesell and Anthony Clemmons), Jordan Bohannon has done a fantastic job directing the Hawkeye offense as a freshman. Bohannon ranks first on the team in assists (4.7), second in minutes played (28.9), free throw accuracy (.875) and 3-pointers made (56), and third in scoring (9.5). He has netted 17 or more points in five games and led the squad in assists a team-best 17 times.

The reigning Big Ten Freshman of the Week has led the squad in scoring four times this season, including two of lowa's last three games (17 at Rutgers and 15 versus Nebraska).

JOK NAMED FINALIST FOR JERRY WEST AWARD

Peter Jok is one of ten finalists for the 2017 Jerry West Shooting Guard of the Year Award. The annual honor recognizes the top shooting guards in Division I men's college basketball. A national committee comprised of top college basketball personnel determined the watch list of 20 candidates in October, which has now been narrowed to just 10.

Jok is the Big Ten leading scorer, averaging 20.9 points per game. He has scored 25 points or more nine times this season, including a career-best 42 against Memphis (Nov. 26) and 28 at Minnesota this past Wednesday night. In addition to leading the Big Ten in scoring, he is first in free throw accuracy (.928) and second in 3-pointers made per game (2.8).

In March, five finalists will be presented to Mr. West and the Hall of Fame's selection committee for the 2017 Jerry West Shooting Guard of the Year Award. The winner of the 2017 Jerry West Award will be presented at the ESPN College Basketball Awards Show in Los Angeles on April 7.

RECENT GRADUATES PLAYING PROFESSIONAL BASKETBALL

A number of recent Iowa basketball graduates are playing professionally: Melsahn Basabe (Greece), Anthony Clemmons (Austria), Mike Gesell (Denmark), Jarryd Cole (France), Matt Gatens (NBA D-League: Iowa Energy -- injured), Devyn Marble (Italy), Gabriel Olaseni (Italy), Darius Stokes (Australia), Jarrod Uthoff (NBA D-League: Fort Wayne Mad Ants), Aaron White (Russia), and Adam Woodbury (NBA D-League: Fort Wayne Mad Ants).

IOWA SIGNS 2 PREP STANDOUTS

Luka Garza and Jack Nunge have signed a National Letter of Intent to attend the University of Iowa in 2017.

Garza is a 6-foot-11, 240-pound forward from Maret School in Washington, D.C. Garaza is a two-time first team All-DC, all-conference and second team Washington Post All-Met honoree. He scored more than 1,000 points and grabbed over 600 rebounds his first three years. Garza averaged 25.5 points, 12.6 rebounds, and 2.6 blocks as a junior, and 19.8 points and 9.8 rebounds his sophomore campaign. He helped Maret earn back-to-back conference championships (22-8 in 2014 and 22-5 in 2015). He was recognized as the 2014-15 Washington Post All-Met Most Improved Player. Garza averaged 11.3 points (54% FG, 36% 3-pt FG) and 6.5 rebounds last year in the EYBL.

Nunge is also 6-foot-11 and weighs 220 pounds. He hails from Newburgh, Indiana and attends Castle High School. Nunge earned first-team All-SIAC, IBCA Supreme 15 Underclassmen, and Indiana All Star-Core 6 honors following his junior campaign. He posted a team-best 18 double-doubles, and averaged 19.3 points (FG%: 57%, 3-pt FG%: 43%, FT%: 81%), 11.4 rebounds, and 3.7 blocks per game his junior season. He was named team Most Valuable Player in 2016. A two-time team captain, he tallied 35 points and 25 rebounds against Bosse High School, and 35 points and 22 rebounds versus Harrison High School his junior season. Nunge also excels in the classroom, boasting a 3.97 grade point average, ranks 20th in his class, and earned the Scholastic "C" Award. He is a member of the National Honor Society and Student Council. He played with the Pocket City AAU basketball team.

PEMSL MAKING THE MOST OF HIGH PERCENTAGE SHOTS

Freshman Cordell Pemsl has had a great start to his collegiate career. The native of Dubuque, lowa, has started 14 games, while coming off the bench ten times. In 24 total games, Pemsl has scored in double digits 11 times and is averaging 9.1 points and 4.9 rebounds, while shooting a Big Ten-best and 22nd-best nationally 62.3 percent (86-of-138) from the field. He has scored in double figures in eight of the 14 starts.

	LAST FOUR GAMES STATISTICS																					
					Total		3-Poi	nt	F-Thro	w		Rebou	nds									
##	Player	gp-gs	min	avg	fg-fga	fg%	3fg-fga	3fg%	ft-fta	ft%	off	def	tot	avg	pf	dq	а	to	blk	stl	pts	avg
14	Jok, Peter	2-2	70	35.0	10-27	.370	3-10	.300	17-17	1.000	1	13	14	7.0	6	0	8	8	1	2	40	20.0
03	Bohannon, Jordan	4-4	133	33.2	19-37	.514	15-29	.517	3-4	.750	2	8	10	2.5	6	0	15	5	1	6	56	14.0
05	Cook, Tyler	4-4	75	18.8	17-32	.531	1-1	1.000	6-14	.429	3	9	12	3.0	14	0	5	7	0	4	41	10.3
24	Ellingson, Brady	4-0	100	25.0	14-25	.560	11-16	.688	0-0	.000	4	7	11	2.8	2	0	15	2	0	4	39	9.8
04	Moss, Isaiah	4-4	73	18.3	13-31	.419	5-10	.500	7-10	.700	2	5	7	1.8	7	0	6	6	2	3	38	9.5
35	Pemsl, Cordell	4-0	72	18.0	13-20	.650	0-0	.000	10-15	.667	7	12	19	4.8	10	0	7	6	2	3	36	9.0
00	Wagner, Ahmad	4-4	66	16.5	11-22	.500	0-1	.000	2-10	.200	9	6	15	3.8	7	0	3	6	1	3	24	6.0
25	Uhl, Dom	4-0	70	17.5	6-14	.429	2-5	.400	8-10	.800	5	10	15	3.8	4	0	9	2	0	1	22	5.5
51	Baer, Nicholas	4-2	105	26.3	8-28	.286	2-14	.143	0-1	.000	6	16	22	5.5	5	0	12	2	10	7	18	4.5
15	Kriener, Ryan	4-0	38	9.5	6-13	.462	0-0	.000	2-2	1.000	2	8	10	2.5	8	0	4	1	1	0	14	3.5
10	Williams, Christian	4-0	36	9.0	2-7	.286	0-0	.000	4-5	.800	0	5	5	1.3	5	0	2	4	0	1	8	2.0
01	Dailey, Maishe	2-0	11	5.5	0-1	.000	0-0	.000	2-2	1.000	0	0	0	0.0	3	0	1	2	0	1	2	1.0
11	Rose, Charlie	1-0	1	1.0	0-0	.000	0-0	.000	0-0	.000	0	0	0	0.0	0	0	0	0	0	0	0	0.0
	Team										8	9	17					1				
	Total	4	850		119-257	.463	39-86	.453	61-90	.678	49	108	157	39.2	77	0	87	52	18	35	338	84.5
	Opponents	4	850		115-273	.421	22-81	.272	54-78	.692	67	107	174	43.5	80	4	66	57	21	25	306	76.5





IOWA IN BIG TEN STATISTICS

	All G	ames	Conf	Only	l No	CAA
Category	Stat	Rank	Stat	Rank	Stat	Rank
Steals	7.2	1st	7.7	3rd	7.2	66th
Assists	17.7	2nd	17.4	2nd	17.7	5th
Scoring Offense	81.0	3rd	77.2	2nd	81.0	31st
3-Pt. FG Per Game	8.5	4th	7.6	5th	8.5	83rd
Assist/TO Ratio	1.3	5th	1.3	5th	1.3	42nd
3-Pt. Field Goal %	.366	5th	.360	6th	.366	114th
Turnover Margin	+0.2	7th	+0.1	7th	+0.2	170th
Field Goal %	.453	7th	.438	6th	.453	129th
Blocked Shots	4.2	9th	4.2	7th	4.2	85th
Scoring Margin	+3.1	9th	-2.8	9th	+3.1	148th
Free Throw %	.683	10th	.674	11th	.683	225th
FG% Defense	.434	11th	.458	12th	.434	172nd
3-PT FG Defense	.356	11th	.368	10th	.356	229th
Rebound Margin	0.0	12th	-1.8	12th	0.0	203rd
Scoring Defense	77.9	14th	80.0	14th	77.9	298th

		All G	ames	NC	AA
Category	Player	Stat	Rank	Stat	Rank
FG%	Cordell Pemsl	.629	1st	.629	22nd
Rebounding	Nicholas Baer	6.0	T-15th	6.0	
	Peter Jok	6.0	T-15th	6.0	
Scoring	Peter Jok	20.9	1st	20.9	21st
Assists	Jordan Bohannon	4.7	5th	4.7	82nd
3-point FG%	Brady Ellingson	.560	1st	.560	3rd
Steals	Nicholas Baer	1.4	6th	1.4	200th
	Peter Jok	1.1	T-14th	1.1	
3-pointers	Peter Jok	2.8	2nd	2.8	53rd
	Jordan Bohannon	2.2	T-8th	2.2	200th
FT%	Peter Jok	.928	1st	.928	4th
Blocked Shots	Nicholas Baer	1.5	6th	1.5	97th
Assist/TO Ratio	Jordan Bohannon	2.2	7th	2.2	78th

NOT YOUR AVERAGE BAER

Sophomore Nicholas Baer ranks first on the squad in blocks (1.5), steals (1.4) and rebounding (6.0), and is third in assists (2.0). Baer is one of only two Division I players to amass 150+ points, 35+ blocked shots, 35+ steals, and 20+ 3-pointers made (Memphis' Dedrick Lawson).

Baer's 37 blocked shots currently ranks third best in a singleseason by an Iowa sophomore, three rejections behind Erek Hansen Basabe (40) for second.

Baer is the only reserve in the Big Ten with 160+ points, 150+ rebounds, 35+ blocked shots, and 35+ steals this season.

Baer is sixth in the Big Ten in steals (1.4) and blocked shots (1.5). The native of Bettendorf, Iowa, has led the team in steals nine times this year, being credited with three steals or more in a game a teambest six times.

Baer posted his first career double-double in Iowa's win over Northern Iowa on Dec. 17, with 11 points and a game-high 11 rebounds. He has pulled down 10 or more rebounds in two of his last six games (11 at Nebraska and 10 versus No. 17/19 Purdue).

NICHOLAS BAER PLAYED OVERSEAS IN AUGUST

Nicholas Baer averaged 8.5 points, 8.3 rebounds, and two steals in four games (3-1) overseas on the USA East Coast All-Star Team.

This marked the sixth consecutive year that a Hawkeye traveled overseas with the USA East Coast basketball team. In 2011, Matt Gatens and Bryce Cartwright traveled overseas; Zach McCabe went in 2012; Jarrod Uthoff was on the roster in 2013; Mike Gesell and Adam Woodbury competed in 2014; while Dom Uhl traveled with the team in 2015.

PETER JOK SCORCHING THE NETS

After averaging 7.0 points per game as a sophomore, Peter Jok averaged 16.1 points last year as a junior (+9.1), and is averaging a Big Ten-best 20.9 points this season as a senior (+4.8). The +9.1 improvement last year was tops among Big Ten players.

Jok returned to the lineup in Iowa's last game two games (Nebraska and Minnesota) after missing the previous two games due to injury (back). Jok finished with 12 points against Nebraska and netted 26 of his game-best 28 points in the final 30 minutes at Minnesota on Wednesday.

Jok was named to the preseason All-Big Ten first team, while also being named to the Jerry West Shooting Guard of the Year Award, Naismith Trophy and John Wooden Award watch lists, and a candidate for the Senior CLASS Award. Jok scorched the nets for 42 points against Memphis and 33 against Omaha on Dec. 3. Jok nearly had a triple-double against Stetson (15 points, 8 rebounds, 7 assists) and a double-double against No. 25/25 Iowa State (23 points and nine rebounds).

Jok has been recognized as the Big Ten Player of the Week twice this season (Nov. 21 and Dec. 12). He averaged 28.5 points, six rebounds, two steals, and two assists against Seton Hall and UTRGV for the Nov. 21 award. Jok averaged a team-best 19 points, 8.5 rebounds, and five assists in contests versus Stetson and No. 25 lowa State for the Dec. 12 distinction.

Jok, who scored career point No. 1,000 against Memphis, made his first 24 free throw attempts this season before misfiring on his first attempt at Notre Dame. Jok has had free throw streaks of 27, 26, and 25 the last two seasons, with the 25-in-a-row streak still active. The school record for consecutive free throws made is 34 set by Chris Street (Jan. 2-Jan. 16, 1993).

Jok ranks 21st nationally in points per game (20.9), fourth in free throw accuracy (.928), and 53rd in 3-pointers per contest (2.8). His 20.9 scoring average is fourth among players from Power 5 conferences. Jok has scored 25 points or more nine times this year, which ties for eighth nationally.

Jok is the first Hawkeye with four 30-point games in a season since Adam Haluska (5) in 2006-07.

Jok has made 196 career 3-pointers, which are the sixth most in program history. He is 16 triples from surpassing Adam Haluska (2005-07) for fifth place with 212.

NEXT-MAN-IN

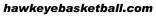
With Big Ten-leading scorer Peter Jok missing time last week due to injury, lowa needed other players to fill the void on the perimeter. One of those players has been sophomore Brady Ellingson.

The 6-foot-4, 193-pound reserve averaged 9.8 points, 3.75 assists, 0.5 turnovers, and 2.8 rebounds the last four contests. He is shooting a white-hot 11-of-16 (.688) from 3-point range during the four-game span.

Ellingson tallied 17 points, bolstered by a career-high five 3-pointers (5-of-7) against Ohio State. He also posted personal bests in minutes played (25), rebounds (4), assists (3), and steals (1). At Rutgers, the native of Menomonee Falls, Wisconsin, had a career high in assists (5), to go along with six points and two rebounds. In Iowa's last game versus Nebraska, Ellingson totaled 11 points, five assists, one steal, and one rebound.

For the year, the sharp-shooter is shooting a Big Ten-best 56 percent from 3-point territory (28-of-50) and 1.000% at the free throw line (18-of-18).

Ellingson has dished out five assists and committed no turnovers in two of lowa's last three games (Rutgers and Nebraska). In fact, the guard has dished out a combined 20 assists and only two turnovers the last month (nine games spanning Jan. 8 to Feb. 8).





UI ATHLETIC COMMUNICATIONS

S300 Carver-Hawkeye Arena, Iowa City, IA 52242 <u>hawkeyesports.com</u> • <u>hawkeyebasketball.com</u>

MBB CONTACT: MATTHEW WEITZEL

office: 319-335-6590 • cell: 319-430-8176 email: matthew-weitzel@hawkeyesports.com Twitter: @BigWeitz

UI IN THE RANKINGS

KenPom	74
Sagarin	70
BPI	89
RPI	99

UI CAREER SCORING

12.	1,525	Andre Woolridge	1995-97
13.	1,522	Don Nelson	1960-62
14.	1,516	Greg Brunner	2003-06
15.	1,502	Jeff Horner	2003-06
16.	1,372	Ed Horton	1986-89
17.	1,361	Bruce King	1975-77
18.	1,351	Peter Jok	2013-
19.	1,343	James Moses	1989-92
20.	1,298	Jarrod Uthoff	2013-16
21.	1,248	Jeff Moe	1985-88
22.	1,230	Kenyon Murray	1993-96

UI CAREER 3-POINT FGM

1.	262	Jeff Horner	2003-06
2.	239	Matt Gatens	2009-12
3.	226	Chris Kingsbury	1994-96
4.	214	Kent McCausland	1996-99
5.	212	Adam Haluska	2005-07
6.	196	Peter Jok	2013-

UI CAREER 3-POINT FGA

1.	713	Jeff Horner	2003-06
2.	652	Matt Gatens	2009-12
3.	645	Chris Kingsbury	1994-96
4.	582	Adam Haluska	2005-07
5.	544	Brody Boyd	2001-04
6.	519	Peter Jok	2013-

UI SEASON ASSISTS (FROSH)

1.	140	Jeff Horner	2003
2.	131	Dean Oliver	1998
3.	122	Cully Payne	2010
4.	117	Jordan Bohannon	2017

UI SEASON 3-POINTERS (FROSH)

1.	56	Jordan Bohannon	2016-17
2.	52	Matt Gatens	2008-09

UI SEASON BLOCKS (SOPH)

1.	79	Greg Stokes	1982-83
2.	40	Erek Hansen	2003-04
3.	37	Nicholas Baer	2016-17

UI CAREER BIG COACHING WINS

1.	125	Tom Davis	1986-99
2.	92	Lute Olson	1975-83
3.	71	Bucky O'Connor	1950, 52-58
4.	69	Rollie Williams	1930-42, 51
5.	61	Steve Alford	1999-07
6.	60	Fran McCaffery	2010-

HAWKEYE FASTBREAKS

- Iowa's women's basketball team beat MSU on Thursday in Iowa City, 87-83, in overtime.
- Nine of the 14 Big Ten teams have six or more losses in conference play entering this weekend's competition.
- Ryan Kriener became the 10th different Hawkeye to have reached double figures in a game this season after netting 14 at Northwestern (Jan. 15).
- lowa is 61-12 when scoring 80 points or more, the last seven seasons. The Hawkeyes are 64-2 when holding opponents to fewer than 61 points, the last seven years.
- Iowa has scored 90 points or more six times this season.
- Iowa has had four players earn weekly praise by the Big Ten. Peter Jok was named Player of the Week on Nov. 21 and Dec. 12, Isaiah Moss was tabbed Freshman of the Week on Dec. 12, while Jordan Bohannon was Freshman of the Week on Feb. 5.
- Iowa has amassed 30 Big Ten wins the last three seasons, a total that is fifth best in the conference: Wisconsin (37), Maryland (34), Purdue (32), and Michigan State (31).
- After scoring in double figures once in 27 games last year, Brady Ellingson has netted double digits six times this season.
- Peter Jok totaled 29 points, six rebounds, and a career-best eight assists vs. No. 17/19 Purdue on Jan. 12. Jok became just the third Big Ten player with at least 29 points, six rebounds, and eight assists in a game versus a ranked foe in the last 20 years (Minnesota's Nate Mason in 2017 and Denzel Valentine of Michigan State in 2016). Additionally, he is the first Hawkeye to post those numbers in any game since Adam Haluska had 31 points, nine assists, and nine rebounds vs. Coppin State in 2006.
- Peter Jok poured in 42 points against Memphis on Nov. 26. The 42 points are the most by a Hawkeye in 40 years and tie for the fourth most in a single-game in program history, tying Bruce King's 42 points against Pittsburgh in 1976.
- Jordan Bohannon was 7-of-15 from long distance at Notre Dame; the 15 attempts tied Justin Jackson for the second most 3-point attempts in a single-game in Iowa history.
- Peter Jok tied a Carver-Hawkeye Arena record against Omaha, making all 12 free throw attempts. The perfect 12-of-12 mark tied Luke Recker (2001 vs. Kansas State), Val Barnes (1992 vs. Ohio State), and Roy Marble (1988 vs. Northern Iowa).
- lowa played in back-to-back overtime games (Michigan and Nebraska) for the first time since Dec. 25 and Dec. 27, 1984.
- Iowa surpassed the century mark for the 97th time in program history with a 116-84 win over Savannah State on Nov. 13. The 116 points equal the seventh most points in a game in school history and are the most points by a Big Ten team this season.
- lowa posted school records in 3-pointers made (18) and attempted (43) in its victory over Savannah State on Nov. 13.
- lowa made all 13 of its free throw attempts at No. 15 Purdue on Dec. 28. The last time a Hawkeye team made all of its free throws (min. 10 attempts) was at Virginia (15-of-15) in the NIT quarterfinals on March 27, 2013.
- Isaiah Moss was named Big Ten Freshman of the Week on Dec. 12. It marked the first time a rookie Hawkeye was honored by the conference office since Nicholas Baer on Dec. 21, 2015.
- Peter Jok joined Reggie Evans (twice) and Aaron Fuller as the only Hawkeyes to post 30+ points and 10+ rebounds in a single game the last 20 years. Jok totaled 30 points and 11 rebounds against Seton Hall (Nov. 17). His efforts earned the team captain Big Ten Player of the Week honors on Nov. 21.
- Peter Jok scored 27 points in Iowa's opener versus Kennesaw State. The 27 points are the most by a Hawkeye in a season opener since Adam Haluska poured in 29 against The Citadel in 2006.
- Freshman Tyler Cook (10) joined Aaron White as the only two players to grab 10 or more rebounds in their first game as a Hawkeye in the past 20 years.
- The 183 points in the Iowa-Nebraska double overtime game on Jan. 5 are the most points scored in the 28-game series history.
- Iowa athletic teams swept Iowa State in four competitions Dec. 7-10 (women's basketball, men's basketball, women's swimming, and wrestling). The Hawkeyes lead the Iowa Corn Cy-Hawk Series, 14-7. With only three athletic events remaining, Iowa has clinched the series for 2016-17.
- lowa has won 44 of its last 47 nonconference home games, dating back to 2012.
- The Hawkeyes won 22 games, tied for third in the Big Ten, and won an NCAA Tournament game each of the last two seasons.
- lowa has competed in postseason play the last five years (NCAA 2014-16; NIT 2012-13).
- lowa has won 20 or more games in four straight seasons its longest streak in 15 years.









<u>IOWA'S 2016-17 STATISTICAL COMPARISONS</u>

	All Games	Big Ten	Home Games	Away Games	lowa Wins	lowa Losses
Record	14-11	6-6	12-3	2-8	14-0	0-11
Points	81.0	77.2	86.6	72.7	85.9	74.8
Opp. Pts	77.9	80.0	75.0	82.3	68.6	89.7
FG%	.453	.438	.475	.419	.494	.403
FG Def.	.434	.458	.414	.464	.384	.499
3-PT%	.366	.360	.387	.333	.405	.322
3-pt. Def.	.356	.368	.336	.390	.307	.426
FT%	.683	.674	.670	.713	.663	.713
REB	39.4	38.0	41.0	37.0	40.5	38.0
AST	17.7	17.4	19.0	15.7	19.6	15.3
TO	13.8	13.8	13.2	14.7	12.6	15.3
STL	7.2	7.7	7.6	6.7	7.6	6.8
BLK	4.2	4.2	4.8	3.2	4.4	3.8

A CLOSER LOOK AT IOWA'S FRESHMEN PRODUCTION

- For the first time in program history, Iowa has had four freshmen score at least 20 points in a game: Tyler Cook (24 vs. Seton Hall); Jordan Bohannon (23 at Notre Dame); Isaiah Moss (21 versus Stetson); Cordell Pemsl (21 versus Stetson).
- For the first time in school history, Iowa has had five freshmen reach double figures in scoring in a game: Tyler Cook, Jordan Bohannon, Cordell Pemsl, Ryan Kriener, and Isaiah Moss.
- Iowa freshmen have accumulated 69 combined starts this season, which ranks second most in program history behind lowa's 2013 freshmen class (81 starts).

IOWA HISTORY

Iowa has played 2,731 games since beginning basketball in 1902. lowa's overall record is 1,607-1,124 (.588). lowa's 1,607 wins are 39th most among Division I programs. That includes a 1,027-358 (.741) record in home games, a 576-763 (.430) record in contests away from Iowa City, a 758-763 (.498) mark in Big Ten games and a 432-132 (.765) record in Carver-Hawkeye Arena.

HAWKEYES SWEPT BIG TEN WEEKLY HONORS

Peter Jok and Isaiah Moss were named Big Ten Player of the Week and Freshman of the Week, respectively, on Dec. 12. It marked the first time Iowa swept the weekly men's basketball accolades (weekly freshman honors began in 2010).

Jok collected the third Big Ten weekly honor of his career and second this season. Jok helped lead the Hawkeyes to a pair of victories over Stetson (95-68) and No. 25 Iowa State (78-64). He averaged a team-best 19 points, 8.5 rebounds, and five assists in the two contests.

In Iowa's upset over 25th-ranked Iowa State, Jok lead all scorers and rebounders with 23 points and nine rebounds. Against Stetson, the team captain flirted with a triple-double recording 15 points, eight rebounds, and dishing out a career-high seven assists without committing a turnover.

Moss (6-5, 205 pounds) earned his first conference weekly recognition after averaging 17.5 points and five rebounds in Iowa's two victories. The native of Chicago scored nine of his 14 points in the second half to help lowa upend the 25th-ranked Cyclones.

Moss tallied personal bests in scoring (21), steals (2), and rebounds (6) in the Hawkeyes' triumph over Stetson. The shooting guard shot at a 50 percent clip from 3-point range in the two games (6-of-12), including going 5-of-8 (62.5 percent) from long distance against the Hatters.

COACHING EXPERIENCE

Fran McCaffery has the most experienced coaching staffs in the country. The Iowa men's basketball staff has 57 years of combined collegiate head coaching experience and more than 125 years of collegiate coaching under their belts. Listed below are the number of years of head coaching experience on the Iowa staff.

Coach	Years
Fran McCaffery	20 years
Kirk Speraw's	20 years
Sherman Dillard	10 years
Andrew Francis	2 years
Al Seibert	5 years

CARVER-HAWKEYE ARENA ENHANCEMENTS

The Iowa Athletic Department upgraded Carver-Hawkeye Arena's video boards, sound system, lighting, digital scorestable displays, and playing surface this past summer.

A new four-sided centerhung video system is the centerpiece of the installation. The two main centerhung displays measure approximately 14.5 feet high by 26 feet wide and the other two centerhung displays measure 9.5 feet high by 16.5 feet wide. The project also upgraded the auxiliary displays located near the ceiling at each side of the arena.

BAER NOMINATED FOR GOOD WORKS TEAM

Nicholas Baer is a nominee for the 2017 Allstate NABC Good Works Team.

This prestigious community service award recognizes a distinguished group of student-athletes who have demonstrated a commitment to enriching the lives of others and contributing to the greater good in their communities.

College sports information directors and basketball coaches across the country nominated players who exhibit exceptional leadership skills and an unwavering commitment to volunteerism.

ALL-SESSION BIG TEN TOURNAMENT TICKETS ON SALE

All-session tickets for the 2017 Big Ten Basketball Tournament are on sale. The Big Ten Basketball Tournament will take place at the Verizon Center in Washington D.C., March 8-12.

Lower level tickets may be purchased through the UI Ticket Office. General public tickets may be purchased at Ticketmaster outlets, ticketmaster.com, or by calling Ticketmaster at (800) 745-3000.

All-session tickets for the lower level at the Verizon Center are available for \$400 through the Big Ten university ticket offices only. All-session tickets general public tickets are available for \$200 or \$250 (depending on seat location) through Ticketmaster or the Verizon Center box office only. Orders will be limited to eight all-session tickets.

The tournament features a discounted student ticket program. Students of Big Ten universities are able to purchase tickets for \$20, good for only the session or sessions featuring their school. All students must have a valid student ID for entry. Student section seating are available in balcony sections.

IOWA HEADSHOTS AVAILABLE ONLINE

Up-to-date head shots of all lowa players and coaches are available on the internet at **pics.hawkeyesports.com**.





51 NICHOLAS BAER

RS-Sophomore • Forward • 6-7 • 205 Bettendorf, Iowa • Bettendorf HS

Total

fa-faa

2016-17 GAME-BY-GAME STATS

01/28/17

01/31/17

02/05/17

02/08/17

min

Opponent

OHIO STATE

at Rutgers

NEBRASKA

at Minnesota

Totals



POINTS

SEASON: 12, 2x, LAST AT ILLINOIS (1/25/17) CAREER: 19 vs. TENNESSEE TECH (12/22/15)

SEASON: 12 AT NOTRE DAME (11/29/16) CAREER: 12 AT NOTRE DAME (11/29/16)

SEASON: 6 VS. SAVANNAH STATE (11/13/16) CAREER: 6 VS. SAVANNAH STATE (11/13/16)

SEASON: 6 AT NEBRASKA (1/5/17) CAREER: 6, 2x, LAST AT NEBRASKA (1/5/17)

SEASON: 4 AT RUTGERS (1/31/17) CAREER: 4 AT RUTGERS (1/31/17)

SEASON: 34 AT NEBRASKA (1/5/17) CAREER: 34 AT NEBRASKA (1/5/17)

FIELD GOALS MADE

SEASON: 5 vs. NORTHERN IOWA (12/17/16) CAREER: 8 vs. TENNESSEE TECH (12/22/15)

FIFLD GOALS ATTEMPTED

SEASON: 11 vs. Northern Iowa (12/17/16) CAREER: 13 VS. VILLANOVA (3/20/16)

3-POINT FIELD GOALS MADE

SEASON: 3, 2x, LAST VS. MICHIGAN (1/1/17) CAREER: 4 VS. UMKC (12/5/15)

3-POINT FIELD GOALS ATTEMPTED

SEASON: 7 vs. Northern Iowa (12/17/16) CAREER: 5, 4x, LAST VS. OMAHA (12/3/16)

FREE THROWS MADE

SEASON: 6 VS. IOWA STATE (12/8/16) CAREER: 6 VS. IOWA STATE (12/8/16)

FREE THROWS ATTEMPTED

SEASON: 7 vs. IOWA STATE (12/8/16) CAREER: 7 vs. IOWA STATE (12/8/16) KENNESAW STATE 11/11/16 .333 2 26 2-6 2-4 .500 4-4 1.000 3 3.0 3 0 0 0 10 10.0 11/13/16 * SAVANNAH STATE 2 2.5 2 6 15 3-6 .500 3-5 .600 0-0 .000 0 2 2 9 9.5 SETON HALL 11/17/16 29 2-5 .400 1-3 .333 1-2 .500 6 3.7 3 2 3 6 8.3 UT RIO GRANDE VALLEY 11/20/16 22 3-6 500 0-3 nnn 2-3 667 7 45 1 3 1 0 3 8 8.3 vs Virginia 11/25/16 16 1-1 1 000 0-0 000 2-2 1 000 6 48 3 0 74 2 1 vs Memphis 11/26/16 16 2-3 .667 1-2 500 0-0 000 1 42 5 1 0 0 5 7.0 at Notre Dame 11/29/16 5.3 2 27 3-10 300 1-4 .250 6 12 1 0 0 OMAHA 12/03/16 25 .167 1-5 .200 1-3 .333 5 5.3 STETSON 12/05/16 .400 0-1 3-4 5.2 2 0 IOWA STATE 12/08/16 17 2-4 .500 0-2 .000 6-7 5.5

3-Pointers

3fq-fqa

Free throws

def tot

ava

8 6.2

6.2

6.0

0 3 0 3 0

7 6.7

6 6.2 2 2 1 3 1

53 98 151 6.0 56 49 20 37 36 163 6.5

t/o blk

ft-fta

6.8 vs Northern Iowa 12/17/16 28 5-11 1-7 NORTH DAKOTA 12/20/16 22 3-6 .500 2-3 .667 0-0 DELAWARE STATE 12/22/16 9 .000 0-0 .000 4 5.9 3 0 0-1 .000 0-0 6.9 12/28/16 at Purdue 27 3-6 .500 0-1 .000 1-1 1.000 7 6.0 1 2 1 0 1 MICHIGAN 01/01/17 27 4-6 .667 3-4 .750 1-4 .250 5 5.9 7.3 at Nebraska 01/05/17 34 2-4 .500 1-3 .333 0-0 .000 11 6.3 4 2 2 6 0 5 7.1 RUTGERS 01/08/17 25 500 1-2 500 0-0 nnn 5 6.2 Λ PURDUE 01/12/17 19 1-2 500 0-1 000 2-4 500 10 6.4 3 2 0 1 2 4 6.8 at Northwestern 01/15/17 18 1_/ 250 1-2 500 0-0 000 62 3 Λ 2 MARYLAND 01/19/17 .500 5 6.1 0 4 0 2 2 30 3-6 1-3 .333 0-1 .000 01/25/17 .500 at Illinois 30 5-10 2-6 .333 0-0 6.1 0

> 250 0-0

.333 0-0

.000 0-1

.307 24-38

0-0

.000

.000

.632

Only Big Ten reserve with 160+ points, 150+ rebounds, 35+ blocked shots, and 35+ steals this season.

.333 0-3

167

.429

.167 0-4

.414 23-75

1-3

- One of only 2 Division I players this year with 35+ blocks, 35+ steals, 20 3-pointers (Memphis' Dedrick Lawson)
- Totaled 12 assists to only two turnovers over the last four games

25

10 587

1-6

3-7

1-6

58-140

- Ranks sixth in the Big Ten in steals (1.4) and blocked shots (1.5), and is tied for 15th in rebounding (6.0)
- Has made at least one 3-pointer in 16-of-25 games this season
- Led squad with 6 rebounds and 3 blocks to go along with 7 points in home victory over Nebraska last Sunday
- Matched a personal best with six blocks to go along with a team-best 11 rebounds at Nebraska on Jan. 5
- Tallied a season-best 12 points in win over Michigan on New Year's Day
- Posted first career double-double versus Northern Iowa (11 points, 11 rebounds) on Dec. 17
- Grabbed 12 rebounds at Notre Dame; the 12 boards are the most by a Hawkeye in a game this year
- Recorded a career-best six assists to go along with 9 points, 2 blocks, 2 steals, and 2 boards vs. Savannah State
- Non-scholarship athlete his first two years on campus before earning a scholarship after the 2015-16 season
- Represented Iowa on USA East Coast All-Stars overseas in August; averaged 8.8 pts and 8.3 rbs in four games

	Season	Career
Scored 10+ Points:	5	10
Scored 15+ Points:	0	2
Scored 20+ Points:	0	0
Had 5+ Assists:	2	2
Had 3+ Blocks:	5	6
Had 3+ Steals:	6	6
Made 3+ 3-Pointers:	2	5
Led Team in Scoring:	1	1
Led Team in Rebounding:	10	10
Led Team in Assists:	1	1
Led Team in Steals:	9	9
Led Team in Blocks:	14	20
Double-Double:	1	1



CAREER	R STATS															
YEAR	G/GS	FG-A	PCT	3-PT	PCT	FT-A	PCT	RB	AVG	PF-FO	AS	то	ВК	ST	PTS	AVG
Fresh.	33/0	61-123	.496	26-66	.394	10-15	.667	85	2.6	49-0	17	17	19	23	158	4.8
Soph.	25/10	58-140	.414	23-75	.307	24-38	.632	151	6.0	56-1	49	20	36	36	163	6.5
TOTALS	58/10	119-263	.452	49-141	.348	34-53	.642	236	4.1	105-1	66	37	55	59	321	5.5







2016-17 GAME-BY-GAME STATS



POINTS

SEASON: 23 AT NOTRE DAME (11/29/16)

SEASON: 5, 3x, LAST VS. NEBRASKA (2/5/17)

SEASON: 9 VS. PURDUE (1/12/17)

SEASON: 1 AT NEBRAKSA (1/5/17)

STEALS

SEASON: 4 vs. MARYLAND (1/19/17)

MINUTES

SEASON: 45 AT MINNESOTA (2/8/17)

FIELD GOALS MADE

SEASON: 7, 2x, LAST VS. OMAHA (12/3/16)

FIFLD GOALS ATTEMPTED

SEASON: 18 AT NOTRE DAME (11/29/16)

3-POINT FIELD GOALS MADE

SEASON: 7 AT NOTRE DAME (11/29/16)

3-POINT FIELD GOALS ATTEMPTED

SEASON: 15 AT NOTRE DAME (11/29/16)

FREE THROWS MADE

SEASON: 3 vs. SETON HALL (11/17/16)

FREE THROWS ATTEMPTED

SEASON: 4 vs. SETON HALL (11/17/16)

				Total		3-Point		Free th	rows		Rebou	nds								
Opponent	Date	gs	min	fg-fga	pct	3fg-fga	pct	ft-fta	pct	off	def	tot	avg	pf	а		blk		pts	avg
KENNESAW STATE	11/11/16		21	2-4	.500	2-4	.500	0-0	.000	0	0	0	0.0	2	2	2	0	0	6	6.0
SAVANNAH STATE	11/13/16		21	2-8	.250	2-6	.333	0-0	.000	0	2	2	1.0	1	7	1	0	0	6	6.0
SETON HALL	11/17/16		19	0-2	.000	0-1	.000	3-4	.750	0	3	3	1.7	2	4	3	0	1	3	5.0
UT RIO GRANDE VALLEY	11/20/16		24	1-7	.143	1-6	.167	2-2	1.000	0	2	2	1.8	0	6	2	0	1	5	5.0
vs Virginia	11/25/16		23	2-8	.250	2-6	.333	0-0	.000	1	3	4	2.2	1	0	3	0	0	6	5.2
vs Memphis	11/26/16		24	2-8	.250	1-4	.250	0-0	.000	0	0	0	1.8	3	6	4	0	2	5	5.2
at Notre Dame	11/29/16	*	32	7-18	.389	7-15	.467	2-2	1.000	1	1	2	1.9	3	7	1	0	0	23	7.7
OMAHA	12/03/16	*	35	7-14	.500	6-12	.500	0-0	.000	0	3	3	2.0	3	6	4	0	0	20	9.3
STETSON	12/05/16	*	26	1-9	.111	0-3	.000	0-0	.000	0	1	1	1.9	1	5	2	0	1	2	8.4
IOWA STATE	12/08/16	*	30	2-8	.250	2-6	.333	2-2	1.000	0	5	5	2.2	1	4	3	0	0	8	8.4
vs Northern Iowa	12/17/16	*	31	2-7	.286	2-5	.400	0-0	.000	0	4	4	2.4	1	6	2	0	0	6	8.2
NORTH DAKOTA	12/20/16	*	34	5-9	.556	2-4	.500	6-8	.750	0	3	3	2.4	1	3	3	0	0	18	9.0
DELAWARE STATE	12/22/16	*	20	2-5	.400	1-2	.500	0-0	.000	0	1	1	2.3	0	5	2	0	1	5	8.7
at Purdue	12/28/16	*	23	2-8	.250	0-4	.000	2-2	1.000	0	1	1	2.2	0	4	0	0	1	6	8.5
MICHIGAN	01/01/17	*	31	6-8	.750	3-5	.600	2-2	1.000	1	3	4	2.3	2	6	0	0	0	17	9.1
at Nebraska	01/05/17	*	40	2-10	.200	2-7	.286	0-0	.000	2	3	5	2.5	1	3	3	1	0	6	8.9
RUTGERS	01/08/17	*	29	2-5	.400	0-2	.000	4-4	1.000	0	1	1	2.4	2	8	4	0	1	8	8.8
PURDUE	01/12/17	*	36	4-7	.571	2-3	.667	2-2	1.000	0	1	1	2.3	3	9	1	0	1	12	9.0
at Northwestern	01/15/17	*	31	2-7	.286	2-6	.333	0-0	.000	0	3	3	2.4	0	2	3	0	0	6	8.8
MARYLAND	01/19/17	*	38	4-14	.286	3-11	.273	0-0	.000	0	3	3	2.4	2	5	3	0	4	11	9.0
at Illinois	01/25/17	*	21	1-9	.111	1-7	.143	0-0	.000	1	0	1	2.3	2	4	2	0	1	3	8.7
OHIO STATE	01/28/17	*	29	4-10	.400	4-10	.400	0-0	.000	1	3	4	2.4	0	1	2	0	2	12	8.8
at Rutgers	01/31/17	*	26	6-9	.667	5-7	.714	0-0	.000	0	0	0	2.3	0	4	0	0	1	17	9.2
NEBRASKA	02/05/17	*	33	4-7	.571	4-6	.667	3-4	.750	0	5	5	2.4	3	2	2	0	1	15	9.4
at Minnesota	02/08/17	*	45	5-11	.455	2-6	.333	0-0	.000	1	0	1	2.4	3	8	1	1	2	12	9.5
Totals		19	722	77-212	.363	56-148	.378	28-32	.875	8	51	59	2.4	37	117	53	2	20	238	9.5

- Reigning Big Ten Freshman of the Week averaging 16 points, 3 assists, 2.5 rebounds, and 1 steal in 2 games
- One of two freshmen nationally with 115+ assists and 55+ 3-pointers (UCLA's Lonzo Ball)
- lowa's freshman single-season 3-pt field goals (56) record holder, besting Matt Gatens' 52 set in 2009
- Made 15-of-30 from 3-point range (50%) over the last four games (Ohio State, Rutgers, Nebraska, Minnesota)
- Made four 3-pointers or more in each of Iowa's last three wins (4 vs. Ohio State; 5 at Rutgers; 4 vs. Nebraska)
- Leads team and ranks fifth in the Big Ten in assists (4.7) and is tied for seventh in 3-pointers made (2.2)
- His 117 assists are fourth most by a Hawkeye freshman in a single-season
- Iowa is 11-4 in games when Bohannon commits two turnovers or less
- Posted 17 points, six assists, and no turnovers in Iowa's win over Michigan on New Year's Day
- Made 13 3-pointers in his first two starts (7 at Notre Dame and 6 vs. Omaha)
- Personal bests in scoring (23), 3-pointers (7), and assists (7) while only turning the ball over once at Notre Dame
- Went 7-of-15 from long distance at Notre Dame; the 15 attempts ties for second most in a game in Iowa history
- Three older brothers all played college basketball: Jason (Wisconsin); Zach (Air Force & Wisconsin); Matt (UNI)
- Father was a quarterback at Iowa under legendary head coach Hayden Fry

	Season	Career
Scored 10+ Points:	10	10
Scored 15+ Points:	6	6
Scored 20+ Points:	2	2
Had 5+ Assists:	12	12
Had 3+ Blocks:	0	0
Had 3+ Steals:	1	1
Made 3+ 3-Pointers:	7	7
Led Team in Scoring:	4	4
Led Team in Rebounding:	0	0
Led Team in Assists:	17	17
Led Team in Steals:	6	6
Led Team in Blocks:	0	0
Double-Double:	0	0



CAREE	R STATS															
YEAR	G/GS	FG-A	PCT	3-PT	PCT	FT-A	PCT	RB	AVG	PF-FO	AS	то	вк	ST	PTS	AVG
Fresh.	25/19	77-212	.363	56-148	.378	28-32	.875	59	2.4	37-0	117	53	2	20	238	9.5





110

SEASON: 24 VS. SETON HALL (11/17/16)

REBOUNDS

SEASON: 10 VS. KENNESAW STATE (11/11/16)

SEASON: 2, 6x, LAST VS. NEBRASKA (2/5/17)

SEASON: 2 VS. MEMPHIS (11/26/16)

STFALS

SEASON: 3 AT RUTGERS (1/31/17)

SEASON: 33, 2x, LAST VS. PURDUE (1/12/17)

FIELD GOALS MADE

SEASON: 9 VS. SETON HALL (11/17/16)

FIELD GOALS ATTEMPTED

SEASON: 15 VS. SETON HALL (11/17/16)

3-POINT FIELD GOALS MADE

SEASON: 1 VS. SETON HALL (11/17/16)

3-POINT FIFLD GOALS ATTEMPTED

SEASON: 3 vs. SETON HALL (11/17/16)

FREE THROWS MADE

SEASON: 8 AT NORTHWESTERN (1/15/17)

SEASON: 12 VS. SETON HALL (11/17/16)

FREE THROWS ATTEMPTED

2016-17 GAME-BY-GAME STATS

				Tota	ı	3-Poin	ters	Free th	rows		Rebou	nds								
Opponent	Date	gs	min	fg-fga	pct	3fg-fga	pct	ft-fta	pct	off	def	tot	avg	pf	а	t/o	blk	stl	pts	avg
KENNESAW STATE	11/11/16	*	21	1-7	.143	0-1	.000	4-4	1.000	5	5	10	10.0	3	1	4	0	0	6	6.0
SAVANNAH STATE	11/13/16	*	15	7-9	.778	0-0	.000	0-1	.000	2	2	4	7.0	2	2	1	0	0	14	10.0
SETON HALL	11/17/16	*	32	9-15	.600	1-3	.333	5-12	.417	1	1	2	5.3	1	1	2	0	1	24	14.7
UT RIO GRANDE VALLEY	11/20/16	*	24	6-9	.667	0-1	.000	3-4	.750	1	2	3	4.8	1	0	4	0	0	15	14.8
vs Virginia	11/25/16	*	29	2-6	.333	0-1	.000	2-5	.400	3	3	6	5.0	1	2	4	1	1	6	13.0
vs Memphis	11/26/16	*	33	6-9	.667	0-0	.000	5-6	.833	3	4	7	5.3	2	2	3	2	1	17	13.7
at Purdue	12/28/16		22	6-10	.600	0-1	.000	0-0	.000	0	2	2	4.9	4	1	1	0	2	12	13.4
MICHIGAN	01/01/17	*	31	5-12	.417	0-0	.000	1-3	.333	3	5	8	5.3	1	0	1	0	0	11	13.1
at Nebraska	01/05/17	*	26	6-8	.750	0-0	.000	2-3	.667	3	4	7	5.4	4	0	2	0	2	14	13.2
RUTGERS	01/08/17	*	21	1-6	.167	0-0	.000	2-4	.500	0	2	2	5.1	1	0	1	1	1	4	12.3
PURDUE	01/12/17	*	33	7-10	.700	0-0	.000	2-5	.400	3	3	6	5.2	2	2	2	0	1	16	12.6
at Northwestern	01/15/17	*	29	3-8	.375	0-0	.000	8-9	.889	0	5	5	5.2	2	1	2	0	1	14	12.8
MARYLAND	01/19/17	*	20	1-6	.167	0-0	.000	6-8	.750	6	1	7	5.3	3	1	4	0	0	8	12.4
at Illinois	01/25/17	*	17	2-6	.333	0-0	.000	1-2	.500	2	1	3	5.1	1	1	4	0	0	5	11.9
OHIO STATE	01/28/17	*	16	5-9	.556	1-1	1.000	2-5	.400	1	0	1	4.9	3	0	2	0	0	13	11.9
at Rutgers	01/31/17	*	21	4-8	.500	0-0	.000	2-3	.667	0	5	5	4.9	4	2	3	0	3	10	11.8
NEBRASKA	02/05/17	*	17	6-10	.600	0-0	.000	1-3	.333	2	1	3	4.8	4	2	1	0	0	13	11.9
at Minnesota	02/08/17	*	21	2-5	.400	0-0	.000	1-3	.333	0	3	3	4.7	3	1	1	0	1	5	11.5
Totals		17	428	79-153	.516	2-8	.250	47-80	.588	35	49	84	4.7	42	19	42	4	14	207	11.5

- Missed seven games after fracturing right index finger in practice at the Emerald Coast Classic (Nov. 24)
- Netted double figures in three of lowa's last four games -- Ohio State (13), Rutgers (10), Nebraska (13)
- Ranks second on the team in scoring (11.5 ppg) and is fourth in rebounding (4.7)
- Has made at least one free throw in all but two games played
- Totaled 10 points, five rebounds, two assists, and a personal best three steals in win at Rutgers (Jan. 31)
- Netted 10 of his 13 points in the second half in Iowa's win over Ohio State (Jan. 28)
- Returned to action at #15 Purdue on Dec. 28, scoring 12 points and collecting a personal-best two steals
- His 16 points against #17/19 Purdue on Jan. 12 are the most by the Hawkeye freshman since scoring 17 versus Memphis on Nov. 26; also matched personal bests in assists (2) in home win over #17/19 Purdue
- Posted 14 points, seven rebounds and matched a personal best with two steals at Nebraska on Jan. 5
- Became only second player in 20 years to grab 10+ rebounds in Hawkeye debut (Aaron White, 2011)
- Netted a personal-best 24 points, which includes making his first collegiate 3-pointer, versus Seton Hall
- Ranked as the No. 38 player in the 2016 class, according to ESPN
- Played on the same high school team as Duke freshman Jayson Tatum

	Season	Career
Scored 10+ Points:	12	12
Scored 15+ Points:	4	4
Scored 20+ Points:	1	1
Had 5+ Assists:	0	0
Had 3+ Blocks:	0	0
Had 3+ Steals:	1	1
Made 3+ 3-Pointers:	0	0
Led Team in Scoring:	1	1
Led Team in Rebounding:	6	6
Led Team in Assists:	1	1
Led Team in Steals:	2	2
Led Team in Blocks:	2	2
Double-Double:	0	0



CAREE	R STATS															
YEAR	G/GS	FG-A	PCT	3-PT	PCT	FT-A	PCT	RB	AVG	PF-FO	AS	то	ВК	ST	PTS	AVG
Fresh.	18/17	79-153	.516	2-8	.250	47-80	.588	84	4.7	42-0	19	42	4	14	207	11.5





MAISHE DAILEY

Freshman • Guard • 6-6 • 183 Beachwood, Ohio • Beachwood HS



2016-17 GAME-BY-GAME STATS

				Tota	al	3-Point	ters	Free th	rows		Rebou	nds								
Opponent	Date	gs	min	fg-fga	pct	3fg-fga	pct	ft-fta	pct	off	def	tot	avg	pf	а	t/o	blk	stl	pts	avg
SAVANNAH STATE	11/13/16		13	2-3	.667	2-3	.667	0-2	.000	1	2	3	3.0	2	0	2	1	2	6	6.0
UT RIO GRANDE VALLEY	11/20/16		11	1-4	.250	0-1	.000	0-0	.000	0	3	3	3.0	0	1	0	0	1	2	4.0
vs Virginia	11/25/16		2	0-0	.000	0-0	.000	0-0	.000	0	1	1	2.3	0	0	0	0	0	0	2.7
OMAHA	12/03/16		4	0-0	.000	0-0	.000	0-0	.000	0	0	0	1.8	0	0	0	0	0	0	2.0
STETSON	12/05/16		11	2-3	.667	0-0	.000	1-2	.500	1	3	4	2.2	1	0	0	0	0	5	2.6
vs Northern Iowa	12/17/16		4	0-0	.000	0-0	.000	0-0	.000	0	0	0	1.8	0	0	0	0	0	0	2.2
DELAWARE STATE	12/22/16		21	3-8	.375	2-7	.286	0-0	.000	1	6	7	2.6	0	2	1	0	0	8	3.0
at Purdue	12/28/16		7	1-1	1.000	0-0	.000	0-0	.000	0	0	0	2.3	0	0	0	0	0	2	2.9
at Illinois	01/25/17		6	1-2	.500	0-1	.000	0-0	.000	0	1	1	2.1	0	1	0	0	0	2	2.8
at Rutgers	01/31/17		10	0-1	.000	0-0	.000	2-2	1.000	0	0	0	1.9	2	1	1	0	1	2	2.7
at Minnesota	02/08/17		1	0-0	.000	0-0	.000	0-0	.000	0	0	0	1.7	1	0	1	0	0	0	2.5
Totals		0	90	10-22	.455	4-12	.333	3-6	.500	3	16	19	1.7	6	5	5	1	4	27	2.5

SEASON: 8 vs. DELAWARE STATE (12/22/16)

SEASON: 7 VS. DELAWARE STATE (12/22/16)

SEASON: 2 VS. DELAWARE STATE (12/22/16)

SEASON: 1 VS. SAVANNAH STATE (11/13/16)

STEALS

SEASON: 2 VS. SAVANNAH STATE (11/13/16)

SEASON: 21 vs. DELAWARE STATE (12/22/16)

FIELD GOALS MADE

SEASON: 3 vs. DELAWARE STATE (12/22/16)

FIELD GOALS ATTEMPTED

SEASON: 8 vs. DELAWARE STATE (12/22/16)

3-POINT FIELD GOALS MADE

SEASON: 2, 2x, LAST VS. DEL. STATE (12/22/16)

3-POINT FIELD GOALS ATTEMPTED

SEASON: 7 VS. DELAWARE STATE (12/22/16)

FREE THROWS MADE

SEASON: 2 AT RUTGERS (1/31/17)

FREE THROWS ATTEMPTED

SEASON: 2, 3x, LAST AT RUTGERS (1/31/17)

- Seen action in 11 games
- Scored two points in two of Iowa's last three road games (Illinois and Rutgers)
- Posted personal bests in points (8), rebounds (7), assists (2), 3-pointers made (2), and minutes (21) in Iowa's last game against Delaware State on Dec. 22
- His seven rebounds against the Hornets on Dec. 22 were a team best along with teammate Dom Uhl
- Played in first collegiate game vs. Savannah State, registering 6 points, 3 rebounds, 2 steals, and 1 blocked shot
- Grabbed four rebounds and netted five points in Iowa's win over Stetson

	Season	Career
Scored 10+ Points:	0	0
Scored 15+ Points:	0	0
Scored 20+ Points:	0	0
Had 5+ Assists:	0	0
Had 3+ Blocks:	0	0
Had 3+ Steals:	0	0
Made 3+ 3-Pointers:	0	0
Led Team in Scoring:	0	0
Led Team in Rebounding:	1	1
Led Team in Assists:	0	0
Led Team in Steals:	1	1
Led Team in Blocks:	0	0
Double-Double:	0	0



CAREE	R STATS															
YEAR	G/GS	FG-A	PCT	3-PT	PCT	FT-A	PCT	RB	AVG	PF-FO	AS	то	вк	ST	PTS	AVG
Fresh.	11/0	10-22	.455	4-12	.333	3-6	.500	19	1.7	6-0	5	5	1	4	27	2.5





RS-Sophomore • Guard • 6-4 • 193 Menomonee Falls, Wisconsin • Hamilton HS



POINTS

SEASON: 23 VS. SAVANNAH STATE (11/13/16) CAREER: 23 VS. SAVANNAH STATE (11/13/16)

SEASON: 4 VS. OHIO STATE (1/28/17) CAREER: 4 vs. OHIO STATE (1/28/17)

SEASON: 5, 2x, LAST VS. NEBRASKA (2/5/17) CAREER: 5, 2x, LAST VS. NEBRASKA (2/5/17)

BLOCKS

SEASON: - - -CAREER: ---

STEALS

SEASON: 2 AT MINNESOTA (2/8/17) CAREER: 2 AT MINNESOTA (2/8/17)

SEASON: 26 AT MINNESOTA (2/8/17) CAREER: 26 AT MINNESOTA (2/8/17)

FIELD GOALS MADE

SEASON: 7 VS. SAVANNAH STATE (11/13/16) CAREER: 7, 2x, LAST VS. SAVANNAH ST (11/13/16)

FIELD GOALS ATTEMPTED

SEASON: 9 VS. OHIO STATE (1/28/17) CAREER: 9 vs. OHIO STATE (1/28/17)

3-POINT FIELD GOALS MADE

SEASON: 5 VS. OHIO STATE (1/28/17) CAREER: 5 VS. OHIO STATE (1/28/17)

3-POINT FIELD GOALS ATTEMPTED

SEASON: 7 VS. OHIO STATE (1/28/17) SEASON: 7 vs. OHIO STATE (1/28/17)

FREE THROWS MADE

SEASON: 5 VS. SAVANNAH STATE (11/13/16) CAREER: 5, 2x, LAST VS. SAVANNAH ST (11/13/16)

FREE THROWS ATTEMPTED

SEASON: 5 vs. SAVANNAH STATE (11/13/16) CAREER: 6 vs. COPPIN STATE (11/15/15)

2016-17 GAME-BY-GAME STATS

				Tota	al	3-Poin	ters	Free th	rows		Rebou	nds								
Opponent	Date	gs	min	fg-fga	pct	3fg-fga	pct	ft-fta	pct	off	def	tot	avg	pf	а	t/o	blk	stl	pts	avg
KENNESAW STATE	11/11/16		15	0-1	.000	0-1	.000	0-0	.000	0	1	1	1.0	3	0	0	0	0	0	0.0
SAVANNAH STATE	11/13/16		17	7-9	.778	4-6	.667	5-5	1.000	0	1	1	1.0	1	1	1	0	0	23	11.5
SETON HALL	11/17/16		5	1-1	1.000	1-1	1.000	0-0	.000	0	0	0	0.7	3	0	1	0	0	3	8.7
UT RIO GRANDE VALLEY	11/20/16		19	4-6	.667	2-3	.667	1-1	1.000	0	0	0	0.5	1	1	0	0	1	11	9.3
vs Virginia	11/25/16		8	0-1	.000	0-1	.000	0-0	.000	0	0	0	0.4	2	0	0	0	0	0	7.4
vs Memphis	11/26/16		16	1-1	1.000	1-1	1.000	0-0	.000	0	3	3	0.8	0	1	0	0	0	3	6.7
at Notre Dame	11/29/16		19	2-3	.667	1-2	.500	0-0	.000	0	0	0	0.7	1	0	0	0	1	5	6.4
OMAHA	12/03/16		19	1-4	.250	1-2	.500	0-0	.000	1	0	1	0.8	1	1	0	0	0	3	6.0
STETSON	12/05/16		12	1-4	.250	0-2	.000	0-0	.000	0	1	1	0.8	1	0	0	0	0	2	5.6
IOWA STATE	12/08/16		12	1-1	1.000	1-1	1.000	0-0	.000	0	2	2	0.9	0	1	0	0	0	3	5.3
vs Northern Iowa	12/17/16		11	0-0	.000	0-0	.000	2-2	1.000	0	0	0	0.8	1	0	2	0	1	2	5.0
NORTH DAKOTA	12/20/16		18	4-5	.800	0-0	.000	2-2	1.000	0	1	1	0.8	1	1	0	0	0	10	5.4
DELAWARE STATE	12/22/16		18	2-3	.667	2-2	1.000	2-2	1.000	0	1	1	0.8	2	0	1	0	0	8	5.6
at Purdue	12/28/16		17	3-4	.750	3-3	1.000	2-2	1.000	0	1	1	0.9	2	2	1	0	0	11	6.0
MICHIGAN	01/01/17		15	2-4	.500	0-1	.000	2-2	1.000	0	1	1	0.9	1	0	0	0	0	6	6.0
at Nebraska	01/05/17		17	0-3	.000	0-2	.000	0-0	.000	0	2	2	0.9	0	2	1	0	1	0	5.6
RUTGERS	01/08/17		8	0-1	.000	0-1	.000	0-0	.000	0	2	2	1.0	0	1	0	0	0	0	5.3
PURDUE	01/12/17		5	0-1	.000	0-1	.000	0-0	.000	0	0	0	0.9	0	0	0	0	0	0	5.0
at Northwestern	01/15/17		19	0-4	.000	0-3	.000	2-2	1.000	0	0	0	0.9	1	2	0	0	1	2	4.8
MARYLAND	01/19/17		12	1-3	.333	1-1	1.000	0-0	.000	1	0	1	0.9	0	0	0	0	0	3	4.8
at Illinois	01/25/17		8	0-0	.000	0-0	.000	0-0	.000	0	1	1	0.9	1	2	0	0	0	0	4.5
OHIO STATE	01/28/17		25	6-9	.667	5-7	.714	0-0	.000	0	4	4	1.0	0	3	0	0	1	17	5.1
at Rutgers	01/31/17		24	2-4	.500	2-3	.667	0-0	.000	2	0	2	1.1	1	5	0	0	0	6	5.1
NEBRASKA	02/05/17		25	4-6	.667	3-4	.750	0-0	.000	0	1	1	1.1	0	5	0	0	1	11	5.4
at Minnesota	02/08/17		26	2-6	.333	1-2	.500	0-0	.000	2	2	4	1.2	1	2	2	0	2	5	5.4
Totals		0	390	44-84	.524	28-50	.560	18-18	1.000	6	24	30	1.2	24	30	9	0	9	134	5.4

- Netted double figures five times this season after reaching double digits just once a year ago
- Ranks first in the Big Ten and third nationally in 3-point accuracy (.560, 28-of-50)
- Made 11-of-16 (.688) from 3-point territory and dished out 15 assists and committed only two turnovers over a span of the last four games
- Dished out 20 assists and committed only two turnovers the last month (nine games spanning Jan. 8 to Feb. 8)
- Scored in double figures in two of lowa's last four games, including scoring 11 points vs. Nebraska last Sunday
- Posted career bests in rebounds (4), 3-pointers made (5), steals (1), minutes (25), and field goals attempted in win over Ohio State on Jan. 28
- Made at least one triple 14 times this year, including making six straight treys between Dec. 8-Dec. 28
- Made all 18 of his free throw attempts this season
- Scored eight points, making both 3-point attempts and both free throw attempts in win over Delaware State
- Netted 21 of his career-high 23 points in the first half against Savannah State; was 7-of-9 from the field, including 4-of-6 from 3-point range, and 5-of-5 from the foul line
- Scored 20+ points twice in his career (Coppin State in 2015 and Savannah State in 2016)

	Season	Career
Scored 10+ Points:	6	7
Scored 15+ Points:	2	3
Scored 20+ Points:	1	2
Had 5+ Assists:	2	2
Had 3+ Blocks:	0	0
Had 3+ Steals:	0	0
Made 3+ 3-Pointers:	4	5
Led Team in Scoring:	2	3
Led Team in Rebounding:	0	0
Led Team in Assists:	2	2
Led Team in Steals:	3	3
Led Team in Blocks:	0	0
Double-Double:	0	0



CAREER	STATS															
YEAR	G/GS	FG-A	PCT	3-PT	PCT	FT-A	PCT	RB	AVG	PF-FO	AS	то	ВК	ST	PTS	AVG
Fresh.	7/0	4-8	.500	4-6	.667	1-2	.500	0	0.0	1-0	4	1	0	1	13	1.9
RS-Fresh.	27/0	28-61	.459	12-44	.273	7-10	.700	18	0.7	21-0	12	11	0	5	75	2.9
Soph.	25/0	44-84	.524	28-50	.560	18-18	1.000	30	1.2	24-0	30	9	0	9	134	5.4
TOTALS	59/0	76-153	.479	44-100	.440	26-30	.867	48	0.8	46-0	46	21	0	15	222	3.8



14 PETER JOK

Senior • Guard • 6-6 • 205 West Des Moines, Iowa • Valley HS



POINTS

SEASON: 42 VS. MEMPHIS (11/26/16) CAREER: 42 VS. MEMPHIS (11/26/16)

REBOUNDS

SEASON: 11, 2x, LAST VS. RUTGERS (1/8/17) CAREER: 11, 2x, LAST VS. RUTGERS (1/8/17)

ASSISTS

SEASON: 8 VS. PURDUE (1/12/17) CAREER: 8 VS. PURDUE (1/12/17)

BLOCKS

SEASON: 1 vs. Purdue (1/12/17) CAREER: 1, 9x, LAST vs. Purdue (1/12/17)

STEALS

SEASON: 4 VS. MARYLAND (1/19/17) CAREER: 4, 2X, LAST VS. MARYLAND (1/19/17)

MINUTES

SEASON: 41 AT NEBRASKA (1/5/17) CAREER: 41 AT NEBRASKA (1/5/17)

FIELD GOALS MADE

SEASON: 12 AT NEBRASKA (1/5/17) CAREER: 12 AT NEBRASKA (1/5/17)

FIELD GOALS ATTEMPTED

SEASON: 24 AT NEBRASKA (1/5/17) CAREER: 24 AT NEBRASKA (1/5/17)

3-POINT FIELD GOALS MADE

SEASON: 8 VS. MEMPHIS (11/26/16) CAREER: 8 VS. MEMPHIS (11/26/16)

3-POINT FIELD GOALS ATTEMPTED

SEASON: 11, 3x, LAST AT NEBRASKA (1/5/17) CAREER: 11, 4x, LAST AT NEBRASKA (1/5/17)

FREE THROWS MADE

SEASON: 12, 2x, LAST VS. OMAHA (12/3/16) CAREER: 12, 2x, LAST VS. OMAHA (12/3/16)

FREE THROWS ATTEMPTED

SEASON: 12, 2x, LAST VS. OMAHA (12/3/16) CAREER: 12, 3x, LAST VS. OMAHA (12/3/16)

2016-17 GAME-BY-GAME STATS

				Total		3-Poin	ters	Free th	rows		Rebou	nds								
Opponent	Date	gs	min	fg-fga	pct	3fg-fga	pct	ft-fta	pct	off	def	tot	avg	pf	а	t/o	blk	stl	pts	avg
KENNESAW STATE	11/11/16	*	26	11-19	.579	3-8	.375	2-2	1.000	0	4	4	4.0	1	3	2	0	2	27	27.0
SAVANNAH STATE	11/13/16	*	23	5-15	.333	3-10	.300	0-0	.000	3	3	6	5.0	0	3	1	0	0	13	20.0
SETON HALL	11/17/16	*	36	11-21	.524	2-8	.250	6-6	1.000	2	9	11	7.0	2	4	1	0	2	30	23.3
UT RIO GRANDE VALLEY	11/20/16	*	19	9-13	.692	5-8	.625	4-4	1.000	1	0	1	5.5	1	0	2	0	2	27	24.3
vs Virginia	11/25/16	*	27	5-14	.357	3-8	.375	0-0	.000	0	1	1	4.6	2	2	1	0	0	13	22.0
vs Memphis	11/26/16	*	36	11-16	.688	8-11	.727	12-12	1.000	1	5	6	4.8	1	0	5	0	1	42	25.3
at Notre Dame	11/29/16	*	36	4-20	.200	2-11	.182	5-7	.714	1	5	6	5.0	3	1	2	0	2	15	23.9
OMAHA	12/03/16	*	37	8-21	.381	5-10	.500	12-12	1.000	1	9	10	5.6	3	1	3	0	0	33	25.0
STETSON	12/05/16	*	25	4-13	.308	1-7	.143	6-8	.750	1	7	8	5.9	1	7	0	0	0	15	23.9
IOWA STATE	12/08/16	*	35	9-17	.529	4-7	.571	1-2	.500	0	9	9	6.2	3	3	4	0	2	23	23.8
vs Northern Iowa	12/17/16	*	29	9-15	.600	3-3	1.000	0-0	.000	1	7	8	6.4	2	0	1	0	0	21	23.5
NORTH DAKOTA	12/20/16	*	32	4-15	.267	0-3	.000	10-10	1.000	1	7	8	6.5	4	4	1	0	1	18	23.1
DELAWARE STATE	12/22/16	*	15	5-11	.455	3-6	.500	4-4	1.000	0	2	2	6.2	1	1	0	0	3	17	22.6
at Purdue	12/28/16	*	22	4-15	.267	1-7	.143	4-4	1.000	0	6	6	6.1	2	2	3	0	2	13	21.9
MICHIGAN	01/01/17	*	34	9-18	.500	4-7	.571	3-4	.750	1	4	5	6.1	3	3	3	0	0	25	22.1
at Nebraska	01/05/17	*	41	12-24	.500	5-11	.455	5-6	.833	1	5	6	6.1	5	1	5	0	0	34	22.9
RUTGERS	01/08/17	*	30	7-18	.389	2-10	.200	2-2	1.000	1	10	11	6.4	2	2	3	0	2	18	22.6
PURDUE	01/12/17	*	35	11-19	.579	4-7	.571	3-4	.750	1	5	6	6.3	2	8	3	1	1	29	22.9
at Northwestern	01/15/17	*	21	2-9	.222	0-4	.000	0-0	.000	1	2	3	6.2	2	0	1	0	0	4	21.9
MARYLAND	01/19/17	*	31	4-12	.333	2-8	.250	4-4	1.000	1	3	4	6.1	2	3	3	0	4	14	21.6
at Illinois	01/25/17	*	32	3-9	.333	1-5	.200	3-3	1.000	2	0	2	5.9	1	1	4	0	0	10	21.0
NEBRASKA	02/05/17	*	30	2-7	.286	0-4	.000	8-8	1.000	0	5	5	5.8	2	5	3	0	0	12	20.6
at Minnesota	02/08/17	*	40	8-20	.400	3-6	.500	9-9	1.000	1	8	9	6.0	4	3	5	1	2	28	20.9
Totals		23	692	157-361	.435	64-169	.379	103-111	.928	21	116	137	6.0	49	57	56	2	26	481	20.9

- Enters Saturday with 25 consecutive free throws made, including a combined 17-of-17 in Iowa's last two games
- Missed two games (Ohio State and Rutgers) in late January due to injury (back)
- Scored 25 points or more nine times this season, a total that ties for eighth nationally
- Ranks first in the Big Ten in scoring (20.9) and free throw accuracy (.928); second in 3-pointers per game (2.8)
- Ranks 21st nationally in scoring -- third among players from Power 5 conferences averaging 20.9 points
- Last Big Ten player to average 21 points or more in a season was Minnesota's Kris Humphries in 2003-04
- Two-time Big Ten Player of the Week as a senior (Nov. 21 and Dec. 12)
- First Hawkeye with four 30-point efforts in a single-season since Adam Haluska (5) in 2006-07
- Three double-doubles this season: Seton Hall (30 pts, 11 rbs), Omaha (33 pts, 10 rbs), Rutgers (18 pts, 11 rbs)
- 12-of-12 FT twice this season (Memphis and Omaha) and 10-of-10 FT once (North Dakota)
- Posted career highs in scoring (42), 3-pointers made (8), and FT made (12) vs. Memphis; the 42 points are the
 most by a Hawkeye player in 40 years and ties Bruce King (1976) for fourth most in a single-game in lowa history
- One of eight players nationally to post at least 42 points and six rebounds in a game this season
- Totaled 30 points and 11 rebounds against Seton Hall joining Reggie Evans (twice) and Aaron Fuller as the only Hawkeyes to post 30+ points and 10+ rebounds in a single-game the last 20 years
- Named to the preseason All-Big Ten first team, while also being named to the Jerry West Shooting Guard of the Year Award, Naismith Trophy, and John Wooden watch lists, and candidate for the Senior CLASS Award

	Season	Career
Scored 10+ Points:	22	66
Scored 15+ Points:	16	35
Scored 20+ Points:	11	22
Had 5+ Assists:	3	3
Had 3+ Blocks:	0	0
Had 3+ Steals:	2	9
Made 3+ 3-Pointers:	13	33
Led Team in Scoring:	15	27
Led Team in Rebounding:	6	11
Led Team in Assists:	5	9
Led Team in Steals:	3	20
Led Team in Blocks:	1	3
Double-Double:	3	3



STATS															
G/GS	FG-A	PCT	3-PT	PCT	FT-A	PCT	RB	AVG	PF-FO	AS	то	ВК	ST	PTS	AVG
27/0	38-95	.400	16-46	.348	27-34	.794	25	0.9	18-0	19	13	3	9	119	4.4
34/21	83-232	.358	36-105	.343	37-41	.902	88	2.6	63-1	44	43	4	19	239	7.0
32/32	167-385	.434	78-192	.406	91-107	.850	106	3.4	74-1	46	45	1	40	503	16.2
23/23	157-361	.435	64-169	.379	103-111	.928	137	6.0	49-1	57	56	2	26	481	20.9
116/76	449-1085	.414	196-519	.378	259-294	.881	362	3.1	206-3	166	158	10	94	1,353	11.7
	G/GS 27/0 34/21 32/32 23/23	27/0 38-95 34/21 83-232 32/32 167-385 23/23 157-361	G/GS FG-A PCT 27/0 38-95 .400 34/21 83-232 .358 32/32 167-385 .434 23/23 157-361 .435	G/GS FG-A PCT 3-PT 27/0 38-95 .400 16-46 34/21 83-232 .358 36-105 32/32 167-385 .434 78-192 23/23 157-361 .435 64-169	G/GS FG-A PCT 3-PT PCT 27/0 38-95 .400 16-46 .348 34/21 83-232 .358 36-105 .343 32/32 167-385 .434 78-192 .406 23/23 157-361 .435 64-169 .379	G/GS FG-A PCT 3-PT PCT FT-A 27/0 38-95 .400 16-46 .348 27-34 34/21 83-232 .358 36-105 .343 37-41 32/32 167-385 .434 78-192 .406 91-107 23/23 157-361 .435 64-169 .379 103-111	G/GS FG-A PCT 3-PT PCT FT-A PCT 27/0 38-95 .400 16-46 .348 27-34 .794 34/21 83-232 .358 36-105 .343 37-41 .902 32/32 167-385 .434 78-192 .406 91-107 .850 23/23 157-361 .435 64-169 .379 103-111 .928	G/GS FG-A PCT 3-PT PCT FT-A PCT RB 27/0 38-95 .400 16-46 .348 27-34 .794 25 34/21 83-232 .358 36-105 .343 37-41 .902 88 32/32 167-385 .434 78-192 .406 91-107 .850 106 23/23 157-361 .435 64-169 .379 103-111 .928 137	G/GS FG-A PCT 3-PT PCT FT-A PCT RB AVG 27/0 38-95 .400 16-46 .348 27-34 .794 25 0.9 34/21 83-232 .358 36-105 .343 37-41 .902 88 2.6 32/32 167-385 .434 78-192 .406 91-107 .850 106 3.4 23/23 157-361 .435 64-169 .379 103-111 .928 137 6.0	G/GS FG-A PCT 3-PT PCT FT-A PCT RB AVG PF-FO 27/0 38-95 .400 16-46 .348 27-34 .794 25 0.9 18-0 34/21 83-232 .358 36-105 .343 37-41 .902 88 2.6 63-1 32/32 167-385 .434 78-192 .406 91-107 .850 106 3.4 74-1 23/23 157-361 .435 64-169 .379 103-111 .928 137 6.0 49-1	G/GS FG-A PCT 3-PT PCT FT-A PCT RB AVG PF-FO AS 27/0 38-95 .400 16-46 .348 27-34 .794 25 0.9 18-0 19 34/21 83-232 .358 36-105 .343 37-41 .902 88 2.6 63-1 44 32/32 167-385 .434 78-192 .406 91-107 .850 106 3.4 74-1 46 23/23 157-361 .435 64-169 .379 103-111 .928 137 6.0 49-1 57	G/GS FG-A PCT 3-PT PCT FT-A PCT RB AVG PF-FO AS TO 27/0 38-95 .400 16-46 .348 27-34 .794 25 0.9 18-0 19 13 34/21 83-232 .358 36-105 .343 37-41 .902 88 2.6 63-1 44 43 32/32 167-385 .434 78-192 .406 91-107 .850 106 3.4 74-1 46 45 23/23 157-361 .435 64-169 .379 103-111 .928 137 6.0 49-1 57 56	G/GS FG-A PCT 3-PT PCT FT-A PCT RB AVG PF-FO AS TO BK 27/0 38-95 .400 16-46 .348 27-34 .794 25 0.9 18-0 19 13 3 34/21 83-232 .358 36-105 .343 37-41 .902 88 2.6 63-1 44 43 4 32/32 167-385 .434 78-192 .406 91-107 .850 106 3.4 74-1 46 45 1 23/23 157-361 .435 64-169 .379 103-111 .928 137 6.0 49-1 57 56 2	G/GS FG-A PCT 3-PT PCT FT-A PCT RB AVG PF-FO AS TO BK ST 27/0 38-95 .400 16-46 .348 27-34 .794 25 0.9 18-0 19 13 3 9 34/21 83-232 .358 36-105 .343 37-41 .902 88 2.6 63-1 44 43 4 19 32/32 167-385 .434 78-192 .406 91-107 .850 106 3.4 74-1 46 45 1 40 23/23 157-361 .435 64-169 .379 103-111 .928 137 6.0 49-1 57 56 2 26	G/GS FG-A PCT 3-PT PCT FT-A PCT RB AVG PF-FO AS TO BK ST PTS 27/0 38-95 .400 16-46 .348 27-34 .794 25 0.9 18-0 19 13 3 9 119 34/21 83-232 .358 36-105 .343 37-41 .902 88 2.6 63-1 44 43 4 19 239 32/32 167-385 .434 78-192 .406 91-107 .850 106 3.4 74-1 46 45 1 40 503 23/23 157-361 .435 64-169 .379 103-111 .928 137 6.0 49-1 57 56 2 26 481



23 DALE JONES

Senior • Forward • 6-7 • 227 Waterloo, Iowa • Waterloo West HS • Tyler JC (Texas)

2016-17 GAME-BY-GAME STATS

				Tota	ı	3-Point	ers	Free th	rows		Rebou	nds								
Opponent	Date	gs	min	fg-fga	pct	3fg-fga	pct	ft-fta	pct	off	def	tot	avg	pf	а	t/o	blk	stl	pts	avg
SETON HALL	11/17/16		2	0-1	.000	0-0	.000	0-0	.000	0	1	1	1.0	1	1	1	0	0	0	0.0
MARYLAND	01/19/17		4	0-2	.000	0-2	.000	0-0	.000	0	2	2	1.5	0	0	0	0	0	0	0.0
at Illinois	01/25/17		0	0-0	.000	0-0	.000	0-0	.000	0	0	0	1.0	0	0	0	0	0	0	0.0
Totals		0	6	0-3	.000	0-2	.000	0-0	.000	0	3	3	1.0	1	1	1	0	0	0	0.0

POINTS

SEASON: - - -

CAREER: 16 VS. COPPIN STATE (11/15/15)

SEASON: 2 VS. MARYLAND (1/19/17) CAREER: 7 VS. COPPIN STATE (11/15/15)

SEASON: 1 VS. SETON HALL (11/17/16) CAREER: 2 VS. COPPIN STATE (11/15/15)

BLOCKS

SEASON: - - -

CAREER: 1, 2x, LAST VS. DAYTON (11/26/15)

STEALS

SEASON: - - -

CAREER: 1 vs. DAYTON (11/26/15)

SEASON: 4 VS. MARYLAND (1/19/17) CAREER: 22 VS. COPPIN STATE (11/15/15)

FIELD GOALS MADE

SEASON: - -

CAREER: 6 VS. COPPIN STATE (11/15/15)

FIELD GOALS ATTEMPTED

SEASON: 2 VS. MARYLAND (1/19/17) CAREER: 9 vs. COPPIN STATE (11/15/15)

3-POINT FIELD GOALS MADE

SEASON: - -

CAREER: 4 VS. COPPIN STATE (11/15/15)

3-POINT FIELD GOALS ATTEMPTED

SEASON: 2 VS. MARYLAND (1/19/17) CAREER: 6 VS. COPPIN STATE (11/15/15)

FREE THROWS MADE

SEASON: ---CAREER: ---

FREE THROWS ATTEMPTED

SEASON: ---CAREER: - - -

- Suffered a fractured wrist first game played of the season against Seton Hall contest (Nov. 17)
- Returned to action against #25 Maryland (Jan. 19) after missing the last 16 games due to injury
- Had two shot attempts in four minutes of action versus #25 Maryland on Jan. 19
- Played two minutes in his season debut against Seton Hall, registering one assist
- Saw action in six games prior to suffering a season-ending knee injury in practice on Dec. 1, 2015
- Spent first three years of college at Tyler JC in Texas (medical redshirt in 2014)

	Season	Career
Scored 10+ Points:	0	1
Scored 15+ Points:	0	1
Scored 20+ Points:	0	0
Had 5+ Assists:	0	0
Had 3+ Blocks:	0	0
Had 3+ Steals:	0	0
Made 3+ 3-Pointers:	0	1
Led Team in Scoring:	0	0
Led Team in Rebounding:	0	0
Led Team in Assists:	0	0
Led Team in Steals:	0	0
Led Team in Blocks:	0	0
Double-Double:	0	0



CAREER	R STATS															
YEAR	G/GS	FG-A	PCT	3-PT	PCT	FT-A	PCT	RB	AVG	PF-FO	AS	то	ВК	ST	PTS	AVG
Junior	6/0	12-30	.400	9-20	.450	0-0	.000	18	3.0	11-0	3	4	2	1	33	5.5
Senior	3/0	0-2	.000	0-2	.000	0-0	.000	3	1.0	1-0	1	1	0	0	0	0.0
TOTALS	9/0	12-33	.364	9-22	.409	0-0	.000	21	2.3	12-0	4	5	2	1	33	3.7







15 RYAN KRIENER

Freshman • Forward • 6-9 • 247 Spirit Lake, Iowa • Spirit Lake HS

2016-17 GAME-BY-GAME STATS

01/15/17

01/19/17

at Northwestern

MARYLAND



POINTS

SEASON: 14, 2x, LAST VS. OHIO STATE (1/28/17)

SEASON: 7 VS. OHIO STATE (1/28/17)

SEASON: 2, 2x, LAST VS. OHIO STATE (1/28/17)

BLOCKS

SEASON: 3 vs. UTRGV (11/20/16)

SEASON: 1, 2x, LAST AT NOTRE DAME (11/29/16)

SEASON: 22 AT NORTHWESTERN (1/15/17)

FIELD GOALS MADE

SEASON: 6, 2x, LAST VS. OHIO STATE (1/28/17)

FIELD GOALS ATTEMPTED

SEASON: 7, 2x, LAST VS. OHIO STATE (1/28/17)

3-POINT FIELD GOALS MADE

SEASON: 1 AT NORTHWESTERN (1/15/17)

3-POINT FIELD GOALS ATTEMPTED

SEASON: 2 AT NORTHWESTERN (1/15/17)

FREE THROWS MADE

SEASON: 2, 3x, LAST VS. OHIO STATE (1/28/17)

FREE THROWS ATTEMPTED

SEASON: 3, 2x, LAST VS. DEL. STATE (12/22/16)

			Tot	al	3-Point	ers	Free th	rows		Rebou	nds								
Opponent	Date	gs min	fg-fga	pct	3fg-fga	pct	ft-fta	pct	off	def	tot	avg	pf	а	t/o	blk	stl	pts	avg
KENNESAW STATE	11/11/16	9	2-3	.667	0-1	.000	2-2	1.000	0	3	3	3.0	1	0	1	0	1	6	6.0
SAVANNAH STATE	11/13/16	10	3-6	.500	0-0	.000	2-2	1.000	2	3	5	4.0	2	1	3	0	0	8	7.0
UT RIO GRANDE VALLEY	11/20/16	13	1-2	.500	0-0	.000	1-3	.333	1	4	5	4.3	2	2	1	3	0	3	5.7
vs Virginia	11/25/16	5	0-1	.000	0-1	.000	0-0	.000	0	0	0	3.3	0	0	0	0	0	0	4.3
at Notre Dame	11/29/16	2	0-1	.000	0-0	.000	0-0	.000	0	0	0	2.6	2	0	1	0	1	0	3.4
OMAHA	12/03/16	3	0-1	.000	0-0	.000	0-0	.000	1	1	2	2.5	0	0	0	0	0	0	2.8
STETSON	12/05/16	6	1-1	1.000	0-0	.000	0-0	.000	1	2	3	2.6	1	0	0	1	0	2	2.7
vs Northern Iowa	12/17/16	4	1-2	.500	0-0	.000	0-0	.000	1	1	2	2.5	1	0	0	0	0	2	2.6
NORTH DAKOTA	12/20/16	2	1-1	1.000	0-0	.000	0-0	.000	0	0	0	2.2	0	0	0	0	1	2	2.6
DELAWARE STATE	12/22/16	14	2-2	1.000	0-0	.000	1-3	.333	1	5	6	2.6	3	0	1	0	0	5	2.8
at Purdue	12/28/16	8	1-2	.500	0-0	.000	0-0	.000	0	2	2	2.5	0	0	0	0	0	2	2.7
PURDUE	01/12/17	8	3-4	.750	0-0	.000	0-0	.000	0	2	2	2.5	2	0	0	0	0	6	3.0

2-6 at Illinois 01/25/17 .333 0-1 .000 OHIO STATE 01/28/17 6-7 .857 0-0 .000 2-2 01/31/17 2.9 at Rutgers 0-0 .000 0-1 .000 .000 0-0 NEBRASKA 02/05/17 .000 0-0 .000 at Minnesota 02/08/17 .000 .000 0-3 0-0 .000 0-0 Totals 534 200 9-14

.500

Scored a personal-best 14 points versus Northwestern and Ohio State

6-7

.857

.333

- Tied a personal best with 14 points on 6-of-7 shooting from the field and 2-of-2 from the free throw line and had seven rebounds, two assists, and a block in win over Ohio State on Jan. 28
- Equaled a personal best with six rebounds in last game against #25 Maryland
- Posted personal bests in scoring (14), minutes (22) and 3-pointers made (1) in loss at Northwestern
- Played key role in win over #17/19 Purdue (6 points & 2 rebounds in 8 second-half minutes)
- Grabbed five or more rebounds three times (Savannah State, UT Rio Grande Valley, Delaware State)
- Posted a personal best with six rebounds and also netted five points in triumph over Delaware State Blocked a personal-best three shots in only 13 minutes of action versus UT Rio Grande Valley (Nov. 20)
- Posted six points, three rebounds, and one steal in season opening win over Kennsaw State (Nov. 11)
- Played on the same AAU squad as classmates Cordell Pemsl and Jordan Bohannon
- Amassed 1,320 points and 550 rebounds at Spirit Lake High School
- Father (basketball) and mother (cheerleader) both attended Mankato State University

PRODUCTION TRACKER

	Season	Career
Scored 10+ Points:	2	2
Scored 15+ Points:	0	0
Scored 20+ Points:	0	0
Had 5+ Assists:	0	0
Had 3+ Blocks:	1	1
Had 3+ Steals:	0	0
Made 3+ 3-Pointers:	0	0
Led Team in Scoring:	1	1
Led Team in Rebounding:	0	0
Led Team in Assists:	0	0
Led Team in Steals:	0	0
Led Team in Blocks:	1	1
Double-Double:	0	0



2.5

CAREE	R STATS	5														
YEAR	G/GS	FG-A	PCT	3-PT	PCT	FT-A	PCT	RB	AVG	PF-FO	AS	то	ВК	ST	PTS	AVG
Fresh.	19/0	31-58	.564	1-5	.200	9-14	.643	51	2.7	30-0	8	11	6	4	72	3.8





ISAIAH MOSS

RS-Freshman • Guard • 6-5 • 205 Chicago, Illinois • Simeon HS

2016-17 GAME-BY-GAME STATS



POINTS

SEASON: 21 vs. STETSON (12/5/16)

REBOUNDS

SEASON: 6 VS. STETSON (12/5/16)

SEASON: 5 AT NOTRE DAME (11/29/16)

BLOCKS

SEASON: 2, 2x, LAST AT MINNESOTA (2/8/17)

SEASON: 2, 2x, LAST AT RUTGERS (1/31/17)

MINUTES

SEASON: 37 AT NEBRASKA (1/5/17)

FIELD GOALS MADE

SEASON: 8 VS. STETSON (12/5/16)

FIELD GOALS ATTEMPTED

SEASON: 15 AT NEBRASKA (1/5/17)

3-POINT FIELD GOALS MADE

SEASON: 5 VS. STETSON (12/5/16)

3-POINT FIELD GOALS ATTEMPTED SEASON: 9 vs. SAVANNAH STATE (11/13/16)

SEASON: 4 vs. DELAWARE STATE (12/22/16)

FREE THROWS ATTEMPTED

FREE THROWS MADE

SEASON: 5 VS. DELAWARE (12/22/16)

				Total		3-Poin	ters	Free th	rows		Rebou	nds								
Opponent	Date	gs	min	fg-fga	pct	3fg-fga	pct	ft-fta	pct	off	def	tot	avg	pf	а	t/o	blk	stl	pts	avg
KENNESAW STATE	11/11/16		4	1-2	.500	0-0	.000	0-0	.000	0	0	0	0.0	1	0	1	1	0	2	2.0
SAVANNAH STATE	11/13/16		19	3-13	.231	3-9	.333	0-0	.000	0	1	1	0.5	3	1	1	2	1	9	5.5
SETON HALL	11/17/16		2	0-1	.000	0-0	.000	0-0	.000	0	0	0	0.3	1	0	0	0	0	0	3.7
UT RIO GRANDE VALLEY	11/20/16		18	5-7	.714	2-4	.500	2-2	1.000	0	2	2	8.0	1	1	2	0	0	14	6.3
vs Virginia	11/25/16		12	0-3	.000	0-2	.000	0-0	.000	0	1	1	8.0	0	0	1	0	0	0	5.0
vs Memphis	11/26/16		2	1-2	.500	0-1	.000	0-0	.000	0	0	0	0.7	0	0	0	0	0	2	4.5
at Notre Dame	11/29/16	*	24	2-4	.500	1-2	.500	0-0	.000	0	2	2	0.9	2	5	0	1	0	5	4.6
OMAHA	12/03/16	*	12	2-3	.667	1-2	.500	0-1	.000	0	1	1	0.9	5	0	2	1	0	5	4.6
STETSON	12/05/16	*	32	8-13	.615	5-8	.625	0-0	.000	1	5	6	1.4	2	2	2	0	2	21	6.4
IOWA STATE	12/08/16	*	31	6-11	.545	1-4	.250	1-2	.500	2	2	4	1.7	1	1	1	1	1	14	7.2
vs Northern Iowa	12/17/16	*	15	2-6	.333	0-2	.000	3-3	1.000	0	1	1	1.6	3	1	0	0	0	7	7.2
NORTH DAKOTA	12/20/16	*	26	3-6	.500	1-1	1.000	2-2	1.000	0	3	3	1.8	0	2	0	0	1	9	7.3
DELAWARE STATE	12/22/16	*	16	3-5	.600	0-2	.000	4-5	.800	0	2	2	1.8	3	0	4	0	1	10	7.5
at Purdue	12/28/16	*	18	0-4	.000	0-1	.000	0-0	.000	0	0	0	1.6	1	0	2	0	0	0	7.0
MICHIGAN	01/01/17	*	20	3-4	.750	1-1	1.000	0-0	.000	0	3	3	1.7	1	0	0	0	0	7	7.0
at Nebraska	01/05/17	*	37	7-15	.467	1-5	.200	2-2	1.000	1	3	4	1.9	3	1	2	1	0	17	7.6
RUTGERS	01/08/17	*	18	3-4	.750	2-3	.667	0-0	.000	1	1	2	1.9	0	0	2	0	0	8	7.6
PURDUE	01/12/17	*	16	1-4	.250	0-1	.000	0-0	.000	0	0	0	1.8	1	0	0	0	0	2	7.3
at Northwestern	01/15/17	*	16	1-4	.250	0-0	.000	0-0	.000	0	0	0	1.7	1	1	3	0	0	2	7.1
MARYLAND	01/19/17	*	15	3-8	.375	0-3	.000	2-2	1.000	0	1	1	1.7	0	0	0	0	1	8	7.1
at Illinois	01/25/17	*	6	0-0	.000	0-0	.000	0-0	.000	0	0	0	1.6	0	0	1	0	0	0	6.8
OHIO STATE	01/28/17	*	19	2-8	.250	0-1	.000	2-3	.667	0	2	2	1.6	3	0	1	0	0	6	6.7
at Rutgers	01/31/17	*	16	3-7	.429	2-3	.667	3-4	.750	0	1	1	1.6	1	3	1	0	2	11	6.9
NEBRASKA	02/05/17	*	14	1-4	.250	0-1	.000	0-0	.000	0	1	1	1.5	1	1	1	0	1	2	6.7
at Minnesota	02/08/17	*	24	7-12	.583	3-5	.600	2-3	.667	2	1	3	1.6	2	2	3	2	0	19	7.2
Totals		19	432	67-150	.447	23-61	.377	23-29	.793	7	33	40	1.6	36	21	30	9	10	180	7.2

- Started the last 19 games at guard
- Scored in double figures in two of Iowa's last three contests (Rutgers and Minnesota)
- Iowa is 5-2 when Moss scores in double figures, with both losses coming in 2OT (Nebraska, Minnesota)
- Scored 12 of his 19 points in the first half at Minnesota (Feb. 8)
- Netted 15 of his 17 points in the first half at Nebraska (Jan. 5)
- Shot 50 percent or better from the field 12 times
- Has missed only six free throws (23-of-29, .793)
- Big Ten Freshman of the Week (Dec. 12)
- Averaged 17.5 points, 5 rebounds, 1.5 steals, and 1.5 assists in wins over Stetson and #25 lowa State
- Netted 14 crucial points and grabbed four boards in Iowa's win over #25 Iowa State
- Posted personal bests in scoring (21), rebounds (6), steals (2), and minutes played (32) in lowa's win over Stetson

PRODUCTION TRAC	KER	
	Season	Career
Scored 10+ Points:	6	6
Scored 15+ Points:	3	3
Scored 20+ Points:	1	1
Had 5+ Assists:	1	1
Had 3+ Blocks:	0	0
Had 3+ Steals:	0	0
Made 3+ 3-Pointers:	0	0
Led Team in Scoring:	0	0
Led Team in Rebounding:	0	0
Led Team in Assists:	0	0
Led Team in Steals:	2	2



CAREE	R STATS															
YEAR	G/GS	FG-A	PCT	3-PT	PCT	FT-A	PCT	RB	AVG	PF-FO	AS	то	ВК	ST	PTS	AVG
Fresh.	25/19	67-150	.447	23-61	.377	23-29	.793	40	1.6	36-1	21	30	9	10	180	7.2




4



Led Team in Blocks:

Double-Double:

2016-17 GAME-BY-GAME STATS



SEASON: 21 vs. STETSON (12/5/16)

REBOUNDS

SEASON: 11 vs. NORTH DAKOTA (12/20/16)

SEASON: 5 VS. OHIO STATE (1/28/17)

BLOCKS

SEASON: 3 VS. RUTGERS (1/8/17)

SEASON: 3 VS. MICHIGAN (1/1/17)

SEASON: 34 AT NEBRASKA (1/5/17)

FIELD GOALS MADE

SEASON: 9 vs. STETSON (12/5/16)

FIELD GOALS ATTEMPTED

SEASON: 11 VS. STETSON (12/5/16)

3-POINT FIELD GOALS MADE

SEASON: ---

3-POINT FIELD GOALS ATTEMPTED

SEASON: -

FREE THROWS MADE

SEASON: 6 VS. OMAHA (12/3/16)

FREE THROWS ATTEMPTED

SEASON: 7, 3x, LAST AT MINNESOTA (2/8/17)

				Tota	al	3-Point	ers	Free th	rows		Rebou	nds								
Opponent	Date	gs	min	fg-fga	pct	3fg-fga	pct	ft-fta	pct	off	def	tot	avg	pf	а	t/o	blk	stl	pts	avg
KENNESAW STATE	11/11/16		16	4-7	.571	0-0	.000	2-7	.286	3	3	6	6.0	2	0	0	2	1	10	10.0
SAVANNAH STATE	11/13/16		18	7-7	1.000	0-0	.000	4-4	1.000	2	7	9	7.5	1	3	2	0	0	18	14.0
SETON HALL	11/17/16		6	1-3	.333	0-1	.000	0-0	.000	1	4	5	6.7	1	0	2	0	0	2	10.0
UT RIO GRANDE VALLEY	11/20/16		6	0-1	.000	0-0	.000	1-4	.250	1	0	1	5.3	1	0	1	0	0	1	7.8
vs Virginia	11/25/16		17	0-0	.000	0-0	.000	1-3	.333	2	3	5	5.2	1	0	2	1	0	1	6.4
vs Memphis	11/26/16		18	3-4	.750	0-0	.000	0-2	.000	0	4	4	5.0	0	0	1	2	0	6	6.3
at Notre Dame	11/29/16	*	23	8-9	.889	0-0	.000	2-3	.667	0	2	2	4.6	4	3	1	0	1	18	8.0
OMAHA	12/03/16	*	24	6-7	.857	0-0	.000	6-7	.857	1	3	4	4.5	4	2	4	1	1	18	9.3
STETSON	12/05/16	*	22	9-11	.818	0-0	.000	3-5	.600	5	3	8	4.9	3	2	0	2	0	21	10.6
IOWA STATE	12/08/16	*	28	4-7	.571	0-0	.000	3-5	.600	1	4	5	4.9	3	0	2	1	0	11	10.6
vs Northern Iowa	12/17/16	*	18	4-4	1.000	0-0	.000	2-3	.667	0	5	5	4.9	3	0	1	0	1	10	10.5
NORTH DAKOTA	12/20/16		24	4-7	.571	0-0	.000	1-8	.125	4	7	11	5.4	4	1	1	1	1	9	10.4
DELAWARE STATE	12/22/16	*	20	2-3	.667	0-0	.000	4-5	.800	1	2	3	5.2	3	2	2	1	2	8	10.2
at Purdue	12/28/16	*	16	4-8	.500	0-0	.000	2-2	1.000	3	1	4	5.1	4	1	3	0	0	10	10.2
MICHIGAN	01/01/17	*	31	2-8	.250	0-0	.000	0-0	.000	3	5	8	5.3	2	3	1	2	3	4	9.8
at Nebraska	01/05/17	*	34	3-6	.500	0-0	.000	4-6	.667	1	5	6	5.4	2	1	4	0	0	10	9.8
RUTGERS	01/08/17	*	31	5-8	.625	0-0	.000	3-5	.600	0	2	2	5.2	3	1	2	3	0	13	10.0
PURDUE	01/12/17	*	20	2-5	.400	0-0	.000	0-3	.000	3	5	8	5.3	3	1	1	1	0	4	9.7
at Northwestern	01/15/17	*	13	0-2	.000	0-0	.000	2-4	.500	1	0	1	5.1	0	0	2	0	1	2	9.3
MARYLAND	01/19/17	*	18	4-8	.500	0-0	.000	1-2	.500	1	3	4	5.1	3	0	2	2	1	9	9.3
at Illinois	01/25/17	*	11	3-5	.600	0-0	.000	0-1	.000	3	1	4	5.0	3	0	0	0	0	6	9.1
OHIO STATE	01/28/17		15	3-3	1.000	0-0	.000	0-0	.000	0	2	2	4.9	3	5	1	1	0	6	9.0
at Rutgers	01/31/17		19	6-10	.600	0-0	.000	3-5	.600	3	4	7	5.0	1	0	2	1	2	15	9.2
NEBRASKA	02/05/17		16	2-5	.400	0-0	.000	2-3	.667	2	2	4	4.9	3	2	1	0	1	6	9.1
at Minnesota	02/08/17		22	2-2	1.000	0-0	.000	5-7	.714	2	4	6	5.0	3	0	2	0	0	9	9.1
Totals		14	486	88-140	.629	0-1	.000	51-94	.543	43	81	124	5.0	60	27	40	21	15	227	9.1

- Scored in double figures 11 times, including eight times as a starter
- Ranks 22nd nationally in field goal percentage (.629, 88-of-140) and is fourth on the team in scoring (9.1)
- Posted 15 points, seven rebounds, and two steals in win at Rutgers (Jan. 31)
- Credited with a personal-best five assists to go along with six points in win over Ohio State (Jan. 28)
- Blocked a personal-best three shots and scored 13 points in home win over Rutgers on Jan. 5
- Grabbed five or more rebounds 11 times, including a personal-best 11 vs. North Dakota on Dec. 20
- Posted nine points and a team-best 11 rebounds in win over North Dakota on Dec. 20
- Netted a personal-best 21 points and equaled a career high with two blocks in lowa's win over Stetson
- Netted 18 points on 6-of-7 shooting from both the field and free throw line against Omaha
- Tallied 18 points on 8-of-9 shooting from the field and 2-of-3 from the FT line at Notre Dame (Nov. 29)
- Made every shot in win over Savannah State (7-of-7 FG, 4-of-4 FT), while also grabbing a team-best 9 rebounds
- Played on the same AAU squad as classmates Ryan Kriener and Jordan Bohannon
- Member of two Iowa Class 3A team championships (2014, 2015) and was runner-up in 2016
- Ranks first at Wahlert HS with 1,611 career points, second in rebounding (878), and seventh in assists (184)

	Season	Career
Scored 10+ Points:	9	9
Scored 15+ Points:	5	5
Scored 20+ Points:	1	1
Had 5+ Assists:	1	1
Had 3+ Blocks:	1	1
Had 3+ Steals:	0	0
Made 3+ 3-Pointers:	0	0
Led Team in Scoring:	2	2
Led Team in Rebounding:	4	4
Led Team in Assists:	0	0
Led Team in Steals:	3	3
Led Team in Blocks:	7	7
Double-Double:	0	0



CAREE	R STATS															
YEAR	G/GS	FG-A	PCT	3-PT	PCT	FT-A	PCT	RB	AVG	PF-FO	AS	то	ВК	ST	PTS	AVG
Fresh.	25/14	88-140	.629	0-1	.000	51-94	.543	124	5.0	60-0	27	40	21	15	227	9.1





11 CHARLIE ROSE

Junior • Guard • 6-4 • 185 Elmhurst, Illinois • York Community

2016-17 GAME-BY-GAME STATS

				Total		3-Point	ers	Free th	rows		Rebou	nds								
Opponent	Date	gs	min	fg-fga	pct	3fg-fga	pct	ft-fta	pct	off	def	tot	avg	pf	а	t/o	blk	stl	pts	avg
KENNESAW STATE	11/11/16		1	0-0	.000	0-0	.000	0-0	.000	0	1	1	1.0	2	0	1	0	0	0	0.0
SAVANNAH STATE	11/13/16		1	1-2	.500	0-0	.000	0-0	.000	0	0	0	0.5	0	0	0	0	0	2	1.0
UT RIO GRANDE VALLEY	11/20/16		2	0-0	.000	0-0	.000	0-0	.000	0	0	0	0.3	1	0	0	0	0	0	0.7
STETSON	12/05/16		2	0-1	.000	0-1	.000	0-0	.000	0	0	0	0.3	0	0	0	0	0	0	0.5
vs Northern Iowa	12/17/16		1	0-0	.000	0-0	.000	0-0	.000	0	0	0	0.2	0	0	0	0	0	0	0.4
DELAWARE STATE	12/22/16		1	0-0	.000	0-0	.000	0-0	.000	0	0	0	0.2	0	1	0	0	0	0	0.3
at Rutgers	01/31/17		1	0-0	.000	0-0	.000	0-0	.000	0	0	0	0.1	0	0	0	0	0	0	0.3
Totals		0	9	1-3	.333	0-1	.000	0-0	.000	0	1	1	0.1	3	1	1	0	0	2	0.3

SEASON: 2 VS. SAVANNAH STATE (11/13/16) CAREER: 3 VS. NORTH DAKOTA ST (11/17/14)

SEASON: 1 vs. KENNESAW STATE (11/11/16) CAREER: 1 VS. KENNESAW STATE (11/11/16)

SEASON: 1 vs. DELAWARE STATE (12/22/16) CAREER: 1, 2x, LAST VS. DEL. STATE (12/22/16)

SEASON: - - -CAREER: - - -

STEALS

SEASON: - - -CAREER: - - -

SEASON: 2, 2x, LAST VS. STETSON (12/5/16) CAREER: 3, 3x, LAST VS. RUTGERS (2/19/15)

FIELD GOALS MADE

SEASON: 1, 2x, LAST VS. SAVANNAH ST (11/13/16) CAREER: 1, 2x, LAST VS. SAVANNAH ST (11/13/16)

FIELD GOALS ATTEMPTED

SEASON: 2 VS. SAVANNAH STATE (11/13/16) CAREER: 2 VS. SAVANNAH STATE (11/13/16)

3-POINT FIELD GOALS MADE

CAREER: 1 vs. NORTH DAKOTA ST (11/17/14)

3-POINT FIELD GOALS ATTEMPTED

CAREER: 1 VS. NORTH DAKOTA ST (11/17/14)

FREE THROWS MADE

SEASON: - - -CAREER: - - -

FREE THROWS ATTEMPTED

SEASON: - - -CAREER: - - -

- Non-scholarship athlete
- Played in seven games this season

	Season	Career
Scored 10+ Points:	0	0
Scored 15+ Points:	0	0
Scored 20+ Points:	0	0
Had 5+ Assists:	0	0
Had 3+ Blocks:	0	0
Had 3+ Steals:	0	0
Made 3+ 3-Pointers:	0	0
Led Team in Scoring:	0	0
Led Team in Rebounding:	0	0
Led Team in Assists:	0	0
Led Team in Steals:	0	0
Led Team in Blocks:	0	0
Double-Double:	0	0



CAREER	R STATS															
YEAR	G/GS	FG-A	PCT	3-PT	PCT	FT-A	PCT	RB	AVG	PF-FO	AS	то	ВК	ST	PTS	AVG
Fresh.	8/0	1-1	1.000	1-1	1.000	0-0	.000	0	0.0	0-0	1	1	0	0	3	0.4
Junior	7/0	1-3	.333	0-1	.000	0-0	.000	1	0.2	3-0	1	1	0	0	2	0.3
TOTALS	15/0	2-4	.500	1-2	.500	0-0	.000	1	0.1	3-0	2	2	0	0	5	0.3







25 DOM UHL

Junior • Forward • 6-9 • 217 Frankfurt, Germany • Point Pleasant Beach HS (NJ)



POINTS

SEASON: 10 VS. RUTGERS (1/8/17) CAREER: 18 VS. COPPIN STATE (11/15/15)

REBOUNDS

SEASON: 10 vs. SETON HALL (11/17/16) CAREER: 10, 2x, LAST vs. SETON HALL (11/17/16)

ASSISTS

SEASON: 6 vs. OHIO STATE (1/28/17) CAREER: 6 vs. OHIO STATE (1/28/17)

BLOCKS

SEASON: 5 VS. RUTGERS (1/8/17) CAREER: 5 VS. RUTGERS (1/8/17)

STEALS

SEASON: 1, 5x, LAST VS. OHIO STATE (1/28/17) CAREER: 3 AT MARQUETTE (11/19/15)

MINUTES

SEASON: 26 VS. MEMPHIS (11/26/16) CAREER: 28 VS. DRAKE (12/19/15)

FIELD GOALS MADE

SEASON: 4 VS. VIRGINIA (11/25/16) CAREER: 7 VS. COPPIN STATE (11/15/15)

FIELD GOALS ATTEMPTED

SEASON: 9 VS. VIRGINIA (11/25/16) CAREER: 10, 2x, LAST VS. UMKC (12/5/15)

3-POINT FIELD GOALS MADE

SEASON: 1, 5x, LAST VS. RUTGERS (1/8/17) CAREER: 3 VS. COPPIN STATE (11/15/15)

3-POINT FIELD GOALS ATTEMPTED

SEASON: 4, 2x, LAST VS. VIRGINIA (11/25/16) CAREER: 5, 2x, LAST VS. COPPIN ST (11/15/15)

FREE THROWS MADE

SEASON: 6, 2x, LAST VS. KENN. ST. (11/11/16) CAREER: 6, 2x, LAST VS. KENN. ST. (11/11/16)

FREE THROWS ATTEMPTED

SEASON: 10, 2x, last vs. Kenn. St. (11/11/16) Career: 10, 2x, last vs. Kenn. St. (11/11/16)

2016-17 GAME-BY-GAME STATS


				Tota	ıl	3-Poin	ters	Free th	rows		Rebou	nds								
Opponent	Date	gs	min	fg-fga	pct	3fg-fga	pct	ft-fta	pct	off	def	tot	avg	pf	а	t/o	blk	stl	pts	avg
KENNESAW STATE	11/11/16	*	18	1-3	.333	0-2	.000	6-10	.600	3	2	5	5.0	1	0	2	0	1	8	8.0
SAVANNAH STATE	11/13/16	*	13	1-4	.250	1-4	.250	0-0	.000	2	2	4	4.5	1	2	2	0	0	3	5.5
SETON HALL	11/17/16	*	25	2-5	.400	1-2	.500	3-4	.750	3	7	10	6.3	4	0	2	0	0	8	6.3
UT RIO GRANDE VALLEY	11/20/16	*	16	2-6	.333	1-2	.500	1-1	1.000	1	5	6	6.3	2	4	1	1	0	6	6.3
vs Virginia	11/25/16	*	21	4-9	.444	1-4	.250	0-0	.000	1	4	5	6.0	1	0	5	0	0	9	6.8
vs Memphis	11/26/16	*	26	2-5	.400	0-3	.000	2-2	1.000	0	4	4	5.7	1	1	2	0	0	6	6.7
at Notre Dame	11/29/16		16	0-2	.000	0-1	.000	2-2	1.000	1	0	1	5.0	0	2	1	1	0	2	6.0
OMAHA	12/03/16		10	1-3	.333	0-1	.000	0-0	.000	1	0	1	4.5	2	1	0	1	0	2	5.5
STETSON	12/05/16		12	2-3	.667	0-0	.000	2-4	.500	1	1	2	4.2	1	1	0	0	1	6	5.6
IOWA STATE	12/08/16		15	1-4	.250	1-1	1.000	0-0	.000	0	2	2	4.0	0	0	0	0	0	3	5.3
vs Northern Iowa	12/17/16		20	1-5	.200	0-3	.000	0-1	.000	1	3	4	4.0	1	1	1	0	0	2	5.0
NORTH DAKOTA	12/20/16	*	15	1-4	.250	0-1	.000	0-0	.000	3	1	4	4.0	2	3	2	0	0	2	4.8
DELAWARE STATE	12/22/16		20	1-2	.500	0-0	.000	5-8	.625	1	6	7	4.2	2	1	2	0	0	7	4.9
at Purdue	12/28/16		10	1-2	.500	0-0	.000	0-0	.000	0	2	2	4.1	0	1	1	0	1	2	4.7
MICHIGAN	01/01/17		14	1-4	.250	0-1	.000	0-0	.000	0	2	2	3.9	0	1	1	0	1	2	4.5
at Nebraska	01/05/17		6	1-1	1.000	0-0	.000	0-0	.000	1	2	3	3.9	0	0	0	0	0	2	4.4
RUTGERS	01/08/17		23	2-4	.500	1-2	.500	5-8	.625	3	5	8	4.1	0	1	1	5	0	10	4.7
PURDUE	01/12/17		15	1-3	.333	0-1	.000	0-0	.000	0	1	1	3.9	0	0	2	0	0	2	4.6
at Illinois	01/25/17		21	1-3	.333	1-2	.500	0-0	.000	0	4	4	3.9	1	1	0	1	0	3	4.5
OHIO STATE	01/28/17		21	1-3	.333	0-0	.000	4-6	.667	2	3	5	4.0	1	6	1	0	1	6	4.6
at Rutgers	01/31/17		16	2-4	.500	1-1	1.000	0-0	.000	0	2	2	3.9	1	1	1	0	0	5	4.6
NEBRASKA	02/05/17		15	2-2	1.000	1-1	1.000	2-2	1.000	1	2	3	3.9	0	1	0	0	0	7	4.7
at Minnesota	02/08/17		18	1-5	.200	0-3	.000	2-2	1.000	2	3	5	3.9	2	1	0	0	0	4	4.7
Totals		7	386	32-86	372	9-35	257	34-50	680	27	63	90	3.9	23	29	27	9	5	107	47

- Averaging 5.5 points and 3.8 rebounds during over the last four games
- Made at least one 3-pointer in two of lowa's last four contests
- Posted a season-high 10 points, blocked a personal-best five shots, and snagged eight rebounds in 23 minutes played in home win over Rutgers on Jan. 8
- Credited with a career-best six assists to go along with six points & five boards in win over Ohio State (Jan. 28)
- Missed two games (Northwestern, Maryland) due to a thumb injury sustained in Purdue game (Jan. 12)
- Scored at least two points in every game played this season
- After missing five straight 3-point attempts (Dec. 17-Jan. 5), made his sixth triple of the year vs. Rutgers (Jan. 8)
- Scored seven points and snagged a team-best seven rebounds in win over Delaware State (Dec. 22); the seven points are the most in a game since netting nine against #6 Virginia on Nov. 26
- Averaged 7.5 points and 4.5 rebounds in two games at the Emerald Coast Classic vs. #6 Virginia and Memphis
- Posted eight points, five rebounds, and one steal in season opening win over Kennesaw State
- Matched a career high with 10 rebounds, while scoring eight points against Seton Hall

	Season	Caree
Scored 10+ Points:	1	9
Scored 15+ Points:	0	2
Scored 20+ Points:	0	0
Had 5+ Assists:	1	1
Had 3+ Blocks:	1	2
Had 3+ Steals:	0	1
Made 3+ 3-Pointers:	0	1
Led Team in Scoring:	0	1
Led Team in Rebounding:	1	5
Led Team in Assists:	0	0
Led Team in Steals:	0	5
Led Team in Blocks:	2	8
Double-Double:	0	1



CAREER	STATS															
YEAR	G/GS	FG-A	PCT	3-PT	PCT	FT-A	PCT	RB	AVG	PF-FO	AS	то	ВК	ST	PTS	AVG
Fresh.	33/0	26-72	.361	5-27	.185	11-21	.524	61	1.8	25-0	14	23	7	8	68	2.1
Soph.	33/1	69-166	.416	27-60	.450	34-58	.586	119	3.6	40-0	27	25	12	16	199	6.0
Junior	23/7	32-86	.372	9-35	.257	34-50	.680	90	3.9	23-0	29	27	9	5	107	4.7
TOTALS	89/8	127-324	.392	41-122	.336	79-129	.612	270	3.0	88-0	70	75	28	29	374	4.2



AHMAD WAGNER

Sophomore • Forward • 6-7 • 235 Yellow Springs, Ohio • Wayne HS



POINTS

SEASON: 12, 4x, LAST AT ILLINOIS (1/25/17) CAREER: 12, 4x, LAST AT ILLINOIS (1/25/17)

SEASON: 9 vs. SAVANNAH STATE (11/13/16) CAREER: 9, 2x, LAST VS. SAVANNAH ST (11/13/16)

SEASON: 5 AT NORTHWESTERN (1/15/17) CAREER: 5 AT NORTHWESTERN (1/15/17)

BLOCKS

SEASON: 4 vs. KENNESAW STATE (11/11/16) CAREER: 4 vs. KENNESAW STATE (11/11/16)

SEASON: 2, 5x, LAST AT RUTGERS (1/31/17) CAREER: 3 vs. NORTHWESTERN (1/31/16)

SEASON: 26 vs. Northern Iowa (12/17/16) CAREER: 26 vs. Northern Iowa (12/17/16)

FIELD GOALS MADE

SEASON: 5 vs. DELAWARE STATE (12/22/16) CAREER: 5, 2x, LAST VS. DEL. STATE (12/22/16)

FIELD GOALS ATTEMPTED

SEASON: 8, 2x, LAST VS. NEBRASKA (2/5/17) CAREER: 8, 2x, LAST VS. NEBRASKA (2/5/17)

3-POINT FIELD GOALS MADE

SEASON: - - -CAREER: ---

3-POINT FIELD GOALS ATTEMPTED

SEASON: -

CAREER: 1, 2x, LAST VS. OMAHA (12/3/16)

FREE THROWS MADE

SEASON: 4 VS. KENNESAW STATE (11/11/16) CAREER: 5 vs, UMKC (12/15/15)

FREE THROWS ATTEMPTED

SEASON: 6, 2X, LAST VS. DEL. STATE (12/22/16) CAREER: 6, 3x, LAST VS. DEL. STATE (12/22/16)

2016-17 GAME-BY-GAME STATS

				Tota	al	3-Point	ers	Free th	rows	Rebounds		Rebounds								
Opponent	Date	gs	min	fg-fga	pct	3fg-fga	pct	ft-fta	pct	off	def	tot	avg	pf	а	t/o	blk	stl	pts	avg
KENNESAW STATE	11/11/16		24	4-4	1.000	0-0	.000	4-5	.800	0	5	5	5.0	2	4	2	4	2	12	12.0
SAVANNAH STATE	11/13/16		16	1-4	.250	0-0	.000	2-4	.500	5	4	9	7.0	4	3	1	0	0	4	8.0
SETON HALL	11/17/16		20	0-1	.000	0-0	.000	1-4	.250	1	1	2	5.3	3	0	1	0	0	1	5.7
UT RIO GRANDE VALLEY	11/20/16		10	0-0	.000	0-0	.000	3-6	.500	0	3	3	4.8	1	0	1	0	1	3	5.0
vs Virginia	11/25/16		18	1-3	.333	0-0	.000	0-0	.000	0	0	0	3.8	2	2	1	0	2	2	4.4
vs Memphis	11/26/16		13	1-2	.500	0-0	.000	2-2	1.000	2	3	5	4.0	4	2	1	0	0	4	4.3
at Notre Dame	11/29/16		6	0-2	.000	0-0	.000	0-0	.000	0	0	0	3.4	3	1	0	0	0	0	3.7
OMAHA	12/03/16		24	1-7	.143	0-1	.000	2-4	.500	7	1	8	4.0	3	2	0	1	2	4	3.8
STETSON	12/05/16	*	13	3-4	.750	0-0	.000	2-5	.400	1	5	6	4.2	2	1	0	2	0	8	4.2
IOWA STATE	12/08/16	*	21	1-2	.500	0-0	.000	2-4	.500	2	3	5	4.3	3	2	2	0	0	4	4.2
vs Northern Iowa	12/17/16	*	26	3-6	.500	0-0	.000	0-0	.000	2	2	4	4.3	3	2	3	0	1	6	4.4
NORTH DAKOTA	12/20/16	*	21	3-6	.500	0-0	.000	2-4	.500	0	0	0	3.9	3	2	1	1	1	8	4.7
DELAWARE STATE	12/22/16	*	22	5-5	1.000	0-0	.000	2-6	.333	1	3	4	3.9	2	3	1	2	2	12	5.2
at Purdue	12/28/16	*	13	0-2	.000	0-0	.000	0-0	.000	0	1	1	3.7	0	0	0	1	1	0	4.9
MICHIGAN	01/01/17		14	1-4	.250	0-0	.000	0-0	.000	2	1	3	3.7	1	0	1	0	1	2	4.7
at Nebraska	01/05/17		8	1-3	.333	0-0	.000	0-0	.000	1	0	1	3.5	2	0	0	0	1	2	4.5
RUTGERS	01/08/17		4	1-1	1.000	0-0	.000	0-0	.000	0	0	0	3.3	1	1	0	0	0	2	4.4
PURDUE	01/12/17		9	2-3	.667	0-0	.000	0-0	.000	0	0	0	3.1	2	0	1	0	0	4	4.3
at Northwestern	01/15/17		13	1-1	1.000	0-0	.000	0-2	.000	0	1	1	3.0	2	5	1	0	0	2	4.2
MARYLAND	01/19/17		15	3-5	.600	0-0	.000	6-8	.750	5	1	6	3.2	2	2	0	0	1	12	4.6
at Illinois	01/25/17		21	5-8	.625	0-0	.000	2-5	.400	3	2	5	3.2	4	3	0	1	1	12	5.0
OHIO STATE	01/28/17	*	17	2-5	.400	0-1	.000	0-2	.000	4	2	6	3.4	1	1	1	0	0	4	4.9
at Rutgers	01/31/17	*	21	4-5	.800	0-0	.000	1-4	.250	1	1	2	3.3	2	1	3	0	2	9	5.1
NEBRASKA	02/05/17	*	15	3-8	.375	0-0	.000	0-1	.000	3	0	3	3.3	1	1	1	1	1	6	5.1
at Minnesota	02/08/17	*	13	2-4	.500	0-0	.000	1-3	.333	1	3	4	3.3	3	0	1	0	0	5	5.1
Totals		10	397	48-95	.505	0-2	.000	32-69	.464	41	42	83	3.3	56	38	23	13	19	128	5.1

- Started ten contests this year (8-2 record during that span)
- Made three field goals or more in four of Iowa's last six games
- Scored a career-high 12 points four times this season, including two of the last five games (Maryland & Illinois)
- Ranks third on the team in blocks (13), fourth in FT attempts (69) and steals (19), and fifth in assists (38)
- Dished out a team and career-best five assists in loss at Northwestern (Jan. 15)
- Made all five field goal attempts -- equaling a career high with 12 points -- and snagging four boards in victory over Delaware State (Dec. 22)
- Started his first career game against Stetson (Dec. 5), recording eight points, six rebounds and two blocks
- Started his second career game on Dec. 8 vs. #25 lowa State recording 4 points, 5 rebounds, and 2 assists
- Equaled a season high with two steals and had eight rebounds against Omaha (Dec. 3)
- Posted career bests in scoring (12), assists (4), and blocked shots (4) in season opening win over Kennesaw State
- Grabbed a team-best nine rebounds in win over Savannah State
- High school basketball coach was Travis Trice, father of former Michigan State player Travis Trice (2011-14)

	Season	Caree
Scored 10+ Points:	4	5
Scored 15+ Points:	0	0
Scored 20+ Points:	0	0
Had 5+ Assists:	1	1
Had 3+ Blocks:	1	1
Had 3+ Steals:	0	1
Made 3+ 3-Pointers:	0	0
Led Team in Scoring:	0	0
Led Team in Rebounding:	1	1
Led Team in Assists:	2	2
Led Team in Steals:	5	5
Led Team in Blocks:	4	4
Double-Double:	0	0



CAREER STATS																
YEAR	G/GS	FG-A	PCT	3-PT	PCT	FT-A	PCT	RB	AVG	PF-FO	AS	то	ВК	ST	PTS	AVG
Fresh.	32/0	32-47	.681	0-1	.000	19-37	.514	84	2.6	49-2	6	11	13	9	83	2.6
Soph.	25/10	48-95	.505	0-2	.000	32-69	.464	83	3.3	56-0	38	23	13	19	128	5.1
TOTALS	57/10	80-142	.563	0-3	.000	51-106	.481	167	2.9	105-2	44	34	26	28	211	3.7





SEASON: 9 vs. DELAWARE STATE (12/22/16) CAREER: 9 vs. DELAWARE STATE (12/22/16)

SEASON: 6 vs. STETSON (12/5/16) CAREER: 6 VS. SAVANNAH STATE (11/13/16)

SEASON: 5 VS. KENNESAW STATE (11/11/16) CAREER: 5 vs. KENNESAW STATE (11/11/16)

BLOCKS

SEASON: 1 vs. KENNESAW STATE (11/11/16) CAREER: 1 VS. KENNESAW STATE (11/11/16)

SEASON: 3, 2x, LAST VS. RUTGERS (1/8/17) CAREER: 3, 2x, LAST VS. RUTGERS (1/8/17)

SEASON: 24, 2x, LAST VS. DEL. STATE (12/22/16) CAREER: 24, 2x, LAST VS. DEL. STATE (12/22/16)

FIELD GOALS MADE

SEASON: 4 vs. DELAWARE STATE (12/22/16) CAREER: 4 VS. DELAWARE STATE (12/22/16)

FIELD GOALS ATTEMPTED

SEASON: 6, 2x, LAST VS. DEL. STATE (12/22/16) CAREER: 6, 3x, LAST VS. DEL. STATE (12/22/16)

3-POINT FIELD GOALS MADE

SEASON: 2 VS. SETON HALL (11/17/16) CAREER: 2 VS. SETON HALL (11/17/16)

3-POINT FIELD GOALS ATTEMPTED

SEASON: 2 VS. SETON HALL (11/17/16) CAREER: 2 vs. SETON HALL (11/17/16)

FREE THROWS MADE

SEASON: 2, 2x, LAST AT PURDUE, 12/28/16 CAREER: 4 VS. INDIANA (3/1/16)

FREE THROWS ATTEMPTED

SEASON: 2, 4x, LAST AT PURDUE (12/28/16) CAREER: 5 VS. INDIANA (3/1/16)

- Total 3-Pointers Free throws Rehounds Date 3fg-fga def tot fg-fga pct pct pct avg 11/11/16 * KENNESAW STATE 0 5 2 SAVANNAH STATE 11/13/16 0-0 1 4 0 0 1 19 0-1 .000 .000 .500 2.5 SETON HALL 11/17/16 24 2-6 .333 2-2 1.000 .000 UT RIO GRANDE VALLEY 11/20/16 16 0-2 .000 0-1 .000 0-0 .000 3.0 0 4 1 0 1 vs Virginia 11/25/16 22 .000 0-0 .000 0-0 .000 2.6 1 0 0 0-2 11/26/16 vs Memphis 0-1 .000 0 2.2 1 3 2 0 2 16 1-5 .200 .000 0-0 2 2.2 at Notre Dame 11/29/16 15 1-2 .500 0-0 .000 0-0 .000 3 2.3 2 2 0 0 2.1 OMAHA 12/03/16 0 - 1.000 0-1 .000 0-0 .000 2.3 0 1 0 0 0 0 1.9 STETSON 12/05/16 19 3-6 .500 0-1 .000 0-0 .000 2.7 **IOWA STATE** 12/08/16 11 0-1 nnn 0-1 nnn 2-2 1.000 2.5 0 2 1 0 0 2 2.3 vs Northern Iowa 12/17/16 13 1-2 500 0-0 000 0-0 000 24 NORTH DAKOTA 12/20/16 .000 0-0 000 000 0 0 2.2 0 0 0 0 0 6 0-1 0-0 0 2.1 DELAWARE STATE 12/22/16 4-6 0-1 .000 .500 12/28/16 2.0 at Purdue 0-5 .000 0-0 .000 2-2 1.000 0 3 2 01/01/17 MICHIGAN .000 0-0 .000 at Nebraska 01/05/17 0-3 .000 0-1 .000 0-0 RUTGERS 01/08/17 .000 0-0 .000 0-2 .000 0-0 PURDUE 01/12/17 2-2 1.000 0-0 .000 .000 0-0 0 1.8 0 0 0 0 0 at Northwestern 01/15/17 .333 18 2-5 .400 0-0 .000 1-3 3 1.8 0 2.4 MARYLAND 01/19/17 0-0 .000 0-0 0-0 .000 0 1.8 0 0 2 2 .000 at Illinois 01/25/17 16 3-7 429 0-1 .000 1-5 .200 3 1.8 2.5 OHIO STATE 01/28/17 11 0-1 .000 0-0 .000 1-2 .500 1.8 1 0 1 0 1 1 2.4 at Rutgers 01/31/17 14 2-5 400 0-0 000 1-1 1 000 0 2 2 18 1 1 1 0 0 5 2.5 **NEBRASKA** 02/05/17 6 0-0 .000 0-0 000 2-2 1.000 0 0 $0 \quad 1.7 \quad 1 \quad 0 \quad 1 \quad 0 \quad 0 \quad 2 \quad 2.5$ at Minnesota 02/08/17 .000 Totals 330 23-71 2-11 .182 12-21 .571 9 43 1.7 25 40 26
- His 40 assists and 19 steals rank fourth on the team

2016-17 GAME-BY-GAME STATS

- Led team in steals five times and assists twice this year
- Dished out four or more assists four times this year
- Scored four points in a 28-second span in the first half win home win over #17/19 Purdue on Jan. 12; the two field goals were his first made baskets since sinking four against Delaware State on Dec. 22
- Equaled a personal best with three steals in win over Rutgers (Jan. 8)
- Posted career bests in scoring (9) and steals (3) in victory over Delaware State (Dec. 22)
- Grabbed a season-best six rebounds while also scoring six points in Iowa's win over Stetson (Dec. 5)
- Led team in assists (5) and steals (2) in season opening win over Kennesaw State
- After going 1-of-4 from 3-point range his entire freshman season, drained both 3-point attempts vs. Seton Hall
- Scored six points, while equaling a career best with two steals against Seton Hall

	Season	Caree
Scored 10+ Points:	0	0
Scored 15+ Points:	0	0
Scored 20+ Points:	0	0
Had 5+ Assists:	1	1
Had 3+ Blocks:	0	0
Had 3+ Steals:	1	1
Made 3+ 3-Pointers:	0	0
Led Team in Scoring:	0	0
Led Team in Rebounding:	0	0
Led Team in Assists:	2	2
Led Team in Steals:	6	7
Led Team in Blocks:	0	0
Double-Double:	0	0



C,	AREER	STATS															
YI	AR	G/GS	FG-A	PCT	3-PT	PCT	FT-A	PCT	RB	AVG	PF-FO	AS	то	ВК	ST	PTS	AVG
Fr	esh.	20/0	8-28	.321	2-6	.333	7-9	.778	17	0.9	6-0	6	6	0	4	27	1.4
Sc	ph.	25/6	23-71	.324	2-11	.182	12-21	.571	43	1.7	25-0	40	26	1	19	60	2.4
TC	OTALS	45/6	32-99	.323	4-17	.235	19-30	.633	60	1.3	31-0	46	32	1	23	87	1.9









GAME-BY-GAME RESULTS

	Overall:	14-11 Bi	g Ten: 6-6	Home:	12-3	Away:	1-6	Neutral:	1-2
	Date	Opponent	Result	Attend.	Top Score	r		Top Rebounder	
	Nov. 11	Kennesaw State	W, 91-	74 13,007	Peter Jok,	27		Tyler Cook, 10	
	Nov. 13	Savannah State	W, 116	5-84 11,371	Brady Ellir	ngson, 23		Wagner/Pemsl, 9	
	Nov. 17	Seton Hall	L, 83-9	1 10,391	Peter Jok,	30		Peter Jok, 11	
	Nov. 20	UT Rio Grande Va	lley W, 95-	67 11,596	Peter Jok,	27		Nicholas Baer, 7	
۸	Nov. 25	vs. #6/7 Virginia	L, 41-7	4 2,196	Peter Jok,	13		Cook/Baer, 6	
۸	Nov. 26	vs. Memphis	L, 92-1	00 2,196	Peter Jok,	42		Tyler Cook, 7	
	Nov. 29	at Notre Dame	L, 78-9	2 7,660	Jordan Bo	hannon, 23		Nicholas Baer, 12	
	Dec. 3	Omaha	L, 89-9	8 11,618	Peter Jok,	33		Peter Jok, 10	
	Dec. 5	Stetson	W, 95-	68 9,839	Moss/Pen	nsl, 21		Pemsl, Jok, 8	
+	Dec. 8	#25/25 Iowa State	e W, 78-	64 13,956	Peter Jok,	23		Peter Jok, 9	
#	Dec. 17	vs. Northern Iowa	w, 69-	46 15,028	Peter Jok,	21		Nicholas Baer, 11	
	Dec. 20	North Dakota	W, 84-	73 11,099	Bohannor	n/Jok, 18		Cordell Pemsl, 11	
	Dec. 22	Delaware State	W, 89-	57 11,886	Peter Jok,	17		Dailey/Uhl, 7	
*	Dec. 28	at #15/15 Purdue	L, 67-8	9 14,804	Peter Jok,	13		Nicholas Baer, 7	
*	Jan. 1	vs. Michigan	W, 86-	83 (OT) 13,988	Peter Jok,	25		Cook/Pemsl, 8	
*	Jan. 5	at Nebraska	L, 90-9	3 (2OT) 14,939	Peter Jok,	34		Nicholas Baer, 11	
*	Jan. 8	Rutgers	W, 68-	62 11,347	Peter Jok,	18		Peter Jok, 11	
*	Jan. 12	#17/19 Purdue	W, 83-	78 10,752	Peter Jok,	29		Nicholas Baer, 10	
*	Jan. 15	at Northwestern	L, 54-8	9 7,732	Kriener/C	ook, 14		Tyler Cook, 5	
*	Jan. 19	#25/25 Maryland	L, 76-8	4 11,040	Peter Jok,	14		Tyler Cook, 7	
*	Jan. 25	at Illinois	L, 64-7	6 11,787	Baer/Wag	ner, 12		Nicholas Baer, 7	
*	Jan. 28	Ohio State	W, 85-	72 15,138	Brady Ellir	ngson, 17		Nicholas Baer, 8	
*	Jan. 31	at Rutgers	W, 83-	63 4,389	Jordan Bo	hannon, 17		Cordell Pemsl, 7	
*	Feb. 5	Nebraska	W, 81-	70 13,495	Jordan Bo	hannon, 15		Nicholas Baer, 6	
*	Feb. 8	at Minnesota	L, 89-1	01 (2OT) 11,481	Peter Jok,	28		Peter Jok, 9	

^{^ -} Emerald Coast Classic -- Niceville, Florida

^{% -} Big Ten Tournament -- Washington D.C.

Attendance Summary	Games	Totals	Average
Home	15	180,523	12,034
Away	7	72,792	10,398
Neutral	3	19,420	6,473
Totals	25	272,735	9,635





^{\$ -} ACC/Big Ten Challenge

^{+ -} Iowa Corn Cy-Hawk Series

^{# -} The Hy-Vee Classic -- Des Moines, Iowa

^{* -} Big Ten Conference Game



GAME-BY-GAME STATISTICS

Team	Score	FG-A	PCT	3-PT. FG	PCT	FT-A	PCT	REB	PF	AS	то	BS	ST
at Iowa	91	30-60	.500	7-22	.318	24-34	.706	39	21	17	17	8	9
Kennesaw State	74	30-70	.429	8-15	.533	6-15	.400	41	25	19	21	1	9
at Iowa	116	42-87	.483	18-43	.419	14-20	.700	52	20	33	15	5	6
Savannah State	84	30-68	.441	11-28	.393	13-24	.542	40	20	21	20	4	12
at Iowa	83	28-61	.459	8-21	.381	19-32	.594	46	24	16	17	2	9
Seton Hall	91	33-65	.508	8-17	.471	17-31	.548	38	24	11	12	2	10
at Iowa	95	32-63	.508	11-29	.379	20-30	.667	38	12	22	16	4	10
UT Rio Grande Valley	y 67	23-67	.343	9-27	.333	12-14	.857	42	23	13	26	2	5
lowa	41	15-48	.313	6-23	.261	5-10	.500	34	17	8	18	2	3
vs. #6/7 Virginia	74	29-60	.483	8-17	.471	8-13	.615	36	13	18	5	5	9
lowa	92	30-55	.545	11-23	.478	21-24	.875	32	17	16	18	4	6
vs. Memphis	100	40-72	.556	7-18	.389	13-20	.650	31	19	17	7	1	9
lowa	78	27-71	.380	12-35	.343	12-16	.750	32	23	22	6	2	8
at Notre Dame	92	26-55	.473	10-23	.435	30-33	.909	45	17	11	14	6	4
at Iowa	89	27-67	.403	14-34	.412	21-27	.778	39	25	17	15	8	4
Omaha	98	34-71	.479	9-25	.360	21-27	.778	47	22	18	12	2	6
at Iowa	95	36-73	.493	6-23	.261	17-28	.607	52	15	21	5	5	5
Stetson	68	25-72	.347	8-33	.242	10-16	.625	43	23	16	10	3	3
at Iowa	78	26-55	.473	9-22	.409	17-24	.708	42	15	13	13	3	5
#25/25 Iowa State	64	25-70	.357	8-30	.267	6-9	.667	39	25	9	11	1	7
lowa	69	28-58	.483	6-20	.300	7-9	.778	43	17	14	13	2	4
vs. Northern Iowa	46	15-56	.268	6-26	.231	10-14	.714	21	12	9	11	1	5
at Iowa	84	28-60	.467	5-12	.417	23-34	.676	41	18	17	10	4	8
North Dakota	73	27-65	.415	7-21	.333	12-14	.857	37	24	18	16	1	7
at Iowa	89	29-51	.569	8-20	.400	23-35	.657	39	20	17	17	4	12
Delaware State	57	16-66	.242	6-24	.250	19-26	.731	40	22	9	18	0	7
lowa	67	25-67	.373	4-17	.235	13-13	1.000	35	14	16	14	1	9
at #15/15 Purdue	87	34-67	.507	12-29	.414	9-10	.900	37	13	27	14	6	7
at Iowa	86	33-69	.478	11-19	.579	9-15	.600	42	13	15	9	3	6
Michigan (OT)	83	34-74	.459	12-35	.343	3-5	.600	39	16	21	8	2	7
lowa	90	34-77	.442	9-29	.310	13-17	.765	51	23	11	19	 8	4
at Nebraska (20T)	93	32-70	.457	10-23	.435	19-35	.543	42	18	18	14	7	14
at Iowa	68	23-53	.434	6-20	.300	16-23	.696	36	12	16	18	9	10
Rutgers	62	28-73	.384	4-15	.267	2-4	.500	44	22	13	17	3	10
at Iowa	83	34-60	.567	6-14	.429	9-18	.500	35	18	22	10	3	5
#17/19 Purdue	78	23-53	.434	11-28	.393	21-25	.840	28	16	18	11	1	<u>5</u>
lowa	54	18-51	.353	4-17	.235	14-22	.636	24	13	12	14	0	6
at Northwestern	89	37-62	.597	11-24	.458	4-9	.444	39	18	29	12	4	10
at Iowa	76	25-70	.357	7-28	.250	19-25	.760	40	16	16	16	4	14
#25/25 Maryland	84	30-53	.566	11-23	.478	13-18	.722	37	21	23	21	4	14
lowa	64	26-65	.400	5-23	.217	7-16	.438	36	19	14	13	4	3
at Illinois	76	26-58	.448	9-19	.474	15-19	.789	38	19	18	12	2	8
at Iowa	85	32-64	.500	10-23	.435	11-20	.550	41	15	21	9	5	5
Ohio State	72	27-63	.429	7-22	.318	11-17	.647	36	19	19	12	0	4
lowa	83	30-60	.500	11-18	.611	12-19	.632	34	19	24	14	3	15
at Rutgers	63	25-64	.391	4-15	.267	9-14	.643	44	16	16	17	6	6
at Iowa	81	27-58	.466	9-19	.474	18-23	.783	33	17	22	11	4	6
<u>Nebraska</u>	70	27-64	.422	3-20	.150	13-16	.813	41	24	11	14	1	<u>5</u>
lowa	89	30-75	.400	9-26	.346	20-28	.714	49	26	20	18	6	9
at Minnesota (20T)	101	36-82	.439	8-24	.333	21-31	.677	53	21	20	14	14	10





SEASON & CAREER BESTS/THE LAST TIME...

Season Bests

Player	Points	3-Pointers	Rebounds	Assists	Blocks	<u>Steals</u>
Nicholas Baer	11, Northern Iowa	3, twice	12, Notre Dame	6, Savannah State	6, Nebraska	4, Rutgers
Jordan Bohannon	23, Notre Dame	7, Notre Dame	5, three times	9, Purdue	1, Nebraska	4, Maryland
Tyler Cook	24, Seton Hall	1, twice	10, Kennesaw State	2, six times	2, Memphis	3, Rutgers
Maishe Dailey	8, Delaware State	2, twice	7, Delaware State	2, Delaware State	1, Savannah State	2, Savannah State
Brady Ellingson	23, Savannah State	5, Ohio State	4, twice	5, twice		2, Minnesota
Peter Jok	42, Memphis	8, Memphis	11, twice	8, Purdue	1, twice	4, Maryland
Dale Jones			2, Maryland	1, Seton Hall		
Ryan Kriener	14, twice	1, Northwestern	7, Ohio State	2, twice	3, UTRGV	1, four times
Isaiah Moss	21, Stetson	5, Stetson	6, Stetson	5, Notre Dame	2, twice	2, twice
Cordell Pemsl	21, Stetson		11, North Dakota	5, Ohio State	3, Rutgers	3, Michigan
Charlie Rose			1, Kennesaw State	1, Delaware State		
Dom Uhl	9, Virginia	1, eight times	10, Seton Hall	6, Ohio State	5, Rutgers	1, five times
Ahmad Wagner	12, four times		9, Savannah State	5, Northwestern	4, Kennesaw State	3, Rutgers
Christian Williams	9, Delaware State	2, Seton Hall	6, Stetson	5, Kennesaw State	1, Kennesaw State	3, twice

Career Bests

Player	Points	3-Pointers	Rebounds	Assists	Blocks	<u>Steals</u>
Nicholas Baer	19, Tenn. Tech, '15	4, UMKC, '15	12, Notre Dame '16	6, Savannah St, '16	6, twice	4, Rutgers, '17
Jordan Bohannon	23, Notre Dame	7, Notre Dame '16	5, three times	9, Purdue, '17	1, Nebraska '17	4, Maryland, '17
Tyler Cook	24, Seton Hall, '16	1, twice	10, KSU, '16	2, six times	2, Memphis, '16	3, Rutgers, '17
Maishe Dailey	8, Delaware St, '16	2, twice	7, Delaware St, '16	1, twice	1, Savannah St, '16	2, Savannah St, '16
Brady Ellingson	23, Savannah St, '16	5, Ohio State, '17	4, Ohio State, '17	5, twice		2, Minnesota, '17
Peter Jok	42, Memphis, '16	8, Memphis, '16	11, Seton Hall, '16	8, Purdue, '17	1, nine times	4, twice
Dale Jones	16, Coppin St, '15	4, Coppin St, '15	7, Coppin St, '15	2, Coppin St, '15	1, twice	1, Dayton, '15
Ryan Kriener	14, twice	1, NU, '17	7, Ohio State	2, twice	3, UTRGV, '16	1, four times
Isaiah Moss	21, Stetson, '16	5, Stetson, '16	6, Stetson, '16	5, Notre Dame	2, twice	2, twice
Cordell Pemsl	21, Stetson, '16		11, North Dakota, '16	5, Ohio State, '17	3, Rutgers, '17	3, Michigan
Charlie Rose	3, NDSU, '14	1, NDSU, '14	1, KSU, '16	1, twice		
Dom Uhl	18, Coppin St, '15	3, Coppin St, '15	10, twice	6, Ohio State, '17	5, Rutgers, '17	3, Marquette, '15
Ahmad Wagner	12, four times		9, twice	5, Northwestern, '17	7 4, KSU, '16	3, Northwestern, '16
Christian Williams	8, Indiana, '16	2, Seton Hall, '16	6, Stetson, '16	5, KSU, '16	1, KSU, '16	3, twice

The Last Time a Player . . .

Had 30 or more points

Iowa -- 34, Peter Jok vs. Nebraska, 1/5/17 Opponent -- 34, Glynn Watson, Jr., Nebraska, 1/5/17

Made at least 90% of his FGA (10 att.)

lowa -- .900 (9-10), Aaron White vs. Md. Eastern Shore, 11/14/13 Opponent -- .900 (9-10), E.J. Singler, Oregon, 3/18/12

Made 100% of his FTA (10 att.)

Iowa -- 1.000 (10-10), Peter Jok vs. North Dakota, 12/20/16 Opponent -- 1.000 (12-12), Bonzie Colson, Notre Dame, 11/29/16

Had 15 or more rebounds

Iowa -- 18, Adam Woodbury vs. Wisconsin, 2/24/16 Opponent -- 17, Bonzie Colson, Notre Dame 11/29/16

Had 10 or more assists

Iowa -- 11, Mike Gesell vs. Michigan, 3/5/16 Opponent -- 11, Tra-Deon Hollins, Omaha, 12/3/16

Had 5 or more blocks

Iowa -- 5, Dom Uhl vs. Rutgers, 1/8/17 Opponent -- 5, Alex Olah, Northwestern, 2/15/15

Had 5 or more steals

Iowa -- 5, Mike Gesell at Penn State, 2/28/15 Opponent -- 6, Justin Jackson, Maryland, 1/19/17

The Last Time a Team . . .

Scored 100 or more points

Iowa -- 116 vs. Savannah State, 11/13/16 Opponent -- 101 by Minneosta, 2/8/17

Scored 40 or fewer points

Iowa -- 40 at Wisconsin, 3/3/10 Opponent -- 39 by UNC Wilmington, 11/8/13

Won an overtime game

lowa -- 86-83 (OT) vs. Michigan, 1/1/17 Opponent -- 101-89 (2OT) by Minnesota, 2/8/17

Made at least 60% of its FGA (20 att.)

lowa -- .643 (27-42) vs Maryland, 2/8/15 Opponent -- .615 (32-52) by Gonzaga, 3/22/15

Made at least 50% of its 3-pt. FGA (8 att.)

lowa -- .611 (11-18) vs. Rutgers, 1/31/17 Opponent -- .533 (8-15) by Kennesaw State, 11/11/16

Made at least 90% of its FTA (10 att.)

lowa -- 1.000 (13-13) at Purdue, 12/28/16 Opponents -- .939 (15-16) by Illinois, 2/25/15







SEASON HIGHS & LOWS/SPECIALITY STATS

CATEGORY			IOWA		OPPONENTS
<u>Points</u>	High	116	Savannah State	101	Minnesota
	Low	41	Virginia	46	Northern Iowa
FG Made	High	42	Savannah State	40	Memphis
	Low	15	Virginia	15	Northern Iowa
FG Att.	High	87	Savannah State	82	Minnesota
	Low	48	Virginia	53	2x, last by Maryland
<u>FG%</u>	High	.569	Delaware State	.597	Northwestern
	Low	.313	Virginia	.242	Delaware State
3FG Made	High	18	Savannah State	12	2x, last by Michigan
	Low	4	2x, last vs. Northwestern	3	Nebraska
3FG Att.	High	43	Savannah State	35	Michigan
	Low	12	North Dakota	15	3x, last by Rutgers
3FG%	High	.611	Rutgers	.533	Kennesaw State
	Low	.235	2x, last vs. Northwestern	.150	Nebraska
<u>FTM</u>	High	24	Kennesaw State	30	Notre Dame
	Low	5	Virginia	2	Rutgers
<u>FTA</u>	High	35	Delaware State	35	Nebraska
	Low	9	Northern Iowa	4	Rutgers
FT% (min. 10)	High	1.000	Purdue	.909	Notre Dame
	Low	.438	Illinois	.400	Kennesaw State
Off. Reb.	High	20	Maryland	20	Minnesota
	Low	5	Delaware State	6	2x, last by Maryland
<u>Def. Reb.</u>	High	37	Stetson	33	Minneosta
	Low	22	3x, last vs. Nebraska	18	Memphis
Total Reb.	High	52	2x, last vs. Stetson	53	Minnesota
	Low	24	Northwestern	28	Purdue
<u>Assists</u>	High	33	Savannah State	29	Northwestern
	Low	8	Virginia	9	3x, last by Delaware State
<u>Steals</u>	High	15	Rutgers	14	2x, last by Maryland
	Low	3	2x, last vs. Illinois	3	Stetson
<u>Blocks</u>	High	9	Rutgers	14	Minnesota
	Low	0	Northwestern	0	Ohio State
<u>Turnovers</u>	High	19	Nebraska	26	UT Rio Grande Valley
	Low	5	Stetson	5	Virginia
<u>Fouls</u>	High	26	Minnesota	25	2x, last by Iowa State
	Low	12	2x, last vs. Rutgers	12	Northern Iowa

Pts. Off Pts. in 2nd Bench TO's Paint Chance Points	GAI	ME-BY-GAN	IE SP	ECIA	LTY S	TATS
Date Opponent IA-Opp. IA-Opp.						
11/11 Kennesaw State 27-11 34-30 14-14 36-20 11/13 Savannah State 29-16 44-38 23-8 76-42 11/17 Seton Hall 15-21 24-50 9-10 9-28 11/20 UTRGV 41-9 32-24 7-16 39-22 11/25 vs. #6/7 Virginia 3-19 12-32 7-18 9-31 11/29 at Notre Dame 19-7 22-24 5-12 9-12 12/3 Omaha 14-14 26-40 13-20 9-37 12/5 Stetson 8-5 50-20 23-9 28-35 12/8 #25/25 Iowa State 9-5 28-24 3-11 18-19 12/17 vs. Northern Iowa 8-5 34-14 11-1 19-16 12/20 North Dakota 20-16 30-38 10-10 29-9 12/22 Delaware State 33-12 38-16 4-13 21-0 12/28 at #15/15 Purdue 20-7 38			TO's	Paint	Chance	Points
11/13 Savannah State 29-16 44-38 23-8 76-42 11/17 Seton Hall 15-21 24-50 9-10 9-28 11/20 UTRGV 41-9 32-24 7-16 39-22 11/25 vs. #6/7 Virginia 3-19 12-32 7-18 9-31 11/26 vs. Memphis 11-21 32-54 11-20 20-16 11/29 at Notre Dame 19-7 22-24 5-12 9-12 12/3 Omaha 14-14 26-40 13-20 9-37 12/5 Stetson 8-5 50-20 23-9 28-35 12/8 #25/25 Iowa State 9-5 28-24 3-11 18-19 12/17 vs. Northern Iowa 8-5 34-14 11-1 19-16 12/20 North Dakota 20-16 30-38 10-10 29-9 12/22 Delaware State 33-12 38-16 4-13 21-0 12/28 at #15/15 Purdue 20-7 38-40	Date	Opponent	IA-Opp.	IA-Opp.	IA-Opp.	IA-Opp.
11/17 Seton Hall 15-21 24-50 9-10 9-28 11/20 UTRGV 41-9 32-24 7-16 39-22 11/25 vs. #6/7 Virginia 3-19 12-32 7-18 9-31 11/26 vs. Memphis 11-21 32-54 11-20 20-16 11/29 at Notre Dame 19-7 22-24 5-12 9-12 12/3 Omaha 14-14 26-40 13-20 9-37 12/5 Stetson 8-5 50-20 23-9 28-35 12/8 #25/25 Iowa State 9-5 28-24 3-11 18-19 12/17 vs. Northern Iowa 8-5 34-14 11-1 19-16 12/20 North Dakota 20-16 30-38 10-10 29-9 12/22 Delaware State 33-12 38-16 4-13 21-0 12/28 at #15/15 Purdue 20-7 38-40 5-2 38-21 1/1 Michigan 8-11 36-36	11/11	Kennesaw State	27-11	34-30	14-14	36-20
11/20 UTRGV 41-9 32-24 7-16 39-22 11/25 vs. #6/7 Virginia 3-19 12-32 7-18 9-31 11/26 vs. Memphis 11-21 32-54 11-20 20-16 11/29 at Notre Dame 19-7 22-24 5-12 9-12 12/3 Omaha 14-14 26-40 13-20 9-37 12/5 Stetson 8-5 50-20 23-9 28-35 12/8 #25/25 Iowa State 9-5 28-24 3-11 18-19 12/17 vs. Northern Iowa 8-5 34-14 11-1 19-16 12/20 North Dakota 20-16 30-38 10-10 29-9 12/22 Delaware State 33-12 38-16 4-13 21-0 12/28 at #15/15 Purdue 20-7 38-40 5-2 38-21 1/1 Michigan 8-11 36-36 13-15 18-22 1/5 at Nebraska 20-26 38-36	11/13	Savannah State	29-16	44-38	23-8	76-42
11/25 vs. #6/7 Virginia 3-19 12-32 7-18 9-31 11/26 vs. Memphis 11-21 32-54 11-20 20-16 11/29 at Notre Dame 19-7 22-24 5-12 9-12 12/3 Omaha 14-14 26-40 13-20 9-37 12/5 Stetson 8-5 50-20 23-9 28-35 12/8 #25/25 Iowa State 9-5 28-24 3-11 18-19 12/17 vs. Northern Iowa 8-5 34-14 11-1 19-16 12/20 North Dakota 20-16 30-38 10-10 29-9 12/22 Delaware State 33-12 38-16 4-13 21-0 12/28 at #15/15 Purdue 20-7 38-40 5-2 38-21 1/1 Michigan 8-11 36-36 13-15 18-22 1/5 at Nebraska 20-26 38-36 27-5 9-14 1/8 Rutgers 15-19 26-40	11/17	Seton Hall	15-21	24-50	9-10	9-28
11/26 vs. Memphis 11-21 32-54 11-20 20-16 11/29 at Notre Dame 19-7 22-24 5-12 9-12 12/3 Omaha 14-14 26-40 13-20 9-37 12/5 Stetson 8-5 50-20 23-9 28-35 12/8 #25/25 lowa State 9-5 28-24 3-11 18-19 12/17 vs. Northern lowa 8-5 34-14 11-1 19-16 12/20 North Dakota 20-16 30-38 10-10 29-9 12/22 Delaware State 33-12 38-16 4-13 21-0 12/28 at #15/15 Purdue 20-7 38-40 5-2 38-21 1/1 Michigan 8-11 36-36 13-15 18-22 1/5 at Nebraska 20-26 38-36 27-5 9-14 1/8 Rutgers 15-19 26-40 7-13 17-15 1/12 #17/19 Purdue 12-5 40-20	11/20	UTRGV	41-9	32-24	7-16	39-22
11/29 at Notre Dame 19-7 22-24 5-12 9-12 12/3 Omaha 14-14 26-40 13-20 9-37 12/5 Stetson 8-5 50-20 23-9 28-35 12/8 #25/25 lowa State 9-5 28-24 3-11 18-19 12/17 vs. Northern lowa 8-5 34-14 11-1 19-16 12/20 North Dakota 20-16 30-38 10-10 29-9 12/22 Delaware State 33-12 38-16 4-13 21-0 12/28 at #15/15 Purdue 20-7 38-40 5-2 38-21 1/1 Michigan 8-11 36-36 13-15 18-22 1/5 at Nebraska 20-26 38-36 27-5 9-14 1/8 Rutgers 15-19 26-40 7-13 17-15 1/12 #17/19 Purdue 12-5 40-20 12-9 20-25 1/15 at Northwestern 6-16 18-42	11/25	vs. #6/7 Virginia	3-19	12-32	7-18	9-31
12/3 Omaha 14-14 26-40 13-20 9-37 12/5 Stetson 8-5 50-20 23-9 28-35 12/8 #25/25 lowa State 9-5 28-24 3-11 18-19 12/17 vs. Northern lowa 8-5 34-14 11-1 19-16 12/20 North Dakota 20-16 30-38 10-10 29-9 12/22 Delaware State 33-12 38-16 4-13 21-0 12/28 at #15/15 Purdue 20-7 38-40 5-2 38-21 1/1 Michigan 8-11 36-36 13-15 18-22 1/5 at Nebraska 20-26 38-36 27-5 9-14 1/8 Rutgers 15-19 26-40 7-13 17-15 1/12 #17/19 Purdue 12-5 40-20 12-9 20-25 1/15 at Northwestern 6-16 18-42 5-9 26-16 1/19 #25/25 Maryland 30-19 32-36	11/26	vs. Memphis	11-21	32-54	11-20	20-16
12/5 Stetson 8-5 50-20 23-9 28-35 12/8 #25/25 lowa State 9-5 28-24 3-11 18-19 12/17 vs. Northern lowa 8-5 34-14 11-1 19-16 12/20 North Dakota 20-16 30-38 10-10 29-9 12/22 Delaware State 33-12 38-16 4-13 21-0 12/28 at #15/15 Purdue 20-7 38-40 5-2 38-21 1/1 Michigan 8-11 36-36 13-15 18-22 1/5 at Nebraska 20-26 38-36 27-5 9-14 1/8 Rutgers 15-19 26-40 7-13 17-15 1/12 #17/19 Purdue 12-5 40-20 12-9 20-25 1/15 at Northwestern 6-16 18-42 5-9 26-16 1/19 #25/25 Maryland 30-19 32-36 19-7 8-7 1/25 at Illinois 10-9 38-18	11/29	at Notre Dame	19-7	22-24	5-12	9-12
12/8 #25/25 lowa State 9-5 28-24 3-11 18-19 12/17 vs. Northern lowa 8-5 34-14 11-1 19-16 12/20 North Dakota 20-16 30-38 10-10 29-9 12/22 Delaware State 33-12 38-16 4-13 21-0 12/28 at #15/15 Purdue 20-7 38-40 5-2 38-21 1/1 Michigan 8-11 36-36 13-15 18-22 1/5 at Nebraska 20-26 38-36 27-5 9-14 1/8 Rutgers 15-19 26-40 7-13 17-15 1/12 #17/19 Purdue 12-5 40-20 12-9 20-25 1/15 at Northwestern 6-16 18-42 5-9 26-16 1/19 #25/25 Maryland 30-19 32-36 19-7 8-7 1/25 at Illinois 10-9 38-18 13-6 40-31 1/28 Ohio State 18-6 34-38 <td>12/3</td> <td>Omaha</td> <td>14-14</td> <td>26-40</td> <td>13-20</td> <td>9-37</td>	12/3	Omaha	14-14	26-40	13-20	9-37
12/17 vs. Northern Iowa 8-5 34-14 11-1 19-16 12/20 North Dakota 20-16 30-38 10-10 29-9 12/22 Delaware State 33-12 38-16 4-13 21-0 12/28 at #15/15 Purdue 20-7 38-40 5-2 38-21 1/1 Michigan 8-11 36-36 13-15 18-22 1/5 at Nebraska 20-26 38-36 27-5 9-14 1/8 Rutgers 15-19 26-40 7-13 17-15 1/12 #17/19 Purdue 12-5 40-20 12-9 20-25 1/15 at Northwestern 6-16 18-42 5-9 26-16 1/19 #25/25 Maryland 30-19 32-36 19-7 8-7 1/25 at Illinois 10-9 38-18 13-6 40-31 1/28 Ohio State 18-6 34-38 17-6 44-20 1/31 at Rutgers 20-12 38-40	12/5	Stetson	8-5	50-20	23-9	28-35
12/20 North Dakota 20-16 30-38 10-10 29-9 12/22 Delaware State 33-12 38-16 4-13 21-0 12/28 at #15/15 Purdue 20-7 38-40 5-2 38-21 1/1 Michigan 8-11 36-36 13-15 18-22 1/5 at Nebraska 20-26 38-36 27-5 9-14 1/8 Rutgers 15-19 26-40 7-13 17-15 1/12 #17/19 Purdue 12-5 40-20 12-9 20-25 1/15 at Northwestern 6-16 18-42 5-9 26-16 1/19 #25/25 Maryland 30-19 32-36 19-7 8-7 1/25 at Illinois 10-9 38-18 13-6 40-31 1/28 Ohio State 18-6 34-38 17-6 44-20 1/31 at Rutgers 20-12 38-40 18-8 33-32 2/5 Nebraska 13-14 34-40 <td< td=""><td>12/8</td><td>#25/25 Iowa State</td><td>9-5</td><td>28-24</td><td>3-11</td><td>18-19</td></td<>	12/8	#25/25 Iowa State	9-5	28-24	3-11	18-19
12/22 Delaware State 33-12 38-16 4-13 21-0 12/28 at #15/15 Purdue 20-7 38-40 5-2 38-21 1/1 Michigan 8-11 36-36 13-15 18-22 1/5 at Nebraska 20-26 38-36 27-5 9-14 1/8 Rutgers 15-19 26-40 7-13 17-15 1/12 #17/19 Purdue 12-5 40-20 12-9 20-25 1/15 at Northwestern 6-16 18-42 5-9 26-16 1/19 #25/25 Maryland 30-19 32-36 19-7 8-7 1/25 at Illinois 10-9 38-18 13-6 40-31 1/28 Ohio State 18-6 34-38 17-6 44-20 1/31 at Rutgers 20-12 38-40 18-8 33-32 2/5 Nebraska 13-14 34-40 7-22 33-14 2/8 at Minnesota 17-24 32-50 2	12/17	vs. Northern Iowa	8-5	34-14	11-1	19-16
12/28 at #15/15 Purdue 20-7 38-40 5-2 38-21 1/1 Michigan 8-11 36-36 13-15 18-22 1/5 at Nebraska 20-26 38-36 27-5 9-14 1/8 Rutgers 15-19 26-40 7-13 17-15 1/12 #17/19 Purdue 12-5 40-20 12-9 20-25 1/15 at Northwestern 6-16 18-42 5-9 26-16 1/19 #25/25 Maryland 30-19 32-36 19-7 8-7 1/25 at Illinois 10-9 38-18 13-6 40-31 1/28 Ohio State 18-6 34-38 17-6 44-20 1/31 at Rutgers 20-12 38-40 18-8 33-32 2/5 Nebraska 13-14 34-40 7-22 33-14 2/8 at Minnesota 17-24 32-50 21-22 20-18	12/20	North Dakota	20-16	30-38	10-10	29-9
1/1 Michigan 8-11 36-36 13-15 18-22 1/5 at Nebraska 20-26 38-36 27-5 9-14 1/8 Rutgers 15-19 26-40 7-13 17-15 1/12 #17/19 Purdue 12-5 40-20 12-9 20-25 1/15 at Northwestern 6-16 18-42 5-9 26-16 1/19 #25/25 Maryland 30-19 32-36 19-7 8-7 1/25 at Illinois 10-9 38-18 13-6 40-31 1/28 Ohio State 18-6 34-38 17-6 44-20 1/31 at Rutgers 20-12 38-40 18-8 33-32 2/5 Nebraska 13-14 34-40 7-22 33-14 2/8 at Minnesota 17-24 32-50 21-22 20-18	12/22	Delaware State	33-12	38-16	4-13	21-0
1/5 at Nebraska 20-26 38-36 27-5 9-14 1/8 Rutgers 15-19 26-40 7-13 17-15 1/12 #17/19 Purdue 12-5 40-20 12-9 20-25 1/15 at Northwestern 6-16 18-42 5-9 26-16 1/19 #25/25 Maryland 30-19 32-36 19-7 8-7 1/25 at Illinois 10-9 38-18 13-6 40-31 1/28 Ohio State 18-6 34-38 17-6 44-20 1/31 at Rutgers 20-12 38-40 18-8 33-32 2/5 Nebraska 13-14 34-40 7-22 33-14 2/8 at Minnesota 17-24 32-50 21-22 20-18	12/28	at #15/15 Purdue	20-7	38-40	5-2	38-21
1/8 Rutgers 15-19 26-40 7-13 17-15 1/12 #17/19 Purdue 12-5 40-20 12-9 20-25 1/15 at Northwestern 6-16 18-42 5-9 26-16 1/19 #25/25 Maryland 30-19 32-36 19-7 8-7 1/25 at Illinois 10-9 38-18 13-6 40-31 1/28 Ohio State 18-6 34-38 17-6 44-20 1/31 at Rutgers 20-12 38-40 18-8 33-32 2/5 Nebraska 13-14 34-40 7-22 33-14 2/8 at Minnesota 17-24 32-50 21-22 20-18	1/1	Michigan	8-11	36-36	13-15	18-22
1/12 #17/19 Purdue 12-5 40-20 12-9 20-25 1/15 at Northwestern 6-16 18-42 5-9 26-16 1/19 #25/25 Maryland 30-19 32-36 19-7 8-7 1/25 at Illinois 10-9 38-18 13-6 40-31 1/28 Ohio State 18-6 34-38 17-6 44-20 1/31 at Rutgers 20-12 38-40 18-8 33-32 2/5 Nebraska 13-14 34-40 7-22 33-14 2/8 at Minnesota 17-24 32-50 21-22 20-18	1/5	at Nebraska	20-26	38-36	27-5	9-14
1/15 at Northwestern 6-16 18-42 5-9 26-16 1/19 #25/25 Maryland 30-19 32-36 19-7 8-7 1/25 at Illinois 10-9 38-18 13-6 40-31 1/28 Ohio State 18-6 34-38 17-6 44-20 1/31 at Rutgers 20-12 38-40 18-8 33-32 2/5 Nebraska 13-14 34-40 7-22 33-14 2/8 at Minnesota 17-24 32-50 21-22 20-18	1/8	Rutgers	15-19	26-40	7-13	17-15
1/19 #25/25 Maryland 30-19 32-36 19-7 8-7 1/25 at Illinois 10-9 38-18 13-6 40-31 1/28 Ohio State 18-6 34-38 17-6 44-20 1/31 at Rutgers 20-12 38-40 18-8 33-32 2/5 Nebraska 13-14 34-40 7-22 33-14 2/8 at Minnesota 17-24 32-50 21-22 20-18	1/12	#17/19 Purdue	12-5	40-20	12-9	20-25
1/25 at Illinois 10-9 38-18 13-6 40-31 1/28 Ohio State 18-6 34-38 17-6 44-20 1/31 at Rutgers 20-12 38-40 18-8 33-32 2/5 Nebraska 13-14 34-40 7-22 33-14 2/8 at Minnesota 17-24 32-50 21-22 20-18	1/15	at Northwestern	6-16	18-42	5-9	26-16
1/28 Ohio State 18-6 34-38 17-6 44-20 1/31 at Rutgers 20-12 38-40 18-8 33-32 2/5 Nebraska 13-14 34-40 7-22 33-14 2/8 at Minnesota 17-24 32-50 21-22 20-18	1/19	#25/25 Maryland	30-19	32-36	19-7	8-7
1/31 at Rutgers 20-12 38-40 18-8 33-32 2/5 Nebraska 13-14 34-40 7-22 33-14 2/8 at Minnesota 17-24 32-50 21-22 20-18	1/25	at Illinois	10-9	38-18	13-6	40-31
2/5 Nebraska 13-14 34-40 7-22 33-14 2/8 at Minnesota 17-24 32-50 21-22 20-18	1/28	Ohio State	18-6	34-38	17-6	44-20
2/8 at Minnesota 17-24 32-50 21-22 20-18	1/31	at Rutgers	20-12	38-40	18-8	33-32
	2/5	Nebraska	13-14	34-40	7-22	33-14
AVG. 17.0 32.4 12.2 24.2	2/8	at Minnesota	17-24	32-50	21-22	20-18
	AVG.		17.0	32.4	12.2	24.2

IOWA AND OPPONENT INDIVIDUAL HIGH PERFORMANCES

CATEGORY		IOWA		OPPONENTS
<u>Points</u>	42	Peter Jok vs. Memphis	35	Dedric Lawson (Memphis)
Field Goals Made	12 (12-24)	Peter Jok at Nebraska	15	Dedric Lawson (Memphis)
Field Goals Attempted	24 (12-24)	Peter Jok at Nebraska	22	Dedric Lawson (Memphis)
Field Goal Percentage (min. 5 made)	1.000 (7-7)	Cordell Pemsl vs. Savannah State	.818 (9-11)	Bryant McIntosh (Northwestern)
3-Point Field Goals Made	8 (8-11)	Peter Jok vs. Memphis	7	2x, last by Glynn Watson, Jr. (Nebraska)
3-Point Field Goals Attempted	15 (7-15)	Jordan Bohannon vs. Notre Dame	12 (5-12)	Antonio Green (UTRGV)
3-Point Field Goals Pct. (min. 4 made)	.727 (8-11)	Peter Jok vs. Memphis	.875 (7-8)	Glynn Watson, Jr. (Nebraska)
Free Throws Made	12 (12-12)	2x, last by Peter Jok vs. Omaha	12	Bonzie Colson (Notre Dame)
Free Throws Attempted	12	3x, last by Peter Jok vs. Omaha	12	2x, last by Tai Webster (Nebraska)
Free Throw Pct. (min. 7 made)	1.000 (12-12)	2x, last by Peter Jok vs. Omaha	1.000 (8-8)	2x, last by Vincent Edwards (Purdue)
Offensive Rebounds	6	2x, last by Tyler Cook vs. Maryland	6	5x, last by Jordan Murphy (Minnesota)
Defensive Rebounds	10	Peter Jok vs. Rutgers	11	Bonzie Colson (Notre Dame)
Total Rebounds	12	Nicholas Baer vs. Notre Dame	17	Bonzie Colson (Notre Dame)
<u>Assists</u>	9	Jordan Bohannon vs. Purdue	11	Tra-Deon Hollins (Omaha)
<u>Steals</u>	4	3x, last by Nicholas Baer	6	Justin Jackson (Maryland)
<u>Blocks</u>	6	Nicholas Baer at Nebraska	6	Reggie Lynch (Minnesota)
<u>Turnovers</u>	5	4x, last by Peter Jok at Minnesota	8	Anthony Cowan (Maryland)





2016-17 IOWA RECORD WHEN...

When playing at home: When playing on the road: When playing on a neutral court:	1-6 \	When leading at the l When trailing at the h When tied at the half	nalf: 1-10	When wearing When wearing When wearing	Black:	13-4 1-6 0-1
when playing on a neutral court.		Then tied at the nam		When Wearing	C Ola.	0 1
When Iowa scores 100 points or mo	re:	1-0		rcentage at home:	452-951	.475
When Iowa scores 90-99 points:		3-2	Iowa field goal pe	rcentage on road:	263-627	.419
When Iowa scores 80-89 points:		7-3	Iowa 3-point perc		135-349	.386
When Iowa scores 70-79 points:		1-2	Iowa 3-point perc	entage on road:	77-231	.333
When Iowa scores under 70 points:		2-4		ercentage at home:	260-388	.670
·				ercentage on road:	124-174	.712
When opponent scores 100 points o	r more:	0-2	·	•		
When opponent scores 90-99 points	:	0-4	On Sunday:	5-1		
When opponent scores 80-89 points	:	2-3	On Monday:	1-0		
When opponent scores 70-79 points	:	5-2	On Tuesday:	2-1		
When opponent scores 60-69 points		5-0	On Wednesday:	0-3		
When opponent scores fewer than 6		2-0	On Thursday:	3-3		
			On Friday:	1-1		
When Iowa shoots at least 50% from	the field:	5-1	On Saturday:	2-2		
When Iowa shoots less than 50% fro		9-10				
When opponent shoots at least 50%			On BTN:	7-6		
When opponent shoots less than 50			On CBS:	0-0		
When Iowa has higher FG% than opp		14-0	On ESPN:	0-1		
When opponent has higher FG%:	Jonene.	0-11	On ESPN2:	2-1		
When FG% is equal:		0-0	On ESPNU:	1-0		
When I G/6 is equal.		0-0	On ESPN3:	1-0		
			On FS1	0-0		
			On CBS SN:	0-2		
When Iowa outrebounds opponent:		8-3	On NBC SN:	0-2		
When opponent has more rebounds		6-8	truTV:	0-0		
	•	0-0	uuiv.	0-0		
When rebounds are equal: When lowa shoots at least 80% from	+ha lina		Most Daints First	Halfi FO ve Savannah	Ctata	
When Iowa shoots less than 80% from		0-2 14-9		Half: 59 vs. Savannah		
		_	· ·	st Half: 19 vs. Virginia		
When opponent shoots at least 80%				ed, First Half: 54 vs.		_
When opponent shoots less than 80				wed, First Half: 16 vs. N		3
When Iowa shoots more free throws				nd Half: 57 Savannah		
When opponent shoots more free th		4-5		cond Half: 22 vs. Virg		
When free throws attempts are equa		0-1		ed, Second Half: 51 v		ne
When Iowa has higher FT% than opp	onent:	5-7		wed, Second Half: 30		
When opponent has higher FT%:		8-3		dvantage: 23 vs. Dela	ware State	
When FT% is equal:		1-1	Largest Halftime L	Deficit: 24 at Purdue		
When lowa shoots at least 50% from			2-0			
When Iowa shoots less than 50% fro			12-11			
When opponent shoots at least 50%			1-0			
When opponent shoots less than 50			12-11			
When Iowa has a higher 3-point FG%		nt:	12-3			
When opponent has a higher 3-poin	t FG%:		2-8			
When 3-point FG% is equal:			0-0			
When lowa has more assists than op	ponent:		11-2			
When opponent has more assists:			3-8			
When assists are equal:			0-1			
When Iowa has fewer turnovers that			10-2			
When opponent has fewer turnovers	s:		4-8			
When turnovers are equal:			0-1			
When Iowa has more steals than opp	ponent:		7-2			
When opponent has more steals:			4-8			
When steals are equal:			3-1			







UNDER McCAFFERY... IOWA RECORD WHEN...

When playing at home:	92-28 V	Vhen leading at the	half:	113-28	When wearing	a White:	85-31
		When trailing at the		15-26	When wearing		31-59
		When tied at the hal		3-1	When wearing		15-6
1 7 3					`	5	
When lowa scores 100 points or mor	e:	6-0			rcentage at home:	3199-6939	.461
When Iowa scores 90-99 points:		15-3			rcentage on road:	2682-6321	.424
When Iowa scores 80-89 points:		41-9			entage at home:	754-2125	.354
When Iowa scores 70-79 points:		46-25			entage on road:	639-1923	.332
When Iowa scores under 70 points:		24-60			ercentage at home		.718
			lowa	free throw p	ercentage on road:	1510-2112	.714
When opponent scores 100 points or		0-4					
When opponent scores 90-99 points:		1-12		ınday:	24-18		
When opponent scores 80-89 points:		2-22		onday:	10-2		
When opponent scores 70-79 points:		32-34		iesday:	19-14		
When opponent scores 60-69 points:		42-23		ednesday:	13-17		
When opponent scores fewer than 60	J points:	55-2		nursday:	17-22 14-10		
When Iowa shoots at least 50% from	the field:	37-7	On Fr	iturday:	33-13		
When lowa shoots at least 50% from		95-90	OII 3a	ituruay.	22-12		
When opponent shoots at least 50%			On B1	· N·	53-49		
When opponent shoots less than 50%			On CE		1-2		
When Iowa has higher FG% than opp		117-16	On ES		8-13		
When opponent has higher FG%:	onent.	14-78	On ES		10-11		
When FG% is equal:		2-2	On ES		14-8		
When to be equal.			On FS	_	1-0		
				ediacom:	12-0		
When Iowa outrebounds opponent:		99-37		BS SN:	1-3		
When opponent has more rebounds:		31-57	ON N	BC SN:	2-1		
When rebounds are equal:		2-3	truTV		1-0		
When Iowa shoots at least 80% from	the line:	32-20	Most	Points, First I	Half: 59 vs. Savanna	h State, '16	
When Iowa shoots less than 80% from	n the line:	100-77			st Half: 14 vs. Indiar		
When opponent shoots at least 80%	from the line:	26-20			ed, First Half: 55 vs		ate, '12
When opponent shoots less than 80%					wed, First Half: 12 v		
When Iowa shoots more free throws	than opponer	nt: 108-41	Most	Points, Seco	nd Half: 58 vs. SIU-I	Edwardsville, '	10
When opponent shoots more free th	rows:	18-52	Fewe	st Points, Sec	cond Half: 15 vs. No	rthern Iowa,	' 14
When free throws attempts are equa	l:	6-4	Most	Points Allow	ed, Second Half: 61	Lat Oregon, '1	12
When Iowa has higher FT% than opposite the state of the s	onent:	88-43			wed, Second Half:		
When opponent has higher FT%:		41-51			dvantage: 37 vs. Ar		sluff, '13
When FT% is equal:		3-3	Large	st Halftime D	Deficit: 25 vs. Villand	ova, '16	
When Iowa shoots at least 50% from	3-point range	:	16-6				
When Iowa shoots less than 50% from			L15-92				
When opponent shoots at least 50%			2-16				
When opponent shoots less than 50%			L30-81				
When Iowa has a higher 3-point FG%		nt:	96-32				
When opponent has a higher 3-point	FG%:		32-67				
When 3-point FG% is equal:			0-1				
When Iowa has more assists than op	ponent:	1	100-24				
When opponent has more assists:			27-64				
When assists are equal:			5-8				
When Iowa has fewer turnovers than			91-35				
When opponent has fewer turnovers	:		35-51				
When turnovers are equal:			7-10				
When lowa has more steals than opp	onent:		83-35				
When stook are agual:			38-53				
When steals are equal:			11-8				







IOWA SUPERLATIVES UNDER McCAFFERY

TEAM

Most Points Scored

- 116 -- Savannah State (11/13/16
- 111 -- SIU Edwardsville (11/26/10)
- 109 -- Md. Eastern Shore (11/14/13)
- 4. 105 Central Arkansas (12/19/11)
- 5. 103 -- Coppin State (11/15/15)
 - 103 -- Abilene Christian (11/17/13)

Fewest Points Allowed

- 36 -- Howard (11/15/12)

- 39 -- UNC Wilmington (11/8/13) 39 -- Northern Iowa (12/7/10) 40 Louisiana Monroe (11/16/10)
- 5. 41 -- Abilene Christian (11/17/13)

Field Goals Made

- 42 -- Savannah State (11/13/16)
- 42 -- Central Arkansas (12/19/11) 3. 40 -- Coppin State (11/15/15)
- 38 -- Abilene Christian (11/17/13) 37 SIU Edwardsville (11/26/10)
- 37 Oregon (3/18/12)

Field Goals Attempted

- 87 -- Savannah State (11/13/16) 77 -- Nebraska (1/5/17) 79 -- Oregon (3/18/12) 76 -- Central Arkansas (12/19/11)
- 76 -- South Dakota (12/4/12)
- 74 -- Wisconsin (2/6/13)

Field Goal Percentage (20 Made) 1. .643 -- Maryland (2/8/15) 2. .630 - Indiana (1/29/12)

- .627 -- Michigan (2/5/15)
- .623 -- Abilene Christian (11/17/13)
- 5. .617 -- Arkansas-Pine Bluff (12/22/13)

3-Point Field Goals Made

- 1. 18 -- Savannah State (11/13/16) *
 2. 14 -- Omaha (12/3/16)
 3. 13 -- Northern Illinois (11/17/11)
 4. 12 -- UMKC (12/5/15)

- - 12 -- Dayton (11/26/15)
 - 12 -- Marquette (11/19/15)
 - 12 -- Coppin State (11/15/15)
- 12 -- Northern Iowa (12/15/12)

3-Point Field Goals Attempted

- 43 -- Savannah State (11/13/16) *
 35 -- Notre Dame (11/29/16)

- 34 -- Omaha (12/3/16)
 30 -- Tennessee Tech (12/22/15)
 - 30 -- Longwood (11/29/14)
- 29 -- Nebraska (1/5/17)
 - 29 -- UT Rio Grande Valley (11/20/16)
 - 29 -- Rutgers (1/21/16)

3-Point FG Percentage (10 Made)

- .619 (13-21) Northern Illinois (11/17/11)
- 2. .611 (11-18) Rutgers (1/31/17)
- .588 (10-17) Arkansas-Pine Bluff (12/22/13) .588 (10-17) Michigan (2/1/14)
- .579 (11-19) Michigan (1/1/17)

Free Throws Made

- 38 -- Nebraska-Omaha (11/10/13)
- 2. 32 -- Md. Eastern Shore (11/14/13) 3. 31 -- Penn State (2/15/14)

 - 31 -- Wichita State (11/21/12)
 - 31 -- Penn State (1/31/13) 31 -- Nebraska (1/5/15)

Free Throws Attempted

- 1. 49 -- Nebraska-Omaha (11/10/13)
- 43 -- UM Eastern Shore (11/14/13)
- 43 -- Michigan State (1/28/14)
- 40 -- Penn (11/22/13)
- 40 -- Penn State (2/15/14) twitter.com/iowahoops

- Free Throw Percentage (10 Made)
- 1.000 (15-15) Virginia (3/27/13 1.000 (13-13) Purdue (12/28/16)
- .929 (26-28) North Florida (12/22/14) .926 (25-27) Penn State (2/28/15)
- 5. .923 (12-13) Iowa State (12/12/14)
- .917 (11-12) Michigan St (3/15/13)

Most Rebounds

- 1. 57 -- Md. Eastern Shore (11/14/13)
- 2. 56 -- UNC Wilmington (11/8/13)

 - 56 Brown (12/3/11) 56 SC State (12/19/12)
- 54 -- Fairleigh Dickinson (12/9/13)
 - 54 -- Coppin State (12/22/12)

Most Assists

- 1. 33 -- Savannah State (11/13/16)
- 32 -- Central Arkansas (12/19/11)
- 31 -- Coppin State (11/15/15)
- 4. 26 -- Northern Illinois (11/17/11)
- 5. 25 -- Abilene Christian (11/17/13)

Most Steals

- 1. 19 SIU Edwardsville (11/26/10)
- 2. 16 -- UMBC (12/6/14)
- 3. 15 -- Rutgers (1/31/17)
- 4. 14 -- Marquette (11/19/15)

 - 14 -- Penn (11/22/13) 14 - Idaho St (12/4/10)
- 14 Chicago St (11/11/11)
- - 13 -- Rutgers (2/19/15) 13 IPFW (11/26/11)
- 13 -- UT-Pan American (11/9/12)

Most Blocked Shots

- 1. 14 -- Drake (12/19/15) *
- 13 -- Illinois (3/5/13)
- 3. 12 -- UNC Wilmington (11/8/13)
- 12 -- Northern Illinois (11/26/14)

10 -- UT-Pan American (11/9/12)

- 11 -- Michigan State (12/29/15)
- 10 -- Penn State (2/15/14)

- **Fewest Turnovers** 1. 3 -- Temple (3/18/16)
- 3 -- Drake (12/19/15)
- 3. 4 -- Michigan (1/17/16)
- 4 -- Northwestern (2/15/15)
- 5. 5 -- Stetson (12/5/16)
 - 5 -- Davidson (3/20/15)
 - 5 -- Abilene Christian (11/17/13)

 - 5 -- Drake (12/7/13) 5 -- UTEP (11/29/13)
 - 5 -- Purdue (3/2/14)
 - 5 Boise St (12/22/11)

12. 6 -- Notre Dame (11/29/16)

- 6 -- UMKC (12/5/15)
- 6 -- Michigan (2/5/15)
- 6 -- Northwestern (3/7/15)
- 6 -- Penn State (2/15/14)
- 6 -- Tennessee (3/19/14) 6 - Illinois (3/8/12)

* -- denotes school record

- **Most Points:**
- Most Points:

 1. 42 -- Peter Jok vs. Memphis (11/26/16)

 2. 34 -- Peter Jok vs. Nebraska (1/5/17)

 3. 33 -- Peter Jok vs. Omaha (12/3/16)

 33 -- Matt Gatens vs Wisconsin (2/23/12)

 5. 32 -- Jarrod Uthoff vs. Iowa State (12/10/15)

 6. 31 -- Devyn Marble vs Oregon (3/18/12)

 30 -- Matt Gatens vs Indiana (2/19/12)

 30 -- Devyn Marble vs. UNI (12/15/12)

 30 -- Devyn Marble vs. Xavier (11/28/13)

 30 -- Peter Jok vs. Seton Hall (11/17/16)

INDIVIDUAL

- Field Goals Made
 1. 12 -- Jarrod Uthoff vs. Iowa State (12/10/15)
 12 -- Matt Gatens vs Wisconsin (2/23/12)
 12 -- Peter Jok vs. Nebraska (1/5/17)
 4. 11 -- Jarrod Uthoff vs. Michigan (3/5/16)
 11 -- Aaron White vs. Davidson (3/20/15)
 11 -- Aaron White vs. Iowa State (12/13/13)
 11 -- Peter Jok vs. Memphis (11/26/16)
 11 -- Peter Jok vs. Seton Hall (11/17/16)
 11 -- Peter Jok vs. Kennesaw St. (11/11/16)
 11 -- Peter Jok vs. Purdue (1/12/17)

- **Field Goals Attempted** eld Goals Attempted
 24 -- Devyn Marble vs. Wisconsin (1/5/14)
 24 -- Peter Jok vs. Nebraska (1/5/17)
 23 -- Devyn Marble vs. Xavier (11/28/13)
 23 -- Devyn Marble vs. Villanova (11/30/13)
 21 -- Jarrod Uthoff vs. Temple (3/18/16)
 21 -- Matt Gatens vs. Minnesota (1/16/11)
 21 -- Peter Jok vs. Seton Hall (11/17/16)
 21 -- Peter Jok vs. Omaha (12/3/16)

- 3-Point FG Made
- 3-Point FG Made
 1. 8 -- Peter Jok vs. Memphis (11/26/16)
 2. 7 Jordan Bohannon vs Notre Dame (11/29/16)
 7 Devyn Marble vs Oregon (3/18/12)
 7 Matt Gatens vs Wisconsin (2/23/12)
 7 Matt Gatens vs Indiana (2/19/12)
 6. 6 -- Jordan Bohannon vs. Omaha (12/3/16)
 6 -- Devyn Marble vs. SCSU (12/19/12)
 6 -- Devyn Marble vs. Michigan (2/8/14)
 6 -- Josh Oglesby at Indiana (1/12/12)

- 3-Point Field Goals Attempted
- Point Field Goals Attempted
 15 Jordan Bohannon at Notre Dame (12/3/16)
 12 -- Jordan Bohannon vs. Omaha (12/3/16)
 11 -- Peter Jok at Notre Dame (11/29/16)
 11 -- Peter Jok vs. Memphis (11/26/16)
 11 -- Peter Jok vs. Nebraska (1/5/17)
 11 -- Peter Jok vs. Penn State (2/17/16)
 11 -- Jarrod Uthoff vs. N'western (2/15/15)
 11 -- Josh Oglesby at Wisconsin (2/6/13)

- Free Throws Made
 1. 14 -- Roy Devyn Marble vs. UNI (12/15/12)
 14 -- Aaron White vs. Texas (11/20/14)
 3. 13 -- Aaron White vs. Wisconsin (1/19/13)
 4. 12 -- Peter Jok vs. Omaha (12/3/16)
 12 -- Devyn Marble vs. Indiana (12/31/12)
 12 -- Aaron White vs. Nebraska (1/5/15)
 12 -- Gabriel Olaseni vs. Nebraska (1/5/15)

- Most Rebounds:
- ost Rebounds:

 18 -- Adam Woodbury vs. Wisconsin (2/24/16)

 17 -- Aaron White vs. Iowa State (12/13/13)

 16 -- Gabriel Olaseni at Purude (1/24/15)

 15 -- Jarrod Uthoff vs. Minnesota (2/14/16)

 15 -- Adam Woodbury vs. Indiana (2/11/16)

 15 -- Adam Woodbury vs. Penn State (2/3/16)

 15 -- Aaron White vs. Omaha (11/10/13)

 15 -- Jarryd Cole vs. UNI (12/7/10)

- **Most Assists** lost Assists

 12 -- Mike Gesell vs. Minnesota (2/14/16)
 12 -- Mike Gesell vs. Coppin State (11/15/15)
 11 -- Mike Gesell vs. Michigan (3/5/16)
 11 -- Devyn Marble vs. Wisconsin (2/22/14)
 11 -- Bryce Cartwright vs Dayton (3/13/12)
 10 -- Mike Gesell vs. Nebraska (1/5/16)
 10 -- Mike Gesell vs. Tenn. Tech (12/22/15)
 10 -- Bryce Cartwright at Oregon (3/18/12)
 10 -- Bryce Cartwright vs. Mich St (2/2/11)

- ost Steals
 7 -- Eric May vs SIUE (11/26/10)
 6 -- Roy Devyn Marble vs. Penn (11/22/13)
 6 -- Eric May at Wake Forest (11/30/10)
 5 -- Jarryd Cole at Mich St (3/2/11)
 5 -- Matt Gatens vs Idaho St (12/4/10)
 5 -- Aaron White vs. North Florida (12/22/14)
 5 -- Mike Gesell at Penn State (2/28/15)
- Most Blocks
- 7 -- Melsahn Basabe vs. Iowa St (12/10/10) 7 -- Gabriel Olaseni vs. Illinois (3/5/13)
 6 -- Nicholas Baer at Nebraska (1/5/17) 6 -- Jarrod Uthoff vs. Minnesota (2/14/16) 6 -- Jarrod Uthoff vs. Michigan State (12/29/15) 6 -- Nicholas Baer vs. Drake (12/19/15) 6 -- Melsahn Basabe vs Ohio St (1/4/11)
- hawkeyebasketball.com 🔼 hawkeyesports.com

Game 1 - Iowa 91, Kennesaw State 74

Official Basketball Box Score -- Game Totals -- Final Statistics Kennesaw State vs Iowa 11/11/16 8:35 p.m. at Carver-Hawkeye Arena - Iowa City, IA

Kennesaw State 74 ● 0-1

		Total	3-Ptr		Rel	ooun	ds							
##	Player	FG-FGA	FG-FGA	FT-FTA	Off	Def	Tot	PF	TP	Α	TO	Blk	Stl	Min
02	Jones, Jordan	1-3	0-0	0-1	0	3	3	3	2	1	1	0	1	19
14	Williams, Aubrey	3-4	0-0	1-2	4	4	8	4	7	1	3	0	0	20
00	Ray, Kendrick	6-16	0-2	0-0	2	0	2	4	12	2	5	0	1	23
11	Clarke, Kyle	1-3	0-0	2-3	0	1	1	3	4	6	3	0	0	20
21	Masterson, Nick	11-16	7-10	0-1	1	2	3	1	29	1	5	0	1	31
04	Hooker, Tyler	2-11	1-1	0-2	2	1	3	1	5	4	1	0	1	20
10	Nielsen, Johannes	4-7	0-0	0-0	2	1	3	2	8	1	0	0	1	21
13	Wilson, Anthony	2-10	0-2	2-3	3	4	7	2	6	1	0	0	1	17
24	Burnett, Josh	0-0	0-0	0-0	0	1	1	1	0	1	1	0	2	9
35	Cameron, Zach	0-0	0-0	1-3	1	6	7	4	1	1	2	1	1	20
	Team				2	1	3							
	Totals	30-70	8-15	6-15	17	24	41	25	74	19	21	1	9	200

FG % 1st Half: 11-31 35.5% 2nd half: 19-39 48.7% Game: 30-70 42.9% 3FG % 1st Half: 3-5 60.0% 2nd half: 5-10 50.0% Game: 8-15 53.3% FT % 1st Half: 0-4 0.0% 2nd half: 6-11 54.5% Game: 6-15 40.0% 2nd half: 6-11 40.6% Game: 6-15 40.0% 2nd half: 6-11 54.5% Game: 6-15 40.0% 2nd half: 6-11 54.5% Game: 6-15 40.0% 2nd half: 6-11 54.5% Game: 6-15 40.0% 2nd half: 6-10 40.0%

Iowa 91 • 1-0

		lotal	3-Ptr		Rei	ooun	ıds							
##	Player	FG-FGA	FG-FGA	FT-FTA	Off	Def	Tot	PF	TP	Α	TO	Blk	Stl	Min
05	Cook, Tyler f	1-7	0-1	4-4	5	5	10	3	6	1	4	0	0	21
25	Uhl, Dom f	1-3	0-2	6-10	3	2	5	1	8	0	2	0	1	18
51	Baer, Nicholas f	2-6	2-4	4-4	0	3	3	3	10	2	0	0	0	26
10	Williams, Christian g	2-4	0-1	0-0	0	1	1	0	4	5	2	1	2	19
14	Jok, Peter g	11-19	3-8	2-2	0	4	4	1	27	3	2	0	2	26
00	Wagner, Ahmad	4-4	0-0	4-5	0	5	5	2	12	4	2	4	2	24
03	Bohannon, Jordan	2-4	2-4	0-0	0	0	0	2	6	2	2	0	0	21
04	Moss, Isaiah	1-2	0-0	0-0	0	0	0	1	2	0	1	1	0	4
11	Rose, Charlie	0-0	0-0	0-0	0	1	1	2	0	0	1	0	0	1
15	Kriener, Ryan	2-3	0-1	2-2	0	3	3	1	6	0	1	0	1	9
24	Ellingson, Brady	0-1	0-1	0-0	0	1	1	3	0	0	0	0	0	15
35	Pemsl, Cordell	4-7	0-0	2-7	3	3	6	2	10	0	0	2	1	16
	Team				0	0	0							
	Totals	30-60	7-22	24-34	11	28	39	21	91	17	17	8	9	200

FG % 1st Half: 16-30 53.3% 2nd half: 14-30 46.7% Game: 30-60 50.0% 3FG % 1st Half: 4-11 36.4% 2nd half: 3-11 27.3% Game: 7-22 31.8% FT % 1st Half: 7-15 46.7% 2nd half: 17-19 89.5% Game: 24-34 70.5%

Officials: D.J. Carstensen, Rob Kueneman, Steve McJunkins Technical fouls: Kennesaw State-TEAM. Iowa-None. Attendance: 13007

Score by periods	1st	2nd	Total
Kennesaw State	25	49	74
Iowa	43	48	91

Last FG - KSU 2nd-00:51, IOWA 2nd-01:52. Largest lead - KSU None, IOWA by 22 2nd-03:06. KSU led for 00:00. IOWA led for 39:19. Game was tied for 00:41.

Off 2nd Fast T/O Chance Break 11 14 7 27 14 15

Score tied - 0 times. Lead changed - 0 times.

Game 3 - Seton Hall 91, Iowa 83

Official Basketball Box Score -- Game Totals -- Final Statistics Seton Hall vs Iowa

11/17/16 8:06 p.m. at Carver-Hawkeye Arena - Iowa City, IA

Seton Hall 91 • 3-0

			Total	3-Ptr		Rel	ooun	ds							
##	Player	F	G-FGA	FG-FGA	FT-FTA	Off	Def	Tot	PF	TP	Α	TO	Blk	Stl	Min
14	Sanogo, Ismael	T	2-4	0-0	0-1	1	2	3	4	4	0	2	0	1	14
20	Rodriguez, Desi		9-19	2-3	5-10	1	8	9	2	25	2	0	0	3	33
31	Delgado, Angel	:	2-6	0-0	5-6	3	8	11	3	9	2	1	0	0	27
00	Carrington, Khadeen	1	9-18	1-5	1-6	0	4	4	2	20	3	3	0	1	37
30	Jones, Madison	,	2-2	0-0	1-2	0	3	3	4	5	4	2	0	2	21
01	Nzei, Michael		0-0	0-0	0-0	1	1	2	4	0	0	0	1	0	10
04	Gordon, Eron		0-1	0-1	0-0	0	0	0	1	0	0	1	0	0	8
13	Powell, Myles		9-14	5-7	3-3	1	0	1	2	26	0	2	1	2	28
25	Anthony, Rashed		0-0	0-0	0-0	1	0	1	1	0	0	0	0	1	12
33	Singh, Veer		0-1	0-1	2-3	0	2	2	1	2	0	1	0	0	10
	Team	\perp				1	1	2							
	Totals	- [7	33-65	8-17	17-31	9	29	38	24	91	11	12	2	10	200

FG % 1st Half: 14-36 38.9% 2nd half: 19-29 65.5% Game: 33-65 50.8% 3FG % 1st Half: 4-8 50.0% 2nd half: 4-9 44.4% Game: 8-17 47.1% FT % 1st Half: 10-17 58.8% 2nd half: 7-14 50.0% Game: 17-31 54.8%

Iowa 83 • 2-1

		Total	3-Ptr		Rel	ooun	ds .							
##	Player	FG-FGA	FG-FGA	FT-FTA	Off	Def	Tot	PF	TP	Α	TO	Blk	Stl	Min
05	Cook, Tyler f	9-15	1-3	5-12	1	1	2	1	24	1	2	0	1	32
25	Uhl, Dom f	2-5	1-2	3-4	3	7	10	4	8	0	2	0	0	25
51	Baer, Nicholas f	2-5	1-3	1-2	2	4	6	3	6	2	1	3	3	29
10	Williams, Christian g	2-6	2-2	0-0	1	4	5	3	6	4	3	0	2	24
14	Jok, Peter g	11-21	2-8	6-6	2	9	11	2	30	4	1	0	2	36
00	Wagner, Ahmad	0-1	0-0	1-4	1	1	2	3	1	0	1	0	0	20
03	Bohannon, Jordan	0-2	0-1	3-4	0	3	3	2	3	4	3	0	1	19
04	Moss, Isaiah	0-1	0-0	0-0	0	0	0	1	0	0	0	0	0	2
23	Jones, Dale	0-1	0-0	0-0	0	1	1	1	0	1	1	0	0	2
24	Ellingson, Brady	1-1	1-1	0-0	0	0	0	3		0	1	0	0	5
35	Pemsl, Cordell	1-3	0-1	0-0	1	4	5	1	2	0	2	0	0	6
	Team				1	0	1							
	Totals	28-61	8-21	19-32	12	34	46	24	83	16	17	3	9	200
51 10 14 00 03 04 23 24	Baer, Nicholas f Williams, Christian g Jok, Peter g Wagner, Ahmad Bohannon, Jordan Moss, Isaiah Jones, Dale Ellingson, Brady Pemsl, Cordell Team	2-5 2-6 11-21 0-1 0-2 0-1 0-1 1-1 1-3	1-3 2-2 2-8 0-0 0-1 0-0 0-0 1-1 0-1	1-2 0-0 6-6 1-4 3-4 0-0 0-0	2 1 2 1 0 0 0 0 1	4 4 9 1 3 0 1 0 4 0	6 5 11 2 3 0 1	3 3 2 3 2 1 1 3 1	6 6 30 1 3 0 0 3 2	2 4 4 0 4 0 1	1 3 1 1 3 0 1 1 2	3 0 0 0 0 0 0 0	3 2 2 0 1 0 0 0	2 3 2 1

FG % 1st Half: 16-30 53.3% 2nd half: 12-31 38.7% Game: 28-61 45.9% 3FG % 1st Half: 5-9 55.6% 2nd half: 3-12 25.0% Game: 8-21 38.1% FT % 1st Half: 7-13 53.8% 2nd half: 12-19 63.2% Game: 19-32 59.8%

Officials: Mike Stephens, Lamar Simpson, Bo Boroski Technical fouls: Seton Hall-None. Iowa-None. Attendance: 10391 Gavitt Games

Score by periods	1st	2nd	Total
Seton Hall	42	49	91
Iowa	44	39	83

Last FG - SHU 2nd-01:35, IOWA 2nd-00:52. Largest lead - SHU by 11 2nd-01:35, IOWA by 7 1st-17:56. SHU led for 25:44. IOWA led for 12:23. Game was tied for 01:53.

	In	Off	2nd	Fast	
Points	Paint	T/O	Chance		Bench
SHU	50	21	10	10	28
TOWA	24	15	9	10	9

Score tied - 4 times. Lead changed - 11 times.

Game 2 - Iowa 116, Savannah State 84

Official Basketball Box Score -- Game Totals -- Final Statistics Savannah State vs Iowa 11/13/16 2:35 p.m. at Carver-Hawkeye Arena - Iowa City, IA

Savannah State 84 • 0-2

		Total	3-Ptr		Rel	ooun	ds							
##	Player	FG-FGA	FG-FGA	FT-FTA	Off	Def	Tot	PF	TP	Α	TO	Blk	Stl	Min
00	Kelly, Robert f	2-5	0-2	4-7	1	4	5	1	8	1	5	0	2	25
30	Cabeza, Jahir f	2-6	1-4	0-0	0	3	3	2	5	0	2	3	2	17
01	Dasent, Austin g	3-8	1-3	1-2	1	1	2	4	8	4	2	0	1	14
04	Manassa, Troyce g	5-9	2-2	2-2	3	8	11	2	14	3	0	0	0	23
11	Floyd, Joshua g	3-7	1-3	0-2	1	3	4	3	7	3	3	0	0	23
03	Seller, Zach	2-4	2-4	0-0	0	0	0	1	6	4	1	0	2	18
12	Wells, Casey	1-5	1-5	3-4	0	1	1	0	6	0	0	0	0	17
14	Gaines, Jordan	4-8	1-2	1-2	0	3	3	2	10	0	2	1	2	19
15	Felder, Isaiah	1-3	1-1	0-0	0	0	0	0	3	1	0	0	1	4
22	McClanahan, Dexter	3-7	1-2	0-0	1	2	3	1	7	2	2	0	1	17
34	Glenn, Maricus	3-4	0-0	1-3	1	1	2	3	7	1	2	0	1	13
50	Williams, Kamil	1-2	0-0	1-2	1	0	1	1	3	2	1	0	0	10
	Team				2	3	5							
	Totals	30-68	11-28	13-24	11	29	40	20	84	21	20	4	12	200

FG % 1st Half: 11-30 36.7% 2nd half: 19-38 50.0% 3FG % 1st Half: 5-14 35.7% 2nd half: 6-14 42.9% FT % 1st Half: 12-19 63.2% 2nd half: 1-5 20.0% Game: 30-68 44.1% Game: 11-28 39.3% Game: 13-24 54.2%

Iowa 116 • 2-0

			Total	3-Ptr		Reb	oun	ds							
##	Player		FG-FGA	FG-FGA	FT-FTA	Off	Def	Tot	PF	TP	Α	TO	Blk	Stl	Min
05	Cook, Tyler	f	7-9	0-0	0-1	2	2	4	2	14	2	1	0	0	15
25	Uhl, Dom	f	1-4	1-4	0-0	2	2	4	1	3	2	2	0	0	13
51	Baer, Nicholas	f	3-6	3-5	0-0	1	1	2	2	9	6	0	2	2	15
10	Williams, Christian	g	0-1	0-0	1-2	0	4	4	1	1	4	0	0	1	19
14	Jok, Peter	g	5-15	3-10	0-0	3	3	6	0	13	3	1	0	0	23
00	Wagner, Ahmad		1-4	0-0	2-4	5	4	9	4	4	3	1	0	0	16
01	Dailey, Maishe		2-3	2-3	0-2	1	2	3	2	6	0	2	1	2	13
03	Bohannon, Jordan		2-8	2-6	0-0	0	2	2	1	6	7	1	0	0	21
04	Moss, Isaiah		3-13	3-9	0-0	0	1	1	3	9	1	1	2	1	19
11	Rose, Charlie		1-2	0-0	0-0	0	0	0	0	2	0	0	0	0	1
15	Kriener, Ryan		3-6	0-0	2-2	2	3	5	2	8	1	3	0	0	10
24	Ellingson, Brady		7-9	4-6	5-5	0	1	1	1	23	1	1	0	0	17
35	Pemsl, Cordell		7-7	0-0	4-4	2	7	9	1	18	3	2	0	0	18
	Team					1	1	2							
	Totals		42-87	18-43	14-20	19	33	52	20	116	33	15	- 5	6	200

FG % 1st Half: 20-42 47.6% 2nd half: 22-45 48.9% Game: 42-87 48.3% 3FG % 1st Half: 11-25 44.0% 2nd half: 7-18 38.9% Game: 18-43 41.9% FT % 1st Half: 8-10 80.0% 2nd half: 6-10 60.0% Game: 14-20 70.0%

Officials: Larry Scirotto, Bill Ek, Brandon Cruz Technical fouls: Savannah State-None. Iowa-None. Attendance: 11371

Score by periods	1st	2nd	Total
Savannah State	39	45	84
Iowa	59	57	116

Last FG - SSU 2nd-00:01, IOWA 2nd-00:12. Largest lead - SSU by 2 1st-18:41, IOWA by 35 2nd-00:52. SSU led for 00:14. IOWA led for 38:05. Game was tied for 01:41.

Off 2nd Fast T/O Chance Break Bench 16 8 8 42 29 23 4 76

Game 4 - Iowa 95, UT Rio Grande Valley 67

Official Basketball Box Score -- Game Totals -- Final Statistics UT Rio Grande Valley vs Iowa

11/20/16 4:35 p.m. at Carver-Hawkeye Arena, Iowa City, IA

UT Rio Grande Valley 67 • 0-4 Total 3₋Dtr

		TOLAI	3-PU		Rei	Jour	ius							
##	Player	FG-FGA	FG-FGA	FT-FTA	Off	Def	Tot	PF	TP	Α	TO	Blk	Stl	Min
21	Hoffman, Mike f	5-8	2-2	0-0	1	6	7	3	12	0	2	1	1	20
25	McDaniel Jr., Xavier f	1-5	0-2	0-0	2	0	2	3	2	0	3	0	0	12
04	Dixon, Nick g	3-7	0-2	6-7	1	5	6	3	12	3	5	0	1	21
13	Stallworth, Lew g	1-4	0-1	0-0	1	0	1	1	2	2	3	0	1	24
55	Green, Antonio g	6-15	5-12	0-0	1	4	5	1	17	4	4	0	0	27
00	Nwabuzor, Mike	0-2	0-1	2-2	0	2	2	0	2	2	3	0	0	19
05	Jones, Walter	2-5	0-0	2-2	3	2	5	4	6	0	2	0	0	20
11	Varner Jr., Lesley	1-8	1-5	1-2	2	1	3	1	4	0	1	1	2	17
20	McDonald, Moe	0-5	0-1	0-0	0	0	0	1	0	1	3	0	0	13
32	Rwabigwi, Adonis	1-1	0-0	0-0	1	0	1	3	2	0	0	0	0	14
35	Loy, Gage	3-7	1-1	1-1	2	2	4	3	8	1	0	0	0	13
	Team				2	4	6							
	Totals	23-67	9-27	12-14	16	26	42	23	67	13	26	2	- 5	200

FG % 1st Half: 11-32 34.4% 2nd half: 12-35 34.3% Game: 23-67 34.3% 3FG % 1st Half: 5-15 33.3% 2nd half: 4-12 33.3% Game: 9-27 33.3% FT % 1st Half: 6-7 85.7% 2nd half: 6-7 85.7% Game: 12-14 85.7%

Iowa 95 • 3-1

		Total	3-Ptr		Rel	ooun	ıds							
##	Player	FG-FGA	FG-FGA	FT-FTA	Off	Def	Tot	PF	TP	Α	TO	Blk	Stl	Min
05	Cook, Tyler f	6-9	0-1	3-4	1	2	3	1	15	0	4	0	0	24
25	Uhl, Dom f	2-6	1-2	1-1	1	5	6	2	6	4	1	1	0	16
51	Baer, Nicholas f	3-6	0-3	2-3	2	5	7	1	8	3	1	0	3	22
10	Williams, Christian g	0-2	0-1	0-0	1	1	2	0	0	4	1	0	1	16
14	Jok, Peter g	9-13	5-8	4-4	1	0	1	1	27	0	2	0	2	19
00	Wagner, Ahmad	0-0	0-0	3-6	0	3	3	1	3	0	1	0	1	10
01	Dailey, Maishe	1-4	0-1	0-0	0	3	3	0	2	1	0	0	1	11
03	Bohannon, Jordan	1-7	1-6	2-2	0	2	2	0	5	6	2	0	1	24
04	Moss, Isaiah	5-7	2-4	2-2	0	2	2	1	14	1	2	0	0	18
11	Rose, Charlie	0-0	0-0	0-0	0	0	0	1	0	0	0	0	0	2
15	Kriener, Ryan	1-2	0-0	1-3	1	4	5	2	3	2	1	3	0	13
24	Ellingson, Brady	4-6	2-3	1-1	0	0	0	1	11	1	0	0	1	19
35	Pemsl, Cordell	0-1	0-0	1-4	1	0	1	1	1	0	1	0	0	6
	Team				1	2	3							
	Totals	32-63	11-29	20-30	9	29	38	12	95	22	16	4	10	200

FG % 1st Half: 16-32 50.0% 2nd half: 16-31 51.6% Game: 32-63 50.8% 3FG % 1st Half: 6-15 40.0% 2nd half: 5-14 35.7% Game: 11-29 37.9% FT % 1st Half: 8-14 57.1% 2nd half: 12-16 75.0% Game: 20-30 66.7%

Officials: Paul Szelc, Edwin Young, Owen Shortt Technical fouls: UT Rio Grande Valley-None. Iowa-None Attendance: 11596

Score by periods	1st	2nd	Total
UT Rio Grande Valley	33	34	67
Iowa	46	49	95

Last FG - UTRGV 2nd-00:52, IOWA 2nd-00:46. Largest lead - UTRGV None, IOWA by 34 2nd-08:38. UTRGV led for 00:00. IOWA led for 39:11. Game was tied for 00:49.

Off 2nd Fast T/O Chance Break Bench 9 16 0 22 41 7 10 39

Score tied - 0 times. Lead changed - 0 times.







Game 5 - #6/7 Virginia 74, Iowa 41

Official Basketball Box Score -- Game Totals -- Final Statistics 11/25/16 6:10 p.m. at The Arena - Niceville, FL

Virginia 74 • 5-0

Plaver	- 1 -													
	FC	G-FGA	FG-FGA	FT-FTA	Off	Def	Tot	PF	TP	Α	TO	Blk	Stl	Min
Hall,Devon	*	2-5	2-3	0-0	0	3	3	0	6	1	1	0	1	19
Wilkins,Isaiah	*	4-5	0-0	3-4	2	1	3	1	11	3	1	2	1	26
Perrantes,London	*	5-9	2-4	0-0	0	3	3	0	12	4	1	0	2	29
Salt,Jack	*	2-4	0-0	0-0	0	1	1	3	4	0	0	1	0	17
Thompson, Darius	*	2-6	2-4	4-4	1	2	3	0	10	4	0	0	0	22
Shayok,Marial		3-9	0-2	0-0	1	2	3	3	6	0	0	0	3	19
Guy,Kyle		1-7	1-3	0-2	1	3	4	0	3	3	1	0	1	20
Jerome,Ty		1-1	1-1	0-1	0	0	0	1	3	1	0	0	0	11
Diakite,Mamadi		2-5	0-0	1-2	2	2	4	3	5	0	0	2	0	16
Reuter,Jarred		7-9	0-0	0-0	2	7	9	2	14	2	1	0	1	21
Team					2	1	3							
Totals	2	9-60	8-17	8-13	11	25	36	13	74	18	5	5	9	200
	Hall,Devon Wilkins,Isaiah Perrantes,London Salt,Jack Ihompson,Darius Shayok,Marial Suy,Kyle Ierome,Ty Diakite,Mamadi Reuter,Jarred	Hall, Devon Wilkins, Isaiah Perrantes, London Salt, Jack Hompson, Darius Shayok, Marial Suy, Kyle Jerome, Ty Jiakite, Mamadi Reuter, Jarred Feam	Hall, Devon 2-5 Wilkins, Isaiah 4-5 Perrantes, London 5-9 Salt, Jack 2-4 Thompson, Darius 3-9 Suy, Kyle 1-7 Ierome, Ty 1-1 Diakite, Mamadi 2-5 Reuter, Jarred 7-9 Ream	Hall,Devon										

_ . .

Rebounds

FG % 1st Half: 16-31 51.6% 2nd half: 13-29 44.8% Game: 29-60 48.3% 3FG % 1st Half: 5-9 55.6% 2nd half: 3-8 37.5% Game: 8-17 47.1% FT% 1st Half: 2-2 10.00. 2nd half: 6-11 54.5% Game: 8-13 61.5%

Total 3-Ptr

Deadball Rebounds

Iowa 41 • 3-2

##	Player	FG-FGA	FG-FGA	FT-FTA	Off	Def	Tot	PF	TP	Α	TO	Blk	Stl	Min
05	Cook, Tyler f	2-6	0-1	2-5	3	3	6	1	6	2	4	1	1	29
25	Uhl, Dom f	4-9	1-4	0-0	1	4	5	1	9	0	5	0	0	21
51	Baer, Nicholas f	1-1	0-0	2-2	4	2	6	3	4	1	1	0	0	16
10	Williams, Christian	0-2	0-0	0-0	0	1	1	4	0	1	0	0	0	22
14	Jok, Peter	5-14	3-8	0-0	0	1	1	2	13	2	1	0	0	27
00	Wagner, Ahmad	1-3	0-0	0-0	0	0	0	2	2	2	1	0	2	18
01	Dailey, Maishe	0-0	0-0	0-0	0	1	1	0	0	0	0	0	0	2
03	Bohannon, Jordan	2-8	2-6	0-0	1	3	4	1	6	0	3	0	0	23
04	Moss, Isaiah	0-3	0-2	0-0	0	1	1	0	0	0	1	0	0	12
15	Kriener, Ryan	0-1	0-1	0-0	0	0	0	0	0	0	0	0	0	5
24	Ellingson, Brady	0-1	0-1	0-0	0	0	0	2	0	0	0	0	0	8
35	Pemsl, Cordell	0-0	0-0	1-3	2	3	5	1	1	0	2	1	0	17
	Team				1	3	4							
	Totals	15-48	6-23	5-10	12	22	34	17	41	8	18	2	3	200

FG % 1st Half: 7-24 29.2% 2nd half: 8-24 33.3% 3FG % 1st Half: 2-11 18.2% 2nd half: 4-12 33.3% FT % 1st Half: 3-4 75.0% 2nd half: 2-6 33.3% Game: 15-48 31.3% Game: 6-23 26.1% Game: 5-10 50.0%

Deadball Rebounds

Officials: Mike Eades, Doug Shows, Steve Olson Technical fouls: Virginia-None. Iowa-None. Attendance: 2196 2016 Emerald Coast Classic

Score by periods	1st	2nd	Total
Virginia	39	35	74
Iowa	19	22	41

Last FG - UVA 2nd-00:56, IOWA 2nd-03:12. Largest lead - UVA by 33 2nd-00:56, IOWA by 2 1st-18:40. UVA led for 38:25. IOWA led for 00:15. Game was tied for 01:20.

Score tied - 0 times. Lead changed - 1 time.

Game 6 - Memphis 100, Iowa 92

Official Basketball Box Score -- Game Totals -- Final Statistics Iowa vs Memphis 11/26/16 3:00 p.m. at The Arena - Niceville, FL

Iowa 92 • 3-3

			Lotal	3-Ptr		Rel	boun	ds							
	##	Player	FG-FGA	FG-FGA	FT-FTA	Off	Def	Tot	PF	TP	Α	TO	Blk	Stl	Min
-	05	Cook, Tyler f	6-9	0-0	5-6	3	4	7	2	17	2	3	2	1	33
	25	Uhl, Dom f	2-5	0-3	2-2	0	4	4	1	6	1	2	0	0	26
	51	Baer, Nicholas f	2-3	1-2	0-0	0	1	1	5	5	1	0	0	0	16
	10	Williams, Christian g	1-5	0-1	0-0	0	0	0	1	2	3	2	0	2	16
	14	Jok, Peter g	11-16	8-11	12-12	1	5	6	1	42	0	5	0	1	36
	00	Wagner, Ahmad	1-2	0-0	2-2	2	3	5	4	4	2	1	0	0	13
	03	Bohannon, Jordan	2-8	1-4	0-0	0	0	0	3	5	6	4	0	2	24
)4	Moss, Isaiah	1-2	0-1	0-0	0	0	0	0	2	0	0	0	0	2
	24	Ellingson, Brady	1-1	1-1	0-0	0	3	3	0	3	1	0	0	0	16
	35	Pemsl, Cordell	3-4	0-0	0-2	0	4	4	0	6	0	1	2	0	18
		Team				2	0	2							
		Totals	30-55	11-23	21-24	8	24	32	17	92	16	18	4	6	200

FG % 1st Half: 18-30 60.0% 2nd half: 12-25 48.0% Game: 30-55 54.5% 3FG % 1st Half: 6-13 46.2% 2nd half: 5-10 50.0% Game: 11-23 47.8% FT % 1st Half: 9-10 90.0% 2nd half: 12-14 85.7% Game: 21-24 87.5%

Total 3-Ptr

Deadball Rebounds 2

Memphis 100 ● 5-1

		· IOCUI				Journ	us .							
##	Player	FG-FGA	FG-FGA	FT-FTA	Off	Def	Tot	PF	TP	Α	TO	Blk	Stl	Min
01	Lawson, Dedric f	15-22	0-2	5-7	6	5	11	3	35	3	1	1	1	38
15	Rykhoek,Chad f	1-2	0-0	0-0	0	1	1	3	2	0	1	0	0	9
00	Lawson, K.J. g	8-17	0-1	1-3	4	6	10	0	17	4	2	0	0	39
03	Martin,Jeremiah g	5-9	3-5	1-2	1	2	3	3	14	5	2	0	4	30
05	Crawford, Markel g	5-10	1-4	5-6	2	1	3	5	16	2	0	0	1	35
10	Kessee,Christian	0-1	0-0	1-2	0	0	0	1	1	1	0	0	1	10
12	Randall,Craig	6-11	3-6	0-0	0	2	2	3	15	2	1	0	2	32
42	McDowell,Jake	0-0	0-0	0-0	0	0	0	1	0	0	0	0	0	7
	Team				0	1	1							
	Totals	40-72	7-18	13-20	13	18	31	19	100	17	7	1	9	200

Rehounds

FG % 1st Half: 24-39 61.5% 2nd half: 16-33 48.5% Game: 40-72 55.6% 3FG % 1st Half: 3-9 33.3% 2nd half: 4-9 44.4% Game: 7-18 38.9% FT% 1st Half: 3-3 10.00. 2nd half: 10-17 58.8% Game: 13-20 65.0%

Officials: Doug Shows, Mike Eades, Tony Chiazza Technical fouls: Iowa-None. Memphis-None. Attendance: 2196 2016 Emerald Coast Classic

Score by periods	1st	2nd	Total
Iowa	51	41	92
Memphis	54	46	100

Last FG - IOWA 2nd-03:58, MEM 2nd-01:47. Largest lead - IOWA by 5 2nd-16:33, MEM by 12 1st-14:48. IOWA led for 05:11. MEM led for 32:32. Game was tied for 02:17. Off 2nd Fast T/O Chance Break Bench 11 12 0 20 21 22 0 16

Score tied - 3 times. Lead changed - 12 times.

Game 7 - Notre Dame 92, Iowa 78

Official Basketball Box Score -- Game Totals -- Final Statistics 11/29/16 9:05 p.m. at Notre Dame, Ind.

Iowa 78 • 3-4

101	Na 70 4 3-4														
			Total	3-Ptr		Rel	ooun	ds							
##	Player		FG-FGA	FG-FGA	FT-FTA	Off	Def	Tot	PF	TP	Α	TO	Blk	Stl	Min
35	Pemsl, Cordell	f	8-9	0-0	2-3	0	2	2	4	18	3	1	0	1	23
51	Baer, Nicholas	f	3-10	1-4	1-2	6	6	12	2	8	1	0	0	3	27
03	Bohannon, Jordan	9	7-18	7-15	2-2	1	1	2	3	23	7	1	0	0	32
04	Moss, Isaiah	9	2-4	1-2	0-0	0	2	2	2	5	5	0	1	0	24
14	Jok, Peter	9	4-20	2-11	5-7	1	5	6	3	15	1	2	0	2	36
00	Wagner, Ahmad	-	0-2	0-0	0-0	0	0	0	3	0	1	0	0	0	6
10	Williams, Christian	П	1-2	0-0	0-0	1	2	3	2	2	2	0	0	0	15
15	Kriener, Ryan	-	0-1	0-0	0-0	0	0	0	2	0	0	1	0	1	2
24	Ellingson, Brady	П	2-3	1-2	0-0	0	0	0	1	5	0	0	0	1	19
25	Uhl, Dom	-	0-2	0-1	2-2	1	0	1	0	2	2	1	1	0	16
	Team	Ι				2	2	4	1						
	Totals	Т	27-71	12-35	12-16	12	20	32	23	78	22	6	2	8	200

FG % 1st Half: 14-37 37.8% 2nd half: 13-34 38.2% 3FG % 1st Half: 7-19 36.8% 2nd half: 5-16 31.3% FT % 1st Half: 4-5 80.0% 2nd half: 8-11 72.7%

Deadball Rebounds

Notre Dame 92 • 7-0

			TOLAI	J=PU		Rei	Jouri	us .							
##	Player		FG-FGA	FG-FGA	FT-FTA	Off	Def	Tot	PF	TP	Α	TO	Blk	Stl	Min
03	V.J. Beachem	f	5-10	4-8	2-2	0	5	5	2	16	1	2	0	1	36
23	Martinas Geben	f	1-1	0-0	0-2	2	7	9	5	2	0	1	1	0	11
35	Bonzie Colson	f	6-14	0-3	12-12	6	11	17	3	24	0	1	3	0	37
05	Matt Farrell	g	5-12	2-6	4-4	0	1	1	1	16	7	5	1	0	38
32	Steve Vasturia	g	6-12	3-5	7-7	2	7	9	3	22	3	2	0	1	38
00	Rex Pflueger		1-2	1-1	0-0	0	2	2	1	3	0	0	1	1	24
01	Austin Torres		1-2	0-0	0-0	1	0	1	2	2	0	0	0	0	5
02	T.J. Gibbs		1-2	0-0	2-3	0	0	0	0	4	0	2	0	0	3
04	Matt Ryan		0-0	0-0	3-3	0	0	0	0	3	0	1	0	1	8
	Team					0	1	1							
	Totals	1	26-55	10-23	30-33	11	34	45	17	92	11	14	6	4	200

FG % 1st Half: 11-24 45.8% 2nd half: 15-31 48.4% Game: 26-55 47.3% 3FG % 1st Half: 4-8 50.0% 2nd half: 6-15 40.0% Game: 10-23 43.5% FT % 1st Half: 15-16 93.8% 2nd half: 15-17 88.2% Game: 30-33 90.5%

Officials: Brian Dorsey, Michael Roberts, James Breeding Technical fouls: Iowa-Pemsl, Cordell; TEAM. Notre Dame-Bonzie Colson. Attendance: 7660

Score by periods	1st	2nd	Total
Iowa	39	39	78
Notre Dame	41	51	92

Last FG - IOWA 2nd-00:37, ND 2nd-00:14. Largest lead - IOWA by 3 1st-14:19, ND by 17 2nd-02:19. IOWA led for 04:24. ND led for 32:24. Game was tied for 03:12.

Game 8 - Omaha 98, Iowa 89

Official Basketball Box Score -- Game Totals -- Final Statistics Omaha vs Iowa 12/03/16 1:05 p.m. at Carver-Hawkeye Arena - Iowa City, IA

Omaha 98 • 4-4

			lotal	3-Ptr		Rei	ooun	ids							
##	Player		FG-FGA	FG-FGA	FT-FTA	Off	Def	Tot	PF	TP	Α	TO	Blk	Stl	Min
15	Thurman, Tre'Shawn	f	7-11	0-1	3-6	3	6	9	2	17	1	3	0	3	27
32	Meyer, Daniel	f	2-4	0-0	0-0	3	2	5	2	4	0	0	1	0	18
21	Jackson, Zach	g	6-9	3-5	6-6	3	5	8	1	21	3	1	0	1	29
23	Tyus, Marcus	g	2-8	1-3	2-2	0	2	2	5	7	1	4	0	0	19
24	Hollins, Tra-Deon	g	4-9	0-2	4-4	1	4	5	2	12	11	2	1	2	33
00	Gibson, JT		1-3	1-3	0-0	0	1	1	2	3	1	1	0	0	11
05	Robinson, KJ		1-5	1-3	0-0	0	1	1	1	3	1	0	0	0	18
13	Norl, Daniel		3-5	2-2	0-0	0	2	2	1	8	0	1	0	0	11
33	Pirog, Zach		4-8	0-0	0-1	5	1	6	4	8	0	0	0	0	9
44	Hahn, MItch		4-9	1-6	6-8	2	3	5	2	15	0	0	0	0	25
	Team					2	1	3							
	Totals		34-71	9-25	21-27	19	28	47	22	98	18	12	2	6	200

FG % 1st Half: 20-39 51.3% 2nd half: 14-32 43.8% Game: 34-71 47.9% 3FG % 1st Half: 5-12 41.7% 2nd half: 4-13 30.8% Game: 9-25 36.0% FT % 1st Half: 8-9 88.9% 2nd half: 13-18 72.2% Game: 21-27 77.8%

Total 3-Ptr

Deadball Rebounds 2

Iowa 89 • 3-5

		Total	, J-FU		, ive	Jour	ius .							
##	Player	FG-FGA	FG-FGA	FT-FTA	Off	Def	Tot	PF	TP	Α	TO	Blk	Stl	Min
35	Pemsl, Cordell f	6-7	0-0	6-7	1	3	4	4	18	2	4	1	1	24
51	Baer, Nicholas f	1-6	1-5	1-3	4	1	5	4	4	3	2	4	1	25
03	Bohannon, Jordan g	7-14	6-12	0-0	0	3	3	3	20	6	4	0	0	35
04	Moss, Isaiah g	2-3	1-2	0-1	0	1	1	5	5	0	2	1	0	12
14	Jok, Peter g	8-21	5-10	12-12	1	9	10	3	33	1	3	0	0	37
00	Wagner, Ahmad	1-7	0-1	2-4	7	1	8	3	4	2	0	1	2	24
01	Dailey, Maishe	0-0	0-0	0-0	0	0	0	0	0	0	0	0	0	4
10	Williams, Christian	0-1	0-1	0-0	0	2	2	0	0	1	0	0	0	7
15	Kriener, Ryan	0-1	0-0	0-0	1	1	2	0	0	0	0	0	0	3
24	Ellingson, Brady	1-4	1-2	0-0	1	0	1	1	3	1	0	0	0	19
25	Uhl, Dom	1-3	0-1	0-0	1	0	1	2	2	1	0	1	0	10
	Team				1	1	2							
	Totals	27-67	14-34	21-27	17	22	39	25	89	17	15	8	4	200

FG % 1st Half: 15-31 48.4% 2nd half: 12-36 33.3% Game: 27-67 40.3% 3FG % 1st Half: 7-18 38.9% 2nd half: 7-16 43.8% Game: 14-34 41.2% FT % 1st Half: 10-12 83.3% 2nd half: 11-15 73.3% Game: 21-27 77.8%

Officials: Larry Scirotto, Rob Kueneman, Brooks Wells Technical fouls: Omaha-None. Iowa-None. Attendance: 11618 Fouled Out - Omaha: Tyus (01:53); Iowa: Moss (00:18)

Score by periods	1st	2nd	Total
Omaha	53	45	98
Iowa	47	42	89

Last FG - OMAHA 2nd-01:31, IOWA 2nd-00:30. Largest lead - OMAHA by 11 2nd-07:35, IOWA by 7 1st-08:29. OMAHA led for 25:48, IOWA led for 10:52. Game was tied for 03:20.

Score tied - 7 times. Lead changed - 8 times.







Game 9 - Iowa 95, Stetson 68

Official Basketball Box Score -- Game Totals -- Final Statistics

12/05/16 6 p.m. at Carver-Hawkeye Arena - Iowa City, IA

Stetson 68 • 4-6

			Total	3-Ptr		Rel	ooun	ıds							
##	≠ Player		FG-FGA	FG-FGA	FT-FTA	Off	Def	Tot	PF	TP	Α	TO	Blk	Stl	Min
22	Newton, Derick	f	5-12	1-5	1-2	2	3	5	1	12	3	2	0	0	29
14	Dennis, Larry	С	0-1	0-0	0-0	0	0	0	4	0	1	1	1	0	6
04	Myles, Divine	g	4-11	0-0	0-0	1	3	4	3	8	4	1	0	1	32
05	Rivera, Angel	g	0-3	0-2	2-2	1	4	5	1	2	4	0	0	0	30
33	Doyle, Luke	g	4-13	3-11	0-0	0	5	5	2	11	2	1	0	0	28
03	Glasford, B.J.		3-11	2-7	0-0	2	6	8	3	8	0	1	0	2	20
15	Verk, Clay		1-5	0-1	3-6	2	1	3	3	5	0	1	0	0	21
23	Ndahiro, Kevin		3-3	0-0	2-3	2	4	6	3	8	0	1	2	0	12
35	Goodman, Leo		5-13	2-7	2-3	1	2	3	3	14	2	0	0	0	22
	Team					3	1	4				2			
	Totals		25-72	8-33	10-16	14	29	43	23	68	16	10	3	3	200

FG % 1st Half: 11-37 29.7% 2nd half: 14-35 40.0% Game: 25-72 34.7% FIG % 1st Half: 4-14 28.6% 2nd half: 4-19 21.1% Game: 8-33 24.2% FT % 1st Half: 2-4 50.0% 2nd half: 8-12 66.7% Game: 10-16 62.2%

Iowa 95 • 4-5

			TOLAI	J-Pu		. Ker	Jouri	ius							
##	Player		FG-FGA	FG-FGA	FT-FTA	Off	Def	Tot	PF	TP	Α	TO	Blk	Stl	Min
00	Wagner, Ahmad	f	3-4	0-0	2-5	1	5	6	2	8	1	0	2	0	13
35	Pemsl, Cordell	f	9-11	0-0	3-5	5	3	8	3	21	2	0	2	0	22
03	Bohannon, Jordan	g	1-9	0-3	0-0	0	1	1	1	2	5	2	0	1	26
04	Moss, Isaiah	g	8-13	5-8	0-0	1	5	6	2	21	2	2	0	2	32
14	Jok, Peter	g	4-13	1-7	6-8	1	7	8	1	15	7	0	0	0	25
01	Dailey, Maishe		2-3	0-0	1-2	1	3	4	1	5	0	0	0	0	11
10	Williams, Christian		3-6	0-1	0-0	1	5	6	1	6	1	1	0	0	19
11	Rose, Charlie		0-1	0-1	0-0	0	0	0	0	0	0	0	0	0	2
15	Kriener, Ryan		1-1	0-0	0-0	1	2	3	1	2	0	0	1	0	6
24	Ellingson, Brady		1-4	0-2	0-0	0	1	1	1	2	0	0	0	0	12
25	Uhl, Dom		2-3	0-0	2-4	1	1	2	1	6	1	0	0	1	12
51	Baer, Nicholas		2-5	0-1	3-4	2	3	5	1	7	2	0	0	1	20
	Team					1	1	2							
	Totals	T	36-73	6-23	17-28	15	37	52	15	95	21	5	5	5	200

FG % 1st Half: 14-31 45.2% 2nd half: 22-42 52.4% 3FG % 1st Half: 3-12 25.0% 2nd half: 3-11 27.3% FT % 1st Half: 13-22 59.1% 2nd half: 4-6 66.7% Game: 36-73 49.3% Game: 6-23 26.1% Game: 17-28 60.7%

Officials: Gene Steratore, Rob Riley, Steve McJunkins Technical fouls: Stetson-None. Iowa-None. Attendance: 9839

Score by periods	1st	2nd	Total
Stetson	28	40	68
Iowa	44	51	95

Last FG - STET 2nd-00:58, IOWA 2nd-00:35. Largest lead - STET None, IOWA by 30 2nd-05:29. STET led for 00:00. IOWA led for 39:26. Game wa was tied for 00:08. Off T/O 5 8 2nd Fast Chance Break 9 6 23 14

Game 10 - Iowa 78, #25 Iowa State 64

Official Basketball Box Score -- Game Totals -- Final Statistics Iowa State vs Iowa 12/08/16 7 p.m. at Carver-Hawkeye Arena - Iowa City, IA

Iowa State 64 ● 6-3

			Total	3-Ptr		Rel	ooun	ıds							
#	#	Player	FG-FGA	FG-FGA	FT-FTA	Off	Def	Tot	PF	TP	Α	TO	Blk	Stl	Min
0	5	Holden, Merrill f	0-1	0-0	1-2	1	0	1	2	1	0	1	0	0	13
3	0	Burton, Deonte f	5-13	0-3	0-0	3	5	8	3	10	2	2	0	1	30
1	1	Morris, Monte g	4-15	2-6	0-1	1	4	5	3	10	5	2	0	1	37
1	5	Mitrou-Long, Naz g	3-8	2-6	2-2	1	0	1	4	10	0	2	0	2	26
2	1	Thomas, Matt g	6-14	2-7	0-0	1	5	6	4	14	0	0	0	1	25
0	1	Weiler-Babb, Nick	4-8	1-4	1-2	0	4	4	2	10	1	1	0	1	24
0	4	Jackson, Donovan	0-4	0-3	0-0	0	0	0	2	0	1	0	0	0	12
1	0	Bowie, Darrell	2-5	1-1	0-0	3	5	8	4	5	0	3	1	0	19
3	3	Young, Solomon	1-2	0-0	2-2	1	1	2	1	4	0	0	0	1	14
		Team				2	2	4							
		Totals	25-70	8-30	6-9	13	26	39	25	64	9	11	1	7	200

FG % 1st Half: 11-32 34.4% 2nd half: 14-38 36.8% 3FG % 1st Half: 3-15 20.0% 2nd half: 5-15 33.3% FT % 1st Half: 4-4 100.0 2nd half: 2-5 40.0%

Iowa 78 • 5-5

		lotai	3-Ptr		Ket	ooun	ıas 🏻							
##	Player	FG-FGA	FG-FGA	FT-FTA	Off	Def	Tot	PF	TP	Α	TO	Blk	Stl	Min
00	Wagner, Ahmad f	1-2	0-0	2-4	2	3	5	3	4	2	2	0	0	21
35	Pemsl, Cordell f	4-7	0-0	3-5	1	4	5	3	11	0	2	1	0	28
03	Bohannon, Jordan g	2-8	2-6	2-2	0	5	5	1	8	4	3	0	0	30
04	Moss, Isaiah g	6-11	1-4	1-2	2	2	4	1	14	1	1	1	1	31
14	Jok, Peter g	9-17	4-7	1-2	0	9	9	3	23	3	4	0	2	35
10	Williams, Christian	0-1	0-1	2-2	0	1	1	0	2	2	1	0	0	11
24	Ellingson, Brady	1-1	1-1	0-0	0	2	2	0	3	1	0	0	0	12
25	Uhl, Dom	1-4	1-1	0-0	0	2	2	0	3	0	0	0	0	15
51	Baer, Nicholas	2-4	0-2	6-7	2	6	8	4	10	0	0	1	2	17
	Team				0	1	1							
	Totals	26-55	9-22	17-24	7	35	42	15	78	13	13	3	5	200
3FG	% 1st Half: 6-10 60.0% 2n	d half: 10 d half: 3 d half: 11	-12 25.0	% Gan	ne: 2 ne: 1	9-22	40	.3% .9%						Deadball ebounds 3

FG % 1st Half: 16-27 59.3% 2nd half: 10-28 35.7% 3FG % 1st Half: 6-10 60.0% 2nd half: 3-12 25.0% FT % 1st Half: 6-10 60.0% 2nd half: 11-14 78.6%

Officials: Terry Wymer, Tom Eades, Bert Smith Technical fouls: Iowa State-None. Iowa-None. Attendance: 13956 Iowa Corn Cy-Hawk Series

Score by periods	1st	2nd	Total
Iowa State	29	35	64
Iowa	44	34	78

Last FG - ISU 2nd-00:52, IOWA 2nd-01:02. Largest lead - ISU by 4 1st-18:14, IOWA by 17 2nd-19:35. ISU led for 03:06. IOWA led for 36:31. Game was tied for 00:23.

Game 11 - Iowa 69, Northern Iowa 46

12/17/16 3:31 p.m. at Wells Fargo Arena - Des Moines, IA

UNT 46 • 5-5

			Total	3-Ptr		Rel	ooun	ıds							
##	Player		FG-FGA	FG-FGA	FT-FTA	Off	Def	Tot	PF	TP	Α	TO	Blk	Stl	Min
02	Carlson, Klint	*	1-5	0-3	0-0	3	3	6	2	2	3	0	0	2	31
03	Friedman, Ted	*	0-0	0-0	0-2	2	2	4	2	0	0	1	0	0	16
13	McCloud, Juwan	*	1-8	0-3	0-0	0	0	0	0	2	1	3	0	2	25
20	Morgan, Jeremy	*	4-13	1-6	5-6	0	9	9	1	14	4	2	1	0	32
30	Haldeman, Spencer	*	3-12	2-7	4-4	0	0	0	2	12	0	0	0	1	27
15	Dahl, Justin		0-0	0-0	0-0	0	0	0	0	0	0	0	0	0	4
21	Rhodes, Hunter		0-0	0-0	0-0	0	1	1	0	0	1	0	0	0	9
23	Ashton, Jordan		0-2	0-0	0-0	0	3	3	1	0	0	2	0	0	17
24	Brown, Isaiah		1-3	0-1	0-0	0	1	1	0	2	0	0	0	0	8
25	Koch, Bennett		0-2	0-0	0-0	0	0	0	4	0	0	0	0	0	7
33	Lohaus, Wyatt		4-10	2-5	0-0	1	1	2	0	10	0	1	0	0	20
34	McDonnell, Luke		1-1	1-1	1-2	1	1	2	0	4	0	0	0	0	4
	Team					1	0	1				2			
	Totals		15-56	6-26	10-14	8	21	29	12	46	9	11	1	5	200

FG % 1st Half: 6-31 19.4% 2nd half: 9-25 36.0% Game: 15-56 26.8% 3FG % 1st Half: 3-16 18.8% 2nd half: 3-10 30.0% Game: 6-26 23.1% FT% 1st Half: 1-3 33.3% 2nd half: 9-11 81.8% Game: 10-14 71.4%

Iowa 69 • 6-5

		Total	3-Ptr		Rel	oour	ıds							
##	Player	FG-FGA	FG-FGA	FT-FTA	Off	Def	Tot	PF	TP	Α	TO	Blk	Stl	Min
00	Wagner, Ahmad *	3-6	0-0	0-0	2	2	4	3	6	2	3	0	1	26
03	Bohannon, Jordan *	2-7	2-5	0-0	0	4	4	1	6	6	2	0	0	31
04	Moss, Isaiah *	2-6	0-2	3-3	0	1	1	3	7	1	0	0	0	15
14	Jok, Peter *	9-15	3-3	0-0	1	7	8	2	21	0	1	0	0	29
35	Pemsl, Cordell *	4-4	0-0	2-3	0	5	5	3	10	0	1	0	1	18
01	Dailey, Maishe	0-0	0-0	0-0	0	0	0	0	0	0	0	0	0	4
10	Williams, Christian	1-2	0-0	0-0	0	1	1	1	2	1	1	0	0	13
11	Rose, Charlie	0-0	0-0	0-0	0	0	0	0	0	0	0	0	0	1
15	Kriener, Ryan	1-2	0-0	0-0	1	1	2	1	2	0	0	0	0	4
24	Ellingson, Brady	0-0	0-0	2-2	0	0	0	1	2	0	2	0	1	11
25	Uhl, Dom	1-5	0-3	0-1	1	3	4	1	2	1	1	0	0	20
51	Baer, Nicholas	5-11	1-7	0-0	4	7	11	1	11	3	2	2	1	28
	Team				1	2	3							
	Totals	28-58	6-20	7-9	10	33	43	17	69	14	13	2	4	200

FG % 1st Half: 15-30 50.0% 2nd half: 13-28 46.4% Game: 28-58 48.3% 3FG % 1st Half: 4-10 40.0% 2nd half: 2-10 20.0% Game: 6-20 30.0% FT% 1st Half: 0-2 0.0% 2nd half: 7-7 10.0.0 Game: 7-9 77.8%

Deadball Rebounds 0

Officials: Bo Boroski, D.J. Carstensen, Kelly Pfeifer Technical fouls: UNI-None. Iowa-None. Attendance: 15028 2016 Hy-Vee Classic, Game 1 Fouled Out: none

Score by periods	1st	2nd	Total
UNI	16	30	46
Iowa	34	35	69

Last FG - LINT 2nd-00:22 IOWA 2nd-00:45 Largest lead - UNI by 3 1st-18:27, IOWA by 27 2nd-15:23. UNI led for 02:50. IOWA led for 36:08. Game was tied for 01:02.

Off 2nd Fast T/O Chance Break Bench 5 1 6 16 8 11 0 19 Points

Score tied - 1 time. Lead changed - 2 times.

Game 12 - Iowa 84, North Dakota 73

Official Basketball Box Score -- Game Totals -- Final Statistics 12/20/16 8:05 p.m. at Carver-Hawkeye Arena - Iowa City, IA

North Dakota 73 • 5-5

		Total	3-Ptr		Rel	ooun	ds							
##	Player	FG-FGA	FG-FGA	FT-FTA	Off	Def	Tot	PF	TP	Α	TO	Blk	Stl	Min
32	Avants, Conner f	8-13	0-1	1-2	4	2	6	3	17	1	0	0	0	28
43	Bernstine, Drick f	3-10	0-0	4-4	4	10	14	4	10	8	4	1	3	38
00	Crandall, Geno g	5-11	1-4	0-0	0	3	3	5	11	4	5	0	3	36
01	Baldwin, Corey g	3-7	2-5	0-0	2	1	3	2	8	0	2	0	1	14
21	Hooker, Quinton g	4-10	3-6	7-7	0	3	3	4	18	3	3	0	0	35
02	Collins, Josh	2-6	1-3	0-0	0	2	2	3	5	0	1	0	0	18
03	Brown, Billy	0-3	0-2	0-0	0	2	2	0	0	1	0	0	0	12
05	Shanks, Carson	1-2	0-0	0-1	0	2	2	3	2	1	1	0	0	12
15	Seales, Cortez	1-3	0-0	0-0	0	1	1	0	2	0	0	0	0	7
	Team				1	0	1							
	Totals	27-65	7-21	12-14	11	26	37	24	73	18	16	1	7	200

Towa 84 • 7-5

		TOLAI	3=PU		Ker	Journ	us							
##	Player	FG-FGA	FG-FGA	FT-FTA	Off	Def	Tot	PF	TP	Α	TO	Blk	Stl	Min
00	Wagner, Ahmad f	3-6	0-0	2-4	0	0	0	3	8	2	1	1	1	21
25	Uhl, Dom f	1-4	0-1	0-0	3	1	4	2	2	3	2	0	0	15
03	Bohannon, Jordan g	5-9	2-4	6-8	0	3	3	1	18	3	3	0	0	34
04	Moss, Isaiah g	3-6	1-1	2-2	0	3	3	0	9	2	0	0	1	26
14	Jok, Peter g	4-15	0-3	10-10	1	7	8	4	18	4	1	0	1	32
10	Williams, Christian	0-1	0-0	0-0	0	0	0	0	0	0	0	0	0	6
15	Kriener, Ryan	1-1	0-0	0-0	0	0	0	0	2	0	0	0	1	2
24	Ellingson, Brady	4-5	0-0	2-2	0	1	1	1	10	1	0	0	0	18
35	Pemsl, Cordell	4-7	0-0	1-8	4	7	11	4	9	1	1	1	1	24
51	Baer, Nicholas	3-6	2-3	0-0	2	5	7	3	8	1	2	2	3	22
	Team				2	2	4							
	Totals	28-60	5-12	23-34	12	20	11	1 2	84	17	10	- 1	Ω	200

FG % 1st Half: 18-40 45.0% 2nd half: 10-20 50.0% Game: 28-60 46.7% 3FG % 1st Half: 3-7 42.9% 2nd half: 2-5 40.0% Game: 5-12 41.7% FT % 1st Half: 2-4 50.0% 2nd half: 21-30 70.0% Game: 23-34 67.6%

Officials: Lamont Simpson, Donnie Eppley, Steve McJunkins Technical fouls: North Dakota-None. Iowa-Bohannon, Jordan. Attendance: 11099 Fouled Out - North Dakota: Crandall (00:53)

 1st
 2nd
 Total

 30
 43
 73

 41
 43
 84
 Score by periods

Last FG - UND 2nd-01:04, IOWA 2nd-01:52. Largest lead - UND by 2 1st-19:25, IOWA by 19 1st-03:26. UND led for 00:47. IOWA led for 37:31. Game was tied for 01:41.

2nd Fast Chance Break 10 8 10 6









Game 13 - Iowa 89, Delaware State 57

Official Basketball Box Score -- Game Totals -- Final Statistics

12/22/16 8:05 p.m. at Carver-Hawkeye Arena - Iowa City, IA

Delaware State 57 • 3-11

		Total	3-Ptr		Rel	ooun	ıds							
##	Player	FG-FGA	FG-FGA	FT-FTA	Off	Def	Tot	PF	TP	Α	TO	Blk	Stl	Min
10	Waller, Kavon f	2-7	1-3	2-2	5	3	8	2	7	2	2	0	0	23
44	Mallory, DeVaughn f	3-9	0-0	1-2	5	1	6	5	7	0	2	0	3	21
50	Onifade. Demola c	0-6	0-0	0-2	1	2	3	5	0	0	1	0	0	19
01	Haywood, DeAndre g	2-10	0-3	3-4	1	3	4	1	7	1	2	0	1	26
22	Morgan, Devin g	7-16	4-10	6-6	0	0	0	2	24	2	1	0	2	38
03	Lewis, Joe	0-3	0-1	1-2	1	3	4	1	1	0	3	0	0	12
05	Gantz, Kobe	0-3	0-3	0-0	0	0	0	3	0	3	4	0	0	20
20	Gasevic, Mrdjan	0-6	0-0	3-4	4	6	10	3	3	0	1	0	1	15
21	Raysor, Dana	0-2	0-2	2-2	0	0	0	0	2	1	2	0	0	12
24	Tavakalyn, Artem	2-4	1-2	1-2	0	2	2	0	6	0	0	0	0	14
	Team				1	2	3							
	Totals	16-66	6-24	19-26	18	22	40	22	57	9	18	0	7	200

FG % 1st Half: 5-33 15.2% 2nd half: 11-33 33.3% Game: 16-66 24.2% 3FG % 1st Half: 2-12 16.7% 2nd half: 4-12 33.3% Game: 6-24 25.0% FT % 1st Half: 8-10 80.0% 2nd half: 11-16 68.8% Game: 19-26 73.1%

Iowa 89 • 8-5

			TOLAI	3-Pu		. Rei	Jour	ius .							
##	Player		FG-FGA	FG-FGA	FT-FTA	Off	Def	Tot	PF	TP	Α	TO	Blk	Stl	Min
00	Wagner, Ahmad	f	5-5	0-0	2-6	1	3	4	2	12	3	1	2	2	22
35	Pemsl, Cordell	f	2-3	0-0	4-5	1	2	3	3	8	2	2	1	2	20
03	Bohannon, Jordan	g	2-5	1-2	0-0	0	1	1	0	5	5	2	0	1	20
04	Moss, Isaiah	g	3-5	0-2	4-5	0	2	2	3	10	0	4	0	1	16
14	Jok, Peter	g	5-11	3-6	4-4	0	2	2	1	17	1	0	0	3	15
01	Dailey, Maishe		3-8	2-7	0-0	1	6	7	0	8	2	1	0	0	21
10	Williams, Christian		4-6	0-1	1-2	0	0	0	1	9	2	2	0	3	24
11	Rose, Charlie		0-0	0-0	0-0	0	0	0	0	0	1	0	0	0	1
15	Kriener, Ryan		2-2	0-0	1-3	1	5	6	3	5	0	1	0	0	14
24	Ellingson, Brady		2-3	2-2	2-2	0	1	1	2	8	0	1	0	0	18
25	Uhl, Dom		1-2	0-0	5-8	1	6	7	2	7	1	2	0	0	20
51	Baer, Nicholas		0-1	0-0	0-0	0	4	4	3	0	0	1	1	0	9
	Team					0	2	2							
	Totals		29-51	8-20	23-35	5	34	39	20	89	17	17	4	12	200

FG % 1st Half: 14-27 51.9% 2nd half: 15-24 62.5% Game: 29-51 56.9% 3FG % 1st Half: 5-12 41.7% 2nd half: 3-8 37.5% Game: 8-20 40.0% FT % 1st Half: 10-16 62.5% 2nd half: 13-19 68.4% Game: 23-35 65.5%

Officials: Rob Riley, Bill Ek, Brooks Wells

Technical fouls: Delaware State-None. Iowa-None.

Attendance: 11886 Fouled Out - Delaware State: Mallory (11:14), Onifade (03:06)

Score by periods	1st	2nd	Total
Delaware State	20	37	57
Iowa	43	46	89

Last FG - DSU 2nd-00:05, IOWA 2nd-00:20. Largest lead - DSU None, IOWA by 35 2nd-00:20. DSU led for 00:00. IOWA led for 39:33. Game wa was tied for 00:27.

Points	In	Off	2nd	Fast	Bench
Points	Paint	T/O	Chance	Break	bench
DSU	16	12	13	0	12
IOWA	38	33	4	21	37

Game 14 - #15 Purdue 89, Iowa 67

Official Basketball Box Score -- Game Totals -- Final Statistics 12/28/16 8:35 PM at Mackey Arena - West Lafayette, IN

Towa 67 • 8-6, 0-1

		Total	3-Ptr		Rel	boun	ds							
##	Player	FG-FGA	FG-FGA	FT-FTA	Off	Def	Tot	PF	TP	Α	TO	Blk	Stl	Min
00	Wagner, Ahmad f	0-2	0-0	0-0	0	1	1	0	0	0	0	1	1	13
35	Pemsl, Cordell f	4-8	0-0	2-2	3	1	4	4	10	1	3	0	0	16
03	Bohannon, Jordan g	2-8	0-4	2-2	0	1	1	0	6	4	0	0	1	23
04	Moss, Isaiah g	0-4	0-1	0-0	0	0	0	1	0	0	2	0	0	18
14	Jok, Peter g	4-15	1-7	4-4	0	6	6	2	13	2	3	0	2	22
01	Dailey, Maishe	1-1	0-0	0-0	0	0	0	0	2	0	0	0	0	7
05	Cook, Tyler	6-10	0-1	0-0	0	2	2	4	12	1	1	0	2	22
10	Williams, Christian	0-5	0-0	2-2	1	1	2	0	2	3	2	0	1	17
15	Kriener, Ryan	1-2	0-0	0-0	0	2	2	0	2	0	0	0	0	8
24	Ellingson, Brady	3-4	3-3	2-2	0	1	1	2	11	2	1	0	0	17
25	Uhl, Dom	1-2	0-0	0-0	0	2	2	0	2	1	1	0	1	10
51	Baer, Nicholas	3-6	0-1	1-1	2	5	7	1	7	2	1	0	1	27
	Team				4	3	7							
	Totals	25-67	4-17	13-13	10	25	35	14	67	16	14	1	9	200

FG % 1st Half: 10-32 31.3% 2nd half: 15-35 42.9% 3FG % 1st Half: 0-7 0.0% 2nd half: 4-10 40.0% FT % 1st Half: 5-5 100.0 2nd half: 8-8 100.0 Game: 25-67 37.3% Game: 4-17 23.5% Game: 13-13 100.0

Purdue 89 • 12-2, 1-0

		Total	3-Ptr		Rel	oun	ds							
##	Player	FG-FGA	FG-FGA	FT-FTA	Off	Def	Tot	PF	TP	Α	TO	Blk	Stl	Min
50	Swanigan, Caleb f	4-12	0-3	3-3	1	9	10	1	11	3	0	2	0	29
44	Haas, Isaac c	7-9	0-0	2-3	1	6	7	2	16	2	1	1	1	16
03	Edwards, Carsen g	7-13	3-6	2-2	1	3	4	3	19	5	3	0	2	26
11	Thompson, P.J. g	2-5	1-3	0-0	0	1	1	1	5	6	1	0	0	32
31	Mathias, Dakota g	6-11	4-7	1-1	0	1	1	2	17	4	2	0	2	29
)2	McKeeman, Jon	0-0	0-0	0-0	0	0	0	1	0	0	0	0	0	1
)5	Smotherman, Basil	0-1	0-0	0-0	0	0	0	1	0	0	1	0	0	9
12	Edwards, Vincent	6-10	2-4	1-1	1	6	7	1	15	5	1	2	2	28
14	Cline, Ryan	2-6	2-6	0-0	0	1	1	1	6	2	2	1	0	27
15	Luce, Tommy	0-0	0-0	0-0	0	0	0	0	0	0	2	0	0	1
24	Eifert, Grady	0-0	0-0	0-0	0	0	0	0	0	0	0	0	0	2
	Team				2	4	6				1			
	Totals	34-67	12-29	9-10	6	31	37	13	89	27	14	6	7	200

FG % 1st Half: 19-34 55.9% 2nd half: 15-33 45.5% 3FG % 1st Half: 10-17 58.8% 2nd half: 2-12 16.7% FT % 1st Half: 1-1 100.0 2nd half: 8-9 88.9%

Officials: Terry Wymer, Gene Steratore, Paul Szelc Technical fouls: Iowa-Pemsl, Cordell. Purdue-None Attendance: 14804

Score by periods	1st	2nd	Total
Iowa	25	42	67
Purdue	49	40	89

Last FG - IOWA 2nd-00:02, PURDUE 2nd-02:47. Largest lead - IOWA None, PURDUE by 31 2nd-13:01. IOWA led for 00:00. PURDUE led for 39:07. Game wa

Deadball Rebounds 2,1

Score tied - 0 times. Lead changed - 0 times.

Game 15 - Iowa 86, Michigan 83 (OT)

Official Basketball Box Score -- Game Totals -- Final Statistics 01/01/17 1:20 p.m. at Carver-Hawkeye Arena - Iowa City, IA

Michigan 83 • 10-4. 0-1

			Total	3-Ptr		Rel	ooun	ds							
##	Player		FG-FGA	FG-FGA	FT-FTA	Off	Def	Tot	PF	TP	Α	TO	Blk	Stl	Min
05	Wilson, DJ	f	11-18	4-8	2-2	6	8	14	3	28	6	1	1	0	44
13	Wagner, Moritz	f	6-10	0-2	0-0	2	2	4	4	12	0	0	1	3	35
21	Irvin, Zak	f	5-15	2-6	0-0	3	3	6	0	12	6	4	0	0	44
10	Walton Jr., Derrick	9	5-13	3-8	0-1	0	5	5	3	13	3	2	0	1	36
12	Abdur-Rahkman, M-A	9	0-2	0-1	0-0	0	0	0	2	0	1	0	0	0	8
03	Simpson, Xavier		0-1	0-1	0-0	0	0	0	1	0	1	1	0	1	9
20	Lonergan, Sean		0-1	0-0	0-0	0	0	0	1	0	0	0	0	0	1
22	Robinson, Duncan		6-12	3-9	0-0	0	4	4	1	15	3	0	0	2	36
34	Donnal, Mark		1-2	0-0	1-2	2	1	3	1	3	1	0	0	0	12
	Team					1	2	3							
	Totals		34-74	12-35	3-5	14	25	39	16	83	21	8	2	7	225

Deadball Game: 12-35 34.3% Rebounds Game: 3-5 60.0% 0

Iowa 86 • 9-6, 1-1

		Total	3-Ptr		Rel	ooun	ds .							
##	Player	FG-FGA	FG-FGA	FT-FTA	Off	Def	Tot	PF	TP	Α	TO	Blk	Stl	Min
05	Cook, Tyler f	5-12	0-0	1-3	3	5	8	1	11	0	1	0	0	31
35	Pemsl, Cordell f	2-8	0-0	0-0	3	5	8	2	4	3	1	2	3	31
03	Bohannon, Jordan g	6-8	3-5	2-2	1	3	4	2	17	6	0	0	0	31
04	Moss, Isaiah g	3-4	1-1	0-0	0	3	3	1	7	0	0	0	0	20
14	Jok, Peter g	9-18	4-7	3-4	1	4	5	3	25	3	3	0	0	34
00	Wagner, Ahmad	1-4	0-0	0-0	2	1	3	1	2	0	1	0	1	14
10	Williams, Christian	0-1	0-0	0-0	0	2	2	1	0	1	1	0	0	8
24	Ellingson, Brady	2-4	0-1	2-2	0	1	1	1	6	0	0	0	0	15
25	Uhl, Dom	1-4	0-1	0-0	0	2	2	0	2	1	1	0	1	14
51	Baer, Nicholas	4-6	3-4	1-4	3	2	5	1	12	1	1	1	1	27
	Team				1	0	1							
	Totals	33-69	11-19	9-15	14	28	42	13	86	15	9	3	6	225

FG % 1st Half: 16-30 53.3% 2nd half: 13-31 41.9% OT: 4-8 50.0% Game: 33-69 47.8% Deadball 3FG % 1st Half: 6-11 54.5% 2nd half: 3-5 60.0% OT: 2-3 66.7% Game: 11-19 57.9% Rebounds FT % 1st Half: 1-2 50.0% 2nd half: 6-11 54.5% OT: 2-2 100.0 Game: 9-15 60.0% 3

Officials: D.J. Carstensen, Bo Boroski, Larry Scirotto Technical fouls: Michigan-None. Iowa-None. Attendance: 13988

Score by periods	1st	2nd	ОТ	Total
Michigan	36	38	9	83
Iowa	39	35	12	86

Last FG - MICH OT-00:23, IOWA OT-01:18. Largest lead - MICH by 7 2nd-10:31, IOWA by 7 1st-07:34. MICH led for 14:01. IOWA led for 26:13. Game was tied for 04:46.

Points MICH IOWA	In Paint 36 36	Off T/O 11 8	2nd Chance 13 15	Fast Break 10 2	Bench 18 22
------------------------	-------------------------	-----------------------	---------------------------	--------------------------	-------------------

Score tied - 8 times. Lead changed - 11 times.

Game 16 - Nebraska 93, Iowa 90 (20T)

Official Basketball Box Score -- Game Totals -- Final Statistics 01/05/17 8:06 p.m. at Pinnacle Bank Arena (Lincoln, Neb.)

Towa 90 • 9-7, 1-2

		lotai	3-Ptr		. Kei	oour	ıas į							
##	Player	FG-FGA	FG-FGA	FT-FTA	Off	Def	Tot	PF	TP	Α	TO	Blk	Stl	Min
05	Cook, Tyler f	6-8	0-0	2-3	3	4	7	4	14	0	2	0	2	26
35	Pemsl, Cordell f	3-6	0-0	4-6	1	5	6	2	10	1	4	0	0	34
03	Bohannon, Jordan g	2-10	2-7	0-0	2	3	5	1	6	3	3	1	0	40
04	Moss, Isaiah g	7-15	1-5	2-2	1	3	4	3	17	1	2	1	0	37
14	Jok, Peter g	12-24	5-11	5-6	1	5	6	5	34	1	5	0	0	41
00	Wagner, Ahmad	1-3	0-0	0-0	1	0	1	2	2	0	0	0	1	8
10	Williams, Christian	0-3	0-1	0-0	0	0	0	2	0	1	0	0	0	7
24	Ellingson, Brady	0-3	0-2	0-0	0	2	2	0	0	2	1	0	1	17
25	Uhl, Dom	1-1	0-0	0-0	1	2	3	0	2	0	0	0	0	6
51	Baer, Nicholas	2-4	1-3	0-0	2	9	11	4	5	2	2	6	0	34
	Team				5	1	6							
	Totals	34-77	9-29	13-17	17	34	51	23	٩n	11	19	R	4	250

FG % 1st Half: 15-35 42.9% 2nd half: 13-27 48.1% OT: 6-15 40.0% Game: 34-77 44.2% Deadball 3FG % 1st Half: 2-7 28.6% 2nd half: 5-16 31.3% OT: 2-6 33.3% Game: 9-29 31.0% Rebounds FT % 1st Half: 2-4 50.0% 2nd half: 9-11 81.8% OT: 2-2 100.0 Game: 13-17 76.5% 2

Nebraska 93 • 9-6, 3-0

	Total	3-Ptr		Rel	oour	ıds							
Player	FG-FGA	FG-FGA	FT-FTA	Off	Def	Tot	PF	TP	Α	TO	Blk	Stl	Min
Jacobson, Michael f	3-9	0-0	1-2	7	6	13	1	7	2	0	3	2	35
Morrow Jr., Ed f	4-5	0-0	1-4	3	3	6	3	9	0	2	2	1	37
Webster, Tai	7-16	1-4	8-12	1	5	6	4	23	7	3	1	4	49
Watson Jr., Glynn	11-18	7-8	5-6	0	3	3	5	34	4	3	0	3	40
Taylor, Evan	3-9	0-1	0-5	1	4	5	2	6	3	0	1	2	42
Horne, Jeriah	3-11	2-10	4-6	0	3	3	0	12	1	1	0	1	27
McVeigh, Jack	1-1	0-0	0-0	0	0	0	0	2	0	0	0	0	6
Roby, Isaiah	0-0	0-0	0-0	0	2	2	3	0	1	2	0	1	8
Tshimanga, Jordy	0-1	0-0	0-0	0	0	0	0	0	0	1	0	0	6
Team				2	2	4				2			
Totals	32-70	10-23	19-35	14	28	42	18	93	18	14	7	14	250
	Jacobson, Michael f Morrow Jr., Ed f Webster, Tai g Watson Jr., Glynn g Taylor, Evan g Horne, Jeriah McVeigh, Jack Roby, Isaiah Tshimanga, Jordy Team	Player FG-FGA Jacobson, Michael f 3-9 Morrow Jr., Ed f 4-5 Webster, Tai g 7-16 Watson Jr., Glynn g 11-18 Taylor, Evan g 3-9 Horne, Jeriah 3-11 McVeigh, Jack L-1 Roby, Isaiah 0-0 Tshimanga, Jordy 0-1 1-1 Team	Player FG-FGA FG-FGA Jacobson, Michael f 3-9 0-0 Morrow Jr., Ed f 4-5 0-0 Webster, Tai g 7-16 1-4 Watson Jr., Glynn g 11-18 7-8 Taylor, Evan g 3-9 0-1 Horne, Jeriah 3-11 2-10 McVeigh, Jack 1-1 0-0 Roby, Isaiah 0-0 0-0 Tshimanga, Jordy 0-1 0-0 Team 0-0 0-0	Player FG-FGA FG-FGA FT-FTA Jacobson, Michael f 3-9 0-0 1-2 Morrow Jr., Ed f 4-5 0-0 1-4 Webster, Tai g 7-16 1-4 8-12 Watson Jr., Glynn g 11-18 7-8 5-6 Taylor, Evan g 3-9 0-1 0-5 Horne, Jeriah 3-11 2-10 4-6 McVeigh, Jack 1-1 0-0 0-0 Roby, Isaiah 0-0 0-0 0-0 Tshimanga, Jordy 0-1 0-0 0-0 Team 0-0 0-0 0-0	Player FG-FGA FG-FGA FT-FTA Off Jacobson, Michael f 3-9 0-0 1-2 7 Morrow Jr., Ed f 4-5 0-0 1-4 3 Webster, Tai g 7-16 1-4 8-12 1 Watson Jr., Glynn g 11-18 7-8 5-6 0 Taylor, Evan g 3-9 0-1 0-5 1 Horne, Jeriah 3-11 2-10 4-6 0 McVeigh, Jack 1-1 0-0 0-0 0 Roby, Isaiah 0-0 0-0 0-0 0 Tshimmanga, Jordy 0-1 0-0 0-0 0-1 Tshimmanga, Jordy 0-1 0-0 0-0 0-1 Tshimmanga, Jordy 0-1 0-0 0-0 0-1	Player FG-FGA FG-FGA FT-FTA Off Def Jacobson, Michael f 3-9 0-0 1-2 7 6 Morrow Jr., Ed f 4-5 0-0 1-4 3 3 Webster, Tai g 7-16 1-4 8-12 1 5 Watson Jr., Glynn g 11-18 7-8 5-6 0 3 Taylor, Evan g 3-9 0-1 0-5 1 4 Horne, Jeriah 3-11 2-10 4-6 0 3 McVeigh, Jack 1-1 0-0 0-0 0 0 2 Roby, Isaiah 0-0 0-0 0-0 0 0 0 0 Team 0-1 0-0 0-0 0 0 0 0	Player FG-FGA FG-FGA FT-FTA Off Def Tot Jacobson, Michael f 3-9 0-0 1-2 7 6 13 Morrow Jr., Ed f 4-5 0-0 1-4 3 3 6 Webster, Tai g 7-16 1-4 8-12 1 5 6 Watson Jr., Glynn g 11-18 7-8 5-6 0 3 3 Taylor, Evan g 3-9 0-1 0-5 1 4 5 Horne, Jeriah 3-11 2-10 4-6 0 3 3 1 0	Player FG-FGA FG-FGA FT-FTA Off Def Tot PF Jacobson, Michael f 3-9 0-0 1-2 7 6 13 3 Morrow Jr., Ed f 4-5 0-0 1-4 3 3 3 3 Webster, Tai g 7-16 1-4 8-12 1 5 6 4 5 0 3 5 5 4 5 6 0 3 3 5 5 4 5 6 0 3 3 5 5 4 5 6 0 3 3 5 5 4 5 6 0 3 3 5 5 4 4 5 2 2 4 4 5 2 2 4 4 5 2 2 3 3 3 1 3 1 1 3 1 3 3 3 3 3	Player FG-FGA FG-FGA FT-FTA Off Def Tot PF TP Jacobson, Michael f 3-9 0-0 1-2 7 6 13 1 7 7 7 7 7 7 7 7 7	Player FG-FGA FG-FGA FT-FTA Off Def Tot PF TP A Jacobson, Michael f 3-9 0-0 1-2 7 6 13 1 7 0 0 1-4 3 3 6 3 9 0 0 1-4 3 3 6 3 9 0 0 1-4 3 3 6 3 9 0 0 1-4 3 3 6 3 9 0 0 0 1 2 7 6 13 1 7 2 2 3 9 0 0 0 0 3 9 0 0 0 3 7 0 0 0 0 3 7 0<	Player FG-FGA FG-FGA FT-FTA Off Def Tot PF TP A TO Jacobson, Michael f 3-9 0-0 1-2 7 6 13 1 7 2 0 Morrow Jr., Ed f 4-5 0-0 1-4 3 3 6 3 9 0 2 Webster, Tai g 7-16 1-4 8-12 1 5 6 4 23 7 3 Watson Jr., Glynn g 11-18 7-8 5-6 0 3 3 5 34 4 3 Taylor, Evan g 3-9 0-1 0-5 1 4 5 2 6 3 0 12 1 1 1 4 3 3 5 34 4 3 3 1 2 2 6 3 0 1 2 2 1 1 1 0 0 0	Player FG-FGA FG-FGA FT-FTA Off Def Tot PF TP A TO BIK	Player FG-FGA FG-FGA FT-FTA Off Def Tot PF TP A TO BIK Sti Jacobson, Michael f 3-9 0-0 1-2 7 6 13 1 7 2 0 3 2 Morrow Jr., Ed f 4-5 0-0 1-4 3 3 6 3 9 0 2 2 1 Webster, Tai g 7-16 1-4 8-12 1 5 6 4 23 7 3 1 4 Watson Jr., Glynn g 11-18 7-8 5-6 0 3 3 5 34 4 3 0 3 Taylor, Evan g 3-9 0-1 0-5 1 4 5 2 6 3 0 1 3 U 2 U Taylor, Evan Jacobs 3-11 2-10 4-6 0 3 3 0 12 1 1 0 1 U Taylor, Evan Jacobs 3-11 2-10 4-6 0 3 3 0 12 1 1 0 1 U Taylor, Evan Jacobs Jacobs 3-11 2-10 4-6 0 3 3 3 0 12 1 1 0 1 U U U U U U U U U

FG % 1st Half: 15-31 48.4% 2nd half: 14-30 46.7% OT: 3-9 33.3% Game: 32-70 45.7% Deadball 3FG % 1st Half: 5-11 45.5% 2nd half: 3-7 42.9% OT: 2-5 40.0% Game: 10-23 43.5% Rebounds FT % 1st Half: 2-6 33.3% 2nd half: 6-13 46.2% OT: 11-16 68.8% Game: 19-35 54.3% 6

Officials: Terry Wymer, Steve McJunkins, Donnie Eppley Technical fouls: Iowa-None. Nebraska-None. Attendance: 14939 Actual Attendance:14,156

Score by periods 1st 2nd OT OT2 Total 34 40 9 7 **90** 37 37 9 10 **93**

Last FG - IOWA OT2-01:25, NEB OT2-03:36. Largest lead - IOWA by 4 1st-08:37, NEB by 9 2nd-16:50. IOWA led for 12:34. NEB led for 30:08. Game was tied for 07:18.

 Off T/O
 2nd Chance
 Fast Break Bench 0
 Bench 9

 20
 27
 0
 9

 26
 5
 10
 14

Score tied - 14 times. Lead changed - 12 times.







Game 17 - Iowa 68, Rutgers 62

Official Basketball Box Score -- Game Totals -- Final Statistics Rutgers vs Iowa 01/08/16 3:35 p.m. at Carver-Hawkeye Arena - Iowa City, IA

Rutgers 62 • 11-6, 0-4

		Total	3-Ptr		Rel	boun	ıds							
##	Player	FG-FGA	FG-FGA	FT-FTA	Off	Def	Tot	PF	TP	Α	TO	Blk	Stl	Min
11	Omoruyi, Eugene	0-0	0-0	0-0	0	0	0	0	0	0	0	0	0	5
33	Freeman, Deshawn	9-13	1-1	0-0	5	8	13	2	19	1	2	0	5	31
34	Gettys, C.J.	1-6	0-0	0-0	3	4	7	2	2	2	2	1	0	20
00	Johnson, Nigel	5-16	1-6	2-2	1	4	5	0	13	2	4	0	1	36
03	Sanders, Corey	6-17	1-2	0-2	1	2	3	4	13	5	4	0	2	36
02	Doorson, Shaquille	0-0	0-0	0-0	0	0	0	0	0	1	0	0	0	2
04	Laurent, Jonathan	4-6	0-0	0-0	1	0	1	3	8	1	1	0	0	17
05	Williams, Mike	0-4	0-3	0-0	2	2	4	2	0	0	3	0	0	20
21	Sa, Candido	1-5	0-0	0-0	0	2	2	3	2	0	0	0	1	17
32	Diallo, Ibrahima	1-3	0-0	0-0	3	0	3	5	2	1	0	2	1	9
35	Thiam, Issa	1-3	1-3	0-0	0	0	0	1	3	0	1	0	0	7
	Team				3	3	6							
	Totals	28-73	4-15	2-4	19	25	44	22	62	13	17	3	10	200

FG % 1st Half: 15-34 44.1% 2nd half: 13-39 33.3% 3FG % 1st Half: 2-6 33.3% 2nd half: 2-9 22.2% FT % 1st Half: 0-0 0.0% 2nd half: 2-4 50.0%

Deadball Rebounds

Iowa 68 • 10-7, 2-2

		lotal	3-Ptr		Rei	ooun	ids							
##	Player	FG-FGA	FG-FGA	FT-FTA	Off	Def	Tot	PF	TP	Α	TO	Blk	Stl	Min
05	Cook, Tyler f	1-6	0-0	2-4	0	2	2	1	4	0	1	1	1	21
35	Pemsl, Cordell f	5-8	0-0	3-5	0	2	2	3	13	1	2	3	0	31
03	Bohannon, Jordan g	2-5	0-2	4-4	0	1	1	2	8	8	4	0	1	29
04	Moss, Isaiah g	3-4	2-3	0-0	1	1	2	0	8	0	2	0	0	18
14	Jok, Peter g	7-18	2-10	2-2	1	10	11	2	18	2	3	0	2	30
00	Wagner, Ahmad	1-1	0-0	0-0	0	0	0	1	2	1	0	0	0	4
10	Williams, Christian	0-2	0-0	0-0	1	1	2	1	0	1	3	0	3	11
24	Ellingson, Brady	0-1	0-1	0-0	0	2	2	0	0	1	0	0	0	8
25	Uhl, Dom	2-4	1-2	5-8	3	5	8	0	10	1	1	5	0	23
51	Baer, Nicholas	2-4	1-2	0-0	3	2	5	2	5	1	2	0	3	25
	Team				0	1	1							
	Totals	23-53	6-20	16-23	9	27	36	12	68	16	18	9	10	200

FG % 1st Half: 13-28 46.4% 2nd half: 10-25 40.0% 3FG % 1st Half: 6-15 40.0% 2nd half: 0-5 0.0% FT % 1st Half: 0-2 0.0% 2nd half: 16-21 76.2% Game: 23-53 43.4% Game: 6-20 30.0% Game: 16-23 69.6% Deadball Rebounds

Officials: Tom Eades, Gene Steratore, Rob Kueneman Technical fouls: Rutgers-None. Iowa-None. Attendance: 11347 Fouled Out - Rutgers: Diallo (5:42)

Score by periods	1st	2nd	Total
Rutgers	32	30	62
Iowa	32	36	68

Last FG - RUTGERS 2nd-00:01, IOWA 2nd-01:09. Largest lead - RUTGERS by 9 2nd-10:12, IOWA by 9 2nd-00:11. RUTGERS led for 23:29. IOWA led for 14:57. Game was tied for 01:34.

Score tied - 4 times. Lead changed - 8 times.

Game 18 - Iowa 83, #17/19 Purdue 78

Official Basketball Box Score -- Game Totals -- Final Statistics 01/12/16 8:05 p.m. at Carver-Hawkeye Arena - Iowa City, IA

Purdue 78 • 14-4, 3-2

			Total	3-Ptr		Re	boun	ds							
_	##	Player	FG-FGA	FG-FGA	FT-FTA	Off	Def	Tot	PF	TP	Α	TO	Blk	Stl	Min
	12	Edwards, Vincent f	2-8	1-3	8-8	1	2	3	1	13	4	2	1	2	28
	50	Swanigan, Caleb f	6-9	2-2	3-4	1	7	8	4	17	3	3	0	0	35
	03	Edwards, Carsen g	3-7	1-4	1-1	0	4	4	2	8	3	1	0	0	19
	11	Thompson, P.J. g	2-5	1-4	0-0	3	1	4	1	5	2	1	0	0	30
	31	Mathias, Dakota g	2-7	2-7	4-4	0	0	0	3	10	4	1	0	2	30
	14	Cline, Ryan	4-8	4-8	0-2	0	0	0	1	12	0	1	0	0	23
	44	Haas, Isaac	4-8	0-0	5-6	2	4	6	4	13	1	2	0	1	25
	55	Albrecht, Spike	0-1	0-0	0-0	0	2	2	0	0	1	0	0	0	10
		Team				0	1	1							
		Totals	23-53	11-28	21-25	7	21	28	16	78	18	11	1	5	200

FG % 1st Half: 14-25 56.0% 2nd half: 9-28 32.1% 3FG % 1st Half: 7-12 58.3% 2nd half: 4-16 25.0% FT % 1st Half: 12-13 92.3% 2nd half: 9-12 75.0% Deadball Rebounds 1 Game: 11-28 39.3% Game: 21-25 84.0%

		1 Ocui	310		IVCL	Journ	us							
##	Player	FG-FGA	FG-FGA	FT-FTA	Off	Def	Tot	PF	TP	Α	TO	Blk	Stl	Min
05	Cook, Tyler f	7-10	0-0	2-5	3	3	6	2	16	2	2	0	2	33
35	Pemsl, Cordell f	2-5	0-0	0-3	3	5	8	3	4	1	1	1	0	20
03	Bohannon, Jordan g	4-7	2-3	2-2	0	1	1	3	12	9	1	0	1	36
04	Moss, Isaiah g	1-4	0-1	0-0	0	0	0	1	2	0	0	0	0	16
14	Jok, Peter g	11-19	4-7	3-4	1	5	6	2	29	8	3	1	1	35
00	Wagner, Ahmad	2-3	0-0	0-0	0	0	0	2	4	0	1	0	0	9
10	Williams, Christian	2-2	0-0	0-0	0	0	0	0	4	0	0	0	0	4
15	Kriener, Ryan	3-4	0-0	0-0	0	2	2	2	6	0	0	0	0	8
24	Ellingson, Brady	0-1	0-1	0-0	0	0	0	0	0	0	0	0	0	5
25	Uhl, Dom	1-3	0-1	0-0	0	1	1	0	2	0	2	0	0	15
51	Baer, Nicholas	1-2	0-1	2-4	1	9	10	3	4	2	0	1	1	19
	Team				1	0	1							
	Totals	34-60	6-14	9-18	9	26	35	18	83	22	10	3	5	200

FG % 1st Half: 18-36 50.0% 2nd half: 16-24 66.7% Game: 34-60 56.7% 3FG % 1st Half: 2-6 33.3% 2nd half: 4-8 50.0% Game: 6-14 42.9% FT% 1st Half: 0-5 0.0% 2nd half: 9-13 69.2% Game: 9-18 50.0%

Officials: Bo Boroski, Paul Szelc, Terry Oglesby Technical fouls: Purdue-None. Iowa-None. Attendance: 10752

Score by periods	1st	2nd	Total
Purdue	47	31	78
Iowa	38	45	83

Last FG - PURDUE 2nd-02:47, IOWA 2nd-03:02. Largest lead - PURDUE by 9 1st-01:33, IOWA by 5 2nd-00:01. PURDUE led for 27:29. IOWA led for 07:28. Game was tied for 05:03.

Score tied - 12 times. Lead changed - 20 times.

Game 19 - Northwestern 89, Iowa 54

Official Basketball Box Score -- Game Totals -- Final Statistics Iowa vs Northwestern 01/15/17 6:30 p.m. at Evanston, Ill. (Welsh-Ryan Arena)

Iowa 54 • 11-8, 3-3 B1G

		Total	3-Ptr		Reb	ooun	ds							
##	Player	FG-FGA	FG-FGA	FT-FTA	Off	Def	Tot	PF	TP	Α	TO	Blk	Stl	Min
35	Pemsl, Cordell f	0-2	0-0	2-4	1	0	1	0	2	0	2	0	1	13
5	Cook, Tyler f	3-8	0-0	8-9	0	5	5	2	14	1	2	0	1	29
14	Jok, Peter g	2-9	0-4	0-0	1	2	3	2	4	0	1	0	0	21
3	Bohannon, Jordan g	2-7	2-6	0-0	0	3	3	0	6	2	3	0	0	31
4	Moss, Isaiah g	1-4	0-0	0-0	0	0	0	1	2	1	3	0	0	16
0	Wagner, Ahmad	1-1	0-0	0-2	0	1	1	2	2	5	1	0	0	13
10	Williams, Christian	2-5	0-0	1-3	2	1	3	1	5	1	0	0	2	18
15	Kriener, Ryan	6-7	1-2	1-2	2	0	2	1	14	0	1	0	0	22
24	Ellingson, Brady	0-4	0-3	2-2	0	0	0	1	2	2	0	0	1	19
51	Baer, Nicholas	1-4	1-2	0-0	1	1	2	3	3	0	1	0	1	18
	Team				1	3	4							
	Totals	18-51	4-17	14-22	8	16	24	13	54	12	14	0	6	200

FG % 1st Half: 10-24 41.7% 2nd half: 8-27 29.6% 3FG % 1st Half: 2-8 25.0% 2nd half: 2-9 22.2% FT % 1st Half: 10-14 71.4% 2nd half: 4-8 50.0%

Deadball Rebounds 4

Northwestern 89 • 15-4, 4-2 B1G Total 3-Ptr

##	Player	FG-FGA	FG-FGA	FT-FTA	Off	Def	Tot	PF	TP	Α	TO	Blk	Stl	Min
34	Lumpkin, Sanjay f	2-2	1-1	0-2	1	6	7	1	5	5	1	0	1	28
4	Law, Vic f	5-9	2-4	0-0	1	1	2	2	12	3	3	0	1	26
5	Pardon, Dererk c	7-12	0-0	0-2	5	4	9	3	14	2	1	2	2	32
20	Lindsey, Scottie g	8-15	3-7	3-3	1	7	8	2	22	5	1	0	3	33
30	McIntosh, Bryant g	9-11	2-3	0-0	0	1	1	1	20	10	1	0	1	32
10	Hall, Charlie	0-1	0-1	0-0	0	1	1	0	0	0	0	0	0	1
12	Brown, Isiah	3-5	1-2	0-0	0	2	2	3	7	1	2	0	1	16
23	Ash, Jordan	1-1	1-1	0-0	0	1	1	0	3	0	0	0	0	2
25	Benson, Barret	0-0	0-0	0-0	0	0	0	1	0	0	0	0	0	3
32	Taphorn, Nathan	0-3	0-3	0-0	0	1	1	2	0	1	0	0	0	11
44	Skelly, Gavin	2-3	1-2	1-2	2	0	2	3	6	2	1	2	1	16
	Team				1	4	5				2			
	Totals	37-62	11-24	4-9	11	28	39	18	89	29	12	4	10	200

Rebounds

FG % 1st Half: 19-35 54.3% 2nd half: 18-27 66.7% 3FG % 1st Half: 5-12 41.7% 2nd half: 6-12 50.0% FT % 1st Half: 1-3 33.3% 2nd half: 3-6 50.0%

Officials: Brian Dorsey, Donnie Eppley, Steve McJunkins Technical fouls: Iowa-None. Northwestern-None. Attendance: 7732

1st	2nd	Total
32	22	54
44	45	89
	32 44	1st 2nd 32 22 44 45

Last FG - IOWA 2nd-03:49, NU 2nd-01:39. Largest lead - IOWA None, NU by 36 2nd-01:39. IOWA led for 00:00. NU led for 39:27. Game was tied for 00:33.

Game 20 - #25 Maryland 84, Iowa 76

Official Basketball Box Score -- Game Totals -- Final Statistics Maryland vs Iowa 01/19/17 6:05 p.m. at Carver-Hawkeye Arena - Iowa City, IA

Maryland 84 • 17-2, 5-1

		Total	3-PLF		Rei	ooun	ius .							
##	Player	FG-FGA	FG-FGA	FT-FTA	Off	Def	Tot	PF	TP	Α	TO	Blk	Stl	Min
21	Jackson, Justin f	4-9	0-2	4-4	2	7	9	2	12	4	3	2	6	28
35	Dodd, Damonte f	4-5	0-0	2-2	1	0	1	5	10	1	1	1	2	17
00	Cowan, Anthony g	5-6	1-1	4-6	0	3	3	3	15	6	8	0	3	31
02	Trimble, Melo g	6-12	5-9	3-4	0	5	5	2	20	5	4	0	1	34
04	Huerter, Kevin g	2-6	1-3	0-0	0	6	6	2	5	4	2	0	1	30
01	Brantley, Jaylen	4-7	2-5	0-0	0	1	1	2	10	2	2	0	0	20
10	Gill, L.G.	0-1	0-0	0-2	0	1	1	1	0	0	0	1	0	12
11	Nickens, Jared	2-3	2-3	0-0	0	1	1	2	6	0	0	0	0	7
13	Bender, Ivan	3-4	0-0	0-0	1	7	8	2	6	1	1	0	1	21
	Team				2	0	2							
	Totals	30-53	11-23	13-18	6	31	37	21	84	23	21	4	14	200

FG % 1st Half: 16-28 57.1% 2nd half: 14-25 56.0% 3FG % 1st Half: 5-12 41.7% 2nd half: 6-11 54.5% FT % 1st Half: 4-6 66.7% 2nd half: 9-12 75.0%

Iowa 76 • 11-9, 3-4

		Total	3-Ptr		Rel	bour	ds							
##	Player	FG-FGA	FG-FGA	FT-FTA	Off	Def	Tot	PF	TP	Α	TO	Blk	Stl	Min
05	Cook, Tyler f	1-6	0-0	6-8	6	1	7	3	8	1	4	0	0	20
35	Pemsl, Cordell f	4-8	0-0	1-2	1	3	4	3	9	0	2	2	1	18
03	Bohannon, Jordan g	4-14	3-11	0-0	0	3	3	2	11	5	3	0	4	38
04	Moss, Isaiah g	3-8	0-3	2-2	0	1	1	0	8	0	0	0	1	15
14	Jok, Peter g	4-12	2-8	4-4	1	3	4	2	14	3	3	0	4	31
00	Wagner, Ahmad	3-5	0-0	6-8	5	1	6	2	12	2	0	0	1	15
10	Williams, Christian	0-0	0-0	0-0	0	0	0	0	0	0	2	0	0	2
15	Kriener, Ryan	2-6	0-0	0-0	2	4	6	4	4	1	2	0	1	15
23	Jones, Dale	0-2	0-2	0-0	0	2	2	0	0	0	0	0	0	4
24	Ellingson, Brady	1-3	1-1	0-0	1	0	1	0	3	0	0	0	0	12
51	Baer, Nicholas	3-6	1-3	0-1	3	2	5	0	7	4	0	2	2	30
	Team				1	0	1							
	Totals	25-70	7-28	19-25	20	20	40	16	76	16	16	4	14	200

FG % 1st Half: 9-31 29.0% 2nd half: 16-39 41.0% Game: 25-70 35.7% 3FG % 1st Half: 5-17 29.4% 2nd half: 2-11 18.2% Game: 7-28 25.0% FT % 1st Half: 9-10 90.0% 2nd half: 10-15 66.7% Game: 19-25 76.0%

Officials: Gene Steratore, Larry Scirotto, Lamont Simpson Technical fouls: Maryland-None. Iowa-None. Attendance: 11040 Fouled Out - Maryland: Dodd (3:37)

Score by periods 1st 2nd Total 41 43 **84** 32 44 **76** Maryland

Last FG - UMD 2nd-00:02, IOWA 2nd-00:23. Largest lead - UMD by 15 1st-04:55, IOWA by 3 2nd-04:37. UMD led for 35:45. IOWA led for 01:54. Game was tied for 02:21.

Off 2nd Fast T/O Chance Break Bench 19 7 7 22 30 19 8 26

Score tied - 4 times. Lead changed - 2 times.









Game 21 - Illinois 76, Iowa 64

01/25/17 8:05 p.m. at State Farm Center - Champaign, IL

Iowa 64 • 11-10, 3-5

	•	Total	3-Ptr		Reb	oun	ds							
##	Player	FG-FGA	FG-FGA	FT-FTA	Off	Def	Tot	PF	TP	Α	TO	Blk	Stl	Min
05	Cook, Tyler f	2-6	0-0	1-2	2	1	3	1	5	1	4	0	0	17
35	Pemsl, Cordell f	3-5	0-0	0-1	3	1	4	3	6	0	0	0	0	11
03	Bohannon, Jordan g	1-9	1-7	0-0	1	0	1	2	3	4	2	0	1	21
04	Moss, Isaiah g	0-0	0-0	0-0	0	0	0	0	0	0	1	0	0	6
14	Jok, Peter g	3-9	1-5	3-3	2	0	2	1	10	1	4	0	0	32
00	Wagner, Ahmad	5-8	0-0	2-5	3	2	5	4	12	3	0	1	1	21
01	Dailey, Maishe	1-2	0-1	0-0	0	1	1	0	2	1	0	0	0	6
10	Williams, Christian	3-7	0-1	1-5	1	2	3	1	7	1	1	0	1	16
15	Kriener, Ryan	2-6	0-1	0-0	0	3	3	3	4	0	0	0	0	11
23	Jones, Dale	0-0	0-0	0-0	0	0	0	0	0	0	0	0	0	0+
24	Ellingson, Brady	0-0	0-0	0-0	0	1	1	1	0	2	0	0	0	8
25	Uhl, Dom	1-3	1-2	0-0	0	4	4	1	3	1	0	1	0	21
51	Baer, Nicholas	5-10	2-6	0-0	3	4	7	2	12	0	1	2	0	30
	Team				1	1	2							
	Totals	26-65	5-23	7-16	16	20	36	19	64	14	13	4	3	200

FG % 1st Half: 10-27 37.0% 2nd half: 16-38 42.1% Game: 26-65 40.0% 3FG % 1st Half: 16- 16.7% 2nd half: 4-17 23.5% Game: 5-23 21.7% FT% 1st Half: 3-9 33.3% 2nd half: 4-7 57.1% Game: 7-16 43.7%

Illinois 76 • 13-8, 3-5

			lotai	3-Ptr		. Kei	ooun	as .							
##	Player		FG-FGA	FG-FGA	FT-FTA	Off	Def	Tot	PF	TP	Α	TO	Blk	Stl	Min
12	Black, Leron	f	4-6	0-0	2-3	2	5	7	1	10	0	0	0	0	18
22	Morgan, Maverick	С	4-8	0-0	4-5	4	3	7	2	12	1	0	1	0	29
03	Lucas, Te'Jon	g	1-4	1-1	3-4	0	2	2	2	6	6	2	0	2	27
05	Coleman-Lands, Jalen	g	2-7	2-4	0-0	0	2	2	3	6	4	0	0	2	20
21	Hill, Malcolm	g	4-7	1-2	2-2	1	5	6	4	11	3	2	0	2	27
01	Tate, Jaylon		1-1	0-0	1-1	0	1	1	0	3	3	1	0	0	15
02	Nichols, Kipper		1-5	1-2	1-2	1	1	2	3	4	0	0	0	1	16
13	Abrams, Tracy		2-9	1-5	2-2	0	3	3	2	7	1	1	0	1	17
33	Thorne Jr., Mike		0-1	0-0	0-0	1	0	1	1	0	0	1	1	0	10
43	Finke, Michael		7-10	3-5	0-0	2	3	5	1	17	0	2	0	0	21
	Team					2	0	2				3			
	Totals		26-58	9-19	15-19	13	25	38	19	76	18	12	2	8	200

FG % 1st Half: 16-29 55.2% 2nd half: 10-29 34.5% Game: 26-58 44.8% 3FG % 1st Half: 6-11 54.5% 2nd half: 3-8 37.5% Game: 9-19 47.4% FT % 1st Half: 2-2 100.0 2nd half: 13-17 76.5% Game: 15-19 78.9%

Deadball Rebounds 2,3

Officials: D.J. Carstensen, Rob Riley, Kelly Pfeifer Technical fouls: Iowa-None. Illinois-None. Attendance: 11787

Score by periods	1st	2nd	Total
Iowa	24	40	64
Illinois	40	36	76

Last FG - IOWA 2nd-00:32, ILL 2nd-01:31. Largest lead - IOWA None, ILL by 19 1st-04:44. IOWA led for 00:00. ILL led for 38:53. Game w was tied for 00:54.

Game 23 - Iowa 83, Rutgers 63

Iowa vs Rutgers 01/31/17 7 p.m. at The RAC - Piscataway, NJ

Iowa 83 • 13-10, 5-5

		Total	3-Ptr		Rel	boun	ds							
##	Player	FG-FGA	FG-FGA	FT-FTA	Off	Def	Tot	PF	TP	Α	то	Blk	Stl	Min
00	Wagner, Ahmad f	4-5	0-0	1-4	1	1	2	2	9	1	3	0	2	21
05	Cook, Tyler f	4-8	0-0	2-3	0	5	5	4	10	2	3	0	3	21
51	Baer, Nicholas f	1-6	1-4	0-0	1	4	5	2	3	5	0	2	4	25
03	Bohannon, Jordan g	6-9	5-7	0-0	0	0	0	0	17	4	0	0	1	26
04	Moss, Isaiah g	3-7	2-3	3-4	0	1	1	1	11	3	1	0	2	16
01	Dailey, Maishe	0-1	0-0	2-2	0	0	0	2	2	1	1	0	1	10
10	Williams, Christian	2-5	0-0	1-1	0	2	2	1	5	1	1	0	0	14
11	Rose, Charlie	0-0	0-0	0-0	0	0	0	0	0	0	0	0	0	1
15	Kriener, Ryan	0-1	0-0	0-0	0	2	2	4	0	1	1	0	0	7
24	Ellingson, Brady	2-4	2-3	0-0	2	0	2	1	6	5	0	0	0	24
25	Uhl, Dom	2-4	1-1	0-0	0	2	2	1	5	1	1	0	0	16
35	Pemsl, Cordell	6-10	0-0	3-5	3	4	7	1	15	0	2	1	2	19
	Team				3	3	6				1			
	Totals	30-60	11-18	12-19	10	24	34	19	83	24	14	3	15	200

Rutgers 63 • 12-11, 1-9

			Total	3-Ptr		Rel	ooun	ds							
##	Player		FG-FGA	FG-FGA	FT-FTA	Off	Def	Tot	PF	TP	Α	TO	Blk	StI	Min
11	Omoruyi, Eugene	f	1-2	0-0	0-0	0	1	1	0	2	4	3	1	0	12
33	Freeman, Deshawn	f	8-14	0-0	1-5	5	8	13	3	17	2	1	1	0	32
34	Gettys, C.J.	С	2-6	0-0	0-0	2	4	6	4	4	1	2	0	0	23
00	Johnson, Nigel	g	0-4	0-1	0-0	0	2	2	0	0	0	0	0	0	6
03	Sanders, Corey	g	3-9	0-4	2-2	0	3	3	2	8	2	5	0	0	22
02	Doorson, Shaquille		1-2	0-0	0-0	2	0	2	1	2	0	1	1	0	10
05	Williams, Mike		5-15	2-4	4-4	6	3	9	2	16	4	1	0	4	32
15	Dadika, Jake		1-2	0-0	0-0	0	1	1	1	2	2	3	0	1	20
21	Sa, Candido		2-2	0-0	2-3	0	1	1	2	6	0	0	2	1	10
23	Batie, Khalil		0-0	0-0	0-0	0	0	0	0	0	0	0	0	0	2
32	Diallo, Ibrahima		0-2	0-0	0-0	0	0	0	1	0	0	0	1	0	5
35	Thiam, Issa		2-6	2-6	0-0	1	1	2	0	6	1	1	0	0	26
	Team					3	1	4							
	Totals		25-64	4-15	9-14	19	25	44	16	63	16	17	6	6	200

FG % 1st Half: 12-30 40.0% 2nd half: 13-34 38.2% Game: 25-64 39.1% 3FG % 1st Half: 1-8 12.5% 2nd half: 3-7 42.9% Game: 4-15 26.7% FT % 1st Half: 5-6 83.3% 2nd half: 4-8 50.0% Game: 9-14 64.3%

Officials: Larry Scirotto, Bill Ek, Lewis Garrison Technical fouls: Iowa-None. Rutgers-None. Attendance: 4389

Score by periods	1st	2nd	Total
Iowa	48	35	83
Rutgers	30	33	63

Last FG - IOWA 2nd-00:40, RUTGERS 2nd-01:05. Largest lead - IOWA by 28 2nd-07:27, RUTGERS None. IOWA led for 39:00. RUTGERS led for 00:00. Game was tied for 01:00.

2nd Fast Chance Break 18 13 8 8 Off T/O 20 12

Game 22 - Iowa 85, Ohio State 72

Official Basketball Box Score -- Game Totals -- Final Statistics Ohio State vs Iowa

01/28/17 7:05 p.m. at Carver-Hawkeye Arena - Iowa City, IA

Ohio State 72 • 13-9, 3-6

011	110 State / 2 4 13-3, 3-	•													
			Total	3-Ptr		Rel	ooun	ds							
##	Player		FG-FGA	FG-FGA	FT-FTA	Off	Def	Tot	PF	TP	Α	TO	Blk	Stl	Min
01	Tate, Jae'Sean	f	8-10	0-0	1-2	0	7	7	4	17	1	4	0	1	29
02	Loving, Marc	f	4-11	1-4	0-0	1	4	5	2	9	3	1	0	0	32
32	Thompson, Trevor	С	0-2	0-0	0-0	3	3	6	5	0	0	2	0	1	13
13	Lyle, JaQuan	g	4-12	1-6	3-4	1	1	2	0	12	6	0	0	1	29
15	Williams, Kam	g	5-14	3-7	1-1	1	1	2	3	14	4	3	0	1	37
00	Potter, Micah		2-3	0-0	0-0	1	1	2	2	4	1	1	0	0	18
03	Jackson, C.J.		2-4	1-2	1-2	1	2	3	2	6	4	1	0	0	18
10	Bell, David		1-3	0-0	3-4	2	2	4	1	5	0	0	0	0	7
24	Wesson, Andre		1-4	1-3	2-4	1	1	2	0	5	0	0	0	0	17
	Team					1	2	3							
	Totals		27-63	7-22	11-17	12	24	36	19	72	19	12	0	4	200

FG % 1st Half: 11-32 34.4% 2nd half: 16-31 51.6% 3FG % 1st Half: 2-11 18.2% 2nd half: 5-11 45.5% FT % 1st Half: 5-8 62.5% 2nd half: 6-9 66.7% Game: 27-63 42.9% Game: 7-22 31.8% Game: 11-17 64.7%

Deadball Rebounds

Iowa 85 • 12-10, 4-5

		Total	3-Ptr		Rel	ooun	ıds							
##	Player	FG-FGA	FG-FGA	FT-FTA	Off	Def	Tot	PF	TP	Α	TO	Blk	Stl	Min
00	Wagner, Ahmad f	2-5	0-1	0-2	4	2	6	1	4	1	1	0	0	17
05	Cook, Tyler f	5-9	1-1	2-5	1	0	1	3	13	0	2	0	0	16
51	Baer, Nicholas f	3-9	0-3	0-0	2	6	8	0	6	3	0	3	0	26
03	Bohannon, Jordan g	4-10	4-10	0-0	1	3	4	0	12	1	2	0	2	29
04	Moss, Isaiah g	2-8	0-1	2-3	0	2	2	3	6	0	1	0	0	19
10	Williams, Christian	0-1	0-0	1-2	0	1	1	1	1	0	1	0	1	11
15	Kriener, Ryan	6-7	0-0	2-2	2	5	7	3	14	2	0	1	0	21
24	Ellingson, Brady	6-9	5-7	0-0	0	4	4	0	17	3	0	0	1	25
25	Uhl, Dom	1-3	0-0	4-6	2	3	5	1	6	6	1	0	1	21
35	Pemsl, Cordell	3-3	0-0	0-0	0	2	2	3	6	5	1	1	0	15
	Team				0	1	1							
	Totals	32-64	10-23	11-20	12	29	41	15	85	21	9	5	5	200

FG % 1st Half: 15-30 50.0% 2nd half: 17-34 50.0% Game: 32-64 50.0% 3FG % 1st Half: 6-14 42.9% 2nd half: 4-9 44.4% Game: 10-23 43.5% FT % 1st Half: 4-8 50.0% 2nd half: 7-12 58.3% Game: 11-20 50.0% 2nd half: 7-12 58.3% Game: 11-20 50.0% 2nd half: 7-12 50.3% 2nd 11-20 50.0% 2nd half: 7-12 50.0% 2nd half:

Deadball Rebounds 5

Officials: Donnie Eppley, Paul Szelc, Steve McJunkins Technical fouls: Ohio State-None. Iowa-None. Attendance: 15138 Fouled Out - Ohio State: Thompson (6:43)

 Score by periods
 1st
 2nd
 Total

 Ohio State
 29
 43
 72

 Iowa
 40
 45
 85

Last FG - OSU 2nd-00:29, IOWA 2nd-02:06 Largest lead - OSU by 2 1st-19:08, IOWA by 20 2nd-07:14. OSU led for 01:47. IOWA led for 36:49. Game was tied for 01:24. Off 2nd Fast T/O Chance Break 6 6 4 18 17 9

Score tied - 2 times. Lead changed - 1 time.

Game 24 - Iowa 81, Nebraska 70

Official Basketball Box Score -- Game Totals -- Final Statistics

Nebraska vs Iowa 02/05/17 1:05 p.m. at Carver-Hawkeye Arena - Iowa City, IA

T-4-1 2 D4--

Nebraska 70 • 10-13, 4-7

		lotal	3-Ptr		Ret	ooun	ıds .							
##	Player	FG-FGA	FG-FGA	FT-FTA	Off	Def	Tot	PF	TP	Α	TO	Blk	Stl	Min
10	McVeigh, Jack f	7-13	2-6	0-0	1	1	2	1	16	2	0	1	0	34
12	Jacobson, Michael f	4-7	0-0	1-1	5	2	7	4	9	0	0	0	1	22
32	Tshimanga, Jordy c	4-6	0-0	2-4	5	3	8	5	10	1	4	0	1	17
00	Webster, Tai g	6-18	0-6	2-2	2	4	6	4	14	6	4	0	1	35
11	Taylor, Evan g	2-5	0-2	3-3	0	4	4	2	7	1	2	0	1	32
02	Horne, Jeriah	2-6	1-4	2-2	1	4	5	1	7	0	3	0	0	19
05	Watson Jr., Glynn	0-4	0-2	3-4	0	4	4	1	3	0	0	0	1	18
15	Roby, Isaiah	1-4	0-0	0-0	0	1	1	4	2	1	1	0	0	14
23	Fuller, Nick	1-1	0-0	0-0	0	1	1	2	2	0	0	0	0	9
	Team				2	1	3							
	Totals	27-64	3-20	13-16	16	25	41	24	70	11	14	1	5	200

Iowa 81 • 14-10, 6-5

		Total	3-Ptr		Ret	ooun	ds							
##	Player	FG-FGA	FG-FGA	FT-FTA	Off	Def	Tot	PF	TP	Α	TO	Blk	Stl	Min
00	Wagner, Ahmad f	3-8	0-0	0-1	3	0	3	1	6	1	1	1	1	15
05	Cook, Tyler f	6-10	0-0	1-3	2	1	3	4	13	2	1	0	0	17
03	Bohannon, Jordan g	4-7	4-6	3-4	0	5	5	3	15	2	2	0	1	33
04	Moss, Isaiah g	1-4	0-1	0-0	0	1	1	1	2	1	1	0	1	14
14	Jok, Peter g	2-7	0-4	8-8	0	5	5	2	12	5	3	0	0	30
10	Williams, Christian	0-0	0-0	2-2	0	0	0	1	2	0	1	0	0	6
15	Kriener, Ryan	0-2	0-0	0-0	0	0	0	0	0	1	0	0	0	5
24	Ellingson, Brady	4-6	3-4	0-0	0	1	1	0	11	5	0	0	1	25
25	Uhl, Dom	2-2	1-1	2-2	1	2	3	0	7	1	0	0	0	15
35	Pemsl, Cordell	2-5	0-0	2-3	2	2	4	3	6	2	1	0	1	16
51	Baer, Nicholas	3-7	1-3	0-0	2	4	6	2	7	2	1	3	1	24
	Team				1	1	2							
	Totals	27-58	9-19	18-23	11	22	33	17	81	22	11	4	6	200

FG % 1st Half: 15-32 46.9% 2nd half: 12-26 46.2% Game: 27-58 46.6% 3FG % 1st Half: 4-8 50.0% 2nd half: 5-11 45.5% Game: 9-19 47.4% FT % 1st Half: 4-7 57.1% 2nd half: 14-16 87.5% Game: 18-23 78.3%

Officials: Gene Steratore, Tom Eades, Brian Dorsey Technical fouls: Nebraska-None. Iowa-None. Attendance: 13495 Fouled Out - Nebraska: Tshimanga (03:31)

 Score by periods
 1st
 2nd
 Total

 Nebraska
 36
 34
 70

 Iowa
 38
 43
 81

Last FG - NEB 2nd-00:24, IOWA 2nd-01:23. Largest lead - NEB by 6 1st-14:13, IOWA by 11 2nd-00:11. NEB led for 13:31. IOWA led for 21:06. Game was tied for 05:23.







Game 25 - Minnesota 101, Iowa 89 (20T)

Official Basketball Box Score -- Game Totals -- Final Statistics Iowa vs Minnesota 02/08/17 8:05 p.m. at Williams Arena - Minneapolis, MN

Iowa 89 • 14-11, 6-6

	-		Total	3-Ptr Rebounds											
##	Player		FG-FGA	FG-FGA	FT-FTA	Off	Def	Tot	PF	TP	Α	TO	Blk	StI	Min
05	Cook, Tyler	f	2-5	0-0	1-3	0	3	3	3	5	1	1	0	1	21
00	Wagner, Ahmad	С	2-4	0-0	1-3	1	3	4	3	5	0	1	0	0	13
03	Bohannon, Jordan	g	5-11	2-6	0-0	1	0	1	3	12	8	1	1	2	45
04	Moss, Isaiah	g	7-12	3-5	2-3	2	1	3	2	19	2	3	2	0	24
14	Jok, Peter	g	8-20	3-6	9-9	1	8	9	4	28	3	5	1	2	40
01	Dailey, Maishe		0-0	0-0	0-0	0	0	0	1	0	0	1	0	0	1
10	Williams, Christian		0-1	0-0	0-0	0	2	2	2	0	1	1	0	0	5
15	Kriener, Ryan		0-3	0-0	0-0	0	1	1	1	0	0	0	0	0	5
24	Ellingson, Brady		2-6	1-2	0-0	2	2	4	1	5	2	2	0	2	26
25	Uhl, Dom		1-5	0-3	2-2	2	3	5	2	4	1	0	0	0	18
35	Pemsl, Cordell		2-2	0-0	5-7	2	4	6	3	9	0	2	0	0	22
51	Baer, Nicholas		1-6	0-4	0-1	1	2	3	1	2	2	1	2	2	30
	Team					4	4	8							
	Totals		30-75	9-26	20-28	16	33	49	26	89	20	18	6	9	250

FG % 1st Half: 12-31 38.7% 2nd half: 15-34 44.1% OT: 3.10 30.0% Game: 30-75 40.0% Deadball 3FG % 1st Half: 2-6 33.3% 2nd half: 6-14 42.9% OT: 1-6 16.7% Game: 9-2-6 34.6% Rebounds FT % 1st Half: 3-4 75.0% 2nd half: 12-19 63.2% OT: 5-5 100.0 Game: 20-28 71.4% 4

Minnesota 101 • 17-7, 5-6

			Total	3-Ptr	Rebounds										
##	Player		FG-FGA	FG-FGA	FT-FTA	Off	Def	Tot	PF	TP	Α	TO	Blk	Stl	Min
03	Murphy, Jordan	f	10-13	0-0	5-7	6	13	19	5	25	1	1	4	1	39
22	Lynch, Reggie	С	1-9	0-0	1-1	4	8	12	5	3	0	1	6	0	31
00	Springs, Akeem	g	5-14	5-8	2-2	1	1	2	2	17	3	4	0	4	39
02	Mason, Nate	g	9-21	2-8	5-5	2	3	5	2	25	7	1	2	0	45
05	Coffey, Amir	g	4-12	1-5	4-8	0	2	2	2	13	6	1	0	3	45
01	McBrayer, Dupree		3-6	0-0	2-4	0	2	2	0	8	1	3	1	1	20
15	Sharp, Stephon		0-0	0-0	0-0	0	0	0	0	0	0	0	0	0	1
21	Konate, Bakary		0-0	0-0	0-0	0	1	1	3	0	0	0	1	0	4
24	Curry, Eric		4-6	0-2	1-2	3	0	3	2	9	2	1	0	0	24
32	Gilbert, Ahmad		0-1	0-1	1-2	1	0	1	0	1	0	0	0	1	2
	Team					3	3	6				2			
	Totals		36-82	8-24	21-31	20	33	53	21	101	20	14	14	10	250

FG % 1st Half: 15-33 45.5% 2nd half: 12-31 38.7% OT: 9-18 50.0% Game: 36-82 43.9% Deadball 3FG % 1st Half: 6-13 46.2% 2nd half: 2-7 28.6% OT: 0-4 0.0% Game: 8-24 33.3% Rebounds Tf% 1st Half: 4-7 57-1% 2nd half: 11-16 68.0% OT: 6-8 75.0% Game: 21-31 7.7% 3

Officials: Terry Wymer, Larry Scirotto, Chris Beaver Technical fouls: Iowa-None. Minnesota-None. Attendance: 11481

Score by periods	1st	2nd	ОТ	OT2	Total
Iowa	29	48	7	5	89
Minnesota	40	37	7	17	101

Last FG - IOWA OT2-04:14, MINN OT2-01:13. Largest lead - IOWA by 4 2nd-07:19, MINN by 14 2nd-16:44. IOWA led for 08:12. MINN led for 29:58. Game was tied for 11:47.

	In	Off	2nd	Fast	
Points	Paint	T/O	Chance	Break	Bench
IOWA	32	17	21	6	20
MINN	50	24	22	12	18

Score tied - 14 times. Lead changed - 18 times.





IOWA HAWKEYE BASKETBALL Iowa Combined Team Statistics (as of Feb 09, 2017) Conference games

RECORD:	OVERALL	HOME	AWAY	NEUTRAL
ALL GAMES	6-6	5-1	1-5	0-0
CONFERENCE	6-6	5-1	1-5	0-0
NON-CONFERENCE	0-0	0-0	0-0	0-0

					Total		3-Poir	nt	F-Thro	W		Rebou	nds									
##	Player	gp-gs	min	avg	fg-fga	fg%	3fg-fga	3fg%	ft-fta	ft%	off	def	tot	avg	pf	dq	а	to	blk	stl	pts	avg
14	Jok, Peter	10-10	316	31.6	62-151	.411	22-69	.319	41-44	.932	9	48	57	5.7	25	1	28	33	2	11	187	18.7
05	Cook, Tyler	12-11	274	22.8	48-98	.490	1-2	.500	28-48	.583	20	32	52	4.3	32	0	11	24	1	11	125	10.4
03	Bohannon, Jordan	12-12	382	31.8	42-105	.400	28-74	.378	13-14	.929	6	23	29	2.4	18	0	56	21	2	14	125	10.4
35	Pemsl, Cordell	12-8	246	20.5	36-70	.514	0-0	.000	22-38	.579	22	34	56	4.7	30	0	14	21	10	8	94	7.8
04	Moss, Isaiah	12-12	219	18.3	31-74	.419	9-24	.375	11-14	.786	4	13	17	1.4	14	0	8	16	3	4	82	6.8
51	Baer, Nicholas	12-2	315	26.3	29-70	.414	11-36	.306	4-11	.364	24	50	74	6.2	21	0	24	10	22	17	73	6.1
24	Ellingson, Brady	12-0	201	16.8	20-45	.444	15-28	.536	6-6	1.000	5	14	19	1.6	7	0	24	4	0	6	61	5.1
00	Wagner, Ahmad	12-5	163	13.6	25-49	.510	0-1	.000	10-25	.400	20	12	32	2.7	21	0	14	9	3	8	60	5.0
15	Kriener, Ryan	9-0	102	11.3	20-38	.526	1-3	.333	3-4	.750	6	19	25	2.8	18	0	5	4	1	1	44	4.9
25	Uhl, Dom	10-0	159	15.9	13-31	.419	4-11	.364	13-18	.722	9	26	35	3.5	5	0	13	7	6	3	43	4.3
10	Williams, Christian	12-0	119	9.9	9-32	.281	0-2	.000	8-15	.533	5	12	17	1.4	11	0	10	13	0	8	26	2.2
01	Dailey, Maishe	4-0	24	6.0	2-4	.500	0-1	.000	2-2	1.000	0	1	1	0.3	3	0	2	2	0	1	6	1.5
23	Jones, Dale	2-0	4	2.0	0-2	.000	0-2	.000	0-0	.000	0	2	2	1.0	0	0	0	0	0	0	0	0.0
11	Rose, Charlie	1-0	1	1.0	0-0	.000	0-0	.000	0-0	.000	0	0	0	0.0	0	0	0	0	0	0	0	0.0
	Team										22	18	40					1				
	Total	12	2525		337-769	.438	91-253	.360	161-239	.674	152	304	456	38.0	205	1	209	165	50	92	926	77.2
	Opponents	12	2525		359-783	.458	102-277	.368	140-203	.690	157	321	478	39.8	223	7	233	166	50	100	960	80.0

TEAM STATISTICS	IOWA	OPP
SCORING	926	960
Points per game	77.2	80.0
Scoring margin	-2.8	-
FIELD GOALS-ATT	337-769	359-783
Field goal pct	.438	.458
3 POINT FG-ATT	91-253	102-277
3-point FG pct	.360	.368
3-pt FG made per game	7.6	8.5
FREE THROWS-ATT	161-239	140-203
Free throw pct	.674	.690
F-Throws made per game	13.4	11.7
REBOUNDS	456	478
Rebounds per game	38.0	39.8
Rebounding margin	-1.8	-
ASSISTS	209	233
Assists per game	17.4	19.4
TURNOVERS	165	166
Turnovers per game	13.8	13.8
Turnover margin	+0.1	-
Assist/turnover ratio	1.3	1.4
STEALS	92	100
Steals per game	7.7	8.3
BLOCKS	50	50
Blocks per game	4.2	4.2
ATTENDANCE	75760	65132
Home games-Avg/Game	6-12627	6-10855
Neutral site-Avg/Game	-	0-0

Score by Periods	1st	2nd	OT	OT2	Totals
lowa	411	475	28	12	926
Opponents	461	447	25	27	960

_	Date	Opponent		Score	Att.
*	12/28/16	at Purdue	L	67-89	14804
*	01/01/17	MICHIGAN	Wot	86-83	13988
*	01/05/17	at Nebraska	Lo2	90-93	14939
*	01/08/17	RUTGERS	W	68-62	11347
*	01/12/17	PURDUE	W	83-78	10752
*	01/15/17	at Northwestern	L	54-89	7732
*	01/19/17	MARYLAND	L	76-84	11040
*	01/25/17	at Illinois	L	64-76	11787
*	01/28/17	OHIO STATE	W	85-72	15138
*	01/31/17	at Rutgers	W	83-63	4389
*	02/05/17	NEBRASKA	W	81-70	13495
*	02/08/17	at Minnesota	Lo2	89-101	11481

^{* =} Conference game

^{^ =} Emerald Coast Classic - Niceville, Florida # = The Hy-Vee Classic - Des Moines, Iowa

IOWA HAWKEYE BASKETBALL Iowa Combined Team Statistics (as of Feb 09, 2017) All games

RECORD:	OVERALL	HOME	AWAY	NEUTRAL
ALL GAMES	14-11	12-3	1-6	1-2
CONFERENCE	6-6	5-1	1-5	0-0
NON-CONFERENCE	8-5	7-2	0-1	1-2

					Total		3-Poir	nt	F-Thro	W		Rebou	ınds									
##	Player	gp-gs	min	avg	fg-fga	fg%	3fg-fga	3fg%	ft-fta	ft%	off	def	tot	avg	pf	dq	а	to	blk	stl	pts	avg
14	Jok, Peter	23-23	692	30.1	157-361	.435	64-169	.379	103-111	.928	21	116	137	6.0	49	1	57	56	2	26	481	20.9
05	Cook, Tyler	18-17	428	23.8	79-153	.516	2-8	.250	47-80	.588	35	49	84	4.7	42	0	19	42	4	14	207	11.5
03	Bohannon, Jordan	25-19	722	28.9	77-212	.363	56-148	.378	28-32	.875	8	51	59	2.4	37	0	117	53	2	20	238	9.5
35	Pemsl, Cordell	25-14	486	19.4	88-140	.629	0-1	.000	51-94	.543	43	81	124	5.0	60	0	27	40	21	15	227	9.1
04	Moss, Isaiah	25-19	432	17.3	67-150	.447	23-61	.377	23-29	.793	7	33	40	1.6	36	1	21	30	9	10	180	7.2
51	Baer, Nicholas	25-10	587	23.5	58-140	.414	23-75	.307	24-38	.632	53	98	151	6.0	56	1	49	20	37	36	163	6.5
24	Ellingson, Brady	25-0	390	15.6	44-84	.524	28-50	.560	18-18	1.000	6	24	30	1.2	24	0	30	9	0	9	134	5.4
00	Wagner, Ahmad	25-10	397	15.9	48-95	.505	0-2	.000	32-69	.464	41	42	83	3.3	56	0	38	23	13	19	128	5.1
25	Uhl, Dom	23-7	386	16.8	32-86	.372	9-35	.257	34-50	.680	27	63	90	3.9	23	0	29	27	9	5	107	4.7
15	Kriener, Ryan	19-0	170	8.9	31-58	.534	1-5	.200	9-14	.643	13	38	51	2.7	30	0	8	11	5	4	72	3.8
01	Dailey, Maishe	11-0	90	8.2	10-22	.455	4-12	.333	3-6	.500	3	16	19	1.7	6	0	5	5	1	4	27	2.5
10	Williams, Christian	25-6	330	13.2	23-71	.324	2-11	.182	12-21	.571	9	34	43	1.7	25	0	40	26	1	19	60	2.4
11	Rose, Charlie	7-0	9	1.3	1-3	.333	0-1	.000	0-0	.000	0	1	1	0.1	3	0	1	1	0	0	2	0.3
23	Jones, Dale	3-0	6	2.0	0-3	.000	0-2	.000	0-0	.000	0	3	3	1.0	1	0	1	1	0	0	0	0.0
	Team										35	35	70		1			1				
	Total	25	5125		715-1578	.453	212-580	.366	384-562	.683	301	684	985	39.4	449	3	442	345	104	181	2026	81.0
	Opponents	25	5125		712-1640	.434	207-581	.356	317-459	.691	328	658	986	39.4	492	13	422	349	79	193	1948	77.9

TEAM STATISTICS	IOWA	OPP
SCORING	2026	1948
Points per game	81.0	77.9
Scoring margin	+3.1	-
FIELD GOALS-ATT	715-1578	712-1640
Field goal pct	.453	.434
3 POINT FG-ATT	212-580	207-581
3-point FG pct	.366	.356
3-pt FG made per game	8.5	8.3
FREE THROWS-ATT	384-562	317-459
Free throw pct	.683	.691
F-Throws made per game	15.4	12.7
REBOUNDS	985	986
Rebounds per game	39.4	39.4
Rebounding margin	+0.0	-
ASSISTS	442	422
Assists per game	17.7	16.9
TURNOVERS	345	349
Turnovers per game	13.8	14.0
Turnover margin	+0.2	-
Assist/turnover ratio	1.3	1.2
STEALS	181	193
Steals per game	7.2	7.7
BLOCKS	104	79
Blocks per game	4.2	3.2
ATTENDANCE	180523	92212
Home games-Avg/Game	15-12035	7-10399
Neutral site-Avg/Game	-	3-6473

Score by Periods	1st	2nd	OT	OT2	Totals
lowa	965	1021	28	12	2026
Opponents	910	986	25	27	1948

	Date	Opponent		Score	Att.
	11/11/16	KENNESAW STATE	W	91-74	13007
	11/13/16	SAVANNAH STATE	W	116-84	11371
	11/17/16	SETON HALL	L	83-91	10391
	11/20/16	UT RIO GRANDE VALLEY	W	95-67	11596
٨	11/25/16	vs Virginia	L	41-74	2196
٨	11/26/16	vs Memphis	L	92-100	2196
	11/29/16	at Notre Dame	L	78-92	7660
	12/03/16	OMAHA	L	89-98	11618
	12/05/16	STETSON	W	95-68	9839
	12/08/16	IOWA STATE	W	78-64	13956
#	12/17/16	vs Northern Iowa	W	69-46	15028
	12/20/16	NORTH DAKOTA	W	84-73	11099
	12/22/16	DELAWARE STATE	W	89-57	11886
*	12/28/16	at Purdue	L	67-89	14804
*	01/01/17	MICHIGAN	Wot	86-83	13988
*	01/05/17	at Nebraska	Lo2	90-93	14939
*	01/08/17	RUTGERS	W	68-62	11347
*	01/12/17	PURDUE	W	83-78	10752
*	01/15/17	at Northwestern	L	54-89	7732
*	01/19/17	MARYLAND	L	76-84	11040
*	01/25/17	at Illinois	L	64-76	11787
*	01/28/17	OHIO STATE	W	85-72	15138
*	01/31/17	at Rutgers	W	83-63	4389
*	02/05/17	NEBRASKA	W	81-70	13495
*	02/08/17	at Minnesota	Lo2	89-101	11481

^{* =} Conference game ^ = Emerald Coast Classic - Niceville, Florida

^{# =} The Hy-Vee Classic - Des Moines, Iowa