MAY 5-7 | EAST LANSING, MICH.



# **IOWA HAWKEYES**

ESTABLISHED 1890 | 7 BIG TEN CHAMPIONSHIPS | 4 NCAA REGIONAL APPEARANCES | 1 COLLEGE WORLD SERIES APPEARANCE | 16 ALL-AMERICANS

2017	<b>SCHEDUL</b>	E
------	----------------	---

2017 SCHEDULE								
<u>Date</u>	<u>Opponent</u>	<u>Time</u>						
Feb. 17	at South Florida	L, 4-9						
Feb. 18	at South Florida	W, 4-2						
Feb. 19	at South Florida	L, 0-6						
Feb. 22	Loras College	W, 8-1						
Feb. 24	↑ vs. Alabama State	W, 9-2						
Feb. 25	∧ vs. Alabama State	L, 3-4						
Feb. 26	^ vs. Morehead State	W, 14-7						
March 3	% vs. Hawai'i	W, 7-6						
March 4	% vs. Oral Roberts	W, 7-5						
March 5	% at Minnesota (BTN Plus)	L, 3-6						
March 7	Northern Illinois (BTN Plus)	W, 12-8						
March 10	! vs. Villanova	L, 1-10						
March 11	! vs. Bucknell	L, 1-7						
March 12	! vs. Lehigh	W, 15-7						
March 12	! vs. Lehigh	W, 8-3						
March 17	at Kansas State	L, 0-3						
March 18	at Kansas State	L, 4-5 (10)						
March 19	at Kansas State	W, 12-11 (1						
March 22	Bradley (BTN Plus)	W, 12-1						
March 24	* Purdue (BTN Plus)	L, 0-2						
March 25	* Purdue (HAA)	W, 5-1						
March 26	* Purdue (HAA)	W, 7-2						
March 28	Grand View (BTN Plus)	W, 6-5						
March 31	UNLV (BTN Plus)	W, 3-0						
April 1	UNLV (BTN Plus)	W, 6-5						
April 1	UNLV (BTN Plus)	W, 7-6						
April 4	South Dakota State (BTN Plus)	W, 4-3						
April 7	* at Northwestern	W, 14-2						
April 8	* at Northwestern	L, 5-7						
April 9	* at Northwestern	L, 5-6						
April 11 April 14	Western Illinois (BTN Plus) * at Nebraska	W, 4-1 W, 7-6 (10)						
April 15	* at Nebraska	W, 7-0 (10) W, 5-3						
April 16	* at Nebraska (BTN)	L, 6-8						
April 19	at Bradley (ESPN3)	L, 4-6						
April 21	* Rutgers (BTN Plus)	W, 8-3						
April 22	* Rutgers (BTN)	L, 3-5						
April 23	* Rutgers (BTN Plus)	L, 5-13						
April 25	Milwaukee (BTN Plus)	W, 4-3						
April 28	* Penn State (BTN Plus)	W, 4-2						
April 28	* Penn State (BTN Plus)	W, 8-2						
April 29	* Penn State (BTN Plus)	W, 9-1						
May 2	at Western Illinois	L, 5-7						
May 5	* at Michigan State (BTN Plus)	2:05 p.m.						
May 6	* at Michigan State (BTN Plus)	12:05 p.m.						
May 7	* at Michigan State (BTN Plus)	12:05 p.m.						
May 12	* Ohio State (BTN Plus)	6:05 p.m.						
May 13	* Ohio State (BTN Plus)	2:05 p.m.						
May 14	* Ohio State (BTN Plus)	1:05 p.m.						
May 16	Nebraska Omaha (BTN Plus)	6:05 p.m.						
May 18	* at Illinois	6 p.m.						
May 19	* at Illinois	6 p.m.						
May 20	* at Illinois	1 p.m.						
May 24-28	@ at Big Ten Tournament	TBA						
June 2-4	NCAA Regionals	TBA						

All times Central and subject to change | ^ Hoover Classic at Hoover, Ala. | ! Snowbird Baseball Classic (Port Charlotte, Fla.) | % DQ Classic (Minneapolis) | \* Big Ten Conference contest | @ Big Ten Tournament (Bloomington, Ind..) | Big Ten Network (BTN) | BTN Plus on BTN2Go (BTN Plus) | Hawkeye All-Access (HAA) |

Instagram: UIBaseball



# *IOWA HAWKEYES (27-16, 9-6)*

HEAD COACH | RICK HELLER (4TH SEASON) | CAREER RECORD: 818-648-4

# MICHIGAN STATE SPARTANS (23-17, 7-8)

HEAD COACH | JAKE BOSS, JR. (9TH SEASON) | CAREER RECORD: 312-232

# GAMES 44-46 | EAST LANSING, MICH. | MCLANE BASEBALL STADIUM AT KOBS FIELD | PITCHING PROBABLES

# GAME 44 | MAY 5 | 2:05 P.M. (CT)

GAME 45 | MAY 6 | 12:05 P.M. (CT)

GAME 46 | MAY 7 | 12:05 P.M. (CT)

Internet

Live Stats

Internet

Live Stats\_\_\_\_

Radio \_ Hawkeye Radio Network/AM-800 KXIC/WDQB/HAA Internet \_\_\_\_\_ BTN Plus on BTN2Go Live Stats \_\_\_\_\_ hawkeyesports.com

Radio Hawkeve Radio Network/AM-800 KXIC/WDOB/HAA

Radio \_\_\_\_\_Hawkeye Radio Network/KKFD/WDQB/HAA

# 723

RHP Nick Gallagher

(6-1, 2.42 ERA, 57 K, 17 BB)



**LHP Alex Troop** 

(6-3, 2.49 ERA, 60 K, 20 BB)



LHP Ryan Erickson (2-2, 2.91 ERA, 32 K, 18 BB)



**RHP Jake Lowery** (2-2, 3.29 ERA, 57 K, 14 BB)



LHP Elijah Wood



(0-0, 3.00 ERA, 11 K, 6 BB)



**RHP Andrew Gonzalez** (3-3, 4.35 ERA, 16 K, 10 BB)

# **LEADING OFF**

- lowa has won five of its last seven Big Ten series dating back to the 2016 season. The Hawkeyes are in a four-way tie for third place in the conference standings with nine games remaining in the regular season.
- Junior Nick Gallagher is the reigning Big Ten Pitcher of the Week. He earned the distinction May 1 after scattering three hits and allowing one earned run over eight innings April 28 against Penn State. Gallagher had a career-high 10 strikeouts as he became the first Hawkeye since 2014 to strike out 10 in a game.
- Gallagher is 4-0 with a 1.49 ERA over his last six starts. He has allowed 23 hits and fanned 31 over 36 1/3 innings.
- •The Hawkeyes rank in the top five in the Big Ten in nine different offensive categories, including ranking second in slugging percentage (.434) and doubles (83), third in hits (415), RBIs (239) and total bases (635), fourth in home runs (41), runs (258), batting average (.284), and on-base percentage (.373).
- Friday's series opener will be senior Mason McCoy's 100th game as a Hawkeye.

\_\_ BTN Plus on BTN2Go

\_\_\_\_ hawkeyesports.com

\_\_\_\_BTN Plus on BTN2Gos

hawkeyesports.com

- In Big Ten play, lowa is second in team ERA (3.59) and third in team batting average (.304). Gallagher is second in the league with a 1.84 ERA and is limiting hitters to a .192 average. McCoy is sixth in league games with a .377 average.
- The Hawkeyes are 16-3 at Duane Banks Field this season and 49-13 at home dating back to the 2015 season. lowa won eight straight home games from March 24-April 21.
- lowa is third nationally with 50 double plays this season and the team ranks 30th with a .978 team fielding percentage.
- Junior Jake Adams ranks among the national leaders in four different offensive categories. He is sixth in home runs (16), 13th in total bases (117), 20th in slugging percentage (.680), and 23rd in RBIs (51).
- Adams hit his Big Ten-leading 16 home runs -- five off the NCAA lead -- April 29 against Penn State. Adams is the third Hawkeye since 2000 to hit 10 or more home runs in a season. The 16 blasts are the most by an lowa player since 2002 and tied for the seventh-most in a single season in program history. Adams is on pace to hit 20 home runs; lowa's school record is 22 by John Knapp in 1986.
- Sophomore Zach Daniels is second in the Big Ten and tied for 17th nationally with seven victories. He is 7-2 with a 3.82 ERA in 18 relief appearances.
- Follow the Hawkeyes on social media via Facebook/iowa baseball, Twitter/UIBaseball, and Instagram/UIBaseball.



Twitter: @UIBaseball





lowa native Rick Heller is entering his fourth season as head coach of the University of Iowa baseball program. Heller was tabbed as the 20th head coach in program history on July 12, 2013.

Heller, an Eldon, lowa, native, has been head coach at four institutions -- lowa (2014-present), Indiana State (2009-13), Northern lowa (1999-2009), and Upper lowa (1987-99) -- leading all four schools to NCAA postseason play. He is one of nine coaches all-time and one of five active coaches to lead three different Division I programs to NCAA Regional play.

In 2015, Heller guided the Hawkeyes to an at-large berth into NCAA Regional play and posted the school's first NCAA Tournament win since 1972. He led Indiana State to its first outright Missouri Valley Conference title in 2012, and Northern lowa to the MVC title and into the NCAA Tournament in 2001, the first and only regional appearance for the Panthers as a Division I program.

Heller has rejuvenated the lowa program in just three seasons, going 101-67, making him the winningest coach in his first three seasons in school history. He is the first lowa coach to lead the program to the postseason in three consecutive years, he has coached at least one first-team All-Big Ten selection each season, and has 11 Major League Baseball Draft picks in three seasons — the most in a three-year stretch since 1991-93.

The success has translated on the recruiting trail, where Heller has turned the Hawkeyes into a major player on the national recruiting scene. Iowa had the top-rated class in the Big Ten -- and 18th-best nationally -- in 2015, and the 2016 class was ranked third in the league.

In 30 seasons as a head coach, Heller owns a career record of 818-648-4. He is one of two lowa head coaches to lead the program to the NCAA Tournament.

### **HELLER YEAR-BY-YEAR**

Year	School	Record	Pct.	2003	No. Iowa	27-28	.491
1988	Upper IA	7-30	.189	2004	No. Iowa	25-31	.446
1989	Upper IA	10-23	.303	2005	No. Iowa	26-28	.481
1990	Upper IA	19-17	.527	2006	No. Iowa	28-27	.509
1991	Upper IA	22-13	.629	2007	No. Iowa	23-28	.450
1992	Upper IA	23-16	.590	2008	No. Iowa	30-24	.556
1993	Upper IA	21-15-1	.581	2009	No. Iowa	23-26	.469
1994	Upper IA	21-18-1	.538	2010	Ind. State	35-19	.648
1995	Upper IA	31-13	.705	2011	Ind. State	29-28	.509
1996	Upper IA	37-14	.725	2012	Ind. State	41-19	.683
1997	Upper IA	30-14	.682	2013	Ind. State	26-25	.510
1998	Upper IA	38-8	.826	2014	lowa	30-23	.566
1999	Upper IA	30-15-1	.663	2015	lowa	41-18	.695
2000	No. Iowa	23-33	.411	2016	lowa	27-25	.519
2001	No. Iowa	35-28	.556	2017	lowa	27-16	.628
2002	No. Iowa	30-25-1	.545	Totals	818-648-4	l l	

Instagram: UIBaseball

### THIS WEEK

The University of Iowa baseball team travels to East Lansing for a three-game weekend series at Michigan State at McClane Baseball Stadium at Kobs Field. Friday's series opener will begin at 2:05 p.m. (CT), while Saturday and Sunday's contests start at 12:05 p.m.

### **GAME COVERAGE**

- All three games will be carried on select stations around the state via the Hawkeye Radio Network and be streamed online via Hawkeye All-Access with Zach Mackey on the call.
- Select games will be available on AM-800 KXIC in lowa City and all three contests will be on WDBQ in Dubuque.
- The duration of the series will also be video streamed online via BTN Plus on BTN2Go.
- Live statistics will be available at www.hawkeyesports.com and fans can follow the action via Twitter/UlBaseball.

### **IOWA TIDBITS**

- lowa has won 19 of its last 21 midweek games dating back to the 2015 season. The Hawkeyes lost for just the second time in 21 contests, falling 7-5 at Western Illinois on May 2.
- Sophomore Chris Whelan has missed four of lowa's last five games after injuring his wrist/elbow while making a diving catch against Rutgers on April 23. He is day-to-day.
- The Hawkeyes have overcome deficits in 15 of their 27 victories this season.
- lowa hit two grand slams -- one from Tyler Cropley and one from Robert Neustrom -- in a 12-1 midweek victory over Bradley on March 22. It was the team's third grand slam of the season.
- The Hawkeyes have had 10 or more hits in 23 games this season and have scored 10 or more runs in six contests. Iowa has scored seven or more runs in 16 games.
- lowa won its first 13 games when finishing with 10 or more hits. The team is 17-6 when reaching the 10-hit mark.

### MICHIGAN STATE NOTABLES

- The Spartans are 23-17 overall and 7-8 in the Big Ten after taking 2-of-3 games from Northwestern last weekend in Evanston. Michigan State has Big Ten series wins over Illinois and Ohio State this season.
- Michigan State is 7-5 at home this season, having one six of its last seven games.
- The Spartans have a .286 team batting average and average 6.9 runs per game. Michigan State has five players hitting over .300 with Bryce Kelley leading the way with a .343 average.
- Twelve different Spartans have hit at least one home run and Dan Durkin, Zack McGuire, and Marty Bechina lead the team with six blasts. Durkin and Brandon Hughes lead the team with 31 RBIs.
- The Spartans have a 3.68 team ERA, which ranks fourth in the Big Ten. Michigan State will start LHP Alex Troop (6-3, 2.49 ERA) on Friday, RHP Jake Lowery (2-2, 3.29 ERA) on Saturday, and RHP Andrew Gonzalez (3-3, 4.35 ERA) on Sunday.

# **SERIES RECORD**

- •The Spartans lead the all-time series over lowa, 77-63-1. lowa won 2-of-3 games last season in lowa City -- its second straight in the series.
- This is lowa's first trip to East Lansing since the 2012 season. Michigan State won 2-of-3 games in the series.

### **INSIDE THE NUMBERS**

- lowa is out-scoring its opponents, 34-21, in the first inning this season. The Hawkeyes are 15-5 when scoring first.
- Over the first three innings, lowa is out-scoring its opposition, 99-64.
- The Hawkeyes are 19-1 when scoring six or more runs this season. Iowa is 8-15 when scoring five runs or less.
- lowa is 16-8 when hitting a home run this season. The team is 10-3 when hitting two or more long halls
- The Hawkeyes are 20-3 when leading after six innings, 21-2 after seven innings, and 22-1 after eight innings this season.
- Twenty-one games have been decided by two runs or less this season; lowa is 12-9.

#### **BANKS MAGIC**

- lowa is 16-3 at home this season running its record to 49-13 at Banks Field since the start of the 2015 season.
- The Hawkeyes went 17-3 in 2015 -- the most home victories since 1996 -- and followed it up with 16 home wins in 2016. Iowa has eight walk-off victories at Duane Banks Field since the start of 2015.
- lowa hasn't won 20 games at home since the 1996 season when it won a school-record 25 home contests.

# **SET THEM UP, SIT THEM DOWN**

The Hawkeyes are third in the Big Ten with 344 strikeouts in 2017, averaging 8.0 per game. Iowa is on pace to shatter the program's single-season record for a second straight season. Iowa had a record 382 strikeouts in 2016; the team is on pace for 424 this season.

### **HELLER WINS NO. 800**

UI head coach Rick Heller won the 800th game of his collegiate coaching career when the Hawkeyes swept a March 12 doubleheader over Lehigh at the Snowbird Baseball Classic.

#### **#SWINGFASTER**

The Hawkeyes are fifth in the Big Ten with 41 home runs this season. Ten different players have hit at least one home run.

- The 41 home runs are the most for the team in the Rick Heller era and the most for the Hawkeyes since 2002. Iowa hit 46 home runs in 2002.
- lowa had 26 home runs in 56 games during the 2016 season.

# GOING, GOING...

Junior Jake Adams is leading the Big Ten with 16 home runs this season. The South Dakota native hit his 16th blast -- a solo shot -- in lowa's 9-1 victory over Penn State on April 29. Adams' 15th home run came April 25 -- a shot that went 400 feet and had a 118 mph exit velocity.



11

- The South Dakota native is tied for sixth nationally with 16 home runs. Morehead State's Niko Hulsizer is the national leader with 21 blasts.
- Adams' 16 home runs are the most by a Hawkeye since Brad Carlson hit 16 in 2002 and are tied for the seventh-most in a single-season in program history. Just three lowa players have reached 10 home runs since 2002.
- Iowa is 12-2 when Adams hits a home run this season.
- Adams hit three home runs (and had seven RBIs) in Iowa's 12-11, 10-inning victory at Kansas State on March 19. Adams is the first Hawkeye since Jason White in 2007 to hit three home runs in the same game.
- Adams is one of five Big Ten players to hit three home runs in a game this season.
- lowa's single-season home run record is 22, set by John Knapp in 1986. Adams is currently on pace to hit 20 home runs in 2017.
- Adams hit a school-record 25 home runs last year during his All-America season at DMACC. In two junior-college seasons, Adams hit 42 career home runs -- a school record.

### MORE THAN A HOME RUN HITTER

Sure, Jake Adams has a Big Ten-best 16 home runs, but he's more than a home run hitter. Adams has hit safely in 33 games, reached safely in 38 contests, and posted 20 multi-hit games. He is tied for 12th in the Big Ten with a .331 batting average and 15th with a .408 on-base percentage. Adams leads the Big Ten in slugging percentage (.680), RBIs (51), and total bases (117), is tied for fifth in hits (57) and doubles (12), and tied for 11th in runs (34).

# FLIP-FLOP

Jake Adams and Robert Neustrom flip-flopped spots in Iowa's batting order after Purdue pitched around Adams in the March 24 series opener. Iowa is 11-4 since making the switch.

• Adams is hitting .337 with eight home runs, 23 runs, and 23 RBIs since moving to the three hole. Neustrom has a .323 average as lowa's cleanup hitter with 11 doubles, one home run, one triple, and 19 RBIs.

## **RBI KINGS**

Junior Jake Adams and sophomore Robert Neustrom are first and third in the Big Ten in RBIs. Adams is leading the league with 51 RBIs -- the most by a Hawkeye since 2008. Adams has driven in he has driven in at least one run in 26 games. Neustrom is third with 42 RBIs; he had the gamewinning RBI double in Iowa's 4-3 win over South Dakota State on April 4.

- Adams drove in seven runs (on three home runs) in Iowa's 12-11 victory over Kansas State on March 19. It was Adams' second game with six or more RBIs this season. He is 23rd nationally in RBIs.
- lowa is 21-5 when Adams has at least one RBI.
- · Adams is on pace for 62 RBIs this season, which would be the 11th-most in a single-season in program history.
- Neustrom had a career-best four hits and five RBIs to complete lowa's doubleheader sweep of Lehigh on March 12. Neustrom has six games with three or more RBIs.

### **CONSISTENT SOPHOMORE**

Sophomore Robert Neustrom has hit safely in all but six games this season (37-of-43 games). The outfielder had a career-best 14-game hitting streak from April 4-28. He has two 10-plus game hitting streaks, as he opened the year with an 11-game hitting streak.

- Neustrom's 63 hits are second in the Big Ten, he leads the conference with 14 doubles, and has a team-best 21 multi-hit games. His .348 average is sixth in the conference and he has 29 runs and 42 RBIs. He has nine games this season with two or more RBIs and has driven in at least one run in 24 games. Iowa is 18-6 when Neustrom has at least one RBI.
- He tallied his first career four-hit game against Lehigh, finishing 4-for-5 with a career-best five
- The Sioux City, Iowa native, has a career-best four home runs, including a three-run shot in lowa's road loss at Minnesota and a grand slam against Bradley.

#### MCCOY: THE SHORTSTOP

After being lowa's primary third baseman as a junior, Mason McCoy is back at his natural position at shortstop in 2017. The Illinois native is tied for third in the Big Ten in doubles (13) and runs (37).

- McCoy tied a career-high with a 15-game hitting streak from April 4-28. He has reached base safely in a career-best 17 straight games.
- McCoy has 17 multi-hit games this season and has hit safely in 35 contests. He has scored at least one run in 24 games.
- He is tied for 14th in the conference with a .329 batting average and his 57 hits are tied for fifthmost in the Big Ten.
- McCoy was an Northwest League All-Star selection in both 2015 and 2016, playing for the La Crosse Loggers.
- McCoy is one of the top all-around shortstops in the Big Ten. Iowa has had an all-conference selection at shortstop in each of Rick Heller's first three seasons. (Jake Yacinich, first-team, 2014; Nick Roscetti, third-team, 2015, first-team, 2016).

### **WAY TO GO WHELAN**

Sophomore Chris Whelan is hitting .333 over his last 10 games with seven RBIs and six runs scored. He has missed four of the last five games after injurying his wrist/elbow while making a diving catch April 23 against Rutgers.

- The Illinois native hit two home runs in lowa's 5-3 loss to Rutgers on April 22. He posted threestraight multi-hit games against the Scarlet Knights.
- Whelan has 15 multi-hit games this season and he reached base safely in a career-best 14 straight games from April 1-23.
- As lowa's leadoff hitter, Whelan is hitting .348 with 39 hits and 19 runs scored.

# **IMPRESSIVE FRESHMAN**

As lowa's every day center fielder, freshman Ben Norman is hitting .306 with 13 multi-hit games, including three in his last four games.

· Norman is lowa's top base-stealing threat, swiping 14 bags in 18 chances this season. He is ninth in the Bia Ten.

### **TEAM COMPARISON**

Below is a look at how lowa stacks up against this week's opponent in overall statistics.

Overall Record Home/Away/Neutral Conference Record vs. Top 25 Last 10 games	10WA 27-16 16-3/5-10/6-3 9-6 0-0 5-5	MSU 23-17 7-5/12-10/4-2 7-8 0-4 4-6
Batting Avg.	.284	.286
Runs	258	274
Hits	415	399
2B-3B-HR	83-7-41	88-7-41
RBIs	239	240
ERA	4.14	3.68
Innings	380.2	350.0
Hits	388	356
Runs-Earned	202-175	183-143
ВВ-К	160-344	117-319
Fielding Pct.	.978	.969
Errors	37	47
Double Plays	50	41

# 2017 B1G STANDINGS (As of May 3)

Team	B1G	Pct.	<b>Overall</b>	Pct.
Maryland	13-5	.722	30-13	.698
Nebraska	9-5-1	.633	26-16-1	.616
Michigan	9-6	.600	33-10	.767
Minnesota	9-6	.600	26-15	.634
IOWA	9-6	.600	27-16	.628
Purdue	9-6	.600	25-18	.581
Indiana	10-7-1	.583	24-17-2	.581
Michigan State	7-8	.467	23-17	.575
Rutgers	5-7	.417	17-25	.405
Northwestern	6-9	.400	17-26	.395
Illinois	5-10	.333	19-23	.452
Ohio State	5-10	.333	17-27	.386
Penn State	2-13	.133	14-29	.326

# May 5-7 lowa at Michigan State Maryland at Illinois Ohio State at Michigan Northwestern at Purdue Xavier at Indiana Minnesota at Penn State Rutgers at Nebraska

May 9 UMBC at Maryland Purdue at Valparaiso Central Michigan at Michigan Penn State at West Virginia Western Michigan at Michigan State Bowling Green at Ohio State Indiana at Kentucky

May 10 Eastern Michigan at Michigan State James Madison at Maryland Butler at Purdue Ball State at Ohio State Nebraska at Creighton

# May 12-14 Illinois at Rutgers Michigan at Purdue Penn State at Indiana Northwestern at Maryland Ohio State at Iowa Long Beach State at Minnesota Michigan State at Nebraska

**May 16**Michigan State at Central Michigan Eastern Michigan at Michigan Louisville at Indiana Purdue at IPFW Villanova at Penn State Toledo at Ohio State Omaha at Iowa

May 18-20 Michigan vs. Michigan State Rutgers at Northwestern Maryland at High Point Nebraska at Penn State Indiana at Ohio State Iowa at Illinois Purdue at Minnesota



UNIVERSITY QUICK FACTS	
Location:	lowa City, lowa
Enrollment:	33,334
Founded:	1847
Nickname:	Hawkeyes
Colors	Black and Gold
Conference:	Bia Ten
National Affiliation	NCAA, Division I
President:	Bruce Harreld
Director of Athletics:	
Baseball Secretary:	
Baseball Office	232 Carver-Hawkeve Arena
	lowa City, lowa 52242
	(319) 335-9389
BASEBALL INFORMATION	
Head Coach	Rick Heller/4th season
Alma Mater/Year	Ilnner lowa/1986
Recruiting Coordinator N	Marty Sutherland / Ath coacon
Alma Mater/Year Pitching Coach	Scott Brickman /4th cases
Alma Mater/Year	_ Scott Diickiiidii/4tii Sedsoii
Volunteer Assistant Coach (Hitting Coa	NOT LITER IT TOWA! 1990
Alma Mater/Year	
Director of Baseball Operations_	
Alma Mater/Year	Mount Mercy/ 1998
2017 TEAM INFORMATION	
2016 Record	
Home	16-7
Away	7-15
Neutral	
Big Ten Record/Finish	12/12/t8th
Postseason	N/A
2017 OUTLOOK	
Letterwinners Returning/Lost _	17/17
Starters Returning/Lost	
Pitchers Returning/Lost	10/8
Newcomers	18
STADIUM INFORMATION	
Home Facility	Duane Ranks Field
Capacity	
Opened	
Dimensions	
Surface	
MEDIA INFORMATION	
Associate SID/Baseball Contact_	
Email	james-allan@uiowa.edu
Cell PhoneStudent Assistant/Secondary Co	(319) 530-5792
Student Assistant/Secondary Co	ntact Austin Bramley
Email	austin-bramley@uiowa.edu
Cell Phone	(712) 298-1705
Athletic Communications Phone	(319) 335-9411
Athletic Communications Fax	(319) 335-9417
Press Box Phone	(319) 335-9520
	hawkeyesports.com

• Norman went 4-for-6 with two runs and two RBIs at Kansas State, which included a game-winning RBI double in the 10th inning of Iowa's 12-11 extra inning win at Kansas State.

### **CROP HEATS UP**

Junior Tyler Cropley was hitting as low as .105 midway through March before clawing himself out of his early-season hole. Cropley started April with a .203 average and through the first game in March, he has improved 58 points to a .261 clip.

• Cropley hit .308 with four home runs and four doubles in April, while driving in 12 runs and scoring 15 times. Over the team's last 20 games, the South Dakota native has a team-best .333 average with 15 RBIs, seven doubles, and four home runs

### **OY HOEG**

On April 9, junior Matt Hoeg was hitting .241 following a three-game series at Northwestern. In the 13 games since, Hoeg is lowa's top hitter, posting a .356 average with four doubles, two home runs, and 15 RBIs. He has hit safely in 11-of-13 games with five two-hit games.

# AROUND, AROUND THE MULBERRY BUSH

lowa has batted around the lineup seven times during the 2017 season. The Hawkeyes batted around twice in an April 7, 14-2 victory at Northwestern. Iowa is 5-1 in such games.

- Feb. 24 vs. Alabama St. 9 batters 3rd 3 runs
  Feb. 26 vs. Morehead St. 10 batters 2nd 6 runs
- March 7 N. Illinois 10 batters 1st 5 runs
- April 7 at N'western 9 batters 2nd 5 runs
- April 7 at N'western 13 batters 8th 7 runs
- April 9 at N'western 9 batters 4th 3 runs
- April 29 Penn State 10 batters 8th 5 runs

# **OFFENSIVE TIDBITS**

- Sophomore Mitchell Boe has hit safely in four of lowa's last five games. He had two hits -- his sixth multi-hit game of the season April 28 against Penn State -- when he finished 2-for-4 with a double, triple, and three RBIs. Boe had the game-winning RBI single in the 10th inning in lowa's 7-6 victory at Nebraska on April 14. It was his third late-inning game-tying or go-ahead hit since April 1.
- Freshman Grant Judkins has hit a home run in two of lowa's last three games. The Pella, lowa, native hit a solo

shot April 29 against Penn State for his first career home run before connecting on a solo shot May 2 at Western Illinois. Judkins is the 10th Hawkeye to hit a home run this season.

- lowa's 3-4-5 hitters are all hitting above .330 with runners in scoring position. Neustrom has a team-best .450 (27-of-60) clip, Jake Adams is hitting .375 (24-of-64), and Ben Norman has a .333 (12-of-36) average.
- Adams has 19 two-out RBIs; Neustrom has 16.

#### **BALLS & STRIKES**

- The Hawkeyes are sixth in the Big Ten with a 4.14 team ERA. Iowa's staff ranks third in the league with 344 strikeouts, averaging 8.0 per game.
- Junior Elijah Wood will make his second weekend start at Michigan State on Sunday. He went a career-long 3 1/3 innings against Penn State, scattering seven hits, but not allowing a run. Wood is 0-0 with a 3.00 ERA over 24 innings.
- Senior Josh Martsching has allowed three earned runs over his last 11 appearances, spanning 16 2/3 innings, and has 23 strikeouts during the stretch. The right-hander tied a career-high with five strikeouts April 25 against Milwaukee. Martsching is 1-0 with a 2.10 ERA in 18 appearances and is tied for the team lead with four saves. Martsching's 63 career appearances are tied for the fourth-most in school history and his nine career saves are tied for seventh all-time.
- Redshirt freshman Kyle Shimp made his return May 2 at Western Illinois after missing three weeks with mono. Shimp hasn't allowed a run in eight of his 10 appearances, where he is 3-0 with a 1.17 ERA. Opponents are hitting .151 against the southpaw this season.
- Sophomore Shane Ritter has allowed two runs over his last 13 appearances, spanning 16 1/3 innings. He has allowed 14 hits during the stretch and fanned 16. Ritter notched his team-leading fourth save at Nebraska on April 15 via his first career three-inning save.

### JUNIOR NICK GALLAGHER...

- is 14-4 with a 2.45 ERA in 33 career appearances, including 19 starts. He has 133 strikeouts against 46 walks in 147 innings.
- is 6-1 with a 2.42 ERA in 2017 -- his ERA ranks third in the Big Ten and wins are tied for fifth. He has 57 strikeouts to tie for seventh and his 63 1/3 innings are tied for fifth despite missing his March 17 start at Kansas State.
- in six starts since, Gallagher is 4-0 with a 1.49 ERA. He

315

# B1G OVERALL STATS (As of 5/3)

# **Batting Average**

1	INWA	284
3.	Michigan State	.286
2.	Minnesota	.291
1.	Michigan	.298

### **ERA**

@UIBaseball

**UIBaseball** 

facebook.com/iowabaseball

6.	IOWA	4.14
3.	Maryland	3.67
2.	Nebraska	3.58
1.	Michigan	3.40

#### Fielding Percentage

	uning i ci cciituge	•
1.	Michigan	.984
2.	Minnesota	.980
3.	Indiana	.980
5.	IOWA	.978

Twitter: @UIBaseball

# **B1G-ONLY OVERALL STATS (4/30)**

# Batting Average 1 Minnesota

	Millinesota	.515
2.	Michigan	.310
3.	IOWA	.304
<b>ERA</b>		
1.	Maryland	3.04
2.	IOWA	3.59
3.	Michigan State	3.99

#### **Fielding Percentage**

5.	lowa	.97
3.	Northwestern	.98
2.	Indiana	.984
1.	Michigan	.98

Instagram: UIBaseball

Twitter

Facebook: \_
Instagram: \_





2017 WEEKEND	IN ST	ATS																	
BATTING								PITCHING				FI	FIELDING						
SERIES	W-L	AVG	R	Н	2B	3B	HR	RBI	BB-SO	SB-A	ERA	IP	Н	R-ER	BB-SO	BAA	PO-A	E	FLD
at South Florida	1-2	.179	8	17	2	1	3	8	11-39	3-4	4.68	25.0	26	17-13	11-21	.271	75-32	4	.964
at Hoover Classic	2-1	.307	26	31	10	0	3	23	22-12	5-5	4.00	27.0	29	13-12	11-21	.279	81-37	1	.992
at DQ Classic	2-1	.304	17	31	5	0	6	16	9-17	5-7	5.88	26.0	27	17-17	11-23	.281	78-40	1	.992
at Snowbird Classic	2-2	.321	25	44	9	0	1	23	23-28	3-8	6.00	36.0	45	27-24	13-40	.310	108-39	2	.987
at Kansas State	1-2	.226	16	24	2	0	4	15	12-17	0-0	5.86	27.2	36	19-18	13-21	.321	83-41	2	.984
Purdue	2-1	.351	12	33	6	2	0	12	8-13	3-7	1.67	27.0	22	5-5	10-30	.250	81-36	1	.992
UNLV	3-0	.263	16	26	11	1	1	13	10-13	4-4	2.00	27.0	24	11-6	10-20	.242	81-31	5	.957
at Northwestern	1-2	.312	24	34	7	0	5	23	20-21	5-8	4.68	25.0	27	15-13	8-20	.287	75-37	1	.991
at Nebraska	2-1	.296	18	34	8	0	3	18	9-13	1-2	4.33	27.0	31	17-13	15-20	.284	81-36	4	.967
Rutgers	1-2	.277	16	28	4	1	5	15	8-17	1-5	6.00	27.0	35	21-18	14-17	.330	81-41	4	.968
Penn State	3-0	.290	21	29	6	1	3	17	15-27	10-11	1.33	27.0	20	5-4	10-22	.211	81-32	3	.974
at Michigan State																			
Ohio State																			
at Illinois																			
Midweek	7-2	.276	59	84	13	1	7	55	34-67	12-13	3.65	79.0	66	35-32	34-89	.226	237-81	9	.972

has allowed 23 hits and fanned 31 over 36 1/3 innings against Purdue, UNLV, Northwestern, Nebraska, Rutgers, and Penn State.

- has seven quality starts in 2017 and has logged at least seven innings in six of his 10 starts.
- was the Big Ten Pitcher of the Week on May 1 after scattering three hits and fanning a career-high 10 batters (without issuing a walk) against Penn State on April 28 to earn his sixth win. He struck out eight of the first 10 batters he faced. He is the first Hawkeye since 2014 to strike out 10 in a game.
- went a career-high eight innings in lowa's 7-6 victory over Hawai'i at the DQ Classic. He had eight strikeouts (without walking a batter) in the game.
- tied for second in the Big Ten with eight victories as a sophomore, which were the sixth-most in a single-season in program history.
- was named to the 2016 Big Ten All-Tournament team after allowing one hit over six innings and fanning a career-high nine in a victory over Maryland.

# SENIOR RYAN ERICKSON...

- will make his eighth consecutive start this weekend at Michigan State. The southpaw is 2-2 with a 2.52 ERA since joining the starting rotation March 17 at Kansas State. He is 2-2 with a 2.91 ERA this season; ERA is eighth in Big Ten. • has allowed 37 hits over 39 1/3 innings and fanned 25. He is 8-4 in his career with a 3.31 ERA, fanning 84 batters over 136 innings.
- earned his first career victory as a starter at Nebraska on April 15, allowing three runs (two earned) on six hits over six innings. It was his first career quality start.
- went a career-long 7 1/3 innings in a victory over Penn State on April 28. He tied a career-high with five strikeouts.

# MISSING HAWKEYES

The Hawkeyes have dealt with adversity on the mound for much of the 2017 season. Left-handed pitchers Kole Kampen and Nick Allgeyer have missed the entire season following Tommy John surgery, and junior C.J. Eldred had season-ending surgery for a partial repair of the UCL on March 15 after making just one start in 2017.

• Sophomore Derek Lieurance also hasn't logged an inning because of a season-ending injury. Freshman Kyle Shimp missed three weeks in April with mono.

## **IOWA'S BACKBONE**

The Hawkeyes have been built on pitching and defense under UI head coach Rick Heller.

Instagram: UIBaseball

- lowa has ranked in the top 14 nationally in the nation in team fielding percentage in each of the past two years. The Hawkeyes have been in the top four in the Big Ten throughout Heller's tenure.
- lowa has posted team ERA records in each of the past two seasons (2.95 in 2015, 3.56 in 2016). The Hawkeyes ranked in the top four in the conference in both seasons.

### **TEAM CAPTAINS**

lowa's team captains for the 2017 season are seniors Josh Martsching, Mason McCoy, and Corbin Woods, and junior C.J. Eldred.

#### 30 X 3

The Hawkeyes have won 30 or more games in each of the past three seasons under UI head coach Rick Heller. Iowa won 41 games in 2015 en route to the program's first NCAA Regional appearance since 1990 before winning 30 games last season in a run to the Big Ten Tournament title game.

# #HELLERBALL

- UI head coach Rick Heller is one of nine coaches all-time (one of four active) to lead three different NCAA Division I teams to regional play.
- Heller recorded his 800th career win against Lehigh on March 12 at the Snowbird Classic in Florida.
- lowa ended the 2016 season with a 30-26 record, reaching the 30-win plateau for a third straight season -- a first for the program since 1983-85.
- Heller is the winningest coach in his first three seasons in program history, winning 101 games.
- Iowa has advanced to the Big Ten Tournament in three straight years for the first time in program history.
- Heller has coached at least one first-team All-Big Ten selection each season, and has 11 Major League Baseball Draft picks in three seasons -- the most in a three-year stretch since 1991-93.
- Iowa had a school-record six All-Big Ten selections in 2015. The Hawkeyes have had 13 All-Big Ten honorees in three seasons under Heller.
- lowa has posted winning streaks of nine games (in 2015) and seven games (in 2014) -- the longest streaks for the program since 2012.

# **FOLLOW THE HAWKEYES**

Iowa baseball fans can follow the Hawkeyes on Facebook/ iowabaseball, Twitter: @UIBaseball, and Instagram/ UIBaseball in addition to coverage on hawkeyesports.com.

# **2017 QUALITY STARTS LOG**

### C.J. Eldred (1)

at South Florida - 6 IP, 3 H, 1 ER, 4 K, 0 BB

# Ryan Erickson (2)

at Nebraska - 6 IP, 3 R (2 ER), 5 K, 2 BB vs. Penn State - 7.1 IP, 4 H, 1 R, 5 K, 3 BB

# Nick Gallagher (7)

at South Florida - 7 IP, 5 H, 1 ER, 4 K, 1 BB vs. Alabama State - 7 IP, 7 H, 2 R, 7 K, 2 BB vs. Hawai'i - 7 IP, 7 H, 3 ER, 8 K, 0 BB vs. UNLV - 7 IP, 3 H, 0 R, 6 K, 0 BB at Northwestern - 7 IP, 3 H, 0 R, 5 K, 2 BB vs. Rutgers - 6 IP, 5 H, 2 R, 4 K, 4 BB vs. Penn State - 8 IP, 3 H, 2 R, 1 ER, 10 K, 0 BB

# Cole McDonald (1)

vs. Bucknell - 6.1 IP, 3 ER, 5 H, 5 K, 2 BB

# **IOWA IN-SEASON ACCOLADES**

#### **Jake Adams**

Big Ten Player of the Week - March 6 DO Classic All-Tournament Team

# **Zach Daniels**

Big Ten Pitcher of the Week - March 27

#### Nick Gallagher

Big Ten Pitcher of the Week - May 1

#### **Matt Hoeg**

DQ Classic All-Tournament Team

# Mason McCov

Big Ten Player of the Week - Feb. 27


### **Robert Neustrom**

DO Classic All-Tournament Team



# 1 MASON McCOY

# Sr. • SS • 6-0 • 182 Washington, Ill. • Illinois Central CC • Washington HS



AB:	7 vs. /	Air Force,	, 4/13/	16

**H:** 5 vs. Air Force, 4/13/16

R: 4 vs. Northwestern College, 3/8/16

**2B:** 2 vs. Air Force, 4/13/16

**3B:** 1, 4X, LAST VS. RUTGERS, 4/21/17

**HR:** 1, 4X, LAST AT NORTHWESTERN, 4/7/17

**RBIs:** 6 vs. Air Force, 4/14/16

**BB:** 2, 6X, LAST VS. LEHIGH, 3/12/17

SB: 2, 2X, LAST AT PENN STATE, 5/20/16

# 2017 GAME-BY-GAME STATS

				#1 M	lcCo	y, Ma	son -	43 g	ames	(All	game	es)									
Date Feb 17	Opponent at South Florida	Pos *SS	AB 4	R 1	Н 3	RBI 0	<b>2B</b>	3B 1	HR 0	<b>BB</b> 0	SB 0	cs 0	<b>НВР</b> 0	SAC 0	<b>SF</b> ()	GDP ()	<b>K</b> 0	P0 3	<b>A</b> 5	E 1	Avg .750
Feb 18	at South Florida	*SS	3	1	1	1	0	Ó	1	1	0	0	Ö	Ö	0	0	2	2	5	Ó	.730
Feb 19	at South Florida	*SS	ĭ	Ó	Ó	Ó	ő	Õ	Ó	Ó	ő	Ő	Ő	Õ	Õ	ő	0	Ó	3	Õ	.364
Feb 22	LORAS COLLEGE	*SS	Ā	2	1	1	Ő	Ŏ	Ő	1	1	ŏ	Ŏ	ŏ	ő	Ŏ	ŏ		ŏ	Ŏ	.333
Feb 24	vs Alabama State	*SS	4	2	ż	Ò	ĭ	ŏ	ŏ	1	Ò	ŏ	ŏ	ŏ	ŏ	ŏ	ŏ	2	4	ŏ	.368
Feb 25	vs Alabama State	*SS	4	1	2	ĭ	1	ŏ	Ŏ	1	ĭ	ŏ	ŏ	ŏ	ŏ	Ŏ	ŏ	3		Ŏ	.391
Feb 26	vs Morehead State	*ss	4	1	2	4	1	Ŏ	Ŏ	Ó	Ó	Ŏ	ĭ	Ŏ	Ŏ	Ŏ	Ŏ	ĭ	3 5	ĭ	.407
Mar 03	vs Hawaii	*SS	5	1	2	Ó	1	Ō	Ō	Ō	Ō	Ō	Ó	Ō	Ō	Ō	Ō	1	1	Ó	.406
Mar 04	vs Oral Roberts	*ss	5	0	0	0	0	0	0	0	0	1	0	0	0	1	1	1	5	0	.351
Mar 05	at Minnesota	*ss	3	1	1	0	0	0	0	1	0	0	0	0	0	0	0	2	3	0	.350
Mar 07	NORTHERN ILLINOIS	*ss	5	3	2	0	1	0	0	1	0	0	0	0	0	0	0	0	0	0	.356
Mar 10	vs Villanova	*ss	4	0	0	0	0	0	0	0	0	0	0	0	0	0	2	2 3 2	2	0	.327 .333 .345
Mar 11	vs Bucknell	*ss	2	0	1	1	1	0	0	1	0	0	0	1	1	0	0	3	6	0	.333
Mar 12	vs Lehigh-1	*ss	4	3	2	2	1	0	0	2	0	0	0	0	0	1	0	2	6	0	.345
Mar 12	vs Lehigh-2	*ss	4	2	2	1	1	0	0	2	1	0	0	0	0	0	0	4	2	0	.356
Mar 17	at Kansas State	*ss	4	0	3	0	0	0	0	0	0	0	0	0	0	0	0	2	4	0	.381
Mar 18	at Kansas State	*ss	5	1	1	0	0	0	0	0	0	0	0	0	0	0	0	4	6	0	.368
Mar 19	at Kansas State BRADLEY	,ph	1	0	0	0	0	0	0	0	0	0	0	0	0	0	1	0	0	0	.362
Mar 22 Mar 24	PURDUE	*SS *SS	4	2	2	1	0	0	0	1	0	0	0		0	0	0	4	3		.356
Mar 25	PURDUE		3	2	3	0	0	0	0	0	1	0	0	0	0	0	0	4	2	0	.387
Mar 26	PURDUE	*ss *ss	4	2	1	0	1	0	0	1	0	0	0	0	0	0	1	1	3	0	.386
Mar 28	GRAND VIEW	*SS	7	1	Ó	Õ	Ó	ő	ő	Ó	ő	ő	0	Ő	0	ő	Ó	4	6	ő	.368
Mar 31	UNLV	*SS	3	Ó	0	0	0	0	0	1	0	0	Ö	Ö	0	0	0		5	Õ	.356
Apr 01	UNLV-1	*SS	ĭ	Õ	1	Õ	Õ	Ő	Õ	Ó	Õ	ő	Ő	ő	Õ	ő	ő	2	3	Õ	.351
Apr 01	UNLV-2	*SS	5	ŏ	Ó	1	Ŏ	ŏ	Ŏ	ŏ	Ŏ	ŏ	Ŏ	ŏ	ŏ	1	ŏ	2	1	ĭ	333
Apr 04	SOUTH DAKOTA STA	*SS	4	ĭ	ĭ	Ò	ĭ	ŏ	ŏ	ŏ	ŏ	ŏ	ŏ	ŏ	ŏ	Ó	ĭ	2	4	Ò	.333
Apr 07	at Northwestern	*SS	5	3	3	4	1	Ŏ	Ĭ.	Ĭ.	Ŏ	Ŏ	Ŏ	Ŏ	Ŏ	Ŏ	1	4	6	Ŏ	343
Apr 08	at Northwestern	*SS	5	ĭ	ĭ	Ó	Ó	Ŏ	Ó	Ó	Ŏ	Ŏ	Ŏ	Ŏ	Ŏ	ĭ	Ó	1	š	Ŏ	.343
Apr 09	at Northwestern	*SS	4	1	2	Ö	1	Ō	Ō	1	Ō	1	Ō	Ō	Ō	Ó	Ō	4	4	Õ	.342
Apr 11	WESTERN ILLINOIS	*ss	4	0	2	0	0	Ó	0	0	0	0	0	0	0	0	0	3	4	0	347
Apr 14	at Nebraska	*ss	4	0	1	0	0	0	0	1	0	0	0	0	0	0	1	1	3	1	.344
Apr 15	at Nebraska	*ss	5	1	- 1	0	1	0	0	0	0	0	0	0	0	0	0	1	3	1	.338
Apr 16	at Nebraska	*ss	5	0	1	0	0	0	0	0	0	0	0	0	0	0	0	2	2	0	.333
Apr 19	at Bradley	*ss	5	0	1	1	0	0	0	0	0	0	0	0	0	0	0	0	1	0	.329
Apr 21	RUTGERS	*SS	4	2	3	0	0	1	0	0	0	0	0	0	0	0	0	4	5	0	.340
Apr 22	RUTGERS	*ss	5	0	1	0	0	0	0	0	0	1	0	0	0	0	1	1	4	0	.336
Apr 23	RUTGERS	*ss	3	1	2	Ō	0	0	0	1	0	0	1	0	0	0	0	3	6	0	.342
Apr 25	MILWAUKEE	*ss	5	0	- 1	_ 1	0	0	0	0	0	0	0	0	0	0	1_	1	3	0	.338
Apr 28	PENN STATE-1	*ss	3	0	1	1	0	0	0	1	0	0	0	0	1	0	1	1	4	0	.338
Apr 28	PENN STATE-2	*ss	4	0	1	0	0	0	0	0	1	0	0	0	0	0	1	1	5	0	.335
Apr 29	PENN STATE	*SS	4	1	0	0	0	0	0	0	0	0	1	0	0	0	2	1	5	0	.327
May 02	at Western Illinois	*SS	173	37	57	21	13	2	2	20	<u>0</u>	3	3	1	2	0	16	87	153	0	.329
Totals		42gs	1/3	3/	37	Z I	13	2		20	Э	3	3	- 1		4	10	0/	103	0	.329

On base pct. .404 • Slugging pct. .462

# **SEASON HIGHLIGHTS**

- Hitting .338 with 13 doubles, two triples, and two home runs... has 36 runs, 19 RBIs, and 19 walks
- Tied for third in the Big Ten in runs (37) and doubles (13), tied for fifth in hits (57), is 14th in total bases (80), and tied for 14th in batting average (.329)
- Has hit safely in 31 games, including 17 multi-hit (12 two-hit, five three-hit) contests... reached base safely in 36 contests
- Tied a career-high 15 game hitting streak from April 4-28... currently riding a career-long 17-game reached base streak
- Has started 41-of-42 games at shortstop... missed his first game as a Hawkeye in the series finale at Kansas State (3/9)
- Had a walk-off RBI single in the bottom of the ninth inning to give lowa a 4-3 victory over Milwaukee on April 25... it was his second career walk-off hit (vs. Ohio State, 2016 Big Ten Tournament)
- Big Ten Player of the Week on Feb. 27
- One of four Iowa team captains...two-time Northwoods League All-Star
- Started 56 games in 2016, primarily at third base

CAREE	R STATS	;											
YEAR	AVG.	G-GS	AB	R	н	2B	3B	HR	RBIS	ВВ	HBP	so	SB-A
2016	.291	56-56	223	37	65	12	2	2	34	24	3	48	7-11
2017	.329	43-42	173	37	57	13	2	2	21	20	3	16	5-8
TOTALS	.308	99-98	396	74	122	25	4	4	55	44	6	64	12-19

Instagram: UIBaseball



Twitter: @UIBaseball



# So. • RHP • 5-11 • 166 Robins, Iowa • Cedar Rapids Kennedy HS

# **2017 GAME-BY-GAME STATS**

# AB: 4, 9X, LAST VS. MINNESOTA, 5/25/16

H: 3 vs. Savannah State, 5/13/16

R: 2, 4X, vs. Maryland, 5/28/16

2B: 1, 2X, LAST AT MINNESOTA, 4/1/16

3B: N/A

HR: N/A

RBIs: 4 vs. Northwestern College, 3/8/16

BB: 3 vs. Maryland, 5/28/16

SB: 1, 6X, LAST VS. AT WESTERN ILLINOIS, 5/17/16

# **PITCHING**

IP: 3.2 vs. Purdue, 3/25/17

H: 4, 2X, LAST VS. RUTGERS, 4/21/17

R: 4 AT SOUTH FLORIDA, 2/17/17

ER: 4 AT SOUTH FLORIDA, 2/17/17

SO: 5 vs. Bradley, 3/22/17

BB: 2, 4X, LAST AT NEBRASKA, 4/14/17

# **SEASON HIGHLIGHTS**

- Focusing solely on pitching after being a two-way player as a freshman
- Is 7-2 with a 3.82 ERA in 18 appearances... has 40 strikeouts over 37 2/3 innings
- Tied for second in the Big Ten with six victories... ranks 17th nationally
- Big Ten Pitcher of the Week March 27
- Notched his first save of the season, allowing one run on four hits over three innings against Rutgers (4/21)
- Tallied his sixth win, going 2 1/3 innings against UNLV (4/1)... recorded his fifth win, tossing 2 2/3 perfect innings, fanning three, against Grand View (3/28)... picked up his fourth win, going a career-long 3 2/3 shutout innings against Purdue (3/25)... allowed just two hits and fanned four... tallied his third win of the season against Bradley (3/22), tossing two shutout innings, allowing one hit and fanning a career-high five... earned the win against Lehigh (3/12), pitching three shutout innings, allowing one hit and fanning four... tallied his first win, scattering two hits over three shutout innings against Morehead State (2/26).


CAREE	R STATS	5												
YEAR	ERA	W-L	APP	GS	CG	SHO	SV	IP	Н	R	ER	ВВ	so	
2016	1.50	1-1	16	0	0	0	5	18.0	14	3	3	4	15	
2017	3.82	7-2	18	0	0	0	1	37.2	37	16	16	16	40	
TOTALS	3.07	8-3	34	0	0	0	6	55.2	51	19	19	20	55	

Instagram: UIBaseball



Twitter: @UIBaseball





2	AB: 5, 3X, last at Nebraska, 4/14/17
를	H: 2, 11X, last vs. Penn State, 4/29/17
ER-	R: 3, 2X, last vs. Oral Roberts, 3/4/17
ARE	2B: 2, 2X LAST VS. PENN STATE, 4/28/17
ü	3B: 1 vs. Loras College, 2/22/17
	HR: 1, 3X, last vs. Rutgers, 4/23/17
	RBIs: 4 vs. Rutgers, 4/21/17
	BB: 2, 3X, last vs. Penn State, 4/28/17
	SB: 1, 2X, last vs. Penn State, 4/29/17

				#3	Hoe	g, Ma	tt - 42	gan	nes (	All ga	ames)	)								
Date Feb 17	Opponent at South Florida	Pos *3b	AB 4	<b>R</b> 0	Н 1	RBI 1	<b>2B</b> 0	3B ()	HR 0	<b>BB</b> 0	SB ()	CS HE	BP SAC	SF ()	GDP ()	<b>K</b> 3	<b>PO</b> 0	<b>A</b> 1	<b>E</b> 0	Avg .250
Feb 17 Feb 19	at South Florida	ph/3b	2	0	0	0	0	0	0	0	0	0	0 0	0	0	ى 1	1	1	0	.250
Feb 22	LORAS COLLEGE	*3b	3	ő	1	3	ő	1	ő	Õ	ő	ő	0 0	ő	1	Ó	Ó	1	0	.222
Feb 24	vs Alabama State	*3b	4	1	2	1	1	Ó	ŏ	1	Õ	Ŏ	0 0	ő	Ó	Ő	Õ	3	Ŏ	.308
Feb 25	vs Alabama State	ph/3b	- i	Ó	1	Ó	Ó	Ŏ	Ŏ	Ó	Ŏ	Ŏ	Ŏ Ŏ	Ŏ	ŏ	Ŏ	Ŏ	Ŏ	Ŏ	.357
Feb 26	vs Morehead State	*3b	5	3	2	Ō	2	Ō	Ō	Ō	Ō	Ö	0 0	Ō	Ö	Ō	Ō	6	Ō	.368
Mar 03	vs Hawaii	*3b	4	0	1	0	0	0	0	0	0	0	0 0	0	0	1	0	3	0	.348
Mar 04	vs Oral Roberts	*3b	3	3	2	1	0	0	1	1	0	0	0 0	0	0	0	1	3	0	.385
Mar 05	at Minnesota	*3b	3	0	0	0	0	0	0	1	0	0	0 0	0	0	1	1	2	0	.345
Mar 07	NORTHERN ILLINOIS	*3b	4	1	Ó	0	Ó	0	0	1	0	0	0 0	0	0	1	1	0	0	.303
Mar 10	vs Villanova	*3b/of	3	0	1	0	1	0	0	0	0	0	0 0	0	0	1	0	2	0	.306
Mar 11	vs Bucknell	*3b *3b/of	5	0	2	0	0	0	0	0	0	0	0 0	0	0	2	0	1	0	.317
Mar 12 Mar 12	vs Lehigh-1 vs Lehigh-2	*3b/01	4	0	1	0	0	0	0	0	0	0	0 0	0	0	3	1	2	0	.304
Mar 17	at Kansas State	*3b	4	0	Ó	0	0	0	0	0	0	0	0 0	0	0	3	Ó	1	0	.280
Mar 18	at Kansas State	3b	Ö	ő	ő	Õ	Õ	Ö	Ö	Õ	Ö	Ö	ŏŏ	Ö	Ö	ő	Õ	Ó	Ŏ	.280
Mar 19	at Kansas State	*3b	4	ŏ	1	1	ŏ	ŏ	ŏ	1	ŏ	ŏ	ŏŏ	ŏ	ŏ	ŏ	Õ	3	ŏ	.278
Mar 22	BRADLEY	*3b	2	Ĭ	Ó	1	Ŏ	Ŏ	Ŏ	Ó	Ŏ	Ŏ	1 0	Ŏ	Ŏ	Ŏ	Ŏ	Ĭ	Ŏ	.268
Mar 24	PURDUE	*3b	4	Ó	Õ	Ó	Ŏ	Õ	Õ	Õ	Õ	Ŏ	0 0	Õ	Ŏ	Ĭ.	1	1	Õ	.250
Mar 25	PÜRDÜE	*3b	3	0	2	1	0	0	0	0	0	0	0 0	1	0	0	0	2	0	.270
Mar 26	PURDUE	*3b	4	0	0	0	0	0	0	0	0	1	0 0	0	0	1	1	3	0	.254
Mar 28	GRAND VIEW	*3b	2	0	1	0	0	0	0	1	0	0	0 0	0	0	0	Ó	0	0	.261
Mar 31	UNLV	*3b	1	0	0	0	0	0	0	2	0	0	0 0	0	0	0	1	0	0	.257
Apr 01	UNLV-1	*3b	3	0	0	0	0	0	0	0	0	0	0 0	0	0	1	1	0	0	.247
Apr 01	UNLV-2 SOUTH DAKOTA STA	3b *3b	4	0	0	0	0	0	0	0	0	0	0 0	0	0	0	Ų	1	0	.257
Apr 04 Apr 07	at Northwestern	*3b	4	2	2	2	1	0	0	2	0	1	0 0	0	0	0	1	1	0	.259
Apr 08	at Northwestern	*3b	4	0	0	0	Ó	0	Ö	0	Ö	Ó	0 0	0	Ö	2	Ó	3	Ö	.247
Apr 09	at Northwestern	*dh	2	ő	Õ	Õ	Õ	Ő	ő	Õ	Ő	ŏ	0 0	ő	Õ	1	Õ	Õ	ő	.241
Apr 11	WESTERN ILLINOIS	*3b	2	Ŏ	ĭ	ž	ĭ	ŏ	ŏ	Ŏ	Ŏ	Ŏ	ŏ ŏ	ĭ	Ŏ	Ö	Õ	2	Ŏ	.247
Apr 14	at Nebraska	*3b	5	Ŏ	1	ō	Ó	Ŏ	Ŏ	Ŏ	Ŏ	Ŏ	ŏŏ	Ó	Ŏ	Ŏ	Ŏ	ī	Ĭ	.245
Apr 15	at Nebraska	*3b	3	Ō	1	1	Ō	Ō	Ō	1	Ō	Ö	0 0	Ō	Ō	1	1	3	Ó	.247
Apr 16	at Nebraska	*3b	4	- 1	2	2	0	0	0	0	0	0	0 0	0	1	0	0	1	0	.257
Apr 19	at Bradley	*3b	4	1	2	0	0	0	0	0	0	0	0 0	0	0	0	0	1	0	.267
Apr 21	RUTGERS	*3b	4	- 1	2	4	1	0	1	0	0	0	0 0	0	0	1	0	0	0	.275
Apr 22	RUTGERS	*3b	4	- 1	- 1	0	0	0	0	0	0	0	0 0	0	1	0	1	2	1	.274
Apr 23	RUTGERS	*3b/2b	4	1	1	2	0	0	1	0	0	0	0 0	0	0	0	1	3	0	.274
Apr 25	MILWAUKEE	*3b *3b	3	0	0	0	0	0	0	0	0	0	0 0	0	0	3	0	0	1	.267 .262
Apr 28 Apr 28	PENN STATE-1 PENN STATE-2	*3b	3	2	2	1	2	0	0	1	1	0	0 0	0	0	0	0	1	0	.202
Apr 29	PENN STATE-2 PENN STATE	*3b	3	0	2	2	0	0	0	2	1	Õ	0 0	0	0	0	1	2	1	.272
May 02	at Western Illinois	*3b	4	0	1	0	ñ	0	0	0	0	Õ	0 0	0	Õ	Ô	1	Ó	Ó	280
Totals	at 1100totti illiliolo	38gs	132	20	37	26	10	1	3	17	2	3	1 0	3	3	29	17	60	4	.280
. 0 .010		0090	. 52	_0	51	_0	. 0		·	.,	_	-	. 0	•	0	_0	.,			50

On base pct. .359 • Slugging pct. .439

**2017 GAME-BY-GAME STATS** 

# **SEASON HIGHLIGHTS**

- Hitting .280 with 26 RBIs and 20 runs... has 10 doubles, one triple, and three home runs
- Started 38 games... 37 at third base and one as designated hitter
- Has hit safely in 25 games with 11 multi-hit contests -- all two-hit games
- Had a career-best eight-game hitting streak April 11-23
- Had the go-ahead two-run single against Penn State on April 29, finished 2-for-3 with two RBIs in the game... had a career-high four RBIs in game one against Rutgers (4/24), finishing 2-for-4 with a two-run double and two-run home run... also hit a two-run home run in game three of the series (4/23), finishing 1-for-4 with two RBIs.
- Went 2-for-4 with two RBIs in series finale at Nebraska... had his third multi-RBI game of the season against Western Illinois, finishing 1-for-2 with a double and two RBIs
- Named to DQ Classic All-Tournament team after hitting .300 with three runs scored
- Hit his first collegiate home run against Oral Roberts (3/4)
- Junior-college All-American at Iowa Western Community College

CAREE	R STATS	5											
YEAR	AVG.	G-GS	AB	R	Н	2B	3B	HR	RBIS	ВВ	НВР	so	SB-A
2017	.280	42-38	132	20	37	10	1	3	26	17	1	29	2-5
TOTALS	280	42-38	132	20	37	10	1	2	26	17	1	29	2-5

Instagram: UIBaseball




Twitter: @UIBaseball



# So. • IF • 5-10 • 175 Naperville, Ill. • Joilet Catholic HS

**2017 GAME-BY-GAME STATS** 



45	AB: 5, 3X, last at Nebraska, 4/14/17
<u>+</u>	HITS: 3 AT OHIO STATE, 5/7/16
	RUNS: 3, 2X, LAST AT OHIO STATE, 5/7/16
A K	2B: 1, 7X, LAST VS. PENN STATE, 4/28/17
E	3B: 1, 2X, last vs. Penn State, 4/28/17
	HR: N/A
	RBIs: 3, 2X, LAST VS. PENN STATE, 4/28/17
	BB: 4 vs. Air Force, 4/13/16
	SB: 1, 6X, last vs. Penn State, 4/29/17

				#4 E	loe,	Mitch	ell - 4	3 ga	mes	(All g	james	s)							
Date Feb 17 Feb 18 Feb 19 Feb 24 Feb 25 Mar 03 Mar 05 Mar 07 Mar 11 Mar 12 Mar 12 Mar 12 Mar 12 Mar 12 Mar 14 Apr 01 Apr 04 Apr 07 Apr 08 Apr 09 Apr 14 Apr 14 Apr 16 Apr 16 Apr 16 Apr 16 Apr 16 Apr 16 Apr 17	Opponent at South Florida LORAS COLLEGE vs Alabama State vs Alabama State vs Hawaii vs Oral Roberts at Minnesota NORTHERN ILLINOIS vs Villanova vs Bucknell vs Lehigh-1 vs Lehigh-2 at Kansas State at Kansas State at Kansas State at Kansas State purrupe PURDUE PURDUE PURDUE PURDUE PURDUE PURDUE STANDEY PURDUE PURDUE STANDEY PURDUE PURDUE STANDEY PURDUE STANDEY PURDUE STANDEY PURDUE STANDEY PURDUE STANDEY PURDUE STANDEY STAND	Pos *2b	AB 3 4 2 3 4 4 3 1 4 4 3 2 4 2 3 4 4 4 3 4 5 2 3 3 4 0 0 0 2 4 4 3 3 4 2 4 2 5 2 4 4 3 5 2 3 4 0 0 0 2 4 4 3 5 2 5 2 4 4 3 5 2 5 2 5 2 5 2 5 2 5 2 5 2 5 2 5 2 5	R0000 0111000000 112200011100001121110000110000	H100001000111112220100010012211111020110	RBI 1 0 0 0 0 0 0 0 0 0 0 0 0 0 0 0 0 0 0	2B 0 0 0 0 0 0 0 0 0 0 0 0 0 0 0 0 0 0 0	3B 0 0 0 0 0 0 0 0 0 0 0 0 0 0 0 0 0 0 0	HR 000000000000000000000000000000000000	BB 1 0 1 1 1 1 1 2 2 0 1 1 1 1 1 1 0 0 0 0	\$B000000000000000000000000000000000000	CS HBP SAC 0 0 0 0 0 0 0 0 0 0 0 0 0 0 0 0 0 0 0	0 0 0 0 0 0 0 0 0 0 0 0 0 0 0 0 0 0 0	P0000000000000000000000000000000000000	K110010000001001011001001101000010	PO11201212121111112200000321062024000	A3511224444401404143112004434413155743	E00000000001000000000001000010000000000	Avg 3333 1111 1125 1000 125 1000 125 1000 125 1000 125 1000 125 1000 125 1000 125 1000 125 121 111 111 1103 121 111 1103 121 121 121 121 121 121 121 121 121 12
Apr 19 Apr 21 Apr 22 Apr 23 Apr 25 Apr 28 Apr 28 Apr 29 May 02 Totals			4 3 4 2 4 4 4 5 3	1 0 0 0 0 1 1 1 1 22	1 0 0 0 1 0 2 1 1 1									0 0 0 0 0 0 0 0 0	- 1		3 2 3 3 1 4 3 4		

On base pct. .318 • Slugging pct. .301

# **SEASON HIGHLIGHTS**

- Started 41 games -- all at second base... hitting .228 with 22 runs and 18 RBIs... has 18 walks -- second-most on the team
- Reached safely in a career-best 14 games from Feb. 19-March 17
- Tied a career-high against Penn State, finishing 2-for-4 with a double, triple, and one run scored... had the game-winning RBI single in the 10th inning in lowa's 7-6 game one victory at Nebraska... has three game-tying or game-winning hits in the eighth inning or beyond this season
- Hit .500 with three doubles and a triple, four runs, and five RBIs against UNLV (3/31-4/1)... went 2-for-4 with two doubles, two runs and two RBIs in game two... had a game-tying two-run double in bottom of ninth inning and scored game-winning run... went 2-for-4 with a career-high three RBIs in game three, which included a game-tying two-run double in eighth... score go-ahead run in eighth

CAREE	R STATS	5											
YEAR	AVG.	G-GS	AB	R	Н	2B	3B	HR	RBIS	ВВ	НВР	so	SB-A
2016	.190	33-18	58	12	11	1	0	0	4	13	0	13	2-2
2017	.228	43-41	136	22	31	6	2	0	18	18	1	21	4-5
TOTALS	.216	76-59	194	34	42	7	2	0	22	31	1	34	9-7

Instagram: UIBaseball



Twitter: @UIBaseball



# BIG

<b>F</b> 2	AB: 5, 2X, last at Nebraska, 4/15/17
Ħ	H: 3, 2X, last vs. Rutgers, 4/22/17
FR	R: 2, 7X, last vs. Penn State, 4/29/17
ARE	2B: 2 vs. UNLV, 3/31/17
ü	3B: 1 vs. Pudue, 3/24/17
	HR: 1, 6X, LAST VS. PENN STATE, 4/29/17
	RBIs: 4 vs. Bradley, 3/22/17
	BB: 2 at Northwestern, 4/7/17
	SB: 2 vs. UNLV, 4/1/17

On base pct. .344 • Slugging pct. .451

2017 GAME-BY-GAME STATS

# **SEASON HIGHLIGHTS**

- lowa's primary starting catcher... has started 41 games -- 38 behind the plate and three in left field
- Hitting .261 with 28 runs and 24 RBIs... has seven doubles, one triple, and six home runs -- second-most on the team
- Has gunned down 12 would-be base stealers -- tied for second-most in Big Ten
- Belted his sixth home run against Penn State (4/29) -- a two run shot -- finished 2-for-3 with two RBIs and two runs... had his second career three-hit game, finishing 3-for-4 in game two against Rutgers (4/22)... connected on his fifth home run, a three-run shot in lowa's 7-6 series-opening win at Nebraska
- Hit a home run in back-to-back games at Northwestern, giving him four for the year, second-most on the team
- Had a career-high three hits, finishing 3-for-4 with a triple in series opener against Purdue (3/24)
- Hit his first career home run -- a two-run shot -- in game two at Kansas State (3/18)
- First-team all-region selection at Iowa Western CC in 2016

CAREE	R STATS	<b>i</b>											
YEAR	AVG.	G-GS	AB	R	н	2B	3B	HR	RBIS	ВВ	НВР	SO	SB-A
2017	.261	43-41	142	28	37	7	1	6	24	15	3	28	4-6
TOTALS	.261	43-41	142	28	37	7	1	6	24	15	3	28	4-6

Instagram: UIBaseball




Twitter: @UIBaseball



# 6 JUSTIN JENKINS |

# Fr. • OF • 5-10 • 196 Terre Haute, Ind. • Terre Haute South HS



HS	AB: 3, 2X, LAST VS. PENN STATE, 4/28/17
프	H: 1, 4X, last vs. Milwaukee, 4/25/17
ER	R: 2 vs. Lehigh, 3/12/17
ARE	2B: 1, 2X, last vs. Milwaukee, 4/25/17
Ľ	3B: N/A
	HR: N/A
	RBIs: 2 vs. Purdue, 3/25/17
	BB: 1, 4X, LAST VS. PENN STATE, 4/28/17
	SB: 1 at Northwestern, 4/9/17

			#	‡6 Je	nkir	ıs, Ju	stin -	28 g	ames	(All	gam	es)									
Date	Opponent	Pos	AB	R	H	RBI	2B	3B	HŖ	ВВ	SB	CS	НВР	SAC		GDP	Ķ	PO	Ą	E	Avg
Feb 17	at South Florida	*of	2	0	0	0	0	0	0	1	0	0	0	0	0	0	1	4	1	0	.000
Feb 18	at South Florida	of	Ų	0	0	0	0	0	0	Ų	0	0	0	0	0	0	0	Ų	0	0	.000
Feb 19	at South Florida	*of	1	0	0	0	0	0	0	1	0	0	0	0	0	0	0	1	0	0	.000
Feb 22	LORAS COLLEGE	of	0	0	0	0	0	0	0	0	0	0	0	0	0	0	0	0	0	0	.000
Feb 24	vs Alabama State	*of	2	0	0	0	0	0	0	0	0	0	0	0	0	0	0	Ü	0	0	.000
Feb 26	vs Morehead State	of	1	0	0	0	0	0	0	Ŭ.	0	Q	0	0	0	0	0	1	Ü	0	.000
Mar 07	NORTHERN ILLINOIS	of	Ų	Ü	Ų	Ŏ	Ũ	Ü	0	Ũ	Ũ	Ũ	Ü	Ü	Ũ	Ü	Ũ	Ŏ	Ŏ	Ũ	.000
Mar 10	vs Villanova	ph	1	Ü	1	Ü	Ü	0	0	Ü	Ü	Ü	Ų	0	0	0	0	Ų	0	Ü	.143
Mar 12	vs Lehigh-1	of	4	4	0	0	0	Ü	0	0	0	0	1	U	0	0	Ü	1	Ü	0	.111
Mar 12	vs Lehigh-2	pr/of	1	ļ	ı	ļ	ı	0	0	ı	0	Ü	Ü	Ü	0	0	Ü	ļ	0	0	.200
Mar 18	at Kansas State	of	ı	Ü	0	Ü	Ü	0	Ü	0	0	0	0	0	0	0	U	0	0	0	.182
Mar 19 Mar 25	at Kansas State PURDUE	of of	0	1	1	0	0	0	0	0	0	Ü	ı	0	1	0	Ü	1	ı	0	.182 .250
Mar 26	PURDUE	*of	1	1	1	2	0	0	0	0	0	0	0	0	1	0	0	2	0	0	.214
Mar 28	GRAND VIEW	of	4	0	0	0	0	0	0	0	0	0	0	0	0	0	1	1	0	0	.200
Mar 31	UNLV	of		0	0	Ŏ	0	Ö	Ö	0	Ö	0	0	0	0	0		- 1	0	0	.200
Apr 04	SOUTH DAKOTA STA	of	ň	ň	ň	ň	ň	ň	Õ	ň	ň	ň	ň	ň	ň	ő	ň	'n	ň	ň	.200
Apr 07	at Northwestern	of	1	Ö	0	ñ	ñ	ő	Ö	0	Ő	ő	ñ	ñ	ő	Ŏ	1	1	Ö	Ô	.188
Apr 08	at Northwestern	pr	ó	ŏ	ň	Õ	ñ	Õ	ŏ	ň	ŏ	ň	Õ	Õ	ŏ	ŏ	ó	Ó	ñ	ŏ	.188
Apr 09	at Northwestern	pr	ň	ŏ	ň	ň	ň	Ŏ	Ŏ	ň	ĭ	ň	ŏ	ň	ň	Ŏ	ň	ň	ň	Ŏ	.188
Apr 11	WESTERN ILLINOIS	of	Ŏ	Ŏ	Ŏ	Ŏ	Ŏ	Ŏ	Ŏ	Ŏ	Ó	Ŏ	Ŏ	Ŏ	Ŏ	ŏ	Ŏ	Ŏ	Ŏ	Ŏ	.188
Apr 14	at Nebraska	of	Ō	Ö	Ō	Ō	Ō	Ō	Ō	Õ	Ō	Ō	Ö	Ö	Ō	Ö	Ō	1	Ō	Ō	.188
Apr 15	at Nebraska	pr/of	0	0	0	0	Ó	0	0	0	0	0	0	0	0	0	0	0	0	0	.188
Apr 21	RUTGERS	of	0	0	0	0	0	0	0	0	0	0	0	0	0	0	0	0	0	0	.188
Apr 25	MILWAUKEE	*of	3	0	1	0	1	0	0	0	0	0	1	0	0	0	1	1	0	0	.211
Apr 28	PENN STATE-1	of	1	0	0	0	0	0	0	1	0	0	0	0	0	0	0	2	0	0	.200
Apr 28	PENN STATE-2	*of	3	0	0	0	0	0	0	0	0	0	0	1	0	0	3	4	0	0	.174
Apr 29	PENN STATE	of	2_	0	0	0	0	0	0	0	0	0	0	0	0	0	_1_	2_	0	0	.160
Totals		6gs	25	4	4	3	2	0	0	4	1	0	3	1	1	0	10	26	2	0	.160

On base pct. .333 • Slugging pct. .240

2017 GAME-BY-GAME STATS

# **SEASON HIGHLIGHTS**

- Has appeared in 28 games, primarily as a defensive replacement
- Started six games, all in center field
- Went 1-for-1 with two RBIs and a run scored in game two win over Purdue (3/25)... had game-tying sacrifice fly and had an RBI single in lowa's eighth-inning rally


CAREER	STATS													
YEAR	AVG.	G-GS	AB	R	Н	2B	3B	HR	RBIS	ВВ	НВР	so	SB-A	
2017	.160	28-6	25	4	4	2	0	0	3	4	3	10	1-1	
TOTALS	.160	28-6	25	4	4	2	0	0	3	4	3	10	1-1	

Instagram: UIBaseball



Twitter: @UIBaseball





2	۰	1	7	G	A	N	1	2	В	Y	d	G	Ą	N	1		5	п	1	٧ı	5
---	---	---	---	---	---	---	---	---	---	---	---	---	---	---	---	--	---	---	---	----	---

			;	#7 Ju	ıdki	ns, G	rant -	20 g	ames	(All	game	es)									
Date Feb 19	Opponent at South Florida	Pos	AB	R	Н	RBI	2B	3B	HR	ВВ	SB	cs	НВР	SAC		GDP	K	PO	A	E	Avg .000
Feb 19	vs Alabama State	ph/of	1	0	1	0	0	0	0	0	0	0	0	0	0	0	0	0	0	0	.500
Mar 05	at Minnesota	*dh	3	ŏ	Ó	ŏ	ŏ	ŏ	ŏ	ŏ	ŏ	ŏ	ŏ	ŏ	0	ŏ	ĭ	ŏ	ŏ	ŏ	.200
Mar 07	NORTHERN ILLINOIS	*p/dh	4	1	2	3	0	0	0	1	0	0	0	0	0	0	2	1	0	0	.333
Mar 10	vs Villanova	*dh	2	0	1	0	0	0	0	0	0	0	1	0	0	0	0	0	0	0	.364
Mar 11	vs Bucknell	*dh	1	0	0	0	0	0	0	3	0	2	1	0	0	0	1	0	0	0	.333
Mar 12 Mar 17	vs Lehigh-2 at Kansas State	*p/dh *dh	4	0	0	Ü	0	0	0	0	0	0	0	0	0	1	1	0	0	0	.250 .211
Mar 18	at Kansas State	*dh	3	1	0	0	0	0	0	2	0	0	0	0	0	0	1	0	0	0	.190
Mar 24	PURDUE	*dh	4	Ó	2	ñ	ñ	ñ	Ô	0	ñ	ñ	ñ	ñ	0	ñ	1	Ô	ñ	ñ	.240
Mar 25	PURDUE	*dh	3	ŏ	1	ŏ	ŏ	ŏ	ŏ	ŏ	ŏ	ŏ	ŏ	ŏ	ŏ	ŏ	Ó	ŏ	ŏ	ŏ	.250
Mar 26	PURDUE	*dh	3	Ō	1	2	Ō	Ō	Ō	1	Ō	Ō	Ō	Ō	Ō	Ō	Ō	Ō	Ō	Ō	.258
Mar 28	GRAND VIEW	*p/dh	4	0	0	0	0	0	0	0	0	0	0	0	0	0	1	0	0	0	.229
Apr 01	UNLV-1	*dh	3	0	1	0	0	0	0	0	0	0	0	0	0	0	0	0	0	0	.237
Apr 01	UNLV-2	ph	1	0	0	0	0	0	0	0	0	0	0	0	0	0	0	0	0	0	.231
Apr 09	at Northwestern	ph	0	0	0	0	0	0	0	0	0	0	1	0	0	0	0	0	0	0	.231
Apr 23 Apr 28	RUTGERS PENN STATE-2	ph/dh ph	4	1	0	Ų	Ŭ	Ŭ	1	1	Ŭ	Ü	Ü	Ü	Ŭ	Ü	1	Ü	Ŭ	Ŭ	.220
Apr 29	PENN STATE	*dh	1	Ó	Ó	Ó	0	0	Ó	2	0	0	0	0	0	0	1	0	0	0	.233
May 02	at Western Illinois	*dh	3	1	1	1	ň	ñ	1	ń	ň	ň	1	ň	ñ	ň	- 1	ň	ň	ň	230

On base pct. .426 • Slugging pct. .370

# AB: 4, 3X, LAST VS. GRAND VIEW, 3/28/17

H: 2, 2X, LAST VS. PURDUE, 3/24/17

R: 1, 4X, LAST AT WESTERN ILLINOIS, 5/2/17

2B: N/A

3B: N/A

HR: 1, 2X, LAST AT WESTERN ILLINOIS, 5/2/17

RBIs: 3 vs. Northern Illinois, 3/7/17

BB: 3 vs. BUCKNELL, 3/11/17

SB: N/A

# **PITCHING**

IP: 4.0 vs. Lehigh, 3/12/17

H: 5, 2X, LAST AT KANSAS STATE, 3/19/17

R: 5 vs. Northern Illinois, 3/7/17

ER: 5 vs. Northern Illinois, 3/7/17

SO: 5, 2X, LAST VS. LEHIGH, 3/12/17

BB: 2 vs. Northern Illinois, 3/7/17

#### #7 Judkins, Grant - 9 appearances (All games)

Date	Opponent	GS	IP	Н	R	ER	BB	SO	2B	3B	HR	WP	BK	HBP	IBB	Score	W-L	Sv	ERA	NP
Feb 19	at South Florida		1.0	2	1	1	1	0	0	0	0	0	0	0	0	0-6	0-0	0	9.00	17
Feb 22	LORAS COLLEGE	*	3.0	1	0	0	1	4	1	0	0	0	0	0	0	8-1	1-0	0	2.25	46
Mar 07	NORTHERN ILLINOIS	*	3.0	5	5	5	2	5	0	0	0	0	0	0	0	12-8	1-0	0	7.71	62
Mar 12	vs Lehigh-2	*	4.0	3	1	1	1	5	1	0	0	1	0	2	0	8-3	1-0	0	5.73	69
Mar 19	at Kansas State		1.0	5	4	4	0	0	0	- 1	2	0	0	0	0	12-11	1-0	0	8.25	27
Mar 22	BRADLEY	*	3.0	1	1	1	1	3	1	0	0	1	0	1	0	12-1	1-0	0	7.20	46
Mar 28	GRAND VIEW	*	2.0	3	3	2	1	3	0	0	0	0	1	2	0	6-5	1-0	0	7.41	45
Apr 11	WESTERN ILLINOIS		2.0	4	1	1	1	1	0	0	0	1	0	0	0	4-1	1-0	0	7.11	33
Apr 19	at Bradley		0.1	3	2	2	0	0	1	0	1	0	0	0	0	4-6	1-0	0	7.91	19
Totals		5	19.1	27	18	17	8	21	4	1	3	3	- 1	5	0	66-42	1-0	0	7.91	-

# **SEASON HIGHLIGHTS**

- Hitting .239 with five runs and seven RBIs... is 1-0 with a 7.91 ERA in nine appearances (five starts)
- Started 14 games as designated hitter, hitting for himself as a pitcher in three starts
- Hit his first career home run -- a pinch-hit solo shot against Penn State (4/28)... connected on his second home run, a solo shot at Western Illinois (5/2)
- Went 2-for-4 with three RBIs in a win over Northern Illinois (3/7)... recorded his first career hit -- a pinch-hit single -- against Alabama State (2/24)
- Earned a win in his first career start... tossed three shutout innings, allowing one hit and fanning four against Loras (2/22)
- Rated as the eight-best freshman in the Big Ten by Baseball America


CAREE	R STATS	5											
YEAR	AVG.	G-GS	AB	R	Н	2B	3B	HR	RBIS	ВВ	НВР	so	SB-A
2017	.239	20-14	46	5	11	0	0	2	7	11	4	12	0-2
TOTALS	.239	20-14	46	5	11	0	0	2	7	11	4	12	0-2
YEAR	ERA	W-L	APP	GS	CG	SHO	sv	IP	н	R	ER	ВВ	so
2017	7.91	1-0	9	5	0	0	0	19.1	27	18	17	8	21
TOTALS	7.91	1-0	9	5	0	0	0	19.1	27	18	17	8	21

Instagram: UIBaseball



Twitter: @UIBaseball





2	0	1	7	ᅩ	A	1	E.	В	Y	1	1	Ľ	1	S	Т	1	v	S

				#8 1	-arie	y, Lu	Ke - ∠	21 ga	mes	(All g	ames	5)									
Date Feb 19	Opponent at South Florida	Pos *dh	<b>AB</b> 2	<b>R</b> 0	<b>H</b> 0	RBI 0	<b>2B</b> 0	3B 0	HR 0	<b>BB</b> 0	<b>SB</b> 0	cs 0	<b>НВР</b> 0	SAC 0	SF 0	GDP 0	<b>K</b> 2	<b>PO</b> 0	<b>A</b> 0	<b>E</b> 0	Avg .000
Feb 22	LORAS COLLEGE	ph	0	0	0	0	0	0	0	1	0	1	0	0	0	0	0	0	0	0	.000
Feb 24	vs Alabama State	ph	1	0	1	0	0	0	0	0	0	0	0	0	0	0	0	0	0	0	.333
Feb 25	vs Alabama State	ph	1	0	0	0	0	0	0	0	0	0	0	0	0	0	1	0	0	0	.250
Mar 10	vs Villanova	ph	1	0	- 1	0	0	0	0	0	0	0	0	0	0	0	0	0	0	0	.400
Mar 11	vs Bucknell	ph *dh	1	0	0	0	0	0	0	0	0	0	0	0	0	0	0	0	0	0	.333
Mar 12	vs Lehigh-1		3	1	0	0	0	0	0	1	0	0	1	0	0	0	2	0	0	0	.222
Mar 22	BRADLEY	ph/dh	1	0	1	0	0	0	0	1	0	0	0	0	0	0	0	0	0	0	.300
Mar 25	PURDUE	ph	1	0	1	1	1	0	0	0	0	0	0	0	0	0	0	0	0	0	.364
Mar 26	PURDUE	ph	0	0	0	0	0	0	0	1	0	0	0	0	0	0	0	0	0	0	.364
Mar 28	GRAND VIEW	*of	3	0	1	0	0	0	0	0	0	0	0	0	0	0	1	0	0	0	.357
Mar 31	UNLV	*dh	4	0	Ó	0	0	0	0	0	0	0	0	0	0	0	2	0	0	0	.278
Apr 01	UNLV-1	ph	1	0	1	0	0	0	0	0	0	0	0	0	0	0	0	0	0	0	.316
Apr 01	UNLV-2	*dh	3	1	1	0	0	0	0	1	1	0	0	0	0	0	1	0	0	0	.318
Apr 04	SOUTH DAKOTA STA	*dh	3	0	0	0	0	0	0	1	0	0	0	0	0	0	2	0	0	0	.280
Apr 08 Apr 22	at Northwestern	ph	2	0	0	0	0	0	0	0	0	0	0	0	0	0	1	0	0	0	.259
Apr 22	RUTGERS	ph	1	Ũ	0	Ŏ	0	Ŭ.	0	Ŭ.	Ü	0	Ũ	Ũ	0	0	1_	0	Ŏ	Ŭ.	.250
Apr 23	RUTGERS	ot	1	Ü	0	Ü	Ü	Ũ	Ü	Ũ	Ü	Ü	0	Ü	Ŭ	Ü	1	Ü	Ü	0	.241
Apr 25	MILWAUKEE	*dh	2	Ų	Ü	Ü	Ũ	Ũ	Ũ	Ų	Ü	Ü	Ü	Ü	Ũ	Ü	2	Ü	Ŭ	Ü	.226
Apr 29	PENN STATE	ph/dh	- 1	1	0	Ü	Ü	Ũ	Ü	1	Ü	Ü	Ü	Ü	Ŭ	Ü	- 1	Ü	Ü	Ü	.219
May 02	at Western Illinois	ph	- 1	<u> 0</u>	<u> </u>	<u> </u>	<u> </u>	0	<u> 0</u>	<u> </u>	<u> Ú</u>	<u> </u>	Ú	<u> 0</u>	0	0	10	<u> 0</u>	<u> 0</u>	0_	.212
Totals		7qs	33	3	- /	1	1	0	0	/	1	1	- 1	0	0	U	18	U	0	0	.212

On base pct. .366 • Slugging pct. .242

AB: 4 vs.	HMIV	3/3	1/17

H: 2, 2X, LAST VS. NORTHWESTERN COLLEGE, 3/8/16

R: 2, 3X, LAST VS. SAVANNAH STATE, 3/13/16

2B: 14X, LAST VS. PURDUE, 3/25/17

3B: N/A

HR: 1 vs. Michigan, 4/23/16

RBIs: 4 vs. Northwestern College, 3/8/16

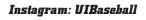
BB: 2, 2X, vs. MICHIGAN, 4/24/16

SB: 1 vs. UNLV, 3/31/17

# **SEASON HIGHLIGHTS**

- Hitting .212 with three runs and one RBI... lowa's top pinch hitter
- Has started seven games -- six at DH, one in left field.
- Hitting .455 (5-of-11) as a pinch hitter, including a pinch-hit double on March 25 against Purdue

CAREE	R STATS	5											
YEAR	AVG.	G-GS	AB	R	Н	2B	3B	HR	RBIS	ВВ	НВР	so	SB-A
2016	.239	29-14	46	10	11	3	0	1	12	13	2	16	1-1
2017	.212	21-7	33	3	7	1	0	0	1	7	1	18	1-2
TOTALS	.228	50-21	79	13	18	4	0	1	13	20	3	34	2-3









**2017 GAME-BY-GAME STATS** 



# AB: 6 AT KANSAS STATE, 3/19/17 H: 4 AT KANSAS STATE, 3/19/17 R: 3 vs. Northern Illinois, 3/7/17 2B: 2 AT KANSAS STATE, 3/19/17 3B: N/A HR: 1 vs. Oral Roberts, 3/4/17 RBIs: 3 vs. Oral Roberts, 3/4/17 BB: 2 AT Northwestern, 4/7/17 SB: 2 vs. Hawaii, 3/3/17

Date         Opponent         Pos         AB         R         H         RBI         2B         3B         HR         BB         SB         CS         HBP         SAC         SF         GDP         K         PO         A         E           Feb 18         at South Florida         *of         4         0         0         0         0         0         1         0	Avg .000 .000 .000 .111 .083 .154 .294
Feb 19 at South Florida of 1 0 0 0 0 0 0 0 0 0 0 0 0 0 0 0 0	.000 .000 .111 .083 .154 .294
	.000 .111 .083 .154 .294
	.111 .083 .154 .294
Feb 24 vs Alabama State pr/of 1 0 1 1 0 0 0 0 0 0 0 0 0 0 3 0 0	.083 .154 .294
Feb 25 vs Alabama State *of 3 0 0 0 0 0 1 0 0 0 0 0 0 2 0 0	.154
Feb 26 vs Morehead State pr/dh 1 2 1 2 1 0 0 0 1 0 0 0 0 0 0 0 0 0	.294
Mar 03 vs Hawaii *of 4 1 3 0 0 0 0 0 2 0 0 0 0 1 3 0 0	204
Mar 04 vs Oral Roberts *of 4 1 3 3 1 0 1 0 0 0 0 0 0 0 1 0 0	.381
Mar 05 at Minnesota *of 4 0 0 0 0 0 0 1 0 0 0 0 1 1 1 0	.320
Mar 07 NORTHERN ILLINOIS *of 3 3 2 0 1 0 0 1 0 0 1 0 0 0 3 0 0 0 0 0 0 0 0	.357
	.323
Mar 11 vs Bucknell *of 3 0 1 0 0 0 1 0 0 1 0 0 0 1 0 0	.324
Mar 12 vs Lehigh-1 *of/of 3 1 1 0 0 0 0 1 0 0 0 0 0 0 1 0 0	.324
Mar 12 vs Lehiğh-2 *of/of 5 1 3 0 0 0 0 0 1 0 0 0 0 2 2 0 0	.357
Mar 17 at Kansas State *of 3 0 1 0 0 0 1 0 0 0 0 0 0 0 2 0 0	.356
Mar 18 at Kansas State *of/of 4 0 0 0 0 0 0 0 0 0 0 0 0 0 0 0 0 0 0	.327
	.364 .367
Mar 22 BRADLEY *of 5 0 2 0 1 0 0 0 0 0 0 0 0 1 1 0 0 0 0 0 0	.354
Mar 25 PURDUE 301 3 0 1 0 0 0 0 0 1 0 0 0 1 1 0 0 1 4 1 0 0 1 4 1 0	.343
Mar 25 PURDUE *offof 4 1 2 2 1 0 0 0 0 0 0 0 0 0 0 0 0 0 0	.352
Mar 28 GRAND VIEW *6f/of 4 0 1 1 0 0 0 0 1 0 0 0 0 0 0 0 0 0	.347
Mar 31 UNLV *offof 3 1 0 0 0 0 1 0 0 0 0 0 1 1 0 0	.333
Apr 01 UNLV-1 *of 4 0 0 0 0 0 0 0 0 0 0 0 0 0 0 0	.317
Apr 01 UNLV-2 *of 4 0 3 0 0 0 0 0 0 0 0 0 1 2 0 0	.337
	.344
Abr 07 at Northwestern *of/of 4 1 1 2 0 0 0 2 1 1 0 0 0 0 1 3 0 0	.340
Apr 08 at Northwestern *of 4 1 1 0 0 0 0 0 0 0 0 0 0 0 2 0 0	.337
Apr 09 at Northwestern *of 4 1 2 0 0 0 0 1 0 0 0 0 0 0 1 1 0	.343
Apr 11 WESTERN ILLINOIS *of/of 3 1 0 0 0 0 0 1 1 0 0 0 0 0 1 1 0 0	.333
Apr 14 at Nebraska *of/of 3 1 1 0 0 0 0 1 1 0 1 0 0 0 0 3 0 0	.333
Apr 15 at Nebraska *of/of 4 1 1 0 0 0 0 1 0 0 0 0 0 0 2 0 0	.330
Apr 16 at Nebraska *of 3 0 0 0 0 0 1 0 0 0 0 0 1 0 0 0 1 0 0	.322
Apr 19 at Bradley *of 4 1 0 0 0 0 0 1 1 0 0 0 0 0 5 0 0 0 0 2 1 RUTGERS *of/of 2 1 0 0 0 0 0 1 1 0 1 0 0 0 2 0 0	.311 .306
Aor 21         RUTGERS         *of/of         2         1         0         0         0         0         1         1         0	.296
Apr 23 RUTGERS *of 3 0 0 0 0 0 0 0 0 0 0 0 0 0 0 0 0 0 0	.289
Apr 28 PENN STATE-1 *of/of 4 0 2 0 0 0 0 0 0 0 0 0 0 0 0 0 0 0 0 0	.205
Apr 28 PENN STATE-2 *of 3 1 0 0 0 0 0 1 1 1 0 0 0 0 1 0 0 0	.289
Abr 29 PENN STATE *of/of 4 0 2 0 0 0 0 1 0 0 0 0 0 1 4 0 0	.295
May 02 at Western Illinois *of 5 2 3 0 1 0 0 0 0 0 0 0 0 1 1 0 0	.306
Totals 38gs 144 24 44 13 8 0 1 17 14 4 5 1 0 0 20 68 4 2	.306

On base pct. .398 • Slugging pct. .382

# **SEASON HIGHLIGHTS**

- Hitting .306 with 24 runs and 13 RBIs... has eight doubles and one home run... lowa's top base stealer with 14 swipes in 18 chances, which are ninth in the Big Ten
- Has hit safely in 24 games with 13 multi-hit games (seven two-hit, five three-hit, and one four-hit)
- Has three multi-hit games over the last four contests... hitting .438 (7-of-16) during the stretch
- Has started 38 games -- 37 in center field and one in left field
- Had a career-high four hits, finishing 4-for-6 with two doubles and two RBIs in series finale at Kansas State... had the game-winning RBI double in the 10th inning
- Named to the DQ Classic All-Tournament team after hitting .500 (6-of-12) with three RBIs, three steals, and two runs scored... shared the batting title at DQ Classic with .500 average

CAREE	R STATS	5											
YEAR	AVG.	G-GS	AB	R	н	2B	3B	HR	RBIS	ВВ	НВР	so	SB-A
2017	.306	41-38	144	24	44	8	0	1	13	17	5	20	14-18
TOTALS	.306	41-38	144	24	44	8	0	1	13	17	5	20	14-18

Instagram: UIBaseball




Twitter: @UIBaseball



# 11 COLE MCDONALD

# So. • RHP • 6-1 • 195 New Hampton, Iowa • New Hampton HS



20	7 GAME-B	Y-GAM	E S	IV	ΗĒ															
			#	11 M	cDon	ald,	Cole	- 11 a	ppear	ance	s (All	game	s)							
Date Feb 18	Opponent at South Florida	GS	1P 3.0	Н 2	<b>R</b> 1	ER 1	<b>BB</b> 0	so 4	<b>2B</b> 0	3B 0	HR 1	<b>WP</b> 0	<b>BK</b> 0	<b>НВР</b> 1	IBB 0	Score 4-2	<b>W-L</b> 1-0	<b>Sv</b> 0	ERA 3.00	NP 44
Feb 25 Mar 04	vs Alabama State vs Oral Roberts	*	3.0 5.0	7	4	4	2	4	0	0	1	1	0	0	0	3-4 7-5	1-1 2-1	0	7.50 6.55	76 85
Mar 11	vs Bucknell	*	6.1	5	3	3	2	5	1	1	Ŏ	1	0	0	0	1-7	2-2	Ŏ	5.71	-
Mar 18 Mar 26	at Kansas State PURDUE	*	5.0 2.2	4	1	1	2	4	2	0	0	0	0	0	0	4-5 7-2	2-2 2-2	0	4.84 4.68	83 51
Apr 01	UNLV-2	*	4.0	6	2	2	1	4	Ŏ	ŏ	ŏ	ŏ	ŏ	ō	ŏ	7-6	2-2	ŏ	4.66	65
Apr 09 Apr 16	at Northwestern at Nebraska	*	3.0 3.0	5	4	4	1	4	1	0	0	0	0	1	0	5-6 6-8	2-2 2-2	0	5.34 5.40	56 62
Apr 23	RUTGERS	*	2.0	2	4	4	4	2	1	Ŏ	Ŏ	1	Ŏ	Ŏ	Ŏ	5-13	2-3	Ŏ	6.08	42
May 02 Totals	at Western Illinois	10	0.2 37.2	43	28	27	21	34	6	<u>1</u>	2	<u>1</u>	0	4	0	5-7 54-65	2-4 2-4	0	6.45 6.45	14

# IP: 6.1 vs. Bucknell, 3/11/17 H: 7 vs. Alabama State, 2/25/17 R: 4, 3X, last vs. Rutgers, 4/23/17 ER: 4, 3X, last vs. Rutgers, 4/23/17 SO: 6 vs. Western Illinois, 5/17/16 BB: 4 vs. Rutgers, 4/23/17

# **SEASON HIGHLIGHTS**

- Is 2-4 with a 6.45 ERA in 11 appearances... tied for the team lead with 10 starts
- Tossed a career-high 6 1/3 innings in a loss to Bucknell, allowing three runs on five hits with five strikeouts
- Notched a victory against Oral Roberts (3/4), allowing three runs on four hits over five innings... had four strikeouts
- Made his first career weekend start against Alabama State (2/25)
- Earned his first win of the season, allowing one run on two hits over three innings at South Florida (2/18)... struck out four without issuing a walk

CAREEI	R STAT	5											
YEAR	ERA	W-L	APP	GS	CG	SHO	SV	IP	Н	R	ER	ВВ	SO
2016	3.33	4-1	10	8	0	0	0	24.1	23	9	9	6	29
2017	6.45	2-4	11	10	0	0	0	37.2	43	28	27	21	34
TOTALS	5.23	6-5	21	18	0	0	0	62.0	66	37	36	27	63

Instagram: UIBaseball




Twitter: @UIBaseball



# 12 NICK NELSEN

# Jr. • RHP • 6-0 • 180 West Des Moines, Iowa • Johnson County CC • Valley HS



# #12 Nelsen, Nick - 17 appearances (All games) #12 Nelsen, Nick - 17 appearances (All games) #13 Nelsen, Nick - 17 appearances (All games) #14 Nelsen, Nick - 17 appearances (All games) #15 Nelsen, Nick - 17 appearances (All games) #16 Nelsen, Nick - 17 appearances (All games) #17 Nelsen, Nick - 18 appearances (All games) #18 Nelsen, Nick - 18 appearances (All games) #19 Nelsen, Nick - 18 appearances (All games) #10 Nelsen, Nick - 18 appearances (All games) #11 Nelsen, Nick - 18 appearances (All games) #12 Nelsen, Nick - 18 appearances (All games) #18 Nelsen, Nick - 18 app

# IP: 4.0 vs. Alabama State, 2/25/17 H: 5 at Northwestern, 4/7/17 R: 5 vs. Rutgers, 4/23/17 ER: 5 vs. Rutgers, 4/23/17 SO: 4 at Nebraska, 4/14/17 BB: 1, 8X, last at Western Illinois, 5/2/17

# **SEASON HIGHLIGHTS**

- Submarine style pitcher... is 0-3 with a 7.32 ERA in 17 appearances... has 15 strikeouts in 19 2/3 innings
- Tossed two shutout innings at Western Illinois (5/2)... pitched two shutout innings, scattering two hits and fanning four in a 7-6, series-opening win at Nebraska (4/14)
- Tossed four perfect innings, striking out a pair, against Alabama State (2/25)
- Was an honorable mention all-conference selection at Johnson County (Kansas) Community College after going 5-1 with a 2.36 ERA in 22 appearances... struck out 44 over 26 2/3 innings

CAREE	R STATS	5											
YEAR	ERA	W-L	APP	GS	CG	SHO	SV	IP	Н	R	ER	ВВ	SO
2017	7.32	0-3	17	0	0	0	0	19.2	22	18	16	8	15
TOTALS	7.32	0-3	17	0	0	0	0	19.2	22	18	16	8	15

Instagram: UIBaseball




Twitter: @UIBaseball



# 14 CORBIN WOODS

# Sr. • IF • 6-2 • 203 Cedar Rapids, Iowa • Heartland CC • Xavier



# 2017 GAME-BY-GAME STATS

			#	14 V	lood	ls, Co	rbin	- 16 (	game	s (All	gam	ies)									
Date Feb 17	Opponent at South Florida	Pos pr	AB ∩	R 1	Н	RBI	2B ∩	3B ∩	HR 0	BB	SB	cs	НВР	SAC	SF 0	GDP	<b>K</b>	<b>PO</b> ∩	A	<b>E</b>	Avg .000
Feb 19	at South Florida	ph	ĭ	Ó	1	Ŏ	Ŏ	Ŏ	Ŏ	Ŏ	Ŏ	Ŏ	ŏ	Ŏ	Ŏ	Ŏ	Ŏ	Ŏ	Ŏ	ŏ	1.000
Feb 22	LORAS COLLEGE	ph/of	1	1	0	0	0	0	0	0	0	0	0	0	0	0	0	0	0	0	.500
Feb 26	vs Morehead State	*of	3	1	0	0	0	0	0	1	0	0	0	0	0	0	1	- 1	0	0	.200
Mar 10	vs Villanova	ph	1	0	0	0	0	0	0	0	0	0	0	0	0	0	1	0	0	0	.167
Mar 12	vs Lehigh-1	ph/of	1	0	0	0	0	0	0	0	0	0	0	0	0	0	0	0	0	0	.143
Mar 22	BRADLEY	of	1	0	0	0	0	0	0	0	0	0	0	0	0	0	0	0	0	0	.125
Mar 24	PURDUE	pr	0	0	0	0	0	0	0	0	0	0	0	0	0	0	0	0	0	0	.125
Mar 25	PURDUE	pr	0	0	0	0	0	0	0	0	0	0	0	0	0	0	0	0	0	0	.125
Mar 26	PURDUE	pr	0	1	0	0	0	0	0	0	0	0	0	0	0	0	0	0	0	0	.125
Apr 01	UNLV-1	pr	0	1	0	0	0	0	0	0	0	0	0	0	0	0	0	0	0	0	.125
Apr 09	at Northwestern	*3b	3	1	1	0	0	0	0	0	0	0	0	0	0	0	0	0	2	0	.182
Apr 23	RUTGERS	of	1	0	0	0	0	0	0	0	0	0	0	0	0	0	1	0	0	0	.167
Apr 25	MILWAUKEE	pr	0	1	0	0	0	0	0	0	0	0	0	0	0	0	0	0	0	0	.167
Apr 29	PENN STATE	pr	0	0	0	0	0	Ó	0	0	1	0	0	0	0	0	0	0	0	0	.167
May 02	at Western Illinois	pr/of	1	1	0	0	0	0	0	0	0	0	0	0	0	0	1	1	0	0	.154
Totals		2gs	13	8	2	0	0	0	0	1	1	0	0	0	0	0	4	2	2	0	.154

On base pct. .214 • Slugging pct. .154

AB: 4, 4X, LAST VS. GRAND VIEW, 4/26/16

H: 2, 2X, LAST VS. MICHIGAN, 4/24/16

R: 2 vs. Michigan, 4/24/16

2B: N/A

3B: N/A

HR: 1 AT DALLAS BAPTIST, 2/20/16

RBIs: 1, 5X, LAST VS. AIR FORCE, 4/13/16

BB: 2, 3X, LAST VS. MICHIGAN STATE, 5/15/16

SB: 2 vs. Western Illinois, 5/3/16

# **SEASON HIGHLIGHTS**

- Has appeared in 16 games, primarily a pinch-runner... has started two games -- one left field and one at third base
- Has scored eight runs on the season
- Scored the game-winning run in lowa's walk-off 4-3 victory over Milwaukee on April 25
- Earned his first start of the season at third base in series finale at Northwestern... finished 1-for-3 with a run scored
- One of four team captains


CAREE	R STATS	5												
YEAR	AVG.	G-GS	AB	R	Н	2B	3B	HR	RBIs	BB	HBP	SO	SB-A	
2015	.167	15-1	6	5	1	0	0	0	0	1	1	0	1-2	
2016	.164	39-21	61	11	10	0	0	1	5	14	2	13	4-6	
2017	.154	16-2	13	8	2	0	0	0	0	1	0	4	1-1	
TOTALS	.163	70-24	80	24	13	0	0	1	5	16	3	17	6-9	

Instagram: UIBaseball



Twitter: @UIBaseball





9	П	1	7	П	1	N	1	E-	R	7	<i>[</i> _	G	A	N	ſ	5	п	1	V I	

				#10	FIIC	ke, Za	icii -	15 ga	imes	(All Ç	Janne	s)									
Date Feb 17	Opponent at South Florida	Pos ph	<b>AB</b> 1	<b>R</b> 0	Н 0	RBI 0	<b>2B</b> 0	3B 0	HR 0	<b>BB</b> 0	<b>SB</b> 0	cs 0	<b>НВР</b> 0	SAC 0	<b>SF</b> 0	GDP 0	<b>K</b> 1	<b>PO</b> 0	<b>A</b> 0	<b>E</b>	Avg .000
Feb 19	at South Florida	ph/c	1	0	0	0	0	0	0	0	0	0	0	0	0	0	Ò	1	0	0	.000
Feb 22	LORAS COLLEGE	ph	1	0	Ü	Ü	Ü	0	0	0	0	0	0	0	0	0	1	0	0	0	.000
Feb 26	vs Morehead State	*dh	2	2	1	1	1	0	0	2	0	0	0	0	0	0	0	0	0	0	.200
Mar 03	vs Hawaii	*dh	4	1	2	0	1	0	0	0	0	0	0	0	0	0	0	0	0	0	.333
Mar 04	vs Oral Roberts	*dh	4	0	0	0	0	0	0	0	0	0	0	0	0	0	3	0	0	0	.231
Mar 05	at Minnesota	ph	1	0	0	0	0	0	0	0	0	0	0	0	0	0	0	0	0	0	.214
Mar 10	vs Villanova	С.,	Ų	0	0	1	0	0	0	0	0	0	0	0	1	0	0	2	0	0	.214
Mar 11	vs Bucknell	ph/c	1	0	Ü	Ü	0	0	0	Ü	0	0	0	0	0	0	Ü	1	0	0	.200
Mar 19	at Kansas State	*dh	4	0	1	1	0	0	0	1	0	0	0	0	0	0	1	0	0	0	.211
Mar 22	BRADLEY	ph/c	2	0	0	0	0	0	0	0	0	0	0	0	0	0	1	2	0	0	.190
Mar 24	PURDUE	ph,	1	0	0	0	0	0	0	0	0	0	0	0	0	0	1	0	0	0	.182
Apr 23	RUTGERS_	ph/c	2	0	0	0	0	0	0	0	0	0	0	0	0	0	1	3	0	0	.167
Apr 25	MILWAUKEE	ph/dh	1	0	0	0	0	0	0	1	0	0	0	0	0	0	1	0	Ó	0	.160
May 02	at Western Illinois	<u>*c</u>	4_	<u> 0</u>	<u> </u>	0	<u> 0</u>	0	0	0	0	0	0	0	0	0	- 3	4	_1_	<u> 0</u>	.138
Totals		5gs	29	3	4	3	2	0	0	4	0	0	0	0	1	0	13	13	1	0	.138

On base pct. .235 • Slugging pct. .207

# AB: 4, 4X, LAST AT WESTERN ILLINOIS, 5/2/17

H: 2 vs. Hawaii, 3/3/17

R: 2 vs. Morehead State, 2/26/17

2B: 1 vs. Morehead State, 2/26/17

3B: N/A

HR: N/A

RBIs: 1, 3X, LAST VS. KANSAS STATE, 3/19/17

BB: 2 vs. Morehead State, 2/26/17

SB: N/A

# **SEASON HIGHLIGHTS**

- lowa's No. 2 catcher... has started five games -- four as designated hitter and one behind the plate... appeared in 15 games
- Collected his first multi-hit game, going 2-for-4 with a double and run scored against Hawai'i (3/3)

CAREE	R STATS												
YEAR	AVG.	G-GS	AB	R	н	2B	3B	HR	RBIS	ВВ	НВР	SO	SB-A
2017	.138	15-5	29	3	4	2	0	0	3	4	0	13	0-0
TOTALS	.138	15-5	29	3	4	2	0	0	3	4	0	13	0-0

Instagram: UIBaseball








# 17 JOSH MARTSCHING

# Sr. • RHP • 6-2 • 210 Bloomfield, Iowa • Davis County HS



<b>Z</b> U1/	GAME-BY-	HV	E 5	7:	12															
			#17	Mai	rtsch	ing,	Josh	- 18 a	ppear	ance	s (Al	l game	es)							
Feb 17 Feb 27 War 07 Mar 07 Mar 17 Mar 19 Mar 19 Mar 26 FMar 31 Apr 09 Apr 14 Apr 09 Apr 14 Apr 22 Apr 22 Apr 22 Apr 25 Apr 25 Apr 28	Opponent at South Florida ss Alabama State ss Alabama State ss Oral Roberts VORTHERN ILLINOIS ss Bucknell at Kansas State at Kansas State PURDUE URDUE JNLV SOUTH DAKOTA STA at Northwestem at Nebraska at Nebraska RUTGERS	GS	IP 0.0 2.0 1.2 0.2 2.0 1.0 2.0 1.0 2.1 0.1 0.1 0.2 1.0 2.1 0.2 1.0 1.0 2.1 0.2 2.1 0.2 2.1 0.2 2.1 0.2 2.0 1.0 1.0 1.0 1.0 1.0 1.0 1.0 1.0 1.0 1	H 3 1 2 0 0 0 0 4 0 0 0 0 0 2 0 1 1 4 1 1 1 0 0 19	R 4 0 1 0 1 0 0 0 0 0 1 0 0 1 0 0 0 0 0 0	ER 0 0 1 1 0 1 0 0 0 0 1 1 1 1 0 0 0 0 0	BB 0 2 0 0 1 1 0 0 0 0 1 1 0 0 0 0 0 7	so 0 2 1 2 0 3 1 5 2 1 1 1 2 5 1 1 2 5 1 1 2 5 1 1 1 2 5 1 1 1 2 5 1 1 1 1	2B 20 00 00 00 00 00 00 00 00 00 00 00 00	3B 0 0 0 0 0 0 0 0 0 0 0 0 0 0 0 0 0 0 0	HR 0 0 0 0 0 0 0 0 0 0 0 0 0 0 0 0 0 0 0	WP 0 0 0 0 0 0 0 0 0 0 0 0 0 0 0 0 0 0 0	8K 0 0 0 0 0 0 0 0 0 0 0 0 0 0 0 0 0 0 0	10000000000000000000000000000000000000	1BB 0 0 0 0 0 0 0 0 0 0 0 0 0 0 0 0 0 0	Score 4-9 3-4 7-5 12-8 1-7 0-3 12-11 0-2 7-2 3-0 4-3 5-6 6-8 3-5 4-3 4-3 4-2 90-86	W-L 0-0 0-0 0-0 0-0 0-0 0-0 0-0 0-0 0-0 1-0 1	\$v 0 0 0 1 1 1 1 1 1 2 3 3 3 3 3 4 4 4 4 4	ERA 0.00 0.00 3.00 1.93 3.38 2.45 3.00 2.45 2.25 1.93 1.80 2.25 1.94 2.24 2.28 2.19 2.10	NP 10 33 19 17 26 20 31 9 28 16 19 38 45 29 17

1 vs. Michigan State, 5/12/13	
rs. Wichita State, 3/3/13	
2X, last vs. <b>O</b> maha, 5/7/13	
, 2X, LAST AT WESTERN ILLINOIS, 4/1/15	
, 2X, LAST VS. MILWAUKEE, 4/25/17	
, 5X, last vs. Alabama State, 2/25/17	
,	

# **SEASON HIGHLIGHTS**

- Is 1-0 with a 2.10 ERA in 18 appearances... has 32 strikeouts in 25 2/3 innings... has converted 4-of-5 save opportunities this season
- His 63 career appearances are fourth-most in school history, while his nine saves are tied for seventh
- Has allowed nine hits and three earned runs over his last 11 appearances, spanning 16 2/3 innings... has 23 strikeouts during stretch
- Tied a career-high by striking out five batters in two innings against Milwaukee (4/25)
- Notched his first win of the season, tossing 2 1/3 shutout innings and fanning three at Nebraska (4/14)
- Over four appearances and six innings from March 24-April 4, didn't allow a hit or run and had nine strikeouts to one walk
- Tallied his third save, tossing a perfect ninth in the win over South Dakota State (4/4)... went two innings without allowing a hit against UNLV (3/31) to earn his second save... notched his first save, striking out a pair in 1 2/3 shutout innings against Northern Illinois (3/7)

CAREE	R STAT	5											
YEAR	ERA	W-L	APP	GS	CG	SHO	sv	IP	Н	R	ER	ВВ	so
2013	4.98	0-2	18	2	0	0	1	34.1	43	25	19	14	23
2015	3.44	0-1	11	2	0	0	0	18.1	11	7	7	10	11
2016	1.50	1-1	16	0	0	0	5	18.0	14	3	3	4	15
2017	2.10	1-0	18	0	0	0	4	25.2	19	10	6	7	32
TOTALS	3.43	3-4	63	4	0	0	9	97.0	91	47	37	40	82

Instagram: UIBaseball




Twitter: @UIBaseball



# **18 SHANE RITTER**

# So. • RHP • 6-4 • 196 Plainfield, Ill. • Plainfield South HS



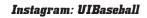
# 

# IP: 4.0 vs. Air Force, 4/12/16 H: 6 vs. Air Force, 4/12/16 R: 4 vs. Air Force, 4/12/16 ER: 4, 2X, last vs. Michigan, 4/23/16 SO: 6 vs. Air Force, 4/12/16 BB: 3, 2X, last vs. Penn State, 4/28/17

# **SEASON HIGHLIGHTS**

- Is 2-2 with a 4.18 ERA in 18 appearances (one start)... tied for the team lead with four saves
- $\bullet \ Allowed \ two \ runs \ over \ his \ last \ 13 \ appearances, spanning \ 16 \ 1/3 \ innings... \ allowed \ 14 \ hits \ during \ the \ stretch \ and \ fanned \ 16 \ hits \ during \ the \ stretch \ and \ fanned \ 16 \ hits \ during \ the \ stretch \ and \ fanned \ 16 \ hits \ during \ the \ stretch \ and \ fanned \ 16 \ hits \ during \ the \ stretch \ and \ fanned \ 16 \ hits \ during \ the \ stretch \ and \ fanned \ 16 \ hits \ during \ the \ stretch \ and \ fanned \ 16 \ hits \ during \ the \ stretch \ and \ fanned \ 16 \ hits \ during \ the \ stretch \ and \ fanned \ 16 \ hits \ during \ the \ stretch \ and \ fanned \ 16 \ hits \ during \ the \ stretch \ and \ fanned \ 16 \ hits \ during \ the \ stretch \ and \ fanned \ 16 \ hits \ during \ the \ stretch \ and \ fanned \ 16 \ hits \ during \ the \ stretch \ and \ fanned \ 16 \ hits \ during \ the \ stretch \ and \ fanned \ 16 \ hits \ during \ the \ stretch \ and \ fanned \ 16 \ hits \ during \ the \ stretch \ and \ fanned \ 16 \ hits \ during \ the \ stretch \ and \ fanned \ 16 \ hits \ during \ the \ stretch \ and \ stretch \ fanned \ 16 \ hits \ during \ the \ stretch \ fanned \ 16 \ hits \ during \ the \ stretch \ fanned \ 16 \ hits \ during \ the \ the \ the \ stretch \ fanned \ 16 \ hits \ during \ the \ th$
- Notched his first career three-inning save, scattering three hits over three shutout innings at Nebraska (4/15)... earned his third save against Western Illinois (4/11)
- Earned his second win, tossing two shutout innings, scattering two hits and fanning one against UNLV (4/1)
- Recorded his second save in a game two victory over Purdue... notched his first career save, striking out the only batter he faced in series finale at Kansas State (3/19)
- Recorded his first win of the season, allowing two runs on one hit and fanning four over 2 1/3 innings against Northern Illinois (3/7)
- Made his first career weekend start at South Florida (2/19)

CAREE	R STATS	5											
YEAR	ERA	W-L	APP	GS	CG	SHO	SV	IP	Н	R	ER	ВВ	SO
2016	3.00	2-1	13	2	0	0	0	27.0	26	10	9	14	19
2017	4.18	2-2	18	1	0	0	4	23.2	23	11	11	19	24
TOTALS	3.55	4-3	31	3	0	0	4	50.2	19	21	20	33	43










# 20 *AUSTIN GUZZO*

# Jr. • C/IF • 6-2 • 203 Brooklin, Ontario • All Saints Catholic HS



AR· 5	7X ı	Δ СТ ΔΤ	NEBRASKA,	4/15/17	I

H: 3, 4X, LAST VS. RUTGERS, 4/21/17

R: 5 vs. Northwestern College, 3/8/16

2B: 2 vs. Maryland, 3/25/16

3B: 1 vs. AIB, 3/11/15

HR: 1, 5X, LAST VS. GRAND VIEW, 3/28/17

RBIs: 3, 2X, LAST VS. ALABAMA STATE, 2/24/17

BB: 2, 7X, LAST VS. BRADLEY, 3/22/17

SB: 1, 4X, LAST AT NORTHWESTERN, 4/8/17

2017 GAME-BY-GAME ST	rats
	#20 Guzzo, Austin - 29 games (All games)

	#20 Guzzo, Austin - 29 games (An games)																				
Date Feb 17	Opponent at South Florida	Pos *dh	<b>AB</b> 2	<b>R</b> 0	<b>H</b> 0	RBI 0	<b>2B</b> 0	3B 0	HR 0	<b>вв</b> 1	<b>SB</b> 0	cs 0	<b>НВР</b> 0	SAC 0	SF 0	GDP 0	<b>K</b> 0	<b>PO</b> 0	<b>A</b> 0	<b>E</b>	Avg .000
Feb 18	at South Florida	*dh	4	0	0	0	0	0	0	0	0	0	0	0	0	0	3	0	0	0	.000
Feb 19	at South Florida	ph	1	0	0	0	0	0	0	0	0	0	0	0	0	0	- 1	0	0	0	.000
Feb 22	LORAS COLLEGE	*dh	2	1	- 1	1	0	0	0	1	0	0	0	0	0	0	- 1	0	0	0	.111
Feb 24	vs Alabama State	*dh	5	1	- 1	3	0	0	1	0	0	0	0	0	0	0	2	0	0	0	.143
Feb 25	vs Alabama State	*dh	2	0	0	0	0	0	0	1	1	0	0	0	0	0	- 1	0	0	0	.125
Feb 26	vs Morehead State	С	1	1	0	0	0	0	0	2	0	0	0	0	0	0	0	2	0	0	.118
Mar 05	at Minnesota	*c	2	0	0	0	0	0	0	1	0	0	0	0	0	1	1	6	0	0	.105
Mar 10	vs Villanova	ph	0	1	0	0	0	0	0	1	0	0	0	0	0	0	0	0	0	0	.105
Mar 11	vs Bucknell	С	1	0	0	0	0	0	0	0	0	0	0	0	0	0	0	0	0	0	.100
Mar 18	at Kansas State	ph	1	0	0	0	0	0	0	0	0	0	0	0	0	0	0	0	0	0	.095
Mar 22	BRADLEY	*dh	1	2	0	0	0	0	0	2	0	0	0	0	0	0	- 1	0	0	0	.091
Mar 28	GRAND VIEW	*c	2	2	2	1	0	0	1	1	0	0	0	0	0	0	0	7	1	0	.167
Apr 01 Apr 07	UNLV-1	ph	0	1	0	0	0	0	0	1	1	0	0	0	0	0	0	0	0	0	.167
Apr 07	at Northwestern	*dh	3	1	- 1	0	0	0	0	1	0	0	0	1	0	0	- 1	0	0	0	.185
Apr 08	at Northwestern	*dh	1	0	0	0	0	0	0	1	1	0	0	0	0	0	- 1	0	0	0	.179
Apr 09	at Northwestern	ph	2	0	0	0	0	0	0	0	0	0	0	0	0	0	0	0	0	0	.167
Apr 11 Apr 14	WESTERN ILLINOIS	*dh	3	1	2	1	0	0	0	0	0	0	0	0	0	0	0	0	0	0	.212
Apr 14	at Nebraska	*dh	4	0	0	0	0	0	0	0	0	0	0	1	0	0	- 1	0	0	0	.189
Apr 15	at Nebraska	*dh	5	0	- 1	1	0	0	0	0	0	0	0	0	0	0	- 1	0	0	0	.190
Apr 16	at Nebraska	*dh	4	0	1	1	0	0	0	0	0	0	0	0	0	0	- 1	0	0	0	.196
Apr 19	at Bradley	*dh	3	0	0	0	0	0	0	0	0	0	1	0	0	0	1	0	0	0	.184
Apr 21	RUTGERS	*dh	4	2	3	0	0	0	0	0	0	1	0	0	0	0	0	0	0	0	.226
Apr 22	RUTGERS	*dh	2	0	0	0	0	0	0	1	0	0	0	0	0	0	- 1	0	0	0	.218
Apr 23	RUTGERS	*dh	1	0	0	0	0	0	0	0	0	0	0	0	0	0	0	.0	0	0	.214
Apr 25 Apr 28	MILWAUKEE_	*c	3	0	1	0	0	0	0	1	0	0	0	0	0	0	0	12	0	0	.220
Apr 28	PENN STATE-1	*dh	4	0	2	1	0	0	0	0	0	0	0	0	0	0	0	0	0	0	.238
Apr 28	PENN STATE-2	*dh	3	1	1	1	1	0	0	0	0	0	0	0	0	0	1	0	Ú	0	.242
Apr 29	PENN STATE	*c	3	0	0	0	0	0	0	0	0	0	0	0	0	0	2	3	_1_	0	.232
Totals		22gs	69	14	16	10	1	0	2	15	3	1	1	2	0	1	20	30	2	0	.232

On base pct. .376 • Slugging pct. .333

# **SEASON HIGHLIGHTS**

- Hitting .232 with 14 runs and 10 RBIs... has two home runs... has started 22 games -- 18 at DH and four as catcher
- Tied a career-high with three hits in game one against Rutgers (4/21), finishing 3-for-4 with two runs scored
- Finished 2-for-3 with a run and RBI in 4-1 win over Western Illinois (4/11)
- Posted his first multi-hit game of the season against Grand View, finishing 2-for-2 with two runs and an RBI... hit a solo home run in the game -- his second of the season
- Big Ten All-Tournament team honoree as a sophomore

CAREE	R STATS												
YEAR	AVG.	G-GS	AB	R	Н	2B	3B	HR	RBIS	ВВ	НВР	so	SB-A
2015	.217	26-15	60	7	13	3	1	0	7	5	1	15	1-1
2016	.264	43-30	106	18	28	4	0	3	25	20	1	36	0-2
2017	.232	29-22	69	14	16	1	0	2	10	15	1	20	3-4
TOTALS	.243	98-67	235	39	57	8	1	5	42	40	3	71	4-7


Instagram: UIBaseball



Twitter: @UIBaseball



# Fr. • IF • 6-2 • 195 Council Bluffs, Iowa • Abraham Lincoln HS



# 2017 GAME-BY-GAME STATS

	#23 Crowl, Kyle - 17 games (All games)																				
Date Feb 17	Opponent at South Florida	Pos	AB	R	Н	RBI	<b>2B</b>	3B	HR	ВВ	SB	cs	НВР	SAC	SF	GDP	K	<b>PO</b> 0	<b>A</b> 0	<b>E</b> 0	Avg .000
Feb 17	at South Florida	ph *3b	1	1	1	0	0	0	1	0	0	0	0	0	0	1	1	0	1	0	.200
		*3b	4		1	2	V	V	1	V	V	Ü	Ŭ,	V	0	Ü		V	1		.143
Feb 19	at South Florida		4	Ü	Ü	Ü	Ŭ	Ŭ	Ŭ	Ŭ	Ŭ	Ų	Ü	Ü	Ų	Ü	4	Ü	2	0	
Feb 22	LORAS COLLEGE	ph/3b	1	0	Ŭ	Ü	Ŭ	0	0	Ŭ	0	Ŭ	0	0	Ŭ	Ü	- 1	0	Ü	0	.125
Feb 25	vs Alabama State	*3b	3	0	Ü	0	Ü	Ü	Ü	Ü	Ü	Ü	0	0	Ü	0	- 1	Ü		0	.091
Mar 10	vs Villanova	ph/3b	2	0	Ũ	Ų	Q	Q	Q	Ų	Õ	Ũ	0	Q	Ũ	Q	1	Q	Õ	Õ	.077
Mar 12	vs Lehigh-1	3b	1	Ū	Ū	1	Ū	Ū	Ū	1	Ū	0	0	Ū	0	Ū	Ū	Ū	Ū	0	.071
Mar 12	vs Lehigh-2	ph/3b	1	0	0	0	0	0	0	0	0	0	0	0	0	0	0	0	0	0	.067
Mar 17	at Kansas State	ph *3b	1	0	0	0	0	0	0	0	0	0	0	0	0	0	0	0	0	0	.062
Mar 18	at Kansas State		3	0	0	0	0	0	0	0	0	0	0	0	0	0	0	0	1	0	.053
Mar 19	at Kansas State	*ss	4	0	0	0	0	0	0	0	0	0	1	0	0	0	2	4	3	1	.043
Mar 22	BRADLEY	ph/3b	2	0	0	0	0	0	0	0	0	0	0	0	0	0	1	0	0	0	.040
Mar 26	PURDUE	pr	0	0	0	0	0	0	0	0	0	0	0	0	0	0	0	0	0	0	.040
Apr 01	UNLV-2	pr *3b	2	Ō	Ō	Õ	Ō	Ō	Ō	Õ	Õ	Ō	Õ	Õ	Õ	Ö	1	Ö	1	Ō	.037
Apr 09	at Northwestern	3b	0	Õ	Õ	Õ	Õ	Õ	Õ	Õ	Õ	Õ	Õ	Õ	Õ	Õ	Ò	Õ	Ó	Õ	.037
Apr 23	RUTGERS	ph/3b	ž	Ŏ	ň	Ŏ	ň	ň	ň	ň	ň	ŏ	Ŏ	ŏ	ň	ň	1	ŏ	1	Ŏ	.034
Apr 25	MILWAUKEE	3b	1	ň	ň	ň	ň	ň	ň	ň	ň	ŏ	ň	ň	ň	ň	- i	ň	i	ŏ	.033
Totals	MILTITIONEL	6gs	30	1	1	3	Ö	Ö	1	1	Ö	Ö	1	ő	Ö	1	12	4	13	1	.033

On base pct. .094 • Slugging pct. .133

# AB: 4, 2X, LAST AT KANSAS STATE, 3/19/17

H: 1 AT SOUTH FLORIDA, 2/18/17

R: 1 AT SOUTH FLORIDA, 2/18/17

2B: N/A

3B: N/A

HR: 1 at South Florida, 2/18/17

RBIs: 2 AT SOUTH FLORIDA, 2/18/17

BB: 1 vs. Lehigh, 3/12/17

SB: N/A

# **SEASON HIGHLIGHTS**

- Has played in 17 games with six starts (five at third base, one at shortstop)
- Hit a two-run home run for his first collegiate hit at South Florida (2/18)

CAREER	STATS												
YEAR	AVG.	G-GS	AB	R	Н	2B	3B	HR	RBIS	ВВ	НВР	so	SB-A
2017	.033	17-6	30	1	1	0	0	1	3	1	1	12	0-0
TOTALS	.033	17-6	30	1	1	0	0	1	3	1	1	12	0-0

Instagram: UIBaseball




Twitter: @UIBaseball



# **26 ELIJAH WOOD**

# Jr. • LHP • 6-3 • 213 Washington, Iowa • Marshalltown CC • Washington HS



# 2017 GAME-BY-GAME STATS

#26	Wood.	Fliiah -	11	appearances	(All	games)

Date	Opponent	GS	IP	Н	R	ER	BB	SO	2B	3B	HR	WP	BK	HBP	IBB	Score	W-L	Sv	ERA	NP
Mar 07	NORTHERN ILLINOIS		2.0	2	1	1	0	3	0	0	0	3	0	0	0	12-8	0-0	0	4.50	31
Mar 11	vs Bucknell		2.0	3	0	0	0	0	0	0	0	0	0	1	0	1-7	0-0	0	2.25	-
Mar 18	at Kansas State		2.0	2	2	1	1	0	1	0	0	0	0	1	0	4-5	0-0	0	3.00	36
Mar 22	BRADLEY		1.0	0	0	0	0	0	0	0	0	0	0	0	0	12-1	0-0	0	2.57	11
Mar 28	GRAND VIEW		3.0	3	0	0	0	3	1	0	0	0	0	0	0	6-5	0-0	0	1.80	45
Apr 01	UNLV-2		1.2	2	1	1	1	0	1	0	0	0	0	0	0	7-6	0-0	0	2.31	28
Apr 04	SOUTH DAKOTA STA		1.0	3	1	1	1	0	0	0	0	0	1	0	0	4-3	0-0	0	2.84	29
Apr 11	WESTERN ILLINOIS	*	3.0	2	0	0	1	2	0	1	0	0	0	0	0	4-1	0-0	0	2.30	48
Apr 16	at Nebraska		3.0	3	2	2	1	1	0	0	0	0	0	0	0	6-8	0-0	0	2.89	37
Apr 25 Apr 29	MILWAUKEE	*	2.0	4	2	2	0	2	1	0	1	0	0	0	0	4-3	0-0	0	3.48	31
	PENN STATE	*	3.1	7	0	0	1	0	0	0	0	0	0	0	0	9-1	0-0	0	3.00	66
Totals		3	24.0	31	9	8	6	11	4	1	1	3	1	2	0	69-48	0-0	0	3.00	-

# IP: 3.1 vs. Penn State, 4/29/17

H: 7 vs. Penn State, 4/29/17

R: 2, 3X, LAST VS. MILWAUKEE, 4/25/17

ER: 2, 2X, LAST VS. MILWAUKEE, 4/25/17

SO: 3, 2X, LAST VS. GRAND VIEW, 3/28/17

BB: 1, 6X, LAST VS. PENN STATE, 4/29/17

# **SEASON HIGHLIGHTS**

- Is 0-0 with a 3.00 ERA in 11 appearances (three starts)... has 11 strikeouts over 24 innings
- Made his first career weekend start against Penn State (4/29)... went a career-long 3 1/3 innings in the outing, allowing seven hits, but zero runs
- Made his first career start against Western Illinois on April 11, scattering two hits over three shutout innings
- Junior-college transfer after playing two seasons at Marshalltown Community College

CAREE	R STAT	5											
YEAR	ERA	W-L	APP	GS	CG	SHO	sv	IP	Н	R	ER	ВВ	so
2017	3.00	0-0	11	3	0	0	0	24.0	31	9	8	6	11
TOTALS	3.00	0-0	11	3	0	0	0	24.0	31	9	8	6	11


Instagram: UIBaseball



Twitter: @UIBaseball



**2017 GAME-BY-GAME STATS** 



<b>1</b> 2	AB: 6 vs. Northern Illinois, 3/17/17
1	H: 3, 3X, last vs. Northern Illinois, 3/7/17
	R: 2, 5X, last vs. Rutgers, 4/22/17
FRE	2B: 1, 7X, LAST AT NORTHWESTERN, 4/8/17
Ξ	3B: N/A
	HR: 2 vs. Rutgers, 4/22/17
	RBIs: 3 vs. Rutgers, 4/22/17
	BB: 2, 4X, last vs. South Dakota State, 4/4/17
	CR-1 5V LAST VS WESTERN LLINOIS A/11/17

			;	#28	Whel	an, C	hris -	39 g	ames	(All	game	es)								
Date Feb 17 Feb 18	Opponent at South Florida at South Florida	Pos *Of *Of	AB 4 3	R 1	H 1	<b>RBI</b> 0	2B 1	3B 0	HR 0	BB 0 1	<b>SB</b> 0	0	BP SAC 0 0 0 0	<b>SF</b> 0	<b>GDP</b> 0	<b>K</b> 2	PO 2 2	A 0 0	0 0	Avg .250 .286
Feb 19 Feb 22 Feb 24	at South Florida LORAS COLLEGE vs Alabama State	*of *of *of	3 1 2	0	0	0	0	0	0	0 1 2	0	0	0 0 1 0 0 0	0	1 0 0	0	2 0 0	0	0	.200 .182 .231
Feb 25 Feb 26	vs Alabama State vs Morehead State	*of *of	4	0	0	0	0	0	0	0	0	0	0 0	0	0	0	1 2	0	0	.176
Mar 03 Mar 04 Mar 05	vs Hawaii vs Oral Roberts at Minnesota	*of *of *of	5 4 3	1	3 2 1	2 0 0	0	0	1 0 0	0 1 1	0	0	0 0 0 0 0 0	0	0	1	1 0 5	0	1 0 0	.346 .367 .364
Mar 07 Mar 10 Mar 11	NORTHERN ILLINOIS vs Villanova vs Bucknell	*of *of/2b *of	6 2 4	0	3	0	0	0	0	0 2 0	0	0	0 0 0 0 1 0	0	0	1	1 0 2	0 1 0	0	.385 .366 .356
Mar 12 Mar 12	vs Lehigh-1 vs Lehigh-2	*of *of	2 4	0	1 2	1 0	0	0	0	0	0	Ŏ O	0 0	1	0	0	0	0	0	.362 .373
Mar 17 Mar 18 Mar 19	at Kansas State at Kansas State at Kansas State	*of *of *of	4 2 3	0 1 2	0	0	0	0	0	0 2 0	0	0	0 0 0 0 0 1	0	0	0	2 3 0	0	0	.345 .333 .317
Mar 22 Mar 24	BRADLEY PURDUE	*of/2b *of	3	2	2	0	0	0	0	1	0	0	1 0	0	0	0	1 0	0	1	.333
Mar 25 Mar 26 Mar 28	PURDUE PURDUE GRAND VIEW	*of *2b/of *2b	4 3 4	0 1 0	2 2	0	1 0	0	0	0	0	0 1 0	0 0 0 1 0 0	0	0	0 1 0	0 1 3	2	0 0 1	.329 .342 .338
Mar 31 Apr 01	UNLV UNLV-1	*of *of *of	4 4	0	0	1	0	0	0	0	0	0	0 0	0	0	1	1 3 2	0	0	.321
Apr 01 Apr 04 Apr 07	UNLV-2 SOUTH DAKOTA STA at Northwestern	*of *of	2 3	1	2 0 0	0 0 1	0	0	0	2	0	0	0 0	0	0	0 1 3	1	0	0	.326 .319 .309
Apr 08 Apr 09 Apr 11	at Northwestern at Northwestern WESTERN ILLINOIS	*of *of *of	5 4 2	0	1 0	0 1 0	1 0 0	0	0	0 1 0	0	0	0 0 0 0 2 0	0	0	0	1 0 0	0	0	.313 .311 .305
Apr 14 Apr 15	at Nebraska at Nebraska	*of *of	5	1	2	2	0	0	1	0	0	0	0 0	0	0	1	3	0	0	.309
Apr 16 Apr 19 Apr 21	at Nebraska at Bradley RUTGERS	*of *of *of	5 4 4	0	1 2	1 0 0	0	0	0	0 1 0	0	0	0 0 0 0 0 0	0	0	1	1 0 1	0	0	.311 .309 .315
Apr 22 Apr 23	RUTGERS RUTGERS	*of *of	4	1	2	3	0	0	2	1	0	0	0 0	0	0	0	1	0	0	.321
Apr 28 Totals	PENN STATE-1	*of 39gs	138	26	44	17	7	0	4	22	5	2	0 0	1	2	24	45	8	4	.319 .319

On base pct. .431 • Slugging pct. .457

# **SEASON HIGHLIGHTS**

- Hitting .319 with 26 runs and 17 RBIs... has seven doubles and four home runs... started 39 games -- 37 in left field, two at second base
- $\bullet$  Tied for seventh in the Big Ten with a .431 on-base percentage
- Has 15 multi-hit (12 two-hit, three three-hit) contests... is 5-for-7 in steal attempts
- · Has missed four of the last five games because of injury... suffered the wrist/elbow injury after making a diving catch in series finale against Rutgers
- Had three straight multi-hit games against Rutgers... went 2-fo-4 with two runs and three RBIs in game two... hit two home runs -- a solo home run and a two-run shot in the bottom of the ninth
- Had two multi-hit games at Nebraska... finished 2-for-5 with a two-run home run in the 7-6 series-opening victory
- Had the game-winning RBI single in the bottom of the ninth inning to give lowa a 7-6 walk-off victory over UNLV (3/31)
- Shared the DQ Classic batting title after hitting .500 (6-of-12) in three games... went 3-for-5 with two RBIs and two runs against Hawai'î (3/3) and 2-for-4 against Oral Roberts (3/4)
- Started his career at Bradley (2015) before playing at Parkland College in 2016.

CAREE	R STATS	•											
YEAR	AVG.	G-GS	AB	R	Н	2B	3B	HR	RBIS	ВВ	НВР	SO	SB-A
2017	.319	39-39	138	26	44	7	0	4	17	22	6	24	5-7
TOTALS	.319	39-39	138	26	44	7	0	4	17	22	6	24	5-7

Instagram: UIBaseball



Twitter: @UIBaseball



# 29 SAMMY LIZARRAGA

# So. • RHP • 6-6 • 248 Cedar Rapids, Iowa • Cedar Rapids Kennedy HS



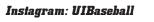
201	7 GAME-BY	-GAM	E S	ľA	TS															
			#29	) Liz	arra	ga, S	amm	y - 8 a	appear	ance	s (All	game	s)							
Date Feb 22	Opponent LORAS COLLEGE	GS	1P 1.0	H 2	R 1	ER 1	BB 1	so 1	2B 1	3B ()	HR ()	WP 0	<b>BK</b> ()	HBP ()	IBB ()	Score 8-1	<b>W-L</b> 0-0	Sv ()	<b>ERA</b> 9.00	NP 24
Feb 26	vs Morehead State		1.0	2	2	1	1	1	1	Ō	Ō	1	Ō	Ō	Ō	14-7	0-0	Ö	9.00	26
Mar 12	vs Lehigh-1		3.0	5	2	2	0	5	Ō	0	0	1	0	0	0	15-7	0-0	Ō	7.20	48
Mar 19	at Kansas State		0.1	-1	2	2	2	1	0	0	- 1	0	0	0	0	12-11	0-0	0	10.12	18
Apr 19	at Bradley		2.0	2	0	0	0	2	0	0	0	0	0	0	0	4-6	0-0	0	7.36	34
Apr 23	RUTGERS		3.0	3	0	0	0	1	1	0	0	0	0	0	0	5-13	0-0	0	5.23	27
Apr 25	MILWAUKEE		1.0	1	0	0	1	0	0	0	0	0	0	0	0	4-3	0-0	0	4.76	21
May 02	at Western Illinois		1.0	2	1	1	Ω	Û	Ô	Ô	Ô	Ó	Ô	2	Ó	5-7	0-0	Û	5 11	22

# IP: 3.0, 2X, LAST VS. NEBRASKA, 4/23/17 H: 5 VS. LEHIGH, 3/12/17 R: 2, 3X, LAST AT KANSAS STATE, 3/19/17 ER: 2, 2X, LAST AT. KANSAS STATE, 3/19/17 SO: 5 VS. LEHIGH, 3/12/17 BB: 2, 2X, LAST AT KANSAS STATE, 3/19/17

# **SEASON HIGHLIGHTS**

- Is 0-0 with a 5.11 ERA in eight appearances... has 11 strikeouts in 12 1/3 innings
- Scattered three hits in three shutout innings against Rutgers -- hist best outing of the season
- Tossed a career-high three innings, allowing two runs on five hits against Lehigh (3/12)... had a career-high five strikeouts without issuing a walk
- Went 1-0 with a 0.79 ERA as a freshman before missing the final month because of injury.

CAREER	R STAT	5											
YEAR	ERA	W-L	APP	GS	CG	SHO	SV	IP	Н	R	ER	ВВ	SO
2016	0.79	1-0	8	0	0	0	0	11.1	6	1	1	3	12
2017	5.11	0-0	8	0	0	0	0	12.1	18	8	7	5	11
TOTALS	3.04	1-0	16	0	0	0	0	23.2	24	9	8	8	23









# 30 *NICK GALLAGHER*

Jr. • RHP • 6-3 • 205 Iowa City, Iowa • Iowa City West HS



	- uni		-	-															
		#3	30 G	allag	her, I	Nick -	- 10 ap	peara	nces	(All	games	s)							
Opponent	GŞ	_IP	H	Ŗ	EŖ	BB	so	2B	3B	HR	WP	BK	HBP	IBB	Score	W-L	Sv	ERA	NP
	•		5	1	1	1	4	U	U	U	U	U	U	U			U		82
vs Alabama State	*		7	2	2	2	7	1	0	0	0	0	0	0	9-2	1-0	0		103
vs Hawaii	*	8.0	7	3	3	0	8	0	0	1	0	0	0	0	7-6	2-0	0	2.45	107
	*		8	5	5	1	7	1	0	2	0	0	1	0			0		83
PURDUE	*	5.0	5	0	0	2	4	1	0	0	0	0	0	0	0-2	2-1	0		75
	*	7.0	3	0	0	0	6	0	0	0	0	0	0	0		3-1	0		97
	*	7.0	3	0	0	2	5	1	0	0	0	0	0	0		4-1	0		101
	*	3.1	4	5	3	5	2	1	0	0	2	0	0	0			0		79
	*		5	2	2	4	4	0	0	0	0	0	0	0			0		113
PENN STATE-1	*		3	2	_1_	0		0	_1_	0	1_	0	0	0			0	2.42	108
	10	63.1	50	20	17	17	57	5	1	3	3	0	1	0	57-42	6-1	0	2.42	-
	Opponent at South Florida vs Alabama State vs Hawaii vs Villanova	Opponent GS at South Florida * vs Alabama State * vs Hawaii * vs Villanova * PURDUE * UNLV * at Northwestern * at Nebraska * RUTGERS *	#**  Opponent GS IP at South Florida * 7.0 vs Alabama State * 7.0 vs Alawaii * 8.0 vs Villanova * 5.0 PURDUE * 5.0 UNLV * 7.0 at Northwestern * 7.0 at Nebraska * 3.1 RUTGERS * 6.0 PENN STATE-1 * 8.0	#30 G  Opponent GS IP H at South Florida * 7.0 5 7 7.0 7 7 7.0 14 7 7.0 5 4 7.0 5 7 7.0 5 1 7 7 7 7 7 7 7 7 1 7 7 7 1 7 7 1 7 7 1 7 7 1 7 1 7 7 1	Component	Opponent at South Florida         GS         IP         H         R         ER           at South Florida         *         7.0         5         1         1         1         vs Alabama State         *         7.0         7         2         2         vs Hawaii         *         8.0         7         3         3         vs Villanova         *         5.0         8         5         5         D         Vs         5.0         8         5         5         D         UNLV         *         7.0         3         0         0         at Northwestern         *         7.0         3         0         0         at Northwestern         *         7.0         3         1         4         5         3         RUTGERS         *         6.0         5         2         2         PPNN STATE-1         *         8.0         3         2         2	#30 Gallagher, Nick -  Opponent GS IP H R ER BB at South Florida * 7.0 5 1 1 1 1 vs Alabama State * 7.0 7 2 2 2 2 vs Hawaii * 8.0 7 3 3 3 0 vs Villanova * 5.0 8 5 5 5 1 1 PURDUE * 5.0 5 0 0 2 UNLV * 7.0 3 0 0 0 2 at Northwestern * 7.0 3 0 0 0 2 at Northwestern * 7.0 3 0 0 2 2 at Nebraska * 3.1 4 5 3 5 RUTGERS * 6.0 5 2 2 4 PENN STATE-1 * 8.0 3 2 1 0	#30 Gallagher, Nick - 10 ap Opponent GS IP H R ER BB SO at South Florida * 7.0 5 1 1 1 4 4 vs Alabama State * 7.0 7 2 2 2 2 7 vs Hawaii * 8.0 7 3 3 0 8 vs Villanova * 5.0 8 5 5 1 7 PURDUE * 5.0 8 5 5 5 1 7 PURDUE * 7.0 3 0 0 0 2 4 UNLV * 7.0 3 0 0 0 2 5 at Northwestern * 7.0 3 0 0 0 2 5 at Nebraska * 3.1 4 5 3 5 2 RUTGERS * 6.0 5 2 2 4 4 4 PENN STATE-1 * 8.0 3 2 1 0 10	#30 Gallagher, Nick - 10 appeara Opponent GS IP H R ER BB SO 2B at South Florida * 7.0 5 1 1 1 4 0 vs Alabama State * 7.0 7 2 2 2 7 7 1 vs Hawaii * 8.0 7 3 3 0 8 8 0 vs Villanova * 5.0 8 5 5 5 1 7 1 PURDUE * 5.0 5 0 0 2 4 1 UNLV * 7.0 3 0 0 0 6 0 UNLV * 7.0 3 0 0 0 2 5 1 at Northwestern * 7.0 3 0 0 2 5 1 at Nebraska * 3.1 4 5 3 5 2 1 RUTGERS * 6.0 5 2 2 4 4 0 PENN STATE-1 * 8.0 3 2 1 0 10 0	#30 Gallagher, Nick - 10 appearances  Opponent GS IP H R ER BB SO 2B 3B at South Florida * 7.0 5 1 1 1 4 0 0 0 4 0 0 0 0 0 0 0 0 0 0 0 0	#30 Gallagher, Nick - 10 appearances (All groups)  Opponent at South Florida * 7.0 5 1 1 1 4 0 0 0 0 vs Alabama State * 7.0 7 2 2 2 7 1 0 0 vs Hawaii * 8.0 7 3 3 0 8 0 0 1 1 0 0 vs Vs Villanova * 5.0 8 5 5 1 7 1 0 2 2 PURDUE * 5.0 8 5 5 1 7 1 0 0 2 2 0 0 0 0 0 0 0 0 0 0 0 0 0 0 0	#30 Gallagher, Nick - 10 appearances (All games) Opponent	#30 Gallagher, Nick - 10 appearances (All games)  Opponent GS IP H R ER BB SO 2B 3B HR WP BK at South Florida * 7.0 5 1 1 1 4 0 0 0 0 0 0 0 0 0 0 0 0 0 0 0 0	#30 Gallagher, Nick - 10 appearances (All games)  Opponent GS IP H R ER BB SO 2B 3B HR WP BK HBP at Soluth Florida	#30 Gallagher, Nick - 10 appearances (All games)  Opponent GS IP H R ER BB SO 2B 3B HR WP BK HBP IBB at South Florida	Copponent	#30 Gallagher, Nick - 10 appearances (All games)  Opponent GS IP H R R ER BB SO 2B 3B HR WP BK HBP IBB Score W-L at South Florida * 7.0 5 1 1 1 4 0 0 0 0 0 0 0 0 0 4-9 0-0 vs Alabama State * 7.0 7 2 2 2 2 7 1 0 0 0 0 0 0 0 0 9-2 1-0 vs Hawaii * 8.0 7 3 3 3 0 8 8 0 0 1 1 0 0 0 0 0 7-6 2-0 vs Villanova * 5.0 8 5 5 5 1 7 1 1 0 2 0 0 1 1 0 1-10 2-1 PURDUE * 5.0 5 0 0 2 4 1 1 0 2 0 0 1 0 1-10 2-1 PURDUE * 5.0 5 0 0 2 4 1 0 0 0 0 0 0 0 0 2-2 2-1 UNLV * 7.0 3 0 0 0 6 0 0 0 0 0 0 0 0 0 0 2-2 2-1 at Northwestern * 7.0 3 0 0 2 5 1 0 0 0 0 0 0 0 1 2-2 4 1 1 0 1 0 0 0 0 0 0 0 0 0 0 0 0 0 0 0	#30 Gallagher, Nick - 10 appearances (All games)  Opponent GS IP H R ER BB SO 2B 3B HR WP BK HBP IBB Score W-L SV at South Florida * 7.0 5 1 1 1 1 4 0 0 0 0 0 0 0 0 0 4-9 0-0 0 vs Alabama State * 7.0 7 2 2 2 7 1 0 0 0 0 0 0 0 9-2 1-0 0 vs Hawaii * 8.0 7 3 3 3 0 8 0 0 1 0 0 0 0 7-6 2-0 0 vs Villanova * 5.0 8 5 5 1 7 1 1 0 2 0 0 1 1 0 1-10 2-1 0 PURDUE * 5.0 5 0 0 2 4 1 0 0 0 0 0 0 0 0-2 2-1 0 UNLV * 7.0 3 0 0 0 6 0 0 0 0 0 0 0 0 0 0 2-2 2-1 0 UNLV * 7.0 3 0 0 0 2 5 1 0 0 0 0 0 0 0 0 3-0 3-1 0 1 Northwestern * 7.0 3 0 0 2 5 1 0 0 0 2 0 0 1 0 1 0 1 0 1 4-2 4-1 0 1 Nebraska * 3.1 4 5 3 5 5 2 1 0 0 0 2 0 0 0 0 7-6 4-1 0 RUTGERS * 6.0 5 2 2 4 4 0 0 0 0 0 0 0 8-3 5-1 0 RUTGERS * 6.0 5 2 2 4 4 0 0 0 0 0 0 0 8-3 5-1 0 PENN STATE-1 * 8.0 3 2 1 0 10 0 1 0 1 1 0 0 0 4-2 6-1 0	Copponent

5	IP: 8.0, 2X LAST VS. PENN STATE, 4/28/17
Ξ	H: 8 vs. Villanova, 3/10/17
FR	R: 5, 3X, last at Nebraska, 4/14/17
ARE	ER: 5 last vs. Villanova, 3/10/17
ij	SO: 10 vs. Penn State, 4/21/17
	BB: 5 at Nebraska, 4/14/17

# **SEASON HIGHLIGHTS**

- lowa's Friday night starter... 90-93 fastball... excellent slider and change-up
- Is 6-1 with a 2.60 ERA... six wins are tied for fifth in Big Ten... also ranks third in ERA (2.42), tied for fifth in innings (63.1), sixth in batting average against (.218), and tied for seventh in strikeouts (57)
- Has seven quality starts and pitched at least seven innings in six starts
- Is 4-0 with a 1.49 ERA over his last six starts, allowing 23 hits over 36 1/3 innings with 31 strikeouts to 13 walks
- Was named the Big Ten Pitcher of the Week on May 1 after tossing eight innings in a 4-2 victory over Penn State (4/28)... scattered three hits and allowed one earned run to win his sixth game... struck out eight of the first 10 batters and finished with a career-high 10 strikeouts... first Hawkeye since 2014 to strike out 10 or more batters in a game
- Won his fifth game, allowing two runs on five hits over six innings against Rutgers (4/21)... posted his second straight and fourth victory overall, scattering three hits and fanning five over seven innings at Northwestern (4/7)... earned his third victory, throwing seven shutout innings, scattering three hits and fanning six against UNLV (3/31)... retired 15 straight batters from the second to the seventh inning
- Missed start at Kansas State (3/18) with arm discomfort
- Logged a career-high eight innings, allowing three runs on seven hits in a win over Hawai'i... struck out eight without issuing a walk... went seven innings, allowing two runs on seven hits and fanned seven in a win over Alabama State (2/24)... notched a quality start in his first career Friday start at South Florida (2/17).
- Named to the Big Ten preseason honors list
- Voted to have the best breaking ball in the Big Ten by Baseball America... rated as the 13th-best draft prospect in the Big Ten by Perfect Game and 15th-best by Baseball America

CAREE	R STAT	5											
YEAR	ERA	W-L	APP	GS	CG	SHO	SV	IP	Н	R	ER	ВВ	so
2015	2.18	0-0	9	5	0	0	0	20.2	15	5	5	7	17
2016	2.57	8-3	14	4	0	0	0	63.0	49	20	18	22	59
2017	2.42	6-1	10	10	0	0	0	63.1	50	20	17	17	57
TOTALS	2.45	14-4	33	19	0	0	0	147.0	114	45	40	46	133

Instagram: UIBaseball




Twitter: @UIBaseball



# **32 SAM NORMAN**

Sr. • LHP • 6-5 • 223
Des Moines, Iowa • Creighton • Roosevelt HS



# 2017 GAME-BY-GAME STATS

			1	#32 l	Norm	nan, S	Sam -	3 ар	pearar	ices	(All g	ames)	)							
Date Mar 10 Mar 17 Mar 22	Opponent vs Villanova at Kansas State BRADLEY	GS	2.0 0.1 0.1	H 2 0 1	R 3 0 0	ER 0 0 0	0 1 0	\$0 3 0 0	2B 1 0	3B 0 0	HR 0 0	WP 0 1 0	<b>вк</b> 0 0	HBP 0 0	0 0 0	Score 1-10 0-3 12-1	W-L 0-0 0-0 0-0	Sv 0 0	ERA 0.00 0.00 0.00	NP 40 5 12
Totals		0	2.2	3	3	0	1	3	1	0	0	1	0	0	0	13-14	0-0	0	0.00	-

ā	IP: 2.0 vs. Villanova, 3/10/17
HIGH	H: 2 vs. Villanova, 3/10/17
ER-H	R: 3 vs. Villanova, 3/10/17
HARIS	ER: N/A
Ξ	SO: 3 vs. Villanova
	BB: 1 at Kansas State, 3/17/17

# **SEASON HIGHLIGHTS**


- Graduate transfer from Creighton University... went 2-0 with a 2.25 ERA in 23 career appearances
- Older brother of freshman Ben Norman

CAREE	R STAT	5											
YEAR	ERA	W-L	APP	GS	CG	SHO	sv	IP	Н	R	ER	ВВ	so
2017	0.00	0-0	3	0	0	0	0	2.2	3	3	0	1	3
TOTALS	0.00	0-0	3	0	0	0	0	2.2	3	3	0	1	3









# H: 3, 4X, LAST AT NEBRASKA, 4/14/17 R: 4 AT KANSAS STATE, 3/19/17 2B: 1, 8X, LAST VS. PENN STATE, 4/29/17 3B: N/A HR: 3 AT KANSAS STATE, 3/19/17 RBIs: 7 AT KANSAS STATE, 3/19/17 BB: 2, 3X, LAST VS PURDUE, 3/24/17

				#35	Adaı	ns, J	ake -	43 g	ames	(All	game	s)								
Date Feb 17	Opponent at South Florida	Pos *1b	AB 4	<b>R</b> 0	<b>н</b> 0	RBI 1	<b>2B</b> 0	3B 0	HR 0	<b>BB</b> 0	SB 1	cs H	0 0	0	1	<b>K</b> 1	<b>PO</b> 9	<b>A</b>	E 1	Avg .000
Feb 18	at South Florida	*1b	4	1	1	1	0	0	1	0	0	0	0 0	0	0	1	10	0	0	.125
Feb 19	at South Florida	*1b	2	0	0	0	0	0	0	2	0	0	0 0	0	0	1	7	0	0	.100
Feb 22 Feb 24	LORAS COLLEGE	*1b *1b	5	0	1	1	0	0	0	0	0	0	0 0	0	0	2	6	1	0	.133
Feb 24 Feb 25	vs Alabama State vs Alabama State	*1b	4	0	2	ى 1	0	0	0	1	0	0	0 0	0	0	1	8	0	0	.211
Feb 26	vs Morehead State	*1b	3	1	0	0	0	0	0	1	0	0	0 0	0	1	0	16	0	0	.273
Mar 03	vs Hawaii	*1b	4	1	3	3	1	0	1	Ó	Ö	Ö	0 0	0	Ó	1	10	1	0	.300
Mar 04	vs Oral Roberts	*1b	1	- 1	1	ž	ó	ő	1	ő	Õ	Õ	1 0	ő	ő	Ó	11	1	Õ	.294
Mar 05	at Minnesota	*1b	Ā	Ó	1	ñ	Õ	Ŏ	Ó	Õ	Õ	ŏ	o o	ő	ŏ	Ŏ	6	Ó	Õ	.289
Mar 07	NORTHERN ILLINOIS	*1b	4	ŏ	ż	ĭ	ŏ	ŏ	ŏ	ŏ	ŏ	ŏ	1 0	ŏ	ŏ	ĭ	š	ĭ	ĭ	.310
Mar 10	vs Villanova	*1b	4	Ŏ	ō	Ó	Ŏ	Ŏ	Ŏ	Ŏ	Ŏ	Ŏ	0 0	Ŏ	Ŏ	3	8	Ó	Ó	.283
Mar 11	vs Bucknell	*1b	5	Õ		Õ	Õ	Õ	Õ	Õ	Õ	Ŏ	Õ Õ	Õ	Õ	Ĭ	8	Ĭ.	Õ	.294
Mar 12	vs Lehigh-1	*1b	5	1	2	6	1	0	1	0	0	0	0 0	0	0	1	7	0	0	.321
Mar 12	vs Lehiğh-2	*1b	5	0	2	0	0	0	0	0	0	0	0 0	0	0	2	5	1	0	.328
Mar 17	at Kansas State	*1b	4	0	1	0	0	0	0	0	0	0	0 0	0	0	0	.5	2	0	.323
Mar 18	at Kansas State	*1b	4	Ó	0	0	0	0	0	0	0	0	0 0	0	0	2	12	1	0	.304
Mar 19	at Kansas State	*1b	4	4	3	(	0	0	3	2	0	0	0 0	0	0	1	12	0	0	.329
Mar 22	BRADLEY	*1b	5	1		1	0	0		Ō	0	0	0 0	0	0	2	9	0	0	.333
Mar 24	PURDUE	*1b	2	0	0	0	0	0	0	2	0	0	0 0	0	0	1	5	2	0	.325
Mar 25 Mar 26	PURDUE PURDUE	*1b *1b	4	1	2	1	ı	0	0	0	0	0	0 0	0	0	0	9	0	0	
Mar 28	GRAND VIEW	*1b	3	2	4	1	0	0	0	1	0	0	0 0	0	0	1	5	2	0	.345
Mar 31	UNLV	*1b	4	1	- 1	0	1	0	Ó	Ó	0	0	0 0	0	0	1	10	0	0	.340
Apr 01	UNLV-1	*1b	3	2	1	2	Ó	0	1	1	Ö	0	0 0	ő	ő	Ó	12	1	Ő	.340
Apr 01	UNLV-2	*1b	5	2	2	1	1	ő	Ó	Ó	Ö	0	0 0	Ö	0	Ö	8	- 1	1	.343
Apr 04	SOUTH DAKOTA STA	*1b	ă	1	1	3	ó	ŏ	1	ň	ŏ	ŏ	ŏŏ	ŏ	ŏ	1	12	1	Ó	.340
Apr 07	at Northwestern	*1b	5	- 1	2	2	ĭ	Ŏ	Ó	ĭ	Ŏ	ŏ	0 0	ŏ	ŏ	1	9	ż	Ŏ	.342
Apr 08	at Northwestern	*1Ď	4	- i	2	2	Ó	Ŏ	ĭ	1	Ŏ	ŏ	Ŏ Ŏ	Ŏ	Ŏ	1	10	1	Ŏ	.348
Apr 09	at Northwestern	*1b	4	1	2	2	Ō	Ō	1	1	1	Ö	0 0	Ō	Ō	Ó	5	1	Ō	.353
Apr 11	WESTERN ILLINOIS	*1b	4	0	0	0	0	0	0	0	0	0	0 0	0	1	1	9	1	0	.341
Apr 14	at Nebraska	*1b	5	1	3	1	0	0	1	0	0	0	0 0	0	0	0	10	1	0	.352
Apr 15	at Nebraska	*1b	4	1	2	2	2	0	0	1	0	0	0 0	0	0	0	10	2	0	.356
Apr 16	at Nebraska	*1b	5	2	2	0	2	0	0	0	0	0	0 0	0	0	0	9	0	0	.358
Apr 19	at Bradley	*1b	5	1	1	0	0	0	0	0	1	0	0 0	0	0	1	10	0	0	.352
Apr 21	RUTGERS	*1b	2	0	0	1	Ó	0	0	1	0	0	0 0	1	Q	0	8	2	0	.347
Apr 22	RUTGERS	*1b	5	0	2	Ŏ	1	0	0	0	0	0	0 0	0	1	2	9	- 1	0	.349
Apr 23	RUTGERS	*1b	3	1	0	0	0	0	0	1	0	0	0 0	0	0	0	11	- ]	0	.342
Apr 25	MILWAUKEE	*1b *1b	2	2	1	1	0	0	1	0	0	0	2 0	0	0	0	8	1	1	.344
Apr 28 Apr 28	PENN STATE-1 PENN STATE-2	*1b	4	0	0	0	0	0	0	0	0	0	0 0	0	0	4	7 13	0	0	.333
Apr 26 Apr 29	PENN STATE-2 PENN STATE	*1b	5	2	2	2	1	0	1	0	0	0	0 0	0	0	2	10	0	0	.333
May 02	at Western Illinois	*1b	4	0	1	1	0	0	0	1	0	Ŏ	0 0	0	0	2	11	0	0	331
Totals	at **ColGIII IIIIIIUIO	43gs	172	34	57	51	12	ő	16	19	3	Ö	4 0	1	4	40	378	31	5	.331

On base pct. .408 • Slugging pct. .680

2017 GAME-BY-GAME STATS

# SEASON HIGHLIGHTS

**SB:** 1, 3X, LAST AT BRADLEY, 4/19/17

- lowa's starting first baseman... hitting .331 with 57 hits, 34 runs, and 51 RBIs... has 12 doubles, 16 home runs, and a .680 slugging percentage
- Leads the Big Ten in home runs (16), RBIs (51), slugging percentage (.680), and total bases (117)... also tied for fifth in hits (57) and doubles (12), tied for 11th in runs (34), tied for 12th in batting average (.331), and 15th in on-base percentage (.408).
- Tied for sixth nationally in home runs and tied for 22nd in RBIs... most home runs by a Hawkeye since 2002, which are tied for the seventh-most in a single season in program history... also 13th in NCAA in total bases (117), 20th in slugging percentage (.680), and 23rd in RBIs (51)
- Has hit safely in 33-of-43 games and reached safely in 38-of-43 contests... has 20 multi-hit (16 two-hit, four three-hit) and 12 multi-RBI (six two-RBI, three three-RBI, one six-RBI, one seven-RBI) games
- Hit his 16th home run -- a two-run shot in the series finale against Penn State... belted his 15th home run -- a solo blast -- in lowa's 4-3 victory over Milwaukee... the home run traveled 400 feet and had a 118 mph exit velocity... had three-straight multi-hit games at Nebraska, including hitting his 14th home run -- a solo shot -- in game one... had three straight multi-hit and multi-RBI games at Northwestern... hit home runs No. 12 and No. 13 in games two and three
- Hit his 11th home run -- a two-run shot -- and had three RBIs against South Dakota State (4/4)... hit his 10th home run of the season in game two, finishing 1-for-3 with two RBIs and two runs scored... finished 1-for-3 with two runs, including slugging a game-winning, seventh-inning home run in lowa's 6-5 victory over Grand View (3/28)
- Went 3-for-4 with three home runs, seven RBIs, and four runs in series finale at Kansas State... first Hawkeye since 2007 to hit three home runs in a game
- Hit .368 with six RBIs at the Snowbird Classic (3/10-12)... had multi-hit games in 3-of-4 contests, including a 3-for-5, six-RBI game in win over Lehigh... hit a second inning grand slam his fifth home run of season
- Named to the DQ Classic All-Tournament Team after hitting .417 (5-of-12) with two home runs and six RBls... went 3-for-4 with three RBls against Hawai'i (3/3)... hit a two-run home run and a double... went 1-for-3 with a three-run home run against Oral Roberts (3/4)
- Hit 42 home runs in two seasons at DMACC... ranked second in the nation during All-America sophomore season with 25 home runs... was committed to play baseball at North Dakota before the program was eliminated.

CAREE	R STATS	5											
YEAR	AVG.	G-GS	AB	R	н	2B	3B	HR	RBIS	ВВ	НВР	so	SB-A
2017	.331	43-43	172	34	57	12	0	16	51	19	4	40	3-3
TOTALS	.331	43-43	172	34	57	12	0	16	51	19	4	40	3-3

Instagram: UIBaseball




Twitter: @UIBaseball



# 41 RYAN ERICKSON |

# Sr. • LHP • 6-3 • 200 Mason City, Iowa • Johnson County CC • Mason City HS



201	17 GAME-B	Y-GAM	IE 5	ΠA	ΠS															
			#	41 E	ricks	on, R	yan -	· 11 a <sub>l</sub>	opeara	ances	s (All	game	s)							
Date Feb 19	Opponent at South Florida	GS	IP 2.0	Н 4	<b>R</b> 1	ER 1	<b>BB</b> 3	<b>so</b> 3	<b>2B</b> 0	3B 0	HR 1	<b>WP</b> 0	<b>вк</b> 1	<b>HBP</b> 0	IBB 0	Score 0-6	<b>W-L</b> 0-0	Sv 0	ERA 4.50	NP 55
Feb 24	vs Alabama State		2.0	1	0	0	1	1	0	0	0	0	0	0	0	9-2	0-0	0	2.25	27
Mar 04	vs Oral Roberts		3.0	1	- 1	1	0	3	0	0	1	0	0	0	0	7-5	0-0	1	2.57	31
Mar 11	vs Bucknell		0.0	3	2	2	0	0	1	- 1	0	0	0	0	0	1-7	0-0	1	5.14	-
Mar 17	at Kansas State	*	5.2	7	2	2	1	4	1	0	0	4	0	0	0	0-3	0-1	1	4.26	86
Mar 25	PURDUE	*	4.2	6	1	1	0	3	2	0	0	0	0	1	0	5-1	0-1	1	3.63	77
Apr 01	UNLV-1	*	6.2	5	3	1	4	4	1	0	1	0	0	0	0	6-5	0-1	1	3.00	91
Apr 08	at Northwestern	*	3.0	3	5	3	2	1	1	0	0	0	0	0	0	5-7	0-1	1	3.67	56
Apr 15 Apr 22	at Nebraska	*	6.0	6	3	2	2	5	0	0	0	0	- 1	0	1	5-3	1-1	1	3.55	100
Apr 22	RUTGERS	*	6.0	6	4	1	2	3	3	0	0	0	0	0	0	3-5	1-2	1	3.23	97
Apr 28	PENN STATE-2	*	7.1	4	1	1	3	5	0	0	0	0	0	0	0	8-2	2-2	1	2.91	108
Totals		7	46.1	46	23	15	18	32	9	1	3	4	2	1	1	49-46	2-2	1	2.91	-

ş	IP: 7.1 vs. Penn State, 4/28/17
프	H: 7, 3X, last at Kansas State, 3/17/17
7.1	R: 7 vs. Michigan State, 4/23/16
ARB	ER: 5 vs. Ohio State, 5/29/16
-	SO: 5, 3X, last vs. Penn State, 4/28/17
	BB: 4, 2X, last vs. UNLV, 4/1/17

# **SEASON HIGHLIGHTS**

- lowa's Saturday starter... is 2-2 with a 2.91 ERA over 46.1 innings... has 32 strikeouts to 18 walks and has one save
- Ranks eighth in the Big Ten in ERA (2.91)
- Has gone at least six innings in four of his last five starts
- Is 2-2 with a 2.52 ERA over seven starts... has allowed 19 runs (11 earned) over 39 1/3 innings with 25 strikeouts
- Notched his second win of the season, going a career-long 7 1/3 innings against Penn State (4/28)... allowed one run on four hits and tied a career-high with five strikeouts
- Earned his first career victory as a starter at Nebraska... notched a quality start, going six innings, allowing three runs (two earned) on six hits... fanned five
- Went a career-long 6 2/3 innings against UNLV (4/1), allowing three runs (one earned) on five hits in a no-decision

CAREE	R STAT	5											
YEAR	ERA	W-L	APP	GS	CG	SHO	sv	IP	Н	R	ER	ВВ	so
2015	2.79	4-1	18	0	0	0	1	42.0	47	18	13	20	27
2016	3.00	0-1	7	3	0	0	1	24.0	27	10	8	9	18
2017	2.91	2-2	11	7	0	0	1	46.1	46	23	15	18	32
TOTALS	3.31	8-4	45	10	0	0	2	136.0	140	74	50	62	84

Instagram: UIBaseball



Twitter: @UIBaseball



# 42 DRAKE ROBISON

# Sr. • RHP • 6-1 • 165 Machesney Park, Ill. • Ole Miss • Harlem HS



<b>2</b> 01	17 GAME-BY-(	GAM	E S	ПΑ	Π÷															
			#4	42 R	obiso	on, D	rake ·	- 16 a	ppeara	nces	(All	game	s)							
Date Feb 19 Feb 26 Mar 05 Mar 12 Mar 19 Mar 24 Mar 26 Apr 01 Apr 04 Apr 09 Apr 11 Apr 19 Apr 23 Apr 25	Opponent at South Florida vs Morehead State at Minnesota vs Lehigh-1 at Kansas State PURDUE PURDUE UNLV-2 SOUTH DAKOTA STA at Northwestern WESTERN ILLINOIS at Bradley RUTGERS MILWAUKEE	* * * * *	4.0 4.0 3.2 6.0 5.0 1.0 2.1 0.2 2.0 1.0 3.0 4.0 1.0	H 2 7 5 6 8 2 4 2 0 1 4 4 4 0	R 1 3 4 5 4 2 1 0 1 0 0 1 4 0	ER 1 3 4 5 4 2 1 0 1 0 0 1 4 0	BB 1 2 4 0 0 1 1 1 1 3 0 0 2 1 0	so 5 3 3 9 5 2 1 1 1 0 3 3 0 4	2B 0 2 1 1 2 1 1 1 0 0 0 2 1	3B 0 1 0 0 0 1 0 0 0 0 0 0 0 0 0	HR 0 0 1 1 1 0 0 0 0 0 0 0 1 0	WP 0 0 1 1 0 0 0 1 1 0 0 0 0 0 0 0 0 0 0	8K 0 0 0 0 0 0 0 0 0 0	HBP 0 1 0 0 0 0 0 0 0 0 0 0 0 0 0 0 0 0 0	1BB 0 0 0 0 0 0 0 0 0	Score 0-6 14-7 3-6 15-7 12-11 0-2 7-2 7-6 4-3 5-6 4-1 4-6 5-13	W-L 0-0 0-1 1-1 1-2 1-2 1-2 1-2 2-2 2-2 2-2 3-2	Sv 0 0 0 0 0 0 0 0 0 0 0 0 0 0 0 0 0 0 0	2.25 4.50 6.17 6.62 6.75 7.23 6.92 6.75 6.59 6.37 5.79 5.40 6.21 5.90	NP 58 86 75 94 64 21 40 26 33 7 43 66 32 30
Apr 29 May 02 Totals	PENN STATE at Western Illinois	6	3.1 2.0 45.0	3 3 55	1 4 31	1 4 31	2 3 21	2 2 44	0 0 12	0 0 2	0 0 4	1 1 6	0	0 0 2	0	9-1 5-7 98-87	3-2 3-2 3-2	0	5.65 6.20 6.20	55 44

ñ	IP: 6.0 vs. Lehigh, 3/12/17
百日	H: 8 at Kansas State, 3/19/17
H.	R: 5 vs. Lehigh, 3/12/17
485	ER: 5 vs. Lehigh, 3/12/17
ū	SO: 9 vs. Lehigh, 3/12/17
	BB: 4 at Minnesota, 3/5/17
EA	SO: 9 vs. Lehigh, 3/12/17

# **SEASON HIGHLIGHTS**

- Is 3-2 with a 6.20 ERA in 16 appearances, including six starts... has 44 strikeouts in 45 innings
- Picked up his third win, tossing two perfect innings against Milwaukee (4/25)... struck out four batters
- Earned his second win, allowing four hits over three shutout innings against Western Illinois... struck out three
- Notched his first career victory against Lehigh (3/12), allowing five runs on six hits and fanning a career-high nine without issuing a walk
- Made his first career weekend start against Morehead State (2/26), allowing three runs on seven hits in four innings in a no-decision
- First season back after sitting out due to NCAA transfer regulations... spent 2015 season at Ole Miss following a two-year stint at lowa Western CC.

CAREE	R STATS	5											
YEAR	ERA	W-L	APP	GS	CG	SHO	SV	IP	Н	R	ER	ВВ	so
2017	6.20	3-2	16	6	0	0	0	45.0	55	31	31	21	44
TOTALS	6.20	3-2	16	6	0	0	0	45.0	55	31	31	21	44

Instagram: UIBaseball



Twitter: @UIBaseball



# 43 GRANT LEONARD

Fr. • RHP • 5-11 • 166 Mokena, Ill • Lincoln Way HS

# BIG

# 2017 GAME-BY-GAME STATS

#43 Leonard, Grant - 2 appearances (All games)

Date	Opponent	GS	IP	Н	R	ER	BB	SO	2B	3B	HR	WP	BK	HBP	IBB	Score	W-L	Sv	ERA	NP
Mar 10	vs Villanova		1.0	2	1	1	1	0	0	1	0	0	0	0	0	1-10	0-0	0	9.00	21
Apr 25	MILWAUKEE		1.0	1	0	0	0	0	1	0	0	0	0	0	0	4-3	0-0	0	4.50	-11
Totals		0	2.0	3	1	1	1	0	1	1	0	0	0	0	0	5-13	0-0	0	4.50	_

# IP: 1.0, 2X, LAST VS. MILWAUKEE, 4/25/17 H: 2 VS. VILLANOVA, 3/10/17 R: 1 VS. VILLANOVA, 3/10/17 ER: 1 VS. VILLANOVA, 3/10/17 SO: N/A BB: 1 VS. VILLANOVA, 3/10/17

# **SEASON HIGHLIGHTS**

- Has made two appearances in 2017
- Joined team as a walk-on

CAREE	R STAT	5												
YEAR	ERA	W-L	APP	GS	CG	SHO	SV	IP	Н	R	ER	ВВ	so	
2017	4.50	0-0	2	0	0	0	0	2.0	3	1	1	1	0	
TOTALS	4.50	0-0	2	0	0	0	0	2.0	3	1	1	1	0	










#44 Neuetrom Pohert - 43 games (All games)



	H: 4 vs. Lehigh, 3/12/17
1	R: 2, 11X, last vs. Penn State, 4/29/17

2B: 2, 2X, LAST AT NEBRASKA, 4/15/17

3B: 1, 4X, LAST VS. PURDUE, 3/26/17

HR: 1, 5X, LAST VS. RUTGERS, 4/21/17

RBIs: 5 vs. Lehigh, 3/12/17

BB: 2, 2X, LAST VS. MARYLAND, 5/28/16

SB: 2, 2X, LAST VS. PENN STATE, 4/29/17

2017 GAME-BY-GAME S	₩	M.	5
---------------------	---	----	---

			#4	4 Ne	ustr	om, R	ober	t - 43	gam	es (A	II gar	nes)								
Date Feb 17 Feb 18	Opponent at South Florida at South Florida	Pos *of *of	<b>AB</b> 3	<b>R</b> 0	н 1 2	<b>RBI</b> 1	2B 0 0	3B 0 0	HR 0 0	BB 1	<b>SB</b> 0	<b>cs</b> 0 0	HBP SAC 0 0 0 0	<b>SF</b> 0	<b>GDP</b> 0	Κ 1	<b>PO</b> 0 2	<b>A</b> 0	<b>E</b> 0	Avg .333 .429
Feb 19	at South Florida	*of	4	ŏ	2	ŏ	ŏ	ŏ	ŏ	ŏ	Ŏ	ő	ŏŏ	ŏ	ŏ	Ó	1	ŏ	ő	.455
Feb 22	LORAS COLLEGE	*of	4	1	2	1	Ó	0	0	1	0	0	0 0	0	0	0	2	0	0	.467
Feb 24 Feb 25	vs Alabama State vs Alabama State	*of *of	5 4	1	2	0	0	0	0	0	0	0	0 0	0	0	1	3	0	0	.450 .417
Feb 26	vs Morehead State	*of/of	5	Ó	1	1	Õ	0	Ó	0	1	0	0 0	0	0	Ó	Õ	ő	0	.379
Mar 03	vs Hawaii	*of	4	1	2	1	1	Ŏ	Ō	Ŏ	Ó	Ĭ	0 0	Ŏ	Ŏ	Ŏ	Ŏ	Ŏ	Ŏ	.394
Mar 04	vs Oral Roberts	*of	5	1	2	0	0	0	0	0	0	0	0 0	0	0	1	4	1	0	.395
Mar 05 Mar 07	at Minnesota NORTHERN ILLINOIS	*of *of	4 5	2	1	3	0	0	1	0	0	0	0 0	0	0	0	0	0	0	.381
Mar 10	vs Villanova	*of	4	0	ő	Ő	Ö	Ö	Ö	Ö	Ö	Ő	0 0	Ő	Ö	1	4	Ō	Ö	.373
Mar 11	vs Bucknell	*of	3	0	1	Q	Q	0	0	1	Q	Q	1 0	0	0	0	2	0	Ó	.370
Mar 12 Mar 12	vs Lehigh-1	*of *of	5	2	3	1 5	0	0	0	0	1	1	1 0	0	0	0	1	0	0	.390
Mar 17	vs Lehiğh-2 at Kansas State	*of	3	Ó	0	0	Ö	0	Ö	1	0	Ó	0 0	Ó	2	1	2	Ó	0	.403
Mar 18	at Kansas State	*of	4	0	2	Ĭ	0	0	0	Ó	Ŏ	0	0 0	0	ō	Ó	2	0	Õ	.408
Mar 19	at Kansas State	*of *of	5	2	2	1	0	0	0	1	0	0	0 0	0	0	0	3	1	0	.408
Mar 22 Mar 24	BRADLEY PURDUE	*of	5 4	0	0	4	0	0	0	0	0	0	0 0	0	0	0	0	0	0	.395
Mar 25	PURDUE	*of	2	ŏ	1	Ō	ŏ	ŏ	ŏ	ŏ	1	ŏ	ŏŏ	ŏ	ŏ	ŏ	1	ŏ	ŏ	.379
Mar 26	PURDUE	*of	4	1	2	2	0	1	0	0	0	0	0 0	0	0	0	1	0	0	.385
Mar 28 Mar 31	GRAND VIEW UNLV	*of *of	4	0	2	0	0	0	0	0	0	0	0 0	0	0	0	2	0	0	.379 .384
Apr 01	UNLV-1	*of	4	ő	1	1	1	ő	ő	ő	ő	ő	0 0	ő	ő	1	2	ő	Õ	.379
Apr 01	UNLV-2	*of	5	Ö	Ó	Ó	Ó	Ö	Ō	Õ	Ō	Õ	0 0	Ō	Ō	Ó	2	Ō	Õ	.361
Apr 04	SOUTH DAKOTA STA	*of *of	4 5	0	2	1	1	0	0	0	1	0	0 0	0	0	0	1	0	0	.366
Apr 07 Apr 08	at Northwestern at Northwestern	*of	5	0	1	0	0	0	0	0	0	0	0 0	0	0	1	0	1	0	.361
Apr 09	at Northwestern	*of	5	Ō	1	ŏ	ŏ	Ō	Ō	Ŏ	Ŏ	ŏ	0 0	ŏ	ŏ	- 1	1	Ö	Ŏ	.354
Apr 11	WESTERN ILLINOIS	*of	4	0	1	0	0	0	0	0	0	0	0 0	0	0	0	3	1	0	.351
Apr 14 Apr 15	at Nebraska at Nebraska	*of *of	5 5	1	2	0	0	0	0	0	0	0	0 0	0	0	1	2	0	0	.353 .355
Apr 16	at Nebraska	*of	5	1	2	2	0	0	0	0	Ö	0	0 0	0	0	0	2	0	0	.356
Apr 19	at Bradley	*of	5	Ó	2	0	Õ	Ŏ	Õ	Õ	2	Õ	Õ Õ	Õ	Õ	1	1	Õ	Õ	.358
Apr 21	RUTGERS	*of *of	4	2	2	2	1	0	1	0	0	0	0 0	0	1	0	3	0	0	.361
Apr 22 Apr 23	RUTGERS RUTGERS	*of/of	4	0	1	3	1	0	0	0	0	0	0 0	0	0	1	3	0	0	.361 .358
Apr 25	MILWAUKEE	*of	3	1	1	1	1	Ō	Õ	ĭ	ŏ	Õ	Õ Õ	Ŏ	Õ	Ó	3	Õ	Õ	.358
Apr 28	PENN STATE-1	*of	3	2	1	0	0	0	0	- 1	1	0	0 0	0	0	0	4	0	0	.357
Apr 28 Apr 29	PENN STATE-2 PENN STATE	*of *of	5	2	0	1	1	0	0	0	0	0	0 0	0	0	0	1	0	0	.351
May 02	at Western Illinois	*of	5	0	0	Ó	Ó	Ő	Õ	Ŏ	0	Õ	Õ Õ	ő	Õ	Ť	2	Õ	Ö	.348
Totals		43gs	181	29	63	42	14	1	4	10	9	3	2 0	1	5	17	79	5	0	.348

On base pct. .387 • Slugging pct. .503

# **SEASON HIGHLIGHTS**

- lowa's starting right fielder, starting all 43 games -- 42 in right field, one in centerfield... hitting .348 with 53 hits, 29 runs, and 42 RBIs... has 14 doubles, one triple, and four home runs
- Tied for Big Ten lead in doubles (14)... second in hits (63), third in RBIs (42), fourth in total bases (91), sixth in batting average (.348), and 12th in slugging percentage (.503)... has hit safely in 37 games and reached safely in 39 contests... had a career-long 14-game hitting streak dating back to April 4-28... also had an 11-game hitting streak from Feb. 17-March 5
- Has 21 multi-hit games (17 two-hit, three three-hit, one four-hit contests) and nine multi-RBI contests
- Went 3-for-4 with a double and two runs scored in series finale against Penn State (4/29)... hit his fourth home run, connecting on a two-run shot in game one against Rutgers (4/21)... also was 1-for-4 with a three-run double in series finale (4/23)
- Posted three-straight two-hit games at Nebraska... went 2-for-5 with two doubles in game two and 2-for-5 with two RBIs in series finale
- Had the game-winning RBI double during a 2-for-4 day against South Dakota State (4/4)
- Went 1-for-5 with a grand slam in lowa's 12-1 win over Bradley (3/22)
- Had three hits, going 3-for-5 with a double and two runs in game one against Lehigh (3/12) before going 4-for-5 with five RBIs in game two... the four hits and five RBIs were career highs
- Named to DQ Classic All-Tournament Team after hitting .385 (5-of-13) with three runs and four RBIs... had multi-hit games against Hawai'i (3/3) (2-for-4) and Oral Roberts (3/4) (2-for-5) before hitting a three-run home run against Minnesota (3/5)
- Preseason All-Big Ten selection by Perfect Game... named to the Big Ten preseason honors list
- Will play in the Cape Cod League in the summer of 2017 for the Hyannis Harbor Hawks
- Rated as the ninth-best draft prospect in the Big Ten for 2018 MLB Draft by Baseball America, 10th-best by D1Baseball.com, and 10th-best by Perfect Game.

CAREER	STATS	i											
YEAR	AVG.	G-GS	AB	R	Н	2B	3B	HR	RBIS	ВВ	НВР	so	SB-A
2016	.307	52-38	153	24	47	6	3	1	21	17	4	34	4-6
2017	.348	43-43	181	29	63	14	1	4	42	10	2	17	9-12
TOTALS	.329	95-81	334	53	110	20	4	5	63	27	6	51	13-18

Instagram: UIBaseball




Twitter: @UIBaseball



# 45 KYLE SHIMP

# RS Fr. • LHP • 6-7 • 220 Yorkville, Ill • Yorkville HS



# #45 Shimp, Kyle - 10 appearances (All games) #46 Shimp, Kyle - 10 appearances (All games) #47 Shimp, Kyle - 10 appearances (All games) #48 Shimp, Kyle - 10 appearances (All games) #48 Shimp, Kyle - 10 appearances (All games) #49 Shimp, Kyle - 10 appearances (All games) #40 Shimp, Kyle - 10 appearances (All games) #41 Shimp, Kyle - 10 appearances (All games) #42 Shimp, Kyle - 10 appearances (All games) #43 Shimp, Kyle - 10 appearances (All games) #44 Shimp, Kyle - 10 appearances (All games) #45 Shimp, Kyle - 10 appearances (All games) #46 Shimp, Kyle - 10 appearances (All games) #48 Shimp, Kyle - 10 appearance (All games) #48 Shimp, Kyle - 10 appearance (All games) #48 Shimp, Kyle - 10 app

<del>1</del> 2	IP: 2.1 at Northwestern, 4/8/17
三日	H: 2 at Western Illinois, 5/2/17
ER-	R: 3 vs. UNLV, 4/1/17
ARE	ER: 1, 2X, last vs. Villanova, 3/10/17
<u> </u>	SO: 3, 3X, last at Western Illinois, 5/2/17
	BB: 3 vs. Villanova, 3/10/17

# **SEASON HIGHLIGHTS**

- Missed three weeks from April 11-May 1 after being diagnosed with mono.
- Is 3-0 with a 1.17 ERA over 10 appearances... has allowed just eight hits over 15 1/3 innings and has 16 strikeouts, but 12 walks... holding opponents to a .151 batting average
- Returned to the mound for his first appearance in nearly a month... tossed two shutout innings, fanning three at Western Illinois (5/2)
- Tallied his third win, tossing two shutout innings, allowing one hit against South Dakota State (4/4)
- Notched his second win, allowing one hit and fanning three in two shutout innings in series-clinching victory over Purdue (3/26)
- Earned his first career victory, tossing 1 2/3 shutout innings at Kansas State (3/19)

CAREE	R STATS	5											
YEAR	ERA	W-L	APP	GS	CG	SHO	sv	IP	н	R	ER	ВВ	so
2017	1.17	3-0	10	0	0	0	0	15.1	8	5	2	12	16
TOTALS	1.17	3-0	10	0	0	0	0	15.1	8	5	2	12	16

Instagram: UIBaseball



Twitter: @UIBaseball



# **STARTING LINEUPS BY GAME**

Date	Opp.	c	1B	2B	3B	SS	LF	CF	RF	DH/P
2/17	at USF	Cropley	Adams	Boe	Hoeg	McCoy	Whelan	Jenkins	Neustrom	Guzzo
2/18	at USF	Cropley	Adams	Boe	Crowl	McCoy	Whelan	Norman	Neustrom	Guzzo
2/19	at USF	Cropley	Adams	Boe	Crowl	McCoy	Whelan	Jenkins	Neustrom	Farley
2/22	Loras	Cropley	Adams	Boe	Hoeg	McCoy	Whelan	Norman	Neustrom	Guzzo
2/24	vs. Ala. St.	. Cropley	Adams	Boe	Hoeg	McCoy	Whelan	Jenkins	Neustrom	Guzzo
2/25	vs. Ala. St.	. Cropley	Adams	Boe	Crowl	McCoy	Whelan	Norman	Neustrom	Guzzo
2/26	vs. More. St	. Cropley	Adams	Boe	Hoeg	McCoy	Whelan	Neustrom	Woods	Fricke
3/3	vs. Hawai'i	Cropley	Adams	Boe	Hoeg	McCoy	Whelan	Norman	Neustrom	Fricke
3/4	vs. ORU	Cropley	Adams	Boe	Hoeg	McCoy	Whelan	Norman	Neustrom	Fricke
3/5	at Minn.	Guzzo	Adams	Boe	Hoeg	McCoy	Whelan	Norman	Neustrom	Judkins
3/7	N. Illinois	Cropley	Adams	Boe	Hoeg	McCoy	Whelan	Norman	Neustrom	Judkins
3/10	vs. Villanova	Cropley	Adams	Boe	Hoeg	McCoy	Whelan	Norman	Neustrom	Judkins
3/11	vs. Bucknell	Cropley	Adams	Boe	Hoeg	McCoy	Whelan	Norman	Neustrom	Judkins
3/12	vs. Lehigh-1	Cropley	Adams	Boe	Hoeg	McCoy	Whelan	Norman	Neustrom	Farley
3/13	vs. Lehigh-2	Cropley	Adams	Boe	Hoeg	McCoy	Whelan	Norman	Neustrom	Judkins
3/17	at K-State	Cropley	Adams	Boe	Hoeg	McCoy	Whelan	Norman	Neustrom	Judkins
3/18	at K-State	Cropley	Adams	Boe	Crowl	McCoy	Whelan	Norman	Neustrom	Judkins
3/19	at K-State	Cropley	Adams	Boe	Hoeg	Crowl	Whelan	Norman	Neustrom	Fricke
3/22	Bradley	Cropley	Adams	Boe	Hoeg	McCoy	Whelan	Norman	Neustrom	Guzzo
3/24	Purdue	Cropley	Adams	Boe	Hoeg	McCoy	Whelan	Norman	Neustrom	Judkins
3/25	Purdue	Cropley	Adams	Boe	Hoeg	McCoy	Whelan	Norman	Neustrom	Judkins
3/26	Purdue	Cropley	Adams	Whelan	Hoeg	McCoy	Norman	Jenkins	Neustrom	Judkins
3/28	Grand View	Guzzo	Adams	Whelan	Hoeg	McCoy	Farley	Norman	Neustrom	Judkins
3/31	UNLV	Cropley	Adams	Boe	Hoeg	McCoy	Whelan	Norman	Neustrom	Farley
4/1	UNLV	Cropley	Adams	Boe	Hoeg	McCoy	Whelan	Norman	Neustrom	Judkins
4/1	UNLV	Cropley	Adams	Boe	Crowl	McCoy	Whelan	Norman	Neustrom	Farley
4/4	SD State	Cropley	Adams	Boe	Hoeg	McCoy	Whelan	Norman	Neustrom	Farley
4/7	at NW	Cropley	Adams	Boe	Hoeg	McCoy	Whelan	Norman	Neustrom	Guzzo
4/8	at NW	Cropley	Adams	Boe	Hoeg	McCoy	Whelan	Norman	Neustrom	Guzzo
4/9	at NW	Cropley	Adams	Boe	Woods	McCoy	Whelan	Norman	Neustrom	Hoeg
4/11	W. Illinois	Cropley	Adams	Boe	Hoeg	McCoy	Whelan	Norman	Neustrom	Guzzo
4/14	at Nebraska	Cropley	Adams	Boe	Hoeg	McCoy	Whelan	Norman	Neustrom	Guzzo
4/15	at Nebraska	Cropley	Adams	Boe	Hoeg	McCoy	Whelan	Norman	Neustrom	Guzzo
4/16	at Nebraska	Cropley	Adams	Boe	Hoeg	McCoy	Whelan	Norman	Neustrom	Guzzo
4/19	at Bradley	Cropley	Adams	Boe	Hoeg	McCoy	Whelan	Norman	Neustrom	Guzzo
4/21	Rutgers	Cropley	Adams	Boe	Hoeg	McCoy	Whelan	Norman	Neustrom	Guzzo
4/22	Rutgers	Cropley	Adams	Boe	Hoeg	McCoy	Whelan	Norman	Neustrom	Guzzo
4/23	Rutgers	Cropley	Adams	Boe	Hoeg	McCoy	Whelan	Norman	Neustrom	Guzzo
4/25	Milwaukee	Guzzo	Adams	Boe	Hoeg	McCoy	Cropley	Jenkins	Neustrom	Farley
4/28	Penn St.	Cropley	Adams	Boe	Hoeg	McCoy	Whelan	Norman	Neustrom	Guzzo
4/28	Penn St.	Cropley	Adams	Boe	Hoeg	McCoy	Norman	Jenkins	Neustrom	Guzzo
4/29	Penn St.	Guzzo	Adams	Boe	Hoeg	McCoy	Cropley	Norman	Neustrom	Judkins
5/2	at W. Illinois	Fricke	Adams	Boe	H0eg	McCoy	Cropley	Norman	Neustrom	Judkins

# **PINCH-HITTING BREAKDOWN**

Player	Avg.	AB-H-RBI	2B-3B-HR	BB-HBP-SO
Kyle Crowl	.000	7-0-0	0-0-0	0-0-1
Luke Farley	.455	11-5-1	1-0-0	3-0-4
Zach Fricke	.000	9-0-0	0-0-0	0-0-4
Austin Guzzo	.000	3-0-0	0-0-0	2-0-1
Matt Hoeg	.500	2-1-1	0-0-0	0-0-0
Justin Jenkins	1.000	1-1-0	0-0-0	0-0-0
Grant Judkins	.667	3-2-1	0-0-1	1-1-0
Mason McCoy	.000	1-0-0	0-0-0	0-0-1
Corbin Woods	.250	4-1-0	0-0-0	0-0-1

# **STARTING LINEUPS - BATTING ORDER**

- 1. Whelan (30), Cropley (6), Norman (6), McCoy (1)
- 2. McCoy (41), Whelan (1), Adams (1)
- 3. Adams (22), Neustrom (21)
- 4. Neustrom (22), Adams (20), Hoeg (1)
- Norman (19), Judkins (5), Whelan (5), Cropley (5), Guzzo (3), Fricke (3), Hoeg (2), Farley (1)
- Cropley (17), Hoeg (11), Guzzo (6), Farley (2), Norman (2), Judkins (2), Whelan (1), Fricke (1), Crowl (1)
- Guzzo (10), Hoeg (8), Norman (7), Judkins (6), Crowl (4), Farley (4), Whelan (2), Cronley (7)
- Hoeg (15), Cropley (11), Boe (7), Guzzo (3), Jenkins (2), Norman (1), Judkins (1), Crowl (1), Woods (1), Fricke (1)
- Boe (34), Jenkins (4), B. Norman (3), Woods (1), Hoeg (1)

# **CAREER MULTI-HIT GAMES**

Player	2015	2016	2017	Total
Jake Adams			20	20
Mitchell Boe		2	6	8
Tyler Cropley			9	9
Zach Daniels		4		4
Luke Farley		2		2
Zach Fricke			1	1
Austin Guzzo	2	6	4	12
Matt Hoeg			11	11
Grant Judkins			2	2
Mason McCoy		17	17	34
Robert Neustrom		12	21	33
Ben Norman			13	13
Chris Whelan			15	15
Corbin Woods		2		2

# **CAREER MULTI-RBI GAMES**

Player	2015	2016	2017	Total
Jake Adams			12	12
Mitchell Boe			5	5
Tyler Cropley			7	7
Kyle Crowl			1	1
Zach Daniels		1		1
Luke Farley		3		3
Austin Guzzo	1	6	1	8
Matt Hoeg			7	7
Justin Jenkins			1	1
Grant Judkins			2	2
Mason McCoy		7	3	10
Robert Neustrom		5	9	14
Ben Norman			5	5
Chris Whelan			5	5

# **HITTING/ON-BASE STREAKS**

Player	Hitting Career		On-Base	Career
Jake Adams	3	10	3	13
Mitchell Boe	3	8	3	14
Tyler Cropley	5	7	5	8
Kyle Crowl		1		1
Zach Daniels		5		5
Luke Farley		3		6
Zach Fricke		2		2
Matt Hoeg	3	8	4	12
Austin Guzzo		5		11
Justin Jenkins		1		3
Grant Judkins	1	3	5	5
Mason McCoy	1	15	17	17
Robert Neustrom		14		16
Ben Norman	2	5	4	11
Corbin Woods		2		3
Chris Whelan		7		14

Instagram: UIBaseball



Twitter: @UIBaseball



# **STARTING PITCHERS**

Nick Gallagher   2/17   at USF   ND   7.0   5   1   1   1   4   82   4-0   4-9	Pitcher	Date	Орр.	Dec.	IP	Н	R	ER	ВВ	S0	NP	Score	Final
Shane Ritter         2/19         at USF         L         1.0         2         3         3         2         1         23         0-3         0-6           Grant Judkins         2/22         Loras College         W         3.0         1         0         0         1         4         46         5-0         8-1           Nick Gallagher         2/25         vs. Alabama St.         W         7.0         7         2         2         2         7         103         6-2         9-2           Cole McDonald         2/26         vs. Mabama St.         L         3.0         7         4         4         2         4         76         4-0         3-4           Cole McDonald         3/4         vs. Oral Roberts         W         5.0         7         3         3         3         4         85         4-2         7-5           Drake Robison         3/10         vs. Villanova         L         5.0         8         5         5         5         2         5         6-2         5-2         12-8           Grant Judkins         3/12-1         vs. Lehigh         W         6.0         6         5         5         5         2 <td>Nick Gallagher</td> <td>2/17</td> <td>at USF</td> <td>ND</td> <td>7.0</td> <td>5</td> <td>1</td> <td>1</td> <td>1</td> <td>4</td> <td>82</td> <td>4-0</td> <td>4-9</td>	Nick Gallagher	2/17	at USF	ND	7.0	5	1	1	1	4	82	4-0	4-9
Grant Judkins   2/22	C.J. Eldred	2/18	at USF	ND	6.0	3	1	1	0	4	70	2-1	4-2
Nick Gallagher   2/24   vs. Alabama St. W   7.0   7   2   2   2   2   7   103   6-2   9-2	Shane Ritter	2/19	at USF	L	1.0	2	3	3	2	1	23	0-3	0-6
Cole McDonald   2/25   vs. Alabama St.	Grant Judkins	2/22	Loras College	W	3.0	1	0	0	1	4	46	5-0	8-1
Drake Robison   2/26   vs. Morehead St. ND   4.0   7   3   3   2   3   75   6-3   14-7	Nick Gallagher	2/24	vs. Alabama St.	W	7.0	7	2	2	2	7	103	6-2	9-2
Nick Gallagher   3/3   vs. Hawai'i   W   8.0   7   3   3   3   0   8   107   6-3   7-6	Cole McDonald	2/25	vs. Alabama St.	L	3.0	7	4	4	2	4	76	4-0	3-4
Cole McDonald   3/4   vs. Oral Roberts   W   5.0   4   3   3   3   4   85   4-2   7-5	Drake Robison	2/26	vs. Morehead St	.ND	4.0	7	3	3	2	3	75	6-3	14-7
Drake Robison   3/5   at Minnesota   L   3.2   5   4   4   4   3   75   3.4   3-6	Nick Gallagher	3/3	vs. Hawai'i	W	8.0	7	3	3	0	8	107	6-3	7-6
Grant Judkins         3/7         N. Illinois         ND         3.0         5         5         5         2         5         62         5-2         12-8           Nick Gallagher         3/10         vs. Villanova         L         5.0         8         5         5         1         7         83         0-5         1-10           Cole McDonald         3/12-1         vs. Lehigh         W         6.0         6         5         5         0         9         94         13-5         15-7           Grant Judkins         3/12-2         vs. Lehigh         ND         4.0         3         1         1         1         5         69         1-1         8-3           Ryan Erickson         3/17         at K-State         L         5.2         7         2         2         1         4         86         0-2         0-3           Cole McDonald         3/18         at K-State         ND         5.0         8         4         4         0         5         64         7-4         12-1         12-1           Grant Judkins         3/22         Bradley         ND         5.0         8         4         4         0         5	Cole McDonald	3/4	vs. Oral Roberts	W	5.0	4	3	3	3	4	85	4-2	7-5
Nick Gallagher 3/10 vs. Villanova L 5.0 8 5 5 1 7 83 0-5 1-10 Cole McDonald 3/11 vs. Bucknell L 6.1 5 3 3 3 2 5 1-1 1-7 Drake Robison 3/12-1 vs. Lehigh W 6.0 6 5 5 5 0 9 9 94 13-5 15-7 Grant Judkins 3/12-2 vs. Lehigh ND 4.0 3 1 1 1 1 5 69 1-1 8-3 Ryan Erickson 3/17 at K-State L 5.2 7 2 2 1 1 4 86 0-2 0-3 Cole McDonald 3/18 at K-State ND 5.0 4 1 1 1 2 4 83 2-1 4-5 Drake Robison 3/19 at K-State ND 5.0 8 4 4 4 0 5 64 7-4 12-11 Grant Judkins 3/22 Bradley ND 3.0 1 1 1 1 1 3 46 12-1 12-1 Nick Gallagher 3/24 Purdue ND 5.0 5 0 0 0 2 4 75 0-0 0-2 Ryan Erickson 3/25 Purdue ND 5.0 5 0 0 0 2 4 75 0-0 0-2 Ryan Erickson 3/26 Purdue ND 2.2 1 1 1 1 2 2 5 1 1 1-1 7-2 Grant Judkins 3/28 Grand View ND 2.0 3 3 3 2 1 3 3 46 12-1 12-1 Nick Gallagher 3/31 UNLV W 7.0 3 0 0 0 0 6 97 1-0 3-0 Ryan Erickson 4/1-1 UNLV ND 6.2 5 3 1 1 4 4 9 1 2-3 6-5 Nick Gallagher 4/14 UNLV ND 4.0 6 2 2 1 1 3 4 5 0-3 6-5 Nick Gallagher 4/14 UNLV ND 4.0 6 2 2 2 1 4 6 65 3-2 7-6 Drake Robison 4/4 SD State ND 3.0 3 0 0 0 2 5 101 5-0 14-2 Ryan Erickson 4/13 At Niwestern ND 3.0 3 5 3 2 2 5 101 5-0 14-2 Ryan Erickson 4/13 Willinois ND 3.0 6 4 4 1 1 4 5 6 5-4 5-7 Cole McDonald 4/16 at Newstern ND 3.0 6 4 4 1 1 4 5 6 5-4 5-7 Elijah Wood 4/11 W. Illinois ND 3.0 5 3 2 2 2 1 6 6 0 0 1 4 6 Nick Gallagher 4/14 at Nebraska ND 3.1 4 5 3 5 2 79 3-5 7-6 Nick Gallagher 4/14 at Nebraska ND 3.1 4 5 3 5 2 2 79 3-5 7-6 Nick Gallagher 4/14 at Nebraska ND 3.1 4 5 3 5 2 2 2 1 6 2 0 3 6-8 Nick Gallagher 4/12 Rutgers W 6.0 5 2 2 2 4 4 4 113 8-2 8-3 Ryan Erickson 4/22 Rutgers L 6.0 6 4 4 1 1 2 3 3 97 1-4 3-5 Cole McDonald 4/25 Nitwaukee ND 4.0 4 1 1 2 3 3 97 1-4 3-5 Cole McDonald 4/25 Nitwaukee ND 3.0 3 2 2 2 2 1 6 0 10 10 10 10 4-6 8-3 2 4-2 Ryan Erickson 4/25 Nitwaukee ND 3.0 3 2 2 2 2 3 1 6 0 0 0 1 1 2 2 4 8 1-0 4-1 Nick Gallagher 4/14 at Nebraska ND 3.1 4 5 5 3 2 2 2 1 6 0 0 0 1 1 2 2 4 8 1-0 4-1 Nick Gallagher 4/14 at Nebraska ND 3.0 5 3 2 2 2 2 1 6 0 0 0 1 1 2 2 4 8 1-0 4-1 Nick Gallagher 4/2 8 Rutgers L 2.0 2 4 4 4 4 4 2 4 2 0 3 5-13 Elijah Wood 4/25 Nitwaukee ND 3.0 3 2 2	Drake Robison	3/5	at Minnesota	L	3.2	5	4	4	4	3	75	3-4	3-6
Cole McDonald         3/11         vs. Bucknell         L         6.1         5         3         3         2         5          1-1         1-7           Drake Robison         3/12-1         vs. Lehigh         W         6.0         6         5         5         0         9         94         13-5         15-7           Grant Judkins         3/12-2         vs. Lehigh         ND         4.0         3         1         1         1         5         69         1-1         8-3           Ryan Erickson         3/17         at K-State         ND         5.0         4         1         1         2         4         86         0-2         0-3                Drake Robison         3/19         at K-State         ND         5.0         4         1         1         2         4         83         2-1         4-5               Drake Robison             3/29             Bradley             ND             3.0             1             1             1             1             1             1             2-2             4             7.5             0-0             0             2             4             7.5             0-0             0	Grant Judkins	3/7	N. Illinois	ND	3.0	5	5	5	2	5	62	5-2	12-8
Drake Robison   3/12-1 vs. Lehigh   W   6.0   6   5   5   0   9   94   13-5   15-7	Nick Gallagher	3/10	vs. Villanova	L	5.0	8	5	5	1	7	83	0-5	1-10
Grant Judkins         3/12-2         vs. Lehigh         ND         4.0         3         1         1         5         69         1-1         8-3           Ryan Erickson         3/17         at K-State         L         5.2         7         2         2         1         4         86         0-2         0-3           Cole McDonald         3/18         at K-State         ND         5.0         4         1         1         2         4         83         2-1         4-5           Grant Judkins         3/9         at K-State         ND         5.0         8         4         4         0         5         64         7-4         12-11           Nick Gallagher         3/22         Bradley         ND         3.0         1         1         1         1         3         46         7-2-1         12-1           Nick Gallagher         3/25         Purdue         ND         4.2         6         1         1         0         3         77         0-1         5-1           Gole McDonald         3/26         Purdue         ND         2.0         3         3         2         1         3         4         5         0-3	Cole McDonald	3/11	vs. Bucknell	L	6.1	5	3	3	2	5		1-1	1-7
Ryan Erickson   3/17   at K-State   L   5.2   7   2   2   1   4   86   0-2   0-3	Drake Robison	3/12-1	vs. Lehigh	W	6.0	6	5	5	0	9	94	13-5	15-7
Cole McDonald         3/18         at K-State         ND         5.0         4         1         1         2         4         83         2-1         4-5           Drake Robison         3/19         at K-State         ND         5.0         8         4         4         0         5         64         7-4         12-11           Grant Judkins         3/22         Bradley         ND         3.0         1         1         1         1         3         46         12-1         12-1           Nick Gallagher         3/24         Purdue         ND         5.0         5         0         0         2         4         75         0-0         0-2           Ryan Erickson         3/25         Purdue         ND         2.2         1         1         1         0         3         77         0-1         5-1           Grant Judkins         3/28         Grand View         ND         2.0         3         3         2         1         3         45         0-3         6-5           Nick Gallagher         4/11         UNLV         ND         6.2         5         3         1         4         4         91         2-3	Grant Judkins	3/12-2	vs. Lehigh	ND	4.0	3	1	1	1	5	69	1-1	8-3
Drake Robison   3/19   at K-State   ND   5.0   8   4   4   0   5   64   7-4   12-11	Ryan Erickson	3/17	at K-State	L	5.2	7	2	2	1	4	86	0-2	0-3
Grant Judkins         3/22         Bradley         ND         3.0         1         1         1         1         3         46         12-1         12-1           Nick Gallagher         3/24         Purdue         ND         5.0         5         0         0         2         4         75         0-0         0-2           Ryan Erickson         3/25         Purdue         ND         4.2         6         1         1         0         3         77         0-1         5-1           Cole McDonald         3/26         Purdue         ND         2.2         1         1         1         2         2         51         1-1         7-2           Grant Judkins         3/28         Grand View         ND         2.0         3         3         2         1         3         45         0-3         6-5           Nick Gallagher         3/31         UNILV         W         7.0         3         0         0         6         6-97         1-0         3-0           Kyan Erickson         4/1-1         UNILV         ND         6.2         5         3         1         4         4         91         2-3         6-5 </td <td>Cole McDonald</td> <td>3/18</td> <td>at K-State</td> <td>ND</td> <td>5.0</td> <td>4</td> <td>1</td> <td>1</td> <td>2</td> <td>4</td> <td>83</td> <td>2-1</td> <td>4-5</td>	Cole McDonald	3/18	at K-State	ND	5.0	4	1	1	2	4	83	2-1	4-5
Nick Gallagher   Size   Purdue   ND   Size   Size	Drake Robison	3/19	at K-State	ND	5.0	8	4	4	0	5	64	7-4	12-11
Ryan Erickson         3/25         Purdue         ND         4.2         6         1         1         0         3         77         0-1         5-1           Cole McDonald         3/26         Purdue         ND         2.2         1         1         1         2         2         51         1-1         7-2           Grant Judkins         3/28         Grand View         ND         2.0         3         3         2         1         3         45         0-3         6-5           Nick Gallagher         3/31         UNLV         ND         6.2         5         3         1         4         4         91         2-3         6-5           Cole McDonald         4/1-2         UNLV         ND         4.0         6         2         2         1         4         65         3-2         7-6           Drake Robison         4/4         SD State         ND         2.0         0         1         1         3         1         33         0-1         4-3           Nick Gallagher         4/7         at N'western         ND         3.0         3         5         3         2         1         56         2-5	Grant Judkins	3/22	Bradley	ND	3.0	1	1	1	1	3	46	12-1	12-1
Cole McDonald         3/26         Purdue         ND         2.2         1         1         1         2         2         51         1-1         7-2           Grant Judkins         3/28         Grand View         ND         2.0         3         3         2         1         3         45         0-3         6-5           Nick Gallagher         3/31         UNLV         W         7.0         3         0         0         0         6         97         1-0         3-0           Ryan Erickson         4/1-1         UNLV         ND         6.2         5         3         1         4         4         91         2-3         6-5           Cole McDonald         4/1-2         UNLV         ND         4.0         6         2         2         1         4         65         3-2         7-6           Drake Robison         4/4         5D State         ND         2.0         0         1         1         3         1         33         0-1         4-3           Nick Gallagher         4/7         at N'western         ND         3.0         3         5         3         2         1         56         2-5 <t< td=""><td>Nick Gallagher</td><td>3/24</td><td>Purdue</td><td>ND</td><td>5.0</td><td>5</td><td>0</td><td>0</td><td>2</td><td>4</td><td>75</td><td>0-0</td><td>0-2</td></t<>	Nick Gallagher	3/24	Purdue	ND	5.0	5	0	0	2	4	75	0-0	0-2
Grant Judkins         3/28         Grand View         ND         2.0         3         3         2         1         3         45         0-3         6-5           Nick Gallagher Ryan Frickson         4/11         UNLV         W         7.0         3         0         0         0         6         97         1-0         3-0           Ryan Frickson         4/11         UNLV         ND         6.2         5         3         1         4         4         91         2-3         6-5           Cole McDonald Spice         4/2         SD State         ND         2.0         0         1         1         3         1         4         65         3-2         7-6           Drake Robison         4/4         SD State         ND         2.0         0         1         1         3         1         4         65         3-2         7-6           Drake Robison         4/8         at Nwestern         ND         3.0         3         5         3         2         1         56         2-5         5-7           Cole McDonald         4/9         at Nwestern         ND         3.0         2         0         0         1         <	Ryan Erickson	3/25	Purdue	ND	4.2	6	1	1	0	3	77	0-1	5-1
Nick Gallagher   Signature   All   Signature	Cole McDonald	3/26	Purdue	ND	2.2	1	1	1	2	2	51	1-1	7-2
Ryan Erickson         4/1-1         UNLV         ND         6.2         5         3         1         4         4         91         2-3         6-5           Cole McDonald         4/1-2         UNLV         ND         4.0         6         2         2         1         4         65         3-2         7-6           Drake Robison         4/4         5D State         ND         2.0         0         1         1         3         1         33         0-1         4-3           Nick Gallagher         4/7         at N'western         ND         3.0         3         5         3         2         1         56         2-5         5-7           Cole McDonald         4/9         at N'western         ND         3.0         6         4         4         1         4         56         5-4         5-7           Elijah Wood         4/11         W. Illinois         ND         3.0         2         0         0         1         2         48         1-0         4-1           Nick Gallagher         4/14         at Nebraska         ND         3.1         4         5         3         5         2         79         3-5 <td>Grant Judkins</td> <td>3/28</td> <td>Grand View</td> <td>ND</td> <td>2.0</td> <td>3</td> <td>3</td> <td>2</td> <td>1</td> <td>3</td> <td>45</td> <td>0-3</td> <td>6-5</td>	Grant Judkins	3/28	Grand View	ND	2.0	3	3	2	1	3	45	0-3	6-5
Cole McDonald Robison         4/1-2 VMLV         ND         4.0         6         2         2         1         4         65         3-2         7-6           Drake Robison         4/4         SD State         ND         2.0         0         1         1         3         1         33         0-1         4-3           Nick Gallagher         4/7         at N'western         ND         3.0         0         0         2         5         101         5-0         14-2           Ryan Erickson         4/8         at N'western         ND         3.0         3         5         3         2         1         56         2-5         5-7           Elijah Wood         4/1         W. Illinois         ND         3.0         2         0         0         1         2         48         1-0         4-1           Nick Gallagher         4/14         at Nebraska         ND         3.1         4         5         3         5         2         79         3-5         7-6           Ryan Erickson         4/15         at Nebraska         ND         3.0         5         3         2         2         5         100         5-3         5-3 <td>Nick Gallagher</td> <td>3/31</td> <td>UNLV</td> <td>W</td> <td>7.0</td> <td>3</td> <td>0</td> <td>0</td> <td>0</td> <td>6</td> <td>97</td> <td>1-0</td> <td>3-0</td>	Nick Gallagher	3/31	UNLV	W	7.0	3	0	0	0	6	97	1-0	3-0
Drake Robison         4/4         SD State         ND         2.0         0         1         1         3         1         33         0-1         4-3           Nick Gallagher         4/7         at N'western         W         7.0         3         0         0         2         5         101         5-0         14-2           Ryan Erickson         4/8         at N'western         ND         3.0         3         5         3         2         1         56         2-5         5-7           Cole McDonald         4/9         at N'western         ND         3.0         6         4         4         1         4         56         5-4         5-7           Elijah Wood         4/14         at Nebraska         ND         3.0         2         0         0         1         2         48         1-0         4-1           Ryan Erickson         4/15         at Nebraska         ND         3.0         2         2         5         100         5-3         5-3           Cole McDonald         4/16         at Nebraska         ND         3.0         5         3         2         2         5         100         5-3         5-3	Ryan Erickson	4/1-1	UNLV	ND	6.2	5	3	1	4	4	91	2-3	6-5
Nick Gallagher         4/7         at N'western         W         7.0         3         0         0         2         5         101         5-0         14-2           Ryan Erickson         4/8         at N'western         ND         3.0         3         5         3         2         1         56         2-5         5-7           Cole McDonald         4/9         at N'western         ND         3.0         6         4         4         1         4         56         5-4         5-7           Elijah Wood         4/11         W. Berbaska         ND         3.0         2         0         0         1         2         48         1-0         4-1           Nick Gallagher         4/14         at Nebraska         ND         3.0         5         3         2         2         79         3-5         7-6           Kyan Erickson         4/15         at Nebraska         ND         3.0         5         3         2         2         5         100         5-3         5-3           Cole McDonald         4/16         at Bradley         ND         4.0         4         1         1         2         3         66         0-1	Cole McDonald	4/1-2	UNLV	ND	4.0	6	2	2	1	4	65	3-2	7-6
Ryan Erickson         4/8         at N'western         ND         3.0         3         5         3         2         1         56         2-5         5-7           Cole McDonald         4/9         at N'western         ND         3.0         6         4         4         1         4         56         5-4         5-7           Elijah Wood         4/11         W. Illinois         ND         3.0         2         0         0         1         2         48         1-0         4-1           Nick Gallagher         4/14         at Nebraska         ND         3.1         4         5         3         5         2         79         3-5         7-6           Kyan Erickson         4/15         at Nebraska         ND         3.1         4         5         3         5         2         79         3-5         7-6           Gole McDonald         4/16         at Nebraska         ND         3.0         5         3         2         2         1         16         0         6         8         2         2         1         16         0         -3         6         6         0         -1         4         6         0 </td <td>Drake Robison</td> <td>4/4</td> <td>SD State</td> <td>ND</td> <td>2.0</td> <td>0</td> <td>1</td> <td>1</td> <td>3</td> <td>1</td> <td>33</td> <td>0-1</td> <td>4-3</td>	Drake Robison	4/4	SD State	ND	2.0	0	1	1	3	1	33	0-1	4-3
Cole McDonald         4/9         at N'western         ND         3.0         6         4         4         1         4         56         5-4         5-7           Elijah Wood         4/11         W. Illinois         ND         3.0         2         0         0         1         2         48         1-0         4-1           Nick Gallagher         4/14         at Nebraska         ND         3.1         4         5         3         5         2         79         3-5         7-6           Ryan Erickson         4/15         at Nebraska         ND         3.0         5         3         2         2         5         100         5-3         5-3         5         7-6           Ryan Erickson         4/15         at Nebraska         ND         3.0         5         3         2         2         1         62         0-3         6-8           Drake Robison         4/19         at Bradley         ND         4.0         4         1         1         2         3         66         0-1         4-6           Nick Gallagher         4/21         Rutgers         U         6.0         5         2         2         4	Nick Gallagher	4/7	at N'western	W	7.0	3	0	0	2	5	101	5-0	14-2
Elijah Wood         4/11         W. Illinois         ND         3.0         2         0         0         1         2         48         1-0         4-1           Nick Gallagher         4/14         at Nebraska         ND         3.1         4         5         3         5         2         79         3-5         7-6           Ryan Erickson         4/15         at Nebraska         W         6.0         6         3         2         2         5         100         5-3         5-3           Cole McDonald         4/16         at Nebraska         ND         3.0         5         3         2         2         1         62         0-3         6-8           Drake Robison         4/19         at Bradley         ND         4.0         4         1         1         2         3         66         0-1         4-6           Nick Gallagher         4/21         Rutgers         W         6.0         5         2         2         4         4         113         8-2         8-3           Ryan Erickson         4/22         Rutgers         L         2.0         2         4         4         4         2         42         0	Ryan Erickson	4/8	at N'western	ND	3.0	3	5	3	2	1	56	2-5	5-7
Nick Gallagher         4/14         at Nebraska         ND         3.1         4         5         3         5         2         79         3-5         7-6           Ryan Erickson         4/15         at Nebraska         W         6.0         6         3         2         2         5         100         5-3         5-3           Cole McDonald         4/16         at Nebraska         ND         3.0         5         3         2         2         1         62         0-3         6-8           Drake Robison         4/19         at Bradley         ND         4.0         4         1         1         2         3         66         0-1         4-6           Nick Gallagher         4/21         Rutgers         W         6.0         5         2         2         4         4         113         8-2         8-3           Ryan Erickson         4/22         Rutgers         L         2.0         2         4         4         4         2         42         0-3         5-13           Elijah Wood         4/25         Milwaukee         ND         2.0         2         4         4         4         2         42         0<	Cole McDonald	4/9	at N'western	ND	3.0	6	4	4	1	4	56	5-4	5-7
Ryan Erickson         4/15         at Nebraska         W         6.0         6         3         2         2         5         100         5-3         5-3           Cole McDonald         4/16         at Nebraska         ND         3.0         5         3         2         2         1         62         0-3         6-8           Drake Robison         4/19         at Bradley         ND         4.0         4         1         1         2         3         66         0-1         4-6           Nick Gallagher         4/21         Rutgers         W         6.0         5         2         2         4         4         113         8-2         8-3           Ryan Erickson         4/22         Rutgers         L         6.0         6         4         1         2         3         97         1-4         3-5           Cole McDonald         4/23         Rutgers         L         2.0         2         4         4         4         2         42         0-3         5-13           Elijah Wood         4/25         Milwaukee         ND         2.0         4         2         2         0         2         2         4-2	Elijah Wood	4/11	W. Illinois	ND	3.0	2	0	0	1	2	48	1-0	4-1
Cole McDonald         4/16         at Nebraska         ND         3.0         5         3         2         2         1         62         0-3         6-8           Drake Robison         4/19         at Bradley         ND         4.0         4         1         1         2         3         66         0-1         4-6           Nick Gallagher         4/21         Rutgers         W         6.0         5         2         2         4         4         113         8-2         8-3           Ryan Erickson         4/22         Rutgers         L         6.0         6         4         1         2         3         97         1-4         3-5           Cole McDonald         4/23         Rutgers         L         2.0         2         4         4         4         2         0-3         5-13           Elijah Wood         4/25         Milwaukee         ND         2.0         2         4         4         4         2         2         0-3         5-13           Ryan Erickson         4/28-1         Penn State         W         7.1         4         1         1         1         0         66         0-0         9-1 <td>Nick Gallagher</td> <td>4/14</td> <td>at Nebraska</td> <td>ND</td> <td>3.1</td> <td>4</td> <td>5</td> <td>3</td> <td>5</td> <td>2</td> <td>79</td> <td>3-5</td> <td>7-6</td>	Nick Gallagher	4/14	at Nebraska	ND	3.1	4	5	3	5	2	79	3-5	7-6
Drake Robison         4/19         at Bradley         ND         4.0         4         1         1         2         3         66         0-1         4-6           Nick Gallagher         4/21         Rutgers         W         6.0         5         2         2         4         4         113         8-2         8-3           Ryan Erickson         4/22         Rutgers         L         6.0         6         4         1         2         3         97         1-4         3-5           Cole McDonald         4/23         Rutgers         L         2.0         2         4         4         4         2         42         0-3         5-13           Elijah Wood         4/25         Miwaukee         ND         2.0         4         2         2         0         2         31         2-2         4-3           Ryan Erickson         4/28-1         Penn State         W         7.1         4         1         1         1         3         108         8-1         8-2           Ryan Erickson         4/29-2         Penn State         ND         3.1         7         0         0         1         0         66         0-0 <td>Ryan Erickson</td> <td>4/15</td> <td>at Nebraska</td> <td>W</td> <td>6.0</td> <td>6</td> <td>3</td> <td>2</td> <td>2</td> <td>5</td> <td>100</td> <td>5-3</td> <td>5-3</td>	Ryan Erickson	4/15	at Nebraska	W	6.0	6	3	2	2	5	100	5-3	5-3
Nick Gallagher         4/21         Rutgers         W         6.0         5         2         2         4         4         113         8-2         8-3           Ryan Erickson         4/22         Rutgers         L         6.0         6         4         1         2         3         97         1-4         3-5           Cole McDonald         4/23         Rutgers         L         2.0         2         4         4         4         2         42         0-3         5-13           Elijah Wood         4/25         Milwaukee         ND         2.0         4         2         2         0         2         31         2-2         4-3           Ryan Erickson         4/28-1         Penn State         W         8.0         3         2         1         0         10         108         4-2         4-2           Ryan Erickson         4/28-2         Penn State         W         7.1         4         1         1         1         3         108         8-1         8-2           Elijah Wood         4/29         Penn State         ND         3.1         7         0         0         1         0         66         0-0 <td>Cole McDonald</td> <td>4/16</td> <td>at Nebraska</td> <td>ND</td> <td>3.0</td> <td>5</td> <td>3</td> <td>2</td> <td>2</td> <td>1</td> <td>62</td> <td>0-3</td> <td>6-8</td>	Cole McDonald	4/16	at Nebraska	ND	3.0	5	3	2	2	1	62	0-3	6-8
Ryan Erickson         4/22         Rutgers         L         6.0         6         4         1         2         3         97         1-4         3-5           Cole McDonald         4/23         Rutgers         L         2.0         2         4         4         4         2         42         0-3         5-13           Elijah Wood         4/25         Milwaukee         ND         2.0         4         2         2         0         2         31         2-2         4-3           Nick Gallagher         4/28-1         Penn State         W         8.0         3         2         1         0         10         108         4-2         4-2           Ryan Erickson         4/28-2         Penn State         W         7.1         4         1         1         3         108         8-1         8-2           Elijah Wood         4/29         Penn State         ND         3.1         7         0         0         1         0         66         0-0         9-1	Drake Robison	4/19	at Bradley	ND	4.0	4	1	1	2	3	66	0-1	4-6
Cole McDonald         4/23         Rutgers         L         2.0         2         4         4         4         2         42         0-3         5-13           Elijah Wood         4/25         Milwaukee         ND         2.0         4         2         2         0         2         31         2-2         4-3           Nick Gallagher         4/28-1         Penn State         W         8.0         3         2         1         0         10         108         4-2         4-2           Ryan Erickson         4/28-2         Penn State         W         7.1         4         1         1         1         3         108         8-1         8-2           Elijah Wood         4/29         Penn State         ND         3.1         7         0         0         1         0         66         0-0         9-1	Nick Gallagher	4/21	Rutgers	W	6.0	5	2	2	4	4	113	8-2	8-3
Elijah Wood         4/25         Milwaukee         ND         2.0         4         2         2         0         2         31         2-2         4-3           Nick Gallagher         4/28-1         Penn State         W         8.0         3         2         1         0         10         108         4-2         4-2           Ryan Erickson         4/28-2         Penn State         W         7.1         4         1         1         1         3         108         8-1         8-2           Elijah Wood         4/29         Penn State         ND         3.1         7         0         0         1         0         66         0-0         9-1	Ryan Erickson	4/22	Rutgers	L	6.0	6	4	1	2	3	97	1-4	3-5
Nick Gallagher         4/28-1         Penn State         W         8.0         3         2         1         0         10         108         4-2         4-2           Ryan Erickson         4/28-2         Penn State         W         7.1         4         1         1         1         3         108         8-1         8-2           Elijah Wood         4/29         Penn State         ND         3.1         7         0         0         1         0         66         0-0         9-1	Cole McDonald	4/23	Rutgers	L	2.0	2	4	4	4	2	42	0-3	5-13
Ryan Erickson         4/28-2         Penn State         W         7.1         4         1         1         3         108         8-1         8-2           Elijah Wood         4/29         Penn State         ND         3.1         7         0         0         1         0         66         0-0         9-1	Elijah Wood	4/25	Milwaukee	ND	2.0	4	2	2	0	2	31	2-2	4-3
Ryan Erickson         4/28-2         Penn State         W         7.1         4         1         1         3         108         8-1         8-2           Elijah Wood         4/29         Penn State         ND         3.1         7         0         0         1         0         66         0-0         9-1	Nick Gallagher	4/28-1	Penn State	W	8.0	3	2	1	0	10	108	4-2	4-2
				W	7.1	4	1	1	1	3	108	8-1	8-2
Cole McDonald 5/2 at W. Illinois L 0.2 1 2 2 2 0 14 0-2 5-7	Elijah Wood	4/29	Penn State	ND	3.1	7	0	0	1	0	66	0-0	9-1
	Cole McDonald	5/2	at W. Illinois	L	0.2	1	2	2	2	0	14	0-2	5-7

# **STARTING PITCHER RECORDS**

Pitcher	2017	Career
Nick Allgeyer		0-0
C.J. Eldred		3-8
Ryan Erickson	2-2	2-3
Nick Gallagher	6-1	7-3
Grant Judkins	1-0	1-0
Cole McDonald	2-4	6-4
Shane Ritter	0-1	0-1
Drake Robison	1-1	1-1
Flijah Wood	0-0	0-0

# **STARTING PITCHER STATS**

Pitcher	Starts	IP	W-L	R-ER	BB-K	ERA	B/AVG.
C.J. Eldred	1	6.0	0-0	1-1	0-4	1.50	.150
Ryan Erickson	7	39.1	2-2	19-11	14-25	2.52	.259
Nick Gallagher	10	63.1	6-1	20-17	17-57	2.42	.218
Grant Judkins	5	15.0	1-0	10-9	6-20	5.40	.220
Cole McDonald	10	34.2	1-4	27-26	21-30	6.75	.311
Shane Ritter	1	1.0	0-1	3-3	2-1	27.00	.500
Drake Robison	6	24.2	1-1	18-18	11-24	6.57	.306
Elijah Wood	3	8.1	0-0	2-2	2-4	2.16	.382
TOTALS	43	192.1	11-9	100-87	73-165	4.07	.263

# **RUN SUPPORT**

	Starts	Total Runs	Avg.
<b>High:</b> 4, at South Florida, 2/18/1 <b>Low:</b> 4, at South Florida, 2/18/17		4	4.0
<b>High:</b> 8 vs. Penn State, 4/28/17 <b>Low:</b> 0, at K-State, 3/17/17	7	32	4.6
<b>High:</b> 14 at Northwestern, 4/7/1 <b>Low:</b> 0, vs. Purdue, 3/24/17	<b>10</b> 7	57	5.7
<b>High:</b> 12, 2X, last vs. Bradley, 3/2 <b>Low:</b> 6 vs. Grand View, 3/28/17	<b>5</b> 22/17	46	9.2
<b>High:</b> 7, 3X, last vs. UNLV, 4/1/17 <b>Low:</b> 1, vs. Bucknell, 3/11/17	10	50	5.0
<b>High:</b> 0. at South Florida, 2/19 <b>Low:</b> 0, at South Florida, 2/19	1	0	0.0
<b>High:</b> 15 vs. Lehigh, 3/12/17 <b>Low:</b> 3 vs. Minnesota, 3/5/17	6	52	8.7
<b>High:</b> 9 vs. Penn State, 4/29/17 <b>Low:</b> 4, 2X, last vs. Milwaukee, 4,	<b>3</b> /25/17	17	5.7

Instagram: UIBaseball



123

# **BULLPEN STATISTICS**

Pitcher	W-L-S	App.	ERA	IP	Н	R	ER	ВВ	K	B/Avg.
Zach Daniels	7-2-1	18	3.82	37.2	37	16	16	16	40	.270
Ryan Erickson	0-0-1	4	5.14	7.0	9	4	4	4	7	.310
Grant Judkins	0-0-0	4	16.62	4.1	14	8	8	2	1	.583
Grant Leonard	0-0-0	2	4.50	2.0	3	1	1	1	0	.375
Sammy Lizarraga	0-0-0	8	5.11	12.1	18	8	7	5	11	.333
Josh Martsching	1-0-4	18	2.10	25.2	19	10	6	7	32	.209
Cole McDonald	1-0-0	1	3.00	3.0	2	1	1	0	4	.200
Nick Nelsen	0-3-0	17	7.32	19.2	22	18	16	8	15	.289
Sam Norman	0-0-0	3	0.00	2.2	3	3	0	1	3	.300
Shane Ritter	2-1-4	17	3.18	22.2	21	8	8	17	23	.256
Drake Robison	2-1-0	10	5.75	20.1	25	13	13	10	20	.309
Kyle Shimp	3-0-0	10	1.17	15.1	8	5	2	12	16	.151
Elijah Wood	0-0-0	8	3.45	15.2	18	7	6	4	7	.290
TOTALS	16-7-10		4.21	188.1	199	102	88	87	179	.278

# **BULLPEN STATISTICS**

Opponent	Date	W-L-S	Pitchers	lnn.	н	R-ER	BB-SO
at South Florida	2/17	0-1-0	Daniels, Martsching, Nelsen	1.0	6	8-4	3-0
at South Florida	2/18	1-0-0	McDonald	3.0	2	1-1	0-4
at South Florida	2/19	0-0-0	Erickson, Robison, Judkins	7.0	8	3-3	5-8
Loras College	2/22	0-0-0	Shimp, Nelsen, Lizarraga, Ritter, Daniels	6.0	2	1-1	4-11
vs. Alabama St.	2/24	0-0-0	Erickson	2.0	1	0-0	1-1
vs. Alabama St.	2/25	0-0-0	Martsching, Nelson	6.0	1	0-0	2-4
vs. Morehead St	. 2/26	1-0-0	Ritter, Lizarraga, Daniels	5.0	6	4-3	2-2
vs. Hawai'i	3/3	0-0-0	Daniels	1.0	4	3-3	1-1
vs. Oral Roberts	3/4	0-0-1	Martsching, Erickson	4.0	3	2-2	0-4
at Minnesota	3/5	0-0-0	Daniels, Shimp, Nelsen	4.0	4	2-2	3-3
Northern Illinoi:	s 3/7	1-0-1	Wood, Ritter, Martsching	6.0	3	3-3	2-9
vs. Villanova	3/10	0-0-0	Shimp, Nelsen, Norman, Leonard	4.0	5	5-2	4-4
vs. Bucknell	3/11	0-0-0	Erickson, Martsching, Nelsen, Wood	2.2	8	4-4	2-0
vs. Lehigh-1	3/12	0-0-0	Lizarraga	3.0	5	2-2	0-5
vs. Lehigh-2	3/12	1-0-0	Ritter, Daniels	5.0	5	2-2	3-5
at K-State	3/17	0-0-0	Nelsen, Norman, Martsching	2.1	2	1-1	2-3
at K-State	3/18	0-1-0	Wood, Daniels, Nelsen, Ritter	4.2	5	4-3	4-1
at K-State	3/19	1-0-1	Judkins, Lizarraga, Martsching, Shimp, Ritter	5.0	10	7-7	4-4
Bradlev	3/22	1-0-0	Wood, Daniels, Ritter, Nelsen, Norman, Shimp	6.0	3	0-0	2-10
Purdué	3/24	0-1-0	Martsching, Robison, Nelsen	4.0	2	2-2	2-8
Purdue	3/25	1-0-1	Daniels, Ritter	4.1	2	0-0	2-4
Purdue	3/26	1-0-0	Robison, Martsching, Shimp, Ritter	6.1	6	1-1	2-8
Grand View	3/28	1-0-0	Wood, Nelsen, Daniels	7.0	4	2-1	0-3
UNLV	3/31	0-0-1	Martsching	2.0	0	0-0	1-1
UNLV-1	4/1	1-0-0	Daniels	2.1	3	2-2	0-2
UNLV-2	4/1	1-0-0	Wood, Robison, Shimp, Ritter	5.0	7	4-1	4-3
South Dakota St	t. 4/4	1-0-1	Wood, Daniels, Shimp, Martsching	7.0	5	2-2	1-3
at N'western	4/7	0-0-0	Nelsen	2.0	5	2-2	0-1
at N'western	4/8	0-1-0	Daniels, Shimp	5.0	5	2-2	1-3
at N'western	4/9	0-1-0	Martsching, Ritter, Robison	5.0	5	2-2	2-3
W. Illinois	4/11	1-0-1	Judkins, Robison, Ritter	6.0	8	1-1	2-5
at Nebraska	4/14	1-0-0	Daniels, Nelsen, Martsching	6.2	6	1-1	3-8
at Nebraska	4/15	0-0-1	Ritter	3.0	3	0-0	2-1
at Nebraska	4/16	0-1-0	Wood, Nelsen, Martsching, Daniels	5.0	7	5-5	1-3
at Bradley	4/19	0-1-0	Lizarraga, Judkins, Nelsen, Ritter	4.0	8	5-4	1-5
Rutgers	4/21	0-0-1	Daniels	3.0	4	1-1	1-3
Rutgers	4/22	0-0-0	Martsching	3.0	4	1-1	1-2
Rutgers	4/23	0-0-0	Robison, Nelsen, Lizarraga, Ritter	7.0	14	9-9	2-3
Milwaukee	4/25	1-0-0	Lizarraga, Martsching, Leonard, Daniels, Robison	7.0	5	1-1	2-10
Penn State-1	4/28	0-0-1	Martsching	1.0	1	0-0	0-1
Penn State-2	4/28	0-0-0	Ritter, Martsching	1.2	1	1-1	3-0
Penn State	4/29	1-0-0	Robison, Daniels	5.2	4	1-1	3-5
at W. Illinois	5/2	0-0-0	Robison, Ritter, Shimp, Lizarraga, Nelsen	7.1	7	5-5	6-5

# **SAVE OPPORTUNITIES**

Pitcher	2017	Career
Nick Allgeyer		3/3
Zach Daniels	1/2	6/8
Ryan Erickson	1/1	2/2
Josh Martsching	4/5	9/10
Shane Ritter	4/4	4/4

# **INHERITED RUNNERS**

Pitcher	2017	Career
Nick Allgeyer		14/3
Zach Daniels	22/8	37/11
C.J. Eldred		2/1
Ryan Erickson	2/2	39/17
Nick Gallagher		11/1
Grant Judkins	2/0	2/0
Grant Leonard	0/0	0/0
Sammy Lizarraga	3/3	6/4
Josh Martsching	18/8	44/20
Cole McDonald	0/0	0/0
Nick Nelsen	15/4	15/4
Sam Norman	3/1	3/1
Shane Ritter	17/8	19/10
Drake Robison	9/1	9/1
Kyle Shimp	5/0	5/0
Elijah Wood	5/3	5/3







# **2017 IOWA BASEBALL OVERALL STATISTICS**

Record: 27-16 Home: 16-3 Away: 5-10 Neutral: 6-3 B1G: 9-6

Player	avg	gp-gs	ab	r	h	2b	3b	hr	rbi	tb	slg%	bb	hp	so	gdp	ob%	sf	sh	sb-att	ро	а	e f	ld%
44 Neustrom, Robert	.348	43-43	181	29	63	14	1	4	42	91	.503	10	2	17	5	.387	1	0	9-12	79	5	0	1.000
35 Adams, Jake	.331	43-43	172	34	57	12	0	16	51	117	.680	19	4	40	4	.408	1	0	3-3	378	31	5	.988
1 McCoy, Mason	.329	43-42	173	37	57	13	2	2	21	80	.462	20	3	16	4	.404	2	1	5-8	87	153	6	.976
28 Whelan, Chris	.319	39-39	138	26	44	7	0	4	17	63	.457	22	6	24	2	.431	1	2	5-7	45	8	4	.930
9 Norman, Ben	.306	41-38	144	24	44	8	0	1	13	55	.382	17	5	20	0	.398	0	1	14-18	68	4	2	.973
3 Hoeg, Matt	.280	42-38	132	20	37	10	1	3	26	58	.439	17	1	29	3	.359	3	0	2-5	17	60	4	.951
5 Cropley, Tyler	.261	43-41	142	28	37	7	1	6	24	64	.451	15	3	28	0	.344	0	6	4-6	308	27	3	.991
4 Boe, Mitchell	.228	43-41	136	22	31	6	2	0	18	41	.301	18	1	21	0	.318	2	3	4-5	61	119	3	.984
7 Judkins, Grant	.239	20-14	46	5	11	0	0	2	7	17	.370	11	4	12	2	.426	0	0	0-2	1	0	0	1.000
20 Guzzo, Austin	.232	29-22	69	14	16	1	0	2	10	23	.333	15	1	20	1	.376	0	2	3-4	30	2	0	1.000
8 Farley, Luke	.212	21-7	33	3	7	1	0	0	1	8	.242	7	1	18	0	.366	0	0	1-2	0	0	0	.000
6 Jenkins, Justin	.160	28-6	25	4	4	2	0	0	3	6	.240	4	3	10	0	.333	1	1	1-1	26	2	0	1.000
14 Woods, Corbin	.154	16-2	13	8	2	0	0	0	0	2	.154	1	0	4	0	.214	0	0	1-1	2	2	0	1.000
16 Fricke, Zach	.138	15-5	29	3	4	2	0	0	3	6	.207	4	0	13	0	.235	1	0	0-0	13	1	0	1.000
23 Crowl, Kyle	.033	17-6	30	1	1	0	0	1	3	4	.133	1	1	12	1	.094	0	0	0-0	4	13	1	.944
2 Daniels, Zach	.000	1-0	0	0	0	0	0	0	0	0	.000	0	0	0	0	.000	0	0	0-0	3	4	0	1.000
Totals	.284	43	1463	258	415	83	7	41	239	635	.434	181	35	284	22	.373	12	16	52-74	1142	483	37	.978
Opponents	.270	43	1436	202	388	59	16	21	186	542	.377	160	30	344	40	.354	8	25	28-41	1112	404	44	.972

LOB - Team (338), Opp (315). DPs turned - Team (50), Opp (32). CI - Team (0), Opp (1). IBB - Team (4), Adams 3, B. Norman 1, Opp (2). Picked off - B. Norman 3, Whelan 2, Judkins 1, Boe 1, McCoy 1, Fricke 1.

# (All games Sorted by Earned run avg)

Player	era	w-l	app gs	сg	sho	sv	ip	h	r	er	bb	so	2b	3b	hr	b/avg	wp	hp	bk s	sfa s	sha_
30 Gallagher, Nick	2.42	6-1	10 10	0	0/1	0	63.1	50	20	17	17	57	5	1	3	.218	3	1	0	0	4
41 Erickson, Ryan	2.91	2-2	11 7	0	0/0	1	46.1	46	23	15	18	32	9	1	3	.267	4	1	2	1	5
42 Robison, Drake	6.20	3-2	16 6	0	0/0	0	45.0	55	31	31	21	44	12	2	4	.307	6	2	0	2	2
32 Norman, Sam	0.00	0-0	3 0	0	0/0	0	2.2	3	3	0	1	3	1	0	0	.300	1	0	0	1	1
45 Shimp, Kyle	1.17	3-0	10 0	0	0/0	0	15.1	8	5	2	12	16	0	0	0	.151	2	0	0	0	1
33 Eldred, CJ.	1.50	0-0	1 1	0	0/0	0	6.0	3	1	1	0	4	0	1	0	.150	0	0	0	0	0
17 Martsching, Josh	2.10	1-0	18 0	0	0/1	4	25.2	19	10	6	7	32	5	1	0	.209	0	4	0	1	1
26 Wood, Elijah	3.00	0-0	11 3	0	0/0	0	24.0	31	9	8	6	11	4	1	1	.323	3	2	1	0	1
2 Daniels, Zach	3.82	7-2	18 0	0	0/0	1	37.2	37	16	16	16	40	3	1	3	.270	3	3	0	1	2
18 Ritter, Shane	4.18	2-2	18 1	0	0/0	4	23.2	23	11	11	19	24	5	2	1	.267	4	3	0	1	1
43 Leonard, Grant	4.50	0-0	2 0	0	0/0	0	2.0	3	1	1	1	0	1	1	0	.375	0	0	0	0	0
29 Lizarraga, Sammy	5.11	0-0	8 0	0	0/0	0	12.1	18	8	7	5	11	3	0	1	.333	2	2	0	0	0
11 McDonald, Cole	6.45	2-4	11 10	0	0/0	0	37.2	43	28	27	21	34	6	2	2	.303	4	4	0	0	4
12 Nelsen, Nick	7.32	0-3	17 0	0	0/0	0	19.2	22	18	16	8	15	1	2	0	.289	2	3	0	1	3
7 Judkins, Grant	7.91	1-0	9 5	0	0/0	0	19.1	27	18	17	8	21	4	1	3	.325	3	5	1	0	0
Totals	4.14	27-16	43 43	0	1/1	10	380.2	388	202	175	160	344	59	16	21	.270	37	30	4	8	25
Opponents	5.63	16-27	43 43	0	3/3	8	370.2	415	258	232	181	284	83	7	41	.284	36	35	4	12	16

PB - Team (10), Cropley 6, Guzzo 2, Fricke 2, Opp (8). Pickoffs - Team (5), Robison 2, Martsching 1, Daniels 1, Cropley 1, Opp (9). SBA/ATT - Cropley (22-34), Daniels (4-6), McDonald (3-6), Nelsen (5-6), Gallagher (2-5), Guzzo (3-4), Erickson (3-3), Shimp (2-3), Judkins (3-3), Fricke (3-3), Martsching (2-2), Robison (1-2), Wood (1-2), Lizarraga (2-2), Ritter (0-1).

123

Instagram: UIBaseball

133

Twitter: @UIBaseball

# 2017 IOWA BASEBALL B1G-ONLY STATISTICS

Record: 9-6 Home: 6-3 Away: 3-3 B1G: 9-6

Player	avg	gp-gs	ab	r	h	2b	3b	hr	rbi	tb	slg%	bb	hp	so g	gdp	ob%	sf	sh	sb-att	ро	а	e fld%
1 McCoy, Mason	.377	15-15	61	14	23	4	1	1	5	32	.525	7	2	8	1	.451	1	0	2-4	33	57	3 .968
35 Adams, Jake	.367	15-15	60	12	22	8	0	4	14	42	.700	9	0	13	1	.443	1	0	1-1	132	13	0 1.000
28 Whelan, Chris	.353	13-13	51	8	18	3	0	3	8	30	.588	5	1	9	0	.421	0	1	1-3	11	3	1 .933
44 Neustrom, Robert	.339	15-15	62	13	21	7	1	1	13	33	.532	4	0	5	3	.379	0	0	4-4	25	1	0 1.000
5 Cropley, Tyler	.327	15-15	55	13	18	1	1	4	10	33	.600	5	2	7	0	.403	0	1	1-2	108	12	1 .992
3 Hoeg, Matt	.308	15-15	52	8	16	4	0	2	16	26	.500	7	0	7	2	.377	2	0	2-4	7	24	3 .912
9 Norman, Ben	.245	15-15	53	8	13	1	0	0	4	14	.264	9	3	7	0	.385	0	1	4-8	25	3	0 1.000
4 Boe, Mitchell	.200	15-14	50	5	10	1	1	0	5	13	.260	4	1	8	0	.273	0	0	2-3	28	44	1 .986
7 Judkins, Grant	.357	7-4	14	2	5	0	0	1	3	8	.571	4	1	3	0	.526	0	0	0-0	0	0	0 .000
20 Guzzo, Austin	.250	12-11	36	4	9	1	0	0	4	10	.278	3	0	9	0	.308	0	2	1-2	3	1	0 1.000
14 Woods, Corbin	.250	6-1	4	2	1	0	0	0	0	1	.250	0	0	1	0	.250	0	0	1-1	0	2	0 1.000
8 Farley, Luke	.167	6-0	6	1	1	1	0	0	1	2	.333	2	0	4	0	.375	0	0	0-0	0	0	0 .000
6 Jenkins, Justin	.100	11-2	10	1	1	0	0	0	2	1	.100	1	0	7	0	.167	1	1	1-1	14	0	0 1.000
16 Fricke, Zach	.000	2-0	3	0	0	0	0	0	0	0	.000	0	0	2	0	.000	0	0	0-0	3	0	0 1.000
23 Crowl, Kyle	.000	3-0	2	0	0	0	0	0	0	0	.000	0	0	1	0	.000	0	0	0-0	0	1	0 1.000
2 Daniels, Zach	.000	1-0	0	0	0	0	0	0	0	0	.000	0	0	0	0	.000	0	0	0-0	1	1	0 1.000
Totals	.304	15	519	91	158	31	4	16	85	245	.472	60	10	91	7	.384	5	6	20-33	399	182	13 .978
Opponents	.274	15	492	63	135	20	5	1	56	168	.341	57	12	109	17	.362	3	12	11-17	390	151	21 .963

LOB - Team (119), Opp (114). DPs turned - Team (21), Opp (12). IBB - Team (1), Adams 1, Opp (1). Picked off - B. Norman 2, Whelan 1.

# (B1G games only Sorted by Earned run avg)

Player	era	w-l	app gs	cg	sho	sv	ip	h	r	er	bb	so	2b	3b	hr	b/avg	wp	hp	bk s	sfa	sha
30 Gallagher, Nick	1.84	3-0	5 5	0	0/0	0	29.1	20	9	6	13	25	3	1	0	.192	3	0	0	0	1
41 Erickson, Ryan	2.67	2-1	5 5	0	0/0	0	27.0	25	14	8	9	17	6	0	0	.253	0	1	1	0	5
45 Shimp, Kyle	0.00	1-0	2 0	0	0/0	0	4.1	2	0	0	2	6	0	0	0	.154	0	0	0	0	1
29 Lizarraga, Sammy	0.00	0-0	1 0	0	0/0	0	3.0	3	0	0	0	1	1	0	0	.273	0	0	0	0	0
18 Ritter, Shane	1.74	0-1	6 0	0	0/0	2	10.1	10	2	2	6	7	1	1	0	.278	3	2	0	0	0
17 Martsching, Josh	2.31	1-0	8 0	0	0/0	1	11.2	8	3	3	3	16	1	1	0	.211	0	2	0	1	1
2 Daniels, Zach	2.51	2-1	6 0	0	0/0	1	14.1	16	4	4	6	15	2	0	0	.291	1	3	0	0	0
26 Wood, Elijah	2.84	0-0	2 1	0	0/0	0	6.1	10	2	2	2	1	0	0	0	.385	0	0	0	0	1
42 Robison, Drake	8.31	0-1	5 0	0	0/0	0	8.2	14	8	8	5	5	3	1	1	.389	1	0	0	1	1
11 McDonald, Cole	9.28	0-1	4 4	0	0/0	0	10.2	14	12	11	9	9	2	0	0	.350	1	3	0	0	2
12 Nelsen, Nick	11.05	0-1	5 0	0	0/0	0	7.1	13	9	9	2	7	1	1	0	.382	1	1	0	1	0
Totals	3.59	9-6	15 15	0	0/0	4	133.0	135	63	53	57	109	20	5	1	.274	10	12	1	3	12
Opponents	5.75	6-9	15 15	0	1/1	3	130.0	158	91	83	60	91	31	4	16	.304	12	10	2	5	6

PB - Team (4), Cropley 4, Opp (1). Pickoffs - Team (1), Martsching 1, Opp (3). SBA/ATT - Cropley (10-16), Gallagher (1-3), Daniels (2-2), Shimp (1-2), Robison (1-2), Erickson (2-2), Nelsen (2-2), McDonald (1-2), Wood (1-1), Ritter (0-1), Guzzo (1-1).

Twitter: @UIBaseball Instagram: UIBaseball

# **2017 IOWA BASEBALL GAME SUMMARY**

Score by inni IOWA Opponents	ings	<b>1</b> 34 21	<b>2</b> 31 15	<b>3</b> 34 28	<b>4</b> 17 21	<b>5</b> 29 26	<b>6</b> 24 20	<b>7</b> 30 25	<b>8</b> 47 36	<b>9</b> 10 9	<b>EX</b> 2 1	
Op Sco	Confo Non-Confo Home Away Neutr Day Night vs Left vs Right 1-Run 2-Run 5+Run Extra in	Overage renover several properties of the control o	all see sees eer eer ees eer eer sees eer eer	27-16 9-6 18-10 16-1 5-10 6-1 18-1 20-10 8-10 11-1 8-10 12-1 11-1 11-1 11-1 11-1	500 3300 3300 3300 3300 3300 3300 3300		(	one Opp	After  After  After  Hit 0   1  ent 0    Mac  Mac  o. mac  out-hit hit by	t t r 7 let t r 8 let t r 8 let t t t t t t t t t t t t t t 1 2 let 0 1 2 + 2 let 0 1 2 + 2 let 0 1 2 + c	eading railing tied eading railing tied eading railing tied earns he runs	
Record when Runs 0 W-L 0-3	1	ores 2 -0	3 1-3	4 5-		5 2-4	6 2-:		7 5-0		3 -0 2	2.
Record when Runs 0 W-L 1-0	1	<b>it sc</b> 2 -1	ores: 3 5-1	4 0-		5 3-2	6 3-4	4	7 2-3		3 -1 (	9
Record when Inn. 1 W-L 11-3	2	<b>afte</b> i 3 2-3	<b>:</b> 4 19-2	5 19		6 20-3	7 21-	2	8 22-1		DEFIC	
Record when Inn. 1 W-L 4-4	2	after 3 -8	: 4 3-11	5 7-		6 2-11	7 1-1	2	8 1-15		Trailed Trailed Trailed Trailed	d 2
Record when Inn. 1 W-L 12-9	2	<b>r:</b> 3 -5	4 5-3	5 1-	5 ·5	6 5-2	7 5-2	<u>2</u>	8 4-0		Trailed Trailed	d 6

Current losing streak: 1 Longest winning streak: 8 Longest losing streak: 2

Home attendance : 10286 ( 17 dates avg = 605 ) Away attendance : 36546 ( 24 dates avg = 1522 ) Total attendance: 46832 ( 41 dates avg = 1142 )

# DEFICITS OVERCOME

2-0

9

0-1

**Total** 258 202

20-3 2-11 5-2

21-2

1-12 5-2 22-1 1-15

4-0

11-8 6-5

10-3

18-10 7-5 2-1

> 10-6 6-3

11-8 9-5 7-3

21-3 5-11

1-2

10+

6-0

10+

1-2

DETICITS OVERCOME	
Trailed 1-0 after 1 inning at South Florida (2/18)	Won, 4-2
Trailed 2-0 after 2.5 innings vs. Alabama State (2/24)	Won, 9-2
Trailed 3-0 after 1.5 innings vs. Morehead State (2/26)	Won, 14-7
Trailed 1-0 after .5 inning vs. Hawai'i (3/3)	Won, 7-6
Trailed 6-5 after 4.5 innings vs. Northern Illinois (3/7)	Won, 12-8
Trailed 2-1 after 2.5 innings vs. Bucknell (3/11)	Lost, 7-1
Trailed 1-0 through 4 innings at Kansas State (3/18)	Lost, 5-4 (10)
Trailed 1-0 through 5.5 innings vs. Purdue (3/25)	Won, 5-1
Trailed 3-0 through 2.5 innings vs. Grand View (3/28)	Won, 6-5
*Trailed 5-3 through 8.5 innings vs. UNLV (4/1)	Won, 6-5
Trailed 6-4 through 7.5 innings vs. UNLV (4/1)	Won, 7-6
Trailed 3-2 through 6.5 innings vs. South Dakota State (4/4)	Won, 4-3
Trailed 5-2 through 3, 5-3 through 4 innings vs. N'western (4/8)	Lost, 5-7
Trailed 6-3 through 5 innings at Nebraska (4/14)	Won, 7-6 (10)
Trailed 1-0 through 3 innings at Nebraska (4/15)	Won, 5-3
Trailed 5-4 through 7 innings at Nebraska (4/16)	Lost, 6-8
Trailed 1-0 through 4 innings at Bradley (4/19)	Lost, 4-6
Trailed 1-0 through 1.5 innings vs. Rutgers (4/21)	Won, 8-3
* Trailed 1-0 through .5 innings vs. Milwaukee (4/25)	Won, 4-3
Trailed 1-0 through 6.5 innings vs. Penn State (4/29)	Won, 9-1

<sup>\*</sup> Walkoff wins





# **2017 IOWA BASEBALL HITTING STATS**

Date	Opponent	ab	r	h	rbi	2b	3b	hr	tb	bb	ibb	sb	cs	hbp	sac	sf	gdp	k	ро	а	е	lob	avg
Feb 17	at South Florida	31	4	7	4	1	1	0	10	5	0	1	1	0	0	0	2	13	24	12	3	5	.226
Feb 18	at South Florida	34	4	6	4	1	0	3	16	2	0	2	0	0	0	0	0	16	27	11	0	5	.200
Feb 19	at South Florida	30	0	4	0	0	0	0	4	4	0	0	0	0	0	0	1	10	24	9	1	7	.179
Feb 22	LORAS COLLEGE	33	8	8	8	0	1	0	10	6	0	1	1	1	0	0	1	6	27	4	2	8	.195
Feb 24	vs Alabama State	37	9	15	9	4	0	2	25	7	0	0	0	0	0	0	0	5	27	13	0	11	.242
Feb 25	vs Alabama State	32	3	6	3	1	0	1	10	6	0	2	0	0	0	0	0	6	27	8	0	8	.234
Feb 26	vs Morehead State	32	14	10	11	5	0	0	15	9	0	3	0	2	1	1	1	1	27	16	1	7	.245
Mar 03	vs Hawaii	38	7	17	6	4	0	2	27	0	0	3	1	0	0	0	0	5	27	13	1	7	.273
Mar 04	vs Oral Roberts	35	7	10	7	1	0	3	20	4	0	0	1	1	0	0	1	7	27	15	0	6	.275
Mar 05	at Minnesota	29	3	4	3	0	0	1	7	5	0	2	0	0	0	0	1	5	24	12	0	4	.263
Mar 07	NORTHERN ILLINOIS	38	12	15	11	2	0	0	17	6	0	0	0	2	1	0	0	8	27	3	1	11	.276
Mar 10	vs Villanova	31	1	5	1	1	0	0	6	3	0	0	0	1	0	1	0	10	27	9	2	8	.268
Mar 11	vs Bucknell	31	1	9	1	1	0	0	10	7	0	0	2	4	1	1	0	6	27	13	0	16	.269
Mar 12	vs Lehigh	35	15	12	14	4	0	1	19	9	0	1	1	3	0	1	1	3	27	7	0	9	.275
Mar 12	vs Lehigh	40	8	18	7	3	0	0	21	4	0	2	2	0	3	1	1	9	27	10	0	13	.289
Mar 17	at Kansas State	33	0	8	0	0	0	0	8	2	0	0	0	0	0	0	3	5	24	11	0	8	.286
Mar 18	at Kansas State	33	4	4	3	0	0	1	7	4	0	0	0	0	1	0	0	4	29	14	1	4	.276
Mar 19	at Kansas State	40	12	12	12	2	0	3	23	6	1	0	0	2	1	0	0	8	30	16	1	8	.278
Mar 22	BRADLEY	35	12	10	12	1	0	2	17	7	0	1	0	2	0	0	0	7	27	6	1	8	.278
*Mar 24	PURDUE	33	0	8	0	0	1	0	10	4	0	1	2	0	0	0	0	6	27	11	0	10	.276
*Mar 25	PURDUE	31	5	15	5	3	0	0	18	0	0	2	0	2	1	2	0	2	27	10	0	7	.286
*Mar 26	PURDUE	30	7	10	7	3	1	0	15	4	0	0	2	0	1	0	0	5	27	15	1	4	.287
Mar 28	GRAND VIEW	32	6	8	6	1	0	2	15	3	1	1	0	0	0	0	0	4	27	12	2	5	.286
Mar 31	UNLV	29	3	6	3	3	1	0	11	4	1	0	0	0	1	0	0	7	27	10	1	7	.283
Apr 01	UNLV	34	6	8	6	3	0	1	14	3	0	1	0	0	0	0	0	3	27	11	1	5	.281
Apr 01	UNLV	36	7	12	5	5	0	0	17	3	0	3	0	0	1	0	2	3	27	10	3	9	.283
Apr 04	SOUTH DAKOTA STAT	32	4	8	4	2	0	1	13	4	0	2	0	0	0	0	0	10	27	12	0	8	.282
*Apr 07	at Northwestern	36	14	13	13	5	0	1	21	12	0	1	2	1	1	0	1	10	27	13	0	9	.285
*Apr 08	at Northwestern	36	5	10	5	1	0	2	17	4	1	2	0	0	0	0	1	6	24	12	1	8	.285
*Apr 09	at Northwestern	37	5	11	5	1	0	2	18	4	0	2	1	1	0	0	0	5	24	12	0	10	.285
Apr 11	WESTERN ILLINOIS	27	4	7	4	2	0	0	9	2	0	2	0	2	0	2	1	4	27	12	0	5	.285
*Apr 14	at Nebraska	40	7	13	7	0	0	3	22	2	0	1	1	2	1	0	1	5	30	10	2	8	.286
*Apr 15	at Nebraska	37	5	10	5	5	0	0	15	5	0	0	0	1	0	0	0	4	27	14	1	11	.286
*Apr 16	at Nebraska	38	6	11	6	3	0	0	14	2	0	0	0	0	0	0	1	4	24	12	1	7	.286
Apr 19	at Bradley	38	4	10	2	1	0	0	11	2	0	4	0	1	0	0	0	6	24	9	1	10	.285
*Apr 21	RUTGERS	31	8	12	7	2	1	2	22	2	0	1	2	1	0	1	1	3	27	11	0	3	.288
*Apr 22	RUTGERS	36	3	10	3	1	0	2	17	3	0	0	1	0	0	0	2	8	27	15	3	9	.287
*Apr 23	RUTGERS	34	5	6	5	1	0	1	10	3	0	0	1	1	0	0	0	6	27	15	1	6	.284
Apr 25	MILWAUKEE	31	4	7	4	2	0	1	12	3	0	0	0	3	0	0	0	10	27	10	2	9	.283
*Apr 28	PENN STATE	32	4	8	3	0	0	0	8	5	0	1	0	0	0	2	0	7	27	7	1	11	.282
*Apr 28	PENN STATE	32	8	9	7	4	1	1	18	3	0	3	1	0	1	0	0	9	27	12	0	4	.282
*Apr 29	PENN STATE	36	9	12	7	2	0	2	20	7	0	6	0	1	1	0	0	11	27	13	2	12	.284
May 02	at Western Illinois	38	5	11	4	2	0	1	16	1	0	1	0	1	0	0	0	12	24	13	0	8	.284
Totals	1100t0111 IIII11010	1463		415		83		41		181		52			16		22		1142				.284





Instagram: UIBaseball Twitter: @UIBaseball

# **2017 IOWA BASEBALL PITCHING SUMMARY**

Date	Opponent	ip	h	r	er	bb	so	2b	3b	hr	wp	bk	hbp	dp	ibb	score	w-l	sv	era
Feb 17	at South Florida	8.0	11	9	5	4	4	2	1	0	0	0	1	2	0	4-9	0-1	0	5.62
Feb 18	at South Florida	9.0	5	2	2	0	8	0	1	1	0	0	1	2	0	4-2	1-1	0	3.71
Feb 19	at South Florida	8.0	10	6	6	7	9	1	0	1	0	1	0	1	0	0-6	1-2	0	4.68
Feb 22	LORAS COLLEGE	9.0	3	1	1	5	15	2	0	0	1	0	0	0	0	8-1	2-2	0	3.71
Feb 24	vs Alabama State	9.0	8	2	2	3	8	1	0	0	0	0	0	2	0	9-2	3-2	0	3.35
Feb 25	vs Alabama State	9.0	8	4	4	4	8	0	0	1	1	0	1	1	0	3-4	3-3	0	3.46
Feb 26	vs Morehead State	9.0	13	7	6	4	5	4	1	0	1	0	2	1	0	14-7	4-3	0	3.84
Mar 03	vs Hawaii	9.0	11	6	6	1	9	0	0	1	0	0	0	1	0	7-6	5-3	0	4.11
Mar 04	vs Oral Roberts	9.0	7	5	5	3	8	1	0	1	0	0	0	0	0	7-5	6-3	1	4.22
Mar 05	at Minnesota	8.0	9	6	6	7	6	1	0	1	2	0	0	1	0	3-6	6-4	1	4.45
Mar 07	NORTHERN ILLINOIS	9.0	8	8	8	4	14	0	0	1	3	0	0	0	0	12-8	7-4	2	4.78
Mar 10	vs Villanova	9.0	13	10	7	5	11	2	1	2	0	0	1	0	0	1-10	7-5	2	4.97
Mar 11	vs Bucknell	9.0	13	7	7	4	5	2	3	0	1	0	2	3	0	1-7	7-6	2	5.13
Mar 12	vs Lehigh	9.0	11	7	7	0	14	1	0	1	2	0	0	0	0	15-7	8-6	2	5.27
Mar 12	vs Lehigh	9.0	8	3	3	4	10	2	0	0	1	0	2	0	0	8-3	9-6	2	5.11
Mar 17	at Kansas State	8.0	9	3	3	3	7	1	0	0	5	0	0	0	0	0-3	9-7	2	5.01
Mar 18	at Kansas State	9.2	9	5	4	6	5	3	1	0	0	0	1	3	0	4-5	9-8	2	4.93
Mar 19	at Kansas State	10.0	18	11	11	4	9	4	1	4	0	0	0	1	0	12-11	10-8	3	5.24
Mar 22	BRADLEY	9.0	4	1	1	3	13	1	0	0	1	0	1	0	0	12-1	11-8	3	5.02
*Mar 24	PURDUE	9.0	7	2	2	4	12	2	1	0	0	0	0	1	0	0-2	11-9	3	4.86
*Mar 25	PURDUE	9.0	8	1	1	2	8	3	0	0	0	0	1	1	0	5-1	12-9	4	4.68
*Mar 26	PURDUE	9.0	7	2	2	4	10	1	0	0	1	0	2	1	0	7-2	13-9	4	4.55
Mar 28	GRAND VIEW	9.0	7	5	3	2	10	1	0	0	1	1	2	0	0	6-5	14-9	4	4.49
Mar 31	UNLV	9.0	3	0	0	1	7	0	0	0	0	0	0	0	0	3-0	15-9	5	4.30
Apr 01	UNLV	9.0	8	5	3	4	6	1	0	3	0	0	0	3	0	6-5	16-9	5	4.24
Apr 01	UNLV	9.0	13	6	3	5	7	2	0	0	0	0	0	1	1	7-6	17-9	5	4.20
Apr 04	SOUTH DAKOTA STAT	9.0	5	3	3	4	5	0	0	1	1	1	1	1	0	4-3	18-9	6	4.15
*Apr 07	at Northwestern	9.0	8	2	2	2	6	1	0	0	0	0	0	1	0	14-2	19-9	6	4.07
*Apr 08	at Northwestern	8.0	8	7	5	3	7	1	0	0	0	0	2	1	0	5-7	19-10	6	4.12
*Apr 09	at Northwestern	8.0	11	6	6	3	7	2	0	0	0	0	4	2	0	5-6	19-11	6	4.20
Apr 11	WESTERN ILLINOIS	9.0	10	1	1	3	7	0	1	0	1	0	0	2	0	4-1	20-11	7	4.10
*Apr 14	at Nebraska	10.0	10	6	4	8	10	2	0	0	3	0	1	1	0	7-6	21-11	7	4.08
*Apr 15	at Nebraska	9.0	9	3	2	4	6	1	0	0	0	1	0	1	1	5-3	22-11	8	4.01
*Apr 16	at Nebraska	8.0	12	8	7	3	4	0	1	0	0	0	1	2	0	6-8	22-12	8	4.12
Apr 19	at Bradley	8.0	12	6	5	3	8	4	0	1	1	0	1	0	0	4-6	22-13	8	4.16
*Apr 21	RUTGERS	9.0	9	3	3	5	7	0	0	0	1	0	0	2	0	8-3	23-13	9	4.12
*Apr 22	RUTGERS	9.0	10	5	2	3	5	3	0	0	0	0	0	2	0	3-5	23-14	9	4.07
*Apr 23	RUTGERS	9.0	16	13	13	6	5	4	2	1	1	0	1	2	0	5-13	23-15	9	4.30
Apr 25	MILWAUKEE	9.0	9	3	3	2	12	3	0	1	1	0	0	3	0	4-3	24-15	9	4.27
*Apr 28	PENN STATE	9.0	4	2	1	0	11	0	1	0	1	0	0	0	0	4-2	25-15	10	4.19
*Apr 28	PENN STATE	9.0	5	2	2	6	6	0	0	0	2	0	0	3	0	8-2	26-15	10	4.13
*Apr 29	PENN STATE	9.0	11	1	1	4	5	0	0	0	1	0	0	1	0	9-1	27-15	10	4.06
May 02	at Western Illinois	8.0	8	7	7	8	5	0	1	0	4	0	2	1	0	5-7	27-16	10	4.14
Totals		380.2	388		175	160	344	59	16	21	37	4	30	50		258-202	27-16	10	4.14





# **2017 IOWA BASEBALL MISCELLANEOUS STATS**

<b>Multiple Hit Games</b>	2	3	4	5+	Total	Multiple RBI Games
44 Neustrom, Robert	17	3	1	-	21	35 Adams, Jake
35 Adams, Jake	16	4	-	-	20	44 Neustrom, Robert
1 McCoy, Mason	12	5	-	-	17	5 Cropley, Tyler
28 Whelan, Chris	12	3	-	-	15	3 Hoeg, Matt
9 Norman, Ben	7	5	1	-	13	9 Norman, Ben
3 Hoeg, Matt	11	-	-	-	11	4 Boe, Mitchell
5 Cropley, Tyler	7	2	-	-	9	28 Whelan, Chris
4 Boe, Mitchell	6	-	-	-	6	1 McCoy, Mason
20 Guzzo, Austin	3	1	-	-	4	7 Judkins, Grant
7 Judkins, Grant	2	-	-	-	2	23 Crowl, Kyle
16 Fricke, Zach	1	-	-	-	1	6 Jenkins, Justin
TEAM	94	23	2	0	119	20 Guzzo, Austin
						TEAM

Hitting Streaks	Longest	Current	Reached Base Streaks	Longest	Current
1 McCoy, Mason	15	1	1 McCoy, Mason	17	17
44 Neustrom, Robert	14	-	44 Neustrom, Robert	16	-
35 Adams, Jake	10	3	4 Boe, Mitchell	14	3
4 Boe, Mitchell	8	3	28 Whelan, Chris	14	-
3 Hoeg, Matt	8	3	35 Adams, Jake	13	3
28 Whelan, Chris	7	-	3 Hoeg, Matt	12	4
5 Cropley, Tyler	7	5	9 Norman, Ben	11	4
9 Norman, Ben	5	2	5 Cropley, Tyler	8	5
7 Judkins, Grant	3	1	20 Guzzo, Austin	6	-
20 Guzzo, Austin	3	-	8 Farley, Luke	5	-
8 Farley, Luke	3	-	7 Judkins, Grant	5	5
16 Fricke, Zach	2	-	6 Jenkins, Justin	3	-
23 Crowl, Kyle	1	-	16 Fricke, Zach	2	-
6 Jenkins, Justin	1	-	14 Woods, Corbin	1	-
14 Woods, Corbin	1	-	23 Crowl, Kyle	1	-





4 5+ Total

7

# THE LAST TIME...

Hitel Co. 1	
Hitting Categories:	NI I D II. 20 2045 Oli: 6: 4: (IV.2.2)
A Hawkeye hit a walk-off home run	
A Hawkeye hit a lead-off home run	-
A Hawkeye hit a grand slam	· · · · ·
A Hawkeye hit for the cycle	
A Hawkeye had 8 or more at-bats	
A Hawkeye hit four home runs in a game	
A Hawkeye hit three home runs in a game	
A Hawkeye hit two home runs in a game	
A Hawkeye had five hits in a game	
A Hawkeye had three doubles in a game	
A Hawkeye hit two triples in a game	
A Hawkeye had six RBIs in a game	
A Hawkeye stole five bases in a game	
A Hawkeye stole home	
A Hawkeye walked four times in a game	
A Hawkeye had three sacrifice hits in a game	
A Hawkeye scored five runs in a game	
A Hawkeye was hit by three pitches in a game	
A Hawkeye hit a home run in consecutive games	
A Hawkeye hit triples in consecutive games	
The Hawkeyes hit back-to-back triples in a game	
The Hawkeyes hit five or more home runs in a game	
The Hawkeyes hit four home runs in a game	
The Hawkeyes hit two grand slams in the same game	
The Hawkeyes left 15 or more people on base	
The Hawkeyes hit into five double plays	May 23, 2007 vs. Illinois (L, 12–3 in Big Ten Tournament)
No. 11 Co. 1	
Pitching Categories:	D'II D.     1 1070
A Hawkeye pitcher threw a no-hitter (7 innings)	
A Hawkeye pitcher threw a perfect game (7 innings)	
A Hawkeye pitcher threw a one-hitter (9 innings)	
A Hawkeye pitcher threw a two-hitter (7 innings)	
lowa was one hit	· · · · · · · · · · · · · · · · · · ·
lowa was no-hit	· · ·
A Hawkeye pitcher threw a complete game (7 innings)	
A Hawkeye pitcher threw a complete game (9 innings)	
A Hawkeye pitcher threw a complete game shutout (9 innings)	
A Hawkeye pitcher recorded nine or more wins in a season	
A Hawkeye closer recorded 10 or more saves in a season	
A Hawkeye pitcher recorded 10 or more strikeouts	10, Nick Gallagner, Penn State, 4/26/17 (W, 4-2)
Fielding Categories:	
The Hawkeyes committed five errors or more in a game	April 28, 2013 vs. Minnesota (L, 9-5) committed five.
A Hawkeye had 20 or more putouts	
A Hawkeye had 15 or more putouts	
A Hawkeye had eight or more assists in a game	
The Hawkeyes turned five double plays in a game	
Scoring and Misc. Categories:	20 (0): (1 ( 5/4 (/)) 42 0)
The Hawkeyes recorded 20 or more hits	
The Hawkeyes scored 20 or more runs	
lowa swept a four-game Big Ten series	
lowa swept a three-game Big Ten series	
lowa swept consecutive three-game Big Ten series	
lowa was swept in a Big Ten three-game series	
lowa defeated a ranked team	
lowa swept a series over a ranked opponent	
lowa defeated a top-10 team	
The Hawkeyes played 14 or more inningslowa played a game over four and a half hours	
	5./ILLUS NACRAMONTO NEATO /L/XX/15 LW/ /L-3 TX INNINGS)

Instagram: UIBaseball

\* Bolded items are from the 2017 season



^Tied school record



# **2017 IOWA BASEBALL ROSTER**

No.	Name	Pos.	B/T	Ht./Wt.	Yr.	Hometown/Last School
1	Mason McCoy	IF	R/R	6-0/182	Sr.	Washington, III./Illinois Central College
2	Zach Daniels	RHP	L/R	5-11/166	So.	Robins, Iowa/Cedar Rapids Kennedy
3	Matt Hoeg	IF	R/R	6-1/196	Jr.	Waukee, Iowa/Iowa Western CC
4	Mitchell Boe	IF	L/R	5-10/175	So.	Naperville, III./Joilet Catholic
5	Tyler Cropley	C/OF	R/R	5-11/185	Jr.	McCook Lake, S.D./Iowa Western CC
6	Justin Jenkins	0F	L/L	5-10/196	Fr.	Terre Haute, Ind./Terre Haute South
7	Grant Judkins	3B/RHP	L/R	6-3/207	Fr.	Pella, Iowa/Pella
8	Luke Farley	0F	R/R	6-0/212	So.	Denver, Iowa/Waterloo Columbus
9	Ben Norman	0F	L/R	6-2/189	Fr.	Des Moines, Iowa/Roosevelt
10	Derek Lieurance	RHP	R/R	6-0/207	So.	Cascade, Iowa/NIACC
11	Cole McDonald	RHP	L/R	6-1/195	So.	New Hampton, Iowa/New Hampton
12	Nick Nelsen	RHP	S/R	6-2/180	Jr.	West Des Moines, Iowa/Johnson County CC
14	Corbin Woods	IF	R/R	6-2/203	Sr.	Cedar Rapids, Iowa/Heartland CC
16	Zach Fricke	(	L/R	6-0/202	RS Jr.	Waterloo, Iowa/NIACC
17	Josh Martsching	RHP	L/R	6-2/210	RS Sr.	Bloomfield, Iowa/Davis County
18	Shane Ritter	RHP	R/R	6-4/196	So.	Plainfield, III./Plainfield South
19	Adam LaRock	IF/OF	S/R	6-1/180	Fr.	Eau Claire, Wis./Eau Claire North
20	Austin Guzzo	C/3B	L/R	6-2/203	Jr.	Brooklin, Ontario/All Saints Catholic
22	Kole Kampen	LHP	S/L	6-1/200	Fr.	Fort Dodge, Iowa/Fort Dodge
23	Kyle Crowl	IF	R/R	6-2/195	Fr.	Council Bluffs, Iowa/Abraham Lincoln
24	Nick Allgeyer	LHP	L/L	6-3/210	Jr.	St. Louis, Mo./Vianney
26	Elijah Wood	LHP	R/L	6-3/213	Jr.	Washington, Iowa/Marshalltown CC
28	Chris Whelan	IF/OF	R/R	6-1/196	RS So.	Naperville, III./Parkland College
29	Sammy Lizarraga	RHP	R/R	6-6/248	So.	Cedar Rapids, Iowa/Kennedy
30	Nick Gallagher	RHP	R/R	6-3/205	Jr.	Iowa City, Iowa/West High
32	Sam Norman	LHP	L/L	6-5/223	Sr.	Des Moines, Iowa/Creighton
33	C.J. Eldred	RHP	R/R	6-1/231	RS Jr.	Mount Vernon, Iowa/Indiana University
34	Cole Pennock	LHP	R/L	6-8/247	Fr.	Clinton, Iowa/Clinton
35	Jake Adams	1B	R/R	6-2/250	Jr.	Brandon, S.D./DMACC
36	Connor Lindaman	1B	R/R	6-5/235	Fr.	Davenport, Iowa/Davenport Assumption
37	Kace Massner	0F	L/R	6-5/225	Fr.	Burlington, lowa/Burlington
41	Ryan Erickson	LHP	L/L	6-3/200	RS Sr.	Mason City, Iowa/Johnson County CC
42	Drake Robison	RHP	R/R	6-1/165	Sr.	Machesney Park, III./Ole Miss
43	Grant Leonard	RHP	R/R	5-11/166	Fr.	Mokena, III./Lincoln Way
44	Robert Neustrom	0F	L/L	6-3/209	So.	Sioux City, Iowa/Sioux City North
45	Kyle Shimp	LHP	R/L	6-7/220	RS Fr.	Yorkville, Ill./Yorkville

# **COACHING STAFF**

21	Rick Heller - Head Coach
25	Scott Brickman - Pitching Coach
15	Marty Sutherland - Recruiting Coordinator
40	Sean Moore - Volunteer Assistant Coach/Hitting Coach
38	Shane Schmidt - Graduate Assistant
	Desi Druschel - Director of Baseball Operations

PRONUNCIATION GUIDE	
Nick Allgeyer	All-Guy-ur
Kyle Crowl	Rhymes with Growl
Zach Fricke	
Austin Guzzo	
Matt Hoeg	
Derek Lieurance	
Sammy Lizarraga	
Josh Martsching	Mart-shing
Kace Massner	Case Mazzner
Robert Neustrom	
Cole Pennock	
Drake Robison	
Chris Whelan	



Twitter: @UIBaseball Facebook: iowabaseball