N IOWA HAWKEYES 8-3 Overall, 1-1 Big Ten

3 FINAL FOURS | 8 BIG TEN CHAMPIONSHIPS | 2 BIG TEN TOURNAMENT TITLES | 26 NCAA TOURNAMENTS

CINCINNATI (7-4, 0-0) vs. IOWA (8-3, 1-1) Dec. 21, 2019 // Chicago, Illinois // United Center // 8:10 p.m. CT

Pos.	No.	BEARCATS Name	Ht.	Wt.	Yr.	Hometown	Statistical Summary
							,
3	3	Mika Adams-Woods	6-3	185	Fr.	Syracuse, N.Y.	6.2 ppg, 2.3 rpg, 1.1 apg
ì	2	Keith Williams	6-5	215	Jr.	Brooklyn, N.Y.	13.0 ppg,4.9 rpg, 2.1 apg
i	34	Jarron Cumberland	6-5	210	Sr.	Wilmington, Ohio	12.8 ppg, 3.4 rpg, 2.9 apg
	13	Tre Scott	6-8	225	RS-Sr.	Townsend, Ga.	8.9 ppg, 9.1 rpg, 1.4 apg
	33	Chris Vogt	7-1	260	Jr.	Mayfield, Ky.	12.7 ppg, 6.7 rpg, 1.4 bpg
lead	Coach	John Brannen (Marshall	, 1997);	First Se	ason at C	Cincinnati (7-4); Fifth Sec	
		•	, 1997);	First Se	ason at C	Cincinnati (7-4); Fifth Sec	110, 10, 10
	Coach	•	, 1997); ;	First Se	ason at C	Cincinnati (7-4); Fifth Sea	110, 10, 10
ow.		•	, 1997); Ht.	First Se	ason at C Yr.	Cincinnati (7-4); Fifth Sea	110, 10, 10
ow.	HAWI	KEYES					ason Overall (89-56)
OWA os.	HAWI	KEYES Name					ason Overall (89-56)
ow.	A HAWI No.	KEYES Name TBD	Ht.	Wt.	Yr.	Hometown	Statistical Summary 8.1 ppg, 3.8 rpg, 3.9 apg
	HAWI No. 30	KEYES Name TBD Connor McCaffery	Ht. 6-5	Wt. 205	Yr. RS-So.	Hometown Iowa City, Iowa	ason Overall (89-56) Statistical Summary

Head Coach: Fran McCaffery (Penn, 1979); 10th Season at Iowa (182-135); 23rd Season Overall (433-312)

<u>CHICAGO LEGENDS STORYLINES</u>

- Iowa scored on nine of its final 10 possessions in a 79-72 win over Cincinnati in the first round of the NCAA Tournament in Columbus, Ohio, this past March.
- Luka Garza made history becoming the first Hawkeye in program history to be recognized as the USBWA Oscar Robertson National Player of the Week for his efforts in road games at Syracuse and No. 4 Michigan. Garza averaged 33.5 points, shooting 55 percent from the field and 78 percent from the free throw line, and 8.5 rebounds.
- Iowa split a pair of games at the United Center a season ago, beating Illinois (83-62) and losing to No. 10 Michigan (74-53) at the Big Ten Tournament.
- Saturday will be Iowa's sixth game away from Iowa City in seven games. In fact, Iowa will only play one more home game (Dec. 29) between now and Jan. 10, 2020.
- Garza ranks fourth in the country in player efficiency ratings (36.47) and is sixth nation-• ally in points per 40 minutes played (29.8). He reached the 1,000-point threshold with a free throw in the first half at Michigan (Dec. 6). Garza finished the contest with 44 points, the most points scored by an Iowa big man in program history and most by a visiting player in Crisler Center history, second only to Michigan's Rudy Tomjanovich.
- Jordan Bohannon had eason-ending hip surgery Thursday morning. Bohannon played • in 10 games, averaging 8.8 points and 3.3 assists per game.
- lowa ranks third in the country in assist-to-turnover ratio (1.57), is 11th in assists (17.5) and tied for 15th in fewest turnovers per game (11.1).
- lowa's three defeats have come to teams with a combined 29-4 record (DePaul, San Diego State, Michigan).
- Iowa has won three games away from home the last three weeks, beating Texas Tech • in Las Vegas and registering true road victories at Syracuse and Iowa State.
- Connor McCaffery has 41 assists and only nine turnovers, tops in the Big Ten and fourth nationally in assist-to-turnover ratio (4.3).
- Iowa has led the Big Ten in scoring offense two of the last six years, including last season.
- Iowa has gualified for four NCAA tournaments over the last six years (2014, 2015, 2016, 2019) and seven postseason tournaments over the last eight seasons (4 NCAA; 3 NIT).
- Fran McCaffery has guided Iowa to 20 wins or more in five of the last seven seasons and upper division finishes in the Big Ten six of the last seven seasons. Only Michigan State (7) has more first division finishes than Iowa (6) and Wisconsin (6) since the 2013 season.

MULTIMEDIA GAME INFORMATION

TELEVISION MOBILE APPS/ONLINE RADIO LIVE STATISTICS Hawkeye Radio Network FOX SPORTS APP BTN Sidearm • XM 372 Brian Anderson (PxP) hawkeyesports.com Gary Dolphin (PxP) Shon Morris (analyst) Bob Hansen (analyst)

2019-20 SCHEDULE/RESULTS

ate	Opponent (TV)	<u>Time</u>
lov. 8	SIU Edwardsville	W, 87-60
lov. 11	DePaul ^	L, 78-93
lov. 15	Oral Roberts	W, 87-74
lov. 21	North Florida \$	W, 83-68
lov. 24	Cal Poly \$	W, 85-59
lov. 28	vs. #12/12 Texas Tech #	W, 72-61
lov. 29	vs. San Diego State #	L, 73-83
ec. 3	at Syracuse %	W, 68-54
ec. 6	at #4/5 Michigan	L, 91-103
ec. 9	Minnesota	W, 72-52
ec. 12	at Iowa State +	W, 84-68
ec. 21	vs. Cincinnati * (BTN)	8:10 p.m.
ec. 29	Kennesaw State (ESPNU)	3:05 p.m.
an. 4	vs. Penn State ~ (BTN)	1 p.m.
an. 7	at Nebraska (BTN)	8 p.m.
an. 10	Maryland (FS1)	6 p.m.
an. 14	at Northwestern (BTN)	7 p.m.
an. 17	Michigan (FS1)	8 p.m.
an. 22	Rutgers (BTN)	8 p.m.
an. 27	Wisconsin (BTN)	7:30 p.m.
an. 30	at Maryland (BTN)	7:30 p.m.
eb. 2	Illinois (FS1)	Noon
eb. 5	at Purdue (BTN)	6 p.m.
eb. 8	Nebraska (BTN)	5 p.m.
eb. 13	at Indiana (BTN)	7 p.m.
eb. 16	at Minnesota (FS1)	Noon
eb. 20	Ohio State (ESPN/2)	6 p.m.
eb. 25	at Michigan State (ESPN/2)	6 p.m.
eb. 29	Penn State (BTN)	11 a.m.
Aarch 3	Purdue (BTN)	8 p.m.
/larch 8	at Illinois (BTN)	6 p.m.

all times listed are central

Ja

Ja

Fe Fe Fe Fe Fe Fe N

- ^ -- Gavitt Games Iowa City
- \$ -- Las Vegas Invitational Preliminary Game
- # -- Las Vegas Invitational Las Vegas
- % -- Big Ten/ACC Challenge
- + -- Iowa Corn Cy-Hawk Series
- * -- Chicago Legends Chicago (United Center)
- ~ -- played at The Palestra Philadelphia

PRONUNCIATION GUIDE

Michael Baer	BEAR
Bakari Evelyn	buh-CAR-ee EVE-uh-lyn
Luka Garza	LOU-kuh
Ryan Kriener	KREE-ner
Jack Nunge NONE	-jee (rhymes with bungee)
Cordell Pemsl	PEM-sull
Joe Toussaint	two-SAHNT
Joe Wieskamp	WEEZ-camp







INSIDE THE NUMBERS

	IOWA	CINCINNAT
Scoring Average	80.0	74.3
Scoring Defense	70.5	68.5
Scoring Margin	+9.5	+5.8
FG%	.447	.456
FG% Defense	.432	.402
FT%	.742	.664
3-PT FG%	.352	.314
3-PT FG% Defense	.316	.318
Rebound Margin	+2.5	+5.3
Assists Per Game	17.5	13.9
Turnovers Per Game	11.1	15.8
Steals Per Game	6.9	5.5
Blocks Per Game	2.7	4.3

MISCELLEANNIIS STATS

MISCEL	,,,,,	ANU	US 5	IAL	2
Double-Figure Sco	ring Ga	mes			
		17-18	18-19	19-20	Career
Jordan Bohannon	17	22	20	4	63
Luka Garza		20	20	10	50
Joe Wieskamp			21	8	29
Cordell Pemsl	15	8		1	24
Ryan Kriener	2	2	7	1	12
Jack Nunge		7		2	9
Connor McCaffery			3	4	7
CJ Fredrick				6	6
Joe Toussaint				3	3
Riley Till			1	5	1
Kiley III			T		T
20-Point Scoring G					
		17-18	18-19	19-20	Career
Luka Garza		4	8	7	19
Jordan Bohannon Joe Wieskamp	5	8	3	1	17
Joe Wieskamp			4		4
CJ Fredrick				1	1
Doublo Figuro Pok	oundi				
Double-Figure Reb		17 10	es 18-19	19-20	Concer
Player	10-17	17-18	19-19	19-20	Career
				6	12
Cordell Pemsl	2	1			3
Joe Wieskamp			1		1
Ryan Kriener			1		1
Jack Nunge				1	1
Double-Doubles					
	16-17	17-18	18-19	19-20	Career
Luka Garza		4	1	6	11
Jordan Bohannon		3			6
Cordell Pemsl	1				1
Jack Nunge				1	1
			1	1	1
Joe Wieskamp Ryan Kriener			1		1
Kyan Knener			T		T
4+ Three-Pointer O	Games.				
Player	16-17	17-18	18-19	19-20	Career
Jordan Bohannon	8	14	7	2	31
Joe Wieskamp			6	1	7
CJ Fredrick				1	1
5+ Assists Games.		47.40		40.00	~
Player		17-18	18-19	19-20	Career
Jordan Bohannon		22	11	1	54
Connor McCaffery			9	3	12
CJ Fredrick				3	3
Joe Wieskamp			1	2	3
Cordell Pemsl	1	1			2
Ryan Kriener			1		1
3+ Steals Games					
	16-17	17-18	18-19	19-20	Career
Jordan Bohannon		3	1		4
Joe Wieskamp				2	3
Cordell Pemsl		2			2
Jack Nunge		2			2
Connor McCaffery		2	1	1	2
Luka Garza		1	1	1	2
		T			T
3+ Blocks Games					

MARGIN OF VICTORY/DEFEAT												
Points 1 2 3 4 5 6 7 8 9 10+ 15+ 20+												
Wins	0	0	0	0	0	0	0	0	0	3	2	3
Losses	0	0	0	0	0	0	0	0	0	2	1	0

THE SETTING

Iowa (8-3, 1-1) will play a neutral site contest against Cincinnati (7-4, 0-0) on Saturday in the Chicago Legends event. Tipoff is set for approximately 8:05 p.m. (CT) at the United Center. The Iowa-Cincinnati game is the nightcap of a college basketball doubleheader, with Dayton challenging Colorado in the first contest (5:30 p.m.).

ON THE AIR

Radio: Iowa games are broadcast on the Hawkeye Radio Network. Gary Dolphin handles the play-by-play, along with color commentator Bob Hansen. The network includes more than 40 stations that blanket the state of Iowa and include portions of Illinois, Nebraska, Minnesota, Missouri and Wisconsin. The Hawkeye Radio Network coverage includes a 60-minute pregame show.

TV: Saturday's game will be televised nationally on BTN. Brian Anderson and Shon Morris will call the action.

RONNIE LESTER TO BE HONORED IN CHICAGO

Chicago Legends is a college basketball doubleheader that celebrates the history and tradition of Chicago basketball. Each team will have a legend who exemplified greatness for the game of basketball honored with an on-court presentation.

Iowa's representative is Ronnie Lester, who was an All-American at Iowa, leading the Hawkeyes to the 1980 NCAA Final Four. He was also a six-year NBA veteran, NBA Champion and Gold Medalist for Team USA during the 1979 Pan-American Games.

Other legends to be honored include Roosevelt Chapman (Dayton), Corie Blount (Cincinnati), and Donnie Boyce (Colorado). A news conference with all four honorees will take place on Friday, Dec. 20 (5 p.m. CT), at the Hyatt Regency Hotel (151 E. Wacker Drive).

HAWKEYES OVERWHELM CYCLONES IN AMES

Iowa led by as many as 25 points in an 84-68 win over Iowa State at Hilton Coliseum in Ames.

- Iowa snapped Iowa State's eight-game win streak over the Hawkeyes in Hilton Coliseum. Last Thursday's win is Iowa's first over the Cyclones in Ames since March 21, 2003.
- Five Hawkeyes scored in double figures: Luka Garza (21), Joe Wieskamp (13), Jordan Bohannon (12), Connor McCaffery (12), and CJ Fredrick (11).
- Luka Garza posted his sixth double-double of the season second straight -- and 12th of his career (21 points and 11 rebounds). Garza topped 20 points for the seventh time this season and 19th time in his career.
- Six different players accounted for Iowa's 10 3-pointers. The Hawkeyes made six more triples than the Cyclones and made 14 more free throws. Iowa was an efficient 18-of-20 (.900) from the foul line for the second time this season (San Diego State).
- lowa opened the game on a 14-4 run and went on a 21-6 scoring surge in the second half when Iowa State closed to within seven points.

	2019-20 IOWA HAWKEYES ROSTER								
No.	Name	Pos.	Ht.	Wt.	Yr.	Hometown (Last School)			
0	Michael Baer	F	6-7	205	Jr.	Bettendorf, Iowa (Bettendorf)			
1	Joe Toussaint	G	6-0	185	Fr.	Bronx, New York (Cardinal Hayes)			
2	Jack Nunge	F	6-11	245	RS-So.	Newburgh, Ind. (Castle)			
3	Jordan Bohannon	G	6-1	185	Sr.	Marion, Iowa (Linn-Mar)			
4	Bakari Evelyn	G	6-2	180	RS-Sr.	Detroit, Mich. (Nebraska/Valparaiso)			
5	CJ Fredrick	G	6-3	195	RS-Fr.	Cincinnati, Ohio (Covington Catholic)			
10	Joe Wieskamp	G	6-6	210	So.	Muscatine, Iowa (Muscatine)			
13	Austin Ash	G	6-3	175	RS-So.	Cedar Rapids, Iowa (Mount Vernon)			
15	Ryan Kriener	F	6-10	255	Sr.	Spirit Lake, Iowa (Spirit Lake)			
20	Riley Till	F	6-7	200	RS-Jr.	Dubuque, Iowa (Wahlert)			
22	Patrick McCaffery	F	6-9	190	Fr.	Iowa City, Iowa (West)			
24	Nicolas Hobbs	G	6-2	200	Jr.	Chicago, III. (Fenwick)			
30	Connor McCaffery	G	6-5	205	RS-So.	Iowa City, Iowa (West)			
35	Cordell Pemsl	F	6-9	248	RS-Jr.	Dubuque, Iowa (Wahlert)			
51	Aidan Vanderloo	G	6-2	190	Fr.	Sioux City, Iowa (Sioux City East)			
55	Luka Garza	С	6-11	260	Jr.	Washington, D.C. (Maret)			

Head Coach: Fran McCaffery

Assistant Coaches: Kirk Speraw, Sherman Dillard, Billy Taylor

2

1

16-17 17-18 18-19 19-20 Career

1

1

2

- - -

- - -

3

2

1

4

2

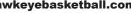
Player

Luka Garza

Jack Nunge

Rvan Kriener

Cordell Pemsl





HEAD COACH FRAN McCAFFERY

Fran McCaffery, who is signed through the 2023 season, is in his 10th season as the head basketball coach at the University of Iowa and his 24th year overall as a college head coach. McCaffery has reached the 20-win plateau eight of the last 12 seasons, including four of the last six years.

McCaffery spent five seasons (2005-10) as the head coach at Siena, six years at UNC-Greensboro (1999-2005) and three seasons at Lehigh (1985-88) before joining the Hawkeyes.

McCaffery has three decades of Division I coaching experience. He concluded his 37th season as a

collegiate coach in 2019, which includes 23 years as a head coach and 14 as an assistant. McCaffery is one of 14 coaches to lead at least four different Division I teams to the NCAA Tournament.

McCaffery, 59, holds a career mark of 433-312 (.581) and guided his teams to 12 postseason appearances (nine NCAA & four NIT). He is 182-135 (.574) at Iowa; the second winningest coach in program history. Mc-Caffery led Iowa to NCAA Tournament wins in three of the last five years (2015, 2016, and 2019).

Since taking over the Iowa program in 2010, the Hawkeyes have earned seven postseason tournament berths (4 NCAA, 3 NIT). McCaffery coached Iowa to 25 victories in 2013, equaling the second-most win total in program history. McCaffery has guided seven different Hawkeyes to all-conference honors, including four straight first team honorees (2014-17). The last time Iowa had four consecutive first-team all-league honorees was 1945-48.

McCaffery has posted upper division finishes in six of the last seven seasons at Iowa and 18 of 23 seasons as a head coach. He has posted 20 wins or more nine of the last 13 seasons, including five of the last seven years at Iowa (2013, 2014, 2015, 2016, and 2019). Iowa's 163 victories between 2013-19 are the most over an eight-year span at Iowa since 1987-94.

McCaffery and the Hawkeyes have made Carver-Hawkeye Arena one of the most feared arenas to play nationally. Fans have embraced McCaffery and his team's style of play with attendance increasing by more than 50 percent since 2010. The Hawkeyes boast a 96-27 (.780) home record the last seven seasons, which includes a school-record 18 wins in 2014.

McCaffery's five years at Siena were the best in its 70-year history. He led the Saints on an incredible run that ended with three straight Metro Atlantic Athletic Conference championships and NCAA Tournament appearances.

McCaffery's Saints owned a 112-51 (.687) record in his five years with the program. He guided the Saints to four consecutive 20-win seasons. McCaffery's achievements earned the head coach Siena Hall of Fame recognition in 2017.

The 2009 MAAC Coach of the Year and 2010 District I Coach of the Year is the third winningest coach, by percentage, in league history (68-22, .756). He is the only coach to guide a MAAC program to two NCAA Tournament wins. McCaffery led his 2008 and 2009 teams to first round NCAA Tournament victories over Vanderbilt and Ohio State, respectively.

In his final two seasons at Siena, he coached the Saints to back-to-back 27-win campaigns and boasted a combined 39-3 (.929) record against MAAC opponents, which included MAAC Tournament contests.

McCaffery began his coaching career as an assistant at Penn (1982-83) and Lehigh (1983-85). After three seasons as head coach at Lehigh, he spent 11 seasons as an assistant at Notre Dame (1988-99).

McCaffery played basketball at Wake Forest his freshman year (1977-78) and then concluded his collegiate playing career at Penn his final three seasons (1979-82).

He earned his B.S. degree in Economics from The Wharton School (Penn) in 1982. McCaffery also earned a Master of Education from Lehigh in 1985.

COACHING HONORS

NABC District I Coach of the Year, 2009-10 MAAC Coach of the Year, 2008-09

HEAD COACHING EXPERIENCE

Lehigh (1985-88):	49-39 (.557); 8-6 (.571) League
UNC-Greensboro (1999-05)	90-87 (.508); 49-47 (.510) League
Siena (2005-10)	112-51 (.687); 68-22 (.756) League
lowa (2010-present):	182-135 (.574); 79-87 (.476) League

THE McCAFFERY FILE

Born:	May 23, 1959
Hometown:	Philadelphia, Pennsylvania
High School:	LaSalle, 1977
College:	B.S. in Economics, The Wharton School (Penn), 1982
	Master of Education, Lehigh, 1985
Family:	Wife, Margaret
	Sons, Connor, Patrick and Jonathan Francis
	Daughter, Marit Katherine
	Brother, Jack (sportswriter in Philadelphia area)

Coaching Honors

MAAC Coach of the Year, 2009 NABC District I Coach of the Year, 2009-10

Coaching History (36 years)

1982-83	Assistant Coach, Penn
1983-85	Assistant Coach, Lehigh
1985-88	Head Coach, Lehigh
1988-99	Assistant Coach, Notre Dame
1999-05	Head Coach, UNC-Greensboro
2005-10	Head Coach, Siena
2010-present	Head Coach, University of Iowa

Coaching Chart

Overall (23 seasons): 433-312 (.581) At Iowa (nine seasons): 182-135 (.574) At Siena (five seasons): 112-51 (.688) At UNCG (six seasons): 90-87 (.508) At Lehigh (three seasons): 49-40 (.551) NCAA Tournament (nine appearances*): 5-8 NIT (four appearances): 6-4

*McCaffery is the first coach to bring three different programs from one-bid leagues to the NCAA Tournament (conferences that sent just one team the year his program advanced).

McCaffery in Postseason Play

1988	NCAA Tournament Lehigh
1989	NCAA Tournament Notre Dame
1990	NCAA Tournament Notre Dame
1992	NIT Notre Dame
1997	NIT Notre Dame
2001	NCAA Tournament UNC-Greensboro
2002	NIT UNC-Greensboro
2008	NCAA Tournament Siena
2009	NCAA Tournament Siena
2010	NCAA Tournament Siena
2012	NIT Iowa
2013	NIT Iowa
2014	NCAA Tournament Iowa
2015	NCAA Tournament Iowa
2016	NCAA Tournament Iowa
2017	NIT Iowa
2019	NCAA Tournament Iowa

Playing Experience

Wake Forest, 1977-78 Penn, 1979-82



Big Ten Standings/Schedule

Team	Big Ten	Pct.	Overall	Pct.
Michigan State	2-0	1.000	8-3	.727
Ohio State	1-1	.500	10-1	.909
Maryland	1-1	.500	10-1	.909
Indiana	1-1	.500	10-1	.909
Penn State	1-1	.500	9-2	.818
Illinois	1-1	.500	8-3	.727
IOWA	1-1	.500	8-3	.727
Rutgers	1-1	.500	8-3	.727
Michigan	1-1	.500	8-3	.727
Minnesota	1-1	.500	5-5	.500
Wisconsin	1-1	.500	5-5	.500
Purdue	1-1	.500	7-4	.636
Nebraska	1-1	.500	5-6	.455
Northwestern	0-2	.000	5-5	.500

Thursday, Dec. 19

Maryland at Seton Hall, 6 p.m.

Friday, Dec. 20

Central Connecticut at Penn State, 5 p.m.

Saturday, Dec. 21

Presbyterian at Michigan, 11 a.m. Indiana at Notre Dame, 11 a.m. (Indianapolis) Illinois vs. Missouri, Noon Purdue vs. Butler, 1:30 p.m. (Indianapolis) Milwaukee at Wisconsin, 4 p.m. Ohio State vs. Kentucky, 4:15 p.m. (Las Vegas) Minnesota vs. Oklahoma State, 4:30 p.m. North Dakota at Nebraska, 5 p.m. Eastern Michigan at Michigan State, 6 p.m. Northwestern at DePaul, 7:30 p.m. Cincinnati vs. Iowa, 8 p.m. (Chicago)

All times are central

National Rankings

AP Poll	USA Today Poll
Dec. 16	Dec. 16
1. Kansas	1. Kansas
2. Gonzaga	2. Gonzaga
3. Louisville	3. Duke
4. Duke	4. Ohio State
5. Ohio State	5. Louisville
6. Kentucky	6. Kentucky
7. Maryland	7. Virginia
8. Oregon	8. Maryland
9. Virginia	9. Auburn
10. Baylor	10. Oregon
11. Memphis	11. Baylor
12. Auburn	12. Dayton
13. Dayton	13. Memphis
14. Michigan	14. Villanova
15. Michigan State	15. Michigan
16. Arizona	16. Butler
17. Butler	17. Arizona
18. Villanova	18. Michigan State
19. Florida State	19. Florida State
20. San Diego State	20. San Diego State
21. Tennessee	21. Tennessee
22. Washington	22. Washington
23. Penn State	23. North Carolina
24. Texas Tech	24. Penn State
25. West Virginia	25. Texas Tech

2019-20 IOWA CAPTAINS

Iowa captains are Jordan Bohannon, Luka Garza, Ryan Kriener, and Connor McCaffery.

<u>BUILT GARZA TOUGH</u>

Luka Garza's toughness has been on display in every game this season, but none more so than the Texas Tech and Iowa State games. Garza got popped in the mouth during the second half against Texas Tech, went back to the locker room to receive four stitches, and returned to the court down the stretch to lead the Hawkeyes to victory. Last week, he got hit by an elbow fighting for a rebound, ehich jarred one of his front teeth loose.

Garza leads the Big Ten in scoring, ranks fourth in the country in player efficiency ratings (36.47) and is sixth nationally in points per 40 minutes played (29.8).

BOHANNON UNDERGOES SEASON-ENDING SURGERY

Senior guard Jordan Bohannon underwent season-ending hip surgery (left) Thursday at the University of Iowa Hospitals & Clinics. Recovery from this procedure is typically 6-9 months.

Bohannon had the same procedure successfully performed on his right hip this past May and played in 10 games this season (8.8 ppg and 3.3 apg). During the course of the last couple months, pain developed in his left hip that ultimately resulted in the decision for additional surgery.

A third-team All-Big Ten performer last season, Bohannon was credited with a teambest 118 assists, becoming just the seventh Hawkeye to register three 100-assist seasons. The native of Marion, Iowa, is one of 10 Division I basketball players since 1992, to total at least 79 3-pointers and 118 assists in each of his first three seasons. As a junior, Bohannon ranked third on the team in scoring (11.6 ppg) and led the Big Ten in free throw accuracy during league play. Bohannon is Iowa's all-time leader in 3-point field goals made (284). Last season, Bohannon netted 85 points over the final two minutes of regulation and two minutes of overtime to rank among the nation's best.

Bohannon became the seventh Hawkeye to register three 100-assist seasons (Dean Oliver, Jeff Horner, B.J. Armstrong, Andre Woolridge, Mike Gesell, Devyn Marble).

BOHANNON JOINS 1.000-POINT/500-ASSIST CLUB

Jordan Bohannon dished out 10 assists in Iowa's 20-point win over Minnesota (Dec. 9). His 10 assists pushed the senior over 500 career assists to become one of six Hawkeyes in program history with 1,000 points and 500 assists. The other five Hawkeyes in the exclusive club includes B.J. Armstrong, Dean Oliver, Andre Woolridge, Jeff Horner, and Mike Gesell.

Bohannon is Iowa's all-time leader in 3-pointers made with 284 3-pointers; Ohio State's Jon Diebler (2008-11) is the Big Ten all-time leader in triples made (374).

SCOUTING CINCINNATI

- Cincinnati won its last game, 78-66, over No. 21 Tennessee this past Wednesday night at home. The Bearcats had a very balanced offensive attack with seven players score between nine and 15 points. Tre Scott paced Cincinnati with 15 points and seven rebounds in the winning effort. The Bearcats outrebounded the Volunteers by 12 (32-21).
- Five of the Bearcats' seven wins have come at home with the other two victories coming on a neutral court at the Paradise Jam in the Virgin Islands.
- Four Bearcats average double figures in scoring: Keith Williams (13.0); Jarron Cumberland (12.8); Chris Vogt (12.7); and Jaevi Cumberland (11.5). Tre Scott leads the squad in rebounding (9.1) and is fifth in scoring (8.9).
- Cincinnati ranks 23rd in the country in free throw attempts (258), and 38th in both defensive rebounds per game (29.0) and free throws made (171). Chris Vogt ranks sixth nationally in field goal percentage (.692).
- Jarron Cumberland is Cincinnati's main 3-point threat, making 2.5 per game.
- John Brannen is in his first season as head coach at Cincinnati. Brannen previously spent ٠ four seasons as the head coach for the Northern Kentucky University.

ALL-TIME SERIES RECORDS

Cincinnati holds a 6-3 advantage in the series, with the most recent meeting being a 79-72 Hawkeye win in the first round of the 2019 NCAA Tournament in Columbus, Ohio. Four of the nine meetings have taken place at neutral sites, including the last three contests. Iowa is 1-3 in games in Cincinnati, 2-2 in the neutral site games, and 0-1 in the only meeting in Iowa City.

twitter.com/iowahoops 👧 facebook.com/hawkeyehoops 👧 hawkeyebasketball.com 👧 hawkeyesports.com



LAST MEETING

Iowa upended seven-seeded and 22nd-ranked Cincinnati (79-72) in the first round of the NCAA Tournament at Nationwide Arena in Columbus, Ohio on March 22, 2019.

- The Hawkeyes trailed by as many as 13 points in the first half before collecting the win on the strength of a 48-36 scoring advantage in the final 20 minutes. Iowa scored at least one point on nine of final 10 offensive possessions.
- Luka Garza netted a team-best 20 points against the Bearcats. Garza became the sixth Hawkeye in history to have 20 points and seven rebounds in their NCAA Tournament debut (Carl Cain, 1955; Chad Calabria, 1970; Glenn Vidnovic, 1970; Jess Settles, 1996; Greg Brunner, 2005; Luka Garza, 2019).
- Freshman Joe Wieskamp scored 19 points in his first NCAA Tournament contest as a Hawkeye. Wieskamp is the first Hawkeye freshman with 19+ points & 5+ rebounds in an NCAA Tournament game since Guy Rucker had 19 points and five rebounds against Virginia in the first round in 1997.
- The win over Cincinnati was Iowa's second win as a lower seed in the Round of 64 of the NCAA Tournament in program history. The other came as a No. 9 seed over No. 8 seed Texas in 1992.
- Iowa made 11 3-pointers (11-of-22, .500), while Cincinnati made six (6-of-27, .431).
- Cincinnati was led by Jarron Cumberland's 18 points and four assists, while Tre Scott had 10 points and seven rebounds.
- Iowa shot a blistering 65.4 percent from the field (17-of-26), including 63.6 percent from 3-point range (7-of-11) in the second half against Cincinnati.
- Iowa handed Cincinnati its first loss of the season when leading at halftime (23-1).

ON THE ROAD AGAIN...

Over the next six weeks, Iowa will play games in three different time zones, seven different states, and travel 8,362 total miles.

Iowa is in the middle of a stretch playing eight of 10 games away from Iowa City. The Hawkeyes will play six of seven contests against teams who finished in the Top 100 of the NCAA NET Ranking a year ago from Nov. 28 to Dec. 21 (Texas Tech, Syracuse, Michigan, Minnesota, Iowa State, and Cincinnati).

GARZA NAMED NATIONAL, BIG TEN PLAYER OF THE WEEK

Junior Luka Garza made history by becoming the first Hawkeye in program history to earn the Oscar Robertson National Player of the Week (Dec. 10) accolade for his efforts in road games at Syracuse and Michigan. The national honor is voted upon by the U.S. Basketball Writers Association (USBWA). Garza was also named Big Ten Player of the Week.

Garza averaged 33.5 points and 8.5 rebounds in road games at Syracuse and No. 4 Michigan. He reached 1,000 career points in the process of amassing a career-high 44 points in Ann Arbor -- the most points scored in a game by an Iowa big man, third most in program history, most by an opposing player in Crisler Center history behind only Rudy Tomjanovich's 48 points versus Indiana in 1969, and the most points scored by a Hawkeye since guard John Johnson poured in a school-record 49 points against Northwestern in 1970.

Garza's 44 points are believed to be the most in a game by a Big Ten player since Purdue's Glenn Robinson scored 44 against Kansas on March 24, 1994. Garza made 17 field goals versus Michigan, tying Bruce King (vs. Michigan on Jan. 31, 1976) for third most in a game in Iowa history. His 32 attempts tie three others (Fred Brown, Murray Wier and Charles Darling) for fourth most in a game in Iowa history.

Garza led Iowa to a Big Ten/ACC Challenge victory at Syracuse (68-54). The native of Washington, D.C., posted game bests in scoring (23) and rebounding (9).

Since the 1958-59 season, the USBWA has named a National Player of the Year. In 1998, the award was named in honor of the University of Cincinnati Hall of Famer and two-time USBWA Player of the Year Oscar Robertson. It is the nation's oldest award and the only one named after a former player.

GETTING TO THE FREE THROW LINE

Iowa has earned 244 free throw attempts through 11 games. Iowa's 22.2 average ranks 51st in the country. The Hawkeyes have made more free throws (181) than their opponents (160) have attempted (+21). Connor McCaffery ranks third in the conference individually, making 90.3 percent of his attempts (28-of-31).

VALUING THE BASKETBALL

Iowa has three of the top players ranked in the Big Ten in assistto-turnover ratio: Connor McCaffery (1st, 4.3); Jordan Bohannon (2nd, 3.0); CJ Fredrick (T-3rd, 2.7).

LAST FOUR GAMES STATISTICS

					Tota	I	3-Poi	nt	F-Th	row		Reb	ounds	5								
No.	Player	GP-GS	MIN	AVG	FG-FGA		3FG-FGA				OFF		тот		PF	DQ	Α	то	BLK	STL	PTS	AVG
55	GARZA, Luka	4-4	136:30	34.1	43-80	.538	3-9	.333	20-26	.769	20	18	38	9.5	10	0	7	5	2	2	109	27.3
10	WIESKAMP, Joe	4-4	133:34	33.4	20-43	.465	11-23	.478	5-6	.833	8	20	28	7.0	4	0	7	4	3	5	56	14.0
3	BOHANNON, Jordan	4-4	117:44	29.4	11-42	.262	9-29	.310	6-6	1.000	1	10	11	2.8	10	0	17	5	0	3	37	9.3
30	MCCAFFERY, Connor	4-4	127:18	31.8	11-27	.407	4-13	.308	11-12	.917	5	18	23	5.8	9	0	9	3	0	4	37	9.3
5	FREDRICK, CJ	3-3	90:18	30.1	11-21	.524	5-12	.417	0-1	.000	0	1	1	0.3	6	0	7	2	0	2	27	9.0
15	KRIENER, Ryan	4-1	62:00	15.5	10-20	.500	1-3	.333	1-1	1.000	9	10	19	4.8	9	0	3	5	0	2	22	5.5
1	TOUSSAINT, Joe	4-0	54:58	13.7	8-20	.400	0-5	.000	4-7	.571	2	5	7	1.8	7	0	9	6	0	5	20	5.0
4	EVELYN, Bakari	4-0	43:36	10.9	1-4	.250	1-4	.250	1-2	.500	1	2	3	0.8	2	0	1	4	0	2	4	1.0
35	PEMSL, Cordell	3-0	22:19	7.4	0-4	.000	0-0	.000	3-4	.750	1	5	6	2.0	2	0	2	2	0	0	3	1.0
20	TILL, Riley	2-0	11:43	5.9	0-0	.000	0-0	.000	0-1	.000	2	1	3	1.5	2	0	1	0	0	0	0	0.0
Теа	im										4	4	8					2				
Tot	al	4	800		115-261	.441	34-98	.347	51-66	.773	53	94	147	36.8	61	0	63	38	5	25	315	78.8
Ор	ponents	4	800		101-236	.428	28-96	.292	47-64	.734	49	100	149	37.3	63	1	63	51	22	17	277	69.3



UI ATHLETIC COMMUNICATIONS

S300 Carver-Hawkeye Arena, Iowa City, IA 52242 hawkeyesports.com • hawkeyebasketball.com

MBB CONTACT: MATTHEW WEITZEL

office: 319-335-6590 • cell: 319-430-8176 email: matthew-weitzel@hawkeyesports.com Twitter: @BigWeitz

UI CAREER 3-POINT FGM

1.	284	Jordan Bohannon	2016-
2.	262	Jeff Horner	2003-06
3.	239	Matt Gatens	2009-12
4.	226	Chris Kingsbury	1994-96

UI CAREER SCORING

18.	1,361	Bruce King	1975-77
19.	1,343	James Moses	1989-92
20.	1,315	Tyler Cook	2016-
21.	1,310	Jordan Bohannon	2016-
22.	1,298	Jarrod Uthoff	2014-16
23.	1,248	Jeff Moe	1985-88
24.	1,230	Kenyon Murray	1993-96
25.	1,189	Kevin Boyle	1979-82
26.	1,188	Dave Gunther	1957-59
27.	1,188	Bill Logan	1954-56
28.	1,181	Val Barnes	1991-93
29.	1,176	Sam Williams	1967-68
30.	1,172	John Johnson	1969-70
37.	1,112	Kenny Arnold	1979-82
38.	1,094	Charles Darling	1950-52
39.		Fred Brown	1930-32
	1,091		
40.	1.090	Ryan Bowen	1995-98
41.	1,072	Mike Gesell	2013-16
	1,072	Pierre Pierce	2002, 04-05
43.	1,065	Luka Garza	2017-

UI CAREER ASSISTS

		uarler rəjiji	-
1.	612	Jeff Horner	2003-06
2.	575	Andre Woolridge	1995-97
3.	561	Dean Oliver	1998-01
4.	557	Mike Gesell	2012-16
5.	517	B.J. Armstrong	1986-89
6.	504	Jordan Bohannon	2016-
7.	480	Ronnie Lester	1977-80
UI	CAREI	ER B1G COACHIN	G WINS
1.	125	Tom Davis	1986-99
2.	92	Lute Olson	1975-83
3.	78	Fran McCaffery	2010-
l	JI CAR	EER COACHING	WINS
1.	269	Tom Davis	1986-99
2.	182	Fran McCaffery	2010 -

Lute Olson

1975-83

3.

168

LUKA GARZA MAKES HISTORY

- Luka Garza became the 49th Hawkeye to score No. 1,000 points, reaching the 1,000-point milestone after netting a career-high 44 points against the Wolverines on Dec. 6. Garza's 44 points are the most by an Iowa big man, third most in a single-game in program history, and are the most scored by a Hawkeye in a single-game since guard John Johnson poured in a school-record 49 points against Northwestern on Feb. 24, 1970.
- Garza's 44 points are the most scored by a visiting player in Crisler Center history, besting Ohio State's Dennis Hopson's 39 points on Jan. 8, 1987. The 44-point outburst is the second highest scoring output by any player in Crisler Center history (48 by Rudy Tomjanovich vs. Indiana on Jan. 7, 1969).
- Garza's 44 points are believed to be the most in a game by a Big Ten player since Purdue's Glenn Robinson scored 44 against Kansas on March 24, 1994.
- Garza made 17 field goals, tying Bruce King (vs. Michigan on Jan. 31, 1976) for third most in a game in Iowa history. Garza's 32 attempts tie three others (Fred Brown, Murray Wier and Charles Darling) for fourth most in Iowa history.
- Garza's 27 first-half points are the most by a Hawkeye in a half since Jarrod Uthoff had 30 at Iowa State (Dec. 10, 2015).
- Garza scored all 44 of his points against the Wolverines at the free throw line and inside the 3-point arc. Garza is the first Big Ten player to score 40 points or more without making a 3-pointer since Jared Sullinger tallied 40 points without a triple against IUPUI in 2010.

GARZA PRODUCING BOTH INSIDE AND OUT

Luka Garza has been Iowa's bell cow the first 11 games. The junior is producing both inside and out, ranking second on the squad in 3-point percentage (.423, 11-of-26) and is third in field goal efficiency (.551, 97-of-176).

Garza's 246 points are the most by a Hawkeye after the first 11 games of the season since Peter Jok's 259 in 2016-17.

Garza leads the team in 10 statistical categories: scoring (22.4), rebounding (9.9), doubledoubles (6), offensive rebounding (3.9), defensive rebounding (6.0), blocked shots (1.3), field goals made (97) and attempted (176), free throws made (41) and attempted (62).

The native of Washington, D.C., leads the Big Ten in scoring (22.4 ppg), tied for second in double-doubles (6), and is fifth in rebounding (9.9 rpg).

Garza has scored 25 points or more in three games (44 at Michigan; 30 vs. Oral Roberts; 29 vs. North Florida) and has controlled eight rebounds or more in all 11 contests in 2019-20.

Garza has grabbed a season-high 12 rebounds in three games this season (SIUE, North Florida, and Texas Tech).

Garza registered 30 points and 10 rebounds against Oral Roberts, becoming the first Hawkeye since Peter Jok in 2016 to total at least 30 points and 10 rebounds in a game.

McCAFFERY'S JOIN LIST OF BROTHERS ON SAME TEAM

Redshirt sophomore Connor McCaffery and freshman Patrick McCaffery are one of 16 brothers nationally who are playing on the same Division I team this season. The Mc-Caffery's at Iowa join brothers playing at Oklahoma State, Ohio, Northwestern State, Vermont, Pepperdine, Eastern Washington, Mount St. Mary's, Navy, Maryland, Coppin State, Boston College, Robert Morris, Ohio State, SIUE, and The Citadel.

lowa is one of 13 father/coach and son/player duos in Division I in 2019-20 (Cal Poly, Central Connecticut State, Davidson, Detroit Mercy, Illinois, Oregon State, Portland, Syracuse, Texas Southern, UT Martin, Utah, and Wright State. Of the 13 schools, the McCaffery's are the only program with a father/coach and two sons on the roster.

NUNGE SUFFERS TORN ACL

University of Iowa men's basketball sophomore Jack Nunge suffered a season-ending torn anterior cruciate ligament (ACL) of his right knee on Nov. 24, against Cal Poly. The injury occurred late in the first half as Nunge was driving to the basket. Nunge is scheduled for surgery in mid-December.

"All of us feel for Jack," said McCaffery. "This is an unfortunate setback for a young man who spent countless hours in the gym and weight room last year preparing for this season. Jack has the full support of his teammates and coaches during his recovery."

Nunge (6-foot-11, 245 pounds) started Iowa's first five games, averaging six points, 4.6 rebounds, and 1.8 assists. The native of Newburgh, Indiana, redshirted last season.

IOWA'S STATISTICAL COMPARISONS

Record Points Opp. Pts FG% FG Def.	All Games 7-3 79.6 70.7 .448 .434	Big Ten 1-1 81.5 77.5 .452 .452	Home Games 6-1 82.0 67.7 .459 .431	Away Games 3-2 77.6 73.8 .431 .435	lowa Wins 8-0 79.8 62.0 .450 .388	lowa Losses 0-3 80.7 93.0 .439 .563
3-PT%	.351	.361	.357	.346	.360	.321
3-pt. Def.	.326	.327	.321	.311	.261	.471
FT%	.728	.737	.699	.813	.720	.789
REB	37.0	34.0	39.7	34.8	40.6	29.0
AST	17.9	16.5	18.8	15.8	18.9	13.7
ТО	11.1	7.5	10.7	11.6	10.3	13.3
STL	6.8	3.5	6.8	7.0	7.1	6.3
BLK	2.9	1.5	4.2	1.0	3.5	0.7

GET TO KNOW THE NAME -- CJ FREDRICK

Redshirt freshman CJ Fredrick has made an impact on this team, just 10 games into his collegiate career. Fredrick was named to the Las Vegas Invitational All-Tournament Team after averaging 13 points, 3.5 assists, and 3.0 rebounds. The native of Cincinnati, Ohio, did not play at Syracuse (Dec. 3) due to a sore left quad, however returned to the starting lineup in Iowa's last three outings, scoring 11 points in Iowa's win at Iowa State (Dec. 12).

Fredrick is third on the team in scoring (10.5) and ranks second in the Big Ten in 3-point accuracy (.514, 18-of-35), is third in assist-toturnover ratio (2.7), and 10th in field goal percentage (.567, 38-of-67).

Fredrick led Iowa in scoring in three games (DePaul, Cal Poly, and San Diego State).

2 HAWKEYES NAMED TO PRESEASON WATCH LISTS

Junior Luka Garza and sophomore Joe Wieskamp have been named to preseason watch lists.

Garza is one of 20 players named to the Kareem Abdul-Jabbar Award Watch List. The honor recognizes the top center in college basketball. Garza has been a force over the first six weeks of the 2019-20 season, leading the Big Ten in scoring (22.4), and scoring his 1,000th career point in a 44-point effort at No. 4/5 Michigan (Dec. 6). The 44 points are the most by an Iowa big man in program history and ranks third most in school history (49 and 46 points by John Johnson).

Wieskamp is one of 20 players named to the Jerry West Award Watch List. The honor recognizes the top shooting guard in men's college basketball. Wieskamp was named to the All-Big Ten Freshman Team last season. Wieskamp ranks second on the team in scoring (12.0) and rebounding (5.6).

Both lists will be narrowed down to 10 in mid-February and then five finalists will be selected in March that will be presented to Abdul-Jabbar and West and the selection committees.

FRESHMAN GAINING CONFIDENCE

Freshman Joe Toussaint is gaining confidence with each game played. The native of New York is Iowa's leading scorer off the bench (6.7) and is fourth in assists (2.3).

Against North Florida, Toussaint shined, scoring seven of his 10 points and dishing out three of his four assists in highlight fashion over the final 20 minutes. The native of Bronx, New York, equaled a personal best with 13 points, including sinking all nine free throw attempts, against San Diego State in Las Vegas on Nov. 29.

WIESKAMP NAMED PRESEASON ALL-BIG TEN

Sophomore shooting guard Joe Wieskamp is one of 10 men's basketball players selected to the 2019-20 Preseason All-Big Ten team as selected by a media voting panel.

Wieskamp was named to the five-player All-Big Ten Freshman Team a season ago, leading the team the team and finishing second in the Big Ten in 3-point field goal percentage (.424, 59-of-139). He ranked third on the team in scoring (11.1) and steals (32), and second in rebounding (4.9). The Muscatine, Iowa, native joins Ayo Dosunmu of Illinois and Maryland's Jalen Smith as the only underclassmen recognized on the 10-player team. Wieskamp is the third Hawkeye in the last five seasons to be named Preseason All-Big Ten (Peter Jok, 2016; Jarrod Uthoff, 2015).

GARZA JOINS ELITE COMPANY

Luka Garza has put up numbers that few Hawkeyes have done through their sophomore season. Garza joins Aaron White, Jess Settles, and Tyler Cook as the only Hawkeyes to total more than 800 points and 350 rebounds through their sophomore year.

Garza's sophomore campaign started with surgery in early September to remove a benign cyst in his abdomen. The native of Washington, D.C., recovered in time to start the season opener and have another stellar season for the Hawkeyes. Garza was an honorable mention all-conference honoree and was voted the MVP of the 2K Empire Classic in New York City.

SAMPLING OF IOWA WINS BY COACH McCAFFERY ON THE ROAD

In 10 seasons as Iowa's head coach, Fran McCaffery has led the Hawkeyes to wins at a number of visiting arenas. Below is a sample of some of the arenas Iowa has posted wins under coach McCaffery.

- All 13 visiting arenas in the Big Ten
- Carrier Dome (Syracuse)
- Hilton Coliseum (Iowa State)
- ٠ United Center (Big Ten Tournament)
- ٠ Madison Square Garden (multiple times)
- ٠ Bankers Life Fieldhouse (Big Ten Tournament)
- Barclays Center (NCAA Tournament) ٠
- ٠ KeyArena (NCAA Tournament)
- Dean Dome (North Carolina) ٠
- John Paul Jones Arena (Virginia)

RYAN KRIENER TAKES THE NEXT STEP

Ryan Kriener registered single-season bests in nearly every statistical category as a junior last year.

The native of Spirit Lake, Iowa, is off to a good start in 2019-20 ranking second off the bench in scoring (6.3) and fourth overall in rebounding (4.4). He is second on the team in field goal accuracy, making 26 of his 46 attempts (.565) and is 15-of-21 (.714) from the charity stripe.

McCAFFERY'S JOIN LIST OF BROTHERS ON SAME TEAM

Redshirt sophomore Connor McCaffery and freshman Patrick Mc-Caffery are one of 16 brothers nationally who are playing on the same Division I team this season. The McCaffery's at Iowa join brothers playing at Oklahoma State, Ohio, Northwestern State, Vermont, Pepperdine, Eastern Washington, Mount St. Mary's, Navy, Maryland, Coppin State, Boston College, Robert Morris, Ohio State, SIUE, and The Citadel.

Iowa is one of 13 father/coach and son/player duos in Division I in 2019-20 (Cal Poly, Central Connecticut State, Davidson, Detroit Mercy, Illinois, Oregon State, Portland, Syracuse, Texas Southern, UT Martin, Utah, and Wright State. Of the 13 schools, the McCaffery's are the only program with a father/coach and two sons on the roster.

IOWA IN BIG TEN STATISTICS

	All G	iames	Con	f Only	I N	ICAA
Category	Stat	Rank	Stat	Rank	Stat	Rank
Turnover Margin	+2.8	1st	+4.5	2nd	+2.8	59th
Assist/TO Ratio	1.57	1st	2.2	1st	1.57	3rd
Assists	17.5	2nd	16.5	T-3rd	17.5	11th
3-Pt. Field Goal %	6.352	3rd	.361	6th	.352	109th
Scoring Offense	80.0	3rd	81.5	3rd	80.0	38th
Steals	6.9	3rd	3.5	14th	6.9	154th
Free Throw %	.742	4th	.737	T-6th	.742	64th
3-Pt. FG Per Gam	ne 8.1	6th	6.5	T-8th	8.1	121st
3-PT FG Defense	.316	6th	.327	7th	.316	139th
Field Goal %	.447	7th	.452	5th	.447	148th
Scoring Margin	+9.5	9th	+4.0	T-4th	+9.5	96th
Rebound Margin	+2.5	11th	-4.0	T-9th	+2.5	146th
Blocked Shots	2.7	12th	1.5	13th	2.7	226th
Scoring Defense	70.5	13th	77.5	10th	70.5	215th
FG% Defense	.432	14th	.461	11th	.432	220th
			All Ga		NCA	^
Catagory	Player		Stat	Rank	Stat	Rank
Category FG%	Luka Garza		.551	4th	.551	68th
FG70	CJ Fredrick		.551	10th	.551	
Rebounding	Luka Garza		9.9	5th	9.9	32nd
Scoring	Luka Garza		22.4	1st	22.4	8th
Scoring	Joe Wieskar	nn	12.0	29th		
Double-Doubles	Luka Garza	ΠÞ	6	T-2nd	6	T-11th
Assists	Connor McC	afferv	3.9	8th	3.9	155th
3-point FG%	CJ Fredrick	Junicity	.514	2nd		
FT%	Connor McC	Caffery	.903	1st	28th	
Blocked Shots	Luka Garza	Janery	1.27	13th	1.27	148th
Assist/TO Ratio	Connor McC	Caffery	4.3	1st	4.3	3rd
	Jordan Boha	,	3.0	2nd	3.0	15th
	CJ Fredrick		2.7	3rd	2.7	26th

<u>3 HAWKEYES RETURN AFTER REDSHIRT YEAR</u>

Forwards Jack Nunge and Cordell Pemsl, along with guard CJ Fredrick are on this season's roster after redshirting a year ago.

Nunge saw action in all 33 games as a freshman, ranking second on the team in blocked shots (25), fourth in steals (21), and fifth in scoring (5.7). However, Nunge will miss the remainder of the 2019-20 season after suffering a torn ACL in his right knee in Iowa's fifth contest of the season. Pemsl played in two nonconference games before undergoing a procedure to remove hardware near his knee last December. He has played in 68 career games, averaging 7.2 points and 4.7 rebounds per game.

Fredrick was the 2018 Kentucky Gatorade Player of the Year his senior year at Covington Catholic High School.

Joining the three redshirts on the roster this season will be newcomers: Bakari Evelyn, Joe Toussaint, Patrick McCaffery, and Aidan Vanderloo. Evelyn is a graduate transfer from Valparaiso, while Toussaint, McCaffery and Vanderloo (walk-on) are true freshmen.

IOWA HISTORY

Iowa has played 2,819 games since beginning basketball in 1902. Iowa's overall record is 1,657-1,160 (.588). Iowa's 1,657 wins are 36th most among Division I programs. That includes a 1,058-371 (.740) record in home games, a 593-788 (.429) record in contests away from Iowa City, a 777-789 (.496) mark in Big Ten games and a 463-145 (.762) record in Carver-Hawkeye Arena.

2019-20 SCHEDULE NOTES

- Iowa will play 14 games against teams who finished in the Top 50 of the NCAA NET Rankings last season. Furthermore, the Hawkeyes will play six of seven games against teams who finished in the Top 100 of the NCAA NET Ranking a year ago from Nov. 28 to Dec. 21 (Texas Tech, Syracuse, Michigan, Minnesota, Iowa State, Cincinnati).
- Iowa will play games in three different time zones and ten states, including games in Las Vegas, Chicago, Indianapolis, Philadelphia, and New York.
- From Nov. 28-Jan. 4, the Hawkeyes will travel 8,362 total miles (Las Vegas, Syracuse, Ann Arbor, Ames, Chicago, Philadelphia).
- Iowa will visit the Palestra in Philadelphia on Jan. 4, for a Big Ten game against Penn State. It will mark the Hawkeyes' first visit to the historic building since 1961. Fran McCaffery played inside the Palestra for three years while a guard at Penn (1980-82).
- Iowa will play three straight Big Ten home games for the first time since 2003. The Hawkeyes will host Michigan on Jan. 17; Rutgers on Jan. 22; Wisconsin on Jan. 27.
- Iowa will host nine weekend home games in Carver-Hawkeye Arena, including five Big Ten games on Friday, Saturday or Sunday.

PATRICK McCAFFERY GRANTED #22

Patrick McCaffery has been granted uniform No. 22 to wear by All-American Bill Seaberg (1954-56) in honor of his friend Austin "Flash" Schroeder, who passed away in 2015.

McCaffery started wearing No. 22 when his father was the coach at Siena and it was the number of his favorite Siena player, Ryan Rossiter. McCaffery has worn that number for each team he has played for at every level. It also was the number that Schroeder wore in baseball.

Cancer touched both of their lives. McCaffery had surgery on March 19, 2014, to remove a tumor on his thyroid. On that same day, while on a family spring break trip to Mexico, Austin discovered a large lump in his groin. Two days after Patrick's surgery, doctors informed his family that the tumor was malignant. A second surgery was scheduled in April. That month, Schroeder started chemotherapy for T-Cell lymphoma. Schroeder was 15 when he passed away on April 28, 2015.

Seaberg's No. 22 hasn't appeared for 63 seasons and 1,845 games. McCaffery wrote Seaberg a letter, explaining what No. 22 means to him. Seaberg agreed to let McCaffery wear it, with the stipulation that it return to retired status after McCaffery's playing career ends at Iowa.

McCaffery played in Iowa's first two games, however has missed the last six contests.

IOWA VS. RANKED TEAMS

The Hawkeyes are 1-1 against ranked opponents in 2019-20. Iowa beat No. 12/12 Texas Tech in Las Vegas (72-61) and lost at No. 4/5 Michigan last Friday (103-91).

Below are Iowa's most recent victories over nationally-ranked opponents:

At Home:	74-59 win over 5th-ranked Michigan, 2/1/19 72-62 win over 16th-ranked Ohio State, 1/12/19 93-84 win over 24th-ranked Nebraska, 1/6/19
	83-78 win over 17th-ranked Purdue, 1/12/17
	78-64 win over 25th-ranked Iowa State, 12/8/16
On the Road:	59-57 win over 21st-ranked Wisconsin, 3/2/17
	83-69 win over 24th-ranked Maryland, 2/25/17
	76-59 win over 4th-ranked Michigan State, 1/14/16
Neutral Court:	72-61 win over 12th-ranked Texas Tech, 11/28/19
	79-72 win over 22nd-ranked Cincinnati, 3/22/19
	77-69 win over 13th-ranked Oregon, 11/15/18
	84-61 win over 20th-ranked Wichita State, 11/29/15



HAWKEYE FASTBREAKS

- Luka Garza and CJ Fredrick were named to the 2019 Las Vegas Invitational All-Tournament Team.
- Iowa played in front of its fourth largest crowd for a regular ٠ season game on Dec. 3, at Syracuse (20,844).
- Iowa finished runners-up at the Las Vegas Invitational, beating No. 12 Texas Tech in the semifinals and falling to undefeated San Diego State in the championship game.
- Jordan Bohannon dished out a season-high 10 assists (zero turnovers) against Minnesota (Dec. 9), marking the seventh time in his career that the senior was credited with 10 assists or more.
- Luka Garza netted a career-high 30 points, bolstered by sinking 12 field goals against Oral Roberts (Nov. 15). The 12 field goals made ties four former Hawkeyes for most in a single-game in the Fran McCaffery era (Peter Jok, Jarrod Uthoff, Matt Gatens, and Isaiah Moss). Garza is the seventh Hawkeye to score 30 or more points in a single game in the McCaffery era. Garza is the first Hawkeye to total 29 or more points in back-to-back games (Oral Roberts, North Florida) since Matt Gatens in 2011-12.
- Iowa held the Minnesota to 52 points on Dec. 9, the fewest in the series since 2007 (49).
- Jordan Bohannon is the 10th player in all of Division I basketball since 1992, to post at least 79 triples and 118 assists per season in each of his first three seasons.
- Luka Garza netted a career-high 30 points, making 12 field goals, including two 3-pointers, and four free throws. The 12 field goals made ties four former Hawkeyes for most in a single-game in the Fran McCaffery era (Peter Jok, Jarrod Uthoff, Matt Gatens, and Isaiah Moss). Garza is the seventh Hawkeye to score 30 or more points in a single game in the McCaffery era.
- Iowa won 21 games in the 2018-19 regular season, matching the highest total in 13 seasons (2015 and 2016).
- Iowa posted five victories over nationally-ranked opponents in 2018-19, equaling Iowa's highest total in the Fran McCaffery era and the most since 2006 (8).
- Iowa has won its last three NCAA Tournament first round games (2015 vs. Davidson; 2016 vs. Temple; and 2019 vs. Cincinnati).
- Riley Till and Michael Baer earned Dean's List recognition for their academic achievements in the Fall of 2018.
- ٠ Iowa has won 63 of its last 68 nonconference home games, dating back to 2012.
- Iowa is 91-22 when scoring 80 points or more, the last 10 seasons. The Hawkeyes are 75-2 when holding opponents to fewer than 61 points, the last 10 years.
- · Fran McCaffery has guided Iowa to upper division finishes in the Big Ten in six of the last seven seasons. McCaffery has accumulated 18 first division finishes in 23 years as a head coach.

LUTE OLSON ENSHRINED IN HALL OF FAME

Former Iowa head men's basketball coach Lute Olson was enshrined in the College Basketball Hall of Fame in Kansas City on Nov. 24. Olson coached Iowa for nine seasons (1974-83), taking the Hawkeyes to five straight NCAA Tournaments, including the 1980 Final Four. He left as the Hawkeyes' winningest coach -- his 165 wins now rank third most in school history. Olson was instrumental in the vision and construction of Carver-Hawkeye Arena, which opened on Jan. 5, 1983. Olson went on to coach at the University of Arizona for 25 years (1983-2008).

FRAN McCAFFERY SIGNS FIRST GRAD TRANSFER

Fran McCaffery is in his 10th season as head coach of the Hawkeyes and signed his first graduate transfer this past July. Bakari Evelyn, a native of Detroit, played the previous two seasons at Valparaiso (2017-18) and his freshman year at Nebraska (2016).

Last season at Valparaiso, Evelyn tied for first on the team in 3-pointers made (48), ranked second in assists (68) and fifth in scoring (8.4 ppg). He led the team in steals and assists in six games, and scoring three times.

As a sophomore, Evelyn was a Missouri Valley Conference All-Newcomer Team selection and was named co-MVP of the Savannah Invitational. He was the only Crusader to start all 32 games, ranking second on the team in scoring (12.6 ppg) and first in assists (93).

Evelyn saw limited action in 18 games as a freshman at Nebraska.

COACHING EXPERIENCE

Fran McCaffery has the most experienced coaching staffs in the country. The Iowa men's basketball staff has 72 years of combined collegiate head coaching experience and more than 125 years of collegiate coaching under their belts.

Iowa is one of two programs nationwide who have four current/ former Division I head coaches on their active coaching staffs (Pitt).

Listed below are the number of years of head coaching experience on the Iowa staff.

Coach	Years
Fran McCaffery	23 years
Kirk Speraw	20 years
Sherman Dillard	10 years
Billy Taylor	14 years
Al Seibert	5 years

RECENT GRADUATES PLAYING PROFESSIONAL BASKETBALL

A number of recent Iowa basketball graduates are playing professionally: Jarrod Uthoff (NBA G League: Memphis Hustle), Nicholas Baer (NBA G League; Raptors 905), Tyler Cook (NBA; Cleveland Cavaliers), Devyn Marble (NBA G League; Santa Cruz Warriors), Adam Woodbury (NBA G League: Grand Rapids Drive), Anthony Clemmons (Monaco), Gabriel Olaseni (Turkey), Melsahn Basabe (Slovakia), Peter Jok (France), and Aaron White (Italy).

McCAFFERY RECORDS WIN NO. 20

Last season, Fran McCaffery and the Iowa Hawkeyes reached the 20-win plateau for the fifth time in seven seasons. McCaffery joins Lute Olson (6) and Tom Davis (10) as the only Iowa head coaches to win 20 or more games in at least five seasons. Both Olson and Davis had 20 or more victories over a span of six of seven seasons.

McCaffery has taken Iowa to the NCAA Tournament four times. Among Iowa's head basketball coaches, McCaffery ranks third in tournament appearances behind Davis (9) and Olson (5). Davis is Iowa's all-time winningest coach, while McCaffery moved past Olson into second place earlier this season.

WEEKLY NEWS CONFERENCE SCHEDULE

Head coach Fran McCaffery will hold a weekly news conference and teleconferences to discuss his team preview upcoming games. Below are the upcoming dates:

Upcoming News Conference Schedule

Jan. 2 (Thurs., TBD) Jan. 9 (Thurs., TBD)

Upcoming Teleconferences

Dec. 27 (Thurs., TBD) Jan. 6 (Mon., TBD) Jan. 13 (Mon., TBD)





Jan. 16 (Thurs., TBD)

13 AUSTIN ASH



POINTS SEASON: - - -

-

CAREER: 9 VS. SAVANNAH STATE (12/22/18)

REBOUNDS SEASON: - -

CAREER: 1, 5x, LAST VS. MICHIGAN (3/15/19)

ASSISTS SEASON: - - -CAREER: 2 VS. SAVANNAH STATE (12/22/18)

BLOCKS SEASON: - - -CAREER: - - -

STEALS SEASON: 1 VS. CAL POLY (11/24/19) CAREER: 1, 3X, LAST AT WISCONSIN (3/7/19)

MINUTES SEASON: 3 VS. CAL POLY (11/24/19) CAREER: 19 VS. SAVANNAH STATE (12/22/18)

FIELD GOALS MADE SEASON: - - -CAREER: 3 VS. SAVANNAH STATE (12/22/18)

FIELD GOALS ATTEMPTED SEASON: 2 VS. CAL POLY (11/24/19) CAREER: 9 VS. SAVANNAH STATE (12/22/18)

3-POINT FIELD GOALS MADE SEASON: - - -CAREER: 3 VS. SAVANNAH STATE (12

3-POINT FIELD GOALS ATTEMP SEASON: 1 VS. CAL POLY (11/24/19 CAREER: 8 VS. SAVANNAH STATE (12

FREE THROWS MADE SEASON: - - -CAREER: - - -

FREE THROWS ATTEMPTED SEASON: ---CAREER: 1 VS. NORTHERN IOWA (12

CAREER STATS

YEAR	G/GS	FG-A	РСТ	3-PT	РСТ	FT-A	РСТ	REB	AVG	PF-FO	AST	то	BLK	STL	PTS	AVG
Fresh.	9/0	5-18	.278	5-16	.313	0-1	.000	5	0.6	1-0	4	0	0	3	15	1.7
Soph.	3/0	0-2	.000	0-1	.000	0-0	.000	0	0.0	1-0	0	1	0	1	0	0
TOTALS	12/0	5-20	.278	5-17	.294	0-1	.000	5	0.4	2-0	4	1	0	4	15	1.3

2019-20 GAME-BY-GAME STATS

				Tota	al	3-Pointe	ers	Free th	rows	F	Rebo	und	5							
Opponent	Date	GS	MIN	FG-FGA	РСТ	3FG-3FGA	РСТ	FT-FTA	РСТ	OFF	DEF	тот	AVG	PF	ΑT	r/0	BLK	STL	PTS	AVG
SIUE	11/08/2019		2	0-0	.000	0-0	.000	0-0	.000	0	0	0	0.0	0	0	1	0	0	0	0.0
North Florida	11/21/2019		1	0-0	.000	0-0	.000	0-0	.000	0	0	0	0.0	0	0	0	0	0	0	0.0
Cal Poly	11/24/2019		3	0-2	.000	0-1	.000	0-0	.000	0	0	0	0.0	1	0	0	0	1	0	0.0
Totals		0	6	0-2	.000	0-1	.000	0-0	.000	0	0	0	0.0	1	0	1	0	1	0	0.0

RS-Sophomore • Guard • 6-3 • 175

Cedar Rapids, Iowa • Mount Vernon HS

- Non-scholarship athlete
- Academic All-Big Ten honoree (2019) .

PRODUCTION TRACKER

		Season	Career	
	Scored 10+ Points:	0	0	
.2/22/18)	Scored 15+ Points:	0	0	
	Scored 20+ Points:	0	0	
PTED	Had 5+ Assists:	0	0	
9)	Had 3+ Blocks:	0	0	
2/22/18)	Had 3+ Steals:	0	0	
	Made 3+ 3-Pointers:	0	1	
	Led Team in Scoring:	0	0	
	Led Team in Rebounding:	0	0	
	Led Team in Assists:	0	0	
	Led Team in Steals:	0	1	
- ((Led Team in Blocks:	0	0	
.2/15/18)	Double-Double:	0	0	

twitter.com/iowahoops 👧 facebook.com/hawkeyehoops 👰 hawkeyebasketball.com 👧 hawkeyesports.com



MICHAEL BAER Π

RIG

POINTS

SEASON: - - -CAREER: 3, 2X, LAST VS. SAVANNAH ST. (12/22/18)

REBOUNDS

SEASON: 1 VS. CAL POLY (11/24/19) SEASON: 2 VS. SAVANNAH STATE (12/22/18)

ASSISTS SEASON: - - -CAREER: - - -

BLOCKS SEASON: - - -CAREER: - - -

STEALS SEASON: - - -CAREER: - - -

MINUTES SEASON: 3 VS. CAL POLY (11/24/19) CAREER: 7 VS. SAVANNAH STATE (12/22/18)

FIELD GOALS MADE SEASON: - - -CAREER: 1, 2X, LAST VS. SAVANNAH ST. (12/22/18)

FIELD GOALS ATTEMPTED SEASON: - - -CAREER: 2 VS. ALABAMA STATE (11/21/18)

3-POINT FIELD GOALS MADE SEASON: - - -CAREER: 1 VS. SAVANNAH STATE (12/22/18)

3-POINT FIELD GOALS ATTEMPTED SEASON: - - -CAREER: 1 VS. SAVANNAH STATE (12/22/18)

FREE THROWS MADE SEASON: - - -CAREER: 1 VS. ALABAMA STATE (11/21/18)

FREE THROWS ATTEMPTED SEASON: - -

CAREER: 2, 2X, LAST VS. ILLINOIS (1/20/19)

CAREER STATS

YEAR	G/GS	FG-A	РСТ	3-PT	РСТ	FT-A	РСТ	REB	AVG	PF-FO	AST	то	BLK	STL	PTS	AVG
Soph.	9/0	2-4	.500	1-1	1.000	1-4	.250	4	0.4	1-0	0	1	0	0	6	0.7
Junior	1/0	0-0	.000	0-0	.000	0-0	.000	1	1.0	0-0	0	0	0	0	0	0.0
TOTALS	10/0	2-4	.500	1-1	1.000	1-4	.250	5	0.5	1-0	0	1	0	0	6	0.6

2019-20 GAME-BY-GAME STATS

				Tota	al	3-Pointe	ers	Free th	rows	1	Rebo	unds	5							
Opponent	Date	GS	MIN	FG-FGA	РСТ	3FG-3FGA	PCT	FT-FTA	РСТ	OFF	DEF	тот	AVG	PF	Α	T/O	BLK	STL	PTS	AVG
Cal Poly	11/24/2019		3	0-0	.000	0-0	.000	0-0	.000	0	1	1	1.0	0	0	0	0	0	0	0.0
Totals		0	3	0-0	.000	0-0	.000	0-0	.000	0	1	1	1.0	0	0	0	0	0	0	0.0


Junior • Forward • 6-7 • 205

Bettendorf, Iowa • Bettendorf HS

- Non-scholarship athlete •
- Academic All-Big Ten honoree (2019) .

Scored 10+ Points:00Scored 15+ Points:00Scored 20+ Points:00Had 5+ Assists:00Had 3+ Blocks:00Had 3+ Steals:00Made 3+ 3-Pointers:00Led Team in Scoring:00Led Team in Rebounding:00Led Team in Steals:00Led Team in Steals:00Double-Double:00		Season	Career	
Scored 20+ Points:00Had 5+ Assists:00Had 3+ Blocks:00Had 3+ Steals:00Made 3+ 3-Pointers:00Led Team in Scoring:00Led Team in Rebounding:00Led Team in Steals:00Led Team in Steals:00Led Team in Blocks:00	Scored 10+ Points:	0	0	
Had 5+ Assists:00Had 3+ Blocks:00Had 3+ Steals:00Made 3+ 3-Pointers:00Led Team in Scoring:00Led Team in Rebounding:00Led Team in Assists:00Led Team in Steals:00Led Team in Blocks:00	Scored 15+ Points:	0	0	
Had 3+ Blocks:00Had 3+ Steals:00Made 3+ 3-Pointers:00Led Team in Scoring:00Led Team in Rebounding:00Led Team in Assists:00Led Team in Steals:00Led Team in Blocks:00	Scored 20+ Points:	0	0	1
Had 3+ Steals:00Made 3+ 3-Pointers:00Led Team in Scoring:00Led Team in Rebounding:00Led Team in Assists:00Led Team in Steals:00Led Team in Blocks:00	Had 5+ Assists:	0	0	
Made 3+ 3-Pointers:00Led Team in Scoring:00Led Team in Rebounding:00Led Team in Assists:00Led Team in Steals:00Led Team in Blocks:00	Had 3+ Blocks:	0	0	
Led Team in Scoring:00Led Team in Rebounding:00Led Team in Assists:00Led Team in Steals:00Led Team in Blocks:00	Had 3+ Steals:	0	0	
Led Team in Rebounding:00Led Team in Assists:00Led Team in Steals:00Led Team in Blocks:00	Made 3+ 3-Pointers:	0	0	
Led Team in Assists: 0 0 Led Team in Steals: 0 0 Led Team in Blocks: 0 0	Led Team in Scoring:	0	0	
Led Team in Steals: 0 0 Led Team in Blocks: 0 0	Led Team in Rebounding:	0	0	
Led Team in Blocks: 0 0	Led Team in Assists:	0	0	
	Led Team in Steals:	0	0	
Double-Double: 0 0	Led Team in Blocks:	0	0	
	Double-Double:	0	0	ITWA THE TANK





3 JORDAN BOHANNON

Senior • Guard • 6-1 • 185 Marion, Iowa • Linn-Mar HS



2019-20 GAME-BY-GAME STATS

Elected to undergo season-ending hip surgery (left) on Dec. 19

Season

4

2

1

2

0

0

3

1

0

3

3

0

0

Recorded his seventh career game with 10 or more assists in win over Minnesota

to score 1,000+ points and 500+ assists

nation's best

Scored 10+ Points:

Scored 15+ Points:

Scored 20+ Points:

Made 3+ 3-Pointers:

Led Team in Scoring:

Led Team in Assists:

Led Team in Steals:

Led Team in Blocks:

Double-Double:

Led Team in Rebounding:

Had 5+ Assists:

Had 3+ Blocks:

Had 3+ Steals:

PRODUCTION TRACKER

				Tota	al	3-Pointe	ers	Free t	hrows	F	Rebo	unds	5							
Opponent	Date	GS	MIN	FG-FGA	PCT	3FG-3FGA	РСТ	FT-FTA	PCT	OFF	DEF	тот	AVG	PF	Α	T/O	BLK	STL	PTS	AVG
SIUE	11/08/2019		19:14	2-5	.400	1-4	.250	4-4	1.000	0	2	2	2.0	0	4	0	0	0	9	9.0
DePaul	11/11/2019		16:06	1-6	.167	1-3	.333	0-0	.000	0	0	0	1.0	1	0	2	0	1	3	6.0
Oral Roberts	11/15/2019		22:18	4-8	.500	3-7	.429	0-0	.000	0	1	1	1.0	3	2	0	0	1	11	7.7
North Florida	11/21/2019		18:18	2-8	.250	1-6	.167	0-0	.000	0	1	1	1.0	0	2	0	0	1	5	7.0
vs Texas Tech	11/28/2019	*	33:25	4-11	.364	4-9	.444	8-8	1.000	0	1	1	1.0	1	6	1	0	0	20	9.6
vs San Diego St.	11/29/2019	*	23:01	1-4	.250	1-3	.333	0-0	.000	0	0	0	0.8	2	2	3	0	2	3	8.5
at Syracuse	12/03/2019	*	36:41	6-15	.400	5-14	.357	0-0	.000	1	0	1	0.9	3	1	1	0	1	17	9.7
at Michigan	12/06/2019	*	29:36	3-11	.273	2-6	.333	0-0	.000	0	0	0	0.8	3	3	1	0	0	8	9.5
Minnesota	12/09/2019	*	24:48	0-4	.000	0-2	.000	0-0	.000	0	5	5	1.2	2	10	0	0	0	0	8.4
at Iowa St.	12/12/2019	*	26:39	2-12	.167	2-7	.286	6-6	1.000	0	5	5	1.6	2	3	3	0	2	12	8.8
Totals		6	250:06	25-84	.298	20-61	.328	18-18	1.000	1	15	16	1.6	17	33	11	0	8	88	8.8

Dished out 10 assists (zero turnovers) in win over Minnesota to become the sixth Hawkeye in program history

His 504 assists are the sixth most in program history and 14 away from passing B.J. Armstrong for fifth all-time

A perfect 18-of-18 from the free throw line this season, and has made 24 straight FTs dating back to last season

Netted 85 points over the final 2 minutes of regulation & 2 minutes of overtime last season to rank among the

Six points away from passing former teammate Tyler Cook for 20th all-time on Iowa's career scoring list Owns the second-best assist-to-turnover ratio (3.0) in the conference and 17th-best in the nation

Leads Iowa in 3-point field goals made per game (2.0), which is tied for the ninth-best in the conference

Drained five of his last eight 3-pointers in win at Syracuse after starting 0-for-6 to set season high in threes Scored season high & team-best 20 points (4-9 3FG, 8-8 FT) in his first start of the year in win over #12 Texas Tech

Third-team All-Big Ten honoree by the coaches and an honorable mention selection by the media (2019)

Became Iowa's all-time leader in 3-pointers made last season, passing Jeff Horner's (2003-06) mark of 262

Career

63

38

17

50

0

Λ

48

21

0

69

66

0

6

CAREER: 30 VS. UAB (11/22/17) REBOUNDS

SEASON: 20 VS. TEXAS TECH (11/28/19)

SEASON: 5, 2x, LAST AT IOWA STATE (12/12/19) CAREER: 6, 3X, LAST VS. TENNESSEE (3/24/19)

ASSISTS SEASON: 10 VS. MINNESOTA (12/9/19) CAREER: 13 VS. TCU (3/19/17)

BLOCKS SEASON: -

CAREER: 1, 2X, LAST AT MINNESOTA (2/8/17)

STEALS SEASON: 2, 2x, LAST AT IOWA STATE (12/12/19) CAREER: 6 VS. PITTSBURGH (11/27/18)

MINUTES SEASON: 37 AT SYRACUSE (12/4/19) CAREER: 45 AT MINNESOTA (2/8/17)

FIELD GOALS MADE SEASON: 6 AT SYRACUSE (12/4/19) CAREER: 9 VS. UAB (11/22/17)

FIELD GOALS ATTEMPTED SEASON: 15 AT SYRACUSE (12/4/19) CAREER: 18 AT NOTRE DAME (11/29/16)

3-POINT FIELD GOALS MADE SEASON: 5 AT SYRACUSE (12/4/19) CAREER: 8 AT MARYLAND (2/25/17)

3-POINT FIELD GOALS ATTEMPTED SEASON: 14 AT SYRACUSE (12/4/19) CAREER: 15 AT NOTRE DAME (11/29/16)

FREE THROWS MADE SEASON: 8 VS. TEXAS TECH (11/28/19) CAREER: 10, 2X, LAST VS. NEBRASKA (1/6/19)

FREE THROWS ATTEMPTED SEASON: 8 VS. TEXAS TECH (11/28/19) CAREER: 10, 4X, LAST VS. NEBRASKA (1/7/19)

CAREER STATS

YEAR	G/GS	FG-A	РСТ	3-PT	РСТ	FT-A	РСТ	REB	AVG	PF-FO	AST	то	BLK	STL	PTS	AVG
Fresh.	34/28	118-304	.388	89-214	.416	47-55	.855	76	2.2	55-0	175	76	2	29	372	10.9
Soph.	33/33	137-324	.423	96-223	.430	75-83	.904	74	2.2	59-0	178	68	0	22	445	13.5
Junior	35/35	112-294	.381	79-206	.383	102-117	.880	84	2.4	61-0	118	58	0	23	405	11.6
Senior	10/6	25-84	.298	20-61	.328	18-18	1.000	16	1.6	17-0	33	11	0	8	88	8.8
TOTALS	112/102	392-1006	.390	284-704	.403	242-273	.886	250	2.2	192-0	504	213	2	82	1,310	11.7



BAKARI EVELYN

RS-Senior • Guard • 6-2 • 180 Detroit, Mich. • Southfield Christian/Nebraska/Valparaiso

Free throws

2-2 1.000 0 0 0 0.0 1 1

0-0

FG-FGA PCT 3FG-3FGA PCT FT-FTA PCT OFF DEF TOT AVG PF A T/O BLK STL PTS AVG

000 0 1 1 0 7 1 0 1 0 0 0 17

.000

.000 0 0 0 0.4 0 0

.000

.000

.000

.000 0 0 0 0.6 1 0 0 0 0 0 1.7

.000

.500

.600

Rebounds

1 2 0.6 3 0 0 0

0

0 4 1.8

2 3 1.7

0 1 1 0.5 1 3 0 0 2 0 2.5

0 0 0 0.5 1 1 1 0 0 0 1.3

0 0 0 0.3 2 1 0 0 0 0 1.5

0 1 1 0.6 1 1 2 0 1 3 1.9

0 1 1 0.6 0 0 1 0 0 1.5

2 5 7 0.6 11 7 11 0 6 16 1.5

0.6 0 0 3 0

1

5.0



POINTS

SEASON: 5 VS. SIUE (11/8/19) CAREER: 30 VS. UNCW (11/25/17)

REBOUNDS

SEASON: 2 VS. SAN DIEGO STATE (11/29/19) CAREER: 9 AT SOUTHERN ILLINOIS (2/3/18)

ASSISTS

SEASON: 3 VS. DEPAUL (11/11/19) CAREER: 7 AT SIU-EDWARDSVILLE (11/15/17)

BLOCKS

SEASON: - - -CAREER: 1, 6X, LAST AT SOUTHERN ILLINOIS (1/12/19)

STEALS SEASON: 2, 2x, LAST VS. SAN DIEGO STATE (11/29/19) CAREER: 4, 3X, LAST AT UNLV 11/28/18

MINUTES

SEASON: 18 AT SYRACUSE (12/4/19) CAREER: 39, 3X, LAST AT EVANSVILLE (2/2/19)

FIELD GOALS MADE SEASON: 2 VS. CAL POLY (11/24/19) CAREER: 10 AT GEORGE WASHINGTON (12/8/18)

FIELD GOALS ATTEMPTED SEASON: 4 VS. NORTH FLORIDA (11/21/19)

CAREER: 18 AT ILLINOIS STATE (1/27/18)

3-POINT FIELD GOALS MADE SEASON: 1, 3X, LAST AT SYRACUSE (12/4/19) CAREER: 6 AT GEORGE WASHINGTON (12/8/18)

3-POINT FIELD GOALS ATTEMPTED SEASON: 3 AT SYRACUSE (12/4/19) CAREER: 10 AT UC RIVERSIDE (12/20/17)

FREE THROWS MADE SEASON: 2 VS. SIUE (11/8/19) CAREER: 11 VS UNCW (11/25/17)

FREE THROWS ATTEMPTED SEASON: 2, 2X, LAST AT IOWA STATE (12/12/19) CAREER: 11 VS UNCW (11/25/17)

CAREER STATS

G/GS	FG-A	РСТ	3-PT	РСТ	FT-A	РСТ	REB	AVG	PF-FO	AST	то	BLK	STL	PTS	AVG
18/0	7-23	.304	2-15	.133	8-8	1.000	9	0.5	14-0	4	8	0	0	24	1.3
32/32	140-312	.449	57-149	.383	65-85	.765	98	3.1	71-0	93	88	3	44	402	12.6
32/14	91-271	.336	48-157	.306	40-52	.769	76	2.4	61-0	68	64	3	18	270	8.4
11/0	5-17	.294	3-13	.231	3-5	.600	7	0.6	11-0	7	11	0	6	16	1.5
93/46	243-623	.390	110-334	.329	116-150	.773	190	2.0	157-0	172	171	6	68	712	7.7
	18/0 32/32 32/14 11/0	18/0 7-23 32/32 140-312 32/14 91-271 11/0 5-17	18/07-23.30432/32140-312.44932/1491-271.33611/05-17.294	18/0 7-23 .304 2-15 32/32 140-312 .449 57-149 32/14 91-271 .336 48-157 11/0 5-17 .294 3-13	18/0 7-23 .304 2-15 .133 32/32 140-312 .449 57-149 .383 32/14 91-271 .336 48-157 .306 11/0 5-17 .294 3-13 .231	18/07-23.3042-15.1338-832/32140-312.44957-149.38365-8532/1491-271.33648-157.30640-5211/05-17.2943-13.2313-5	18/07-23.3042-15.1338-81.00032/32140-312.44957-149.38365-85.76532/1491-271.33648-157.30640-52.76911/05-17.2943-13.2313-5.600	18/07-23.3042-15.1338-81.000932/32140-312.44957-149.38365-85.7659832/1491-271.33648-157.30640-52.7697611/05-17.2943-13.2313-5.6007	18/07-23.3042-15.1338-81.00090.532/32140-312.44957-149.38365-85.765983.132/1491-271.33648-157.30640-52.769762.411/05-17.2943-13.2313-5.60070.6	18/0 7-23 .304 2-15 .133 8-8 1.000 9 0.5 14-0 32/32 140-312 .449 57-149 .383 65-85 .765 98 3.1 71-0 32/14 91-271 .336 48-157 .306 40-52 .769 76 2.4 61-0 11/0 5-17 .294 3-13 .231 3-5 .600 7 0.6 11-0	18/0 7-23 .304 2-15 .133 8-8 1.000 9 0.5 14-0 4 32/32 140-312 .449 57-149 .383 65-85 .765 98 3.1 71-0 93 32/14 91-271 .336 48-157 .306 40-52 .769 76 2.4 61-0 68 11/0 5-17 .294 3-13 .231 3-5 .600 7 0.6 11-0 7	18/07-23.3042-15.1338-81.00090.514-04832/32140-312.44957-149.38365-85.765983.171-0938832/1491-271.33648-157.30640-52.769762.461-0686411/05-17.2943-13.2313-5.60070.611-0711	18/0 7-23 .304 2-15 .133 8-8 1.000 9 0.5 14-0 4 8 0 32/32 140-312 .449 57-149 .383 65-85 .765 98 3.1 71-0 93 88 3 32/14 91-271 .336 48-157 .306 40-52 .769 76 2.4 61-0 68 64 3 11/0 5-17 .294 3-13 .231 3-5 .600 7 0.6 11-0 7 11 0	18/0 7-23 .304 2-15 .133 8-8 1.000 9 0.5 14-0 4 8 0 0 32/32 140-312 .449 57-149 .383 65-85 .765 98 3.1 71-0 93 88 3 44 32/14 91-271 .336 48-157 .306 40-52 .769 76 2.4 61-0 68 64 3 18 11/0 5-17 .294 3-13 .231 3-5 .600 7 0.6 11-0 7 11 0 6	18/0 7-23 .304 2-15 .133 8-8 1.000 9 0.5 14-0 4 8 0 0 24 32/32 140-312 .449 57-149 .383 65-85 .765 98 3.1 71-0 93 88 3 44 402 32/14 91-271 .336 48-157 .306 40-52 .769 76 2.4 61-0 68 64 3 18 270 11/0 5-17 .294 3-13 .231 3-5 .600 7 0.6 11-0 7 11 0 6 16



twitter.com/iowahoops 👧 facebook.com/hawkeyehoops 👧 hawkeyebasketball.com 👧 hawkeyesports.com



First graduate transfer under Fran McCaffery; previously played at Nebraska (2017) & Valparaiso (2018, 2019) •

Career

36

12

5 5

0

7 17

13

4

22 21

5

0

PRODUCTION TRACKER

2019-20 GAME-BY-GAME STATS

GS MIN

15:32

15.35

10.24 0-1

12:44 0-4

14:29 2-2 1.000

08:05 0-1

17:00

18:03 1-3

08:42 0-0

09:48 0-0

07:03 0-1

0 137:25 5-17

Date

11/08/2019

11/11/2019

11/15/2019

11/21/2019

11/24/2019

11/28/2019

11/29/2019

12/03/2019

12/06/2019

12/09/2019

12/12/2019

Opponent

Oral Roberts

North Florida

vs Texas Tech

at Syracuse

at Michigan

Minnesota

at Iowa St

Totals

vs San Diego St.

SIUE

DePaul

Cal Poly

Total

.500

.000

000

.000

.000

1.000

.333

.000

.000

.000

.294

1-2

0-2

1-1

3-Pointers

1-2

0-2

0-1

0-2

0-0

0-1

1-1

1-3

0-0

0-0

0-1

3-13

.500

.000 0-0 .000

000 0-0

.000

.000 0-1

.000 0-0

1.000 0-0

.333 0-0

.000 0-0

.000 0-0

.000 1-2

.231 3-5

	Season
Scored 10+ Points:	0
Scored 15+ Points:	0
Scored 20+ Points:	0
Had 5+ Assists:	0
Had 3+ Blocks:	0
Had 3+ Steals:	0
Made 3+ 3-Pointers:	0
Led Team in Scoring:	0
Led Team in Rebounding:	0
Led Team in Assists:	1
Led Team in Steals:	2
Led Team in Blocks:	0
Double-Double:	0



CJ FREDRICK 5



SEASON: 21 VS. CAL POLY (11/24/19)

SEASON: 5 VS. ORAL ROBERTS (11/15/19)

Season: 5, 3x, last at Michigan (12/6/19)

SEASON: 1 VS. ORAL ROBERTS (11/15/19)

SEASON: 2, 2X, LAST AT IOWA STATE (12/12/19)

SEASON: 32, 2x, LAST AT IOWA STATE (12/12/19)

SEASON: 10 VS. SAN DIEGO STATE (11/29/19)

SEASON: 7 VS. CAL POLY (11/24/19)

FIELD GOALS ATTEMPTED

3-POINT FIELD GOALS MADE SEASON: 5 VS. CAL POLY (11/24/19) **3-POINT FIELD GOALS ATTEMPTED** SEASON: 6 AT IOWA STATE (12/12/19)

POINTS

ASSISTS

BLOCKS

STEALS

MINUTES

FIELD GOALS MADE

FREE THROWS MADE

REBOUNDS

RS-Freshman • Guard • 6-3 • 195 Cincinnati, Ohio • Covington Catholic

2019-20 GAME-BY-GAME STATS

				Tota	h	3-Point	ers	Free t	nrows		Rebo	und	5							
Opponent	Date	GS	MIN	FG-FGA	РСТ	3FG-3FGA	PCT	FT-FTA	PCT	OFF	DEF	тот	AVG	PF	Α	T/O	BLK	STL	PTS	AVG
SIUE	11/08/2019	*	19:02	2-3	.667	0-1	.000	0-0	.000	0	1	1	1.0	1	4	1	0	1	4	4.0
DePaul	11/11/2019	*	25:07	5-7	.714	2-3	.667	4-6	.667	0	0	0	0.5	3	1	2	0	2	16	10.0
Oral Roberts	11/15/2019	*	23:51	2-7	.286	1-4	.250	1-1	1.000	3	2	5	2.0	2	3	1	1	0	6	8.7
North Florida	11/21/2019	*	18:55	2-6	.333	1-2	.500	0-0	.000	0	0	0	1.5	1	3	1	0	0	5	7.8
Cal Poly	11/24/2019	*	25:46	7-8	.875	5-5	1.000	2-3	.667	1	0	1	1.4	0	5	0	0	1	21	10.4
vs Texas Tech	11/28/2019	*	28:38	3-5	.600	2-3	.667	2-2	1.000	0	3	3	1.7	2	2	3	0	1	10	10.3
vs San Diego St.	11/29/2019	*	31:30	6-10	.600	2-5	.400	2-3	.667	2	1	3	1.9	1	5	1	0	1	16	11.1
at Michigan	12/06/2019	*	29:37	3-6	.500	0-2	.000	0-0	.000	0	0	0	1.6	2	5	2	0	0	6	10.5
Minnesota	12/09/2019	*	28:26	4-7	.571	2-4	.500	0-1	.000	0	1	1	1.6	2	2	0	0	0	10	10.4
at Iowa St.	12/12/2019	*	32:15	4-8	.500	3-6	.500	0-0	.000	0	0	0	1.4	2	0	0	0	2	11	10.5
Totals		10	263:07	38-67	.567	18-35	.514	11-16	.688	6	8	14	1.4	16	30	11	1	8	105	10.5

- Did not play in Iowa's road game at Syracuse on Dec. 3 (quad)
- Named to the Las Vegas Invitational All-Tournament Team after averaging 13 points per game on 60 percent . shooting (9-of-15) and 3.5 asssists per game over Thanksgiving
- Leads Iowa in 3-point field goal percentage (.514) and Iowa's third-leading scorer (10.5) •
- Ranks third in the Big Ten in assist-to-turnover ratio (2.7) and 13th in 3-point field goals made per game (1.8)
- Has made two or more three-pointers in six of 10 games
- Has tallied five assists in three games (Cal Poly, San Diego State, Michigan)
- Scored a season-high 21 points on a perfect 5-of-5 shooting from the 3-point line in win over Cal Poly
- Redshirted last season

SEASOI	N: 4 VS. DEF	PAUL (11/1	1/19)					Season	Career	and the second se	- Vak					7.000
FREET	THROWS A	TTEMPTE	D		Scored 10+	Points:		6	6			- AK		- 🕺	<u></u>	
	N: 6 VS. DEF				Scored 15+	Points:		3	3							
					Scored 20+	Points:		1	1			0.0	-	SL-	NG O	0-0-
					Had 5+ Ass	ists:		3	3							
					Had 3+ Blo	cks:		0	0	-	1		_ /	10W)		
					Had 3+ Ste	als:		0	0					ALC IN	A STATISTICS	OWA .
					Made 3+ 3-	Pointers:		2	2	P			e	1111		
					Led Team i	n Scoring:		2	2			A @	r i i i i i i i i i i i i i i i i i i i		-	* @
					Led Team i	n Rebound	ling:	0	0		- 7651.57			1.2.	- A.	
					Led Team i	n Assists:		3	3		Co in			38		- Start
					Led Team ii	n Steals:		2	2			and the				
					Led Team i	n Blocks:		1	1			-		-8-		
					Double-Do	uble:		0	0			6	2	-		
REER	R STATS															
AR	G/GS	FG-A	РСТ	3-PT	РСТ	FT-A	РСТ	REB	AVG	PF-FO	AST	то	BLK	STL	PTS	AVG
sh.	10/10	38-67	.567	18-35	.514	11-16	.688	14	1.4	16-0	30	11	1	8	105	10.5





LUKA GARZA



SEASON: 44 AT MICHIGAN (12/6/19) CAREER: 44 AT MICHIGAN (12/6/19)

Junior • Forward • 6-11 • 260 Washington, D.C. • Maret School

2019-20 GAME-BY-GAME STATS

				Tota	al	3-Point	ers	Free th	nrows		Rebo	ound	5							
Opponent	Date	GS	MIN	FG-FGA	РСТ	3FG-3FGA	PCT	FT-FTA	PCT	OFF	DEF	тот	AVG	PF	Α	T/O	BLK	STL	PTS	AVG
SIUE	11/08/2019	*	26:07	7-13	.538	0-1	.000	6-10	.600	3	9	12	12.0	0	0	2	2	0	20	20.0
DePaul	11/11/2019	*	25:08	5-12	.417	2-3	.667	2-2	1.000	4	4	8	10.0	0	1	3	1	0	14	17.0
Oral Roberts	11/15/2019	*	29:46	12-19	.632	2-4	.500	4-8	.500	6	4	10	10.0	1	1	2	1	2	30	21.3
North Florida	11/21/2019	*	27:56	12-18	.667	2-2	1.000	3-6	.500	5	7	12	10.5	2	0	0	3	0	29	23.3
Cal Poly	11/24/2019	*	26:53	8-13	.615	1-2	.500	1-2	.500	1	8	9	10.2	0	1	1	3	0	18	22.2
vs Texas Tech	11/28/2019	*	32:51	7-13	.538	0-2	.000	3-6	.500	1	11	12	10.5	3	1	3	2	1	17	21.3
vs San Diego St.	11/29/2019	*	24:38	3-8	.375	1-3	.333	2-2	1.000	3	5	8	10.1	4	1	2	0	1	9	19.6
at Syracuse	12/03/2019	*	35:56	9-15	.600	1-1	1.000	4-5	.800	4	5	9	10.0	1	2	2	0	1	23	20.0
at Michigan	12/06/2019	*	36:25	17-32	.531	0-3	.000	10-13	.769	6	2	8	9.8	4	0	0	0	0	44	22.7
Minnesota	12/09/2019	*	29:53	8-17	.471	1-2	.500	4-5	.800	4	6	10	9.8	3	2	3	1	1	21	22.5
at Iowa St.	12/12/2019	*	34:16	9-16	.563	1-3	.333	2-3	.667	6	5	11	9.9	2	3	0	1	0	21	22.4
Totals		11	329:49	97-176	.551	11-26	.423	41-62	.661	43	66	109	9.9	20	12	18	14	6	246	22.4

- One of 20 players named to the 2020 Kareem Abdul-Jabbar Award Center of the Year Watch List
- Named Andy Katz/March Madness Player of the Week (Dec. 16) following a pair of double-doubles in wins over Minnesota and Iowa State
- Named Oscar Robertson National Player of the Week (Dec. 10), Jay Bilas' Co-National Player of the Week (Dec. 9), & Big Ten Player of the Week (Dec. 9) after averaging 33.5 points and 8.5 rebounds in two road games last week, whlie shooting 55 percent from the floor
- Became the 49th Hawkeye to score 1,000 points with his career-high 44-point output at No. 4 Michigan
- His 44 points were the most in a single-game by an lowa big man, third most in a single-game in program history, most scored by a Hawkeye in a single-game since guard John Johnson (49) in 1970, and most scored by a visiting player in Crisler Center history
- 36 rebounds away from becoming the 27th Hawkeye in program history to record 1,000-point/500-rebound club .
- Garza ranks fourth in the country in player efficiency ratings (36.47) and is sixth nationally in points per 40 minutes played (29.8)
- Leads the Big Ten in scoring and is seventh in the country (22.4), with seven games of 20+ points
- Ranks fourth in the Big Ten in field goal accuracy (.551)
- Ranks fifth in the Big Ten and 33rd in the nation in overall rebounding (9.9) and tied for second in offensive rebounding in the conference (3.9); has recorded six games of 10+ rebounds
- Draws 5.4 fouls per game, including a season-high 11 at Michigan, and averaging 5.9 free throw attempts per game Leads Iowa in blocks (1.3), which is tied for 13th-best in the Big Ten
- Posted six double-doubles this season -- tied for second-most in the conference and ninth-most in the nation
- Named to Las Vegas Invitational All-Tournament Team after averaging a double-double (13.0 points, 10.0 rebounds) in two games over Thanksgiving
- Made 12 of his last 13 shots in his 29-point performance against North Florida, becoming the first Hawkeye since Matt Gatens in 2011-12 to record 29+ points in back-to-back games

RODUCTION TRACKER

	Season	Career
Scored 10+ Points:	10	50
Scored 15+ Points:	9	36
Scored 20+ Points:	7	19
Had 5+ Assists:	0	0
Had 3+ Blocks:	2	7
Had 3+ Steals:	0	1
Made 3+ 3-Pointers:	0	1
Led Team in Scoring:	6	21
Led Team in Rebounding:	11	28
Led Team in Assists:	0	3
Led Team in Steals:	1	5
Led Team in Blocks:	5	25
Double-Double:	6	11



CAREEP	l STATS															
YEAR	G/GS	FG-A	РСТ	3-PT	РСТ	FT-A	РСТ	REB	AVG	PF-FO	AST	то	BLK	STL	PTS	AVG
Fresh.	33/26	146-262	.557	16-46	.348	92-135	.681	211	6.4	80-2	35	35	32	11	400	12.1
Soph.	32/30	156-294	.531	21-72	.292	86-107	.804	144	4.5	74-1	28	42	17	10	419	13.1
Junior	11/11	97-176	.551	11-26	.423	41-62	.661	109	9.9	20-0	12	18	14	6	246	22.4
TOTALS	76/67	399-732	.545	48-144	.333	219-304	.720	464	6.1	174-3	75	95	63	27	1,065	14.0

REBOUNDS SEASON: 12, 3X, LAST VS. TEXAS TECH (11/28/19) CAREER: 16 VS. WISCONSIN (1/23/17) ASSISTS SEASON: 3 AT IOWA STATE (12/12/19) CAREER: 3, 6X, LAST AT IOWA STATE (12/12/19)

BLOCKS SEASON: 3, 2X, LAST VS. CAL POLY (11/24/19) CAREER: 5 VS. NORTHERN ILLINOIS (12/29/17)

STFALS

SEASON: 2 VS. ORAL ROBERTS (11/15/19) CAREER: 3 VS. DRAKE (12/16/17)

MINUTES

SEASON: 36 AT SYRACUSE (12/4/19) CAREER: 36 AT SYRACUSE (12/4/19)

FIELD GOALS MADE

SEASON: 17 AT MICHIGAN (12/6/19) CAREER: 17 AT MICHIGAN (12/6/19)

FIFLD GOALS ATTEMPTED SEASON: 32 AT MICHIGAN (12/6/19) CAREER: 32 AT MICHIGAN (12/6/19)

3-POINT FIELD GOALS MADE

SEASON: 2, 2X, LAST VS. ORAL ROBERTS (11/15/19) CAREER: 3, 2x, LAST AT MINNESOTA (1/27/19)

3-POINT FIELD GOALS ATTEMPTED SEASON: 4 VS. ORAL ROBERTS (11/15/19) CAREER: 5, 3X, LAST VS. UNI (12/15/18)

FREE THROWS MADE SEASON: 10 AT MICHIGAN (12/6/19) CAREER: 10, 2x, LAST AT MICHIGAN (12/6/19)

FREE THROWS ATTEMPTED SEASON: 13 AT MICHIGAN (12/6/19) CAREER: 13 AT MICHIGAN (12/6/19)

Г Л		5	μ.	•	-	1	TS
	T \ `						

twitter.com/iowahoops 👧 facebook.com/hawkeyehoops 👧 hawkeyebasketball.com 👧 hawkeyesports.com

24 NICOLAS HOBBS



POINTS SEASON: - - -

CAREER: 5 VS. SAVANNAH STATE (12/22/18)

REBOUNDS SEASON: - -

CAREER: 1, 2X, LAST VS. MICHIGAN (3/15/19)

ASSISTS SEASON: - - -CAREER: 2 VS. SAVANNAH STATE (12/22/18)

BLOCKS SEASON: - - -

CAREER: - - -STEALS

SEASON: - - -CAREER: - - -

MINUTES SEASON: 3 VS. CAL POLY (11/24/19) CAREER: 7 VS. SAVANNAH STATE (12/22/18)

FIELD GOALS MADE SEASON: - - -CAREER: 2 VS. SAVANNAH STATE (12/22/18)

FIELD GOALS ATTEMPTED SEASON: ---CAREER: 3 VS. SAVANNAH STATE (12/22/18)

3-POINT FIELD GOALS MADE SEASON: - - -CAREER: 1, 2X, LAST VS. MICHIGAN (3/15/19)

3-POINT FIELD GOALS ATTEMPTED SEASON: - - -CAREER: 2 VS. SAVANNAH STATE (12/22/18)

FREE THROWS MADE SEASON: - - -CAREER: - - -

FREE THROWS ATTEMPTED SEASON: - - -CAREER: - - -

ŀ

CAREER	R STATS	5														
YEAR	G/GS	FG-A	РСТ	3-PT	РСТ	FT-A	РСТ	REB	AVG	PF-FO	AST	то	BLK	STL	PTS	AVG
Soph.	6/0	3-5	.600	2-3	.667	0-0	.000	2	0.3	0-0	3	1	0	0	8	1.3
Junior	2/0	0-0	.000	0-0	.000	0-0	.000	0	0.0	0-0	0	1	0	0	0	0.0
TOTALS	8/0	3-5	.600	2-3	.667	0-0	.000	2	0.3	0-0	3	2	0	0	8	1.0

2019-20 GAME-BY-GAME STATS

Junior • Guard • 6-2 • 200

Chicago, Illinois • Fenwick HS

				Tota	al	3-Pointe	Free th	rows	I	Rebo	unds	5								
Opponent	Date	GS	MIN	FG-FGA	PCT	3FG-3FGA	PCT	FT-FTA	РСТ	OFF	DEF	тот	AVG	PF	Α	T/O	BLK	STL	PTS	AVG
SIUE	11/08/2019		1	0-0	.000	0-0	.000	0-0	.000	0	0	0	0.0	0	0	0	0	0	0	0.0
Cal Poly	11/24/2019		3	0-0	.000	0-0	.000	0-0	.000	0	0	0	0.0	1	0	1	0	0	0	0.0
Totals		0	4	0-0	.000	0-0	.000	0-0	.000	0	0	0	0.0	1	0	1	0	0	0	0.0

Non-scholarship athlete

	Season	Career	
Scored 10+ Points:	0	0	
Scored 15+ Points:	0	0	
Scored 20+ Points:	0	0	
Had 5+ Assists:	0	0	
Had 3+ Blocks:	0	0	
Had 3+ Steals:	0	0	
Made 3+ 3-Pointers:	0	0	
Led Team in Scoring:	0	0	
Led Team in Rebounding:	0	0	
Led Team in Assists:	0	0	E I MAR Des Bard With a
Led Team in Steals:	0	0	
Led Team in Blocks:	0	0	
Double-Double:	0	0	
		AVC	



15 RYAN KRIENER |



POINTS

SEASON: 13 VS. DEPAUL (11/11/19) CAREER: 15, 3x, LAST VS. MICHIGAN (2/1/19)

REBOUNDS

SEASON: 6 AT IOWA STATE (12/12/19) CAREER: 10 VS. MICHIGAN (2/1/19)

ASSISTS SEASON: 2 AT SYRACUSE (12/4/19) CAREER: 5 AT PENN STATE (1/16/19)

BLOCKS

SEASON: 3 VS. CAL POLY (11/24/19) CAREER: 3, 4x, LAST VS. CAL POLY (11/24/19)

STEALS

SEASON: 2 VS. CAL POLY (11/24/19) CAREER: 2, 7x, LAST VS. CAL POLY (11/24/19)

MINUTES SEASON: 17, 3x, LAST AT IOWA STATE (12/12/19) CAREER: 26, 2X, LAST VS. NEBRASKA (1/6/19)

FIELD GOALS MADE SEASON: 5 VS. DEPAUL (11/11/19) CAREER: 7 AT MINNESOTA (2/21/18)

FIELD GOALS ATTEMPTED SEASON: 7 VS. MINNESOTA (12/9/19)

CAREER: 11 AT MINNESOTA (2/21/18) **3-POINT FIELD GOALS MADE** SEASON: 1, 2x, LAST AT IOWA STATE (12/12/19)

CAREER: 2 AT PENN STATE (1/16/19) **3-POINT FIELD GOALS ATTEMPTED**

SEASON: 2, 2x, LAST VS. MINNESOTA (12/9/19) CAREER: 3, 3X, LAST AT PENN STATE (1/16/19)

FREE THROWS MADE SEASON: 5 VS. SIUE (11/8/19) CAREER: 5 VS. SIUE (11/8/19)

FREE THROWS ATTEMPTED
Season: 5 vs. SIUE (11/8/19)
CAREER: 5, 2X, LAST VS. SIUE (11/8/19)

CAREER STATS

GARAGA																
YEAR	G/GS	FG-A	РСТ	3-PT	РСТ	FT-A	РСТ	REB	AVG	PF-FO	AST	то	BLK	STL	PTS	AVG
Fresh.	28/0	38-69	.551	1-5	.200	9-15	.600	61	2.2	39-0	11	18	9	6	86	3.1
Soph.	27/0	43-78	.551	2-10	.200	8-21	.381	52	1.9	48-1	26	20	7	13	96	3.6
Junior	35/2	76-141	.539	9-27	.333	37-54	.685	104	3.0	61-0	25	35	12	15	198	5.7
Senior	11/1	26-46	.565	1-5	.200	14-20	.700	42	4.2	14-0	5	11	2	6	61	6.1
TOTALS	101/3	183-334	.548	14-48	.292	69-111	.622	265	2.6	164-1	68	86	30	40	449	4.4

2019-20 GAME-BY-GAME STATS

				Tot	al	3-Point	ers	Free t	hrows		Rebo	und	5							
Opponent	Date	GS	MIN	FG-FGA	PCT	3FG-3FGA	PCT	FT-FTA	PCT	OFF	DEF	тот	AVG	PF	A	T/O	BLK	STL	PTS	AVG
SIUE	11/08/2019		14:33	2-4	.500	0-0	.000	5-5	1.000	0	5	5	5.0	1	0	2	0	1	9	9.0
DePaul	11/11/2019		17:19	5-5	1.000	0-0	.000	3-5	.600	3	5	8	6.5	1	0	4	0	0	13	11.0
Oral Roberts	11/15/2019		12:55	1-2	.500	0-0	.000	0-1	.000	1	2	3	5.3	0	1	1	0	0	2	8.0
North Florida	11/21/2019		13:19	2-3	.667	0-0	.000	3-4	.750	3	0	3	4.8	1	0	0	1	1	7	7.8
Cal Poly	11/24/2019		14:59	3-3	1.000	0-0	.000	1-2	.500	1	3	4	4.6	2	1	0	1	2	7	7.6
vs Texas Tech	11/28/2019		06:42	0-3	.000	0-1	.000	0-1	.000	1	0	1	4.0	0	0	0	0	0	0	6.3
vs San Diego St.	11/29/2019		16:15	3-6	.500	1-2	.500	2-2	1.000	3	2	5	4.1	2	1	1	0	0	9	6.7
at Syracuse	12/03/2019	*	13:46	1-3	.333	0-0	.000	0-0	.000	1	4	5	4.3	3	2	2	0	1	2	6.1
at Michigan	12/06/2019		14:15	3-4	.750	0-0	.000	0-0	.000	2	1	3	4.1	2	0	0	0	0	6	6.1
Minnesota	12/09/2019		16:31	3-7	.429	0-2	.000	0-0	.000	3	2	5	4.2	2	0	1	0	1	6	6.1
at Iowa St.	12/12/2019		17:29	3-6	.500	1-1	1.000	1-1	1.000	3	3	6	4.4	2	1	2	0	0	8	6.3
Totals		1	158:03	26-46	.565	2-6	.333	15-21	.714	21	27	48	4.4	16	6	13	2	6	69	6.3

Senior • Forward • 6-10 • 255

Spirit Lake, Iowa • Spirit Lake HS

Second in scoring off the bench (6.3)

- Started his third career game in win at Syracuse
- As a juinior, posted single season bests in FGM (76), FGA (141), 3FGM (9), 3FGA (27), 3FG% (.333),FTM (54), FTA (90), FT% (.685), REB (3.0), and PTS (5.7)

Career

12

3

0 1

3

0 0

3

3

PRODUCTION TRACKER

	Season
Scored 10+ Points:	1
Scored 15+ Points:	0
Scored 20+ Points:	0
Had 5+ Assists:	0
Had 3+ Blocks:	0
Had 3+ Steals:	0
Made 3+ 3-Pointers:	0
Led Team in Scoring:	0
Led Team in Rebounding:	1
Led Team in Assists:	0
Led Team in Steals:	1
Led Team in Blocks:	0
Double-Double:	0



twitter.com/iowahoops 👧 facebook.com/hawkeyehoops 👧 hawkeyebasketball.com 👧 hawkeyesports.com

30 CONNOR McCAFFERY RS-Sophomore • Guard • 6-5 • 205 Iowa City, Iowa • Iowa West HS



POINTS

SEASON: 15 VS. SAN DIEGO STATE (11/29/19) CAREER: 19 VS. CONNECTICUT (11/16/18)

REBOUNDS

SEASON: 7, 2X, LAST AT IOWA STATE (12/12/19) CAREER: 7, 2X, LAST AT IOWA STATE (12/12/19)

ASSISTS

SEASON: 7, 3x, LAST VS. CAL POLY (11/24/19) CAREER: 8, 2X, LAST VS. ILLINOIS (3/14/19)

BLOCKS

SEASON: 1 VS. NORTH FLORIDA (11/21/19) CAREER: 1, 4X, LAST VS. NORTH FLORIDA (11/21/19)

STEALS

SEASON: 3 VS. CAL POLY (11/24/19) CAREER: 3, 2x, LAST VS. CAL POLY (11/24/19)

MINUTES

SEASON: 36 AT SYRACUSE (12/4/19) CAREER: 36 AT SYRACUSE (12/4/19)

FIELD GOALS MADE

SEASON: 5 VS. SAN DIEGO STATE (11/29/19) CAREER: 5, 2X, LAST VS. SAN DIEGO STATE (11/29/19)

FIELD GOALS ATTEMPTED

SEASON: 8 AT MICHIGAN (12/6/19) CAREER: 8, 2x, LAST AT MICHIGAN (12/6/19)

3-POINT FIELD GOALS MADE

SEASON: 2, 2x, LAST VS. MINNESOTA (12/9/19) CAREER: 2, 2X, LAST VS. MINNESOTA (12/9/19)

3-POINT FIELD GOALS ATTEMPTED

SEASON: 4, 2x, LAST VS. MINNESOTA (12/9/19) CAREER: 4, 2x, LAST VS. MINNESOTA (12/9/19)

FRFF THROWS MADE SEASON: 6 VS. DEPAUL (11/11/19) CAREER: 9 VS. CONNECTICUT (11/16/18)

FREE THROWS ATTEMPTED SEASON: 6 VS. DEPAUL (11/11/19) CAREER: 11 VS. CONNECTICUT (11/16/18)

CADEED CTA

G/GS	FG-A	РСТ	3-PT	РСТ	FT-A	РСТ	REB	AVG	PF-FO	AST	то	BLK	STL	PTS	AVG
4/0	2-3	.667	1-2	.500	3-4	.750	4	1.0	2-0	7	4	0	2	8	2.0
34/0	35-97	.361	6-29	.207	73-97	.753	49	1.4	61-0	102	43	3	23	149	4.4
11/11	26-59	.441	9-29	.310	28-31	.903	42	3.8	27-1	43	10	1	11	89	8.1
49/11	63-159	.396	16-60	.267	104-132	.788	95	1.9	90-1	152	57	4	36	246	5.0
	G/GS 4/0 34/0 11/11	G/GS FG-A 4/0 2-3 34/0 35-97 11/11 26-59	G/GSFG-APCT4/02-3.66734/035-97.36111/1126-59.441	G/GSFG-APCT3-PT4/02-3.6671-234/035-97.3616-2911/1126-59.4419-29	G/GSFG-APCT3-PTPCT4/02-3.6671-2.50034/035-97.3616-29.20711/1126-59.4419-29.310	G/GSFG-APCT3-PTPCTFT-A4/02-3.6671-2.5003-434/035-97.3616-29.20773-9711/1126-59.4419-29.31028-31	G/GSFG-APCT3-PTPCTFT-APCT4/02-3.6671-2.5003-4.75034/035-97.3616-29.20773-97.75311/1126-59.4419-29.31028-31.903	G/GSFG-APCT3-PTPCTFT-APCTREB4/02-3.6671-2.5003-4.750434/035-97.3616-29.20773-97.7534911/1126-59.4419-29.31028-31.90342	G/GSFG-APCT3-PTPCTFT-APCTREBAVG4/02-3.6671-2.5003-4.75041.034/035-97.3616-29.20773-97.753491.411/1126-59.4419-29.31028-31.903423.8	G/GSFG-APCT3-PTPCTFT-APCTREBAVGPF-FO4/02-3.6671-2.5003-4.75041.02-034/035-97.3616-29.20773-97.753491.461-011/1126-59.4419-29.31028-31.903423.827-1	G/GSFG-APCT3-PTPCTFT-APCTREBAVGPF-FOAST4/02-3.6671-2.5003-4.75041.02-0734/035-97.3616-29.20773-97.753491.461-010211/1126-59.4419-29.31028-31.903423.827-143	G/GSFG-APCT3-PTPCTFT-APCTREBAVGPF-FOASTTO4/02-3.6671-2.5003-4.75041.02-07434/035-97.3616-29.20773-97.753491.461-01024311/1126-59.4419-29.31028-31.903423.827-14310	G/GSFG-APCT3-PTPCTFT-APCTREBAVGPF-FOASTTOBLK4/02-3.6671-2.5003-4.75041.02-074034/035-97.3616-29.20773-97.753491.461-010243311/1126-59.4419-29.31028-31.903423.827-143101	G/GSFG-APCT3-PTPCTFT-APCTREBAVGPF-FOASTTOBLKSTL4/02-3.6671-2.5003-4.75041.02-0740234/035-97.3616-29.20773-97.753491.461-01024332311/1126-59.4419-29.31028-31.903423.827-14310111	G/GSFG-APCT3-PTPCTFT-APCTREBAVGPF-FOASTTOBLKSTLPTS4/02-3.6671-2.5003-4.75041.02-07402834/035-97.3616-29.20773-97.753491.461-01024332314911/1126-59.4419-29.31028-31.903423.827-1431011189

2019-20 GAME-BY-GAME STATS

				Tota	al	3-Pointe	ers	Free t	nrows	F	Rebo	und	5							
Opponent	Date	GS	MIN	FG-FGA	РСТ	3FG-3FGA	PCT	FT-FTA	PCT	OFF	DEF	тот	AVG	PF	Α	T/O	BLK	STL	PTS	AVG
SIUE	11/08/2019	*	23:25	2-4	.500	1-2	.500	2-2	1.000	0	1	1	1.0	1	3	1	0	1	7	7.0
DePaul	11/11/2019	*	23:40	1-3	.333	1-2	.500	6-6	1.000	0	0	0	0.5	3	3	2	0	0	9	8.0
Oral Roberts	11/15/2019	*	27:38	3-6	.500	0-2	.000	4-5	.800	0	3	3	1.3	3	7	1	0	2	10	8.7
North Florida	11/21/2019	*	22:38	0-2	.000	0-2	.000	0-0	.000	0	3	3	1.8	2	7	1	1	0	0	6.5
Cal Poly	11/24/2019	*	29:30	2-4	.500	0-1	.000	2-2	1.000	1	1	2	1.8	0	7	2	0	3	6	6.4
vs Texas Tech	11/28/2019	*	24:42	2-6	.333	1-4	.250	0-0	.000	1	4	5	2.3	5	4	0	0	1	5	6.2
vs San Diego St.	11/29/2019	*	27:56	5-7	.714	2-3	.667	3-4	.750	0	5	5	2.7	4	3	0	0	0	15	7.4
at Syracuse	12/03/2019	*	35:57	2-6	.333	1-4	.250	0-0	.000	0	5	5	3.0	2	4	0	0	1	5	7.1
at Michigan	12/06/2019	*	29:46	4-8	.500	0-2	.000	4-5	.800	4	3	7	3.4	4	3	0	0	0	12	7.7
Minnesota	12/09/2019	*	30:41	2-7	.286	2-4	.500	2-2	1.000	0	4	4	3.5	2	0	2	0	2	8	7.7
at Iowa St.	12/12/2019	*	30:54	3-6	.500	1-3	.333	5-5	1.000	1	6	7	3.8	1	2	1	0	1	12	8.1
Totals		11	306:47	26-59	.441	9-29	.310	28-31	.903	7	35	42	3.8	27	43	10	1	11	89	8.1

- Ranks fourth in the nation and leads the Big Ten in assist-to-turnover ratio (4.3; 43 assists, 10 turnovers)
- Leads team in assists (3.9), which is ninth-best in the conference
- Leads the Big Ten in free throw accuracy (.903; 28-of-31), which ranks 29th in the nation
- Matched career-high seven rebounds in win at lowa State to record his sixth straight game with at least four rebounds
- Reached double-figures in three of his last five games
- Posted Iowa's best plus/minus (+32) of the season in win over Minnesota
- Scored a season-high 15 points (5-7 FG, 2-3 3FG) against San Diego State
- Two-sport athlete, playing basketball and baseball

	Season	Career	
Scored 10+ Points:	4	7	
Scored 15+ Points:	1	2	
Scored 20+ Points:	0	0	
Had 5+ Assists:	3	11	
Had 3+ Blocks:	0	0	
Had 3+ Steals:	0	0	
Made 3+ 3-Pointers:	0	0	
Led Team in Scoring:	0	0	
Led Team in Rebounding:	0	0	
Led Team in Assists:	5	20	
Led Team in Steals:	3	8	
Led Team in Blocks:	0	2	
Double-Double:	0	0	



22 PATRICK McCAFFERY

POINTS SEASON: 4 vs. SIUE (11/8/19)

REBOUNDS SEASON: 4 VS. SIUE (11/8/19)

ASSISTS SEASON: 1 VS. DEPAUL (11/11/19)

BLOCKS SEASON: - - -

STEALS SEASON: 1 VS. DEPAUL (11/11/19)

MINUTES SEASON: 16 VS. SIUE (11/8/19)

FIELD GOALS MADE SEASON: 2 VS. SIUE (11/8/19)

FIELD GOALS ATTEMPTED SEASON: 7 VS. SIUE (11/8/19)

3-POINT FIELD GOALS MADE SEASON: - - -

3-POINT FIELD GOALS ATTEMPTED SEASON: 3 VS. SIUE (11/8/19)

FREE THROWS MADE

2019-20 GAME-BY-GAME STATS

				Tota	al	3-Pointe	ers	Free th	rows		Rebo	und	5							
Opponent	Date	GS	MIN	FG-FGA	PCT	3FG-3FGA	PCT	FT-FTA	РСТ	OFF	DEF	тот	AVG	PF	Α	T/O	BLK	STL	PTS	AVG
SIUE	11/08/2019		16	2-7	.286	0-3	.000	0-0	.000	2	2	4	4.0	0	0	0	0	0	4	4.0
DePaul	11/11/2019		10	1-3	.333	0-1	.000	0-0	.000	0	1	1	2.5	2	1	0	0	1	2	3.0
Totals		0	27	3-10	.300	0-4	.000	0-0	.000	2	3	5	2.5	2	1	0	0	1	6	3.0

Freshman • Forward • 6-9 • 190 Iowa City, Iowa • Iowa City West

- Missed Iowa's last nine games
- Granted retired uniform number #22 by All-American Bill Seaberg (1954-56) in honor of his friend Austin "Flash" Schroeder, who passed away in 2015.
- Recipient of the Mary Ann Raymond Donnelly Fighting Spirit Award at Coaches vs. Cancer event in New York this past October

SEASON	1:							Season	Career							
					Scored 10-	+ Points:		0	0							
	HROWS /	ATTEMPT	ED		Scored 15-	+ Points:		0	0		212.4	Is.		== -#-*	S Laters	1
Season	1:				Scored 20-	+ Points:		0	0	1.1.1	- 4	10	18 - A		ST.	
					Had 5+ As	sists:		0	0		tern Are	22		AREA I	Par -	The second
					Had 3+ Blo	ocks:		0	0	U				- 1		Contraction of the local division of the loc
					Had 3+ Ste	eals:		0	0	78		201				1
					Made 3+ 3	-Pointers:		0	0	i į	de.				10000	
					Led Team	in Scoring	:	0	0	-	3 A			1		
					Led Team	in Reboun	ding:	0	0		-	15				
					Led Team	in Assists:		0	0		-52			A REAL		-
					Led Team	in Steals:		0	0	3.	1SA	5		1	J E	1-
					Led Team	in Blocks:		0	0	1	5	3	100		A CARE	
					Double-Do	ouble:		0	0	-//-		and the second				
CAREER	STATS															
YEAR	G/GS	FG-A	РСТ	3-PT	РСТ	FT-A	РСТ	REB	AVG	PF-FO	AST	то	BLK	STL	PTS	AVG
Fresh.	2/0	3-10	.300	0-4	.000	0-0	.000	5	2.5	2-0	1	0	0	1	6	3.0





2 JACK NUNGE



SEASON: 14 VS. ORAL ROBERTS (11/15/19) CAREER: 18 AT OHIO STATE (2/10/18)

REBOUNDS

SEASON: 10 VS. ORAL ROBERTS (11/15/19) CAREER: 10 VS. ORAL ROBERTS (11/15/19)

ASSISTS

SEASON: 3 VS. NORTH FLORIDA (11/21/19) CAREER: 4, 2x, LAST VS. SOUTHERN UTAH (12/19/17)

BLOCKS SEASON: - - -

CAREER: 4 VS. SOUTHERN (12/10/17)

STEALS SEASON: 1 VS. NORTH FLORIDA (11/21/19) CAREER: 4 VS. CHICAGO STATE (11/10/17)

MINUTES SEASON: 27 VS. ORAL ROBERTS (11/15/19) CAREER: 28 VS. LOUISIANA (11/20/17)

FIELD GOALS MADE SEASON: 6 VS. ORAL ROBERTS (11/15/19) CAREER: 7 AT IOWA STATE (12/7/17)

FIELD GOALS ATTEMPTED SEASON: 13 VS. ORAL ROBERTS (11/15/19) CAREER: 14 AT IOWA STATE (12/7/17)

3-POINT FIELD GOALS MADE

SEASON: 2 VS. ORAL ROBERTS (11/15/19) CAREER: 3 VS. GRAMBLING STATE (11/16/17)

3-POINT FIELD GOALS ATTEMPTED SEASON: 5, 2x, LAST VS. NORTH FLORIDA (11/21/19) CAREER: 5, 4x, LAST VS. NORTH FLORIDA (11/21/19)

FREE THROWS MADE SEASON: 2 VS. SIUE (11/8/19) CAREER: 6, 2x, LAST VS. SOUTHERN (12/10/17)

FREE THROWS ATTEMPTED SEASON: 2, 2X, LAST VS. CAL POLY (11/24/19)

CAREER: 7 VS. CHICAGO STATE (11/10/17)

CAREER STAT

UAALLI	· DIAID															
YEAR	G/GS	FG-A	РСТ	3-PT	РСТ	FT-A	РСТ	REB	AVG	PF-FO	AST	то	BLK	STL	PTS	AVG
Fresh.	33/14	66-149	.443	19-57	.333	37-49	.755	91	2.8	38-0	34	32	25	21	188	5.7
Soph.	5/5	12-33	.364	3-14	.214	3-4	.750	23	4.6	7-0	9	6	0	1	30	6.0
TOTALS	38/19	78-182	.429	22-71	.310	40-53	.755	114	3.0	45-0	43	38	25	22	218	5.7

RS-Sophomore • Forward • 6-11 • 245 Newburgh, Indiana • New Castle HS

2019-20 GAME-BY-GAME STATS

				Tota	al	3-Pointe	ers	Free th	irows	I	Rebo	und	5							
Opponent	Date	GS	MIN	FG-FGA	РСТ	3FG-3FGA	РСТ	FT-FTA	РСТ	OFF	DEF	тот	AVG	PF	A	T/O	BLK	STL	PTS	AVG
SIUE	11/08/2019	*	15	0-3	.000	0-2	.000	2-2	1.000	1	0	1	1.0	2	2	2	0	0	2	2.0
DePaul	11/11/2019	*	10	0-2	.000	0-0	.000	0-0	.000	0	0	0	0.5	1	0	1	0	0	0	1.0
Oral Roberts	11/15/2019	*	27	6-13	.462	2-5	.400	0-0	.000	3	7	10	3.7	2	2	1	0	0	14	5.3
North Florida	11/21/2019	*	24	5-11	.455	1-5	.200	0-0	.000	1	6	7	4.5	2	3	1	0	1	11	6.8
Cal Poly	11/24/2019	*	12	1-4	.250	0-2	.000	1-2	.500	2	3	5	4.6	0	2	1	0	0	3	6.0
Totals		5	88	12-33	.364	3-14	.214	3-4	.750	7	16	23	4.6	7	9	6	0	1	30	6.0

Suffered season-ending torn ACL of his right knee against Cal Poly .

Recorded first career double-double (14 points, 10 rebounds) in win over Oral Roberts .

- Redshirted last season
- Academic All-Big Ten honoree (2019)

	Season	Career	
Scored 10+ Points	2	9	Desserver and an and an and an an
Scored 15+ Points	: 0	3	And a set of the set o
Scored 20+ Points	: 0	0	
Had 5+ Assists:	0	0	
Had 3+ Blocks:	0	0	
Had 3+ Steals:	0	2	
Made 3+ 3-Pointer	rs: 0	1	THE A
Led Team in Scorir	ng: 0	2	
Led Team in Rebou	unding: 1	4	- Ionia
Led Team in Assist	s: 0	0	2) 23 - 44
Led Team in Steals	: 1	7	
Led Team in Blocks	s: 0	9	
Double-Double:	1	1	



35 CORDELL PEMSL

POINTS

SEASON: 10 VS. CAL POLY (11/24/19) CAREER: 21 VS. STETSON (12/5/16)

REBOUNDS

SEASON: 7 VS. VS. NORTH FLORIDA (11/21/19) CAREER: 14 AT VIRGINIA TECH (11/28/17)

ASSISTS

SEASON: 2, 3X, LAST VS. MINNESOTA (12/9/19) CAREER: 6 AT VIRGINIA TECH (11/28/17)

BLOCKS

SEASON: 1, 2X, LAST VS. TEXAS TECH (11/28/19) CAREER: 3 VS. RUTGERS (1/8/17)

STEALS

SEASON: 1 VS. TEXAS TECH (11/28/19) CAREER: 4 VS. SOUTH DAKOTA (3/15/17)

MINUTES

SEASON: 16 VS. CAL POLY (11/24/19) CAREER: 34 AT NEBRASKA (1/5/17)

FIELD GOALS MADE SEASON: 3 VS. CAL POLY (11/24/19) CAREER: 9 VS. STETSON (12/5/16)

FIELD GOALS ATTEMPTED SEASON: 5 VS. CAL POLY (11/24/19) CAREER: 12 VS. INDIANA (3/9/17)

3-POINT FIELD GOALS MADE SEASON: - - -CAREER: ---

3-POINT FIELD GOALS ATTEMPTED SEASON: - - -

CAREER: 1 VS. SETON HALL (11/17/16)

FREE THROWS MADE SEASON: 4 VS. CAL POLY (11/24/19) CAREER: 7 VS. WISCONSIN (1/23/18)

FREE THROWS ATTEMPTED SEASON: 5 VS. CAL POLY (11/24/19) CAREER: 8, 3x, LAST VS. WISCONSIN (1/23/18)

2019-20 GAME-BY-GAME STATS

				Tota	al	3-Point	ers	Free t	hrows		Rebo	und	5							
Opponent	Date	GS	MIN	FG-FGA	РСТ	3FG-3FGA	PCT	FT-FTA	PCT	OFF	DEF	тот	AVG	PF	A	T/O	BLK	STL	PTS	AVG
DePaul	11/11/2019		13:04	0-1	.000	0-0	.000	2-4	.500	0	2	2	2.0	1	0	0	1	0	2	2.0
Oral Roberts	11/15/2019		10:14	0-3	.000	0-0	.000	1-3	.333	0	1	1	1.5	1	1	0	0	0	1	1.5
North Florida	11/21/2019		14:30	0-3	.000	0-0	.000	2-4	.500	3	4	7	3.3	0	0	1	0	0	2	1.7
Cal Poly	11/24/2019		15:52	3-5	.600	0-0	.000	4-5	.800	0	3	3	3.3	3	2	0	0	0	10	3.8
vs Texas Tech	11/28/2019		14:32	0-1	.000	0-0	.000	2-2	1.000	1	3	4	3.4	3	2	0	1	1	2	3.4
vs San Diego St.	11/29/2019		11:11	0-0	.000	0-0	.000	0-0	.000	0	2	2	3.2	3	0	1	0	0	0	2.8
at Michigan	12/06/2019		09:44	0-1	.000	0-0	.000	2-2	1.000	0	4	4	3.3	1	0	1	0	0	2	2.7
Minnesota	12/09/2019		08:12	0-0	.000	0-0	.000	1-2	.500	0	1	1	3.0	0	2	0	0	0	1	2.5
at Iowa St.	12/12/2019		04:23	0-3	.000	0-0	.000	0-0	.000	1	0	1	2.8	1	0	1	0	0	0	2.2
Totals		0	101:42	3-17	.176	0-0	.000	14-22	.636	5	20	25	2.8	13	7	4	2	1	20	2.2

RS-Junior • Forward • 6-9 • 248 Dubuque, Iowa • Wahlert HS

Did not play in Iowa's road game at Syracuse on Dec. 3 (back)

- Scored a season-best 10 points (3-5 FG, 4-5 FT) in 16 minutes against Cal Poly ٠
- Granted medical hardship last season after only playing in two games due to injury

Career

23

6

1

2

1

0 0

3

11 3

7

15

1

	Season
Scored 10+ Points:	1
Scored 15+ Points:	0
Scored 20+ Points:	0
Had 5+ Assists:	0
Had 3+ Blocks:	0
Had 3+ Steals:	0
Made 3+ 3-Pointers:	0
Led Team in Scoring:	0
Led Team in Rebounding:	0
Led Team in Assists:	0
Led Team in Steals:	0
Led Team in Blocks:	1
Double-Double:	0



CAREER	STATS															
YEAR	G/GS	FG-A	РСТ	3-PT	РСТ	FT-A	РСТ	REB	AVG	PF-FO	AST	то	BLK	STL	PTS	AVG
Fresh.	34/14	116-188	.617	0-1	.000	69-120	.575	169	5.0	84-0	37	53	24	25	301	8.9
Soph.	32/0	65-115	.565	0-0	.000	51-76	.671	144	4.5	53-0	47	45	10	7	181	5.7
Junior	2/0	2-3	.667	0-0	.000	4-4	1.000	8	4.0	5-0	2	5	1	0	8	4.0
RS-Junior	9/0	3-17	.176	0-0	.000	14-22	.636	25	2.8	13-0	7	4	2	1	20	2.2
TOTALS	77/14	186-323	.576	0-1	.000	138-222	.622	346	4.5	155-0	93	107	37	33	510	6.6

20 RILEY TILL



POINTS

SEASON: 2 VS. SIUE (11/8/19) CAREER: 10 VS. SAVANNAH STATE (12/22/18)

REBOUNDS

SEASON: 3 AT SYRACUSE (12/4/19) CAREER: 3, 3X, LAST VS. SYRACUSE (12/4/19)

ASSISTS SEASON: 1 AT SYRACUSE (12/4/19) CAREER: 2, 2X, LAST AT WISCONSIN (3/7/19)

BLOCKS SEASON: 1, 2x, vs. CAL POLY (11/24/19) CAREER: 1, 3X, LAST VS. CAL POLY (11/24/19)

STEALS SEASON: 2 VS. SIUE (11/8/19) CAREER: 2, 2X, LAST VS. SIUE (11/8/19)

MINUTES SEASON: 10 AT SYRACUSE (12/4/19) CAREER: 20 VS. SAVANNAH STATE (12/22/18)

FIELD GOALS MADE SEASON: 1 VS. DEPAUL (11/11/19) CAREER: 4 VS. SAVANNAH STATE (12/22/18)

FIELD GOALS ATTEMPTED SEASON: 1 VS. DEPAUL (11/11/19) CAREER: 5 VS. SAVANNAH STATE (12/22/18)

3-POINT FIELD GOALS MADE SEASON: - - -CAREER: - - -

3-POINT FIELD GOALS ATTEMPTED SEASON: - - -CAREER: 2, 2X, LAST VS. ALABAMA STATE (11/21/18)

FREE THROWS MADE SEASON: 2 VS. SIUE (11/8/19) CAREER: 3 AT MICHIGAN STATE (12/3/18)

FREE THROWS ATTEMPTED SEASON: 4 VS. CAL POLY (11/24/19)

CAREER: 5 VS. SAVANNAH STATE (12/22/18)

CAREER STATS

		· · · · ·														
YEAR	G/GS	FG-A	РСТ	3-PT	РСТ	FT-A	РСТ	REB	AVG	PF-FO	AST	то	BLK	STL	PTS	AVG
Fresh.	8/0	1-5	.200	0-4	.000	0-0	.000	1	0.1	2-0	0	1	0	2	2	0.3
Soph.	16/0	6-12	.500	0-3	.000	10-15	.667	9	0.6	12-0	5	3	2	5	22	1.4
Junior	6/0	1-1	1.000	0-0	.000	3-7	.429	6	1.2	4-0	1	1	2	2	5	1.0
TOTALS	30/0	8-18	.444	0-7	.000	13-22	.591	16	0.6	18-0	6	5	4	9	29	1.0

2019-20 GAME-BY-GAME STATS

				Tot	al	3-Pointe	ers	Free th	nrows	1	Rebo	unds	5							
Opponent	Date	GS	MIN	FG-FGA	PCT	3FG-3FGA	РСТ	FT-FTA	PCT	OFF	DEF	тот	AVG	PF	A 1	г/о	BLK	STL	PTS	AVG
SIUE	11/08/2019		04:55	0-0	.000	0-0	.000	2-2	1.000	0	1	1	1.0	1	0	0	1	2	2	2.0
DePaul	11/11/2019		03:44	1-1	1.000	0-0	.000	0-0	.000	0	0	0	0.5	0	0	1	0	0	2	2.0
North Florida	11/21/2019		01:20	0-0	.000	0-0	.000	0-0	.000	0	0	0	0.3	0	0	0	0	0	0	1.3
Cal Poly	11/24/2019		07:43	0-0	.000	0-0	.000	1-4	.250	0	2	2	0.8	1	0	0	1	0	1	1.3
at Syracuse	12/03/2019		10:03	0-0	.000	0-0	.000	0-1	.000	2	1	3	1.2	2	1	0	0	0	0	1.0
Minnesota	12/09/2019		01:40	0-0	.000	0-0	.000	0-0	.000	0	0	0	1.0	0	0	0	0	0	0	0.8
Totals		0	29:25	1-1	1.000	0-0	.000	3-7	.429	2	4	6	1.0	4	1	1	2	2	5	0.8

RS-Junior • Forward • 6-7 • 200

Dubuque, Iowa • Wahlert HS

- Played season-high 10 minutes in win over Syracuse, tying career high in rebounds (3) with one assist
- Granted athletic scholarship last summer after being a walk-on the previous three seasons
- Sister, Claire, played basketball at Iowa (2013-16); brother-in-law, George Kittle, is an All-Pro tight end for the San Francisco 49ers

	Season	Career
Scored 10+ Points:	0	0
Scored 15+ Points:	0	0
Scored 20+ Points:	0	0
Had 5+ Assists:	0	0
Had 3+ Blocks:	0	0
Had 3+ Steals:	0	0
Made 3+ 3-Pointers:	0	0
Led Team in Scoring:	0	0
Led Team in Rebounding:	0	0
Led Team in Assists:	0	1
Led Team in Steals:	1	2
Led Team in Blocks:	0	1
Double-Double:	0	0





JOE TOUSSAINT 1



				Tota	al	3-Pointe	ers	Free tl	nrows	1	Rebo	und	5							
Opponent	Date	GS	MIN	FG-FGA	РСТ	3FG-3FGA	PCT	FT-FTA	PCT	OFF	DEF	тот	AVG	PF	Α	T/O	BLK	STL	PTS	AVG
SIUE	11/08/2019		14:49	3-5	.600	2-3	.667	1-2	.500	0	0	0	0.0	0	1	1	0	2	9	9.0
DePaul	11/11/2019		13:08	4-7	.571	0-1	.000	5-7	.714	0	1	1	0.5	2	2	1	0	2	13	11.0
Oral Roberts	11/15/2019		06:13	1-2	.500	0-0	.000	0-0	.000	0	0	0	0.3	2	1	0	0	0	2	8.0
North Florida	11/21/2019		18:49	3-5	.600	0-0	.000	4-4	1.000	2	1	3	1.0	1	4	1	0	0	10	8.5
Cal Poly	11/24/2019		17:23	1-9	.111	0-2	.000	3-5	.600	3	5	8	2.4	0	2	2	0	1	5	7.8
vs Texas Tech	11/28/2019		15:39	1-4	.250	0-0	.000	0-0	.000	0	2	2	2.3	2	2	1	0	1	2	6.8
vs San Diego St.	11/29/2019		22:22	2-11	.182	0-2	.000	9-9	1.000	1	0	1	2.1	1	4	4	0	2	13	7.7
at Syracuse	12/03/2019		13:09	2-7	.286	0-4	.000	1-2	.500	0	2	2	2.1	3	2	1	0	2	5	7.4
at Michigan	12/06/2019		11:44	3-6	.500	0-0	.000	0-1	.000	0	1	1	2.0	2	1	2	0	1	6	7.2
Minnesota	12/09/2019		15:27	1-4	.250	0-0	.000	1-2	.500	2	1	3	2.1	1	2	1	0	2	3	6.8
at Iowa St.	12/12/2019		14:38	2-3	.667	0-1	.000	2-2	1.000	0	1	1	2.0	1	4	2	0	0	6	6.7
Totals		0	163:21	23-63	.365	2-13	.154	26-34	.765	8	14	22	2.0	15	25	16	0	13	74	6.7

Freshman • Guard • 6-0 • 185

Bronx, New York • Cardinal Hayes HS

REBOUNDS SEASON: 8 VS. CAL POLY (11/24/19) ASSISTS SEASON: 4, 3X, LAST AT IOWA STATE (12/12/19)

POINTS

BLOCKS SEASON: - - -

STEALS SEASON: 2, 4X, LAST AT SYRACUSE (12/4/19)

SEASON: 13, 2x, LAST VS. SAN DIEGO STATE (11/29/19)

MINUTES SEASON: 22 VS. SAN DIEGO STATE (11/29/19)

FIELD GOALS MADE SEASON: 4 VS. DEPAUL (11/11/19)

FIELD GOALS ATTEMPTED SEASON: 11 VS. SAN DIEGO STATE (11/29/19)

3-POINT FIELD GOALS MADE SEASON: 2 VS. SIUE (11/8/19)

3-POINT FIELD GOALS ATTEMPTED SEASON: 4 AT SYRACUSE (12/4/19)

FREE THROWS MADE SEASON: 9 VS. SAN DIEGO STATE (11/29/19)

FREE THR Season: 9

Leads Iowa in minutes (14.8) and points (6.7) off the bench

. Leads Iowa in steals per game (1.2)

- . Recorded personal-best and team-high four assists in win at Iowa State
- Tied season-high 13 points in season-best 22 minutes of action against San Diego State
- Snagged a personal-best eight rebounds in win over Cal Poly .
- Tallied seven of his 10 points and three of his four assists in the second half in win over North Florida

PRODUCTION TRACKER

9 VS. SAN	DIEGO SIA	TE (11/29)	(19)				Season	Career				and the second			
	TTEMPTE	ס		Scored 10	+ Points:		3	3							
	DIEGO STAT		19)	Scored 15	+ Points:		0	0	16 g			0 65			
		() -)	- /	Scored 20	+ Points:		0	0							
				Had 5+ As	sists:		0	0	0.00	200				0	-
				Had 3+ Blo	ocks:		0	0	a 2			TAT			
				Had 3+ Ste	eals:		0	0		The second		IDW			
				Made 3+ 3	B-Pointers:		0	0	<u>.</u>	and the	A		10	22	
				Led Team	in Scoring:		0	0	1.00		A Da			Ad	- 2
				Led Team	in Rebound	ing:	0	0			and the		T	\sim	
				Led Team	in Assists:		1	1		360					Jan
				Led Team	in Steals:		5	5				1			
				Led Team	in Blocks:		0	0	200		1 1		1		
				Double-Do	ouble:		0	0		-/		112			A LE
STATS															
G/GS	FG-A	РСТ	3-PT	РСТ	FT-A	РСТ	REB	AVG	PF-FO	AST	то	BLK	STL	PTS	AVG
11/0	23-63	.365	2-13	.154	26-34	.765	22	2.0	15-0	25	16	0	13	74	6.7

CAREER

YEAR Fresh.



JOE WIESKAMP 10

POINTS

SEASON: 23 VS. MINNESOTA (12/9/19) CAREER: 24, 2x, LAST VS. ILLINOIS (1/20/19)

REBOUNDS

SEASON: 9 VS. SYRACUSE (12/4/19) CAREER: 11 VS. PITTSBURGH (11/27/18)

ASSISTS SEASON: 4 AT SYRACUSE (12/4/19) CAREER: 4 AT SYRACUSE (12/4/19)

BLOCKS SEASON: 2, 2X, LAST VS. MINNESOTA (12/9/19) CAREER: 2, 6X, LAST VS. MINNESOTA (12/9/19)

STEALS SEASON: 3, 2x, LAST AT SYRACUSE (12/4/19) CAREER: 5 VS. MICHIGAN (2/1/19)

MINUTES SEASON: 36 AT SYRACUSE (12/4/19) CAREER: 40 AT NEBRASKA (3/10/19)

FIELD GOALS MADE SEASON: 8 VS. MINNESOTA (12/9/19) CAREER: 8, 3x, LAST VS. MINNESOTA (12/9/19)

FIELD GOALS ATTEMPTED SEASON: 15 VS. MINNESOTA (12/9/19) CAREER: 15 VS. MINNESOTA (12/9/19)

3-POINT FIELD GOALS SEASON: 5 VS. MINNESOTA CAREER: 6 VS. ILLINOIS (1/

3-POINT FIELD GOALS SEASON: 8 AT SYRACUSE (1 CAREER: 8, 2X, LAST VS. SY

FREE THROWS MADE SEASON: 5 VS. DEPAUL (11 CAREER: 8 VS. TENNESSEE

FREE THROWS ATTEM SEASON: 8 VS. DEPAUL (11 CAREER: 8 VS. TENNESSEE

CAREER STATS

YEAR	G/GS	FG-A	РСТ	3-PT	РСТ	FT-A	РСТ	REB	AVG	PF-FO	AS	то	BLK	STL	PTS	AVG
Fresh.	35/35	125-256	.488	59-139	.424	79-103	.767	172	4.9	65-0	39	38	16	31	388	11.1
Soph.	11/11	46-108	.426	21-51	.412	19-24	.792	62	5.6	12-0	18	16	8	12	132	12.0
TOTALS	46/46	171-364	.470	80-190	.421	98-127	.772	234	5.1	77-0	57	54	24	43	520	11.3

2019-20 GAME-BY-GAME STATS

				Tota	al	3-Pointe	ers	Free t	hrows	F	lebo	unds	5							
Opponent	Date	GS	MIN	FG-FGA	РСТ	3FG-3FGA	РСТ	FT-FTA	РСТ	OFF	DEF	тот	AVG	PF	Α	T/O	BLK	STL	PTS	AVG
SIUE	11/08/2019	*	27:47	5-10	.500	3-7	.429	3-3	1.000	1	3	4	4.0	1	2	1	1	2	16	16.0
DePaul	11/11/2019	*	26:40	1-7	.143	0-3	.000	2-2	1.000	0	5	5	4.5	1	1	3	0	2	4	10.0
Oral Roberts	11/15/2019	*	29:36	3-7	.429	0-1	.000	5-8	.625	2	4	6	5.0	2	3	1	1	0	11	10.3
North Florida	11/21/2019	*	25:56	6-12	.500	1-3	.333	1-2	.500	5	3	8	5.8	0	2	0	2	0	14	11.3
Cal Poly	11/24/2019	*	27:36	3-7	.429	1-3	.333	3-3	1.000	2	2	4	5.4	1	1	1	1	0	10	11.0
vs Texas Tech	11/28/2019	*	35:26	6-12	.500	4-7	.571	0-0	.000	0	6	6	5.5	3	2	6	0	3	16	11.8
vs San Diego St.	11/29/2019	*	26:07	2-10	.200	1-4	.250	0-0	.000	1	0	1	4.9	0	0	0	0	0	5	10.9
at Syracuse	12/03/2019	*	36:26	5-12	.417	3-8	.375	0-0	.000	3	6	9	5.4	0	4	2	1	3	13	11.1
at Michigan	12/06/2019	*	30:11	2-6	.333	1-2	.500	2-3	.667	2	3	5	5.3	3	1	1	0	0	7	10.7
Minnesota	12/09/2019	*	34:34	8-15	.533	5-7	.714	2-2	1.000	1	5	6	5.4	1	2	0	2	0	23	11.9
at Iowa St.	12/12/2019	*	32:23	5-10	.500	2-6	.333	1-1	1.000	2	6	8	5.6	0	0	1	0	2	13	12.0
Totals		11	332:42	46-108	.426	21-51	.412	19-24	.792	19	43	62	5.6	12	18	16	8	12	132	12.0

Sophomore • Guard • 6-6 • 210

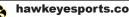
Muscatine, Iowa • Muscatine HS

One of 20 players named to the 2020 Jerry West Shooting Guard of the Year Watch List

. Posted season bests in scoring (23) and three-pointers made (3) in win over Minnesota, eclipsing 20 points for the fifth time in his career

- Iowa's second-leading scorer (12.0) and rebounder (5.6)
- . Tied for 12th in the Big Ten in three-pointers made per game (1.9)
- Dished out career out four assists and grabbed season-high nine rebounds in road win over Syracuse
- Set season high with four 3-pointers to tie season high in points (16) against No. 12 Texas Tech
- One of five players voted to the All-Big Ten Freshman Team (2019) .
- One of 10 players voted to the media's Preseason All-Big Ten Team (2020)

5 MADE TA (12/9/19)	Scored 10+	Points:		Season 8	Career 29			4.7				
L/20/19)	Scored 15+	Points:		3	13			12-27		2	A las	1.2
-, , ,	Scored 20+	Points:		1	5	2.2	1. 1.		1		S.C.	AN 137
S ATTEMPTED	Had 5+ Ass	ists:		0	0					•		5-1
(12/4/19)	Had 3+ Blo	cks:		0	0				IOWA		Var	W-S
Syracuse (12/4/19)	Had 3+ Ste	als:		0	0	a second				and the second		10.01
	Made 3+ 3-	-Pointers:		4	14							Le
1/11/19)	Led Team ii	n Scoring:		1	7	Ar			1 minut	5 ("II		8 S
E (3/24/19)	Led Team ii	n Reboundi	ng:	1	7	(a)				2	-100	1.0
	Led Team ii	n Assists:		1	4	- 12	3.		E			- HIN
IPTED	Led Team ii	n Steals:		5	16		1001					all
1/11/19)	Led Team ii	n Blocks:		2	7				THE		-	
e (3/24/19)	Double-Do	uble:		0	1			~/	213			
A PCT 3-P	т рст	FT-A	РСТ	REB	AVG	PF-FO	AS	то	BLK	STL	PTS	AVG
-256 .488 59-3	.424 .424	79-103	.767	172	4.9	65-0	39	38	16	31	388	11.1





GAME-BY-GAME RESULTS

Overa	all: 8-3		Big Ten:	0-1	Home:	5-1	Away:	2-1	Neutral:	1-1
Date	e Op	ponent		Result	Attend.	Top Score	er		Top Rebounder	
Nov	. 8 SIU	IE		W, 87-60	10,300	Luka Garz	a, 20		Luka Garza, 12	
^ Nov	.11 De	Paul		L, 78-93	9,961	CJ Fredric	k, 16		Kriener/Garza, 8	
Nov	. 15 Ora	al Roberts		W, 87-74	11,021	Luka Garz	a, 30		Garza, Nunge, 10	
Nov	.21 No	rth Florida		W, 83-68	9,389	Luka Garz	a, 29		Luka Garza, 12	
Nov	. 24 Cal	Poly		W, 85-59	10,730	CJ Fredric	k, 21		Luka Garza, 9	
# Nov	. 28 #12	2 Texas Tec	h	W, 72-61	4,855	Jordan Bo	hannon, 20		Luka Garza, 12	
# Nov	. 29 Sar	n Diego Sta	te	L, 73-83	4,855	CJ Fredric	k, 16		Luka Garza, 8	
\$ Dec	.3 at 9	Syracuse		W, 68-54	20,844	Luka Garz	a, 23		Garza/Wieskamp, 9	
* Dec	.6 at i	#4/5 Michi	gan	L, 91-103	12,707	Luka Garz	a, 44		Luka Garza, 8	
* Dec	.9 Mi	nnesota		W, 72-52	10,442	Joe Wiesł	amp, 23		Luka Garza, 10	
+ Dec	. 12 🛛 at l	owa State		W, 84-68	14,384	Luka Garz	a, 21		Luka Garza, 11	

^ - Gavitt Games

\$ - Big Ten/ACC Challenge

+ - Iowa Corn Cy-Hawk Series

- Las Vegas Invitational -- Las Vegas

* - Big Ten Conference Game

% - Big Ten Tournament -- Indianapolis

Attendance Summary	Games	Totals	Average
Home	6	61,843	10,307
Away	3	47,935	15,978
Neutral	2	9,710	4,855
Totals	11	119,488	10,862





😪 GAME-BY-GAME STATISTICS

Team	Score	FG-A	РСТ	3-PT. FG	РСТ	FT-FTA	РСТ	REB	PF	AST	то	BLK	STL
at Iowa	87	26-56	.464	8-25	.320	27-32	.844	38	8	17	12	4	9
SIUE	60	26-62	.419	4-18	.222	4-4	1.000	31	25	11	18	3	6
at Iowa	78	24-56	.429	6-18	.333	24-32	.750	28	16	12	19	2	10
DePaul	93	35-57	.614	11-20	.550	12-20	.600	34	25	20	21	8	12
at Iowa	87	32-68	.471	8-24	.333	15-26	.577	44	17	21	8	3	5
Oral Roberts	74	28-65	.431	8-23	.348	10-12	.833	34	21	12	12	1	3
at Iowa	83	32-72	.444	6-22	.273	13-20	.650	48	10	22	6	7	3
North Florida	68	24-61	.393	12-29	.414	8-10	.800	35	18	15	11	5	4
at Iowa	85	30-57	.526	7-16	.438	18-29	.621	43	9	21	11	6	8
Cal Poly	59	24-65	.369	3-22	.136	8-9	.889	32	21	11	14	2	7
lowa	71	23-56	.411	11-27	.407	15-19	.789	36	21	20	14	3	8
vs. #12/12 Texas Tech	61	20-61	.328	4-24	.167	17-22	.773	40	22	12	11	2	8
lowa	73	23-57	.404	9-23	.391	18-20	.900	29	20	16	14	0	8
vs. San Diego State	83	27-52	.519	11-24	.458	18-19	.947	29	20	12	15	4	6
lowa	68	26-61	.426	11-34	.324	5-8	.625	37	15	17	12	1	10
at Syracuse	54	19-52	.365	6-21	.286	10-15	.667	36	13	13	16	2	6
lowa	91	35-74	.473	3-15	.200	18-24	.750	30	22	13	7	0	1
at #4/5 Michigan	103	32-58	.552	10-24	.417	29-34	.853	38	19	21	9	6	4
at Iowa	72	26-61	.426	10-21	.476	10-14	.714	38	13	20	8	3	6
Minnesota	52	21-57	.368	6-25	.240	4-8	.500	38	14	14	15	9	2
lowa	84	28-65	.431	10-28	.357	18-20	.900	42	11	13	11	1	8
at Iowa State	68	29-69	.420	6-26	.231	4-7	.571	37	17	15	11	5	5







SEASON & CAREER BESTS/THE LAST TIME...

Season Bests

Player	Points	3-Pointers	Rebounds	Assists	Blocks	Steals
Austin Ash						1, Cal Poly
Michael Baer			1, Cal Poly			
Jordan Bohannon	20, Texas Tech	5, Syracuse	5, twice	10, Minnesota		2, twice
Bakari Evelyn	5, SIUE	1, three times	2, San Diego State	3, DePaul		2, twice
CJ Fredrick	21, Cal Poly	5, Cal Poly	5, Oral Roberts	5, three times	1, Oral Roberts	2, twice
Luka Garza	44, Michigan	2, three times	12, three times	3, Iowa State	3, twice	2, Oral Roberts
Nicolas Hobbs						
Ryan Kriener	13, DePaul	1, twice	8, DePaul	2, Syracuse	1, twice	2, Cal Poly
Connor McCaffery	15, San Diego State	2, San Diego State	7, twice	7, three timees	1, North Florida	3, Cal Poly
Patrick McCaffery	4, SIUE		4, SIUE	1, DePaul		1, DePaul
Jack Nunge	14, Oral Roberts	2, Oral Roberts	10, Oral Roberts	3, North Florida		1, North Florida
Cordell Pemsl	10, Cal Poly		7, North Florida	2, three times	1, twice	1, Texas Tech
Riley Till	2, twice		3, Syracuse	1, Syracuse	1, twice	2, SIUE
Joe Toussaint	13, twice	2, SIUE	8, Cal Poly	4, three times		2, five times
Joe Wieskamp	23, Minnesota	5, Minnesota	9, Syracuse	4, Syracuse	2, twice	3, twice

Career Bests

Player	Points	3-Pointers	Rebounds	Assists	Blocks	Steals
Austin Ash	9, Savannah St., '18	3, Savannah St., '18	1, four times	2, Savannah St., '18		1, four times
Michael Baer	3, twice	1, Savannah St., '18	2, Savannah St., '18			
Jordan Bohannon	30, UAB, '17	8, Maryland, '17	6, twice	13, TCU, '17	1, Nebraska '17	6, Pitt, '18
Bakari Evelyn	30, UNCW, '17	6, G. Wash, '18	9, SIU, '18	7, SIUE, '17	1, six times	4, three times
CJ Fredrick	21, Cal Poly, '19	5, Cal Poly, '19	5, Oral Roberts, '19	5, three times	1, Oral Roberts, '19	2, twice
Luka Garza	44, Michigan, '19	3, twice	16, Wisconsin, '18	3, six times	5, NIU, '17	3, Drake, '17
Nicolas Hobbs	5, Savannah St., '18	1, Savannah St., '18	1, Savannah St., '18	2, Savannah St., '18		
Ryan Kriener	15, three times	2, Penn State, '19	10, Michigan, '19	5, Penn State, '19	3, twice	2, seven times
Connor McCaffery	19, UConn, '18	1, six times	7, twice	8, twice	1, twice	3, Indiana, '19
Patrick McCaffery	4, SIUE, '19		4, SIUE, '19			
Jack Nunge	18, Ohio State, '18	3, Grambling St, '17	20, Oral Roberts, '19	4, twice	4, Southern, '17	4, Chicago St, '17
Cordell Pemsl	21, Stetson, '16		14, Virginia Tech, '17	6, Virginia Tech, '17	3, Rutgers, '17	4, South Dakota, '17
Riley Till	10, Savannah St., '18	3	3, twice	2, twice	1, five times	2, twice
Joe Toussaint	13, twice	2, SIUE, '19	8, Cal Poly, '19	4, twice		2, five times
Joe Wieskamp	24, twice	6, Illinois, '18	11, Pitt, '18	3, four times	2, three times	5, Michigan, '19

The Last Time a Player . . .

Had 30 or more points Iowa -- 30, Luka Garza at Michigan, 12/6/19 Opponent -- 31, Kipper Nichols, Illinois, 2/28/18

Made at least 90% of his FGA (10 att.) Iowa -- .900 (9-10), Aaron White vs. Md.-Eastern Shore, 11/14/13 Opponent -- .900 (9-10), Mike Watkins, Penn State, 2/3/18

Made 100% of his FTA (10 att.)

Iowa -- 1.000 (10-10), Jordan Bohannon vs. Nebraska 1/6/19 Opponent -- 1.000 (12-12), Bonzie Colson, Notre Dame, 11/29/16

Had 15 or more rebounds Iowa -- 15, Tyler Cook vs. Wisconsin, 11/30/18 Opponent --17, Jordan Murphy, Minnesota 1/30/18

Had 10 or more assists

Iowa -- 10, Jordan Bohannon vs. Minnesota, 12/9/19 Opponent -- 11, Zavier Simpson, Michigan, 3/16/19

Had 5 or more blocks

Iowa -- 5, Nicholas Baer vs. Bryant, 12/29/18 Opponent -- 5, Daniel Oturu, Minnesota, 12/9/19

Had 5 or more steals

Iowa -- 5, Joe Wieskamp vs. Michigan, 2/1/19 Opponent -- 5, Geo Baker, Rutgers, 2/16/19

twitter.com/iowahoops 👧 facebook.com/hawkeyehoops 👧 hawkeyebasketball.com 👧 hawkeyesports.com

The Last Time a Team . . . Scored 100 or more points

Iowa -- 110 vs. Savannah State, 12/22/18 Opponent -- 103 by Michigan, 12/6/19

Scored 40 or fewer points Iowa -- 40 at Wisconsin, 3/3/10 Opponent -- 39 by UNC Wilmington, 11/8/13

Won an overtime game lowa -- 76-70 (OT) at Indiana, 2/22/19 Opponent -- 83-77 (OT) by Tennessee, 3/24/19

Made at least 60% of its FGA (20 att.) Iowa -- .680 (34-50) vs. Illinois, 1/20/19 Opponent -- .614 (35-57) by DePaul, 11/11/19

Made at least 50% of its 3-pt. FGA (8 att.) lowa -- .500 (11-22) vs. Cincinnati, 3/22/19 Opponent -- .500 (11-20) by DePaul, 11/11/19

Made at least 90% of its FTA (10 att.) lowa -- .900 (18-20) vs. lowa State, 12/12/19 Opponent -- .947 (18-19) by San Diego State, 11/29/19





SEASON HIGHS & LOWS/SPECIALITY STATS

CATEGORY			IOWA		OPPONENTS
<u>Points</u>	High	91	Michigan	103	Michigan
	Low	68	Syracuse	52	Minnesota
FG Made	High	35	Michigan	35	DePaul
	Low	23	Texas Tech/San Diego State	19	Syracuse
FG Att.	High	74	Michigan	69	Iowa State
	Low	56	SIUE/DePaul/Texas Tech	52	San Diego State/Syracuse
<u>FG%</u>	High	.526	Cal Poly	.614	DePaul
	Low	.404	San Diego State	.328	Texas Tech
3FG Made	High	11	Texas Tech/Syracuse	12	North Florida
	Low	3	Michigan	3	Cal Poly
3FG Att.	High	34	Syracuse	29	North Florida
	Low	15	Michigan	18	SIUE
<u>3FG%</u>	High	.476	Minnesota	.550	DePaul
	Low	.200	Michigan	.136	Cal Poly
<u>FTM</u>	High	27	SIUE	29	Michigan
	Low	5	Syracuse	4	SIUE/Minnesota/Iowa State
<u>FTA</u>	High	32	SIUE/DePaul	34	Michigan
	Low	8	Syracuse	4	SIUE
<u>FT% (min. 10)</u>	High	.900	San Diego State/Iowa State	.947	San Diego State
	Low	.577	Oral Roberts	.600	DePaul
Off. Reb.	High	20	North Florida	15	Iowa State
	Low	5	Texas Tech	5	DePaul
Def. Reb.	High	31	Cal Poly	30	Texas Tech
	Low	15	Michigan	21	San Diego State
Total Reb.	High	48	North Florida	40	Texas Tech
	Low	28	DePaul	29	San Diego State
<u>Assists</u>	High	22	North Florida	21	Michigan
	Low	12	DePaul	11	SIUE/Cal Poly
<u>Steals</u>	High	10	DePaul/Syracuse	12	DePaul
	Low	1	Michigan	2	Minnesota
<u>Blocks</u>	High	7	North Florida	9	Minnesota
	Low	0	San Diego State/Michigan	1	Oral Roberts
Turnovers	High	19	DePaul	21	DePaul
	Low	6	North Florida	9	Michigan
<u>Fouls</u>	High	22	Michigan	25	SIUE/DePaul
	Low	8	SIUE	13	Syracuse

GAME-BY-GAME SPECIALTY STATS

	1	Pts. Off	Pts. in	2nd	Bench
		TO's	Paint	Chance	Points
<u>Date</u>	<u>Opponent</u>				
11/8	SIUE	11	36	13	38
11/11	DePaul	21	32	10	35
11/15	Oral Roberts	18	42	13	16
11/21	North Florida	16	40	24	24
11/24	Cal Poly	17	34	13	27
11/28	vs. #12 Texas Tech	8	18	8	4
11/29	vs. San Diego State	e 17	22	10	25
12/3	at Syracuse	14	24	15	8
12/6	at #4/5 Michigan	10	56	27	14
12/9	Minnesota	16	32	10	10
12/12	at Iowa State	8	34	18	15
AVG.		14.2	33.6	14.6	18.7



CATEGORY

Points	44
Field Goals Made	17 (17-32)
Field Goals Attempted	32 (17-32)
Field Goal Percentage (min. 5 made)	1.000 (5-5)
3-Point Field Goals Made	5
3-Point Field Goals Attempted	14 (5-14)
3-Point Field Goals Pct. (min. 5 made)	1.000 (5-5)
Free Throws Made	10 (10-13)
Free Throws Attempted	13 (10-13)
Free Throw Pct. (min. 7 made)	1.000 (9-9)
Offensive Rebounds	6
Defensive Rebounds	11
Total Rebounds	12
Assists	10
<u>Steals</u>	3
Blocks	3
Turnovers	6

44	Luka Garza at Michigan	28
32)	Luka Garza at Michigan	10 (10-12)
32)	Luka Garza at Michigan	19 (9-16)
i-5)	Ryan Kriener vs. DePaul	.900 (9-10)
5	Fredrick (twice)/Wieskamp (once)	6 (6-9)
14)	Jordan Bohannon at Syracuse	10
i-5)	CJ Fredrick vs. Cal Poly	.667 (6-9)
13)	Luka Garza at Michigan	9
13)	Luka Garza at Michigan	10 (9-10)
9-9)	Joe Toussaint vs. San Diego State	1.000 (9-9)
6	Garza vs. Oral Roberts/Michigan/ISU	5
11	Luka Garza vs. Texas Tech	11
12	Luka Garza vs. SIUE/North Florida/Texas Tec	h 12
10	Jordan Bohannon vs. Minnesota	7
3	Three times	4
3	Luka Garza vs. North Florida/Cal Poly	5
6	Joe Wieskamp vs. Texas Tech	8

28	Malachi Flynn (San Diego State)
LO-12)	Daniel Oturu (Minnesota)
(9-16)	Max Abmas (Oral Roberts)
(9-10)	Tuukka Jaakkola (Cal Poly)
6 (6-9)	Ivan Gandia-Rosa (North Florida)
10	Two players
7 (6-9)	Ivan Gandia-Rosa (North Florida)
9	Flynn (San Diego State) / Wagner (Michigan)
(9-10)	Franz Wagner (Michigan)
) (9-9)	Malachi Flynn (San Diego State)
5	Kevin Obanor (Oral Roberts)
11	Paul Reed (DePaul) / Daniel Oturu (Minnesota)
12	Paul Reed (DePaul) / Daniel Oturu (Minnesota)
7	Three players
4	Paul Reed (DePaul)
5	Two players
8	Daniel Oturu (Minnesota)

IOWA





2019-20 IOWA RECORD WHEN...

When playing at home: When playing on the road: When playing on a neutral court:	2-1 Whe	en leading at the l en trailing at the h en tied at the half	nalf: 0-	2 When w 0 When w	vearing White: vearing Black: vearing Gold: vearing Gray:	5-0 3-1 0-1 0-1
When Iowa scores 100 points or more When Iowa scores 90-99 points: When Iowa scores 80-89 points: When Iowa scores 70-79 points: When Iowa scores under 70 points:	::	0-0 0-1 5-0 2-2 1-0	Iowa field go Iowa 3-point Iowa 3-point Iowa free th	bal percentage at h bal percentage on r t percentage at hor t percentage on roa row percentage at row percentage on	oad: 135-313 ne: 45-126 ad: 44-127 home: 107-153	.431 .357 .346 .699
When opponent scores 100 points or When opponent scores 90-99 points: When opponent scores 80-89 points: When opponent scores 70-79 points: When opponent scores 60-69 points: When opponent scores fewer than 60	points:	0-1 0-1 1-0 4-0 3-0	On Sunday: On Monday: On Tuesday: On Wednesc On Thursday On Friday:	1-0 1-1 1-0 day: 0-0 7: 3-0 2-2		
When Iowa shoots at least 50% from the When Iowa shoots less than 50% from When opponent shoots at least 50% for When opponent shoots less than 50% When Iowa has higher FG% than opport when opponent has higher FG%: When FG% is equal:	n the field: rom the field: from the field:	1-0 7-3 0-3 8-0 8-0 0-3 0-0	On Saturday On BTN: On CBS: On ESPN: On ESPNU: On ESPNU: On BTN Plus On FS1 On CBS SN:	4-0 0-0 0-0 2-0 0-0		
When lowa outrebounds opponent: When opponent has more rebounds: When rebounds are equal:		6-0 1-2 1-1	On NBC SN: truTV:	0-0 0-0		
When lowa shoots at least 80% from the lowa shoots less than 80% from When opponent shoots at least 80% for When opponent shoots less than 80% When lowa shoots more free throws the when opponent shoots more free throws attempts are equal When lowa has higher FT% than opport when opponent has higher FT%: When FT% is equal:	n the line: rom the line: from the line: than opponent: ows: :	2-1 6-2 4-2 4-1 6-1 2-2 0-0 3-1 5-2 0-0	Fewest Point Most Points Fewest Point Most Points, Fewest Point Fewest Points Fewest Point Largest Halft	First Half: 55 vs. Or ts, First Half: 30 vs. Allowed, First Half s Allowed, First Half: , Second Half: 53 at ts, Second Half: 32 Allowed, Second H ts Allowed, Second ime Advantage: 15 time Deficit: 23 vs.	DePaul/Syracuse 53 vs. DePaul 24 at Iowa State Michigan vs. Oral Roberts/S alf: 53 at Michigan Half: 23 vs. Minne vs. Oral Roberts/Io	n esota
When Iowa shoots at least 50% from 3 When Iowa shoots less than 50% from When opponent shoots at least 50% f When opponent shoots less than 50% When Iowa has a higher 3-point FG% When opponent has a higher 3-point When 3-point FG% is equal:	n 3-point range: rom 3-point rang from 3-point rang than opponent:		0-0 8-3 0-1 8-2 6-0 2-3 0-0			
When lowa has more assists than opp When opponent has more assists: When assists are equal:	onent:		7-1 1-2 0-0			
When lowa has fewer turnovers than When opponent has fewer turnovers: When turnovers are equal: When lowa has more steals than oppo When opponent has more steals: When steals are equal:			6-3 1-0 1-0 5-1 2-2 1-0			





🗞 UNDER McCAFFERY... IOWA RECORD WHEN...

When playing at home: When playing on the road: When playing on a neutral court:	35-63 Wh	nen leading at t nen trailing at tl nen tied at the l	he half:	151-36 25-95 5-3	When wearing When wearing When wearing When wearing	Black: Gold:	115-41 46-81 18-10 3-2
When Iowa scores 100 points or m When Iowa scores 90-99 points: When Iowa scores 80-89 points:	ore:	9-0 31-7 54-14	Iowa	field goal per	centage at home: centage on road: entage at home:	4452-9644 3786-8765 1127-3116	
		61-38					
When Iowa scores 70-79 points:					entage on road:	969-2830	
When Iowa scores under 70 points		27-76			ercentage at home: ercentage on road:	2896-4045 2126-2861	
When opponent scores 100 points	or more:	0-5					
When opponent scores 90-99 poin	ts:	3-23	On S	unday:	33-23		
When opponent scores 80-89 poin	ts:	9-36	On M	1onday:	11-6		
When opponent scores 70-79 poin		46-44	On T	uesday:	26-20		
When opponent scores 60-69 poin		62-25		vednesday:	19-20		
When opponent scores fewer than		62-2		hursday:	28-29		
when opponent scores lewer than	oo points.	02-2		riday:	24-13		
When Iowa shoots at least 50% fro	an the field.	CO 14					
When Iowa shoots less than 50% f	rom the field:	60-14 122-121		aturday:	39-23		
When opponent shoots at least 50		5-58	On B	TN:	76-67		
When opponent shoots less than 5	0% from the field:	35-77	On C	BS:	2-3		
When Iowa has higher FG% than o	pponent:	34-21	On E	SPN:	11-17		
When opponent has higher FG%:		23-111	On E	SPN2:	17-16		
When FG% is equal:		2-2	On E	SPNU:	16-9		
·			On F	S1	7-7		
				lediacom:	12-0		
When Iowa outrebounds opponen	ŧ٠	133-52		BS SN:	1-3		
When opponent has more rebound		43-74		IBC SN:	2-1		
When rebounds are equal:		6-9	truT\		1-0		
When rebounds are equal.		0-9	uun	/.	1-0		
When Iowa shoots at least 80% fro	m the line:	45-27	Most	: Points, First H	lalf: 68 vs. Alabama S	State, '18	
When Iowa shoots less than 80% f	rom the line:	137-106	Fewe	est Points, First	t Half: 14 vs. Indiana	i, '13	
When opponent shoots at least 80	% from the line:	33-31	Most	Points Allowed	d, First Half: 55, twice	, last at Minne	esota, '19
When opponent shoots less than 8		150-103			ved, First Half: 12 vs.		
When Iowa shoots more free throw					nd Half: 63 at Minne		0 ,
When opponent shoots more free		25-70			ond Half: 15 vs. Nor		14
When free throws attempts are eq		7-4			ed, Second Half: 61 a		
When Iowa has higher FT% than of		120-59			wed, Second Half: 10		
When opponent has higher FT%:	sponent.	59-73			dvantage: 37 vs. Ark		
		3-3			eficit: 31 vs. Purdue,		uii, 15
When FT% is equal:		5-5	Laige		encit. 51 vs. Fuldue,	, 10	
When Iowa shoots at least 50% fro			26-9				
When Iowa shoots less than 50% f			155-127				
When opponent shoots at least 50			3-24				
When opponent shoots less than 5	0% from 3-point ra	ange:	180-111				
When Iowa has a higher 3-point FG	6% than opponent:	:	131-41				
When opponent has a higher 3-po			46-96				
When 3-point FG% is equal:			0-1				
When lowa has more assists than o	nnonent.		135-33				
When opponent has more assists than t	pponent.		41-90				
When assists are equal:			6-11				
When Iowa has fewer turnovers th			117-48				
When opponent has fewer turnove	ers:		54-76				
When turnovers are equal:			12-11				
When Iowa has more steals than o	pponent:		110-43				
When opponent has more steals:			55-78				
When steals are equal:			17-13				





IOWA SUPERLATIVES UNDER McCAFFERY

Field Goals Made

3-Point FG Made

Free Throws Made

Most Rebounds:

Most Assists

Most Blocks

3.

2.

5.

4

3.

5.

2.

4.

9.

1. 17 -- Luka Garza at Michigan (12/6/19)
 2. 12 -- Luka Garza vs. North Florida (11/21/19)
 12 -- Luka Garza vs. Oral Roberts (11/15/19)
 12 -- Isaiah Moss at Minnesota (2/21/18)
 12 -- Jarrod Uthoff vs. Iowa State (12/10/15)
 12 -- Matt Gatens vs Wisconsin (2/23/12)
 Pater Ideus, Naracha (12/12)

12 -- Peter Jok vs. Nebraska (1/5/17)

Field Goals Attempted
32 -- Luka Garza at Michigan (12/6/19)
24 -- Devyn Marble vs. Wisconsin (1/5/14) 24 -- Peter Jok vs. Nebraska (1/5/17)

23 -- Devyn Marble vs. Xavier (11/28/13) 23 -- Devyn Marble vs. Villanova (11/30/13)
 22 -- Tyler Cook vs. Michigan State (2/6/18)

8 -- Peter Jok vs. Memphis (11/26/16)

7 – Matt Gatens vs Indiana (2/19/12)

12 -- Jordan Bohannon at Illinois (1/11/18)

3-Point Field Goals Attempted

8 -- Peter Jok VS. Memphis (11/26/16)
8 -- Jordan Bohannon vs. Maryland (2/25/17)
7 -- Jordan Bohannon vs. N'western (2/25/18)
7 -- Jordan Bohannon vs Notre Dame (11/29/16)
7 -- Jordan Bohannon vs TCU (3/19/17)
7 - Devyn Marble vs Oregon (3/18/12)
7 - Matt Gatens vs Wisconsin (2/23/12)
7 Matt Gatens vs. kiscinas (2/10/12)

15 -- Jordan Bohannon at Notre Dame (12/3/16)
 14 -- Jordan Bohannon vs. Savannah St. (12/22/18)
 14 -- Jordan Bohannon vs. Savannah St. (12/22/18)

14 -- Jordan Bohannon vs. N'western (2/25/18)

12 -- Jordan Bohannon vs. Omaha (12/3/16)

22 -- Peter Jok vs. Indiana (2/21/17) * 14 -- Roy Devyn Marble vs. UNI (12/15/12) 14 -- Aaron White vs. Texas (11/20/14) 13 -- Tyler Cook vs. UAB (11/22/17) 13 -- Aaron White vs. Wisconsin (1/19/13)

ost Rebounds: 18 -- Adam Woodbury vs. Wisconsin (2/24/16) 17 -- Aaron White vs. Iowa State (12/13/13) 16 -- Luka Garza vs. Wisconsin (1/23/18) 16 -- Gabriel Olaseni at Purude (1/24/15) 15 -- Luka Garza at Michigan State (12/3/18) 15 -- Jarrod Uthoff vs. Minnesota (2/14/16) 15 -- Jarrod Uthoff vs. Minnesota (2/14/16)

15 -- Adam Woodbury vs. Indiana (2/14/16) 15 -- Adam Woodbury vs. Penn State (2/3/16) 15 -- Aaron White vs. Omaha (11/10/13)

ost Assists 13 -- Jordan Bohannon vs. TCU (3/19/17) 12 -- Mike Gesell vs. Minnesota (2/14/16) 12 -- Mike Gesell vs. Coppin State (11/15/15) 11 -- Jordan Bohannon vs. Wisconsin (1/23/18) 11 -- Jordan Bohannon vs. South Dakota (3/15/17) 11 -- Mike Gesell vs. Michigan (3/5/16) 11 -- Devyn Marble vs. Wisconsin (2/22/14) 11 -- Bryce Cartwright vs. Dayton (3/13/12) 10 -- Jordan Bohannon vs. Minnesota (12/9/19)

10 -- Jordan Bohannon vs. Minnesota (12/9/19)

10 -- Jordan Bohannon vs. Minnesota (1/30/18)

10 -- Jordan Bohannon vs. Ohio State (1/3/18) 10 -- Jordan Bohannon vs. Ohio State (1/4/18) 10 -- Jordan Bohannon vs. Indiana (3/9/17) 10 -- Mike Gesell vs. Nebraska (1/5/16) 10 -- Mike Gesell vs. Tenn. Tech (12/22/15)

Most Steals 1. 7 -- Eric May vs. SIUE (11/26/10) 2. 6 -- Jordan Bohannon vs. Pitt (11/27/18) 6 -- Roy Devyn Marble vs. Penn (11/22/13) 6 -- Eric May at Wake Forest (11/30/10) 4. 5 -- Nicholas Baer vs. Drake (12/16/17) 5 -- Isaiah Moss vs. Indiana (3/9/17) 5 -- Jarryd Cole at Mich St (3/2/11) 5 -- Matt Gatens vs. Idaho St (12/4/10) 5 -- Aaron White vs. North Florida (12/22/14) 5 -- Mike Gesell at Penn State (2/28/15)

7 -- Melsahn Basabe vs. Iowa St (12/10/10)
 7 -- Gabriel Olaseni vs. Illinois (3/5/13)
 6 -- Nicholas Baer at Nebraska (1/5/17)
 6 -- Jarrod Uthoff vs. Minnesota (2/14/16)
 6 -- Jarrod Uthoff vs. Michigan State (12/29/15)
 6 -- Nicholas Baer vs. Drake (12/19/15)
 6 -- Walsahn Basaba vs. Obio St (1/1/11)

6 -- Melsahn Basabe vs. Ohio St (1/4/11)

TEAM

Most Points Scored

- 116 -- Savannah State (11/13/16) 1. 2. 111 -- SIU Edwardsville (11/26/10)
- 110 -- Savannah State (12/22/18) 3.
- 4. 109 -- Md. Eastern Shore (11/14/13)
- 105 -- Alabama State (11/21/18) 5.
- 105 Central Arkansas (12/19/11)

Fewest Points Allowed

- 36 -- Howard (11/15/12) 1.
- 39 -- UNC Wilmington (11/8/13) 2.
- 39 -- Northern Iowa (12/7/10) 4.
- 40 -- Louisiana Monroe (11/16/10) 5. 41 -- Abilene Christian (11/17/13)

Field Goals Made

- 42 -- Savannah State (11/13/16) 1.
- 42 -- Central Arkansas (12/19/11) 40 -- Coppin State (11/15/15)
- 3.
- 4. 39 -- Savannah State (12/22/18)
- 38 -- Abilene Christian (11/17/13) 5.

Field Goals Attempted

- 1. 87 -- Savannah State (11/13/16) 2. 79 -- Oregon (3/18/12)
- 3. 77 -- Nebraska (1/5/17)
- 76 -- Central Arkansas (12/19/11) 4.
- 76 -- South Dakota (12/4/12)

Field Goal Percentage (20 Made) 1. .680 -- Illinois (1/20/19) 2. .643 -- Maryland (2/8/15) 3. .630 - Indiana (1/29/12)

- .627 -- Michigan (2/5/15) 4.
- .623 -- Abilene Christian (11/17/13) 5.
- 6. .617 -- Arkansas-Pine Bluff (12/22/13)

3-Point Field Goals Made

- 1. 19 -- Savannah State (12/22/18)*
 2. 18 -- Savannah State (11/13/16)
 3. 16 -- Maryland (2/25/17)
- 16 -- TCU (3/19/17)

- 5. 15 -- Illinois (1/20/19) 6. 14 -- Omaha (12/3/16) 5. 13 -- Southern (12/10/17)
- 13 -- Northern Illinois (11/17/11)

3-Point Field Goals Attempted

- 1. 43 -- Savannah State (11/13/16) *
- 42 Savannah State (12/22/18)
 36 -- Iowa State (12/7/17)
 35 -- Notre Dame (11/29/16)
 34 -- Syracuse (12/3/19)
 Careba (12/2/2)

- 34 -- Omaha (12/3/16)

3-Point FG Percentage (10 Made)

- 1. .714 (15-21) Illinois (1/20/19)
- .619 (13-21) Northern Illinois (11/17/11) .615 (16-26) Maryland (2/25/17) .611 (11-18) Rutgers (1/31/17) 2.
- 3.
- 4.
- .588 (10-17) Arkansas-Pine Bluff (12/22/13) 5. .588 (10-17) Michigan (2/1/14)

Free Throws Made

- 1.
- 39 -- Indiana (2/21/17) 38 -- Omaha (11/10/13) 2.
- 34 -- Green Bay (11/11/18) 34 -- Illinois (2/28/18) 3.
- 5. 33 -- Illinois (1/11/18)
- 6. 32 -- Md. Eastern Shore (11/14/13)

Free Throws Attempted

- 1. 49 -- Omaha (11/10/13) 2.
- 47 -- Indiana (2/21/17) 3. 45 -- Green Bay (11/11/18)
- 43 -- UM Eastern Shore (11/14/13) 4.
- 43 -- Michigan State (1/28/14)
- 41 -- Illinois (2/28/18) 40 -- Illinois (1/11/18) 6.
- 40 -- Penn State (2/15/14)

Free Throw Percentage (10 Made)

- 1. 1.000 (15-15) Virginia (3/27/13)
- 1.000 (13-13) Purdue (12/28/16)
 .929 (26-28) North Florida (12/22/14)
 .926 (25-27) Penn State (2/28/15)

- 5. .923 (12-13) Iowa State (12/12/14)
- 6. .917 (11-12) Michigan St (3/15/13)

Most Rebounds

- 1. 57 -- Md. Eastern Shore (11/14/13)
- 2. 56 -- UNC Wilmington (11/8/13) 56 – Brown (12/3/11)
- 56 -- SC State (12/19/12) 54 -- Fairleigh Dickinson (12/9/13) 5. 54 -- Coppin State (12/22/12)

Most Assists

- 1. 34 -- Northern Illinois (12/29/17)
- 33 -- Savannah State (11/13/16) 2.
- 3. 32 -- Central Arkansas (12/19/11)
- 4. 31 -- Coppin State (11/15/15)
- 30 -- Savannah State (12/22/18) 5.
- 6.
- 29 -- Illinois (1/20/19) 26 -- Northern Illinois (11/17/11) 26 -- TCU (3/19/17)
- 9. 25 -- Southern Utah (12/19/17)

Most Steals

- 1. 19 SIU Edwardsville (11/26/10)
- 2. 16 -- UMBC (12/6/14)
- 3. 15 -- Rutgers (1/31/17
- 4. 14 -- Maryland (1/19/17) 14 -- Marquette (11/19/15) 14 -- Penn (11/22/13)
- 14 Idaho St (12/4/10)
- 14 Chicago St (11/11/11)
- 13 -- Rutgers (2/19/15) 9
- 13 IPFW(11/26/11)13 -- UT-Pan American (11/9/12)

1. 14 -- Drake (12/19/15) *

3. 12 -- UNC Wilmington (11/8/13) 12 -- Northern Illinois (11/26/14)

10 -- Penn State (2/15/14)

11 -- Michigan State (12/29/15)

10 -- UT-Pan American (11/9/12)

5 -- Abilene Christian (11/17/13)

INDIVIDUAL

1. 44 -- Luka Garza at Michigan (12/6/19)

2. 42 -- Peter Jok vs. Memphis (11/26/16)

35 -- Peter Jok vs. Indiana (2/21/17)

34 -- Peter Jok vs. Nebraska (1/5/17)

33 -- Peter Jok vs. Omaha (12/3/16)

7. 32 -- Isaiah Moss at Minnesota (2/21/18)

33 -- Matt Gatens vs. Wisconsin (2/23/12)

32 -- Jarrod Uthoff vs. Iowa State (12/10/15)

twitter.com/iowahoops 👧 facebook.com/hawkeyehoops 👧 hawkeyebasketball.com 👧 hawkeyesports.com

2. 13 -- Illinois (3/5/13)

Most Blocked Shots

Fewest Turnovers

1. 3 -- Temple (3/18/16) 3 -- Drake (12/19/15)

4 -- Michigan (1/17/16) 4 -- Northwestern (2/15/15)

5 -- Stetson (12/5/16)

5 -- Drake (12/7/13)

5 -- UTEP (11/29/13)

5 -- Purdue (3/2/14)

* -- denotes school record

Most Points:

3

4.

5.

5 - Boise St (12/22/11)

5 -- Davidson (3/20/15)

6.

5

Game 1 - Iowa 87, SIUE 60

			- NO	cord: 1		_					_							_			
				FG	3P	FT			Inds	Fou		тр	AS	то	ST	Blo		+/-		ng By P	
	Name		Min	M-A	M-A	M-A			TOT		FD					BS	BA	-	1 st FG%	11-30	36.7
30	Anselm Uzuegbunem	F		3-4	0-0	0-0	1	6	7	1	1	6	0	0	0	0	0	-14	3PT% FT%	2-10 2-2	20.0
32	Brandon Jackson	F	10101	1-1	1-1	2-2	0	1	1	4	2	5	0	1	1	0	0	-10			
11	Tyresse Williford	G		1-3	0-1	2-2	0	0	0	1	2	4	2	3	1	0	0	-11	2 nd FG%	15-32	46.9
14	Zeke Moore	G		4-8	0-2	0-0	1	2	3	2	0	8	2	3	0	0	2	-17	3PT%	2-8	25.0
24	Cam Williams	G	21:48	5-11	0-2	0-0	1	4	5	3	0	10	3	4	1	0	0	-14	FT%	2-2	100
00	Treavon Martin		04:13	0-2	0-0	0-0	0	1	1	4	0	0	1	0	0	1	0	-2	GM FG%	26-62	41.9
1	Kenyon Duling		18:48	4-8	2-5	0-0	0	1	1	1	1	10	0	1	0	1	1	-21	3PT% FT%	4-18	22.2
52	ziah James		16:54	1-7	1-5	0-0	0	0	0	1	0	3	0	2	1	0	1	-16		4-4	
5	Mike Adewunmi		16:29	3-7	0-1	0-0	0	2	2	3	1	6	0	0	1	1	0	-6	Dead	Ball Rebo	ounds: 1
55	Lamar Wright		17:59	2-5	0-0	0-0	3	3	6	2	0	4	0	0	0	0	0	-15			
42	Shamar Wright		19:46	2-6	0-1	0-0	0	2	2	3	1	4	3	2	1	0	0	-13			
22	Justin Benton		02:13	0-0	0-0	0-0	0	0	0	0	0	0	0	0	0	0	0	4			
Tean	n						2	1	3			0		2							
Tota	s			26-62	4-18	4-4	8	23	31	25	0	00	11	18	0	0					
									31	20	8	60	11	10	6	3	4	-27			
							0	23	31	25	8	60				Fou					
owa	- 87		Re	cord: 1			0	23	31	20	8	60									
owa	- 87		Re	cord: 1 FG		FT			ounds		8 Duls		Т	ech	nica	Fou		ONE	Shooti	ng By P	eriod
	- 87 Name		Re Min		-0		F	Rebo		F		тр	Т	ech		Fou	is: N		Shooti 1 st FG%	ng By P 11-25	
		F		FG	-0 3P	FT	F	R D	ounds	F	ouls	тр	Т	ech	nica	I Fou	is: N	ONE	1 st FG% 3PT%	11-25 4-12	44.09 33.39
NO. 2	Name	FC	Min	FG M-A	0 3P M-A	FT M-A	F	Rebo RD	ounds R TOT	i Fo	ouls FD	ТР	AS	ech TO	nica ST	Bk BS	IS: N ocks BA	0NE	1 st FG% 3PT% FT%	11-25	44.0° 33.3°
NO. 2	Name Jack Nunge		Min 15:03 26:07	FG M A 0 3	0 3P M-A 0-2	FT M-A 2-2	F 0	Rebo RD	ounds R TOT I 1 I 12	Fi Fi 2	Puls FD 2	TP	AS	TO	nica ST	Bk BS 0	BA 1	ONE +/- 12	1 st FG% 3PT%	11-25 4-12	44.0 33.3 85.7
NO. 2 55	Name Jack Nunge Luka Garza	Ċ	Min 15:03 26:07 19:02	FG M-A 0-3 7-13	0 3P M-A 0-2 0-1	FT M A 2-2 6-10	F 0 1 3	Rebo RD 0 3 9 0 1	ounds r Tor 1 1 12 1	For PF	PUIS FD 2 9	2 20	AS 2	TO 2 2	nica ST 0 0	Fou Black BS 0 2	BA 1	ONE +/- 12 18	1 st FG% 3PT% FT%	11-25 4-12 12-14	44.0 33.3 85.7 48.4 30.8
NO. 2 55 5	Name Jack Nunge Luka Garza CJ Fredrick	C G	Min 15:03 26:07 19:02 27:47	FG M-A 0-3 7-13 2-3	0 3P M-A 0-2 0-1 0-1	FT M-A 2-2 6-10 0-0	F 0 1 3 0	Rebo RD 0 3 9 0 1	ounds r Tor 1 1 12 1	5 Fo 7 PF 2 0 1	PUIS FD 2 9 0	2 20 4	7 AS 2 0 4	ech 2 2 1	nica 0 ST 0 1	 Bk Bs 0 2 0 	BA 1 0	+/- 12 18 17	1 st FG% 3PT% FT% 2 nd FG% 3PT% FT%	11-25 4-12 12-14 15-31 4-13 15-18	44.0 33.3 85.7 48.4 30.8 83.3
NO. 2 55 5 10	Name Jack Nunge Luka Garza CJ Fredrick Joe Wieskamp	C G G	Min 15:03 26:07 19:02 27:47	FG M-A 0-3 7-13 2-3 5-10	0 3P M-A 0-2 0-1 0-1 3-7	FT M-A 2-2 6-10 0-0 3-3	F 0 1 3 (1	Rebo RD 0 3 9 0 1 1 3 0 1	Dunds R TOT 1 12 1 1 3 4 1	5 Fo 7 PF 2 0 1 1 1	PUIS FD 2 9 0 3	2 20 4 16	7 AS 2 0 4 2	2 2 1 1 1	nica 0 0 1 2	Fou Bk BS 0 2 0 1	BA 1 1 0 1	+/- 12 18 17 16	1 st FG% 3PT% FT% 2 nd FG% 3PT% FT% GM FG%	11-25 4-12 12-14 15-31 4-13 15-18 26-56	44.0 33.3 85.7 48.4 30.8 83.3 46.4
NO. 2 55 5 10 30 3	Name Jack Nunge Luka Garza CJ Fredrick Joe Wieskamp Connor McCaffery Jordan Bohannon	C G G	Min 15:03 26:07 19:02 27:47 23:25 19:14	FG M-A 0-3 7-13 2-3 5-10 2-4	0 3P M-A 0-2 0-1 0-1 3-7 1-2	FT M A 2 2 6 10 0 0 3 3 2 2	F 0 1 3 0 1 1 0 0 0	Rebo R D (0 3 9) 1 3) 1 3	Dunds R TOT 1 12 1 12	5 Fo PF 2 0 1	PD 2 9 0 3 3	2 20 4 16 7	7 AS 2 0 4 2 3	2 2 1 1 1 0	nica 0 ST 0 1 2 1	Fou Bk BS 0 2 0 1 0 0 0	EA 1 1 0 1 0 0 0	+/- 12 18 17 16 15 15	1 st FG% 3PT% FT% 2 nd FG% 3PT% FT% GM FG% 3PT%	11-25 4-12 12-14 15-31 4-13 15-18 26-56 8-25	44.0° 33.3° 85.7° 48.4° 30.8° 83.3° 46.4° 32.0°
NO. 2 55 5 10 30	Name Jack Nunge Luka Garza CJ Fredrick Joe Wieskamp Connor McCaffery Jordan Bohannon Ryan Kriener	C G G	Min 15:03 26:07 19:02 27:47 23:25 19:14 14:33	FG MA 0-3 7-13 2-3 5-10 2-4 2-5 2-4	0 3P M-A 0-2 0-1 0-1 3-7 1-2 1-4 0-0	FT M-A 2-2 6-10 0-0 3-3 2-2 4-4 5-5	F 0 1 1 3 0 0 1 1 0 0 0 0	Rebo RD 3 9 1 3 1 3 1 3 1 3 1 3 1 3 1 3 1 3 1 3 1 3	Dunds R TOT 12 12 13 4 1 2 5	Free Free Free Free Free Free Free Free	FD 2 9 0 3 3 2	2 20 4 16 7 9 9	AS 2 0 4 2 3 4 0	2 2 1 1 1 2 2 2 2 2 2 2 2 2 2 2 2 2 2 2	nica 0 0 1 2 1 0 1	Fou Bk BS 0 2 0 1 0 1 0 0 0 0	EA 1 1 1 0 1 0 0 0 0	+/- 12 18 17 16 15 15 15	1 st FG% 3PT% FT% 2 nd FG% 3PT% FT% GM FG% 3PT% FT%	11-25 4-12 12-14 15-31 4-13 15-18 26-56 8-25 27-32	44.03 33.39 85.79 48.49 30.89 83.39 46.49 32.09 84.49
2 55 5 10 30 3	Name Jack Nunge Luka Garza CJ Fredrick Joe Wieskamp Connor McCaffery Jordan Bohannon	C G G	Min 15:03 26:07 19:02 27:47 23:25 19:14	FG M-A 0-3 7-13 2-3 5-10 2-4 2-5	0 3P M A 0 2 0 1 0 1 3 7 1 2 1 4	FT M-A 2-2 6-10 0-0 3-3 2-2 4-4	F 0 1 3 0 1 1 0 0 0	Rebo RD 1 (3 9 1 3 1 3 1 3 1 3 1 1 1 3 1 1 1 3 1 1 1 1	ounds R TOT 12 12 14 1 2 5 0	Free Free Free Free Free Free Free Free	FD 2 9 0 3 3 2	TP 2 20 4 16 7 9	7 AS 2 0 4 2 3 4	2 2 1 1 1 0	nica 0 0 1 2 1 0	Fou Bk BS 0 2 0 1 0 0 0	EA 1 1 0 1 0 0 0	+/- 12 18 17 16 15 15	1 st FG% 3PT% FT% 2 nd FG% 3PT% FT% GM FG% 3PT% FT%	11-25 4-12 12-14 15-31 4-13 15-18 26-56 8-25	44.03 33.39 85.79 48.49 30.89 83.39 46.49 32.09 84.49

5 C.1Predrick G 1902 23 0.1 0.0 0.1 1 1 0 4 4 1 1 0 0.0 1 1 1 0 0.0 1 1 1 1 0 0 1 1 1 1 0 0 0 1 1 1 1 0 0 0 1 1 1 1 0 0 0 1 1 1 0 0 0 1<	55 Luka	Garza	(C 26:07	7-13	0-1	6-10	3	9	12	0	9	20	0	2	0	2	1	18	F170	12-14
10 Occontraction 0 1	5 CJ Fr	edrick	(G 19:02	2-3	0-1	0-0	0	1	1	1	0	4	4	1	1	0	0	17		15-31
Sol Collino Inductatieiry G 2545 2-4 PC 2-2 0 0 1 1 0 0 0 15 Sol Collino Inductatieiry G 2545 2-4 PC 2-2 0 2 1 1 0 0 0 15 Startinic MicCattley 1433 24 PC 2-2 0 0 1 1 0 0 0 15 22 Patrick MicCattley 1617 2-7 0-3 0-2 2 4 0 0 0 0 1 1 1 0 0 0 1 21 Abata Patrick MicCattley 1617 2-7 0-3 0-2 2 4 0 0 0 0 0 1 1 1 0 0 0 1 1 1 1 0 0 0 1 1 1 1 0 1 0 1 <td< th=""><th>10 Joe W</th><th>/ieskamp</th><th></th><th>G 27:47</th><th>5-10</th><th>3-7</th><th>3-3</th><th>1</th><th>3</th><th>4</th><th>1</th><th>3</th><th>16</th><th>2</th><th>1</th><th>2</th><th>1</th><th>1</th><th>16</th><th></th><th></th></td<>	10 Joe W	/ieskamp		G 27:47	5-10	3-7	3-3	1	3	4	1	3	16	2	1	2	1	1	16		
3 3 24 0 2 2 0 2 1 0	30 Conn	or McCaf	ffery (3 23:25	2-4	1-2	2-2	0	1	1	1	3	7	3	1	1	0	0	15		
Is regard Refer 14:33 24 04 05 0 5 1 1 0 0 1 1 0 0 1 1 0 0 1 1 1 0 0 1 1 1 0 0 1 <t< th=""><th>3 Jorda</th><th>n Bohanr</th><th>non</th><th>19:14</th><th>2-5</th><th>1-4</th><th>4-4</th><th>0</th><th>2</th><th>2</th><th>0</th><th>2</th><th>9</th><th>4</th><th>0</th><th>0</th><th>0</th><th>0</th><th>15</th><th></th><th></th></t<>	3 Jorda	n Bohanr	non	19:14	2-5	1-4	4-4	0	2	2	0	2	9	4	0	0	0	0	15		
4 Bakari Evelyn 1532 1-2 1-2 2-2 0 0 0 1 1 1 1 0 0 0 10 0 0 0 10 0 0 0 10 0 0 0 10 1 1 1 1 1 1 1 0 0 0 10 10 10 10 10 10 10 10 10 10 10 10 10 10 10 10 11	15 Ryan	Kriener		14:33	2-4	0-0	5-5	0	5	5	1	3	9	0	2	1	0	0	15		
22 Paintex McCatarely 16:17 24 0	4 Bakar	i Evelyn		15:32	1-2	1-2	2-2	0	0	0	1	1	5	1	1	0	0	0	13		
20 Ray TI 04 55 00 Q0 2 0 1 1 2 0 0 2 1 0 -1 13 Austin Ash 213 PO Q0 Q0 Q0 0 <th>22 Patric</th> <th>k McCaf</th> <th>fery</th> <th>16:17</th> <th>2-7</th> <th>0-3</th> <th>0-0</th> <th>2</th> <th>2</th> <th>4</th> <th>0</th> <th>0</th> <th>4</th> <th>0</th> <th>0</th> <th>0</th> <th>0</th> <th>0</th> <th>10</th> <th>Dead</th> <th>Ball Report</th>	22 Patric	k McCaf	fery	16:17	2-7	0-3	0-0	2	2	4	0	0	4	0	0	0	0	0	10	Dead	Ball Report
13 Austin Aeh 02:13 0-0 0-0 0	1 Joe T	oussiant		14:49	3-5	2-3	1-2	0	0	0	0	1	9	1	1	2	0	0	10		
24 Nicolas Hobbs 01:03 0-0 0-0 0	20 Riley	Ti		04:55	0-0	0-0	2-2	0	1	1	1	1	2	0	0	2	1	0	-1		
Team 4 3 7 0 0 0 Totals 26-56 8-25 27-32 11 27 38 8 25 87 71 12 9 4 3 27 Technical Foults: NONE Biggest lead 31(2 rd 2.24) Paints from SUE IOWA Period by Period Scoring Best Scoring Run 5 (1 st 16:57) 7 (1 st 17:00) Paint 30 36 SUE 24 60 Times Tied 1 Fast Bracks 10 20 Form 34 60	13 Austin	n Ash		02:13	0-0	0-0	0-0	0	0	0	0	0	0	0	1	0	0	0	-4		
Stute IOMA Points from Stute IOMA Period by Period Scoring Biggest lead 3 (1 ⁵¹ (8.57) 31 (2 ⁵² 2.24) Paint 30 36 15 11 12 9 4 3 27 Bast Scoring Run 5 (1 ⁵¹ (8.57) 31 (2 ⁵² 2.24) Punovers 15 11 15 26 0 15 11 15 26 0 15 12 24 60 15 12 24 60 15 16 16 16 16 16 16 16 16 16 16 16 16 16 16 17 12 9 4 3 27	24 Nicola	as Hobbs		01:03	0-0	0-0	0-0	0	0	0	0	0	0	0	0	0	0	0	-1		
SiUE IOWA Technical Fouls: NONE Biggest lead 3 (1 ⁵¹ 18.57) 31 (2 ⁵² 2.24) Points from SIUE OWA Period by Period Scoring Best Scoring Run 5 (1 ⁵¹ 16.57) 7 (1 ⁵¹ 17.00) Paint 30 36 SUUE SUUE Laad Changes 2 Second Change 4 13 SUUE 60 Times Tied 1 Fast Braks 10 20 PUMA 29 6 97	Team							4	3	7			0		0						
SiUE IOWA Points from SIUE IOWA Period by Period Scoring Biggest lead 3 (1 ⁵¹ 18:57) 31 (2 ⁵⁷ 2:24) Turnovers 15 11 1st 2nd ToT Best Scoring Run 5 (1 ⁵¹ 18:57) 7 (1 ⁵¹ 17:00) Paint 30 36 Suce 2a Suce 2a Suce 2a 54 60 Times Tied 1 Fast Breaks 10 20 Funda 92 40 97	Totals				26-56	8-25	27-32	11	27	38	8	25	87	17	12	9	4	3	27		
Biggest lead 3 (1 ⁵¹ 16:57) 31 (2 ⁵² 22-4) Turnovers 15 11 Best Scoring Run 5 (1 ⁵¹ 16:57) 7 (1 ⁵¹ 17:00) Paint 30 66 15 11 Best Scoring Run 5 (1 ⁵¹ 16:57) 7 (1 ⁵¹ 17:00) Paint 30 66 15 11 Times Tied 1 Fast Breaks 10 20 FUMA 28 40 97														Т	echr	nical	Fou	s: N	ONE		
Biggest lead 3 (1 ⁵¹ 18:57) [31 (2 ⁷² 2:24) Turnovers 15 11 1st 2/2nd TOT Best Scoring Run 5 (1 ⁵¹ 18:57) 7 (1 ⁵¹ 17:00) Paint 30 36 SUE 28 460 Ladd Changes 2 Second Chance 4 13 SUE 28 460 Times Tied 1 Fast Breaks 10 20 Fast Breaks 10 20		[SIUE	IOV	/A	Dela			leu	ur lu	-	đ r						_			
Best Scoring Run 5 (1 ^{s1} 16.57) 7 (1 ^{s1} 17.00) Paint 30 36 Iss 2ind 101 Lead Changes 2 Second Changes 4 60 1 Fast Breaks 10 20 FWMA 28 40 97	Biggest le	ad	3 (1 st 18·57)	31 (2 nd	2.24)							¥	Peric		<u> </u>		-				
Lead Changes 2 Second Chance 4 13 SIUE 26 34 60 Times Tied 1 Fast Breaks 10 20 PMA 28 40 97	Best Scori								-	-		╡┟			1st	2nd	T	от			
Times Tied 1 Fast Breaks 10 20			5 (1** 18:57)	7 (1311	7:00)					-		4	SIU	E	26	34	6	50			
				2								4	-10	-		34	1	~~			
Time with Lead 00:33 38:08 Bench 27 38				1				;	-			4	ION	Δ	38	49	6	37			
	Time with	Lead	00:33	38:0	08	Bend	:h		2	7	38	ΙL		•••		10	1				

Game 3 - Iowa 87, Oral Roberts 74

Drall	Roberts - 74		Re	cord: 1																	
				FG	3P	FT	Re	ebou	unds	Fo	uls	ΤР	AS	то	ет	Blo	cks	+/-	Shooti	ng By P	eriod
NO.	Name		Min	M-A	M-A	M-A	OR	DR	TOT	PF	FD	TP	AS	10	31	BS	BA	T/-	1 st FG%	14-30	46.7%
00	Kevin Obanor	F	27:47	3-11	1-4	1-2	5	4	9	1	2	8	0	2	0	0	0	-24	3PT%	6-14	42.9%
23	Emmanuel Nzekwesi	F	21:42	6-12	1-1	1-1	1	7	8	2	1	14	0	0	0	1	1	3	FT%	6-7	85.7%
2	Deondre Burns	G	33:03	2-8	0-1	4-4	0	5	5	3	5	8	4	4	0	0	2	-13	2 nd FG%	14-35	40.0%
3	Max Abmas	G	25:58	9-16	4-10	3-3	0	0	0	1	2	25	0	1	1	0	0	-11	3PT%	2-9	22.2%
12	R.J. Fuqua	G	29:31	3-6	0-0	0-0	0	1	1	4	1	6	5	1	2	0	0	0	FT%	4-5	80%
1	Elijah Lufile		17:12	1-2	0-0	0-0	1	2	3	5	1	2	0	2	0	0	0	-9	GM FG%	28-65	43.1%
10	Sam Kearns		28:25	2-6	1-5	0-0	0	1	1	1	1	5	2	2	0	0	0	-14	3PT% FT%	8-23 10-12	34.8% 83.3%
21	Ty Lazenby		03:49	2-3	1-1	0-0	0	2	2	3	2	5	1	0	0	0	0	4			03.3% ounds: 2. (
13	Aidan Saunders		02:20	0-0	0-0	0-0	0	1	1	1	0	0	0	0	0	0	0	-1	Dead	Ball Reb	bunds: 2, 0
22	Francis Lācis		10:13	0-1	0-1	1-2	0	1	1	0	2	1	0	0	0	0	0	0			
Tear	n						2	1	3			0		0							
Tota	s			28-65	8-23	10-12	9	25	34	21	17	74	12	12	3	1	3	-13			
													Т	echr	nical	Fou	Is: N	IONE			
owa	va - 87 Record: 2-1 Technical Fouls: NONE																				
				FG	3P	FT	Re	ebou	unds	Fo	uls	ΤР	AS	то	ST	Blo	ocks	+/-	Shooti	ng By P	eriod
NO.	Name		Min	M-A	M-A	M-A	OR	DR	TOT	PF	FD	IP	AS	10	51	BS	BA	Ŧ/-	1 st FG%	19-33	57.6%
2	Jack Nunge	F	27:05	6-13	2-5	0-0	3	7	10	2	0	14	2	1	0	0	0	16	3PT%	6-12	50.0%
55	Luka Garza	С	29:46	12-19	2-4	4-8	6	4	10	1	4	30	1	2	2	1	0	18	FT%	11-19	57.9%
5	CJ Fredrick	G	23:51	2-7	1-4	1-1	3	2	5	2	4	6	3	1	0	1	0	16	2 nd FG%	13-35	37.1%
10	Joe Wieskamp	G	29:35	3-7	0-1	5-8	2	4	6	2	5	11	3	1	0	1	0	18	3PT%	2-12	16.7%
30	Connor McCaffery	G	27:38	3-6	0-2	4-5	0	3	3	3	3	10	7	1	2	0	0	18	FT%	4-7	57.1%
3	Jordan Bohannon		22:18	4-8	3-7	0-0	0	1	1	3	0	11	2	0	1	0	0	-5	GM FG%	32-68	47.1%
15	Ryan Kriener		12:55	1-2	0-0	0-1	1	2	3	0	2	2	1	1	0	0	0	-3	3PT% FT%	8-24 15-26	33.3% 57.7%
1	Joe Toussaint		06:13	1-2	0-0	0-0	0	0	0	2	0	2	1	0	0	0	0	-3			
4	Bakari Evelyn		10:25	0-1	0-1	0-0	0	1	1	1	0	0	0	1	0	0	0	-5	Dead	Ball Keb	ounds: 5, 1
35	Corde Pems		10:14	0-3	0-0	1-3	0	1	1	1	3	1	1	0	0	0	1	-5			
Tear	n						2	2	4			0		0							
Tota	s			32-68	8-24	15-26	17	27	44	17	21	87	21	8	5	3	1	13			
													T	echr	nica	Fou	Is: N	IONE			
	ORU	Т	IOV	VA.							-							-			
Biac	jest lead 3 (1 st 19:3)					nts from			DRU		Α	Per	iod I	oy Pe	erio	d Sc	orin	9			
	0 (1 10.0					novers	•		10	18	4			1st	2r	id 🗍	тот				
	t Scoring Run 7 (2nd 1:34	I)	9 (1 st 1	2:40)	Pair				36	42	4	OF		40	3	4	74	T			
	d Changes			ond Cl			9	13	4		10	40	1.3	+	14						
	es Tied			t Break	s		14	13			WA	55	3	, Т	87						
	with Lead 00:17		39:0		Ber				13	16											

Game 2 - DePaul 93, Iowa 78

)ePa	ul - 93		R	ecord: 4	1-0																	
				FG	3P	FT	R	ebo	unds	Fo	uls	ΤР	AS	то	ST	Bio	ocks	+/-		Shooti	ng By Pe	eriod
NO.	Name		Min	M-A	M-A	M-A	OF	R	TOT	PF	FD	11	AS	10	31	BS	BA	T/-			22-35	62.9%
1	Romeo Weem	is F	35:30	4-7	1-2	0-0	1	5	6	3	0	9	5	2	1	3	0	14		3PT%	8-14	57.1%
2	Jaylen Butz	F	20:17	3-4	0-0	2-4	0	3	3	5	2	8	1	2	1	1	1	16		FT%	1-3	33,3%
4	Pau Reed	F	35:02	10-14	3-4	2-2	1	11	12	2	1	25	1	3	4	2	0	16		FG%	13-22	59.1%
5	Jalen Colemar	-Lands G	33:55	5-11	4-8	3-5	1	1	2	2	5	17	5	1	2	0	0	18		3PT%	3-6	50.0%
11	Charlie Moore	G	16:44	3-6	1-3	1-2	0	1	1	4	1	8	3	3	0	0	0	2		FT%	11-17	64.7%
3	Devin Gage		29:00	6-6	1-1	0-1	0	2	2	2	3	13	4	4	3	1	0	6	GM	FG%	35-57	61.4%
13	Darious Ha		17:43	1-3	0-0	4-6	2	1	3	3	3	6	1	3	0	0	1	-7		3PT%	11-20 12-20	55.0% 60.0%
0	Markese Jacob	os	10:06	2-4	1-2	0-0	0	0	0	2	0	5	0	1	1	1	0	8		FT%		
14	Nick Ongenda		01:43	1-2	0-0	0-0	0	1	1	2	0	2	0	0	0	0	0	2		Dead	Sall Rebo	unds: 5,
Tean	n						0	4	4			0		2								
Tota	s			35-57	11-20	12-20) 5	29	34	25	15	93	20	21	12	8	2	15				
													Te	echn	ical	Fou	s: N	IONE				
owa	- 78		R	ecord: 1																		
				FG	3P	FT		bou		Fo		ΤР	AS	то		Blo		+/-			ng By Po	
	Name		Min	M-A	M-A	MHA		DR	TOT		FD					BS	BA	· ·	1 st	FG%	10-29	34.5%
2	Jack Nunge	F		0-2	0-0	0-0	0	0	0	1	0	0	0	1	0	0	1	-9		3PT%	2-8	25.0%
55	Luka Garza	C		5-12	2-3	2-2	4	4	8	0	2	14	1	3	0	1	1	-8		FT%	8-10	80%
5	CJ Fredrick	G		5-7	2-3	4-6	0	0	0	3	4	16	1	2	2	0	0	-13	2 ^{na}	FG%	14-27	51.9%
10	Joe Wieskamp			1-7	0-3	2-2	0	5	5	1	2	4	1	3	2	0	2	-14		3PT%	4-10	40.0%
30	Connor McCaf	fery G		1-3	1-2	6-6	0	0	0	3	3	9	3	2	0	0	0	-16	~	FT% FG%	16-22 24-56	72.7%
15	Ryan Kriener		17:19	5-5	0-0	3-5	3	5	8	1	6	13	0	4	0	0	0	-9		3PT%	24 00 6 18	42.9%
3	Jordan Bohanr	non	16:06	1-6	1-3	0-0	0	0	0	1	0	3	0	2	1	0	0	-10		FT%	24-32	75.0%
1	Joe Toussaint		13:08	4-7	0-1	5-7	0	1	1	2	4	13	2	1	2	0	0	-1	L			unds: 3.
4	Bakari Evelyn		15:35	0-2	0-2	0-0	0	1	1	1	1	0	3	0	2	0	1	-2		boaa	541111000	on 100. 0,
	Corde Pems		13:04	0-1	0-0	2-4	0	2	2	1	2	2	0	0	0	1	1	2				
22	Patrick McCaff	lery	10:27	1-3	0-1	0-0	0	1	1	2	1	2	1	0	1	0	2	-3				
	Riley Ti		03:44	1-1	0-0	0-0	0	0	0	0	0	2	0	1	0	0	0	8				
Tean				01.00	0.40	01.00	1	1	2	10		0	10	0	10	0						
Tota	ls			24-56	6-18	24-32	8	20	28			78	12		10	2	8	-15				
										т	ech	nica	al Fo	uls: '	Fous	sair	t 2 nd	9:10				
		DEPAUL	101	VA	Poir	ts fron	0	D	EPAU		WA	Π	Peric	d bu	Dor	ind	6 00	rina				
Bigg	est lead	25 (1 st 0:57)	0 (1 st 2	20:00)		overs		-	25		21	łŀ	enc	uby		10u		OT				
Best	Scoring Run	13 (1 st 17:02)	7 (2 nd	2:00)	Pain			+	42		32	t ŀ				1						
Leac	l Changes	(Sec	ond Ch	anc	e	8		10	11	DEP	AUL	53	4		93				
	s Tied	()		Fast	Break	s	Γ	19	T	18	ΙΓ	101	~~~	30	4		78				
Time	e with Lead	39:39	00:	00	Ben	ala		1	26	1	35		- 101	/wA	1.30	14	5	10				

Game 4 - Iowa 83, North Florida 68

				FG	3P	FT	Re	bou	shn	Fo	uls					Blo	cks			Shootir	ng By Pe	eriod
NO.	Name		Min	M-A	M-A	M-A	OR		тот		FD	ΤР	AS	то	ST	BS	BA	+/-		FG%	12-29	41.49
2	Wajid Aminu	F	27:55	6-16	0-1	1-2	3	4	7	2	2	13	0	1	0	5	1	-9		3PT%	6-12	50.09
5	Dorian James	F	26:02	2-5	0-0	0-0	2	2	4	2	0	4	0	0	1	0	1	-9		FT%	5-5	1009
23	Carter Hendrick	sen F	34:22	5-9	3-7	4-4	0	9	9	3	3	17	3	1	0	0	0	-10	2nd	FG%	12-32	37.59
3	J.T. Escobar	G	27:42	4-10	2-6	2-2	0	1	1	1	1	12	1	1	0	0	2	-14		3PT%	6-17	35.39
10	van Gandia-Ros	sa G	34:36	6-11	6-9	0-0	0	3	3	1	1	18	7	2	2	0	0	-12		FT%	3-5	60%
12	Ryan Burkhardt		17:57	0-4	0-4	0-0	1	0	1	3	1	0	1	0	0	0	1	-4	GM	FG%	24-61	39.39
21	Josh Endicott		11:22	0-3	0-0	1-2	0	1	1	2	1	1	0	2	0	0	1	-8		3PT%	12-29	41.4%
0	Emmanuel Adeo	doyin	13:43	1-2	1-1	0-0	1	1	2	3	0	3	2	3	1	0	1	-6		FT%	8-10	80.09
4	Ezekie Balogun		06:21	0-1	0-1	0-0	1	3	4	1	1	0	1	0	0	0	0	-3		Dead I	Ball Rebo	ounds: 2,
Tear	n						1	2	3			0		1								
Tota	s			24-61	12-29	8-10	9	26	35	18	10	68	15	11	4	5	7	-15				
													т	echr	nica	Foi	IS: N	ONE				
owa	- 83		R	ecord: 3	-1																	
				FG	3P	FT	Re	bou	nds	Fo	uls					Blo	ocks			Shootir	ng By Pe	eriod
NO.	Name		Min	M-A	M-A	M-A	OR	DR	тот		FD	ΤР	AS	то	ST	BS	BA	+/-	1 st	FG%	15-38	39.5%
2	Jack Nunge	F	24:15	5-11	1-5	0-0	1	6	7	2	0	11	3	1	1	0	0	8		ЗРТ%	2-10	20.09
55	Luka Garza	C	27:55	12-18	2-2	3-6	5	7	12	2	5	29	0	0	0	3	2	10		FT%	7-11	63.69
5	CJ Fredrick	G	18:54	2-6	1-2	0-0	0	0	0	1	0	5	3	1	0	0	1	12	2nd	FG%	17-34	50.0%
10	Joe Wieskamp	G	25:56	6-12	1-3	1-2	5	3	8	0	1	14	2	0	0	2	1	18		3PT%	4-12	33.39
30	Connor McCaffe	ery G	22:37	0-2	0-2	0-0	0	3	3	2	1	0	7	1	0	1	0	3		FT%	6-9	66.79
15	Ryan Kriener		13:20	2-3	0-0	3-4	3	0	3	1	3	7	0	0	1	1	0	5	GM	FG%	32-72	44.49
3	Jordan Bohanno	n	18:19	2-8	1-6	0-0	0	1	1	0	2	5	2	0	1	0	0	12		3PT%	6-22	27.3%
1	Joe Toussaint		18:50	3-5	0-0	4-4	2	1	3	1	3	10	4	1	0	0	0	6		FT%	13-20	65.0%
35	Corde Pems		14:30	0-3	0-0	2-4	3	4	7	0	3	2	0	1	0	0	1	7		Dead I	Ball Rebo	ounds: 1,
4	Bakari Evelyn		12:44	0-4	0-2	0-0	0	0	0	1	0	0	1	1	0	0	0	0				
13	Austin Ash		01:20	0-0	0-0	0-0	0	0	0	0	0	0	0	0	0	0	0	-3				
20	Riley Til		01:20	0-0	0-0	0-0	0	0	0	0	0	0	0	0	0	0	0	-3				
Tear	n						1	3	4			0		0								
Tota	ls			32-72	6-22	13-20	20	28	48	10	18	83	22	6	3	7	5	15				
													Т	echr	nica	Fou	Is: N	ONE				
		UNF	IOV	VA	Dair	ts fro		hu	NE	ow		-										
Biac	est lead 6	(1 st 16:04)	24 (2nd	7:00)				-		16	4	Per	iod				orin	3				
						novers			7					1st			тот					
200	Scoring Run -		he lend		Dain		<u> </u>		~	10	-			ISL	2r	u	101					

		24 (2 nd 7:00)	Turnovers	7	16		1st	2nd	TOT
Best Scoring Run	7 (1 st 16:04)	10 (2 nd 14:19)	Paint	22	40				
Lead Changes		10	Second Chance	8	24	UNF	35	33	68
Times Tied		7	Fast Breaks	5	14	IOWA	39	44	83
Time with Lead	07:52	29:33	Bench	4	24	IOWA	39	44	83

Game 5 - Iowa 85, Cal Poly 59

Cal P	oly - 59		Ree	ord: 1-5																		
				FG	3P	FT	Re	bou	inds	Fo	uls	тр	40	то	ст	Blo	cks	+/-		Shootin	ng By Pe	riod
NO.	Name		Min	M-A	M-A	M-A	OR	DR	тот	PF	FD		AS	10	31	BS	BA	+/-	1 st	FG%	11-34	32.4%
14	Tuukka Jaakkola	F	34:04	9-10	0-0	0-0	1	1	2	1	0	18	0	1	0	1	1	-21		3PT%	0-10	0.0%
33	Kyle Colvin	F	18:41	0-6	0-3	0-0	2	1	3	4	0	0	1	0	1	0	2	-9		FT%	3-3	100%
2	Malek Harwell	G	26:39	3-8	2-5	2-2	2	3	5	2	3	10	0	3	0	1	2	-16	2 nd	FG%	13-31	41.9%
24	Junior Ballard	G	25:54	5-18	1-7	0-0	1	3	4	2	0	11	1	1	2	0	0	-12		3PT%	3-12	25.0%
25	Jamal Smith	G	16:27	0-4	0-2	0-0	0	1	1	3	0	0	0	0	1	0	0	-10		FT%	5-6	83.3%
15	Alimamy Koroma		17:09	2-7	0-0	3-3	2	5	7	4	2	7	1	0	0	0	0	-9	GM	FG%	24-65	36.9%
00	Keith Smith		22:11	2-5	0-1	0-0	0	3	3	0	0	4	5	3	2	0	1	-21		3PT%	3-22	13.6%
3	Colby Rogers		18:25	2-4	0-2	0-0	0	2	2	2	0	4	1	3	0	0	0	-20		FT%	8-9	88.9%
5	Mark Crowe		07:45	1-2	0-1	0-0	0	0	0	2	1	2	0	1	1	0	0	-5		Dead	Ball Rebo	unds: 1, 0
1	Job Alexander		08:49	0-0	0-0	1-2	0	1	1	1	1	1	0	1	0	0	0	-10				
22	Colin McCarthy		02:38	0-1	0-1	2-2	0	1	1	0	2	2	1	0	0	0	0	3				
10	Jared Rice		01:18	0-0	0-0	0-0	0	0	0	0	0	0	1	0	0	0	0	0				
Tear	n						2	1	3			0		1								
Tota	ls			24-65	3-22	8-9	10	22	32	21	9	59	11	14	7	2	6	-26				
													٦	ech	nical	Fou	ls::N	ONE				

lowa	- 85	R	ecord: 4-	1																
			FG	3P	FT	Re	bou	Inds	Fo	uls	ΤР	• •	то	ст	Blo	cks	+/-	Shoot	ng By Pe	eriod
NO.	Name	Min	M-A	M-A	M-A	OR	DR	тот	PF	FD	IP	AS	10	51	BS	BA	+/-	1 st FG%	14-31	45.2%
2	Jack Nunge	11:55	1-4	0-2	1-2	2	3	5	0	2	3	2	1	0	0	0	10	3PT%	3-9	33.3%
55	Luka Garza	26:53	8-13	1-2	1-2	1	8	9	0	2	18	1	1	0	3	0	20	FT%	4-6	66.7%
5	CJ Fredrick (3 25:46	7-8	5-5	2-3	1	0	1	0	3	21	5	0	1	0	0	16	2 nd FG%	16-26	61.5%
10	Joe Wieskamp	G 27:36	3-7	1-3	3-3	3	2	5	1	2	10	1	1	0	1	1	21	3PT%	4-7	57.1%
30	Connor McCaffery	G 29:30	2-4	0-1	2-2	1	1	2	0	1	6	7	2	3	0	0	24	FT%	14-23	60.9%
1	Joe Toussaint	17:23	1-9	0-2	3-5	3	5	8	0	3	5	2	2	1	0	1	18	GM FG%	30-57	52.6%
4	Bakari Evelyn	14:29	2-2	0-0	0-1	0	0	0	0	1	4	0	3	0	0	0	5	3PT%	7-16	43.8%
15	Ryan Kriener	14:59	3-3	0-0	1-2	1	3	4	2	1	7	1	0	2	1	0	6	FT%	18-29	62.1%
35	Cordell Pemsl	15:52	3-5	0-0	4-5	0	3	3	3	4	10	2	0	0	0	0	19	Dead	Ball Rebo	unds: 4, 0
20	Riley Till	07:43	0-0	0-0	1-4	0	2	2	1	2	1	0	0	0	1	0	0			
0	Michael Baer	02:38	0-0	0-0	0-0	0	1	1	0	0	0	0	0	0	0	0	-3			
13	Austin Ash	02:38	0-2	0-1	0-0	0	0	0	1	0	0	0	0	1	0	0	-3			
24	Nicolas Hobbs	02:38	0-0	0-0	0-0	0	0	0	1	0	0	0	1	0	0	0	-3			
Tear	n					0	3	3			0		0							
Tota	Is		30-57	7-16	18-29	12	31	43	9	21	85	21	11	8	6	2	26			

Totals		3	0-57	7-16	18-29	12	31	43	9	21	85	21	11	8	6	2	26
												Те	chn	ical	Fouls	s::N	ONE
	CALPOL	IOWA	П	Doint	from		CAL	POL		M/A							
Biggest lead	0 (1 st 20:00)	on (and au							10	WA	Pe	riod	by I	Perio	od So	orin	g
	,		-	Turno	vers			12	1	17				1st	2nd	TO	г
Best Scoring Run	6(1st 12:48)	9(2 nd 11:3	6)	Paint			1	34	3	34			~.	05			
Lead Changes		0		Secon	d Char	nce		8	-	13	C.	ALP		25	34	59	
Times Tied		0		Fast E	reaks			11	•	10		low		35	50	85	
Time with Lead	00:00	39:36		Bench	1		2	20	2	27	11 '		~	30	50	80	

Game 7 - San Diego State 83, Iowa 73

				FG	3P	FT	Re	ebou	unds	Fo	uls	ΤР		-		Blo	cks			Shooti	ng By Pe	riod
NO.	Name		Min	M-A	M-A	M-A	OR	DR	тот	PF	FD	IP	AS	то	SI	BS	BA	+/-	151	FG%	12-23	52.2%
5	Yanni Wetzell	F	29:42	6-9	1-1	1-2	0	3	3	3	2	14	0	1	1	0	0	15		3PT%	6-12	50.0%
31	Nathan Mensah	F	16:51	0-0	0-0	2-2	0	2	2	3	3	2	0	1	2	3	0	4		FT%	2-2	100%
10	KJ Feagin	G	29:22	3-9	2-4	2-2	1	3	4	3	3	10	5	4	0	0	0	19	2 ⁿ	d FG%	15-29	51.7%
20	Jordan Schakel	G	33:54	5-6	4-5	0-0	2	4	6	0	0	14	0	0	0	0	0	9		3PT%	5-12	41.7%
22	Malachi Flynn	G	29:12	8-16	3-10	9-9	1	4	5	4	6	28	4	1	3	0	0	11		FT%	16-17	94.1%
35	Joel Mensah		04:51	0-0	0-0	0-0	0	0	0	0	0	0	0	0	0	0	0	5	GN	IFG%	27-52	51.9%
4	Trey Pulliam		13:16	1-4	0-0	0-0	1	1	2	2	0	2	2	2	0	0	0	-9		3PT%	11-24	45.8%
11	Matt Mitchell		24:09	4-6	1-2	2-2	0	3	3	3	4	11	0	2	0	1	0	12		FT%	18-19	94.7%
3	Aguek Arop		10:05	0-0	0-0	0-0	0	0	0	0	0	0	1	2	0	0	0	-15		Dead	Ball Rebo	unds: 2, I
2	Adam Seiko		08:38	0-2	0-2	2-2	0	1	1	2	1	2	1	1	0	0	0	-1				
												0		1								
Tear	m						3	0	3			0										
Tota	ls			27-52		18-19	3	21	3 29	20		83	13 nica	15	6 J IS: F	4 eag	0 in 2 ⁿ	10 ¹ 0:35				
Tota	ls					18-19 FT	8	21		20 For	1	83 Tech	nica	15 I Foi	uls:F	eag		¹ 0:35		Shooti	ng By Pe	riod
Tota	ls			cord: 5-	2	FT	8 Re	21 bou	29	Fo	1	83		15	uls:F	eag	in 2 ⁿ		1 ⁵¹		ng By Pe 13-28	
Tota	- 73	С	Re	cord: 5- FG	2 3P	FT	8 Re	21 bou	29 Inds	Fo	uls	83 Tech	nica	15 I Foi	uls:F	eag Blo	in 2 ⁿ	¹ 0:35				46.4%
Tota	- 73 Name	CG	Re Min 24:38	FG M-A	2 3P M-A	FT M-A	8 Rel OR	21 bou DR	29 Inds TOT	Fo	uls FD	83 Tech	nica AS	15 For	uls:F	eag Blo BS	in 2 ⁿ	10:35 +/-		FG%	13-28	46.4% 42.9%
NO.	- 73 - Name Luka Garza	-	Re Min 24:38	FG M-A 3-8	2 3P M-A 1-3	FT M-A 2-2	Rel OR 3	21 bou DR 5	29 Inds TOT 8	For PF	uls FD 2	83 Tech 9 3 16	AS	15 I Foi TO 2	uls:F ST	eag Blo BS 0	in 2 ⁿ cks BA 0	+/- -13	15	FG% 3PT%	13-28 6-14	46.4% 42.9% 90%
NO.	- 73 - 73 Name Luka Garza Jordan Bohannon	G	Re Min 24:38 23:01	Cord: 5- FG M-A 3-8 1-4	2 3P M-A 1-3 1-3	FT M-A 2-2 0-0	Rel or 3 0	21 bou DR 5 0	29 Inds TOT 8 0	For PF 4 2	uls FD 2 1	83 Tech TP 9 3	AS 1 2	15 For TO 2 3	uls:F ST 1 2	Blo BS 0	in 2 ⁿ	+/- -13 -19	15	FG% 3PT% FT%	13-28 6-14 9-10	46.4% 42.9% 90% 34.5%
NO.	- 73 Name Luka Garza Jordan Bohannon CJ Fredrick	G	Re 24:38 23:01 31:30 26:07	FG M-A 3-8 1-4 6-10	2 M-A 1-3 1-3 2-5	FT M-A 2-2 0-0 2-3	8 Rel 0R 3 0 2	21 bou DR 5 0 1	29 Inds TOT 8 0 3	For PF 4 2	uls FD 2 1 2	83 Tech 9 3 16	AS 1 2 5	15 For 2 3 1	uls:F	Blo BS 0 0 0	in 2 ⁿⁱ cks BA 0 0	+/- -13 -19 -8	15	FG% 3PT% FT% FG%	13-28 6-14 9-10 10-29	46.4% 42.9% 90% 34.5% 33.3%
NO. 55 3 5 10 30 1	-73 Name Luka Garza Jordan Bohannon CJ Fredrick Joe Wieskamp Connor McCaffery Joe Toussaint	G G G	Re 24:38 23:01 31:30 26:07 27:56 22:22	FG M-A 3-8 1-4 6-10 2-10 5-7 2-11	2 3P M-A 1-3 1-3 2-5 1-4 2-3 0-2	FT M-A 2-2 0-0 2-3 0-0 3-4 9-9	8 0 0 2 1 0 1	21 bou DR 5 0 1 0 5 0 5 0	29 Inds TOT 8 0 3 1 5 1	For PF 4 2 1 0 4 1	uls FD 2 1 2 0 4 6	83 Tech 9 3 16 5 15 13	AS 1 2 5 0 3 4	15 For 2 3 1 0 4	ST 1 2 1 0 2	Blo BS 0 0 0 0 0 0 0 0	in 2 ⁿ	+/- -13 -19 -21 -24 6	1 st 2 ⁿ	FG% 3PT% FT% FG% 3PT%	13-28 6-14 9-10 10-29 3-9	46.4% 42.9% 90% 34.5% 33.3% 90%
NO. 55 3 5 10 30	Is - 73 Name Luka Garza Jordan Bohannon CJ Fredrick Joe Wisskamp Connor McCaffery Joe Toussaint Cordell Pemsl	G G G	Re 24:38 23:01 31:30 26:07 27:56 22:22 11:11	FG M-A 3-8 1-4 6-10 2-10 5-7	2 3P M-A 1-3 1-3 2-5 1-4 2-3 0-2 0-0	FT M-A 2-2 0-0 2-3 0-0 3-4 9-9 0-0	8 0 0 2 1 0	21 bou DR 5 0 1 0 5	29 Inds TOT 8 0 3 1 5 1 2	For PF 4 2 1 0 4 1 3	uls FD 2 1 2 0 4 6	83 Fech 9 3 16 5 15 13 0	AS 1 2 5 0 3	15 For 2 3 1 0 0	ST 1 2 1 0 2 0	Blo BS 0 0 0 0 0 0	in 2 ⁿ cks BA 0 0 0 1 0	+/- -13 -19 -21 -24 6 9	1 st 2 ⁿ	FG% 3PT% FT% d FG% 3PT% FT%	13-28 6-14 9-10 10-29 3-9 9-10	riod 46.4% 42.9% 90% 34.5% 33.3% 90% 40.4% 39.1%
NO. 55 3 5 10 30 1	Is -73 Name Luka Garza Jordan Bohannon CJ Fredrick Joe Wieskamp Connor McCaffery Joe Toussaint Cordell Pemsl Bakari Evelyn	G G G	Re 24:38 23:01 31:30 26:07 27:56 22:22 11:11 17:00	FG M-A 3-8 1-4 6-10 2-10 5-7 2-11 0-0 1-1	2 3P M-A 1-3 2-5 1-4 2-3 0-2 0-0 1-1	FT M-A 2-2 0-0 2-3 0-0 3-4 9-9 0-0 0-0 0-0	8 0R 3 0 2 1 0 1 0 1 0	21 bou DR 5 0 1 0 5 0 2 1 1	29 Inds TOT 8 0 3 1 5 1 2 2	For PF 4 2 1 0 4 1 3 3	uls FD 2 1 2 0 4 6 1 0	83 Tech 9 3 16 5 15 13 0 3	AS 1 2 5 0 3 4	15 For 2 3 1 0 4	ST 1 2 1 0 0 2 0 2	Blo BS 0 0 0 0 0 0 0 0 0 0 0 0 0 0	in 2 ⁿ BA 0 0 0 1 0 3 0 0 0	+/- -13 -19 -21 -24 6 9 11	1 st 2 ⁿ	FG% 3PT% FT% FG% 3PT% FT%	13-28 6-14 9-10 10-29 3-9 9-10 23-57	46.4% 42.9% 90% 34.5% 33.3% 90%
NO. 55 3 5 10 30 1	Is - 73 Name Luka Garza Jordan Bohannon CJ Fredrick Joe Wisskamp Connor McCaffery Joe Toussaint Cordell Pemsl	G G G	Re 24:38 23:01 31:30 26:07 27:56 22:22 11:11	FG M-A 3-8 1-4 6-10 2-10 5-7 2-11 0-0	2 3P M-A 1-3 1-3 2-5 1-4 2-3 0-2 0-0	FT M-A 2-2 0-0 2-3 0-0 3-4 9-9 0-0	Rel 0R 3 0 2 1 0 1 0 1 3	21 bou DR 5 0 1 0 5 0 2 1 2 1 2	29 Inds TOT 8 0 3 1 5 1 2 2 5	For PF 4 2 1 0 4 1 3	uls FD 2 1 2 0 4 6	83 Tech 9 3 16 5 15 13 0 3 9	AS 1 2 5 0 3 4 0	15 TO 2 3 1 0 0 4 1 1 1	ST 1 2 1 0 2 0	Blo BS 0 0 0 0 0 0 0 0 0	in 2 ⁿ BA 0 0 1 0 3 0	+/- -13 -19 -21 -24 6 9	1 st 2 ⁿ	FG% 3PT% FT% 3PT% FT% FT% 3PT% FT%	13-28 6-14 9-10 10-29 3-9 9-10 23-57 9-23	46.4% 42.9% 90% 34.5% 33.3% 90% 40.4% 39.1% 90.0%
NO. 55 3 5 10 30 1 35 4	-73 Name Luka Garza Jordan Bohannon CJ Fredrick Joe Wieskamp Connor McCaffery Joe Toussaint Cordell Pemsl Bakari Evelyn Ryan Kriener	G G G	Re 24:38 23:01 31:30 26:07 27:56 22:22 11:11 17:00	FG M-A 3-8 1-4 6-10 2-10 5-7 2-11 0-0 1-1 3-6	2 3P M-A 1-3 2-5 1-4 2-3 0-2 0-0 1-1	FT M-A 2-2 0-0 2-3 0-0 3-4 9-9 0-0 0-0 2-2	8 0R 3 0 2 1 0 1 0 1 0	21 bou DR 5 0 1 0 5 0 2 1 1	29 Inds TOT 8 0 3 1 5 1 2 2	For PF 4 2 1 0 4 1 3 3	uls FD 2 1 2 0 4 6 1 0	83 Tech 9 3 16 5 15 13 0 3	AS 1 2 5 0 3 4 0 0	15 For 2 3 1 0 0 4 1 1	ST 1 2 1 0 0 2 0 2	Blo BS 0 0 0 0 0 0 0 0 0 0 0 0 0	in 2 ⁿ BA 0 0 0 1 0 3 0 0 0	+/- -13 -19 -21 -24 6 9 11	1 st 2 ⁿ	FG% 3PT% FT% 3PT% FT% FT% 3PT% FT%	13-28 6-14 9-10 10-29 3-9 9-10 23-57 9-23 18-20	46.4% 42.9% 90% 34.5% 33.3% 90% 40.4% 39.1% 90.0%

	SDS	IWA							
			Points from	SDS	IWA	Deriod	by D	ariad S	Scoring
	10 (2 nd 0:41)		Turnovers	15	17	renou	1st	2nd	TOT
Best Scoring Run	8(1 st 16:59)	9(1 st 6:09)	Paint	20	22	0.00			-
Lead Changes	5		Second Chance	10	10	SDS	32	51	83
Times Tied	4		Fast Breaks	10	8	IWA	41	32	73
Time with Lead	18:36	18:16	Bench	15	25	IWA	41	32	13

Game 6 - Iowa 72, #12/12 Texas Tech 61

				FG	3P	FT	Re	ebou	unds	Fo	uls	_		_		Blo	cks			Shootin	ng By Pe	eriod
NO.	Name		Min	M-A	M-A	M-A	OR	DR	тот	PF	FD	ΤР	AS	то	ST	BS	BA	+/-	1 st	FG%	14-33	42.49
55	Luka Garza	С	32:51	7-13	0-2	3-6	1	11	12	3	7	17	1	3	1	2	0	12		3PT%	7-15	46.79
3	Jordan Bohannon	G	33:25	4-11	4-9	8-8	0	1	1	1	6	20	6	1	0	0	0	12		FT%	1-2	509
5	CJ Fredrick	G	28:38	3-5	2-3	2-2	0	3	3	2	2	10	2	3	1	0	0	19	2 nd	FG%	9-23	39.19
10	Joe Wieskamp	G	35:26	6-12	4-7	0-0	0	6	6	3	0	16	2	6	3	0	0	18		3PT%	4-12	33.39
30	Connor McCaffery	G	24:42	2-6	1-4	0-0	1	4	5	5	2	5	4	0	1	0	0	8		FT%	14-17	82.49
35	Cordell Pernsl		14:32	0-1	0-0	2-2	1	3	4	3	2	2	2	0	1	1	1	5	GN	FG%	23-56	41.19
1	Joe Toussaint		15:39	1-4	0-0	0-0	0	2	2	2	2	2	2	1	1	0	0	-3		3PT%	11-27	40.79
4	Bakari Evelyn		08:05	0-1	0-1	0-0	0	0	0	2	0	0	1	0	0	0	0	-10		FT%	15-19	78.99
15	Ryan Kriener		06:42	0-3	0-1	0-1	1	0	1	0	1	0	0	0	0	0	1	-6		Dead	Ball Rebo	ounds: 2,
Tear	m						1	1	2			0		0								
Tota	ls			23-56	11-27	15-19	5	31	36	21	22	72	20	14	8	3	2	11				
	s Tech - 61		Re	cord: 5-	-1								Те	echn	ical	Fou	ls::N	ONE				
	s Tech - 61		Re	cord: 5- FG	1 3P	FT	Re	bou	nds	Fo	uls	тр				Fou Blo	-				ng By Pe	eriod
exas	Name		Re Min	FG M-A		M-A			тот	Fo	FD	ТР	Te AS		ical ST		-	0NE +/-	1 st		ng By Pe 11-29	eriod 37.9%
exas		F		FG	3P							TP 10				Blo	cks		1 st			37.99
exas	Name	F	Min 32:03	FG M-A	3P M-A	M-A	OR	DR	тот	PF	FD		AS	то	ST	Blo BS	CKS BA	+/-	1 st	FG%	11-29	37.99 8.39
exas NO.	Name TJ Holyfield Kyler Edwards Terrence Shannon, Jr.	G	Min 32:03 32:00 20:11	FG M-A 4-13 3-10 1-6	3P M-A 0-2 1-6 0-2	M-A 2-2 3-4 7-8	OR 3	DR 2	тот 5	PF 4	FD 2 2 8	10 10 9	AS 0	TO 0 2 2	ST	Blo BS	Cks BA	+/- -6 2 -12	Ĺ	FG% 3PT%	11-29 1-12	37.99 8.39 509
NO. 22 00 1 3	Name TJ Holyfield Kyler Edwards Terrence Shannon, Jr. Jahmi'us Ramsey	G G	Min 32:03 32:00 20:11 24:44	FG M-A 4-13 3-10 1-6 3-11	3P M-A 0-2 1-6 0-2 1-5	M-A 2-2 3-4 7-8 0-1	OR 3 0 1 0	DR 2 4	тот 5 4	PF 4 0 4	FD 2 2 8 2	10 10 9 7	AS 0 3	TO 0 2 2 3	ST 1	Blo BS 1 0	Cks BA	+/- -6 2 -12 -4	Ĺ	FG% 3PT% FT%	11-29 1-12 3-6	37.99 8.39 509 28.19
exas NO. 22 00 1	Name TJ Holyfield Kyler Edwards Terrence Shannon, Jr. Jahmï'us Ramsey Davide Moretti	G	Min 32:03 32:00 20:11 24:44 35:42	FG M-A 4-13 3-10 1-6 3-11 2-8	3P M-A 0-2 1-6 0-2 1-5 2-7	M-A 2-2 3-4 7-8 0-1 2-2	OR 3 0 1	DR 2 4 8 4 1	тот 5 4 9 4 1	PF 4 0 4 1 2	FD 2 2 8 2 3	10 10 9	AS 0 3 1 0 1	TO 0 2 2 3 1	ST 1 1 2	Blo BS 1 0 0	cks BA 1 0	+/- -6 2 -12 -4 -6	Ĺ	FG% 3PT% FT% FG%	11-29 1-12 3-6 9-32	
NO. 22 00 1 3 25 15	Name TJ Holyfield Kyler Edwards Terrence Shannon, Jr. Jahmi'us Ramsey Davide Moretti Kevin McCullar	G G	Min 32:03 32:00 20:11 24:44 35:42 14:42	FG M-A 4-13 3-10 1-6 3-11 2-8 1-2	3P M-A 0-2 1-6 0-2 1-5 2-7 0-1	M-A 2-2 3-4 7-8 0-1 2-2 2-2	OR 3 0 1 0 0 1	DR 2 4 8 4 1 3	тот 5 4 9 4 1 4	PF 4 0 4 1 2 5	FD 2 2 8 2 3 1	10 10 9 7 8 4	AS 0 3 1 0 1 2	TO 0 2 2 3 1 0	ST 1 2 0 1	Blo BS 1 0 0 0 0 1	cks BA 1 0 1 1 0 0 0	+/- -6 2 -12 -4 -6 -8	2 ^{ne}	FG% 3PT% FT% FG% 3PT%	11-29 1-12 3-6 9-32 3-12	37.99 8.39 509 28.19 25.09
NO. 22 00 1 3 25	Name TJ Holyfield Kyler Edwards Terrence Shannon, Jr. Jahmi'us Ramsey Davide Moretti Kevin McCullar Avery Benson	G G	Min 32:03 32:00 20:11 24:44 35:42 14:42 03:18	FG M-A 4-13 3-10 1-6 3-11 2-8 1-2 0-0	3P M-A 0-2 1-6 0-2 1-5 2-7	M-A 2-2 3-4 7-8 0-1 2-2 2-2 0-0	OR 3 0 1 0 0	DR 2 4 8 4 1 3 0	TOT 5 4 9 4 1 1 4 0	PF 4 0 4 1 2 5 1	FD 2 2 8 2 3	10 10 9 7 8	AS 0 3 1 0 1 2 0	TO 2 2 3 1 0 0	ST 1 2 0 1 1 0	Blo BS 1 0 0 0 0	cks BA 1 0 1 1 0	+/- -6 2 -12 -4 -6 -8 -8	2 ^{ne}	FG% 3PT% FT% FG% 3PT% FT%	11-29 1-12 3-6 9-32 3-12 14-16	37.99 8.39 509 28.19 25.09 87.59 32.89
NO. 22 00 1 3 25 15 24 44	Name TJ Holyfield Kyler Edwards Terrence Shannon, Jr. Jahmï'us Ramsey Davide Moretti Kevin McCullar Avery Benson Chris Clarke	G G	Min 32:03 32:00 20:11 24:44 35:42 14:42 03:18 31:09	FG M-A 4-13 3-10 1-6 3-11 2-8 1-2 0-0 5-9	3P M-A 0-2 1-6 0-2 1-5 2-7 0-1	M-A 2-2 3-4 7-8 0-1 2-2 2-2 0-0 1-2	OR 3 0 1 0 0 1	DR 2 4 8 4 1 3 0 6	TOT 5 4 9 4 1 4 0 10	PF 4 0 4 1 2 5	FD 2 2 8 2 3 1 1 1 1	10 10 9 7 8 4 0 11	AS 0 3 1 0 1 2 0 5	TO 2 2 3 1 0 0 3	ST 1 2 0 1 1 0 2	Blo BS 1 0 0 0 0 1	cks BA 1 0 1 1 0 0 0	+/- -6 2 -12 -4 -6 -8 -8 -8 -10	2 ^{ne}	FG% 3PT% FT% FG% 3PT% FT%	11-29 1-12 3-6 9-32 3-12 14-16 20-61	37.99 8.39 509 28.19 25.09 87.59 32.89 16.79
NO. 22 00 1 3 25 15 24	Name TJ Holyfield Kyler Edwards Terrence Shannon, Jr. Jahmi'us Ramsey Davide Moretti Kevin McCullar Avery Benson Chris Clarke Russel Tchewa	G G	Min 32:03 32:00 20:11 24:44 35:42 14:42 03:18 31:09 03:35	FG M-A 4-13 3-10 1-6 3-11 2-8 1-2 0-0 5-9 1-2	3P M-A 0-2 1-6 0-2 1-5 2-7 0-1 0-0 0-1 0-0	M-A 2-2 3-4 7-8 0-1 2-2 2-2 2-2 0-0 1-2 0-0	OR 3 0 1 0 0 1 0 1 0 4 0	DR 2 4 8 4 1 3 0 6 0	TOT 5 4 9 4 1 4 0 10 0	PF 4 0 4 1 2 5 1 3 1	FD 2 2 8 2 3 1 1 1 0	10 10 9 7 8 4 0 11 2	AS 0 3 1 0 1 2 0 5 0	TO 2 2 3 1 0 0 3 0	ST 1 2 0 1 1 0 2 0	Blo BS 1 0 0 0 0 1 0 0 0 0	cks BA 1 0 1 1 0 0 0 0 0 0	+/- -6 2 -12 -4 -6 -8 -8 -8 -10 -3	2 ^{ne}	FG% 3PT% FT% 3PT% FT% FG% 3PT% FT%	11-29 1-12 3-6 9-32 3-12 14-16 20-61 4-24	37.99 8.39 509 28.19 25.09 87.59 32.89 16.79 77.39
exas 22 00 1 3 25 15 24 44 54 2	Name J Holyfield Kyler Edwards Terrence Shannon, Jr. Jahmüs Ramsey Davide Moretti Kevin McCullar Avery Benson Chris Clarke Russel Tchewa Clarence Nadolny	G G	Min 32:03 32:00 20:11 24:44 35:42 14:42 03:18 31:09 03:35 01:23	FG M-A 4-13 3-10 1-6 3-11 2-8 1-2 0-0 5-9 1-2 0-0	3P M-A 0-2 1-6 0-2 1-5 2-7 0-1 0-0 0-1 0-0 0-0 0-0	M-A 2-2 3-4 7-8 0-1 2-2 2-2 2-2 0-0 1-2 0-0 0-1	OR 3 0 1 0 1 0 1 0 4 0 0	DR 2 4 8 4 1 3 0 6 0 0	TOT 5 4 9 4 1 4 0 10 0 0 0	PF 4 0 4 1 2 5 1 3 1 1	FD 2 2 8 2 3 1 1 1 0 1	10 10 9 7 8 4 0 11 2 0	AS 0 3 1 0 1 2 0 5 0 0	TO 2 2 3 1 0 0 3 0 0 0	ST 1 1 2 0 1 1 1 0 2 0 0 0	Blo BS 1 0 0 0 0 1 0 0 0 0 0 0	cks BA 1 0 1 1 0 0 0 0 0 0 0 0 0 0 0 0 0 0	+/- -6 2 -12 -4 -6 -8 -8 -8 -10 -3 0	2 ^{ne}	FG% 3PT% FT% 3PT% FT% FG% 3PT% FT%	11-29 1-12 3-6 9-32 3-12 14-16 20-61 4-24 17-22	37.99 8.39 509 28.19 25.09 87.59 32.89 16.79 77.39
NO. 22 00 1 3 25 15 24 44	Name TJ Holyfield Kyler Edwards Terrence Shannon, Jr. Jahmi'us Ramsey Davide Moretti Kevin McCullar Avery Benson Chris Clarke Russel Tchewa	G G	Min 32:03 32:00 20:11 24:44 35:42 14:42 03:18 31:09 03:35	FG M-A 4-13 3-10 1-6 3-11 2-8 1-2 0-0 5-9 1-2	3P M-A 0-2 1-6 0-2 1-5 2-7 0-1 0-0 0-1 0-0	M-A 2-2 3-4 7-8 0-1 2-2 2-2 2-2 0-0 1-2 0-0	OR 3 0 1 0 1 0 1 0 4 0 0 0 0 0 0 0 0 0 0 0 0 0	DR 2 4 8 4 1 3 0 6 0 0 0 0 0 0	TOT 5 4 9 4 1 4 0 10 0 0 0 0	PF 4 0 4 1 2 5 1 3 1	FD 2 2 8 2 3 1 1 1 0	10 10 9 7 8 4 0 11 2 0 0	AS 0 3 1 0 1 2 0 5 0	TO 0 2 2 3 1 0 0 3 0 0 0 0 0 0	ST 1 2 0 1 1 0 2 0	Blo BS 1 0 0 0 0 1 0 0 0 0	cks BA 1 0 1 1 0 0 0 0 0 0	+/- -6 2 -12 -4 -6 -8 -8 -8 -10 -3	2 ^{ne}	FG% 3PT% FT% 3PT% FT% FG% 3PT% FT%	11-29 1-12 3-6 9-32 3-12 14-16 20-61 4-24 17-22	37.99 8.39 509 28.19 25.09 87.59 32.89 16.79 77.39
exas 22 00 1 3 25 15 24 44 54 2	Name TJ Holyfield Kyler Edwards Terrence Shannon, Jr. Jahmi'us Ramsey Davide Moretti Kevin McCullar Avery Benson Chris Clarke Russel Tchewa Clarence Nadolny Andrei Savrasov n	G G	Min 32:03 32:00 20:11 24:44 35:42 14:42 03:18 31:09 03:35 01:23	FG M-A 4-13 3-10 1-6 3-11 2-8 1-2 0-0 5-9 1-2 0-0 0-0 0-0	3P M-A 0-2 1-6 0-2 1-5 2-7 0-1 0-0 0-1 0-0 0-0 0-0	M-A 2-2 3-4 7-8 0-1 2-2 2-2 2-2 0-0 1-2 0-0 0-1 0-1 0-0	OR 3 0 1 0 1 0 1 0 4 0 0 0 1 1 0 1 1 0 1 1 1 1 1 1 1 1 1 1 1 1 1	DR 2 4 8 4 1 3 0 6 0 0	TOT 5 4 9 4 1 4 0 10 0 0 0	PF 4 0 4 1 2 5 1 3 1 1	FD 2 2 8 2 3 1 1 1 0 1 0 1 0	10 10 9 7 8 4 0 11 2 0	AS 0 3 1 0 1 2 0 5 0 0	TO 2 2 3 1 0 0 3 0 0 0	ST 1 1 2 0 1 1 1 0 2 0 0 0	Blo BS 1 0 0 0 0 1 0 0 0 0 0 0	cks BA 1 0 1 1 0 0 0 0 0 0 0 0 0 0 0 0 0 0	+/- -6 2 -12 -4 -6 -8 -8 -8 -10 -3 0	2 ^{ne}	FG% 3PT% FT% 3PT% FT% FG% 3PT% FT%	11-29 1-12 3-6 9-32 3-12 14-16 20-61 4-24 17-22	37.99 8.39 509 28.19 25.09 87.59 32.89 16.79 77.39

	IWA	110	Points from	IW/A	TTU	D :			
Biggest lead	15 (1810.00)	2 (1 st 19:50)		100A		Period	і ру Р	erioa s	Scoring
55	- (2 (1*** 19:50)	Turnovers	8	8		1st	2nd	TOT
Best Scoring Run	7(1 st 4:19)	9(2 nd 18:33)	Paint	18	28				70
Lead Changes	:	3	Second Chance	8	12	IWA	36	36	72
Times Tied	1	0	Fast Breaks	13	8	тти	26	35	61
Time with Lead	36:41	03:09	Bench	4	17	110	20	35	61

Game 8 - Iowa 68, Syracuse 54

			FG	3P	FT	Re	bou	nds	Fo	uls					Blo	cks			Shootin	ng By Pe	riod
Name		Min	M-A	M-A	M-A	OR	DR	тот	PF	FD	TP	AS	то	ST	BS	ва	+/-	1 st	FG%	11-32	34.49
Ryan Kriener	F	13:46	1-3	0-0	0-0	1	4	5	3	0	2	2	2	1	0	0	-1		3PT%	5-18	27.89
Luka Garza	С	35:56	9-15	1-1	4-5	4	5	9	1	8	23	2	2	1	0	2	17		FT%	3-5	60%
Jordan Bohannon	G	36:41	6-15	5-14	0-0	1	0	1	3	0	17	1	1	1	0	0	9	2nd	FG%	15-29	51.79
Joe Wieskamp	G	36:26	5-12	3-8	0-0	3	6	9	0	0	13	4	2	3	1	0	17		3PT%	6-16	37.5%
Connor McCaffery	G	35:57	2-6	1-4	0-0	0	5	5	2	1	5	4	0	1	0	0	12		FT%	2-3	66.7%
Joe Toussaint		13:09	2-7	0-4	1-2	0	2	2	3	3	5	2	1	2	0	0	7	GM	FG%	26-61	42.69
Riley Till		10:03	0-0	0-0	0-1	2	1	3	2	1	0	1	0	0	0	0	-2		3PT%	11-34	32.49
Bakari Evelyn		18:02	1-3	1-3	0-0	0	1	1	1	0	3	1	2	1	0	0	11		FT%	5-8	62.5%
1						1	1	2			0		2					_	Dead	Ball Rebo	unds: 1.
s			26-61	11-34	5-8	12	25	37	15	13	68	17	12	10	1	2	14				
											TP	AS	то	ST			+/-				
						OR							-	-				1 st	FG%	10-27	37.09
						1				5		-	~	1	•	0			3PT%	4-12	33.3%
						1				1				1	-	1				5-8	62.5%
			· ·	~ ~		· ·		-			~	· ·				-		2 nd	FG%	9-25	36.0%
Joseph Girard III	-	30:02	2-8	0-4	2-2	0	3	3	0	2	6	4	1	2	0	0	-14		3PT%	2-9	22.29
					2-2	1	0	1	2	2	7	3	2	0	0	0	-18		ET%	5-7	71.49
Buddy Boeheim	G	29:08	2-10	1-5		· ·	~			-	'	~		-					F176	5-7	71.45
Quincy Guerrier	G	22:05	2-5	0-2	0-0	1	6	7	4	1	4	0	1	1	0	0	-2	GM	FG%	5-7 19-52	
Quincy Guerrier Brycen Goodine	G	22:05 14:22	2-5 0-2	0-2 0-2	0-0 0-0	1	6 0	7	4 1	-	0	0	1 2	0	0	0	2	GM	FG% 3PT%	19-52 6-21	36.5% 28.6%
Quincy Guerrier Brycen Goodine Howard Washington	G	22:05 14:22 06:28	2-5 0-2 2-3	0-2 0-2 1-2	0-0 0-0 0-0	1 0 0	6 0 0	7 0 0	4 1 0	1 0 1	0	1	1 2 1	0	0 0 0	0	2 2	GN	FG%	19-52	36.5% 28.6% 66.7%
Quincy Guerrier Brycen Goodine Howard Washington Jesse Edwards	G	22:05 14:22	2-5 0-2	0-2 0-2	0-0 0-0	1 0 0	6 0 0	7 0 0	4 1	1	0 5 2	0 1 1 0	1 2 1 0	0	0	0	2	GN	FG% 3PT% FT%	19-52 6-21	36.5% 28.6% 66.7%
Quincy Guerrier Brycen Goodine Howard Washington	G	22:05 14:22 06:28	2-5 0-2 2-3	0-2 0-2 1-2 0-0	0-0 0-0 0-0 0-0	1 0 0 0 3	6 0 0	7 0 0	4 1 0	1 0 1	0	1	1 2 1	0	0 0 0	0	2 2	GM	FG% 3PT% FT%	19-52 6-21 10-15	36.5% 28.6% 66.7%
	Joe Wieskamp Connor McCaffery Joe Toussaint Riley Till Bakari Evelyn s se - 54 Name Marek Dolezaj Eijah Hughes Bourama Sidibe	Joe Weskemp G G Connor McCattery G Joe Toussaint Riley Till Bakari Evelyn S S S S S S S S S S S S S S S S S S S	Log Weskamp, G 38:28 Connor McCalfory G 35:75 Joo Toussaint 13:09 Alley TII 10:03 Bakari Evelyn 18:02 S S S Name Min Marek Dolezaj F 28:47 Elijah Hughes F 40:00 Bouram Súlde F 28:47	Joe Westamp G 3628 5-12 Connor McCaffery G 55-7 2-6 Joe Toussaint 13:09 2-7 Riley Til 10:03 0-0 Bakari Evelyn 18:02 1-3 s 26-61 se 54 Record: 4- Name Min #4 Name Colezaj F 247 4-6 Eijah Hughes F 40:00 3-13 Bouram Sidbe F 2242 3-4	uoa Waakamp G 826 5-12 3-8 Connor McCattery G 35-57 2-6 1-4 Joe Toussaint 13:09 2-7 0-4 Riley Til 10:03 0-0 0-0 Bakari Evelyn 18:02 1-3 1-3 s 26-61 11:34 se 54 Record: 4-4 Name Min HA 4-4 Name F 28-47 4-6 1-1 Eijah Hughes F 28-24 3-4 0-0 Bourama Sidle F 28-24 3-4 0-0	uoa Waakamp G 8626 5-12 3-8 0.0 Comor McCattlery G 8577 2-6 1-4 0.0 Joe Toussaint 13.09 2-7 0-4 1-2 Riley Til 10:03 0-0 0-1 1-3 Bakari Evelyn 18:02 1-3 1-3 0-0 s 26-61 11-34 5-8 ses 54 Record: 4-4 Name Min MA MA MA Mark Dolezaj F 28-47 4-6 1-1 3-4 Eijah Hughes F 140:00 3-13 3-5 1-2 Bouram Sdibe F 28-24 3-4 0-0 2-5	uoa Waskamp G 36:22 5-12 - 3-8 0-0 3 Connor McCaffery G 35:57 2-6 1-4 0-0 0 Joe Toussaint 13:39 2-7 0-4 1-2 0 Riley Til 10:33 0-6 0-0 1-1 2 Bakari Evelyn 18:30 1-3 1-3 0-0 0 Is 26-61 11-34 5 0-0 0 Is 26-61 11-34 5 1 S 10-5 10 1-3 1-3 1-3 1-3 1 S 10-5 10 1-3 1-3 1-3 1-3 1 S 10-5 10 1-3 1-3 1-3 1-3 1-34 1 Rarek Dolezaj F 28:47 4-6 1-1 3-4 1 Burran Silber F 26:47 3-4 0-0 1-25 4	Log Waskamp, G 392.25 512 3.81 0.0 3 6 Convor McCattlery G 3557 2.6 1.4 0.0 0 5 Joe Toussaint 13:09 2.7 0.6 1.4 0.2 0 2 Riley Til 10:03 0.0 0.0 1.1 2 1 Bakari Evelyn 18:02 1.3 1.3 0.0 0 1 s 26.61 11.3 4 5.8 1.2 1.5 se 5.4 Record: 4.4 Name Min #A #A #A 007 0.0 Name F 28.47 4.6 1.1 3.4 1 3 Bigh Hughes F 28.44 4.0 0.1 2 1 2 1.5 Sourcam Sidte F 28.24 4.4 1 2 3.5 Sourcam Sidte F 28.24 3.4 0.0 2.5 4.4	Log Waskamp, G 38:28 5-12 48 0.0 3 6 9 Comor McCattery G 35:7 26 1-4 10 0 5 5 Joe Toussaint 13:09 2-7 0-4 1-2 0 2 2 Riley Til 10:03 0-0 0-0 0-1 2 1 3 Bakari Evelyn 10:03 0-0 0-0 0 1 1 2 1 3 Bakari Evelyn 10:03 0-0 0 0 1 1 2 1 3 Bakari Evelyn 10:03 0-0 0 0 1 1 2 2 3 T 1 1 2 5 12 2 37 se - 54 Record: 4-4 1 1 3 4 Name Min 44.4 49 44.5 1 3 44 1 3 44 Name F 28 49 46 1 1 3 45 1 2 5 4 4 8 Bakari Evelyn 1 0 0 1 1 1 1 2 5 Same F 28 49 40 1 1 1 1 2 1 1 2 1 1 2 1 1 2 1 1 2 1 1 2 1 1 2 1 1 1 2 1 1 2 1 1 2 1 1 1 2 1 1 1 2 1 1 1 2 1 1 1 2 1 1 1 2 1 1 1 2 1 1 1 2 1 1 1 2 1 1 1 1 2 1 1 1 1 2 1 1 1 1 2 1 1 1 1 1 1 1 1 2 1	Lioa Waakamp G 38:28 5-12 3-8 0-0 3 6 9 0 Comor McCattery G 35:57 2-6 1-4 0-0 0 5 5 0 Joe Toussaint 13:09 2-7 0-4 1-2 0 2 2 2 3 Riley Til 10:03 0-0 0-6 0-1 2 1 3 2 Bakari Evelyn 18:02 1-3 1-3 0-0 0 1 1 1 2 s 200 0 0 0 0 0 0 0 0 0 0 0 0 0 0 0 0 0	Log Weskamp, G 38:28 5-12 38 0.0 3 6 9 0.0 Connor McCaffory G 35:57 26 1.4 0.0 3 6 9 0.0 Joo Toussaint 13:99 2.7 0.4 1.2 0 2 2 3 3 Riley Til 10:33 0.0 0.0 0.1 2 1 3 2 1 akari Evelyn 18:02 1.3 1.3 0.0 0 1 1 1 0 s 26-61 11-3 1.2 1.2 25 37 15 13 se - 54 Record: 44 Name Rolozaj F 28:47 46 1.1 3 4 1 3 4 3 5 Eijah Hughes F 84:00 3.13 55 1.2 1 6 7 0 1 Eijah Lughes F 84:04 0.0 3.5 1.2 1 6 7 0 1 F 28:47 4.4 0.0 1.3 5 1.2 1 6 7 0 1	Log Waskamp, G 392.25 512 3.8 0.0 3 6 9 0 0 1 3 Comor McCattlery G 3557 26 1 4 0.0 0 5 5 2 1 5 Joe Toussaint 13:09 2.7 0.0 1 4 1.2 0 2 2 3 3 5 Diata 13:09 2.7 0.0 0 1 1 2 1 3 2 1 0 S 200 0 1 1 1 0 3 S 200 0 1 1 1 2 1 0 0 1 1 0 3 S 200 0 1 1 1 0 3 S 200 0 1 1 1 0 1 0 1 S 200 0 1 1 1 0 1 0 1 S 200 0 1 1 1 0 1 0 1 S 200 0 1 1 1 0 1 0 1 S 200 0 1 1 1 0 1 0 1 S 200 0 1 1 1 0 1 0 1 S 200 0 1 1 1 0 1 0 1 S 200 0 1 1 1 0 1 0 1 S 200 0 1 1 1 0 1 0 1 S 200 0 1 1 1 0 1 0 1 S 200 0 1 1 1 0 1 0 1 S 200 0 1 1 1 0 1 0 1 S 200 0 1 1 1 0 1 0 1 S 200 0 1 1 1 0 1 0 1 S 200 0 1 1 1 0 1 0 1 S 200 0 1 1 1 0 1 0 1 S 200 0 1 1 1 0 1 0 1 S 200 0 1 1 1 0 1 S 200 0 1 1 1 0 1 S 200 0 1 1 0 1 0 1 0 1 S 200 0 1 1 0 1 0 1 0 1 S 200 0 1 1 0 1 0 1 0 1 0 1 0 1 0 1 0 1 0	Log Waskemp G 39:28 5-12 9-8 0-0 3 6 9 0 0 10 4 Comor McCattery G 35:57 26 1-4 0 0 5 5 2 1 5 4 Joe Toussaint 13:09 2-7 0-4 1-2 0 2 2 3 3 5 2 Riley Til 10:33 0-0 0-0 0-1 2 1 3 2 1 0 1 Bakari Evelyn 18:22 1-3 1-3 0-0 1 1 0 3 1-1 5 26-61 11:34 5 12 25 37 15 13 68 17 ses 54 Record: 4-4 Name Min F4 39 FT Rebounds Fre fo Name F2 28 1 1 1-34 5 1 2 1 0 1 1 2 1 0 0 Mark Dolezaj F 28:47 4-6 1-1 3 4 1 3 6 1 2 2 Eijah Hughes F 24:00 3-13 3-5 1-2 1 6 7 0 1 10 2	Log Waskamp G 38:28 5-12 3-8 0-0 3 6 9 0 0 1 3 4 2 Comor McCattery G 35:57 2-6 1-4 0-0 0 5 5 2 1 5 4 2 Joo Toussaint 13:09 2-7 0-4 1-2 0 2 2 3 3 5 2 1 Riley Til 10:33 0-0 0-0 1-1 3 2 1 0 1 0 1 Rakari Evelyn 18:02 1-3 1-3 0-0 1 1 1 1 0 3 1 2 s 20 1 1 1 1 1 1 1 1 0 0 1 1 2 s 20 1 1 1 1 1 1 1 1 1 0 0 1 1 1 1 s 20 1 1 1 1 1 1 1 1 1 0 1 0 1 1 1 s 20 1 1 1 1 1 1 1 1 1 1 0 1 0 1 1 1 Mark Dolezaj F 28:47 4-6 1 1 3 4-1 3 4 1 3 5 12 2 3 Bijah Hughes F 20:0 1-1 1 3 5 1 2 1 4 7 0 1 1 0 2 4 Bijah Lughes F 20:0 1 -1 1 3 5 1 2 1 1 0 1 1 0 2 4 F 20:0 1 1 1 1 1 1 1 1 1 1 1 1 1 1 1 1 1 1	Loa Waskamp G 38:28 5-12 3-8 0-0 3 6 9 0 0 0 13 4 2 3 Comor McCattery G 35:77 2-6 1-4 0 0 5 5 2 1 5 2 1 5 4 2 1 3 Joe Toussaint 13:09 2-7 0-4 1:2 0 2 2 3 3 5 2 1 1 2 Riley Til 10:03 0-0 0-6 0-1 2 1 3 2 1 0 1 0 1 0 2 1 Bakari Evelyn 15:22 1 1 1 0 1 0 1 0 2 1 1 0 2 1 s 2 5 8 2 5 6 1 11-34 5-8 12 2 5 7 15 13 68 17 12 10 See 54 Record 3-4 1 3 4 1 3 4 1 3 5 12 2 3 1 Narek Dolezaj F 28:47 4-6 1-1 3 4 1 3 4 1 3 5 12 2 3 1 Eijah Hughes F 24:00 3-13 3-5 1-2 1 6 7 0 1 10 2 4 1 Eijah Hughes F 24:00 3-13 3-5 1-2 1 6 7 0 1 10 2 4 1 S 1 2 2 1 1 3 1 3 3 3 8 0 2 1 10 2 4 1 1 0 2 1 1 10 3 3 1 8 0 2 1 10 1 10 1 10 10 10 10 10 10 10 10 10	Log Wieskamp, G 38:28 5-12 38 0.0 3 6 9 0.0 1 3 4 2 3 1 Comor McCaffery G 35:7 26 1.4 0.0 5 5 1 1 5 4 0.1 1 0 Joo Toussaint 13:09 2.7 0.4 1.2 0 2 2 3 3 5 2 1 0 1 0 Riley Till 10:03 0.0 0.0 0 1 2 1 3 2 1 0 1 0 0 1 0 Rakat Evelyn 16:02 1.3 1.3 0.0 0 0 1 1 1 0 3 1 2 0 s 26-61 11:34 5-8 12 25 37 15 13 68 17 1 12 10 1 s 26-61 11:34 5-8 12 25 37 15 13 68 17 1 12 10 1 s 5 10 10 10 10 10 10 10 10 10 10 10 10 10	Log Waskamp. G 392.28 512 3.8 0.0 3 6 9 0 0 1 3 4 2 3 1 0 Convor McCattlery G 3557 26 1 4 0.0 3 6 9 0 0 1 3 4 2 3 1 0 Convor McCattlery G 3557 26 1 4 0.0 0 5 5 2 1 5 4 0 1 0 0 0 0 Joo Toussaint 13:09 27 0.4 1.2 0 2 2 3 3 5 2 1 1 2 0 0 0 Riley Til 10:03 0.0 0 0 1 1 1 0 0 1 0 0 0 0 Eakati Evelyn 18:02 1 3 1 3 0 0 1 1 0 0 1 0 0 0 Es 10 1 1 1 3 1 3 0 0 0 1 1 1 2 1 0 1 0 3 1 2 1 0 0 0 0 Es 10 1 1 3 1 3 0 0 0 1 1 1 2 1 0 1 0 3 1 2 1 0 0 0 0 Es 10 1 1 3 1 3 0 0 0 1 1 1 2 1 0 1 0 3 1 2 1 0 0 0 0 0 Es 10 1 1 3 1 3 0 0 0 1 1 1 2 1 0 1 1 2 1 0 1 1 2 0 0 0 0	Log Waskamp. G 392.25 5+2 3.8 0-0 3 6 9 0 0 0 13 4 2 3 1 0 0 17 Comor McGattery G 35.57 26 1.4 0-0 0 5 5 2 1 5 4 0 1 0 0 0 7 Comor McGattery G 35.57 26 1.4 0-0 0 5 5 2 1 5 4 0 1 0 0 0 7 State of the state of t	Liox Waskemp G 38:28 5-12 48 0.0 3 6 9 0 0 13 4 2 3 1 0 17 Comor McCattery G 35:7 26 1.4 0 0 5 5 2 1 5 4 0 1 0 0 1 0 7 Comor McCattery G 35:7 26 1.4 0 0 5 5 2 1 5 4 0 1 0 0 1 0 7 Comor McCattery G 35:7 26 1.4 0 0 5 5 2 1 5 4 0 1 0 0 1 0 0 0 7 Billey Till 10:33 0.6 0 0 0 1 1 2 1 3 2 1 0 1 0 0 0 0 2 2 Lakati Evelyn 10:33 0.6 0 0 0 1 1 1 0 3 1 0 3 1 2 1 0 0 1 0 0 0 2 2 s 2661 11:34 56 12 2 3 7 15 16 81 71 12 10 1 2 14 s 2661 11:34 56 12 2 3 7 15 16 81 71 12 10 1 2 14 s 5 16 10 10 0 1 1 0 0 1 1 0 1 0 0 1 0 1 1 0 1 1 0 0 1 0 0 1 0 1 1 0	Log Waskamp. G 39228 512 38 0.0 3 6 9 0.0 1 3 4 2 3 1 0 1 7 Gronor McCattlery G 3557 24 1 4 0.0 0 5 5 2 1 5 4 0 1 0 0 1 7 Joo Toussaint 13:09 27 0.4 1.2 0 2 2 3 3 5 2 1 0 1 0 0 0 7 Riley Til 10:03 0.0 0.0 0 1 2 1 3 2 1 0 1 1 0 0 0 0 2 2 statistic construction of the state	Lioz Wieskamp G 38:28 5-12 3-8 0-0 3 6 9 0 0 13 4 2 3 1 0 177 gPT%, 6-16 Comor McCattery G 35:57 2-6 1-4 0-0 5 5 2 1 5 4 0 1 0 0 17 Joe Toussaint 13:09 2-7 0-4 1-2 0 2 2 3 3 5 2 1 1 2 0 0 1 7 Riley Til 10:03 0-0 0-0 1 1 1 0 0 0 1 2 1 0 0 0 0 2 2 Bakari Evelyn 18:02 1-3 1-3 0 0 1 1 2 1 0 0 1 2 1 0 0 0 0 2 2 se 54 Record: 44 Name Min MA MA MA MA 0R TOT PF F0 ST Blocks +/ Name Min MA MA MA 0R TOT PF F0 ST Blocks +/ Name Min MA MA MA 13-4 1 3 4 5 12 2 3 1 0 0 1 2 1 0 0 1 2 1 0 0 1 1 2 10 0 0 0

	IOWA	SYR							
			Points from	IOWA	SYR	Period b	v Pe	riod S	coring
	19 (2 nd 4:14)			14	10		1st	2nd	TOT
Best Scoring Run	12(2nd 8:57)	5(1st 13:43)	Paint	24	26				
Lead Changes	ę	9	Second Chance	15	8	IOWA	30	38	68
Times Tied	6	6	Fast Breaks	5	12	SYB	29	25	54
Time with Lead	28:11	08:00	Bench	8	11	STR	29	25	54

Game 9 - #4/5 Michigan 103, Iowa 91

owa	- 01	_	ne	cord: 6-			_			_		_	_	_							
				FG	3P	FT	Re	bou	nds	Fo	uls	ΤР	AS	то	sт	Blo	cks	+/-	Shooti	ng By Pe	riod
NO.	Name		Min	M-A	M-A	M-A	OR	DR	тот	PF	FD		~5		5.	BS	BA	T /-	1 st FG%	15-34	44.1%
55	Luka Garza	С	36:25	17-32	0-3	10-13	6	2	8	4	11	44	0	0	0	0	3	-11	3PT%	1-4	25.0%
3	Jordan Bohannon	G	29:36	3-11	2-6	0-0	0	0	0	3	1	8	3	1	0	0	1	-11	FT%	7-8	87.5%
5	CJ Fredrick	G	29:37	3-6	0-2	0-0	0	0	0	2	1	6	5	2	0	0	0	-11	2 nd FG%	20-40	50.0%
10	Joe Wieskamp	G	30:11	2-6	1-2	2-3	2	3	5	3	1	7	1	1	0	0	1	-12	3PT%	2-11	18.2%
30	Connor McCaffery	G	29:46	4-8	0-2	4-5	4	3	7	4	3	12	3	0	0	0	0	-8	FT%	11-16	68.89
15	Ryan Kriener		14:15	3-4	0-0	0-0	2	1	3	2	0	6	0	0	0	0	0	-2	GM FG%	35-74	47.39
1	Joe Toussaint		11:44	3-6	0-0	0-1	0	1	1	2	1	6	1	2	1	0	1	0	3PT%	3-15	20.09
4	Bakari Evelyn		08:42	0-0	0-0	0-0	0	0	0	1	0	0	0	0	0	0	0	-1	FT%	18-24	75.0%
35	Cordell Pemsl		09:44	0-1	0-0	2-2	0	4	4	1	1	2	0	1	0	0	0	-4	Dead	Ball Rebo	unds: 4,
Tear	n						1	1	2			0		0							
Tota	ls			35-74	3-15	18-24	15	15	30	22	19	91	13	7	1	0	6	-12			
													Т	echr	ical	Fou	ls::N	ONE			
lichi	gan - 103		Rei	cord: 8-	1 (1-0)																

	yali - 105			Join. 0-																	
				FG	3P	FT	Re	bou	nds	Fo	uls	ΤР	AS	TO	ст	Blo	cks	+/-	Shooti	ng By Pe	riod
NO.	Name	М	in	M-A	M-A	M-A	OR	DR	тот	PF	FD	IP	AS	10	51	BS	ва	+/-	1 st FG%	17-31	54.8%
2	Isaiah Livers	F 31:	:55	3-7	2-4	6-6	1	5	6	5	3	14	3	0	0	1	0	13	3PT%	6-13	46.2%
15	Jon Teske	23:	:11	7-9	0-1	2-2	2	3	5	4	1	16	3	3	1	4	0	7	FT%	10-10	100%
3	Zavier Simpson	G 28:	28	4-5	2-3	6-8	0	6	6	3	6	16	7	4	2	0	0	15	2nd FG%	15-27	55.6%
21	Franz Wagner	3 27:	:49	4-10	1-5	9-10	1	1	2	1	5	18	0	1	1	0	0	7	3PT%	4-11	36.4%
55	Eli Brooks	G 34:	:47	4-8	3-6	2-4	0	5	5	1	2	13	4	1	0	1	0	8	FT%	19-24	79.2%
11	Colin Castleton	06:	:55	1-1	0-0	2-2	0	1	1	2	1	4	0	0	0	0	0	2	GM FG%	32-58	55.2%
0	David DeJulius	18:	:05	1-6	0-2	0-0	0	0	0	0	2	2	3	0	0	0	0	0	3PT%	10-24	41.7%
51	Austin Davis	09:	54	4-6	0-0	0-0	2	1	3	3	0	8	0	0	0	0	0	3	FT%	29-34	85.3%
23	Brandon Johns Jr.	18:	56	4-6	2-3	2-2	5	3	8	0	2	12	1	0	0	0	0	5	Dead	Ball Rebo	unds: 4, 0
Tear	n						1	1	2			0		0							
Tota	ls		3	32-58	10-24	29-34	12	26	38	19	22	103	21	9	4	6	0	12			

32-58 10-24 29-34 12 26 38 19 22 103 21 9 4 6 0 12 Technical Fouls::NONE

	lowa	Mich							
Biggest lead	0 (151 10.00)	16 (2 nd 1:06)				Period	by Pe	eriod S	coring
	1		Turnovers	10	6		1st	2nd	TOT
Best Scoring Run	6(1st 11:33)	7(1st 12:39)	Paint	56	38				
Lead Changes		7	Second Chance	27	13	lowa	38	53	91
Times Tied		3	Fast Breaks	4	10	Mich	50	53	103
Time with Lead	01:24	35:28	Bench	14	26	MICH	50	53	103

Game 10 - Iowa 72, Minnesota 52

				FG	3P	FT	Re	bou	nds	Fo	ouls	TP	AS	то		Blo	cks			Shootin	ng By Pe	riod
NO.	Name		Min	M-A	M-A	M-A	OR	DR	тот	PF	FD	IP	AS	10	SI	BS	ва	+/-	1 st	FG%	11-29	37.9%
30	Alihan Demir	F	28:27	5-9	2-3	1-1	5	0	5	4	1	13	2	3	1	2	0	-13		3PT%	4-15	26.7%
25	Daniel Oturu	С	30:47	10-12	1-1	1-3	1	11	12	3	6	22	1	8	1	5	0	-17		FT%	3-6	50%
0	Payton Willis	G	29:45	2-9	2-7	2-2	0	4	4	1	1	8	2	0	0	0	0	-20	2 nd	FG%	10-28	35.7%
5	Marcus Carr	G	38:44	1-10	0-4	0-0	0	5	5	1	4	2	7	1	0	0	1	-18		3PT%	2-10	20.0%
22	Gabe Kalscheur	G	32:09	0-10	0-8	0-0	0	1	1	4	0	0	0	1	0	0	0	-14		FT%	1-2	50%
35	Isaiah Ihnen		01:29	0-0	0-0	0-0	1	0	1	0	0	0	0	0	0	0	0	-2	GN	FG%	21-57	36.8%
21	Jarvis Omersa		13:47	1-2	0-0	0-0	0	1	1	0	0	2	0	1	0	2	1	-1		3PT%	6-25	24.0%
42	Michael Hurt		15:39	1-2	1-1	0-2	1	1	2	0	1	3	1	0	0	0	0	-7		FT%	4-8	50.0%
1	Tre' Williams		07:57	1-2	0-1	0-0	0	0	0	1	0	2	0	0	0	0	1	-6	-	Dead	Ball Rebo	unds: 2.
3	Bryan Greenlee		01:16	0-1	0-0	0-0	0	0	0	0	0	0	1	0	0	0	0	-2				
Tear	n						3	4	7			0		1								
Tota	-		Rei	21-57	6-25	4-8	11	27	38	14	13	52	14 T	15 echr	2 nical	9 Foul	3 s: :N	-20 ONE				
	-		Re			4-8			38 ound		13 Foul		т	echr	nical	Foul	•	ONE	· –	Shootii	ng By Pe	riod
owa	-		Re	ord: 7-3	; (1-1)		r	Reb		Is I		s TI	т	echr	-	Foul	s::N		1 st	Shootin FG%	ng By Pe 14-33	eriod 42.4%
owa	- 72	С		FG	3P	F	r A (Reb	ound	Is I DT I	Foul	s D TI	T AS	echr	nical	Foul	s::N	ONE	1 st			
wa NO.	- 72 Name		Min	FG M-A	3P M-A	FT M-s	r 4 (Reb DR 1	ound DR TC	Is I DT I	Foul	<mark>s</mark> т р Ті 4 21	7 AS	echr 6 TC 3) ST	Foul Blo BS	S::N	ONE +/-	1 st	FG%	14-33	42.4%
owa NO. 55	- 72 Name Luka Garza		Min 29:53	FG M-A 8-17	(1-1) 3P M-A 1-2	FT M-	r A (5 0	Reb DR 1 4 0	ound or to 6 1	IS I DT I 0 5	Foul PF F	s D 1 2	P AS	echr 6 TC 3	o ST	Foul Blo BS	S::N BA 3	+/- 16	Ĺ	FG% 3PT%	14-33 6-12	42.4% 50.0%
NO. 55 3	- 72 Name Luka Garza Jordan Bohannon	G	Min 29:53 24:48	FG M-A 8-17 0-4 4-7 8-15	(1-1) 3P M-A 1-2 0-2	F1 M- 4-	r A (5 D	Reb DR 1 4 0	ound or to 6 1 5 5	Is I от I о	Foul PF F 3 4 2 (s TI p TI 4 2 0 0 1 10	T AS 1 2 10 2	echr	o ST	Foul BIC BS 1 0	s::N BA 3 0	+/- 16 24	Ĺ	FG% 3PT% FT%	14-33 6-12 3-3	42.4% 50.0% 100%
NO. 55 3 5 10	- 72 Name Luka Garza Jordan Bohannon CJ Fredrick	G	Min 29:53 24:48 28:26	FG M-A 8-17 0-4 4-7	3P M-A 1-2 0-2 2-4	F1 M- 4- 0- 0-	r a (5 0 1	Reb 0 1 0	ound or TC 6 1 5 5 1 1	Is I от I от I об	Foul PF F 3 4 2 (2	s TI 1 2 1 10 3 2	AS AS 1 2 10 2 3 2	C TC	o ST	Foul BS 1 0 0	BA 3 0 0	+/- 16 24 13	Ĺ	FG% 3PT% FT% FG%	14-33 6-12 3-3 12-28	42.4% 50.0% 100% 42.9%
NO. 55 3 5	- 72 Name Luka Garza Jordan Bohannon CJ Fredrick Joe Wieskamp	G G G	Min 29:53 24:48 28:26 34:34	FG M-A 8-17 0-4 4-7 8-15	3P M-A 1-2 0-2 2-4 5-7	F1 M-4 0-1 0-2-1	r a (5 0 1 2 2	Reb 0 1 0	ound or TC 6 1 5 5 1 1 5 6	Is I от I от I о	Foul 9F F 3 4 2 (2 1	s TI p TI 4 2 0 0 1 10 3 23 1 8	T AS 1 2 10 2 3 2 0	echr 3 0 0	5 ST	Foul BIC BS 1 0 0 2	BA 3 0 2	+/- 16 24 13 16	2 ^{nc}	FG% 3PT% FT% FG% 3PT%	14-33 6-12 3-3 12-28 4-9	42.4% 50.0% 100% 42.9% 44.4%
NO. 55 3 5 10	- 72 Name Luka Garza Jordan Bohannon CJ Fredrick Joe Wieskamp Connor McCaffery	G G G	Min 29:53 24:48 28:26 34:34 30:41	FG M-A 8-17 0-4 4-7 8-15 2-7	3P M-A 1-2 0-2 2-4 5-7 2-4	FT M	r 5 0 1 2 2 2	Reb 0 1 0 2	ound on to 6 1 5 5 1 1 5 6 4 4	Is I от I о і і і і з	Foul PF F 2 (2) 1 (2)	s TI D TI 4 2 0 0 1 10 3 2 1 8 3 3	AS AS 1 2 10 2 3 2 0 2	echr 3 7 3 0 0 0 2	5 ST	Foul BS 1 0 0 2 0	BA 3 0 2	+/- 16 24 13 16 32	2 ^{nc}	FG% 3PT% FT% FG% 3PT% FT%	14-33 6-12 3-3 12-28 4-9 7-11	42.4% 50.0% 100% 42.9% 44.4% 63.6%
NO. 55 3 5 10 30 1	-72 Name Luka Garza Jordan Bohannon CJ Fredrick Joe Wieskamp Connor McCaffery Joe Toussaint Ryan Kriener Bakari Evelyn	G G G	Min 29:53 24:48 28:26 34:34 30:41 15:27 16:31 09:48	FG M-A 8-17 0-4 4-7 8-15 2-7 1-4 3-7 0-0	3P M-A 1-2 0-2 2-4 5-7 2-4 0-0	FT M	r (5 (0 (1 (2 (2 (2 (0 ())))))))))))))))))))))))))))))))))	Reb DR 1 4 0 0 1 0 2 3	ound or TC 6 1 5 5 1 1 5 6 4 4 1 3	Is DT 0 5 1 3 5	Foul PF F 2 (2 1 1 (2 1	s TI D TI 4 2 0 0 1 10 3 2 1 8 3 3	AS AS 1 2 10 2 3 2 0 2 0 0 0 0	echr 3 7 3 0 0 0 2 1	5 ST 1 0 1 0 0 2 2 1 0 0 2 1 0 0 0 2 1 0 0 0 0 0 0 0 0 0 0 0 0 0	Foul BIC BS 1 0 0 2 0 0	BA 3 0 2 1	+/- 16 24 13 16 32 -4 -6 5	2 ^{nc}	FG% 3PT% FT% FG% 3PT% FT% FG%	14-33 6-12 3-3 12-28 4-9 7-11 26-61	42.4% 50.0% 100% 42.9% 44.4% 63.6% 42.6% 47.6%
NO. 55 3 5 10 30 1 15	- 72 Name Luka Garza Jordan Bohannon CJ Fredrick Joe Wieskamp Connor McCaffery Joe Toussaint Pyan Kriener	G G G	Min 29:53 24:48 28:26 34:34 30:41 15:27 16:31	FG M-A 8-17 0-4 4-7 8-15 2-7 1-4 3-7	3P M-A 1-2 0-2 2-4 5-7 2-4 0-0 0-2	F1 M-1 0-1 0-1 2-1 2-1 1-1 0-1	r (5 (0 (1 (2 (2 (2 () () () () () () () () () () () () () () ()	Reb 0 4 0 1 0 2 3 0	ound or to 6 1 5 5 1 1 5 6 4 4 1 3 2 5	Is 0 5 1 3 5 1	Foul PF F 2 (2 2 1 3 2 1 1 3 2 (s TI 1 2 1 10 3 2 1 8 3 3 0 6	AS AS 1 2 10 2 3 2 0 2 0 0 1	6 TC 3 0 0 2 1 1	5 ST	Foul Blo BS 1 0 0 2 0 0 0 0 0	3 0 2 1 2	+/- 16 24 13 16 32 -4 -6	2 ^{nc}	FG% 3PT% FT% 4FG% 3PT% FT% 3PT% 5T%	14-33 6-12 3-3 12-28 4-9 7-11 26-61 10-21 10-14	42.4% 50.0% 100% 42.9% 44.4% 63.6% 42.6% 47.6% 71.4%
NO. 55 3 5 10 30 1 15 4 35	-72 Name Luka Garza Jordan Bohannon CJ Fredrick Joe Wieskamp Connor McCaffery Joe Toussaint Ryan Kriener Bakari Evelyn	G G G	Min 29:53 24:48 28:26 34:34 30:41 15:27 16:31 09:48	FG M-A 8-17 0-4 4-7 8-15 2-7 1-4 3-7 0-0	3P M-A 1-2 0-2 2-4 5-7 2-4 0-0 0-2 0-2 0-0	FT M	r a (5 0 1 1 2 2 2 2 0 0 0 2	Reb DR 1 4 0 0 1 0 2 3 0 0 0	ound or to 6 1 5 5 1 1 5 6 4 4 1 3 2 5 1 1	Is I DT I 0 5 1 3 3 5 1 1	Foul PF F 2 (2 (1 (1 (1 (1 (1 (1 (1 (1	s TI 4 2 0 0 1 10 3 2 1 8 3 3 0 6 1 0 1 1	AS AS 1 2 10 2 3 2 0 2 0 2 0 2 0 2 0 2 0 2 0 2 0 2 0 2 0 2 0 2 0 2 0 2 0 2 0 2 0 2 0 2 0 0 2 0 0 2 0 0 2 0 0 2 0 0 2 0 0 0 2 0 0 0 2 0 0 0 2 0 0 0 2 0 0 0 0 0 0 0 0 0 0 0 0 0	TC 3 TC 3 0 0 0 0 2 1 1 1	5 ST 1 0 1 0 0 2 2 1 0 0 2 1 0 0 0 2 1 0 0 0 0 0 0 0 0 0 0 0 0 0	Foul BIC BS 1 0 0 2 0 0 0 0 0 0 0 0	3 0 2 1 2 0	+/- 16 24 13 16 32 -4 -6 5	2 ^{nc}	FG% 3PT% FT% 4FG% 3PT% FT% 3PT% 5T%	14-33 6-12 3-3 12-28 4-9 7-11 26-61 10-21 10-14	42.4% 50.0% 100% 42.9% 44.4% 63.6% 42.6% 47.6% 71.4%
NO. 55 3 5 10 30 1 15 4 35	-72 Name Luka Garza Jordan Bohannon CJ Fredrick Joe Wieskamp Connor McCaffery Joe Toussaint Ryan Kriener Bakarl Evelyn Cordell Pemsl Riley Till	G G G	Min 29:53 24:48 28:26 34:34 30:41 15:27 16:31 09:48 08:12	FG M-A 8-17 0-4 4-7 8-15 2-7 1-4 3-7 0-0 0-0 0-0	3P M-A 1-2 0-2 2-4 5-7 2-4 0-0 0-2 0-0 0-0 0-0	F1 M 4 0 2 2 2 1 0 0 1 1	r a (5 0 1 2 2 2 2 2 0 0 0 2 0	Reb DR 1 4 0 1 0 2 3 0 0 0 0 0	ound or to 6 1 5 5 1 1 5 6 4 4 1 3 2 5 1 1 1 1	Is DT 0 5 1 3 5 1 1 1 1 1 1 1 1 1 1 1 1 1	Foul PF F 3 4 2 (2 2 1 (2 2 1 (2 2 1 (2 0 1 (2 0 0 1) 0 1)	s TI 4 2 0 0 1 10 3 2 1 8 3 3 0 6 1 0 1 1	Ass 1 2 100 2 0 2 0 2 0 2 0 2 0 2 0 2 0 2 0 2 0 2 0 2	TC TC 3 1 0 0 0 0 0 0 0 1 1 1 0 1 1 1 0 1 1 1 1 1 1 1 1	inical inical 1 0 1 0 2 1 0 2 1 0 0 0 0 0 0 0 0	Foul Blc BS 1 0 2 0 0 0 0 0 0 0 0 0 0 0 0 0	s::N BA 3 0 2 1 1 2 0 0	+/- 16 24 13 16 32 -4 -6 5 2	2 ^{nc}	FG% 3PT% FT% 4FG% 3PT% FT% 3PT% 5T%	14-33 6-12 3-3 12-28 4-9 7-11 26-61 10-21 10-14	42.4% 50.0% 100% 42.9% 44.4% 63.6% 42.6%

	-	Points from	MINN	IOWA	Period k		riod S	coring
2 (1 st 19:38)	22 (2 nd 0:24)	Turnovers	12	16	r enioù k		2nd	TOT
7(2 nd 10:44)	10(2 nd 0:24)	Paint	30	32				
	5	Second Chance	6	10	MINN	29	23	52
1	0	Fast Breaks	4	18	1014/4	07	05	72
01:55	37:43	Bench	7	10	IOWA	37	35	12
	7(2 nd 10:44)	2 (1 st 19:38) 22 (2 nd 0:24) 7(2 nd 10:44) 10(2 nd 0:24) 5 0	Points from 2 (1 st 19:38) 22 (2 nd 0:24) Turnovers 7(2 nd 10:44) 10(2 nd 0:24) 5 Second Chance 0 Fast Breaks	Points from MINN 2 (1 ³¹ 19:38) 22 (2 nd 0:24) Turnovers 12 7(2 nd 10:44) 10(2 nd 0:24) Paint 30 5 Second Chance 6 0 Fast Breaks 4	Points from MINN IOWA 2 (1 ^{s1} 19:38) 22 (2 nd 0:24) Turnovers 12 16 7(2 nd 10:44) 10(2 nd 0:24) Paint 30 32 5 Second Chance 6 10 0 Fast Breaks 4 18	Points from MINN (OWA) Period t 2 (1 st 19:38) 22 (2 rd 0:24) Turnovers 12 16 7(2 rd 10:44) 10(2 rd 0:24) Paint 30 32 5 5 Second Chance 6 10 MINN MINN 10WA 0 Fast Breaks 4 18 10WA 10WA	Points from MINN (OWA) Period by Period	Points from MINN IOWA Period by Period S: 2 (1 st 19:39) 22 (2 rd 0:24) Turnovers 12 16 7(2 rd 10:44) 10(2 rd 0:24) Paint 30 32 MINN 29 23 5 Second Chance 6 100 92 23 23 0 Fast Breaks 4 18 100W 37 35

Game 11 - Iowa 84, Iowa State 68

owa	- 84		Re	cord: 8-	3																
				FG	3P	FT	Γ	Reb	ound	s F	ouls	^S ТР	AS	то	ST	Blo	ocks	+/-		ng By Pe	eriod
NO.	Name		Min	M-A	M-A	M-7	A	OR I	ов то	T PF	FFC		AS	10	31	BS	BA	+/-	1 st FG%	15-39	38.5%
55	Luka Garza	C	34:16	9-16	1-3	2-3	3	6	5 11	1 2	6	21	3	0	0	1	2	17	3PT%	4-16	25.0%
3	Jordan Bohan	non G	26:39	2-12	2-7	6-6	6	0	5 5	2	4	12	3	3	2	0	0	6	FT%	5-6	83.3%
5	CJ Fredrick	G		4-8	3-6	0-0	D	0	0 0	2	2 0	11	0	0	2	0	0	19	2 nd FG%	13-26	50.0%
	Joe Wieskam			5-10	2-6	1-1	1	2	6 8	0	1		0	1	2	0	1	15	3PT%	6-12	50.0%
30	Connor McCa	ffery G	30:54	3-6	1-3	5-5	5	1	6 7	1	2	12	2	1	1	0	1	4	FT%	13-14	92.9%
1	Joe Toussaint		14:38	2-3	0-1	2-2	2	0	1 1	1	2	6	4	2	0	0	0	10	GM FG%	28-65	43.1%
15	Ryan Kriener		17:29	3-6	1-1	1-1	1	3	36	2	1	8	1	2	0	0	0	8	3PT%	10-28	35.7%
35	Cordell Pemsl		04:23	0-3	0-0	0-0	0	1	0 1	1	0	0	0	1	0	0	1	2	FT%	18-20	90.0%
4	Bakari Evelyn		07:03	0-1	0-1	1-2	2	1	0 1		1	1	0	1	1	0	0	-1	Dead	Ball Rebo	ounds: 2, 0
Tear	n							1	1 2			0		0							
Tota	ls			28-65	10-28	18-2	20	15 2	27 42	2 1	1 17	7 84	13	11	8	1	5	16			
													Te	chn	ical	Foul	s::N	ONE			
owa	State - 68		Re	cord: 6-	4																
				FG	3P	FT	Re	ebou	inds	Fou	ıls					Blo	cks		Shooti	ng By Pe	eriod
NO.	Name		Min	M-A	M-A	M-A	OR	DR	тот	PF	FD	TP	AS '	го	ST	BS	ва	+/-	1 st FG%	11-32	34.4%
12	Michael Jacol	oson F	28:15	4-11	1-4	0-0	2	3	5	2	1	9	1	3	1	1	1	-5	3PT%	2-13	15.4%
33	Solomon You	ng F	20:35	4-6	0-0	2-3	2	0	2	4	3	10	0	2	1	0	0	-10	FT%	0-2	0%
11	Prentiss Nixo	n G	27:59	3-11	2-6	0-0	1	6	7	0	2	8	4	0	1	1	0	-18	2nd FG%	18-37	48.6%
22	Tyrese Halibu	irton G	40:00	10-17	2-7	0-0	3	2	5	1	0	22	5	2	1	0	0	-16	3PT%	4-13	30.8%
45	Rasir Bolton	G	31:38	2-10	0-3	2-2	1	1	2	2	1	6	4	2	0	1	0	-18	FT%	4-5	80%
3	Tre Jackson		03:54	0-2	0-1	0-0	0	1	1	1	1	0	0	1	0	0	0	-8	GM FG%	29-69	42.0%
4	George Cond	itt	19:25	3-5	0-0	0-2	5	3	8	4	3	6	0	0	0	1	0	-6	3PT%	6-26	23.1%
0	Zion Griffin		07:04	0-1	0-1	0-0	0	1	1	2	0	0	0	0	0	0	0	-1	FT%	4-7	57.1%
2	Caleb Grill		10:55	0-2	0-2	0-0	0	1	1	1	0	0	0	1	1	0	0	-4	Dead	Ball Rebo	ounds: 1, 0
24	Terrence Lew	is	10:15	3-4	1-2	0-0	0	1	1	0	0	7	1	0	0	1	0	6			
Tear	n						1	3	4			0		0							
Tota	ls			29-69	6-26	4-7	15	22	37	17	11	68	15	11	5	5	1	-16			
													Te	chn	ical	Foul	s::N	ONE			
		IOW	ISU	J				-	-		·										
Biaa	est lead	25 (2 nd 8:25)	0 (1 st 2	0.00)	Points			I		SU 17	P	eriod									
Best	Scoring Run				Paint	vers				42	ŀ		1st	21	nd	TO	Г				
	Changes	11(2 11.00)			Secon	d Ch	nand			42	1	ow	39	4	5	84					
Lead													1	1							
	s Tied	1			Fast B	reak	s		4	10		ISU	24	4		68					





2019-20 Iowa Men's Basketball Combined Team Statistics In Conference games

Game Records					Score by Periods							
Record	Overall	Home	Away	Neutral	Team	1st	2nd	ОТ	тот			
ALL GAMES	1-1	1-0	0-1	0-0		75	88	0	163			
CONFERENCE	1-1	1-0	0-1	0-0	lowa	/5		0				
NON-CONFERENCE	0-0	0-0	0-0	0-0	Opponents	79	76	0	155			

Team Box Score

Na	Diawar			Tota	al	3-Poi	nt	F-Th	ow	Rebounds												
NO	. Player	GP-GS	MIN	AVG	FG-FGA	FG%	3FG-FGA	3FG%	FT-FTA	FT%	OFF	DEF	тот	AVG	PF	DQ	Α	то	BLK	STL	PTS	AVG
55	GARZA, Luka	2-2	66:18	33.2	25-49	.510	1-5	.200	14-18	.778	10	8	18	9.0	7	0	2	3	1	1	65	32.5
10	WIESKAMP, Joe	2-2	64:45	32.4	10-21	.476	6-9	.667	4-5	.800	3	8	11	5.5	4	0	3	1	2	0	30	15.0
30	MCCAFFERY, Connor	2-2	60:27	30.2	6-15	.400	2-6	.333	6-7	.857	4	7	11	5.5	6	0	3	2	0	2	20	10.0
5	FREDRICK, CJ	2-2	58:03	29.0	7-13	.538	2-6	.333	0-1	.000	0	1	1	0.5	4	0	7	2	0	0	16	8.0
15	KRIENER, Ryan	2-0	30:46	15.4	6-11	.545	0-2	.000	0-0	.000	5	3	8	4.0	4	0	0	1	0	1	12	6.0
1	TOUSSAINT, Joe	2-0	27:11	13.6	4-10	.400	0-0	.000	1-3	.333	2	2	4	2.0	3	0	3	3	0	3	9	4.5
3	BOHANNON, Jordan	2-2	54:24	27.2	3-15	.200	2-8	.250	0-0	.000	0	5	5	2.5	5	0	13	1	0	0	8	4.0
35	PEMSL, Cordell	2-0	17:56	9.0	0-1	.000	0-0	.000	3-4	.750	0	5	5	2.5	1	0	2	1	0	0	3	1.5
20	TILL, Riley	1-0	01:40	1.7	0-0	.000	0-0	.000	0-0	.000	0	0	0	0.0	0	0	0	0	0	0	0	0.0
4	EVELYN, Bakari	2-0	18:30	9.3	0-0	.000	0-0	.000	0-0	.000	0	1	1	0.5	1	0	0	1	0	0	0	0.0
Tea	am										2	2	4									
То	tal	2	400		61-135	.452	13-36	.361	28-38	.737	26	42	68	34.0	35	0	33	15	3	7	163	81.5
Op	ponents	2	400		53-115	.461	16-49	.327	33-42	.786	23	53	76	38.0	33	-	35	24	15	6	155	77.5

Team Statistics

	IOWA	OPP
Scoring	163	155
Points per game	81.5	77.5
Scoring margin	+4.0	-
Field goals-att	61-135	53-115
Field goal pct	.452	.461
3 point fg-att	13-36	16-49
3-point FG pct	.361	.327
3-pt FG made per game	6.5	8.0
Free throws-att	28-38	33-42
Free throw pct	.737	.786
F-Throws made per game	14.0	16.5
Rebounds	68	76
Rebounds per game	34.0	38.0
Rebounding margin	-4.0	-
Assists	33	35
Assists per game	16.5	17.5
Turnovers	15	24
Turnovers per game	7.5	12.0
Turnover margin	+4.5	-
Assist/turnover ratio	2.2	1.5
Steals	7	6
Steals per game	3.5	3.0
Blocks	3	15
Blocks per game	1.5	7.5
Winning streak	1	-
Home win streak	4	-
Attendance	10442	12707
Home games-Avg/Game	1-10442	1-12707
Neutral site-Avg/Game	-	0-0

Team Results

	Date	Opponent		Score	Att.
ĺ	12/06/2019	at Michigan	L	91-103	12707
	12/09/2019	Minnesota	W	72-52	10442





2019-20 Iowa Men's Basketball Combined Team Statistics All games

Game Records					Score by Periods							
Record	Overall	Home	Away	Neutral	Team	1st	2nd	ОТ	тот			
ALL GAMES	8-3	5-1	2-1	1-1		418	-		880			
CONFERENCE	1-1	1-0	0-1	0-0	Iowa	-	-	0				
NON-CONFERENCE	7-2	4-1	2-0	1-1	Opponents	369	406	0	775			

Team Box Score

No	Player				Tota	al	3-Poi	nt	F-Thr	ow	Rebounds											
NO.	Player	GP-GS	MIN	AVG	FG-FGA	FG%	3FG-FGA	3FG%	FT-FTA	FT%	OFF	DEF	тот	AVG	PF	DQ	Α	то	BLK	STL	PTS	AVG
55	GARZA, Luka	11-11	329:49	30.0	97-176	.551	11-26	.423	41-62	.661	43	66	109	9.9	20	0	12	18	14	6	246	22.4
10	WIESKAMP, Joe	11-11	332:42	30.2	46-108	.426	21-51	.412	19-24	.792	19	43	62	5.6	12	0	18	16	8	12	132	12.0
5	FREDRICK, CJ	10-10	263:07	26.3	38-67	.567	18-35	.514	11-16	.688	6	8	14	1.4	16	0	30	11	1	8	105	10.5
3	BOHANNON, Jordan	10-6	250:06	25.0	25-84	.298	20-61	.328	18-18	1.000	1	15	16	1.6	17	0	33	11	0	8	88	8.8
30	MCCAFFERY, Connor	11-11	306:47	27.9	26-59	.441	9-29	.310	28-31	.903	7	35	42	3.8	27	1	43	10	1	11	89	8.1
1	TOUSSAINT, Joe	11-0	163:21	14.8	23-63	.365	2-13	.154	26-34	.765	8	14	22	2.0	15	0	25	16	0	13	74	6.7
15	KRIENER, Ryan	11-1	158:03	14.4	26-46	.565	2-6	.333	15-21	.714	21	27	48	4.4	16	0	6	13	2	6	69	6.3
2	NUNGE, Jack	5-5	88:20	17.7	12-33	.364	3-14	.214	3-4	.750	7	16	23	4.6	7	0	9	6	0	1	30	6.0
22	MCCAFFERY, Patrick	2-0	26:44	13.4	3-10	.300	0-4	.000	0-0	.000	2	3	5	2.5	2	0	1	0	0	1	6	3.0
35	PEMSL, Cordell	9-0	101:42	11.3	3-17	.176	0-0	.000	14-22	.636	5	20	25	2.8	13	0	7	4	2	1	20	2.2
4	EVELYN, Bakari	11-0	137:25	12.5	5-17	.294	3-13	.231	3-5	.600	2	5	7	0.6	11	0	7	11	0	6	16	1.5
20	TILL, Riley	6-0	29:25	4.9	1-1	1.000	0-0	.000	3-7	.429	2	4	6	1.0	4	0	1	1	2	2	5	0.8
13	ASH, Austin	3-0	06:11	2.1	0-2	.000	0-1	.000	0-0	.000	0	0	0	0.0	1	0	0	1	0	1	0	0.0
0	BAER, Michael	1-0	02:38	2.6	0-0	.000	0-0	.000	0-0	.000	0	1	1	1.0	0	0	0	0	0	0	0	0.0
24	HOBBS, Nicolas	2-0	03:41	1.8	0-0	.000	0-0	.000	0-0	.000	0	0	0	0.0	1	0	0	1	0	0	0	0.0
Теа	im										15	17	32					3				
Tot	al	11	2200		305-683	.447	89-253	.352	181-244	.742	138	274	412	37.5	162	1	192	122	30	76	880	80.0
Op	ponents	11	2200		285-659	.432	81-256	.316	124-160	.775	108	277	385	35.0	215	4	157	153	47	63	775	70.5

Team Statistics

	IOWA	OPP
Scoring	880	775
Points per game	80.0	70.5
Scoring margin	+9.5	-
Field goals-att	305-683	285-659
Field goal pct	.447	.432
3 point fg-att	89-253	81-256
3-point FG pct	.352	.316
3-pt FG made per game	8.1	7.4
Free throws-att	181-244	124-160
Free throw pct	.742	.775
F-Throws made per game	16.5	11.3
Rebounds	412	385
Rebounds per game	37.5	35.0
Rebounding margin	+2.5	-
Assists	192	157
Assists per game	17.5	14.3
Turnovers	122	153
Turnovers per game	11.1	13.9
Turnover margin	+2.8	-
Assist/turnover ratio	1.6	1.0
Steals	76	63
Steals per game	6.9	5.7
Blocks	30	47
Blocks per game	2.7	4.3
Winning streak	2	-
Home win streak	4	-
Attendance	61843	47935
Home games-Avg/Game	6-10307	3-15978
Neutral site-Avg/Game	-	2-4855

Team Results												
Date	Opponent		Score	Att.								
11/08/2019	SIUE	W	87-60	10300								
11/11/2019	DePaul	L	78-93	9961								
11/15/2019	Oral Roberts	w	87-74	11021								
11/21/2019	North Florida	w	83-68	9389								
11/24/2019	Cal Poly	W	85-59	10730								
11/28/2019	vs Texas Tech	w	72-61	4855								
11/29/2019	vs San Diego St.	L	73-83	4855								
12/03/2019	at Syracuse	w	68-54	20844								
12/06/2019	at Michigan	L	91-103	12707								
12/09/2019	Minnesota	W	72-52	10442								
12/12/2019	at Iowa St.	w	84-68	14384								

