

## 17-5 Overall, 6-5 Big Ten

3 FINAL FOURS | 8 BIG TEN CHAMPIONSHIPS | 2 BIG TEN TOURNAMENT TITLES | 25 NCAA TOURNAMENTS

### #20/20 IOWA (17-5, 6-5) vs. INDIANA (13-9, 4-7) Feb. 7, 2019 // Bloomington, Indiana // Assembly Hall (17,222) // 8:05 p.m. CT

IOWA	IOWA HAWKEYES											
Pos.	No.	Name	Ht.	Wt.	Yr.	Hometown	Statistical Summary					
G	3	Jordan Bohannon	6-1	185	Jr.	Marion, Iowa	10.3 ppg, 2.3 rpg, 3.3 apg					
G	4	Isaiah Moss	6-5	208	RS-Jr.	Chicago, III.	9.8 ppg, 2.6 rpg, 2.3 apg					
G	10	Joe Wieskamp	6-6	205	Fr.	Muscatine, Iowa	11.4 ppg, 5.0 rpg, 1.0 apg					
F	25	Tyler Cook	6-9	250	Jr.	St. Louis, Mo.	16.2 ppg, 8.1 rpg, 2.55 apg					
F	55	Luka Garza	6-11	245	So.	Washington, D.C.	15.1 ppg, 4.8 rpg, 0.8 apg					
Head	Head Coach: Fran McCaffery (Penn, 1979); Ninth Season at Iowa (168-125); 23rd Season Overall (419-302)											

#### **INDIANA HOOSIERS**

Pos.	No.	Name	Ht.	Wt.	Yr.	Hometown	Statistical Summary		
G	1	Aljami Durham	6-4	181	So.	Lilburn, Ga.	8.3 ppg, 1.9 rpg, 1.7 apg		
G	0	Romeo Langford	6-6	215	Fr.	New Albany, Ind.	17.4 ppg, 5.4 rpg, 2.4 apg		
G	10	Rob Phinisee	6-1	182	Fr.	Lafayette, Ind.	6.4 ppg, 2.6 rpg, 2.8 apg		
F	13	Juwan Morgan	6-8	232	Sr.	Waynesville, Mo.	15.9 ppg, 8.0 rpg, 2.2 apg		
F	3	Justin Smith	6-7	227	So.	Buffalo Grove, III.	8.8 ppg, 4.7 rpg, 0.8 apg		
Head	Head Coach: Archie Miller (N.C. State, 2002); Second Season at Indiana (29-25); Eighth Season Overall (168-87)								

#### GAME #23 STORYLINES

- Freshman Joe Wieskamp has been named Big Ten Freshman of the Week two of the last three weeks. Wieskamp earned the honor for a second time on Monday after helping lead Iowa to a 15-point win over No. 5 Michigan last Friday.
- Over the last five games, Luka Garza has averaged 21.2 points and 5.6 rebounds. Garza is shooting 60.6 percent (43-of-71) from the field and 83.3 percent (15-of-18) from the foul line during the five-game stretch. The sophomore center netted 20+ points in four of the five games, scoring 19 in the other contest.
- lowa has four starters averaging in double figures: Tyler Cook (15.2); Luka Garza (15.1); Joe Wieskamp (11.4); and Jordan Bohannon (10.3).
- Junior Isaiah Moss has risen to second in the Big Ten in 3-point accuracy (.456, 36-of-79) in large part to making 15 of his last 23 attempts (.652) over the last five games.
- Jordan Bohannon (1,043) became the 48th Hawkeye to score 1,000 career points versus Ohio State on Jan. 12. Jordan joins brothers Matt (1,092 at Northern Iowa) and Jason (1,170 at Wisconsin) in the 1,000-point club.
- · Fran McCaffery tied Lute Olson for second on Iowa's all-time win chart with 168 wins with Iowa's 74-59 victory over No. 5 Michigan last Friday night in Iowa City.
- The Hawkeyes have won two of their last three road games (Northwestern, Penn State).
- Tyler Cook had his streak of 15+ points and 5+ rebounds snapped at ten versus Illinois on Jan. 20. Cook was the first Hawkeye in 25 years to total 15+ points and 5+ rebounds in ten straight games (James Winters, 1993-94).
- Junior Jordan Bohannon shot 29 percent (14-of-48) from 3-point range over the first nine games, but is 43.8 percent (32-of-73) from long distance over the last 12 contests.
- Senior Nicholas Baer is the only player in program history to total 500 points, 500 rebounds, 100 blocked shots, 100 steals, and 100 3-pointers.
- Junior Tyler Cook is one of 20 Hawkeyes to total 1,100 points and 500 rebounds.
- Iowa has been nationally ranked in either the Associated Press or Coaches Poll the last 13 weeks (Nov. 19-present). Iowa is ranked No. 20 in this week's AP and Coaches polls.
- The Hawkeyes are 5-2 in games decided by nine points or less.
- lowa won all of its non-conference games for the first time since the 1986-87 season.

#### *2019-19 SCHEDULE/RESULTS*

Date	Opponent (TV)	Time
Nov. 8	UMKC^	W, 77-63
Nov. 11	Green Bay^	W, 93-82
Nov. 15	vs. #13 Oregon#	W, 77-69
Nov. 16	vs. Connecticut#	W, 91-72
Nov. 21	Alabama State	W, 105-78
Nov. 27	Pitt%	W, 69-68
Nov. 30	#22/22 Wisconsin	L, 66-72
Dec. 3	at #9/8 Michigan State	L, 68-90
Dec. 6	Iowa State+	W, 98-84
Dec. 15	vs. Northern Iowa*	W, 77-54
Dec. 18	Western Carolina	W, 78-60
Dec. 22	Savannah State	W, 110-64
Dec. 29	Bryant	W, 72-67
Jan. 3	at Purdue	L, 70-86
Jan. 6	#24/23 Nebraska	W, 93-84
Jan. 9	at Northwestern	W, 73-63
Jan. 12	#16/17 Ohio State	W, 72-62
Jan. 16	at Penn State	W, 89-82
Jan. 20	Illinois	W, 95-71
Jan. 24	#6/5 Michigan State	L, 67-82
Jan. 27	at Minnesota	L, 87-92
Feb. 1	#5/5 Michigan	W, 74-59
Feb. 7	at Indiana (ESPN)	8:05 p.m.
Feb. 10	Northwestern (BTN)	5:30 p.m.
Feb. 16	at Rutgers (FS1)	5 p.m.
Feb. 19	Maryland (BTN)	7 p.m.
Feb. 22	Indiana (FS1)	8 p.m.
Feb. 26	at Ohio State (BTN)	6 p.m.
March 2	Rutgers (BTN)	4 p.m.
March 7	at Wisconsin (ESPN/2)	6 p.m.
March 10	at Nebraska (BTN)	1 p.m.

all times listed are central

^ -- 2K Empire Classic Preliminary Game

# -- 2K Empire Classic - New York City

% -- ACC/Big Ten Challenge

+ -- Iowa Corn Cy-Hawk Series

\* -- The Hy-Vee Classic - Des Moines, Iowa

#### PRONUNCIATION GUIDE

Kirk Speraw	. SPEAR-awe
Michael/Nicholas Baer	BEAR
Maishe Dailey	MAY-she
Luka Garza	LOU-kah
Ryan Kriener	KREEN-ir
Jack NungeNONE-gee (rhymes v	vith bungee)
Cordell Pemsl	PEM-sul
Joe Wieskamp	WEEZ-camp

#### **MULTIMEDIA GAME INFORMATION**

#### **TELEVISION**

ESPN

Dan Shulman (PxP) Dan Dakich (analyst)

### **MOBILE APPS/ONLINE** WATCHESPN

- Hawkeye Radio Network
- Sirius 133; XM 195

Gary Dolphin (PxP) Bob Hansen (analyst)

### LIVE STATISTICS

StatBroadcast

hawkeyesports.com







INSIDE THE NUMBERS							
	IOWA	IND					
Scoring Average	81.9	72.4					
Scoring Defense	72.9	66.7					
Scoring Margin	+9.0	+5.6					
FG%	.476	.474					
FG% Defense	.438	.417					
FT%	.751	.655					
3-PT FG%	.373	.328					
3-PT FG% Defense	.310	.316					
Rebound Margin	+3.2	+1.5					
Assists Per Game	16.6	13.7					
Turnovers Per Game	12.2	13.2					
Steals Per Game	6.6	6.2					
Blocks Per Game	3.6	4.4					

BIOCKS Per Game 3.6 4.4										
MISCELLEANOUS STATS										
Double-Figure Sco Player	ring Ga 15-16		17-18	18-19	Career					
Tyler Cook		19	25	16	60					
Jordan Bohannon Isaiah Moss		17 9	22	11	50					
			19 20	10 14	38 34					
Nicholas Baer Cordell Pemsl	5	10	5	5	25					
Cordell Pemsl		15	8		23					
Joe Wieskamp Ryan Kriener		2	2	14 6	14 10					
			7 4		7					
Maishe Dailey				1	5 3					
Connor McCaffery Riley Till				3 1	1					
20-Point Scoring G Player Tyler Cook	ames	. 16-17	17-18	18-19	Career					
Player Tyler Cook Jordan Bohannon Luka Garza Isaiah Moss Joe Wieskamp		2	9	3	14					
Jordan Bohannon		5	8 4	1 6	14 10					
Isaiah Moss		1	3	3	7					
				3	3					
Double-Figure Rel Player Tyler Cook Nicholas Baer Luka Garza	ooundir	ng Game	25 17 <sub>-</sub> 10	10.10	Caroor					
Tyler Cook		3	7	5	15					
Nicholas Baer		6	3	1	10					
Luka Garza Cordell Pemsl		2	9	1	6 3					
Joe Wieskamp			1	1	1					
Joe Wieskamp Isaiah Moss				1	1					
Ryan Kriener				1	1					
Double-Doubles Player	15-16	16-17	17-18	18-19	Career					
Tyler Cook		2	7	4	13					
Jordan Bohannon		3	3		6					
Luka Garza Nicholas Baer		3	4 1	1	5 4					
Cordell Pemsl		1			1					
Cordell Pemsl Joe Wieskamp				1	1					
Isaiah Moss Ryan Kriener				1 1	1					
4+ Three-Pointer	Games.									
Player Jordan Bohannon	15-16	<b>16-17</b> 8	<b>17-18</b> 14	18-19 4	Career 26					
Jordan Bohannon Isaiah Moss		2	5	4	11					
Nicholas Baer	1	3		1	5					
Joe Wieskamp				3	3					
5+ Assists Games. Player		16-17	17-18	18-19	Career					
Jordan Bohannon Connor McCaffery		20	22	7	49					
Connor McCaffery			2	6	6 5					
Isaiah Moss		1	2	3 2	5 5					
Tyler Cook Isaiah Moss Nicholas Baer Cordell Pemsl		2 1	2		5 3 2					
Maishe Dailey		1	1 1		1					
Joe Wieskamp				1	1					
Ryan Kriener				1	1					
3+ Steals Games Player	15.16	16 17	17.10	19.10	Caroon					
Nicholas Baer	12-10	16-17	8	2	10					
Jordan Bohannon			3	1	4					
Tyler Cook Cordell Pemsl			3 2 2	1	3 2					
Jack Nunge			2		2					
Isaiah Moss			2		2					
Luka Garza Joe Wieskamp			1		1 1					
3+ Blocks Games.		16.47	17.40	10.40	Cover					
Player Nicholas Baer	<b>15-16</b> 1	<b>16-17</b> 6	<b>17-18</b>	<b>18-19</b>	Career 11					
Luka Garza			4	1	5					
Ryan Kriener		2		1	5 3					
Jack Nunge Cordell Pemsl		1	2		2 1					
Tyler Cook				1	1					
		h	_							

MARGIN OF VICTORY/DEFEAT												
Points	1	2	3	4	5	6	7	8	9	10+	15+	20+
Wins	1	0	0	0	1	0	1	1	1	5	3	4
Losses	0	0	0	0	1	1	0	0	0	0	2	1

#### THE SETTING

No. 20/20 Iowa (17-5, 6-5) travels to Bloomington, Indiana, to face Indiana (13-9, 4-7) on Thursday. Tipoff is set for 8:05 p.m. (CT) at Assembly Hall (17,222).

Radio: Iowa games are broadcast on the Hawkeye Radio Network. Gary Dolphin (play-byplay) and Bob Hansen (analysis) call the action. The network includes more than 40 stations that blanket the state of Iowa and include portions of Illinois, Nebraska, Minnesota, Missouri and Wisconsin. The Hawkeye Radio Network coverage includes a 60-minute pregame show. TV: Thursday's game will be televised nationally on ESPN (WATCHESPN). Dan Shulman and Dan Dakich will call the action.

#### HAWKEYES TOPPLE FIFTH-RANKED MICHIGAN AT HOME

A 21-2 run in the first half propelled lowa to a 74-59 triumph over No. 5 Michigan last Friday evening in Iowa City. The win was the Hawkeyes' fourth over a ranked opponent.

- Junior Ryan Kriener registered his first career double-double with career highs in both points (15) and rebounds (10).
- · lowa's 74 points are the most No. 5 Michigan has allowed in Big Ten play this year and the second most this season (78 vs. South Carolina). The Hawkeyes also limited the Wolverines to a season-low 32.3 percent (21-of-65) shooting from the field.
- Joe Wieskamp (16 points) has netted double figures in 12 of Iowa's 14 home games this season. Wieskamp became the fourth freshmen nationally to register 16+ points, 7+ rebounds and 5+ steals versus a ranked opponent over the last five seasons (LSU's Ben Simmons; N.C. State's Dennis Smith Jr.; Pitt's Trey McGowens). Wieskamp collected five (personal best) of Iowa's seven steals.
- Luka Garza, who entered the game scoring 20+ points in four straight contests, netted 15 of his game-high 19 points in the second half.
- The win ties Fran McCaffery with Lute Olson for second on Iowa's all-time win chart (168).
- Friday's contest was the only regular season game between lowa and Michigan.
- Iowa dominated around the basket, out-scoring Michigan 40-20 in the paint and outrebounding the Wolverines by 12 (48-36).
- Friday's win is the first time an unranked lowa team (AP Poll) beat an AP Top 5 team by 15+ points since beating then-No. 5 Purdue, 88-69, on Feb. 18, 1998.
- Michigan freshman Ignas Brazdeikis scored nine of his 16 points in the first 9:12 of the contest. Jordan Poole also netted 16 points, while Zavier Simpson contributed 10 points.

#### **IOWA STATS VERSUS INDIANA**

Iowa has three players average double figures in scoring in games versus Indiana: Tyler Cook (14.8 ppg in four games); Jordan Bohannon (12.5 ppg in four games); and Luka Garza (11.5 ppg in two games).

	2018-19 IOWA HAWKEYES ROSTER									
No.	Name	Pos.	Ht.	Wt.	Yr.	Hometown (High School)				
0	Michael Baer	F	6-6	200	So.	Bettendorf, Iowa (Bettendorf)				
1	Maishe Dailey	G	6-7	200	Jr.	Beachwood, Ohio (Beachwood)				
2	Jack Nunge	F	6-11	235	So.	Newburgh, Ind. (Castle)				
3	Jordan Bohannon	G	6-1	185	Jr.	Marion, Iowa (Linn-Mar)				
4	Isaiah Moss	G	6-5	208	RS-Jr.	Chicago, Ill. (Simeon)				
5	CJ Fredrick	G	6-3	190	Fr.	Cincinnati, Kentucky (Covington Catholic)				
10	Joe Wieskamp	G	6-6	205	Fr.	Muscatine, Iowa (Muscatine)				
13	Austin Ash	G	6-2	170	RS-Fr.	Cedar Rapids, Iowa (Mount Vernon)				
15	Ryan Kriener	F	6-9	255	Jr.	Spirit Lake, Iowa (Spirit Lake)				
20	Riley Till	F	6-7	205	RS-So.	Dubuque, Iowa (Wahlert)				
24	Nicolas Hobbs	G	6-2	200	So.	Chicago, Ill. (Fenwick)				
25	Tyler Cook	F	6-9	250	Jr.	St. Louis, Mo. (Chaminade Prep)				
30	Connor McCaffery	G	6-5	205	RS-Fr.	Iowa City, Iowa (West)				
35	Cordell Pemsl	F	6-8	230	Jr.	Dubuque, Iowa (Wahlert)				
51	Nicholas Baer	F	6-7	218	Sr.^	Bettendorf, Iowa (Bettendorf)				
55	Luka Garza	F	6-11	245	So.	Washington, D.C. (Maret)				

Head Coach: Fran McCaffery

Assistant Coaches: Kirk Speraw, Sherman Dillard, Andrew Francis



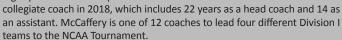


#### HEAD COACH FRAN McCAFFERY

Fran McCaffery, who is signed through the 2023 season, is in his ninth season as the head basketball coach at the University of Iowa and his 23rd year overall as a college head coach. McCaffery has reached the 20-win plateau eight of the last 12 seasons, including four of the last six years.

McCaffery spent five seasons (2005-10) as the head coach at Siena, six years at UNC-Greensboro (1999-2005) and three seasons at Lehigh (1985-88) before joining the Hawkeyes.

McCaffery has three decades of Division I coaching experience. He completed his 36th season as a



McCaffery, 59, holds a career mark of 419-302 (.581) and guided his teams to 11 postseason appearances (seven NCAA & four NIT). He is 168-125 (.573) at Iowa; the third winningest coach in program history. McCaffery led Iowa to NCAA Tournament wins in two of the last four years (2015 & 2016), the first time Hawkeye teams have won tournament games in consecutive seasons since 1996-97.

Since taking over the Iowa program in 2010, the Hawkeyes have earned six postseason tournament berths (3 NCAA, 3 NIT). McCaffery coached Iowa to 25 victories in 2013, equaling the second-most win total in program history. McCaffery has guided five different Hawkeyes to all-conference honors, including four straight first team honorees. The last time Iowa had four consecutive first-team all-league honorees was 1945-48.

McCaffery has posted upper division finishes in five of the last six seasons at Iowa and 17 of 22 seasons as a head coach. He has posted 20 wins or more eight of the last 12 seasons, including four of the last six years at lowa (2013, 2014, 2015, and 2016).

McCaffery and the Hawkeyes have made Carver-Hawkeye Arena one of the most feared arenas to play nationally. Fans have embraced McCaffery and his team's style of play with attendance increasing by more than 50 percent since 2010. The Hawkeyes boast a 82-23 (.781) home record the last six seasons, which includes a school-record 18 wins in 2014.

McCaffery's five years at Siena were the best in its 70-year history. He led the Saints on an incredible run that ended with three straight Metro Atlantic Athletic Conference championships and NCAA Tournament appearances.

McCaffery's Saints owned a 112-51 (.687) record in his five years with the program. He guided the Saints to four consecutive 20-win seasons. McCaffery's achievements earned the head coach Siena Hall of Fame recognition in 2017.

The 2009 MAAC Coach of the Year and 2010 District I Coach of the Year is the third winningest coach, by percentage, in league history (68-22, .756). He is the only coach to guide a MAAC program to two NCAA Tournament wins. McCaffery led his 2008 and 2009 teams to first round NCAA Tournament victories over Vanderbilt and Ohio State, respectively.

In his final two seasons at Siena, he coached the Saints to back-to-back 27-win campaigns and boasted a combined 39-3 (.929) record against MAAC opponents, which included MAAC Tournament contests.

McCaffery began his coaching career as an assistant at Penn (1982-83) and Lehigh (1983-85). After three seasons as head coach at Lehigh, he spent 11 seasons as an assistant at Notre Dame (1988-99).

McCaffery played basketball at Wake Forest his freshman year (1977-78) and then concluded his collegiate playing career at Penn his final three seasons (1979-82).

He earned his B.S. degree in Economics from The Wharton School (Penn) in 1982. McCaffery also earned a Master of Education from Lehigh in 1985.

#### **COACHING HONORS**

NABC District I Coach of the Year, 2009-10 MAAC Coach of the Year, 2008-09

#### **HEAD COACHING EXPERIENCE**

Lehigh (1985-88):	49-39 (.557); 8-6 (.571) League
UNC-Greensboro (1999-05)	.90-87 (.508); 49-47 (.510) League
Siena (2005-10)	.112-51 (.687); 68-22 (.756) League
Iowa (2010-present):	.168-125 (.573); 74-81 (.477) League

#### THE McGAFFERY FILE

Born: May 23, 1959

Philadelphia, Pennsylvania Hometown:

**High School:** LaSalle, 1977

College: B.S. in Economics, The Wharton School (Penn), 1982

Master of Education, Lehigh, 1985

Family: Wife, Margaret

Sons, Connor, Patrick and Jonathan Francis

Daughter, Marit Katherine

Brother, Jack (sportswriter in Philadelphia area)

#### **Coaching Honors**

MAAC Coach of the Year, 2009

NABC District I Coach of the Year, 2009-10

### **Coaching History (36 years)**

1982-83	Assistant Coach, Penn
1983-85	Assistant Coach, Lehigh
1985-88	Head Coach, Lehigh

1988-99 Assistant Coach, Notre Dame 1999-05 Head Coach, UNC-Greensboro

2005-10 Head Coach, Siena

2010-present Head Coach, University of Iowa

### Coaching Chart

Overall (23 seasons): 419-302 (.581) At Iowa (nine seasons): 168-125 (.573) At Siena (five seasons): 112-51 (.688) At UNCG (six seasons): 90-87 (.508) At Lehigh (three seasons): 49-40 (.551) NCAA Tournament (eight appearances\*): 4-8

NIT (four appearances): 6-4

\*McCaffery is the first coach to bring three different programs from one-bid leagues to the NCAA Tournament (conferences that sent just one team the year his program advanced).

#### McCaffery in Postseason Play

1988	NCAA Tournament Lehigh
1989	NCAA Tournament Notre Dame
1990	NCAA Tournament Notre Dame

1992 NIT - - Notre Dame 1997 NIT - - Notre Dame

2001 NCAA Tournament -- UNC-Greensboro

NIT - - UNC-Greensboro 2002 2008 NCAA Tournament -- Siena 2009 NCAA Tournament -- Siena 2010 NCAA Tournament -- Siena

NIT -- Iowa 2012 2013 NIT -- Iowa

2014 NCAA Tournament -- Iowa 2015 NCAA Tournament -- Iowa 2016 NCAA Tournament -- Iowa

2017 NIT -- Iowa

#### **Playing Experience**

Wake Forest, 1977-78 Penn, 1979-82







### Big Ten Standings/Schedule

Team	Big Ten	Pct.	Overall	Pct.
Michigan	9-2	.818	20-2	.909
Michigan State	9-2	.818	18-4	.818
Purdue	9-2	.818	16-6	.727
Wisconsin	8-3	.727	16-6	.727
Maryland	8-4	.667	17-6	.739
IOWA	6-5	.545	17-5	.773
Minnesota	6-5	.545	16-6	.727
Ohio State	4-6	.400	14-7	.667
Indiana	4-7	.364	13-9	.591
Rutgers	4-7	.364	11-10	.524
Northwestern	3-7	.300	12-9	.571
Nebraska	3-8	.273	13-9	.591
Illinois	3-8	.273	7-15	.318
Penn State	0-9	.000	7-13	.350

#### Monday, Feb. 4

Penn State at Northwestern, 7 p.m.

#### Tuesday, Feb. 5

Michigan State at Illinois, 6 p.m. Michigan at Rutgers, 7 p.m.

#### Wednesday, Feb. 6

Maryland at Nebraska, 6 p.m. Wisconsin at Minnesota, 8 p.m.

#### Thursday, Feb. 7

Penn State at Ohio State, 6 p.m. IOWA at Indiana, 8 p.m.

#### Saturday, Feb. 9

Wisconsin at Michigan, 11 a.m. Minnesota at Michigan State, 1 p.m. Rutgers at Illinois, 3 p.m. Nebraska at Purdue, 7:30 p.m.

All times are central

National Rankings							
USA Today Poll							
Feb. 4							
1. Tennessee							
2. Duke							
3. Virginia							
4. Gonzaga							
5. Kentucky							
6. Nevada							
7. Michigan							
8. North Carolina							
9. Marquette							
10. Virginia Tech							
11. Michigan State							
12. Houston							
13. Villanova							
14. Kansas							
15. Purdue							
16. Iowa State							
17. Louisville							
18. Texas Tech							
19. Wisconsin							
20. IOWA							
21. Mississippi St.							
22. LSU							
23. Cincinnati							
24. Florida State							
25. Buffalo							

#### *2018-19 IOWA GAPTAINS*

Iowa captains are senior Nicholas Baer, and juniors Jordan Bohannon and Tyler Cook.

### **ALL-TIME SERIES RECORDS**

Indiana holds a 103-76 advantage in the series that began with an 18-12 Hoosier victory in 1909. The Hoosiers have won the last three meetings, dating back to the 2017 Big Ten Tournament in Washington, D.C.

Indiana holds a 60-29 advantage in games played at Bloomington. The Hoosiers won last season's contest played at Assembly Hall (77-64) on Dec. 4, 2017. Iowa's last win in Bloomington, Indiana, came on March 3, 2015 (77-63).

#### **SCOUTING INDIANA**

- Indiana (43 NET Ranking) snapped a seven-game losing skid Saturday night at nationally-ranked Michigan State. The Hoosiers outlasted the Spartans, 79-75, in overtime. Five Hoosiers netted double figures, led by freshman Romeo Langford's 19 points. Sophomore Justin Smith posted a double-double (13 points, 10 rebounds). Indiana was 13-of-19 (.684) from the foul line, while Michigan State was 8-of-22 (.364).
- The Hoosiers are 10-2 at home this season and close out conference play with six of nine at Assembly Hall, including the next two contests (Iowa and Ohio State). Indiana has played six of its last eight conference games on the road. Indiana has sold out seven of its 12 home games.
- Two Hoosiers average double figures in scoring: Romeo Langford (17.4) and Juwan Morgan (15.9). Morgan also leads the team in rebounding (8.0), blocks (1.5), and steals (1.1).
- Indiana ranks fourth in the league in field goal percentage (.474) and blocked shots (4.4), and sixth in 3-point field goal percentage defense (.316). Individually, Romeo Langford leads all freshman and is sixth in the conference in scoring (17.4). Senior Juwan Morgan ranks seventh in the Big Ten in both rebounding (8.0) and field goal percentage (.589).
- Archie Miller is in his second season as head coach at Indiana (29-25, .537) and eighth season overall as a collegiate head coach (168-87, .659).

#### **LAST MEETING**

The Hoosiers scored the game-winning basket with 49 seconds remaining to edge the Hawkeyes, 84-82, on Feb. 17, 2018, in Iowa City, Iowa.

- Tyler Cook poured in 28 points, currently the most by Cook against a Big Ten team in his career. He also grabbed a game-best 10 rebounds for a double-double.
- Jordan Bohannon scored all 10 of his points in the final nine minutes. He also dished out a game-best seven assists, six of which came in the first 6:30 of the contest.
- Iowa took advantage of its free throw attempts, making 19 of its 22 attempts (.864). Tyler Cook was 10-of-12 (.833) from the charity stripe.
- The Hawkeyes were credited with 20 assists on 27 field goals made (.741).
- Iowa made 55 percent (27-of-49) of its field goal attempts, including making its first 10 attempts of the game. Indiana shot 56 percent (32-of-57) from the field, including 58 percent (14-of-24, .583) from 3-point territory.
- Iowa out-rebounded the visiting Hoosiers by 14 (33-19).
- Four Hoosiers netted double figures: Robert Johnson (29), Devonte Green (18), Justin Smith (15), and Juwan Morgan (12). Johnson's 29 points were the most by an Iowa opposing player in 2018-19 and his nine triples tied a Carver-Hawkeye Arena record.

#### JOE WIESKAMP NAMED BIG TEN FRESHMAN OF THE WEEK

Joe Wieskamp was named Big Ten Freshman of the Week on Monday by the conference office. The honor is the second in three weeks for the native of Muscatine, Iowa.

Wieskamp helped Iowa knock off No. 5 Michigan, 74-59, in Iowa City on Feb. 1, finishing with 16 points, seven rebounds, two assists, and a personal-best five steals in the victory. He shot 60 percent (6-of-10) from the field and 75 percent (3-of-4) from the foul line.

The five steals are the most by a Hawkeye in a Big Ten game in two years. Wieskamp became the fourth freshman nationally to register 16+ points, 7+ rebounds and 5+ steals versus a ranked opponent in the last five seasons (LSU's Ben Simmons; NC State's Dennis Smith, Jr.; Pitt's Trey McGowens).

Iowa finished with 74 points against the Wolverines -- the most Michigan has allowed in Big Ten play and second most this season (78 vs. South Carolina). The win is Iowa's fourth over a ranked opponent this season and highest victory over a ranked opponent since beating No. 4 Michigan State on Jan. 14, 2016.



#### COOK, BOHANNON JOIN 1,000-POINT CLUB

Jordan Bohannon joined classmate Tyler Cook in the 1,000-point club on Jan. 12. Bohannon is 76 assists from becoming the sixth Hawkeye to amass 1,000 points and 500 assists.

Cook became the 20th Hawkeye to total 1,100 points and 500 rebounds with his rebounding totals in Iowa's win over Illinois.

#### **COOK ELEVATING HIS GAME**

Tyler Cook has led the Hawkeyes in scoring seven of the last 14 games played and has led the squad in rebounding in nine of the 14. Cook recorded career point No. 1,000, in Iowa's win over Northern Iowa on Dec. 15. He netted 15+ points and 5+ rebounds in ten straight contests played, dating back to the Michigan State road game on Dec. 3. He is the first Hawkeye to accomplish the feat since James Winters 25 years ago (1993-94).

Cook is one of two Big Ten student-athletes to average better than 16 points and eight rebounds per game (Wisconsin's Ethan Happ). Cook ranks in the top ten in the league in both scoring and rebounding. The St. Louis native collected seven points, eight boards, and a block in Iowa's win over No. 5 Michigan last Friday.

#### **MOSS FILLIN' IT UP**

Redshirt junior Isaiah Moss has been on fire shooting the basketball the last five games. Moss is 15-of-23 (.652) from 3-point range during that span. The Chicago native made all four 3-point attempts at Penn State -- all in the first half -- was 5-of-6 from long distance versus Illinois and 6-of-10 at Minnesota on Jan. 27.

Moss ranks second in the Big Ten in 3-point accuracy (.456).

#### RYAN KRIENER TAKING THE NEXT STEP

Junior Ryan Kriener posted his first career double-double in Iowa's 15-point win over No. 5 Michigan last Friday. Kriener was 6-of-9 shooting from the field, including making his only 3-point attempt, and was 2-of-4 from the foul line.

Kriener has registered single-season bests in nearly every statistical category as a junior. His scoring (5.8) and rebounding (3.3) averages have improved, along with his shooting percentages. His 3-point accuracy (.400) has doubled from his freshman (.200) and sophomore (.200) seasons.

The native of Spirit Lake, Iowa, has tallied double figures in scoring in five of Iowa's last nine contests.

#### FAST START FOR WIESKAMP

Joe Wieskamp is off to a fast start for the Hawkeyes as a freshman. The shooting guard ranks third on the team in scoring (11.4 ppg), and second in rebounding (5.0 rpg) and steals (23). Wieskamp is shooting at a 43 percent clip from 3-point range (36-of-84) -- second best on the team -- and 50.3 percent overall from the field (83-of-165).

Wieskamp led the team in scoring for the fifth time this season in Iowa's win over Illinois (Jan. 20), matching a personal-best with 24 points. His efforts in Iowa's two victories three weeks ago earned the native of Muscatine, Iowa, Big Ten Freshman of the Week accolades on Jan. 21. Wieskamp helped Iowa set a Carver-Hawkeye Arena team record for field goal percentage, making 68 percent of its attempts (34-of-50) versus the Fighting Illini. He also helped the Hawkeyes total 89 points at Penn State, its highest point total ever at State College, dating back to 1955.

Wieskamp earned Big Ten Freshman of the Week accolades for the second time in three weeks after totaling 16 points, seven rebounds, five steals, and two assists in lowa's 15-point win over No. 5 Michigan.

Wieskamp posted his first career double-double versus Pittsburgh on Nov. 27, totaling a team-best in points (18) and rebounds (11).

#### **MAKING THE FREEBIES**

Iowa has made 42 more free throws than any other Big Ten team. The Hawkeyes have made 432 fouls shots, while Minnesota is second behind Iowa with 390 makes.

The Hawkeyes are the only team with three players ranked in the top 10 in the league free throw percentage. Jordan Bohannon ranks second (.866, 58-of-67), Luka Garza is third (.849, 62-of-73), and Connor McCaffery is ninth (.797, 59-of-74).

#### RECENT TRENDS

Iowa has been shooting the basketball at a good clip over the last five contests. During the five-game stretch spanning games played Jan. 16-Feb. 1, Iowa is shooting 50.3 percent (151-of-300) and 45.7 percent (48-of-105) from 3-point range. The Hawkeyes are also averaging 18.6 assists and 11.2 turnovers (1.7 assist-to-turnover ratio).

	LAST FIVE GAMES STATISTICS																					
					Total		3-Poi	nt	F-Thro	ow	ı	Rebou	nds									
##	Player	gp-gs	min	avg	fg-fga	fg%	3fg-fga	3fg%	ft-fta	ft%	off	def	tot	avg	pf	dq	а	to	blk	stl	pts	avg
55	Luka Garza	5-5	135	27.0	43-71	.606	5-14	.357	15-18	.833	6	22	28	5.6	12	0	3	9	4	1	106	21.2
25	Tyler Cook	4-4	121	30.3	20-42	.476	0-0	.000	9-18	.500	3	27	30	7.5	8	0	10	13	2	1	49	12.3
04	Isaiah Moss	5-5	118	23.6	20-46	.435	15-23	.652	3-4	.750	1	10	11	2.2	5	0	13	3	1	5	58	11.6
10	Joe Wieskamp	5-5	141	28.2	19-36	.528	8-18	.444	12-14	.857	4	21	25	5.0	10	0	6	4	1	11	58	11.6
03	Jordan Bohannon	5-5	139	27.8	13-30	.433	10-21	.476	6-6	1.000	2	7	9	1.8	7	0	20	8	0	1	42	8.4
15	Ryan Kriener	5-0	81	16.2	15-24	.625	3-4	.750	3-7	.429	9	12	21	4.2	11	0	10	7	0	3	36	7.2
51	Nicholas Baer	5-1	90	18.0	11-23	.478	6-15	.400	5-6	.833	6	16	22	4.4	5	0	9	4	4	4	33	6.6
30	Connor McCaffery	5-0	103	20.6	4-14	.286	0-3	.000	7-10	.700	2	5	7	1.4	11	0	18	4	0	5	15	3.0
01	Maishe Dailey	5-0	57	11.4	4-10	.400	1-5	.200	0-0	.000	1	4	5	1.0	6	0	4	0	0	1	9	1.8
20	Riley Till	4-0	11	2.8	2-3	.667	0-1	.000	2-2	1.000	0	0	0	0.0	0	0	0	0	0	2	6	1.5
13	Austin Ash	1-0	2	2.0	0-1	.000	0-1	.000	0-0	.000	0	1	1	1.0	0	0	0	0	0	1	0	0.0
00	Michael Baer	1-0	2	2.0	0-0	.000	0-0	.000	0-2	.000	0	0	0	0.0	0	0	0	0	0	0	0	0.0
	Team										6	9	15					4				
	Total	5	1000		151-300	.503	48-105	.457	62-87	.713	40	134	174	34.8	75	0	93	56	12	35	412	82.4
	Opponents	5	1000		137-305	.449	46-137	.336	66-86	.767	47	122	169	33.8	88	3	90	60	16	30	386	77.2





### IOWA IN BIG TEN STATISTICS

	411.0	_				
		ames		Only		CAA
Category	Stat	Rank	Stat	Rank	Stat	Rank
Free Throw %	.751	1st	.756	2nd	.751	31st
Scoring Offense	81.9	2nd	77.6	1st	81.9	27th
Assists	16.6	2nd	15.9	2nd	16.6	24th
3-Pt. FG Per Game	8.3	3rd	7.6	4th	8.3	117th
Field Goal %	.476	3rd	.457	3rd	.476	44th
3-Pt. Field Goal %	.373	4th	.377	4th	.373	50th
3-PT FG Defense	.310	4th	.320	5th	.310	46th
Steals	6.6	T-4th	6.4	7th	6.6	147th
Assist/TO Ratio	1.4	5th	1.4	3rd	1.4	31st
Rebound Margin	+3.2	6th	+1.6	4th	+3.2	101st
Scoring Margin	+9.0	6th	+1.0	6th	+9.0	52nd
Turnover Margin	+1.0	7th	-0.5	9th	+1.0	131st
Blocked Shots	3.6	12th	3.2	12th	3.6	138th
FG% Defense	.438	11th	.455	10th	.438	190th
Scoring Defense	72.9	13th	76.6	14th	72.9	217th

		All G	ames	NCA	AA
Category	Player	Stat	Rank	Stat	Rank
FG%	Tyler Cook	.564	10th	.564	42nd
	Luka Garza	.553	12th	.553	49th
Rebounding	Tyler Cook	8.1	6th	8.1	95th
Scoring	Tyler Cook	16.2	T-8th	16.2	201st
	Luka Garza	15.1	15th		
Assists	Jordan Bohannon	3.3	T-11th		
	Connor McCaffery	3.1	T-15th		
3-point FG%	Isaiah Moss	.456	2nd		
	Joe Wieskamp	.429	7th		
Steals	Nicholas Baer	1.3	T-8th		
3-pointers	Jordan Bohannon	2.1	T-9th		
FT%	Jordan Bohannon	.866	2nd	.866	43rd
	Luka Garza	.849	T-4th	.849	66th
	Connor McCaffery	.797	9th	.797	179th
Blocked Shots	Nicholas Baer	1.1	T-14th	1.1	179th
Assist/TO Ratio	Connor McCaffery	3.0	2nd	3.0	23rd
	Jordan Bohannon	2.3	6th	2.3	66th

#### **BOHANNON RECEIVED MUSIAL AWARD**

Jordan Bohannon was one of the honorees at the 2018 Musial Awards, which celebrated the greatest moments of sportsmanship and those in sports who embody class and character.

Last February, Bohannon, an Iowa sophomore, was approaching the Hawkeyes' consecutive free throws made record. The record was held by the late Chris Street, an Iowa basketball legend who died in a car accident in 1993 at age 20. With a chance to break the record, Bohannon intentionally -- and selflessly -- missed a free throw to honor Street and keep the record in his name.

The awards ceremony took place in St. Louis on Nov. 17. Bohannon traveled with the Street family from New York to St. Louis after Iowa's two games in New York City.

Other honorees included recently-inducted Baseball Hall of Famer Jim Thome, Loyola men's basketball team chaplain Sister Jean Dolores Schmidt, Florida State softball head coach Lonni Alameda, Minnesota high school pitcher Ty Koehn, and Hall of Fame shortstop Ozzie Smith.

The event is named for Stan Musial, the late St. Louis Cardinals legend who was beloved for his approach on and off the field. The mission of the Musial Awards is to encourage selflessness, integrity and civility in sports and society -- and to inspire people across the country to be good sports.

#### <u>IOWA'S STATISTICAL COMPARISONS</u>

	All Games	Big Ten	Home Games	Away Games	lowa Wins	lowa Losses
Record	17-5	6-5	12-2	5-3	17-0	0-5
Points	81.9	77.6	83.5	79.0	84.9	71.6
Opp. Pts	72.9	76.6	71.1	76.0	69.5	84.4
FG%	.476	.457	.485	.459	.493	.421
FG Def.	.438	.455	.430	.452	.414	.526
3-PT%	.373	.377	.377	.367	.390	.314
3-pt. Def.	.310	.320	.324	.284	.299	.361
FT%	.751	.756	.748	.758	.755	.732
REB	36.5	35.5	36.2	37.1	37.9	32.0
AST	16.6	15.9	16.9	16.0	17.2	14.6
TO	12.2	11.5	12.0	12.5	12.5	11.2
STL	6.6	6.4	6.9	6.1	6.9	5.6
BLK	3.6	3.2	4.6	21.9	3.9	2.4

#### **IOWA HISTORY**

Iowa has played 2,795 games since beginning basketball in 1902. lowa's overall record is 1,643-1,151 (.588). Iowa's 1,643 wins are 41st most among Division I programs. That includes a 1,051-368 (.740) record in home games, a 586-781 (.429) record in contests away from Iowa City, a 772-783 (.496) mark in Big Ten games and a 456-142 (.762) record in Carver-Hawkeye Arena.

#### HAWKEYES RETURN EXPERIENCE

Iowa returns 90.5 percent of minutes played a year ago, a percentage that is fourth most in the country: Washington (95.2 percent), Wisconsin (93.9 percent), and Syracuse (90.8 percent). Returning Iowa players scored 94.9 percent (2,496 of 2,630) of its offense a year ago and a combined 4,246 career points entering the 2018-19 season.

Iowa is one of four schools nationally to have all five starters return with all five being its top five scorers in 2017-18 (Syracuse, Brown, Harvard).

#### FAMILY AFFAIR

In addition to brothers Nicholas and Michael Baer on the Iowa men's basketball team, the Baers have two cousins competing on other sports at the University of Iowa. Molly Kelly is a senior on the volleyball team, while Joe Kelly is a freshman on the Iowa wrestling team. Additionally, cousin Kristin Baer is a senior on the Notre Dame volleyball team.

#### MEASURING THE HAWKEYES

Iowa has four players with wingspans over seven feet: Ryan Kriener (7-3), Jack Nunge (7-2), Luka Garza (7-1.5), and Tyler Cook (7-1). Guards Maishe Dailey (6-11) and Joe Wieskamp (6-11) have longest wingspans among backcourt players.

#### McCAFFERY REACHES MILESTONES

Iowa's regular season opener against UMKC was Fran McCaffery's 700th career game as a head coach. The 2018-19 season is McCaffery's ninth as Iowa's head coach and 23rd overall as a collegiate head coach. McCaffery has 419 overall wins and 168 victories while on the Iowa sidelines. He is tied with Lute Olson for second on Iowa's coaching win chart. Tom Davis is Iowa's all-time winningest coach with 269 wins.





#### *IOWA SIGNS 2 PREP STANDOUTS*

Joe Toussaint and Patrick McCaffery signed a National Letter of Intent to attend the University of Iowa on Nov. 14, 2018.

### Joe Toussaint (pronounced TOO-saunt)

Guard, 6-foot, 165 pounds Bronx, New York (Cardinal Hayes High School)

- Averaged 22.5 points, 5.3 assists, 4.7 rebounds, and 1.7 assists helping lead Cardinal Hayes High School to a 21-8 record and a berth in the Catholic High School Athletic Association (CHSAA) semifinals
- Helped lead Cardinal Hayes HS to its first CHSAA city championship on the "AA" level since 1990 in 2017, earning MVP honors as a sophomore
- Enters his senior year with 1,059 points, 279 assists, 202 rebounds, 112 steals
- No. 5 ranked player in the state of New York, according to 247Sports
- Competed on varsity all four years
- Played with the PSA Cardinals on the Nike EYBL circuit, averaging 5.7 points and 4.2 assists per game helping lead the team to a berth at the 2018 Nike
- Averaged 5.4 points, 3.4 assists, and three rebounds in five games at the Nike Peach Jam
- Selected to participate in the Pangos All-American Camp and the NBPA Top 100 Camp along with Iowa recruit Patrick McCaffery

#### FRAN McCAFFERY ON JOE TOUSSAINT

"I love Joe's game. Joe can score, he's quick, defends, and loves moving the ball. His speed is at another level. He's special. Joe can really push the tempo and is incredibly unselfish, but he can also score. He'll impact the game in a variety of ways, not the least of which is his ability to pressure the ball. Joe has a great temperament; he's a terrific young man and has a great family. We are thrilled to have somebody of his ability, but more importantly his character join the program."

#### Patrick McCaffery

Forward, 6-foot-9, 190 pounds Iowa City, Iowa (West High School)

- First team all-state, first team all-conference, and first team all-sub state as a junior
- Second team all-state, first team all-conference, and first team all-sub state as a sophomore
- Helped lead West High School to the 2017 4A State Championship; state runner-up finishes in 2016 and 2018
- Ranked as the 49th-best recruit in the nation according to ESPN.com
- Two-time team captain (2018, 2019)
- Played on teams that won 20 or more games each of the last three years: 21 (2016), 23 (2017), and 21 (2018)
- Shooting the basketball better than 50 percent during his prep career at West High School
- Averaged 19.9 points and six rebounds per game as a junior, and 13.8 points and five rebounds as a sophomore
- Invited for USA Basketball U18 Trials
- Member of the USA Basketball 3-on-3 Youth Olympics team that competed in Brazil in October, 2018
- Three-year starter and four-year letterwinner
- Competed on D1 Minnesota's AAU team last year
- Will join older brother, Connor, on Iowa's 2019-20 roster

#### FRAN McCAFFERY ON PATRICK McCAFFERY

"I'm really excited to have Patrick join our team. I think he's a great fit. He has grown up being in the locker room, at practice and games, and traveling with the team. To finally be able to put the Hawkeye jersey on is exciting for our entire family. His game continues to mature. Patrick had a terrific summer. He has had some great opportunities with USA Basketball, his AAU program, and West High School. One of his strengths is his versatility. He's doing so much more off the dribble and his 3-point shot is getting better. I think his complete skill set is going to be beneficial to our team."

#### **COACHING EXPERIENCE**

Fran McCaffery has the most experienced coaching staffs in the country. The Iowa men's basketball staff has 58 years of combined collegiate head coaching experience and more than 125 years of collegiate coaching under their belts. Listed below are the number of years of head coaching experience on the Iowa staff.

Coach	Years
Fran McCaffery	22 years
Kirk Speraw	20 years
Sherman Dillard	10 years
Andrew Francis	2 years
Al Seibert	5 years

#### COOK ATTENDS NIKE BASKETBALL ACADEMY

Tyler Cook attended the prestigious Nike Basketball Academy last summer in California. The camp provided Cook the opportunity to train alongside some of the best NBA players and coaches. The prestigious skills development camp was limited to 25 of the nation's top collegiate players, which included a combine experience, drills, off-court workouts, film sessions, and competition.

Cook is the fourth Hawkeye in five years to be invited to this elite basketball camp, joining Aaron White (2014), Jarrod Uthoff (2015), and Peter Jok (2016).

#### RECENT GRADUATES PLAYING PROFESSIONAL BASKETBALL

A number of recent Iowa basketball graduates are playing professionally: Devyn Marble (Italy), Anthony Clemmons (Kazakhstan), Gabriel Olaseni (Germany), Jarrod Uthoff (Russia), Melsahn Basabe (Israel), Peter Jok (NBA G League: Northern Arizona Suns), Adam Woodbury (NBA G League: Stockton Kings), and Aaron White (Lithuania).

#### **IOWA VS. RANKED TEAMS**

The Hawkeyes are 4-3 against nationally-ranked teams, beating No. 13 Oregon in New York City, No. 24 Nebraska, No. 16 Ohio State, and No. 5 Michigan in Iowa City. Iowa lost to No. 22 Wisconsin in Iowa City, No. 10 Michigan State in East Lansing, and No. 6 Michigan State in Iowa City.

Below are Iowa's most recent results versus nationally-ranked opponents:

At Home:	74-59 win over 5th-ranked Michigan, 2/1/19 82-67 loss to 6th-ranked Michigan State, 1/24/19 72-62 win over 16th-ranked Ohio State, 1/12/19 93-84 win over 24th-ranked Nebraska, 1/6/19 72-66 loss to 22nd-ranked Wisconsin, 11/30/18 96-93 loss to 4th-ranked Michigan State, 2/6/18 87-64 loss to 3rd-ranked Purdue, 1/20/18 84-76 loss to 25th-ranked Maryland, 1/19/17 83-78 win over 17th-ranked Purdue, 1/12/17 78-64 win over 25th-ranked lowa State, 12/8/16 83-71 win over 22nd-ranked Purdue, 1/24/16
On the Road:	90-68 loss to 10th-ranked Michigan State, 12/3/18 74-59 loss to 21st-ranked Michigan, 2/14/18 82-64 loss to 14th-ranked Ohio State, 2/10/18 59-57 win over 21st-ranked Wisconsin, 3/2/17 83-69 win over 24th-ranked Maryland, 2/25/17 89-67 loss to 15th-ranked Purdue, 12/28/16 83-82 loss to 2nd-ranked lowa State, 12/10/15 76-59 win over 4th-ranked Michigan State, 1/14/16
Neutral Court:	77-59 win over 13th-ranked Michigan 3tate, 1714/10 77-69 win over 13th-ranked Oregon, 11/15/18 77-71 (OT) loss to 15th-ranked Michigan, 3/1/18 74-41 loss to 6th-ranked Virginia, 11/25/16 87-68 loss to 6th-ranked Villanova, 3/20/16 68-62 loss to 17th-ranked Notre Dame, 11/27/15





84-61 win over 20th-ranked Wichita State, 11/29/15

#### **UI ATHLETIC COMMUNICATIONS**

S300 Carver-Hawkeye Arena, Iowa City, IA 52242 <u>hawkeyesports.com</u> • <u>hawkeyebasketball.com</u>

#### MBB CONTACT: MATTHEW WEITZEL

office: 319-335-6590 • cell: 319-430-8176 email: matthew-weitzel@hawkeyesports.com Twitter: @BigWeitz

#### *UI IN THE RANKINGS*

NCAA NET	22
KenPom	22
Sagarin	26
BPI	29

#### *UI CAREER 3-POINT FGM*

1.	262	Jeff Horner	2003-06
2.	239	Matt Gatens	2009-12
3.	231	Jordan Bohannon	2016-

#### **UI CAREER SCORING**

26.	1,181	Val Barnes	1991-93
27.	1,176	Sam Williams	1967-68
28.	1,172	John Johnson	1969-70
29.	1,168	Chad Calabria	1968-70
30.	1,160	Tyler Cook	2016-
31.	1,145	Kevin Kunnert	1971-73
	1,145	Bob Hansen	1980-83
33.	1,119	Melsahn Basabe	2011-14
34.	1,118	Chris Kingsbury	1994-96
	1,118	Michael Payne	1982-85
36.	1,112	Kenny Arnold	1979-82
37.	1,094	Charles Darling	1950-52
38.	1,091	Fred Brown	1970-71
39.	1,090	Ryan Bowen	1995-98
40.	1,072	Pierre Pierce	2002, '04-05
	1,072	Mike Gesell	2013-16
42.	1,060	Glen Worley	2001-04
43.	1,054	Carl Cain	1954-56
	1,054	Reggie Evans	2001-02
45.	1,043	Jordan Bohannon	2016-
46.	1,037	Steve Carfino	1981-84

#### **UI CAREER ASSISTS**

1.	612	Jeff Horner	2003-06
2.	575	Andre Woolridge	1995-97
3.	561	Dean Oliver	1998-01
4.	557	Mike Gesell	2012-16
5.	517	B.J. Armstrong	1986-89
6.	480	Ronnie Lester	1977-80
7.	426	Jordan Bohannon	2016-

### **UI CAREER BLOCKED SHOTS**

1.	365	Acie Earl	1990-93
2.	229	Greg Stokes	1982-85
3.	212	Erek Hansen	2004-06
4.	177	Jarrod Uthoff	2013-16
5.	148	Melsahn Basabe	2011-14
6.	141	Gabriel Olaseni	2011-15
7.	124	Ryan Bowen	1995-98
8.	120	Michael Payne	1982-85
9.	110	Nicholas Baer	2015-

### *UI CAREER BIG COACHING WINS*

1.	125	Tom Davis	1986-99
2.	92	Lute Olson	1975-83
3.	74	Fran McCaffery	2010-

#### **UI CAREER COACHING WINS**

1.	269	Tom Davis	1986-99
2.	168	Lute Olson	1975-83
	168	Fran McCaffery	2010-

#### **CONNOR MCCAFFERY RETURNS HEALTHY**

Guard Connor McCaffery received a medical redshirt following last season. McCaffery (6foot-5, 205 pounds) has four years of men's basketball eligibility remaining after averaging 13.3 minutes in only four games last December as a true freshman. The native of lowa City missed two games due to a sprained ankle, eight contests due to mononucleosis, and 19 games after undergoing a tonsillectomy in December.

McCaffery is the son of head coach Fran McCaffery. Iowa is one of 12 Division I teams in which the head coach has a son on the 2018-19 roster (Alabama, Cal State Bakersfield, Central Connecticut State, Central Florida, Detroit Mercy, Kentucky, Oregon State, Portland, Syracuse, Southern Illinois, Tennessee Martin).

McCaffery is believed to be one of three Division I men's basketball student-athletes who are dual-sport athletes in 2018-19. McCaffery (basketball and baseball), joins South Carolina junior Evan Hinson (football and basketball) and Buffalo sophomore Dominic Johnson (football and basketball).

Iowa is 20-5 in games in which Connor McCaffery has played, dating back to last season. McCaffery is second on the team in assists (66) and eighth in scoring (5.0 ppg).

#### **HAWKEYE FASTBREAKS**

- lowa started the year 16-3, matching its best start in the Fran McCaffery era (2015-16).
- Iowa established a Carver-Hawkeye Arena field goal percentage record, making 68 percent of its attempts (34-of-50) in a 95-71 convincing victory over Illinois on Jan. 20.
- In both Iowa home Big Ten Iosses (Wisconsin and Michigan State), the Hawkeyes had eight point leads in the second half, but were unable to extend their advantage to double digits before the visitors came back to win.
- lowa's 89 points in a seven-point win at Penn State on Jan. 16, are the most scored by the Hawkeyes in State College, dating back to 1955. The previous high was 86 on Jan. 6, 2001.
- Iowa has scored 94 points or more in the last three games versus Illinois (104 at Illinois on Jan. 11, 2018; 96 in New York on Feb. 28, 2018; 95 in Iowa City on Jan. 20, 2019).
- Junior Tyler Cook is one of 21 players in Iowa history to have 10 or more double-doubles.
- Iowa is one of 20 schools nationally to have five or more redshirts on their roster. Iowa's five redshirts are tied for second most in the B1G with Michigan State (Wisconsin, 8).
- Two Hawkeyes were named to the 2K Empire Classic All-Tournament Team: Luka Garza (MVP) and Tyler Cook. Cook averaged 16.5 points and nine rebounds, while Garza averaged 16 points and 6.5 rebounds in the two victories. Iowa trailed for only two minutes in the two victories over No. 13 Oregon and Connecticut.
- lowa is 84-20 when scoring 80 points or more, the last nine seasons. The Hawkeyes are 70-2 when holding opponents to fewer than 61 points, the last eight years.
- lowa has won 59 of its last 63 nonconference home games, dating back to 2012.
- lowa made a school record with 19 3-pointers made versus Savannah State on Dec. 22, besting the previous mark of 18 previously set in 2016 against Savannah State.
- lowa posted 98 points in its 14-point win over lowa State. The last time lowa scored 90 points or more against Iowa State was Dec. 10, 1988, in Iowa City (Iowa won 91-71).
- lowa improved to 6-1 all-time in The Hy-Vee Classic with its 77-54 win over Northern lowa on Dec. 15 in Des Moines. In the seven-year history of four-team Hy-Vee Classic, Nicholas Baer is the only player to win four games in four years. Baer averaged 10 points, nine rebounds, 2.75 assists, 2.5 blocked shots, and two steals in four games played.
- lowa's 105 points versus Alabama State, equaled the fourth highest point total by the Hawkeyes in a single-game in the Fran McCaffery era.
- Iowa torched Alabama State for 68 first-half points, the most points scored by Iowa in a half in the Fran McCaffery era besting a 63-point outburst in the second half at Minnesota a year ago.
- Fran McCaffery and his coaching staff are the first in program history to win 18 games or more in six straight seasons (2013-18).
- Fran McCaffery has guided Iowa to upper division finishes in the Big Ten in five of the last six seasons. McCaffery has accumulated 17 first division finishes in 22 years as a head coach.





#### NUNGE, FREDRICK TO REDSHIRT

Sophomore forward Jack Nunge and freshman guard CJ Fredrick plan to redshirt the 2018-19 season. Nunge, one of seven forwards on this season's roster, saw action in all 33 games a year ago, ranking second on the team in blocked shots (25), fourth in steals (21), and fifth in scoring (5.7). Fredrick was the 2018 Kentucky Gatorade Player of the Year his senior year at Covington Catholic High School.

#### PEMSL HAS SEASON ENDING SURGERY

Junior Cordell Pemsl underwent season-ending surgery on Dec. 18. "Cordell's procedure removed hardware near his knee from a previous surgery when he was in high school," said McCaffery.

Pemsl saw action in only two games this season, playing 13 minutes against UMKC (Nov. 8) and 18 minutes versus Iowa State (Dec. 6).

"I tried to give playing this season another shot in the Iowa State game, but after a week of rest and recovery, the chronic irritation caused by the hardware has remained resulting in my inability to play in Saturday's game versus UNI. After further discussions with the medical staff, we determined that the best course of action is to correct the problem at this time."

The native of Dubuque, Iowa, has played in 68 career games, averaging 7.2 points and 4.7 rebounds per game.

#### WEEKLY NEWS CONFERENCE SCHEDULE

Head coach Fran McCaffery will hold a weekly news conference and teleconferences to discuss his team preview upcoming games. Below are the upcoming dates:

#### **Upcoming News Conference Schedule**

Feb. 5 (Tues., 2 pm) Feb. 14 (Thurs., 2 pm) Feb. 21 (Thurs., 2 pm)

#### **Upcoming Teleconferences**

Feb. 18 (Mon., 10:30 am)

#### **ON THE HORIZON**

Iowa will return to host Northwestern on Sunday. Tipoff is set for 5:30 p.m. (CT) on Mediacom Court at Carver-Hawkeye Arena.

Tickets are available for Iowa's remaining home contests versus Northwestern (Sunday); Maryland (Tuesday, Feb. 19); Indiana (Friday, Feb. 22); and Rutgers (Saturday, March, 2) at hawkeyesports.com/tickets.







#### POINTS

SEASON: 16 vs. PITTSBURGH (11/27/18) CAREER: 20 VS. PENN STATE (3/5/17)

SEASON: 10 AT NORTHWESTERN (1/9/19) CAREER: 14 VS. DRAKE (12/16/17)

SEASON: 3, 4x, LAST VS. MICHIGAN STATE (1/24/19) CAREER: 6 VS. SAVANNAH STATE (11/13/16)

#### **BLOCKS**

SEASON: 5 VS. BRYANT (12/29/18) CAREER: 6, 2x, LAST AT NEBRASKA (1/5/17)

SEASON: 4 VS. NEBRASKA (1/6/19) CAREER: 5 VS. DRAKE (12/16/17)

SEASON: 34 vs. BRYANT (12/29/18) CAREER: 35 VS. INDIANA (2/21/17)

#### FIELD GOALS MADE

SEASON: 5 VS. IOWA STATE (12/6/18) CAREER: 8 vs. Tennessee Tech (12/22/15)

#### FIELD GOALS ATTEMPTED

SEASON: 10 VS. MICHIGAN STATE (1/24/19) CAREER: 13 VS. VILLANOVA (3/20/16)

#### **3-POINT FIELD GOALS MADE**

SEASON: 4 vs. IOWA STATE (12/6/18) CAREER: 4, 5x, LAST VS. IOWA STATE (12/6/18)

#### **3-POINT FIELD GOALS ATTEMPTED**

SEASON: 7, 2x, LAST VS. MICHIGAN STATE (1/24/19) CAREER: 7, 4x, LAST VS. MICHIGAN STATE (1/24/19)

#### FREE THROWS MADE

SEASON: 5, 2x, LAST VS. PITTSBURGH (11/11/18) CAREER: 6 VS. IOWA STATE (12/8/16)

### FREE THROWS ATTEMPTED

SEASON: 8 VS. GREEN BAY (11/11/18) CAREER: 8 VS. GREEN BAY (11/11/18)

### 2018-19 GAME-BY-GAME STATS

				Total		3-Poin	ters	Free th	rows		Rebou	nds								
Opponent	Date	gs	min	fg-fga	pct	3fg-fga	pct	ft-fta	pct	off	def	tot	avg	pf	а	t/o	blk	stl	pts	avg
UMKC	11/08/18		15	1-2	.500	0-1	.000	1-4	.250	0	6	6	6.0	1	0	1	1	2	3	3.0
GREEN BAY	11/11/18		19	3-5	.600	1-2	.500	5-8	.625	1	5	6	6.0	2	0	1	1	1	12	7.5
vs Oregon	11/15/18		16	1-7	.143	1-7	.143	4-4	1.000	2	2	4	5.3	2	0	0	0	1	7	7.3
vs Connecticut	11/16/18		20	1-4	.250	0-0	.000	0-0	.000	3	5	8	6.0	0	1	4	1	1	2	6.0
ALABAMA STATE	11/21/18		11	0-3	.000	0-2	.000	0-0	.000	0	3	3	5.4	0	1	0	1	1	0	4.8
PITTSBURGH	11/27/18		18	4-7	.571	3-5	.600	5-7	.714	2	3	5	5.3	2	0	2	0	1	16	6.7
WISCONSIN	11/30/18		23	2-4	.500	2-4	.500	2-4	.500	3	3	6	5.4	1	1	2	3	1	8	6.9
at Michigan State	12/03/18		11	2-4	.500	0-1	.000	0-0	.000	0	1	1	4.9	4	0	0	0	0	4	6.5
IOWA STATE	12/06/18		24	5-6	.833	4-5	.800	0-0	.000	4	3	7	5.1	2	3	2	0	1	14	7.3
vs Northern Iowa	12/15/18		20	2-5	.400	1-4	.250	0-0	.000	1	3	4	5.0	2	1	0	1	1	5	7.1
WESTERN CAROLINA	12/18/18		24	1-2	.500	1-2	.500	1-2	.500	1	1	2	4.7	1	1	0	4	3	4	6.8
SAVANNAH STATE	12/22/18	*	17	1-2	.500	0-0	.000	2-2	1.000	0	5	5	4.8	1	3	0	1	1	4	6.6
BRYANT	12/29/18	*	34	4-9	.444	2-4	.500	2-4	.500	0	4	4	4.7	1	2	0	5	2	12	7.0
at Purdue	01/03/19	*	26	2-4	.500	1-3	.333	1-2	.500	0	3	3	4.6	2	2	0	2	1	6	6.9
NEBRASKA	01/06/19		14	1-4	.250	1-3	.333	1-2	.500	0	1	1	4.3	2	0	0	1	4	4	6.7
at Northwestern	01/09/19	*	27	3-6	.500	2-4	.500	1-1	1.000	1	9	10	4.7	2	2	0	0	2	9	6.9
OHIO STATE	01/12/19		16	2-8	.250	0-4	.000	0-0	.000	2	3	5	4.7	0	3	1	0	1	4	6.7
at Penn State	01/16/19	*	21	1-4	.250	0-2	.000	1-2	.500	0	5	5	4.7	0	2	2	0	2	3	6.5
ILLINOIS	01/20/19		14	2-3	.667	2-3	.667	0-0	.000	0	3	3	4.6	1	1	1	1	0	6	6.5
MICHIGAN STATE	01/24/19		20	4-10	.400	2-7	.286	0-0	.000	3	0	3	4.6	1	3	0	0	1	10	6.7
at Minnesota	01/27/19		16	3-4	.750	1-1	1.000	2-2	1.000	3	2	5	4.6	3	2	1	1	1	9	6.8
MICHIGAN	02/01/19		19	1-2	.500	1-2	.500	2-2	1.000	0	6	6	4.6	0	1	0	2	0	5	6.7
Totals		5	425	46-105	438	25-66	379	30-46	652	26	76	102	46	30	29	17	25	28	147	6.7

- First Hawkeye to lead the team in steals in back-to-back seasons (1.3 spg in 2017 and 1.0 spg in 2018) since Jeff Horner in 2005 and 2006
- Only player in program history to surpass 500 points, 500 rebounds, 100 steals, 100 blocks, and 100 3-pointers
- Only player to win all four games in the seven-year history of the four-team Hy-Vee Classic
- Leads team in blocks (1.1) and steals (1.3), and fourth in rebounding (4.6) as a reserve
- Leading scorer off the bench (6.7)
- Scored 14 of his season-high 16 points in the second half to help lowa edge Pitt in the ACC/Big Ten Challenge
- Made a season-high four 3-pointers in win over Iowa State

#### PRODUCTION TRACKER

	Season	Career
Scored 10+ Points:	5	26
Scored 15+ Points:	1	5
Scored 20+ Points:	0	1
Had 5+ Assists:	0	4
Had 3+ Blocks:	2	10
Had 3+ Steals:	1	9
Made 3+ 3-Pointers:	2	13
Led Team in Scoring:	0	2
Led Team in Rebounding:	2	21
Led Team in Assists:	0	1
Led Team in Steals:	8	32
Led Team in Blocks:	9	43
Double-Double:	0	4



CAREE	R STATS															
YEAR	G/GS	FG-A	PCT	3-PT	PCT	FT-A	PCT	RB	AVG	PF-FO	AS	то	вк	ST	PTS	AVG
Fresh.	33/0	61-123	.496	26-66	.394	10-15	.667	85	2.6	49-0	17	17	19	23	158	4.8
Soph.	34/10	91-203	.448	46-116	.397	27-44	.614	197	5.8	78-1	59	27	43	48	255	7.5
Junior	27/17	53-132	.402	23-75	.307	13-22	.591	134	5.0	54-1	49	29	23	27	142	5.3
Senior	22/5	46-105	.438	25-66	.379	30-46	.652	102	4.6	30-0	29	17	25	28	147	6.7
TOTALS	116/32	251-563	.446	120-323	.372	80-127	.630	518	4.5	211-2	154	90	110	126	702	6.1







#### **POINTS**

SEASON: 25 VS. NEBRASKA (1/6/19) CAREER: 30 vs. UAB (11/22/17)

#### **REBOUNDS**

SEASON: 4, 4x, LAST VS. OHIO STATE (1/12/19) CAREER: 6, 2x, LAST VS. NORTHWESTERN (2/25/18)

SEASON: 8, 2x, LAST VS. OHIO STATE (1/12/19) CAREER: 13 VS. TCU (3/19/17)

#### BLOCKS

SEASON: --

CAREER: 1, 2x, LAST AT MINNESOTA (2/8/17)

SEASON: 6 VS. PITTSBURGH (11/27/18) CAREER: 6 VS. PITTSBURGH (11/27/18)

SEASON: 38 VS. BRYANT (12/29/18) CAREER: 45 AT MINNESOTA (2/8/17)

#### FIELD GOALS MADE

SEASON: 6, 2x, LAST AT PENN STATE (1/16/19) CAREER: 9 VS. UAB (11/22/17)

#### FIELD GOALS ATTEMPTED

SEASON: 14 VS. SAVANNAH STATE (12/22/18) CAREER: 18 AT NOTRE DAME (11/29/16)

#### 3-POINT FIELD GOALS MADE

SEASON: 6 VS. SAVANNAH STATE (12/22/18) CAREER: 8 AT MARYLAND (2/25/17)

#### **3-POINT FIELD GOALS ATTEMPTED**

SEASON: 14 VS. SAVANNAH STATE (12/22/18) CAREER: 15 AT NOTRE DAME (11/29/16)

#### FREE THROWS MADE

SEASON: 10 VS. NEBRASKA (1/6/19) CAREER: 10, 2x, LAST VS. NEBRASKA (1/6/19)

#### FREE THROWS ATTEMPTED

SEASON: 10, 2x, LAST VS. NEBRASKA (1/7/19) CAREER: 10, 4x, LAST VS. NEBRASKA (1/7/19)

### 2018-19 GAME-BY-GAME STATS

				Total		3-Poin	ters	rs Free throws			Rebou	nds								
Opponent	Date	gs	min	fg-fga	pct	3fg-fga	pct	ft-fta	pct	off	def	tot	avg	pf	а	t/o	blk	stl	pts	avg
UMKC	11/08/18	*	25	2-6	.333	1-5	.200	7-8	.875	0	4	4	4.0	3	3	4	0	0	12	12.0
GREEN BAY	11/11/18	*	36	4-8	.500	3-6	.500	2-3	.667	0	4	4	4.0	1	3	0	0	1	13	12.5
vs Oregon	11/15/18	*	34	3-8	.375	1-5	.200	9-10	.900	0	4	4	4.0	2	8	4	0	2	16	13.7
vs Connecticut	11/16/18	*	23	1-4	.250	0-2	.000	5-6	.833	0	1	1	3.3	3	2	1	0	0	7	12.0
ALABAMA STATE	11/21/18	*	20	0-2	.000	0-1	.000	0-0	.000	0	2	2	3.0	0	3	1	0	0	0	9.6
PITTSBURGH	11/27/18	*	37	4-12	.333	3-9	.333	1-2	.500	0	2	2	2.8	3	2	3	0	6	12	10.0
WISCONSIN	11/30/18	*	33	3-12	.250	3-8	.375	2-2	1.000	0	3	3	2.9	1	0	0	0	0	11	10.1
at Michigan State	12/03/18	*	25	4-12	.333	2-7	.286	1-2	.500	0	1	1	2.6	1	0	1	0	0	11	10.3
IOWA STATE	12/06/18	*	26	2-7	.286	1-5	.200	2-2	1.000	1	1	2	2.6	3	5	2	0	0	7	9.9
vs Northern Iowa	12/15/18	*	23	3-6	.500	3-5	.600	0-0	.000	0	2	2	2.5	1	1	0	0	0	9	9.8
WESTERN CAROLINA	12/18/18	*	26	1-4	.250	1-3	.333	1-2	.500	0	1	1	2.4	1	1	1	0	0	4	9.3
SAVANNAH STATE	12/22/18	*	26	6-14	.429	6-14	.429	0-0	.000	0	3	3	2.4	1	4	0	0	0	18	10.0
BRYANT	12/29/18	*	38	5-12	.417	5-12	.417	2-2	1.000	0	2	2	2.4	2	2	0	0	1	17	10.5
at Purdue	01/03/19	*	33	2-5	.400	1-3	.333	3-4	.750	1	2	3	2.4	0	5	3	0	1	8	10.4
NEBRASKA	01/06/19	*	35	5-11	.455	5-8	.625	10-10	1.000	0	3	3	2.5	2	5	2	0	0	25	11.3
at Northwestern	01/09/19	*	32	2-7	.286	0-4	.000	4-4	1.000	0	1	1	2.4	1	1	0	0	0	8	11.1
OHIO STATE	01/12/19	*	34	1-7	.143	1-3	.333	3-4	.750	1	3	4	2.5	2	8	2	0	2	6	10.8
at Penn State	01/16/19	*	34	6-10	.600	5-8	.625	2-2	1.000	1	2	3	2.5	2	6	1	0	0	19	11.3
ILLINOIS	01/20/19	*	22	3-4	.750	2-2	1.000	2-2	1.000	0	3	3	2.5	1	4	1	0	1	10	11.2
MICHIGAN STATE	01/24/19	*	34	1-7	.143	1-7	.143	0-0	.000	1	1	2	2.5	1	3	1	0	0	3	10.8
at Minnesota	01/27/19	*	21	1-3	.333	0-0	.000	0-0	.000	0	0	0	2.4	2	5	3	0	0	2	10.4
MICHIGAN	02/01/19	*	28	2-6	.333	2-4	.500	2-2	1.000	0	1	1	2.3	1	2	2	0	0	8	10.3
Totals		22	645	61-167	.365	46-121	.380	58-67	.866	5	46	51	2.3	34	73	32	0	14	226	10.3

- Joined Iowa's 1,000-point club in win over Ohio State
- Received the Musial Award for sportsmanship on Nov. 17 recognizing his FT miss honoring the late Chris Street
- His six career double-doubles in points/assists are the most in program history
- Eight 3-pointers from tying Matt Gatens (2009-12) for second on Iowa's all-time 3-pointers made list
- Leads team in assists (3.3) and is fourth on the team in scoring (10.3)
- Leads team in 3-point field goals made (46) and attempted (121)
- Ranks second in the Big Ten in free throw accuracy (.866, 58-of-67) and sixth in assist-to-turnover-ratio (2.3)
- Dished out a game-high eight assists and led team in scoring in win over No. 13 Oregon at 2K Empire Classic
- Recorded a career-high six steals in win over Pittsburgh in ACC/Big Ten Challenge
- Notched a game and season-high 25 points (22 in the second half) in win over Nebraska
- Equaled a season high with eight assists in home win over #16 Ohio State

#### PRODUCTION TRACKER

	Season	Career
Scored 10+ Points:	11	50
Scored 15+ Points:	5	29
Scored 20+ Points:	1	14
Had 5+ Assists:	6	44
Had 3+ Blocks:	0	0
Had 3+ Steals:	1	4
Made 3+ 3-Pointers:	8	38
Led Team in Scoring:	2	17
Led Team in Rebounding:	0	0
Led Team in Assists:	9	59
Led Team in Steals:	5	60
Led Team in Blocks:	0	0
Double-Double:	0	6



CAREE	CAREER STATS														
YEAR	G/GS	FG-A	PCT	3-PT	PCT	FT-A	PCT	RB	AVG	PF-FO	AS	то			
Fresh	3//28	118-30/	388	80-21/	116	17-55	855	76	2.2	55-0	175	76			

YEAR	G/GS	FG-A	PCT	3-PT	PCT	FT-A	PCT	RB	AVG	PF-FO	AS	то	ВК	ST	PTS	AVG
Fresh.	34/28	118-304	.388	89-214	.416	47-55	.855	76	2.2	55-0	175	76	2	29	372	10.9
Soph.	33/33	137-324	.423	96-223	.430	75-83	.904	74	2.2	59-0	178	68	0	22	445	13.5
Junior	22/22	61-167	.365	46-121	.380	58-67	.866	51	2.3	34-0	73	32	0	14	226	10.3
TOTALS	89/83	316-795	.397	231-558	.414	180-205	.878	201	2.3	148-0	426	176	2	65	1,043	11.7

2018-19 GAME-BY-GAME STATS

01/27/19

02/01/19

31

26

20 618

8-14

2-9

115-204

.571 0-0

222

.564 0-4

0-0

at Minnesota

MICHIGAN

Totals



#### **POINTS**

SEASON: 26, 2x, LAST VS. IOWA STATE (12/6/18) CAREER: 29 vs. UAB (11/22/17)

#### REBOLINDS

SEASON: 15 VS. WISCONSIN (11/30/18) CAREER: 15 vs. WISCONSIN (11/30/18)

SEASON: 6 VS. BRYANT (12/29/18) CAREER: 6, 2x, LAST VS. BRYANT (12/29/18)

SEASON: 3 vs. UMKC (11/8/18) CAREER: 3 VS. UMKC (11/8/18)

SEASON: 3 VS. GREEN BAY (11/11/18) CAREER: 3, 3x, LAST VS. GREEN BAY (11/11/18)

SEASON: 40 VS. BRYANT (12/29/18) SEASON: 40 VS. BRYANT (12/29/18)

#### FIELD GOALS MADE

SEASON: 12 VS. IOWA STATE (12/6/18) CAREER: 12 VS. IOWA STATE (12/6/18)

#### FIELD GOALS ATTEMPTED

SEASON: 17 VS. MICHIGAN STATE (1/24/19) CAREER: 22 VS. MICHIGAN STATE (2/6/18)

#### **3-POINT FIELD GOALS MADE**

SEASON: --

CAREER: 1, 3x, LAST AT INDIANA (12/4/17)

#### 3-POINT FIELD GOALS ATTEMPTED

SEASON: 2 VS. ALABAMA STATE (11/21/18) CAREER: 3 VS. SETON HALL (11/17/16)

#### FREE THROWS MADE

SEASON: 9, 2x, LAST VS. BRYANT (12/29/18) CAREER: 13 vs. UAB (11/22/17)

#### FREE THROWS ATTEMPTED

SEASON: 13 VS. BRYANT (12/29/18) CAREER: 16 VS. UAB (11/22/17)

Opponent	Date	gs	min	fg-fga	pct	3fg-fga	pct	ft-fta	pct	off	def	tot	avg	pf	а	t/o	blk	stl	pts	avg
UMKC	11/08/18	*	30	4-7	.571	0-1	.000	4-7	.571	3	5	8	8.0	3	5	2	3	0	12	12.0
GREEN BAY	11/11/18	*	25	4-6	.667	0-0	.000	9-11	.818	1	5	6	7.0	2	1	6	0	3	17	14.5
vs Oregon	11/15/18	*	29	3-8	.375	0-0	.000	3-4	.750	2	8	10	8.0	3	0	4	0	1	9	12.7
vs Connecticut	11/16/18	*	38	10-14	.714	0-0	.000	6-10	.600	3	5	8	8.0	1	2	2	0	1	26	16.0
ALABAMA STATE	11/21/18	*	22	6-11	.545	0-2	.000	4-4	1.000	0	2	2	6.8	0	3	3	0	0	16	16.0
PITTSBURGH	11/27/18	*	31	1-5	.200	0-1	.000	7-12	.583	5	3	8	7.0	1	3	0	1	0	9	14.8
WISCONSIN	11/30/18	*	37	8-15	.533	0-0	.000	3-4	.750	6	9	15	8.1	3	4	4	0	0	19	15.4
at Michigan State	12/03/18	*	37	6-13	.462	0-0	.000	3-5	.600	1	7	8	8.1	4	3	2	0	2	15	15.4
IOWA STATE	12/06/18	*	36	12-16	.750	0-0	.000	2-4	.500	7	4	11	8.4	0	2	4	0	0	26	16.6

3-Pointers Free throws

vs Northern Iowa 12/15/18 \* 28 6-7 .857 0-0 .000 .833 2 11 13 8.9 2 5 3 0 0 17 16.6 WESTERN CAROLINA 12/18/18 33 6-12 .500 0-0 .000 6-8 .750 3 5 8.5 2 SAVANNAH STATE 12/22/18 18 6-8 .750 0-0 000 4-6 667 2 5 8.3 4 0 16 16.7 BRYANT 12/29/18 40 5-8 .625 0-0 .000 9-13 .692 6 12 8.5 2 6 4 0 19 16.8 at Purdue 01/03/19 33 9-16 .563 0-0 .000 .857 3 8.4 3 0 2 2 0 NEBRASKA 01/06/19 4-6 .667 0-0 .000 OHIO STATE 01/12/19 30 5-10 .500 0-0 .000 8 8.3 15 17.1 ILLINOIS 01/20/19 29 2-2 1.000 0-0 .000 .750 8.2 0 MICHIGAN STATE 01/24/19 35 8-17 .471 0-0 .000 1-1 1.000 6 8.1 2 2 1 0 1 17 16.6

> .000 2-7

.000 3-6

.000 93-137

.286 0 9

.500

.679

9 8.1 2 4 5 0 0

51 111 162 8.1 40 51 64 12 14 323 16.2

0

8.1

18 16.6

- Recorded least 15 points and five rebounds over 10-game span from Nov. 30 (vs. Wisconsin) to Jan. 12 (vs. Ohio State), becoming the first Hawkeye to do so in 10 straight games since James Winters (1993-94) Named to the 2K Empire Classic All-Tournament Team, averaging 17.5 points and 9.0 rebounds in two wins
- Leads team in scoring (16.2) and rebounding (8.1), both ranking top 10 in the conference
- Shooting a team-best 56.4 percent (115-of-204) from the floor, which ranks fifth best in the Big Ten
- Attempted a team-best 137 free throws (6.9 per game), the sixth most in the Big Ten
- Four double-doubles (Wisconsin, Iowa State, Northern Iowa, Bryant) are ninth most in the conference

### RODUCTION TRACKER

	Season	Career
Scored 10+ Points:	16	60
Scored 15+ Points:	15	39
Scored 20+ Points:	3	14
Had 5+ Assists:	3	5
Had 3+ Blocks:	1	1
Had 3+ Steals:	1	3
Made 3+ 3-Pointers:	0	0
Led Team in Scoring:	7	17
Led Team in Rebounding:	12	37
Led Team in Assists:	5	8
Led Team in Steals:	3	13
Led Team in Blocks:	3	21
Double-Double:	4	13



CAREER	STATS															
YEAR	G/GS	FG-A	PCT	3-PT	PCT	FT-A	PCT	RB	AVG	PF-FO	AS	то	ВК	ST	PTS	AVG
Fresh.	27/26	128-231	.554	2-8	.250	73-122	.598	143	5.3	67-0	26	65	11	18	331	12.3
Soph.	33/33	192-339	.566	1-7	.143	121-183	.661	224	6.8	87-2	58	82	20	21	506	15.3
Junior	20/20	115-204	.564	0-4	.000	93-137	.679	162	8.1	40-0	51	64	12	14	323	16.2
TOTALC	00/70	425 774	FCO	2.40	450	207 442	C40	F30		1043	425	211	42	F-2	1 1 0	445







## **MAISHE DAILEY**

### Junior • Guard • 6-7 • 200 Beachwood, Ohio • Beachwood HS

.000 0-1

Total

2018-19 GAME-BY-GAME STATS

01/03/19

12 0-2

at Purdue



#### **POINTS**

SEASON: 11 vs. UMKC (11/8/18) CAREER: 16 vs. COLORADO (12/22/17)

#### REBOLINDS

SEASON: 5 VS. SAVANNAH STATE (12/22/18) CAREER: 7 VS. DELAWARE STATE (12/22/16)

SEASON: 3, 2x, LAST VS. UNI (12/15/18) CAREER: 6 AT MINNESOTA (2/21/18)

#### **BLOCKS**

SEASON: ---

CAREER: 1, 3x, LAST VS. ILLINOIS (2/28/18)

SEASON: 1, 5x, LAST AT MINNESOTA (1/27/19) CAREER: 2, 2x, LAST VS. ALABAMA ST (11/12/17)

SEASON: 24 VS. SAVANNAH STATE (12/22/18) CAREER: 28 AT MINNESOTA (2/21/18)

#### FIELD GOALS MADE

SEASON: 3, 2x, LAST VS. UNI (12/15/18) CAREER: 5, 2x, LAST VS. MICH STATE (2/6/18)

#### FIELD GOALS ATTEMPTED

SEASON: 7 vs. UNI (12/15/18)

CAREER: 10, 2x, LAST VS. OHIO STATE (1/4/18)

### **3-POINT FIELD GOALS MADE**

SEASON: 1, 8x, LAST AT PENN STATE (1/16/19) CAREER: 3, 2x, LAST VS. MICH STATE (2/6/18)

#### 3-POINT FIELD GOALS ATTEMPTED

SEASON: 5 VS. SAVANNAH STATE (12/22/18) CAREER: 7 VS. DELAWARE STATE (12/22/16)

#### FREE THROWS MADE

SEASON: 4 VS. UMKC (11/8/18) CAREER: 4, 3x, LAST VS. UMKC (11/8/18)

#### FREE THROWS ATTEMPTED

SEASON: 4, 2x, LAST VS. W. CAROLINA (12/18/18) CAREER: 6 VS. COLORADO (12/22/17)

Opponent	Date	gs min	fg-fga	pct	3fg-fga	pct	ft-fta	pct	off	def	tot	avg	pf	а	t/o	blk	stl	pts	avg
UMKC	11/08/18	21	3-6	.500	1-4	.250	4-4	1.000	0	0	0	0.0	0	2	2	0	0	11	11.0
GREEN BAY	11/11/18	14	0-2	.000	0-1	.000	2-2	1.000	0	2	2	1.0	1	3	2	0	0	2	6.5
vs Oregon	11/15/18	14	1-2	.500	1-2	.500	0-1	.000	0	3	3	1.7	2	1	0	0	1	3	5.3
vs Connecticut	11/16/18	13	0-1	.000	0-1	.000	0-0	.000	0	0	0	1.3	0	2	1	0	0	0	4.0
ALABAMA STATE	11/21/18	20	2-5	.400	1-4	.250	3-3	1.000	0	3	3	1.6	0	1	0	0	0	8	4.8
PITTSBURGH	11/27/18	18	1-5	.200	1-4	.250	1-1	1.000	0	1	1	1.5	0	0	- 1	0	0	4	4.7
WISCONSIN	11/30/18	9	0-0	.000	0-0	.000	0-0	.000	0	1	1	1.4	0	0	0	0	0	0	4.0
at Michigan State	12/03/18	14	2-4	.500	1-3	.333	0-0	.000	0	0	0	1.3	1	0	0	0	1	5	4.1
IOWA STATE	12/06/18	4	0-0	.000	0-0	.000	0-0	.000	0	2	2	1.3	2	1	0	0	0	0	3.7
vs Northern Iowa	12/15/18	16	3-7	.429	1-4	.250	0-0	.000	0	0	0	1.2	2	3	1	0	1	7	4.0
WESTERN CAROLINA	12/18/18	16	1-3	.333	0-2	.000	2-4	.500	0	0	0	1.1	0	1	1	0	0	4	4.0
SAVANNAH STATE	12/22/18	24	1-6	.167	1-5	.200	1-2	.500	0	5	5	1.4	0	2	0	0	0	4	4.0
BRYANT	12/29/18	20	1-3	.333	0-1	.000	0-0	.000	0	3	3	1.5	0	1	0	0	1	2	3.8

3-Pointers Free throws

Rebounds

1.5

0

NERRASKA 01/06/19 13 2-3 667 0-1 000 0-0 000 0 at Northwestern 01/09/19 17 1-1 1.000 0-0 .000 0-0 .000 1.6 2 2 3.5 OHIO STATE 01/12/19 0-1 .000 0-0 .000 1.6 at Penn State 01/16/19 14 1-4 .250 .250 .000 ILLINOIS 01/20/19 1.000 .000 0 MICHIGAN STATE 01/24/19 .333 0-1 .000 0 0 1.5 1 0 0 0 1-3 at Minnesota 01/27/19 .000 0-0 .000 1.5 MICHIGAN 02/01/19 0-0 .000 0-0 .000 0-0 .000 13-17 Totals 22-61 8-38

.000 0-0 .000

- Netted a season-best 11 points and had two assists in season opening victory over UMKC
- Scored seven points, all in the second half in win over Northern Iowa
- Grabbed a season-high five rebounds in win over Savannah State

### PRODUCTION TRACKER

	Season	Career
Scored 10+ Points:	1	5
Scored 15+ Points:	0	1
Scored 20+ Points:	0	0
Had 5+ Assists:	0	1
Had 3+ Blocks:	0	0
Had 3+ Steals:	0	0
Made 3+ 3-Pointers:	0	2
Led Team in Scoring:	0	1
Led Team in Rebounding:	0	1
Led Team in Assists:	2	6
Led Team in Steals:	0	5
Led Team in Blocks:	0	2
Double-Double:	0	0



YEAR	G/GS	FG-A	PCT	3-PT	PCT	FT-A	PCT	RB	AVG	PF-FO	AS	то	ВК	ST	PTS	AVG
Fresh.	12/0	10-22	.455	4-12	.333	3-6	.500	19	1.6	6-0	5	5	1	4	27	2.3
Soph.	33/0	58-136	.426	28-72	.389	19-33	.576	64	1.9	23-0	52	29	2	10	163	4.9
Junior	22/0	22-61	.361	8-38	.211	13-17	.765	33	1.5	22-0	25	13	0	7	65	3.0
TOTALS	67/0	90-219	.411	40-122	.328	35-56	.625	116	1.7	51-0	82	47	3	21	255	3.8







2018-19 GAME-BY-GAME STATS





#### **POINTS**

SEASON: 25 AT MINNESOTA (1/27/19) CAREER: 25, 2x, LAST AT MINNESOTA (1/27/19)

SEASON: 12 AT PENN STATE (1/16/19) CAREER: 16 VS. WISCONSIN (1/23/17)

SEASON: 3 AT MICHIGAN STATE (12/3/18) CAREER: 3, 5x, AT MICHIGAN STATE (12/3/18)

#### BLOCKS

SEASON: 3 vs. GREEN BAY (11/11/18) CAREER: 5 VS. NORTHERN ILLINOIS (12/29/17)

SEASON: 2, 3x, LAST VS. WESTERN CARO. (12/18/18) CAREER: 3 VS. DRAKE (12/16/17)

SEASON: 31 VS. CONNECTICUT (11/16/18) CAREER: 31, 2x, LAST VS. CONNECTICUT (11/16/18)

#### FIELD GOALS MADE

SEASON: 9, 2x, LAST AT MINNESOTA (1/27/19) CAREER: 10 AT MICHIGAN (2/14/18)

#### FIELD GOALS ATTEMPTED

SEASON: 15 VS. ILLINOIS (1/20/19) CAREER: 16 AT MICHIGAN (2/14/18)

#### **3-POINT FIELD GOALS MADE**

SEASON: 3 AT MINNESOTA (1/27/19) CAREER: 3, 2x, LAST AT MINNESOTA (1/27/19)

#### **3-POINT FIELD GOALS ATTEMPTED**

SEASON: 5, 2x, vs. UNI (12/15/18) CAREER: 5, 3x, LAST VS. UNI (12/15/18)

#### FREE THROWS MADE

SEASON: 10 AT NORTHWESTERN (1/9/19) CAREER: 10 AT NORTHWESTERN (1/9/19)

#### FREE THROWS ATTEMPTED

SEASON: 11 AT NORTHWESTERN (1/9/19) CAREER: 11, 2x, LAST AT NORTHWESTERN (1/9/19)

				Tota	ı	3-Poin	ters	Free th	rows		Rebou	nds								
Opponent	Date	gs	min	fg-fga	pct	3fg-fga	pct	ft-fta	pct	off	def	tot	avg	pf	а	t/o	blk	stl	pts	avg
UMKC	11/08/18	*	17	2-5	.400	0-2	.000	4-4	1.000	1	2	3	3.0	2	0	1	0	0	8	8.0
GREEN BAY	11/11/18	*	26	8-12	.667	0-1	.000	1-3	.333	1	4	5	4.0	2	2	1	3	2	17	12.5
vs Oregon	11/15/18	*	25	3-5	.600	2-2	1.000	4-4	1.000	2	5	7	5.0	3	0	1	0	0	12	12.3
vs Connecticut	11/16/18	*	31	7-14	.500	2-5	.400	6-6	1.000	3	3	6	5.3	1	0	2	1	0	22	14.8
ALABAMA STATE	11/21/18	*	21	8-8	1.000	1-1	1.000	5-6	.833	2	2	4	5.0	2	1	1	2	2	22	16.2
PITTSBURGH	11/27/18	*	17	2-4	.500	1-1	1.000	0-0	.000	0	2	2	4.5	2	2	1	0	0	5	14.3
WISCONSIN	11/30/18	*	24	4-8	.500	0-3	.000	3-4	.750	1	2	3	4.3	4	2	1	0	0	11	13.9
at Michigan State	12/03/18	*	22	1-10	.100	1-3	.333	4-4	1.000	6	3	9	4.9	3	3	2	1	0	7	13.0
IOWA STATE	12/06/18	*	16	2-6	.333	0-1	.000	0-0	.000	1	3	4	4.8	2	0	2	0	0	4	12.0
vs Northern Iowa	12/15/18	*	26	7-14	.500	2-5	.400	1-2	.500	2	2	4	4.7	2	1	2	0	0	17	12.5
WESTERN CAROLINA	12/18/18	*	22	5-9	.556	1-3	.333	4-5	.800	2	4	6	4.8	3	0	0	0	2	15	12.7
NEBRASKA	01/06/19		10	3-6	.500	0-1	.000	2-2	1.000	1	1	2	4.6	2	1	1	0	0	8	12.3
at Northwestern	01/09/19		25	3-9	.333	0-3	.000	10-11	.909	2	3	5	4.6	3	0	2	0	0	16	12.6
OHIO STATE	01/12/19	*	27	6-7	.857	1-2	.500	3-4	.750	1	3	4	4.6	3	1	1	1	1	16	12.9
at Penn State	01/16/19	*	30	9-17	.529	0-2	.000	4-5	.800	3	9	12	5.1	3	0	4	0	0	22	13.5
ILLINOIS	01/20/19	*	30	9-15	.600	0-3	.000	2-2	1.000	0	2	2	4.9	0	2	1	2	0	20	13.9
MICHIGAN STATE	01/24/19	*	26	8-14	.571	1-2	.500	3-3	1.000	0	3	3	4.8	2	0	1	0	1	20	14.2
at Minnesota	01/27/19	*	28	9-13	.692	3-4	.750	4-4	1.000	1	2	3	4.7	4	1	2	0	0	25	14.8
MICHIGAN	02/01/19	*	21	8-12	.667	1-3	.333	2-4	.500	2	6	8	4.8	3	0	1	2	0	19	15.1
Totals		17	444	104-188	.553	16-47	.340	62-73	.849	31	61	92	4.8	46	16	27	12	8	286	15.1

- Named to the 2K Empire Classic MVP, averaging 17 points & 6.5 rebounds in two wins
- Averaged 21.2 points per game over the last five contests (Jan. 16-Feb. 1)
- Reached 20 or more points in four straight games (at Penn State, Illinois, #6 Michigan State, at Minnesota), becoming the first Hawkeye to do so since Aaron White in 2015
- Ranks second on the team in scoring (15.1) and third in rebounding (4.8)
- Ranks second in the Big Ten in free throw percentage (.849, 62-of-73)
- Ranks seventh in the conference in field goal percentage (.553, 104-of-188)
- Scored 22 points -- 18 in the first half -- in win over UConn in 2K Empire Classic Championship
- Made all ten free throw attempts in the second half at Northwestern to help lead lowa to its first road win
- Posted first double-double of the season (22 points, 12 rebounds) in win at Penn State

### PRODUCTION TRACKER

	Season	Career
Scored 10+ Points:	14	34
Scored 15+ Points:	12	25
Scored 20+ Points:	6	10
Had 5+ Assists:	0	0
Had 3+ Blocks:	1	5
Had 3+ Steals:	0	1
Made 3+ 3-Pointers:	1	1
Led Team in Scoring:	7	13
Led Team in Rebounding:	3	15
Led Team in Assists:	1	3
Led Team in Steals:	1	4
Led Team in Blocks:	6	18
Double-Double:	1	5



CAREEI	R STATS															
YEAR	G/GS	FG-A	PCT	3-PT	PCT	FT-A	PCT	RB	AVG	PF-FO	AS	то	ВК	ST	PTS	AVG
Fresh.	33/26	146-262	.557	16-46	.348	92-135	.681	211	6.4	80-2	35	35	32	11	400	12.1
Soph.	19/17	104-188	.553	16-47	.340	62-73	.849	92	4.8	46-0	16	27	12	8	286	15.1
TOTALS	52/43	250-450	.556	32-93	.344	154-208	.740	303	5.8	126-2	51	62	44	19	686	13.2





2018-19 GAME-BY-GAME STATS


01/24/19

01/27/19

02/01/19

17

22



#### **POINTS**

SEASON: 15, 2x, LAST VS. MICHIGAN (2/1/19) CAREER: 15, 3x, LAST VS. MICHIGAN (2/1/19)

#### **REBOUNDS**

SEASON: 10 VS. MICHIGAN (2/1/19) CAREER: 10 VS. MICHIGAN (2/1/19)

SEASON: 5 AT PENN STATE (1/16/19) CAREER: 5 AT PENN STATE (1/16/19)

SEASON: 3 VS. NEBRASKA (1/6/19) CAREER: 3, 3x, LAST VS. NEBRASKA (1/6/19)

SEASON: 2, 2x, LAST AT PENN STATE (1/16/19) CAREER: 2, 6x, LAST AT PENN STATE (1/16/19)

SEASON: 26 VS. NEBRASKA (1/6/19) CAREER: 26, 2x, LAST VS. NEBRASKA (1/6/19)

#### FIELD GOALS MADE

SEASON: 6, 2x, LAST VS. MICHIGAN (2/1/19) CAREER: 7 AT MINNESOTA (2/21/18)

#### **FIELD GOALS ATTEMPTED**

SEASON: 9 VS. MICHIGAN (2/1/19) CAREER: 11 AT MINNESOTA (2/21/18)

#### 3-POINT FIELD GOALS MADE

SEASON: 2 AT PENN STATE (1/16/19) CAREER: 2 AT PENN STATE (1/16/19)

### **3-POINT FIELD GOALS ATTEMPTED**

SEASON: 3, 3x, LAST AT PENN STATE (1/16/19) CAREER: 3, 3x, LAST AT PENN STATE (1/16/19)

#### FREE THROWS MADE

SEASON: 4 AT PURDUE (1/3/19) CAREER: 4 AT PURDUE (1/3/19)

#### FREE THROWS ATTEMPTED

SEASON: 4, 3x, LAST VS. MICHIGAN (2/1/19) CAREER: 4, 4x, LAST VS. MICHIGAN (2/1/19)

				Tota	al	3-Poin	ters	Free th	rows		Rebou	nds								
Opponent	Date	gs	min	fg-fga	pct	3fg-fga	pct	ft-fta	pct	off	def	tot	avg	pf	а	t/o	blk	stl	pts	avg
UMKC	11/08/18		16	2-5	.400	0-3	.000	2-4	.500	1	7	8	8.0	0	0	2	1	0	6	6.0
GREEN BAY	11/11/18		8	3-5	.600	1-2	.500	1-2	.500	0	1	1	4.5	1	0	0	0	0	8	7.0
vs Oregon	11/15/18		17	4-8	.500	1-3	.333	2-2	1.000	0	3	3	4.0	0	0	0	1	1	11	8.3
vs Connecticut	11/16/18		10	3-4	.750	0-0	.000	0-0	.000	2	0	2	3.5	2	1	1	0	0	6	7.8
ALABAMA STATE	11/21/18		16	3-4	.750	1-1	1.000	1-1	1.000	1	2	3	3.4	2	1	0	2	1	8	7.8
PITTSBURGH	11/27/18		9	0-0	.000	0-0	.000	0-0	.000	0	1	1	3.0	2	0	1	0	2	0	6.5
WISCONSIN	11/30/18		7	0-1	.000	0-1	.000	1-2	.500	0	0	0	2.6	1	0	2	0	0	1	5.7
at Michigan State	12/03/18		12	0-3	.000	0-2	.000	1-2	.500	0	1	1	2.4	2	0	0	1	1	1	5.1
IOWA STATE	12/06/18		4	0-1	.000	0-0	.000	0-0	.000	0	1	1	2.2	1	0	0	0	0	0	4.6
vs Northern Iowa	12/15/18		18	2-3	.667	0-0	.000	1-2	.500	0	4	4	2.4	1	1	1	0	1	5	4.6
WESTERN CAROLINA	12/18/18		12	2-3	.667	0-1	.000	1-1	1.000	0	4	4	2.5	2	1	1	1	1	5	4.6
SAVANNAH STATE	12/22/18		18	1-2	.500	0-0	.000	0-1	.000	1	8	9	3.1	3	4	1	0	1	2	4.4
BRYANT	12/29/18		3	0-0	.000	0-0	.000	2-2	1.000	0	1	1	2.9	0	0	1	0	0	2	4.2
at Purdue	01/03/19		17	3-3	1.000	0-0	.000	4-4	1.000	0	3	3	2.9	2	2	4	0	1	10	4.6
NEBRASKA	01/06/19	*	26	5-8	.625	1-1	1.000	3-3	1.000	1	2	3	2.9	4	1	0	3	0	14	5.3
at Northwestern	01/09/19	*	15	1-6	.167	0-1	.000	0-0	.000	2	2	4	3.0	1	0	1	0	0	2	5.1
OHIO STATE	01/12/19		13	5-7	.714	1-1	1.000	0-0	.000	1	1	2	2.9	1	0	2	1	0	11	5.4
at Penn State	01/16/19		21	6-8	.750	2-3	.667	1-3	.333	1	2	3	2.9	2	5	1	0	2	15	5.9
ILLINOIS	01/20/19		10	0-1	.000	0-0	.000	0-0	.000	1	0	1	2.8	3	1	3	0	0	0	5.6

.000 0-0

22-33

.000

.500

0

10

2.9

3

0

.000 0-0

1.000

.400

Has posted single-season bests in nearly every statistical category 22 games into his junior season

.000

.500 0-0

.667

3-6

6-9

49-87

- Led team in rebounding for the first time in his career in win over Savannah State, grabbing a then career-best nine boards to go along with a season-high four assists
- Scored 14 points and swatted a career-high three shots in first career start in win over Nebraska
- Posted first career double-double in home win over #5 Michigan, tying a career-high 15 points and grabbing a career-high and team-high 10 rebounds

#### PRODUCTION TRACKER

MICHIGAN STATE

at Minnesota

MICHIGAN

Totals


	Season	Career
Scored 10+ Points:	8	10
Scored 15+ Points:	3	3
Scored 20+ Points:	0	0
Had 5+ Assists:	1	1
Had 3+ Blocks:	1	3
Had 3+ Steals:	0	0
Made 3+ 3-Pointers:	0	0
Led Team in Scoring:	1	2
Led Team in Rebounding:	2	2
Led Team in Assists:	0	0
Led Team in Steals:	8	8
Led Team in Blocks:	7	10
Double-Double:	1	1



CAREER	R STATS															
YEAR	G/GS	FG-A	PCT	3-PT	PCT	FT-A	PCT	RB	AVG	PF-FO	AS	то	ВК	ST	PTS	AVG
Fresh.	28/0	38-69	.551	1-5	.200	9-15	.600	61	2.2	39-0	11	18	9	6	86	3.1
Soph.	27/0	43-78	.551	2-10	.200	8-21	.381	52	1.9	48-1	26	20	7	13	96	3.6
Junior	22/2	49-87	.563	8-20	.400	22-33	.667	71	3.2	36-0	21	24	10	12	128	5.8
TOTALS	77/2	130-234	.556	11-35	.314	39-69	.565	184	2.4	123-1	58	62	26	31	310	4.0







SEASON: 19 VS. CONNECTICUT (11/16/18) CAREER: 19 VS. CONNECTICUT (11/16/18)

SEASON: 4 AT MICHIGAN STATE (12/3/18) CAREER: 4 AT MICHIGAN STATE (12/3/18)

SEASON: 8 VS. ILLINOIS (1/20/19) CAREER: 8 VS. ILLINOIS (1/29/19)

SEASON: 1, 2x, LAST VS. BRYANT (12/29/18) CAREER: 1, 2x, LAST VS. BRYANT (12/29/18)

SEASON: 2, 3x, LAST AT PENN STATE (1/16/19) CAREER: 2, 3x, LAST AT PENN STATE (1/16/19)

SEASON: 29 VS. CONNECTICUT (11/16/18) CAREER: 29 VS. CONNECTICUT (11/16/18)

#### FIELD GOALS MADE

SEASON: 5 vs. CONNECTICUT (11/16/18) CAREER: 5 VS. CONNECTICUT (11/16/18)

#### FIELD GOALS ATTEMPTED

SEASON: 8 vs. CONNECTICUT (11/16/18) CAREER: 8 VS. CONNECTICUT (11/16/18)

#### **3-POINT FIELD GOALS MADE**

SEASON: 1 VS. OREGON (11/15/18) CAREER: 1, 2x, LAST VS. OREGON (11/15/18)

#### **3-POINT FIELD GOALS ATTEMPTED**

SEASON: 2, 2x, LAST AT PENN STATE (1/16/19) CAREER: 2, 2x, LAST AT PENN STATE (1/16/19)

#### FREE THROWS MADE

SEASON: 9 vs. CONNECTICUT (11/16/18) CAREER: 9 vs. CONNECTICUT (11/16/18)

#### FREE THROWS ATTEMPTED

SEASON: 11 vs. CONNECTICUT (11/16/18) CAREER: 11 VS. CONNECTICUT (11/16/18)

### 2018-19 GAME-BY-GAME STATS

				Tota	ıl	3-Poin	ters	Free th	rows		Rebou	nds								
Opponent	Date	gs	min	fg-fga	pct	3fg-fga	pct	ft-fta	pct	off	def	tot	avg	pf	а	t/o	blk	stl	pts	avg
UMKC	11/08/18		19	1-2	.500	0-1	.000	5-5	1.000	0	0	0	0.0	1	3	0	0	0	7	7.0
GREEN BAY	11/11/18		25	2-4	.500	0-1	.000	7-8	.875	0	1	1	0.5	3	3	1	0	2	11	9.0
vs Oregon	11/15/18		15	1-3	.333	1-1	1.000	4-4	1.000	0	1	1	0.7	4	1	1	0	0	7	8.3
vs Connecticut	11/16/18		29	5-8	.625	0-1	.000	9-11	.818	1	2	3	1.3	3	5	1	0	0	19	11.0
ALABAMA STATE	11/21/18		22	3-4	.750	0-0	.000	3-4	.750	0	1	1	1.2	2	7	2	0	1	9	10.6
PITTSBURGH	11/27/18		20	0-3	.000	0-1	.000	1-2	.500	0	2	2	1.3	3	4	0	0	0	1	9.0
WISCONSIN	11/30/18		22	2-3	.667	0-1	.000	2-2	1.000	0	1	1	1.3	1	1	1	0	0	6	8.6
at Michigan State	12/03/18		19	0-5	.000	0-2	.000	1-3	.333	3	1	4	1.6	3	3	1	0	0	1	7.6
IOWA STATE	12/06/18		21	2-5	.400	0-0	.000	8-8	1.000	1	2	3	1.8	3	5	2	1	0	12	8.1
vs Northern Iowa	12/15/18		19	0-1	.000	0-0	.000	0-0	.000	0	3	3	1.9	0	1	2	0	2	0	7.3
WESTERN CAROLINA	12/18/18		23	1-1	1.000	0-0	.000	7-10	.700	0	3	3	2.0	0	5	2	0	1	9	7.5
BRYANT	12/29/18		12	0-0	.000	0-0	.000	3-4	.750	0	0	0	1.8	3	2	1	1	1	3	7.1
at Purdue	01/03/19		18	0-3	.000	0-1	.000	0-0	.000	1	2	3	1.9	0	3	1	0	0	0	6.5
NEBRASKA	01/06/19		12	0-1	.000	0-0	.000	0-0	.000	1	2	3	2.0	4	1	1	0	0	0	6.1
at Northwestern	01/09/19		18	2-6	.333	0-0	.000	1-1	1.000	0	2	2	2.0	1	4	1	0	1	5	6.0
OHIO STATE	01/12/19		14	0-1	.000	0-0	.000	1-2	.500	1	0	1	1.9	1	0	1	0	1	1	5.7
at Penn State	01/16/19		25	1-4	.250	0-2	.000	1-2	.500	0	2	2	1.9	1	2	1	0	2	3	5.5
ILLINOIS	01/20/19		21	1-2	.500	0-0	.000	1-2	.500	0	1	1	1.9	2	8	2	0	0	3	5.4
MICHIGAN STATE	01/24/19		21	1-5	.200	0-0	.000	2-2	1.000	2	0	2	1.9	2	5	0	0	1	4	5.3
at Minnesota	01/27/19		19	0-1	.000	0-1	.000	1-2	.500	0	1	1	1.9	3	3	0	0	1	1	5.1
MICHIGAN	02/01/19		17	1-2	.500	0-0	.000	2-2	1.000	0	1	1	1.8	3	0	1	0	1	4	5.0
Totals		0	411	23-64	.359	1-12	.083	59-74	.797	10	28	38	1.8	43	66	22	2	14	106	5.0

- Iowa is 20-5 in games in which Connor McCaffery has played, dating back to last season
- Second on team in assists (3.1)
- Ranks eighth in the Big Ten in free throw percentage (.797, 59-of-74) and second in assist-to-turnover ratio (3.0)
- Tallied a season-best 19 points, bolstered by 9-of-11 at the FT line, in 2K Empire Classic title game vs. Connecticut
- Made 8-of-8 free throws down the stretch in win over instate rival Iowa State
- Recorded a career best and game-high eight assists in Iowa's fifth straight Big Ten win over Illinois
- Dished out a team-best five assists in home loss to #6 Michigan State

### PRODUCTION TRACKER

		_
	Season	Caree
Scored 10+ Points:	3	3
Scored 15+ Points:	1	1
Scored 20+ Points:	0	0
Had 5+ Assists:	5	5
Had 3+ Blocks:	0	0
Had 3+ Steals:	0	0
Made 3+ 3-Pointers:	0	0
Led Team in Scoring:	0	0
Led Team in Rebounding:	0	0
Led Team in Assists:	9	9
Led Team in Steals:	2	2
Led Team in Blocks:	1	1
Double-Double:	0	0



CAREER	STATS															
YEAR	G/GS	FG-A	PCT	3-PT	PCT	FT-A	PCT	RB	AVG	PF-FO	AS	то	ВК	ST	PTS	AVG
Fresh.	4/0	2-3	.667	1-2	.500	3-4	.750	4	1.0	2-0	7	4	0	2	8	2.0
RS-Fresh.	21/0	23-64	.359	1-12	.083	59-74	.797	38	1.8	43-0	66	22	2	14	106	5.0
TOTALS	25/0	25-67	.373	2-14	.143	62-78	.795	42	1.7	45-0	73	26	2	16	114	4.6







## ISAIAH MOSS

#### RS-Junior • Guard • 6-5 • 208 Chicago, Illinois • Simeon HS

2018-19 GAME-BY-GAME STATS

02/01/19

23

22 513

0-7

73-170



#### **POINTS**

SEASON: 23 AT MINNESOTA (1/27/19) CAREER: 32 AT MINNESOTA (2/21/18)

#### **REBOUNDS**

SEASON: 10 VS. NEBRASKA (1/6/19) CAREER: 10 VS. NEBRASKA (1/6/19)

SEASON: 6, 2x, LAST VS. ILLINOIS (1/20/19) CAREER: 6, 2x, LAST VS. ILLINOIS (1/20/19)

SEASON: 2 VS. WESTERN CARO. (12/18/18) CAREER: 2, 4x, LAST VS. WESTERN CARO. (12/18/18)

SEASON: 2, 4x, LAST VS. MICHIGAN STATE (1/24/19) CRAEER: 5 VS. INDIANA (3/9/17)

SEASON: 34 AT NORTHWESTERN (1/9/19) CAREER: 37 AT NEBRASKA (1/5/17)

#### FIELD GOALS MADE

SEASON: 8, 2x, LAST AT MINNESOTA (1/27/19) CAREER: 12 AT MINNESOTA (2/21/18)

#### FIELD GOALS ATTEMPTED

SEASON: 14 AT MINNESOTA (1/27/19) CAREER: 18 AT MINNESOTA (2/21/18)

#### 3-POINT FIELD GOALS MADE

SEASON: 6 AT MINNESOTA (1/27/19) CAREER: 6 AT MINNESOTA (1/27/19)

#### **3-POINT FIELD GOALS ATTEMPTED**

SEASON: 10 AT MINNESOTA (1/27/19) CAREER: 10 AT MINNESOTA (1/27/19)

#### FREE THROWS MADE

SEASON: 5 VS. NEBRASKA (1/6/19) CAREER: 10 VS. LOUISIANA (11/20/17)

#### FREE THROWS ATTEMPTED

SEASON: 6 VS. NEBRASKA (1/6/19) CAREER: 10 VS. LOUISIANA (11/20/17)

Opponent	Date	gs	min	tg-tga	pct	3tg-tga	pct	ft-fta	pct	off	det	tot	avg	pt	a	t/o	blk	stl	pts	avg
UMKC	11/08/18	*	15	1-4	.250	1-2	.500	0-0	.000	0	2	2	2.0	1	0	1	0	1	3	3.0
GREEN BAY	11/11/18	*	16	0-5	.000	0-3	.000	3-4	.750	0	1	1	1.5	1	2	2	0	1	3	3.0
vs Oregon	11/15/18	*	17	2-5	.400	2-5	.400	2-2	1.000	0	3	3	2.0	2	2	1	0	0	8	4.7
vs Connecticut	11/16/18	*	17	2-6	.333	2-3	.667	2-2	1.000	0	1	1	1.8	3	0	2	0	1	8	5.5
ALABAMA STATE	11/21/18	*	20	6-9	.667	3-4	.750	0-0	.000	0	2	2	1.8	0	0	0	0	2	15	7.4
PITTSBURGH	11/27/18	*	16	0-3	.000	0-2	.000	4-4	1.000	1	0	1	1.7	4	1	4	1	1	4	6.8
WISCONSIN	11/30/18	*	12	1-5	.200	0-3	.000	0-0	.000	0	1	1	1.6	2	1	1	0	0	2	6.1
at Michigan State	12/03/18	*	33	4-8	.500	2-3	.667	3-3	1.000	1	0	1	1.5	1	3	2	0	1	13	7.0
IOWA STATE	12/06/18	*	31	8-12	.667	4-5	.800	0-0	.000	0	7	7	2.1	3	2	1	0	2	20	8.4
ve Northorn Jowa	12/15/19	*	21	1./	250	0.3	000	22	1 000	Λ	1	1	23	1	1	Λ	Λ	1	1	8 N

3-Pointers

WESTERN CAROLINA 12/18/18 .375 1-4 .250 1.000 24 3-8 2-2 SAVANNAH STATE 12/22/18 25 6-10 600 2-5 400 500 3 23 1-2 **BRYANT** 12/29/18 26 3-7 429 1-3 333 0-0 000 4 24 2 0 at Purdue 01/03/19 31 5-9 .556 1-3 .333 2-2 1.000 0 0 2.2 3 0 0 13 8.9 **NEBRASKA** 01/06/19 31 3-10 .300 1-4 .250 .833 10 2.7 0 12 at Northwestern 01/09/19 34 5-12 .417 0-0 .000 2-4 .500 OHIO STATE 01/12/19 26 3-7 .429 1-4 .250 2-2 1.000 2.7 0 0 0 at Penn State 01/16/19 4-4 2 4-6 .667 1.000 0 2.6 0 ILLINOIS 01/20/19 7-12 .583 .833 1.000 MICHIGAN STATE 01/24/19 1-7 .143 0-2 0 2.5 1 0 2 at Minnesota 01/27/19 33 8-14 .571 6-10 .600 1-2 .500 2.6 3 3 0 2 23 10.2

> .000 0-0

.456

33-39

.000

.846

2.6

- Leads team in 3-point field goal percentage (.456, 36-of-79), which ranks second best in the conference
- Shooting 65.2 percent (15-of-23) from 3-point range over last five games
- Sank four straight 3-point field goals in three of the last five games (Penn State, Illinois, Minnesota)

0-1

.000

.429 36-79

- Recorded first career double-double (12 points, 10 rebounds) and added five assists in win over Nebraska
- Scored 18 first-half points en route to 20 points with four 3-pointers made in win over lowa State
- Made all four 3-point attempts, all in the first half, in win at Penn State
- Sank 5-of-6 3-point attempts, netting a then season-best 21 points, while tying a career-high six assists with zero turnovers versus Illinois
- Scored a season-best 23 points on a career-best six 3-point field goals made at Minnesota

### PRODUCTION TRACKER

MICHIGAN

Totals

	Season	Career
Scored 10+ Points:	10	38
Scored 15+ Points:	5	18
Scored 20+ Points:	3	7
Had 5+ Assists:	3	6
Had 3+ Blocks:	0	0
Had 3+ Steals:	0	2
Made 3+ 3-Pointers:	5	16
Led Team in Scoring:	0	5
Led Team in Rebounding:	1	1
Led Team in Assists:	4	7
Led Team in Steals:	4	15
Led Team in Blocks:	1	13
Double-Double:	1	1



CAREE	R STATS															
YEAR	G/GS	FG-A	PCT	3-PT	PCT	FT-A	PCT	RB	AVG	PF-FO	AS	то	ВК	ST	PTS	AVG
Fresh.	34/28	84-204	.412	29-81	.358	23-31	.742	55	1.6	42-1	29	36	13	19	220	6.5
Soph.	33/33	129-307	.420	49-127	.386	58-66	.879	74	2.2	46-0	62	41	7	22	365	11.1
Junior	22/22	73-170	.429	36-79	.456	33-39	.846	57	2.6	38-0	51	25	6	20	215	9.8
TOTALS	89/83	286-681	.420	114-287	.397	114-136	.838	186	2.1	126-1	142	102	26	61	800	9.0



2018-19 GAME-BY-GAME STATS

66

6-11

.545 0-3

#### Total 3-Pointers Free throws Rebounds Opponent Date fg-fga 3fg-fga ft-fta tot UMKC 11/08/18 0-0 .000 0-0 .000 0-0 .000 0 0 0 0.0 0 0 0 1 0 0 0 0 vs Oregon 11/15/18 6 0-0 .000 0-0 .000 0-0 .000 0 3 1.5 0 1 0 0 0.0 ALABAMA STATE 11/21/18 16 0-3 .000 .000 .500 1.7 0 0 0 at Michigan State 12/03/18 4 0-0 .000 0-0 .000 3-4 .750 0 2 0 0 vs Northern Iowa 12/15/18 0-0 .000 0-0 0 0 .000 0-0 .000 SAVANNAH STATE 12/22/18 20 4-5 .800 0-0 .000 .400 01/03/19 0-0 .000 .000 .000 at Purdue 0-0 1.3 NEBRASKA 01/06/19 0 0-0 .000 0-0 .000 0-0 .000 1 0 0 1.1 1.8 at Penn State 01/16/19 1.000 .000 0 1.0 0 1-1 0-0 .000 0-0 0 1.8 01/20/19 ILLINOIS 0-0 .000 0-0 .000 0-0 .000 0 0 0.9 0 0 0 0 0 0 1.6 MICHIGAN STATE 01/24/19 1.000 2-2 1.000 0 0.8 0 0 0 0 1-1 0-0 .000 0 0 1.8 01/27/19 at Minnesota 000 000 0-0 000 0.8

.000 8-13 .615

9 0.8 11 3 3 2

#### **POINTS**

SEASON: 10 VS. SAVANNAH STATE (12/22/18) CAREER: 10 VS. SAVANNAH STATE (12/22/18)

SEASON: 3, 2x, LAST VS. SAVANNAH ST. (12/22/18) CAREER: 3, 2x, LAST VS. SAVANNAH ST. (12/22/18)

SEASON: 2 VS. SAVANNAH STATE (12/22/18) CAREER: 2 VS. SAVANNAH STATE (12/22/18)

SEASON: 1, 2x, LAST VS. OREGON (11/15/18) CAREER: 1, 2x, LAST VS. OREGON (11/15/18)

SEASON: 2 VS. SAVANNAH STATE (12/22/18) CAREER: 2 VS. SAVANNAH STATE (12/22/18)

SEASON: 20 VS. SAVANNAH STATE (12/22/18) CAREER: 20 VS. SAVANNAH STATE (12/22/18)

#### FIELD GOALS MADE

SEASON: 4 vs. SAVANNAH STATE (12/22/18) CAREER: 4 vs. SAVANNAH STATE (12/22/18)

#### **FIELD GOALS ATTEMPTED**

SEASON: 5 VS. SAVANNAH STATE (12/22/18) CAREER: 5 VS. SAVANNAH STATE (12/22/18)

#### **3-POINT FIELD GOALS MADE**

SEASON: ---CAREER: ---

#### **3-POINT FIELD GOALS ATTEMPTED**

SEASON: 2 VS. ALABAMA STATE (11/21/18) CAREER: 2, 2x, LAST VS. ALABAMA STATE (11/21/18)

#### **FREE THROWS MADE**

SEASON: 3 AT MICHIGAN STATE (12/3/18) CAREER: 3 AT MICHIGAN STATE (12/3/18)

#### FREE THROWS ATTEMPTED

SEASON: 5 VS. SAVANNAH STATE (12/22/18) CAREER: 5 vs. SAVANNAH STATE (12/22/18)

Non-scholarship athlete

Totals

- Played six meaningful minutes, grabbing three offensive rebounds, blocking one shot and collecting an assist in win over #13 Oregon at 2K Empire Classic game in New York City
- Posted career highs in minutes (20), points (10), assists (2), steals (2), and field goals made and attempted (4of-5) in win over Savannah State
- Scored two meaningful points during Iowa's second half comeback at Penn State

### PRODUCTION TRACKER

	Season	Career
Scored 10+ Points:	0	0
Scored 15+ Points:	0	0
Scored 20+ Points:	0	0
Had 5+ Assists:	0	0
Had 3+ Blocks:	0	0
Had 3+ Steals:	0	0
Made 3+ 3-Pointers:	0	0
Led Team in Scoring:	0	0
Led Team in Rebounding:	0	0
Led Team in Assists:	0	0
Led Team in Steals:	1	1
Led Team in Blocks:	1	1
Double-Double:	0	0



CAREE	R STATS															
YEAR	G/GS	FG-A	PCT	3-PT	PCT	FT-A	PCT	RB	AVG	PF-FO	AS	то	ВК	ST	PTS	AVG
Fresh.	8/0	1-5	.200	0-4	.000	0-0	.000	1	0.1	2-0	0	1	0	2	2	0.3
Soph.	12/0	6-11	.545	0-3	.000	8-13	.615	9	8.0	11-0	3	3	2	4	20	1.7
TOTALS	20/0	7-16	.438	0-7	.000	8-13	.615	10	0.5	13-0	3	4	2	6	22	1.1







SEASON: 24, 2x, LAST VS. ILLINOIS (1/20/19)

REBOUNDS

SEASON: 11 VS. PITTSBURGH (11/27/18)

ASSISTS

SEASON: 3, 2x, LAST VS. ILLINOIS (1/20/19)

SEASON: 2, 2x, LAST VS. OHIO STATE (1/12/19)

SEASON: 5 VS. MICHIGAN (2/1/19)

**MINUTES** 

SEASON: 34 VS. PITTSBURGH (11/27/18)

FIELD GOALS MADE

SEASON: 8, 2x, LAST VS. ILLINOIS (1/20/19)

FIELD GOALS ATTEMPTED

SEASON: 13 vs. PITTSBURGH (11/27/18)

**3-POINT FIELD GOALS MADE** 

SEASON: 6 VS. ILLINOIS (1/20/19)

**3-POINT FIELD GOALS ATTEMPTED** 

SEASON: 8 VS. PITTSBURGH (11/27/18)

FREE THROWS MADE

SEASON: 6 VS. ALABAMA STATE (11/21/18)

FREE THROWS ATTEMPTED

SEASON: 7, 2x, LAST AT MICHIGAN STATE (12/3/18)

### 2018-19 GAME-BY-GAME STATS

				Tota	ıl	3-Poin	ters	Free th	rows		Rebou	nds								
Opponent	Date	gs	min	fg-fga	pct	3fg-fga	pct	ft-fta	pct	off	def	tot	avg	pf	а	t/o	blk	stl	pts	avg
UMKC	11/08/18	*	28	5-10	.500	4-6	.667	1-2	.500	1	3	4	4.0	2	1	1	0	0	15	15.0
GREEN BAY	11/11/18	*	31	3-6	.500	0-2	.000	4-4	1.000	3	4	7	5.5	2	2	4	0	0	10	12.5
vs Oregon	11/15/18	*	27	1-6	.167	1-4	.250	1-2	.500	0	3	3	4.7	2	0	3	1	0	4	9.7
vs Connecticut	11/16/18	*	19	0-2	.000	0-1	.000	1-2	.500	1	4	5	4.8	2	1	3	0	2	1	7.5
ALABAMA STATE	11/21/18	*	20	6-7	.857	2-3	.667	6-7	.857	1	4	5	4.8	2	3	0	0	1	20	10.0
PITTSBURGH	11/27/18	*	34	7-13	.538	4-8	.500	0-0	.000	2	9	11	5.8	1	0	1	2	1	18	11.3
WISCONSIN	11/30/18	*	33	3-11	.273	1-4	.250	1-1	1.000	1	7	8	6.1	3	0	0	1	1	8	10.9
at Michigan State	12/03/18	*	23	2-5	.400	0-1	.000	4-7	.571	2	2	4	5.9	2	1	2	1	2	8	10.5
IOWA STATE	12/06/18	*	22	2-5	.400	0-2	.000	3-5	.600	1	0	1	5.3	2	2	2	0	0	7	10.1
vs Northern Iowa	12/15/18	*	18	4-5	.800	2-3	.667	0-1	.000	1	0	1	4.9	3	0	2	0	0	10	10.1
WESTERN CAROLINA	12/18/18	*	18	3-6	.500	1-3	.333	3-3	1.000	1	1	2	4.6	1	0	0	0	1	10	10.1
SAVANNAH STATE	12/22/18	*	19	8-10	.800	5-7	.714	3-4	.750	1	3	4	4.6	0	1	0	0	1	24	11.3
BRYANT	12/29/18	*	27	3-7	.429	1-5	.200	3-6	.500	3	2	5	4.6	3	1	2	0	0	10	11.2
at Purdue	01/03/19	*	28	3-8	.375	3-6	.500	0-0	.000	2	2	4	4.6	1	0	0	0	0	9	11.0
NEBRASKA	01/06/19	*	29	4-10	.400	2-4	.500	0-0	.000	3	4	7	4.7	1	2	1	1	0	10	10.9
at Northwestern	01/09/19	*	32	7-11	.636	2-5	.400	3-5	.600	2	5	7	4.9	2	1	1	0	1	19	11.4
OHIO STATE	01/12/19	*	32	3-7	.429	0-2	.000	4-4	1.000	1	6	7	5.0	2	2	1	2	2	10	11.4
at Penn State	01/16/19	*	31	3-10	.300	0-3	.000	4-4	1.000	2	5	7	5.1	2	0	1	1	2	10	11.3
ILLINOIS	01/20/19	*	33	8-8	1.000	6-6	1.000	2-2	1.000	0	5	5	5.1	1	3	1	0	1	24	11.9
MICHIGAN STATE	01/24/19	*	25	2-6	.333	1-5	.200	0-0	.000	1	2	3	5.0	3	0	1	0	2	5	11.6
at Minnesota	01/27/19	*	20	0-2	.000	0-1	.000	3-4	.750	0	3	3	4.9	2	1	0	0	1	3	11.2
MICHIGAN	02/01/19	*	32	6-10	.600	1-3	.333	3-4	.750	1	6	7	5.0	2	2	_1	0	5	16	11.4
Totals		22	581	83-165	.503	36-84	.429	49-67	.731	30	80	110	5.0	41	23	27	9	23	251	11.4

- Two-time Big Ten Freshman of the Week (Jan. 21 & Feb. 4)
- Reached double figures in 12 of 14 home games
- Recorded first career double-double (18 points, 11 rebounds) on 7-of-13 shooting (4-8 3-pt FG) in win over Pittsburgh in ACC/Big Ten Challenge
- Second on the team in 3-point field goal percentage (.429, 36-of-84), which ranks seventh best in the Big Ten
- Third on the team in scoring (11.4) and second in rebounding (5.0)
- Tied a personal-best 24 points (8-8 FG, 6-6 3FG, 2-2 FT), tying Jeff Horner (2004, vs. Penn State) and Jim Bartles (1995, at Ohio State) for Iowa's program record for 3-point percentage in a single game versus Illinois on Sunday
- Joined Michigan's Nik Stauskas (2012-13) and Ohio State's D'Angelo Russell (2014-15), who are currently in the NBA, as the only Big Ten freshmen to go 6-of-6 or better from 3-point range in a game over the last 10 seasons
- Became one of five freshmen in the last five seasons to record 16 or more points, seven or more rebounds, and five or more steals versus a ranked opponent in home win over #5 Michigan

### PRODUCTION TRACKER

	Season	Career
Scored 10+ Points:	14	14
Scored 15+ Points:	7	7
Scored 20+ Points:	3	3
Had 5+ Assists:	0	0
Had 3+ Blocks:	0	0
Had 3+ Steals:	0	0
Made 3+ 3-Pointers:	4	4
Led Team in Scoring:	5	5
Led Team in Rebounding:	3	3
Led Team in Assists:	1	1
Led Team in Steals:	8	8
Led Team in Blocks:	3	3
Double-Double:	1	1



CAREER STAT								
	П	١V	W	ĸ	Е	R	A	C

YEAR	G/GS	FG-A	PCT	3-PT	PCT	FT-A	PCT	RB	AVG	PF-FO	AS	то	ВК	ST	PTS	AVG
Fresh	22/22	83-165	503	36-84	120	19-67	721	110	5.0	/1 <sub>-</sub> 0	23	27	a	23	251	11 /







## **GAME-BY-GAME RESULTS**

(	Overall:	17-5 Big Ten:	6-5	Home:	12-2 Away:	2-3	Neutral:	3-0
	Date	Opponent	Result	Attend.	Top Scorer		Top Rebounder	
	Nov. 8	UMKC	W, 77-63	9,317	Joe Wieskamp, 15		Tyler Cook, 9	
	Nov. 11	Green Bay	W, 93-82	10,597	Garza/Cook, 17		Joe Wieskamp, 7	
٨	Nov. 15	vs. #13 Oregon	W, 77-69	14,417	Jordan Bohannon, 16		Tyler Cook, 10	
٨	Nov. 16	vs. Connecticut	W, 91-72	10,909	Tyler Cook, 26		Cook, Baer, 8	
	Nov. 21	Alabama State	W, 105-78	12,939	Luka Garza, 22		Joe Wieskamp, 5	
\$	Nov. 27	Pittsburgh	W, 69-68	10,158	Joe Wieskamp, 18		Joe Wieskamp,11	
*	Nov. 30	#22 Wisconsin	L, 66-72	15,056	Tyler Cook, 19		Tyler Cook, 15	
*	Dec. 3	at #10 Michigan State	L, 68-90	14,797	Tyler Cook, 15		Luka Garza, 15	
+	Dec. 6	Iowa State	W, 98-84	13,414	Tyler Cook, 26		Tyler Cook, 11	
#	Dec. 15	vs. Northern Iowa	W, 77-54	12,236	Garza/Cook, 17		Tyler Cook, 13	
	Dec. 18	Western Carolina	W, 78-60	9,642	Tyler Cook, 18		Luka Garza, 6	
	Dec. 22	Savannah State	W, 110-64	13,444	Joe Wieskamp, 24		Ryan Kriener, 9	
	Dec. 29	Bryant	W, 72-67	13,726	Tyler Cook, 19		Tyler Cook, 12	
*	Jan. 3	at Purdue	L, 70-86	13,701	Tyler Cook, 24		Tyler Cook, 6	
*	Jan. 6	Nebraska	W, 93-84	11,782	Jordan Bohannon, 25		Isaiah Moss, 10	
*	Jan. 9	at Northwestern	W, 73-63	7,039	Joe Wieskamp, 19		Nicholas Baer, 10	
*	Jan. 12	#16 Ohio State	W, 72-62	14,528	Luka Garza, 16		Joe Wieskamp, 7	
*	Juli. 10	at Penn State	W, 89-82	7,733	Luka Garza, 22		Luka Garza, 12	
*	Jan. 20	Illinois	W, 95-71	13,589	Joe Wieskamp, 24		Tyler Cook, 7	
*	Jan. 24	#5 Michigan State	L, 67-82	14,416	Luka Garza, 20		Tyler Cook, 6	
*	Jan. 27	at Minnesota	L, 87-92	11,582	Luka Garza, 25		Tyler Cook, 9	
*	Feb. 1	#5 Michigan	W, 74-59	15,056	Luka Garza, 19		Ryan Kriener, 10	

<sup>^ - 2</sup>K Empire Classic -- New York City

<sup>% -</sup> Big Ten Tournament -- Chicago

Games	Totals	Average
14	177,664	12,690
5	54,852	10,970
3	37,472	12,491
22	256,516	11,660
	14 5 3	14 177,664 5 54,852 3 37,472





<sup>\$ -</sup> ACC/Big Ten Challenge

<sup>+ -</sup> Iowa Corn Cy-Hawk Series

<sup># -</sup> The Hy-Vee Classic -- Des Moines, Iowa

<sup>\* -</sup> Big Ten Conference Game



## GAME-BY-GAME STATISTICS

Team	Score	FG-A	PCT	3-PT. FG	PCT	FT-FTA	PCT	REB	PF	AST	то	BLK	STL
at Iowa	77	21-47	.447	7-25	.280	28-38	.737	38	15	15	16	6	3
UMKC	63	23-64	.359	9-27	.333	8-12	.667	36	27	10	12	0	11
at Iowa	93	27-53	,509	5-18	.278	34-45	.756	38	15	16	17	4	10
Green Bay	82	32-69	.464	7-26	.269	11-16	.688	32	30	17	20	2	9
lowa	77	19-52	.365	10-29	.345	29-33	.879	45	20	13	14	3	6
vs. #13 Oregon	69	23-64	.359	6-19	.316	17-24	.708	35	24	14	9	6	8
lowa	91	29-57	.509	4-13	.308	29-37	.784	43	15	14	18	2	5
vs. Connecticut	72	29-69	.420	4-26	.154	10-15	.667	31	24	10	15	0	11
at Iowa	105	36-61	.590	9-23	.391	24-29	.828	30	13	20	8	5	8
Alabama State	78	33-73	.452	10-29	.345	2-8	.250	40	19	19	18	1	3
at Iowa	69	19-52	.365	12-31	.387	19-28	.679	36	18	12	14	4	11
Pitt	68	26-55	.473	8-19	.421	8-13	.615	37	23	13	17	2	<u>5</u>
at Iowa	66	23-59	.390	6-24	.250	14-19	.737	38	16	9	11	4	2
#22 Wisconsin	72	27-56	.482	8-24	.333	10-14	.714	32	24	13	9	1	<u>5</u>
lowa	68	21-64	.328	6-22	.273	20-30	.667	37	23	13	11	3	7
at #10 Michigan Stat	<u>e 90</u>	31-60	.517	3-12	.250	25-32	.781	44	25	28	8	6	7
at Iowa	98	35-61	.574	9-18	.500	19-23	.826	44	21	21	18	2	3
<u>Iowa State</u>	84	30-64	.469	6-23	.261	18-29	.621	24	21	14	11	2	11
lowa	77	29-54	.537	10-25	.400	9-14	.643	36	14	18	12	1	6
vs. Northern Iowa	54	20-55	.364	6-29	.207	8-15	.533	28	16	12	12	0	3
at Iowa	78	23-49	.469	5-18	.278	27-37	.730	26	13	15	10	8	10
Western Carolina	60	21-43	.488	7-16	.438	11-18	.611	30	24	11	26	0	4
at Iowa	110	39-70	.557	19-42	.452	13-22	.591	45	10	30	6	2	8
Savannah State	64	25-68	.368	9-33	.273	5-9	.556	36	17	16	16	1	3
at Iowa	72	21-46	.457	9-25	.360	21-31	.677	32	13	16	9	7	6
<u>Bryant</u>	67	25-58	.431	10-26	.385	7-12	.583	32	23	10	13	0	3
lowa	70	24-50	.480	6-17	.353	16-19	.842	25	15	15	14	4	3
at Purdue	86	33-62	.532	9-24	.375	11-12	.917	28	18	22	7_	3	4
at Iowa	93	27-59	.458	10-22	.455	29-32	.906	40	22	16	13	6	6
Nebraska	84	30-65	.462	4-23	.174	20-26	.769	31	25	17	8	3	8
lowa	73	24-58	.414	4-17	.235	21-26	.808	40	15	14	7	0	6
at Northwestern	63	22-57	.386	7-27	.259	12-16	.750	32	21	13	8	4	4
at Iowa	72	25-55	.455	4-16	.250	18-25	.720	37	15	15	14	6	11
#16 Ohio State	62	22-59	.373	10-25	.400	8-11	.727	37	23	14	21	1	9
lowa	89	32-64	.500	12-28	.429	13-18	.722	37	11	18	11	1	9
at Penn State	82	30-64	.469	12-35	.343	10-13	.769	35	20	23	12	5	6
at Iowa	95	34-50	.680	15-21	.714	12-16	.750	29	11	29	15	5	3
Illinois	71	27-69	.391	11-32	.344	6-9	.667	30	18	15	12	3	9
at Iowa	67	27-70	.386	5-24	.208	8-8	1.000	26	16	13	7	0	9
#5 Michigan State	82	27-51	.529	8-19	.421	20-21	.952	42	13	16	19	2	3
Iowa	87	32-59	.542	10-18	.556	13-21	.619	34	23	23	13	1	7
at Minnesota	92	32-56	.571	7-18	.389	21-31	.677	26	17	25	9	3	7
at Iowa	74	26-57	.456	6-14	.429	16-24	.667	48	14	10	10	5	7
#5 Michigan	59	21-65	.323	8-33	.242	9-12	.750	36	20	11	8	3	<u>5</u>







## SEASON & CAREER BESTS/THE LAST TIME...

### Season Bests

Player	Points	3-Pointers	Rebounds	Assists	Blocks	Steals
Austin Ash	9, Savannah State	3, Savannah State	1, three times	2, Savannah State		1, twice
Michael Baer	3, twice	1, Savannah State	2, Savannah State			
Nicholas Baer	16, Pitt	4, Iowa State	10, Northwestern	3, four times	5, Bryant	4, Nebraska
Jordan Bohannon	25, Nebraska	6, Savannah State	4, four times	8, twice		6, Pitt
Tyler Cook	26, twice		15, Wisconsin	6, Bryant	3, UMKC	3, Green Bay
Maishe Dailey	11, UMKC	1, seven times	5, Savannah State	3, twice		1, seven times
Luka Garza	25, Minnesota	3, Minnesota	12, Penn State	3, Michigan State	3, Green Bay	2, three times
Niko Hobbs	5, Savannah State	1, Savannah State	1, Savannah State	2, Savannah State		
Ryan Kriener	15, twice	2, Penn State	10, Michigan	5, Penn State	3, Nebraska	2, twice
Connor McCaffery	19, UConn	1, Oregon	4, Michigan State	8, Illinois	1, twice	2, twice
Isaiah Moss	23, Minnesota	6, Minnesota	10, Nebraska	6, twice	2, Western Carolina	2, four times
Cordell Pemsl	8, Iowa State		6, Iowa State	1, twice	1, Iowa State	
Riley Till	10, Savannah State		3, twice	2, Savannah State	1, twice	2, Savannah State
Joe Wieskamp	24, twice	6, Illinois	11, Pitt	3, twice	2, twice	5, Michigan

### Career Bests

Player	Points	3-Pointers	Rebounds	Assists	Blocks	<u>Steals</u>
Austin Ash	9, Savannah St., '18	3, Savannah St., '18	3 1, three times	2, Savannah St., '18		1, twice
Michael Baer	3, twice	1, Savannah St., '18	3 2, Savannah St., '18			
Nicholas Baer	20, Penn State, '17	4, four times	14, Drake, '17	6, Savannah St, '16	6, twice	5, Drake, '17
Jordan Bohannon	30, UAB, '17	8, Maryland, '17	6, Colorado, '17	13, TCU, '17	1, Nebraska '17	6, Pitt, '18
Tyler Cook	29, UAB, '17	1, three times	15, Wisconsin '18	6, twice	3, twice	3, three times
Maishe Dailey	16, Colorado, '17	3, twice	7, Delaware St, '16	6, Minnesota, '18	1, three times	2, twice
Luka Garza	25, twice	3, twice	16, Wisconsin, '18	3, five times	5, NIU, '17	3, Drake, '17
Niko Hobbs	5, Savannah St., '18	1, Savannah St., '18	3 1, Savannah St., '18	2, Savannah St., '18		
Ryan Kriener	15, three times	2, Penn State, '19	10, Michigan, '19	5, Penn State, '19	3, twice	2, six times
Connor McCaffery	19, UConn, '18	1, twice	4, Michigan St., '18	8, Illinois, '18	1, twice	2, twice
Isaiah Moss	32, Minnesota, '18	6, Minnesota, '19	10, Nebraska, '19	6, twice	2, four times	5, Indiana, '17
Jack Nunge	18, Ohio State, '18	3, Grambling St, '17	8, Iowa State, '17	4, twice	4, Southern, '17	4, Chicago St, '17
Cordell Pemsl	21, Stetson, '16		14, Virginia Tech, '17	6, Virginia Tech, '17	3, Rutgers, '17	4, South Dakota, '17
Riley Till	10, Savannah St., '18	3	3, twice	2, Savannah St., '18	1, three times	2, Savannah St., '18
Joe Wieskamp	24, twice	6, Illinois, '18	11, Pitt, '18	3, twice	2, twice	5, Michigan, '19

#### The Last Time a Player . . .

Had 30 or more points

Iowa -- 32, Isaiah Moss at Minnesota, 2/21/18 Opponent -- 31, Kipper Nichols, Illinois, 2/28/18

Made at least 90% of his FGA (10 att.)

Iowa -- .900 (9-10), Aaron White vs. Md.-Eastern Shore, 11/14/13 Opponent -- .900 (9-10), Mike Watkins, Penn State, 2/3/18

Made 100% of his FTA (10 att.)

Iowa -- 1.000 (10-10), Jordan Bohannon vs. Nebraska 1/6/19 Opponent -- 1.000 (12-12), Bonzie Colson, Notre Dame, 11/29/16

Had 15 or more rebounds

Iowa -- 15, Tyler Cook vs. Wisconsin, 11/30/18 Opponent --17, Jordan Murphy, Minnesota 1/30/18

Had 10 or more assists

Iowa -- 10, Jordan Bohannon vs. Minnesota, 1/30/18 Opponent -- 10, Nick Weiler-Babb, Iowa State, 12/7/17

Had 5 or more blocks

Iowa -- 5, Nicholas Baer vs. Bryant, 12/29/18 Opponent -- 5, Bol Bol, Oregon, 11/15/18

Had 5 or more steals

Iowa -- 5, Joe Wieskamp vs. Michigan, 2/1/19 Opponent -- 5, Jordan Murphy, Minnesota, 2/21/18

### The Last Time a Team . . .

Scored 100 or more points

Iowa -- 110 vs. Savannah State, 12/22/18 Opponent -- 101 by Minnesota, 2/8/17

Scored 40 or fewer points

Iowa -- 40 at Wisconsin, 3/3/10 Opponent -- 39 by UNC Wilmington, 11/8/13

Won an overtime game

Iowa -- 104-97 (OT) at Illinois, 1/11/18 Opponent -- 77-71 (OT) by Michigan, 3/1/18

Made at least 60% of its FGA (20 att.)

lowa -- .680 (34-50) vs. Illinois, 1/20/19 Opponent -- .603 (35-58) by Indiana, 3/9/17

Made at least 50% of its 3-pt. FGA (8 att.)

Iowa -- .556 (10-18) vs. Minnesota, 1/27/19 Opponent -- .520 (13-25) by Northwestern, 2/25/18

Made at least 90% of its FTA (10 att.)

Iowa -- .906 (29-32) vs. Nebraska, 1/6/19 Opponents -- .952 (20-21) by Michigan State, 1/24/19









## SEASON HIGHS & LOWS/SPECIALITY STATS

CATEGORY			IOWA		OPPONENTS	GAI	ME-BY-GAN
<u>Points</u>	High	110	Savannah State	90	Michigan State	341	51 4.11
	Low	66	Wisconsin	54	Northern Iowa		
FG Made	High	39	Savannah State	33	Alabama State/Purdue	<u>Date</u>	Opponent
	Low	19	Oregon/Pitt	20	Northern Iowa	11/8	UMKC
FG Att.	High	70	Savannah State	73	Alabama State	11/11	Green Bay
	Low	46	Bryant	43	Western Carolina	11/15	vs. #13 Oregon
FG%	High	.680	Illinois	.532	Purdue		vs. Connecticut
	Low	.328	Michigan State	.323	Michigan		Alabama State
3FG Made	High	19	Savannah State	12	Penn State	11/27	
	Low	4	three times	3	Michigan State		#22 Wisconsin at #10 Mich Stat
3FG Att.	High	42	Savannah State	35	Penn State	12/3 12/6	lowa State
	Low	13	UConn	12	Michigan State		vs. Northern low
3FG%	High	.714	Illinois	.438	Western Carolina		Western Carolina
	Low	.235	Northwestern	.154	UConn		Savannah State
<u>FTM</u>	High	34	Green Bay	25	Michigan State		Bryant
	Low	9	Northern Iowa	2	Alabama State	1/3	at Purdue
<u>FTA</u>	High	45	Green Bay	32	Michigan State	1/6	Nebraska
	Low	14	Northern Iowa	8	Alabama State	1/9	at Northwestern
FT% (min. 10)	High	.906	Nebraska	.917	Purdue	1/12	#16 Ohio State
	Low	.591	Savannah State	.250	Alabama State	1/16	at Penn State
Off. Reb.	High	21	Michigan State	17	Alabama State/Illinois	1/20	Illinois
	Low	3	Illinois	5	Wisconsin	1/24 1/27	#5 Michigan Stat at Minnesota
Def. Reb.	High	41	Michigan	30	Pitt/Michigan	2/1	#5 Michigan
	Low	16	Michigan State	11	Iowa State	AVG.	#3 Wilchigan
Total Reb.	High	48	Michigan	44	Michigan State		
	Low	25	Purdue	24	Iowa State		
<u>Assists</u>	High	30	Savannah State	28	Michigan State		
	Low	9	Wisconsin	10	UMKC/UConn/Bryant		
<u>Steals</u>	High	11	Pitt/Ohio State	11	UMKC/UConn/Iowa State		
	Low	2	Wisconsin	3	four teams		
<u>Blocks</u>	High	8	Western Carolina	6	Oregon/Michigan State		
	Low	0	Northwestern	0	five teams		
<u>Turnovers</u>	High	18	UConn/Iowa State	26	Western Carolina		
	Low	6	Savannah State	7	Purdue		
<u>Fouls</u>	High	23	Michigan State	30	Green Bay		
	Low	10	Savannah State	16	Northern Iowa		

		Pts. Off	Pts. in	2nd	Bench
		TO's	Paint	Chance	Points
<u>Date</u>	Opponent				
11/8	UMKC	11	22	12	27
11/11	Green Bay	17	42	16	33
11/15	vs. #13 Oregon	8	16	16	28
11/16	vs. Connecticut	13	44	20	27
11/21	Alabama State	29	52	6	32
11/27	Pitt	9	14	9	21
11/30	#22 Wisconsin	7	26	15	15
12/3	at #10 Mich State	11	20	16	14
12/6	Iowa State	11	42	21	34
12/15	vs. Northern Iowa	13	26	11	20
12/18	Western Carolina	28	34	10	22
12/22	Savannah State	23	34	13	33
12/29	Bryant	17	22	15	7
1/3	at Purdue	4	30	11	10
1/6	Nebraska	7	34	18	16
1/9	at Northwestern	9	30	15	23
1/12	#16 Ohio State	18	36	10	16
1/16	at Penn State	18	40	11	23
1/20	Illinois	20	32	5	13
1/24	#5 Michigan State	9	40	14	20
1/27	at Minnesota	10	38	16	16
2/1	#5 Michigan	7	40	11	24
AVG.		14.0	32.9	13.2	21.5

### **IOWA AND OPPONENT INDIVIDUAL HIGH PERFORMANCES**

CATEGORY		IOWA		OPPONENTS
<u>Points</u>	26	Tyler Cook vs. UConn/Iowa State	26	Nick Ward (Michigan State)
Field Goals Made	12 (12-16)	Tyler Cook vs. Iowa State	10 (10-10)	Jalen Adams (UConn)
Field Goals Attempted	17 (9-17)	Luka Garza at Penn State	20 (9-20)	Adam Grant (Bryant)
Field Goal Percentage (min. 5 made)	1.000 (8-8)	Luka Garza vs. Alabama State 1.	000 (10-10)	Nick Ward (Michigan State)
3-Point Field Goals Made	6	3 players, last by Moss at Minnesota	5	Ehab Amin (Oregon)/Adam Grant (Bryant)
3-Point Field Goals Attempted	14 (6-14)	Jordan Bohannon vs. Savannah State	12	Adam Grant (Bryant)
3-Point Field Goals Pct. (min. 5 made)	1.000 (6-6)	Joe Wieskamp vs. Illinois	.625 (5-8)	Ehab Amin (Oregon)
Free Throws Made	10	Bohannon vs. Nebraska/Garza at Northwestern	8	Palmer (Nebraska)/Winston (Michigan St.)
Free Throws Attempted	13 (9-13)	Tyler Cook vs. Bryant	11	Ward (Michigan State)/Palmer (Nebraska)
Free Throw Pct. (min. 7 made)	1.000	2 players	1.000	3 players, last by Winston/Ward (Michigan St)
Offensive Rebounds	7	Tyler Cook vs. Iowa State	10	Fausto Pichardo (Alabama State)
<u>Defensive Rebounds</u>	11	Tyler Cook vs. UNI	12	Kenny Goins (Michigan State)
<u>Total Rebounds</u>	15	Tyler Cook vs. Wisconsin	14	Goins (Michigan State)/ Dotson (Savannah State)
<u>Assists</u>	8	Bohannon vs. Ohio State/McCaffery vs. Illing	ois 12	Cassius Winston (Michigan State)
<u>Steals</u>	6	Jordan Bohannon vs. Pitt	4	Tarin Smith (UConn)/Josh Reaves (Penn State)
Blocks	5	Nicholas Baer vs. Bryant	4	3 players, last by Mike Watkins (Penn State)
<u>Turnovers</u>	6	Tyler Cook vs. Green Bay	6	3 players, last by Giorgi Bezhanishvili (Illinois)





## 2018-19 IOWA RECORD WHEN...

When playing at home: When playing on the road: When playing on a neutral court:	2-3 W	/hen leading at the I /hen trailing at the h /hen tied at the half	nalf: 3-3	When wearing When wearing When wearing When wearing	Black: Gold:	10-0 3-3 1-1 3-1
When Iowa scores 100 points or mor When Iowa scores 90-99 points: When Iowa scores 80-89 points: When Iowa scores 70-79 points: When Iowa scores under 70 points:	e:	2-0 5-0 1-1 8-1 1-3	Iowa field goal per Iowa 3-point per Iowa 3-point per Iowa free throw	ercentage at home: ercentage on road: centage at home: centage on road: percentage at home: percentage on road:	383-793 210-458 122-321 62-169 273-371 150-180	.483 .459 .380 .369 .736 .833
When opponent scores 100 points or When opponent scores 90-99 points: When opponent scores 80-89 points: When opponent scores 70-79 points: When opponent scores 60-69 points: When opponent scores fewer than 60 points in the scores fewer than 60 points.		0-0 0-2 4-2 3-1 8-0 2-0	On Sunday: On Monday: On Tuesday: On Wednesday: On Thursday:	3-1 0-1 2-0 3-0 3-2		
When Iowa shoots at least 50% from When Iowa shoots less than 50% from When opponent shoots at least 50% When opponent shoots less than 50% When Iowa has higher FG% than opp When opponent has higher FG%: When FG% is equal:	the field: m the field: from the field: % from the field	8-1 9-4 0-4	On Friday: On Saturday: On BTN: On CBS: On ESPN: On ESPN2: On ESPNU:	2-1 4-0 8-2 0-0 0-0 2-0 2-0		
When lowa outrebounds opponent: When opponent has more rebounds: When rebounds are equal:	:	11-2 4-3 2-0	On BTN Plus: On FS1 On CBS SN: On NBC SN: truTV:	3-0 2-3 0-0 0-0 0-0		
When Iowa shoots at least 80% from When Iowa shoots less than 80% from When opponent shoots at least 80% When opponent shoots less than 80% When Iowa shoots more free throws When opponent shoots more free th When free throws attempts are equal When Iowa has higher FT% than opp When opponent has higher FT%: When FT% is equal:	m the line: from the line: % from the line than opponen rows: il:		Fewest Points, Fi Most Points Allow Fewest Points, Second Fewest Points, Second Fewest Points Allow Fewest Points All Largest Halftime A	Half: 68 vs. Alabama S rst Half: 24 vs. Ohio St wed, First Half: 55 by N wed, First Half: 18 by N and Half: 56 vs. Illinois econd Half: 29 vs. Pitt/ yed, Second Half: 51 by owed, Second Half: 22 Advantage: 31 vs. Alaba Deficit: 10 vs. Michiga	ate Minnesota Jorthern Iowa S Bryant Michigan State 2 by Pitt ama State	•
When Iowa shoots at least 50% from When Iowa shoots less than 50% from When opponent shoots at least 50% When opponent shoots less than 50% When Iowa has a higher 3-point FG% When opponent has a higher 3-point When 3-point FG% is equal:	m 3-point rang from 3-point ra % from 3-point than opponen	e: ange: range:	2-1 15-4 0-0 17-5 11-2 6-3 0-0			
When Iowa has more assists than op When opponent has more assists: When assists are equal:	ponent:		11-0 6-5 0-0			
When lowa has fewer turnovers than When opponent has fewer turnovers When turnovers are equal: When lowa has more steals than opp When opponent has more steals: When steals are equal:	:		9-1 7-4 1-0 11-1 6-2 0-2			







## UNDER McCAFFERY... IOWA RECORD WHEN...

When playing on the road:	31-59 Whe	n leading at the n trailing at the n tied at the ha	e half:	12-34 21-87 4-3	When wearing When wearing When wearing When wearing	Black: Gold:	108-38 39-76 18-9 3-1
When lowa scores 100 points or more When lowa scores 90-99 points: When lowa scores 80-89 points: When lowa scores 70-79 points: When lowa scores under 70 points:	2:	9-0 31-5 47-14 55-33 26-73	Iowa fie Iowa 3-p Iowa 3-p Iowa fre	ld goal percent point percenta point percenta e throw perce		4156-8969 3474-8057 1050-2891 860-2530 2710-3782 1940-2612	.463 .431 .363 .340 .717 .743
When opponent scores 100 points or When opponent scores 90-99 points: When opponent scores 80-89 points: When opponent scores 70-79 points: When opponent scores 60-69 points: When opponent scores fewer than 60		0-4 3-20 9-33 41-43 56-23 59-2	On Sund On Mon On Tues On Wed On Thur	lay: day: day: nesday: sday:	31-21 10-5 25-18 19-20 23-28 19-11		
When lowa shoots at least 50% from When lowa shoots less than 50% from When opponent shoots at least 50% f When opponent shoots less than 50% When lowa has higher FG% than oppowhen opponent has higher FG%: When FG% is equal:	n the field: from the field: 5 from the field:	56-14 112-111 3-53 23-72 23-21 20-101 2-2	On Satu On BTN: On CBS: On ESPN On ESPN On ESPN On FS1	rday: I: I2:	39-21 70-62 1-2 10-16 15-16 16-9 4-4		
When lowa outrebounds opponent: When opponent has more rebounds: When rebounds are equal: When lowa shoots at least 80% from	the line:	125-51 38-68 5-6 42-25	On Med On CBS: ON NBC truTV:	SN: SN:	12-0 1-3 2-1 1-0	State, '18	
When lowa shoots less than 80% from When opponent shoots at least 80% f When opponent shoots less than 80% When lowa shoots more free throws When opponent shoots more free throws attempts are equal When lowa has higher FT% than oppowhen opponent has higher FT%: When FT% is equal:	n the line: from the line: from the line: than opponent: ows:	126-98 29-26 140-98 140-54 22-67 6-4 112-55 53-67 3-3	Fewest I Most Poi Fewest I Most Po Fewest I Most Po Fewest I Largest I	Points, First Hants Allowed, Foints Allowed ints, Second Foints, Second ints Allowed, Points Allowed, Halftime Adva	alf: 14 vs. Indiana irst Half: 55, twice I, First Half: 12 vs. Half: 63 at Minnes I Half: 15 vs. Nort Second Half: 61 a d, Second Half: 16 Intage: 37 vs. Arka it: 31 vs. Purdue,	n, '13 , last at Minne UNC Wilming sota, '18 thern Iowa, '1 at Oregon, '11 5 vs. UNI, '10 ansas-Pine Bl	gton, '13 14 2
When lowa shoots at least 50% from When lowa shoots less than 50% from When opponent shoots at least 50% f When opponent shoots less than 50% When lowa has a higher 3-point FG% When opponent has a higher 3-point When 3-point FG% is equal:	n 3-point range: from 3-point rang from 3-point rar than opponent:	1 e: nge: 1	23-9 44-117 3-22 66-103 119-40 44-87 0-1				
When Iowa has more assists than opp When opponent has more assists: When assists are equal:	oonent:		125-32 38-82 5-10				
When lowa has fewer turnovers than When opponent has fewer turnovers: When turnovers are equal: When lowa has more steals than oppowhen opponent has more steals: When steals are equal:			108-41 50-73 11-11 102-41 50-71 16-12				









## IOWA SUPERLATIVES UNDER McCAFFERY

#### **Most Points Scored**

- 116 -- Savannah State (11/13/16)
- 111 -- SIU Edwardsville (11/26/10)
- 3. 110 -- Savannah State (12/22/18)
- 4. 109 -- Md. Eastern Shore (11/14/13)
  5. 105 -- Alabama State (11/21/18)
- 105 Central Arkansas (12/19/11)

#### **Fewest Points Allowed**

- 36 -- Howard (11/15/12)
- 39 -- UNC Wilmington (11/8/13) 39 -- Northern Iowa (12/7/10)
- 4. 40 -- Louisiana Monroe (11/16/10)
- 5. 41 -- Abilene Christian (11/17/13)

#### **Field Goals Made**

- 42 -- Savannah State (11/13/16)
- 42 -- Central Arkansas (12/19/11)
- 40 -- Coppin State (11/15/15)
- 39 -- Savannah State (12/22/18)
- 5. 38 -- Abilene Christian (11/17/13)

#### **Field Goals Attempted**

- 1. 87 -- Savannah State (11/13/16)
- 77 -- Nebraska (1/5/17)
  - 79 -- Oregon (3/18/12)
- 76 -- Central Arkansas (12/19/11)
- 76 -- South Dakota (12/4/12)

### Field Goal Percentage (20 Made)

- 1. .680 -- Illinois (1/20/19)
- .643 -- Maryland (2/8/15)
- 3. .630 Indiana (1/29/12)
- .627 -- Michigan (2/5/15)
- .623 -- Abilene Christian (11/17/13)
- .617 -- Arkansas-Pine Bluff (12/22/13)

#### 3-Point Field Goals Made

- 1. 19 -- Savannah State (12/22/18)\*
   2. 18 -- Savannah State (11/13/16)
- 3. 16 -- Maryland (2/25/17) 16 -- TCU (3/19/17)

- 5. **15** -- Illinois (1/20/19) 6. 14 -- Omaha (12/3/16) 5. 13 -- Southern (12/10/17)
  - 13 -- Northern Illinois (11/17/11)

#### 3-Point Field Goals Attempted

- 43 -- Savannah State (11/13/16) \*
   42 -- Savannah State (12/22/18)
- 36 -- Iowa State (12/7/17)
- 35 -- Notre Dame (11/29/16)
- 5. 34 -- Omaha (12/3/16)

### 3-Point FG Percentage (10 Made)

- 1. .714 (15-21) Illinois (1/20/19)
- .619 (13-21) Northern Illinois (11/17/11)
- .615 (16-26) Maryland (2/25/17)
- .611 (11-18) Rutgers (1/31/17)
- .588 (10-17) Arkansas-Pine Bluff (12/22/13)
  - .588 (10-17) Michigan (2/1/14)

#### Free Throws Made

- 1. 39 -- Indiana (2/21/17)
- 38 -- Omaha (11/10/13)
- 34 -- Green Bay (11/11/18) 34 -- Illinois (2/28/18)
- 33 -- Illinois (1/11/18)
- 6. 32 -- Md. Eastern Shore (11/14/13)

### **Free Throws Attempted**

- 49 -- Omaha (11/10/13)
   47 -- Indiana (2/21/17)
- 3. 45 -- Green Bay (11/11/18)
- 43 -- UM Eastern Shore (11/14/13)
- 43 -- Michigan State (1/28/14) 6. 41 -- Illinois (2/28/18) 7. 40 -- Illinois (1/11/18)

- 40 -- Penn State (2/15/14)

#### Free Throw Percentage (10 Made)

- 1.000 (15-15) Virginia (3/27/13) 1.000 (13-13) Purdue (12/28/16)
- .929 (26-28) North Florida (12/22/14)
- .926 (25-27) Penn State (2/28/15) .923 (12-13) Iowa State (12/12/14)
- .917 (11-12) Michigan St (3/15/13)

- 57 -- Md. Eastern Shore (11/14/13)
  - 56 -- UNC Wilmington (11/8/13) 56 – Brown (12/3/11)
- 56 -- SC State (12/19/12) 54 -- Fairleigh Dickinson (12/9/13)
- 54 -- Coppin State (12/22/12)

#### **Most Assists**

- 34 -- Northern Illinois (12/29/17)
- 33 -- Savannah State (11/13/16) 32 -- Central Arkansas (12/19/11)

- 31 -- Central Alkansas (12/19/11) 31 -- Coppin State (11/15/15) 30 -- Savannah State (12/22/18) 29 -- Illinois (1/20/19) 26 -- Northern Illinois (11/17/11) 26 -- TCU (3/19/17)

- 9. 25 -- Southern Utah (12/19/17)

- 1. 19 SIU Edwardsville (11/26/10)
- 2. 16 -- UMBC (12/6/14)
- 3. 15 -- Rutgers (1/31/17) 4. 14 -- Maryland (1/19/17)
  - 14 -- Marquette (11/19/15)
  - 14 -- Penn (11/22/13)
  - 14 Idaho St (12/4/10)
- 14 Chicago St (11/11/11) 13 -- Rutgers (2/19/15) 13 IPFW (11/26/11)
- 13 -- UT-Pan American (11/9/12)

- **Most Blocked Shots** 1. 14 -- Drake (12/19/15) \*
- 13 -- Illinois (3/5/13)
- 12 -- UNC Wilmington (11/8/13)
- 12 -- Northern Illinois (11/26/14)
- 11 -- Michigan State (12/29/15)
- 10 -- Penn State (2/15/14) 10 -- UT-Pan American (11/9/12)

### **Fewest Turnovers**

- Fewest Turnovers

  1. 3 -- Temple (3/18/16)
  3 -- Drake (12/19/15)

  3. 4 -- Michigan (1/17/16)
  4 -- Northwestern (2/15/15)

  5. 5 -- Stetson (12/5/16)
  5 -- Davidson (3/20/15)
  5 -- Abilene Christian (11/17/13)
  5 -- Drake (12/7/13)
  5 -- UTEP (11/29/13)
  5 -- Purdue (3/2/14)

  - 5 -- Purdue (3/2/14) 5 Boise St (12/22/11)
- \* -- denotes school record

### **INDIVIDUAL**

#### **Most Points:**

- 1. 42 -- Peter Jok vs. Memphis (11/26/16)
- 35 -- Peter Jok vs. Indiana (2/21/17)
- 34 -- Peter Jok vs. Nebraska (1/5/17) 33 -- Peter Jok vs. Omaha (12/3/16)
- 33 -- Matt Gatens vs. Wisconsin (2/23/12) 32 -- Isaiah Moss at Minnesota (2/21/18)
- 32 -- Jarrod Uthoff vs. Iowa State (12/10/15)
- 31 -- Devyn Marble vs. Oregon (3/18/12)

#### **Field Goals Made**

- eld Goals Made

  12 -- Isaiah Moss at Minnesota (2/21/18)

  12 -- Jarrod Uthoff vs. Iowa State (12/10/15)

  12 -- Matt Gatens vs Wisconsin (2/23/12)

  12 -- Peter Jok vs. Nebraska (1/5/17)

  11 -- Tyler Cook vs. Michigan State (2/6/18)

  11 -- Tyler Cook at Nebraska (1/27/18)

  11 -- Jarrod Uthoff vs. Michigan (3/5/16)

  11 -- Aaron White vs. Davidson (3/20/15)

  11 -- Aaron White vs. Iowa State (12/13/13)

  11 -- Peter Jok vs. Memphis (11/26/16)

  - 11 -- Peter Jok vs. Memphis (11/26/16) 11 -- Peter Jok vs. Seton Hall (11/17/16)
- Field Goals Attempted
- 24 -- Devyn Marble vs. Wisconsin (1/5/14)

- 24 -- Devyn Marble vs. Wisconsin (1/5/14)
   24 -- Peter Jok vs. Nebraska (1/5/17)
   23 -- Devyn Marble vs. Xavier (11/28/13)
   23 -- Devyn Marble vs. Villanova (11/30/13)
   22 -- Tyler Cook vs. Michigan State (2/6/18)

### 3-Point FG Made

- 8 -- Peter Jok vs. Memphis (11/26/16) 8 -- Jordan Bohannon vs. Maryland (2/25/17) 7 -- Jordan Bohannon vs. N'western (2/25/18)
- 7 -- Jordan Bohannon vs Notre Dame (11/29/16)
- 7 Jordan Bohannon vs Notle Barile (11/25) 7 Jordan Bohannon vs TCU (3/19/17) 7 Devyn Marble vs Oregon (3/18/12) 7 Matt Gatens vs Wisconsin (2/23/12) 7 Matt Gatens vs Indiana (2/19/12)

- 3-Point Field Goals Attempted
- 15 Jordan Bohannon at Notre Dame (12/3/16) 14 Jordan Bohannon vs. Savannah St. (12/22/18) 14 Jordan Bohannon vs. N'western (2/25/18) 12 Jordan Bohannon at Illinois (1/11/18)
- 12 -- Jordan Bohannon vs. Omaha (12/3/16)

- Free Throws Made
  1. 22 -- Peter Jok vs. Indiana (2/21/17) \*
  2. 14 -- Roy Devyn Marble vs. UNI (12/15/12) 14 -- Aaron White vs. Texas (11/20/14)
  4. 13 -- Tyler Cook vs. UAB (11/22/17) 13 -- Aaron White vs. Wisconsin (1/19/13)

- Most Rebounds:
- ost Rebounds:

  18 -- Adam Woodbury vs. Wisconsin (2/24/16)
  17 -- Aaron White vs. Iowa State (12/13/13)
  16 -- Luka Garza vs. Wisconsin (1/23/18)
  16 -- Gabriel Olaseni at Purude (1/24/15)
  15 -- Luka Garza at Michigan State (12/3/18)
  15 -- Tyler Cook vs. Wisconsin (11/30/18)
  15 -- Jarrod Uthoff vs. Minnesota (2/14/16)
  15 -- Adam Woodbury vs. Indiana (2/11/16)
  15 -- Adam Woodbury vs. Penn State (2/3/16)
  15 -- Aaron White vs. Omaha (11/10/13)

- **Most Assists**

- ost Assists

  13 -- Jordan Bohannon vs. TCU (3/19/17)

  12 -- Mike Gesell vs. Minnesota (2/14/16)

  12 -- Mike Gesell vs. Coppin State (11/15/15)

  11 -- Jordan Bohannon vs. Wisconsin (1/23/18)

  11 -- Jordan Bohannon vs. South Dakota (3/15/17)

  11 -- Mike Gesell vs. Michigan (3/5/16)

  11 -- Devyn Marble vs. Wisconsin (2/22/14)

  11 -- Bryce Cartwright vs. Dayton (3/13/12)

  10 -- Jordan Bohannon vs. Minnesota (1/30/18)

  10 -- Jordan Boahnnon vs. Ohio State (1/4/18)

- 10 -- Jordan Boahnnon vs. Millesta (1/4/18) 10 -- Jordan Boahnnon vs. Ohio State (1/4/18) 10 -- Mike Gesell vs. Nebraska (1/5/16) 10 -- Mike Gesell vs. Tenn. Tech (12/22/15)

- Most Steals
  1. 7 -- Eric May vs. SIUE (11/26/10)
  2. 6 -- Jordan Bohannon vs. Pitt (11/27/18)
  6 -- Roy Devyn Marble vs. Penn (11/22/13)
  6 -- Eric May at Wake Forest (11/30/10)
  4. 5 -- Nicholas Baer vs. Drake (12/16/17)
  5 -- Isaiah Moss vs. Indiana (3/9/17)
  5 -- Jarryd Cole at Mich St (3/2/11)
  5 -- Matt Gatens vs. Idaho St (12/4/10)
  5 -- Aarrn White vs. North Florida (12/22/14)

- -- Aaron White vs. North Florida (12/22/14)

### 5 -- Mike Gesell at Penn State (2/28/15) **Most Blocks**

- ost Blocks
  7 -- Melsahn Basabe vs. Iowa St (12/10/10)
  7 -- Gabriel Olaseni vs. Illinois (3/5/13)
  6 -- Nicholas Baer at Nebraska (1/5/17)
  6 -- Jarrod Uthoff vs. Minnesota (2/14/16)
  6 -- Jarrod Uthoff vs. Michigan State (12/29/15)
  6 -- Nicholas Baer vs. Drake (12/19/15)
- -- Melsahn Basabe vs. Ohio St (1/4/11)
- twitter.com/iowahoops 👧 facebook.com/hawkeyehoops 👰 hawkeyebasketball.com 👰 hawkeyesports.com

### **Game 1 - Iowa 77, UMKC 63**

#### Official Basketball Box Score -- Game Totals -- Final Statistics UMKC vs Iowa 11/08/18 7:00 p.m. at Carver-Hawkeye Arena - Iowa City, IA

#### UMKC 63 • 0-2

		Total	3-Ptr		Reb	ooun	ds							
##	Player	FG-FGA	FG-FGA	FT-FTA	Off	Def	Tot	PF	TP	Α	TO	Blk	Stl	Min
04	Danny Dixon f	1-2	0-0	3-4	1	1	2	5	5	0	0	0	1	12
05	Jordan Giles f	2-6	1-3	0-0	0	3	3	3	5	1	1	0	1	26
30	Aleer Leek f	2-4	1-1	0-1	3	3	6	1	5	0	1	0	1	19
00	Xavier Bishop g	6-17	2-7	0-0	1	3	4	5	14	4	1	0	1	30
03	Brandon McKissic g	5-13	2-4	2-2	1	4	5	4	14	2	1	0	0	30
02	Rob Whitfield	3-13	2-8	0-0	0	2	2	3	8	1	2	0	3	31
12	Kaleb Roy	0-0	0-0	0-0	0	1	1	0	0	0	0	0	0	4
13	Jamel Allen	2-4	1-3	1-3	0	2	2	2	6	1	1	0	0	18
22	Brandon Suggs	0-0	0-0	0-0	1	1	2	2	0	0	2	0	3	18
25	Steve Dulley	1-3	0-1	2-2	1	0	1	1	4	0	0	0	1	4
33	Marvin Nesbitt Jr.	1-2	0-0	0-0	1	1	2	1	2	1	0	0	0	8
	Team				3	3	6				3			
	Totals	23-64	9-27	8-12	12	24	36	27	63	10	12	0	11	200

FG % 1st Half: 10-32 31.3% 2nd half: 13-32 40.6% Game: 23-64 35.9% 3FG % 1st Half: 3-14 21.4% 2nd half: 6-13 46.2% Game: 9-27 33.3% FT % 1st Half: 3-5 60.0% 2nd half: 5-7 71.4% Game: 8-12 66.7%

Deadball Rebounds 5

#### Towa 77 • 1-0

		lotai	3-Ptr		. Kei	ooun	ıas į							
##	Player	FG-FGA	FG-FGA	FT-FTA	Off	Def	Tot	PF	TP	Α	TO	Blk	Stl	Min
55	Luka Garza f	2-5	0-2	4-4	1	2	3	2	8	0	1	0	0	17
25	Tyler Cook	4-7	0-1	4-7	3	5	8	3	12	5	2	3	0	30
03	Jordan Bohannon	2-6	1-5	7-8	0	4	4	3	12	3	4	0	0	25
04	Isaiah Moss	1-4	1-2	0-0	0	2	2	1	3	0	1	0	1	15
10	Joe Wieskamp	5-10	4-6	1-2	1	3	4	2	15	1	1	0	0	28
01	Maishe Dailey	3-6	1-4	4-4	0	0	0	0	11	2	2	0	0	21
15	Ryan Kriener	2-5	0-3	2-4	1	7	8	0	6	0	2	1	0	16
20	Riley Till	0-0	0-0	0-0	0	0	0	0	0	0	0	1	0	1
30	Connor McCaffery	1-2	0-1	5-5	0	0	0	1	7	3	0	0	0	19
35	Cordell Pemsl	0-0	0-0	0-0	1	1	2	2	0	1	2	0	0	13
51	Nicholas Baer	1-2	0-1	1-4	0	6	6	1	3	0	1	1	2	15
	Team				0	1	1							
	Totals	21-47	7-25	28-38	7	31	38	15	77	15	16	6	3	200

D-1-----

FG % 1st Half: 8-25 32.0% 2nd half: 13-22 59.1% Game: 21-47 44.7% 3FG % 1st Half: 5-17 29.4% 2nd half: 2-8 25.0% Game: 7-25 28.0% FT % 1st Half: 13-16 81.3% 2nd half: 15-22 68.2% Game: 28-38 73.7%

Officials: Terry Oglesby, Rob Riley, John Floyd Technical fouls: UMKC-None. Iowa-None. Attendance: 9317

Attendance: 9317
2K Empire Classic - Iowa City Regional Round - Game 1

Score by periods	1st	2nd	Total
UMKC	26	37	63
Iowa	34	43	77

### Game 2 - Iowa 93, Green Bay

Official Basketball Box Score -- Game Totals -- Final Statistics Green Bay vs Iowa 11/11/18 2:00 pm at Carver-Hawkeye Arena - Iowa City, IA

\_ . . \_ \_ .

#### Green Bay 82 • 1-2

			Total	3-Ptr		Reb	ooun	ds							
##	Player		FG-FGA	FG-FGA	FT-FTA	Off	Def	Tot	PF	TP	Α	TO	Blk	Stl	Min
10	ShanQuan Hemphill	f	4-5	0-0	0-1	3	1	4	3	8	0	0	0	1	20
01	Sandy Cohen III	g	7-12	2-6	1-2	0	6	6	3	17	8	3	1	3	37
21	Kameron Hankerson	g	2-6	1-4	2-2	1	1	2	2	7	1	3	0	1	20
24	Jevon Smith	g	0-0	0-0	1-2	0	2	2	3	1	2	2	0	0	12
33	Cody Schwartz	g	1-6	1-4	0-0	1	2	3	4	3	1	3	0	1	22
00	TJ Parham		0-3	0-2	0-0	1	0	1	0	0	0	0	0	1	6
02	Pj Pipes		2-8	0-4	2-2	0	0	0	4	6	0	2	0	1	14
11	JayQuan McCloud		3-10	2-5	0-0	1	1	2	2	8	3	2	1	0	25
12	Josh McNair		2-3	0-0	1-1	0	3	3	1	5	1	1	0	0	11
13	Trevian Bell		4-4	1-1	1-3	1	0	1	4	10	0	1	0	0	9
15	Manny Patterson		7-12	0-0	3-3	3	2	5	3	17	1	1	0	0	21
30	Hunter Crist		0-0	0-0	0-0	0	0	0	1	0	0	2	0	1	3
	Team					0	3	3							
	Totals		32-69	7-26	11-16	11	21	32	30	82	17	20	2	9	200

FG % 1st Half: 18-40 45.0% 2nd half: 14-29 48.3% Game: 32-69 46.4% 3FG % 1st Half: 5-16 31.3% 2nd half: 2-10 20.0% Game: 7-26 26.9% FT% 1st Half: 5-9 55.6% 2nd half: 6-7 85.7% Game: 11-16 68.2%

#### Iowa 93 • 2-0

		Total	3-PLF		Rei	Journ	us							
##	Player	FG-FGA	FG-FGA	FT-FTA	Off	Def	Tot	PF	TP	Α	TO	Blk	Stl	Min
55	Luka Garza f	8-12	0-1	1-3	1	4	5	2	17	2	1	3	2	26
25	Tyler Cook c	4-6	0-0	9-11	1	5	6	2	17	1	6	0	3	25
03	Jordan Bohannon g	4-8	3-6	2-3	0	4	4	1	13	3	0	0	1	36
04	Isaiah Moss g	0-5	0-3	3-4	0	1	1	1	3	2	2	0	1	16
10	Joe Wieskamp g	3-6	0-2	4-4	3	4	7	2	10	2	4	0	0	31
01	Maishe Dailey	0-2	0-1	2-2	0	2	2	1	2	3	2	0	0	14
15	Ryan Kriener	3-5	1-2	1-2	0	1	1	1	8	0	0	0	0	8
30	Connor McCaffery	2-4	0-1	7-8	0	1	1	3	11	3	1	0	2	25
51	Nicholas Baer	3-5	1-2	5-8	1	5	6	2	12	0	1	1	1	19
	Team				2	3	5							
	Totals	27-53	5-18	34-45	8	30	38	15	93	16	17	4	10	200

FG % 1st Half: 14-28 50.0% 2nd half: 13-25 52.0% Game: 27-53 50.9% 3FG % 1st Half: 1-8 12.5% 2nd half: 4-10 40.0% Game: 5-18 27.8% FT % 1st Half: 18-24 75.0% 2nd half: 16-21 76.2% Game: 34-45 75.0%

Officials: Paul Szelc, Rob Kueneman, Kelly Pfeifer Technical fouls: Green Bay-None. Iowa-None. Attendance: 10597 2K Empire Classic - Iowa City Regional Round - Game 2

Score by periods	1st	2nd	Total
Green Bay	46	36	82
Iowa	47	46	93

#### Game 3 - Iowa 77, #13 Oregon 69

Official Basketball Box Score -- Game Totals -- Final Statistics Iowa vs Oregon 11/15/18 9:35 p.m. at Madison Square Garden - New York, NY

#### Iowa 77 • 3-0

			Total	3-Ptr		Reb	oun	ds							
##	Player		FG-FGA	FG-FGA	FT-FTA	Off	Def	Tot	PF	TP	Α	TO	Blk	StI	Min
03	Bohannon, Jordan	f	3-8	1-5	9-10	0	4	4	2	16	8	4	0	2	34
04	Moss, Isaiah	f	2-5	2-5	2-2	0	3	3	2	8	2	1	0	0	17
10	Joe Wieskamp	f	1-6	1-4	1-2	0	3	3	2	4	0	3	1	0	27
55	Luka Garza	f	3-5	2-2	4-4	2	5	7	3	12	0	1	0	0	25
25	Tyler Cook	g	3-8	0-0	3-4	2	8	10	3	9	0	4	0	1	29
01	Dailey, Maishe		1-2	1-2	0-1	0	3	3	2	3	1	0	0	1	14
15	Ryan Kriener		4-8	1-3	2-2	0	3	3	0	11	0	0	1	1	17
20	Riley Till		0-0	0-0	0-0	3	0	3	0	0	1	0	1	0	6
30	Connor McCaffery		1-3	1-1	4-4	0	1	1	4	7	1	1	0	0	15
51	Nicholas Baer		1-7	1-7	4-4	2	2	4	2	7	0	0	0	1	16
	Team					3	1	4							
	Totals		19-52	10-29	29-33	12	33	45	20	77	13	14	3	6	200

FG % 1st Half: 15-31 48.4% 2nd half: 4-21 19.0% Game: 19-52 36.5% 3FG % 1st Half: 8-17 47.1% 2nd half: 2-12 16.7% Game: 19-52 34.5% FT % 1st Half: 1-3 33.3% 2nd half: 28-30 93.3% Game: 29-93 87.9%

#### Oregon 69 • 2-1

			Total	3-Ptr		Reb	oun	ds .							
##	Player		FG-FGA	FG-FGA	FT-FTA	Off	Def	Tot	PF	TP	Α	TO	Blk	Stl	Min
13	WHITE,PAUL	f	3-13	0-4	1-2	1	6	7	1	7	2	0	1	1	35
14	WOOTEN,KENNY	f	1-4	0-0	0-0	2	4	6	4	2	0	1	0	0	14
01	BOL,BOL	С	5-11	0-1	4-6	3	4	7	1	14	1	0	4	0	25
03	PRITCHARD, PAYTON	g	1-9	0-4	3-6	1	5	6	5	5	5	2	0	0	35
04	AMIN,EHAB	g	7-16	5-8	6-7	1	0	1	2	25	1	3	1	3	29
00	RICHARDSON, WILL		0-1	0-0	0-0	0	1	1	2	0	1	2	0	2	18
10	BAILEY JR, VICTOR		4-8	1-2	3-3	1	1	2	4	12	1	0	0	1	20
24	KIGAB,ABU		2-2	0-0	0-0	2	0	2	3	4	4	0	0	1	18
33	OKORO,FRANCIS		0-0	0-0	0-0	1	0	1	2	0	0	0	0	0	6
	Team					0	2	2							
	Totals		23-64	6-19	17-24	12	23	35	24	69	15	8	6	8	200

FG % 1st Half: 8-33 24.2% 2nd half: 15-31 48.4% Game: 23-64 35.9% 3FG % 1st Half: 2-11 18.2% 2nd half: 4-8 50.0% Game: 6-19 31.6% FT % 1st Half: 10-13 76.9% 2nd half: 7-11 63.6% Game: 17-24 70.8%

Officials: Larry Scirotto, Bill Ek, Lewis Garrison Technical fouls: Iowa-None. Oregon-None. Attendance: 14417 2K Empire Classic

Score by periods 
 1st
 2nd
 Total

 39
 38
 77

 28
 41
 69
 Iowa

Oregon

Official Basketball Box Score Game Totals Final Statistics

Connecticut vs Iowa 11/16/18 7 p.m. at Madison Square Garden - New York, NY

#### Connecticut 72 • 3-1

			Total	3-Ptr		Rei	oour	ıds							
##	Player		FG-FGA	FG-FGA	FT-FTA	Off	Def	Tot	PF	TP	Α	то	Blk	Stl	Min
12	POLLEY,TYLER	f	2-7	0-1	0-0	2	1	3	4	4	0	1	0	1	20
25	CARLTON, JOSH	f	0-2	0-0	2-2	1	1	2	1	2	0	1	0	0	10
01	VITAL,CHRISTIAN	g	3-7	1-3	3-5	0	0	0	5	10	1	2	0	1	23
03	GILBERT, ALTERIQUE	g	5-14	1-9	1-2	0	5	5	2	12	4	4	0	2	33
04	ADAMS, JALEN	g	8-18	2-6	2-2	1	1	2	2	20	2	3	0	1	37
00	COBB,ERIC		7-8	0-0	2-3	6	1	7	4	16	0	1	0	2	23
02	SMITH,TARIN		2-9	0-6	0-1	0	2	2	1	4	1	2	0	4	29
05	WHALEY,ISAIAH		0-0	0-0	0-0	0	0	0	2	0	0	0	0	0	3
10	ADAMS, BRENDAN		1-2	0-1	0-0	1	1	2	0	2	2	0	0	0	10
14	YAKWE,KASSOUM		1-2	0-0	0-0	1	1	2	3	2	0	0	0	0	10
22	WILLIAMS,KWINTIN		0-0	0-0	0-0	0	0	0	0	0	0	0	0	0	1
45	AIYEGBUSI,TEMI		0-0	0-0	0-0	0	0	0	0	0	0	0	0	0	1
	Team					4	2	6				1			
	Totals	Ī	29-69	4-26	10-15	16	15	31	24	72	10	15	0	11	200

Game 4 - Iowa 91, Connecticut

FG % 1st Half: 11-30 36.7% 2nd half: 18-39 46.2% Game: 29-69 42.0% 3FG % 1st Half: 0-8 0.0% 2nd half: 4-18 22.2% Game: 4-26 15.4% FT % 1st Half: 5-8 62.5% 2nd half: 5-7 71.4% Game: 10-15 66.7%

#### Iowa 91 • 4-0

			Total	3-Ptr		Rel	oour	ds .							
##	Player		FG-FGA	FG-FGA	FT-FTA	Off	Def	Tot	PF	TP	Α	TO	Blk	Stl	Min
03	BOHANNON, JORDAN	f	1-4	0-2	5-6	0	1	1	3	7	2	1	0	0	23
04	MOSS,ISAIAH	f	2-6	2-3	2-2	0	1	1	3	8	0	2	0	1	17
10	Joe Wieskamp	f	0-2	0-1	1-2	1	4	5	2	1	1	3	0	2	19
55	Luka Garza	f	7-14	2-5	6-6	3	3	6	1	22	0	2	1	0	31
25	Tyler Cook	g	10-14	0-0	6-10	3	5	8	1	26	2	2	0	1	38
01	DAILEY, MAISHE		0-1	0-1	0-0	0	0	0	0	0	2	1	0	0	13
15	Ryan Kriener		3-4	0-0	0-0	2	0	2	2	6	1	1	0	0	10
30	Connor McCaffery		5-8	0-1	9-11	1	2	3	3	19	5	1	0	0	29
51	Nicholas Baer		1-4	0-0	0-0	3	5	8	0	2	1	4	1	1	20
	Team					3	6	9				1			
	Totals		29-57	4-13	29-37	16	27	43	15	91	14	18	2	5	200

FG % 1st Half: 14-31 45.2% 2nd half: 15-26 57.7% Game: 29-57 50.9% 3FG % 1st Half: 4-10 40.0% 2nd half: 0-3 0.0% Game: 4-13 30.8% FT % 1st Half: 11-17 64.7% 2nd half: 18-20 90.0% Game: 29-37 78.4%

Officials: Terry Oglesby, Bo Boroski, Brandon Cruz Technical fouls: Connecticut-TEAM. Iowa-TEAM. Attendance: 10909 2K EMPIRE CLASSIC-CHAMPIONSHIP CLASSIC

All Tournament Team- Jalen Carey Syracuse, Bol Bol Oregon, Eric Cobb UConn Tyler Cook Iowa, Luka Garza -MVP-Iowa

Score by periods	1st	2nd	Total
Connecticut	27	45	72
Iowa	43	48	91

Last FG - UCONN 2nd-00:31, IOWA 2nd-00:04. Largest lead - UCONN by 2 1st-19:01, IOWA by 25 2nd-07:04. UCONN led for 01:57. IOWA led for 36:25. Game was tied for 01:38.





Deadball Rebounds





### Game 5 - Iowa 105, Alabama State 78

#### Official Basketball Box Score -- Game Totals -- Final Statistics Alabama St. vs Iowa

11/21/18 7:37 p.m. at Carver-Hawkeye Arena - Iowa City, IA

#### Alahama St. 78 ● 2-3

		Total	3-Ptr		Reb	ooun	ds .							
##	Player	FG-FGA	FG-FGA	FT-FTA	Off	Def	Tot	PF	TP	Α	TO	Blk	Stl	Min
15	Fausto Pichardo f	5-9	0-0	2-5	10	3	13	5	12	0	3	0	1	17
24	Branden Johnson o	3-5	0-0	0-2	1	5	6	2	6	0	2	0	0	23
10	Jacoby Ross q	5-10	4-7	0-0	0	1	1	1	14	5	4	0	1	25
11	Austin Rogers	1-5	0-2	0-1	0	0	0	0	2	5	0	0	0	18
12	Reginald Gee	6-12	4-7	0-0	1	2	3	2	16	2	1	0	0	30
01	Therrell Gosier	0-0	0-0	0-0	0	0	0	1	0	0	0	0	0	5
02	Kevin Holston	1-1	0-0	0-0	0	0	0	0	2	0	2	0	0	2
03	Gene Davis	1-2	0-1	0-0	0	2	2	4	2	4	2	0	0	16
04	Leon Daniels	1-6	1-4	0-0	1	1	2	0	3	1	2	0	0	13
05	Tobi Ewuosho	2-8	0-3	0-0	2	3	5	0	4	1	1	1	1	22
13	AJ Farrar	2-4	1-3	0-0	1	2	3	0	5	0	0	0	0	7
14	Ed Jones	6-11	0-2	0-0	0	2	2	4	12	1	1	0	0	22
	Team				1	2	3							
	Totals	33-73	10-29	2-8	17	23	40	19	78	19	18	1	3	200

FG % 1st Half: 16-34 47.1% 2nd half: 17-39 43.6% Game: 33-73 45.2% 3FG % 1st Half: 41-3 30.8% 2nd half: 61-6 37.5% Game: 10-29 34.5% FT % 1st Half: 1-3 33.3% 2nd half: 1-5 20.0% Game: 2-8 25.0%

Deadball Rebounds

#### Iowa 105 • 5-0

		Total 3-Ptr Rebounds													
##	Player		FG-FGA	FG-FGA	FT-FTA	Off	Def	Tot	PF	TP	Α	TO	Blk	Stl	Min
55	Luka Garza	f	8-8	1-1	5-6	2	2	4	2	22	1	1	2	2	21
25	Tyler Cook	С	6-11	0-2	4-4	0	2	2	0	16	3	3	0	0	22
03	Jordan Bohannon	g	0-2	0-1	0-0	0	2	2	0	0	3	1	0	0	20
04	Isaiah Moss	g	6-9	3-4	0-0	0	2	2	0	15	0	0	0	2	20
10	Joe Wieskamp	g	6-7	2-3	6-7	1	4	5	2	20	3	0	0	1	20
00	Michael Baer		1-2	0-0	1-2	0	1	1	1	3	0	0	0	0	3
01	Maishe Dailey		2-5	1-4	3-3	0	3	3	0	8	1	0	0	0	20
13	Austin Ash		1-3	1-3	0-0	0	1	1	1	3	0	0	0	0	7
15	Ryan Kriener		3-4	1-1	1-1	1	2	3	2	8	1	0	2	1	16
20	Riley Till		0-3	0-2	1-2	0	2	2	3	1	0	1	0	0	16
24	Nicolas Hobbs		0-0	0-0	0-0	0	0	0	0	0	0	0	0	0	2
30	Connor McCaffery		3-4	0-0	3-4	0	1	1	2	9	7	2	0	1	22
51	Nicholas Baer		0-3	0-2	0-0	0	3	3	0	0	1	0	1	1	11
	Team					0	1	1							
	Totals		36-61	9-23	24-29	4	26	30	13	105	20	8	5	8	200

FG % 1st Half: 23-35 65.7% 2nd half: 13-26 50.0% Game: 36-61 59.0% 3FG % 1st Half: 8-15 53.3% 2nd half: 1-8 12.5% Game: 9-23 39.1% FT % 1st Half: 14-15 93.3% 2nd half: 10-14 71.4% Game: 24-29 82.8%

Officials: Edwin Young, Brandon Cruz, Chris Beaver Technical fouls: Alabama St.-None. Iowa-None. Attendance: 12939

Score by periods	1st	2nd	Total
Alabama St.	37	41	78
Iowa	68	37	105

Last FG - ASU 2nd-00:21, IOWA 2nd-01:49. Largest lead - ASU None, IOWA by 38 2nd-04:17. ASU led for 00:00. IOWA led for 39:46. Game was tied for 00:14.

Off 2nd Fast T/O Chance Break Bench 0 14 9 28 29 6 25 32

Score tied - 0 times. Lead changed - 0 times.

### **Game 7 - #22 Wisconsin 72, Iowa 66**

Official Basketball Box Score -- Game Totals -- Final Statistics

11/30/18 7:11 p.m. at Carver-Hawkeye Arena - Iowa City, IA

### Wisconsin 72 • 7-1, 1-0

		To	otal	3-Ptr	Rebounds										
##	Player	FG-	-FGA	FG-FGA	FT-FTA	Off	Def	Tot	PF	TP	Α	TO	Blk	Stl	Min
22	Ethan Happ	f 6-	-10	0-0	1-4	0	7	7	5	13	5	2	1	2	32
35	Nate Reuvers	f 1	-3	0-2	0-0	0	2	2	4	2	0	1	0	0	12
00	D'Mitrik Trice	6-	-14	4-8	4-4	0	7	7	3	20	1	3	0	1	36
21	Khalil Iverson	2	-3	0-0	3-4	1	2	3	3	7	2	1	0	1	23
34	Brad Davison	3	-8	1-4	2-2	1	3	4	3	9	1	1	0	0	27
01	Brevin Pritzl	5	-9	2-6	0-0	1	3	4	1	12	0	0	0	1	29
02	Aleem Ford	2	-4	0-1	0-0	1	0	1	4	4	1	0	0	0	11
12	Trevor Anderson	1	-1	0-0	0-0	0	0	0	0	2	0	0	0	0	3
13	Tai Strickland	0	-0	0-0	0-0	0	0	0	1	0	0	1	0	0	1
15	Charles Thomas IV	0	-0	0-0	0-0	0	1	1	0	0	0	0	0	0	3
23	Kobe King	1	-4	1-3	0-0	0	2	2	0	3	3	0	0	0	23
	Team					1	0	1							
	Totals	27	-56	8-24	10-14	-5	27	32	24	72	13	9	1	- 5	200

FG % 1st Half: 11-25 44.0% 2nd half: 16-31 51.6% Game: 27-56 48.2% 3FG % 1st Half: 3-11 27.3% 2nd half: 5-13 38.5% Game: 8-24 33.3% FT % 1st Half: 2-5 40.0% 2nd half: 8-9 88.9% Game: 10-14 71.4%

Deadball Rebounds

#### Iowa 66 • 6-1, 0-1

	•		Total	3-Ptr		Rel	ooun	ds							
##	Player		FG-FGA	FG-FGA	FT-FTA	Off	Def	Tot	PF	TP	Α	TO	Blk	Stl	Min
55	Luka Garza	f	4-8	0-3	3-4	1	2	3	4	11	2	1	0	0	24
25	Tyler Cook	С	8-15	0-0	3-4	6	9	15	3	19	4	4	0	0	37
03	Jordan Bohannon	g	3-12	3-8	2-2	0	3	3	1	11	0	0	0	0	33
04	Isaiah Moss	g	1-5	0-3	0-0	0	1	1	2	2	1	1	0	0	12
10	Joe Wieskamp	g	3-11	1-4	1-1	1	7	8	3	8	0	0	1	1	33
01	Maishe Dailey		0-0	0-0	0-0	0	1	1	0	0	0	0	0	0	9
15	Ryan Kriener		0-1	0-1	1-2	0	0	0	1	1	0	2	0	0	7
30	Connor McCaffery		2-3	0-1	2-2	0	1	1	1	6	1	1	0	0	22
51	Nicholas Baer		2-4	2-4	2-4	3	3	6	1	8	1	2	3	1	23
	Team					0	0	0							
	Totals		23-59	6-24	14-19	11	27	38	16	66	9	11	4	2	200

FG % 1st Half: 11-30 36.7% 2nd half: 12-29 41.4% Game: 23-59 39.0% 3FG % 1st Half: 2-12 16.7% 2nd half: 4-12 33.3% Game: 6-24 25.0% FT % 1st Half: 3-4 75.0% 2nd half: 11-15 73.3% Game: 14-19 73.7%

Officials: Steve McJunkins,Bill Ek,Bo Boroski Technical fouls: Wisconsin-None. Iowa-None. Attendance: 15056

Score by periods	1st	2nd	Total
Wisconsin	27	45	72
Iowa	27	39	66

Last FG - WISC 2nd-00:20, IOWA 2nd-00:16. Largest lead - WISC by 6 1st-06:32, IOWA by 8 2nd-12:56. WISC led for 19:31. IOWA led for 16:02. Game was tied for 04:27.

Off 2nd Fast T/O Chance Break Bench 13 4 8 21 7 15 18 15

Score tied - 7 times. Lead changed - 7 times.

### Game 6 - Iowa 69, Pittsburgh 68

Official Basketball Box Score -- Game Totals -- Final Statistics 11/27/18 8:05 p.m. at Carver-Hawkeye Arena - Iowa City, IA

T-+-! 2 Dt--

#### Pittsburgh 68 • 6-1

			rotai	3-PLF		Rebounds									
##	Player		FG-FGA	FG-FGA	FT-FTA	Off	Def	Tot	PF	TP	Α	TO	Blk	Stl	Min
15	Kene Chukwuka	F	4-5	1-2	0-0	2	1	3	4	9	0	0	1	0	23
01	Xavier Johnson	,	6-14	2-5	4-5	0	4	4	5	18	6	6	0	1	40
02	Trey McGowens	,	3-6	2-3	2-2	0	5	5	2	10	1	3	0	1	31
03	Malik Ellison	,	2-4	0-1	0-0	1	2	3	3	4	1	2	0	0	19
05	Au'diese Toney	,	2-3	0-0	0-0	0	3	3	3	4	0	2	0	0	11
04	Jared Wilson-Frame		3-6	1-2	0-0	0	5	5	3	7	0	3	0	1	19
11	Sidy N'Dir		3-11	2-5	1-4	2	3	5	1	9	3	0	0	1	32
13	Khameron Davis		1-2	0-1	0-0	0	1	1	1	2	0	0	0	1	8
21	Terrell Brown		2-4	0-0	1-2	1	5	6	1	5	2	1	1	0	17
	Team					1	1	2							
	Totals	T	26-55	8-19	8-13	7	30	37	23	68	13	17	2	5	200

FG % 1st Half: 19-31 61.3% 2nd half: 7-24 29.2% Game: 26-55 47.3% 3FG % 1st Half: 5-11 45.5% 2nd half: 3-8 37.5% Game: 8-19 42.1% FT % 1st Half: 3-3 10.00 2nd half: 5-10 50.0% Game: 8-13 61.5%

Deadball Rebounds

#### Iowa 69 • 6-0

		Total	3-Ptr		Rel	ooun	ıds							
##	Player	FG-FGA	FG-FGA	FT-FTA	Off	Def	Tot	PF	TP	Α	TO	Blk	Stl	Min
55	Luka Garza f	2-4	1-1	0-0	0	2	2	2	5	2	1	0	0	17
25	Tyler Cook c	1-5	0-1	7-12	5	3	8	1	9	3	0	1	0	31
03	Jordan Bohannon g	4-12	3-9	1-2	0	2	2	3	12	2	3	0	6	37
04	Isaiah Moss g	0-3	0-2	4-4	1	0	1	4	4	1	4	1	1	16
10	Joe Wieskamp g	7-13	4-8	0-0	2	9	11	1	18	0	1	2	1	34
01	Maishe Dailey	1-5	1-4	1-1	0	1	1	0	4	0	1	0	0	18
15	Ryan Kriener	0-0	0-0	0-0	0	1	1	2	0	0	1	0	2	9
30	Connor McCaffery	0-3	0-1	1-2	0	2	2	3	1	4	0	0	0	20
51	Nicholas Baer	4-7	3-5	5-7	2	3	5	2	16	0	2	0	1	18
	Team				0	3	3				1			
	Totals	19-52	12-31	19-28	10	26	36	18	69	12	14	4	11	200

FG % 1st Half: 11-26 42.3% 2nd half: 8-26 30.8% 3FG % 1st Half: 8-15 53.3% 2nd half: 4-16 25.0% FT % 1st Half: 10-13 76.9% 2nd half: 9-15 60.0%

Deadball Rebounds

Officials: Courtney Green,Rob Kueneman,Larry Scirotto Technical fouls: Pittsburgh-None. Iowa-None. Attendance: 10158 ACC/Big Ten Challenge

Score by periods	1	st	2nd	Total
Pittsburgh	4	6	22	68
Iowa	4	0	29	69

Last FG - PITT 2nd-01:09, IOWA 2nd-04:47. Largest lead - PITT by 7 1st-00:56, IOWA by 4 1st-16:41. PITT led for 20:26. IOWA led for 14:23. Game was tied for 04:52.

Off 2nd Fast T/O Chance Break Bench 21 6 13 23 9 9 11 21

Score tied - 9 times. Lead changed - 14 times.

### Game 8 - #9 Michigan State 90, Iowa 68

Official Baskethall Box Score -- Game Totals -- Final Statistics IOWA vs Michigan State 12/03/18 6:30 PM ET at East Lansing, Mich. // Breslin Center

#### IOWA 68 • 6-2, 0-2 Big Ten

		Total	3-Ptr		Rel	oour	ıds							
##	Player	FG-FGA	FG-FGA	FT-FTA	Off	Def	Tot	PF	TP	Α	TO	Blk	Stl	Min
10	Wieskamp, Joe f	2-5	0-1	4-7	2	2	4	2	8	1	2	1	2	23
25	Cook,Tyler f	6-13	0-0	3-5	1	7	8	4	15	3	2	0	2	37
55	Garza,Luka	1-10	1-3	4-4	6	3	9	3	7	3	2	1	0	22
03	Bohannon, Jordan	4-12	2-7	1-2	0	1	1	1	11	0	1	0	0	25
04	Moss,Isaiah g	4-8	2-3	3-3	1	0	1	1	13	3	2	0	1	33
01	Dailey,Maishe	2-4	1-3	0-0	0	0	0	1	5	0	0	0	1	14
15	Kriener,Ryan	0-3	0-2	1-2	0	1	1	2	1	0	0	1	1	12
20	Till,Riley	0-0	0-0	3-4	1	0	1	2	3	0	0	0	0	4
30	McCaffery,Connor	0-5	0-2	1-3	3	1	4	3	1	3	1	0	0	19
51	Baer, Nicholas	2-4	0-1	0-0	0	1	1	4	4	0	0	0	0	11
	Team				7	0	7				1			
	Totals	21-64	6-22	20-30	21	16	37	23	68	13	11	3	7	200

FG % 1st Half: 11-27 40.7% 2nd half: 10-37 27.0% Game: 21-64 32.8% 3FG % 1st Half: 2-6 33.3% 2nd half: 4-16 25.0% Game: 6-22 27.3% FT % 1st Half: 9-16 56.3% 2nd half: 11-14 78.6% Game: 20-30 66.7%

#### Michigan State 90 ● 7-2, 2-0 Big Ten

		Total	3-Ptr		Re	ooun	ıds							
##	Player	FG-FGA	FG-FGA	FT-FTA	Off	Def	Tot	PF	TP	Α	TO	Blk	Stl	Min
00	Kyle Ahrens	0-3	0-2	0-0	2	1	3	4	0	1	0	0	3	19
25	Kenny Goins	6-11	0-2	7-8	2	12	14	3	19	7	1	0	2	30
44	Nick Ward	10-10	0-0	6-11	4	5	9	4	26	0	3	2	0	23
01	Joshua Langford	5-13	2-4	2-2	0	1	1	2	14	5	1	0	1	31
05	Cassius Winston	2-9	1-3	3-4	0	0	0	1	8	12	1	0	1	30
03	Foster Loyer	0-0	0-0	0-0	0	0	0	1	0	1	1	0	0	8
10	Jack Hoiberg	0-1	0-0	0-0	0	0	0	0	0	0	0	0	0	2
11	Aaron Henry	2-3	0-0	1-1	0	0	0	3	5	0	0	0	0	20
13	Gabe Brown	0-0	0-0	2-2	0	0	0	0	2	0	0	0	0	8
15	Thomas Kithier	0-1	0-0	0-0	3	0	3	1	0	0	1	0	0	3
23	Xavier Tillman	5-6	0-0	4-4	1	7	8	4	14	1	0	4	0	18
30	Marcus Bingham Jr.	0-1	0-1	0-0	0	0	0	0	0	1	0	0	0	4
40	Braden Burke	1-2	0-0	0-0	1	0	1	1	2	0	0	0	0	2
41	Conner George	0-0	0-0	0-0	0	0	0	1	0	0	0	0	0	2
	Team				3	2	5							
	Totals	31-60	3-12	25-32	16	28	44	25	90	28	8	6	7	200

FG % 1st Half: 16-33 48.5% 2nd half: 15-27 55.6% Game: 31-60 51.7% 3FG % 1st Half: 2-7 28.6% 2nd half: 1-5 20.0% Game: 3-12 25.0% FT % 1st Half: 9-13 69.2% 2nd half: 16-19 84.2% Game: 25-32 78.1%

Officials: D.J. Carstensen, Paul Szelc, Rob Kueneman Technical fouls: IOWA-None. Michigan State-None. Attendance: 14797

Score by periods	1st	2nd	Total
IOWA	33	35	68
Michigan State	43	47	90

Last FG - IOWA 2nd-00:09, MSU 2nd-00:50. Largest lead - IOWA by 6 1st-16:24, MSU by 33 2nd-08:35. IOWA led for 06:25. MSU led for 30:11. Game was tied for 02:38.







### Game 9 - Iowa 98, Iowa State 84

#### Official Basketball Box Score -- Game Totals -- Final Statistics Iowa State vs Iowa 12/06/18 7:00 p.m. at Carver-Hawkeye Arena - Iowa City, IA

#### Iowa State 84 • 7-2

		Total	3-Ptr		Rel	ooun	ıds							
##	Player	FG-FGA	FG-FGA	FT-FTA	Off	Def	Tot	PF	TP	Α	TO	Blk	Stl	Min
12	Michael Jacobson f	4-8	1-2	3-5	2	0	2	4	12	1	1	0	1	24
01	Nick Weiler-Babb	2-5	1-3	3-7	1	1	2	2	8	3	1	0	0	40
03	Marial Shayok g	7-15	1-5	4-6	2	1	3	3	19	2	4	0	3	37
11	Talen Horton-Tucker g	9-19	0-4	3-4	2	4	6	4	21	2	3	0	2	28
22	Tyrese Haliburton g	3-6	2-5	2-3	0	1	1	1	10	5	1	0	3	36
02	Cameron Lard	1-3	0-0	1-2	2	1	3	5	3	1	0	1	0	11
04	George Conditt	0-0	0-0	2-2	1	1	2	1	2	0	0	1	1	7
23	Zoran Talley Jr.	2-4	0-1	0-0	0	1	1	0	4	0	0	0	1	11
24	Terrence Lewis	2-4	1-3	0-0	0	0	0	1	5	0	0	0	0	6
	Team				3	1	4				1			
	Totals	30-64	6-23	18-29	13	11	24	21	84	14	11	2	11	200

FG % 1st Half: 14-33 42.4% 2nd half: 16-31 51.6% 3FG % 1st Half: 4-13 30.8% 2nd half: 2-10 20.0% FT % 1st Half: 6-9 66.7% 2nd half: 12-20 60.0% Game: 30-64 46.9% Game: 6-23 26.1% Game: 18-29 62.1%

Total 3-Ptr

#### Iowa 98 • 7-2

##	Player	FG-FGA	FG-FGA	FT-FTA	Off	Def	Tot	PF	TP	Α	TO	Blk	Stl	Min
55	Luka Garza f	2-6	0-1	0-0	1	3	4	2	4	0	2	0	0	16
25	Tyler Cook c	12-16	0-0	2-4	7	4	11	0	26	2	4	0	0	36
03	Jordan Bohannon g	2-7	1-5	2-2	1	1	2	3	7	5	2	0	0	26
04	Isaiah Moss g	8-12	4-5	0-0	0	7	7	3	20	2	1	0	2	31
10	Joe Wieskamp g	2-5	0-2	3-5	1	0	1	2	7	2	2	0	0	22
01	Maishe Dailey	0-0	0-0	0-0	0	2	2	2	0	1	0	0	0	4
15	Ryan Kriener	0-1	0-0	0-0	0	1	1	1	0	0	0	0	0	4
30	Connor McCaffery	2-5	0-0	8-8	1	2	3	3	12	5	2	1	0	21
35	Cordell Pemsl	2-3	0-0	4-4	2	4	6	3	8	1	3	1	0	16
51	Nicholas Baer	5-6	4-5	0-0	4	3	7	2	14	3	2	0	1	24
	Team				0	0	0							
	Totals	35-61	9-18	19-23	17	27	44	21	98	21	18	2	3	200

Rebounds

FG % 1st Half: 17-30 56.7% 2nd half: 18-31 58.1% Game: 35-61 57.4% 3FG % 1st Half: 6-10 60.0% 2nd half: 3-8 37.5% Game: 9-18 50.0% FT % 1st Half: 5-6 83.3% 2nd half: 14-17 82.4% Game: 19-23 82.6%

Officials: Mike Eades, Keith Kimble, Terry Wymer Technical fouls: Iowa State-Michael Jacobson. Iowa-Connor McCaffery; Cordell Pemsl.

Attendance: 13414 Iowa Corn Cy-Hawk Series

Score by periods	1st	2na	lotai
Iowa State	38	46	84
Iowa	45	53	98

Last FG - ISU 2nd-00:07, IOWA 2nd-00:12. Largest lead - ISU by 4 1st-18:53, IOWA by 20 2nd-11:59. ISU led for 05:50. IOWA led for 32:35. Game was tied for 01:35.

2nd Fast Chance Break Bench 13 8 14 21 18 34

Score tied - 2 times. Lead changed - 3 times.

### Game 10 - Iowa 77, Northern Iowa 54

Official Basketball Box Score -- Game Totals -- Final Statistics Iowa vs Northern Iowa 12/15/18 6:04 p.m. at Wells Fargo Arena - Des Moines, Iowa

#### Towa 77 • 8-2

				lotal	3-Ptr		Rei	ooun	ds							
_1	##	Player		FG-FGA	FG-FGA	FT-FTA	Off	Def	Tot	PF	TP	Α	TO	Blk	Stl	Min
-	03	Jordan Bohannon	*	3-6	3-5	0-0	0	2	2	1	9	1	0	0	0	23
	04	Isaiah Moss	*	1-4	0-3	2-2	0	4	4	1	4	4	0	0	1	21
	10	Joe Wieskamp	*	4-5	2-3	0-1	1	0	1	3	10	0	2	0	0	18
- :	25	Tyler Cook	*	6-7	0-0	5-6	2	11	13	2	17	5	3	0	0	28
	55	Luka Garza	*	7-14	2-5	1-2	2	2	4	2	17	1	2	0	0	26
	00	Michael Baer		0-0	0-0	0-0	0	0	0	0	0	0	0	0	0	2
	01	Maishe Dailey		3-7	1-4	0-0	0	0	0	2	7	3	1	0	1	16
	13	Austin Ash		1-1	1-1	0-1	0	1	1	0	3	0	0	0	0	2
	15	Ryan Kriener		2-3	0-0	1-2	0	4	4	1	5	1	1	0	1	18
	20	Riley Till		0-0	0-0	0-0	0	0	0	0	0	0	1	0	0	6
	24	Nicolas Hobbs		0-1	0-0	0-0	0	0	0	0	0	1	0	0	0	1
:	30	Connor McCaffery		0-1	0-0	0-0	0	3	3	0	0	1	2	0	2	19
	51	Nicholas Baer		2-5	1-4	0-0	1	3	4	2	5	1	0	1	1	20
		Team					0	0	0							
		Totals		29-54	10-25	9-14	6	30	36	14	77	18	12	1	6	200

FG % 1st Half: 14-26 53.8% 2nd half: 15-28 53.6% 3FG % 1st Half: 5-11 45.5% 2nd half: 5-14 35.7% FT % 1st Half: 6-9 66.7% 2nd half: 3-5 60.0% Game: 29-54 53.7% Game: 10-25 40.0% Game: 9-14 64.3%

Total 3-Ptr

#### Northern Iowa 54 • 4-6

			Total	J-FU		. IVE	Journ	us .							
##	Player		FG-FGA	FG-FGA	FT-FTA	Off	Def	Tot	PF	TP	Α	TO	Blk	Stl	Min
04	Green, AJ	*	1-8	0-4	0-2	0	3	3	0	2	2	1	0	0	31
11	Berhow, Trae	*	3-8	0-4	1-1	0	5	5	3	7	1	4	0	0	23
22	Lohaus, Wyatt	*	5-7	2-3	3-6	0	2	2	3	15	1	2	0	1	27
24	Brown, Isaiah	*	3-8	3-5	0-0	0	2	2	1	9	3	1	0	0	29
34	McDonnell, Luke	*	1-2	0-0	0-0	3	0	3	3	2	0	1	0	1	7
03	Pickford, Tywhon		1-3	0-2	0-0	0	2	2	0	2	0	1	0	0	16
10	Wentzien, Miles		2-3	0-1	1-2	1	1	2	2	5	2	0	0	1	12
12	Conrey, Lincoln		0-0	0-0	0-0	0	0	0	0	0	0	0	0	0	1
15	Dahl, Justin		0-1	0-0	0-0	1	1	2	1	0	0	0	0	0	6
20	Goldman, Shandon		4-9	1-4	1-2	1	5	6	3	10	1	1	0	0	29
30	Haldeman, Spencer		0-6	0-6	2-2	0	0	0	0	2	2	0	0	0	19
	Team					0	1	1				1			
	Totals		20-55	6-29	8-15	6	22	28	16	54	12	12	0	3	200

Rehounds

FG % 1st Half: 6-28 21.4% 2nd half: 14-27 51.9% Game: 20-55 36.4% 3FG % 1st Half: 2-15 13.3% 2nd half: 4-14 28.6% Game: 6-29 20.7% FT% 1st Half: 4-6 66.7% 2nd half: 4-9 44.4% Game: 8-15 53.3%

Officials: Tyler Kumpf, Steve Honacki, Brian McNutt Technical fouls: Iowa-None. Northern Iowa-None.

Attendance: 12236 2018 Hy-Vee Classic AP Rankings: UI #22 Fouled Out: none

Score by periods	1st	2nd	Total
Iowa	39	38	77
Northern Iowa	18	36	54

### Game 11 - Iowa 78, Western Carolina 60

Rehounds

Official Basketball Box Score -- Game Totals -- Final Statistics Western Carolina vs Iowa

12/18/18 8:07 p.m. at Carver-Hawkeye Arena - Iowa City, IA

#### Western Carolina 60 • 3-10, 0-1 Total 3-Ptr

						J U UI								
##	Player	FG-FGA	FG-FGA	FT-FTA	Off	Def	Tot	PF	TP	Α	TO	Blk	Stl	Min
04	Carlos Dotson f	5-11	0-0	0-1	0	8	8	5	10	0	6	0	0	30
12	Marc Gosselin f	5-7	2-4	5-6	5	1	6	3	17	0	3	0	1	29
33	Onno Steger f	1-3	1-2	0-0	1	3	4	2	3	3	5	0	1	27
02	Matt Halvorsen g	5-9	2-6	4-4	0	2	2	3	16	3	3	0	1	34
14	Kameron Gibson g	5-8	2-2	0-2	0	2	2	3	12	2	1	0	0	29
03	Jason McMillan	0-1	0-1	0-0	0	1	1	2	0	1	2	0	1	14
05	D.J. Myers	0-1	0-0	0-0	0	4	4	2	0	0	1	0	0	13
15	Josh Cottrell	0-1	0-1	2-3	0	0	0	2	2	1	0	0	0	8
21	Marcus Thomas	0-1	0-0	0-0	0	0	0	1	0	1	1	0	0	7
44	Adam Sledd	0-1	0-0	0-2	0	0	0	1	0	0	1	0	0	9
	Team				1	2	3				3			
	Totals	21-43	7-16	11-18	7	23	30	24	60	11	26	0	4	200

FG % 1st Half: 11-17 64.7% 2nd half: 10-26 38.5% 3FG % 1st Half: 4-6 66.7% 2nd half: 3-10 30.0% FT % 1st Half: 3-7 42.9% 2nd half: 8-11 72.7% Game: 21-43 48.8% Game: 7-16 43.8% Game: 11-18 61.1% Deadball Rebounds

#### Iowa 78 • 9-2, 0-2

10	Na 70 4 5-2, 0-2														
			Total	3-Ptr		Rel	ooun	ıds							
##	Player		FG-FGA	FG-FGA	FT-FTA	Off	Def	Tot	PF	TP	Α	TO	Blk	Stl	Min
55	Luka Garza	f	5-9	1-3	4-5	2	4	6	3	15	0	0	0	2	22
25	Tyler Cook	С	6-12	0-0	6-8	2	3	5	2	18	2	4	1	2	33
03	Jordan Bohannon	g	1-4	1-3	1-2	0	1	1	1	4	1	1	0	0	26
04	Isaiah Moss	g	3-8	1-4	2-2	0	0	0	3	9	4	1	2	0	24
10	Joe Wieskamp	g	3-6	1-3	3-3	1	1	2	1	10	0	0	0	1	18
00	Michael Baer		0-0	0-0	0-0	0	0	0	0	0	0	0	0	0	1
01	Maishe Dailey		1-3	0-2	2-4	0	0	0	0	4	1	1	0	0	16
13	Austin Ash		0-1	0-0	0-0	0	0	0	0	0	0	0	0	0	1
15	Ryan Kriener		2-3	0-1	1-1	0	4	4	2	5	1	1	1	1	12
24	Nicolas Hobbs		0-0	0-0	0-0	0	0	0	0	0	0	0	0	0	0+
30	Connor McCaffery		1-1	0-0	7-10	0	3	3	0	9	5	2	0	1	23
51	Nicholas Baer		1-2	1-2	1-2	1	1	2	1	4	1	0	4	3	24
	Team					2	1	3							
	Totals		23-49	5-18	27-37	8	18	26	13	78	15	10	8	10	200

FG % 1st Half: 16-28 57.1% 2nd half: 7-21 33.3% Game: 23-49 46.9% 3FG % 1st Half: 4-8 50.0% 2nd half: 1-10 10.0% Game: 51-8 27.8% FT % 1st Half: 12-15 80.0% 2nd half: 15-22 68.2% Game: 27-37 73.0%

Deadball Rebounds

Officials: Brian Dorsey, Kelly Pfeifer, Larry Scirotto Technical fouls: Western Carolina-None. Iowa-None. Attendance: 9642

Score by periods	1st	2nd	Total
Western Carolina	29	31	60
Iowa	48	30	78

Off 2nd Fast T/O Chance Break Bench 7 12 7 2 28 10 19 22

### Game 12 - Iowa 110, Savannah State 64

Official Basketball Box Score -- Game Totals -- Final Statistics Savannah State vs Iowa 12/22/18 12:00 p.m. at Carver-Hawkeye Arena - Iowa City, IA

### Savannah State 64 • 3-11

			Total	3-Ptr		Rel	ooun	ds .							
##	Player		FG-FGA	FG-FGA	FT-FTA	Off	Def	Tot	PF	TP	Α	TO	Blk	Stl	Min
00	Tyrel Harper	f	3-7	0-3	1-3	0	7	7	3	7	8	4	0	1	34
01	Zaquavian "Qua" Smit	g	1-10	1-6	0-0	1	0	1	0	3	1	1	0	1	30
03	Zach Sellers	g	7-17	4-8	0-0	0	2	2	2	18	4	2	0	1	35
10	Adam Saeed	g	2-3	0-0	1-2	0	0	0	3	5	0	1	0	0	17
11	Jaquan Dotson	g	5-14	2-9	1-1	5	9	14	3	13	2	4	1	0	38
02	Collins Joseph		2-5	2-4	2-3	0	1	1	1	8	1	3	0	0	18
04	John Grant Jr.		0-3	0-2	0-0	1	1	2	1	0	0	0	0	0	8
05	Romani Hansen		5-9	0-1	0-0	3	5	8	4	10	0	1	0	0	20
	Team					0	1	1							
	Totals		25-68	9-33	5-9	10	26	36	17	64	16	16	1	3	200

FG % 1st Half: 10-35 28.6% 2nd half: 15-33 45.5% 3FG % 1st Half: 5-18 27.8% 2nd half: 4-15 26.7% FT % 1st Half: 3-6 50.0% 2nd half: 2-3 66.7% Game: 25-68 36.8% Game: 9-33 27.3% Game: 5-9 55.6%

Deadball Rebounds 2

#### Iowa 110 • 10-2

TO	Wa 110 9 10-2														
			Total	3-Ptr		Rel	ooun	ds							
##	Player		FG-FGA	FG-FGA	FT-FTA	Off	Def	Tot	PF	TP	Α	TO	Blk	Stl	Min
51	Nicholas Baer	f	1-2	0-0	2-2	0	5	5	1	4	3	0	1	1	17
25	Tyler Cook	С	6-8	0-0	4-6	3	2	5	1	16	4	1	0	1	18
03	Jordan Bohannon	g	6-14	6-14	0-0	0	3	3	1	18	4	0	0	0	26
04	Isaiah Moss	g	6-10	2-5	1-2	1	3	4	2	15	6	1	1	1	25
10	Joe Wieskamp	g	8-10	5-7	3-4	1	3	4	0	24	1	0	0	1	19
00	Michael Baer		1-1	1-1	0-0	1	1	2	0	3	0	1	0	0	7
01	Maishe Dailey		1-6	1-5	1-2	0	5	5	0	4	2	0	0	0	24
13	Austin Ash		3-9	3-8	0-0	0	1	1	0	9	2	0	0	1	19
15	Ryan Kriener		1-2	0-0	0-1	1	8	9	3	2	4	1	0	1	18
20	Riley Till		4-5	0-0	2-5	1	2	3	2	10	2	1	0	2	20
24	Nicolas Hobbs		2-3	1-2	0-0	0	1	1	0	5	2	1	0	0	7
	Team					2	1	3							
	Totals		39-70	19-42	13-22	10	35	45	10	110	30	6	2	8	200

FG % 1st Half: 20-37 54.1% 2nd half: 19-33 57.6% Game: 39-70 55.7% 3FG % 1st Half: 9-21 42.9% 2nd half: 10-21 47.6% Game: 19-42 45.2% FT % 1st Half: 9-14 64.3% 2nd half: 4-8 50.0% Game: 13-22 59.1%

Officials: Luke Schumer,Brian McNutt,Lewis Garrisor Technical fouls: Savannah State-None. Iowa-None. Attendance: 13444

Score by periods 
 1st
 2nd
 Total

 28
 36
 64

 58
 52
 110

Last FG - SSU 2nd-00:16, IOWA 2nd-00:29. Largest lead - SSU None, IOWA by 51 2nd-07:51. SSU led for 00:00. IOWA led for 39:42. Game was tied for 00:18.

Score tied - 0 times. Lead changed - 0 times.





### Game 13 - Iowa 72, Bryant 67

## Official Basketball Box Score -- Game Totals -- Final Statistics

#### 12/29/18 7:05 p.m. at Carver-Hawkeye Arena - Iowa City, IA

#### Bryant 67 • 3-8

			Total	3-Ptr		Rel	ooun	ds							
##	Player		FG-FGA	FG-FGA	FT-FTA	Off	Def	Tot	PF	TP	Α	TO	Blk	Stl	Min
54	Sabastian Townes	f	2-7	0-1	1-2	4	1	5	5	5	2	0	0	0	24
03	Byron Hawkins	g	2-4	1-1	2-2	0	7	7	4	7	1	3	0	1	34
10	Taylor McHugh	g	1-4	0-2	0-1	1	3	4	0	2	1	1	0	1	24
11	Adam Grant	g	9-20	5-12	0-0	2	0	2	2	23	1	0	0	1	38
21	Tanner Johnson	g	5-10	4-9	2-3	1	4	5	4	16	1	0	0	0	36
02	Brandon Carroll		0-0	0-0	0-0	1	0	1	2	0	0	1	0	0	4
22	Joe Kasperzyk		6-12	0-1	1-2	1	3	4	2	13	2	5	0	0	25
25	Patrick Harding		0-1	0-0	1-2	1	1	2	4	1	2	0	0	0	15
	Team					2	0	2				3			
	Totals		25-58	10-26	7-12	13	19	32	23	67	10	13	0	3	200

FG % 1st Half: 13-28 46.4% 2nd half: 12-30 40.0% Game: 25-58 43.1% 3FG % 1st Half: 6-14 42.9% 2nd half: 4-12 33.3% Game: 10-26 38.5% FT% 1st Half: 2-5 40.0% 2nd half: 5-7 71.4% Game: 7-12 58.5% Deadball Rebounds

			Total	3-Ptr		Rel	ooun	ds							
##	Player		FG-FGA	FG-FGA	FT-FTA	Off	Def	Tot	PF	TP	Α	TO	Blk	Stl	Min
51	Nicholas Baer	f	4-9	2-4	2-4	0	4	4	1	12	2	0	5	2	34
25	Tyler Cook	С	5-8	0-0	9-13	6	6	12	2	19	6	4	1	0	40
03	Jordan Bohannon	g	5-12	5-12	2-2	0	2	2	2	17	2	0	0	1	38
04	Isaiah Moss	g	3-7	1-3	0-0	0	4	4	2	7	2	1	0	1	26
10	Joe Wieskamp	g	3-7	1-5	3-6	3	2	5	3	10	1	2	0	0	27
01	Maishe Dailey		1-3	0-1	0-0	0	3	3	0	2	1	0	0	1	20
15	Ryan Kriener		0-0	0-0	2-2	0	1	1	0	2	0	1	0	0	3
30	Connor McCaffery		0-0	0-0	3-4	0	0	0	3	3	2	1	1	1	12
	Team					0	1	1							
	Totals		21-46	9-25	21-31	9	23	32	13	72	16	9	7	6	200

FG % 1st Half: 13-27 48.1% 2nd half: 8-19 42.1% Game: 21-46 45.7% 3FG % 1st Half: 5-14 35.7% 2nd half: 4-11 36.4% Game: 9-25 36.0% FT % 1st Half: 12-14 85.7% 2nd half: 9-17 52.9% Game: 21-31 67.7% Deadball Rebounds

Officials: Rob Sneddon,Bill McCarthy,Rob Kueneman Technical fouls: Bryant-None. Iowa-None. Attendance: 13726

Score by periods	1st	2nd	Total
Bryant	34	33	67
Iowa	43	29	72

Last FG - BRY 2nd-03:08, IOWA 2nd-02:23. Largest lead - BRY by 3 1st-19:10, IOWA by 12 1st-03:28. BRY led for 00:49. IOWA led for 33:49. Game was tied for 05:22.

### Game 14 - Purdue 86, Iowa 70

Official Basketball Box Score -- Game Totals -- Final Statistics 01/03/19 7:00 p.m. at Mackey Arena - West Lafayette, IN

#### Towa 70 • 11-3, 0-3

			Total	3-Ptr		Reb	oour	ds .							
##	Player		FG-FGA	FG-FGA	FT-FTA	Off	Def	Tot	PF	TP	Α	TO	Blk	Stl	Min
51	Nicholas Baer	f	2-4	1-3	1-2	0	3	3	2	6	2	0	2	1	26
25	Tyler Cook	с	9-16	0-0	6-7	3	3	6	3	24	0	2	2	0	33
03	Jordan Bohannon	g	2-5	1-3	3-4	1	2	3	0	8	5	3	0	1	33
04	Isaiah Moss	g	5-9	1-3	2-2	0	0	0	2	13	2	3	0	0	31
10	Joe Wieskamp	g	3-8	3-6	0-0	2	2	4	1	9	0	0	0	0	28
01	Maishe Dailey		0-2	0-1	0-0	0	1	1	2	0	1	1	0	0	12
15	Ryan Kriener		3-3	0-0	4-4	0	3	3	2	10	2	4	0	1	17
20	Riley Till		0-0	0-0	0-0	0	0	0	3	0	0	0	0	0	2
30	Connor McCaffery		0-3	0-1	0-0	1	2	3	0	0	3	1	0	0	18
	Team					0	2	2							
	Totals		24-50	6-17	16-19	7	18	25	15	70	15	14	4	3	200

FG % 1st Half: 11-25 44.0% 2nd half: 13-25 52.0% 3FG % 1st Half: 6-10 60.0% 2nd half: 0-7 0.0% FT % 1st Half: 7-8 87.5% 2nd half: 9-11 81.8% Game: 24-50 48.0% Game: 6-17 35.3% Game: 16-19 84.2%

#### Purdue 86 • 9-5, 2-1

##	Player	FG-FGA	FG-FGA	FT-FTA	Off	Def	Tot	PF	TP	Α	TO	Blk	Stl	Min
12	Evan Boudreaux f	4-7	0-0	0-0	2	3	5	2	8	1	0	0	0	19
24	Grady Eifert f	1-2	1-1	0-0	2	2	4	3	3	4	0	0	0	25
03	Carsen Edwards g	8-17	3-9	2-2	0	5	5	1	21	2	1	0	1	29
14	Ryan Cline g	2-6	2-4	0-0	0	0	0	3	6	6	0	0	0	34
20	Nojel Eastern g	4-7	0-0	1-2	2	1	3	2	9	4	3	0	0	21
01	Aaron Wheeler	4-5	2-2	0-0	0	1	1	1	10	1	0	1	0	15
02	Eric Hunter Jr.	2-6	0-4	2-2	0	1	1	2	6	1	2	0	1	19
32	Matt Haarms	4-6	0-1	6-6	2	3	5	2	14	1	0	2	0	15
50	Trevion Williams	2-2	0-0	0-0	1	0	1	1	4	0	0	0	0	5
55	Sasha Stefanovic	2-4	1-3	0-0	0	1	1	1	5	2	1	0	2	18
	Team				0	2	2							
	Totals	33-62	9-24	11-12	9	19	28	18	86	22	7	3	4	200

Total 3-Ptr

FG % 1st Half: 19-30 63.3% 2nd half: 14-32 43.8% Game: 33-62 53.2% 3FG % 1st Half: 5-10 50.0% 2nd half: 4-14 28.6% Game: 9-24 37.5% FT% 1st Half: 9-10 90.0% 2nd half: 2-2 10.0.0 Game i1-12 91.75%

Officials: Brian Dorsey, Bill Ek, D.J. Carstensen Technical fouls: Iowa-None. Purdue-None. Attendance: 13701

Score by periods	1st	2nd	Total
Iowa	35	35	70
Purdue	52	34	86

Last FG - IOWA 2nd-01:39, PUR 2nd-02:29. Largest lead - IOWA by 1 1st-14:37, PUR by 26 2nd-07:36. IOWA led for 01:34. PUR led for 37:19. Game was tied for 01:07.

In Paint 30 42 Off 2nd Fast T/O Chance Break Bench 4 11 2 10 23 9 10 39

### Game 15 - Iowa 93, Nebraska 84

## Official Basketball Box Score -- Game Totals -- Final Statistics

#### 01/06/19 4:31 p.m. at Carver-Hawkeye Arena - Iowa City, IA

Total 3-Dtr

#### Nebraska 84 • 11-4, 1-3

			TOLAI	3-PU		. Rei	Doui	ius							
##	Player		FG-FGA	FG-FGA	FT-FTA	Off	Def	Tot	PF	TP	Α	TO	Blk	Stl	Min
14	Isaac Copeland	f	8-16	1-4	7-8	4	2	6	4	24	2	0	1	2	30
15	Isaiah Roby	f	8-10	1-1	0-0	2	7	9	4	17	0	0	1	0	23
00	James Palmer	g	6-15	0-5	8-11	0	2	2	3	20	4	5	0	3	39
05	Glynn Watson Jr.	g	3-10	0-5	0-0	0	2	2	4	6	5	1	0	1	30
12	Thomas Allen	g	3-8	1-4	3-4	2	2	4	2	10	4	1	0	1	35
20	Tanner Borchardt		0-0	0-0	0-0	0	0	0	4	0	0	0	1	0	14
25	Nana Akenten		2-6	1-4	2-3	0	5	5	3	7	1	0	0	1	21
34	Thorir Thorbjarnarso		0-0	0-0	0-0	0	0	0	0	0	0	0	0	0	0+
45	Brady Heiman		0-0	0-0	0-0	0	0	0	1	0	1	0	0	0	8
	Team					1	2	3				1			
	Totals		30-65	4-23	20-26	9	22	31	25	84	17	8	3	8	200

FG % 1st Half: 15-31 48.4% 2nd half: 15-34 44.1% Game: 30-65 46.2% 3FG % 1st Half: 3-13 23.1% 2nd half: 1-10 10.0% Game: 4-23 17.4% FT % 1st Half: 7-9 77.8% 2nd half: 13-17 76.5% Game: 20-26 76.9%

Deadball Rebounds

#### Iowa 93 • 12-3, 1-3

10	nu 35 v 12 5, 1 5														
		Total	3-Ptr		Rel	ooun	ıds								
##	Player	FG-FGA	FG-FGA	FT-FTA	Off	Def	Tot	PF	TP	Α	TO	Blk	Stl	Min	
15	Ryan Kriener f	5-8	1-1	3-3	1	2	3	4	14	1	0	3	0	26	
25	Tyler Cook c	4-6	0-0	8-9	2	5	7	4	16	1	5	0	1	30	
03	Jordan Bohannon g	5-11	5-8	10-10	0	3	3	2	25	5	2	0	0	35	
04	Isaiah Moss g	3-10	1-4	5-6	3	7	10	0	12	5	1	1	1	31	
10	Joe Wieskamp g	4-10	2-4	0-0	3	4	7	1	10	2	1	1	0	29	
01	Maishe Dailey	2-3	0-1	0-0	0	2	2	2	4	0	2	0	0	13	
20	Riley Till	0-0	0-0	0-0	0	0	0	1	0	0	0	0	0	0+	
30	Connor McCaffery	0-1	0-0	0-0	1	2	3	4	0	1	1	0	0	12	
51	Nicholas Baer	1-4	1-3	1-2	0	1	1	2	4	0	0	1	4	14	
55	Luka Garza	3-6	0-1	2-2	1	1	2	2	8	1	1	0	0	10	
	Team				1	1	2								
	Totals	27-59	10-22	29-32	12	28	40	22	93	16	13	6	6	200	

FG % 1st Half: 15-32 46.9% 2nd half: 12-27 44.4% Game: 27-59 45.8% 3FG % 1st Half: 4-9 44.4% 2nd half: 6-13 46.2% Game: 10-22 45.5% FT % 1st Half: 10-11 90.9% 2nd half: 19-21 90.5% Game: 29-32 90.6%

Deadball Rebounds

Officials: Earl Walton,Bill Ek,Larry Scirotto Technical fouls: Nebraska-None. Iowa-None. Attendance: 11782

Score by periods	1st	2nd	Total
Nebraska	40	44	84
Iowa	44	49	93

Last FG - NEB 2nd-00:07, IOWA 2nd-02:03. Largest lead - NEB by 4 1st-14:48, IOWA by 11 2nd-13:14. NEB led for 05:34. IOWA led for 33:11. Game was tied for 01:15.

Off 2nd Fast T/O Chance Break Bench 19 9 16 7 7 18 29 16

Score tied - 2 times. Lead changed - 10 times.

### Game 16 - Iowa 73, Northwestern 63

#### Official Basketball Box Score -- Game Totals -- Final Statistics Iowa vs Northwestern 01/09/19 8:12 p.m. at Carver-Hawkeye Arena - Iowa City, IA

#### Iowa 73 • 13-3, 2-3

		Total	3-PLF		. Kei	Journ	us .							
Player		FG-FGA	FG-FGA	FT-FTA	Off	Def	Tot	PF	TP	Α	TO	Blk	Stl	Min
Ryan Kriener	f	1-6	0-1	0-0	2	2	4	1	2	0	1	0	0	15
Nicholas Baer	f	3-6	2-4	1-1	1	9	10	2	9	2	0	0	2	27
Jordan Bohannon	9	2-7	0-4	4-4	0	1	1	1	8	1	0	0	0	32
Isaiah Moss	9	5-12	0-0	2-4	2	2	4	2	12	4	1	0	1	34
Joe Wieskamp	9	7-11	2-5	3-5	2	5	7	2	19	1	1	0	1	32
Maishe Dailey		1-1	0-0	0-0	0	3	3	3	2	2	1	0	1	17
Connor McCaffery		2-6	0-0	1-1	0	2	2	1	5	4	1	0	1	18
Luka Garza		3-9	0-3	10-11	2	3	5	3	16	0	2	0	0	25
Team					2	2	4							
Totals		24-58	4-17	21-26	11	29	40	15	73	14	7	0	6	200
	Ryan Kriener Nicholas Baer Jordan Bohannon Isaiah Moss Joe Wieskamp Maishe Dailey Connor McCaffery Luka Garza Team	Ryan Kriener f Nicholas Baer f Jordan Bohannon g Isaiah Moss g Joe Wieskamp g Maishe Dailey Connor McCaffery Luka Garza Team	Player         FG-FGA           Ryan Kriener         f         1-6           Nicholas Baer         f         3-6           Jordan Bohannon         g         2-7           Isaiah Moss         g         5-12           Joe Wieskamp         g         7-11           Maishe Dailey         1-1         2-6           Luka Garza         3-9           Team         3-9	Player         FG-FGA         FG-FGA           Ryan Kriener         f         1-6         0-1           Nicholas Baer         f         3-6         2-4           Jordan Bohannon         g         2-7         0-4           Isaiah Moss         g         5-12         0-0           Joe Wieskamp         g         7-11         2-5           Maishe Dailey         1-1         0-0           Connor McCaffery         2-6         0-0           Luka Garza         3-9         0-3           Team         0-3         0-3	Player         FG-FGA         FG-FGA         FT-FTA           Ryan Kriener         f         1-6         0-1         0-0           Nicholas Baer         f         3-6         2-4         1-1           Jordan Bohannon         g         2-7         0-4         4-4           Isaiah Moss         g         5-12         0-0         2-4           Joe Wieskamp         g         7-11         2-5         3-5           Maishe Dailey         1-1         0-0         0-0           Connor McCaffery         2-6         0-0         1-1           Luka Garza         3-9         0-3         10-11           Team         3-9         0-3         10-11	Player         FG-FGA         FG-FGA         FT-FTA         Off           Ryan Kriener         f         1-6         0-1         0-0         2           Nicholas Baer         f         3-6         2-4         1-1         1           Jordan Bohannon         g         2-7         0-4         4-4         0           Isaiah Moss         g         5-12         0-0         2-4         2           Joe Wieskamp         g         7-11         2-5         3-5         2           Maishe Dailey         1-1         0-0         0-0         0           Connor McCaffery         2-6         0-0         1-1         0           Luka Garza         3-9         0-3         10-11         2           Team         2-6         0-0         0         0         0	Player         FG-FGA         FG-FGA         FT-FTA         Off Def           Ryan Kriener         f         1-6         0-1         0-0         2         2           Nicholas Baer         f         3-6         2-4         1-1         1         9           Jordan Bohannon         g         2-7         0-4         4-4         0         1           Isaiah Moss         g         5-12         0-0         2-4         2         2           Joe Wieskamp         g         7-11         2-5         3-5         2         5           Maishe Dailey         1-1         0-0         0-0         0         3           Connor McCaffery         2-6         0-0         1-1         0         2           Luka Garza         3-9         0-3         10-11         2         3           Team         3-9         0-3         10-11         2         2	Player         FG-FGA         FG-FGA         FT-FTA         Off Def Tot           Ryan Kriener         f         1-6         0-1         0-0         2         2         4           Nicholas Baer         f         3-6         2-4         1-1         1         9         10           Jordan Bohannon         g         2-7         0-4         4-4         0         1         1           Isaiah Moss         g         5-12         0-0         2-4         2         2         4           Joe Wieskamp         g         7-11         2-5         3-5         2         5         5         7           Maishe Dailey         1-1         0-0         0-0         0         3         3         3         1         1         0         2         2         2         4           Luka Garza         3-9         0-3         10-11         2         3         5         2         2         4	Player         FG-FGA         FG-FGA         FT-FTA         Off Def Tot         PF           Ryan Kriener         f         1-6         0-1         0-0         2         2         4           Nicholas Baer         f         3-6         2-4         1-1         1         9         10         2           Jordan Bohannon         g         2-7         0-4         4-4         0         1         1         1         1           Isaiah Moss         g         5-12         0-0         2-4         2         2         4         2         2         4         2         2         4         2         2         4         2         2         4         2         2         4         2         2         4         2         2         4         2         2         4         2         2         4         2         2         4         2         2         4         2         2         4         2         2         4         2         2         4         2         2         4         2         2         4         2         2         4         2         2         4         2         2	Player         FG-FGA         FG-FGA         FT-FTA         Off Def Tot         PF         TP           Ryan Kriener         f         1-6         0-1         0-0         2         2         4         1         2           Nicholas Baer         f         3-6         2-4         1-1         1         9         10         2         9         1         1         1         8         1         2         2         4         1         1         1         1         8         1         1         1         8         1         1         1         8         1         1         1         8         1         1         1         8         1         1         1         8         1         1         1         8         1         1         2         2         2         4         2         1         1         2         2         2         4         2         1         2         2         2         4         2         1         2         2         1         1         2         2         2         4         2         1         2         2         1         9         1         1 <t< td=""><td>Player         FG-FGA         FG-FGA         FT-FTA         Off Def Tot         PF         TP         A           Ryan Kriener         f         1-6         0-1         0-0         2         2         4         1         2         0           Nicholas Baer         f         3-6         2-4         1-1         1         9         10         2         9         2         9           Jordan Bohannon         g         2-7         0-4         4-4         0         1         1         1         8         1           Isaiah Moss         g         5-12         0-0         2-4         2         2         4         2         12         4           Joe Wieskamp         g         7-11         2-5         3-5         2         5         7         2         19         1           Maishe Dailey         1-1         0-0         0-0         0         3         3         3         2         2           Connor McCaffery         2-6         0-0         1-1         0         2         2         1         5         4           Luka Garza         3-9         0-3         10-11         0         <td< td=""><td>Player         FG-FGA         FG-FGA         FT-FTA         Off Def Tot         PF         TP         A TO           Ryan Kriener         f         1-6         0-1         0-0         2         2         4         1         2         0         1         2         9         2         0         1         1         0         2         2         4         1         2         0         2         2         4         1         2         0         2         2         4         1         2         0         2         2         4         1         2         0         1         1         1         8         1         0         0         1         1         1         8         1         0         0         1         1         1         8         1         0         0         1         1         1         8         1         0         0         0         0         1         1         1         1         1         0         0         0         0         0         0         1         1         1         1         1         1         1         1         1         1         1</td><td>Player         FG-FGA         FG-FGA         FT-FGA         FT-FTA         Off Def Tot         PF         TP         A TO BIk           Ryan Kriener         f         1-6         0-1         0-0         2         2         4         1         2         0         1         0         0         D         0</td></td<><td>Player         FG-FGA         FG-FGA         FT-FGA         FT-FTA         Off Def Tot         PF         TP         A TO BIk         StI           Ryan Kriener         f         1-6         0-1         0-0         2         2         4         1         2         0         1         0<!--</td--></td></td></t<>	Player         FG-FGA         FG-FGA         FT-FTA         Off Def Tot         PF         TP         A           Ryan Kriener         f         1-6         0-1         0-0         2         2         4         1         2         0           Nicholas Baer         f         3-6         2-4         1-1         1         9         10         2         9         2         9           Jordan Bohannon         g         2-7         0-4         4-4         0         1         1         1         8         1           Isaiah Moss         g         5-12         0-0         2-4         2         2         4         2         12         4           Joe Wieskamp         g         7-11         2-5         3-5         2         5         7         2         19         1           Maishe Dailey         1-1         0-0         0-0         0         3         3         3         2         2           Connor McCaffery         2-6         0-0         1-1         0         2         2         1         5         4           Luka Garza         3-9         0-3         10-11         0 <td< td=""><td>Player         FG-FGA         FG-FGA         FT-FTA         Off Def Tot         PF         TP         A TO           Ryan Kriener         f         1-6         0-1         0-0         2         2         4         1         2         0         1         2         9         2         0         1         1         0         2         2         4         1         2         0         2         2         4         1         2         0         2         2         4         1         2         0         2         2         4         1         2         0         1         1         1         8         1         0         0         1         1         1         8         1         0         0         1         1         1         8         1         0         0         1         1         1         8         1         0         0         0         0         1         1         1         1         1         0         0         0         0         0         0         1         1         1         1         1         1         1         1         1         1         1</td><td>Player         FG-FGA         FG-FGA         FT-FGA         FT-FTA         Off Def Tot         PF         TP         A TO BIk           Ryan Kriener         f         1-6         0-1         0-0         2         2         4         1         2         0         1         0         0         D         0</td></td<> <td>Player         FG-FGA         FG-FGA         FT-FGA         FT-FTA         Off Def Tot         PF         TP         A TO BIk         StI           Ryan Kriener         f         1-6         0-1         0-0         2         2         4         1         2         0         1         0<!--</td--></td>	Player         FG-FGA         FG-FGA         FT-FTA         Off Def Tot         PF         TP         A TO           Ryan Kriener         f         1-6         0-1         0-0         2         2         4         1         2         0         1         2         9         2         0         1         1         0         2         2         4         1         2         0         2         2         4         1         2         0         2         2         4         1         2         0         2         2         4         1         2         0         1         1         1         8         1         0         0         1         1         1         8         1         0         0         1         1         1         8         1         0         0         1         1         1         8         1         0         0         0         0         1         1         1         1         1         0         0         0         0         0         0         1         1         1         1         1         1         1         1         1         1         1	Player         FG-FGA         FG-FGA         FT-FGA         FT-FTA         Off Def Tot         PF         TP         A TO BIk           Ryan Kriener         f         1-6         0-1         0-0         2         2         4         1         2         0         1         0         0         D         0	Player         FG-FGA         FG-FGA         FT-FGA         FT-FTA         Off Def Tot         PF         TP         A TO BIk         StI           Ryan Kriener         f         1-6         0-1         0-0         2         2         4         1         2         0         1         0 </td

FG % 1st Half: 14-32 43.8% 2nd half: 10-26 38.5% Game: 24-58 41.4% 3F6 % 1st Half: 2-11 18.2% 2nd half: 2-6 33.3% Game: 4-17 23.5% FT% 1st Half: 4-7 57.1% 2nd half: 17-19 8.95% Game: 21-26 80.5%

Northwestern 63 • 10-6, 1-4

		Total	3-Ptr		Rel	boun	ıds							
##	Player	FG-FGA	FG-FGA	FT-FTA	Off	Def	Tot	PF	TP	Α	TO	Blk	Stl	Min
04	Vic Law f	4-13	0-5	5-6	0	10	10	4	13	2	1	0	3	33
10	Miller Kopp f	1-3	1-2	0-0	0	1	1	0	3	1	2	0	0	11
21	A.J. Turner f	4-12	2-6	0-2	2	3	5	1	10	6	1	0	0	39
05	Dererk Pardon	3-5	0-1	0-1	3	2	5	5	6	1	1	1	0	29
14	Ryan Taylor g	4-11	3-7	0-0	0	2	2	4	11	2	0	3	1	31
02	Ryan Greer	1-3	0-1	0-0	0	0	0	0	2	0	1	0	0	8
11	Anthony Gaines	3-3	0-0	7-7	2	4	6	2	13	1	1	0	0	29
22	Pete Nance	2-7	1-5	0-0	0	1	1	1	5	0	0	0	0	9
25	Barret Benson	0-0	0-0	0-0	0	0	0	4	0	0	1	0	0	11
	Team				0	2	2							
	Totals	22-57	7-27	12-16	7	25	32	21	63	13	8	4	4	200

Officials: Lewis Garrison,Terry Oglesby,Terry Wymer Technical fouls: Iowa-None. Northwestern-None. Attendance: 7039

Score by periods	1st	2nd	Total
Iowa	34	39	73
Northwestern	34	29	63

Last FG - IOWA 2nd-01:16, NW 2nd-02:41. Largest lead - IOWA by 10 2nd-00:35, NW by 7 2nd-16:18. IOWA led for 30:09. NW led for 05:26. Game was tied for 04:25.

Score tied - 3 times. Lead changed - 2 times.







### Game 17 - Iowa 72, #16 Ohio State 62

Official Basketball Box Score -- Game Totals -- Final Statistics

01/12/19 1:42 p.m. at Carver-Hawkeye Arena - Iowa City, IA

#### Ohio State 62 • 12-4, 2-3

			Total	3-Ptr		Rel	ooun	ids							
##	Player		FG-FGA	FG-FGA	FT-FTA	Off	Def	Tot	PF	TP	Α	TO	Blk	StI	Min
24	Andre Wesson	f	4-7	2-3	3-4	3	0	3	4	13	4	1	1	1	19
25	Kyle Young	f	3-5	0-1	0-0	1	4	5	3	6	2	1	0	0	26
34	Kaleb Wesson	f	1-5	0-2	0-0	3	3	6	4	2	3	5	0	2	23
01	Luther Muhammad	g	2-9	1-5	2-2	0	1	1	0	7	2	1	0	1	28
32	Keyshawn Woods	g	1-5	0-1	0-0	0	5	5	0	2	0	3	0	0	18
02	Musa Jallow		3-6	2-3	0-0	2	2	4	1	8	0	2	0	3	21
03	C.J. Jackson		3-7	3-4	1-2	0	4	4	5	10	3	4	0	1	22
04	Duane Washington Jr.		1-4	0-2	0-0	0	1	1	2	2	0	3	0	0	14
10	Justin Ahrens		2-3	2-3	0-0	0	3	3	1	6	0	0	0	1	10
23	Jaedon LeDee		2-8	0-1	2-3	2	2	4	3	6	0	0	0	0	19
	Team					1	0	1				1			
	Totals		22-59	10-25	8-11	12	25	37	23	62	14	21	1	9	200

FG % 1st Half: 10-27 37.0% 2nd half: 12-32 37.5% 3FG % 1st Half: 4-11 36.4% 2nd half: 6-14 42.9% FT % 1st Half: 2-3 66.7% 2nd half: 6-8 75.0% Game: 22-59 37.3% Game: 10-25 40.0% Game: 8-11 72.7%

Total 3-Ptr

#### Iowa 72 • 14-3, 3-3

		· Iotai				Jour	ius .							
##	Player	FG-FGA	FG-FGA	FT-FTA	Off	Def	Tot	PF	TP	Α	TO	Blk	Stl	Min
55	Luka Garza f	6-7	1-2	3-4	1	3	4	3	16	1	1	1	1	27
25	Tyler Cook	5-10	0-0	5-9	2	6	8	1	15	0	5	2	2	30
03	Jordan Bohannon	1-7	1-3	3-4	1	3	4	2	6	8	2	0	2	34
04	Isaiah Moss	3-7	1-4	2-2	0	1	1	4	9	0	0	0	1	26
10	Joe Wieskamp	3-7	0-2	4-4	1	6	7	2	10	2	1	2	2	32
01	Maishe Dailey	0-1	0-0	0-0	0	2	2	1	0	1	1	0	1	8
15	Ryan Kriener	5-7	1-1	0-0	1	1	2	1	11	0	2	1	0	13
30	Connor McCaffery	0-1	0-0	1-2	1	0	1	1	1	0	1	0	1	14
51	Nicholas Baer	2-8	0-4	0-0	2	3	5	0	4	3	1	0	1	16
	Team				0	3	3							
	Totals	25-55	4-16	18-25	9	28	37	15	72	15	14	6	11	200

Rebounds

FG % 1st Half: 10-28 35.7% 2nd half: 15-27 55.6% Game: 25-55 45.5% 3FG % 1st Half: 2-10 20.0% 2nd half: 2-6 33.3% Game: 4-16 25.0% FT% 1st Half: 2-5 40.0% 2nd half: 16-20 80.0% Game: 18-25 72.0%

Deadball Rebounds 3

Officials: Kelly Pfeifer,Rob Riley,Paul Szelc Technical fouls: Ohio State-None. Iowa-None. Attendance: 14528

Score by periods	1st	2nd	Total
Ohio State	26	36	62
Iowa	24	48	72

Last FG - OSU 2nd-00:39, IOWA 2nd-00:52. Largest lead - OSU by 4 1st-10:13, IOWA by 16 2nd-05:14. OSU led for 13:04. IOWA led for 24:03. Game was tied for 02:53.

Score tied - 5 times. Lead changed - 13 times

### Game 18 - Iowa 72, #16 Ohio State 62

Official Basketball Box Score -- Game Totals -- Final Statistics Towa vs Penn State 01/16/19 7:00 p.m. at Bryce Jordan Center, University Park, PA

#### Iowa 89 • 15-3, 4-3

			Total	3-Ptr		Rel	ooun	ids į							
##	Player		FG-FGA	FG-FGA	FT-FTA	Off	Def	Tot	PF	TP	Α	TO	Blk	StI	Min
51	Nicholas Baer	f	1-4	0-2	1-2	0	5	5	0	3	2	2	0	2	21
55	Luka Garza	f	9-17	0-2	4-5	3	9	12	3	22	0	4	0	0	30
03	Jordan Bohannon	g	6-10	5-8	2-2	1	2	3	2	19	6	1	0	0	34
04	Isaiah Moss	g	4-6	4-4	0-0	0	0	0	0	12	2	1	0	1	21
10	Joe Wieskamp	g	3-10	0-3	4-4	2	5	7	2	10	0	1	1	2	31
01	Maishe Dailey		1-4	1-4	0-0	0	2	2	1	3	1	0	0	0	14
15	Ryan Kriener		6-8	2-3	1-3	1	2	3	2	15	5	1	0	2	21
20	Riley Till		1-1	0-0	0-0	0	0	0	0	2	0	0	0	0	3
30	Connor McCaffery		1-4	0-2	1-2	0	2	2	1	3	2	1	0	2	25
	Team					1	2	3							
	Totals		32-64	12-28	13-18	8	29	37	11	89	18	11	1	9	200

FG % 1st Half: 13-31 41.9% 2nd half: 19-33 57.6% Game: 32-64 50.0% 3FG % 1st Half: 9-19 47.4% 2nd half: 3-9 33.3% Game: 12-28 42.9% FT % 1st Half: 5-6 83.3% 2nd half: 8-12 66.7% Game: 13-18 72.2%

Rebounds

#### Penn State 82 • 7-11, 0-7

			Total	3-Ptr		Rel	ooun	ıds							
#:	≠ Player		FG-FGA	FG-FGA	FT-FTA	Off	Def	Tot	PF	TP	Α	TO	Blk	Stl	Min
11	Stevens, Lamar	f	4-18	0-5	0-0	1	7	8	2	8	4	1	1	0	37
24	Watkins, Mike	f	5-5	0-0	1-4	2	9	11	2	11	2	0	4	2	26
02		g	5-10	4-9	0-0	0	2	2	3	14	1	2	0	0	33
05	Wheeler, Jamari	g	1-4	1-3	2-2	0	4	4	3	5	7	1	0	0	21
23	Reaves, Josh	g	6-12	4-9	0-0	0	1	1	4	16	7	5	0	4	31
01	Zemgulis, Deivis		1-1	1-1	0-0	0	0	0	0	3	0	1	0	0	3
10	McCloskey, Kyle		1-2	1-2	0-0	0	0	0	0	3	0	0	0	0	8
13	Bolton, Rasir		5-10	1-6	5-5	0	1	1	3	16	2	2	0	0	27
21	Harrar, John		2-2	0-0	2-2	2	3	5	3	6	0	0	0	0	14
	Team					2	1	3							
	Totals		30-64	12-35	10-13	7	28	35	20	82	23	12	5	6	200

FG % 1st Half: 18-36 50.0% 2nd half: 12-28 42.9% 3FG % 1st Half: 7-19 36.8% 2nd half: 5-16 31.3% FT % 1st Half: 2-2 100.0 2nd half: 8-11 72.7%

Deadball Rebounds

Officials: Bo Boroski, Steve McJunkins, Chris Beaver Technical fouls: Iowa-Luka Garza. Penn State-None. Attendance: 7733

Score by periods	1st	2nd	Total
Iowa	40	49	89
Penn State	45	37	82

Last FG - IOWA 2nd-00:36, PSU 2nd-02:19. Largest lead - IOWA by 9 1st-07:34, PSU by 8 1st-18:49. IOWA led for 11:56. PSU led for 24:31. Game was tied for 03:33.

Score tied - 6 times. Lead changed - 11 times.

### Game 19 - Iowa 95, Illinois 71

Official Baskethall Box Score -- Game Totals -- Final Statistics 01/20/19 12:00 p.m. at Carver-Hawkeye Arena - Iowa City, IA

#### Illinois 71 • 5-13, 1-6

		Total	3-Ptr											
##	Player	FG-FGA	FG-FGA	FT-FTA	Off	Def	Tot	PF	TP	Α	TO	Blk	Stl	Min
02	Kipper Nichols	0-1	0-0	0-2	1	0	1	3	0	1	0	0	0	11
15	Giorgi Bezhanishvili	5-9	0-0	1-1	6	1	7	5	11	0	6	0	0	24
01	Trent Frazier	4-18	3-11	1-2	0	2	2	1	12	2	1	0	1	34
11	Ayo Dosunmu	6-15	1-6	2-2	2	2	4	0	15	6	1	0	2	32
20	Da'Monte Williams	1-4	1-3	0-0	2	0	2	0	3	1	0	0	1	27
00	Alan Griffin	3-4	2-3	0-0	0	1	1	0	8	0	1	0	1	7
04	Zach Griffith	0-0	0-0	0-0	0	1	1	0	0	0	0	0	0	3
05	Tevian Jones	1-3	1-3	0-0	1	0	1	3	3	1	0	0	2	16
10	Andres Feliz	1-4	0-0	2-2	0	1	1	0	4	0	1	0	2	14
23	Aaron Jordan	4-9	3-6	0-0	2	2	4	5	11	3	1	0	0	19
32	Tyler Underwood	0-0	0-0	0-0	0	0	0	0	0	0	0	0	0	2
34	Samba Kane	2-2	0-0	0-0	0	0	0	0	4	1	0	3	0	8
35	Samson Oladimeji	0-0	0-0	0-0	1	0	1	1	0	0	0	0	0	3
	Team				2	3	5				1			
	Totals	27-69	11-32	6-9	17	13	30	18	71	15	12	3	9	200

FG % 1st Half: 8-28 28.6% 2nd half: 19-41 46.3% Game: 27-69 39.1% BFG % 1st Half: 5-18 27.8% 2nd half: 6-14 42.9% Game: 11-32 34.4% FT % 1st Half: 3-6 50.0% 2nd half: 3-3 100.0 Game: 6-9 66.7%

#### Iowa 95 • 16-3, 5-3

		lotal	3-Ptr		Rel	ooun	ds .							
##	Player	FG-FGA	FG-FGA	FT-FTA	Off	Def	Tot	PF	TP	Α	TO	Blk	Stl	Min
55	Luka Garza f	9-15	0-3	2-2	0	2	2	0	20	2	1	2	0	30
25	Tyler Cook c	2-2	0-0	3-4	0	7	7	2	7	4	5	1	0	29
03	Jordan Bohannon g	3-4	2-2	2-2	0	3	3	1	10	4	1	0	1	22
04	Isaiah Moss g	7-12	5-6	2-2	0	3	3	1	21	6	0	1	0	23
10	Joe Wieskamp g	8-8	6-6	2-2	0	5	5	1	24	3	1	0	1	33
00	Michael Baer	0-0	0-0	0-2	0	0	0	0	0	0	0	0	0	2
01	Maishe Dailey	2-2	0-0	0-0	0	0	0	0	4	0	0	0	0	12
13	Austin Ash	0-1	0-1	0-0	0	1	1	0	0	0	0	0	1	2
15	Ryan Kriener	0-1	0-0	0-0	1	0	1	3	0	1	3	0	0	10
20	Riley Till	0-0	0-0	0-0	0	0	0	0	0	0	0	0	0	2
30	Connor McCaffery	1-2	0-0	1-2	0	1	1	2	3	8	2	0	0	21
51	Nicholas Baer	2-3	2-3	0-0	0	3	3	1	6	1	1	1	0	14
	Team				2	1	3				1			
	Totals	34-50	15-21	12-16	3	26	29	11	95	29	15	5	3	200

FG % 1st Half: 13-19 68.4% 2nd half: 21-31 67.7% Game: 34-50 68.0% 3FG % 1st Half: 5-6 83.3% 2nd half: 10-15 66.7% Game: 15-21 71.4% FT % 1st Half: 8-10 80.0% 2nd half: 4-6 66.7% Game: 12-16 75.0%

Deadball Rebounds

Officials: Rob Kueneman,Lamont Simpson,Larry Scirotto Technical fouls: Illinois-None. Iowa-None. Attendance: 13589

Score by periods	1st	2nd	iotai
Illinois	24	47	71
Iowa	39	56	95

Last FG - ILLINOIS 2nd-00:19, IOWA 2nd-02:47. Largest lead - ILLINOIS None, IOWA by 27 2nd-02:47. ILLINOIS led for 00:00. IOWA led for 38:49. Game was tied for 01:11.

Off 2nd Fast T/O Chance Break Bench 14 13 15 30 20 5 18 13

Score tied - 1 time. Lead changed - 0 times.

### Game 20 - #6 Michigan State 82, Iowa 67

Official Basketball Box Score -- Game Totals -- Final Statistics

01/24/19 6:00 p.m. at Carver-Hawkeye Arena - Iowa City, IA

#### Michigan State 82 • 18-2, 9-0

			rotar	3-PLF		. Kei	Jour	ius							
##	Player		FG-FGA	FG-FGA	FT-FTA	Off	Def	Tot	PF	TP	Α	TO	Blk	Stl	Min
11	Aaron Henry	f	2-3	0-0	2-3	1	3	4	2	6	2	3	0	2	24
25	Kenny Goins	f	3-6	1-4	0-0	2	6	8	3	7	2	2	0	0	31
44	Nick Ward	f	7-10	0-0	7-7	1	9	10	2	21	0	3	1	0	28
05	Cassius Winston	9	6-14	3-5	8-8	0	1	1	1	23	7	3	1	0	35
20	Matt McQuaid	9	3-12	3-9	0-0	1	2	3	0	9	3	1	0	1	34
00	Kyle Ahrens		2-2	1-1	0-0	1	2	3	0	5	0	1	0	0	13
03	Foster Loyer		0-0	0-0	0-0	0	2	2	1	0	2	1	0	0	4
10	Jack Hoiberg		0-0	0-0	0-0	0	0	0	0	0	0	1	0	0	1
13	Gabe Brown		0-0	0-0	0-0	0	1	1	0	0	0	0	0	0	4
14	Brock Washington		0-0	0-0	0-0	0	0	0	0	0	0	0	0	0	1
15	Thomas Kithier		2-2	0-0	2-2	3	2	5	0	6	0	0	0	0	9
23	Xavier Tillman		2-2	0-0	1-1	2	2	4	3	5	0	1	0	0	13
30	Marcus Bingham Jr.		0-0	0-0	0-0	0	0	0	1	0	0	0	0	0	2
41	Conner George		0-0	0-0	0-0	0	0	0	0	0	0	0	0	0	1
	Team					0	1	1				3			
	Totals	Т	27-51	8-19	20-21	11	31	42	13	82	16	19	2	3	200

FG % 1st Half: 9-24 37.5% 2nd half: 18-27 66.7% Game: 27-51 52.9% 3FG % 1st Half: 2-9 22.2% 2nd half: 61-0 60.0% Game: 8-19 42.1% FT % 1st Half: 11-11 10.00 2nd half: 9-10 90.0% Game: 20-21 95.2%

Deadball Rebounds

#### Iowa 67 • 16-4, 5-4

			Total	3-Ptr		Rel	oour	ıds							
##	Player		FG-FGA	FG-FGA	FT-FTA	Off	Def	Tot	PF	TP	Α	TO	Blk	Stl	Min
55	Luka Garza	f	8-14	1-2	3-3	0	3	3	2	20	0	1	0	1	26
25	Tyler Cook	С	8-17	0-0	1-1	2	4	6	2	17	2	1	0	1	35
03	Jordan Bohannon	g	1-7	1-7	0-0	1	1	2	1	3	3	1	0	0	34
04	Isaiah Moss	g	1-7	0-2	0-0	0	0	0	1	2	0	1	0	2	18
10	Joe Wieskamp	g	2-6	1-5	0-0	1	2	3	3	5	0	1	0	2	25
01	Maishe Dailey		1-3	0-1	0-0	0	0	0	1	2	0	0	0	0	8
15	Ryan Kriener		0-0	0-0	0-0	1	3	4	3	0	0	0	0	0	11
20	Riley Till		1-1	0-0	2-2	0	0	0	0	4	0	0	0	1	2
30	Connor McCaffery		1-5	0-0	2-2	2	0	2	2	4	5	0	0	1	21
51	Nicholas Baer		4-10	2-7	0-0	3	0	3	1	10	3	0	0	1	20
	Team					2	1	3				2			
	Totals		27-70	5-24	8-8	12	14	26	16	67	13	7	0	9	200

Officials: Bill Ek,Kelly Pfeifer,Paul Szelc Technical fouls: Michigan State-None. Iowa-None. Attendance: 14416

1st	2nd	Total
31	51	82
35	32	67
	31 35	31 51 35 32

Last FG - MSU 2nd-00:46, IOWA 2nd-00:27. Largest lead - MSU by 19 2nd-02:23, IOWA by 8 2nd-19:09. MSU led for 25:01. IOWA led for 11:40. Game was tied for 03:13.

Off 2nd Fast T/O Chance Break Bench 6 14 17 16 19 14 8 20

Score tied - 3 times. Lead changed - 5 times.





### Game 21 - Minnesota 92, Iowa 87

#### Official Basketball Box Score -- Game Totals -- Final Statistics Iowa vs Minnesota 01/27/19 4:05 p.m. at Williams Arena - Minneapolis, MN

#### Iowa 87 • 16-5, 5-5

			Total												
##	Player		FG-FGA	FG-FGA	FT-FTA	Off I	Def	Tot	PF	TP	Α	TO	Blk	Stl	Min
55	Luka Garza	f	9-13	3-4	4-4	1	2	3	4	25	1	2	0	0	28
25	Tyler Cook	c	8-14	0-0	2-7	0	9	9	2	18	4	5	0	0	31
03	Jordan Bohannon	g	1-3	0-0	0-0	0	0	0	2	2	5	3	0	0	21
04	Isaiah Moss	g	8-14	6-10	1-2	1	5	6	3	23	3	1	0	2	33
10	Joe Wieskamp	g	0-2	0-1	3-4	0	3	3	2	3	1	0	0	1	20
01	Maishe Dailey		0-1	0-0	0-0	1	0	1	3	0	1	0	0	1	11
15	Ryan Kriener		3-6	0-0	0-0	3	0	3	1	6	3	1	0	0	17
20	Riley Till		0-1	0-1	0-0	0	0	0	0	0	0	0	0	1	4
30	Connor McCaffery		0-1	0-1	1-2	0	1	1	3	1	3	0	0	1	19
51	Nicholas Baer		3-4	1-1	2-2	3	2	5	3	9	2	1	1	1	16
	Team					1	2	3							
	Totals		32-59	10-18	13-21	10	24	34	23	87	23	13	1	7	200
3FG	FG % 1st Half: 18-30 60.0% 2nd half: 14-29 48.3% Game: 32-59 54.2% Deadball 3FG % 1st Half: 6-9 66.7% 2nd half: 4-9 44.4% Game: 10-18 55.6% Rebounds FT % 1st Half: 4-6 66.7% 2nd half: 9-15 60.0% Game: 13-21 61.9% 5														

#### Minnesota 92 • 15-5, 5-4

			Total	3-Ptr											
##	Player		FG-FGA	FG-FGA	FT-FTA	Off	Def	Tot	PF	TP	Α	TO	Blk	StI	Min
03	Jordan Murphy	f	7-9	1-1	8-11	5	6	11	3	23	6	1	2	0	34
24	Eric Curry	f	3-4	0-0	2-4	0	2	2	1	8	3	2	0	1	28
01	Dupree McBrayer	g	1-4	0-2	4-7	0	4	4	4	6	7	1	0	2	31
05	Amir Coffey	g	8-15	2-4	5-7	0	3	3	2	23	5	3	0	1	36
22	Gabe Kalscheur	g	7-16	3-10	2-2	0	1	1	1	19	3	0	1	2	36
11	Isaiah Washington		3-4	1-1	0-0	0	0	0	1	7	0	2	0	0	13
21	Jarvis Omersa		0-0	0-0	0-0	0	0	0	2	0	0	0	0	0	2
31	Brock Stull		0-0	0-0	0-0	0	0	0	0	0	1	0	0	0	4
35	Matz Stockman		3-4	0-0	0-0	1	1	2	3	6	0	0	0	1	16
	Team					0	3	3							
	Totals	T	32-56	7-18	21-31	6	20	26	17	92	25	9	3	7	200

FG % 1st Half: 21-32 65.6% 2nd half: 11-24 45.8% Game: 32-56 57.1% 3FG % 1st Half: 5-11 45.5% 2nd half: 2-7 28.6% Game: 7-18 38.9% FT % 1st Half: 8-8 10.00. 2nd half: 13-23 56.5% Game: 21-31 67.7%

Deadball Rebounds

Officials: Rob Kueneman, Steve McJunkins, Terry Wymer Technical fouls: Iowa-None. Minnesota-None. Attendance: 11582

Score by periods	1st	2nd	Total
Iowa	46	41	87
Minnesota	55	37	92

Last FG - IOWA 2nd-00:01, MINN 2nd-00:35. Largest lead - IOWA by 1 1st-16:53, MINN by 16 2nd-05:50. IOWA led for 02:02. MINN led for 36:20. Game was tied for 01:38.

Po	oints	In Paint	Off T/O	2nd Chance	Fast Break	Bench
IC	NA	38	10	16	13	16
M	INN	40	16	9	18	13

Score tied - 2 times. Lead changed - 8 times.

### Game 22 - Iowa 74, #5 Michigan 59

Official Basketball Box Score -- Game Totals -- Final Statistics 02/01/19 6:00 p.m. at Carver-Hawkeye Arena - Iowa City, IA

#### Michigan 59 • 20-2, 9-2

		Total	3-Ptr		Rel	boun	ds							
##	Player	FG-FGA	FG-FGA	FT-FTA	Off	Def	Tot	PF	TP	Α	TO	Blk	Stl	Min
13	Ignas Brazdeikis f	6-15	2-4	2-4	1	5	6	3	16	1	2	0	3	35
15	Jon Teske c	4-7	0-1	0-1	4	4	8	5	8	1	0	1	0	13
01	Charles Matthews g	2-12	2-7	0-0	0	7	7	2	6	1	0	0	0	36
02	Jordan Poole g	5-12	3-9	3-3	0	2	2	3	16	1	3	0	1	27
03	Zavier Simpson g	3-8	0-5	4-4	0	8	8	1	10	7	3	0	0	38
00	David DeJulius	0-1	0-1	0-0	1	0	1	0	0	0	0	0	0	4
04	Isaiah Livers	1-4	1-4	0-0	0	1	1	4	3	0	0	1	0	14
05	Adrien Nunez	0-0	0-0	0-0	0	0	0	0	0	0	0	0	0	1
11	Colin Castleton	0-1	0-1	0-0	0	2	2	0	0	0	0	1	0	3
23	Brandon Johns Jr.	0-1	0-0	0-0	0	0	0	1	0	0	0	0	0	10
51	Austin Davis	0-1	0-0	0-0	0	0	0	0	0	0	0	0	0	5
55	Eli Brooks	0-3	0-1	0-0	0	0	0	1	0	0	0	0	1	14
	Team				0	1	1							
	Totals	21-65	8-33	9-12	6	30	36	20	59	11	8	3	5	200

FG % 1st Half: 9-28 32.1% 2nd half: 12-37 32.4% Game: 21-65 32.3% 3FG % 1st Half: 4-13 30.8% 2nd half: 4-20 20.0% Game: 8-33 24.2% FT % 1st Half: 7-9 77.8% 2nd half: 2-3 66.7% Game: 9-12 75.0%

#### Iowa 74 • 17-5, 6-5

		Total	3-Ptr		Rel	ooun	ıds							
##	Player	FG-FGA	FG-FGA	FT-FTA	Off	Def	Tot	PF	TP	Α	TO	Blk	Stl	Min
55	Luka Garza f	8-12	1-3	2-4	2	6	8	3	19	0	1	2	0	21
25	Tyler Cook c	2-9	0-0	3-6	1	7	8	2	7	0	2	1	0	26
03	Jordan Bohannon g	2-6	2-4	2-2	0	1	1	1	8	2	2	0	0	28
04	Isaiah Moss g	0-7	0-1	0-0	0	2	2	0	0	2	0	0	0	23
10	Joe Wieskamp g	6-10	1-3	3-4	1	6	7	2	16	2	1	0	5	32
01	Maishe Dailey	0-0	0-0	0-0	0	2	2	1	0	2	0	0	0	12
15	Ryan Kriener	6-9	1-1	2-4	3	7	10	2	15	1	2	0	1	22
30	Connor McCaffery	1-2	0-0	2-2	0	1	1	3	4	0	1	0	1	17
51	Nicholas Baer	1-2	1-2	2-2	0	6	6	0	5	1	0	2	0	19
	Team				0	3	3				1			
	Totals	26-57	6-14	16-24	7	41	48	14	74	10	10	5	7	200

FG % 1st Half: 15-31 48.4% 2nd half: 11-26 42.3% Game: 26-57 45.6% 3FG % 1st Half: 4-7 57.1% 2nd half: 2-7 28.6% Game: 6-14 42.9% FT % 1st Half: 8-11 72.7% 2nd half: 8-13 61.5% Game: 16-24 67.8%

Officials: Lewis Garrison,D.J. Carstensen,Terry Wymer Technical fouls: Michigan-None. Iowa-None. Attendance: 15056

Score by periods	1st	2nd	Total
Michigan	29	30	59
Iowa	42	32	74

Last FG - MICHIGAN 2nd-02:22, IOWA 2nd-02:34. Largest lead - MICHIGAN by 5 1st-10:48, IOWA by 16 2nd-05:18. MICHIGAN led for 03:39. IOWA led for 30:46. Game was tied for 05:35.

Deadball Rebounds 0

Score tied - 7 times. Lead changed - 6 times.





## **IOWA HAWKEYE BASKETBALL** Iowa Combined Team Statistics (as of Feb 01, 2019) Conference games only

RECORD:	OVERALL	HOME	AWAY	NEUTRAL
ALL GAMES	6-5	4-2	2-3	0-0
CONFERENCE	6-5	4-2	2-3	0-0
NON-CONFERENCE	0-0	0-0	0-0	0-0

					Total		3-Poi	nt	F-Thro	W		Rebou	nds									
##	Player	gp-gs	min	avg	fg-fga	fg%	3fg-fga	3fg%	ft-fta	ft%	off	def	tot	avg	pf	dq	а	to	blk	stl	pts	avg
55	Luka Garza	10-8	243	24.3	60-111	.541	7-26	.269	37-43	.860	17	34	51	5.1	27	0	10	16	6	2	164	16.4
25	Tyler Cook	9-9	288	32.0	52-102	.510	0-0	.000	34-52	.654	17	57	74	8.2	23	0	18	31	6	6	138	15.3
10	Joe Wieskamp	11-11	318	28.9	41-88	.466	16-40	.400	24-31	.774	15	47	62	5.6	21	0	12	9	6	17	122	11.1
04	Isaiah Moss	11-11	285	25.9	41-97	.423	20-40	.500	17-21	.810	7	21	28	2.5	16	0	28	11	2	9	119	10.8
03	Jordan Bohannon	11-11	331	30.1	30-84	.357	22-54	.407	29-32	.906	4	20	24	2.2	14	0	39	16	0	4	111	10.1
15	Ryan Kriener	11-2	171	15.5	29-52	.558	5-10	.500	12-18	.667	13	21	34	3.1	22	0	13	16	5	5	75	6.8
51	Nicholas Baer	11-3	207	18.8	23-53	.434	12-34	.353	10-15	.667	12	36	48	4.4	16	0	17	7	10	13	68	6.2
30	Connor McCaffery	11-0	206	18.7	8-33	.242	0-7	.000	12-18	.667	8	13	21	1.9	21	0	30	10	0	7	28	2.5
01	Maishe Dailey	11-0	130	11.8	9-21	.429	2-10	.200	0-0	.000	1	13	14	1.3	15	0	8	5	0	4	20	1.8
20	Riley Till	7-0	17	2.4	2-3	.667	0-1	.000	5-6	.833	1	0	1	0.1	6	0	0	0	0	2	9	1.3
00	Michael Baer	1-0	2	2.0	0-0	.000	0-0	.000	0-2	.000	0	0	0	0.0	0	0	0	0	0	0	0	0.0
13	Austin Ash	1-0	2	2.0	0-1	.000	0-1	.000	0-0	.000	0	1	1	1.0	0	0	0	0	0	1	0	0.0
	Team										16	17	33					5				
	Total	11	2200		295-645	.457	84-223	.377	180-238	.756	111	280	391	35.5	181	0	175	126	35	70	854	77.6
	Opponents	11	2200		302-664	.455	87-272	.320	152-197	.772	105	268	373	33.9	224	6	197	121	34	67	843	76.6

TEAM STATISTICS	IOWA	OPP
SCORING	854	843
Points per game	77.6	76.6
Scoring margin	+1.0	-
FIELD GOALS-ATT	295-645	302-664
Field goal pct	.457	.455
3 POINT FG-ATT	84-223	87-272
3-point FG pct	.377	.320
3-pt FG made per game	7.6	7.9
FREE THROWS-ATT	180-238	152-197
Free throw pct	.756	.772
F-Throws made per game	16.4	13.8
REBOUNDS	391	373
Rebounds per game	35.5	33.9
Rebounding margin	+1.6	-
ASSISTS	175	197
Assists per game	15.9	17.9
TURNOVERS	126	121
Turnovers per game	11.5	11.0
Turnover margin	-0.5	-
Assist/turnover ratio	1.4	1.6
STEALS	70	67
Steals per game	6.4	6.1
BLOCKS	35	34
Blocks per game	3.2	3.1
ATTENDANCE	84427	54852
Home games-Avg/Game	6-14071	5-10970
Neutral site-Avg/Game	-	0-0

Score by Periods	1st	2nd	Totals
lowa	399	455	854
Opponents	406	437	843

	Date	Opponent		Score	Att.
*	11/30/18	WISCONSIN	L	66-72	15056
*	12/03/18	at Michigan State	L	68-90	14797
*	01/03/19	at Purdue	L	70-86	13701
*	01/06/19	NEBRASKA	W	93-84	11782
*	01/09/19	at Northwestern	W	73-63	7039
*	01/12/19	OHIO STATE	W	72-62	14528
*	01/16/19	at Penn State	W	89-82	7733
*	01/20/19	ILLINOIS	W	95-71	13589
*	01/24/19	MICHIGAN STATE	L	67-82	14416
*	01/27/19	at Minnesota	L	87-92	11582
*	02/01/19	MICHIGAN	W	74-59	15056

<sup>^ = 2</sup>K Empire Classic - New York, NY \* = Conference game

<sup>% =</sup> The Hy-Vee Classic - Des Moines, IA

# IOWA HAWKEYE BASKETBALL Iowa Combined Team Statistics (as of Feb 01, 2019) All games

RECORD:	OVERALL	HOME	AWAY	NEUTRAL
ALL GAMES	17-5	12-2	2-3	3-0
CONFERENCE	6-5	4-2	2-3	0-0
NON-CONFERENCE	11-0	8-0	0-0	3-0

					Total		3-Poir	nt	F-Thro	W		Rebou	ınds									
##	Player	gp-gs	min	avg	fg-fga	fg%	3fg-fga	3fg%	ft-fta	ft%	off	def	tot	avg	pf	dq	а	to	blk	stl	pts	avg
25	Tyler Cook	20-20	618	30.9	115-204	.564	0-4	.000	93-137	.679	51	111	162	8.1	40	0	51	64	12	14	323	16.2
55	Luka Garza	19-17	444	23.4	104-188	.553	16-47	.340	62-73	.849	31	61	92	4.8	46	0	16	27	12	8	286	15.1
10	Joe Wieskamp	22-22	581	26.4	83-165	.503	36-84	.429	49-67	.731	30	80	110	5.0	41	0	23	27	9	23	251	11.4
03	Jordan Bohannon	22-22	645	29.3	61-167	.365	46-121	.380	58-67	.866	5	46	51	2.3	34	0	73	32	0	14	226	10.3
04	Isaiah Moss	22-22	513	23.3	73-170	.429	36-79	.456	33-39	.846	9	48	57	2.6	38	0	51	25	6	20	215	9.8
51	Nicholas Baer	22-5	425	19.3	46-105	.438	25-66	.379	30-46	.652	26	76	102	4.6	30	0	29	17	25	28	147	6.7
15	Ryan Kriener	22-2	302	13.7	49-87	.563	8-20	.400	22-33	.667	18	53	71	3.2	36	0	21	24	10	12	128	5.8
30	Connor McCaffery	21-0	411	19.6	23-64	.359	1-12	.083	59-74	.797	10	28	38	1.8	43	0	66	22	2	14	106	5.0
35	Cordell Pemsl	2-0	29	14.5	2-3	.667	0-0	.000	4-4	1.000	3	5	8	4.0	5	0	2	5	1	0	8	4.0
13	Austin Ash	5-0	31	6.2	5-15	.333	5-13	.385	0-1	.000	0	4	4	8.0	1	0	2	0	0	2	15	3.0
01	Maishe Dailey	22-0	310	14.1	22-61	.361	8-38	.211	13-17	.765	1	32	33	1.5	22	0	25	13	0	7	65	3.0
20	Riley Till	12-0	66	5.5	6-11	.545	0-3	.000	8-13	.615	5	4	9	8.0	11	0	3	3	2	4	20	1.7
24	Nicolas Hobbs	4-0	10	2.5	2-4	.500	1-2	.500	0-0	.000	0	1	1	0.3	0	0	3	1	0	0	5	1.3
00	Michael Baer	5-0	15	3.0	2-3	.667	1-1	1.000	1-4	.250	1	2	3	0.6	1	0	0	1	0	0	6	1.2
	Team										28	35	63					7				
	Total	22	4400		593-1247	.476	183-490	.373	432-575	.751	218	586	804	36.5	348	0	365	268	79	146	1801	81.9
	Opponents	22	4400		589-1346	.438	169-545	.310	257-368	.698	229	505	734	33.4	472	15	344	289	48	138	1604	72.9

Date

11/08/18

Opponent

**UMKC** 

TEAM STATISTICS	IOWA	OPP
SCORING	1801	1604
Points per game	81.9	72.9
Scoring margin	+9.0	-
FIELD GOALS-ATT	593-1247	589-1346
Field goal pct	.476	.438
3 POINT FG-ATT	183-490	169-545
3-point FG pct	.373	.310
3-pt FG made per game	8.3	7.7
FREE THROWS-ATT	432-575	257-368
Free throw pct	.751	.698
F-Throws made per game	19.6	11.7
REBOUNDS	804	734
Rebounds per game	36.5	33.4
Rebounding margin	+3.2	-
ASSISTS	365	344
Assists per game	16.6	15.6
TURNOVERS	268	289
Turnovers per game	12.2	13.1
Turnover margin	+1.0	-
Assist/turnover ratio	1.4	1.2
STEALS	146	138
Steals per game	6.6	6.3
BLOCKS	79	48
Blocks per game	3.6	2.2
ATTENDANCE	177664	92414
Home games-Avg/Game	14-12690	5-10970
Neutral site-Avg/Game	-	3-12521

	11/11/18	GREEN BAY	W	93-82	10597
٨	11/15/18	vs Oregon	W	77-69	14417
٨	11/16/18	vs Connecticut	W	91-72	10909
	11/21/18	ALABAMA STATE	W	105-78	12939
	11/27/18	PITTSBURGH	W	69-68	10158
*	11/30/18	WISCONSIN	L	66-72	15056
*	12/03/18	at Michigan State	L	68-90	14797
	12/06/18	IOWA STATE	W	98-84	13414
%	12/15/18	vs Northern Iowa	W	77-54	12236
	12/18/18	WESTERN CAROLINA	W	78-60	9642
	12/22/18	SAVANNAH STATE	W	110-64	13444
	12/29/18	BRYANT	W	72-67	13726
*	01/03/19	at Purdue	L	70-86	13701
*	01/06/19	NEBRASKA	W	93-84	11782
*	01/09/19	at Northwestern	W	73-63	7039
*	01/12/19	OHIO STATE	W	72-62	14528
*	01/16/19	at Penn State	W	89-82	7733
*	01/20/19	ILLINOIS	W	95-71	13589
*	01/24/19	MICHIGAN STATE	L	67-82	14416
*	01/27/19	at Minnesota	L	87-92	11582
*	02/01/19	MICHIGAN	W	74-59	15056
٨	= 2K Empire	Classic - New York, NY			

Score

77-63

W

Att.

9317

Score by Periods	1st	2nd	Totals
lowa	903	898	1801
Opponents	763	841	1604

<sup>&#</sup>x27; = 2K Empire Classic - New York, NY

<sup>\* =</sup> Conference game

<sup>% =</sup> The Hy-Vee Classic - Des Moines, IA