

17-7 Overall, 8-5 Big Ten

3 FINAL FOURS | 8 BIG TEN CHAMPIONSHIPS | 2 BIG TEN TOURNAMENT TITLES | 26 NCAA TOURNAMENTS

#21/17 IOWA (17-7, 8-5) at INDIANA (15-8, 5-7)

Feb. 13, 2020 // Bloomington, Indiana // Assembly Hall // 7:07 p.m. CT

IOWA HAWKEYES

Pos.	No.	Name	Ht.	Wt.	Yr.	Hometown	Statistical Summary
G	1	Joe Toussaint	6-0	185	Fr.	Bronx, N.Y.	6.7 ppg, 2.1 rpg, 2.7 apg
G	5	CJ Fredrick	6-3	195	RS-Fr.	Cincinnati, Ohio	11.5 ppg, 2.0 rpg, 2.7 apg
G	30	Connor McCaffery	6-5	205	RS-So.	Iowa City, Iowa	6.0 ppg, 4.6 rpg, 3.7 apg
F	10	Joe Wieskamp	6-6	210	So.	Muscatine, Iowa	14.8 ppg, 6.1 rpg, 1.8 apg
C	55	Luka Garza	6-11	260	Jr.	Washington, D.C.	23.2 ppg, 10.0 rpg, 1.7 bpg
Head Coach: Fran McCaffery (Penn, 1979); 10th Season at Iowa (189-139); 23rd Season Overall (440-316)							

INDIANA HOOSIERS

Pos.	No.	Name	Ht.	Wt.	Yr.	Hometown	Statistical Summary
G	1	Aljami Durham	6-5	185	Jr.	Lilburn, Ga.	9.7 ppg, 2.0 rpg, 2.5 apg
G	10	Rob Phinisee	6-1	190	So.	Lafayette, Ind.	7.0 ppg, 2.3 rpg, 3.1 apg
F	4	Trayce Jackson-Davis	6-9	245	Fr.	Greenwood, Ind.	13.8 ppg, 7.9 rpg, 1.9 bpg
F	3	Justin Smith	6-7	230	Jr.	Buffalo Grove, III.	11.3 ppg, 5.4 rpg, 1.1 spg
С	50	Joey Brunk	6-11	245	RS-Jr.	Indianapolis, Ind.	8.0 ppg, 6.0 rpg, 0.9 apg
Head Coach: Archie Miller (N.C. State, 2002): Third Season at Indiana (50-30): Ninth Season Overall (180-102)							

GAME #25 STORYLINES

- Three of Iowa's next four contests will be on the road and three of the next four will be one-plays (Indiana, Ohio State, Michigan State). Iowa is 3-0 this season in its one-plays, beating Northwestern, Rutgers, and Wisconsin.
- · All seven remaining regular season games for Iowa will be Quad 1 opportunities. The Hawkeyes have five Quad 1 wins and five Quad 2 victories. The 10 Quad 1 and Quad 2 wins are third most in the Big Ten behind Maryland (11) and Penn State (11).
- Iowa has five victories away from Iowa City (three true road wins), which is fourth most in the Big Ten behind six each by Maryland, Michigan State and Penn State.
- The Hawkeyes have posted five victories over ranked opponents this season.
- Luka Garza (23.1) and Joe Wieskamp (15.4) combine to average 38.5 points per game, which is the fifth best Division I scoring duo in the country.
- Luka Garza surpassed Bruce King and Ed Horton for 17th on Iowa's all-time scoring chart following his 22-point effort Saturday versus Nebraska. Garza has scored 20+ points in nine straight Big Ten games, the longest streak by a Hawkeye since Fred Brown in 1971.
- Connor McCaffery is the only player from a major conference with 85+ assists and less than 25 turnovers. He also leads the country in assist-to-turnover ratio (4.23).
- All-America candidate Luka Garza is one of only two players nationally to average better than 23 points and 9.9 rebounds per game. Garza ranks first in the Big Ten in scoring (23.1 ppg), second in double-doubles (13), and fourth in rebounding (9.9 rpg).
- lowa leads the Big Ten in scoring offense (79.1); the Hawkeyes led the conference in scoring two of the last six previous seasons, including last year. In Big Ten games only, lowa leads the league in scoring (77.8), field goal percentage (.443), and assists (17.2).
- Iowa and Maryland are the only Big Ten schools to have both their men's and women's basketball teams ranked in the AP Top 25 this week.
- Luka Garza is trying to become just the fourth Hawkeye over the last four decades to average better than 20 points per game. The other three are Adam Haluska (20.5) in 2007, Andre Woolridge (20.2) in 1997, and Roy Marble (20.5) in 1989.
- Luka Garza's 555 points are the most points to start a season by a Hawkeye in 49 years.
- Iowa is 12-1 at home, winning its last 11 straight at Carver-Hawkeye Arena since its only loss to DePaul (Nov. 11). Iowa has won 26 of its last 31 (.838) home games, dating back to last season.

2019-20 SCHEDULE/RESULTS

<u>Date</u>	Opponent (TV)	<u>Time</u>
Nov. 8	SIU Edwardsville	W, 87-60
Nov. 11	DePaul ^	L, 78-93
Nov. 15	Oral Roberts	W, 87-74
Nov. 21	North Florida \$	W, 83-68
Nov. 24	Cal Poly \$	W, 85-59
Nov. 28	vs. #12/12 Texas Tech #	W, 72-61
Nov. 29	vs. San Diego State #	L, 73-83
Dec. 3	at Syracuse %	W, 68-54
Dec. 6	at #4/5 Michigan	L, 91-103
Dec. 9	Minnesota	W, 72-52
Dec. 12	at Iowa State +	W, 84-68
Dec. 21	vs. Cincinnati *	W, 77-70
Dec. 29	Kennesaw State	W, 93-51
Jan. 4	vs. #21/21 Penn State ~	L, 86-89
Jan. 7	at Nebraska	L, 70-76
Jan. 10	#12/14 Maryland	W, 67-49
Jan. 14	at Northwestern	W, 75-62
Jan. 17	#19/20 Michigan	W, 90-83
Jan. 22	#24/25 Rutgers	W, 85-80
Jan. 27	Wisconsin	W, 68-62
Jan. 30	at #15/15 Maryland	L, 72-82
Feb. 2	#19/19 Illinois	W, 72-65
Feb. 5	at Purdue	L, 68-104
Feb. 8	Nebraska	W, 96-72
Feb. 13	at Indiana (BTN)	7:07 p.m.
Feb. 16	at Minnesota (FS1)	12:01 p.m.
Feb. 20	Ohio State (ESPN)	6:01 p.m.
Feb. 25	at Michigan State (ESPN/2)	6:01 p.m.
Feb. 29	Penn State (BTN)	11:01 a.m.
March 3	Purdue (BTN)	8:07 p.m.
March 8	at Illinois (BTN)	6 p.m.

all times listed are central

- ^ -- Gavitt Games Iowa City
- \$ -- Las Vegas Invitational Preliminary Game
- # -- Las Vegas Invitational Las Vegas
- % -- Big Ten/ACC Challenge
- + -- Iowa Corn Cy-Hawk Series
- * -- Chicago Legends Chicago (United Center)
- ~ -- played at The Palestra Philadelphia

PRONUNCIATION GUIDE

Michael Baer	BEAR
Bakari Evelynbuh-CAR-	ee EVE-uh-lyn
Luka Garza	LOU-kuh
Ryan Kriener	KREE-ner
Jack Nunge NONE-jee (rhyme:	s with bungee)
Cordell Pemsl	PEM-sull
Joe Toussaint	two-SAHNT
Joe Wieskamp	WEEZ-camp

MULTIMEDIA GAME INFORMATION

TELEVISION

BTN

MOBILE APPS/ONLINE

FOX SPORTS APP

Dave Revsine (PxP) Shon Morris (analyst)

- Hawkeye Radio Network
- XM 83 / Sirius 83

Gary Dolphin (PxP) Bob Hansen (analyst)

LIVE STATISTICS

• Sidearm

hawkeyesports.com









INSIDE TH	IE NUMI	BERS
	IOWA	IND
Scoring Average	79.1	72.3
Scoring Defense	71.7	66.9
Scoring Margin	+7.5	+5.5
FG%	.451	.452
FG% Defense	.433	.417
FT%	.747	.688
3-PT FG%	.351	.315
3-PT FG% Defense	.317	.331
Rebound Margin	+3.6	+7.3
Assists Per Game	17.8	13.3
Turnovers Per Game	11.9	13.3
Steals Per Game	6.5	5.4
Blocks Per Game	3.6	4.4
MICCELLE	a Molle e	-mane

Steals Per Game	6.5		5.4		
Blocks Per Game	3.6		4.4		
MISCEI	,LE	ANO	US S	TAT	5
Double-Figure Sco	ring Ga	mes			
Player	16-17	17-18	18-19	19-20	
Jordan Bohannon	17	22 20	20	4	63
Luka Garza			20 21	23	63 41
Rakari Evolyn				20	37
Joe Wieskamp Bakari Evelyn Cordell Pemsl	15 2	8		1 1	24
Rvan Kriener	2	2	7	5	19
CJ Fredrick Jack Nunge				12	12
Jack Nunge		7		2	9
Connor McCaffery Joe Toussaint Riley Till			3	4	7
Joe Toussaint			1	7	7 1
Riley Till			1		1
20-Point Scoring G	ames				
Player Luka Garza Lordan Bohannon	16-17	17-18	18-19	19-20	Career
Luka Garza		4 8	8	18	30 17
Jordan Bohannon Joe Wieskamp CJ Fredrick	5		3 4	1 5	9
CI Fredrick				3	3
Ryan Kriener				1	1
Davida Flavor Dal		6	_		
Double-Figure Rek Player Luka Garza Joe Wieskamp Cordell Pemsl	16-17	ng Game 17-18	18-19	19-20	Career
Luka Garza		5	10-13	13	19
Joe Wieskamp			1	3	4
Cordell Pemsl	2	1			
Ryan Kriener			1		1
Luka Garza Joe Wieskamp Cordell Pemsl Ryan Kriener Jack Nunge				1	1
Connor McCaffery				1	1
Double-Doubles					
Player Luka Garza	16-17	17-18		19-20	
Luka Garza		4	1	13	18
Jordan Bohannon	3	3		3	6 4
Cordell Pencl	1		1		1
Jordan Bohannon Joe Wieskamp Cordell Pemsl Jack Nunge				1	1
Cordell Pemsi Jack Nunge Ryan Kriener			1		1
	^				
4+ Three-Pointer (Player Jordan Rohannon	16 17	 17-18	18-19	19-20	Career
Jordan Bohannon Joe Wieskamp CJ Fredrick	8		,	2	31
Joe Wieskamp			6	3	9
CJ Fredrick				1	1
Luka Garza				1	1
5+ Assists Games.					
Player	16-17	17-18	18-19		
Jordan Bohannon	20	22	11	1 5	54 14
Connor McCaffery CJ Fredrick			9	6	6
Bakari Evelyn		1		3	4
Joe Wieskamp			1	2	3
Cordell Pemsl	1	1			2
Joe Wieskamp Cordell Pemsl Joe Toussaint				2	2
Ryan Kriener			1		1
3+ Steals Games					
Plaver	16-17	17-18		19-20	
Connor McCaffery Jordan Bohannon Joe Wieskamp			1	4	5
Jordan Bonannon		3	1	4	4
Joe Wieskamp Cordell Pemsl		2			2
Jack Nunge		2			2

MARGIN OF VICTORY/DEFEAT												
Points	1	2	3	4	5	6	7	8	9	10+	15+	20+
Wins	0	0	0	0	1	1	3	0	0	4	2	5
Losses	0	0	1	0	0	1	0	0	0	3	1	1

THE SETTING

No. 21/17 Iowa (17-7, 8-5) will travel to the state of Indiana for the second time in as many weeks, challenging Indiana (15-8, 5-7) on Thursday in the only regular season meeting between the two teams. Tipoff is set for 7:07 p.m. (CT) at Assembly Hall in Bloomington.

The Hawkeyes enter Thursday's game having won seven of their last nine games, while the Hoosiers have lost five of their last seven, including four straight.

ON THE AIR

Radio: Iowa games are broadcast on the Hawkeye Radio Network. Gary Dolphin handles the play-by-play, along with color commentator Bob Hansen. The network includes more than 40 stations that blanket the state of Iowa and include portions of Illinois, Nebraska, Minnesota, Missouri and Wisconsin.

TV: Thursday's game will be televised nationally on BTN. Dave Revsine and Shon Morris will call the action.

IOWA FALLS AT PURDUE

lowa led by as many as 38 points in a convincing 96-72 victory over Nebraska on Saturday in front of a sellout crowd at Carver-Hawkeye Arena. The win was Iowa's 11th straight at home.

- Iowa's 96 points are the most points scored by the Hawkeyes this season and the most against Nebraska in the 34-game series history.
- The 24-point win is the Hawkeyes' third largest margin of victory over Nebraska in the 34-game series.
- Iowa has beaten Nebraska 12 of the last 13 times in Iowa City.
- Big Ten leading scorer Luka Garza finished the contest with 22 points. Garza has now tallied 20+ in nine straight Big Ten games, the longest streak by a Hawkeye in 49 years. The All-American candidate has netted 20 points or more 18 times this season.
- Joe Wieskamp netted 20 of his career-high 30 points in the second half, reaching 20+ points for the fifth time this season.
- lowa outrebounded Nebraska (42-36), improving to 13-2 when outrebounding its foes.
- Jervay Green led the Huskers with 18 points, while Cam Mack contributed 13 points and Dachon Burke had 12.

ALL-TIME SERIES RECORDS

Indiana holds a 103-77 advantage in the series, dating back to 1909. The Hawkeyes swept the season series last year in Bloomington (77-72) and Iowa City (76-70 OT).

Two of the last six contests have been decided in overtime in Iowa City, with the Hawkeyes winning both (2017, 2019). The last three meetings have been decided by a combined 13 points (two in 2018; five in 2019; six in 2019).

Indiana holds a 60-30 advantage in games played at Bloomington. The teams have split the last four meetings at Bloomington, dating back to 2015.

2015	-20 I	DWA K	(AWKE)	YES ROS	TER

No.	Name	Pos.	Ht.	Wt.	Yr.	Hometown (Last School)
0	Michael Baer	F	6-7	205	Jr.	Bettendorf, Iowa (Bettendorf)
1	Joe Toussaint	G	6-0	185	Fr.	Bronx, New York (Cardinal Hayes)
2	Jack Nunge	F	6-11	245	RS-So.	Newburgh, Ind. (Castle)
3	Jordan Bohannon	G	6-1	185	Sr.	Marion, Iowa (Linn-Mar)
4	Bakari Evelyn	G	6-2	180	RS-Sr.	Detroit, Mich. (Nebraska/Valparaiso)
5	CJ Fredrick	G	6-3	195	RS-Fr.	Cincinnati, Ohio (Covington Catholic)
10	Joe Wieskamp	G	6-6	210	So.	Muscatine, Iowa (Muscatine)
13	Austin Ash	G	6-3	175	RS-So.	Cedar Rapids, Iowa (Mount Vernon)
15	Ryan Kriener	F	6-10	255	Sr.	Spirit Lake, Iowa (Spirit Lake)
20	Riley Till	F	6-7	200	RS-Jr.	Dubuque, Iowa (Wahlert)
22	Patrick McCaffery	F	6-9	190	Fr.	Iowa City, Iowa (West)
24	Nicolas Hobbs	G	6-2	200	Jr.	Chicago, III. (Fenwick)
30	Connor McCaffery	G	6-5	205	RS-So.	Iowa City, Iowa (West)
35	Cordell Pemsl	F	6-9	248	RS-Jr.	Dubuque, Iowa (Wahlert)
51	Aidan Vanderloo	G	6-2	190	Fr.	Sioux City, Iowa (Sioux City East)
55	Luka Garza	C	6-11	260	Jr.	Washington, D.C. (Maret)

Head Coach: Fran McCaffery

Assistant Coaches: Kirk Speraw, Sherman Dillard, Billy Taylor



19-20

1

Career



16-17

17-18 18-19

2

1

Joe Toussaint Luka Garza 3+ Blocks Games

Plaver Luka Garza Ryan Kriener

Jack Nunge

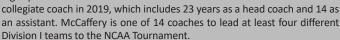
Cordell Pemsl

<u>HEAD COACH FRAN McCAFFERY</u>

Fran McCaffery, who is signed through the 2023 season, is in his 10th season as the head basketball coach at the University of Iowa and his 24th year overall as a college head coach. McCaffery has reached the 20-win plateau eight of the last 12 seasons, including four of the last six years.

McCaffery spent five seasons (2005-10) as the head coach at Siena, six years at UNC-Greensboro (1999-2005) and three seasons at Lehigh (1985-88) before joining the Hawkeyes.

McCaffery has three decades of Division I coaching experience. He concluded his 37th season as a



McCaffery, 59, holds a career mark of 442-316 (.583) and guided his teams to 12 postseason appearances (nine NCAA & four NIT). He is 191-139 (.578) at Iowa; the second winningest coach in program history. Mc-Caffery led Iowa to NCAA Tournament wins in three of the last five years (2015, 2016, and 2019).

Since taking over the Iowa program in 2010, the Hawkeyes have earned seven postseason tournament berths (4 NCAA, 3 NIT). McCaffery coached lowa to 25 victories in 2013, equaling the second-most win total in program history. McCaffery has guided seven different Hawkeyes to all-conference honors, including four straight first team honorees (2014-17). The last time lowa had four consecutive first-team all-league honorees was 1945-48.

McCaffery has posted upper division finishes in six of the last seven seasons at Iowa and 18 of 23 seasons as a head coach. He has posted 20 wins or more nine of the last 13 seasons, including five of the last seven years at Iowa (2013, 2014, 2015, 2016, and 2019). Iowa's 163 victories between 2013-19 are the most over an eight-year span at lowa since 1987-94.

McCaffery and the Hawkeyes have made Carver-Hawkeye Arena one of the most feared arenas to play nationally. Fans have embraced McCaffery and his team's style of play with attendance increasing by more than 50 percent since 2010. The Hawkeyes boast a 96-27 (.780) home record the last seven seasons, which includes a school-record 18 wins in 2014.

McCaffery's five years at Siena were the best in its 70-year history. He led the Saints on an incredible run that ended with three straight Metro Atlantic Athletic Conference championships and NCAA Tournament appearances.

McCaffery's Saints owned a 112-51 (.687) record in his five years with the program. He guided the Saints to four consecutive 20-win seasons. McCaffery's achievements earned the head coach Siena Hall of Fame recognition in 2017.

The 2009 MAAC Coach of the Year and 2010 District I Coach of the Year is the third winningest coach, by percentage, in league history (68-22, .756). He is the only coach to guide a MAAC program to two NCAA Tournament wins. McCaffery led his 2008 and 2009 teams to first round NCAA Tournament victories over Vanderbilt and Ohio State, respectively.

In his final two seasons at Siena, he coached the Saints to back-to-back 27-win campaigns and boasted a combined 39-3 (.929) record against MAAC opponents, which included MAAC Tournament contests.

McCaffery began his coaching career as an assistant at Penn (1982-83) and Lehigh (1983-85). After three seasons as head coach at Lehigh, he spent 11 seasons as an assistant at Notre Dame (1988-99).

McCaffery played basketball at Wake Forest his freshman year (1977-78) and then concluded his collegiate playing career at Penn his final three seasons (1979-82).

He earned his B.S. degree in Economics from The Wharton School (Penn) in 1982. McCaffery also earned a Master of Education from Lehigh in 1985.

COACHING HONORS

NABC District I Coach of the Year, 2009-10 MAAC Coach of the Year, 2008-09

HEAD COACHING EXPERIENCE

Lehigh (1985-88):	49-39 (.557); 8-6 (.571) League
UNC-Greensboro (1999-05)	90-87 (.508); 49-47 (.510) League
Siena (2005-10)	112-51 (.687); 68-22 (.756) League
Iowa (2010-present):	191-139 (.578); 86-91 (.485) League

THE McCAFFERY FILE

Born: May 23, 1959

Philadelphia, Pennsylvania Hometown:

High School: LaSalle, 1977

B.S. in Economics, The Wharton School (Penn), 1982 College:

Master of Education, Lehigh, 1985

Family: Wife, Margaret

Sons, Connor, Patrick and Jonathan Francis

Daughter, Marit Katherine

Brother, Jack (sportswriter in Philadelphia area)

Coaching Honors

MAAC Coach of the Year, 2009

NABC District I Coach of the Year, 2009-10

Coaching History (36 years)

1982-83	Assistant Coach, Penn
1983-85	Assistant Coach, Lehigh
1985-88	Head Coach, Lehigh

1988-99 Assistant Coach, Notre Dame Head Coach, UNC-Greensboro 1999-05

2005-10 Head Coach, Siena

2010-present Head Coach, University of Iowa

Coaching Chart

Overall (23 seasons): 442-316 (.583) At Iowa (nine seasons): 191-139 (.578) At Siena (five seasons): 112-51 (.688) At UNCG (six seasons): 90-87 (.508) At Lehigh (three seasons): 49-40 (.551) NCAA Tournament (nine appearances*): 5-8

NIT (four appearances): 6-4

*McCaffery is the first coach to bring three different programs from one-bid leagues to the NCAA Tournament (conferences that sent just one team the year his program advanced).

McCaffery in Postseason Play

1988	NCAA Tournament Lehigh
1989	NCAA Tournament Notre Dame
1990	NCAA Tournament Notre Dame

1992 NIT - - Notre Dame NIT - - Notre Dame 1997

2001 NCAA Tournament -- UNC-Greensboro

2002 NIT - - UNC-Greensboro 2008 NCAA Tournament -- Siena 2009 NCAA Tournament -- Siena 2010 NCAA Tournament -- Siena

2012 NIT -- Iowa 2013 NIT -- Iowa

2014 NCAA Tournament -- Iowa 2015 NCAA Tournament -- Iowa 2016 NCAA Tournament -- Iowa

2017 NIT -- Iowa

2019 NCAA Tournament -- Iowa

Playing Experience

Wake Forest, 1977-78 Penn, 1979-82







Big Ten Standings/Schedule

Team	Big Ten	Pct.	Overall	Pct.
Maryland	9-3	.750	19-4	.826
Illinois	8-4	.667	16-7	.696
Penn State	8-4	.667	18-5	.783
IOWA	8-5	.615	17-7	.708
Rutgers	8-5	.615	17-7	.708
Michigan State	e 8-5	.615	16-8	.667
Purdue	7-6	.538	14-10	.583
Wisconsin	7-6	.538	14-10	.583
Minnesota	6-7	.462	12-11	.522
Indiana	5-7	.417	15-8	.562
Ohio State	5-7	.417	15-8	.562
Michigan	5-7	.417	14-9	.609
Nebraska	2-10	.167	7-16	.304
Northwestern	1-11	.083	6-16	.273

Tuesday, Feb. 11

Penn State at Purdue, 5:30 p.m. Nebraska at Maryland, 7:30 p.m. Michigan State at Illinois, 8 p.m.

Wednesday, Feb. 12

Rutgers at Ohio State, 6 p.m. Michigan at Northwestern, 8 p.m.

Thursday, Feb. 13 IOWA at Indiana, 7 p.m.

Saturday, Feb. 15

Northwestern at Penn State, 11 a.m. Purdue at Ohio State, 11 a.m. Wisconsin at Nebraska, 1:15 p.m. Illinois at Rutgers, 3:30 p.m. Maryland at Michigan State, 5 p.m.

All times are central

National Rankings									
AP Poll	USA Today Poll								
Feb. 10	Feb. 10								
1. Baylor	1. Baylor								
2. Gonzaga	2. Gonzaga								
3. Kansas	3. Kansas								
4. San Diego State	4. San Diego State								
5. Louisville	5. Louisville								
6. Dayton	6. Dayton								
7. Duke	7. Duke								
8. Florida State	8. Florida State								
9. Maryland	9. Maryland								
10. Seton Hall	10. Seton Hall								
11. Auburn	11. Auburn								
12. Kentucky	12. Kentucky								
13. Penn State	13. Penn State								
14. West Virginia	14. West Virginia								
15. Villanova	15. Colorado								
16. Colorado	16. Villanova								
17. Oregon	17. IOWA								
18. Marqutte	18. Oregon								
19. Butler	19. Houston								
20. Houston	20. Butler								
21. IOWA	21. Creighton								
22. Illinois	22. Marquette								
23. Creighton	23. Illinois								
24. Texas Tech	24. Texas Tech								
25. LSU	25. Michigan State								

2019-20 IOWA CAPTAINS

Iowa captains are Jordan Bohannon, Luka Garza, Ryan Kriener, and Connor McCaffery.

SCOUTING INDIANA

- Indiana (61 NET Ranking) enters Thursday's game having lost its last four games in a row. Three of the four setbacks came by single digits.
- The Hoosiers lost their last outing, 74-62, to in-state rival Purdue on Saturday. The Boilermakers made five more free throws than Indiana and scored 17 points after forcing 14 turnovers defensively. True freshman Trayce Jackson-Davis posted game bests in scoring (16), rebounds (8), and blocked shots (3). Justin Smith tallied 11 points, while Jerome Hunter had 10.
- Thursday concludes a stretch for Indiana of four of six games at home. The Hoosiers boast a 12-3 home record inside Assembly Hall this season.
- Three Hoosiers average double figures in scoring: Trayce Jackson-Davis (13.8); Justin Smith (11.3); and Devonte Green (10.2). Indiana has two players who have made 24 or more 3-pointers this season: Green (34) and Aljami Durham (24). Jackson-Davis ranks 46th nationally in blocked shots per game (1.9) and 99th in double-doubles (6), while Durham is third in the Big Ten in free throw accuracy (.810).
- Indiana ranks 14th in the country in rebounding margin (+7.3); 26th in free throw attempts (541); 50th in blocked shots (4.4); and 51st in free throws made (372). The Hoosiers are third in the Big Ten in field goal percentage (.452), and last in 3-pointers made (5.3) and assist-to-turnover ratio (1.0).
- Archie Miller is in his third season as head coach at Indiana (50-39, .562) and ninth season overall as a collegiate head coach (189-102, .649).

LAST MEETING

Jordan Bohannon sank a game-tying 3-pointer with 28 seconds left in regulation before draining three more triples in overtime to lift lowa to a 76-70 win over Indiana on Feb. 22, 2019.

- Iowa recorded its first regular season sweep over Indiana since the 2010-11 season.
- Jordan Bohannon was held scoreless in the first half before finishing the game with 17 points. In addition to Bohannon's 17 points, Tyler Cook (18) and Luka Garza (16) each reached double figures for the home team.
- lowa never led in the second half and reclaimed its first lead since the first half at the 3:25 mark of overtime.
- lowa had a +8 rebounding margin (46-38) over Indiana. Nicholas Baer led all rebounders with 10 boards, while Luka Garza snagged nine and Tyler Cook had eight.
- lowa was 3-of-19 from 3-point range for the first 39:30 before finishing regulation and overtime making four of its final six 3-point attempts.
- Five Hoosiers scored in double figures: Juwan Morgan (15), Romeo Langford (14), Rob Phinisee (13), Evan Fitzner (11), and De'Ron Davis (10).

GET TO KNOW THE NAME -- CJ FREDRICK

Redshirt freshman CJ Fredrick has made an impact on this team. Fredrick was named to the Las Vegas Invitational All-Tournament Team after averaging 13 points, 3.5 assists, and 3.0 rebounds. He equaled a personal-best 21 points in lowa's win over Cincinnati.

Fredrick is third on the team in scoring (11.2), and first in the Big Ten in 3-point accuracy (.472, 42-of-89) and 14th in field goal percentage (.500, 80-of-160). His 11.2 points per game ranks third highest among Big Ten freshmen. Fredrick is 22-of-44 (.500) from 3-point range in 11 home games this season.

Fredrick was named Big Ten Freshman of the Week on Jan. 20, after averaging 16 points, four assists, and three rebounds in wins over Northwestern and Michigan.

The native of Cincinnati, Ohio, did not play at Syracuse due to a sore left quad and missed two and a half games (second half vs. Penn State; entire games vs. Nebraska and Maryland) due to a stress reaction in his left foot.

Fredrick has led Iowa in scoring four times (DePaul, Cal Poly, San Diego State, and Cincinnati).



ALL-AMERICA CANDIDATE LUKA GARZA

Luka Garza is a first-team midseason All-American by Sporting News, and named to the Wooden Award Late Season Top 20 List and Lute Olson National Player of the Year Award.

Garza is one of only two players in the nation (only player from a Power 5 Conference) averaging 23 points and 9.9 rebounds per game. He ranks first nationally with ten 20-point/10-rebound games this season, fourth in scoring (23.1), eighth in double-doubles (13), third in points per 40 minutes played (30.2), and 34th rebounding (9.9). His 13 double-doubles are the most by a Hawkeye in a single season since Reggie Evans' 18 during the 2001-02 season.

The native Washington, D.C., has totaled 555 points, the most by a Hawkeye to start a season since Fred Brown in 1970-71. He has scored 20+ points in nine straight Big Ten games, becoming the first Hawkeye to accomplish the feat since Fred Brown in 1971. Garza is one of two centers in the nation shooting 38 percent or better from 3-point range (min. 75 attempts).

Garza was twice named Big Ten Player of the Week, Dec. 9 and Jan. 20. He averaged 33.5 points and 8.5 rebounds in road games at Syracuse and No. 4 Michigan in early December and averaged 30 points and five rebounds in wins over Northwestern and Michigan.

He is one of 11 Hawkeyes in school history with 1,350 points and 500 rebounds and one of only five Big Ten student-athletes since the 2010-11 season to register multiple 30-point/10-rebounds games in the same season.

Garza has scored 25 points or more nine times this season, including five of the last eight contests. He has controlled eight rebounds or more in 19-of-24 contests, including 10 or more 12 times in 2019-20. He has grabbed 12 or more rebounds eight times this year. He snagged a career-best 18 boards twice this year (at Nebraska and versus Wisconsin).

Garza is one of three Big Ten players to have five or more 25-point/10-rebound performances in the same season since the 2009-10 season (Purdue's Caleb Swanigan, 2016-17; Ohio State's Evan Turner, 2009-10).

Garza's 22-point effort vs. Nebraska on Saturday moved him past Bruce King and Ed Horton for 17th on Iowa's career scoring

Garza amassed 77 points in two games against Michigan, the most points by any Big Ten player versus a single opponent in regular season conference play over the last 20 seasons.

CONNOR McCAFFERY VALUING THE BASKETBALL

Redshirt sophomore Connor McCaffery is one of the nation's best in taking care of the basketball. McCaffery is the only player from a Power 5 conference with 85+ assists and less than 25 turnovers. In fact, he is one of two players since the 2007-08 season to do it, joining Jalen Avery of Kent State last season.

McCaffery is the nation's leader in assist-to-turnover ratio (4.23) and is only player in the country averaging at least six points, four rebounds, 3.5 assists per game, and fewer than one turnover per game.

McCaffery, who has had to play multiple positions this season due to lack of depth (1-4), has more steals (25) than turnovers (21). He was credited with a team-best three thefts in Iowa's win over Nebraska last weekend.

GARZA NAMED NATIONAL, B1G PLAYER OF THE WEEK - DEC. 10

Junior Luka Garza made history by becoming the first Hawkeye in program history to earn the Oscar Robertson National Player of the Week (Dec. 10) accolade for his efforts in road games at Syracuse and Michigan. The national honor is voted upon by the U.S. Basketball Writers Association (USBWA). Garza was also named Big Ten Player of the Week.

Garza averaged 33.5 points and 8.5 rebounds in road games at Syracuse and No. 4 Michigan. He reached 1,000 career points in the process of amassing a career-high 44 points in Ann Arbor -- the most points scored in a game by an lowa big man, third most in program history, most by an opposing player in Crisler Center history, and the most points scored by a Hawkeye since guard John Johnson poured in a school-record 49 points against Northwestern in 1970.

Garza's 44 points are believed to be the most in a game by a Big Ten player since Purdue's Glenn Robinson scored 44 against Kansas on March 24, 1994. Garza made 17 field goals versus Michigan, tying Bruce King (vs. Michigan on Jan. 31, 1976) for third most in a game in Iowa history. His 32 attempts tie three others (Fred Brown, Murray Wier and Charles Darling) for fourth most in a game in Iowa history.

Garza led Iowa to a Big Ten/ACC Challenge victory at Syracuse (68-54). The native of Washington, D.C., posted game bests in scoring (23) and rebounding (9).

LAST THREE GAMES STATISTICS

No	Diavor				Tota	al	3-Poi	nt	F-Th	row		Reb	ound	s								
NO.	Player	GP-GS	MIN	AVG	FG-FGA	FG%	3FG-FGA	3FG%	FT-FTA	FT%	OFF	DEF	TOT	AVG	PF	DQ	Α	то	BLK	STL	PTS	AVG
55	GARZA, Luka	3-3	90:32	30.2	28-46	.609	7-17	.412	10-15	.667	7	12	19	6.3	7	0	3	8	3	5	73	24.3
10	WIESKAMP, Joe	3-3	87:12	29.1	19-34	.559	4-12	.333	14-17	.824	3	14	17	5.7	5	0	4	5	1	5	56	18.7
5	FREDRICK, CJ	3-3	89:46	29.9	11-23	.478	6-12	.500	4-5	.800	2	5	7	2.3	4	0	6	5	0	2	32	10.7
30	MCCAFFERY, Connor	3-3	91:19	30.4	6-16	.375	5-13	.385	0-0	.000	0	6	6	2.0	7	0	13	1	0	6	17	5.7
13	ASH, Austin	2-0	13:15	6.6	3-7	.429	3-7	.429	2-2	1.000	0	3	3	1.5	2	0	1	1	0	0	11	5.5
15	KRIENER, Ryan	3-0	53:18	17.8	6-14	.429	0-3	.000	1-2	.500	6	8	14	4.7	5	0	3	2	2	1	13	4.3
1	TOUSSAINT, Joe	3-3	54:06	18.0	4-12	.333	0-2	.000	2-2	1.000	1	4	5	1.7	6	0	6	5	0	4	10	3.3
35	PEMSL, Cordell	3-0	37:52	12.6	1-3	.333	0-1	.000	7-8	.875	2	5	7	2.3	1	0	6	3	0	1	9	3.0
4	EVELYN, Bakari	3-0	54:59	18.3	2-12	.167	2-9	.222	3-4	.750	2	3	5	1.7	8	0	9	3	0	0	9	3.0
20	TILL, Riley	3-0	16:32	5.5	2-4	.500	0-0	.000	0-0	.000	0	1	1	0.3	0	0	1	1	0	1	4	1.3
24	HOBBS, Nicolas	2-0	05:18	2.7	1-4	.250	0-0	.000	0-0	.000	0	1	1	0.5	0	0	0	1	0	0	2	1.0
0	BAER, Michael	2-0	05:51	2.9	0-1	.000	0-0	.000	0-0	.000	1	0	1	0.5	1	0	0	0	0	0	0	0.0
Tea	m										7	4	11									
Tot	:al	3	600		83-176	.472	27-76	.355	43-55	.782	31	66	97	32.3	46	0	52	35	6	25	236	78.7
Op	ponents	3	600		93-189	.492	32-81	.395	23-33	.697	34	67	101	33.7	53	0	56	34	4	23	241	80.3





UI ATHLETIC COMMUNICATIONS

S300 Carver-Hawkeye Arena, Iowa City, IA 52242 <u>hawkeyesports.com</u> • <u>hawkeyebasketball.com</u>

MBB CONTACT: MATTHEW WEITZEL

office: 319-335-6590 • cell: 319-430-8176 email: matthew-weitzel@hawkeyesports.com

UI IN THE RANKINGS

NCAA NET	28
KenPom	18
Sagarin	24
BPI	23

UI CAREER 3-POINT FGM

1.	284	Jordan Bohannon	2016-
2.	262	Jeff Horner	2003-06
3.	239	Matt Gatens	2009-12
4.	226	Chris Kingsbury	1994-96

UI CAREER SCORING

1,522	Don Nelson	1960-62
1,516	Greg Brunner	2003-06
1,508	Peter Jok	2014-17
1,502	Jeff Horner	2003-06
1,374	Luka Garza	2017-
1,372	Ed Horton	1986-89
1,361	Bruce King	1975-77
1,343	James Moses	1989-92
1,315	Tyler Cook	2016-
1,310	Jordan Bohannon	2016-
1,298	Jarrod Uthoff	2014-16
1,248	Jeff Moe	1985-88
1,230	Kenyon Murray	1993-96
	1,516 1,508 1,502 1,374 1,372 1,361 1,343 1,315 1,310 1,298 1,248	1,516 Greg Brunner 1,508 Peter Jok 1,502 Jeff Horner 1,374 Luka Garza 1,372 Ed Horton 1,361 Bruce King 1,343 James Moses 1,315 Tyler Cook 1,310 Jordan Bohannon 1,298 Jarrod Uthoff 1,248 Jeff Moe

UI CAREER ASSISTS

1.	612	Jeff Horner	2003-06
2.	575	Andre Woolridge	1995-97
3.	561	Dean Oliver	1998-01
4.	557	Mike Gesell	2012-16
5.	517	B.J. Armstrong	1986-89
6.	504	Jordan Bohannon	2016-
7.	480	Ronnie Lester	1977-80

UI CAREER BIG COACHING WINS

1.	125	Tom Davis	1986-99
2.	92	Lute Olson	1975-83
3.	86	Fran McCaffery	2010-

UI CAREER COACHING WINS

1.	269 191	Tom Davis Fran McCaffery	1986-99 2010 -
۷.	131	Fran MicCarrery	2010-

LUKA GARZA MAKES HISTORY

- Luka Garza became the 49th Hawkeye to score No. 1,000 points, reaching the 1,000-point milestone after netting a career-high 44 points against the Wolverines on Dec. 6. Garza's 44 points are the most by an Iowa big man, third most in a single-game in program history, and are the most scored by a Hawkeye in a single-game since guard John Johnson poured in a school-record 49 points against Northwestern on Feb. 24, 1970.
- Garza's 44 points are the most scored by a visiting player in Crisler Center history, besting Ohio State's Dennis Hopson's 39 points on Jan. 8, 1987. The 44-point outburst is the second highest scoring output by any player in Crisler Center history (48 by Rudy Tomjanovich vs. Indiana on Jan. 7, 1969).
- Garza's 44 points are believed to be the most in a game by a Big Ten player since Purdue's Glenn Robinson scored 44 against Kansas on March 24, 1994.
- Garza made 17 field goals, tying Bruce King (vs. Michigan on Jan. 31, 1976) for third most in a game in Iowa history. Garza's 32 attempts tie three others (Fred Brown, Murray Wier and Charles Darling) for fourth most in Iowa history.
- Garza's 27 first-half points are the most by a Hawkeye in a half since Jarrod Uthoff had 30 at Iowa State (Dec. 10, 2015).
- Garza scored all 44 of his points against the Wolverines at the free throw line and inside the 3-point arc. Garza is the first Big Ten player to score 40 points or more without making a 3-pointer since Jared Sullinger had 40 points without a triple against IUPUI in 2010.

BIG TEN SIXTH MAN OF THE YEAR CANDIDATE

Ryan Kriener has been playing at a high level in his final season as a Hawkeye. Kriener is making a case for Big Ten Sixth Man of the Year, ranking fifth on the team in scoring (7.3) and fourth in rebounding (4.0). He is tops on the team in field goal accuracy, making 68 of his 118 attempts (.576).

Kriener made 16 straight field goals over a span of three home games (Kennesaw State; Maryland; Michigan). He has had four games this year where he did not miss a field goal attempt (5-of-5 vs. DePaul; 3-of-3 vs. Cal Poly; 9-of-9 vs. Kennesaw State; 2-of-2 vs. Maryland).

Kriener had a career night against Kennesaw State (Dec. 29). The senior was a perfect 9-of-9 from the field, including sinking his only 3-point attempt, and making his only free throw attempt for a career-best 20 points. Kriener scored eight straight points in the first half, while also rejecting a personal-best three shots versus Penn State (Jan. 4).

FRESHMAN GAINING CONFIDENCE

Freshman Joe Toussaint is gaining confidence with each game. The native of New York has started lowa's last 13 games after coming off the bench in lowa's first 11 contests.

Toussaint was named Big Ten Freshman of the Week (Jan. 6) for his efforts versus No. 21 Penn State (Jan. 4). He scored a personal-best 18 points to go along with team bests in assists (4) and steals (2). Toussaint netted 16 of his 18 points in the second half and tied a personal best sinking two 3-pointers.

Toussaint is second on the squad in assists (2.7) and is fifth among active players in scoring (6.7). He started his first collegiate game on Dec. 21, versus Cincinnati. He posted personal bests in assists (7) and steals (5) against Kennesaw State (Dec. 29), while netting 18 points in the second half versus Penn State in Philadelphia.

Against North Florida, Toussaint shined, scoring seven of his 10 points and dishing out three of his four assists in highlight fashion over the final 20 minutes. The native of Bronx, New York, had 13 points, including sinking all nine free throw attempts, against San Diego State in Las Vegas (Nov. 29).

WIESKAMP NAMED PRESEASON ALL-BIG TEN

Sophomore shooting guard Joe Wieskamp is one of 10 men's basketball players selected to the 2019-20 Preseason All-Big Ten team as selected by a media voting panel.

Wieskamp was named to the five-player All-Big Ten Freshman Team a season ago, leading the team the team and finishing second in the Big Ten in 3-point field goal percentage (.424, 59-of-139). He ranked third on the team in scoring (11.1) and steals (32), and second in rebounding (4.9). The Muscatine, Iowa, native joins Ayo Dosunmu of Illinois and Maryland's Jalen Smith as the only underclassmen recognized on the 10-player team. Wieskamp is the third Hawkeye in the last five seasons to be named Preseason All-Big Ten (Peter Jok, 2016; Jarrod Uthoff, 2015).



<u>IOWA'S STATISTICAL COMPARISONS</u>

	All Games	Big Ten	Home Games	Away Games	Iowa Wins	lowa Losses
Record	17-7	8-5	12-1	5-6	17-0	0-7
Points	79.1	77.8	81.8	76.0	80.1	76.9
Opp. Pts	71.7	75.3	66.8	77.5	64.1	90.0
FG%	.451	.443	.468	.432	.462	.427
FG Def.	.433	.450	.420	.447	.394	.531
3-PT%	.351	.342	.368	.335	.378	.287
3-pt. Def.	.317	.326	.300	.337	.271	.420
FT%	.747	.777	.735	.764	.743	.755
REB	38.2	37.8	39.2	37.0	39.8	34.3
AST	17.8	17.2	18.9	16.4	19.1	14.6
TO	11.9	11.4	11.5	12.5	11.6	12.6
STL	6.6	5.5	6.9	6.1	6.7	6.1
BLK	3.6	3.5	4.4	2.7	4.2	2.1

IOWA VS. RANKED TEAMS

The Hawkeyes are 5-3 against ranked opponents, recording wins over No. 12 Texas Tech, No. 12 Maryland, No. 19 Michigan, No. 24 Rutgers, and No. 19 Illinois.

Below are Iowa's most recent victories over nationally-ranked opponents:

72-65 over 19th-ranked Illinois, 2/2/20 At Home:

85-80 over 24th-ranked Rutgers, 1/22/20 90-83 over 19th-ranked Michigan, 1/17/20 67-49 over 12th-ranked Maryland, 1/10/20 74-59 over 5th-ranked Michigan, 2/1/19

59-57 over 21st-ranked Wisconsin, 3/2/17 On the Road:

83-69 over 24th-ranked Maryland, 2/25/17 76-59 over 4th-ranked Michigan State, 1/14/16

Neutral Court: 72-61 over 12th-ranked Texas Tech, 11/28/19

79-72 over 22nd-ranked Cincinnati, 3/22/19 77-69 over 13th-ranked Oregon, 11/15/18 84-61 over 20th-ranked Wichita State, 11/29/15

2 HAWKEYES NAMED FINALISTS FOR POSITION AWARDS

Luka Garza and Joe Wieskamp are finalists for national position awards.

Garza is one of 10 finalists for the Kareem Abdul-Jabbar Center of the Year Award. The honor recognizes the top center in college basketball. Garza has been a force this season, leading the Big Ten in scoring (23.1) and ranking fourth in rebounding (9.9). He has scored 30+ points in four games this season, tying for eighth most in the country.

Wieskamp is one of 10 finalists for the Jerry West Shooting Guard of the Year Award. The honor recognizes the top shooting guard in college basketball. Wieskamp, who was an All-Big Ten Freshman Team last season, ranks second on the team in scoring (15.4) and rebounding (6.1) as a sophomore.

Fans can vote for Garza and Wieskamp at hoophallawards. com/men/vote.php.

FRAN McCAFFERY SIGNS FIRST GRAD TRANSFER

Fran McCaffery, who is in his 10th season as Iowa's head coach, signed his first graduate transfer last July. Bakari Evelyn, a native of Detroit, played the previous two seasons at Valparaiso (2017-18) and his freshman year at Nebraska (2016).

Last year at Valparaiso, Evelyn tied for first on the team in 3-pointers (48), ranked second in assists (68) and fifth in scoring

As a sophomore, Evelyn was a Missouri Valley Conference All-Newcomer Team selection and was named co-MVP of the Savannah Invitational. He was the only Crusader to start all 32 games, ranking second on the team in scoring (12.6 ppg) and first in assists (93).

Evelyn saw limited action in 18 games as a freshman at Nebraska.

McCAFFERY'S JOIN LIST OF BROTHERS ON SAME TEAM

Redshirt sophomore Connor McCaffery and freshman Patrick Mc-Caffery are one of 16 brothers nationally who are playing on the same Division I team this season. The McCaffery's at Iowa join brothers playing at Oklahoma State, Ohio, Northwestern State, Vermont, Pepperdine, Eastern Washington, Mount St. Mary's, Navy, Maryland, Coppin State, Boston College, Robert Morris, Ohio State, SIUE, and The Citadel.

Iowa is one of 13 father/coach and son/player duos in Division I in 2019-20 (Cal Poly, Central Connecticut State, Davidson, Detroit Mercy, Illinois, Oregon State, Portland, Syracuse, Texas Southern, UT Martin, Utah, and Wright State. Of the 13 schools, the McCaffery's are the only program with a father/coach and two sons on the roster.

McCAFFERY'S JOIN LIST OF BROTHERS ON SAME TEAM

Redshirt sophomore Connor McCaffery and freshman Patrick McCaffery are one of 16 brothers nationally who are playing on the same Division I team this season. The McCaffery's join brothers playing at Oklahoma State, Ohio, Northwestern State, Vermont, Pepperdine, Eastern Washington, Mount St. Mary's, Navy, Maryland, Coppin State, Boston College, Robert Morris, Ohio State, SIUE, and The Citadel.

Iowa is one of 13 father/coach and son/player duos in Division I in 2019-20 (Cal Poly, Central Connecticut State, Davidson, Detroit Mercy, Illinois, Oregon State, Portland, Syracuse, Texas Southern, UT Martin, Utah, and Wright State. Of the 13 schools, the McCaffery's are the only program with a father/coach and two sons on the roster.

BOHANNON UNDERGOES SEASON-ENDING SURGERY

Senior Jordan Bohannon underwent season-ending hip surgery (left) on Dec. 19, at the University of Iowa Hospitals & Clinics. Recovery from this procedure is typically 6-9 months.

The Hawkeye guard had the same procedure successfully performed on his right hip this past May and played in 10 games this season (8.8 ppg and 3.3 apg). During the course of the last couple months, pain developed in his left hip that ultimately resulted in the decision for additional surgery.

A third-team All-Big Ten performer last year, Bohannon was credited with a team-best 118 assists, becoming just the seventh Hawkeye to register three 100-assist seasons. He is one of 10 Division I basketball players since 1992, to total at least 79 3-pointers and 118 assists in each of his first three seasons. As a junior, Bohannon ranked third on the team in scoring (11.6 ppg) and led the Big Ten in free throw accuracy during league play. Bohannon is Iowa's all-time leader in 3-point field goals made (284).

Bohannon became the seventh Hawkeye to register three 100-assist seasons (Dean Oliver, Jeff Horner, B.J. Armstrong, Andre Woolridge, Mike Gesell, Devyn Marble).

NUNGE SUFFERS TORN ACL

Sophomore Jack Nunge suffered a season-ending torn anterior cruciate ligament (ACL) of his right knee on Nov. 24, against Cal Poly. The injury occurred late in the first half as Nunge was driving to the basket.

Nunge (6-foot-11, 245 pounds) started lowa's first five games, averaging six points, 4.6 rebounds, and 1.8 assists. The native of Newburgh, Indiana, redshirted last season.



IOWA IN BIG TEN STATISTICS

	All Games		Conf	Only	NCAA		
Category	Stat	Rank	Stat	Rank	Stat	Rank	
Scoring Offense	79.1	1st	77.8	1st	79.1	20th	
Assist/TO Ratio	1.5	1st	1.5	2nd	1.5	6th	
Assists	17.8	2nd	17.2	1st	17.8	5th	
3-Pt. Field Goal %	.351	3rd	.342	5th	.351	84th	
3-Pt. FG Per Game	8.2	4th	7.9	4th	8.2	86th	
Free Throw %	.747	4th	.777	3rd	.747	58th	
Steals	6.5	4th	5.5	6th	6.5	155th	
Field Goal %	.451	5th	.443	1st	.451	97th	
3-PT FG Defense	.317	5th	.326	7th	.317	108th	
Turnover Margin	+0.5	6th	-0.7	11th	+0.5	157th	
Rebound Margin	+3.6	8th	+2.8	5th	+3.6	81st	
Scoring Margin	+7.5	8th	+2.5	6th	+7.5	70th	
Blocked Shots	3.6	10th	3.5	10th	3.6	111th	
FG% Defense	.433	13th	.450	13th	.433	205th	
Scoring Defense	71.7	13th	75.3	13th	71.7	242nd	

		All G	ames	NCA	AΑ
Category	Player	Stat	Rank	Stat	Rank
Double-Doubles	Luka Garza	13	1st	13	8th
Scoring	Luka Garza	23.1	1st	23.1	4th
	Joe Wieskamp	15.4	8th		
	CJ Fredrick	11.2	25th		
Rebounding	Luka Garza	9.9	4th	9.9	34th
	Joe Wieskamp	6.1	14th		
Steals	Joe Toussaint	1.3	2nd		
	Joe Wieskamp	1.2	7th		
	Connor McCaffery	1.0	18th		
Assists	Connor McCaffery	3.7	8th	3.7	175th
Blocked Shots	Luka Garza	1.7	9th	1.7	65th
FG%	Luka Garza	.553	8th	.553	49th
3-pointers	Joe Wieskamp	2.0	7th	2.0	241st
	CJ Fredrick	2.0	7th	2.0	241st
3-point FG%	CJ Fredrick	.472	1st		
FT%	Joe Wieskamp	.847	3rd	.847	71st
Assist/TO Ratio	Connor McCaffery	4.2	1st	4.2	1st

HAWKEYE FASTBREAKS

- The Hawkeyes are 3-0 against one-plays this season (Northwestern, Rutgers, Wisconsin).
- Iowa is 12-0 this season when holding opponents to 69 points or fewer. The Hawkeyes are 13-2 when outrebounding their opponents this season.
- Iowa is 14-4 this season when Luka Garza nets 20 points or more.
- Iowa won five straight Big Ten games during the month of January, marking the fourth time in the last six seasons that the Hawkeyes have won at least five consecutive Big Ten games (2019-20; 2018-19; 2015-16; 2014-15).
- The Hawkeyes registered 189 wins over the last decade, the third highest winning decade in program history. Iowa won 207 games in the 1980's and 194 in the 1990's.
- Iowa recorded an 84-68 win over Iowa State in Ames on Dec. 12. The win snapped Iowa State's eight-game win streak over the Hawkeyes in Hilton Coliseum. The Hawkeye victory is Iowa's first over the Cyclones in Ames since March 21, 2003.
- Luka Garza and CJ Fredrick were named to the 2019 Las Vegas Invitational All-Tournament Team.
- Iowa finished runners-up at the Las Vegas Invitational, beating No. 12 Texas Tech in the semifinals and falling to undefeated San Diego State in the championship game.
- Iowa's 85 points are the most Rutgers has allowed this season (Jan. 22). The Hawkeyes were also the first Rutgers opponent to shoot better than 50 percent from the field this season.

- Iowa has been nationally ranked in the AP Poll each of the last four weeks and in the Coaches Poll five straight weeks.
- Iowa visited The Palestra in Philadelphia on Jan. 4, for a Big Ten game against Penn State. It marked the Hawkeyes' first visit to the historic building since 1961. Fran McCaffery played in The Palestra for three years while a guard at Penn (1980-82).
- Iowa held Maryland to 49 points on Jan. 10 in Iowa City, its fewest point total against the Hawkeyes in the 10-game series and the fewest the Terrapins have scored in a league game since joining the Big Ten in 2014-15.
- Jordan Bohannon dished out a season-high 10 assists (zero turnovers) against Minnesota (Dec. 9), marking the seventh time in his career that the senior was credited with 10 assists or more.
- Luka Garza netted a career-high 30 points, bolstered by sinking 12 field goals against Oral Roberts (Nov. 15). The 12 field goals made ties four former Hawkeyes for most in a single-game in the Fran McCaffery era (Peter Jok, Jarrod Uthoff, Matt Gatens, and Isaiah Moss). Garza is the seventh Hawkeye to score 30 or more points in a single game in the McCaffery era. Garza is the first Hawkeye to total 29 or more points in back-to-back games (Oral Roberts, North Florida) since Matt Gatens in 2011-12.
- Iowa held the Minnesota to 52 points on Dec. 9, the fewest in the series since 2007 (49). The Hawkeyes held Maryland to 49 points on Jan. 10, its lowest point total in a league game since joining the Big Ten in 2014-15.
- Luka Garza netted a career-high 30 points, making 12 field goals, including two 3-pointers, and four free throws. The 12 field goals made ties four former Hawkeyes for most in a single-game in the Fran McCaffery era (Peter Jok, Jarrod Uthoff, Matt Gatens, and Isaiah Moss). Garza is the seventh Hawkeye to score 30 or more points in a single game in the McCaffery era.
- lowa won 21 games in the 2018-19 regular season, matching the highest total in 13 seasons (2015 and 2016).
- Iowa has qualified for four NCAA tournaments over the last six years (2014, 2015, 2016, 2019) and seven postseason tournaments over the last eight seasons (4 NCAA; 3 NIT).
- Iowa posted five victories over nationally-ranked opponents in 2018-19, equaling Iowa's highest total in the Fran McCaffery era and the most since 2006 (8).
- Iowa has won 64 of its last 69 nonconference home games, dating back to 2012.
- Iowa is 95-23 when scoring 80 points or more, the last 10 seasons. The Hawkeyes are 77-2 when holding opponents to fewer than 61 points, the last 10 years.
- Fran McCaffery has guided Iowa to upper division finishes in the Big Ten in six of the last seven seasons. McCaffery has accumulated 18 first division finishes in 23 years as a head coach.
- Fran McCaffery has guided Iowa to 20 wins or more in five of the last seven seasons and upper division finishes in the Big Ten six of the last seven seasons. Only Michigan State (7) has more first division finishes than Iowa (6) and Wisconsin (6) since the 2013 season.

IOWA HISTORY

Iowa has played 2,831 games since beginning basketball in 1902. lowa's overall record is 1,665-1,164 (.588). Iowa's 1,665 wins are 36th most among Division I programs. That includes a 1,064-371 (.741) record in home games, a 595-792 (.429) record in contests away from Iowa City, a 783-793 (.496) mark in Big Ten games and a 469-145 (.763) record in Carver-Hawkeye Arena.



3 HAWKEYES RETURN AFTER REDSHIRT YEAR

Forwards Jack Nunge and Cordell Pemsl, along with guard CJ Fredrick are on this season's roster after redshirting a year ago.

Nunge saw action in all 33 games as a freshman, ranking second on the team in blocked shots (25), fourth in steals (21), and fifth in scoring (5.7). However, Nunge will miss the remainder of the 2019-20 season after suffering a torn ACL in his right knee in Iowa's fifth contest of the season. Pemsl played in two nonconference games before undergoing a procedure to remove hardware near his knee last December.

Fredrick was the 2018 Kentucky Gatorade Player of the Year his senior year at Covington Catholic High School.

Joining the three redshirts on the roster this season will be newcomers: Bakari Evelyn, Joe Toussaint, Patrick McCaffery, and Aidan Vanderloo. Evelyn is a graduate transfer from Valparaiso, while Toussaint, McCaffery and Vanderloo (walk-on) are true freshmen.

"HAWK TALK WITH FRAN McCAFFERY"

Iowa basketball fans may join Iowa Coach Fran McCaffery, and radio announcers Gary Dolphin and Bob Hansen for the "Hawk Talk with Fran McCaffery" radio show. The next show will take place Wednesday (Feb. 19) at Twelve01 Kitchen and Tap in Coralville, from 7-8:30 p.m. (CT). Fans can submit their questions for Coach McCaffery via Twitter by using the hashtag #HawkTalk.

LUTE OLSON ENSHRINED IN HALL OF FAME

Former Iowa head men's basketball coach Lute Olson was enshrined in the College Basketball Hall of Fame in Kansas City on Nov. 24. Olson coached lowa for nine seasons (1974-83), taking the Hawkeyes to five straight NCAA Tournaments, including the 1980 Final Four. He left as the Hawkeyes' winningest coach -- his 165 wins now rank third most in school history. Olson was instrumental in the vision and construction of Carver-Hawkeye Arena, which opened on Jan. 5, 1983. Olson went on to coach at the University of Arizona for 25 years (1983-2008).

COACHING EXPERIENCE

Fran McCaffery has the most experienced coaching staffs in the country. The Iowa men's basketball staff has 72 years of combined collegiate head coaching experience and more than 125 years of collegiate coaching under their belts.

Iowa is one of two programs nationwide who have four current/ former Division I head coaches on their active coaching staffs (Pitt).

Listed below are the number of years of head coaching experience on the Iowa staff.

Coach	Years
Fran McCaffery	23 years
Kirk Speraw	20 years
Sherman Dillard	10 years
Billy Taylor	14 years
Al Seibert	5 years

RECENT GRADUATES PLAYING PROFESSIONAL BASKETBALL

A number of recent lowa basketball graduates are playing professionally: Jarrod Uthoff (NBA G League: Memphis Hustle), Nicholas Baer (NBA G League; Raptors 905), Devyn Marble (Italy), Tyler Cook (NBA G League; Canton Charge), Adam Woodbury (NBA G League: Grand Rapids Drive), Anthony Clemmons (Monaco), Gabriel Olaseni (Turkey), Melsahn Basabe (Slovakia), Peter Jok (France), and Aaron White (Spain).

McCAFFERY RECORDS WIN NO. 20

Last season, Fran McCaffery and the Iowa Hawkeyes reached the 20-win plateau for the fifth time in seven seasons. McCaffery joins Lute Olson (6) and Tom Davis (10) as the only lowa head coaches to win 20 or more games in at least five seasons.

McCaffery has taken Iowa to the NCAA Tournament four times. Among Iowa's head basketball coaches, McCaffery ranks third in tournament appearances behind Davis (9) and Olson (5). Davis is Iowa's all-time winningest coach, while McCaffery is second.

WEEKLY PRESS AVAILABILITY SCHEDULE

Head coach Fran McCaffery will hold a weekly news conference and teleconferences to discuss his team preview upcoming games. Below are the upcoming dates:

Upcoming News Conference Schedule

Feb. 19 (Wed., 2 pm) Feb. 27 (Thurs., 2 pm) March 2 (Mon., 2 pm)

Upcoming Teleconferences

Feb. 12 (Wed., 10:30 am) Feb. 24 (Mon., 10:30 am) March 7 (Fri., 10:30 am)

ON THE HORIZON

Iowa hits the road for back-to-back games at Indiana (Feb. 13) and Minnesota (Feb. 16). The Hawkeyes return to Carver-Hawkeye Arena to host Ohio State on Feb. 20.



2019-20 GAME-BY-GAME STATS

				Tota	al	3-Pointe	ers	Free t	hrows		Rebo	unds	5							
Opponent	Date	GS	MIN	FG-FGA	PCT	3FG-3FGA	PCT	FT-FTA	PCT	OFF	DEF	тот	AVG	PF	Α	T/O	BLK	STL	PTS	AVG
SIUE	11/08/2019		02:13	0-0	.000	0-0	.000	0-0	.000	0	0	0	0.0	0	0	1	0	0	0	0.0
North Florida	11/21/2019		01:20	0-0	.000	0-0	.000	0-0	.000	0	0	0	0.0	0	0	0	0	0	0	0.0
Cal Poly	11/24/2019		02:38	0-2	.000	0-1	.000	0-0	.000	0	0	0	0.0	1	0	0	0	1	0	0.0
Wisconsin	01/27/2020		00:00	0-0	.000	0-0	.000	0-0	.000	0	0	0	0.0	0	0	0	0	0	0	0.0
at Maryland	01/30/2020		00:12	0-1	.000	0-1	.000	0-0	.000	0	0	0	0.0	0	0	0	0	0	0	0.0
at Purdue	02/05/2020		04:13	1-2	.500	1-2	.500	0-0	.000	0	1	1	0.2	1	1	1	0	0	3	0.5
Nebraska	02/08/2020		09:02	2-5	.400	2-5	.400	2-2	1.000	0	2	2	0.4	1	0	0	0	0	8	1.6
Totals		0	19:38	3-10	.300	3-9	.333	2-2	1.000	0	3	3	0.4	3	1	2	0	1	11	1.6

SEASON: 8 VS. NEBRASKA (2/8/20) CAREER: 9 vs. SAVANNAH STATE (12/22/18)

SEASON: 2 VS. NEBRASKA (2/8/20) CAREER: 2 VS. NEBRASKA (2/8/20)

ASSISTS

SEASON: 1 AT PURDUE (2/5/20)

CAREER: 2 VS. SAVANNAH STATE (12/22/18)

BLOCKS

SEASON: - - -CAREER: - - -

STEALS

SEASON: 1 VS. CAL POLY (11/24/19) CAREER: 1, 3x, LAST AT WISCONSIN (3/7/19)

SEASON: 9 vs. NEBRASKA (2/8/20) CAREER: 19 VS. SAVANNAH STATE (12/22/18)

FIELD GOALS MADE

SEASON: 2 VS. NEBRASKA (2/8/20) CAREER: 3 VS. SAVANNAH STATE (12/22/18)

FIELD GOALS ATTEMPTED

SEASON: 5 VS. NEBRASKA (2/8/20) CAREER: 9 vs. SAVANNAH STATE (12/22/18)

3-POINT FIELD GOALS MADE

SEASON: 2 VS. NEBRASKA (2/8/20) CAREER: 3 vs. SAVANNAH STATE (12/22/18)

3-POINT FIELD GOALS ATTEMPTED

SEASON: 5 VS. NEBRASKA (2/8/20) CAREER: 8 VS. SAVANNAH STATE (12/22/18)

FREE THROWS MADE

SEASON: 2 VS. NEBRASKA (2/8/20) CAREER: 2 VS. NEBRASKA (2/8/20)

FREE THROWS ATTEMPTED

SEASON: 2 VS. NEBRASKA (2/8/20) CAREER: 2 VS. NEBRASKA (2/8/20)

- Set season highs in minutes (9), points (8), 3-pt FGM (2), and 3-pt FGA (5) in home win over Nebraska
- Non-scholarship athlete
- Academic All-Big Ten honoree (2019)

	Season	Career
Scored 10+ Points:	0	0
Scored 15+ Points:	0	0
Scored 20+ Points:	0	0
Had 5+ Assists:	0	0
Had 3+ Blocks:	0	0
Had 3+ Steals:	0	0
Made 3+ 3-Pointers:	0	1
Led Team in Scoring:	0	0
Led Team in Rebounding:	0	0
Led Team in Assists:	0	0
Led Team in Steals:	0	1
Led Team in Blocks:	0	0
Double-Double:	0	0



GAREE	R STATS															
YEAR	G/GS	FG-A	PCT	3-PT	PCT	FT-A	PCT	REB	AVG	PF-FO	AST	то	BLK	STL	PTS	AVG
Fresh.	9/0	5-18	.278	5-16	.313	0-1	.000	5	0.6	1-0	4	0	0	3	15	1.7
Soph.	6/0	3-10	.300	3-9	.333	2-2	1.000	3	0.5	3-0	1	2	0	1	11	1.8
TOTALS	15/0	8-28	.286	8-25	.320	2-3	.667	8	0.5	4-0	5	2	0	4	26	1.7





Junior • Forward • 6-7 • 205 Bettendorf, Iowa • Bettendorf HS

2019-20 GAME-BY-GAME STATS

				Tot	al	3-Point	ers	Free th	rows		Rebo	unds	5							
Opponent	Date	GS	MIN	FG-FGA	PCT	3FG-3FGA	PCT	FT-FTA	PCT	OFF	DEF	TOT	AVG	PF	ΑТ	/0	BLK	STL	PTS	AVG
Cal Poly	11/24/2019		02:38	0-0	.000	0-0	.000	0-0	.000	0	1	1	1.0	0	0	0	0	0	0	0.0
Kennesaw St.	12/29/2019		05:28	1-1	1.000	0-0	.000	0-2	.000	1	2	3	2.0	1	0	0	0	0	2	1.0
at Purdue	02/05/2020		02:12	0-0	.000	0-0	.000	0-0	.000	0	0	0	1.3	0	0	0	0	0	0	0.7
Nebraska	02/08/2020		03:39	0-1	.000	0-0	.000	0-0	.000	1	0	1	1.3	1	0	0	0	0	0	0.5
Totals		0	13:57	1-2	.500	0-0	.000	0-2	.000	2	3	5	1.3	2	0	0	0	0	2	0.5

POINTS

SEASON: 2 VS. KENNESAW STATE (12/29/19) CAREER: 3, 2x, LAST VS. SAVANNAH ST. (12/22/18)

SEASON: 3 VS. KENNESAW STATE (12/29/19) SEASON: 3 VS. KENNESAW STATE (12/29/19)

ASSISTS

SEASON: - - -CAREER: - - -

BLOCKS

SEASON: - - -CAREER: - - -

STEALS

SEASON: - - -CAREER: - - -

MINUTES

SEASON: 5 VS. KENNESAW STATE (12/29/19) CAREER: 7 VS. SAVANNAH STATE (12/22/18)

FIELD GOALS MADE

SEASON: 1 VS. KENNESAW STATE (12/29/19) CAREER: 1, 3x, LAST VS. KENNESAW STATE (12/29/19)

FIELD GOALS ATTEMPTED

SEASON: 1, 2x, LAST VS. NEBRASKA (2/8/20) CAREER: 2 VS. ALABAMA STATE (11/21/18)

3-POINT FIELD GOALS MADE

SEASON: - - -

CAREER: 1 VS. SAVANNAH STATE (12/22/18)

3-POINT FIELD GOALS ATTEMPTED

SEASON: - - -

CAREER: 1 vs. SAVANNAH STATE (12/22/18)

FREE THROWS MADE

CAREER: 1 VS. ALABAMA STATE (11/21/18)

FREE THROWS ATTEMPTED

SEASON: 2 VS. KENNESAW STATE (12/29/19) CAREER: 2, 3x, LAST VS. KENNESAW STATE (12/29/19)

- Non-scholarship athlete
- Academic All-Big Ten honoree (2019)

PRODUCTION TRACKER

	Season	Caree
Scored 10+ Points:	0	0
Scored 15+ Points:	0	0
Scored 20+ Points:	0	0
Had 5+ Assists:	0	0
Had 3+ Blocks:	0	0
Had 3+ Steals:	0	0
Made 3+ 3-Pointers:	0	0
Led Team in Scoring:	0	0
Led Team in Rebounding:	0	0
Led Team in Assists:	0	0
Led Team in Steals:	0	0
Led Team in Blocks:	0	0
Double-Double:	0	0



CAREER STATS

YEAR	G/GS	FG-A	PCT	3-PT	PCT	FT-A	PCT	REB	AVG	PF-FO	AST	то	BLK	STL	PTS	AVG
Soph.	9/0	2-4	.500	1-1	1.000	1-4	.250	4	0.4	1-0	0	1	0	0	6	0.7
Junior	4/0	1-2	.500	0-0	.000	0-2	.000	5	1.3	2-0	0	0	0	0	2	0.5
TOTALS	13/0	3-6	.500	1-1	1.000	1-6	.167	9	0.7	3-0	0	1	0	0	8	0.6







2019-20 GAME-BY-GAME STATS

				Tota	al	3-Point	ers	Free t	hrows		Rebo	unds	5							
Opponent	Date	GS	MIN	FG-FGA	PCT	3FG-3FGA	PCT	FT-FTA	PCT	OFF	DEF	тот	AVG	PF	Α	T/O	BLK	STL	PTS	AVG
SIUE	11/08/2019		19:14	2-5	.400	1-4	.250	4-4	1.000	0	2	2	2.0	0	4	0	0	0	9	9.0
DePaul	11/11/2019		16:06	1-6	.167	1-3	.333	0-0	.000	0	0	0	1.0	1	0	2	0	1	3	6.0
Oral Roberts	11/15/2019		22:18	4-8	.500	3-7	.429	0-0	.000	0	1	1	1.0	3	2	0	0	1	11	7.7
North Florida	11/21/2019		18:18	2-8	.250	1-6	.167	0-0	.000	0	1	1	1.0	0	2	0	0	1	5	7.0
vs Texas Tech	11/28/2019	*	33:25	4-11	.364	4-9	.444	8-8	1.000	0	1	1	1.0	1	6	1	0	0	20	9.6
vs San Diego St.	11/29/2019	*	23:01	1-4	.250	1-3	.333	0-0	.000	0	0	0	0.8	2	2	3	0	2	3	8.5
at Syracuse	12/03/2019	*	36:41	6-15	.400	5-14	.357	0-0	.000	1	0	1	0.9	3	1	1	0	1	17	9.7
at Michigan	12/06/2019	*	29:36	3-11	.273	2-6	.333	0-0	.000	0	0	0	0.8	3	3	1	0	0	8	9.5
Minnesota	12/09/2019	*	24:48	0-4	.000	0-2	.000	0-0	.000	0	5	5	1.2	2	10	0	0	0	0	8.4
at Iowa St.	12/12/2019	*	26:39	2-12	.167	2-7	.286	6-6	1.000	0	5	5	1.6	2	3	3	0	2	12	8.8
Totals		6	250:06	25-84	.298	20-61	.328	18-18	1.000	1	15	16	1.6	17	33	11	0	8	88	8.8

POINTS

SEASON: 20 VS. TEXAS TECH (11/28/19) CAREER: 30 VS. UAB (11/22/17)

SEASON: 5, 2x, LAST AT IOWA STATE (12/12/19) CAREER: 6, 3x, LAST VS. TENNESSEE (3/24/19)

SEASON: 10 VS. MINNESOTA (12/9/19) CAREER: 13 vs. TCU (3/19/17)

BLOCKS

SEASON: -

CAREER: 1, 2x, LAST AT MINNESOTA (2/8/17)

SEASON: 2, 2x, LAST AT IOWA STATE (12/12/19) CAREER: 6 VS. PITTSBURGH (11/27/18)

SEASON: 37 AT SYRACUSE (12/4/19) CAREER: 45 AT MINNESOTA (2/8/17)

FIELD GOALS MADE

SEASON: 6 AT SYRACUSE (12/4/19) CAREER: 9 VS. UAB (11/22/17)

FIELD GOALS ATTEMPTED

SEASON: 15 AT SYRACUSE (12/4/19) CAREER: 18 AT NOTRE DAME (11/29/16)

3-POINT FIELD GOALS MADE

SEASON: 5 AT SYRACUSE (12/4/19) CAREER: 8 AT MARYLAND (2/25/17)

3-POINT FIELD GOALS ATTEMPTED

SEASON: 14 AT SYRACUSE (12/4/19) CAREER: 15 AT NOTRE DAME (11/29/16)

FREE THROWS MADE

SEASON: 8 VS. TEXAS TECH (11/28/19) CAREER: 10, 2x, LAST VS. NEBRASKA (1/6/19)

FREE THROWS ATTEMPTED

SEASON: 8 VS. TEXAS TECH (11/28/19) CAREER: 10, 4x, LAST VS. NEBRASKA (1/7/19)

- Elected to undergo season-ending hip surgery (left) on Dec. 19
- Dished out 10 assists (zero turnovers) in win over Minnesota to become the sixth Hawkeye in program history to score 1,000+ points and 500+ assists
- Recorded his seventh career game with 10 or more assists in win over Minnesota
- His 504 assists are the sixth most in program history and 14 away from passing B.J. Armstrong for fifth all-time
- Six points away from passing former teammate Tyler Cook for 20th all-time on Iowa's career scoring list
- A perfect 18-of-18 from the free throw line this year, and has made 24 straight FTs dating back to last season
- Drained five of his last eight 3-pointers in win at Syracuse after starting 0-for-6 to set season high in threes Scored season high & team-best 20 points (4-9 3FG, 8-8 FT) in his first start of the year in win over #12 Texas Tech
- Became Iowa's all-time leader in 3-pointers made last season, passing Jeff Horner's (2003-06) mark of 262

	Season	Career
Scored 10+ Points:	4	63
Scored 15+ Points:	2	38
Scored 20+ Points:	1	17
Had 5+ Assists:	2	50
Had 3+ Blocks:	0	0
Had 3+ Steals:	0	4
Made 3+ 3-Pointers:	3	48
Led Team in Scoring:	1	21
Led Team in Rebounding:	0	0
Led Team in Assists:	3	69
Led Team in Steals:	3	66
Led Team in Blocks:	0	0
Double-Double:	0	6



	,				

YEAR	G/GS	FG-A	PCT	3-PT	PCT	FT-A	PCT	REB	AVG	PF-FO	AST	то	BLK	STL	PTS	AVG
Fresh.	34/28	118-304	.388	89-214	.416	47-55	.855	76	2.2	55-0	175	76	2	29	372	10.9
Soph.	33/33	137-324	.423	96-223	.430	75-83	.904	74	2.2	59-0	178	68	0	22	445	13.5
Junior	35/35	112-294	.381	79-206	.383	102-117	.880	84	2.4	61-0	118	58	0	23	405	11.6
Senior	10/6	25-84	.298	20-61	.328	18-18	1.000	16	1.6	17-0	33	11	0	8	88	8.8
TOTALS	112/10	2 392-1006	.390	284-704	.403	242-273	.886	250	2.2	192-0	504	213	2	82	1,310	11.7







BAKARI EVELYN

RS-Senior • Guard • 6-2 • 180 Detroit, Mich. • Southfield Christian/Nebraska/Valparaiso



SEASON: 15 VS. CINCINNATI (12/21/19) CAREER: 30 vs. UNCW (11/25/17)

SEASON: 7 VS. CINCINNATI (12/21/19) CAREER: 9 AT SOUTHERN ILLINOIS (2/3/18)

SEASON: 7 AT NORTHWESTERN (1/14/20) CAREER: 7, 2x, LAST AT NORTHWESTERN (1/14/20)

BLOCKS

SEASON: 1 AT NEBRASKA (1/7/19) CAREER: 1, 6x, LAST AT SOUTHERN ILLINOIS (1/12/19)

SEASON: 2, 2x, LAST VS. SAN DIEGO STATE (11/29/19) CAREER: 4, 3x, LAST AT UNLV 11/28/18

SEASON: 30 VS. MARYLAND (1/10/20) CAREER: 39, 3x, LAST AT EVANSVILLE (2/2/19)

FIELD GOALS MADE

SEASON: 4 VS. CINCINNATI (12/21/19) CAREER: 10 AT GEORGE WASHINGTON (12/8/18)

FIELD GOALS ATTEMPTED

SEASON: 7, 5x, LAST VS. NEBRASKA (2/8/20) CAREER: 18 AT ILLINOIS STATE (1/27/18)

3-POINT FIELD GOALS MADE

SEASON: 3 vs. CINCINNATI (12/21/19) CAREER: 6 AT GEORGE WASHINGTON (12/8/18)

3-POINT FIELD GOALS ATTEMPTED

SEASON: 6 VS. MARYLAND (1/10/20) CAREER: 10 AT UC RIVERSIDE (12/20/17)

FREE THROWS MADE

SEASON: 4 VS. CINCINNATI (12/21/19) CAREER: 11 VS UNCW (11/25/17)

FREE THROWS ATTEMPTED

SEASON: 4 VS. CINCINNATI (12/21/19) CAREER: 11 VS UNCW (11/25/17)

2019-20 GAME-BY-GAME STATS

				Tot	al	3-Point	ers	Free th	irows		Rebo	unds	5							
Opponent	Date	GS	MIN	FG-FGA	PCT	3FG-3FGA	PCT	FT-FTA	PCT	OFF	DEF	тот	AVG	PF	Α	T/O	BLK	STL	PTS	AVG
SIUE	11/08/2019		15:32	1-2	.500	1-2	.500	2-2	1.000	0	0	0	0.0	1	1	1	0	0	5	5.0
DePaul	11/11/2019		15:35	0-2	.000	0-2	.000	0-0	.000	0	1	1	0.5	1	3	0	0	2	0	2.5
Oral Roberts	11/15/2019		10:24	0-1	.000	0-1	.000	0-0	.000	0	1	1	0.7	1	0	1	0	0	0	1.7
North Florida	11/21/2019		12:44	0-4	.000	0-2	.000	0-0	.000	0	0	0	0.5	1	1	1	0	0	0	1.3
Cal Poly	11/24/2019		14:29	2-2	1.000	0-0	.000	0-1	.000	0	0	0	0.4	0	0	3	0	0	4	1.8
vs Texas Tech	11/28/2019		08:05	0-1	.000	0-1	.000	0-0	.000	0	0	0	0.3	2	1	0	0	0	0	1.5
vs San Diego St.	11/29/2019		17:00	1-1	1.000	1-1	1.000	0-0	.000	1	1	2	0.6	3	0	1	0	2	3	1.7
at Syracuse	12/03/2019		18:03	1-3	.333	1-3	.333	0-0	.000	0	1	1	0.6	1	1	2	0	1	3	1.9
at Michigan	12/06/2019		08:42	0-0	.000	0-0	.000	0-0	.000	0	0	0	0.6	1	0	0	0	0	0	1.7
Minnesota	12/09/2019		09:48	0-0	.000	0-0	.000	0-0	.000	0	1	1	0.6	0	0	1	0	0	0	1.5
at Iowa St.	12/12/2019		07:03	0-1	.000	0-1	.000	1-2	.500	1	0	1	0.6	0	0	1	0	1	1	1.5
vs Cincinnati	12/21/2019		28:47	4-7	.571	3-4	.750	4-4	1.000	2	5	7	1.2	1	4	5	0	0	15	2.6
Kennesaw St.	12/29/2019		19:19	1-2	.500	1-2	.500	0-0	.000	0	1	1	1.2	2	3	2	0	1	3	2.6
vs Penn St.	01/04/2020		22:32	0-1	.000	0-0	.000	0-0	.000	1	1	2	1.2	3	2	2	0	0	0	2.4
at Nebraska	01/07/2020		14:39	0-3	.000	0-3	.000	0-0	.000	0	0	0	1.1	3	2	0	1	0	0	2.3
Maryland	01/10/2020		30:02	1-7	.143	1-6	.167	0-0	.000	2	3	5	1.4	4	2	3	0	0	3	2.3
at Northwestern	01/14/2020		27:31	3-7	.429	2-4	.500	0-0	.000	0	5	5	1.6	2	7	0	0	0	8	2.6
Michigan	01/17/2020		19:34	0-2	.000	0-1	.000	0-0	.000	0	1	1	1.6	2	5	1	0	0	0	2.5
Rutgers	01/22/2020		12:05	0-1	.000	0-1	.000	0-0	.000	0	2	2	1.6	3	3	2	0	0	0	2.4
Wisconsin	01/27/2020		10:50	0-2	.000	0-1	.000	0-0	.000	0	0	0	1.5	1	1	0	0	0	0	2.3
at Maryland	01/30/2020		11:55	0-2	.000	0-1	.000	2-2	1.000	0	0	0	1.4	0	1	0	0	1	2	2.2
Illinois	02/02/2020		15:55	0-1	.000	0-1	.000	0-0	.000	0	1	1	1.4	3	2	0	0	0	0	2.1
at Purdue	02/05/2020		22:33	1-4	.250	1-4	.250	1-2	.500	1	1	2	1.4	1	5	2	0	0	4	2.2
Nebraska	02/08/2020		16:31	1-7	.143	1-4	.250	2-2	1.000	1	1	2	1.5	4	2	1	0	0	5	2.3
Totals		0	389:38	16-63	.254	12-45	.267	12-15	.800	9	26	35	1.5	40	46	29	1	8	56	2.3

- Dished out five assists at Purdue (Feb. 5) -- his fourth game with at least four assists
- Tied career high with seven assists in win over Northwestern (Jan. 14), while adding eight points and five rebounds
- Scored season-high 15 points on three 3-point field goals in win over Cincinnati (Dec. 21)
- First graduate transfer under Fran McCaffery; previously played at Nebraska (2017) & Valparaiso (2018, 2019)

	Season	Caree
Scored 10+ Points:	1	37
Scored 15+ Points:	1	13
Scored 20+ Points:	0	5
Had 5+ Assists:	2	7
Had 3+ Blocks:	0	0
Had 3+ Steals:	0	7
Made 3+ 3-Pointers:	1	18
Led Team in Scoring:	0	13
Led Team in Rebounding:	0	4
Led Team in Assists:	5	26
Led Team in Steals:	2	21
Led Team in Blocks:	1	6
Double-Double:	0	0



CAREER	STATS															
YEAR	G/GS	FG-A	PCT	3-PT	PCT	FT-A	PCT	REB	AVG	PF-FO	AST	то	BLK	STL	PTS	AVG
FR (Neb)	18/0	7-23	.304	2-15	.133	8-8	1.000	9	0.5	14-0	4	8	0	0	24	1.3
SO (Valpo)	32/32	140-312	.449	57-149	.383	65-85	.765	98	3.1	71-0	93	88	3	44	402	12.6
JR (Valpo)	32/14	91-271	.336	48-157	.306	40-52	.769	76	2.4	61-0	68	64	3	18	270	8.4
SR (Iowa)	24/0	16-63	.254	12-45	.267	12-15	.800	35	1.5	40-0	46	29	1	8	56	2.3
TOTALS	106/46	254-669	.380	119-366	.325	125-160	.781	218	2.1	186-0	211	189	7	70	752	7.1









SEASON: 21, 3x, LAST VS. MICHIGAN (1/17/20)

SEASON: 5 VS. ORAL ROBERTS (11/15/19)

ASSISTS

SEASON: 5, 5x, LAST AT NORTHWESTERN (1/14/20)

BLOCKS

SEASON: 1, 4x, LAST VS. MICHIGAN (1/17/20)

SEASON: 2, 4x, LAST AT NORTHWESTERN (1/14/20)

SEASON: 38 VS. MICHIGAN (1/17/20)

FIELD GOALS MADE

SEASON: 7 VS. CAL POLY (11/24/19)

FIELD GOALS ATTEMPTED

SEASON: 12 AT MARYLAND (1/30/20)

3-POINT FIELD GOALS MADE

SEASON: 5 VS. CAL POLY (11/24/19)

3-POINT FIELD GOALS ATTEMPTED

SEASON: 8 AT MARYLAND (1/30/20)

FREE THROWS MADE

SEASON: 6, 2x, LAST VS. MICHIGAN (1/17/20)

FREE THROWS ATTEMPTED

SEASON: 8 VS. CINCINNATI (12/21/19)

2019-20 GAME-BY-GAME STATS

				Tota	al	3-Point	ers	Free th	hrows		Rebo	unds	5							
Opponent	Date	GS	MIN	FG-FGA	PCT	3FG-3FGA	PCT	FT-FTA	PCT	OFF	DEF	тот	AVG	PF	Α	T/O	BLK	STL	PTS	AVG
SIUE	11/08/2019	*	19:02	2-3	.667	0-1	.000	0-0	.000	0	1	1	1.0	1	4	1	0	1	4	4.0
DePaul	11/11/2019	*	25:07	5-7	.714	2-3	.667	4-6	.667	0	0	0	0.5	3	1	2	0	2	16	10.0
Oral Roberts	11/15/2019	*	23:51	2-7	.286	1-4	.250	1-1	1.000	3	2	5	2.0	2	3	1	1	0	6	8.7
North Florida	11/21/2019	*	18:55	2-6	.333	1-2	.500	0-0	.000	0	0	0	1.5	1	3	1	0	0	5	7.8
Cal Poly	11/24/2019	*	25:46	7-8	.875	5-5	1.000	2-3	.667	1	0	1	1.4	0	5	0	0	1	21	10.4
vs Texas Tech	11/28/2019	*	28:38	3-5	.600	2-3	.667	2-2	1.000	0	3	3	1.7	2	2	3	0	1	10	10.3
vs San Diego St.	11/29/2019	*	31:30	6-10	.600	2-5	.400	2-3	.667	2	1	3	1.9	1	5	1	0	1	16	11.1
at Michigan	12/06/2019	*	29:37	3-6	.500	0-2	.000	0-0	.000	0	0	0	1.6	2	5	2	0	0	6	10.5
Minnesota	12/09/2019	*	28:26	4-7	.571	2-4	.500	0-1	.000	0	1	1	1.6	2	2	0	0	0	10	10.4
at Iowa St.	12/12/2019	*	32:15	4-8	.500	3-6	.500	0-0	.000	0	0	0	1.4	2	0	0	0	2	11	10.5
vs Cincinnati	12/21/2019	*	37:16	6-11	.545	3-6	.500	6-8	.750	2	1	3	1.5	3	1	3	1	1	21	11.5
Kennesaw St.	12/29/2019	*	25:18	3-5	.600	2-3	.667	0-0	.000	0	4	4	1.8	2	5	1	1	2	8	11.2
vs Penn St.	01/04/2020	*	13:47	0-4	.000	0-2	.000	0-0	.000	1	0	1	1.7	1	2	0	0	0	0	10.3
at Northwestern	01/14/2020	*	30:55	4-10	.400	3-7	.429	0-0	.000	0	2	2	1.7	1	5	2	0	2	11	10.4
Michigan	01/17/2020	*	38:04	6-9	.667	3-4	.750	6-6	1.000	0	4	4	1.9	1	3	4	1	0	21	11.1
Rutgers	01/22/2020	*	35:30	3-8	.375	2-7	.286	0-0	.000	1	1	2	1.9	2	3	1	0	0	8	10.9
Wisconsin	01/27/2020	*	36:51	5-11	.455	2-5	.400	5-6	.833	3	1	4	2.0	2	2	2	0	1	17	11.2
at Maryland	01/30/2020	*	35:12	4-12	.333	3-8	.375	1-1	1.000	0	2	2	2.0	3	1	1	0	1	12	11.3
Illinois	02/02/2020	*	35:53	6-8	.750	2-4	.500	4-5	.800	1	2	3	2.1	1	1	0	0	0	18	11.6
at Purdue	02/05/2020	*	24:48	3-6	.500	2-2	1.000	0-0	.000	0	1	1	2.0	1	2	4	0	1	8	11.5
Nebraska	02/08/2020	*	29:05	2-9	.222	2-6	.333	0-0	.000	1	2	3	2.0	2	3	1	0	1	6	11.2
Totals		21	605:46	80-160	.500	42-89	.472	33-42	.786	15	28	43	2.0	35	58	30	4	17	235	11.2

- Named B1G Freshman of the Week (Jan. 20) after matching season-high 21 points in win over #19 Michigan, aided by three 3-pointers and season-high six free throws made
- Iowa's third-leading scorer (11.2); ranks 25th in the Big Ten in scoring; ranks third among Big Ten freshmen
- Shooting a team-best 47.2 percent (42-of-89) from 3-point range to lead the Big Ten
- Tied for seventh in the conference with Wieskamp in 3-pointers made per game (2.0)
- Made three or more 3-pointers in six games; Iowa is 5-1 in such games
- Tallied five assists in five games (Cal Poly, San Diego State, Michigan, Kennesaw State, Northwestern)
- Did not play in Iowa's road game at Syracuse on Dec. 3 (quad)
- Named to the Las Vegas Invitational All-Tournament Team after averaging 13 points per game on 60 percent shooting (9-of-15) and 3.5 assists per game over Thanksgiving
- Redshirted last season

PRODUCTION TRACKER

	Season	Career
Scored 10+ Points:	12	12
Scored 15+ Points:	7	7
Scored 20+ Points:	3	3
Had 5+ Assists:	5	5
Had 3+ Blocks:	0	0
Had 3+ Steals:	0	0
Made 3+ 3-Pointers:	6	6
Led Team in Scoring:	2	2
Led Team in Rebounding:	0	0
Led Team in Assists:	3	3
Led Team in Steals:	5	5
Led Team in Blocks:	1	1
Double-Double:	0	0



CAREER STATS

YEAR	G/GS	FG-A	PCT	3-PT	PCT	FT-A	PCT	REB	AVG	PF-FO	AST	то	BLK	STL	PTS	AVG
Fresh.	21/21	80-160	.500	42-89	.472	33-42	.786	43	2.0	35-0	58	230	4	17	235	11.2







SEASON: 44 AT MICHIGAN (12/6/19) CAREER: 44 AT MICHIGAN (12/6/19)

SEASON: 18, 2x, LAST VS. WISCONSIN (1/27/20) CAREER: 18, 2x, LAST VS. WISCONSIN (1/27/20)

SEASON: 3 AT IOWA STATE (12/12/19) CAREER: 3, 6x, LAST AT IOWA STATE (12/12/19)

BLOCKS

SEASON: 5 VS. CINCINNATI (12/21/19)

CAREER: 5, 2x, LAST VS. CINCINNATI (12/21/19)

STFALS

SEASON: 2, 4x, LAST AT PURDUE (2/5/20) CAREER: 3 VS. DRAKE (12/16/17)

SEASON: 37 VS. WISCONSIN (1/27/20) CAREER: 37 VS. WISCONSIN (1/27/20)

FIELD GOALS MADE

SEASON: 17 AT MICHIGAN (12/6/19) CAREER: 17 AT MICHIGAN (12/6/19)

FIFLD GOALS ATTEMPTED

SEASON: 32 AT MICHIGAN (12/6/19) CAREER: 32 AT MICHIGAN (12/6/19)

3-POINT FIELD GOALS MADE

SEASON: 4 VS. ILLINOIS (2/2/20) CAREER: 4 VS. ILLINOIS (2/2/20)

3-POINT FIELD GOALS ATTEMPTED

SEASON: 9 vs. ILLINOIS (2/2/20) CAREER: 9 VS. ILLINOIS (2/2/20)

FREE THROWS MADE

SEASON: 11 VS. MICHIGAN (1/17/20) CAREER: 11 vs. MICHIGAN (1/17/20)

FREE THROWS ATTEMPTED

SEASON: 14 VS. PENN STATE (1/4/20) CAREER: 14 VS. PENN STATE (1/4/20)

2019-20 GAME-BY-GAME STATS

				Tota	I	3-Point	ers	Free th	rows		Rebo	unds	;							
Opponent	Date	GS	MIN	FG-FGA	PCT	3FG-3FGA	PCT	FT-FTA	PCT	OFF	DEF	тот	AVG	PF	Α	T/O	BLK	STL	PTS	AVG
SIUE	11/08/2019	*	26:07	7-13	.538	0-1	.000	6-10	.600	3	9	12	12.0	0	0	2	2	0	20	20.0
DePaul	11/11/2019	*	25:08	5-12	.417	2-3	.667	2-2	1.000	4	4	8	10.0	0	1	3	1	0	14	17.0
Oral Roberts	11/15/2019	*	29:46	12-19	.632	2-4	.500	4-8	.500	6	4	10	10.0	1	1	2	1	2	30	21.3
North Florida	11/21/2019	*	27:56	12-18	.667	2-2	1.000	3-6	.500	5	7	12	10.5	2	0	0	3	0	29	23.3
Cal Poly	11/24/2019	*	26:53	8-13	.615	1-2	.500	1-2	.500	1	8	9	10.2	0	1	1	3	0	18	22.2
vs Texas Tech	11/28/2019	*	32:51	7-13	.538	0-2	.000	3-6	.500	1	11	12	10.5	3	1	3	2	1	17	21.3
vs San Diego St.	11/29/2019	*	24:38	3-8	.375	1-3	.333	2-2	1.000	3	5	8	10.1	4	1	2	0	1	9	19.6
at Syracuse	12/03/2019	*	35:56	9-15	.600	1-1	1.000	4-5	.800	4	5	9	10.0	1	2	2	0	1	23	20.0
at Michigan	12/06/2019	*	36:25	17-32	.531	0-3	.000	10-13	.769	6	2	8	9.8	4	0	0	0	0	44	22.7
Minnesota	12/09/2019	*	29:53	8-17	.471	1-2	.500	4-5	.800	4	6	10	9.8	3	2	3	1	1	21	22.5
at Iowa St.	12/12/2019	*	34:16	9-16	.563	1-3	.333	2-3	.667	6	5	11	9.9	2	3	0	1	0	21	22.4
vs Cincinnati	12/21/2019	*	34:26	5-12	.417	1-4	.250	1-4	.250	3	10	13	10.2	4	2	3	5	1	12	21.5
Kennesaw St.	12/29/2019	*	22:58	9-11	.818	0-1	.000	5-8	.625	2	6	8	10.0	1	2	0	1	2	23	21.6
vs Penn St.	01/04/2020	*	34:56	13-19	.684	1-3	.333	7-14	.500	6	6	12	10.1	3	0	1	2	1	34	22.5
at Nebraska	01/07/2020	*	36:01	7-15	.467	0-4	.000	2-3	.667	6	12	18	10.7	2	2	0	1	1	16	22.1
Maryland	01/10/2020	*	35:13	8-21	.381	1-4	.250	4-6	.667	5	8	13	10.8	3	1	1	2	1	21	22.0
at Northwestern	01/14/2020	*	23:56	10-14	.714	2-3	.667	5-6	.833	0	3	3	10.4	3	0	2	2	0	27	22.3
Michigan	01/17/2020	*	32:39	10-18	.556	2-3	.667	11-13	.846	1	6	7	10.2	2	0	2	1	1	33	22.9
Rutgers	01/22/2020	*	34:32	11-17	.647	2-4	.500	4-7	.571	5	8	13	10.3	3	0	0	4	2	28	23.2
Wisconsin	01/27/2020	*	36:54	6-17	.353	0-2	.000	9-13	.692	6	12	18	10.7	3	0	4	3	0	21	23.1
at Maryland	01/30/2020	*	24:46	9-19	.474	2-5	.400	1-2	.500	1	3	4	10.4	4	2	2	2	0	21	23.0
Illinois	02/02/2020	*	33:12	9-16	.563	4-9	.444	3-5	.600	4	6	10	10.4	2	1	4	1	1	25	23.0
at Purdue	02/05/2020	*	30:41	10-17	.588	1-4	.250	5-7	.714	1	0	1	10.0	3	0	2	1	2	26	23.2
Nebraska	02/08/2020	*	26:39	9-13	.692	2-4	.500	2-3	.667	2	6	8	9.9	2	2	2	1	2	22	23.1
Totals		24	736:43	213-385	.553	29-76	.382	100-153	.654	85	152	237	9.9	55	24	41	40	20	555	23.1

Accolades

- Wooden Award Late Season Top 20; Lute Olson Award Midseason Top 30; Sporting News Midseason First-Team All-American; Kareem Abdul-Jabbar Award Center of the Year Watch List
- Two-time Jay Bilas National Player of the Week; Jan. 21 following 33-point game at home against Michigan and Dec. 9 following dominant performances on the road at Syracuse and Michigan
- First ever Hawkeye to earn Oscar Robertson National Player of the Week (Dec. 10) after averaging 33.5 points and 8.5 rebounds in road games at Syracuse and Michigan
- Two-time Big Ten Player of the Week; Jan. 20 after averaging 30 points & five rebounds in wins at Northwestern and vs. #19 Michigan and Dec. 9)
- Named Andy Katz/March Madness Player of the Week (Dec. 16) following a pair of double-doubles in wins over Minnesota and Iowa State
- Named to Las Vegas Invitational All-Tournament Team

Statistical Season Highlights

- Only Power 5 conference player and one of two players nationally averaging 23+ points & 9+ rebounds
- Scored 20 or more points in nine straight Big Ten games, longest streak by a Hawkeye in 49 years
- Shooting 44.1 percent (15-of-34) from 3-point range in last seven games; one of two centers in the nation shooting 38 percent or better from 3-point range (min. 75 attempts)
- His 13 double-doubles this year are second in the Big Ten and tied for the eighth most in the nation
- Increased his scoring average by 10.0 points and rebounding average by 5.4 boards from previous year
- Needed only 19 games in his junior campaign to best his season point totals from his freshman (400) and sophomore (419) seasons
- His 10 games of 20+ points and 10+ rebounds lead the NCAA; his five games of 25+ points and 10+ rebounds are the most from a player in a major confrence and no other Big Ten player has more than two
- Leads the country with a 36.48 Player Efficiency Rating (PER); (average is 15.00)
- Ranks third nationally in points per 40 minutes (30.2)
- Leads B1G in scoring & is fourth in the country (23.1); his 18 games of 20+ points are tied for the second most in the nation; his four 30-point games are tied for the 10th most
- Ranks second in the Big Ten in field goal accuracy (.553)
- Leads the Big Ten in FGM (213) and FGA (385); ranks third in the nation in FGM
- Ranks fourth in the Big Ten and 34th in the nation in overall rebounding (9.9); ranks second in the Big Ten in offensive rebounding (3.5) and 24th nationally; recorded 13 games of 10+ rebounds
- Averaging 23.1 points and 9.9 rebounds in Big Ten play, ranking first in scoring and fourth in rebounding
- Draws 6.4 fouls per game, including a season-high 12 vs. Michigan, and averaging 6.4 free throw attempts per game
- Leads Iowa in blocks (1.7), which is ninth best in the Big Ten

Historical Milestones

- Garza's 555 points scored are the most to start a season since Fred Brown's 662 in 1971
- Surpassed the 500-point mark in the Illinois' (Feb. 2) game
- Ranks 17th on Iowa's all-time career scoring list, passing Bruch King and Ed Horton
- One of 11 Hawkeyes in school history with 1,350 points and 500 rebounds
- $Became\ 27 th\ Hawkeye\ to\ join\ the\ 1,000-point/500-rebound\ club\ with\ 18-rebound\ performance\ against\ Nebraska$

UARLLI	Lainia															
YEAR	G/GS	FG-A	PCT	3-PT	PCT	FT-A	PCT	REB	AVG	PF-FO	AST	то	BLK	STL	PTS	AVG
Fresh.	33/26	146-262	.557	16-46	.348	92-135	.681	211	6.4	80-2	35	35	32	11	400	12.1
Soph.	32/30	156-294	.531	21-72	.292	86-107	.804	144	4.5	74-1	28	42	17	10	419	13.1
Junior	24/24	213-385	.553	29-76	.382	100-153	.654	237	9.9	55-0	24	41	40	20	555	23.1
TOTALS	89/80	515-941	.547	66-194	.340	278-395	.704	592	6.7	209-2	87	118	89	41	1,374	15.4



CAREER STATE

MORE GARZA STATS AND FACTS

BIG TEN'S LEADING SCORER | PLAYER OF THE YEAR & FIRST TEAM ALL-AMERICA

Historical Milestones cont.

- First Hawkeye with 10+ double-doubles since Greg Brunner had 11 in 2005-06; his 13 double-doubles are the most by a Hawkeye in a single season since Reggie Evans' 18 during the 2001-02 season
- Became the 49th Hawkeye to score 1,000 points with his career-high 44-point output at #4 Michigan
- His 44 points were the most in a single-game by an lowa big man, third most in a single-game in program history, most scored by a Hawkeye in a single-game since guard John Johnson (49) in 1970, and most scored by a visiting player in Crisler Center history

Game-By-Game Highlights

- Scored 26 points at Purdue (Feb. 5) and 22 points vs. Nebraska (Feb. 8) to bring his 20-point game streak to nine games -- the longest streak by a Hawkeye in 49 years
- Drained career-high four 3-pointers in win over #19 Illinois (Feb. 2) to record eighth game of 25 points or more
- Scored 21 points against #15 Maryland (Jan. 30) in 25 minutes, while battling foul trouble, to reach 20 points for the sixth straight game
- Recorded career-high 18 rebounds for second time this season in win over Wisconsin (Jan. 27) -- the 18 rebounds are tied for the most in the McCaffery era
- Recorded third straight game with at least 27 points in win over #24 Rutgers, while adding 13 rebounds; he's grabbed 12 boards or more in eight contests this season
- Topped 30 points for the fourth time this season with 33-point performance over #19 Michigan, sinking a career-high 11 free throws
- Scored 27 points (10-14 FG) in 24 minutes in win over Northwestern (Jan. 14); he scored lowa's first 10 points and has a streak of 14 straight points in the second half
- Etched name in Hawkeye record book with 44-point performance at #4 Michigan, making 17-of-32 field goals
- Made 12 of his last 13 shots in his 29-point performance against North Florida, becoming the first Hawkeye since Matt Gatens in 2011-12 to record 29+ points in back-to-back games

Miscellaneous Stats

- On track to become first player from a Power 5 Conference since 2008-09 to average 22+ points and 10+ rebounds over a full season
- His five games with 25+ points & 10+ rebounds are tied for the most in the Big Ten in the last 10 seasons
- Averaging 27.9 points and 9.9 rebounds in eight games against AP Top-25 teams this season
- Only two players over the last 15 season have averaged 25.0+ points and 10.0+ rebounds against ranked opponents -- Kevin Durant (Texas, '06-'07) and Michael Beasley (Kansas State, '07-'08)
- One of five Big Ten player since 2010-11 with multiple 30-point/10-rebound games in the same season
- Only player with multiple 30-point games against a single opponent this season
- Garza's 77 points against Michigan are the most by any Big Ten player versus a single opponent in regular season conference play over the last 20 seasons

at Michigan (12/6) Luka Garza Jon Teske Minnesota (12/9) Luka Garza Daniel Oturu vs. Penn State (1/4) Luka Garza Mike Watkins at Nebraska (2/8) Luka Garza Yvan Ouedrago Maryland (1/10) Luka Garza Jalen Smith at N'western (1/14)	PTS 44 16 PTS 21 22 PTS 34 4 PTS 16 5 PTS 21 13 PTS	FGM-FGA 17-32 7-9 FGM-FGA 8-17 10-12 FGM-FGA 13-19 2-5 FGM-FGA 7-15 2-4 FGM-FGA 8-21 5-7 FGM-FGA	REB 8 5 REB 10 12 REB 12 4 REB 18 7 REB 13 5 REB	BLK 0 4 BLK 1 5 BLK 2 3 BLK 1 0 BLK 2 2 BLK	Michigan (1/17) Luka Garza Jon Teske Rutgers (1/22) Luka Garza Myles Johnson Wisconsin (1/27) Luka Garza Nate Reuvers at Maryland (1/30) Luka Garza Jalen Smith Illinois (2/2) Luka Garza Kofi Cockburn at Purdue (2/5) Luka Garza Trevion Williams Nebraska (2/8)	PTS 33 14 PTS 28 10 PTS 21 18 PTS 25 6 PTS 26 9 PTS	FGM-FGA 10-18 5-8 FGM-FGA 11-17 4-5 FGM-FGA 6-17 6-15 FGM-FGA 9-19 5-9 FGM-FGA 9-16 2-6 FGM-FGA 10-17 4-6	REB 7 2 REB 13 4 REB 18 3 REB 4 14 REB 10 6 REB 1	BLK 1 2 BLK 4 0 BLK 3 2 BLK 1 0 BLK 1 0 BLK
			REB 3 4	BLK 2 0		9	4-6	2 REB 8 4	0 BLK 1 0

	Season	Career
Scored 10+ Points:	23	63
Scored 15+ Points:	21	48
Scored 20+ Points:	18	30
Had 5+ Assists:	0	0
Had 3+ Blocks:	4	9
Had 3+ Steals:	0	1
Made 3+ 3-Pointers:	1	2
Led Team in Scoring:	15	30
Led Team in Rebounding:	19	36
Led Team in Assists:	0	3
Led Team in Steals:	4	8
Led Team in Blocks:	13	33
Double-Double:	13	18

NATIONAL RANKINGS		
STAT	VALUE	RANK
Player Efficiency Rating (PER)	36.48	1st
20-Point/10-Rebound Games	10	1st
20-Point Games	18	T-2nd
Field Goals Made	213	3rd
Points Per 40 Minutes	30.2	3rd
Points Per Game	23.1	4th
Double-Doubles	13	T-6th
30-Point Games	4	T-10th
Free Throw Attempts	153	18th
Offensive Rbs Per Game	3.5	24th
Rebounds Per Game	9.9	34th





Nebraska Head Coach Fred Hoiberg (2/8/20)
"Luka Garza is as good a player as there is in the country right now. He obviously has a skillset; you can't stop him in the paint when he gets an angle. He carves out space as well as anybody I have seen at this level. He is able to step out and knock down the three, but the thing I like most is his intensity, effort, and relentlessness and it is a good lesson for our young players to go out there and play with that type of effort every possession."

Lefty Driesell, Maryland legend and father of Garza's high school coach, via BTN The Journey (2/5/20)

"Right now he's the best post-up big man in America. He has all kinds of moves: hook shots, up-and-unders, goes underneath the basket, turnaround jumper. If he pulled up and made four or five threes a game, he'd be all-world."

Illinois Head Coach Brad Underwood (2/2/20)

(lowa) has a National Player of the Year candidate in Luka Garza, who proved tonight why he is every bit of that."

Mike DeCourcy (1/28/20)

The best player in the Big Ten to date, and it's going to be hard to catch him before it's all over. He would be your midseason Big Ten Player of the Year (He's) proving to be a nightmare for opposing defenders because he can shoot away from the basket. He is shooting over 38 percent from 3-point range; there are a lot of shooting guards that would love to (shoot that percentage). (Luka) has great strength and toughness. **You can knock him down and he comes back fighting harder – he's been the** best player in the league this year.

Sean Farnham (1/28/20)

"Luka Garza has dominated the game at both ends of the floor. He's been playing the best basketball of anybody in the best conference.

Wisconsin Head Coach Greg Gard (1/27/20)

"He's a load. His growth, and development is very similar to what I watched with Frank Kaminsky. Watching last year's film and then seeing him this year up close, he's made a tremendous jump, and he's done a terrific job with his body. **He plays with a** tremendous motor. That kid must be a heck of a worker.'

Jon Rothstein (1/27/20)

"America is officially running out of adjectives for Luka Garza. First-Team All-American."

Rutgers Head Coach Steve Pikiell (1/22/20)

"(Luka Garza) can post guys up and play angles. He's relentless. He's a problem for a lot of people. This league is filled with a lot of good guys and he's right at the top of the list."

Stephen Bardo (1/22/20)

"If (Luka Garza) isn't first-team All-America, I don't know who is. He does everything, but sell popcorn and posters.

Michigan Head Coach Juwan Howard (1/17/20)

"(Luka) has proven that he is one of the best college basketball players in the country."

Jeff Goodman (1/17/20)
"(Luka Garza) has had one heck of a season. He is squarely in the mix for National Player of the Year."

Seth Greenberg (1/18/20)

"Luka Garza plays harder than any player in college basketball. That dude is as efficient and productive as any player in America. He has to be in the conversation (for the best player in the country).

Stephen Bardo (1/14/20)

The game is going to 3-point shooting, but the Big Ten's bigs are as impressive as I've seen in a decade. Every night you have a premier big guy, but (Luka Garza) might be the premier big in the country."

"If you look up the word, 'work' in the dictionary, you see a picture of Luka Garza. He can't go on vacation without working on his game. Luka is one of the premiere players in the country. He keeps coming at you."

Robbie Hummel (12/29/19)
"Luka Garza is the MVP of the Big Ten through the first semester of play. He's one of the most improved players in all of college basketball. Luka has every move in the post. He has great handle for his size.'

"Luka Garza is a terrific player. He has great foot work, he can step out and shoot the three, and is a very good passer. He has a complete offensive game. He is a relentless worker. Luka is a tough match-up because of his energy, passion, work ethic, and how versatile he is around the basket.'

Dan Dakich (12/12/19)

"I believe Luka Garza is a first-team All-American right now. He can do everything. He's as tough a player you are ever going to find. If there is a guy playing better than him in the country, I need to see him. He can shoot it, and plays harder than anybody on the court. He's fun to watch. He's everything you want in a college basketball player."

Robbie Hummel (12/9/19)

"He wears you down. He will bury you in the paint. He's so good at getting position and holding defenders off. He draws contact and draws fouls as good as anyone in the country. He puts pressure on your defense. He's such a nimble athlete. You love his balance. He gets to where he wants to go and takes contact. He is so impressive. He is playing like an All-American.

Jon Rothstein (12/3/19)

"Luka Garza is playing as well as any big man in college basketball. Has taken a massive step forward. Performing like an All-American for lowa.







24 NICOLAS HOBBS

Junior • Guard • 6-2 • 200 Chicago, Illinois • Fenwick HS

2019-20 GAME-BY-GAME STATS

				Tota	al	3-Pointers Free			rows		Rebo	unds	5						
Opponent	Date	GS	MIN	FG-FGA	PCT	3FG-3FGA	PCT	FT-FTA	PCT	OFF	DEF	тот	AVG	PF	A T	O BLI	(STI	. PTS	AVG
SIUE	11/08/2019		01:03	0-0	.000	0-0	.000	0-0	.000	0	0	0	0.0	0	0	0 (0	0	0.0
Cal Poly	11/24/2019		02:38	0-0	.000	0-0	.000	0-0	.000	0	0	0	0.0	1	0	1 (0	0	0.0
Kennesaw St.	12/29/2019		04:04	0-2	.000	0-1	.000	0-0	.000	0	0	0	0.0	0	0	0 (0	0	0.0
at Purdue	02/05/2020		01:39	0-0	.000	0-0	.000	0-0	.000	0	0	0	0.0	0	0	0 (0	0	0.0
Nebraska	02/08/2020		03:39	1-4	.250	0-0	.000	0-0	.000	0	1	1	0.2	0	0	1 (0	2	0.4
Totals		0	13:03	1-6	.167	0-1	.000	0-0	.000	0	1	1	0.2	1	0	2 (0	2	0.4

SEASON: 2 VS. NEBRASKA (2/8/20) CAREER: 5 VS. SAVANNAH STATE (12/22/18)

REBOUNDS

SEASON: 1 VS. NEBRASKA (2/8/20) CAREER: 1, 3X, LAST VS. NEBRASKA (2/8/20)

ASSISTS SEASON: - - -

CAREER: 2 VS. SAVANNAH STATE (12/22/18)

BLOCKS

SEASON: - - -CAREER: - - -

STEALS

SEASON: - - -CAREER: - - -

MINUTES

SEASON: 4, 2x, LAST VS. NEBRASKA (2/8/20) CAREER: 7 VS. SAVANNAH STATE (12/22/18)

FIELD GOALS MADE

SEASON: 1 VS. NEBRASKA (2/8/20) CAREER: 2 VS. SAVANNAH STATE (12/22/18)

FIELD GOALS ATTEMPTED

SEASON: 4 vs. Nebraska (2/8/20) CAREER: 4 VS. NEBRASKA (2/8/20)

3-POINT FIELD GOALS MADE

SEASON: - - -

CAREER: 1, 2x, LAST VS. MICHIGAN (3/15/19)

3-POINT FIELD GOALS ATTEMPTED

SEASON: 1 VS. KENNESAW STATE (12/29/19) CAREER: 2 VS. SAVANNAH STATE (12/22/18)

FREE THROWS MADE


SEASON: - - -CAREER: - - -

FREE THROWS ATTEMPTED

SEASON: - - -CAREER: - - - Non-scholarship athlete

PRODUCTION TRACKER

	Season	Career
Scored 10+ Points:	0	0
Scored 15+ Points:	0	0
Scored 20+ Points:	0	0
Had 5+ Assists:	0	0
Had 3+ Blocks:	0	0
Had 3+ Steals:	0	0
Made 3+ 3-Pointers:	0	0
Led Team in Scoring:	0	0
Led Team in Rebounding:	0	0
Led Team in Assists:	0	0
Led Team in Steals:	0	0
Led Team in Blocks:	0	0
Double-Double:	0	0



CAREER STATS

YEAR	G/GS	FG-A	PCT	3-PT	PCT	FT-A	PCT	REB	AVG	PF-FO	AST	TO	BLK	STL	PTS	AVG
Soph.	6/0	3-5	.600	2-3	.667	0-0	.000	2	0.3	0-0	3	1	0	0	8	1.3
Junior	5/0	1-6	.167	0-1	.000	0-0	.000	1	0.2	1-0	0	2	0	0	2	0.4
TOTALS	11/0	4-1	.364	2-4	.500	0-0	.000	3	0.3	1-0	3	3	0	0	10	0.9







SEASON: 20 vs. KENNESAW STATE (12/29/19) CAREER: 20 VS. KENNESAW STATE (12/29/19)

SEASON: 7, 2x, LAST VS. NEBRASKA (2/8/20) CAREER: 10 VS. MICHIGAN (2/1/19)

ASSISTS

SEASON: 3 vs. MICHIGAN (1/17/20) CAREER: 5 AT PENN STATE (1/16/19)

SEASON: 3, 2x, LAST VS. PENN STATE (1/4/20) CAREER: 3, 5x, LAST VS. PENN STATE (1/4/20)

SEASON: 2 VS. CAL POLY (11/24/19) CAREER: 2, 7x, LAST VS. CAL POLY (11/24/19)

SEASON: 28 AT NEBRASKA (1/7/20) CAREER: 28 AT NEBRAKSA (1/7/20)

FIFLD GOALS MADE

SEASON: 9 VS. KENNESAW STATE (12/29/19) CAREER: 9 vs. KENNESAW STATE (12/29/19)

FIELD GOALS ATTEMPTED

SEASON: 9 vs. KENNESAW STATE (12/29/19) CAREER: 11 AT MINNESOTA (2/21/18)

3-POINT FIELD GOALS MADE

SEASON: 2, 2x, LAST VS. RUTGERS (1/22/20) CAREER: 2, 3x, LAST VS. RUTGERS (1/22/20)

3-POINT FIELD GOALS ATTEMPTED

SEASON: 4, 2x, LAST VS. RUTGERS (1/22/20) CAREER: 4, 2x, LAST VS. RUTGERS (1/22/20)

FREE THROWS MADE

SEASON: 5 vs. SIUE (11/8/19) CAREER: 5 vs. SIUE (11/8/19)

FREE THROWS ATTEMPTED

SEASON: 5 vs. SIUE (11/8/19) CAREER: 5, 2x, LAST VS. SIUE (11/8/19)

225-406

2019-20 GAME-BY-GAME STATS

				Tot	al	3-Point	ers	Free t	hrows		Rebo	und	5							
Opponent	Date	GS	MIN	FG-FGA	PCT	3FG-3FGA	PCT	FT-FTA	PCT	OFF	DEF	тот	AVG	PF	Α	T/O	BLK	STL	PTS	AVG
SIUE	11/08/2019		14:33	2-4	.500	0-0	.000	5-5	1.000	0	5	5	5.0	1	0	2	0	1	9	9.0
DePaul	11/11/2019		17:19	5-5	1.000	0-0	.000	3-5	.600	3	5	8	6.5	1	0	4	0	0	13	11.0
Oral Roberts	11/15/2019		12:55	1-2	.500	0-0	.000	0-1	.000	1	2	3	5.3	0	1	1	0	0	2	8.0
North Florida	11/21/2019		13:19	2-3	.667	0-0	.000	3-4	.750	3	0	3	4.8	1	0	0	1	1	7	7.8
Cal Poly	11/24/2019		14:59	3-3	1.000	0-0	.000	1-2	.500	1	3	4	4.6	2	1	0	1	2	7	7.6
vs Texas Tech	11/28/2019		06:42	0-3	.000	0-1	.000	0-1	.000	1	0	1	4.0	0	0	0	0	0	0	6.3
vs San Diego St.	11/29/2019		16:15	3-6	.500	1-2	.500	2-2	1.000	3	2	5	4.1	2	1	1	0	0	9	6.7
at Syracuse	12/03/2019	*	13:46	1-3	.333	0-0	.000	0-0	.000	1	4	5	4.3	3	2	2	0	1	2	6.1
at Michigan	12/06/2019		14:15	3-4	.750	0-0	.000	0-0	.000	2	1	3	4.1	2	0	0	0	0	6	6.1
Minnesota	12/09/2019		16:31	3-7	.429	0-2	.000	0-0	.000	3	2	5	4.2	2	0	1	0	1	6	6.1
at Iowa St.	12/12/2019		17:29	3-6	.500	1-1	1.000	1-1	1.000	3	3	6	4.4	2	1	2	0	0	8	6.3
vs Cincinnati	12/21/2019		17:34	2-4	.500	1-2	.500	2-2	1.000	0	2	2	4.2	1	1	3	0	0	7	6.3
Kennesaw St.	12/29/2019		16:53	9-9	1.000	1-1	1.000	1-1	1.000	1	4	5	4.2	1	2	0	2	0	20	7.4
vs Penn St.	01/04/2020		25:07	3-6	.500	2-4	.500	0-0	.000	1	1	2	4.1	1	2	2	3	0	8	7.4
at Nebraska	01/07/2020	*	28:27	3-7	.429	0-3	.000	0-0	.000	3	4	7	4.3	2	2	1	0	1	6	7.3
Maryland	01/10/2020	*	22:05	2-2	1.000	0-0	.000	3-3	1.000	2	4	6	4.4	2	1	3	1	0	7	7.3
at Northwestern	01/14/2020		20:20	4-5	.800	1-1	1.000	1-2	.500	1	4	5	4.4	1	1	1	1	0	10	7.5
Michigan	01/17/2020		22:24	6-8	.750	1-3	.333	1-1	1.000	1	1	2	4.3	2	3	1	0	0	14	7.8
Rutgers	01/22/2020		18:17	4-7	.571	2-4	.500	1-2	.500	1	1	2	4.2	1	2	3	0	0	11	8.0
Wisconsin	01/27/2020		20:07	1-5	.200	0-2	.000	2-2	1.000	0	1	1	4.0	4	0	1	2	0	4	7.8
at Maryland	01/30/2020		13:18	2-5	.400	0-1	.000	1-1	1.000	2	1	3	4.0	2	1	1	0	0	5	7.7
Illinois	02/02/2020		19:53	0-3	.000	0-1	.000	0-0	.000	1	2	3	3.9	2	1	1	2	1	0	7.3
at Purdue	02/05/2020		18:44	4-8	.500	0-2	.000	1-2	.500	3	1	4	3.9	1	1	0	0	0	9	7.4
Nebraska	02/08/2020		14:41	2-3	.667	0-0	.000	0-0	.000	2	5	7	4.0	2	1	1	0	0	4	7.3
Totals		3	415:53	68-118	.576	10-30	.333	28-37	.757	39	58	97	4.0	38	24	31	13	8	174	7.3

- Iowa's leading scorer off the bench (7.3)
- Grabbed seven rebounds in win over Nebraska (Feb. 8) to tie season-high
- Made 16 straight field goals over a span of three home games (Kennesaw State; Maryland; Michigan)
- Scored 11 of his 14 points in four minutes of the first half in win over #19 Michigan
- Played career-high 28 minutes in second start of the season and fourth of his career against Nebraska (Jan. 7), recording six points and season-high seven rebounds
- Did not miss a field goal attempt in three games this year (DePaul, Cal Poly, Kennesaw State)
- Posted career-high 20 points (9-9 FG, 1-1 3FG, 1-1 FT) in 17 minutes in win over Kennesaw State (Dec. 29)
- His 9-for-9 performance from the field against Kennesaw State (Dec. 29) was two made field goals away from tying Greg Stokes from most makes without a miss, who went 11-for-11 in 1984 vs. Georgia State
- Started his third career game in win at Syracuse
- As a junior, posted single season bests in FGM (76), FGA (141), 3FGM (9), 3FGA (27), 3FG% (.333),FTM (54), FTA (90), FT% (.685), REB (3.0), and PTS (5.7)

PRODUCTION TRACKER

	Season	Caree
Scored 10+ Points:	5	16
Scored 15+ Points:	1	4
Scored 20+ Points:	1	1
Had 5+ Assists:	0	1
Had 3+ Blocks:	1	4
Had 3+ Steals:	0	0
Made 3+ 3-Pointers:	0	0
Led Team in Scoring:	0	3
Led Team in Rebounding:	2	4
Led Team in Assists:	0	0
Led Team in Steals:	1	9
Led Team in Blocks:	3	14
Double-Double:	0	1



UAKEE.	N DINIL															
YEAR	G/GS	FG-A	PCT	3-PT	PCT	FT-A	PCT	REB	AVG	PF-FO	AST	то	BLK	STL	PTS	AVG
Fresh.	28/0	38-69	.551	1-5	.200	9-15	.600	61	2.2	39-0	11	18	9	6	86	3.1
Soph.	27/0	43-78	.551	2-10	.200	8-21	.381	52	1.9	48-1	26	20	7	13	96	3.6
Junior	35/2	76-141	.539	9-27	.333	37-54	.685	104	3.0	61-0	25	35	12	15	198	5.7
Senior	24/3	68-118	.576	10-30	.333	28-37	.757	97	4.0	38-0	24	31	13	8	174	7.3

.646

114/5

TOTALS



22-72

82-127

.306

2.8

186-1

41

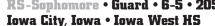
42

104

86

554

4.9





POINTS

SEASON: 15 vs. SAN DIEGO STATE (11/29/19) CAREER: 19 VS. CONNECTICUT (11/16/18)

SEASON: 13 VS. MICHIGAN (1/17/20) CAREER: 13 VS. MICHIGAN (1/17/20)

SEASON: 7, 4x, LAST VS. ILLINOIS (2/20/20) CAREER: 8, 2x, LAST VS. ILLINOIS (3/14/19)

SEASON: 1, 3x, LAST VS. KENNESAW STATE (12/29/19) CAREER: 1, 6x, LAST VS. KENNESAW STATE (12/29/19)

SEASON: 3, 4x, LAST VS. NEBRASKA (2/8/20) CAREER: 3, 5x, LAST VS. NEBRASKA (2/8/20)

MINUTES

SEASON: 38 vs. Illinois (2/2/20) CAREER: 38 vs. ILLINOIS (2/2/20)

FIELD GOALS MADE

SEASON: 5 VS. SAN DIEGO STATE (11/29/19) CAREER: 5, 2x, LAST VS. SAN DIEGO STATE (11/29/19)

FIELD GOALS ATTEMPTED

SEASON: 8, 2x, LAST AT NEBRASKA (1/7/20) CAREER: 8, 4x, LAST AT NEBRASKA (1/7/20)

3-POINT FIELD GOALS MADE

SEASON: 3, 2x, LAST VS. ILLINOIS (2/2/20) CAREER: 3, 2x, LAST VS. ILLINOIS (2/2/20)

3-POINT FIELD GOALS ATTEMPTED

SEASON: 7 AT NEBRASKA (1/7/20) CAREER: 7 AT NEBRASKA (1/7/20)

FRFF THROWS MADE

SEASON: 6 VS. DEPAUL (11/11/19) CAREER: 9 VS. CONNECTICUT (11/16/18)

FREE THROWS ATTEMPTED

SEASON: 6 VS. DEPAUL (11/11/19) CAREER: 11 VS. CONNECTICUT (11/16/18)

2019-20 GAME-BY-GAME STATS

				Tota	ıl	3-Pointe	ers	Free th	irows		Rebo	unds	;							
Opponent	Date	GS	MIN	FG-FGA	PCT	3FG-3FGA	PCT	FT-FTA	PCT	OFF	DEF	тот	AVG	PF	Α	T/O	BLK	STL	PTS	AVG
SIUE	11/08/2019	*	23:25	2-4	.500	1-2	.500	2-2	1.000	0	1	1	1.0	1	3	1	0	1	7	7.0
DePaul	11/11/2019	*	23:40	1-3	.333	1-2	.500	6-6	1.000	0	0	0	0.5	3	3	2	0	0	9	8.0
Oral Roberts	11/15/2019	*	27:38	3-6	.500	0-2	.000	4-5	.800	0	3	3	1.3	3	7	1	0	2	10	8.7
North Florida	11/21/2019	*	22:38	0-2	.000	0-2	.000	0-0	.000	0	3	3	1.8	2	7	1	1	0	0	6.5
Cal Poly	11/24/2019	*	29:30	2-4	.500	0-1	.000	2-2	1.000	1	1	2	1.8	0	7	2	0	3	6	6.4
vs Texas Tech	11/28/2019	*	24:42	2-6	.333	1-4	.250	0-0	.000	1	4	5	2.3	5	4	0	0	1	5	6.2
vs San Diego St.	11/29/2019	*	27:56	5-7	.714	2-3	.667	3-4	.750	0	5	5	2.7	4	3	0	0	0	15	7.4
at Syracuse	12/03/2019	*	35:57	2-6	.333	1-4	.250	0-0	.000	0	5	5	3.0	2	4	0	0	1	5	7.1
at Michigan	12/06/2019	*	29:46	4-8	.500	0-2	.000	4-5	.800	4	3	7	3.4	4	3	0	0	0	12	7.7
Minnesota	12/09/2019	*	30:41	2-7	.286	2-4	.500	2-2	1.000	0	4	4	3.5	2	0	2	0	2	8	7.7
at Iowa St.	12/12/2019	*	30:54	3-6	.500	1-3	.333	5-5	1.000	1	6	7	3.8	1	2	1	0	1	12	8.1
vs Cincinnati	12/21/2019	*	28:03	0-4	.000	0-1	.000	3-6	.500	1	8	9	4.3	3	3	2	1	1	3	7.7
Kennesaw St.	12/29/2019	*	29:26	2-8	.250	1-4	.250	0-2	.000	0	3	3	4.2	2	2	0	1	2	5	7.5
vs Penn St.	01/04/2020	*	29:01	1-6	.167	1-3	.333	0-0	.000	0	4	4	4.1	3	4	0	0	0	3	7.1
at Nebraska	01/07/2020	*	37:17	3-8	.375	3-7	.429	0-2	.000	0	2	2	4.0	4	4	0	0	3	9	7.3
Maryland	01/10/2020	*	31:12	1-7	.143	1-3	.333	0-0	.000	0	3	3	3.9	2	2	1	0	1	3	7.0
at Northwestern	01/14/2020	*	30:49	3-5	.600	2-3	.667	0-0	.000	2	5	7	4.1	3	3	1	0	0	8	7.1
Michigan	01/17/2020	*	34:24	0-2	.000	0-0	.000	0-0	.000	4	9	13	4.6	2	5	2	0	1	0	6.7
Rutgers	01/22/2020	*	24:05	0-4	.000	0-3	.000	4-4	1.000	0	4	4	4.6	3	3	2	0	0	4	6.5
Wisconsin	01/27/2020	*	30:32	0-4	.000	0-4	.000	3-4	.750	1	5	6	4.7	2	2	1	0	0	3	6.4
at Maryland	01/30/2020	*	28:21	1-3	.333	1-2	.500	0-0	.000	2	4	6	4.7	5	5	1	0	0	3	6.2
Illinois	02/02/2020	*	37:46	3-5	.600	3-5	.600	0-0	.000	0	3	3	4.6	2	7	0	0	3	9	6.3
at Purdue	02/05/2020	*	26:40	0-5	.000	0-4	.000	0-0	.000	0	3	3	4.6	2	2	1	0	0	0	6.0
Nebraska	02/08/2020	*	26:53	3-6	.500	2-4	.500	0-0	.000	0	0	0	4.4	3	4	0	0	3	8	6.1
Totals		24	701:16	43-126	.341	23-72	.319	38-49	.776	17	88	105	4.4	63	89	21	3	25	147	6.1

- Leads the NCAA in assist-to-turnover ratio (4.2; 89 assists, 21 turnovers)
- Only player in a Power Five conference with more than 85 assists and less than 25 turnovers
- Only player in the country averaging at least six points, four rebounds, 3.5 assists, and fewer than one turnover per game
- Recorded 20 assists to only two turnovers in last five games
- Leads team and tied for seventh in the conference in assists (3.8)
- Tallied nine games with zero turnovers and 10 games of five or more rebounds
- Recorded his fourth game of the season with seven assists in win over #19 Illinois (Feb. 2), while tying career high three 3-pointers made for nine points
- Posted Iowa's two highest plus/minus' of the season: +40 vs. Kennesaw State (Dec. 29), +32 vs. Minnesota (Dec. 9)
- Grabbed career-high 13 rebounds in win over #19 Michigan (Jan. 17) -- the second most by a Hawkeye this season
- Played career-high 37 minutes against Nebraska (Jan. 7), knocking down career-high three 3-pointers and equaling a personal best with three steals
- Scored a season-high 15 points (5-7 FG, 2-3 3-FG) against San Diego State (Nov. 29)
- Two-sport athlete, playing basketball and baseball

	Season	Career
Scored 10+ Points:	4	7
Scored 15+ Points:	1	2
Scored 20+ Points:	0	0
Had 5+ Assists:	6	14
Had 3+ Blocks:	0	0
Had 3+ Steals:	3	3
Made 3+ 3-Pointers:	2	2
Led Team in Scoring:	0	0
Led Team in Rebounding:	2	2
Led Team in Assists:	11	26
Led Team in Steals:	7	12
Led Team in Blocks:	0	2
Double-Double:	0	0



DARBER	STATE															
YEAR	G/GS	FG-A	PCT	3-PT	PCT	FT-A	PCT	REB	AVG	PF-FO	AST	то	BLK	STL	PTS	AVG
Fresh.	4/0	2-3	.667	1-2	.500	3-4	.750	4	1.0	2-0	7	4	0	2	8	2.0
RS-Fresh.	34/0	35-97	.361	6-29	.207	73-97	.753	49	1.4	61-0	102	43	3	23	149	4.4
Soph.	24/24	43-126	.341	23-72	.319	38-49	.776	105	4.4	63-1	89	21	3	25	147	6.1
TOTALS	62/24	80-226	.354	30-103	.291	114-150	.760	158	2.5	126-1	198	68	6	50	304	4.9





22 PATRICK McCAFFERY

Freshman • Forward • 6-9 • 190 Iowa City, Iowa • Iowa City West



2019-20 GAME-BY-GAME STATS

			Tota	al	3-Pointe	ers	Free th	rows	F	Rebo	unds	;					
Opponent	Date	GS MIN	FG-FGA	PCT	3FG-3FGA	PCT	FT-FTA	PCT	OFF	DEF	тот	AVG	PF A	T/0	BLK	STL	PTS AVG
SIUE	11/08/2019	16	2-7	.286	0-3	.000	0-0	.000	2	2	4	4.0	0 0	0	0	0	4 4.0
DePaul	11/11/2019	10	1-3	.333	0-1	.000	0-0	.000	0	1	1	2.5	2 1	. 0	0	1	2 3.0
Totals		0 27	3-10	.300	0-4	.000	0-0	.000	2	3	5	2.5	2 1	. 0	0	1	6 3.0

POINTS

SEASON: 4 vs. SIUE (11/8/19)

REBOUNDS

SEASON: 4 VS. SIUE (11/8/19)

ASSISTS

SEASON: 1 VS. DEPAUL (11/11/19)

BLOCKS

SEASON: - - -

STEALS

SEASON: 1 vs. DEPAUL (11/11/19)

MINUTES

SEASON: 16 VS. SIUE (11/8/19)

FIELD GOALS MADE

SEASON: 2 vs. SIUE (11/8/19)

FIELD GOALS ATTEMPTED

SEASON: 7 VS. SIUE (11/8/19)

3-POINT FIELD GOALS MADE

SEASON: - - -

3-POINT FIELD GOALS ATTEMPTED

SEASON: 3 VS. SIUE (11/8/19)

FREE THROWS MADE

SEASON: - - -

FREE THROWS ATTEMPTED

SEASON: - - -

- Has not played since DePaul game on Nov. 11
- Granted retired uniform number #22 by All-American Bill Seaberg (1954-56) in honor of his friend Austin "Flash" Schroeder, who passed away in 2015.
- Recipient of the Mary Ann Raymond Donnelly Fighting Spirit Award at Coaches vs. Cancer event in New York this past October

PRODUCTION TRACKER

Season	Caree
0	0
0	0
0	0
0	0
0	0
0	0
0	0
0	0
0	0
0	0
0	0
0	0
0	0
	0 0 0 0 0 0 0



CAREER STATS

YEAR	G/GS	FG-A	PCT	3-PT	PCT	FT-A	PCT	REB	AVG	PF-FO	AST	TO	BLK	STL	PTS	AVG
Fresh.	2/0	3-10	.300	0-4	.000	0-0	.000	5	2.5	2-0	1	0	0	1	6	3.0





2 JACK NUNGE

RS-Sophomore • Forward • 6-11 • 245 Newburgh, Indiana • New Castle HS



2019-20 GAME-BY-GAME STATS

				Tota	al	3-Pointe	ers	Free ti	nrows		Rebo	und	5							
Opponent	Date	GS	MIN	FG-FGA	PCT	3FG-3FGA	PCT	FT-FTA	PCT	OFF	DEF	тот	AVG	PF	Α	T/O	BLK	STL	PTS	AVG
SIUE	11/08/2019	*	15	0-3	.000	0-2	.000	2-2	1.000	1	0	1	1.0	2	2	2	0	0	2	2.0
DePaul	11/11/2019	*	10	0-2	.000	0-0	.000	0-0	.000	0	0	0	0.5	1	0	1	0	0	0	1.0
Oral Roberts	11/15/2019	*	27	6-13	.462	2-5	.400	0-0	.000	3	7	10	3.7	2	2	1	0	0	14	5.3
North Florida	11/21/2019	*	24	5-11	.455	1-5	.200	0-0	.000	1	6	7	4.5	2	3	1	0	1	11	6.8
Cal Poly	11/24/2019	*	12	1-4	.250	0-2	.000	1-2	.500	2	3	5	4.6	0	2	1	0	0	3	6.0
Totals		5	88	12-33	.364	3-14	.214	3-4	.750	7	16	23	4.6	7	9	6	0	1	30	6.0

SEASON: 14 VS. ORAL ROBERTS (11/15/19) CAREER: 18 AT OHIO STATE (2/10/18)

SEASON: 10 VS. ORAL ROBERTS (11/15/19) CAREER: 10 VS. ORAL ROBERTS (11/15/19)

SEASON: 3 VS. NORTH FLORIDA (11/21/19) CAREER: 4, 2x, LAST VS. SOUTHERN UTAH (12/19/17)

BLOCKS

SEASON: - - -

CAREER: 4 VS. SOUTHERN (12/10/17)

STEALS

SEASON: 1 vs. North Florida (11/21/19) CAREER: 4 VS. CHICAGO STATE (11/10/17)

SEASON: 27 VS. ORAL ROBERTS (11/15/19) CAREER: 28 VS. LOUISIANA (11/20/17)

FIELD GOALS MADE

SEASON: 6 vs. ORAL ROBERTS (11/15/19) CAREER: 7 AT IOWA STATE (12/7/17)

FIELD GOALS ATTEMPTED

SEASON: 13 VS. ORAL ROBERTS (11/15/19) CAREER: 14 AT IOWA STATE (12/7/17)

3-POINT FIELD GOALS MADE

SEASON: 2 VS. ORAL ROBERTS (11/15/19) CAREER: 3 vs. GRAMBLING STATE (11/16/17)

3-POINT FIELD GOALS ATTEMPTED

SEASON: 5, 2x, LAST VS. NORTH FLORIDA (11/21/19) CAREER: 5, 4x, LAST VS. NORTH FLORIDA (11/21/19)

FREE THROWS MADE

SEASON: 2 vs. SIUE (11/8/19)

CAREER: 6, 2x, LAST VS. SOUTHERN (12/10/17)

FREE THROWS ATTEMPTED

SEASON: 2, 2x, LAST VS. CAL POLY (11/24/19) CAREER: 7 vs. CHICAGO STATE (11/10/17)

- Suffered season-ending torn ACL of his right knee against Cal Poly
- Recorded first career double-double (14 points, 10 rebounds) in win over Oral Roberts
- Redshirted last season
- Academic All-Big Ten honoree (2019)

	Season	Caree
Scored 10+ Points:	2	9
Scored 15+ Points:	0	3
Scored 20+ Points:	0	0
Had 5+ Assists:	0	0
Had 3+ Blocks:	0	0
Had 3+ Steals:	0	2
Made 3+ 3-Pointers:	0	1
Led Team in Scoring:	0	2
Led Team in Rebounding:	1	4
Led Team in Assists:	0	0
Led Team in Steals:	1	7
Led Team in Blocks:	0	9
Double-Double:	1	1



CAREER	STATE															
YEAR	G/GS	FG-A	PCT	3-PT	PCT	FT-A	PCT	REB	AVG	PF-FO	AST	то	BLK	STL	PTS	AVG
Fresh.	33/14	66-149	.443	19-57	.333	37-49	.755	91	2.8	38-0	34	32	25	21	188	5.7
Soph.	5/5	12-33	.364	3-14	.214	3-4	.750	23	4.6	7-0	9	6	0	1	30	6.0
TOTALS	38/19	78-182	.429	22-71	.310	40-53	.755	114	3.0	45-0	43	38	25	22	218	5.7







POINTS

SEASON: 10 VS. CAL POLY (11/24/19) CAREER: 21 vs. STETSON (12/5/16)

SEASON: 8 AT MARYLAND (1/30/20) CAREER: 14 AT VIRGINIA TECH (11/28/17)

SEASON: 4, 3x, LAST VS. ILLINOIS (1/2/20) CAREER: 6 AT VIRGINIA TECH (11/28/17)

BLOCKS

SEASON: 1, 5x, LAST AT NORTHWESTERN (1/7/20) CAREER: 3 vs. RUTGERS (1/8/17)

SEASON: 1, 6x, LAST VS. NEBRAKSA (2/8/20) CAREER: 4 VS. SOUTH DAKOTA (3/15/17)

SEASON: 25 VS. MARYLAND (1/10/20) CAREER: 34 AT NEBRASKA (1/5/17)

FIELD GOALS MADE

SEASON: 4 vs. KENNESAW STATE (12/29/19) CAREER: 9 vs. STETSON (12/5/16)

FIELD GOALS ATTEMPTED

SEASON: 6 vs. KENNESAW STATE (12/29/19) CAREER: 12 VS. INDIANA (3/9/17)

3-POINT FIELD GOALS MADE

SEASON: 1 VS. MARYLAND (1/10/20) CAREER: 1 VS. MARYLAND (1/10/20)

3-POINT FIELD GOALS ATTEMPTED

SEASON: 1, 3x, LAST AT NORTHWESTERN (1/14/20) CAREER: 1, 4x, LAST AT NORTHWESTERN (1/14/20)

FREE THROWS MADE

SEASON: 6 AT PURDUE (2/5/20) CAREER: 7 VS. WISCONSIN (1/23/18)

FREE THROWS ATTEMPTED

SEASON: 6 AT PURDUE (2/5/20) CAREER: 8, 3x, LAST VS. WISCONSIN (1/23/18)

2019-20 GAME-BY-GAME STATS

				Tot	al	3-Point	ers	Free t	hrows		Rebo	unds	5							
Opponent	Date	GS	MIN	FG-FGA	PCT	3FG-3FGA	PCT	FT-FTA	PCT	OFF	DEF	тот	AVG	PF	Α	T/O	BLK	STL	PTS	AVG
DePaul	11/11/2019		13:04	0-1	.000	0-0	.000	2-4	.500	0	2	2	2.0	1	0	0	1	0	2	2.0
Oral Roberts	11/15/2019		10:14	0-3	.000	0-0	.000	1-3	.333	0	1	1	1.5	1	1	0	0	0	1	1.5
North Florida	11/21/2019		14:30	0-3	.000	0-0	.000	2-4	.500	3	4	7	3.3	0	0	1	0	0	2	1.7
Cal Poly	11/24/2019		15:52	3-5	.600	0-0	.000	4-5	.800	0	3	3	3.3	3	2	0	0	0	10	3.8
vs Texas Tech	11/28/2019		14:32	0-1	.000	0-0	.000	2-2	1.000	1	3	4	3.4	3	2	0	1	1	2	3.4
vs San Diego St.	11/29/2019		11:11	0-0	.000	0-0	.000	0-0	.000	0	2	2	3.2	3	0	1	0	0	0	2.8
at Michigan	12/06/2019		09:44	0-1	.000	0-0	.000	2-2	1.000	0	4	4	3.3	1	0	1	0	0	2	2.7
Minnesota	12/09/2019		08:12	0-0	.000	0-0	.000	1-2	.500	0	1	1	3.0	0	2	0	0	0	1	2.5
at Iowa St.	12/12/2019		04:23	0-3	.000	0-0	.000	0-0	.000	1	0	1	2.8	1	0	1	0	0	0	2.2
vs Cincinnati	12/21/2019		14:02	1-1	1.000	0-0	.000	1-2	.500	0	4	4	2.9	0	1	2	0	0	3	2.3
Kennesaw St.	12/29/2019		19:12	4-6	.667	0-0	.000	0-0	.000	1	0	1	2.7	1	3	0	1	1	8	2.8
vs Penn St.	01/04/2020		11:03	0-0	.000	0-0	.000	0-0	.000	1	5	6	3.0	0	1	3	0	1	0	2.6
at Nebraska	01/07/2020		09:11	2-3	.667	0-1	.000	0-0	.000	1	2	3	3.0	0	1	2	1	0	4	2.7
Maryland	01/10/2020		22:42	1-3	.333	1-1	1.000	0-0	.000	0	2	2	2.9	0	4	2	0	1	3	2.7
at Northwestern	01/14/2020		15:27	0-1	.000	0-1	.000	0-0	.000	0	2	2	2.9	3	4	1	1	1	0	2.5
Michigan	01/17/2020		05:19	0-0	.000	0-0	.000	0-0	.000	0	0	0	2.7	2	2	0	0	0	0	2.4
Rutgers	01/22/2020		11:00	1-1	1.000	0-0	.000	0-0	.000	1	1	2	2.6	0	0	2	0	0	2	2.4
Wisconsin	01/27/2020		04:42	0-1	.000	0-0	.000	0-0	.000	0	1	1	2.6	1	0	0	1	0	0	2.2
at Maryland	01/30/2020		15:20	2-3	.667	0-0	.000	0-0	.000	5	3	8	2.8	2	0	0	0	0	4	2.3
Illinois	02/02/2020		12:04	0-1	.000	0-0	.000	0-0	.000	1	1	2	2.8	1	4	2	0	0	0	2.2
at Purdue	02/05/2020		14:13	0-1	.000	0-1	.000	6-6	1.000	0	1	1	2.7	0	1	0	0	0	6	2.4
Nebraska	02/08/2020		11:35	1-1	1.000	0-0	.000	1-2	.500	1	3	4	2.8	0	1	1	0	1	3	2.4
Totals		0	267:32	15-39	.385	1-4	.250	22-32	.688	16	45	61	2.8	23	29	19	6	6	53	2.4

- Made all six free throw attempts -- a season high -- at Purdue (Feb. 5)
- Recorded season-high four assists for third time this season in win over #19 Illinois (Feb. 2)
- Grabbed a season-high eight rebounds in 15 minutes at #15 Maryland (Jan. 30)
- Played season-high 25 minutes in win over #12 Maryland (Jan. 10), recording season-high four assists
- Made first career 3-pointer in home win over #12 Maryland (Jan. 10)
- Did not play in Iowa's road game at Syracuse on Dec. 3 (back)
- Scored a season-best 10 points (3-5 FG, 4-5 FT) in 16 minutes against Cal Poly
- Granted medical hardship last season after only playing in two games due to injury

PRODUCTION TRACKER

	Season	Career
Scored 10+ Points:	1	23
Scored 15+ Points:	0	6
Scored 20+ Points:	0	1
Had 5+ Assists:	0	2
Had 3+ Blocks:	0	1
Had 3+ Steals:	0	0
Made 3+ 3-Pointers:	0	0
Led Team in Scoring:	0	3
Led Team in Rebounding:	1	12
Led Team in Assists:	0	3
Led Team in Steals:	0	7
Led Team in Blocks:	2	16
Double-Double:	0	1



CAREER STATS

YEAR	G/GS	FG-A	PCT	3-PT	PCT	FT-A	PCT	REB	AVG	PF-FO	AST	то	BLK	STL	PTS	AVG
Fresh.	34/14	116-188	.617	0-1	.000	69-120	.575	169	5.0	84-0	37	53	24	25	301	8.9
Soph.	32/0	65-115	.565	0-0	.000	51-76	.671	144	4.5	53-0	47	45	10	7	181	5.7
Junior	2/0	2-3	.667	0-0	.000	4-4	1.000	8	4.0	5-0	2	5	1	0	8	4.0
RS-Junior	22/0	15-39	.385	1-4	.250	22-32	.688	61	2.8	23-0	29	19	6	6	53	2.4
TOTALS	90/14	198-345	.574	1-5	.200	146-232	.629	382	4.2	165-0	115	122	41	38	543	6.0







RS-Junior • Forward • 6-7 • 200 **Dubuque, Iowa • Wahlert HS**

2019-20 GAME-BY-GAME STATS

				Tot	al	3-Point	ers	Free ti	irows		Rebo	und	5							
Opponent	Date	GS	MIN	FG-FGA	PCT	3FG-3FGA	PCT	FT-FTA	PCT	OFF	DEF	TOT	AVG	PF	Α	T/O	BLK	STL	PTS	AVG
SIUE	11/08/2019		04:55	0-0	.000	0-0	.000	2-2	1.000	0	1	1	1.0	1	0	0	1	2	2	2.0
DePaul	11/11/2019		03:44	1-1	1.000	0-0	.000	0-0	.000	0	0	0	0.5	0	0	1	0	0	2	2.0
North Florida	11/21/2019		01:20	0-0	.000	0-0	.000	0-0	.000	0	0	0	0.3	0	0	0	0	0	0	1.3
Cal Poly	11/24/2019		07:43	0-0	.000	0-0	.000	1-4	.250	0	2	2	0.8	1	0	0	1	0	1	1.3
at Syracuse	12/03/2019		10:03	0-0	.000	0-0	.000	0-1	.000	2	1	3	1.2	2	1	0	0	0	0	1.0
Minnesota	12/09/2019		01:40	0-0	.000	0-0	.000	0-0	.000	0	0	0	1.0	0	0	0	0	0	0	0.8
Kennesaw St.	12/29/2019		13:29	0-4	.000	0-0	.000	0-2	.000	1	1	2	1.1	0	1	0	2	0	0	0.7
at Nebraska	01/07/2020		04:18	0-0	.000	0-0	.000	0-0	.000	0	0	0	1.0	3	0	1	0	0	0	0.6
Maryland	01/10/2020		03:31	0-1	.000	0-0	.000	0-0	.000	0	0	0	0.9	1	1	0	0	0	0	0.6
Wisconsin	01/27/2020		00:00	0-0	.000	0-0	.000	0-0	.000	0	0	0	0.8	0	0	0	0	0	0	0.5
at Maryland	01/30/2020		06:16	0-0	.000	0-0	.000	0-0	.000	1	1	2	0.9	0	0	0	1	0	0	0.5
Illinois	02/02/2020		00:49	0-0	.000	0-0	.000	0-0	.000	0	0	0	0.8	0	0	0	0	0	0	0.4
at Purdue	02/05/2020		09:06	1-1	1.000	0-0	.000	0-0	.000	0	0	0	0.8	0	0	1	0	1	2	0.5
Nebraska	02/08/2020		06:37	1-3	.333	0-0	.000	0-0	.000	0	1	1	0.8	0	1	0	0	0	2	0.6
Totals		0	73:31	3-10	.300	0-0	.000	3-9	.333	4	7	11	0.8	8	4	3	5	3	9	0.6

POINTS

SEASON: 2, 2x, LAST AT PURDUE (2/5/20) CAREER: 10 VS. SAVANNAH STATE (12/22/18)

SEASON: 3 AT SYRACUSE (12/4/19) CAREER: 3, 3x, LAST VS. SYRACUSE (12/4/19)

SEASON: 1, 4x, LAST VS. NEBRASKA (2/8/20) CAREER: 2, 2x, LAST AT WISCONSIN (3/7/19)

SEASON: 2 VS. KENNESAW STATE (12/29/19) CAREER: 2 VS. KENNESAW STATE (12/29/19)

SEASON: 2 vs. SIUE (11/8/19) CAREER: 2, 2x, LAST VS. SIUE (11/8/19)

MINUTES

SEASON: 13 VS. KENNESAW STATE (12/29/19) CAREER: 20 VS. SAVANNAH STATE (12/22/18)

FIELD GOALS MADE

SEASON: 1, 3x, LAST VS. NEBRASKA (2/8/20) CAREER: 4 VS. SAVANNAH STATE (12/22/18)

FIELD GOALS ATTEMPTED

SEASON: 3 VS. NEBRASKA (2/8/20) CAREER: 5 VS. SAVANNAH STATE (12/22/18)

3-POINT FIELD GOALS MADE

SEASON: - - -CAREER: - - -

3-POINT FIELD GOALS ATTEMPTED

SEASON: - - -

CAREER: 2, 2x, LAST VS. ALABAMA STATE (11/21/18)

FREE THROWS MADE

SEASON: 2 VS. SIUE (11/8/19) CAREER: 3 AT MICHIGAN STATE (12/3/18)

FREE THROWS ATTEMPTED

SEASON: 4 VS. CAL POLY (11/24/19) CAREER: 5 VS. SAVANNAH STATE (12/22/18)

- Played six minutes at #15 Maryland (Jan. 30) on the road, tallying two rebounds and one block
- Played 10 minutes in win over Syracuse (Dec. 3), tying career high in rebounds (3) with one assist
- Granted athletic scholarship last summer after being a walk-on the previous three seasons
- Sister, Claire, played basketball at Iowa (2013-16); brother-in-law, George Kittle, is an All-Pro tight end for the San Francisco 49ers

Season	Caree
0	0
0	0
0	0
0	0
0	0
0	0
0	0
0	0
0	0
0	1
1	2
1	2
0	0
	0 0 0 0 0 0 0 0 0



EER STAT	'S														
G/GS	FG-A	PCT	3-PT	PCT	FT-A	PCT	REB	AVG	PF-FO	AST	то	BLK	STL	PTS	AVG
. 8/0	1-5	.200	0-4	.000	0-0	.000	1	0.1	2-0	0	1	0	2	2	0.3
16/0	6-12	.500	0-3	.000	10-15	.667	9	0.6	12-0	5	3	2	5	22	1.4
r 13/0	3-10	.300	0-0	.000	3-9	.333	11	8.0	8-0	4	3	5	3	9	0.7
LS 37/0	10-27	.370	0-7	.000	13-24	.542	22	0.6	22-0	9	7	7	10	33	0.9
r	G/GS . 8/0 16/0 . 13/0	. 8/0 1-5 16/0 6-12 13/0 3-10	G/GS FG-A PCT 8/0 1-5 .200 16/0 6-12 .500 13/0 3-10 .300	G/GS FG-A PCT 3-PT 8/0 1-5 .200 0-4 16/0 6-12 .500 0-3 13/0 3-10 .300 0-0	G/GS FG-A PCT 3-PT PCT 8/0 1-5 .200 0-4 .000 16/0 6-12 .500 0-3 .000 13/0 3-10 .300 0-0 .000	G/GS FG-A PCT 3-PT PCT FT-A . 8/0 1-5 .200 0-4 .000 0-0 16/0 6-12 .500 0-3 .000 10-15 13/0 3-10 .300 0-0 .000 3-9	G/GS FG-A PCT 3-PT PCT FT-A PCT . 8/0 1-5 .200 0-4 .000 0-0 .000 16/0 6-12 .500 0-3 .000 10-15 .667 13/0 3-10 .300 0-0 .000 3-9 .333	G/GS FG-A PCT 3-PT PCT FT-A PCT REB 8/0 1-5 .200 0-4 .000 0-0 .000 1 16/0 6-12 .500 0-3 .000 10-15 .667 9 13/0 3-10 .300 0-0 .000 3-9 .333 11	G/GS FG-A PCT 3-PT PCT FT-A PCT REB AVG 8/0 1-5 .200 0-4 .000 0-0 .000 1 0.1 16/0 6-12 .500 0-3 .000 10-15 .667 9 0.6 13/0 3-10 .300 0-0 .000 3-9 .333 11 0.8	G/GS FG-A PCT 3-PT PCT FT-A PCT REB AVG PF-FO 8/0 1-5 .200 0-4 .000 0-0 .000 1 0.1 2-0 16/0 6-12 .500 0-3 .000 10-15 .667 9 0.6 12-0 13/0 3-10 .300 0-0 .000 3-9 .333 11 0.8 8-0	G/GS FG-A PCT 3-PT PCT FT-A PCT REB AVG PF-FO AST 8/0 1-5 .200 0-4 .000 0-0 .000 1 0.1 2-0 0 16/0 6-12 .500 0-3 .000 10-15 .667 9 0.6 12-0 5 13/0 3-10 .300 0-0 .000 3-9 .333 11 0.8 8-0 4	G/GS FG-A PCT 3-PT PCT FT-A PCT REB AVG PF-FO AST TO 8/0 1-5 .200 0-4 .000 0-0 .000 1 0.1 2-0 0 1 16/0 6-12 .500 0-3 .000 10-15 .667 9 0.6 12-0 5 3 13/0 3-10 .300 0-0 .000 3-9 .333 11 0.8 8-0 4 3	G/GS FG-A PCT 3-PT PCT FT-A PCT REB AVG PF-FO AST TO BLK 8/0 1-5 .200 0-4 .000 0-0 .000 1 0.1 2-0 0 1 0 16/0 6-12 .500 0-3 .000 10-15 .667 9 0.6 12-0 5 3 2 13/0 3-10 .300 0-0 .000 3-9 .333 11 0.8 8-0 4 3 5	G/GS FG-A PCT 3-PT PCT FT-A PCT REB AVG PF-FO AST TO BLK STL 8/0 1-5 .200 0-4 .000 0-0 .000 1 0.1 2-0 0 1 0 2 16/0 6-12 .500 0-3 .000 10-15 .667 9 0.6 12-0 5 3 2 5 13/0 3-10 .300 0-0 .000 3-9 .333 11 0.8 8-0 4 3 5 3	G/GS FG-A PCT 3-PT PCT FT-A PCT REB AVG PF-FO AST TO BLK STL PTS 8/0 1-5 .200 0-4 .000 0-0 .000 1 0.1 2-0 0 1 0 2 2 16/0 6-12 .500 0-3 .000 10-15 .667 9 0.6 12-0 5 3 2 5 22 13/0 3-10 .300 0-0 .000 3-9 .333 11 0.8 8-0 4 3 5 3 9







1 JOE TOUSSAINT

Freshman • Guard • 6-0 • 185 Bronx, New York • Cardinal Hayes HS



SEASON: 18 VS. PENN STATE (1/4/20)

REBOUNDS

SEASON: 8 VS. CAL POLY (11/24/19)

ASSISTS

SEASON: 7 vs. KENNESAW STATE (12/29/19)

BLOCKS

SEASON: 1, 2x, LAST AT PURUDE (2/5/20)

SEASON: 5 VS. KENNESAW STATE (12/29/19)

SEASON: 34 AT NEBRAKSA (1/7/20)

FIELD GOALS MADE

SEASON: 7 AT NEBRAKSA (1/7/20)

FIELD GOALS ATTEMPTED

SEASON: 18 AT NEBRAKSA (1/7/20)

3-POINT FIELD GOALS MADE

SEASON: 2, 2x, LAST VS. PENN STATE (1/4/20)

3-POINT FIELD GOALS ATTEMPTED

SEASON: 5 AT NEBRAKSA (1/7/20)

FREE THROWS MADE

SEASON: 9 vs. SAN DIEGO STATE (11/29/19)

FREE THROWS ATTEMPTED

SEASON: 9 VS. SAN DIEGO STATE (11/29/19)

2019-20 GAME-BY-GAME STATS

				Tota	ıl	3-Point	ers	Free t	hrows	- 1	Rebo	unds	5							
Opponent	Date	GS	MIN	FG-FGA	PCT	3FG-3FGA	PCT	FT-FTA	PCT	OFF	DEF	тот	AVG	PF	Α	T/O	BLK	STL	PTS	AVG
SIUE	11/08/2019		14:49	3-5	.600	2-3	.667	1-2	.500	0	0	0	0.0	0	1	1	0	2	9	9.0
DePaul	11/11/2019		13:08	4-7	.571	0-1	.000	5-7	.714	0	1	1	0.5	2	2	1	0	2	13	11.0
Oral Roberts	11/15/2019		06:13	1-2	.500	0-0	.000	0-0	.000	0	0	0	0.3	2	1	0	0	0	2	8.0
North Florida	11/21/2019		18:49	3-5	.600	0-0	.000	4-4	1.000	2	1	3	1.0	1	4	1	0	0	10	8.5
Cal Poly	11/24/2019		17:23	1-9	.111	0-2	.000	3-5	.600	3	5	8	2.4	0	2	2	0	1	5	7.8
vs Texas Tech	11/28/2019		15:39	1-4	.250	0-0	.000	0-0	.000	0	2	2	2.3	2	2	1	0	1	2	6.8
vs San Diego St.	11/29/2019		22:22	2-11	.182	0-2	.000	9-9	1.000	1	0	1	2.1	1	4	4	0	2	13	7.7
at Syracuse	12/03/2019		13:09	2-7	.286	0-4	.000	1-2	.500	0	2	2	2.1	3	2	1	0	2	5	7.4
at Michigan	12/06/2019		11:44	3-6	.500	0-0	.000	0-1	.000	0	1	1	2.0	2	1	2	0	1	6	7.2
Minnesota	12/09/2019		15:27	1-4	.250	0-0	.000	1-2	.500	2	1	3	2.1	1	2	1	0	2	3	6.8
at Iowa St.	12/12/2019		14:38	2-3	.667	0-1	.000	2-2	1.000	0	1	1	2.0	1	4	2	0	0	6	6.7
vs Cincinnati	12/21/2019	*	03:33	0-0	.000	0-0	.000	0-0	.000	0	0	0	1.8	3	0	3	0	0	0	6.2
Kennesaw St.	12/29/2019	*	21:54	2-5	.400	0-0	.000	2-2	1.000	0	1	1	1.8	2	7	2	0	5	6	6.2
vs Penn St.	01/04/2020	*	28:32	6-14	.429	2-4	.500	4-4	1.000	0	1	1	1.7	3	4	3	0	2	18	7.0
at Nebraska	01/07/2020	*	34:34	7-18	.389	0-5	.000	0-0	.000	3	3	6	2.0	4	4	4	0	0	14	7.5
Maryland	01/10/2020	*	16:05	1-4	.250	0-0	.000	2-2	1.000	1	0	1	1.9	2	5	5	1	3	4	7.3
at Northwestern	01/14/2020	*	15:50	0-5	.000	0-0	.000	0-0	.000	0	0	0	1.8	0	1	0	0	0	0	6.8
Michigan	01/17/2020	*	13:07	1-3	.333	0-0	.000	0-0	.000	1	1	2	1.8	0	1	3	0	0	2	6.6
Rutgers	01/22/2020	*	30:08	5-8	.625	1-1	1.000	3-6	.500	2	5	7	2.1	3	4	2	0	1	14	6.9
Wisconsin	01/27/2020	*	25:19	4-8	.500	0-1	.000	3-3	1.000	0	2	2	2.1	2	4	1	0	1	11	7.2
at Maryland	01/30/2020	*	26:46	2-10	.200	0-1	.000	4-4	1.000	0	2	2	2.1	5	4	1	0	2	8	7.2
Illinois	02/02/2020	*	11:49	1-5	.200	0-0	.000	0-0	.000	0	2	2	2.1	2	2	3	0	1	2	7.0
at Purdue	02/05/2020	*	18:48	0-2	.000	0-1	.000	2-2	1.000	1	1	2	2.1	2	1	1	0	1	2	6.7
Nebraska	02/08/2020	*	23:29	3-5	.600	0-1	.000	0-0	.000	0	1	1	2.0	2	3	1	0	2	6	6.7
Totals		13	433:14	55-150	.367	5-27	.185	46-57	.807	16	33	49	2.0	45	65	45	1	31	161	6.7

- Leads Iowa in steals per game (1.3) and tied for second in the Big Ten
- His 2.7 assists per game are the third most by Big Ten freshmen
- Named Big Ten Freshman of the Week (Jan. 6) after recording personal-best 18 points against #21 Penn State (Jan. 4) behind a 16-point outburst in the second half
- Posted personal bests in assists (7) and steals (5) in second career start against Kennesaw State; marked the 11th time a player in the Fran McCaffery era has recorded at least five steals
- Started first career game in win over Cincinnati (Jan. 21)
- Snagged a personal-best eight rebounds in win over Cal Poly (Nov. 24)

PRODUCTION TRACKER

	Season	Career
Scored 10+ Points:	6	6
Scored 15+ Points:	1	1
Scored 20+ Points:	0	0
Had 5+ Assists:	2	2
Had 3+ Blocks:	1	1
Had 3+ Steals:	2	2
Made 3+ 3-Pointers:	0	0
Led Team in Scoring:	0	0
Led Team in Rebounding:	0	0
Led Team in Assists:	7	7
Led Team in Steals:	7	7
Led Team in Blocks:	0	0
Double-Double:	0	0



CAREER STATS

YEAR	G/GS	FG-A	PCT	3-PT	PCT	FT-A	PCT	REB	AVG	PF-FO	AST	то	BLK	STL	PTS	AVG
Fresh.	24/13	55-150	.367	5-27	.185	46-57	.807	49	2.0	45-0	65	45	1	31	161	6.7







SEASON: 30 VS. NEBRASKA (2/8/20) CAREER: 30 VS. NEBRASKA (2/8/20)

REBOUNDS

SEASON: 11 VS. MARYLAND (1/10/20) CAREER: 11, 2x, LAST VS. MARYLAND (1/10/20)

SEASON: 4, 3x, LAST VS. RUTGERS (1/22/20) CAREER: 4, 3x, LAST VS. RUTGERS (1/22/20)

BLOCKS

SEASON: 2, 2x, LAST VS. MINNESOTA (12/9/19) CAREER: 2, 6x, LAST VS. MINNESOTA (12/9/19)

STFALS

SEASON: 4 VS. MARYLAND (1/10/20) CAREER: 5 VS. MICHIGAN (2/1/19)

SEASON: 39 VS. MARYLAND (1/10/20) CAREER: 40 AT NEBRASKA (3/10/19)

FIELD GOALS MADE

SEASON: 10, 2x, LAST VS. NEBRASKA (2/8/20) CAREER: 10, 2x, LAST VS. NEBRASKA (2/8/20)

FIFLD GOALS ATTEMPTED

SEASON: 23 AT NEBRASKA (1/7/20) CAREER: 23 AT NEBRASKA (1/7/20)

3-POINT FIELD GOALS MADE

SEASON: 5, 3x, LAST VS. MARYLAND (1/10/20) CAREER: 6 vs. ILLINOIS (1/20/19)

3-POINT FIELD GOALS ATTEMPTED

SEASON: 10, 2x, LAST AT NEBRASKA (1/7/20) CAREER: 10, 2x, LAST AT NEBRASKA (1/7/20)

FREE THROWS MADE

SEASON: 9 VS. MICHIGAN (1/17/20) CAREER: 9 vs. MICHIGAN (1/17/20)

FREE THROWS ATTEMPTED

SEASON: 10 VS. MICHIGAN (1/17/20) CAREER: 10 VS. MICHIGAN (1/17/20)

2019-20 GAME-BY-GAME STATS

				Tota	I	3-Point	ers	Free th	irows		Rebo	unds								
Opponent	Date	GS	MIN	FG-FGA	PCT	3FG-3FGA	PCT	FT-FTA	PCT	OFF	DEF	TOT	AVG	PF	Α	T/O	BLK	STL	PTS	AVG
SIUE	11/08/2019	*	27:47	5-10	.500	3-7	.429	3-3	1.000	1	3	4	4.0	1	2	1	1	2	16	16.0
DePaul	11/11/2019	*	26:40	1-7	.143	0-3	.000	2-2	1.000	0	5	5	4.5	1	1	3	0	2	4	10.0
Oral Roberts	11/15/2019	*	29:36	3-7	.429	0-1	.000	5-8	.625	2	4	6	5.0	2	3	1	1	0	11	10.3
North Florida	11/21/2019	*	25:56	6-12	.500	1-3	.333	1-2	.500	5	3	8	5.8	0	2	0	2	0	14	11.3
Cal Poly	11/24/2019	*	27:36	3-7	.429	1-3	.333	3-3	1.000	2	2	4	5.4	1	1	1	1	0	10	11.0
vs Texas Tech	11/28/2019	*	35:26	6-12	.500	4-7	.571	0-0	.000	0	6	6	5.5	3	2	6	0	3	16	11.8
vs San Diego St.	11/29/2019	*	26:07	2-10	.200	1-4	.250	0-0	.000	1	0	1	4.9	0	0	0	0	0	5	10.9
at Syracuse	12/03/2019	*	36:26	5-12	.417	3-8	.375	0-0	.000	3	6	9	5.4	0	4	2	1	3	13	11.1
at Michigan	12/06/2019	*	30:11	2-6	.333	1-2	.500	2-3	.667	2	3	5	5.3	3	1	1	0	0	7	10.7
Minnesota	12/09/2019	*	34:34	8-15	.533	5-7	.714	2-2	1.000	1	5	6	5.4	1	2	0	2	0	23	11.9
at Iowa St.	12/12/2019	*	32:23	5-10	.500	2-6	.333	1-1	1.000	2	6	8	5.6	0	0	1	0	2	13	12.0
vs Cincinnati	12/21/2019	*	36:19	5-11	.455	3-7	.429	3-4	.750	1	5	6	5.7	2	4	3	0	0	16	12.3
Kennesaw St.	12/29/2019	*	21:59	8-12	.667	1-4	.250	1-1	1.000	2	1	3	5.5	2	2	1	0	1	18	12.8
vs Penn St.	01/04/2020	*	35:02	8-15	.533	5-10	.500	2-2	1.000	2	8	10	5.8	2	1	4	0	0	23	13.5
at Nebraska	01/07/2020	*	35:33	10-23	.435	1-10	.100	0-0	.000	3	4	7	5.9	2	2	3	0	1	21	14.0
Maryland	01/10/2020	*	39:10	9-16	.563	5-9	.556	3-3	1.000	3	8	11	6.2	1	0	2	1	4	26	14.8
at Northwestern	01/14/2020	*	35:12	2-8	.250	0-3	.000	7-7	1.000	2	4	6	6.2	3	3	0	1	2	11	14.5
Michigan	01/17/2020	*	34:29	4-11	.364	3-5	.600	9-10	.900	1	4	5	6.1	2	3	1	0	0	20	14.8
Rutgers	01/22/2020	*	34:23	5-9	.556	2-5	.400	6-6	1.000	0	4	4	6.0	1	4	1	1	0	18	15.0
Wisconsin	01/27/2020	*	34:45	4-12	.333	1-5	.200	3-4	.750	1	9	10	6.2	0	1	0	1	0	12	14.9
at Maryland	01/30/2020	*	37:53	5-14	.357	2-5	.400	5-7	.714	1	5	6	6.2	1	1	2	1	3	17	15.0
Illinois	02/02/2020	*	32:39	6-11	.545	1-3	.333	5-7	.714	1	5	6	6.2	2	1	3	0	1	18	15.1
at Purdue	02/05/2020	*	26:23	3-8	.375	1-5	.200	1-2	.500	1	3	4	6.1	3	0	2	0	2	8	14.8
Nebraska	02/08/2020	*	28:10	10-15	.667	2-4	.500	8-8	1.000	1	6	7	6.1	0	3	0	1	2	30	15.4
Totals		24	764:39	125-273	.458	48-126	.381	72-85	.847	38	109	147	6.1	33	43	38	14	28	370	15.4

- One of 10 finalists for the 2020 Jerry West Shooting Guard of the Year Award
- One of 10 players voted to the media's Preseason All-Big Ten Team (2020)
- Netted 20 of his career-high 30 points in the second half in home victory over Nebraska
- Registered three double-doubles in January (#21 Penn State, #12 Maryland, Wisconsin)
- Reached double digits in 13 straight games from Dec. 9 to Feb. 2 $\,$
- Improved scoring average by 4.7 points since Dec. 6
- lowa's second-leading scorer (15.4) and rebounder (6.1), ranking eighth in scoring and 14th in rebounding
- Ranks third in the Big Ten in free throw percentage (.847; 72-of-85)
- Ranks sixth in the conference in 3-point field goal percentage (.381; 48-of-126) and tied for seventh in 3-pointers made per game (2.0) with Fredrick
- Ranks ninth in the Big Ten in field goal accuracy (.458; 125-of-273)
- Averaging the fifth most points (18.0) by Big Ten players in conference games
- Drained 100th career 3-pointer with 1:27 remaining in win over No. 24 Rutgers (Jan. 22)
- Scored 18 of his career-high 26 points in the first half in win over #12 Maryland (Jan. 10), while tying career-high 11 rebounds

	Season	Career
Scored 10+ Points:	20	41
Scored 15+ Points:	12	22
Scored 20+ Points:	6	10
Had 5+ Assists:	0	0
Had 3+ Blocks:	0	0
Had 3+ Steals:	4	4
Made 3+ 3-Pointers:	8	18
Led Team in Scoring:	4	10
Led Team in Rebounding:	2	8
Led Team in Assists:	3	6
Led Team in Steals:	9	20
Led Team in Blocks:	3	8
Double-Double:	3	4



CAREER	STATS															
YEAR	G/GS	FG-A	PCT	3-PT	PCT	FT-A	PCT	REB	AVG	PF-FO	AS	то	BLK	STL	PTS	AVG
Fresh.	35/35	125-256	.488	59-139	.424	79-103	.767	172	4.9	65-0	39	38	16	31	388	11.1
Soph.	24/24	125-273	.458	48-126	.381	72-85	.847	147	6.1	33-0	43	38	14	28	370	15.4
TOTALS	59/59	250-529	.473	107-265	.404	151-188	.803	319	5.4	98-0	82	76	30	59	758	12.8







GAME-BY-GAME RESULTS

Overall:	17-7 Big Ten:	8-5	Home:	12-1 Away:	3-4	Neutral:	2-2
Date	Opponent	Result	Attend.	Top Scorer		Top Rebounder	
Nov. 8	SIUE	W, 87-60	10,300	Luka Garza, 20		Luka Garza, 12	
^ Nov. 11	DePaul	L, 78-93	9,961	CJ Fredrick, 16		Kriener/Garza, 8	
Nov. 15	Oral Roberts	W, 87-74	11,021	Luka Garza, 30		Garza, Nunge, 10	
Nov. 21	North Florida	W, 83-68	9,389	Luka Garza, 29		Luka Garza, 12	
Nov. 24	Cal Poly	W, 85-59	10,730	CJ Fredrick, 21		Luka Garza, 9	
# Nov. 28	#12 Texas Tech	W, 72-61	4,855	Jordan Bohannon, 20		Luka Garza, 12	
# Nov. 29	San Diego State	L, 73-83	4,855	CJ Fredrick, 16		Luka Garza, 8	
\$ Dec. 3	at Syracuse	W, 68-54	20,844	Luka Garza, 23		Garza/Wieskamp, 9	
* Dec. 6	at #4/5 Michigan	L, 91-103	12,707	Luka Garza, 44		Luka Garza, 8	
* Dec. 9	Minnesota	W, 72-52	10,442	Joe Wieskamp, 23		Luka Garza, 10	
+ Dec. 12	at Iowa State	W, 84-68	14,384	Luka Garza, 21		Luka Garza, 11	
~ Dec. 21	vs. Cincinnati	W, 77-70	6,814	CJ Fredrick, 21		Luka Garza, 13	
Dec. 29	Kennesaw State	W, 93-51	15,056	Luka Garza, 23		Luka Garza, 8	
!* Jan. 4	vs. #21 Penn State	L, 86-89	7,881	Luka Garza, 34		Luka Garza, 12	
* Jan. 7	at Nebraska	L, 70-76	14,722	Joe Wieskamp, 21		Luka Garza, 18	
* Jan. 10	#12/14 Maryland	W, 67-49	11,721	Joe Wieskamp, 26		Luka Garza, 13	
* Jan. 14	at Northwestern	W, 75-62	6,023	Luka Garza, 27		Connor McCaffery, 7	
* Jan. 17	#19/20 Michigan	W, 90-83	14,136	Luka Garza, 33		Connor McCaffery, 13	
* Jan. 22	#24/25 Rutgers	W, 85-80	10,006	Luka Garza, 28		Luka Garza, 13	
* Jan. 27	Wisconsin	W, 68-62	12,566	Luka Garza, 21		Luka Garza, 18	
* Jan. 30	at #15/15 Maryland	L, 72-82	16,369	Luka Garza, 21		Cordell Pemsl, 8	
* Feb. 2	#19/19 Illinois	W, 72-65	15,056	Luka Garza, 25		Luka Garza, 10	
* Feb. 5	at Purdue	L, 68-104	14,804	Luka Garza, 26		Wieskamp/Kriener, 4	
* Feb. 8	Nebraska	W, 96-72	15,056	Joe Wieskamp, 30		Luka Garza, 8	

^{^ -} Gavitt Games

^{% -} Big Ten Tournament -- Indianapolis

Attendance Summary	Games	Totals	Average
Home	13	155,440	11,957
Away	7	99,853	14,264
Neutral	4	24,405	6,101
Totals	24	279,698	11,654



^{\$ -} Big Ten/ACC Challenge

^{+ -} Iowa Corn Cy-Hawk Series

^{# -} Las Vegas Invitational -- Las Vegas

^{* -} Big Ten Conference Game

^{~ -} Chicago Legends -- Chicago

^{! -} The Palestra -- Philadelphia



GAME-BY-GAME STATISTICS

at lowa 87 26-56 .464 8-25 .320 27-32 .844 38 8 17 12 4 9 9 18	Team	Score	FG-A	PCT	3-PT. FG	PCT	FT-FTA	PCT	REB	PF	AST	ТО	BLK	STL
at lowa	at Iowa	87	26-56	.464	8-25	.320	27-32	.844	38	8	17	12	4	9
DePaul														
Record R														
Oral Roberts 74 28-55 4.31 8-23 348 10-12 833 34 21 12 12 1 3 North Florida 68 24-61 .393 12-29 .414 8-10 .800 35 18 15 11 5 4 Cal Poly 59 .24-65 .393 12-29 .414 8-10 .800 35 18 15 11 5 4 Cal Poly 59 .24-65 .369 3-22 .136 8-8 88 32 21 11 14 2 7 Iowa 71 .23-55 .411 11-27 .407 15-19 .789 .40 .22 .10 14 .4 .8 18-19 .789 .40 .22 .11 .10 .8 .4 .10 .2 .66 .10 .2 .66 .10 .2 .66 .10 .2 .66 .10 .2														
at lowa 83 32-72 444 6-22 273 13-20 650 48 10 22 6 7 3 North Florida 68 24-61 393 12-29 414 8-10 800 35 18 15 11 6 8 Cal Poly 59 24-65 369 3-22 1136 8-9 889 32 21 11 14 2 7 Iowa 71 23-56 404 11-17 407 15-19 788 36 21 11 14 2 7 Iowa 73 23-57 404 9-23 391 18-20 900 29 20 16 14 0 8 Iowa 68 26-61 426 11-24 458 18-19 947 29 20 16 14 0 8 Iowa 68 26-51 426 11-24 458 18-21														
North Florida														
at lowa 85 30-57 526 7-16 438 18-29 621 43 9 21 11 6 8 Cal Poly 59 24-65 369 3-22 136 8-9 889 32 21 11 14 2 7 Lowa 71 23-56 411 11-27 407 15-19 789 36 21 20 14 3 28 Iswa 18-17/12 Texas Tech 61 20-61 328 4-24 1.67 17-22 773 40 22 12 11 2 8 Iswa 18-20 900 29 20 12 15 4 6 Iowa 68 26-61 426 11-34 432 5-8 6.25 37 15 17 12 1 10 6 10 1 10-15 66-67 36 13 7 0 1 2-10 40 1														
Call Poly														
Iowa														
vs. #12/12 Texas Tech 61 20-61 .328 4-24 .167 17-22 .773 40 22 12 11 2 8 lowa 73 23-57 .404 9-23 .391 18-20 .900 29 .00 16 14 0 8 vs. San Diego State 83 27-55 .159 11-24 .458 18-19 .947 29 20 12 15 4 6 lowa 68 26-61 .426 11-34 .324 5-8 .625 .37 15 17 12 1 10 at Syracuse 54 19-52 .365 6-21 .286 10-15 .667 .36 .13 16 2 6 lowa 91 35-74 .473 .315 .200 18-24 .750 .38 .921 .9 6 4 at lowa 72 .26-61 .426 10-21 .476 .1	•													
Iowa 73														
vs. San Diego State 83 27-52 519 11-24 .458 18-19 .947 29 20 12 15 4 6 lowa 68 26-61 .426 11-34 .324 .58 .625 37 15 17 12 1 10 at Syracuse 54 19-52 .365 6-21 .286 10-15 .667 .30 22 13 7 0 1 at H4/5 Michigan 103 32-58 .552 10-24 .417 .29-34 .853 38 19 21 9 6 4 Minnesota 52 21-57 .368 6-25 .240 4-8 .500 38 14 14 15 9 2 lowa 84 28-65 .431 10-28 .357 18-20 .900 42 11 13 11 1 8 lowa 77 23-50 .460 11-24	vs. #12/12 Texas Tech													
Iowa													0	
at Syracuse 54 19-52 .365 6-21 .286 10-15 .667 36 13 13 16 2 6 lowa 91 35-74 .473 3-15 .200 18-24 .750 30 22 13 7 0 1 at #4/5 Michigan 103 32-58 .552 10-24 .476 10-14 .714 38 13 20 8 3 6 Minnesota 52 21-57 .368 6-25 .240 4-8 .500 38 14 14 15 9 2 Iowa 84 28-65 .431 10-28 .357 18-20 .900 42 11 14 15 9 2 Iowa 77 23-50 .460 11-24 .458 20-30 .667 48 17 16 24 7 3 Iowa 70 25-72 .347 62-24 .250	vs. San Diego State												4	
Iowa													1	
at #4/5 Michigan 103 32-58 .552 10-24 .417 29-34 .853 38 19 21 9 6 4 at lowa 72 26-61 .426 10-21 .476 10-14 .714 38 13 20 8 3 6 Minnesota 52 21-57 .368 6-25 .240 4-8 .500 38 14 14 15 9 2 Iowa 84 28-65 .431 10-28 .357 18-20 .900 42 11 13 11 1 8 Iowa 77 23-50 .460 11-24 .458 20-30 .667 48 17 16 24 7 3 sys. Cincinnati 70 25-72 .347 6-24 .250 14-18 .778 31 45 7 2 2 sys. Lincinnati 70 23-71 .458 .278 .278	at Syracuse											16		6
at lowa 72 26-61 .426 10-21 .476 10-14 .714 38 13 20 8 3 6 Minnesota 52 21-57 .368 6-25 .240 4-8 .500 38 14 14 15 5 9 2 2 15							18-24					7	0	1
Minnesota S2 21-57 3.68 6-25 .240 4-8 .500 38 14 14 15 9 2	at #4/5 Michigan													
Iowa	at Iowa	72	26-61	.426		.476		.714	38	13	20		3	6
at lowa State 68 29-69 .420 6-26 .231 4-7 .571 37 17 15 11 5 5 lowa 77 23-50 .460 11-24 .458 20-30 .667 48 17 16 24 7 3 vs. Cincinnati 70 25-72 .347 6-24 .250 14-18 .778 31 25 14 7 3 13 at lowa 93 39-65 .600 6-16 .375 9-18 .500 32 14 27 7 8 14 kennessw State 51 19-54 .352 5-18 .278 8-10 .800 34 15 7 24 1 2 lowa 86 31-65 .477 11-26 .423 13-20 .650 43 16 16 15 5 4 sty.#21 Penn State 89 33-72 .458 .286	Minnesota		21-57	.368	6-25	.240	4-8	.500					9	2
Iowa	Iowa	84	28-65	.431	10-28	.357	18-20	.900	42	11	13	11	1	8
vs. Cincinnati 70 25-72 .347 6-24 .250 14-18 .778 31 25 14 7 3 13 at lowa 93 39-65 .600 6-16 .375 9-18 .500 32 14 27 7 8 14 Kennesaw State 51 19-54 .352 5-18 .278 8-10 .800 34 15 7 24 1 2 Iowa 86 31-65 .477 11-26 .423 13-20 .650 43 16 16 15 5 4 vs. #21 Penn State 89 33-72 .458 8-28 .286 15-22 .682 39 16 13 8 5 11 Iowa 70 32-77 .416 4-33 .121 2-5 .400 48 21 17 11 3 6 at Northwaster 67 23-61 .377 9-23	at Iowa State	68	29-69	.420	6-26	.231	4-7	.571	37	17	15	11	5	<u>5</u>
at lowa 93 39-65 .600 6-16 .375 9-18 .500 32 14 27 7 8 14 Kennesaw State 51 19-54 .352 5-18 .278 8-10 .800 34 15 7 24 1 2 lowa 86 31-65 .477 11-26 .423 13-20 .650 43 16 16 15 5 4 vs. #21 Penn State 89 33-72 .458 8-28 .286 15-22 .682 39 16 13 8 5 11 lowa 70 32-77 .416 4-33 .121 2-5 .400 48 21 17 11 3 6 at Nebraska 76 26-53 .491 10-26 .385 14-26 .538 34 14 16 11 1 7 7 8 10 #12/14 Maryland 49 17-52 <th< td=""><td>Iowa</td><td>77</td><td>23-50</td><td>.460</td><td>11-24</td><td>.458</td><td>20-30</td><td>.667</td><td>48</td><td>17</td><td>16</td><td>24</td><td>7</td><td>3</td></th<>	Iowa	77	23-50	.460	11-24	.458	20-30	.667	48	17	16	24	7	3
Kennesaw State 51 19-54 .352 5-18 .278 8-10 .800 34 15 7 24 1 2 Iowa 86 31-65 .477 11-26 .423 13-20 .650 43 16 16 15 5 4 vs. #21 Penn State 89 33-72 .458 8-28 .286 15-22 .682 39 16 13 8 5 11 lowa 70 32-77 .416 4-33 .121 2-5 .400 48 21 17 11 3 6 at Nebraska 76 26-53 .491 10-26 .385 14-26 .538 34 14 16 11 1 7 at lowa 67 23-61 .377 9-23 .391 12-14 .857 44 16 11 1 7 #12/14 Maryland 49 17-52 .327 4-22 .182	vs. Cincinnati	70	25-72	.347	6-24	.250	14-18	.778	31	25			3	13
lowa 86 31-65 .477 11-26 .423 13-20 .650 43 16 16 15 5 A vs. #21 Penn State 89 33-72 .458 8-28 .286 15-22 .682 39 16 13 8 5 11 lowa 70 32-77 .416 4-33 .121 2-5 .400 48 21 17 11 3 6 at Nebraska 76 26-53 .491 10-26 .385 14-26 .538 34 14 16 11 1 7 #12/14 Maryland 49 17-52 .327 4-22 .182 11-20 .550 32 14 11 17 5 8 lowa 75 26-55 .473 10-22 .455 13-15 .867 32 16 24 7 5 5 at Northwestern 62 21-58 .362 5-17	at Iowa	93	39-65	.600	6-16	.375	9-18	.500	32	14	27	7	8	14
vs. #21 Penn State 89 33-72 .458 8-28 .286 15-22 .682 39 16 13 8 5 11 lowa 70 32-77 .416 4-33 .121 2-5 .400 48 21 17 11 3 6 at Nebraska 76 26-53 .491 10-26 .385 14-26 .538 34 14 16 11 1 7 at lowa 67 23-61 .377 9-23 .391 12-14 .857 44 16 16 18 5 10 #12/14 Maryland 49 17-52 .327 4-22 .182 11-20 .550 32 14 11 17 5 8 lowa 75 26-55 .473 10-22 .455 13-15 .867 32 16 24 7 5 5 at Northwestern 62 21-58 .362 5-17	Kennesaw State	51	19-54	.352	5-18	.278	8-10	.800	34	15	7	24	1	2
Iowa	Iowa	86	31-65	.477	11-26	.423	13-20	.650	43	16	16	15	5	4
at Nebraska 76 26-53 .491 10-26 .385 14-26 .538 34 14 16 11 1 7 at lowa 67 23-61 .377 9-23 .391 12-14 .857 44 16 16 18 5 10 #12/14 Maryland 49 17-52 .327 4-22 .182 11-20 .550 32 14 11 17 5 8 lowa 75 26-55 .473 10-22 .455 13-15 .867 32 16 24 7 5 5 at Northwestern 62 21-58 .362 5-17 .294 15-21 .714 36 18 13 9 2 4 at lowa 90 27-53 .509 9-16 .563 27-30 .900 38 13 22 15 2 2 #19/20 Michigan 83 34-68 .500 11-34	vs. #21 Penn State	89	33-72	.458	8-28	.286	15-22	.682	39	16	13	8	5	11
at lowa 67 23-61 .377 9-23 .391 12-14 .857 44 16 16 18 5 10 #12/14 Maryland 49 17-52 .327 4-22 .182 11-20 .550 32 14 11 17 5 8 lowa 75 26-55 .473 10-22 .455 13-15 .867 32 16 24 7 5 5 at Northwestern 62 21-58 .362 5-17 .294 15-21 .714 36 18 13 9 2 4 at lowa 90 27-53 .509 9-16 .563 27-30 .900 38 13 22 15 2 2 #19/20 Michigan 83 34-68 .500 11-34 .324 4-5 .800 25 23 24 8 5 8 at lowa 85 29-55 .527 9-25 .360 18-25 .720 38 17 19 15 5 3	Iowa	70	32-77	.416	4-33	.121	2-5	.400	48	21	17	11	3	6
#12/14 Maryland 49 17-52 .327 4-22 .182 11-20 .550 32 14 11 17 5 8 lowa 75 26-55 .473 10-22 .455 13-15 .867 32 16 24 7 5 5 at Northwestern 62 21-58 .362 5-17 .294 15-21 .714 36 18 13 9 2 4 at lowa 90 27-53 .509 9-16 .563 27-30 .900 38 13 22 15 2 2 #19/20 Michigan 83 34-68 .500 11-34 .324 4-5 .800 25 23 24 8 5 8 at lowa 85 29-55 .527 9-25 .360 18-25 .720 38 17 19 15 5 3 #24/25 Rutgers 80 29-63 .460 7-21 .333 15-21 .714 30 21 17 9 0 5 at lowa 68 20-60 .333 3-20 .150 25-32 .781 46 15 10 9 7 2 Wisconsin 62 24-64 .375 8-28 .286 6-11 .545 40 28 12 9 4 2 lowa 72 25-69 .362 8-24 .333 14-17 .824 38 22 15 8 4 7 at #15/15 Maryland 82 26-57 .456 7-25 .280 23-26 .885 42 18 14 10 8 1 at lowa 68 23-54 .426 6-25 .240 16-21 .762 24 14 13 14 1 7 at Purdue 104 41-65 .631 19-34 .559 3-8 .375 32 17 29 9 2 10 at lowa 96 35-72 .486 11-28 .393 15-17 .882 42 17 20 8 2 11	at Nebraska	76	26-53	.491	10-26	.385	14-26	.538	34	14	16	11	1	7
lowa 75 26-55 .473 10-22 .455 13-15 .867 32 16 24 7 5 5 at Northwestern 62 21-58 .362 5-17 .294 15-21 .714 36 18 13 9 2 4 at lowa 90 27-53 .509 9-16 .563 27-30 .900 38 13 22 15 2 2 #19/20 Michigan 83 34-68 .500 11-34 .324 4-5 .800 25 23 24 8 5 8 at lowa 85 29-55 .527 9-25 .360 18-25 .720 38 17 19 15 5 3 #24/25 Rutgers 80 29-63 .460 7-21 .333 15-21 .714 30 21 17 9 0 5 at lowa 68 20-60 .333 3-20 <th< td=""><td>at Iowa</td><td>67</td><td>23-61</td><td>.377</td><td>9-23</td><td>.391</td><td>12-14</td><td>.857</td><td>44</td><td>16</td><td>16</td><td>18</td><td>5</td><td>10</td></th<>	at Iowa	67	23-61	.377	9-23	.391	12-14	.857	44	16	16	18	5	10
at Northwestern 62 21-58 .362 5-17 .294 15-21 .714 36 18 13 9 2 4 at lowa 90 27-53 .509 9-16 .563 27-30 .900 38 13 22 15 2 2 #19/20 Michigan 83 34-68 .500 11-34 .324 4-5 .800 25 23 24 8 5 8 at lowa 85 29-55 .527 9-25 .360 18-25 .720 38 17 19 15 5 3 #24/25 Rutgers 80 29-63 .460 7-21 .333 15-21 .714 30 21 17 9 0 5 at lowa 68 20-60 .333 3-20 .150 25-32 .781 46 15 10 9 7 2 Wisconsin 62 24-64 .375 8-28	#12/14 Maryland	49	17-52	.327	4-22	.182	11-20	.550	32	14	11	17	5	8
at lowa 90 27-53 .509 9-16 .563 27-30 .900 38 13 22 15 2 2 #19/20 Michigan 83 34-68 .500 11-34 .324 4-5 .800 25 23 24 8 5 8 at lowa 85 29-55 .527 9-25 .360 18-25 .720 38 17 19 15 5 3 #24/25 Rutgers 80 29-63 .460 7-21 .333 15-21 .714 30 21 17 9 0 5 at lowa 68 20-60 .333 3-20 .150 25-32 .781 46 15 10 9 7 2 Wisconsin 62 24-64 .375 8-28 .286 6-11 .545 40 28 12 9 4 2 lowa 72 25-69 .362 8-24 .333 14-17 .824 38 22 15 8 4 7	Iowa	75	26-55	.473	10-22	.455	13-15	.867	32	16	24	7	5	5
#19/20 Michigan 83 34-68 .500 11-34 .324 4-5 .800 25 23 24 8 5 8 at lowa 85 29-55 .527 9-25 .360 18-25 .720 38 17 19 15 5 3 #24/25 Rutgers 80 29-63 .460 7-21 .333 15-21 .714 30 21 17 9 0 5 at lowa 68 20-60 .333 3-20 .150 25-32 .781 46 15 10 9 7 2 Wisconsin 62 24-64 .375 8-28 .286 6-11 .545 40 28 12 9 4 2 lowa 72 25-69 .362 8-24 .333 14-17 .824 38 22 15 8 4 7 at #15/15 Maryland 82 26-57 .456 7-25 <	at Northwestern	62	21-58	.362	5-17	.294	15-21	.714	36	18	13	9	2	4
at lowa 85 29-55 .527 9-25 .360 18-25 .720 38 17 19 15 5 3 #24/25 Rutgers 80 29-63 .460 7-21 .333 15-21 .714 30 21 17 9 0 5 at lowa 68 20-60 .333 3-20 .150 25-32 .781 46 15 10 9 7 2 Wisconsin 62 24-64 .375 8-28 .286 6-11 .545 40 28 12 9 4 2 lowa 72 25-69 .362 8-24 .333 14-17 .824 38 22 15 8 4 7 at #15/15 Maryland 82 26-57 .456 7-25 .280 23-26 .885 42 18 14 10 8 1 at lowa 72 25-50 .500 10-23 .435 12-17 .706 31 15 19 13 3 7 <	at Iowa	90	27-53	.509	9-16	.563	27-30	.900	38	13	22	15	2	2
#24/25 Rutgers 80 29-63 .460 7-21 .333 15-21 .714 30 21 17 9 0 5 at lowa 68 20-60 .333 3-20 .150 25-32 .781 46 15 10 9 7 2 Wisconsin 62 24-64 .375 8-28 .286 6-11 .545 40 28 12 9 4 2 lowa 72 25-69 .362 8-24 .333 14-17 .824 38 22 15 8 4 7 at #15/15 Maryland 82 26-57 .456 7-25 .280 23-26 .885 42 18 14 10 8 1 at lowa 72 25-50 .500 10-23 .435 12-17 .706 31 15 19 13 3 7 #19/19 Illinois 65 24-58 .414 8-22	#19/20 Michigan	83	34-68	.500	11-34	.324	4-5	.800	25	23	24	8	5	8
at lowa 68 20-60 .333 3-20 .150 25-32 .781 46 15 10 9 7 2 Wisconsin 62 24-64 .375 8-28 .286 6-11 .545 40 28 12 9 4 2 lowa 72 25-69 .362 8-24 .333 14-17 .824 38 22 15 8 4 7 at #15/15 Maryland 82 26-57 .456 7-25 .280 23-26 .885 42 18 14 10 8 1 at lowa 72 25-50 .500 10-23 .435 12-17 .706 31 15 19 13 3 7 #19/19 Illinois 65 24-58 .414 8-22 .364 9-11 .818 33 19 12 13 0 6 lowa 68 23-54 .426 6-25 .240 16-21 .762 24 14 13 14 1 7 <tr< td=""><td>at Iowa</td><td>85</td><td>29-55</td><td>.527</td><td>9-25</td><td>.360</td><td>18-25</td><td>.720</td><td>38</td><td>17</td><td>19</td><td>15</td><td>5</td><td>3</td></tr<>	at Iowa	85	29-55	.527	9-25	.360	18-25	.720	38	17	19	15	5	3
at lowa 68 20-60 .333 3-20 .150 25-32 .781 46 15 10 9 7 2 Wisconsin 62 24-64 .375 8-28 .286 6-11 .545 40 28 12 9 4 2 lowa 72 25-69 .362 8-24 .333 14-17 .824 38 22 15 8 4 7 at #15/15 Maryland 82 26-57 .456 7-25 .280 23-26 .885 42 18 14 10 8 1 at lowa 72 25-50 .500 10-23 .435 12-17 .706 31 15 19 13 3 7 #19/19 Illinois 65 24-58 .414 8-22 .364 9-11 .818 33 19 12 13 0 6 lowa 68 23-54 .426 6-25 .240 16-21 .762 24 14 13 14 1 7 <tr< td=""><td>#24/25 Rutgers</td><td>80</td><td>29-63</td><td>.460</td><td>7-21</td><td>.333</td><td>15-21</td><td>.714</td><td>30</td><td>21</td><td>17</td><td>9</td><td>0</td><td>5</td></tr<>	#24/25 Rutgers	80	29-63	.460	7-21	.333	15-21	.714	30	21	17	9	0	5
lowa 72 25-69 .362 8-24 .333 14-17 .824 38 22 15 8 4 7 at #15/15 Maryland 82 26-57 .456 7-25 .280 23-26 .885 42 18 14 10 8 1 at lowa 72 25-50 .500 10-23 .435 12-17 .706 31 15 19 13 3 7 #19/19 Illinois 65 24-58 .414 8-22 .364 9-11 .818 33 19 12 13 0 6 lowa 68 23-54 .426 6-25 .240 16-21 .762 24 14 13 14 1 7 at Purdue 104 41-65 .631 19-34 .559 3-8 .375 32 17 29 9 2 10 at lowa 96 35-72 .486 11-28 .393 15-17 .882 42 17 20 8 2 11 <	at Iowa	68	20-60	.333	3-20	.150	25-32	.781	46	15	10	9	7	
lowa 72 25-69 .362 8-24 .333 14-17 .824 38 22 15 8 4 7 at #15/15 Maryland 82 26-57 .456 7-25 .280 23-26 .885 42 18 14 10 8 1 at lowa 72 25-50 .500 10-23 .435 12-17 .706 31 15 19 13 3 7 #19/19 Illinois 65 24-58 .414 8-22 .364 9-11 .818 33 19 12 13 0 6 lowa 68 23-54 .426 6-25 .240 16-21 .762 24 14 13 14 1 7 at Purdue 104 41-65 .631 19-34 .559 3-8 .375 32 17 29 9 2 10 at lowa 96 35-72 .486 11-28 .393 15-17 .882 42 17 20 8 2 11 <	Wisconsin	62	24-64	.375	8-28	.286	6-11	.545	40	28	12	9	4	2
at lowa 72 25-50 .500 10-23 .435 12-17 .706 31 15 19 13 3 7 #19/19 Illinois 65 24-58 .414 8-22 .364 9-11 .818 33 19 12 13 0 6 lowa 68 23-54 .426 6-25 .240 16-21 .762 24 14 13 14 1 7 at Purdue 104 41-65 .631 19-34 .559 3-8 .375 32 17 29 9 2 10 at lowa 96 35-72 .486 11-28 .393 15-17 .882 42 17 20 8 2 11	Iowa	72	25-69	.362	8-24	.333	14-17	.824	38	22	15	8	4	
at lowa 72 25-50 .500 10-23 .435 12-17 .706 31 15 19 13 3 7 #19/19 Illinois 65 24-58 .414 8-22 .364 9-11 .818 33 19 12 13 0 6 lowa 68 23-54 .426 6-25 .240 16-21 .762 24 14 13 14 1 7 at Purdue 104 41-65 .631 19-34 .559 3-8 .375 32 17 29 9 2 10 at lowa 96 35-72 .486 11-28 .393 15-17 .882 42 17 20 8 2 11	at #15/15 Maryland	82	26-57	.456	7-25	.280	23-26	.885	42	18	14	10	8	1
#19/19 Illinois 65 24-58 .414 8-22 .364 9-11 .818 33 19 12 13 0 6 lowa 68 23-54 .426 6-25 .240 16-21 .762 24 14 13 14 1 7 at Purdue 104 41-65 .631 19-34 .559 3-8 .375 32 17 29 9 2 10 at lowa 96 35-72 .486 11-28 .393 15-17 .882 42 17 20 8 2 11	at Iowa	72	25-50	.500	10-23	.435		.706	31	15	19	13	3	
Iowa 68 23-54 .426 6-25 .240 16-21 .762 24 14 13 14 1 7 at Purdue 104 41-65 .631 19-34 .559 3-8 .375 32 17 29 9 2 10 at Iowa 96 35-72 .486 11-28 .393 15-17 .882 42 17 20 8 2 11														
<u>at Purdue</u> 104 41-65 .631 19-34 .559 3-8 .375 32 17 29 9 2 10 at lowa 96 35-72 .486 11-28 .393 15-17 .882 42 17 20 8 2 11														
at lowa 96 35-72 .486 11-28 .393 15-17 .882 42 17 20 8 2 11														







SEASON & CAREER BESTS/THE LAST TIME...

Season Bests

<u>Player</u>	Points	3-Pointers	Rebounds	Assists	Blocks	<u>Steals</u>
Austin Ash	8, Nebraska	2, Nebraska	2, Nebraska	1, Purdue		1, Cal Poly
Michael Baer	2, Kennesaw State		3, Kennesaw State			
Jordan Bohannon	20, Texas Tech	5, Syracuse	5, twice	10, Minnesota		2, twice
Bakari Evelyn	15, Cincinnati	3, Cincinnati	7, Cincinnati	7, Northwestern	1, Nebraska	2, twice
CJ Fredrick	21, three times	5, Cal Poly	5, Oral Roberts	5, five times	1, four times	2, four times
Luka Garza	44, Michigan	4, Illinois	18, twice	3, Iowa State	5, Cincinnati	2, five times
Nicolas Hobbs	2, Nebraska		1, Nebraska			
Ryan Kriener	20, Kennesaw State	2, twice	8, DePaul	3, Michigan	3, Penn State	2, Cal Poly
Connor McCaffery	15, San Diego State	3, twice	13, Michigan	7, four times	1, three times	3, four times
Patrick McCaffery	4, SIUE		4, SIUE	1, DePaul		1, DePaul
Jack Nunge	14, Oral Roberts	2, Oral Roberts	10, Oral Roberts	3, North Florida		1, North Florida
Cordell Pemsl	10, Cal Poly	1, Maryland	8, Maryland	4, three times	1, six times	1, five times
Riley Till	2, four times		3, Syracuse	1, four times	2, Kennesaw State	2, SIUE
Joe Toussaint	18, Penn State	2, twice	8, Cal Poly	7, Kennesaw State		5, Kennesaw State
Joe Wieskamp	30, Nebraska	5, three times	11, Maryland	4, three times	2, twice	4, Maryland

Career Bests

Player	Points	3-Pointers	Rebounds	Assists	Blocks	Steals
Austin Ash	9, Savannah St., '18	3, Savannah St., '18	2, Nebraska, '20	2, Savannah St., '18		1, four times
Michael Baer	3, twice	1, Savannah St., '18	3, Kennesaw St, '19			
Jordan Bohannon	30, UAB, '17	8, Maryland, '17	6, twice	13, TCU, '17	1, Nebraska '17	6, Pitt, '18
Bakari Evelyn	30, UNCW, '17	6, G. Wash, '18	9, SIU, '18	7, twice	1, seven times	4, three times
CJ Fredrick	21, three times	5, Cal Poly, '19	5, Oral Roberts, '19	5, five times	1, four times	2, four times
Luka Garza	44, Michigan, '19	4, Illinois, '20	18, twice	3, six times	5, twice	3, Drake, '17
Nicolas Hobbs	5, Savannah St., '18	1, Savannah St., '18	3 1, twice	2, Savannah St., '18		
Ryan Kriener	20, Kennesaw St, '19	2, twice	10, Michigan, '19	5, Penn State, '19	3, three times	2, seven times
Connor McCaffery	19, UConn, '18	3, twice	13, Michigan, '20	8, twice	1, four times	3, four times
Patrick McCaffery	4, SIUE, '19		4, SIUE, '19			
Jack Nunge	18, Ohio State, '18	3, Grambling St, '17	20, Oral Roberts, '19	4, twice	4, Southern, '17	4, Chicago St, '17
Cordell Pemsl	21, Stetson, '16	1, Maryland, '20	14, Virginia Tech, '17	6, Virginia Tech, '17	3, Rutgers, '17	4, South Dakota, '17
Riley Till	10, Savannah St., '18		3, twice	2, twice	2, Kennesaw State	2, twice
Joe Toussaint	18, Penn State, '20	2, twice	8, Cal Poly, '19	7, Kennesaw St, '19		5, Kennesaw St, '19
Joe Wieskamp	30, Nebraska, '20	6, Illinois, '18	11, twice	4, three times	2, three times	5, Michigan, '19

The Last Time a Player . . .

Had 30 or more points

Iowa -- 33, Joe Wieskamp vs. Nebraska, 2/8/20 Opponent -- 31, Anthony Cowan, Maryland, 1/30/20

Made at least 90% of his FGA (10 att.)

Iowa -- .900 (9-10), Aaron White vs. Md.-Eastern Shore, 11/14/13 Opponent -- .900 (9-10), Mike Watkins, Penn State, 2/3/18

Made 100% of his FTA (10 att.)

Iowa -- 1.000 (10-10), Jordan Bohannon vs. Nebraska 1/6/19 Opponent -- 1.000 (12-12), Bonzie Colson, Notre Dame, 11/29/16

Had 15 or more rebounds

Iowa -- 18, Luka Garza vs. Wisconsin, 1/27/20 Opponent --17, Jordan Murphy, Minnesota 1/30/18

Had 10 or more assists

Iowa -- 10, Jordan Bohannon vs. Minnesota, 12/9/19 Opponent -- 10, Cam Mack, Nebraska, 1/7/20

Had 5 or more blocks

Iowa -- 5, Luka Garza vs. Cincinnati, 12/21/19 Opponent -- 5, Jalen Smith, Maryland, 1/30/20

Had 5 or more steals

Iowa -- 5, Joe Toussaint vs. Kennesaw State, 12/29/19 Opponent -- 5, Chris McNeal, Cincinnati, 12/21/19

The Last Time a Team . . .

Scored 100 or more points

Iowa -- 110 vs. Savannah State, 12/22/18 Opponent -- 104 by Purdue, 2/5/20

Scored 40 or fewer points

Iowa -- 40 at Wisconsin, 3/3/10 Opponent -- 39 by UNC Wilmington, 11/8/13

Won an overtime game

Iowa -- 76-70 (OT) at Indiana, 2/22/19 Opponent -- 83-77 (OT) by Tennessee, 3/24/19

Made at least 60% of its FGA (20 att.)

Iowa -- .600 (39-65) vs. Kennesaw State, 12/29/19 Opponent -- .631 (41-65) by Purdue, 2/5/20

Made at least 50% of its 3-pt. FGA (8 att.)

Iowa -- .563 (9-16) vs. Michigan, 1/17/20 Opponent -- .559 (19-34) by Purdue, 2/5/20

Made at least 90% of its FTA (10 att.)

Iowa -- .900 (27-30) vs. Michigan, 1/17/20 Opponent -- .947 (18-19) by San Diego State, 11/29/19





SEASON HIGHS & LOWS/SPECIALITY STATS

CATEGORY			IOWA		OPPONENTS	GAI	/IE-BY-GAME
<u>Points</u>	High	96	Nebraska	104	Purdue	<u>JA.</u>	Pts
	Low	67	Maryland	49	Maryland		T
FG Made	High	39	Kennesaw State	41	Purdue	<u>Date</u>	Opponent
	Low	20	Wisconsin	17	Maryland	11/8	SIUE 1
FG Att.	High	77	Nebraska	72	Cincinnati/Penn State	11/11	DePaul 2
	Low	50	Cincinnati/Illinois	52	3x, last vs. Maryland		Oral Roberts 1
FG%	High	.600	Kennesaw State	.631	Purdue		North Florida 1
	Low	.333	Wisconsin	.327	Maryland		Cal Poly 1
3FG Made	High	11	5x, last vs. Nebraska	19	Purdue		vs. #12 Texas Tech vs. San Diego State 1
	Low	3	Michigan/Wisconsin	3	Cal Poly		at Syracuse
3FG Att.	High	34	Syracuse	34	Michigan/Purdue	12/6	at #4/5 Michigan
	Low	15	Michigan	17	Northwestern	12/9	Minnesota 1
3FG%	High	.563	Michigan	.559	Purdue	12/12	at Iowa State
	Low	.121	Nebraska	.136	Cal Poly	12/21	vs. Cincinnati
FTM	High	27	SIUE/Michigan	29	Michigan		Kennesaw State
	Low	2	Nebraska	3	Purdue	1/4	vs. #21 Penn State
FTA	High	32	SIUE/DePaul/Wisconsin	34	Michigan	1/7	at Nebraska
	Low	5	Nebraska	4	SIUE	1/10 1/12	#12/14 Maryland 13 at Northwestern
FT% (min. 10)	High	.900	SDSU/Iowa St/Michigan	.947	San Diego State	1/12	#19/20 Michigan
	Low	.500	Kennesaw State	.538	Nebraska	1/22	#24/25 Rutgers 1
Off. Reb.	High	20	North Florida	15	Iowa State/Penn State	1/27	Wisconsin
	Low	5	Texas Tech/Northwestern	5	DePaul	1/30	at #15/15 Maryland
Def. Reb.	High	38	Cincinnati	32	Maryland	2/2	#19/19 Illinois
	Low	15	Michigan/Purdue	19	Michigan	2/5	at Purdue
Total Reb.	High	48	3x, last at Nebraska	42	Maryland	2/8	Nebraska :
	Low	24	Purdue	25	, Michigan	AVG.	1
Assists	High	27	Kennesaw State	29	Purdue		
	Low	10	Wisconsin	7	Kennesaw State		
Steals	High	14	Kennesaw State	13	Cincinnati		
	Low	1	Michigan	1	Maryland		
Blocks	High	8	Kennesaw State	9	, Minnesota		
	Low	0	San Diego State/Michigan	0	Rutgers/Illinois		
Turnovers	High	24	Cincinnati	24	Kennesaw State		
	Low	6	North Florida	7	Cincinnati		
Fouls	High	22	Michigan/Maryland	28	Wisconsin		
	Low	8	SIUE	13	Syracuse		
		-		-	,		

		Pts. Off	Pts. in	2nd	Bench
		TO's	Paint	Chance	Points
<u>Date</u>	Opponent				
11/8	SIUE	11	36	13	38
11/11	DePaul	21	32	10	35
11/15	Oral Roberts	18	42	13	16
11/21	North Florida	16	40	24	24
11/24	Cal Poly	17	34	13	27
11/28	vs. #12 Texas Tech	8	18	8	4
11/29	vs. San Diego State	17	22	10	25
12/3	at Syracuse	14	24	15	8
12/6	at #4/5 Michigan	10	56	27	14
12/9	Minnesota	16	32	10	10
12/12	at Iowa State	8	34	18	15
12/21	vs. Cincinnati	10	20	13	25
12/29	Kennesaw State	34	64	8	33
1/4	vs. #21 Penn State	7	34	19	8
1/7	at Nebraska	16	52	17	4
1/10	#12/14 Maryland	13	26	13	6
1/12	at Northwestern	3	26	4	18
1/17	#19/20 Michigan	6	30	2	14
1/22	#24/25 Rutgers	12	36	11	13
1/27	Wisconsin	9	28	16	4
1/30	at #15/15 Marylan	id 9	24	14	11
2/2	#19/19 Illinois	13	30	9	0
2/5	at Purdue	14	26	9	24
2/8	Nebraska	19	40	14	24
		13.3	33.5	12.9	16.2

IOWA AND OPPONENT INDIVIDUAL HIGH PERFORMANCES

CATEGORY		IOWA		OPPONENTS
<u>Points</u>	44	Luka Garza at Michigan	31	Anthony Cowan (Maryland)
Field Goals Made	17 (17-32)	Luka Garza at Michigan	10	Oturu (Minnesota) / Harper (Rutgers)
Field Goals Attempted	32 (17-32)	Luka Garza at Michigan	17	Kopp (Northwestern) / Brooks (Michigan)
Field Goal Percentage (min. 5 made)	1.000 (9-9)	Ryan Kriener vs. Kennesaw State	.900 (9-10)	Tuukka Jaakkola (Cal Poly)
3-Point Field Goals Made	5	5x, last by Wieskamp vs. Maryland	6 (6-9)	Ivan Gandia-Rosa (North Florida)
3-Point Field Goals Attempted	14 (5-14)	Jordan Bohannon at Syracuse	11 (5-11)	Eli Brooks (Michigan)
3-Point Field Goals Pct. (min. 5 made)	1.000 (5-5)	CJ Fredrick vs. Cal Poly	.667 (6-9)	Ivan Gandia-Rosa (North Florida)
Free Throws Made	10 (10-13)	Luka Garza at Michigan	10 (10-11)	Anthony Cowan (Maryland)
Free Throws Attempted	14 (7-14)	Luka Garza vs. Penn State	11 (10-11)	Anthony Cowan (Maryland)
Free Throw Pct. (min. 7 made)	1.000 (9-9)	Joe Toussaint vs. San Diego State	1.000 (9-9)	Malachi Flynn (San Diego State)
Offensive Rebounds	6	6x, last by Luka Garza vs. Wisconsin	5	Kevin Obanor (Oral Roberts)
Defensive Rebounds	12	2x, last by Luka Garza vs. Wisconsin	11	3x, last by Jalen Smith (Maryland)
Total Rebounds	18	2x, last by Luka Garza vs. Wisconsin	14	Jalen Smith (Maryland)
<u>Assists</u>	10	Jordan Bohannon vs. Minnesota	7	Four players, last by Jon Teske (Michigan)
<u>Steals</u>	5	Joue Toussaint vs. Kennesaw State	5	Chris McNeal (Cincinnati)
<u>Blocks</u>	5	Luka Garza vs. Cincinnati	5	3x, last by Jalen Smith (Maryland)
Turnovers	6	Joe Wieskamp vs. Texas Tech	8	Two players





2019-20 IOWA RECORD WHEN...

When playing at home: When playing on the road: When playing on a neutral court:	3-4	When leading at the I When trailing at the I When tied at the half	nalf: 2-6	When wearing When wearing When wearing When wearing	Black: Gold:	10-0 5-5 2-1 0-1
When Iowa scores 100 points or more When Iowa scores 90-99 points: When Iowa scores 80-89 points: When Iowa scores 70-79 points: When Iowa scores under 70 points:	e:	0-0 3-1 6-1 5-4 3-1	Iowa field goal pe Iowa 3-point perc Iowa 3-point perc Iowa free throw p		368-786 272-633 102-277 94-281 225-306 152-199	.468 .429 .368 .334 .735
When opponent scores 100 points or When opponent scores 90-99 points: When opponent scores 80-89 points:		0-2 0-1 2-3	On Sunday: On Monday:	3-0 2-1	132 133	., 01
When opponent scores 70-79 points: When opponent scores 60-69 points: When opponent scores fewer than 60		3-1 7-0 5-0	On Tuesday: On Wednesday: On Thursday:	2-1 1-1 3-1		
When Iowa shoots at least 50% from When Iowa shoots less than 50% from	n the field:	5-0 12-7	On Friday: On Saturday:	4-2 2-1		
When opponent shoots at least 50% When opponent shoots less than 50% When Iowa has higher FG% than opp When opponent has higher FG%: When FG% is equal:	6 from the fie		On BTN: On CBS: On ESPN: On ESPN2: On ESPNU: On BTN Plus: On FS1	9-4 0-0 0-0 2-0 1-0 0-0 4-3		
When lowa outrebounds opponent: When opponent has more rebounds: When rebounds are equal:		13-2 3-4 1-1	On CBS SN: On NBC SN: truTV:	0-0 0-0 0-0		
When lowa shoots at least 80% from When lowa shoots less than 80% from When opponent shoots at least 80% When opponent shoots less than 80% When lowa shoots more free throws When opponent shoots more free the When free throws attempts are equal When lowa has higher FT% than oppowhen opponent has higher FT%: When FT% is equal:	n the line: from the line: 6 from the line than oppone rows: l:	e: 10-4	Fewest Points, Fir Most Points Allow Fewest Points, Allow Most Points, Seco Fewest Points, Seco Most Points Allow Fewest Points Allow Largest Halftime A	Half: 55 vs. Oral Robe st Half: 30 vs. DePaul, yed, First Half: 61 at P wed, First Half: 24 at Ic and Half: 55 vs. Nebra cond Half: 29 vs. Mar yed, Second Half: 53 a bwed, Second Half: 22 dvantage: 19 vs. Kenn Deficit: 25 at Purdue	/Syracuse/W rurdue owa State/Ma ska yland at Michigan I vs. Kennesa	aryland
When Iowa shoots at least 50% from When Iowa shoots less than 50% from When opponent shoots at least 50% When opponent shoots less than 50% When Iowa has a higher 3-point FG% When opponent has a higher 3-point When 3-point FG% is equal:	m 3-point rang from 3-point i 6 from 3-poin than oppone	ge: range: t range:	1-0 16-7 0-2 17-5 14-2 3-5 0-0			
When lowa has more assists than opp When opponent has more assists: When assists are equal:	oonent:		14-4 3-3 0-0			
When Iowa has fewer turnovers than When opponent has fewer turnovers When turnovers are equal: When Iowa has more steals than opp When opponent has more steals: When steals are equal:	:		9-4 5-2 3-1 10-2 5-5 2-0			









UNDER McCAFFERY... IOWA RECORD WHEN...

When playing on the road: 36-66 Wh	en leading at the len trailing at the len tied at the half	nalf: 27-99	When wearing When wearing When wearing When wearing	Black: Gold:	120-41 48-85 20-10 3-2
When Iowa scores 100 points or more: When Iowa scores 90-99 points: When Iowa scores 80-89 points: When Iowa scores 70-79 points: When Iowa scores under 70 points:	9-0 34-7 55-15 64-40 29-77	lowa field goal perc lowa field goal perc lowa 3-point perce lowa 3-point perce lowa free throw pe lowa free throw pe	entage on road: ntage at home: ntage on road: rcentage at home:	4621-10005 3946-9135 1175-3242 1019-2984 2996-4173 2204-2969	.462 .432 .362 .341 .718
When opponent scores 100 points or more: When opponent scores 90-99 points: When opponent scores 80-89 points: When opponent scores 70-79 points: When opponent scores 60-69 points: When opponent scores fewer than 60 points:	0-6 3-23 11-38 48-45 65-25 64-2	On Sunday: On Monday: On Tuesday: On Wednesday: On Thursday: On Friday:	35-23 12-6 27-21 19-21 28-30 26-13		
When lowa shoots at least 50% from the field: When lowa shoots less than 50% from the field: When opponent shoots at least 50% from the field: When opponent shoots less than 50% from the field: When lowa has higher FG% than opponent: When opponent has higher FG%: When FG% is equal:	64-14 127-125 6-59 43-80 42-22 24-114 2-2	On Saturday: On BTN: On CBS: On ESPN: On ESPN2: On ESPNU:	41-24 80-71 2-3 11-17 17-16 17-9		
When Iowa outrebounds opponent: When opponent has more rebounds: When rebounds are equal: When Iowa shoots at least 80% from the line:	140-54 45-76 6-9 49-28	On FS1 On Mediacom: On CBS SN: ON NBC SN: truTV: Most Points, First Ha			
When lowa shoots less than 80% from the line: When opponent shoots at least 80% from the line: When opponent shoots less than 80% from the line: When lowa shoots more free throws than opponent: When opponent shoots more free throws: When free throws attempts are equal: When lowa has higher FT% than opponent: When opponent has higher FT%: When FT% is equal:	142-109 37-32 156-106 157-62 26-73 7-4 126-60 62-76 3-3	Fewest Points, First Most Points Allowed Fewest Points Allow Most Points, Secon Fewest Points, Allowe Fewest Points Allowe Fewest Points Allowe Largest Halftime Ad Largest Halftime De	, First Half: 61 at Pur red, First Half: 12 vs. d Half: 63 at Minne and Half: 15 vs. Nor d, Second Half: 61 ved, Second Half: 1 lvantage: 37 vs. Ark	due, '20 . UNC Wilming sota, '18 thern Iowa, '1 at Oregon, '12 6 vs. UNI, '10 ansas-Pine Blu	L4 <u>2</u>
When Iowa shoots at least 50% from 3-point range: When Iowa shoots less than 50% from 3-point range: When opponent shoots at least 50% from 3-point raw When opponent shoots less than 50% from 3-point raw When Iowa has a higher 3-point FG% than opponent: When opponent has a higher 3-point FG%: When 3-point FG% is equal:	16: ge: ange: 18:	27-9 3-131 3-25 9-114 39-43 47-98 0-1		, -	
When lowa has more assists than opponent: When opponent has more assists: When assists are equal:		42-36 43-91 6-11			
When lowa has fewer turnovers than opponent: When opponent has fewer turnovers: When turnovers are equal: When lowa has more steals than opponent: When opponent has more steals: When steals are equal:	1	20-49 58-78 14-12 15-44 58-81 18-13			









IOWA SUPERLATIVES UNDER McCAFFERY

TEAM

Most Points Scored

- 116 -- Savannah State (11/13/16)
- 2. 111 -- SIU Edwardsville (11/26/10)
- 110 -- Savannah State (12/22/18)
- 109 -- Md. Eastern Shore (11/14/13)
- 105 -- Alabama State (11/21/18)
- 105 Central Arkansas (12/19/11)

Fewest Points Allowed

- 36 -- Howard (11/15/12) 39 -- UNC Wilmington (11/8/13)
- 39 -- Northern Iowa (12/7/10)
- 40 -- Louisiana Monroe (11/16/10)
- 5. 41 -- Abilene Christian (11/17/13)

Field Goals Made

- 42 -- Savannah State (11/13/16)
 42 -- Central Arkansas (12/19/11)
 40 -- Coppin State (11/15/15)
- 39 -- Savannah State (12/22/18)
 - 39 -- Kennesaw State (12/29/19)

- Field Goals Attempted
 1. 87 -- Savannah State (11/13/16)
 2. 79 -- Oregon (3/18/12)
 3. 77 -- Nebraska (1/7/20)
- - 77 -- Nebraska (1/5/17)
- 76 -- Central Arkansas (12/19/11)
- 76 -- South Dakota (12/4/12)

Field Goal Percentage (20 Made)

- .680 -- Illinois (1/20/19) .643 -- Maryland (2/8/15)
- .630 Indiana (1/29/12)
- .627 -- Michigan (2/5/15)
- .623 -- Abilene Christian (11/17/13)
- 6. .617 -- Arkansas-Pine Bluff (12/22/13)

3-Point Field Goals Made

- 19 -- Savannah State (12/22/18)*
- 18 -- Savannah State (11/13/16)

- 5. 16 -- Maryland (2/25/17) 16 -- TCU (3/19/17) 5. 15 -- Illinois (1/20/19) 6. 14 -- Omaha (12/3/16) 5. 13 -- Southern (12/10/17)
 - 13 -- Northern Illinois (11/17/11)

3-Point Field Goals Attempted

- 43 -- Savannah State (11/13/16) *
 42 -- Savannah State (12/22/18)
 36 -- Iowa State (12/7/17)

- 35 -- Notre Dame (11/29/16) 34 -- Syracuse (12/3/19)
- - 34 -- Omaha (12/3/16)

3-Point FG Percentage (10 Made) 1. .714 (15-21) Illinois (1/20/19)

- .619 (13-21) Northern Illinois (11/17/11)
- .615 (16-26) Maryland (2/25/17)
- .611 (11-18) Rutgers (1/31/17)
- .588 (10-17) Arkansas-Pine Bluff (12/22/13) .588 (10-17) Michigan (2/1/14)

Free Throws Made

- 39 -- Indiana (2/21/17) 38 -- Omaha (11/10/13)
- 34 -- Green Bay (11/11/18) 34 -- Illinois (2/28/18)
- 33 -- Illinois (1/11/18)
- 6. 32 -- Md. Eastern Shore (11/14/13)

Free Throws Attempted

- 49 -- Omaha (11/10/13)
 47 -- Indiana (2/21/17)
- 45 -- Green Bay (11/11/18)
- 43 -- UM Eastern Shore (11/14/13)
- 43 -- Michigan State (1/28/14) 6. 41 -- Illinois (2/28/18)

Free Throw Percentage (10 Made)

- 1. 1.000 (15-15) Virginia (3/27/13)
- 2. 1.000 (13-13) Purdue (12/28/16) 3. .929 (26-28) North Florida (12/22/14) 4. .926 (25-27) Penn State (2/28/15)
- 5. .923 (12-13) Iowa State (12/12/14)
- .917 (11-12) Michigan St (3/15/13)

Most Rebounds

- 1. 57 -- Md. Eastern Shore (11/14/13)
- 2. 56 -- UNC Wilmington (11/8/13)
- 56 Brown (12/3/11)
- 56 -- SC State (12/19/12) 54 -- Fairleigh Dickinson (12/9/13)
 - 54 -- Coppin State (12/22/12)

Most Assists

- 1. 34 -- Northern Illinois (12/29/17)
- 2. 33 -- Savannah State (11/13/16) 3. 32 -- Central Arkansas (12/19/11) 4. 31 -- Coppin State (11/15/15)

- 30 -- Savannah State (12/22/18)
- 29 -- Illinois (1/20/19)
- 27 -- Kennesaw State (12/29/19) 26 -- Northern Illinois (11/17/11)
 - 26 -- TCU (3/19/17)

Most Steals

- 1. 19 SIU Edwardsville (11/26/10)
- 2. 16 -- UMBC (12/6/14)
- 3. 15 -- Rutgers (1/31/17)
- 4. 14 -- Kennesaw State (12/29/19)
 - 14 -- Maryland (1/19/17)
 - 14 -- Marquette (11/19/15) 14 -- Penn (11/22/13) 14 -- Idaho St (12/4/10)

 - 14 Chicago St (11/11/11)
- 13 -- Rutgers (2/19/15)
 - 13 IPFW (11/26/11)
- 13 -- UT-Pan American (11/9/12)

Most Blocked Shots

- 1. 14 -- Drake (12/19/15) *
- 1. 14 -- Drake (12/15/15) 2. 13 -- Illinois (3/5/13) 3. 12 -- UNC Wilmington (11/8/13) 12 -- Northern Illinois (11/26/14)
- 11 -- Michigan State (12/29/15) 10 -- Penn State (2/15/14)
 - 10 -- UT-Pan American (11/9/12)

- Fewest Turnovers 1. 3 -- Temple (3/18/16)
 - 3 -- Drake (12/19/15)
- 3. 4 -- Michigan (1/17/16) 4 -- Northwestern (2/15/15) 5. 5 -- Stetson (12/5/16)
- - 5 -- Davidson (3/20/15)
 - 5 -- Abilene Christian (11/17/13)
 - 5 -- Drake (12/7/13) 5 -- UTEP (11/29/13)
 - 5 -- Purdue (3/2/14)
 - 5 Boise St (12/22/11)
- * -- denotes school record

INDIVIDUAL

Most Points:

- 1. 44 -- Luka Garza at Michigan (12/6/19)
- 42 -- Peter Jok vs. Memphis (11/26/16) 35 -- Peter Jok vs. Indiana (2/21/17)
- 34 -- Luka Garza vs. Penn State (1/4/20) 34 -- Peter Jok vs. Nebraska (1/5/17)
 - 33 -- Luka Garza vs. Michigan (1/17/20)
 - 33 -- Peter Jok vs. Omaha (12/3/16) 33 -- Matt Gatens vs. Wisconsin (2/23/12)

Field Goals Made

- 1. 17 -- Luka Garza at Michigan (12/6/19)

- 17 -- Luka Garza at Michigan (12/9/15)
 13 -- Luka Garza vs. Penn State (1/4/20)
 12 -- Luka Garza vs. North Florida (11/21/19)
 12 -- Luka Garza vs. Oral Roberts (11/15/19)
 12 -- Isaiah Moss at Minnesota (2/21/18)
 12 -- Jarrod Uthoff vs. Iowa State (12/10/15)
 12 -- Matt Gatens vs Wisconsin (2/23/12)

 - 12 -- Peter Jok vs. Nebraska (1/5/17)

- Field Goals Attempted

 1. 32 -- Luka Garza at Michigan (12/6/19)

 2. 24 -- Devyn Marble vs. Wisconsin (1/5/14)
- 24 -- Peter Jok vs. Nebraska (1/5/17)
 23 -- Joe Wieskamp at Nebraska (1/7/20)
 23 -- Devyn Marble vs. Xavier (11/28/13)
 23 -- Devyn Marble vs. Villanova (11/30/13)

3-Point FG Made

- 8 -- Peter Jok vs. Memphis (11/26/16) 8 -- Jordan Bohannon vs. Maryland (2/25/17) 7 -- Jordan Bohannon vs. N'western (2/25/18)
- 7 -- Jordan Bohannon vs Notre Dame (11/29/16)
- 7 -- Jordan Bohannon vs TCU (3/19/17)
- 7 Devyn Marble vs Oregon (3/18/12) 7 Matt Gatens vs Wisconsin (2/23/12) 7 Matt Gatens vs Indiana (2/19/12)

- 3-Point Field Goals Attempted
 15 -- Jordan Bohannon at Notre Dame (12/3/16)
 14 -- Jordan Bohannon at Syracuse (12/3/19)

 14 -- Jordan Bohannon vs. Savannah St. (12/22/18)
 14 -- Jordan Bohannon vs. N'western (2/25/18)

 12 -- Jordan Bohannon at Illinois (1/11/18)
- 12 -- Jordan Bohannon vs. Omaha (12/3/16)

- Free Throws Made
- 1. 22 -- Peter Jok vs. Indiana (2/21/17) *
- 14 -- Roy Devyn Marble vs. UNI (12/15/12) 14 -- Aaron White vs. Texas (11/20/14) 13 -- Tyler Cook vs. UAB (11/22/17) 13 -- Aaron White vs. Wisconsin (1/19/13)

- Most Rebounds:
- 18 -- Luka Garza vs. Wisconsin (1/27/20)
 18 -- Luka Garza at Nebraska (1/7/20)
 18 -- Adam Woodbury vs. Wisconsin (2/24/16)
 17 -- Aaron White vs. Iowa State (12/13/13)
 16 -- Luka Garza vs. Wisconsin (1/23/18)
- 16 -- Gabriel Olaseni at Purude (1/24/15)

- Most Assists
 1. 13 -- Jordan Bohannon vs. TCU (3/19/17)
 2. 12 -- Mike Gesell vs. Minnesota (2/14/16)
 12 -- Mike Gesell vs. Coppin State (11/15/15)
 4. 11 -- Jordan Bohannon vs. Wisconsin (1/23/18)
 11 -- Jordan Bohannon vs. South Dakota (3/15/17)
 11 -- Mike Gesell vs. Michigan (3/5/16)
 11 -- Devyn Marble vs. Wisconsin (2/22/14)
 11 -- Bryce Cartwright vs. Dayton (3/13/12)

 - 10 -- Jordan Bohannon vs. Minnesota (12/9/19) 10 -- Jordan Bohannon vs. Minnesota (1/30/18)
 - 10 -- Jordan Bohannon vs. Ohio State (1/4/18)
 - 10 -- Jordan Bohannon vs. Indiana (3/9/17) 10 -- Mike Gesell vs. Nebraska (1/5/16) 10 -- Mike Gesell vs. Tenn. Tech (12/22/15)
- **Most Steals**
 - 7 -- Eric May vs. SIUE (11/26/10) 6 -- Jordan Bohannon vs. Pitt (11/27/18)
- 6 -- Roy Devyn Marble vs. Penn (11/22/13) 6 -- Eric May at Wake Forest (11/30/10)

- 6 -- Eric May at Wake Forest (11/30/10)
 5 -- Joe Toussaint vs. Kennesaw St (12/29/19)
 5 -- Nicholas Baer vs. Drake (12/16/17)
 5 -- Isaiah Moss vs. Indiana (3/9/17)
 5 -- Jarryd Cole at Mich St (3/2/11)
 5 -- Matt Gatens vs. Idaho St (12/4/10)
 5 -- Aaron White vs. North Florida (12/22/14)
 5 -- Mike Gesell at Penn State (2/28/15)
- **Most Blocks**
- 7 -- Melsahn Basabe vs. lowa St (12/10/10)
 7 -- Gabriel Olaseni vs. Illinois (3/5/13)
 6 -- Nicholas Baer at Nebraska (1/5/17)
 6 -- Jarrod Uthoff vs. Minnesota (2/14/16)
 - 6 -- Jarrod Uthoff vs. Michigan State (12/29/15) 6 -- Nicholas Baer vs. Drake (12/19/15)
 - 6 -- Melsahn Basabe vs. Ohio St (1/4/11)









Game 1 - Iowa 87, SIUE 60

SIUE	- 60		Re	cord: 1-	1													
				FG	3P	FT	Re	bou	ınds	Fo	uls	ΤD	۸0	то	ст	Blo	cks	+/-
NO.	Name		Min	M-A	M-A	M-A	OR	DR	TOT	PF	FD	11	Α3	10	31	BS	BA	T/-
30	Anselm Uzuegbunem	F	23:11	3-4	0-0	0-0	1	6	7	1	1	6	0	0	0	0	0	-14
32	Brandon Jackson	F	13:07	1-1	1-1	2-2	0	1	1	4	2	5	0	1	1	0	0	-10
11	Tyresse Williford	G	23:06	1-3	0-1	2-2	0	0	0	1	2	4	2	3	1	0	0	-11
14	Zeke Moore	G	22:26	4-8	0-2	0-0	1	2	3	2	0	8	2	3	0	0	2	-17
24	Cam Williams	G	21:48	5-11	0-2	0-0	1	4	5	3	0	10	3	4	1	0	0	-14
00	Treavon Martin		04:13	0-2	0-0	0-0	0	1	1	4	0	0	1	0	0	1	0	-2
1	Kenyon Duling		18:48	4-8	2-5	0-0	0	1	1	1	1	10	0	1	0	1	1	-21
52	ziah James		16:54	1-7	1-5	0-0	0	0	0	1	0	3	0	2	1	0	1	-16
5	Mike Adewunmi		16:29	3-7	0-1	0-0	0	2	2	3	1	6	0	0	1	1	0	-6
55	Lamar Wright		17:59	2-5	0-0	0-0	3	3	6	2	0	4	0	0	0	0	0	-15
42	Shamar Wright		19:46	2-6	0-1	0-0	0	2	2	3	1	4	3	2	1	0	0	-13
22	Justin Benton		02:13	0-0	0-0	0-0	0	0	0	0	0	0	0	0	0	0	0	4
Tean	n						2	1	3			0		2				
Tota	ls			26-62	4-18	4-4	8	23	31	25	8	60	11	18	6	3	4	-27

Shooti	ng By P	eriod
1st FG%	11-30	36.7%
3PT%	2-10	20.0%
FT%	2-2	100%
2 nd FG%	15-32	46.9%
3PT%	2-8	25.0%
FT%	2-2	100%
GM FG%	26-62	41.9%
3PT%	4-18	22.2%
FT%	4-4	100.0%

													Т	echi	nical	Fou	s: N	ONE	
wa -	- 87		Re	cord: 1	-0														
				FG	3P	FT			nds			тр	ΔS	то	ST		cks	+/-	Shooti
Ю.	Name		Min	M-A	M-A	M-A	OR	DR	TOT	PF	FD	٠	~	١.٠	٥.	BS	BA	.,-	1 st FG%
2	Jack Nunge	F	15:03	0-3	0-2	2-2	1	0	1	2	2	2	2	2	0	0	1	12	3PT%
55	Luka Garza	С	26:07	7-13	0-1	6-10	3	9	12	0	9	20	0	2	0	2	1	18	FT%
5	CJ Fredrick	G	19:02	2-3	0-1	0-0	0	1	1	1	0	4	4	1	1	0	0	17	2 nd FG%
10	Joe Wieskamp	G	27:47	5-10	3-7	3-3	1	3	4	1	3	16	2	1	2	1	1	16	3PT%
30	Connor McCaffery	G	23:25	2-4	1-2	2-2	0	1	1	1	3	7	3	1	1	0	0	15	FT%
3	Jordan Bohannon		19:14	2-5	1-4	4-4	0	2	2	0	2	9	4	0	0	0	0	15	GM FG%
15	Ryan Kriener		14:33	2-4	0-0	5-5	0	5	5	1	3	9	0	2	1	0	0	15	3PT%
4	Bakari Evelyn		15:32	1-2	1-2	2-2	0	0	0	1	1	5	1	1	0	0	0	13	FT%
22	Patrick McCaffery		16:17	2-7	0-3	0-0	2	2	4	0	0	4	0	0	0	0	0	10	Dead
1	Joe Toussiant		14:49	3-5	2-3	1-2	0	0	0	0	1	9	1	1	2	0	0	10	
20	Riley Till		04:55	0-0	0-0	2-2	0	1	1	1	1	2	0	0	2	1	0	-1	
13	Austin Ash		02:13	0-0	0-0	0-0	0	0	0	0	0	0	0	1	0	0	0	-4	
24	Nicolas Hobbs		01:03	0-0	0-0	0-0	0	0	0	0	0	0	0	0	0	0	0	-1	
ean	n		-	-		-	4	3	7			0		0		•			
ota	s			26-56	8-25	27-32	11	27	38	8	25	87	17	12	9	4	3	27	

	ng By Pe	riod
1st FG%	11-25	44.0%
3PT%	4-12	33,3%
FT%	12-14	85.7%
2 nd FG%	15-31	48.4%
3PT%	4-13	30.8%
FT%	15-18	83,3%
GM FG%	26-56	46.4%
3PT%	8-25	32,0%
FT%	27-32	84,4%
Dead	Ball Rebo	unds: 1.

Game 2 - DePaul 93, Iowa 78

DePa	DePaul - 93 Record: 4-0																	
				FG	3P	FT	Re	bοι	ınds	Fo	uls	ΤP	ΔS	то	ST		cks	+/-
NO.	Name		Min	M-A	M-A	M-A	OR	DR	TOT	PF	FD		~		٠.	BS	BA	''-
1	Romeo Weems	F	35:30	4-7	1-2	0-0	1	5	6	3	0	9	5	2	1	3	0	14
2	Jaylen Butz	F	20:17	3-4	0-0	2-4	0	3	3	5	2	8	1	2	1	1	1	16
4	Paul Reed	F	35:02	10-14	3-4	2-2	1	11	12	2	1	25	1	3	4	2	0	16
5	Jalen Coleman-Lands	G	33:55	5-11	4-8	3-5	1	1	2	2	5	17	5	1	2	0	0	18
11	Charlie Moore	G	16:44	3-6	1-3	1-2	0	1	1	4	1	8	3	3	0	0	0	2
3	Devin Gage		29:00	6-6	1-1	0-1	0	2	2	2	3	13	4	4	3	1	0	6
13	Darious Ha		17:43	1-3	0-0	4-6	2	1	3	3	3	6	1	3	0	0	1	-7
0	Markese Jacobs		10:06	2-4	1-2	0-0	0	0	0	2	0	5	0	1	1	1	0	8
14	Nick Ongenda		01:43	1-2	0-0	0-0	0	1	1	2	0	2	0	0	0	0	0	2
Tear	n			-	-		0	4	4			0		2				
Tota	otals 35-57 11-20 12-2								34	25	15	93	20	21	12	8	2	15
									Τe	echn	ical	Fou	s: N	ONE				

Shooti	ng By Pe	riod
1st FG%	22-35	62.9%
3PT%	8-14	57.1%
FT%	1-3	33,3%
2 nd FG%	13-22	59.1%
3PT%	3-6	50.0%
FT%	11-17	64.7%
GM FG%	35-57	61.4%
3PT%	11-20	55.0%
FT%	12-20	60.0%

owa	- 78		Re	ecord: 1	-1													
				FG	3P	FT	Re	bοι	ınds	Fo	uls	ΤP	40	то	СТ	Blo	cks	+/-
NO.	Name		Min	M-A	M-A	M-A	OR	DR	TOT	PF	FD	IP	AS	10	31	BS	BA	+/-
2	Jack Nunge	F	10:02	0-2	0-0	9	0	0	0	1	0	0	0	1	0	0	1	-9
55	Luka Garza	С	25:08	5-12	2-3	2-2	4	4	8	0	2	14	1	3	0	1	1	-8
5	CJ Fredrick	G	25:07	5-7	2-3	4-6	0	0	0	3	4	16	1	2	2	0	0	-13
10	Joe Wieskamp	G	26:40	1-7	0-3	2-2	0	5	5	1	2	4	1	3	2	0	2	-14
30	Connor McCaffery	G	23:40	1-3	1-2	6-6	0	0	0	3	3	9	3	2	0	0	0	-16
15	Ryan Kriener		17:19	5-5	0-0	3-5	3	5	8	1	6	13	0	4	0	0	0	-9
3	Jordan Bohannon		16:06	1-6	1-3	0-0	0	0	0	1	0	3	0	2	1	0	0	-10
1	Joe Toussaint		13:08	4-7	0-1	5-7	0	1	1	2	4	13	2	1	2	0	0	-1
4	Bakari Evelyn		15:35	0-2	0-2	0-0	0	1	1	1	1	0	3	0	2	0	1	-2
35	Corde Pems		13:04	0-1	0-0	2-4	0	2	2	1	2	2	0	0	0	1	1	2
22	Patrick McCaffery		10:27	1-3	0-1	0-0	0	1	1	2	1	2	1	0	1	0	2	-3
20	Riley Til		03:44	1-1	0-0	0-0	0	0	0	0	0	2	0	1	0	0	0	8
Tean	n						1	1	2			0		0				
Tota	ls			24-56	6-18	24-32	8	20	28	16	25	78	12	19	10	2	8	-15
						Т	ect	nnica	al Fo	uls:	Tou	ssain	nt 2 nd	9:1				

Shooti	ng By Pe	riod
1st FG%	10-29	34.5%
3PT%	2-8	25.0%
FT%	8-10	80%
2 nd FG%	14-27	51.9%
3PT%	4-10	40.0%
FT%	16-22	72.7%
GM FG%	24-56	42,9%
3PT%	6-18	33.3%
FT%	24-32	75.0%

	DEPAUL	IOWA	Points from
Biggest lead	25 (1 st 0:57)	0 (1 st 20:00)	Turnovers
Best Scoring Run	13 (1 st 17:02)	7 (2 nd 2:00)	
Lead Changes	C	ĺ	Second Ch
Times Tied	C)	Fast Break
Time with Lead	39:39	00:00	Bench

Points from	DEPAUL	IOWA	Period by	Peri	od Sc	oring
Turnovers	25	21		1st	2nd	TOT
Paint	42	32		1		
Second Chance	8	10	DEPAUL	53	40	93
Fast Breaks	19	18	IOWA	30	48	78
Rench	26	25	IOWA	30	48	18

Game 3 - Iowa 87, Oral Roberts 74

 Points from
 SIUE IOWA

 Turnovers
 15
 11

 Paint
 30
 36

 Second Chance
 4
 13

 Fast Breaks
 10
 20

 Bench
 27
 38

Period by Period Scoring
1st 2nd TOT

SIUE 26 34 60

IOWA 38 49

Oral Roberts - 74 Record: 1-3																		
				FG	3P	FT	Re	bοι	nds	Fo	uls	TP	40	то	СТ	Blo	cks	+/-
NO.	Name		Min	M-A	M-A	M-A	OR	DR	TOT	PF	FD	112	AS	10	31	BS	BA	Ψ/-
00	Kevin Obanor	F	27:47	3-11	1-4	1-2	5	4	9	1	2	8	0	2	0	0	0	-24
23	Emmanuel Nzekwesi	F	21:42	6-12	1-1	1-1	1	7	8	2	1	14	0	0	0	1	1	3
2	Deondre Burns	G	33:03	2-8	0-1	4-4	0	5	5	3	5	8	4	4	0	0	2	-1
3	Max Abmas	G	25:58	9-16	4-10	3-3	0	0	0	1	2	25	0	1	1	0	0	-1
12	R.J. Fuqua	G	29:31	3-6	0-0	0-0	0	1	1	4	1	6	5	1	2	0	0	0
1	Elijah Lufile		17:12	1-2	0-0	0-0	1	2	3	5	1	2	0	2	0	0	0	-6
10	Sam Kearns		28:25	2-6	1-5	0-0	0	1	1	1	1	5	2	2	0	0	0	-1-
21	Ty Lazenby		03:49	2-3	1-1	0-0	0	2	2	3	2	5	1	0	0	0	0	4
13	Aidan Saunders		02:20	0-0	0-0	0-0	0	1	1	1	0	0	0	0	0	0	0	-1
22	Francis Läcis		10:13	0-1	0-1	1-2	0	1	1	0	2	1	0	0	0	0	0	0
Tean	n						2	1	3			0		0				
Tota	s			28-65	8-23	10-12	9	25	34	21	17	74	12	12	3	1	3	-1
									Т	echr	nica	Fou	ls: N	101				

SIUE IOWA

3 (1st 18:57) 31 (2nd 2:24) Best Scoring Run 5 (1st 18:57) 7 (1st 17:00)

 Lead Changes
 2

 Times Tied
 1

 Time with Lead
 00:33

+/-	Shootii	ng By Po	eriod
-/-	1st FG%	14-30	46.7%
24	3PT%	6-14	42.9%
3	FT%	6-7	85,7%
13	2 nd FG%	14-35	40.0%
11	3PT%	2-9	22.2%
0	FT%	4-5	80%
9	GM FG%	28-65	43.1%
14	3PT%	8-23	34.8%
4	FT%	10-12	83.3%
-1	Dead	Ball Rebo	ounds: 2, 0
- 1			

owa	- 87									ecnr								
				FG	3P	FT	Re	bou	nds	Fouls		TP	40	то	CT.	Blo	cks	+/-
NO.	Name		Min	M-A	M-A	M-A	OR	DR	TOT	PF	FD	IP	AS	10	31	BS	BA	T/-
2	Jack Nunge	F	27:05	6-13	2-5	0-0	3	7	10	2	0	14	2	1	0	0	0	16
55	Luka Garza	С	29:46	12-19	2-4	4-8	6	4	10	1	4	30	1	2	2	1	0	18
5	CJ Fredrick	G	23:51	2-7	1-4	1-1	3	2	5	2	4	6	3	1	0	1	0	16
10	Joe Wieskamp	G	29:35	3-7	0-1	5-8	2	4	6	2	5	11	3	1	0	1	0	18
30	Connor McCaffery	G	27:38	3-6	0-2	4-5	0	3	3	3	3	10	7	1	2	0	0	18
3	Jordan Bohannon		22:18	4-8	3-7	0-0	0	1	1	3	0	11	2	0	1	0	0	- 5
15	Ryan Kriener		12:55	1-2	0-0	0-1	1	2	3	0	2	2	1	1	0	0	0	-3
1	Joe Toussaint		06:13	1-2	0-0	0-0	0	0	0	2	0	2	1	0	0	0	0	-3
4	Bakari Evelyn		10:25	0-1	0-1	0-0	0	1	1	1	0	0	0	1	0	0	0	-5
35	Cordel Pemsi		10:14	0-3	0-0	1-3	0	1	1	1	3	1	1	0	0	0	1	-5
Tean	n						2	2	4			0		0				
Tota	İs			32-68	8-24	15-26	17	27	44	17	21	87	21	8	5	3	1	13
										T	echr	nical	Fou	s: N	ONE			

		ng By P	
1st F	G%	19-33	57.6%
3	BPT%	6-12	50.0%
F	Т%	11-19	57.9%
2 nd F	G%	13-35	37.1%
3	BPT%	2-12	16.7%
F	T%	4-7	57.1%
GM F	G%	32-68	47.1%
3	BPT%	8-24	33.3%
F	Т%	15-26	57.7%
	Dead	Rall Reb	ounds: 5.

Game 4 -	Lows 83	North F	lorida 68
Game 4 -	iowa os	, North F	iorida oo

				FG	3P	FT	Re	bou	nds	Fo	uls		••	то		Blo	cks	+/-
NO.	Name		Min	M-A	M-A	M-A	OR	DR	TOT	PF	FD	TP	AS	10	51	BS	BA	+/-
2	Wajid Aminu	F	27:55	6-16	0-1	1-2	3	4	7	2	2	13	0	1	0	5	1	-9
5	Dorian James	F	26:02	2-5	0-0	0-0	2	2	4	2	0	4	0	0	1	0	1	-9
23	Carter Hendricksen	F	34:22	5-9	3-7	4-4	0	9	9	3	3	17	3	1	0	0	0	-10
3	J.T. Escobar	G	27:42	4-10	2-6	2-2	0	1	1	1	1	12	1	1	0	0	2	-14
10	van Gandia-Rosa	G	34:36	6-11	6-9	0-0	0	3	3	1	1	18	7	2	2	0	0	-12
12	Ryan Burkhardt		17:57	0-4	0-4	0-0	1	0	1	3	1	0	1	0	0	0	1	-4
21	Josh Endicott		11:22	0-3	0-0	1-2	0	1	1	2	1	1	0	2	0	0	1	-8
0	Emmanuel Adedoyin		13:43	1-2	1-1	0-0	1	1	2	3	0	3	2	3	1	0	1	-6
4	Ezekiel Balogun		06:21	0-1	0-1	0-0	1	3	4	1	1	0	1	0	0	0	0	-3
Tear	n			•	•		1	2	3			0		1				
Tota	ils			24-61	12-29	8-10	9	26	35	18	10	68	15	11	4	5	7	-15

											T	echr	nical	Fou	ls: N	ONE		
	Re	cord: 3	-1															
		FG	3P	FT	Re	bou	nds	Fo	uls	TP	46	то	СТ	Blo	cks	+/-	Shooting E	y Period
	Min	M-A	M-A	M-A	OR	DR	TOT	PF	FD	IP	AS	10	31	BS	BA	+/-	1st FG% 15-	38 39.5%
F	24:15	5-11	1-5	0-0	1	6	7	2	0	11	3	1	1	0	0	8	3PT% 2-	
С	27:55	12-18	2-2	3-6	5	7	12	2	5	29	0	0	0	3	2	10	FT% 7-	11 63.6%
G	18:54	2-6	1-2	0-0	0	0	0	1	0	5	3	1	0	0	1	12	2 nd FG% 17-	34 50.0%
G	25:56	6-12	1-3	1-2	5	3	8	0	1	14	2	0	0	2	1	18	3PT% 4-	
G	22:37	0-2	0-2	0-0	0	3	3	2	1	0	7	1	0	1	0	3	FT% 6-	9 66.7%
	13:20	2-3	0-0	3-4	3	0	3	1	3	7	0	0	1	1	0	5	GM FG% 32-	
	18:19	2-8	1-6	0-0	0	1	1	0	2	5	2	0	1	0	0	12	3PT% 6-2	
	18:50	3-5	0-0	4-4	2	1	3	1	3	10	4	1	0	0	0	6	FT% 13-	
	14:30	0-3	0-0	2-4	3	4	7	0	3	2	0	1	0	0	1	7	Dead Ball	Rebounds: 1, 0
	12:44	0-4	0-2	0-0	0	0	0	1	0	0	1	1	0	0	0	0		
	01:20	0-0	0-0	0-0	0	0	0	0	0	0	0	0	0	0	0	-3		
	01:20	0-0	0-0	0-0	0	0	0	0	0	0	0	0	0	0	0	-3		
	01.20	5.0	0.0	5-0	1	3	4	-		0	ř	0	۲					
					-	,	-	_	_		_		_	_		_		

Shooting By Period
1st F6% 12-29 41.4%
3PT% 6-12 50.0%
FT% 5-5 100%
2nd F6% 12-32 37.5%
3PT% 6-17 35.3%
FT% 3-5 60%
GM F6% 24-61 38.3%
3PT% 12-29 41.4%
FT% 8-10 80.0%
Dead Ball Rebounds 2.0

Team						1	3	4			0		0			
Totals			32-72	6-22	13-20	20	28	48	10	18	83	22	6	3	7 5	15
•												T	echr	ical F	ouls: N	ONE
	UNF	IOW	ΙA	Poi	nts from	m	-10	JNF	IOW	Δ	Dav	الده:	L. D.	!!	Scorin	_
Biggest lead	6 (1 st 16:04)	24 (2 nd	7:00)		novers		۲	7	16	7	rei	iou i	1st			
Best Scoring Run	7 (1 st 16:04)	10 (2 nd 1	14:19)	Pair	nt		1:	22	40	T		_		1	1	+
Lead Changes		10		Sec	ond Cl	hanc	e	8	24	7	U	ΝF	35	33	68	
Times Tied		7		Fas	t Break	(S		5	14	Ι.	101	AIA	39	44	83	1
Time with Lead	07:52	29:3	13	Ber	nch		Г	4	24	-1	יטון	WA.	39	44	83	- 1

NO. Name

NO. Name

2 Jack Nunge

55 Luka Garza

5 CJ Fredrick

10 Joe Wilsskamp

30 Connor McCaffery

15 Ryan Kriener

3 Jordan Bohannon

1 Joe Toussaint

35 Cordel Pemsl

4 Bakari Evelyn

13 Austin Ash

20 Rilley Till

Team

				ecnn	icai Fc	ouis: N
Points from	UNF	IOWA	Period	by Pe	riod S	coring
Turnovers	7	16		1st	2nd	TOT
Paint	22	40	UNF			
Second Chance	8	24	UNF	35	33	68
Fast Breaks	5	14	IOWA	39		83
Bench	4	24	IOWA	39	44	83
			_	_	_	

	ORU	IOWA
Biggest lead	3 (1 st 19:33)	21 (2 nd 15:43)
Best Scoring Run	7 (2 nd 1:34)	9 (1st 12:40)
Lead Changes		1
Times Tied		1
Time with Lead	00:17	39:00

Points from	ORU	IOWA		Period I	эу Ре	riod S	coring
Turnovers	10	18			1st	2nd	TOT
Paint	36	42					
Second Chance	9	13		ORU	40	34	74
Fast Breaks	14	13		IOWA	55	32	87
Bench	13	16	ĺ	IOWA	55	32	8/

Game 5 - Iowa 85, Cal Poly 59

Cal P	oly - 59		Rec	ord: 1-5	,														
				FG	3P	FT	Re	bou	nds	Fo	uls	тп	40	то	ст	Blo	cks	+/-	ŀΓ
NO.	Name		Min	M-A	M-A	M-A	OR	DR	TOT	PF	FD	11-	AS	10	31	BS	BA	+/-	1
14	Tuukka Jaakkola	F	34:04	9-10	0-0	0-0	1	1	2	1	0	18	0	1	0	1	1	-21	Н
33	Kyle Colvin	F	18:41	0-6	0-3	0-0	2	1	3	4	0	0	1	0	1	0	2	-9	Н
2	Malek Harwell	G	26:39	3-8	2-5	2-2	2	3	5	2	3	10	0	3	0	1	2	-16	2
24	Junior Ballard	G	25:54	5-18	1-7	0-0	1	3	4	2	0	11	1	1	2	0	0	-12	Н
25	Jamal Smith	G	16:27	0-4	0-2	0-0	0	1	1	3	0	0	0	0	1	0	0	-10	Н
15	Alimamy Koroma		17:09	2-7	0-0	3-3	2	5	7	4	2	7	1	0	0	0	0	-9	l
00	Keith Smith		22:11	2-5	0-1	0-0	0	3	3	0	0	4	5	3	2	0	1	-21	Н
3	Colby Rogers		18:25	2-4	0-2	0-0	0	2	2	2	0	4	1	3	0	0	0	-20	Н
5	Mark Crowe		07:45	1-2	0-1	0-0	0	0	0	2	1	2	0	1	1	0	0	-5	-
1	Job Alexander		08:49	0-0	0-0	1-2	0	1	1	1	1	1	0	1	0	0	0	-10	
22	Colin McCarthy		02:38	0-1	0-1	2-2	0	1	1	0	2	2	1	0	0	0	0	3	
10	Jared Rice		01:18	0-0	0-0	0-0	0	0	0	0	0	0	1	0	0	0	0	0	
Tean	n						2	1	3			0		1					l
Tota	ls			24-65	3-22	8-9	10	22	32	21	9	59	11	14	7	2	6	-26	l

Shooti	ng By Pe	eriod
1 st FG%	11-34	32.4%
3PT%	0-10	0.0%
FT%	3-3	100%
2 nd FG%	13-31	41.9%
3PT%	3-12	25.0%
FT%	5-6	83.3%
GM FG%	24-65	36.9%
3PT%	3-22	13.6%
FT%	8-9	88.9%

lowa	- 85		Re	cord: 4-	1													
				FG	3P	FT	Re	bou	nds	Fo	uls	ΤP	40	то	СТ	Blo	cks	+/-
NO.	Name		Min	M-A	M-A	M-A	OR	DR	TOT	PF	FD	11-	AS	10	31	BS	BA	+/-
2	Jack Nunge	Ŧ	11:55	1-4	0-2	1-2	2	3	5	0	2	3	2	1	0	0	0	10
55	Luka Garza	С	26:53	8-13	1-2	1-2	1	8	9	0	2	18	1	1	0	3	0	20
5	CJ Fredrick	G	25:46	7-8	5-5	2-3	1	0	1	0	3	21	5	0	1	0	0	16
10	Joe Wieskamp	G	27:36	3-7	1-3	3-3	3	2	5	1	2	10	1	1	0	1	1	21
30	Connor McCaffery	G	29:30	2-4	0-1	2-2	1	1	2	0	1	6	7	2	3	0	0	24
1	Joe Toussaint		17:23	1-9	0-2	3-5	3	5	8	0	3	5	2	2	1	0	1	18
4	Bakari Evelyn		14:29	2-2	0-0	0-1	0	0	0	0	1	4	0	3	0	0	0	5
15	Ryan Kriener		14:59	3-3	0-0	1-2	1	3	4	2	1	7	1	0	2	1	0	6
35	Cordell Pemsl		15:52	3-5	0-0	4-5	0	3	3	3	4	10	2	0	0	0	0	19
20	Riley Till		07:43	0-0	0-0	1-4	0	2	2	1	2	1	0	0	0	1	0	0
0	Michael Baer		02:38	0-0	0-0	0-0	0	1	1	0	0	0	0	0	0	0	0	-3
13	Austin Ash		02:38	0-2	0-1	0-0	0	0	0	1	0	0	0	0	1	0	0	-3
24	Nicolas Hobbs		02:38	0-0	0-0	0-0	0	0	0	1	0	0	0	1	0	0	0	-3
Tear	n						0	3	3			0		0				
Tota	ls			30-57	7-16	18-29	12	31	43	9	21	85	21	11	8	6	2	26

| CALPOL | IOWA | Points from | CALPOL | IOWA | Turnovers | 12 | 17 | 1st 2nd | Toro | Lead Changes | 0 | (1st 2nd) | 24 | (2st 2nd) | 25 | (2

CALPOL IOWA

Shooti	ng By Pe	eriod
1st FG%	14-31	45.2%
3PT%	3-9	33.3%
FT%	4-6	66.7%
2 nd FG%	16-26	61.5%
3PT%	4-7	57.1%
FT%	14-23	60.9%
GM FG%	30-57	52.6%
3PT%	7-16	43.8%
FT%	18-29	62.1%

Game 6 - Iowa 72, #12/12 Texas Tech 61

- 72		Re	cord: 5	-1													
			FG	3P	FT	Re	bou	nds	Fo	uls	тп	40	то	ст	Blo	cks	+/-
Name		Min	M-A	M-A	M-A	OR	DR	TOT	PF	FD	11-	АЗ	10	31	BS	BA	+/*
Luka Garza	С	32:51	7-13	0-2	3-6	1	11	12	3	7	17	1	3	1	2	0	12
Jordan Bohannon	G	33:25	4-11	4-9	8-8	0	1	1	1	6	20	6	1	0	0	0	12
CJ Fredrick	G	28:38	3-5	2-3	2-2	0	3	3	2	2	10	2	3	1	0	0	19
Joe Wieskamp	G	35:26	6-12	4-7	0-0	0	6	6	3	0	16	2	6	3	0	0	18
Connor McCaffery	G	24:42	2-6	1-4	0-0	1	4	5	5	2	5	4	0	1	0	0	8
Cordell Pemsl		14:32	0-1	0-0	2-2	1	3	4	3	2	2	2	0	1	1	1	5
Joe Toussaint		15:39	1-4	0-0	0-0	0	2	2	2	2	2	2	1	1	0	0	-3
Bakari Evelyn		08:05	0-1	0-1	0-0	0	0	0	2	0	0	1	0	0	0	0	-10
Ryan Kriener		06:42	0-3	0-1	0-1	1	0	1	0	1	0	0	0	0	0	1	-6
n						1	1	2			0		0				
ls			23-56	11-27	15-19	5	31	36	21	22	72	20	14	8	3	2	11
	Name Luka Garza Jordan Bohannon CJ Fredrick Joe Wieskamp Connor McCaffery Cordell Pemsl Joe Toussaint Bakari Evelyn n n	Name Luka Garza C Jordan Bohannon G CU Fredrick G Joe Wieskamp G Connor McCaffery G Cordell Pems Joe Toussaint Bakari Evelyn Ryan Kriener	Name Min Luka Garza C 32:51 Jordan Bohannon G 32:52 CJ Fredrick G 83:25 CJ Fredrick G 83:25 Connor McCaffery G 34:26 Cordell Pemsl 14:32 Joe Toussaint 15:39 Bakari Evelyn 08:05 Ryan Kriener 06:42	Name Min Factor Luka Garza C 32-51 7-13 Jordan Bohannon G 3325 4-11 CJ Fredrick G 283 3-5 Joe Wieskamp G 3525 6-12 Connor McCaffery G 2442 2-6 Cordell Pemsl 14-32 0-1 Joe Toussaint 15-39 1-4 Bakari Evelyn 08:05 0-1 Ryan Kriener 06:42 0-3	Name	Name Min Ho 3P FT Luka Garza C 22:51 7-13 0.2 36:54 11 49 8-8 Jordan Bohamno G 32:55 4-11 4-9 8-8 2-2 2-2 4-7 0-9 3-8 2-2 2-2 4-7 0-0 2-2 2-2 4-7 0-0 0-0 2-2 2-2 4-7 0-0 0-0 2-2 2-2 1-3 1-0 0-2 2-2 2-2 1-3 1-1 0-0 2-2 2-2 1-3 1-1 0-0 2-2 2-2 1-3 1-1 0-0 2-2 2-2 3-2 1-1 0-0 2-2 2-3 1-1 0-0 2-2 2-3 1-1 0-0 3-2 1-1 0-0 3-2 1-1 0-0 3-2 1-1 0-0 1-1 0-0 3-2 1-1 0-0 1-1 0-0 1-1 0-0 1-1 0-1 0-0 1-1	Name Min FG 3P FT Re Liuka Garza C 32:51 Mn Mn	Name Min FG bar	Name Min FG bases BP bases FT bases Rebounds one more transcription Luka Garza C 29.57 7.13 0.2 3.6 1 11 12 3.6 1 11 12 0.0 1 11 1.0 1 <	Name	Name Min FQ 3P TA Rebounds Fouls Lika Garza C 32:51 51.71 0.2 36.1 11 11 2 3 7 Jordan Bohannon C 32:55 4-11 4.9 8-8 0.1 1.1 1.5 3 7 Jore Wisskamp G 52:56 6-12 4-7 0-0 0.6 6.3 3.2 2 Corrole Pemsi 14:32 0-1 0.0 1.6 3.5 5.5 2 Loer Toussain 15:39 1.4 0.0 0.0 0.2 1.3 4.3 3.2 2 Loer Toussain 15:39 1.4 0.0 0.0 0.2 1.3 4.3 3.2 2 2 2.3 4.3 4.3 2.2 2 2.3 4.3 4.0 1.4 4.0 1.4 4.0 1.4 4.0 1.4 4.0 1.4 4.0 1.4 4.0 1.4 4.0 1.4 4.0 1.4 4.0 1.	Name Min FG 3P FA Rebounds Fouls TP IV Lika Garza C 32:51 7.13 0.2 3.6 1 11 2 3.7 17 3.7 17 3.7 17 3.7 17 3.7 17 3.7 17 3.7 17 3.7 17 3.7 17 3.7 17 3.7 17 3.7 17 3.7 17 3.7 17 3.7 17 3.7 17 3.7 17 3.7 17 3.7 17 1.6 20 2.2 1.3 3.2 2 1.0 3.2 2 1.0 3.2 2 1.0 3.2 2 1.0 0.0 0.0 0.0 1.5 5.5 2.5 5 2.5 5 2.5 2.5 2.2 2.2 2.2 2.2 2.2 2.2 2.2 2.2 2.2 2.2 2.2 2.2 2.2 2.2 2.2	Name Min Isda. Ma.h. FT. Math. Ma.h. Rebounds (not not per leg) Foul to 18 (not not per leg) Poul to 19 (not not per leg) TP. AS Luka Garza C 22:55 7:13 0.2 3.6 1 11 12 3 7 17 1 1 1 1 1 1 1	Name	Name Min FG 3P FT Rebounds FP FF FF TP AS TO ST Luka Garza C 32:51 7.13 0.2 3-6 1 11 1 1 2 7 3 7 17 1 3 1 3 1 3 1 3 1 3 1 6 20 6 1 1 1 2 7 3 7 17 1 3 1 3 1 6 20 6 1 1 3 3 1 2 2 10 3 3 1 1 6 20 6 1 1 2 3 1 1 2 7 1 1 2 3 1 1 1 2 1 3 1 1 1 2 1 2 1 1 1 1	Name Min FQ 3P As based Bebounds Fouls TP AS TO ST Blost Bs Luka Garza C 32:51 51.7 13.0 36.1 11.1 12.3 7.7 17.1 3.1 2.2 3.7 17.1 1.3 1.2 2.0 3.7 17.1 1.0 0.0 0.0 1.1 1.6 20.6 1.1 1.0 2.0 1.0 0.0 0.0 1.1 1.1 6.2 0.6 1.1 0.0 0.0 1.0 0.0 0.0 0.0 1.2 3.7 1.7 1.0 0.0 <	Name Min FG J Min BA J Min FT J Min Rebounds (no n tot) FP F0 TP J MS TO J ST J MS Blocks (no n tot) FP F0 TP J MS TO J ST J MS Blocks (no n tot) FP F0 TP J MS TO J MS ST J MS Blocks (no n tot) FP F0 TP J MS TO J MS ST J MS Blocks (no n tot) FP F0 TP J MS TO J MS ST J MS Blocks (no n tot) FP F0 TP J MS TO J MS TO J MS Blocks (no n tot) FP F0 TO J MS TO J MS Blocks (no n tot) FP F0 TP J MS TO J MS TO J MS Blocks (no n tot) FP F0 TO J MS TO J MS Blocks (no n tot) FP F0 TP J MS TO J MS TO J MS Blocks (no n tot) FP F0 TP J MS TO J MS TO J MS B MA I J MS A I J MS

/-	Shooti	ng By Pe	riod
	1st FG%	14-33	42.4%
2	3PT%	7-15	46.7%
	FT%	1-2	50%
9	2 nd FG%	9-23	39.1%
В	3PT%	4-12	33.3%
	FT%	14-17	82.4%
	GM FG%	23-56	41.1%
3	3PT%	11-27	40.7%
0	FT%	15-19	78.9%
:	D	D-II D-k-	da. 0 0

Texas	Tech - 61		Re	cord: 5-	1													
				FG	3P	FT	Re	bou	ınds	Fo	uls	TP	AS	то	ст	Blo	cks	+/-
NO.	Name		Min	M-A	M-A	M-A	OR	DR	TOT	PF	FD	11-	АЗ	10	31	BS	BA	+/-
22	TJ Holyfield	F	32:03	4-13	0-2	2-2	3	2	5	4	2	10	0	0	1	1	1	-6
00	Kyler Edwards	G	32:00	3-10	1-6	3-4	0	4	4	0	2	10	3	2	1	0	0	2
1	Terrence Shannon, Jr.	G	20:11	1-6	0-2	7-8	1	8	9	4	8	9	1	2	2	0	1	-12
3	Jahmi'us Ramsey	G	24:44	3-11	1-5	0-1	0	4	4	1	2	7	0	3	0	0	1	-4
25	Davide Moretti	G	35:42	2-8	2-7	2-2	0	1	1	2	3	8	1	1	1	0	0	-6
15	Kevin McCullar		14:42	1-2	0-1	2-2	1	3	4	5	1	4	2	0	1	1	0	-8
24	Avery Benson		03:18	0-0	0-0	0-0	0	0	0	1	1	0	0	0	0	0	0	-8
44	Chris Clarke		31:09	5-9	0-1	1-2	4	6	10	3	1	11	5	3	2	0	0	-10
54	Russel Tchewa		03:35	1-2	0-0	0-0	0	0	0	1	0	2	0	0	0	0	0	-3
2	Clarence Nadolny		01:23	0-0	0-0	0-1	0	0	0	1	1	0	0	0	0	0	0	0
12	Andrei Savrasov		01:13	0-0	0-0	0-0	0	0	0	0	0	0	0	0	0	0	0	0
Tear	n						1	2	3			0		0				
Tota	ls			20-61	4-24	17-22	10	30	40	22	21	61	12	11	8	2	3	-11
													Te	echn	ical	Foul	s::N	ONE

Sh	ootir	ng By Po	eriod
1 st FG	%	11-29	37.9%
3P	Г%	1-12	8.3%
FT	%	3-6	50%
2 nd FG	%	9-32	28.1%
3P	Г%	3-12	25.0%
FT	%	14-16	87.5%
GM FG	%	20-61	32.8%
3P	Г%	4-24	16.7%
FT	%	17-22	77.3%

IWA
15 (1 st 2:26)
7(1 st 4:19)
36:41

						Te	echnica	al Foul
	TTU	Points from	IWA	TTU	Period	l hy P	erind S	Corine
-,	2 (1 st 19:50)	Turnovers	8	8	. 01.00	1st	2nd	TOT
)	9(2 nd 18:33)	Paint	18	28		36		72
-		Second Chance	8	12	IWA	36	36	/2
-		Fast Breaks	13	8	TTU	26	35	61
	03:09	Bench	4	17	110	26	35	ю
		•		•		•	•	

Game 7 - San Diego State 83, Iowa 73

				FG	3P	FT	Re	bou	ınds	Fo	uls					Blo	cks		
NO.	Name		Min	M-A	M-A	M-A	OR	DR	тот	PF	FD	TP	AS	то	ST	BS	ВА	+/-	15
5	Yanni Wetzell	F	29:42	6-9	1-1	1-2	0	3	3	3	2	14	0	1	1	0	0	15	
31	Nathan Mensah	F	16:51	0-0	0-0	2-2	0	2	2	3	3	2	0	1	2	3	0	4	
10	KJ Feagin	G	29:22	3-9	2-4	2-2	1	3	4	3	3	10	5	4	0	0	0	19	21
20	Jordan Schakel	G	33:54	5-6	4-5	0-0	2	4	6	0	0	14	0	0	0	0	0	9	
22	Malachi Flynn	G	29:12	8-16	3-10	9-9	1	4	5	4	6	28	4	1	3	0	0	11	
35	Joel Mensah		04:51	0-0	0-0	0-0	0	0	0	0	0	0	0	0	0	0	0	5	G
4	Trey Pulliam		13:16	1-4	0-0	0-0	1	1	2	2	0	2	2	2	0	0	0	-9	
11	Matt Mitchell		24:09	4-6	1-2	2-2	0	3	3	3	4	11	0	2	0	1	0	12	
3	Aguek Arop		10:05	0-0	0-0	0-0	0	0	0	0	0	0	1	2	0	0	0	-15	-
2	Adam Seiko		08:38	0-2	0-2	2-2	0	1	1	2	1	2	1	1	0	0	0	-1	
ear	n			•		•	3	0	3			0		1					
Tota	ls			27-52	11-24	18-19	8	21	29	20	19	83	13	15	6	4	0	10	

	Shooti	ng By Pe	riod
1 st	FG%	12-23	52.2%
	3PT%	6-12	50.0%
	FT%	2-2	100%
2 ^{nc}	FG%	15-29	51.7%
	3PT%	5-12	41.7%
	FT%	16-17	94.1%
GN	IFG%	27-52	51.9%
	3PT%	11-24	45.8%
	FT%	18-19	94.7%

Technical Fouls: Feagin 2nd0:35

owa	- 73		Re	cord: 5-	2														
				FG	3P	FT	Re	bou	nds	Fo	uls	1			~=	Blo	cks	,	Г
NO.	Name		Min	M-A	M-A	M-A	OR	DR	TOT	PF	FD	IP	AS	то	SI	BS	BA	+/-	15
55	Luka Garza	С	24:38	3-8	1-3	2-2	3	5	8	4	2	9	1	2	1	0	0	-13	ıl
3	Jordan Bohannon	G	23:01	1-4	1-3	0-0	0	0	0	2	1	3	2	3	2	0	0	-19	ıl
5	CJ Fredrick	G	31:30	6-10	2-5	2-3	2	1	3	1	2	16	5	1	1	0	0	-8	2
10	Joe Wieskamp	G	26:07	2-10	1-4	0-0	1	0	1	0	0	5	0	0	0	0	1	-21	Ш
30	Connor McCaffery	G	27:56	5-7	2-3	3-4	0	5	5	4	4	15	3	0	0	0	0	-24	Ш
1	Joe Toussaint		22:22	2-11	0-2	9-9	1	0	1	1	6	13	4	4	2	0	3	6	G
35	Cordell Pemsl		11:11	0-0	0-0	0-0	0	2	2	3	1	0	0	1	0	0	0	9	ıl
4	Bakari Evelyn		17:00	1-1	1-1	0-0	1	1	2	3	0	3	0	1	2	0	0	11	ıl
15	Ryan Kriener		16:15	3-6	1-2	2-2	3	2	5	2	3	9	1	1	0	0	0	9	_
Tear	n						2	0	2			0		1					1
Tota	ls			23-57	9-23	18-20	13	16	29	20	19	73	16	14	8	0	4	-10	ı
											Tec	hnic	al Fo	uls:	McC	affe	ry 2 ⁿ	d0:35	

	eriod
13-28	46.4%
6-14	42.9%
9-10	90%
10-29	34.5%
3-9	33.3%
9-10	90%
23-57	40.4%
9-23	39.1%
18-20	90.0%
Ball Rebo	unds: 2,
	6-14 9-10 10-29 3-9 9-10 23-57 9-23

Game 8 - Iowa 68, Syracuse 54

				FG	3P	FT	Re	bou	ınds	Fo	uls				~=	Blo	cks	,
NO.	Name		Min	M-A	M-A	M-A	OR	DR	тот	PF	FD	TP	AS	то	51	BS	ВА	+/-
15	Ryan Kriener	F	13:46	1-3	0-0	0-0	1	4	5	3	0	2	2	2	1	0	0	-1
55	Luka Garza	С	35:56	9-15	1-1	4-5	4	5	9	1	8	23	2	2	1	0	2	17
3	Jordan Bohannon	G	36:41	6-15	5-14	0-0	1	0	1	3	0	17	1	1	1	0	0	9
10	Joe Wieskamp	G	36:26	5-12	3-8	0-0	3	6	9	0	0	13	4	2	3	1	0	17
30	Connor McCaffery	G	35:57	2-6	1-4	0-0	0	5	5	2	1	5	4	0	1	0	0	12
1	Joe Toussaint		13:09	2-7	0-4	1-2	0	2	2	3	3	5	2	1	2	0	0	7
20	Riley Till		10:03	0-0	0-0	0-1	2	1	3	2	1	0	1	0	0	0	0	-2
4	Bakari Evelyn		18:02	1-3	1-3	0-0	0	-1	-1	1	0	3	1	2	1	0	0	11
Tean	n				•	•	1	1	2			0		2				
Tota	ls			26-61	11-34	5-8	12	25	37	15	13	68	17	12	10	1	2	14

-	Shootii	ng By Pe	eriod
-/-	1st FG%	11-32	34.4%
1	3PT%	5-18	27.8%
7	FT%	3-5	60%
9	2 nd FG%	15-29	51.7%
7	3PT%	6-16	37.5%
2	FT%	2-3	66.7%
7	GM FG%	26-61	42.6%
2	3PT%	11-34	32.4%
1	FT%	5-8	62.5%
	Dead	Ball Rebo	unds: 1, 0

Syrac	use - 54		Re	cord: 4-	4													
				FG	3P	FT	Re	bou	nds	Fo	uls	TP	40	то	ст	Blo	cks	+/-
NO.	Name		Min	M-A	M-A	M-A	OR	DR	TOT	PF	FD	IP	AS	10	31	BS	BA	+/-
21	Marek Dolezaj	F	28:47	4-6	1-1	3-4	1	3	4	3	5	12	2	3	1	0	0	-13
33	Elijah Hughes	F	40:00	3-13	3-5	1-2	1	6	7	0	1	10	2	4	1	2	1	-14
34	Bourama Sidibe	F	26:24	3-4	0-0	2-5	4	4	8	3	3	8	0	2	0	0	0	-18
11	Joseph Girard III	G	30:02	2-8	0-4	2-2	0	3	3	0	2	6	4	1	2	0	0	-14
35	Buddy Boeheim	G	29:08	2-10	1-5	2-2	1	0	1	2	2	7	3	2	0	0	0	-18
1	Quincy Guerrier		22:05	2-5	0-2	0-0	1	6	7	4	1	4	0	1	1	0	0	-2
0	Brycen Goodine		14:22	0-2	0-2	0-0	0	0	0	1	0	0	1	2	0	0	0	2
10	Howard Washington		06:28	2-3	1-2	0-0	0	0	0	0	1	5	1	1	1	0	0	2
14	Jesse Edwards		02:44	1-1	0-0	0-0	0	0	0	0	0	2	0	0	0	0	0	5
Tear	n			•	•	•	3	3	6			0		0				
Tota	ls			19-52	6-21	10-15	11	25	36	13	15	54	13	16	6	2	1	-14
													Te	echn	ical	Fou	ls::N	ONE

1	Shooti	ng By Pe	riod
	1 st FG%	10-27	37.0%
L	3PT%	4-12	33.3%
L	FT%	5-8	62.5%
ı	2 nd FG%	9-25	36.0%
ı	3PT%	2-9	22.2%
ı	FT%	5-7	71.4%
ı	GM FG%	19-52	36.5%
ı	3PT%	6-21	28.6%
ı	FT%	10-15	66.7%
l	Dead	Ball Rebo	unds: 2, 0

							Tech	nical	Fouls::
	IOWA	SYR	Points from	IOWA	SVR	Period I	D.	.:	
Biggest lead	19 (2nd 4:14)	4 (1st 18:17)	Turnovers	14	10	Period	,		
Best Scoring Run	40(00d 0.E7)	F(48140-40)	Paint		26		1st	2nd	TOT
	12(2.0 8:57)	5(1** 13:43)		24	-	IOWA	30	38	68
Lead Changes	9	9	Second Chance	15	8	IOWA	30	30	00
Times Tied	6	3	Fast Breaks	5	12	SYR	29	25	54
Time with Lead	28:11	08:00	Bench	8	11	STR	29	25	54

						recinii	ai Fu	JIS.IVIC	Callely .
	SDS	IWA	Points from	SDS	DA/A				
Biggest lead	10 (2 nd 0:41)	16 (1St 2:0E)				Period	by P		coring
	,	,	Turnovers	15	17		1st	2nd	TOT
Best Scoring Run	8(1 st 16:59)	9(1st 6:09)	Paint	20	22	000	-00		-00
Lead Changes	5		Second Chance	10	10	SDS	32	51	83
Times Tied	4		Fast Breaks	10	8	IWA	41	32	73
Time with Lead	18:36	18:16	Bench	15	25	IVVA	41	32	/3

Game 9 - #4/5 Michigan 103, Iowa 91

lowa	- 91		Re	cord: 6-	3 (0-1)															
				FG	3P	FT	Re	bou	nds	Fo	uls	TP	AS	то	ет	Blo	cks	+/-	Shootii	ng By
NO.	Name		Min	M-A	M-A	M-A	OR	DR	тот	PF	FD	IP	AS	10	31	BS	BA	+/-	1 st FG%	15-3
55	Luka Garza	С	36:25	17-32	0-3	10-13	6	2	8	4	11	44	0	0	0	0	3	-11	3PT%	1-4
3	Jordan Bohannon	G	29:36	3-11	2-6	0-0	0	0	0	3	1	8	3	1	0	0	1	-11	FT%	7-8
5	CJ Fredrick	G	29:37	3-6	0-2	0-0	0	0	0	2	1	6	5	2	0	0	0	-11	2 nd FG%	20-4
10	Joe Wieskamp	G	30:11	2-6	1-2	2-3	2	3	5	3	1	7	1	1	0	0	1	-12	3PT%	2-1
30	Connor McCaffery	G	29:46	4-8	0-2	4-5	4	3	7	4	3	12	3	0	0	0	0	-8	FT%	11-1
15	Ryan Kriener		14:15	3-4	0-0	0-0	2	1	3	2	0	6	0	0	0	0	0	-2	GM FG%	35-7
1	Joe Toussaint		11:44	3-6	0-0	0-1	0	1	1	2	1	6	1	2	1	0	1	0	3PT%	3-1
4	Bakari Evelyn		08:42	0-0	0-0	0-0	0	0	0	1	0	0	0	0	0	0	0	-1	FT%	18-2
35	Cordell Pemsl		09:44	0-1	0-0	2-2	0	4	4	1	1	2	0	1	0	0	0	-4	Dead	Ball R
Tear	n						1	1	2			0		0						
Tota	ls			35-74	3-15	18-24	15	15	30	22	19	91	13	7	1	0	6	-12		

+/-	Shootin	ng By Pe	eriod
+/-	1 st FG%	15-34	44.1%
-11	3PT%	1-4	25.0%
-11	FT%	7-8	87.5%
-11	2 nd FG%	20-40	50.0%
-12	3PT%	2-11	18.2%
-8	FT%	11-16	68.8%
-2	GM FG%	35-74	47.3%
0	3PT%	3-15	20.0%
-1	FT%	18-24	75.0%
-4	Dead I	Ball Rebo	ounds: 4, 0

			Minn	esota - 52		Rec	ord: 4-5	(0-1)													
ting	By Pe	riod					FG	3P	FT	Re	bou	nds	Fo	uls	ΤP	AS	τ0	от.	Blo	cks	
	15-34	44.1%	NO.	. Name		Min	M-A	M-A	M-A	OR	DR	TOT	PF	FD	IP	AS	10	31	BS	BA	+/
	1-4	25.0%	30	Alihan Demir	F	28:27	5-9	2-3	1-1	5	0	5	4	1	13	2	3	1	2	0	-13
	7-8	87.5%	25	Daniel Oturu	С	30:47	10-12	1-1	1-3	1	11	12	3	6	22	1	8	1	5	0	-17
	20-40	50.0%	0	Payton Willis	G	29:45	2-9	2-7	2-2	0	4	4	1	1	8	2	0	0	0	0	-20
	2-11	18.2%	5	Marcus Carr	G	38:44	1-10	0-4	0-0	0	5	5	1	4	2	7	1	0	0	1	-18
	11-16	68.8%	22	Gabe Kalscheur	G	32:09	0-10	0-8	0-0	0	1	1	4	0	0	0	1	0	0	0	-14
	35-74	47.3%	35	Isaiah Ihnen		01:29	0-0	0-0	0-0	1	0	1	0	0	0	0	0	0	0	0	-2
	3-15	20.0%	21	Jarvis Omersa		13:47	1-2	0-0	0-0	0	1	1	0	0	2	0	1	0	2	1	-1
	18-24	75.0%	42	Michael Hurt		15:39	1-2	1-1	0-2	1	1	2	0	1	3	1	0	0	0	0	-7
B	all Rebo	unds: 4, 0	1	Tre' Williams		07:57	1-2	0-1	0-0	0	0	0	1	0	2	0	0	0	0	1	-6
			3	Bryan Greenlee		01:16	0-1	0-0	0-0	0	0	0	0	0	0	1	0	0	0	0	-2
			Tear	m						3	4	7			0		1				
			Tota	als			21-57	6-25	4-8	11	27	38	14	13	52	14	15	2	9	3	-20

Shooti	ng By Pe	riod
1 st FG%	11-29	37.9%
3PT%	4-15	26.7%
FT%	3-6	50%
2 nd FG%	10-28	35.7%
3PT%	2-10	20.0%
FT%	1-2	50%
GM FG%	21-57	36.8%
3PT%	6-25	24.0%
FT%	4-8	50.0%

Dead B	all Reb	ounds:	2,	(

														CIIII	cai	oui	J V	JIVL
Michi	gan - 103		Re	cord: 8-	-1 (1-0)													
				FG	3P	FT	Re	bou	ınds	Fo	uls	TP	•	то	СТ	Blo	cks	. ,
NO.	Name		Min	M-A	M-A	M-A	OR	DR	TOT	PF	FD	IP	AS	10	31	BS	BA	+/-
2	Isaiah Livers	F	31:55	3-7	2-4	6-6	1	5	6	5	3	14	3	0	0	1	0	13
15	Jon Teske	С	23:11	7-9	0-1	2-2	2	3	5	4	1	16	3	3	1	4	0	7
3	Zavier Simpson	G	28:28	4-5	2-3	6-8	0	6	6	3	6	16	7	4	2	0	0	15
21	Franz Wagner	G	27:49	4-10	1-5	9-10	1	1	2	1	5	18	0	1	1	0	0	7
55	Eli Brooks	G	34:47	4-8	3-6	2-4	0	5	5	1	2	13	4	1	0	1	0	8
11	Colin Castleton		06:55	1-1	0-0	2-2	0	1	1	2	1	4	0	0	0	0	0	2
0	David DeJulius		18:05	1-6	0-2	0-0	0	0	0	0	2	2	3	0	0	0	0	0
51	Austin Davis		09:54	4-6	0-0	0-0	2	1	3	3	0	8	0	0	0	0	0	3
23	Brandon Johns Jr.		18:56	4-6	2-3	2-2	5	3	8	0	2	12	1	0	0	0	0	5
Tear	n		•		•	•	1	1	2			0		0				
Tota	ls			32-58	10-24	29-34	12	26	38	19	22	103	21	9	4	6	0	12

| Note | Note | Note | Note | Note | Note | Note | Note | Note | Note | Note | Note | Note | Note | Note | Note | Note | Note | Note | Note | Note | Note | Note | Note | Note | Note | Note | Note | Note | Note | Note | Note | Note | Note | Note | Note | Note | Note | Note | Note | Note | Note | Note | Note | Note | Note | Note | Note | Note | Note | Note | Note | Note | Note | Note | Note | Note | Note | Note | Note | Note | Note | Note | Note | Note | Note | Note | Note | Note | Note | Note | Note | Note | Note | Note | Note | Note | Note | Note | Note | Note | Note | Note | Note | Note | Note | Note | Note | Note | Note | Note | Note | Note | Note | Note | Note | Note | Note | Note | Note | Note | Note | Note | Note | Note | Note | Note | Note | Note | Note | Note | Note | Note | Note | Note | Note | Note | Note | Note | Note | Note | Note | Note | Note | Note | Note | Note | Note | Note | Note | Note | Note | Note | Note | Note | Note | Note | Note | Note | Note | Note | Note | Note | Note | Note | Note | Note | Note | Note | Note | Note | Note | Note | Note | Note | Note | Note | Note | Note | Note | Note | Note | Note | Note | Note | Note | Note | Note | Note | Note | Note | Note | Note | Note | Note | Note | Note | Note | Note | Note | Note | Note | Note | Note | Note | Note | Note | Note | Note | Note | Note | Note | Note | Note | Note | Note | Note | Note | Note | Note | Note | Note | Note | Note | Note | Note | Note | Note | Note | Note | Note | Note | Note | Note | Note | Note | Note | Note | Note | Note | Note | Note | Note | Note | Note | Note | Note | Note | Note | Note | Note | Note | Note | Note | Note | Note | Note | Note | Note | Note | Note | Note | Note | Note | Note | Note | Note | Note | Note | Note | Note | Note | Note | Note | Note | Note | Note | Note | Note | Note | Note | Note | Note | Note | Note | Note | Note | Note | Note | Note | Note | Note | Note | Note | Note | Note | Note | Note | Note | Note | Note | Note | Note | Note | Note | Note | Note | Note | Note | Note | Note | Note |

lowa Mich

25 (2nd 8:25) 0 (1st 20:00) Best Scoring Run 11(2nd 11:06) 9(2nd 6:21)

Shoot	ing By Pe	riod
1 st FG%	17-31	54.8%
3PT%	6-13	46.2%
FT%	10-10	100%
2 nd FG%	15-27	55.6%
3PT%	4-11	36.4%
FT%	19-24	79.2%
GM FG%	32-58	55.2%
3PT%	10-24	41.7%
FT%	29-34	85.3%

Technical Fouls::NONE

													Te	chni	ical	Foul	s::N(ONE
lowa	- 72		Re	cord: 7-	3 (1-1)													
				FG	3P	FT	Re	bou	nds	Fo	uls	ΤP	AS	τ0	СТ	Blo	cks	+/-
NO.	Name		Min	M-A	M-A	M-A	OR	DR	тот	PF	FD	IP	AS	10	31	BS	ВА	+/-
55	Luka Garza	С	29:53	8-17	1-2	4-5	4	6	10	3	4	21	2	3	1	1	3	16
3	Jordan Bohannon	G	24:48	0-4	0-2	0-0	0	5	5	2	0	0	10	0	0	0	0	24
5	CJ Fredrick	G	28:26	4-7	2-4	0-1	0	1	1	2	1	10	2	0	0	0	0	13
10	Joe Wieskamp	G	34:34	8-15	5-7	2-2	1	5	6	1	3	23	2	0	0	2	2	16
30	Connor McCaffery	G	30:41	2-7	2-4	2-2	0	4	4	2	1	8	0	2	2	0	1	32
1	Joe Toussaint		15:27	1-4	0-0	1-2	2	1	3	1	3	3	2	1	2	0	1	-4
15	Ryan Kriener		16:31	3-7	0-2	0-0	3	2	5	2	0	6	0	1	1	0	2	-6
4	Bakari Evelyn		09:48	0-0	0-0	0-0	0	1	1	0	1	0	0	1	0	0	0	5
35	Cordell Pemsl		08:12	0-0	0-0	1-2	0	1	1	0	1	1	2	0	0	0	0	2
20	Riley Till		01:40	0-0	0-0	0-0	0	0	0	0	0	0	0	0	0	0	0	2
Tear	n						1	1	2			0		0				
Tota	ls			26-61	10-21	10-14	11	27	38	13	14	72	20	8	6	3	9	20
													Te	chni	ical	Foul	s::N	ONE

Game 10 - Iowa 72, Minnesota 52

Shoo	ting By Pe	eriod
1 st FG%	14-33	42.4%
3PT9	6 6-12	50.0%
FT%	3-3	100%
2nd FG%	12-28	42.9%
3PT9	6 4-9	44.4%
FT%	7-11	63.6%
GM FG%	26-61	42.6%
3PT%	6 10-21	47.6%
FT%	10-14	71.4%

							reciii	iicai r	ouis	VOIV
	MINN	IOWA								
Biggest lead	0 (48) 40 000	22 (2 nd 0:24)			IOWA	Period b	y Pe	riod S	coring	
	(,	, ,	Turriovers	12	16		1st	2nd	TOT	
Best Scoring Run	7(2 nd 10:44)	10(2 nd 0:24)	Paint	30	32	T				í
Lead Changes		5	Second Chance	6	10	MINN	29	23	52	
Times Tied		0	Fast Breaks	4	18	IOWA	37	35	72	i
Time with Lead	01:55	37:43	Bench	7	10	IOWA	3/	3	12	ı

Game 12 - Iowa 77, Cincinnati 70

Game 11 - Iowa 84, Iowa State 68

				FG	3P	FT	Re	bou	nds	Fο	uls					Blo	cks	
NO.	Name		Min	M-A	M-A	M-A	OR	DR	тот	_	FD	TP	AS	то	ST	BS	ВА	+
55	Luka Garza	С	34:16	9-16	1-3	2-3	6	5	11	2	6	21	3	0	0	1	2	1
3	Jordan Bohannon	G	26:39	2-12	2-7	6-6	0	5	5	2	4	12	3	3	2	0	0	6
5	CJ Fredrick	G	32:15	4-8	3-6	0-0	0	0	0	2	0	11	0	0	2	0	0	1
10	Joe Wieskamp	G	32:23	5-10	2-6	1-1	2	6	8	0	1	13	0	1	2	0	1	1
30	Connor McCaffery	G	30:54	3-6	1-3	5-5	1	6	7	1	2	12	2	1	1	0	1	
1	Joe Toussaint		14:38	2-3	0-1	2-2	0	1	1	1	2	6	4	2	0	0	0	1
15	Ryan Kriener		17:29	3-6	1-1	1-1	3	3	6	2	1	8	1	2	0	0	0	
35	Cordell Pemsl		04:23	0-3	0-0	0-0	1	0	1	1	0	0	0	1	0	0	1	:
4	Bakari Evelyn		07:03	0-1	0-1	1-2	1	0	1	0	1	1	0	1	1	0	0	-
Tear	n			•			1	1	2			0		0				
Γota	ls			28-65	10-28	18-20	15	27	42	11	17	84	13	11	8	1	5	1

,	Shooti	ng By Pe	eriod
-	1 st FG%	15-39	38.5%
7	3PT%	4-16	25.0%
3	FT%	5-6	83.3%
9	2 nd FG%	13-26	50.0%
5	3PT%	6-12	50.0%
ŀ	FT%	13-14	92.9%
0	GM FG%	28-65	43.1%
3	3PT%	10-28	35.7%
2	FT%	18-20	90.0%
1	Dead	Ball Rebo	unds: 2, 0

	nnati - 70		- 110	cord: 8-	3P	FT	Do	hou	nds	Ea	ulo					Dia	cks		Shoo	ing By Pe	oriod
					-					-		TP	AS	то	ST			+/-			
	Name		Min	M-A	M-A	M-A			TOT	PF						BS	BA			12-37	32.49
13	Tre Scott	F	30:20	3-11	0-1	0-0	2	5	7	0	2	6	3	1	2	0	1	-9	3PT%	3-8	37.59
33	Chris Vogt	С	28:13	3-6	0-0	5-6	4	4	8	3	4	11	1	0	1	1	1	-10	FT%	4-6	66.79
2	Keith Williams	G	25:44	2-13	0-3	4-6	1	2	3	5	4	8	1	3	1	1	2	-13	2 nd FG%	13-35	37.19
3	Mika Adams-Woods	G	22:38	3-5	2-3	2-2	0	5	5	4	3	10	1	0	2	0	0	-3	3PT%	3-16	18.89
34	Jarron Cumberland	G	35:31	6-16	3-8	3-4	0	1	1	2	2	18	3	2	1	0	2	-8	FT%	10-12	83.39
0	Chris McNeal		20:52	4-11	1-7	0-0	1	0	1	2	2	9	4	0	5	0	0	3	GM FG%	25-72	34.79
21	Jaevin Cumberland		15:49	2-5	0-2	0-0	0	1	1	4	0	4	1	0	0	0	0	-3	3PT%	6-24	25.09
35	Jaume Sorolla		10:55	1-2	0-0	0-0	1	3	4	2	0	2	0	0	1	0	1	5	FT%	14-18	77.89
23	Zach Harvey		02:07	0-0	0-0	0-0	0	0	0	2	0	0	0	0	0	0	0	-4	Dear	Ball Rebo	ounds: 2.
20	Mamoudou Diarra		07:51	1-3	0-0	0-0	1	0	1	1	0	2	0	1	0	1	0	7			
Tear	n						0	0	0			0		0							
Tota	ls			25-72	6-24	14-18	10	21	31	25	17	70	14	7	13	3	7	-7			

+/-			
	1 st FG%	12-37	32.4%
-9	3PT%	3-8	37.5%
-10	FT%	4-6	66.7%
-13	2 nd FG%	13-35	37.1%
-3	3PT%	3-16	18.8%
-8	FT%	10-12	83.3%
3	GM FG%	25-72	34.7%
-3	3PT%	6-24	25.0%
5	FT%	14-18	77.8%
-4	Dead	Ball Rebo	ounds: 2, 2
7			
-7			
0 07			

owa S	State - 68		Red								_							
				FG	3P	FT	Re	bou	nds	Fo	uls	TP	•	то	СТ	Blo	cks	+/-
NO.	Name		Min	M-A	M-A	M-A	OR	DR	TOT	PF	FD	IP	AS	10	51	BS	BA	+/-
12	Michael Jacobson	F	28:15	4-11	1-4	0-0	2	3	5	2	1	9	1	3	1	1	1	-5
33	Solomon Young	F	20:35	4-6	0-0	2-3	2	0	2	4	3	10	0	2	1	0	0	-10
11	Prentiss Nixon	G	27:59	3-11	2-6	0-0	1	6	7	0	2	8	4	0	1	1	0	-18
22	Tyrese Haliburton	G	40:00	10-17	2-7	0-0	3	2	5	1	0	22	5	2	1	0	0	-16
45	Rasir Bolton	G	31:38	2-10	0-3	2-2	1	1	2	2	1	6	4	2	0	1	0	-18
3	Tre Jackson		03:54	0-2	0-1	0-0	0	1	-1	1	1	0	0	1	0	0	0	-8
4	George Conditt		19:25	3-5	0-0	0-2	5	3	8	4	3	6	0	0	0	1	0	-6
0	Zion Griffin		07:04	0-1	0-1	0-0	0	1	-1	2	0	0	0	0	0	0	0	-1
2	Caleb Grill		10:55	0-2	0-2	0-0	0	1	1	1	0	0	0	1	1	0	0	-4
24	Terrence Lewis		10:15	3-4	1-2	0-0	0	1	-1	0	0	7	1	0	0	1	0	6
Tean	1					•	1	3	4			0		0				
Total	otals 29-69 6-26						15	22	37	17	11	68	15	11	5	5	1	-16
													1	echi	nical	Fou	ls::N	ONE
		ow	ISL	J	Dointe				7W		T t=							

	Shooti	ng By Pe	riod
	1st FG%	11-32	34.4%
9	3PT%	2-13	15.4%
0	FT%	0-2	0%
8	2 nd FG%	18-37	48.6%
6	3PT%	4-13	30.8%
8	FT%	4-5	80%
3	GM FG%	29-69	42.0%
3	3PT%	6-26	23.1%
1	FT%	4-7	57.1%
1	Dead	Ball Rebo	unds: 1, 0
;			

			Technical Fouls:Cumberland 1 ^s													st 0:37				
lowa	- 77	Re	cord: 9	-3																
			FG	3P	FT	Re	bou	nds	Fo	uls	TD	AS	то	ст	Blo	ocks	+/-	Shooti	ng By Pe	riod
NO.	Name	Min	M-A	M-A	M-A	OR	DR	TOT	PF	FD	11	AS	10	31	BS	BA	+/-	1st FG%	13-29	44.8%
55	Luka Garza C	34:26	5-12	1-4	1-4	3	10	13	4	6	12	2	3	1	5	1	14	3PT%	7-16	43.8%
1	Joe Toussaint G	03:33	0-0	0-0	0-0	0	0	0	3	0	0	0	3	0	0	0	-7	FT%	6-10	60%
5	CJ Fredrick G	37:16	6-11	3-6	6-8	2	1	3	3	6	21	1	3	1	1	0	9	2 nd FG%	10-21	47.6%
10	Joe Wieskamp G	36:19	5-11	3-7	3-4	1	5	6	2	4	16	4	3	0	0	1	2	3PT%	4-8	50.0%
30	Connor McCaffery G	28:03	0-4	0-1	3-6	1	8	9	3	3	3	3	2	1	1	0	18	FT%	14-20	70%
4	Bakari Evelyn	28:47	4-7	3-4	4-4	2	5	7	1	4	15	4	5	0	0	-1	12	GM FG%	23-50	46.0%
15	Ryan Kriener	17:34	2-4	1-2	2-2	0	2	2	1	1	7	1	3	0	0	0	-10	3PT%	11-24	45.8%
35	Cordell Pemsl	14:02	1-1	0-0	1-2	0	4	4	0	1	3	1	2	0	0	0	-3	FT%	20-30	66.7%
Team							3	4			0		0					Dead	Ball Rebo	ounds: 4, 1
Tota	ls		23-50	11-24	20-30	10	38	48	17	25	77	16	24	3	7	3	7			
												Te	echn	ical	Fou	ls::N	ONE			

							Tech	nical F	ouls::N
	CIN	IOW	Points from	CIN	IOW	Period	L D	:	
Biggest lead	5 (1st 17:34)	15 (2 nd 16:51)	Turnovers	22	10	Period	1st	2nd	TOT
Best Scoring Run	10(2 nd 11:05)	8(1 st 1:51)	Paint	38	20				
Lead Changes		9	Second Chance	9	13	CIN	31	39	70
Times Tied	5		Fast Breaks	14	10	IOW	39	38	77
Time with Lead	07:26	28:45	Bench	17	25	IOW	39	36	//

10W ISU
st lead 25 (2 ⁷¹⁰ 82.5) 0 (1 ⁸² 20.00) Turnovers 8 17 1st 2nd TOT Scoring Run 11(2 nd 11:06) 9(2 nd 6:21) Paint 34 42 10W 39 45 84 Changes 0 Second Chance 18 15 IOW 39 45 84
Scoring Run 11(2 nd 11:06) 9(2 nd 6:21) Paint 34 42 Changes 0 Second Chance 18 15 IOW 39 45 84
Changes 0 Second Chance 18 15
Tied 1 Fast Breaks 4 10 ISU 24 44 68
with Lead 39:03 00:00 Bench 15 13 ISU 24 44 68
Game 13 - Iowa 93, Kennesaw

Kenn	esaw St 51	Re	ecord: 1	-12																
			FG	3P	FT	Re	bou	nds	Fo	uls	ΤP	40	то	ОТ	Blo	cks	+/-	Shootii	ng By Pe	riod
NO.	Name	Min	M-A	M-A	M-A	OR	DR	TOT	PF	FD	IP	AS	10	31	BS	BA	+/-	1st FG%	11-26	42.3%
15	Ugo Obineke F	35:01	5-10	3-6	0-0	0	5	5	3	0	13	0	4	0	0	0	-32	3PT%	3-8	37.5%
24	Bryson Lockley F	30:27	2-11	0-3	2-2	2	4	6	3	3	6	1	4	0	1	2	-41	FT%	5-7	71.4%
41	Drew Romich F	26:28	1-2	0-0	0-0	3	2	5	1	1	2	1	1	0	0	1	-21	2 nd FG%	8-28	28,6%
1	Terrell Burden G	37:35	6-12	0-3	2-3	0	2	2	1	5	14	3	8	0	0	2	-40	3PT%	2-10	20.0%
3	Adili Kuerban G	21:13	2-7	1-4	2-2	0	5	5	2	2	7	0	2	0	0	1	-15	FT%	3-3	100%
12	Jamie Lewis	19:26	2-9	1-1	2-2	1	2	3	1	2	7	1	3	1	0	2	-25	GM FG%	19-54	35.2%
45	Pietro Agostini	13:17	0-1	0-0	0-1	4	0	4	3	1	0	0	0	0	0	0	-21	3PT%	5-18	27.8%
13	C.J. Washington	08:10	1-1	0-0	0-0	0	0	0	1	0	2	0	2	1	0	0	-6	FT%	8-10	80.0%
10	John Ogwuche	08:23	0-1	0-1	0-0	0	0	0	0	0	0	1	0	0	0	0	-9	Dead	Ball Rebo	unds: 1, 0
Tear	n -	-	-			2	2	4			0		0							
Tota	nls		19-54	5-18	8-10	12	22	34	15	14	51	7	24	2	1	8	-42			

enn	esaw St 51		Record:	1-12																
			FG	3P	FT	Re	bou	ınds	Fo	uls	т.		то	ОТ	Blo	cks	+/-	Shooti	ng By Pe	riod
NO.	Name	Mir	M-A	M-A	M-A	OR	DR	TOT	PF	FD	IP	AS	10	31	BS	BA	+/-	1st FG%	11-26	42.3%
15	Ugo Obineke F	35:0	1 5-10	3-6	0-0	0	5	5	3	0	13	0	4	0	0	0	-32	3PT%	3-8	37.5%
24	Bryson Lockley F	30:2	7 2-11	0-3	2-2	2	4	6	3	3	6	1	4	0	1	2	-41	FT%	5-7	71.4%
41	Drew Romich F	26:2	8 1-2	0-0	0-0	3	2	5	1	1	2	1	1	0	0	1	-21	2 nd FG%	8-28	28.6%
1	Terrell Burden G	37:3	5 6-12	0-3	2-3	0	2	2	1	5	14	3	8	0	0	2	-40	3PT%	2-10	20.0%
3	Adili Kuerban G	21:1	3 2-7	1-4	2-2	0	5	5	2	2	7	0	2	0	0	1	-15	FT%	3-3	100%
12	Jamie Lewis	19:2	6 2-9	1-1	2-2	1	2	3	1	2	7	1	3	1	0	2	-25	GM FG%	19-54	35.2%
45	Pietro Agostini	13:1	7 0-1	0-0	0-1	4	0	4	3	1	0	0	0	0	0	0	-21	3PT%	5-18	27.8%
13	C.J. Washington	08:1	0 1-1	0-0	0-0	0	0	0	1	0	2	0	2	1	0	0	-6	FT%	8-10	80.0%
10	John Ogwuche	08:2	3 0-1	0-1	0-0	0	0	0	0	0	0	1	0	0	0	0	-9	Dead	3all Rebo	unds: 1, 0
Tear	n -					2	2	4			0		0							
Tota	als		19-54	5-18	8-10	12	22	34	15	14	51	7	24	2	1	8	-42			
												Т	ech	nica	Fοι	ıls: N	ONE			
	02		Dogovali i	10.2																

														COIII	ii Cu	100	IIS: N	OIVE
owa	- 93		_	Record:			_		-	-		_		_		-		
				FG	3P	FT			ınds		uls	TP	AS	то	ST		cks	+/-
	Name		Mir		M-A	M-A		DR	TOT	PF	FD					BS	BA	
55	Luka Garza	•	C 22:5		0-1	5-8	2	6	8	1	6	23	2	0	2	1	0	29
1	Joe Toussaint		G 21:5		0-0	2-2	0	1	1	2	1	6	7	2	5	0	0	29
5	CJ Fredrick		G 25:1	8 3-5	2-3	0-0	0	4	4	2	0	8	5	1	2	1	0	27
10	Joe Wieskam) (G 21:5	9 8-12	1-4	1-1	2	1	3	2	2	18	2	1	1	0	1	30
30	Connor McCar	ffery (G 29:2	6 2-8	1-4	0-2	0	3	3	2	1	5	2	0	2	1	0	40
4	Bakari Evelyn		19:1	9 1-2	1-2	0-0	0	1	1	2	0	3	3	2	1	0	0	21
15	Ryan Kriener		16:5	3 9-9	1-1	1-1	1	4	5	1	2	20	2	0	0	2	0	17
35	Corde Pems		19:1	2 4-6	0-0	0-0	1	0	1	1	0	8	3	0	1	1	0	12
20	Riley Till		13:2	9 0-4	0-0	0-2	1	1	2	0	2	0	1	0	0	2	0	7
0	Michael Baer		05:2	8 1-1	0-0	0-2	1	2	3	1	1	2	0	0	0	0	0	0
24	Nicolas Hobbs		04:0	4 0-2	0-1	0-0	0	0	0	0	0	0	0	0	0	0	0	-2
Tear	n		•				1	0	1			0		1				
Tota	ls			39-65	6-16	9-18	9	23	32	14	15	93	27	7	14	8	1	42
							•						Т	ech	nical	Fοι	ıls: N	ONE
		KSU	IC)WA	Poi	nts fro	m	_	KSU	IOV	VA						orino	1
Bigg	est lead	0 (1 st 20:00)	46 (2	nd 3:14)		nover		-	4	34		Pei	rioa	1st	_		oring TOT	3
Best	Scoring Run	5 (1st 8:39)	16 (2 ^f	^{id} 12:20)	Pair		-	_	22	64		\vdash						1
Leac	ad Changes			,	Sec	ond C	har	ice	6	8	7	K	SU	30	2	1	51	1
Time	s Tied	0		Fas	t Brea	ıks		3	21	╛	_	WA	49	4		93	1	
Time	with Lead	00:00	3	9:41	Ber	ıch			9	33	3	l IO	WA	49	4	4	93	

Shoot	ing By Po	eriod
1st FG%	19-31	61.3%
3PT%	4-10	40.0%
FT%	7-11	63.6%
2 nd FG%	20-34	58.8%
3PT%	2-6	33.3%
FT%	2-7	28.6%
GM FG%	39-65	60.0%
3PT%	6-16	37.5%
FT%	9-18	50.0%
Dead	Ball Rebo	unds: 4,

	Game	1	4 -	· #2	21/	21		P	er	ır	1	St	ta	te	•	89	9	lo	W	a 8	36	
lowa	- 86		Re	cord: 1	0-4 (1-2)																	
				FG	3P	FT	Re	bou	ınds	Fo	uls	ТР	۸.	то	ст	Blo	cks	+/-		Shooti	ng By Pe	riod
NO.	Name		Min	M-A	M-A	M-A	OR	DR	TOT	PF	FD	11-	АЗ	10	31	BS	ВА	+/-	1 st	FG%	13-28	46.4%
55	Luka Garza	С	34:56	13-19	1-3	7-14	6	6	12	3	10	34	0	1	1	2	1	-4		3PT%	5-12	41.7%
1	Joe Toussaint	G	28:32	6-14	2-4	4-4	0	1	1	3	3	18	4	3	2	0	2	-15		FT%	7-10	70%
5	CJ Fredrick	G	13:47	0-4	0-2	0-0	1	0	1	1	0	0	2	0	0	0	1	-7	2 nd	FG%	18-37	48.6%
10	Joe Wieskamp	G	35:02	8-15	5-10	2-2	2	8	10	2	1	23	1	4	0	0	0	0		3PT%	6-14	42.9%
30	Connor McCaffery	G	29:01	1-6	1-3	0-0	0	4	4	3	0	3	4	0	0	0	1	3		FT%	6-10	60%
4	Bakari Evelyn		22:32	0-1	0-0	0-0	1	1	2	3	0	0	2	2	0	0	0	6	GM	FG%	31-65	47.7%
15	Ryan Kriener		25:07	3-6	2-4	0-0	1	1	2	1	2	8	2	2	0	3	0	0	1	зрт%	11-26	42.3%
35	Cordell Pemsl		11:03	0-0	0-0	0-0	1	5	6	0	0	0	1	3	1	0	0	2		FT%	13-20	65.0%
Tea	n						2	3	5			0		0						Dead	Ball Rebo	unds: 3 0

						_			_								
			FG	3P	FT	Re	bou	nds	Fo	uls	TP	ΔS	TΩ	ST	Blo	cks	+/-
Name		Min	M-A	M-A	M-A	OR	DR	TOT	PF	FD		~~		٠.	BS	BA	.,
Luka Garza	С	34:56	13-19	1-3	7-14	6	6	12	3	10	34	0	1	1	2	1	-4
Joe Toussaint	G	28:32	6-14	2-4	4-4	0	1	1	3	3	18	4	3	2	0	2	-15
CJ Fredrick	G	13:47	0-4	0-2	0-0	1	0	1	1	0	0	2	0	0	0	1	-7
Joe Wieskamp	G	35:02	8-15	5-10	2-2	2	8	10	2	1	23	1	4	0	0	0	0
Connor McCaffery	G	29:01	1-6	1-3	0-0	0	4	4	3	0	3	4	0	0	0	1	3
Bakari Evelyn		22:32	0-1	0-0	0-0	1	1	2	3	0	0	2	2	0	0	0	6
Ryan Kriener		25:07	3-6	2-4	0-0	1	1	2	1	2	8	2	2	0	3	0	0
Cordell Pemsl		11:03	0-0	0-0	0-0	1	5	6	0	0	0	1	3	1	0	0	2
1						2	3	5			0		0				
S			31-65	11-26	13-20	14	29	43	16	16	86	16	15	4	5	5	-3
	Luka Garza Joe Toussaint CJ Fredrick Joe Wieskamp Connor McCaffery Jakari Evelyn Ryan Kriener Cordell Pemsl	Luka Garza C Joe Toussaint G CJ Fredrick G Gloe Wieskamp G Connor McCaffery G Sakari Evelyn Ryan Kriener Cordell Pemsl	Luka Garza C 34:56 Ioe Toussaint G 28:32 JA Fredrick G 13:47 Jo Wieskamp G 35:02 Joe Wieskamp G 29:01 Jakari Evelyn 22:32 29:01 Jayan Kriener 25:07 20:01 Cordell Pemsi 11:03	Luka Garza C 34.56 13.19 Ioe Toussaint C 28.52 6.14 Ja Fredrick G 13.47 0.4 Joe Wieskamp G 35.02 8.15 Connor McCaffery C 29.01 1.8 Akari Evelyn 22.32 0.1 Ayan Kriener 25.07 3.6 Cordell Pemsl 11:03 0.0	Juka Garza 0 4456 13-19 1-3 los Toussaint 2 8322 614 2-4 JFredrick G 1347 0-4 0-2 loe Wieskamp G 3502 8-15 5-10 Cornor McCaffery G 29501 1-6 1-3 Jakari Evelyn 22-32 0-1 0-0 Yapan Kriener 2507 3-6 2-4 Ordell Pernsl 11:03 0-0 0-0	Juka Garza C 34:56 13:19 1.3 7:14 loe Toussaint G 28:32 6:14 2.4 Al-V 6:14 2.4 Al-V 4 0.2 0.0	Juka Garza C 94-56 13-19 1-3 7-14 6 Los Toussaint G 28-22 6-14 2-4 4 4 0 2 0-1 1 4-4 0 0 1 1 4-4 0 0 0 1 1 4-4 0 0 0 1 1 0 0 1 1 0 0 1 1 0 0 1 1 0	Lika Garza C 34:56 13:19 1:3 7:14 6 6 6 10e Toussaint G 28:32 6:14 2:4 4:4 0 1 1 2 Fredrick G 13:47 0:4 0:2 0:1 1 0:0 0:0 Wisekamp G 35:02 8:15 5:10 2:2 2 8 6 0:0 0:0 0:0 0:0 0:0 0:0 0:0 0:0 0:0 0	Juka Garza (2 94:56 13:19 1.3 7.14 6 6 12 12 12 12 12 12 12	Juka Garza C 34-56 (3-19 1 - 3) 7-14 6 6 12 3 (5 10 - 10 - 10 - 10 - 10 - 10 - 10 - 10	Juka Garza C 94:56 13:19 1:3 7:14 6 6:12 3:10 Loe Toussaint G 28:22 6:14 2:4 4:4 0:1 1:3 3:0 J.J Fredrick G 13:47 0:4 0:2 0:0 1:0 1:1 0:0 J. Secondardiery G 28:01 1:6 1:3 0:0 0:4 4:3 0:0 Jakari Evelyn 22:32 0:1 0:0 0:0 1:1 2:3 0:0 Jyan Kriener 25:07 3:6 2:4 0:0 1:1 2:1 2 Jordel Pemsi 11:03 0:0 0:0 0:0 1:5 6:0 0:0	Name Min IA-A MA-A IA-A IA-A	Mare Min MA MA MA DNA DNA	Name Min MA MA MA OR 107 FF FP V Luka Garza C 3456 13-19 1-3	Name Min MsA MsA <td>Name Min Ms. A Ms. A Ms. OR DR TOT FF F0 V V B B Luka Garza C 3456 13-19 1-3 7-14 6 6 12 3 3 10 34 0 1 1 2 1 1 2 1 1 1 2 1 1 1 2 1 1 1 2 1 1 1 2 1 1 1 2 1 1 1 2 1 1 3 3 18 4 3 2 0</td> <td>Name Min Is-A Is-A Is-A Is-A OR A TO F F F D Is-B Is-B BA List Garza C. 3456 15-19 1-3 7-14 6 6 12 3 3 10 34 0 1 1 1 2 2 1 2 1 1 3 3 3 3 0 3 4 0 2 0 0 2 0 2 0 2 0 2 0 2 0</td>	Name Min Ms. A Ms. A Ms. OR DR TOT FF F0 V V B B Luka Garza C 3456 13-19 1-3 7-14 6 6 12 3 3 10 34 0 1 1 2 1 1 2 1 1 1 2 1 1 1 2 1 1 1 2 1 1 1 2 1 1 1 2 1 1 1 2 1 1 3 3 18 4 3 2 0	Name Min Is-A Is-A Is-A Is-A OR A TO F F F D Is-B Is-B BA List Garza C. 3456 15-19 1-3 7-14 6 6 12 3 3 10 34 0 1 1 1 2 2 1 2 1 1 3 3 3 3 0 3 4 0 2 0 0 2 0 2 0 2 0 2 0 2 0

enn	St 89		Re	cord: 12	-2 (2-1)												
				FG	3P	FT	Re	bou	nds	Fo	uls	TP	AS		~=	Blo	cks	,
NO.	Name		Min	M-A	M-A	M-A	OR	DR	TOT	PF	FD	IP	AS	10	31	BS	ВА	+/-
11	Lamar Stevens	F	23:27	6-11	0-2	4-8	2	2	4	4	4	16	1	3	2	0	0	9
24	Mike Watkins	С	21:17	2-5	0-0	0-1	3	1	4	5	1	4	1	1	1	3	2	1
0	Myreon Jones	G	29:16	2-9	1-6	0-0	2	1	3	2	0	5	0	1	1	0	1	-3
2	Myles Dread	G	27:42	3-11	2-8	6-6	2	5	7	0	4	14	4	0	1	0	1	6
5	Jamari Wheeler	G	25:24	2-5	0-1	0-0	0	1	1	1	1	4	3	1	2	0	1	0
21	John Harrar		13:37	0-0	0-0	0-0	3	3	6	2	0	0	0	1	1	0	0	6
12	Izaiah Brockington		24:16	9-15	0-3	5-7	1	1	2	2	4	23	0	0	2	0	0	0
4	Curtis Jones		22:39	6-9	4-6	0-0	0	4	4	0	1	16	3	0	0	2	0	4
1	Seth Lundy		10:15	3-6	1-2	0-0	2	1	3	0	1	7	1	0	1	0	0	-3
15	Trent Buttrick		02:07	0-1	0-0	0-0	0	0	0	0	0	0	0	0	0	0	0	-5
Tear	n						0	5	5			0		1				
Tota	ls			33-72	8-28	15-22	15	24	39	16	16	89	13	8	11	5	5	3

	Shoot	ing By Pe	eriod
1 st	FG%	15-34	44.1%
	зрт%	4-15	26.7%
	FT%	5-8	62.5%
2 nd	FG%	18-38	47.4%
	зрт%	4-13	30.8%
	FT%	10-14	71.4%
GM	FG%	33-72	45.8%
	зрт%	8-28	28.6%
	FT%	15-22	68.2%
	Dead	Ball Rebo	ounds: 2, 0

								Commi	cai i ou
	IOA	PSU	Points from	10.4	PSU	ı			
Biggest lead	7 (2 nd 9:30)	8 (1 st 3:48)	Turnovers	7	20	Period	by Pe	2nd	TOT
Best Scoring Run	9(1 st 0:37)	6(1 st 3:48)	Paint	34	38				
Lead Changes	2-	4	Second Chance	19	18	IOA	38	48	86
Times Tied	10	0	Fast Breaks	15	22	PSU	39	50	89
Time with Lead	19:25	14:53	Bench	8	46	F50	39	50	69







Game 15 - Nebraska 76, Iowa 70

owa -	- 70	Re	cord: 10	-5 (1-3)																
			FG	3P	FT	Re	bou	nds	Fo	uls	тп	40	то	ст	Blo	cks	+/-	Shooti	ng By Pe	riod
NO.	Name	Min	M-A	M-A	M-A	OR	DR	TOT	PF	FD	IP	AS	10	31	BS	BA	+/-	1 st FG%	14-36	38.9%
15	Ryan Kriener F	28:27	3-7	0-3	0-0	3	4	7	2	1	6	2	1	1	0	0	-7	3PT%	2-19	10.5%
55	Luka Garza C	36:01	7-15	0-4	2-3	6	12	18	2	6	16	2	0	1	1	0	0	FT%	1-1	100%
1	Joe Toussaint G	34:34	7-18	0-5	0-0	3	3	6	4	2	14	4	4	0	0	0	-15	2 nd FG%	18-41	43.9%
10	Joe Wieskamp G	35:33	10-23	1-10	0-0	3	4	7	2	0	21	2	3	1	0	1	-1	3PT%	2-14	14.3%
30	Connor McCaffery G	37:17	3-8	3-7	0-2	0	2	2	4	4	9	4	0	3	0	0	0	FT%	1-4	25%
4	Bakari Evelyn	14:39	0-3	0-3	0-0	0	0	0	3	1	0	2	0	0	1	0	-4	GM FG%	32-77	41.6%
35	Cordell Pemsl	09:11	2-3	0-1	0-0	1	2	3	0	0	4	1	2	0	1	0	2	3PT%	4-33	12.1%
20	Riley Till	04:18	0-0	0-0	0-0	0	0	0	3	0	0	0	1	0	0	0	-5	FT%	2-5	40.0%
Tean	n					3	2	5			0		0					Dead	Ball Rebo	unds: 1, 0
Tota	ls		32-77	4-33	2-5	19	29	48	21	14	70	17	11	6	3	1	-6			
			•																	

Ŧ.	 Fouls:Coach	48147-00

lebra	ska - 76		Re	cord: 7-	8 (2-2)													
				FG	3P	FT	Re	bou	ınds	Fo	uls	TD	AS	τ0	СТ	Blo	cks	+/
NO.	Name		Min	M-A	M-A	M-A	OR	DR	TOT	PF	FD	IP	AS	10	31	BS	BA	+/
24	Yvan Ouedraogo	F	21:50	2-4	0-0	1-2	0	7	7	2	1	5	3	3	1	0	1	-5
3	Cam Mack	G	39:26	6-13	2-7	1-2	0	2	2	0	2	15	10	1	0	0	0	6
11	Dachon Burke	G	28:25	5-8	1-3	2-3	0	1	1	4	3	13	0	2	0	0	0	-3
22	Haanif Cheatham	G	33:25	4-8	3-4	3-8	2	4	6	0	3	14	0	2	1	0	1	2
34	Thorir Thorbjarnarson	G	35:40	6-9	3-6	2-4	1	8	9	3	3	17	1	2	2	0	0	1
1	Kevin Cross		18:10	3-8	1-3	4-5	1	4	5	3	6	11	0	1	1	0	1	1
25	Matej Kavas		07:23	0-0	0-0	0-0	0	0	0	0	0	0	1	0	0	1	0	;
30	Charlie Easley		15:41	0-3	0-3	1-2	0	1	1	2	2	1	1	0	2	0	0	
Tean	n						2	1	3			0		0				
Tota	ls			26-53	10-26	14-26	6	28	34	14	20	76	16	11	7	1	3	(
													Te	chni	cal	Foul	s::N	10

	Shooti	ng By Pe	eriod
1 st	FG%	14-30	46.7%
	3РТ%	7-16	43.8%
	FT%	3-6	50%
2 nd	FG%	12-23	52.2%
	3PT%	3-10	30.0%
	FT%	11-20	55%
GM	IFG%	26-53	49.1%
1	3PT%	10-26	38.5%
	FT%	14-26	53.8%

	IOWA	NEB					
	IUWA	NED	Points from	IOWA	NFR	Period b	=
Biggest lead	1 (2 nd 12:41)	10 (151 0:00)				Period L	"
	,	,	Turnovers	16	10		ı
Best Scoring Run	8(2 nd 18:08)	8(1st 10:59)	Paint	52	26		t
Lead Changes	2		Second Chance	17	3	IOWA	l
Times Tied	4		Fast Breaks	7	9	NEB	t
Time with Lead	00:38	37:41	Bench	4	12	NEB	

Same	Note	e:Ach	ral a	Attendance	11	814	٠	

Game 17 - Iowa 75, Northwestern 62

Iowa	- 75		Re	cord: 12	2-5 (3-3)																
				FG	3P	FT	Re	bou	nds	Fo	uls	Ŧ	AS	τ0	СТ	Blo	cks		Shooti	ng By Pe	eriod
NO.	Name		Min	M-A	M-A	M-A	OR	DR	TOT	PF	FD	IP	AS	10	31	BS	BA	+/-	1 st FG%	15-28	53.6%
55	Luka Garza	С	23:56	10-14	2-3	5-6	0	3	3	3	7	27	0	2	0	2	0	11	3PT%	8-15	53.3%
1	Joe Toussaint	G	15:50	0-5	0-0	0-0	0	0	0	0	0	0	1	0	0	0	1	-6	FT%	3-4	75%
5	CJ Fredrick	G	30:55	4-10	3-7	0-0	0	2	2	1	0	11	5	2	2	0	0	14	2 nd FG%	11-27	40.7%
10	Joe Wieskamp	G	35:12	2-8	0-3	7-7	2	4	6	3	4	11	3	0	2	1	0	12	3PT%	2-7	28.6%
30	Connor McCaffery	G	30:49	3-5	2-3	0-0	2	5	7	3	0	8	3	1	0	0	0	7	FT%	10-11	90.9%
15	Ryan Kriener		20:20	4-5	1-1	1-2	1	4	5	1	4	10	1	1	0	1	1	1	GM FG%	26-55	47.3%
4	Bakari Evelyn		27:31	3-7	2-4	0-0	0	5	5	2	2	8	7	0	0	0	0	16	3PT%	10-22	45.5%
35	Cordell Pemsl		15:27	0-1	0-1	0-0	0	2	2	3	1	0	4	1	1	1	0	10	FT%	13-15	86.7%
Tear	n						0	2	2			0		0		•			Dead	Ball Rebo	ounds: 2, 0
Tota	ls			26-55	10-22	13-15	5	27	32	16	18	75	24	7	5	5	2	13			

														bCiiii	iicai	· ou	1314	OIVL
North	western - 62		Re	cord: 6-	10 (1-5)												
				FG	3P	FT	Re	bou	ınds	Fo	uls	TP	AS	τ0	СТ	Blo	cks	+/-
NO.	Name		Min	M-A	M-A	M-A	OR	DR	TOT	PF	FD	IP	AS	10	31	BS	BA	+/-
10	Miller Kopp	F	33:52	5-17	2-8	3-4	4	3	7	0	3	15	1	1	1	1	0	-15
22	Pete Nance	F	28:07	4-9	0-0	3-5	3	7	10	2	2	11	1	0	0	0	1	-6
31	Robbie Beran	F	27:40	4-11	1-1	0-0	1	4	5	3	0	9	0	2	2	1	2	-8
15	Ryan Young	С	18:12	3-5	1-1	1-3	2	2	4	5	4	8	1	1	0	0	0	-6
12	Pat Spencer	G	28:54	1-4	0-1	3-3	0	2	2	1	1	5	4	4	0	0	0	-15
21	A.J. Turner		31:49	2-7	1-5	3-4	1	0	1	2	4	8	4	0	0	0	1	-14
4	Jared Jones		14:56	1-3	0-0	2-2	0	2	2	5	2	4	0	0	0	0	1	-4
2	Ryan Greer		14:30	1-2	0-1	0-0	0	2	2	0	0	2	1	0	1	0	0	-1
33	Tino Malnati		02:00	0-0	0-0	0-0	0	0	0	0	0	0	1	0	0	0	0	4
Tear	n				•		2	1	3			0		1				

	Shooti	ng By Pe	riod
15	FG%	12-33	36.4%
11	3PT%	4-12	33.3%
Ш	FT%	7-10	70%
2 ⁿ	d FG%	9-25	36.0%
Ш	3PT%	1-5	20.0%
	FT%	8-11	72.7%
GI	/IFG%	21-58	36.2%
	3PT%	5-17	29.4%
Ш	FT%	15-21	71.4%
ľ	Dead	Ball Rebo	unds: 3, 1

Shooting By Period

st FG% 17-29 58.6%
3PT% 6-11 54.5%
FT% 3-4 75%
and FG% 12-34 35.3%
3PT% 1-10 10.0%
FT% 12-17 70.6%
MFG% 29-63 46.0%
3PT% 7-21 33.3%
FF% 15-21 71.4%

	IOW	UWU	ſ
Biggest lead	18 (2 nd 5:01)	4 (1 st 10:18)	
Best Scoring Run	9(2 nd 6:03)	5(1st 18:47)	Ī
Lead Changes	1:	2	5
Times Tied		,	Ē
Time with Lead	29:19	07:09	li

IOW	NWU		Period	by Pe	riod S	coring
3	5			1st	2nd	TOT
26	22					75
4	18		IOW	41	34	75
7	3		ADAZLI	٥٢	07	62
18	14		NWU	35	21	62
	3 26 4 7	3 5 26 22 4 18 7 3	3 5 26 22 4 18 7 3	3 5 26 22 4 18 7 3 NWU	3 5 1st 10W 41 7 3 NWU 35	3 5 26 22 4 18 7 3 NWU 35 27

21-58 5-17 15-21 13 23 36 18 16 62 13 9 4 2 5 -13

Game 19 - Iowa 85, #24/25 Rutgers 80

Rutge	ers - 80		Re	cord: 14	-5 (5-3	9												
				FG	3P	FT	Re	bou	ınds	Fo	uls	ΤP	AS	Τ0	СТ	Blo	cks	+/-
NO.	Name		Min	M-A	M-A	M-A	OR	DR	TOT	PF	FD	IP	AS	10	31	BS	ВА	+/-
1	Akwasi Yeboah	F	26:51	6-11	3-7	2-2	1	2	3	3	2	17	2	0	0	0	0	11
15	Myles Johnson	С	27:01	4-5	0-0	2-4	2	2	4	3	3	10	4	0	3	0	0	1
22	Caleb McConnell	G	25:09	2-6	1-2	1-3	0	1	1	4	2	6	5	2	0	0	0	4
23	Montez Mathis	G	17:15	2-10	0-1	2-4	3	1	4	1	3	6	1	0	0	0	4	-7
24	Ron Harper Jr.	G	31:24	10-14	3-6	6-6	2	7	9	4	4	29	0	1	0	0	1	4
0	Geo Baker		21:36	1-6	0-4	2-2	0	0	0	1	1	4	2	0	0	0	0	-3
4	Paul Mulcahy		16:36	1-2	0-0	0-0	0	5	5	3	0	2	2	2	1	0	0	-18
13	Shaq Carter		11:37	2-2	0-0	0-0	0	2	2	1	0	4	0	2	0	0	0	-2
42	Jacob Young		21:18	1-6	0-1	0-0	0	0	0	1	1	2	1	2	1	0	0	-12
11	Mamadou Doucoure		01:13	0-1	0-0	0-0	0	0	0	0	0	0	0	0	0	0	0	-3
Tear	n			•			2	0	2			0		0				
Tota	ls			29-63	7-21	15-21	10	20	30	21	16	80	17	9	5	0	5	-5
							_			_						_		ONE

owa -	· 85	Re	cord: 14	-5 (5-3)												
			FG	3P	FT	Re	bou	nds	Fo	uls	ΤP	AS	Τ0	СТ	Blo	cks	. ,
NO.	Name	Min	M-A	M-A	M-A	OR	DR	TOT	PF	FD	IP	AS	10	31	BS	BA	+/-
55	Luka Garza C	34:32	11-17	2-4	4-7	5	8	13	3	6	28	0	0	2	4	0	16
1	Joe Toussaint G	30:08	5-8	1-1	3-6	2	5	7	3	6	14	4	2	1	0	0	6
5	CJ Fredrick G	35:30	3-8	2-7	0-0	1	1	2	2	1	8	3	1	0	0	0	4
10	Joe Wieskamp G	34:23	5-9	2-5	6-6	0	4	4	1	4	18	4	1	0	1	0	9
30	Connor McCaffery G	24:05	0-4	0-3	4-4	0	4	4	3	2	4	3	2	0	0	0	-4
4	Bakari Evelyn	12:05	0-1	0-1	0-0	0	2	2	3	0	0	3	2	0	0	0	-2
15	Ryan Kriener	18:17	4-7	2-4	1-2	1	1	2	1	2	11	2	3	0	0	0	9
35	Cordell Pemsl	11:00	1-1	0-0	0-0	1	1	2	0	0	2	0	2	0	0	0	-13
Tean	n					1	1	2			0		2				
Tota	ls		29-55	9-25	18-25	11	27	38	17	21	85	19	15	3	5	0	5

						i ecnnicai	Foul	s:Coa	cn 2***2
	RU	IOWA	Points from	RII	IOWA	Period b	D-	-:	
Biggest lead	8 (2 nd 19:50)	10 (2 nd 10:25)	Turnovers	26	12	Period C	1st	2nd	TOT
Best Scoring Run	10(2 nd 2:25)	10(1st 12:11)	Paint	38	36				
Lead Changes		7	Second Chance	10	11	RU	43	37	80
Times Tied		12	Fast Breaks	9	13	IOWA	38	47	85
Time with Load	12-55	20:12	Donob	12	12	IOWA	30	4/	65

Game 16 - Iowa 67, #12/14 Maryland 49

				FG	3P	FT	Re	bou	nds	Fo	uls	TP	AS		~=	Blo	cks	-
NO.	Name		Min	M-A	M-A	M-A	OR	DR	тот	PF	FD	IP	AS	10	SI	BS	ВА	+/-
24	Donta Scott	F	25:08	2-7	1-4	2-2	1	2	3	1	3	7	2	1	2	0	0	-12
25	Jalen Smith	F	29:21	5-7	0-0	3-4	1	4	5	0	3	13	0	2	1	2	0	-15
1	Anthony Cowan	G	35:34	2-10	2-9	3-7	1	3	4	1	5	9	3	3	0	1	0	-2
2	Aaron Wiggins	G	16:24	0-4	0-2	0-0	0	0	0	3	0	0	1	3	1	0	0	-7
11	Darryl Morsell	G	29:51	3-9	0-1	1-2	2	4	6	1	1	7	2	1	3	0	1	-16
5	Eric Ayala		27:17	0-6	0-3	2-2	0	5	5	2	1	2	1	4	0	1	2	-20
4	Ricky Lindo Jr.		06:39	2-2	0-0	0-0	0	2	2	2	0	4	0	0	0	1	0	8
10	Serrel Smith Jr.		13:48	2-4	1-2	0-2	1	0	1	3	1	5	1	1	1	0	1	-6
0	Joshua Tomaic		03:24	1-1	0-0	0-0	1	1	2	0	0	2	0	0	0	0	0	-2
12	Reese Mona		03:24	0-0	0-0	0-1	1	0	1	0	1	0	0	0	0	0	0	-2
15	Chol Marial		07:15	0-1	0-0	0-0	1	1	2	1	0	0	1	2	0	0	1	-1
13	Hakim Hart		01:55	0-1	0-1	0-0	0	0	0	0	0	0	0	0	0	0	0	4
Tear	n						0	1	1			0		0				
Tota	ils			17-52	4-22	11-20	9	23	32	14	15	49	11	17	8	5	5	-18

Shooti	ng By Pe	eriod
1 st FG%	7-23	30.4%
3PT%	2-9	22.2%
FT%	8-16	50%
2 nd FG%	10-29	34.5%
3PT%	2-13	15.4%
FT%	3-4	75%
GM FG%	17-52	32.7%
3PT%	4-22	18.2%
FT%	11-20	55.0%

lowa -	- 67		Record: 1	1-5 (2-3	6)													
			FG	3P	FT	Re	bοι	ınds	Fo	uls	TD	AS	Τ0	СТ	Blo	cks	+/-	Ĺ
NO.	Name	Mir	M-A	M-A	M-A	OR	DR	TOT	PF	FD	IP	AS	10	31	BS	BA	+/-	Ĺ
15	Ryan Kriener	22:0	5 2-2	0-0	3-3	2	4	6	2	2	7	1	3	0	1	0	8	Ĺ
55	Luka Garza	35:1	3 8-21	1-4	4-6	5	8	13	3	6	21	1	1	1	2	3	14	i
1	Joe Toussaint (16:0	5 1-4	0-0	2-2	1	0	1	2	2	4	5	5	3	1	1	13	Ĺ
10	Joe Wieskamp	39:1	0 9-16	5-9	3-3	3	8	11	1	3	26	0	2	4	1	0	17	i
30	Connor McCaffery (31:1	2 1-7	1-3	0-0	0	3	3	2	0	3	2	1	1	0	0	7	Ĺ
4	Bakari Evelyn	30:0	2 1-7	1-6	0-0	2	3	5	4	0	3	2	3	0	0	1	10	i
35	Cordell Pemsl	22:4	2 1-3	1-1	0-0	0	2	2	0	1	3	4	2	1	0	0	14	Ĺ
20	Riley Till	03:3	1 0-1	0-0	0-0	0	0	0	1	0	0	1	0	0	0	0	7	i
Tear	n					2	1	3			0		1					ĺ
Tota	ls		23-61	9-23	12-14	15	29	44	16	14	67	16	18	10	5	5	18	i

Shooti	ng By Pe	eriod
1st FG%	13-32	40.6%
3PT%	6-10	60.0%
FT%	6-7	85.7%
2 nd FG%	10-29	34.5%
3PT%	3-13	23.1%
FT%	6-7	85.7%
GM FG%	23-61	37.7%
3PT%	9-23	39.1%
FT%	12-14	85.7%

ONID	IOWA	Points from	UMD	IOWA	Daried b	w Do	ried C	oorina
5 (1 St 12·12)	22 (2nd 2·03)			-	renou L			
- (,	Turnovers	1/	13		1st	2nd	TOT
5(1st 2:26)	14(1st 6:37)	Paint	24	26		.		
	3	Second Chance	9	13	UMD	24	25	49
	3	Fast Breaks	11	12	IOWA	20	20	67
07:58 29:27		Bench	13	6	IOWA	36	23	07
	5(1 st 2:26)	5 (1 st 12:12) 22 (2 nd 2:03) 5(1 st 2:26) 14(1 st 6:37) 3 3	5 (1st 12:12) 22 (2 nd 2:03) Turnovers 5 (1st 2:26) 14(1st 6:37) Paint 3 Second Chance 3 Fast Breaks	5 (1 ⁸¹ 12:12) 22 (2 nd 2:03) 5 (1 ⁸¹ 2:26) 14(1 ⁸¹ 6:37) 3 Points from UMD Turnovers 17 Paint 24 Second Chance 9 Fast Breaks 11	5 (1 st 12:12) 22 (2 nd 2:03) Turnovers 17 13 5 (1 st 2:26) 14(1 st 6:37) Paint 24 26 3 Second Chance 9 13 Fast Breaks 11 12	S (1 ⁸¹ 12:12) 22 (2 ⁷² 2:03) Funnowers 7 13 S (1 ⁸¹ 2:26) 14(1 ⁸¹ 6:37) Paint 24 25 S (260 Chance 9 13 3 Fast Breaks 11 12 UMD	S (1 st 12:12) 22 (2 rd 2:03) Funrowers 7 13 5(1 st 2:26) 14(1 st 6:37) Paint 24 25 25 25 25 25 25 25	Second Chance Second Chanc

Game 18 - Iowa 90, #19/20 Michigan 83

				FG	3P	FT	Re	bou	nds	Fo	uls	1	•		~=	Blo	cks	
NO.	Name		Min	M-A	M-A	M-A	OR	DR	тот	PF	FD	TP	AS	то	ST	BS	ВА	+/-
23	Brandon Johns Jr.	F	27:42	1-3	0-2	0-0	1	4	5	5	1	2	2	3	0	2	0	0
15	Jon Teske	С	33:50	5-8	2-4	2-2	1	1	2	4	2	14	7	0	4	2	0	-4
3	Zavier Simpson	G	28:50	3-7	1-3	0-1	0	1	1	2	3	7	6	2	1	0	2	-2
21	Franz Wagner	G	31:40	8-14	2-8	0-0	1	4	5	4	0	18	4	1	1	0	0	-1
55	Eli Brooks	G	40:00	9-17	5-11	2-2	1	3	4	0	2	25	1	2	2	0	0	-7
51	Austin Davis		11:53	2-3	0-0	0-0	1	0	1	4	1	4	0	0	0	0	0	-14
0	David DeJulius		18:47	5-12	0-3	0-0	0	4	4	2	3	10	4	0	0	0	0	-9
5	Adrien Nunez		03:42	1-3	1-3	0-0	0	0	0	0	0	3	0	0	0	0	0	1
11	Colin Castleton		03:36	0-1	0-0	0-0	1	1	2	1	1	0	0	0	0	1	0	1
Tear	n			•	•	•	0	1	1			0		0				
Tota	ls			34-68	11-34	4-5	6	19	25	23	13	83	24	8	8	5	2	-7

Shootii	ng By Pe	eriod
1st FG%	18-37	48.6%
3PT%	5-17	29.4%
FT%	2-2	100%
2 nd FG%	16-31	51.6%
3PT%	6-17	35.3%
FT%	2-3	66.7%
GM FG%	34-68	50.0%
3PT%	11-34	32.4%
FT%	4-5	80.0%
Dead	Ball Rebo	unds: 0, 0

owa -	- 90	Re	cord: 13	-5 (4-3)													
			FG	3P	FT	Re	bou	ınds	Fo	uls	ΤP	AS	то	ςт	Blo	cks	+/-	l
NO.	Name	Min	M-A	M-A	M-A	OR	DR	TOT	PF	FD				٥.	BS	BA	T /-	ı
55	Luka Garza C	32:39	10-18	2-3	11-13	1	6	7	2	12	33	0	2	1	1	2	4	l
1	Joe Toussaint G	13:07	1-3	0-0	0-0	1	1	2	0	0	2	1	3	0	0	0	-9	l
5	CJ Fredrick G	38:04	6-9	3-4	6-6	0	4	4	1	3	21	3	4	0	1	0	8	l
10	Joe Wieskamp G	34:29	4-11	3-5	9-10	1	4	5	2	4	20	3	1	0	0	2	-8	l
30	Connor McCaffery G	34:24	0-2	0-0	0-0	4	9	13	2	0	0	5	2	1	0	1	5	l
4	Bakari Evelyn	19:34	0-2	0-1	0-0	0	1	-1	2	0	0	5	1	0	0	0	10	l
15	Ryan Kriener	22:24	6-8	1-3	1-1	1	1	2	2	3	14	3	1	0	0	0	18	l
35	Cordell Pemsl	05:19	0-0	0-0	0-0	0	0	0	2	0	0	2	0	0	0	0	7	l
Tean	n					1	3	4			0		1					ı
Toto	lo.		27.52	0.16	27.20	0	20	20	12	22	20	22	15	2	2	_	7	ı

Shooti	ng By Pe	riod
	15-29	51.7%
1		
3PT%	5-11	45.5%
FT%	12-12	100%
2 nd FG%	12-24	50.0%
3PT%	4-5	80.0%
FT%	15-18	83.3%
GM FG%	27-53	50.9%
3PT%	9-16	56.3%
FT%	27-30	90.0%
Dead	Ball Rebo	unds: 1, 0

	MICH	IOWA	j l						
	MICH	IUWA	Points from	MICH	IOWA	Period b	w Da	riod S	corina
Biggest lead	7 (1st 15:01)	11 (1st 7:48)	Turnovers	15	6	i cilou L	_	_	
							1st	2nd	TOT
Best Scoring Run	7(2 ^{nu} 12:46)	10(1 st 10:37)	Paint	34	30		43	40	
Lead Changes		5	Second Chance	7	2	MICH	43	40	83
Times Tied		2	Fast Breaks	12	16				
Time with Lead	14:11	24:05	Bench	17	14	IOWA	4/	43	90

Game 20 - Iowa 68, Wisconsin 62

11500	onsin - 62		nee	cord: 12			_		_	-		_	_		_		_	_
				FG	3P	FT	Re	bou	ınds	Fo	uls	TP	46	то	ςт	Blo	cks	+/-
NO.	Name		Min	M-A	M-A	M-A	OR	DR	TOT	PF	FD		~5	.0	٥.	BS	BA	Τ/-
2	Aleem Ford	F	19:07	2-8	1-3	1-2	1	1	2	3	2	6	0	1	0	0	1	-3
5	Tyler Wahl	F	25:52	2-6	0-2	0-1	2	5	7	3	3	4	1	2	0	0	2	-2
35	Nate Reuvers	F	28:33	6-15	0-2	1-3	0	3	3	4	2	13	0	0	0	2	1	-8
0	D'Mitrik Trice	G	36:46	5-10	3-6	3-4	1	8	9	4	3	16	6	1	1	0	1	-5
34	Brad Davison	G	33:03	2-8	2-7	0-0	1	4	5	5	2	6	1	2	0	0	0	-7
11	Micah Potter		14:55	3-7	0-2	1-1	3	3	6	4	2	7	1	1	1	2	1	3
1	Brevin PritzI		31:33	3-8	2-6	0-0	0	4	4	3	0	8	2	1	0	0	0	-8
12	Trevor Anderson		10:11	1-2	0-0	0-0	1	1	2	2	0	2	1	1	0	0	1	0
Tear	n						0	2	2			0		0				
Tota	ls			24-64	8-28	6-11	9	31	40	28	14	62	12	9	2	4	7	-6

,	Shootii	ng By Pe	eriod
/-	1 st FG%	11-33	33.3%
3	3PT%	4-12	33.3%
2	FT%	4-7	57.1%
8	2 nd FG%	13-31	41.9%
5	3PT%	4-16	25.0%
7	FT%	2-4	50%
3	GM FG%	24-64	37.5%
В	3PT%	8-28	28.6%
)	FT%	6-11	54.5%
	Dead	Ball Rebo	unds: 3, 0
,			

		Technical Fouls:Davison 2 nd 0:
68	Record: 15-5 (6-3)	

owa -	- 68		He	cord: 15	r-5 (b-3	•)												
				FG	3P	FT	Re	bou	nds	Fo	uls	ΤP	AS	τ0	СТ	Blo	cks	+/-
NO.	Name		Min	M-A	M-A	M-A	OR	DR	тот	PF	FD	IP	AS	10	31	BS	ВА	+/-
55	Luka Garza	С	36:54	6-17	0-2	9-13	6	12	18	3	12	21	0	4	0	3	1	7
1	Joe Toussaint	G	25:19	4-8	0-1	3-3	0	2	2	2	4	11	4	1	1	0	1	16
5	CJ Fredrick	G	36:51	5-11	2-5	5-6	3	1	4	2	4	17	2	2	1	0	0	6
10	Joe Wieskamp	G	34:45	4-12	1-5	3-4	1	9	10	0	4	12	1	0	0	1	2	7
30	Connor McCaffery	G	30:32	0-4	0-4	3-4	1	5	6	2	2	3	2	1	0	0	0	2
4	Bakari Evelyn		10:50	0-2	0-1	0-0	0	0	0	1	0	0	1	0	0	0	0	-3
15	Ryan Kriener		20:07	1-5	0-2	2-2	0	1	1	4	1	4	0	1	0	2	0	-3
35	Cordell Pemsl		04:42	0-1	0-0	0-0	0	1	1	1	0	0	0	0	0	1	0	-2
Tear	n						2	2	4			0		0				
Tota	ls			20-60	3-20	25-32	13	33	46	15	27	68	10	9	2	7	4	6

Sho	oting By P	eriod
1 st FG%	6 11-31	35.5%
3PT	% 1-11	9.1%
FT%	7-10	70%
2 nd FG9	6 9-29	31.0%
3PT	% 2-9	22.2%
FT%	18-22	81.8%
GM FG%	20-60	33.3%
3PT	% 3-20	15.0%
FT%	25-32	78.1%
De	ad Ball Reb	ounds: 3, 0

Technical Fouls:Garza 2nd0:02

	WIS	IOWA								
Dimensal least			Points from	WIS	IOWA	Period b	y Pe	riod Scoring		
Biggest lead	12 (2 nd 7:13)	7 (2 nd 0:14)	Turnovers	9	9		1st	2nd	TOT	
Best Scoring Run	7(2 nd 13:39)	12(2 nd 2:18)	Paint	20	28					
Lead Changes		5	Second Chance	6	16	WIS	30	32	62	
Times Tied	1	7	Fast Breaks	4	25	1014/4	20	20		
Time with Lead	22:24	14:09	Bench	17	4	IOWA	30	38	90	
	22:24	14:09		17	4	IOWA	30	38	68	



Game 21 - #15/15 Maryland 82, Iowa 72

owa-	· 72	Re	cord: 15	9-6 (b-4)													
			FG	3P	FT	Re	bou	ınds	Fo	uls	ΤP	40	то	ст	Blo	cks	+/-	l
NO.	Name	Min	M-A	M-A	M-A	OR	DR	TOT	PF	FD	11-	AS	10	31	BS	BA	+/-	l
55	Luka Garza (24:46	9-19	2-5	1-2	1	3	4	4	3	21	2	2	0	2	3	2	l
-1	Joe Toussaint (26:46	2-10	0-1	4-4	0	2	2	5	4	8	4	1	2	0	0	-4	l
5	CJ Fredrick (35:12	4-12	3-8	1-1	0	2	2	3	2	12	1	1	1	0	1	-3	l
10	Joe Wieskamp (37:53	5-14	2-5	5-7	1	5	6	1	5	17	1	2	3	1	1	-6	ı
30	Connor McCaffery (28:22	1-3	1-2	0-0	2	4	6	5	0	3	5	1	0	0	1	-6	ı
15	Ryan Kriener	13:18	2-5	0-1	1-1	2	1	3	2	1	5	1	1	0	0	1	-8	ı
4	Bakari Evelyn	11:55	0-2	0-1	2-2	0	0	0	0	1	2	1	0	1	0	0	-10	ı
35	Cordell Pemsl	15:20	2-3	0-0	0-0	5	3	8	2	2	4	0	0	0	0	1	-12	ı
20	Riley Till	06:16	0-0	0-0	0-0	1	1	2	0	0	0	0	0	0	1	0	-3	ı
13	Austin Ash	00:12	0-1	0-1	0-0	0	0	0	0	0	0	0	0	0	0	0	0	ı
Tear	n				•	2	3	5			0		0					l
Tota	ls		25-69	8-24	14-17	14	24	38	22	18	72	15	8	7	4	8	-10	l

Sho	oting By P	eriod
1st FG%	13-34	38.2%
3PT	% 5-13	38.5%
FT%	1-1	100%
2 nd FG%	12-35	34.3%
3PT	% 3-11	27.3%
FT%	13-16	81.3%
GM FG%	25-69	36.2%
3PT	% 8-24	33.3%
FT%	14-17	82.4%

Dead Ball Rebounds: 1, 0

Technical Fouls: Kriener 1st 10:	Technical	Fouls:Kriener	1 st 10:
----------------------------------	-----------	---------------	---------------------

nai yi	and - 82		ne	cora: 17			_			_								_
				FG	3P	FT	Re	bou	ınds	Fo	uls	ΤP	AS	то	ст	Blo	cks	+
NO.	Name		Min	M-A	M-A	M-A	OR	DR	TOT	PF	FD	11-	AS	10	31	BS	BA	1
24	Donta Scott	П	14:30	1-3	0-1	1-2	1	3	4	1	2	3	0	2	0	0	0	1
25	Jalen Smith	F	37:50	5-9	0-2	8-8	3	11	14	3	6	18	0	1	0	5	0	5
1	Anthony Cowan	G	36:27	9-15	3-8	10-11	1	5	6	3	7	31	6	2	1	0	1	8
5	Eric Ayala	G	34:48	2-5	2-5	0-0	0	3	3	1	1	6	3	2	0	0	0	1
11	Darryl Morsell	G	31:37	4-6	0-0	2-2	2	2	4	4	2	10	2	1	0	2	1	1
2	Aaron Wiggins		29:30	5-18	2-9	2-3	3	2	5	3	3	14	1	1	0	0	1	7
00	Joshua Tomaic		01:21	0-0	0-0	0-0	0	0	0	2	0	0	0	0	0	0	0	
4	Ricky Lindo Jr.		02:47	0-0	0-0	0-0	0	0	0	0	0	0	0	0	0	1	0	-3
10	Serrel Smith Jr.		11:10	0-1	0-0	0-0	0	5	5	1	0	0	2	1	0	0	1	6
Tear	n	,					0	1	1			0		0				
Tota	ls			26-57	7-25	23-26	10	32	42	18	21	82	14	10	1	8	4	1
										•			Te	chn	ical	Foul	s::N0	10

Shooti	ng By Pe	riod
1 st FG%	14-29	48.3%
3PT%	4-12	33.3%
FT%	4-4	100%
2 nd FG%	12-28	42.9%
3PT%	3-13	23.1%
FT%	19-22	86.4%
GM FG%	26-57	45.6%
3PT%	7-25	28.0%
FT%	23-26	88.5%

Shootii	ng By Pe	riod
1 st FG%	14-29	48.3%
3PT%	4-12	33.3%
FT%	4-4	100%
2 nd FG%	12-28	42.9%
3PT%	3-13	23.1%
FT%	19-22	86.4%
GM FG%	26-57	45.6%
3PT%	7-25	28.0%
FT%	23-26	88.5%

/-	1 st	FG%	14-29	48.3%
-		3PT%	4-12	33.3%
9		FT%	4-4	100%
3	2 nd	FG%	12-28	42.9%
1		3PT%	3-13	23.1%
0		FT%	19-22	86.4%
7	GM	FG%	26-57	45.6%
1		3PT%	7-25	28.0%
3		FT%	23-26	88.5%
6		Dead	Ball Rebo	unds: 0, 0

Biggest lead	6 (1 st 12:29)	13 (2 nd 6:24)
Best Scoring Run	8(1st 15:44)	10(2 nd 6:24)
Lead Changes		6
Times Tied		3
Time with Lead	11:27	26:01

IOWA UMD

Points from	IOWA	UMD	Period by Period Scoring											
Turnovers	9	12				2nd	TOT							
Paint	24	34												
Second Chance	14	6		IOWA	32	40	72							
Fast Breaks	9	16		III	36	46	82							
Bench	11	14		UMD	30	40	82							

Game 23 - Purdue 104, Iowa 68

				FG	3P	FT	ъ.	L	nds	г.	uls					DI-	cks	
												TP	AS	то	ST			+/-
NO.	Name		Min	M-A	M-A	M-A	OR	DR	TOT	PF	FD					BS	BA	
55	Luka Garza	С	30:41	10-17	1-4	5-7	1	0	1	3	6	26	0	2	2	1	0	-32
1	Joe Toussaint	G	18:48	0-2	0-1	2-2	1	1	2	2	2	2	1	1	1	0	1	-12
5	CJ Fredrick	G	24:48	3-6	2-2	0-0	0	1	1	1	1	8	2	4	1	0	1	-18
10	Joe Wieskamp	G	26:23	3-8	1-5	1-2	1	3	4	3	1	8	0	2	2	0	0	-23
30	Connor McCaffery	G	26:40	0-5	0-4	0-0	0	3	3	2	1	0	2	1	0	0	0	-40
15	Ryan Kriener		18:44	4-8	0-2	1-2	3	1	4	1	1	9	1	0	0	0	0	-14
4	Bakari Evelyn		22:33	1-4	1-4	1-2	1	1	2	1	1	4	5	2	0	0	0	-30
35	Cordell Pemsl		14:13	0-1	0-1	6-6	0	1	1	0	4	6	1	0	0	0	0	-11
20	Riley Till		09:06	1-1	0-0	0-0	0	0	0	0	0	2	0	1	1	0	0	-2
13	Austin Ash		04:13	1-2	1-2	0-0	0	1	1	1	0	3	1	1	0	0	0	1
0	Michael Baer		02:12	0-0	0-0	0-0	0	0	0	0	0	0	0	0	0	0	0	1
24	Nicolas Hobbs		01:39	0-0	0-0	0-0	0	0	0	0	0	0	0	0	0	0	0	0
Tear	n						2	3	5			0		0				
Tota	ls			23-54	6-25	16-21	9	15	24	14	17	68	13	14	7	1	2	-36

	Shooti	ng By Pe	eriod
151	FG%	13-30	43.3%
	3PT%	2-13	15.4%
	FT%	8-11	72.7%
2 ⁿ	d FG%	10-24	41.7%
	3PT%	4-12	33.3%
	FT%	8-10	80%
GI	ΛFG%	23-54	42.6%
	3PT%	6-25	24.0%
	FT%	16-21	76.2%
_	Dead	Ball Rebo	unds: 3, 1

													To	echn	ical	Foul	s::N	ONE
PURE	DUE - 104		Re	cord: 13	-10 (6-	6)												
				FG	3P	FT	Re	bou	ınds	Fo	uls	TP	40	то	от.	Blo	cks	
NO.	Name		Min	M-A	M-A	M-A	OR	DR	TOT	PF	FD	IP	AS	10	31	BS	BA	+/-
12	Evan Boudreaux	П	24:25	7-9	4-6	0-0	1	7	8	3	3	18	2	0	2	1	0	40
50	Trevion Williams	F	13:41	4-6	0-0	1-3	0	2	2	3	2	9	2	0	1	0	0	20
2	Eric Hunter Jr.	G	30:23	5-12	3-8	0-0	0	2	2	1	1	13	7	2	1	0	0	41
20	Nojel Eastern	G	18:23	1-1	0-0	0-0	3	1	4	1	0	2	6	1	1	0	0	17
55	Sasha Stefanovic	G	24:56	5-11	5-9	0-0	0	1	1	4	1	15	3	1	0	0	1	34
32	Matt Haarms		18:30	6-8	1-1	2-5	2	1	3	2	4	15	1	1	1	1	0	14
11	Isaiah Thompson		19:12	0-3	0-2	0-0	0	0	0	0	2	0	1	3	1	0	0	11
3	Jahaad Proctor		20:41	6-6	3-3	0-0	0	3	3	0	0	15	3	0	1	0	0	7
1	Aaron Wheeler		16:59	4-5	1-2	0-0	2	5	7	0	0	9	2	0	1	0	0	0
4	Emmanuel Dowuona		04:13	1-1	0-0	0-0	0	0	0	3	0	2	0	1	1	0	0	-1
15	Tommy Luce		04:13	2-3	2-3	0-0	0	0	0	0	1	6	0	0	0	0	0	-1
14	Jared Wulbrun		02:12	0-0	0-0	0-0	0	0	0	0	0	0	2	0	0	0	0	-1
21	Matt Frost		02:12	0-0	0-0	0-0	Λ	0	0	0	Ω	0	Λ	0	0	Λ	0	-1

												Te	chn	ical	Foul	s::N	ONE
			41-65	19-34	3-8	10	22	32	17	14	104	29	9	10	2	1	36
						2	0	2			0		0				
		02:12	0-0	0-0	0-0	0	0	0	0	0	0	0	0	0	0	0	-1
		02:12	0-0	0-0	0-0	0	0	0	0	0	0	2	0	0	0	0	-1
		04:13	2-3	2-3	0-0	0	0	0	0	1	6	0	0	0	0	0	-1
ı		04:13	1-1	0-0	0-0	0	0	0	3	0	2	0	1	1	0	0	-1
		16:59	4-5	1-2	0-0	2	5	7	0	0	9	2	0	1	0	0	0
		20:41	6-6	3-3	0-0	0	3	3	0	0	15	3	0	1	0	0	7
		19:12	0-3	0-2	0-0	0	0	0	0	2	0	1	3	1	0	0	11
		18:30	6-8	1-1	2-5	2	1	3	2	4	15	1	1	1	1	0	14
	G	24:56	5-11	5-9	0-0	0	1	1	4	1	15	3	1	0	0	1	34
	G	18:23	1-1	0-0	0-0	3	1	4	1	0	2	6	1	1	0	0	17
	G	30:23	5-12	3-8	0-0	0	2	2	1	1	13	7	2	1	0	0	41

	IOWA	PURDUE	Points from	10
Biggest lead	2 (1 st 19:42)	39 (2 nd 6:32)	Turnovers	۳
Best Scoring Run	6(2 nd 0:48)	17(1 st 16:05)		+:
Lead Changes	,	1	Second Chance	е
Times Tied		0	Fast Breaks	T
Time with Lead	00:29	39:13	Bench	1

			recnn	icai	rouis	::NON
ints from	IOWA	PURDUE	Period by	Perio	od Sc	oring
novers	14	27		1st	2nd	TOT
nt	26	36				-00
cond Chance	9	16	IOWA	36	32	68
st Breaks	6	9	PURDUE	61	43	104
nch	24	47	PURDUE	01	43	104

Game 22 - Iowa 72, #19/19 Illinois 65

				FG	3P	FT	Re	bou	nds	Fo	uls	TP	••	то	~=	Blo	cks	
NO.	Name		Min	M-A	M-A	M-A	OR	DR	тот	PF	FD	IP	AS	10	SI	BS	ВА	+/-
15	Giorgi Bezhanishvili	F	28:18	3-9	0-0	1-1	4	2	6	2	2	7	1	4	0	0	1	-11
21	Kofi Cockburn	С	26:31	2-6	0-0	2-2	3	3	6	3	1	6	1	3	0	0	1	2
1	Trent Frazier	G	37:04	4-12	3-8	1-2	1	2	3	3	5	12	2	1	3	0	0	-14
11	Ayo Dosunmu	G	29:34	5-8	1-3	0-1	0	1	1	2	1	11	3	1	0	0	0	-9
20	Da'Monte Williams	G	10:45	0-0	0-0	0-0	0	2	2	2	2	0	1	0	0	0	0	2
0	Alan Griffin		19:03	2-7	2-7	0-0	0	5	5	1	0	6	2	3	1	0	0	3
10	Andres Feliz		28:26	6-11	2-4	3-3	2	2	4	2	3	17	1	0	2	0	1	0
2	Kipper Nichols		20:19	2-5	0-0	2-2	3	2	5	4	1	6	1	1	0	0	0	-8
Tean	n						0	1	1			0		0				
Tota	ils			24-58	8-22	9-11	13	20	33	19	15	65	12	13	6	0	3	-7

-/-	Shooti	ng By Pe	riod
-/-	1st FG%	13-30	43.3%
11	3PT%	4-13	30.8%
2	FT%	1-1	100%
14	2 nd FG%	11-28	39.3%
9	3PT%	4-9	44.4%
2	FT%	8-10	80%
3	GM FG%	24-58	41.4%
0	3PT%	8-22	36.4%
-8	FT%	9-11	81.8%
	Dead	Ball Rebo	unds: 1, 0

lowa -	- /2		He	cord: 1	b-6 (7-4)													
				FG	3P	FT	Re	bοι	ınds	Fo	uls	ΤP	ΛQ	то	ςт	Blo	cks	+/-
NO.	Name		Min	M-A	M-A	M-A	OR	DR	TOT	PF	FD		70		٥.	BS	BA	T /-
55	Luka Garza	С	33:12	9-16	4-9	3-5	4	6	10	2	8	25	1	4	1	1	0	12
1	Joe Toussaint	G	11:49	1-5	0-0	0-0	0	2	2	2	2	2	2	3	1	0	0	3
5	CJ Fredrick	G	35:53	6-8	2-4	4-5	1	2	3	1	3	18	1	0	0	0	0	9
10	Joe Wieskamp	G	32:39	6-11	1-3	5-7	1	5	6	2	5	18	1	3	1	0	0	13
30	Connor McCaffery	G	37:46	3-5	3-5	0-0	0	3	3	2	1	9	7	0	3	0	0	8
4	Bakari Evelyn		15:55	0-1	0-1	0-0	0	1	1	3	0	0	2	0	0	0	0	-6
15	Ryan Kriener		19:53	0-3	0-1	0-0	1	2	3	2	0	0	1	1	1	2	0	-10
35	Cordell Pemsl		12:04	0-1	0-0	0-0	1	1	2	1	0	0	4	2	0	0	0	8
20	Riley Till		00:49	0-0	0-0	0-0	0	0	0	0	0	0	0	0	0	0	0	-2
Tear	n			•	1	0	1			0		0						
Tota	otals			25-50	10-23	12-17	9	22	31	15	19	72	19	13	7	3	0	7

Choot	ing By Pe	riod
1 st FG%	11-25	44.0%
3PT%	5-11	45.5%
FT%	3-4	75%
2 nd FG%	14-25	56.0%
3PT%	5-12	41.7%
FT%	9-13	69.2%
GM FG%	25-50	50.0%
3PT%	10-23	43.5%
FT%	12-17	70.6%
Dead	Ball Rebo	unds: 1, 0

Technical Fouls::NONE

	ILL	AWOI	Points from	ILL	IOWA				
Biggest lead	0 (1St E-10)	10 (2 nd 0:12)			-	Period b	y Pe	riod S	coring
	. (/	,	Tuttiovers	9	13		1st	2nd	TOT
Best Scoring Run	8(1st 10:05)	11(2 nd 0:12)	Paint	32	30				0.5
Lead Changes		14	Second Chance	14	9	ILL	31	34	65
Times Tied		8	Fast Breaks	5	15	IOWA	30	42	72
Time with Lead	15:42	19:02	Bench	29	0	IOWA	30	42	12

Game 24 - Iowa 96, Nebraska 72

Nebra	ıska - 72		Re	cord: 7-	16 (2-1	0)												
				FG	3P	FT	Re	bou	nds	Fo	uls	TP	40	то	ет	Blo	cks	+/-
NO.	Name		Min	M-A	M-A	M-A	OR	DR	TOT	PF	FD	11-	AS	10	31	BS	BA	+/-
24	Yvan Ouedraogo	T	18:36	1-5	0-0	0-0	4	0	4	1	0	2	0	0	0	0	1	-9
3	Cam Mack	G	31:27	5-12	1-5	2-2	0	4	4	3	3	13	3	5	3	1	0	-30
11	Dachon Burke	G	22:12	5-10	0-1	2-2	2	2	4	1	5	12	0	2	1	0	1	-29
22	Haanif Cheatham	G	14:45	0-2	0-0	0-0	0	0	0	2	0	0	1	0	0	0	0	-29
34	Thorir Thorbjarnarson	G	23:08	2-6	0-3	2-2	0	1	1	3	1	6	1	1	2	0	0	-35
1	Kevin Cross		16:26	1-6	0-4	2-2	0	5	5	3	1	4	5	2	0	0	0	-12
23	Jervay Green		26:17	8-12	2-5	0-0	1	6	7	0	2	18	2	1	0	0	0	7
30	Charlie Easley		14:46	2-5	1-3	2-2	0	2	2	0	1	7	3	1	1	0	0	8
25	Matej Kavas		21:23	2-6	1-4	1-3	0	3	3	1	2	6	0	0	0	0	0	9
0	Akol Arop		11:00	2-2	0-0	0-1	2	1	3	3	2	4	0	0	0	1	0	0
Tear	[eam							1	3			0		0				
Tota	otals 28-66 5-25 11-						11	25	36	17	17	72	15	12	7	2	2	-24

	·												Te	echn	ical	Fou	ls::N	ONE				
owa	- 96		Re	cord: 1	7-7 (8-5)																	
				FG	3P	FT	Re	bou	nds	Fo	uls	ΤP	AS		~=	Blo	cks	,	Shoo	ting		
NO.	Name		Min	M-A	M-A	M-A	OR	DR	тот	PF	FD	IP	AS	10	51	BS	BA	+/-	1st FG%			
55	Luka Garza	С	26:39	9-13	2-4	2-3	2	6	8	2	5	22	2	2	2	1	0	33	3PT9	6		
1	Joe Toussaint	G	23:29	3-5	0-1	0-0	0	1	1	2	3	6	3	1	2	0	0	32	FT%			
5	CJ Fredrick	G	29:05	2-9	2-6	0-0	1	2	3	2	0	6	3	1	1	0	0	32	2 nd FG%			
10	Joe Wieskamp	G	28:10	10-15	2-4	8-8	1	6	7	0	5	30	3	0	2	1	1	35	3PT%	6		
30	Connor McCaffery	G	26:53	3-6	2-4	0-0	0	0	0	3	0	8	4	0	3	0	0	27	FT%			
15	Ryan Kriener		14:41	2-3	0-0	0-0	2	5	7	2	0	4	1	1	0	0	0	6	GM FG%			
4	Bakari Evelyn		16:31	1-7	1-4	2-2	1	1	2	4	1	5	2	1	0	0	1	-8	3PT9	6		
35	Cordell Pemsl		11:35	1-1	0-0	1-2	1	3	4	0	2	3	1	1	1	0	0	-1	FT%			
13	Austin Ash		09:02	2-5	2-5	2-2	0	2	2	1	1	8	0	0	0	0	0	-8	Dea	d B		
20	Riley Till		06:37	1-3	0-0	0-0	0	1	1	0	0	2	1	0	0	0	0	-12				
0	Michael Baer		03:39	0-1	0-0	0-0	1	0	1	1	0	0	0	0	0	0	0	-8				
24	Nicolas Hobbs		03:39	1-4	0-0	0-0	0	1	1	0	0	2	0	1	0	0	0	-8				
Tear	am						4	1	5			0		0								
Tota	ls			35-72	11-28	15-17	13	29	42	17	17	96	20	8	11	2	2	24				
							•				Technical Fouls::NONE											

0	Journa Dy .	ciiou
1 st FG	% 16-35	45.7%
3P1	Γ% 5-16	31.3%
FT ^c	% 4-5	80%
2 nd FG	% 19-37	51.4%
3P1	Γ% 6-12	50.0%
FT9	% 11-12	91.7%
GM FG	% 35-72	48.6%
3P1	Γ% 11-28	39.3%
FT ^c	% 15-17	88.2%
D	ead Ball Rel	bounds: 1, 0

Shooting By Period

1st FG% 12.34 35.3%
3PT% 1-10 10.0%
FT% 5-5 100%
2nd FG% 16-32 50.0%
3PT% 4-15 26.7%
FT% 6-9 66.7%
GM FG% 28-66 42.4%
3PT% 5-25 20.0%
FT% 11-14 78.6%
Dead Bill Rebounds: 1.0
Dead Bill Rebounds: 1.0

	NEB	IOWA							
E			Points from	NEB	IOWA	Period b	v Pe	riod S	corina
	,	38 (2 nd 6:54)	Turriovers	10	19			2nd	TOT
Best Scoring Run	12(1st 5:41)	13(1st 16:28)	Paint	44	40				
Lead Changes		0	Second Chance	6	14	NEB	30	42	72
Times Tied		1	Fast Breaks	12	20	IOWA	44	55	96
Time with Lead	00:00	38:49	Bench	39	24	IOWA	41	55	96



2019-20 Iowa Men's Basketball Combined Team Statistics In Conference games

Page 1/1 as of Feb 09, 2020

Game Records

Record	Overall	Home	Away	Neutral
ALL GAMES	8-5	7-0	1-4	0-1
CONFERENCE	8-5	7-0	1-4	0-1
NON-CONFERENCE	0-0	0-0	0-0	0-0

Score by Periods

l	Team	1st	2nd	ОТ	тот
l	lowa	477	535	0	1012
l	Opponents	489	490	0	979

Team Box Score

Na	Player				Tota	l	3-Poi	nt	F-Thr	ow		Rebo	ounds	3								
NO.	Player	GP-GS	MIN	AVG	FG-FGA	FG%	3FG-FGA	3FG%	FT-FTA	FT%	OFF	DEF	TOT	AVG	PF	DQ	Α	то	BLK	STL	PTS	AVG
55	GARZA, Luka	13-13	415:47	32.0	127-235	.540	18-50	.360	67-97	.691	47	78	125	9.6	37	0	10	23	21	12	339	26.1
10	WIESKAMP, Joe	13-13	438:24	33.7	76-163	.466	29-73	.397	53-61	.869	19	68	87	6.7	21	0	22	19	8	15	234	18.0
5	FREDRICK, CJ	11-11	338:08	30.7	40-90	.444	21-51	.412	16-19	.842	7	16	23	2.1	18	0	29	17	1	6	117	10.6
15	KRIENER, Ryan	13-2	254:09	19.5	37-70	.529	6-23	.261	10-13	.769	22	28	50	3.8	24	0	15	16	9	3	90	6.9
1	TOUSSAINT, Joe	13-11	271:38	20.9	34-92	.370	3-14	.214	19-24	.792	10	20	30	2.3	28	0	36	27	1	16	90	6.9
30	MCCAFFERY, Connor	13-13	397:27	30.6	21-70	.300	15-44	.341	13-17	.765	13	49	62	4.8	37	0	44	11	0	13	70	5.4
3	BOHANNON, Jordan	2-2	54:24	27.2	3-15	.200	2-8	.250	0-0	.000	0	5	5	2.5	5	0	13	1	0	0	8	4.0
13	ASH, Austin	4-0	13:27	3.4	3-8	.375	3-8	.375	2-2	1.000	0	3	3	0.8	2	0	1	1	0	0	11	2.8
35	PEMSL, Cordell	13-0	150:32	11.6	7-16	.438	1-4	.250	10-12	.833	10	26	36	2.8	10	0	20	14	3	4	25	1.9
4	EVELYN, Bakari	13-0	222:37	17.1	6-37	.162	5-26	.192	5-6	.833	5	16	21	1.6	27	0	32	12	1	1	22	1.7
24	HOBBS, Nicolas	2-0	05:18	2.7	1-4	.250	0-0	.000	0-0	.000	0	1	1	0.5	0	0	0	1	0	0	2	1.0
20	TILL, Riley	8-0	32:17	4.0	2-5	.400	0-0	.000	0-0	.000	1	2	3	0.4	4	0	2	2	1	1	4	0.5
0	BAER, Michael	2-0	05:51	2.9	0-1	.000	0-0	.000	0-0	.000	1	0	1	0.5	1	0	0	0	0	0	0	0.0
Tea	im										22	23	45					4				
Tot	al	13	2600		357-806	.443	103-301	.342	195-251	.777	157	335	492	37.8	214	0	224	148	45	71	1012	77.8
Op	ponents	13	2600		356-791	.450	108-331	.326	159-227	.700	135	320	455	35.0	237	6	211	139	49	75	979	75.3

Team Statistics

	IOWA	OPF
Scoring	1012	979
Points per game	77.8	75.3
Scoring margin	+2.5	-
Field goals-att	357-806	356-791
Field goal pct	.443	.450
3 point fg-att	103-301	108-331
3-point FG pct	.342	.326
3-pt FG made per game	7.9	8.3
Free throws-att	195-251	159-227
Free throw pct	.777	.700
F-Throws made per game	15.0	12.2
Rebounds	492	455
Rebounds per game	37.8	35.0
Rebounding margin	+2.8	-
Assists	224	211
Assists per game	17.2	16.2
Turnovers	148	139
Turnovers per game	11.4	10.7
Turnover margin	-0.7	-
Assist/turnover ratio	1.5	1.5
Steals	71	75
Steals per game	5.5	5.8
Blocks	45	49
Blocks per game	3.5	3.8
Winning streak	1	-
Home win streak	7	-
Attendance	88983	64625
Home games-Avg/Game	7-12712	5-12925
Neutral site-Avg/Game	-	1-7881

Team Results

ream nesures				
Date	Opponent		Score	Att.
12/06/2019	at Michigan	L	91-103	12707
12/09/2019	Minnesota	W	72-52	10442
01/04/2020	vs Penn St.	L	86-89	7881
01/07/2020	at Nebraska	L	70-76	14722
01/10/2020	Maryland	W	67-49	11721
01/14/2020	at Northwestern	W	75-62	6023
01/17/2020	Michigan	W	90-83	14136
01/22/2020	Rutgers	W	85-80	10006
01/27/2020	Wisconsin	W	68-62	12566
01/30/2020	at Maryland	L	72-82	16369
02/02/2020	Illinois	W	72-65	15056
02/05/2020	at Purdue	L	68-104	14804
02/08/2020	Nebraska	W	96-72	15056





2019-20 Iowa Men's Basketball Combined Team Statistics All games

Page 1/1 **as of Feb 09, 2020**

Game Records

Record	Overall	Home	Away	Neutral
ALL GAMES	17-7	12-1	3-4	2-2
CONFERENCE	8-5	7-0	1-4	0-1
NON-CONFERENCE	9-2	5-1	2-0	2-1

Score by Periods

	Team	1st	2nd	ОТ	тот
	Iowa	908	991	0	1899
l	Opponents	840	880	0	1720

Team Box Score

NI -	Diamer				Tota		3-Poi	nt	F-Thr	ow		Rebo	unds									
NO.	Player	GP-GS	MIN	AVG	FG-FGA	FG%	3FG-FGA	3FG%	FT-FTA	FT%	OFF	DEF	TOT	AVG	PF	DQ	Α	то	BLK	STL	PTS	AVG
55	GARZA, Luka	24-24	736:43	30.7	213-385	.553	29-76	.382	100-153	.654	85	152	237	9.9	55	0	24	41	40	20	555	23.1
10	WIESKAMP, Joe	24-24	764:39	31.9	125-273	.458	48-126	.381	72-85	.847	38	109	147	6.1	33	0	43	38	14	28	370	15.4
5	FREDRICK, CJ	21-21	605:46	28.8	80-160	.500	42-89	.472	33-42	.786	15	28	43	2.0	35	0	58	30	4	17	235	11.2
3	BOHANNON, Jordan	10-6	250:06	25.0	25-84	.298	20-61	.328	18-18	1.000	1	15	16	1.6	17	0	33	11	0	8	88	8.8
15	KRIENER, Ryan	24-3	415:53	17.3	68-118	.576	10-30	.333	28-37	.757	39	58	97	4.0	38	0	24	31	13	8	174	7.3
1	TOUSSAINT, Joe	24-13	433:14	18.1	55-150	.367	5-27	.185	46-57	.807	16	33	49	2.0	45	0	65	45	1	31	161	6.7
30	MCCAFFERY, Connor	24-24	701:16	29.2	43-126	.341	23-72	.319	38-49	.776	17	88	105	4.4	63	1	89	21	3	25	147	6.1
2	NUNGE, Jack	5-5	88:20	17.7	12-33	.364	3-14	.214	3-4	.750	7	16	23	4.6	7	0	9	6	0	1	30	6.0
22	MCCAFFERY, Patrick	2-0	26:44	13.4	3-10	.300	0-4	.000	0-0	.000	2	3	5	2.5	2	0	1	0	0	1	6	3.0
35	PEMSL, Cordell	22-0	267:32	12.2	15-39	.385	1-4	.250	22-32	.688	16	45	61	2.8	23	0	29	19	6	6	53	2.4
4	EVELYN, Bakari	24-0	389:38	16.2	16-63	.254	12-45	.267	12-15	.800	9	26	35	1.5	40	0	46	29	1	8	56	2.3
13	ASH, Austin	7-0	19:38	2.8	3-10	.300	3-9	.333	2-2	1.000	0	3	3	0.4	3	0	1	2	0	1	11	1.6
20	TILL, Riley	14-0	73:31	5.3	3-10	.300	0-0	.000	3-9	.333	4	7	11	0.8	8	0	4	3	5	3	9	0.6
0	BAER, Michael	4-0	13:57	3.5	1-2	.500	0-0	.000	0-2	.000	2	3	5	1.3	2	0	0	0	0	0	2	0.5
24	HOBBS, Nicolas	5-0	13:03	2.6	1-6	.167	0-1	.000	0-0	.000	0	1	1	0.2	1	0	0	2	0	0	2	0.4
Tea	am										37	41	78					8				
Tot	tal	24	4800		663-1469	.451	196-558	.351	377-505	.747	288	628	916	38.2	372	1	426	286	87	157	1899	79.1
Op	ponents	24	4800		632-1461	.433	184-580	.317	272-373	.729	242	587	829	34.5	459	10	354	299	85	147	1720	71.7

Team Statistics

	IOWA	OPP
Scoring	1899	1720
Points per game	79.1	71.7
Scoring margin	+7.5	-
Field goals-att	663-1469	632-1461
Field goal pct	.451	.433
3 point fg-att	196-558	184-580
3-point FG pct	.351	.317
3-pt FG made per game	8.2	7.7
Free throws-att	377-505	272-373
Free throw pct	.747	.729
F-Throws made per game	15.7	11.3
Rebounds	916	829
Rebounds per game	38.2	34.5
Rebounding margin	+3.6	-
Assists	426	354
Assists per game	17.8	14.8
Turnovers	286	299
Turnovers per game	11.9	12.5
Turnover margin	+0.5	-
Assist/turnover ratio	1.5	1.2
Steals	157	147
Steals per game	6.5	6.1
Blocks	87	85
Blocks per game	3.6	3.5
Winning streak	1	-
Home win streak	11	-
Attendance	155440	99853
Home games-Avg/Game	13-11957	7-14265
Neutral site-Avg/Game	1 -	4-6101

Team Results

Date	Opponent		Score	Att.
11/08/2019	SIUE	W	87-60	10300
11/11/2019	DePaul	L	78-93	9961
11/15/2019	Oral Roberts	w	87-74	11021
11/21/2019	North Florida	W	83-68	9389
11/24/2019	Cal Poly	w	85-59	10730
11/28/2019	vs Texas Tech	W	72-61	4855
11/29/2019	vs San Diego St.	L	73-83	4855
12/03/2019	at Syracuse	W	68-54	20844
12/06/2019	at Michigan	L	91-103	12707
12/09/2019	Minnesota	W	72-52	10442
12/12/2019	at Iowa St.	w	84-68	14384
12/21/2019	vs Cincinnati	W	77-70	6814
12/29/2019	Kennesaw St.	w	93-51	15056
01/04/2020	vs Penn St.	L	86-89	7881
01/07/2020	at Nebraska	L	70-76	14722
01/10/2020	Maryland	W	67-49	11721
01/14/2020	at Northwestern	w	75-62	6023
01/17/2020	Michigan	W	90-83	14136
01/22/2020	Rutgers	w	85-80	10006
01/27/2020	Wisconsin	W	68-62	12566
01/30/2020	at Maryland	L	72-82	16369
02/02/2020	Illinois	W	72-65	15056
02/05/2020	at Purdue	L	68-104	14804
02/08/2020	Nebraska	w	96-72	15056

