

March 4, 2006				#25 Wisconsin at #23/24 Iowa			Carver-Hawkeye Arena			
Iowa Hawkeyes (21-8, 10-5)							Pts.	Reb.	FG%	FT%
44	Greg Brunner	F	6-7	240	Sr.	Charles City, IA (Charles City)	14.5	9.9	.457	.714
34	Erek Hansen	C	6-11	220	Sr.	Bedford, TX (Kirkwood, IA CC)	6.9	3.8	.590	.679
1	Adam Haluska	G	6-5	210	Jr.	Carroll, IA (Carroll)	14.0	4.6	.413	.842
2	Jeff Horner	G	6-3	185	Sr.	Mason City, IA (Mason City)	12.7	3.9	.359	.740
35	Mike Henderson	G	6-2	190	Jr.	Waterloo, IA (East)	7.9	4.1	.494	.704
Wise	consin Badgers (1	19-9, 9-	6)							
5	Jason Chappell	C	6-10	240	Jr.	New Berlin, WI (West)	4.6	4.5	.414	.719
32	Brian Butch	F	6-11	240	So.	Appleton, WI (West)	10.1	6.0	.500	.629
42	Alando Tucker	F	6-6	210	Jr.	Lockport, IL (Township)	19.3	5.7	.462	.543
4	Ray Nixon	G	6-7	220	Sr.	Milwaukee, WI (Dominican)	6.3	1.6	.428	.688
23	Kammron Taylor	G	6-2	175	Jr.	Minneapolis, MN (North)	14.8	3.1	.391	.832

THE SETTING

Iowa (21-8, 10-5) closes the regular season Saturday, March 4, hosting Wisconsin (19-9, 9-6). Game time is 3:40 p.m. in Carver-Hawkeye Arena (15,500). The game is sold out.

Iowa defeated Penn State 65-38 Wednesday in Iowa City. Wisconsin lost a 74-65 decision at Michigan State Thursday night.

ON THE AIR

Radio: Iowa games are broadcast on the Hawkeye Radio Network. Gary Dolphin handles the play-by-play with color commentator Bob Hansen. The Hawkeye Radio Network coverage includes a 60-minute pre-game show.

Television: ESPN Regional will carry the game to a network of stations throughout the Big Ten viewing area, including KGAN Cedar Rapids, KDSM Des Moines, WBQD Quad Cities, KIMT Mason City and KYOU Ottumwa. Wayne Larrivee and Mike Kelley will call the action.

IOWA HISTORY

Iowa has played 2,372 games since beginning basketball in 1902. Overall Iowa's record is 1,417-955 (.597). That includes an 887-306 (.744) record in home games, a 529-649 (.449) record in games away from Iowa City, a 674-658 (.506) mark in Big Ten games and a 293-80 (.786) record in Carver-Hawkeye Arena.

IN THE RANKINGS

Iowa is ranked 23rd by the Associated Press and 24th in the ESPN/USA Today coaches poll. Iowa has been ranked as high as 12th (AP, 12/5/05), its highest ranking since early in the 2001-02 season. Iowa, that season, moved as high as seventh (Nov. 26) in the Associated Press rankings and eighth (Nov. 19) in the coaches poll.

Wisconsin is ranked 25th in the coaches poll.

IOWA IN CARVER-HAWKEYE ARENA

Iowa has compiled a 293-80 (.786) record in Carver-Hawkeye Arena. Iowa is 139-67 (.675) in Big Ten games and 154-13 (.922) in non-Big Ten games. Iowa has drawn over 5.4 million fans for men's basketball since the arena opened in 1983. Iowa has posted an 85-25 (.772) home record under Coach Steve Alford, including a 51-4 (.927) mark in non-conference home games.

Iowa's current streak of 23 consecutive non-conference home wins ranks 14th-longest among Division I programs. That streak dates back to the final home game of the 2002-03 season, an NIT loss to Georgia Tech.

Schedule/Results

Record: 21-8, 10-5

* Nov. 14	MD-Eastern Shore	W	86-41
* Nov. 15	Colgate	W	73-51
&Nov. 21	Kentucky	W	67-63
&Nov. 22	Texas	L	59-68
Nov. 26	Texas-San Antonio	W	79-46
Nov. 30	N.C. State	W	45-42
+ Dec. 2	Fairfield	W	75-59
+Dec. 3	Valparaiso	W	72-59
Dec. 6	at No. Iowa (OT)	L	63-67
Dec. 9	at Iowa State	L	60-72
Dec. 17	Arizona State	W	62-43
Dec. 20	Drake	W	65-60
Dec. 22	Robert Morris	W	73-51
Dec. 30	at Saint Louis	W	60-50
Jan. 5	at Wisconsin	L	52-66
Jan. 7	Illinois	W	63-48
Jan. 14	at Penn State	W	80-76
Jan. 18	Minnesota (3 OT)	W	76-72
Jan. 21	at Michigan State	L	55-85
Jan. 24	Indiana	W	73-60
Jan. 28	Ohio State	W	67-62
Feb. 1	at Purdue	W	77-68
Feb. 4	Michigan	W	94-66
Feb. 8	at Northwestern	L	48-51
Feb. 11	at Indiana	W	70-67
Feb. 14	Michigan State	W	66-54
Feb. 18	at Minnesota	L	61-74
Feb. 25	at Illinois	L	59-71
Mar. 1	Penn State	W	65-38
Mar. 4	Wisconsin, 3:40 pr	m	
Mar. 9-12	Big Ten Tournamen	ıt	

* - - Guardians Classic, Iowa City, IA

& - - Guardians Classic, Kansas City, MO

+ - - Hawkeye Challenge

All times listed are Central Time

Coach Steve Alford

Steve Alford (pronounced ALL-ford) is in his seventh season as the head coach at the University of Iowa and his 15th season as a college head coach. Alford holds a career record of 287-168 (.631), including a 131-91 (.590) record at Iowa, a 78-29 (.729) record in four seasons (1992-95) at Div. III Manchester College and a four-year record (1996-99) of 78-48 (.619) at Southwest Missouri State. He has led Iowa to six straight winning seasons and three seasons of 20 or more wins.



Alford ranks fourth among Iowa's head basketball coaches in total wins. He is 51-60 (.459) in Big Ten games. Alford is 8-6 in the NCAA Tournament (3-3 in Division I and 5-3 in Division III) and 2-4 in the NIT. His record in the Big Ten Tournament is 10-5 in six seasons and his 10 wins rank as the most among all Big Ten coaches in the event. Iowa won the tournament in 2001, returned to the title game in 2002 and just missed the championship game in 2005.

Alford led Iowa into the second round of the 2001 NCAA Tournament in his second season and the Hawkeyes returned to the NCAA Tournament in 2005. Iowa advanced to the NIT in 2002, 2003 and 2004.

Alford led Southwest Missouri State to the NCAA Sweet 16 in 1999 and in 1995 Manchester advanced to the NCAA championship game before suffering its first defeat of the season.

Alford is a 1987 graduate of Indiana, where he led the Hoosiers to the 1987 NCAA title. Alford was a member of the 1984 U. S. Olympic team that earned the Gold Medal and he was the 26th player selected in the NBA Draft following his senior season. Alford played four seasons in the NBA before beginning his coaching career.

At Indiana, Alford started 120 of 125 games in four seasons. He served as team captain in 1987 when the Hoosiers were 30-4. Steve concluded his college career as Indiana's all-time scoring leader with 2,438 points and he holds the Indiana record for career steals with 178. He was a consensus first team All-American and the Big Ten MVP as a senior.

Alford is a member of the Manchester College M Association Hall of Fame and the Indiana University Athletics Hall of Fame. In 2001 he was named one of the "Top 50 Athletes" in the history of the state of Indiana and was selected as a member of the 15-man Indiana University all-Century team. In 2004 he was one of five players selected to ESPN's Big Ten Conference Silver Anniversary team.

Alford is 4-10 vs. Wisconsin (3-10 while at Iowa) and 3-8 vs. Badger Coach Bo Ryan.

IOWA STRENGTH OF SCHEDULE

Iowa is 14th in the RPI Index and 21st in the Sagarin Ratings. Iowa's strength of schedule is 26th in the RPI Index and 25th by Sagarin. Iowa has posted an 8-5 record while playing 13 games against top 50 teams in the RPI Index.

Iowa is one of six teams nationally with as many as 13 games against top 50 teams. Connecticut is the only team that has more than eight wins against top 50 teams.

Iowa Quick Facts

Location: Iowa City, IA

Founded: 1847 **Enrollment:** 29,697

President:
Athletic Director:
Conference:
Bob Bowlsby
Big Ten

Home Arena: Carver-Hawkeye (15,500)

All-Time Record: 1,417-955 (.597) **All-Time Big Ten Record:** 674-658 (.506)

NCAAAppearances: 21 NCAATournament Record: 27-23

Head Coach: Steve Alford

Record At Iowa: 131-91, .590 (7th season) **Career Record:** 287-168, .631 (15th season)

Big Ten Record: 51-60 (.459)

Associate Head Coach:
Craig Neal (Georgia Tech)
Assistant Coaches:
Greg Lansing (South Dakota)
Brian Jones (Northern Iowa)

Dir. of Basketball Operations: Rich Walker (Bowling Green)

Trainer: John Streif

Sports Information: Phil Haddy/Steve Roe

Sports Info. Telephone: 319-335-9411 **Sports Info. FAX:** 319-335-9417

Internet Address: www.hawkeyesports.com

SENIOR RECOGNITION

Seven senior members of the Iowa basketball program will be recognized in a short ceremony following Saturday's game. The senior players include Greg Brunner (Charles City), Erek Hansen (Bedford, TX), Jeff Horner (Mason City), Doug Thomas (Pasadena, CA) and Justin Wieck (North Liberty), along with managers Mike Freeman (Cedar Rapids) and Brett Kozishek (Williamsburg).

Start to finish video of the post-game activities will be available at 2 p.m. Sunday at hawkeyesports.com, the official world wide web site of the Iowa Hawkeyes.

IOWA SETS ARENA WIN STREAK

Iowa has won 17 straight games in Carver-Hawkeye Arena, setting a school record for consecutive wins in the facility, which opened in 1983. Iowa won its final home contest last season vs. Ohio State and all 16 home dates this season. Iowa's last home loss was a 75-65 decision to Illinois on Feb. 19, 2005. The 16 wins this season ties the record for home wins in a season, as the Hawkeyes also won 16 home games in 1985.

Iowa's initial 15-game win streak in the arena began Jan. 25, 1986 with a 79-69 win over Indiana and ended with an 80-76 loss to Ohio State on Jan. 24, 1987. The streak began with Coach George Raveling and ended with Coach Tom Davis. The current 17-game win streak includes nine non-conference and eight conference wins.

Iowa's current streak ranks as the longest in the Big Ten and fifth-longest in the nation. Iowa's record of 24 consecutive home wins began in the 1946-47 season and ended during the 1948-49 campaign.

Iowa Basketball Roster

No.	Name	Pos	Ht.	Wt.	Yr.	Hometown (High School)	The Latest Scoop
1 *	Adam Haluska	G	6-5	210	Jr.	Carroll, IA (Carroll)	11 points & 4 rebounds in win over Penn St.
2 ***	Jeff Horner	G	6-3	185	Sr.	Mason City, IA (Mason City)	7 rebounds & 4 assists in win over Penn St.
4 *	J.R. Angle	G/F	6-7	205	So.	Franklin, IN (Indian Creek)	Redshirting in 2005-06
5 *	Alex Thompson	F	6-9	225	So.	Ames, IA (Ames)	Career-high 6 assists & 5 rebounds vs. PSU
11	Tony Freeman	G	6-1	185	Fr.	Maywood, IL (St. Joseph's)	5 points in win over Penn State
13 *	Justin Wieck	F	6-6	185	Sr.	North Liberty, IA (Kirkwood CC)	One rebound & one assist in win over Mich.
14	Brett Wessels	G	6-3	190	Fr.	Bettendorf, IA (Bettendorf)	2 assists in win over Michigan
15	Dan Bohall	G	6-4	185	Fr.	Sioux City, IA (East)	Redshirting in 2005-06
20	Ryan Kennedy	F	6-7	210	Jr.	Des Moines, IA (Roosevelt)	In second year as a walk-on
23 *	Doug Thomas	F	6-8	245	Sr.	Pasadena, CA (Southeastern CC)	4 points & 3 rebounds at Minnesota
25 *	Carlton Reed	G	6-4	180	So.	Waterloo, IA (East)	3 points in win over Michigan
34 **	Erek Hansen	C	6-11	220	Sr.	Bedford, TX (Kirkwood CC)	15 points, 3 rebounds & 2 blocks vs. PSU
35 **	Mike Henderson	G	6-2	190	Jr.	Waterloo, IA (East)	16 points, 3 rebounds & 2 assists vs. PSU
44 ***	Greg Brunner	F	6-7	245	Sr.	Charles City, IA (Charles City)	8 points & 10 rebounds in win over Penn St.
52	Kurt Looby	F/C	6-10	210	Jr.	St. John's, Antigua (Tyler, TX CC)	Slated to redshirt in 2005-06
53 *	Seth Gorney	C	7-0	245	So.	Vandalia, OH (Butler)	4 points at Minnesota

ON THE LINE . . .

With a win to close the regular season Saturday, Iowa would:

- Earn win No. 22 on the season, matching the 1995-96 team as the most recent to earn 22 regular season wins.
- Earn Big Ten win No. 11, the most for an Iowa team since the 1996-97 team won 12 conference games. Iowa's 10 wins this season are the most for Iowa since the Big Ten went to a 16-game league schedule in 1998.
- Clinch no worse than a No. two seed in the Big Ten Tournament. Iowa's best seed in the event was the No. four seed in 2004. A loss to Wisconsin will give Iowa the No. four seed in the Big Ten Tournament.
- Clinch no worse that a tie for second place in the regular season standings, with a chance to tie Ohio State, which closes the season Sunday vs. Purdue, for the league title. Iowa has not placed as high as second in the regular season since earning a tie for second with a 12-6 record in 1997.
- Earn a win over its ninth top 25 opponent of the season and defeat its seventh ranked opponent in Carver-Hawkeye Arena. Iowa has set school records for home wins and total wins over ranked opponents this season.
- Complete its first-ever undefeated home season in Carver-Hawkeye Arena, which opened in 1983, and its first undefeated home season since 1966.
- Complete the seventh season in Iowa history with an undefeated home record. Iowa was undefeated at home in 1902 (3-0), 1926 (9-0), 1945 (11-0), 1948 (12-0), 1950 (6-0) and 1966 (12-0).
- Establish a school record of 17 home wins in one season. The record of 16 was established in 1985 and tied with the 65-38 win over Penn State earlier this week.
- Improve its overall home winning streak to 18 games, a streak that ranks fifth longest in the nation.

HOME WIN STREAK IS BEST EVER

For the only time in its basketball history, Iowa has posted 16 consecutive home wins in a single season. Iowa's last undefeated home season was in 1965-66 when the Hawkeyes won all 12 home games. Iowa also won 16 home games in 1985, but not the initial 16 games.

Iowa has never completed a perfect record in Carver-Hawkeye Arena, which opened in January, 1983. Iowa lost just one home game in 1993 (15-1) and 1996 (14-1).

WISCONSIN COACH BO RYAN

Bo Ryan is in his fifth season at Wisconsin after leading the Badgers to back-to-back Big Ten regular season titles in 2002 and 2003. The Badgers won the Big Ten Tournament title in 2004. He was named Big Ten Conference Coach of the Year in both 2003 and 2004. Ryan has posted a 112-46 record with the Badgers.

Ryan is in his 22nd season as a college head coach, with a career record of 495-149. Ryan moved to Madison after posting a 30-27 record in two seasons at Wisconsin-Milwaukee. Ryan's UW-Milwaukee team posted a 15-13 record in 2001, including a narrow 83-79 loss to Iowa in Iowa City.

Ryan was the head coach at Wisconsin-Platteville for 15 seasons, leading that school to four NCAA Division III national titles (1991, 1995, 1998, 1999) and eight conference titles. Overall his record at Platteville was 353-76.

Ryan has been named national Coach of the Year four times. He is the winningest coach in Division III history and was the winningest coach in the NCAA (all divisions) in the 1990's. He served as an assistant coach for the gold-medal winning USA team at the 1995 World University Games and an assistant coach for the gold-medal winning North team at the 1993 U.S. Olympic Festival.

Ryan previously was an assistant at Wisconsin for eight seasons (1977-84), working under Bill Cofield and Steve Yoder.

Ryan is 7-3 vs. Iowa (7-2 while at Wisconsin) and 8-3 vs. Hawkeye Coach Steve Alford.

ALFORD MOVES TO FOURTH

Coach Steve Alford has collected 131 victories as Iowa's head coach, a total that ranks fourth on Iowa's list of coaches in career wins. Alford, earlier this season, moved past Bucky O'Connor, Iowa's head coach from 1952-58 (he also was Iowa's head coach for 11 games in 1950), who earned 114 wins as Iowa's basketball coach.

Iowa's top three coaches in career wins are Tom Davis (269), Lute Olson (168) and Rollie Williams (139). Following is a list of Alford's significant career victories:

No.	Opponent, result	Date
1	Manchester 82, Denison 63	12/29/91
50	Manchester 87, Huntington 63	11/22/94
100	SW MO State 75, NW State 73	12/10/96
150	SW MO State 89, Wichita State 58	1/31/99
200	Iowa 78, Iowa State 53	12/08/01
250	Iowa 88, Centenary 53	12/03/04
256	Iowa 73, Air Force 63	12/28/04
	(No. 100 as Iowa's head coach)	
287	Iowa 65, Penn State 38	3/1/06
	(Win No. 131 as Iowa's head coac	eh)

COACHES MET FOR DIVISION III TITLE

Iowa Coach Steve Alford and Wisconsin Coach Bo Ryan first coached against each other in the NCAA Division III championship game in 1995. In that game, Ryan's Wisconsin-Platteville team defeated Alford's Manchester College team by a 69-55 margin.

Alford and Ryan also met in 2001 when Alford's second Iowa team opened the season with an 83-79 win over Ryan's Wisconsin-Milwaukee team in Iowa City.

THE SERIES

Iowa holds a 75-69 advantage in the series that began with a 30-9 Wisconsin win in 1909, but the Badgers have won the last six meetings. Wisconsin defeated Iowa 66-52 in Madison on Jan. 5 to start Big Ten play. The Badgers won both meetings last season by three points, 72-69 in Madison during the regular season and 59-56 in the 2005 Big Ten Conference Tournament semi-finals.

Wisconsin won 54-52 in Iowa City in the only meeting in 2004 and the Badgers won both meetings in 2003, 74-61 in Madison and 61-53 in Iowa City.

Iowa won two of three meetings in 2002, the first time the teams had ever met three times in the same season. In 2002, the Hawkeyes won in Iowa City and lost in Madison before defeating the Badgers in the quarter-finals of the Big Ten Tournament in Indianapolis. Iowa and Wisconsin have met three times at the Big Ten Tournament, with the Badgers winning twice. Wisconsin won in Chicago in 1999 and 2005 and Iowa won in Indianapolis in 2002.

Iowa holds a 47-22 advantage in Iowa City, including a 13-7 mark in Carver-Hawkeye Arena. Wisconsin has won five of the last six meetings in Iowa City, with Iowa winning in 2002 before the Badgers won again in 2003 and 2004.

History & Record Book Online

Iowa's History and Record Book, the supplement to the 2005-06 basketball media guide, is available online at hawkeyesports.com, the official website of the University of Iowa athletic department. After opening the Iowa website, click on Men's Basketball on the left side of the page. Once at the basketball site, click on the History and Record Book on the right side of the page under the Stats and More heading. Copies of the History and Record Book are also available through the UI Sports Information office.

IOWA, BADGER NOTES

- Iowa's Steve Alford holds a 12-10 record vs. Wisconsin as a player and coach. Indiana won all eight games vs. Wisconsin during Alford's playing career. As a coach, Alford is 4-10 vs. the Badgers. Alford's Southwest Missouri State team defeated Wisconsin in the first round of the 1999 NCAA Tournament and Wisconsin has won 10 of the 14 meetings since Alford became the Iowa coach.
- Wisconsin Assistant Coach Gary Close was an assistant coach at Iowa for 13 seasons (1987-99). He later was the head boys basketball coach at Regina High School in Iowa City for three years, leading his team to the state tournament his last two seasons.
- Will Ryan, Wisconsin's Director of Basketball Operations, is the oldest son of Badger Coach Bo Ryan. Will Ryan played under his father at both Wisconsin-Platteville and Wisconsin-Milwaukee.

IOWA FALLS AT WISCONSIN

Poor shooting from the field in the second half proved to be the difference as Iowa dropped a 66-52 decision at Wisconsin Jan. 5 to open Big Ten play. The Hawkeyes shot 46.2% from the field while building a 34-32 halftime advantage, including 57.1% (4-7) from three-point range. But that changed in the final 20 minutes. The Hawkeyes misfired on their first 13 field goal attempts before Jeff Horner connected on a three-pointer with 11:46 to play. By that time, the Badgers had built a seven point advantage. After Wisconsin answered with a three-pointer, Iowa was never closer than 10 points.

The Hawkeyes made just 5-30 (16.7%) of their field goal attempts in the second half and shot 30.4% for the game. The 18 points in the second half is the lowest second half total for a Steve Alford coached Iowa team. Iowa also made just 1-10 three-point attempts in the second half.

Iowa stayed in the contest by hitting 13-17 free throws, by holding a 41-36 rebounding advantage and by committing just 11 turnovers. Wisconsin shot 46.7% from the field in the game, becoming just the fifth Iowa opponent in 15 games to shoot 40% or better from the field.

Horner and Adam Haluska led Iowa's scoring attack with 11 points each, while Doug Thomas came off the bench to add 10 points and eight rebounds. Greg Brunner scored eight points and led both teams with 10 rebounds.

Alando Tucker led the Badgers with 27 points. Kammron Taylor added 11 points and Brian Butch and Michael Flowers each had eight rebounds.

HAWKEYES, BY THE NUMBERS

Following is a statistical ranking of where Iowa's current players rank among Iowa's single season and career leaders:

Single Season - - Greg Brunner

- 286 rebounds in 2006 tied for eighth
- 11 double-doubles in 2006 ties for 14th
- 11 double-doubles in 2005 ties for 14th

Career - - Greg Brunner

- 962 rebounds ranks first
- 100 blocked shots ranks sixth
- 531 free throw attempts ranks eighth
- 533 field goals ranks ninth
- 1,455 points ranks 10th
- 31 career double-doubles ranks sixth
- 122 career games played ranks 12th

Single Season - - Adam Haluska

- 55 3-point FGs is seven from 10th
- 160 3-point FG attempts ranks 10th

Career - - Adam Haluska

- 113 3-point FGs is tied for 10th
- 309 3-point FG attempts is five from 10th

Single Season - - Erek Hansen

- 83 blocked shots in 2005 ranks third
- 78 blocked shots in 2006 ranks sixth

Career - - Erek Hansen

201 blocked shots ranks third

Single Season - - Jeff Horner

- 180 assists in 2005 ranks fifth
- 147 assists in 2006 is one shy of 10th
- 86 3-point FGs in 2005 ranks third
- 65 3-point FGs in 2004 ties for seventh
- 211 3-point FG attempts in 2005 ranks third
- 162 3-point attempts in 2006 ranks eighth
- 56 3-point FGs in 2006 is six from 10th

Career - - Jeff Horner

- 590 assists ranks first
- 248 3-point FGs ranks first
- 674 3-point FG attempts ranks first
- 156 steals ranks seventh
- 1,413 points ranks 11th
- 118 career games ranks 14th

HORNER AMONG BIG TEN BEST

Senior Jeff Horner ranks among the best in the Big Ten Conference in three statistical categories. Horner ranks eighth in career three-point field goals (248) and attempts (674) and ninth in career assists (590).

Iowa Featured on "The Season"

The University of Iowa's men's basketball program is one of five college programs to be featured on ESPN2's acclaimed series, The Season: College Basketball presented by Capital One.

During the 10 week series, fans will get an inside look into the lives of the players and the team dynamics of Iowa, Bucknell, Florida Atlantic, Memphis and Washington. The current series marks the third season in which selected college basketball programs have been featured.

During the taping of these shows, The Season captured Iowa as the Hawkeyes defeated previously undefeated Illinois, won at Penn State and defeated Minnesota in three overtimes.

HAWKEYES VS. RANKED FOES

Iowa has posted an 8-4 record against teams in the top 25 rankings at the time of the game, including a 2-2 mark against top 10 teams. The eight wins vs. ranked foes are the most ever for a Hawkeye basketball team in one season.

The eight wins is the highest total for a Steve Alford-coached Hawkeye team and the most since Iowa posted a 6-2 record vs. ranked teams in 1990-91. Six of the eight wins over ranked teams have come in Carver-Hawkeye Arena.

With wins over 21st-ranked Indiana and 16th-ranked Michigan State in late February, Iowa has defeated ranked teams in consecutive games on four occasions under the direction of Coach Steve Alford. In late January, Iowa defeated No. 11 Indiana and No. 16 Ohio State in consecutive games. A year ago, Iowa defeated 11th-ranked Louisville and 13th-ranked Texas in the first two rounds of the Maui Invitational. In 2002-03, Iowa recorded back-to-back wins over 20th-ranked Michigan State and 8th-ranked Illinois.

HAWKEYES IN NATIONAL STATS

In NCAA statistical rankings, Iowa is 10th in field goal defense (38.6), 12th in fouls per game (15.3), 26th in scoring defense (59.7) and 35th in blocked shots (5.0).

Individually, Jeff Horner is 15th in assists per game (5.9), Erek Hansen is 17th in blocked shots per game (2.7) and Greg Brunner is 18th in rebounds per game (9.9).

LOFTY POSITION FOR FEBRUARY

Iowa was in first place in the Big Ten standings from Jan. 28 to Feb. 25. This was the first time Iowa had been in first place in February since 1981-82. Iowa began that season with a 10-1 league record before suffering its second conference loss on Feb. 11. Minnesota (14-4) won the 1982 Big Ten title, while Iowa (12-6) tied for second.

Iowa's 21-8 record through 29 games is the best start for a Hawkeye team under Steve Alford, as the Hawkeyes were 18-9 in 2001. This is Iowa's best record through 29 games since the 1996 Hawkeyes started the season with a 21-8 mark. Feb. 14 is the earliest date Iowa has reached the 20-win plateau since 1987, when win No. 20 took place on Feb. 4.

National Rankings

Rankings of 2/27/06

Kankings of 2/27/00							
ESPN	I/USA Today	Associated Press					
1.	Duke	1.	Duke				
2.	Connecticut	2.	Connecticut				
3.	Memphis	3.	Memphis				
4.	Villanova	4.	Villanova				
5.	Gonzaga	5.	Gonzaga				
6.	George Washington	6.	Texas				
7.	Texas	7.	George Washington				
8.	Ohio State	8.	Pittsburgh				
9.	Pittsburgh	9.	Ohio State				
10.	Illinois	10.	Illinois				
11.	Tennessee	11.	Tennessee				
12.	Boston College	12.	Boston College				
13.	UCLA	13.	North Carolina				
14.	Florida	14.	Washington				
15.	North Carolina	15.	UCLA				
16.	Washington	16.	West Virginia				
17.	Oklahoma	17.	Florida				
18.	West Virginia	18.	Kansas				
19.	North Carolina State	19.	Oklahoma				
20.	Georgetown	20.	Georgetown				
21.	Louisiana State	21.	Louisiana State				
22.	Kansas	22.	North Carolina State				
23.	Michigan State	23.	IOWA				
24.	IOWA	24.	Nevada				
25.	Wisconsin	25.	Michigan State				

Iowa's recent four-game win streak is its longest in Big Ten regular season games since the Hawkeyes won their first four league games in 1999. Iowa won five straight games against Big Ten teams last season, including the final three regular season games and two in the Big Ten Tournament. Iowa won four straight games against Big Ten teams in 2001 when it won the Big Ten Tournament.

In Big Ten play, Iowa is the only team to remain undefeated at home. Ohio State has five road wins, while Iowa and Penn State have three.

IOWA DEFENSIVE SO FAR

Iowa's defense has led the way in winning 21 of 29 games. Iowa opponents are averaging just 59.7 points per game, shooting 38.6% from the field and 32.2% from three-point range. Iowa has collected 191 steals and forced 435 turnovers while collecting 145 blocked shots. The Hawkeyes have held 22 opponents under 70 points and have won the rebounding battle in 20 games. Iowa ranks high nationally in scoring defense, field goal defense and fewest fouls per game.

IOWA PROGRAM REACHES 1,400 WINS

The Iowa basketball program reached 1,400 wins (now at 1,417) with a 79-46 victory over Texas-San Antonio on Nov. 26. Iowa is one of 34 NCAA Division I programs with as many as 1,400 wins. Iowa's basketball history includes 72 winning seasons and 24 years in which the Hawkeyes have

won 20 or more games. Iowa (with 21) is one of 31 programs to earn more than 20 invitations into the NCAA Tournament.

SI.COM LIKES IOWA BACKCOURT

SI.com, in a vivid online photo gallery, has named Iowa's backcourt of Jeff Horner and Adam Haluska as one of the best, ranking the Hawkeye duo ninth best in the nation.

Haluska averages 14 points and 4.6 rebounds per game, while Horner averages 12.7 points, 5.9 assists and 3.9 rebounds. Horner is one of 16 finalists for the 2006 Bob Cousy Award.

TWO HAWKEYES EARN ACADEMIC HONORS

Senior forward Greg Brunner and junior guard Adam Haluska have been selected to the CoSIDA/ESPN The Magazine academic all-America third team. Both players were named to the District VII academic all-America team earlier this season.

Haluska is a finance and marketing major with a 3.41 grade point average. He has been named to the District team for the second consecutive season. The Carroll, IA native has started all 29 games, scoring double figures in 24 games. He is averaging 14 points and 4.6 rebounds, shooting 41.3% from the field and 84.2% from the foul line.

Brunner, a Charles City native, is a communications studies major with a 3.25 GPA. He is a two-time academic all-Big Ten selection and leads the team in both scoring (14.5) and rebounding (9.9).

NABC RECOGNIZED BRUNNER & HALUSKA

The National Association of Basketball Coaches (NABC) has recognized senior Greg Brunner and junior Adam Haluska. Brunner was named to the District 12 first team, while Haluska was a second team selection.

Brunner leads Iowa and the Big Ten Conference with an average of 9.9 rebounds per game. He is scoring 14.5 points and has recorded 11 scoring and rebounding double-doubles.

Haluska is averaging 14 points and 4.6 rebounds per game. He had a career-high 29 points at Penn State and has scored in double figures in 24 of 29 games.

Brunner and Haluska were both recently named to the CoSIDA academic all-American third team.

HORNER IS COUSY FINALIST

Senior guard Jeff Horner is one of 16 players named as a finalist for the 2006 Bob Cousy Award. The list of finalists includes 12 Division I players and two each from Division II and III. The winner will be announced at the Final Four in Indianapolis.

Horner, a native of Mason City, IA, has played in all but four games throughout his career, missing four games earlier this season with a knee injury. Horner is averaging 12.7 points, 5.9 assists and 3.9 rebounds per game. He has scored over 1,400 career points and has over 500 career assists and 500 rebounds, the only player in Iowa history to surpass those totals.

Horner and his teammates have posted a 21-8 record, securing a winning season for the fourth time in his career.

BRUNNER NAMED NAISMITH CANDIDATE

Senior forward Greg Brunner is one of 30 players named as a mid-season candidate for the Naismith Trophy, presented annually to the Player of the Year. The winner of the award will be named at the Final Four in Indianapolis.

Brunner is averaging 14.5 points and 9.9 rebounds per game and recently became Iowa's career rebounding leader.

HAWKEYES HOT IN WIN OVER MICHIGAN

In Iowa's 94-66 win over Michigan, the Hawkeyes shot a season-best 65.3% from the field, including 68.4% from three-point range. Iowa started slow, hitting just seven of its first 17 field goal attempts. That all changed midway through the first half. Over the final 7:14 of the first half and the first 7:15 of the second half, Iowa connected on 14 straight field goal attempts. Iowa trailed 25-20 when the streak began and led 61-43 when it ended with 12:45 left in the game. Iowa made 13-19 treys in the contest, including eight straight during one stretch.

The 68.4% shooting from three-point range ranks as the sixth best single game effort for Iowa and the best for the Hawkeyes under Steve Alford. The overall field goal percentage is the best for Iowa since shooting 67.5% (27-40) in a win over Air Force early in the 2004-05 season. The 94 points is the most by Iowa during a regular season Big Ten game under Steve Alford.

IOWA SECURES WINNING SEASON

Iowa has clinched its sixth consecutive winning season. The current streak ranks as the second longest in the history of Iowa basketball. Iowa's record for consecutive winning seasons is seven, from 1950 through 1956. Pops Harrison, Bucky O'Connor and Rollie Williams all coached the Hawkeyes during those years. Only a 10-10 record in 1949 kept Iowa from 13 consecutive winning seasons (1944-56).

Harrison coached Iowa to five straight winning seasons from 1944-48, Lute Olson coached Iowa to winning seasons from 1979-83, George Raveling and Tom Davis combined to coach Iowa to winning seasons from 1985-89 and Davis coached Iowa to winning seasons from 1995-99. Iowa had five consecutive winning seasons on three occasions, 1979-83, 1985-89 and 1995-99.

Iowa is one of four Big Ten teams to post a winning season in each of the last six seasons, joining Illinois, Michigan State and Wisconsin. Iowa advanced to post-season play for the fifth straight season a year ago, returning to the NCAA Tournament.

HORNER IS CAREER ASSIST LEADER

Senior guard Jeff Horner became Iowa's career assist leader in the win over Michigan State, collecting 15 points and six assists against the Spartans. Horner's pass to Erek Hansen for Iowa's first basket of the second half moved Horner past Andre Woolridge (575, 1995-97) on Iowa's career list. His career total now stands at 590.

With seven three-point field goals in Iowa's 77-68 win at Purdue, Horner became Iowa's career leader in made three-pointers. Horner has 248 treys, moving past Chris Kingsbury, who had 226 during his career (1994-96). Horner is also first in three-point attempts (674). Horner made 7-10 treys while

Iowa Results on Mar. 4

	8 wins, 17 losses							
1905	*	Coe	W	50-9				
1911	*	Minnesota	L	15-36				
1915		Iowa State	W	23-18				
1916		Iowa State	W	22-14				
1922		Michigan	L	19-25				
1930	*	Marquette	L	21-39				
1933		Illinois	L	16-44				
1935	*	Northwestern	W	35-33				
1940	*	Northwestern	L	34-43				
1944	*	Northwestern	L	41-42				
1950	*	Creighton	W	70-46				
1957		Purdue	L	63-72				
1961	*	Indiana	L	69-78				
1962		Wisconsin	L	69-75				
1967	*	Ohio State	W	90-56				
1967		Minnesota	W	91-72				
1969		Minnesota	L	65-71				
1972	*	Purdue	L	85-87				
1974	*	Wisconsin	L	58-74				
1978	*	Indiana	L	55-71				
1982		Illinois#	L	67-73				
1989		Michigan	L	96-119				
1990		Illinois	L	85-118				
1992	*	Indiana	L	60-64				
2000	*	Penn State	W	86-83				
	*	at Iowa City						

scoring a career-high 32 points against the Boilermakers. The seven three-pointers tie as the third best single-game performance in school history. Horner's previous scoring high of 27 points came a year ago vs. Texas in a semi-final win at the Maui Invitational. Horner added 14 points in a home win over Michigan, 10 points at Northwestern and 17 points in the win at Indiana.

He was named co-Player of the Week in the Big Ten for his play vs. Purdue and Michigan. The Big Ten honor is the first for Horner this season and the fourth of his career.

BRUNNER IS CAREER REBOUND LEADER

Senior forward Greg Brunner has raised his career rebounding total to 962 to become Iowa's all-time leading rebounder. With 11 rebounds at Northwestern, Brunner moved past Kevin Kunnert (914 rebounds, 1971-73) to take over as Iowa's career leader.

Among the career leaders at each of the Big Ten Conference schools, Brunner joins Michigan State's Greg Kelser, both listed at 6-7, as the shortest players in the league to lead their school in career rebounds.

Brunner is 10th in career scoring (1,455), ninth field goals (533), eighth in free throw attempts (531) and sixth in blocked shots (100). He has 31 career double-doubles, most among active players in the Big Ten and sixth most ever at Iowa. Brunner has 11 scoring and rebounding double-doubles this season while scoring in double figures in 21 games and collecting 10 or more rebounds in 15 outings. He leads the Big Ten in rebounding (9.9) and is averaging 14.5 points per game.

Brunner established a Carver-Hawkeye Arena record with 23 rebounds in a win over Minnesota. The previous mark of 21 was set by Dwayne Scholten of Washington State on 12/6/86. The previous best in the Arena by an Iowa player was 19 by Ryan Bowen vs. Long Island on 11/29/98.

The 23 rebounds are the most by any player in the Big Ten Conference and the second most in Division I this season. Rashad Jones of Arkansas-Little Rock had 30 rebounds earlier in the year.

The Iowa record for single game rebounds is 30, set by Chuck Darling vs. Wisconsin on 3/3/52. Brunner's 23 rebounds tie as the fourth highest total in school history and it is the most by a Hawkeye player since Kunnert had 23 rebounds vs. Drake on 12/27/72.

COMPARING THE STATS

	Iowa (21-8)	Wisconsin (19-9)
Scoring	67.1	72.5
Scoring Defense	59.7	65.0
FG%	.429	.441
FG% Defense	.386	.419
FT%	.711	.663
3-PT FG%	.331	.346
3-PT FG% Defense	.322	.339
Rebound Margin	+3.4	+2.5
Assists	15.1	14.0
TO Margin	even	+2.4
Steals Margin	- 1.1	-0.4

HAWKEYE TIDBITS

- Iowa's field goal percentage of 65.3% (32-49) against Michigan is the second best for an Iowa team in 222 games under Coach Steve Alford. Iowa shot 67.5% (27-40) in a win over Air Force in 2004-05 and 60% (27-45) in a win over Northwestern in 2001-02 in the only other contests in which Iowa has shot at least 60% from the field under Alford.
- Iowa recently shot over 60% from the field in each of three consecutive halves. Iowa shot 64% in the second half of a 77-68 win at Purdue, rallying from a 33-25 half-time deficit. The Hawkeyes then shot 61.5% in the first half against Michigan and 69.6% in the second half of the 94-66 win over the Wolverines. In those 60 minutes, Iowa also made 21-30 (70%) three-point attempts, including 8-11 (72.7%) in the second half at Purdue, 7-9 (77.8%) in the first half vs. Michigan and 60% (6-10) in the second half. Iowa has shot 60% or better from the field in sixfferent halves this season, including 68.8% in the second half of a 73-60 home win over Indiana, 60% in the second half of an 86-41 win over Maryland-Eastern Shore and 62.5% in the second half of a 65-38 home win over Penn State.

Iowa Adds Three Recruits

Iowa has signed three student-athletes who will join the men's basketball program for the 2006-07 season.

Players announcing their plans to attend Iowa include Cyrus Tate, Justin Johnson and Jamie Vanderbeken.

Tate is a 6-8, 240-pound forward attending Northeast Community College in Norfolk, NE. Tate is in his first season at Northeast and will have three years of eligibility at Iowa. In three games this season he is averaging 19 points and eight rebounds.

Tate is a native of Homewood, IL. As a prep senior at Homewood-Flossmoor HS he averaged 15 points and nine rebounds per game.

Johnson is a 6-6, 190-pound guard who attends Tyler Community College in Tyler, TX. He averaged 14.5 points as a freshman and will have two years of eligibility at Iowa. Johnson has started this season on a positive note, averaging 22 points, six rebounds, three assists and four blocked shots per game.

Johnson, a native of Tyler who attended John Tyler HS, received pre-season All-America recognition in the October issue of *Basketball Times*. His coach at Tyler is Mike Marquis.

Vanderbeken, 6-10, 235, attends Quinte Secondary School in Belleville, Ontario, Canada. As a prep junior he averaged 25 points, 12 rebounds and five blocked shots per game. He played well this past summer at the Nike All-American Camp and the Las Vegas Main Event.

"We feel this is an excellent start to a good recruiting class," said Alford. "We've added size and athleticism. We hope to finish strong during the spring period. It's a plus that two of these three players will join our program with junior college experience."

Along with the three additions, Iowa plans to redshirt forward Kurt Looby, a 6-10 junior who is in his first year with the Iowa program after attending Tyler Community College. Iowa has five seniors on its 2005-06 roster and two scholarships remaining for next season.

- Iowa scored 52 points in the second half of wins over Purdue and Michigan. The 52 points are the most scored by Iowa in a half this season. Iowa trailed 33-25 at halftime at Purdue before using a 52-35 advantage in the second half for the 77-68 win. Iowa held a 42-34 advantage at halftime of the 94-66 win over Michigan. Iowa then scored just 48 total points in a 51-48 loss at Northwestern in its next outing.
- Iowa has posted an 8-4 record vs. ranked teams. The Hawkeyes defeated 7th-ranked Kentucky (67-63), 21st-ranked North Carolina State (45-42), 6th-ranked Illinois (63-48), 11th-ranked Indiana (73-60), 16th-ranked Ohio State (67-62), 20th-ranked Michigan (94-66), 21st-ranked Indiana (70-67) and 16th-ranked Michigan State (66-54).

Iowa has lost to 2nd-ranked Texas (59-68), 24th-ranked Wisconsin (52-66), 11th-ranked Michigan State (55-85) and 8th-ranked Illinois (59-71).

- Iowa's 70-67 win at Indiana marks Iowa's first win on the home floor of a ranked opponent since a 67-63 win at 20th-ranked Tulsa on Dec. 28, 2002.
- Iowa has made nearly as many free throws (430) as its opponents have attempted (437).
- Iowa is 3-0 when scoring 80 points or more, 9-0 when scoring between 70-80 points, 8-1 when scoring between 60-70 points and 1-7 when scoring less than 60 points.
- Iowa is 12-1 when holding its opponent to less than 60 points, 7-3 when holding its opponent between 60-70 points and 2-4 when the opponent scores over 70 points.
- Iowa is 15-1 when collecting more assists than the opponent, 3-7 when the opponent has more assists and 3-0 when assists are equal.
- Iowa is 12-2 when having fewer turnovers than its opponent, 9-5 when the opponent has fewer turnovers and 0-1 when turnovers are even.
- Iowa is 6-1 when collecting more steals than its opponent, 14-7 when the opponent has more steals and 1-0 when steals are equal.
- Iowa has had four players or more score in double figures in nine games, with a season-best five players in wins over Maryland-Eastern Shore and Michigan. Iowa is 2-0 when five players score 10 points or more, 8-0 when four reach double figures, 8-2 with three in double figures and 3-6 when two are in double figures.
- Iowa is 20-4 when leading at halftime, 1-4 when trailing at intermission and 0-0 when tied at halftime. Iowa has trailed at halftime in road games at Iowa State, Michigan State, Purdue, Minnesota and Illinois.
- Iowa is 17-3 when controlling the opening tip and 4-5 when not controlling the tip.
- Iowa is 9-3 in games decided by 10 points or less, 7-2 in games decided by five points or less and 1-1 in overtime.
- Iowa has held six opponents to 50 points or less and 11 to under 60 points. Only 14 Iowa opponents have shot as well as 40% from the field.
- Iowa has won at least 11 games before the start of Big Ten play four times in seven years under Coach Steve Alford. Along with the 11 wins this season, the Hawkeyes won 12 games prior to Big Ten play last season and 11 games in both 2001 and 2002.
- Under Steve Alford, Iowa is 38-6 when shooting at least 50% from the field, including 5-0 in 2005-06.
- Michigan State (away), Purdue (away) and Minnesota (away) are the only Iowa opponents to shoot 50% or better from the field, and Iowa was 1-2 in those games. Iowa allowed just four opponents to shoot at least 50% from the field last season, and Iowa was 3-1 in those games. Iowa was 0-5 when its opponent shot at least 50% from the field in 2004.

Hy-Vee Cy-Hawk Series

Iowa State leads the second annual Hy-Vee Cy-Hawk Series 11-4. Iowa State recorded a 2-1 victory in women's soccer and a 23-3 win in football, while Iowa defeated Iowa State 20-15 in wrestling.

Iowa State won the women's basketball contest 77-61 and the men's game by a 72-60 margin. Iowa won the women's swimming and diving meet, 156-144 before ISU won the first women's gymnastics meet, 195.70-193.375.

Iowa claimed the initial Cy-Hawk Series (13-8) in 2004-05.

A point system will track each institution's performance and will culminate in one institution winning the annual trophy for the Hy-Vee Cy-Hawk Series. Intercollegiate athletic teams from Iowa and Iowa State will square off in head-to-head competition eight different times during the 2005-06 academic year. The competition this season is in men's basketball, women's basketball, wrestling, women's gymnastics (2), women's soccer and softball. Additional points will be available for each school based on successful performance in the classroom by its student-athletes.

Mar. 17 W. Gymnastics 2 points April 4 Softball 2 points

Two points for an institution if the student-athlete graduation rate for all student-athletes is greater than the national average for all student-athletes.

OVERCOMING DEFICITS

The biggest deficit Iowa has overcome to get a victory is 11 points. The Hawkeyes trailed at Purdue by 11 points late in the first half before collecting a 77-68 win. The Purdue game marks the only contest Iowa has overcome a double figure deficit to record a victory.

Three Iowa opponents have overcome nine point deficits to defeat the Hawkeyes. Iowa led by nine points in the first half against Texas before falling 68-58 and the Hawkeyes lost at Northern Iowa (67-63) in overtime after leading by nine points in the first half. Northwestern defeated Iowa 51-48 after the Hawkeyes held a nine point lead in the second half.

LEADING THE BIG TEN

Heading into the final weekend of the regular season, Iowa players lead the Big Ten in three statistical categories for Big Ten games only. Erek Hansen leads the league in field goal percentage (.616) and blocked shots (2.5), while Greg Brunner leads the league in rebounding (9.9). Brunner needs 12 rebounds to average a scoring and rebounding double-double, while Hansen needs three made field goal to meet the minimum requirement in that category.

In addition to the league leaders, Jeff Horner ranks third in assists, two behind Dee Brown of Illinois and one back of Michigan State's Drew Neitzel.

IOWA STOPS PENN STATE

Iowa used a dominating defensive performance in scoring a 65-38 win over Penn State, earning a season sweep of the Nittany Lions. The 38 points scored by Penn State marks the fewest points scored by a Big Ten opponent since the Hawkeyes defeated the Nittany Lions 58-38 on Feb. 24, 1993. Iowa held the Nittany Lions to 25.5% shooting from the field, including 18.5% in the first half.

Leading 14-12, the Hawkeyes used a 15-0 scoring run late in the first half to take control, building a 30-17 halftime margin. Iowa then began the second half with an 11-0 scoring run to put the game away. Iowa shot 62.5% from the field in the final 20 minutes and ended the game with 21 assists on 25 field goals.

Overall, Penn State made just 13-51 field goal attempts and 4-18 (22.2%) of its three-point attempts. Iowa won the rebounding battle by a 38-27 margin while collecting eight blocked shots and six steals.

Junior Mike Henderson set the tone early for Iowa and led the team in scoring with 16 points. Henderson hit 6-7 field goals and added three rebounds and two assists. Erek Hansen contributed 15 points and Adam Haluska scored 11. Greg Brunner had 10 rebounds and eight points, Alex Thompson added five rebounds and a career-high six assists and Jeff Horner had seven rebounds and four assists.

MICHIGAN STATE DEFEATS WISCONSIN

Wisconsin held the upper hand in the early going before Michigan State rallied for a 74-65 win in East Lansing Thursday evening. The Badgers led by as many as 10 points in the first half before the Spartans were able to claim a 35-31 half-time advantage.

The game was close throughout the second half before Michigan State was able to pull away in the final minutes. Wisconsin shot 40.3% from the field, including 22.2% from three-point range and converted 11-19 (57.9%) free throws. MSU held a 37-34 rebounding advantage and shot 50.9% from the field and 76.2% from the foul line.

Alando Tucker led Wisconsin with 23 points, while Michael Flowers, Kammron Taylor and Brian Butch all scored nine. Butch led the Badgers with eight rebounds.

ASU HELD TO A DOZEN

Iowa held Arizona State to just 12 first half points in a 62-43 win in Iowa City. That marks the lowest first half total scored by an Iowa opponent in 207 games under Coach Steve Alford. The previous low of 15 points was scored by Northwestern in Iowa's 72-55 win in the first round of the 2001 Big Ten Tournament in Chicago.

Arizona State made 6-23 (26.1%) field goal attempts in the first half, missing three three-point attempts and two free throws.

LOW TOTAL FOR A WIN

The 45 points scored by Iowa in a win over North Carolina State marks the fewest points scored by Iowa since the Hawkeyes scored 49 in a 49-51 loss at Northwestern on March 3, 2004.

Iowa to Recognize "Heros"

Is there a hero among you, your friends, your family? Coach Steve Alford and the Iowa Hawkeyes are looking for heroes, people who have gone above and beyond to help others.

"There are wonderful things being done each day in every community across the state of Iowa by outstanding people," said Hawkeye Coach Steve Alford. "Our basketball staff feels the "Heroes Among Us" program is an easy way to salute the friends and neighbors of ours who are making a different in the lives of their friends and neighbors."

Nomination forms for the "Heroes Among Us" program are available online at hawkeyesports.com, the official web site of the Iowa Hawkeyes. Fans can print their nomination form by visiting the men's basketball home page and clicking on the "Heroes Among Us" line under the "Features" heading.

The UI will select one here to be saluted at each Hawkeye home game throughout the remainder of the season. The hero, and the individual who nominated them, will be provided pairs of tickets to the game and a \$10 gift certificate to the Official Iowa Hawk Shop. The hero will also be recognized when they are in attendance.

The point total is the lowest for Iowa in a winning effort since a 50-49 win at Drake on Nov. 11, 2002. The 45 points are the fewest by an Iowa team in a winning effort in Carver-Hawkeye Arena since a 42-39 win over Northwestern on Jan. 12, 1984. The 45 points match the lowest total scored by Iowa under the direction of Steve Alford, as the Hawkeyes lost a 45-54 contest at Wisconsin on Feb. 23, 2000.

HAWKEYES STEAL THE SHOW

In its season opening win over Maryland-Eastern Shore, Iowa collected 17 steals while forcing 25 turnovers. The 17 steals are the most by a Steve Alford coached Hawkeye team. Iowa had not had as many as 17 steals in a game since collecting 18 steals in an 84-74 win over Penn State on Jan. 27, 1999, a string of 205 games. Tony Freeman, Adam Haluska, Jeff Horner and Doug Thomas led the way with three steals each, while eight of the 12 Hawkeyes who played collected at least one steal. Iowa added eight steals in the win over Colgate.

Iowa's record for steals in a game is 23. The 25 turnovers are the most by an Iowa opponent since Liberty University was guilty of 24 turnovers on Dec. 22, 2002. Iowa forced 23 turnovers by Texas-San Antonio in a recent 79-46 win and North Carolina State was guilty of 24 turnovers.

OVERTIME NOTES

- With the 76-72 triple overtime win over Minnesota in January, Iowa is now 2-4 all-time in triple overtime games, with three of the six games being played vs. Minnesota.
- Iowa had lost four straight triple overtime games and had not won a triple overtime game since a 112-111 win over Purdue on Feb. 11, 1974.

- Iowa has played just one four overtime game (83-80 win over Cal in 1960-61) and its overall record in all overtime games now stands at 46-50. Iowa lost at Northern Iowa in single overtime earlier this season.
- The win over Minnesota was the first triple overtime game ever in Carver-Hawkeye Arena, where the Hawkeyes began playing home games during the 1983 season. Iowa's most recent triple overtime game in Iowa City was a 57-55 loss to Minnesota on Feb. 27, 1982 in the last Big Ten Conference game played in the Iowa Fieldhouse.

BRUNNER & HORNER SEE DOUBLE, AGAIN

Forward Greg Brunner and guard Jeff Horner both registered double-doubles in Iowa's home win over Minnesota. Brunner collected 17 points and 23 rebounds and Horner had 10 points and 10 rebounds. The Minnesota game marks the fourth time during their careers that Brunner and Horner have posted a double-double in the same game.

Earlier this season, Brunner had 23 points and 11 rebounds in a win over Fairfield, while Horner added 12 points and 10 assists. In an 88-75 win over Western Carolina on 12/18/04, Brunner had 11 points and 11 rebounds and Horner collected 20 points and 10 assists. In an 84-82 double overtime win at Indiana on 2/7/04, Brunner had 23 points and 13 rebounds and Horner had 17 points and 10 rebounds.

HORNER HITS 500, AGAIN

Senior guard Jeff Horner, just the fourth Iowa player ever to total over 500 assists, collected career rebound No. 500 in Iowa's home win over Indiana. Horner is Iowa's career assist leader with 590 and he has 537 career rebounds. Horner ranks 11th in career scoring (1,413). In other career stats, Horner is Iowa's career leader in three-point field goals (248) and three-point attempts (674) and he is seventh in steals (156).

Horner missed four games in December with a partially torn posterior cruciate ligament in his left knee, stopping his consecutive games streak at 102. The injury occurred during Iowa's game at Northern Iowa Dec. 6. He is averaging 12.7 points, 5.9 assists and 3.9 rebounds per game.

HALUSKA OVER 1,000 POINTS

Junior guard Adam Haluska surpassed 1,000 career points with his career-high 29-point performance in a win at Penn State. He has 1,158 points in his career, with 284 of those coming in his freshman season at Iowa State, and joins teammates Jeff Horner and Greg Brunner as 1,000-point scorers.

Haluska hit 6-10 three-pointers at PSU and 5-6 free throws and he had 12 points and four rebounds in a home win over Minnesota, scoring Iowa's first four points in the decisive third overtime. He added 19 points at Michigan State, 20 points and 10 rebounds vs. Indiana (home) and 18 points and seven rebounds vs. Ohio State. The double-double vs. Indiana is the first for Haluska as a Hawkeye. He did record one double-double during his freshman season at Iowa State, collecting 10 points and 11 rebounds in a win over Arkansas-Pine Bluff. He added 11 points in a win at Purdue and 18 points in the home win over Michigan. Against the Wolverines, he hit 5-6 FGs, 4-5 treys and 4-5 free throws, while also collecting five

Iowa In Big Ten Stats

	All G	Sames	Big '	Геп
Category	Stat	Rank	Stat	Rank
Blocked Shots	5.0	1st	4.5	1st
FG% Defense	.386	1st	.412	2nd
Rebounds per Game	38.0	1st	35.9	1st
Scoring Defense	59.7	3rd	63.9	3rd
FT Percentage	.711	4th	.714	3rd
Rebounding Margin	+3.4	4th	+2.7	4th
Scoring Margin	+7.4	4th	+3.2	4th
3-PT FG Defense	.322	5th	.342	4th
Steals	6.6	T5th	5.9	7th
Assists	15.1	T7th	14.8	4th
Turnover Margin	even	8th	-1.4	9th
Scoring Offense	67.1	8th	67.1	5th
Ast./TO Ratio	1.0	9th	1.0	7th
3-Pt. FG Percentage	.331	9th	.349	7th
3-Pt. FG Per Game	5.6	10th	5.9	9th
FG%	.429	11th	.438	7th

INDIVIDUAL STATISTICS

		All Games		Big Ten	
Category	Player	Stat	Rank	Stat	Rank
Assists	Jeff Horner	5.9	1st	5.5	3rd
Blk. Shots	Erek Hansen	2.7	1st	2.5	1st
	Doug Thomas	0.8	8th	0.5	
FG Percentage	Erek Hansen	.590		.616	1st
	M. Henderson	.494		.553	6th
Free Throw %	Adam Haluska	.842	4th	.857	4th
	Jeff Horner	.740	12th	.651	
	Greg Brunner	.714		.732	12th
Ast/TO Ratio	Jeff Horner	2.1	3rd	1.8	8th
Rebounding	Greg Brunner	9.9	1st	9.9	1st
Scoring	Greg Brunner	14.5	13th	14.9	T10th
	Adam Haluska	14.0	14th	13.9	14th
	Jeff Horner	12.7	18th	12.9	T17th
3-pt. FG Per Gm	Jeff Horner	2.2	T7th	2.5	T2nd
	Adam Haluska	1.9		1.8	T14th
Steals	Jeff Horner	1.2	15th	1.0	
	Greg Brunner	0.9		1.2	T15th

assists. Haluska had 13 points and seven rebounds in the win at Indiana, hitting 3-4 free throws in the final 11 seconds to assure the win, and he added 11 points, five rebounds, three rebounds and two steals in a win over Michigan State.

He has scored in double figures in 24 of 29 games and was named co-Big Ten Player of the Week for his play in wins over Indiana and Ohio State. He is averaging 14 points and 4.6 rebounds and he has led Iowa in steals in 11 games.

Haluska has started all 93 games he has played in his career. His consecutive starts streak ranks 10th longest among all Division I players, according to STATS — Chicago.

HANSEN CONTRIBUTES AT BOTH ENDS

Center Erek Hansen is making key plays on both offense and defense in his senior season. Hansen scored a careerhigh 20 points in a home win over Minnesota, hitting 7-12 FGs and 6-6 free throws. He connected on two free throws to tie the score at the end of the second half and added two more to force a third overtime. Hansen also had six rebounds and five blocked shots while playing a career-high 38 minutes. Hansen added 11 points (4-5 FGs) and six blocks in Iowa's home win over Indiana and he had six rebounds and five blocks in the win in Bloomington. Hansen had eight points vs. Ohio State, including two free throws to give Iowa the lead for good late in the contest. In the win over Michigan State he contributed 13 points, five rebounds, three blocks and two steals. Hansen scored 15 points in Iowa's most recent win over Penn State, hitting 7-9 field goals to raise his field goal percentage to 59%.

Hansen matched his career-high with seven blocked shots in a win over Fairfield and he had 14 points at Iowa State. He has collected three blocked shots or more in 15 games. Hansen had seven points, six rebounds and six blocked shots at Penn State, converting a three-point play on offense and a key blocked shot on defense in the final minutes.

Hansen is averaging 6.9 points and 3.8 rebounds. He leads the Big Ten and ranks 14th nationally with 2.7 blocked shots per game and he leads the Big Ten in field goal percentage (.616) in league games only.

HENDERSON NUMBERS IMPROVED

Junior guard Mike Henderson has played a key role in Iowa's success, as he has improved his numbers in several categories from a year ago. Henderson matched his career scoring high with 17 points in the win at Purdue. He sparked an 11-0 scoring run in the second half that led to Iowa's win as he hit 7-10 field goals and added three steals. Henderson led Iowa in a home win over Penn State, collecting 16 points while connecting on 6-7 field goals and 3-4 free throws. He added 11 points and four assists against Michigan, hitting all three of his three-point attempts, and he had 10 points in the win at Indiana. He scored 10 points vs. Arizona State and had 12 points, eight rebounds and four assists vs. Drake. Henderson played a solid defensive game in Iowa's home win over Illinois and also had 10 points and eight rebounds.

Henderson is averaging 7.9 points and 4.1 rebounds per outing, improving his shooting to 49.4% from the field and 70.4% from the free throw line. In Big Ten games only, he ranks sixth in the league in field goal percentage (55.3%). Henderson has scored in double figures in 10 games this year after scoring 10 or more points just three times in his first two seasons.

1,000 POINT CLUB ADDS MEMBERS

Seniors Greg Brunner and Jeff Horner joined Iowa's 1,000 Point Club as juniors a year ago and junior Adam Haluska surpassed 1,000 career points in Iowa's win at Penn State.

Brunner ranks 10th in career scoring with 1,455 points, while Horner is 11th with 1,413. Brunner has ranked second in Big Ten rebounding in each of the past two seasons. He was named second team all-Big Ten last season and earned a gold medal at the World University Games last summer.

Horner is the only Iowa player ever to score over 1,000 points, grab over 500 rebounds (537) and distribute over 500 assists (590). Horner was honorable mention all-Big Ten a year ago.

Haluska has 1,158 career points, with 284 of those coming during his freshman season at Iowa State. He has scored 874 points at Iowa. He is averaging 14 points and has scored in double figures in 24 of 29 games.

This is the fifth time Iowa has had three 1,000 point scorers on the same team, but the first time they have all three been native Iowans. In happened in 2005 (Brunner, Horner and Pierre Pierce), 1996 (Jess Settles, Kenyon Murray and Chris Kingsbury), 1989 (Roy Marble, B.J. Armstrong and Ed Horton) and 1988 (Marble, Armstrong and Jeff Moe).

SHARING THE HONORS

Iowa's players have shared the honors. Senior forward Greg Brunner was named the Most Outstanding Player as Iowa opened the season with two wins in the regional rounds of the Guardians Classic. At the Classic finals, where Iowa defeated Kentucky before losing to Texas in the championship game, junior guard Adam Haluska was named to the all-Tournament team after scoring 23 points vs. the Longhorns.

Senior guard Jeff Horner was named MVP of Iowa's Hawkeye Challenge, while Brunner and Haluska were named to the all-tournament team. Horner recorded a scoring and assist (12-10) double-double vs. Fairfield and added 19 points against Valparaiso. Brunner had 23 points and 11 rebounds vs. Fairfield and nine points and 13 rebounds vs. Valparaiso. Haluska, in the two games, had 25 points and 11 rebounds.

Haluska was co-Player of the Week in the Big Ten on Jan. 30 and Horner earned the award Feb. 6.

IOWA EARNS KEY NOVEMBER WINS

Iowa Coach Steve Alford has led five of his Hawkeye teams to key wins over ranked opponents in November. Those victories have included:

- Iowa defeated top-ranked Connecticut 70-68 in the semifinals of the 1999 Coaches vs. Cancer event in New York's Madison Square Garden in Alford's first game as the Hawkeye head coach. The Huskies were the defending NCAA national champions. The Hawkeyes fell to Stanford in the title game.
- Iowa defeated 12th-ranked Memphis 75-71 in the semifinals of the 2001 Guardians Classic at Kansas City's Kemper Arena. After losing to fifth-ranked Missouri (77-78) in the finals, the Hawkeyes later that season defeated the Tigers (ranked second at the time) 83-65 in Columbia.
- Iowa defeated 16th-ranked Louisville 70-69 in overtime in the 2003 Wooden Classic in Indianapolis.
- Iowa defeated 11th-ranked Louisville (76-71) and 13th-ranked Texas (82-80) on back-to-back days at the Maui Invitational a year ago. The Hawkeyes fell to North Carolina, the eventual NCAA champion, in the finals.
- After two opening round wins in Iowa City, Iowa defeated seventh-ranked Kentucky 67-63 in the semi-finals of the 2005 Guardians Classic in Kansa City. The Hawkeyes fell to second-ranked Texas in the finals.

 As part of the Big Ten/ACC Challenge, Iowa defeated 21st-ranked North Carolina State 45-42 Nov. 30, 2005 in Carver-Hawkeye Arena, giving the Hawkeyes their second win over a ranked opponent in the first six games of the season.

IOWA VS. RANKED TEAMS

These are Iowa's most recent wins vs. nationally ranked opponents, all taking place this season:

At Home: 66-54 over 16th-ranked Mich. State, 2/14/06

94-66 over 20th-ranked Michigan, 2/04/06 67-62 over 16th-ranked Ohio State, 1/28/06 73-60 over 11th-ranked Indiana, 1/24/06 63-48 over 6th-ranked Illinois, 1/07/06 45-42 over 21st-ranked NC State, 11/30/05

On the Road: 70-67 over 21st-ranked Indiana, 2/11/06 Neutral Court: 67-63 over 7th-ranked Kentucky, 11/21/05,

in semi-finals of Guardians Classic

IOWA VS. RANKED FOES

Steve Alford has posted a 26-34 record against ranked opponents as Iowa's head coach, including an 8-4 mark in 2005-06. The Hawkeyes defeated seventh-ranked Kentucky (67-63), 21st-ranked North Carolina State (45-42), sixth-ranked Illinois (63-48), 11th-ranked Indiana (73-60), 16th-ranked Ohio State (67-62), 20th-ranked Michigan (94-66), 21st-ranked Indiana (70-67) and 16th-ranked Michigan State (66-54). Iowa dropped a 68-59 decision to second-ranked Texas, fell 66-52 at 24th-ranked Wisconsin, was defeated 85-55 at 11th-ranked Michigan State and lost at eighth-ranked Illinois, 71-59.

Alford's Hawkeye teams are 8-14 when playing teams ranked in the top 10, including wins over top-ranked Connecticut (70-68 in 1999-00), second-ranked Missouri (83-65 in 2001-02), fifth-ranked Ohio State (67-64 in 1999-00), sixth-ranked Illinois (63-48 in 2006), seventh-ranked Kentucky (67-63 in 2005-06), seventh-ranked Illinois (78-62 in 2000-01), eighth-ranked Illinois (68-61 in 2002-03) and 10th-ranked Michigan State (71-69 in 2005).

The 14 losses to top 10 teams have been three times to No. 1 (Duke, 2001-02 and Illinois twice in 2004-05), once to second-ranked (Texas, 2005-06), once to third-ranked (Illinois, 2000-01), twice to fourth-ranked (Michigan State, 1999-00 and 2000-01), twice to fifth-ranked (Tennessee, 2000-01 and Missouri, 2001-02), once to eighth-ranked Illinois, 2005-06), once to ninth-ranked (Kentucky, 2000-01) and three times to 10th-ranked (Michigan State, 2000, Illinois, 2002 and Michigan State, 2005).

In the 60 games against ranked teams, Alford and his Iowa team are 12-9 in home games, 10-11 at neutral sites and 4-14 when playing ranked teams in their home arena.

SCORING BY HALVES

Iowa has outscored its opponents 945-786 in the first half and 975-919 in the second half. Iowa has led at halftime in 24 games and the Hawkeyes have outscored their opponent in the second half in 17 games. The second half scoring was even (20-20) vs. NC State. Iowa and its opponents have both scored 25 points in two overtime games, a single overtime loss at Northern Iowa and a triple overtime win vs. Minnesota.

LEADING THE TEAM

Following is the number of times a player had led Iowa in scoring, rebounding, assists and steals. If two or more players tied for the team lead, all have been credited for that game:

Player	Scoring	Rebounding	Assists	Steals
Greg Brunner	11	23	1	3
Tony Freeman			2	3
Adam Haluska	13	1		11
Erek Hansen	1	2		2
Mike Henderson	1		3	7
Jeff Horner	7	1	23	9
Carlton Reed				1
Doug Thomas		3		2
Alex Thompson			1	1

REACHING DOUBLE FIGURES

Following are Iowa's number of double figure games in scoring and rebounding, both for the 2005-06 season and for their career:

	P	oints	Rebounds		
	'05-06	Career	'05-06	Career	
Greg Brunner	21	72	14	36	
Tony Freeman	1	1	0	0	
Seth Gorney	1	1	0	0	
Erek Hansen	6	10	0	0	
Adam Haluska	24	66	1	1	
Mike Henderson	10	13	0	0	
Jeff Horner	19	77	0	3	
Carlton Reed	0	1	0	0	
Doug Thomas	5	7	1	4	
Alex Thompson	1	1	0	0	

HOME, AWAY COMPARISONS

In its 16 home games, Iowa has outscored its opponents by a 70.9-53.2 margin, shooting 45.4% from the field while holding its opponent to 34.6% shooting. Iowa holds a 41.1-33.9 rebounding advantage.

In 13 games away from Carver-Hawkeye Arena (two neutral site games), Iowa has been outscored 62.4-67.5. The Hawkeyes are shooting 39.8% from the field while opponents are shooting 43.6%. The opponents also hold a 35.5-34.2 rebounding advantage.

IOWA'S STATISTICAL COMPARISONS

	All	Big	Home	Away	IA Win a	IA
	Games	Ten	Games	Games	Wins	Losses
Record	21-8	10-5	16-0	5-8	21-0	0-8
Pts	67.1	67.1	70.9	62.4	70.9	57.1
Opp. Pts	59 .7	63.9	53.2	67.5	56.0	69.2
FG%	.429	.438	.454	.398	.452	.367
FG Def.	.386	.412	.346	.436	.360	.457
3-PT%	.331	.349	.319	.345	.348	.286
3-pt. Def.	.322	.342	.285	.369	.299	.386
FT%	.711	.714	.726	.691	.713	.703
REB	38.0	35.9	41.1	34.2	39.3	34.6
AST	15.1	14.8	17.2	12.5	16.4	11.8
TO	15.0	14.6	15.8	13.9	15.1	14.5
STL	6.6	5.9	7.7	5.2	7.5	4.3
BLK	5.0	4.5	5.4	4.5	5.5	3.8

IOWA FROM THE FREE THROW LINE

Iowa had made over 80% of its free throws in four games and at least 70% of its free throws in 19 of 29 games, with a season-best 83.3% (20-24) in a win over Fairfield. Iowa has posted a 14-5 record when shooting at least 70% from the free throw line. Following is Iowa's won-loss breakdown based on free throw percentage:

Iowa FT%	W-L	Iowa FT%	W-L
50-60%	2-1	80-90%	4-0
60-70%	5-2	90-100%	0-0
70-80%	10-5		

IOWA RECORD BY CONFERENCE

During non-conference action Iowa played one team from the Atlantic Coast Conference, Atlantic 10, Metro Atlantic, Mid-Continent, Northeast, Pac-10, Patriot League, Southeastern and Southland, along with two teams from the Big 12 and Missouri Valley and one independent. Following is a breakdown of Iowa's record by conference:

Atlantic Coast	1-0	Missouri Valley	1-1
Atlantic 10	1-0	Northeast	1-0
Big 12	0-2	Pac-10	1-0
Independents	1-0	Patriot League	1-0
Metro Atlantic	1-0	Southeastern	1-0
Mid-Continent	1-0	Southland	1-0

STARTING LINE-UPS

Iowa has used two starting line-ups in 2005-06. Following is Iowa's record by line-up, with the most recent starting unit in bold:

Brunner, Hansen, Haluska, Horner, Henderson	18-7
(UMES, Colgate, KY, TX, UTSA, NC State,	
Fairfield, Valpo, UNI, SLU, WISC, ILL,	
PSU, MINN, MSU, IND, OSU, PUR, MICH,	
NW, IND, MSU, MINN, ILL, PSU)	
Brunner, Hansen, Haluska, Freeman, Henderson	3-1
(ISU, ASU, Drake, RMU)	

OFF THE BENCH

The Iowa reserves are averaging 12.6 points and 9.7 rebounds per game, compared to 11.4 points and 8.4 rebounds for the opponent reserves.

Iowa is 11-2 when the reserves outscore the opponent's reserves, 8-5 when the opponent reserves score more points and 2-1 when the reserve scoring is even.

Iowa is 14-4 when the Hawkeye reserves have more rebounds than the opponent reserves, 6-4 when the opponent reserves have more rebounds and 1-0 when the reserve rebounding is even. Following is a game-by-game comparison with opponents:

	Io	wa	Opponent			
Opponent	Pts.	Rebs.	Pts.	Rebs.		
MD-Eastern Shore	37	26	4	5		
Colgate	19	11	8	16		
Kentucky (n)	15	10	27	12		
Texas (n)	14	9	4	7		
TX-San Antonio	25	18	17	12		
NC State	3	11	7	7		
Fairfield	13	8	8	3		
Valparaiso	9	3	12	7		
at Northern Iowa	12	8	6	4		
at Iowa State	6	12	6	13		
Arizona State	13	12	11	11		
Drake	19	11	19	8		
Robert Morris	21	14	4	3		
at Saint Louis	11	7	1	3		
at Wisconsin	16	17	21	14		
Illinois	6	10	14	8		
at Penn State	11	12	16	9		
Minnesota	8	5	19	21		
at Mich. State	11	12	13	14		
Indiana	3	5	14	9		
Ohio State	14	9	8	6		
at Purdue	5	4	22	10		
Michigan	26	12	15	6		
at Northwestern	4	7	6	5		
at Indiana	9	6	9	4		
Mich. State	8	4	1	4		
at Minnesota	11	4	15	7		
at Illinois	6	4	17	9		
Penn State	9	11	7	7		
Totals	364	282	331	244		
Average	12.6	9.7	11.4	8.4		

CRUNCH TIME FREE THROWS

Iowa has made 72-101 (71.3%) free throws in the final four minutes and overtime of its 12 games that have been decided by 10 points or less. Iowa's opponents in those games have made 38-53 (71.7%) of their free throw attempts in the final four minutes and overtime periods. Iowa is 9-3 in those games.

Following are Iowa's individual attempts:

Erek Hansen	5-5	1.000
Tony Freeman	2-2	1.000
Adam Haluska	14-18	.778
Mike Henderson	9-12	.750
Jeff Horner	24-35	.686
Greg Brunner	17-27	.630
Doug Thomas	1-2	.500
Iowa	72-101	.713
Opponents	38-53	.717

IOWA WINS OWN CHALLENGE

Iowa won its own Hawkeye Challenge in early December with victories over Fairfield (75-59) and Valparaiso (72-59). The Hawkeyes have won their own tournament 23 times in the 24-year history of the event. Seniors Greg Brunner and Jeff Horner, along with junior Adam Haluska, were named to the all-tournament team, with Horner earned the Most Valuable Player award.

IOWA SECOND IN GUARDIANS CLASSIC

Iowa made its second appearance in the Guardians Classic and was runner-up for the second time in five seasons. This season the Hawkeyes defeated Maryland-Eastern Shore, Colgate and Kentucky before falling to Texas in the title game. Junior Adam Haluska was named to the all-tournament team in Kansas City, while senior Greg Brunner was named the Outstanding Player in the Iowa City regional.

2006 CAPTAINS

Iowa's captains are seniors Greg Brunner and Jeff Horner. Brunner, a native of Charles City, has started 110-122 games in his career and ranks among Iowa's career leaders in scoring, rebounds, free throw attempts and blocked shots. He earned second team all-Big Ten honors in 2005 and placed second in the league in rebounding in each of the past two seasons.

Horner, a Mason City native, has started 117 of 118 games in his career, missing four games in December due to an injury. He has led the team in assists in each of the last three seasons and ranks among Iowa's career leaders in scoring, assists, three-point field goals, three-point attempts and steals.

IOWA IN TOURNAMENT PLAY

Iowa has faired well while taking part in regular-season tournaments over the past 24 years. In that time Iowa has won the Great Alaska Shootout (1986-87), the Cal-Irvine Anteater Classic (1986-87), the Maui Classic (1987-88), the San Juan Thanksgiving Shootout (1992-93), the San Juan Christmas Shootout (1997-98), the Big Ten Conference Tournament in 2001 and its own invitational 23 times.

In addition, Iowa was runner-up in the 1985-86 Far West Classic, the 1987-88 All-College Tournament, the 1988-89 Chaminade Classic, the 1991-92 Tampa Tribune Holiday Invitational, the 1994-95 Rainbow Classic, the 1995-96 Great Alaska Shootout, the 1999-00 Coaches vs. Cancer Classic, the 2001-02 Guardians Classic, the 2002 Big Ten Conference Tournament, the 2004 Maui Invitational and the 2005 Guardians Classic.

IOWA IN THE NCAA TOURNAMENT

Iowa made its 21st appearance in the NCAA Tournament in 2005, falling to Cincinnati in the opening round at the RCA Dome in Indianapolis. Iowa earned the bid after posting a 21-win season, including wins over Purdue and 10th-ranked Michigan State in the 2005 Big Ten Tournament.

The Hawkeyes hold an overall record of 27-23 in the tournament, advancing to the Final Four in 1955 (fourth), 1956 (second) and 1980 (fourth). Iowa had advanced to at least the second round in its last 10 tournament appearances before last season. Iowa reached the regional championship in 1987 and lost in the regional semi-final in 1988 and 1999.

IOWA INFORMATION ON THE WEB

Iowa basketball information is available on the University of Iowa's web site, hawkeyesports.com. Once you have entered the web site, you may obtain game notes, game stories and box scores from all games throughout the season, plus team and individual cumulative stats and a pdf version of Iowa's History and Record book.

Members of the media who wish to have this information forwarded via e-mail throughout the season may do so by contacting the Iowa Sports Information office with your email address.

FINAL NEWS CONFERENCES

The final weekly press conference with Coach Steve Alford is set for March 6 at 2:30 p.m. Players will be available for interviews at approximately 3 p.m., following the session with Coach Alford.

Depending on Iowa's success in the Big Ten Tournament, a press conference with Coach Alford is tentatively scheduled for 6:30 p.m. March 12 in Carver-Hawkeye Arena, following the NCAA Tournament selection show. The press conference will be held in Conseco Fieldhouse should the Hawkeyes be competing in the Big Ten Tournament championship game that day.

HORNER NEAR TRIPLE FIGURES, AGAIN

Senior guard Jeff Horner is the only player in Iowa basketball history to record over 200 points, 100 rebounds and 100 assists in three different seasons. Horner is one of two players to accomplish the feat as a freshman and he is closing in on that feat for the fourth straight season. Following is the list of players who have reached these totals in a single season:

Player, year	Points	Rebounds	Assists
Bobby Hansen, 1983	476	166	114
Pierre Pierce, 2004	468	164	107
Jeff Horner, 2005	463	148	180
Kenny Arnold, 1980	444	114	142
Bill Jones, 1988	442	203	101
Andre Woolridge, 1996	419	103	193
Jeff Horner, 2004	377	155	123
Dean Oliver, 1999	357	106	136
Jeff Horner, 2003	255	137	140
Pierre Pierce, 2002	248	114	114
Michael Payne, 1985	220	235	102
Jeff Horner, 2006	318	97	147

NO THREE-POINTERS

Since the three-point shot became part of the college game, Iowa has played 14 games in which it has failed to make a three-point attempt. Iowa had made at least one three-point basket in 53 straight games before missing all five attempts in a 71-61 home win over Purdue in 2004. The five three-point attempts are the fewest attempted by a Steve Alford team at Iowa. Iowa's current streak includes at least one three-point basket in 82 straight games.

Following is a list of games in which Iowa did not make a three-point basket (11-3 record). During the 1982-83 season, when the three-point shot was first added, the number of three-point attempts in some games is unavailable.

Date	Opponent	3-pt.	Result
1/7/04	Purdue	0-5	W, 71-61
2/13/02	Penn State	0-9	L,65-71
12/8/92	Northern Iowa	0-5	W, 64-44
12/6/91	Army	0-8	W, 74-39
12/12/88	Jackson State	0-3	W, 86-71
12/19/87	Iowa State	0-7	L, 100-102
2/10/83	Purdue	0-1	W, 55-46
12/29/82	Seton Hall	0	W, 85-63
12/28/82	James Madison	0	W, 55-47
12/18/82	UCLA	0	L,66-75
12/11/82	Southern Cal	0	W, 66-55
12/8/82	Marquette	0	W, 87-66
12/3/82	Navy	0	W, 76-65
11/27/82	Brigham Young	0	W, 91-80

HAWK TALK WITH STEVE ALFORD

Fans of the University of Iowa basketball program may join Iowa Coach Steve Alford and radio announcer Gary Dolphin each week during the season for the "Hawk Talk with Steve Alford" radio call-in show. The show takes place each week at Carlos O'Kelly's Mexican Café in Iowa City from 7-8:30 p.m. The final dates are: March 6 and 13.

BIG TEN TELECONFERENCES

The Big Ten Conference office has scheduled tele-conferences with men's basketball coaches each week during the Big Ten portion of the 2005-06 season. The tele-conferences are held each Monday from 9-11 a.m. CT and are scheduled through March 6. The calls will be available for play-back for 24 hours. Contact the Big Ten office or the Iowa Sports Information office for the tele-conference and play-back phone numbers. Following is the coaches order of appearance:

9:00	Mike Davis, Indiana	10:00	Tom Izzo, Michigan State
9:10	Steve Alford, Iowa	10:10	Bo Ryan, Wisconsin
9:20	Dan Monson, Minnesota	10:20	Tommy Amaker, Michigan
9:30	Bill Carmody, Northwestern	10:30	Thad Matta, Ohio State
9:40	Ed DeChellis, Penn State	10:40	Bruce Weber, Illinois
9:50	Matt Painter, Purdue	10:50	Player of the Week

AFTER THIS

Iowa will begin play in the Big Ten Conference Tournament in Indianapolis on Friday, March 10 as either the No. two or No. four seed. The complete tournament bracket will be finalized Sunday following the completion of the regular season. The No. two seed will play at 5:40 p.m. CT Friday in Indianapolis and the No. four seed will play at 1:30 p.m. CT Friday.

	Iowa's Career Scoring Leaders											
Rank	Player	GP	FG-FGA	FG%	FT-FTA	FT%	Reb	Avg.	Pts.	Avg		
1.	Roy Marble (1986-89)	134	787-1459	.539	516-707	.729	668	4.9	2,116	15.8		
2.	Acie Earl (1990-93)	116	642-1265	.508	493-725	.680	811	6.9	1,779	15.3		
3.	Greg Stokes (1982-85)	120	705-1294	.545	358-554	.646	807	6.7	1,768	14.7		
4.	B.J. Armstrong (1986-89)	130	583-1185	.492	403-485	.831	258	1.9	1,705	13.1		
5.	Ronnie Lester (1977-80)	99	622-1321	.471	431-557	.774	226	2.3	1,675	16.9		
6.	Jess Settles (1994-97, '99)	116	581-1186	.490	336-429	.783	747	6.4	1,611	13.9		
7.	Dean Oliver (1998-01)	126	466-1212	.384	468-621	.751	369	2.9	1,561	12.4		
8.	Andre Woolridge (1995-97)	97	519-1112	.467	383-510	.751	272	2.8	1,525	15.7		
9.	Don Nelson (1960-62)	72	530-1045	.507	462-687	.672	784	10.9	1,522	21.2		
10.	Greg Brunner (2003-pr)	122	533-1054	.506	347-531	.653	962	7.9	1,455	11.9		
11.	Jeff Horner (2003-pr)	118	426-1102	.387	313-395	.792	537	4.6	1,413	12.0		
12.	Ed Horton (1986-89)	131	560-1086	.516	251-450	.558	876	6.7	1,372	10.5		
13.	Bruce King (1975-77)	80	573-1195	.479	215-282	.762	852	10.7	1,361	17.0		
14.	James Moses (1989-92)	123	480-1205	.398	274-376	.729	349	2.8	1,343	10.9		
15.	Jeff Moe (1985-88)	131	445-927	.480	227-291	.780	201	1.5	1,248	9.5		

Current Hawkeyes Among Iowa's Career Leaders

(ID)	. 5: 11.6				
	•	Goals, Season		s, Career	T 6611 (F.O.) 2002
1.	117	Chris Kingsbury, 1995	1.	590	Jeff Horner (5.0 avg.), 2003-pr.
2.	92	Luke Recker, 2002	2.	575	Andre Woolridge (5.9 avg.), 1995-97
3.	86	Jeff Horner, 2005	3.	561	Dean Oliver (4.5 avg.), 1998-01
4.	74	Kent McCausland, 1998	4.	517	B.J. Armstrong (4.0 avg.), 1986-89
5.	71	Jeff Moe, 1988	5.	480	Ronnie Lester (4.8 avg.), 1977-80
6.	70	Kent McCausland, 1997	6.	358	Mon'ter Glasper (2.9 avg.), 1993-96
7.	65	Jeff Horner, 2004	7.	352	Kenny Arnold (3.2 avg.), 1979-82
	65	Dean Oliver, 2001	8.	389	Andre Banks (2.9 avg.), 1983-86
	65	Chris Kingsbury, 1996	9.	335	Kevin Boyle (2.8 avg.), 1979-82
10.	62	B.J. Armstrong, 1988	10.	325	Steve Carfino (2.8 avg.), 1981-84
10.	56	Jeff Horner, 2006	10.	323	Steve Carinio (2.0 avg.), 1901 01
	55	Adam Haluska, 2006	Single	-Sassan R	locked Shots
	33	Auam Haiuska, 2000	1.	121	Acie Earl (4.0 avg.), 1992
Three	nt EC 144	omnta Coogan	2.	106	
		empts, Season	3.		Acie Earl (3.3 avg.), 1991
1.	297	Chris Kingsbury, 1995		88	Acie Earl (2.8 avg.), 1993
2.	223	Luke Recker, 2002	4.	83	Erek Hansen (2.6), 2005
3.	211	Jeff Horner, 2005	5.	79	Greg Stokes (2.5 avg.), 1983
	211	Chris Kingsbury, 1996	6.	78	Erek Hansen (2.7 avg.), 2006
5.	179	Dean Oliver, 2001	7.	62	Greg Stokes (1.9 avg.), 1985
6.	178	Brody Boyd, 2003	8.	58	Greg Stokes (2.1 avg.), 1984
	178	Jeff Moe, 1988	9.	52	Michael Payne (1.7 avg.), 1983
8.	162	Jeff Horner, 2006	10.	50	Acie Earl (1.8 avg.), 1990
9.	161	Kent McCausland, 1998			<i>\\\\</i>
10.	160	Adam Haluska, 2006	Caree	r Blocked	Shots
		,	1.	365	Acie Earl (3.1 avg.), 1990-93
Three	-nt. Field G	Goals, Career	2.	229	Greg Stokes (1.9 avg.), 1982-85
1.	248	Jeff Horner, 2003-pr.	3.	201	Erek Hansen (2.3 avg.), 2004-pr.
2.	226	Chris Kingsbury, 1994-96	4.	124	Ryan Bowen (1.0 avg.), 1995-98
3.	214	Kent McCausland, 1996-99	5.	120	Michael Payne (1.0 avg.), 1982-85
<i>3</i> . 4.	193		6.	100	Greg Brunner (0.9 avg.), 2003-pr.
5.	161	Brody Boyd, 2001-04	7.	92	
		Dean Oliver, 1998-01	/.		Glen Worley (0.7 avg.), 2001-04
6.	139	Luke Recker, 2001-02	_	92	J.R. Koch (0.7 avg.), 1996-99
7.	136	B.J. Armstrong, 1986-89	9.	90	Jared Reiner (0.8 avg.), 2001-04
8.	131	Jeff Moe, 1985-88	10.	84	Guy Rucker (0.9 avg.), 1997-99
9.	121	Jim Bartels, 1991-95			
10.	113	Adam Haluska, 2005-pr.		r Rebound	
	113	Jess Settles, 1994-99	1.	962	Greg Brunner (7.9 avg.), 2003-present
			2.	914	Kevin Kunnert (12.7 avg.), 1971-73
Three	-pt. Field G	Goal Attempts, Career	3.	877	Ed Horton (6.6 avg.), 1986-89
1.	674	Jeff Horner, 2003-pr.	4.	857	Michael Payne (7.3 avg.), 1982-85
2.	645	Chris Kingsbury, 1994-96	5.	852	Bruce King (10.7 avg.), 1975-77
3.	544	Brody Boyd, 2001-04	6.	811	Acie Earl (7.0 avg.), 1990-93
4.	472	Kent McCausland, 1996-99	7.	807	Greg Stokes (6.7 avg.), 1982-85
5.	465	Dean Oliver, 1998-01	8.	804	Ryan Bowen (6.7 avg.), 1995-98
<i>6</i> .	374	James Moses, 1989-92	9.	794	Reggie Evans (11.5 avg.), 2001-02
7.	332	Luke Recker, 2001-02	10.	784 784	Don Nelson (10.9 avg.), 1960-62
8.	324		10.	704	Doll Nelson (10.9 avg.), 1900-02
		Jim Bartels, 1991-95	C4 1		
9.	321	Jess Settles, 1994-99	Steals		D D (1.7) 1005.00
10.	314	Jeff Moe, 1985-88	1.	208	Ryan Bowen (1.7 avg.), 1995-98
	309	Adam Haluska, 2005-pr.	2.	205	Dean Oliver (1.6 avg.), 1998-01
			3.	200	Kenyon Murray (1.6 avg.), 1993-96
Assist	s, Season		4.	183	Roy Marble (1.4 avg.), 1986 89
1.	193	Andre Woolridge (6.0 avg.), 1996	5.	182	Steve Carfino (1.6 avg.), 1981 84
2.	192	Andre Woolridge (6.0 avg.), 1997	6.	178	B.J. Armstrong (1.4 avg.), 1986 89
3.	191	Cal Wulfsberg (6.6 avg.), 1976	7.	156	Jeff Horner (1.3 avg.), 2003-present
4.	190	Andre Woolridge (5.8 avg.), 1995	8.	155	Jim Bartels (1.6 avg.), 1991-95
5.	180	Jeff Horner (5.5 avg.), 2005	9.	154	Mon'ter Glasper (1.3 avg.), 1993-96
6.	173	B.J. Armstrong (5.4 avg.), 1989	10.	144	Jess Settles (1.4 avg.), 1994-99
7.	168	Dean Oliver (5.3 avg.), 2001	10.		(
8.	163	Ronnie Lester (6.0 avg.), 1978			
9.	155	B.J. Armstrong (4.6 avg.), 1988			
9. 10.	148	B.J. Armstrong (4.2 avg.), 1987			
10.	146 147	Jeff Horner (5.9 avg.), 2006			
	17/	0011 1101 1101 (5.7 avg.), 2000			

Official Basketball Box Score -- GAME TOTALS -- FINAL STATISTICS

IOWA vs Wisconsin

01/05/06 7:05p.m. at Kohl Center, Madison WI

VISITORS: IOWA 11-4, 0-1													
	TOT-FG	3-PT	=		BOUI				_			_	
# Player Name		FG-FGA		_		_		TP	A		BLK		
4 Brunner, Greg f		0-0	4-6	4	_		3	8	3		0	0	28
4 Hansen, Erek c		0-0	0-0				2	4			3	0	11
1 Haluska, Adam g		1-7	4-4				5	11		_		1	27
2 Horner, Jeff g		3-7	0-0	1			2	11				1	37
5 Henderson, Mike g		0-0	0-0	0			0	2			0	0	26
5 Thompson, Alex	0-3	0-0	0-0	1			1	0	0		0	0	17
1 Freeman, Tony	1-3	1-3	0-0	0		2	1	3			0	0	14
.3 Wieck, Justin	0-0	0-0	2-2	1			0	2	0		0	0	1
4 Wessels, Brett	0-0	0-0	0-0	0	_	0	0	0			0	0	1
3 Thomas, Doug	4-13	0-0	2-3			8	2	10			1	0	27
25 Reed, Carlton	0-0	0-0	0-0	0	_	0	1	0	0	1	0	0	5
33 Gorney, Seth	0-0	0-0	1-2	1	0	1	1	1	0	1	1	0	6
TEAM				1	1	2							
Totals	17-56	5-17	13-17	13	28	41	18	52	12	11	5	2	200
10m31 Hg0. 1-4 H-15. 12 20	46 20	O	-1 <i>-</i> -	F 20	1.0	70.	a -		20	40.	DE:		
OTAL FG% 1st Half: 12-26				5-30				me:					
3-Pt. FG% 1st Half: 4-7	57.1%	2nd H		1-10				me:				EBS	•
Throw % 1st Half: 6-6	100 %	2nd H	all:	7-11	63.	• ০ ক	Ga	me:	76	.5%	•	2	
OME TEAM: Wisconsin 11-2	, 1-0 TOT-FG	3-PT		ישת	BOUI	TDC							
# Player Name		FG-FGA	ביי_ביי				D₽	TP	7	тΩ	BLK	ď	MTN
5 CHAPPELL, Jason f		0-0	0-0	0		3	4	0	4	_	0	0	13
2 TUCKER, Alando f		2-3	1-5				0	27				2	35
2 BUTCH, Brian c		1-3	0-0	4			2	7	Ō		0	1	28
4 NIXON, Ray g		0-2	0-0	0		_	0	0			0	0	20
3 TAYLOR, Kammron g		1-4	0-0	0			0	11			0	1	37
_	3-14	1-1	0-0	0			2	7			0	1	19
1 LANDRY, Marcus							0	0				0	
0 BARRY, Devin	0-0	0-0	0-0	0							0	0	1
4 BRONSON, Tanner	0-0	0-0	0-0	0		0	0	0			0	_	1
1 CAIN, Morris	0-0	0-0	0-0	0		0	0	0	0	0	0	0	1
2 FLOWERS, Michael	3-6	1-3	0-0	2	6	8	1	7	2	0	0	1	22
	0-0	0-0	0-1	0	4	4	4	0	4	1	5	3	17
	0-0	0-0	2-2	0	0	0	1	2	0	0	0	0	1
	2-2	1-1	0-0	0			0	5	0	0	0	0	5
TEAM						1							
Totals	28-60	7-17	3-8	8	28	36	14	66	20	6	5	9	200
OTAL FG% 1st Half: 14-29	48.3%	2nd H	alf: 1	4-31	45	. 2%	Ga	me:	46	.7%	DE	ADE	3
-Pt. FG% 1st Half: 4-10	40.0%	2nd H	alf:	3-7	42	.9%	Ga	me:	41	. 2%	R	EBS	3
Throw % 1st Half: 0-2			alf:									1	
Officials: Jim Burr, Donn	ee Grav	, Tom O						. – – –					
echnical fouls: IOWA-Non													
Attendance: 17142			_										
core by Periods		1st 2nd		tal									
OWA	• • • •		8 -	52									
li agong in		22 2	1 _	66									

34 - 66 Points in the paint-IOWA 18, WIS 32. Points off turnovers-IOWA 8, WIS 11. 2nd chance points-IOWA 10, WIS 7. Fast break points-IOWA 8, WIS 6.

Bench points-IOWA 16,WIS 21. Score tied-2 times. Lead changed-5 times.

Last FG-IOWA 2nd-03:05, WIS 2nd-02:04.
Largest lead-IOWA by 7 1st-16:28, WIS by 18 2nd-06:50.



***44 - - Greg Brunner, F, 6-7, 245, Sr., Charles City, IA (Charles City HS)

- Named to CoSIDA academic all-America third team
- One of 30 players named as midseason candidate for the Naismith Trophy
- Named to NABC District 12 all-District first team
- Iowa's all-team leading rebounder (962), sixth in blocked shots (100), eighth in FT attempts (531) and 10th in scoring (1,455)



- Eight points and 10 rebounds in win over Penn State
- Game-high 27 points and seven rebounds at Illinois
- 17 points and seven rebounds at Minnesota
- 15 points, 10 rebounds and three assists in win over Michigan State for 11th double-double of the year
- 19 points (8-12 FGs), eight rebounds and career-high five steals at Indiana
- Team highs with 13 points and 11 rebounds at Northwestern
- 17 points and nine rebounds in win over Michigan
- 10 points (8-10 FT's) and seven rebounds in win at Purdue
- Named to all-tournament team in Hawkeye Challenge
- 17 points and game-high nine rebounds in win over Ohio State
- 17 points and eight rebounds in win over Indiana
- 17 points and 11 rebounds at Michigan State
- Carver-Hawkeye Arena record with career-high 23 rebounds in win over Minnesota while also adding 17 points
- 13 points and six rebounds in win at Penn State
- Eight points and game-high 12 rebounds in win over Illinois
- Eight points, 10 rebounds and three assists at Wisconsin
- 15 points and team-high 10 rebounds vs. Robert Morris
- Team-highs with 17 points and 12 rebounds in win over Drake
- 12 points and 15 rebounds in win over Arizona State
- 11 points and 12 rebounds at Iowa State
- 26 points and 10 rebounds at Northern Iowa
- Nine points and team-high 13 rebounds in win over Valparaiso
- Team-highs with 23 points and 11 rebounds vs. Fairfield
- 14 points and six rebounds in win over Texas-San Antonio
- 17 points and 12 rebounds in win over Kentucky
- Named Guardians Classic Iowa City Regional MVP
- Team-highs of 16 points and eight rebounds vs. Colgate
- 16 points and seven rebounds in win over MD-Eastern Shore

Career Bests

 Points:
 28 vs. Northwestern, 1/26/05

 Rebounds:
 23 vs. Minnesota, 1/18/06

 FGM:
 12 at Wisconsin, 2/9/05

 FGA:
 22 at Northern Iowa, 12/06/05

 FIM:
 9, three times, last at Illinois, 2/25/06

FTA: 15 at Michigan, 3/5/05

Assists: 5, twice, last vs. W. Carolina, 12/18/04

 Steals:
 5 at Indiana, 2/11/06

 Blocks:
 4 vs. Michigan, 3/12/04

 Minutes:
 50 vs. Minnesota, 1/18/06

Brunner, Game-by-Game

Opp.	S	FG	3-PT	FT	O-D-RE	PF	TP	A	Т	В	S	M
MD-E. Shore	Y	6-11	0-1	4-5	1-6-7	0	16	2	2	1	1	25
Colgate	Y	6-10	1-2	3-4	5-3-8	3	16	2	2	1	1	32
Kentucky	Y	6-12	1-2	4-7	4-8-12	4	17	2	4	1	1	33
Texas	Y	2-10	0-1	2-5	4-4-8	3	6	1	2	0	0	29
TX-San Ant.	Y	3-5	0-0	8-10	2-4-6	3	14	3	2	0	1	25
NC State	Y	4-14	1-2	0-0	3-3-6	3	9	3	2	0	2	30
Fairfield	Y	8-8	0-0	7-8	1-10-11	1	23	2	2	2	0	32
Valpo	Y	3-11	1-2	2-2	3-10-13	1	9	1	6	0	0	33
at No. Iowa	Y	10-22	3-5	3-4	3-7-10	2	26	2	1	0	0	39
at IA State	Y	2-8	0-0	7-8	3-9-12	4	11	1	2	0	2	32
AZ State	Y	5-10	0-1	2-7	2-13-15	2	12	2	3	0	0	31
Drake	Y	6-13	1-2	4-7	5-7-12	2	17	0	4	0	1	33
Rob. Morris	Y	6-10	0-1	3-4	5-5-10	2	15	2	1	1	0	28
at St. Louis	Y	3-9	0-1	0-0	3-5-8	2	6	2	4	0	1	31
at Wisconsin	Y	2-8	0-0	4-6	10	3	8	3	1	0	0	28
Illinois	Y	3-11	0-0	2-4	4-8-12	4	8	1	1	0	1	31
at Penn State	Y	4-7	0-0	5-7	1-5-6	3	13	1	2	0	0	24
Minnesota	Y	6-17	0-4	5-9	7-16-23	2	17	2	5	1	1	50
at Mich. St.	Y	6-13	0-1	5-7	5-6-11	3	17	2	3	1	2	30
Indiana	Y	8-11	1 - 1	0-1	2-6-8	2	17	2	3	0	2	38
Ohio State	Y	6-15	0-1	5-6	2-7-9	3	17	3	1	1	0	32
at Purdue	Y	1-6	0-1	8-10	3-4-7	3	10	0	2	0	2	32
Michigan	Y	5-7	0-0	7-9	2-7-9	4	17	3	3	0	2	27
at N'western	Y	2-11	0-1	9-10	3-8-11	2	13	2	3	1	0	34
at Indiana	Y	8-12	1-2	2-4	2-6-8	1	19	1	2	1	5	33
Mich. St.	Y	6-14	1-3	2-3	2-8-10	2	15	3	3	0	1	34
at Minn.	Y	5-10	1-2	6-7	0-7-7	4	17	2	2	1	0	36
at Illinois	Y	9-15	0-0	9-10	5-2-7	2	27	2	0	1	0	32
Penn State	Y	3-5	0-0	2-4	3-7-10	1	8	2	2	3	2	32
Wisconsin												

YEAR	G/GS	FG-A	PCT	3-PT	PCT	FT-A	PCT	O-D-RB	AVG	PF-DI	AS	TO	BK	ST	PTS	AVG
Fresh.	31/23	91-173	.526	7-32	.219	45-77	.584	55-107-162	5.2	78-2	46	52	20	23	234	7.5
Soph.	29/26	123-224	.549	6-17	.353	64-115	.557	80-159-239	8.2	81-3	44	54	32	20	316	10.9
Jun.	33/32	175-342	.512	17-48	.354	118-171	.690	90-185-275	8.3	100-5	62	80	32	38	485	14.7
Sen.	29/29	144-315	.457	12-36	.333	120-168	.714	89-197-286	9.9	71-0	54	70	16	28	420	14.5
Career	122/110	533-1,054	.506	42-133	.316	347-531	.653	314-648-962	7.9	330-10	206	256	100	109	1,455	11.9



11 - Tony Freeman, G, 6-1, 185, Fr., Maywood, IL (St. Joseph's HS)

- Missed first career game against Ohio State due to injury
- Five points in win over Penn State
- Three points and three assists at Minnesota
- Five points and two steals in win at Indiana
- Four points at Northwestern
- Career high 10 points and four assists in win over Michigan
- Three points and two rebounds at Michigan State
- Three points in win at Penn State
- Three points, two rebounds and two assists at Wisconsin
- Seven points, four rebounds, four assists and two steals in win over Robert Morris
- Six points in win over Drake
- Six points and career-high seven assists in win over Arizona State
- Eight points and three steals in first career start at Iowa State
- Eight points and three rebounds at Northern Iowa
- Five points in win over Valparaiso
- Eight points in win over Fairfield
- Four assists and three rebounds in win over Texas-San Antonio
- Three assists vs. Texas
- Five points and two rebounds in win over Kentucky
- Seven points, five rebounds, six assists and three steals in win over Maryland-Eastern Shore



Freeman, Game-by-Game

Opp.	\mathbf{S}	\mathbf{FG}	3-PT	FT	O-D-RE	PF	TP	A	T	В	\mathbf{S}	\mathbf{M}
MD-E. Shore	N	3-8	1-3	0-1	2-3-5	0	7	6	1	0	3	22
Colgate	N	0-2	0-1	0-0	0-1-1	1	0	1	0	0	0	16
Kentucky	N	2-4	1-2	0-0	0-2-2	2	5	1	1	0	1	16
Texas	N	0-3	0-3	0-0	0-1-1	2-0	0	3	0	0	0	14
TX-San Ant.	N	0-2	0-1	1-2	3-0-3	1	1	4	2	0	0	22
NC State	N	0-3	0-1	0-0	1-1-2	1	0	0	2	0	0	11
Fairfield	N	3-5	2-4	0-0	0-1-1	2	8	2	4	0	0	22
Valpo	N	2-5	1-2	0-0	0-0-0	1	5	0	2	0	0	14
at No. Iowa	N	3-6	2-5	0-0	0-3-3	2	8	1	1	0	0	26
at IA State	Y	3-8	2-6	0-0	0-1-1	5	8	2	5	0	3	30
AZ State	Y	2-7	0-4	2-4	0-1-1	1	6	7	4	0	0	25
Drake	Y	2-5	2-4	0-0	0-1-1	1	6	2	2	0	0	21
Rob. Morris	Y	3-4	1-2	0-0	0-2-2	2	7	4	6	0	2	29
at St. Louis	N	0-3	0-2	2-2	0-1-1	0	2	0	0	0	0	17
at Wisconsin	N	1-3	1-3	0-0	0-2-2	1	3	2	0	0	0	14
Illinois	N	0-3	0-2	0-0	0-1-1	1	0	0	2	0	0	16
at Penn State	N	1-4	0-3	1-2	0-1-1	1	3	0	0	0	0	17
Minnesota	N	1-3	0-2	0-0	0-1-1	1	2	0	1	0	1	11
at Mich. St.	N	1-4	1-2	0-0	0-2-2	4	3	1	3	0	1	21
Indiana	N	0-3	0-1	0-0	0-0-0	0	0	0	2	0	0	7
Ohio State					INJ							
at Purdue	N	0-1	0-1	0-0	0-0-0	1	0	1	0	0	1	13
Michigan	N	3-4	2-3	2-2	0-2-2	1	10	4	3	0	2	16
at N'western	N	1 - 1	0-0	2-3	2-0-2	1	4	1	3	0	0	14
at Indiana	N	2-3	1 - 1	0-0	0-0-0	3	5	0	2	0	2	13
Mich. St.	N	1-2	0-1	0-0	0-1-1	3	2	2	1	0	1	14
at Minn.	N	1-4	1-2	0-0	0-0-0	0	3	3	0	0	0	15
at Illinois	N	1-5	1-3	0-0	0-1-1	1	3	0	2	0	0	18
Penn State	N	2-4	1-2	0-0	0-0-0	0	5	0	2	0	0	14
Wisconsin												

Career Bests

Points: 10 vs. Michigan, 2/4/06

Rebounds: 5 vs. Maryland-Eastern Shore, 11/14/05

FGM: 5 vs. Michigan, 2/4/06 **FGA:** 10 vs. Michigan, 2/4/06

FTM: 2, four times, last vs. Michigan, 2/4/06 FTA: 4, twice, last vs. Drake, 12/20/05 Assists: 7 vs. Arizona State, 12/17/05

Steals: 3, twice, last at Iowa State, 12/9/05

Blocks:

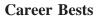
Minutes: 30 at Iowa State, 12/9/05

YEAR	G/GS	FG-A	PCT	3-PT	PCT	FT-A	PCT	O-D-RB	AVG	PF-DI	AS	TO	BK	ST	PTS	AVG
Fresh.	28/4	38-109	.349	20-66	.303	10-16	.625	8-29-37	1.3	39-1	47	51	0	17	106	3.8



*53 - - Seth Gorney, C, 7-0, 245, So., Vandalia, OH (Butler HS)

- Four points at Minnesota
- Two points and career-high two assists in win over Michigan
- Two points and career-high six rebounds at Michigan State
- One point, one rebound, one assist and one blocked shot at Wisconsin
- One assist in win at Saint Louis
- Four points in win over Texas-San Antonio
- 10 points (5-5 FGs) and five rebounds in win over Maryland-Eastern Shore
- Seven points and five rebounds in exhibition win vs. Brock University
- Saw action in 21 games in 2005, with no starts



Points: 10 vs. Maryland-Eastern Shore, 11/14/05

Rebounds: 6 at Michigan State, 1/21/06

 FGM:
 5 vs. Maryland-Eastern Shore, 11/14/05

 FGA:
 5 vs. Maryland-Eastern Shore, 11/14/05

 FTM:
 1 vs. Centenary, 12/3/04; at Wisconsin, 1/5/06

 FTA:
 2 vs. Centenary, 12/3/04; at Wisconsin, 1/5/06

Assists: 1, six times, last vs. Penn State, 3/1/06

Steals: 1, six times, last vs. Texas-San Antonio, 11/26/05

Blocks: 1 three times, last at Wisconsin, 1/5/06

Minutes: 12 at Penn State, 2/26/05



Gorney, Game-by-Game

Opp.	S	FG	3-PT	FT	O-D-RE	PF	TP	A	Т	В	S	M
MD-E. Shore	e N	5-5	0-0	0-0	1-4-5	1	10	0	0	1	0	11
Colgate	N	2-3	0-0	0-0	1-0-1	0	4	0	0	0	0	5
Kentucky	N	0-1	0-0	0-0	0-0-0	1	0	0	0	0	0	3
Texas					DNP							
TX-San Ant.	N	2-2	0-0	0-0	0-1-1	0	4	0	0	0	1	9
NC State	N	0-0	0-0	0-0	0-2-2	0	0	0	1	0	0	3
Fairfield					DNP							
Valpo					DNP							
at No. Iowa					DNP							
at IA State	N	0-0	0-0	0-0	0-1-1	1	0	0	0	0	0	2
AZ State	N	0-0	0-0	0-0	0-0-0	0	0	0	0	0	0	6
Drake					DNP							
Rob. Morris	N	0-1	0-0	0-0	0-0-00	0	0	0	0	0	0	2
at St. Louis	N	0-0	0-0	0-0	0-0-0	1	0	1	0	0	0	4
at Wisconsin	N	0-0	0-0	1-2	1-0-1	1	1	0	1	1	0	6
Illinois	N	0-0	0-0	0-0	0-0-0	0	0	0	0	0	0	0+
at Penn State	e N	0-0	0-0	0-0	0-0-0	2	0	0	0	0	0	2
Minnesota					DNP							
at Mich. St.	N	1-4	0-0	0-0	1-5-6	2	2	1	2	0	0	11
Indiana					DNP							
Ohio State	N	0-1	0-0	0-0	0-1-1	1	0	0	0	0	0	3
at Purdue	N	0-0	0-0	0-0	0-0-0	0	0	0	0	0	0	1
Michigan	N	1-1	0-0	0-0	0-0-0	1	2	0	0	0	0	3
at N'western					DNP							
at Indiana	N	0-0	0-0	0-0	0-0-0	0	0	0	0	0	0	2
Mich. St.					DNP							
at Minn.	N	2-2	0-0	0-0	1-0-1	1	4	0	1	0	0	5
at Illinois	N	0-1	0-0	0-0	0-1-1	0	0	0	0	0	0	3
Penn State	N	0-0	0-0	0-0	0-1-1	1	0	1	0	0	0	3
Wisconsin												

YEAR	G/GS	FG-A	PCT	3-PT	PCT	FT-A	PCT	O-D-RB	AVG	PF-DI	AS	TO	BK	ST	PTS	AVG
Fresh.	21/0	5-7	.714	0-0	.000	4-7	.571	8-14-22	1.0	15-0	3	5	1	5	14	0.7
Soph.	20/0	13-21	.619	0-0	.000	1-2	.500	5-16-21	1.1	13-0	3	5	2	1	27	1.4
Career	41/0	18-28	.643	0-0	.000	5-9	.556	13-30-43	1.0	28-0	6	10	3	6	41	1.0



*1 - Adam Haluska, G, 6-5, 210, Jr., Carroll, IA (Carroll HS)

- Named to CoSIDA all-America third team
- Named to NABC District 12 all-District second team
- Co-Big Ten Player of the Week for his play in wins over Indiana and Ohio State
- Named to all-tournament team in Hawkeye Challenge and Guardians Classic
- Career point total stands at 1,158, including 874 while at Iowa
- 11 points, four rebounds, three assists and two steals in win over Penn State
- 11 points and five rebounds in win over Michigan State
- 13 points and seven rebounds in win at Indiana, including 3-4 FTs in final 11 seconds
- Nine points, four rebounds and three steals at Northwestern
- Game-high 18 points and five assists in win over Michigan
- 11 points, six rebounds and four assists in win at Purdue
- 18 points and seven rebounds in win over Ohio State
- Game-highs with 20 points (9-9 FT's) and 10 rebounds in win over Indiana for first double-double at Iowa
- Game-high 19 points and three rebounds at Michigan State
- 12 points and four rebounds in win over Minnesota
- Career-high 29 points and three rebounds in win at Penn State
- 15 points (9-10 FTs) and three rebounds in win over Illinois
- 11 points at Wisconsin
- 17 points (6-10 FGs) and 5 rebounds in win at Saint Louis
- Team-high 18 points (4-7 treys) nine rebounds and four assists in win over Robert Morris
- 11 points, six assists and three steals vs. Drake
- Team-high 17 points and five rebounds in win over Ariz. State
- 16 points, four rebounds and four assists at Iowa State
- 14 points and six rebounds in win over Valparaiso
- 11 points, five rebounds and four assists in win over Fairfield
- Team-high 18 points and six rebounds in win over NC State
- 15 points and seven rebounds in win over Texas-San Antonio
- Team-high 23 points and seven rebounds vs. Texas
- 14 points, three rebounds and four assist in win over Colgate
- 12 points and four rebounds in win over MD-Eastern Shore

Career Bests

Points: 29 at Penn State, 1/14/06

Rebounds: 11 vs. Arkansas-Pine Bluff, 12/8/02

FGM: 10 at Penn State, 2/26/05 **FGA:** 23 vs. Texas, 11/22/05

FTM: 11 vs. North Carolina, 11/24/04 **FTA:** 13 vs. North Carolina, 11/24/04

Assists: 6 vs. Drake, 12/20/05 **Steals:** 4 vs. Northwestern, 2/15/05

Blocks: 2, four times, last at Minnesota, 2/18/06

Minutes: 51 vs. Minnesota, 1/18/06

Haluska, Game-by-Game

Opp.	S	FG	3-PT	FΓ	O-D-RE	PF	TP	A	Т	В	S	M
MD-E. Shore	Y	3-9	2-5	4-4	1-3-4	1	12	4	1	0	3	26
Colgate	Y	5-12	2-7	2-3	0-3-3	1	14	4	2	0	2	33
Kentucky	Y	2-9	1-5	4-5	1-3-4	1	9	2	0	0	0	34
Texas	Y	9-23	4-12	1-2	2-5-7	3	23	1	1	0	0	39
TX-San Ant.	Y	6-10	1-2	2-3	0-7-7	1	15	1	1	0	1	27
NC State	Y	7-17	0-4	4-5	2-4-6	2	18	1	2	0	3	32
Fairfield	Y	4-9	1-5	2-2	0-5-5	0	11	4	3	0	0	31
Valpo	Y	5-11	2-3	2-2	2-4-6	0	14	0	1	0	1	36
at No. Iowa	Y	1-7	1-4	0-0	0-2-2	2	3	3	3	1	3	42
at IA State	Y	4-13	0-4	8-10	1-3-4	1	16	4	3	0	1	38
AZ State	Y	4-8	3-6	6-6	1-4-5	0	17	3	0	0	2	37
Drake	Y	4-12	3-11	0-0	0-3-3	3	11	6	2	1	3	36
Rob. Morris	Y	7-14	4-7	0-0	2-7-9	1	18	4	0	1	0	33
at St. Louis	Y	6-10	4-6	1-2	1-4-5	2	17	2	1	0	0	30
at Wisconsin	Y	3-11	1-7	4-4	0-2-2	5	11	1	3	0	1	27
Illinois	Y	2-7	2-3	9-10	0-3-3	1	15	1	3	0	1	35
at Penn State	Y	9-17	6-10	5-6	0-3-3	2	29	2	2	0	1	37
Minnesota	Y	5-12	0-5	2-2	0-4-4	3	12	2	3	0	1	51
at Mich. St.	Y	7-15	3-8	2-2	1-2-3	0	19	2	3	0	0	32
Indiana	Y	5-9	1-4	9-9	1-9-10	1	20	1	2	0	0	38
Ohio State	Y	6-13	2-5	4-5	1-6-7	0	18	2	3	0	0	37
at Purdue	Y	4-9	2-6	1-2	0-6-6	1	11	4	2	0	0	34
Michigan	Y	5-6	4-5	4-5	0-2-2	2	18	5	3	0	1	33
at N'western	Y	3-9	1-2	2-2	1-3-4	2	9	1	4	0	3	35
at Indiana	Y	4-12	1-6	4-6	1-6-7	2	13	1	3	0	0	34
Mich. St.	Y	3-6	0-3	5-7	0-5-5	2	11	3	0	0	2	36
at Minn.	Y	1-6	0-2	7-7	0-1-1	4	9	1	2	2	1	34
at Illinois	Y	1-6	1-5	0-1	0-1-1	3	3	1	2	0	0	35
Penn State	Y	3-8	3-8	2-2	0-4-4	2	11	3	3	0	2	29
Wisconsin												

YEAR	G/GS	FG-A	PCT	3-PT	PCT	FT-A	PCT	O-D-RB	AVG	PF-DI	AS	TO	BK	ST	PTS	AVG
Fresh.	31/31	103-259	.398	40-119	.336	38-50	.760	21-91-112	3.6	83-2	30	39	13	23	284	9.2
Soph.	33/33	152-318	.478	58-149	.389	105-130	.808	25-106-131	4.0	75-3	52	46	9	35	467	14.2
Jun.	29/29	128-310	.413	55-160	.344	96-114	.842	18-114-132	4.6	48-1	69	58	5	32	407	14.0
Career	93/93	383-887	.432	153-428	.357	239-294	.813	64-311-375	4.0	206-6	151	143	27	90	1.158	12.5



**34 - - Erek Hansen, C, 6-11, 220, Sr., Bedford, TX (Kirkwood, IA CC)

- Ranks third in career blocked shots with 201
- 78 blocked shots this year is sixth best single season total at Iowa
- 15 points, three rebounds and two blocks in win over Penn State
- Six points at Illinois
- 13 points, five rebounds and three blocks in win over Michigan State
- Six rebounds and five blocked shots in win at Indiana
- Six points at Northwestern
- Eight points and four rebounds in win over Michigan
- Eight points and two rebounds in win over Ohio State
- 11 points, three rebounds, six blocks and two steals in win over Indiana
- Career-high 20 points, six rebounds and five blocks in win over Minnesota
- Seven points, six rebounds and six blocks in win at Penn State
- Eight points (4-5 FGs) and four rebounds in win over Illinois
- Four points, five rebounds and three blocks at Wisconsin
- Six points (3-3 FGs) and four rebounds in win at Saint Louis
- Five rebounds and four blocks in win over Robert Morris
- Three blocks in win over Drake
- Four points and three blocks in win over Arizona State
- 14 points, seven rebounds and four blocks at Iowa State
- Eight points and four blocked shots at Northern Iowa
- Six points, five rebounds and three blocks vs. Valparaiso
- Eight points, six rebounds and matched a career-high with seven blocks in win over Fairfield
- Eight rebounds and three blocks in win over NC State
- Eight points and four rebounds in win over Texas-San Antonio
- Five points and five rebounds vs. Texas
- Six points and five blocks in win over Kentucky
- 11 points and game-high eight rebounds in win over Colgate
- Five points and two blocks vs. MD-Eastern Shore
- 83 blocked shots in 2005 ranks fourth best for a single season
- Led Big Ten in blocked shots (2.6) for all games and ranked third in conference games only (1.9)

Career Bests

Points: 20 vs. Minnesota, 1/18/06

Rebounds: 8, twice, last vs. North Carolina State, 11/30/05

 FGM:
 7 vs. Minnesota, 1/18/06

 FGA:
 12 vs. Minnesota, 1/18/06

 FTM:
 6 vs. Minnesota, 1/18/06

 FTA:
 6 vs. Minnesota, 1/18/06

Assists: 2, six times, last vs. Wisconsin, 2/9/05

Steals: 2, twice, last vs. Indiana, 1/24/06

Blocks: 7, three times, last vs. Fairfield, 12/2/05

Minutes: 38 vs. Minnesota, 1/18/06

Hansen, Game-by-Game

Opp.	S	FG	3-PT	FΓ	O-D-RE	PF	TP	A	T	В	S	M
MD-E. Shore	Y	2-3	0-0	1-2	0-2-2	3	5	0	2	2	1	13
Colgate	Y	4-5	0-0	3-3	2-6-8	2	11	1	1	1	0	20
Kentucky	Y	3-5	0-0	0-0	2-1-3	3	6	0	2	5	0	15
Texas	Y	2-4	0-0	1-2	2-3-5	4	5	1	3	1	1	23
TX-San Ant.	Y	3-9	0-0	2-3	4-0-4	1	8	1	1	1	1	20
NC State	Y	1-2	0-0	0-0	3-5-8	4	2	0	1	3	2	23
Fairfield	Y	3-4	0-0	2-2	1-5-6	2	8	1	1	7	1	22
Valpo	Y	3-7	0-0	0-0	2-3-5	4	6	0	0	3	0	25
at No. Iowa	Y	4-8	0-0	0-0	0-1-1	2	8	0	2	4	0	21
at IA State	Y	6-7	0-0	2-5	4-3-7	2	14	0	1	4	0	22
AZ State	Y	2-3	0-0	0-0	0-0-0	3	4	0	0	3	1	17
Drake	Y	0-1	0-0	0-0	0-0-0	2	0	0	3	3	0	15
Rob. Morris	Y	1-5	0-0	2-3	3-2-5	2	4	0	2	4	0	15
at St. Louis	Y	3-3	0-0	0-1	1-3-4	4	6	1	1	0	1	22
at Wisconsin	Y	2-5	0-0	0-0	1-4-5	2	4	0	1	3	0	11
Illinois	Y	4-5	0-0	0-1	0-4-4	2	8	0	1	2	0	21
at Penn State	Υ	3-5	0-0	1 - 1	2-4-6	4	7	0	2	6	0	21
Minnesota	Y	7-12	0-0	6-6	4-2-6	4	20	0	1	5	1	38
at Mich. St.	Y	0-2	0-0	0-0	1-1-2	3	0	0	1	2	1	8
Indiana	Y	4-5	0-0	3-4	0-3-3	3	11	0	2	6	2	26
Ohio State	Y	3-4	0-0	2-2	0-2-2	2	8	0	0	0	0	14
at Purdue	Y	1-3	0-0	0-0	0-1-1	1	2	0	0	1	0	23
Michigan	Y	3-5	0-0	2-3	4-0-4	3	8	0	1	1	0	22
at N'western	Y	2-2	0-0	2-5	1-1-2	4	6	0	0	0	0	19
at Indiana	Y	0-2	0-0	2-2	3-3-6	5	2	1	2	5	1	16
Mich. St.	Y	5-9	0-0	3-4	3-2-5	2	13	1	1	3	2	20
at Minn.	Y	1 - 1	0-0	1-3	1-0-1	3	3	0	0	0	0	15
at Illinois	Y	3-4	0-0	0-0	1-0-1	4	6	0	2	1	1	17
Penn State	Y	7-9	0-0	1 - 1	0-3-3	2	15	1	0	2	0	21
Wisconsin												

YEAR	G/GS	FG-A	PCT	3-PT	PCT	FT-A	PCT	O-D-RB	AVG	PF-DI	AS	TO	BK	ST	PTS	AVG
Soph.	22/0	22-53	.415	0-0	.000	2-8	.250	18-28-46	2.1	43-1	7	16	40	2	46	2.1
Jun.	32/28	56-127	.441	3-6	.500	39-54	.722	40-45-85	2.7	107-6	18	36	83	14	154	4.8
Sen.	29/29	82-139	.590	0-0	.000	36-53	.679	45-64-109	3.8	82-1	8	34	78	16	200	6.9
Career	83/58	160-319	.502	3-6	.500	77-115	.670	103-137-240	2.9	232-8	33	86	201	32	400	4.8



**35 - - Mike Henderson, G, 6-2, 190, Jr., Waterloo, IA (East HS)

- Game-high 16 points (6-7 FG's), three rebounds and two assists in win over Penn State
- Six points and three rebounds at Illinois
- Eight points (4-5 FGs), five rebounds and three steals at Minnesota
- Four points and six rebounds in win over Michigan State
- 10 points, three rebounds and three assists in win at Indiana
- Six points at Northwestern
- 11 points (3-3 treys) and four assists in win over Michigan
- Matched career-high with 17 points, along with three rebounds and three steals, in win at Purdue
- Eight points, five rebounds and five assists in win over Ohio State
- Nine points, five rebounds and three steals in win over Indiana
- Nine points and seven rebounds in win over Minnesota
- Three points and four assists in win at Penn State
- 10 points and tied a career-high with eight rebounds in win over Illinois
- Eight points, career-high six assists, four rebounds and four steals in win over Robert Morris
- 12 points, career-high eight rebounds and four assists in win over Drake
- 10 points, five rebounds and three assists in win over Arizona State
- 15 points, six rebounds and matched career high with five assists in win over Valparaiso
- Eight points and three rebounds in win over Fairfield
- Matched career-high with seven rebounds vs. Texas
- 15 points, seven rebounds and four steals in win over Kentucky
- Nine points and four rebounds in win over Colgate
- 10 points, four rebounds and three assists in win over Maryland-Eastern Shore

Career Bests

Points: 17, twice, last at Purdue, 2/1/06 Rebounds: 8, twice, last vs. Illinois, 1/7/06 FGM: 7 at Purdue, 2/1/06

FGA: 11 vs. Robert Morris, 12/22/05
FTM: 7 vs. Kentucky, 11/21/05
FTA: 9 vs. Kentucky, 11/21/05
Assists: 6 vs. Robert Morris, 12/22/05

Steals: 5 at Michigan, 3/5/05

Blocks: 1, twice, last vs. Fairfield, 12/2/05 **Minutes:** 50 vs. Minnesota, 1/18/06

Henderson, Game-by-Game

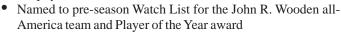
Opp.	S	FG	3-PT	FΓ	O-D-RE	PF	TP	A	Т	В	S	M
MD-E. Shore	Y	2-6	0-0	6-7	2-2-4	1	10	3	1	0	2	22
Colgate	Y	4-7	1 - 1	0-1	2-2-4	1	9	1	2	0	2	25
Kentucky	Y	4-9	0-0	7-9	2-5-7	2	15	0	1	0	4	31
Texas	Y	0-2	0-0	2-2	4-3-7	1	2	0	3	0	1	27
TX-San Ant.	Y	1-2	0-0	2-2	1-0-1	0	4	1	2	0	1	16
NC State	Y	0-2	0-0	2-2	1-2-3	0	2	0	4	0	2	30
Fairfield	Y	3-5	0-0	2-4	1-2-3	1	8	0	3	1	0	23
Valpo	Y	5-6	1-2	4-5	2-4-6	3	15	5	1	0	0	26
at No. Iowa	Y	1-3	0-2	2-2	1-2-3	3	4	2	1	0	1	17
at IA State	Y	1-6	0-2	3-4	0-5-5	1	5	0	5	1	1	31
AZ State	Y	3-10	1-4	3-4	1-4-5	0	10	3	4	0	0	31
Drake	Y	4-6	0-0	4-4	2-6-8	3	12	4	3	0	1	37
Rob. Morris	Y	4-11	0-0	0-0	2-2-4	3	8	6	1	0	4	33
at St. Louis	Y	1-2	1 - 1	0-0	0-3-3	0	3	0	2	0	0	22
at Wisconsin	Y	1 - 1	0-0	0-0	0-2-2	0	2	1	1	0	0	26
Illinois	Y	3-7	0-0	4-4	3-5-8	1	10	2	4	0	0	30
at Penn State	Y	1-4	1-3	0-2	0-1-1	1	3	4	1	0	1	24
Minnesota	Y	2-5	0-1	5-6	3-4-7	1	9	2	2	0	1	50
at Mich. St.	Y	1-4	0-0	0-1	1-2-3	1	2	1	1	0	0	19
Indiana	Y	3-5	0-0	3-5	1-4-5	1	9	2	2	1	3	33
Ohio State	Y	4-7	0-0	0-0	2-3-5	1	8	5	2	0	0	31
at Purdue	Y	7-10	1-2	2-4	2-1-3	2	17	2	3	0	3	32
Michigan	Y	4-6	3-3	0-2	0-2-2	3	11	4	2	0	1	29
at N'western	Y	3-7	0-0	0-0	1-0-1	1	6	0	3	0	1	31
at Indiana	Y	3-7	1 - 1	3-5	0-3-3	2	10	3	1	0	0	36
Mich. St.	Y	2-5	0-0	0-1	2-4-6	1	4	0	3	0	0	32
at Minn.	Y	4-5	0-0	0-1	2-3-5	4	8	2	3	0	3	33
at Illinois	Y	3-5	0-0	0-0	0-3-3	2	6	0	1	1	0	33
Penn State	Y	6-7	1-2	3-4	2-1-3	2	16	2	5	0	1	24
Wisconsin												

YEAR	G/GS	FG-A	PCT	3-PT	PCT	FT-A	PCT	O-D-RB	AVG	PF-DI	AS	TO	BK	ST	PTS	AVG
Fresh.	10/0	11-29	.379	0-1	.000	10-19	.526	4-14-18	1.8	11-0	13	8	0	6	32	3.2
Soph.	33/14	59-144	.410	5-16	.313	40-61	.656	17-53-70	2.1	55-1	39	59	3	26	163	4.9
Jun.	29/29	80-162	.494	11-24	.458	57-81	.704	39-80-119	4.1	40-0	55	68	4	32	228	7.9
Career	72/43	150-335	.448	16-41	.390	107-161	.665	60-147-207	2.9	106-1	107	135	7	64	423	5.9



***2 - - Jeff Horner, G, 6-3, 185, Sr., Mason City, IA (Mason City HS)

- Missed four games in December due to injury, ending streak of 102 consecutive games played
- Co-Big Ten Player of the Week for his play in wins over Purdue and Michigan
- One of 16 finalists for the 2006 Bob Cousy Award
- Named Hawkeye Challenge MVP
- One of 50 players named as preseason candidate for Naismith Trophy



- Career leader in three-pointers (248), three-point attempts (674) and assists (590), 11th in points (1,413) and also has 537 career rebounds
- In Big Ten career statistics, ranks eighth in three-point field goals (248) and attempts (674) and ninth in assists (592)
- Six points, seven rebounds and four assists in win over Penn State
- 11 points, eight rebounds and four assists at Illinois
- 15 points and five assists at Minnesota
- 15 points, six assists and three steals in win over Mich. State
- 17 points, three assists and three rebounds in win at Indiana
- 10 points, three rebounds and five assists at Northwestern
- 14 points, four rebounds and six assists in win over Michigan
- Career-high 32 points (7-10 treys), four rebounds, four assists and three steals in win at Purdue
- 13 points, three rebounds and eight assists in win over Indiana
- 10 points, five rebounds and 10 assists in win over Minnesota
- 17 points, four rebounds and nine assists in win at Penn State
- Game-high 16 points, six rebounds and six assists vs. Illinois
- 11 points and three assists at Wisconsin
- 17 points and six assists in win at Saint Louis
- 10 points at Northern Iowa before leaving with injury
- Team-high 19 points and six assists in win over Valparaiso
- 12 points, 8 rebounds, 10 assists and two steals vs. Fairfield
- 11 points, four rebounds and six assists in win over NC State
- 13 points and four assists in win over Texas-San Antonio
- Five points and eight assists in win over Kentucky
- 13 points, six rebounds and eight assists in win over Colgate
- 16 points and seven assists in win over MD-Eastern Shore
- One of 14 players to participate in 2005 World University Games Trials

Career Best

 Points:
 32 at Purdue, 2/1/06

 Rebounds:
 11 vs. Illinois, 1/15/03

 FGM:
 10 at Purdue, 2/1/06

 FGA:
 19 at Wisconsin, 2/9/05

 FTM:
 10 at Minnesota, 1/13/04

FTA: 11 twice, last at Minnesota, 1/13/04
Assists: 11 vs. UNC Greensboro, 12/4/04
Steals: 7 vs. Western Illinois, 11/19/04
Blocks: 2 vs. Michigan State, 3/11/05
Minutes: 51 vs. Minnesota, 1/18/06

Horner, Game-by-Game

Орр.	S	FG	3-PT	FΓ	O-D-RE	PF	TP	A	T	В	\mathbf{S}	M
MD-E. Shore	Y	7-11	2-4	0-0	1-1-2	1	16	7	3	1	3	28
Colgate	Y	4-12	3-7	2-2	3-3-6	1	13	8	5	0	2	33
Kentucky	Y	1-10	1-6	2-2	0-1-1	2	5	8	2	0	0	36
Texas	Y	2-12	1-8	4-4	1-2-3	4	9	7	0	0	0	28
TX-San Ant.	Y	4-10	1-4	4-4	2-1-3	2	13	4	1	1	1	26
NC State	Y	4-11	1-4	2-2	0-4-4	1	11	6	5	0	2	38
Fairfield	Y	3-10	2-7	4-4	2-6-8	1	12	10	2	1	2	34
Valpo	Y	4-13	2-7	9-12	1-2-3	2	19	6	2	0	2	39
at No. Iowa	Y	3-5	2-4	2-2	0-3-3	0	10	2	2	0	2	35
at IA State					INJ							
AZ State					INJ							
Drake					INJ							
Rob. Morris					INJ							
at St. Louis	Y	5-13	3-6	4-5	0-2-2	2	17	6	2	0	2	36
at Wisconsin	Y	4-12	3-7	0-0	1-2-3	2	11	3	3	0	1	37
Illinois	Y	4-14	1-6	7-8	3-3-6	0	16	6	3	0	3	36
at Penn State	Y	5-11	4-10	3-4	1-3-4	1	17	9	3	0	0	39
Minnesota	Y	3-13	1-8	3-6	0-5-5	3	10	10	2	0	0	51
at Mich. St.	Y	2-7	2-6	0-0	2-2-4	2	6	5	3	0	0	27
Indiana	Y	2-10	2-9	7-9	0-3-3	2	13	8	3	0	0	38
Ohio State	Y	0-8	0-5	2-2	1-5-6	0	2	5	2	0	0	37
at Purdue	Y	10-15	7-10	5-6	0-4-4	0	32	4	3	0	3	39
Michigan	Y	5-10	2-5	2-3	0-4-4	1	14	6	5	0	1	35
at N'western	Y	2-6	2-3	4-7	0-3-3	4	10	5	2	0	1	40
at Indiana	Y	5-11	3-7	4-9	0-3-3	1	17	3	5	0	1	37
Mich. St.	Y	5-9	4-6	1-3	0-1-1	2	15	6	3	0	3	38
at Minn.	Y	4-12	3-9	2-4	0-1-1	1	13	5	5	0	0	37
at Illinois	Y	4-10	2-7	1-2	1-7-8	3	11	4	2	0	1	40
Penn State	Y	2-7	2-7	0-0	0-7-7	1	6	4	4	0	1	34
Wisconsin												

YEAR	G/GS	FG-A	PCT	3-PT	PCT	FT-A	PCT	O-D-RB	AVG	PF-DI	AS	TO	BK	ST	PTS	AVG
Fresh.	31/31	79-238	.332	41-148	.277	56-73	.767	22-115-137	4.4	64-0	140	77	5	40	255	8.2
Soph.	29/29	107-243	.440	65-153	.425	98-114	.860	16-139-155	5.3	58-1	123	75	3	38	377	13.0
Jun.	33/32	146-359	.407	86-211	.408	85-108	.787	23-125-148	4.5	59-0	180	84	6	47	463	14.0
Sen.	25/25	94-262	.359	56-162	.346	74-100	.740	19-78-97	3.9	39-0	147	72	3	31	318	12.7
Career	118/117	426-1,102	.387	248-674	.368	313-395	.792	80-457-537	4.6	220-1	590	308	17	156	1,413	12.0



20 - Ryan Kennedy, F, 6-7, 210, Jr., Des Moines, IA (Roosevelt HS)

- Joined team as a walk-on in 2005 but did not see any game action
- One rebound in first career action vs. Maryland-Eastern Shore
- Earned honorable mention allconference recognition as a senior
- Team captain and MVP as a senior
- Earned three letters in basketball and also lettered in track and field while competing in the high jump



Career Bests

Points:

Rebounds: 1 vs. Maryland-Eastern Shore, 11/04/05

FGM: FGA: FTM:

FTA: Assists:

Steals: Blocks:

Minutes: 2 vs. Maryland-Eastern Shore, 11/14/05

Kennedy, Game-by-Game

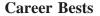
Opp. S MD-E. Shore N Colgate Kentucky Texas TX-San Ant. NC State Fairfield Valpo at No. Iowa at IA State AZ State Drake Rob. Morris at St. Louis at Wisconsin Illinois at Penn State Minnesota at Mich. St. Indiana Ohio State at Purdue Michigan at N'western at Indiana Mich. St. at Minn. at Illinois	FG 0-0	3-PT 0-0	FT 0-0	O-D-RE PF 0-1-0 0 DNP	TP 0	A 0	T B 1 0	S 0	M 0
at Minn. at Illinois				DNP DNP					
Penn State Wisconsin				DNP					

YEAR	G/GS	FG-A	PCT	3-PT	PCT	FT-A	PCT	O-D-RB	AVG	PF-DI	AS	TO	BK	ST	PTS	AVG
Jun.	1/0	0-0	.000	0-0	.000	0-0	.000	0-1-1	1.0	0-0	0	1	0	0	0	0.0



*25 - - Carlton Reed, F, 6-4, 180, So., Waterloo, IA (East HS)

- Three points in win over Michigan
- Six points and two rebounds in win at Saint Louis
- Four points and three rebounds in win over Robert Morris
- Six points, two rebounds and two steals in win over Drake
- Nine points in win over Arizona State
- Six points, three assists and matched a career-high with three steals in win over Texas-San Antonio
- Scored two points vs. Texas in first action of the season
- Did not play in opening two wins due to injury
- Played in 32 games in 2005, with one start



Points: 14 at Drake, 11/30/04

Rebounds: 3, three times, last at Michigan, 3/5/05

 FGM:
 4 at Drake, 11/30/04

 FGA:
 7 vs. Drake, 12/20/05

 FTM:
 4 at Drake, 11/30/04

 FTA:
 4 at Drake, 11/30/04

 Assists:
 5 vs. Purdue, 1/22/05

Steals: 3, twice, last vs. Texas-San Antonio, 11/26/05

Blocks: 1 at Ohio State, 1/8/05 **Minutes:** 23 at Drake, 11/30/04

Reed, Game-by-Game

Opp.	S	FG	3-PT	FT	O-D-RE	PF	TP	A	Т	В	S	M
MD-E. Shore	e				INJ							
Colgate					INJ							
Kentucky					DNP							
Texas	N	1 - 1	0-0	0-0	0-1-1	2	2	1	0	0	0	0
TX-San Ant.	. N	3-7	0-4	0-0	0-0-0	0	6	3	0	0	3	17
NC State	N	0-1	0-1	0-0	0-1-1	0	0	0	1	0	0	8
Fairfield	N	0-4	0-2	1-2	0-2-2	0	1	2	2	0	0	11
Valpo	N	0-0	0-0	0-0	0-0-0	0	0	0	1	0	0	4
at No. Iowa	N	0-0	0-0	0-0	0-1-1	0	0	0	0	0	0	4
at IA State	N	0-4	0-2	0-2	1-1-2	0	0	0	0	0	0	9
AZ State	N	3-5	1-2	2-3	1-1-2	1	9	0	2	0	1	22
Drake	N	2-7	0-4	2-2	1-1-2	0	6	1	1	0	2	20
Rob. Morris	N	1-6	1-5	1-2	0-3-3	0	4	1	1	0	0	17
at St. Louis	N	2-4	2-3	0-0	0-2-2	0	6	1	1	0	1	15
at Wisconsir	ı N	0-0	0-0	0-0	0-0-0	1	0	0	1	0	0	5
Illinois	N	0-0	0-0	0-0	0-2-2	0	0	0	0	0	0	3
at Penn Stat	e N	0-2	0-2	0-0	0-0-0	1	0	0	1	0	0	3
Minnesota					DNP							
at Mich. St.	N	0-1	0-0	0-0	0-1-1	0	0	1	0	0	0	17
Indiana	N	0-0	0-0	0-0	0-0-0	0	0	0	1	0	0	4
Ohio State	N	0-0	0-0	0-0	0-0-0	1	0	1	0	0	0	2
at Purdue					DNP							
Michigan	N	1 - 1	1 - 1	0-0	0-0-0	0	3	0	0	0	0	3
at N'western	l				DNP							
at Indiana					DNP							
Mich. St.					DNP							
at Minn.					DNP							
at Illinois					DNP							
Penn State	N	0-1	0-0	0-0	0-0-0	0	0	0	0	0	0	3
Wisconsin												

YEAR	G/GS	FG-A	PCT	3-PT	PCT	FT-A	PCT	O-D-RB	AVG	PF-DI	AS	TO	BK	ST	PTS	AVG
Fresh.	32/1	24-65	.369	13-40	.325	21-30	.700	9-26-35	1.1	18-0	25	23	2	8	82	2.6
Soph.	19/0	13-44	.295	5-26	.192	6-11	.545	3-16-19	1.1	6-0	11	12	0	7	37	2.1
Career	51/1	37-109	.339	18-66	.273	27-41	.659	12-42-54	1.1	24-0	36	35	2	15	119	2.4



*23 - - Doug Thomas, F, 6-8, 245, Sr., Pasadena, CA (Southeastern, IA CC)

- Two points and four rebounds in win over Penn State
- Three points and two rebounds at Illinois
- Four points and three rebounds at Minnesota
- Six points and two rebounds in win over Michigan State
- Four points and four rebounds in win at Indiana
- Four rebounds at Northwestern
- Four points and six rebounds in win over Michigan
- Five points and three rebounds in win at Purdue
- 10 points and five rebounds in win over Ohio State
- Six points at Michigan State
- Four points and game-high seven rebounds in win at Penn State
- Five points and four rebounds in win over Illinois
- 10 points, eight rebounds and two assists at Wisconsin
- Three points and four rebounds in win at Saint Louis
- 10 points, four rebounds and three steals in win over Robert Morris
- 11 points, eight rebounds and four blocks in win over Drake
- Four points and four rebounds in win over Arizona State
- Four points and three rebounds at Iowa State
- Three points and five rebounds in win over NC State
- Four points and game-high eight rebounds in win over Texas-San Antonio
- 12 points (6-7 FGs) and five rebounds vs. Texas
- Six points, seven rebounds and three blocks vs. Kentucky
- Four points, game-high 10 rebounds and three steals in win over Maryland-Eastern Shore



Career Bests

Points: 14, twice, last vs. Purdue, 1/22/05 **Rebounds:** 11 vs. Michigan State, 3/11/05

FGM: 7 vs. Purdue, 1/22/05

FGA: 13 vs. Purdue, 1/22/05; at Wisconsin, 1/5/06

FTM: 6 vs. Western Illinois, 11/19/04 **FTA:** 6, twice, last vs. Texas, 11/23/04

Assists: 2 at Wisconsin, 1/5/06

Steals: 3, twice, last vs. Robert Morris, 12/22/05

Blocks: 4 vs. Drake, 12/20/05 **Minutes:** 27 at Wisconsin, 1/5/06

Thomas, Game-by-Game

Opp.	\mathbf{S}	\mathbf{FG}	3-PT	FT	O-D-RE	PF	TP	A	T	В	\mathbf{S}	\mathbf{M}
MD-E. Shore	N	2-2	0-0	0-0	2-8-10	4	4	0	1	2	3	19
Colgate	N	2-3	0-0	0-2	0-5-5	2	4	0	1	0	1	21
Kentucky	N	3-6	0-0	0-0	2-5-7	2	6	1	3	3	0	21
Texas	N	6-7	0-0	0-0	2-3-5	1	12	0	1	1	0	21
TX-San Ant.	N	1-3	0-0	1-5	2-6-8	4	3	0	2	2	1	17
NC State	N	1-4	0-0	1-2	1-4-5	0	3	0	1	2	0	12
Fairfield	N	0-1	0-0	0-0	1-3-4	3	0	0	2	0	0	12
Valpo	N	1-4	0-0	0-0	3-0-3	2	2	0	2	2	1	13
at No. Iowa	N	0-1	0-0	0-0	0-1-1	3	0	0	2	0	0	14
at IA State	N	1-4	0-0	2-4	2-1-3	3	4	0	1	0	1	15
AZ State	N	2-4	0-0	0-1	2-2-4	2	4	0	0	0	0	15
Drake	N	4-7	0-0	3-5	3-5-8	4	11	1	1	4	0	22
Rob. Morris	N	4-5	0-0	2-4	2-2-4	1	10	1	3	1	3	19
at St. Louis	N	1-3	0-0	1-2	1-3-4	4	3	1	0	0	0	14
at Wisconsin	N	4-13	0-0	2-3	3-5-8	2	10	2	0	1	0	27
Illinois	N	2-4	0-0	1 - 1	1-3-4	2	5	0	0	0	0	18
at Penn State	N	2-4	0-0	0-0	0-7-7	2	4	1	1	2	0	19
Minnesota	N	1-4	0-0	0-0	1-2-3	2	2	0	0	0	0	14
at Mich. St.	N	3-5	0-0	0-0	1-0-1	3	6	0	1	0	0	12
Indiana	N	1-2	0-0	1-2	1-2-3	1	3	1	1	1	2	12
Ohio State	N	5-8	0-0	0-0	0-5-5	2	10	0	0	0	2	24
at Purdue	N	2-4	0-0	1-2	1-2-3	3	5	0	0	0	2	15
Michigan	N	2-4	0-0	0-0	1-5-6	4	4	1	1	0	0	14
at N'western	N	0-0	0-0	0-0	0-4-4	1	0	0	1	1	0	17
at Indiana	N	2-5	0-0	0-0	1-3-4	3	4	1	1	1	0	18
Mich. St.	N	2-5	0-0	2-2	1-1-2	1	6	0	1	0	1	20
at Minn.	N	1-4	0-0	2-2	0-3-3	0	4	1	0	0	1	17
at Illinois	N	0-0	0-0	3-4	1-1-2	3	3	0	3	0	0	17
Penn State	N	1-3	0-0	0-0	1-3-4	2	2	1	2	1	0	15
Wisconsin												

YEAR	G/GS	FG-A	PCT	3-PT	PCT	FT-A	PCT	O-D-RB	AVG	PF-DI	AS	TO	BK	ST	PTS	AVG
Jun.	32/2	54-102	.529	0-0	.000	38-61	.623	55-98-153	4.8	90-2	10	26	13	16	146	4.6
Sen.	29/0	56-119	.471	0-0	.000	22-41	.537	36-94-130	4.5	66-0	12	32	24	18	134	4.6
Career	61/2	110-221	.498	0-0	.000	60-102	.588	91-192-283	4.6	156-2	22	58	37	34	280	4.6



*5 - - Alex Thompson, F, 6-9, 225, So., Ames, IA (Ames HS)

- Two points, five rebounds and a career-high six assists in win over Penn State
- Seven points and three rebounds in win over Michigan
- Three points and two rebounds in win over Ohio State
- Two rebounds and career-high four assists at Michigan State
- Four points and two steals in win over Minnesota
- Four points and four rebounds in win at Penn State
- Five rebounds at Wisconsin
- Four points and three rebounds in win over Robert Morris
- Six rebounds in win over Arizona State
- Six rebounds at Iowa State
- Four points, three rebounds and two assists at Northern Iowa
- Four points in win over Fairfield
- Career-high 11 points and six rebounds in win over Texas-San Antonio
- Four points in win over Kentucky
- Six points and five rebounds in win over Maryland-Eastern Shore

Career Bests

Points: 11 vs. Texas-San Antonio, 11/26/05

Rebounds: 9 at Minnesota, 2/23/05

FGM: 4 vs. Texas-San Antonio, 11/26/05 **FGA:** 6, twice, last vs. Robert Morris, 12/22/05

FTM: 2 vs. Michigan State, 2/5/05 FTA: 3 vs. Western Carolina, 12/18/04

Assists: 6 vs. Penn State, 3/1/06

Steals: 1, nine times, last at Northern Iowa, 12/6/05 Blocks: 2, three times, last vs. Colgate, 11/15/05

Minutes: 27 vs. Northwestern, 2/12/05

Thompson, Game-by-Game

Opp.	S	FG	3-PT	FΓ	O-D-RE	PF	TP	A	T	В	S	\mathbf{M}
MD-E. Shore	N	3-9	0-2	0-2	1-4-5	3	6	1	2	1	1	22
Colgate	N	1-3	0-0	0-0	0-0-0	0	2	1	1	2	0	15
Kentucky	N	2-4	1-2	0-0	0-1-1	2	4	0	1	0	0	11
Texas	N	0-3	0-1	0-0	1-1-2	0	0	1	0	0	0	10
TX-San Ant.	N	4-6	1-2	2-2	2-4-6	1	11	0	2	0	1	18
NC State	N	0-3	0-0	0-0	0-1-1	1	0	0	0	0	0	13
Fairfield	N	1-2	0-0	2-2	1-0-1	1	4	0	1	0	0	13
Valpo	N	1 - 1	0-0	0-0	0-0-0	0	2	1	1	1	1	10
at No. Iowa	N	2-4	0-0	0-2	1-2-3	3	4	2	1	0	1	17
at IA State	N	1-3	0-1	0-0	2-4-6	1	2	0	3	0	0	19
AZ State	N	0-5	0-0	0-1	3-3-6	2	0	0	0	0	0	16
Drake	N	1-3	0-2	0-0	0-1-1	2	2	0	1	0	0	16
Rob. Morris	N	2-6	0-0	0-0	0-3-3	1	4	1	0	0	0	16
at St. Louis	N	0-2	0-0	0-0	0-0-0	0	0	1	0	1	0	9
at Wisconsin	N	0-3	0-0	0-0	1-4-5	1	0	0	0	0	0	17
Illinois	N	0-0	0-0	1-4	1-2-3	2	1	1	1	0	0	10
at Penn State	N	2-2	0-0	0-0	0-4-4	0	4	1	0	0	0	14
Minnesota	N	2-4	0-0	0-0	1-0-1	0	4	1	2	0	2	10
at Mich. St.	N	0-6	0-1	0-2	2-0-2	0	0	4	1	1	0	19
Indiana	N	0-0	0-0	0-0	0-2-2	1	0	0	0	0	0	4
Ohio State	N	1-3	1-2	0-0	0-2-2	1	3	0	1	1	1	14
at Purdue	N	0-3	0-0	0-0	0-1-1	2	0	1	1	1	1	9
Michigan	N	3-4	1-1	0-0	0-3-3	2	7	1	0	1	0	13
at N'western	N	0-1	0-0	0-0	1-0-1	0	0	1	1	0	0	10
at Indiana	N	0-1	0-0	0-0	1-1-2	1	0	0	0	1	0	11
Mich. St.	N	0-1	0-0	0-0	0-1-1	1	0	1	1	0	1	6
at Minn.	N	0-2	0-0	0-0	0-0-0	2	0	0	0	1	0	7
at Illinois	N	0-1	0-1	0-0	0-0-0	4	0	0	1	0	0	5
Penn State	N	1 - 1	0-0	0-0	2-3-5	1	2	6	1	2	0	18
Wisconsin												

YEAR	G/GS	FG-A	PCT	3-PT	PCT	FT-A	PCT	O-D-RB	AVG	PF-DI	AS	TO	BK	ST	PTS	AVG
Fresh.	32/3	22-54	.407	0-0	.000	7-14	.500	26-38-64	2.0	40-0	18	15	15	5	51	1.6
Soph.	29/0	27-86	.314	3-13	.231	5-15	.333	20-47-67	2.3	35-0	25	23	13	9	62	2.1
Career	61/3	49-140	.350	3-13	.231	12-29	.414	46-85-131	2.1	75-0	43	38	28	14	113	1.9



14 - - Brett Wessels, G, 6-3, 190, Fr., Bettendorf, IA (Bettendorf HS)

- Career-high two assists in win over Michigan
- Three points in win over Robert Morris
- One assist in first action of career in win over Maryland-Eastern Shore
- Two points, two assists and two steals in Blowout
- Earned first team all-state honors as a senior after leading team to Class 4-A state title
- Named to all-tournament team at state tournament
- Named conference Player of the Year as a senior and was first team selection in final two seasons
- Scored 27 points in state championship game victory
- Averaged 16 points, six rebounds, 2.8 steals and 2.3 assists per game as a senior, helping team post 25-1 overall record

Career Bests

 Points:
 3 vs. Robert Morris, 12/22/05

 Rebounds:
 1 vs. Penn State, 3/1/06

 FGM:
 1 vs. Robert Morris, 12/22/05

 FGA:
 1 vs. Robert Morris, 12/22/05

FTM: FTA:

Assists: 2 vs. Michigan, 2/4/06

Steals: Blocks:

Minutes: 4 vs. Maryland-Eastern Shore, 11/14/05

Wessels, Game-by-Game

Opp.	S 1	FG 3	3-PT	FΓ	O-D-RE	PF T	ſΡ	A	Т	В	S	M
MD-E. Shore N	1 ()-()	0-0	0-0	0-0-0	0	0	1	1	0	0	4
Colgate					DNP							
Kentucky					DNP							
Texas					DNP							
TX-San Ant.					DNP							
NC State					DNP							
Fairfield					DNP							
Valpo					DNP							
at No. Iowa					DNP							
at IA State					DNP							
AZ State					DNP							
Drake					DNP							
Rob. Morris N	N 1	l - 1	1-1	0-0	0-0-0	0	3	0	0	0	0	2
at St. Louis					DNP							
at Wisconsin N	1 ()-()	0-0	0-0	0-0-0	0	0	0	0	0	0	1
Illinois					DNP							
at Penn State					DNP							
Minnesota					DNP							
at Mich. St. N	1 ()-()	0-0	0-0	0-0-0	0	0	0	0	0	0	1
Indiana					DNP							
Ohio State					DNP							
at Purdue					DNP							
Michigan N	1 ()-()	0-0	0-0	0-0-0	1	0	2	0	0	0	2
at N'western					DNP							
at Indiana					DNP							
Mich. St.					DNP							
at Minn.					DNP							
at Illinois					DNP							
Penn State N	1 ()-1	0-1	0-0	0-1-1	1	0	1	0	0	0	2
Wisconsin												

YEAR	G/GS	FG-A	PCT	3-PT	PCT	FT-A	PCT	O-D-RB	AVG	PF-DI	AS	TO	BK	ST	PTS	AVG
Fresh.	6/0	1-2	.500	1-2	.500	0-0	.000	0-1-1	0.2	2-0	4	1	0	0	3	0.5



*13 - - Justin Wieck, F, 6-6, 185, Sr., North Liberty, IA (Kirkwood, IA CC)

- Earned scholarship for senior season after joining the team as a walk-on as a junior
- One assist and one rebound in win over Michigan
- Two points and one rebound at Wisconsin
- Career-high four rebounds and one assist in win over Robert Morris
- One assist in opening win over Maryland-Eastern Shore
- Two points in exhibition win over Wartburg
- Saw action in nine games in 2005, with no starts



Career Bests

Points: 2 vs. N. Carolina, 11/24/04; at Wisconsin, 1/5/06

Rebounds: 4 vs. Robert Morris, 12/22/05

FGM:

FGA: 1 four times, last at Wisconsin, 1/5/06

FTM: 2 vs. N. Carolina, 11/24/04; at Wisconsin, 1/5/06 **FTA:** 2 vs. N. Carolina, 11/24/04; at Wisconsin, 1/5/06

Assists: 1, four times, last vs. Michigan, 2/4/06

Steals:

Blocks: 1 vs. Centenary, 12/3/04

Minutes: 6, three times, last vs. Ohio State, 1/28/06

Wieck, Game-by-Game

Opp.	S	FG	3-PT	FΓ	O-D-RE	PF	TP	A	Т	В	S	M
MD-E. Shore	e N	0-1	0-1	0-0	0-0-0	0	0	1	1	0	0	6
Colgate					DNP							
Kentucky					DNP							
Texas					DNP							
TX-San Ant.	N	0-1	0-0	0-0	0-0-0	0	0	0	0	0	0	3
NC State					DNP							
Fairfield					DNP							
Valpo					DNP							
at No. Iowa					DNP							
at IA State	N	0-0	0-0	0-0	0-0-0	1	0	0	0	0	0	2
AZ State					DNP							
Drake					DNP							
Rob. Morris	N	0-1	0-0	0-0	1-3-4	0	0	1	2	0	0	6
at St. Louis					DNP							
at Wisconsin	ı N	0-1	0-0	2-2	1-0-1	0	2	0	0	0	0	1
Illinois	N	0-0	0-0	0-0	0-0-0	0	0	0	0	0	0	0+
at Penn State	e				DNP							
Minnesota					DNP							
at Mich. St.	N	0-1	0-1	0-0	0-0-0	0	0	0	0	0	0	3
Indiana					DNP							
Ohio State	N	0-0	0-0	1-2	0-1-1	0	1	0	0	0	0	6
at Purdue	N	0-0	0-0	0-0	0-0-0	0	0	0	0	0	0	2
Michigan	N	0-1	0-1	0-0	0-1-1	0	0	1	0	0	0	3
at N'western					DNP							
at Indiana					DNP							
Mich. St.					DNP							
at Minn.	N	0-0	0-0	0-0	0-0-0	0	0	0	0	0	0	1
at Illinois					DNP							
Penn State	N	0-0	0-0	0-0	0-0-0	1	0	0	0	0	0	4
Wisconsin												

YEAR	G/GS	FG-A	PCT	3-PT	PCT	FT-A	PCT	O-D-RB	AVG	PF-DI	AS	TO	BK	ST	PTS	AVG
Jun.	9/0	0-1	.000	0-0	.000	2-2	1.000	0-1-1	0.1	1-0	1	1	1	0	2	0.2
Sen.	12/0	0-5	.000	0-3	.000	3-4	.750	2-5-7	0.6	2-0	3	3	0	0	3	0.3
Career	21/0	0-6	.000	0-3	.000	5-6	.833	2-6-8	0.4	3-0	4	4	1	0	5	0.3

THE STAT CREW SYSTEM For Basketball Iowa Hawkeyes Combined Team Statistics (as of Mar 01, 2006) All games

RECORD: ALL GAMES CONFERENCE NON-CONFERENCE.	• • • •	OVER (21- (9-5 (12-	-8)		HON (16- (6-(-0)))		AV (4- (3-	-5)			(EU 1- 0- 1-	1) 0)	AL				
		TOT	AL	3-PT	's				REBO	OUNDS-									
## Player GP-GS	MinAvg	FG-FGA	Pct	3FG-FGA	Pct	FT-FTA	Pct	Off	Def	Tot	Avg	PF	FO	A	TO	Blk	Stl	Pts	Avg
44 Brunner, Greg 29-29	926 31.9	144-315	.457	12-36	.333	120-168	.714	89	197	286	9.9	71	0	 54	70	16	28	420	14.5
01 Haluska, Adam 29-29			.413	55-160	.344	96-114	.842		114	132	4.6	48	1	69	58	5	32		14.0
02 Horner, Jeff 25-25	898 35.9	94-262	.359	56-162	.346	74-100	.740	19	78	97	3.9	39	0	147	72	3	31	318	12.7
35 Henderson, Mike 29-29	844 29.1	80-162	.494	11-24	.458	57-81	.704	39	80	119	4.1	40	0	55	68	4	32	228	7.9
34 Hansen, Erek 29-29		82-139	.590	0-0	.000	36-53	.679	45	64	109	3.8	82	1	8	34	78	16	200	6.9
23 Thomas, Doug 29-0	494 17.0	56-119	.471	0-0	.000	22-41	.537	36	94	130	4.5	66	0	12	32	24	18	134	4.6
11 Freeman, Tony 28-4	488 17.4		.349	20-66	.303	10-16	.625	8	29	37	1.3	39	1	47	51	0	17	106	3.8
05 Thompson, Alex 29-0	372 12.8	27-86	.314	3-13	.231	5-15	.333	20	47	67	2.3	35	0	25	23	13	9	62	2.1
25 Reed, Carlton 19-0 53 Gorney, Seth 20-0	176 9.3 84 4.2		.295 .619	5-26 0-0	.192	6-11 1-2	.545	3 5	16 16	19 21	1.0	6 13	0	11	12 5	0	7 1	37 27	1.9 1.4
14 Wessels, Brett 6-0	12 2.0	1-2	.500	1-2	.500	0-0	.000	0	1	1	0.2	2	0	4	1	0	0	3	
13 Wieck, Justin 12-0	37 3.1	0-5	.000	0-3	.000	3-4	.750	2	5	7	0.6	2	0	3	3	0	0	3	
20 Kennedy, Ryan 1-0	2 2.0	0-0	.000	0-0	.000	0-0	.000	0	1	1	1.0	0	Ö	0	1	Ö	Ö	0	0.0
TEAM								40	36	76	2.7	1			4				
Total 29	5899			163-492		430-605		324	778	1102	38 0	444		 438	434	145	101	1045	67 1
Opponents 29	5900			178-553		282-437		320											
TEAM STATISTICS	101	WA	OPP		DATE	:		PPONEN							7/L		CORE	ATTE	
SCORING	19	45	1730)	%11/1	4/05	MZ	ARYLAN	ID-EA	STERN	N SHO	RE		V	7	86	5-41	85	553
Points per game	67	.1	59.7	'	%11/1	5/05	CC	LGATE	2					V	7	73	3-51	85	526
Scoring margin	+7		-		^11/2	21/05	vs Ke	entuck	У					V	ī		7-63		091
FIELD GOALS-ATT	676-15		35-1646		^11/2		vs Te								L		9-68		357
Field goal pct	.4:		.386			26/05		EXAS-S						M			9-46		583
3 POINT FG-ATT	163-4		178-553 322.		+12/0	30/05		ORTH C		INA S	STATE			V V			5-42 5-59	130	
3-pt FG made per game		.6	6.1		+12/0			LPARA						V			2-59		30 <u>2</u> 304
FREE THROWS-ATT	430-6		282-437			06/05		rther		wa				•	LOI		3-67	132	
Free throw pct	.7:		.645			9/05		wa St							L		72	140	
REBOUNDS	11		1004			7/05		RIZONA		ATE				V	7	62	2-43	109	
Rebounds per game	38	.0	34.6	i	12/2	20/05	DF	RAKE U	NIVE	RSIT	Z			V	7	65	5-60	97	732
Rebounding margin	+3	. 4	-	•	12/2	22/05	RC	BERT	MORE	RIS				V	7	73	3-51	99	985
ASSISTS	4	38	379)		30/05		int I		3				V	1		-50	104	189
Assists per game	15		13.1		*01/0			scons							L		2-66	171	
TURNOVERS		34	435		*01/0			LLINOI						V			3-48	155	
Turnovers per game	15		15.0		*01/1 *01/1			enn St INNESC						V V)-76 5-72	105	293
Turnover margin Assist/turnover ratio	+0	.0	0.9		*01/1			chiga		-a+a				v	L		5-85	147	
STEALS		91	222		*01/2			IDIANA		acc				V			3-60	118	
Steals per game		.6	7.7		*01/2			IIO SI						V			7-62	155	
BLOCKS		45	92		*02/0		at PU							V			7-68	105	
Blocks per game	5	.0	3.2	!	*02/0	4/06	M3	CHIGA	N					V	7	94	1-66	155	500
WINNING STREAK		1	-	•	*02/0	8/06	at No	orthwe	ster	n					L	48	3-51	57	764
Home win streak			-		*02/1			ndiana					W				-67	172	
ATTENDANCE	1886		154993		*02/1			CHIGA					W				5-54	155	
Home games-Avg/Game	16-117		1-12959		*02/1			innesc		orgei	ı Gopl	ners					L-74	143	
Neutral site-Avg/Game		-	2-6224	t .	*02/2	25/06 01/06		llinoi ENN ST						V	L		9-71 5-38	166 140	
SCORE BY PERIODS: 1st	2nd OT	OT2 O	г3 т	otal	03/0	,1,00	71	TATA DI	AID					r	•	0.5	,-30	14(,12
						Guardian				-									
Iowa Hawkeyes 945		6				Guardian						MO							
Opponents 786	919 14	6	5 -			Hawkeye Big Ten		•		-	, IA								

^{* - -} Big Ten Conference Game & - - Big Ten Conference Tournament, Indianapolis, IN

THE STAT CREW SYSTEM For Basketball Iowa Hawkeyes Combined Team Statistics (as of Mar 02, 2006) Conference games

RECORD:	C	OVERALL		HOM	Œ		AW	ΙΑΥ			N	EU	TRA	ΑL				
ALL GAMES		(10-5)		(7-0))		(3-	5)			(0 –	0)					
CONFERENCE		(10-5)		(7-0))		(3-	5)			(0 –	0)					
NON-CONFERENCE		(0-0)		(0-0			(0-				-	0 –	-					
NON-CONFERENCE	• • • • • •	(0-0)	,	(0-0	, ,		(0-	0,			('	0 –	0,					
	1-	TOTAL	3-PT	sI				REBO	JNDS-	1								
## Player GP-GS	MinAvg F	'	3FG-FGA		FT-FTA	Pct					PF	FO	A	TO E	31k St	:1	Pts	Avg
44 Brunner, Greg 15-15		4-162 .457	4-16	.250	71-97	.732	45		148	9.9	39	0	29	33	10 1		223	
01 Haluska, Adam 15-15		1-146 .418	27-79	.342	60-70	.857	5	57	62	4.1	30	1	30	38		.3		13.9
02 Horner, Jeff 15-15		7-155 .368	38-105	.362	41-63	.651	9	53	62	4.1	23	0	83	48		.5		12.9
35 Henderson, Mike 15-15		7-85 .553	7-12	.583	20-35	.571	19	38	57	3.8	23	0	30	34		.4	121	
34 Hansen, Erek 15-15		5-73 .616 8-65 .431	0-0 0-0	.000	23-32 12-16	.719 .750	21 13	30 46	51 59	3.4 3.9	44 31	1 0	3 8	14 12	37 7	8	113 68	7.5 4.5
23 Thomas, Doug 15-0 11 Freeman, Tony 14-0		5-44 .341	8-26	.000	5-7	.714	2	11	13	0.9	18	0	14	21	0	8	43	3.1
05 Thompson, Alex 15-0		9-32 .281	2-5	.400	1-6	.167	9	23	32		18	0	17	10	8	5		1.4
53 Gorney, Seth 11-0		4-9 .444	0-0	.000	1-2	.500	3	8		1.0	9	0	2	4	1	0	9	0.8
25 Reed, Carlton 8-0		1-5 .200	1-3	.333	0-0	.000	0	3	3		3	0	2	3	0	0		0.4
13 Wieck, Justin 8-0		0-2 .000	0-2	.000	3-4	.750	1	2	3	0.4	1	0	1	0	Ō	0	3	0.4
14 Wessels, Brett 4-0		0-1 .000	0-1	.000	0-0	.000	0	1		0.3	2	0	3	0	0	0	0	0.0
TEAM							23	14	37	2.6	1			2				
Total 15	3074 34	1-779 .438	87-249	.349	237-332	.714	150	389	539	35.9	242	2	222	219	67 8	39 :	L006	67.1
Opponents 15	3075 34	4-835 .412	106-310	.342	164-253	.648	151	347	498	33.2	300	-	211	198	42 12	22	958	63.9
TEAM STATISTICS	IOWA	OPP		DATE		OF	PONEN	m.					TAT	/L	SCOF	. 	ATTE	רואי
														, <u>u</u>				
SCORING	1006	958		*01/0	5/06	at Wi	scons	in						L	52-6	6	171	.42
Points per game	67.1	63.9		*01/0	7/06	IL	LINOI	S					W		63-4	8	155	00
Scoring margin	+3.2	-		*01/1	4/06	at Pe	nn St	ate					W		80-7	6	82	193
FIELD GOALS-ATT	341-779	344-835		*01/1	8/06	MI	NNESO'	TA					W	03	76-7	2	105	35
Field goal pct	.438	.412		*01/2			chiga		ate					L	55-8		147	
3 POINT FG-ATT	87-249	106-310		*01/2			DIANA						W		73-6		118	
3-point FG pct	.349	.342		*01/2			IO ST	ATE					W		67-6		155	
3-pt FG made per game	5.8	7.1		*02/0		at PU							W		77-6		105	
FREE THROWS-ATT	237-332 .714	164-253 .648		*02/0 *02/0			CHIGA rthwe		_				W	L	94-6 48-5		155	64
Free throw pct	539	498		*02/0			diana	SCET!	.1				W		70-6		172	
Rebounds per game	35.9	33.2		*02/1			CHIGA	N ST	ATE				W		66-5		155	
Rebounding margin	+2.7	-		*02/1			nneso			n Goph	ers			L	61-7		143	
ASSISTS	222	211		*02/2			linoi							L	59-7		166	
Assists per game	14.8	14.1		*03/0			NN ST						W		65-3		140	
TURNOVERS	219	198																
Turnovers per game	14.6	13.2	9	%	Guardian	s Clas	sic,	Iowa	City	, IA								
Turnover margin	-1.4	-	,	^	Guardian	ns Clas	sic,	Kansa	as Ci	ity, N	IO							
Assist/turnover ratio	1.0	1.1		+	Hawkeye	Challe	nge,	Iowa	City	, IA								
STEALS	89	122			Big Ten													
Steals per game	5.9	8.1	8	& &	Big Ten	Confer	ence '	Tour	namer	nt, Ir	ndian	apo	lis,	IN				
BLOCKS	67	42																
Blocks per game	4.5	2.8																
WINNING STREAK	1	-																
Home win streak ATTENDANCE	7 98372	104676																
Home games-Avg/Game	7-14053	8-13084																
Neutral site-Avg/Game	, 14033	0-0																
-																		
SCORE BY PERIODS: 1st	2nd OT O		otal															
Iowa Hawkeyes 472	516 3		 1006															
Opponents 442		6 5 -	958															
		. •																



March 4, 2006 Game-By-Game Results Includes 29 Games

	Overall:	21-8; Big	g Ten: 10-5;	Home:	16-0; Away: 4-7;	Neutral: 1-1
	Date	Opponent	Result	Attend.	Top Scorer	Top Rebounder
%	Nov. 14	Maryland-Eastern Shore	W, 86-41	8,553	Brunner/Horner, 16	Doug Thomas, 10
%	Nov. 15	Colgate	W, 73-51	8,526	Greg Brunner, 16	Brunner/Hansen, 8
٨	Nov. 21	Kentucky (n)	W, 67-63	6,091	Greg Brunner, 17	Greg Brunner, 12
٨	Nov. 22	Texas (n)	L,59-68	6,357	Adam Haluska, 23	Greg Brunner, 8
	Nov. 26	Texas-San Antonio	W, 79-46	9,683	Adam Haluska, 15	Doug Thomas, 8
	Nov. 30	North Carolina State	W, 45-42	13,043	Adam Haluska, 18	Erek Hansen, 8
+	Dec. 2	Fairfield	W, 75-59	10,002	Greg Brunner, 23	Greg Brunner, 11
+	Dec. 3	Valparaiso	W, 72-59	9,804	Jeff Horner, 19	Greg Brunner, 13
	Dec. 6	at Northern Iowa	L, 63-67 (OT)	13,288	Greg Brunner, 26	Greg Brunner, 10
	Dec. 9	at Iowa State	L, 60-72	14,092	Adam Haluska, 16	Greg Brunner, 12
	Dec. 17	Arizona State	W, 62-43	10,902	Adam Haluska, 17	Greg Brunner, 15
	Dec. 20	Drake	W, 65-60	9,732	Greg Brunner, 17	Greg Brunner, 12
	Dec. 22	Robert Morris	W, 73-51	9,985	Adam Haluska, 18	Greg Brunner, 10
	Dec. 30	at Saint Louis	W, 60-50	10,489	Haluska/Horner, 17	Greg Brunner, 8
*	Jan. 5	at Wisconsin	L,52-66	17,142	Haluska/Horner, 11	Greg Brunner, 10
*	Jan. 7	Illinois	W, 63-48	15,500	Jeff Horner, 16	Greg Brunner, 12
*	Jan. 14	at Penn State	W, 80-76	8,293	Adam Haluska, 29	Doug Thomas, 7
*	Jan. 18	Minnesota	W, 76-72 (3OT)	10,535	Erek Hansen, 20	Greg Brunner, 23
*	Jan. 21	at Michigan State	L,55-85	14,759	Adam Haluska, 19	Greg Brunner, 11
*	Jan. 24	Indiana	W, 73-60	11,825	Adam Haluska, 20	Adam Haluska, 10
*	Jan. 28	Ohio State	W, 67-62	15,500	Adam Haluska, 18	Greg Brunner, 9
*	Feb. 1	at Purdue	W, 77-68	10,514	Jeff Horner, 32	Greg Brunner, 7
*	Feb. 4	Michigan	W, 94-66	15,500	Adam Haluska, 18	Greg Brunner, 9
*	Feb. 8	at Northwestern	L,48-51	5,764	Greg Brunner, 13	Greg Brunner, 11
*	Feb. 11	at Indiana	W, 70-67	17,128	Greg Brunner, 17	Greg Brunner, 8
*	Feb. 14	Michigan State	W, 66-54	15,500	Brunner/Horner, 15	Greg Brunner, 10
*	Feb. 18	at Minnesota	L,61-74	14,308	Greg Brunner, 17	Greg Brunner, 7
*	1 00. 23	at Illinois	L, 59-71	16,618	Greg Brunner, 27	Jeff Horner, 8
*	Mar. 1	Penn State	W, 65-38	14,012	Mike Henderson, 16	Greg Brunner, 10
*	Mar. 4	Wisconsin				

% - - Guardians Classic, Iowa City, IA

Mar. 9-13 Big Ten Tournament, Indianapolis, IN

^{* - -} Big Ten Conference Game

Attendance Summary	Games	Totals	Average
Home	16	188,602	11,788
Away	11	142,545	12,959
Neutral	2	12,448	6,224
Totals	29	343,595	11,848

^{^ - -} Guardians Classic, Kansas City, MO

^{+ - -} Hawkeye Challenge, Iowa City, IA



March 4, 2006	5		Game-By-Game Statistics							Includes 29 Games						
Team	Score	FG-A	PCT	3-PT.FG	PCT	FT-A	PCT	REB	PF	AS	ТО	BS	ST			
at Iowa	86	33-65	.508	5-16	.313	15-21	.714	47	14	25	16	8	17			
MD-Eastern Shore	41	16-59	.271	1-9	.111	8-14	.571	36	17	6	25	1	5			
at Iowa	73	28-57	.491	7-18	.389	10-15	.667	36	11	18	14	4	8			
Colgate	51	21-50	.420	5-16	.313	4-9	.444	29	16	16	18	1	6			
Iowa (n)	67	23-60	.383	4-15	.267	17-23	.739	39	19	14	15	9	6			
Kentucky	63	20-61	.328	9-20	.450	14-21	.667	45	21	14	17	3	6			
Iowa (n)	59	22-65	.338	5-25	.200	10-15	.667	41	20	15	10	2	2			
Texas	68	23-55	.418	6-16	.375	16-20	.800	38	18	11	12	6	5			
at Iowa	79	27-57	.474	3-13	.231	22-31	.710	42	13	17	13	4	11			
Texas-San Antonio	46	20-56	.357	4-14	.286	2-5	.400	34	22	13	23	3	8			
at Iowa	45	17-57	.298	2-12	.167	8-11	.818	40	12	10	19	5	11			
N.C. State	42	17-50	.340	3-18	.167	5-10	.500	38	15	11	24	7	6			
at Iowa	75	25-48	.521	5-18	.278	20-24	.833	42	11	21	20	11	3			
Fairfield	59	18-67	.269	12-29	.414	11-15	.733	35	19	15	13	0	9			
at Iowa	72	24-58	.414	7-16	.438	17-21	.810	42	13	13	17	6	5			
Valparaiso	59	25-64	.391	3-18	.167	6-11	.545	35	22	13	13	4	7			
Iowa	63	24-56	.429	8-20	.400	7-10	.700	32	15	12	14	5	6			
at Northern Iowa (O7	Γ) 67	25-56	.446	8-22	.364	9-12	.750	36	10	16	17	5	4			
Iowa	60	18-53	.340	2-15	.133	22-33	.667	44	19	7	20	5	8			
at Iowa State	72	28-66	.424	6-20	.300	10-10	.526	39	20	15	15	5	13			
at Iowa	62	21-52	.404	5-17	.294	15-26	.577	41	11	15	13	3	4			
Arizona State	43	18-53	.340	3-13	.231	4-8	.500	35	23	10	17	4	5			
at Iowa	65	23-54	.426	6-23	.261	13-18	.722	39	17	14	17	8	7			
Drake	60	23-62	.371	6-15	.400	8-10	.800	35	19	15	16	0	9			
at Iowa	73	29-64	.453	7-16	.438	8-13	.615	46	12	20	16	7	9			
Robert Morris	51	19-62	.306	4-20	.200	9-10	.900	36	15	5	17	4	11			
Iowa	60	21-49	.429	10-19	.526	8-12	.667	32	15	15	11	1	5			
at Saint Louis	50	18-50	.360	2-13	.154	12-20	.600	35	13	8	10	5	7			
Iowa	52	17-56	.304	5-17	.294	13-17	.765	41	18	12	11	5	2			
at Wisconsin	66	28-60	.467	7-17	.412	3-8	.375	36	14	20	6	5	9			



<i>March 4, 20</i>	06	Game-By-Game Statistics Includes 29 Games									nes		
Team	Score	FG-A	PCT	3-PT.FG	PCT	FT-A	PCT	REB	PF	AS	ТО	BS	ST
at Iowa	63	18-51	.353	3-11	.273	24-32	.720	45	13	11	15	4	5
Illinois	48	18-52	.346	5-26	.192	7-15	.467	32	27	8	16	2	6
Iowa	80	27-56	.482	11-28	.393	15-22	.682	36	17	18	12	8	2
at Penn State	76	26-64	.406	9-25	.360	15-21	.714	40	19	17	9	2	11
at Iowa	76	27-70	.386	1-20	.005	21-29	.724	54	16	17	16	6	7
Minnesota	72	26-74	.351	7-19	.368	13-24	.542	50	24	11	19	4	8
Iowa	55	21-62	.339	6-19	.316	7-12	.583	39	18	17	18	4	4
at Mich. State	85	30-60	.500	9-19	.474	16-18	.889	36	18	26	10	4	11
at Iowa	60	23-45	.511	4-15	.267	23-30	.761	35	11	14	17	8	9
Indiana	73	22-60	.367	13-31	.419	3-8	.375	30	26	11	15	2	11
at Iowa	67	25-59	.424	3-13	.231	14-17	.824	43	11	16	9	2	3
Ohio State	62	20-57	.351	9-24	.375	13-16	.813	30	20	11	8	5	6
Iowa	77	25-51	.490	10-20	.500	17-24	.708	26	13	12	11	2	12
at Purdue	68	29-56	.518	5-19	.263	5-7	.714	28	18	12	15	1	5
at Iowa	94	32-49	.653	13-19	.684	17-24	.708	34	22	27	18	2	7
Michigan	66	22-53	.415	6-22	.273	16-28	.571	27	21	15	16	2	9
Iowa	48	13-37	.351	3-6	.500	19-27	.704	31	15	10	17	2	5
at Northwestern	51	17-39	.436	9-20	.450	8-12	.667	25	23	13	17	6	9
Iowa	70	24-53	.453	7-17	.412	15-26	.577	35	19	10	16	8	9
at Indiana	67	23-56	.411	9-22	.409	12-18	.667	35	25	13	17	3	10
at Iowa	66	24-51	.471	5-13	.385	13-20	.650	33	14	16	14	3	11
Mich. State	54	21-51	.412	3-17	.176	9-14	.643	33	21	9	18	0	8
Iowa	61	19-46	.413	5-15	.333	18-24	.750	25	19	14	13	4	5
at Minnesota	74	26-51	.510	4-13	.308	18-23	.783	36	15	19	10	3	6
Iowa	59	21-47	.447	4-16	.250	13-17	.765	24	22	7	13	3	2
at Illinois	71	23-51	.451	7-18	.389	18-29	.621	32	18	16	8	0	3
at Iowa	65	25-46	.543	7-20	.350	8-11	.727	38	14	21	19	8	6
Penn State	38	13-51	.255	4-18	.222	8-12	.667	27	11	10	14	1	10

at Iowa

Wisconsin



March 4, 2006 Season & Career Bests Includes 29 Games

Season Bests

Player	Points	Rebounds	Assists	Blocks	Steals
J.R. Angle	Redshirting				
Dan Bohall	Redshirting				
Greg Brunner	27 at Illinois	23 vs. Minnesota	3, six times	3 vs. Penn State	5 at Indiana
Tony Freeman	10 vs. Michigan	5 vs. UMES	7 vs. ASU		3 vs. UMES/ISU
Seth Gorney	10 vs. UMES	6 at Mich. St.	1, three times	1, at Wisconsin	
Adam Haluska	29 at Penn State	10 vs. Indiana	6 vs. Drake	2 at Minnesota	3, five times
Erek Hansen	20 vs. Minnesota	8 vs. Colgate/NC. St.	1, seven times	7 vs. Fairfield	2, three times
Mike Henderson	17 at Purdue	8 vs. Drake/Illinois	6 vs. Rob. Morris	1, at IA State/at Ill	4 vs. KY/RMU
Jeff Horner	32 at Purdue	8 vs. Fairfield/at Ill	10 vs. Fairfield/Minn.	1, three times	3, three times
Ryan Kennedy		1 vs. UMES			
Kurt Looby	Redshirting				
Carlton Reed	9 vs. ASU	3 vs. Rob. Morris	3 vs. UTSA		2 vs. Drake
Doug Thomas	12 vs. Texas	10 vs. UMES	2 at Wisconsin	4 vs. Drake	3 vs. UMES/RMU
Alex Thompson	11 vs. UTSA	6, three times	6 vs. Penn State	2 vs. Colgate	1, four times
Brett Wessels	3 vs. Rob. Morris	1 vs. Penn State	2 vs. Michigan		
Justin Wieck	2 at Wisconsin	4 vs. Rob. Morris	1, three times		

Career Bests

Player	Points	Rebounds	Assists
J.R. Angle	3 vs. Western IL/N. Carolina,'05	2 at Drake, '05	1 vs. Centenary, '05
Dan Bohall			
Greg Brunner	28 at Northwestern, '05	23 vs. Minnesota	5, three times, last at Penn St., '05
Tony Freeman	10 vs. Michigan	7 vs. UMES	7 vs. Arizona State
Seth Gorney	10 vs. Maryland-Eastern Shore	6 at Michigan State	1, six times, last vs. Penn State
Adam Haluska	29 at Penn State	11 vs. ARK-Pine Bluff, '03	6 vs. Drake
Erek Hansen	12 vs. Minnesota	8 vs. Colgate/NC State	2, six times, last at Wisconsin, '05
Mike Henderson	17 vs. Michigan St., '05	8 vs. Drake/Illinois	6 vs. Robert Morris
Jeff Horner	32 at Purdue	11 vs. Illinois, '03	11 vs. Greensboro, '05
Ryan Kennedy		1 vs. Maryland-Eastern Shore	
Carlton Reed	14 at Drake, '05	3, four times, last vs. Rob. Morris	5 vs. Purdue, '05
Doug Thomas	14 vs. Western IL/Purdue, '05	11 vs. Michigan St., '05	2 at Wisconsin
Alex Thompson	11 vs. UTSA	9 at Minnesota, '05	6 vs. Penn State
Brett Wessels	3 vs. Robert Morris	1 vs. Penn State	2 vs. Michigan
Justin Wieck	2 vs. N. Car., '05/at Wisconsin	4 vs. Robert Morris	1, three times, last vs. Michigan

NOTE: Career bests occurred in 2005-06 unless otherwise noted.



March 4, 2006	Individual Points/Rebounds						Includes 29 Games								
	A N G L E	B R U N N E R	F R E E M A	G O R N E Y	H A L U S K A	H A N S E N	H E N D E R S O N	H O R N E R	K E N N E D	L O O B Y	R E E D	T H O M A S	T H O M P S O N	W E S S E L L S	W I E C K
 % MD-Eastern Shore % Colgate ^ Kentucky ^ Texas TX-San Antonio N.C. State + Fairfield + Valparaiso at No. Iowa at Iowa State Arizona State Drake Robert Morris at Saint Louis * at Wisconsin * Illinois * at Penn State 	R E D S H I R T	16#7 16#8 17#12 6#8 14#6 11#6 23#11 9#13 26#10 11#12 12#15 17#12 15#10 6#8 8#10 8#12 13#6	9-5 0-1 5-2 0-1 1-3 0-2 8-1 5-0 8-3 8#1 6#1 7#2 2-1 3-2 0-1 3-1	10-5 4-1 0-0 DNP 4-1 0-2 DNP DNP 0-1 0-0 DNP 0-0 0-0 1-1 0-0 0-0	16#4 14#3 9#4 23#7 15#7 18#6 11#5 14#6 3#23 16#4 17#5 11#3 18#9 17#5 11#2 15#3 29#3	5#2 11#8 6#3 5#5 8#4 2#8 8#6 6#5 8#1 14#7 4#0 0#0 4#5 6#4 4#5 8#4 7#6	10#4 9#4 15#7 2#7 4#1 2#3 8#3 15#6 4#2 5#5 10#5 12#8 8#4 3#3 2#2 10#8 3#1	16#2 13#6 5#1 9#3 13#3 13#4 12#8 19#3 10#3 INJ INJ INJ INJ INJ INJ 17#2 11#3 16#6 17#4	0-1 DNP	R E D S H I R T	INJ INJ DNP 2-1 6-0 0-1 1-2 0-0 0-1 0-2 9-2 6-2 4-3 6-2 0-0 0-2	4-10 4-5 6-7 12-5 3-8 3-5 0-4 2-3 0-1 4-3 4-4 11-8 10-4 3-4 10-8 5-4 4-7	6-5 2-0 4-1 0-2 11-6 0-1 4-1 2-0 4-3 2-6 0-6 2-1 4-3 0-0 0-5 1-3 4-4	DNP DNP DNP DNP DNP DNP DNP DNP DNP DNP	DNP DNP DNP 0-0 DNP
* Minnesota * at Mich. State * Indiana * Ohio State * at Purdue * Michigan * at Northwestern * at Indiana * Mich. State * at Minnesota * at Illinois * Penn State * Wisconsin		17#23 17#11 17#8 17#9 10#7 17#9 13#11 19#8 15#10 17#7 27#7 8#10	2-1 3-2 0-0 INJ 0-0 10-2 4-2 5-0 2-1 3-0 3-1 5-0	DNP 2-6 DNP 0-1 0-0 2-0 DNP 0-0 DNP 4-1 0-1	29#3 12#4 19#3 20#10 18#7 11#6 18#2 9#4 13#7 11#5 9#1 3#1 11#4	20#6 0#2 9#5 8#2 2#1 8#4 6#2 2#6 13#5 3#1 6#1 15#3	9#7 2#3 9#5 8#5 17#3 11#2 6#1 10#3 4#6 8#5 6#3 16#3	17#4 10#5 6#4 13#3 2#6 32#4 14#4 10#3 17#3 15#1 13#1 11#8 6#7	DNP		DNP 0-1 0-0 0-0 DNP 3-0 DNP DNP DNP DNP DNP DNP	2-3 6-1 3-3 10-5 5-3 4-6 0-4 4-4 6-2 4-3 3-2 2-4	4-1 0-2 0-2 3-2 0-1 7-3 0-1 0-2 0-1 0-0 0-0 2-5	DNP 0-0 DNP DNP 0-0 DNP DNP DNP DNP	DNP 0-0 DNP 1-1 0-0 0-1 DNP DNP

WISCONSIII

[&]amp; Big Ten Tournament

^{% - -} Guardians Classic, Iowa City, IA

^{^ - -} Guardians Classic, Kansas City, MO

^{+ - -} Hawkeye Challenge, Iowa City, IA

^{* - -} Big Ten Conference Game

[&]amp; - -Big Ten Conference Tournament, Indianapolis, IN

^{# - -} Denotes starting line-up



March 4, 2006 The Last Time . . . Includes 29 Games

The Last Time a Player . . .

Had 30 or more points

Iowa - - 32, Jeff Horner at Purdue, 2/1/06 Opponent - - 32, Vedran Vukusic, Northwestern, 1/26/05

Made at least 90% of his FGA (10 att.)

Iowa - - .909 (9-10), Luke Recker vs. Purdue, 3/07/02 Opponent - - .900 (9-10), Willie Simms, Wisconsin, 1/11/90

Made 100% of his FTA (10 att.)

Iowa - - 1.000 (11-11), Luke Recker vs. Minnesota, 2/09/02 Opponent - - 1.000 (10-10), Vincent Grier, Minnesota, 2/18/06

Had 15 or more rebounds

Iowa - - 23, Greg Brunner vs. Minnesota, 1/18/06 Opponent - -17, Marco Killingsworth, Indiana, 2/11/06

Had 10 or more assists

Iowa - - 10, Jeff Horner vs. Minnesota, 1/18/06 Opponent - - 10, Bernard Robinson, Jr., Michigan, 3/12/04

Had 5 or more blocks

Iowa - - 5, Erek Hansen at Indiana, 2/11/06 Opponent - - 6, Cedric Simmons, North Carolina State, 11/30/05

Had 5 or more steals

Iowa - - 5, Greg Brunner at Indiana, 2/11/06 Opponent - - 5, Vedran Vukusic, Northwestern, 2/12/05

The Last Time A Team . . .

Scored 100 or more points

Iowa - - 107 vs. UNC-Asheville, 11/23/03 Opponent - - 106, North Carolina, 11/24/04

Scored 40 or fewer points

Iowa - - 39 vs. Indiana, 1/10/49 Opponent - - 38, Penn State, 3/1/06

Won an overtime game

Iowa - - 76-72 (3OT) vs. Minnesota, 1/18/06 Opponent - - 63-67 (1 OT), at Northern Iowa, 12/6/05

Made at least 60% of its FGA (20 att.)

Iowa - - .653 (32-44) vs. Michigan, 2/4/06 Opponent - - .615 (24-39), Wisconsin, 3/5/99

Made at least 50% of its 3-pt. FGA (8 att.)

Iowa - - .684 (13-19) vs. Michigan, 2/4/06 Opponent - - .500 (9-18), Cincinnati, 3/17/05

Made at least 90% of its FTA (10 att.)

*Iowa - - 1.000 (20-20) vs. Western Illinois, 11/19/04 Opponents - - .900 (9-10), Robert Morris, 12/22/05



March 4, 2006 Season Highs & Lows Includes 29 Games

Individual Highs

Points: 32 Jeff Horner at Purdue 10 (22/15 att.) Greg Brunner at Northern Iowa/Jeff Horner at Purdue Field Goals: Field Goal Attempts: Adam Haluska vs. Texas 23 (9 made) Field Goal Percentage (8 att.): 1.000 (8-8) Greg Brunner vs. Fairfield Jeff Horner at Purdue 3-pt. Field Goals: 7 (10 att.) 3-pt. Field Goal Attempts: 12 (4 made) Adam Haluska vs. Texas 3-pt. Field Goal Percentage (4 att.): .700 (7-10) Jeff Horner at Purdue **Free Throws:** 10 (12 att.) Horner vs. Valparaiso/Haluska vs. Illinois Free Throw Attempts: 12 (9 made) Jeff Horner vs. Valparaiso Adam Haluska vs. Indiana Free Throw Percentage (6 att): 1.000 (9-9)

Rebounds:
Assists:

1.000 (9-9)
Adam Haluska vs. Indiana

Greg Brunner vs. Minnesota

Jeff Horner vs. Fairfield/Minnesota

Rlocked Shots:

7
Frek Hansen vs. Fairfield

Blocked Shots:7Erek Hansen vs. FairfieldSteals:5Greg Brunner at Indiana

Team Highs

Iowa

94 vs. Michigan **Points** 33 (65 att.) vs. MD-Eastern Shore **Field Goals** 70 (27 made) vs. Minnesota **FGAttempts** .653 (32-49) vs. Michigan **FG** Percentage 13 (19 att.) vs. Michigan 3-pt. Field Goals 28 (11 made) at Penn State 3-pt. FGAttempts .684 (13-19) vs. Michigan 3-pt. FG Percentage 24 (32 att.) vs. Illinois Free Throws 33 (22 made) at Iowa State **FT** Attempts .833 (20-24) vs. Fairfield **FT Percentage** 54 vs. Minnesota Rebounds 27 vs. Michigan Assists 11 vs. Fairfield **Blocked Shots** 17 vs. MD-Eastern Shore Steals 20 vs. Fairfield & at Iowa State **Turnovers** 22 vs. Michigan/at Illinois **Fouls**

Opponent

85 by Michigan State 30 (60 att.) by Michigan State 74 (26 made) by Minnesota .518 (29-56) by Purdue 13 (31 att.) by Indiana 31 (13 made) by Indiana .474 (9-19) by Michigan State 18 (23/29 att.) by Minnesota/Illinois 29 (18 made) by Illinois .900 (9-10) by Robert Morris 50 by Minnesota 26 by Michigan State 7 by North Carolina State 13 by Iowa State 25 by MD-Eastern Shore 27 by Illinois

Team Lows

Iowa

45 vs. North Carolina State 13 (37 att.) at Northwestern 45 (23 made) vs. Indiana .298 (17-57) vs. North Carolina State 1 (20 att.) vs. Minnesota 6 (3 made) at Northwestern .005 (1-20) vs. Minnesota 7 (10 att.) at No. Iowa/(12 att.) at Mich. St. 10 (7 made) at Northern Iowa .577 (15-26) vs. Arizona State & at Indiana 24 at Illinois 7 at Illinois 1 at Saint Louis 2 vs. Texas; at Wisconsin; at Penn State; at Illinois 9 vs. Ohio State 11 vs. Colgate/Fairfield/Arizona State/Indiana

Points
Field Goals
FGAttempts
FG Percentage
3-pt. Field Goals
3-pt. FGAttempts
3-pt. FG Percentage
Free Throws
FT Attempts
FT Percentage
Rebounds
Assists

Rebounds
Assists
Blocked Shots
Steals
Turnovers
Fouls

Opponent

38 by Penn State
13 (51 att.) by Penn State
39 by Northwestern
.255 (13/51) by Penn State
1 (9 att.) by MD-Eastern Shore
9 (1 made) by MD-Eastern Shore
.111 (1-9) by MD-Eastern Shore
2 (5 att.) by Texas-San Antonio
5 (2 made) by Texas-San Antonio
.375 (3-8) by Wisconsin/Indiana
25 by Northwestern
5 by Robert Morris
0 by Fairfield; Drake; Michigan St; Illinois
3 by Illinois
6 by Wisconsin

10 by Northern Iowa



March 4, 2006	Iowa's	Record	Whe	<i>n</i>	Incl	udes 29 G	Sames
When playing at home: 16-0	When le	ading at the	half:	20-4	When wearing	ng White:	14-1
When playing on the road: 4-7	When tr	ailing at the	half:	1-4	When wearing	ng Black:	4-7
When playing on a neutral court: 1-1	When ti	ed at the hal	f:	0-0	When wearing	ng Gold:	3-0
When Iowa scores 100 points or more:		0-0			centage at home:	401-883	.454
When Iowa scores 90-99 points:		1-0			rcentage on road:	275-691	.398
When Iowa scores 80-89 points:		2-0			entage at home:	83-260	.319
When Iowa scores 70-79 points:		9-0			entage on road:	80-232	.345
When Iowa scores under 70 points:		9-8			ercentage at home: ercentage on road:		.726 .691
When opponent scores 100 points or more:		0-0	10 W	ince thow pe	reentage on road.	101 202	.071
When opponent scores 90-99 points:		0-0	On St	ındav:		0-0	
When opponent scores 80-89 points:		0-1		onday:		2-0	
When opponent scores 70-79 points:		2-2		iesday:		4-2	
When opponent scores 60-69 points:		6-3		ednesday:		4-1	
When opponent scores fewer than 60 points:		13-1		nursday:		1-1	
			On Fr			2-1	
When Iowa shoots at least 50% from the field:		5-0	On Sa	turday:		8-3	
When Iowa shoots less than 50% from the fiel	d:	16-8					
When opponent shoots at least 50% from the	field:	1-2	On CE	BS:		0-0	
When opponent shoots less than 50% from the	e field:	20-6	On ES			4-2	
When Iowa has higher FG% than opponent:		19-0	On ES	PN2:		3-1	
When opponent has higher FG%:		2-8		SPN Plus:		14-3	
When FG% is equal:		0-0		pponent Netwo	ork:	0-2	
			No Te	levision:		0-0	
When Iowa outrebounds opponent:		15-5					
When opponent has more rebounds:		4-2		Points, First H		44 vs. M-Easte	
When rebounds are equal:		2-0		st Points, First		22 at Northwe	
W		4.0		Points Allowe		38 at Minneso	
When Iowa shoots at least 80% from the line:		4-0	Fewes	st Points Allov	ved, First Half:	12 vs. Arizona	State
When Iowa shoots less than 80% from the line		17-8	Mast	Dainta Casa	1 11,1£.	50 at Danielas /-	M: -1-
When opponent shoots at least 80% from the		3-2		Points, Secondst Points, Secondst		52 at Purdue/v	
When Joyle shoots more free throug then one		18-6 19-4		,		18 at Wiscons	
When Iowa shoots more free throws than opp When opponent shoots more free throws:	onent:	2-4			ed, Second Half: wed, Second Half:	48 at Michigan	
When free throws attempts are equal:		0-0	Tewes	st Follits Allov	veu, second Hair.	20 vs. NC Stat	C
When Iowa has higher FT% than opponent:		16-4	Larga	st Halftime Ac	Avantaga:	24 vs. M-Easte	orn Shora
When opponent has higher FT%:		5-4		st Halftime De		9 at Michigan	
When FT% is equal:		0-0	Large	st Hantime De	ricit.	y at whenigan	State
When I are also at a threat 500/ from the are as	·		2.1				
When Iowa shoots at least 50% from three-po- When Iowa shoots less than 50% from three-p			3-1 18-7				
When opponent shoots at least 50% from three-p		a•	1-0				
When opponent shoots at least 30% from the When opponent shoots less than 50% from the	e-point rang ree-noint ran	oe.	20-8				
When Iowa has a higher three-point FG% than		ige.	13-3				
When opponent has a higher three-point FG%			7-5				
When three-point FG% is equal:	•		1-0				
When Iowa has more assists than opponent:			16-1				
When opponent has more assists:			3-7				
When assists are equal:			2-0				
When Iowa has fewer turnovers than opponer	nt:		12-1				
When opponent has fewer turnovers:	11.		9-6				
When turnovers are equal:			0-1				
When Iowa has more steals than opponent:			6-1				
When opponent has more steals:			14-7				
When steals are equal:			1-0				
*							



March 4, 2006 Iow	a Under Ste	ve Alford	Incl	udes 29	Games
When playing at home: 85-25	When leading at the	ne half: 100-24	When wearing	ng White:	64-19
When playing on the road: 26-52	When trailing at th	e half: 30-62	When wearing		30-52
When playing on a neutral court: 20-14	When tied at the ha	alf: 1-5	When wearing	ng Gold:	37-20
When Iowa scores 100 points or more:	2-0		ercentage at home:	2,640-5,993	.440
When Iowa scores 90-99 points:	6-2		ercentage on road:	2,559-5,961	.429
When Iowa scores 80-89 points:	31-5	Iowa 3-point per		575-1,775	.324
When Iowa scores 70-79 points:	53-18	Iowa 3-point per		640-1,859	
When Iowa scores under 70 points:	39-66		percentage at home: percentage on road:		
When opponent scores 100 points or more:	0-1	10 wa nee anow p	bereentage on road.	1,737 2,330	.073
When opponent scores 90-99 points:	1-6	On Sunday:		7-3	
When opponent scores 80-89 points:	5-21	On Monday:		4-3	
When opponent scores 70-79 points:	25-40	On Tuesday:		25-12	
When opponent scores 60-69 points:	50-17	On Wednesday:		19-27	
When opponent scores fewer than 60 points:	50-6	On Thursday:		10-5	
when opponent scores rewer than oo points.	30-0	On Friday:		16-6	
When Iowa shoots at least 50% from the field:	38-6	On Saturday:		50-35	
When Iowa shoots less than 50% from the field:	93-85	On Saturday.		30-33	
		On CBS:		5-6	
When opponent shoots at least 50% from the field		On ESPN:		15-21	
When Joyce has higher ECW then appearent:	108-18	On ESPN2:			
When I own has higher FG% than opponent:	22-71	On ESPN2: On ESPN Plus:		11-5 92-54	
When FG% is a guel:	1-2		rrowler.	92-3 4 6-5	
When FG% is equal:		On Opponent Netv No Television:	VOTK:	2-0	
When Iowa outrebounds opponent:	89-46				
When opponent has more rebounds:	34-44	Most Points, First		56 vs. UNC-A	
When rebounds are equal:	8-1	Fewest Points, Firs		16 at Mich. S	
		Most Points Allow		59 by N. Car.,	
When Iowa shoots at least 80% from the line:	17-13	Fewest Points Allo	wed, First Half:	12 by ASU, 1	2/17/05
When Iowa shoots less than 80% from the line:	114-78				
When opponent shoots at least 80% from the line		Most Points, Seco		56 vs. W. Car.	
When opponent shoots less than 80% from the lin		Fewest Points, Sec		20 at Wiscon	
When Iowa shoots more free throws than oppone		Most Points Allow		56, twice (MS	
When opponent shoots more free throws:	21-50	Fewest Points Allo	wed, Second Half:	19 by Liberty	, 12/22/02
When free throws attempts are equal:	2-1				
When Iowa has higher FT% than opponent:	77-35	Largest Halftime A	dvantage:	27 at Penn St	
When opponent has higher FT%:	52-55			27 vs. UMES	
When FT% is equal:	1-1	Largest Halftime D	eficit:	33 at Mich. S	St., 3/5/03
When Iowa shoots at least 50% from three-point	ange:	27-6			
When Iowa shoots less than 50% from three-poin		104-85			
When opponent shoots at least 50% from three-p		5-14			
When opponent shoots less than 50% from three-		126-77			
When Iowa has a higher three-point FG% than or		86-21			
When opponent has a higher three-point FG%:	1	44-68			
When three-point FG% is equal:		1-2			
When Iowa has more assists than opponent:		88-15			
When opponent has more assists:		36-73			
When assists are equal:		7-3			
When Iowa has fewer turnovers than opponent:		75-21			
When opponent has fewer turnovers:		48-62			
When turnovers are equal:		8-8			
When Iowa has more steals than opponent:		65-30			
When opponent has more steals:		58-53			
When steals are equal:		8-8			



2005-06 Iowa Game Summaries

(1) IOWA 85, MARYLAND-EASTERN SHORE 41 November 14, 2004, Carver-Hawkeye Arena, Iowa City, IA

Iowa had too much experience and too much depth for a young Maryland-Eastern Shore team as the Hawkeyes opened the season with an 86-41 win over the Hawks. UMES, with three freshmen and a transfer in the starting line-up, never led and trailed 44-20 at half-time. Iowa jumped to a fast start, shooting 45% from the field in the first half while holding UMES to 33.3% shooting.

Iowa improved its shooting touch to 60% in the second half and ended the night shooting 50.8% from the field and 71.4% from the free throw line. The Hawkeyes also held a 47-36 rebounding advantage and forced 25 turnovers while collecting 17 steals.

Five Iowa players scored in double figures, with seniors Greg Brunner and Jeff Horner leading the way with 16 points each. Adam Haluska added 12 points and Mike Henderson and Seth Gorney each scored 10. Doug Thomas led Iowa with 10 rebounds and Brunner had seven. Gorney was 5-5 from the field and added five rebounds.

MARYLAN	ND-EAST	ERN S	HORE	41	L						
Name	FG	3-PT	FT	RB	PF	TP	A	TO	BK	S	\mathbf{M}
Parham	5-14	0-0	1-2	11	1	11	1	4	0	0	34
McMillion	4-16	0-2	6-6	5	2	14	0	5	0	0	32
Waddell	2-4	0-0	0-0	7	2	4	1	2	1	0	28
Tyson	3-13	0-1	0-1	2	3	6	1	6	0	2	30
Brooks	1-4	0-2	0-1	1	1	2	2	1	0	1	27
Pierce	0-2	0-1	1-4	2	1	1	1	0	0	1	8
Valentine	0-1	0-0	0-0	0	4	0	0	1	0	0	7
Jackson	1-3	1-2	0-0	2	2	3	0	4	0	0	13
Harris	0-2	0-1	0-0	1	1	0	0	0	0	0	5
Warrick	0-0	0-0	0-0	0	0	0	0	0	0	1	2
Cohen	0-0	0-0	0-0	0	0	0	0	0	0	0	7
Leak	0-0	0-0	0-0	0	0	0	0	2	0	0	3
Moore	0-0	0-0	0-0	0	0	0	0	0	0	0	4
Team				5	0						
Totals	16-59	1-9	8-14	36	17	41	6	25	1	5	200
	FG%:	.271	3PT%	6 :	.111		FT%	6 :	.571		
IOWA 8	86										
Name	FG	3-PT	FT	RB	PF	TP	A	TO	BK	S	MN
Brunner	6-11	0-1	4-5	7	0	16	2	2	1	1	25
Hansen	2-3	0-0	1-2	2	3	5	0	2	2	1	13
Haluska	3-9	2-5	4-4	4	1	12	4	1	0	3	26
Horner	7-11	2-4	0-0	2	1	16	7	3	1	3	28
Henderson	2-6	0-0	6-7	4	1	10	3	1	0	2	22
Thompson	3-9	0-2	0-2	5	3	6	1	2	1	1	22
Freeman	3-8	1-3	0-1	5	0	7	6	1	0	3	22
Wieck	0-1	0-1	0-0	0	0	0	1	1	0	0	6
Wessels	0-0	0-0	0-0	0	0	0	1	1	0	0	4
Kennedy	0-0	0-0	0-0	1	0	0	0	1	0	0	2
Thomas	2-2	0-0	0-0	10	4	4	0	1	2	3	19
Gorney	5-5	0-0	0-0	5	1	10	0	0	1	0	11
Team				2							
Totals	33-65	5-16	15-21	47	14	86	25	16	8	17	200
	FG%:	.508	3PT%	6 :	.313		FT%	6 :	.714	ļ	
Score by Peri	ods:							Af	tendaı	nce: S	R 553

Maryland-Eastern Shore

Iowa

41

(2) IOWA 85, COLGATE 41 November 15, 2005, Carver-Hawkeye Arena, Iowa City, IA

Iowa used a 24-4 scoring run midway through the second half to regain control in taking a 73-51 win over Colgate in the second round of the Guardians Classic. After leading 42-24 at halftime, Iowa saw the Raiders close to within six points, 49-43 with 13 minutes, before regaining control. Jeff Horner scored on a lay-up and added two free throws to start Iowa's scoring spurt, while Greg Brunner added a lay-up and a pair of free throws to stretch the margin to 57-45 with nine minutes remaining.

The Hawkeyes shot 51.5% from the field in the first half, racing to a 23-6 advantage in the opening nine minutes. Iowa shot 49.1% for the game, compared to 42% for Colgate. Iowa held a 36-29 rebounding advantage and forced 18 turnovers.

Brunner led Iowa with 16 points, while Adam Haluska added 14 and Horner 13. Brunner and Erek Hansen each had eight rebounds, while Horner added eight assists and six rebounds.

COLGATE	- 51										
Name	FG	3-РТ	FT	RB	PF	TP	Α	то	ВK	S	MN
Chones	9-15	0-0	2-4	8	4	20	0	3	0	0	33
Daniels	0-0	0-0	0-0	0	1	0	1	1	1	1	17
Roemer	5-8	2-5	0-0	2	2	12	0	3	0	1	31
Simon	0-3	0-3	0-0	1	1	0	1	0	0	0	8
Reed	4-11	3-7	0-0	0	1	11	4	2	0	1	34
Chones	0-6	0-0	0-1	4	2	0	5	1	0	0	22
Checovich	0-0	0-0	0-0	2	1	0	3	1	0	1	14
Foss	1-3	0-0	0-0	2	0	2	1	1	0	0	10
Gentile	1-3	0-1	0-1	3	2	2	1	4	0	2	22
Minchella	1-1	0-0	2-3	5	2	4	0	2	0	0	9
Team				2							
Totals	21-50	5-16	4-9	29	16	51	16	18	1	6	200
	FG%:	.420	FT%:		.313		3PT	%:	.444		
IOWA 7	3										
Name	FG	3-PT	FT	RB	PF	TP	A	TO	BK	S	MN
Brunner	6-10	1-2	3-4	8	3	16	2	2	1	1	32
Hansen	4-5	0-0	2 2	0	_	11	1	1	1		20
Hansen	4-5	0-0	3-3	8	2	11	1	1	1	0	20
Haluska	5-12	2-7	2-3	3	1	14	4	2	0	2	33
Haluska Horner	5-12 4-12	2-7 3-7	2-3 2-2	3	1	14 13	4	2 5	0	2	33 33
Haluska	5-12 4-12 4-7	2-7	2-3 2-2 0-1	3 6 4	1 1 1	14 13 9	4	2	0 0 0	2 2 2	33
Haluska Horner	5-12 4-12 4-7 1-3	2-7 3-7 1-1 0-0	2-3 2-2 0-1 0-0	3 6 4 0	1 1 1 0	14 13 9 2	4 8 1 1	2 5 2 1	0 0 0 2	2 2 2 0	33 33 25 15
Haluska Horner Henderson Thompson Freeman	5-12 4-12 4-7 1-3 0-2	2-7 3-7 1-1 0-0 0-1	2-3 2-2 0-1 0-0 0-0	3 6 4 0 1	1 1 1 0 1	14 13 9 2 0	4 8 1 1 1	2 5 2 1 0	0 0 0 2 0	2 2 2 0 0	33 33 25 15 16
Haluska Horner Henderson Thompson	5-12 4-12 4-7 1-3 0-2 2-3	2-7 3-7 1-1 0-0 0-1 0-0	2-3 2-2 0-1 0-0 0-0 0-2	3 6 4 0 1 5	1 1 1 0 1 2	14 13 9 2 0 4	4 8 1 1 1 0	2 5 2 1 0 1	0 0 0 2 0 0	2 2 2 0 0 1	33 33 25 15 16 21
Haluska Horner Henderson Thompson Freeman Thomas Gorney	5-12 4-12 4-7 1-3 0-2 2-3 2-3	2-7 3-7 1-1 0-0 0-1 0-0 0-0	2-3 2-2 0-1 0-0 0-0 0-2 0-0	3 6 4 0 1 5	1 1 1 0 1 2 0	14 13 9 2 0 4 4	4 8 1 1 1 0 0	2 5 2 1 0 1	0 0 0 2 0 0	2 2 2 0 0 1 0	33 33 25 15 16 21 5
Haluska Horner Henderson Thompson Freeman Thomas	5-12 4-12 4-7 1-3 0-2 2-3 2-3 28-57	2-7 3-7 1-1 0-0 0-1 0-0 0-0 7-18	2-3 2-2 0-1 0-0 0-0 0-2 0-0 10-15	3 6 4 0 1 5 1 36	1 1 1 0 1 2 0 11	14 13 9 2 0 4	4 8 1 1 1 0 0 18	2 5 2 1 0 1 0 14	0 0 0 2 0 0 0 0 4	2 2 2 0 0 1	33 33 25 15 16 21
Haluska Horner Henderson Thompson Freeman Thomas Gorney	5-12 4-12 4-7 1-3 0-2 2-3 2-3	2-7 3-7 1-1 0-0 0-1 0-0 0-0	2-3 2-2 0-1 0-0 0-0 0-2 0-0	3 6 4 0 1 5 1 36	1 1 1 0 1 2 0	14 13 9 2 0 4 4	4 8 1 1 1 0 0	2 5 2 1 0 1 0 14	0 0 0 2 0 0	2 2 2 0 0 1 0	33 33 25 15 16 21 5
Haluska Horner Henderson Thompson Freeman Thomas Gorney	5-12 4-12 4-7 1-3 0-2 2-3 2-3 28-57	2-7 3-7 1-1 0-0 0-1 0-0 0-0 7-18	2-3 2-2 0-1 0-0 0-0 0-2 0-0 10-15	3 6 4 0 1 5 1 36	1 1 1 0 1 2 0 11	14 13 9 2 0 4 4	4 8 1 1 1 0 0 18	2 5 2 1 0 1 0 14	0 0 0 2 0 0 0 0 4	2 2 2 0 0 1 0	33 33 25 15 16 21 5
Haluska Horner Henderson Thompson Freeman Thomas Gorney	5-12 4-12 4-7 1-3 0-2 2-3 2-3 28-57 FG%:	2-7 3-7 1-1 0-0 0-1 0-0 0-0 7-18	2-3 2-2 0-1 0-0 0-0 0-2 0-0 10-15	3 6 4 0 1 5 1 36	1 1 1 0 1 2 0 11	14 13 9 2 0 4 4	4 8 1 1 1 0 0 18	2 5 2 1 0 1 0 14	0 0 0 2 0 0 0 0 4	2 2 2 0 0 1 0 8	33 33 25 15 16 21 5 200
Haluska Horner Henderson Thompson Freeman Thomas Gorney Totals	5-12 4-12 4-7 1-3 0-2 2-3 2-3 28-57 FG%:	2-7 3-7 1-1 0-0 0-1 0-0 0-0 7-18	2-3 2-2 0-1 0-0 0-0 0-2 0-0 10-15	3 6 4 0 1 5 1 36	1 1 1 0 1 2 0 11 .389	14 13 9 2 0 4 4	4 8 1 1 0 0 18 FT%	2 5 2 1 0 1 0 14	0 0 0 2 0 0 0 4	2 2 2 0 0 1 0 8	33 33 25 15 16 21 5 200



2005-06 Iowa Game Summaries

(3) IOWA 67, KENTUCKY 63 November 21, 2005, Municipal Auditorium, Kansas City, MO

Iowa converted six of eight free throws in the final 40 seconds to defeat seventh-ranked Kentucky 67-63 in the semi-finals of the Guardians Classic in Kansas City.

Senior forward Greg Brunner converted a three-point play with 3:55 remaining to give Iowa a 59-56 advantage and junior guard Mike Henderson scored from the lane to give Iowa a 61-58 lead with 1:29 to play. After a three-point basket by the Wildcats, junior guard Adam Haluska made one of two free throws to put Iowa on top for good (62-61) with 40 seconds remaining. Henderson came up with a key rebound in the final minute and freshman guard Tony Freeman came up with a steal to help protect Iowa's advantage as Horner, Henderson and Haluska all added free throws in the final seconds.

The game was close throughout, as Iowa shot 43.3% from the field in the opening half in taking a 34-31 halftime advantage. Iowa shot 38.3% for the game, but connected on 17-23 (73.9%) free throws. Iowa also forced 17 Kentucky turnovers and held the Wildcats to 32.8% shooting from the field.

Brunner led Iowa with 17 points and 12 rebounds, while Henderson added 15 points, seven rebounds and four steals.

KENTUCK	XY 63										
Name	FG	3-PT	FT	RB	PF	TP	A	TO	BK	S	MN
Sims	8-15	4-6	2-4	7	5	22	0	2	0	0	26
Alleyne	0-0	0-0	0-0	1	0	0	0	0	0	0	5
Rondo	1-9	0-1	3-4	19	2	5	5	5	1	2	33
Sparks	2-5	2-4	1-2	0	2	7	2	3	0	1	24
Crawford	1-6	0-0	0-0	3	3	2	4	0	1	0	11
Moss	2-5	1-3	0-0	3	1	5	1	1	0	1	25
Bradley	2-5	1-3	2-3	2	1	7	1	3	1	0	20
Obrzut	1-1	0-0	0-0	1	2	2	0	1	0	0	10
Perry	3-8	1-3	5-6	3	3	1	0	1	0	1	20
Thomas	0-6	0-0	1-2	3	3	1	0	1	0	1	20
Carter	0-1	0-0	0-0	0	1	0	0	0	0	0	02
Team				3							
Totals	20-61	9-20	14-21	45	21	63	14	17	3	6	200
	FG%:	.328	FT%	:	.450		3PT	%:	.667		
IOWA	67										
Name	FG	3-PT	FT	RB	PF	TP	Α	TO	BK	S	MN
Brunner	6-12	1-2	4-7	12	4	17	2	4	1	1	33
Hansen	3-5	0-0	0-0	3	3	6	0	2	5	0	15
Haluska	2-9	1-5	4-5	4	1	9	2	0	0	0	34
Horner	1-10	1-6	2-2	1	2	5	8	2	0	0	36
Henderson	4-9	0-0	7-9	7	2	15	0	1	0	4	31
Thompson	2-4	0-0	0-0	1	2	4	0	1	0	0	11
Freeman	2-4	1-2	0-0	2	2	5	1	1	0	1	16
Thomas	3-6	0-0	0-0	7	2	6	1	3	3	0	21
Gorney	0-1	0-0	0-0	0	1	0	0	0	0	0	3
Team				2							
Totals	23-60	4-15	17-23	39	19	67	14	15	9	6	200
	FG%:	.383	3PT%	6 :	.267		FT%	ó:	.739		
Score by Peri	ods:							Δt	tendan	ice: (6.091
Sesie by I cit	· · · · · · · · · · · · · · · · · · ·							411	· · · · · · · · · · · · · · · · · · ·		·, · · ·

Iowa

(4) TEXAS 68, IOWA 59 November 22, 2005, Municipal Auditorium, Kansas City, MO

Iowa led for the majority of the contest, but second-ranked Texas rallied in the final 10 minutes to defeat Iowa 68-59 in the champion-ship game of the Guardians Classic in Kansas City.

Iowa led 31-24 at halftime, controlling the tempo and keeping the Longhorns off balance on offense. Texas used a zone defense in the second half to slow Iowa's offense as Iowa's shooting suffered in the final 20 minutes. Texas rallied for a three-point advantage with just over six minutes to play, but a tip-in basket by Greg Brunner and two free throws by Jeff Horner put the Hawkeyes back on top with 5:29 to play. Texas then scored six straight points over the next two minutes to gain control.

Iowa shot just 33.8% from the field, compared to 41.8% for the Longhorns. Texas made 16-20 free throws, including 14-17 in the final 20 minutes. Iowa won the rebounding battle 41-38 and was guilty of just 10 turnovers while forcing 12 Texas mistakes.

Junior Adam Haluska led Iowa with 23 points, earning a spot on the all-tournament team. Doug Thomas came off the bench to score 12 points by hitting 6-7 field goals. Brunner led Iowa with eight rebounds, while Haluska and Mike Henderson each had seven.

TEXAS	68										
Name	FG	3-PT	FT	RB	PF	TP	A	TO	BK	S	MN
Tucker	2-10	0-0	4-4	7	4	8	1	2	0	0	34
Buckman	4-7	2-4	4-5	6	3	14	1	1	1	1	22
Aldridge	8-14	0-0	2-3	12	5	18	0	5	3	3	37
Gibson	5-11	3-6	3-3	2	2	16	3	2	0	1	38
Paulino	3-7	1-3	1-2	3	1	8	5	1	2	0	32
Lewis	0-0	0-0	0-0	0	0	0	0	0	0	0	1
Abrams	0-2	0-1	2-3	1	1	2	1	0	0	0	16
Winder	0-1	0-1	0-0	0	0	0	0	0	0	0	2
Atchley	0-2	0-1	0-0	1	1	0	0	1	0	0	3
Williams	1-1	0-0	0-0	5	1	2	0	0	0	0	15
Team				1							
Totals	23-55	6-16	16-20	38	18	68	11	12	6	5	200
	FG%:	.418	FT%:	:	.375		3PT	%:	.800		
IOWA 5	59										
Name	FG	3-PT	FT	RB	PF	TP	A	TO	BK	S	MN
Name Brunner	FG 2-10	3-PT 0-1	FT 2-5	RB 8	PF 3	TP 6	A 1	2	BK 0	S 0	MN 29
- 100											
Brunner	2-10	0-1	2-5	8 5 7	3	6	1	2	0	0	29
Brunner Hansen	2-10 2-4	0-1 0-0	2-5 1-2	8 5 7 3	3	6	1	2	0	0	29 23
Brunner Hansen Haluska	2-10 2-4 9-23	0-1 0-0 4-12	2-5 1-2 1-2	8 5 7 3 7	3 4 3	6 5 23	1 1 1	2 3 1	0 1 0	0 1 0	29 23 39
Brunner Hansen Haluska Horner	2-10 2-4 9-23 2-12	0-1 0-0 4-12 1-8	2-5 1-2 1-2 4-4	8 5 7 3	3 4 3 4	6 5 23 9	1 1 1 7	2 3 1 0	0 1 0 0	0 1 0 0	29 23 39 28
Brunner Hansen Haluska Horner Henderson	2-10 2-4 9-23 2-12 0-2	0-1 0-0 4-12 1-8 0-0	2-5 1-2 1-2 4-4 2-2	8 5 7 3 7 2	3 4 3 4 1	6 5 23 9 2	1 1 1 7 0	2 3 1 0 3	0 1 0 0 0	0 1 0 0 1	29 23 39 28 27
Brunner Hansen Haluska Horner Henderson Thompson	2-10 2-4 9-23 2-12 0-2 0-3	0-1 0-0 4-12 1-8 0-0 0-1	2-5 1-2 1-2 4-4 2-2 0-0	8 5 7 3 7 2	3 4 3 4 1 0	6 5 23 9 2 0	1 1 1 7 0	2 3 1 0 3 0	0 1 0 0 0	0 1 0 0 1 0	29 23 39 28 27 10
Brunner Hansen Haluska Horner Henderson Thompson Freeman	2-10 2-4 9-23 2-12 0-2 0-3 0-3	0-1 0-0 4-12 1-8 0-0 0-1 0-3	2-5 1-2 1-2 4-4 2-2 0-0 0-0	8 5 7 3 7 2 1 5	3 4 3 4 1 0 2	6 5 23 9 2 0 0	1 1 1 7 0 1 3	2 3 1 0 3 0 0	0 1 0 0 0 0	0 1 0 0 1 0 0	29 23 39 28 27 10 14
Brunner Hansen Haluska Horner Henderson Thompson Freeman Thomas	2-10 2-4 9-23 2-12 0-2 0-3 0-3 6-7	0-1 0-0 4-12 1-8 0-0 0-1 0-3 0-0	2-5 1-2 1-2 4-4 2-2 0-0 0-0 0-0 0-0	8 5 7 3 7 2 1 5 1 2	3 4 3 4 1 0 2 1 2	6 5 23 9 2 0 0 12 2	1 1 1 7 0 1 3 0	2 3 1 0 3 0 0 1 0	0 1 0 0 0 0 0 0	0 1 0 0 1 0 0 0 0	29 23 39 28 27 10 14 21 9
Brunner Hansen Haluska Horner Henderson Thompson Freeman Thomas Reed	2-10 2-4 9-23 2-12 0-2 0-3 0-3 6-7	0-1 0-0 4-12 1-8 0-0 0-1 0-3 0-0	2-5 1-2 1-2 4-4 2-2 0-0 0-0 0-0	8 5 7 3 7 2 1 5	3 4 3 4 1 0 2	6 5 23 9 2 0 0	1 1 1 7 0 1 3 0	2 3 1 0 3 0 0	0 1 0 0 0 0 0	0 1 0 0 1 0 0 0	29 23 39 28 27 10 14 21
Brunner Hansen Haluska Horner Henderson Thompson Freeman Thomas Reed	2-10 2-4 9-23 2-12 0-2 0-3 0-3 6-7 1-1	0-1 0-0 4-12 1-8 0-0 0-1 0-3 0-0 0-0	2-5 1-2 1-2 4-4 2-2 0-0 0-0 0-0 0-0	8 5 7 3 7 2 1 5 1 2 41	3 4 3 4 1 0 2 1 2	6 5 23 9 2 0 0 12 2	1 1 1 7 0 1 3 0	2 3 1 0 3 0 0 1 0	0 1 0 0 0 0 0 0	0 1 0 0 1 0 0 0 0	29 23 39 28 27 10 14 21 9
Brunner Hansen Haluska Horner Henderson Thompson Freeman Thomas Reed	2-10 2-4 9-23 2-12 0-2 0-3 0-3 6-7 1-1	0-1 0-0 4-12 1-8 0-0 0-1 0-3 0-0 0-0	2-5 1-2 1-2 4-4 2-2 0-0 0-0 0-0 0-0	8 5 7 3 7 2 1 5 1 2 41	3 4 3 4 1 0 2 1 2	6 5 23 9 2 0 0 12 2	1 1 1 7 0 1 3 0 1	2 3 1 0 3 0 0 1 0	0 1 0 0 0 0 0 0 0	0 1 0 0 1 0 0 0 0	29 23 39 28 27 10 14 21 9
Brunner Hansen Haluska Horner Henderson Thompson Freeman Thomas Reed	2-10 2-4 9-23 2-12 0-2 0-3 0-3 6-7 1-1 22-65 FG%:	0-1 0-0 4-12 1-8 0-0 0-1 0-3 0-0 0-0	2-5 1-2 1-2 4-4 2-2 0-0 0-0 0-0 0-0	8 5 7 3 7 2 1 5 1 2 41	3 4 3 4 1 0 2 1 2	6 5 23 9 2 0 0 12 2	1 1 1 7 0 1 3 0 1	2 3 1 0 3 0 0 1 0	0 1 0 0 0 0 0 0 0	0 1 0 0 1 0 0 0 0	29 23 39 28 27 10 14 21 9
Brunner Hansen Haluska Horner Henderson Thompson Freeman Thomas Reed Team Totals	2-10 2-4 9-23 2-12 0-2 0-3 0-3 6-7 1-1 22-65 FG%:	0-1 0-0 4-12 1-8 0-0 0-1 0-3 0-0 0-0	2-5 1-2 1-2 4-4 2-2 0-0 0-0 0-0 0-0	8 5 7 3 7 2 1 5 1 2 41	3 4 3 4 1 0 2 1 2 2 .200	6 5 23 9 2 0 0 12 2	1 1 1 7 0 1 3 0 1 1 15 FT%	2 3 1 0 3 0 0 1 0	0 1 0 0 0 0 0 0 1 0	0 1 0 0 1 0 0 0 0	29 23 39 28 27 10 14 21 9



2005-06 Iowa Game Summaries

(5) IOWA 79, TEXAS-SAN ANTONIO 46 November 26, 2005, Carver-Hawkeye Arena, Iowa City, IA

After a sluggish start, Iowa dominated the final 30 minutes in taking a 79-46 win over Texas-San Antonio in Carver-Hawkeye Arena. Leading by a single point midway through the first half, Iowa used a 15-1 scoring run over the final seven minutes of the half to take a 36-21 lead at intermission. Iowa dominated the second half by a 43-25 margin to put the game away midway through the second period. The Hawkeyes shot 47.4% from the field, held a 42-34 rebounding advantage and made 22-31 (71%) free throws.

The Iowa defense had another strong outing, as UTSA shot just 35.7% from the field and 28.6% from three-point range. The Hawkeyes forced 23 turnovers while collecting 11 steals while no Iowa player saw more than 27 minutes of action.

Junior Adam Haluska led Iowa's balanced scoring attack with 15 points, while Greg Brunner added 14, Jeff Horner 13 and sophomore Alex Thompson a career-high 11. Doug Thomas led Iowa with eight rebounds and Haluska added seven, while Horner and freshman Tony Freeman each had four assists.

TEXAS-SA											
Name	FG	3-PT	FT	RB	PF	TP	A	TO	BK	S	MN
Rodgers	1-5	0-0	0-0	3	4	2	1	2	0	3	13
Ojougboh	2-6	0-0	1-3	1	1	5	3	3	2	1	29
Owens	7-15	1-2	0-0	5	3	15	1	5	0	0	28
Attaway	0-4	0-2	1-2	4	1	1	5	5	0	2	32
Young	3-5	0-1	0-0	3	4	6	0	1	0	0	18
Byrd	2-5	0-1	0-0	2	1	4	1	4	0	0	25
Reynolds	0-1	0-1	0-0	1	1	0	2	0	0	1	7
Maiden	0-1	0-0	0-0	0	1	0	0	0	0	0	8
Thompson	1-2	0-1	0-0	4	1	2	0	1	0	0	9
Bernard	4-9	3-4	0-0	1	3	11	0	1	1	1	20
Donlon	0-3	0-1	0-0	4	2	0	0	1	0	0	11
Team				6							
Totals	20-56	4-14	2-5	34	22	46	13	23	3	8	200
	FG%:	.357	FT%	:	.286		3PT	%:	.400		
IOWA 7	79										
Name	FG	3-PT	FT	RB	PF	TP	Α	ТО	BK	S	MN
Brunner	3-5	0-0	8-10	6	3	14	3	2	0	1	25
Hansen	3-9	0-0	2-3	4	1	8	1	1	1	1	20
Haluska	6-10	1-2	2-3	7	1	15	1	1	0	1	27
Horner	4-10	1-4	4-4	3	2	13	4	1	1	1	26
Henderson	1-2	0-0	2-2	1	0	4	1	2	0	1	16
Thompson	4-6	1-2	2-2	6	1	11	0	2	0	1	18
Freeman	0-2	0-1	1-2	3	1	1	4	2	0	0	22
Wieck	0-1	0-0	0-0	0	0	0	0	0	0	0	3
Thomas	1-3	0-0	1-5	8	4	3	0	2	2	1	17
Reed	3-7	0-4	0-0	0	0	6	3	0	0	3	17
Gorney	2-2	0-0	0-0	1	0	4	0	0	0	1	9
Team				3							
Totals	27-57	3-13	22-31	42	13	79	17	13	4	11	200
	FG%:	.474	3PT%	6:	.231		FT%	6:	.710		
Score by Perio	ods:							At	tendar	ice: 9	9,683
Texas-San Ant			21	25	5	4	6				,
Iowa			36	43	3	7	9				

(6) IOWA 45, NORTH CAROLINA STATE 42 November 30, 2005, Carver-Hawkeye Arena, Iowa City, IA

Iowa used a 10-0 scoring run over a six minute period late in the game to defeat 21st-ranked North Carolina State 45-42 in Iowa City as part of the Big Ten/ACC Challenge. Trailing 35-31 with 9:52 to play, Iowa began its scoring run with a jumper by Erek Hansen and tied the game on two free throws by Mike Henderson. Iowa took the lead for good on a basket by Greg Brunner with five minutes to play. Adam Haluska scored two baskets after turnovers to increase the advantage to 41-35 with 3:55 remaining. NC State cut the margin in half on a three-point basket before Brunner added another basket and Jeff Horner scored Iowa's final points on a jumper with 1:17 to play. The Wolfpack cut the margin to 45-42 with 56 seconds left and got the ball back after an Iowa miss with 20 seconds to play. A final three-point attempt by NC State in the last two seconds was off target and Iowa had the hard fought win.

Iowa's defense was outstanding once again, as NC State shot just 34% from the field and 16.7% from three point range. Iowa collected 11 steals while forcing 24 turnovers and blocked five shots.

Haluska led Iowa's scoring with 18 points and Horner added 11. Erek Hansen led the Hawkeyes with eight rebounds and Haluska and Brunner each collected six. Horner added six assists and Haluska had three steals.

NC STATE	42										
Name	FG	3-PT	FT	RB	PF	TP	A	TO	BK	S	MN
Evtimov	3-12	2-9	0-0	4	2	8	2	0	0	0	35
Brackman	2-7	0-1	1-3	7	3	5	1	4	1	1	30
Simmons	5-8	0-0	3-5	13	2	13	5	4	6	1	36
Grant	2-7	0-1	1-2	3	1	5	3	5	0	0	24
Atsur	2-4	0-2	0-0	1	3	4	0	5	0	1	25
Bennerman	2-7	0-2	0-0	3	1	4	0	1	0	1	29
Bethel	1-5	1-3	0-0	4	3	3	0	3	0	2	21
Team				3				2			
Totals	17-50	3-18	5-10	38	15	42	11	24	7	6	200
	FG%:	.340	FT%	:	.167		3PT	%:	.500)	
IOWA 4	5										
Name	FG	3-РТ	FT	RB	PF	TP	Α	то	ВK	S	MN
Brunner	4-14	1-2	0-0	6	3	9	3	2	0	2	30
Hansen	1-2	0-0	0-0	8	4	2	0	1	3	2	23
Haluska	7-17	0-4	4-5	6	2	18	1	2	0	3	32
Horner	4-11	1-4	2-2	4	1	11	6	5	0	2	38
Henderson	0-2	0-0	2-2	3	0	2	0	4	0	2	30
Thompson	0-3	0-0	0-0	1	1	0	0	0	0	0	13
Freeman	0-3	0-1	0-0	2	1	0	0	2	0	0	11
Thomas	1-4	0-0	1-2	5	0	3	0	1	2	0	12
Reed	0-1	0-1	0-0	1	0	0	0	1	0	0	8
Gorney	0-0	0-0	0-0	2	0	0	0	1	0	0	3
Team				2							
Totals	17-57	2-12	9-11	40	12	45	10	19	5	11	200
	FG%:	.298	3PT%	6 :	.167		FT%	ó:	.818	3	
Score by Perio								Atte	endan	ce: 13	3,043
North Carolina	State		22	20)	4	2				



2005-06 Iowa Game Summaries

(7) IOWA 75, FAIRFIELD 59 December 2, 2005, Carver-Hawkeye Arena, Iowa City, IA

Greg Brunner recorded his second double-double of the season to lead Iowa's offensive attack in a 75-59 win over Fairfield in the first round of the Hawkeye Challenge. Brunner connected on all eight of his field goal attempts and 7-8 free throws, scoring a season-high 23 points and grabbing 11 rebounds. Jeff Horner joined Brunner in the double-double column, adding 12 points and 10 assists, while also gabbing eight rebounds and leading the team with two steals.

Fairfield stayed in the game by connecting on 12-29 three point attempts and forcing 20 Hawkeye turnovers. Iowa shot 52% from the field in each half and led 32-29 at the break. The Hawkeyes led throughout the final 20 minutes, but a pair of three-pointers allowed Fairfield to cut the Iowa advantage to five points with 3:32 remaining. Iowa then scored the next 12 points over the final three minutes to secure the win.

The Hawkeye defense held Fairfield to 26.9% shooting from the field, as the Stags made just 6-38 (15.8%) of their two-point field goal attempts. Iowa also blocked 11 shots, just one shy of the school record for blocks in a game.

Iowa won the rebounding battle by a 42-35 margin and shot 52.1% from the field and 83.3% from the free throw line. Adam Haluska scored 11 points to join Brunner and Horner in double figures and he added five rebounds. Center Erek Hansen led Iowa's interior defense, matching his career-best with seven blocks while also adding eight points and six rebounds.

EATDELET E	. 50										
FAIRFIELD		2 DT	TTE	n n	TOTO	TTD.		TO	D IZ	a	3.007
Name	FG	3-PT	FT	RB	PF	TP	A	TO	BK	S	MN
Bell	4-10	3-8	0-0	6 7	3	11 17	2	3	0	0	33
Van Schaick	4-11	3-7	6-6		1		1	2	0	2	34
Carter	0-5	0-1	2-2	3	4	2	1	3	0	2	33
Todd	3-15	0-0	0-0	5 5	1	6	2	0	0	2	32
Han	4-13	4-9	3-7	-	4	15		3	0	2	35
Oglesby	3-10	2-3	0-0	2	2	8	2	0	0	1	21
Allen	0-2	0-0	0-0	0	0	0	0	0	0	0	3
Reedal	0-1	0-1	0-0	0	2	0	0	1	0	0	3
Middleton	0-0	0-0	0-0	1	2	0	0	0	0	0	6
Team	10.75	12.20	11 15	6	10		1	12			200
Totals	18-67	12-29	11-15	35	19	59	15	13	0	9	200
	FG%:	.269	FT%	:	.414		3PT	%:	.733		
IOWA 7	5										
Name	\mathbf{FG}	3-PT	FT	RB	PF	TP	A	TO	BK	S	MN
Brunner	8-8	0-0	7-8	11	1	23	2	2	2	0	32
Hansen	3-4	0-0	2-2	6	2	8	1	1	7	1	22
Haluksa	4-9	1-5	2-2	5	0	11	4	3	0	0	31
Horner	3-10	2-7	4-4	8	1	12	10	2	1	2	34
Henderson	3-5	0-0	2-4	3	1	8	0	3	1	0	23
Thompson	1-2	0-0	2-2	1	1	4	0	1	0	0	13
Freeman	3-5	2-4	0-0	1	2	8	2	4	0	0	22
Thomas	0-1	0-0	0-0	4	3	0	0	2	0	0	12
Reed	0-4	0-2	1-2	2	0	1	2	2	0	0	11
Team				1							
Totals	25-48	5-18	20-24	42	11	75	21	20	11	3	200
	FG%:	.521	3PT%	o:	.278		FT%	6 :	.833		
Score by Perio	ods:		29	30)	5	0	Atte	endanc	e: 10	,001

Iowa

(8) IOWA 72, VALPARAISO 59 December 3, 2005, Carver-Hawkeye Arena, Iowa City, IA

Senior guard Jeff Horner scored a season-high 19 points and handed out six assists in leading Iowa to a 72-59 win over Valparaiso in the Hawkeye Challenge, giving Iowa its fourth straight win. Horner received scoring support from Mike Henderson (15) and Adam Haluska (14), while fellow senior Greg Brunner led Iowa with 13 rebounds.

Iowa led by as many as 11 points in the first half before taking a 34-27 halftime advantage. Valparaiso cut the deficit to three points early in the second half before Henderson scored seven straight points to stretch Iowa's advantage to eight at the 14-minute mark. Two free throws and a lay-up on the break by Horner gave Iowa a 58-47 advantage with 6:47 to play and the Hawkeyes led by 10 or more points the rest of the way.

The Hawkeyes shot 41.4% from the field and 81% from the free throw line, while winning the rebounding battle 43-35 and holding Valpo to 38.5% shooting.

Horner earned tournament MVP honors while Haluska and Brunner were also named to the all-tournament team. Horner had 16 assists in the two games, while Brunner collected 24 rebounds in the tournament.

VALPARAI	SO 5	59									
Name	FG	3-PT	FT	RB	PF	TP	A	TO	BK	\mathbf{S}	MN
Howard	3-9	0-0	0-0	4	4	6	1	3	1	1	30
Oppland	11-19	1-5	0-1	7	3	23	0	2	0	1	38
Kone	3-14	1-4	3-6	10	3	10	3	0	3	0	34
Miles	2-8	0-3	0-0	1	3	4	2	2	0	0	17
Loyd	2-5	0-2	0-0	3	4	4	4	4	0	3	20
Igbavboa	0-1	0-0	0-0	0	0	0	0	1	0	0	3
Colclasure	1-2	0-1	2-2	1	1	4	1	0	0	0	15
Berdiel	1-3	1-3	1-2	4	4	4	2	1	0	2	23
Huff	2-3	0-0	0-0	2	0	4	0	0	0	0	20
Team				2							
Totals	25-64	3-18	6-11	34	22	59	13	13	4	7	200
	FG%:	.385	FT%:		.158		3PT	%:	.545		
IOWA 72	2										
Name	FG	3-PT	FT	RB	PF	TP	A	TO	\mathbf{BK}	\mathbf{S}	MN
Brunner	3-11	1-2	2-2	13	1	9	1	6	0	0	33
Hansen	3-7	0-0	0-0	5	4	6	0	0	3	0	25
Haluska	5-12	2-4	2-2	6	0	14	0	1	0	1	36
Horner	4-13	2-7	9-12	3	2	19	6	2	0	2	39
Henderson	5-6	1-2	4-5	6	3	15	5	1	0	0	26
Thompson	1-1	0-0	0-0	0	0	2	1	1	1	1	10
Freeman	2-5	1-2	0-0	0	1	5	0	2	0	0	14
Thomas	1-4	0-0	0-0	3	2	2	0	2	2	1	13
Reed	0-0	0-0	0-0	0	0	0	0	1	0	0	4
Team				8			1				
Totals	14-59	7-17	17-21	44	13	72	13	17	6	5	200
	FG%:	.414	3PT%	:	.438		FT%	·:	.810		
Score by Period	de.							Δfi	tendan	ra• (804
Valparaiso	u.o.		37	32)	5	9	AL	cnudli		,504
Iowa			34	38		7					



2005-06 Iowa Game Summaries

(9) NORTHERN IOWA 67, IOWA 63 (OT) December 6, 2005, UNI-Dome, Cedar Falls, IA

Northern Iowa outscored the Hawkeyes 11-7 in overtime, taking a 67-63 win at the UNI-Dome. The game was even throughout, especially in the second half. Iowa led by as many as nine points in the opening half and held a 31-24 halftime advantage. Northern Iowa closed the gap early in the second half, but never took the lead until the last few minutes. Iowa's Greg Brunner gave his team a 54-53 lead with 1:56 to play before the Panthers took a 56-54 advantage on a three-point basket. Brunner added two free throws with 41 seconds to play to knot the score at 56 and the teams headed to overtime after UNI missed two potential game-winning shots in the final seconds.

Mike Henderson scored Iowa's first four points in the overtime period, giving the Hawkeyes a 60-59 advantage. After UNI took the lead on another three-point basket, the Hawkeyes were unable to score again until the Panthers had built a 65-60 margin. Brunner added a three-pointer with 14 seconds to play to cut the margin to two, but the Panthers made their final two free throws to secure the win.

Brunner led Iowa with his third double-double of the season, collecting a season-high 26 points and 10 rebounds. Jeff Horner added 10 points before leaving the game late in regulation with an injury. Adam Haluska led Iowa with three assists and three steals, while Erek Hansen added eight points and four blocked shots.

IOWA 6	3										
Name	FG	3-PT	FT	RB	PF	TP	A	TO	BK	\mathbf{S}	MN
Brunner	10-22	3-5	3-4	10	2	26	2	1	0	0	39
Hansen	4-8	0-0	0-0	1	2	8	0	2	4	0	21
Haluska	1-7	1-4	0-0	2	2	3	3	3	1	3	42
Horner	3-5	2-4	2-2	3	0	10	2	2	0	2	35
Henderson	1-3	0-2	2-2	2	1	4	2	2	0	0	27
Thompson	2-4	0-0	0-2	3	3	4	2	1	0	1	17
Freeman	3-6	2-5	0-0	3	2	8	1	1	0	0	26
Thomas	0-1	0-0	0-0	1	3	0	0	2	0	0	14
Reed	0-0	0-0	0-0	1	0	0	0	0	0	0	4
Team				6							
Totals	24-56	8-20	7-10	32	15	63	12	14	5	6	225
	FG%:	.429	FT%:		.400		3PT	%:	.700		
NORTHER	N IOWA	67									
Name	FG	3-PT	FT	RB	PF	TP	Α	TO	BK	S	MN
Stout	e 11	1-4	0-0	9	4	11	2	-		0	35
Stout	5-11	1-4	0-0	9	4	11		3	4	0	33
Coleman	5-11 8-14	0-0	3-4	6	1	19	2	3	4	1	41
				-	-					-	
Coleman	8-14	0-0	3-4	6	1	19	2	3	1	1	41
Coleman Crawford	8-14 2-8	0-0 1-3	3-4 4-4	6	1	19 9	2 5	3	1	1	41 37
Coleman Crawford Jacobson	8-14 2-8 6-14	0-0 1-3 3-8	3-4 4-4 1-2	6 4 7	1 0 1	19 9 16	2 5 3	3 4	1 0 0	1 1 0	41 37 41
Coleman Crawford Jacobson McKowen	8-14 2-8 6-14 2-5	0-0 1-3 3-8 2-5	3-4 4-4 1-2 0-0	6 4 7 5	1 0 1 3	19 9 16 6	2 5 3 3	3 3 4 3	1 0 0 0	1 1 0 2	41 37 41 40 21 5
Coleman Crawford Jacobson McKowen Little	8-14 2-8 6-14 2-5 1-2	0-0 1-3 3-8 2-5 1-2	3-4 4-4 1-2 0-0 1-2	6 4 7 5 3	1 0 1 3	19 9 16 6 4	2 5 3 3	3 3 4 3 1	1 0 0 0 0	1 1 0 2 0	41 37 41 40 21
Coleman Crawford Jacobson McKowen Little Josten	8-14 2-8 6-14 2-5 1-2 0-1	0-0 1-3 3-8 2-5 1-2 0-0	3-4 4-4 1-2 0-0 1-2 0-0	6 4 7 5 3 0	1 0 1 3 1 0	19 9 16 6 4 0	2 5 3 1 0	3 3 4 3 1 0	1 0 0 0 0	1 1 0 2 0 0	41 37 41 40 21 5
Coleman Crawford Jacobson McKowen Little Josten Santos	8-14 2-8 6-14 2-5 1-2 0-1	0-0 1-3 3-8 2-5 1-2 0-0	3-4 4-4 1-2 0-0 1-2 0-0 0-0	6 4 7 5 3 0 1 1 1 36	1 0 1 3 1 0 0	19 9 16 6 4 0	2 5 3 3 1 0 0	3 3 4 3 1 0 0	1 0 0 0 0 0 0	1 1 0 2 0 0	41 37 41 40 21 5
Coleman Crawford Jacobson McKowen Little Josten Santos Team	8-14 2-8 6-14 2-5 1-2 0-1 1-1	0-0 1-3 3-8 2-5 1-2 0-0 0-0	3-4 4-4 1-2 0-0 1-2 0-0 0-0	6 4 7 5 3 0 1 1 1 36	1 0 1 3 1 0	19 9 16 6 4 0 2	2 5 3 3 1 0 0	3 3 4 3 1 0 0	1 0 0 0 0 0	1 1 0 2 0 0	41 37 41 40 21 5
Coleman Crawford Jacobson McKowen Little Josten Santos Team Totals	8-14 2-8 6-14 2-5 1-2 0-1 1-1 25-56 FG%:	0-0 1-3 3-8 2-5 1-2 0-0 0-0	3-4 4-4 1-2 0-0 1-2 0-0 0-0	6 4 7 5 3 0 1 1 1 36	1 0 1 3 1 0 0	19 9 16 6 4 0 2	2 5 3 3 1 0 0	3 3 4 3 1 0 0	1 0 0 0 0 0 0 0	1 1 0 2 0 0 0	41 37 41 40 21 5 5
Coleman Crawford Jacobson McKowen Little Josten Santos Team Totals	8-14 2-8 6-14 2-5 1-2 0-1 1-1 25-56 FG%:	0-0 1-3 3-8 2-5 1-2 0-0 0-0 8-22	3-4 4-4 1-2 0-0 1-2 0-0 0-0 9-12 3PT%	6 4 7 5 3 0 1 1 1 36	1 0 1 3 1 0 0	19 9 16 6 4 0 2	2 5 3 3 1 0 0 16 FT %	3 3 4 3 1 0 0	1 0 0 0 0 0 0	1 1 0 2 0 0 0	41 37 41 40 21 5 5
Coleman Crawford Jacobson McKowen Little Josten Santos Team Totals	8-14 2-8 6-14 2-5 1-2 0-1 1-1 25-56 FG%:	0-0 1-3 3-8 2-5 1-2 0-0 0-0	3-4 4-4 1-2 0-0 1-2 0-0 0-0	6 4 7 5 3 0 1 1 36	1 0 1 3 1 0 0	19 9 16 6 4 0 2	2 5 3 3 1 0 0 16 FT %	3 3 4 3 1 0 0	1 0 0 0 0 0 0 0	1 1 0 2 0 0 0	41 37 41 40 21 5 5

(10) IOWA STATE 72, IOWA 60 December 9, 2005, Hilton Coliseum, Ames, IA

Playing without senior guard Jeff Horner for the first time in 103 games, Iowa was guilty of 20 turnovers in a 72-60 loss at Iowa State. ISU collected 13 steals and scored 12 fast break points to Iowa's two. Iowa played well in the early going, building as much as a six point advantage, 16-10, with 11 minutes left in the half. The Hawkeyes still led by two, 29-27, with 2:50 remaining in the opening period before ISU closed the half with an 8-1 scoring run.

Trailing 35-30 at halftime, Iowa saw the Cyclones take advantage of turnovers and quick shots in building a large lead in the first 10 minutes of the second half. Iowa found its inside game in the late going, but could get no closer than 11 points in the final five minutes.

The Hawkeyes shot just 34% from the field and 13.3% (2-15) from three-point range. Iowa won the rebounding battle, 44-39, but had just seven assists and eight steals.

Adam Haluska led Iowa's scoring attack with 16 points and he also added four rebounds and four assists. Greg Brunner recorded his fourth double-double of the season with 11 points and 12 rebounds. Erek Hansen matched his career scoring high with 14 points, while also collecting seven rebounds and four blocked shots.

IOWA 6	50										
Name	FG	3-PT	FT	RB	PF	TP	A	TO	BK	\mathbf{S}	MN
Haluska	4-13	0-4	8-10	4	1	16	4	3	0	1	38
Freeman	3-8	2-6	0-0	1	5	8	2	5	0	3	30
Hansen	6-7	0-0	2-5	7	2	14	0	1	4	0	22
Henderson	1-6	0-2	3-4	5	1	5	0	5	1	1	31
Brunner	2-8	0-0	7-8	12	4	11	1	2	0	2	32
Wieck	0-0	0-0	0-0	0	1	0	0	0	0	0	2
Thomas	1-4	0-0	2-4	3	3	4	0	1	0	1	15
Reed	0-4	0-2	0-2	2	0	0	0	0	0	0	9
Thompson	1-3	0-1	0-0	6	1	2	0	3	0	0	19
Gorney	0-0	0-0	0-0	1	1	0	0	0	0	0	2
Team				3							
Totals	18-53	2-15	22-33	44	19	60	7	20	5	8	200
	FG%:	.340	FT%	:	.133		3PT	%:	.667		
IOWA STAT	ГЕ 72										
NT	EC	2 DE	TTE	D D	PF	TP	Α	TO	TO 77	a	MN
Name	FG	3-PT	FT	RB	IT	IP	A	TO	$\mathbf{B}\mathbf{K}$	S	IVIIN
Name Stinson	8-17	2-5	2-5	KB 5	3	20	A 5	5	0 BK	4	38
Stinson	8-17	2-5	2-5	5	3	20	5	5	0	4	38
Stinson Blalock	8-17 4-12	2-5 1-3	2-5 2-3	5	3	20 11	5	5 4	0	4	38 33
Stinson Blalock Clark	8-17 4-12 6-12	2-5 1-3 3-7	2-5 2-3 2-2	5 4 3 5 8	3 1 2 2 5	20 11 17	5 8 1	5 4 0	0 0 1	4 1 3	38 33 26
Stinson Blalock Clark Davis	8-17 4-12 6-12 1-5	2-5 1-3 3-7 0-1	2-5 2-3 2-2 3-4	5 4 3 5	3 1 2 2 5 2	20 11 17 5	5 8 1 0	5 4 0 3	0 0 1 0	4 1 3 0	38 33 26 24
Stinson Blalock Clark Davis Hubalek	8-17 4-12 6-12 1-5 6-10	2-5 1-3 3-7 0-1 0-2	2-5 2-3 2-2 3-4 1-1	5 4 3 5 8	3 1 2 2 5	20 11 17 5 13	5 8 1 0	5 4 0 3 1	0 0 1 0 3	4 1 3 0 3	38 33 26 24 28
Stinson Blalock Clark Davis Hubalek Taggart	8-17 4-12 6-12 1-5 6-10 0-1	2-5 1-3 3-7 0-1 0-2 0-0	2-5 2-3 2-2 3-4 1-1 0-0	5 4 3 5 8 3	3 1 2 2 5 2 5 2 3 0	20 11 17 5 13 0	5 8 1 0 1 0	5 4 0 3 1	0 0 1 0 3 0	4 1 3 0 3 0	38 33 26 24 28 7
Stinson Blalock Clark Davis Hubalek Taggart Carr	8-17 4-12 6-12 1-5 6-10 0-1 3-9	2-5 1-3 3-7 0-1 0-2 0-0 0-2	2-5 2-3 2-2 3-4 1-1 0-0 0-2	5 4 3 5 8 3 4	3 1 2 2 5 2 3	20 11 17 5 13 0 6	5 8 1 0 1 0 0	5 4 0 3 1 1	0 0 1 0 3 0	4 1 3 0 3 0 2	38 33 26 24 28 7 22
Stinson Blalock Clark Davis Hubalek Taggart Carr Neal	8-17 4-12 6-12 1-5 6-10 0-1 3-9 0-0	2-5 1-3 3-7 0-1 0-2 0-0 0-2 0-0 0-0	2-5 2-3 2-2 3-4 1-1 0-0 0-2 0-0 0-2	5 4 3 5 8 3 4 0 6	3 1 2 2 5 2 5 2 3 0 2	20 11 17 5 13 0 6 0	5 8 1 0 1 0 0 0	5 4 0 3 1 1 1 0 0	0 0 1 0 3 0 0 0	4 1 3 0 3 0 2 0	38 33 26 24 28 7 22 1 21
Stinson Blalock Clark Davis Hubalek Taggart Carr Neal Marsden	8-17 4-12 6-12 1-5 6-10 0-1 3-9 0-0 0-0	2-5 1-3 3-7 0-1 0-2 0-0 0-2 0-0 0-0	2-5 2-3 2-2 3-4 1-1 0-0 0-2 0-0 0-2	5 4 3 5 8 3 4 0 6 1 39	3 1 2 2 5 2 5 2 3 0 2	20 11 17 5 13 0 6	5 8 1 0 1 0 0 0 0	5 4 0 3 1 1 1 0 0	0 0 1 0 3 0 0 0 1	4 1 3 0 3 0 2 0 0	38 33 26 24 28 7 22 1
Stinson Blalock Clark Davis Hubalek Taggart Carr Neal Marsden Team	8-17 4-12 6-12 1-5 6-10 0-1 3-9 0-0 0-0	2-5 1-3 3-7 0-1 0-2 0-0 0-2 0-0 0-0	2-5 2-3 2-2 3-4 1-1 0-0 0-2 0-0 0-2	5 4 3 5 8 3 4 0 6 1 39	3 1 2 2 5 2 5 2 3 0 2	20 11 17 5 13 0 6 0	5 8 1 0 1 0 0 0	5 4 0 3 1 1 1 0 0	0 0 1 0 3 0 0 0	4 1 3 0 3 0 2 0 0	38 33 26 24 28 7 22 1 21
Stinson Blalock Clark Davis Hubalek Taggart Carr Neal Marsden Team Totals	8-17 4-12 6-12 1-5 6-10 0-1 3-9 0-0 0-0 28-66 FG%:	2-5 1-3 3-7 0-1 0-2 0-0 0-2 0-0 0-0	2-5 2-3 2-2 3-4 1-1 0-0 0-2 0-0 0-2	5 4 3 5 8 3 4 0 6 1 39	3 1 2 2 5 2 5 2 3 0 2	20 11 17 5 13 0 6 0	5 8 1 0 1 0 0 0 0	5 4 0 3 1 1 1 0 0	0 0 1 0 3 0 0 0 1 5	4 1 3 0 3 0 2 0 0	38 33 26 24 28 7 22 1 21
Stinson Blalock Clark Davis Hubalek Taggart Carr Neal Marsden Team Totals Score by Perio	8-17 4-12 6-12 1-5 6-10 0-1 3-9 0-0 0-0 28-66 FG%:	2-5 1-3 3-7 0-1 0-2 0-0 0-2 0-0 0-0	2-5 2-3 2-2 3-4 1-1 0-0 0-2 0-0 0-2 10-19 3PT*	5 4 3 5 8 3 4 0 6 1 39	3 1 2 2 5 2 5 2 3 0 2 2 20.300	20 11 17 5 13 0 6 0 0	5 8 1 0 1 0 0 0 0 0	5 4 0 3 1 1 1 0 0	0 0 1 0 3 0 0 0 1	4 1 3 0 3 0 2 0 0	38 33 26 24 28 7 22 1 21
Stinson Blalock Clark Davis Hubalek Taggart Carr Neal Marsden Team Totals	8-17 4-12 6-12 1-5 6-10 0-1 3-9 0-0 0-0 28-66 FG%:	2-5 1-3 3-7 0-1 0-2 0-0 0-2 0-0 0-0	2-5 2-3 2-2 3-4 1-1 0-0 0-2 0-0 0-2	5 4 3 5 8 3 4 0 6 1 39	3 1 2 2 5 2 5 2 3 0 2 2 20.300	20 11 17 5 13 0 6 0	5 8 1 0 1 0 0 0 0 0 1 5 FT ?	5 4 0 3 1 1 1 0 0	0 0 1 0 3 0 0 0 1 5	4 1 3 0 3 0 2 0 0	38 33 26 24 28 7 22 1 21



2005-06 Iowa Game Summaries

(11) IOWA 62, ARIZONA STATE 43 December 17, 2005, Carver-Hawkeye Arena, Iowa City, IA

Iowa used another solid defensive performance in taking a 62-43 win over Arizona State, snapping a two-game losing streak. The Hawkeyes held the Sun Devils to just 12 points in the first half, building a 28-12 halftime advantage. ASU shot just 26.1% from the field in the opening 20 minutes and just 34% for the game. ASU entered the game as one of the top three-point teams in the nation, but Iowa held the visitors to 23.1% (3-13) from behind the line.

Iowa started slow on offense as well while playing its second straight game without senior guard Jeff Horner. Iowa led 13-8 when Adam Haluska, Mike Henderson and Carlton Reed each hit a three-point basket during a three minute stretch that saw Iowa increase the margin to 24-10 with four minutes left in the half.

ASU was able to close the margin to 10 points at just one point in the second half, but Iowa responded with a 14-2 scoring run and eventually led by as many as 22 points in the closing minutes. Iowa won the rebounding battle 41-35 and forced 17 ASU turnovers.

Haluska led Iowa's scoring attack with 17 points, as he hit 4-8 field goals, 3-6 treys and 6-6 free throws. Greg Brunner added 12 points and a career-high 15 rebounds and Henderson scored 10. Freshman Tony Freeman added a career-best seven assists, Carlton Reed had a season-high nine points and Alex Thompson had six rebounds.

Name	STATE - FG	3-PT	FT	RB	PF	TP	Α	TO	BK	S	MN
Atuahene	2-2	0-0	0-0	4	3	4	2	3	0	0	25
Angounou	4-10	0-0	0-0	6	4	8	0	1	0	2	27
Pendergraph	3-9	0-0	0-1	5	2	6	0	3	1	0	17
Kruger	3-13	2-8	4-5	3	3	12	6	2	0	2	36
Jackson	1-5	0-2	0-0	4	2	2	1	0	0	0	29
Morill	0-1	0-0	0-0	0	0	0	0	0	0	0	4
Krueger	4-11	1-3	0-0	2	4	9	0	3	1	1	30
Seay	1-1	0-0	0-0	1	0	2	0	0	0	0	1
Claudino	0-0	0-0	0-0	0	1	0	0	0	0	0	7
Austin	0-0	0-0	0-0	3	0	0	0	0	1	0	9
Goldstein	0-0	0-0	0-2	5	4	0	1	4	1	0	15
Team	0-0	0-0	0-0	2	7	U	1	1	1	U	13
Totals	18-53	3-13	4-8	35	23	43	10	17	4	5	200
iotais	FG%:	.340	FT%		.231	43	3PT		.500	3	200
	2070.		/ 0					,			
IOWA 6	2										
Name	FG	3-PT	FT	RB	PF	TP	A	TO	BK	S	MN
Brunner	5-10	0-1	2-7	15	2	12	2	3	0	0	31
Hansen	2-3	0-0	0-0	0	3	4	0	0	3	1	17
Haluska	4-8	3-6	6-6	5	0	17	3	0	0	2	37
Freeman	2-7	0-4	2-4	1	1	6	7	4	0	0	25
Henderson	3-10	1-4	3-4	5	0	10	3	4	0	0	31
							_	0	0	0	16
Thompson	0-5	0-0	0-1	6	2	0	0	0	U	U	
		0-0 0-0	0-1 0-1	6 4	2 2	0 4	0	0	0	0	15
Thomas	0-5			-		-	-	-	-	-	
Thomas Reed	0-5 2-4	0-0	0-1	4	2	4	0	0	0	0	15
Thomas Reed Gorney	0-5 2-4 3-5	0-0 1-2	0-1 2-3	4 2	2	4	0	0 2	0	0	15 22
Thomas Reed Gorney Team	0-5 2-4 3-5	0-0 1-2	0-1 2-3	4 2 0	2	4	0	0 2	0	0	15 22
Thomas Reed Gorney Team	0-5 2-4 3-5 0-0	0-0 1-2 0-0	0-1 2-3 0-0	4 2 0 3 41	2 1 0	4 9 0	0 0 0	0 2 0	0 0 0	0 1 0	15 22 6
Thompson Thomas Reed Gorney Team Totals	0-5 2-4 3-5 0-0 21-52	0-0 1-2 0-0 5-17	0-1 2-3 0-0 15-26	4 2 0 3 41	2 1 0	4 9 0	0 0 0	0 2 0	0 0 0 0	0 1 0	15 22 6
Thomas Reed Gorney Team Totals	0-5 2-4 3-5 0-0 21-52 FG%:	0-0 1-2 0-0 5-17	0-1 2-3 0-0 15-26	4 2 0 3 41	2 1 0	4 9 0	0 0 0	0 2 0 13	0 0 0 3 .577	0 1 0 4	15 22 6 200
Thomas Reed Gorney Team	0-5 2-4 3-5 0-0 21-52 FG%:	0-0 1-2 0-0 5-17	0-1 2-3 0-0 15-26	4 2 0 3 41	2 1 0 11 .294	4 9 0	0 0 0 15 FT%	0 2 0 13	0 0 0 0	0 1 0 4	15 22 6 200

(12) IOWA 65, DRAKE 60 December 20, 2005, Carver-Hawkeye Arena, Iowa City, IA

Iowa rallied from a three-point deficit in the final three minutes to score a 65-60 win over Drake in Carver-Hawkeye Arena. The Hawkeyes got off to a slow start, trailing 11-2 after five minutes. The Hawkeyes were able to settle down and finally moved ahead with nine minutes left in the first half. Iowa used a 9-3 scoring spurt in the final five minutes of the half for a 29-25 lead at intermission.

The Hawkeyes started fast in the second half, moving to a 34-25 advantage in the first minute of the period. Drake rallied from there, finally taking a one-point lead with 7:41 remaining. The teams remained even the rest of the way before Drake took a 58-55 advantage with 3:10 remaining. Doug Thomas scored on a dunk with three minutes to play and Adam Haluska hit a three-pointer to give Iowa a 60-58 advantage with 1:36 remaining. After Drake again tied the score, Haluska hit a second three-point basket with 32 seconds to play. Greg Brunner grabbed a defensive rebound on Drake's next miss and added one of two free throws with 17 seconds left. Following another Drake miss, Thomas scored the final point of the game on a free throw and Iowa had its 27th straight win over the Bulldogs.

Brunner led Iowa with 17 points and 12 rebounds, collecting his fourth consecutive double-double. Mike Henderson added 12 points and eight rebounds and Thomas had 11 points, eight rebounds and four blocked shots. Haluska scored 11 points and led Iowa with six assists and three steals. Iowa held Drake to 37.1% field goal shooting and won the rebounding battle 39-35.

DRAKE	60										
Name	FG	3-PT	FT	RB	PF	TP	A	TO	BK	S	MN
Calvin	3-12	0-0	0-0	3	2	6	0	1	0	1	25
Keita	7-13	0-0	1-1	7	1	15	0	2	0	0	26
Stewart	2-7	0-1	0-0	2	4	4	9	3	0	2	29
Grant	1-6	0-0	1-1	3	3	3	2	1	0	3	20
Brooks	4-6	2-4	3-3	6	1	13	0	4	0	0	25
Bryant	3-7	3-6	2-2	1	0	11	1	2	0	0	20
Hemmskerk	2-3	1-1	0-1	2	3	5	0	1	0	0	13
Houston	0-1	0-1	0-0	2	2	0	1	1	0	1	11
Baryenbruch	0-0	0-0	0-0	0	0	0	0	1	0	2	5
Emmenecker	0-0	0-0	0-0	0	0	0	1	0	0	0	6
Tracy	0-2	0-0	0-0	1	2	0	0	0	0	0	4
Cox	1-5	0-2	1-2	2	1	3	1	0	0	0	16
Team				6							
Totals	23-62	6-15	8-10	35	19	60	15	16	0	9	200
Totals									-	-	-00
101115	FG%:	.371	FT%		.400		3PT		.800		-00
	FG%:						3PT		-		-00
IOWA 6	FG%:	.371	FT%	:	.400	TD		%:	.800	c	
IOWA 6 Name	FG%: FG	.371 3-PT	FT%	RB	.400 PF	TP	A	%:	.800 BK	S	MN
IOWA 6 Name Brunner	FG%: 5 FG 6-13	.371 3-PT 1-2	FT% FT 4-7	RB 12	.400 PF 2	17	A 0	%: TO 4	.800 BK	1	MN 33
IOWA 6 Name Brunner Hansen	FG%: 5 FG 6-13 0-1	.371 3-PT 1-2 0-0	FT% FT 4-7 0-0	RB 12 0	.400 PF 2 2	17 0	A 0 0	%: TO 4 3	.800 BK 0 3	1	MN 33 15
IOWA 6 Name Brunner Hansen Haluska	FG%: FG 6-13 0-1 4-12	.371 3-PT 1-2 0-0 3-11	FT% FT 4-7 0-0 0-0	RB 12 0 3	.400 PF 2 2 3	17 0 11	A 0 0 6	%: TO 4 3 2	.800 BK 0 3	1 0 3	MIN 33 15 36
IOWA 6 Name Brunner Hansen Haluska Freeman	FG%: FG 6-13 0-1 4-12 2-5	.371 3-PT 1-2 0-0 3-11 2-4	FT% FT 4-7 0-0 0-0 0-0	RB 12 0 3 1	.400 PF 2 2 3 1	17 0 11 6	A 0 0 6 2	TO 4 3 2 2	.800 BK 0 3 1 0	1 0 3 0	MN 33 15 36 21
IOWA 6 Name Brunner Hansen Haluska Freeman Henderson	FG%: FG 6-13 0-1 4-12 2-5 4-6	3-PT 1-2 0-0 3-11 2-4 0-0	FT% FT 4-7 0-0 0-0 0-0 4-4	RB 12 0 3 1 8	.400 PF 2 2 3 1 3	17 0 11 6 12	A 0 0 6 2 4	TO 4 3 2 2 3	.800 BK 0 3 1 0 0	1 0 3 0 1	MIN 33 15 36 21 37
IOWA 6 Name Brunner Hansen Haluska Freeman Henderson Thompson	FG%: FG 6-13 0-1 4-12 2-5 4-6 1-3	3-PT 1-2 0-0 3-11 2-4 0-0 0-2	FT% FT 4-7 0-0 0-0 0-0 4-4 0-0	RB 12 0 3 1 8 1	.400 PF 2 2 3 1 3 2	17 0 11 6 12 2	A 0 0 6 2 4 0	TO 4 3 2 2 3 1	.800 BK 0 3 1 0 0 0	1 0 3 0 1 0	MN 33 15 36 21 37 16
IOWA 6 Name Brunner Hansen Haluska Freeman Henderson Thompson Thomas	FG%: FG 6-13 0-1 4-12 2-5 4-6 1-3 4-7	3-PT 1-2 0-0 3-11 2-4 0-0 0-2 0-0	FT% FT 4-7 0-0 0-0 0-0 4-4 0-0 3-5	RB 12 0 3 1 8 1 8	.400 PF 2 2 3 1 3 2 4	17 0 11 6 12 2	A 0 0 6 2 4 0 1	TO 4 3 2 2 3 1 1	.800 BK 0 3 1 0 0 4	1 0 3 0 1 0 0	MN 33 15 36 21 37 16 22
IOWA 6 Name Brunner Hansen Haluska Freeman Henderson Thompson Thomas Reed	FG%: FG 6-13 0-1 4-12 2-5 4-6 1-3	3-PT 1-2 0-0 3-11 2-4 0-0 0-2	FT% FT 4-7 0-0 0-0 0-0 4-4 0-0	RB 12 0 3 1 8 1 8 2	.400 PF 2 2 3 1 3 2	17 0 11 6 12 2	A 0 0 6 2 4 0	TO 4 3 2 2 3 1	.800 BK 0 3 1 0 0 0	1 0 3 0 1 0	MN 33 15 36 21 37 16
IOWA 6 Name Brunner Hansen Haluska Freeman Henderson Thompson Thomas Reed Team	FG%: FG 6-13 0-1 4-12 2-5 4-6 1-3 4-7 2-7	3-PT 1-2 0-0 3-11 2-4 0-0 0-2 0-0 0-4	FT% FT 4-7 0-0 0-0 0-0 4-4 0-0 3-5 2-2	RB 12 0 3 1 8 1 8 2 4	.400 PF 2 2 3 1 3 2 4 0	17 0 11 6 12 2 11 6	A 0 0 6 2 4 0 1 1	%: TO 4 3 2 2 3 1 1	.800 BK 0 3 1 0 0 4 0	1 0 3 0 1 0 0 2	MN 33 15 36 21 37 16 22 20
IOWA 6 Name Brunner Hansen Haluska Freeman Henderson Thompson Thomas Reed	FG%: 5 FG 6-13 0-1 4-12 2-5 4-6 1-3 4-7 2-7	3-PT 1-2 0-0 3-11 2-4 0-0 0-2 0-0 0-4	FT% FT 4-7 0-0 0-0 0-0 4-4 0-0 3-5 2-2	RB 12 0 3 1 8 1 8 2 4 39	.400 PF 2 2 3 1 3 2 4 0	17 0 11 6 12 2	A 0 0 6 2 4 0 1 1	%: TO 4 3 2 2 3 1 1 1 17	.800 BK 0 3 1 0 0 4 0	1 0 3 0 1 0 0	MN 33 15 36 21 37 16 22
IOWA 6 Name Brunner Hansen Haluska Freeman Henderson Thompson Thomas Reed Team	FG%: FG 6-13 0-1 4-12 2-5 4-6 1-3 4-7 2-7	3-PT 1-2 0-0 3-11 2-4 0-0 0-2 0-0 0-4	FT% FT 4-7 0-0 0-0 0-0 4-4 0-0 3-5 2-2	RB 12 0 3 1 8 1 8 2 4 39	.400 PF 2 2 3 1 3 2 4 0	17 0 11 6 12 2 11 6	A 0 0 6 2 4 0 1 1	%: TO 4 3 2 2 3 1 1 1 17	.800 BK 0 3 1 0 0 4 0	1 0 3 0 1 0 0 2	MN 33 15 36 21 37 16 22 20

Score by Periods:				Attendance: 9,732
Drake	25	35	60	
Iowa	29	36	65	



2005-06 Iowa Game Summaries

(13) IOWA 73, ROBERT MORRIS 51
December 22, 2005, Carver-Hawkeye Arena, Iowa City, IA

Iowa used an 18-5 scoring run over the final eight minutes of the first half to take complete control, and the Hawkeyes went on to a 73-51 win over Robert Morris in their final non-conference home game of the season.

Leading 23-17, Iowa picked up the pace late in the first half to build a 41-22 margin by intermission. Iowa shot 45.7% from the field in the first half, while Robert Morris shot just 25%. The visitors improved to 36.7% shooting over the final 20 minutes as Iowa picked up in the second half where it ended the first. Robert Morris was never able to get closer than 15 points, and that came with just under four minutes left to play.

Iowa used a balanced attack and strong play from its reserves to win its third straight game. Adam Haluska led the Iowa scoring with 18 points, as he hit 7-14 field goal attempts and 4-7 three-pointers. Greg Brunner added 15 points and 10 rebounds, recording his fifth straight double-double. Doug Thomas added 10 points and four rebounds and Mike Henderson added eight points, four rebounds, six assists and four steals. Along with his 18 points, Haluska added nine rebounds and four assists.

Iowa shot 45.3% from the field for the game and won the rebounding battle 46-26. Iowa also collected nine steals and seven blocked shots while forcing 17 turnovers.

ROBERT	MORRIS	51									
Name	FG	3-PT	FT	RB	PF	TP	\mathbf{A}	TO	BK	\mathbf{S}	MN
Jackson	1-10	0-2	0-0	5	5	2	0	2	0	0	29
Boston	4-12	1-6	0-0	4	4	9	2	3	0	1	36
Coleman	3-9	2-6	0-0	3	1	8	0	3	0	5	38
Chappell	5-10	1-3	0-0	12	1	11	1	2	3	2	36
Lee	4-12	0-1	9-10	9	1	17	2	2	0	2	36
Lancaster	0-3	0-1	0-0	3	0	0	0	1	0	0	9
Clark	1-2	0-1	0-0	0	0	2	0	2	0	1	11
Senat	0-1	0-0	0-0	0	0	0	0	0	0	0	4
Palmer	1-3	0-0	0-0	0	3	2	0	1	1	0	10
Team								1			
Totals	19-62	4-20	9-10	36	15	51	5	17	4	11	200
	FG%:	.306	FT%	:	.200		3PT	%:	.900)	
IOWA	73										
Name	FG	3-PT	FT	RB	PF	TP	Α	TO	BK	S	MN
Brunner	6-10	0-1	3-4	10	2	15	2	1	1	0	28
Hansen	1-5	0-0	2-3	5	2	4	0	2	4	0	15
Haluska	7-14	4-7	0-0	9	1	18	4	0	1	0	33
Freeman	3-4	1-2	0-0	2	2	7	4	6	0	2	29
Henderson	4-11	0-0	0-0	4	3	8	6	1	0	4	33
Thompson	2-6	0-0	0-0	3	1	4	1	0	0	0	16
Wieck	0-1	0-0	0-0	4	0	0	1	2	0	0	6
Wessels	1-1	1-1	0-0	0	0	3	0	0	0	0	2
Thomas	4-5	0-0	2-4	4	1	10	1	3	1	3	19
Reed	1-6	1-5	1-2	3	0	4	1	1	0	0	17
Gorney	0-1	0-0	0-0	0	0	0	0	0	0	0	2
Team				2							
Totals	29-64	7-16	8-13	46	12	73	20	16	7	9	200
	FG%:	.453	3PT%	6:	.438		FT%	6:	.615	5	
Score by Peri	ode.							Δt	tenda	nco. (0 085
Robert Morri			22	29		5	1	Al	tenual	ice.	,,703

Iowa

(14) IOWA 60, SAINT LOUIS 50 December 30, 2005, Savvis Center, St. Louis, MO

Iowa closed the non-conference portion of the schedule with a 60-50 win at Saint Louis, earning its fourth straight win. The Hawkeyes used a 15-5 scoring run over the final five minutes of the first half to take a 36-28 advantage at the break. Iowa maintained its advantage throughout the second half, but led by just five after two Billiken free throws with two minutes remaining. Jeff Horner connected on a three-point basket to beat the shot clock with 1:22 remaining to give Iowa some breathing room. Saint Louis was never closer than six the rest of the way. Both Horner and freshman Tony Freeman added a pair of free throws in the final minute to secure the win.

Horner returned to action for the first time since suffering a knee injury on Dec. 6. He collected 17 points, six assists and two steals in 36 minutes. Junior Adam Haluska hit 4-6 three-pointers and matched Horner with 17 points. Greg Brunner led Iowa with eight rebounds and Carlton Reed scored six points, hitting two key three-point baskets in the first half to key Iowa's flurry at the end of the period.

Iowa shot 42.9% from the field and a season-best 52.6% (10-19) from three-point range. The Hawkeyes held Saint Louis to 36% shooting, including 2-13 (15.4%) from three-point range.

IOWA 6	0										
Name	FG	3-PT	FT	RB	PF	TP	A	TO	BK	\mathbf{S}	MN
Brunner	3-9	0-1	0-0	8	2	6	2	4	0	1	31
Hansen	3-3	0-0	0-1	4	4	6	1	1	0	1	22
Haluska	6-10	4-6	1-2	5	2	17	2	1	0	0	30
Hornere	5-13	3-6	4-5	2	2	17	6	2	0	2	36
Henderson	1-2	1-1	0-0	3	0	3	0	2	0	0	22
Thompson	0-2	0-0	0-0	0	0	0	1	0	1	0	9
Freeman	0-3	0-2	2-2	1	0	2	0	0	0	0	17
Thomas	1-3	0-0	1-2	4	4	3	1	0	0	0	14
Reed	2-4	2-3	0-0	2	0	6	1	1	0	1	15
Gorney	0-0	0-0	0-0	0	1	0	1	0	0	0	4
Team				3							
Totals	21-49	10-19	8-12	32	15	60	15	11	1	5	200
	FG%:	.429	3PT%	:	.526		FT%	o:	.667		
SAINT LOU	TIS 5	n									
DIMINI LOC	JIG J	U									
Name	FG	3-PT	FT	RB	PF	TP	A	то	BK	S	MN
			FT 0-0	6	4	TP 4	0	2	1	S 0	MN 23
Name	FG	3-PT			4 2			2 2			
Name Johnson	FG 2-6	3-PT 0-0	0-0 9-12 1-2	6 12 2	4	4	0	2	1	0	23
Name Johnson Vouyoukas	FG 2-6 4-10	3-PT 0-0 0-0	0-0 9-12 1-2 1-2	6 12 2 2	4 2	4 17	0	2 2	1 3	0 0 1 4	23 37
Name Johnson Vouyoukas Polk	FG 2-6 4-10 2-8	3-PT 0-0 0-0 1-4	0-0 9-12 1-2	6 12 2	4 2 3	4 17 6	0 2 4	2 2 2	1 3 0	0 0 1	23 37 34
Name Johnson Vouyoukas Polk Lisch	FG 2-6 4-10 2-8 4-11 6-12 0-1	3-PT 0-0 0-0 1-4 1-7	0-0 9-12 1-2 1-2	6 12 2 2	4 2 3 1	4 17 6 10	0 2 4 0	2 2 2 0	1 3 0 0	0 0 1 4	23 37 34 32
Name Johnson Vouyoukas Polk Lisch Liddell	FG 2-6 4-10 2-8 4-11 6-12	3-PT 0-0 0-0 1-4 1-7 0-1	0-0 9-12 1-2 1-2 0-2	6 12 2 2 8 1	4 2 3 1 1 1	4 17 6 10 12	0 2 4 0 2	2 2 2 0 4	1 3 0 0	0 0 1 4 2	23 37 34 32 40 14 17
Name Johnson Vouyoukas Polk Lisch Liddell Brown	FG 2-6 4-10 2-8 4-11 6-12 0-1	3-PT 0-0 0-0 1-4 1-7 0-1 0-0	0-0 9-12 1-2 1-2 0-2 0-0	6 12 2 2 8 1	4 2 3 1 1	4 17 6 10 12 0	0 2 4 0 2 0	2 2 2 0 4 0	1 3 0 0 1	0 0 1 4 2	23 37 34 32 40 14
Name Johnson Vouyoukas Polk Lisch Liddell Brown Newborne	FG 2-6 4-10 2-8 4-11 6-12 0-1 0-2	3-PT 0-0 0-0 1-4 1-7 0-1 0-0 0-1	0-0 9-12 1-2 1-2 0-2 0-0 1-2	6 12 2 2 8 1 1 1	4 2 3 1 1 1 1 0	4 17 6 10 12 0 1	0 2 4 0 2 0 0 0	2 2 2 0 4 0 0	1 3 0 0 1 0 0	0 0 1 4 2 0 0	23 37 34 32 40 14 17
Name Johnson Vouyoukas Polk Lisch Liddell Brown Newborne Husak	FG 2-6 4-10 2-8 4-11 6-12 0-1 0-2 0-0	3-PT 0-0 0-0 1-4 1-7 0-1 0-0 0-1 0-0 2-13	0-0 9-12 1-2 1-2 0-2 0-0 1-2 0-0	6 12 2 2 8 1 1	4 2 3 1 1 1 1 0	4 17 6 10 12 0	0 2 4 0 2 0 0 0	2 2 2 2 0 4 0 0 0	1 3 0 0 1 0 0 0 0	0 0 1 4 2 0 0	23 37 34 32 40 14 17
Name Johnson Vouyoukas Polk Lisch Liddell Brown Newborne Husak Team	FG 2-6 4-10 2-8 4-11 6-12 0-1 0-2 0-0	3-PT 0-0 0-0 1-4 1-7 0-1 0-0 0-1 0-0	0-0 9-12 1-2 1-2 0-2 0-0 1-2 0-0	6 12 2 2 8 1 1 1	4 2 3 1 1 1 1 0	4 17 6 10 12 0 1	0 2 4 0 2 0 0 0	2 2 2 2 0 4 0 0 0	1 3 0 0 1 0 0	0 0 1 4 2 0 0	23 37 34 32 40 14 17 3
Name Johnson Vouyoukas Polk Lisch Liddell Brown Newborne Husak Team	FG 2-6 4-10 2-8 4-11 6-12 0-1 0-2 0-0	3-PT 0-0 0-0 1-4 1-7 0-1 0-0 0-1 0-0 2-13	0-0 9-12 1-2 1-2 0-2 0-0 1-2 0-0	6 12 2 2 8 1 1 1	4 2 3 1 1 1 1 0	4 17 6 10 12 0 1	0 2 4 0 2 0 0 0	2 2 2 2 0 4 0 0 0	1 3 0 0 1 0 0 0 0	0 0 1 4 2 0 0	23 37 34 32 40 14 17 3
Name Johnson Vouyoukas Polk Lisch Liddell Brown Newborne Husak Team	FG 2-6 4-10 2-8 4-11 6-12 0-1 0-2 0-0 18-50 FG%:	3-PT 0-0 0-0 1-4 1-7 0-1 0-0 0-1 0-0 2-13	0-0 9-12 1-2 1-2 0-2 0-0 1-2 0-0	6 12 2 2 8 1 1 1	4 2 3 1 1 1 1 0	4 17 6 10 12 0 1	0 2 4 0 2 0 0 0	2 2 2 0 4 0 0 0	1 3 0 0 1 0 0 0 0	0 0 1 4 2 0 0 0	23 37 34 32 40 14 17 3
Name Johnson Vouyoukas Polk Lisch Liddell Brown Newborne Husak Team	FG 2-6 4-10 2-8 4-11 6-12 0-1 0-2 0-0 18-50 FG%:	3-PT 0-0 0-0 1-4 1-7 0-1 0-0 0-1 0-0 2-13	0-0 9-12 1-2 1-2 0-2 0-0 1-2 0-0	6 12 2 2 8 1 1 1	4 2 3 1 1 1 0 13 .154	4 17 6 10 12 0 1	0 2 4 0 2 0 0 0 0 8 3PT	2 2 2 0 4 0 0 0	1 3 0 0 1 0 0 0 5	0 0 1 4 2 0 0 0	23 37 34 32 40 14 17 3
Name Johnson Vouyoukas Polk Lisch Liddell Brown Newborne Husak Team Totals	FG 2-6 4-10 2-8 4-11 6-12 0-1 0-2 0-0 18-50 FG%:	3-PT 0-0 0-0 1-4 1-7 0-1 0-0 0-1 0-0 2-13	0-0 9-12 1-2 1-2 0-2 0-0 1-2 0-0 1-2 0-0 FT%:	6 12 2 2 8 1 1 1 2 35	4 2 3 1 1 1 1 0 13 .154	4 17 6 10 12 0 1 0	0 2 4 0 2 0 0 0 0 8 3PT	2 2 2 0 4 0 0 0	1 3 0 0 1 0 0 0 5	0 0 1 4 2 0 0 0	23 37 34 32 40 14 17 3



2005-06 Iowa Game Summaries

(15) WISCONSIN 66, IOWA 52 January 5, 2006, The Kohl Center, Madison, WI

Poor shooting from the field in the second half proved to be the difference as Iowa dropped a 66-52 decision at Wisconsin. The Hawkeyes shot 46.2% from the field while building a 34-32 halftime advantage, including 57.1% (4-7) from three-point range. But that changed in the final 20 minutes. The Hawkeyes misfired on their first 13 field goal attempts of the second half before Jeff Horner connected on a three-pointer with 11:46 to play. By that time, the Badgers had built a seven point advantage and, after Wisconsin answered with a three-pointer with 11:04 remaining, Iowa was never closer than 10 points the rest of the way.

The Hawkeyes made just 5-30 (16.7%) of their field goal attempts in the second half and shot 30.4% for the game. The 18 points in the second half is the lowest second half total for a Steve Alford coached Iowa team. Iowa made just 1-10 treys in the second half.

Iowa stayed in the contest by hitting 13-17 free throws, by holding a 41-36 rebounding advantage and by committing just 11 turnovers. Wisconsin shot 46.7% from the field in the game, becoming just the fifth Iowa opponent to shoot 40% or better from the field.

Horner and Adam Haluska led Iowa's scoring attack with 11 points each, while Doug Thomas came off the bench to add 10 points and eight rebounds. Greg Brunner scored eight points and led both teams with 10 rebounds.

IOWA 5	52										
Name	FG	3-PT	FT	RB	PF	TP	A	TO	$\mathbf{B}\mathbf{K}$	S	MN
Brunner	2-8	0-0	4-6	10	3	8	3	1	0	0	28
Hansen	2-5	0-0	0-0	5	2	4	0	1	3	0	11
Haluska	3-11	1-7	4-4	2	5	11	1	3	0	1	27
Horner	4-12	3-7	0-0	3	2	11	3	3	0	1	37
Henderson	1-1	0-0	0-0	2	0	2	1	1	0	0	26
Thompson	0-3	0-0	0-0	5	1	0	0	0	0	0	17
Freeman	1-3	1-3	0-0	2	1	3	2	0	0	0	14
Wieck	0-0	0-0	2-2	1	0	2	0	0	0	0	1
Wessels	0-0	0-0	0-0	0	0	0	0	0	0	0	1
Thomas	4-13	0-0	2-3	8	2	10	2	0	1	0	27
Reed	0-0	0-0	0-0	0	1	0	0	1	0	0	5
Gorney	0-0	0-0	1-2	1	1	1	0	1	1	0	6
Team				2							
Totals	17-56	5-17	13-17	41	18	52	12	11	5	2	200
	FG%:	.304	FT%	:	.294		3PT	%:	.765		
WISCONS											
Name	FG	3-PT	FT	RB	PF	TP	A	TO	BK	S	MN
Manic	10										
Chappell	0-0	0-0	0-0	3	4	0	4	1	0	0	13
						0 27	4	1			13 35
Chappell Tucker Butch	0-0 12-22 3-9	0-0 2-3 1-3	0-0 1-5 0-0	3	4 0 2	27 7		1	0	0 2 1	35 28
Chappell Tucker	0-0 12-22	0-0 2-3	0-0 1-5	3 5 8 1	4	27	1	1 0 0	0	0	35
Chappell Tucker Butch	0-0 12-22 3-9	0-0 2-3 1-3	0-0 1-5 0-0	3 5 8	4 0 2	27 7	1	1	0 0 0	0 2 1	35 28
Chappell Tucker Butch Nixon	0-0 12-22 3-9 0-2	0-0 2-3 1-3 0-2	0-0 1-5 0-0 0-0	3 5 8 1	4 0 2 0	27 7 0	1 0 4	1 0 0	0 0 0 0	0 2 1 0	35 28 20
Chappell Tucker Butch Nixon Taylor	0-0 12-22 3-9 0-2 5-14	0-0 2-3 1-3 0-2 1-4	0-0 1-5 0-0 0-0 0-0	3 5 8 1 4	4 0 2 0 0	27 7 0 11	1 0 4 4	1 0 0 2	0 0 0 0	0 2 1 0 1	35 28 20 37
Chappell Tucker Butch Nixon Taylor Landry	0-0 12-22 3-9 0-2 5-14 3-5	0-0 2-3 1-3 0-2 1-4 1-1	0-0 1-5 0-0 0-0 0-0 0-0	3 5 8 1 4	4 0 2 0 0 2	27 7 0 11 7	1 0 4 4 1	1 0 0 2 1	0 0 0 0 0	0 2 1 0 1	35 28 20 37 19
Chappell Tucker Butch Nixon Taylor Landry Barry	0-0 12-22 3-9 0-2 5-14 3-5 0-0	0-0 2-3 1-3 0-2 1-4 1-1 0-0	0-0 1-5 0-0 0-0 0-0 0-0 0-0	3 5 8 1 4 1	4 0 2 0 0 2 0	27 7 0 11 7 0	1 0 4 4 1 0	1 0 0 2 1 0	0 0 0 0 0 0	0 2 1 0 1 1 0	35 28 20 37 19
Chappell Tucker Butch Nixon Taylor Landry Barry Bronson	0-0 12-22 3-9 0-2 5-14 3-5 0-0 0-0	0-0 2-3 1-3 0-2 1-4 1-1 0-0 0-0	0-0 1-5 0-0 0-0 0-0 0-0 0-0 0-0	3 5 8 1 4 1 1	4 0 2 0 0 2 0 0	27 7 0 11 7 0 0	1 0 4 4 1 0	1 0 0 2 1 0 0	0 0 0 0 0 0 0	0 2 1 0 1 1 0 0	35 28 20 37 19 1
Chappell Tucker Butch Nixon Taylor Landry Barry Bronson Cain	0-0 12-22 3-9 0-2 5-14 3-5 0-0 0-0	0-0 2-3 1-3 0-2 1-4 1-1 0-0 0-0	0-0 1-5 0-0 0-0 0-0 0-0 0-0 0-0 0-0	3 5 8 1 4 1 1 0	4 0 2 0 0 0 2 0 0 0	27 7 0 11 7 0 0	1 0 4 4 1 0 0	1 0 0 2 1 0 0	0 0 0 0 0 0 0 0	0 2 1 0 1 1 0 0 0	35 28 20 37 19 1
Chappell Tucker Butch Nixon Taylor Landry Barry Bronson Cain Flowers	0-0 12-22 3-9 0-2 5-14 3-5 0-0 0-0 0-0 3-6	0-0 2-3 1-3 0-2 1-4 1-1 0-0 0-0 0-0 1-3	0-0 1-5 0-0 0-0 0-0 0-0 0-0 0-0 0-0 0-0	3 5 8 1 4 1 1 0 0 8	4 0 2 0 0 0 2 0 0 0 0	27 7 0 11 7 0 0 0 7	1 0 4 4 1 0 0 0	1 0 0 2 1 0 0 0	0 0 0 0 0 0 0 0	0 2 1 0 1 1 0 0 0	35 28 20 37 19 1 1 1 22
Chappell Tucker Butch Nixon Taylor Landry Barry Bronson Cain Flowers Stiemsma	0-0 12-22 3-9 0-2 5-14 3-5 0-0 0-0 0-0 3-6 0-0	0-0 2-3 1-3 0-2 1-4 1-1 0-0 0-0 0-0 1-3 0-0	0-0 1-5 0-0 0-0 0-0 0-0 0-0 0-0 0-0 0-0 0-0	3 5 8 1 4 1 1 0 0 8 4	4 0 2 0 0 0 2 0 0 0 0 1 4	27 7 0 11 7 0 0 0 7	1 0 4 4 1 0 0 0 2 4	1 0 0 2 1 0 0 0 0	0 0 0 0 0 0 0 0 0 0	0 2 1 0 1 1 0 0 0 0 1 3	35 28 20 37 19 1 1 1 22 17
Chappell Tucker Butch Nixon Taylor Landry Barry Bronson Cain Flowers Stiemsma Gullikson	0-0 12-22 3-9 0-2 5-14 3-5 0-0 0-0 0-0 3-6 0-0 0-0	0-0 2-3 1-3 0-2 1-4 1-1 0-0 0-0 0-0 1-3 0-0 0-0	0-0 1-5 0-0 0-0 0-0 0-0 0-0 0-0 0-0 0-1 2-2	3 5 8 1 4 1 1 0 0 8 4 0	4 0 2 0 0 2 0 0 0 0 1 4 1	27 7 0 11 7 0 0 0 7 0 2	1 0 4 4 1 0 0 0 2 4 0	1 0 0 2 1 0 0 0 0 0	0 0 0 0 0 0 0 0 0 0 0 0 0 0	0 2 1 0 1 1 0 0 0 0 1 3 0	35 28 20 37 19 1 1 1 22 17
Chappell Tucker Butch Nixon Taylor Landry Barry Bronson Cain Flowers Stiemsma Gullikson Krabbenhoft	0-0 12-22 3-9 0-2 5-14 3-5 0-0 0-0 0-0 3-6 0-0 0-0	0-0 2-3 1-3 0-2 1-4 1-1 0-0 0-0 0-0 1-3 0-0 0-0	0-0 1-5 0-0 0-0 0-0 0-0 0-0 0-0 0-0 0-1 2-2	3 5 8 1 4 1 1 0 0 8 4 0	4 0 2 0 0 2 0 0 0 0 1 4 1	27 7 0 11 7 0 0 0 7 0 2	1 0 4 4 1 0 0 0 2 4 0	1 0 0 2 1 0 0 0 0 0	0 0 0 0 0 0 0 0 0 0 0 0 0 0	0 2 1 0 1 1 0 0 0 0 1 3 0	35 28 20 37 19 1 1 1 22 17
Chappell Tucker Butch Nixon Taylor Landry Barry Bronson Cain Flowers Stiemsma Gullikson Krabbenhoft	0-0 12-22 3-9 0-2 5-14 3-5 0-0 0-0 0-0 3-6 0-0 0-0 2-2	0-0 2-3 1-3 0-2 1-4 1-1 0-0 0-0 0-0 1-3 0-0 1-1	0-0 1-5 0-0 0-0 0-0 0-0 0-0 0-0 0-0 0-1 2-2 0-0	3 5 8 1 4 1 1 0 0 8 4 0 0 1 3 6	4 0 2 0 0 0 2 0 0 0 0 1 4 1	27 7 0 11 7 0 0 0 7 0 2 5	1 0 4 4 1 0 0 0 2 4 0 0	1 0 0 2 1 0 0 0 0 1 0 0	0 0 0 0 0 0 0 0 0 0 0 0	0 2 1 0 1 1 1 0 0 0 0 1 3 0 0	35 28 20 37 19 1 1 1 22 17 1 5
Chappell Tucker Butch Nixon Taylor Landry Barry Bronson Cain Flowers Stiemsma Gullikson Krabbenhoft	0-0 12-22 3-9 0-2 5-14 3-5 0-0 0-0 0-0 3-6 0-0 0-0 2-2	0-0 2-3 1-3 0-2 1-4 1-1-1 0-0 0-0 1-3 0-0 1-1	0-0 1-5 0-0 0-0 0-0 0-0 0-0 0-0 0-0 0-1 2-2 0-0	3 5 8 1 4 1 1 0 0 8 4 0 0 1 3 6	4 0 2 0 0 0 2 0 0 0 0 1 4 1 0	27 7 0 11 7 0 0 0 7 0 2 5	1 0 4 4 1 0 0 0 2 4 0 0	1 0 0 2 1 0 0 0 0 1 0 0	0 0 0 0 0 0 0 0 0 0 0 0 0 0 0 0 0 0 0	0 2 1 0 1 1 1 0 0 0 0 1 3 0 0	35 28 20 37 19 1 1 1 22 17 1 5

Score by Periods:				Attendance: 17,142
Iowa	34	18	52	
Wisconsin	32	34	66	

(16) IOWA 63, ILLINOIS 48
January 7, 2006, Carver-Hawkeye Arena, Iowa City, IA

Iowa shot 52.6% from the field in the second half and used a solid defensive performance to take a 63-48 win over sixth-ranked Illinois. Both teams struggled to score in the first half, as Illinois shot 29.6% and Iowa just 25% from the field. The Hawkeyes held Illinois scoreless for the final four minutes of the period and scored the final four points to take a 21-19 lead at the break.

The Hawkeyes scored the first basket of the second half and never trailed in the final 20 minutes. Iowa led by 10 with 12 minutes to play before Illinois rallied within three points with 8:18 remaining. Two free throws by Adam Haluska and a basket by Mike Henderson gave Iowa a 45-38 cushion with six minutes remaining and Illinois could get no closer than six points the rest of the way. Iowa made all eight of its free throw attempts in the final minute to secure the win over the team that advanced to the 2005 NCAA title game.

Iowa ended the contest shooting 35.3% from the field and the Hawkeyes made 24-32 (75%) of their free throw attempts. The Hawkeyes also held a 45-32 rebounding advantage. Illinois shot just 34.6% from the field and made just 5-26 (19.2%) three-point attempts and 7-15 (46.7%) free throws.

Jeff Horner led Iowa with 16 points, six rebounds, six assists and three steals. Haluska added 15 points and Henderson scored 10. Greg Brunner led all players with 12 rebounds and he scored eight points. Erek Hansen added eight points, four rebounds and two blocked shots.

ILLINOIS -	48										
Name	FG	3-PT	FT	RB	PF	TP	A	TO	BK	\mathbf{S}	MN
Augustine	5-7	0-0	4-6	9	4	14	0	2	0	1	25
Randle	2-3	0-0	0-0	2	5	4	1	3	1	0	25
Pruitt	3-4	0-0	1-4	8	2	7	0	1	2	0	27
Brown	2-13	1-10	1-2	2	2	6	3	5	0	3	39
McBride	1-7	1-6	0-0	2	2	3	2	1	0	1	28
Frazier	1-3	0-2	0-0	0	4	2	0	2	0	0	11
Smith	3-11	3-8	0-0	2	2	9	0	1	0	1	20
Carter	1-3	0-0	1-3	4	3	3	2	0	1	0	14
Arnold	0-1	0-0	0-0	2	3	0	0	1	0	0	11
Team				1							
Totals	18-52	5-26	7-15	32	27	48	8	16	4	6	200
	FG%:	.346	FT%	:	.192		3PT	%:	.467		
	_										
IOWA 6	-									_	
Name	FG	3-PT	FT	RB	PF	TP	A	TO	BK	S	MN
Brunner	3-11	0-0	2-4	12	4	8	1	1	0	1	31
Hansen	4-5	0-0	0-1	4	2	8	0	1	2	0	21
Haluska	2-7	2-3	9-10	3	1	15	1	3	0	1	35
Horner	4-14	1-6	7-8	6	0	16	6	3	0	3	36
Henderson	3-7	0-0	4-4	8	1	10	2	4	0	0	30
Thompson	0-0	0-0	1-4	3	2	1	1	1	0	0	10
Freeman	0-3	0-2	0-0	1	1	0	0	2	0	0	16
Wieck	0-0	0-0	0-0	0	0	0	0	0	0	0	0 +
Thomas	2-4	0-0	1-1	4	2	5	0	0	0	0	18
Reed	0-0	0-0	0-0	2	0	0	0	0	0	0	3
Gorney	0-0	0-0	0-0	0	0	0	0	0	0	0	0+
Team				2							
Totals	18-51	3-11	24-32	45	13	63	11	15	2	5	200
	FG%:	.353	3PT%	6 :	.273		FT%	ó:	.750		
Score by Perio	ds:							Atte	endanc	e: 15	5,500

2.9

Illinois

48



2005-06 Iowa Game Summaries

(17) IOWA 80, PENN STATE 76 January 14, 2006, Bryce Jordan Center, State College, PA

Despite holding the upper hand throughout most of the contest, Iowa had to come from behind in the closing minutes to take an 80-76 win at Penn State. Iowa shot 51.9% from the field in the first half, leading by as many as 10 points. The Hawkeyes led 40-34 at intermission after Adam Haluska scored 21 points in the opening half. Iowa made 9-18 three-point attempts in the opening 20 minutes.

Iowa maintained control in the early portion of the second half, holding a 66-59 advantage with six minutes to play. From there Penn State scored nine straight points to take a 68-66 advantage with 3:52 left. The teams traded baskets until Erek Hansen converted a rebound basket and added a free throw, giving Iowa a 72-70 advantage with 1:51 to play. Two free throws by Greg Brunner gave Iowa a 74-73 advantage with 48 seconds remaining and Jeff Horner added a pair of free shots after a Penn State turnover. Hansen came up big on the defensive end, collecting his sixth blocked shot of the game with 25 seconds left and Iowa leading by three points. Haluska added a pair of foul shots and Horner hit a free throw in the final seconds to secure the road win.

Haluska ended the contest with a career-best 29 points, surpassing 1,000 career points. He hit 6-10 treys and 5-6 free throws. Horner added 17 points and nine assists and Brunner had 13 points. Hansen, who made key plays at both ends in the closing minutes, had seven points and six rebounds to go with his six blocks. Reserve Doug Thomas led the Hawkeyes with seven rebounds.

IOWA 8	80										
Name	FG	3-PT	FT	RB	PF	TP	A	TO	BK	\mathbf{S}	MN
Brunner	4-7	0-0	5-7	6	3	13	1	2	0	0	24
Hansen	3-5	0-0	1-1	6	4	7	0	2	6	0	21
Haluska	9-17	6-10	5-6	3	2	29	2	2	0	1	37
Horner	5-11	4-10	3-4	4	1	17	9	2	0	0	39
Henderson	1-4	1-3	0-2	1	1	3	4	1	0	1	24
Thompson	2-2	0-0	0-0	4	0	4	1	0	0	0	14
Freeman	1-4	0-3	1-2	1	1	3	0	0	0	0	17
Thomas	2-4	0-0	0-0	7	2	4	1	1	2	0	19
Reed	0-2	0-2	0-0	0	1	0	0	1	0	0	3
Gorney	0-0	0-0	0-0	0	2	0	0	0	0	0	2
Team				4							
Totals	27-56	11-28	15-22	36	17	80	18	12	8	2	200
	FG%:	.482	FT%:		.393		3PT	%:	.682		
PENN STAT	ГЕ 7 6										
Name	FG	3-PT	FT	RB	PF	TP	Α	TO	BK	S	MN
Cornley	6-12	0-0	8-11	5	2	20	0	2	0	0	29
Claxton	5-15	1-3	1-2	7	4	12	3	0	1	3	38
Parker	7-13	1-5	4-5	10	5	19	1	2	0	3	35
Luber	2-7	2-5	0-0	5	3	6	6	2	0	0	31
Jackson	1-4	1-3	0-0	1	3	3	2	0	1	2	24
Walker	4-10	4-8	2-2	3	1	14	5	0	0	2	26
Hassell	0-0	0-0	0-0	0	0	0	0	0	0	0	2
Bogetic	1-2	0-0	0-1	6	1	2	0	2	0	0	13
McSweeney	0-1	0-1	0-0	0	0	0	0	1	0	1	2
Team				3							
Totals	26-64	9-25	15-21	40	19	76	17	9	2	11	200
	FG%:	.406	3PT%	:	.360		FT%	o:	.714		
Score by Perio	ods:		40	40		8		At	tendaı	ıce: 8	3,293

Penn State

(18) IOWA 76, MINNESOTA 72 (3 OT) January 18, 2006, Carver-Hawkeye Arena, Iowa City, IA

Iowa outlasted Minnesota 76-72 in three overtimes to win its 12th straight home game and improve to 3-1 in Big Ten play. The Hawkeyes controlled most of the first half, leading 30-20 with three minutes left in the period. Minnesota used a 16-2 scoring run from late in the first half to early in the second, taking a 36-32 advantage with 17 minutes to play. The game was tied seven times in the second half, the last at 58-58 with 1:34 remaining on two free throws by Erek Hansen. Minnesota had a shot to win at the end of regulation and at the end of the first extra session. Greg Brunner made one of two free throws with 35 seconds remaining to tie the score in the first overtime. The Gophers led by four points in the second overtime before Mike Henderson scored from the paint and Hansen added two free throws with 51 seconds to play. Minnesota missed two free throws and Iowa had a turnover in the final 20 seconds.

Iowa took a four point advantage in the third overtime on a basket and two free throws by Adam Haluska with three minutes to play. Following a Minnesota free throw, Henderson and Jeff Horner each made two free shots to give Iowa some breathing room and the Gophers were never closer than four points in the final 40 seconds.

Brunner led Iowa with 17 points and a Carver-Hawkeye Arena record 23 rebounds. Hansen had a career-high 20 points to go with six rebounds and five blocks. Haluska added 12 points and Horner 10 points and 10 assists.

MINNESOT	A 72										
Name	FG	3-PT	FT	RB	PF	TP	A	TO	BK	S	MN
Grier	5-17	2-4	3-4	10	3	15	3	5	0	2	52
Stamper	0-3	0-0	0-0	5	5	0	1	2	0	0	14
Tollackson	4-7	0-0	0-0	4	2	8	1	2	1	0	22
Hargrove	5-14	1-2	5-11	6	2	16	2	1	0	1	47
Boone	5-13	4-11	0-0	1	2	14	2	2	1	3	47
Coleman	2-9	0-1	0-0	8	3	4	1	4	0	0	40
Tucker	1-4	0-1	2-2	2	3	4	0	2	0	1	14
Williams	4-7	0-0	3-7	10	4	11	0	1	2	1	33
Abu-Shamala	0-0	0-0	0-0	1	0	0	1	0	0	0	6
Team				4							
Totals	26-74	7-19	13-24	51	24	72	11	19	4	8	275
	FG%:	.351	FT%	:	.368		3PT	%:	.542		
IOWA 7	6										
Name	\mathbf{FG}	3-PT	FT	RB	PF	TP	A	TO	BK	S	MN
Brunner	6-17	0-4	5-9	23	2	17	2	5	1	1	50
Hansen	7-12	0-0	6-6	6	4	20	0	1	5	1	38
Haluska	5-12	0-5	2-2	4	3	12	2	3	0	1	51
Horner	3-13	1-8	3-6	5	3	10	10	2	0	0	51
Henderson	2-5	0-1	5-6	7	1	9	2	2	0	1	50
Thompson	2-4	0-0	0-0	1	0	4	1	2	0	2	10
Freeman	1-3	0-2	0-0	1	1	2	0	1	0	1	11
Thomas	1-4	0-0	0-0	3	2	2	0	0	0	0	14
	1-4	0-0	0-0		_	_	0	0			
Team				3	_	-					
Team Totals	27-70	1-20	21-29	3 53	16	76	17	16	6	7	275
				3 53	_	76		16		7	275
Totals	27-70 FG%:	1-20	21-29	3 53	16	76	17	16	6 .724		
Totals Score by Perio	27-70 FG%:	1-20 .386	21-29 3PT%	3 53 6:	16 .05		17 FT%	16 6:	6		
Totals	27-70 FG%:	1-20	21-29 3PT%	3 53 53	16		17	16	6 .724		



2005-06 Iowa Game Summaries

(19) MICHIGAN STATE 85, IOWA 55 January 21, 2006, Breslin Center, East Lansing, MI

Michigan State shot 50% from the field for the game, including 60.7% in the second half, in handing Iowa an 85-55 defeat in East Lansing. Despite early foul problems, Iowa stayed close and trailed by a 37-28 margin at intermission. Greg Brunner had 11 points and eight rebounds in the opening half and Adam Haluska added 10 points to keep Iowa within striking distance. Starting center Erek Hansen and reserve center Doug Thomas each collected two quick fouls, with Hansen playing three minutes and Thomas five in the first half.

MSU opened the second period with a 10-2 run and shot 75% from the field in the first 10 minutes of the half, never giving the Hawkeyes a chance to get back in the game. The Spartans made 9-19 (47.4%) of their three-point attempts and added 16-18 (88.9%) free throws while collecting 26 assists on their 30 field goals.

Iowa shot 33.9% from the field and won the rebounding battle (39-36), but shot just 58.3% from the foul line and had 18 turnovers, 13 in the second half.

Haluska led with Iowa with 19 points, while Brunner added 17 points and 11 rebounds. Jeff Horner added five assists and Seth Gorney collected a career-best six rebounds.

IOWA 55													
Name	FG	3-PT	FT	RB	PF	TP	A	TO	BK	S	MN		
Haluska	7-15	3-8	2-2	3	0	19	2	3	0	0	32		
Horner	2-7	2-6	0-0	4	2	6	5	3	0	0	27		
Hansen	0-2	0-0	0-0	2	3	0	0	1	2	1	8		
Henderson	1-4	0-0	0-1	3	1	2	1	1	0	0	19		
Brunner	6-13	0-1	5-7	11	3	17	2	3	1	2	30		
Thompson	0-6	0-1	0-2	2	0	0	4	1	1	0	19		
Freeman	1-4	1-2	0-0	2	4	3	1	3	0	1	21		
Wieck	0-1	0-1	0-0	0	0	0	0	0	0	0	3		
Wessels	0-0	0-0	0-0	0	0	0	0	0	0	0	1		
Thomas	3-5	0-0	0-0	1	3	6	0	1	0	0	12		
Reed	0-1	0-0	0-0	1	0	0	1	0	0	0	17		
Gorney	1-4	0-0	0-0	6	2	2	1	2	0	0	11		
Team				4									
Totals	21-62	6-19	7-12	39	18	55	17	18	4	4	200		
	FG%:	.339	FT%	:	.316		3PT	%:	.583				
MICHIGAN													
Name	FG	3-PT	FT	RB	PF	TP	A	TO	BK	S	MN		
Brown	7-12	1-4	2-2	2	3	17	6	2	0	2	31		
Neitzel	4-8	1-2	2-2	2	0	11	6	1	0	0	27		
Ager	8-15	5-8	4-6	2	3	25	3	1	0	2	31		
Trannon	0-1	0-0	0-0	3	3	0	4	0	0	1	13		
Davis	6-10	1-1	6-6	12	3	19	3	2	1	1	26		
Ibok	0-0	0-0	0-0	0	0	0	0	1	0	1	5		
Darnton	0-0	0-0	0-0	0	0	0	0	0	0	0	1		
Tibaldi	0-0	0-0	0-0	0	0	0	0	0	0	0	1		
Walton	2-2	1-1	2-2	2	1	7	3	0	0	1	20		
Aerts	0-0	0-0	0-0	0	0	0	0	0	0	0	1		
Suton	1-4	0-1	0-0	2	2	2	1	1	1	1	14		
Ducre	0-0	0-0	0-0	0	0	0	0	1	0	0	2		
Hamo	0-1	0-0	0-0	2	0	0	0	0	0	0	3		
Joseph	0-3	0-2	0-0	1	0	0	0	0	0	1	5		
Gray	2-4	0-0	0-0	5	2	4	0	1	2	1	13		
Hannon	0-0	0-0	0-0	1	0	0	0	0	0	0	1		
Rowley	0-0	0-0	0-0	1	1	0	0	0	0	0	6		
Team				1									
Totals	30-60	9-19	16-18	36	18	85	26	10	4	11	200		
	FG%:	.500	3PT%	o:	.474		FT%	o:	.889				

Score by Periods: Iowa Michigan State Attendance: 14,759

(20) IOWA 73, INDIANA 60 January 24, 2006, Carver-Hawkeye Arena, Iowa City, IA

Iowa featured one of its most balanced attacks of the season in taking a 73-60 home win over 11th-ranked Indiana. The Hawkeyes never trailed and led by as many as 10 points in the first half before holding just a 30-27 margin at the break. Iowa started fast in the second half, using a 14-3 scoring run in the first five minutes to increase the advantage to 44-30. The Hawkeyes would lead by as many as 16 points before Indiana's three-point shooting kicked in. Indiana cut the margin to seven points in the final two minutes, but could get no closer.

Iowa shot 68.8% from the field in the second half, its best shooting half of the season, and also made 18-25 (72%) in the final 20 minutes. Those points were needed, as Indiana hit 9-20 three-pointers in the second half and 13-31 (41.9%) for the game.

Overall, Iowa shot 51.1% from the field, compared to 36.7% for the visitors. Iowa won the rebounding battle (36-30) and collected eight blocked shots.

Adam Haluska led Iowa's attack with 20 points and 10 rebounds, collecting the first double-double of his Hawkeye career. Greg Brunner added 17 points and eight rebounds, Jeff Horner had 13 points and eight assists, Erek Hansen added 11 points and six blocked shots and Mike Henderson had nine points, five rebounds and three steals.

INDIANA -	- 60										
Name	FG	3-PT	FT	RB	PF	TP	A	TO	BK	\mathbf{S}	MN
Killingsworth	5-14	0-1	0-4	6	2	10	1	4	0	0	25
Calloway	2-8	2-4	0-0	2	2	6	3	3	0	3	26
Ratliff	1-2	0-0	0-0	4	5	2	0	0	0	2	9
Vaden	8-15	8-12	2-2	3	2	26	1	5	0	2	38
Monroe	1-5	0-4	0-0	3	3	2	3	1	0	0	30
Wilmont	2-9	2-6	1-2	5	4	7	0	0	0	3	31
Suhr	1-2	1-2	0-0	2	5	3	3	0	0	1	21
Allen	1-4	0-2	0-0	1	1	2	0	1	0	0	9
Kline	1-1	0-0	0-0	1	2	2	0	0	2	0	11
Team				3				1			
Totals	22-60	13-31	3-8	30	26	60	11	15	2	11	200
	FG%:	.367	FT%	:	.419		3PT	%:	.375		
IOWA 7:	2										
Name	FG	3-РТ	FT	RB	PF	TP	Α	то	BK	S	MN
Brunner	8-11	3-F1 1-1	0-1	KB	2	17	A. 2	3	0	2	38
Hansen	4-5	0-0	3-4	3	3	11	0	2	6	2	26
Haluska	5-9	1-4	9-9	9	1	20	1	2	0	0	38
Horner	2-10	2-9	7-9	3	2	13	8	3	0	0	38
Henderson	3-5	0-0	3-5	5	1	9	2	2	1	3	33
Thompson	0-0	0-0	0-0	2	1	0	0	0	0	0	4
Freeman	0-3	0-0	0-0	0	0	0	0	2	0	0	7
Thomas	1-2	0-0	1-2	3	1	3	1	1	1	2	12
Reed	0-0	0-0	0-0	0	0	0	0	1	0	0	4
Team	0 0	0 0	0 0	2	0		Ü	1	O	0	
Totals	23-45	4-15	23-30	35	11	73	14	17	8	9	200
	FG%:	.511	3PT%	6:	.267		FT%	6:	.767		
Score by Period	ds:							Atte	endan	e: 11	1,825
Indiana			27	33	3	6	0				
Iowa			30	43	3	7	3				



2005-06 Iowa Game Summaries

(21) IOWA 67, OHIO STATE 62 January 28, 2006, Carver-Hawkeye Arena, Iowa City, IA

Iowa held Ohio State to a single free throw over the final 6:34 and went on to take a 67-62 win over the Buckeyes in Iowa City in the only meeting of the season between the two teams.

Iowa trailed 61-58 after Ohio State connected on a three-pointer with 6:34 remaining. Greg Brunner scored on a lay-up with six minutes remaining to move Iowa within a point and Erek Hansen gave Iowa a 62-61 advantage with two free throws at the 5:32 mark. Both teams converted one of two free throws to leave Iowa's margin at 63-62 with 33 seconds remaining. Two free throws by Adam Haluska gave Iowa a 65-62 margin with 24 seconds to play before OSU turned the ball over on its next possession. Jeff Horner's two free throws with 16 seconds remaining sealed the Iowa victory.

Iowa shot 42.4% from the field, including 51.5% in the opening half. The Hawkeyes led by as many as nine points in the opening half before holding a 40-36 margin at the break. OSU led by as many as four points midway though the second half before Iowa rallied. Iowa held OSU to 35.1% shooting from the field. Both teams shot over 80% from the free throw line and both were guilty of less than 10 turnovers.

Haluska led Iowa with 18 points, with 16 of those coming in the first half, and Brunner scored 17 points for the fourth straight game. Brunner led Iowa with nine rebounds and Haluska had seven. Reserve Doug Thomas gave the Hawkeyes a big lift with 10 points, five rebounds and two steals, while Horner and Mike Henderson each added five assists.

OHIO STAT	FF 62										
Name	FG	3-PT	FT	RB	PF	TP	Α	то	BK	S	MN
Foster	3-11	2-7	0-0	5	3	8	6	2	0	3	35
Dials	6-14	0-0	4-4	8	2	16	0	1	1	0	36
Sullinger	2-6	1-1	3-4	5	4	8	0	0	1	0	22
Lewis	6-11	4-8	3-4	3	4	19	1	3	1	1	30
Butler	0-3	0-1	3-4	3	2	3	3	1	1	0	34
Harris	1-2	1-2	0-0	1	0	3	0	0	0	0	8
Mayes	0-4	0-2	0-0	3	1	0	0	1	0	2	13
Sylvester	2-6	1-3	0-0	2	4	5	1	0	1	0	18
Terwilliger	0-0	0-0	0-0	0	0	0	0	0	0	0	4
Team				0							
Totals	20-57	9-24	13-16	30	20	62	11	8	5	6	200
	FG%:	.351	FT%	:	.375		3PT	%:	.813		
IOWA 6	7										
Name	, FG	3-РТ	FT	RB	PF	TP	Α	то	ВK	S	MN
Brunner	6-15	0-1	5-6	9	3	17	3	1	1	0	32
Hansen	3-4	0-0	2-2	2	2	8	0	0	0	0	14
Haluska	6-13	2-5	4-5	7	0	18	2	3	0	0	37
Horner	0-8	0-5	2-2	6	0	2	5	2	0	0	37
Henderson	4-7	0-0	0-0	5	1	8	5	2	0	0	31
Thompson	1-3	1-2	0-0	2	1	3	0	1	1	1	14
Wieck	0-0	0-0	1-2	1	0	1	0	0	0	0	6
Thomas	5-8	0-0	0-0	5	2	10	0	0	0	2	24
Reed	0-0	0-0	0-0	0	1	0	1	0	0	0	2
Gorney	0-1	0-0	0-0	1	1	0	0	0	0	0	3
Team				5							
Totals	25-59	3-13	14-17	43	11	67	16	9	2	3	200
	FG%:	.424	3PT%	6 :	.231		FT%	6 :	.824		
C b D	a							A 44.		14	00
Score by Perio Ohio State	us:		36	2		6		Atte	endanc	e: 1:	,500

Iowa

(22) IOWA 77, PURDUE 68 February 1, 2006, Mackey Arena, West Lafayette, IN

Iowa rallied from a 33-25 halftime deficit to defeat Purdue at West Lafayette. The Hawkeyes trailed the entire opening half and were down by as many as 11 points before Jeff Horner converted a three-point play in the final seconds of the half to cut the deficit to eight. Iowa shot just 34% from the field in the first half, compared to 50% for the Boilermakers, and Iowa had 10 turnovers at the break.

The Hawkeyes found their shooting touch at halftime and responded by scoring a season-high 52 points in the second half. Iowa shot 64% from the field in the final 20 minutes, including 72.7% (8-11) from three-point range. The Hawkeyes were guilty of just one turnover in the second half.

Trailing 46-39 with 15:52 to play, Iowa used an 11-0 scoring run over a five minute period to take a 50-46 advantage. Mike Henderson keyed the rally, hitting a three-pointer and a lay-up while collecting two steals. Once the Hawkeyes led at 47-46, they never trailed again. Iowa led by as many as nine points, but didn't seal the win until Horner gave his team a 72-66 lead on a three-pointer with 1:29 to play.

Horner scored a career-high 32 points, hitting 7-10 treys while becoming Iowa's career leader in that category. Henderson matched his career-high with 17 points and Henderson and Horner each collected three of Iowa's 12 steals. Adam Haluska added 11 points and six rebounds and Greg Brunner had 10 points and seven rebounds.

IOWA 7	7										
Name	FG	3-PT	FT	RB	PF	TP	A	TO	BK	S	MN
Haluska	4-9	2-6	1-2	6	1	11	4	2	0	0	34
Brunner	1-6	0-1	8-10	7	3	10	0	2	0	2	32
Hansen	1-3	0-0	0-0	1	1	2	0	0	1	0	33
Horner	10-15	7-10	5-6	4	0	32	4	3	0	3	39
Henderson	7-10	1-2	2-4	3	2	17	2	3	0	3	32
Thomas	2-4	0-0	1-2	3	3	5	0	0	0	2	15
Thompson	0-3	0-0	0-0	1	2	0	1	1	1	1	9
Freeman	0-1	0-1	0-0	0	1	0	1	0	0	1	13
Wieck	0-0	0-0	0-0	0	0	0	0	0	0	0	2
Gorney	0-0	0-0	0-0	0	0	0	0	0	0	0	1
Team				1							
Totals	25-51	10-20	17-24	26	13	77	12	11	2	13	200
	FG%:	.490	FT%:		.500		3PT	%:	.708	3	
PURDUE -	- 68										
Name	FG	3-PT	FT	RB	PF	TP	Α	TO	BK	S	MN
Hartley	0-0	0-0	0-0	0	5	0	0	0	0	0	15
Dillon	4-8	0-2	1-1	5	0	9	3	1	0	0	38
Kiefer	7-11	2-5	1-1	6	0	17	2	2	1	3	33
Lutz	3-12	2-9	0-0	3	3	8	1	4	0	1	38
White	5-10	0-0	2-2	4	4	12	3	0	0	0	23
Ware	8-9	0-0	1-3	7	4	17	1	2	0	1	24
Green	1-4	0-1	0-0	1	1	2	1	4	0	0	18
Riddell	1-2	1-2	0-0	0	1	3	1	2	0	0	11
Team				2							
Totals	29-56	5-19	5-7	28	18	68	12	15	1	5	200
	FG%:	.518	3PT%	:	.263		FT%	6 :	.714	ļ	
Score by Perio								Atte	endan	ce: 10),514
Iowa	25	52	77								
Purdue	33	35	68								



2005-06 Iowa Game Summaries

(23) IOWA 94, MICHIGAN 66 February 4, 2006, Carver-Hawkeye Arena, Iowa City, IA

Iowa used its best shooting performance of the season to take a 94-66 home win over 20th-ranked Michigan. After a slow start that saw the Hawkeyes trail by as many as eight points in the first seven minutes, Iowa found its touch and never looked back. Two three-point baskets by Mike Henderson got Iowa back in the game and Greg Brunner's lay-up with three minutes left in the half gave Iowa a 30-29 advantage.

Iowa made 14 consecutive field goal attempts over a 14-minute span in the middle of the game. The Hawkeyes trailed 25-20 when the streak began and led 63-41 with 11:45 left in the game when the consecutive streak ended. Iowa, which also made eight straight three-point attempts, shot a season-best 65.3% from the field, including 68.4% from three-point range. Iowa made a season-best 13 three-point field goals and added 17-24 (70.8%) free throws.

After Michigan shot an even 50% in the first half the Iowa defense controlled the action in the second half. Michigan shot just 32% in the second half and 41.5% for the game. Iowa held a 34-27 rebounding advantage and the Hawkeyes had a season-high 27 assists.

Iowa featured a balanced attack as five Hawkeyes scored in double figures. Adam Haluska led the way with 18 points, hitting 5-6 field goals (4-5 treys) and 4-5 free throws. Brunner had 17 points for the fifth time in six games, Jeff Horner scored 14, Henderson 11 and Tony Freeman a career-best 10. Brunner led Iowa's rebounding efforts with nine, while Doug Thomas added six rebounds and Horner collected six assists.

MICHIGAN 66													
Name	FG	3-PT	FT	RB	PF	TP	\mathbf{A}	TO	\mathbf{BK}	S	MN		
Coleman	1-11	1-6	0-2	5	3	3	3	3	0	3	32		
Brown	2-4	0-0	0-0	6	3	4	1	2	0	0	17		
Sims	4-6	0-0	4-7	6	2	12	1	4	0	1	27		
Horton	5-10	1-4	8-9	0	2	19	3	2	0	2	31		
Harris	4-10	3-7	2-6	3	3	13	3	0	0	2	32		
Grooms	1-3	1-2	0-0	2	1	3	3	4	0	1	16		
Shepherd	0-1	0-1	1-2	2	0	1	0	0	0	0	5		
Harrell	0-0	0-0	0-0	0	2	0	0	0	0	0	7		
Petway	3-4	0-0	1-2	2	2	7	1	1	2	0	21		
Hunter	2-4	0-2	0-0	0	3	4	0	0	0	0	12		
Team				1									
Totals	22-53	6-22	16-28	27	21	66	15	16	2	9	200		
	FG%:	.415	FT%:		.273		3PT	%:	.571				
IOWA 9	4												
Name	4 FG	3-РТ	FT	RB	PF	TP	Α	то	BK	S	MN		
Brunner	5-7	0-0	7-9	9	4	17	A. 3	3	DK	2	27		
Hansen	3-7	0-0	2-3	4	3	8	0	1	1	0	22		
Haluska	5-5 5-6	4-5	4-5	2	2	18	5	3	0	1	33		
Horner	5-10	2-5	2-3	4	1	14	6	5 5	0	1	35		
Henderson	3-10 4-6	3-3	0-2	2	3	11	4	2	0	1	29		
Thompson	3-4	1-1	0-2	3	2	7	1	0	1	0	13		
Freeman	3-4	2-3	2-2	2	1	10	4	3	0	2	16		
Wieck	0-1	0-1	0-0	1	0	0	1	0	0	0	3		
Wessels	0-0	0-0	0-0	0	1	0	2	0	0	0	2		
Thomas	2-4	0-0	0-0	6	4	4	1	1	0	0	14		
Reed	1-1	1-1	0-0	0	0	3	0	0	0	0	3		
Gorney	1-1	0-0	0-0	0	1	2	0	0	0	0	3		
Team	1-1	0-0	0-0	1	1	-	U	J	U	U	3		
Totals	32-49	13-19	17-24	34	22	94	27	18	2	7	200		
	FG%:	.653	3PT%	:	.684		FT%	ó:	.708				

Attendance: 15,500

Score by Periods:

Michigan

(24) NORTHWESTERN 51, IOWA 48 February 8, 2006, Welsh-Ryan Arena, Evanston, IL

Northwestern used a 17-6 scoring advantage over the final minutes in taking a 51-48 win over Iowa in Evanston, snapping Iowa's four-game win streak.

The Hawkeyes led by six points (42-34) with 6:26 to play before the Wildcats used some hot shooting down the stretch to earn the win. Northwestern, which had just two field goals in the first eight minutes of the second half, shot 62.5% (10-16) over the final 20 minutes, including 85.7% (6-7) from three-point range.

Greg Brunner's free throw gave Iowa a 48-46 advantage with 50 seconds remaining before Vedran Vukusic converted a three-point play with 29 seconds left to give the Wildcats their first lead since the six minute mark of the first half. Iowa's Adam Haluska missed a baseline jumper in the closing seconds before the Wildcats added a pair of free throws with six seconds left for the final margin.

Iowa shot just 35.1% from the field and was guilty of 17 turnovers. The Hawkeyes held a 31-25 rebounding advantage.

Brunner led Iowa with 13 points and 11 rebounds, collecting his 10th double-double of the season. Brunner raised his career rebounding total to 920 to become Iowa's all-time rebounding leader. Jeff Horner added 10 points and five assists.

IOWA 48	8										
Name	FG	3-PT	FT	RB	PF	TP	A	TO	\mathbf{BK}	S	MN
Brunner	2-11	0-1	9-10	11	2	13	2	3	1	0	34
Hansen	2-2	0-0	2-5	2	4	6	0	0	0	0	19
Haluska	3-9	1-2	2-2	4	2	9	1	4	0	3	35
Horner	2-6	2-3	4-7	3	4	10	5	2	0	1	40
Henderson	3-7	0-0	0-0	1	1	6	0	3	0	1	31
Freeman	1-1	0-0	2-3	2	1	4	1	3	0	0	14
Thomas	0-0	0-0	0-0	4	1	0	0	1	1	0	17
Thompson	0-1	0-0	0-0	1	0	0	1	1	0	0	10
Team				3							
Totals	13-37	3-6	19-27	31	15	48	10	17	2	5	200
	FG%:	.351	FT%	:	.500		3PT	%:	.704		
NORTHWE	STERN	51									
Name	FG	3-PT	FT	RB	PF	TP	A	TO	$\mathbf{B}\mathbf{K}$	S	MN
Vukusic	9-16	5-9	3-3	8	3	26	3	3	3	2	40
Cote	1-3	1-2	1-2	1	4	4	0	1	0	4	18
Hachad	1-2	0-0	2-4	4	4	4	3	5	1	0	30
Doyle	3-6	0-1	2-2	2	4	8	2	2	0	0	36
Moore	1-4	1-4	0-0	2	2	3	3	3	0	1	26
Seacat	1-1	1-1	0-1	0	1	3	0	0	0	0	5
Williams	0-2	0-0	0-0	1	0	0	1	0	0	1	6
Jenkins	1-3	1-2	0-0	2	3	3	1	1	0	1	27
Scott	0-2	0-1	0-0	2	2	0	0	2	2	0	12
Team				3							
Totals	17-39	9-20	8-12	25	23	51	13	17	6	9	200
	FG%:	.436	3PT%	6 :	.450		FT%	ó:	.667		
Coone by Dowie	da.							A 4	tondon		761
Score by Perio	us.		22	26	:	4	0	Αι	tendan	ice: 3	5,704
Northwestern			18	33		5					
normwestern			10	33	,	3	1				



2005-06 Iowa Game Summaries

(25) IOWA 70, INDIANA 67 February 11, 2006, Assembly Hall, Bloomington, IN

Iowa led from start to finish and made just enough free throws down the stretch in taking a 70-67 win at Indiana. The Hawkeyes started fast, leading 15-7 in the first five minutes. The Hawkeyes got a three-point basket from Greg Brunner in the final seconds of the period to hold a 38-30 margin at halftime. Iowa shot 48.3% from the field, 54.5% from three-point range and 80% from the free throw line in the opening 20 minutes.

Iowa increased its advantage in the early stages of the second half and held its biggest advantage, 57-41, with 8:21 remaining after a driving lay-up by Mike Henderson. The Hoosiers stayed in the game and made a run at the end, thanks to Iowa's failure to put the game away from the free throw line.

Iowa led by nine, 62-53, with 1:54 to play. From there the Hawkeyes made just eight of their final 14 free throw attempts. Iowa led 67-65 with 11 seconds to play before Adam Haluska hit two free shots for a four point lead. After an Indiana basket Haluska hit one of two free throws for a 70-67 advantage with five seconds to play. The Hoosiers missed a hurried three-point attempt in the final seconds and Iowa had its second straight win at Assembly Hall.

Iowa ended the game shooting 45.3% from the field, compared to 41.1% for Indiana. The rebounding was even at 35 and the Hawkeyes collected nine steals and eight blocked shots.

Brunner led Iowa's balanced attack with 19 points and eight rebounds. Jeff Horner added 17 points, Haluska 13 and Henderson 10. Haluska added seven rebounds, Brunner collected a careerbest five steals and Erek Hansen added six rebounds and five blocked shots.

IOWA 70)										
Name	FG	3-РТ	FT	RB	PF	TP	Α	TO	ВK	S	MN
Brunner	8-12	1-2	2-4	8	1	19	1	2	1	5	33
Hansen	0-2	0-0	2-2	6	5	2	1	2	5	1	16
Haluska	4-12	1-6	4-6	7	2	13	1	3	0	0	34
Horner	5-11	3-7	4-9	3	1	17	3	5	0	1	37
Henderson	3-7	1-1	3-5	3	2	10	3	1	0	0	36
Thompson	0-1	0-0	0-0	2	1	0	0	0	1	0	11
Freeman	2-3	1-1	0-0	0	3	5	0	2	0	2	13
Thomas	2-5	0-0	0-0	4	3	4	1	1	1	0	18
Gorney	0-0	0-0	0-0	0	0	0	0	0	0	0	2
Team				2	1						
Totals	24-53	7-17	15-26	35	19	70	10	16	8	9	200
	FG%:	.453	FT%	:	.412		3PT	%:	.577	,	
INDIANA -	- 67										
Name	FG	3-РТ	FT	RB	PF	TP	Α	TO	ВK	S	MN
Killingsworth	10-21	0-0	1-4	17	4	21	4	4	0	2	34
Vaden	3-7	2-5	1-2	4	5	9	2	5	1	1	30
Wilmont	0-5	0-2	0-0	6	2	0	1	3	0	0	24
Strickland	4-9	2-5	8-8	0	4	18	0	0	0	2	38
Calloway	3-5	2-3	2-4	2	2	10	4	3	0	3	23
Suhr	2-2	2-2	0-0	0	2	6	0	0	0	1	13
Ratliff	0-2	0-2	0-0	1	2	0	0	0	2	0	15
Allen	1-3	1-3	0-0	3	2	3	2	1	0	1	17
Kline	0-0	0-0	0-0	0	1	0	0	0	0	0	1
Monroe	0-1	0-0	0-0	0	1	0	0	0	0	0	5
Team				2				1			
Totals	23-56	9-22	12-18	35	25	67	13	17	3	10	200
	FG%:	.411	3PT%	6 :	.409		FT%	ó:	.667	,	
Score by Periods: Attendance: 17,278											

Score by Periods: Iowa Indiana (26) IOWA 66, MICHIGAN STATE 54 February 14, 2006, Carver-Hawkeye Arena, Iowa City, IA

Iowa rallied from a seven point deficit in the early stages of the game and went on to defeat Michigan State 66-54 in Iowa City. The Hawkeyes trailed 15-7 as MSU hit its first five shots from the field. Iowa rallied to lead by seven (28-21) later in the first half before maintaining a 30-26 margin at the midway point.

Trailing 37-35 in the second half, Iowa used an 8-0 scoring run to take the lead for good. Erek Hansen and Greg Brunner each scored four points in that stretch. Jeff Horner then hit three of his four three-pointers over a three minute stretch as Iowa improved its lead to 58-47 with eight minutes to play. Michigan State closed within eight points (58-50) with five minutes left before Iowa expanded the margin to as many as 15 in the final minutes.

Both teams had 11 turnovers at halftime, but the Hawkeyes had just three turnovers in the second half. Iowa went over 14 minutes without a turnover and its final turnover came in the closing seconds. MSU was guilty of seven second half miscues.

Iowa shot 47.1% from the field, including 53.8% in the second half, while Michigan State shot 41.2% for the game. Both teams collected 33 rebounds and Iowa held a 13-9 scoring advantage from the free throw line.

Horner, who became Iowa's career assist leader in the game, and Brunner each had 15 points to lead Iowa, while Hansen added 13 and Haluska scored 11. Brunner had 10 rebounds, Mike Henderson had six and Hansen and Haluska five each. Horner added six assists and three steals and Hansen had three blocked shots.

MICHICAN	T CTLATE	5.4									
MICHIGAN			****	D D		TTD.		TI O	D. 7.7		
Name	FG	3-PT	FT	RB	PF	TP	A	TO	BK	S	MN
Trannon	2-3	0-0	0-0	3	4	4	1	0	0	1	24
Davis	6-9	0-0	5-6	11	4	17	1	6	0	2	31
Brown	6-16	0-5	0-0	8	4	12	2	3	0	0	37
Neitzel	4-10	1-5	2-2	0	3	11	3	2	0	0	34
Ager	3-11	2-7	1-2	5	3	9	1	5	0	0	38
Walton	0-0	0-0	0-0	0	0	0	1	1	0	3	14
Suton	0-0	0-0	0-0	0	0	0	0	0	0	0	3
Joseph	0-0	0-0	0-0	0	0	0	0	0	0	0	0 +
Gray	0-1	0-0	1-4	2	1	1	0	0	0	0	8
Rowley	0-1	0-0	0-0	2	2	0	0	0	0	2	10
Team				2				1			
Totals	21-51	3-17	9-14	33	21	54	8	18	0	8	200
	FG%:	.412	FT%:		.176		3PT	%:	.643	3	
IOWA 6	66										
Name	FG	3-PT	FT	RB	PF	TP	Α	TO	BK	S	MN
Brunner	6-14	1-3	2-3	10	2	15	3	3	0	1	34
Hansen	5-9	0-0	3-4	5	2	13	1	1	3	2	20
Haluska	3-6	0-3	5-7	5	2	11	3	0	0	2	36
Horner	5-9	4-6	1-3	1	2	15	6	3	0	3	38
Henderson	2-5	0-0	0-1	6	1	4	0	3	0	0	32
Thompson	0-1	0-0	0-0	1	1	0	1	1	0	1	6
Freeman	1-2	0-1	0-0	1	3	2	2	1	0	1	14
Thomas	2-5	0-0	2-2	2	1	6	0	2	0	2	20
Team	2-3	0-0	2-2	2	1	0	O	1	U		20
Totals	24-51	5-13	13-20	33	14	66	16	14	3	11	200
iotais	FG%:	.471	3PT%		.385	UU	FT%		.650		200
	rG70;	.4/1	3F 1 70		.305		F1 7	0.	.050	'	
Score by Perio	ods:							Atte	ndan	ce: 15	5.500
Michigan State			26	28	3	5	4				,
Iowa			30	30	5	6	6				



2005-06 Iowa Game Summaries

Illinois

(27) MINNESOTA 74, IOWA 61 February 18, 2006, Williams Arena, Minneapolis, MN

Minnesota shot 51% from the field and held an advantage in nearly all statistical categories as the Gophers took a 74-61 win over Iowa, earning a season split. Minnesota used its inside scoring strength to take a 38-29 advantage at halftime, scoring the most point allowed by Iowa in the first half this season. The Hawkeyes trailed 28-27 with 3:16 left in the half before the Gophers used a 10-2 run to end the period. Minnesota shot 60.7% from the field in the first half, compared to 40.9% for Iowa.

The Gophers led by nine points with 12:47 remaining when Iowa used a 10-0 scoring run to take the lead. Three free throws by Adam Haluska gave Iowa a 51-50 advantage with 10 minutes to play. Minnesota led by three points with 3:13 remaining when free throw shooting took over the game. Iowa missed the front end of consecutive one and one opportunities as Minnesota built a seven point advantage. The Gophers then connected on 11-13 free throws in the final two minutes to keep a comfortable margin.

Along with shooting 51%, Minnesota held a 36-25 rebounding advantage and was guilty of just 10 turnovers. Iowa shot 41.3% from the field and 75% from the foul line, despite missing three of four free throws in the final four minutes.

Greg Brunner led Iowa with 17 points and seven rebounds, while Jeff Horner added 13 points and five assists. Mike Henderson scored eight points and led the Hawkeyes with three steals.

IOWA 6	1										
Name	FG	3-PT	FT	RB	PF	TP	Α	TO	BK	S	MN
Brunner	5-10	1-2	6-7	7	4	17	2	2	1	0	36
Hansen	1-1	0-0	1-3	1	3	3	0	0	0	0	15
Haluska	1-6	0-2	7-7	1	4	9	1	2	2	1	34
Henderson	4-5	0-0	0-1	5	4	8	2	3	0	3	33
Horner	4-12	3-9	2-4	1	1	13	5	5	0	0	37
Thomas	1-4	0-0	2-2	3	0	4	1	0	0	1	17
Thompson	0-2	0-0	0-0	0	2	0	0	0	1	0	7
Freeman	1-4	1-2	0-0	0	0	3	3	0	0	0	15
Gorney	2-2	0-0	0-0	1	1	4	0	1	0	0	5
Wieck	0-0	0-0	0-0	0	0	0	0	0	0	0	1
Team				6							
Totals	19-46	5-15	18-24	25	19	61	14	13	4	5	200
	FG%:	.413	FT%:		.333		3PT	%:	.750		
MINNESOT	`A 74										
Name	FG	3-PT	FT	RB	PF	TP	Α	TO	BK	S	MN
Stamper	4-6	0-0	0-0	6	5	8	0	2	0	1	17
Puchtel	5-6	0-0	0-0	8	2	10	3	0	2	1	33
Grier	4-10	0-1	10-10	6	1	18	3	1	0	1	37
Abu-Shamala	2-9	2-6	5-6	4	0	11	1	1	0	2	27
Boone	4-9	2-6	2-3	1	2	12	7	4	0	1	38
Coleman	0-0	0-0	0-0	2	1	0	0	1	1	0	10
Tollackson	5-8	0-0	0-2	1	3	10	2	0	0	0	18
Hargrove	2-3	0-0	1-2	4	1	5	2	1	0	0	14
Tucker	0-0	0-0	0-0	0	0	0	1	0	0	0	4
Saunders	0-0	0-0	0-0	0	0	0	0	0	0	0	1
Williams	0-0	0-0	0-0	0	0	0	0	0	0	0	1
Team				4							
Totals	26-51	4-13	18-23	36	15	74	19	10	3	6	200
	FG%:	.510	3PT%	:	.308		FT%	6 :	.783		

32

Iowa Minnesota (28) ILLINOIS 71, IOWA 59 February 25, 2006, Assembly Hall, Champaign, IL

Illinois used a scoring spurt late in the first half to gain the advantage and went on to a 71-59 win over Iowa in Champaign. The Hawkeyes played well in the early going, taking a six point advantage after six minutes. Illinois took the lead for good with nine minutes to play in the half and led by as many as seven before holding a 34-29 halftime advantage.

Illinois held the advantage throughout the final 20 minutes, building a 16 point lead with six minutes to play. Iowa closed to within 10 points, but could get no closer as the Illini avenged an earlier loss in Iowa City. Illinois shot 45.1% from the field and held a 32-24 rebounding advantage. The Illini had 13 offensive rebounds, committed just eight turnovers and collected 16 assists on 23 field goals.

Iowa shot 44.7% from the field, including just 25% (4-16) from three-point range. Greg Brunner led Iowa's attack with a season-best 27 points, hitting 9-15 field goals and 9-10 free throws. Jeff Horner added 11 points and led the Hawkeyes with eight rebounds. Brunner added seven rebounds and Horner had four assists.

IOWA 59	9										
Name	FG	3-PT	FT	RB	PF	TP	A	TO	\mathbf{BK}	S	MN
Brunner	9-15	0-0	9-10	7	2	27	2	0	1	0	32
Hansen	3-4	0-0	0-0	1	4	6	0	2	1	1	17
Haluska	1-6	1-5	0-1	1	3	3	1	2	0	0	35
Horner	4-10	2-7	1-2	8	3	11	4	2	0	1	40
Henderson	3-5	0-0	0-0	3	2	6	0	1	1	0	33
Thompson	0-1	0-1	0-0	0	4	0	0	1	0	0	5
Freeman	1-5	1-3	0-0	1	1	3	0	2	0	0	18
Thomas	0-0	0-0	3-4	2	3	3	0	3	0	0	17
Gorney	0-1	0-0	0-0	1	0	0	0	0	0	0	3
Totals	21-47	4-16	13-17	24	22	59	7	13	3	2	200
	FG%:	.447	FT%	:	.250		3PT	%:	.765		
ILLINOIS -	- 71										
Name	FG	3-PT	FT	RB	PF	TP	A	TO	$\mathbf{B}\mathbf{K}$	\mathbf{S}	MN
Augustine	4-6	0-0	4-9	7	4	12	0	2	0	1	23
Randle	3-4	0-0	7-8	4	3	13	1	1	0	1	28
Pruitt	4-6	0-0	0-1	6	5	8	1	1	0	0	22
Brown	2-12	2-9	0-2	2	2	6	9	1	0	0	38
McBride	4-7	4-5	3-4	0	0	15	1	3	0	0	30
Hicks	0-0	0-0	0-0	0	0	0	0	0	0	0	0+
Frazier	0-3	0-2	0-0	0	1	0	1	0	0	0	10
Brock	0-0	0-0	0-0	0	0	0	0	0	0	0	1
Smith	1-5	1-2	0-0	2	0	3	2	0	0	0	20
Carter	2-4	0-0	1-1	1	1	5	1	0	0	0	11
Arnold	3-4	0-0	3-4	6	2	9	0	0	0	1	17
Team				4							
Totals	23-51	7-18	18-29	32	18	71	16	8	0	3	200
	FG%:	.451	3PT%	6 :	.389		FT%	ó:	.621		
Score by Period	de.							Atte	endanc	۵۰ 1،	6.618
Iowa	us.		29	30)	5	9	Au	muanc	e. 10	,,010



DENIN CTATE

University of lowa

2005-06 Iowa Game Summaries

(29) IOWA 65, PENN STATE 38 March 1, 2006, Carver-Hawkeye Arena, Iowa City, IA

Iowa used a dominating defensive performance in scoring a 65-38 win over Penn State, earning a season sweep of the Nittany Lions. The 38 points scored by Penn State marks the fewest points scored by a Big Ten opponent since the Hawkeyes defeated the Nittany Lions 58-38 on Feb. 24, 1993. Iowa held the Nittany Lions to 25.5% shooting from the field, including 18.5% in the first half.

Leading 14-12, the Hawkeyes used a 15-0 scoring run late in the first half to take control, building a 30-17 halftime margin. Iowa then began the second half with an 11-0 scoring run to put the game away. Iowa shot 62.5% from the field in the final 20 minutes and ended the game with 21 assists on 25 field goals.

Overall, Penn State made just 13-51 field goal attempts and 4-18 (22.2%) of its three-point attempts. Iowa won the rebounding battle by a 38-27 margin while collecting eight blocked shots and six steals.

Junior Mike Henderson set the tone early for Iowa and led the team in scoring with 16 points. Henderson hit 6-7 field goals and added three rebounds and two assists. Erek Hansen contributed 15 points and Adam Haluska scored 11. Greg Brunner had 10 rebounds and eight points, Alex Thompson added five rebounds and a career-high six assists and Jeff Horner had seven rebounds and four assists.

PENN STATE 38												
Name	FG	3-PT	FT	RB	PF	TP	\mathbf{A}	TO	BK	S	MN	
Cornley	0-8	0-0	0-0	5	2	0	1	1	0	0	28	
Claxton	3-13	1-3	2-3	5	3	9	0	2	0	1	31	
Parker	4-7	2-3	3-4	4	1	13	0	1	1	3	33	
Luber	1-2	1-2	0-0	0	2	3	2	3	0	4	27	
Jackson	2-8	0-3	2-2	3	1	6	2	4	0	1	27	
Walker	2-8	0-3	0-0	1	0	4	2	1	0	0	23	
Obradovic	0-0	0-0	0-1	1	0	0	0	0	0	0	3	
Suotamo	0-0	0-0	0-0	0	0	0	0	0	0	0	4	
Hassell	0-0	0-0	1-2	2	0	1	0	0	0	0	4	
Bogetic	0-1	0-1	0-0	1	1	0	1	0	0	0	11	
McSweeney	1-4	0-3	0-0	2	1	2	2	2	0	1	9	
Team				3								
Totals	13-51	4-18	8-12	27	11	38	10	14	1	10	200	
	FG%:	.255	FT%: .222				3PT	.667				
IOWA 6												
Name	FG	3-PT	FT	RB	PF	TP	A	TO	BK	S	MN	
Brunner	3-5	0-0	2-4	10	1	8	2	2	3	2	32	
Hansen	7-9	0-0	1-1	3	2	15	1	0	2	0	21	
Haluska	3-8	3-8	2-2	4	2	11	3	3	0	2	29	
Horner	2-7	2-7	0-0	7	1	6	4	4	0	1	34	
Henderson	6-7	1-2	3-4	3	2	16	2	5	0	1	24	
Thompson	1-1	0-0	0-0	5	1	2	6	1	2	0	18	
Freeman	2-4	1-2	0-0	0	0	5	0	2	0	0	14	
Wieck	0-0	0-0	0-0	0	1	0	0	0	0	0	4	
Wessels	0-1	0-1	0-0	1	1	0	1	0	0	0	2	
Thomas	1-3	0-0	0-0	4	2	2	1	2	1	0	15	
Reed	0-1	0-0	0-0	0	0	0	0	0	0	0	3	
Gorney	0-0	0-0	0-0	1	1	0	1	0	0	0	3	
Totals	25-46	7-20	8-11	38	14	65	21	19	8	6	200	
	FG%:	.543	3PT%	6 :	.350		FT%	o:	.727	'		
Score by Periods: Attendance: 14,012												
Penn State	17	2	1	3	8	.100			-,			
Iowa			30	3.5		6						
			- 0	٥.	-	0	-					

Big Ten Standings, Schedule and Results

No.		Big Ten Games				All Games			- 1	Saturday, February 11			
Ohio State				PC	Т	\mathbf{W}			СТ	Michigan State at Minnesota	MINN, 69-55		
Dimois 10 5 667 24 5 828 Northwestern 10 5 667 21 8 724 Nisconsin 9 6 600 19 9 679 Nisconsin 9 6 600 19 9 679 Nisconsin 9 6 600 19 9 679 Nisconsin 1 Priva Northwestern 1 Nisconsin 1	Ohio State												
10													
Wichigan Samuary 1													
Michigan State 8 7										IPFW at Northwestern	NW, 83-49		
Michigan 8 7 533 18 8 6902													
Indiana											0011 60 52		
Penn State 6 10 375 14 13 519 Michigan State at lowal most of the first of the f										Illinois at Ohio State	OSU, 69-53		
Minnesota 5 10 333 14 12 5.58		8								Treader February 14			
Mintesoful	Penn State	6	10	.37	75	14	13				IA 66 54		
Purdue 3 12 200 9 17 321 Northwestern al Illinois MIGH, 72-50 Michigan at Indiana IND, 70-63 Michigan Indiana IND, 70-63 Michig	Minnesota	5	10	.33	33	14	12	.5	538	Wildingan State at Iowa	IA, 00-34		
Purdue 3 12 200 9 17 321 Northwestern al Illinois MIGH, 72-50 Michigan at Indiana IND, 70-63 Michigan Indiana IND, 70-63 Michig	Northwestern	5	10	.33	33	13	14	.4	181	Wadnesday Fahruary 15			
Saturday, January 3	Purdue										ILL 63-47		
Tuesday, January 3	1 01 0 0 0			`			-,						
Michigan at Indiana IND, 70-63 Obio State at Penn State PSU, 71-68 Purdue at Northwestern NW, 65-51 Illinois at Northwestern NW, 65-52 Illinois at Northwestern Illinois Michigan State at Wisconsin Michigan State at University Illinois at Wisconsin Michigan State at Wisconsin Michigan State at Wisconsin Michigan State at Wisconsin Michigan State Michigan Stat	Tuesday January 3				Saturday I	onnorv	21						
Wednesday, January 1			IND 70.63					OSII '	75.64				
Ministration New State N	Michigan at mulana		IND, 70-03	-			state				-20, 00		
Purdue at Northwestern NW, 66-53 Thursday, January 5 N. Dakota State at Wisconsin WIS, 66-52 Michigan State at Illinois UIL, 60-50 Michigan State at Illinois UIL, 70-58 Michigan at Illinois UIL, 70-58 Michigan State UIL, 70-58	Wednesday Januar	v 4		-			tern			Saturday, February 18			
Michigan at Minesota			NW 66-53	- 1							PSU, 69-61		
Thursday, January 5 Jowa at Wisconsin WIS, 66-52 Michigan State at Ohio State OSU, 104-69 Michigan State at Wisconsin MICH, 85-56 Michigan State at Wisconsin MICH, 85-56 Michigan State at Wisconsin MICH, 85-56 Michigan State at Wisconsin Michigan State at Wisconsin at Wisconsin at Michigan State at Wisconsin at Wisconsin at Wisconsin at III., 76-58 Minnesota at Ohio State at Michigan State at Wisconsin at Wisconsin at Wisconsin at III., 76-58 Minnesota at Ohio State at Michigan State at Wisconsin at Wisconsin at Wisconsin at III., 76-58 Minnesota at Ohio State at Michigan State at Wisconsin at Wisconsin at Wisconsin at Purdue At Wisconsin at Wisconsin at Purdue At Wisconsin at Wisconsin at Purdue At Wisconsin at Wisconsin at Owa at Para State at Illinois at Wisconsin at Purdue Pipur At Wisconsin at Wisconsin at Wisc	Turduc at Horarwesi	2111	1111, 00-33	- 1						Northwestern at Ohio State			
Timesday	Thursday January	5		- 1						Iowa at Minnesota			
Michigan State at Illinois ILL, 69-50 Penn State at Ohio State OSU, 104-69 Indiana at Iowa ILL, 70-58 Illinois at Iowa ILL, 70-58 Michigan State at Michigan Michigan State at Michigan Michigan State at Misconsin Michigan State Misconsin Misconsi			WIS 66-52	-	11. Dakota S	raic at v	v isconsiii	NDSC,	02-33				
Penn State at Ohio State OSU, 104-69 Indiana at Jowa IA, 73-60 Saturday, January 7 Illinois at Jowa IA, 63-48 Northwestern at Minnesota NW, 57-49 Purdue at Michigan MICH, 68-65 Northwestern at Minnesota NW, 57-49 Purdue at Michigan State at Misconsin Numbers of Nico State at Indiana Northwestern Numbers of Nico State at Indiana Northwestern Numbers of Nico State at Misconsin Numbers of Nico State at Purdue Numbers of Nico State Numbers of Nico		nois		-	Tuesday, Ja	nuary 2	24				,		
Northwestern at Minnesota Null, 68-65				-				IA '	73-60	Sunday, February 19			
Minnesota at Duraury 10 Nus. 34-86 Northwestern at Minnesota Nus. 57-49 Purdue at Michigan State at Misconsin Nus. 74-99 Nus. 78-76 Michigan State at Misconsin Nus. 78-76 Michigan State Misconsin Milch, 72-64 Minnesota Milch, 72-65 Minnesota Milch, 72-67 Michigan State Misconsin Milch, 72-67 Michigan State Misconsin Milch, 72-67 Minnesota Mi	Tenn State at Onlo St	acc	050, 104 07	-	marana at 10	, wa		17 1,	73 00		ILL, 70-58		
Minnesota at Duraury 10 Nus. 34-86 Northwestern at Minnesota Nus. 57-49 Purdue at Michigan State at Misconsin Nus. 74-99 Nus. 78-76 Michigan State at Misconsin Nus. 78-76 Michigan State Misconsin Milch, 72-64 Minnesota Milch, 72-65 Minnesota Milch, 72-67 Michigan State Misconsin Milch, 72-67 Michigan State Misconsin Milch, 72-67 Minnesota Mi	Saturday, January 7	7		- 1	Wednesday	. Janua	rv 25						
Northwestern at Minnesota NW, 57-49 Purdue at Michigan MICH, 72-64 Purdue at Michigan State at Indiana IND, 81-79 Michigan State at Misconsin WIS, 82-63 Michigan State at Wisconsin WIS, 82-63 Wisconsin at Minnesota WIS, 82-63 Wisconsin at Minnesota at Northwestern at Purdue Purdue At Ohio State at Michigan State of Michigan State at Wisconsin at Minnesota at Northwestern at Wisconsin at Minnesota at Indiana IND, 62-50 Michigan at Illinois Minnesota at Indiana IND, 72-63 Michigan at Illinois Michigan State of Misconsin at Minnesota at Indiana IND, 72-63 Michigan at Illinois Michigan State Indiana IND, 72-63 Michigan at Illinois Michigan State Indiana IND, 72-63 Michigan at Indiana IND, 62-60 Wednesday, January 18 Minnesota at Indiana IND, 62-60 Michigan State Indiana IND, 62-60 Michigan State Indiana IND, 62-60 Wednesday, January 19 Michigan State Indiana IND, 62-60 Michigan State			IA. 63-48	-				ILL.	77-53	Tuesday, February 21			
Purdue at Michigan Ohio State at Indiana IND, 81-79 Michigan State at Wisconsin WIS, 82-63 Michigan State at Wisconsin Wisconsin at Minnesota Wisconsin at Michigan Wisconsin at Minnesota Minnesota at Durdue Wednesday, January 14 Northwestern at Wisconsin Indiana at Minnesota Indiana at M		nesota		- 1						Illinois at Michigan	MICH, 72-64		
Michigan State at Michigan State State at Northwestern State at Northwestern Michigan State Ohio State at Northwestern Michigan State Ohio State at Northwestern at Michigan State Ohio State at Northwestern at Michigan State Ohio State at Purdue Obstate State At Ohio State State at Northwestern at Michigan State Ohio State State At Ohio State State at Michigan State Ohio State At Ohio State State At Ohio State At Michigan State Ohio State At Michigan State Ohio State At Ohio State At Michigan State Ohio State At Ohio State At Michigan State Ohio State At Ohio State At Michigan State Ohio State At Michigan State Ohio State At Michigan State At Michigan State At Ohio State At Ohio State At Michigan State At Michigan State At Ohio State At Michigan State At Michigan State At Michigan State At Michigan State At Northwestern At Michigan State At North				- 1									
Sunday, January 8 Michigan State at Wisconsin Tuesday, January 10 Wisconsin at Minnesota Wis, 64-62 Wednesday, January 11 Penn State at Indiana at Minnesota Minnesota at Northwestern Indiana at Minnesota Wis, 68-52 Iowa at Penn State Iowa at Penn State Iowa at Penn State Indiana at Minnesota Wis, 68-52 Iowa at Purdue PUR, 72-55 Michigan St. at Ohio St. (2 OT) Misconsin at Ohio State Wednesday, January 17 Illinois at Indiana Indiana IND, 69-60 Minnesota at Northwestern Indiana at Minnesota Minnesota at Ohio State Wednesday, January 17 Illinois at Indiana Indi				- 1									
Michigan State at Wisconsin WIS, 82-63 Tuesday, January 10 Wisconsin at Minnesota WIS, 64-62 Wednesday, January 11 Penn State at Northwestern Michigan State duwa MISH, 64-62 Wisconsin at Michigan State Indiana at Michigan State Michigan State Indiana at			,	-	C		U	ĺ					
Tuesday, January 10 Wisconsin at Minnesota Wis, 64-62 Wednesday, January 11 Penn State at Northwestern Indiana at Minnesota at lowa (3 OT) Northwestern at Mischigan State (Day January 15 Michigan State (Day January 15 Michigan State (Day January 16 Misconsin at Ohio State (Day January 17 Minnesota at Purdue PUR, 72-55 Wednesday, January 15 Michigan State (Day January 16 Michigan State (Day January 17 Minnesota at Purdue PUR, 72-55 Wednesday, January 15 Michigan St. at Ohio St. (2 OT) MSU, 62-59 Wednesday, January 17 Illinois at Hinchigan St. at Indiana Indiana at Minnesota at Iowa (3 OT) Northwestern at Mischigan Purdue at Plenn State MSU, 69-60 Wisconsin at Michigan MICH, 68-51 ILL, 76-78 Minnesota at Purdue PUR, 72-55 Wednesday, January 15 Michigan St. at Ohio St. (2 OT) MSU, 62-59 Wednesday, January 17 Illinois at Indiana Indiana at Ohio State Mensota at Iowa (3 OT) Northwestern at Michigan Purdue at Penn State Minnesota at Iowa (3 OT) Northwestern at Michigan Purdue at Penn State Wednesday, January 18 Minnesota at Iowa (3 OT) Northwestern at Michigan Purdue at Penn State Purdue at Penn State Vednesday, February 4 Minnesota at Iowa (3 OT) Northwestern at Michigan Michigan State of Northwestern NW, 62-51 Monday, January 15 Northwestern at Indiana Nichigan at Penn State Minnesota at Iowa (3 OT) Northwestern at Michigan Michigan State at Northwestern Northwestern at Michigan Michigan State at Northwestern Northwestern at Michigan Michigan State at Indiana Northwestern Nichigan State at Michigan Michigan State at Michigan Michigan State at Indiana Northwestern Nichigan State at Northwe	Sunday, January 8			- 1	Saturday, J	anuary	28			Purdue at Minnesota			
Tuesday, January 10Wisconsin at MinnesotaWIS, 64-62Purdue at Illinois Ois State at Illinois At Minnesota at Illinois at Minnesota at Iowa (3 OT) Northwestern at Michigan State Directors at Iowa at Iowa (3 OT) Northwestern at Michigan at Iowa (3 OT) Northwestern at Michigan at Iowa (3 OT) Northwestern at Michigan at Ohio State (3 OSU, 77-67Purdue at Penn State (2 OSU, 45-54) Minnesota at Iowa (3 OT) Northwestern at Michigan at Ohio State (3 OSU, 64-54) Minnesota at Iowa (3 OT) Northwestern at Michigan at Purdue at Penn State (2 OSU, 77-67Purdue at Penn State (3 OSU, 64-54) Minnesota at Iowa (3 OT) Northwestern at Michigan at Purdue at Penn State (3 OSU, 77-67Minnesota at Ohio State (3 OSU, 67-53) Michigan at Poin State (3 OSU, 67-53) Michigan at Iowa (3 OT) Northwestern at Michigan at Poin State (3 OSU, 77-67Minnesota at Iowa (3 OT) Northwestern at Michigan At Poin State (3 OSU, 77-67Minnesota at Iowa (3 OT) Northwestern at Michigan At Purdue at Penn State (3 OSU, 77-67Minnesota at Iowa (3 OT) Northwestern at Michigan At Purdue at Penn State (3 OSU, 77-67Minnesota at Iowa (3 OT) Northwestern (3 OSU, 77-67Minnesota at Ohio State (3 OSU, 77-67Minnesota at Ohio State (3 OSU, 77-67Minnesota at Ohio State (3 OSU, 77-67Minnesota at Northwestern (3 OSU, 77-67Minnesota at Northwestern (3 OSU, 77-67		sconsin	WIS, 82-63	-				MSU, (69-60	Ohio State at Michigan State	OSU, 79-68		
Wisconsin at Minnesota WIS, 64-62 Wednesday, January 11 Penn State at Northwestern Indiana at Michigan State OSU, 80-64 Indiana at Hurdue OSU, 80-64 Saturday, January 14 Northwestern at Wisconsin Ichigan at Illinois ILL, 79-74 Minnesota at Purdue PUR, 72-55 Michigan at Illinois ILL, 79-74 Minnesota at Purdue PUR, 72-55 Michigan at Illinois ILL, 79-74 Minnesota at Purdue PUR, 72-55 Michigan at Illinois ILL, 79-74 Minnesota at Purdue PUR, 72-55 Michigan at Illinois ILL, 79-74 Minnesota at Purdue PUR, 72-55 Michigan St. at Ohio St. (2 OT) MSU, 62-59 Wednesday, January 17 Illinois at Indiana IND, 62-60 Wednesday, January 18 Minnesota at Iowa (3 OT) Northwestern at Michigan Michigan State at Northwestern PSU, 68-51 Monday, January 31 Illinois at Misconsin ILL, 66-51 Northwestern at Michigan Michigan State at Northwestern Michigan				-	Wisconsin a	t Michig	gan	MICH,	85-76				
Wednesday, January 11 Penn State at Northwesterm BSU, 65-61 Indiana at Michigan State OSU, 80-64 Indiana at Michigan State OSU, 95-53 Indiana at Minesota at Ohio State OSU, 95-53 Illinois at Wisconsin ILL, 70-74 Illinois at Indiana IND, 72-63 Indiana at Minesota at Iowa ILL, 70-65 Indiana at Michigan State OSU, 95-53 Indiana at Ohio State OSU, 95-53 Indiana at Ohio State OSU, 95-53 Illinois at Minesota at Illinois IND, 72-63 Illinois at Indiana IND, 72-63 Illinois at Indiana Inois ILL, 71-65 Illinois at Indiana Inois ILL, 71-65 Illinois at Indiana Inois Indiana Indiana Inois Indiana Inois Indiana Indiana Inois Indiana Indiana Indiana Indiana Inois Indiana Indiana Indiana Inois Indiana Indiana Indiana Indiana Indiana Indiana Inois Indiana Indi	Tuesday, January 10)		- 1									
Penn State at Northwestern Indiana at Minnesota MINN, 61-42 Indiana at Michigan State MSU, 87-73 Ohio State at Purdue OSU, 80-64 Indiana at Michigan State MSU, 87-73 Ohio State at Purdue OSU, 80-64 Monday, Jan. 30 Florida A&M at Ohio State OSU, 95-53 Iowa at Penn State II.L., 71-59 Iowa at Penn State II.L., 79-74 Minnesota at Purdue PUR, 72-55 Michigan St. at Ohio St. (2 OT) MSU, 62-59 Illinois at Indiana Minnesota at Ohio St. (2 OT) MSU, 62-59 Michigan St. at Ohio St. (2 OT) MSU, 62-59 Indiana at Minnesota at Illinois at Indiana IND, 72-63 Michigan at Penn State Minnesota at Illinois at Indiana IND, 72-63 Michigan at Penn State Minnesota at Illinois at Indiana IND, 72-63 Michigan at Ohio State Northwestern Indiana IND, 72-63 Michigan at Penn State Minnesota at Illinois at Minnesota at Illinois at Indiana IND, 72-63 Michigan at Iowa At Purdue II.A, 77-68 Illinois at Minnesota at Illinois at Indiana at Purdue Minnesota at Illinois at Indiana at Purdue PUR, 70-62 Onnecticut at Indiana UCONN, 88-80 Wednesday, March 1 Penn State at Illinois IND, 62-55 Michigan State at Northwestern Indiana at Purdue PUR, 70-62 Onnecticut at Indiana UCONN, 88-80 Wednesday, March 1 Penn State at Illinois III.L, 71-65 Wednesday, March 1 Penn State at Illinois at Minnesota at Purdue PUR, 70-62 Onnecticut at Indiana UCONN, 88-80 Wednesday, March 1 Penn State at Illinois at Purdue PUR, 70-62 Wisconsin at Illinois at Michigan State Indiana At Michigan	Wisconsin at Minnes	ota	WIS, 64-62	-	Ohio State a	t Iowa		IA,	67-62	Wisconsin at Northwestern	NW, 62-51		
Penn State at Northwestern Indiana at Minnesota MINN, 61-42 Indiana at Michigan State MSU, 87-73 Ohio State at Purdue OSU, 80-64 Indiana at Michigan State MSU, 87-73 Ohio State at Purdue OSU, 80-64 Monday, Jan. 30 Florida A&M at Ohio State OSU, 95-53 Iowa at Penn State II.L., 71-59 Iowa at Penn State II.L., 79-74 Minnesota at Purdue PUR, 72-55 Michigan St. at Ohio St. (2 OT) MSU, 62-59 Illinois at Indiana Minnesota at Ohio St. (2 OT) MSU, 62-59 Michigan St. at Ohio St. (2 OT) MSU, 62-59 Indiana at Minnesota at Illinois at Indiana IND, 72-63 Michigan at Penn State Minnesota at Illinois at Indiana IND, 72-63 Michigan at Penn State Minnesota at Illinois at Indiana IND, 72-63 Michigan at Ohio State Northwestern Indiana IND, 72-63 Michigan at Penn State Minnesota at Illinois at Minnesota at Illinois at Indiana IND, 72-63 Michigan at Iowa At Purdue II.A, 77-68 Illinois at Minnesota at Illinois at Indiana at Purdue Minnesota at Illinois at Indiana at Purdue PUR, 70-62 Onnecticut at Indiana UCONN, 88-80 Wednesday, March 1 Penn State at Illinois IND, 62-55 Michigan State at Northwestern Indiana at Purdue PUR, 70-62 Onnecticut at Indiana UCONN, 88-80 Wednesday, March 1 Penn State at Illinois III.L, 71-65 Wednesday, March 1 Penn State at Illinois at Minnesota at Purdue PUR, 70-62 Onnecticut at Indiana UCONN, 88-80 Wednesday, March 1 Penn State at Illinois at Purdue PUR, 70-62 Wisconsin at Illinois at Michigan State Indiana At Michigan				-									
Indiana at Michigan State Ohio State at Purdue OSU, 80-64 Saturday, January 14 Northwestern at Wisconsin ILA, 80-76 Illinois at Purdue PUR, 72-55 Michigan St. at Ohio St. (2 OT) Northwestern at Michigan IND, 62-60 Wednesday, January 17 Illinois at Illinois ILA, 70-72 Northwestern at Michigan Purdue at Penn State Minnesota at Illinois ILA, 70-72 Northwestern at Michigan Pillinois at Illinois Monday, Jan. 30 Florida A&M at Ohio State OSU, 95-53 Tuesday, January 31 Illinois at Wisconsin ILL, 66-51 Wednesday, February 1 Northwestern at Indiana IND, 72-63 Michigan at Penn State Minnesota at Illinois Millinois at Minnesota IIL, 70-72 Minnesota at Illinois Millinois at Minnesota Michigan State at Indiana IND, 72-63 Michigan at Penn State Minnesota at Ohio State Minnesota at Illinois Millinois at Minnesota Millinois Millinois at Minnesota Minnesota at Illinois Michigan State at Indiana IIL, 71-65 Wednesday, January 17 Illinois at Illinois Michigan State at Northwestern Minnesota at Illinois Michigan State at Indiana IND, 72-63 Michigan at Penn State Minnesota at Ohio State Minnesota at Illinois Michigan State at Indiana IND, 72-63 Michigan at Penn State Minnesota at Ohio State Minnesota at Illinois Michigan State at Indiana IIL, 71-65 Wednesday, January 18 Minnesota at Illinois Michigan State at Indiana IIL, 70-65 Wednesday, January 18 Minnesota at Illinois Michigan State at Indiana IIL, 70-65 Wednesday, March 1 Penn State at Illinois at Minnesota Michigan at Penn State Michigan State at Northwestern MSU, 77-62 Connecticut at Indiana UCONN, 88-80 Wednesday, March 4 Wisconsin at Illinois at Michigan Minnesota at Penn State Illinois at Michigan Michigan State Michigan State Minnesota at Northwestern MINN, 77-66 Purdue at Michigan State Minnesota at Penn State Minnesota at Penn State Minnesota at Penn State Minnesota at Northwestern Mi	Wednesday, January	y 11		- 1							0011 64 54		
Ohio State at Purdue OSU, 80-64 Saturday, January 14 Northwestern at Wisconsin Michigan at Illinois MiLL, 79-74 Michigan at Illinois Michigan At Ohio State Monday, January 31 Illinois at Wisconsin Michigan At Ohio State Wednesday, January 15 Michigan St. at Ohio St. (2 OT) MSU, 62-59 Wednesday, January 17 Illinois at Indiana IND, 62-60 Wednesday, January 18 Minnesota at Iowa (3 OT) Northwestern at Michigan Michigan St. at Ohio State Monday, January 31 Illinois at Wisconsin Michigan St. at Ohio St. (2 OT) MSU, 62-59 Wednesday, January 18 Minnesota at Iowa (3 OT) Northwestern at Michigan Michigan St. at a Northwestern MSU, 74-65 Wednesday, January 18 Minnesota at Iowa (3 OT) Northwestern at Michigan Michigan St. at ohio State Michigan St. at a Northwestern MSU, 74-65 Wednesday, January 18 Minnesota at Iowa (3 OT) Northwestern at Michigan Michigan State at Northwestern MSU, 74-65 Wednesday, February 8 Indiana at Wisconsin Michigan State at Illinois Michigan State at Northwestern MSU, 74-65 Wisconsin at Ohio State Wednesday, February 8 Indiana at Wisconsin Michigan State Illinois Michigan State at Northwestern MSU, 74-65 Wednesday, March 1 Penn State at Ilwa Minnesota at Purdue PUR, 70-62 Connecticut at Indiana UCONN, 88-80 Wednesday, March 4 Wisconsin at Iowa Minnesota at Northwestern Indiana at Wisconsin Michigan State Illinois at Michigan Michigan State Minnesota at Northwestern Indiana at Wisconsin Michigan State Minnesota at Northwestern MSU, 74-65 Wednesday, March 4 Wisconsin at Iowa Minnesota at Northwestern Indiana at Michigan Michigan State Indiana at Michigan Minnesota at Northwestern Illinois at Michigan Michigan State at Indiana Michigan State				-	Indiana at M	Iinnesot	a	MINN,	61-42	Michigan at Onio State			
Saturday, January 14 Northwestern at Wisconsin Iowa at Penn State Indiana at Purdue Indiana at Purdue Indiana at Wisconsin at Ohio State Vednesday, January 18 Minnesota at Iowa (3 OT) Northwestern at Michigan Vednesday, January 18 Minnesota at Iowa (3 OT) Northwestern at Michigan Vednesday, February 4 Minnesota at Iowa (3 OT) Northwestern at Michigan Vednesday, February 4 Minnesota at Iowa (3 OT) Northwestern at Michigan Vednesday, January 18 Minnesota at Iowa (3 OT) Northwestern at Michigan Vednesday, January 18 Minnesota at Iowa (3 OT) Northwestern at Michigan Vednesday, January 18 Minnesota at Iowa (3 OT) Northwestern at Michigan Vednesday, January 18 Minnesota at Iowa (3 OT) Northwestern at Michigan Vednesday, February 1 Northwestern at Michigan Northwestern at Northwestern Northwestern at Michigan Northwestern at Michigan Northwestern at Northwestern Northwestern at N		tate		- 1		••							
Saturday, January 14 Northwestern at Wisconsin Lil., 79-74 Minnesota at Purdue PUR, 72-55 Michigan St. at Ohio St. (2 OT) Wednesday, January 17 Illinois at Indiana IND, 62-60 Wednesday, January 18 Minnesota at Iowa (3 OT) Northwestern at Michigan Michigan State Wisconsin at Ohio State Wisconsin at Ohio State Wisconsin at Ohio State Wednesday, February 8 Wisconsin at Ohio State Wednesday, February 8 Wisconsin at Ohio State Northwestern at Michigan MiCH, 68-51 Purdue at Penn State A PSU, 74-54 Wisconsin at Purdue A PSU, 74-54 Wisconsin at Ohio State Wednesday, February 8 Indiana at Wisconsin A Wisco	Ohio State at Purdue		OSU, 80-64	-				OGIL	05.50	lowa at Illiliois	ILL, /1-39		
Northwestern at Wisconsin WIS, 68-52 Iowa at Penn State IIL, 80-76 Michigan at Illinois Michigan at Illinois Michigan at Purdue Purk, 72-55 Michigan State at Purdue IIND, 62-60 Wednesday, January 17 Illinois at Indiana Ind	C-411	4		-	Florida A&I	M at On	10 State	OSU,	95-53	Sunday February 26			
Illinois at Wisconsin at Penn State IA, 80-76 Michigan at Illinois Michigan at Illinois Michigan at Illinois at Wisconsin IIL, 79-74 Minnesota at Purdue PUR, 72-55 Michigan St. at Ohio St. (2 OT) Michigan at Penn State Michigan Michigan Michigan State at Indiana IND, 78-71 Michigan State at Northwestern Indiana at Purdue Penn State at Northwestern Indiana at Purdue Wisconsin at Michigan State Indiana at Michigan Saturday, March 4 Wisconsin at Michigan Minnesota at Northwestern Indiana at Michigan Minnesota at Northwestern Indiana at Michigan Minneso			WIIC (0.52	- 1	Tanadaa Ia		21				WIS 80-74		
Michigan at Illinois Michigan at Illinois Minnesota at Purdue PUR, 72-55 Sunday, January 15 Michigan St. at Ohio St. (2 OT) MSU, 62-59 Michigan St. at Ohio St. (2 OT) MSU, 62-59 Tuesday, January 17 Illinois at Indiana IND, 72-63 Michigan at Penn State MICH, 71-65 Iowa at Purdue IA, 77-68 Minnesota at Iowa (3 OT) Northwestern at Michigan Minnesota at Iowa (3 OT) Northwestern at Michigan Michigan State at Northwestern Michigan State at Northwestern Michigan State at Illinois Michigan State at Northwestern Michigan State at Illinois Michigan State at Northwestern Michigan State at Northwestern Michigan State at Illinois PSU, 66-65 Wednesday, March 1 Penn State at Iowa Ohio State at Northwestern Indiana at Purdue IND, 62-55 Wednesday, March 1 Penn State at Northwestern Indiana at Purdue IND, 62-55 Wednesday, March 2 Wisconsin at Michigan State Wisconsin at Purdue PUR, 70-62 Connecticut at Indiana UCONN, 88-80 Wednesday, March 4 Wisconsin at Iowa Minnesota at Northwestern Illinois at Minnesota Ohio State at Northwestern Indiana at Purdue Wisconsin at Michigan State MSU, 74-65 Saturday, March 2 Wisconsin at Iowa Minnesota at Northwestern Illinois at Michigan State MSU, 74-65 Saturday, March 2 Wisconsin at Iowa Minnesota at Northwestern Illinois at Michigan State MSU, 74-65 Saturday, March 2 Wisconsin at Iowa Minnesota at Northwestern Illinois at Michigan State Indiana at Michigan Michigan State MSU, 77-62 Wednesday, February 8 Indiana at Wisconsin WIS, 72-54 Iowa at Northwestern NW, 51-48 Minnesota at Northwestern NW, 51-49 NSU, 77-62 Wednesday, February 8 Indiana at Wisconsin Alloho NSU, 77-62 Wednesday, February 8 Indiana at Wisconsin Alloho NSU, 77-62 Wednesday, February 8 Indiana at Wisconsin Alloho NSU, 77-65 NSU, 77-65		consin	,	- 1				шт	((51				
Minnesota at Purdue PUR, 72-55 Sunday, January 15 Michigan St. at Ohio St. (2 OT) MSU, 62-59 Saturday, February 4 Minnesota at Indiana MICH, 71-65 Michigan At Purdue Minnesota at Iowa (3 OT) Northwestern at Michigan MICH, 68-51 Penn State at Northwestern MSU, 77-66 Penn State at Illinois PSU, 66-65 Wisconsin at Ohio State MSU, 77-67 MSU, 77-67 MSU, 77-66 Penn State at Northwestern MSU, 77-66 Penn State at Illinois PSU, 66-65 Wisconsin at Purdue PUR, 70-62 Connecticut at Indiana UCONN, 88-80 Wednesday, March 1 Penn State at Northwestern MSU, 77-66 Porn State at Illinois PSU, 66-65 Wisconsin at Purdue PUR, 70-62 Connecticut at Indiana Wisconsin at Iowa Minnesota at Northwestern MSU, 74-65 Saturday, March 2 Wisconsin at Michigan State MSU, 74-65 Saturday, March 4 Wisconsin at Iowa Minnesota at Northwestern Illinois at Minnesota Mindiana at Purdue Wisconsin at Michigan State MSU, 74-65 Saturday, March 4 Wisconsin at Iowa Minnesota at Northwestern Illinois at Minnesota MSU, 74-65 Saturday, March 4 Wisconsin at Iowa Minnesota at Northwestern Illinois at Michigan State Indiana at Michigan Minnesota at Northwestern Illinois at Minnesota MSU, 74-65 Saturday, March 4 Wisconsin at Iowa Minnesota at Northwestern Illinois at Minnesota MSU, 74-65 Saturday, March 4 Wisconsin at Iowa Minnesota at Northwestern Illinois at Minnesota MSU, 75-54 Indiana at Michigan Saturday, March 5 Purdue at Ohio State				-	Illinois at w	isconsin	1	ILL,	00-31	Wifeingan State at Melana	IND, 70-71		
Sunday, January 15 Michigan St. at Ohio St. (2 OT) MSU, 62-59 Tuesday, January 17 Illinois at Indiana IND, 72-63 Michigan at Penn State Iowa at Purdue IIA, 77-68 Wednesday, January 18 Minnesota at Iowa (3 OT) IA, 76-72 Purdue at Penn State PSU, 74-54 Wisconsin at Ohio State OSU, 77-67 Wednesday, February 8 Indiana at Wisconsin at Ohio State OSU, 77-67 Wednesday, February 8 Indiana at Wisconsin WIS, 72-54 Iowa at Northwestern NW, 51-48 Minnesota at Penn State Minnesota IILL, 71-65 Wednesday, March 1 Penn State at Northwestern OSU, 67-53 Indiana at Purdue Penn State Allinois PSU, 66-65 Wisconsin at Purdue PUR, 70-62 Connecticut at Indiana UCONN, 88-80 Wednesday, March 2 Wisconsin at Michigan State Wednesday, March 2 Wisconsin at Michigan State Wednesday, March 4 Wisconsin at Ohio State Northwestern Indiana at Wisconsin WIS, 72-54 Iowa at Northwestern NW, 51-48 Minnesota at Penn State Minnesota IILL, 71-65 Wednesday, March 1 Penn State at Northwestern MSU, 77-66 Purdue at Hidiana UCONN, 88-80 Wednesday, February 8 Indiana at Wisconsin WIS, 72-54 Iowa at Northwestern NW, 51-48 Minnesota at Ohio State Wednesday, March 4 Wisconsin at Iowa Minnesota Thursday, March 4 Wisconsin at Iowa Minnesota at Northwestern Illinois at Michigan State Indiana at Michigan State Indiana at Michigan State Indiana at Ohio State Thursday, February 9				- 1	Wodnosdov	Fohmu	ow: 1			Tuesday, February 28			
Sunday, January 15 Michigan St. at Ohio St. (2 OT) MSU, 62-59 Tuesday, January 17 Illinois at Indiana IND, 62-60 Wednesday, January 18 Minnesota at Iowa (3 OT) IA, 76-72 Northwestern at Michigan MICH, 68-51 Purdue at Penn State PSU, 74-54 Wisconsin at Ohio State OSU, 67-53 Michigan at Iowa IA, 94-66 Wednesday, January 18 Minnesota at Iowa (3 OT) IA, 76-72 Northwestern at Michigan MICH, 68-51 Purdue at Penn State PSU, 74-54 Wisconsin at Ohio State OSU, 67-53 Michigan at Iowa IA, 94-66 Michigan State at Northwestern MSU, 77-66 Penn State at Illinois PSU, 66-65 Wisconsin at Purdue PUR, 70-62 Connecticut at Indiana UCONN, 88-80 Wednesday, February 8 Indiana at Wisconsin WIS, 72-54 Iowa at Northwestern NW, 51-48 Minnesota at Penn State MINN, 77-66 Purdue at Michigan State Thursday, February 9 Wednesday, March 1 Penn State at Iowa IA, 94-66 OSU, 67-53 Indiana at Purdue Purdue PUR, 70-62 Wisconsin at Michigan State MSU, 74-65 Saturday, March 4 Wisconsin at Iowa Minnesota at Northwestern Illinois at Michigan State Indiana at Michigan State Indi	Willinesota at 1 uruue		1 UK, 72-33	-				IND '	72-63		ILL, 71-65		
Michigan St. at Ohio St. (2 OT) MSU, 62-59 Tuesday, January 17 Illinois at Indiana IND, 62-60 Wednesday, January 18 Minnesota at Iowa (3 OT) IA, 76-72 Northwestern at Michigan PSU, 74-54 Wisconsin at Ohio State OSU, 57-53 Michigan State at Northwestern MSU, 77-66 Penn State at Northwestern MSU, 77-66 Wisconsin at Purdue PEN, 70-62 Connecticut at Indiana UCONN, 88-80 Wednesday, March 1 Penn State at Iowa Ohio State at Northwestern Indiana at Purdue IND, 62-55 Thursday, March 2 Wisconsin at Michigan State MSU, 74-65 Wisconsin at Iowa Minnesota at Iowa Minnesota at Visconsin WIS, 72-54 Iowa at Northwestern Minnesota at Penn State Minnesota at Ohio State Saturday, March 2 Wisconsin at Iowa Minnesota at Northwestern Mindian at Wisconsin at Michigan State Saturday, March 2 Wisconsin at Iowa Mindiana at Michigan Michigan State Mindiana at Michigan Michigan State Mindiana at Michigan Michigan State Michigan State Mindiana at Northwestern NWS, 77-62 Wisconsin at Iowa Mindiana at Michigan Michigan State Mindiana at Northwestern NWS, 77-65	Sunday January 15			-							, ,		
Tuesday, January 17 Illinois at Indiana IND, 62-60 Wednesday, January 18 Minnesota at Iowa (3 OT) Northwestern at Michigan Purdue at Penn State Wisconsin at Ohio State OSU, 77-67 Wednesday, February 4 Minnesota at Ohio State Michigan State at Northwestern Penn State at Illinois Michigan State at Northwestern Penn State at Ilowa Michigan State at Northwestern Penn State at Ilowa Michigan at Iwa Michigan State at Northwestern Penn State at Ilowa OSU, 67-53 Indiana at Purdue Wisconsin at Michigan State Wisconsin at Michigan State Wisconsin at Ohio State Wednesday, February 8 Indiana at Wisconsin Wisconsin at Ilowa Michigan State Wisconsin at Ilowa Minnesota at Northwestern Illinois at Michigan State Indiana at Michigan State Indiana at Michigan Minnesota at Northwestern Illinois at Michigan State Indiana at Michigan Minnesota at Northwestern Illinois at Michigan State Indiana at Michigan Minnesota at Northwestern Illinois at Michigan Michigan State Indiana at Michiga			Γ) MSH 62-59	- 1			iaic			Wednesday, March 1			
Illinois at Indiana IND, 62-60 Wednesday, January 18 Minnesota at Iowa (3 OT) Northwestern at Michigan Purdue at Penn State Wisconsin at Ohio State OSU, 67-53 Michigan at Iowa Michigan State at Northwestern PSU, 74-54 Wisconsin at Ohio State OSU, 77-67 Wisconsin at Ohio State OSU, 67-53 Minnesota at Ohio State OSU, 77-66 Penn State at Illinois PSU, 66-65 Wisconsin at Purdue PUR, 70-62 Connecticut at Indiana UCONN, 88-80 Wednesday, February 8 Indiana at Wisconsin Wisconsin at Ohio State Wisconsin at Ohio State Wednesday, February 8 Indiana at Wisconsin Wisconsin at Iowa Minnesota at Northwestern NW, 51-48 Minnesota at Penn State Minnesota at Penn State Minnesota at Penn State Minnesota at Northwestern MSU, 74-65 Saturday, March 4 Wisconsin at Iowa Minnesota at Northwestern Illinois at Michigan State Indiana at Wichigan State Indiana at Purdue IND, 62-55 Thursday, March 2 Wisconsin at Michigan State MSU, 74-65 Saturday, March 4 Wisconsin at Iowa Minnesota at Northwestern Illinois at Michigan State Indiana at Purdue In	Whengan St. at Onio	Dt. (2 O	1) 11150, 02 37	- 1	10 wa at 1 are	auc		17 1,	77 00		IA, 65-38		
Illinois at Indiana IND, 62-60 Wednesday, January 18 Minnesota at Iowa (3 OT) Northwestern at Michigan Purdue at Penn State Wisconsin at Ohio State OSU, 67-53 Michigan at Iowa IA, 94-66 Michigan State at Northwestern PSU, 74-54 Wisconsin at Ohio State OSU, 77-67 Wednesday, February 8 Indiana at Wisconsin at Northwestern NW, 51-48 Minnesota at Penn State Minnesota at Penn State Minnesota at Northwestern Minnesota at Northwestern Minnesota at Penn State Minnesota at Northwestern Minnesota at Ohio State	Tuesday, January 1	7		-	Saturday, F	ehruar	v 4			Ohio State at Northwestern	OSU, 56-53		
Wednesday, January 18 Minnesota at Iowa (3 OT) Northwestern at Michigan Purdue at Penn State Wisconsin at Ohio State Michigan state at Northwestern PSU, 74-54 OSU, 77-67 Wednesday, February 8 Indiana at Wisconsin Michigan State Michigan State at Northwestern PSU, 74-65 Wisconsin at Purdue PUR, 70-62 Connecticut at Indiana UCONN, 88-80 Wednesday, February 8 Indiana at Wisconsin Minnesota at Penn State Indiana at Michigan Minnesota at Penn State Minnesota at Penn State Indiana at Michigan Minnesota at Penn State Minnesota at Penn State Minnesota at Penn State Indiana at Michigan Minnesota at Penn State Minnesota at Penn State Indiana at Michigan Michigan State Michigan Stat		•	IND 62-60	- 1				OSU	67-53				
Wednesday, January 18 Minnesota at Iowa (3 OT) Northwestern at Michigan Purdue at Penn State Wisconsin at Ohio State Michigan State at Northwestern Penn State at Illinois Penn State at Northwestern Penn State at Northwestern Penn State at Northwestern Penn State at Illinois Penn State at Northwestern Penn State at Northwestern Penn State at Illinois Penn State at Northwestern Purdue Purdue Penn State at Northwestern Purdue Penn State at Northwestern Purdue Penn State at Northwestern Purdue Visconsin at Michigan State Wisconsin at Michigan State Northwestern Illinois at Michigan State Indiana at Mich	IIIIII W III		11.2, 02 00	- 1									
Minnesota at Iowa (3 OT) Northwestern at Michigan Purdue at Penn State Wisconsin at Ohio State Penn State at Illinois PSU, 66-65 Wisconsin at Purdue Connecticut at Indiana Wednesday, February 8 Indiana at Wisconsin Iowa at Northwestern Minnesota at Penn State Minnesota at Michigan State MSU, 74-65 Saturday, March 4 Wisconsin at Michigan State Minnesota at Northwestern Illinois at Michigan State Indiana at Michigan Minnesota at Penn State Indiana at Michigan Minnesota at Penn State Indiana at Michigan Minnesota at Northwestern Minnesota at Penn State Indiana at Michigan Minnesota at Northwestern MSU, 74-65 Saturday, March 4 Wisconsin at Michigan State Indiana at Michigan Minnesota at Northwestern Illinois at Michigan Michigan State Indiana at Michigan Minnesota at Northwestern Illinois at Michigan Minnesota at Northwestern Illinois at Michigan Minnesota at Michigan Minnesota at Northwestern Illinois at	Wednesday, January	v 18		-			orthwestern			Thursday, March 2			
Northwestern at Michigan Purdue at Penn State Wisconsin at Ohio State Wisconsin at Ohio State Wisconsin at Purdue PUR, 70-62 UCONN, 88-80 Wednesday, February 8 Indiana at Wisconsin Iowa at Northwestern Minnesota at Penn State Minnesota at Penn State Purdue at Michigan State Wisconsin at Purdue PUR, 70-62 UCONN, 88-80 Saturday, March 4 Wisconsin at Iowa Minnesota at Northwestern Illinois at Michigan State Indiana at Michigan Sunday, March 5 Purdue at Ohio State Thursday, February 9			IA. 76-72	- 1						Wisconsin at Michigan State	MSU, 74-65		
Purdue at Penn State Wisconsin at Ohio State PSU, 74-54 OSU, 77-67 Wednesday, February 8 Indiana at Wisconsin Iowa at Northwestern Minnesota at Penn State Purdue at Michigan State Thursday, February 9 Connecticut at Indiana UCONN, 88-80 Wisconsin at Iowa Minnesota at Northwestern Illinois at Michigan State Indiana at Michigan Saturday, March 4 Wisconsin at Iowa Minnesota at Northwestern Illinois at Michigan Sunday, March 5 Purdue at Ohio State Thursday, February 9			,	- 1				,					
Wisconsin at Ohio State Wednesday, February 8 Indiana at Wisconsin Iowa at Northwestern Minnesota at Penn State Minnesota at Penn State Purdue at Michigan State Wisconsin at Iowa Minnesota at Northwestern Illinois at Michigan State Indiana at Michigan Sunday, March 5 Purdue at Ohio State Thursday, February 9		8		-						Saturday, March 4			
Wednesday, February 8 Indiana at Wisconsin Iowa at Northwestern Minnesota at Penn State Minnesota at Penn State Purdue at Michigan State Thursday, February 9 Minnesota at Northwestern Illinois at Michigan State Indiana at Michigan Minnesota at Northwestern Illinois at Michigan State Indiana at Michigan Sunday, March 5 Purdue at Ohio State	Wisconsin at Ohio St	ate		- 1				,		Wisconsin at Iowa			
Indiana at Wisconsin WIS, 72-54 Iowa at Northwestern NW, 51-48 Minnesota at Penn State MINN, 77-66 Purdue at Michigan State MSU, 77-52 Thursday, February 9 Illinois at Michigan State Indiana at Michigan Sunday, March 5 Purdue at Ohio State			,		Wednesday	, Februa	ary 8						
Iowa at Northwestern NW, 51-48 Minnesota at Penn State MINN, 77-66 Purdue at Michigan State MSU, 77-52 Thursday, February 9 Indiana at Michigan Sunday, March 5 Purdue at Ohio State								WIS,	72-54				
Minnesota at Penn State MINN, 77-66 Purdue at Michigan State MSU, 77-52 Thursday, February 9 Minnesota at Penn State MINN, 77-66 MSU, 77-52 Sunday, March 5 Purdue at Ohio State					Iowa at Nor	thweste	rn			Indiana at Michigan			
Purdue at Michigan State MSU, 77-52 Sunday, March 5 Purdue at Ohio State Thursday, February 9					Minnesota a	t Penn S	State						
Purdue at Ohio State Thursday, February 9													
										Purdue at Ohio State			
Ohio State at Michigan OSU, 94-85													
				•	Ohio State a	t Michig	gan	OSU, 9	94-85 I				