

20-10 Overall, 11-8 Big Ten

3 FINAL FOURS | 8 BIG TEN CHAMPIONSHIPS | 2 BIG TEN TOURNAMENT TITLES | 26 NCAA TOURNAMENTS

#18/18 IOWA (20-10, 11-8) at #23/22 ILLINOIS (20-10, 12-7) March 8, 2020 // Champaign, Illinois // State Farm Center // 6 p.m. CT

IOWA HAWKEYES

Pos.	No.	Name	Ht.	Wt.	Yr.	Hometown	Statistical Summary		
G	1	Joe Toussaint	6-0	185	Fr.	Bronx, N.Y.	6.2 ppg, 2.0 rpg, 2.9 apg		
G	30	Connor McCaffery	6-5	205	RS-So.	Iowa City, Iowa	6.1 ppg, 4.0 rpg, 3.9 apg		
G	5	CJ Fredrick	6-3	195	RS-Fr.	Cincinnati, Ohio	10.5 ppg, 1.9 rpg, 2.75 apg		
F	10	Joe Wieskamp	6-6	210	So.	Muscatine, Iowa	14.3 ppg, 6.1 rpg, 1.5 apg		
C	55	Luka Garza	6-11	260	Jr.	Washington, D.C.	23.7 ppg, 9.9 rpg, 1.7 bpg		
Head	Head Coach: Fran McCaffery (Penn, 1979); 10th Season at Iowa (194-142); 23rd Season Overall (445-319)								

ILLINOIS FIGHTING ILLINI

Pos.	No.	Name	Ht.	Wt.	Yr.	Hometown	Statistical Summary		
G	11	Ayo Dosunmu	6-5	185	So.	Chicago, III.	16.6 ppg, 4.2 rpg, 3.2 apg		
G	1	Trent Frazier	6-2	175	Jr.	Wellington, Fla.	9.1 ppg, 2.3 rpg, 2.0 apg		
G	20	Da'Monte Williams	6-3	210	Jr.	Peoria, III.	2.6 ppg, 3.7 rpg, 1.3 apg		
G	10	Andre Feliz	6-2	195	Sr.	Guachupita, D.R.	10.9 ppg, 5.2 rpg, 2.9 apg		
С	21	Kofi Cockburn	7-0	290	Fr.	Kingston, Jamaica	13.4 ppg, 8.8 rpg, 1.4 bpg		
Head	Head Coach: Brad Underwood (Kansas State, 1986): Third Season at Illinois (46-49): Seventh Season Overall (155-76)								

REGULAR SEASON FINALE STORYLINES

- Sunday's winner between Iowa-Illinois will earn the No. 4 seed at the Big Ten Tournament.
- lowa has won five straight games over Illinois, its longest win streak in the series since 1986-88 (five games). The Hawkeyes' longest win streak over Illinois is six (1975-77).
- lowa has seven victories over ranked opponents, the most by an lowa team since 2006 (8) and are the most by any team in the country this season, entering this weekend.
- Iowa has six victories away from Iowa City (four true road wins), fifth most in the Big Ten behind Michigan State (10), Michigan (8), Maryland (8), and Penn State (7).
- The Hawkeyes own nine Quad 1 wins and four Quad 2 victories. The 13 combined victories tie Penn State, Maryland, and Michigan State for the most among Big Ten teams.
- Fran McCaffery has guided Iowa to 20 wins or more in six of the last eight seasons. He has led lowa to Big Ten upper division finishes seven of the last eight seasons. Only Michigan State (8) has more first division finishes than Iowa (7) and Wisconsin (7) since the 2013 season.
- Luka Garza has scored 20+ points in 15 straight Big Ten games, breaking the school's 49-year old record. The 15-game streak is the most in the Big Ten since Glenn Robinson accomplished the feat in 1994. Garza has scored 20+ points in 18-of-19 Big Ten games this season. His 712 points are the most in a single-season by any lowa player.
- Luka Garza is three rebounds from totaling 700+ points, 300+ rebounds, 50+ blocks and 35+ 3-pointers this season. The last three D-I players to do that in a season: Frank Kaminsky (2014-15); Michael Beasley (2007-08); Kevin Durant (2006-07).
- Joe Wieskamp has made his last 20 free throw attempts, dating back to Feb. 13.
- National Player of the Year candidate Luka Garza is one of only two players nationally to average better than 23 points and nine rebounds per game. Garza ranks first in the Big Ten in scoring (23.7 ppg), third in double-doubles (15), and fourth in rebounding (9.9 rpg).
- Luka Garza (23.7) and Joe Wieskamp (14.3) combine to average 38 points per game, which is the fifth best Division I scoring duo in the country.
- The Hawkeyes have won 10 or more Big Ten games five of the last six seasons.
- Connor McCaffery is the only player in the country with 115+ assists and less than 30 turnovers. He also leads the country in assist-to-turnover ratio (4.46).
- Iowa leads the Big Ten in scoring offense (77.8); the Hawkeyes led the conference in scoring two of the last six previous seasons, including last year. In Big Ten games only, Iowa leads the league in scoring (76.2) and assists (16.7).

2019-20 SCHEDULE/RESULTS

<u>Date</u>	Opponent (1V)	<u>IIme</u>
Nov. 8	SIU Edwardsville	W, 87-60
Nov. 11	DePaul ^	L, 78-93
Nov. 15	Oral Roberts	W, 87-74
Nov. 21	North Florida \$	W, 83-68
Nov. 24	Cal Poly \$	W, 85-59
Nov. 28	vs. #12/12 Texas Tech #	W, 72-61
Nov. 29	vs. San Diego State #	L, 73-83
Dec. 3	at Syracuse %	W, 68-54
Dec. 6	at #4/5 Michigan	L, 91-103
Dec. 9	Minnesota	W, 72-52
Dec. 12	at Iowa State +	W, 84-68
Dec. 21	vs. Cincinnati *	W, 77-70
Dec. 29	Kennesaw State	W, 93-51
Jan. 4	vs. #21/21 Penn State ~	L, 86-89
Jan. 7	at Nebraska	L, 70-76
Jan. 10	#12/14 Maryland	W, 67-49
Jan. 14	at Northwestern	W, 75-62
Jan. 17	#19/20 Michigan	W, 90-83
Jan. 22	#24/25 Rutgers	W, 85-80
Jan. 27	Wisconsin	W, 68-62
Jan. 30	at #15/15 Maryland	L, 72-82
Feb. 2	#19/19 Illinois	W, 72-65
Feb. 5	at Purdue	L, 68-104
Feb. 8	Nebraska	W, 96-72
Feb. 13	at Indiana	L, 77-89
Feb. 16	at Minnesota	W, 58-55
Feb. 20	#25/24 Ohio State	W, 85-76
Feb. 25	at #24/24 Michigan State	L, 70-78
Feb. 29	#16/14 Penn State	W, 77-68
March 3	Purdue	L, 68-77
March 8	at #23/22 Illinois (BTN)	6 p.m.

all times listed are central

^ -- Gavitt Games - Iowa City

\$ -- Las Vegas Invitational Preliminary Game

-- Las Vegas Invitational - Las Vegas

% -- Big Ten/ACC Challenge

+ -- Iowa Corn Cy-Hawk Series

* -- Chicago Legends - Chicago (United Center)

~ -- played at The Palestra - Philadelphia

PRONUNCIATION GUIDE

Michael BaerBEA	R
Bakari Evelynbuh-CAR-ee EVE-uh-ly	n
Luka Garza LOU-ku	h
Ryan KrienerKREE-ne	er
Jack Nunge NONE-jee (rhymes with bunge	2)
Cordell PemslPEM-su	Ш
Joe Toussainttwo-SAHN	Т
Joe Wieskamp WEEZ-cam	р

MULTIMEDIA GAME INFORMATION

TELEVISION

BTN

MOBILE APPS/ONLINE

FOX SPORTS APP

Kevin Kugler (PxP) Shon Morris (analyst) Olivia Dekker (sideline)

- Hawkeye Radio Network
- XM 83 / Sirius 83

Gary Dolphin (PxP) Bob Hansen (analyst)

LIVE STATISTICS

• Sidearm

hawkeyesports.com









INSIDE TH	ie num.	BERS
	IOWA	ILL
Scoring Average	77.8	72.0
Scoring Defense	72.1	64.9
Scoring Margin	+5.7	+7.1
FG%	.449	.441
FG% Defense	.428	.413
FT%	.744	.731
3-PT FG%	.344	.310
3-PT FG% Defense	.322	.328
Rebound Margin	+2.2	+7.8
Assists Per Game	17.3	13.0
Turnovers Per Game	12.2	12.4
Steals Per Game	6.4	4.8
Blocks Per Game	3.9	2.9

Charle Day Cours		12.2		12.4		
Steals Per Game	6.4		4.8			
Blocks Per Gam	e	3.9			2.9	
MISCE	TTE	a Ma	iie e	47/147	c	
MILJUL	777	3110	<i></i>			
Double-Figure Sco	oring Ga	mes				
Player		17-18	18-19	19-20	Career	
Luka Garza		20	20	29	69	
Jordan Bohannon		22	20	4	63	
Joe Wieskamp			21	24	45	
Bakari Evelyn Cordell Pemsl	15	8		2 1	38 24	
Ryan Kriener	15 2	2	7	8	22	
CJ Fredrick				13	13	
CJ Fredrick Jack Nunge		7		2	9	
Connor McCaffery	/		3	5	8	
Joe Toussaint				7	7 1	
Riley Till			1		1	
20-Point Scoring (Games					
Plaver	16-17	17-18	18-19	19-20	Career	
Luka Garza		4			36	
Jordan Bohannon	5	8	3	1	17	
Luka Garza Jordan Bohannon Joe Wieskamp CJ Fredrick			4	5 3	9	
Ryan Kriener				1	1	
Nyan Michel				-	-	
Double-Figure Re	boundir	ng Game	es	40.55		
Double-Figure Re Player Luka Garza	16-17	17-18	18-19	19-20 15	Career 21	
Joe Wieskamp			1	3	4	
Cordell Pemsl	2	1			3	
Ryan Kriener			1		1	
				1	1	
Connor McCaffery	/			1	1	
Double-Doubles						
Player Luka Garza	16-17	17-18	18-19	19-20	Career	
Luka Garza		4	1	15	20	
Tordan Bohannon	3	3			6	
Joe Wieskamp Cordell Pemsl			1	3	4	
Cordell Pemsi	1			1	1	
Jack Nunge Ryan Kriener			1		1	
			_		_	
4+ Three-Pointer	Games.					
Player	16-17	17-18			Career	
Jordan Bohannon	0	14	7 6	2	31 9	
Joe Wieskamp CJ Fredrick				1	1	
Luka Garza				1	1	
El Assista Carr						
5+ Assists Games. Player		17-18	18-19	19-20	Career	
Jordan Bohannon		22	11	1	54	
Connor McCaffery			9	7	16	
CJ Fredrick				7	7	
Bakari Evelyn Joe Toussaint		1		3	4	
Joe loussaint Joe Wieskamp Cordell Pemsi			1	4 2	4	
Cordell Pemsl	1	1			2	
Ryan Kriener			1		1	
3+ Steals Games		17.10	10.10	10.20	C	
Player Connor McCaffery	16-17	17-18	18-19 1	19-20 5	Career 6	
Jordan Bohannon		3	1		4	
Joe Wieskamp				4	4	
Cordell Pemsi		2			2	
Jack Nunge		2			2	
Luka Garza Joe Toussaint		1		1 1	2 1	
JOC TOUSSAITT				1	1	
3+ Blocks Games.						
Player	16-17	17-18	18-19	19-20	Career	
Luka Garza Ryan Kriener	2	4	1 1	8 2	13 5	
Ryan Kriener Jack Nunge		2			2	
Cordell Pemsl	1				1	

MARGIN OF VICTORY/DEFEAT												
Points	1	2	3	4	5	6	7	8	9	10+	15+	20+
Wins	0	0	1	0	1	1	3	0	2	4	2	5
Losses	0	0	1	0	0	1	0	2	0	4	1	1

THE SETTING

No. 18/18 Iowa (20-10, 11-8) will face No. 23 Illinois (20-10, 12-7) on Sunday in the regular season finale. Tipoff is set for 6 p.m. (CT) at the State Farm Center in Champaign, Illinois. Sunday will be Iowa's 12th game of the season against an AP Top 25 (7-4), including four of the last five to conclude the regular season.

ON THE AIR

Radio: Iowa games are broadcast on the Hawkeye Radio Network. Gary Dolphin handles the play-by-play, along with color commentator Bob Hansen. The network includes more than 40 stations that blanket the state of Iowa and include portions of Illinois, Nebraska, Minnesota, Missouri and Wisconsin.

TV: Sunday's contest will be televised nationally on BTN. Kevin Kugler, Shon Morris, and Olivia Dekker will call the action.

HAWKEYES LOSE HOME FINALE TO PURDUE

Purdue snapped Iowa's 13-game home win streak with a 77-68 victory on Tuesday at Carver-Hawkeye Arena in Iowa City. The loss was the Hawkeyes' only home setback in Big Ten play.

- The 13-game win streak is the second longest in a single-season in Carver-Hawkeye Arena history (17 in 2006). The Hawkeyes were the last team to lose a Big Ten home game this year.
- Luka Garza's free throw with 16:47 remaining in the second half was point No. 700. Garza became the first Hawkeye in program history to register 700 points in a season, breaking John Johnson's 50-year old single-season record of 699 points in 1970.
- Garza recorded his team-leading 15th double-double (26 points, 12 rebounds). The junior center surpassed Peter Jok, Greg Brunner, Don Nelson, and Andre Woolridge for 12th on Iowa's all-time scoring chart. Garza surpassed 20 points for the 15th consecutive Big Ten game, posted his NCAA-leading 12th 20-point/10-rebound performance, and seventh 25-point/10-rebound effort of the season.
- Purdue outrebounded Iowa by 14, and scored 20 second-chance points after grabbing 21 offensive rebounds. The Boilermakers also netted 25 points off 15 Hawkeye turnovers.
- Tuesday was the final home game for seniors Ryan Kriener, Riley Till, and Bakari Evelyn.
- Purdue was led by senior Evan Boudreaux (14 points, 14 rebounds), Eric Hunter Jr. (19 points, 3 steals), and Jahaad Proctor (12 points).

ALL-TIME SERIES RECORDS

Illinois holds an 85-76 advantage in the series. The Hawkeyes have won five straight over the Illini, including this season's earlier meeting, 72-65, in Iowa City on Feb. 2.

Illinois holds a 62-17 advantage in games played in Champaign. Iowa has won three of the last four meetings at the State Farm Center, including its last visit on Jan. 11, 2018 (104-87 in overtime).

	2019-20 IOWA HAWKEYES ROSTER									
No.	Name	Pos.	Ht.	Wt.	Yr.	Hometown (Last School)				
0	Michael Baer	F	6-7	205	Jr.	Bettendorf, Iowa (Bettendorf)				
1	Joe Toussaint	G	6-0	185	Fr.	Bronx, New York (Cardinal Hayes)				
2	Jack Nunge	F	6-11	245	RS-So.	Newburgh, Ind. (Castle)				
3	Jordan Bohannon	G	6-1	185	Sr.	Marion, Iowa (Linn-Mar)				
4	Bakari Evelyn	G	6-2	180	RS-Sr.	Detroit, Mich. (Nebraska/Valparaiso)				
5	CJ Fredrick	G	6-3	195	RS-Fr.	Cincinnati, Ohio (Covington Catholic)				
10	Joe Wieskamp	G	6-6	210	So.	Muscatine, Iowa (Muscatine)				
13	Austin Ash	G	6-3	175	RS-So.	Cedar Rapids, Iowa (Mount Vernon)				
15	Ryan Kriener	F	6-10	255	Sr.	Spirit Lake, Iowa (Spirit Lake)				
20	Riley Till	F	6-7	200	RS-Jr.	Dubuque, Iowa (Wahlert)				
22	Patrick McCaffery	F	6-9	190	Fr.	Iowa City, Iowa (West)				
24	Nicolas Hobbs	G	6-2	200	Jr.	Chicago, III. (Fenwick)				
30	Connor McCaffery	G	6-5	205	RS-So.	Iowa City, Iowa (West)				
35	Cordell Pemsl	F	6-9	248	RS-Jr.	Dubuque, Iowa (Wahlert)				
51	Aidan Vanderloo	G	6-2	190	Fr.	Sioux City, Iowa (Sioux City East)				
55	Luka Garza	C	6-11	260	Jr.	Washington, D.C. (Maret)				

Head Coach: Fran McCaffery

Assistant Coaches: Kirk Speraw, Sherman Dillard, Billy Taylor



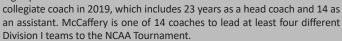


<u>HEAD COACH FRAN McCAFFERY</u>

Fran McCaffery, who is signed through the 2023 season, is in his 10th season as the head basketball coach at the University of Iowa and his 24th year overall as a college head coach. McCaffery has reached the 20-win plateau eight of the last 12 seasons, including four of the last six years.

McCaffery spent five seasons (2005-10) as the head coach at Siena, six years at UNC-Greensboro (1999-2005) and three seasons at Lehigh (1985-88) before joining the Hawkeyes.

McCaffery has three decades of Division I coaching experience. He concluded his 37th season as a



McCaffery, 59, holds a career mark of 445-319 (.582) and guided his teams to 12 postseason appearances (nine NCAA & four NIT). He is 194-142 (.577) at lowa; the second winningest coach in program history. Mc-Caffery led Iowa to NCAA Tournament wins in three of the last five years (2015, 2016, and 2019).

Since taking over the Iowa program in 2010, the Hawkeyes have earned seven postseason tournament berths (4 NCAA, 3 NIT). McCaffery coached lowa to 25 victories in 2013, equaling the second-most win total in program history. McCaffery has guided seven different Hawkeyes to all-conference honors, including four straight first team honorees (2014-17). The last time lowa had four consecutive first-team all-league honorees was 1945-48.

McCaffery has posted upper division finishes in six of the last seven seasons at Iowa and 18 of 23 seasons as a head coach. He has posted 20 wins or more nine of the last 13 seasons, including five of the last seven years at Iowa (2013, 2014, 2015, 2016, and 2019). Iowa's 163 victories between 2013-19 are the most over an eight-year span at lowa since 1987-94.

McCaffery and the Hawkeyes have made Carver-Hawkeye Arena one of the most feared arenas to play nationally. Fans have embraced McCaffery and his team's style of play with attendance increasing by more than 50 percent since 2010. The Hawkeyes boast a 96-27 (.780) home record the last seven seasons, which includes a school-record 18 wins in 2014.

McCaffery's five years at Siena were the best in its 70-year history. He led the Saints on an incredible run that ended with three straight Metro Atlantic Athletic Conference championships and NCAA Tournament appearances.

McCaffery's Saints owned a 112-51 (.687) record in his five years with the program. He guided the Saints to four consecutive 20-win seasons. McCaffery's achievements earned the head coach Siena Hall of Fame recognition in 2017.

The 2009 MAAC Coach of the Year and 2010 District I Coach of the Year is the third winningest coach, by percentage, in league history (68-22, .756). He is the only coach to guide a MAAC program to two NCAA Tournament wins. McCaffery led his 2008 and 2009 teams to first round NCAA Tournament victories over Vanderbilt and Ohio State, respectively.

In his final two seasons at Siena, he coached the Saints to back-to-back 27-win campaigns and boasted a combined 39-3 (.929) record against MAAC opponents, which included MAAC Tournament contests.

McCaffery began his coaching career as an assistant at Penn (1982-83) and Lehigh (1983-85). After three seasons as head coach at Lehigh, he spent 11 seasons as an assistant at Notre Dame (1988-99).

McCaffery played basketball at Wake Forest his freshman year (1977-78) and then concluded his collegiate playing career at Penn his final three seasons (1979-82).

He earned his B.S. degree in Economics from The Wharton School (Penn) in 1982. McCaffery also earned a Master of Education from Lehigh in 1985.

COACHING HONORS

NABC District I Coach of the Year, 2009-10 MAAC Coach of the Year, 2008-09

HEAD COACHING EXPERIENCE

Lehigh (1985-88):	49-39 (.557); 8-6 (.571) League
UNC-Greensboro (1999-05)	90-87 (.508); 49-47 (.510) League
Siena (2005-10)	112-51 (.687); 68-22 (.756) League
Iowa (2010-present):	194-142 (.577); 89-94 (.486) League

THE McCAFFERY FILE

Born: May 23, 1959

Philadelphia, Pennsylvania Hometown:

High School: LaSalle, 1977

B.S. in Economics, The Wharton School (Penn), 1982 College:

Master of Education, Lehigh, 1985

Family: Wife, Margaret

Sons, Connor, Patrick and Jonathan Francis

Daughter, Marit Katherine

Brother, Jack (sportswriter in Philadelphia area)

Coaching Honors

MAAC Coach of the Year, 2009

NABC District I Coach of the Year, 2009-10

Coaching History (36 years)

1982-83	Assistant Coach, Penn
1983-85	Assistant Coach, Lehigh
1985-88	Head Coach, Lehigh

1988-99 Assistant Coach, Notre Dame Head Coach, UNC-Greensboro 1999-05

2005-10 Head Coach, Siena

2010-present Head Coach, University of Iowa

Coaching Chart

Overall (23 seasons): 445-319 (.582) At Iowa (nine seasons): 194-142 (.577) At Siena (five seasons): 112-51 (.688) At UNCG (six seasons): 90-87 (.508) At Lehigh (three seasons): 49-40 (.551) NCAA Tournament (nine appearances*): 5-8

NIT (four appearances): 6-4

*McCaffery is the first coach to bring three different programs from one-bid leagues to the NCAA Tournament (conferences that sent just one team the year his program advanced).

McCaffery in Postseason Play

1988	NCAA Tournament Lehigh
1989	NCAA Tournament Notre Dame
1990	NCAA Tournament Notre Dame

1992 NIT - - Notre Dame NIT - - Notre Dame 1997

2001 NCAA Tournament -- UNC-Greensboro

2002 NIT - - UNC-Greensboro 2008 NCAA Tournament -- Siena 2009 NCAA Tournament -- Siena 2010 NCAA Tournament -- Siena

2012 NIT -- Iowa 2013 NIT -- Iowa

2014 NCAA Tournament -- Iowa 2015 NCAA Tournament -- Iowa 2016 NCAA Tournament -- Iowa

2017 NIT -- Iowa

2019 NCAA Tournament -- Iowa

Playing Experience

Wake Forest, 1977-78 Penn, 1979-82







Big Ten Standings/Schedule

Team	Big Ten	Pct.	Overall	Pct.
Maryland	13-6	.684	23-7	.767
Michigan State	e 13-6	.684	21-9	.700
Wisconsin	13-6	.684	20-10	.667
Illinois	12-7	.632	20-10	.667
Penn State	11-8	.579	21-9	.700
Ohio State	11-8	.579	21-9	.700
IOWA	11-8	.579	20-10	.667
Rutgers	10-9	.526	19-11	.633
Michigan	10-9	.526	19-11	.633
Purdue	9-10	.474	16-14	.533
Indiana	9-10	.474	19-11	.633
Minnesota	7-12	.368	13-16	.448
Northwestern	2-17	.105	7-23	.233
Nebraska	2-17	.105	7-23	.241

Saturday, March 7

Wisconsin at Indiana, 11 a.m. Rutgers at Purdue, 1 p.m. Penn State at Northwestern, 3 p.m.

Sunday, March 8

Michigan at Maryland, 11 a.m. Nebraska at Minnesota, Noon Ohio State at Michigan State, 3:30 p.m. IOWA at Illinois, 6 p.m.

All times are central

	National 1	Rank	ings
AP F	Poll	USA	Today Poll
Mar	ch 2	Mar	ch 2
1.	Kansas	1.	Kansas
2.	Gonzaga	2.	Gonzaga
3.	Dayton	3.	Dayton
4.	Baylor	4.	Baylor
5.	San Diego State	5.	San Diego Sta
6.	Kentucky	6.	Kentucky
7.	Florida State	7.	Seton Hall
8.	Seton Hall	8.	Florida State
9.	Maryland	9.	Maryland
10.	Louisville	10.	Louisville
11.	Creighton	11.	Duke
12.	Duke	12.	Villanova
13.	Oregon	13.	Oregon
14.	Villanova	14.	Creighton
15.	BYU	15.	BYU
16.	Michigan State		Auburn
17.	Auburn	17.	Michigan Sta
18.	IOWA	18.	IOWA
19.	Ohio State	19.	Ohio State
20.	Penn State	20.	Penn State
21.	Houston	21.	Houston
22.	Virginia	22.	Virginia
23.	Illinois		Illinois
24.	Wisconsin	24.	Wisconsin
25.	Michigan	25.	Butler

2019-20 IOWA CAPTAINS

Iowa captains are Jordan Bohannon, Luka Garza, Ryan Kriener, and Connor McCaffery.

SCOUTING ILLINOIS

- Illinois (37 NET Ranking) enters Sunday's contest having won four of its last five contests. No. 19 Ohio State snapped the Fighting Illini's four-game win streak Thursday evening in Columbus (71-63).
- Illinois fell by an eight-point margin at Ohio State on Thursday, 71-63. The Illini were an efficient 9-of-10 from the foul line, but the Buckeyes were 14-of-28 from the charity stripe. Ayo Dosunmu scored a game-best 21 points and dished out five assists, while Andre Feliz posted a double-double (11 points, 11 rebounds).
- The Fighting Illini boast a 14-3 home record this season inside the State Farm Center. Illinois' three home losses this season have come by a combined 12 points (Miami, Maryland, Michigan State).
- Illinois has been involved in a number of close games this season with 14 of their 19 conference games decided by nine points or less (9-5), including four of their last five games decided by eight points or fewer (3-1).
- Three Illini average double figures in scoring: Ayo Dosunmu (16.6); Kofi Cockburn (13.4); and Andres Feliz (10.9). Cockburn, who is the first Illinois player to earn Big Ten Freshman of the Week accolades seven times, also leads the squad in rebounding (8.8) and blocks (1.4). Dosunmu's scoring average of 16.6 points per game is fifth best in the league, while he is first on the team in assists (3.2) and second in steals (0.8).
- Illinois ranks eighth in the country in rebound margin (+7.8), and rank sixth in the Big Ten in scoring offense (72.0) and free throw percentage (.731). Cockburn ranks 23rd nationally in offensive rebounds per contest (3.47) and 38th in double-doubles (12).
- Brad Underwood is in his third season as head coach at Illinois (46-49, .484). Underwood arrived at Illinois from Oklahoma State, where he led OSU to the 2017 NCAA Tournament. Prior to his one-year at Oklahoma State, he led Stephen F. Austin to the Southland Conference regular season and tournament titles in each of his three seasons.
- Like Iowa where Connor and Patrick McCaffery play for their father, Fran, Illinois senior Tyler Underwood is playing for his father, Brad.

LAST MEETING

No. 18 lowa scored 11 of the game's final 14 points in a 72-65 triumph over No. 19 Illinois on Super Bowl Sunday (Feb. 2) in front of a sold-out crowd at Carver-Hawkeye Arena.

- Iowa won its fifth straight contest over Illinois and snapped Illinois' Big Ten-best sevengame win streak.
- Luka Garza scored a game-high 25 points over the final 25 minutes. Garza netted point No. 500 in the second half. The 6-foot-11 center made a career-high four 3-pointers, sinking his fourth with 38 seconds left in the second half. Garza also controlled a gamebest 10 rebounds.
- Connor McCaffery scored all nine of his points via the 3-ball, tying a personal high. McCaffery also posted game highs in steals (3) and assists (7) to go along with zero turnovers.
- lowa's starting five scored all 72 points. In addition to Garza's 25, Joe Wieskamp and CJ Fredrick each netted 18 points, Connor McCaffery had nine, and Joe Toussaint scored two.
- Three Illinois players scored in double figures: Andres Feliz (17), Trent Frazier (12), and Ayo Dosunmu (11).

COOL HAND LUKA

Luka Garza is looking to become the sixth Hawkeye to average 22+ points per game and first in 49 years since Fred Brown averaged 27.6 points per game in 1971. He is seeking to become the fourth Big Ten player since 1993 to average at least 23 points per game (Glenn Robinson, Shawn Respert, and Carsen Edwards).

No player has averaged more than 25 points per game in Big Ten play since 1999. Garza currently averages 26.1 points per game with one league game remaining. His average of 26.1 points per game in Big Ten play are the highest by a true center since Minnesota's Tom Kondla (28.3 ppg) in 1967.

Garza tallied 38 points at Indiana (Feb. 13). The 38 points were two points shy of matching the Assembly Hall single-game record by an opponent. Garza has the two highest single-game point totals in the Big Ten this year: 44 at Michigan & 38 at Indiana.

Garza is the first Hawkeye in program history to score 700 points in a season.



ate

ALL-AMERICA CANDIDATE LUKA GARZA

Luka Garza is on five late season watch lists: Wooden Award, Naismith Trophy, Oscar Robertson Trophy, Lute Olson Award, and the Kareem Abdul-Jabbar Center of the Year Award. He was also named a first-team midseason All-American by Sporting News.

Garza is one of only two players in the nation (only player from a Power 5 Conference) averaging 23 points and nine rebounds per game. He ranks first nationally with 12 20-point/10-rebound games this season, fifth in scoring (23.7), 18th in double-doubles (15), third in points per 40 minutes played (29.9), and 34th rebounding (9.9). His 15 double-doubles are the most by a Hawkeye in a single season since Reggie Evans' 18 during the 2001-02 season.

The native Washington, D.C., has totaled a school single-season record 712 points, breaking John Johnson's 50-year old record of 699 established in 1970. Garza has netted 20+ points in 15 straight Big Ten games, breaking the school's 49-yard old record established by Fred Brown in 1971. Furthermore, he is the first Big Ten player since Purdue's Glenn Robinson (15 straight in 1994) to accomplish the feat. Garza has scored 20+ points in 10 straight games against AP Top-25 competition, the longest streak by any player in the country in the last 15 seasons.

Garza has scored 25 points or more 12 times this year (fifth nationally). He has controlled 10 rebounds or more in 14 games. He has grabbed 12 or more rebounds 10 times. He snagged a careerbest 18 boards twice this year (at Nebraska and versus Wisconsin).

Garza is the only Big Ten player to have seven or more 25-point/10-rebound performances over the past 17 seasons. His 24 games of 20+ points or more are third most in the country and most by a Hawkeye in a single-season in program history.

He has produced the two highest point totals in a single-game by a Big Ten player this season (44 at Michigan; 38 at Indiana).

Garza was twice named Big Ten Player of the Week, Dec. 9 and Jan. 20. He averaged 33.5 points and 8.5 rebounds in road games at Syracuse and No. 4 Michigan in early December and averaged 30 points and five rebounds in wins over Northwestern and Michigan.

He is one of six Hawkeyes in school history with 1,525 points and 650 rebounds and one of only five Big Ten student-athletes since the 2010-11 season to register multiple 30-point/10-rebounds games in the same season.

Garza, who is 12th on Iowa's career scoring chart with 1,531 points, is trying to become just the fourth Hawkeye over the last four decades to average better than 20 points per game.

Garza amassed 77 points in two games against Michigan, the most points by any Big Ten player versus a single opponent in regular season conference play over the last 20 seasons.

BIG TEN SIXTH MAN OF THE YEAR CANDIDATE

Ryan Kriener has been playing at a high level in his final season as a Hawkeye. Kriener is making a case for Big Ten Sixth Man of the Year, ranking fifth on the team in scoring (7.9) and fourth in rebounding (4.2). He leads the team in field goal accuracy (.545). Kriener is second on the team in scoring (11.4) and third in rebounding (5.0) over the last five games.

Kriener has posted double digits in three of Iowa's last five outings. Against No. 25 Ohio State (12 points and four rebounds); at Minnesota (10 points, seven rebounds, and rejected a game and personal-best four shots) and at Michigan State (18 points and seven rebounds). The Hawkeyes are 4-1 this season in games that Kriener starts.

He made 16 straight field goals over a span of three home games (Kennesaw State; Maryland; Michigan). He has had four games this year where he did not miss a field goal attempt (5-of-5 vs. DePaul; 3-of-3 vs. Cal Poly; 9-of-9 vs. Kennesaw State; 2-of-2 vs. Maryland).

Kriener had a career night against Kennesaw State (Dec. 29). The senior was a perfect 9-of-9 from the field, including sinking his only 3-point attempt, and making his only free throw attempt for a career-best 20 points. Kriener scored eight straight points in the first half, while also rejecting a personal-best three shots versus Penn State (Jan. 4).

CONNOR McCAFFERY VALUING THE BASKETBALL

Sophomore Connor McCaffery is one of the nation's best in taking care of the basketball. He is the only player in the country with 115+ assists and less than 30 turnovers. He is the national leader in assistto-turnover ratio (4.5) and is only player in the country averaging at least six points, four rebounds, 3.5 assists per game, and fewer than one turnover per game.

McCaffery has registered 25 assists and only three turnovers over the last five games (168 minutes). In the last nine games, he has had three seven-assist/0-turnover efforts, boasting a 6.67 assist-to-turnover ratio (40 assists; six turnovers in a combined 293 minutes).

McCaffery, who has had to play multiple positions this season due to lack of depth (1-4), has more steals (35) than turnovers (26).

McCaffery, a finance major, was named to the CoSIDA Academic All-District First Team, last week, posting a 3.5 GPA.

LAST FIVE GAMES STATISTICS

No	Diavor				Tota	ıl	3-Poi	nt	F-Th	row		Rebo	ounds	5								
NO.	o. Player	GP-GS	MIN	AVG	FG-FGA	FG%	3FG-FGA	3FG%	FT-FTA	FT%	OFF	DEF	TOT	AVG	PF	DQ	Α	то	BLK	STL	PTS	AVG
55	GARZA, Luka	5-5	176:01	35.2	48-102	.471	6-24	.250	17-31	.548	23	29	52	10.4	16	1	10	12	9	6	119	23.8
15	KRIENER, Ryan	5-3	118:25	23.7	20-45	.444	5-15	.333	12-15	.800	4	21	25	5.0	15	2	2	6	10	2	57	11.4
5	FREDRICK, CJ	2-2	67:22	33.7	6-15	.400	4-9	.444	2-2	1.000	1	2	3	1.5	4	0	8	0	1	0	18	9.0
10	WIESKAMP, Joe	5-5	172:58	34.6	12-44	.273	2-18	.111	16-16	1.000	6	24	30	6.0	9	0	3	8	1	2	42	8.4
4	EVELYN, Bakari	5-0	130:05	26.0	12-28	.429	6-18	.333	12-12	1.000	2	5	7	1.4	8	0	14	10	1	2	42	8.4
30	MCCAFFERY, Connor	5-5	168:34	33.7	10-26	.385	8-21	.381	4-7	.571	1	11	12	2.4	10	0	25	3	0	9	32	6.4
35	PEMSL, Cordell	5-0	74:42	14.9	11-14	.786	0-0	.000	2-8	.250	6	19	25	5.0	6	0	5	5	3	2	24	4.8
1	TOUSSAINT, Joe	5-5	84:23	16.9	8-20	.400	4-6	.667	3-3	1.000	3	8	11	2.2	14	0	18	10	1	4	23	4.6
20	TILL, Riley	3-0	07:19	2.4	0-0	.000	0-0	.000	1-2	.500	1	0	1	0.3	3	0	0	1	0	0	1	0.3
13	ASH, Austin	1-0	00:12	0.2	0-1	.000	0-1	.000	0-0	.000	0	0	0	0.0	0	0	0	0	0	0	0	0.0
Tea	m										6	14	20					5				
Tot	al	5	1000		127-295	.431	35-112	.313	69-96	.719	53	133	186	37.2	85	3	85	60	26	27	358	71.6
Op	ponents	5	1000		125-312	.401	41-133	.308	63-85	.741	68	129	197	39.4	91	3	88	63	23	28	354	70.8





UI ATHLETIC COMMUNICATIONS

S300 Carver-Hawkeye Arena, Iowa City, IA 52242 <u>hawkeyesports.com</u> • <u>hawkeyebasketball.com</u>

MBB CONTACT: MATTHEW WEITZEL

office: 319-335-6590 • cell: 319-430-8176 email: matthew-weitzel@hawkeyesports.com

UI IN THE RANKINGS

NCAA NET	34
KenPom	24
Sagarin	27
BPI	26

UI CAREER 3-POINT FGM

1.	284	Jordan Bohannon	2016-
2.	262	Jeff Horner	2003-06
3.	239	Matt Gatens	2009-12
4.	226	Chris Kingsbury	1994-96

UI CAREER SCORING

8.	1,635	Matt Gatens	2009-12
9.	1,611	Jess Settles	1994-97, 99
10.	1,578	Adam Haluska	2005-07
11.	1,561	Dean Oliver	1998-01
12.	1,531	Luka Garza	2017-
13.	1,525	Andre Woolridge	1995-97
14.	1,522	Don Nelson	1960-62
15.	1,516	Greg Brunner	2003-06
16.	1,508	Peter Jok	2014-17
17.	1,502	Jeff Horner	2003-06
18.	1,372	Ed Horton	1986-89
19.	1,361	Bruce King	1975-77
20.	1,343	James Moses	1989-92
21.	1,315	Tyler Cook	2016-
22.	1,310	Jordan Bohannon	2016-

UI SINGLE-SEASON SCORING

1.	712	Luka Garza	2020
2.	699	John Johnson	1970
3.	675	Roy Marble	1989
4.	662	Fred Brown	1971
5.	645	Andre Woolridge	1997

UI SEASON SCORING (JUNIOR)

1.	712	Luka Garza	2020
2.	592	B.J. Armstrong	1988
3.	586	Acie Earl	1992
4.	554	Devyn Marble	2013
5.	544	Sam Williams	1967

UI CAREER ASSISTS

1.	612	Jeff Horner	2003-06
2.	575	Andre Woolridge	1995-97
3.	561	Dean Oliver	1998-01
4.	557	Mike Gesell	2012-16
5.	517	B.J. Armstrong	1986-89
6.	504	Jordan Bohannon	2016-
7.	480	Ronnie Lester	1977-80

UI CAREER BIG COACHING WINS

2.	92	Lute Olson	1975-83
2	89	Fran McCaffery	2010-

UI CAREER COACHING WINS

1.	269	Tom Davis	1986-99
2.	194	Fran McCaffery	2010-

TOUSSAINT SHINING AS POINT GUARD IN FRESHMAN SEASON

Freshman Joe Toussaint has started lowa's last 19 games after coming off the bench in Iowa's first 11 contests. He is first on the squad in steals per game (1.2), second in assists (2.9) and is fifth among active players in scoring (6.2).

Toussaint has made four of his last six 3-point attempts (.667) over the last five games. The New York native was named Big Ten Freshman of the Week (Jan. 6) for his efforts versus No. 21 Penn State (Jan. 4). He scored a personal-best 18 points to go along with team bests in assists (4) and steals (2). Toussaint netted 16 of his 18 points in the second half and tied a personal best sinking two 3-pointers.

IOWA HISTORY

Iowa has played 2,837 games since beginning basketball in 1902. Iowa's overall record is 1,668-1,167 (.588). Iowa's 1,668 wins are 38th most among Division I programs. That includes a 1,066-372 (.741) record in home games, a 596-794 (.429) record in contests away from Iowa City, a 786-796 (.497) mark in Big Ten games and a 471-146 (.763) record in Carver-Hawkeye Arena.

CJ FREDRICK MAKING IMMEDIATE IMPACT

Redshirt freshman CJ Fredrick has made an impact on this team. Fredrick suffered an ankle injury midway through the first half at Indiana (Feb. 13) and did not return. He missed three games late in February (Minnesota, Feb. 16; Ohio State, Feb. 20; Michigan State, Feb. 25).

Fredrick is third on the team in scoring (10.5), and first in the Big Ten in 3-point accuracy (.465, 46-of-99) and 14th in field goal percentage (.489, 86-of-176). His 10.5 points per game ranks third highest among Big Ten freshmen.

Fredrick was named Big Ten Freshman of the Week on Jan. 20, after averaging 16 points, four assists, and three rebounds in wins over Northwestern and Michigan.

Fredrick was named to the Las Vegas Invitational All-Tournament Team after averaging 13 points, 3.5 assists, and 3.0 rebounds. He equaled a personal-best 21 points in Iowa's win over Cincinnati.

The native of Cincinnati, Ohio, did not play at Syracuse due to a sore left quad and missed two and a half games (second half vs. Penn State; entire games vs. Nebraska and Maryland) due to a stress reaction in his left foot.

Fredrick has led Iowa in scoring four times (DePaul, Cal Poly, San Diego State, and Cincinnati).

GARZA NAMED NATIONAL, B1G PLAYER OF THE WEEK - DEC. 10

Luka Garza made history by becoming the first Hawkeye in program history to be named Oscar Robertson National Player of the Week (Dec. 10) for his efforts in road games at Syracuse and Michigan. The national honor is voted upon by the USBWA. Garza was also named Big Ten Player of the Week.

Garza averaged 33.5 points and 8.5 rebounds in the two road games. He reached 1,000 career points in the process of amassing a career-high 44 points in Ann Arbor -- the most points scored in a game by an lowa big man, third most in program history, most by an opposing player in Crisler Center history, and the most points scored by a Hawkeye since guard John Johnson poured in a school-record 49 points against Northwestern in 1970.

Garza's 44 points are believed to be the most in a game by a Big Ten player since Purdue's Glenn Robinson scored 44 against Kansas on March 24, 1994. Garza made 17 field goals versus Michigan, tying Bruce King (vs. Michigan on Jan. 31, 1976) for third most in a game in Iowa history. His 32 attempts tie three others (Fred Brown, Murray Wier and Charles Darling) for fourth most in a game in Iowa history.

Garza led Iowa to a Big Ten/ACC Challenge victory at Syracuse (68-54). The native of Washington, D.C., posted game bests in scoring (23) and rebounding (9).

WIESKAMP NAMED PRESEASON ALL-BIG TEN

Sophomore Joe Wieskamp was one of 10 players selected to the 2019-20 Preseason All-Big Ten team as selected by the media.

Wieskamp was named to the five-player All-Big Ten Freshman Team a season ago, leading the team the team and finishing second in the Big Ten in 3-point field goal percentage (.424, 59-of-139). He ranked third on the team in scoring (11.1) and steals (32), and second in rebounding (4.9). The Muscatine, Iowa, native joins Ayo Dosunmu of Illinois and Maryland's Jalen Smith as the only underclassmen recognized on the 10-player team. Wieskamp is the third Hawkeye in the last five seasons to be named Preseason All-Big Ten (Peter Jok, 2016; Jarrod Uthoff, 2015).





LUKA GARZA MAKES HISTORY

- Luka Garza became the 49th Hawkeye to score No. 1,000 points, reaching the 1,000-point milestone after netting a career-high 44 points against the Wolverines on Dec. 6. Garza's 44 points are the most by an Iowa big man, third most in a single-game in program history, and are the most scored by a Hawkeye in a single-game since guard John Johnson poured in a school-record 49 points against Northwestern on Feb. 24, 1970.
- Garza's 44 points are the most scored by a visiting player in Crisler Center history, besting Ohio State's Dennis Hopson's 39 points on Jan. 8, 1987. The 44-point outburst is the second highest scoring output by any player in Crisler Center history (48 by Rudy Tomjanovich vs. Indiana on Jan. 7, 1969).
- Garza's 44 points are believed to be the most in a game by a Big Ten player since Purdue's Glenn Robinson scored 44 against Kansas on March 24, 1994.
- Garza made 17 field goals, tying Bruce King (vs. Michigan on Jan. 31, 1976) for third most in a game in Iowa history. Garza's 32 attempts tie three others (Fred Brown, Murray Wier and Charles Darling) for fourth most in Iowa history.
- Garza's 27 first-half points are the most by a Hawkeye in a half since Jarrod Uthoff had 30 at Iowa State (Dec. 10, 2015).
- Garza scored all 44 of his points against the Wolverines at the free throw line and inside the 3-point arc. Garza is the first Big Ten player to score 40 points or more without making a 3-pointer since Jared Sullinger had 40 points without a triple against IUPUI in 2010.

IOWA'S STATISTICAL COMPARISONS

	All	Big	Home	Away	Iowa	Iowa
	Games	Ten	Games	Games	Wins	Losses
Record	20-10	11-8	14-2	6-8	20-0	0-10
Points	77.8	76.2	80.8	74.4	79.1	75.3
Opp. Pts	72.1	74.8	68.1	76.7	64.5	87.4
FG%	.449	.442	.465	.432	.462	.426
FG Def.	.428	.437	.414	.445	.392	.503
3-PT%	.344	.333	.364	.322	.379	.277
3-pt. Def.	.322	.330	.301	.345	.276	.410
FT%	.744	.762	.741	.748	.737	.757
REB	37.7	37.2	38.5	36.7	39.5	34.1
AST	17.3	16.7	18.9	15.5	18.9	14.2
TO	12.2	11.9	11.5	12.9	11.5	13.5
STL	6.4	5.5	6.7	6.0	6.5	6.2
BLK	3.9	4.0	4.6	3.1	4.4	3.1

IOWA VS. RANKED TEAMS

Sunday will be Iowa's 12th contest against a ranked opponent this season and fourth time in five games to close the regular season.

The Hawkeyes are 7-4 against ranked opponents, posting wins over No. 12 Texas Tech, No. 12 Maryland, No. 19 Michigan, No. 24 Rutgers, No. 19 Illinois, No. 25 Ohio State, and No. 16 Penn State. lowa's seven wins over ranked opponents are the most in a singleseason since 2006 (8) and most by any team nationally this year.

Below are Iowa's most recent victories over nationally-ranked opponents:

At Home:	77-68 over 16th-ranked Penn State, 2/29/20 85-76 over 25th-ranked Ohio State, 2/20/20 72-65 over 19th-ranked Illinois, 2/2/20
	85-80 over 24th-ranked Rutgers, 1/22/20
	90-83 over 19th-ranked Michigan, 1/17/20
On the Road:	59-57 over 21st-ranked Wisconsin, 3/2/17
	83-69 over 24th-ranked Maryland, 2/25/17
	76-59 over 4th-ranked Michigan State, 1/14/16
Neutral Court:	72-61 over 12th-ranked Texas Tech, 11/28/19
	79-72 over 22nd-ranked Cincinnati, 3/22/19
	77-69 over 13th-ranked Oregon, 11/15/18
	84-61 over 20th-ranked Wichita State, 11/29/15

FRAN McCAFFERY SIGNS FIRST GRAD TRANSFER

Fran McCaffery, who is in his 10th season as Iowa's head coach, signed his first graduate transfer last July. Bakari Evelyn, a native of Detroit, played the previous two seasons at Valparaiso (2017-18) and his freshman year at Nebraska (2016).

Last year at Valparaiso, he tied for first on the team in 3-pointers (48), ranked second in assists (68) and fifth in scoring (8.4 ppg).

As a sophomore, Evelyn was a Missouri Valley Conference All-Newcomer Team selection and was named co-MVP of the Savannah Invitational. He was the only Crusader to start all 32 games, ranking second on the team in scoring (12.6 ppg) and first in assists (93).

Evelyn saw limited action in 18 games as a freshman at Nebraska.

McCAFFERY RECORDS WIN NO. 20

Fran McCaffery and the Iowa Hawkeyes have reached the 20-win plateau for the sixth time in eight seasons. McCaffery joins Lute Olson (6) and Tom Davis (10) as the only Iowa head coaches to win 20 or more games in at least five seasons.

McCaffery has taken Iowa to the NCAA Tournament four times. Among Iowa's head basketball coaches, McCaffery ranks third in tournament appearances behind Davis (9) and Olson (5). Davis is Iowa's all-time winningest coach, while McCaffery is second.





IOWA IN BIG TEN STATISTICS

	All G	ames	Conf	Only	l No	CAA
Category	Stat	Rank	Stat	Rank	Stat	Rank
Scoring Offense	77.8	1st	76.2	1st	77.8	27th
Assist/TO Ratio	1.4	1st	1.4	2nd	1.4	6th
Assists	17.3	2nd	16.7	1st	17.3	5th
Field Goal %	.449	3rd	.442	3rd	.449	118th
3-Pt. Field Goal %	.344	4th	.333	5th	.344	123rd
Free Throw %	.744	5th	.762	3rd	.744	67th
Steals	6.4	5th	5.5	6th	6.4	176th
3-Pt. FG Per Game	7.8	6th	7.5	7th	7.8	114th
Turnover Margin	+0.5	7th	-0.4	8th	+0.5	153rd
3-PT FG Defense	.322	7th	.330	11th	.322	130th
Blocked Shots	3.9	8th	4.0	6th	3.9	80th
Scoring Margin	+5.7	9th	+1.3	8th	+5.7	83rd
Rebound Margin	+2.2	9th	+0.8	8th	+2.2	118th
FG% Defense	.428	13th	.442	13th	.428	174th
Scoring Defense	72.1	13th	74.8	13th	72.1	256th

		All G	ames	NCA	λA
Category	Player	Stat	Rank	Stat	Rank
Double-Doubles	Luka Garza	15	3rd	18	20th
Scoring	Luka Garza	23.7	1st	23.7	5th
	Joe Wieskamp	14.3	9th		
	CJ Fredrick	10.5	32nd		
Rebounding	Luka Garza	9.9	4th	9.9	34th
	Joe Wieskamp	6.1	14th		
Steals	Joe Toussaint	1.2	7th		
	Connor McCaffery	1.1	11th		
Assists	Connor McCaffery	3.9	7th	3.9	160th
Blocked Shots	Luka Garza	1.8	8th	1.7	62nd
FG%	Ryan Kriener	.545	5th		
	Luka Garza	.540	7th	.540	54th
3-pointers	CJ Fredrick	1.9	10th		
	Joe Wieskamp	1.7	14th		
3-point FG%	CJ Fredrick	.465	1st		
FT%	Joe Wieskamp	.853	3rd	.848	51st
Assist/TO Ratio	Connor McCaffery	4.46	1st	4.46	1st
Minutes Played	Joe Wieskamp	32.5	8th		

McCAFFERY'S JOIN LIST OF BROTHERS ON SAME TEAM

Redshirt sophomore Connor McCaffery and freshman Patrick Mc-Caffery are one of 16 brothers nationally who are playing on the same Division I team this season. The McCaffery's at Iowa join brothers playing at Oklahoma State, Ohio, Northwestern State, Vermont, Pepperdine, Eastern Washington, Mount St. Mary's, Navy, Maryland, Coppin State, Boston College, Robert Morris, Ohio State, SIUE, and The Citadel.

Iowa is one of 13 father/coach and son/player duos in Division I in 2019-20 (Cal Poly, Central Connecticut State, Davidson, Detroit Mercy, Illinois, Oregon State, Portland, Syracuse, Texas Southern, UT Martin, Utah, and Wright State. Of the 13 schools, the McCaffery's are the only program with a father/coach and two sons on the roster.

McCAFFERY'S JOIN LIST OF BROTHERS ON SAME TEAM

Redshirt sophomore Connor McCaffery and freshman Patrick McCaffery are one of 16 brothers nationally who are playing on the same Division I team this season. The McCaffery's join brothers playing at Oklahoma State, Ohio, Northwestern State, Vermont, Pepperdine, Eastern Washington, Mount St. Mary's, Navy, Maryland, Coppin State, Boston College, Robert Morris, Ohio State, SIUE, and The Citadel.

Iowa is one of 13 father/coach and son/player duos in Division I in 2019-20 (Cal Poly, Central Connecticut State, Davidson, Detroit Mercy, Illinois, Oregon State, Portland, Syracuse, Texas Southern, UT Martin, Utah, and Wright State. Of the 13 schools, the McCaffery's are the only program with a father/coach and two sons on the roster.

HAWKEYE FASTBREAKS

- Iowa posted a 4-2 record in Big Ten one-plays this season. The Hawkeyes beat Ohio State, Northwestern, Rutgers, and Wisconsin. Iowa lost at Indiana and at No. 24 Michigan State.
- lowa posted a 14-2 record at home this year, winning 13 straight contests between Nov. 15 and Feb. 29. The 13-game home winning streak was the second longest in a single-season in Carver-Hawkeye Arena history (17 in 2006). Iowa was the last team to win a loose a Big Ten home game in 2019-20.
- Iowa is 13-0 this season when holding opponents to 69 points or fewer. The Hawkeyes are 14-3 when outrebounding their opponents this season.
- Iowa and Maryland are the only Big Ten schools to have both men's and women's basketball teams ranked in the AP Poll this week.
- Iowa has been nationally ranked in the AP Poll each of the last seven weeks and in the Coaches Poll eight straight weeks.
- Iowa won five straight Big Ten games during the month of January, marking the fourth time in the last six seasons that the Hawkeyes have won at least five consecutive Big Ten games (2019-20; 2018-19; 2015-16; 2014-15).
- The Hawkeyes registered 189 wins over the last decade, the third highest winning decade in program history. Iowa won 207 games in the 1980's and 194 in the 1990's.
- Iowa recorded an 84-68 win over Iowa State in Ames on Dec. 12. The win snapped Iowa State's eight-game win streak over the Hawkeyes in Hilton Coliseum. The Hawkeye victory is Iowa's first over the Cyclones in Ames since March 21, 2003.
- Luka Garza and CJ Fredrick were named to the 2019 Las Vegas Invitational All-Tournament Team.
- lowa was one of eight schools nationally that had both a male (Luka Garza) and a female (Kathleen Doyle) on the Naismith Trophy Midseason team.
- Iowa finished runners-up at the Las Vegas Invitational, beating No. 12 Texas Tech in the semifinals and falling to undefeated San Diego State in the championship game.
- Iowa's 85 points are the most Rutgers has allowed this season (Jan. 22). The Hawkeyes were also the first Rutgers opponent to shoot better than 50 percent from the field this season.
- Iowa visited The Palestra in Philadelphia on Jan. 4, for a Big Ten game against Penn State. It marked the Hawkeyes' first visit to the historic building since 1961. Fran McCaffery played in The Palestra for three years while a guard at Penn (1980-82).
- Iowa held Maryland to 49 points on Jan. 10 in Iowa City, its fewest point total against the Hawkeyes in the 10-game series and the fewest the Terrapins have scored in a league game since joining the Big Ten in 2014-15.
- Jordan Bohannon dished out a season-high 10 assists (zero turnovers) against Minnesota (Dec. 9), marking the seventh time in his career that the senior was credited with 10 assists or more.
- Luka Garza netted a career-high 30 points, bolstered by sinking 12 field goals against Oral Roberts (Nov. 15). The 12 field goals made ties four former Hawkeyes for most in a single-game in the Fran McCaffery era (Peter Jok, Jarrod Uthoff, Matt Gatens, and Isaiah Moss). Garza is the seventh Hawkeye to score 30 or more points in a single game in the McCaffery era. Garza is the first Hawkeye to total 29 or more points in back-to-back games (Oral Roberts, North Florida) since Matt Gatens in 2011-12.
- Iowa's 96 points against Nebraska on Feb. 8 (96-72) in Iowa City is a season high and most points scored against Nebraska in the 34-game series history. The 24-point win is Iowa's third largest margin of victory over Nebraska in the series.



- Iowa registered its first season sweep over Minnesota in eight seasons and posted its first win at Williams Arena in five years.
- Iowa held the Minnesota to 52 points on Dec. 9, the fewest in the series since 2007 (49). The Hawkeyes held Maryland to 49 points on Jan. 10, its lowest point total in a league game since joining the Big Ten in 2014-15.
- Luka Garza netted a career-high 30 points, making 12 field goals, including two 3-pointers, and four free throws. The 12 field goals made ties four former Hawkeyes for most in a single-game in the Fran McCaffery era (Peter Jok, Jarrod Uthoff, Matt Gatens, and Isaiah Moss). Garza is the seventh Hawkeye to score 30 or more points in a single game in the McCaffery era.
- lowa won 21 games in the 2018-19 regular season, matching the highest total in 13 seasons (2015 and 2016).
- Iowa has qualified for four NCAA tournaments over the last six years (2014, 2015, 2016, 2019) and seven postseason tournaments over the last eight seasons (4 NCAA; 3 NIT).
- Iowa posted five victories over nationally-ranked opponents in 2018-19, equaling Iowa's highest total in the Fran McCaffery era and the most since 2006 (8).
- Iowa has won 64 of its last 69 nonconference home games, dating back to 2012.
- Iowa is 96-23 when scoring 80 points or more, the last 10 seasons. The Hawkeyes are 78-2 when holding opponents to fewer than 61 points, the last 10 years.
- Fran McCaffery has guided Iowa to upper division finishes in the Big Ten in six of the last seven seasons. McCaffery has accumulated 18 first division finishes in 23 years as a head coach.

BOHANNON UNDERGOES SEASON-ENDING SURGERY

Senior Jordan Bohannon underwent season-ending hip surgery (left) on Dec. 19, at the University of Iowa Hospitals & Clinics. Recovery from this procedure is typically 6-9 months.

The Hawkeye guard had the same procedure successfully performed on his right hip this past May and played in 10 games this season (8.8 ppg and 3.3 apg). During the course of the last couple months, pain developed in his left hip that ultimately resulted in the decision for additional surgery.

A third-team All-Big Ten performer last year, Bohannon was credited with a team-best 118 assists, becoming just the seventh Hawkeye to register three 100-assist seasons. He is one of 10 Division I basketball players since 1992, to total at least 79 3-pointers and 118 assists in each of his first three seasons. As a junior, Bohannon ranked third on the team in scoring (11.6 ppg) and led the Big Ten in free throw accuracy during league play. Bohannon is Iowa's all-time leader in 3-point field goals made (284).

Bohannon became the seventh Hawkeye to register three 100-assist seasons (Dean Oliver, Jeff Horner, B.J. Armstrong, Andre Woolridge, Mike Gesell, Devyn Marble).

NUNGE SUFFERS TORN ACL

Sophomore Jack Nunge suffered a season-ending torn anterior cruciate ligament (ACL) of his right knee on Nov. 24, against Cal Poly. The injury occurred late in the first half as Nunge was driving to the basket.

Nunge (6-foot-11, 245 pounds) started lowa's first five games, averaging six points, 4.6 rebounds, and 1.8 assists. The native of Newburgh, Indiana, redshirted last season.

LUTE OLSON ENSHRINED IN HALL OF FAME

Former Iowa head men's basketball coach Lute Olson was enshrined in the College Basketball Hall of Fame in Kansas City last November. Olson coached Iowa for nine seasons (1974-83), taking the Hawkeyes to five straight NCAA Tournaments, including the 1980 Final Four. He left as the Hawkeyes' winningest coach -- his 165 wins now rank third most in school history. Olson was instrumental in the vision and construction of Carver-Hawkeye Arena. Olson went on to coach at the University of Arizona for 25 years.

COACHING EXPERIENCE

Fran McCaffery has the most experienced coaching staffs in the country. The Iowa men's basketball staff has 72 years of combined collegiate head coaching experience and more than 125 years of collegiate coaching under their belts.

Iowa is one of two programs nationwide who have four current/ former Division I head coaches on their active coaching staffs (Pitt).

Listed below are the number of years of head coaching experience on the Iowa staff.

Coach	Years
Fran McCaffery	23 years
Kirk Speraw	20 years
Sherman Dillard	10 years
Billy Taylor	14 years
Al Seibert	5 years

RECENT GRADUATES PLAYING PROFESSIONAL BASKETBALL

A number of recent lowa basketball graduates are playing professionally: Jarrod Uthoff (NBA: Memphis Grizzlies), Nicholas Baer (NBA G League; Raptors 905), Devyn Marble (Italy), Tyler Cook (NBA G League; Canton Charge), Adam Woodbury (NBA G League: Grand Rapids Drive), Anthony Clemmons (Monaco), Gabriel Olaseni (Turkey), Melsahn Basabe (Slovakia), Peter Jok (France), and Aaron White (Spain).

WEEKLY PRESS AVAILABILITY SCHEDULE

Head coach Fran McCaffery will hold a weekly news conference and teleconferences to discuss his team preview upcoming games. Below are the upcoming dates:

Upcoming News Conference Schedule

Upcoming Teleconferences March 7 (Fri., 10:30 am)





				Tota	al	3-Pointers		Free ti	irows		Rebo	und	5							
Opponent	Date	GS	MIN	FG-FGA	PCT	3FG-3FGA	PCT	FT-FTA	PCT	OFF	DEF	тот	AVG	PF	Α	T/O	BLK	STL	PTS	AVG
SIUE	11/08/2019		02:13	0-0	.000	0-0	.000	0-0	.000	0	0	0	0.0	0	0	1	0	0	0	0.0
North Florida	11/21/2019		01:20	0-0	.000	0-0	.000	0-0	.000	0	0	0	0.0	0	0	0	0	0	0	0.0
Cal Poly	11/24/2019		02:38	0-2	.000	0-1	.000	0-0	.000	0	0	0	0.0	1	0	0	0	1	0	0.0
Wisconsin	01/27/2020		00:00	0-0	.000	0-0	.000	0-0	.000	0	0	0	0.0	0	0	0	0	0	0	0.0
at Maryland	01/30/2020		00:12	0-1	.000	0-1	.000	0-0	.000	0	0	0	0.0	0	0	0	0	0	0	0.0
at Purdue	02/05/2020		04:13	1-2	.500	1-2	.500	0-0	.000	0	1	1	0.2	1	1	1	0	0	3	0.5
Nebraska	02/08/2020		09:02	2-5	.400	2-5	.400	2-2	1.000	0	2	2	0.4	1	0	0	0	0	8	1.6
at Indiana	02/13/2020		05:10	0-1	.000	0-1	.000	1-2	.500	0	2	2	0.6	0	1	0	0	2	1	1.5
at Michigan St.	02/25/2020		00:12	0-1	.000	0-1	.000	0-0	.000	0	0	0	0.6	0	0	0	0	0	0	1.3
Totals		0	24:60	3-12	.250	3-11	.273	3-4	.750	0	5	5	0.6	3	2	2	0	3	12	1.3

SEASON: 8 VS. NEBRASKA (2/8/20) CAREER: 9 vs. SAVANNAH STATE (12/22/18)

SEASON: 2, 2x, LAST AT INDIANA (2/3/20) CAREER: 2, 2x, LAST AT INDIANA (2/3/20)

SEASON: 1, 2x, LAST AT INDIANA (2/3/20) CAREER: 2 VS. SAVANNAH STATE (12/22/18)

BLOCKS

SEASON: - - -CAREER: - - -

STEALS

SEASON: 2 AT INDIANA (2/3/20) CAREER: 2 AT INDIANA (2/3/20)

MINUTES

SEASON: 9 vs. NEBRASKA (2/8/20) CAREER: 19 VS. SAVANNAH STATE (12/22/18)

FIELD GOALS MADE

SEASON: 2 VS. NEBRASKA (2/8/20) CAREER: 3 vs. SAVANNAH STATE (12/22/18)

FIELD GOALS ATTEMPTED

SEASON: 5 VS. NEBRASKA (2/8/20) CAREER: 9 VS. SAVANNAH STATE (12/22/18)

3-POINT FIELD GOALS MADE

SEASON: 2 VS. NEBRASKA (2/8/20) CAREER: 3 vs. SAVANNAH STATE (12/22/18)

3-POINT FIELD GOALS ATTEMPTED

SEASON: 5 VS. NEBRASKA (2/8/20) CAREER: 8 vs. SAVANNAH STATE (12/22/18)

FREE THROWS MADE

SEASON: 2 VS. NEBRASKA (2/8/20) CAREER: 2 VS. NEBRASKA (2/8/20)

FREE THROWS ATTEMPTED

SEASON: 2, 2x, LAST AT INDIANA (2/13/20) CAREER: 2, 2x, LAST AT INDIANA (2/13/20)

- Posted career highs in steals (2) and rebounds (2) to go along with one point and an assist at Indiana
- Set season highs in minutes (9), points (8), 3-pt FGM (2), and 3-pt FGA (5) in home win over Nebraska
- Non-scholarship athlete
- Academic All-Big Ten honoree (2019)

	Season	Career
Scored 10+ Points:	0	0
Scored 15+ Points:	0	0
Scored 20+ Points:	0	0
Had 5+ Assists:	0	0
Had 3+ Blocks:	0	0
Had 3+ Steals:	0	0

Scored Zor Follits.	U	U
Had 5+ Assists:	0	0
Had 3+ Blocks:	0	0
Had 3+ Steals:	0	0
Made 3+ 3-Pointers:	0	1
Led Team in Scoring:	0	0
Led Team in Rebounding:	0	0
Led Team in Assists:	0	0
Led Team in Steals:	1	2
Led Team in Blocks:	0	0
Double-Double:	0	0



CAREER	STATS															
YEAR	G/GS	FG-A	PCT	3-PT	PCT	FT-A	PCT	REB	AVG	PF-FO	AST	то	BLK	STL	PTS	AVG
Fresh.	9/0	5-18	.278	5-16	.313	0-1	.000	5	0.6	1-0	4	0	0	3	15	1.7
Soph.	9/0	3-12	.250	3-11	.273	3-4	.750	5	0.6	3-0	2	2	0	3	12	1.3
TOTALS	18/0	8-30	.267	8-27	.296	3-5	.600	10	0.6	4-0	6	2	0	6	27	1.5



Junior • Forward • 6-7 • 205 Bettendorf, Iowa • Bettendorf HS

2019-20 GAME-BY-GAME STATS

				Tot	al	3-Point	Free th	Rebounds												
Opponent	Date	GS	MIN	FG-FGA	PCT	3FG-3FGA	PCT	FT-FTA	PCT	OFF	DEF	TOT	AVG	PF	ΑТ	۲/ O	BLK	STL	PTS	AVG
Cal Poly	11/24/2019		02:38	0-0	.000	0-0	.000	0-0	.000	0	1	1	1.0	0	0	0	0	0	0	0.0
Kennesaw St.	12/29/2019		05:28	1-1	1.000	0-0	.000	0-2	.000	1	2	3	2.0	1	0	0	0	0	2	1.0
at Purdue	02/05/2020		02:12	0-0	.000	0-0	.000	0-0	.000	0	0	0	1.3	0	0	0	0	0	0	0.7
Nebraska	02/08/2020		03:39	0-1	.000	0-0	.000	0-0	.000	1	0	1	1.3	1	0	0	0	0	0	0.5
Totals		0	13:57	1-2	.500	0-0	.000	0-2	.000	2	3	5	1.3	2	0	0	0	0	2	0.5

POINTS

SEASON: 2 VS. KENNESAW STATE (12/29/19) CAREER: 3, 2x, LAST VS. SAVANNAH ST. (12/22/18)

SEASON: 3 VS. KENNESAW STATE (12/29/19) SEASON: 3 VS. KENNESAW STATE (12/29/19)

ASSISTS

SEASON: - - -CAREER: - - -

BLOCKS

SEASON: - - -CAREER: - - -

STEALS

SEASON: - - -CAREER: - - -

MINUTES

SEASON: 5 VS. KENNESAW STATE (12/29/19) CAREER: 7 VS. SAVANNAH STATE (12/22/18)

FIELD GOALS MADE

SEASON: 1 VS. KENNESAW STATE (12/29/19) CAREER: 1, 3x, LAST VS. KENNESAW STATE (12/29/19)

FIELD GOALS ATTEMPTED

SEASON: 1, 2x, LAST VS. NEBRASKA (2/8/20) CAREER: 2 VS. ALABAMA STATE (11/21/18)

3-POINT FIELD GOALS MADE

SEASON: - - -

CAREER: 1 VS. SAVANNAH STATE (12/22/18)

3-POINT FIELD GOALS ATTEMPTED

SEASON: - - -

CAREER: 1 vs. SAVANNAH STATE (12/22/18)

FREE THROWS MADE

CAREER: 1 VS. ALABAMA STATE (11/21/18)

FREE THROWS ATTEMPTED

SEASON: 2 VS. KENNESAW STATE (12/29/19) CAREER: 2, 3x, LAST VS. KENNESAW STATE (12/29/19)

- Non-scholarship athlete
- Academic All-Big Ten honoree (2019)

PRODUCTION TRACKER

	Season	Caree
Scored 10+ Points:	0	0
Scored 15+ Points:	0	0
Scored 20+ Points:	0	0
Had 5+ Assists:	0	0
Had 3+ Blocks:	0	0
Had 3+ Steals:	0	0
Made 3+ 3-Pointers:	0	0
Led Team in Scoring:	0	0
Led Team in Rebounding:	0	0
Led Team in Assists:	0	0
Led Team in Steals:	0	0
Led Team in Blocks:	0	0
Double-Double:	0	0



CAREER STATS

YEAR	G/GS	FG-A	PCT	3-PT	PCT	FT-A	PCT	REB	AVG	PF-FO	AST	то	BLK	STL	PTS	AVG
Soph.	9/0	2-4	.500	1-1	1.000	1-4	.250	4	0.4	1-0	0	1	0	0	6	0.7
Junior	4/0	1-2	.500	0-0	.000	0-2	.000	5	1.3	2-0	0	0	0	0	2	0.5
TOTALS	13/0	3-6	.500	1-1	1.000	1-6	.167	9	0.7	3-0	0	1	0	0	8	0.6







2019-20 GAME-BY-GAME STATS

				Tota	al	3-Point	ers	Free t	hrows		Rebo	unds	5							
Opponent	Date	GS	MIN	FG-FGA	PCT	3FG-3FGA	PCT	FT-FTA	PCT	OFF	DEF	тот	AVG	PF	Α	T/O	BLK	STL	PTS	AVG
SIUE	11/08/2019		19:14	2-5	.400	1-4	.250	4-4	1.000	0	2	2	2.0	0	4	0	0	0	9	9.0
DePaul	11/11/2019		16:06	1-6	.167	1-3	.333	0-0	.000	0	0	0	1.0	1	0	2	0	1	3	6.0
Oral Roberts	11/15/2019		22:18	4-8	.500	3-7	.429	0-0	.000	0	1	1	1.0	3	2	0	0	1	11	7.7
North Florida	11/21/2019		18:18	2-8	.250	1-6	.167	0-0	.000	0	1	1	1.0	0	2	0	0	1	5	7.0
vs Texas Tech	11/28/2019	*	33:25	4-11	.364	4-9	.444	8-8	1.000	0	1	1	1.0	1	6	1	0	0	20	9.6
vs San Diego St.	11/29/2019	*	23:01	1-4	.250	1-3	.333	0-0	.000	0	0	0	0.8	2	2	3	0	2	3	8.5
at Syracuse	12/03/2019	*	36:41	6-15	.400	5-14	.357	0-0	.000	1	0	1	0.9	3	1	1	0	1	17	9.7
at Michigan	12/06/2019	*	29:36	3-11	.273	2-6	.333	0-0	.000	0	0	0	0.8	3	3	1	0	0	8	9.5
Minnesota	12/09/2019	*	24:48	0-4	.000	0-2	.000	0-0	.000	0	5	5	1.2	2	10	0	0	0	0	8.4
at Iowa St.	12/12/2019	*	26:39	2-12	.167	2-7	.286	6-6	1.000	0	5	5	1.6	2	3	3	0	2	12	8.8
Totals		6	250:06	25-84	.298	20-61	.328	18-18	1.000	1	15	16	1.6	17	33	11	0	8	88	8.8

POINTS

SEASON: 20 VS. TEXAS TECH (11/28/19) CAREER: 30 VS. UAB (11/22/17)

SEASON: 5, 2x, LAST AT IOWA STATE (12/12/19) CAREER: 6, 3x, LAST VS. TENNESSEE (3/24/19)

SEASON: 10 VS. MINNESOTA (12/9/19) CAREER: 13 vs. TCU (3/19/17)

BLOCKS

SEASON: -

CAREER: 1, 2x, LAST AT MINNESOTA (2/8/17)

SEASON: 2, 2x, LAST AT IOWA STATE (12/12/19) CAREER: 6 VS. PITTSBURGH (11/27/18)

SEASON: 37 AT SYRACUSE (12/4/19) CAREER: 45 AT MINNESOTA (2/8/17)

FIELD GOALS MADE

SEASON: 6 AT SYRACUSE (12/4/19) CAREER: 9 VS. UAB (11/22/17)

FIELD GOALS ATTEMPTED

SEASON: 15 AT SYRACUSE (12/4/19) CAREER: 18 AT NOTRE DAME (11/29/16)

3-POINT FIELD GOALS MADE

SEASON: 5 AT SYRACUSE (12/4/19) CAREER: 8 AT MARYLAND (2/25/17)

3-POINT FIELD GOALS ATTEMPTED

SEASON: 14 AT SYRACUSE (12/4/19) CAREER: 15 AT NOTRE DAME (11/29/16)

FREE THROWS MADE


SEASON: 8 VS. TEXAS TECH (11/28/19) CAREER: 10, 2x, LAST VS. NEBRASKA (1/6/19)

FREE THROWS ATTEMPTED

SEASON: 8 VS. TEXAS TECH (11/28/19) CAREER: 10, 4x, LAST VS. NEBRASKA (1/7/19)

- Elected to undergo season-ending hip surgery (left) on Dec. 19
- Dished out 10 assists (zero turnovers) in win over Minnesota to become the sixth Hawkeye in program history to score 1,000+ points and 500+ assists
- Recorded his seventh career game with 10 or more assists in win over Minnesota
- His 504 assists are the sixth most in program history and 14 away from passing B.J. Armstrong for fifth all-time
- Six points away from passing former teammate Tyler Cook for 20th all-time on Iowa's career scoring list
- A perfect 18-of-18 from the free throw line this year, and has made 24 straight FTs dating back to last season
- Drained five of his last eight 3-pointers in win at Syracuse after starting 0-for-6 to set season high in threes Scored season high & team-best 20 points (4-9 3FG, 8-8 FT) in his first start of the year in win over #12 Texas Tech
- Became Iowa's all-time leader in 3-pointers made last season, passing Jeff Horner's (2003-06) mark of 262

	Season	Career
Scored 10+ Points:	4	63
Scored 15+ Points:	2	38
Scored 20+ Points:	1	17
Had 5+ Assists:	2	50
Had 3+ Blocks:	0	0
Had 3+ Steals:	0	4
Made 3+ 3-Pointers:	3	48
Led Team in Scoring:	1	21
Led Team in Rebounding:	0	0
Led Team in Assists:	3	69
Led Team in Steals:	3	66
Led Team in Blocks:	0	0
Double-Double:	0	6



				į	

YEAR	G/GS	FG-A	PCT	3-PT	PCT	FT-A	PCT	REB	AVG	PF-FO	AST	то	BLK	STL	PTS	AVG
Fresh.	34/28	118-304	.388	89-214	.416	47-55	.855	76	2.2	55-0	175	76	2	29	372	10.9
Soph.	33/33	137-324	.423	96-223	.430	75-83	.904	74	2.2	59-0	178	68	0	22	445	13.5
Junior	35/35	112-294	.381	79-206	.383	102-117	.880	84	2.4	61-0	118	58	0	23	405	11.6
Senior	10/6	25-84	.298	20-61	.328	18-18	1.000	16	1.6	17-0	33	11	0	8	88	8.8
TOTALS	112/102	2 392-1006	.390	284-704	.403	242-273	.886	250	2.2	192-0	504	213	2	82	1,310	11.7







BAKARI EVELYN

RS-Senior • Guard • 6-2 • 180 Detroit, Mich. • Southfield Christian/Nebraska/Valparaiso



SEASON: 15, 2x, LAST VS. OHIO ST (2/20/20) CAREER: 30 vs. UNCW (11/25/17)

SEASON: 7 VS. CINCINNATI (12/21/19) CAREER: 9 AT SOUTHERN ILLINOIS (2/3/18)

ASSISTS

SEASON: 7 AT NORTHWESTERN (1/14/20) CAREER: 7, 3x, LAST AT NORTHWESTERN (1/14/20)

SEASON: 1 AT NEBRASKA (1/7/19) CAREER: 1, 6x, LAST AT SOUTHERN ILLINOIS (1/12/19)

SEASON: 2, 2x, LAST VS. SAN DIEGO STATE (11/29/19) CAREER: 4, 3x, LAST AT UNLV 11/28/18

SEASON: 30 VS. MARYLAND (1/10/20) CAREER: 39, 3x, LAST AT EVANSVILLE (2/2/19)

FIELD GOALS MADE

SEASON: 5 VS. OHIO STATE (2/20/20) CAREER: 10 AT GEORGE WASHINGTON (12/8/18)

FIELD GOALS ATTEMPTED

SEASON: 8 VS. OHIO STATE (2/20/20) CAREER: 18 AT ILLINOIS STATE (1/27/18)

3-POINT FIELD GOALS MADE

SEASON: 3, 2x, LAST VS. OHIO ST (2/20/20) CAREER: 6 AT GEORGE WASHINGTON (12/8/18)

3-POINT FIELD GOALS ATTEMPTED

SEASON: 6 VS. MARYLAND (1/10/20) CAREER: 10 AT UC RIVERSIDE (12/20/17)

FREE THROWS MADE

SEASON: 4, 2x, LAST VS. PENN ST (2/29/20) CAREER: 11 vs UNCW (11/25/17)

FREE THROWS ATTEMPTED

SEASON: 4, 3x, LAST VS. PENN ST (2/29/20) CAREER: 11 VS UNCW (11/25/17)

2019-20 GAME-BY-GAME STATS

				Tot	al	3-Point	ers	Free th	irows		Rebo	unds	5							
Opponent	Date	GS	MIN	FG-FGA	PCT	3FG-3FGA	PCT	FT-FTA	PCT	OFF	DEF	тот	AVG	PF	Α	T/O	BLK	STL	PTS	AVC
SIUE	11/08/2019		15:32	1-2	.500	1-2	.500	2-2	1.000	0	0	0	0.0	1	1	1	0	0	5	5.0
DePaul	11/11/2019		15:35	0-2	.000	0-2	.000	0-0	.000	0	1	1	0.5	1	3	0	0	2	0	2.5
Oral Roberts	11/15/2019		10:24	0-1	.000	0-1	.000	0-0	.000	0	1	1	0.7	1	0	1	0	0	0	1.7
North Florida	11/21/2019		12:44	0-4	.000	0-2	.000	0-0	.000	0	0	0	0.5	1	1	1	0	0	0	1.3
Cal Poly	11/24/2019		14:29	2-2	1.000	0-0	.000	0-1	.000	0	0	0	0.4	0	0	3	0	0	4	1.8
vs Texas Tech	11/28/2019		08:05	0-1	.000	0-1	.000	0-0	.000	0	0	0	0.3	2	1	0	0	0	0	1.5
vs San Diego St.	11/29/2019		17:00	1-1	1.000	1-1	1.000	0-0	.000	1	1	2	0.6	3	0	1	0	2	3	1.7
at Syracuse	12/03/2019		18:03	1-3	.333	1-3	.333	0-0	.000	0	1	1	0.6	1	1	2	0	1	3	1.9
at Michigan	12/06/2019		08:42	0-0	.000	0-0	.000	0-0	.000	0	0	0	0.6	1	0	0	0	0	0	1.7
Minnesota	12/09/2019		09:48	0-0	.000	0-0	.000	0-0	.000	0	1	1	0.6	0	0	1	0	0	0	1.5
at Iowa St.	12/12/2019		07:03	0-1	.000	0-1	.000	1-2	.500	1	0	1	0.6	0	0	1	0	1	1	1.5
vs Cincinnati	12/21/2019		28:47	4-7	.571	3-4	.750	4-4	1.000	2	5	7	1.2	1	4	5	0	0	15	2.6
Kennesaw St.	12/29/2019		19:19	1-2	.500	1-2	.500	0-0	.000	0	1	1	1.2	2	3	2	0	1	3	2.6
vs Penn St.	01/04/2020		22:32	0-1	.000	0-0	.000	0-0	.000	1	1	2	1.2	3	2	2	0	0	0	2.4
at Nebraska	01/07/2020		14:39	0-3	.000	0-3	.000	0-0	.000	0	0	0	1.1	3	2	0	1	0	0	2.3
Maryland	01/10/2020		30:02	1-7	.143	1-6	.167	0-0	.000	2	3	5	1.4	4	2	3	0	0	3	2.3
at Northwestern	01/14/2020		27:31	3-7	.429	2-4	.500	0-0	.000	0	5	5	1.6	2	7	0	0	0	8	2.6
Michigan	01/17/2020		19:34	0-2	.000	0-1	.000	0-0	.000	0	1	1	1.6	2	5	1	0	0	0	2.5
Rutgers	01/22/2020		12:05	0-1	.000	0-1	.000	0-0	.000	0	2	2	1.6	3	3	2	0	0	0	2.4
Wisconsin	01/27/2020		10:50	0-2	.000	0-1	.000	0-0	.000	0	0	0	1.5	1	1	0	0	0	0	2.3
at Maryland	01/30/2020		11:55	0-2	.000	0-1	.000	2-2	1.000	0	0	0	1.4	0	1	0	0	1	2	2.2
Illinois	02/02/2020		15:55	0-1	.000	0-1	.000	0-0	.000	0	1	1	1.4	3	2	0	0	0	0	2.1
at Purdue	02/05/2020		22:33	1-4	.250	1-4	.250	1-2	.500	1	1	2	1.4	1	5	2	0	0	4	2.2
Nebraska	02/08/2020		16:31	1-7	.143	1-4	.250	2-2	1.000	1	1	2	1.5	4	2	1	0	0	5	2.3
at Indiana	02/13/2020		27:28	3-5	.600	0-1	.000	3-4	.750	0	2	2	1.5	2	1	4	0	1	9	2.6
at Minnesota	02/16/2020		29:14	2-4	.500	1-2	.500	2-2	1.000	1	1	2	1.5	3	2	3	0	1	7	2.8
Ohio St.	02/20/2020		29:19	5-8	.625	3-5	.600	2-2	1.000	0	0	0	1.4	1	3	1	1	0	15	3.2
at Michigan St.	02/25/2020		26:55	3-7	.429	1-5	.200	2-2	1.000	1	2	3	1.5	3	1	3	0	0	9	3.4
Penn St.	02/29/2020		20:07	1-4	.250	1-2	.500	4-4	1.000	0	1	1	1.5	1	4	2	0	1	7	3.6
Purdue	03/03/2020		24:30	1-5	.200	0-4	.000	2-2	1.000	0	1	1	1.5	0	4	1	0	0	4	3.6
Totals		0	547:11	31-96	.323	18-64	.281	27-31	.871	11	33	44	1.5	50	61	43	2	11	107	3.6

- Averaging 8.5 points over the last six games
- Made 13 straight free throws since Indiana game (Feb. 13)
- Made all seven points, including making all four free throw attempts, in the final 7:42 of the second half to help Iowa pull away from Penn State (Feb. 29)
- Set a season high in FGM (5) and tied a season high in points (15) and 3FGM (3) in win over #25 Ohio State
- Sank two clutch free throws in the final minutes in win at Minnesota (Feb. 16)
- Dished out five assists at Purdue (Feb. 5) -- his fourth game with at least four assists
- Tied career high with seven assists in win over Northwestern (Jan. 14), while adding eight points and five rebounds
- Scored season-high 15 points on three 3-point field goals in win over Cincinnati
- First graduate transfer under Fran McCaffery; previously played at Nebraska (2017) & Valparaiso (2018, 2019)

PRODUCTION TRACKER

	Season	Caree
Scored 10+ Points:	2	38
Scored 15+ Points:	2	14
Scored 20+ Points:	0	5
Had 5+ Assists:	2	7
Had 3+ Blocks:	0	0
Had 3+ Steals:	0	7
Made 3+ 3-Pointers:	2	19
Led Team in Scoring:	0	13
Led Team in Rebounding:	0	4
Led Team in Assists:	5	26
Led Team in Steals:	2	21
Led Team in Blocks:	2	7
Double-Double:	0	0



CAREER	STATE												
YEAR	G/GS	FG-A	PCT	3-PT	PCT	FT-A	PCT	REB	AVG	PF-FO	AST	то	BLK
FR (Neb)	18/0	7-23	.304	2-15	.133	8-8	1.000	9	0.5	14-0	4	8	0
(Odle)/	22/22	140 212	440	E7 140	202	CE OE	765	00	2 1	71 0	ດວ	00	2

0 24 1.3 44 402 12.6 SO (Valpo) 57-149 .383 65-85 .765 71-0 JR (Valpo) 32/14 91-271 .336 48-157 .306 40-52 .769 76 2.4 61-0 68 64 3 18 270 8.4 SR (Iowa) .323 .281 27-31 .871 44 1.5 50-0 43 2 107 3.6 30/0 31-96 18-64 61 11 **TOTALS** 112/46 269-702 .383 125-385 .325 140-176 .795 227 2.0 196-0 226 203 73 803 7.2





STL

PTS

AVG

POINTS

SEASON: 21, 3x, LAST VS. MICHIGAN (1/17/20)

SEASON: 5 VS. ORAL ROBERTS (11/15/19)

ASSISTS

SEASON: 5, 6x, LAST VS. PURDUE (3/3/20)

BLOCKS

SEASON: 1, 5x, LAST VS. PENN ST (2/29/20)

SEASON: 2, 4x, LAST AT NORTHWESTERN (1/14/20)

SEASON: 38 VS. MICHIGAN (1/17/20)

FIELD GOALS MADE

SEASON: 7 VS. CAL POLY (11/24/19)

FIELD GOALS ATTEMPTED

SEASON: 12 AT MARYLAND (1/30/20)

3-POINT FIELD GOALS MADE

SEASON: 5 VS. CAL POLY (11/24/19)

3-POINT FIELD GOALS ATTEMPTED

SEASON: 8 AT MARYLAND (1/30/20)

FREE THROWS MADE

SEASON: 6, 2x, LAST VS. MICHIGAN (1/17/20)

FREE THROWS ATTEMPTED

SEASON: 8 VS. CINCINNATI (12/21/19)

2019-20 GAME-BY-GAME STATS

				Tota	al	3-Point	ers	Free tl	irows		Rebo	und	5							
Opponent	Date	GS	MIN	FG-FGA	PCT	3FG-3FGA	PCT	FT-FTA	PCT	OFF	DEF	тот	AVG	PF	Α	T/O	BLK	STL	PTS	AVG
SIUE	11/08/2019	*	19:02	2-3	.667	0-1	.000	0-0	.000	0	1	1	1.0	1	4	1	0	1	4	4.0
DePaul	11/11/2019	*	25:07	5-7	.714	2-3	.667	4-6	.667	0	0	0	0.5	3	1	2	0	2	16	10.0
Oral Roberts	11/15/2019	*	23:51	2-7	.286	1-4	.250	1-1	1.000	3	2	5	2.0	2	3	1	1	0	6	8.7
North Florida	11/21/2019	*	18:55	2-6	.333	1-2	.500	0-0	.000	0	0	0	1.5	1	3	1	0	0	5	7.8
Cal Poly	11/24/2019	*	25:46	7-8	.875	5-5	1.000	2-3	.667	1	0	1	1.4	0	5	0	0	1	21	10.4
vs Texas Tech	11/28/2019	*	28:38	3-5	.600	2-3	.667	2-2	1.000	0	3	3	1.7	2	2	3	0	1	10	10.3
vs San Diego St.	11/29/2019	*	31:30	6-10	.600	2-5	.400	2-3	.667	2	1	3	1.9	1	5	1	0	1	16	11.1
at Michigan	12/06/2019	*	29:37	3-6	.500	0-2	.000	0-0	.000	0	0	0	1.6	2	5	2	0	0	6	10.5
Minnesota	12/09/2019	*	28:26	4-7	.571	2-4	.500	0-1	.000	0	1	1	1.6	2	2	0	0	0	10	10.4
at Iowa St.	12/12/2019	*	32:15	4-8	.500	3-6	.500	0-0	.000	0	0	0	1.4	2	0	0	0	2	11	10.5
vs Cincinnati	12/21/2019	*	37:16	6-11	.545	3-6	.500	6-8	.750	2	1	3	1.5	3	1	3	1	1	21	11.5
Kennesaw St.	12/29/2019	*	25:18	3-5	.600	2-3	.667	0-0	.000	0	4	4	1.8	2	5	1	1	2	8	11.2
vs Penn St.	01/04/2020	*	13:47	0-4	.000	0-2	.000	0-0	.000	1	0	1	1.7	1	2	0	0	0	0	10.3
at Northwestern	01/14/2020	*	30:55	4-10	.400	3-7	.429	0-0	.000	0	2	2	1.7	1	5	2	0	2	11	10.4
Michigan	01/17/2020	*	38:04	6-9	.667	3-4	.750	6-6	1.000	0	4	4	1.9	1	3	4	1	0	21	11.1
Rutgers	01/22/2020	*	35:30	3-8	.375	2-7	.286	0-0	.000	1	1	2	1.9	2	3	1	0	0	8	10.9
Wisconsin	01/27/2020	*	36:51	5-11	.455	2-5	.400	5-6	.833	3	1	4	2.0	2	2	2	0	1	17	11.2
at Maryland	01/30/2020	*	35:12	4-12	.333	3-8	.375	1-1	1.000	0	2	2	2.0	3	1	1	0	1	12	11.3
Illinois	02/02/2020	*	35:53	6-8	.750	2-4	.500	4-5	.800	1	2	3	2.1	1	1	0	0	0	18	11.6
at Purdue	02/05/2020	*	24:48	3-6	.500	2-2	1.000	0-0	.000	0	1	1	2.0	1	2	4	0	1	8	11.5
Nebraska	02/08/2020	*	29:05	2-9	.222	2-6	.333	0-0	.000	1	2	3	2.0	2	3	1	0	1	6	11.2
at Indiana	02/13/2020	*	11:11	0-1	.000	0-1	.000	0-0	.000	0	0	0	2.0	1	0	1	0	0	0	10.7
Penn St.	02/29/2020	*	32:29	4-8	.500	2-4	.500	0-0	.000	0	2	2	2.0	3	3	0	1	0	10	10.7
Purdue	03/03/2020	*	34:53	2-7	.286	2-5	.400	2-2	1.000	1	0	1	1.9	1	5	0	0	0	8	10.5
Totals		24	684:19	86-176	.489	46-99	.465	35-44	.795	16	30	46	1.9	40	66	31	5	17	253	10.5

- Missed three and a half games with sprained ankle (at Indiana; at Minnesota; Ohio State; at Michigan State)
- Eight assists and zero turnovers in two home games played last week (Penn State; Purdue)
- Made three or more 3-pointers in six games; lowa is 5-1 in such games
- Named B1G Freshman of the Week (Jan. 20) after matching season-high 21 points in win over #19 Michigan, aided by three 3-pointers and season-high six free throws made
- Iowa's third-leading scorer (10.5) and ranks fifth among Big Ten freshmen
- Shooting a Big Ten-best 46.5 percent (46-of-99) from 3-point range
- Tied for 10th in the conference in 3-pointers made per game (1.9)
- His 2.8 assists per game average are tied for the third most among Big Ten rookies
- Tallied five assists in five games (Cal Poly, San Diego State, Michigan, Kennesaw State, Northwestern)
- Did not play in Iowa's road game at Syracuse on Dec. 3 (quad)
- Named to the Las Vegas Invitational All-Tournament Team after averaging 13 points per game on 60 percent shooting (9-of-15) and 3.5 assists per game over Thanksgiving
- Redshirted last season

	Season	Career
Scored 10+ Points:	13	13
Scored 15+ Points:	7	7
Scored 20+ Points:	3	3
Had 5+ Assists:	6	6
Had 3+ Blocks:	0	0
Had 3+ Steals:	0	0
Made 3+ 3-Pointers:	6	6
Led Team in Scoring:	2	2
Led Team in Rebounding:	0	0
Led Team in Assists:	4	4
Led Team in Steals:	5	5
Led Team in Blocks:	1	1
Double-Double:	0	0



Darber States	e a						•		м	ևւ	
	LН	W	ы	ы	I.	•	-	,	н		7

YEAR	G/GS	FG-A	PCT	3-PT	PCT	FT-A	PCT	REB	AVG	PF-FO	AST	то	BLK	STL	PTS	AVG
Fresh.	24/24	86-176	.489	46-99	.465	35-44	.795	46	1.9	40-0	66	31	5	17	253	10.5







SEASON: 44 AT MICHIGAN (12/6/19) CAREER: 44 AT MICHIGAN (12/6/19)

SEASON: 18, 2x, LAST VS. WISCONSIN (1/27/20) CAREER: 18, 2x, LAST VS. WISCONSIN (1/27/20)

SEASON: 4 VS. OHIO STATE (2/20/20) CAREER: 4 VS. OHIO STATE (2/20/20)

BLOCKS

SEASON: 5 VS. CINCINNATI (12/21/19) CAREER: 5, 2x, LAST VS. CINCINNATI (12/21/19)

STFALS

SEASON: 4 VS. PURDUE (3/3/20) CAREER: 4 vs. PURDUE (3/3/20)

SEASON: 39, 2x, LAST AT MICH. STATE (2/25/20) CAREER: 39, 2x, LAST AT MICH. STATE (2/25/20)

FIELD GOALS MADE

SEASON: 17 AT MICHIGAN (12/6/19) CAREER: 17 AT MICHIGAN (12/6/19)

FIFLD GOALS ATTEMPTED

SEASON: 32 AT MICHIGAN (12/6/19) CAREER: 32 AT MICHIGAN (12/6/19)

3-POINT FIELD GOALS MADE

SEASON: 4 VS. ILLINOIS (2/2/20) CAREER: 4 VS. ILLINOIS (2/2/20)

3-POINT FIELD GOALS ATTEMPTED

SEASON: 9 vs. ILLINOIS (2/2/20) CAREER: 9 vs. ILLINOIS (2/2/20)

FREE THROWS MADE

SEASON: 11 VS. MICHIGAN (1/17/20) CAREER: 11 VS. MICHIGAN (1/17/20)

FREE THROWS ATTEMPTED

SEASON: 14 VS. PENN STATE (1/4/20) CAREER: 14 VS. PENN STATE (1/4/20)

2019-20 GAME-BY-GAME STATS

				Tota	ı	3-Point	ers	Free th	rows		Rebo	unds								
Opponent	Date	GS	MIN	FG-FGA	PCT	3FG-3FGA	PCT	FT-FTA	PCT	OFF	DEF	тот	AVG	PF	Α	T/O	BLK	STL	PTS	AVG
SIUE	11/08/2019	*	26:07	7-13	.538	0-1	.000	6-10	.600	3	9	12	12.0	0	0	2	2	0	20	20.0
DePaul	11/11/2019	*	25:08	5-12	.417	2-3	.667	2-2	1.000	4	4	8	10.0	0	1	3	1	0	14	17.0
Oral Roberts	11/15/2019	*	29:46	12-19	.632	2-4	.500	4-8	.500	6	4	10	10.0	1	1	2	1	2	30	21.3
North Florida	11/21/2019	*	27:56	12-18	.667	2-2	1.000	3-6	.500	5	7	12	10.5	2	0	0	3	0	29	23.3
Cal Poly	11/24/2019	*	26:53	8-13	.615	1-2	.500	1-2	.500	1	8	9	10.2	0	1	1	3	0	18	22.2
vs Texas Tech	11/28/2019	*	32:51	7-13	.538	0-2	.000	3-6	.500	1	11	12	10.5	3	1	3	2	1	17	21.3
vs San Diego St.	11/29/2019	*	24:38	3-8	.375	1-3	.333	2-2	1.000	3	5	8	10.1	4	1	2	0	1	9	19.6
at Syracuse	12/03/2019	*	35:56	9-15	.600	1-1	1.000	4-5	.800	4	5	9	10.0	1	2	2	0	1	23	20.0
at Michigan	12/06/2019	*	36:25	17-32	.531	0-3	.000	10-13	.769	6	2	8	9.8	4	0	0	0	0	44	22.7
Minnesota	12/09/2019	*	29:53	8-17	.471	1-2	.500	4-5	.800	4	6	10	9.8	3	2	3	1	1	21	22.5
at Iowa St.	12/12/2019	*	34:16	9-16	.563	1-3	.333	2-3	.667	6	5	11	9.9	2	3	0	1	0	21	22.4
vs Cincinnati	12/21/2019	*	34:26	5-12	.417	1-4	.250	1-4	.250	3	10	13	10.2	4	2	3	5	1	12	21.5
Kennesaw St.	12/29/2019	*	22:58	9-11	.818	0-1	.000	5-8	.625	2	6	8	10.0	1	2	0	1	2	23	21.6
vs Penn St.	01/04/2020	*	34:56	13-19	.684	1-3	.333	7-14	.500	6	6	12	10.1	3	0	1	2	1	34	22.5
at Nebraska	01/07/2020	*	36:01	7-15	.467	0-4	.000	2-3	.667	6	12	18	10.7	2	2	0	1	1	16	22.1
Maryland	01/10/2020	*	35:13	8-21	.381	1-4	.250	4-6	.667	5	8	13	10.8	3	1	1	2	1	21	22.0
at Northwestern	01/14/2020	*	23:56	10-14	.714	2-3	.667	5-6	.833	0	3	3	10.4	3	0	2	2	0	27	22.3
Michigan	01/17/2020	*	32:39	10-18	.556	2-3	.667	11-13	.846	1	6	7	10.2	2	0	2	1	1	33	22.9
Rutgers	01/22/2020	*	34:32	11-17	.647	2-4	.500	4-7	.571	5	8	13	10.3	3	0	0	4	2	28	23.2
Wisconsin	01/27/2020	*	36:54	6-17	.353	0-2	.000	9-13	.692	6	12	18	10.7	3	0	4	3	0	21	23.1
at Maryland	01/30/2020	*	24:46	9-19	.474	2-5	.400	1-2	.500	1	3	4	10.4	4	2	2	2	0	21	23.0
Illinois	02/02/2020	*	33:12	9-16	.563	4-9	.444	3-5	.600	4	6	10	10.4	2	1	4	1	1	25	23.0
at Purdue	02/05/2020	*	30:41	10-17	.588	1-4	.250	5-7	.714	1	0	1	10.0	3	0	2	1	2	26	23.2
Nebraska	02/08/2020	*	26:39	9-13	.692	2-4	.500	2-3	.667	2	6	8	9.9	2	2	2	1	2	22	23.1
at Indiana	02/13/2020	*	39:40	14-22	.636	3-6	.500	7-8	.875	2	6	8	9.8	3	0	3	4	0	38	23.7
at Minnesota	02/16/2020	*	27:39	11-21	.524	1-3	.333	1-3	.333	4	4	8	9.7	5	1	3	1	2	24	23.7
Ohio St.	02/20/2020	*	35:01	9-15	.600	2-7	.286	4-9	.444	2	4	6	9.6	2	4	2	0	0	24	23.7
at Michigan St.	02/25/2020	*	39:36	8-21	.381	0-5	.000	4-7	.571	5	4	9	9.6	4	3	2	0	0	20	23.6
Penn St.	02/29/2020	*	35:16	11-28	.393	1-4	.250	2-4	.500	7	10	17	9.8	2	1	1	4	0	25	23.7
Purdue	03/03/2020	*	38:29	9-17	.529	2-5	.400	6-8	.750	5	7	12	9.9	3	1	4	4	4	26	23.7
Totals		30	952:24	275-509	.540	38-106	.358	124-192	.646	110	187	297	9.9	74	34	56	53	26	712	23.7

Accolades

- Wooden Award Late Season Top 20; Naismith Trophy Semifinalist; Oscar Robertson Trophy Semifinalist; Lute Olson Award Midseason Top 30; Sporting News Midseason First-Team All-American; Kareem Abdul-Jabbar Award Center of the Year Finalist
- Two-time Jay Bilas National Player of the Week; Jan. 21 following 33-point game at home against Michigan and Dec. 9 following dominant performances on the road at Syracuse and Michigan
- First ever Hawkeye to earn Oscar Robertson National Player of the Week (Dec. 10) after averaging 33.5 points and 8.5 rebounds in road games at Syracuse and Michigan
- Two-time Big Ten Player of the Week; Jan. 20 after averaging 30 points & five rebounds in wins at Northwestern and vs. #19 Michigan and Dec. 9)
- Named Andy Katz/March Madness Player of the Week (Dec. 16) following a pair of double-doubles in wins over Minnesota and Iowa State
- Named to Las Vegas Invitational All-Tournament Team

Statistical Season Highlights

- First player since Glenn Robinson in 1994 to score 20+ points in 15 straight Big Ten games; Garza's active 15game streak against Big Ten competition is an Iowa school record
- Only player nationally this year with 50+ blocks, 35+ 3-pointers, 35% 3-point shooting and 55% 2-point shooting
- Only Power 5 conference player and one of two players nationally averaging 23+ points and 9+ rebounds
- Broke Iowa's 49-year old record of scoring 20 or more points in 15 straight Big Ten games
- One of two centers in the nation shooting 35 percent or better from 3-point range (min. 100 attempts); made multiple 3-pointers in 10 of last 14 games
- Produced the two highest single-game scoring efforts in the Big Ten this season, with both coming on the road (44 at Michigan; 38 at Indiana)
- Scored 20+ points in all but one Big Ten game this season (at Nebraska, 16)
- His 15 double-doubles this year are third most in the Big Ten and tied for the 18th most in the nation
- Increased his scoring average by 10.6 points and rebounding average by 5.4 boards from previous year
- Leads NCAA with 12 games of 20+ points and 10+ rebounds; his seven games of 25+ points and 10+ rebounds are the most of any player in a major conference and only B1G player to accomplish the feat over the last 17 seasons
- Leads the country with a 35.18 Player Efficiency Rating (PER); (average is 15.00)
- Ranks third nationally in points per 40 minutes (29.9)
- Leads Big Ten in scoring & is fifth in the country (23.7); his 24 games of 20+ points are tied for the second most in the nation and most in lowa single-season history; his five 30-point games are tied for the ninth most
- Ranks third in the Big Ten in field goal accuracy (.541) and 54th nationally
- Leads the Big Ten in FGM (275) and FGA (509); ranks second in the nation in FGM and ninth in FGA
- Ranks fourth in the Big Ten and 34th in the nation in overall rebounding (9.9); ranks second in the Big Ten in offensive rebounding (3.7) and 17th nationally; recorded 15 games of 10+ rebounds
- Averaging 26.1 points and 9.7 rebounds in Big Ten play, ranking first in scoring and fourth in rebounding
- Draws 6.4 fouls per game, including a season-high 12 vs. Michigan, and averaging 6.4 free throw attempts per game
- Leads Iowa in blocks (1.8), which ranks eighth best in the Big Ten

UAKLLI	CHAID															
YEAR	G/GS	FG-A	PCT	3-PT	PCT	FT-FTA	PCT	REB	AVG	PF-FO	AST	то	BLK	STL	PTS	AVG
Fresh.	33/26	146-262	.557	16-46	.348	92-135	.681	211	6.4	80-2	35	35	32	11	400	12.1
Soph.	32/30	156-294	.531	21-72	.292	86-107	.804	144	4.5	74-1	28	42	17	10	419	13.1
Junior	30/30	275-509	.540	38-106	.358	124-192	.646	297	9.9	74-1	34	56	53	26	712	23.7
TOTALS	95/86	577-1065	.542	75-224	.335	302-434	.696	652	6.9	228-3	97	133	102	47	1,531	16.1





CARFER STATS

MORE GARZA STATS AND FACTS

BIG TEN'S LEADING SCORER | PLAYER OF THE YEAR & FIRST TEAM ALL-AMERICA

Historical Milestones

- Seeking to become the first Hawkeye to win Big Ten MVP honors since 1968 (Sam Williams)
- Became lowa's single-season scoring record holder after 26-point game vs. Purdue (Feb 13); he passed John Johnson in 1970 to become the only Hawkeye to score over 700 points in a single season
- Ranks 12th on Iowa's all-time career scoring list (1,531), passing Peter Jok, Greg Brunner, Don Nelson, and Andrew Woolridge in Iowa's last game versus Purdue (March 3)
- His 712 points are the most points by a junior in Iowa single-season history, shattering B.J. Armstrong's previous benchmark of 592 points scored in 34 games during the 1988 season
- Seventh Hawkeye to score 600 points in one season after scoring 24 points at Minnesota (Feb. 16); surpassed the 500-point mark in the Illinois' (Feb. 2) game
- One of only six Hawkeyes in school history with 1,525 points and 650 rebounds
- Became 27th Hawkeye to join the 1,000-point/500-rebound club with 18-rebound effort against Nebraska
- His 15 double-doubles are the most by a Hawkeye in a single season since Reggie Evans' 18 (2001-02 season)
- Became the 49th Hawkeye to score 1,000 points with his career-high 44-point output at #4 Michigan
- His 44 points were the most in a single-game by an lowa big man, third most in a single-game in program history, most scored by a Hawkeye in a single-game since guard John Johnson (49) in 1970, and most scored by a visiting player in Crisler Center history
- Garza's 44-point effort at Michigan ties for the fifth highest point total in a single-game in the NCAA this season

Game-By-Game Highlights

- Scored 26 points vs. Purdue (Feb. 13), 20 points at #24 Michigan State (Feb. 25), 24 points vs. #25 Ohio State (Feb. 20), 22 points vs. Nebraska (Feb. 8), 38 points at Indiana (Feb. 13), and 24 points in 27 minutes, including Iowa's first 10, in road win at Minnesota (Feb. 16) to bring his 20-point game streak to 15 games, which is a school record
- His 38-point outburst at Indiana was the fifth time this season he netted 30+ points; he also blocked a gamehigh four shots and snagged a team-best eight rebounds against the Hoosiers
- Garza's 38-point performance at Indiana is the third highest point total by a Hawkeye over the last 44 years
- Recorded career-high 18 rebounds for second time this season in win over Wisconsin (Jan. 27) -- the 18 rebounds are tied for the most in the McCaffery era
- Recorded third straight game with at least 27 points in win over #24 Rutgers, while adding 13 rebounds; he's grabbed 12 boards or more in 10 contests this season
- Topped 30 points for the fourth time this season with 33-point performance over #19 Michigan, sinking a career-high 11 free throws
- Scored 27 points (10-14 FG) in only 24 minutes in win over Northwestern (Jan. 14)
- Etched name in Hawkeye record book with 44-point performance at #4 Michigan, making 17-of-32 field goals
- Made 12 of his last 13 shots in his 29-point performance against North Florida, becoming the first Hawkeye since Matt Gatens in 2011-12 to record 29+ points in back-to-back games

Miscellaneous Stats

- Averaging 26.5 points and 11.3 rebounds in 11 games against AP Top-25 teams this season
- Recorded 10 straight 20-point games against AP Top-25 teams -- the longest streak by any player in the country over the last 15 seasons
- On track to become fourth Big Ten player since 1993 to average 23 points or better (Shawn Respert, Carson Edwards, Glenn Robinson)
- His scoring average of 26.1 points per game in Big Ten play is the highest by a true center since Minnesota's Tom Kondla (28.3 ppg) in 1967
- No player has averaged more than 21.6 points per game in Big Ten play since 2000. Garza currently averages 26.1 points per game through 19 league games played
- His seven games with 25+ points & 10+ rebounds are the most in the Big Ten over the last 17 seasons
- Only two players over the last 15 seasons have averaged 25.0+ points and 10.0+ rebounds against ranked opponents -- Kevin Durant (Texas, '06-'07) and Michael Beasley (Kansas State, '07-'08)
- One of five Big Ten player since 2010-11 with multiple 30-point/10-rebound games in the same season
- Only player with multiple 30-point games against a single opponent this season
- Garza's 77 points against Michigan are the most by any Big Ten player versus a single opponent in regular season conference play over the last 20 seasons

	Season	Career
Scored 10+ Points:	29	69
Scored 15+ Points:	27	54
Scored 20+ Points:	24	36
Had 5+ Assists:	0	0
Had 3+ Blocks:	7	12
Had 3+ Steals:	1	2
Made 3+ 3-Pointers:	2	3
Led Team in Scoring:	21	36
Led Team in Rebounding:	24	41
Led Team in Assists:	1	4
Led Team in Steals:	6	10
Led Team in Blocks:	16	36
Double-Double:	15	20

NATIONAL RANKINGS		
<u>STAT</u>	<u>VALUE</u>	<u>RANK</u>
Player Efficiency Rating (PER)	35.18	1st
20-Point/10-Rebound Games	12	1st
Field Goals Made	275	2nd
20-Point Games	24	T-2nd
Points Per 40 Minutes	29.9	3rd
Points Per Game	23.7	5th
30-Point Games	5	T-9th
Offensive Rbs Per Game	3.7	17th
Double-Doubles	15	T-18th
Free Throw Attempts	192	26th
Rebounds Per Game	9.9	34th
Field Goal Percentage	.540	54th









Michigan State Head Coach Tom Izzo (2/24/20)

"Luka Garza has one of the highest basketball IQ's for a big guy that I have ever seen."

Casey Jacobsen (2/20/20)

'The Big Ten is completely loaded with big guys and Luka Garza has separated himself among this group. He is clearly better inside and out, and is tougher than nails. I saw him get his face cracked open twice in one game and come back both times & still deliver."

Dave Revsine (2/16/20)

"Luka Garza is phenomenal. As good as he looks on TV, it's that much more impressive in person. He made himself into a great player through hard work and dedication."

Gary Parrish (2/14/20)

"He is an overwhelming force, around the rim and out to the 3-point line. I feel comfortable right now saying Luka is going to be a first-team All-American and is a deserving candidate for National Player of the Year."

Minnesota Head Coach Richard Pitino (2/16/20)

'Luka Garza is terrific, one of the best players in the country."

Indiana Head Coach Archie Miller (2/13/20)

have the utmost respect for Luka Garza. He has to be the national Player of the Year."

Nebraska Head Coach Fred Hoiberg (2/8/20)
"Luka Garza is as good a player as there is in the country right now. He obviously has a skillset; you can't stop him in the paint when he gets an angle. He carves out space as well as anybody I have seen at this level. He is able to step out and knock down the three, but the thing I like most is his intensity, effort, and relentlessness and it is a good lesson for our young players to go out there and play with that type of effort every possession.

Lefty Driesell, Maryland legend and father of Garza's high school coach, via BTN The Journey (2/5/20)

"Right now he's the best post-up big man in America. He has all kinds of moves: hook shots, up-and-unders, goes underneath the basket, turnaround jumper. If he pulled up and made four or five threes a game, he'd be all-world."

Illinois Head Coach Brad Underwood (2/2/20)

"(Iowa) has a **National Player of the Year candidate in Luka Garza**, who proved tonight why he is every bit of that."

Mike DeCourcy (1/28/20)

"Luka Garza would be your midseason Big Ten Player of the Year. (He's) proving to be a nightmare for opposing defenders because he can shoot away from the basket. He is shooting over 38 percent from 3-point range; there are a lot of shooting guards that would love to (shoot that percentage). (Luka) has great strength and toughness. You can knock him down and he comes back fighting harder - he's been the best player in the league this year."

Sean Farnham (1/28/20)

"Luka Garza has dominated the game at both ends of the floor. He's been playing the best basketball of anybody in the best conference."

Wisconsin Head Coach Greg Gard (1/27/20)

His growth and development is similar to what I saw with Frank Kaminsky. Watching last year's film and then seeing him this year up close, he's made a tremendous jump, and he's done a terrific job with his body. He plays with a tremendous motor.

Jon Rothstein (1/27/20)

"America is officially running out of adjectives for Luka Garza. First-Team All-American."

Rutgers Head Coach Steve Pikiell (1/22/20)

"(Luka) can post guys up and play angles. He's relentless. He's a problem for a lot of people. This league is filled with a lot of good guys and he's at the top of the list."

Stephen Bardo (1/22/20)

"If (Luka Garza) isn't first-team All-America, I don't know who is. He does everything, but sell popcorn and posters.

Michigan Head Coach Juwan Howard (1/17/20)

(Luka) has proven that he is one of the best college basketball players in the country."

Jeff Goodman (1/17/20)

"(Luka Garza) has had one heck of a season. He is squarely in the mix for National Player of the Year."

Seth Greenberg (1/18/20)

"Luka Garza plays harder than any player in college basketball. That dude is as efficient and productive as any player in America. He has to be in the conversation (for the best player in the country).

Stephen Bardo (1/4/20)

"if you look up the word, 'work' in the dictionary, you see a picture of Luka Garza. He can't go on vacation without working on his game. He can beat you inside and outside. Luka is one of the premiere players in the country. He keeps coming at you. Luka is a joy to watch."

Robbie Hummel (12/29/19)

"Luka Garza is the MVP of the Big Ten through the first semester of play. He's one of the most improved players in all of college basketball. Luka has every move in the post. He has great handle for his size.

Seth Greenberg (12/12/19)

"Luka Garza is a terrific player. He has great foot work, he can step out and shoot the three, and is a very good passer. He has a complete offensive game. He is a relentless worker. Luka is a tough match-up because of his energy, passion, work ethic, and how versatile he is around the basket.

"I believe Luka Garza is a first-team All-American right now. He can do everything. He's as tough a player you are ever going to find. If there is a guy playing better than him in the country, I need to see him. He can shoot it, and plays harder than anybody on the court. He's fun to watch. He's everything you want in a college basketball player.

Robbie Hummel (12/9/19)

"He wears you down. He's so good at getting position. He draws contact and draws fouls as good as anyone in the country. He puts pressure on your defense. He's such a nimble athlete. You love his balance. He gets to where he wants to go and takes contact. He is so impressive. He is playing like an All-American.

Jon Rothstein (12/3/19)

"Luka Garza is playing as well as any big man in college basketball. Has taken a massive step forward. Performing like an All-American for lowa."







24 NICOLAS HOBBS

Junior • Guard • 6-2 • 200 Chicago, Illinois • Fenwick HS

2019-20 GAME-BY-GAME STATS

				Tota	al	3-Pointers		Free th	rows		Rebo	unds	5						
Opponent	Date	GS	MIN	FG-FGA	PCT	3FG-3FGA	PCT	FT-FTA	PCT	OFF	DEF	тот	AVG	PF	A T	O BLI	(STI	. PTS	AVG
SIUE	11/08/2019		01:03	0-0	.000	0-0	.000	0-0	.000	0	0	0	0.0	0	0	0 (0	0	0.0
Cal Poly	11/24/2019		02:38	0-0	.000	0-0	.000	0-0	.000	0	0	0	0.0	1	0	1 (0	0	0.0
Kennesaw St.	12/29/2019		04:04	0-2	.000	0-1	.000	0-0	.000	0	0	0	0.0	0	0	0 (0	0	0.0
at Purdue	02/05/2020		01:39	0-0	.000	0-0	.000	0-0	.000	0	0	0	0.0	0	0	0 (0	0	0.0
Nebraska	02/08/2020		03:39	1-4	.250	0-0	.000	0-0	.000	0	1	1	0.2	0	0	1 (0	2	0.4
Totals		0	13:03	1-6	.167	0-1	.000	0-0	.000	0	1	1	0.2	1	0	2 (0	2	0.4

SEASON: 2 VS. NEBRASKA (2/8/20) CAREER: 5 VS. SAVANNAH STATE (12/22/18)

REBOUNDS

SEASON: 1 VS. NEBRASKA (2/8/20) CAREER: 1, 3X, LAST VS. NEBRASKA (2/8/20)

ASSISTS SEASON: - - -

CAREER: 2 VS. SAVANNAH STATE (12/22/18)

BLOCKS

SEASON: - - -CAREER: - - -

STEALS

SEASON: - - -CAREER: - - -

MINUTES

SEASON: 4, 2x, LAST VS. NEBRASKA (2/8/20) CAREER: 7 VS. SAVANNAH STATE (12/22/18)

FIELD GOALS MADE

SEASON: 1 VS. NEBRASKA (2/8/20) CAREER: 2 VS. SAVANNAH STATE (12/22/18)

FIELD GOALS ATTEMPTED

SEASON: 4 vs. Nebraska (2/8/20) CAREER: 4 VS. NEBRASKA (2/8/20)

3-POINT FIELD GOALS MADE

SEASON: - - -

CAREER: 1, 2x, LAST VS. MICHIGAN (3/15/19)

3-POINT FIELD GOALS ATTEMPTED

SEASON: 1 VS. KENNESAW STATE (12/29/19) CAREER: 2 VS. SAVANNAH STATE (12/22/18)

FREE THROWS MADE


SEASON: - - -CAREER: - - -

FREE THROWS ATTEMPTED

SEASON: - - -CAREER: - - - Non-scholarship athlete

PRODUCTION TRACKER

	Season	Caree
Scored 10+ Points:	0	0
Scored 15+ Points:	0	0
Scored 20+ Points:	0	0
Had 5+ Assists:	0	0
Had 3+ Blocks:	0	0
Had 3+ Steals:	0	0
Made 3+ 3-Pointers:	0	0
Led Team in Scoring:	0	0
Led Team in Rebounding:	0	0
Led Team in Assists:	0	0
Led Team in Steals:	0	0
Led Team in Blocks:	0	0
Double-Double:	0	0



CAREER STATS

YEAR	G/GS	FG-A	PCT	3-PT	PCT	FT-A	PCT	REB	AVG	PF-FO	AST	TO	BLK	STL	PTS	AVG
Soph.	6/0	3-5	.600	2-3	.667	0-0	.000	2	0.3	0-0	3	1	0	0	8	1.3
Junior	5/0	1-6	.167	0-1	.000	0-0	.000	1	0.2	1-0	0	2	0	0	2	0.4
TOTALS	11/0	4-1	.364	2-4	.500	0-0	.000	3	0.3	1-0	3	3	0	0	10	0.9





SEASON: 20 vs. KENNESAW STATE (12/29/19) CAREER: 20 VS. KENNESAW STATE (12/29/19)

SEASON: 7, 4x, LAST AT MICH. STATE (2/25/20) CAREER: 10 VS. MICHIGAN (2/1/19)

ASSISTS

SEASON: 3 VS. MICHIGAN (1/17/20) CAREER: 5 AT PENN STATE (1/16/19)

SEASON: 4 AT MINNESOTA (2/16/20) CAREER: 4 AT MINNESOTA (2/16/20)

SEASON: 2 VS. CAL POLY (11/24/19) CAREER: 2, 7x, LAST VS. CAL POLY (11/24/19)

SEASON: 34 AT MINNESOTA (2/16/20) CAREER: 34 AT MINNESOTA (2/16/20)

FIFLD GOALS MADE

SEASON: 9 VS. KENNESAW STATE (12/29/19) CAREER: 9 vs. KENNESAW STATE (12/29/19)

FIELD GOALS ATTEMPTED

SEASON: 14 AT MINNESOTA (2/16/20) CAREER: 14 AT MINNESOTA (2/16/20)

3-POINT FIELD GOALS MADE

SEASON: 2, 4x, LAST VS. PURDUE (3/3/20) CAREER: 2, 5x, LAST VS. PURDUE (3/3/20)

3-POINT FIELD GOALS ATTEMPTED

SEASON: 5 VS. PURDUE (3/3/20) CAREER: 5 VS. PURDUE (3/3/20)

FREE THROWS MADE

SEASON: 5, 2x, LAST VS. OHIO ST (2/20/20) CAREER: 5, 2x, LAST VS. OHIO ST (2/20/20)

FREE THROWS ATTEMPTED

SEASON: 6 vs. Ohio State (2/20/20) CAREER: 6 vs. Ohio State (2/20/20)

2019-20 GAME-BY-GAME STATS

				Tota	al	3-Point	ers	Free tl	hrows		Rebo	ounds	5							
Opponent	Date	GS	MIN	FG-FGA	PCT	3FG-3FGA	PCT	FT-FTA	PCT	OFF	DEF	TOT	AVG	PF	Α	T/O	BLK	STL	PTS	AVG
SIUE	11/08/2019		14:33	2-4	.500	0-0	.000	5-5	1.000	0	5	5	5.0	1	0	2	0	1	9	9.0
DePaul	11/11/2019		17:19	5-5	1.000	0-0	.000	3-5	.600	3	5	8	6.5	1	0	4	0	0	13	11.0
Oral Roberts	11/15/2019		12:55	1-2	.500	0-0	.000	0-1	.000	1	2	3	5.3	0	1	1	0	0	2	8.0
North Florida	11/21/2019		13:19	2-3	.667	0-0	.000	3-4	.750	3	0	3	4.8	1	0	0	1	1	7	7.8
Cal Poly	11/24/2019		14:59	3-3	1.000	0-0	.000	1-2	.500	1	3	4	4.6	2	1	0	1	2	7	7.6
vs Texas Tech	11/28/2019		06:42	0-3	.000	0-1	.000	0-1	.000	1	0	1	4.0	0	0	0	0	0	0	6.3
vs San Diego St.	11/29/2019		16:15	3-6	.500	1-2	.500	2-2	1.000	3	2	5	4.1	2	1	1	0	0	9	6.7
at Syracuse	12/03/2019	*	13:46	1-3	.333	0-0	.000	0-0	.000	1	4	5	4.3	3	2	2	0	1	2	6.1
at Michigan	12/06/2019		14:15	3-4	.750	0-0	.000	0-0	.000	2	1	3	4.1	2	0	0	0	0	6	6.1
Minnesota	12/09/2019		16:31	3-7	.429	0-2	.000	0-0	.000	3	2	5	4.2	2	0	1	0	1	6	6.1
at Iowa St.	12/12/2019		17:29	3-6	.500	1-1	1.000	1-1	1.000	3	3	6	4.4	2	1	2	0	0	8	6.3
vs Cincinnati	12/21/2019		17:34	2-4	.500	1-2	.500	2-2	1.000	0	2	2	4.2	1	1	3	0	0	7	6.3
Kennesaw St.	12/29/2019		16:53	9-9	1.000	1-1	1.000	1-1	1.000	1	4	5	4.2	1	2	0	2	0	20	7.4
vs Penn St.	01/04/2020		25:07	3-6	.500	2-4	.500	0-0	.000	1	1	2	4.1	1	2	2	3	0	8	7.4
at Nebraska	01/07/2020	*	28:27	3-7	.429	0-3	.000	0-0	.000	3	4	7	4.3	2	2	1	0	1	6	7.3
Maryland	01/10/2020	*	22:05	2-2	1.000	0-0	.000	3-3	1.000	2	4	6	4.4	2	1	3	1	0	7	7.3
at Northwestern	01/14/2020		20:20	4-5	.800	1-1	1.000	1-2	.500	1	4	5	4.4	1	1	1	1	0	10	7.5
Michigan	01/17/2020		22:24	6-8	.750	1-3	.333	1-1	1.000	1	1	2	4.3	2	3	1	0	0	14	7.8
Rutgers	01/22/2020		18:17	4-7	.571	2-4	.500	1-2	.500	1	1	2	4.2	1	2	3	0	0	11	8.0
Wisconsin	01/27/2020		20:07	1-5	.200	0-2	.000	2-2	1.000	0	1	1	4.0	4	0	1	2	0	4	7.8
at Maryland	01/30/2020		13:18	2-5	.400	0-1	.000	1-1	1.000	2	1	3	4.0	2	1	1	0	0	5	7.7
Illinois	02/02/2020		19:53	0-3	.000	0-1	.000	0-0	.000	1	2	3	3.9	2	1	1	2	1	0	7.3
at Purdue	02/05/2020		18:44	4-8	.500	0-2	.000	1-2	.500	3	1	4	3.9	1	1	0	0	0	9	7.4
Nebraska	02/08/2020		14:41	2-3	.667	0-0	.000	0-0	.000	2	5	7	4.0	2	1	1	0	0	4	7.3
at Indiana	02/13/2020		18:26	3-4	.750	0-0	.000	0-0	.000	0	3	3	4.0	4	0	1	1	0	6	7.2
at Minnesota	02/16/2020	*	34:13	4-14	.286	0-3	.000	2-3	.667	1	6	7	4.1	1	2	1	4	0	10	7.3
Ohio St.	02/20/2020	*	25:59	3-4	.750	1-2	.500	5-6	.833	0	4	4	4.1	5	0	1	1	0	12	7.5
at Michigan St.	02/25/2020	*	18:10	7-12	.583	2-4	.500	2-2	1.000	2	5	7	4.2	5	0	1	1	1	18	7.9
Penn St.	02/29/2020		17:28	3-6	.500	0-1	.000	2-2	1.000	1	4	5	4.2	1	0	1	1	0	8	7.9
Purdue	03/03/2020		22:35	3-9	.333	2-5	.400	1-2	.500	0	2	2	4.2	3	0	2	3	1	9	7.9
Totals		6	552:44	91-167	.545	15-45	.333	40-52	.769	43	82	125	4.2	57	26	38	24	10	237	7.9

- Helped lowa win 76 games during his career and will play in his third postseason tournament later this month
- Second on the team in scoring (11.4) and third in rebounding (5.0) over the last five games
- Iowa's leading scorer off the bench (7.9)
- Scored 18 points in 18 minutes on the road at #24 Michigan State
- Shooting 54.5 percent (91-of-167), fifth best in the Big Ten
- Did not miss a field goal attempt in three games this year (DePaul, Cal Poly, Kennesaw State)
- Made 16 straight field goals over a span of three home games (Kennesaw State; Maryland; Michigan)
- Scored 11 of his 14 points in four minutes of the first half in win over #19 Michigan
- Posted career-high 20 points (9-9 FG, 1-1 3FG, 1-1 FT) in 17 minutes in win over Kennesaw State
- His 9-for-9 performance from the field against Kennesaw State was two made field goals away from tying Greg Stokes from most makes without a miss, who went 11-for-11 in 1984 vs. Georgia State
- Started his third career game in win at Syracuse

	Season	Caree
Scored 10+ Points:	7	18
Scored 15+ Points:	2	5
Scored 20+ Points:	1	1
Had 5+ Assists:	0	1
Had 3+ Blocks:	3	6
Had 3+ Steals:	0	0
Made 3+ 3-Pointers:	0	0
Led Team in Scoring:	0	3
Led Team in Rebounding:	2	4
Led Team in Assists:	0	0
Led Team in Steals:	1	9
Led Team in Blocks:	6	17
Double-Double:	0	1



CAREE	R STATS															
YEAR	G/GS	FG-A	PCT	3-PT	PCT	FT-A	PCT	REB	AVG	PF-FO	AST	то	BLK	STL	PTS	AVG
Fresh.	28/0	38-69	.551	1-5	.200	9-15	.600	61	2.2	39-0	11	18	9	6	86	3.1
Soph.	27/0	43-78	.551	2-10	.200	8-21	.381	52	1.9	48-1	26	20	7	13	96	3.6
Junior	35/2	76-141	.539	9-27	.333	37-54	.685	104	3.0	61-0	25	35	12	15	198	5.7
Senior	30/6	91-167	.545	15-45	.333	40-52	.769	125	4.2	57-2	26	38	24	10	237	7.9
TOTALS	120/8	248-455	.545	27-87	.310	94-142	.662	342	2.9	205-3	88	111	52	44	617	5.1





POINTS

SEASON: 15 vs. SAN DIEGO STATE (11/29/19) CAREER: 19 VS. CONNECTICUT (11/16/18)

SEASON: 13 VS. MICHIGAN (1/17/20) CAREER: 13 VS. MICHIGAN (1/17/20)

SEASON: 7, 6x, LAST AT MICH. STATE (2/25/20) CAREER: 8, 2x, LAST VS. ILLINOIS (3/14/19)

SEASON: 1, 3x, LAST VS. KENNESAW STATE (12/29/19) CAREER: 1, 6x, LAST VS. KENNESAW STATE (12/29/19)

SEASON: 3, 5x, LAST AT MICH. STATE (2/25/20) CAREER: 3, 6x, LAST AT MICH. STATE (2/25/20)

MINUTES

SEASON: 39 AT MINNESOTA (2/16/20) CAREER: 39 AT MINNESOTA (2/16/20)

FIELD GOALS MADE

SEASON: 5 VS. SAN DIEGO STATE (11/29/19) CAREER: 5, 2x, LAST VS. SAN DIEGO STATE (11/29/19)

FIELD GOALS ATTEMPTED

SEASON: 8, 3x, LAST AT MICH. STATE (2/25/20) CAREER: 8, 5x, LAST AT MICH. STATE (2/25/20)

3-POINT FIELD GOALS MADE

SEASON: 3, 2x, LAST VS. ILLINOIS (2/2/20) CAREER: 3, 2x, LAST VS. ILLINOIS (2/2/20)

3-POINT FIELD GOALS ATTEMPTED

SEASON: 8 vs. PURDUE (3/3/20) CAREER: 8 VS. PURDUE (3/3/20)

FRFF THROWS MADE

SEASON: 6 VS. DEPAUL (11/11/19) CAREER: 9 VS. CONNECTICUT (11/16/18)

FREE THROWS ATTEMPTED

SEASON: 6 VS. DEPAUL (11/11/19) CAREER: 11 vs. CONNECTICUT (11/16/18)

2019-20 GAME-BY-GAME STATS

				Tota	al	3-Point	ers	Free ti	hrows		Rebo	ounds	5							
Opponent	Date	GS	MIN	FG-FGA	PCT	3FG-3FGA	PCT	FT-FTA	PCT	OFF	DEF	тот	AVG	PF	Α	T/O	BLK	STL	PTS	AVG
SIUE	11/08/2019	*	23:25	2-4	.500	1-2	.500	2-2	1.000	0	1	1	1.0	1	3	1	0	1	7	7.0
DePaul	11/11/2019	*	23:40	1-3	.333	1-2	.500	6-6	1.000	0	0	0	0.5	3	3	2	0	0	9	8.0
Oral Roberts	11/15/2019	*	27:38	3-6	.500	0-2	.000	4-5	.800	0	3	3	1.3	3	7	1	0	2	10	8.7
North Florida	11/21/2019	*	22:38	0-2	.000	0-2	.000	0-0	.000	0	3	3	1.8	2	7	1	1	0	0	6.5
Cal Poly	11/24/2019	*	29:30	2-4	.500	0-1	.000	2-2	1.000	1	1	2	1.8	0	7	2	0	3	6	6.4
vs Texas Tech	11/28/2019	*	24:42	2-6	.333	1-4	.250	0-0	.000	1	4	5	2.3	5	4	0	0	1	5	6.2
vs San Diego St.	11/29/2019	*	27:56	5-7	.714	2-3	.667	3-4	.750	0	5	5	2.7	4	3	0	0	0	15	7.4
at Syracuse	12/03/2019	*	35:57	2-6	.333	1-4	.250	0-0	.000	0	5	5	3.0	2	4	0	0	1	5	7.1
at Michigan	12/06/2019	*	29:46	4-8	.500	0-2	.000	4-5	.800	4	3	7	3.4	4	3	0	0	0	12	7.7
Minnesota	12/09/2019	*	30:41	2-7	.286	2-4	.500	2-2	1.000	0	4	4	3.5	2	0	2	0	2	8	7.7
at Iowa St.	12/12/2019	*	30:54	3-6	.500	1-3	.333	5-5	1.000	1	6	7	3.8	1	2	1	0	1	12	8.1
vs Cincinnati	12/21/2019	*	28:03	0-4	.000	0-1	.000	3-6	.500	1	8	9	4.3	3	3	2	1	1	3	7.7
Kennesaw St.	12/29/2019	*	29:26	2-8	.250	1-4	.250	0-2	.000	0	3	3	4.2	2	2	0	1	2	5	7.5
vs Penn St.	01/04/2020	*	29:01	1-6	.167	1-3	.333	0-0	.000	0	4	4	4.1	3	4	0	0	0	3	7.1
at Nebraska	01/07/2020	*	37:17	3-8	.375	3-7	.429	0-2	.000	0	2	2	4.0	4	4	0	0	3	9	7.3
Maryland	01/10/2020	*	31:12	1-7	.143	1-3	.333	0-0	.000	0	3	3	3.9	2	2	1	0	1	3	7.0
at Northwestern	01/14/2020	*	30:49	3-5	.600	2-3	.667	0-0	.000	2	5	7	4.1	3	3	1	0	0	8	7.1
Michigan	01/17/2020	*	34:24	0-2	.000	0-0	.000	0-0	.000	4	9	13	4.6	2	5	2	0	1	0	6.7
Rutgers	01/22/2020	*	24:05	0-4	.000	0-3	.000	4-4	1.000	0	4	4	4.6	3	3	2	0	0	4	6.5
Wisconsin	01/27/2020	*	30:32	0-4	.000	0-4	.000	3-4	.750	1	5	6	4.7	2	2	1	0	0	3	6.4
at Maryland	01/30/2020	*	28:21	1-3	.333	1-2	.500	0-0	.000	2	4	6	4.7	5	5	1	0	0	3	6.2
Illinois	02/02/2020	*	37:46	3-5	.600	3-5	.600	0-0	.000	0	3	3	4.6	2	7	0	0	3	9	6.3
at Purdue	02/05/2020	*	26:40	0-5	.000	0-4	.000	0-0	.000	0	3	3	4.6	2	2	1	0	0	0	6.0
Nebraska	02/08/2020	*	26:53	3-6	.500	2-4	.500	0-0	.000	0	0	0	4.4	3	4	0	0	3	8	6.1
at Indiana	02/13/2020	*	34:36	0-4	.000	0-2	.000	4-4	1.000	2	0	2	4.3	4	2	2	0	1	4	6.0
at Minnesota	02/16/2020	*	38:57	1-5	.200	1-3	.333	3-4	.750	1	3	4	4.3	1	7	0	0	1	6	6.0
Ohio St.	02/20/2020	*	35:25	1-3	.333	1-3	.333	0-0	.000	0	1	1	4.1	1	4	1	0	2	3	5.9
at Michigan St.	02/25/2020	*	38:19	4-8	.500	2-5	.400	1-2	.500	0	2	2	4.1	1	7	0	0	3	11	6.1
Penn St.	02/29/2020	*	28:09	2-2	1.000	2-2	1.000	0-1	.000	0	2	2	4.0	3	4	0	0	1	6	6.1
Purdue	03/03/2020	*	27:44	2-8	.250	2-8	.250	0-0	.000	0	3	3	4.0	4	3	2	0	2	6	6.1
Totals		30	904:26	53-156	.340	31-95	.326	46-60	.767	20	99	119	4.0	77	116	26	3	35	183	6.1

- Tallied 25 assists and only three turnovers in last five games, spanning 168 minutes
- Recorded three seven-assists/zero-turnover performances in last nine games, boasting a 6.67 assist-to-turnover ratio (40 assists, six turnovers) in that span (293 minutes)
- Made at least one 3-pointer in last five contests
- Leads the NCAA in assist-to-turnover ratio (4.5; 116 assists, 26 turnovers)
- Only player in the country with more than 115 assists and less than 30 turnovers
- Only player nationally averaging at least six points, four rebounds, 3.5 assists, and less than one turnover per game
- Recorded sixth game of season-high seven assists on the road at #24 Michigan State, while adding career-high three steals and 11 points
- Leads team and tied for seventh in the conference in assists (3.9) and tied for sixth in steals per game (1.2)
- Surpassed last season's assist total (102) with one regular season game left to play (at Illinois)
- Posted 12 games with zero turnovers and 10 games of five or more rebounds
- First Team Academic All-District (finance major; 3.5 GPA)
- Tied career-high three 3-pointers made in win over #19 Illinois
- Posted Iowa's two highest plus/minus' of the season: +40 vs. Kennesaw State, +32 vs. Minnesota
- Grabbed career-high 13 rebounds in win over #19 Michigan -- the second most by a Hawkeye this season
- Scored a season-high 15 points (5-7 FG, 2-3 3-FG) against San Diego State
- Two-sport athlete, playing basketball and baseball

	Season	Career
Scored 10+ Points:	5	8
Scored 15+ Points:	1	2
Scored 20+ Points:	0	0
Had 5+ Assists:	8	16
Had 3+ Blocks:	0	0
Had 3+ Steals:	4	4
Made 3+ 3-Pointers:	2	2
Led Team in Scoring:	0	0
Led Team in Rebounding:	2	2
Led Team in Assists:	14	29
Led Team in Steals:	9	14
Led Team in Blocks:	0	2
Double-Double:	0	0



STATS															
G/GS	FG-A	PCT	3-PT	PCT	FT-A	PCT	REB	AVG	PF-FO	AST	то	BLK	STL	PTS	AVG
4/0	2-3	.667	1-2	.500	3-4	.750	4	1.0	2-0	7	4	0	2	8	2.0
34/0	35-97	.361	6-29	.207	73-97	.753	49	1.4	61-0	102	43	3	23	149	4.4
30/30	53-156	.340	31-95	.326	46-60	.767	119	4.0	77-2	116	26	3	35	183	6.1
68/30	90-256	.352	38-126	.302	122-161	.758	172	2.5	140-2	225	73	6	60	340	5.0
	G/GS 4/0 34/0 30/30	G/GS FG-A 4/0 2-3 34/0 35-97 30/30 53-156	G/GS FG-A PCT 4/0 2-3 .667 34/0 35-97 .361 30/30 53-156 .340	G/GS FG-A PCT 3-PT 4/0 2-3 .667 1-2 34/0 35-97 .361 6-29 30/30 53-156 .340 31-95	G/GS FG-A PCT 3-PT PCT 4/0 2-3 .667 1-2 .500 34/0 35-97 .361 6-29 .207 30/30 53-156 .340 31-95 .326	G/GS FG-A PCT 3-PT PCT FT-A 4/0 2-3 .667 1-2 .500 3-4 34/0 35-97 .361 6-29 .207 73-97 30/30 53-156 .340 31-95 .326 46-60	G/GS FG-A PCT 3-PT PCT FT-A PCT 4/0 2-3 .667 1-2 .500 3-4 .750 34/0 35-97 .361 6-29 .207 73-97 .753 30/30 53-156 .340 31-95 .326 46-60 .767	G/GS FG-A PCT 3-PT PCT FT-A PCT REB 4/0 2-3 .667 1-2 .500 3-4 .750 4 34/0 35-97 .361 6-29 .207 73-97 .753 49 30/30 53-156 .340 31-95 .326 46-60 .767 119	G/GS FG-A PCT 3-PT PCT FT-A PCT REB AVG 4/0 2-3 .667 1-2 .500 3-4 .750 4 1.0 34/0 35-97 .361 6-29 .207 73-97 .753 49 1.4 30/30 53-156 .340 31-95 .326 46-60 .767 119 4.0	G/GS FG-A PCT 3-PT PCT FT-A PCT REB AVG PF-FO 4/0 2-3 .667 1-2 .500 3-4 .750 4 1.0 2-0 34/0 35-97 .361 6-29 .207 73-97 .753 49 1.4 61-0 30/30 53-156 .340 31-95 .326 46-60 .767 119 4.0 77-2	G/GS FG-A PCT 3-PT PCT FT-A PCT REB AVG PF-FO AST 4/0 2-3 .667 1-2 .500 3-4 .750 4 1.0 2-0 7 34/0 35-97 .361 6-29 .207 73-97 .753 49 1.4 61-0 102 30/30 53-156 .340 31-95 .326 46-60 .767 119 4.0 77-2 116	4/0 2-3 .667 1-2 .500 3-4 .750 4 1.0 2-0 7 4 34/0 35-97 .361 6-29 .207 73-97 .753 49 1.4 61-0 102 43 30/30 53-156 .340 31-95 .326 46-60 .767 119 4.0 77-2 116 26	G/GS FG-A PCT 3-PT PCT FT-A PCT REB AVG PF-FO AST TO BLK 4/0 2-3 .667 1-2 .500 3-4 .750 4 1.0 2-0 7 4 0 34/0 35-97 .361 6-29 .207 73-97 .753 49 1.4 61-0 102 43 3 30/30 53-156 .340 31-95 .326 46-60 .767 119 4.0 77-2 116 26 3	G/GS FG-A PCT 3-PT PCT FT-A PCT REB AVG PF-FO AST TO BLK STL 4/0 2-3 .667 1-2 .500 3-4 .750 4 1.0 2-0 7 4 0 2 34/0 35-97 .361 6-29 .207 73-97 .753 49 1.4 61-0 102 43 3 23 30/30 53-156 .340 31-95 .326 46-60 .767 119 4.0 77-2 116 26 3 35	G/GS FG-A PCT 3-PT PCT FT-A PCT REB AVG PF-FO AST TO BLK STL PTS 4/0 2-3 .667 1-2 .500 3-4 .750 4 1.0 2-0 7 4 0 2 8 34/0 35-97 .361 6-29 .207 73-97 .753 49 1.4 61-0 102 43 3 23 149 30/30 53-156 .340 31-95 .326 46-60 .767 119 4.0 77-2 116 26 3 35 183







22 PATRICK McCAFFERY

Freshman • Forward • 6-9 • 190 Iowa City, Iowa • Iowa City West



2019-20 GAME-BY-GAME STATS

			Tota	al	3-Pointe	ers	Free th	rows	F	Rebo	unds	;					
Opponent	Date	GS MIN	FG-FGA	PCT	3FG-3FGA	PCT	FT-FTA	PCT	OFF	DEF	тот	AVG	PF A	T/0	BLK	STL	PTS AVG
SIUE	11/08/2019	16	2-7	.286	0-3	.000	0-0	.000	2	2	4	4.0	0 0	0	0	0	4 4.0
DePaul	11/11/2019	10	1-3	.333	0-1	.000	0-0	.000	0	1	1	2.5	2 1	. 0	0	1	2 3.0
Totals		0 27	3-10	.300	0-4	.000	0-0	.000	2	3	5	2.5	2 1	. 0	0	1	6 3.0

POINTS

SEASON: 4 vs. SIUE (11/8/19)

REBOUNDS

SEASON: 4 VS. SIUE (11/8/19)

ASSISTS

SEASON: 1 VS. DEPAUL (11/11/19)

BLOCKS

SEASON: - - -

STEALS

SEASON: 1 vs. DEPAUL (11/11/19)

MINUTES

SEASON: 16 VS. SIUE (11/8/19)

FIELD GOALS MADE

SEASON: 2 vs. SIUE (11/8/19)

FIELD GOALS ATTEMPTED

SEASON: 7 VS. SIUE (11/8/19)

3-POINT FIELD GOALS MADE

SEASON: - - -

3-POINT FIELD GOALS ATTEMPTED

SEASON: 3 VS. SIUE (11/8/19)

FREE THROWS MADE

SEASON: - - -

FREE THROWS ATTEMPTED

SEASON: - - -

- Has not played since DePaul game on Nov. 11
- Granted retired uniform number #22 by All-American Bill Seaberg (1954-56) in honor of his friend Austin "Flash" Schroeder, who passed away in 2015.
- Recipient of the Mary Ann Raymond Donnelly Fighting Spirit Award at Coaches vs. Cancer event in New York this past October

Season	Caree
0	0
0	0
0	0
0	0
0	0
0	0
0	0
0	0
0	0
0	0
0	0
0	0
0	0
	0 0 0 0 0 0 0



Darber States	e a						•		м	ևւ	
	LН	W	ы	ы	I.	•	-	,	н		7

YEAR	G/GS	FG-A	PCT	3-PT	PCT	FT-A	PCT	REB	AVG	PF-FO	AST	TO	BLK	STL	PTS	AVG
Fresh.	2/0	3-10	.300	0-4	.000	0-0	.000	5	2.5	2-0	1	0	0	1	6	3.0





2 JACK NUNGE

RS-Sophomore • Forward • 6-11 • 245 Newburgh, Indiana • New Castle HS



2019-20 GAME-BY-GAME STATS

				Tota	al	3-Point	ers	Free ti	nrows		Rebo	und	5							
Opponent	Date	GS	MIN	FG-FGA	PCT	3FG-3FGA	PCT	FT-FTA	PCT	OFF	DEF	тот	AVG	PF	Α	T/O	BLK	STL	PTS	AVG
SIUE	11/08/2019	*	15	0-3	.000	0-2	.000	2-2	1.000	1	0	1	1.0	2	2	2	0	0	2	2.0
DePaul	11/11/2019	*	10	0-2	.000	0-0	.000	0-0	.000	0	0	0	0.5	1	0	1	0	0	0	1.0
Oral Roberts	11/15/2019	*	27	6-13	.462	2-5	.400	0-0	.000	3	7	10	3.7	2	2	1	0	0	14	5.3
North Florida	11/21/2019	*	24	5-11	.455	1-5	.200	0-0	.000	1	6	7	4.5	2	3	1	0	1	11	6.8
Cal Poly	11/24/2019	*	12	1-4	.250	0-2	.000	1-2	.500	2	3	5	4.6	0	2	1	0	0	3	6.0
Totals		5	88	12-33	.364	3-14	.214	3-4	.750	7	16	23	4.6	7	9	6	0	1	30	6.0

SEASON: 14 VS. ORAL ROBERTS (11/15/19) CAREER: 18 AT OHIO STATE (2/10/18)

SEASON: 10 VS. ORAL ROBERTS (11/15/19) CAREER: 10 VS. ORAL ROBERTS (11/15/19)

SEASON: 3 VS. NORTH FLORIDA (11/21/19) CAREER: 4, 2x, LAST VS. SOUTHERN UTAH (12/19/17)

BLOCKS

SEASON: - - -

CAREER: 4 VS. SOUTHERN (12/10/17)

STEALS

SEASON: 1 vs. North Florida (11/21/19) CAREER: 4 VS. CHICAGO STATE (11/10/17)

SEASON: 27 VS. ORAL ROBERTS (11/15/19) CAREER: 28 VS. LOUISIANA (11/20/17)

FIELD GOALS MADE

SEASON: 6 vs. ORAL ROBERTS (11/15/19) CAREER: 7 AT IOWA STATE (12/7/17)

FIELD GOALS ATTEMPTED

SEASON: 13 VS. ORAL ROBERTS (11/15/19) CAREER: 14 AT IOWA STATE (12/7/17)

3-POINT FIELD GOALS MADE

SEASON: 2 VS. ORAL ROBERTS (11/15/19) CAREER: 3 vs. GRAMBLING STATE (11/16/17)

3-POINT FIELD GOALS ATTEMPTED

SEASON: 5, 2x, LAST VS. NORTH FLORIDA (11/21/19) CAREER: 5, 4x, LAST VS. NORTH FLORIDA (11/21/19)

FREE THROWS MADE

SEASON: 2 vs. SIUE (11/8/19)

CAREER: 6, 2x, LAST VS. SOUTHERN (12/10/17)

FREE THROWS ATTEMPTED

SEASON: 2, 2x, LAST VS. CAL POLY (11/24/19) CAREER: 7 VS. CHICAGO STATE (11/10/17)

- Suffered season-ending torn ACL of his right knee against Cal Poly
- Recorded first career double-double (14 points, 10 rebounds) in win over Oral Roberts
- Redshirted last season
- Academic All-Big Ten honoree (2019)

	Season	Caree
Scored 10+ Points:	2	9
Scored 15+ Points:	0	3
Scored 20+ Points:	0	0
Had 5+ Assists:	0	0
Had 3+ Blocks:	0	0
Had 3+ Steals:	0	2
Made 3+ 3-Pointers:	0	1
Led Team in Scoring:	0	2
Led Team in Rebounding:	1	4
Led Team in Assists:	0	0
Led Team in Steals:	1	7
Led Team in Blocks:	0	9
Double-Double:	1	1



CAREER	R STATS															
YEAR	G/GS	FG-A	PCT	3-PT	PCT	FT-A	PCT	REB	AVG	PF-FO	AST	то	BLK	STL	PTS	AVG
Fresh.	33/14	66-149	.443	19-57	.333	37-49	.755	91	2.8	38-0	34	32	25	21	188	5.7
Soph.	5/5	12-33	.364	3-14	.214	3-4	.750	23	4.6	7-0	9	6	0	1	30	6.0
TOTALS	38/19	78-182	429	22-71	310	40-53	755	114	3.0	45-0	43	38	25	22	218	5.7







POINTS

SEASON: 10 VS. CAL POLY (11/24/19) CAREER: 21 vs. STETSON (12/5/16)

SEASON: 8, 3x, LAST VS. MICH. STATE (2/25/20) CAREER: 14 AT VIRGINIA TECH (11/28/17)

SEASON: 4, 3x, LAST VS. ILLINOIS (1/2/20) CAREER: 6 AT VIRGINIA TECH (11/28/17)

BLOCKS

SEASON: 1, 8x, LAST VS. PENN STATE (2/29/20)

CAREER: 3 vs. RUTGERS (1/8/17)

SEASON: 2 VS. OHIO STATE (2/20/20) CAREER: 4 VS. SOUTH DAKOTA (3/15/17)

SEASON: 25 VS. MARYLAND (1/10/20) CAREER: 34 AT NEBRASKA (1/5/17)

FIFLD GOALS MADE

SEASON: 4, 2x, LAST VS. OHIO ST (2/20/20) CAREER: 9 vs. STETSON (12/5/16)

FIELD GOALS ATTEMPTED

SEASON: 6 vs. KENNESAW STATE (12/29/19) CAREER: 12 VS. INDIANA (3/9/17)

3-POINT FIELD GOALS MADE

SEASON: 1 VS. MARYLAND (1/10/20) CAREER: 1 VS. MARYLAND (1/10/20)

3-POINT FIELD GOALS ATTEMPTED

SEASON: 1, 3x, LAST AT NORTHWESTERN (1/14/20) CAREER: 1, 4x, LAST AT NORTHWESTERN (1/14/20)

FREE THROWS MADE

SEASON: 6 AT PURDUE (2/5/20) CAREER: 7 VS. WISCONSIN (1/23/18)

FREE THROWS ATTEMPTED

SEASON: 6 AT PURDUE (2/5/20) CAREER: 8, 3x, LAST VS. WISCONSIN (1/23/18)

2019-20 GAME-BY-GAME STATS

				Tot	al	3-Point	ers	Free th	irows		Rebo	unds	5							
Opponent	Date	GS	MIN	FG-FGA	PCT	3FG-3FGA	PCT	FT-FTA	PCT	OFF	DEF	тот	AVG	PF	Α	T/O	BLK	STL	PTS	AVG
DePaul	11/11/2019		13:04	0-1	.000	0-0	.000	2-4	.500	0	2	2	2.0	1	0	0	1	0	2	2.0
Oral Roberts	11/15/2019		10:14	0-3	.000	0-0	.000	1-3	.333	0	1	1	1.5	1	1	0	0	0	1	1.5
North Florida	11/21/2019		14:30	0-3	.000	0-0	.000	2-4	.500	3	4	7	3.3	0	0	1	0	0	2	1.7
Cal Poly	11/24/2019		15:52	3-5	.600	0-0	.000	4-5	.800	0	3	3	3.3	3	2	0	0	0	10	3.8
vs Texas Tech	11/28/2019		14:32	0-1	.000	0-0	.000	2-2	1.000	1	3	4	3.4	3	2	0	1	1	2	3.4
vs San Diego St.	11/29/2019		11:11	0-0	.000	0-0	.000	0-0	.000	0	2	2	3.2	3	0	1	0	0	0	2.8
at Michigan	12/06/2019		09:44	0-1	.000	0-0	.000	2-2	1.000	0	4	4	3.3	1	0	1	0	0	2	2.7
Minnesota	12/09/2019		08:12	0-0	.000	0-0	.000	1-2	.500	0	1	1	3.0	0	2	0	0	0	1	2.5
at Iowa St.	12/12/2019		04:23	0-3	.000	0-0	.000	0-0	.000	1	0	1	2.8	1	0	1	0	0	0	2.2
vs Cincinnati	12/21/2019		14:02	1-1	1.000	0-0	.000	1-2	.500	0	4	4	2.9	0	1	2	0	0	3	2.3
Kennesaw St.	12/29/2019		19:12	4-6	.667	0-0	.000	0-0	.000	1	0	1	2.7	1	3	0	1	1	8	2.8
vs Penn St.	01/04/2020		11:03	0-0	.000	0-0	.000	0-0	.000	1	5	6	3.0	0	1	3	0	1	0	2.6
at Nebraska	01/07/2020		09:11	2-3	.667	0-1	.000	0-0	.000	1	2	3	3.0	0	1	2	1	0	4	2.7
Maryland	01/10/2020		22:42	1-3	.333	1-1	1.000	0-0	.000	0	2	2	2.9	0	4	2	0	1	3	2.7
at Northwestern	01/14/2020		15:27	0-1	.000	0-1	.000	0-0	.000	0	2	2	2.9	3	4	1	1	1	0	2.5
Michigan	01/17/2020		05:19	0-0	.000	0-0	.000	0-0	.000	0	0	0	2.7	2	2	0	0	0	0	2.4
Rutgers	01/22/2020		11:00	1-1	1.000	0-0	.000	0-0	.000	1	1	2	2.6	0	0	2	0	0	2	2.4
Wisconsin	01/27/2020		04:42	0-1	.000	0-0	.000	0-0	.000	0	1	1	2.6	1	0	0	1	0	0	2.2
at Maryland	01/30/2020		15:20	2-3	.667	0-0	.000	0-0	.000	5	3	8	2.8	2	0	0	0	0	4	2.3
Illinois	02/02/2020		12:04	0-1	.000	0-0	.000	0-0	.000	1	1	2	2.8	1	4	2	0	0	0	2.2
at Purdue	02/05/2020		14:13	0-1	.000	0-1	.000	6-6	1.000	0	1	1	2.7	0	1	0	0	0	6	2.4
Nebraska	02/08/2020		11:35	1-1	1.000	0-0	.000	1-2	.500	1	3	4	2.8	0	1	1	0	1	3	2.4
at Minnesota	02/16/2020		17:08	3-3	1.000	0-0	.000	0-2	.000	1	2	3	2.8	2	1	0	1	0	6	2.6
Ohio St.	02/20/2020		18:45	4-4	1.000	0-0	.000	1-3	.333	1	7	8	3.0	3	3	1	0	2	9	2.8
at Michigan St.	02/25/2020		20:04	1-3	.333	0-0	.000	1-3	.333	2	6	8	3.2	0	0	2	1	0	3	2.8
Penn St.	02/29/2020		14:42	3-3	1.000	0-0	.000	0-0	.000	2	4	6	3.3	1	1	2	1	0	6	3.0
Purdue	03/03/2020		04:03	0-1	.000	0-0	.000	0-0	.000	0	0	0	3.2	0	0	0	0	0	0	2.9
Totals		0	342:14	26-53	.491	1-4	.250	24-40	.600	22	64	86	3.2	29	34	24	9	8	77	2.9

- Missed second half of Purdue game (March 3) with leg injury
- Averaging 5.5 rebounds over the last four games, including recording back-to-back eight-rebound games versus #25 Ohio State and at #24 Michigan State to tie a season high
- Made all three field goal attempts and grabbed six rebounds in home win over #16 Penn State (Feb. 29)
- Made all six free throw attempts -- a season high -- at Purdue
- Recorded season-high four assists for third time this season in win over #19 Illinois
- Played season-high 25 minutes in win over #12 Maryland (Jan. 10), recording season-high four assists
- Made first career 3-pointer in home win over #12 Maryland
- Did not play in Iowa's road game at Syracuse on Dec. 3 (back)
- Scored a season-best 10 points (3-5 FG, 4-5 FT) in 16 minutes against Cal Poly
- Granted medical hardship last season after only playing in two games due to injury

PRODUCTION TRACKER

	Season	Career
Scored 10+ Points:	1	23
Scored 15+ Points:	0	6
Scored 20+ Points:	0	1
Had 5+ Assists:	0	2
Had 3+ Blocks:	0	1
Had 3+ Steals:	0	0
Made 3+ 3-Pointers:	0	0
Led Team in Scoring:	0	3
Led Team in Rebounding:	2	13
Led Team in Assists:	0	3
Led Team in Steals:	1	8
Led Team in Blocks:	3	17
Double-Double:	0	1



CAREER STATS

YEAR	G/GS	FG-A	PCT	3-PT	PCT	FT-A	PCT	REB	AVG	PF-FO	AST	то	BLK	STL	PTS	AVG
Fresh.	34/14	116-188	.617	0-1	.000	69-120	.575	169	5.0	84-0	37	53	24	25	301	8.9
Soph.	32/0	65-115	.565	0-0	.000	51-76	.671	144	4.5	53-0	47	45	10	7	181	5.7
Junior	2/0	2-3	.667	0-0	.000	4-4	1.000	8	4.0	5-0	2	5	1	0	8	4.0
RS-Junior	27/0	26-53	.491	1-4	.250	24-40	.600	86	3.2	29-0	34	24	9	8	77	2.9
TOTALS	95/14	209-359	.582	1-5	.200	148-240	.617	407	4.3	171-0	120	127	44	40	567	6.0





RS-Junior • Forward • 6-7 • 200 **Dubuque, Iowa • Wahlert HS**



POINTS

SEASON: 2, 2x, LAST AT PURDUE (2/5/20) CAREER: 10 VS. SAVANNAH STATE (12/22/18)

SEASON: 3 AT SYRACUSE (12/4/19) CAREER: 3, 3x, LAST VS. SYRACUSE (12/4/19)

SEASON: 1, 4x, LAST VS. NEBRASKA (2/8/20) CAREER: 2, 2x, LAST AT WISCONSIN (3/7/19)

SEASON: 2 VS. KENNESAW STATE (12/29/19) CAREER: 2 VS. KENNESAW STATE (12/29/19)

SEASON: 2 vs. SIUE (11/8/19) CAREER: 2, 2x, LAST VS. SIUE (11/8/19)

MINUTES

SEASON: 13 VS. KENNESAW STATE (12/29/19) CAREER: 20 VS. SAVANNAH STATE (12/22/18)

FIELD GOALS MADE

SEASON: 1, 3x, LAST VS. NEBRASKA (2/8/20) CAREER: 4 VS. SAVANNAH STATE (12/22/18)

FIELD GOALS ATTEMPTED

SEASON: 3 VS. NEBRASKA (2/8/20) CAREER: 5 VS. SAVANNAH STATE (12/22/18)

3-POINT FIELD GOALS MADE

SEASON: - - -CAREER: - - -

3-POINT FIELD GOALS ATTEMPTED

SEASON: - - -

CAREER: 2, 2x, LAST VS. ALABAMA STATE (11/21/18)

FREE THROWS MADE

SEASON: 2 VS. SIUE (11/8/19) CAREER: 3 AT MICHIGAN STATE (12/3/18)

FREE THROWS ATTEMPTED

SEASON: 4 VS. CAL POLY (11/24/19) CAREER: 5 VS. SAVANNAH STATE (12/22/18)

2019-20 GAME-BY-GAME STATS

				Tot	al	3-Point	ers	Free th	irows		Rebo	unds	5							
Opponent	Date	GS	MIN	FG-FGA	PCT	3FG-3FGA	PCT	FT-FTA	PCT	OFF	DEF	тот	AVG	PF	Α	T/O	BLK	STL	PTS	AVG
SIUE	11/08/2019		04:55	0-0	.000	0-0	.000	2-2	1.000	0	1	1	1.0	1	0	0	1	2	2	2.0
DePaul	11/11/2019		03:44	1-1	1.000	0-0	.000	0-0	.000	0	0	0	0.5	0	0	1	0	0	2	2.0
North Florida	11/21/2019		01:20	0-0	.000	0-0	.000	0-0	.000	0	0	0	0.3	0	0	0	0	0	0	1.3
Cal Poly	11/24/2019		07:43	0-0	.000	0-0	.000	1-4	.250	0	2	2	0.8	1	0	0	1	0	1	1.3
at Syracuse	12/03/2019		10:03	0-0	.000	0-0	.000	0-1	.000	2	1	3	1.2	2	1	0	0	0	0	1.0
Minnesota	12/09/2019		01:40	0-0	.000	0-0	.000	0-0	.000	0	0	0	1.0	0	0	0	0	0	0	0.8
Kennesaw St.	12/29/2019		13:29	0-4	.000	0-0	.000	0-2	.000	1	1	2	1.1	0	1	0	2	0	0	0.7
at Nebraska	01/07/2020		04:18	0-0	.000	0-0	.000	0-0	.000	0	0	0	1.0	3	0	1	0	0	0	0.6
Maryland	01/10/2020		03:31	0-1	.000	0-0	.000	0-0	.000	0	0	0	0.9	1	1	0	0	0	0	0.6
Wisconsin	01/27/2020		00:00	0-0	.000	0-0	.000	0-0	.000	0	0	0	0.8	0	0	0	0	0	0	0.5
at Maryland	01/30/2020		06:16	0-0	.000	0-0	.000	0-0	.000	1	1	2	0.9	0	0	0	1	0	0	0.5
Illinois	02/02/2020		00:49	0-0	.000	0-0	.000	0-0	.000	0	0	0	0.8	0	0	0	0	0	0	0.4
at Purdue	02/05/2020		09:06	1-1	1.000	0-0	.000	0-0	.000	0	0	0	0.8	0	0	1	0	1	2	0.5
Nebraska	02/08/2020		06:37	1-3	.333	0-0	.000	0-0	.000	0	1	1	0.8	0	1	0	0	0	2	0.6
at Indiana	02/13/2020		09:33	0-1	.000	0-0	.000	0-0	.000	1	1	2	0.9	4	0	0	0	0	0	0.6
at Minnesota	02/16/2020		04:39	0-0	.000	0-0	.000	0-0	.000	0	0	0	0.8	0	0	1	0	0	0	0.6
at Michigan St.	02/25/2020		00:19	0-0	.000	0-0	.000	0-0	.000	0	0	0	0.8	2	0	0	0	0	0	0.5
Purdue	03/03/2020		02:21	0-0	.000	0-0	.000	1-2	.500	1	0	1	0.8	1	0	0	0	0	1	0.6
Totals		0	90:23	3-11	.273	0-0	.000	4-11	.364	6	8	14	0.8	15	4	4	5	3	10	0.6

- Seen game action in nine of lowa's last 10 contests
- Played six minutes at #15 Maryland on the road, tallying two rebounds and one block
- Played 10 minutes in win over Syracuse, tying career high in rebounds (3) with one assist
- Granted athletic scholarship last summer after being a walk-on the previous three seasons
- Sister, Claire, played basketball at Iowa (2013-16); brother-in-law, George Kittle, is an All-Pro tight end for the San Francisco 49ers

	Season	Caree
Scored 10+ Points:	0	0
Scored 15+ Points:	0	0
Scored 20+ Points:	0	0
Had 5+ Assists:	0	0
Had 3+ Blocks:	0	0
Had 3+ Steals:	0	0
Made 3+ 3-Pointers:	0	0
Led Team in Scoring:	0	0
Led Team in Rebounding:	0	0
Led Team in Assists:	0	1
Led Team in Steals:	1	2
Led Team in Blocks:	1	2
Double-Double:	0	0



CAREER	STATS															
YEAR	G/GS	FG-A	PCT	3-PT	PCT	FT-A	PCT	REB	AVG	PF-FO	AST	то	BLK	STL	PTS	AVG
Fresh.	8/0	1-5	.200	0-4	.000	0-0	.000	1	0.1	2-0	0	1	0	2	2	0.3
Soph.	16/0	6-12	.500	0-3	.000	10-15	.667	9	0.6	12-0	5	3	2	5	22	1.4
Junior	18/0	3-11	.273	0-0	.000	4-11	.364	14	0.8	15-0	4	4	5	3	10	0.6
TOTALS	42/0	10-28	.357	0-7	.000	14-26	.538	24	0.6	29-0	9	8	7	10	34	0.8







JOE TOUSSAINT

Freshman • Guard • 6-0 • 185 Bronx, New York • Cardinal Hayes HS



SEASON: 18 VS. PENN STATE (1/4/20)

REBOUNDS

SEASON: 8 VS. CAL POLY (11/24/19)

ASSISTS

SEASON: 8 VS. PENN STATE (2/29/20)

BLOCKS

SEASON: 1, 2x, LAST AT PURUDE (2/5/20)

SEASON: 5 VS. KENNESAW STATE (12/29/19)

SEASON: 34 AT NEBRAKSA (1/7/20)

FIELD GOALS MADE

SEASON: 7 AT NEBRAKSA (1/7/20)

FIELD GOALS ATTEMPTED

SEASON: 18 AT NEBRAKSA (1/7/20)

3-POINT FIELD GOALS MADE

SEASON: 2, 3x, LAST VS. OHIO ST (2/20/20)

3-POINT FIELD GOALS ATTEMPTED

SEASON: 5 AT NEBRAKSA (1/7/20)

FREE THROWS MADE

SEASON: 9 vs. SAN DIEGO STATE (11/29/19)

FREE THROWS ATTEMPTED

SEASON: 9 VS. SAN DIEGO STATE (11/29/19)

2019-20 GAME-BY-GAME STATS

				Tota	al	3-Point	ers	Free t	hrows	ı	Rebo	unds	5							
Opponent	Date	GS	MIN	FG-FGA	PCT	3FG-3FGA	PCT	FT-FTA	PCT	OFF	DEF	тот	AVG	PF	Α	T/O	BLK	STL	PTS	AVG
SIUE	11/08/2019		14:49	3-5	.600	2-3	.667	1-2	.500	0	0	0	0.0	0	1	1	0	2	9	9.0
DePaul	11/11/2019		13:08	4-7	.571	0-1	.000	5-7	.714	0	1	1	0.5	2	2	1	0	2	13	11.0
Oral Roberts	11/15/2019		06:13	1-2	.500	0-0	.000	0-0	.000	0	0	0	0.3	2	1	0	0	0	2	8.0
North Florida	11/21/2019		18:49	3-5	.600	0-0	.000	4-4	1.000	2	1	3	1.0	1	4	1	0	0	10	8.5
Cal Poly	11/24/2019		17:23	1-9	.111	0-2	.000	3-5	.600	3	5	8	2.4	0	2	2	0	1	5	7.8
vs Texas Tech	11/28/2019		15:39	1-4	.250	0-0	.000	0-0	.000	0	2	2	2.3	2	2	1	0	1	2	6.8
vs San Diego St.	11/29/2019		22:22	2-11	.182	0-2	.000	9-9	1.000	1	0	1	2.1	1	4	4	0	2	13	7.7
at Syracuse	12/03/2019		13:09	2-7	.286	0-4	.000	1-2	.500	0	2	2	2.1	3	2	1	0	2	5	7.4
at Michigan	12/06/2019		11:44	3-6	.500	0-0	.000	0-1	.000	0	1	1	2.0	2	1	2	0	1	6	7.2
Minnesota	12/09/2019		15:27	1-4	.250	0-0	.000	1-2	.500	2	1	3	2.1	1	2	1	0	2	3	6.8
at Iowa St.	12/12/2019		14:38	2-3	.667	0-1	.000	2-2	1.000	0	1	1	2.0	1	4	2	0	0	6	6.7
vs Cincinnati	12/21/2019	*	03:33	0-0	.000	0-0	.000	0-0	.000	0	0	0	1.8	3	0	3	0	0	0	6.2
Kennesaw St.	12/29/2019	*	21:54	2-5	.400	0-0	.000	2-2	1.000	0	1	1	1.8	2	7	2	0	5	6	6.2
vs Penn St.	01/04/2020	*	28:32	6-14	.429	2-4	.500	4-4	1.000	0	1	1	1.7	3	4	3	0	2	18	7.0
at Nebraska	01/07/2020	*	34:34	7-18	.389	0-5	.000	0-0	.000	3	3	6	2.0	4	4	4	0	0	14	7.5
Maryland	01/10/2020	*	16:05	1-4	.250	0-0	.000	2-2	1.000	1	0	1	1.9	2	5	5	1	3	4	7.3
at Northwestern	01/14/2020	*	15:50	0-5	.000	0-0	.000	0-0	.000	0	0	0	1.8	0	1	0	0	0	0	6.8
Michigan	01/17/2020	*	13:07	1-3	.333	0-0	.000	0-0	.000	1	1	2	1.8	0	1	3	0	0	2	6.6
Rutgers	01/22/2020	*	30:08	5-8	.625	1-1	1.000	3-6	.500	2	5	7	2.1	3	4	2	0	1	14	6.9
Wisconsin	01/27/2020	*	25:19	4-8	.500	0-1	.000	3-3	1.000	0	2	2	2.1	2	4	1	0	1	11	7.2
at Maryland	01/30/2020	*	26:46	2-10	.200	0-1	.000	4-4	1.000	0	2	2	2.1	5	4	1	0	2	8	7.2
Illinois	02/02/2020	*	11:49	1-5	.200	0-0	.000	0-0	.000	0	2	2	2.1	2	2	3	0	1	2	7.0
at Purdue	02/05/2020	*	18:48	0-2	.000	0-1	.000	2-2	1.000	1	1	2	2.1	2	1	1	0	1	2	6.7
Nebraska	02/08/2020	*	23:29	3-5	.600	0-1	.000	0-0	.000	0	1	1	2.0	2	3	1	0	2	6	6.7
at Indiana	02/13/2020	*	16:12	1-3	.333	0-0	.000	1-1	1.000	1	0	1	2.0	2	5	5	0	1	3	6.6
at Minnesota	02/16/2020	*	11:49	1-2	.500	1-1	1.000	0-0	.000	0	2	2	2.0	2	0	1	0	1	3	6.4
Ohio St.	02/20/2020	*	18:49	3-6	.500	2-2	1.000	1-1	1.000	1	2	3	2.0	3	3	3	0	1	9	6.5
at Michigan St.	02/25/2020	*	22:29	2-5	.400	1-2	.500	0-0	.000	2	1	3	2.1	4	3	2	1	0	5	6.5
Penn St.	02/29/2020	*	16:22	1-5	.200	0-0	.000	0-0	.000	0	0	0	2.0	1	8	1	0	2	2	6.3
Purdue	03/03/2020	*	14:54	1-2	.500	0-1	.000	2-2	1.000	0	3	3	2.0	4	4	3	0	0	4	6.2
Totals		19	533:50	64-173	.370	9-33	.273	50-61	.820	20	41	61	2.0	61	88	60	2	36	187	6.2

- Dished out a personal-best eight assists in home win over #16 Penn State (Feb. 29)
- Leads Iowa in steals (36) and tied for sixth in the Big Ten in steals per game (1.2)
- His 2.9 assists per game are tied for the 15th most in the conference and the second most by Big Ten freshmen
- Named Big Ten Freshman of the Week (Jan. 6) after recording personal-best 18 points against #21 Penn State behind a 16-point outburst in the second half
- Posted personal bests in assists (7) and steals (5) in second career start against Kennesaw State; marked the 11th time a player in the Fran McCaffery era has recorded at least five steals
- Started first career game in win over Cincinnati
- Snagged a personal-best eight rebounds in win over Cal Poly

PRODUCTION TRACKER

	Season	Career
Scored 10+ Points:	6	6
Scored 15+ Points:	1	1
Scored 20+ Points:	0	0
Had 5+ Assists:	4	4
Had 3+ Blocks:	1	1
Had 3+ Steals:	2	2
Made 3+ 3-Pointers:	0	0
Led Team in Scoring:	0	0
Led Team in Rebounding:	0	0
Led Team in Assists:	9	9
Led Team in Steals:	8	8
Led Team in Blocks:	1	1
Double-Double:	0	0



CAREER STATS

YEAR	G/GS	FG-A	PCT	3-PT	PCT	FT-A	PCT	REB	AVG	PF-FO	AST	то	BLK	STL	PTS	AVG
Fresh.	30/19	64-173	.370	9-33	.273	50-61	.820	61	2.0	61-1	88	60	2	36	187	6.2







SEASON: 30 VS. NEBRASKA (2/8/20) CAREER: 30 VS. NEBRASKA (2/8/20)

REBOUNDS

SEASON: 11 VS. MARYLAND (1/10/20) CAREER: 11, 2x, LAST VS. MARYLAND (1/10/20)

SEASON: 4, 3x, LAST VS. RUTGERS (1/22/20) CAREER: 4, 3x, LAST VS. RUTGERS (1/22/20)

BLOCKS

SEASON: 2, 2x, LAST VS. MINNESOTA (12/9/19) CAREER: 2, 6x, LAST VS. MINNESOTA (12/9/19)

STFALS

SEASON: 4 VS. MARYLAND (1/10/20) CAREER: 5 VS. MICHIGAN (2/1/19)

SEASON: 39 VS. MARYLAND (1/10/20) CAREER: 40 AT NEBRASKA (3/10/19)

FIELD GOALS MADE

SEASON: 10, 2x, LAST VS. NEBRASKA (2/8/20) CAREER: 10, 2x, LAST VS. NEBRASKA (2/8/20)

FIFLD GOALS ATTEMPTED

SEASON: 23 AT NEBRASKA (1/7/20) CAREER: 23 AT NEBRASKA (1/7/20)

3-POINT FIELD GOALS MADE

SEASON: 5, 3x, LAST VS. MARYLAND (1/10/20) CAREER: 6 vs. ILLINOIS (1/20/19)

3-POINT FIELD GOALS ATTEMPTED

SEASON: 10, 2x, LAST AT NEBRASKA (1/7/20) CAREER: 10, 2x, LAST AT NEBRASKA (1/7/20)

FREE THROWS MADE

SEASON: 9 VS. MICHIGAN (1/17/20) CAREER: 9 vs. MICHIGAN (1/17/20)

FREE THROWS ATTEMPTED

SEASON: 10 VS. MICHIGAN (1/17/20) CAREER: 10 VS. MICHIGAN (1/17/20)

2019-20 GAME-BY-GAME STATS

				Tota	I	3-Point	ers	Free th	rows		Rebo	unds								
Opponent	Date	GS	MIN	FG-FGA	PCT	3FG-3FGA	PCT	FT-FTA	PCT	OFF	DEF	тот	AVG	PF	Α	T/O	BLK	STL	PTS	AVG
SIUE	11/08/2019	*	27:47	5-10	.500	3-7	.429	3-3	1.000	1	3	4	4.0	1	2	1	1	2	16	16.0
DePaul	11/11/2019	*	26:40	1-7	.143	0-3	.000	2-2	1.000	0	5	5	4.5	1	1	3	0	2	4	10.0
Oral Roberts	11/15/2019	*	29:36	3-7	.429	0-1	.000	5-8	.625	2	4	6	5.0	2	3	1	1	0	11	10.3
North Florida	11/21/2019	*	25:56	6-12	.500	1-3	.333	1-2	.500	5	3	8	5.8	0	2	0	2	0	14	11.3
Cal Poly	11/24/2019	*	27:36	3-7	.429	1-3	.333	3-3	1.000	2	2	4	5.4	1	1	1	1	0	10	11.0
vs Texas Tech	11/28/2019	*	35:26	6-12	.500	4-7	.571	0-0	.000	0	6	6	5.5	3	2	6	0	3	16	11.8
vs San Diego St.	11/29/2019	*	26:07	2-10	.200	1-4	.250	0-0	.000	1	0	1	4.9	0	0	0	0	0	5	10.9
at Syracuse	12/03/2019	*	36:26	5-12	.417	3-8	.375	0-0	.000	3	6	9	5.4	0	4	2	1	3	13	11.1
at Michigan	12/06/2019	*	30:11	2-6	.333	1-2	.500	2-3	.667	2	3	5	5.3	3	1	1	0	0	7	10.7
Minnesota	12/09/2019	*	34:34	8-15	.533	5-7	.714	2-2	1.000	1	5	6	5.4	1	2	0	2	0	23	11.9
at Iowa St.	12/12/2019	*	32:23	5-10	.500	2-6	.333	1-1	1.000	2	6	8	5.6	0	0	1	0	2	13	12.0
vs Cincinnati	12/21/2019	*	36:19	5-11	.455	3-7	.429	3-4	.750	1	5	6	5.7	2	4	3	0	0	16	12.3
Kennesaw St.	12/29/2019	*	21:59	8-12	.667	1-4	.250	1-1	1.000	2	1	3	5.5	2	2	1	0	1	18	12.8
vs Penn St.	01/04/2020	*	35:02	8-15	.533	5-10	.500	2-2	1.000	2	8	10	5.8	2	1	4	0	0	23	13.5
at Nebraska	01/07/2020	*	35:33	10-23	.435	1-10	.100	0-0	.000	3	4	7	5.9	2	2	3	0	1	21	14.0
Maryland	01/10/2020	*	39:10	9-16	.563	5-9	.556	3-3	1.000	3	8	11	6.2	1	0	2	1	4	26	14.8
at Northwestern	01/14/2020	*	35:12	2-8	.250	0-3	.000	7-7	1.000	2	4	6	6.2	3	3	0	1	2	11	14.5
Michigan	01/17/2020	*	34:29	4-11	.364	3-5	.600	9-10	.900	1	4	5	6.1	2	3	1	0	0	20	14.8
Rutgers	01/22/2020	*	34:23	5-9	.556	2-5	.400	6-6	1.000	0	4	4	6.0	1	4	1	1	0	18	15.0
Wisconsin	01/27/2020	*	34:45	4-12	.333	1-5	.200	3-4	.750	1	9	10	6.2	0	1	0	1	0	12	14.9
at Maryland	01/30/2020	*	37:53	5-14	.357	2-5	.400	5-7	.714	1	5	6	6.2	1	1	2	1	3	17	15.0
Illinois	02/02/2020	*	32:39	6-11	.545	1-3	.333	5-7	.714	1	5	6	6.2	2	1	3	0	1	18	15.1
at Purdue	02/05/2020	*	26:23	3-8	.375	1-5	.200	1-2	.500	1	3	4	6.1	3	0	2	0	2	8	14.8
Nebraska	02/08/2020	*	28:10	10-15	.667	2-4	.500	8-8	1.000	1	6	7	6.1	0	3	0	1	2	30	15.4
at Indiana	02/13/2020	*	37:43	5-11	.455	1-3	.333	5-8	.625	0	6	6	6.1	1	0	2	0	2	16	15.4
at Minnesota	02/16/2020	*	36:21	1-7	.143	0-1	.000	0-0	.000	0	8	8	6.2	2	1	1	0	0	2	14.9
Ohio St.	02/20/2020	*	36:42	4-12	.333	1-6	.167	4-4	1.000	1	3	4	6.1	1	1	0	0	1	13	14.9
at Michigan St.	02/25/2020	*	33:57	1-8	.125	0-5	.000	2-2	1.000	3	2	5	6.1	2	0	2	0	1	4	14.5
Penn St.	02/29/2020	*	35:27	3-10	.300	1-4	.250	6-6	1.000	1	5	6	6.1	0	1	2	0	0	13	14.4
Purdue	03/03/2020	*	30:31	3-7	.429	0-2	.000	4-4	1.000	1	6	7	6.1	4	0	3	1	0	10	14.3
Totals		30	975:19	142-328	.433	51-147	.347	93-109	.853	44	139	183	6.1	43	46	48	15	32	428	14.3

- One of 10 finalists for the 2020 Jerry West Shooting Guard of the Year Award
- One of 10 players voted to the media's Preseason All-Big Ten Team (2020)
- Made 20 straight free throws, dating back to second half of road game at Indiana (Feb. 13)
- Recorded 10 points and seven boards against Purdue (March 3) in Iowa's last home game of the season
- Made all six free throw attempts in a 13-point/6-rebound performance in home win over #16 Penn State
- Netted 20 of his career-high 30 points in the second half in home victory over Nebraska Registered three double-doubles in January (#21 Penn State, #12 Maryland, Wisconsin)
- Reached double digits in 13 straight games from Dec. 9 to Feb. 2
- Improved scoring average by 3.7 points since Dec. 6
- lowa's second-leading scorer (14.3) and rebounder (6.1), ranking ninth in scoring and tied for 14th in rebounding
- Ranks second in Big Ten free throw accuracy (.853; 93-of-109)
- Tied for 14th in 3-pointers made per game (1.7) in the Big Ten and tied for 11th in steals per game (1.1)
- Drained 100th career 3-pointer with 1:27 remaining in win over No. 24 Rutgers
- Scored 18 of his career-high 26 points in the first half in win over #12 Maryland, while tying career-high 11 rebounds

PRODUCTION TRACKER

	Season	Career
Scored 10+ Points:	24	45
Scored 15+ Points:	13	23
Scored 20+ Points:	6	10
Had 5+ Assists:	0	0
Had 3+ Blocks:	0	0
Had 3+ Steals:	4	4
Made 3+ 3-Pointers:	8	18
Led Team in Scoring:	4	10
Led Team in Rebounding:	3	9
Led Team in Assists:	3	6
Led Team in Steals:	10	21
Led Team in Blocks:	3	8
Double-Double:	3	4



31

63

CAREE	R STATS															
YEAR	G/GS	FG-A	PCT	3-PT	PCT	FT-A	PCT	REB	AVG	PF-FO	AS	то	BLK	STL	PTS	AVG
Fresh.	35/35	125-256	.488	59-139	.424	79-103	.767	172	4.9	65-0	39	38	16	31	388	11.1
Soph.	30/30	142-328	.433	51-147	.347	93-109	.853	183	6.1	43-0	46	48	15	32	428	14.3

172-212 .811

267-584 .457



355



86

65/65

TOTALS

110-286 .385

108-0

85

816

12.6



GAME-BY-GAME RESULTS

	Overall:	20-10 Big Ten:	11-8	Home:	14-2 Away:	4-6	Neutral:	2-2
	Date	Opponent	Result	Attend.	Top Scorer		Top Rebounder	
	Nov. 8	SIUE	W, 87-60	10,300	Luka Garza, 20		Luka Garza, 12	
	^ Nov. 11	DePaul	L, 78-93	9,961	CJ Fredrick, 16		Kriener/Garza, 8	
	Nov. 15	Oral Roberts	W, 87-74	11,021	Luka Garza, 30		Garza, Nunge, 10	
	Nov. 21	North Florida	W, 83-68	9,389	Luka Garza, 29		Luka Garza, 12	
	Nov. 24	Cal Poly	W, 85-59	10,730	CJ Fredrick, 21		Luka Garza, 9	
Ŧ	# Nov. 28	#12 Texas Tech	W, 72-61	4,855	Jordan Bohannon, 20		Luka Garza, 12	
Ŧ	# Nov. 29	San Diego State	L, 73-83	4,855	CJ Fredrick, 16		Luka Garza, 8	
	\$ Dec. 3	at Syracuse	W, 68-54	20,844	Luka Garza, 23		Garza/Wieskamp, 9	
:	* Dec. 6	at #4/5 Michigan	L, 91-103	12,707	Luka Garza, 44		Luka Garza, 8	
:	* Dec. 9	Minnesota	W, 72-52	10,442	Joe Wieskamp, 23		Luka Garza, 10	
	+ Dec. 12	at Iowa State	W, 84-68	14,384	Luka Garza, 21		Luka Garza, 11	
•	~ Dec. 21	vs. Cincinnati	W, 77-70	6,814	CJ Fredrick, 21		Luka Garza, 13	
	Dec. 29	Kennesaw State	W, 93-51	15,056	Luka Garza, 23		Luka Garza, 8	
	!* Jan. 4	vs. #21 Penn State	L, 86-89	7,881	Luka Garza, 34		Luka Garza, 12	
:	* Jan. 7	at Nebraska	L, 70-76	14,722	Joe Wieskamp, 21		Luka Garza, 18	
:	* Jan. 10	#12/14 Maryland	W, 67-49	11,721	Joe Wieskamp, 26		Luka Garza, 13	
:	* Jan. 14	at Northwestern	W, 75-62	6,023	Luka Garza, 27		Connor McCaffery, 7	
:	* Jan. 17	#19/20 Michigan	W, 90-83	14,136	Luka Garza, 33		Connor McCaffery, 13	
:	* Jan. 22	#24/25 Rutgers	W, 85-80	10,006	Luka Garza, 28		Luka Garza, 13	
:	* Jan. 27	Wisconsin	W, 68-62	12,566	Luka Garza, 21		Luka Garza, 18	
:	* Jan. 30	at #15/15 Maryland	L, 72-82	16,369	Luka Garza, 21		Cordell Pemsl, 8	
:	* Feb. 2	#19/19 Illinois	W, 72-65	15,056	Luka Garza, 25		Luka Garza, 10	
:	* Feb. 5	at Purdue	L, 68-104	14,804	Luka Garza, 26		Wieskamp/Kriener, 4	
:	* Feb. 8	Nebraska	W, 96-72	15,056	Joe Wieskamp, 30		Luka Garza, 8	
	* Feb. 13	at Indiana	L, 77-89	17,222	Luka Garza, 38		Luka Garza, 8	
	* Feb. 16	at Minnesota	W, 58-55	14,625	Luka Garza, 24		Garza/Wieskamp, 8	
	* Feb. 20	#25/24 Ohio State	W, 85, 76	14,001	Luka Garza, 24		Cordell Pemsl, 8	
:	* Feb. 22	at #24/24 Michigan State	e L, 70-78	14,797	Luka Garza, 20		Luka Garza, 9	
:	* Feb. 29	#16/14 Penn State	W, 77-68	15,056	Luka Garza, 25		Luka Garza, 17	
:	* March 3	Purdue	L, 68-77	13,216	Luka Garza, 26		Luka Garza, 12	

^{^ -} Gavitt Games

^{% -} Big Ten Tournament -- Indianapolis

Attendance Summary	Games	Totals	Average
Home	16	197,713	12,357
Away	10	146,497	14,649
Neutral	4	24,405	6,101
Totals	30	368.615	12.287





^{\$ -} Big Ten/ACC Challenge

^{+ -} Iowa Corn Cy-Hawk Series

^{# -} Las Vegas Invitational -- Las Vegas

^{* -} Big Ten Conference Game

^{~ -} Chicago Legends -- Chicago

^{! -} The Palestra -- Philadelphia



GAME-BY-GAME STATISTICS

Team	Score	FG-A	PCT	3-PT. FG	PCT	FT-FTA	PCT	REB	PF	AST	то	BLK	STL
at Iowa	87	26-56	.464	8-25	.320	27-32	.844	38	8	17	12	4	9
SIUE	60	26-62	.419	4-18	.222	4-4	1.000	31	25	11	18	3	6
at Iowa	78	24-56	.429	6-18	.333	24-32	.750	28	16	12	19	2	10
<u>DePaul</u>	93	35-57	.614	11-20	.550	12-20	.600	34	25	20	21	8	12
at Iowa	87	32-68	.471	8-24	.333	15-26	.577	44	17	21	8	3	5
Oral Roberts	74	28-65	.431	8-23	.348	10-12	.833	34	21	12	12	1	3
at Iowa	83	32-72	.444	6-22	.273	13-20	.650	48	10	22	6	7	3
North Florida	68	24-61	.393	12-29	.414	8-10	.800	35	18	15	11	5	4
at Iowa	85	30-57	.526	7-16	.438	18-29	.621	43	9	21	11	6	8
Cal Poly	59	24-65	.369	3-22	.136	8-9	.889	32	21	11	14	2	7
lowa	71	23-56	.411	11-27	.407	15-19	.789	36	21	20	14	3	8
vs. #12/12 Texas Tech		20-61	.328	4-24	.167	17-22	.773	40	22	12	11	2	8
lowa	73	23-57	.404	9-23	.391	18-20	.900	29	20	16	14	0	8
vs. San Diego State	83	27-52	.519	11-24	.458	18-19	.947	29	20	12	15	4	6
lowa	68	26-61	.426	11-34	.324	5-8	.625	37	15	17	12	1	10
at Syracuse	54	19-52	.365	6-21	.286	10-15	.667	36	13	13	16	2	6
lowa	91	35-74	.473	3-15	.200	18-24	.750	30	22	13	7	0	1
at #4/5 Michigan	103	32-58	.552	10-24	.417	29-34	.853	38	19	21	9	6	4
at Iowa	72	26-61	.426	10-21	.476	10-14	.714	38	13	20	8	3	6
Minnesota	52	21-57	.368	6-25	.240	4-8	.500	38	14	14	15	9	2
lowa	84	28-65	.431	10-28	.357	18-20	.900	42	11	13	11	1	8
at Iowa State	68	29-69	.420	6-26	.231	4-7	.571	37	17	15	11	5	<u>5</u>
lowa	77	23-50	.460	11-24	.458	20-30	.667	48	17	16	24	7	3
vs. Cincinnati	70	25-72	.347	6-24	.250	14-18	.778	31	25	14	7	3	13
at Iowa	93	39-65	.600	6-16	.375	9-18	.500	32	14	27	7	8	14
Kennesaw State	51	19-54	.352	5-18	.278	8-10	.800	34	15	7	24	1	2
lowa	86	31-65	.477	11-26	.423	13-20	.650	43	16	16	15	5	4
vs. #21 Penn State	89	33-72	.458	8-28	.286	15-22	.682	39	16	13	8	5	<u>11</u>
lowa	70	32-77	.416	4-33	.121	2-5	.400	48	21	17	11	3	6
at Nebraska	76	26-53	.491	10-26	.385	14-26	.538	34	14	16	11	1	7
at Iowa	67	23-61	.377	9-23	.391	12-14	.857	44	16	16	18	5	10
#12/14 Maryland	49	17-52	.327	4-22	.182	11-20	.550	32	14	11	<u> 17</u>	<u>5</u>	<u>8</u>
lowa	75	26-55	.473	10-22	.455	13-15	.867	32	16	24	7	5	5
at Northwestern	62	21-58	.362	5-17	.294	15-21	.714	36	18	13	9	2	4
at lowa	90	27-53	.509	9-16	.563	27-30	.900	38	13	22	15	2	2
#19/20 Michigan	83	34-68	.500	11-34	.324	4-5	.800	25	23	24	8	5	8
at lowa	85	29-55	.527	9-25	.360	18-25	.720	38	17	19	15	5	3
#24/25 Rutgers	80	29-63	.460	7-21	.333	15-21	.714	30	21	17	9	0	<u>5</u>
at lowa	68	20-60	.333	3-20	.150	25-32	.781	46	15	10	9	7	2
Wisconsin	62	24-64	.375	8-28	.286	6-11	.545	40	28	12	9	4	2
lowa	72	25-69	.362	8-24	.333	14-17	.824	38	22	15	8	4	7
at #15/15 Maryland	82	<u>26-57</u>	.456	7-25	.280	23-26	.885	42	18	14	10	8	<u>1</u> 7
at lowa	72 CF	25-50	.500	10-23	.435	12-17	.706	31	15	19	13	3	
#19/19 Illinois	65	24-58	.414	8-22	.364	9-11	.818	33	19	12	13	0	<u>6</u> 7
lowa	68	23-54	.426	6-25 19-34	.240	16-21 3-8	.762	24 32	14	13 29	14	1	
at Purdue	104	41-65	.631		.559		.375	42	<u>17</u> 17		<u>9</u> 8	<u>2</u> 2	10
at Iowa	96	35-72	.486	11-28	.393	15-17	.882			20			11
<u>Nebraska</u>	72	28-66	.424	5-25	.200	11-14	.786	36	17	<u>15</u>	12	2	<u>7</u>
lowa	77	26-52	.500	4-14	.286	21-27	.778	28	22	9	19	5	7
at Indiana	<u>89</u> 58	28-61	.459	11-21	.524 .308	22-32	.688	39 39	20 16	16 14	<u>17</u> 12	<u>5</u> 6	<u>11</u> 5
lowa	56 55	23-56 21-59	.411	4-13 7-25		8-14 6-12	.571 .500	39 39		14 17	13		
at Minnesota	<u> </u>		.356		.280	17-25		29	<u>17</u> 16	18	10	<u>7</u> 2	<u>3</u>
at lowa		29-52	.558	10-25	.400		.680						
#25/24 Ohio State	<u>76</u> 70	<u>26-62</u>	.419	9-30 6 27	.300	15-18	.833	38	22 21	18 14	<u>14</u> 13	<u>3</u> 3	<u>5</u> 5
lowa		26-65 27 F4	.400	6-27	.222	12-18	.667	40					
at #24 Michigan State	e 78 77	27-54	.500	7-20 7 17	.350	17-23	.739	32 45	18 12	19 22	11	<u>4</u> 7	<u>6</u> 4
at lowa		28-66	.424	7-17	.412 .323	14-17	.824 .600			22 13	10	<i>7</i> 5	
#16/14 Penn State	68 68	26-70 21-56	.371 .375	10-31 8-30	.323 .267	6-10 18-22	.818	41 33	15 21	<u>13</u> 17	10 15	<u>5</u> 8	<u>6</u> 7
at Iowa	68 77							33 47	21 19	21	15	_	
<u>Purdue</u>	//	25-67	.373	8-27	.296	19-22	.864	4/	19		12	4	8









SEASON & CAREER BESTS/THE LAST TIME...

Season Bests

Player	Points	3-Pointers	Rebounds	Assists	Blocks	Steals
Austin Ash	8, Nebraska	2, Nebraska	2, twice	1, twice		2, Indiana
Michael Baer	2, Kennesaw State		3, Kennesaw State			
Jordan Bohannon	20, Texas Tech	5, Syracuse	5, twice	10, Minnesota		2, twice
Bakari Evelyn	15, twice	3, twice	7, Cincinnati	7, Northwestern	1, twice	2, twice
CJ Fredrick	21, three times	5, Cal Poly	5, Oral Roberts	5, six times	1, five times	2, four times
Luka Garza	44, Michigan	4, Illinois	18, twice	4, Ohio State	5, Cincinnati	4, Purdue
Nicolas Hobbs	2, Nebraska		1, Nebraska			
Ryan Kriener	20, Kennesaw State	2, twice	8, DePaul	3, Michigan	4, Minnesota	2, Cal Poly
Connor McCaffery	15, San Diego State	3, twice	13, Michigan	7, five times	1, three times	3, five times
Patrick McCaffery	4, SIUE		4, SIUE	1, DePaul		1, DePaul
Jack Nunge	14, Oral Roberts	2, Oral Roberts	10, Oral Roberts	3, North Florida		1, North Florida
Cordell Pemsl	10, Cal Poly	1, Maryland	8, three times	4, three times	1, six times	2, Ohio State
Riley Till	2, four times		3, Syracuse	1, four times	2, Kennesaw State	2, SIUE
Joe Toussaint	18, Penn State	2, twice	8, Cal Poly	8, Penn State		5, Kennesaw State
Joe Wieskamp	30, Nebraska	5, three times	11, Maryland	4, three times	2, twice	4, Maryland

Career Bests

Player	Points	3-Pointers	Rebounds	Assists	Blocks	<u>Steals</u>
Austin Ash	9, Savannah St., '18	3, Savannah St., '18	3 2, twice	2, Savannah St., '18		2, Indiana
Michael Baer	3, twice	1, Savannah St., '18	3, Kennesaw St, '19			
Jordan Bohannon	30, UAB, '17	8, Maryland, '17	6, twice	13, TCU, '17	1, Nebraska '17	6, Pitt, '18
Bakari Evelyn	30, UNCW, '17	6, G. Wash, '18	9, SIU, '18	7, twice	1, eight times	4, three times
CJ Fredrick	21, three times	5, Cal Poly, '19	5, Oral Roberts, '19	5, six times	1, five times	2, four times
Luka Garza	44, Michigan, '19	4, Illinois, '20	18, twice	4, Ohio State	5, twice	4, Purdue, '20
Nicolas Hobbs	5, Savannah St., '18	1, Savannah St., '18	3 1, twice	2, Savannah St., '18		
Ryan Kriener	20, Kennesaw St, '19	2, twice	10, Michigan, '19	5, Penn State, '19	4, Minnesota	2, seven times
Connor McCaffery	19, UConn, '18	3, twice	13, Michigan, '20	8, twice	1, four times	3, five times
Patrick McCaffery	4, SIUE, '19		4, SIUE, '19			
Jack Nunge	18, Ohio State, '18	3, Grambling St, '17	20, Oral Roberts, '19	4, twice	4, Southern, '17	4, Chicago St, '17
Cordell Pemsl	21, Stetson, '16	1, Maryland, '20	14, Virginia Tech, '17	6, Virginia Tech, '17	3, Rutgers, '17	4, South Dakota, '17
Riley Till	10, Savannah St., '18		3, twice	2, twice	2, Kennesaw State	2, twice
Joe Toussaint	18, Penn State, '20	2, twice	8, Cal Poly, '19	8, Penn State, '20		5, Kennesaw St, '19
Joe Wieskamp	30, Nebraska, '20	6, Illinois, '18	11, twice	4, three times	2, three times	5, Michigan, '19

The Last Time a Player . . .

Had 30 or more points

Iowa -- 38, Luka Garza at Indiana, 2/13/20 Opponent -- 31, Anthony Cowan, Maryland, 1/30/20

Made at least 90% of his FGA (10 att.)

Iowa -- .900 (9-10), Aaron White vs. Md.-Eastern Shore, 11/14/13 Opponent -- .900 (9-10), Mike Watkins, Penn State, 2/3/18

Made 100% of his FTA (10 att.)

Iowa -- 1.000 (10-10), Jordan Bohannon vs. Nebraska 1/6/19 Opponent -- 1.000 (12-12), Bonzie Colson, Notre Dame, 11/29/16

Had 15 or more rebounds

Iowa -- 18, Luka Garza vs. Penn State, 2/29/20 Opponent --17, Jordan Murphy, Minnesota 1/30/18

Had 10 or more assists

Iowa -- 10, Jordan Bohannon vs. Minnesota, 12/9/19 Opponent -- 10, Cam Mack, Nebraska, 1/7/20

Had 5 or more blocks

Iowa -- 5, Luka Garza vs. Cincinnati, 12/21/19 Opponent -- 5, Jalen Smith, Maryland, 1/30/20

Had 5 or more steals

Iowa -- 5, Joe Toussaint vs. Kennesaw State, 12/29/19 Opponent -- 5, Chris McNeal, Cincinnati, 12/21/19

The Last Time a Team . . .

Scored 100 or more points

Iowa -- 110 vs. Savannah State, 12/22/18 Opponent -- 104 by Purdue, 2/5/20

Scored 40 or fewer points

Iowa -- 40 at Wisconsin, 3/3/10 Opponent -- 39 by UNC Wilmington, 11/8/13

Won an overtime game

Iowa -- 76-70 (OT) at Indiana, 2/22/19 Opponent -- 83-77 (OT) by Tennessee, 3/24/19

Made at least 60% of its FGA (20 att.)

Iowa -- .600 (39-65) vs. Kennesaw State, 12/29/19 Opponent -- .631 (41-65) by Purdue, 2/5/20

Made at least 50% of its 3-pt. FGA (8 att.)

Iowa -- .563 (9-16) vs. Michigan, 1/17/20 Opponent -- .524 (11-21) by Indiana, 2/13/20

Made at least 90% of its FTA (10 att.)

Iowa -- .900 (27-30) vs. Michigan, 1/17/20 Opponent -- .947 (18-19) by San Diego State, 11/29/19





SEASON HIGHS & LOWS/SPECIALITY STATS

CATEGORY			IOWA		OPPONENTS	GAN	IE-BY-GAMI	E SP	ECIA	TY S	TATS.
<u>Points</u>	High	96	Nebraska	104	Purdue	J AII			Pts. in	2nd	Bench
	Low	58	Minnesota	49	Maryland			TO's	Paint	Chance	Points
FG Made	High	39	Kennesaw State	41	Purdue	<u>Date</u>	Opponent				
	Low	20	Wisconsin	17	Maryland	11/8	SIUE	11	36	13	38
FG Att.	High	77	Nebraska	72	Cincinnati/Penn State	11/11	DePaul	21	32	10	35
	Low	50	Cincinnati/Illinois	52	3x, last vs. Maryland		Oral Roberts	18	42	13	16
FG%	High	.600	Kennesaw State	.631	Purdue		North Florida	16	40	24	24
	Low	.333	Wisconsin	.327	Maryland		Cal Poly	17	34	13 8	27 4
3-FG Made	High	11	5x, last vs. Nebraska	19	Purdue		vs. #12 Texas Tech vs. San Diego State		18 22	8 10	4 25
	Low	3	Michigan/Wisconsin	3	Cal Poly		at Syracuse	14	24	15	8
3-FG Att.	High	34	Syracuse	34	Michigan/Purdue		at #4/5 Michigan	10	56	27	14
	Low	13	Minnesota	17	Northwestern		Minnesota	16	32	10	10
3-FG%	High	.563	Michigan	.559	Purdue	12/12	at Iowa State	8	34	18	15
	Low	.121	Nebraska	.136	Cal Poly	12/21	vs. Cincinnati	10	20	13	25
FTM	High	27	SIUE/Michigan	29	Michigan		Kennesaw State	34	64	8	33
	Low	2	Nebraska	3	Purdue	1/4	vs. #21 Penn State	7	34	19	8
FTA	High	32	SIUE/DePaul/Wisconsin	34	Michigan		at Nebraska	16	52	17	4
	Low	5	Nebraska	4	SIUE	, .	#12/14 Maryland at Northwestern	13 3	26 26	13 4	6 18
FT% (min. 10)	High	.900	SDSU/Iowa St/Michigan	.947	San Diego State		#19/20 Michigan	6	30	2	14
	Low	.500	Kennesaw State	.500	Minnesota		#24/25 Rutgers	12	36	11	13
Off. Reb.	High	20	North Florida	21	Purdue	1/27	Wisconsin	9	28	16	4
	Low	5	3x, last vs. Ohio State	5	DePaul	1/30	at #15/15 Maryland	9	24	14	11
Def. Reb.	High	38	Cincinnati	32	Maryland		#19/19 Illinois	13	30	9	0
	Low	15	Michigan/Purdue	19	Michigan		at Purdue	14	26	9	24
Total Reb.	High	48	3x, last at Nebraska	47	Purdue		Nebraska	19	40	14	24
	Low	24	Purdue	25	Michigan		at Indiana at Minnesota	18 11	38 32	8 8	16 13
<u>Assists</u>	High	27	Kennesaw State	29	Purdue		#25/24 Ohio State		34	7	24
	Low	9	Indiana	7	Kennesaw State		at #24 Michigan St		34	20	12
<u>Steals</u>	High	14	Kennesaw State	13	Cincinnati		#16/14 Penn State		38	12	21
	Low	1	Michigan	1	Maryland	3/3	Purdue	10	20	9	14
<u>Blocks</u>	High	8	Kennesaw State/Purdue	9	Minnesota	AVG.		13.7	33.4	12.5	16.0
	Low	0	San Diego State/Michigan	0	Rutgers/Illinois						
<u>Turnovers</u>	High	24	Cincinnati	24	Kennesaw State						
	Low	6	North Florida	7	Cincinnati						
<u>Fouls</u>	High	22	Michigan/Maryland/Indiana	28	Wisconsin						
	Low	8	SIUE	13	Syracuse						

IOWA AND OPPONENT INDIVIDUAL HIGH PERFORMANCES

CATEGORY		IOWA		OPPONENTS
<u>Points</u>	44	Luka Garza at Michigan	31	Anthony Cowan (Maryland)
Field Goals Made	17 (17-32)	Luka Garza at Michigan	10	Oturu (Minnesota) / Harper (Rutgers)
Field Goals Attempted	32 (17-32)	Luka Garza at Michigan	18 (8-18)	Lamar Stevens (Penn State)
Field Goal Percentage (min. 5 made)	1.000 (9-9)	Ryan Kriener vs. Kennesaw State	.900 (9-10)	Tuukka Jaakkola (Cal Poly)
3-Point Field Goals Made	5	5x, last by Wieskamp vs. Maryland	7 (7-11)	Devonte Green (Indiana)
3-Point Field Goals Attempted	14 (5-14)	Jordan Bohannon at Syracuse	12 (5-12)	Seth Lundy (Penn State)
3-Point Field Goals Pct. (min. 5 made)	1.000 (5-5)	CJ Fredrick vs. Cal Poly	.667 (6-9)	Ivan Gandia-Rosa (North Florida)
Free Throws Made	10 (10-13)	Luka Garza at Michigan	10 (10-11)	Anthony Cowan (Maryland)
Free Throws Attempted	14 (7-14)	Luka Garza vs. Penn State	11 (10-11)	Anthony Cowan (Maryland)
Free Throw Pct. (min. 7 made)	1.000 (9-9)	Joe Toussaint vs. San Diego State	1.000 (9-9)	Malachi Flynn (San Diego State)
Offensive Rebounds	7	Luka Garza vs. Penn State	7	Jackson-Davis (Indiana) / Boudreaux (Purdue)
<u>Defensive Rebounds</u>	12	2x, last by Luka Garza vs. Wisconsin	11	3x, last by Jalen Smith (Maryland)
Total Rebounds	18	2x, last by Luka Garza vs. Wisconsin	14	Smith (Maryland) / Boudreaux (Purdue)
<u>Assists</u>	10	Jordan Bohannon vs. Minnesota	9	Cassius Winson (Michigan State)
<u>Steals</u>	5	Joue Toussaint vs. Kennesaw State	5	Chris McNeal (Cincinnati)
<u>Blocks</u>	5	Luka Garza vs. Cincinnati	5	3x, last by Jalen Smith (Maryland)
Turnovers	6	Joe Wieskamp vs. Texas Tech	8	Two players







2019-20 IOWA RECORD WHEN...

When playing at home: When playing on the road: When playing on a neutral court:	4-6 Whe	en leading at the h en trailing at the h en tied at the half:	alf: 3-8	When wearing When wearing When wearing When wearing	Black: Gold:	12-1 6-7 2-1 0-1
When Iowa scores 100 points or more When Iowa scores 90-99 points: When Iowa scores 80-89 points: When Iowa scores 70-79 points: When Iowa scores under 70 points:	:	0-0 3-1 7-1 6-6 4-2	Iowa field goal per Iowa 3-point per Iowa 3-point per Iowa free throw	ercentage at home: ercentage on road: centage at home: centage on road: percentage at home: percentage on road:	446-960 370-856 127-349 108-335 274-370 193-258	.465 .432 .364 .322 .741 .748
When opponent scores 100 points or When opponent scores 90-99 points: When opponent scores 80-89 points: When opponent scores 70-79 points: When opponent scores 60-69 points: When opponent scores fewer than 60		0-2 0-1 2-4 4-3 8-0 6-0	On Sunday: On Monday: On Tuesday: On Wednesday: On Thursday:	4-0 2-1 2-3 1-1 4-2		
When lowa shoots at least 50% from the When lowa shoots less than 50% from When opponent shoots at least 50% for When opponent shoots less than 50% When lowa has higher FG% than opponent has higher FG%: When FG% is equal:	the field: rom the field: from the field:	6-1 14-9 1-5 20-5 18-3 1-7 0-0	On Friday: On Saturday: On BTN: On CBS: On ESPN: On ESPN2: On ESPNU: On BTN Plus:	4-2 3-1 10-6 0-0 1-0 2-1 1-0 0-0		
When Iowa outrebounds opponent: When opponent has more rebounds: When rebounds are equal:		14-3 4-6 2-1	On FS1 On CBS SN: On NBC SN: truTV:	5-3 0-0 0-0 0-0		
When lowa shoots at least 80% from the When lowa shoots less than 80% from When opponent shoots at least 80% for When opponent shoots less than 80% When lowa shoots more free throws the When opponent shoots more free throws the When free throws attempts are equal when lowa has higher FT% than oppowhen opponent has higher FT%: When FT% is equal:	the line: rom the line: from the line: han opponent: ows:	7-3 13-7 8-4 12-6 17-2 3-7 0-1 11-2 9-7 0-0	Fewest Points, Fi Most Points Allow Fewest Points, Second Fewest Points, Second Fewest Points Allow Fewest Points Allow Fewest Points Allow Largest Halftime Allow	Half: 55 vs. Oral Roberst Half: 25 vs. Purduewed, First Half: 61 at Powed, First Half: 24 at Icond Half: 55 vs. Nebraecond Half: 29 vs. Marwed, Second Half: 53 aowed, Second Half: 22 Advantage: 19 vs. Kenn Deficit: 25 at Purdue	urdue owa State/Ma ska yland at Michigan L vs. Kennesa	·
When Iowa shoots at least 50% from 3 When Iowa shoots less than 50% from When opponent shoots at least 50% f When opponent shoots less than 50% When Iowa has a higher 3-point FG% When opponent has a higher 3-point When 3-point FG% is equal:	n 3-point range: rom 3-point rang from 3-point rang than opponent:	ge: nge:	1-0 9-10 0-3 20-7 17-2 3-8 0-0			
When lowa has more assists than opp When opponent has more assists: When assists are equal:	onent:		15-4 4-6 1-0			
When lowa has fewer turnovers than When opponent has fewer turnovers: When turnovers are equal: When lowa has more steals than oppowhen opponent has more steals: When steals are equal:			11-4 5-4 4-2 12-2 6-8 2-0			









UNDER McCAFFERY... IOWA RECORD WHEN...

When playing on the road: 37-68 W	hen leading at t hen trailing at tl hen tied at the l	he half: 28-101	When wearing When wearing When wearing When wearing	Black:	22-42 49-87 20-10 3-2
When Iowa scores 100 points or more: When Iowa scores 90-99 points: When Iowa scores 80-89 points: When Iowa scores 70-79 points: When Iowa scores under 70 points:	9-0 34-7 56-15 65-42 30-78	Iowa field goal Iowa 3-point pe Iowa 3-point pe Iowa free throw	percentage at home: percentage on road: ercentage at home: ercentage on road: or percentage at home: or percentage on road:	4699-10179 4021-9308 1200-3314 1033-3038 3045-4237 2245-3028	.462 .432 .362 .340 .719
When opponent scores 100 points or more:	0-6	iowa nee tiilow	v percentage on road.	2243-3026	./41
When opponent scores 90-99 points:	3-23	On Sunday:	36-23		
When opponent scores 80-89 points:	11-39	On Monday:	12-6		
When opponent scores 70-79 points:	49-47	On Tuesday:	27-23		
When opponent scores 60-69 points:	66-25 65-2	On Wednesday On Thursday:	: 19-21 28-31		
When opponent scores fewer than 60 points:	05-2	On Friday:	26-13		
When Iowa shoots at least 50% from the field:	65-15	On Saturday:	42-24		
When Iowa shoots less than 50% from the field:	129-127	On Saturday.	72 27		
When opponent shoots at least 50% from the field:	6-60	On BTN:	81-73		
When opponent shoots less than 50% from the field		On CBS:	2-3		
When Iowa has higher FG% than opponent:	45-24	On ESPN:	12-17		
When opponent has higher FG%:	24-115	On ESPN2:	17-17		
When FG% is equal:	2-2	On ESPNU:	17-9		
		On FS1	11-7		
	444.55	On Mediacom:	12-0		
When Iowa outrebounds opponent:	141-55	On CBS SN:	1-3		
When opponent has more rebounds:	46-78	ON NBC SN:	2-1		
When rebounds are equal:	7-9	truTV:	1-0		
When lowa shoots at least 80% from the line: When lowa shoots less than 80% from the line: When opponent shoots at least 80% from the line: When opponent shoots less than 80% from the line: When lowa shoots more free throws than opponent When opponent shoots more free throws: When free throws attempts are equal: When lowa has higher FT% than opponent: When opponent has higher FT%: When FT% is equal:		Fewest Points, I Most Points Allo Fewest Points, Se Most Points, Se Fewest Points All Fewest Points A Largest Halftime	st Half: 68 vs. Alabama First Half: 14 vs. Indian wed, First Half: 61 at Pu llowed, First Half: 12 vs cond Half: 63 at Minne Second Half: 15 vs. No owed, Second Half: 61 Allowed, Second Half: 1 e Advantage: 37 vs. Arl e Deficit: 31 vs. Purdue	a, '13 rdue, '20 s. UNC Wilmingto esota, '18 rthern Iowa, '14 at Oregon, '12 .6 vs. UNI, '10 kansas-Pine Bluf	
		27.0			
When lowa shoots at least 50% from 3-point range: When lowa shoots less than 50% from 3-point range When opponent shoots at least 50% from 3-point ra When opponent shoots less than 50% from 3-point When lowa has a higher 3-point FG% than opponent When opponent has a higher 3-point FG%: When 3-point FG% is equal:	nge: range:	27-9 166-134 3-26 192-116 142-43 47-101 0-1			
When lowa has more assists than opponent: When opponent has more assists: When assists are equal:		143-36 44-94 7-11			
When lowa has fewer turnovers than opponent: When opponent has fewer turnovers: When turnovers are equal: When lowa has more steals than opponent: When opponent has more steals:		122-49 58-80 15-13 117-44 59-84			
When steals are equal:		18-13			









IOWA SUPERLATIVES UNDER McCAFFERY

TEAM

Most Points Scored

- 116 -- Savannah State (11/13/16)
- 2. 111 -- SIU Edwardsville (11/26/10)
- 110 -- Savannah State (12/22/18)
- 109 -- Md. Eastern Shore (11/14/13)
 105 -- Alabama State (11/21/18)
- 105 Central Arkansas (12/19/11)

Fewest Points Allowed

- 1. 36 -- Howard (11/15/12)
- 39 -- UNC Wilmington (11/8/13) 39 -- Northern Iowa (12/7/10)
- 4. 40 -- Louisiana Monroe (11/16/10)
- 41 -- Abilene Christian (11/17/13)

Field Goals Made

- 42 -- Savannah State (11/13/16)
- 42 -- Central Arkansas (12/19/11)
 3. 40 -- Coppin State (11/15/15)
- 39 -- Savannah State (12/22/18) 39 -- Kennesaw State (12/29/19)

Field Goals Attempted

- 1. 87 -- Savannah State (11/13/16)

- 79 -- Oregon (3/18/12) 77 -- Nebraska (1/7/20) 77 -- Nebraska (1/5/17)
- 76 -- Central Arkansas (12/19/11)
 - 76 -- South Dakota (12/4/12)

Field Goal Percentage (20 Made) 1. .680 -- Illinois (1/20/19) 2. .643 -- Maryland (2/8/15) 3. .630 -- Indiana (1/29/12)

- .627 -- Michigan (2/5/15)
- 5. .623 -- Abilene Christian (11/17/13)
- .617 -- Arkansas-Pine Bluff (12/22/13)

3-Point Field Goals Made

- 1. 19 -- Savannah State (12/22/18)*
 2. 18 -- Savannah State (11/13/16)
 3. 16 -- Maryland (2/25/17)

- 16 -- TCU (3/19/17)
- 15 -- Illinois (1/20/19)
- 6. 14 -- Omaha (12/3/16)
- 13 -- Southern (12/10/17)
 - 13 -- Northern Illinois (11/17/11)

3-Point Field Goals Attempted

- 1. 43 -- Savannah State (11/13/16) *
- 42 -- Savannah State (12/22/18)
- 3. 36 -- lowa State (12/7/17) 4. 35 -- Notre Dame (11/29/16) 5. 34 -- Syracuse (12/3/19)
- 34 -- Omaha (12/3/16)

3-Point FG Percentage (10 Made)

- .714 (15-21) Illinois (1/20/19)
- 2. .619 (13-21) Northern Illinois (11/17/11)

- .615 (16-26) Maryland (2/25/17) .611 (11-18) Rutgers (1/31/17) .588 (10-17) Arkansas-Pine Bluff (12/22/13) .588 (10-17) Michigan (2/1/14)

Free Throws Made

- 1. 39 -- Indiana (2/21/17) 2. 38 -- Omaha (11/10/13)
- 34 -- Green Bay (11/11/18)
- 34 -- Illinois (2/28/18) 33 -- Illinois (1/11/18)
- 6. 32 -- Md. Eastern Shore (11/14/13)

Free Throws Attempted

- 1. 49 -- Omaha (11/10/13) 2. 47 -- Indiana (2/21/17)
- 45 -- Green Bay (11/11/18)
- 43 -- UM Eastern Shore (11/14/13)
- 43 -- Michigan State (1/28/14)
- 41 -- Illinois (2/28/18)

Free Throw Percentage (10 Made)

- 1. 1.000 (15-15) Virginia (3/27/13)
- 1.000 (13-13) Purdue (12/28/16) .929 (26-28) North Florida (12/22/14) .926 (25-27) Penn State (2/28/15)
- 5. .923 (12-13) Iowa State (12/12/14)
- .917 (11-12) Michigan St (3/15/13)

Most Rebounds

- 1. 57 -- Md. Eastern Shore (11/14/13)
- 2. 56 -- UNC Wilmington (11/8/13)
 - 56 Brown (12/3/11)
- 56 -- SC State (12/19/12) 54 -- Fairleigh Dickinson (12/9/13)
 - 54 -- Coppin State (12/22/12)

Most Assists

- 1. 34 -- Northern Illinois (12/29/17)
- 33 -- Savannah State (11/13/16)
- 3. 32 -- Central Arkansas (12/19/11) 4. 31 -- Coppin State (11/15/15)
- 30 -- Savannah State (12/22/18)
- 29 -- Illinois (1/20/19)
- 7. 27 -- Kennesaw State (12/29/19) 7. 26 -- Northern Illinois (11/17/11)
 - 26 -- TCU (3/19/17)

Most Steals

- 1. 19 SIU Edwardsville (11/26/10)
- 2. 16 -- UMBC (12/6/14)
- 3. 15 -- Rutgers (1/31/17)
- 4. 14 -- Kennesaw State (12/29/19)
 - 14 -- Maryland (1/19/17)
 - 14 -- Marquette (11/19/15) 14 -- Penn (11/22/13) 14 -- Idaho St (12/4/10)

 - 14 Chicago St (11/11/11) 13 Rutgers (2/19/15)
 - 13 IPFW (11/26/11)
 - 13 -- UT-Pan American (11/9/12)

Most Blocked Shots

- 1. 14 -- Drake (12/19/15) *
- 1. 14 -- Drake (12/15/15) 2. 13 -- Illinois (3/5/13) 3. 12 -- UNC Wilmington (11/8/13) 12 -- Northern Illinois (11/26/14)
- 11 -- Michigan State (12/29/15) 10 -- Penn State (2/15/14)
 - 10 -- UT-Pan American (11/9/12)

- Fewest Turnovers 1. 3 -- Temple (3/18/16)
 - 3 -- Drake (12/19/15)
- 3. 4 -- Michigan (1/17/16) 4 -- Northwestern (2/15/15) 5. 5 -- Stetson (12/5/16)
- - 5 -- Davidson (3/20/15)
 - 5 -- Abilene Christian (11/17/13)
 - 5 -- Drake (12/7/13)
 - 5 -- UTEP (11/29/13)
 - 5 -- Purdue (3/2/14)
 - 5 Boise St (12/22/11)
- * -- denotes school record

INDIVIDUAL

Most Points:

- 1. 44 -- Luka Garza at Michigan (12/6/19)
- 42 -- Peter Jok vs. Memphis (11/26/16)
 38 -- Luka Garza at Indiana (2/13/20) 35 -- Peter Jok vs. Indiana (2/21/17)
- 34 -- Luka Garza vs. Penn State (1/4/20) 34 -- Peter Jok vs. Nebraska (1/5/17)
- 33 -- Luka Garza vs. Michigan (1/17/20)
- 33 -- Peter Jok vs. Omaha (12/3/16) 33 -- Matt Gatens vs. Wisconsin (2/23/12)

- **Field Goals Made**
- 1. 17 -- Luka Garza at Michigan (12/6/19)

- 1. 1 Luka Garza at Indiana (12/3/20)
 2. 14 Luka Garza at Indiana (2/13/20)
 3. 13 Luka Garza vs. Penn State (1/4/20)
 4. 12 Luka Garza vs. North Florida (11/21/19)
 12 Luka Garza vs. Oral Roberts (11/15/19)
 12 Isaiah Moss at Minnesota (2/21/18)

 - 12 -- Jarrod Uthoff vs. Iowa State (12/10/15) 12 -- Matt Gatens vs Wisconsin (2/23/12) 12 -- Peter Jok vs. Nebraska (1/5/17)

Field Goals Attempted

- 21 Goals Attempted
 22 -- Luka Garza at Michigan (12/6/19)
 28 -- Luka Garza vs. Penn State (2/29/20)
 24 -- Devyn Marble vs. Wisconsin (1/5/14)
 24 -- Peter Jok vs. Nebraska (1/5/17)
 23 -- Joe Wieskamp at Nebraska (1/7/20)
 23 -- Devyn Marble vs. Xavier (11/28/13)
 23 -- Devyn Marble vs. Villanova (11/30/13)

- 3-Point FG Made
- 8 -- Peter Jok vs. Memphis (11/26/16)
 9 -- Jordan Bohannon vs. Maryland (2/25/17)
 7 -- Jordan Bohannon vs. N'western (2/25/18)
 7 -- Jordan Bohannon vs. Notre Dame (11/29/16)
 7 -- Jordan Bohannon vs. TCU (3/19/17)

- 7 Devyn Marble vs Oregon (3/18/12) 7 Matt Gatens vs Wisconsin (2/23/12)
- 7 Matt Gatens vs Indiana (2/19/12)

- 3-Point Field Goals Attempted
 15 Jordan Bohannon at Notre Dame (12/3/16)
 14 -- Jordan Bohannon at Syracuse (12/3/19)

 14 -- Jordan Bohannon vs. Savannah St. (12/22/18)
 14 -- Jordan Bohannon vs. N'western (2/25/18)

 12 -- Jordan Bohannon at Illinois (1/11/18)
 12 -- Jordan Bohannon vs. Omaha (12/3/16)
- 12 -- Jordan Bohannon vs. Omaha (12/3/16)
- Free Throws Made

- 22 -- Peter Jok vs. Indiana (2/21/17) *
 14 -- Roy Devyn Marble vs. UNI (12/15/12)
 14 -- Aaron White vs. Texas (11/20/14)
 13 -- Tyler Cook vs. UAB (11/22/17)
 13 -- Aaron White vs. Wisconsin (1/19/13)

- Most Rebounds:
- 18 -- Luka Garza vs. Wisconsin (1/27/20)
 18 -- Luka Garza at Nebraska (1/7/20)
 18 -- Adam Woodbury vs. Wisconsin (2/24/16)
 17 -- Aaron White vs. Iowa State (12/13/13)
 16 -- Luka Garza vs. Wisconsin (1/23/18)
 16 -- Gabriel Olaseni at Purude (1/24/15)

- **Most Assists**
- 13 -- Jordan Bohannon vs. TCU (3/19/17) 12 -- Mike Gesell vs. Minnesota (2/14/16)

- 12 -- Mike Gesell vs. Minnesota (2/14/16) 12 -- Mike Gesell vs. Coppin State (11/15/15) 11 -- Jordan Bohannon vs. Wisconsin (1/23/18) 11 -- Jordan Bohannon vs. South Dakota (3/15/17) 11 -- Mike Gesell vs. Michigan (3/5/16) 11 -- Devyn Marble vs. Wisconsin (2/22/14) 11 -- Bryce Cartwright vs. Dayton (3/13/12)
- 10 -- Jordan Bohannon vs. Minnesota (12/9/19)
- 10 -- Jordan Bohannon vs. Minnesota (1/30/18) 10 -- Jordan Bohannon vs. Ohio State (1/4/18) 10 -- Jordan Bohannon vs. Indiana (3/9/17) 10 -- Mike Gesell vs. Nebraska (1/5/16) 10 -- Mike Gesell vs. Tenn. Tech (12/22/15)

- 63- Steals
 7 -- Eric May vs. SIUE (11/26/10)
 6 -- Jordan Bohannon vs. Pitt (11/27/18)
 6 -- Roy Devyn Marble vs. Penn (11/22/13)
 6 -- Eric May at Wake Forest (11/30/10)
 5 -- Joe Toussaint vs. Kennesaw St (12/29/19)
- 5 -- Nicholas Baer vs. Drake (12/16/17) 5 -- Isaiah Moss vs. Indiana (3/9/17)
- 5 -- Jarryd Cole at Mich St (3/2/11)
- 5 -- Matt Gatens vs. Idaho St (12/4/10) 5 -- Aaron White vs. North Florida (12/22/14) 5 -- Mike Gesell at Penn State (2/28/15)

- 7 -- Melsahn Basabe vs. Iowa St (12/10/10)
 7 -- Gabriel Olaseni vs. Illinois (3/5/13)
 6 -- Nicholas Baer at Nebraska (1/5/17)
 6 -- Jarrod Uthoff vs. Minnesota (2/14/16)
 6 -- Jarrod Uthoff vs. Michigan State (12/29/15)
 6 -- Nicholas Baer vs. Drake (12/19/15)

 - 6 -- Melsahn Basabe vs. Ohio St (1/4/11)









Game 1 - Iowa 87, SIUE 60

SIUE	- 60		Re	cord: 1-	1													
				FG	3P	FT	Re	bou	ınds	Fo	ıls	ΤD	۸0	то	ст	Blo	cks	+/-
NO.	Name		Min	M-A	M-A	M-A	OR	DR	TOT	PF	FD	11	Α3	10	31	BS	BA	T/-
30	Anselm Uzuegbunem	F	23:11	3-4	0-0	0-0	1	6	7	1	1	6	0	0	0	0	0	-14
32	Brandon Jackson	F	13:07	1-1	1-1	2-2	0	1	1	4	2	5	0	1	1	0	0	-10
11	Tyresse Williford	G	23:06	1-3	0-1	2-2	0	0	0	1	2	4	2	3	1	0	0	-11
14	Zeke Moore	G	22:26	4-8	0-2	0-0	1	2	3	2	0	8	2	3	0	0	2	-17
24	Cam Williams	G	21:48	5-11	0-2	0-0	1	4	5	3	0	10	3	4	1	0	0	-14
00	Treavon Martin		04:13	0-2	0-0	0-0	0	1	1	4	0	0	1	0	0	1	0	-2
1	Kenyon Duling		18:48	4-8	2-5	0-0	0	1	1	1	1	10	0	1	0	1	1	-21
52	ziah James		16:54	1-7	1-5	0-0	0	0	0	1	0	3	0	2	1	0	1	-16
5	Mike Adewunmi		16:29	3-7	0-1	0-0	0	2	2	3	1	6	0	0	1	1	0	-6
55	Lamar Wright		17:59	2-5	0-0	0-0	3	3	6	2	0	4	0	0	0	0	0	-15
42	Shamar Wright		19:46	2-6	0-1	0-0	0	2	2	3	1	4	3	2	1	0	0	-13
22	Justin Benton		02:13	0-0	0-0	0-0	0	0	0	0	0	0	0	0	0	0	0	4
Tean	n						2	1	3			0		2				
Tota	ls			26-62	4-18	4-4	8	23	31	25	8	60	11	18	6	3	4	-27

Shooti	ng By P	eriod
1st FG%	11-30	36.7%
3PT%	2-10	20.0%
FT%	2-2	100%
2 nd FG%	15-32	46.9%
3PT%	2-8	25.0%
FT%	2-2	100%
GM FG%	26-62	41.9%
3PT%	4-18	22.2%
FT%	4-4	100.0%

													Т	echr	nical	Fou	s: N	ONE	
wa ·	- 87		Re	cord: 1	-0														
				FG	3P	FT			nds			тр	ΔS	то	ST		cks	+/-	Shooti
10.	Name		Min	M-A	M-A	M-A	OR	DR	TOT	PF	FD	٠	~		٥.	BS	BA	.,-	1st FG%
2	Jack Nunge	F	15:03	0-3	0-2	2-2	1	0	1	2	2	2	2	2	0	0	1	12	3PT%
55	Luka Garza	С	26:07	7-13	0-1	6-10	3	9	12	0	9	20	0	2	0	2	1	18	FT%
5	CJ Fredrick	G	19:02	2-3	0-1	0-0	0	1	1	1	0	4	4	1	1	0	0	17	2 nd FG%
10	Joe Wieskamp	G	27:47	5-10	3-7	3-3	1	3	4	1	3	16	2	1	2	1	1	16	3PT%
30	Connor McCaffery	G	23:25	2-4	1-2	2-2	0	1	1	1	3	7	3	1	1	0	0	15	FT%
3	Jordan Bohannon		19:14	2-5	1-4	4-4	0	2	2	0	2	9	4	0	0	0	0	15	GM FG%
15	Ryan Kriener		14:33	2-4	0-0	5-5	0	5	5	1	3	9	0	2	1	0	0	15	3PT%
4	Bakari Evelyn		15:32	1-2	1-2	2-2	0	0	0	1	1	5	1	1	0	0	0	13	FT%
22	Patrick McCaffery		16:17	2-7	0-3	0-0	2	2	4	0	0	4	0	0	0	0	0	10	Dead
1	Joe Toussiant		14:49	3-5	2-3	1-2	0	0	0	0	1	9	1	1	2	0	0	10	
20	Riley Till		04:55	0-0	0-0	2-2	0	1	1	1	1	2	0	0	2	1	0	-1	
13	Austin Ash		02:13	0-0	0-0	0-0	0	0	0	0	0	0	0	1	0	0	0	-4	
24	Nicolas Hobbs		01:03	0-0	0-0	0-0	0	0	0	0	0	0	0	0	0	0	0	-1	
ean	1		-	-		-	4	3	7			0		0		•			
ota	s			26-56	8-25	27-32	11	27	38	8	25	87	17	12	9	4	3	27	

	ng By Pe	riod
1st FG%	11-25	44.0%
3PT%	4-12	33,3%
FT%	12-14	85.7%
2 nd FG%	15-31	48.4%
3PT%	4-13	30.8%
FT%	15-18	83,3%
GM FG%	26-56	46.4%
3PT%	8-25	32,0%
FT%	27-32	84,4%
Dead	Ball Rebo	unds: 1.

Game 2 - DePaul 93, Iowa 78

DePa	ul - 93		R	ecord: 4	1-0													
				FG	3P	FT	Re	bοι	ınds	Fo	uls	ΤP	ΔS	то	ST		cks	+/-
NO.	Name		Min	M-A	M-A	M-A	OR	DR	TOT	PF	FD				٠.	BS	BA	.,
1	Romeo Weems	F	35:30	4-7	1-2	0-0	1	5	6	3	0	9	5	2	1	3	0	14
2	Jaylen Butz	F	20:17	3-4	0-0	2-4	0	3	3	5	2	8	1	2	1	1	1	16
4	Paul Reed	F	35:02	10-14	3-4	2-2	1	11	12	2	1	25	1	3	4	2	0	16
5	Jalen Coleman-Lands	G	33:55	5-11	4-8	3-5	1	1	2	2	5	17	5	1	2	0	0	18
11	Charlie Moore	G	16:44	3-6	1-3	1-2	0	1	1	4	1	8	3	3	0	0	0	2
3	Devin Gage		29:00	6-6	1-1	0-1	0	2	2	2	3	13	4	4	3	1	0	6
13	Darious Ha		17:43	1-3	0-0	4-6	2	1	3	3	3	6	1	3	0	0	1	-7
0	Markese Jacobs		10:06	2-4	1-2	0-0	0	0	0	2	0	5	0	1	1	1	0	8
14	Nick Ongenda		01:43	1-2	0-0	0-0	0	1	1	2	0	2	0	0	0	0	0	2
Tear	n			•	•		0	4	4			0		2				
Tota	ls			35-57	11-20	12-20	5	29	34	25	15	93	20	21	12	8	2	15
													Τe	echn	ical	Fou	s: N	ONE

Shooti	ng By Pe	riod
1st FG%	22-35	62.9%
3PT%	8-14	57.1%
FT%	1-3	33,3%
2 nd FG%	13-22	59.1%
3PT%	3-6	50.0%
FT%	11-17	64.7%
GM FG%	35-57	61.4%
3PT%	11-20	55.0%
FT%	12-20	60.0%

owa	- 78		Re	ecord: 1	-1													
				FG	3P	FT	Re	bοι	ınds	Fo	uls	ΤP	40	то	СТ	Blo	cks	+/-
NO.	Name		Min	M-A	M-A	M-A	OR	DR	TOT	PF	FD	IP	AS	10	31	BS	BA	+/-
2	Jack Nunge	F	10:02	0-2	0-0	9	0	0	0	1	0	0	0	1	0	0	1	-9
55	Luka Garza	С	25:08	5-12	2-3	2-2	4	4	8	0	2	14	1	3	0	1	1	-8
5	CJ Fredrick	G	25:07	5-7	2-3	4-6	0	0	0	3	4	16	1	2	2	0	0	-13
10	Joe Wieskamp	G	26:40	1-7	0-3	2-2	0	5	5	1	2	4	1	3	2	0	2	-14
30	Connor McCaffery	G	23:40	1-3	1-2	6-6	0	0	0	3	3	9	3	2	0	0	0	-16
15	Ryan Kriener		17:19	5-5	0-0	3-5	3	5	8	1	6	13	0	4	0	0	0	-9
3	Jordan Bohannon		16:06	1-6	1-3	0-0	0	0	0	1	0	3	0	2	1	0	0	-10
1	Joe Toussaint		13:08	4-7	0-1	5-7	0	1	1	2	4	13	2	1	2	0	0	-1
4	Bakari Evelyn		15:35	0-2	0-2	0-0	0	1	1	1	1	0	3	0	2	0	1	-2
35	Corde Pems		13:04	0-1	0-0	2-4	0	2	2	1	2	2	0	0	0	1	1	2
22	Patrick McCaffery		10:27	1-3	0-1	0-0	0	1	1	2	1	2	1	0	1	0	2	-3
20	Riley Til		03:44	1-1	0-0	0-0	0	0	0	0	0	2	0	1	0	0	0	8
Tean	n						1	1	2			0		0				
Tota	ls			24-56	6-18	24-32	8	20	28	16	25	78	12	19	10	2	8	-15
										Т	ect	nnica	al Fo	uls:	Tou	ssain	nt 2 nd	9:1

Shooting By Period									
1st FG%	10-29	34.5%							
3PT%	2-8	25.0%							
FT%	8-10	80%							
2 nd FG%	14-27	51.9%							
3PT%	4-10	40.0%							
FT%	16-22	72.7%							
GM FG%	24-56	42,9%							
3PT%	6-18	33.3%							
FT%	24-32	75.0%							

	DEPAUL	IOWA	Points from
Biggest lead	25 (1 st 0:57)	0 (1 st 20:00)	Turnovers
Best Scoring Run	13 (1 st 17:02)	7 (2 nd 2:00)	
Lead Changes	C	ĺ	Second Ch
Times Tied	C)	Fast Break
Time with Lead	39:39	00:00	Bench

Points from	DEPAUL	IOWA	Period by	Peri	od Sc	oring
Turnovers	25	21		1st	2nd	TOT
Paint	42	32		l		
Second Chance	8	10	DEPAUL	53	40	93
Fast Breaks	19	18	IOWA	30	48	78
Rench	26	25	IOWA	30	48	18

Game 3 - Iowa 87, Oral Roberts 74

 Points from
 SIUE IOWA

 Turnovers
 15
 11

 Paint
 30
 36

 Second Chance
 4
 13

 Fast Breaks
 10
 20

 Bench
 27
 38

Period by Period Scoring
1st 2nd TOT

SIUE 26 34 60

IOWA 38 49

Oral F	Roberts - 74		Re	cord: 1	-3													
				FG	3P	FT	Re	bοι	nds	Fo	uls	TP	40	то	СТ	Blo	cks	+/-
NO.	Name		Min	M-A	M-A	M-A	OR	DR	TOT	PF	FD	112	AS	10	31	BS	BA	T/-
00	Kevin Obanor	F	27:47	3-11	1-4	1-2	5	4	9	1	2	8	0	2	0	0	0	-24
23	Emmanuel Nzekwesi	F	21:42	6-12	1-1	1-1	1	7	8	2	1	14	0	0	0	1	1	3
2	Deondre Burns	G	33:03	2-8	0-1	4-4	0	5	5	3	5	8	4	4	0	0	2	-1
3	Max Abmas	G	25:58	9-16	4-10	3-3	0	0	0	1	2	25	0	1	1	0	0	-1
12	R.J. Fuqua	G	29:31	3-6	0-0	0-0	0	1	1	4	1	6	5	1	2	0	0	0
1	Elijah Lufile		17:12	1-2	0-0	0-0	1	2	3	5	1	2	0	2	0	0	0	-6
10	Sam Kearns		28:25	2-6	1-5	0-0	0	1	1	1	1	5	2	2	0	0	0	-1
21	Ty Lazenby		03:49	2-3	1-1	0-0	0	2	2	3	2	5	1	0	0	0	0	4
13	Aidan Saunders		02:20	0-0	0-0	0-0	0	1	1	1	0	0	0	0	0	0	0	-1
22	Francis Läcis		10:13	0-1	0-1	1-2	0	1	1	0	2	1	0	0	0	0	0	0
Tean	n						2	1	3			0		0				
Tota	s			28-65	8-23	10-12	9	25	34	21	17	74	12	12	3	1	3	-1
													Т	echr	nica	Fou	ls: N	101

SIUE IOWA

3 (1st 18:57) 31 (2nd 2:24) Best Scoring Run 5 (1st 18:57) 7 (1st 17:00)

 Lead Changes
 2

 Times Tied
 1

 Time with Lead
 00:33

+/-	Shootii	ng By Po	eriod
-/-	1st FG%	14-30	46.7%
24	3PT%	6-14	42.9%
3	FT%	6-7	85,7%
13	2 nd FG%	14-35	40.0%
11	3PT%	2-9	22.2%
0	FT%	4-5	80%
9	GM FG%	28-65	43.1%
14	3PT%	8-23	34.8%
4	FT%	10-12	83.3%
-1	Dead	Ball Rebo	ounds: 2, 0
- 1			

lowa	- 87		Re	cord: 2	×1									ecnr		. 54		
				FG	3P	FT	Re	bou	nds	Fo	uls	TP	40	то	CT.	Blo	cks	+/-
NO.	Name		Min	M-A	M-A	M-A	OR	DR	TOT	PF	FD	IP	AS	10	31	BS	BA	T/-
2	Jack Nunge	Ŧ	27:05	6-13	2-5	0-0	3	7	10	2	0	14	2	1	0	0	0	16
55	Luka Garza	С	29:46	12-19	2-4	4-8	6	4	10	1	4	30	1	2	2	1	0	18
5	CJ Fredrick	G	23:51	2-7	1-4	1-1	3	2	5	2	4	6	3	1	0	1	0	16
10	Joe Wieskamp	G	29:35	3-7	0-1	5-8	2	4	6	2	5	11	3	1	0	1	0	18
30	Connor McCaffery	G	27:38	3-6	0-2	4-5	0	3	3	3	3	10	7	1	2	0	0	18
3	Jordan Bohannon		22:18	4-8	3-7	0-0	0	1	1	3	0	11	2	0	1	0	0	- 5
15	Ryan Kriener		12:55	1-2	0-0	0-1	1	2	3	0	2	2	1	1	0	0	0	-3
1	Joe Toussaint		06:13	1-2	0-0	0-0	0	0	0	2	0	2	1	0	0	0	0	-3
4	Bakari Evelyn		10:25	0-1	0-1	0-0	0	1	1	1	0	0	0	1	0	0	0	-5
35	Cordel Pemsi		10:14	0-3	0-0	1-3	0	1	1	1	3	1	1	0	0	0	1	-5
Tean	n						2	2	4			0		0				
Tota	İs			32-68	8-24	15-26	17	27	44	17	21	87	21	8	5	3	1	13
													T	echr	nical	Fou	s: N	ONE

		ng By P	
1st F	G%	19-33	57.6%
3	PT%	6-12	50.0%
F	Т%	11-19	57.9%
2 nd F	G%	13-35	37.1%
3	PT%	2-12	16.7%
F	Т%	4-7	57.1%
GM F	G%	32-68	47.1%
3	PT%	8-24	33.3%
F	Т%	15-26	57.7%
	Dead	Rall Reb	ounds: 5.

Game 4.	Iowa 83	North F	lorida 68
Game 4 -	IUWA 03	, North F	Toriua oo

				FG	3P	FT	Re	bou	nds	Fo	uls		••	то		Blo	cks	+/-
NO.	Name		Min	M-A	M-A	M-A	OR	DR	TOT	PF	FD	TP	AS	10	51	BS	BA	+/-
2	Wajid Aminu	F	27:55	6-16	0-1	1-2	3	4	7	2	2	13	0	1	0	5	1	-9
5	Dorian James	F	26:02	2-5	0-0	0-0	2	2	4	2	0	4	0	0	1	0	1	-9
23	Carter Hendricksen	F	34:22	5-9	3-7	4-4	0	9	9	3	3	17	3	1	0	0	0	-10
3	J.T. Escobar	G	27:42	4-10	2-6	2-2	0	1	1	1	1	12	1	1	0	0	2	-14
10	van Gandia-Rosa	G	34:36	6-11	6-9	0-0	0	3	3	1	1	18	7	2	2	0	0	-12
12	Ryan Burkhardt		17:57	0-4	0-4	0-0	1	0	1	3	1	0	1	0	0	0	1	-4
21	Josh Endicott		11:22	0-3	0-0	1-2	0	1	1	2	1	1	0	2	0	0	1	-8
0	Emmanuel Adedoyin		13:43	1-2	1-1	0-0	1	1	2	3	0	3	2	3	1	0	1	-6
4	Ezekiel Balogun		06:21	0-1	0-1	0-0	1	3	4	1	1	0	1	0	0	0	0	-3
Tear	n			•	•		1	2	3			0		1				
Tota	ils			24-61	12-29	8-10	9	26	35	18	10	68	15	11	4	5	7	-15

											T	echr	nical	Fou	ls: N	ONE		
	Re	cord: 3	-1															
		FG	3P	FT	Re	bou	nds	Fo	uls	TP	46	то	СТ	Blo	cks	+/-	Shooting E	y Period
	Min	M-A	M-A	M-A	OR	DR	TOT	PF	FD	IP	AS	10	31	BS	BA	+/-	1st FG% 15-	38 39.5%
F	24:15	5-11	1-5	0-0	1	6	7	2	0	11	3	1	1	0	0	8	3PT% 2-	
С	27:55	12-18	2-2	3-6	5	7	12	2	5	29	0	0	0	3	2	10	FT% 7-	11 63.6%
G	18:54	2-6	1-2	0-0	0	0	0	1	0	5	3	1	0	0	1	12	2 nd FG% 17-	34 50.0%
G	25:56	6-12	1-3	1-2	5	3	8	0	1	14	2	0	0	2	1	18	3PT% 4-	
G	22:37	0-2	0-2	0-0	0	3	3	2	1	0	7	1	0	1	0	3	FT% 6-	9 66.7%
	13:20	2-3	0-0	3-4	3	0	3	1	3	7	0	0	1	1	0	5	GM FG% 32-	
	18:19	2-8	1-6	0-0	0	1	1	0	2	5	2	0	1	0	0	12	3PT% 6-2	
	18:50	3-5	0-0	4-4	2	1	3	1	3	10	4	1	0	0	0	6	FT% 13-	
	14:30	0-3	0-0	2-4	3	4	7	0	3	2	0	1	0	0	1	7	Dead Ball	Rebounds: 1, 0
	12:44	0-4	0-2	0-0	0	0	0	1	0	0	1	1	0	0	0	0		
	01:20	0-0	0-0	0-0	0	0	0	0	0	0	0	0	0	0	0	-3		
	01:20	0-0	0-0	0-0	0	0	0	0	0	0	0	0	0	0	0	-3		
	01.20	5.0	0.0	5-0	1	3	4	-		0	ř	0	۲					
					-	,	-	_	_		_		_	_		_		

Shooting By Period
1st F6% 12-29 41.4%
3PT% 6-12 50.0%
FT% 5-5 100%
2nd F6% 12-32 37.5%
3PT% 6-17 35.3%
FT% 3-5 60%
GM F6% 24-61 38.3%
3PT% 12-29 41.4%
FT% 8-10 80.0%
Dead Ball Rebounds 2.0

Team						1	3	4			0		0			
Totals			32-72	6-22	13-20	20	28	48	10	18	83	22	6	3	7 5	15
•												T	echr	ical I	ouls: 1	NONE
	UNF	IOW	ΙA	Poi	nts fro	n	-10	JNF	IOW	Δ	Dav	الده:	L. D.	ul a al	Scorin	
Biggest lead	6 (1 st 16:04)	24 (2 nd	7:00)		novers		۲	7	16	7	rei	iou i	1st			
Best Scoring Run	7 (1 st 16:04)	10 (2 nd 1	14:19)	Pair	nt		1:	22	40	1		_		1		-
Lead Changes		10		Sec	ond C	nanc	e	8	24	7	U	ΝF	35	33	68	
Times Tied		7		Fas	t Breal	s		5	14	I	101	AIA	39	44	83	7
Time with Lead	07:52	29:3	13	Ber	nch		Г	4	24	1	יטון	WA.	39	44	83	1

NO. Name

NO. Name

2 Jack Nunge

55 Luka Garza

5 CJ Fredrick

10 Joe Wilsskamp

30 Connor McCaffery

15 Ryan Kriener

3 Jordan Bohannon

1 Joe Toussaint

35 Cordel Pemsl

4 Bakari Evelyn

13 Austin Ash

20 Rilley Till

Team

				ecnn	icai Fc	ouis: N
Points from	UNF	IOWA	Period	by Pe	riod S	coring
Turnovers	7	16		1st	2nd	TOT
Paint	22	40	UNF			
Second Chance	8	24	UNF	35	33	68
Fast Breaks	5	14	IOWA	39		83
Bench	4	24	IOWA	39	44	83
			_	_	_	

	ORU	IOWA
Biggest lead	3 (1 st 19:33)	21 (2 nd 15:43)
Best Scoring Run	7 (2 nd 1:34)	9 (1 st 12:40)
Lead Changes		1
Times Tied		1
Time with Lead	00:17	39:00

Points from	ORU	IOWA		Period I	эу Ре	riod S	coring
Turnovers	10	18			1st	2nd	TOT
Paint	36	42					
Second Chance	9	13		ORU	40	34	74
Fast Breaks	14	13		IOWA	55	32	87
Bench	13	16	ĺ	IOWA	55	32	87

Game 5 - Iowa 85, Cal Poly 59

Cal P	oly - 59		Rec	ord: 1-5	,														
				FG	3P	FT	Re	bou	nds	Fo	uls	тп	40	то	ст	Blo	cks	+/-	ŀΓ
NO.	Name		Min	M-A	M-A	M-A	OR	DR	TOT	PF	FD	11-	AS	10	31	BS	BA	+/-	1
14	Tuukka Jaakkola	F	34:04	9-10	0-0	0-0	1	1	2	1	0	18	0	1	0	1	1	-21	Н
33	Kyle Colvin	F	18:41	0-6	0-3	0-0	2	1	3	4	0	0	1	0	1	0	2	-9	Н
2	Malek Harwell	G	26:39	3-8	2-5	2-2	2	3	5	2	3	10	0	3	0	1	2	-16	2
24	Junior Ballard	G	25:54	5-18	1-7	0-0	1	3	4	2	0	11	1	1	2	0	0	-12	Н
25	Jamal Smith	G	16:27	0-4	0-2	0-0	0	1	1	3	0	0	0	0	1	0	0	-10	Н
15	Alimamy Koroma		17:09	2-7	0-0	3-3	2	5	7	4	2	7	1	0	0	0	0	-9	l
00	Keith Smith		22:11	2-5	0-1	0-0	0	3	3	0	0	4	5	3	2	0	1	-21	Н
3	Colby Rogers		18:25	2-4	0-2	0-0	0	2	2	2	0	4	1	3	0	0	0	-20	Н
5	Mark Crowe		07:45	1-2	0-1	0-0	0	0	0	2	1	2	0	1	1	0	0	-5	-
1	Job Alexander		08:49	0-0	0-0	1-2	0	1	1	1	1	1	0	1	0	0	0	-10	
22	Colin McCarthy		02:38	0-1	0-1	2-2	0	1	1	0	2	2	1	0	0	0	0	3	
10	Jared Rice		01:18	0-0	0-0	0-0	0	0	0	0	0	0	1	0	0	0	0	0	
Tean	n						2	1	3			0		1					l
Tota	ls			24-65	3-22	8-9	10	22	32	21	9	59	11	14	7	2	6	-26	l

Shooting By Period											
1 st FG%	11-34	32.4%									
3PT%	0-10	0.0%									
FT%	3-3	100%									
2 nd FG%	13-31	41.9%									
3PT%	3-12	25.0%									
FT%	5-6	83.3%									
GM FG%	24-65	36.9%									
3PT%	3-22	13.6%									
FT%	8-9	88.9%									

lowa	- 85		Re	cord: 4-	1													
				FG	3P	FT	Re	bou	nds	Fo	uls	ΤP	40	то	СТ	Blo	cks	+/-
NO.	Name		Min	M-A	M-A	M-A	OR	DR	TOT	PF	FD	11-	AS	10	31	BS	BA	+/-
2	Jack Nunge	Ŧ	11:55	1-4	0-2	1-2	2	3	5	0	2	3	2	1	0	0	0	10
55	Luka Garza	С	26:53	8-13	1-2	1-2	1	8	9	0	2	18	1	1	0	3	0	20
5	CJ Fredrick	G	25:46	7-8	5-5	2-3	1	0	1	0	3	21	5	0	1	0	0	16
10	Joe Wieskamp	G	27:36	3-7	1-3	3-3	3	2	5	1	2	10	1	1	0	1	1	21
30	Connor McCaffery	G	29:30	2-4	0-1	2-2	1	1	2	0	1	6	7	2	3	0	0	24
1	Joe Toussaint		17:23	1-9	0-2	3-5	3	5	8	0	3	5	2	2	1	0	1	18
4	Bakari Evelyn		14:29	2-2	0-0	0-1	0	0	0	0	1	4	0	3	0	0	0	5
15	Ryan Kriener		14:59	3-3	0-0	1-2	1	3	4	2	1	7	1	0	2	1	0	6
35	Cordell Pemsl		15:52	3-5	0-0	4-5	0	3	3	3	4	10	2	0	0	0	0	19
20	Riley Till		07:43	0-0	0-0	1-4	0	2	2	1	2	1	0	0	0	1	0	0
0	Michael Baer		02:38	0-0	0-0	0-0	0	1	1	0	0	0	0	0	0	0	0	-3
13	Austin Ash		02:38	0-2	0-1	0-0	0	0	0	1	0	0	0	0	1	0	0	-3
24	Nicolas Hobbs		02:38	0-0	0-0	0-0	0	0	0	1	0	0	0	1	0	0	0	-3
Tear	n						0	3	3			0		0				
Tota	ls			30-57	7-16	18-29	12	31	43	9	21	85	21	11	8	6	2	26

| CALPOL | IOWA | Points from | CALPOL | IOWA | Turnovers | 12 | 17 | 1st 2nd | Toro | Lead Changes | 0 | (1st 2nd) | 24 | (2st 2nd) | 25 | (2

CALPOL IOWA

Shooti	ng By Pe	eriod
1st FG%	14-31	45.2%
3PT%	3-9	33.3%
FT%	4-6	66.7%
2 nd FG%	16-26	61.5%
3PT%	4-7	57.1%
FT%	14-23	60.9%
GM FG%	30-57	52.6%
3PT%	7-16	43.8%
FT%	18-29	62.1%

Game 6 - Iowa 72, #12/12 Texas Tech 61

- 72		Re	cord: 5	-1													
			FG	3P	FT	Re	bou	nds	Fo	uls	TD	۸.	то	ет	Blo	cks	+/-
Name		Min	M-A	M-A	M-A	OR	DR	TOT	PF	FD	11	AS	10	31	BS	BA	+/-
Luka Garza	С	32:51	7-13	0-2	3-6	1	11	12	3	7	17	1	3	1	2	0	12
Jordan Bohannon	G	33:25	4-11	4-9	8-8	0	1	1	1	6	20	6	1	0	0	0	12
CJ Fredrick	G	28:38	3-5	2-3	2-2	0	3	3	2	2	10	2	3	1	0	0	19
Joe Wieskamp	G	35:26	6-12	4-7	0-0	0	6	6	3	0	16	2	6	3	0	0	18
Connor McCaffery	G	24:42	2-6	1-4	0-0	1	4	5	5	2	5	4	0	1	0	0	8
Cordell Pemsl		14:32	0-1	0-0	2-2	1	3	4	3	2	2	2	0	1	1	1	5
Joe Toussaint		15:39	1-4	0-0	0-0	0	2	2	2	2	2	2	1	1	0	0	-3
Bakari Evelyn		08:05	0-1	0-1	0-0	0	0	0	2	0	0	1	0	0	0	0	-10
Ryan Kriener		06:42	0-3	0-1	0-1	1	0	1	0	1	0	0	0	0	0	1	-6
n						1	1	2			0		0				
ls			23-56	11-27	15-19	5	31	36	21	22	72	20	14	8	3	2	11
	Name Luka Garza Jordan Bohannon CJ Fredrick Joe Wieskamp Connor McCaffery Cordell Pemsl Joe Toussaint Bakari Evelyn n	Name Luka Garza C Jordan Bohannon G CU Fredrick G Joe Wieskamp G Connor McCaffery G Cordell Pems Joe Toussaint Bakari Evelyn Ryan Kriener	Name Min Luka Garza C 32:51 Jordan Bohannon G 32:52 CJ Fredrick G 28:32 CJ Fredrick G 28:33 Joe Wieskamp G 35:26 Connor McCaffery G 44:22 Cordell Pemsl 14:32 Joe Toussaint 15:39 Bakari Evelyn 08:05 Ryan Kriener 06:42	Name Min Factor Luka Garza C 32-51 7-13 Jordan Bohannon G 3325 4-11 CJ Fredrick G 283 3-5 Joe Wieskamp G 3525 6-12 Connor McCaffery G 2442 2-6 Cordell Pemsl 14-32 0-1 Joe Toussaint 15-39 1-4 Bakari Evelyn 08:05 0-1 Ryan Kriener 06:42 0-3	Name	Name Min Ho 3P FT Luka Garza C 22:51 7-13 0.2 36:54 11 49 8-8 Jordan Bohamno G 32:55 4-11 4-9 8-8 2-2 2-2 4-7 0-9 3-8 2-2 2-2 4-7 0-0 2-2 2-2 4-7 0-0 0-0 2-2 2-2 4-7 0-0 0-0 2-2 2-2 1-3 1-0 0-2 2-2 2-2 1-3 1-1 0-0 2-2 2-2 1-3 1-1 0-0 2-2 2-2 1-3 1-1 0-0 2-2 2-2 3-2 1-1 0-0 2-2 2-3 1-1 0-0 2-2 2-3 1-1 0-0 3-2 1-1 0-0 3-2 1-1 0-0 3-2 1-1 0-0 1-1 0-0 3-2 1-1 0-0 1-1 0-0 1-1 0-0 1-1 0-1 0-0 1-1	Name Min FG 3P FT Re Liuka Garza C 32:51 Mn Mn	Name Min FG bar	Name Min FG bases BP bases FT bases Rebounds one more transcription Luka Garza C 29.57 7.13 0.2 3.6 1.11 1.2 3.6 1.11 1.2 3.6 1.11 1.2 3.6 1.11 1.2 3.6 1.11 1.2 3.6 1.11 1.2 3.2 1.2 3.2 3.2 3.2 2.2 2.0 3.3 3.2 3.2 2.0 3.3 3.0 Wieskamp 6.8 6.12 4.7 0.0 0.6 6. Cordell Pemsi 4.2 2.6 4.7 0.0 1.4 3.2 3.4 4.0 0.0 2.2 1.3 4. 4.0 0.0 2.2 1.3 4. 4.0 0.0 0.0 0.2 2.2 Bakari Evelyn 0.8 0.1 0.1 0.0 0.0 0.0 0.0 0.0 0.0 0.0 0.0 0.0 0.0 0.0 0.0 0.0 0.0 0.0 0.0	Name	Name Min FQ 3P TA Rebounds Fouls Lika Garza C 32:51 51.71 0.2 36.1 11 11 2 3 7 Jordan Bohannon C 32:55 4-11 4.9 8-8 0.1 1.1 1.0 3 2.2 2.0 3.3 2.2 2.0 3.3 2.2 2.0 3.3 2.2 2.0 3.3 2.2 2.0 3.3 2.2 2.0 3.3 2.2 2.0 3.3 2.2 2.0 3.3 2.2 2.0 3.3 2.2 2.0 3.3 2.2 2.0 3.3 2.2 2.0 3.3 2.2 2.0 3.3 2.2 2.0 3.3 2.2 2.0 3.3 2.2 2.0 3.6 3.5 2.2 3.0 3.2 2.2 2.0 3.4 3.2 2.2 2.0 3.6 3.5 5.2 2.0 3.6 6.1 3.0 4.0 1.0 1.0 1.0 0.0 0.0	Name Min FG base JB base FT base Rebounds Found to the FP base TP base FP base TP base	Name Min Isda. Ma.h. FT. Math. Ma.h. Rebounds (not not per leg) Foul to 18 (not not per leg) TP. AS Luka Garza C 32:55 7:13 0.2 3 6.6 1 11 12 9 7 7 17 1 dordan Bohamno G 33:25 4:11 4.9 8.8 0 1 1 1 1 6 20 6 C C Fredrick G 28:38 3 .5 2.3 2 2 0 3 3 2 2 10 2 6 2 2 10 2 6 do 5 2 do 6 4 2 2 do 6 4 4 7 0.0 0 6 6 6 3 0 16 2 c Cornor McCaftery G 35:26 6:12 4.7 0.0 1 6 6 6 3 0 16 2 c Cornor McCaftery G 35:26 6:12 4.7 0.0 1 3 4 3 2 2 2 0 2 2 2 2 2 2 2 2 2 2 2 2 2 2 2	Name	Name Min FG 3P FT Rebounds FP FF FF TP AS TO ST Luka Garza C 32:51 7.13 0.2 3-6 1 1 11 12 7 9 17 1 3 1 3 1 1 6 0 6 1 1 1 2 1 3 1 1 6 0 6 1 3 1 6 0 1 1 6 0 1 1 0 0 1 1 0 0 1 1 0 0 1 1 0 0 1 1 0 0 1 1 0 0 1 1 0 0 1 1 0 0 1 0	Name Min FQ 3P As based Bebounds Fouls TP AS TO ST Blost Bs Luka Garza C 32:51 51.7 13.0 3.6 1 11 12 3.7 17 1 3 1 2 10 0 0 1 1 1 6 20 1 1 1 6 20 6 1 1 1 6 20 6 1 1 1 6 20 6 1 1 1 6 20 6 1 1 1 6 20 6 1 1 1 6 20 6 1 0 0 6 0 1 0	Name Min FG J Min BA J Min FT J Min Rebounds (no n tot) Foul by FF F D TP AS TO ST Blocks (ss ba

/-	Shooti	ng By Pe	riod
	1st FG%	14-33	42.4%
2	3PT%	7-15	46.7%
	FT%	1-2	50%
9	2 nd FG%	9-23	39.1%
В	3PT%	4-12	33.3%
	FT%	14-17	82.4%
	GM FG%	23-56	41.1%
3	3PT%	11-27	40.7%
0	FT%	15-19	78.9%
:	D	D-II D-k-	da. 0 0

Texas	Tech - 61		Re	cord: 5-	1													
				FG	3P	FT	Re	bou	nds	Fo	uls	ΤP	AS	то	ст	Blo	cks	+/-
NO.	Name		Min	M-A	M-A	M-A	OR	DR	TOT	PF	FD	11-	АЗ	10	31	BS	BA	+/-
22	TJ Holyfield	F	32:03	4-13	0-2	2-2	3	2	5	4	2	10	0	0	1	1	1	-6
00	Kyler Edwards	G	32:00	3-10	1-6	3-4	0	4	4	0	2	10	3	2	1	0	0	2
1	Terrence Shannon, Jr.	G	20:11	1-6	0-2	7-8	1	8	9	4	8	9	1	2	2	0	1	-12
3	Jahmi'us Ramsey	G	24:44	3-11	1-5	0-1	0	4	4	1	2	7	0	3	0	0	1	-4
25	Davide Moretti	G	35:42	2-8	2-7	2-2	0	1	1	2	3	8	1	1	1	0	0	-6
15	Kevin McCullar		14:42	1-2	0-1	2-2	1	3	4	5	1	4	2	0	1	1	0	-8
24	Avery Benson		03:18	0-0	0-0	0-0	0	0	0	1	1	0	0	0	0	0	0	-8
44	Chris Clarke		31:09	5-9	0-1	1-2	4	6	10	3	1	11	5	3	2	0	0	-10
54	Russel Tchewa		03:35	1-2	0-0	0-0	0	0	0	1	0	2	0	0	0	0	0	-3
2	Clarence Nadolny		01:23	0-0	0-0	0-1	0	0	0	1	1	0	0	0	0	0	0	0
12	Andrei Savrasov		01:13	0-0	0-0	0-0	0	0	0	0	0	0	0	0	0	0	0	0
Tear	n						1	2	3			0		0				
Tota	ls			20-61	4-24	17-22	10	30	40	22	21	61	12	11	8	2	3	-11
													Te	echn	ical	Foul	s::N	ONE

Sh	ooting By P	eriod
1 st FG	% 11-29	37.9%
3P	Γ% 1-12	8.3%
FT	% 3-6	50%
2 nd FG	% 9-32	28.1%
3P	Γ% 3-12	25.0%
FT	% 14-16	87.5%
GM FG	% 20-61	32.8%
3P	Γ% 4-24	16.7%
FT	% 17-22	77.3%

IWA
15 (1 st 2:26)
7(1 st 4:19)
36:41
•

						Te	echnica	al Foul
	TTU	Points from	IWA	TTU	Period	l hy P	erind S	Corine
-,	2 (1 st 19:50)	Turnovers	8	8	. 01.00	1st	2nd	TOT
1)	9(2 nd 18:33)	Paint	18	28		36	-00	72
-		Second Chance	8	12	IWA	36	36	/2
(Fast Breaks	13	8	TTU	26	35	61
	03:09	Bench	4	17	110	26	35	ю

Game 7 - San Diego State 83, Iowa 73

				FG	3P	FT	FT Rebounds				Fouls		•		~=	Blo	cks	· .	
10.	Name		Min	M-A	M-A	M-A	OR	DR	тот	PF	FD	TP	AS	то	ST	BS	ВА	+/-	15
5	Yanni Wetzell	F	29:42	6-9	1-1	1-2	0	3	3	3	2	14	0	1	1	0	0	15	
31	Nathan Mensah	F	16:51	0-0	0-0	2-2	0	2	2	3	3	2	0	1	2	3	0	4	
10	KJ Feagin	G	29:22	3-9	2-4	2-2	1	3	4	3	3	10	5	4	0	0	0	19	21
20	Jordan Schakel	G	33:54	5-6	4-5	0-0	2	4	6	0	0	14	0	0	0	0	0	9	
22	Malachi Flynn	G	29:12	8-16	3-10	9-9	1	4	5	4	6	28	4	1	3	0	0	11	
35	Joel Mensah		04:51	0-0	0-0	0-0	0	0	0	0	0	0	0	0	0	0	0	5	G
4	Trey Pulliam		13:16	1-4	0-0	0-0	1	1	2	2	0	2	2	2	0	0	0	-9	
11	Matt Mitchell		24:09	4-6	1-2	2-2	0	3	3	3	4	11	0	2	0	1	0	12	
3	Aguek Arop		10:05	0-0	0-0	0-0	0	0	0	0	0	0	1	2	0	0	0	-15	_
2	Adam Seiko		08:38	0-2	0-2	2-2	0	1	1	2	1	2	1	1	0	0	0	-1	
ear	n			•		•	3	0	3			0		1					
Tota	ls			27-52	11-24	18-19	8	21	29	20	19	83	13	15	6	4	0	10	

	Shootii	ng By Pe	riod
1 st	FG%	12-23	52.2%
	3PT%	6-12	50.0%
	FT%	2-2	100%
2 nd	FG%	15-29	51.7%
	3PT%	5-12	41.7%
	FT%	16-17	94.1%
GM	FG%	27-52	51.9%
	3PT%	11-24	45.8%
	FT%	18-19	94.7%

Technical Fouls: Feagin 2nd0:35

owa	- 73		Re	cord: 5-	2														
				FG	3P	FT	Re	bou	nds	Fo	uls				~=	Blo	cks	,	Г
NO.	Name		Min	M-A	M-A	M-A	OR	DR	TOT	PF	FD	IP	AS	то	SI	BS	BA	+/-	15
55	Luka Garza	С	24:38	3-8	1-3	2-2	3	5	8	4	2	9	1	2	1	0	0	-13	ıl
3	Jordan Bohannon	G	23:01	1-4	1-3	0-0	0	0	0	2	1	3	2	3	2	0	0	-19	ıl
5	CJ Fredrick	G	31:30	6-10	2-5	2-3	2	1	3	1	2	16	5	1	1	0	0	-8	2
10	Joe Wieskamp	G	26:07	2-10	1-4	0-0	1	0	1	0	0	5	0	0	0	0	- 1	-21	Ш
30	Connor McCaffery	G	27:56	5-7	2-3	3-4	0	5	5	4	4	15	3	0	0	0	0	-24	Ш
1	Joe Toussaint		22:22	2-11	0-2	9-9	1	0	1	1	6	13	4	4	2	0	3	6	G
35	Cordell Pemsl		11:11	0-0	0-0	0-0	0	2	2	3	1	0	0	1	0	0	0	9	ıl
4	Bakari Evelyn		17:00	1-1	1-1	0-0	1	1	2	3	0	3	0	1	2	0	0	11	ıl
15	Ryan Kriener		16:15	3-6	1-2	2-2	3	2	5	2	3	9	1	1	0	0	0	9	_
Tear	n						2	0	2			0		1		•			1
Tota	ls			23-57	9-23	18-20	13	16	29	20	19	73	16	14	8	0	4	-10	ı
											Tec	hnic	al Fo	uls:	McC	affe	ry 2 ⁿ	d0:35	

13-28 6-14	46.4% 42.9%
	42 9%
9-10	90%
10-29	34.5%
3-9	33.3%
9-10	90%
23-57	40.4%
9-23	39.1%
18-20	90.0%
	3-9 9-10 23-57 9-23

Game 8 - Iowa 68, Syracuse 54

				FG	3P	FT	Re	bou	ınds	Fo	uls				~=	Blo	cks	,
NO.	Name		Min	M-A	M-A	M-A	OR	DR	тот	PF	FD	TP	AS	то	51	BS	ВА	+/-
15	Ryan Kriener	F	13:46	1-3	0-0	0-0	1	4	5	3	0	2	2	2	1	0	0	-1
55	Luka Garza	С	35:56	9-15	1-1	4-5	4	5	9	1	8	23	2	2	1	0	2	17
3	Jordan Bohannon	G	36:41	6-15	5-14	0-0	1	0	1	3	0	17	1	1	1	0	0	9
10	Joe Wieskamp	G	36:26	5-12	3-8	0-0	3	6	9	0	0	13	4	2	3	1	0	17
30	Connor McCaffery	G	35:57	2-6	1-4	0-0	0	5	5	2	1	5	4	0	1	0	0	12
1	Joe Toussaint		13:09	2-7	0-4	1-2	0	2	2	3	3	5	2	1	2	0	0	7
20	Riley Till		10:03	0-0	0-0	0-1	2	1	3	2	1	0	1	0	0	0	0	-2
4	Bakari Evelyn		18:02	1-3	1-3	0-0	0	1	-1	1	0	3	1	2	1	0	0	11
Tean	n				•	•	1	1	2			0		2				
Tota	ls			26-61	11-34	5-8	12	25	37	15	13	68	17	12	10	1	2	14

-	Shootii	ng By Pe	eriod
-/-	1st FG%	11-32	34.4%
1	3PT%	5-18	27.8%
7	FT%	3-5	60%
9	2 nd FG%	15-29	51.7%
7	3PT%	6-16	37.5%
2	FT%	2-3	66.7%
7	GM FG%	26-61	42.6%
2	3PT%	11-34	32.4%
1	FT%	5-8	62.5%
	Dead	Ball Rebo	unds: 1, 0

Syrac	use - 54		Re	cord: 4-	4													
				FG	3P	FT	Re	bou	nds	Fo	uls	TP	AS	то	ст	Blo	cks	+/-
NO.	Name		Min	M-A	M-A	M-A	OR	DR	TOT	PF	FD	IP	AS	10	31	BS	BA	+/-
21	Marek Dolezaj	F	28:47	4-6	1-1	3-4	1	3	4	3	5	12	2	3	1	0	0	-13
33	Elijah Hughes	F	40:00	3-13	3-5	1-2	1	6	7	0	1	10	2	4	1	2	1	-14
34	Bourama Sidibe	F	26:24	3-4	0-0	2-5	4	4	8	3	3	8	0	2	0	0	0	-18
11	Joseph Girard III	G	30:02	2-8	0-4	2-2	0	3	3	0	2	6	4	1	2	0	0	-14
35	Buddy Boeheim	G	29:08	2-10	1-5	2-2	1	0	1	2	2	7	3	2	0	0	0	-18
1	Quincy Guerrier		22:05	2-5	0-2	0-0	1	6	7	4	1	4	0	1	1	0	0	-2
0	Brycen Goodine		14:22	0-2	0-2	0-0	0	0	0	1	0	0	1	2	0	0	0	2
10	Howard Washington		06:28	2-3	1-2	0-0	0	0	0	0	1	5	1	1	1	0	0	2
14	Jesse Edwards		02:44	1-1	0-0	0-0	0	0	0	0	0	2	0	0	0	0	0	5
Tean	n				•	•	3	3	6			0		0				
Tota	ls			19-52	6-21	10-15	11	25	36	13	15	54	13	16	6	2	1	-14
													Te	echn	ical	Fou	ls::N	ONE

1	Shooti	ng By Pe	riod
	1 st FG%	10-27	37.0%
L	3PT%	4-12	33.3%
L	FT%	5-8	62.5%
ı	2 nd FG%	9-25	36.0%
ı	3PT%	2-9	22.2%
ı	FT%	5-7	71.4%
ı	GM FG%	19-52	36.5%
ı	3PT%	6-21	28.6%
ı	FT%	10-15	66.7%
l	Dead	Ball Rebo	unds: 2, 0

							Tech	nical	Fouls::
	IOWA	SYR	Points from	IOWA	SVR	Period I	D.	.:	
Biggest lead	19 (2nd 4:14)	4 (1st 18:17)	Turnovers	14	10	Period	,		
Best Scoring Run	40(00d 0.E7)	F(48140-40)	Paint		26		1st	2nd	TOT
	12(2.0 8:57)	5(1** 13:43)		24	-	IOWA	30	38	68
Lead Changes	9	9	Second Chance	15	8	IOWA	30	30	00
Times Tied	6	3	Fast Breaks	5	12	SYR	29	25	54
Time with Lead	28:11	08:00	Bench	8	11	STR	29	25	54

						reciiii	Cai FU	uis.ivic	Callely
	SDS	IWA	Points from	SDS	IVA/A				
Biggest lead	10 (2 nd 0:41)	16 (1St 2:0E)			-	Perio	d by P		Scoring
	,	- (/	Turnovers	15	17		1st	2nd	TOT
Best Scoring Run	8(1 st 16:59)	9(1 st 6:09)	Paint	20	22	000			-00
Lead Changes	5	5	Second Chance	10	10	SDS	32	51	83
Times Tied	4	1	Fast Breaks	10	8	IWA	41	32	73
Time with Lead	18:36	18:16	Bench	15	25	IVVA	41	32	/3

Game 9 - #4/5 Michigan 103, Iowa 91

lowa	- 91		Re	cord: 6-	3 (0-1)															
				FG	3P	FT	Re	bou	nds	Fo	uls	TP	AS	то	ет	Blo	cks	+/-	Shootii	ng By
NO.	Name		Min	M-A	M-A	M-A	OR	DR	TOT	PF	FD	11-	AS	10	31	BS	BA	+/-	1 st FG%	15-3
55	Luka Garza	С	36:25	17-32	0-3	10-13	6	2	8	4	11	44	0	0	0	0	3	-11	3PT%	1-4
3	Jordan Bohannon	G	29:36	3-11	2-6	0-0	0	0	0	3	1	8	3	1	0	0	1	-11	FT%	7-8
5	CJ Fredrick	G	29:37	3-6	0-2	0-0	0	0	0	2	1	6	5	2	0	0	0	-11	2 nd FG%	20-4
10	Joe Wieskamp	G	30:11	2-6	1-2	2-3	2	3	5	3	1	7	1	1	0	0	1	-12	3PT%	2-1
30	Connor McCaffery	G	29:46	4-8	0-2	4-5	4	3	7	4	3	12	3	0	0	0	0	-8	FT%	11-1
15	Ryan Kriener		14:15	3-4	0-0	0-0	2	1	3	2	0	6	0	0	0	0	0	-2	GM FG%	35-7
1	Joe Toussaint		11:44	3-6	0-0	0-1	0	1	1	2	1	6	1	2	1	0	1	0	3PT%	3-1
4	Bakari Evelyn		08:42	0-0	0-0	0-0	0	0	0	1	0	0	0	0	0	0	0	-1	FT%	18-2
35	Cordell Pemsl		09:44	0-1	0-0	2-2	0	4	4	1	1	2	0	1	0	0	0	-4	Dead	Ball R
Tear	n						1	1	2			0		0						
Tota	ls			35-74	3-15	18-24	15	15	30	22	19	91	13	7	1	0	6	-12		

+/-	Shootii	ng By Pe	eriod
+/-	1 st FG%	15-34	44.1%
-11	3PT%	1-4	25.0%
-11	FT%	7-8	87.5%
-11	2 nd FG%	20-40	50.0%
-12	3PT%	2-11	18.2%
-8	FT%	11-16	68.8%
-2	GM FG%	35-74	47.3%
0	3PT%	3-15	20.0%
-1	FT%	18-24	75.0%
-4	Dead	Ball Rebo	unds: 4, 0

			Minn	esota - 52		Rec	ord: 4-5	(0-1)													
ting	By Pe	riod					FG	3P	FT	Re	bou	nds	Fo	uls	ΤP	AS	τ0	от.	Blo	cks	
	15-34	44.1%	NO.	. Name		Min	M-A	M-A	M-A	OR	DR	TOT	PF	FD	IP	AS	10	31	BS	BA	+/
	1-4	25.0%	30	Alihan Demir	F	28:27	5-9	2-3	1-1	5	0	5	4	1	13	2	3	1	2	0	-13
	7-8	87.5%	25	Daniel Oturu	С	30:47	10-12	1-1	1-3	1	11	12	3	6	22	1	8	1	5	0	-17
	20-40	50.0%	0	Payton Willis	G	29:45	2-9	2-7	2-2	0	4	4	1	1	8	2	0	0	0	0	-20
	2-11	18.2%	5	Marcus Carr	G	38:44	1-10	0-4	0-0	0	5	5	1	4	2	7	1	0	0	1	-18
	11-16	68.8%	22	Gabe Kalscheur	G	32:09	0-10	0-8	0-0	0	1	1	4	0	0	0	1	0	0	0	-14
	35-74	47.3%	35	Isaiah Ihnen		01:29	0-0	0-0	0-0	1	0	1	0	0	0	0	0	0	0	0	-2
	3-15	20.0%	21	Jarvis Omersa		13:47	1-2	0-0	0-0	0	1	1	0	0	2	0	1	0	2	1	-1
	18-24	75.0%	42	Michael Hurt		15:39	1-2	1-1	0-2	1	1	2	0	1	3	1	0	0	0	0	-7
B	all Rebo	unds: 4, 0	1	Tre' Williams		07:57	1-2	0-1	0-0	0	0	0	1	0	2	0	0	0	0	1	-6
			3	Bryan Greenlee		01:16	0-1	0-0	0-0	0	0	0	0	0	0	1	0	0	0	0	-2
			Tear	m						3	4	7			0		1				
			Tota	als			21-57	6-25	4-8	11	27	38	14	13	52	14	15	2	9	3	-20

Shooti	ng By Pe	riod
1 st FG%	11-29	37.9%
3PT%	4-15	26.7%
FT%	3-6	50%
2 nd FG%	10-28	35.7%
3PT%	2-10	20.0%
FT%	1-2	50%
GM FG%	21-57	36.8%
3PT%	6-25	24.0%
FT%	4-8	50.0%

Dead B	all Rebo	unds: 2,

														CIIII	cai	oui	J V	JIVL
Michi	gan - 103		Re	cord: 8-	-1 (1-0)													
				FG	3P	FT	Re	bou	ınds	Fo	uls	TP	•	то	СТ	Blo	cks	. ,
NO.	Name		Min	M-A	M-A	M-A	OR	DR	TOT	PF	FD	IP	AS	10	31	BS	BA	+/-
2	Isaiah Livers	F	31:55	3-7	2-4	6-6	1	5	6	5	3	14	3	0	0	1	0	13
15	Jon Teske	С	23:11	7-9	0-1	2-2	2	3	5	4	1	16	3	3	1	4	0	7
3	Zavier Simpson	G	28:28	4-5	2-3	6-8	0	6	6	3	6	16	7	4	2	0	0	15
21	Franz Wagner	G	27:49	4-10	1-5	9-10	1	1	2	1	5	18	0	1	1	0	0	7
55	Eli Brooks	G	34:47	4-8	3-6	2-4	0	5	5	1	2	13	4	1	0	1	0	8
11	Colin Castleton		06:55	1-1	0-0	2-2	0	1	1	2	1	4	0	0	0	0	0	2
0	David DeJulius		18:05	1-6	0-2	0-0	0	0	0	0	2	2	3	0	0	0	0	0
51	Austin Davis		09:54	4-6	0-0	0-0	2	1	3	3	0	8	0	0	0	0	0	3
23	Brandon Johns Jr.		18:56	4-6	2-3	2-2	5	3	8	0	2	12	1	0	0	0	0	5
Tear	n						1	1	2			0		0				
Tota	ls			32-58	10-24	29-34	12	26	38	19	22	103	21	9	4	6	0	12

| Note | Note | Note | Note | Note | Note | Note | Note | Note | Note | Note | Note | Note | Note | Note | Note | Note | Note | Note | Note | Note | Note | Note | Note | Note | Note | Note | Note | Note | Note | Note | Note | Note | Note | Note | Note | Note | Note | Note | Note | Note | Note | Note | Note | Note | Note | Note | Note | Note | Note | Note | Note | Note | Note | Note | Note | Note | Note | Note | Note | Note | Note | Note | Note | Note | Note | Note | Note | Note | Note | Note | Note | Note | Note | Note | Note | Note | Note | Note | Note | Note | Note | Note | Note | Note | Note | Note | Note | Note | Note | Note | Note | Note | Note | Note | Note | Note | Note | Note | Note | Note | Note | Note | Note | Note | Note | Note | Note | Note | Note | Note | Note | Note | Note | Note | Note | Note | Note | Note | Note | Note | Note | Note | Note | Note | Note | Note | Note | Note | Note | Note | Note | Note | Note | Note | Note | Note | Note | Note | Note | Note | Note | Note | Note | Note | Note | Note | Note | Note | Note | Note | Note | Note | Note | Note | Note | Note | Note | Note | Note | Note | Note | Note | Note | Note | Note | Note | Note | Note | Note | Note | Note | Note | Note | Note | Note | Note | Note | Note | Note | Note | Note | Note | Note | Note | Note | Note | Note | Note | Note | Note | Note | Note | Note | Note | Note | Note | Note | Note | Note | Note | Note | Note | Note | Note | Note | Note | Note | Note | Note | Note | Note | Note | Note | Note | Note | Note | Note | Note | Note | Note | Note | Note | Note | Note | Note | Note | Note | Note | Note | Note | Note | Note | Note | Note | Note | Note | Note | Note | Note | Note | Note | Note | Note | Note | Note | Note | Note | Note | Note | Note | Note | Note | Note | Note | Note | Note | Note | Note | Note | Note | Note | Note | Note | Note | Note | Note | Note | Note | Note | Note | Note | Note | Note | Note | Note | Note | Note | Note | Note | Note | Note | Note | Note | Note | Note | Note | Note | Note | Note | Note | Note |

lowa Mich

25 (2nd 8:25) 0 (1st 20:00) Best Scoring Run 11(2nd 11:06) 9(2nd 6:21)

Shoot	ing By Pe	eriod
1 st FG%	17-31	54.8%
3PT%	6-13	46.2%
FT%	10-10	100%
2 nd FG%	15-27	55.6%
3PT%	4-11	36.4%
FT%	19-24	79.2%
GM FG%	32-58	55.2%
3PT%	10-24	41.7%
FT%	29-34	85.3%

Technical Fouls::NONE

													Te	chni	ical	Foul	s::N(ONE
lowa	- 72		Re	cord: 7-	3 (1-1)													
				FG	3P	FT	Re	bou	nds	Fo	uls	ΤP	AS	τ0	СТ	Blo	cks	+/-
NO.	Name		Min	M-A	M-A	M-A	OR	DR	тот	PF	FD	IP	AS	10	31	BS	ВА	+/-
55	Luka Garza	С	29:53	8-17	1-2	4-5	4	6	10	3	4	21	2	3	1	1	3	16
3	Jordan Bohannon	G	24:48	0-4	0-2	0-0	0	5	5	2	0	0	10	0	0	0	0	24
5	CJ Fredrick	G	28:26	4-7	2-4	0-1	0	1	1	2	1	10	2	0	0	0	0	13
10	Joe Wieskamp	G	34:34	8-15	5-7	2-2	1	5	6	1	3	23	2	0	0	2	2	16
30	Connor McCaffery	G	30:41	2-7	2-4	2-2	0	4	4	2	1	8	0	2	2	0	1	32
1	Joe Toussaint		15:27	1-4	0-0	1-2	2	1	3	1	3	3	2	1	2	0	1	-4
15	Ryan Kriener		16:31	3-7	0-2	0-0	3	2	5	2	0	6	0	1	1	0	2	-6
4	Bakari Evelyn		09:48	0-0	0-0	0-0	0	1	1	0	1	0	0	1	0	0	0	5
35	Cordell Pemsl		08:12	0-0	0-0	1-2	0	1	1	0	1	1	2	0	0	0	0	2
20	Riley Till		01:40	0-0	0-0	0-0	0	0	0	0	0	0	0	0	0	0	0	2
Tear	n						1	1	2			0		0				
Tota	ls			26-61	10-21	10-14	11	27	38	13	14	72	20	8	6	3	9	20
													Te	chni	ical	Foul	s::N	ONE

Game 10 - Iowa 72, Minnesota 52

Shoo	ting By Pe	riod
1 st FG%	14-33	42.4%
3PT%	6-12	50.0%
FT%	3-3	100%
2 nd FG%	12-28	42.9%
3PT%	6 4-9	44.4%
FT%	7-11	63.6%
GM FG%	26-61	42.6%
3PT%	6 10-21	47.6%
FT%	10-14	71.4%

							reciii	iicai r	ouis	VOIV
	MINN	IOWA								
Biggest lead	0 (48] 40 00)	22 (2 nd 0:24)			IOWA	Period b	y Pe	riod S	coring	1
	, , , , ,	, ,	Turriovers	12	16		1st	2nd	TOT	i
Best Scoring Run	7(2 nd 10:44)	10(2 nd 0:24)	Paint	30	32					i
Lead Changes		5	Second Chance	6	10	MINN	29	23	52	ı
Times Tied		0	Fast Breaks	4	18	IOWA	37	35	72	i
Time with Lead	01:55	37:43	Bench	7	10	IOWA	3/	3	12	ı

Game 12 - Iowa 77, Cincinnati 70

Game 11 - Iowa 84, Iowa State 68

				FG	3P	FT	Re	bou	nds	Fο	uls					Blo	cks	
NO.	Name		Min	M-A	M-A	M-A	OR	DR	тот	_	FD	TP	AS	то	ST	BS	ВА	+
55	Luka Garza	С	34:16	9-16	1-3	2-3	6	5	11	2	6	21	3	0	0	1	2	1
3	Jordan Bohannon	G	26:39	2-12	2-7	6-6	0	5	5	2	4	12	3	3	2	0	0	6
5	CJ Fredrick	G	32:15	4-8	3-6	0-0	0	0	0	2	0	11	0	0	2	0	0	1
10	Joe Wieskamp	G	32:23	5-10	2-6	1-1	2	6	8	0	1	13	0	1	2	0	1	1
30	Connor McCaffery	G	30:54	3-6	1-3	5-5	1	6	7	1	2	12	2	1	1	0	1	
1	Joe Toussaint		14:38	2-3	0-1	2-2	0	1	1	1	2	6	4	2	0	0	0	1
15	Ryan Kriener		17:29	3-6	1-1	1-1	3	3	6	2	1	8	1	2	0	0	0	
35	Cordell Pemsl		04:23	0-3	0-0	0-0	1	0	1	1	0	0	0	1	0	0	1	:
4	Bakari Evelyn		07:03	0-1	0-1	1-2	1	0	1	0	1	1	0	1	1	0	0	-
Tear	n			•			1	1	2			0		0				
Γota	ls			28-65	10-28	18-20	15	27	42	11	17	84	13	11	8	1	5	1

,	Shooti	ng By Pe	eriod
-	1 st FG%	15-39	38.5%
7	3PT%	4-16	25.0%
3	FT%	5-6	83.3%
9	2 nd FG%	13-26	50.0%
5	3PT%	6-12	50.0%
ŀ	FT%	13-14	92.9%
0	GM FG%	28-65	43.1%
3	3PT%	10-28	35.7%
2	FT%	18-20	90.0%
1	Dead	Ball Rebo	unds: 2, 0

	nnati - 70		- 110	cord: 8-	3P	FT	Do	hou	nds	Ea	ulo					Dia	cks		Shoo	ing By Pe	oriod
					-					-		TP	AS	то	ST			+/-			
	Name		Min	M-A	M-A	M-A			TOT	PF						BS	BA			12-37	32.49
13	Tre Scott	F	30:20	3-11	0-1	0-0	2	5	7	0	2	6	3	1	2	0	1	-9	3PT%	3-8	37.59
33	Chris Vogt	С	28:13	3-6	0-0	5-6	4	4	8	3	4	11	1	0	1	1	1	-10	FT%	4-6	66.79
2	Keith Williams	G	25:44	2-13	0-3	4-6	1	2	3	5	4	8	1	3	1	1	2	-13	2 nd FG%	13-35	37.19
3	Mika Adams-Woods	G	22:38	3-5	2-3	2-2	0	5	5	4	3	10	1	0	2	0	0	-3	3PT%	3-16	18.89
34	Jarron Cumberland	G	35:31	6-16	3-8	3-4	0	1	1	2	2	18	3	2	1	0	2	-8	FT%	10-12	83.39
0	Chris McNeal		20:52	4-11	1-7	0-0	1	0	1	2	2	9	4	0	5	0	0	3	GM FG%	25-72	34.79
21	Jaevin Cumberland		15:49	2-5	0-2	0-0	0	1	1	4	0	4	1	0	0	0	0	-3	3PT%	6-24	25.09
35	Jaume Sorolla		10:55	1-2	0-0	0-0	1	3	4	2	0	2	0	0	1	0	1	5	FT%	14-18	77.89
23	Zach Harvey		02:07	0-0	0-0	0-0	0	0	0	2	0	0	0	0	0	0	0	-4	Dear	Ball Rebo	ounds: 2.
20	Mamoudou Diarra		07:51	1-3	0-0	0-0	1	0	1	1	0	2	0	1	0	1	0	7			
Tear	n						0	0	0			0		0							
Tota	ls			25-72	6-24	14-18	10	21	31	25	17	70	14	7	13	3	7	-7			

+/-			
	1 st FG%	12-37	32.4%
-9	3PT%	3-8	37.5%
-10	FT%	4-6	66.7%
-13	2 nd FG%	13-35	37.1%
-3	3PT%	3-16	18.8%
-8	FT%	10-12	83.3%
3	GM FG%	25-72	34.7%
-3	3PT%	6-24	25.0%
5	FT%	14-18	77.8%
-4	Dead	Ball Rebo	ounds: 2, 2
7			
-7			
0 07			

owa S	State - 68		Red	ord: 6-4								_						
				FG	3P	FT	Re	bou	nds	Fo	uls	TP	•	то	СТ	Blo	cks	+/-
NO.	Name		Min	M-A	M-A	M-A	OR	DR	TOT	PF	FD	IP	AS	10	51	BS	BA	+/-
12	Michael Jacobson	F	28:15	4-11	1-4	0-0	2	3	5	2	1	9	1	3	1	1	1	-5
33	Solomon Young	F	20:35	4-6	0-0	2-3	2	0	2	4	3	10	0	2	1	0	0	-10
11	Prentiss Nixon	G	27:59	3-11	2-6	0-0	1	6	7	0	2	8	4	0	1	1	0	-18
22	Tyrese Haliburton	G	40:00	10-17	2-7	0-0	3	2	5	1	0	22	5	2	1	0	0	-16
45	Rasir Bolton	G	31:38	2-10	0-3	2-2	1	1	2	2	1	6	4	2	0	1	0	-18
3	Tre Jackson		03:54	0-2	0-1	0-0	0	1	-1	1	1	0	0	1	0	0	0	-8
4	George Conditt		19:25	3-5	0-0	0-2	5	3	8	4	3	6	0	0	0	1	0	-6
0	Zion Griffin		07:04	0-1	0-1	0-0	0	1	-1	2	0	0	0	0	0	0	0	-1
2	Caleb Grill		10:55	0-2	0-2	0-0	0	1	1	1	0	0	0	1	1	0	0	-4
24	Terrence Lewis		10:15	3-4	1-2	0-0	0	1	-1	0	0	7	1	0	0	1	0	6
Tean	1					•	1	3	4			0		0				
Total	s			29-69	6-26	4-7	15	22	37	17	11	68	15	11	5	5	1	-16
													1	echi	nical	Fou	ls::N	ONE
		ow	ISL	J	Dointe				7W		T t=							

	Shootii	ng By Pe	riod
	1 st FG%	11-32	34.4%
9	3PT%	2-13	15.4%
0	FT%	0-2	0%
8	2 nd FG%	18-37	48.6%
6	3PT%	4-13	30.8%
8	FT%	4-5	80%
3	GM FG%	29-69	42.0%
3	3PT%	6-26	23.1%
1	FT%	4-7	57.1%
1	Dead	Ball Rebo	unds: 1, 0
;	l		

									T	echi	nica	ΙFοι	ıls:C	Cumi	berla	ınd 1 ^s	st 0:37			
lowa	- 77	Re	cord: 9	-3																
			FG	3P	FT	Re	bou	nds	Fo	uls	TD	AS	то	ст	Blo	ocks	+/-	Shooti	ng By Pe	riod
NO.	Name	Min	M-A	M-A	M-A	OR	DR	TOT	PF	FD	11	AS	10	31	BS	BA	+/-	1st FG%	13-29	44.8%
55	Luka Garza C	34:26	5-12	1-4	1-4	3	10	13	4	6	12	2	3	1	5	1	14	3PT%	7-16	43.8%
1	Joe Toussaint G	03:33	0-0	0-0	0-0	0	0	0	3	0	0	0	3	0	0	0	-7	FT%	6-10	60%
5	CJ Fredrick G	37:16	6-11	3-6	6-8	2	1	3	3	6	21	1	3	1	1	0	9	2 nd FG%	10-21	47.6%
10	Joe Wieskamp G	36:19	5-11	3-7	3-4	1	5	6	2	4	16	4	3	0	0	-1	2	3PT%	4-8	50.0%
30	Connor McCaffery G	28:03	0-4	0-1	3-6	1	8	9	3	3	3	3	2	1	1	0	18	FT%	14-20	70%
4	Bakari Evelyn	28:47	4-7	3-4	4-4	2	5	7	1	4	15	4	5	0	0	-1	12	GM FG%	23-50	46.0%
15	Ryan Kriener	17:34	2-4	1-2	2-2	0	2	2	1	1	7	1	3	0	0	0	-10	3PT%	11-24	45.8%
35	Cordell Pemsl	14:02	1-1	0-0	1-2	0	4	4	0	1	3	1	2	0	0	0	-3	FT%	20-30	66.7%
Tear	n					1	3	4			0		0					Dead	Ball Rebo	unds: 4, 1
Tota	ls		23-50	11-24	20-30	10	38	48	17	25	77	16	24	3	7	3	7			
												Te	echn	ical	Fou	ls::N	ONE			

							Tech	nical F	ouls::N
	CIN	IOW	Points from	CIN	IOW	Period	L D	:	·
Biggest lead	5 (1st 17:34)	15 (2 nd 16:51)	Turnovers	22	10	Period	1st	2nd	TOT
Best Scoring Run	10(2 nd 11:05)	8(1 st 1:51)	Paint	38	20				
Lead Changes		9	Second Chance	9	13	CIN	31	39	70
Times Tied		5	Fast Breaks	14	10	IOW	39	38	77
Time with Lead	07:26	28:45	Bench	17	25	IOW	39	36	//

10W ISU
st lead 25 (2 ⁷¹⁰ 82.5) 0 (1 ⁸² 20.00) Turnovers 8 17 1st 2nd TOT Scoring Run 11(2 nd 11:06) 9(2 nd 6:21) Paint 34 42 10W 39 45 84 Changes 0 Second Chance 18 15 IOW 39 45 84
Scoring Run 11(2 nd 11:06) 9(2 nd 6:21) Paint 34 42 Changes 0 Second Chance 18 15 IOW 39 45 84
Changes 0 Second Chance 18 15
Tied 1 Fast Breaks 4 10 ISU 24 44 68
with Lead 39:03 00:00 Bench 15 13 ISU 24 44 68
Game 13 - Iowa 93, Kennesaw

Kenn	esaw St 51	Re	cord: 1	-12																
			FG	3P	FT	Re	bou	nds	Fo	uls	ΤP	40	то	ОТ	Blo	cks	+/-	Shootii	ng By Pe	riod
NO.	Name	Min	M-A	M-A	M-A	OR	DR	TOT	PF	FD	IP	AS	10	31	BS	BA	+/-	1st FG%	11-26	42.3%
15	Ugo Obineke F	35:01	5-10	3-6	0-0	0	5	5	3	0	13	0	4	0	0	0	-32	3PT%	3-8	37.5%
24	Bryson Lockley F	30:27	2-11	0-3	2-2	2	4	6	3	3	6	1	4	0	1	2	-41	FT%	5-7	71.4%
41	Drew Romich F	26:28	1-2	0-0	0-0	3	2	5	1	1	2	1	1	0	0	1	-21	2 nd FG%	8-28	28,6%
1	Terrell Burden G	37:35	6-12	0-3	2-3	0	2	2	1	5	14	3	8	0	0	2	-40	3PT%	2-10	20.0%
3	Adili Kuerban G	21:13	2-7	1-4	2-2	0	5	5	2	2	7	0	2	0	0	1	-15	FT%	3-3	100%
12	Jamie Lewis	19:26	2-9	1-1	2-2	1	2	3	1	2	7	1	3	1	0	2	-25	GM FG%	19-54	35.2%
45	Pietro Agostini	13:17	0-1	0-0	0-1	4	0	4	3	1	0	0	0	0	0	0	-21	3PT%	5-18	27.8%
13	C.J. Washington	08:10	1-1	0-0	0-0	0	0	0	1	0	2	0	2	1	0	0	-6	FT%	8-10	80.0%
10	John Ogwuche	08:23	0-1	0-1	0-0	0	0	0	0	0	0	1	0	0	0	0	-9	Dead	Ball Rebo	unds: 1, 0
Tear	n -	-	-			2	2	4			0		0							
Tota	nls		19-54	5-18	8-10	12	22	34	15	14	51	7	24	2	1	8	-42			

enn	esaw St 51		Record:	1-12																
			FG	3P	FT	Re	bou	ınds	Fo	uls	т.		то	ОТ	Blo	cks	+/-	Shooti	ng By Pe	riod
NO.	Name	Mir	M-A	M-A	M-A	OR	DR	TOT	PF	FD	IP	AS	10	31	BS	BA	+/-	1st FG%	11-26	42.3%
15	Ugo Obineke F	35:0	1 5-10	3-6	0-0	0	5	5	3	0	13	0	4	0	0	0	-32	3PT%	3-8	37.5%
24	Bryson Lockley F	30:2	7 2-11	0-3	2-2	2	4	6	3	3	6	1	4	0	1	2	-41	FT%	5-7	71.4%
41	Drew Romich F	26:2	8 1-2	0-0	0-0	3	2	5	1	1	2	1	1	0	0	1	-21	2 nd FG%	8-28	28.6%
1	Terrell Burden G	37:3	5 6-12	0-3	2-3	0	2	2	1	5	14	3	8	0	0	2	-40	3PT%	2-10	20.0%
3	Adili Kuerban G	21:1	3 2-7	1-4	2-2	0	5	5	2	2	7	0	2	0	0	1	-15	FT%	3-3	100%
12	Jamie Lewis	19:2	6 2-9	1-1	2-2	1	2	3	1	2	7	1	3	1	0	2	-25	GM FG%	19-54	35.2%
45	Pietro Agostini	13:1	7 0-1	0-0	0-1	4	0	4	3	1	0	0	0	0	0	0	-21	3PT%	5-18	27.8%
13	C.J. Washington	08:1	0 1-1	0-0	0-0	0	0	0	1	0	2	0	2	1	0	0	-6	FT%	8-10	80.0%
10	John Ogwuche	08:2	3 0-1	0-1	0-0	0	0	0	0	0	0	1	0	0	0	0	-9	Dead	3all Rebo	unds: 1, 0
Tear	n -					2	2	4			0		0							
Tota	als		19-54	5-18	8-10	12	22	34	15	14	51	7	24	2	1	8	-42			
												Т	ech	nica	Fοι	ıls: N	ONE			
	02		Dogovali i	10.2																

																		IIS: N	
owa	- 93		_	Record				_			-		_	_			-		
				FG		3P	FT			ınds		uls	TP	AS	то	ST		cks	+/-
	Name		Mi			M-A	M-A		DR	TOT	PF	FD					BS	BA	
55	Luka Garza	•	C 22:5			0-1	5-8	2	6	8	1	6	23	2	0	2	1	0	29
1	Joe Toussaint		G 21:			0-0	2-2	0	1	1	2	1	6	7	2	5	0	0	29
5	CJ Fredrick		G 25:	8 3-6	5	2-3	0-0	0	4	4	2	0	8	5	1	2	1	0	27
10	Joe Wieskam) (G 21:5	9 8-1	2	1-4	1-1	2	1	3	2	2	18	2	1	1	0	1	30
30	Connor McCar	fery (G 29:2	6 2-8	3	1-4	0-2	0	3	3	2	1	5	2	0	2	1	0	40
4	Bakari Evelyn		19:1	9 1-2	2	1-2	0-0	0	1	1	2	0	3	3	2	1	0	0	21
15	Ryan Kriener		16:5	3 9-9	9	1-1	1-1	1	4	5	1	2	20	2	0	0	2	0	17
35	Corde Pems		19:1	2 4-6	6	0-0	0-0	1	0	1	1	0	8	3	0	1	1	0	12
20	Riley Til		13:2	9 0-	4	0-0	0-2	1	1	2	0	2	0	1	0	0	2	0	7
0	Michael Baer		05:2	8 1-	1	0-0	0-2	1	2	3	1	1	2	0	0	0	0	0	0
24	Nicolas Hobbs		04:0	4 0-2	2	0-1	0-0	0	0	0	0	0	0	0	0	0	0	0	-2
Tear	n							1	0	1			0		1				
Tota	ls			39-6	65 E	6-16	9-18	9	23	32	14	15	93	27	7	14	8	1	42
														Т	echi	nical	Fou	ıls: N	ONE
		KSU	IC)WA	П т	Doir	nts fro	m	_	KSU	IOV	VA						orino	1
Bigg	est lead	0 (1 st 20:00)	46 (2	nd 3:14			nover		_	4	34		Pei	rioa	1st	_		oring TOT	3
Best	Scoring Run	5 (1st 8:39)	16 (2	^{id} 12:20		Pair		-	_	22	64		\vdash						1
Leac	l Changes		0		11	Sec	ond C	han	се	6	8	7	K	SU	30	2	1	51	
Time	s Tied		0] [Fast	Brea	ks		3	21		_	WA	49	4		93	1
Time	with Lead	00:00	3	9:41	-1 [Ben	ch		Т	9	33	ı I	10	WA	49	4	4	93	1

Shoot	ing By Po	eriod
1st FG%	19-31	61.3%
3PT%	4-10	40.0%
FT%	7-11	63.6%
2 nd FG%	20-34	58.8%
3PT%	2-6	33.3%
FT%	2-7	28.6%
GM FG%	39-65	60.0%
3PT%	6-16	37.5%
FT%	9-18	50.0%
Dead	Ball Rebo	unds: 4,

	Game	1	4 -	· #2	21/	21		P	er	ır	1	St	ta	te	•	89	9	lo	W	a 8	36	
lowa	- 86		Re	cord: 1	0-4 (1-2)																	
				FG	3P	FT	Re	bou	ınds	Fo	uls	ТР	۸.	то	ст	Blo	cks	+/-		Shooti	ng By Pe	riod
NO.	Name		Min	M-A	M-A	M-A	OR	DR	TOT	PF	FD	11-	AS	10	31	BS	ВА	+/-	1 st	FG%	13-28	46.4%
55	Luka Garza	С	34:56	13-19	1-3	7-14	6	6	12	3	10	34	0	1	1	2	1	-4		3PT%	5-12	41.7%
1	Joe Toussaint	G	28:32	6-14	2-4	4-4	0	1	1	3	3	18	4	3	2	0	2	-15		FT%	7-10	70%
5	CJ Fredrick	G	13:47	0-4	0-2	0-0	1	0	1	1	0	0	2	0	0	0	1	-7	2 nd	FG%	18-37	48.6%
10	Joe Wieskamp	G	35:02	8-15	5-10	2-2	2	8	10	2	1	23	1	4	0	0	0	0		3PT%	6-14	42.9%
30	Connor McCaffery	G	29:01	1-6	1-3	0-0	0	4	4	3	0	3	4	0	0	0	1	3		FT%	6-10	60%
4	Bakari Evelyn		22:32	0-1	0-0	0-0	1	1	2	3	0	0	2	2	0	0	0	6	GM	FG%	31-65	47.7%
15	Ryan Kriener		25:07	3-6	2-4	0-0	1	1	2	1	2	8	2	2	0	3	0	0	1	зрт%	11-26	42.3%
35	Cordell Pemsl		11:03	0-0	0-0	0-0	1	5	6	0	0	0	1	3	1	0	0	2		FT%	13-20	65.0%
Tea	n						2	3	5			0		0						Dead	Ball Rebo	unds: 3 0

	••		_		· ,												_	_
				FG	3P	FT	Re	bou	nds	Fo	uls	TP	ΔS	то	ST	Blo	cks	+/-
NO.	Name		Min	M-A	M-A	M-A	OR	DR	TOT	PF	FD	••	~~		٠.	BS	BA	.,
55	Luka Garza	С	34:56	13-19	1-3	7-14	6	6	12	3	10	34	0	1	1	2	1	-4
1	Joe Toussaint	G	28:32	6-14	2-4	4-4	0	1	1	3	3	18	4	3	2	0	2	-15
5	CJ Fredrick	G	13:47	0-4	0-2	0-0	1	0	1	1	0	0	2	0	0	0	1	-7
10	Joe Wieskamp	G	35:02	8-15	5-10	2-2	2	8	10	2	1	23	1	4	0	0	0	0
30	Connor McCaffery	G	29:01	1-6	1-3	0-0	0	4	4	3	0	3	4	0	0	0	1	3
4	Bakari Evelyn		22:32	0-1	0-0	0-0	1	1	2	3	0	0	2	2	0	0	0	6
15	Ryan Kriener		25:07	3-6	2-4	0-0	1	1	2	1	2	8	2	2	0	3	0	0
35	Cordell Pemsl		11:03	0-0	0-0	0-0	1	5	6	0	0	0	1	3	1	0	0	2
Tear	n					•	2	3	5			0		0				
Tota	ls			31-65	11-26	13-20	14	29	43	16	16	86	16	15	4	5	5	-3
. 010				0.00	11.20	10 20			-10		.0	00	-	-			ls::N	

enn	St 89		Re	cord: 12	-2 (2-1)												
				FG	3P	FT	Re	bou	nds	Fo	uls	TP	AS		~=	Blo	cks	,
NO.	Name		Min	M-A	M-A	M-A	OR	DR	TOT	PF	FD	IP	AS	10	31	BS	ВА	+/-
11	Lamar Stevens	F	23:27	6-11	0-2	4-8	2	2	4	4	4	16	1	3	2	0	0	9
24	Mike Watkins	С	21:17	2-5	0-0	0-1	3	1	4	5	1	4	1	1	1	3	2	1
0	Myreon Jones	G	29:16	2-9	1-6	0-0	2	1	3	2	0	5	0	1	1	0	1	-3
2	Myles Dread	G	27:42	3-11	2-8	6-6	2	5	7	0	4	14	4	0	1	0	1	6
5	Jamari Wheeler	G	25:24	2-5	0-1	0-0	0	1	1	1	1	4	3	1	2	0	1	0
21	John Harrar		13:37	0-0	0-0	0-0	3	3	6	2	0	0	0	1	1	0	0	6
12	Izaiah Brockington		24:16	9-15	0-3	5-7	1	1	2	2	4	23	0	0	2	0	0	0
4	Curtis Jones		22:39	6-9	4-6	0-0	0	4	4	0	1	16	3	0	0	2	0	4
1	Seth Lundy		10:15	3-6	1-2	0-0	2	1	3	0	1	7	1	0	1	0	0	-3
15	Trent Buttrick		02:07	0-1	0-0	0-0	0	0	0	0	0	0	0	0	0	0	0	-5
Tear	n						0	5	5			0		1				
Tota	ls			33-72	8-28	15-22	15	24	39	16	16	89	13	8	11	5	5	3

	Shoot	ing By Pe	eriod
1 st	FG%	15-34	44.1%
	зрт%	4-15	26.7%
	FT%	5-8	62.5%
2 nd	FG%	18-38	47.4%
	зрт%	4-13	30.8%
	FT%	10-14	71.4%
GM	FG%	33-72	45.8%
	зрт%	8-28	28.6%
	FT%	15-22	68.2%
	Dead	Ball Rebo	ounds: 2, 0

								Commi	cai i ou
	IOA	PSU	Points from	10.4	PSU	ı			
Biggest lead	7 (2 nd 9:30)	8 (1 st 3:48)	Turnovers	7	20	Period	by Pe	2nd	TOT
Best Scoring Run	9(1 st 0:37)	6(1st 3:48)	Paint	34	38				
Lead Changes	2-	4	Second Chance	19	18	IOA	38	48	86
Times Tied	10	0	Fast Breaks	15	22	PSU	39	50	89
Time with Lead	19:25	14:53	Bench	8	46	F50	39	50	69







Game 15 - Nebraska 76, Iowa 70

owa -	- 70	Rec	ord: 10	-5 (1-3)																
			FG	3P	FT	Re	bou	nds	Fo	uls	тп	40	то	ст	Blo	cks	+/-	Shooti	ng By Pe	riod
NO.	Name	Min	M-A	M-A	M-A	OR	DR	TOT	PF	FD	IP	AS	10	31	BS	BA	+/-	1 st FG%	14-36	38.9%
15	Ryan Kriener F	28:27	3-7	0-3	0-0	3	4	7	2	1	6	2	1	1	0	0	-7	3PT%	2-19	10.5%
55	Luka Garza C	36:01	7-15	0-4	2-3	6	12	18	2	6	16	2	0	1	1	0	0	FT%	1-1	100%
1	Joe Toussaint G	34:34	7-18	0-5	0-0	3	3	6	4	2	14	4	4	0	0	0	-15	2 nd FG%	18-41	43.9%
10	Joe Wieskamp G	35:33	10-23	1-10	0-0	3	4	7	2	0	21	2	3	1	0	1	-1	3PT%	2-14	14.3%
30	Connor McCaffery G	37:17	3-8	3-7	0-2	0	2	2	4	4	9	4	0	3	0	0	0	FT%	1-4	25%
4	Bakari Evelyn	14:39	0-3	0-3	0-0	0	0	0	3	1	0	2	0	0	1	0	-4	GM FG%	32-77	41.6%
35	Cordell Pemsl	09:11	2-3	0-1	0-0	1	2	3	0	0	4	1	2	0	1	0	2	3PT%	4-33	12.1%
20	Riley Till	04:18	0-0	0-0	0-0	0	0	0	3	0	0	0	1	0	0	0	-5	FT%	2-5	40.0%
Tean	n					3	2	5			0		0					Dead	Ball Rebo	unds: 1, 0
Tota	ls		32-77	4-33	2-5	19	29	48	21	14	70	17	11	6	3	1	-6			
			•																	

Tankainal	Fouls:Coach	48147-00

lebra	ska - 76		Re	cord: 7-	8 (2-2)													
				FG	3P	FT	Re	bou	ınds	Fo	uls	TD	AS	τ0	СТ	Blo	cks	+/
NO.	Name		Min	M-A	M-A	M-A	OR	DR	TOT	PF	FD	IP	AS	10	31	BS	BA	+/
24	Yvan Ouedraogo	F	21:50	2-4	0-0	1-2	0	7	7	2	1	5	3	3	1	0	1	-5
3	Cam Mack	G	39:26	6-13	2-7	1-2	0	2	2	0	2	15	10	1	0	0	0	6
11	Dachon Burke	G	28:25	5-8	1-3	2-3	0	1	1	4	3	13	0	2	0	0	0	-3
22	Haanif Cheatham	G	33:25	4-8	3-4	3-8	2	4	6	0	3	14	0	2	1	0	1	2
34	Thorir Thorbjarnarson	G	35:40	6-9	3-6	2-4	1	8	9	3	3	17	1	2	2	0	0	1
1	Kevin Cross		18:10	3-8	1-3	4-5	1	4	5	3	6	11	0	1	1	0	1	1
25	Matej Kavas		07:23	0-0	0-0	0-0	0	0	0	0	0	0	1	0	0	1	0	;
30	Charlie Easley		15:41	0-3	0-3	1-2	0	1	1	2	2	1	1	0	2	0	0	
Tean	n						2	1	3			0		0				
Tota	ls			26-53	10-26	14-26	6	28	34	14	20	76	16	11	7	1	3	(
													Te	chni	cal	Foul	s::N	10

	Shooti	ng By Pe	eriod
1 st	FG%	14-30	46.7%
	3РТ%	7-16	43.8%
	FT%	3-6	50%
2 nd	FG%	12-23	52.2%
	3PT%	3-10	30.0%
	FT%	11-20	55%
GM	IFG%	26-53	49.1%
1	3PT%	10-26	38.5%
	FT%	14-26	53.8%

NED	Points from	IOWA	NFR	David of I	_
10 /1St 0:00\				Period i	"
	Turnovers	16	10		ı
8(1st 10:59)	Paint	52	26		t
2	Second Chance	17	3	IOWA	l
4	Fast Breaks	7	9	NED	İ
37:41	Bench	4	12	NED	l
	8(1 st 10:59) 2	12 (1st 8:03)	12 (1 st 8:03) Numovers 16 8(1 st 10:59) Paint 52 2 Second Chance 17 4 Fast Breaks 7	12 (1 st 8:03)	12 (1st 8:03)

2ame	Note	e-Act	rel 4	Attendance	11	814	٠	

Game 17 - Iowa 75, Northwestern 62

Iowa	- 75		Re	cord: 12	2-5 (3-3)																
				FG	3P	FT	Re	bou	nds	Fo	uls	Ŧ	AS	τ0	СТ	Blo	cks		Shooti	ng By Pe	eriod
NO.	Name		Min	M-A	M-A	M-A	OR	DR	TOT	PF	FD	IP	AS	10	31	BS	BA	+/-	1 st FG%	15-28	53.6%
55	Luka Garza	С	23:56	10-14	2-3	5-6	0	3	3	3	7	27	0	2	0	2	0	11	3PT%	8-15	53.3%
1	Joe Toussaint	G	15:50	0-5	0-0	0-0	0	0	0	0	0	0	1	0	0	0	1	-6	FT%	3-4	75%
5	CJ Fredrick	G	30:55	4-10	3-7	0-0	0	2	2	1	0	11	5	2	2	0	0	14	2 nd FG%	11-27	40.7%
10	Joe Wieskamp	G	35:12	2-8	0-3	7-7	2	4	6	3	4	11	3	0	2	1	0	12	3PT%	2-7	28.6%
30	Connor McCaffery	G	30:49	3-5	2-3	0-0	2	5	7	3	0	8	3	1	0	0	0	7	FT%	10-11	90.9%
15	Ryan Kriener		20:20	4-5	1-1	1-2	1	4	5	1	4	10	1	1	0	1	1	1	GM FG%	26-55	47.3%
4	Bakari Evelyn		27:31	3-7	2-4	0-0	0	5	5	2	2	8	7	0	0	0	0	16	3PT%	10-22	45.5%
35	Cordell Pemsl		15:27	0-1	0-1	0-0	0	2	2	3	1	0	4	1	1	1	0	10	FT%	13-15	86.7%
Tear	n						0	2	2			0		0		•			Dead	Ball Rebo	ounds: 2, 0
Tota	ıls			26-55	10-22	13-15	5	27	32	16	18	75	24	7	5	5	2	13			

														bCiiii	iicai	· ou	1314	OIVL
North	western - 62		Re	cord: 6-	10 (1-5)												
				FG	3P	FT	Re	bou	ınds	Fo	uls	TP	AS	τ0	СТ	Blo	cks	+/-
NO.	Name		Min	M-A	M-A	M-A	OR	DR	TOT	PF	FD	IP	AS	10	31	BS	BA	+/-
10	Miller Kopp	F	33:52	5-17	2-8	3-4	4	3	7	0	3	15	1	1	1	1	0	-15
22	Pete Nance	F	28:07	4-9	0-0	3-5	3	7	10	2	2	11	1	0	0	0	1	-6
31	Robbie Beran	F	27:40	4-11	1-1	0-0	1	4	5	3	0	9	0	2	2	1	2	-8
15	Ryan Young	С	18:12	3-5	1-1	1-3	2	2	4	5	4	8	1	1	0	0	0	-6
12	Pat Spencer	G	28:54	1-4	0-1	3-3	0	2	2	1	1	5	4	4	0	0	0	-15
21	A.J. Turner		31:49	2-7	1-5	3-4	1	0	1	2	4	8	4	0	0	0	1	-14
4	Jared Jones		14:56	1-3	0-0	2-2	0	2	2	5	2	4	0	0	0	0	1	-4
2	Ryan Greer		14:30	1-2	0-1	0-0	0	2	2	0	0	2	1	0	1	0	0	-1
33	Tino Malnati		02:00	0-0	0-0	0-0	0	0	0	0	0	0	1	0	0	0	0	4
Tear	n				•		2	1	3			0		1				

	Shooti	ng By Pe	eriod
1 st	FG%	12-33	36.4%
11	3PT%	4-12	33.3%
11	FT%	7-10	70%
2 ^{no}	FG%	9-25	36.0%
	3PT%	1-5	20.0%
	FT%	8-11	72.7%
GN	IFG%	21-58	36.2%
	3PT%	5-17	29.4%
Ш	FT%	15-21	71.4%
1	Dead	Ball Rebo	unds: 3,

Shooting By Period

st FG% 17-29 58.6%
3PT% 6-11 54.5%
FT% 3-4 75%
and FG% 12-34 35.3%
3PT% 1-10 10.0%
FT% 12-17 70.6%
MFG% 29-63 46.0%
3PT% 7-21 33.3%
FF% 15-21 71.4%

	IOW	UWU	ſ
Biggest lead	18 (2 nd 5:01)	4 (1 st 10:18)	
Best Scoring Run	9(2 nd 6:03)	5(1st 18:47)	Ī
Lead Changes	1:	2	5
Times Tied		,	Ē
Time with Lead	29:19	07:09	li

IOW	NWU		Period	by Pe	riod S	coring
3	5			1st	2nd	TOT
26	22					75
4	18		IOW	41	34	75
7	3		ADAZLI	٥٢	07	62
18	14		NWU	35	21	62
	3 26 4 7	3 5 26 22 4 18 7 3	3 5 26 22 4 18 7 3	3 5 26 22 4 18 7 3 NWU	3 5 1st 10W 41 7 3 NWU 35	3 5 26 22 4 18 7 3 NWU 35 27

21-58 5-17 15-21 13 23 36 18 16 62 13 9 4 2 5 -13

Game 19 - Iowa 85, #24/25 Rutgers 80

Rutge	ers - 80		Re	cord: 14	-5 (5-3	3)												
				FG	3P	FT	Re	bou	ınds	Fo	uls	ΤP	AS	Τ0	СТ	Blo	cks	
NO.	Name		Min	M-A	M-A	M-A	OR	DR	TOT	PF	FD	IP	AS	10	31	BS	ВА	+/-
1	Akwasi Yeboah	F	26:51	6-11	3-7	2-2	1	2	3	3	2	17	2	0	0	0	0	11
15	Myles Johnson	С	27:01	4-5	0-0	2-4	2	2	4	3	3	10	4	0	3	0	0	1
22	Caleb McConnell	G	25:09	2-6	1-2	1-3	0	1	1	4	2	6	5	2	0	0	0	4
23	Montez Mathis	G	17:15	2-10	0-1	2-4	3	1	4	1	3	6	1	0	0	0	4	-7
24	Ron Harper Jr.	G	31:24	10-14	3-6	6-6	2	7	9	4	4	29	0	1	0	0	1	4
0	Geo Baker		21:36	1-6	0-4	2-2	0	0	0	1	1	4	2	0	0	0	0	-3
4	Paul Mulcahy		16:36	1-2	0-0	0-0	0	5	5	3	0	2	2	2	1	0	0	-18
13	Shaq Carter		11:37	2-2	0-0	0-0	0	2	2	1	0	4	0	2	0	0	0	-2
42	Jacob Young		21:18	1-6	0-1	0-0	0	0	0	1	1	2	1	2	1	0	0	-12
11	Mamadou Doucoure		01:13	0-1	0-0	0-0	0	0	0	0	0	0	0	0	0	0	0	-3
Tear	n			•		•	2	0	2			0		0				
Tota	ils			29-63	7-21	15-21	10	20	30	21	16	80	17	9	5	0	5	-5
				•		•							_			_		ONE

owa -	· 85	Re	cord: 14	-5 (5-3)												
			FG	3P	FT	Re	bou	nds	Fo	uls	ΤP	AS	Τ0	СТ	Blo	cks	. ,
NO.	Name	Min	M-A	M-A	M-A	OR	DR	TOT	PF	FD	IP	AS	10	31	BS	BA	+/-
55	Luka Garza C	34:32	11-17	2-4	4-7	5	8	13	3	6	28	0	0	2	4	0	16
1	Joe Toussaint G	30:08	5-8	1-1	3-6	2	5	7	3	6	14	4	2	1	0	0	6
5	CJ Fredrick G	35:30	3-8	2-7	0-0	1	1	2	2	1	8	3	1	0	0	0	4
10	Joe Wieskamp G	34:23	5-9	2-5	6-6	0	4	4	1	4	18	4	1	0	1	0	9
30	Connor McCaffery G	24:05	0-4	0-3	4-4	0	4	4	3	2	4	3	2	0	0	0	-4
4	Bakari Evelyn	12:05	0-1	0-1	0-0	0	2	2	3	0	0	3	2	0	0	0	-2
15	Ryan Kriener	18:17	4-7	2-4	1-2	1	1	2	1	2	11	2	3	0	0	0	9
35	Cordell Pemsl	11:00	1-1	0-0	0-0	1	1	2	0	0	2	0	2	0	0	0	-13
Tean	n					1	1	2			0		2				
Tota	ls		29-55	9-25	18-25	11	27	38	17	21	85	19	15	3	5	0	5

						i ecnnicai	Foul	s:Coa	cn 2***2
	RU	IOWA	Points from	RII	IOWA	Period b	D-	-:	
Biggest lead	8 (2 nd 19:50)	10 (2 nd 10:25)	Turnovers	26	12	Period C	1st	2nd	TOT
Best Scoring Run	10(2 nd 2:25)	10(1st 12:11)	Paint	38	36				
Lead Changes		7	Second Chance	10	11	RU	43	37	80
Times Tied		12	Fast Breaks	9	13	IOWA	38	47	85
Time with Load	12-55	20:12	Donob	12	12	IOWA	30	4/	65

Game 16 - Iowa 67, #12/14 Maryland 49

				FG	3P	FT	Re	bou	nds	Fo	uls	TP	AS		~=	Blo	cks	,
NO.	Name		Min	M-A	M-A	M-A	OR	DR	тот	PF	FD	IP	AS	10	SI	BS	ВА	+/-
24	Donta Scott	F	25:08	2-7	1-4	2-2	1	2	3	1	3	7	2	1	2	0	0	-12
25	Jalen Smith	F	29:21	5-7	0-0	3-4	1	4	5	0	3	13	0	2	1	2	0	-15
1	Anthony Cowan	G	35:34	2-10	2-9	3-7	1	3	4	1	5	9	3	3	0	1	0	-21
2	Aaron Wiggins	G	16:24	0-4	0-2	0-0	0	0	0	3	0	0	1	3	1	0	0	-7
11	Darryl Morsell	G	29:51	3-9	0-1	1-2	2	4	6	1	1	7	2	1	3	0	1	-16
5	Eric Ayala		27:17	0-6	0-3	2-2	0	5	5	2	1	2	1	4	0	1	2	-20
4	Ricky Lindo Jr.		06:39	2-2	0-0	0-0	0	2	2	2	0	4	0	0	0	1	0	8
10	Serrel Smith Jr.		13:48	2-4	1-2	0-2	1	0	1	3	1	5	1	1	1	0	1	-6
0	Joshua Tomaic		03:24	1-1	0-0	0-0	1	1	2	0	0	2	0	0	0	0	0	-2
12	Reese Mona		03:24	0-0	0-0	0-1	1	0	1	0	1	0	0	0	0	0	0	-2
15	Chol Marial		07:15	0-1	0-0	0-0	1	1	2	1	0	0	1	2	0	0	1	-1
13	Hakim Hart		01:55	0-1	0-1	0-0	0	0	0	0	0	0	0	0	0	0	0	4
Tear	n						0	1	1			0		0				
Tota	ils			17-52	4-22	11-20	9	23	32	14	15	49	11	17	8	5	5	-18

Shooti	ng By Pe	eriod
1 st FG%	7-23	30.4%
3PT%	2-9	22.2%
FT%	8-16	50%
2 nd FG%	10-29	34.5%
3PT%	2-13	15.4%
FT%	3-4	75%
GM FG%	17-52	32.7%
3PT%	4-22	18.2%
FT%	11-20	55.0%

lowa -	- 67	HE	cord: 11	-5 (2-3)													
			FG	3P	FT	Re	bοι	ınds	Fo	uls	TD	AS	Τ0	СТ	Blo	cks	+/-	ı
NO.	Name	Min	M-A	M-A	M-A	OR	DR	TOT	PF	FD	IP	AS	10	31	BS	BA	+/-	ı
15	Ryan Kriener	22:05	2-2	0-0	3-3	2	4	6	2	2	7	1	3	0	1	0	8	l
55	Luka Garza (35:13	8-21	1-4	4-6	5	8	13	3	6	21	1	1	1	2	3	14	ı
1	Joe Toussaint (16:05	1-4	0-0	2-2	1	0	1	2	2	4	5	5	3	1	1	13	l
10	Joe Wieskamp (39:10	9-16	5-9	3-3	3	8	11	1	3	26	0	2	4	1	0	17	l
30	Connor McCaffery C	31:12	1-7	1-3	0-0	0	3	3	2	0	3	2	1	1	0	0	7	ı
4	Bakari Evelyn	30:02	1-7	1-6	0-0	2	3	5	4	0	3	2	3	0	0	1	10	l
35	Cordell Pemsl	22:42	1-3	1-1	0-0	0	2	2	0	1	3	4	2	1	0	0	14	l
20	Riley Till	03:31	0-1	0-0	0-0	0	0	0	1	0	0	1	0	0	0	0	7	l
Tear	n					2	1	3			0		1					l
Tota	ils		23-61	9-23	12-14	15	29	44	16	14	67	16	18	10	5	5	18	ı

Shooti	ng By Pe	eriod
1st FG%	13-32	40.6%
3PT%	6-10	60.0%
FT%	6-7	85.7%
2 nd FG%	10-29	34.5%
3PT%	3-13	23.1%
FT%	6-7	85.7%
GM FG%	23-61	37.7%
3PT%	9-23	39.1%
FT%	12-14	85.7%

ONID	IOWA	Points from	UMD	IOWA	Daried b	w Do	ried C	oorina
5 (1 St 12·12)	22 (2nd 2·03)			-	renou L			
- (/	,	Turnovers	1/	13		1st	2nd	TOT
5(1st 2:26)	14(1st 6:37)	Paint	24	26		.		
	3	Second Chance	9	13	UMD	24	25	49
	3	Fast Breaks	11	12	IOWA	20	20	67
07:58	29:27	Bench	13	6	IOWA	36	23	07
	5(1 st 2:26)	5 (1 st 12:12) 22 (2 nd 2:03) 5(1 st 2:26) 14(1 st 6:37) 3 3	5 (1st 12:12) 22 (2 nd 2:03) Turnovers 5 (1st 2:26) 14(1st 6:37) Paint 3 Second Chance 3 Fast Breaks	5 (1 ⁸¹ 12:12) 22 (2 nd 2:03) 5 (1 ⁸¹ 2:26) 14(1 ⁸¹ 6:37) 3 Points from UMD Turnovers 17 Paint 24 Second Chance 9 Fast Breaks 11	5 (1 st 12:12) 22 (2 nd 2:03) Turnovers 17 13 5 (1 st 2:26) 14(1 st 6:37) Paint 24 26 3 Second Chance 9 13 Fast Breaks 11 12	S (1 ⁸¹ 12:12) 22 (2 ⁷² 2:03) Funnowers 7 13 5 (1 ⁸¹ 2:26) 14(1 ⁸¹ 6:37) Paint 24 25 26 3 Second Chance 9 13 2 UMD 3 Fast Breaks 11 12 17 12 17 13 14 14 15 15 15 15 16 16 16 16	S (1 st 12:12) 22 (2 rd 2:03) Funrowers 7 13 5(1 st 2:26) 14(1 st 6:37) Paint 24 25 25 25 25 25 25 25	Second Chance Second Chanc

Game 18 - Iowa 90, #19/20 Michigan 83

				FG	3P	FT	Re	bou	nds	Fo	uls	1	•		~=	Blo	cks	
NO.	Name		Min	M-A	M-A	M-A	OR	DR	TOT	PF	FD	TP	AS	10	SI	BS	ВА	+/-
23	Brandon Johns Jr.	F	27:42	1-3	0-2	0-0	1	4	5	5	1	2	2	3	0	2	0	0
15	Jon Teske	С	33:50	5-8	2-4	2-2	1	1	2	4	2	14	7	0	4	2	0	-4
3	Zavier Simpson	G	28:50	3-7	1-3	0-1	0	1	1	2	3	7	6	2	1	0	2	-2
21	Franz Wagner	G	31:40	8-14	2-8	0-0	1	4	5	4	0	18	4	1	1	0	0	-1
55	Eli Brooks	G	40:00	9-17	5-11	2-2	1	3	4	0	2	25	1	2	2	0	0	-7
51	Austin Davis		11:53	2-3	0-0	0-0	1	0	1	4	1	4	0	0	0	0	0	-14
0	David DeJulius		18:47	5-12	0-3	0-0	0	4	4	2	3	10	4	0	0	0	0	-9
5	Adrien Nunez		03:42	1-3	1-3	0-0	0	0	0	0	0	3	0	0	0	0	0	1
11	Colin Castleton		03:36	0-1	0-0	0-0	1	1	2	1	1	0	0	0	0	1	0	1
Tear	n			•	•	•	0	1	1			0		0				
Tota	ls			34-68	11-34	4-5	6	19	25	23	13	83	24	8	8	5	2	-7

Shootii	ng By Pe	eriod
1st FG%	18-37	48.6%
3PT%	5-17	29.4%
FT%	2-2	100%
2 nd FG%	16-31	51.6%
3PT%	6-17	35.3%
FT%	2-3	66.7%
GM FG%	34-68	50.0%
3PT%	11-34	32.4%
FT%	4-5	80.0%
Dead	Ball Rebo	unds: 0, 0

owa -	- 90	Re	cord: 13	-5 (4-3)													
			FG	3P	FT	Re	bou	ınds	Fo	uls	ΤP	AS	то	ςт	Blo	cks	+/-	l
NO.	Name	Min	M-A	M-A	M-A	OR	DR	TOT	PF	FD				٥.	BS	BA	T /-	ı
55	Luka Garza C	32:39	10-18	2-3	11-13	1	6	7	2	12	33	0	2	1	1	2	4	l
1	Joe Toussaint G	13:07	1-3	0-0	0-0	1	1	2	0	0	2	1	3	0	0	0	-9	l
5	CJ Fredrick G	38:04	6-9	3-4	6-6	0	4	4	1	3	21	3	4	0	1	0	8	l
10	Joe Wieskamp G	34:29	4-11	3-5	9-10	1	4	5	2	4	20	3	1	0	0	2	-8	l
30	Connor McCaffery G	34:24	0-2	0-0	0-0	4	9	13	2	0	0	5	2	1	0	1	5	l
4	Bakari Evelyn	19:34	0-2	0-1	0-0	0	1	-1	2	0	0	5	1	0	0	0	10	l
15	Ryan Kriener	22:24	6-8	1-3	1-1	1	1	2	2	3	14	3	1	0	0	0	18	l
35	Cordell Pemsl	05:19	0-0	0-0	0-0	0	0	0	2	0	0	2	0	0	0	0	7	ı
Tean	n					1	3	4			0		1					ı
Toto	lo.		27.52	0.16	27.20	0	20	20	12	22	20	22	15	2	2	_	7	ı

Shooti	ng By Pe	riod
1 st FG%	15-29	51.7%
3PT%	5-11	45.5%
FT%	12-12	100%
2 nd FG%	12-24	50.0%
3PT%	4-5	80.0%
FT%	15-18	83.3%
GM FG%	27-53	50.9%
3PT%	9-16	56.3%
FT%	27-30	90.0%
Dead	Ball Rebo	unds: 1, 0

	MICH	IOWA	j l						
	MICH	IUWA	Points from	MICH	IOWA	Period b	w Da	riod S	corina
Biggest lead	7 (1st 15:01)	11 (1st 7:48)	Turnovers	15	6	i cilou L	_	_	
							1st	2nd	TOT
Best Scoring Run	7(2 nd 12:46)	10(1 st 10:37)	Paint	34	30				-00
Lead Changes		5	Second Chance	7	2	MICH	43	40	83
Times Tied		2	Fast Breaks	12	16				
Time with Lead	14:11	24:05	Bench	17	14	IOWA	4/	43	90

Game 20 - Iowa 68, Wisconsin 62

11000	onsin - 62		nee	cord: 12			_		_	-		_	_		_		_	_
				FG	3P	FT	Re	bou	ınds	Fo	uls	TP	46	то	ςт	Blo	cks	+/-
NO.	Name		Min	M-A	M-A	M-A	OR	DR	TOT	PF	FD		~5	.0	٥.	BS	BA	Τ/-
2	Aleem Ford	F	19:07	2-8	1-3	1-2	1	1	2	3	2	6	0	1	0	0	1	-3
5	Tyler Wahl	F	25:52	2-6	0-2	0-1	2	5	7	3	3	4	1	2	0	0	2	-2
35	Nate Reuvers	F	28:33	6-15	0-2	1-3	0	3	3	4	2	13	0	0	0	2	1	-8
0	D'Mitrik Trice	G	36:46	5-10	3-6	3-4	1	8	9	4	3	16	6	1	1	0	1	-5
34	Brad Davison	G	33:03	2-8	2-7	0-0	1	4	5	5	2	6	1	2	0	0	0	-7
11	Micah Potter		14:55	3-7	0-2	1-1	3	3	6	4	2	7	1	1	1	2	1	3
1	Brevin PritzI		31:33	3-8	2-6	0-0	0	4	4	3	0	8	2	1	0	0	0	-8
12	Trevor Anderson		10:11	1-2	0-0	0-0	1	1	2	2	0	2	1	1	0	0	1	0
Tear	n						0	2	2			0		0				
Tota	ls			24-64	8-28	6-11	9	31	40	28	14	62	12	9	2	4	7	-6

_											
-	Shootii	oting By Period									
-	1st FG%	11-33	33.3%								
3	3PT%	4-12	33.3%								
2	FT%	4-7	57.1%								
3	2 nd FG%	13-31	41.9%								
5	3PT%	4-16	25.0%								
	FT%	2-4	50%								
	GM FG%	24-64	37.5%								
:	3PT%	8-28	28.6%								
	FT%	6-11	54.5%								
	Dead	Ball Rebo	unds: 3, 0								

owa -	- 68		Re	cord: 15	-5 (6-3)												
				FG	3P	FT	Re	bou	nds	Fo	uls	тп	AS	то	ет	Blo	cks	+/-
NO.	Name		Min	M-A	M-A	M-A	OR	DR	тот	PF	FD	IP	AS	10	31	BS	BA	+/-
55	Luka Garza	С	36:54	6-17	0-2	9-13	6	12	18	3	12	21	0	4	0	3	1	7
-1	Joe Toussaint	G	25:19	4-8	0-1	3-3	0	2	2	2	4	11	4	1	1	0	-1	16
5	CJ Fredrick	G	36:51	5-11	2-5	5-6	3	1	4	2	4	17	2	2	1	0	0	6
10	Joe Wieskamp	G	34:45	4-12	1-5	3-4	1	9	10	0	4	12	1	0	0	1	2	7
30	Connor McCaffery	G	30:32	0-4	0-4	3-4	1	5	6	2	2	3	2	1	0	0	0	2
4	Bakari Evelyn		10:50	0-2	0-1	0-0	0	0	0	1	0	0	1	0	0	0	0	-3
15	Ryan Kriener		20:07	1-5	0-2	2-2	0	1	1	4	1	4	0	1	0	2	0	-3
35	Cordell Pemsl		04:42	0-1	0-0	0-0	0	1	1	1	0	0	0	0	0	1	0	-2
Tear	n						2	2	4			0		0				
Tota	ils			20-60	3-20	25-32	13	33	46	15	27	68	10	9	2	7	4	6
											-	Tack	nica	I Eo	ule-(Gara	2 2nd	กากว

	Shooti	ng By Pe	eriod
1 st	FG%	11-31	35.5%
	зрт%	1-11	9.1%
	FT%	7-10	70%
2 nd	FG%	9-29	31.0%
	зрт%	2-9	22.2%
	FT%	18-22	81.8%
GM	FG%	20-60	33.3%
	зрт%	3-20	15.0%
	FT%	25-32	78.1%
	Dead	Ball Rebo	unds: 3, 0

	WIS	IOWA							
Dimensal least			Points from	WIS	IOWA	Period b	y Pe	riod S	coring
Biggest lead	12 (2 nd 7:13)	7 (2 nd 0:14)	Turnovers	9	9		1st	2nd	TOT
Best Scoring Run	7(2 nd 13:39)	12(2 nd 2:18)	Paint	20	28				
Lead Changes		5	Second Chance	6	16	WIS	30	32	62
Times Tied	7	7	Fast Breaks	4	25	IOWA	30	38	68
Time with Lead	22:24	14:09	Bench	17	4	IOWA	30	38	90
							_	_	



Game 21 - #15/15 Maryland 82, Iowa 72

lowa	- 72	Re	cord: 15)-b (b-4)													
			FG	3P	FT	Re	bou	nds	Fo	uls	ΤP	40	то	ст	Blo	cks	+/-	l
NO.	Name	Min	M-A	M-A	M-A	OR	DR	TOT	PF	FD	11-	AS	10	31	BS	BA	+/-	l
55	Luka Garza (24:46	9-19	2-5	1-2	1	3	4	4	3	21	2	2	0	2	3	2	l
-1	Joe Toussaint (26:46	2-10	0-1	4-4	0	2	2	5	4	8	4	1	2	0	0	-4	l
5	CJ Fredrick (35:12	4-12	3-8	1-1	0	2	2	3	2	12	1	1	1	0	1	-3	l
10	Joe Wieskamp (37:53	5-14	2-5	5-7	1	5	6	1	5	17	1	2	3	1	1	-6	ı
30	Connor McCaffery (28:22	1-3	1-2	0-0	2	4	6	5	0	3	5	1	0	0	1	-6	ı
15	Ryan Kriener	13:18	2-5	0-1	1-1	2	1	3	2	1	5	1	1	0	0	1	-8	ı
4	Bakari Evelyn	11:55	0-2	0-1	2-2	0	0	0	0	1	2	1	0	1	0	0	-10	l
35	Cordell Pemsl	15:20	2-3	0-0	0-0	5	3	8	2	2	4	0	0	0	0	1	-12	ı
20	Riley Till	06:16	0-0	0-0	0-0	1	1	2	0	0	0	0	0	0	1	0	-3	ı
13	Austin Ash	00:12	0-1	0-1	0-0	0	0	0	0	0	0	0	0	0	0	0	0	ı
Tear	n				•	2	3	5			0		0					l
Tota	ls		25-69	8-24	14-17	14	24	38	22	18	72	15	8	7	4	8	-10	ı

Shoo	ting By P	eriod
1st FG%	13-34	38.2%
3PT%	6 5-13	38.5%
FT%	1-1	100%
2 nd FG%	12-35	34.3%
3PT%	6 3-11	27.3%
FT%	13-16	81.3%
GM FG%	25-69	36.2%
3PT%	6 8-24	33.3%
FT%	14-17	82.4%

Dead Ball Rebounds: 1, 0

Technical Fouls: Kriener 1st 10:	Technical	Fouls:Kriener	1 st 10:
----------------------------------	-----------	---------------	---------------------

nai yi	and - 82		ne	cora: 17			_			_								_
				FG	3P	FT	Re	bou	ınds	Fo	uls	TΡ	AS	то	ст	Blo	cks	+
NO.	Name		Min	M-A	M-A	M-A	OR	DR	TOT	PF	FD	11-	AS	10	31	BS	BA	1
24	Donta Scott	П	14:30	1-3	0-1	1-2	1	3	4	1	2	3	0	2	0	0	0	1
25	Jalen Smith	F	37:50	5-9	0-2	8-8	3	11	14	3	6	18	0	1	0	5	0	5
1	Anthony Cowan	G	36:27	9-15	3-8	10-11	1	5	6	3	7	31	6	2	1	0	1	8
5	Eric Ayala	G	34:48	2-5	2-5	0-0	0	3	3	1	1	6	3	2	0	0	0	1
11	Darryl Morsell	G	31:37	4-6	0-0	2-2	2	2	4	4	2	10	2	1	0	2	1	1
2	Aaron Wiggins		29:30	5-18	2-9	2-3	3	2	5	3	3	14	1	1	0	0	1	7
00	Joshua Tomaic		01:21	0-0	0-0	0-0	0	0	0	2	0	0	0	0	0	0	0	
4	Ricky Lindo Jr.		02:47	0-0	0-0	0-0	0	0	0	0	0	0	0	0	0	1	0	-3
10	Serrel Smith Jr.		11:10	0-1	0-0	0-0	0	5	5	1	0	0	2	1	0	0	1	6
Tear	n	,					0	1	1			0		0				
Tota	ls			26-57	7-25	23-26	10	32	42	18	21	82	14	10	1	8	4	1
										•			Te	chn	ical	Foul	s::N0	10

Shooti	ng By Pe	riod
1 st FG%	14-29	48.3%
3PT%	4-12	33.3%
FT%	4-4	100%
2 nd FG%	12-28	42.9%
3PT%	3-13	23.1%
FT%	19-22	86.4%
GM FG%	26-57	45.6%
3PT%	7-25	28.0%
FT%	23-26	88.5%

Shootii	ng By Pe	riod			
1 st FG%	14-29	48.3%			
3PT%	4-12	33.3%			
FT%	4-4	100%			
2 nd FG%	12-28	42.9%			
3PT%	3-13	23.1%			
FT%	19-22	86.4%			
GM FG%	26-57	45.6%			
3PT%	7-25	28.0%			
FT%	23-26	88.5%			

/-	1 st	FG%	14-29	48.3%
-		3PT%	4-12	33.3%
9		FT%	4-4	100%
3	2 nd	FG%	12-28	42.9%
1		зрт%	3-13	23.1%
0		FT%	19-22	86.4%
7	GM	FG%	26-57	45.6%
1		3PT%	7-25	28.0%
3		FT%	23-26	88.5%
6		Dead	Ball Rebo	unds: 0, 0

Biggest lead	6 (1 st 12:29)	13 (2 nd 6:24)
Best Scoring Run	8(1st 15:44)	10(2 nd 6:24)
Lead Changes		6
Times Tied		3
Time with Lead	11:27	26:01

IOWA UMD

Points from	IOWA	UMD	Period b	v Pei	riod S	coring
Turnovers	9	12			2nd	TOT
Paint	24	34				
Second Chance	14	6	IOWA	32	40	72
Fast Breaks	9	16	UMD	36	46	82
Bench	11	14	UMD	30	40	82

Game 23 - Purdue 104, Iowa 68

				FG	3P	FT	ъ.	L	nds	г.	uls					DI-	cks	
	Name		Min	M-A	M-A	M-A			TOT		FD	TP	AS	то	ST	RS	BA	+/-
							UH		101	_						85		
55	Luka Garza	С	30:41	10-17	1-4	5-7	1	0	1	3	6	26	0	2	2	1	0	-32
1	Joe Toussaint	G	18:48	0-2	0-1	2-2	1	1	2	2	2	2	1	1	1	0	1	-12
5	CJ Fredrick	G	24:48	3-6	2-2	0-0	0	1	1	1	1	8	2	4	1	0	1	-18
10	Joe Wieskamp	G	26:23	3-8	1-5	1-2	1	3	4	3	1	8	0	2	2	0	0	-23
30	Connor McCaffery	G	26:40	0-5	0-4	0-0	0	3	3	2	1	0	2	1	0	0	0	-40
15	Ryan Kriener		18:44	4-8	0-2	1-2	3	1	4	1	1	9	1	0	0	0	0	-14
4	Bakari Evelyn		22:33	1-4	1-4	1-2	1	1	2	1	1	4	5	2	0	0	0	-30
35	Cordell Pemsl		14:13	0-1	0-1	6-6	0	1	1	0	4	6	1	0	0	0	0	-11
20	Riley Till		09:06	1-1	0-0	0-0	0	0	0	0	0	2	0	1	1	0	0	-2
13	Austin Ash		04:13	1-2	1-2	0-0	0	1	1	1	0	3	1	1	0	0	0	1
0	Michael Baer		02:12	0-0	0-0	0-0	0	0	0	0	0	0	0	0	0	0	0	1
24	Nicolas Hobbs		01:39	0-0	0-0	0-0	0	0	0	0	0	0	0	0	0	0	0	0
Tear	n						2	3	5			0		0				
Tota	ls			23-54	6-25	16-21	9	15	24	14	17	68	13	14	7	1	2	-36

	Shooti	ng By Pe	eriod
151	FG%	13-30	43.3%
	3PT%	2-13	15.4%
	FT%	8-11	72.7%
2 ⁿ	d FG%	10-24	41.7%
	3PT%	4-12	33.3%
	FT%	8-10	80%
Gi	IFG%	23-54	42.6%
	3PT%	6-25	24.0%
П	FT%	16-21	76.2%
_	Dead	Ball Rebo	unds: 3, 1

													To	echn	ical	Foul	s::N	ONE
PURE	DUE - 104		Re	cord: 13	-10 (6-	6)												
				FG	3P	FT	Re	bou	ınds	Fo	uls	TP	40	то	от.	Blo	cks	
NO.	Name		Min	M-A	M-A	M-A	OR	DR	TOT	PF	FD	IP	AS	10	31	BS	BA	+/-
12	Evan Boudreaux	П	24:25	7-9	4-6	0-0	1	7	8	3	3	18	2	0	2	1	0	40
50	Trevion Williams	F	13:41	4-6	0-0	1-3	0	2	2	3	2	9	2	0	1	0	0	20
2	Eric Hunter Jr.	G	30:23	5-12	3-8	0-0	0	2	2	1	1	13	7	2	1	0	0	41
20	Nojel Eastern	G	18:23	1-1	0-0	0-0	3	1	4	1	0	2	6	1	1	0	0	17
55	Sasha Stefanovic	G	24:56	5-11	5-9	0-0	0	1	1	4	1	15	3	1	0	0	1	34
32	Matt Haarms		18:30	6-8	1-1	2-5	2	1	3	2	4	15	1	1	1	1	0	14
11	Isaiah Thompson		19:12	0-3	0-2	0-0	0	0	0	0	2	0	1	3	1	0	0	11
3	Jahaad Proctor		20:41	6-6	3-3	0-0	0	3	3	0	0	15	3	0	1	0	0	7
1	Aaron Wheeler		16:59	4-5	1-2	0-0	2	5	7	0	0	9	2	0	1	0	0	0
4	Emmanuel Dowuona		04:13	1-1	0-0	0-0	0	0	0	3	0	2	0	1	1	0	0	-1
15	Tommy Luce		04:13	2-3	2-3	0-0	0	0	0	0	1	6	0	0	0	0	0	-1
14	Jared Wulbrun		02:12	0-0	0-0	0-0	0	0	0	0	0	0	2	0	0	0	0	-1
21	Matt Frost		02:12	0-0	0-0	0-0	Λ	0	0	0	Ω	0	Λ	0	0	Λ	0	-1

												Te	chn	ical	Foul	s::N	ONE
			41-65	19-34	3-8	10	22	32	17	14	104	29	9	10	2	1	36
						2	0	2			0		0				
		02:12	0-0	0-0	0-0	0	0	0	0	0	0	0	0	0	0	0	-1
		02:12	0-0	0-0	0-0	0	0	0	0	0	0	2	0	0	0	0	-1
		04:13	2-3	2-3	0-0	0	0	0	0	1	6	0	0	0	0	0	-1
ı		04:13	1-1	0-0	0-0	0	0	0	3	0	2	0	1	1	0	0	-1
		16:59	4-5	1-2	0-0	2	5	7	0	0	9	2	0	1	0	0	0
		20:41	6-6	3-3	0-0	0	3	3	0	0	15	3	0	1	0	0	7
		19:12	0-3	0-2	0-0	0	0	0	0	2	0	1	3	1	0	0	11
		18:30	6-8	1-1	2-5	2	1	3	2	4	15	1	1	1	1	0	14
	G	24:56	5-11	5-9	0-0	0	1	1	4	1	15	3	1	0	0	1	34
	G	18:23	1-1	0-0	0-0	3	1	4	1	0	2	6	1	1	0	0	17
	G	30:23	5-12	3-8	0-0	0	2	2	1	1	13	7	2	1	0	0	41

	IOWA	PURDUE	Points from	10
Biggest lead	2 (1 st 19:42)	39 (2 nd 6:32)	Turnovers	۳
Best Scoring Run	6(2 nd 0:48)	17(1 st 16:05)		+:
Lead Changes	,	1	Second Chance	е
Times Tied		0	Fast Breaks	T
Time with Lead	00:29	39:13	Bench	1

			recnn	icai	rouis	::NON
ints from	IOWA	PURDUE	Period by	Perio	od Sc	oring
novers	14	27		1st	2nd	TOT
nt	26	36				-00
cond Chance	9	16	IOWA	36	32	68
st Breaks	6	9	PURDUE	61	43	104
nch	24	47	FUNDUE	01	43	104

Game 22 - Iowa 72, #19/19 Illinois 65

				FG	3P	FT	Re	bou	nds	Fo	uls	TP		то	~=	Blo	cks	
NO.	Name		Min	M-A	M-A	M-A	OR	DR	тот	PF	FD	IP	AS	10	SI	BS	ВА	+/-
15	Giorgi Bezhanishvili	F	28:18	3-9	0-0	1-1	4	2	6	2	2	7	1	4	0	0	1	-11
21	Kofi Cockburn	С	26:31	2-6	0-0	2-2	3	3	6	3	1	6	1	3	0	0	1	2
1	Trent Frazier	G	37:04	4-12	3-8	1-2	1	2	3	3	5	12	2	1	3	0	0	-14
11	Ayo Dosunmu	G	29:34	5-8	1-3	0-1	0	1	1	2	1	11	3	1	0	0	0	-9
20	Da'Monte Williams	G	10:45	0-0	0-0	0-0	0	2	2	2	2	0	1	0	0	0	0	2
0	Alan Griffin		19:03	2-7	2-7	0-0	0	5	5	1	0	6	2	3	1	0	0	3
10	Andres Feliz		28:26	6-11	2-4	3-3	2	2	4	2	3	17	1	0	2	0	1	0
2	Kipper Nichols		20:19	2-5	0-0	2-2	3	2	5	4	1	6	1	1	0	0	0	-8
Tean	n						0	1	1			0		0				
Tota	ls			24-58	8-22	9-11	13	20	33	19	15	65	12	13	6	0	3	-7

-/-	Shootii	ng By Pe	riod
-/-	1st FG%	13-30	43.3%
11	3PT%	4-13	30.8%
2	FT%	1-1	100%
14	2 nd FG%	11-28	39.3%
9	3PT%	4-9	44.4%
2	FT%	8-10	80%
3	GM FG%	24-58	41.4%
0	3PT%	8-22	36.4%
-8	FT%	9-11	81.8%
	Dead	Ball Rebo	unds: 1, 0

FG 3P FT Rebounds Fouls Blocks																		
				FG	3P	FT	Re	bοι	ınds	Fo	uls	ΤP	ΛQ	то	ςт	Blo	cks	+/-
NO.	Name		Min	M-A	M-A	M-A	OR	DR	TOT	PF	FD		70		٥.	BS	BA	T /-
55	Luka Garza	С	33:12	9-16	4-9	3-5	4	6	10	2	8	25	1	4	1	1	0	12
1	Joe Toussaint	G	11:49	1-5	0-0	0-0	0	2	2	2	2	2	2	3	1	0	0	3
5	CJ Fredrick	G	35:53	6-8	2-4	4-5	1	2	3	1	3	18	1	0	0	0	0	9
10	Joe Wieskamp	G	32:39	6-11	1-3	5-7	1	5	6	2	5	18	1	3	1	0	0	13
30	Connor McCaffery	G	37:46	3-5	3-5	0-0	0	3	3	2	1	9	7	0	3	0	0	8
4	Bakari Evelyn		15:55	0-1	0-1	0-0	0	1	1	3	0	0	2	0	0	0	0	-6
15	Ryan Kriener		19:53	0-3	0-1	0-0	1	2	3	2	0	0	1	1	1	2	0	-10
35	Cordell Pemsl		12:04	0-1	0-0	0-0	1	1	2	1	0	0	4	2	0	0	0	8
20	Riley Till		00:49	0-0	0-0	0-0	0	0	0	0	0	0	0	0	0	0	0	-2
Tear	n					•	1	0	1			0		0				
Tota	ls			25-50	10-23	12-17	9	22	31	15	19	72	19	13	7	3	0	7

Chast	ing By Pe	wind.
1 st FG%	11-25	44.0%
3PT%	5-11	45.5%
FT%	3-4	75%
2 nd FG%	14-25	56.0%
3PT%	5-12	41.7%
FT%	9-13	69.2%
GM FG%	25-50	50.0%
3PT%	10-23	43.5%
FT%	12-17	70.6%
Dead	Ball Rebo	unds: 1, 0

Technical Fouls::NONE

	ILL	AWOI	Points from	ILL	IOWA				
Biggest lead	0 (1St E-10)	10 (2 nd 0:12)			-	Period b	y Pe	riod S	coring
	. (/	,	Tuttiovers	9	13		1st	2nd	TOT
Best Scoring Run	8(1st 10:05)	11(2 nd 0:12)	Paint	32	30				0.5
Lead Changes		14	Second Chance	14	9	ILL	31	34	65
Times Tied		8	Fast Breaks	5	15	IOWA	30	42	72
Time with Lead	15:42	19:02	Bench	29	0	IOWA	30	42	12

Game 24 - Iowa 96, Nebraska 72

Nebra	ıska - 72		Re	cord: 7-	16 (2-1	0)												
				FG	3P	FT	Re	bou	nds	Fo	uls	TP	40	то	ет	Blo	cks	+/-
NO.	Name		Min	M-A	M-A	M-A	OR	DR	TOT	PF	FD	11-	AS	10	31	BS	BA	+/-
24	Yvan Ouedraogo	T	18:36	1-5	0-0	0-0	4	0	4	1	0	2	0	0	0	0	1	-9
3	Cam Mack	G	31:27	5-12	1-5	2-2	0	4	4	3	3	13	3	5	3	1	0	-30
11	Dachon Burke	G	22:12	5-10	0-1	2-2	2	2	4	1	5	12	0	2	1	0	1	-29
22	Haanif Cheatham	G	14:45	0-2	0-0	0-0	0	0	0	2	0	0	1	0	0	0	0	-29
34	Thorir Thorbjarnarson	G	23:08	2-6	0-3	2-2	0	1	1	3	1	6	1	1	2	0	0	-35
1	Kevin Cross		16:26	1-6	0-4	2-2	0	5	5	3	1	4	5	2	0	0	0	-12
23	Jervay Green		26:17	8-12	2-5	0-0	1	6	7	0	2	18	2	1	0	0	0	7
30	Charlie Easley		14:46	2-5	1-3	2-2	0	2	2	0	1	7	3	1	1	0	0	8
25	Matej Kavas		21:23	2-6	1-4	1-3	0	3	3	1	2	6	0	0	0	0	0	9
0	Akol Arop		11:00	2-2	0-0	0-1	2	1	3	3	2	4	0	0	0	1	0	0
Tear	n						2	1	3			0		0				
Tota	ls			28-66	5-25	11-14	11	25	36	17	17	72	15	12	7	2	2	-24

	·												Te	echn	ical	Fou	ls::N	ONE		
owa	- 96		Re	cord: 1	7-7 (8-5)															
				FG	3P	FT	Re	bou	nds	Fo	uls	ΤP	AS		~=	Blo	cks	,	Shoo	ting
NO.	Name		Min	M-A	M-A	M-A	OR	DR	тот	PF	FD	IP	AS	10	51	BS	BA	+/-	1st FG%	
55	Luka Garza	С	26:39	9-13	2-4	2-3	2	6	8	2	5	22	2	2	2	1	0	33	3PT9	6
1	Joe Toussaint	G	23:29	3-5	0-1	0-0	0	1	1	2	3	6	3	1	2	0	0	32	FT%	
5	CJ Fredrick	G	29:05	2-9	2-6	0-0	1	2	3	2	0	6	3	1	1	0	0	32	2 nd FG%	
10	Joe Wieskamp	G	28:10	10-15	2-4	8-8	1	6	7	0	5	30	3	0	2	1	1	35	3PT%	6
30	Connor McCaffery	G	26:53	3-6	2-4	0-0	0	0	0	3	0	8	4	0	3	0	0	27	FT%	
15	Ryan Kriener		14:41	2-3	0-0	0-0	2	5	7	2	0	4	1	1	0	0	0	6	GM FG%	
4	Bakari Evelyn		16:31	1-7	1-4	2-2	1	1	2	4	1	5	2	1	0	0	1	-8	3PT9	6
35	Cordell Pemsl		11:35	1-1	0-0	1-2	1	3	4	0	2	3	1	1	1	0	0	-1	FT%	
13	Austin Ash		09:02	2-5	2-5	2-2	0	2	2	1	1	8	0	0	0	0	0	-8	Dea	d B
20	Riley Till		06:37	1-3	0-0	0-0	0	1	1	0	0	2	1	0	0	0	0	-12		
0	Michael Baer		03:39	0-1	0-0	0-0	1	0	1	1	0	0	0	0	0	0	0	-8		
24	Nicolas Hobbs		03:39	1-4	0-0	0-0	0	1	1	0	0	2	0	1	0	0	0	-8		
Tear	n						4	1	5			0		0						
Tota	ls			35-72	11-28	15-17	13	29	42	17	17	96	20	8	11	2	2	24		
							•						Te	chn	ical	Fou	ls::N	ONE		

		g,	
1 st F	G%	16-35	45.7%
3	PT%	5-16	31.3%
F	T%	4-5	80%
2 nd F	G%	19-37	51.4%
3	PT%	6-12	50.0%
F	T%	11-12	91.7%
GM F	G%	35-72	48.6%
3	PT%	11-28	39.3%
F	T%	15-17	88.2%
	Dead	Ball Rebo	unds: 1, 0

Shooting By Period

1st FG% 12.34 35.3%
3PT% 1-10 10.0%
FT% 5-5 100%
2nd FG% 16.32 50.0%
3PT% 4-15 26.7%
FT% 6-9 66.7%
GM FG% 28-66 42.4%
3PT% 5-25 20.0%
FT% 11-14 78.6%
Dead Bill Rebounds: 1.0
Dead Bill Rebounds: 1.0

	NEB	IOWA							
E			Points from	NEB	IOWA	Period b	v Pe	riod S	corina
	,	38 (2 nd 6:54)	Turriovers	10	19			2nd	TOT
Best Scoring Run	12(1st 5:41)	13(1st 16:28)	Paint	44	40				
Lead Changes		0	Second Chance	6	14	NEB	30	42	72
Times Tied		1	Fast Breaks	12	20	IOWA	41	55	96
Time with Lead	00:00	38:49	Bench	39	24	IOWA	41	55	96

Game 25 - Indiana 89, Iowa 77

lowa	- 77	Re	cord: 17	'-8 (8-6	i)													
			FG	3P	FT			nds	-	uls	TP	AS	то	ST	-	cks	+/-	ı
NO.	Name	Min	M-A	M-A	M-A	OR	DR	TOT	PF	FD			_	1	BS	BA		15
55	Luka Garza C	39:40	14-22	3-6	7-8	2	6	8	3	7	38	0	3	0	4	1	-9	11
1	Joe Toussaint G	16:12	1-3	0-0	1-1	1	0	1	2	3	3	5	5	1	0	1	-16	11
5	CJ Fredrick G	11:11	0-1	0-1	0-0	0	0	0	1	0	0	0	1	0	0	0	-10	2 ⁿ
10	Joe Wieskamp G	37:43	5-11	1-3	5-8	0	6	6	1	5	16	0	2	2	0	0	-10	
30	Connor McCaffery G	34:36	0-4	0-2	4-4	2	0	2	4	1	4	2	2	1	0	0	-1	
15	Ryan Kriener	18:27	3-4	0-0	0-0	0	3	3	4	0	6	0	1	0	1	1	-15	GI
4	Bakari Evelyn	27:28	3-5	0-1	3-4	0	2	2	2	2	9	1	4	1	0	1	2	11
20	Riley Till	09:33	0-1	0-0	0-0	1	1	2	4	0	0	0	0	0	0	1	0	1
13	Austin Ash	05:10	0-1	0-1	1-2	0	2	2	0	1	1	1	0	2	0	0	-1	-
Tear	n					1	1	2			0		1					
Tota	ls		26-52	4-14	21-27	7	21	28	22	19	77	9	19	7	5	5	-12	

,	Shootii	ng By Pe	eriod
-	1 st FG%	12-28	42.9%
9	3PT%	2-7	28.6%
6	FT%	8-11	72.7%
0	2 nd FG%	14-24	58.3%
0	3PT%	2-7	28.6%
1	FT%	13-16	81.3%
5	GM FG%	26-52	50.0%
2	3PT%	4-14	28.6%
)	FT%	21-27	77.8%
1	Dood	Dall Daha	undo: 2 C

/-		Shooti	ng By Pe	eriod
-	1 st	FG%	12-28	42.9%
9		3PT%	2-7	28.6%
6		FT%	8-11	72.7%
0	2 ^{no}	FG%	14-24	58.3%
0		3PT%	2-7	28.6%
1		FT%	13-16	81.3%
5	GN	IFG%	26-52	50.0%
2		3PT%	4-14	28.6%
)	П	FT%	21-27	77.8%

-/-		Shooti	ng By Pe	riod
	1 st	FG%	12-28	42.9%
9		3PT%	2-7	28.6%
16		FT%	8-11	72.7%
10	2 nd	FG%	14-24	58.3%
10		3PT%	2-7	28.6%
1		FT%	13-16	81.3%
15	GN	IFG%	26-52	50.0%
2	П	3PT%	4-14	28.6%

13	,,	5	2	,	,	J	-
_	TL				C	L off	14.00

Indiana - 89 Record: 16-8 (6-7)																		
				FG	3P	FT	Re	bou	ınds	Fo	uls	ΤP	AS	τ0	СТ	Blo	cks	
NO.	Name		Min	M-A	M-A	M-A	OR	DR	TOT	PF	FD	IP	AS	10	31	BS	BA	+/-
3	Justin Smith	F	31:31	1-5	0-0	4-6	4	3	7	2	3	6	1	1	0	0	1	2
4	Trayce Jackson-Davis	F	33:51	6-12	0-0	5-6	7	3	10	1	6	17	2	2	1	2	2	11
50	Joey Brunk	С	09:40	1-3	0-0	1-2	0	1	1	4	1	3	0	1	0	0	0	0
1	Aljami Durham	G	28:38	2-6	1-5	1-2	0	2	2	1	2	6	4	1	1	0	0	9
10	Rob Phinisee	G	26:15	4-9	2-3	2-2	0	2	2	4	1	12	5	5	3	0	0	-1
25	Race Thompson		24:44	4-6	0-0	2-5	0	4	4	2	3	10	0	2	4	2	0	16
11	Devonte Green		24:34	7-15	7-11	6-7	1	3	4	0	3	27	2	3	2	0	2	12
21	Jerome Hunter		08:29	1-2	1-2	0-0	0	4	4	3	1	3	0	1	0	0	0	10
20	De'Ron Davis		10:00	2-3	0-0	1-2	1	1	2	3	1	5	1	0	0	1	0	0
2	Armaan Franklin		02:18	0-0	0-0	0-0	0	0	0	0	0	0	1	0	0	0	0	1
Tear	n				•	•	3	0	3			0		1				
Tota	ıls			28-61	11-21	22-32	16	23	39	20	21	89	16	17	11	5	5	12
							_				_						ond.	

IOW IND 4 (1st 16:56) 20 (2nd 15:32)

Best Scoring Run 7(1st 1:21) 12(1st 9:48)

Time with Lead 03:42 35:03 Bench

Lead Changes

Shootii	ng By Pe	
1 st FG%	16-34	47.1%
3PT%	7-12	58.3%
FT%	10-17	58.8%
2 nd FG%	12-27	44.4%
3PT%	4-9	44.4%
FT%	12-15	80%
GM FG%	28-61	45.9%
3PT%	11-21	52.4%
FT%	22-32	68.8%
Dead	Ball Rebo	unds: 6, 0

Game 26 - Iowa 58, Minnesota 55

owa -	- 58		Re	cord: 18	-8 (9-6)	1												
				FG	3P	FT	Re	bou	ınds	Fo	uls	TP	AS	Τ0	CT.	Blo	cks	+/
NO.	Name		Min	M-A	M-A	M-A	OR	DR	TOT	PF	FD	IP	AS	10	31	BS	ВА	+/
15	Ryan Kriener	F	34:13	4-14	0-3	2-3	1	6	7	1	4	10	2	1	0	4	2	4
55	Luka Garza	С	27:39	11-21	1-3	1-3	4	4	8	5	3	24	1	3	2	1	3	12
1	Joe Toussaint	G	11:49	1-2	1-1	0-0	0	2	2	2	0	3	0	1	1	0	1	3
10	Joe Wieskamp	G	36:21	1-7	0-1	0-0	0	8	8	2	2	2	1	1	0	0	0	-
30	Connor McCaffery	G	38:57	1-5	1-3	3-4	1	3	4	1	5	6	7	0	1	0	1	3
4	Bakari Evelyn		29:14	2-4	1-2	2-2	1	1	2	3	1	7	3	3	1	0	0	0
35	Cordell Pemsl		17:08	3-3	0-0	0-2	1	2	3	2	2	6	0	0	0	1	0	-6
20	Riley Till		04:39	0-0	0-0	0-0	0	0	0	0	0	0	0	1	0	0	0	0
Tean	n						1	4	5			0		2				Τ
Tota	ls			23-56	4-13	8-14	9	30	39	16	17	58	14	12	5	6	7	3
Technical Fouls::NONE																		

./-	Shooti	ng By Pe	eriod
-/-	1 st FG%	12-26	46.2%
4	3PT%	1-6	16.7%
2	FT%	1-3	33.3%
3	2 nd FG%	11-30	36.7%
1	3PT%	3-7	42.9%
3	FT%	7-11	63.6%
)	GM FG%	23-56	41.1%
6	3PT%	4-13	30.8%
)	FT%	8-14	57.1%
	Dead	Ball Rebo	unds: 3, 0
•			

echnical	Fouls::NONE

26 32 58

31 24

Minne	sota - 55		Re	cord: 12	-12 (6-8	3)												
				FG	3P	FT	Re	bou	nds	Fo	uls	ΤP	۸.	то	ст	Blo	cks	+/-
NO.	Name		Min	M-A	M-A	M-A	OR	DR	TOT	PF	FD	11-	AS	10	31	BS	BA	+/-
30	Alihan Demir	F	23:18	2-7	0-1	1-2	1	8	9	5	1	5	2	2	0	0	1	-2
25	Daniel Oturu	С	36:23	6-13	0-1	3-7	2	4	6	3	8	15	0	4	1	3	2	-4
0	Payton Willis	G	34:14	3-9	2-7	0-0	0	1	1	3	0	8	4	0	2	0	0	-1
5	Marcus Carr	G	40:00	3-12	2-7	2-3	2	6	8	2	6	10	6	3	0	0	2	-3
22	Gabe Kalscheur	G	36:08	5-12	2-5	0-0	0	4	4	1	1	12	3	2	0	0	0	-6
1	Tre' Williams		07:34	0-1	0-0	0-0	0	1	1	1	0	0	0	0	0	1	-1	-2
35	Isaiah Ihnen		15:46	2-5	1-4	0-0	3	1	4	2	0	5	2	0	0	3	0	-1
21	Jarvis Omersa		04:33	0-0	0-0	0-0	1	0	1	0	0	0	0	0	0	0	0	1
42	Michael Hurt		02:04	0-0	0-0	0-0	0	0	0	0	0	0	0	0	0	0	0	3
Tean	n			•	•		3	2	5			0		2				
Tota	ls			21-59	7-25	6-12	12	27	39	17	16	55	17	13	3	7	6	-3
													Te	echr	ical	Foul	s::N	ONE

Shooti	ng By Pe	eriod
1st FG%	11-37	29.7%
3PT%	4-15	26.7%
FT%	5-8	62.5%
2 nd FG%	10-22	45.5%
3PT%	3-10	30.0%
FT%	1-4	25%
GM FG%	21-59	35.6%
3PT%	7-25	28.0%
FT%	6-12	50.0%
Dead	Ball Rebo	unds: 2, 0

	IOWA	MINN	Points from	IOWA	BAININI	l	
Biggest lead	8 (1st 17:32)	8 (1st 1:12)	Turnovers	IOWA	MINIM		Period b
	- (- ,	- \ /	Turriovers		9		
Best Scoring Run	11(2.000:02)	14(1"2:21)		32	20		IOWA
Lead Changes	2	2	Second Chance	8	15		IOWA
Times Tied	3	3	Fast Breaks	-1	15		MINN
Time with Lead	16:25	21:52	Bench	13	5		MIININ

Game 27 - Iowa 85, #25 Ohio State 76

| Points from | IOW | IND | Turnovers | 18 | 25 | Paint | 38 | 30 | Second Chance | 8 | 6 | Fast Breaks | 7 | 22 | Bench | 16 | 45 |

				FG	3P	FT	Re	bou	nds	Fo	uls	ΤP	40	то	СТ	Blo	cks	
NO.	Name		Min	M-A	M-A	M-A	OR	DR	TOT	PF	FD	IP	AS	10	31	BS	BA	+/-
24	Andre Wesson	F	32:20	4-6	1-2	0-0	0	2	2	5	0	9	5	1	1	1	0	-6
25	Kyle Young	F	25:11	2-4	0-0	4-4	6	1	7	3	2	8	1	2	0	0	1	-12
34	Kaleb Wesson	F	26:23	4-10	1-5	1-2	1	6	7	5	3	10	3	4	2	0	0	-8
1	Luther Muhammad	G	23:14	1-4	1-4	0-0	0	1	1	1	0	3	1	1	0	0	0	-13
13	CJ Walker	G	30:43	4-11	2-7	1-1	0	3	3	2	3	11	7	1	2	0	0	-5
4	Duane Washington Jr.		26:03	5-13	3-8	2-2	2	3	5	1	2	15	1	0	0	0	0	0
32	E.J. Liddell		26:21	5-11	0-1	7-9	3	5	8	3	6	17	0	2	0	2	1	2
10	Justin Ahrens		08:56	1-3	1-3	0-0	0	3	3	1	0	3	0	0	0	0	0	-4
0	Alonzo Gaffney		00:49	0-0	0-0	0-0	0	0	0	1	0	0	0	0	0	0	0	1
Tear	n		•	•	•		2	0	2			0		3				•
Tota	ls			26-62	9-30	15-18	14	24	38	22	16	76	18	14	5	3	2	-9

s	+/-	Sho	ooting By P	eriod
Α	+/-	1 st FG	% 14-32	43.8%
)	-6	3P1	Γ% 3-13	23.1%
	-12	FT9	6 4-4	100%
)	-8	2 nd FG	% 12-30	40.0%
)	-13	3P1	Γ% 6-17	35.3%
)	-5	FT ⁹	6 11-14	78.6%
)	0	GM FG	% 26-62	41.9%
	2	3P1	r% 9-30	30.0%
)	-4	FT9	6 15-18	83.3%
)	1	De	ead Ball Reb	ounds: 1, 0
,	-9			

Shooting By Period

1st F0% 18-29 62.1%
3PT% 6-14 42.9%
FT% 4-6 66.7%
2nd F0% 11-23 47.8%
FT% 13-19 68.4%
GM F0% 29-52 55.8%
3PT% 10-25 40.0%
FT% 17-25 80.0%
Deart Fall Rebrounds 2.0

				Iowa
	Shooti	ng By Pe	riod	
1 st	FG%	14-32	43.8%	NO.
	3PT%	3-13	23.1%	15
	FT%	4-4	100%	55
2 nd	FG%	12-30	40.0%	1
	3PT%	6-17	35.3%	10
	FT%	11-14	78.6%	30
GM	IFG%	26-62	41.9%	4
	3PT%	9-30	30.0%	35
	FT%	15-18	83.3%	20
_	Dead	Ball Rebo	unds: 1, 0	13
				Tear

Game 28	- #24	Michia	an Stat	te 78.	Iowa 70
<u> </u>				,	

				FG	3P	FT	Re	bou	nds	Fo	uls	ΤP	AS	τ0	СТ	Blo	cks	+/-
NO.	Name		Min	M-A	M-A	M-A	OR	DR	TOT	PF	FD	IP	AS	10	31	BS	BA	+/-
15	Ryan Kriener	F	18:10	7-12	2-4	2-2	2	5	7	5	1	18	0	1	1	1	0	2
55	Luka Garza	C	39:36	8-21	0-5	4-7	5	4	9	4	7	20	3	2	0	0	4	-4
1	Joe Toussaint	G :	22:28	2-5	1-2	0-0	2	1	3	4	2	5	3	2	0	1	0	1
10	Joe Wieskamp	G	33:57	1-8	0-5	2-2	3	2	5	2	1	4	0	2	1	0	0	-2
30	Connor McCaffery	G:	38:19	4-8	2-5	1-2	0	2	2	1	2	11	7	0	3	0	0	-6
4	Bakari Evelyn		26:55	3-7	1-5	2-2	1	2	3	3	1	9	1	3	0	0	0	-14
35	Cordell Pemsl		20:04	1-3	0-0	1-3	2	6	8	0	4	3	0	2	0	1	0	-11
20	Riley Till		00:19	0-0	0-0	0-0	0	0	0	2	0	0	0	0	0	0	0	-3
13	Austin Ash		00:12	0-1	0-1	0-0	0	0	0	0	0	0	0	0	0	0	0	-3
Tean	n						1	2	3			0		1				•
Tota	ls			26-65	6-27	12-18	16	24	40	21	18	70	14	13	5	3	4	-8

+/-	Shooti	ng By Pe	riod
+/-	1st FG%	14-32	43.8%
2	3PT%	3-12	25.0%
-4	FT%	2-5	40%
1	2 nd FG%	12-33	36.4%
-2	3PT%	3-15	20.0%
-6	FT%	10-13	76.9%
-14	GM FG%	26-65	40.0%
-11	3PT%	6-27	22.2%
-3	FT%	12-18	66.7%
-3	Dead	Ball Rebo	unds: 3, 0
0			

Michi	Michigan St 78 Record: 19-9 (11-6)																	
				FG	3P	FT	Re	bou	ınds	Fo	uls	TP	AS	Τ0	СТ	Blo	cks	+/-
NO.	Name		Min	M-A	M-A	M-A	OR	DR	TOT	PF	FD	IP	AS	10	31	BS	BA	+/-
11	Aaron Henry	F	32:49	5-10	1-4	6-8	0	6	6	2	4	17	4	1	1	0	0	10
23	Xavier Tillman	F	24:48	2-4	0-0	2-4	2	4	6	3	2	6	1	1	2	2	1	11
30	Marcus Bingham Jr.	F	13:21	2-2	0-0	0-0	0	0	0	2	1	4	2	1	1	2	0	-3
2	Rocket Watts	G	27:00	9-17	2-7	1-1	0	2	2	0	2	21	1	2	0	0	0	1
5	Cassius Winston	G	37:22	5-9	4-5	6-8	1	4	5	1	7	20	9	3	1	0	1	9
15	Thomas Kithier		10:34	1-2	0-0	0-0	1	2	3	4	1	2	0	1	0	0	0	4
44	Gabe Brown		09:27	0-2	0-2	0-0	0	1	1	0	0	0	0	0	0	0	0	-3
0	Kyle Ahrens		15:08	0-1	0-1	2-2	0	1	1	1	1	2	0	2	1	0	0	9
25	Malik Hall		21:16	2-5	0-1	0-0	1	5	6	2	2	4	1	0	0	0	1	3
3	Foster Loyer		02:38	0-0	0-0	0-0	0	0	0	1	0	0	1	0	0	0	0	-1
34	Julius Marble		05:37	1-2	0-0	0-0	1	0	1	2	1	2	0	0	0	0	0	0
Tear	eam						1	0	1			0		0				
Tota	tals			27-54	7-20	17-23	7	25	32	18	21	78	19	11	6	4	3	8

Shootii	ng By Pe	riod
1 st FG%	12-29	41.4%
3PT%	1-9	11.1%
FT%	2-3	66.7%
2 nd FG%	15-25	60.0%
3PT%	6-11	54.5%
FT%	15-20	75%
GM FG%	27-54	50.0%
3PT%	7-20	35.0%
FT%	17-23	73.9%
Dead	Ball Rebo	unds: 2,

							Teci	nnical	Fouls::	NOI
	lowa	MSU	Points from	lowa	MSU	Period	by D	ried C	corina	r
Biggest lead	10 (2 nd 17:29) 8 (2 nd 1:05)			18	17	renou	1st	2nd	TOT	ſ
Best Scoring Run	7(1 st 4:49) 9(2 nd 11:03)		Paint	34	34					ì
Lead Changes	. () =(=)		Second Chance	20	11	lowa	33	37	70	ì
Times Tied	4		Fast Breaks	0	24	MSU	27	51	78	ı
Time with Lead	27:22	07:59	Bench	12	10	MSU	21	51	76	i

Totals		29-52	10-25	17-25	5	24	29	16	22	85	18	10	6	2 3	9	
												Te	chn	ical I	Fouls::	NON
	OSU	IOW	Α	Points	from		osu	IOV	VΑ	De	viod	l by I	Dori	~4 C	coring	1
Biggest lead	0 (1st 20:00)	19 (1 st 1	0.00	Turno	_	13	19	_	Fe	iiiou	1:		2nd	TOT		
Best Scoring Run	6(2 nd 5:10)	12(1 st 14	1:16)	Paint			32	3	4	H				_		
Lead Changes		0			Second Chance		17	7	,	1	osu	3	5	41	76	
Times Tied		0		Fast B	reaks		4	11	0	.,	OWA	4	_	39	85	
Time with Lead	00:00	38:2	9	Bench			35	2	4	10	JVVA	4	٩	39	85	

NO. Name
15 Ryan Kriener
55 Luka Garza
1 Joe Toussaint
10 Joe Wieskamp
30 Connor McCaffery
35 Cordell Pemsl
4 Bakari Evelyn

osu	IOWA	Period b	y Pe	riod S	coring
13	19		1st	2nd	TOT
32	34	0011	0.5		70
17	7	OSU	35	41	76
4	10	10144	40	20	85
35	24	IOWA	46	39	85
	13 32 17 4	32 34 17 7 4 10	13 19 32 34 17 7 4 10	13 19 1st 0SU 35 4 10 10WA 46	13 19 32 34 17 7 4 10 IOWA 46 39

| Record: 19-8 (10-6) | Rebounds | Fouls | Fouls | Record: 19-8 (10-6) | Rebounds | Fouls | Rebounds | Fouls | Rebounds | Fouls | Rebounds | Fouls | Rebounds | Rebou

Game 29 - Iowa 77, #16 Penn State 68

Penn	St 68		Re	cord: 21	I-8 (11-7	7)															
				FG	3P	FT	Re	bοι	ınds	Fo	uls	TD	AS	τ0	СТ	Blo	cks	+/-	Shooti	ing By Pe	eriod
NO.	Name		Min	M-A	M-A	M-A	OR	DR	TOT	PF	FD	IP	AS	10	31	BS	BA	+/-	1st FG%	14-36	38.9%
1	Seth Lundy	F	26:10	7-16	5-12	0-0	1	3	4	2	2	19	0	0	2	1	0	-1	3PT%	5-14	35.7%
11	Lamar Stevens	F	36:16	8-18	1-3	3-5	2	8	10	2	5	20	2	3	1	1	2	-9	FT%	1-1	100%
21	John Harrar	F	17:11	1-2	0-0	2-4	4	4	8	1	3	4	0	2	0	0	1	-14	2 nd FG%	12-34	35.3%
2	Myles Dread	G	27:32	4-9	3-7	0-0	2	3	5	1	0	11	1	0	0	0	0	-5	3PT%	5-17	29.4%
5	Jamari Wheeler	G	16:40	0-1	0-1	0-0	3	3	6	4	0	0	2	1	0	0	0	-11	FT%	5-9	55.6%
0	Myreon Jones		23:12	2-9	0-3	0-0	0	1	1	1	0	4	1	2	1	1	2	-7	GM FG%	26-70	37.1%
12	Izaiah Brockington		15:17	0-5	0-1	0-0	0	1	1	0	0	0	3	0	0	0	1	-3	3PT%	10-31	32.3%
24	Mike Watkins		17:38	2-5	0-0	1-1	1	2	3	3	2	5	0	2	1	2	1	3	FT%	6-10	60.0%
4	Curtis Jones		19:32	2-5	1-4	0-0	0	1	1	1	0	5	4	0	1	0	0	1	Dead	Ball Rebo	unds: 2,
15	Trent Buttrick		00:32	0-0	0-0	0-0	0	0	0	0	0	0	0	0	0	0	0	1			
Tea	m						1	1	2			0		0		•					
Tota	de			26.70	10.31	6-10	1/	27	41	15	12	68	13	10	6	5	7	-0			

Tankainal Faula	·Wheeler 2 nd 12·57Wa	#:: ond 4.00

Iowa	- 77	Re	cord: 20	9 (11	7)																
			FG	3P	FT	FT Rebounds		Fo	uls	ΤP	40	то	СТ	Blo	cks	+/-	S	hootir	ng By Pe	riod	
NO.	Name	Min	M-A	M-A	M-A	OR	DR	TOT	PF	FD	IP	AS	10	31	BS	BA	+/-	1 st F	G%	14-38	36.89
55	Luka Garza C	35:16	11-28	1-4	2-4	7	10	17	2	4	25	1	1	0	4	2	6	3	PT%	5-12	41.79
1	Joe Toussaint G	16:22	1-5	0-0	0-0	0	0	0	1	1	2	8	1	2	0	2	9	F	T%	2-2	1009
5	CJ Fredrick G	32:29	4-8	2-4	0-0	0	2	2	3	0	10	3	0	0	1	0	11	2 nd F	G%	14-28	50.09
10	Joe Wieskamp G	35:27	3-10	1-4	6-6	1	5	6	0	2	13	1	2	0	0	1	11	3	PT%	2-5	40.09
30	Connor McCaffery G	28:09	2-2	2-2	0-1	0	2	2	3	2	6	4	0	1	0	0	7	F	Т%	12-15	809
4	Bakari Evelyn	20:07	1-4	1-2	4-4	0	1	1	1	2	7	4	2	1	0	0	-9	GM F	G%	28-66	42.49
15	Ryan Kriener	17:28	3-6	0-1	2-2	1	4	5	1	1	8	0	1	0	1	0	6	3	PT%	7-17	41.29
35	Cordell Pemsl	14:42	3-3	0-0	0-0	2	4	6	1	1	6	1	2	0	1	0	4	F	T%	14-17	82.49
Tea	Team					2	4	6			0		1		•				Dead I	Ball Rebo	unds: 1,
Tota	nis		28-66	7-17	14-17	13	32	45	12	13	77	22	10	4	7	5	9				

I	ec	hni	cal	Foul	ls::	NO

	PSU	IOWA	Points from	DCII	IOWA				
Biggest lead	0 (4810.40)	17 (2 nd 4:07)			-	Period b	y Pe	riod S	coring
	,	,	Turnovers	12	13		1st	2nd	TOT
Best Scoring Run 7(1st 10:42) 9(2nd 4:07)		Paint	30	38					
Lead Changes			Second Chance	10	12	PSU	34	34	68
Times Tied		2	Fast Breaks	19	21	IOWA	35	42	77
Time with Lead	13:31	25:16	Bench		21	IOWA	35	42	11

Game 30 - Purdue 77, Iowa 68

Purd	ie - 77	R	ecord: 16	5-14 (9-	10)																
			FG	3P	FT	Re	bou	nds	Fo	uls	ΤP	AS	τ0	от.	Blo	ocks	+/-		Shooti	ng By Pe	riod
NO.	Name	Min	M-A	M-A	M-A	OR	DR	TOT	PF	FD	IP	AS	10	31	BS	BA	+/-	1 st	FG%	17-35	48.6
12	Evan Boudreaux	33:38	4-12	2-4	4-4	7	7	14	1	4	14	3	1	0	0	3	7		3PT%	3-13	23.
50	Trevion Williams	21:45	4-13	0-0	1-2	4	4	8	3	1	9	1	3	0	0	3	19		FT%	5-6	83.3
2	Eric Hunter Jr. 0	32:40	5-12	2-8	7-8	1	1	2	2	6	19	3	2	3	0	0	8	2 ^{nc}	FG%	8-32	25.0
20	Nojel Eastern (25:54	1-1	0-0	0-0	3	-1	4	1	3	2	6	2	2	0	0	4		3PT%	5-14	35.
55	Sasha Stefanovic (15:50	2-4	2-4	0-0	0	3	3	3	0	6	3	2	1	0	0	4		FT%	14-16	87.
3	Jahaad Proctor	26:55	4-9	2-4	2-2	0	3	3	2	1	12	3	1	2	1	-1	8	GN	IFG%	25-67	37.
32	Matt Haarms	16:40	3-7	0-2	0-0	1	3	4	4	1	6	0	3	0	3	0	-7		3PT%	8-27	29.
1	Aaron Wheeler	07:57	2-5	0-2	0-0	1	1	2	3	0	4	0	0	0	0	0	-1		FT%	19-22	86.4
11	Isaiah Thompson	18:41	0-4	0-3	5-6	0	2	2	0	4	5	2	0	0	0	1	3	_	Dead	Ball Rebo	unds:
Tear	n					4	1	5			0		1		•						
Tota	ls		25-67	8-27	19-22	21	26	47	19	20	77	21	15	8	4	8	9	Ì			
_						_			_			Te			F	e··Ni	ONIE				

owa	- 68		Re	cord: 20	-10 (11	1-8)												
				FG	3P	FT	Re	bοι	ınds	Fo	uls	TP	AS	то	ст	Blo	cks	+/-
NO.	Name		Min	M-A	M-A	M-A	OR	DR	TOT	PF	FD	11-	AS	10	31	BS	BA	+/-
55	Luka Garza	С	38:29	9-17	2-5	6-8	5	7	12	3	9	26	1	4	4	4	1	-7
1	Joe Toussaint	G	14:54	1-2	0-1	2-2	0	3	3	4	2	4	4	3	0	0	0	-8
5	CJ Fredrick	G	34:53	2-7	2-5	2-2	1	0	1	1	1	8	5	0	0	0	2	-11
10	Joe Wieskamp	G	30:31	3-7	0-2	4-4	1	6	7	4	3	10	0	3	0	1	0	0
30	Connor McCaffery	G	27:44	2-8	2-8	0-0	0	3	3	4	1	6	3	2	2	0	0	-16
15	Ryan Kriener		22:35	3-9	2-5	1-2	0	2	2	3	1	9	0	2	1	3	1	4
4	Bakari Evelyn		24:30	1-5	0-4	2-2	0	1	1	0	1	4	4	1	0	0	0	-7
35	Cordell Pemsl		04:03	0-1	0-0	0-0	0	0	0	0	0	0	0	0	0	0	0	-3
20	Riley Till		02:21	0-0	0-0	1-2	1	0	1	1	1	1	0	0	0	0	0	3
Tear	n						2	1	3			0		0				
Tota	otals 21-56 8-3					18-22	10	23	33	21	19	68	17	15	7	8	4	-9
	Technical Fouls:Bench 1st 5:07																	

Shooting By Period											
1 st FG%	9-29	31.0%									
3PT%	3-16	18.8%									
FT%	4-6	66.7%									
2 nd FG%	12-27	44.4%									
3PT%	5-14	35.7%									
FT%	14-16	87.5%									
GM FG%	21-56	37.5%									
3PT%	8-30	26.7%									
FT%	18-22	81.8%									

								. 00.0	
	PUR	IOWA	Points from	DIID	IOWA	n · · · ·	_		
Biggest lead	21 (1 st 1:52)	1 (1 st 18:05)	Turnovers	25	10	Period b	1st	2nd	TOT
Best Scoring Run	9(1 st 1:52)	9(2 nd 17:34)	Paint	30	20		42	35	77
Lead Changes		2	Second Chance	20 9		PUR	42	35	//
Times Tied		0	Fast Breaks	12	11	IOWA	25	43	68
Time with Lead	39:15	00:29	Bench	27	14	IOWA	25	43	66



2019-20 Iowa Men's Basketball Combined Team Statistics In Conference games

Page 1/1 as of Mar 04, 2020

Game Records

Record	Overall	Home	Away	Neutral
ALL GAMES	11-8	9-1	2-6	0-1
CONFERENCE	11-8	9-1	2-6	0-1
NON-CONFERENCE	0-0	0-0	0-0	0-0

Score by Periods

4	Team	1st	2nd	ОТ	тот
l	lowa	676	771	0	1447
١	Opponents	707	715	0	1422

Team Box Score

No	No. Player				Tota		3-Poi	nt	F-Thre	ow		Rebo	ounds	;								
IVO.	riayei	GP-GS	MIN	AVG	FG-FGA	FG%	3FG-FGA	3FG%	FT-FTA	FT%	OFF	DEF	TOT	AVG	PF	DQ	Α	то	BLK	STL	PTS	AVG
55	GARZA, Luka	19-19	631:29	33.2	189-359	.526	27-80	.338	91-136	.669	72	113	185	9.7	56	1	20	38	34	18	496	26.1
10	WIESKAMP, Joe	19-19	649:04	34.2	93-218	.427	32-94	.340	74-85	.871	25	98	123	6.5	31	0	25	29	9	19	292	15.4
5	FREDRICK, CJ	14-14	416:41	29.8	46-106	.434	25-61	.410	18-21	.857	8	18	26	1.9	23	0	37	18	2	6	135	9.6
15	KRIENER, Ryan	19-5	391:00	20.6	60-119	.504	11-38	.289	22-28	.786	26	52	78	4.1	43	2	17	23	20	5	153	8.1
1	TOUSSAINT, Joe	19-17	372:13	19.6	43-115	.374	7-20	.350	23-28	.821	14	28	42	2.2	44	1	59	42	2	21	116	6.1
30	MCCAFFERY, Connor	19-19	600:37	31.6	31-100	.310	23-67	.343	21-28	.750	16	60	76	4.0	51	1	71	16	0	23	106	5.6
3	BOHANNON, Jordan	2-2	54:24	27.2	3-15	.200	2-8	.250	0-0	.000	0	5	5	2.5	5	0	13	1	0	0	8	4.0
4	EVELYN, Bakari	19-0	380:10	20.0	21-70	.300	11-45	.244	20-22	.909	7	23	30	1.6	37	0	47	26	2	4	73	3.8
35	PEMSL, Cordell	18-0	225:14	12.5	18-30	.600	1-4	.250	12-20	.600	16	45	61	3.4	16	0	25	19	6	6	49	2.7
13	ASH, Austin	6-0	18:49	3.1	3-10	.300	3-10	.300	3-4	.750	0	5	5	0.8	2	0	2	1	0	2	12	2.0
24	HOBBS, Nicolas	2-0	05:18	2.7	1-4	.250	0-0	.000	0-0	.000	0	1	1	0.5	0	0	0	1	0	0	2	1.0
20	TILL, Riley	12-0	49:09	4.1	2-6	.333	0-0	.000	1-2	.500	3	3	6	0.5	11	0	2	3	1	1	5	0.4
0	BAER, Michael	2-0	05:51	2.9	0-1	.000	0-0	.000	0-0	.000	1	0	1	0.5	1	0	0	0	0	0	0	0.0
Tea	im										29	38	67					10				
To	tal	19	3800		510-1153	.442	142-427	.333	285-374	.762	217	489	706	37.2	320	5	318	227	76	105	1447	76.2
Op	ponents	19	3800		509-1164	.437	160-485	.330	244-344	.709	219	472	691	36.4	348	9	315	219	77	114	1422	74.8

Team Statistics

	IOWA	OPF
Scoring	1447	1422
Points per game	76.2	74.8
Scoring margin	+1.3	-
Field goals-att	510-1153	509-1164
Field goal pct	.442	.437
3 point fg-att	142-427	160-485
3-point FG pct	.333	.330
3-pt FG made per game	7.5	8.4
Free throws-att	285-374	244-344
Free throw pct	.762	.709
F-Throws made per game	15.0	12.8
Rebounds	706	691
Rebounds per game	37.2	36.4
Rebounding margin	+0.8	-
Assists	318	315
Assists per game	16.7	16.6
Turnovers	227	219
Turnovers per game	11.9	11.5
Turnover margin	-0.4	-
Assist/turnover ratio	1.4	1.4
Steals	105	114
Steals per game	5.5	6.0
Blocks	76	77
Blocks per game	4.0	4.1
Winning streak	0	-
Home win streak	0	-
Attendance	131256	111269
Home games-Avg/Game	10-13126	8-13909
Neutral site-Avg/Game	-	1-7881

Team Results

ream Results				
Date	Opponent		Score	Att.
12/06/2019	at Michigan	L	91-103	12707
12/09/2019	Minnesota	w	72-52	10442
01/04/2020	vs Penn St.	L	86-89	7881
01/07/2020	at Nebraska	L	70-76	14722
01/10/2020	Maryland	w	67-49	11721
01/14/2020	at Northwestern	w	75-62	6023
01/17/2020	Michigan	w	90-83	14136
01/22/2020	Rutgers	w	85-80	10006
01/27/2020	Wisconsin	w	68-62	12566
01/30/2020	at Maryland	L	72-82	16369
02/02/2020	Illinois	w	72-65	15056
02/05/2020	at Purdue	L	68-104	14804
02/08/2020	Nebraska	w	96-72	15056
02/13/2020	at Indiana	L	77-89	17222
02/16/2020	at Minnesota	w	58-55	14625
02/20/2020	Ohio St.	w	85-76	14001
02/25/2020	at Michigan St.	L	70-78	14797
02/29/2020	Penn St.	W	77-68	15056
03/03/2020	Purdue	L	68-77	13216





2019-20 Iowa Men's Basketball Combined Team Statistics All games

Page 1/1 as of Mar 04, 2020

Game Records

Record	Overall	Home	Away	Neutral
ALL GAMES	20-10	14-2	4-6	2-2
CONFERENCE	11-8	9-1	2-6	0-1
NON-CONFERENCE	9-2	5-1	2-0	2-1

Score	by	Periods

	Team	1st	2nd	ОТ	тот
l	Iowa	1107	1227	0	2334
l	Opponents	1058	1105	0	2163

Team Box Score

N.a	Player				Tota	I	3-Poi	nt	F-Thr	ow		Reb	ounds									
NO.	Player	GP-GS	MIN	AVG	FG-FGA	FG%	3FG-FGA	3FG%	FT-FTA	FT%	OFF	DEF	TOT	AVG	PF	DQ	Α	то	BLK	STL	PTS	AVG
55	GARZA, Luka	30-30	952:24	31.7	275-509	.540	38-106	.358	124-192	.646	110	187	297	9.9	74	1	34	56	53	26	712	23.7
10	WIESKAMP, Joe	30-30	975:19	32.5	142-328	.433	51-147	.347	93-109	.853	44	139	183	6.1	43	0	46	48	15	32	428	14.3
5	FREDRICK, CJ	24-24	684:19	28.5	86-176	.489	46-99	.465	35-44	.795	16	30	46	1.9	40	0	66	31	5	17	253	10.5
3	BOHANNON, Jordan	10-6	250:06	25.0	25-84	.298	20-61	.328	18-18	1.000	1	15	16	1.6	17	0	33	11	0	8	88	8.8
15	KRIENER, Ryan	30-6	552:44	18.4	91-167	.545	15-45	.333	40-52	.769	43	82	125	4.2	57	2	26	38	24	10	237	7.9
1	TOUSSAINT, Joe	30-19	533:50	17.8	64-173	.370	9-33	.273	50-61	.820	20	41	61	2.0	61	1	88	60	2	36	187	6.2
30	MCCAFFERY, Connor	30-30	904:26	30.1	53-156	.340	31-95	.326	46-60	.767	20	99	119	4.0	77	2	116	26	3	35	183	6.1
2	NUNGE, Jack	5-5	88:20	17.7	12-33	.364	3-14	.214	3-4	.750	7	16	23	4.6	7	0	9	6	0	1	30	6.0
4	EVELYN, Bakari	30-0	547:11	18.2	31-96	.323	18-64	.281	27-31	.871	11	33	44	1.5	50	0	61	43	2	11	107	3.6
22	MCCAFFERY, Patrick	2-0	26:44	13.4	3-10	.300	0-4	.000	0-0	.000	2	3	5	2.5	2	0	1	0	0	1	6	3.0
35	PEMSL, Cordell	27-0	342:14	12.7	26-53	.491	1-4	.250	24-40	.600	22	64	86	3.2	29	0	34	24	9	8	77	2.9
13	ASH, Austin	9-0	24:60	2.8	3-12	.250	3-11	.273	3-4	.750	0	5	5	0.6	3	0	2	2	0	3	12	1.3
20	TILL, Riley	18-0	90:23	5.0	3-11	.273	0-0	.000	4-11	.364	6	8	14	0.8	15	0	4	4	5	3	10	0.6
0	BAER, Michael	4-0	13:57	3.5	1-2	.500	0-0	.000	0-2	.000	2	3	5	1.3	2	0	0	0	0	0	2	0.5
24	HOBBS, Nicolas	5-0	13:03	2.6	1-6	.167	0-1	.000	0-0	.000	0	1	1	0.2	1	0	0	2	0	0	2	0.4
Tea	am										44	56	100					14				
Tot	tal	30	6000		816-1816	.449	235-684	.344	467-628	.744	348	782	1130	37.7	478	6	520	365	118	191	2334	77.8
Op	ponents	30	6000		785-1834	.428	236-734	.322	357-490	.729	326	739	1065	35.5	570	13	458	379	113	186	2163	72.1

Team Statistics

	IOWA	OPF
Scoring	2334	2163
Points per game	77.8	72.1
Scoring margin	+5.7	-
Field goals-att	816-1816	785-1834
Field goal pct	.449	.428
3 point fg-att	235-684	236-734
3-point FG pct	.344	.322
3-pt FG made per game	7.8	7.9
Free throws-att	467-628	357-490
Free throw pct	.744	.729
F-Throws made per game	15.6	11.9
Rebounds	1130	1065
Rebounds per game	37.7	35.5
Rebounding margin	+2.2	-
Assists	520	458
Assists per game	17.3	15.3
Turnovers	365	379
Turnovers per game	12.2	12.6
Turnover margin	+0.5	-
Assist/turnover ratio	1.4	1.2
Steals	191	186
Steals per game	6.4	6.2
Blocks	118	113
Blocks per game	3.9	3.8
Winning streak	0	-
Home win streak	0	-
Attendance	197713	146497
Home games-Avg/Game	16-12357	10-14650
Neutral site-Avg/Game	-	4-6101

Team Results

Date	Opponent	Opponent		Att.
11/08/2019	SIUE	W	87-60	10300
11/11/2019	DePaul	L	78-93	9961
11/15/2019	Oral Roberts	w	87-74	11021
11/21/2019	North Florida	W	83-68	9389
11/24/2019	Cal Poly	w	85-59	10730
11/28/2019	vs Texas Tech	w	72-61	4855
11/29/2019	vs San Diego St.	L	73-83	4855
12/03/2019	at Syracuse	w	68-54	20844
12/06/2019	at Michigan	L	91-103	12707
12/09/2019	Minnesota	w	72-52	10442
12/12/2019	at Iowa St.	W	84-68	14384
12/21/2019	vs Cincinnati	W	77-70	6814
12/29/2019	Kennesaw St.	w	93-51	15056
01/04/2020	vs Penn St.	L	86-89	7881
01/07/2020	at Nebraska	L	70-76	14722
01/10/2020	Maryland	W	67-49	11721
01/14/2020	at Northwestern	w	75-62	6023
01/17/2020	Michigan	W	90-83	14136
01/22/2020	Rutgers	w	85-80	10006
01/27/2020	Wisconsin	W	68-62	12566
01/30/2020	at Maryland	L	72-82	16369
02/02/2020	Illinois	W	72-65	15056
02/05/2020	at Purdue	L	68-104	14804
02/08/2020	Nebraska	W	96-72	15056
02/13/2020	at Indiana	L	77-89	17222
02/16/2020	at Minnesota	W	58-55	14625
02/20/2020	Ohio St.	w	85-76	14001
02/25/2020	at Michigan St.	L	70-78	14797
02/29/2020	Penn St.	w	77-68	15056
03/03/2020	Purdue	L	68-77	13216

