
#### APRIL 14-16 | LINCOLN, NEB.



ESTABLISHED 1890 | 7 BIG TEN CHAMPIONSHIPS | 4 NCAA REGIONAL APPEARANCES | 1 COLLEGE WORLD SERIES APPEARANCE | 16 ALL-AMERICANS

2017 SCHEDULE				
<u>Date</u>	<u>Opponent</u>	<u>Time</u>		
Feb. 17	at South Florida	L, 4-9		
Feb. 18	at South Florida	W, 4-2		
Feb. 19	at South Florida	L, 0-6		
Feb. 22	Loras College	W, 8-1		
Feb. 24	^ vs. Alabama State	W, 9-2		
Feb. 25	^ vs. Alabama State	L, 3-4		
Feb. 26	^ vs. Morehead State	W, 14-7		
March 3	% vs. Hawai'i	W, 7-6		
March 4	% vs. Oral Roberts	W, 7-5		
March 5	% at Minnesota (BTN Plus)	L, 3-6		
March 7	Northern Illinois (BTN Plus)	W, 12-8		
March 10	! vs. Villanova	L, 1-10		
March 11	! vs. Bucknell	L, 1-7		
March 12	! vs. Lehigh	W, 15-7		
March 12	! vs. Lehigh	W, 8-3		
March 17	at Kansas State	L, 0-3		
March 18	at Kansas State	L, 4-5 (10)		
March 19	at Kansas State	W, 12-11 (10)		
March 22	Bradley (BTN Plus)	W, 12-1		
March 24	* Purdue (BTN Plus)	L, 0-2		
March 25	* Purdue (HAA)	W, 5-1		
March 26	* Purdue (HAA)	W, 7-2		
March 28	Grand View (BTN Plus)	W, 6-5		
March 31	UNLV (BTN Plus)	W, 3-0		
April 1	UNLV (BTN Plus)	W, 6-5		
April 1	UNLV (BTN Plus)	W, 7-6		
April 4	South Dakota State (BTN Plus)	W, 4-3		
April 7	* at Northwestern	W, 14-2		
April 8	* at Northwestern	L, 5-7		
April 9	* at Northwestern	L, 5-6		
April 11	Western Illinois (BTN Plus)	W, 4-1		
April 14	* at Nebraska	6:35 p.m.		
April 15	* at Nebraska	6:05 p.m.		
April 16	* at Nebraska (BTN)	2:02 p.m.		
April 19	at Bradley	7 p.m.		
April 21	* Rutgers (HAA)	6:05 p.m.		
April 22	* Rutgers (BTN)	6:05 p.m.		
April 23	* Rutgers (BTN Plus)	1:05 p.m.		
April 25 April 28	Milwaukee (BTN Plus) * Penn State (BTN Plus)	6:05 p.m.		
	* Penn State (BTN Plus)	6:05 p.m. 2:05 p.m.		
April 29 April 30	* Penn State (HAA)	2.03 p.m. 11:05 a.m.		
May 2	at Western Illinois	4 p.m.		
May 5	* at Michigan State (BTN Plus)	4 p.m. 2:05 p.m.		
May 6	* at Michigan State (BTN Plus)	12:05 p.m.		
May 7	* at Michigan State (BTN Plus)	12:05 p.m.		
May 12	* Ohio State (BTN Plus)	6:05 p.m.		
May 13	* Ohio Sate (BTN Plus)	2:05 p.m.		
May 14	* Ohio State (BTN Plus)	1:05 p.m.		
May 16	Nebraska Omaha (BTN Plus)	6:05 p.m.		
May 18	* at Illinois	6 p.m.		
May 19	* at Illinois	6 p.m.		
May 20	* at Illinois	1 p.m.		
May 24-28	@ at Big Ten Tournament	TBA		
June 2-4	NCAA Regionals	TBA		
· · · · ·	·····			

All times Central and subject to change | ^ Hoover Classic at Hoover, Ala. | ! Snowbird Baseball Classic (Port Charlotte, Fla.) | % DQ Classic (Minneapolis) | \* Big Ten Conference contest | @ Big Ten Tournament (Bloomington, Ind..) | Big Ten Network (BTN) | BTN Plus on BTN2Go (BTN Plus) | Hawkeye All-Access (HAA) |



The Hawkeyes are 9-2 over their last 11 games, which included a season-best eight-game winning streak from March 25-April 7. It was the second-longest winning streak of the Rick Heller era at Iowa.
Iowa has won three of its last four Big Ten series dating back to the 2016 season. The Hawkeyes dropped 2-of-3 games last weekend at Northwestern, snapping a streak of three straight series victories.

• lowa ranks in the top half of the Big Ten in hitting, fielding, and pitching. The Hawkeyes rank third in team batting average (.285) and fielding percentage (.981), and sixth in team ERA (4.10).

• Offensively, lowa ranks in the top four in the Big Ten in eight different statistical categories. The Hawkeyes are second in slugging percentage (.433), third in batting average (.285), hits (296), RBIs (179), total bases (450), and on-base percentage (.381), and fourth in runs (190) and doubles (60). Iowa is also fifth in home runs (28).

• Iowa is 11-1 at Duane Banks Field this season and 9-10 in games played away from Iowa City. Iowa is 3-7 in true road contests.

• Hawkeyes are leading the Big Ten in runs and doubles (Mason McCoy), home runs, RBIs, slugging percentage, and total bases (Jake Adams), and wins (Zach Daniels).

• In Big Ten play, lowa is leading the conference in hitting (.330) and fielding percentage (.991), and fourth in ERA (3.12).

• Sophomore Zach Daniels is the Big Ten wins leader and ranks fourth nationally with six victories in 2017. He is 6-2 with a 4.08 ERA in 13 relief appearances.

• Junior Jake Adams is leading the Big Ten and ranks fourth nationally with 13 home runs. He is the third Hawkeye since 2000 to hit 10 or more home runs in a season. The 13 blasts are the most by an lowa player since 2002.

• Adams is also in the top 16 nationally in RBIs and total bases. His 43 RBIs lead Big Ten and rank eighth in the NCAA, while his 87 total bases rank 16th.

• Follow the Hawkeyes on social media via Facebook/iowa baseball, Twitter/UIBaseball, and Instagram/ UIBaseball.







lowa native Rick Heller is entering his fourth season as head coach of the University of Iowa baseball program. Heller was tabbed as the 20th head coach in program history on July 12, 2013.

Heller, an Eldon, lowa, native, has been head coach at four institutions -- lowa (2014-present), Indiana State (2009-13), Northern lowa (1999-2009), and Upper lowa (1987-99) -- leading all four schools to NCAA postseason play. He is one of nine coaches all-time and one of five active coaches to lead three different Division I programs to NCAA Regional play.

In 2015, Heller guided the Hawkeyes to an at-large berth into NCAA Regional play and posted the school's first NCAA Tournament win since 1972. He led Indiana State to its first outright Missouri Valley Conference title in 2012, and Northern Iowa to the MVC title and into the NCAA Tournament in 2001, the first and only regional appearance for the Panthers as a Division I program.

Heller has rejuvenated the lowa program in just three seasons, going 101-67, making him the winningest coach in his first three seasons in school history. He is the first lowa coach to lead the program to the postseason in three consecutive years, he has coached at least one first-team All-Big Ten selection each season, and has 11 Major League Baseball Draft picks in three seasons -- the most in a three-year stretch since 1991-93.

The success has translated on the recruiting trail, where Heller has turned the Hawkeyes into a major player on the national recruiting scene. Iowa had the top-rated class in the Big Ten -- and 18th-best nationally -- in 2015, and the 2016 class was ranked third in the league.

In 30 seasons as a head coach, Heller owns a career record of 811-643-4. He is one of two lowa head coaches to lead the program to the NCAA Tournament.

#### **HELLER YEAR-BY-YEAR**

Year	School	Record	Pct.	2003	No. Iowa	27-28	.491
1988	Upper IA	7-30	.189	2004	No. Iowa	25-31	.446
1989	Upper IA	10-23	.303	2005	No. Iowa	26-28	.481
1990	Upper IA	19-17	.527	2006	No. Iowa	28-27	.509
1991	Upper IA	22-13	.629	2007	No. Iowa	23-28	.450
1992	Upper IA	23-16	.590	2008	No. Iowa	30-24	.556
1993	Upper IA	21-15-1	.581	2009	No. Iowa	23-26	.469
1994	Upper IA	21-18-1	.538	2010	Ind. State	35-19	.648
1995	Upper IA	31-13	.705	2011	Ind. State	29-28	.509
1996	Upper IA	37-14	.725	2012	Ind. State	41-19	.683
1997	Upper IA	30-14	.682	2013	Ind. State	26-25	.510
1998	Upper IA	38-8	.826	2014	lowa	30-23	.566
1999	Upper IA	30-15-1	.663	2015	lowa	41-18	.695
2000	No. Iowa	23-33	.411	2016	lowa	27-25	.519
2001	No. Iowa	35-28	.556	2017	lowa	20-11	
2002	No. Iowa	30-25-1	.545	' Totals	811-643-4	Ļ .	

#### THIS WEEK

The University of Iowa baseball team is on the road for a second straight Big Ten series, traveling to Lincoln for a three-game set against Nebraska at Hawks Field at Haymarket Park. Friday's series opener is set for 6:35 p.m. (CT), Saturday is 6:05 p.m., and Sunday's finale is 2 p.m.

#### GAME COVERAGE

• All three games will be carried on select stations around the state via the Hawkeye Radio Network and be streamed online via Hawkeye All-Access with Zach Mackey on the call.

• Select games will be available on AM-800 KXIC in lowa City and all three contests will be on WDBQ in Dubuque; Sunday's games will also be on KKFD in Fairfield.

• Friday and Saturday's games will be streamed via HuskerNSide on huskers.com.

• Sunday's game will be televised live to a

national audience on BTN and be available online via BTN2Go. Kevin Kugler and Danan Hughes will be on the call.

• Live statistics will be available at www.hawkeyesports.com and fans can follow the action via Twitter/UIBaseball.

#### **IOWA TIDBITS**

The Hawkeyes ran their midweek winning streak to 19 consecutive games dating back to the 2015 season with a 4-1 victory over Western Illinois on Tuesday. Iowa won the final four midweek games in 2015, went 9-0 in 2016, and is 6-0 this season.
Iowa will use the same rotation for a fourth straight weekend with Nick Gallagher taking the ball Friday, Ryan Erickson on Saturday, and Cole McDonald on Sunday.

Jake Adams hit .462 with two home runs and six RBIs in the three-game series at Northwestern.
The Hawkeyes have overcome deficits in 10 of

their 20 victories this season.
lowa hit two grand slams -- one from Tyler Cropley and one from Robert Neustrom -- in a 12-1 midweek victory over Bradley on March 22. It was the team's third grand slam of the season. The Hawkeyes have 28 home runs as a team, which are the fifth-most in the Big Ten.
The Hawkeyes have had 10 or more hits in 15 games this season and have scored 10 or more runs in six contests. Iowa has scored seven or

more runs in 13 games.

 lowa won its first 13 games when finishing with 10 or more hits before dropping back-to-back such games at Northwestern.

#### **NEBRASKA NOTABLES**

• The Huskers are 10-1-1 in their last 12 games to move to 20-11-1 on the season. Nebraska is 4-1-1 in Big Ten play with series victories at Indiana and over No. 24 Maryland.

• Nebraska is hitting .269 as a team to rank fifth in the Big Ten and it has two regulars hitting over .300. Scott Schreiber has a .306 average with eight doubles, three home runs, and 24 RBIs, while Angelo Altavilla is hitting .306 with nine doubles. Jake Meyers is 11-for-11 in steal attempts.

• On the mound, Nebraska is second in the league with a 3.19 team ERA. The Huskers have two shutouts, and Luis Alvarado and Chad Luensmann have five saves apiece.

• The Huskers will start RHP Jake Hohensee (4-2, 2.16 ERA) -- the reigning Big Ten Pitcher of the Week -- on Friday, Muscatine, Iowa, native RHP Derek Burkamper (2-2, 3.64 ERA) on Saturday, and lefty Jake Meyers (5-1, 2.25 ERA) on Sunday. • In 2015, Iowa defeated Burkamper in the series finale at Banks Field. The Hawkeyes roughed him up to the tune of five runs (four earned) on 10 hits over 4 1/3 innings in a 5-1 Iowa victory.

#### **SERIES RECORD**

• The Huskers lead the all-time series over lowa, 15-13. The two teams did not meet during the 2016 season.

• The Hawkeyes have won the last two series over Nebraska, taking 2-of-3 games in 2014 and sweeping the three game series in 2015. Both series were played in Iowa City.

• lowa last played in Lincoln in 2012 with the Huskers taking 2-of-3 games. The Hawkeyes have won six of the last seven games against Nebraska.

#### **INSIDE THE NUMBERS**

• lowa is out-scoring its opponents, 31-12, in the first inning this season. The Hawkeyes are 12-4 when scoring first.

• Over the first three innings, lowa is out-scoring its opposition, 80-41.

• The Hawkeyes are 15-0 when scoring six or more runs this season. Iowa is 5-11 when scoring five runs or less.

• Iowa is 11-5 when hitting a home run this season. The team is 7-2 when hitting two or more long balls.

• The Hawkeyes are 16-2 when leading after six innings, 16-1 after seven innings, and 17-1 after eight innings this season.

#### **HELLER WINS NO. 800**

UI head coach Rick Heller won the 800th game of his collegiate coaching career when the Hawkeyes swept a March 12 doubleheader over Lehigh at the Snowbird Baseball Classic.

#### **#SWINGFASTER**

The Hawkeyes are fifth in the Big Ten with 28 home runs this season. Nine different players have hit at least one home run.

• The 28 home runs are the most for the team in the Rick Heller era and the most for the Hawkeyes since 2010. Iowa hit 40 home runs in 2009.

• lowa had 26 home runs in 56 games during the 2016 season.

#### GOING, GOING...

Junior Jake Adams is leading the Big Ten with 13 home runs this season. Adams hit his 12th and





13th blasts in consecutive games at Northwestern. It was the second time this season Adams homered in two straight contests.

• The South Dakota native is tied for fourth nationally with 13 home runs. Eastern Kentucky's Ben Fisher is the national leader with 17 blasts. Adams' 13 home runs are the most by a

Hawkeye since Brad Carlson hit 16 in 2002. Just three lowa players have reached 10 home runs since 2002.

• Iowa is 9-2 when Adams hits a home run this season.

 Adams hit three home runs (and had seven RBIs) in Iowa's 12-11, 10-inning victory at Kansas State on March 19. Adams is the first Hawkeye since Jason White in 2007 to hit three home runs in the same game.

• Adams is one of five Big Ten players to hit three home runs in a game this season.

 lowa's single-season home run record is 22, set by John Knapp in 1986.

 Adams hit a school-record 25 home runs last year during his All-America season at DMACC. In two junior-college seasons, Adams hit 42 career home runs -- a school record.

#### **MORE THAN A HOME RUN HITTER**

Sure, Jake Adams has a Big Ten-best 13 home runs, but he's more than a home run hitter for the Hawkeyes. Adams has hit safely in 24 games, reached safely in 27 contests, and posted 15 multi-hit games. He ranks 11th in the Big Ten with a .341 batting average and 11th with a .421 on-base percentage.

#### **DEFENSE WINS**

The Hawkeyes are 17th nationally with a .981 team fielding percentage. Iowa has turned 32 double plays this season to rank 31st nationally. Junior Matt Hoeg hasn't committed an error in 57 chances at third base and Robert Neustrom has a 1.000 fielding percentage in right field. Senior shortstop Mason McCoy has three errors in 178 chances to anchor lowa's infield.

#### **COMEBACK KIDS**

The Hawkeyes have overcome deficits in 12 contests (10-2 record).

• lowa used a three-run bottom of the ninth to rally to defeat UNLV, 6-5, on April 1 in game one of a doubleheader. Chris Whelan had the gamewinning RBI single.

• The Hawkeyes scored three runs in the eighth to come-from-behind to beat UNLV in game two April 1. Mitchell Boe had a two-run double to tie the game and scored the game-winning run on a Mason McCoy ground ball.

 Iowa trailed South Dakota State, 3-2, in the seventh before Robert Neustrom had a two-run double to give the Hawkeyes a 4-3 lead.

#### **FLIP-FLOP**

Jake Adams and Robert Neustrom flip-flopped spots in Iowa's batting order after Purdue pitched

around Adams in the March 24 series opener. lowa is 9-2 since making the switch. • Adams is hitting .372 with five home runs, 13 runs, and 15 RBIs since moving to the three hole. Neustrom has a .304 average as lowa's cleanup hitter with eight RBIs.

#### **RBI KINGS**

Junior Jake Adams and sophomore Robert Neustrom both rank in the top three in the Big Ten in RBIs. Adams is the league leader with 43 RBIs; he has driven in at least one run in 20 games. Neustrom is third with 31 RBIs; he had the game-winning RBI double in Iowa's 4-3 win over South Dakota State on April 4.

· Adams drove in seven runs (on three home runs) in Iowa's 12-11 victory over Kansas State on March 19. It was Adams' second game with six or more RBIs this season. He ranks eighth nationally in RBIs.

• Iowa is 16-4 when Adams has at least one RBI. • Adams is on pace for 73 RBIs this season, which would be the sixth-most in a single-season in program history.

 Adams' 43 RBIs surpass last season's leader; Nick Roscetti had 39 RBIs to pace the team. Neustrom had a career-best four hits and five RBIs to complete lowa's doubleheader sweep of Lehigh on March 12. Neustrom has five games with three or more RBIs.

#### **CONSISTENT SOPHOMORE**

Sophomore Robert Neustrom has hit safely in all but four games this season (27-of-31 games). The outfielder opened the year with a careerbest 11-game hitting streak.

 Neustrom's 46 hits are third-most in the Big Ten and he is tied for the team lead with 15 multi-hit games. His .351 average is sixth in the conference and he has 18 runs and 31 RBIs. He has six games this season with two or more RBIs and has driven in at least one run in 17 games. lowa is 13-4 when Neustrom has at least one RBI. He tallied his first career four-hit game against Lehigh, finishing 4-for-5 with a career-best five RBIs.

• The Sioux City, Iowa native, has a career-best three home runs, including a three-run shot in Iowa's road loss at Minnesota and a grand slam against Bradley.

• Neustrom had 12 multi-hit games the entire 2016 season -- a season where he hit .307 as a true freshman.

#### **MCCOY: THE SHORTSTOP**

After being lowa's primary third baseman as a junior, Mason McCoy is back at his natural position at shortstop in 2017; he's comfortable and producing. The Illinois native ranks in the top seven in the Big Ten in seven offensive categories, including leading the conference in runs (32) and doubles (12).

• His 12 doubles match his 2016 production.

• McCoy has 14 multi-hit games this season and

#### **TEAM COMPARISON**

Below is a look at how lowa stacks up against this week's opponent in overall statistics.

Overall Record Home/Away/Neutral Conference Record vs. Top 25 Last 10 games	<b>IOWA</b> 20-11 11-1/3-7/6-3 3-3 0-0 8-2	<b>NEB</b> 20-11-1 10-3/7-2-1/3-6 4-1-1 3-4 8-1-1
Batting Avg.	.285	.269
Runs	190	166
Hits	296	292
2B-3B-HR	60-5-28	63-4-10
RBIs	179	143
ERA	4.10	3.19
Innings	274.2	284.2
Hits	273	260
Runs-Earned	143-125	119-101
ВВ-К	108-260	111-222
Fielding Pct.	.981	.978
Errors	23	27
Double Plays	32	34

#### 2017 B1G STANDINGS (As of April 12)

Team	B1G	Pct.	Overall	Pct.
Minnesota	6-0	1.000	20-8	.714
Nebraska	4-1-1	.750	20-11-1	.641
Michigan	6-3	.667	26-7	.788
Maryland	6-3	.667	21-11	.656
Purdue	5-4	.556	17-15	.531
Indiana	4-4-1	.500	16-13-2	.548
lowa	3-3	.500	20-11	.645
Michigan State	3-3	.500	18-10	.643
Ohio State	3-6	.333	14-19	.424
Northwestern	2-4	.333	12-20	.375
Illinois	1-5	.167	12-18	.400
Penn State	1-5	.167	11-20	.355
Rutgers	0-3	.000	11-18	.379

#### April 13-15 lahoma at Michigan

#### April 14-16

Purdue at Rutgers Ohio State at Michigan STate Northwestern at Illinois Minnesota at Indiana Penn State at Maryland lowa at Nebraska

#### April 18

Seton Hall at Rutgers Milwaukee at Northwestern Western Michigan at Illinois Michigan State at Michigan Ball State at Purdue Pittsburgh at Penn State South Dakota State at Minnesota Nebraska at Creighton

#### April 19

Rutgers at Seton Hall Purdue at Indiana State Maryland at William & Mary Butler at Indiana Northern Kentucky at Ohio State Iowa at Bradley

#### April 21-23

Michigan State at Maryland Indiana at Michigan Northwestern at Penn State UNCG at Ohio State Rutgers at Iowa Nebraska at Minnesota

#### April 25

Villanova at Rutgers Minnesota at NE Illinois Illinois at Bradley Maryland at James Madison Ball State at Indiana Milwaukee at Iowa Omaha at Nebraska



Twitter: @UIBaseball



#### UNIVERSITY OUICK FACTS

UNITERSTIT QUICKTACTS	
Location:	Iowa City, Iowa
Enrollment:	33,334
Founded:	1847
	Hawkeyes
Colors	Black and Gold
	Big Ten
National Affiliation	NCAA, Division I
President:	Bruce Harreld
Director of Athletics:	Gary A. Barta
Baseball Secretary:	Kendra Wieditz
Baseball Office	232 Carver-Hawkeye Arena
	Iowa City, Iowa 52242
	(319) 335-9389

#### **BASEBALL INFORMATION**

Head Coach	Rick Heller/4th season
Alma Mater/Year	Upper lowa/1986
Recruiting Coordinator	Marty Sutherland/4th season
Alma Mater/Year	Northern Iowa/2002
Pitching Coach	Scott Brickman/4th season
Alma Mater/Year	Northern Iowa/1998
Volunteer Assistant Coach (Hitting C	Coach) _ Sean Moore/1st season
Alma Mater/Year	University of Iowa/2015
Director of Baseball Operations	s Desi Druschel/3rd season
Alma Mater/Year	Mount Mercy/1998

#### **2017 TEAM INFORMATION**

2016 Record	30-26
Home	16-7
Away	7-15
Neutral	
Big Ten Record/Finish	12/12/t8th
Postseason	N/A

#### **2017 OUTLOOK**

Letterwinners Returning/Lost	17/17
Starters Returning/Lost	3+DH/5
Pitchers Returning/Lost	10/8
Newcomers	18

#### **STADIUM INFORMATION**

Home Facility	Duane Banks Field
Capacity	3,000
Opened	1974
Dimensions	329-373-395-373-329
Surface	AstroTurf

#### **MEDIA INFORMATION**

Associate SID/Baseball Contact	James Allan
Email	
Cell Phone	
Student Assistant/Secondary Co	ontact Austin Bramley
Email	austin-bramley@uiowa.edu
Cell Phone	(712) 298-1705
Athletic Communications Phone	e (319) 335-9411
Athletic Communications Fax	(319) 335-9417
Press Box Phone	(319) 335-9520
Website	hawkeyesports.com
Twitter	
Facebook:	facebook.com/iowabaseball
Instagram:	UIBaseball

has hit safely in 24 contests. He has scored at least one run in 20 games.

• He is seventh in the conference with a .347 batting average, ranks ninth in on-base percentage, and 13th in slugging percentage (.512). His 42 hits are tied for sixth-most in the Big Ten.

 McCoy was an Northwest League All-Star selection in both 2015 and 2016, playing for the La Crosse Loggers. • McCoy is one of the top all-around shortstops in the Big Ten. Iowa has had an all-conference selection at shortstop in each of Rick Heller's first three seasons. (Jake Yacinich, first-team, 2014; Nick Roscetti, thirdteam, 2015, first-team, 2016).

#### **IMPRESSIVE FRESHMAN**

As lowa's every day center fielder, freshman Ben Norman is tied for 12th in the Big Ten with a .333 batting average. The Des Moines, Iowa, native has 10 multi-hit games and has seven doubles.

 Norman is lowa's top base-stealing threat, swiping 10 bags in 12 chances this season. He is tied for eighth in the Big Ten.

• Norman went 4-for-6 with two runs and two RBIs at Kansas State, which included a game-winning RBI double in the 10th inning of Iowa's 12-11 extra inning win at Kansas State.

#### **OFFENSIVE TIDBITS**

• Junior Tyler Cropley has hit safely in six straight games and seven of the last eight contests. He has a .310 average during the stretch with nine hits, eight runs, and seven RBIs. Cropley has four doubles and two home runs during the eight games. He hit home runs in consecutive games at Northwestern on April 8-9. • Junior Chris Whelan is hitting .305 with 20 runs, 11 RBIs and 10 multi-hit games. As Iowa's leadoff hitter, Whelan is hitting .342 with 27 hits and 13 runs scored. • Sophomore Luke Farley is hitting .556 (5-of-9) as a pinch-hitter.

• lowa's 3-4-5 hitters are all hitting over .400 with runners in scoring position. Neustrom has a team-best .477 (21-of-44) clip, Ben Norman has a .407 (11-of-27) average, and Adams is hitting .404 (21-of-52). Adams has 14 two-out RBIs; Neustrom has 13.

#### B1G OVERALL STATS (As of 4/12)

Batting Average					
1.	Michigan State	.299			
2.	Michigan	.292			
3.	IOWA	.285			
ERA					
1.	Michigan	3.08			
2.	Nebraska	3.19			
3.	Michigan State	3.30			
6.	IOWA	4.10			
Fielding Percentage					
1.	Michigan	.983			
2.	Minnesota	.981			
3.	IOWA	.981			

#### **BALLS & STRIKES**

• The Hawkeyes are sixth in the Big Ten with a 4.10 team ERA. Iowa's staff ranks third in the league with 260 strikeouts, averaging 8.4 per game. Senior Ryan Erickson will make his fifth consecutive start this weekend at Nebraska. The southpaw is looking to regroup after lasting just three innings at Northwestern. Erickson is 0-1 with a 3.15 ERA since joining the starting rotation March 17 at Kansas State. He has allowed 21 hits over 20 innings and fanned 12. • Senior Josh Martsching didn't allow a hit or run in a four-appearance, six-inning stretch from March

24-April 4. Martsching is 0-0 with a 2.25 ERA in 12 appearances and is tied for the team lead with three saves.

• Sophomore Shane Ritter has allowed one run over his last eight appearances, spanning 9 2/3 innings. He has allowed six hits during the stretch and fanned 12. Ritter picked up his third save against Western Illinois on April 11.

#### MISSING HAWKEYES

The Hawkeyes have dealt with adversity on the mound for much of the 2017 season. Left-handed pitchers Kole Kampen and Nick Allgeyer have missed the entire season following Tommy John surgery, and junior C.J. Eldred had season-ending surgery for a partial repair of the UCL on March 15 after making just one start in 2017.

 Sophomore Derek Lieurance also hasn't logged an inning because of a season-ending injury.

 Iowa will be without redshirt freshman Kyle Shimp for at least four weeks after he was diagnosed with mono on April 11. The southpaw is one of the team's top bullpen arms; he is 3-0 with a 1.35 ERA this season.

#### JUNIOR NICK GALLAGHER...

• is 12-4 with a 2.36 ERA in 30 career appearances, including 16 starts. He has 117 strikeouts against 37 walks in 129 2/3 innings.

• is 4-1 with a 2.15 ERA in 2017 -- his ERA ranks fourth in the Big Ten. He has 41 strikeouts to rank eighth and his 46 innings are seventh despite him missing his March 17 start at Kansas State.

• in three starts since, Gallagher is 2-0 with a 0.00 ERA.

#### **B1G-ONLY OVERALL STATS (4/9)**

Batti	ng Average	
1.	IOWA	.330
2.	Michigan	.323
3.	Northwestern	.322
ERA		
1.	Nebraska	2.73
2.	Minnesota	3.00
3.	Maryland	3.08
4.	IOWA	3.12
Fieldi	ng Percentage	
1.	IOWA	.991
2.	Northwestern	.990
3.	Michigan	.987





2017 WEEKEND	IN ST	ATS																	
				В	ATTING	5							PIT	CHING			FI	ELDIN	G
SERIES	W-L	AVG	R	Н	2B	3B	HR	RBI	BB-SO	SB-A	ERA	IP	H	R-ER	BB-SO	BAA	PO-A	E	FLD
at South Florida	1-2	.179	8	17	2	1	3	8	11-39	3-4	4.68	25.0	26	17-13	11-21	.271	75-32	4	.964
at Hoover Classic	2-1	.307	26	31	10	0	3	23	22-12	5-5	4.00	27.0	29	13-12	11-21	.279	81-37	1	.992
at DQ Classic	2-1	.304	17	31	5	0	6	16	9-17	5-7	5.88	26.0	27	17-17	11-23	.281	78-40	1	.992
at Snowbird Classic	2-2	.321	25	44	9	0	1	23	23-28	3-8	6.00	36.0	45	27-24	13-40	.310	108-39	2	.987
at Kansas State	1-2	.226	16	24	2	0	4	15	12-17	0-0	5.86	27.2	36	19-18	13-21	.321	83-41	2	.984
Purdue	2-1	.351	12	33	6	2	0	12	8-13	3-7	1.67	27.0	22	5-5	10-30	.250	81-36	1	.992
UNLV	3-0	.263	16	26	11	1	1	13	10-13	4-4	2.00	27.0	24	11-6	10-20	.242	81-31	5	.957
at Northwestern	1-2	.312	24	34	7	0	5	23	20-21	5-8	4.68	25.0	27	15-13	8-20	.287	75-37	1	.991
at Nebraska																			
Rutgers																			
Penn State																			
at Michigan State																			
Ohio State																			
at Illinois																			
Midweek	6-0	.284	46	56	8	1	5	45	28-39	7-8	2.83	54.0	37	19-17	21-64	.192	162-49	6	.972

He has allowed 11 hits over 19 innings against Purdue, UNLV, and Northwestern with 15 strikeouts to four walks.

• has five quality starts in 2017 in games against South Florida, Alabama State, Hawai'i, UNLV, and Northwestern. He has logged at least seven innings in five of his seven starts.

• went a career-high eight innings in Iowa's 7-6 victory over Hawai'i at the DQ Classic. He had a season-high eight strikeouts (without walking a batter) in the game.

• tied for second in the Big Ten with eight victories as a sophomore, which were the sixth-most in a single-season in program history.

• was named to the 2016 Big Ten All-Tournament team after allowing one hit over six innings and fanning a career-high nine in a victory over Maryland.

#### **IOWA'S BACKBONE**

The Hawkeyes have been built on pitching and defense under UI head coach Rick Heller.

• lowa has ranked in the top 14 nationally in the nation in team fielding percentage in each of the past two years. The Hawkeyes have been in the top four in the Big Ten throughout Heller's tenure.

• Iowa has posted team ERA records in each of the past two seasons (2.95 in 2015, 3.56 in 2016). The Hawkeyes ranked in the top four in the conference in both seasons.

#### **TEAM CAPTAINS**

lowa's team captains for the 2017 season are seniors Josh Martsching, Mason McCoy, and Corbin Woods, and junior C.J. Eldred.

#### **BANKS MAGIC**

lowa has gone 44-11 at home since the start of the 2015 season. The Hawkeyes are 11-1 at home this season. The team went 17-3 in 2015 -- the most home victories since 1996 -- and followed it up with 16 home wins in 2016. Iowa has seven walk-off victories at Duane Banks Field since the start of 2015.

#### 30 X 3

The Hawkeyes have won 30 or more games in each of the past three seasons under UI head coach Rick Heller. Iowa won 41 games in 2015 en route to the program's first NCAA Regional appearance since 1990 before winning 30 games last season in a run to the Big Ten Tournament title game.

#### **#HELLERBALL**

• UI head coach Rick Heller is one of nine coaches alltime (one of four active) to lead three different NCAA Division I teams to regional play.

Heller recorded his 800th career win against Lehigh on March 12 at the Snowbird Classic in Florida.
Iowa ended the 2016 season with a 30-26 record, reaching the 30-win plateau for a third straight season

-- a first for the program since 1983-85.

• Heller is the winningest coach in his first three seasons in program history, winning 101 games.

• lowa has advanced to the Big Ten Tournament in three straight years for the first time in program history.

• Heller has coached at least one first-team All-Big Ten selection each season, and has 11 Major League Baseball Draft picks in three seasons -- the most in a three-year stretch since 1991-93.

• Iowa had a school-record six All-Big Ten selections in 2015. The Hawkeyes have had 13 All-Big Ten honorees in three seasons under Heller.

• lowa has posted winning streaks of nine games (in 2015) and seven games (in 2014) -- the longest streaks for the program since 2012.

#### **FOLLOW THE HAWKEYES**

lowa baseball fans can follow the Hawkeyes on Facebook/iowabaseball, Twitter: @UIBaseball, and Instagram/UIBaseball in addition to coverage on hawkeyesports.com.

#### 2017 QUALITY STARTS LOG

#### C.J. Eldred (1)

at South Florida - 6 IP, 3 H, 1 ER, 4 K, 0 BB

#### Nick Gallagher (5)

at South Florida - 7 IP, 5 H, 1 ER, 4 K, 1 BB vs. Alabama State - 7 IP, 7 H, 2 R, 7 K, 2 BB vs. Hawai'i - 7 IP, 7 H, 3 ER, 8 K, 0 BB vs. UNLV - 7 IP, 3 H, 0 R, 6 K, 0 BB at Northwestern - 7 IP, 3 H, 0 R, 5 K, 2 BB

#### Cole McDonald (1)

vs. Bucknell - 6.1 IP, 3 ER, 5 H, 5 K, 2 BB

#### **IOWA IN-SEASON ACCOLADES**

#### Jake Adams

Big Ten Player of the Week - March 6 DQ Classic All-Tournament Team

#### Zach Daniels

Big Ten Pitcher of the Week - March 27

#### Matt Hoeg

DQ Classic All-Tournament Team

#### Mason McCoy

Big Ten Player of the Week - Feb. 27

#### Robert Neustrom

DQ Classic All-Tournament Team



# **1 MASON McCOY**

Sr. • SS • 6-0 • 182 Washington, Ill. • Illinois Central CC • Washington HS

GHS	<b>AB:</b> 7, vs. Air Force, 4/13/16 <b>H:</b> 5, vs. Air Force, 4/13/16
H-NER	<b>R:</b> 4, vs. Northwestern College, 3/8/16
REF	<b>2B:</b> 2, vs. Air Force, 4/13/16
E	<b>3B:</b> 1, 3X, last at South Florida, 2/17/17
	HR: 1, 4X, last at Northwestern, 4/7/17
	<b>RBIs:</b> 6, vs. Air Force, 4/14/16
	<b>BB:</b> 2, 6X, last vs. Lehigh, 3/12/17

**SB:** 2, 2X, last at Penn State, 5/20/16

Date Teb 17 Teb 18 Teb 19 Teb 22	Opponent at South Florida	Pos		#1 N	lcCo	y, Ma	son -	31 g	ames	(All	game	(e)									
eb 17 eb 18 eb 19	at South Florida	Pos						-		`	9	3)									
eb 18 eb 19			AB	Ŗ	Н	RBI	2B	3B	HR	BB	SB			SAC		GDP	ĸ	PO	A	Ę	A
eb 19		*ss	4	1	3	Q	0	1	0	0	0	0	0	0	0	0	0	3	5	1	.7
-eb 19	at South Florida	*ss	3	1	1	1	0	0	1	1	0	0	0	0	0	0	2	2	5	0	.5
-oh 22	at South Florida	*ss	4	0	0	0	0	0	0	0	0	0	0	0	0	0	0	0	3	0	.3
60 22	LORAS COLLEGE	*ss	4	2	1	1	0	0	0	1	1	0	0	0	0	0	0	2	0	0	.3
eb 24	vs Alabama State	*ss	4	2	2	0	1	0	0	1	0	0	0	0	0	0	0	3	4	0	.3
eb 25	vs Alabama State	*ss	4	1	2	1	1	0	0	1	1	0	0	0	0	0	0	3	3	0	
eb 26	vs Morehead State	*ss	4	1	2	4	1	0	0	0	0	0	1	0	0	0	0	1	5	1	.4
Mar 03	vs Hawaii	*ss	5	1	2	0	1	0	0	0	0	0	0	0	0	0	0	1	1	0	.4
Mar 04	vs Oral Roberts	*ss	5	0	0	0	0	0	0	0	0	1	0	0	0	1	1	1	5	0	
Mar 05	at Minnesota	*ss	3	1	1	0	0	0	0	1	0	0	0	0	0	0	0	2	3	0	
Mar 07	NORTHERN ILLINOIS	*SS	5	3	2	0	1	Ó	Ó	1	Ó	Ó	0	Ó	0	0	0	0	0	Ó	
Mar 10	vs Villanova	*ss	4	Ó	0	0	0	Ó	Ó	0	Ó	Ó	0	Ó	Ó	0	2	2	2	Ó	
Mar 11	vs Bucknell	*ss	2	Õ	1	1	1	Õ	Õ	1	Õ	Õ	Õ	1	1	Õ	ō	3	6	Õ	
Mar 12	vs Lehigh-1	*ss	4	3	2	2	1	Ō	Õ	2	Ō	Õ	Ō	Ó	Ó	1	Õ	Ž	6	Õ	
Mar 12	vs Lehigh-2	*ss	4	Ž	2	1	1	Õ	Õ	2	1	Õ	Õ	Õ	Õ	Ó	Õ	4	Ž	Õ	
Mar 17	at Kansas State	*ss	4	ō	3	Ó	Ó	Õ	Ō	Ō	Ó	Õ	Ō	Õ	Ō	Õ	Õ	2	4	Õ	
Mar 18	at Kansas State	*ss	5	1	1	Õ	Õ	Õ	Õ	Õ	Õ	Õ	Õ	Õ	Õ	Õ	Õ	4	6	Õ	
Mar 19	at Kansas State	ph	ĭ	Ó	Ó	ŏ	ŏ	ŏ	Ŏ	Ŏ	Ŏ	Ŏ	Ŏ	Ŏ	Ŏ	ŏ	Ĭ	Ó	Ŏ	Ŏ	
Mar 22	BRADLEY	*ss	à	ž	ĭ	ĭ	ŏ	ŏ	ŏ	ĭ	ŏ	ŏ	ŏ	ŏ	ŏ	ŏ	Ó	Ž	3	ŏ	
Mar 24	PURDUE	*ss	3	ō	2	ó	ŏ	ŏ	ŏ	1	ŏ	ŏ	ŏ	ŏ	ŏ	ŏ	ŏ	4	ž	ŏ	
Mar 25	PURDUE	*ss	Ă	ž	3	ŏ	ŏ	ŏ	ŏ	ò	ĭ	ŏ	ŏ	ŏ	ŏ	ŏ	ň	1	2	ŏ	- 3
Mar 26	PURDUE	*SS	3	2	1	ŏ	1	ŏ	ŏ	1	Ó	ŏ	ŏ	ŏ	ŏ	ŏ	1	4	3	ŏ	
Mar 28	GRAND VIEW	*SS	4	1	ó	ŏ	ó	ŏ	ŏ	ó	ŏ	ŏ	ŏ	ŏ	ŏ	ŏ	ó	3	ĕ	ŏ	
Mar 31	UNLV	*SS	3	6	ő	ő	ň	ň	ŏ	1	ŏ	ŏ	ŏ	ŏ	ŏ	ŏ	ŏ	2		ŏ	
Apr 01	UNLV-1	*SS	4	ň	1	ŏ	ň	ň	ň	Ó	ŏ	ŏ	ŏ	ŏ	ŏ	ň	ň	2	5 3	ň	
Apr 01	UNLV-2	*SS	5	ő	6	1	ŏ	ŏ	ŏ	ŏ	ŏ	ŏ	ŏ	ŏ	ŏ	1	0	2	1	1	
Apr 04	SOUTH DAKOTA STA	*SS	3	1	1	6	1	0	0	0	Ő	ŏ	Ő	ŏ	ŏ	6	1	2	1	ó	
Apr 04	at Northwestern	\$5 *SS	4	2	2	1	1	ŏ	1	1	Ő	Ő	Ő	Ő	Ő	Ő	1	4	6	Ő	
Apr 08	at Northwestern	\$5 *SS	5	1	1	4	0	0			0	0	0	ő	0	1	0	4	3	ŏ	
100 Vpr 00	at Northwestern		D A	1	2	0	1	0	Ő	1	0	1	0	0	0	0	0		3	0	
Apr 09	at Northwestern	*SS	4		2	0		0	0				0	0	0	0	0	4	4		.,
Apr 11	WESTERN ILLINOIS	*SS	121	32	42	17	12	- 0	2	17	0	2	- 0	- 0	- 0	4	9		106	0	
Fotals		30gs	121	32	42	17	12	1	2	17	4	2	1	1	1	4	9	09	100	3	

On base pct. .429 • Slugging pct. .512

#### SEASON HIGHLIGHTS

• Leads the Big Ten in runs (32) and doubles (12)... tied for sixth in hits, seventh in batting average, ninth in on-base percentage, 10th in total bases, and 13th in slugging percentage

- Has hit safely in 24 games, including 14 multi-hit (10 two-hit, four three-hit) contests... reached base safely in 25 contests
- Has started 30 of 31 games at shortstop
- Big Ten Player of the Week on Feb. 27
- Missed his first game as a Hawkeye in the series finale at Kansas State (3/9)
- One of four lowa team captains
- Two-time Northwoods League All-Star
- Started 56 games in 2016, primarily at third base


CAREE	R STATS	5												
YEAR	AVG.	G-GS	AB	R	н	2B	3B	HR	RBIS	BB	HBP	SO	SB-A	
2016	.291	56-56	223	37	65	12	2	2	34	24	3	48	7-11	
2017	.347	31-30	121	32	42	12	1	2	17	17	1	9	4-6	
TOTALS	.311	87-86	344	69	107	24	3	4	51	41	4	57	11-17	





# **2** ZACH DANIELS

#### So. • RHP • 5-11 • 166 Robins, Iowa • Cedar Rapids Kennedy HS



			:	#2 D	aniel	s, Za	<b>ch -</b> 1	13 app	bearar	nces	(All g	ames)								
Date Feb 17	Opponent at South Florida	GS	<b>IР</b> 0.2	H 3	R ⊿	ER 4	BB 2	so	2B	3B 1	HR	WP	BK	HBP	IBB	Score 4-9	<b>W-L</b> 0-1	Sv	ERA 54.00	NP 30
Feb 22	LORAS COLLEGE		1.0	ŏ	Ö	Ō	1	3	ŏ	Ó	ŏ	ŏ	ŏ	ŏ	ŏ	8-1	0-1	ŏ	21.60	21
Feb 26	vs Morehead State		3.0	Ž	Õ	Õ	Ó	1	Ō	Õ	Õ	Õ	Ō	Ō	Õ	14-7	1-1	Õ	7.71	37
Mar 03	vs Hawaii		1.0	4	3	3	1	1	0	0	0	0	0	0	0	7-6	1-1	0	11.12	33
Mar 05	at Minnesota		2.1	2	0	0	1	2	0	0	0	1	0	0	0	3-6	1-1	0	7.88	31
Mar 12	vs Lehigh-2		3.0	1	0	0	1	4	0	0	0	0	0	0	0	8-3	2-1	0	5.73	43
Mar 18	at Kansas State		1.1	2	1	1	2	0	0	0	0	0	0	0	0	4-5	2-1	0	5.84	38
Mar 22	BRADLEY		2.0	1	0	0	1	5	0	0	0	0	0	0	0	12-1	3-1	0	5.02	39
Mar 25	PURDUE		3.2	2	0	0	2	4	1	0	0	0	0	0	0	5-1	4-1	0	4.00	49
Mar 28	GRAND VIEW		2.2	0	0	0	0	3	0	0	0	0	0	0	0	6-5	5-1	0	3.48	27
Apr 01	UNLV-1		2.1	3	2	2	0	2	0	0	2	0	0	0	0	6-5	6-1	0	3.91	29
Apr 04	SOUTH DAKOTA STA		3.0	1	1	1	0	3	0	0	1	0	0	0	0	4-3	6-1	0	3.81	35
Apr 08	at Northwestern		2.2	4	2	2	0	3	0	0	0	0	0	2	0	5-7	6-2	0	4.08	39
Totals		0	28.2	25	13	13	11	31	1	1	3	1	0	2	0	86-59	6-2	0	4.08	-



AB: 4, 9X, last vs. Minnesota, 5/25/16

H: 3, vs. Savannah State, 5/13/16

R: 2, 4X, vs. Maryland, 5/28/16

2B: 1, 2X, last at Minnesota, 4/1/16

3B: N/A

HR: N/A

RBIs: 4, vs. Northwestern College, 3/8/16

BB: 3, vs. Maryland, 5/28/16

SB: 1, 6X, last vs. at Western Illinois, 5/17/16

PITCHING

IP: 3.2, vs. Purdue, 3/25/17

H: 4, vs. Hawaii, 3/3/17

R: 4, AT SOUTH FLORIDA, 2/17/17

ER: 4, AT SOUTH FLORIDA, 2/17/17

SO: 5, vs. Bradley, 3/22/17

BB: 2, 3X, LAST VS. PURDUE, 3/22/17

#### SEASON HIGHLIGHTS

**2017 GAME-BY-GAME STATS** 

- Focusing solely on pitching after being a two-way player as a freshman
- Leading the Big Ten with six victories... ranks fourth nationally in the category
- Big Ten Pitcher of the Week March 27

• Tallied his sixth win, going 2 1/3 innings against UNLV (4/1)... recorded his fifth win, tossing 2 2/3 perfect innings, fanning three, against Grand View (3/28)... picked up his fourth win, going a career-long 3 2/3 shutout innings against Purdue (3/25)... allowed just two hits and fanned four... tallied his third win of the season against Bradley (3/22), tossing two shutout innings, allowing one hit and fanning a career-high five... earned the win against Lehigh (3/12), pitching three shutout innings, allowing one hit and fanning four... tallied his first win, scattering two hits over three shutout innings against Morehead State (2/26).

CAREEL	R STAT	5												
YEAR	ERA	W-L	APP	GS	CG	SHO	sv	IP	н	R	ER	BB	so	
2016	1.50	1-1	16	0	0	0	5	18.0	14	3	3	4	15	
2017	4.08	6-2	13	0	0	0	0	28.2	25	13	13	11	31	
TOTALS	3.09	7-3	29	0	0	0	5	46.2	39	16	16	15	46	





# **3 MATT HOEG**



H: 2, 6X, LAST AT NORTHWESTERN, 4/7/17
R: 3, 2X, LAST VS. ORAL ROBERTS, 3/4/17
2B: 2, VS. MOREHEAD STATE, 2/26/17
3B: 1, VS. LORAS COLLEGE, 2/22/17
HR: 1, VS. ORAL ROBERTS, 3/4/17
RBIS: 3, VS. LORAS COLLEGE, 3/4/17
BB: 2, 2X, LAST VS. UNLV, 3/31/17

SB: N/A

#### SEASON HIGHLIGHTS

- Started 26 games... 25 at third base and one as designated hitter.
- Has hit safely in 15 games with six multi-hit contests -- all two-hit games
- Had his third multi-RBI game of the season against Western Illinois, finishing 1-for-2 with a double and two RBIs
- Named to DQ Classic All-Tournament team after hitting .300 with three runs scored
- Hit his first collegiate home run against Oral Roberts (3/4)
- Junior-college All-American at Iowa Western Community College

CAREEP	R STATS	5												
YEAR	AVG.	G-GS	AB	R	н	2B	3B	HR	RBIS	BB	HBP	SO	SB-A	
2017	.247	30-26	89	13	22	7	1	1	13	12	1	24	0-3	
TOTALS	.247	30-26	89	13	22	7	1	1	13	12	1	24	0-3	

#### Jr. • IF • 6-1 • 196 Waukee, Iowa • Iowa Western CC • Waukee HS

201	7 GAME-BY-0	GAME	ST,	AT	5																
				#3	Hoe	g, Ma	tt - 3(	0 gan	nes (	All ga	ames)	)									
Date Feb 17	Opponent at South Florida	Pos *3b	<b>АВ</b> 4	<b>R</b> 0	н 1	rbi 1	<b>2B</b> 0	3B 0	hr 0	<b>вв</b> 0	<b>SB</b> 0	1	0	sac 0	0	GDP 0	<b>к</b> 3	<b>РО</b> 0	<b>A</b> 1	Е 0	Avg .250
Feb 19 Feb 22	at South Florida LORAS COLLEGE	ph/3b *3b	2	0	0	0	0	0	0	0	0	0	0	0	0	0	1 0	1	1	0	.167 .222
Feb 24 Feb 25	vs Alabama State vs Alabama State	*3b ph/3b	4	1	2	1 0	1 0	0	0	1	0	0	0	0	0	0	0	0	3 0	0	.308 .357
Feb 26 Mar 03	vs Morehead State vs Hawaii	*3b *3b	5 4	3 0	2	0	2 0	0	0	0	0	0	0	0	0	0	0	0	6 3	0	.368 .348
Mar 04 Mar 05	vs Oral Roberts at Minnesota	*3b *3b	3	3 0	2	1 0	0	0	1	1	0	0	0	0	0	0	0	1	3	0	.385 .345
Mar 07 Mar 10	NORTHERN ILLINOIS vs Villanova	*3b *3b/of	4	1	0	0	0	0	0	1	0	0	0	0	0	0	1	1 0	0	0	.303 .306
Mar 11 Mar 12	vs Bucknell vs Lehigh-1	*3b *3b/of	5 1	0	2	0	0	0	0	0	0	0	0	0	0	0	2 0	1	1	0	.317 .310
Mar 12 Mar 17	vs Lehigh-2 at Kansas State	*3b *3b	4	0	1	0	0	0	0	0	0	0	0	0	0	0	3	1	2	0	.304 .280
Mar 18 Mar 19	at Kansas State at Kansas State	3b *3b	0	0	0	0	0	0	0	0	0	0	0	0	0	0	0	0	0	0	.280 .278
Mar 22 Mar 24	BRADLEY PURDUE	*3b *3b	2	1	0	1	0	0	0	0	0	0	1	0	0	0	0	0	1	0	.268 .250
Mar 25 Mar 26	PURDUE	*3b *3b	3	0	2	1	0	0	0	0	0	0	0	0	1	0	0	0	2	0	.270 .254
Mar 28 Mar 31	GRAND VIEW	*3b *3b	2	0	1	0	0	0	0	2	0	0	0	0	0	0	0	0	0	0	.261
Apr 01 Apr 01	UNLV-1 UNLV-2	*3b 3b	3	0	0	0	0	0	0	0	0	0	0	0	0	0	1	0	0	0	.247 .257
Apr 04 Apr 07	SOUTH DAKOTA STA at Northwestern	*3b *3b	4	2	0	0	0	0	0	0	0	0	0	0	0	0	2	1	1	0	.244
Apr 08 Apr 09	at Northwestern	*3b *dh *2b	4	0	0	0	0	0	0	0	0	0	0	0	0	0	2	0	3	0	.247
Apr 11 Totals	WESTERN ILLINOIS	*3b 26gs	89	13	22	13	7	1	1	12	0	3	0	0	2	1	24	12	45	0	<u>.247</u> .247

On base pct. .337 • Slugging pct. .382





# 4 MITCHELL BOE

So. • IF • 5-10 • 175 Naperville, Ill. • Joilet Catholic HS

> AB R 0 Н RBI 2B

34234

3

4

2422

3

5

3

000 000 0

4

424

<u>92</u>

0 0 0 00000 Õ

Ó

0

000

Õ

#4 Boe, Mitchell - 31 games (All games)

3B 0 0 0 0 HR BB SB CS HBP SAC

00000

ñ

000

0

ŏ

0

000

0000

00000

0000

0000

0

Ó

0

0

00000 00000

000

Õ 0 0

0

000000 0000 00000 000

000

00 0

0000

0 0 0

ŏ Ŏ

Õ

Õ Õ

Õ

0

0

000 ŏ ŏ

0000

Õ

00000

0000000

00000000

0

ŏ

0000

0000000

021

0000

1000000

Õ

ŏ

00020020000

000002300

0

0

ñ

0 Õ

00 0 0

000

Ō Õ

ñ

000 000

ΰ

6 3

0 ŏ

0

0

Õ

00000

0

Ō

**2017 GAME-BY-GAME STATS** 

Opponent at South Florida at South Florida at South Florida LORAS COLLEGE

vs Alabama State vs Alabama State vs Morehead State

vs Hawaii vs Oral Roberts at Minnesota NORTHERN ILLINOIS

NORTHERN ILLINOIS vs Villanova vs Bucknell vs Lehigh-2 at Kansas State at Kansas State at Kansas State BRADLEY PURDUE PURDUE PURDUE PURDUE GRAND VIEW UNLV-1 UNLV-2 SOUTH DAKOTA STA at Northwestern

at Northwestern at Northwestern

at Northwestern WESTERN ILLINOIS

On base pct. .351 • Slugging pct. .315

Feb 17 Feb 18 Feb 29 Feb 22 Feb 26 Feb 26 Feb 26 Feb 26 Mar 03 Mar 04 Mar 05 Mar 07 Mar 04 Mar 05 Mar 07 Mar 07 Mar 10 Mar 11 Mar 12 Mar 13 Mar 14 Mar 12 Mar 17 Mar 18 Mar 19 Mar 24 Mar 26 Mar 26 Mar 26 Mar 26 Mar 26 Mar 26 Mar 27 Mar 10 Ma

2	
SHE	AB: 5, 2X, last at Kansas State, 3/19/17
H	HITS: 3, AT OHIO STATE, 5/7/16
XXX	RUNS: 3, 2X, last at Ohio State, 5/7/16
AR	2B: 1, 6X, last vs. UNLV, 4/1/17
	3B: 1, vs. UNLV, 3/31/17
	HR: N/A
	RBIs: 3, vs. UNLV, 4/1/17
	BB: 4, vs. Air Force, 4/13/16
	SB: 1, 5X, last at Northwestern, 4/8/17

#### SEASON HIGHLIGHTS

Started 29 games -- all at second base

- Has 17 walks -- second-most on the team
- Reached safely in a career-best 14 games from Feb. 19-March 17

• Hit .500 with three doubles and a triple, four runs, and five RBIs against UNLV (3/31-4/1)... went 2-for-4 with two doubles, two runs and two RBIs in game two... had a gametying two-run double in bottom of ninth inning and scored game-winning run... went 2-for-4 with a career-high three RBIs in game three, which included a game-tying two-run double in eighth... score go-ahead run in eighth

CAREE	R STATS													
YEAR	AVG.	G-GS	AB	R	н	2B	3B	HR	RBIS	BB	HBP	SO	SB-A	
2016	.190	33-18	58	12	11	1	0	0	4	13	0	13	2.2	
2017	.239	31-29	92	16	22	5	1	0	14	17	0	12	3-3	
TOTALS	.220	64-47	150	28	33	6	1	0	18	30	0	25	5-5	





#### TYLER CROPLEY 5

Jr. • C • 5-11 • 1185 McCook Lake, S.D. • Iowa Western CC • Bishop Heelan HS

00000

0000

0 0 0 0 0 0 Ó 0

Ó

00000 Ċ

0

ŏ

Ŏ

0

ŏ

ŏ

Ó 0 0

0

00000

12

CS HBP

0

000

0

000

00000

Ŏ Ő Ŏ ŏ Ŏ Õ

0

000 Ó

000

ŏ

000

0020

0 0

Ó Ó Ó

000 000

0 0 Ó 0000 0

0

> 0 0

000

000

ŏ Ŏ

000 000

000

Ó 0

0

0

ŏ

ŏ 02

0 0 002 687 Ŏ

800

98

14 10 000

000

020 14 8 7 030

1000000

22 244 24

0000

303030

40

0

0

0

Avg .0000 .0000 .2011 .1744 .167 .1433 .1299 .1299 .1291 .188 .1111 .1055 .1194 .2003 .1924 .2000 .2022 .2007 .2200 .2199 .2222 .2222

SAC

000

ŏ ŏ ŏ ŏ

000

000

0

0000

ŏ

Ŏ

00000

000

Ó

Ó

0

Õ

0

#5 Cropley, Tyler - 31 games (All games)

2B 3B 0 0 0 0 HR BB SB

000000

Ŏ 0000000 000

0

00000

0020 0000000

1

000000

0000

RBI

0000 00000

1

00000 00000

002

0

0020001220

н 0

0

0

0

0

Ó

3 0

0

2

AB: 5, vs. Loras College, 2/22/17	
H: 3, vs. Purdue, 3/24/17	
R: 2, 5X, last vs. Western Illinois, 4/11/17	
2B: 2, vs. UNLV, 3/31/17	

- 3B: 1, vs. PUDUE, 3/24/17
- HR: 1, 4X, LAST AT NORTHWESTERN, 4/9/17
- RBIs: 4, vs. Bradley, 3/22/17
- BB: 2, AT NORHTWESTERN, 4/7/17
- SB: 2, vs. UNLV, 4/1/17

#### SEASON HIGHLIGHTS

- lowa's primary starting catcher... has started 29-of-31 games behind the plate
- Hit safely in six straight contests and seven of the last eight games... hitting .310 during the stretch with four doubles, two home runs, eight runs, and seven RBIs

**2017 GAME-BY-GAME STATS** 

AB Ŗ

343

5

Δ

ŏ

2

4

4

ż

99 21 22 16

002 0

0

00000 0

ŏ

Ő

000

0

0222

Pos

\*C \*C \*C \*C \*C \*C \*C \*C

\*C \*C

C \*C \*C \*C \*C \*C \*C

\*C \*C

29gs

Opponent at South Florida at South Florida at South Florida LORAS COLLEGE

vs Alabama State vs Alabama State vs Morehead State vs Hawaii

vs Villanova

vs Bucknell

vs Lehigh-1 vs Lehigh-2

vs Lenign-2 at Kansas State at Kansas State at Kansas State BRADLEY PURDUE PURDUE PURDUE GRAND VIEW

at Northwestern at Northwestern

UNLV UNLV-1 UNLV-2 SOUTH DAKOTA STA

at Northwestern WESTERN ILLINOIS

On base pct. .319 • Slugging pct. .404

vs Oral Roberts at Minnesota NORTHERN ILLINOIS

Feb 17 Feb 17 Feb 18 Feb 29 Feb 24 Feb 25 Feb 26 Feb 26 Feb 26 Feb 26 Feb 26 Feb 26 Mar 03 Mar 04 Mar 05 Mar 07 Mar 01 Mar 01 Mar 02 Mar 07 Mar 01 Mar 12 Ma

- Hit a home run in back-to-back games at Northwestern, giving him four for the year, second-most on the team.
- Had a career-high three hits, finishing 3-for-4 with a triple in series opener against Purdue (3/24)
- Hit his first career home run -- a two-run shot -- in game two at Kansas State (3/18)
- First-team all-region selection at Iowa Western CC in 2016

CAREE	R STATS	5												
YEAR	AVG.	G-GS	AB	R	н	2B	3B	HR	RBIS	BB	HBP	SO	SB-A	
2017	.222	31-29	99	21	22	4	1	4	16	12	2	22	2-4	
TOTALS	.222	31-29	99	21	22	4	1	4	16	12	2	22	2-4	





# **6** JUSTIN JENKINS

#### Fr. • OF • 5-10 • 196 Terre Haute, Ind. • Terre Haute South HS



201	7 GAME-BY-G	AME	ST	A	5																
			#	¢6 Je	nkir	ıs, Ju	stin -	21 g	ames	s (All	game	es)									
Date Feb 17 Feb 18 Feb 22 Feb 22 Feb 24 Feb 26 Mar 07 Mar 12 Mar 12 Mar 12 Mar 12 Mar 12 Mar 25 Mar 26 Mar 25 Mar 26 Mar 28 Mar 31 Apr 04 Apr 04 Apr 08	Opponent at South Florida at South Florida LORAS COLLEGE vs Alabama State vs Morehead State NORTHERN ILLINOIS vs Villanova vs Lehigh-1 vs Lehigh-1 vs Lehigh-2 at Kansas State PURDUE PURDUE PURDUE GRAND VIEW UNLV SOUTH DAKOTA STA at Northwestern at Northwestern	Pos of of *of of of ph of of of of of of of of of of of of of	# AB 2 0 1 0 2 1 0 1 2 1 0 1 2 1 0 0 1 0 0 1 0 0 1 0 0 0 1 0 0 1 0 0 0 1 0 0 0 1 0 0 0 1 0 0 0 0 1 0	R 0 0 0 0 0 0 0 0 0 0 0 0 0 0 0 0 0 0 0	H 0 0 0 0 0 0 0 0 0 0 0 0 0 0 0 0 0 0 0	RBI 0 0 0 0 0 0 0 0 0 0 0 0 0 0 0 0 0 0 0	2B 0 0 0 0 0 0 0 0 0 0 0 0 0 0 0 0 0 0 0	3B 0 0 0 0 0 0 0 0 0 0 0 0 0 0 0 0 0 0 0	HR 0 0 0 0 0 0 0 0 0 0 0 0 0 0 0 0 0 0 0	<b>BB</b> 1 0 1 0 0 0 0 0 0 0 0 0 0 0 0 0 0 0 0	SB 0 0 0 0 0 0 0 0 0 0 0 0 0 0 0 0 0 0 0	<b>cs</b> 0 0 0 0 0 0 0 0 0 0 0 0 0 0 0 0 0 0 0	HBP 0 0 0 0 0 0 0 0 0 0 0 0 0 0 0 0 0 0 0	SAC 0 0 0 0 0 0 0 0 0 0 0 0 0 0 0 0 0 0 0	SF 000000000000000000000000000000000000	GDP 0 0 0 0 0 0 0 0 0 0 0 0 0 0 0 0 0 0 0	<b>K</b> 1000000000000000000000000000000000000	<b>PO</b> 4 0 1 0 0 1 0 1 2 2 1 1 0 1 0	A 1 0 0 0 0 0 0 0 0 0 0 0 0 0 0 0 0 0 0	E 0 0 0 0 0 0 0 0 0 0 0 0 0 0 0 0 0 0 0	Avg .000 .000 .000 .000 .000 .143 .143 .143 .143 .182 .250 .214 .200 .214 .200 .200 .200 .188 .188
Apr 09 Apr 11 Totals	at Northwestern WESTERN ILLINOIS	pr of 4gs	0 0 16	0	0	0 0 3	0	0	0	0 0 3	1 0 1	0	0	0	0	0	0 0 5	0 0 16	0 2	0	.188 <u>.188</u> .188

On base pct. .364 • Slugging pct. .250

H: 1, 3X, last vs. Purdue, 3/25/17 R: 2, vs. Lehigh, 3/12/17

2B: 1, vs. Lehigh, 3/12/17

3B: N/A

HR: N/A

RBIs: 2, vs. Purdue, 3/25/17

BB: 1, 3X, LAST VS. LEHIGH

SB: 1, AT NORTHWESTERN, 4/9/17

#### SEASON HIGHLIGHTS

• Has appeared in 21 games, primarily as a defensive replacement

• Went 1-for-1 with two RBIs and a run scored in game two win over Purdue (3/25)... had game-tying sacrifice fly and had an RBI single in Iowa's eighth-inning rally

CAREER	R STATS	5												
YEAR	AVG.	G-GS	AB	R	н	2B	3B	HR	RBIS	BB	HBP	SO	SB-A	
2017	.188	21-4	16	4	3	1	0	0	3	3	2	5	1-1	
TOTALS	.188	21-4	16	4	3	1	0	0	3	3	2	5	1-1	





# **GRANT JUDKINS**

# 

AB: 4, 3X, LAST VS. GRAND VIEW, 3/28/17 H: 2, 2X, LAST VS. PURDUE, 3/24/17 R: 1, 2X, last at. Kansas State, 3/18/17 2B: N/A 3B: N/A HR: N/A RBIs: 3, vs. Northing Illinois, 3/7/17 BB: 3, vs. Bucknell, 3/11/17 SB: N/A PITCHING IP: 4.0, vs. Lehigh, 3/12/17 H: 5, 2X, LAST AT KANSAS STATE, 3/19/17 R: 5, vs. Northern Illinois, 3/7/17 ER: 5, vs. Northern Illinois, 3/7/17 SO: 5, 2X, LAST VS. LEHIGH, 3/12/17 BB: 2, vs. Northern Illinois, 3/7/17

#### **2017 GAME-BY-GAME STATS**

Fr. • RHP/IF • 6-3 • 207

Pella, Iowa • Pella HS

#### #7 Judkins, Grant - 16 games (All games) Opponent at South Florida vs Alabama State at Minnesota NORTHERN ILLINOIS vs Villanova Pos AB R 0 H 0 RBI 2B 3B HR BB SB 0 0 0 0 0 0 0 0 0 0 CS HBP SAC SF GDF Feb 19 Feb 24 Mar 05 Mar 07 Mar 10 Mar 11 Mar 12 Mar 12 Mar 17 Mar 18 Mar 24 Mar 25 Mar 26 Mar 28 .000 .500 .200 .333 .364 .333 .250 .211 .190 .240 .250 .258 .229 .237 .231 .231 0 000 000 000 000 000 0 0 0 0 02 30 000 000 Ŏ 0 ŏ Ŏ Ŏ 20 0 0 0 vs Villanova vs Bucknell vs Lehigh-2 at Kansas State at Kansas State PURDUE PURDUE PURDUE GRAND VIEW UNU V1 Õ 0 0 Ő 00000 3 20 0 Ŏ 000 0 00000 0000 0 32 0 0 0 0 0 0 4 000 0 0 0 000 000 000 0 2 00000 0 0 0 0 0 Õ 0 0 0000 Apr 01 Apr 01 UNLV-1 UNLV-2 3 000 0 000 0 0 000 000 000 0 000 Ó ph 12gs Apr 09 Totals at Northwestern 30

On base pct. .400 • Slugging pct. .231

#### #7 Judkins, Grant - 8 appearances (All games)

Date	Opponent	GS	IP	н	R	ER	BB	SO	2B	3B	HR	WP	BK	HBP	IBB	Score	W-L	Sv	ERA	NP
Feb 19	at South Florida		1.0	2	1	1	1	0	0	0	0	0	0	0	0	0-6	0-0	0	9.00	17
Feb 22	LORAS COLLEGE	*	3.0	1	0	0	1	4	1	0	0	0	0	0	0	8-1	1-0	0	2.25	46
Mar 07	NORTHERN ILLINOIS	*	3.0	5	5	5	2	5	0	0	0	0	0	0	0	12-8	1-0	0	7.71	62
Mar 12	vs Lehigh-2	*	4.0	3	1	1	1	5	1	0	0	1	0	2	0	8-3	1-0	0	5.73	69
Mar 19	at Kansas State		1.0	5	4	4	0	0	0	1	2	0	0	0	0	12-11	1-0	0	8.25	27
Mar 22	BRADLEY	*	3.0	1	1	1	1	3	1	0	0	1	0	1	0	12-1	1-0	0	7.20	46
Mar 28	GRAND VIEW	*	2.0	3	3	2	1	3	0	0	0	0	1	2	0	6-5	1-0	0	7.41	45
Apr 11	WESTERN ILLINOIS		2.0	4	1	1	1	1	0	0	0	1	0	0	0	4-1	1-0	0	7.11	33
Totals		5	19.0	24	16	15	8	21	3	1	2	3	1	5	0	62-36	1-0	0	7.11	-

#### SEASON HIGHLIGHTS

- Started 12 games as designated hitter, hitting for himself as a pitcher in three starts
- Went 2-for-4 with three RBIs in a win over Northern Illinois (3/7)... recorded his first career hit -- a pinch-hit single -- against Alabama State (2/24)
- Earned a win in his first career start... tossed three shutout innings, allowing one hit and fanning four against Loras (2/22)
- Rated as the eight-best freshman in the Big Ten by Baseball America.

CAREER	R STATS	5											
YEAR	AVG.	G-GS	AB	R	н	2B	3B	HR	RBIS	BB	HBP	SO	SB-A
2017	.231	16-12	39	2	9	0	0	0	5	8	3	9	0-2
TOTALS	.231	16-12	39	2	9	0	0	0	5	8	3	9	0-2
YEAR	ERA	W-L	APP	GS	CG	SHO	sv	IP	н	R	ER	BB	SO
2017	7.11	1-0	8	5	0	0	0	19.0	24	16	15	8	21
TOTALS	7.11	1-0	8	5	0	0	0	19.0	24	16	15	8	21



Twitter: @UIBaseball



Facebook: iowabaseball

# 8 LUKE FARLEY

#### So. • OF • 6-0 • 212 Denver, Iowa • Waterloo Columbus HS

#### **2017 GAME-BY-GAME STATS**

				#8 F	arle	ey, Lu	<b>ke -</b> 1	6 ga	mes	(All g	ames	5)									
Date Feb 19	Opponent at South Florida	Pos *dh	<b>АВ</b> 2	<b>R</b> 0	Н 0	RBI 0	<b>2B</b> 0	3B 0	HR 0	<b>BB</b> ()	<b>SB</b> 0	cs 0	HBP 0	SAC	SF 0	GDP 0	<b>к</b> 2	<b>PO</b>	<b>A</b> 0	E 0	Avg .000
Feb 22	LORAS COLLEGE	ph	ō	Ŏ	Ŏ	Ŏ	Ŏ	Ŏ	Ŏ	Ĭ	Ŏ	Ĭ	Ŏ	Ŏ	Ŏ	Ŏ	ō	Ŏ	Ŏ	Ŏ	.000
Feb 24	vs Alabama State	ph	1	0	1	0	0	0	0	0	0	0	0	0	0	0	0	0	0	0	.333
Feb 25	vs Alabama State	ph	1	0	Q	0	0	0	0	0	0	0	0	0	0	0	1	0	0	0	.250
Mar 10	vs Villanova	ph	1	0	1	0	0	0	0	0	0	0	0	0	0	0	0	0	0	0	.400
Mar 11	vs Bucknell	ph *dh	1	0	0	0	0	0	0	0	0	0	0	0	0	0	0	0	0	0	.333
Mar 12	vs Lehigh-1	*dh	3	1	0	0	0	0	0	1	0	0	1	0	0	0	2	0	0	0	.222
Mar 22	BRADLÉY	ph/dh	1	0	1	0	0	0	0	1	0	0	0	0	0	0	0	0	0	0	.300
Mar 25	PURDUE	ph	1	0	1	1	1	0	0	0	0	0	0	0	0	0	0	0	0	0	.364
Mar 26	PURDUE	ph *of	0	0	0	0	0	0	0	1	0	0	0	0	0	0	0	0	0	0	.364
Mar 28	GRAND VIEW	*of	3	0	1	0	0	0	0	0	0	0	0	0	0	0	1	0	0	0	.357
Mar 31	UNLV	*dh	4	0	0	0	0	0	0	0	0	0	0	0	0	0	2	0	0	0	.278
Apr 01	UNLV-1	ph	1	0	1	0	0	0	0	0	0	0	0	0	0	0	0	0	0	0	.316
Apr 01	UNLV-2	*dh	3	1	1	0	0	0	0	1	1	0	0	0	0	0	1	0	0	0	.318
Apr 04	SOUTH DAKOTA STA	*dh	3	0	0	0	0	0	0	1	0	0	0	0	0	0	2	0	0	0	.280
Apr 08	at Northwestern	ph	2	0	0	0	0	0	0	0	0	0	0	0	0	0		0	0	0	.259
Totals		6ġs	27	2	7	1	1	0	0	6	1	1	1	0	0	0	12	0	0	0	.259

On base pct. .412 • Slugging pct. .296

 AB: 4, vs. UNLV, 3/31/17

 H: 2, 2X, Last vs. Northwestern College, 3/8/16

 R: 2, 3X, Last vs. Northwestern College, 3/8/16

 R: 2, 3X, Last vs. Purdue, 3/25/17

 3B: N/A

 HR: 1, vs. Michigan, 4/23/16

 RBIs: 4, vs. Northwestern College, 3/8/16

 BB: 2, 2X, vs. Michigan, 4/24/16

 SB: 1, vs. UNLV, 3/31/17

#### SEASON HIGHLIGHTS


- Has started six games -- five at DH, one in left field.
- Hitting .556 (5-of-9) as a pinch hitter, including a pinch-hit double on March 25 against Purdue

CAREE	r stats	5											
YEAR	AVG.	G-GS	AB	R	н	2B	3B	HR	RBIS	BB	HBP	SO	SB-A
2016	.239	29-14	46	10	11	3	0	1	12	13	2	16	1-1
2017	.259	16-6	27	2	7	1	0	0	1	6	1	12	1-2
TOTALS	.247	45-20	73	12	18	4	0	1	13	19	3	28	2-3





# **9 BEN NORMAN**



<u>v</u>	AB: 6, at Kansas State, 3/19/17
HIG.	H: 4, at Kansas State, 3/19/17
	R: 3, vs. Northern Illinois, 3/7/17
<b>VRE</b>	2B: 2, at Kansas State, 3/19/17
Ξ	3B: N/A
	HR: 1, vs. Oral Roberts, 3/4/17
	RBIs: 3, vs. Oral Roberts, 3/4/17
	BB: 2, AT NORTHWESTERN, 4/7/17
	SB: 2, vs. Hawaii, 3/3/17

#### SEASON HIGHLIGHTS

• Tied for eighth in the Big Ten with 10 steals... ranks 12th with a .333 batting average

- Has hit safely in 19 games with 10 multi-hit games (five two-hit, four three-hit, and one four-hit)
- Has started 27 games -- 26 in center field and one in left field
- Is 10-for-12 in stolen base attempts to lead the team
- Has scored at least one run in four straight games
- Had a career-high four hits, finishing 4-for-6 with two doubles and two RBIs in series finale at Kansas State... had the game-winning RBI double in the 10th inning

• Named to the DQ Classic All-Tournament team after hitting .500 (6-of-12) with three RBIs, three steals, and two runs scored... shared the batting title at DQ Classic with .500 average

CAREE	R STATS													
YEAR	AVG.	G-GS	AB	R	н	2B	3B	HR	RBIS	BB	HBP	SO	SB-A	
2017	.333	30-27	105	17	35	7	0	1	13	10	3	15	10-12	
TOTALS	.333	30-27	105	17	35	7	0	1	13	10	3	15	10-12	

20	7 GA	MIE-B	-UA	ME 5

Fr. • OF • 6-2 • 189

TATS

Des Moines, Iowa • Roosevelt HS

				#9 I	Norm	nan, B	en -	30 ga	mes	(All g	jame	s)									
Date	Opponent	Pos	AB	R	Н	RBI	2B	3B	HR	BB	SB			SAC		GDP	ĸ	PO	A	E	Avg
Feb 18	at South Florida	*of/of	4	0	0	0	0	0	0	0	1	0	0	0	0	0	3	2	0	0	.000
Feb 19	at South Florida	of	1	Ŭ	0	0	Ŭ	0	0	0	Ŭ	0	0	0	0	Ŭ	0	Ų	0	0	.000
Feb 22	LORAS COLLEGE	*of	3	Ŭ	Ų	Ų	U U	0	U	U	Ŭ	Ŭ	0	0	U U	Ŭ	0	1	0	Ŭ	.000
Feb 24	vs Alabama State	_pr/of	1	0	1	1	0	0	0	0	0	0	0	0	0	0	0	3	0	0	.111
Feb 25	vs Alabama State	*of	3	0	0	0	0	0	0	1	0	0	0	0	0	0	0	2	0	0	.083
Feb 26	vs Morehead State	_pr/dh	1	2	1	2	1	0	0	0	1	0	0	0	0	0	0	0	0	0	.154
Mar 03	vs Hawaii	*of	4	1	3	0	Q	0	Q	0	2	0	0	0	0	0	1	3	0	0	.294
Mar 04	vs Oral Roberts	*of	4	1	3	3	1	0	1	0	Q	0	0	0	0	0	0	1	Q	0	.381
Mar 05	at Minnesota	*of	4	0	0	0	0	0	0	0	1	0	0	0	0	0	1	1	1	0	.320
Mar 07	NORTHERN ILLINOIS	*of	3	3	2	0	1	0	0	1	0	0	1	0	0	0	0	3	0	0	.357
Mar 10	vs Villanova	*of	3	0	0	0	0	0	0	0	0	0	0	0	0	0	0	2	0	0	.323
Mar 11	vs Bucknell	*of	3	0	1	0	0	0	0	1	0	0	1	0	0	0	0	1	0	0	.324
Mar 12	vs Lehigh-1	*of/of	3	1	1	0	0	0	0	1	0	0	0	0	0	0	0	1	0	0	.324
Mar 12	vs Lehigh-2	*of/of	5	1	3	0	0	0	0	0	1	0	0	0	0	0	2	2	0	0	.357
Mar 17	at Kansas State	*of	3	0	1	0	0	0	0	1	0	0	0	0	0	0	0	2	0	0	.356
Mar 18	at Kansas State	*of/of	4	0	0	0	0	0	0	0	0	0	0	0	0	0	0	2	0	0	.327
Mar 19	at Kansas State	*of/of	6	2	4	2	2	0	0	0	0	0	0	0	0	0	1	2	0	0	.364
Mar 22	BRADLEY	*of	5	0	2	0	1	0	0	0	0	0	0	0	0	0	1	1	0	0	.367
Mar 24	PURDUE	*of	5	0	1	0	0	0	0	0	0	1	0	0	0	0	1	1	0	0	.354
Mar 25	PURDUE	*of/of	2	0	0	0	0	0	0	0	0	0	1	1	0	0	1	4	1	0	.343
Mar 26	PURDUE	*of/of	4	1	2	2	1	0	0	0	0	0	0	0	0	0	0	0	0	0	.352
Mar 28	GRAND VIEW	*of/of	4	0	1	1	0	0	0	0	1	0	0	0	0	0	0	2	0	1	.347
Mar 31	UNLV	*of/of	3	1	0	0	0	0	0	1	0	0	0	0	0	0	1	1	0	0	.333
Apr 01	UNLV-1	*of	4	0	0	0	0	0	0	0	0	0	0	0	0	0	0	0	0	1	.317
Apr 01	UNLV-2	*of	4	Ó	3	0	Ó	0	0	Ó	Ó	Ó	0	0	Ó	0	1	2	0	0	.337
Apr 04	SOUTH DAKOTA STA	*of/of	4	Ó	2	0	Ó	Ó	Ó	Ó	1	Ó	0	Ó	Ó	0	0	2	Ó	0	.344
Apr 07	at Northwestern	*of/of	4	1	1	2	0	Ó	0	2	1	1	0	Ó	0	0	1	3	0	0	.340
Apr 08	at Northwestern	*of	4	1	1	Ō	Ō	Õ	Ō	Ō	Ó	Ó	Õ	Ō	Ō	Ō	Ó	2	Ō	Ō	.337
Apr 09	at Northwestern	*of	4	1	Ź	Õ	Õ	Õ	Õ	1	Õ	Õ	Õ	Õ	Õ	Õ	Õ	1	1	Õ	.343
Apr 11	WESTERN ILLINOIS	*of/of	3	1	ō	Õ	Ō	Õ	Ō	1	1	Õ	Õ	Ō	Ō	Ō	1	1	Ó	Ō	.333
Totals		27gs	105	17	35	13	7	Ō	1	10	10	2	3	1	Ō	Ō	15	48	3	2	.333

On base pct. .407 • Slugging pct. .429





# 11 COLE MCDONALD

#### So. • RHP • 6-1 • 195 New Hampton, Iowa • New Hampton HS



201	7 GAME-BY	-GAM	E S	TA	TS															
			#	11 M	cDor	nald,	Cole	- 8 ap	peara	nces	(All g	games	)							
Date Feb 18	Opponent at South Florida	GS	<b>IР</b> 3.0	н 2	<b>R</b> 1	er 1	BB 0	so 4	<b>2B</b> 0	<b>3В</b> 0	hr 1	WP 0	<b>вк</b> 0	HBP 1	IBB 0	Score 4-2	<b>W-L</b> 1-0	Sv 0	<b>ERA</b> 3.00	NP 44
Feb 25 Mar 04	vs Alabama State vs Oral Roberts	*	3.0 5.0	7	4	4	2	4	0	0	1	1	0	0	0	3-4 7-5	1-1 2-1	0	7.50 6.55	76 85
Mar 11 Mar 18	vs Bucknell at Kansas State	*	6.1 5.0	5 4	3	3	2	5 4	1	1	0	1	0	0	0	1-7 4-5	2-2 2-2	0	5.71 4.84	83
Mar 26	PURDUE	*	2.2	1	1	1	2	2	Ő	Ŏ	Ŏ	Ŏ	Ŏ	2	Ŏ	7-2	2-2	ŏ	4.68	51
Apr 01 Apr 09 Totals	UNLV-2 at Northwestern	*	4.0 3.0	6	4	4	1	4	1	0	0	0	0	1	0	7-6 5-6	2-2 2-2	0	4.66 5.34	65 56
Totals		7	32.0	35	19	19	13	31	5	1	2	2	0	4	0	38-37	2-2	0	5.34	-

5	IP: 6.1 vs. Bucknell, 3/11/17
HI CH	H: 7, vs. Alabama State, 2/25/17
ER-	R: 4, 2X, last at Northwestern, 4/9/17
ARE	ER: 4, 2X, last at Northwestern, 4/9/17
2	SO: 6, vs. Western Illinois, 5/17/16
	BB: 3, vs. Oral Roberts, 3/4/17

#### SEASON HIGHLIGHTS

- Iowa's Sunday starter... tied for the team lead with seven starts
- Tossed a career-high 6 1/3 innings in a loss to Bucknell, allowing three runs on five hits with five strikeouts
- Notched a victory against Oral Roberts (3/4), allowing three runs on four hits over five innings... had four strikeouts
- Made his first career weekend start against Alabama State (2/25)
- Earned his first win of the season, allowing one run on two hits over three innings at South Florida (2/18)... struck out four without issuing a walk


CAREE	R STAT	5												
YEAR	ERA	W-L	APP	GS	CG	SHO	sv	IP	н	R	ER	BB	SO	
2016	3.33	4-1	10	8	0	0	0	24.1	23	9	9	6	29	
2017	5.34	2-2	8	7	0	0	0	32.0	35	19	19	13	31	
TOTALS	4.47	6-3	18	15	0	0	0	56.1	58	28	28	19	60	





# **12 NICK NELSEN**

#### Jr. • RHP • 6-0 • 180 West Des Moines, Iowa • Johnson County CC • Valley HS



201	7 GAME-BY	GAM	ie s	TA	TS															
				#12 M	lelse	en, Ni	ck - '	12 app	bearar	ices	(All g	ames)								
Date Feb 17 Feb 22 Feb 25 Mar 05 Mar 10 Mar 11 Mar 17 Mar 18 Mar 28 Mar 28 <u>Apr 07</u>	Opponent at South Florida LORAS COLLEGE vs Alabama State at Minnesota vs Villanova vs Bucknell at Kansas State BRADLEY PURDUE GRAND VIEW at Northwestern	GS	IP 0.1 1.0 4.0 1.0 0.1 0.0 0.2 0.2 1.0 1.1 2.0	H000202200015	R000101110022	ER 0 0 1 0 1 1 1 0 0 1 2	BB 1 0 0 1 1 1 0 1 1 0	<b>so</b> 022 10000 1111	2B 0 0 0 0 0 0 0 0 0 0 0 0 0 0 0	3B 0 0 0 0 0 1 0 0 0 0 0 0	HR 000000000000000000000000000000000000	WP 0 0 0 0 0 0 0 0 0 0 0 0 0 0	BK 0 0 0 0 0 0 0 0 0 0 0 0 0	HBP 0 1 0 0 0 0 0 0 0 0 0 0 0	IBB 0 0 0 0 0 0 0 0 0 0 0 0 0	Score 4-9 8-1 3-4 3-6 1-10 1-7 0-3 4-5 12-1 0-2 6-5 14-2	W-L 0-0 0-0 0-0 0-0 0-0 0-0 0-1 0-1 0-1 0-1	\$v 0 0 0 0 0 0 0 0 0 0 0 0 0 0	ERA 0.00 0.00 1.42 1.35 2.70 4.05 4.91 4.50 4.00 4.35 5.11	NP 7 12 32 20 4 - 11 12 11 12 29 1
Totals		0	12.1	12	8	7	6	9	0	1	0	1	0	1	0	56-55	0-1	0	5.11	-

<u>1</u>	IP: 4.0 vs. Alabama State, 2/25/17
H G	H: 5, at Northwestern, 4/7/17
ER-	R: 2, 2X, last at Northwestern, 4/7/17
ARE	ER: 2, at Northwestern, 4/7/17
Ľ	SO: 2, 2X, last vs. Alabama State, 2/25/17
	BB: 1, 6X, last vs. Grand View, 3/28/17

#### SEASON HIGHLIGHTS

Submarine style pitcher

• Tossed four perfect innings, striking out a pair, against Alabama State (2/25)

• Was an honorable mention all-conference selection at Johnson County (Kansas) Community College after going 5-1 with a 2.36 ERA in 22 appearances... struck out 44 over 26 2/3 innings


CAREE	R STAT	5											
YEAR	ERA	W-L	APP	GS	CG	SHO	sv	IP	н	R	ER	BB	SO
2017	5.11	0-1	12	0	0	0	0	12.1	12	8	7	6	9
TOTALS	5.11	0-1	12	0	0	0	0	12.1	12	8	7	6	9





# **14** CORBIN WOODS

#### Sr. • IF • 6-2 • 203 Cedar Rapids, Iowa • Heartland CC • Xavier



			#	14 W	lood	s, Co	rbin ·	· 12 g	game	s (All	gam	es)									
Date Feb 17	Opponent at South Florida	Pos pr	AB	<b>R</b> 1	H	RBI	2B	3B	HR	BB	SB	cs	HBP	SAC	SF	GDP	ĸ	<b>PO</b>	<b>A</b>	E	Avg .000
Feb 19	at South Florida	ph	1	Ó	1	Ŏ	Ő	Ŏ	Ŏ	Ŏ	Ŏ	Ŏ	Ő	ŏ	Ŏ	Ŏ	Ŏ	Ŏ	Ŏ	Ŏ	1.000
Feb 22 Feb 26	LORAS COLLEGE vs Morehead State	ph/of *of	1	1	0	0	0	0	0	1	0	0	0	0	0	0	1	1	0	0	.500
Mar 10 Mar 12	vs Villanova vs Lehigh-1	ph ph/of	1	0	0	0	0	0	0	0	0	0	0	0	0	0	1	0	0	0	.167
Mar 22	BRADLÉY	of	1	0	0	0	0	0	0	0	0	0	0	ő	0	0	Ő	0	0	0	.125
Mar 24 Mar 25	PURDUE PURDUE	pr pr	0	0	0	0	0	0	0	0	0	0	0	0	0	0	0	0	0	0	.125
Mar 26	PURDUE	pr	Ŏ	1	Ŏ	Ŏ	Ő	Ŏ	Ŏ	Ŏ	Ŏ	Ŏ	Ő	ŏ	Ŏ	Ŏ	Ŏ	Ŏ	Ŏ	Ŏ	.125
Apr 01 Apr 09	UNLV-1 at Northwestern	pr *3b	3	1	1	0	0	0	0	0	0	0	0	0	0	0	0	0	2	0	.125 .182
Totals		2gs	11	6	2	Ō	Ō	Ō	Ō	1	Ō	Ō	Ō	Ō	Ō	Ō	2	1	2	Ō	.182

On base pct. .250 • Slugging pct. .182

**2017 GAME-BY-GAME STATS** 



#### SEASON HIGHLIGHTS

• Has appeared in 12 games, primarily a pinch-runner... has started two games -- one left field and one at third base

• Earned his first start of the season at third base in series finale at Northwestern... finished 1-for-3 with a run scored

One of four team captains

_	_		
		STA	1115
111-			

YEAR	AVG.	G-GS	AB	R	н	2B	3B	HR	RBIS	BB	HBP	so	SB-A	
2015	.167	15-1	6	5	1	0	0	0	0	1	1	0	1-2	
2016	.164	39-21	61	11	10	0	0	1	5	14	2	13	4-6	
2017	.182	12-2	11	6	2	0	0	0	0	1	0	2	0-0	
TOTALS	.167	66-24	78	22	13	0	0	1	5	16	3	15	5-8	

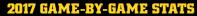




Facebook: iowabaseball

# **16** ZACH FRICKE

#### RS Jr. • C • 6-0 • 202 Dike, Iowa • NIACC • Dike-New Hartford HS



				#16	Fric	ke, Za	ich -	12 ga	mes	(All g	jame	s)									
Date Feb 17	Opponent at South Florida	Pos ph	AB 1	R	H	RBI	2B	3B	HR	BB	SB	cs	HBP	SAC	SF	GDP	К 1	<b>PO</b>	<b>A</b>	E	Avg .000
Feb 19	at South Florida	ph/c	1	ŏ	ŏ	ŏ	ŏ	ŏ	ŏ	ŏ	ŏ	ŏ	ŏ	ŏ	ŏ	ŏ	Ó	ĭ	ŏ	ŏ	.000
Feb 22	LORAS COLLEGE	ph	1	0	0	0	0	0	0	0	0	0	0	0	0	0	1	0	0	0	.000
Feb 26	vs Morehead State	*dh	2	2	1	1	1	0	0	2	0	0	0	0	0	0	0	0	0	0	.200
Mar 03	vs Hawaii	*dh	4	1	2	0	1	0	0	0	0	0	0	0	0	0	0	0	0	0	.333
Mar 04	vs Oral Roberts	*dh	4	0	0	0	0	0	0	0	0	0	0	0	0	0	3	0	0	0	.231
Mar 05	at Minnesota	ph	1	0	0	0	0	0	0	0	0	0	0	0	0	0	0	0	0	0	.214
Mar 10	vs Villanova	С	0	0	0	1	0	0	0	0	0	0	0	0	1	0	0	2	0	0	.214
Mar 11	vs Bucknell	ph/c	1	0	0	0	0	0	0	0	0	0	0	0	0	0	0	1	0	0	.200
Mar 19	at Kansas State	*dh	4	0	1	1	0	0	0	1	0	0	0	0	0	0	1	0	0	0	.211
Mar 22	BRADLEY	ph/c	2	0	0	0	0	0	0	0	0	0	0	0	0	0	1	2	0	0	.190
<u>Mar 24</u>	PURDUE	ph		0	0	0	0	0	0	0	0	0	0	0	0	0		0	0	0	.182
Totals		4gs	22	3	4	3	2	0	0	3	0	0	0	0	1	0	8	6	0	0	.182

On base pct. .269 • Slugging pct. .273



#### SEASON HIGHLIGHTS

• lowa's No. 2 catcher... has started four games -- all as designated hitter

• Collected his first multi-hit game, going 2-for-4 with a double and run scored against Hawai'i (3/3)

CAREE	R STATS	5											
YEAR	AVG.	G-GS	AB	R	н	2B	3B	HR	RBIS	BB	HBP	SO	SB-A
2017	.182	12-4	22	3	4	2	0	0	3	3	0	8	0-0
TOTALS	.182	12-4	22	3	4	2	0	0	3	3	0	8	0-0





# **17** JOSH MARTSCHING

#### Sr. • RHP • 6-2 • 210 Bloomfield, Iowa • Davis County HS

2017 GAME-BY-GAME STATS



ER: 4, 2X, LAST AT WESTERN ILLINOIS, 4/1/15

BB: 2, 5X, last vs. Alabama State, 2/25/17

SO: 5 vs. Purdue, 3/24/17

			#1	7 Ma	rtscl	ning,	Josh	- 12 a	appear	rance	es (Al	game	es)							
Date Feb 17	Opponent at South Florida	GS	IP 0.0	H	R 4	ER	BB	so	2B	3B	HR	WP	BK	HBP	IBB	Score 4-9	<b>W-L</b> 0-0	Sv	<b>ERA</b> 0.00	<b>NP</b> 10
Feb 25	vs Alabama State		2.0	1	Ő	Ő	2	2	Ő	Ő	Ő	Ő	0	Ó	Ő	3-4	0-0	ŏ	0.00	33
Mar 04	vs Oral Roberts		1.0	2	1	1	0	1	0	0	0	0	0	0	0	7-5	0-0	0	3.00	19
Mar 07	NORTHERN ILLINOIS		1.2	Q	Q	Q	Q	2	Q	Q	Q	Q	Q	Q	Q	12-8	0-0	1	1.93	17
Mar 11	vs Bucknell		0.2	0	1	1	1	0	0	0	0	0	0	1	0	1-7	0-0	1	3.38	-
Mar 17	at Kansas State		2.0	0	0	0	0	3	0	0	0	0	0	0	0	0-3	0-0	1	2.45	26
Mar 19	at Kansas State		1.2	4	1	1	0	1	2	0	0	0	0	0	0	12-11	0-0	1	3.00	20
Mar 24	PURDUE		2.0	0	0	0	0	5	0	0	0	0	0	0	0	0-2	0-0	1	2.45	31
Mar 26	PURDUE		1.0	0	0	0	Q	2	0	0	0	0	0	0	0	7-2	0-0	1	2.25	9
Mar 31	UNLV		2.0	0	0	0	1	1	0	0	0	0	0	0	0	3-0	0-0	2	1.93	28
Apr 04	SOUTH DAKOTA STA		1.0	0	0	Q	Q	1	0	0	0	0	0	0	0	4-3	0-0	3	1.80	16
Apr 09	at Northwestern		1.0	2	1				1	0	0	0	0		0	5-6	0-0	3	2.25	19
Totals		0	16.0	12	8	4	5	19	5	0	0	0	0	- 3	0	58-60	0-0	- 3	2.25	-

5	E	1	5	П	R		Т	Р	1	1	Τ.	Т	ч	1	11	5
			1											r 1		

• Is 3-of-4 in save opportunities this season -- tied for team lead with three saves

• Over four appearances and six innings from March 24-April 4, didn't allow a hit or run and had nine strikeouts to one walk

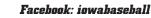
• Tallied his third save, tossing a perfect ninth in the win over South Dakota State (4/4)... went two innings without allowing a hit against UNLV (3/31) to earn his second save... notched his first save, striking out a pair in 1 2/3 shutout innings against Northern Illinois (3/7)

#### **CAREER STATS**

YEAR	ERA	W-L	APP	GS	CG	SHO	sv	IP	н	R	ER	BB	so	
2013	4.98	0-2	18	2	0	0	1	34.1	43	25	19	14	23	
2015	3.44	0-1	11	2	0	0	0	18.1	11	7	7	10	11	
2016	1.50	1-1	16	0	0	0	5	18.0	14	3	3	4	15	
2017	2.25	0-0	12	0	0	0	3	16.0	12	8	4	5	19	
TOTALS	3.61	2-4	57	4	0	0	8	87.1	84	45	35	38	69	







# **18 SHANE RITTER**

#### So. • RHP • 6-4 • 196 Plainfield, Ill. • Plainfield South HS

2017 GAME-BY-GAME STATS



			1	¥18 F	Ritter	, Sha	ine -	13 apj	pearar	nces	(All g	ames)	)							
Date Feb 19 Feb 22 Feb 26 Mar 07 Mar 12 Mar 18 Mar 20 Mar 25 Mar 25 Mar 26 Apr 01 Apr 09 Apr 11 Totals	Opponent at South Florida LORAS COLLEGE vs Morehead State NORTHERN ILLINOIS vs Lehigh-2 at Kansas State at Kansas State BRADLEY PURDUE UNLV-2 at Northwestern WESTERN ILLINOIS	GS *	IP 1.0 1.0 2.1 2.0 0.2 0.1 1.0 0.2 1.0 2.0 0.2 1.0 2.0 3.0 3.0 1.0	H2021410001220	R3022200000010010	ER 3 0 2 2 2 0 0 0 0 0 0 0 0 1 0	BB 2 0 1 2 2 0 0 1 0 0 1 1 1	so 1 2 0 4 1 1 1 2 1 2 1 20	2B 1 0 1 0 0 0 0 0 0 0 0 0 0 0 0 0 0 0 0	3B 0 0 0 0 1 0 0 0 0 0 0 0	HR 0 0 1 0 0 0 0 0 0 0 0 0 0 0	WP 0 0 0 0 0 0 0 0 0 0 0 0 0 0 0 0 0 0 0	ВК 0 0 0 0 0 0 0 0 0 0 0 0 0 0 0 0	HBP 0 1 0 0 0 0 0 0 0 0 0 0 0 0 0 0 0 0	IBB 0 0 0 0 0 0 0 0 0 0 0 0 1 0 0	Score 0-6 8-1 14-7 12-8 8-3 4-5 12-11 12-1 5-1 7-2 7-6 5-6 4-1 98-58	W-L 0-1 0-1 1-1 1-1 1-1 1-1 1-1 1-1 2-1 2-2 2-2	Sv 000000000000000000000000000000000000	ERA 27.00 13.50 11.81 11.05 10.12 9.72 8.68 8.10 7.36 6.23 5.62 5.29 5.29	NP 23 16 31 43 28 15 6 17 9 22 28 40 20
TUIDIS			17.0	10	10	10	11	20	5	1	1	1	0	3	1	30-30	2-2	5	5.25	-

HS	IP: 4.0, vs. Air Force, 4/12/16
	H: 6, vs. Air Force, 4/12/16
ER-	R: 4, vs. Air Force, 4/12/16
A R E	ER: 4, 2X, last vs. Michigan, 4/23/16
B	SO: 6, vs. Air Force, 4/12/16
	BB: 3, at Indiana, 4/16/16

#### SEASON HIGHLIGHTS

- Is tied for the team lead with three saves... earned his third save against Western Illinois (4/11)
- Earned his second win, tossing two shutout innings, scattering two hits and fanning one against UNLV (4/1)
- Recorded his second save in a game two victory over Purdue... notched his first career save, striking out the only batter he faced in series finale at Kansas State (3/19)
- Recorded his first win of the season, allowing two runs on one hit and fanning four over 2 1/3 innings against Northern Illinois (3/7)
- Made his first career weekend start at South Florida (2/19)


CAREE	R STAT	5												
YEAR	ERA	W-L	APP	GS	CG	SHO	sv	IP	н	R	ER	BB	SO	
2016	3.00	2-1	13	2	0	0	0	27.0	26	10	9	14	19	
2017	5.29	2-2	13	1	0	0	3	17.0	15	10	10	11	20	
TOTALS	3.89	4-3	26	3	0	0	3	44.0	41	20	19	25	39	





#### 20 **AUSTIN GUZZO**

#### Jr. • C/IF • 6-2 • 203 **Brooklin, Ontario • All Saints Catholic HS**



			1	#20 (	Guzz	o, Au	stin ·	· 18 g	ames	s (All	gam	es)									
Date Feb 17	Opponent at South Florida	Pos *dh	<b>AB</b> 2	<b>R</b> 0	н 0	RBI ()	<b>2B</b> 0	3B 0	HR 0	<b>ВВ</b> 1	<b>SB</b> ()	<b>cs</b> 0	<b>НВР</b> 0	SAC	SF 0	GDP 0	<b>к</b> 0	<b>PO</b> 0	<b>A</b> 0	<b>E</b> 0	Avg .000
Feb 18	at South Florida	*dh	4	Ŏ	Ŏ	Ŏ	Ŏ	Ŏ	Ŏ	Ó	Ŏ	Ŏ	Ŏ	Ŏ	Ŏ	Ŏ	3	Ŏ	Ŏ	Ŏ	.000
Feb 19	at South Florida	ph	1	0	0	0	0	0	0	0	0	0	0	0	0	0	1	0	0	0	.000
Feb 22	LORAS COLLEGE	*dh	2	1	1	1	0	0	0	1	0	0	0	0	0	0	1	0	0	0	.111
Feb 24	vs Alabama State	*dh	5	1	1	3	0	0	1	0	0	0	0	0	0	0	2	0	0	0	.143
Feb 25	vs Alabama State	*dh	2	0	0	0	0	0	0	1	1	0	0	0	0	0	1	0	0	0	.125
Feb 26	vs Morehead State	C	1	1	0	0	0	0	0	2	0	0	0	0	0	0	0	2	0	0	.118
Mar 05	at Minnesota	*C	2	0	0	0	0	0	0	1	0	0	0	0	0	1	1	6	0	0	.105
Mar 10	vs Villanova	ph	Q	1	0	0	0	0	0	1	0	0	0	0	0	0	0	0	0	0	.105
Mar 11	vs Bucknell	c	1	0	0	0	0	0	0	0	0	0	0	0	0	0	0	0	0	0	.100
Mar 18	at Kansas State	ph	1	0	0	0	0	0	0	0	0	0	0	0	0	0	Ų	0	0	0	.095
Mar 22	BRADLEY	*dh	1	2	0	0	0	0	Q	2	0	0	0	0	0	0	1	0	Q	0	.091
Mar 28	GRAND VIEW	*c	2	2	2	1	0	0	1	1	Q	0	0	0	0	0	0		1	0	.167
Apr 01	UNLV-1	ph *dh	0	1	0	0	0	0	0	1	1	0	0	0	0	0	Q	0	0	0	.167
Apr 07	at Northwestern	*dh	3	1	1	0	0	0	0	1	0	0	0	1	0	0	1	0	0	0	.185
Apr 08	at Northwestern	*dh	1	0	0	0	0	0	0	1	1	0	0	0	0	0	1	0	0	0	.179
Apr 09	at Northwestern	ph	2	0	0	0	0	0	0	0	0	0	0	0	0	0	0	0	0	0	.167
Apr 11	WESTERN ILLINOIS	*dh	3		2	1	0	0	0	0	0	0	0	0	0	0	0	0	0	0	.212
Totals		11gs	33	11	7	6	0	0	2	13	3	0	0	1	0	1	12	15	1	0	.212

On base pct. .435 • Slugging pct. .394

2017 GAME-BY-GAME STATS

- AB: 5, 6X, last vs. Alabama State, 2/24/17 H: 3, 3X, last vs. Minnesota, 5/25/16 R: 5, vs. Northwestern College, 3/8/16 2B: 2, vs. MARYLAND, 3/25/16 3B: 1, vs. AIB, 3/11/15 HR: 1, 5X, LAST VS. GRAND VIEW, 3/28/17 RBIS: 3, 2X, LAST VS. ALABAMA STATE, 2/24/17 BB: 2, 7X, LAST VS. BRADLEY, 3/22/17
  - SB: 1, 4X, LAST AT NORTHWESTERN, 4/8/17

#### SEASON HIGHLIGHTS

- Has started 11 games -- nine at DH and two as catcher
- Finished 2-for-3 with a run and RBI in 4-1 win over Western Illinois (4/11)
- Posted his first multi-hit game of the season against Grand View, finishing 2-for-2 with two runs and an RBI... hit a solo home run in the game -- his second of the season
- Big Ten All-Tournament team honoree as a sophomore

CAREE	R STATS	5												
YEAR	AVG.	G-GS	AB	R	н	2B	3B	HR	RBIS	BB	HBP	SO	SB-A	
2015	.217	26-15	60	7	13	3	1	0	7	5	1	15	1-1	
2016	.264	43-30	106	18	28	4	0	3	25	20	1	36	0-2	
2017	.212	18-11	33	11	7	0	0	2	6	13	0	12	3-3	
TOTALS	.241	87-56	199	36	48	7	1	5	38	38	2	63	4-6	





# 23 KYLE CROWL

#### Fr. • IF • 6-2 • 195 Council Bluffs, Iowa • Abraham Lincoln HS



				#23	Cro	wl, Ky	/le - 1	l5 ga	mes	(All g	ames	s)									
Date Feb 17	Opponent at South Florida	Pos	AB	<b>R</b> 0	H	<b>RBI</b> 0	2B	3B 0	HR	BB	<b>SB</b> 0	cs	HBP	SAC	SF	GDP	K	<b>PO</b>	A	E	Avg .000
Feb 18	at South Florida	ph *3b	4	1	1	2	ő	ŏ	1	ŏ	ŏ	ŏ	ŏ	ŏ	ŏ	ó	1	ŏ	1	ő	.200
Feb 19	at South Florida	*3b	ż	Ó	Ó	ō	Ŏ	Ŏ	Ó	Ŏ	Ŏ	Ŏ	Ŏ	Ŏ	Ŏ	Ŏ	ż	Ŏ	3	ŏ	.143
Feb 22	LORAS COLLEGE	ph/3b	1	0	0	0	0	0	0	0	0	0	0	0	0	0	1	0	0	0	.125
Feb 25	vs Alabama State	*3b	3	0	0	0	0	0	0	0	0	0	0	0	0	0	1	0	2	0	.091
Mar 10	vs Villanova	ph/3b	2	Q	Q	Q	Q	0	0	Q	0	Q	0	Q	Q	Q	1	Q	Q	Q	.077
Mar 12	vs Lehigh-1	3b	1	0	0	1	0	0	0	1	0	0	0	0	0	0	0	0	0	0	.071
Mar 12	vs Lehigh-2	ph/3b	1	0	0	U	Ű	0	0	U	0	0	0	0	0	0	U	0	0	0	.067
Mar 17	at Kansas State	ph *3b	2	0	0	0	0	0	0	0	0	0	0	0	0	0	0	0	0	0	.062
Mar 18 Mar 19	at Kansas State at Kansas State		3	0	0	0	0	0	0	0	0	0	0	U U	U U	Ŭ	0	0	1	0	.053 .043
Mar 19 Mar 22	BRADLEY	*ss ph/3b	4	0	0	0	0	0	0	0	0	0	Ó	0	0	0	4	4	3		.043
Mar 26	PURDUE		2	0	0	0	0	0	0	0	Ő	0	0	0	0	0		0	0	0	.040
Apr 01	UNLV-2	pr *3b	2	0	0	0	0	0	0	0	Ő	0	0	0	0	0	1	0	1	0	.040
Apr 09	at Northwestern	3b	6	0	0	0	0	0	0	ő	0	0	0	0	0	0	0	0	0	0	.037
Totals	at Northwestern	6gs	27	1	1	3	Ő	Ő	1	1	ŏ	Ő	<u>1</u>	Ő	Ő	1	10	4	11	1	.037
Totals		ogs	21	1	1	3	0	0	1	1	0	0	1	0	0	1	10	4	11	1	.03

On base pct. .103 • Slugging pct. .148

**2017 GAME-BY-GAME STATS** 



#### SEASON HIGHLIGHTS

• Has played in 14 games with six starts (five at third base, one at shortstop)

• Hit a two-run home run for his first collegiate hit at South Florida (2/18)


CAREE	R STATS	5												
YEAR	AVG.	G-GS	AB	R	н	2B	3B	HR	RBIS	BB	HBP	SO	SB-A	
2017	.037	15-6	27	1	1	0	0	1	3	1	1	10	0-0	
TOTALS	.037	15-6	27	1	1	0	0	1	3	1	1	10	0-0	





# **26 ELIJAH WOOD**

Jr. • LHP • 6-3 • 213 Washington, Iowa • Marshalltown CC • Washington HS



H: 3, 3X, last vs. South Dakota Stat, 4/4/17

ER: 1, 4X, last vs. South Dakota State, 4/4/17

SO: 3, 2X, LAST VS. GRAND VIEW, 3/28/17

BB: 1, 4X, last vs. Western Illinois, 4/11/17

R: 2, AT KANSAS STATE, 3/18/17

<b>_ 2</b> UI	// UAME-DI-		12 2	LA	12															
				#26	Woo	d, Eli	ijah -	8 app	earan	ces	All ga	ames)								
Date	Opponent	GS	IP	н	R	ER	BB	so	2B	3B	HR	WP	BK	HBP	IBB	Score	W-L	Sv	ERA	NP
Mar 07	NORTHERN ILLINOIS		2.0	2	1	1	0	3	0	0	0	3	0	0	0	12-8	0-0	0	4.50	31
Mar 11	vs Bucknell		2.0	3	0	0	0	0	0	0	0	0	0	1	0	1-7	0-0	0	2.25	-
Mar 18	at Kansas State		2.0	2	2	1	1	0	1	0	0	0	0	1	0	4-5	0-0	0	3.00	36
Mar 22	BRADLEY		1.0	0	0	0	0	0	0	0	0	0	0	0	0	12-1	0-0	0	2.57	11
Mar 28	GRAND VIEW		3.0	3	0	0	0	3	1	0	0	0	0	0	0	6-5	0-0	0	1.80	45
Apr 01	UNLV-2		1.2	2	1	1	1	0	1	0	0	0	0	0	0	7-6	0-0	0	2.31	28
Apr 04	SOUTH DAKOTA STA		1.0	3	1	1	1	0	0	0	0	0	1	0	0	4-3	0-0	0	2.84	29
Apr 11	WESTERN ILLINOIS	*	3.0	2	0	0	1	2	0	1	0	0	0	0	0	4-1	0-0	0	2.30	48
Totals		1	15.2	17	5	4	4	8	3	1	0	3	1	2	0	50-36	0-0	0	2.30	-

SEA	SON 1	HGHL	GHTS

- Made his first career start against Western Illinois on April 11, scattering two hits in three shutout innings
- Junior-college transfer after playing two seasons at Marshalltown Community College


CAREE	R STAT	5												
YEAR	ERA	W-L	APP	GS	CG	SHO	sv	IP	н	R	ER	BB	SO	
2017	2.30	0-0	8	1	0	0	0	15.2	17	5	4	4	8	
TOTALS	2.30	0-0	8	1	0	0	0	15.2	17	5	4	4	8	





# **28** CHRIS WHELAN

RS So. • IF/OF • 6-1 • 196 Naperville, Ill. • Parkland College • Benet



			;	¥28 \	Nhel	an, C	hris -	31 g	ames	s (All	game	es)									
Date Feb 17	Opponent at South Florida	Pos *of	<b>АВ</b> 4	<b>R</b> 1	H 1	RBI 0	2B	3B 0	HR 0	<b>вв</b> 0	<b>SB</b> 0	cs 0	HBP	sac 0	SF 0	GDP	<b>к</b> 2	<b>РО</b> 2	<b>A</b> 0	Е 0	Avg .250
Feb 17	at South Florida	*of	3	1	1	Ő	1	0	Ő	1	1	0	0	0	Ő	0	2	2	0	0	.230
Feb 19	at South Florida	*of	3	ó	ó	ŏ	ó	ŏ	ŏ	ó	6	ň	ŏ	ŏ	ŏ	1	1	2	1	ŏ	.200
Feb 22	LORAS COLLEGE	*of	1	ŏ	ŏ	ŏ	ŏ	ŏ	ŏ	1	ň	ŏ	1	ŏ	ŏ	Ó	Ó	Ō	Ó	ŏ	.182
Feb 24	vs Alabama State	*of	2	1	1	ŏ	1	ŏ	ŏ	2	ŏ	ŏ	ò	ŏ	ŏ	ŏ	ŏ	ŏ	ŏ	ŏ	.231
Feb 25	vs Alabama State	*of	4	Ó	Ó	ŏ	Ó	ŏ	ŏ	Ō	ŏ	ŏ	ŏ	ŏ	ŏ	ŏ	ĭ	ĭ	ŏ	ŏ	.176
Feb 26	vs Morehead State	*of	4	ĭ	3	ž	ŏ	ŏ	ŏ	ĭ	ĭ	ŏ	ŏ	ŏ	ŏ	ŏ	ò	2	ŏ	ŏ	.286
Mar 03	vs Hawaii	*of	5	2	3	2	Ŏ	Ŏ	Ĭ	Ó	1	Ő	Ŏ	Ŏ	Ŏ	Ŏ	Ĭ	1	Ŏ	Ĭ	.346
Mar 04	vs Oral Roberts	*of	4	1	Ž	ō	Õ	Õ	Ó	1	Ó	Õ	Õ	Õ	Õ	Ō	1	Ó	Õ	Ó	.367
Mar 05	at Minnesota	*of	3	1	1	0	0	0	0	1	0	0	0	0	0	0	1	5	0	0	.364
Mar 07	NORTHERN ILLINOIS	*of	6	2	3	2	0	0	0	0	0	0	0	0	0	0	1	1	0	0	.385
Mar 10	vs Villanova	*of/2b	2	0	0	0	0	0	0	2	0	0	0	0	0	0	0	0	1	0	.366
Mar 11	vs Bucknell	*of	4	0	1	Q	0	0	0	Q	0	0	1	0	Q	0	1	2	0	0	.356
Mar 12	vs Lehigh-1	*of	2	0	1	1	0	0	0	0	0	0	0	0	1	0	0	0	0	0	.362
Mar 12	vs Lehigh-2	*of	4	1	2	0	0	0	0	0	0	0	0	0	0	0	0	0	0	0	.373
Mar 17	at Kansas State	*of	4	0	0	0	0	0	0	0	0	0	0	0	0	0	0	2	0	0	.345
Mar 18	at Kansas State	*of	2	1	0	0	0	0	0	2	0	0	0	0	0	0	0	3	0	0	.333
Mar 19	at Kansas State	*of	3	2	0	0	0	0	0	U	0	0	0	1	0	0	0	0	0	0	.317
Mar 22	BRADLEY	*of/2b	3	2	2	0	0	0	0		0	0	1	0	0	0	0	1	0	1	.333
Mar 24	PURDUE	*of *of	3	0	0	0	0	0	0	0	1	0	0	0	0	0	1	0	0	0	.318 .329
Mar 25 Mar 26	PURDUE PURDUE	*2b/of	4	1	2	0		0	Ő	0	0	1	0	1	0	0	1	1	2	0	.329
Mar 28	GRAND VIEW	*2b/01	3	ó	4	0	0	ő	0	0	0	0	Ő	0	Ő	ő	6	2	3	1	.338
Mar 31	UNLV	*of	4	ŏ	Ó	1	ŏ	ŏ	ŏ	0	ŏ	Ő	ŏ	Ő	ŏ	ŏ	1	1	Ő	Ó	.321
Apr 01	UNLV-1	*of	4	ŏ	1	1	ň	ŏ	ŏ	1	ň	ŏ	ŏ	ŏ	ŏ	ő	ó	3	ŏ	ŏ	.318
Apr 01	UNLV-2	*of	4	1	2	Ó	1	ŏ	ŏ	1	ň	ŏ	ŏ	ŏ	ŏ	1	ŏ	2	ŏ	ŏ	.326
Apr 04	SOUTH DAKOTA STA	*of	2	1	ō	ŏ	ó	ŏ	ŏ	2	ŏ	ŏ	ŏ	ŏ	ŏ	ò	1	1	ŏ	ŏ	.319
Apr 07	at Northwestern	*of	3	1	ŏ	ĭ	ŏ	ŏ	ŏ	1	ŏ	ŏ	ĭ	ŏ	ŏ	ŏ	3	1	ŏ	ŏ	.309
Apr 08	at Northwestern	*of	Š	Ó	Ž	Ó	ĭ	ŏ	ŏ	Ó	ŏ	ŏ	Ó	ŏ	ŏ	ŏ	ŏ	1	Ő	Ŏ	.313
Apr 09	at Northwestern	*of	4	Ŏ	ī	Ĭ	Ó	Ŏ	Ŏ	Ĭ	Ŏ	Ŏ	Ŏ	Ŏ	Ŏ	Ŏ	Ŏ	Ó	Ŏ	Ŏ	.311
Apr 11	WESTERN ILLINOIS	*of	2	Õ	Ó	Ó	Õ	0	Õ	Ó	1	Õ	Ž	Õ	Ō	0	1	Õ	Õ	Õ	.305
Totals		31gs	105	20	32	11	7	0	1	19	5	1	6	2	1	2	19	37	7	3	.305

On base pct. .435 • Slugging pct. .400

**2017 GAME-BY-GAME STATS** 

#### SEASON HIGHLIGHTS

• Ranks seventh in the Big Ten in on-base percentage (.435) and is tied for eighth in walks (19) and tied for ninth in hit by pitches (six)

• Started all 31 games -- 29 in left field, two at second base

• Has 10 multi-hit (seven two-hit, three three-hit) contests... is 5-for-6 in steal attempts

• Had the game-winning RBI single in the bottom of the ninth inning to give lowa a 7-6 walk-off victory over UNLV (3/31)

• Shared the DQ Classic batting title after hitting .500 (6-of-12) in three games... went 3-for-5 with two RBIs and two runs against Hawai'i (3/3) and 2-for-4 against Oral Roberts (3/4)

• Started his career at Bradley (2015) before playing at Parkland College in 2016.

CAREE	R STATS	5											
YEAR	AVG.	G-GS	AB	R	н	2B	3B	HR	RBIS	BB	HBP	SO	SB-A
2017	.305	31-31	105	20	32	7	0	1	11	19	6	19	5-6
TOTALS	.305	31-31	105	20	32	7	0	1	11	19	6	19	5-6





## **29 SAMMY LIZARRAGA**

#### So. • RHP • 6-6 • 248 Cedar Rapids, Iowa • Cedar Rapids Kennedy HS

<u>r</u>	IP: 3.0, vs. Lehigh, 3/12/17
H F	Н: 5, vs. Lehigh, 3/12/17
BR-HIG	R: 2, 3X, last at Kansas State, 3/19/17
ARE	ER: 2, 2X, last at. Kansas State, 3/19/17
Ľ	SO: 5, vs. Lehigh, 3/12/17
	BB: 2, 2X, last at Kansas State, 3/19/17

#29 Lizarraga, Sammy - 4 appearances (All games)										
Sv ERA NP 0 9.00 24										
0 9.00 26 0 7.20 48										
0 10.12 18										
0 9.0 0 9.0 0 7.2										

#### SEASON HIGHLIGHTS

• Tossed a career-high three innings, allowing two runs on five hits against Lehigh (3/12)... had a career-high five strikeouts without issuing a walk

l

• Went 1-0 with a 0.79 ERA as a freshman before missing the final month because of injury.

CAREE	R STATS													
YEAR	ERA	W-L	APP	GS	CG	SHO	sv	IP	н	R	ER	BB	so	
2016	0.79	1-0	8	0	0	0	0	11.1	6	1	1	3	12	
2017	10.12	0-0	4	0	0	0	0	5.1	10	7	6	4	8	
TOTALS	3.78	1-0	12	0	0	0	0	16.2	16	8	7	7	20	





# **30** NICK GALLAGHER

# PP: 8.0, vs. Hawaii, 3/3/17 H: 8, vs. Villanova, 3/10/17 R: 5, 2X, Last vs. Villanova, 3/10/17 ER: 5, Last vs. Villanova, 3/10/17 S0: 8, vs. Hawaii, 3/3/17

#### Jr. • RHP • 6-3 • 205 Iowa City, Iowa • Iowa City West HS

201	2017 GAME-BY-GAME STATS																		
			#	30 G	iallag	jher,	Nick	- 7 ap	peara	nces	(All g	james	)						
Date Feb 17 Feb 24 Mar 03 Mar 10 Mar 24 Mar 31 Apr 07	Opponent at South Florida vs Alabama State vs Hawaii vs Villanova PURDUE UNLV at Northwestern	GS * * * *	IP 7.0 7.0 8.0 5.0 5.0 7.0 7.0	Н 577 8533	R 1 2 3 5 0 0 0	ER 1 2 3 5 0 0 0	BB 1 2 0 1 2 0 2	<b>so</b> 4 7 8 7 4 6 5	2B 0 1 0 1 1 0	3B 0 0 0 0 0 0 0	HR 0 1 2 0 0 0	WP 0 0 0 0 0 0	вк 0 0 0 0 0 0	HBP 0 0 1 0 0 0	IBB 0 0 0 0 0 0 0	Score 4-9 9-2 7-6 1-10 0-2 3-0 14-2	W-L 0-0 2-0 2-1 2-1 3-1 4-1	Sv 0 0 0 0 0 0	ERA         NP           1.29         82           1.93         103           2.45         107           3.67         83           3.09         75           2.54         97           2.15         101
Totals		7	46.0	38	11	11	8	41	4	0	3	0	0	1	0	38-31	4-1	0	2.15 -

5	E	1	2	П	ī.	1	1	Т	Р	1	Τ.	Т	Ч	1	11	1
1											1					1

BB: 4, AT MISSOURI STATE, 3/19/16

• lowa's Friday night starter... 90-93 fastball... excellent slider and change-up

• Is 4-1 with a 2.15 ERA... four wins are tied for fourth in Big Ten... also ranks fourth in ERA (2.15), seventh in innings (46), tied for eighth in strikeouts (41), and ninth in batting average against (.229)

• Has five quality starts and pitched at least seven innings in five starts

• Is 2-0 with a 0.00 ERA over his last three starts, allowing 11 hits over 19 innings with 15 strikeouts to four walks

• Posted his second straight and fourth victory overall, scattering three hits and fanning five over seven innings at Northwestern (4/7)... earned his third victory, throwing seven shutout innings, scattering three hits and fanning six against UNLV (3/31)... retired 15 straight batters from the second to the seventh inning

• Missed start at Kansas State (3/18) with arm discomfort

• Logged a career-high eight innings, allowing three runs on seven hits in a win over Hawai'i... struck out eight without issuing a walk... went seven innings, allowing two runs on seven hits and fanned seven in a win over Alabama State (2/24)... notched a quality start in his first career Friday start at South Florida (2/17).

Named to the Big Ten preseason honors list

• Voted to have the best breaking ball in the Big Ten by Baseball America... rated as the 13th-best draft prospect in the Big Ten by Perfect Game and 15th-best by Baseball America

CAREE	R STATS	5												
YEAR	ERA	W-L	APP	GS	CG	SHO	sv	IP	н	R	ER	BB	SO	
2015	2.18	0-0	9	5	0	0	0	20.2	15	5	5	7	17	
2016	2.57	8-3	14	4	0	0	0	63.0	49	20	18	22	59	
2017	2.15	4-1	7	7	0	0	0	46.0	38	11	11	8	41	
TOTALS	2.36	12-4	30	16	0	0	0	129.2	102	36	34	37	117	





# **32** SAM NORMAN

Sr. • LHP • 6-5 • 223 Des Moines, Iowa • Creighton • Roosevelt HS

	BLG
S	IP: 2.0, vs. Villanova, 3/10/17
H H	H: 2, vs. Villanova, 3/10/17
HR-1	R: 3, vs. Villanova, 3/10/17
<b>RE</b>	ER: N/A
	SO: 3, vs. Villanova

**2017 GAME-BY-GAME STATS** #32 Norman, Sam - 3 appearances (All games) HBP 0 0 HR 0 0 Opponent vs Villanova at Kansas State BRADLEY IР 2.0 0.1 ER 0 **BB** 0 **SO** 3 0 3B 0 0 **WP** 0 GS H 2 0 R 3 0 2B 1 0 вк 0 0 Score 1-10 0-3 12-1 NP 40 5 12 Mar 10 Mar 17 Mar 22 Totals 0-0 0-0 0-0 0-0 0

#### SEASON HIGHLIGHTS

BB: 1, AT KANSAS STATE, 3/17/17

• Graduate transfer from Creighton University... went 2-0 with a 2.25 ERA in 23 career appearances

Older brother of freshman Ben Norman

CAREER	R STAT	5											
YEAR	ERA	W-L	APP	GS	CG	SHO	sv	IP	н	R	ER	BB	SO
2017	0.00	0-0	3	0	0	0	0	2.2	3	3	0	1	3
TOTALS	0.00	0-0	3	0	0	0	0	2.2	3	3	0	1	3





# **35** JAKE ADAMS

#### Jr. • 1B • 6-2 • 250 Brandon, S.D. • DMACC • Brandon Valley HS



**BB:** 2, 3X, LAST VS PURDUE, 3/24/17

SB: 1, 2X, LAST AT NORTHWESTERN, 4/9/17

	#35 Adams, Jake - 31 games (All games)																			
Date Feb 17	Opponent at South Florida	Pos *1b	AB 4	<b>R</b> 0	н 0	RBI 1	<b>2B</b>	3B 0	HR 0	<b>BB</b> ()	SB 1	<b>СS НВР</b> 0 0	SAC 0	SF 0	GDP 1	<b>к</b> 1	<b>PO</b> 9	<b>A</b> 1	Е 1	Avg .000
Feb 18	at South Florida	*1b	4	1	1	1	Ō	Ō	1	Õ	Ó	ÕÕ	Ō	Ō	Ó	1	10	Ó	Ó	.125
Feb 19	at South Florida	*1b	2	0	0	0	0	0	0	2	0	0 0	0	0	0	1	7	0	0	.100
Feb 22	LORAS COLLEGE	*1b	5	Ó	1	1	Ó	Ó	Ó	0	Ó	0 0	Ó	0	Ó	2	6	1	1	.133
Feb 24	vs Alabama State	*1b	4	1	2	3	0	0	1	1	0	0 0	0	0	0	0	9	1	0	.211
Feb 25	vs Alabama State	*1b	3	0	2	1	0	0	0	1	0	0 0	0	0	0	1	8	0	0	.273
Feb 26	vs Morehead State	*1b	4	1	0	0	0	0	0	1	0	0 0	0	0	1	0	16	0	0	.231
Mar 03	vs Hawaii	*1b	4	1	3	3	1	0	1	0	0	0 0	0	0	0	1	10	1	0	.300
Mar 04	vs Oral Roberts	*1b	4	1	1	3	0	0	1	0	0	0 1	0	0	0	0	11	1	0	.294
Mar 05	at Minnesota	*1b	4	0	1	0	0	0	0	0	0	0 0	0	0	0	0	6	0	0	.289
Mar 07	NORTHERN ILLINOIS	*1b	4	0	2	1	0	0	0	0	0	0 1	0	0	0	1	3	1	1	.310
Mar 10	vs Villanova	*1b	4	0	0	0	0	0	0	0	0	0 0	0	0	0	3	8	Q	0	.283
Mar 11	vs Bucknell	*1b	5	Q	23	0	Q	Q	Q	0	0	0 0	Q	Q	0	1	8	1	0	.294
Mar 12	vs Lehigh-1	*1b	5	1	3	6	1	0	1	0	0	0 0	0	0	0	1	<u>(</u>	Q	0	.321
Mar 12	vs Lehigh-2	*1b	5	0	2	0	0	0	0	0	0	0 0	0	0	0	2	5	1	0	.328
Mar 17	at Kansas State	*1b	4	0	1	0	0	0	0	0	0	0 0	0	0	0	0	5	2	0	.323
Mar 18	at Kansas State	*1b	4	0	0	0	0	0	0	0	0	0 0	0	0	0	2	12	1	0	.304
Mar 19	at Kansas State	*1b	4	4	3		0	0	3	2	0	0 0	0	0	0	1	12	0	0	.329
Mar 22	BRADLEY	*1b	5	1	2	1	0	0	0	0	0	0 0	0	0	0	2	9	0	0	.333
Mar 24	PURDUE	*1b	2	0	0	0	0	0	0	2	0	0 0	0	0	0	1	5	2	0	.325
Mar 25	PURDUE	*1b	4	1	2	1	1	0	0	0	0	0 0	0	0	0	0	(	0	0	.333
Mar 26	PURDUE GRAND VIEW	*1b	3	1	2	1	0	0	0	1	0	0 0	0	0	0	0	9 5	0	0	.345
Mar 28 Mar 31	UNLV	*1b *1b	4	4			0		Ó	Ó	0	0 0			0		10	2	0	.344
	UNLV-1	*1b	4	2	1	0	0	0	1	1	0	0 0	0	0	0		12	1	0	.340 .340
Apr 01	UNLV-2	*1b	5	4	2	4	1	Ő	Ó		Ő	0 0	Ő		Ő	Ő	8	-	1	.340
Apr 01	SOUTH DAKOTA STA	*1b	5	4	4	3		Ő	1	0	0	0 0	Ő	0	ő	1	12	1		.343
Apr 04 Apr 07	at Northwestern	*1b	4 5	1	2	2	1	0	Ó	1	0	0 0	0	0	0	1	9	2	0	.340
Apr 07 Apr 08	at Northwestern	*1b	5	1	2	2	Ó	Ő	1	1	0	0 0	Ő	0	ő	1	10	1	0	.342
Apr 08	at Northwestern	*1b	4	1	2	2	Ő	Ő	1	1	1	0 0	Ő	Ő	Ő	Ó	5	1	Ő	.353
Apr 09 Apr 11	WESTERN ILLINOIS	*1b	4	0	2	6	0	ő	0	Ó	Ó	0 0	0	0	1	1	9	1	ň	.355
Totals		31gs	123	24	42	43	6	0	13	15	2	0 2	0	0	3	27	262	23	4	.341
rotais		Jiga	120	24	42	40	0	0	10	10	2	0 2	0	0	0	21	202	20	4	.041

On base pct. .421 • Slugging pct. .707

**2017 GAME-BY-GAME STATS** 

#### SEASON HIGHLIGHTS

• lowa's starting first baseman... leads the Big Ten in home runs (13), RBIs (43), and slugging percentage (.707), and total bases (87)

• Ranks fourth nationally in home runs and eighth in RBIs... most home runs by a Hawkeye since 2002

• Has hit safely in 24-of-31 games and reached safely in 27-of-31 contests... has 15 multi-hit (12 two-hit, three three-hit) and 10 multi-RBI (four two-RBI, three three-RBI, one six-RBI, one seven-RBI) games

• Had three straight multi-hit and multi-RBI games at Northwestern... hit home runs No. 13 and No. 14 in games two and three

• Hit his 11th home run -- a two-run shot -- and had three RBIs against South Dakota State (4/4)... hit his 10th home run of the season in game two, finishing 1-for-3 with two RBIs and two runs scored... finished 1-for-3 with two runs, including slugging a game-winning, seventh-inning home run in lowa's 6-5 victory over Grand View (3/28)

• Went 3-for-4 with three home runs, seven RBIs, and four runs in series finale at Kansas State... first Hawkeye since 2007 to hit three home runs in a game

• Hit .368 with six RBIs at the Snowbird Classic (3/10-12)... had multi-hit games in 3-of-4 contests, including a 3-for-5, six-RBI game in win over Lehigh... hit a second inning grand slam -- his fifth home run of season

• Named to the DQ Classic All-Tournament Team after hitting .417 (5-of-12) with two home runs and six RBIs... went 3-for-4 with three RBIs against Hawai'i (3/3)... hit a two-run home run and a double... went 1-for-3 with a three-run home run against Oral Roberts (3/4)

• Hit 42 home runs in two seasons at DMACC... ranked second in the nation during All-America sophomore season with 25 home runs... was committed to play baseball at North Dakota before the program was eliminated.


CAREE	R STATS	5												
YEAR	AVG.	G-GS	AB	R	н	2B	3B	HR	RBIS	BB	HBP	SO	SB-A	
2017	.341	31-31	123	24	42	6	0	13	43	15	2	27	2-2	
TOTALS	.341	31-31	123	24	42	6	0	13	43	15	2	27	2-2	





# 41 RYAN ERICKSON

Sr. • LHP • 6-3 • 200 Mason City, Iowa • Johnson County CC • Mason City HS



201	7 GAME-BY	-GAM	IE S	IVA	15															
			#	41 E	ricks	on, F	Ryan	- 8 ap	peara	nces	(All g	games	)							
Date Feb 19	Opponent at South Florida	GS	<b>IР</b> 2.0	н 4	<b>R</b> 1	er 1	<b>вв</b> 3	<b>so</b> 3	2B 0	<b>зв</b> 0	hr 1	WP 0	<b>вк</b> 1	<b>нвр</b> 0	IBB 0	Score 0-6	<b>W-L</b> 0-0	Sv 0	<b>ERA</b> 4.50	<b>NP</b> 55
Feb 24 Mar 04	vs Alabama State vs Oral Roberts		2.0 3.0	1	0	0	1	1	0	0	0	0	0	0	0	9-2 7-5	0-0 0-0	0	2.25 2.57	27
Mar 11	vs Bucknell		0.0	3	2	2	Ŏ	ŏ	1	1	Ó	Ŏ	Ŏ	ŏ	Ő	1-7	0-0	1	5.14	-
Mar 17 Mar 25	at Kansas State PURDUE	*	5.2 4.2	6	2	2	1	4	1	0	0	4	0	0	0	0-3 5-1	0-1 0-1	1	4.26	86 77
Apr 01 Apr 08	UNLV-1 at Northwestern	*	6.2	5	3	1	4	4	1	Ŏ	1	Ŏ	Ŏ	Ó	Ŏ	6-5 5-7	0-1 0-1	1	3.00 3.67	91 56
Totals	at mortinivestern	4	27.0	30	15	11	11	19	6	1	3	4	1	1	0	33-36	0-1	1	3.67	

• Iowa's Saturday starter... also has one save on the year

• Went a career-long 6 2/3 innings against UNLV (4/1), allowing three runs (one earned) on five hits in a no-decision

CAREE	R STAT	5												
YEAR	ERA	W-L	APP	GS	CG	SHO	sv	IP	н	R	ER	BB	SO	
2015	2.79	4-1	18	0	0	0	1	42.0	47	18	13	20	27	
2016	3.00	0-1	7	3	0	0	1	24.0	27	10	8	9	18	
2017	3.67	0-1	8	4	0	0	1	27.0	30	15	11	11	19	
TOTALS	3.55	6-3	42	7	0	0	2	116.2	124	66	46	55	71	






# **42 DRAKE ROBISON**

#### Sr. • RHP • 6-1 • 165 Machesney Park, Ill. • Ole Miss • Harlem HS

2017 GAME\_RV\_GAME STATE



201	#42 Robison, Drake - 11 appearances (All games)																			
			#4	2 R	obise	on, Di	rake	- 11 aj	opeara	ances	s (All	game	s)							
Date Feb 19	Opponent at South Florida	GS	<b>ІР</b> 4.0	н 2	<b>R</b> 1	er 1	<b>вв</b> 1	<b>so</b> 5	<b>2B</b> 0	<b>зв</b> 0	hr 0	WP 0	<b>вк</b> 0	HBP 0	IBB 0	Score 0-6	<b>W-L</b> 0-0	Sv 0	<b>ERA</b> 2.25	NP 58
Feb 26	vs Morehead State	*	4.0	7	3	3	2	3	2	1	0	0	0	1	0	14-7	0-0	0	4.50	86
Mar 05 Mar 12	at Minnesota vs Lehigh-1	*	3.2 6.0	5	4	4	4	3	1	0	1	1	0	0	0	3-6 15-7	0-1 1-1	0	6.17 6.62	75 94
Mar 19	at Kansas State	*	5.0	8	- Ă	4	ŏ	5	2	ŏ	1	ó	ŏ	ŏ	ŏ	12-11	1-1	ŏ	6.75	64
Mar 24	PURDUE		1.0	2	2	2	1	2	1	1	0	0	0	0	0	0-2	1-2	0	7.23	21
Mar 26	PURDUE UNLV-2		2.1 0.2	4	1	1	1	1	1	0	0	0	0	0	0	7-2 7-6	1-2 1-2	0	6.92 6.75	40 26
Apr 01 Apr 04 Apr 09	SOUTH DAKOTA STA	*	2.0	ő	1	1	3	1	ó	ŏ	ŏ	1	Ő	1	ŏ	4-3	1-2	Ő	6.59	33
Apr 09	at Northwestern		1.0	1	Ó	Ó	Ō	Ó	Ő	Ő	Ő	Ó	Ő	Ó	Ő	5-6	1-2	Ő	6.37	7
Apr 11 Totals	WESTERN ILLINOIS	5	32.2	4	21	21	13	33	9	2	- 0	- 0	0	2	0	4-1 71-57	2-2	0	5.79 5.79	43

SH	IP: 6.0 vs. Lehigh, 3/12/17
HIG	H: 8, at Kansas State, 3/19/17
<b>H</b>	R: 5, vs. Lehigh, 3/12/17
ARE	ER: 5, vs. Lehigh, 3/12/17
	SO: 9, vs. Lehigh, 3/12/17
	BB: 4, at Minnesota, 3/5/17

#### SEASON HIGHLIGHTS

- Has made five starts... now primarily a reliever
- Tied for 15th in the Big Ten with 33 strikeouts
- Earned his second win, allowing four hits over three shutout innings against Western Illinois... struck out three
- Notched his first career victory against Lehigh (3/12), allowing five runs on six hits and fanning a career-high nine without issuing a walk
- Made his first career weekend start against Morehead State (2/26), allowing three runs on seven hits in four innings in a no-decision
- First season back after sitting out due to NCAA transfer regulations... spent 2015 season at Ole Miss following a two-year stint at Iowa Western CC.

CAREE	R STAT	5											
YEAR	ERA	W-L	APP	GS	CG	SHO	sv	IP	н	R	ER	BB	SO
2017	5.79	2-2	11	5	0	0	0	32.2	141	21	21	13	33
TOTALS	5.79	2-2	11	5	0	0	0	32.2	141	21	21	13	33





# **43 GRANT LEONARD**

Fr. • RHP • 5-11 • 166 Mokena, Ill • Lincoln Way HS

R

#43 Leonard, Grant - 1 appearance (All games)

**2B 3B HR** 0 1 0 0 1 0 
 WP
 BK
 HBP
 IBB
 Score

 0
 0
 0
 0
 1-10

 0
 0
 0
 0
 1-10

**ERA NP** 9.00 21 9.00 -

 W-L
 Sv

 0-0
 0

 0-0
 0

 ER
 BB
 SO

 1
 1
 0

 1
 1
 0

**2017 GAME-BY-GAME STATS** 

GS

0

**IP H** 1.0 2 1.0 2

Date Opponent Mar 10 vs Villanova Totals

<u>r</u>	IP: 1.0, vs. Villanova, 3/10/17
H G	H: 2, vs. Villanova, 3/10/17
ER-1	R: 1, vs. Villanova, 3/10/17
ARE	ER: 1, vs. Villanova, 3/10/17
3	SO: N/A
	BB: 1, vs. Villanova, 3/10/17

2	E	1	2	П	1	1	Т	Р	1	Τ.	T	Ч	1		L	1
											-					-

- Has made one appearance in 2017
- Joined team as a walk-on

CAREE	R STAT	5												
YEAR	ERA	W-L	APP	GS	CG	SHO	sv	IP	н	R	ER	BB	SO	
2017	9.00	0-0	1	0	0	0	0	1.0	2	1	1	1	0	
TOTALS	9.00	0-0	1	0	0	0	0	1.0	2	1	1	1	0	





# **44 ROBERT NEUSTROM**

So. • OF • 6-3 • 209 Sioux City, Iowa • Sioux City North HS

#44 Neustrom, Robert - 31 games (All games)

3B 0 0 0 0 HR BB SB CS HBP SAC

00000

00000

000000000

1000000

0000

0000

0

1000 000

000

0

ŏ

00000

0 0 0 0 0 Õ Ó 0 0

ŏ

0000

000 ŏ

> Õ Ŏ Õ 0 Õ Õ Õ

000

Ó 0 0

000

0

000000 000 000

0

0 0

0

0000 000

> 000 000

ŏ

0 Õ

00000

0 0

1

0

00000

Ŏ

2000

0

0023

Ó 0

0

0

0

2 Ó Ó Ó

2

46

0

000

ŏ

000 000 0000

ŏ

Ó

0 0

000

0 0

ŏ ŏ

0

0

Ó Ó

000

00000

Õ 0 0

0

000

0 0000

ŏ

Ó Ó

04 0

ŏ 2330

0

A000000

Ő

0

Ŏ

Ŏ

0

0

4 0 

GARBER-HIGHS	<ul> <li>AB: 6, vs. Savannah State, 3/13/16</li> <li>H: 4, vs. Lehigh, 3/12/17</li> <li>R: 2, 8X, last at Northwestern, 4/7/17</li> <li>2B: 2, at Northwestern, 4/7/17</li> <li>3B: 1, 4X, last vs. Purdue, 3/26/17</li> </ul>
	HR: 1, 4X, last vs. Bradley, 3/22/17 RBIs: 5, vs. Lehigh, 3/12/17 BB: 2, 2X, last vs. Maryland, 5/28/16 SB: 1, 8X, last vs. South Dakota State, 4/4/17

#### SEASON HIGHLIGHTS

- lowa's starting right fielder, starting all 31 games -- 30 in right field, one in centerfield
- Third in Big Ten in hits (46) and RBIs (31), sixth in batting average (.351), and tied for seventh in total bases... has hit safely in 27 games and reached safely in 28 contests
- Had a career-long 11-game hitting streak from Feb. 17-March 5... has 15 multi-hit games (12 two-hit, two three-hit, one four-hit contests) and six multi-RBI contests

**2017 GAME-BY-GAME STATS** 

AB R 0 Н RB 2B

3 4 4

ĭ

4

4

4 0 0

4 0

54

55 2

0 22 0 0 1

\*of \*of \*of \*of \*of

\*of \*of

\*01

31gs

Opponent at South Florida at South Florida at South Florida LORAS COLLEGE

vs Alabama State vs Alabama State vs Morehead State vs Hawaii

vs Villanova

vs Bucknell vs Lehigh-1 vs Lehigh-2

at Kansas State

at Kansas State at Kansas State BRADLEY

PURDUE PURDUE PURDUE GRAND VIEW

at Northwestern at Northwestern

at Northwesterr

WESTERN ILLINOIS

On base pct. .386 • Slugging pct. .496

UNLV UNLV-1 UNLV-2 SOUTH DAKOTA STA

vs Trawall vs Oral Roberts at Minnesota NORTHERN ILLINOIS

Feb 17 Feb 18 Feb 29 Feb 24 Feb 25 Feb 26 Mar 03 Mar 04 Mar 05 Mar 07 Mar 10 Mar 10 Mar 11 Mar 12 Mar 17 Mar 12 Mar 17 Mar 12 Mar 17 Mar 24 Mar 25 Mar 03 Mar 04 Mar 10 Mar 12 Mar 17 Mar 12 Mar 16 Mar 17 Mar 16 Mar 17 Mar 16 Mar 17 Mar 17 Mar 16 Mar 17 Mar 17 Mar 16 Mar 17 Mar 16 Mar 17 Mar 16 Mar 17 Mar 16 Mar 16 Mar 17 Mar 16 Mar 17 Mar 16 Mar 17 Mar 17 Mar 17 Mar 17 Mar 18 Mar 19 Mar 19 Mar 10 Ma


- Had the game-winning RBI double during a 2-for-4 day against South Dakota State (4/4)
- Went 1-for-5 with a grand slam in Iowa's 12-1 win over Bradley (3/22)
- Had three hits, going 3-for-5 with a double and two runs in game one against Lehigh (3/12) before going 4-for-5 with five RBIs in game two... the four hits and five RBIs were career highs
- Named to DQ Classic All-Tournament Team after hitting .385 (5-of-13) with three runs and four RBIs... had multi-hit games against Hawai'i (3/3) (2-for-4) and Oral Roberts (3/4) (2-for-5) before hitting a three-run home run against Minnesota (3/5)
- Preseason All-Big Ten selection by Perfect Game... named to the Big Ten preseason honors list
- Will play in the Cape Cod League in the summer of 2017 for the Hyannis Harbor Hawks
- Rated as the ninth-best draft prospect in the Big Ten for 2018 MLB Draft by Baseball America, 10th-best by D1Baseball.com, and 10th-best by Perfect Game.

CAREE	R STATS	5												
YEAR	AVG.	G-GS	AB	R	н	2B	3B	HR	RBIS	BB	HBP	so	SB-A	
2016	.307	52-38	153	24	47	6	3	1	21	17	4	34	4-6	
2017	.351	31-31	131	18	46	8	1	3	31	6	2	13	4-7	
TOTALS	.327	83-69	284	42	93	14	4	4	52	23	6	47	8-13	





# 45 KYLE SHIMP



#### RS Fr. • LHP • 6-7 • 220 Yorkville, Ill • Yorkville HS

201	/ GAME-BI-U		16 2	IA	15															
				#45	Shin	ıp, K	yle -	9 app	earan	ces (	All ga	mes)								
Date Feb 22	Opponent LORAS COLLEGE	GS	<b>IР</b> 2.0	н 0	<b>R</b> 0	er 0	<b>вв</b> 2	<b>so</b> 3	<b>2B</b> 0	<b>3В</b> 0	hr 0	<b>WР</b> 1	<b>вк</b> 0	HBP 0	IBB 0	Score 8-1	<b>W-L</b> 0-0	Sv 0	<b>ERA</b> 0.00	<b>NP</b> 39
Mar 05	at Minnesota		1.0	0	1	1	2	Q	0	0	0	0	0	0	0	3-6	0-0	0	3.00	19
Mar 10	vs Villanova		0.2	1	1	1	3	1	0	0	0	0	0	0	0	1-10	0-0	0	4.91	29
Mar 19	at Kansas State		1.2	0	0	0	- 2	1	0	0	0	0	0	0	0	12-11	1-0	0	3.38	23
Mar 22	BRADLEY		1.0	1	0	0	0	1	0	0	0	0	0	0	0	12-1	1-0	0	2.84	21
Mar 26	PURDUE		2.0	1	0	0	1	3	0	0	0	0	0	0	0	7-2	2-0	0	2.16	35
Apr 01	UNLV-2		0.2	1	3	0	1	1	0	0	0	0	0	0	0	7-6	2-0	0	2.00	18
Apr 04	SOUTH DAKOTA STA		2.0	1	0	0	0	0	0	0	0	0	0	0	0	4-3	3-0	0	1.64	27
Apr 08 Totals	at Northwestern		2.1	1	0	0	1	3	0	0	Ó	0	0	0	0	5-7	3-0	0	1.35	39
Totals		0	13.1	6	5	2	12	13	0	0	0	1	0	0	0	59-47	3-0	0	1.35	-

ER-H	R: 3, vs. UNLV, 4/1/17
<b>VRE</b>	ER: 1, 2X, last vs. Villanova, 3/10/17
3	SO: 3, 2X, last vs. Purdue, 3/26/17
	BB: 3, vs. Villanova, 3/10/17

H: 1, 6X, last at Northwestern, 4/9/17

#### SEASON HIGHLIGHTS

- Expected to be miss four weeks after being diagosed with mono on April 11
- Tallied his third win, tossing two shutout innings, allowing one hit against South Dakota State (4/4)
- Notched his second win, allowing one hit and fanning three in two shutout innings in series-clinching victory over Purdue (3/26)
- Earned his first career victory, tossing 1 2/3 shutout innings at Kansas State (3/19)

CAREE	R STAT	5											
YEAR	ERA	W-L	APP	GS	CG	SHO	sv	IP	н	R	ER	BB	SO
2017	1.35	3-0	9	0	0	0	0	13.1	6	5	2	12	13
TOTALS	1.35	3-0	9	0	0	0	0	13.1	6	5	2	12	13





#### **STARTING LINEUPS BY GAME**

Date	Opp.	C	1B	2B	3B	SS	LF	CF	RF	DH/P
2/17	at USF	Cropley	Adams	Boe	Hoeg	McCoy	Whelan	Jenkins	Neustrom	Guzzo
2/18	at USF	Cropley	Adams	Boe	Crowl	МсСоу	Whelan	Norman	Neustrom	Guzzo
2/19	at USF	Cropley	Adams	Boe	Crowl	МсСоу	Whelan	Jenkins	Neustrom	Farley
2/22	Loras	Cropley	Adams	Boe	Hoeg	МсСоу	Whelan	Norman	Neustrom	Guzzo
2/24	vs. Ala. St	. Cropley	Adams	Boe	Hoeg	МсСоу	Whelan	Jenkins	Neustrom	Guzzo
2/25	vs. Ala. St	. Cropley	Adams	Boe	Crowl	МсСоу	Whelan	Norman	Neustrom	Guzzo
2/26	vs. More. St	. Cropley	Adams	Boe	Hoeg	МсСоу	Whelan	Neustrom	Woods	Fricke
3/3	vs. Hawai'i	Cropley	Adams	Boe	Hoeg	МсСоу	Whelan	Norman	Neustrom	Fricke
3/4	vs. ORU	Cropley	Adams	Boe	Hoeg	МсСоу	Whelan	Norman	Neustrom	Fricke
3/5	at Minn.	Guzzo	Adams	Boe	Hoeg	McCoy	Whelan	Norman	Neustrom	Judkins
3/7	N. Illinois	Cropley	Adams	Boe	Hoeg	McCoy	Whelan	Norman	Neustrom	Judkins
3/10	vs. Villanova	Cropley	Adams	Boe	Hoeg	МсСоу	Whelan	Norman	Neustrom	Judkins
3/11	vs. Bucknell	Cropley	Adams	Boe	Hoeg	МсСоу	Whelan	Norman	Neustrom	Judkins
3/12	vs. Lehigh-1	Cropley	Adams	Boe	Hoeg	МсСоу	Whelan	Norman	Neustrom	Farley
3/13	vs. Lehigh-2	Cropley	Adams	Boe	Hoeg	МсСоу	Whelan	Norman	Neustrom	Judkins
3/17	at K-State	Cropley	Adams	Boe	Hoeg	МсСоу	Whelan	Norman	Neustrom	Judkins
3/18	at K-State	Cropley	Adams	Boe	Crowl	МсСоу	Whelan	Norman	Neustrom	Judkins
3/19	at K-State	Cropley	Adams	Boe	Hoeg	Crowl	Whelan	Norman	Neustrom	Fricke
3/22	Bradley	Cropley	Adams	Boe	Hoeg	МсСоу	Whelan	Norman	Neustrom	Guzzo
3/24	Purdue	Cropley	Adams	Boe	Hoeg	МсСоу	Whelan	Norman	Neustrom	Judkins
3/25	Purdue	Cropley	Adams	Boe	Hoeg	МсСоу	Whelan	Norman	Neustrom	Judkins
3/26	Purdue	Cropley	Adams	Whelan	Hoeg	МсСоу	Norman	Jenkins	Neustrom	Judkins
3/28	Grand View	Guzzo	Adams	Whelan	Hoeg	МсСоу	Farley	Norman	Neustrom	Judkins
3/31	UNLV	Cropley	Adams	Boe	Hoeg	МсСоу	Whelan	Norman	Neustrom	Farley
4/1	UNLV	Cropley	Adams	Boe	Hoeg	МсСоу	Whelan	Norman	Neustrom	Judkins
4/1	UNLV	Cropley	Adams	Boe	Crowl	МсСоу	Whelan	Norman	Neustrom	Farley
4/4	SD State	Cropley	Adams	Boe	Hoeg	МсСоу	Whelan	Norman	Neustrom	Farley
4/7	at NW	Cropley	Adams	Boe	Hoeg	МсСоу	Whelan	Norman	Neustrom	Guzzo
4/8	at NW	Cropley	Adams	Boe	Hoeg	МсСоу	Whelan	Norman	Neustrom	Guzzo
4/9	at NW	Cropley	Adams	Boe	Woods	МсСоу	Whelan	Norman	Neustrom	Hoeg
4/11	W. Illinois	Cropley	Adams	Boe	Hoeg	McCoy	Whelan	Norman	Neustrom	Guzzo

#### **STARTING LINEUPS - BATTING ORDER**

- 1. Whelan (22), Cropley (6), Norman (3)
- 2. McCoy (30), Whelan (1)
- 3. Neustrom (20), Adams (11)
- 4. Adams (20), Neustrom (11)
- 5. Norman (12), Judkins (5), Whelan (5), Guzzo (3), Fricke (3), Hoeg (2), Farley (1)
- 6. Hoeg (11), Cropley (10), Guzzo (4), Farley (2), Whelan (1), Fricke (1), Norman (1), Crowl (1)
- 7. Norman (7), Judkins (6), Crowl (4), Hoeg (4), Farley (3), Guzzo (3), Whelan (2), Cropley (2)
- 8. Cropley (11), Hoeg (8), Boe (7), Norman (1), Judkins (1), Guzzo (1), Crowl (1), Woods (1)
- 9. Boe (22), Jenkins (4), B. Norman (3), Woods (1), Hoeg (1)

#### **CAREER MULTI-HIT GAMES**

Player	2015	2016	2017	Total
Jake Adams			15	15
Mitchell Boe		2	4	6
Tyler Cropley			4	4
Zach Daniels		4		4
Luke Farley		2		2
Zach Fricke			1	1
Austin Guzzo	2	6	2	10
Matt Hoeg			6	6
Grant Judkins			2	2
Mason McCoy		17	14	31
Robert Neustrom		12	15	27
Ben Norman			10	10
Chris Whelan			10	10
Corbin Woods		2		2

#### **CAREER MULTI-RBI GAMES**

Player	2015	2016	2017	Total
Jake Adams			10	10
Mitchell Boe			4	4
Tyler Cropley			5	5
Kyle Crowl			1	1
Zach Daniels		1		1
Luke Farley		3		3
Austin Guzzo	1	6	1	8
Matt Hoeg			3	3
Justin Jenkins			1	1
Grant Judkins			2	2
Mason McCoy		7	3	10
Robert Neustrom		5	6	11
Ben Norman			5	5
Chris Whelan			3	3

#### HITTING/ON-BASE STREAKS

Player	Hitting	Career	On-Base	Career
Jake Adams		10		13
Mitchell Boe		8		14
Tyler Cropley	6	6	6	8
Kyle Crowl		1		1
Zach Daniels		5		5
Luke Farley		3		6
Zach Fricke		2		2
Matt Hoeg	1	6	1	12
Austin Guzzo	1	5	1	11
Justin Jenkins		1		3
Grant Judkins		3	1	4
Mason McCoy	5	15	5	13
Robert Neustrom	5	11	5	11
Ben Norman		5	6	7
Corbin Woods	1	2	1	3
Chris Whelan		5	7	9

#### **PINCH-HITTING BREAKDOWN**

Player	Avg.	AB-H-RBI	2B-3B-HR	BB-HBP-SO
Kyle Crowl	.000	6-0-0	0-0-0	0-0-1
Luke Farley	.556	9-5-1	1-0-0	2-0-2
Zach Fricke	.000	7-0-0	0-0-0	0-0-3
Austin Guzzo	.000	3-0-0	0-0-0	2-0-1
Matt Hoeg	.500	2-1-1	0-0-0	0-0-0
Justin Jenkins	1.000	1-1-0	0-0-0	0-0-0
Grant Judkins	.500	2-1-0	0-0-0	0-1-0
Mason McCoy	.000	1-0-0	0-0-0	0-0-1
Corbin Woods	.250	4-1-0	0-0-0	0-0-1





#### **STARTING PITCHERS**

Pitcher	Date	Opp.	Dec.	IP	Н	R	ER	BB	S0	NP	Score	Final
Nick Gallagher	2/17	at USF	ND	7.0	5	1	1	1	4	82	4-0	4-9
C.J. Eldred	2/18	at USF	ND	6.0	3	1	1	0	4	70	2-1	4-2
Shane Ritter	2/19	at USF	L	1.0	2	3	3	2	1	23	0-3	0-6
Grant Judkins	2/22	Loras College	W	3.0	1	0	0	1	4	46	5-0	8-1
Nick Gallagher	2/24	vs. Alabama St.	W	7.0	7	2	2	2	7	103	6-2	9-2
Cole McDonald	2/25	vs. Alabama St.	L	3.0	7	4	4	2	4	76	4-0	3-4
Drake Robison	2/26	vs. Morehead St	.ND	4.0	7	3	3	2	3	75	6-3	14-7
Nick Gallagher	3/3	vs. Hawai'i	W	8.0	7	3	3	0	8	107	6-3	7-6
Cole McDonald	3/4	vs. Oral Roberts	W	5.0	4	3	3	3	4	85	4-2	7-5
Drake Robison	3/5	at Minnesota	L	3.2	5	4	4	4	3	75	3-4	3-6
Grant Judkins	3/7	N. Illinois	ND	3.0	5	5	5	2	5	62	5-2	12-8
Nick Gallagher	3/10	vs. Villanova	L	5.0	8	5	5	1	7	83	0-5	1-10
Cole McDonald	3/11	vs. Bucknell	L	6.1	5	3	3	2	5		1-1	1-7
Drake Robison	3/12-1	vs. Lehigh	W	6.0	6	5	5	0	9	94	13-5	15-7
Grant Judkins	3/12-2	vs. Lehigh	ND	4.0	3	1	1	1	5	69	1-1	8-3
Ryan Erickson	3/17	at K-State	L	5.2	7	2	2	1	4	86	0-2	0-3
Cole McDonald	3/18	at K-State	ND	5.0	4	1	1	2	4	83	2-1	4-5
Drake Robison	3/19	at K-State	ND	5.0	8	4	4	0	5	64	7-4	12-11
Grant Judkins	3/22	Bradley	ND	3.0	1	1	1	1	3	46	12-1	12-1
Nick Gallagher	3/24	Purdue	ND	5.0	5	0	0	2	4	75	0-0	0-2
Ryan Erickson	3/25	Purdue	ND	4.2	6	1	1	0	3	77	0-1	5-1
Cole McDonald	3/26	Purdue	ND	2.2	1	1	1	2	2	51	1-1	7-2
Grant Judkins	3/28	Grand View	ND	2.0	3	3	2	1	3	45	0-3	6-5
Nick Gallagher	3/31	UNLV	W	7.0	3	0	0	0	6	97	1-0	3-0
Ryan Erickson	4/1	UNLV	ND	6.2	5	3	1	4	4	91	2-3	6-5
Cole McDonald	4/1	UNLV	ND	4.0	6	2	2	1	4	65	3-2	7-6
Drake Robison	4/4	SD State	ND	2.0	0	1	1	3	1	33	0-1	4-3
Nick Gallagher	4/7	at N'western	W	7.0	3	0	0	2	5	101	5-0	14-2
Ryan Erickson	4/8	at N'western	ND	3.0	3	5	3	2	1	56	2-5	5-7
Cole McDonald	4/9	at N'western	ND	3.0	6	4	4	1	4	56	5-4	5-7
Eliiah Wood	4/11	W. Illinois	ND	3.0	2	0	0	1	2	48	1-0	4-1

#### **STARTING PITCHER RECORDS**

Pitcher	2017	Career
Nick Allgeyer		0-0
C.J. Eldred		3-8
Ryan Erickson	0-1	0-2
Nick Gallagher	4-1	5-3
Grant Judkins	1-0	1-0
Cole McDonald	2-2	6-2
Shane Ritter	0-1	0-1
Drake Robison	1-1	1-1
Elijah Wood	0-0	0-0

#### **STARTING PITCHER STATS**

Pitcher	Starts	IP	W-L	R-ER	BB-K	ERA	B/AVG.
C.J. Eldred	1	6.0	0-0	1-1	0-4	1.50	.150
Ryan Erickson	4	20.0	0-1	11-7	7-12	3.15	.288
Nick Gallagher	7	46.0	4-1	11-11	8-41	2.15	.229
Grant Judkins	5	15.0	1-0	10-9	6-20	5.40	.220
Cole McDonald	7	29.0	1-2	18-18	13-27	5.59	.300
Shane Ritter	1	1.0	0-1	3-3	2-1	27.00	.500
Drake Robison	5	20.2	1-1	17-17	9-21	7.40	.313
Elijah Wood	1	3.0	0-0	0-0	1-2	0.00	.200
TOTALS	31	140.2	7-6	71-66	46-128	4.22	.263

#### **RUN SUPPORT**

	Starts	Total Runs	Avg.
<b>High:</b> 4, at South Florida, 2/18/1 Low: 4, at South Florida, 2/18/1		4	4.0
High: 6, vs. UNLV, 4/1/17 Low: 0, at K-State, 3/17/17	4	16	4.0
High: 14 at Northwestern, 4/7/1 Low: 0, vs. Purdue, 3/24/17	<b>7</b>	38	5.4
High: 12, 2X, last vs. Bradley, 3/2 Low: 6 vs. Grand View, 3/28/17	<b>5</b> 22/17	46	9.2
High: 7, 3X, last vs. UNLV, 4/1/17 Low: 1, vs. Bucknell, 3/11/17	7	34	4.9
<b>High:</b> 0. at South Florida, 2/19 <b>Low:</b> 0, at South Florida, 2/19	1	0	0.0
<b>High:</b> 15 vs. Lehigh, 3/12/17 <b>Low:</b> 3 vs. Minnesota, 3/5/17	5	48	9.6
<b>High:</b> 4 vs. Western Illinois, 4/11 <b>Low:</b> 4 vs. Western Illinois, 4/11/		4	4.0





#### **BULLPEN STATISTICS**

Pitcher	W-L-S	App.	ERA	IP	н	R	ER	BB	K	B/Avg.
Zach Daniels	6-2-0	13	4.08	28.2	25	13	13	11	31	.250
Ryan Erickson	0-0-1	4	5.14	7.0	9	4	4	4	7	.310
Grant Judkins	0-0-0	3	13.50	4.0	11	6	6	2	1	.550
Grant Leonard	0-0-0	1	9.00	1.0	2	1	1	1	0	.400
Sammy Lizarraga	0-0-0	4	10.12	5.1	10	7	6	4	8	.385
Josh Martsching	0-0-3	12	2.25	16.0	12	8	4	5	19	.207
Cole McDonald	1-0-0	1	3.00	3.0	2	1	1	0	4	.200
Nick Nelsen	0-1-0	12	5.11	12.1	18	8	7	6	9	.267
Sam Norman	0-0-0	3	0.00	2.2	3	3	0	1	3	.300
Shane Ritter	2-1-3	12	3.94	16.0	13	7	7	9	19	.232
Drake Robison	1-1-0	6	3.00	12.0	15	4	4	4	12	.319
Kyle Shimp	3-0-0	9	1.35	13.1	6	5	2	12	13	.133
Elijah Wood	0-0-0	7	2.84	12.2	15	5	4	3	6	.294
TOTALS	13-5-7		3.96	134.0	135	72	59	62	132	.269

#### **BULLPEN STATISTICS**

Opponent	Date	W-L-S	Pitchers	Inn.	Н	R-ER	BB-SC
at South Florid	a 2/17	0-1-0	Daniels, Martsching, Nelsen	1.0	6	8-4	3-0
at South Florid	a 2/18	1-0-0	McDonald	3.0	2	1-1	0-4
at South Florid	a 2/19	0-0-0	Erickson, Robison, Judkins	7.0	8	3-3	5-8
Loras College	2/22	0-0-0	Shimp, Nelsen, Lizarraga, Ritter, Daniels	6.0	2	1-1	4-11
vs. Alabama St	. 2/24	0-0-0	Erickson	2.0	1	0-0	1-1
vs. Alabama St	. 2/25	0-0-0	Martsching, Nelson	6.0	1	0-0	2-4
vs. Morehead S	t. 2/26	1-0-0	Ritter, Lizarraga, Daniels	5.0	6	4-3	2-2
vs. Hawai'i	3/3	0-0-0	Daniels	1.0	4	3-3	1-1
vs. Oral Robert	s 3/4	0-0-1	Martsching, Erickson	4.0	3	2-2	0-4
at Minnesota	3/5	0-0-0	Daniels, Shimp, Nelsen	4.0	4	2-2	3-3
Northern Illino	is 3/7	1-0-1	Wood, Ritter, Martsching	6.0	3	3-3	2-9
vs. Villanova	3/10	0-0-0	Shimp, Nelsen, Norman, Leonard	4.0	5	5-2	4-4
vs. Bucknell	3/11	0-0-0	Erickson, Martsching, Nelsen, Wood	2.2	8	4-4	2-0
vs. Lehigh-1	3/12	0-0-0	Lizarraga	3.0	5	2-2	0-5
vs. Lehigh-2	3/12	1-0-0	Ritter, Daniels	5.0	5	2-2	3-5
at K-State	3/17	0-0-0	Nelsen, Norman, Martsching	2.1	2	1-1	2-3
at K-State	3/18	0-1-0	Wood, Daniels, Nelsen, Ritter	4.2	5	4-3	4-1
at K-State	3/19	1-0-1	Judkins, Lizarraga, Martsching, Shimp, Ritter	5.0	10	7-7	4-4
Bradley	3/22	1-0-0	Wood, Daniels, Ritter, Nelsen, Norman, Shimp	6.0	3	0-0	2-10
Purdue	3/24	0-1-0	Martsching, Robison, Nelsen	4.0	2	2-2	2-8
Purdue	3/25	1-0-1	Daniels, Ritter	4.1	2	0-0	2-4
Purdue	3/26	1-0-0	Robison, Martsching, Shimp, Ritter	6.1	6	1-1	2-8
Grand View	3/28	1-0-0	Wood, Nelsen, Daniels	7.0	4	2-1	0-3
UNLV	3/31	0-0-1	Martsching	2.0	0	0-0	1-1
UNLV	4/1	1-0-0	Daniels	2.1	3	2-2	0-2
UNLV	4/1	1-0-0	Wood, Robison, Shimp, Ritter	5.0	7	4-1	4-3
South Dakota S	it. 4/4	1-0-1	Wood, Daniels, Shimp, Martsching	7.0	5	2-2	1-3
at N'western	4/7	0-0-0	Nelsen	2.0	5	2-2	0-1
at N'western	4/8	0-1-0	Daniels, Shimp	5.0	5	2-2	1-3
at N'western	4/9	0-1-0	Martsching, Ritter, Robison	5.0	5	2-2	2-3
W. Illinois	4/11	1-0-1	Judkins, Robison, Ritter	6.0	8	1-1	2-5

#### **SAVE OPPORTUNITIES**

Pitcher	2017	Career
Nick Allgeyer		3/3
Zach Daniels	0/1	5/7
Ryan Erickson	1/1	2/2
Josh Martsching	3/4	8/9
Shane Ritter	3/3	3/3

#### **INHERITED RUNNERS**

Pitcher	2017	Career
Nick Allgeyer		14/3
Zach Daniels	13/5	28/8
C.J. Eldred		2/1
Ryan Erickson	2/2	39/17
Nick Gallagher		11/1
Grant Judkins	2/0	2/0
Grant Leonard	0/0	0/0
Sammy Lizarraga	1/1	4/2
Josh Martsching	10/5	36/17
Cole McDonald	0/0	0/0
Nick Nelsen	11/4	11/4
Sam Norman	3/1	3/1
Shane Ritter	11/4	13/6
Drake Robison	6/0	6/0
Kyle Shimp	5/0	5/0
Elijah Wood	5/3	5/3





#### 2017 IOWA BASEBALL OVERALL STATISTICS

1			I								1					I				1			
Player	avg	gp-gs	ab	r	h	2b	3b	hr	rbi	tb	slg%	bb	hp	SO	gdp	ob%	sf	sh	sb-att	ро	а	е	fld%
44 Neustrom, Robert	.351	31-31	131	18	46	8	1	3	31	65	.496	6	2	13	3	.386	1	0	4-7	52	5	0	1.000
1 McCoy, Mason	.347	31-30	121	32	42	12	1	2	17	62	.512	17	1	9	4	.429	1	1	4-6	69	106	3	.983
35 Adams, Jake	.341	31-31	123	24	42	6	0	13	43	87	.707	15	2	27	3	.421	0	0	2-2	262	23	4	.986
9 Norman, Ben	.333	30-27	105	17	35	7	0	1	13	45	.429	10	3	15	0	.407	0	1	10-12	48	3	2	.962
28 Whelan, Chris	.305	31-31	105	20	32	7	0	1	11	42	.400	19	6	19	2	.435	1	2	5-6	37	7	3	.936
5 Cropley, Tyler	.222	31-29	99	21	22	4	1	4	16	40	.404	12	2	22	0	.319	0	5	2-4	244	24	2	.993
8 Farley, Luke	.259	16-6	27	2	7	1	0	0	1	8	.296	6	1	12	0	.412	0	0	1-2	0	0	0	.000
3 Hoeg, Matt	.247	30-26	89	13	22	7	1	1	13	34	.382	12	1	24	1	.337	2	0	0-3	12	45	0	1.000
4 Boe, Mitchell	.239	31-29	92	16	22	5	1	0	14	29	.315	17	0	12	0	.351	2	3	3-3	40	75	3	.975
7 Judkins, Grant	.231	16-12	39	2	9	0	0	0	5	9	.231	8	3	9	2	.400	0	0	0-2	1	0	0	1.000
20 Guzzo, Austin	.212	18-11	33	11	7	0	0	2	6	13	.394	13	0	12	1	.435	0	1	3-3	15	1	0	1.000
6 Jenkins, Justin	.188	21-4	16	4	3	1	0	0	3	4	.250	3	2	5	0	.364	1	0	1-1	16	2	0	1.000
16 Fricke, Zach	.182	12-4	22	3	4	2	0	0	3	6	.273	3	0	8	0	.269	1	0	0-0	6	0	0	1.000
14 Woods, Corbin	.182	12-2	11	6	2	0	0	0	0	2	.182	1	0	2	0	.250	0	0	0-0	1	2	0	1.000
23 Crowl, Kyle	.037	15-6	27	1	1	0	0	1	3	4	.148	1	1	10	1	.103	0	0	0-0	4	11	1	.938
2 Daniels, Zach	.000	1-0	0	0	0	0	0	0	0	0	.000	0	0	0	0	.000	0	0	0-0	3	2	0	1.000
Totals	.285	31	1040	190	296	60	5	28	179	450	.433	143	24	199	17	.381	9	13	35-51	824	342	23	.981
Opponents	.266	31	1027	143	273	42	11	18	135	391	.381	108	24	260	25	.347	7	17	18-30	800	292	25	.978

Record: 20-11 Home: 11-1 Away: 3-7 Neutral: 6-3 B1G: 3-3

LOB - Team (240), Opp (216). DPs turned - Team (32), Opp (25). CI - Team (0), Opp (1). IBB - Team (4), Adams 3, B. Norman 1, Opp (1). Picked off - Whelan 2, McCoy 1, Judkins 1, Fricke 1, B. Norman 1, Boe 1.

Player	era	w-l	app gs	cq	sho	sv	ip	h	r	er	bb	so	2b	Зb	hr l	b/avg	wp	hn	hk e	fa d	cha
30 Gallagher, Nick	2.15	4-1	арруз 77	-	0/1	0	46.0	38	11	11	8	41	4	0	3	.229	0	1	0	0	4
5 .		2-2	8 7	0		0	32.0	35	19	19	13	31	5	1	2	.292	2	4	0	0	3
11 McDonald, Cole	5.34			-	0/0	-			-	-	-	-	-	1	_	-			-	-	-
42 Robison, Drake	5.79	2-2	11 5	0	0/0	0	32.2	41	21	21	13	33	9	2	3	.315	3	2	0	2	0
32 Norman, Sam	0.00	0-0	3 0	0	0/0	0	2.2	3	3	0	1	3	1	0	0	.300	1	0	0	1	1
45 Shimp, Kyle	1.35	3-0	90	0	0/0	0	13.1	6	5	2	12	13	0	0	0	.133	1	0	0	0	1
33 Eldred, CJ.	1.50	0-0	1 1	0	0/0	0	6.0	3	1	1	0	4	0	1	0	.150	0	0	0	0	0
17 Martsching, Josh	2.25	0-0	12 0	0	0/1	3	16.0	12	8	4	5	19	5	0	0	.207	0	3	0	0	1
26 Wood, Elijah	2.30	0-0	8 1	0	0/0	0	15.2	17	5	4	4	8	3	1	0	.279	3	2	1	0	0
41 Erickson, Ryan	3.67	0-1	84	0	0/0	1	27.0	30	15	11	11	19	6	1	3	.294	4	1	1	1	3
2 Daniels, Zach	4.08	6-2	13 0	0	0/0	0	28.2	25	13	13	11	31	1	1	3	.250	1	2	0	1	2
12 Nelsen, Nick	5.11	0-1	12 0	0	0/0	0	12.1	12	8	7	6	9	0	1	0	.267	1	1	0	1	1
18 Ritter, Shane	5.29	2-2	13 1	0	0/0	3	17.0	15	10	10	11	20	3	1	1	.250	1	3	0	1	1
7 Judkins, Grant	7.11	1-0	85	0	0/0	0	19.0	24	16	15	8	21	3	1	2	.304	3	5	1	0	0
43 Leonard, Grant	9.00	0-0	1 0	0	0/0	0	1.0	2	1	1	1	0	0	1	0	.400	0	0	0	0	0
29 Lizarraga, Sammy	10.12	0-0	4 0	0	0/0	0	5.1	10	7	6	4	8	2	0	1	.385	2	0	0	0	0
Totals	4.10	20-11	31 31	0	1/1	7	274.2	273	143	125	108	260	42	11	18	.266	22	24	3	7	17
Opponents	5.84	11-20	31 31	0	3/3	5	266.2	296	190	173	143	199	60	5	28	.285	24	24	2	9	13

(All games Sorted by Earned run avg)

PB - Team (5), Cropley 2, Fricke 2, Guzzo 1, Opp (7). Pickoffs - Team (3), Robison 2, Cropley 1, Opp (7). SBA/ATT - Cropley (16-27), Daniels (3-5), McDonald (2-5), Nelsen (2-3), Judkins (3-3), Gallagher (1-3), Erickson (3-3), Shimp (1-2), Fricke (2-2), Martsching (2-2), Lizarraga (1-1), Ritter (0-1), Wood (0-1), Guzzo (0-1), Robison (0-1).





#### 2017 IOWA BASEBALL B1G-ONLY STATISTICS

1	1		I								1					1				1		
Player	avg	gp-gs	ab	r	h	2b	3b	hr	rbi	tb	slg%	bb	hp	so g	Jdp	ob%	sf	sh	sb-att	ро	а	e fld%
1 McCoy, Mason	.500	6-6	24	9	12	3	0	1	4	18	.750	4	0	2	1	.571	0	0	1-2	18	20	0 1.000
35 Adams, Jake	.455	6-6	22	5	10	2	0	2	8	18	.818	6	0	3	0	.571	0	0	1-1	45	6	0 1.000
5 Cropley, Tyler	.348	6-6	23	6	8	0	1	2	5	16	.696	2	1	2	0	.423	0	0	0-1	52	9	0 1.000
28 Whelan, Chris	.318	6-6	22	2	7	3	0	0	2	10	.455	3	1	5	0	.423	0	1	1-2	3	2	0 1.000
9 Norman, Ben	.304	6-6	23	4	7	1	0	0	4	8	.348	3	1	3	0	.407	0	1	1-3	11	2	0 1.000
44 Neustrom, Robert	.280	6-6	25	3	7	2	1	0	3	11	.440	1	0	3	1	.308	0	0	1-1	4	1	0 1.000
3 Hoeg, Matt	.200	6-6	20	2	4	1	0	0	3	5	.250	2	0	5	0	.261	1	0	0-2	3	10	0 1.000
7 Judkins, Grant	.400	4-3	10	0	4	0	0	0	2	4	.400	1	1	1	0	.500	0	0	0-0	0	0	0 .000
14 Woods, Corbin	.333	4-1	3	2	1	0	0	0	0	1	.333	0	0	0	0	.333	0	0	0-0	0	2	0 1.000
8 Farley, Luke	.333	3-0	3	0	1	1	0	0	1	2	.667	1	0	1	0	.500	0	0	0-0	0	0	0 .000
6 Jenkins, Justin	.250	5-1	4	1	1	0	0	0	2	1	.250	0	0	3	0	.200	1	0	1-1	5	0	0 1.000
4 Boe, Mitchell	.235	6-5	17	1	4	0	0	0	1	4	.235	3	0	3	0	.350	0	0	1-1	11	11	1 .957
20 Guzzo, Austin	.167	3-2	6	1	1	0	0	0	0	1	.167	2	0	2	0	.375	0	1	1-1	0	0	0 .000
16 Fricke, Zach	.000	1-0	1	0	0	0	0	0	0	0	.000	0	0	1	0	.000	0	0	0-0	0	0	0 .000
2 Daniels, Zach	.000	1-0	0	0	0	0	0	0	0	0	.000	0	0	0	0	.000	0	0	0-0	1	0	0 1.000
23 Crowl, Kyle	.000	2-0	0	0	0	0	0	0	0	0	.000	0	0	0	0	.000	0	0	0-0	0	0	0 .000
Totals	.330	6	203	36	67	13	2	5	35	99	.488	28	4	34	2	.418	2	3	8-15	156	73	2 .991
Opponents	.269	6	182	20	49	10	1	0	18	61	.335	18	9	50	5	.360	2	7	5-10	156	64	3 .987

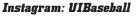
Record: 3-3 Home: 2-1 Away: 1-2 B1G: 3-3

LOB - Team (48), Opp (42). DPs turned - Team (7), Opp (5). IBB - Team (1), Adams 1. Picked off - Whelan 1.

#### (B1G games only Sorted by Earned run avg)

Player	era	w-l	app g	gs	cg	sho	sv	ip	h	r	er	bb	so	2b	3b	hr l	b/avg	wp	hp	bk s	fa s	ha
30 Gallagher, Nick	0.00	1-0	2	2	0	0/0	0	12.0	8	0	0	4	9	2	0	0	.195	0	0	0	0	1
2 Daniels, Zach	2.84	1-1	2	0	0	0/0	0	6.1	6	2	2	2	7	1	0	0	.273	0	2	0	0	0
41 Erickson, Ryan	4.70	0-0	2	2	0	0/0	0	7.2	9	6	4	2	4	3	0	0	.310	0	1	0	0	3
45 Shimp, Kyle	0.00	1-0	2	0	0	0/0	0	4.1	2	0	0	2	6	0	0	0	.154	0	0	0	0	1
18 Ritter, Shane	1.93	0-1	3	0	0	0/0	1	4.2	3	1	1	1	5	0	0	0	.214	1	2	0	0	0
17 Martsching, Josh	2.25	0-0	3	0	0	0/0	0	4.0	2	1	1	1	8	1	0	0	.167	0	1	0	0	1
12 Nelsen, Nick	6.00	0-0	2	0	0	0/0	0	3.0	5	2	2	1	2	0	0	0	.385	0	0	0	1	0
42 Robison, Drake	6.23	0-1	3	0	0	0/0	0	4.1	7	3	3	2	3	2	1	0	.412	0	0	0	1	0
11 McDonald, Cole	7.94	0-0	2	2	0	0/0	0	5.2	7	5	5	3	6	1	0	0	.333	0	3	0	0	1
Totals	3.12	3-3	6	6	0	0/0	1	52.0	49	20	18	18	50	10	1	0	.269	1	9	0	2	7
Opponents	6.23	3-3	6	6	0	1/1	2	52.0	67	36	36	28	34	13	2	5	.330	4	4	1	2	3

PB - Team (1), Cropley 1. Pickoffs - Team (0), Opp (1). SBA/ATT - Cropley (5-10), Erickson (2-2), Daniels (2-2), Shimp (1-2), Robison (0-1), Ritter (0-1), McDonald (0-1), Gallagher (0-1).







Totals Opponents	43 Leonard, Grant 29 Lizarraga, Sammy	18 Ritter, Shane	12 Nelsen, Nick	2 Daniels, Zach	41 Erickson Rvan	76 Wood Eliiah	33 Eldred, CJ.	32 Norman, Sam 45 Shimp, Kyle		42 Robison, Drake	11 McDonald, Cole	30 Gallanhar Nick	Plaver		Opponents	2 Daniels, Zach		14 Woods, Corbin	16 Fricke, Zach	6 Jenkins. Justin	7 JUUKIIIS, GIAIII 20 GUZZO Austin	4 Boe, Mitchell	3 Hoeg, Matt	8 Farley, Luke	5 Cropley, Tyler	28 Whelan, Chris	9 Norman, Ben	35 Adams, Jake	1 McCov. Mason	Player
4.10 5.84	9.00 10.12	5.29	5.11	4.08	3.67	2.20	1.50	1.35	2	5.79	5.34	217	ERA		.266	.000	.037	.182	. 182	. 188	212	.239	.247	.259	.222	.305	.333	.341	.347	Avg
20-11 11-20	00-	<sup>4</sup> 2-2	- -	იი 2	29		20	μç	5	2-2	2-2 -2		₹-I		31-31 31-31	31 31	15-6	12-2	12-4		18-11	31-29	30-26	16-6	31-29	31-31	30-27	31-31	31-30	G-GS
<u><u></u> <u></u> <u></u></u>	- ·	៰ដ	12	ದ ಬ		20	5-	ი თ	2	11	∞ -	744			1027		27	11	22	16	ی در	92	89	27					1210	
<u> </u>								00		сл Сл	7-		GS CG		143		-	ი	ω	4	1	5	3	2	21	20	17	24	32 o	₽
0 0 3 1	000										00		3 Sho		273	200		2	4	ω.	ע ר	22	22	7	22	32	<u></u> З5	42	42 <del>4</del> 0	<b>H</b>
5 7	000	ω	0	0.	c	ں د	0	00	5	0	00		SEASON		42	20	0	0	2	,	-	<b>ა</b> თ	7	_	4	7	7	റ	120	2B 3B
274 266	1.0 5.1	17	12	28 !	22	л <u>-</u>	50	13 N	5	32	32.0		_								- -		<b>_</b>	0			0	0	<u> </u>	
													₽	(All	18 1	4									4				N 0	
	10 2 4										ខ្លួន		τ ʻ	game	135		ယ	0	ω	ယ၊	ט ת	4 r	ω 	<b>_</b>					17	
143 190 1		<u>, 10</u>	8	చే : ర	5, 5	лα	· (	сл с.	2		19		æ	All games Sorted by Earned run avg)	108 24 108 24		>				<del>ເ</del> ນີ 0				12	19	10	5	17 17	3B Hb
125 1 173 1		10 10	7	<del>ີ</del> ລີ :	÷ 1	4 <	•	20	>	21			ቻ 	id by E	4 260	2					_ _								9 10	
143		。二	റ	่ ่ :	÷ 1	<b>∽</b> α	10	12 -	•		သံဝ		BB	arned	0 18-30						12 y 2-2 2-3								9 4-6	
260 199		-		-	-	-	-			-	<u>5</u>	+	so	run av	80			0	0	<u> </u>	ίω r	s co	ω	2	4	റ	12	N	б×	Att
	9.00 3.78	3.89	5.11	3.09	27.0	3.01 20	3.32	1.35		5.79	4.47	202	ERA	ġ		.167	.037	. 167	182	.188	.231 241	.220	.247	.247	.222	.305	333 33		.311	Avg
		4 ω	- -	7-3	ρ ω c	0 K 0 4	မို့လို	ώç	5	2-2	ο ω 4		¥-			37-29	15-6	66-24	12-4	21-4	710-12 87-56	64-47	30-26	45-20	31-29	31-31	30-27	31-31	87-86	G-GS
	12 - 0	°26	12	29 i	<del>4</del> 6	× 2	14	ယက	2		<u></u>					96	27	78	22	16	100 100	150	89	73					204 344	
	000										5 0					14		22	ω	4		28	:⊐	12	21	20	17	24	69	R
	000	00	0	00	00	э с	20	00			00					16	5 <u> </u>	13	4	ωi	48 8	یں بی	12	18	22	32	ട്ട	42	107 707	3 <b>-</b>
	000	00	0	00	0		0	00	>	0	00					N	0	0	N		~ <	ი ი	~	4	4	7	7	റ	24	
	000										00		CAREER													0	0	0	- · ·	2B 3B
	19.0 1.0 16.2	14.0	12.1	16.2	2010	л.–	10 10 1	13.1	5	32.2	56.1	ŏ v	₽			С		-	0	0	ס ת	0	<u> </u>	<u> </u>	4	<u> </u>	_	ದ ವ	4 4	Ŧ
	16 16	24	12	ω i	124	4 7	102	ດແ	2	41	58 5	103	т			16	သ	ഗ	ယ	ယနိ	 ა ა	n 🗟	ವ	3	<b>1</b> 6	1	သံ	£	<u>5</u> 2	BB
	∞ → ō	20	œ	6	50 0	л 🕹	42	თ თ	2	21	28	3	₽			17	i	16	ω	ယမ်	 အ ၀	, 30 О	12	19					4 C	
	~ <u>-</u> - 7	ћ <u>1</u> 9	7	6	46	د د ∠	37	NC	>	21	28 y	2	Ð			С	<u>ــــــــــــــــــــــــــــــــــــ</u>	ω	0		<u>ں</u> د	0	-	ω					0 4	
	~~ ~ 0	。 25	ი	<u>д</u>	2.1	∠ م	325	12 -1		သံ	19 19	<u>م</u> ر	BB								ی د <u>ر</u>								57 1	100
	20 0	<u>γ</u> 8	9	46	7	200	67	ដ	2	မ္မ	60	117	so			φ. /	000	ст 8	0-0		4-6	ာ ဟု ဘ	- С	2-3	2-4	5 6	0-12	2-2	11-17	b-Att

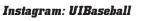
#### **2017 IOWA BASEBALL CAREER STATS**



Facebook: iowabaseball

Twitter: @UIBaseball

125



#### 2017 IOWA BASEBALL GAME SUMMARY

<b>Score by inning</b> IOWA Opponents	<b>gs 1</b> 31 12	24	25 1	<b>4 5</b> 0 22 3 19		<b>7 8</b> 17 38 20 29	<b>9 EX</b> 7 1 6 1	_	<b>otal</b> 190 143
N	cord when Over Conferen on-Conferen Home gam Away gam Neutral si Day gam Night gam vs Left start 's Right start	all 2 ce ce es es ite es es cer	20-11 3-3 17-8 11-1 3-7 6-3 18-10 2-1 6-4 14-7			۰۰۰ ۸fter ۸fter	r 6 leadi traili r 7 leadi traili r 8 leadi traili traili	ing ied ing ied ing ing	16-2 1-7 3-2 16-1 1-8 3-2 17-1 1-10 2-0
v	1-Run gam 2-Run gam 5+Run gam Extra innin	es es es gs	6-3 2-2 8-4 1-1		Oppo	1 2+	home ru home r home ru	un Ins	9-6 4-3 7-2 12-7
	Shutou coring 0-2 ru 3-5 ru	ns ns	1-3 0-5 5-6		Ομμα		home r 2+ H	un IRs	6-3 2-1
	6-9 ru 10+ ru onent 0-2 ru	ns	9-0 6-0 9-1				le 0 erro 1 er 2+ erro	ror	9-6 8-3 3-2
	3-5 ru 6-9 ru 10+ ru	ns	5-3 5-6 1-1		0		le 0 erro 1 er 2+ erro	ror	9-7 6-4 5-0
Орр	ed in 1st inni 5. scored in 1 Scores fii pp. scores fii	lst rst	9-3 6-1 12-4 8-7		O	ut-hit by	oppone oppone ts are t	ent	15-2 4-8 1-1
Record when to Runs 0 W-L 0-3	eam scores 1 2 0-2 0-0	3 1-2	4 3-2	5 1-2	6 2-0	7 4-0	8 2-0	9 1-0	10+ 6-0
<b>Record when o</b> Runs 0 W-L 1-0	<b>pponent so</b> 1 2 4-0 4-1	<b>ores:</b> 3 2-1	4 0-1	5 3-1	6 2-3	7 2-2	8 1-0	9 0-1	10+ 1-1
	2 3 12-4 17-2	4 14-2	5 14-2	6 16-2	7 16-1	8 L 17-1			<b>OVERCOME</b> after 1 inning a
Record when t Inn. 1 W-L 3-1	<b>railing afte</b> 2 3 3-3 2-4	<b>r:</b> 4 2-6	5 5-4	6 1-7	7 1-8	8 1-10	Ti Ti	railed 2-0 railed 3-0	after 2.5 inning after 1.5 inning after .5 inning
Record when t Inn. 1 W-L 8-7	<b>ied after:</b> 2 3 5-4 1-5	4 4-3	5 1-5	6 3-2	7 3-2	8 2-0	Ti Ti	railed 6-5 railed 2-1	after 4.5 inning after 2.5 inning
Current winning Longest winning Longest losing st Home attendanc	streak: 8 treak: 2 ce: 6269 (	11 da	ites ave	g = 5	69)		Tı Tı *'	railed 1-0 t railed 3-0 t Trailed 5-3	through 4 innin chrough 5.5 inning chrough 2.5 inning through 8.5 innin chrough 7.5 inning
Away attendance Total attendance	e: 16637 ( e: 22906 (	19 da 30 dat	ites avg	g = 8 = 76	575) 53)		Ti	railed 3-2 t	hrough 7.5 inning hrough 6.5 inning hrough 3, 5-3 thr

inning at South Florida (2/18) Won, 4-2 5 innings vs. Alabama State (2/24) Won, 9-2 5 innings vs. Morehead State (2/26) Won, 14-7 Won, 7-6 inning vs. Hawai'i (3/3) 5 innings vs. Northern Illinois (3/7) Won, 12-8 5 innings vs. Bucknell (3/11) Lost, 7-1 4 innings at Kansas State (3/18) Lost, 5-4 (10) 5.5 innings vs. Purdue (3/25) Won, 5-1 Won, 6-5 2.5 innings vs. Grand View (3/28) 8.5 innings vs. UNLV (4/1) Won, 6-5 7.5 innings vs. UNLV (4/1) Won, 7-6 5.5 innings vs. South Dakota State (4/4) Won, 4-3 B, 5-3 through 4 innings vs. N'western (4/8) Lost, 5-7

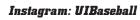
\* Walkoff wins





#### **2017 IOWA BASEBALL HITTING STATS**

Date	Opponent	ab	<u>r</u>	<u>h</u>	rbi	2b	3b	hr	tb		ibb	sb	CS	hbp		sf	gdp	<u>k</u>	ро	<u>a</u>	e	lob	avg
Feb 17	at South Florida	31	4	7	4	1	1	0	10	5	0	1	1	0	0	0	2	13	24	12	3	5	.226
Feb 18	at South Florida	34	4	6	4	1	0	3	16	2	0	2	0	0	0	0	0	16	27	11	0	5	.200
Feb 19	at South Florida	30	0	4	0	0	0	0	4	4	0	0	0	0	0	0	1	10	24	9	1	7	.179
Feb 22	LORAS COLLEGE	33	8	8	8	0	1	0	10	6	0	1	1	1	0	0	1	6	27	4	2	8	.195
Feb 24	vs Alabama State	37	9	15	9	4	0	2	25	7	0	0	0	0	0	0	0	5	27	13	0	11	.242
Feb 25	vs Alabama State	32	3	6	3	1	0	1	10	6	0	2	0	0	0	0	0	6	27	8	0	8	.234
Feb 26	vs Morehead State	32	14	10	11	5	0	0	15	9	0	3	0	2	1	1	1	1	27	16	1	7	.245
Mar 03	vs Hawaii	38	7	17	6	4	0	2	27	0	0	3	1	0	0	0	0	5	27	13	1	7	.273
Mar 04	vs Oral Roberts	35	7	10	7	1	0	3	20	4	0	0	1	1	0	0	1	7	27	15	0	6	.275
Mar 05	at Minnesota	29	3	4	3	0	0	1	7	5	0	2	0	0	0	0	1	5	24	12	0	4	.263
Mar 07	NORTHERN ILLINOIS	38	12	15	11	2	0	0	17	6	0	0	0	2	1	0	0	8	27	3	1	11	.276
Mar 10	vs Villanova	31	1	5	1	1	0	0	6	3	0	0	0	1	0	1	0	10	27	9	2	8	.268
Mar 11	vs Bucknell	31	1	9	1	1	0	0	10	7	0	0	2	4	1	1	0	6	27	13	0	16	.269
Mar 12	vs Lehigh	35	15	12	14	4	0	1	19	9	0	1	1	3	0	1	1	3	27	7	0	9	.275
Mar 12	vs Lehigh	40	8	18	7	3	0	0	21	4	0	2	2	0	3	1	1	9	27	10	0	13	.289
Mar 17	at Kansas State	33	0	8	0	0	0	0	8	2	0	0	0	0	0	0	3	5	24	11	0	8	.286
Mar 18	at Kansas State	33	4	4	3	0	0	1	7	4	0	0	0	0	1	0	0	4	29	14	1	4	.276
Mar 19	at Kansas State	40	12	12	12	2	0	3	23	6	1	0	0	2	1	0	0	8	30	16	1	8	.278
Mar 22	BRADLEY	35	12	10	12	1	0	2	17	7	0	1	0	2	0	0	0	7	27	6	1	8	.278
*Mar 24	PURDUE	33	0	8	0	0	1	0	10	4	0	1	2	0	0	0	0	6	27	11	0	10	.276
*Mar 25	PURDUE	31	5	15	5	3	0	0	18	0	0	2	0	2	1	2	0	2	27	10	0	7	.286
*Mar 26	PURDUE	30	7	10	7	3	1	0	15	4	0	0	2	0	1	0	0	5	27	15	1	4	.287
Mar 28	GRAND VIEW	32	6	8	6	1	0	2	15	3	1	1	0	0	0	0	0	4	27	12	2	5	.286
Mar 31	UNLV	29	3	6	3	3	1	0	11	4	1	0	0	0	1	0	0	7	27	10	1	7	.283
Apr 01	UNLV	34	6	8	6	3	0	1	14	3	0	1	0	0	0	0	0	3	27	11	1	5	.281
Apr 01	UNLV	36	7	12	5	5	0	0	17	3	0	3	0	0	1	0	2	3	27	10	3	9	.283
Apr 04	SOUTH DAKOTA STAT	32	4	8	4	2	0	1	13	4	0	2	0	0	0	0	0	10	27	12	0	8	.282
*Apr 07	at Northwestern	36	14	13	13	5	0	1	21	12	0	1	2	1	1	0	1	10	27	13	0	9	.285
*Apr 08	at Northwestern	36	5	10	5	1	0	2	17	4	1	2	0	0	0	0	1	6	24	12	1	8	.285
*Apr 09	at Northwestern	37	5	11	5	1	0	2	18	4	0	2	1	1	0	0	0	5	24	12	0	10	.285
Apr 11	WESTERN ILLINOIS	27	4	7	4	2	0	0	9	2	0	2	0	2	0	2	1	4	27	12	0	5	.285
Totals	,	1040	190	296	179	60	5	28	450	143	4	35	16	24	13	9	17	199	824	342	23	240	.285
							•				•	••		- ·		•	••						





#### **2017 IOWA BASEBALL PITCHING SUMMARY**

Date	Opponent	ір	h	r	er	bb	SO	2b	3b	hr	wp	bk	hbp	dp	ibb	score	w-l	sv	era
Feb 17	at South Florida	8.0	11	9	5	4	4	2	1	0	0	0	1	2	0	4-9	0-1	0	5.62
Feb 18	at South Florida	9.0	5	2	2	0	8	0	1	1	0	0	1	2	0	4-2	1-1	0	3.71
Feb 19	at South Florida	8.0	10	6	6	7	9	1	0	1	0	1	0	1	0	0-6	1-2	0	4.68
Feb 22	LORAS COLLEGE	9.0	3	1	1	5	15	2	0	0	1	0	0	0	0	8-1	2-2	0	3.71
Feb 24	vs Alabama State	9.0	8	2	2	3	8	1	0	0	0	0	0	2	0	9-2	3-2	0	3.35
Feb 25	vs Alabama State	9.0	8	4	4	4	8	0	0	1	1	0	1	1	0	3-4	3-3	0	3.46
Feb 26	vs Morehead State	9.0	13	7	6	4	5	4	1	0	1	0	2	1	0	14-7	4-3	0	3.84
Mar 03	vs Hawaii	9.0	11	6	6	1	9	0	0	1	0	0	0	1	0	7-6	5-3	0	4.11
Mar 04	vs Oral Roberts	9.0	7	5	5	3	8	1	0	1	0	0	0	0	0	7-5	6-3	1	4.22
Mar 05	at Minnesota	8.0	9	6	6	7	6	1	0	1	2	0	0	1	0	3-6	6-4	1	4.45
Mar 07	NORTHERN ILLINOIS	9.0	8	8	8	4	14	0	0	1	3	0	0	0	0	12-8	7-4	2	4.78
Mar 10	vs Villanova	9.0	13	10	7	5	11	2	1	2	0	0	1	0	0	1-10	7-5	2	4.97
Mar 11	vs Bucknell	9.0	13	7	7	4	5	2	3	0	1	0	2	3	0	1-7	7-6	2	5.13
Mar 12	vs Lehigh	9.0	11	7	7	0	14	1	0	1	2	0	0	0	0	15-7	8-6	2	5.27
Mar 12	vs Lehigh	9.0	8	3	3	4	10	2	0	0	1	0	2	0	0	8-3	9-6	2	5.11
Mar 17	at Kansas State	8.0	9	3	3	3	7	1	0	0	5	0	0	0	0	0-3	9-7	2	5.01
Mar 18	at Kansas State	9.2	9	5	4	6	5	3	1	0	0	0	1	3	0	4-5	9-8	2	4.93
Mar 19	at Kansas State	10.0	18	11	11	4	9	4	1	4	0	0	0	1	0	12-11	10-8	3	5.24
Mar 22	BRADLEY	9.0	4	1	1	3	13	1	0	0	1	0	1	0	0	12-1	11-8	3	5.02
*Mar 24	PURDUE	9.0	7	2	2	4	12	2	1	0	0	0	0	1	0	0-2	11-9	3	4.86
*Mar 25	PURDUE	9.0	8	1	1	2	8	3	0	0	0	0	1	1	0	5-1	12-9	4	4.68
*Mar 26	PURDUE	9.0	7	2	2	4	10	1	0	0	1	0	2	1	0	7-2	13-9	4	4.55
Mar 28	GRAND VIEW	9.0	7	5	3	2	10	1	0	0	1	1	2	0	0	6-5	14-9	4	4.49
Mar 31	UNLV	9.0	3	0	0	1	7	0	0	0	0	0	0	0	0	3-0	15-9	5	4.30
Apr 01	UNLV	9.0	8	5	3	4	6	1	0	3	0	0	0	3	0	6-5	16-9	5	4.24
Apr 01	UNLV	9.0	13	6	3	5	7	2	0	0	0	0	0	1	1	7-6	17-9	5	4.20
Apr 04	SOUTH DAKOTA STAT	9.0	5	3	3	4	5	0	0	1	1	1	1	1	0	4-3	18-9	6	4.15
*Apr 07	at Northwestern	9.0	8	2	2	2	6	1	0	0	0	0	0	1	0	14-2	19-9	6	4.07
*Apr 08	at Northwestern	8.0	8	7	5	3	7	1	0	0	0	0	2	1	0	5-7	19-10	6	4.12
*Apr 09	at Northwestern	8.0	11	6	6	3	7	2	0	0	0	0	4	2	0	5-6	19-11	6	4.20
Apr 11	WESTERN ILLINOIS	9.0	10	1	1	3	7	0	1	0	1	0	0	2	0	4-1	20-11	7	4.10
Totals		274.2	273	143	125	108	260	42	11	18	22	3	24	32	1	190-143	20-11	7	4.10





#### **2017 IOWA BASEBALL MISCELLANEOUS STATS**

Multiple Hit Games	2	3	4	5+	Total
44 Neustrom, Robert	12	2	1	-	15
35 Adams, Jake	12	3	-	-	15
1 McCoy, Mason	10	4	-	-	14
28 Whelan, Chris	7	3	-	-	10
9 Norman, Ben	5	4	1	-	10
3 Hoeg, Matt	6	-	-	-	6
4 Boe, Mitchell	4	-	-	-	4
5 Cropley, Tyler	3	1	-	-	4
7 Judkins, Grant	2	-	-	-	2
20 Guzzo, Austin	2	-	-	-	2
16 Fricke, Zach	1	-	-	-	1
TEAM	64	17	2	0	83

Multiple RBI Games	2	3	4	5+	Total
35 Adams, Jake	4	4	-	2	10
44 Neustrom, Robert	1	3	1	1	6
5 Cropley, Tyler	4	-	1	-	5
9 Norman, Ben	4	1	-	-	5
4 Boe, Mitchell	3	1	-	-	4
3 Hoeg, Matt	2	1	-	-	3
28 Whelan, Chris	3	-	-	-	3
1 McCoy, Mason	1	-	2	-	3
7 Judkins, Grant	1	1	-	-	2
23 Crowl, Kyle	1	-	-	-	1
6 Jenkins, Justin	1	-	-	-	1
20 Guzzo, Austin	-	1	-	-	1
TEAM	25	12	4	3	44

Hitting Streaks	Longest	Current
44 Neustrom, Robert	11	5
35 Adams, Jake	10	-
4 Boe, Mitchell	8	-
5 Cropley, Tyler	6	6
3 Hoeg, Matt	6	1
28 Whelan, Chris	5	-
1 McCoy, Mason	5	5
9 Norman, Ben	5	-
7 Judkins, Grant	3	-
8 Farley, Luke	3	-
16 Fricke, Zach	2	-
20 Guzzo, Austin	2	1
6 Jenkins, Justin	1	-
23 Crowl, Kyle	1	-
14 Woods, Corbin	1	1

Reached Base Streaks	Longest	Current
4 Boe, Mitchell	14	-
35 Adams, Jake	13	-
3 Hoeg, Matt	12	1
44 Neustrom, Robert	11	5
28 Whelan, Chris	9	7
5 Cropley, Tyler	8	6
9 Norman, Ben	7	6
20 Guzzo, Austin	6	1
8 Farley, Luke	5	-
1 McCoy, Mason	5	5
7 Judkins, Grant	4	1
6 Jenkins, Justin	3	-
16 Fricke, Zach	2	-
23 Crowl, Kyle	1	-
14 Woods, Corbin	1	1





#### THE LAST TIME...

Hitting Categories:	
A Hawkeye hit a walk-off home run	Nick Dav. May 20, 2015. vs. Ohio State (W. 3-2)
A Hawkeye hit a lead-off home run	
A Hawkeye hit a grand slam	
A Hawkeye hit for the cycle	
A Hawkeye had 8 or more at-bats	
A Hawkeye hit four home runs in a game	
A Hawkeye hit three home runs in a game	
A Hawkeye hit two home runs in a game	
A Hawkeye had five hits in a game	
A Hawkeye had three doubles in a game	
A Hawkeye hit two triples in a game	
A Hawkeye had six RBIs in a game	
A Hawkeye stole five bases in a game	
A Hawkeye stole home	
A Hawkeye walked four times in a game	
A Hawkeye had three sacrifice hits in a game	
A Hawkeye scored five runs in a game	
A Hawkeye was hit by three pitches in a game	
A Hawkeye hit a home run in consecutive games	
A Hawkeye hit triples in consecutive games	
The Hawkeyes hit back-to-back triples in a game	
The Hawkeyes hit five or more home runs in a game	
The Hawkeyes hit four home runs in a game	
The Hawkeyes hit two grand slams in the same game	
The Hawkeyes left 15 or more people on base	16 vs. Bucknell, 2/17/17
The Hawkeyes hit into five double plays	

#### Pitching Categories:

A Hawkeye pitcher threw a no-hitter (7 innings)	Bill Drambel, 1979 vs. Kansas State
A Hawkeye pitcher threw a perfect game (7 innings)	Chad Blackwell, April 29, 2000 vs. Northwestern (W, 4-0)
A Hawkeye pitcher threw a one-hitter (9 innings)	Jarred Hippen, April 29, 2011 at Minnesota (L, 1-0)
A Hawkeye pitcher threw a two-hitter (7 innings)	Steve Turnbull, March 23, 2007 vs. North Dakota State (W, 8-0)
lowa was one hit	Apr. 2, 2006 vs. Ohio State (L, 15-1)
lowa was no-hit	Apr. 21, 2012 vs. Penn State (L, 2-0)
A Hawkeye pitcher threw a complete game (7 innings)	Steve Turnbull, May 3, 2008 vs. Minnesota (W, 6-1)
A Hawkeye pitcher threw a complete game (9 innings)	C.J. Eldred, March 25, 2016 vs. Maryland (W, 8-1), April 1, 2016, at Minnesota (L, 1-4)
A Hawkeye pitcher threw a complete game shutout (9 innings)	Tyler Peyton, May 20, 2016, at Penn State (W, 8-0)
The Hawkeyes were shut out	March 24, 2017, vs. Purdue (L, 0-2)
A Hawkeye pitcher recorded nine or more wins in a season	
A Hawkeye closer recorded 10 or more saves in a season	13, Kevin Lee, 2010
A Hawkeye pitcher recorded 10 or more strikeouts	10, Tyler Peyton, vs. Saint Joseph's, March 16, 2014 (W, 9-7)

Fielding Categories:

The Hawkeyes committed five errors or more in a game	April 28, 2013 vs. Minnesota (L, 9-5) committed five.
A Hawkeye had 20 or more putouts	20, Steve Stumpff, 1975 vs. Tulsa
A Hawkeye had 15 or more putouts	
A Hawkeye had eight or more assists in a game	10, Zach Daniels at Minnesota, 4/3/16
The Hawkeyes turned five double plays in a game	2003 vs. Ohio State^

#### Scoring and Misc. Categories:

The Hawkeyes recorded 20 or more hits	20 at Ohio State, 5/7/16 (W, 12-0)
The Hawkeyes scored 20 or more runs	22 vs. Air Force, 4/13/16 (W, 22-2); 28, vs. Northwestern College, 3/8/16 (W, 28-0)
lowa swept a four-game Big Ten series	at Northwestern, Apr. 27-29, 2007 (W, 16-6, 15-10, 13-8, 14-10)
lowa swept a three-game Big Ten series	vs. Minnesota (May 8-10, 2015) (W, 7-3, 10-2, 7-1)
lowa swept consecutive three-game Big Ten series	vs. No. 19 Indiana (March 27-29, 2015); at Purdue (April 3-5, 2015)
lowa was swept in a Big Ten three-game series	vs. Illinois, May 9-11, 2014 (L, 1-4, L, 1-5, L, 2-4)
lowa defeated a ranked team	April 25, 2016 vs. No. 18/21 Michigan (W, 8-3)
lowa swept a series over a ranked opponent	March 27-29, 2015 vs. No. 19 Indiana (W, 2-0, 5-1, 10-6), April 25-26, 2015 vs. No. 25 Nebraska (W, 4-3, 3-2 (10), 5-1)
lowa defeated a top-10 team	vs. No. 7 Vanderbilt, Mar. 1, 2008 (W, 6-3)
The Hawkeyes played 14 or more innings	vs. Sacramento State, 4/28/15 (W, 4-3, 18 innings)
lowa played a game over four and a half hours	

\* Bolded items are from the 2017 season ^Tied school record





#### **2017 IOWA BASEBALL ROSTER**

No.	Name	Pos.	B/T	Ht./Wt.	Yr.	Hometown/Last School
1	Mason McCoy	IF	R/R	6-0/182	Sr.	Washington, III./IIIinois Central College
2	Zach Daniels	RHP	L/R	5-11/166	So.	Robins, Iowa/Cedar Rapids Kennedy
3	Matt Hoeg	IF	R/R	6-1/196	Jr.	Waukee, Iowa/Iowa Western CC
4	Mitchell Boe	IF	L/R	5-10/175	So.	Naperville, III./Joilet Catholic
5	Tyler Cropley	C/OF	R/R	5-11/185	Jr.	McCook Lake, S.D./Iowa Western CC
6	Justin Jenkins	OF	L/L	5-10/196	Fr.	Terre Haute, Ind./Terre Haute South
7	Grant Judkins	3B/RHP	L/R	6-3/207	Fr.	Pella, Iowa/Pella
8	Luke Farley	OF	R/R	6-0/212	So.	Denver, Iowa/Waterloo Columbus
9	Ben Norman	OF	L/R	6-2/189	Fr.	Des Moines, Iowa/Roosevelt
10	Derek Lieurance	RHP	R/R	6-0/207	So.	Cascade, Iowa/NIACC
11	Cole McDonald	RHP	L/R	6-1/195	So.	New Hampton, Iowa/New Hampton
12	Nick Nelsen	RHP	S/R	6-2/180	Jr.	West Des Moines, Iowa/Johnson County CC
14	Corbin Woods	IF	R/R	6-2/203	Sr.	Cedar Rapids, Iowa/Heartland CC
16	Zach Fricke	C	L/R	6-0/202	RS Jr.	Waterloo, Iowa/NIACC
17	Josh Martsching	RHP	L/R	6-2/210	RS Sr.	Bloomfield, Iowa/Davis County
18	Shane Ritter	RHP	R/R	6-4/196	So.	Plainfield, III./Plainfield South
19	Adam LaRock	IF/0F	S/R	6-1/180	Fr.	Eau Claire, Wis./Eau Claire North
20	Austin Guzzo	C/3B	L/R	6-2/203	Jr.	Brooklin, Ontario/All Saints Catholic
22	Kole Kampen	LHP	S/L	6-1/200	Fr.	Fort Dodge, Iowa/Fort Dodge
23	Kyle Crowl	IF	R/R	6-2/195	Fr.	Council Bluffs, Iowa/Abraham Lincoln
24	Nick Allgeyer	LHP	L/L	6-3/210	Jr.	St. Louis, Mo./Vianney
26	Elijah Wood	LHP	R/L	6-3/213	Jr.	Washington, Iowa/Marshalltown CC
28	Chris Whelan	IF/0F	R/R	6-1/196	RS So.	Naperville, III./Parkland College
29	Sammy Lizarraga	RHP	R/R	6-6/248	So.	Cedar Rapids, Iowa/Kennedy
30	Nick Gallagher	RHP	R/R	6-3/205	Jr.	Iowa City, Iowa/West High
32	Sam Norman	LHP	L/L	6-5/223	Sr.	Des Moines, Iowa/Creighton
33	C.J. Eldred	RHP	R/R	6-1/231	RS Jr.	Mount Vernon, Iowa/Indiana University
34	Cole Pennock	LHP	R/L	6-8/247	Fr.	Clinton, Iowa/Clinton
35	Jake Adams	1B	R/R	6-2/250	Jr.	Brandon, S.D./DMACC
36	Connor Lindaman	1B	R/R	6-5/235	Fr.	Davenport, Iowa/Davenport Assumption
37	Kace Massner	OF	L/R	6-5/225	Fr.	Burlington, Iowa/Burlington
41	Ryan Erickson	LHP	L/L	6-3/200	RS Sr.	Mason City, Iowa/Johnson County CC
42	Drake Robison	RHP	R/R	6-1/165	Sr.	Machesney Park, III./Ole Miss
43	Grant Leonard	RHP	R/R	5-11/166	Fr.	Mokena, III./Lincoln Way
44	Robert Neustrom	OF	L/L	6-3/209	So.	Sioux City, Iowa/Sioux City North
45	Kyle Shimp	LHP	R/L	6-7/220	RS Fr.	Yorkville, III./Yorkville

#### **COACHING STAFF**

- 21 Rick Heller Head Coach
- 25 Scott Brickman Pitching Coach
- 15 Marty Sutherland Recruiting Coordinator
- 40 Sean Moore Volunteer Assistant Coach/Hitting Coach
- 38 Shane Schmidt Graduate Assistant
  - Desi Druschel Director of Baseball Operations

### PRONUNCIATION GUIDE

Nick Allgeyer	All-Guy-ur
Kyle Crowl	
Zach Fricke	Frickie
Austin Guzzo	Goo - zoe
Matt Hoeg	Ноу-д
Derek Lieurance	La-rance
Sammy Lizarraga	Liz-uh-rah-guh
Josh Martsching	Mart-shing
Kace Massner	Case Mazzner
Robert Neustrom	New-strom
Cole Pennock	Pen-knock
Drake Robison	Rob-i-son
Chris Whelan	Way-lin



