IOWA HAWKEY BASEBALL

Games 48-50

Location

Stadium

Live Stream

Live Stats Twitter

Facebook

ESTABLISHED 1890 | 7 BIG TEN CHAMPIONSHIPS | 1 COLLEGE WORLD SERIES APPEARANCE

	2014 SCHEDULE					
Date	Opponent	Time				
Feb. 15	at Austin Peay	W, 11-5				
Feb. 15	at Austin Peay	W, 15-13				
Feb. 16	at Austin Peay	L, 4-7				
Feb. 21	! vs. Mississippi Valley State	W, 9-4				
Feb. 22	! vs. St. Bonaventure	W, 2-0				
Feb. 22	! vs. Ball State	W, 16-6				
Feb. 23	! vs. Nebraska Omaha	W, 7-1				
Feb. 28	\$ at Stetson	W, 5-1				
March 1	\$ vs. Maine	W, 13-12				
March 2	\$ vs. Furman	W, 8-2				
March 7	at Kansas State	L, 2-3				
March 8	at Kansas State	L, 2-5				
March 9	at Kansas State	L, 8-12				
March 15	& vs. Georgetown	W, 13-1				
March 16 March 16	& vs. Saint Joseph's	W, 9-7				
March 17	& vs. Georgetown & Otterbein University	L, 1-10 W, 17-5				
March 19	Mount Mercy	Cancelled				
March 21	* Nebraska	W, 2-1				
March 22	* Nebraska	L, 1-5				
March 23	* Nebraska	W, 8-4				
March 26	Bradley (BTDN)	L, 7-0				
March 28	* at Michigan (BTDN)	W, 3-2				
March 29	* at Michigan (BTDN)	L, 2-4				
March 30	* at Michigan (BTDN)	Ĺ, 5-6				
April 2	at Bradley	Ŵ, 6-2				
April 5	* #24/28 Indiana	L, 3-6				
April 6	* #24/28 Indiana	L, 3-14				
April 7	* #24/28 Indiana	L, 3-5				
April 8	Kansas	W, 5-3				
April 9	Kansas	W, 12-7				
April 11	* at Northwestern (BTDN) * at Northwestern (BTDN)	L, 13-14 W, 8-1				
April 12 April 13	* at Northwestern (BTDN)	W, 5-0				
April 15	Western Illinois	L, 6-8 (10)				
April 18	* Minnesota	L, 3-4				
April 19	* Minnesota	W, 11-5				
April 20	* Minnesota	W, 7-6				
April 23	at Creighton (CBSSN)	Cancelled				
April 25	South Dakota State (BTDN)	W, 2-1 (11)				
April 26	South Dakota State	W, 4-3				
April 27	South Dakota State (BTDN)	W, 12-3				
April 29	Milwaukee	Cancelled				
May 3	* at Ohio State (BTDN)	L, 4-9				
May 4	* at Ohio State (BTN)	W, 17-2				
May 5	* at Ohio State (BTN)	L, 2-3				
May 7	Upper Iowa (BTDN)	W, 8-3				
May 9 May 10	* Illinois (BTDN) * Illinois (BTN)	L, 1-4				
May 10 May 11	* Illinois (BTN) * Illinois (BTDN)	L, 1-5				
May 11 May 15	* at Purdue (BTDN)	L, 2-4 5:30 p.m.				
May 15 May 16	* at Purdue (BTDN)	5:30 p.m.				
May 10 May 17	* at Purdue (BTDN)	1 p.m.				
May 21-25	# at Big Ten Tournament (BTN)	TBA				
May 30-June 2	NCAA Regionals	TBA				
June 6-8	NCAA Super Regionals	TBA				
June 13-23	NCAA College World Series	TBA				

All times Central and subject to change | ! Snowbird Baseball Classic (Port Charlotte, Fla.) | \$ Stetson Invitational (Deland, Fla.) | & Snowbird Baseball Classic (Port Charlotte, Fla.) | * Big Ten Conference contest | # played at TD Ameritrade Park in Omaha, Neb. | Big Ten Digital Network (BTDN) | Big Ten Network (BTN) | CBS Sports Network (CBSSN)



Dadtko is 2 0 v

Villanova University 2014 Season Stats: 2-2, 3.93 ERA, 35 K

Sophomore Tyler Radtke is 2-0 with a spotless ERA in his last six ap-

pearances, scattering five hits in 10 innings with 15 strikeouts against five walks. Radtke has allowed zero runs in 13-of-15 appearances since March 22, and he is 2-2 with a 3.93 ERA in 20 appearances this season.

PLAYER TO WATCH

PROJ	ECTED	0 IOW#	A STAR

IN	I HE FIELD	
٢_	Jimmy Frankos	.329, 13 R, 5 RBIs
1B _	Tyler Peyton	.328, 20 R, 26 RBIs, 2 HR
2B _	Jake Mangler	.325, 34 R, 39 RBIs
3B _	Nick Day	304, 36 R, 18 RBIs
SS	Jake Yacinich	.359, 39 R, 29 RBIs, 24 SB
LF .	Kris Goodman	.280, 27 R, 26 RBIs
CF .	Eric Toole	.306, 41 R, 27 RBIs, 14 SB
RF	Taylor Zeutenhorst	265, 34 R, 34 RBIs, 9 HR
DH	Dan Potempa	.323, 13 R, 33 RBIs, 3 HR

STARTING PITCHING

No. 1	RHP Blake Hickman	2-2, 3.95 ERA, 33 K
No. 2	LHP Sasha Kuebel	6-4, 4.37 ERA, 58 K
No. 3	TBA	

TYLER RADTKE IN THE CICLE 6-4, 208, So., RP Buffalo Grove, III.



3.30 p.m.		
1 p.m.		
TBA		
TBA		
	1 p.m. TBA	1 p.m. TBA

lowa (27-20, 8-13) HAWKEYES	
LEADING OFF	
• The Hawkeyes head to Purdue	for their regul
into the Big Ten Tournament. Io	wa is in a tie f
with an 8-13 record.	

with an • Junior Jake Mangler is riding a 26-game reached base streak dating back to March 28 at Michigan. The second baseman has hits in 22-of-the-26 games with nine multi-hit games.

- Junior Jake Yacinich is tied for the Big Ten lead with 24 steals this season, which are tied for the 13th-most in a single season in lowa history

• The Hawkeyes have 23 home runs this season -- the most long balls since 2010 -- with seven players hitting at least one home run. Senior Taylor Zeutenhorst has a nine homers -- the most jacks by a Hawkeye since 2009.

• lowa's offense is looking to rebound after being held to a season-low four runs and a .196 batting average in three games last weekend against Illinois. For the season, the Hawkeyes are hitting .297 and averaging 6.4 runs per game.

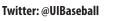
• Sophomore Blake Hickman struck out nine in 5 2/3 innings in his first Big Ten start May 9 against Illinois. Hickman struck out 5-of-6 batters to start the game and held the Illini hitless for the first 4 2/3 innings.

- Junior Sasha Kuebel has pitched at least seven innings in each of his last five starts, where he is 3-1 with a 2.70 ERA. Kuebel has tied a career-high with six victories in 15 appearances this season. He leads the Big Ten in strikeouts looking (25), seventh in overall strikeouts (58) and tied for ninth in innings (80 1/3) -- 7 1/3 innings off his career-high.

• Yacinich ranks in the top-six in the Big Ten in steals (t1st, 24), hits (2nd, 66), triples (t2nd, 4), batting average (3rd, .359), on-base percentage (4th, .435) and runs (t7th, 39).

www.hawkeyesports.com









Purdue (12-35, 5-16) **BOILERMAKERS**

lar season series finale needing one victory to clinch a berth

for seventh-place in league standings with Michigan State



Rick Heller was named the 20th head coach in University of Iowa baseball history on July 12, 2013. Heller joined the Hawkeyes after serving as head coach at Indiana State the last four seasons.

Heller, a native of Eldon, Iowa, has been head coach at three institutions -- Indiana State (2009-13), Northern Iowa (1999-2009), and Upper Iowa (1987-99) -- Ieading all three schools to NCAA postseason play. He led Indiana State to its first outright Missouri Valley Conference title in 2012. He led Northern Iowa to the 2001 MVC title and into the NCAA Tournament, the first regional appearance for the Panthers since becoming a Division I program in 1981. In 26-plus seasons as a head coach, Heller holds a career mark of 717-588-4.

Heller led the Sycamores to their first outright Missouri Valley Conference championship in school history and back to the NCAA Tournament for the first time since 1995 during the record-setting 2012 season. Indiana State finished 41-19, including a 14-7 record in conference play to claim the regular season crown and earn an at-large bid into the NCAA Tournament. The 41 wins were the most for the program since 1991.

During his tenure at Northern Iowa, Heller's teams won 270 games, including the 2001 Missouri Valley Conference championship and NCAA Regional Berth. While building the Panthers into an annual contender, Heller coached three MVC Most Valuable Players, one MVC Pitcher of the Year and helped put 22 players in professional baseball.

While at UNI, Heller's teams broke a total of 57 team or individual records, including setting team records for hits, runs batted in, doubles and extra base hits during the 2001 season. Heller led the Panthers to four MVC tournaments, winning the championship in 2001. All-American Ryan Brunner claimed the league MVP award and All-American Nic Ungs was named Pitcher of the Year.

The Panthers recorded back-to-back 30-plus win seasons in 2001 and 2002 for the first time in school history and set the school single-season record with 35 wins in 2001. Before taking over the Northern Iowa program prior to the 2000 season, Heller spent 12 years as a head coach at Upper Iowa University, a Division III institution. While at Upper Iowa, Heller recorded a 291-194-3 overall record and was named the Iowa Conference Coach of the Year four times.

HELLER YEAR-BY-YEAR							
Year	School	Record	Pct.	2002	No. Iowa	30-25-1	.545
1988	Upper IA	7-30	.189	2003	No. Iowa	27-28	.491
1989	Upper IA	10-23	.303	2004	No. Iowa	25-31	.446
1990	Upper IA	19-17	.527	2005	No. Iowa	26-28	.481
1991	Upper IA	22-13	.629	2006	No. Iowa	28-27	.509
1992	Upper IA	23-16	.590	2007	No. Iowa	23-28	.450
1993	Upper IA	21-15-1	.581	2008	No. Iowa	30-24	.556
1994	Upper IA	21-18-1	.538	2009	No. Iowa	23-26	.469
1995	Upper IA	31-13	.705	2010	Ind. State	35-19	.648
1996	Upper IA	37-14	.725	2011	Ind. State	29-28	.509
1997	Upper IA	30-14	.682	2012	Ind. State	41-19	.683
1998	Upper IA	38-8	.826	2013	Ind. State	26-25	.510
<u>1999</u>	Upper IA	30-15-1	.663	2014	lowa	27-20	.574
2000	No. Iowa	23-33	.411	Totals	717-588-4	ł.	
2001	No. Iowa	35-28	.556				

THIS WEEK

The University of Iowa baseball team heads to West Lafayette, Ind., for its final regular season series from May 15-18 at Alexander Field. Thursday and Friday's games are set for 5:30 p.m. (CT) starts, while Saturday's finale begins at 1 p.m.

GAME COVERAGE

All three games at Purdue will be streamed live via the Big Ten Digital Network, which can be accessed through Hawkeye All-Access at hawkeyesports.com.

The first two games of the series will be broadcast on AM-800 KXIC with Brent Balbinot on the call. All three games will also will be streamed live online via Hawkeye All-Access.

LIVE STATS/TWITTER

Fans can follow every game with live stats (GameTracker) on hawkeyesports.com. Click on the "GT" link found on both the front page and the baseball schedule page. Live game updates are also available on Twitter: @UIBaseball.

SCOUTING PURDUE

• The Boilermakers have lost six-straight and 8-of-10 games to drop their record to 12-35 overall and 5-16 in Big Ten play. Last weekend, Purdue dropped three one-run games at Minnesota, seeing the Gophers rally for the win in their final at-bat in the final three contests.

• Purdue is last in the Big Ten in hitting (.230) and pitching (5.88) this season, but the Boilermakers have the fourth-best team fielding percentage at .973.

• The Boilermakers have one player hitting above .300 this season in Sean McHugh. The infielder has a .302 average with team-highs in hits (57), doubles (13), home runs (4) and RBIs (27). Purdue has scored 155 runs (3.3 per game) in 47 contests.

• Purdue has struggled on the mound, posting a 5.88 ERA, while issuing nearly as many walks (212) as strikeouts (228). The Boilermakers will start a trio of sophomores in LHP Jordan Minch (1-6, 5.31 ERA), RHP Gavin Downs (2-6, 4.43 ERA) and RHP Connor Podkul (0-4, 6.12 ERA). Reliever Matt Gibbs is 2-0 with a 2.14 ERA out of the bullpen and is limiting hitters to a .181 average.

THE SERIES

Twitter: @UIBaseball

• The Hawkeyes lead the all-time series over Purdue, 91-66-1, and Iowa has won three of the last four series.

• This is the fifth-straight year lowa and Purdue have met in the final series of the regular season.

 Iowa swept the Boilermakers last season at Alexander Field winning the first two game

Alexander Field, winning the first two games in extra innings, 2-1 (11) and 9-5 (10) before taking

the finale, 5-4. The Hawkeyes won 2-of-3 games in lowa City in 2012 when Purdue was 13th in the national polls. The Boilermakers swept all three games in 2011 following a four-game Hawkeye sweep in 2010.

1 WIN = HELLO OMAHA

One lowa victory in the series at Purdue will qualify the Hawkeyes for the Big Ten Tournament for the first time since the 2010 season. The tournament will be held at TD Ameritrade Park in Omaha, Nebraska, from May 21-25.

QUICK HITTERS

• Junior Jake Yacinich has converted 24-of-27 stolen base attempts this season, which is tied for the Big Ten lead and ranks 28th nationally. The 24 swipes are tied for the 13th-most in a singleseason in program history.

lowa averages 6.4 runs per game -- a figure that leads the Big Ten and ranks 27th nationally.
Sixteen of Iowa's 23 home runs have been hit on the road. The Hawkeyes connected for three long balls -- their first home runs of the season at Banks Field -- against Minnesota before hitting two homers against South Dakota State.
Yacinich is tied for second in the Big Ten with

• racinich is fied for second in the Big len with four triples.

Sophomore Jared Mandel has allowed one run on eight hits in his last seven appearances (8 1/3 innings). He had a career-best three strikeouts against South Dakota State on April 25 and threw a career-long 3 2/3 innings May 5 at Ohio State.
Iowa scored 17 runs in a 17-2 victory at Ohio State on May 4 -- the most runs by the Hawkeyes in a Big Ten game since 2011.

MOVING INTO CAREER TOP-10

Junior Eric Toole has 43 career steals -- one shy of moving into the top-10 in lowa history in career steals. Toole's brother, Justin, and Eric Martinez are tied for 10th with 44 swipes.
Junior Nick Hibbing has made 54 career appearances as a Hawkeye -- the eighth-most in school history.

Junior Sasha Kuebel currently ranks seventh in program history in innings pitched (248 2/3).
Toole and junior Jake Yacinich rank sixth and tied for seventh in UI history in singles. Toole has 136 base hits, while Yacinich has 134.

HICKMAN ON THE BUMP

Sophomore Blake Hickman was solid in his first career Big Ten start -- a 4-1 setback against Illinois on May 9. The right-hander struck out five of the first six batters he faced and held the Illini hitless through 4 2/3 innings. Hickman allowed three runs on three hits in the game, while striking out a career-high nine batters.



• Hickman has struck out at least eight batters in two appearances this season. He struck out eight in four innings April 25 against South Dakota State.

• In three starts, Hickman is 0-1 with a 4.22 ERA, allowing five runs on eight hits in 10 2/3 innings. He has 15 strikeouts against eight walks. Hickman's first career start came against Kansas (April 8) before starting April 15 against Western Illinois.

• Hickman is 2-2 with a 3.95 ERA with 33 strikeouts in 27 1/3 innings this season.

GOING DEEP

Senior Taylor Zeutenhorst hit his team-leading eighth and ninth home runs of the season April 26 against South Dakota State. It was the first two-homer game by a Hawkeye since Sean Flanagan in 2012. Zeutenhorst's nine home runs are the most since 2009 (Wes Freie) and rank as the 42nd-most nationally. The last Hawkeye to finish with a double-digit home run total was Jason White (10) in 2007.

TOP-50 NATIONALLY

The Hawkeyes are among the top-50 nationally in on-base percentage (24th, .385), batting average (27th, .297), scoring (27th, 6.4), steals (28th - 77), runs (44th - 301) and hit by pitches (34th - 73).

EXTRA BASES

lowa is on pace for 116 extra base hits in 2014, which would be the most for the program since the 2010 season. Iowa has 76 doubles, 10 triples and 23 home runs this season. The Hawkeyes are on pace for 81 doubles, 11 triples and 24 home runs.

A DEEP LINEUP

lowa has seven players with 20 or more RBIs this season and seven every day players hitting .300 or better. The Hawkeyes had two players finish with 20+ RBIs last season. Iowa also has eight players with 10 or more multi-hit games, including 20 apiece from Eric Toole and Jake Yacinich.

ACE IN THE PEN

Since the beginning of Big Ten play, sophomore Tyler Radtke has been lowa's ace in relief (and he took over as closer during series at Michigan). The right-hander hasn't allowed a run in his last six appearances and in 13-of-15 stints since March 22, posting a 2.38 ERA over 23 2/3 innings. He allowed six runs (all coming in two outings) on 18 hits with 26 strikeouts against 10 walks. Radtke went 2-0 with a 0.00 ERA, throwing 3 2/3 hitless innings against South Dakota State on April 25-26. He is 2-2 with a 3.93 ERA with 35 strikeouts in 34 1/3 innings this season.

MR. CLUTCH

With runners in scoring position, junior Jake Mangler is hitting .381 (24-of-63) and he has a .818 (18 RBIs, 22 opp.) clip with runners on third with less than two outs. Mangler's clutch hitting has resulted in a career-best 39 RBIs -- 16 coming with two outs -- to go along with a team-high 11 multi-RBI contests. The 39 RBIs are tied for sixth in the Big Ten.

STAYING THE COURSE

Since getting tagged for five runs on seven hits in 1/3 of an inning in a 14-3 loss against Indiana on April 6, junior Sasha Kuebel has stayed the course. The southpaw is 4-1 with a 2.56 ERA over his last six appearances (five starts). Kuebel has five quality starts in 2014.

• Kuebel has two complete games and has pitched at least seven innings in his last five starts. He has 29 strikeouts against seven walks in 37 2/3 innings.

• He pitched a complete game shutout in a 5-0 win at Northwestern on April 12, scattering eight hits and striking out six. He tallied his second complete game, allowing two runs (one earned) on nine hits in a 17-2 victory at Ohio State (May 4).

• Kuebel gave up four runs in the first and one in the second against Minnesota before settling in, holding the Gophers scoreless over the final five innings en route to his fourth victory.

• Kuebel picked up his team-leading fifth victory, allowing three runs (two earned) on four hits over seven innings against South Dakota State. He had six strikeouts against two walks in the start.

• Kuebel has matched a career-high with six victories this season, which are tied for the fourth-most in the Big Ten. He is 6-4 with a 4.37 ERA in 15 appearances (13 starts). Kuebel went 6-0 with a 2.67 ERA as a freshman and 2-8 with a 5.13 ERA as a sophomore.

• Kuebel has pitched 80 1/3 innings in 2014 -- 7 1/3 innings off his career-high total (87 2/3) as a freshman in 2012.

YACINICH REBOUNDS

After enduring a six-game (March 28-April 6) stretch where he collected two hits in 23 at-bats, junior Jake Yacinich has rebounded and then some. The shortstop is hitting .463 (37-of-80) over his last 20 games, which includes 11 multihit games. During the stretch...

• Yacinich has hits in 18-of-20 games, which included an 11-game hitting streak from April 15-May 9.

He has four three-hit and two four-hit games

TEAM COMPARISON

Below is a look at how lowa stacks up against this week's opponent in overall statistics.

	IOWA	PUR
Overall Record	27-20	17-32
Home/Away	10-10/8-9	6-7/5-28
Conference Record	8-13	5-16
vs. Top 25	0-3	0-10
Last 10 games	5-5	2-8
Batting Avg.	.297	.230
Runs	301	155
Hits	494	369
2B-3B-HR	76-10-23	61-3-15
RBIs	270	134
ERA	4.41	5.88
Innings	414.0	416.2
Hits	442	517
Runs-Earned	235-203	309-272
ВВ-К	151-313	212-228
Fielding Pct.	.972	.973
Errors	50	49
Double Plays	39	47

2014 B1G STANDINGS (As of May 14)

Team	B1G	Pct.	Overall	Pct.
Indiana	19-2	.905	36-12	.750
Nebraska	16-5	.762	35-17	.673
Illinois	16-5	.762	30-17	.638
Minnesota	12-9	.571	26-20	.565
Michigan	13-11	.542	27-26-1	.509
Ohio State	9-12	.429	29-24	.547
IOWA	8-13	.381	27-20	.574
Michigan State	8-13	.381	26-24	.520
Penn State	5-15	.250	18-29	.383
Northwestern	5-15	.250	17-32	.347
Purdue	5-16	.238	12-35	.255

THIS WEEK IN THE BIG TEN

May 15 Illinois at Nebraska Minnesota at Indiana Iowa at Purdue Michigan State at Penn State Northwestern at Ohio State

May 16 Illinois at Nebraska Minnesota at Indiana Iowa at Purdue Michigan State at Penn State Northwestern at Ohio State

May 17 Ilinois at Nebraska Minnesota at Indiana Iowa at Purdue Michigan State at Penn State Northwestern at Ohio State Kansas at Michigan May 18

Kansas at Michigan

May 21-25 Big Ten Tournament (Omaha, Neb.)

www.hawkeyesports.com







UNIVERSITY QUICK FACTS	
Location:	Iowa City, Iowa
Enrollment:	30,065
Founded:	
Nickname:	
Colors	Black and Gold
Conference:	
National Affiliation	NCAA, Division I
President:	Sally Mason
Director of Athletics:	Gary A. Barta
Baseball Secretary:	
Baseball Office	232 Carver-Hawkeye Arena
	Iowa City, Iowa 52242
	(319) 335-9389

BASEBALL INFORMATION

Head Coach	Rick Heller/1st season
Alma Mater/Year	Upper lowa/1986
Hitting Coach	_Marty Sutherland/1st season
Alma Mater/Year	Northern Iowa/2002
Pitching Coach	Scott Brickman
Alma Mater/Year	Northern Iowa/1998
Volunteer Assistant Coach	Jim Magrane
Director of Baseball Operations	Matt Wooldrik

2013 TEAM INFORMATION

2013 Record	22-27
Home	7-13
Away	
Neutral	7-6
Big Ten Record/Finish	10-14/8th
Postseason	N/A

2013 OUTLOOK

Letterwinners Returning/Lost	20/7
Starters Returning/Lost	
Pitchers Returning/Lost	
Newcomers	13

STADIUM INFORMATION

Home Facility	Duane Banks Field
Capacity	3,000
Opened	1974
Dimensions	329-373-395-373-329
Surface	AstroTurf (infield)/Natural Grass (outfield)

MEDIA INFORMATION

Assistant SID/Baseball Contact	James Allan
Email	james-allan@uiowa.edu
Cell Phone	(319) 530-5792
Student Assistant	James Novak
Email	_ james-r-novak@uiowa.edu
Cell Phone	(847) 846-6998
Athletic Communications Phon	e (319) 335-9411
Athletic Communications Fax	(319) 335-9417
Press Box Phone	(319) 335-9520
Website	hawkeyesports.com
Twitter	@UIBaseball
Facebook:	facebook.com/iowabaseball

-- his third and fourth four-hit contests this season. He went 4-for-5 with three runs April 9 against Kansas and 4-for-6 with three RBIs and two runs in a 17-2 win at Ohio State on May 4.

• He went 3-for-4 with a triple in game one at Northwestern before going 2-for-4 with a triple and home run in game two. He became the first Hawkeye since T.J. Caltaldo in 2008 to hit triples in back-to-back games. The home run was also the first of his lowa career.

Yacinich went 2-for-3 with two runs and two RBIs, including hitting a go-ahead two-run triple in a four-run sixth inning in an 11-5 win over Minnesota.
Since his average dipped to a season-low .279 on April 6, Yacinich has improved his average by 80 points

to .359 -- the third-best average in the Big Ten. • Yacinich currently ranks in the top-six in the Big Ten in steals (t1st, 24), hits (2nd, 66), triples (t2nd, 4), batting average (3rd, .359), on-base percentage (4th, .435) and runs (t7th, 39).

FRANKOS TAKING HOLD

Sophomore Jimmy Frankos started the season as lowa's third-string catcher, but he has ascended to the top of the depth chart and has run with it.

Frankos earned his first significant playing time following an injury to starting catcher Trevor Kenyon and all he has done since is hit. The Illinois native is hitting .342 over his last 21 games with 13 runs and five RBIs. He has eight multi-hit games during the stretch, including a 4-for-5 performance in an April 19 win over Minnesota. Frankos is hitting .329 (25-of-76) this season and .353 (18-of-51) in Big Ten play.

GIVING HIS TEAM A CHANCE TO WIN

• Sophomore Tyler Peyton left his April 20 start against Minnesota with a lat strain and has pitched 5 1/3 innings since, missing an April 26 start against South Dakota State. He returned May 5 at Ohio State, but lasted only 2 1/3 innings, giving up two runs on three hits and reaggravated the injury May 11 against Illinois.

B1G OVERALL STATS (ALL GAN	AES) (As of 5/12)
-----------------------------------	-------------------

Batting Average 1. Nebraska 2. Indiana 3. IOWA	.302 .297 .297						
ERA							
1. Indiana	2.30						
2. Michigan State	3.14						
3. Illinois	3.21						
8. IOWA	4.39						
Fielding Percentage							
1. Nebraska	.977						
2. Indiana	.975						
3. Minnesota	.973						
5. IOWA	.972						

• Peyton has five quality starts, allowing three or fewer runs in six outings and pitching into the seventh inning six times. He has a 4-0 record with a 4.57 ERA in 12 starts.

• Prior to his injury, Peyton's previous three outings were all "quality starts." He allowed five runs on 18 hits over 20 1/3 innings against No. 24 Indiana, Northwestern and Minnesota. He is limiting batters to a .231 average during the stretch.

• The right-hander shut down the Hoosiers on April 7, limiting IU's potent offense to five hits and one run in seven innings, but wasn't factored in the decision. In his next start, pitching on short rest, April 12 at Northwestern, Peyton allowed one run on four hits over seven innings in an 8-1 victory.

• Peyton had a career-best 10-strikeout game March 16 against Saint Joseph's in just 5 2/3 innings. The 10 strikeouts are tied for the Big Ten single game high this season and are the most by a Hawkeye pitcher since Brock Alberts struck out 10 against Xavier on Feb. 29, 2008.

IOWA QUALITY STARTS LOG (17)

2/22 Hedrick vs. St. Bonav. (6.2 IP, 0 ER, 7 K)
2/23 - Peyton vs. Omaha (8 IP, 1 ER, 6K)
2/28 - Mathews at Stetson (7.1 IP, 0 ER, 2 K)
3/2 - Peyton vs. Furman (7 IP, 2 ER, 4 K)
3/15 - Mathews vs. G'town (8 IP, 0 ER, 9 K)
3/17 - Kuebel vs. Otterbein (7 IP, 3 ER, 3 K)
3/21 - Mathews vs. Nebraska (8 IP, 1 ER, 5 K)
3/28 - Mathews at Michigan (9 IP, 2 ER, 9 K)
3/29 - Kuebel at Michigan (7 IP, 1 ER, 8 K)
4/7 - Peyton vs. Indiana (7 IP, 1 ER, 4 K)
4/11 - Mathews vs. Northwestern (6 IP, 3 ER, 6 K)
4/12 - Peyton vs. Northwestern (7 IP, 1 ER, 3 K)
4/12 - Kuebel vs. Northwestern (9 IP, 0 ER, 6 K)
4/18 - Mathews vs. Minnesota (7 IP, 3 ER, 2 K)
4/20 - Peyton vs. Minnesota (6.1 IP, 3 ER, 2 K)
4/26 - Kuebel vs. S. Dakota St. (7 IP, 2 ER, 6 K)
5/4 - Kuebel at Ohio State (9 IP, 1 ER, 4 K)

B1G OVERALL STATS (B1G GAMES ONLY) (As of 5/12)

Batting Average 1. Indiana 2. Illinois 3. IOWA	.330 .283 .282
ERA 1. Indiana	1.61
2. Nebraska 3. Michigan 8. IOWA	2.53 3.33 4.48
Fielding Percentage 1. Michigan State	.982
2. Nebraska 3. IOWA	.982 .981 .979





2014 WEEKEN	D IN ST	ATS																	
				В	ATTING	i i							FIELDING						
SERIES	W-L	AVG	R	H	2B	3B	HR	RBI	BB-SO	SB-A	ERA	IP	H	R-ER	BB-SO	BAA	PO-A	E	FLD
at Austin Peay	2-1	.257	30	28	7	0	3	24	23-20	12-15	5.54	26.0	27	25-16	20-33	.275	78-28	5	.955
at Snowbird-1	4-0	.322	34	46	11	1	3	30	19-33	5-7	2.50	36.0	27	11-10	10-34	.208	108-36	4	.973
at Stetson Invite	3-0	.339	26	39	5	1	0	21	10-21	3-4	4.33	27.0	34	15-13	7-11	.309	81-37	3	.975
at Kansas State	0-3	.295	12	31	3	1	1	11	10-20	8-12	6.75	24.0	27	20-18	12-12	.287	72-34	5	.955
at Snowbird-2	3-1	.321	40	43	12	1	4	37	17-30	5-6	5.62	32.0	42	23-20	8-29	.323	96-27	3	.976
NEBRASKA	2-1	.324	11	34	5	0	0	11	7-16	1-2	3.00	27.0	23	10-9	8-14	.242	81-42	3	.976
at Michigan	1-2	.215	10	20	2	0	0	10	21-20	2-3	3.16	25.2	20	12-9	9-24	.215	77-32	2	.982
INDIANA	0-3	.240	9	25	3	0	0	9	10-26	2-2	7.33	27.0	39	25-22	7-13	.336	81-32	4	.966
KANSAS	2-0	.378	17	28	6	0	0	17	6-15	6-7	5.00	18.0	22	10-10	10-16	.301	54-20	4	.949
at N'western	2-1	.362	26	42	8	3	3	23	10-13	5-7	5.13	26.1	30	15-15	9-18	.286	79-31	2	.982
MINNESOTA	2-1	.308	21	33	4	2	3	20	8-11	4-4	4.67	27.0	33	15-14	8-11	.303	81-38	1	.992
<u>S. DAKOTA ST.</u>	3-0	.339	18	37	1	1	2	16	11-24	7-8	1.86	29.0	18	7-6	12-32	.173	87-36	3	.976
at Ohio State	1-2	.302	23	35	3	0	2	21	13-18	7-7	3.96	25.0	30	14-11	12-16	.313	75-37	3	.974
ILLINOIS	0-3	.196	4	19	2	0	1	3	7-26	4-6	4.00	27.0	28	13-12	13-12	.277	81-26	2	.982
at Purdue																			

MISSING ACE

• Sophomore Calvin Mathews left his April 25 start against South Dakota State after 3 1/3 innings with a shoulder injury. He has a loose socket in his throwing shoulder and his return this season is questionable.

• Mathews has allowed three or fewer earned runs in 10 of his 11 starts and he has pitched into at least the seventh inning five times. He has a team-best six quality starts this season.

• Mathews tossed his first career complete game, scattering six hits and allowing two runs in a 3-2 victory over Michigan on March 28. The right-hander tied a career-high with nine strikeouts against zero walks en route to being named the Big Ten Pitcher of the Week and Big Ten Player of the Week by College Sports Madness.

• It was lowa's first complete game since Matt Dermody accomplished the feat in a 2-1 victory at Northwestern on March 23, 2013.

Mathews has pitched into the eighth inning in four starts and has at least eight strikeouts in three games.
Mathews scattered three hits in a 13-1 win over Georgetown and struck out a career-high nine batters on March 15 before allowing one run six hits with five strikeouts in his first career Big Ten start against Nebraska.

• Mathews is tied for fifth in the Big Ten in strikeouts (59) and strikeouts looking (21), second in opposing batting average (.221) and ninth in ERA (2.86).

WALK-OFF WINS

The Hawkeyes have posted four walk-off victories in 2014, coming from behind to defeat Maine (March 1) and Nebraska (March 21) before edging South Dakota State on April 25-26.

 lowa trailed 12-11 entering its final at-bat against the Black Bears before the Hawkeyes scored two runs in the bottom of the ninth inning to post a 13-12 victory. With the bases loaded, junior Jake Mangler laced an opposite field game-winning RBI single to right center field.

· lowa trailed Nebraska 1-0 heading into its final

at-bat before the Hawkeyes used a one-out walk and three-straight singles to win the game. Junior Taylor Kaufman delivered a pinch-hit RBI single to tie the game and senior Trevor Kenyon singled home the winning run with a single to left field.

• lowa had back-to-back walk-off victories April 25 and April 26 against South Dakota State. Senior Taylor Zeutenhorst singled home the game-winning run in the bottom of the 11th in a 2-1 victory on April 25 before Tyler Peyton delivered a bases-loaded an RBI single to centerfield to a 4-3 win April 26 in the bottom of the ninth.

SITTING EM' DOWN

During a 2-1, 11-inning victory over South Dakota State on April 25, four Hawkeye pitchers -- Calvin Mathews (3), Blake Hickman (8), Jared Mandel (3) and Tyler Radtke (4) -- combined to strike out 19 Jackrabbits. The 19 strikeouts are the most by a Big Ten team in a single game this season.

EXPERIENCE PAYS OFF

After being mainstays in the lineup the last 2-3 seasons, several Hawkeye upperclassmen are enjoying breakout seasons.

• Junior Jake Mangler is hitting a career-best .325 with 39 RBIs and 34 runs scored. Both the RBI and run totals are career-bests. Mangler also has a career-high 11 doubles and one home run.

• Senior Taylor Zeutenhorst has posted career bests in runs (34), doubles (6), home runs (9), total bases (84) and RBIs (32) in 2014.

• Junior Nick Day has surpassed his 2013 hit total (45) and has a career-high 18 RBIs and 36 runs. He is hitting .304 after entering the season with a .203 career average.

• Junior Jake Yacinich has a career-bests in runs (41), hits (66), triples (4), steals (24), RBIs (29) and batting average (.359).

POWER SURGE

After hitting two home runs the entire 2013 season, lowa has 22 home runs in 44 games this season -- the most for the program since 2010 when it had 28 jacks. The Hawkeyes surpassed their 2013 home run total in the season-opening weekend, connecting on three home runs. Seven different Hawkeyes have hit at least one home run this season.

RUNS, RUNS & MORE RUNS

• lowa has scored 10 or more runs 11 times this season, including a season-high 17 twice in victories over Otterbein on March 17 and at Ohio State on May 4. The Hawkeyes hit the 10-run barrier three times the entire 2013 season.

• lowa has the most 10-run games since 2010 when it had 12 such contests.

• The Hawkeyes are 10-1 when scoring 10 or more runs this season.

• Iowa scored 11 and 15 runs in consecutive victories at Austin Peay on the opening weekend of the 2014 season. It was the first time scoring 10 or more runs in two-straight games since April 20 and April 23, 2011, putting 14 and 13 runs on the board in victories over Western Illinois and Michigan.

• lowa has scored 10 runs in a single inning in two games this season (at Austin Peay (2/15), vs. Otterbein (3/17). The Hawkeyes last had a double-digit inning on April 3, 2011, in a 19-7 victory over Michigan State.

RUNNIN' WILD

Thirteen different Hawkeyes have swiped at least one base during the 2014 season. Iowa's 77 steals are second in the Big Ten lead and rank 28th nationally. Three different Hawkeyes have at least nine steals, which includes 24 by junior Jake Yacinich (24-of-27), 14 by Eric Toole (14-of-19) and 11 from Taylor Zeutenhorst (11-of-14).

lowa has stolen home twice this season -- Blake Hickman vat Austin Peay (2/15) and Tyler Peyton vs. Georgetown (3/15).

HELLER REACHES 700

First-year head coach Rick Heller earned his 700th career victory in Iowa's 13-1 victory over Georgetown on March 15 in Port Charlotte, Fla. Heller is 39th among







winningest active head coaches in the NCAA.

TURNING AROUND A PROGRAM

• Under first-year head coach Rick Heller, the Hawkeyes started the season with a 9-1 record -- the program's best start since 1940.

• After starting 9-1, lowa received votes in the National Collegiate Baseball Writers Association (NCBWA) rankings on March 3.

• The Hawkeyes won 2-of-3 games in the Big Ten series opener against Nebraska. It was the team's first conference-opening series win since 1998, and Iowa's series win over Nebraska since the Huskers joined the Big Ten.

 lowa won 2-of-3 games over Minnesota on April 18-20 in lowa City, a first for the Hawkeyes since 2005.

B1G HONOREES

• Senior Taylor Zeutenhorst has tabbed as the Big Ten Player of the Week on Feb. 21 after hitting .412, slugging .765 and reaching at a .500 clip. The outfielder tied a career-high with four hits, going 4-of-6, which included a two-run home run in Iowa's 16-6 win over Ball State. Zeutenhorst is Iowa's first Player of the Week honoree since 2012.

• Junior Dan Potempa was tabbed as the Big Ten Co-Player of the Week on March 24 after posting multiple hits in each of Iowa's three games against Nebraska. He finished with weekend with a .727 batting average (8-of-11) and a 1.568 OPS. The Tinley Park, III., native had two hits in the opener and three hits in games two and three. He drove in a pair of runs in Iowa's four-run eighth inning to send the Hawkeyes to a Big Ten-opening series win.

• Sophomore Calvin Mathews was named the Big Ten Pitcher of the Week on March 31 and Big Ten Player of the Week by College Sports Madness a day later. The right-hander went the distance for his first career complete game, leading lowa to a 3-2 win at Michigan. He scattered six hits and had nine strikeouts against zero walks in the game.

• Junior Sasha Kuebel was tabbed as the Big Ten Co-Pitcher of the Week for the second time in his career April 14 after going 2-0 with a 0.62 ERA in two appearances last week. The southpaw pitched 5 2/3 innings in relief in a 5-3 midweek victory over Kansas before tossing a complete game shutout in a 5-0 win at Northwestern. It was Kuebel's first career complete game shutout and the first by a Hawkeye since 2011 (Jared Hippen).

3 B1G PLAYERS TO WATCH

Juniors -- Eric Toole, Sasha Kuebel and Jake Yacinich -- have been named to the Big Ten Watch List.

Toole paced the Hawkeyes with a .337 batting average, 59 hits and 32 runs scored in 2013. He also tied for fifth in the Big Ten with 22 steals. Yacinich batted .286 and tied for the team lead with 24 RBIs, and Kuebel won a pair of games and posted a 5.13 ERA.

TEAM CAPTAINS

Juniors Nick Hibbing, Jake Mangler, Eric Toole and Jake Yacinich have been elected by their teammates as team captains for the 2014 season.

TOOLE EARNS PRESEASON HONOR

Junior Eric Toole was named a preseason first-team allconference selection by College Sports Madness. Toole was a second-team All-Big Ten selection in 2013 after leading the Hawkeyes in batting average (.337), runs (32), hits (59), total bases (67 and steals (22).

HICKMAN NAMED TO PG's TOP-100 LIST

Sophomore Blake Hickman has been named to Perfect Game's top-100 list for the sophomore class. The catcher/right-handed pitcher is ranked No. 51 in the nation. He is 1-of-3 Big Ten players in the top-51 and six in the top-100.

DRAFTED PLAYERS ON THE 2014 ROSTER

Four current Hawkeyes have been drafted by in Major League Baseball's First-Year Play Draft. Nick Hibbing (2011, Pirates, 42nd round, 1,262 pick), Blake Hickman (2012, Cubs, 20th round, 614 pick), Sasha Kuebel (2011, A's, 31st round, 946 pick), Taylor Zeutenhorst (Phillies, 41st round, 1,251 pick).

IOWA'S 2015 RECRUITING CLASS

UI head coach Rick Heller has added 10 players for the Hawkeyes' 2015 recruiting class. The class includes: Nick Allgeyer (6-3, 185, OF/LHP, St. Louis, Mo./Vianney HS), Joel Booker (6-2, 180, OF, Columbus, N.C./Indian Hills CC) Austin Guzzo-Foliaro (6-2, 190, OF, Brooklin, Ontario, Canada/All Saints Catholic Secondary School), Michael Haring, 6-1, 165, RHP, Iowa City, Iowa/City HS), Grant Klenovich (6-4, 220, 1B/3B, Winnetka, III./New Trier Township HS), Kyle "Fenway" Parks (6-1, 195, IF, Boca Raton, Fla./Spanish River Community HS), Luke Schafer (6-2, 175, IF, Middleton, Wis./Middleton HS), JT Sole (5-8, 175, C, Cedar Falls, Iowa/Cedar Falls HS), Luke Vandermaten (6-foot-1, 155, RHP, Fort Dodge, Iowa/Iowa Central CC) and Kyle Wade (6-2, 195, RHP, Chino Hills, Calif./Chino Hills HS).

B1G TOURNEY CHANGES

The 2014 Big Ten Tournament will be held at TD Ameritrade Park on May 21-25 in Omaha. The field is expanding in 2014 from six to eight teams for the first time in its history.

FOLLOW THE HAWKEYES

lowa baseball fans can follow the Hawkeyes on Facebook by going to facebook.com/iowabaseball. Fans can also follow on Twitter @UIBaseball.

UP NEXT

With one victory at Purdue, the Hawkeyes will qualify for the 2014 Big Ten Tournament, which will be held

from May 21-15 at TD Ameritrade Park in Omaha, Neb. Games begin at 9 a.m. (CT) on May 21.

6







POSITION PLAYER NOTES

1 - Jake Riffice - IF -- Has started games at second base, shortstop and third base... lowa's primary pinch-runner option... recorded two walks in two games against Northwestern (4/11-12)... scored a run against Kansas (4/9)... stole a base against Nebraska (3/21)... saw his first career action at Austin Peay as a defensive replacement at third base... made his first career start against St. Bonaventure (2/22)... scored two runs in two games in the Stetson Invitational (2/28-3/2).

2 - Eric Toole - OF -- Fourth in the Big Ten in runs (41)... started 46 games in center field and as lowa's leadoff hitter... has a team-high 20 multi-hit games (17 two-hit, two three-hit, one four-hit)... has hit safely in 36-of-46 games, which included a team-high and career-long 13-game hitting streak... hitting .400 as a leadoff batter and .318 against southpaws... hit .357 (5-of-14) in three games against Minnesota (4/18-20) with two two-hit games and four runs scored... went 2-for-6 with three RBIs and two runs in the opening game at Northwestern (4/11)... missed the final two games after getting hit in the foot in the opening game of April 12 doubleheader... hit .667 (6-of-9) in two games against Kansas (4/8-9) with six RBIs and four runs scored... had a season-high four hits, going 4-for-5 with five two-out RBIs in game two's 12-7 win... went 2-for-5 with a run and two RBIs in Iowa's 6-2 win at Bradley (4/2)... hit .400 (4-of-10) in three games against Michigan with one run and five total bases... went 2-for-4 in the final game against Nebraska with two runs and a walk... batted .308 with seven runs scored and three RBIs at the Snowbird Baseball Classic... had a pair of two-hit games and scored at least two runs in 3-of-4 games... hit .308 in three games against Kansas State (4-of-13) with two runs and an RBI (3/7-3/9)... hit .538 in the Stetson Invitational (7-of-13) with six singles, a triple and five RBIs (2/28-3/2)... hit .294 (5-of-17) with three doubles at the Snowbird Classic, posting multi-hit games against Mississippi Valley State (2/21) and Ball State (2/22)... tallied his first multi-hit game of the season at Austin Peay (2/16), going 2-for-5 with a run scored... had a 10-game hitting streak and 16-game reached base streak spanning the end of 2013 and first game of 2014 seasons... preseason first-team All-Big Ten selection by College Sports Madness... named to the Big Ten Watch List.

3 - Nick Roscetti - IF -- Defensive specialist... has started games at first, second and third base... hit .667 in three games against Northwestern with six hits, four runs, and a triple (4/11-12)... went 2-for-3 with two runs and 3-for-5 with two runs and a double in the April 12 doubleheader sweep... went 1-for-3 with two RBIs in the series finale against Indiana (4/7)... scored two runs in two games in the Stetson Invitational... seeing time at all four infield positions this season.

4 - Kris Goodman - OF -- Has started 41 games, 39 in left field... has 15 multi-hit and six multi-RBI games... had back-to-back two-hit games vs. Illinois (5/10-11), finishing 2-for-3 with a solo home run -- his fourth of the season -- in game two before going 2-for-4 in the finale... hit .417 (5-of-12) with five total bases and three runs scored in the series at Ohio State (5/3-5)... went 2-for-4 with a run scored in the opening game before going 2-for-4 with two RBIs, three runs and two walks in game two... hit .462 in three games against Northwestern with three runs and one home run (4/11-12)... posted two-hit contests in all three games of series, including a 2-for-4, two run, two RBI game in the opener, where he belted his third home run... went 2-for-3 with two runs and an RBI in Iowa's victory over Kansas (4/9)... belted a three-run home run, finishing 2-for-3 with two runs and three RBIs in a 17-5 win over Otterbein (3/17)... hit .357 in the Stetson Invitational (5-of-14) with four runs scored and six total bases (2/28-3/2)... hit .333 (5-of-15) at the Snowbird Classic, posting a pair of two-hit games... connected on a three-run homer -- the second of his career -- while going 2-for-4 in a 9-4 victory over Mississippi Valley State (2/21)... also went 2-for-4 with three RBIs in a 7-1 win over Nebraska Omaha (2/23)... went 2-for-3 with three RBIs, went 2-for-3 with a run scored in the series finale at Austin Peay (2/16).

5 - Joe Tellez - C -- Made his first career start against Kansas (4/9)... tallied his first career hit, roping an RBI pinch-hit double against Otterbein (3/17)... saw his first action behind the plate against Bradley (3/26).

8 - Taylor Zeutenhorst - OF – Started 46 games in right field and one at first base... second in the Big Ten in home runs (9), 10th in total bases (84), and 11th in slugging percentage (.454)... has 14 multi-hit and nine multi-RBI games... hit .308 (4-of-13) with four runs at Ohio State (5/3-5)... went 2-for-5 with three runs scored in lowa's 17-2 game two victory... hit .357 (5-of14) with 11 total bases and three RBIs against South Dakota State (4/25-26)... went 3-for-6 in game one, including hitting the game-winning RBI single in the bottom of the 11th in a 2-1 victory before going 2-for-4 with three runs, two RBIs and two home runs in game three...

is first Hawkeye since 2012 to hit two home runs in the same game... hit .417 (5-of-12) with 12 total bases, three RBIs, and two home runs in three games against Minnesota (4/18-20)... became first Hawkeye since 2008 to hit a home run in consecutive games... went 2-for-6 with two RBIs and a run scored, belting his team-leading fifth long ball of the season in the series opener at Northwestern (4/11)... hit .417 (5-of-12) with one run and one RBI in three games against Michigan... finished with a .438 (7-of-16) batting average with two doubles, two home runs, six runs and nine RBIs at the Snowbird Classic... had a pair of three-hit, four-RBI games against Georgetown (3/15) and Otterbein (3/17) where he connected on three-run home runs in both contests... selected as the Big Ten Player of the Week on Feb. 24 after hitting .412, slugging .765 and reaching base at a .500 clip at the Snowbird Classic... tied a career-high with a four-hit game against Ball State (2/22), going 4-for-6 with a two-run home run... also went 2-for-4 with two RBIs against Nebraska Omaha (2/23) and had a triple and two runs against Mississipi Valley State (2/21)... batted .273 (3-of-11) with five RBIs and five runs in the three-game series at Austin Peay... hit a three-run home run and scored two runs in game two (2/15) and had a pair of RBIs in the series finale.

9 - Nick Day - IF - Has started 39 games at third base and four in left field... has 10 multi-hit games, including three three-hit games... scored at least one run in 12 straight games from March 29-April 15... went 1-for-5 with three RBIs in Iowa's 17-2 win at Ohio State (5/4)... batted .333 (3-of-9) with six runs against South Dakota State (4/25-26)... hit .308 (4-of-13) and scored three runs three-game series against Minnesota (4/18-20)... hit .444 (4-of-9) with a double and four runs scored against Northwestern (4/11-12)... went 2-for-2 with two runs and two RBIs in game two... hit .571 (4-of-7) in three games against Indiana (4/5-7) with three runs and three walks.... hit .500 (5-of-10) in three-game series against Nebraska (3/21-23), which included a pair of two-hit games... had back-to-back two RBI games in victories over Saint Joseph's (3/16) and Otterbein (3/17) -- his third and fourth multi-RBI games this season... hit .273 in three games against Kansas State (3-of-11) with one run and three total bases (3/7-3/9)... hit .500 in the Stetson Invitational (6-of-12) with one RBI, four runs, and six total bases (2/28-3/2)... had back-to-back three-hit games in victories over Ball State (2/22) and Nebraska Omaha (2/23) -- the first two three-hit games of his career... hit .429 (7-of-16) at the Snowbird Classic with four RBIs... went 3-for-4 with a double, two RBIs and a run against Ball State before going 3-for-5 with two RBIs against UNO.

10 - Dan Potempa - OF - Tied for ninth in the Big Ten in RBIs (33)... has 14 multi-hit games and eight multi-RBI games... hitting .317 (19-of-60) with runners in scoring position... had an eight-game hitting streak from Feb. 22-March 9 and a 19-game reached base streak from Feb. 22-March 30... went 3-for-4 with one run and four RBIs against Upper Iowa (5/7) -- his third four-RBI game... connected on his third home run -- a two-run shot to left field... went 2-for-5 with four RBIs and a run scored in the series finale against Minnesota (4/20)... connected on a no-doubt three-run homer to give lowa the lead and had an RBI double in the eighth...went 3-for-5 against Western Illinois (4/15)... hit .571 (4-of-7) with five RBIs, two doubles and two walks in two games against Kansas (4/8-9)... went 2-for-3 with a career-high four RBIs, including a bases clearing double, and 2-for-4 in game two... named Big Ten Co-Player of the Week on March 24 after hitting .727 (8-of-11) in three-game series against Nebraska... had three multi-hit games, including a three-hit, three RBI game in the finale... went 2-for-3 with a double and his first career home run against Otterbein (3/17)... also had scored twice and had two RBIs... hit .385 in three games against Kansas State (5-of-13) with two RBIs and five total bases (3/7-3/9)... batted .429 in the Stetson Invitational (3-of-7) with three total bases (2/28-3/2)... finished 1-for-3 with two runs and two RBIs in Iowa's 16-6 victory over Ball State (2/22)... batted .500 (2-of-4) with three RBIs in the opening series at Austin Peay... went 2-for-2 with two doubles, three RBIs and two walks in his first career action (2/15).

12 - Jake Mangler - IF — Started 45-of-46 games at second base and one in left field... is tied for sixth in the Big Ten in RBIs (39)... has 18 multi-hit and a team-high 11 multi-RBI games... has hit safely in 38-of-46 games... hitting .381 (24-of-63) with runners in scoring position... went 2-for-5 with two runs in an 8-3 win over Upper Iowa (5/7)... hit .429 (6-of-14) with seven total bases, two runs, and an RBI against South Dakota State (4/25-26)... hit .308 (4-of-12) in three games against Northwestern three RBIs and two runs scored... hit .444 (4-of-9) with three RBIs and six total bases in two games against Kansas (4/8-9)... went 2-for-4 with one run in game one and 2-for-5 with two doubles, three RBIs and a run in game two... batted .357 (5-of-14) in three games against Indiana (4/5-7), including a 3-for-5, one run performance in game one... hit .417 (5-of-12) in three game series against Nebraska, which included a 3-for-4, two run, two RBI performance in the finale... roped a go-ahead RBI single through the left side to give Iowa a 5-4 lead... had a career-long 15-game reached base streak to start the season... hit .357 (5-of-14) with five runs and five RBIs at the Snowbird Classic... finished 3-for-5 with two runs and two RBIs against Saint Joseph's (3/16)... went 2-for-4 with two runs and three





RBIs in the series finale at Kansas State (3/9), which included his first career home run... tied a career-best with a 10-game hitting streak from Feb. 15-March 2... registered game-winning RBI single against Maine to send lowa to a 13-12 come-from-behind victory... hit .429 in the Stetson Invitational (6-of-14) with a team high seven RBIs... posted a team-best .462 batting average in four games at the Snowbird Baseball Classic... had back-to-back two-hit games against Ball State (2/22) and Nebraska Omaha (2/23)... went 2-for-2 with two RBIs and a double against Ball State and 2-for-3 with three runs against UNO... hit .333 with two runs and two RBIs with two multi-hit games in the opening series at Austin Peay.

14 - Jake Yacinich - IF -- Started 45-of-46 games at shortstop... tied for the Big Ten lead in steals (24), tied for second in hits (66) and triples (4), third in batting average (.359), fourth in on-base percentage (.435), and tied for seventh in runs (39)... tied for team lead with 20 multi-hit and seven multi-RBI games... hitting .429 (18-of-42) over his last 10 games with eight RBIs and five runs scored... has at least one hit in 18 of the last 20 contests... hit .417 with five hits, and RBI, and six total bases in three games against Illinois (5/9-11)... went 3-for-4 with a double and RBI in game one and 2-for-4 in the finale... went 3-for-4 with two runs and two RBIs in Iowa's 8-3 victory over Upper Iowa (5/7)... hit .429 (6-of-14) with a double, two runs, and four RBIs at Ohio State (5/3-5)... tallied his third four-hit game of the season May 4, finishing 4-for-6 with three RBIs and two runs in Iowa's 17-2 win... hit .333 (4-of-12) with one RBI and one run in three games against South Dakota State (4/25-26)... hit .333 (4-of-12) with four runs, and a triple in three games against Minnesota (4/18-20)... went 2-for-3 with two runs and two RBIs, including hitting a go-ahead two-run, stand-up triple in game two... went 3-for-5 with an RBI and run scored against Western Illinois (4/15)... hit .500 (5-of-10) in three games against Northwestern with a home run, three RBIs and four runs scored (4/11-12)... went 3-for-4 with one run and one RBI and a triple in game one... was 2-for-4 with two runs and two RBIs with a triple and his first career home run in game two... became first Hawkeye since 2008 to have triples in back-to-back games... batted .625 (5-of-8) with four runs scored in two games against Kansas (4/8-9)... tallied his second four-hit game of the season, finishing 4-for-5 with three runs in the finale... hit .429 in three games against Kansas State (6-of-14) with a triple, one RBI, and eight total bases (3/7-3/9)... had a careerbest four hits, going 4-for-6 with two runs and an RBI in the series finale (3/9)... hit .333 in the Stetson Invitational (4-of-12) with one RBI and four total bases (2/28-3/2)... hit .455 with three RBIs and three runs as the Snowbird Baseball Classic... had a pair of two-hit games against Mississippi Valley State (2-for-4, 2 RBIs) and St. Bonaventure (2-for-3)... hit .455 (5-of-11) with four runs and three RBIs at Austin Peay... had two multi-hit games, going 2-for-3 to go along with two steals in the opener and 3-for-4 with two runs and two RBIs in game two... named to the Big Ten Watch List.

16 - Jimmy Frankos - **C** – Has taken over as lowa's primary catcher since Trevor Kenyon went down with an injury... hitting .329 (25-of-76) with 13 runs and five RBIs... has eight multi-hit games... posted a .417 (5-of-12) average with three runs at Ohio State (5/3-5)... went 2-for-5 with three runs in lowa's 17-2 victory in game two... hit .364 (4-of-11) with two runs and one RBI in three games against South Dakota State (4/25-26)... hit .400 (4-of-10) with four total bases, two RBIs, and two runs scored in series against Minnesota (4/18-20)... went 4-for-5 with two RBIs and a run scored in game two... hit .429 (6-of-14) in three games against Northwestern with three runs, and one double (4/11-12)... posted two-hit games in all three contests... went 1-for-2 with a run and RBI double in a 12-7 win over Kansas (4/9)... recorded an RBI double and a run scored against Kansas (4/9)... made his second start against Indiana (4/6), finishing 2-for-4 for his first career multi-hit game... made his first career start behind the plate in the series finale at Austin Peay (2/16).

18 - Blake Hickman - C -- Hasn't caught or had an at-bat since April 7 against Indiana... has four multi-hit and four multi-RBI games... hit .375 (3-of-8) with two runs and an RBI at the Snowbird Classic... went 2-for-4 with two runs and a double against Otterbein (3/17)... connected on his third home run, going 2-for-5 with two runs and two RBIs in a 9-4 win over Mississippi Valley State (2/21)... hit .364 with seven RBIs, five runs and two home runs in the season-opening series at Austin Peay... went 1-for-4 with a grand slam in lowa's 11-5 victory in game one, went 2-for-5 with three runs and two RBIs in game two, and hit a pinch-hit solo home run in the series finale... named No. 51 on the list of top-100 sophomores in the country by Perfect Game.

34 - Bryan Niedbalski - 1B -- Hit a two-run double in Iowa's 16-6 victory over Ball State (2/23)... scored three runs and stole a base in game two at Austin Peay (2/15).

36 - John Barrett - OF - Collected the first hit of his career, going 1-for-2 with a run scored in lowa's 13-1 victory over Georgetown (3/15) after entering game as a pinch hitter.

38 - Tyler Peyton - 1B/DH - lowa's starting first baseman when he doesn't pitch, starting 33 games at first base... eighth in the Big Ten in on-base percentage (.408)... hitting .356 with runners in scoring position (16-of-45)... went 2-for-4 with two runs, including a double in lowa's 8-3 victory over Upper lowa (5/7)... hit .333 (3-of-9) with two home runs and six RBIs in two games against Ohio State (5/3-4)... went 2-for-4 with two RBIs and a run scored in game one, including belting his first career home run before finishing 1-for-5 with a career-high four RBIs in game two... hit a three-run homer, his second blast in as many games... hit .636 (7-of-11) with four RBIs and two runs scored against South Dakota State (4/25-26)... went 4-for-5 with two RBIs and one run in game two... had the game-winning RBI single in the bottom of the ninth... went 2-for-2 with two RBIs, two walks and one run in game three... hit .375 (3-of-8) with three total bases and a run scored in two games against Minnesota (4/18-19)... recorded two hits, two RBIs, a run scored, and a double against Northwestern (4/11)... batted .333 (2-of-6) with three RBIs and one double in two games against Michigan (3/28-29)... posted a .571 batting average at the Snowbird Classic with four runs and four RBIs... had a career-high three hits, going 3-for-3 with three RBIs, two runs and two doubles in Iowa's 13-1 win over Georgetown (3/15)... hit .500 in two games against Kansas State (4-of-8) with two runs on five total bases (3/7-3/8)...hit .500 (3-of-6) in the Stetson Invitational with one RBI and four total bases (2/28-3/2).

43 - **Taylor Kaufman - OF** – Granted a medical redshirt... is hitting .500 (3-for-6) as a pinchhitter... had a game-tying RBI single in the bottom of the ninth in Iowa's 2-1 series opening victory over Nebraska (3/21)... collected hits in 3-of-4 games at the Snowbird Classic... recorded one hit, RBI, and run in Iowa's victory over Austin Peay (2/15)... had a pinch-hit single vs. Furman at the Stetson Invitational (3/2).

44 - Trevor Kenyon - C/1B – Available for pinch-hitting duties after being sidelined following a PCL strain in the series finale against Indiana... tallied the game-winning RBI single in the bottom of the ninth in lowa's 2-1 victory against Nebraska (3/21)... recorded two multi-hit games and hit .500 (5-of-10) in the series win over the Huskers... has started four games as the designated hitter and 11 at catcher... hit .333 (3-of-9) in the Stetson Invitational with four RBIs and four total bases (2/28-3/2).

PITCHER NOTES

6 - Brandon Shulista - RHP -- Threw three innings of one-run ball against Ohio State (5/3), scattering four hits and striking out a career-high five batters... recorded the win in lowa's victory over Nebraska (3/23) after throwing 1/3 of an inning in relief... is 2-0 in 13 appearances ... pitched three total innings in relief against Kansas State (3/7, 3/9) scattering two hits and allowing one earned run... recorded his first collegiate win at Austin Peay (2/15), allowing two runs on three hits in two innings of work... pitched two innings in relief against Furman (3/2), scattering two hits and allowing no runs.

13 - Jared Mandel - LHP -- Is 1-1 with a 3.78 ERA in 13 appearances, allowing seven earned runs in 16 2/3 innings... has allowed one run on eight hits over his last seven appearances (8 1/3 innings)... threw 1 2/3 scoreless innings in two appearances against Illinois (5/9, 5/11)... threw a career-long 3 2/3 innings against Ohio State (5/5), but was hung with the loss after allowing one run while striking out two... threw two scoreless innings against South Dakota State (4/25), striking out a career-best three... pitched 2/3 innings against Western Illinois, recording two strikeouts... picked up his first career victory against Bradley (4/2) after throwing two scoreless innings and striking out one batter... tossed one scoreless, hitless inning against Bradley (3/26)... made the first two appearances of his career at the Snowbird Classic, both coming against Georgetown (3/15; 3/16).

18 - Blake Hickman - RHP – Power right-hander out of the bullpen... is 2-2 with 3.95 ERA in 14 appearances (three starts), allowing 12 earned runs in 27 1/3 innings... made his third career start against Illinois... went a career-long 5 1/3 innings, striking out nine, while allowing three runs (5/9)... struck out 5-of-6 batters to start the game and held Illinois hitless through 4 1/3 innings... threw two scoreless innings against Ohio State (5/5), striking out two... pitched four scoreless innings against South Dakota State (4/25), striking out a career-best eight... threw 1 2/3 innings against Minnesota (4/19), allowing no runs... made second start against Western Illinois throwing three innings allowing no runs and striking out three... made his first career start against Kansas (4/8), striking out three in 2 1/3 innings... struck out three batters in 1 1/3 innings in relief against Michigan (3/30)... posted his second victory of the season against Nebraska (3/21), tossing one scoreless inning in relief... threw 2 1/3 scoreless innings total in two appearances against Nebraska (3/21, 3/23)... pitched one inning against Kansas State (3/9) allowing no runs and striking out one... recorded his first career win, throwing 2/3





inning in relief against Maine (3/1), allowing two hits and a walk while allowing no earned runs... made his first career relief appearance at Austin Peay (2/16), throwing one inning, striking out one in the finale... named No. 51 on the list of top-100 sophomores in the country by Perfect Game.

19 - Ryan Rumpf - RHP -- Has a 3.60 ERA in five appearances... tossed one inning of scoreless, hitless relief against Bradley (3/26)... recorded first career save against Mississippi Valley State, pitching two innings and striking out three.

24 - Sasha Kuebel - LHP – Has five quality starts... leads the Big Ten in batters struck out looking (25), and seventh in batters struck out (58) and tied for fourth in wins (6)... is 6-4 with a 4.37 ERA in 15 appearances (13 starts)... threw eight innings against Illinois, allowing four earned runs while striking out five (5/10)... pitched his second complete game of the season against Ohio State (5/4), allowing two runs (one earned), while striking out four... pitched seven innings against South Dakota State (4/26), allowing three runs (two earned) while striking out six... threw seven innings against Minnesota picking up the win despite allowing five runs on 10 hits in seven innings... pitched his first career complete game shutout against Northwestern (4/12), scattering eight hits and striking out six... was named Big Ten Co-Pitcher of the Week on April 14... is the first Hawkeye since 2011 to toss a complete game shutout... picked up his third victory after pitching 5 2/3 innings in relief against Kansas (4/8)... allowed one run while striking out six against zero walks... allowed one earned run over seven innings at Michigan (3/29), while striking out a season-high eight against one walk... suffered his first loss after giving up four earned runs in 5 2/3 innings against Nebraska (3/22)... posted his second victory after allowing three runs on six hits over seven innings against Otterbein (3/17)... pitched 1 1/3 innings in relief against Kansas State (3/7), scattering three hits and allowing no runs... earned first win of the season against Ball State (2/22), pitching six innings and posting four strikeouts... tallied seven strikeouts in his first start at Austin Peay, a no decision... allowed seven runs (two earned) in four innings... named to the Big Ten Watch List.

27 - Andrew Hedrick - LHP -- Is 3-4 with a 5.27 ERA in nine appearances... pitched one inning against Illinois allowing one unearned run and striking out one... threw two shutout innings against Upper lowa striking out two (5/7)... made his first career Big Ten start in the series opener at Ohio State (5/3)... threw 5 1/3 innings against South Dakota State (4/26) in relief, scattering two hits and allowing zero runs en route to his third victory of the season... pitched 4 2/3 innings against Kansas, allowing four runs while striking out two (4/9)... threw three scoreless innings against Bradley (4/2)... pitched 4 2/3 innings against Kansas State (3/8) allowing three runs while striking out two... pitched 6 2/3 scoreless innings in his first start, scattering four hits and striking out a career-high seven batters against St. Bonaventure... tallied his first victory of the season after throwing five innings in relief in the season-opener at Austin Peay (2/14)... allowed two runs on five hits, while striking out three.

28 - Jake Reinhardt - RHP - Is 1-1 with a 4.50 ERA in six appearances... pitched 2/3 scoreless innings against Illinois (5/10)... picked up his first career victory against Kansas (4/9) after allowing one run on three hits in two innings in relief... threw one scoreless inning against Bradley (4/2)... made his first career appearance against Otterbein (3/17), allowing one hit in one inning of relief.

29 - Tyler Radtke - RHP - Took over as Iowa's closer at Michigan (March 28-30)... power right-hander... is 2-2 with a 3.93 ERA over 20 appearances, striking out 35 in 34 1/3 innings... has allowed zero runs in 13-of-his-last-15 appearances, posting a 2.28 ERA over his last 23 2/3 innings since March 22... pitched three scoreless innings against Illinois with two strikeouts (5/11)... threw two scoreless innings against Upper Iowa, striking out four (5/7)... picked up a win in each of his two appearances against South Dakota State (4/25-26), combining to strike out six and allow zero hits in 3 2/3 scoreless innings... got the final out against Minnesota (4/20) to earn his second save of the season... threw two innings against Northwestern (4/12), scattering two hits and striking out three... picked up his first career save against Kansas (4/8), pitching one inning and striking out one... pitched two scoreless innings against Bradley (4/2)... threw 1 1/3 scoreless innings against Michigan (3/29-30) scattering two hits and striking out one... tossed 1 1/3 hitless innings against Bradley (3/26), striking out a pair... pitched 3 1/3 scoreless innings against Nebraska (3/22) with two strikeouts... threw 3 1/3 innings against Kansas State (3/8) scattering four hits and allowing two earned runs... pitched three scoreless innings in relief in Iowa's 16-6 victory over Ball State (2/22), finishing with four strikeouts and allowing two hits... pitched 2 2/3 innings in relief against Maine (3/1) allowing two earned runs while striking out three.

"quality" starts... allowed three runs or fewer in 10-of-11 starts... fifth in the Big Ten in batters struck out looking (21), fifth in strikeouts (59)... pitched 3 1/3 innings against South Dakota State (4/25), striking out four before leaving due to injury... threw seven innings against Minnesota, scattering six hits, allowing three earned runs, and striking out two... pitched six innings against Northwestern (4/11), scattering five hits and striking out six... threw six innings against Indiana (4/5), allowing five runs and striking out six... threw first career complete game and tallied his third win against Michigan (3/28), striking out nine batters and scattering six hits... named the Big Ten Pitcher of the Week on March 30 and the Big Ten Player of the Week by College Sports Madness on April 1... pitched eight innings against Nebraska (3/21) allowing only one earned run while striking out five... tallied his second win after throwing eight shutout innings, scattering three hits and striking out a career-best nine in a 13-1 victory over Georgetown (3/15)... retired 16-straight batters after giving up a leadoff single in the first... pitched five innings against Kansas State (3/7), allowing three earned runs while striking out three... pitched 7 1/3 innings at Stetson (2/28), scattering five hits and allowing no earned runs en route to his first win of the season... pitched 5 2/3 innings in Iowa's victory over Mississippi Valley State (2/21), a no-decision... scattered eight hits, striking out five, and allowing two earned runs... struck out eight batters in four innings -- including the first five batters of the game -- in the season-opener at Austin Peay (2/15).

9

38 - Tyler Peyton - RHP – Is 4-0 with a 4.57 ERA with 40 strikeouts in 67 innings... pitched three innings against Illinois allowing two runs while striking out one before departing after re-aggravating an injury... pitched 6 1/3 innings against Minnesota (4/20), allowing only three runs while striking out two before exiting with tightness in his lat muscle... threw seven innings of one-run ball at Northwestern (4/12), scattering four hits and striking out three en route to his fourth victory... pitched seven innings of one run ball against No. 24/28 Indiana (4/7), scattering five hits and striking out four in a no-decision... threw 4 1/3 innings against Michigan (3/30) scattering five hits while striking out one... pitched 6 1/3 innings against Nebraska (3/23) allowing six hits while striking out three... struck out a career-high 10 batters over 5 2/3 innings, allowing four runs on eight hits, in Iowa's 9-7 win over Saint Joseph's (3/16) -- his third win... was first Hawkeye since 2008 to strike out 10 batters in a single game... tallied first career victory after scattering three hits over eight innings in lowa's 7-1 victory over Nebraska Omaha (2/23)... didn't allow a hit after the third inning and struck out six... pitched seven innnings, allowing two runs, against Furman (3/2) en route to his second-straight win... allowed four runs (three earned) over five innings in his first collegiate start at Austin Peay (2/16)... had four strikeouts in the outing.

40 - Matt Allen - RHP -- Has developed into a solid long-relief option... is 1-1 with a 5.51 ERA in eight appearances... missed the South Dakota State series with an illness... threw a career-long 6 2/3 innings against Indiana, scattering five hits and allowing four runs... threw one scoreless inning against Bradley (4/2)... tossed two innings of one-hit relief against Bradley (3/26)... tallied the first victory of his career after throwing 1 1/3 innings in relief against Mississippi Valley State (2/21)... made his first career appearance at Austin Peay (2/16), and was tagged with a loss after allowing one unearned run on three hits with two strikeouts.

45 - Nick Hibbing - RHP -- Serves as lowa's setup man and as a middle relief option... has team high 21 appearances... has 29 strikeouts against 13 walks on the year... pitched four total innings over two appearances against Illinois, allowing two earned runs while striking out four... made his second start of the season, picking up the win against Upper lowa throwing three scoreless innings (5/7)... made first start of the season against South Dakota State (4/26), throwing 2 2/3 innings allowing two earned runs while striking out three... pitched three innings against Western Illinois (4/15), recording three strikeouts... threw 4 2/3 innings in two games against Indiana (4/5,7), allowing one run and recording one strikeout... pitched 2 2/3 innings against Nebraska (3/23) with one strikeout... pitched 1 1/3 innings of scoreless relief to notch third save in 9-7 victory over Saint Joseph's (3/16)... recorded his second save after pitching 1 2/3 innings in a 2-0 victory over St. Bonaventure (2/22)... notched his first save in lowa's 15-13 victory at Austin Peay (2/15)... struck out a career-high six batters and allowed one run on three hits in 2 2/3.

32 - Calvin Mathews - RHP -- lowa's "Friday night" starter... six of his 11 starts have been





CAREER HIGHS

1 - Jake Riffice	
	1 vs. St. Bonaventure, 2/22/14
	1, 5X, last vs. Kansas, 4/9/14
DDIc	1, 2X, last vs. Ball State, 2/22/14
NDIS	1, 2A, IdSt VS. Ddll State, 2/22/14
2 - Eric Toole	
	5 at Purdue, 5/17/13
	9 at Purdue, 5/1//19
RUIIS	
KDIS	5 vs. Kansas, 4/9/14
3 - Nick Roscetti	
	3, 3X, last at Northwestern, 4/12/14
nits	2, 2X, last at Northwestern, 4/12/14
RUIIS	2, 2A, IdSt dt NOT tilwesterii, 4/12/14
NDIS	2, 2X, last vs. Indiana, 4/7/14
4 - Kris Goodman	
	_ 3, seven times, last vs. Kansas, 4/9/13
Dunc	_ 5, seven times, last vs. Kansas, 4/5/15 3, 2X, last at Ohio State, 5/4/14
Rulis	5, 2A, IdSt dt UIII0 State, 5/4/14
KDIS	4 vs. Minnesota, 4/26/13
5 - Joe Tellez	
	1 vs. Otterbein, 3/17/14
Runs	
	1 vs. Otterbein, 3/17/14
NDIS	1 vs. ottenbein, 3/ 1// 14
6 - Brandon Shulista	
	3 at Ohio State, 5/3/14
	5 at Ohio State, 5/3/14
7 - Devin Pickett	
	1 vs. Kansas State, 4/13/13
	1 vs. kansas state, 4/15/15
	N/A
נוטח	N/A
8 - Taylor Zeutenhorst	
8 - Taylor Zeutenhorst Hits	4 2X last vs Ball State 2/22/14
Hits	4, 2X, last vs. Ball State, 2/22/14
Hits Runs	3, 5X, last at Ohio State, 5/4/14
Hits Runs	4, 2X, last vs. Ball State, 2/22/14 3, 5X, last at Ohio State, 5/4/14 4, 2X, Otterbein, 3/17/14
Hits Runs RBIs	3, 5X, last at Ohio State, 5/4/14
Hits	3, 5X, last at Ohio State, 5/4/14 4, 2X, Otterbein, 3/17/14
HitsRunsRBIs 9 - Nick Day Hits	3, 5X, last at Ohio State, 5/4/14 4, 2X, Otterbein, 3/17/14 3, 3X, last vs. Maine, 3/1/14
HitsRunsRBIs 9 - Nick Day HitsRuns	3, 5X, last at Ohio State, 5/4/14 4, 2X, Otterbein, 3/17/14 3, 3X, last vs. Maine, 3/1/14 3 vs. Furman, 3/2/14
HitsRunsRBIs 9 - Nick Day HitsRuns	3, 5X, last at Ohio State, 5/4/14 4, 2X, Otterbein, 3/17/14 3, 3X, last vs. Maine, 3/1/14
HitsRunsRBIsRBISRUNSRUNSRUNSRBIS	3, 5X, last at Ohio State, 5/4/14 4, 2X, Otterbein, 3/17/14 3, 3X, last vs. Maine, 3/1/14 3 vs. Furman, 3/2/14
HitsRunsRBIs 9 - Nick Day HitsRuns RBIs 10 - Dan Potempa	3, 5X, last at Ohio State, 5/4/14 4, 2X, Otterbein, 3/17/14 3, 3X, last vs. Maine, 3/1/14 3 vs. Furman, 3/2/14 4 vs. Kansas, 4/8/14
Hits	3, 5X, last at Ohio State, 5/4/14 4, 2X, Otterbein, 3/17/14 3, 3X, last vs. Maine, 3/1/14 3 vs. Furman, 3/2/14 4 vs. Kansas, 4/8/14 3, 5X, last vs. Upper Iowa, 5/7/14
Hits	3, 5X, last at Ohio State, 5/4/14 4, 2X, Otterbein, 3/17/14 3, 3X, last vs. Maine, 3/1/14 3 vs. Furman, 3/2/14 4 vs. Kansas, 4/8/14 3, 5X, last vs. Upper Iowa, 5/7/14 2, 2X, last vs. Otterbein, 3/17/14
Hits	3, 5X, last at Ohio State, 5/4/14 4, 2X, Otterbein, 3/17/14 3, 3X, last vs. Maine, 3/1/14 3 vs. Furman, 3/2/14 4 vs. Kansas, 4/8/14 3, 5X, last vs. Upper Iowa, 5/7/14
Hits	3, 5X, last at Ohio State, 5/4/14 4, 2X, Otterbein, 3/17/14 3, 3X, last vs. Maine, 3/1/14 3 vs. Furman, 3/2/14 4 vs. Kansas, 4/8/14 3, 5X, last vs. Upper Iowa, 5/7/14 2, 2X, last vs. Otterbein, 3/17/14
Hits Runs RBIs 9 - Nick Day Hits Runs 10 - Dan Potempa Hits Runs RBIs 12 - Jake Mangler	3, 5X, last at Ohio State, 5/4/14 4, 2X, Otterbein, 3/17/14 3, 3X, last vs. Maine, 3/1/14 3, 3X, last vs. Maine, 3/1/14 3, 5X, last vs. Furman, 3/2/14 4 vs. Kansas, 4/8/14 3, 5X, last vs. Upper Iowa, 5/7/14 4, 3X, last vs. Upper Iowa, 5/7/14
Hits Runs RBIs 9 - Nick Day Hits Runs RBIs 10 - Dan Potempa Hits Runs RBIs 12 - Jake Mangler Hits 3,	3, 5X, last at Ohio State, 5/4/14 4, 2X, Otterbein, 3/17/14 3, 3X, last vs. Maine, 3/1/14 3 vs. Furman, 3/2/14 4 vs. Kansas, 4/8/14 3, 5X, last vs. Upper Iowa, 5/7/14 4, 3X, last vs. Upper Iowa, 5/7/14 8X, last vs. South Dakota State, 4/25/14
Hits Runs RBIs 9 - Nick Day Hits Runs RBIs 10 - Dan Potempa Hits Runs RBIs 12 - Jake Mangler Hits 3, Runs	3, 5X, last at Ohio State, 5/4/14 4, 2X, Otterbein, 3/17/14 3, 3X, last vs. Maine, 3/1/14 3 vs. Furman, 3/2/14 4 vs. Kansas, 4/8/14 3, 5X, last vs. Upper Iowa, 5/7/14 4, 3X, last vs. Upper Iowa, 5/7/14 8X, last vs. South Dakota State, 4/25/14 3 vs. Nebraska Omaha, 2/23/14
Hits Runs RBIs 9 - Nick Day Hits Runs RBIs 10 - Dan Potempa Hits Runs RBIs 12 - Jake Mangler Hits 3, Runs	3, 5X, last at Ohio State, 5/4/14 4, 2X, Otterbein, 3/17/14 3, 3X, last vs. Maine, 3/1/14 3 vs. Furman, 3/2/14 4 vs. Kansas, 4/8/14 3, 5X, last vs. Upper Iowa, 5/7/14 4, 3X, last vs. Upper Iowa, 5/7/14 8X, last vs. South Dakota State, 4/25/14
Hits Runs RBIs 9 - Nick Day Hits Runs RBIs 10 - Dan Potempa Hits Runs RBIs 12 - Jake Mangler Hits 3, Runs	3, 5X, last at Ohio State, 5/4/14 4, 2X, Otterbein, 3/17/14 3, 3X, last vs. Maine, 3/1/14 3 vs. Furman, 3/2/14 4 vs. Kansas, 4/8/14 3, 5X, last vs. Upper Iowa, 5/7/14 4, 3X, last vs. Upper Iowa, 5/7/14 8X, last vs. South Dakota State, 4/25/14 3 vs. Nebraska Omaha, 2/23/14
Hits Runs RBIs 9 - Nick Day Hits Runs RBIs 10 - Dan Potempa Hits Runs RBIs 12 - Jake Mangler Hits 3, Runs	3, 5X, last at Ohio State, 5/4/14 4, 2X, Otterbein, 3/17/14 3, 3X, last vs. Maine, 3/1/14 3 vs. Furman, 3/2/14 4 vs. Kansas, 4/8/14 3, 5X, last vs. Upper Iowa, 5/7/14 4, 3X, last vs. Upper Iowa, 5/7/14 8X, last vs. South Dakota State, 4/25/14 3 vs. Nebraska Omaha, 2/23/14
Hits Runs RBIs 9 - Nick Day Hits Runs RBIs 10 - Dan Potempa Hits Runs RBIs 12 - Jake Mangler Hits 3, Runs	3, 5X, last at Ohio State, 5/4/14 4, 2X, Otterbein, 3/17/14 3, 3X, last vs. Maine, 3/1/14 3 vs. Furman, 3/2/14 4 vs. Kansas, 4/8/14 3, 5X, last vs. Upper Iowa, 5/7/14 4, 3X, last vs. Upper Iowa, 5/7/14 8X, last vs. South Dakota State, 4/25/14 3 vs. Nebraska Omaha, 2/23/14
Hits Runs RBIs 9 - Nick Day Hits Runs RBIs 10 - Dan Potempa Hits Runs RBIs 12 - Jake Mangler Hits 3, Runs	3, 5X, last at Ohio State, 5/4/14 4, 2X, Otterbein, 3/17/14 3, 3X, last vs. Maine, 3/1/14 3 vs. Furman, 3/2/14 4 vs. Kansas, 4/8/14 3, 5X, last vs. Upper Iowa, 5/7/14 4, 3X, last vs. Upper Iowa, 5/7/14 8X, last vs. South Dakota State, 4/25/14 3 vs. Nebraska Omaha, 2/23/14
Hits Runs RBIs 9 - Nick Day Hits Runs RBIs 10 - Dan Potempa Hits Runs RBIs 12 - Jake Mangler Hits 3, Runs	3, 5X, last at Ohio State, 5/4/14 4, 2X, Otterbein, 3/17/14 3, 3X, last vs. Maine, 3/1/14 3 vs. Furman, 3/2/14 4 vs. Kansas, 4/8/14 3, 5X, last vs. Upper Iowa, 5/7/14 4, 3X, last vs. Upper Iowa, 5/7/14 8X, last vs. South Dakota State, 4/25/14 3 vs. Nebraska Omaha, 2/23/14
Hits Runs RBIs 9 - Nick Day Hits Runs RBIs 10 - Dan Potempa Hits Runs RBIs 12 - Jake Mangler Hits 3, Runs	3, 5X, last at Ohio State, 5/4/14 4, 2X, Otterbein, 3/17/14 3, 3X, last vs. Maine, 3/1/14 3 vs. Furman, 3/2/14 4 vs. Kansas, 4/8/14 3, 5X, last vs. Upper Iowa, 5/7/14 4, 3X, last vs. Upper Iowa, 5/7/14 8X, last vs. South Dakota State, 4/25/14 3 vs. Nebraska Omaha, 2/23/14
Hits Runs RBIs 9 - Nick Day Hits Runs RBIs 10 - Dan Potempa Hits Runs RBIs 12 - Jake Mangler Hits 3, Runs	3, 5X, last at Ohio State, 5/4/14 4, 2X, Otterbein, 3/17/14 3, 3X, last vs. Maine, 3/1/14 3 vs. Furman, 3/2/14 4 vs. Kansas, 4/8/14 3, 5X, last vs. Upper Iowa, 5/7/14 4, 3X, last vs. Upper Iowa, 5/7/14 8X, last vs. South Dakota State, 4/25/14 3 vs. Nebraska Omaha, 2/23/14
Hits Runs RBIs 9 - Nick Day Hits Runs RBIs 10 - Dan Potempa Hits Runs RBIs 12 - Jake Mangler Hits 3, Runs	3, 5X, last at Ohio State, 5/4/14 4, 2X, Otterbein, 3/17/14 3, 3X, last vs. Maine, 3/1/14 3 vs. Furman, 3/2/14 4 vs. Kansas, 4/8/14 3, 5X, last vs. Upper Iowa, 5/7/14 4, 3X, last vs. Upper Iowa, 5/7/14 8X, last vs. South Dakota State, 4/25/14 3 vs. Nebraska Omaha, 2/23/14
Hits Runs RBIs 9 - Nick Day Hits Runs RBIs 10 - Dan Potempa Hits Runs RBIs 12 - Jake Mangler Hits 3, Runs	3, 5X, last at Ohio State, 5/4/14 4, 2X, Otterbein, 3/17/14 3, 3X, last vs. Maine, 3/1/14 3 vs. Furman, 3/2/14 4 vs. Kansas, 4/8/14 3, 5X, last vs. Upper Iowa, 5/7/14 4, 3X, last vs. Upper Iowa, 5/7/14 8X, last vs. South Dakota State, 4/25/14 3 vs. Nebraska Omaha, 2/23/14
Hits Runs RBIs 9 - Nick Day Hits Runs RBIs 10 - Dan Potempa Hits Runs RBIs 12 - Jake Mangler Hits 3, Runs	3, 5X, last at Ohio State, 5/4/14 4, 2X, Otterbein, 3/17/14 3, 3X, last vs. Maine, 3/1/14 3 vs. Furman, 3/2/14 4 vs. Kansas, 4/8/14 3, 5X, last vs. Upper Iowa, 5/7/14 4, 3X, last vs. Upper Iowa, 5/7/14 8X, last vs. South Dakota State, 4/25/14 3 vs. Nebraska Omaha, 2/23/14
Hits Runs RBIs 9 - Nick Day Hits Runs RBIs 10 - Dan Potempa Hits Runs RBIs 12 - Jake Mangler Hits 3, Runs	3, 5X, last at Ohio State, 5/4/14 4, 2X, Otterbein, 3/17/14 3, 3X, last vs. Maine, 3/1/14 3 vs. Furman, 3/2/14 4 vs. Kansas, 4/8/14 3, 5X, last vs. Upper Iowa, 5/7/14 4, 3X, last vs. Upper Iowa, 5/7/14 8X, last vs. South Dakota State, 4/25/14 3 vs. Nebraska Omaha, 2/23/14
Hits Runs RBIs 9 - Nick Day Hits Runs RBIs 10 - Dan Potempa Hits Runs RBIs 12 - Jake Mangler Hits 3, Runs	3, 5X, last at Ohio State, 5/4/14 4, 2X, Otterbein, 3/17/14 3, 3X, last vs. Maine, 3/1/14 3 vs. Furman, 3/2/14 4 vs. Kansas, 4/8/14 3, 5X, last vs. Upper Iowa, 5/7/14 4, 3X, last vs. Upper Iowa, 5/7/14 8X, last vs. South Dakota State, 4/25/14 3 vs. Nebraska Omaha, 2/23/14
Hits Runs RBIs 9 - Nick Day Hits Runs RBIs 10 - Dan Potempa Hits Runs RBIs 12 - Jake Mangler Hits 3, Runs	3, 5X, last at Ohio State, 5/4/14 4, 2X, Otterbein, 3/17/14 3, 3X, last vs. Maine, 3/1/14 3 vs. Furman, 3/2/14 4 vs. Kansas, 4/8/14 3, 5X, last vs. Upper Iowa, 5/7/14 4, 3X, last vs. Upper Iowa, 5/7/14 8X, last vs. South Dakota State, 4/25/14 3 vs. Nebraska Omaha, 2/23/14

13 - Jared Mandel	
	3.2 at Ohio State, 5/5/14
	3 vs. South Dakota State, 4/25/14
JUINCOULS	
14 - Jake Yacinich	
	4, 3X, last at Ohio State, 5/4/14
	3, 4X, last vs. Kansas, 4/9/14
RBIs	4 vs. South Dakota State, 4/4/12
	, , , , , , , , , , , , , , , , ,
16 - Jimmy Frankos	
Hits	4 vs. Minnesota, 4/19/14
Runs	3 at Ohio State, 5/4/14
RBIs	2 vs. Minnesota, 4/19/14
17 - Josh Martshing	
	4 1/3 vs. Michigan State, 5/12/13
Strikeouts	5 vs. Kansas, 4/9/13
10 Diales III dans an	
18 - Blake Hickman	2 0V Jacture Attack -:- 2/10/14
ПІС	2, 8X, last vs. Otterbein, 3/18/14
	4 vs. Ball State, 2/22/14
NDIS	4 at Austin Peay, 2/15/14
Innings	5.1 vs. Illinois, 5/9/14
	9 vs. Illinois, 5/9/14
19 - Ryan Rumpf	
	4 vs. Youngstown State, 3/4/12
Runs	4 vs. roungstown state, 5/4/12
RRIc	3 vs. Akron, 3/2/12
Innings	2.1 vs. Illinois State, 3/11/12
Strikeouts	3 vs. Mississippi Valley State, 2/21/14
Strikeouts	
24 - Sasha Kuebel	
Innings	9.1 at Michigan, 5/4/13
Strikeouts	8, 2X, last at Michigan, 3/29/14
27 - Andrew Hedrick	
	6.2 vs. St. Bonaventure, 2/22/14
Strikeouti s	7 vs. St. Bonaventure, 2/22/14
28 - Jake Reinhardt	
	2 vs. Kansas, 4/9/14
Strikeouts	2 vs. Kansas, 4/9/14
29 - Tyler Radtke	
	3.1, 2X, last vs. Nebraska, 3/22/14
	4, 3X, last vs. Upper lowa, 5/7/14
Suikeouts	4, 57, last vs. opper lowa, 5/7/ 14
30 - Jacob Sharp	
	N/A
Strikeouts	N/A
32 - Calvin Mathews	
Innings	9 at Michigan, 3/28/14
Strikeouts	9, 2X, last at Michigan, 3/28/14

33 - Joe Walsh Hits ____ N/A N/A Runs RBIs _____ N/A 34 - Bryan Niedbalski Hits ______3, three times, last vs. Michigan State, 3/30/12 Runs______3 at Austin Peay, 2/15/14 RBIs _____ 2, 5X, last vs. Ball State, 2/22/14 36 - John Barrett _____1 vs. Georgetown, 3/15/14 Hits _____ Runs_____1 vs. Georgetown, 3/15/14 RBIs N/A 38 - Tyler Peyton _____ 8 vs. Nebraska Omaha, 2/23/14 Innings _____ Strikeouts ______ 10 vs. Saint Joseph's, 3/16/14 Hits ______4 vs. South Dakota State, 4/26/14 ______ 2, 3X, last vs. Upper lowa, 5/7/14 Runs RBIs ____ ______ 4 at Ohio State, 5/4/14 40 - Matt Allen ____ 6.2 vs. Indiana, 4/6/14 Innings _____ 6.2 vs. Indiana, 4/6/14 _____2, 2X, last vs. Bradley, 3/26/14 Strikeouts _ 42 - Will Kenny Innings _ N/A Strikeouts ____ N/A 43 - Taylor Kaufman Innings _____ 8.0 at Purdue, 5/18/13 4, four times, last at Michigan, 5/4/13 Strikeouts _____ Hits ______3, four times, last vs. Kansas State, 4/12/13 Runs_____ _____ 2, 5X, last at Purdue, 5/17/13 RBIs _____ _____ 2, five times, last vs. Kansas State, 4/13/13 44 - Trevor Kenyon Hits ______3, twice, last vs. Minnesota , 4/28/13 Runs_____ 2, 5X, last vs. Nebraska, 3/23/14 RBIs _____ _____ 3, 3X, last vs. Maine, 3/1/14 45 - Nick Hibbing Innings _____ 6 vs. Northwestern, 3/22/13 _____6 at Austin Peay, 2/15/14 Strikeouts



2014 IOWA BASEBALL OVERALL STATISTICS

																. 1				1			
Player	avg	gp-gs	ab	r	h	2b	<u>3b</u>	hr	rbi	tb	slg%	bb		SO	gdp	ob%	sf	sh	sb-att	ро	а	е	fld%
14 Yacinich, Jake	.359	47-46	184	39	66	4	4	1	29	81	.440	18	10	26	4	.435	4	1	24-27	70	133	12	.944
38 Peyton, Tyler	.328	34-33	125	20	41	9	0	2	26	56	.448	19	0	20	3	.408	3	1	2-2	295	27	4	.988
12 Mangler, Jake	.325	47-46	191	34	62	11	0	1	39	76	.398	20	9	18	3	.406	4	1	5-7	88	131	3	.986
10 Potempa, Dan	.323	45-42	155	13	50	10	0	3	33	69	.445	17	9	26	2	.415	2	3	0-1	2	1	0	1.000
2 Toole, Eric	.306	46-46	196	41	60	9	3	0	27	75	.383	18	6	20	3	.377	3	5	14-19	108	5	3	.974
9 Day, Nick	.304	45-43	148	36	45	5	0	0	18	50	.338	10	13	24	4	.395	1	7	5-6	34	80	9	.927
4 Goodman, Kris	.280	46-41	157	27	44	7	0	4	26	63	.401	15	6	37	5	.361	2	5	6-9	75	1	2	.974
8 Zeutenhorst, Taylor	.265	47-47	185	34	49	6	1	9	32	84	.454	26	8	54	5	.379	0	0	11-14	89	5	3	.969
43 Kaufman, Taylor	.375	11-3	16	3	6	0	0	0	3	6	.375	3	0	4	0	.474	0	0	1-1	4	0	0	1.000
16 Frankos, Jimmy	.329	27-20	76	13	25	2	0	0	5	27	.355	8	6	13	3	.433	0	0	3-4	144	12	2	.987
3 Roscetti, Nick	.255	30-14	51	8	13	2	1	0	4	17	.333	4	3	11	0	.339	1	3	2-2	79	23	3	.971
36 Barrett, John	.250	5-0	4	1	1	0	0	0	0	1	.250	1	0	2	0	.400	0	0	0-0	0	0	0	.000
44 Kenyon, Trevor	.226	25-17	53	7	12	5	0	0	8	17	.321	11	2	20	1	.368	2	0	0-0	89	7	2	.980
5 Tellez, Joe	.222	8-1	9	0	2	1	0	0	1	3	.333	0	0	3	0	.222	0	0	0-0	8	1	1	.900
18 Hickman, Blake	.217	21-15	60	15	13	3	0	3	14	25	.417	7	1	15	1	.304	1	1	2-3	83	11	0	1.000
34 Niedbalski, Bryan	.114	16-6	35	5	4	1	1	0	3	7	.200	1	0	13	1	.139	0	0	1-1	51	2	1	.981
1 Riffice, Jake	.059	26-3	17	5	1	1	0	0	2	2	.118	3	0	7	0	.190	1	3	1-1	4	10	0	1.000
13 Mandel, Jared	.000	1-0	1	0	0	0	0	0	0	0	.000	0	0	1	0	.000	0	0	0-0	2	1	0	1.000
45 Hibbing, Nick	.000	1-0	0	0	0	0	0	0	0	0	.000	0	0	0	0	.000	0	0	0-0	1	3	0	1.000
Totals	.297	47	1663	301	494	76	10	23	270	659	.396	181	73	314	35	.385	24	30	77-97	1242	502	50	.972
Opponents	.276	47	1603	235	442	73	8	26	211	609	.380	151	50	313	30	.353	16	27	35-49	1230	484	90	.950

Record: 27-20 Home: 10-10 Away: 8-9 Neutral: 9-1 Big Ten: 8-13

LOB - Team (440), Opp (371). DPs turned - Team (39), Opp (41). CI - Team (1), Frankos 1. IBB - Team (7), Peyton 2, Frankos 1, E. Toole 1, Yacinich 1, Hickman 1, Goodman 1, Opp (10). Picked off - Yacinich 2, Goodman 1, E. Toole 1, Day 1, T. Kenyon 1.

(All games Sorted by Earned run avg)

Player	era	w-l	app gs	cg	sho	sv	ip	h	r	er	bb	so	2b	3b	hr	b/avg	wp	hp	bk s	fa s	ha
32 Mathews, Calvin	2.86	3-2	11 11	1	0/0	0	69.1	55	25	22	17	59	9	0	6	.221	5	3	1	2	5
24 Kuebel, Sasha	4.37	6-4	15 13	2	1/0	0	80.1	100	50	39	17	58	17	0	1	.308	8	5	1	4	8
38 Peyton, Tyler	4.57	4-0	12 12	0	0/0	0	67.0	64	35	34	30	40	9	3	5	.246	6	6	0	0	2
						1						1				1					
19 Rumpf, Ryan	3.60	0-0	50	0	0/0	1	5.0	6	5	2	2	7	2	1	1	.286	0	1	1	1	0
13 Mandel, Jared	3.78	1-1	13 0	0	0/0	0	16.2	18	8	7	5	11	2	0	2	.273	1	1	0	0	1
29 Radtke, Tyler	3.93	2-2	20 0	0	0/0	2	34.1	29	16	15	14	35	3	0	0	.236	5	6	0	1	4
18 Hickman, Blake	3.95	2-2	15 3	0	0/1	0	27.1	24	12	12	18	33	3	0	1	.233	3	4	0	2	1
28 Reinhardt, Jake	4.50	1-1	6 0	0	0/0	0	6.0	10	3	3	2	3	3	0	0	.385	0	0	0	1	0
45 Hibbing, Nick	5.09	2-3	21 2	0	0/1	3	35.1	39	24	20	13	29	10	1	1	.275	1	5	0	0	0
27 Hedrick, Andrew	5.27	3-4	11 6	0	0/1	0	42.2	54	26	25	19	23	9	1	4	.327	1	10	0	2	5
40 Allen, Matt	5.51	1-1	90	0	0/0	0	16.1	21	13	10	4	6	2	0	3	.318	1	4	0	0	0
6 Shulista, Brandon	9.22	2-0	13 0	0	0/0	0	13.2	22	18	14	10	9	4	2	2	.386	0	5	0	3	1
Totals	4.41	27-20	47 47	3	2/1	6	414.0	442	235	203	151	313	73	8	26	.276	31	50	3	16	27
Opponents	5.47	20-27	47 47	0	1/1	9	409.2	494	301	249	181	314	76	10	23	.297	51	73	10	24	30

PB - Team (23), Hickman 12, Frankos 6, T. Kenyon 3, Tellez 2, Opp (10). Pickoffs - Team (8), Hedrick 2, Peyton 2, Radtke 2, Hickman 1, Mathews 1, Opp (7). SBA/ATT - Frankos (22-27), Hickman (11-17), Hedrick (9-13), Peyton (8-10), T. Kenyon (7-10), Kuebel (5-5), Shulista (0-3), Hibbing (3-3), Mathews (1-3), Tellez (2-3), Mandel (1-1), Radtke (1-1), Allen (0-1).



2014 IOWA BASEBALL OVERALL STATISTICS

	1										1					1				I			
Player	avg	gp-gs	ab	r	h	2b	3b	hr	rbi	tb	slg%	bb	hp	SO 9	gdp	ob%	sf	sh	sb-att	ро	а	e	fld%
14 Yacinich, Jake	.313	21-21	83	13	26	2	3	1	15	37	.446	7	5	13	1	.392	2	0	4-6	29	57	4	.956
9 Day, Nick	.297	21-20	64	14	19	3	0	0	8	22	.344	7	3	10	2	.387	1	4	1-2	14	38	3	.945
2 Toole, Eric	.294	20-20	85	17	25	3	1	0	4	30	.353	6	3	5	0	.362	0	1	7-8	47	2	1	.980
4 Goodman, Kris	.284	21-20	74	10	21	5	0	2	11	32	.432	7	3	20	3	.369	0	1	4-4	40	1	0	1.000
12 Mangler, Jake	.282	21-21	85	10	24	2	0	0	14	26	.306	9	6	7	3	.386	1	1	2-2	42	60	1	.990
10 Potempa, Dan	.280	21-21	82	7	23	4	0	1	12	30	.366	6	3	12	0	.348	1	1	0-0	0	0	0	.000
38 Peyton, Tyler	.250	14-14	56	5	14	3	0	2	15	23	.411	8	0	10	3	.338	1	0	0-0	132	17	1	.993
8 Zeutenhorst, Taylor	.244	21-21	82	12	20	1	0	3	7	30	.366	10	5	27	3	.361	0	0	3-4	51	4	2	.965
5 Tellez, Joe	.500	3-0	2	0	1	0	0	0	0	1	.500	0	0	1	0	.500	0	0	0-0	0	0	0	.000
16 Frankos, Jimmy	.353	15-13	51	9	18	1	0	0	2	19	.373	5	2	5	3	.431	0	0	2-3	76	6	1	.988
3 Roscetti, Nick	.321	14-7	28	5	9	1	1	0	4	12	.429	2	1	4	0	.375	1	3	1-1	52	12	0	1.000
44 Kenyon, Trevor	.300	10-6	20	2	6	2	0	0	2	8	.400	5	1	5	1	.444	1	0	0-0	44	5	2	.961
43 Kaufman, Taylor	.200	2-1	5	0	1	0	0	0	1	1	.200	0	0	1	0	.200	0	0	0-0	4	0	0	1.000
18 Hickman, Blake	.091	4-3	11	0	1	0	0	0	2	1	.091	1	0	3	0	.167	0	0	0-0	11	2	0	1.000
1 Riffice, Jake	.000	12-1	6	0	0	0	0	0	0	0	.000	2	0	3	0	.250	0	2	1-1	3	6	0	1.000
34 Niedbalski, Bryan	.000	4-0	4	0	0	0	0	0	0	0	.000	0	0	4	0	.000	0	0	0-0	2	0	0	1.000
36 Barrett, John	.000	2-0	0	0	0	0	0	0	0	0	.000	1	0	0	0	1.000	0	0	0-0	0	0	0	.000
Totals	.282	21	738	104	208	27	5	9	97	272	.369	76	32	130	19	.370	8	13	25-31	555	238	17	.979
Opponents	.284	21	715	104	203	29	3	18	95	292	.408	62	18	118	9	.353	7	13	19-26	556	238	34	.959

Record: 8-13 Home: 4-8 Away: 4-5 Big Ten: 8-13

LOB - Team (207), Opp (157). DPs turned - Team (12), Opp (21). CI - Team (1), Frankos 1. IBB - Team (3), Peyton 2, Goodman 1, Opp (5). Picked off - E. Toole 1.

Player	era	w-l	app gs	cg	sho	sv	ip	h	r	er	bb	so	2b	3b	hr	b/avg	wp	hp	bk sf	a sha
32 Mathews, Calvin	3.50	1-1	55	1	0/0	0	36.0	33	14	14	5	28	5	0	5	.250	3	1	0	24
24 Kuebel, Sasha	3.91	3-4	77	2	1/0	0	46.0	59	25	20	8	27	10	0	0	.314	3	2	0	1 4
38 Peyton, Tyler	4.46	1-0	77	0	0/0	0	36.1	37	18	18	17	14	5	2	3	.259	3	2	0	0 2
19 Rumpf, Ryan	0.00	0-0	1 0	0	0/0	0	1.0	3	2	0	0	1	0	0	1	.429	0	0	0) 0
28 Reinhardt, Jake	0.00	0-0	1 0	0	0/0	0	0.2	0	0	0	0	0	0	0	0	.000	0	0	0	1 0
18 Hickman, Blake	2.84	1-2	6 1	0	0/0	0	12.2	8	4	4	9	15	2	0	0	.186	1	0	0	1 0
29 Radtke, Tyler	3.18	0-1	8 0	0	0/0	1	11.1	12	4	4	6	11	1	0	0	.293	0	1	0	12
45 Hibbing, Nick	4.86	1-2	90	0	0/0	0	16.2	18	10	9	5	11	3	1	1	.281	0	2	0	0 0
13 Mandel, Jared	5.68	0-1	5 0	0	0/0	0	6.1	8	4	4	0	2	1	0	1	.320	1	0	0	0 0
40 Allen, Matt	6.43	0-0	2 0	0	0/0	0	7.0	6	5	5	0	0	0	0	3	.231	0	3	0	0 0
27 Hedrick, Andrew	10.50	0-2	2 1	0	0/0	0	6.0	10	8	7	6	4	1	0	2	.435	0	4	0	1 0
6 Shulista, Brandon	14.40	1-0	5 0	0	0/0	0	5.0	9	10	8	6	5	1	0	2	.409	0	3	0	0 1
Totals	4.52	8-13	21 21	3	1/0	1	185.0	203	104	93	62	118	29	3	18	.284	11	18	0	7 13
Opponents	4.18	13-8	21 21	0	0/0	5	185.1	208	104	86	76	130	27	5	9	.282	22	32	4	8 13

(Big Ten games only Sorted by Earned run avg)

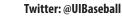
PB - Team (8), Hickman 5, Frankos 2, Tellez 1, Opp (4). Pickoffs - Team (5), Radtke 2, Peyton 1, Hedrick 1, Mathews 1, Opp (1). SBA/ATT - Frankos (15-19), Hickman (6-9), Hedrick (5-5), Peyton (4-5), T. Kenyon (2-4), Kuebel (4-4), Shulista (0-3), Mathews (1-2), Hibbing (1-1).



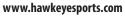
2014 IOWA BASEBALL CAREER STATS

19 Rumpf, Ryan 13 Mandel, Jared 29 Radtke, Tyler 18 Hickman, Blake 28 Reinhardt, Jake 27 Hedrick, Andrew 45 Hibbing, Nick 40 Allen, Matt 6 Shulista, Brandon Totals Opponents	Player 32 Mathews, Calvin 24 Kuebel, Sasha 38 Peyton, Tyler	Player 14 Yacinich, Jake 38 Peyton, Tyler 12 Mangler, Jake 10 Potempa, Dan 2 Toole, Eric 9 Day, Nick 4 Goodman, Kris 8 Zeutenhorst, Taylor 43 Kaufman, Taylor 16 Frankos, Jimmy 3 Roscetti, Nick 36 Barrett, John 44 Kenyon, Trevor 5 Tellez, Joe 18 Hickman, Blake 34 Niedbalski, Bryan 1 Riffice, Jake 13 Mandel, Jared 45 Hibbing, Nick Totals Opponents
3.60 3.78 5.09 5.51 5.22 5.47	ERA 2.86 4.37 4.57	Avg
7 20-27-20 7 20-20 7 20-20	7 6-4 7 4-0	$\begin{array}{c} G = G \\ $
7 111 111 111 111 111 111 111 1	App 11 15	<u> </u>
47 47	11 11 12	Nω
000000000000000000000000000000000000000	0 2 <u></u> 1 CG	2330 235 2 2 2 2 2 2 2 2 2 2 2 2 2 2 2 2 2 2
- <u>N</u> 000000000	0 1 0 Sho	449 42 42 42 42 42 42 42 42 42 42 42 42 42
© ∞∞ 0000000000000000000000000000000000	SEASON Sv 0 6 0 6	SEASON 2B 3B 4 4 11 0 5 0 5 0 5 0 5 0 5 0 5 0 5 0 6 1 6 1 6 1 7 6 10 7 7 8 0 7 7 8 0 7 8 0 7 8 0 8 0 9 9 9 9 9 9 9 9 9 9 9 9 9 9 9 9 9 9 9
414.0 419.2		
494 222 210 210 210 210 210 210 210 210 210	VII game H 55 100 64	RBI 26 28 29 28 29 27 27 27 27 20 22 20 22 20 22 20 22 20 22 20 22 20 22 20 22 20 22 20 20
16 16 16 16 12 12 12 12 12 12 12 12 12 12 12 12 12	35 ⁵ 35 ⁵ 35 ⁸ 35 ⁸ 35 ⁸ 35 ⁸ 35 ⁹	BB HI 151
12 12 12 12 20 202 249	ted by ER 39 34	50 000 → 0 20 000 000 000 000 000 000 000
151 10 10 10 10 10 10 10 10 10 10 10 10 10	Earne BB 17 17 30	SO S 20 2 20 2 20 2 20 2 20 2 20 2 20 2 20
313 313 313 313 313 313 313 313 313 313	All games Sorted by Earned run avg) H R ER BB SO Ef 55 25 22 17 59 3 100 50 39 17 58 4 64 35 34 30 40 4	Sb-Att 24-27 2-27 5-7 5-7 0-1 0-1 0-1 14-19 5-6 6-9 6-9 5-6 6-9 11-14 1-1 2-2 2-2 5-7 0-0 0-0 0-0 0-0 0-0 1-1 1-1 2-2 2-2 5-7 77-97 2-2 5-7 7-7 2-2 5-7 5-7 7 5-7 7 5-7 7 5-7 5-7 7 5-7 7 5-7 7 5-7 5-
2.92 3.93 5.14 9.22	avg) ERA 3.61 4.02 4.57	Avg .250 .250 .251 .252 .255 .255 .255 .255 .255 .255
22 - 1 - 0 - 0 - 1 - 2 - 2 - 1 - 0 - 0 - 2 - 2 - 0	W-L 5-7 14-12 4-0	G-GS 134-125 34-33 123-116 135-126 102-88 1129-110 163-119 55-45 56-42 56-42 56-42 56-42 56-42 56-42 56-42 56-42 56-42 57-44
139 139 139 139 139 130 130 130 130 130 130 130 130 130 130	App 21 42 12	AB 0 0 154 155 155 155 155 155 155 155 155 155
0002047000	GS 20 12	
000000000	0 4 1 CG	0 0 5 33 28 0 23 18 14 26 73 66 7 1 17 18 18 18 18 18 18 18 18 18 18 18 18 18
000000000	0 1 O	оо <u>-</u> 523223- <u>4</u> 47755577 <u>4</u> 16 00- <u>5</u> 23223- <u>4</u> 47755577 <u>4</u> 55 00- <u>5</u> 233223- <u>4</u> 47755577 <u>4</u> 55 00- <u>5</u> 233223 <u>4</u> 47755577 <u>4</u> 55577 <u>4</u> 55577 <u>4</u> 55577
00000000	CAREER Sv 0 1 0 2	22ARE
12.1 16.2 16.2 16.1 13.2	ER 109.2 248.2 67.0	3EER 3ER 4 1 2 4 1 2 3 3 4 4 1
2 21 2 21 2 21 2 21 2 21 2 21 2 21 2 21	н н н н н н н н н н н н н н	7
18 30 55 3 12 6 8 7	3135 R	BB Hb 3135 214 3135 214 3135 214 3135 214 3135 214 3135 214 3135 214 3135 214 3135 214 3135 214 3135 214 3135 214 3135 214 3135 214 3135 214 3135 214 315 215 214 315 214 315 215 214 315 215 214 315 215 214 315 215 215 215 215 215 215 215 215 215 2
1109832574 1409832574	111 111 34	0 1 2 2 2 2 2 2 2 2 2 2 2 2 2 2 2 2 2 2
10439428458	28 30 30	SO SI 266 3 266 3 266 3 266 3 267 1 264 1 264 1 264 1 27 264 1 264 1 265 2 266 3 266 3 267 1 266 3 266
vo665v33113	140 40	Sb-Att 27-23 27-43 27-43 12-18 12-18 12-29 22-29 22-29 22-29 22-29 22-29 22-29 22-29 2-10 0-0 0-1 0-0 1-1 1-1

Record: 27-20 Home: 10-10 Away: 8-9 Neutral: 9-1 Big Ten: 8-13



133



63

2014 IOWA BASEBALL GAME SUMMARY

Score b IOWA Oppone		ings	1 11 32	2 36 22	3 23 28	4 26 15	5 38 29	6 49 23	7 51 19	8 46 41	9 20 24	EX 1 2	-	tal 301 235
	F	Non-Co Hon Awa Ne	when . Overa onference onference ay game eutral sir ay game ht game	all ce ce es es te es	27-20 8-13 19-7 10-10 8-9 9-1 23-17 4-3					Afte Afte	t r 7 le t t r 8 le t	eadin railin tie eadin railin tie eadin railin	g g g g g g g g g g g g g g g g g g g	20-3 4-15 3-1 23-2 2-16 2-1 24-1 1-16
	vs Left starter vs Right starter 1-Run games 2-Run games 5+Run games Extra innings									. 2+	hom hon hom	ne ru e run	n s	2-2 15-14 9-5 3-1
			3-5 rur	າຣ າຣ	2-1 3-10 5-7			Орр			hon 2	ne ru + HR	n .s	21-12 4-3 2-5
			6-9 rur 10+ rur	าร	9-2 10-1						1	error error error	or	11-3 10-9 6-8
	Of	ponent	າຣ າຣ	12-0 9-10 4-6 2-4			(o. mac	1	erro	or	2-4 9-8 16-8	
		pred in 1 pp. scor Sc Opp. sc	4-4 7-8 13-6 14-14			C		ut-hii hit by Hi	opp		nt	21-6 4-12 2-2		
Record Runs W-L	when 0 0-1	1 0-4	scores 2 3-5	3 1-4	4 1-2	2	5 3-1	6 1-1		7 2-0		8 -1	9 2-0	10+ 10-1
Record Runs W-L	when 0 2-0	1 6-0	ent sc 2 4-0	ores: 3 4-2	4 2-4		5 3-4	6 2-2		7 2-2		8 -1	9 0-1	10+ 2-4
Record Inn. W-L							6 20-3	7 23-		8 24-1				
Record Inn. W-L	when 1 6-6	trailin 2 6-7	g afte 3 8-13	: 4 7-11	5 6-1		6 4-15	7 2-1		8 1-16				
Record Inn. W-L	1	tied a 2 11-10	fter: 3 5-3	4 6-4	5 4-3		6 3-1	7 2-:		8 2-2				
Current Longest Longest	winnii	ng strea	ık: 7											
Home at Away at	lome attendance : 12584 (20 dates avg = 629) way attendance : 16565 (25 dates avg = 662)													

Away attendance : 12364 (20 dates avg = 623) Total attendance : 16565 (25 dates avg = 662) Total attendance : 29149 (45 dates avg = 647)





2014 IOWA BASEBALL HITTING STATS

Date	Opponent	ab	r	h	rbi	2b	3b	hr	tb	bb	ibb	sb	CS	hbp	sac	sf	qdp	k	po	а	е	lob	avg
Feb 15	at Austin Peay	34	11	8	8	2	0	1	13	8	0	4	2	3	2	0	2	11	27	14	1	9	.235
Feb 15	at Austin Peay	42	15	12	13	4	0	1	19	9	0	5	0	0	0	0	0	5	27	5	3	9	.263
Feb 16	at Austin Peay	33	4	8	3	1	0	1	12	6	0	3	1	0	1	0	1	4	24	9	1	9	.257
Feb 21	vs Miss. Valley State	36	9	11	8	2	1	2	21	5	0	2	1	2	1	1	1	6	27	13	1	9	.269
Feb 22	vs St. Bonaventure	30	2	8	2	1	0	0	9	2	0	2	1	3	2	0	0	8	27	9	1	11	.269
Feb 22	vs Ball State	42	16	17	13	6	0	1	26	5	0	0	0	2	1	3	0	14	27	6	2	10	.295
Feb 23	vs Nebraska Omaha	35	7	10	7	2	0	0	12	7	0	1	0	0	1	0	1	5	27	8	0	9	.294
Feb 28	at Stetson	35	5	11	4	1	0	0	12	4	1	3	1	1	1	1	0	10	27	14	1	10	.296
Mar 01	vs Maine	40	13	15	10	2	0	0	17	5	1	0	0	1	0	1	0	3	27	7	2	10	.306
Mar 02	vs Furman	40	8	13	7	2	1	0	17	1	0	0	0	2	0	1	2	8	27	16	0	9	.308
Mar 07	at Kansas State	33	2	8	2	2	0	0	10	1	0	3	1	0	1	0	0	8	24	7	2	6	.303
Mar 08	at Kansas State	33	2	7	2	0	0	0	7	3	0	1	1	0	1	0	0	6	24	16	1	8	.296
Mar 09	at Kansas State	39	8	16	7	1	1	1	22	6	0	4	2	2	0	2	0	6	24	11	2	14	.305
Mar 15	vs Georgetown	41	13	15	11	5	0	1	23	2	0	3	1	3	0	1	0	4	27	6	0	7	.310
Mar 16	vs Saint Joseph's	37	9	8	8	0	1	0	10	5	0	0	0	3	0	0	0	11	27	4	0	9	.304
Mar 16	vs Georgetown	18	1	3	1	0	0	0	3	3	0	0	0	0	0	0	0	8	15	4	2	5	.299
Mar 17	vs Otterbein University	38	17	17	17	7	0	3	33	7	0	2	0	3	0	0	0	7	27	13	1	7	.309
*Mar 21	NEBRASKA	33	2	9	2	2	0	0	11	2	1	1	0	0	0	0	2	4	27	12	1	8	.307
*Mar 22	NEBRASKA	36	1	11	1	1	0	0	12	2	0	0	1	0	0	0	0	5	27	16	1	10	.307
*Mar 23	NEBRASKA	36	8	14	8	2	0	0	16	3	0	0	0	1	2	0	0	7	27	14	1	10	.311
Mar 26	BRADLEY	31	0	6	0	0	0	0	6	1	0	2	0	0	0	0	3	3	27	10	1	5	.306
*Mar 28	at Michigan	33	3	8	3	0	0	0	8	7	1	1	0	1	1	0	1	7	27	6	0	12	.303
*Mar 29	at Michigan	27	2	4	2	1	0	0	5	7	0	0	1	1	1	0	1	5	24	10	1	7	.298
*Mar 30	at Michigan	33	5	8	5	1	0	0	9	7	0	1	0	3	1	0	0	8	26	16	1	12	.296
Apr 02	at BRADLEY	32	6	6	6	1	0	0	7	5	0	1	0	0	0	3	0	11	27	14	0	7	.292
*Apr 05	INDIANA	37	3	9	3	0	0	0	9	3	0	0	0	2	0	0	0	10	27	7	0	12	.290
*Apr 06	INDIANA	35	3	9	3	3	0	0	12	3	0	0	0	0	0	1	1	10	27	13	2	9	.289
*Apr 07	INDIANA	32	3	7	3	0	0	0	7	4	0	2	0	0	2	1	1	6	27	12	2	9	.286
Apr 08	KANSAS	34	5	10	5	2	0	0	12	4	0	6	0	2	0	0	0	10	27	12	2	11	.287
Apr 09	KANSAS	40	12	18	12	4	0	0	22	2	0	0	1	1	1	0	1	5	27	8	2	8	.293
*Apr 11	at Northwestern	45	13	20	11	4	1	2	32	3	0	1	0	1	1	1	0	5	25	6	2	11	.299
*Apr 12	at Northwestern	34	8	11	7	0	2	1	18	5	0	2	2	4	2	1	1	4	27	11	0	11	.300
*Apr 12	at Northwestern	37	5	11	5	4	0	0	15	2	0	2	0	3	0	1	1	4	27	14	0	11	.300
Apr 15	WESTERN ILLINOIS	37	6	10	4	1	0	0	11	2	0	2	1	5	0	1	0	6	30	9	4	9	.299
*Apr 18	MINNESOTA	34	3	8	3	0	1	1	13	2	1	1	0	0	1	0	1	6	27	8	1	7	.297
*Apr 19	MINNESOTA	38	11	14	10	1	1	1	20	4	0	1	0	2	0	1	1	2	27	12	0	10	.299
*Apr 20	MINNESOTA	35	7	11	7	3	0	1	17	2	0	2	0	3	1	0	1	3	27	18	0	10	.300
Apr 25	SOUTH DAKOTA STAT	40	2	13	2	0	1	0	15	3	2	1	1	4	3	0	2	10	33	10	0	16	.300
Apr 26	SOUTH DAKOTA STAT	36	4	11	4	0	0	0	11	2	0	3	0	1	0	0	0	11	27	14	2	11	.301
Apr 26	SOUTH DAKOTA STAT	33	12	13	10	1	0	2	20	6	0	3	0	2	2	2	1	3	27	12	1	9	.303
*May 03	at Ohio State	35	4	9	4	0	0	1	12	3	0	1	0	4	0	0	2	7	24	15	2	11	.302
*May 04	at Ohio State	47	17	17	15	3	0	1	23	9	0	6	0	0	0	0	1	6	27	14	1	12	.303
*May 05	at Ohio State	34	2	9	2	0	0	0	9	1	0	0	0	0	1	1	0	5	24	8	0	8	.303
May 07	UPPER IOWA	36	8	12	7	2	0	1	17	1	0	1	0	1	0	0	2	1	27	13	1	6	.303
*May 09	ILLINOIS	36	1	7	1	2	0	0	9	2	0	2	0	1	0	0	1	12	27	6	1	11	.301
*May 10	ILLINOIS	31	1	6	1	0	0	1	9	2	0	2	0	1	0	0	3	4	27	9	1	6	.299
*May 11	ILLINOIS	30	2	6	1	0	0	0	6	3	0	0	2	5	0	1	1	10	27	11	0	10	.297
Totals		1663	301	494	270	76	10	23	659	181	7		20			24	35		1242	502		440	.297





2014 IOWA BASEBALL PITCHING SUMMARY

Feb 16 at Austin Peay 90 12 13 8 9 14 3 1 1 4 0 1 0 0 0 16 15 2.0 1 6.00 Feb 12 vs Miss. Valley State 90 9 7 4 6 8 2 1 0 0 0 0 0 4.31 2 4.85 Feb 22 vs Bilsate 90 9 6 6 2 2 0 0 0 1 1 0 16-5 51 3 3.22 2 0 1 1 0 0 0 0 0 0 0	Date	Opponent	ip	h	r	er	bb	S0	2b	3b	hr	wp	bk	hbp	dp	ibb	score	w-I	sv	era
Feb 1 vs Mass Valey State 90 9 7 4 6 8 2 1 0 1 0 0 4 3 2 8 3 0 0 2 1 1 1 0 9 4 3 2 8 3 0 0 2 1 1 1 0 9 4 3 2 4 3 0 0 1 1 1 0 0 1 1 1 0 1 1 1 3 3 0 1 0 1 0 1 0 1 1 <td>Feb 15</td> <td>at Austin Peay</td> <td>9.0</td> <td>6</td> <td>5</td> <td>4</td> <td>5</td> <td>11</td> <td>2</td> <td>1</td> <td>0</td> <td>0</td> <td>0</td> <td>1</td> <td>2</td> <td>0</td> <td>11-5</td> <td>1-0</td> <td>0</td> <td>4.00</td>	Feb 15	at Austin Peay	9.0	6	5	4	5	11	2	1	0	0	0	1	2	0	11-5	1-0	0	4.00
Feb 21 vs Miles Valles/State 90 9 4 3 2 8 3 0 0 2 1 1 0 9 4 1 3 12 2 0 0 0 1 1 0 0 1 1 0 0 1 1 0 0 1 1 0 0 1 1 0 0 1 1 0 0 1 1 1 0 1 3	Feb 15	at Austin Peay	9.0	12	13	8	9	14	3	1	1	4	0	1	0	0	15-13	2-0	1	6.00
Feb 22 vs St. Bonswenture 90 5 0 0 3 12 2 0 0 1 1 0 1 1 0 1 1 0 1 1 0 1 1 0 1 1 1 0 1 1 0 1 1 0 1 1 0 1 1 0 1 1 0 1 1 1 1 3 3 3 1 1 0 1 1 1 1 1 3 3 4 1 1 3 3 4 5 3 1 0 1 1 2 1 3 3 4 5 2 0 0 1 1 3 3 4 3 3 3 4 3 3 3 4 4 1 1 3 3 3 4 3 3 3 4 3 3 3 4 3 3 3 4 3 3 3<	Feb 16	at Austin Peay	8.0	9	7	4	6	8	2	1	0	1	0	0	0	0	4-7	2-1	1	5.54
Feb 22 vs Ball Salen 90 9 6 6 2 8 2 0 0 1 1 0 16 5-1 7-1 6-1 3 377 Feb 23 st Sleison 9.0 1 1 3 5 3 0 1 3 3 3 1 0 0 0 1 1 2 2 1 1 1 3 3 3 4 <t< td=""><td>Feb 21</td><td>vs Miss. Valley State</td><td>9.0</td><td>9</td><td>4</td><td>3</td><td>2</td><td>8</td><td>3</td><td>0</td><td>0</td><td>2</td><td>1</td><td>1</td><td>1</td><td>0</td><td>9-4</td><td>3-1</td><td>2</td><td>4.89</td></t<>	Feb 21	vs Miss. Valley State	9.0	9	4	3	2	8	3	0	0	2	1	1	1	0	9-4	3-1	2	4.89
Feb 23 vs Nebraska Omaha 9.0 4 1 1 3 6 1 0 0 0 0 0 0 7-1 6.1 3 3.3 Mar01 vs Maine 9.0 19 12 11 3 5 3 0 1 1 0 1 1 1 1.1	Feb 22	vs St. Bonaventure	9.0	5	0	0	3	12	2	0	0	0	0	3	0	0	2-0	4-1	3	3.89
Feb 28 at Stetson 9.0 6 1 0 2 0 1 1 0 2 0 5.1 7.1 3 3.3 Mar 01 vs Maine 9.0 19 12 11 3 5 3 0 1 1 1 1 1.1 </td <td>Feb 22</td> <td>vs Ball State</td> <td>9.0</td> <td>9</td> <td>6</td> <td>6</td> <td>2</td> <td>8</td> <td>2</td> <td>0</td> <td>0</td> <td>1</td> <td>0</td> <td>1</td> <td>1</td> <td>0</td> <td>16-6</td> <td>5-1</td> <td>3</td> <td>4.25</td>	Feb 22	vs Ball State	9.0	9	6	6	2	8	2	0	0	1	0	1	1	0	16-6	5-1	3	4.25
Mar 01 vs Maine 9.0 19 12 11 3 5 3 0 1 <th1< th=""> <th1< th=""> 1</th1<></th1<>	Feb 23	vs Nebraska Omaha	9.0	4	1	1	3	6	1	0	0	0	0	0	0	0	7-1	6-1	3	3.77
Mar 02 vs Furman 90 9 2 2 2 4 0 0 0 1 0 2 2 0 8.2 9.1 3 3.9.4 Mar 07 at Kansas Slate 8.0 7 3 3 4 5 2 0 0 0 0 1 1 2.5 3 3 3 4 5 1 0 0 0 0 1 1 2.5 3 3 4 5 1 0 0 0 0 0 0 1 1 1.2 2.5 0 1 0	Feb 28	at Stetson	9.0	6	1	0	2	2	0	0	0	0	1	0	2	0	5-1	7-1	3	3.30
Mar 07 at Kansas State 8.0 7 3 3 4 5 2 0 0 1 0 2 1 1 2.3 9.2 3 3.94 Mar 08 at Kansas State 8.0 9 5 4 5 3 1 0 0 0 0 1 1 2.5 9.3 3 3.44 Mar 16 vs Kansas State 8.0 9 5 1 1 0 1 0 0 0 1 1 0 1.1 1 1.1 1.4 4	Mar 01	vs Maine	9.0	19	12	11	3	5	3	0	1	1	1	0	1	1	13-12	8-1	3	4.16
Mar 08 at Kansas State 8.0 9 5 4 5 3 1 0 0 0 1 1 2-5 9-3 3 3.94 Mar 10 vs Seorgetown 9.0 5 1 1 10 10 0 0 0 1 1 0 1.4 3 4.4 Mar 16 vs Seorgetown 9.0 5 1 1 0	Mar 02	vs Furman	9.0	9	2	2	2	4	0	0	0	1	0	2	2	0	8-2	9-1	3	3.94
Mar 09 at Kansas State 8.0 11 12 11 3 4 4 2 0 0 5 1 0 8 1 1 0 10 1 0 0 1 1 0 1 1 0 1 1 0 1 1 0 1 1 0 1 1 0 1 1 0 1 1 1 4 4 Mar 16 vs Georgetown 50 16 10 9 2 1 2 0 0 0 0 1 0 0 1 0 0 1 0 0 1 0 0 1 0 0 1 0 0 1 0 0 1 0 0 1 0 0 1 0 0 1 0 0 1 0 0 1 0 0 1 0 0<	Mar 07	at Kansas State	8.0	7	3	3	4	5	2	0	0	1	0	2	1	1	2-3	9-2	3	3.90
Mar 09 at Kansas State 8.0 11 12 11 0 10 10 0 0 5 1 0 0 0 1 1 0 10 1 0 0 1 1 0 11 1 0 11 1 0 11 1 0 11 1 0 11 1 0 11 1 0 11 1 14 4 44 Mar 16 vs Georgetown 50 16 10 9 2 1 2 0<	Mar 08	at Kansas State	8.0	9	5	4	5	3	1	0	0	0	0	0	1	1	2-5	9-3	3	3.94
Mar 16 vs Saint Joseph's 9.0 12 7 7 2 12 3 0 2 2 0 1 0 0 9.7 11.4 4 44.47 Mar 16 vs Georgetown 50 16 10 9 2 1 2 0 0 0 0 0 1 0 0 1.10 1.15 4 4.44 Mar 21 NEBRASKA 9.0 7 1 1 6 1 0 0 0 1 0 1.5 1.5 4 4.53 *Mar 22 NEBRASKA 9.0 6 4 4 4 0 1 0 2 0 0 0 0 0 8.4 4.53 *Mar 23 NEBRASKA 9.0 6 2 2 0 9 0 0 1 0 0 3 1 0 0 3.2 1.5 1.4 4.53 *Mar 23 at Michigan 8.2 6 6 8 2 0	Mar 09	at Kansas State	8.0	11	12	11	3	4	4	2	0	0	0	5	1	0	8-12	9-4	3	4.54
Mar 16 vs Saint Joseph's 9.0 12 7 7 2 12 3 0 2 2 0 1 0 0 9.7 11.4 4 44.47 Mar 16 vs Georgetown 50 16 10 9 2 1 2 0 0 0 0 0 1 0 0 1.10 1.15 4 4.4 Mar 21 NEBRASKA 9.0 7 1 1 6 1 0 0 0 1 0 1.5 1.5 4 4.53 *Mar 22 NEBRASKA 9.0 6 4 4 4 0 1 0 2 0 0 0 0 1.0 1.5 1.4 4 4.53 Mar 23 NEBRASKA 9.0 6 2 2 0 9 0 0 1 0 0 3.1 0 0.7 1.4 4 4.53 Mar 24 at Michigan 8.2 6 6 8 2 1 <td>Mar 15</td> <td>vs Georgetown</td> <td>9.0</td> <td>5</td> <td>1</td> <td>1</td> <td>0</td> <td>10</td> <td>1</td> <td>0</td> <td>0</td> <td>0</td> <td>0</td> <td>1</td> <td>1</td> <td>0</td> <td>13-1</td> <td>10-4</td> <td>3</td> <td>4.28</td>	Mar 15	vs Georgetown	9.0	5	1	1	0	10	1	0	0	0	0	1	1	0	13-1	10-4	3	4.28
Mar 16 vs Georgetown 50 16 10 9 2 1 2 0 0 0 1 0 0 1-10 11-5 4 4.90 Mar 17 vs Otterbein University 9.0 9 5 3 4 6 1 0 0 0 0 0 1 0 1.1 1.6 1 0 0 0 0 0 1 0 1.1 1.6 1 0 0 0 0 1 0 1.1 1.6 1 0 0 0 0 1.1 1.0 1.1 0 1.0 1.2 1.5 1.3.6 4 4.5.5 Mar 28 at Michigan 8.0 6 4 4 4 0 1 0 0 0 0 0 0 0 0 0 0 0 2.2 1.6 0 0 0 0 0 0 1.2 5.6 1.5 4 4.40 Mar 20 at Michigan 8.2 6<		•		12	7	7	2	12	3	0		2	0	1	0	0	9-7	11-4	4	4.47
Mar 17 vs Otterbein University 90 9 5 3 4 6 1 0 0 0 3 0 17-5 12-5 4 47-6 Mar 21 NEBRASKA 90 7 1 1 6 1 0 0 0 0 1 0 2.1 13-5 4 4.56 Mar 22 NEBRASKA 90 6 4 4 4 0 1 0 2 0 0 0 1.5 13-6 4 4.56 Mar 23 NEBRASKA 90 6 2 2 0 9 0 0 1 0 3 1 0 0.7 14-7 4 4.50 Mar 23 at Michigan 8.0 8 4 1 1 9 1 0 0 0 0 0 0 2.4 1.58 4 4.33 Mar 23 at Michigan 8.2 6 6 8 6 2 0 0 0 0 0						9				0			0	1	0				4	4.90
Mar 21 NEBRASKA 9.0 7 1 1 1 6 1 0 0 0 1 0 2.1 13.5 4 4.56 Mar 22 NEBRASKA 9.0 6 4 4 4 0 1 0 2.1 13.6 4 4.55 Mar 23 NEBRASKA 9.0 6 4 4 4 0 1 0 2 0 0 0 8.4 1.4 4 4.65 Mar 28 at Michigan 9.0 6 2 2 0 9 0		•		9				6	1	0			0	0	3	0			4	4.78
*Mar 22 NEBRASKA 9.0 10 5 4 3 4 3 0 0 2 0 0 1 0 1.5 13.6 4 45.3 *Mar 23 NEBRASKA 9.0 6 4 4 4 0 1 0 2 0 0 0 8.4 14.6 4 4.53 Mar 28 BRADLEY 9.0 8 7 7 3 9 3 0 1 1 0				7			1	6	1	0			0	0	1				4	4.56
Mar 23 NEBRASKA 9.0 6 4 4 4 0 1 0 2 0 0 0 8.4 14-6 4 4.50 Mar 26 BRADLEY 9.0 8 7 7 3 9 3 0 1 1 0 3 1 0 -7 14.7 4 4.50 Mar 28 at Michigan 8.0 8 4 1 9 1 0 <				10	5	4	3		3	0	0	2	0	0	1	0	1-5		4	4.53
Mar 26 BRADLEY 9.0 8 7 7 3 9 3 0 1 1 0 3 1 0 0.7 14.7 4 4.62 *Mar 28 at Michigan 9.0 6 2 2 0 9 0 0 0 0 0 3.2 15.7 4 4.50 *Mar 20 at Michigan 8.0 8 4 1 1 9 1 0 0 0 0 0 2.56 15.8 4 4.43 Apr 02 at Michigan 8.0 6 2 2 5 2 1 0 0 0 0 0 2.56 1.57 4 4.43 4 4.00 13 6 6 3 7 4 0 0 0 0 0 0 0 0 0 1 4 4.67 Apr 06 INDIANA 9.0 </td <td></td> <td></td> <td></td> <td></td> <td></td> <td>4</td> <td></td> <td>4</td> <td></td> <td>1</td> <td>0</td> <td></td> <td>0</td> <td>0</td> <td>0</td> <td></td> <td></td> <td></td> <td>4</td> <td>4.50</td>						4		4		1	0		0	0	0				4	4.50
Mar 28 at Michigan 9.0 6 2 2 0 9 0 0 1 0 0 0 3.2 15.7 4 4.50 Mar 29 at Michigan 8.0 8 4 1 1 9 1 0 0 0 0 0 2.4 15.8 4 4.43 Mar 30 at Michigan 8.2 6 6 8 6 2 0 0 1 0 0 1 2 5.6 15.9 4 4.44 Apr 02 INDIANA 9.0 13 6 6 3 7 4 0 4 1 0 3.3 0 2 1 0 3 0 0 3.4 16.11 4 4.46 Apr 08 KANSAS 9.0 14 7 7 4 6 2 0 0 0 1 2 3 3 3 6 1 0 0 0 1 1 1 1 4 3		BRADLEY		8			3	9		0	1		0	3	1	0	0-7		4	4.62
*Mar 29 at Michigan 8.0 8 4 1 1 9 1 0 0 0 0 0 2.4 15.8 4 4.36 *Mar 30 at Michigan 8.2 6 6 6 8 6 2 0 0 1 0 0 1 2 5.6 15.9 4 4.44 Apr 02 at BRADLEY 9.0 6 2 2 5 2 1 0 0 0 0 3.0 6.2 16.9 4 4.44 Apr 05 INDIANA 9.0 17 14 11 2 1 1 0 4 0 0 0 0 0 3.14 16.11 4 4.46 Apr 07 INDIANA 9.0 9 5 5 2 5 1 0 0 0 1 2 0.5 17.12 5 4.67 Apr 08 KANSAS 9.0 14 7 7 4 6 2 0 0				6		2				0	0	1	0		0		3-2		4	4.50
*Mar 30 at Michigan 8.2 6 6 8 6 2 0 0 1 0 0 1 2 5-6 15-9 4 4.44 Apr 02 at BRADLEY 9.0 6 2 2 5 2 1 0 0 3 0 2 3 0 6-2 16-9 4 4.34 *Apr 05 INDIANA 9.0 13 6 6 3 7 4 0 4 0 0 0 3.6 16-10 4 4.44 *Apr 06 INDIANA 9.0 17 14 11 2 1 1 0 4 0 0 2 1 0 3.14 16-12 4 4.67 Apr 08 KANSAS 9.0 14 7 7 4 6 2 0 2 1 0 12.7 18-12 5 4.70 *Apr 11 at Northwestern 8.1 16 14 4 3 6 3 0 0 <td></td> <td>•</td> <td></td> <td>8</td> <td></td> <td></td> <td></td> <td></td> <td>1</td> <td>0</td> <td></td> <td>0</td> <td>0</td> <td>0</td> <td>0</td> <td>0</td> <td></td> <td></td> <td>4</td> <td>4.36</td>		•		8					1	0		0	0	0	0	0			4	4.36
Apr 02 at BRADLEY 9.0 6 2 2 5 2 1 0 0 3 0 2 3 0 6-2 16-9 4 4.34 *Apr 05 INDIANA 9.0 13 6 6 3 7 4 0 4 1 0 0 0 3.6 16-10 4 4.44 *Apr 05 INDIANA 9.0 17 14 11 2 1 1 0 4 0 0 2 1 0 3.14 16-11 4 4.44 *Apr 05 INDIANA 9.0 9 5 5 2 5 1 0 0 0 1 2 3.5 16-12 4 4.67 Apr 08 KANSAS 9.0 8 3 3 6 10 0 0 0 1 2 0.5.3 17.12 5 4.70 *Apr 11 at Northwesterm 8.1 16 14 1 5 0 0 0 0				6		6	8		2	0			0	0	1		5-6		4	4.44
*Apr 05 INDIANA 9.0 13 6 6 3 7 4 0 4 1 0 0 0 3.6 16-10 4 4.44 *Apr 06 INDIANA 9.0 17 14 11 2 1 1 0 4 0 0 2 1 0 3.6 16-10 4 4.44 *Apr 07 INDIANA 9.0 9 5 5 2 5 1 0 0 0 0 1 2 3.5 16-12 4 4.46 *Apr 08 KANSAS 9.0 8 3 3 6 10 0 0 0 1 2 0 5.3 17-12 5 4.67 *Apr 11 at Northwester 8.1 16 14 14 3 6 3 0 2 0 0 1 18-13 5 5.02 *Apr 12 at Northwester 9.0 8 0 0 1 6 3 5 0 0 <td></td> <td>-</td> <td></td> <td>6</td> <td></td> <td></td> <td></td> <td></td> <td></td> <td>0</td> <td>0</td> <td>3</td> <td>0</td> <td>2</td> <td>3</td> <td></td> <td>6-2</td> <td></td> <td>4</td> <td>4.34</td>		-		6						0	0	3	0	2	3		6-2		4	4.34
*Apr 06 INDIANA 9.0 17 14 11 2 1 1 0 4 0 0 2 1 0 3-14 16-11 4 4.66 *Apr 07 INDIANA 9.0 9 5 5 2 5 1 0 0 0 0 1 2 3-5 16-12 4 4.66 Apr 08 KANSAS 9.0 14 7 7 4 6 2 0 2 1 0 12.2 0 5.3 17-12 5 4.70 *Apr 11 at Northwestern 8.1 16 14 14 3 6 3 0 0 0 0 13-14 18-13 5 5.02 *Apr 12 at Northwestern 9.0 6 1 1 5 6 1 0 0 0 0 14 0 13-14 18-13 5 5.0 4 2 3 0 0 1 0 13-14 14-13 5 5.0				13				7	4	0	4		0						4	4.41
*Apr 07 INDIANA 9.0 9 5 5 2 5 1 0 0 0 0 1 2 3-5 16-12 4 4.67 Apr 08 KANSAS 9.0 8 3 3 6 10 0 0 0 0 1 2 0 5-3 17-12 5 4.61 Apr 09 KANSAS 9.0 14 7 7 4 6 2 0 0 0 0 12-7 18-12 5 4.70 *Apr 11 at Northwestern 9.0 6 1 1 5 6 1 0 0 0 0 0 0 13-14 18-13 5 5.02 *Apr 12 at Northwestern 9.0 6 1 1 5 6 1 0 0 0 0 0 1 0 0 8.1 19.13 5 4.63 *Apr 12 at Northwestern 9.0 6 1 6 10 0 0 <					14			1	1	0	4	0	0		1	0			4	4.66
Apr 08 KANSAS 9.0 8 3 3 6 10 0 0 0 1 2 0 5-3 17-12 5 4.61 Apr 09 KANSAS 9.0 14 7 7 4 6 2 0 2 1 0 12-7 18-12 5 4.70 *Apr 11 at Northwestern 8.1 16 14 14 3 6 3 0 2 1 0 12-7 18-12 5 4.70 *Apr 12 at Northwestern 9.0 6 1 1 5 6 1 0 0 0 1 0 0 8.1 19.13 5 4.83 *Apr 12 at Northwestern 9.0 8 0 0 1 0 0 0 0 0 1 1.42 0 5.02 2.013 5 4.73 *Apr 13 MINNESOTA 9.0 11 5 5 4 2 3 0 0 1 1 1				9	5	5		5	1	0	0	0	0	0	1	2	3-5	16-12	4	4.67
Apr 09KANSAS9.01477462020021012-718-1254.70*Apr 11at Northwestern9.061156100010013-1418-1355.02*Apr 12at Northwestern9.061156100001008-119-1354.89*Apr 12at Northwestern9.080016000000205-020-1354.74Apr 15WESTERN ILLINOIS10.014852102001016-820-1454.73*Apr 18MINNESOTA9.074335001011011-554.66*Apr 19MINNESOTA9.01155423001011011-554.66*Apr 20MINNESOTA9.015661411100007-622-1564.72Apr 25SOUTH DAKOTA STAT11.031181900120012-123-156 <td></td> <td>KANSAS</td> <td></td> <td>8</td> <td>3</td> <td>3</td> <td>6</td> <td>10</td> <td>0</td> <td>0</td> <td>0</td> <td>0</td> <td>0</td> <td>1</td> <td>2</td> <td>0</td> <td>5-3</td> <td>17-12</td> <td>5</td> <td>4.61</td>		KANSAS		8	3	3	6	10	0	0	0	0	0	1	2	0	5-3	17-12	5	4.61
*Apr 11 at Northwestern 8.1 16 14 14 3 6 3 0 2 2 0 3 0 0 13-14 18-13 5 5.02 *Apr 12 at Northwestern 9.0 6 1 1 5 6 1 0 0 0 1 0 0 8-1 19-13 5 5.02 *Apr 12 at Northwestern 9.0 8 0 0 1 6 0 0 0 0 2 0 5-0 20-13 5 4.43 Apr 15 WESTERN ILLINOIS 10.0 14 8 5 2 10 2 0 0 1 0 1 3-4 20-15 5 4.43 *Apr 18 MINNESOTA 9.0 11 5 5 4 2 3 0 0 1 0 11-5 21-15 5 4.66 *Apr 20 MINNESOTA 9.0 15 6 6 1 4 1 1 1		KANSAS		14	7	7	4	6	2	0	2	0	0	2		0	12-7	18-12	5	4.70
*Apr 12 at Northwestern 9.0 6 1 1 5 6 1 0 0 0 1 0 0 8-1 19-13 5 4.86 *Apr 12 at Northwestern 9.0 8 0 0 1 6 0 0 0 0 2 0 5-0 20-13 5 4.74 Apr 15 WESTERN ILLINOIS 10.0 14 8 5 2 10 2 0 0 1 0 4 0 1 6-8 20-14 5 4.73 *Apr 18 MINNESOTA 9.0 7 4 3 3 5 0 0 1 0 1 0 1 3.4 20-15 5 4.66 *Apr 19 MINNESOTA 9.0 15 6 6 1 4 1 1 1 0 0 0 0 7-6 22-15 6 4.72 Apr 25 SOUTH DAKOTA STAT 9.0 11 3 2 3 8 <t< td=""><td></td><td>at Northwestern</td><td>8.1</td><td>16</td><td>14</td><td>14</td><td>3</td><td>6</td><td>3</td><td>0</td><td>2</td><td>2</td><td>0</td><td>3</td><td>0</td><td>0</td><td>13-14</td><td>18-13</td><td>5</td><td>5.02</td></t<>		at Northwestern	8.1	16	14	14	3	6	3	0	2	2	0	3	0	0	13-14	18-13	5	5.02
*Apr 12 at Northwestern 9.0 8 0 0 1 6 0 0 0 0 2 0 5-0 20-13 5 4.74 Apr 15 WESTERN ILLINOIS 10.0 14 8 5 2 10 2 0 0 1 0 4 0 1 6-8 20-14 5 4.73 *Apr 18 MINNESOTA 9.0 7 4 3 3 5 0 0 1 0 1 3.4 20-15 5 4.68 *Apr 19 MINNESOTA 9.0 11 5 5 4 2 3 0 0 1 0 1 0 11.5 21-15 5 4.68 *Apr 20 MINNESOTA 9.0 15 6 6 1 4 1 1 1 0 </td <td></td> <td>at Northwestern</td> <td>9.0</td> <td>6</td> <td>1</td> <td>1</td> <td>5</td> <td>6</td> <td>1</td> <td>0</td> <td>0</td> <td>0</td> <td>0</td> <td>1</td> <td>0</td> <td>0</td> <td>8-1</td> <td>19-13</td> <td>5</td> <td>4.89</td>		at Northwestern	9.0	6	1	1	5	6	1	0	0	0	0	1	0	0	8-1	19-13	5	4.89
Apr 15 WESTERN ILLINOIS 10.0 14 8 5 2 10 2 0 0 1 0 4 0 1 6-8 20-14 5 4.73 *Apr 18 MINNESOTA 9.0 7 4 3 3 5 0 0 1 0 1 3-4 20-15 5 4.66 *Apr 19 MINNESOTA 9.0 11 5 5 4 2 3 0 0 1 0 1 3-4 20-15 5 4.66 *Apr 19 MINNESOTA 9.0 11 5 5 4 2 3 0 0 1 0 1 0 11.5 21-15 5 4.66 *Apr 20 MINNESOTA 9.0 15 6 6 1 4 1 1 0 0 1 2.0 0 0 1 2.1 2.15 6 4.65 Apr 25 SOUTH DAKOTA STAT 9.0 11 3 3 1 5 3		at Northwestern	9.0	8	0	0	1	6	0	0	0	0	0	0	2	0	5-0	20-13	5	4.74
*Apr 18 MINNESOTA 9.0 7 4 3 3 5 0 0 1 0 1 3-4 20-15 5 4.66 *Apr 19 MINNESOTA 9.0 11 5 5 4 2 3 0 0 1 0 1 3-4 20-15 5 4.66 *Apr 19 MINNESOTA 9.0 15 6 6 1 4 1 1 1 0 1 1 0 11.5 21-15 5 4.66 *Apr 20 MINNESOTA 9.0 15 6 6 1 4 1 1 1 0 0 0 1 2.1 2.1-15 5 4.66 *Apr 25 SOUTH DAKOTA STAT 11.0 3 1 1 8 19 0 0 1 2 0 0 1 2.1 2.3-15 6 4.53 Apr 26 SOUTH DAKOTA STAT 9.0 11 3 3 1 5 3 0 0 0 <td></td> <td>WESTERN ILLINOIS</td> <td>10.0</td> <td>14</td> <td>8</td> <td>5</td> <td>2</td> <td>10</td> <td>2</td> <td>0</td> <td>0</td> <td>1</td> <td>0</td> <td>4</td> <td>0</td> <td>1</td> <td>6-8</td> <td>20-14</td> <td>5</td> <td>4.73</td>		WESTERN ILLINOIS	10.0	14	8	5	2	10	2	0	0	1	0	4	0	1	6-8	20-14	5	4.73
*Apr 19 MINNESOTA 9.0 11 5 5 4 2 3 0 0 1 0 11-5 21-15 5 4.69 *Apr 20 MINNESOTA 9.0 15 6 6 1 4 1 1 1 0 0 0 7-6 22-15 6 4.72 Apr 25 SOUTH DAKOTA STAT 11.0 3 1 1 8 19 0 0 1 2 0 0 0 1 2.1 23-15 6 4.59 Apr 26 SOUTH DAKOTA STAT 9.0 4 3 2 3 8 0 0 0 1 1 0 4-3 24-15 6 4.53 Apr 26 SOUTH DAKOTA STAT 9.0 11 3 3 1 5 3 0 0 0 1 1 0 4-3 24-15 6 4.53 Apr 26 SOUTH DAKOTA STAT 9.0 11 3 3 1 5 3 0 0		MINNESOTA	9.0	7	4	3	3	5	0	0	1	0	0	1	0	1	3-4	20-15	5	4.68
Apr 25 SOUTH DAKOTA STAT 11.0 3 1 1 8 19 0 0 1 2 0 0 1 2-1 23-15 6 4.59 Apr 26 SOUTH DAKOTA STAT 9.0 4 3 2 3 8 0 0 0 1 1 0 4-3 24-15 6 4.53 Apr 26 SOUTH DAKOTA STAT 9.0 11 3 3 1 5 3 0 0 0 1 1 0 4-3 24-15 6 4.53 Apr 26 SOUTH DAKOTA STAT 9.0 11 3 3 1 5 3 0 0 0 1 0 12-3 25-15 6 4.49 *May 03 at Ohio State 8.0 12 9 7 6 8 1 0 3 0 0 0 0 2 0 0 4.49 *May 04 at Ohio State 8.0 9 3 3 4 4 3 0		MINNESOTA	9.0	11	5	5	4	2	3	0	0	1	0	1	1	0	11-5	21-15	5	4.69
Apr 25 SOUTH DAKOTA STAT 11.0 3 1 1 8 19 0 0 1 2 0 0 1 2-1 23-15 6 4.59 Apr 26 SOUTH DAKOTA STAT 9.0 4 3 2 3 8 0 0 0 1 1 0 4-3 24-15 6 4.53 Apr 26 SOUTH DAKOTA STAT 9.0 11 3 3 1 5 3 0 0 0 1 1 0 4-3 24-15 6 4.53 Apr 26 SOUTH DAKOTA STAT 9.0 11 3 3 1 5 3 0 0 0 1 0 12-3 25-15 6 4.49 *May 03 at Ohio State 8.0 12 9 7 6 8 1 0 3 0 0 0 0 2 0 0 4.49 *May 04 at Ohio State 8.0 9 3 3 4 4 3 0		MINNESOTA	9.0	15	6	6	1	4	1	1	1	0	0	0	0	0	7-6	22-15	6	4.72
Apr 26 SOUTH DAKOTA STAT 9.0 4 3 2 3 8 0 0 0 1 1 0 4-3 24-15 6 4.53 Apr 26 SOUTH DAKOTA STAT 9.0 11 3 3 1 5 3 0 0 0 1 1 0 4-3 24-15 6 4.53 *May 03 at Ohio State 8.0 12 9 7 6 8 1 0 3 0 0 0 1 0 4-3 24-15 6 4.43 *May 03 at Ohio State 8.0 12 9 7 6 8 1 0 3 0 0 0 2 0 4-3 25-16 6 4.56 *May 04 at Ohio State 9.0 9 2 1 2 4 0 0 0 0 2 0 17-2 26-16 6 4.43 *May 05 at Ohio State 8.0 9 3 3 4 4					1				0	0										4.59
Apr 26 SOUTH DAKOTA STAT 9.0 11 3 3 1 5 3 0 0 0 1 0 12-3 25-15 6 4.49 *May 03 at Ohio State 8.0 12 9 7 6 8 1 0 3 0 0 0 1 0 12-3 25-15 6 4.49 *May 03 at Ohio State 8.0 12 9 7 6 8 1 0 3 0 0 2 0 0 4-9 25-16 6 4.49 *May 04 at Ohio State 9.0 9 2 1 2 4 0 0 0 0 0 2 0 17-2 26-16 6 4.48 *May 05 at Ohio State 8.0 9 3 3 4 4 3 0 1 0 0 2.3 26-17 6 4.42 *May 07 UPPER IOWA 9.0 14 3 3 0 7 1 <					3	2					0			1		0			6	4.53
*May 03 at Ohio State 8.0 12 9 7 6 8 1 0 3 0 0 2 0 0 4-9 25-16 6 4.56 *May 04 at Ohio State 9.0 9 2 1 2 4 0 0 0 0 0 2 0 17-2 26-16 6 4.46 *May 05 at Ohio State 8.0 9 3 3 4 4 3 0 1 0 0 2 0 17-2 26-16 6 4.48 *May 05 at Ohio State 8.0 9 3 3 4 4 3 0 1 0 0 2.3 26-17 6 4.45 May 07 UPPER IOWA 9.0 14 3 3 0 7 1 0 0 0 2 0 8-3 27-17 6 4.42 *May 09 ILLINOIS 9.0 10 5 5 0 5 3 0 0							1		3					0						4.49
*May 04 at Ohio State 9.0 9 2 1 2 4 0 0 0 0 2 0 17-2 26-16 6 4.48 *May 05 at Ohio State 8.0 9 3 3 4 4 3 0 1 0 0 2 0 17-2 26-16 6 4.45 *May 05 at Ohio State 8.0 9 3 3 4 4 3 0 1 0 0 2 0 17-2 26-16 6 4.45 May 07 UPPER IOWA 9.0 14 3 3 0 7 1 0 0 0 2 0 8-3 27-17 6 4.42 *May 09 ILLINOIS 9.0 7 4 4 13 0 0 0 1 1 0 1-4 27-18 6 4.41 *May 10 ILLINOIS 9.0 10 5 5 0 5 3 0 0 0 1							6								0				6	4.56
*May 05 at Ohio State 8.0 9 3 3 4 4 3 0 1 0 0 1 0 0 2-3 26-17 6 4.45 May 07 UPPER IOWA 9.0 14 3 3 0 7 1 0 0 0 0 2-3 26-17 6 4.42 *May 09 ILLINOIS 9.0 7 4 4 4 13 0 0 0 0 2 0 8-3 27-17 6 4.42 *May 09 ILLINOIS 9.0 7 4 4 4 13 0 0 0 1 1 0 1-4 27-18 6 4.41 *May 10 ILLINOIS 9.0 10 5 5 0 5 3 0 0 0 3 0 1-4 27-18 6 4.42 *May 10 ILLINOIS 9.0 11 4 3 5 4 1 1 2 0 3 1	-								0											4.48
May 07 UPPER IOWA 9.0 14 3 3 0 7 1 0 0 0 2 0 8-3 27-17 6 4.42 *May 09 ILLINOIS 9.0 7 4 4 4 13 0 0 1 0 1-4 27-18 6 4.42 *May 10 ILLINOIS 9.0 10 5 5 0 5 3 0 0 0 1 1 0 1-4 27-18 6 4.42 *May 10 ILLINOIS 9.0 10 5 5 0 5 3 0 0 0 3 0 1-5 27-19 6 4.42 *May 11 ILLINOIS 9.0 11 4 3 5 4 1 1 2 0 3 1 0 2-4 27-20 6 4.33	•					3			3			0		1		0				4.45
*May 09 ILLINOIS 9.0 7 4 4 13 0 0 1 0 1-4 27-18 6 4.41 *May 10 ILLINOIS 9.0 10 5 5 0 5 3 0 0 0 1 1 0 1-4 27-18 6 4.41 *May 10 ILLINOIS 9.0 10 5 5 0 5 3 0 0 0 3 0 0 1-5 27-19 6 4.42 *May 11 ILLINOIS 9.0 11 4 3 5 4 1 1 2 0 3 1 0 2-4 27-20 6 4.32	-													0					6	4.42
*May 10 ILLINOIS 9.0 10 5 5 0 5 3 0 0 0 3 0 1-5 27-19 6 4.42 *May 11 ILLINOIS 9.0 11 4 3 5 4 1 1 2 0 3 1 0 2-4 27-20 6 4.33								13	0					1						4.41
*May 11 ILLINOIS 9.0 11 4 3 5 4 1 1 2 0 0 3 1 0 2-4 27-20 6 4.39	-													3						4.42
										1									6	4.39
									73	8		31			39					4.39



2014 IOWA BASEBALL MISCELLANEOUS STATS

Multiple Hit Games	2	3	4	5+	Total
14 Yacinich, Jake	12	5	3	-	20
2 Toole, Eric	17	2	1	-	20
12 Mangler, Jake	13	5	-	-	18
4 Goodman, Kris	15	-	-	-	15
8 Zeutenhorst, Taylor	9	4	1	-	14
10 Potempa, Dan	9	5	-	-	14
38 Peyton, Tyler	9	1	1	-	11
9 Day, Nick	7	3	-	-	10
16 Frankos, Jimmy	7	-	1	-	8
18 Hickman, Blake	4	-	-	-	4
44 Kenyon, Trevor	3	-	-	-	3
3 Roscetti, Nick	1	1	-	-	2
TEAM	106	26	7	0	139

Multiple RBI Games	2	3	4	5+	Total
12 Mangler, Jake	7	3	1	-	11
8 Zeutenhorst, Taylor	6	1	2	-	9
38 Peyton, Tyler	6	1	1	-	8
10 Potempa, Dan	3	2	3	-	8
14 Yacinich, Jake	6	1	-	-	7
9 Day, Nick	5	1	-	-	6
4 Goodman, Kris	3	3	-	-	6
2 Toole, Eric	3	2	-	1	6
18 Hickman, Blake	3	-	1	-	4
16 Frankos, Jimmy	1	-	-	-	1
44 Kenyon, Trevor	-	1	-	-	1
34 Niedbalski, Bryan	1	-	-	-	1
3 Roscetti, Nick	1	-	-	-	1
TEAM	45	15	8	1	69

Hitting Streaks	Longest	Current
2 Toole, Eric	13	3
38 Peyton, Tyler	12	-
14 Yacinich, Jake	12	1
12 Mangler, Jake	10	6
9 Day, Nick	10	-
10 Potempa, Dan	8	-
16 Frankos, Jimmy	7	-
4 Goodman, Kris	6	2
3 Roscetti, Nick	5	-
18 Hickman, Blake	4	-
8 Zeutenhorst, Taylor	4	-
43 Kaufman, Taylor	3	-
44 Kenyon, Trevor	3	-
1 Riffice, Jake	1	-
36 Barrett, John	1	1
5 Tellez, Joe	1	-
34 Niedbalski, Bryan	1	-

Reached Base Streaks	Longest	Current
12 Mangler, Jake	26	26
2 Toole, Eric	24	3
9 Day, Nick	22	1
10 Potempa, Dan	19	4
14 Yacinich, Jake	19	1
38 Peyton, Tyler	13	1
16 Frankos, Jimmy	10	1
8 Zeutenhorst, Taylor	10	2
4 Goodman, Kris	8	2
18 Hickman, Blake	8	1
3 Roscetti, Nick	6	-
44 Kenyon, Trevor	5	-
43 Kaufman, Taylor	3	-
1 Riffice, Jake	2	2
36 Barrett, John	2	2
34 Niedbalski, Bryan	1	-
5 Tellez, Joe	1	-





THE LAST TIME...

Hitting Categories:

intening categories.	
A Hawkeye hit a walk-off home run	Jason White, April 21, 2007 vs. Illinois (W, 10-9)
A Hawkeye hit a lead-off home run	Mike McQuillan, May 19, 2012 vs. Purdue (W, 7-6)
A Hawkeye hit a grand slam	Blake Hickman, Feb. 15, 2014 at Austin Peay (W, 11-5)
A Hawkeye hit for the cycle	Jason White, April 22, 2007 vs. Illinois (W, 17-12) (4-for-6, 4 RBIs)
A Hawkeye had 7 or more at-bats	Ryan Rumpf, March 4, 2012 vs. Youngstown St. (W, 16-15, 10 innings) (4-of-7, 2 RBIs)
A Hawkeye hit four home runs in a game	Bill Heinz, April 20, 1988 at Minnesota (W, 17-3)
A Hawkeye hit three home runs in a game	Jason White, April 21, 2007 vs. Illinois (W, 10-9) (3-for-4, 4 RBIs)
A Hawkeye hit two home runs in a game	Taylor Zeutenhorst, April 26, 2014 vs. South Dakota State, (W, 12-3) (2-for-4, 3 R, 2 RBIs)
A Hawkeye had five hits in a game	Eric Toole, May 17, 2013 at Purdue (W, 9-5, 10 innings) (5-for-5, 1 R)
A Hawkeye had three doubles in a game	Nate Yoho, April 23, 2004 vs. Penn State
A Hawkeye hit two triples in a game	Zach McCool, April 20, 2010 vs Western Illinois (W, 6-5)
A Hawkeye had six RBIs in a game	
A Hawkeye stole five bases in a game	Lance Platz at Purdue in 1979
A Hawkeye stole home	Tyler Peyton, March 15, 2014 vs. Georgetown (W, 13-1)
A Hawkeye walked four times in a game	T.J. Cataldo, April 3, 2009 at Purdue (W, 15-9)
A Hawkeye had three sacrifice hits in a game	Travis Sweet, March 23, 2007 at North Dakota State (W, 6-5)
A Hawkeye scored five runs in a game	John Mahoney, 1978 vs. William Penn
A Hawkeye was hit by three pitches in a game	Nick Day, April 25, 2014 vs. South Dakota State
A Hawkeye hit a home run in consecutive games	Tyler Peyton (May 3 at Ohio State, May 4 at Ohio State)
A Hawkeye hit triples in consecutive games	Jake Yacinich (April 11-12, 2014 at Northwestern)
The Hawkeyes hit back-to-back triples in a game	T.J. Cataldo & Matt Mossey, April 20, 2008 vs. N'western (L, 9-6)
The Hawkeyes hit five or more home runs in a game	
The Hawkeyes hit three home runs in a game	
The Hawkeyes left 12 or more people on base	
The Hawkeyes hit into five double plays	May 23, 2007 vs. Illinois (L, 12-3 in Big Ten Tournament)

Pitching Categories:

········	
A Hawkeye pitcher threw a no-hitter (7 innings)	Bill Drambel, 1979 vs. Kansas State
A Hawkeye pitcher threw a perfect game (7 innings)	. Chad Blackwell, April 29, 2000 vs. Northwestern (W, 4-0)
A Hawkeye pitcher threw a one-hitter (9 innings)	. Jarred Hippen, April 29, 2011 at Minnesota (L, 1-0)
A Hawkeye pitcher threw a two-hitter (7 innings)	Steve Turnbull, March 23, 2007 vs. North Dakota State (W, 8-0)
lowa was one hit	Apr. 2, 2006 vs. Ohio State (L, 15-1)
lowa was no-hit	Apr. 21, 2012 vs. Penn State (L, 2-0)
A Hawkeye pitcher threw a complete game (7 innings)	. Steve Turnbull, May 3, 2008 vs. Minnesota (W, 6-1)
A Hawkeye pitcher threw a complete game (9 innings)	Sasha Kuebel, May 4, 2012 at Ohio State (W, 17-2)
A Hawkeye pitcher threw a complete game shutout (9 innings)	Sasha Kuebel, April 12, 2014 at Northwestern (W, 5-0)
The Hawkeyes shut out an opponent (1 or more pitchers)	Feb. 21, 2014 vs. St. Bonaventure (W, 2-0)
The Hawkeyes were shut out	March 26, 2014 vs. Bradley (L, 0-7)
A Hawkeye pitcher recorded nine or more wins in a season	9, Tim Gudex, 2005
A Hawkeye closer recorded 10 or more saves in a season	. 13, Kevin Lee, 2010
A Hawkeye pitcher recorded 10 or more strikeouts	10, Tyler Peyton, vs. Saint Joseph's, March 16, 2014 (W, 9-7)

Fielding Categories:

The Hawkeyes committed five errors or more in a game	. April 28, 2013 vs. Minnesota (L, 9-5) committed five.
A Hawkeye had 20 or more putouts	. 20, Steve Stumpff, 1975 vs. Tulsa
A Hawkeye had 15 or more putouts	. 18, Jimmy Frankos vs. South Dakota State, 4/25/14
A Hawkeye had eight or more assists in a game	. 9, Jake Mangler, vs. Minnesota, 4/20/14
The Hawkeyes turned five double plays in a game	. 2003 vs. Ohio State

Scoring and Misc. Categories:

The Hawkeyes recorded 20 or more hits	20, April 11, 2014 at Northwestern (L, 13-14)
The Hawkeyes scored 20 or more runs	20, March 21, 2012 vs. Grand View (W, 20-1)
lowa swept a four-game Big Ten series	at Northwestern, Apr. 27-29, 2007 (W, 16-6, 15-10, 13-8, 14-10)
lowa swept a three-game Big Ten series	at Purdue, May 16-18, 2013 (W, 2-1 (11), 9-5 (10), 5-4)
lowa was swept in a Big Ten three-game series	vs. Illinois, May 9-11, 2014 (L, 1-4, L, 1-5, L, 2-4)
lowa defeated a ranked team	May 18-19, 2012 (W, 6-1 vs. #13 Purdue; W, 7-6 vs. #13 Purdue)
lowa defeated a top-10 team	vs. #7 Vanderbilt, Mar. 1, 2008 (W, 6-3)
The Hawkeyes played 14 or more innings	vs. South Dakota State, March 29, 2011 (L, 7-4 in 14 innings)
lowa played a game over four and a half hours	4:31, March 4, 2012 vs. Youngstown State (W, 16-15, 10 innings)

* Bolded items are from the 2014 season ^Ti

^Tied school record







2014 IOWA BASEBALL ROSTER

No.	Name	Pos.	B/T	Ht./Wt.	Yr.	Hometown/Last School
1	Jake Riffice	IF	R/R	5-11/175	Jr.	Granite Bay, Calif./Sierra College
2	Eric Toole	OF	L/R	6-1/170	Jr.	Council Bluffs, Iowa/Lewis Central
3	Nick Roscetti	IF	R/R	6-3/175	So.	Sherman, III./Williamsville
4	Kris Goodman	OF	R/R	6-1/180	Jr.	Apple Valley, Minn./Apple Valley
5	Joe Tellez	C	R/R	5-9/185	Jr.	Bronx, N.Y./East Los Angeles CC
6	Brandon Shulista	RHP	R/R	5-11/195	Jr.	Solon, Iowa/Iowa Central CC
7	Devin Pickett	IF	R/R	6-2/190	So.	Flossmoor, III./Marian Catholic
8	Taylor Zeutenhorst	OF	L/R	6-4/220	Sr.	Sheldon, Iowa/Sheldon
9	Nick Day	IF	R/R	6-2/190	Jr.	Solon, Iowa/Solon
10	Dan Potempa	OF	R/R	5-11/210	Jr.	Tinley Park, III./Iowa Central CC
12	Jake Mangler	IF	R/R	6-0/190	Jr.*	Clinton, Iowa/Clinton
13	Jared Mandel	LHP	L/L	5-10/150	So.	Mundelein, III./Mundelein
14	Jake Yacinich	IF	L/R	6-2/180	Jr.	Des Moines, Iowa/Dowling
16	Jimmy Frankos	C	L/R	5-11/200	So.	Park Ridge, III./Maine South
18	Blake Hickman	C/RHP	R/R	6-5/210	So.	Chicago, III./Simeon Academy
19	Ryan Rumpf	RHP	R/R	6-1/195	Jr.	North Liberty, Iowa/Iowa City West
24	Sasha Kuebel	LHP	R/L	6-1/200	Jr.	St. Louis, Mo./St. Louis University HS
27	Andrew Hedrick	LHP	R/L	6-1/180	Jr.	Ankeny, Iowa/Ankeny
28	Jake Reinhardt	RHP	R/R	6-2/195	Fr.	Des Moines, Iowa/Dowling
29	Tyler Radtke	RHP	R/R	6-4/208	So.	Buffalo Grove, III./Villanova University
30	Jacob Sharp	RHP	R/R	6-1/225	Jr.	Rock Island, III./Black Hawk College
32	Calvin Mathews	RHP	R/R	6-4/200	So.	Bloomfield, Iowa/Davis County
33	Joe Walsh	IF/0F	R/R	6-1/180	Jr.	Inverness, III./Oakton CC
34	Bryan Niedbalski	1B	R/R	6-3/235	Sr.	St. Louis, Mo./DeSmet
36	John Barrett	OF	R/R	6-0/200	So.	Moline, III./Rock Island Alleman
38	Tyler Peyton	RHP	R/R	6-3/180	So.	Grimes, Iowa/Iowa Central CC
40	Matt Allen	RHP	R/R	6-1/170	Fr.	Buffalo Grove, III./Stevenson
42	Will Kenny	LHP	L/L	6-3/195	Jr.	Fort Dodge, Iowa/Iowa Central CC
43	Taylor Kaufman	LHP/OF	L/L	6-2/180	Jr.	Glenwood, Iowa/Glenwood
44	Trevor Kenyon	C/1B	R/R	6-0/200	Sr.	Davenport, Iowa/Davenport Central
45	Nick Hibbing	RHP	R/R	6-6/198	Jr.	Lindenhurst, III./Lakes Community

ALPHABETICAL ROSTER

40 Matt Allen

9 Nick Day

36 John Barrett

16 Jimmy Frankos

27 Andrew Hedrick

4 Kris Goodman

45 Nick Hibbing

18 Blake Hickman

43 Taylor Kaufman

44 Trevor Kenyon

24 Sasha Kuebel

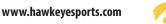
42 Will Kenny

COACHING STAFF

- 21 Rick Heller Head Coach
- 41 Scott Brickman Pitching Coach
- 15 Marty Sutherland Hitting Coach
- 23 Jim Magrane Volunteer Assistant Coach
- Matt Wooldrik Director of Baseball Operations

PRONUNCIATION GUIDE

Andrew Hedrick	HEAD-rick
Sasha Kuebel	KEY-bull
Jared Mandell	
Josh Martsching	MART-shing
Bryan Niedbalski	Nuh-BALL-ski
Tyler Radtke	RAD-key
Nick Roscetti	Row-ZET-ee
Brandon Shulista	Shoo-LIST-uh
Joe Tellez	Tuh-LEZ
Jake Yacinich	YAH-sin-itch
Taylor Zeutenhorst	ZOOT-in-horst







13 Jared Mandel

12 Jake Mangler

38 Tyler Peyton

7 Devin Pickett

10 Dan Potempa

29 Tyler Radtke

1 Jake Riffice

3 Nick Roscetti

19 Ryan Rumpf

28 Jake Reinhardt

32 Calvin Mathews

34 Bryan Niedbalski

30 Jacob Sharp

5 Joe Tellez

2 Eric Toole

33 Joe Walsh

14 Jake Yacinich

8 Taylor Zeutenhorst

6 Brandon Shulista

