

IOWA HAWKEYES

West Des Moines, Iowa

Yellow Springs, Ohio

15-13 Overall, 7-8 Big Ten

3 FINAL FOURS | 8 BIG TEN CHAMPIONSHIPS | 2 BIG TEN TOURNAMENT TITLES | 25 NCAA TOURNAMENTS

21.0 ppg, 6.0 rpg, 2.7 apg

5.0 ppg, 3.3 rpg, 1.4 apg

IOWA (15-13, 7-8) at #24/24 MARYLAND (22-6, 10-5) Feb. 25, 2017 // College Park, Maryland // XFINITY Center (17,950) // 5:05 p.m. CT

Iowa Hawkeyes Wt. Yr. Hometown **Statistical Summary** Pos. No. Name Ht. Jordan Bohannon G 6-0 182 Fr. Marion, Iowa 9.2 ppg, 2.3 rpg, 4.5 apg 205 Chicago, Illinois 6.6 ppg, 1.6 rpg, 0.75 apg G 4 Isaiah Moss 6-5 RS-Fr.

205 Sr.

235

6-6

Tyler Cook 6-9 253 Fr. St. Louis, Missouri 11.8 ppg, 4.5 rpg, 0.95 apg Head Coach: Fran McCaffery (Penn, 1979); Seventh Season at Iowa (133-99); 21st Season Overall (384-276)

Maryland Terrapins

14

Peter Jok

Ahmad Wagner

F

Pos.	No.	Name	Ht.	Wt.	Yr.	Hometown	Statistical Summary
G	0	Anthony Cowan	6-0	170	Fr.	Bowie, Maryland	10.4 ppg, 3.9 rpg, 3.75 apg
G	2	Melo Trimble	6-3	185	Jr.	Springfield, Mass.	17.4 ppg, 3.4 rpg, 3.6 apg
G	4	Kevin Huerter	6-7	190	Fr.	Clifton Park, New York	8.8 ppg, 5.0 rpg, 2.5 apg
F	21	Justin Jackson	6-7	225	Fr.	East York, Ontario	10.8 ppg, 6.3 rpg, 0.8 bpg
F	35	Damonte Dodd	6-11	250	Jr.	Centreville, Maryland	6.3 ppg, 4.4 rpg, 1.95 bpg
Head	Coach	· Mark Turgeon (Kansas, 19	987): Si	xth Sea	son at N	Aarvland (136-65): 19th Sec	ason Overall (386-224)

GAME #29 STORYLINES

- Saturday is another Big Ten rematch game for the Hawkeyes. Iowa is 3-1 in rematch games this season. The Hawkeyes beat Rutgers, Purdue, and Nebraska in rematches, but fell to Illinois.
- Iowa's Jordan Bohannon is the fourth Big Ten freshman to amass 100+ assists and 60+ 3-pointers in a single-season (Daniel Horton, Melo Trimble, and D'Angelo Russell).
- Iowa's Peter Jok scored 15 of Iowa's 21 overtime points in Tuesday's win over Indiana. The 15-point effort on overtime was only two points short of the NCAA record for scoring in any OT period. The record of 17 was achieved twice before (Ron Howard of Howard in 2003 and David Hawkins of Temple in 2004).
- lowa has amassed 31 Big Ten victories the last three seasons, a total that ranks fifth best behind Wisconsin (39), Maryland (36), Purdue (36), and Michigan State (34).
- Freshmen Cordell Pemsl, Jordan Bohannon, Tyler Cook, and Isaiah Moss account for 41.7 percent of Iowa's offense.
- Peter Jok has scored 30+ points five times this year, a total that ties for the seventh most nationally. Jok ranks 19th in country - fourth among players from Power 5 conferences - in points per game (21.0). He also ranks fourth nationally in free throw accuracy (.921) and 91st in 3-pointers (2.6).
- Nicholas Baer is one of only two Division I men's basketball players this season to amass 190+ points, 35+ blocked shots, 35+ steals, and 30+ 3-pointers (Colorado's Derrick White).
- Three of Iowa's top four scorers this season are true freshmen. Tyler Cook is second (11.8), followed by Jordan Bohannon (9.2), and Cordell Pemsl (9.0).
- Peter Jok has had free throw streaks of 28, 27, 26, and 25 the last two seasons. Jok was six makes from tying Chris Street's school record of 34 earlier this month. He broke lowa's singlegame free throw makes record in Iowa's last outing against Indiana, sinking 22-of-23.
- lowa is 8-1 when allowing 70 points or fewer and 6-1 when committing 12 turnovers or less.
- Jordan Bohannon is one of two freshmen nationally this season with 60 3-pointers and 125 assists (UCLA's Lonzo Ball). Also, Bohannon owns the Iowa freshman single-season 3-point field goals made record with 60.
- Peter Jok has made 199 career 3-pointers; he is one shy from becoming the sixth player to make 200 3-pointers at the University of Iowa.
- After scoring in double figures once in 27 games last year, Brady Ellingson has netted double digits six times this season.

2016-17 SCHEDULE/RESULTS

<u>Date</u>	Opponent (TV)	<u>Time</u>
Nov. 11	Kennesaw State	W, 91-74
Nov. 13	Savannah State	W, 116-84
Nov. 17	Seton Hall ^	L, 83-91
Nov. 20	UT Rio Grande Valley	W, 95-67
Nov. 25	vs. #6/7 Virginia #	L, 41-74
Nov. 26	vs. Memphis #	L, 92-100
Nov. 29	at Notre Dame %	L, 78-92
Dec. 3	Omaha	L, 89-98
Dec. 5	Stetson	W, 95-68
Dec. 8	#25/25 Iowa State +	W, 78-64
Dec. 17	vs. Northern Iowa *	W, 69-46
Dec. 20	North Dakota	W, 84-73
Dec. 22	Delaware State	W, 89-57
Dec. 28	at #15/15 Purdue	L, 67-89
Jan. 1	Michigan	W, 86-83 (OT)
Jan. 5	at Nebraska	L, 90-93 (2OT)
Jan. 8	Rutgers	W, 68-62
Jan. 12	#17/19 Purdue	W, 83-78
Jan. 15	at Northwestern	L, 54-89
Jan. 19	#25/25 Maryland	L, 76-84
Jan. 25	at Illinois	L, 64-76
Jan. 28	Ohio State	W, 85-72
Jan. 31	at Rutgers	W, 83-63
Feb. 5	Nebraska	W, 81-70
Feb. 8	at Minnesota	L, 89-101 (2OT)
Feb. 11	at Michigan State	L, 66-77
Feb. 18	Illinois	L, 66-70
Feb. 21	Indiana	W, 96-90 (OT)
Feb. 25	at #24/24 Maryland (E	SPN2) 5:05 p.m.
March 2	at Wisconsin (ESPN)	8:05 p.m.
March 5	Penn State (BTN)	noon

all times listed are central

^ -- Gavitt Games

-- Emerald Coast Classic - Niceville, Florida

% -- ACC/Bia Ten Challenge

+ -- Iowa Corn Cv-Hawk Series

* -- The Hy-Vee Classic - Des Moines, Iowa

PRONUNCIATION GUIDE

Kirk Speraw	SPEAR-awe
Nicholas Baer	BAYER
Maishe Dailey	MAY-she
Ryan Kriener	KREEN-ir
Peter Jok	JOCK
Cordell Pemsl	PEM-sul
Dom Uhl	YULE

MULTIMEDIA GAME INFORMATION

TELEVISION

• ESPN2

Jason Benetti (PxP) Jim Calhoun (analyst) Kris Budden (sideline)

MOBILE APPS/ONLINE WATCHESPN

- Hawkeye Radio Network
- Sirius 135 / XM 195

Gary Dolphin (PxP) Bob Hansen (analyst)

LIVE STATISTICS

StatBroadcast

hawkeyesports.com







INSIDE THE NUMBERS								
	IOWA	UMD						
Scoring Average	80.5	74.9						
Scoring Defense	78.0	67.7						
Scoring Margin	+2.5	+7.2						
FG%	.447	.448						
FG% Defense	.438	.409						
FT%	.699	.700						
3-PT FG%	.353	.365						
3-PT FG% Defense	.356	.319						
Rebound Margin	-0.7	+1.4						
Assists Per Game	17.4	14.2						
Turnovers Per Game	13.8	13.2						
Steals Per Game	7.5	5.4						
Blocks Per Game	4.1	4.7						

MISCELLEANOUS STATS

MIGGELLEANUUS SIAIS									
Double-Figure Sco	oring Ga	mes							
Player	13-14		15-16	16-17	Career				
Peter Jok	7	11	26	25	69				
Tyler Cook Cordell Pemsl				15 12	15 12				
Jordan Bohannon				11	11				
Nicholas Baer			5	6	11				
Dom Uhl		1	7	1	9				
Brady Ellingson			1	6	7				
Isaiah Moss Ahmad Wagner			1	7 4	7 5				
Ryan Kriener				2	2				
Dale Jones			1		1				
Christian Williams				1	1				
20-Point Scoring (Games								
	13-14	14-15	15-16	16-17	Career				
Peter Jok			11	12	23				
Jordan Bohannon			1	2 1	2 2				
Brady Ellingson Tyler Cook				1	1				
Isaiah Moss				1	1				
Double-Figure Rel	boundir	ng Game	25 15-16	16 17	Caroor				
Player Nicholas Baer	13-14	14-15	12-10	4	Career 4				
Peter Jok				4	4				
Dom Uhl			1	1	2				
Tyler Cook				1	1				
Cordell Pemsl				1	1				
Double-Doubles									
Player	13-14				Career				
Peter Jok				4	4				
Dom Uhl Nicholas Baer			1	1	1				
NICIOIAS DACI				1	1				
4+ Three-Pointer									
Player		14-15	15-16	16-17	Career				
Peter Jok Jordan Bohannon		1	9	7 5	17 5				
Brady Ellingson				2	2				
Dale Jones			1		1				
Nicholas Baer			1		1				
Isaiah Moss				1	1				
5+ Assists Games.									
Player	13-14		15-16	16-17	Career				
Jordan Bohannon				14	14				
Peter Jok Nicholas Baer				4 2	4 2				
Brady Ellingson				2	2				
Isaiah Moss				1	1				
Christian Williams				1	1 1				
Ahmad Wagner Cordell Pemsl				1 1	1				
Dom Uhl				1	1				
3+ Steals Games		14.15	15-16	16 17	Caraca				
Player Peter Jok	13-14	14-15 2	1 5-16 5	16-17 3	Career 10				
Nicholas Baer				6	6				
Christian Williams				3	3				
Jordan Bohannon				2	2				
Dom Uhl Ahmad Wagner			1 1		1				
Cordell Pemsl				1	1				
Tyler Cook				1	1				
2+ Placks Com									
3+ Blocks Games. Player	 13-14	14-15	15-16	16-17	Career				
Nicholas Baer			1	5	6				
Dom Uhl			1	1	2				
Ryan Kriener				2	2				
Ahmad Wagner Cordell Pemsl				1 1	1 1				
Corden remoi									

	<i>201</i> (6 <i>-17</i>	MAI	KHIN.	OF	VIC	TOR	Y/D	岩岩岩	AT		
Points	1	2	3	4	5	6	7	8	9	10+	15+	20+
Wins	0	0	1	0	1	2	0	0	0	4	1	6
Losses	0	0	1	1	0	0	0	2	1	4	0	3

THE SETTING

Iowa (15-13, 7-8) travels to College Park, Maryland, this weekend to face No. 24/24 Maryland (22-6, 10-5) on Saturday. Tipoff is slated for 5:05 p.m. (CT) in the XFINITY Center.

ON THE AIR

Radio: lowa games are broadcast on the Hawkeye Radio Network. Gary Dolphin handles the play-by-play, while Bob Hansen provides expert analysis. The network includes more than 40 stations that blanket the state of Iowa and portions of Illinois, Nebraska, Minnesota, Missouri, and Wisconsin. The Hawkeye Radio Network coverage includes a 60-minute pregame show.

TV: Jason Benetti, Jim Calhoun, and Kris Budden will call Saturday's contest on ESPN2 (WATCHESPN).

SHARING IS CARING

lowa has assisted on 110 of its 155 field goals the last four games (71 percent). The Hawkeyes rank second in the Big Ten and 11th nationally in assists per game, averaging 17.4 per contest.

HAWKEYES OUTLAST HOOSIERS IN OVERTIME

Four Hawkeyes scored in double figures, paced by senior Peter Jok's 35 points en route to a 96-90 overtime victory over Indiana Tuesday night in Iowa City.

- Tuesday was only the sixth overtime game played between lowa and Indiana, and first since 1999, in the 176-game series history.
- lowa outscored Indiana, 39-16, at the free throw line. Peter Jok went a staggering 22-of-23 from the line breaking the 55-year old school record for makes and also establishing a new arena benchmark for attempts.
- Peter Jok scored 15 of his 35 points in overtime, two points shy of the NCAA record (17) for scoring in any overtime session. Jok became the third Hawkeye to score 30+ points against Indiana the last 20 years, joining Adam Haluska and Matt Gatens.
- lowa was 39-of-47 from the free throw line against the Hoosiers. The 39 makes are the most by a Hawkeye team since the 1994 squad made 40 versus Wisconsin. The 47 attempts are the most since lowa took 49 attempts against Omaha in 2013.
- Iowa's defense forced 22 Hoosier turnovers, converting those miscues into 25 points. The Hawkeyes have averaged 20 turnovers-forced over the last three games.
- Sophomore Christian Williams tallied a personal-best ten points, scoring on 5-of-6 attempts. In addition to scoring nine points, freshman Jordan Bohannon posted team bests in steals (4) and assists (6).
- Indiana had four players score in double figures: Robert Johnson (19), James Blackmon Jr. (18), Thomas Bryant (12), and Josh Newkirk (11). Blackmon, Johnson, and Newkirk all fouled out of the contest in the overtime session.

I
1
6-
Í,
7
ø
(i
Ì
4
į
ı
7
1
1
1
J
İ
4
1
١,
j
1
5
1
Ţī
Ŀ
Н

No.	Name	Pos.	Ht.	Wt.	Yr.	Hometown (High School/College)
0	Ahmad Wagner	F	6-7	235	So.	Yellow Springs, Ohio (Wayne)
1	Maishe Dailey	G	6-6	183	Fr.	Beachwood, Ohio (Beachwood)
3	Jordan Bohannon	G	6-0	182	Fr.	Marion, Iowa (Linn-Mar)
4	Isaiah Moss	G	6-5	205	Fr.^	Chicago, III. (Simeon)
5	Tyler Cook	F	6-9	253	Fr.	St. Louis, Mo. (Chaminade Prep)
10	Christian Williams	G	6-5	200	So.	Decatur, III. (St. Teresa)
11	Charlie Rose	G	6-4	185	Jr.	Elmhurst, Ill. (York Community)
14	Peter Jok	G	6-6	205	Sr.	West Des Moines, Iowa (Valley)
15	Ryan Kriener	F	6-9	247	Fr.	Spirit Lake, Iowa (Spirt Lake)
20	Riley Till	F	6-6	192	Fr.	Dubuque, Iowa (Wahlert)
23	Dale Jones	F	6-7	227	Sr.	Waterloo, Iowa (Waterloo West/Tyler JC, Texas)
24	Brady Ellingson	G	6-4	193	So.^	Menomonee Falls, Wis. (Hamilton)
25	Dom Uhl	F	6-9	217	Jr.	Frankfurt, Germany (Point Pleasant Beach, N.J.)
35	Cordell Pemsl	F	6-8	249	Fr.	Dubuque, Iowa (Wahlert)
51	Nicholas Baer	F	6-7	200	So.^	Bettendorf, Iowa (Bettendorf)

Head Coach: Fran McCaffery

Assistant Coaches: Kirk Speraw, Sherman Dillard, Andrew Francis



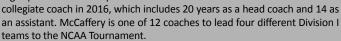


HEAD COACH FRAN McCAFFERY

Fran McCaffery, who is signed through the 2020 season, is in his seventh season as the head basketball coach at the University of Iowa and his 20th year overall as a college head coach. McCaffery has reached the 20-win plateau eight of the last 10 seasons, including the last four years.

McCaffery spent five seasons (2005-10) as the head coach at Siena, six years at UNC-Greensboro (1999-2005) and three seasons at Lehigh (1985-88) before joining the Hawkeyes.

McCaffery has three decades of Division I coaching experience. He completed his 34th season as a



McCaffery, 57, holds a career mark of 384-276 (.582) and guided his teams to 10 postseason appearances (seven NCAA and three NIT). He is 133-99 (.573) at Iowa. McCaffery has led Iowa to NCAA Tournament victories in each of the past two seasons, the first time Hawkeye teams have won tournament games in consecutive seasons since 1996-97.

Since taking over the Iowa program in 2010, the Hawkeyes have earned five postseason tournament berths (3 NCAA, 2 NIT). McCaffery coached Iowa to 25 victories in 2013, equaling the second-most win total in program history. McCaffery has guided five different Hawkeyes to all-conference honors, including three straight first team honorees. The last time Iowa had three consecutive first-team all-league honorees was 1946-48.

McCaffery has posted upper division finishes in each of the past four seasons at Iowa and 16 of 20 seasons as a head coach. He has posted 20 wins or more eight of the last 10 seasons, including the last four at Iowa (2013, 2014, 2015, and 2016).

McCaffery and the Hawkeyes have made Carver-Hawkeye Arena one of the most feared arenas to play nationally. Fans have embraced McCaffery and his team's style of play with attendance increasing by more than 50 percent since 2010. The Hawkeyes boast a 58-12 home record the last four seasons, which includes a school-record 18 wins in 2014.

McCaffery's five years at Siena were the best in its 70-year history. He led the Saints on an incredible run that ended with three straight Metro Atlantic Athletic Conference championships and NCAA Tournament appearances. In so doing, Siena became the only program in the country to win its regular season and postseason title 2008-10.

McCaffery's Saints owned a 112-51 (.687) record in his five years with the program. He guided the Saints to four consecutive 20-win seasons.

The 2009 MAAC Coach of the Year and 2010 District I Coach of the Year is the third winningest coach, by percentage, in league history (68-22, .756). He is the only coach to guide a MAAC program to two NCAA Tournament wins. McCaffery led his 2008 and 2009 teams to first round NCAA Tournament victories over Vanderbilt and Ohio State, respectively.

In his final two seasons at Siena, he coached the Saints to back-to-back 27-win campaigns and boasted a combined 39-3 (.929) record against MAAC opponents, which included MAAC Tournament contests.

McCaffery began his coaching career as an assistant at Penn (1982-83) and Lehigh (1983-85). After three seasons as head coach at Lehigh, he spent 11 seasons as an assistant at Notre Dame (1988-99).

McCaffery played basketball at Wake Forest his freshman year (1977-78) and then concluded his collegiate playing career at Penn his final three seasons (1979-82).

He earned his B.S. degree in Economics from The Wharton School (Penn) in 1982. McCaffery also earned a Master of Education from Lehigh in 1985.

COACHING HONORS

NABC District I Coach of the Year, 2009-10 MAAC Coach of the Year, 2008-09

HEAD COACHING EXPERIENCE

Lehigh (1985-88):	.49-39 (.557); 8-6 (.571) League
UNC-Greensboro (1999-05)	.90-87 (.508); 49-47 (.510) League
Siena (2005-10)	.112-51 (.687); 68-22 (.756) League
lowa (2010-present):	.133-99 (.573); 49-56 (.467) League

THE McCAFFERY FILE

Born: May 23, 1959 **Hometown:** Philadelphia, Pa. **High School:** LaSalle, 1977

College: B.S. in Economics, The Wharton School (Penn), 1982

Master of Education, Lehigh, 1985

Family: Wife, Margaret

Sons, Connor, Patrick and Jonathan Francis

Daughter, Marit Katherine

Brother, Jack (sportswriter in Philadelphia area)

Coaching Honors

MAAC Coach of the Year, 2009

NABC District I Coach of the Year, 2009-10

Coaching History (30 years)

1982-83	Assistant Coach, Penn
1983-85	Assistant Coach, Lehigh
1985-88	Head Coach, Lehigh

1988-99 Assistant Coach, Notre Dame 1999-05 Head Coach, UNC-Greensboro

2005-10 Head Coach, Siena

2010-present Head Coach, University of Iowa

Coaching Chart

Overall (21 seasons): 384-276 (.582)
At Iowa (seven seasons): 133-99 (.573)
At Siena (five seasons): 112-51 (.688)
At UNCG (six seasons): 90-87 (.508)
At Lehigh (three seasons): 49-40 (.551)
NCAA Tournament (eight appearances*): 4-8

NIT (three appearances): 5-3

*McCaffery is the first coach to bring three different programs from one-bid leagues to the NCAA Tournament (conferences that sent just one team the year his program advanced).

McCaffery in Postseason Play

1988	NCAA Tournament Lehigh
1989	NCAA Tournament Notre Dame
1990	NCAA Tournament Notre Dame

1992 NIT - - Notre Dame1997 NIT - - Notre Dame

2001 NCAA Tournament -- UNC-Greensboro

2002 NIT - - UNC-Greensboro
 2008 NCAA Tournament -- Siena
 2009 NCAA Tournament -- Siena
 2010 NCAA Tournament -- Siena

2012 NIT -- Iowa2013 NIT -- Iowa

2014 NCAA Tournament -- Iowa
 2015 NCAA Tournament -- Iowa
 2016 NCAA Tournament -- Iowa

Playing Experience

Wake Forest, 1977-78 Penn, 1979-82







2016-17 B1G Standings/Schedule

Team	Big Ten	Pct.	Overall	Pct.
Purdue	12-3	.800	23-5	.821
Wisconsin	11-4	.733	22-6	.786
Maryland	10-4	.714	22-5	.815
Minnesota	9-6	.600	21-7	.750
Northwestern	9-6	.600	20-8	.714
Michigan State	e 9-6	.600	17-11	.607
Michigan	8-7	.533	18-10	.643
IOWA	7-8	.467	15-13	.536
Illinois	6-9	.400	16-12	.571
Penn State	6-9	.400	14-14	.500
Nebraska	6-9	.400	12-15	.444
Ohio State	6-10	.375	16-13	.552
Indiana	5-10	.333	15-13	.536
Rutgers	2-14	.125	13-16	.448

Saturday, Feb. 25

Penn State at Minnesota, 2 p.m. Purdue at Michigan, 3 p.m.

IOWA at Maryland, 5 p.m.

Northwestern at Indiana, 7 p.m.

Sunday, Feb. 26

Wisconsin at Michigan State, 3 p.m. Illinois at Nebraska, 6:30 p.m.

Tuesday, Feb. 28

Maryland at Rutgers, 5:30 p.m. Indiana at Purdue, 6 p.m. Ohio State at Penn State, 7:30 p.m.

Wednesday, March 1

Michigan at Northwestern, 6 p.m. Michigan State at Illinois, 8 p.m.

All times are central

2016-17 IOWA GAPTAINS

Iowa captains are seniors Peter Jok and Dale Jones.

SCOUTING MARYLAND

- Maryland enters Saturday's game 21st in the RPI and 24th in both national polls. The Terrapins have split their last eight games, losing their last two contests (at Wisconsin, vs. Minnesota).
- Maryland is 12-4 in home games, most recently losing to Minnesota (89-75) on Wednesday evening. The Terrapins are 4-3 at the XFINITY Center during conference play.
- Four Terrapins average double figures: Melo Trimble (17.4), Justin Jackson (10.8), and Anthony Cowan (10.4).
- Center Michael Cekovsky, who averages 7.6 points and 2.8 rebounds, suffered a seasonending injury at Wisconsin last weekend. Cekovsky will have missed both games this season against the Hawkeyes; the Slovakia native did not play against Iowa last month in Iowa City due to injury.
- Maryland has two players who have made 50 or more 3-pointers: Melo Trimble (53of-151, .351) and Kevin Huerter (53-of-143, .371).
- In Maryland's last outing against Minnesota on Wednesday, the Gophers shot 50 percent while Maryland shot 41 percent. Also, Minnesota was 17-of-20 from the free throw line compared to 8-of-13 for the Terrapins. Maryland scored 44 of its 75 points in the paint. Ivan Bender paced Maryland scoring 15 points. The backcourt of Melo Trimble and Anthony Cowan combined for 22 points.
- Maryland ranks 42nd nationally in 3-point field goal percentage defense (.319), 43rd in field goal percentage defense (.409), and 48th in blocked shots (4.7). Individually, Damonte Dodd is 47th in the country in rejections per game (1.95) and 92nd in offensive rebounds (2.76), while Melo Trimble is 80th in free throws made (127) and 97th in free throw attempts (158). Trimble's 17.3 points per game ranks fourth in the conference.
- Mark Turgeon is in his sixth season as head coach at Maryland (136-65, .677) and 19th year overall as a head coach (386-224, .633).
- Iowa assistant coach Sherman Dillard began his coaching career at Maryland, spending six seasons (1979-85) as an assistant coach. Dillard helped coach the Terrapins to four 20-win seasons and five NCAA Tournaments. The 1980, 1984 and 1985 squads reached the Sweet 16, while the 1984 team won the ACC Tournament.

ALL-TIME SERIES RECORDS

Saturday will be the seventh all-time meeting between lowa and Maryland. The Terrapins own a 4-2 advantage in the series. The Terrapins have won two straight in the series.

The first three meetings between Iowa and Maryland were played on neutral floors: Honolulu (1984), Baltimore (1999), and New York City (2013).

LAST MEETING

No. 25 Maryland won for the first time in Iowa City, recording an 84-76 win over the Hawkeyes on Jan. 19, 2017.

- Iowa erased a 15-point first-half deficit, taking a 72-69 advantage with 3:19 remaining in the contest, but Maryland outscored Iowa 15-4 the final 3:18.
- Iowa pulled down 40 rebounds, including a season-best 20 offensive rebounds. The Hawkeyes outscored Maryland, 19-7, in second-chance points.
- The Hawkeye defense forced 21 Maryland turnovers and outscored the Terrapins, 30-19, in points off turnovers.
- Iowa was 19-of-25 from the free throw line with both Tyler Cook and Ahmad Wagner going 6-of-8 from the charity stripe.
- Forward Ahmad Wagner tied a career high with 12 points. Senior Peter Jok netted a team-best 14 points and four steals, while freshman Jordan Bohannon contributed 11 points and a team-best five assists and four steals.
- Four Maryland starters scored in double figures: Melo Trimble (20), Anthony Cowan (15), Justin Jackson (12), and Damonte Dodd (10).

RECENT GRADUATES PLAYING PROFESSIONAL BASKETBALL

A number of recent Iowa basketball graduates are playing professionally: Melsahn Basabe (Greece), Anthony Clemmons (Austria), Mike Gesell (Denmark), Jarryd Cole (France), Matt Gatens (NBA D-League: Iowa Energy -- injured), Devyn Marble (Italy), Gabriel Olaseni (Italy), Darius Stokes (Australia), Jarrod Uthoff (NBA D-League: Fort Wayne Mad Ants), Aaron White (Russia), and Adam Woodbury (NBA D-League: Fort Wayne Mad Ants).





ROOKIE FLOOR GENERAL

After having two veteran point guards graduate last spring (Mike Gesell and Anthony Clemmons), Jordan Bohannon has done a fantastic job directing the Hawkeye offense as a freshman. Bohannon ranks first on the team in assists (4.5), second in minutes played (28.4), free throw accuracy (.857) and 3-pointers made (60), and third in scoring (9.2). He has netted 17 or more points in five games and led the squad in assists a team-best 18 times.

Bohannon, who was named Big Ten Freshman of the Week on Feb. 6, has led the squad in scoring four times.

NOTABLES ON PETER JOK'S HISTORIC FREE THROW NIGHT

- Peter Jok's 22 free throw makes versus Indiana on Feb. 21, breaks Don Nelson's 55-year old school record. Nelson's previous record of 21 was also set against Indiana in 1962.
- Peter Jok's 22 free throw makes ties for third most by a player in a single-game in Big Ten history. Indiana's Greg Graham made 26 in 1993; Indiana's Don Schlundt made 25 in 1955, and Indiana's Luke Recker made 22 in 1999.
- Peter Jok's 22 free throw's made are the second most by a player nationally in a game this season (25 by Sindarius Thornwell of South Carolina). Furthermore, the 22 makes tie Xavier Silas (2014) for the third most free throws made in a single-game since 2010 nationally. Teddy Okereafor of Rider (2014) and South Carolina's Sindarius Thornwe (2007) each made 25 in a game.
- On Feb. 21, 2001, Iowa's Reggie Evans attempted a Carver-Hawkeye Arena record 22 free throws versus Purdue; 16 years later -- also on Feb. 21 -- Peter Jok breaks the record by attempting 23 foul shots against the Hoosiers.
- Not only did Jok's 22 free throws made establish a new school record, but it shattered the previous Carver-Hawkeye Arena record of 16 by Adam Haluska (2007) and Reggie Evans (2001).
- Peter Jok currently ranks fourth nationally in free throw percentage (.921), although he has 43 more attempts than any of the top three, and 71 more than leader Phil Forte of Oklahoma State.
- Peter Jok is on pace to break lowa's single-season free throw percentage record currently held by Matt Gatens during the 2008-09 season (.904). He is also on pace to break lowa's career percentage mark currently being held by Luke Recker (.873, 185-of-212). Jok's career percentage is at 88.4 percent and he has taken 123 more free throws than Recker.

IOWA SIGNS 2 PREP STANDOUTS

Luka Garza and Jack Nunge have signed a National Letter of Intent to attend the University of Iowa in 2017.

Garza is a 6-foot-11, 240-pound forward from Maret School in Washington, D.C. Garaza is a two-time first team All-DC, all-conference and second team Washington Post All-Met honoree. He scored more than 1,000 points and grabbed over 600 rebounds his first three years. Garza averaged 25.5 points, 12.6 rebounds, and 2.6 blocks as a junior, and 19.8 points and 9.8 rebounds his sophomore campaign. He helped Maret earn back-to-back conference championships (22-8 in 2014 and 22-5 in 2015). He was recognized as the 2014-15 Washington Post All-Met Most Improved Player. Garza averaged 11.3 points (54% FG, 36% 3-pt FG) and 6.5 rebounds last year in the EYBL.

Nunge is also 6-foot-11 and weighs 220 pounds. He hails from Newburgh, Indiana and attends Castle High School. Nunge earned first-team All-SIAC, IBCA Supreme 15 Underclassmen, and Indiana All Star-Core 6 honors following his junior campaign. He posted a team-best 18 double-doubles, and averaged 19.3 points (FG%: 57%, 3-pt FG%: 43%, FT%: 81%), 11.4 rebounds, and 3.7 blocks per game his junior season. He was named team Most Valuable Player in 2016. A two-time team captain, he tallied 35 points and 25 rebounds against Bosse High School, and 35 points and 22 rebounds versus Harrison High School his junior season. Nunge also excels in the classroom, boasting a 3.97 grade point average, ranks 20th in his class, and earned the Scholastic "C" Award. He is a member of the National Honor Society and Student Council. He played with the Pocket City AAU basketball team.

PEMSL MAKING THE MOST OF HIGH PERCENTAGE SHOTS

Freshman Cordell PemsI has had a great start to his collegiate career. The native of Dubuque, lowa, has started 14 games, while coming off the bench 13 times. In 27 total games, PemsI has scored in double digits 12 times and is averaging nine points and 4.9 rebounds, while shooting a Big Ten-best and 32nd-best nationally 60.7 percent (91-of-150) from the field. He scored in double figures in eight of the 14 starts.

	LAST FIVE GAMES STATISTICS																					
					Total		3-Poi	nt	F-Thro	w		Rebou	ınds									
##	Player	gp-gs	min	avg	fg-fga	fg%	3fg-fga	3fg%	ft-fta	ft%	off	def	tot	avg	pf	dq	а	to	blk	stl	pts	avg
14	Jok, Peter	5-5	173	34.6	22-58	.379	6-26	.231	54-58	.931	7	27	34	6.8	13	0	21	14	1	8	104	20.8
05	Cook, Tyler	5-5	117	23.4	21-42	.500	0-0	.000	17-26	.654	7	10	17	3.4	14	0	4	8	2	2	59	11.8
03	Bohannon, Jordan	5-5	152	30.4	13-37	.351	10-26	.385	11-14	.786	1	10	11	2.2	12	0	19	9	1	9	47	9.4
35	Pemsl, Cordell	5-0	92	18.4	10-20	.500	0-0	.000	19-25	.760	9	13	22	4.4	13	0	5	7	1	4	39	7.8
51	Baer, Nicholas	5-0	135	27.0	14-36	.389	8-23	.348	0-2	.000	10	17	27	5.4	13	0	10	6	7	5	36	7.2
04	Moss, Isaiah	5-5	76	15.2	10-29	.345	3-9	.333	2-3	.667	3	5	8	1.6	6	0	3	5	2	2	25	5.0
00	Wagner, Ahmad	5-5	73	14.6	10-21	.476	0-0	.000	4-9	.444	12	4	16	3.2	8	0	3	5	2	3	24	4.8
24	Ellingson, Brady	5-0	88	17.6	8-22	.364	5-13	.385	0-0	.000	2	5	7	1.4	3	0	8	4	0	4	21	4.2
10	Williams, Christian	5-0	65	13.0	8-15	.533	0-2	.000	2-4	.500	1	6	7	1.4	6	0	5	3	0	5	18	3.6
25	Uhl, Dom	5-0	60	12.0	4-14	.286	2-10	.200	5-6	.833	4	10	14	2.8	7	0	6	2	0	0	15	3.0
15	Kriener, Ryan	5-0	38	7.6	5-11	.455	0-0	.000	0-0	.000	2	5	7	1.4	5	0	2	4	4	1	10	2.0
01	Dailey, Maishe	1-0	1	1.0	0-0	.000	0-0	.000	0-0	.000	0	0	0	0.0	1	0	0	1	0	0	0	0.0
23	Jones, Dale	1-0	5	5.0	0-2	.000	0-2	.000	0-0	.000	0	0	0	0.0	2	0	0	1	0	0	0	0.0
	Team										6	7	13									
	Total	5	1075		125-307	.407	34-111	.306	114-147	.776	64	119	183	36.6	103	0	86	69	20	43	398	79.6
	Opponents	5	1075		151-331	.456	39-124	.315	67-94	.713	74	140	214	42.8	121	7	88	88	27	36	408	81.6



IOWA IN BIG TEN STATISTICS

	All G	ames	Conf	Only	l No	CAA
Category	Stat	Rank	Stat	Rank	Stat	Rank
Steals	7.5	1st	8.0	1st	7.5	48th
Assists	17.4	3rd	16.9	2nd	17.4	11th
Scoring Offense	80.5	3rd	76.9	2nd	80.5	39th
Assist/TO Ratio	1.3	5th	1.2	5th	1.3	54th
3-Pt. FG Per Game	8.1	5th	7.1	6th	8.1	104th
Turnover Margin	+0.9	6th	+1.4	3rd	+0.7	131st
3-Pt. Field Goal %	.353	7th	.335	10th	.353	167th
Blocked Shots	4.1	8th	4.0	7th	4.1	87th
Free Throw %	.699	8th	.707	7th	.699	177th
Field Goal %	.447	9th	.429	8th	.447	164th
Scoring Margin	+2.5	10th	-2.9	10th	+2.5	153rd
3-PT FG Defense	.356	11th	.364	10th	.356	212th
Rebound Margin	-0.7	12th	-2.7	12th	-0.7	224th
FG% Defense	.438	13th	.462	13th	.438	181st
Scoring Defense	78.0	14th	79.8	14th	78.0	298th

		All G	ames	NCA	AA
Category	Player	Stat	Rank	Stat	Rank
FG%	Cordell Pemsl	.614	T-1st	.614	32nd
Rebounding	Peter Jok	6.0	T-14th	6.0	
	Nicholas Baer	6.0	T-14th	6.0	
Scoring	Peter Jok	21.0	1st	21.0	19th
Assists	Jordan Bohannon	4.5	5th	4.5	91st
3-point FG%	Brady Ellingson	.509	1st	.509	10th
Steals	Nicholas Baer	1.4	T-4th	1.4	240th
	Peter Jok	1.2	T-9th	1.2	
3-pointers	Peter Jok	2.6	T-2nd	2.6	85th
	Jordan Bohannon	2.1	T-8th	2.1	233rd
FT%	Peter Jok	.921	1st	.921	4th
Blocked Shots	Nicholas Baer	1.4	T-8th	1.4	115th
Assist/TO Ratio	Jordan Bohannon	2.1	T-7th	2.1	82nd

JOK NAMED FINALIST FOR JERRY WEST, SENIOR CLASS AWARDS

Peter Jok is one of ten finalists for both the Jerry West Shooting Guard of the Year Award and Senior CLASS Award.

The Jerry West Award recognizes the top shooting guards in Division I men's college basketball, while the Senior CLASS Award recognizes an individual with notable achievements in four areas of excellence: community, classroom, character and competition.

Jok is the Big Ten leading scorer, averaging 20.4 points per game. He has scored 25 points or more nine times this season, including a career-best 42 against Memphis (Nov. 26). In addition to leading the Big Ten in scoring, he is first in free throw accuracy (.915) and second in 3-pointers made per game (2.6).

Jok and his teammates have assisted each spring in the "Iowa Day of Caring" and is on pace to graduate this spring.

A CLOSER LOOK AT IOWA'S FRESHMEN PRODUCTION

- Iowa's six freshmen account for 46.6 percent of Iowa's offense. The four freshmen who average 16 minutes of more per contest (Cordell Pemsl, Jordan Bohannon, Tyler Cook, and Isaiah Moss) account for 41.7 percent of lowa's offense.
- For the first time in program history, Iowa has had four freshmen score at least 20 points in a game: Tyler Cook (24 vs. Seton Hall); Jordan Bohannon (23 at Notre Dame); Isaiah Moss (21 versus Stetson); Cordell Pemsl (21 versus Stetson).
- For the first time in school history, Iowa has had five freshmen reach double figures in scoring in a game: Tyler Cook, Jordan Bohannon, Cordell Pemsl, Ryan Kriener, and Isaiah Moss.
- Iowa freshmen have accumulated 78 combined starts this season, which ranks second most in program history behind lowa's 2013 freshmen class (81 starts).

NOT YOUR AVERAGE BAER

Sophomore Nicholas Baer ranks first on the squad in blocks (1.4) and steals (1.4), second in rebounding (6.0), and is third in assists (1.9). Baer is one of only two Division I players to amass 180+ points, 35+ blocked shots, 35+ steals, and 25+ 3-pointers made (Colorado's Derrick White).

Baer's 37 blocked shots currently ranks third best in a singleseason by an Iowa sophomore, three rejections behind Erek Hansen Basabe (40) for second.

Baer is the only reserve in the Big Ten with 180+ points, 160+ rebounds, 35+ blocked shots, and 35+ steals this season.

Baer is tied for fourth in the Big Ten in steals (1.4) and is tied for eighth in blocked shots (1.4). The native of Bettendorf, Iowa, has led the team in steals nine times this year, being credited with three steals or more in a game a team-best six times.

Baer posted his first career double-double in Iowa's win over Northern Iowa on Dec. 17, with 11 points and a game-high 11 rebounds.

NICHOLAS BAER PLAYED OVERSEAS IN AUGUST

Nicholas Baer averaged 8.5 points, 8.3 rebounds, and two steals in four games (3-1) overseas on the USA East Coast All-Star Team.

This marked the sixth consecutive year that a Hawkeye traveled overseas with the USA East Coast basketball team. In 2011, Matt Gatens and Bryce Cartwright traveled overseas; Zach McCabe went in 2012; Jarrod Uthoff was on the roster in 2013; Mike Gesell and Adam Woodbury competed in 2014; while Dom Uhl traveled with the team in 2015.

PETER JOK SCORCHING THE NETS

After averaging 7.0 points per game as a sophomore, Peter Jok averaged 16.1 points last year as a junior (+9.1), and is averaging a Big Ten-best 21.0 points this season as a senior (+4.9). The +9.1 improvement last year was tops among Big Ten players.

Jok returned to the lineup in Iowa's last five games after missing the previous two games due to injury (back).

Jok was named to the preseason All-Big Ten first team, while also being named to the Jerry West Shooting Guard of the Year Award, Naismith Trophy and John Wooden Award watch lists, and a candidate for the Senior CLASS Award. Jok scorched the nets for 42 points against Memphis and 33 against Omaha on Dec. 3. Jok nearly had a triple-double against Stetson (15 points, 8 rebounds, 7 assists) and a double-double against No. 25/25 Iowa State (23 points and nine rebounds).

Jok has been recognized as the Big Ten Player of the Week twice this season (Nov. 21 and Dec. 12). He averaged 28.5 points, six rebounds, two steals, and two assists against Seton Hall and UTRGV for the Nov. 21 award. Jok averaged a team-best 19 points, 8.5 rebounds, and five assists in contests versus Stetson and No. 25 lowa State for the Dec. 12 distinction.

Jok has had free throw streaks of 28, 27, 26, and 25 the last two seasons. The school record for consecutive free throws made is 34 set by Chris Street (Jan. 2-Jan. 16, 1993).

Jok ranks 19th nationally in points per game (21.0), fourth in free throw accuracy (.921), and 91st in 3-pointers made per contest (2.6). His 21.0 scoring average is fourth among players from Power 5 conferences. Jok has scored 25 points or more ten times this year, which ties for tenth nationally.

Jok is the first Hawkeye with five 30-point games in a season since Adam Haluska (5) in 2006-07.

Jok has made 199 career 3-pointers, which are the sixth most in program history. He is 13 triples from surpassing Adam Haluska (2005-07) for fifth place with 212.







UI ATHLETIC COMMUNICATIONS

S300 Carver-Hawkeve Arena, Iowa City, IA 52242 <u>hawkeyesports.com</u> • <u>hawkeyebasketball.com</u>

MBB CONTACT: MATTHEW WEITZEL

office: 319-335-6590 • cell: 319-430-8176 email: matthew-weitzel@hawkeyesports.com Twitter: @BigWeitz

MEDIA AVAILABILITY

News Conferences (2 pm) TBD (Big Ten Tournament)

Teleconferences Tues., Feb. 28 Fri., March 3

UI IN THE RANKINGS

KenPom	75
Sagarin	71
BPI	90
RPI	110

UI CAREER SCORING

12.	1,525	Andre Woolridge	1995-97
13.	1,522	Don Nelson	1960-62
14.	1,516	Greg Brunner	2003-06
15.	1,502	Jeff Horner	2003-06
16.	1,415	Peter Jok	2013-

UI CAREER 3-POINT FGM

1.	262	Jeff Horner	2003-06
2.	239	Matt Gatens	2009-12
3.	226	Chris Kingsbury	1994-96
4.	214	Kent McCausland	1996-99
5.	212	Adam Haluska	2005-07
6.	199	Peter Jok	2013-

UI CAREER 3-POINT FGA

1.	713	Jeff Horner	2003-06
2.	652	Matt Gatens	2009-12
3.	645	Chris Kingsbury	1994-96
4.	582	Adam Haluska	2005-07
5.	544	Brody Boyd	2001-04
6.	535	Peter Jok	2013-

UI SEASON ASSISTS (FROSH)

3.	126	Jordan Bohannon	2017
2.	131	Dean Oliver	1998
1.	140	Jeπ Horner	2003

UI SEASON 3-POINTERS (FROSH)

1.	60	Jordan Bohannon	2016-17
2.	52	Matt Gatens	2008-09

UI SEASON BLOCKS (SOPH)

1.	79	Greg Stokes	1982-83
2.	40	Erek Hansen	2003-04
3.	39	Nicholas Baer	2016-17

UI SEASON 3-POINTERS (SENIOR)

2	67	Poter lok	2016-17
2.	75	Matt Gatens	2011-12
1.	92	Luke Recker	2001-02

UI CAREER BIG COACHING WINS

1.	125	Tom Davis	1986-99
2.	92	Lute Olson	1975-83
3.	71	Bucky O'Connor	1950, 52-58
4.	69	Rollie Williams	1930-42, 51
5.	61	Fran McCaffery	2010-
	61	Steve Alford	1999-07

HAWKEYE FASTBREAKS

- Iowa made 39 free throws against Indiana, a total that ties for third most in a singlegame in program history (39 versus Minnesota on Jan. 13, 1993).
- Iowa is 62-12 when scoring 80 points or more, the last seven seasons. The Hawkeyes are 64-2 when holding opponents to fewer than 61 points, the last seven years.
- lowa has scored 90 points or more seven times this season, including its last outing against Indiana on Tuesday in Iowa City (W, 96-90 OT).
- Ryan Kriener became the 10th different Hawkeye to have reached double figures in a game this season after netting 14 at Northwestern (Jan. 15).
- Iowa has had four players earn weekly praise by the Big Ten. Peter Jok was named Player of the Week on Nov. 21 and Dec. 12, Isaiah Moss was tabbed Freshman of the Week on Dec. 12, while Jordan Bohannon was Freshman of the Week on Feb. 6.
- Peter Jok totaled 29 points, six rebounds, and a career-best eight assists vs. No. 17/19 Purdue on Jan. 12. Jok became just the third Big Ten player with at least 29 points, six rebounds, and eight assists in a game versus a ranked foe in the last 20 years (Minnesota's Nate Mason in 2017 and Denzel Valentine of Michigan State in 2016). Additionally, he is the first Hawkeye to post those numbers in any game since Adam Haluska had 31 points, nine assists, and nine rebounds vs. Coppin State in 2006.
- Peter Jok poured in 42 points against Memphis on Nov. 26. The 42 points are the most by a Hawkeye in 40 years and tie for the fourth most in a single-game in program history, tying Bruce King's 42 points against Pittsburgh in 1976.
- Jordan Bohannon was 7-of-15 from long distance at Notre Dame; the 15 attempts tied Justin Jackson for the second most 3-point attempts in a single-game in Iowa history.
- Peter Jok tied a Carver-Hawkeye Arena record against Omaha, making all 12 free throw attempts. The perfect 12-of-12 mark tied Luke Recker (2001 vs. Kansas State), Val Barnes (1992 vs. Ohio State), and Roy Marble (1988 vs. Northern Iowa).
- lowa played in back-to-back overtime games (Michigan and Nebraska) for the first time since Dec. 25 and Dec. 27, 1984.
- lowa surpassed the century mark for the 97th time in program history with a 116-84 win over Savannah State on Nov. 13. The 116 points equal the seventh most points in a game in school history and are the most points by a Big Ten team this season.
- lowa posted school records in 3-pointers made (18) and attempted (43) in its victory over Savannah State on Nov. 13.
- Iowa made all 13 of its free throw attempts at No. 15 Purdue on Dec. 28. The last time a Hawkeye team made all of its free throws (min. 10 attempts) was at Virginia (15-of-15) in the NIT quarterfinals on March 27, 2013.
- Isaiah Moss was named Big Ten Freshman of the Week on Dec. 12. It marked the first time a rookie Hawkeye was honored by the conference office since Nicholas Baer on Dec. 21, 2015.
- Peter Jok joined Reggie Evans (twice) and Aaron Fuller as the only Hawkeyes to post 30+ points and 10+ rebounds in a single game the last 20 years. Jok totaled 30 points and 11 rebounds against Seton Hall (Nov. 17). His efforts earned the team captain Big Ten Player of the Week honors on Nov. 21.
- Peter Jok scored 27 points in Iowa's opener versus Kennesaw State. The 27 points are the most by a Hawkeye in a season opener since Adam Haluska poured in 29 against The Citadel in 2006.
- Freshman Tyler Cook (10) joined Aaron White as the only two players to grab 10 or more rebounds in their first game as a Hawkeye in the past 20 years.
- The 183 points in the Iowa-Nebraska double overtime game on Jan. 5 are the most points scored in the 28-game series history.
- Iowa athletic teams swept Iowa State in four competitions Dec. 7-10 (women's basketball, men's basketball, women's swimming, and wrestling). The Hawkeyes lead the Iowa Corn Cy-Hawk Series, 14-7. With only three athletic events remaining, Iowa has clinched the series for 2016-17.
- lowa has won 44 of its last 47 nonconference home games, dating back to 2012.
- The Hawkeyes won 22 games, tied for third in the Big Ten, and won an NCAA Tournament game each of the last two seasons.
- Iowa has competed in postseason play the last five years (NCAA 2014-16; NIT 2012-13).
- lowa has won 20 or more games in four straight seasons its longest streak in 15 years.





HAWKEYES IN OVERTIME

The Hawkeyes have played four overtime games this season (Michigan, Nebraska, Minnesota, Indiana), two of which were in double overtime (Nebraska, Minnesota); it marks the first time since the 2013-14 season (Xavier, Villanova, Michigan State, and Tennessee)

lowa is 2-2 in overtime games, winning two in a season for the first time since the 2008-09 season.

IOWA'S 2016-17 STATISTICAL COMPARISONS

	All Games	Big Ten	Home Games	Away Games	lowa Wins	lowa Losses
Record	15-13	7-8	13-4	2-9	15-0	0-13
Points	80.5	76.9	85.9	72.1	86.6	73.5
Opp. Pts	78.0	79.8	75.6	81.8	70.1	87.2
FG%	.447	.429	.470	.411	.492	.396
FG Def.	.438	.462	.421	.466	.390	.496
3-PT%	.353	.335	.373	.321	.390	.314
3-pt. Def.	.356	.364	.338	.385	.310	.413
FT%	.699	.707	.691	.716	.683	.720
REB	38.8	37.1	40.2	36.5	40.1	37.3
AST	17.4	16.9	18.4	15.8	19.3	15.1
TO	13.8	13.7	13.5	14.1	12.9	14.7
STL	7.5	8.0	7.6	7.2	7.7	7.2
BLK	4.1	4.0	4.7	3.1	4.5	3.5

HAWKEYES SWEPT BIG TEN WEEKLY HONORS

Peter Jok and Isaiah Moss were named Big Ten Player of the Week and Freshman of the Week, respectively, on Dec. 12. It marked the first time Iowa swept the weekly men's basketball accolades (weekly freshman honors began in 2010).

Jok collected the third Big Ten weekly honor of his career and second this season. Jok helped lead the Hawkeyes to a pair of victories over Stetson (95-68) and No. 25 Iowa State (78-64). He averaged a team-best 19 points, 8.5 rebounds, and five assists in the two contests.

In Iowa's upset over 25th-ranked Iowa State, Jok lead all scorers and rebounders with 23 points and nine rebounds. Against Stetson, the team captain flirted with a triple-double recording 15 points, eight rebounds, and dishing out a career-high seven assists without committing a turnover.

Moss (6-5, 205 pounds) earned his first conference weekly recognition after averaging 17.5 points and five rebounds in Iowa's two victories. The native of Chicago scored nine of his 14 points in the second half to help lowa upend the 25th-ranked Cyclones.

Moss tallied personal bests in scoring (21), steals (2), and rebounds (6) in the Hawkeyes' triumph over Stetson. The shooting guard shot at a 50 percent clip from 3-point range in the two games (6-of-12), including going 5-of-8 (62.5 percent) from long distance against the Hatters.

IOWA HISTORY

Iowa has played 2,734 games since beginning basketball in 1902. lowa's overall record is 1,608-1,126 (.588). lowa's 1,608 wins are 39th most among Division I programs. That includes a 1,028-359 (.741) record in home games, a 576-764 (.430) record in contests away from Iowa City, a 759-765 (.498) mark in Big Ten games and a 433-133 (.765) record in Carver-Hawkeye Arena.

IOWA VS. RANKED TEAMS

Saturday will be Iowa's sixth game against a nationally ranked opponents this season. The Hawkeyes are 2-3 against ranked opponents in 2016-17.

Below are Iowa's most recent results versus nationally-ranked opponents:

At Home:	84-76 loss to 25th-ranked Maryland, 1/19/17 83-78 win over 17th-ranked Purdue, 1/12/17 78-64 win over 25th-ranked lowa State, 12/8/16 83-71 win over 22nd-ranked Purdue, 1/24/16 83-70 win over 1st-ranked Michigan State, 12/29/15
On the Road:	89-67 loss to 15th-ranked Purdue, 12/28/16 83-82 loss to 2nd-ranked Iowa State, 12/10/15 76-59 win over 4th-ranked Michigan State, 1/14/16 70-63 win over 14th-ranked Purdue, 1/2/16
Neutral Court:	74-41 loss to 6th-ranked Virginia, 11/25/16 87-68 loss to 6th-ranked Villanova, 3/20/16 68-62 loss to 17th-ranked Notre Dame, 11/27/15 84-61 win over 20th-ranked Wichita State, 11/29/15

RECENT BIG TEN SUCCESS

Below is a list of conference wins the last three years and four years. The Hawkeyes rank high in both breakdowns.

Last	t 3 Years (2015-17)	Last	t 4 Years (2014-17)
1.	Wisconsin39	1.	Wisconsin 51
2.	Purdue36	2.	Michigan State 46
	Maryland 36	3.	Purdue 41
4.	Michigan State 34		Michigan 41
5.	IOWA31	5.	IOWA 40
6.	Indiana29	6.	Ohio State 38
7.	Ohio State 28	7.	Indiana36
8.	Michigan26	8.	Northwstern 29
9.	Northwestern 23	9.	Nebraska 28
10.	Illinois20	10.	Illinois 27
11.	Penn State 17	11.	Minnesota 25
	Nebraska17	12.	Penn State 23
	Minnesota17		
14.	Rutgers5		

COACHING EXPERIENCE

Fran McCaffery has the most experienced coaching staffs in the country. The Iowa men's basketball staff has 57 years of combined collegiate head coaching experience and more than 125 years of collegiate coaching under their belts. Listed below are the number of years of head coaching experience on the Iowa staff.

Coach	Years
Fran McCaffery	20 years
Kirk Speraw's	20 years
Sherman Dillard	10 years
Andrew Francis	2 years
Al Seibert	5 years

BAER NOMINATED FOR GOOD WORKS TEAM

Nicholas Baer is a nominee for the 2017 Allstate NABC Good Works Team.

This prestigious community service award recognizes a distinguished group of student-athletes who have demonstrated a commitment to enriching the lives of others and contributing to the greater good in their communities.

College sports information directors and basketball coaches across the country nominated players who exhibit exceptional leadership skills and an unwavering commitment to volunteerism.

IOWA HEADSHOTS AVAILABLE ONLINE

Up-to-date head shots of all lowa players and coaches are available on the internet at pics.hawkeyesports.com.







51 NICHOLAS BAER |

RS-Sophomore • Forward • 6-7 • 205 Bettendorf, Iowa • Bettendorf HS



POINTS

SEASON: 12, 2x, LAST AT ILLINOIS (1/25/17) CAREER: 19 vs. TENNESSEE TECH (12/22/15)

SEASON: 12 AT NOTRE DAME (11/29/16) CAREER: 12 AT NOTRE DAME (11/29/16)

SEASON: 6 VS. SAVANNAH STATE (11/13/16) CAREER: 6 VS. SAVANNAH STATE (11/13/16)

SEASON: 6 AT NEBRASKA (1/5/17) CAREER: 6, 2x, LAST AT NEBRASKA (1/5/17)

SEASON: 4 AT RUTGERS (1/31/17) CAREER: 4 AT RUTGERS (1/31/17)

SEASON: 35 VS. INDIANA (2/21/17) CAREER: 35 VS. INDIANA (2/21/17)

FIELD GOALS MADE

SEASON: 5 vs. NORTHERN IOWA (12/17/16) CAREER: 8 vs. TENNESSEE TECH (12/22/15)

FIELD GOALS ATTEMPTED

SEASON: 11 vs. Northern Iowa (12/17/16) CAREER: 13 VS. VILLANOVA (3/20/16)

3-POINT FIELD GOALS MADE

SEASON: 3, 3x, LAST AT MICH. St. (2/11/17) CAREER: 4 VS. UMKC (12/5/15)

3-POINT FIELD GOALS ATTEMPTED

SEASON: 7, 2x, LAST VS. ILLINOIS (2/18/17) CAREER: 7, 2x, LAST VS. ILLINOIS (2/18/17)

FREE THROWS MADE

SEASON: 6 VS. IOWA STATE (12/8/16) CAREER: 6 VS. IOWA STATE (12/8/16)

FREE THROWS ATTEMPTED

SEASON: 7 VS. IOWA STATE (12/8/16) CAREER: 7 vs. IOWA STATE (12/8/16)

2016-17 GAME-BY-GAME STATS

				Tota	ıl	3-Point	ers	Free th	rows		Rebou	nds								
Opponent	Date	gs	min	fg-fga	pct	3fg-fga	pct	ft-fta	pct	off	def	tot	avg	pf	а	t/o	blk	stl	pts	avg
KENNESAW STATE	11/11/16	*	26	2-6	.333	2-4	.500	4-4	1.000	0	3	3	3.0	3	2	0	0	0	10	10.0
SAVANNAH STATE	11/13/16	*	15	3-6	.500	3-5	.600	0-0	.000	1	1	2	2.5	2	6	0	2	2	9	9.5
SETON HALL	11/17/16	*	29	2-5	.400	1-3	.333	1-2	.500	2	4	6	3.7	3	2	1	3	3	6	8.3
UT RIO GRANDE VALLEY	11/20/16	*	22	3-6	.500	0-3	.000	2-3	.667	2	5	7	4.5	1	3	1	0	3	8	8.3
vs Virginia	11/25/16	*	16	1-1	1.000	0-0	.000	2-2	1.000	4	2	6	4.8	3	1	1	0	0	4	7.4
vs Memphis	11/26/16	*	16	2-3	.667	1-2	.500	0-0	.000	0	1	1	4.2	5	1	0	0	0	5	7.0
at Notre Dame	11/29/16	*	27	3-10	.300	1-4	.250	1-2	.500	6	6	12	5.3	2	1	0	0	3	8	7.1
OMAHA	12/03/16	*	25	1-6	.167	1-5	.200	1-3	.333	4	1	5	5.3	4	3	2	4	1	4	6.8
STETSON	12/05/16		20	2-5	.400	0-1	.000	3-4	.750	2	3	5	5.2	1	2	0	0	1	7	6.8
IOWA STATE	12/08/16		17	2-4	.500	0-2	.000	6-7	.857	2	6	8	5.5	4	0	0	1	2	10	7.1
vs Northern Iowa	12/17/16		28	5-11	.455	1-7	.143	0-0	.000	4	7	11	6.0	1	3	2	2	1	11	7.5
NORTH DAKOTA	12/20/16		22	3-6	.500	2-3	.667	0-0	.000	2	5	7	6.1	3	1	2	2	3	8	7.5
DELAWARE STATE	12/22/16		9	0-1	.000	0-0	.000	0-0	.000	0	4	4	5.9	3	0	1	1	0	0	6.9
at Purdue	12/28/16		27	3-6	.500	0-1	.000	1-1	1.000	2	5	7	6.0	1	2	1	0	1	7	6.9
MICHIGAN	01/01/17		27	4-6	.667	3-4	.750	1-4	.250	3	2	5	5.9	1	1	1	1	1	12	7.3
at Nebraska	01/05/17		34	2-4	.500	1-3	.333	0-0	.000	2	9	11	6.3	4	2	2	6	0	5	7.1
RUTGERS	01/08/17		25	2-4	.500	1-2	.500	0-0	.000	3	2	5	6.2	2	1	2	0	3	5	7.0
PURDUE	01/12/17		19	1-2	.500	0-1	.000	2-4	.500	1	9	10	6.4	3	2	0	1	2	4	6.8
at Northwestern	01/15/17		18	1-4	.250	1-2	.500	0-0	.000	1	1	2	6.2	3	0	1	0	1	3	6.6
MARYLAND	01/19/17		30	3-6	.500	1-3	.333	0-1	.000	3	2	5	6.1	0	4	0	2	2	7	6.7
at Illinois	01/25/17		30	5-10	.500	2-6	.333	0-0	.000	3	4	7	6.1	2	0	1	2	0	12	6.9
OHIO STATE	01/28/17	*	26	3-9	.333	0-3	.000	0-0	.000	2	6	8	6.2	0	3	0	3	0	6	6.9
at Rutgers	01/31/17	*	25	1-6	.167	1-4	.250	0-0	.000	1	4	5	6.2	2	5	0	2	4	3	6.7
NEBRASKA	02/05/17		24	3-7	.429	1-3	.333	0-0	.000	2	4	6	6.2	2	2	1	3	1	7	6.7
at Minnesota	02/08/17		30	1-6	.167	0-4	.000	0-1	.000	1	2	3	6.0	1	2	1	2	2	2	6.5
at Michigan State	02/11/17		22	3-6	.500	3-5	.600	0-0	.000	1	3	4	6.0	4	1	2	0	1	9	6.6
ILLINOIS	02/18/17		24	3-10	.300	2-7	.286	0-0	.000	2	5	7	6.0	4	2	1	0	1	8	6.7
INDIANA	02/21/17		35	4-7	.571	2-4	.500	0-1	.000	4	3	7	6.0	2	3	1	2	0	10	6.8
Totals		10	668	68-163	.417	30-91	.330	24-39	.615	60	109	169	6.0	66	55	24	39	38	190	6.8

- Only Big Ten reserve with 190+ points, 160+ rebounds, 35+ blocked shots, and 35+ steals this season
- One of only 2 Division I players this year with 35+ blocks, 35+ steals, 30 3-pointers (Colorado Derrick White)
- Totaled 18 assists to only six turnovers over the last seven games
- Made 2+ 3-pointers in each of Iowa's last three games (Michigan State, Illinois, Indiana)
- Tied for fourth in the Big Ten in steals (1.4), eighth in blocked shots (1.4), and is tied for 14th in rebounding (6.0)
- Has made at least one 3-pointer in 19-of-28 games this season
- Led squad with 6 rebounds and 3 blocks to go along with 7 points in home victory over Nebraska (Feb. 5)
- Matched a personal best with six blocks to go along with a team-best 11 rebounds at Nebraska (Jan. 5)
- Tallied a season-best 12 points in win over Michigan on New Year's Day
- Posted first career double-double versus Northern Iowa (11 points, 11 rebounds) on Dec. 17
- Grabbed 12 rebounds at Notre Dame; the 12 boards are the most by a Hawkeye in a game this year
- Recorded a career-best six assists to go along with 9 points, 2 blocks, 2 steals, and 2 boards vs. Savannah State
- Non-scholarship athlete his first two years on campus before earning a scholarship after the 2015-16 season
- Represented Iowa on USA East Coast All-Stars overseas in August; averaged 8.8 pts and 8.3 rbs in four games

	Season	Career
Scored 10+ Points:	6	11
Scored 15+ Points:	0	2
Scored 20+ Points:	0	0
Had 5+ Assists:	2	2
Had 3+ Blocks:	5	6
Had 3+ Steals:	6	6
Made 3+ 3-Pointers:	3	6
Led Team in Scoring:	1	1
Led Team in Rebounding:	11	11
Led Team in Assists:	1	1
Led Team in Steals:	9	9
Led Team in Blocks:	14	20
Double-Double:	1	1



CAREER STATS																
YEAR	G/GS	FG-A	PCT	3-PT	PCT	FT-A	PCT	RB	AVG	PF-FO	AS	то	ВК	ST	PTS	AVG
Fresh.	33/0	61-123	.496	26-66	.394	10-15	.667	85	2.6	49-0	17	17	19	23	158	4.8
Soph.	28/10	68-163	.417	30-91	.330	24-39	.615	169	6.0	66-1	55	24	39	38	190	6.8
TOTALS	61/10	129-286	.451	56-157	.357	34-54	.630	254	4.2	115-1	72	41	58	61	348	5.7



2016-17 GAME-BY-GAME STATS

01/25/17

01/28/17 *

01/31/17 *

02/05/17 *

02/08/17 *

02/11/17 *

02/18/17 *

02/21/17

Freshman • Guard • 6-0 • 182 Marion, Iowa • Linn-Mar HS



POINTS

SEASON: 23 AT NOTRE DAME (11/29/16)

SEASON: 5, 3x, LAST VS. NEBRASKA (2/5/17)

SEASON: 9 VS. PURDUE (1/12/17)

SEASON: 1 AT NEBRAKSA (1/5/17)

STEALS

SEASON: 4, 2x, LAST VS. INDIANA (2/21/17)

SEASON: 45 AT MINNESOTA (2/8/17)

FIELD GOALS MADE

SEASON: 7, 2x, LAST VS. OMAHA (12/3/16)

FIFLD GOALS ATTEMPTED

SEASON: 18 AT NOTRE DAME (11/29/16)

3-POINT FIELD GOALS MADE

SEASON: 7 AT NOTRE DAME (11/29/16)

3-POINT FIELD GOALS ATTEMPTED

SEASON: 15 AT NOTRE DAME (11/29/16)

FREE THROWS MADE

SEASON: 6, 2x, LAST VS. INDIANA (2/21/17)

FREE THROWS ATTEMPTED

SEASON: 8 VS. NORTH DAKOTA (12/20/16)

				Total		3-Point	ers	Free throws		Rebounds		Rebounds		Rebounds								
Opponent	Date	gs	min	fg-fga	pct	3fg-fga	pct	ft-fta	pct	off	def	tot	avg	pf	а	t/o	blk	stl	pts	avg		
KENNESAW STATE	11/11/16		21	2-4	.500	2-4	.500	0-0	.000	0	0	0	0.0	2	2	2	0	0	6	6.0		
SAVANNAH STATE	11/13/16		21	2-8	.250	2-6	.333	0-0	.000	0	2	2	1.0	1	7	1	0	0	6	6.0		
SETON HALL	11/17/16		19	0-2	.000	0-1	.000	3-4	.750	0	3	3	1.7	2	4	3	0	1	3	5.0		
UT RIO GRANDE VALLEY	11/20/16		24	1-7	.143	1-6	.167	2-2	1.000	0	2	2	1.8	0	6	2	0	1	5	5.0		
vs Virginia	11/25/16		23	2-8	.250	2-6	.333	0-0	.000	1	3	4	2.2	1	0	3	0	0	6	5.2		
vs Memphis	11/26/16		24	2-8	.250	1-4	.250	0-0	.000	0	0	0	1.8	3	6	4	0	2	5	5.2		
at Notre Dame	11/29/16	*	32	7-18	.389	7-15	.467	2-2	1.000	1	1	2	1.9	3	7	1	0	0	23	7.7		
OMAHA	12/03/16	*	35	7-14	.500	6-12	.500	0-0	.000	0	3	3	2.0	3	6	4	0	0	20	9.3		
STETSON	12/05/16	*	26	1-9	.111	0-3	.000	0-0	.000	0	1	1	1.9	1	5	2	0	1	2	8.4		
IOWA STATE	12/08/16	*	30	2-8	.250	2-6	.333	2-2	1.000	0	5	5	2.2	1	4	3	0	0	8	8.4		
vs Northern Iowa	12/17/16	*	31	2-7	.286	2-5	.400	0-0	.000	0	4	4	2.4	1	6	2	0	0	6	8.2		
NORTH DAKOTA	12/20/16	*	34	5-9	.556	2-4	.500	6-8	.750	0	3	3	2.4	1	3	3	0	0	18	9.0		
DELAWARE STATE	12/22/16	*	20	2-5	.400	1-2	.500	0-0	.000	0	1	1	2.3	0	5	2	0	1	5	8.7		
at Purdue	12/28/16	*	23	2-8	.250	0-4	.000	2-2	1.000	0	1	1	2.2	0	4	0	0	1	6	8.5		
MICHIGAN	01/01/17	*	31	6-8	.750	3-5	.600	2-2	1.000	1	3	4	2.3	2	6	0	0	0	17	9.1		
at Nebraska	01/05/17	*	40	2-10	.200	2-7	.286	0-0	.000	2	3	5	2.5	1	3	3	1	0	6	8.9		
RUTGERS	01/08/17	*	29	2-5	.400	0-2	.000	4-4	1.000	0	1	1	2.4	2	8	4	0	1	8	8.8		
PURDUE	01/12/17	*	36	4-7	.571	2-3	.667	2-2	1.000	0	1	1	2.3	3	9	1	0	1	12	9.0		
at Northwestern	01/15/17	*	31	2-7	.286	2-6	.333	0-0	.000	0	3	3	2.4	0	2	3	0	0	6	8.8		
MARYLAND	01/19/17	*	38	4-14	.286	3-11	.273	0-0	.000	0	3	3	2.4	2	5	3	0	4	11	9.0		

143

400 0-0

.714

.667

333

.000

.250

.370 36-42

0-0

000

.000

1.000

- One of four Big Ten freshmen to ever amass 100+ assists and 60+ 3-pointers in a season (Daniel Horton, Melo Trimble, D'Angelo Russell)
- One of two freshmen nationally with 125+ assists and 60+ 3-pointers (UCLA's Lonzo Ball)
- Iowa's freshman single-season 3-pt field goals (60) record holder, besting Matt Gatens' 52 set in 2009
- His 126 assists are third most by a Hawkeye freshman in a single-season

1-9

4-10

6-9

4-7

5-11

0-8

81-231

29

33

18

27

111 1-7

400 4-10

.667 5-7

.571 4-6

455 2-6

.000

.500

.200

0-6

.351 60-162

- Leads team and ranks fifth in the Big Ten in assists (4.5) and is tied for eighth in 3-pointers made (2.1)
- Big Ten Freshman of the Week (Feb. 6) averaging 16 points, 3 assists, 2.5 rebounds, and 1 steal in 2 games
- Posted 17 points, six assists, and no turnovers in Iowa's win over Michigan on New Year's Day
- Made 13 3-pointers in his first two starts (7 at Notre Dame and 6 vs. Omaha)
- Personal bests in scoring (23), 3-pointers (7), and assists (7) while only turning the ball over once at Notre Dame
- Went 7-of-15 from long distance at Notre Dame; the 15 attempts ties for second most in a game in Iowa history
- Three older brothers all played college basketball: Jason (Wisconsin); Zach (Air Force & Wisconsin); Matt (UNI)
- Father was a quarterback at Iowa under legendary head coach Hayden Fry

PRODUCTION TRACKER

at Illinois

at Rutgers

ILLINOIS

INDIANA

Totals

NEBRASKA

at Minnesota

at Michigan State

OHIO STATE

	Season	Career
Scored 10+ Points:	11	11
Scored 15+ Points:	6	6
Scored 20+ Points:	2	2
Had 5+ Assists:	13	13
Had 3+ Blocks:	0	0
Had 3+ Steals:	2	2
Made 3+ 3-Pointers:	8	8
Led Team in Scoring:	4	4
Led Team in Rebounding:	0	0
Led Team in Assists:	18	18
Led Team in Steals:	7	7
Led Team in Blocks:	0	0
Double-Double:	0	0



2.3

24

2.3 0 4 0

2.4 3 8

2.4 2 1

4 2 0

0

1 0 1

64 2.3 43 126 59 2 26 258 9.2

CAREE	R STATS															
YEAR	G/GS	FG-A	PCT	3-PT	PCT	FT-A	PCT	RB	AVG	PF-FO	AS	то	ВК	ST	PTS	AVG
Eroch	28/22	91 221	251	60 162	270	26.42	957	61	2.2	42 O	126	50	2	26	250	0.2



Freshman • Forward • 6-9 • 253 St. Louis, Missouri • Chaminade Prep



SEASON: 24 VS. SETON HALL (11/17/16)

REBOUNDS

SEASON: 10 vs. KENNESAW STATE (11/11/16)

SEASON: 2, 6x, LAST VS. NEBRASKA (2/5/17)

SEASON: 2 VS. MEMPHIS (11/26/16)

STFALS

SEASON: 3 AT RUTGERS (1/31/17)

SEASON: 33, 2x, LAST VS. PURDUE (1/12/17)

FIELD GOALS MADE

SEASON: 9 VS. SETON HALL (11/17/16)

FIELD GOALS ATTEMPTED

SEASON: 15 VS. SETON HALL (11/17/16)

3-POINT FIELD GOALS MADE

SEASON: 1 VS. SETON HALL (11/17/16)

3-POINT FIFLD GOALS ATTEMPTED

SEASON: 3 vs. SETON HALL (11/17/16)

FREE THROWS MADE

SEASON: 8, 2x, LAST VS. INDIANA (2/21/17)

FREE THROWS ATTEMPTED

SEASON: 12 VS. SETON HALL (11/17/16)

2016-17 GAME-BY-GAME STATS

				Total		3-Pointers Free throws		Rebounds												
Opponent	Date	gs	min	fg-fga	pct	3fg-fga	pct	ft-fta	pct	off	def	tot	avg	pf	а	t/o	blk	stl	pts	avg
KENNESAW STATE	11/11/16	*	21	1-7	.143	0-1	.000	4-4	1.000	5	5	10	10.0	3	1	4	0	0	6	6.0
SAVANNAH STATE	11/13/16	*	15	7-9	.778	0-0	.000	0-1	.000	2	2	4	7.0	2	2	1	0	0	14	10.0
SETON HALL	11/17/16	*	32	9-15	.600	1-3	.333	5-12	.417	1	1	2	5.3	1	1	2	0	1	24	14.7
UT RIO GRANDE VALLEY	11/20/16	*	24	6-9	.667	0-1	.000	3-4	.750	1	2	3	4.8	1	0	4	0	0	15	14.8
vs Virginia	11/25/16	*	29	2-6	.333	0-1	.000	2-5	.400	3	3	6	5.0	1	2	4	1	1	6	13.0
vs Memphis	11/26/16	*	33	6-9	.667	0-0	.000	5-6	.833	3	4	7	5.3	2	2	3	2	1	17	13.7
at Purdue	12/28/16		22	6-10	.600	0-1	.000	0-0	.000	0	2	2	4.9	4	1	1	0	2	12	13.4
MICHIGAN	01/01/17	*	31	5-12	.417	0-0	.000	1-3	.333	3	5	8	5.3	1	0	1	0	0	11	13.1
at Nebraska	01/05/17	*	26	6-8	.750	0-0	.000	2-3	.667	3	4	7	5.4	4	0	2	0	2	14	13.2
RUTGERS	01/08/17	*	21	1-6	.167	0-0	.000	2-4	.500	0	2	2	5.1	1	0	1	1	1	4	12.3
PURDUE	01/12/17	*	33	7-10	.700	0-0	.000	2-5	.400	3	3	6	5.2	2	2	2	0	1	16	12.6
at Northwestern	01/15/17	*	29	3-8	.375	0-0	.000	8-9	.889	0	5	5	5.2	2	1	2	0	1	14	12.8
MARYLAND	01/19/17	*	20	1-6	.167	0-0	.000	6-8	.750	6	1	7	5.3	3	1	4	0	0	8	12.4
at Illinois	01/25/17	*	17	2-6	.333	0-0	.000	1-2	.500	2	1	3	5.1	1	1	4	0	0	5	11.9
OHIO STATE	01/28/17	*	16	5-9	.556	1-1	1.000	2-5	.400	1	0	1	4.9	3	0	2	0	0	13	11.9
at Rutgers	01/31/17	*	21	4-8	.500	0-0	.000	2-3	.667	0	5	5	4.9	4	2	3	0	3	10	11.8
NEBRASKA	02/05/17	*	17	6-10	.600	0-0	.000	1-3	.333	2	1	3	4.8	4	2	1	0	0	13	11.9
at Minnesota	02/08/17	*	21	2-5	.400	0-0	.000	1-3	.333	0	3	3	4.7	3	1	1	0	1	5	11.5
at Michigan State	02/11/17	*	24	5-9	.556	0-0	.000	3-4	.750	3	0	3	4.6	1	0	1	1	0	13	11.6
ILLINOIS	02/18/17	*	24	5-7	.714	0-0	.000	4-5	.800	0	3	3	4.5	4	0	3	0	0	14	11.7
INDIANA	02/21/17	*	31	3-11	.273	0-0	.000	8-11	.727	2	3	5	4.5	2	1	2	1	1	14	11.8
Totals	· · · · ·	20	507	92-180	.511	2-8	.250	62-100	.620	40	55	95	4.5	49	20	48	6	15	248	11.8

- Missed seven games after fracturing right index finger in practice at the Emerald Coast Classic (Nov. 24)
- Netted double figures in six of lowa's last seven games, including the last three contests
- Ranks second on the team in scoring (11.8 ppg) and is fourth in rebounding (4.5)
- Tied a personal best with eight free throws made (8-of-11) in Iowa's win over Indiana on Tuesday
- Totaled 10 points, five rebounds, two assists, and a personal best three steals in win at Rutgers (Jan. 31)
- Netted 10 of his 13 points in the second half in Iowa's win over Ohio State (Jan. 28)
- Returned to action at #15 Purdue on Dec. 28, scoring 12 points and collecting a personal-best two steals
- His 16 points against #17/19 Purdue on Jan. 12 are the most by the Hawkeye freshman since scoring 17 versus Memphis on Nov. 26; also matched personal bests in assists (2) in home win over #17/19 Purdue
- Posted 14 points, seven rebounds and matched a personal best with two steals at Nebraska on Jan. 5
- Became only second player in 20 years to grab 10+ rebounds in Hawkeye debut (Aaron White, 2011)
- Netted a personal-best 24 points, which includes making his first collegiate 3-pointer, versus Seton Hall
- Ranked as the No. 38 player in the 2016 class, according to ESPN
- Played on the same high school team as Duke freshman Jayson Tatum

	Season	Career
Scored 10+ Points:	15	15
Scored 15+ Points:	4	4
Scored 20+ Points:	1	1
Had 5+ Assists:	0	0
Had 3+ Blocks:	0	0
Had 3+ Steals:	1	1
Made 3+ 3-Pointers:	0	0
Led Team in Scoring:	2	2
Led Team in Rebounding:	6	6
Led Team in Assists:	1	1
Led Team in Steals:	2	2
Led Team in Blocks:	3	3
Double-Double:	0	0



CAREER	SWATE															
YEAR	G/GS	FG-A	PCT	3-PT	PCT	FT-A	PCT	RB	AVG	PF-FO	AS	то	ВК	ST	PTS	AVG
Fresh.	21/20	92-180	.511	2-8	.250	62-100	.607	95	4.5	49-0	20	48	6	15	248	11.8





MAISHE DAILEY

Freshman • Guard • 6-6 • 183 Beachwood, Ohio • Beachwood HS



2016-17 GAME-BY-GAME STATS

				Tota	al	3-Point	ters	Free th	rows		Rebou	nds								
Opponent	Date	gs	min	fg-fga	pct	3fg-fga	pct	ft-fta	pct	off	def	tot	avg	pf	а	t/o	blk	stl	pts	avg
SAVANNAH STATE	11/13/16		13	2-3	.667	2-3	.667	0-2	.000	1	2	3	3.0	2	0	2	1	2	6	6.0
UT RIO GRANDE VALLEY	11/20/16		11	1-4	.250	0-1	.000	0-0	.000	0	3	3	3.0	0	1	0	0	1	2	4.0
vs Virginia	11/25/16		2	0-0	.000	0-0	.000	0-0	.000	0	1	1	2.3	0	0	0	0	0	0	2.7
OMAHA	12/03/16		4	0-0	.000	0-0	.000	0-0	.000	0	0	0	1.8	0	0	0	0	0	0	2.0
STETSON	12/05/16		11	2-3	.667	0-0	.000	1-2	.500	1	3	4	2.2	1	0	0	0	0	5	2.6
vs Northern Iowa	12/17/16		4	0-0	.000	0-0	.000	0-0	.000	0	0	0	1.8	0	0	0	0	0	0	2.2
DELAWARE STATE	12/22/16		21	3-8	.375	2-7	.286	0-0	.000	1	6	7	2.6	0	2	1	0	0	8	3.0
at Purdue	12/28/16		7	1-1	1.000	0-0	.000	0-0	.000	0	0	0	2.3	0	0	0	0	0	2	2.9
at Illinois	01/25/17		6	1-2	.500	0-1	.000	0-0	.000	0	1	1	2.1	0	1	0	0	0	2	2.8
at Rutgers	01/31/17		10	0-1	.000	0-0	.000	2-2	1.000	0	0	0	1.9	2	1	1	0	1	2	2.7
at Minnesota	02/08/17		1	0-0	.000	0-0	.000	0-0	.000	0	0	0	1.7	1	0	1	0	0	0	2.5
Totals		0	90	10-22	.455	4-12	.333	3-6	.500	3	16	19	1.7	6	5	5	1	4	27	2.5

SEASON: 8 vs. DELAWARE STATE (12/22/16)

SEASON: 7 VS. DELAWARE STATE (12/22/16)

SEASON: 2 VS. DELAWARE STATE (12/22/16)

SEASON: 1 VS. SAVANNAH STATE (11/13/16)

STEALS

SEASON: 2 VS. SAVANNAH STATE (11/13/16)

SEASON: 21 vs. DELAWARE STATE (12/22/16)

FIELD GOALS MADE

SEASON: 3 vs. DELAWARE STATE (12/22/16)

FIELD GOALS ATTEMPTED

SEASON: 8 vs. DELAWARE STATE (12/22/16)

3-POINT FIELD GOALS MADE

SEASON: 2, 2x, LAST VS. DEL. STATE (12/22/16)

3-POINT FIELD GOALS ATTEMPTED

SEASON: 7 VS. DELAWARE STATE (12/22/16)

FREE THROWS MADE

SEASON: 2 AT RUTGERS (1/31/17)

FREE THROWS ATTEMPTED

SEASON: 2, 3x, LAST AT RUTGERS (1/31/17)

- Seen action in 11 games
- Scored two points in two of Iowa's last three road games (Illinois and Rutgers)
- Posted personal bests in points (8), rebounds (7), assists (2), 3-pointers made (2), and minutes (21) in Iowa's last game against Delaware State on Dec. 22
- His seven rebounds against the Hornets on Dec. 22 were a team best along with teammate Dom Uhl
- Played in first collegiate game vs. Savannah State, registering 6 points, 3 rebounds, 2 steals, and 1 blocked shot
- Grabbed four rebounds and netted five points in Iowa's win over Stetson

	Season	Career
Scored 10+ Points:	0	0
Scored 15+ Points:	0	0
Scored 20+ Points:	0	0
Had 5+ Assists:	0	0
Had 3+ Blocks:	0	0
Had 3+ Steals:	0	0
Made 3+ 3-Pointers:	0	0
Led Team in Scoring:	0	0
Led Team in Rebounding:	1	1
Led Team in Assists:	0	0
Led Team in Steals:	1	1
Led Team in Blocks:	0	0
Double-Double:	0	0



CAREE	R STATS															
YEAR	G/GS	FG-A	PCT	3-PT	PCT	FT-A	PCT	RB	AVG	PF-FO	AS	то	вк	ST	PTS	AVG
Fresh.	11/0	10-22	.455	4-12	.333	3-6	.500	19	1.7	6-0	5	5	1	4	27	2.5







POINTS

SEASON: 23 VS. SAVANNAH STATE (11/13/16) CAREER: 23 VS. SAVANNAH STATE (11/13/16)

SEASON: 4 VS. OHIO STATE (1/28/17) CAREER: 4 vs. OHIO STATE (1/28/17)

SEASON: 5, 2x, LAST VS. NEBRASKA (2/5/17) CAREER: 5, 2x, LAST VS. NEBRASKA (2/5/17)

BLOCKS

SEASON: - - -CAREER: ---

STEALS

SEASON: 2 AT MINNESOTA (2/8/17) CAREER: 2 AT MINNESOTA (2/8/17)

SEASON: 26 AT MINNESOTA (2/8/17) CAREER: 26 AT MINNESOTA (2/8/17)

FIELD GOALS MADE

SEASON: 7 VS. SAVANNAH STATE (11/13/16) CAREER: 7, 2x, LAST VS. SAVANNAH ST (11/13/16)

FIELD GOALS ATTEMPTED

SEASON: 9 VS. OHIO STATE (1/28/17) CAREER: 9 vs. OHIO STATE (1/28/17)

3-POINT FIELD GOALS MADE

SEASON: 5 VS. OHIO STATE (1/28/17) CAREER: 5 VS. OHIO STATE (1/28/17)

3-POINT FIELD GOALS ATTEMPTED

SEASON: 7 VS. OHIO STATE (1/28/17) SEASON: 7 vs. OHIO STATE (1/28/17)

FREE THROWS MADE

SEASON: 5 VS. SAVANNAH STATE (11/13/16) CAREER: 5, 2x, LAST VS. SAVANNAH ST (11/13/16)

FREE THROWS ATTEMPTED

SEASON: 5 vs. SAVANNAH STATE (11/13/16) CAREER: 6 vs. COPPIN STATE (11/15/15)

2016-17 GAME-BY-GAME STATS

				Tota	al	3-Poin	iters	Free th	rows		Rebou	nds								
Opponent	Date	gs	min	fg-fga	pct	3fg-fga	pct	ft-fta	pct	off	def	tot	avg	pf	а	t/o	blk	stl	pts	avg
KENNESAW STATE	11/11/16		15	0-1	.000	0-1	.000	0-0	.000	0	1	1	1.0	3	0	0	0	0	0	0.0
SAVANNAH STATE	11/13/16		17	7-9	.778	4-6	.667	5-5	1.000	0	1	1	1.0	1	1	1	0	0	23	11.5
SETON HALL	11/17/16		5	1-1	1.000	1-1	1.000	0-0	.000	0	0	0	0.7	3	0	1	0	0	3	8.7
UT RIO GRANDE VALLEY	11/20/16		19	4-6	.667	2-3	.667	1-1	1.000	0	0	0	0.5	1	1	0	0	1	11	9.3
vs Virginia	11/25/16		8	0-1	.000	0-1	.000	0-0	.000	0	0	0	0.4	2	0	0	0	0	0	7.4
vs Memphis	11/26/16		16	1-1	1.000	1-1	1.000	0-0	.000	0	3	3	0.8	0	1	0	0	0	3	6.7
at Notre Dame	11/29/16		19	2-3	.667	1-2	.500	0-0	.000	0	0	0	0.7	1	0	0	0	1	5	6.4
OMAHA	12/03/16		19	1-4	.250	1-2	.500	0-0	.000	1	0	1	0.8	1	1	0	0	0	3	6.0
STETSON	12/05/16		12	1-4	.250	0-2	.000	0-0	.000	0	1	1	0.8	1	0	0	0	0	2	5.6
IOWA STATE	12/08/16		12	1-1	1.000	1-1	1.000	0-0	.000	0	2	2	0.9	0	1	0	0	0	3	5.3
vs Northern Iowa	12/17/16		11	0-0	.000	0-0	.000	2-2	1.000	0	0	0	0.8	1	0	2	0	1	2	5.0
NORTH DAKOTA	12/20/16		18	4-5	.800	0-0	.000	2-2	1.000	0	1	1	0.8	1	1	0	0	0	10	5.4
DELAWARE STATE	12/22/16		18	2-3	.667	2-2	1.000	2-2	1.000	0	1	1	0.8	2	0	1	0	0	8	5.6
at Purdue	12/28/16		17	3-4	.750	3-3	1.000	2-2	1.000	0	1	1	0.9	2	2	1	0	0	11	6.0
MICHIGAN	01/01/17		15	2-4	.500	0-1	.000	2-2	1.000	0	1	1	0.9	1	0	0	0	0	6	6.0
at Nebraska	01/05/17		17	0-3	.000	0-2	.000	0-0	.000	0	2	2	0.9	0	2	1	0	1	0	5.6
RUTGERS	01/08/17		8	0-1	.000	0-1	.000	0-0	.000	0	2	2	1.0	0	1	0	0	0	0	5.3
PURDUE	01/12/17		5	0-1	.000	0-1	.000	0-0	.000	0	0	0	0.9	0	0	0	0	0	0	5.0
at Northwestern	01/15/17		19	0-4	.000	0-3	.000	2-2	1.000	0	0	0	0.9	1	2	0	0	1	2	4.8
MARYLAND	01/19/17		12	1-3	.333	1-1	1.000	0-0	.000	1	0	1	0.9	0	0	0	0	0	3	4.8
at Illinois	01/25/17		8	0-0	.000	0-0	.000	0-0	.000	0	1	1	0.9	1	2	0	0	0	0	4.5
OHIO STATE	01/28/17		25	6-9	.667	5-7	.714	0-0	.000	0	4	4	1.0	0	3	0	0	1	17	5.1
at Rutgers	01/31/17		24	2-4	.500	2-3	.667	0-0	.000	2	0	2	1.1	1	5	0	0	0	6	5.1
NEBRASKA	02/05/17		25	4-6	.667	3-4	.750	0-0	.000	0	1	1	1.1	0	5	0	0	1	11	5.4
at Minnesota	02/08/17		26	2-6	.333	1-2	.500	0-0	.000	2	2	4	1.2	1	2	2	0	2	5	5.4
at Michigan State	02/11/17		10	0-2	.000	0-1	.000	0-0	.000	0	0	0	1.2	0	0	0	0	1	0	5.2
ILLINOIS	02/18/17		13	1-4	.250	0-2	.000	0-0	.000	0	0	0	1.1	1	0	1	0	0	2	5.0
INDIANA	02/21/17		14	1-4	.250	1-4	.250	0-0	.000	0	2	2	1.1	1	1	1	0	0	3	5.0
Totals		0	427	46-94	.489	29-57	.509	18-18	1.000	6	26	32	1.1	26	31	11	0	10	139	5.0

- Netted double figures five times this season after reaching double digits just once a year ago
- Ranks first in the Big Ten and tenth nationally in 3-point accuracy (.509, 29-of-57)
- Made at least one triple 15 times this year, including making six straight treys between Dec. 8-Dec. 28
- Made all 18 of his free throw attempts this season
- Made 13-of-24 (.542) from 3-point territory and dished out 18 assists and committed only four turnovers over a span of the last nine games
- Posted career bests in rebounds (4), 3-pointers made (5), steals (1), minutes (25), and field goals attempted in win over Ohio State
- Scored eight points, making both 3-point attempts and both free throw attempts in win over Delaware State
- Netted 21 of his career-high 23 points in the first half against Savannah State; was 7-of-9 from the field, including 4-of-6 from 3-point range, and 5-of-5 from the foul line
- Scored 20+ points twice in his career (Coppin State in 2015 and Savannah State in 2016)

	Season	Career
Scored 10+ Points:	6	7
Scored 15+ Points:	2	3
Scored 20+ Points:	1	2
Had 5+ Assists:	2	2
Had 3+ Blocks:	0	0
Had 3+ Steals:	0	0
Made 3+ 3-Pointers:	4	5
Led Team in Scoring:	2	3
Led Team in Rebounding:	0	0
Led Team in Assists:	2	2
Led Team in Steals:	3	3
Led Team in Blocks:	0	0
Double-Double:	0	0



CAREER	STATE															
YEAR	G/GS	FG-A	PCT	3-PT	PCT	FT-A	PCT	RB	AVG	PF-FO	AS	то	ВК	ST	PTS	AVG
Fresh.	7/0	4-8	.500	4-6	.667	1-2	.500	0	0.0	1-0	4	1	0	1	13	1.9
RS-Fresh.	27/0	28-61	.459	12-44	.273	7-10	.700	18	0.7	21-0	12	11	0	5	75	2.9
Soph.	28/0	46-94	.489	29-57	.509	18-18	1.000	32	1.1	26-0	31	11	0	10	139	5.0
TOTALS	62/0	78-163	.479	45-107	.421	26-30	.867	50	0.8	48-0	47	23	0	16	227	3.7











POINTS

SEASON: 42 VS. MEMPHIS (11/26/16) CAREER: 42 VS. MEMPHIS (11/26/16)

REBOUNDS

SEASON: 11, 2x, LAST VS. RUTGERS (1/8/17) CAREER: 11, 2x, LAST VS. RUTGERS (1/8/17)

SEASON: 8 vs. PURDUE (1/12/17) CAREER: 8 VS. PURDUE (1/12/17)

SEASON: 1 vs. Purdue (1/12/17)

CAREER: 1, 9x, LAST VS. PURDUE (1/12/17)

SEASON: 4 VS. MARYLAND (1/19/17) CAREER: 4, 2x, LAST VS. MARYLAND (1/19/17)

MINUTES

SEASON: 41 AT NEBRASKA (1/5/17) CAREER: 41 AT NEBRASKA (1/5/17)

FIELD GOALS MADE

SEASON: 12 AT NEBRASKA (1/5/17) CAREER: 12 AT NEBRASKA (1/5/17)

FIELD GOALS ATTEMPTED

SEASON: 24 AT NEBRASKA (1/5/17) CAREER: 24 AT NEBRASKA (1/5/17)

3-POINT FIELD GOALS MADE

SEASON: 8 VS. MEMPHIS (11/26/16) CAREER: 8 VS. MEMPHIS (11/26/16)

3-POINT FIELD GOALS ATTEMPTED

SEASON: 11, 3x, LAST AT NEBRASKA (1/5/17) CAREER: 11, 4x, LAST AT NEBRASKA (1/5/17)

FREE THROWS MADE

SEASON: 22 VS. INDIANA (2/21/17)* CAREER: 22 VS. INDIANA (2/21/17)

FREE THROWS ATTEMPTED

SEASON: 23 VS. INDIANA (2/21/17)^ CAREER: 23 VS. INDIANA (2/21/17)

- SCHOOL RECORD
- ^ CARVER-HAWKEYE ARENA RECORD

2016-17 GAME-BY-GAME STATS

				Total		3-Poin	ters	Free th	rows		Rebou	nds	- 1							
Opponent	Date	gs	min	fg-fga	pct	3fg-fga	pct	ft-fta	pct	off	def	tot	avg	pf	а	t/o	blk	stl	pts	avg
KENNESAW STATE	11/11/16	*	26	11-19	.579	3-8	.375	2-2	1.000	0	4	4	4.0	1	3	2	0	2	27	27.0
SAVANNAH STATE	11/13/16	*	23	5-15	.333	3-10	.300	0-0	.000	3	3	6	5.0	0	3	1	0	0	13	20.0
SETON HALL	11/17/16	*	36	11-21	.524	2-8	.250	6-6	1.000	2	9	11	7.0	2	4	1	0	2	30	23.3
UT RIO GRANDE VALLEY	11/20/16	*	19	9-13	.692	5-8	.625	4-4	1.000	1	0	1	5.5	1	0	2	0	2	27	24.3
vs Virginia	11/25/16	*	27	5-14	.357	3-8	.375	0-0	.000	0	1	1	4.6	2	2	1	0	0	13	22.0
vs Memphis	11/26/16	*	36	11-16	.688	8-11	.727	12-12	1.000	1	5	6	4.8	1	0	5	0	1	42	25.3
at Notre Dame	11/29/16	*	36	4-20	.200	2-11	.182	5-7	.714	1	5	6	5.0	3	1	2	0	2	15	23.9
OMAHA	12/03/16	*	37	8-21	.381	5-10	.500	12-12	1.000	1	9	10	5.6	3	- 1	3	0	0	33	25.0
STETSON	12/05/16	*	25	4-13	.308	1-7	.143	6-8	.750	1	7	8	5.9	1	7	0	0	0	15	23.9
IOWA STATE	12/08/16	*	35	9-17	.529	4-7	.571	1-2	.500	0	9	9	6.2	3	3	4	0	2	23	23.8
vs Northern Iowa	12/17/16	*	29	9-15	.600	3-3	1.000	0-0	.000	1	7	8	6.4	2	0	1	0	0	21	23.5
NORTH DAKOTA	12/20/16	*	32	4-15	.267	0-3	.000	10-10	1.000	1	7	8	6.5	4	4	1	0	1	18	23.1
DELAWARE STATE	12/22/16	*	15	5-11	.455	3-6	.500	4-4	1.000	0	2	2	6.2	1	1	0	0	3	17	22.6
at Purdue	12/28/16	*	22	4-15	.267	1-7	.143	4-4	1.000	0	6	6	6.1	2	2	3	0	2	13	21.9
MICHIGAN	01/01/17	*	34	9-18	.500	4-7	.571	3-4	.750	1	4	5	6.1	3	3	3	0	0	25	22.1
at Nebraska	01/05/17	*	41	12-24	.500	5-11	.455	5-6	.833	1	5	6	6.1	5	- 1	5	0	0	34	22.9
RUTGERS	01/08/17	*	30	7-18	.389	2-10	.200	2-2	1.000	1	10	11	6.4	2	2	3	0	2	18	22.6
PURDUE	01/12/17	*	35	11-19	.579	4-7	.571	3-4	.750	1	5	6	6.3	2	8	3	1	1	29	22.9
at Northwestern	01/15/17	*	21	2-9	.222	0-4	.000	0-0	.000	1	2	3	6.2	2	0	1	0	0	4	21.9
MARYLAND	01/19/17	*	31	4-12	.333	2-8	.250	4-4	1.000	1	3	4	6.1	2	3	3	0	4	14	21.6
at Illinois	01/25/17	*	32	3-9	.333	1-5	.200	3-3	1.000	2	0	2	5.9	1	1	4	0	0	10	21.0
NEBRASKA	02/05/17	*	30	2-7	.286	0-4	.000	8-8	1.000	0	5	5	5.8	2	5	3	0	0	12	20.6
at Minnesota	02/08/17	*	40	8-20	.400	3-6	.500	9-9	1.000	1	8	9	6.0	4	3	5	1	2	28	20.9
at Michigan State	02/11/17	*	32	2-11	.182	0-5	.000	9-11	.818	1	4	5	5.9	3	8	1	0	2	13	20.6
ILLINOIS	02/18/17	*	33	4-8	.500	2-5	.400	6-7	.857	4	6	10	6.1	2	4	5	0	1	16	20.4
INDIANA	02/21/17	*	38	6-12	.500	1-6	.167	22-23	.957	1	4	5	6.0	2	1	0	0	3	35	21.0
Totals	_	26	795	169-392	.431	67-185	.362	140-152	.921	27	130	157	6.0	56	70	62	2	32	545	21.0

- Poured in a game-high 35 points in Iowa's win over Indiana on Tuesday, bolstered by sinking 22 free throws, breaking Don Nelson's 55-year old school record
- Has had four free throw streaks of 25 or more the last two seasons (28, 27, 26, 25)
- One of ten finalists for both the Jerry West Shooting Guard of the Year Award and Senior CLASS Award
- Scored 30 points or more five times this season, a total that ties for seventh nationally
- Ranks first in the Big Ten in scoring (21.0) and free throw accuracy (.921); second in 3-pointers per game (2.6)
- Ranks 19th nationally in scoring -- fourth among players from Power 5 conferences averaging 21.0 points
- Four double-doubles this season: Seton Hall (30 pts, 11 rbs), Omaha (33 pts, 10 rbs), Rutgers (18 pts, 11 rbs), Illinois (16 points, 10 rebounds)
- Two-time Big Ten Player of the Week as a senior (Nov. 21 and Dec. 12)
- 12-of-12 FT twice this season (Memphis and Omaha); 10-of-10 FT versus North Dakota; 22-of-23 versus Indiana
- Posted career highs in scoring (42), 3-pointers made (8), and FT made (12) vs. Memphis; the 42 points are the most by a Hawkeye player in 40 years and ties Bruce King (1976) for fourth most in a single-game in Iowa history
- One of nine players nationally to post at least 42 points and six rebounds in a game this season

First Hawkeye with five 30-point efforts in a single-season since Adam Haluska (5) in 2006-07

Totaled 30 points and 11 rebounds against Seton Hall joining Reggie Evans (twice) and Aaron Fuller as the only Hawkeyes to post 30+ points and 10+ rebounds in a single-game the last 20 years

	Season	Career
Scored 10+ Points:	25	69
Scored 15+ Points:	18	37
Scored 20+ Points:	12	23
Had 5+ Assists:	4	4
Had 3+ Blocks:	0	0
Had 3+ Steals:	3	10
Made 3+ 3-Pointers:	13	33
Led Team in Scoring:	18	30
Led Team in Rebounding:	7	12
Led Team in Assists:	7	11
Led Team in Steals:	3	20
Led Team in Blocks:	1	3
Double-Double:	4	4



CAREER	STATS															
YEAR	G/GS	FG-A	PCT	3-PT	PCT	FT-A	PCT	RB	AVG	PF-FO	AS	то	ВК	ST	PTS	AVG
Fresh.	27/0	38-95	.400	16-46	.348	27-34	.794	25	0.9	18-0	19	13	3	9	119	4.4
Soph.	34/21	83-232	.358	36-105	.343	37-41	.902	88	2.6	63-1	44	43	4	19	239	7.0
Junior	32/32	167-385	.434	78-192	.406	91-107	.850	106	3.4	74-1	46	45	1	40	503	16.2
Senior	26/26	169-392	.431	67-185	.362	140-152	.921	157	6.0	56-1	70	62	2	32	545	21.0
TOTALS	119/78	461-1116	.413	199-535	.372	296-335	.884	380	3.2	213-3	179	164	10	100	1,417	11.9



23 DALE JONES

Senior • Forward • 6-7 • 227 Waterloo, Iowa • Waterloo West HS • Tyler JC (Texas)



2016-17 GAME-BY-GAME STATS

				Total	1	3-Point	ters	Free th	rows		Rebou	nds								
Opponent	Date	gs	min	fg-fga	pct	3fg-fga	pct	ft-fta	pct	off	def	tot	avg	pf	а	t/o	blk	stl	pts	avg
SETON HALL	11/17/16		2	0-1	.000	0-0	.000	0-0	.000	0	1	1	1.0	1	1	1	0	0	0	0.0
MARYLAND	01/19/17		4	0-2	.000	0-2	.000	0-0	.000	0	2	2	1.5	0	0	0	0	0	0	0.0
at Illinois	01/25/17		0	0-0	.000	0-0	.000	0-0	.000	0	0	0	1.0	0	0	0	0	0	0	0.0
INDIANA	02/21/17		5	0-2	.000	0-2	.000	0-0	.000	0	0	0	0.8	2	0	1	0	0	0	0.0
Totals		0	11	0-5	.000	0-4	.000	0-0	.000	0	3	3	0.8	3	1	2	0	0	0	0.0

POINTS

SEASON: - - -

CAREER: 16 VS. COPPIN STATE (11/15/15)

SEASON: 2 VS. MARYLAND (1/19/17) CAREER: 7 VS. COPPIN STATE (11/15/15)

SEASON: 1 VS. SETON HALL (11/17/16) CAREER: 2 VS. COPPIN STATE (11/15/15)

BLOCKS

SEASON: - - -

CAREER: 1, 2x, LAST VS. DAYTON (11/26/15)

STEALS

SEASON: - - -

CAREER: 1 vs. DAYTON (11/26/15)

SEASON: 5 VS. INDIANA (2/21/17) CAREER: 22 VS. COPPIN STATE (11/15/15)

FIELD GOALS MADE

SEASON: - -

CAREER: 6 VS. COPPIN STATE (11/15/15)

FIELD GOALS ATTEMPTED

SEASON: 2 VS. MARYLAND (1/19/17) CAREER: 9 vs. COPPIN STATE (11/15/15)

3-POINT FIELD GOALS MADE

SEASON: - -

CAREER: 4 VS. COPPIN STATE (11/15/15)

3-POINT FIELD GOALS ATTEMPTED

SEASON: 2 VS. MARYLAND (1/19/17) CAREER: 6 VS. COPPIN STATE (11/15/15)

FREE THROWS MADE

SEASON: ---CAREER: ---

FREE THROWS ATTEMPTED

SEASON: ---CAREER: - - -

- Had two 3-point attempts, playing five minutes in Iowa's win over Indiana on Tuesday
- Suffered a fractured wrist first game played of the season against Seton Hall contest (Nov. 17)
- Returned to action against #25 Maryland (Jan. 19) after missing the last 16 games due to injury
- Had two shot attempts in four minutes of action versus #25 Maryland on Jan. 19
- Played two minutes in his season debut against Seton Hall, registering one assist

Spent first three years of college at Tyler JC in Texas (medical redshirt in 2014)

- Saw action in six games prior to suffering a season-ending knee injury in practice on Dec. 1, 2015

	Season	Career
Scored 10+ Points:	0	1
Scored 15+ Points:	0	1
Scored 20+ Points:	0	0
Had 5+ Assists:	0	0
Had 3+ Blocks:	0	0
Had 3+ Steals:	0	0
Made 3+ 3-Pointers:	0	1
Led Team in Scoring:	0	0
Led Team in Rebounding:	0	0
Led Team in Assists:	0	0
Led Team in Steals:	0	0
Led Team in Blocks:	0	0
Double-Double:	0	0



CAREER	R STATS															
YEAR	G/GS	FG-A	PCT	3-PT	PCT	FT-A	PCT	RB	AVG	PF-FO	AS	то	ВК	ST	PTS	AVG
Junior	6/0	12-30	.400	9-20	.450	0-0	.000	18	3.0	11-0	3	4	2	1	33	5.5
Senior	4/0	0-5	.000	0-4	.000	0-0	.000	3	8.0	3-0	1	2	0	0	0	0.0
TOTALS	10/0	12-35	.343	9-24	.375	0-0	.000	21	2.1	14-0	4	6	2	1	33	3.3







2016-17 GAME-BY-GAME STATS

02/08/17

02/11/17

02/18/17

02/21/17

at Minnesota

ILLINOIS

INDIANA

Totals

at Michigan State



POINTS

SEASON: 14, 2x, LAST VS. OHIO STATE (1/28/17)

SEASON: 7 VS. OHIO STATE (1/28/17)

SEASON: 2, 2x, LAST VS. OHIO STATE (1/28/17)

BLOCKS

SEASON: 3, 2x, LAST VS. INDIANA (2/21/17)

SEASON: 1, 2x, LAST AT NOTRE DAME (11/29/16)

MINUTES

SEASON: 22 AT NORTHWESTERN (1/15/17)

FIELD GOALS MADE

SEASON: 6, 2x, LAST VS. OHIO STATE (1/28/17)

FIELD GOALS ATTEMPTED

SEASON: 7, 2x, LAST VS. OHIO STATE (1/28/17)

3-POINT FIELD GOALS MADE

SEASON: 1 AT NORTHWESTERN (1/15/17)

3-POINT FIELD GOALS ATTEMPTED

SEASON: 2 AT NORTHWESTERN (1/15/17)

FREE THROWS MADE

SEASON: 2, 3x, LAST VS. OHIO STATE (1/28/17)

FREE THROWS ATTEMPTED

SEASON: 3, 2x, LAST VS. DEL. STATE (12/22/16)

			Tot	al	3-Point	ers	Free th	rows		Rebou	nds								
Opponent	Date	gs min	fg-fga	pct	3fg-fga	pct	ft-fta	pct	off	def	tot	avg	pf	а	t/o	blk	stl	pts	avg
KENNESAW STATE	11/11/16	9	2-3	.667	0-1	.000	2-2	1.000	0	3	3	3.0	1	0	1	0	1	6	6.0
SAVANNAH STATE	11/13/16	10	3-6	.500	0-0	.000	2-2	1.000	2	3	5	4.0	2	1	3	0	0	8	7.0
UT RIO GRANDE VALLEY	11/20/16	13	1-2	.500	0-0	.000	1-3	.333	1	4	5	4.3	2	2	1	3	0	3	5.7
vs Virginia	11/25/16	5	0-1	.000	0-1	.000	0-0	.000	0	0	0	3.3	0	0	0	0	0	0	4.3
at Notre Dame	11/29/16	2	0-1	.000	0-0	.000	0-0	.000	0	0	0	2.6	2	0	1	0	1	0	3.4
OMAHA	12/03/16	3	0-1	.000	0-0	.000	0-0	.000	1	1	2	2.5	0	0	0	0	0	0	2.8
STETSON	12/05/16	6	1-1	1.000	0-0	.000	0-0	.000	1	2	3	2.6	1	0	0	1	0	2	2.7
vs Northern Iowa	12/17/16	4	1-2	.500	0-0	.000	0-0	.000	1	1	2	2.5	1	0	0	0	0	2	2.6
NORTH DAKOTA	12/20/16	2	1-1	1.000	0-0	.000	0-0	.000	0	0	0	2.2	0	0	0	0	1	2	2.6
DELAWARE STATE	12/22/16	14	2-2	1.000	0-0	.000	1-3	.333	1	5	6	2.6	3	0	1	0	0	5	2.8
at Purdue	12/28/16	8	1-2	.500	0-0	.000	0-0	.000	0	2	2	2.5	0	0	0	0	0	2	2.7
PURDUE	01/12/17	8	3-4	.750	0-0	.000	0-0	.000	0	2	2	2.5	2	0	0	0	0	6	3.0
at Northwestern	01/15/17	22	6-7	.857	1-2	.500	1-2	.500	2	0	2	2.5	1	0	1	0	0	14	3.8
MARYLAND	01/19/17	15	2-6	.333	0-0	.000	0-0	.000	2	4	6	2.7	4	1	2	0	1	4	3.9
at Illinois	01/25/17	11	2-6	.333	0-1	.000	0-0	.000	0	3	3	2.7	3	0	0	0	0	4	3.9
OHIO STATE	01/28/17	21	6-7	.857	0-0	.000	2-2	1.000	2	5	7	3.0	3	2	0	1	0	14	4.5
at Rutgers	01/31/17	7	0-1	.000	0-0	.000	0-0	.000	0	2	2	2.9	4	1	1	0	0	0	4.2
NEBRASKA	02/05/17	5	0-2	.000	0-0	.000	0-0	.000	0	0	0	2.8	0	1	0	0	0	0	4.0

.000 0-0

000 0-0

.000 0-0

.000 0-0

.200 9-14 .000

.000

2.7

2.6

0 0 0

0

1 0 0

- Rejected a team-best and equaled a personal best with three blocks in Iowa's win over Indiana on Tuesday
- Scored a personal-best 14 points versus Northwestern and Ohio State

0-3

2-3

1-1 1.000 0-0

36-64

.000 0-0

667 0-0

1.000

- Tied a personal best with 14 points on 6-of-7 shooting from the field and 2-of-2 from the free throw line and had seven rebounds, two assists, and a block in win over Ohio State
- Equaled a personal best with six rebounds against #25 Maryland (Jan. 19)
- Posted personal bests in scoring (14), minutes (22) and 3-pointers made (1) in loss at Northwestern
- Played key role in win over #17/19 Purdue (6 points & 2 rebounds in 8 second-half minutes)
- Grabbed five or more rebounds three times (Savannah State, UT Rio Grande Valley, Delaware State) Posted a personal best with six rebounds and also netted five points in triumph over Delaware State
- Blocked a personal-best three shots in only 13 minutes of action versus UT Rio Grande Valley (Nov. 20)
- Posted six points, three rebounds, and one steal in season opening win over Kennsaw State (Nov. 11)
- Played on the same AAU squad as classmates Cordell Pemsl and Jordan Bohannon
- Amassed 1,320 points and 550 rebounds at Spirit Lake High School
- Father (basketball) and mother (cheerleader) both attended Mankato State University

	Season	Caree
Scored 10+ Points:	2	2
Scored 15+ Points:	0	0
Scored 20+ Points:	0	0
Had 5+ Assists:	0	0
Had 3+ Blocks:	2	2
Had 3+ Steals:	0	0
Made 3+ 3-Pointers:	0	0
Led Team in Scoring:	1	1
Led Team in Rebounding:	0	0
Led Team in Assists:	0	0
Led Team in Steals:	0	0
Led Team in Blocks:	3	3
Double-Double:	0	0



CAREE	R STATS															
YEAR	G/GS	FG-A	PCT	3-PT	PCT	FT-A	PCT	RB	AVG	PF-FO	AS	то	ВК	ST	PTS	AVG
Fresh.	22/0	36-64	.563	1-5	.200	9-14	.643	57	2.6	34-0	9	15	9	5	82	3.7





4 ISAIAH MOSS

RS-Freshman • Guard • 6-5 • 205 Chicago, Illinois • Simeon HS

Total

3-4

1-4

69-163

.750 2-3

.250 0-1

.423 23-64

2016-17 GAME-BY-GAME STATS

01/08/17

01/12/17 *



POINTS

SEASON: 21 vs. STETSON (12/5/16)

REBOUNDS

SEASON: 6 vs. STETSON (12/5/16)

SEASON: 5 AT NOTRE DAME (11/29/16)

BLOCKS

SEASON: 2, 2x, LAST AT MINNESOTA (2/8/17)

SEASON: 2, 2x, LAST AT RUTGERS (1/31/17)

MINUTES

SEASON: 37 AT NEBRASKA (1/5/17)

FIELD GOALS MADE

SEASON: 8 VS. STETSON (12/5/16)

FIELD GOALS ATTEMPTED

SEASON: 15 AT NEBRASKA (1/5/17)

3-POINT FIELD GOALS MADE

SEASON: 5 VS. STETSON (12/5/16)

3-POINT FIELD GOALS ATTEMPTED

SEASON: 9 vs. SAVANNAH STATE (11/13/16)

FREE THROWS MADE

SEASON: 4 vs. DELAWARE STATE (12/22/16)

FREE THROWS ATTEMPTED

SEASON: 5 VS. DELAWARE (12/22/16)

Opponent	Date	gs	min	tg-tga	pct	3fg-fga	pct	tt-tta	pct	off	aet	tot	avg	pt	a	t/o	bik	sti	pts	avg
KENNESAW STATE	11/11/16		4	1-2	.500	0-0	.000	0-0	.000	0	0	0	0.0	1	0	1	1	0	2	2.0
SAVANNAH STATE	11/13/16		19	3-13	.231	3-9	.333	0-0	.000	0	1	1	0.5	3	1	1	2	1	9	5.5
SETON HALL	11/17/16		2	0-1	.000	0-0	.000	0-0	.000	0	0	0	0.3	1	0	0	0	0	0	3.7
UT RIO GRANDE VALLEY	11/20/16		18	5-7	.714	2-4	.500	2-2	1.000	0	2	2	8.0	1	1	2	0	0	14	6.3
vs Virginia	11/25/16		12	0-3	.000	0-2	.000	0-0	.000	0	1	1	8.0	0	0	1	0	0	0	5.0
vs Memphis	11/26/16		2	1-2	.500	0-1	.000	0-0	.000	0	0	0	0.7	0	0	0	0	0	2	4.5
at Notre Dame	11/29/16	*	24	2-4	.500	1-2	.500	0-0	.000	0	2	2	0.9	2	5	0	1	0	5	4.6
OMAHA	12/03/16	*	12	2-3	.667	1-2	.500	0-1	.000	0	1	1	0.9	5	0	2	1	0	5	4.6
STETSON	12/05/16	*	32	8-13	.615	5-8	.625	0-0	.000	1	5	6	1.4	2	2	2	0	2	21	6.4
IOWA STATE	12/08/16	*	31	6-11	.545	1-4	.250	1-2	.500	2	2	4	1.7	1	1	1	1	1	14	7.2
vs Northern Iowa	12/17/16	*	15	2-6	.333	0-2	.000	3-3	1.000	0	1	1	1.6	3	1	0	0	0	7	7.2
NORTH DAKOTA	12/20/16	*	26	3-6	.500	1-1	1.000	2-2	1.000	0	3	3	1.8	0	2	0	0	1	9	7.3
DELAWARE STATE	12/22/16	*	16	3-5	.600	0-2	.000	4-5	.800	0	2	2	1.8	3	0	4	0	1	10	7.5
at Purdue	12/28/16	*	18	0-4	.000	0-1	.000	0-0	.000	0	0	0	1.6	1	0	2	0	0	0	7.0
MICHIGAN	01/01/17	*	20	3-4	.750	1-1	1.000	0-0	.000	0	3	3	1.7	1	0	0	0	0	7	7.0
at Nebraska	01/05/17	*	37	7-15	.467	1-5	.200	2-2	1.000	1	3	4	1.9	3	1	2	1	0	17	7.6

3-Pointers

Free throws

at Northwestern 01/15/17 .000 MARYLAND 01/19/17 * 3-8 .375 0-3 .000 2-2 at Illinois 01/25/17 0-0 .000 0-0 .000 0-0 .000 1.6 OHIO STATE 01/28/17 * 0-1 .250 .000 2-3 2-8 01/31/17 at Rutgers 16 3-7 .429 2-3 .667 3-4 .750 1.6 6.9 NEBRASKA 02/05/17 * .250 .000 0-0 .000 14 1-4 0-1 02/08/17 at Minnesota 1.6 0 24 7-12 .583 3-5 .600 2-3 .667 2 2 3 02/11/17 * 1 1.6 2 0 0 0 1 at Michigan State 16 1-6 .167 0-1 .000 0-0 .000 ILL INOIS 02/18/17 17 1-6 167 0-1 000 0-0 000 0 2 2 16 1 0 0 0 0 2 68 02/21/17 * INDIANA 0-1 .000 0-1 .000 0-0 .000 16 0 0

.359 23-29 36

44 1.6 39 21 31 9 11 184 6.6

.667

.000

Started the last 21 games at guard

RUTGERS

PURDUE

Totals

- Iowa is 5-2 when Moss scores in double figures, with both losses coming in 2OT (Nebraska, Minnesota)
- Scored 12 of his 19 points in the first half at Minnesota (Feb. 8)

22 470

- Netted 15 of his 17 points in the first half at Nebraska (Jan. 5)
- Shot 50 percent or better from the field 12 times Has missed only six free throws (23-of-29, .793)
- Big Ten Freshman of the Week (Dec. 12)
- Averaged 17.5 points, 5 rebounds, 1.5 steals, and 1.5 assists in wins over Stetson and #25 lowa State
- Netted 14 crucial points and grabbed four boards in Iowa's win over #25 Iowa State
- Posted personal bests in scoring (21), rebounds (6), steals (2), and minutes played (32) in Iowa's win over Stetson

	Season	Caree
Scored 10+ Points:	6	6
Scored 15+ Points:	3	3
Scored 20+ Points:	1	1
Had 5+ Assists:	1	1
Had 3+ Blocks:	0	0
Had 3+ Steals:	0	0
Made 3+ 3-Pointers:	0	0
Led Team in Scoring:	0	0
Led Team in Rebounding:	0	0
Led Team in Assists:	0	0
Led Team in Steals:	2	2
Led Team in Blocks:	4	4
Double-Double:	0	0



CAREER	R STATS															
YEAR	G/GS	FG-A	PCT	3-PT	PCT	FT-A	PCT	RB	AVG	PF-FO	AS	то	ВК	ST	PTS	AVG
Fresh.	28/22	69-163	.423	23-64	.359	23-29	.793	44	1.6	39-1	21	31	9	11	184	6.6






3-Pointers 3fg-fga

Total

2016-17 GAME-BY-GAME STATS



SEASON: 21 vs. STETSON (12/5/16)

REBOUNDS

SEASON: 11 vs. NORTH DAKOTA (12/20/16)

SEASON: 5 VS. OHIO STATE (1/28/17)

BLOCKS

SEASON: 3 VS. RUTGERS (1/8/17)

SEASON: 3 VS. MICHIGAN (1/1/17)

SEASON: 34 AT NEBRASKA (1/5/17)

FIELD GOALS MADE

SEASON: 9 vs. STETSON (12/5/16)

FIELD GOALS ATTEMPTED

SEASON: 11 VS. STETSON (12/5/16)

3-POINT FIELD GOALS MADE

SEASON: - - -

3-POINT FIELD GOALS ATTEMPTED

SEASON: -

FREE THROWS MADE

SEASON: 6, 2x, LAST AT MICH. ST. (2/11/17)

FREE THROWS ATTEMPTED

SEASON: 7, 4x, LAST AT MICH. St. (2/11/17)

Орронен	Dute	gu		ig-igu	pot	oig−igu	Pot	it-itu	Pot	011	uci	ıoı	uvg	Pi.	u	uv	DIK	311	pts	urg
KENNESAW STATE	11/11/16		16	4-7	.571	0-0	.000	2-7	.286	3	3	6	6.0	2	0	0	2	1	10	10.0
SAVANNAH STATE	11/13/16		18	7-7	1.000	0-0	.000	4-4	1.000	2	7	9	7.5	1	3	2	0	0	18	14.0
SETON HALL	11/17/16		6	1-3	.333	0-1	.000	0-0	.000	1	4	5	6.7	1	0	2	0	0	2	10.0
UT RIO GRANDE VALLEY	11/20/16		6	0-1	.000	0-0	.000	1-4	.250	1	0	1	5.3	1	0	1	0	0	1	7.8
vs Virginia	11/25/16		17	0-0	.000	0-0	.000	1-3	.333	2	3	5	5.2	1	0	2	1	0	1	6.4
vs Memphis	11/26/16		18	3-4	.750	0-0	.000	0-2	.000	0	4	4	5.0	0	0	1	2	0	6	6.3
at Notre Dame	11/29/16	*	23	8-9	.889	0-0	.000	2-3	.667	0	2	2	4.6	4	3	1	0	1	18	8.0
OMAHA	12/03/16	*	24	6-7	.857	0-0	.000	6-7	.857	1	3	4	4.5	4	2	4	1	1	18	9.3
STETSON	12/05/16	*	22	9-11	.818	0-0	.000	3-5	.600	5	3	8	4.9	3	2	0	2	0	21	10.6
IOWA STATE	12/08/16	*	28	4-7	.571	0-0	.000	3-5	.600	1	4	5	4.9	3	0	2	1	0	11	10.6
vs Northern Iowa	12/17/16	*	18	4-4	1.000	0-0	.000	2-3	.667	0	5	5	4.9	3	0	1	0	1	10	10.5
NORTH DAKOTA	12/20/16		24	4-7	.571	0-0	.000	1-8	.125	4	7	11	5.4	4	1	1	1	1	9	10.4
DELAWARE STATE	12/22/16	*	20	2-3	.667	0-0	.000	4-5	.800	1	2	3	5.2	3	2	2	1	2	8	10.2
at Purdue	12/28/16	*	16	4-8	.500	0-0	.000	2-2	1.000	3	1	4	5.1	4	1	3	0	0	10	10.2

nct ft-fta

MICHIGAN 01/01/17 at Nebraska 01/05/17 3-6 .500 0-0 .000 4-6 667 RUTGERS 01/08/17 5-8 625 0-0 .000 PURDUE 01/12/17 .400 at Northwestern 01/15/17 .000 MARYLAND 01/19/17 .500 0-0 .000 1-2 at Illinois 01/25/17 3-5 .600 0-0 .000 OHIO STATE 01/28/17 1.000 0-0 15 3-3 0-0 .000 01/31/17 at Rutgers 19 .600 0-0 .000 .600 6-10 3-5 NEBRASKA 02/05/17 .400 16 2-5 0-0 .000 2-3 .667 02/08/17 at Minnesota 1.000 5.0 0 22 2-2 0-0 .000 5-7 .714 6 3 0 2 0 at Michigan State 02/11/17 17 2-6 .333 0-0 .000 6-7 .857 5.0 1 0

> 000 3-4

> .000 3-4

.000 63-109

750

750

2 2 49 2

49

2 1 1

88 136 49 67 30 44 22 18 251 9.0

2

5 90

- Ranks 32nd nationally in field goal percentage (.614, 94-of-153) and is fourth on the team in scoring (9.0)
- Tied a personal best going 6-of-7 (.857) from the free throw line at Michigan State (Feb. 11)

250 0-0

1.000 0-0

.614

Posted 15 points, seven rebounds, and two steals in win at Rutgers (Jan. 31)

1-4

94-153

- Credited with a personal-best five assists to go along with six points in win over Ohio State (Jan. 28)
- Blocked a personal-best three shots and scored 13 points in home win over Rutgers (Jan. 5)
- Grabbed five or more rebounds 11 times, including a personal-best 11 versus North Dakota
- Posted nine points and a team-best 11 rebounds in win over North Dakota
- Netted a personal-best 21 points and equaled a career high with two blocks in Iowa's win over Stetson
- Netted 18 points on 6-of-7 shooting from both the field and free throw line against Omaha
- Tallied 18 points on 8-of-9 shooting from the field and 2-of-3 from the FT line at Notre Dame
- Made every shot in win over Savannah State (7-of-7 FG, 4-of-4 FT), while also grabbing a team-best 9 rebounds
- Played on the same AAU squad as classmates Ryan Kriener and Jordan Bohannon
- Member of two lowa Class 3A team championships (2014, 2015) and was runner-up in 2016
- Ranks first at Wahlert HS with 1,611 career points, second in rebounding (878), and seventh in assists (184)

PRODUCTION TRACKER

02/18/17

02/21/17

21

16

14 540

ILL INOIS

INDIANA

Totals

	Season	Career
Scored 10+ Points:	12	12
Scored 15+ Points:	5	5
Scored 20+ Points:	1	1
Had 5+ Assists:	1	1
Had 3+ Blocks:	1	1
Had 3+ Steals:	0	0
Made 3+ 3-Pointers:	0	0
Led Team in Scoring:	2	2
Led Team in Rebounding:	5	5
Led Team in Assists:	0	0
Led Team in Steals:	4	4
Led Team in Blocks:	8	8
Double-Double:	0	0



CAREE	R STATS															
YEAR	G/GS	FG-A	PCT	3-PT	PCT	FT-A	PCT	RB	AVG	PF-FO	AS	то	ВК	ST	PTS	AVG
Fresh.	28/14	94-153	.614	0-1	.000	63-109	.578	136	4.9	67-0	30	44	22	18	251	9.0





11 CHARLIE ROSE

Junior • Guard • 6-4 • 185 Elmhurst, Illinois • York Community

2016-17 GAME-BY-GAME STATS

				Total		3-Point	ers	Free th	rows		Rebou	nds								
Opponent	Date	gs	min	fg-fga	pct	3fg-fga	pct	ft-fta	pct	off	def	tot	avg	pf	а	t/o	blk	stl	pts	avg
KENNESAW STATE	11/11/16		1	0-0	.000	0-0	.000	0-0	.000	0	1	1	1.0	2	0	1	0	0	0	0.0
SAVANNAH STATE	11/13/16		1	1-2	.500	0-0	.000	0-0	.000	0	0	0	0.5	0	0	0	0	0	2	1.0
UT RIO GRANDE VALLEY	11/20/16		2	0-0	.000	0-0	.000	0-0	.000	0	0	0	0.3	1	0	0	0	0	0	0.7
STETSON	12/05/16		2	0-1	.000	0-1	.000	0-0	.000	0	0	0	0.3	0	0	0	0	0	0	0.5
vs Northern Iowa	12/17/16		1	0-0	.000	0-0	.000	0-0	.000	0	0	0	0.2	0	0	0	0	0	0	0.4
DELAWARE STATE	12/22/16		1	0-0	.000	0-0	.000	0-0	.000	0	0	0	0.2	0	1	0	0	0	0	0.3
at Rutgers	01/31/17		1	0-0	.000	0-0	.000	0-0	.000	0	0	0	0.1	0	0	0	0	0	0	0.3
Totals		0	9	1-3	.333	0-1	.000	0-0	.000	0	1	1	0.1	3	1	1	0	0	2	0.3

SEASON: 2 VS. SAVANNAH STATE (11/13/16) CAREER: 3 VS. NORTH DAKOTA ST (11/17/14)

SEASON: 1 vs. KENNESAW STATE (11/11/16) CAREER: 1 VS. KENNESAW STATE (11/11/16)

SEASON: 1 vs. DELAWARE STATE (12/22/16) CAREER: 1, 2x, LAST VS. DEL. STATE (12/22/16)

SEASON: - - -CAREER: - - -

STEALS

SEASON: - - -CAREER: - - -

SEASON: 2, 2x, LAST VS. STETSON (12/5/16) CAREER: 3, 3x, LAST VS. RUTGERS (2/19/15)

FIELD GOALS MADE

SEASON: 1, 2x, LAST VS. SAVANNAH ST (11/13/16) CAREER: 1, 2x, LAST VS. SAVANNAH ST (11/13/16)

FIELD GOALS ATTEMPTED

SEASON: 2 VS. SAVANNAH STATE (11/13/16) CAREER: 2 VS. SAVANNAH STATE (11/13/16)

3-POINT FIELD GOALS MADE

SEASON: -

CAREER: 1 vs. NORTH DAKOTA ST (11/17/14)

3-POINT FIELD GOALS ATTEMPTED

CAREER: 1 VS. NORTH DAKOTA ST (11/17/14)

FREE THROWS MADE

SEASON: - - -CAREER: - - -

FREE THROWS ATTEMPTED

SEASON: - - -CAREER: - - -

- Non-scholarship athlete
- Played in seven games this season

	Season	Career
Scored 10+ Points:	0	0
Scored 15+ Points:	0	0
Scored 20+ Points:	0	0
Had 5+ Assists:	0	0
Had 3+ Blocks:	0	0
Had 3+ Steals:	0	0
Made 3+ 3-Pointers:	0	0
Led Team in Scoring:	0	0
Led Team in Rebounding:	0	0
Led Team in Assists:	0	0
Led Team in Steals:	0	0
Led Team in Blocks:	0	0
Double-Double:	0	0



CAREER	R STATS															
YEAR	G/GS	FG-A	PCT	3-PT	PCT	FT-A	PCT	RB	AVG	PF-FO	AS	то	ВК	ST	PTS	AVG
Fresh.	8/0	1-1	1.000	1-1	1.000	0-0	.000	0	0.0	0-0	1	1	0	0	3	0.4
Junior	7/0	1-3	.333	0-1	.000	0-0	.000	1	0.2	3-0	1	1	0	0	2	0.3
TOTALS	15/0	2-4	.500	1-2	.500	0-0	.000	1	0.1	3-0	2	2	0	0	5	0.3







25 DOM UHL

Junior • Forward • 6-9 • 217 Frankfurt, Germany • Point Pleasant Beach HS (NJ)



POINT:

Season: 10 vs. Rutgers (1/8/17) Career: 18 vs. Coppin state (11/15/15)

REBOUNDS

SEASON: 10 vs. SETON HALL (11/17/16) CAREER: 10, 2x, LAST vs. SETON HALL (11/17/16)

ASSISTS

SEASON: 6 vs. OHIO STATE (1/28/17) CAREER: 6 vs. OHIO STATE (1/28/17)

BLOCKS

SEASON: 5 VS. RUTGERS (1/8/17) CAREER: 5 VS. RUTGERS (1/8/17)

STEALS

SEASON: 1, 5x, LAST VS. OHIO STATE (1/28/17) CAREER: 3 AT MARQUETTE (11/19/15)

MINUTES

SEASON: 26 VS. MEMPHIS (11/26/16) CAREER: 28 VS. DRAKE (12/19/15)

FIELD GOALS MADE

SEASON: 4 VS. VIRGINIA (11/25/16) CAREER: 7 VS. COPPIN STATE (11/15/15)

FIELD GOALS ATTEMPTED

SEASON: 9 VS. VIRGINIA (11/25/16) CAREER: 10, 2x, LAST VS. UMKC (12/5/15)

3-POINT FIELD GOALS MADE

SEASON: 1, 5x, LAST VS. RUTGERS (1/8/17) CAREER: 3 VS. COPPIN STATE (11/15/15)

3-POINT FIELD GOALS ATTEMPTED

SEASON: 4, 2x, LAST VS. VIRGINIA (11/25/16) CAREER: 5, 2x, LAST VS. COPPIN ST (11/15/15)

FREE THROWS MADE

SEASON: 6, 2x, LAST VS. KENN. ST. (11/11/16) CAREER: 6, 2x, LAST VS. KENN. ST. (11/11/16)

FREE THROWS ATTEMPTED

Season: 10, 2x, last vs. Kenn. St. (11/11/16) Career: 10, 2x, last vs. Kenn. St. (11/11/16)

2016-17 GAME-BY-GAME STATS

				Total	1	3-Poin	tors	Free th	rows		Rebou	nde	- 1							
Opponent	Date	as	min	fg-fga	pct	3fg-fga	pct	ft-fta	pct	off	def	tot	ava	pf	а	t/o	blk	stl	pts	avg
KENNESAW STATE	11/11/16	*	18	1-3	.333	0-2	.000	6-10	.600	3	2	5	5.0	1	0	2	0	1	8	8.0
SAVANNAH STATE	11/13/16	*	13	1-4	.250	1-4	.250	0-0	.000	2	2	4	4.5	1	2	2	0	0	3	5.5
SETON HALL	11/17/16	*	25	2-5	.400	1-2	.500	3-4	.750	3	7	10	6.3	4	0	2	0	0	8	6.3
UT RIO GRANDE VALLEY	11/20/16	*	16	2-6	.333	1-2	.500	1-1	1.000	1	5	6	6.3	2	4	1	1	0	6	6.3
vs Virginia	11/25/16	*	21	4-9	.444	1-4	.250	0-0	.000	1	4	5	6.0	1	0	5	0	0	9	6.8
vs Memphis	11/26/16	*	26	2-5	.400	0-3	.000	2-2	1.000	0	4	4	5.7	1	1	2	0	0	6	6.7
at Notre Dame	11/29/16		16	0-2	.000	0-1	.000	2-2	1.000	1	0	1	5.0	0	2	1	1	0	2	6.0
OMAHA	12/03/16		10	1-3	.333	0-1	.000	0-0	.000	1	0	1	4.5	2	1	0	1	0	2	5.5
STETSON	12/05/16		12	2-3	.667	0-0	.000	2-4	.500	1	1	2	4.2	1	1	0	0	1	6	5.6
IOWA STATE	12/08/16		15	1-4	.250	1-1	1.000	0-0	.000	0	2	2	4.0	0	0	0	0	0	3	5.3
vs Northern Iowa	12/17/16		20	1-5	.200	0-3	.000	0-1	.000	1	3	4	4.0	1	1	1	0	0	2	5.0
NORTH DAKOTA	12/20/16	*	15	1-4	.250	0-1	.000	0-0	.000	3	1	4	4.0	2	3	2	0	0	2	4.8
DELAWARE STATE	12/22/16		20	1-2	.500	0-0	.000	5-8	.625	1	6	7	4.2	2	1	2	0	0	7	4.9
at Purdue	12/28/16		10	1-2	.500	0-0	.000	0-0	.000	0	2	2	4.1	0	1	1	0	1	2	4.7
MICHIGAN	01/01/17		14	1-4	.250	0-1	.000	0-0	.000	0	2	2	3.9	0	1	1	0	1	2	4.5
at Nebraska	01/05/17		6	1-1	1.000	0-0	.000	0-0	.000	1	2	3	3.9	0	0	0	0	0	2	4.4
RUTGERS	01/08/17		23	2-4	.500	1-2	.500	5-8	.625	3	5	8	4.1	0	1	1	5	0	10	4.7
PURDUE	01/12/17		15	1-3	.333	0-1	.000	0-0	.000	0	1	1	3.9	0	0	2	0	0	2	4.6
at Illinois	01/25/17		21	1-3	.333	1-2	.500	0-0	.000	0	4	4	3.9	1	1	0	1	0	3	4.5
OHIO STATE	01/28/17		21	1-3	.333	0-0	.000	4-6	.667	2	3	5	4.0	1	6	1	0	1	6	4.6
at Rutgers	01/31/17		16	2-4	.500	1-1	1.000	0-0	.000	0	2	2	3.9	1	1	1	0	0	5	4.6
NEBRASKA	02/05/17		15	2-2	1.000	1-1	1.000	2-2	1.000	1	2	3	3.9	0	1	0	0	0	7	4.7
at Minnesota	02/08/17		18	1-5	.200	0-3	.000	2-2	1.000	2	3	5	3.9	2	1	0	0	0	4	4.7
at Michigan State	02/11/17		10	1-3	.333	1-3	.333	1-2	.500	0	1	1	3.8	2	3	0	0	0	4	4.6
ILLINOIS	02/18/17		12	0-2	.000	0-1	.000	0-0	.000	1	2	3	3.8	1	1	0	0	0	0	4.4
INDIANA	02/21/17		5	0-2	.000	0-2	.000	0-0	.000	0	2	2	3.7	2	0	2	0	0	0	4.3
Totals		7	413	33-93	.355	10-41	.244	35-52	.673	28	68	96	3.7	28	33	29	9	5	111	4.3

- Made at least one 3-pointer in three of lowa's last six contests
- Scored at least two points in all but two games this season (vs. Illinois and vs. Indiana)
- Posted a season-high 10 points, blocked a personal-best five shots, and snagged eight rebounds in 23 minutes
 played in home win over Rutgers (Jan. 8)
- Credited with a career-best six assists to go along with six points & five boards in win over Ohio State
- · Missed two games (Northwestern, Maryland) due to a thumb injury sustained in Purdue game (Jan. 12)
- After missing five straight 3-point attempts (Dec. 17-Jan. 5), made his sixth triple of the year vs. Rutgers (Jan. 8)
- Scored seven points and snagged a team-best seven rebounds in win over Delaware State
- · Averaged 7.5 points and 4.5 rebounds in two games at the Emerald Coast Classic vs. #6 Virginia and Memphis
- Posted eight points, five rebounds, and one steal in season opening win over Kennesaw State
- Matched a career high with 10 rebounds, while scoring eight points against Seton Hall

	Season	Career
Scored 10+ Points:	1	9
Scored 15+ Points:	0	2
Scored 20+ Points:	0	0
Had 5+ Assists:	1	1
Had 3+ Blocks:	1	2
Had 3+ Steals:	0	1
Made 3+ 3-Pointers:	0	1
Led Team in Scoring:	0	1
Led Team in Rebounding:	1	5
Led Team in Assists:	0	0
Led Team in Steals:	0	5
Led Team in Blocks:	2	8
Double-Double:	0	1



CAREER	STATE															
YEAR	G/GS	FG-A	PCT	3-PT	PCT	FT-A	PCT	RB	AVG	PF-FO	AS	то	ВК	ST	PTS	AVG
Fresh.	33/0	26-72	.361	5-27	.185	11-21	.524	61	1.8	25-0	14	23	7	8	68	2.1
Soph.	33/1	69-166	.416	27-60	.450	34-58	.586	119	3.6	40-0	27	25	12	16	199	6.0
Junior	26/7	33-93	.355	10-41	.244	35-52	.673	96	3.7	28-0	33	29	9	5	111	4.3
TOTALS	92/8	128-331	.387	42-128	.328	80-131	.611	276	3.0	93-0	74	77	28	29	378	4.1



AHMAD WAGNER

Sophomore • Forward • 6-7 • 235 Yellow Springs, Ohio • Wayne HS



POINTS

SEASON: 12, 4x, LAST AT ILLINOIS (1/25/17) CAREER: 12, 4x, LAST AT ILLINOIS (1/25/17)

SEASON: 9 vs. SAVANNAH STATE (11/13/16) CAREER: 9, 2x, LAST VS. SAVANNAH ST (11/13/16)

SEASON: 5 AT NORTHWESTERN (1/15/17) CAREER: 5 AT NORTHWESTERN (1/15/17)

BLOCKS

SEASON: 4 vs. KENNESAW STATE (11/11/16) CAREER: 4 vs. KENNESAW STATE (11/11/16)

SEASON: 2, 6x, LAST AT MICH. St. (2/11/17) CAREER: 3 vs. NORTHWESTERN (1/31/16)

SEASON: 26 vs. Northern Iowa (12/17/16) CAREER: 26 vs. Northern Iowa (12/17/16)

FIELD GOALS MADE

SEASON: 5 vs. DELAWARE STATE (12/22/16) CAREER: 5, 2x, LAST VS. DEL. STATE (12/22/16)

FIELD GOALS ATTEMPTED

SEASON: 8, 2x, LAST VS. NEBRASKA (2/5/17) CAREER: 8, 2x, LAST VS. NEBRASKA (2/5/17)

3-POINT FIELD GOALS MADE

SEASON: - - -CAREER: ---

3-POINT FIELD GOALS ATTEMPTED

SEASON: -

CAREER: 1, 2x, LAST VS. OMAHA (12/3/16)

FREE THROWS MADE

SEASON: 4 VS. KENNESAW STATE (11/11/16) CAREER: 5 vs, UMKC (12/15/15)

FREE THROWS ATTEMPTED

SEASON: 6, 2X, LAST VS. DEL. STATE (12/22/16) CAREER: 6, 3x, LAST VS. DEL. STATE (12/22/16)

2016-17 GAME-BY-GAME STATS

				Tota	ıl	3-Point	ers	Free th	rows		Reboui	nds								
Opponent	Date	gs	min	fg-fga	pct	3fg-fga	pct	ft-fta	pct	off	def	tot	avg	pf	а	t/o	blk	stl	pts	avg
KENNESAW STATE	11/11/16		24	4-4	1.000	0-0	.000	4-5	.800	0	5	5	5.0	2	4	2	4	2	12	12.0
SAVANNAH STATE	11/13/16		16	1-4	.250	0-0	.000	2-4	.500	5	4	9	7.0	4	3	1	0	0	4	8.0
SETON HALL	11/17/16		20	0-1	.000	0-0	.000	1-4	.250	1	1	2	5.3	3	0	1	0	0	1	5.7
UT RIO GRANDE VALLEY	11/20/16		10	0-0	.000	0-0	.000	3-6	.500	0	3	3	4.8	1	0	1	0	1	3	5.0
vs Virginia	11/25/16		18	1-3	.333	0-0	.000	0-0	.000	0	0	0	3.8	2	2	1	0	2	2	4.4
vs Memphis	11/26/16		13	1-2	.500	0-0	.000	2-2	1.000	2	3	5	4.0	4	2	1	0	0	4	4.3
at Notre Dame	11/29/16		6	0-2	.000	0-0	.000	0-0	.000	0	0	0	3.4	3	1	0	0	0	0	3.7
OMAHA	12/03/16		24	1-7	.143	0-1	.000	2-4	.500	7	1	8	4.0	3	2	0	1	2	4	3.8
STETSON	12/05/16	*	13	3-4	.750	0-0	.000	2-5	.400	1	5	6	4.2	2	1	0	2	0	8	4.2
IOWA STATE	12/08/16	*	21	1-2	.500	0-0	.000	2-4	.500	2	3	5	4.3	3	2	2	0	0	4	4.2
vs Northern Iowa	12/17/16	*	26	3-6	.500	0-0	.000	0-0	.000	2	2	4	4.3	3	2	3	0	1	6	4.4
NORTH DAKOTA	12/20/16	*	21	3-6	.500	0-0	.000	2-4	.500	0	0	0	3.9	3	2	1	1	1	8	4.7
DELAWARE STATE	12/22/16	*	22	5-5	1.000	0-0	.000	2-6	.333	1	3	4	3.9	2	3	1	2	2	12	5.2
at Purdue	12/28/16	*	13	0-2	.000	0-0	.000	0-0	.000	0	1	1	3.7	0	0	0	1	1	0	4.9
MICHIGAN	01/01/17		14	1-4	.250	0-0	.000	0-0	.000	2	1	3	3.7	1	0	1	0	1	2	4.7
at Nebraska	01/05/17		8	1-3	.333	0-0	.000	0-0	.000	1	0	1	3.5	2	0	0	0	1	2	4.5
RUTGERS	01/08/17		4	1-1	1.000	0-0	.000	0-0	.000	0	0	0	3.3	1	1	0	0	0	2	4.4
PURDUE	01/12/17		9	2-3	.667	0-0	.000	0-0	.000	0	0	0	3.1	2	0	1	0	0	4	4.3
at Northwestern	01/15/17		13	1-1	1.000	0-0	.000	0-2	.000	0	1	1	3.0	2	5	1	0	0	2	4.2
MARYLAND	01/19/17		15	3-5	.600	0-0	.000	6-8	.750	5	1	6	3.2	2	2	0	0	1	12	4.6
at Illinois	01/25/17		21	5-8	.625	0-0	.000	2-5	.400	3	2	5	3.2	4	3	0	1	1	12	5.0
OHIO STATE	01/28/17	*	17	2-5	.400	0-1	.000	0-2	.000	4	2	6	3.4	1	1	1	0	0	4	4.9
at Rutgers	01/31/17	*	21	4-5	.800	0-0	.000	1-4	.250	1	1	2	3.3	2	1	3	0	2	9	5.1
NEBRASKA	02/05/17	*	15	3-8	.375	0-0	.000	0-1	.000	3	0	3	3.3	1	1	1	1	1	6	5.1
at Minnesota	02/08/17	*	13	2-4	.500	0-0	.000	1-3	.333	1	3	4	3.3	3	0	1	0	0	5	5.1
at Michigan State	02/11/17	*	23	3-5	.600	0-0	.000	1-3	.333	4	0	4	3.3	1	1	1	0	2	7	5.2
ILLINOIS	02/18/17	*	12	1-3	.333	0-0	.000	2-2	1.000	3	1	4	3.4	1	0	0	1	0	4	5.1
INDIANA	02/21/17	*	10	1-1	1.000	0-0	.000	0-0	.000	1	0	1	3.3	2	1	2	0	0	2	5.0
Totals		13	442	53-104	.510	0-2	.000	35-74	.473	49	43	92	3.3	60	40	26	14	21	141	5.0

- Made three field goals or more in five of Iowa's last nine games
- Scored a career-high 12 points four times this season
- Ranks third on the team in blocks (14), fourth in FT attempts (74) and steals (21), and fifth in assists (40)
- Dished out a team and career-best five assists in loss at Northwestern (Jan. 15)
- Made all five field goal attempts -- equaling a career high with 12 points -- and snagging four boards in victory over Delaware State (Dec. 22)
- Started his first career game against Stetson, recording eight points, six rebounds and two blocks
- Started his second career game versus #25 Iowa State recording 4 points, 5 rebounds, and 2 assists
- Equaled a season high with two steals and had eight rebounds against Omaha (Dec. 3)
- Posted career bests in scoring (12), assists (4), and blocked shots (4) in season opening win over Kennesaw State
- Grabbed a team-best nine rebounds in win over Savannah State
- High school basketball coach was Travis Trice, father of former Michigan State player Travis Trice (2011-14)

	Season	Caree
Scored 10+ Points:	4	5
Scored 15+ Points:	0	0
Scored 20+ Points:	0	0
Had 5+ Assists:	1	1
Had 3+ Blocks:	1	1
Had 3+ Steals:	0	1
Made 3+ 3-Pointers:	0	0
Led Team in Scoring:	0	0
Led Team in Rebounding:	1	1
Led Team in Assists:	2	2
Led Team in Steals:	5	5
Led Team in Blocks:	5	5
Double-Double:	0	0



CAREEI	R STATS															
YEAR	G/GS	FG-A	PCT	3-PT	PCT	FT-A	PCT	RB	AVG	PF-FO	AS	то	ВК	ST	PTS	AVG
Fresh.	32/0	32-47	.681	0-1	.000	19-37	.514	84	2.6	49-2	6	11	13	9	83	2.6
Soph.	28/13	53-104	.510	0-2	.000	35-74	.473	92	3.3	60-0	40	26	14	21	141	5.0
TOTALS	60/13	85-151	.563	0-3	.000	54-111	.486	176	2.9	109-2	46	37	27	30	224	3.7









SEASON: 10 VS. INDIANA (2/21/17) CAREER: 10 VS. INDIANA (2/21/17)

SEASON: 6 vs. STETSON (12/5/16) CAREER: 6 vs. SAVANNAH STATE (11/13/16)

SEASON: 5 VS. KENNESAW STATE (11/11/16) CAREER: 5 vs. KENNESAW STATE (11/11/16)

BLOCKS

SEASON: 1 vs. KENNESAW STATE (11/11/16) CAREER: 1 VS. KENNESAW STATE (11/11/16)

SEASON: 3, 3x, LAST AT MICH. St. (2/11/17) CAREER: 3, 3x, LAST AT MICH. St. (2/11/17)

SEASON: 24, 2x, LAST VS. DEL. STATE (12/22/16) CAREER: 24, 2x, LAST VS. DEL. STATE (12/22/16)

FIELD GOALS MADE

SEASON: 5 VS. INDIANA (2/21/17) CAREER: 5 VS. INDIANA (2/21/17)

FIELD GOALS ATTEMPTED

SEASON: 6, 3x, LAST VS. INDIANA (2/21/17) CAREER: 6, 4x, LAST VS. INDIANA (2/21/17)

3-POINT FIELD GOALS MADE

SEASON: 2 VS. SETON HALL (11/17/16) CAREER: 2 VS. SETON HALL (11/17/16)

3-POINT FIELD GOALS ATTEMPTED

SEASON: 2 VS. SETON HALL (11/17/16) CAREER: 2 vs. SETON HALL (11/17/16)

FREE THROWS MADE

SEASON: 2, 2x, LAST AT PURDUE, 12/28/16 CAREER: 4 VS. INDIANA (3/1/16)

FREE THROWS ATTEMPTED


SEASON: 5 AT ILLINOIS (1/25/17) CAREER: 5, 2x, LAST VS. ILLINOIS (1/25/17)

- 2016-17 GAME-BY-GAME STATS Total 3-Pointers Free throws Rehounds Date 3fg-fga def tot fg-fga pct pct pct avg 11/11/16 * KENNESAW STATE 0 5 2 SAVANNAH STATE 11/13/16 1 4 0 0 1 19 0-1 .000 0-0 .000 1-2 .500 2.5 SETON HALL 11/17/16 24 2-6 .333 2-2 1.000 .000 5 UT RIO GRANDE VALLEY 11/20/16 16 0-2 .000 0-1 .000 0-0 .000 3.0 0 4 0 1 4 vs Virginia 11/25/16 22 .000 0-0 .000 0-0 .000 2.6 1 0 0 0-2 vs Memphis 11/26/16 0-1 .000 2.2 1 3 2 16 1-5 .200 .000 0-0 2 2.2 at Notre Dame 11/29/16 15 1-2 .500 0-0 .000 0-0 .000 3 2.3 2 2 0 0 2.1 OMAHA 12/03/16 0 - 1.000 0-1 .000 0-0 .000 2.3 0 1 0 0 0 0 1.9 STETSON 12/05/16 19 3-6 .500 0-1 .000 0-0 .000 2.7 **IOWA STATE** 12/08/16 11 0-1 nnn 0-1 nnn 2-2 1.000 2.5 0 2 1 0 0 2 2.3 vs Northern Iowa 12/17/16 13 1-2 500 0-0 000 0-0 000 24 NORTH DAKOTA 12/20/16 .000 0-0 .000 000 0 2.2 0 0 0 6 0-1 0-0 0 0 0 0 0 2.1 DELAWARE STATE 12/22/16 4-6 0-1 .000 .500 12/28/16 2.0 at Purdue 17 0-5 .000 0-0 .000 2-2 1.000 0 3 2 01/01/17 MICHIGAN .000 0-0 .000 at Nebraska 01/05/17 0-3 .000 0-1 .000 0-0 .000 RUTGERS 01/08/17 .000 0-0 .000 11 0-2 .000 0-0 PURDUE 01/12/17 2-2 1.000 0-0 .000 .000 0 1.8 0-0 at Northwestern 01/15/17 .333 18 2-5 .400 0-0 .000 1-3 1.8 0 2.4 MARYLAND 01/19/17 0-0 .000 0-0 0-0 .000 0 0 0 2.3 2 .000 0 1.8 at Illinois 01/25/17 16 3-7 429 0-1 .000 1-5 .200 1.8 2.5 OHIO STATE 01/28/17 11 0-1 .000 0-0 .000 1-2 .500 1.8 at Rutgers 01/31/17 14 2-5 400 0-0 000 1-1 1 000 0 2 18 1 1 1 0 0 5 2.5 **NEBRASKA** 02/05/17 6 0-0 .000 0-0 .000 2-2 1.000 0 0 0 1.7 1 0 0 0 2 2.5 at Minnesota 02/08/17 .000 000 0-1 0-0 0-0 .000 1.7 2 1 3 0 at Michigan State 02/11/17 22 .400 0-0 .000 0-0 0 3 2-5 .000 1.7 4 2.5 0 0 ILLINOIS 02/18/17 11 .333 0-1 .000 2 1.7 0 INDIANA 02/21/17 21 .833 .000 0-1 0-2 .000 31-85 .365 2-13 .154 12-23
- Tallied a career-high ten points on 5-of-6 shooting from the field in Iowa's overtime win over Indiana
- His 44 assists and 24 steals rank fourth and third, respectively, on the team
- Collected three steals in a span of 31 seconds at Michigan State (Feb. 11)
- Led team in steals seven times and assists twice this year
- Dished out four or more assists four times this year
- Scored four points in a 28-second span in the first half win home win over #17/19 Purdue (Jan. 12); the two field goals were his first made baskets since sinking four against Delaware State
- Equaled a personal best with three steals in win over Rutgers (Jan. 8)
- Posted career bests in scoring (9) and steals (3) in victory over Delaware State
- Grabbed a season-best six rebounds while also scoring six points in Iowa's win over Stetson
- Led team in assists (5) and steals (2) in season opening win over Kennesaw State
- After going 1-of-4 from 3-point range his entire freshman season, drained both 3-point attempts vs. Seton Hall
- Scored six points, while equaling a career best with two steals against Seton Hall

	Season	Caree
Scored 10+ Points:	1	1
Scored 15+ Points:	0	0
Scored 20+ Points:	0	0
Had 5+ Assists:	1	1
Had 3+ Blocks:	0	0
Had 3+ Steals:	1	1
Made 3+ 3-Pointers:	0	0
Led Team in Scoring:	0	0
Led Team in Rebounding:	0	0
Led Team in Assists:	2	2
Led Team in Steals:	7	8
Led Team in Blocks:	0	0
Double-Double:	0	0



CA	REER	STATS															
YEA	R	G/GS	FG-A	PCT	3-PT	PCT	FT-A	PCT	RB	AVG	PF-FO	AS	то	ВК	ST	PTS	AVG
Fres	h.	20/0	8-28	.321	2-6	.333	7-9	.778	17	0.9	6-0	6	6	0	4	27	1.4
Sopl	h.	28/6	31-85	.365	2-13	.154	12-23	.522	48	1.7	28-0	44	27	1	24	76	2.7
TOT	ALS	48/6	40-113	.354	4-19	.211	19-32	.594	65	1.4	34-0	50	33	1	28	103	2.1





GAME-BY-GAME RESULTS

(Overall:	15-13	Big Ten:	7-8	Home:	13-4	Away:	1-7	Neutral:	1-2
	Date	Opponent		Result	Attend.	Top Scorer			Top Rebounder	
	Nov. 11	Kennesaw Stat	te	W, 91-74	13,007	Peter Jok, 2	27		Tyler Cook, 10	
	Nov. 13	Savannah Stat	e	W, 116-84	11,371	Brady Elling	gson, 23		Wagner/Pemsl, 9	
	Nov. 17	Seton Hall		L, 83-91	10,391	Peter Jok, 3	30		Peter Jok, 11	
	Nov. 20	UT Rio Grande	Valley	W, 95-67	11,596	Peter Jok, 2	27		Nicholas Baer, 7	
٨	Nov. 25	vs. #6/7 Virgin	ia	L, 41-74	2,196	Peter Jok, 1	13		Cook/Baer, 6	
٨	Nov. 26	vs. Memphis		L, 92-100	2,196	Peter Jok, 4	12		Tyler Cook, 7	
	Nov. 29	at Notre Dame	è	L, 78-92	7,660	Jordan Boh	annon, 23		Nicholas Baer, 12	
	Dec. 3	Omaha		L, 89-98	11,618	Peter Jok, 3	33		Peter Jok, 10	
	Dec. 5	Stetson		W, 95-68	9,839	Moss/Pem	sl, 21		Pemsl, Jok, 8	
+	Dec. 8	#25/25 Iowa S	tate	W, 78-64	13,956	Peter Jok, 2	23		Peter Jok, 9	
#	Dec. 17	vs. Northern Id	owa	W, 69-46	15,028	Peter Jok, 2	21		Nicholas Baer, 11	
	Dec. 20	North Dakota		W, 84-73	11,099	Bohannon/	′Jok, 18		Cordell Pemsl, 11	
	Dec. 22	Delaware State	e	W, 89-57	11,886	Peter Jok, 1	L7		Dailey/Uhl, 7	
*	Dec. 28	at #15/15 Purd	due	L, 67-89	14,804	Peter Jok, 1	13		Nicholas Baer, 7	
*	Jan. 1	vs. Michigan		W, 86-83 (OT)	13,988	Peter Jok, 2	25		Cook/Pemsl, 8	
*	Jan. 5	at Nebraska		L, 90-93 (2OT)	14,939	Peter Jok, 3	34		Nicholas Baer, 11	
*	Jan. 8	Rutgers		W, 68-62	11,347	Peter Jok, 1	L8		Peter Jok, 11	
*	Jan. 12	#17/19 Purdue	9	W, 83-78	10,752	Peter Jok, 2	29		Nicholas Baer, 10	
*	Jan. 15	at Northweste	rn	L, 54-89	7,732	Kriener/Co	ok, 14		Tyler Cook, 5	
*	Jan. 19	#25/25 Maryla	and	L, 76-84	11,040	Peter Jok, 1	L4		Tyler Cook, 7	
*	Jan. 25	at Illinois		L, 64-76	11,787	Baer/Wagn	ner, 12		Nicholas Baer, 7	
*	Jan. 28	Ohio State		W, 85-72	15,138	Brady Elling	gson, 17		Nicholas Baer, 8	
*	Jan. 31	at Rutgers		W, 83-63	4,389	Jordan Boh	annon, 17		Cordell Pemsl, 7	
*	Feb. 5	Nebraska		W, 81-70	13,495	Jordan Boh	annon, 15		Nicholas Baer, 6	
*	Feb. 8	at Minnesota		L, 89-101 (2OT)	11,481	Peter Jok, 2	28		Peter Jok, 9	
*	Feb. 11	at Michigan St	ate	L, 66-77	14,797	Jok/Cook, 1			Cordell Pemsl, 7	
*	Feb. 18	Illinois		L, 66-70	15,400	Peter Jok, 1	L6		Peter Jok, 10	
*	Feb. 21	Indiana		W, 96-90 (OT)	11,372	Peter Jok, 3	35		Nicholas Baer, 7	

^{^ -} Emerald Coast Classic -- Niceville, Florida

^{% -} Big Ten Tournament -- Washington D.C.

Attendance Summary	Games	Totals	Average
Home	17	207,295	12,193
Away	8	87,589	10,948
Neutral	3	19,420	6,473
Totals	28	314,304	11,225







^{\$ -} ACC/Big Ten Challenge

^{+ -} Iowa Corn Cy-Hawk Series

^{# -} The Hy-Vee Classic -- Des Moines, Iowa

^{* -} Big Ten Conference Game



GAME-BY-GAME STATISTICS

Team	Score	FG-A	PCT	3-PT. FG	PCT	FT-A	РСТ	REB	PF	AS	то	BS	ST
at Iowa	91	30-60	.500	7-22	.318	24-34	.706	39	21	17	17	8	9
Kennesaw State	74	30-70	.429	8-15	.533	6-15	.400	41	25	19	21	1	9
at Iowa	116	42-87	.483	18-43	.419	14-20	.700	52	20	33	15	5	6
Savannah State	84	30-68	.441	11-28	.393	13-24	.542	40	20	21	20	4	12
at Iowa	83	28-61	.459	8-21	.381	19-32	.594	46	24	16	17	2	9
Seton Hall	91	33-65	.508	8-17	.471	17-31	.548	38	24	11	12	2	10
at Iowa	95	32-63	.508	11-29	.379	20-30	.667	38	12	22	16	4	10
UT Rio Grande Valley	y 67	23-67	.343	9-27	.333	12-14	.857	42	23	13	26	2	<u>5</u>
Iowa	41	15-48	.313	6-23	.261	5-10	.500	34	17	8	18	2	3
vs. #6/7 Virginia	74	29-60	.483	8-17	.471	8-13	.615	36	13	18	5	5	9
Iowa	92	30-55	.545	11-23	.478	21-24	.875	32	17	16	18	4	6
vs. Memphis	100	40-72	.556	7-18	.389	13-20	.650	31	19	17	7	1	9
Iowa	78	27-71	.380	12-35	.343	12-16	.750	32	23	22	6	2	8
at Notre Dame	92	26-55	.473	10-23	.435	30-33	.909	45	17	11	14	6	4
at Iowa	89	27-67	.403	14-34	.412	21-27	.778	39	25	17	15	8	4
Omaha	98	34-71	.479	9-25	.360	21-27	.778	47	22	18	12	2	6
at Iowa	95	36-73	.493	6-23	.261	17-28	.607	52	15	21	5	5	5
Stetson	68	25-72	.347	8-33	.242	10-16	.625	43	23	16	10	3	3
at Iowa	78	26-55	.473	9-22	.409	17-24	.708	42	15	13	13	3	5
#25/25 Iowa State	64	25-70	.357	8-30	.267	6-9	.667	39	25	9	11	1	7
lowa	69	28-58	.483	6-20	.300	7-9	.778	43	17	14	13	2	4
vs. Northern Iowa	46	15-56	.268	6-26	.231	10-14	.714	21	12	9	11	1	<u>5</u>
at Iowa	84	28-60	.467	5-12	.417	23-34	.676	41	18	<u></u>	10	4	<u></u>
North Dakota	73	27-65	.415	7-21	.333	12-14	.857	37	24	18	16	1	7
at Iowa		29-51	.569	8-20	.400	23-35	.657	39	20	17	<u>10</u> 17	4	12
	57	29-31 16-66	.242	6-24	.400	23-33 19-26	.037	40	22		18	-	
<u>Delaware State</u>	<u>57</u> 67	25-67	.242 .373	4-17	.235			40 35	<u></u>	<u>9</u> 16	<u> 18</u> 14	0 1	<u>7</u> 9
lowa						13-13	1.000						
at #15/15 Purdue	87	34-67	.507	12-29	.414	9-10	.900	37	13	27	14	6	7
at Iowa	86	33-69	.478	11-19	.579	9-15	.600	42	13	15	9	3	6
Michigan (OT)	83	34-74	.459	12-35	.343	3-5	.600	39	16	21	8	2	7
lowa	90	34-77	.442	9-29	.310	13-17	.765	51	23	11	19	8	4
at Nebraska (20T)	93	32-70	.457	10-23	.435	19-35	.543	42	18	18	14	7	14
at Iowa	68	23-53	.434	6-20	.300	16-23	.696	36	12	16	18	9	10
Rutgers	62	28-73	.384	4-15	.267	2-4	.500	44	22	13	17	3	10
at Iowa	83	34-60	.567	6-14	.429	9-18	.500	35	18	22	10	3	5
#17/19 Purdue	78	23-53	.434	11-28	.393	21-25	.840	28	16	18	11	1	<u> </u>
Iowa	54	18-51	.353	4-17	.235	14-22	.636	24	13	12	14	0	6
at Northwestern	89	37-62	.597	11-24	.458	4-9	.444	39	18	29	12	4	10
at Iowa	76	25-70	.357	7-28	.250	19-25	.760	40	16	16	16	4	14
#25/25 Maryland	84	30-53	.566	11-23	.478	13-18	.722	37	21	23	21	4	<u>14</u>
Iowa	64	26-65	.400	5-23	.217	7-16	.438	36	19	14	13	4	3
at Illinois	76	26-58	.448	9-19	.474	15-19	.789	38	19	18	12	2	8
at Iowa	85	32-64	.500	10-23	.435	11-20	.550	41	15	21	9	5	5
Ohio State	72	27-63	.429	7-22	.318	11-17	.647	36	19	19	12	0	4
Iowa	83	30-60	.500	11-18	.611	12-19	.632	34	19	24	14	3	15
at Rutgers	63	25-64	.391	4-15	.267	9-14	.643	44	16	16	17	6	6
at Iowa	81	27-58	.466	9-19	.474	18-23	.783	33	17	22	11	4	6
Nebraska	70	27-64	.422	3-20	.150	13-16	.813	41	24	11	14	1	5
Iowa	89	30-75	.400	9-26	.346	20-28	.714	49	26	20	18	6	9
at Minnesota (20T)	101	36-82	.439	8-24	.333	21-31	.677	53	21	20	14	14	10
lowa	66	21-64	.328	4-21	.190	20-27	.741	32	18	17	8	2	12
at Michigan State	77	29-60	.483	9-26	.346	10-14	.714	46	19	24	21	5	5
at Iowa	66	51-54	.389	7-21	.333	17-22	.773	35	66	11	15	2	6
Illinois	70	27-57	.474	9-25	.360	7-14	.500	35	22	15	17	3	<u>6</u>
at Iowa	96	26-56	.464	5-24	.208	39-47	.830	34	22	16	17	6	10
Indiana (OT)	90	32-68	.471	10-29	.345	16-19	.842	39	35	18	22	4	10
maiana (OT)		J2-00	.7/1	10-23	.545	10-13	.042	33		10			10







SEASON & CAREER BESTS/THE LAST TIME...

Season Bests

Player	Points	3-Pointers	Rebounds	Assists	Blocks	<u>Steals</u>
Nicholas Baer	11, Northern Iowa	3, three times	12, Notre Dame	6, Savannah State	6, Nebraska	4, Rutgers
Jordan Bohannon	23, Notre Dame	7, Notre Dame	5, three times	9, Purdue	1, Nebraska	4, twice
Tyler Cook	24, Seton Hall	1, twice	10, Kennesaw State	2, six times	2, Memphis	3, Rutgers
Maishe Dailey	8, Delaware State	2, twice	7, Delaware State	2, Delaware State	1, Savannah State	2, Savannah State
Brady Ellingson	23, Savannah State	5, Ohio State	4, twice	5, twice		2, Minnesota
Peter Jok	42, Memphis	8, Memphis	11, twice	8, twice	1, twice	4, Maryland
Dale Jones			2, Maryland	1, Seton Hall		
Ryan Kriener	14, twice	1, Northwestern	7, Ohio State	2, twice	3, twice	1, five times
Isaiah Moss	21, Stetson	5, Stetson	6, Stetson	5, Notre Dame	2, twice	2, twice
Cordell Pemsl	21, Stetson		11, North Dakota	5, Ohio State	3, Rutgers	3, Michigan
Charlie Rose			1, Kennesaw State	1, Delaware State		
Dom Uhl	9, Virginia	1, eight times	10, Seton Hall	6, Ohio State	5, Rutgers	1, five times
Ahmad Wagner	12, four times		9, Savannah State	5, Northwestern	4, Kennesaw State	3, Rutgers
Christian Williams	10, Indiana	2, Seton Hall	6, Stetson	5, Kennesaw State	1, Kennesaw State	3, three times

Career Bests

Player	Points	3-Pointers	Rebounds	Assists	Blocks	Steals
Nicholas Baer	19, Tenn. Tech, '15	4, UMKC, '15	12, Notre Dame '16	6, Savannah St, '16	6, twice	4, Rutgers, '17
Jordan Bohannon	23, Notre Dame	7, Notre Dame '16	5, three times	9, Purdue, '17	1, Nebraska '17	4, twice
Tyler Cook	24, Seton Hall, '16	1, twice	10, KSU, '16	2, six times	2, Memphis, '16	3, Rutgers, '17
Maishe Dailey	8, Delaware St, '16	2, twice	7, Delaware St, '16	1, twice	1, Savannah St, '16	2, Savannah St, '16
Brady Ellingson	23, Savannah St, '16	5, Ohio State, '17	4, Ohio State, '17	5, twice		2, Minnesota, '17
Peter Jok	42, Memphis, '16	8, Memphis, '16	11, Seton Hall, '16	8, twice	1, nine times	4, twice
Dale Jones	16, Coppin St, '15	4, Coppin St, '15	7, Coppin St, '15	2, Coppin St, '15	1, twice	1, Dayton, '15
Ryan Kriener	14, twice	1, NU, '17	7, Ohio State	2, twice	3, twice	1, five times
Isaiah Moss	21, Stetson, '16	5, Stetson, '16	6, Stetson, '16	5, Notre Dame	2, twice	2, twice
Cordell Pemsl	21, Stetson, '16		11, North Dakota, '16	5, Ohio State, '17	3, Rutgers, '17	3, Michigan
Charlie Rose	3, NDSU, '14	1, NDSU, '14	1, KSU, '16	1, twice		
Dom Uhl	18, Coppin St, '15	3, Coppin St, '15	10, twice	6, Ohio State, '17	5, Rutgers, '17	3, Marquette, '15
Ahmad Wagner	12, four times		9, twice	5, Northwestern, '17	⁷ 4, KSU, '16	3, Northwestern, '16
Christian Williams	10, Indiana, '17	2, Seton Hall, '16	6, Stetson, '16	5, KSU, '16	1, KSU, '16	3, three times

The Last Time a Player . . .

Had 30 or more points

Iowa -- 35, Peter Jok vs. Indiana, 2/21/17 Opponent -- 34, Glynn Watson, Jr., Nebraska, 1/5/17

Made at least 90% of his FGA (10 att.)

Iowa -- .956 (22-23), Peter Jok vs. Indiana, 2/21/17 Opponent -- .900 (9-10), E.J. Singler, Oregon, 3/18/12

Made 100% of his FTA (10 att.)

Iowa -- 1.000 (10-10), Peter Jok vs. North Dakota, 12/20/16 Opponent -- 1.000 (12-12), Bonzie Colson, Notre Dame, 11/29/16

Had 15 or more rebounds

Iowa -- 18, Adam Woodbury vs. Wisconsin, 2/24/16 Opponent -- 17, Bonzie Colson, Notre Dame 11/29/16

Had 10 or more assists

Iowa -- 11, Mike Gesell vs. Michigan, 3/5/16 Opponent -- 11, Tra-Deon Hollins, Omaha, 12/3/16

Had 5 or more blocks

Iowa -- 5, Dom Uhl vs. Rutgers, 1/8/17 Opponent -- 5, Alex Olah, Northwestern, 2/15/15

Had 5 or more steals

Iowa -- 5, Mike Gesell at Penn State, 2/28/15 Opponent -- 6, Robert Johnson, Indiana, 2/21/17

The Last Time a Team . . .

Scored 100 or more points

lowa -- 116 vs. Savannah State, 11/13/16 Opponent -- 101 by Minneosta, 2/8/17

Scored 40 or fewer points

Iowa -- 40 at Wisconsin, 3/3/10 Opponent -- 39 by UNC Wilmington, 11/8/13

Won an overtime game

lowa -- 96-90 (OT) vs. Indiana, 2/21/17 Opponent -- 101-89 (2OT) by Minnesota, 2/8/17

Made at least 60% of its FGA (20 att.)

lowa -- .643 (27-42) vs Maryland, 2/8/15 Opponent -- .615 (32-52) by Gonzaga, 3/22/15

Made at least 50% of its 3-pt. FGA (8 att.)

lowa -- .611 (11-18) vs. Rutgers, 1/31/17 Opponent -- .533 (8-15) by Kennesaw State, 11/11/16

Made at least 90% of its FTA (10 att.)

lowa -- 1.000 (13-13) at Purdue, 12/28/16 Opponents -- .939 (15-16) by Illinois, 2/25/15







SEASON HIGHS & LOWS/SPECIALITY STATS

CATEGORY			IOWA		OPPONENTS	GA	ME-BY-GAN	IE SE	ECIA	LTY
<u>Points</u>	High	116	Savannah State	101	Minnesota	<u> </u>		Pts. Off	Pts. in	2nc
	Low	41	Virginia	46	Northern Iowa			TO's	Paint	Chan
FG Made	High	42	Savannah State	40	Memphis	<u>Date</u>	<u>Opponent</u>	IA-Opp.	IA-Opp.	IA-Or
	Low	15	Virginia	15	Northern Iowa	11/11	Kennesaw State	27-11	34-30	14-1
FG Att.	High	87	Savannah State	82	Minnesota	11/13	Savannah State	29-16	44-38	23-
	Low	48	Virginia	53	2x, last by Maryland	11/17	Seton Hall	15-21	24-50	9-1
FG%	High	.569	Delaware State	.597	Northwestern	11/20	UTRGV	41-9	32-24	7-1
	Low	.313	Virginia	.242	Delaware State	11/25	vs. #6/7 Virginia	3-19	12-32	7-1
3FG Made	High	18	Savannah State	12	2x, last by Michigan		vs. Memphis	11-21	32-54	11-2
	Low	4	3x, last vs. Michigan State	3	Nebraska	11/29		19-7	22-24	5-1
3FG Att.	High	43	Savannah State	35	Michigan	12/3	Omaha	14-14	26-40	13-2
	Low	12	North Dakota	15	3x, last by Rutgers	12/5	Stetson	8-5	50-20	23-
3FG%	High	.611	Rutgers	.533	Kennesaw State	12/8 12/17	#25/25 Iowa State vs. Northern Iowa	9-5 8-5	28-24 34-14	3-1 11-
	Low	.190	Michigan State	.150	Nebraska	12/17		8-5 20-16	30-38	10-1
FTM	High	39	Indiana	30	Notre Dame	, ,	Delaware State	33-12	38-16	4-1
	Low	5	Virginia	2	Rutgers		at #15/15 Purdue	20-7	38-40	5-2
FTA	High	47	Indiana	35	Nebraska	1/1	Michigan	8-11	36-36	13-1
	Low	9	Northern Iowa	4	Rutgers	1/5	at Nebraska	20-26	38-36	27-
FT% (min. 10)	High	1.000	Purdue	.909	Notre Dame	1/8	Rutgers	15-19	26-40	7-1
	Low	.438	Illinois	.400	Kennesaw State	1/12	#17/19 Purdue	12-5	40-20	12-
Off. Reb.	High	20	Maryland	20	Minnesota	1/15	at Northwestern	6-16	18-42	5-9
	Low	5	Delaware State	6	2x, last by Maryland	1/19	#25/25 Maryland	30-19	32-36	19-
Def. Reb.	High	37	Stetson	33	Minneosta	1/25	at Illinois	10-9	38-18	13-
201111000	Low	22	3x, last vs. Nebraska	18	Memphis	1/28	Ohio State	18-6	34-38	17-
Total Reb.	High	52	2x, last vs. Stetson	53	Minnesota	1/31	at Rutgers	20-12	38-40	18-
1010111001	Low	24	Northwestern	28	Purdue	2/5	Nebraska	13-14	34-40	7-2
Assists	High	33	Savannah State	29	Northwestern	2/8	at Minnesota	17-24	32-50	21-2
<u>/1331363</u>	Low	8	Virginia	9	3x, last by Delaware State	2/11	at Michigan State Illinois	21-11 12-18	30-36 22-32	11-1 11-1
Steals	High	15	Rutgers	14	2x, last by Maryland	2/18 2/21	Indiana	25-18	34-32	14-1
<u>Stears</u>	Low	3	2x, last vs. Illinois	3	Stetson	AVG.	IIIuiaiia	17.2	31.6	12.
Blocks	High	9	Rutgers	14	Minnesota	Avo.		17.12	31.0	12.
<u>DIOCKS</u>	Low	0	Northwestern	0	Ohio State					
Turnovers	High	19	Nebraska	26	UT Rio Grande Valley					
<u>rumovers</u>	Low	5	Stetson	5	Virginia					
Fouls	High	26	Minnesota	35	Indiana					
<u>FUUIS</u>	_	26 12		35 12						
	Low	12	2x, last vs. Rutgers	12	Northern Iowa					

IOWA AND OPPONENT INDIVIDUAL HIGH PERFORMANCES

CATEGORY		IOWA		OPPONENTS
<u>Points</u>	42	Peter Jok vs. Memphis	35	Dedric Lawson (Memphis)
Field Goals Made	12 (12-24)	Peter Jok at Nebraska	15	Dedric Lawson (Memphis)
Field Goals Attempted	24 (12-24)	Peter Jok at Nebraska	22	Dedric Lawson (Memphis)
Field Goal Percentage (min. 5 made)	1.000 (7-7)	Cordell Pemsl vs. Savannah State	.818 (9-11)	Bryant McIntosh (Northwestern)
3-Point Field Goals Made	8 (8-11)	Peter Jok vs. Memphis	7	2x, last by Glynn Watson, Jr. (Nebraska)
3-Point Field Goals Attempted	15 (7-15)	Jordan Bohannon vs. Notre Dame	12 (5-12)	Antonio Green (UTRGV)
3-Point Field Goals Pct. (min. 4 made)	.727 (8-11)	Peter Jok vs. Memphis	.875 (7-8)	Glynn Watson, Jr. (Nebraska)
Free Throws Made	22 (22-23)	Peter Jok vs. Indiana	12 (12-12)	Bonzie Colson (Notre Dame)
Free Throws Attempted	23 (22-23)	Peter Jok vs. Indiana	12	2x, last by Tai Webster (Nebraska)
Free Throw Pct. (min. 7 made)	1.000 (12-12)	2x, last by Peter Jok vs. Omaha	1.000 (8-8)	2x, last by Vincent Edwards (Purdue)
Offensive Rebounds	6	2x, last by Tyler Cook vs. Maryland	6	5x, last by Jordan Murphy (Minnesota)
Defensive Rebounds	10	Peter Jok vs. Rutgers	11	Bonzie Colson (Notre Dame)
Total Rebounds	12	Nicholas Baer vs. Notre Dame	17	Bonzie Colson (Notre Dame)
<u>Assists</u>	9	Jordan Bohannon vs. Purdue	11	Tra-Deon Hollins (Omaha)
<u>Steals</u>	4	3x, last by Nicholas Baer	6	Justin Jackson (Maryland)
<u>Blocks</u>	6	Nicholas Baer at Nebraska	6	Reggie Lynch (Minnesota)
<u>Turnovers</u>	5	4x, last by Peter Jok at Minnesota	8	Anthony Cowan (Maryland)





STATS

36-20 76-42 9-28

20-16 9-12

18-19 19-16 29-9 21-0 38-21 18-22 9-14 17-15 20-25 26-16 40-31 44-20

33-14 20-18 31-35 19-26 36-21 24.7



2016-17 IOWA RECORD WHEN...

When playing at home: When playing on the road:		When leading at the When trailing at the		When wearing When wearing		14-5 1-7
When playing on a neutral court:		When tied at the hal		When wearing		0-1
When Iowa scores 100 points or mor	e:	1-0		ercentage at home:	499-1061	.470
When Iowa scores 90-99 points:		4-2	Iowa field goal p	ercentage on road:	284-691	.410
When Iowa scores 80-89 points:		7-3	Iowa 3-point per	rcentage at home:	147-394	.372
When Iowa scores 70-79 points:		1-2	Iowa 3-point per	rcentage on road:	81-252	.321
When Iowa scores under 70 points:		2-6	Iowa free throw	percentage at home:	316-457	.691
				percentage on road:	144-201	.716
When opponent scores 100 points or		0-2				
When opponent scores 90-99 points:		1-4	On Sunday:	5-1		
When opponent scores 80-89 points:	•	2-3	On Monday:	1-0		
When opponent scores 70-79 points	:	5-4	On Tuesday:	3-1		
When opponent scores 60-69 points		5-0	On Wednesday:	0-3		
When opponent scores fewer than 6		2-0	On Thursday:	3-3		
When opponent scores lewer than o	o points.	2 0	On Friday:	1-1		
When Iowa shoots at least 50% from	the fields	5-1		2-4		
		_	On Saturday:	2-4		
When Iowa shoots less than 50% from		10-12				
When opponent shoots at least 50%			On BTN:	7-8		
When opponent shoots less than 509	% from the fie	ld: 15-9	On CBS:	0-0		
When Iowa has higher FG% than opp	onent:	14-0	On ESPN:	1-1		
When opponent has higher FG%:		1-13	On ESPN2:	2-1		
When FG% is equal:		0-0	On ESPNU:	1-0		
77 10 Equali			On ESPN3:	1-0		
			On FS1	0-0		
			On CBS SN:	0-2		
When lowe outrobounds engagement		0.2				
When Iowa outrebounds opponent:		8-3	On NBC SN:	0-0		
When opponent has more rebounds		7-9	truTV:	0-0		
When rebounds are equal:		0-1				
When Iowa shoots at least 80% from		1-2		t Half: 59 vs. Savannah		
When Iowa shoots less than 80% from		14-11	Fewest Points, F	irst Half: 19 vs. Virginia	a	
When opponent shoots at least 80%	from the line	: 5-2	Most Points Allo	wed, First Half: 54 vs.	Memphis	
When opponent shoots less than 809	% from the lin	e: 10-11	Fewest Points Alle	owed, First Half: 16 vs. N	Northern Iow	a ·
When Iowa shoots more free throws	than oppone	nt: 11-7	Most Points, Sec	cond Half: 57 Savannah	n State	
When opponent shoots more free th		4-5		econd Half: 22 vs. Virg		estern
When free throws attempts are equa		0-1		wed, Second Half: 51		
When Iowa has higher FT% than opp		5-9		llowed, Second Half: 3		1110
	onent.	9-3		Advantage: 23 vs. Dela		
When opponent has higher FT%:					iware State	
When FT% is equal:		1-1	Largest Hairtime	Deficit: 24 at Purdue		
When Iowa shoots at least 50% from			2-0			
When Iowa shoots less than 50% from			13-13			
When opponent shoots at least 50%	from 3-point	range:	1-0			
When opponent shoots less than 509	% from 3-poin	t range:	13-13			
When Iowa has a higher 3-point FG%			12-3			
When opponent has a higher 3-point			3-10			
When 3-point FG% is equal:	. 1 6/0.		0-0			
When lowa has more assists than op	nonent:		11-2			
When opponent has more assists:	ponent.					
			4-10			
When assists are equal:			0-1			
When lowa has fewer turnovers than			11-3			
When opponent has fewer turnovers	:		4-9			
When turnovers are equal:	_		0-1			
When Iowa has more steals than opp	onent:		7-3			
When opponent has more steals:			4-8			
When steals are equal:			4-2			







UNDER McCAFFERY... IOWA RECORD WHEN...

When playing at home:	93-29 V	When leading at the	e half:	113-30	When wearing	g White:	86-32
When playing on the road:	26-46 V	When trailing at the	e half:	16-67	When wearing		31-60
When playing on a neutral court:	14-22 \	Vhen tied at the ha	alf:	3-1	When wearing	g Gold:	15-6
When lowa scores 100 points or mor	e:	6-0			centage at home:	3246-7049	.460
When Iowa scores 90-99 points:		16-3			centage on road:	2703-6385	.423
When Iowa scores 80-89 points:		41-9			ntage at home:	766-2170	.352
When Iowa scores 70-79 points:		46-25			ntage on road:	643-1944	.330
When Iowa scores under 70 points:		24-62			rcentage at home		.717
14/1		0.4	Iowa	free throw pe	ercentage on road:	1530-2139	.715
When opponent scores 100 points of		0-4	0.6		24.40		
When opponent scores 90-99 points		2-12		ınday:	24-18		
When opponent scores 80-89 points		2-22		onday:	10-2		
When opponent scores 70-79 points		32-36		iesday:	20-14		
When opponent scores 60-69 points		42-23		ednesday:	13-17		
When opponent scores fewer than 6	0 points:	55-2		ursday:	17-22		
14/1 1 1 1 1 1 1 1 1 500/ f		o= =	On Fr		14-10		
When Iowa shoots at least 50% from		37-7	On Sa	iturday:	33-15		
When Iowa shoots less than 50% fro		96-92			E0 E4		
When opponent shoots at least 50%			On B1		53-51		
When opponent shoots less than 509			On CE	-	1-2		
When Iowa has higher FG% than opp	onent:	117-16	On ES		9-13		
When opponent has higher FG%:		15-80	On ES		10-11		
When FG% is equal:		2-2	On ES		14-8		
			On FS	_	1-0		
				ediacom:	12-0		
When Iowa outrebounds opponent:		99-37		BS SN:	1-3		
When opponent has more rebounds	:	32-58		BC SN:	2-1		
When rebounds are equal:		2-4	truTV	:	1-0		
When Iowa shoots at least 80% from	the line	33-20	Most	Points First H	lalf: 59 vs. Savanna	h State '16	
When Iowa shoots less than 80% fro		100-79			t Half: 14 vs. Indiar		
When opponent shoots at least 80%		27-20			ed, First Half: 55 vs		ate '12
When opponent shoots less than 809		-			ved, First Half: 12 v		
When Iowa shoots more free throws					nd Half: 58 vs. SIU-I		•
When opponent shoots more free th		18-52			ond Half: 15 vs. No		
When free throws attempts are equa		6-4			ed, Second Half: 61		
When Iowa has higher FT% than opp		88-45			wed, Second Half:		
When opponent has higher FT%:		42-51			dvantage: 37 vs. Ar		
When FT% is equal:		3-3			eficit: 25 vs. Villand		, -
When level sheet 11 150000	2		46.6				
When lowe shoots at least 50% from			16-6				
When Iowa shoots less than 50% fro			116-94				
When opponent shoots at least 50%			2-16				
When love has a higher 3 point 50%			131-83				
When lowa has a higher 3-point FG%		nt:	96-32				
When opponent has a higher 3-point When 3-point FG% is equal:	. FG%:		33-69 0-1				
When 3-point 1 d76 is equal.			0-1				
When Iowa has more assists than op	ponent:		100-24				
When opponent has more assists:			28-66				
When assists are equal:			5-8				
When Iowa has fewer turnovers than	onnonent.		92-37				
When opponent has fewer turnovers			35-51				
When turnovers are equal:			7-10				
When lowa has more steals than opp	onent:		83-36				
When opponent has more steals:			38-53				
When steals are equal:			12-9				
- · · · · · · · · · · · · · · · · · · ·							







IOWA SUPERLATIVES UNDER McCAFFERY

TEAM

Most Points Scored

- 116 -- Savannah State (11/13/16
- 111 -- SIU Edwardsville (11/26/10)
- 109 -- Md. Eastern Shore (11/14/13)

- 105 Central Arkansas (12/19/11) 103 Coppin State (11/15/15) 103 Abilene Christian (11/17/13)

Fewest Points Allowed

- 36 -- Howard (11/15/12)
- 39 -- UNC Wilmington (11/8/13)
- 39 -- Northern Iowa (12/7/10)
- 40 Louisiana Monroe (11/16/10) 5. 41 -- Abilene Christian (11/17/13)

Field Goals Made

- 42 -- Savannah State (11/13/16) 42 -- Central Arkansas (12/19/11) 40 -- Coppin State (11/15/15)
- 38 -- Abilene Christian (11/17/13) 37 SIU Edwardsville (11/26/10)
- 37 Oregon (3/18/12)

Field Goals Attempted

- 1. 87 -- Savannah State (11/13/16)
 2. 77 -- Nebraska (1/5/17)
 79 -- Oregon (3/18/12)
 4. 76 -- Central Arkansas (12/19/11)

- - 76 -- South Dakota (12/4/12)

Field Goal Percentage (20 Made)

- 1. . .643 -- Maryland (2/8/15) 2. .630 -- Indiana (1/29/12) 3. .627 -- Michigan (2/5/15) 4. .623 -- Abilene Christian (11/17/13) 5. .617 -- Arkansas-Pine Bluff (12/22/13)

3-Point Field Goals Made

- 1. 18 -- Savannah State (11/13/16) *
- 14 -- Omaha (12/3/16) 13 -- Northern Illinois (11/17/11)
- 12 -- UMKC (12/5/15)

 - 12 -- OMRC (12/3/15) 12 -- Dayton (11/26/15) 12 -- Marquette (11/19/15) 12 -- Coppin State (11/15/15) 12 -- Northern Iowa (12/15/12)

3-Point Field Goals Attempted

- 3-Point Field Goals Attempted
 1. 43 -- Savannah State (11/13/16) *
 2. 35 -- Notre Dame (11/29/16)
 3. 34 -- Omaha (12/3/16)
 4. 30 -- Tennessee Tech (12/22/15)
 30 -- Longwood (11/29/14)
 6. 29 -- Nebraska (1/5/17)
 29 -- UT Rio Grande Valley (11/20/16)
 29 -- Rutgers (1/21/16)
 - 29 -- Rutgers (1/21/16)

3-Point FG Percentage (10 Made)

- .619 (13-21) Northern Illinois (11/17/11)
- .611 (11-18) Rutgers (1/31/17)
- . .588 (10-17) Arkansas-Pine Bluff (12/22/13)
 . .588 (10-17) Michigan (2/1/14)
 . .579 (11-19) Michigan (1/1/17)

Free Throws Made

- 39 -- Indiana (2/21/17)
- 38 -- Nebraska-Omaha (11/10/13)
- 32 -- Md. Eastern Shore (11/14/13)
- 31 -- Penn State (2/15/14)
 - 31 -- Wichita State (1/21/12) 31 -- Penn State (1/31/13) 31 -- Nebraska (1/5/15)

Free Throws Attempted

- 49 -- Nebraska-Omaha (11/10/13)
 47 -- Indiana (2/21/17)
- 43 -- UM Eastern Shore (11/14/13)
- 43 -- Michigan State (1/28/14)
- 40 -- Penn (11/22/13)
- 40 -- Penn State (2/15/14)

Free Throw Percentage (10 Made)

- 1.000 (15-15) Virginia (3/27/13) 1.000 (13-13) Purdue (12/28/16) .929 (26-28) North Florida (12/22/14)
- .926 (25-27) Penn State (2/28/15)
- 5. .923 (12-13) Iowa State (12/12/14) .917 (11-12) Michigan St (3/15/13)

Most Rebounds

- 1. 57 -- Md. Eastern Shore (11/14/13)
- 2. 56 -- UNC Wilmington (11/8/13)
 - 56 Brown (12/3/11)
 - 56 -- SC State (12/19/12)
- 54 -- Fairleigh Dickinson (12/9/13)
 - 54 -- Coppin State (12/22/12)

Most Assists

- 1. 33 -- Savannah State (11/13/16)
- 2. 32 -- Central Arkansas (12/19/11)
- 31 -- Coppin State (11/15/15)
- 4. 26 -- Northern Illinois (11/17/11)
- 5. 25 -- Abilene Christian (11/17/13)

- 1. 19 SIU Edwardsville (11/26/10)
- 2. 16 -- UMBC (12/6/14)
 3. 15 -- Rutgers (1/31/17)
- 4. 14 -- Marquette (11/19/15)
 - 14 -- Penn (11/22/13)
 - 14 Idaho St (12/4/10)
 - 14 Chicago St (11/11/11)
- 8. 13 -- Rutgers (2/19/15)
- 13 IPFW (11/26/11)
 - 13 -- UT-Pan American (11/9/12)

Most Blocked Shots

- 1. 14 -- Drake (12/19/15) *
- 2. 13 -- Illinois (3/5/13)
- 3. 12 -- UNC Wilmington (11/8/13) 12 -- Northern Illinois (11/26/14)
- 11 -- Michigan State (12/29/15)
- 10 -- Penn State (2/15/14) 10 -- UT-Pan American (11/9/12)

Fewest Turnovers

- 1. 3 -- Temple (3/18/16)
- 3 -- Drake (12/19/15)
- 3. 4 -- Michigan (1/17/16) 4 -- Northwestern (2/15/15)
- 5 -- Stetson (12/5/16)
 - 5 -- Davidson (3/20/15)
 - 5 -- Abilene Christian (11/17/13)
- 5 -- Drake (12/7/13) 5 -- UTEP (11/29/13)
- 5 -- Purdue (3/2/14)
- 5 Boise St (12/22/11)

12. 6 -- Notre Dame (11/29/16)

- 6 -- UMKC (12/5/15)
- 6 -- Michigan (2/5/15)
- 6 -- Northwestern (3/7/15)
- 6 -- Penn State (2/15/14)
- 6 -- Tennessee (3/19/14)
- 6 Illinois (3/8/12) * -- denotes school record

INDIVIDUAL

Most Points:

- ost Points:
 42 -- Peter Jok vs. Memphis (11/26/16)
 35 -- Peter Jok vs. Indiana (2/21/17)
 34 -- Peter Jok vs. Nebraska (1/5/17)
 33 -- Peter Jok vs. Omaha (12/3/16)
 33 -- Matt Gatens vs Wisconsin (2/23/12)
 32 -- Jarrod Uthoff vs. Iowa State (12/10/15)
 31 -- Devyn Marble vs Oregon (3/18/12)
 30 -- Matt Gatens vs Indiana (2/19/12)
 30 -- Devyn Marble vs. UNI (12/15/12)
 30 -- Devyn Marble vs. Xavier (11/28/13)
 30 -- Peter Jok vs. Seton Hall (11/17/16)

- Field Goals Made
 1. 12 -- Jarrod Uthoff vs. Iowa State (12/10/15)
 12 -- Matt Gatens vs Wisconsin (2/23/12)
 12 -- Peter Jok vs. Nebraska (1/5/17)
 4. 11 -- Jarrod Uthoff vs. Michigan (3/5/16)
 11 -- Aaron White vs. Davidson (3/20/15)
 11 -- Aaron White vs. Iowa State (12/13/13)
 11 -- Peter Jok vs. Memphis (11/26/16)
 11 -- Peter Jok vs. Seton Hall (11/17/16)
 11 -- Peter Jok vs. Rennesaw St. (11/11/16)
 11 -- Peter Jok vs. Purdue (1/12/17)

Field Goals Attempted

- eld Goals Attempted
 24 -- Devyn Marble vs. Wisconsin (1/5/14)
 24 -- Peter Jok vs. Nebraska (1/5/17)
 23 -- Devyn Marble vs. Xavier (11/28/13)
 23 -- Devyn Marble vs. Villanova (11/30/13)
 21 -- Jarrod Uthoff vs. Temple (3/18/16)
 21 -- Matt Gatens vs. Minnesota (1/16/11)
 21 -- Peter Jok vs. Seton Hall (11/17/16)
 21 -- Peter Jok vs. Omaha (12/3/16)

3-Point FG Made

- 3-Point FG Made
 1. 8 -- Peter Jok vs. Memphis (11/26/16)
 2. 7 Jordan Bohannon vs Notre Dame (11/29/16)
 7 Devyn Marble vs Oregon (3/18/12)
 7 Matt Gatens vs Wisconsin (2/23/12)
 7 Matt Gatens vs Indiana (2/19/12)
 6. 6 -- Jordan Bohannon vs. Omaha (12/3/16)
 6 -- Devyn Marble vs. SCSU (12/19/12)
 6 -- Devyn Marble vs. Michigan (2/8/14)
 6 -- Josh Oglesby at Indiana (1/12/12)

- 3-Point Field Goals Attempted
 1. 15 Jordan Bohannon at Notre Dame (12/3/16)
 2. 12 -- Jordan Bohannon vs. Omaha (12/3/16)
 3. 11 -- Peter Jok at Notre Dame (11/29/16)
 11 -- Peter Jok vs. Memphis (11/26/16)
 11 -- Peter Jok vs. Nebraska (1/5/17)
 11 -- Peter Jok vs. Penn State (2/17/16)
 11 -- Jarrod Uthoff vs. N'western (2/15/15)
 11 -- Josh Oglesby at Wisconsin (2/6/13)

- Free Throws Made
- ee Throws Made
 22 -- Peter Jok vs. Indiana (2/21/17) *
 14 -- Roy Devyn Marble vs. UNI (12/15/12)
 14 -- Aaron White vs. Texas (11/20/14)
 13 -- Aaron White vs. Wisconsin (1/19/13)
 12 -- Peter Jok vs. Omaha (12/3/16)
 12 -- Peter Jok vs. Memphis (11/26/16)
 12 -- Devyn Marble vs. Indiana (12/31/12)
 12 -- Aaron White vs. Nebraska (1/5/15)
 12 -- Gabriel Olaseni vs. Nebraska (1/5/15)

- **Most Rebounds:**
- lost Rebounds:

 18 -- Adam Woodbury vs. Wisconsin (2/24/16)
 17 -- Aaron White vs. Iowa State (12/13/13)
 16 -- Gabriel Olaseni at Purude (1/24/15)
 15 -- Jarrod Uthoff vs. Minnesota (2/14/16)
 15 -- Adam Woodbury vs. Indiana (2/11/16)
 15 -- Adam Woodbury vs. Penn State (2/3/16)
 15 -- Aaron White vs. Omaha (11/10/13)
 15 -- Jarryd Cole vs. UNI (12/7/10)

- **Most Assists**

- ost Assists
 12 -- Mike Gesell vs. Minnesota (2/14/16)
 12 -- Mike Gesell vs. Coppin State (11/15/15)
 11 -- Mike Gesell vs. Michigan (3/5/16)
 11 -- Devyn Marble vs. Wisconsin (2/22/14)
 11 -- Bryce Cartwright vs Dayton (3/13/12)
 10 -- Mike Gesell vs. Nebraska (1/5/16)
 10 -- Mike Gesell vs. Tenn. Tech (12/22/15)
 10 -- Bryce Cartwright at Oregon (3/18/12)
 10 -- Bryce Cartwright vs. Mich St (2/2/11)

- Most Steals
 1. 7 -- Eric May vs SIUE (11/26/10)
 2. 6 -- Roy Devyn Marble vs. Penn (11/22/13)
 6 -- Eric May at Wake Forest (11/30/10)
 4. 5 -- Jarryd Cole at Mich St (3/2/11)
 5 -- Matt Gatens vs Idaho St (12/4/10)
 5 -- Aaron White vs. North Florida (12/22/14)
 5 -- Mike Gesell at Penn State (2/28/15)
- **Most Blocks** 7 -- Melsahn Basabe vs. Iowa St (12/10/10) 7 -- Gabriel Olaseni vs. Illinois (3/5/13)
 6 -- Nicholas Baer at Nebraska (1/5/17) 6 -- Jarrod Uthoff vs. Minnesota (2/14/16) 6 -- Jarrod Uthoff vs. Michigan State (12/29/15) 6 -- Nicholas Baer vs. Drake (12/19/15) 6 -- Melsahn Basabe vs. Objs St (1/4/11)
- 6 -- Melsahn Basabe vs Ohio St (1/4/11)

Game 1 - Iowa 91, Kennesaw State 74

Official Basketball Box Score -- Game Totals -- Final Statistics Kennesaw State vs Iowa 11/11/16 8:35 p.m. at Carver-Hawkeye Arena - Iowa City, IA

Kennesaw State 74 ● 0-1

		Total	3-Ptr		Rel	ooun	ds							
##	Player	FG-FGA	FG-FGA	FT-FTA	Off	Def	Tot	PF	TP	Α	TO	Blk	Stl	Min
02	Jones, Jordan	1-3	0-0	0-1	0	3	3	3	2	1	1	0	1	19
14	Williams, Aubrey	3-4	0-0	1-2	4	4	8	4	7	1	3	0	0	20
00	Ray, Kendrick	6-16	0-2	0-0	2	0	2	4	12	2	5	0	1	23
11	Clarke, Kyle	1-3	0-0	2-3	0	1	1	3	4	6	3	0	0	20
21	Masterson, Nick	11-16	7-10	0-1	1	2	3	1	29	1	5	0	1	31
04	Hooker, Tyler	2-11	1-1	0-2	2	1	3	1	5	4	1	0	1	20
10	Nielsen, Johannes	4-7	0-0	0-0	2	1	3	2	8	1	0	0	1	21
13	Wilson, Anthony	2-10	0-2	2-3	3	4	7	2	6	1	0	0	1	17
24	Burnett, Josh	0-0	0-0	0-0	0	1	1	1	0	1	1	0	2	9
35	Cameron, Zach	0-0	0-0	1-3	1	6	7	4	1	1	2	1	1	20
	Team				2	1	3							
	Totals	30-70	8-15	6-15	17	24	41	25	74	19	21	1	9	200

FG % 1st Half: 11-31 35.5% 2nd half: 19-39 48.7% Game: 30-70 42.9% 3FG % 1st Half: 3-5 60.0% 2nd half: 5-10 50.0% Game: 8-15 53.3% FT % 1st Half: 0-4 0.0% 2nd half: 6-11 54.5% Game: 6-15 40.0%

Iowa 91 • 1-0

		lotal	3-Ptr		Rei	ooun	ıds							
##	Player	FG-FGA	FG-FGA	FT-FTA	Off	Def	Tot	PF	TP	Α	TO	Blk	Stl	Min
05	Cook, Tyler f	1-7	0-1	4-4	5	5	10	3	6	1	4	0	0	21
25	Uhl, Dom f	1-3	0-2	6-10	3	2	5	1	8	0	2	0	1	18
51	Baer, Nicholas f	2-6	2-4	4-4	0	3	3	3	10	2	0	0	0	26
10	Williams, Christian g	2-4	0-1	0-0	0	1	1	0	4	5	2	1	2	19
14	Jok, Peter g	11-19	3-8	2-2	0	4	4	1	27	3	2	0	2	26
00	Wagner, Ahmad	4-4	0-0	4-5	0	5	5	2	12	4	2	4	2	24
03	Bohannon, Jordan	2-4	2-4	0-0	0	0	0	2	6	2	2	0	0	21
04	Moss, Isaiah	1-2	0-0	0-0	0	0	0	1	2	0	1	1	0	4
11	Rose, Charlie	0-0	0-0	0-0	0	1	1	2	0	0	1	0	0	1
15	Kriener, Ryan	2-3	0-1	2-2	0	3	3	1	6	0	1	0	1	9
24	Ellingson, Brady	0-1	0-1	0-0	0	1	1	3	0	0	0	0	0	15
35	Pemsl, Cordell	4-7	0-0	2-7	3	3	6	2	10	0	0	2	1	16
	Team				0	0	0							
	Totals	30-60	7-22	24-34	11	28	39	21	91	17	17	8	9	200

FG % 1st Half: 16-30 53.3% 2nd half: 14-30 46.7% Game: 30-60 50.0% 3FG % 1st Half: 4-11 36.4% 2nd half: 3-11 27.3% Game: 7-22 31.8% FT % 1st Half: 7-15 46.7% 2nd half: 17-19 89.5% Game: 24-34 70.5%

Officials: D.J. Carstensen, Rob Kueneman, Steve McJunkins Technical fouls: Kennesaw State-TEAM. Iowa-None. Attendance: 13007

Score by periods	1st	2nd	Total
Kennesaw State	25	49	74
Iowa	43	48	91

Last FG - KSU 2nd-00:51, IOWA 2nd-01:52. Largest lead - KSU None, IOWA by 22 2nd-03:06. KSU led for 00:00. IOWA led for 39:19. Game was tied for 00:41.

2nd Fast Chance Break 14 7 14 15

Score tied - 0 times. Lead changed - 0 times.

Game 3 - Seton Hall 91, Iowa 83

Official Basketball Box Score -- Game Totals -- Final Statistics Seton Hall vs Iowa

11/17/16 8:06 p.m. at Carver-Hawkeye Arena - Iowa City, IA

Seton Hall 91 • 3-0

			Total	3-Ptr		Rel	ooun	ds							
##	Player	F	G-FGA	FG-FGA	FT-FTA	Off	Def	Tot	PF	TP	Α	TO	Blk	Stl	Min
14	Sanogo, Ismael	T	2-4	0-0	0-1	1	2	3	4	4	0	2	0	1	14
20	Rodriguez, Desi		9-19	2-3	5-10	1	8	9	2	25	2	0	0	3	33
31	Delgado, Angel	:	2-6	0-0	5-6	3	8	11	3	9	2	1	0	0	27
00	Carrington, Khadeen	1	9-18	1-5	1-6	0	4	4	2	20	3	3	0	1	37
30	Jones, Madison	,	2-2	0-0	1-2	0	3	3	4	5	4	2	0	2	21
01	Nzei, Michael		0-0	0-0	0-0	1	1	2	4	0	0	0	1	0	10
04	Gordon, Eron		0-1	0-1	0-0	0	0	0	1	0	0	1	0	0	8
13	Powell, Myles		9-14	5-7	3-3	1	0	1	2	26	0	2	1	2	28
25	Anthony, Rashed		0-0	0-0	0-0	1	0	1	1	0	0	0	0	1	12
33	Singh, Veer		0-1	0-1	2-3	0	2	2	1	2	0	1	0	0	10
	Team	\perp				1	1	2							
	Totals	- [7	33-65	8-17	17-31	9	29	38	24	91	11	12	2	10	200

FG % 1st Half: 14-36 38.9% 2nd half: 19-29 65.5% Game: 33-65 50.8% 3FG % 1st Half: 4-8 50.0% 2nd half: 4-9 44.4% Game: 8-17 47.1% FT % 1st Half: 10-17 58.8% 2nd half: 7-14 50.0% Game: 17-31 54.8%

Iowa 83 • 2-1

		Total	3-Ptr		Rel	oour	ıds							
##	Player	FG-FGA	FG-FGA	FT-FTA	Off	Def	Tot	PF	TP	Α	TO	Blk	Stl	Min
05	Cook, Tyler f	9-15	1-3	5-12	1	1	2	1	24	1	2	0	1	32
25	Uhl, Dom f	2-5	1-2	3-4	3	7	10	4	8	0	2	0	0	25
51	Baer, Nicholas f	2-5	1-3	1-2	2	4	6	3	6	2	1	3	3	29
10	Williams, Christian g	2-6	2-2	0-0	1	4	5	3	6	4	3	0	2	24
14	Jok, Peter g	11-21	2-8	6-6	2	9	11	2	30	4	1	0	2	36
00	Wagner, Ahmad	0-1	0-0	1-4	1	1	2	3	1	0	1	0	0	20
03	Bohannon, Jordan	0-2	0-1	3-4	0	3	3	2	3	4	3	0	1	19
04	Moss, Isaiah	0-1	0-0	0-0	0	0	0	1	0	0	0	0	0	2
23	Jones, Dale	0-1	0-0	0-0	0	1	1	1	0	1	1	0	0	2
24	Ellingson, Brady	1-1	1-1	0-0	0	0	0	3	3	0	1	0	0	5
35	Pemsl, Cordell	1-3	0-1	0-0	1	4	5	1	2	0	2	0	0	6
	Team				1	0	1							
	Totals	28-61	8-21	19-32	12	34	46	24	83	16	17	3	9	200

FG % 1st Half: 16-30 53.3% 2nd half: 12-31 38.7% Game: 28-61 45.9% 3FG % 1st Half: 5-9 55.6% 2nd half: 3-12 25.0% Game: 8-21 38.1% FT % 1st Half: 7-13 53.8% 2nd half: 12-19 63.2% Game: 19-32 59.8%

Officials: Mike Stephens, Lamar Simpson, Bo Boroski Technical fouls: Seton Hall-None. Iowa-None. Attendance: 10391 Gavitt Games

Score by periods	1st	2nd	Total
Seton Hall	42	49	91
Iowa	44	39	83

Last FG - SHU 2nd-01:35, IOWA 2nd-00:52. Largest lead - SHU by 11 2nd-01:35, IOWA by 7 1st-17:56. SHU led for 25:44. IOWA led for 12:23. Game was tied for 01:53.

Pi	oints	In Paint	Off T/O	2nd Chance	Fast Break	Bench
S	HU	50	21	10	10	28
IC	AWC	24	15	9	10	9

Score tied - 4 times. Lead changed - 11 times.

Game 2 - Iowa 116, Savannah State 84

Official Basketball Box Score -- Game Totals -- Final Statistics Savannah State vs Iowa 11/13/16 2:35 p.m. at Carver-Hawkeye Arena - Iowa City, IA

Savannah State 84 • 0-2

		Total	3-Ptr		Rel	ooun	ds							
##	Player	FG-FGA	FG-FGA	FT-FTA	Off	Def	Tot	PF	TP	Α	TO	Blk	Stl	Min
00	Kelly, Robert f	2-5	0-2	4-7	1	4	5	1	8	1	5	0	2	25
30	Cabeza, Jahir f	2-6	1-4	0-0	0	3	3	2	5	0	2	3	2	17
01	Dasent, Austin g	3-8	1-3	1-2	1	1	2	4	8	4	2	0	1	14
04	Manassa, Troyce g	5-9	2-2	2-2	3	8	11	2	14	3	0	0	0	23
11	Floyd, Joshua g	3-7	1-3	0-2	1	3	4	3	7	3	3	0	0	23
03	Seller, Zach	2-4	2-4	0-0	0	0	0	1	6	4	1	0	2	18
12	Wells, Casey	1-5	1-5	3-4	0	1	1	0	6	0	0	0	0	17
14	Gaines, Jordan	4-8	1-2	1-2	0	3	3	2	10	0	2	1	2	19
15	Felder, Isaiah	1-3	1-1	0-0	0	0	0	0	3	1	0	0	1	4
22	McClanahan, Dexter	3-7	1-2	0-0	1	2	3	1	7	2	2	0	1	17
34	Glenn, Maricus	3-4	0-0	1-3	1	1	2	3	7	1	2	0	1	13
50	Williams, Kamil	1-2	0-0	1-2	1	0	1	1	3	2	1	0	0	10
	Team				2	3	5							
	Totals	30-68	11-28	13-24	11	29	40	20	84	21	20	4	12	200

FG % 1st Half: 11-30 36.7% 2nd half: 19-38 50.0% 3FG % 1st Half: 5-14 35.7% 2nd half: 6-14 42.9% FT % 1st Half: 12-19 63.2% 2nd half: 1-5 20.0% Game: 30-68 44.1% Game: 11-28 39.3% Game: 13-24 54.2%

Iowa 116 • 2-0

			Total	3-Ptr		Reb	oun	ds							
##	Player		FG-FGA	FG-FGA	FT-FTA	Off	Def	Tot	PF	TP	Α	TO	Blk	Stl	Min
05	Cook, Tyler	f	7-9	0-0	0-1	2	2	4	2	14	2	1	0	0	15
25	Uhl, Dom	f	1-4	1-4	0-0	2	2	4	1	3	2	2	0	0	13
51	Baer, Nicholas	f	3-6	3-5	0-0	1	1	2	2	9	6	0	2	2	15
10	Williams, Christian	g	0-1	0-0	1-2	0	4	4	1	1	4	0	0	1	19
14	Jok, Peter	g	5-15	3-10	0-0	3	3	6	0	13	3	1	0	0	23
00	Wagner, Ahmad		1-4	0-0	2-4	5	4	9	4	4	3	1	0	0	16
01	Dailey, Maishe		2-3	2-3	0-2	1	2	3	2	6	0	2	1	2	13
03	Bohannon, Jordan		2-8	2-6	0-0	0	2	2	1	6	7	1	0	0	21
04	Moss, Isaiah		3-13	3-9	0-0	0	1	1	3	9	1	1	2	1	19
11	Rose, Charlie		1-2	0-0	0-0	0	0	0	0	2	0	0	0	0	1
15	Kriener, Ryan		3-6	0-0	2-2	2	3	5	2	8	1	3	0	0	10
24	Ellingson, Brady		7-9	4-6	5-5	0	1	1	1	23	1	1	0	0	17
35	Pemsl, Cordell		7-7	0-0	4-4	2	7	9	1	18	3	2	0	0	18
	Team					1	1	2							
	Totals		42-87	18-43	14-20	19	33	52	20	116	33	15	5	6	200

FG % 1st Half: 20-42 47.6% 2nd half: 22-45 48.9% Game: 42-87 48.3% 3FG % 1st Half: 11-25 44.0% 2nd half: 7-18 38.9% Game: 18-43 41.9% FT % 1st Half: 8-10 80.0% 2nd half: 6-10 60.0% Game: 14-20 70.0% Deadball Rebounds 3

Officials: Larry Scirotto, Bill Ek, Brandon Cruz Technical fouls: Savannah State-None. Iowa-None. Attendance: 11371

Score by periods	1st	2nd	Total
Savannah State	39	45	84
Iowa	59	57	116

Last FG - SSU 2nd-00:01, IOWA 2nd-00:12. Largest lead - SSU by 2 1st-18:41, IOWA by 35 2nd-00:52. SSU led for 00:14. IOWA led for 38:05. Game was tied for 01:41.

Game 4 - Iowa 95, UT Rio Grande Valley 67

Official Basketball Box Score -- Game Totals -- Final Statistics UT Rio Grande Valley vs Iowa

11/20/16 4:35 p.m. at Carver-Hawkeye Arena, Iowa City, IA

UT Rio Grande Valley 67 • 0-4 Total 3₋Dtr

		Total	3-Ptr		Rei	oour	ius							
##	Player	FG-FGA	FG-FGA	FT-FTA	Off	Def	Tot	PF	TP	Α	TO	Blk	Stl	Min
21	Hoffman, Mike f	5-8	2-2	0-0	1	6	7	3	12	0	2	1	1	20
25	McDaniel Jr., Xavier f	1-5	0-2	0-0	2	0	2	3	2	0	3	0	0	12
04	Dixon, Nick g	3-7	0-2	6-7	1	5	6	3	12	3	5	0	1	21
13	Stallworth, Lew g	1-4	0-1	0-0	1	0	1	1	2	2	3	0	1	24
55	Green, Antonio g	6-15	5-12	0-0	1	4	5	1	17	4	4	0	0	27
00	Nwabuzor, Mike	0-2	0-1	2-2	0	2	2	0	2	2	3	0	0	19
05	Jones, Walter	2-5	0-0	2-2	3	2	5	4	6	0	2	0	0	20
11	Varner Jr., Lesley	1-8	1-5	1-2	2	1	3	1	4	0	1	1	2	17
20	McDonald, Moe	0-5	0-1	0-0	0	0	0	1	0	1	3	0	0	13
32	Rwabigwi, Adonis	1-1	0-0	0-0	1	0	1	3	2	0	0	0	0	14
35	Loy, Gage	3-7	1-1	1-1	2	2	4	3	8	1	0	0	0	13
	Team				2	4	6							
	Totals	23-67	9-27	12-14	16	26	42	23	67	13	26	2	- 5	200

FG % 1st Half: 11-32 34.4% 2nd half: 12-35 34.3% Game: 23-67 34.3% 3FG % 1st Half: 5-15 33.3% 2nd half: 4-12 33.3% Game: 9-27 33.3% FT % 1st Half: 6-7 85.7% 2nd half: 6-7 85.7% Game: 12-14 85.7% Came: 12-14 85.

Iowa 95 • 3-1

		Total	3-Ptr		Rel	ooun	ıds							
##	Player	FG-FGA	FG-FGA	FT-FTA	Off	Def	Tot	PF	TP	Α	TO	Blk	Stl	Min
05	Cook, Tyler f	6-9	0-1	3-4	1	2	3	1	15	0	4	0	0	24
25	Uhl, Dom f	2-6	1-2	1-1	1	5	6	2	6	4	1	1	0	16
51	Baer, Nicholas f	3-6	0-3	2-3	2	5	7	1	8	3	1	0	3	22
10	Williams, Christian g	0-2	0-1	0-0	1	1	2	0	0	4	1	0	1	16
14	Jok, Peter g	9-13	5-8	4-4	1	0	1	1	27	0	2	0	2	19
00	Wagner, Ahmad	0-0	0-0	3-6	0	3	3	1	3	0	1	0	1	10
01	Dailey, Maishe	1-4	0-1	0-0	0	3	3	0	2	1	0	0	1	11
03	Bohannon, Jordan	1-7	1-6	2-2	0	2	2	0	5	6	2	0	1	24
04	Moss, Isaiah	5-7	2-4	2-2	0	2	2	1	14	1	2	0	0	18
11	Rose, Charlie	0-0	0-0	0-0	0	0	0	1	0	0	0	0	0	2
15	Kriener, Ryan	1-2	0-0	1-3	1	4	5	2	3	2	1	3	0	13
24	Ellingson, Brady	4-6	2-3	1-1	0	0	0	1	11	1	0	0	1	19
35	Pemsl, Cordell	0-1	0-0	1-4	1	0	1	1	1	0	1	0	0	6
	Team				1	2	3							
	Totals	32-63	11-29	20-30	9	29	38	12	95	22	16	4	10	200

FG % 1st Half: 16-32 50.0% 2nd half: 16-31 51.6% Game: 32-63 50.8% 3FG % 1st Half: 6-15 40.0% 2nd half: 5-14 35.7% Game: 11-29 37.9% FT % 1st Half: 8-14 57.1% 2nd half: 12-16 75.0% Game: 20-30 66.7%

Officials: Paul Szelc, Edwin Young, Owen Shortt Technical fouls: UT Rio Grande Valley-None. Iowa-None Attendance: 11596

Score by periods	1st	2nd	Total
UT Rio Grande Valley	33	34	67
Iowa	46	49	95

Last FG - UTRGV 2nd-00:52, IOWA 2nd-00:46. Largest lead - UTRGV None, IOWA by 34 2nd-08:38. UTRGV led for 00:00. IOWA led for 39:11. Game was tied for 00:49.

Off 2nd Fast T/O Chance Break Bench 9 16 0 22 41 7 10 39

Score tied - 0 times. Lead changed - 0 times.







Game 5 - #6/7 Virginia 74, Iowa 41

Official Basketball Box Score -- Game Totals -- Final Statistics 11/25/16 6:10 p.m. at The Arena - Niceville, FL

Virginia 74 • 5-0

Plaver	- 1 -													
	FC	G-FGA	FG-FGA	FT-FTA	Off	Def	Tot	PF	TP	Α	TO	Blk	Stl	Min
Hall,Devon	*	2-5	2-3	0-0	0	3	3	0	6	1	1	0	1	19
Wilkins,Isaiah	*	4-5	0-0	3-4	2	1	3	1	11	3	1	2	1	26
Perrantes,London	*	5-9	2-4	0-0	0	3	3	0	12	4	1	0	2	29
Salt,Jack	*	2-4	0-0	0-0	0	1	1	3	4	0	0	1	0	17
Thompson, Darius	*	2-6	2-4	4-4	1	2	3	0	10	4	0	0	0	22
Shayok,Marial		3-9	0-2	0-0	1	2	3	3	6	0	0	0	3	19
Guy,Kyle		1-7	1-3	0-2	1	3	4	0	3	3	1	0	1	20
Jerome,Ty		1-1	1-1	0-1	0	0	0	1	3	1	0	0	0	11
Diakite,Mamadi		2-5	0-0	1-2	2	2	4	3	5	0	0	2	0	16
Reuter,Jarred		7-9	0-0	0-0	2	7	9	2	14	2	1	0	1	21
Team					2	1	3							
Totals	2	9-60	8-17	8-13	11	25	36	13	74	18	5	5	9	200
	Hall,Devon Wilkins,Isaiah Perrantes,London Salt,Jack Ihompson,Darius Shayok,Marial Suy,Kyle Ierome,Ty Diakite,Mamadi Reuter,Jarred	Hall, Devon Wilkins, Isaiah Perrantes, London Salt, Jack Hompson, Darius Shayok, Marial Suy, Kyle Jerome, Ty Jiakite, Mamadi Reuter, Jarred Feam	Hall, Devon 2-5 Wilkins, Isaiah 4-5 Perrantes, London 5-9 Salt, Jack 2-4 Thompson, Darius 3-9 Suy, Kyle 1-7 Ierome, Ty 1-1 Diakite, Mamadi 2-5 Reuter, Jarred 7-9 Ream	Hall,Devon										

_ . .

Rebounds

FG % 1st Half: 16-31 51.6% 2nd half: 13-29 44.8% Game: 29-60 48.3% 3FG % 1st Half: 5-9 55.6% 2nd half: 3-8 37.5% Game: 8-17 47.1% FT% 1st Half: 2-2 10.00. 2nd half: 6-11 54.5% Game: 8-13 61.6%
Total 3-Ptr

Deadball Rebounds

Iowa 41 • 3-2

##	Player	FG-FGA	FG-FGA	FT-FTA	Off	Def	Tot	PF	TP	Α	TO	Blk	Stl	Min
05	Cook, Tyler f	2-6	0-1	2-5	3	3	6	1	6	2	4	1	1	29
25	Uhl, Dom f	4-9	1-4	0-0	1	4	5	1	9	0	5	0	0	21
51	Baer, Nicholas f	1-1	0-0	2-2	4	2	6	3	4	1	1	0	0	16
10	Williams, Christian	0-2	0-0	0-0	0	1	1	4	0	1	0	0	0	22
14	Jok, Peter	5-14	3-8	0-0	0	1	1	2	13	2	1	0	0	27
00	Wagner, Ahmad	1-3	0-0	0-0	0	0	0	2	2	2	1	0	2	18
01	Dailey, Maishe	0-0	0-0	0-0	0	1	1	0	0	0	0	0	0	2
03	Bohannon, Jordan	2-8	2-6	0-0	1	3	4	1	6	0	3	0	0	23
04	Moss, Isaiah	0-3	0-2	0-0	0	1	1	0	0	0	1	0	0	12
15	Kriener, Ryan	0-1	0-1	0-0	0	0	0	0	0	0	0	0	0	5
24	Ellingson, Brady	0-1	0-1	0-0	0	0	0	2	0	0	0	0	0	8
35	Pemsl, Cordell	0-0	0-0	1-3	2	3	5	1	1	0	2	1	0	17
	Team				1	3	4							
	Totals	15-48	6-23	5-10	12	22	34	17	41	8	18	2	3	200

FG % 1st Half: 7-24 29.2% 2nd half: 8-24 33.3% Game: 15-48 31.3% 3FG % 1st Half: 2-11 18.2% 2nd half: 4-12 33.3% Game: 6-23 26.1% FT % 1st Half: 3-4 75.0% 2nd half: 2-6 33.3% Game: 5-10 50.0%

Deadball Rebounds

Officials: Mike Eades, Doug Shows, Steve Olson Technical fouls: Virginia-None. Iowa-None. Attendance: 2196 2016 Emerald Coast Classic

Score by periods	1st	2nd	Total
Virginia	39	35	74
Iowa	19	22	41

Last FG - UVA 2nd-00:56, IOWA 2nd-03:12. Largest lead - UVA by 33 2nd-00:56, IOWA by 2 1st-18:40. UVA led for 38:25. IOWA led for 00:15. Game was tied for 01:20.

Score tied - 0 times. Lead changed - 1 time.

Game 6 - Memphis 100, Iowa 92

Official Basketball Box Score -- Game Totals -- Final Statistics Iowa vs Memphis 11/26/16 3:00 p.m. at The Arena - Niceville, FL

Iowa 92 • 3-3

			Lotal	3-Ptr		Rel	boun	ds							
	##	Player	FG-FGA	FG-FGA	FT-FTA	Off	Def	Tot	PF	TP	Α	TO	Blk	Stl	Min
-	05	Cook, Tyler f	6-9	0-0	5-6	3	4	7	2	17	2	3	2	1	33
	25	Uhl, Dom f	2-5	0-3	2-2	0	4	4	1	6	1	2	0	0	26
	51	Baer, Nicholas f	2-3	1-2	0-0	0	1	1	5	5	1	0	0	0	16
	10	Williams, Christian g	1-5	0-1	0-0	0	0	0	1	2	3	2	0	2	16
	14	Jok, Peter g	11-16	8-11	12-12	1	5	6	1	42	0	5	0	1	36
	00	Wagner, Ahmad	1-2	0-0	2-2	2	3	5	4	4	2	1	0	0	13
	03	Bohannon, Jordan	2-8	1-4	0-0	0	0	0	3	5	6	4	0	2	24
)4	Moss, Isaiah	1-2	0-1	0-0	0	0	0	0	2	0	0	0	0	2
	24	Ellingson, Brady	1-1	1-1	0-0	0	3	3	0	3	1	0	0	0	16
	35	Pemsl, Cordell	3-4	0-0	0-2	0	4	4	0	6	0	1	2	0	18
		Team				2	0	2							
		Totals	30-55	11-23	21-24	8	24	32	17	92	16	18	4	6	200

FG % 1st Half: 18-30 60.0% 2nd half: 12-25 48.0% Game: 30-55 54.5% 3FG % 1st Half: 6-13 46.2% 2nd half: 5-10 50.0% Game: 11-23 47.8% FT % 1st Half: 9-10 90.0% 2nd half: 12-14 85.7% Game: 21-24 87.8%

Total 3-Ptr

Deadball Rebounds 2

Memphis 100 ● 5-1

		· IOCUI				Journ	us .							
##	Player	FG-FGA	FG-FGA	FT-FTA	Off	Def	Tot	PF	TP	Α	TO	Blk	Stl	Min
01	Lawson, Dedric f	15-22	0-2	5-7	6	5	11	3	35	3	1	1	1	38
15	Rykhoek,Chad f	1-2	0-0	0-0	0	1	1	3	2	0	1	0	0	9
00	Lawson, K.J. g	8-17	0-1	1-3	4	6	10	0	17	4	2	0	0	39
03	Martin,Jeremiah g	5-9	3-5	1-2	1	2	3	3	14	5	2	0	4	30
05	Crawford, Markel g	5-10	1-4	5-6	2	1	3	5	16	2	0	0	1	35
10	Kessee,Christian	0-1	0-0	1-2	0	0	0	1	1	1	0	0	1	10
12	Randall,Craig	6-11	3-6	0-0	0	2	2	3	15	2	1	0	2	32
42	McDowell,Jake	0-0	0-0	0-0	0	0	0	1	0	0	0	0	0	7
	Team				0	1	1							
	Totals	40-72	7-18	13-20	13	18	31	19	100	17	7	1	9	200

Rehounds

FG % 1st Half: 24-39 61.5% 2nd half: 16-33 48.5% Game: 40-72 55.6% 3FG % 1st Half: 3-9 33.3% 2nd half: 4-9 44.4% Game: 7-18 38.9% FT % 1st Half: 3-3 10.00 2nd half: 10-17 58.8% Game: 13-20 65.0%

Officials: Doug Shows, Mike Eades, Tony Chiazza Technical fouls: Iowa-None. Memphis-None. Attendance: 2196 2016 Emerald Coast Classic

 Score by periods
 1st
 2nd
 Total

 Iowa
 51
 41
 92

 Memphis
 54
 46
 100
 Last FG - IOWA 2nd-03:58, MEM 2nd-01:47

Largest lead - IOWA by 5 2nd-16:33, MEM by 12 1st-14:48. IOWA led for 05:11. MEM led for 32:32. Game was tied for 02:17.

Off 2nd Fast T/O Chance Break Bench 11 12 0 20 21 22 0 16

Score tied - 3 times. Lead changed - 12 times.

Game 7 - Notre Dame 92, Iowa 78

Official Basketball Box Score -- Game Totals -- Final Statistics 11/29/16 9:05 p.m. at Notre Dame, Ind.

Iowa 78 • 3-4

10Wa 78 • 3-4															
			Total	3-Ptr		Rel	ooun	ds							
##	Player		FG-FGA	FG-FGA	FT-FTA	Off	Def	Tot	PF	TP	Α	TO	Blk	Stl	Min
35	Pemsl, Cordell	f	8-9	0-0	2-3	0	2	2	4	18	3	1	0	1	23
51	Baer, Nicholas	f	3-10	1-4	1-2	6	6	12	2	8	1	0	0	3	27
03	Bohannon, Jordan	9	7-18	7-15	2-2	1	1	2	3	23	7	1	0	0	32
04	Moss, Isaiah	9	2-4	1-2	0-0	0	2	2	2	5	5	0	1	0	24
14	Jok, Peter	9	4-20	2-11	5-7	1	5	6	3	15	1	2	0	2	36
00	Wagner, Ahmad	-	0-2	0-0	0-0	0	0	0	3	0	1	0	0	0	6
10	Williams, Christian	П	1-2	0-0	0-0	1	2	3	2	2	2	0	0	0	15
15	Kriener, Ryan	-	0-1	0-0	0-0	0	0	0	2	0	0	1	0	1	2
24	Ellingson, Brady	П	2-3	1-2	0-0	0	0	0	1	5	0	0	0	1	19
25	Uhl, Dom	-	0-2	0-1	2-2	1	0	1	0	2	2	1	1	0	16
	Team	Ι				2	2	4	1						
	Totals	Т	27-71	12-35	12-16	12	20	32	23	78	22	6	2	8	200

FG % 1st Half: 14-37 37.8% 2nd half: 13-34 38.2% 3FG % 1st Half: 7-19 36.8% 2nd half: 5-16 31.3% FT % 1st Half: 4-5 80.0% 2nd half: 8-11 72.7%

Deadball Rebounds

Notre Dame 92 • 7-0

			TOLAI	J=PU		Rei	Jouri	us .							
##	Player		FG-FGA	FG-FGA	FT-FTA	Off	Def	Tot	PF	TP	Α	TO	Blk	Stl	Min
03	V.J. Beachem	f	5-10	4-8	2-2	0	5	5	2	16	1	2	0	1	36
23	Martinas Geben	f	1-1	0-0	0-2	2	7	9	5	2	0	1	1	0	11
35	Bonzie Colson	f	6-14	0-3	12-12	6	11	17	3	24	0	1	3	0	37
05	Matt Farrell	g	5-12	2-6	4-4	0	1	1	1	16	7	5	1	0	38
32	Steve Vasturia	g	6-12	3-5	7-7	2	7	9	3	22	3	2	0	1	38
00	Rex Pflueger		1-2	1-1	0-0	0	2	2	1	3	0	0	1	1	24
01	Austin Torres		1-2	0-0	0-0	1	0	1	2	2	0	0	0	0	5
02	T.J. Gibbs		1-2	0-0	2-3	0	0	0	0	4	0	2	0	0	3
04	Matt Ryan		0-0	0-0	3-3	0	0	0	0	3	0	1	0	1	8
	Team					0	1	1							
	Totals	1	26-55	10-23	30-33	11	34	45	17	92	11	14	6	4	200

FG % 1st Half: 11-24 45.8% 2nd half: 15-31 48.4% Game: 26-55 47.3% 3FG % 1st Half: 4-8 50.0% 2nd half: 6-15 40.0% Game: 10-23 43.5% FT % 1st Half: 15-16 93.8% 2nd half: 15-17 88.2% Game: 30-33 90.5%

Officials: Brian Dorsey, Michael Roberts, James Breeding Technical fouls: Iowa-Pemsl, Cordell; TEAM. Notre Dame-Bonzie Colson. Attendance: 7660

Score by periods	1st	2nd	Total
Iowa	39	39	78
Notre Dame	41	51	92

Last FG - IOWA 2nd-00:37, ND 2nd-00:14. Largest lead - IOWA by 3 1st-14:19, ND by 17 2nd-02:19. IOWA led for 04:24. ND led for 32:24. Game was tied for 03:12.

Game 8 - Omaha 98, Iowa 89

Official Basketball Box Score -- Game Totals -- Final Statistics Omaha vs Iowa 12/03/16 1:05 p.m. at Carver-Hawkeye Arena - Iowa City, IA

Omaha 98 • 4-4

			lotal	3-Ptr		Rei	ooun	ids							
##	Player		FG-FGA	FG-FGA	FT-FTA	Off	Def	Tot	PF	TP	Α	TO	Blk	Stl	Min
15	Thurman, Tre'Shawn	f	7-11	0-1	3-6	3	6	9	2	17	1	3	0	3	27
32	Meyer, Daniel	f	2-4	0-0	0-0	3	2	5	2	4	0	0	1	0	18
21	Jackson, Zach	g	6-9	3-5	6-6	3	5	8	1	21	3	1	0	1	29
23	Tyus, Marcus	g	2-8	1-3	2-2	0	2	2	5	7	1	4	0	0	19
24	Hollins, Tra-Deon	g	4-9	0-2	4-4	1	4	5	2	12	11	2	1	2	33
00	Gibson, JT		1-3	1-3	0-0	0	1	1	2	3	1	1	0	0	11
05	Robinson, KJ		1-5	1-3	0-0	0	1	1	1	3	1	0	0	0	18
13	Norl, Daniel		3-5	2-2	0-0	0	2	2	1	8	0	1	0	0	11
33	Pirog, Zach		4-8	0-0	0-1	5	1	6	4	8	0	0	0	0	9
44	Hahn, MItch		4-9	1-6	6-8	2	3	5	2	15	0	0	0	0	25
	Team					2	1	3							
	Totals		34-71	9-25	21-27	19	28	47	22	98	18	12	2	6	200

FG % 1st Half: 20-39 51.3% 2nd half: 14-32 43.8% Game: 34-71 47.9% 3FG % 1st Half: 5-12 41.7% 2nd half: 4-13 30.8% Game: 9-25 36.0% FT % 1st Half: 8-9 88.9% 2nd half: 13-18 72.2% Game: 21-27 77.8%

Total 3-Ptr

Deadball Rebounds 2

Iowa 89 • 3-5

		Total	, J-FU		, ive	Jour	ius .							
##	Player	FG-FGA	FG-FGA	FT-FTA	Off	Def	Tot	PF	TP	Α	TO	Blk	Stl	Min
35	Pemsl, Cordell f	6-7	0-0	6-7	1	3	4	4	18	2	4	1	1	24
51	Baer, Nicholas f	1-6	1-5	1-3	4	1	5	4	4	3	2	4	1	25
03	Bohannon, Jordan g	7-14	6-12	0-0	0	3	3	3	20	6	4	0	0	35
04	Moss, Isaiah g	2-3	1-2	0-1	0	1	1	5	5	0	2	1	0	12
14	Jok, Peter g	8-21	5-10	12-12	1	9	10	3	33	1	3	0	0	37
00	Wagner, Ahmad	1-7	0-1	2-4	7	1	8	3	4	2	0	1	2	24
01	Dailey, Maishe	0-0	0-0	0-0	0	0	0	0	0	0	0	0	0	4
10	Williams, Christian	0-1	0-1	0-0	0	2	2	0	0	1	0	0	0	7
15	Kriener, Ryan	0-1	0-0	0-0	1	1	2	0	0	0	0	0	0	3
24	Ellingson, Brady	1-4	1-2	0-0	1	0	1	1	3	1	0	0	0	19
25	Uhl, Dom	1-3	0-1	0-0	1	0	1	2	2	1	0	1	0	10
	Team				1	1	2							
	Totals	27-67	14-34	21-27	17	22	39	25	89	17	15	8	4	200

FG % 1st Half: 15-31 48.4% 2nd half: 12-36 33.3% Game: 27-67 40.3% 3FG % 1st Half: 7-18 38.9% 2nd half: 7-16 43.8% Game: 14-34 41.2% FT % 1st Half: 10-12 83.3% 2nd half: 11-15 73.3% Game: 21-27 77.8%

Officials: Larry Scirotto, Rob Kueneman, Brooks Wells Technical fouls: Omaha-None. Iowa-None. Attendance: 11618 Fouled Out - Omaha: Tyus (01:53); Iowa: Moss (00:18)

Score by periods Iowa

Last FG - OMAHA 2nd-01:31, IOWA 2nd-00:30. Largest lead - OMAHA by 11 2nd-07:35, IOWA by 7 1st-08:29. OMAHA led for 25:48, IOWA led for 10:52. Game was tied for 03:20.









Game 9 - Iowa 95, Stetson 68

Official Basketball Box Score -- Game Totals -- Final Statistics

12/05/16 6 p.m. at Carver-Hawkeye Arena - Iowa City, IA

Stetson 68 • 4-6

			Total	3-Ptr		Rel	ooun	ıds							
##	≠ Player		FG-FGA	FG-FGA	FT-FTA	Off	Def	Tot	PF	TP	Α	TO	Blk	Stl	Min
22	Newton, Derick	f	5-12	1-5	1-2	2	3	5	1	12	3	2	0	0	29
14	Dennis, Larry	С	0-1	0-0	0-0	0	0	0	4	0	1	1	1	0	6
04	Myles, Divine	g	4-11	0-0	0-0	1	3	4	3	8	4	1	0	1	32
05	Rivera, Angel	g	0-3	0-2	2-2	1	4	5	1	2	4	0	0	0	30
33	Doyle, Luke	g	4-13	3-11	0-0	0	5	5	2	11	2	1	0	0	28
03	Glasford, B.J.		3-11	2-7	0-0	2	6	8	3	8	0	1	0	2	20
15	Verk, Clay		1-5	0-1	3-6	2	1	3	3	5	0	1	0	0	21
23	Ndahiro, Kevin		3-3	0-0	2-3	2	4	6	3	8	0	1	2	0	12
35	Goodman, Leo		5-13	2-7	2-3	1	2	3	3	14	2	0	0	0	22
	Team					3	1	4				2			
	Totals		25-72	8-33	10-16	14	29	43	23	68	16	10	3	3	200

FG % 1st Half: 11-37 29.7% 2nd half: 14-35 40.0% Game: 25-72 34.7% FIG % 1st Half: 4-14 28.6% 2nd half: 4-19 21.1% Game: 8-33 24.2% FT % 1st Half: 2-4 50.0% 2nd half: 8-12 66.7% Game: 10-16 62.2%

Iowa 95 • 4-5

			TOLAI	J-Pu		. Ker	Jouri	ius							
##	Player		FG-FGA	FG-FGA	FT-FTA	Off	Def	Tot	PF	TP	Α	TO	Blk	Stl	Min
00	Wagner, Ahmad	f	3-4	0-0	2-5	1	5	6	2	8	1	0	2	0	13
35	Pemsl, Cordell	f	9-11	0-0	3-5	5	3	8	3	21	2	0	2	0	22
03	Bohannon, Jordan	g	1-9	0-3	0-0	0	1	1	1	2	5	2	0	1	26
04	Moss, Isaiah	g	8-13	5-8	0-0	1	5	6	2	21	2	2	0	2	32
14	Jok, Peter	g	4-13	1-7	6-8	1	7	8	1	15	7	0	0	0	25
01	Dailey, Maishe		2-3	0-0	1-2	1	3	4	1	5	0	0	0	0	11
10	Williams, Christian		3-6	0-1	0-0	1	5	6	1	6	1	1	0	0	19
11	Rose, Charlie		0-1	0-1	0-0	0	0	0	0	0	0	0	0	0	2
15	Kriener, Ryan		1-1	0-0	0-0	1	2	3	1	2	0	0	1	0	6
24	Ellingson, Brady		1-4	0-2	0-0	0	1	1	1	2	0	0	0	0	12
25	Uhl, Dom		2-3	0-0	2-4	1	1	2	1	6	1	0	0	1	12
51	Baer, Nicholas		2-5	0-1	3-4	2	3	5	1	7	2	0	0	1	20
	Team					1	1	2							
	Totals	T	36-73	6-23	17-28	15	37	52	15	95	21	5	5	5	200

FG % 1st Half: 14-31 45.2% 2nd half: 22-42 52.4% 3FG % 1st Half: 3-12 25.0% 2nd half: 3-11 27.3% FT % 1st Half: 13-22 59.1% 2nd half: 4-6 66.7% Game: 36-73 49.3% Game: 6-23 26.1% Game: 17-28 60.7%

Officials: Gene Steratore, Rob Riley, Steve McJunkins Technical fouls: Stetson-None. Iowa-None. Attendance: 9839

Score by periods	1st	2nd	Total
Stetson	28	40	68
Iowa	44	51	95

Last FG - STET 2nd-00:58, IOWA 2nd-00:35. Largest lead - STET None, IOWA by 30 2nd-05:29. STET led for 00:00. IOWA led for 39:26. Game was tied for 00:08.

Off T/O 5 8 2nd Fast Chance Break 9 6 23 14

Game 10 - Iowa 78, #25 Iowa State 64

Official Basketball Box Score -- Game Totals -- Final Statistics Iowa State vs Iowa 12/08/16 7 p.m. at Carver-Hawkeye Arena - Iowa City, IA

Iowa State 64 ● 6-3

	lotai	3-Ptr		. Kei	ooun	ıas							
Player	FG-FGA	FG-FGA	FT-FTA	Off	Def	Tot	PF	TP	Α	TO	Blk	Stl	Min
Holden, Merrill f	0-1	0-0	1-2	1	0	1	2	1	0	1	0	0	13
Burton, Deonte f	5-13	0-3	0-0	3	5	8	3	10	2	2	0	1	30
Morris, Monte g	4-15	2-6	0-1	1	4	5	3	10	5	2	0	1	37
Mitrou-Long, Naz g	3-8	2-6	2-2	1	0	1	4	10	0	2	0	2	26
Thomas, Matt g	6-14	2-7	0-0	1	5	6	4	14	0	0	0	1	25
Weiler-Babb, Nick	4-8	1-4	1-2	0	4	4	2	10	1	1	0	1	24
Jackson, Donovan	0-4	0-3	0-0	0	0	0	2	0	1	0	0	0	12
Bowie, Darrell	2-5	1-1	0-0	3	5	8	4	5	0	3	1	0	19
Young, Solomon	1-2	0-0	2-2	1	1	2	1	4	0	0	0	1	14
Team				2	2	4							
Totals	25-70	8-30	6-9	13	26	39	25	64	9	11	1	7	200
	Holden, Merrill r Burton, Deonte f Morris, Monte g Mitrou-Long, Naz g Thomas, Matt g Weiler-Babb, Nick Jackson, Donovan Bowie, Darrell Young, Solomon Team	Player FG-FGA F	Player FG-FGA F	Player	Player FG-FGA FG-FGA FT-FTA Off Holden, Merrill f 0-1 0-0 1-2 1 Element 1 1 1 1 1 Element 1 1 1 1 Element 1 1 Element 1 Element	Player FG-FGA FG-FGA FT-FTA Off Def	Player FG-FGA FG-FGA FT-FTA Off Def Tot	Player FG-FGA FG-FGA FT-FTA Off Def Tot PF	Player FG-FGA FG-FGA FT-FTA Off Def Tot PF TP Holden, Merrill f 0-1 0-0 1-2 1 0 1 2 1 1 1 2 1 1 1 2 1 1	Player FG-FGA FG-FGA FT-FTA Off Def Tot PF TP A	Player FG-FGA FG-FGA FT-FTA Off Def Tot PF TP A TO	Player FG-FGA FG-FGA FT-FTA Off Def Tot PF TP A TO Blk	Player FG-FGA FG-FGA FT-FTA Off Def Tot PF TP A TO BIK Sti

FG % 1st Half: 11-32 34.4% 2nd half: 14-38 36.8% 3FG % 1st Half: 3-15 20.0% 2nd half: 5-15 33.3% FT % 1st Half: 4-4 100.0 2nd half: 2-5 40.0%

Iowa 78 • 5-5

		Total	3-PLF		Rei	oun	us							
##	Player	FG-FGA	FG-FGA	FT-FTA	Off	Def	Tot	PF	TP	Α	TO	Blk	Stl	Min
00	Wagner, Ahmad f	1-2	0-0	2-4	2	3	5	3	4	2	2	0	0	21
35	Pemsl, Cordell f	4-7	0-0	3-5	1	4	5	3	11	0	2	1	0	28
03	Bohannon, Jordan g	2-8	2-6	2-2	0	5	5	1	8	4	3	0	0	30
04	Moss, Isaiah g	6-11	1-4	1-2	2	2	4	1	14	1	1	1	1	31
14	Jok, Peter g	9-17	4-7	1-2	0	9	9	3	23	3	4	0	2	35
10	Williams, Christian	0-1	0-1	2-2	0	1	1	0	2	2	1	0	0	11
24	Ellingson, Brady	1-1	1-1	0-0	0	2	2	0	3	1	0	0	0	12
25	Uhl, Dom	1-4	1-1	0-0	0	2	2	0	3	0	0	0	0	15
51	Baer, Nicholas	2-4	0-2	6-7	2	6	8	4	10	0	0	1	2	17
	Team				0	1	1							
	Totals	26-55	9-22	17-24	7	35	42	15	78	13	13	3	5	200

FG % 1st Half: 16-27 59.3% 2nd half: 10-28 35.7% 3FG % 1st Half: 6-10 60.0% 2nd half: 3-12 25.0% FT % 1st Half: 6-10 60.0% 2nd half: 11-14 78.6%

Deadball Rebounds 3

Officials: Terry Wymer, Tom Eades, Bert Smith Technical fouls: Iowa State-None. Iowa-None. Attendance: 13956 Iowa Corn Cy-Hawk Series

Score by periods	1st	2nd	Total
Iowa State	29	35	64
Iowa	44	34	78

Last FG - ISU 2nd-00:52, IOWA 2nd-01:02. Largest lead - ISU by 4 1st-18:14, IOWA by 17 2nd-19:35. ISU led for 03:06. IOWA led for 36:31. Game was tied for 00:23.

Game 11 - Iowa 69, Northern Iowa 46

12/17/16 3:31 p.m. at Wells Fargo Arena - Des Moines, IA

UNT 46 • 5-5

			Total	3-Ptr		Rebounds									
##	Player		FG-FGA	FG-FGA	FT-FTA	Off	Def	Tot	PF	TP	Α	TO	Blk	Stl	Min
02	Carlson, Klint	*	1-5	0-3	0-0	3	3	6	2	2	3	0	0	2	31
03	Friedman, Ted	*	0-0	0-0	0-2	2	2	4	2	0	0	1	0	0	16
13	McCloud, Juwan	*	1-8	0-3	0-0	0	0	0	0	2	1	3	0	2	25
20	Morgan, Jeremy	*	4-13	1-6	5-6	0	9	9	1	14	4	2	1	0	32
30	Haldeman, Spencer	*	3-12	2-7	4-4	0	0	0	2	12	0	0	0	1	27
15	Dahl, Justin		0-0	0-0	0-0	0	0	0	0	0	0	0	0	0	4
21	Rhodes, Hunter		0-0	0-0	0-0	0	1	1	0	0	1	0	0	0	9
23	Ashton, Jordan		0-2	0-0	0-0	0	3	3	1	0	0	2	0	0	17
24	Brown, Isaiah		1-3	0-1	0-0	0	1	1	0	2	0	0	0	0	8
25	Koch, Bennett		0-2	0-0	0-0	0	0	0	4	0	0	0	0	0	7
33	Lohaus, Wyatt		4-10	2-5	0-0	1	1	2	0	10	0	1	0	0	20
34	McDonnell, Luke		1-1	1-1	1-2	1	1	2	0	4	0	0	0	0	4
	Team					1	0	1				2			_
	Totals		15-56	6-26	10-14	8	21	29	12	46	9	11	1	5	200

FG % 1st Half: 6-31 19.4% 2nd half: 9-25 36.0% Game: 15-56 26.8% 3FG % 1st Half: 3-16 18.8% 2nd half: 3-10 30.0% Game: 6-26 23.1% FT% 1st Half: 1-3 33.3% 2nd half: 9-11 81.8% Game: 10-14 71.4%

Iowa 69 • 6-5

		Total	3-Ptr		Rebounds									
##	Player	FG-FGA	FG-FGA	FT-FTA	Off	Def	Tot	PF	TP	Α	TO	Blk	Stl	Min
00	Wagner, Ahmad *	3-6	0-0	0-0	2	2	4	3	6	2	3	0	1	26
03	Bohannon, Jordan *	2-7	2-5	0-0	0	4	4	1	6	6	2	0	0	31
04	Moss, Isaiah *	2-6	0-2	3-3	0	1	1	3	7	1	0	0	0	15
14	Jok, Peter *	9-15	3-3	0-0	1	7	8	2	21	0	1	0	0	29
35	Pemsl, Cordell *	4-4	0-0	2-3	0	5	5	3	10	0	1	0	1	18
01	Dailey, Maishe	0-0	0-0	0-0	0	0	0	0	0	0	0	0	0	4
10	Williams, Christian	1-2	0-0	0-0	0	1	1	1	2	1	1	0	0	13
11	Rose, Charlie	0-0	0-0	0-0	0	0	0	0	0	0	0	0	0	1
15	Kriener, Ryan	1-2	0-0	0-0	1	1	2	1	2	0	0	0	0	4
24	Ellingson, Brady	0-0	0-0	2-2	0	0	0	1	2	0	2	0	1	11
25	Uhl, Dom	1-5	0-3	0-1	1	3	4	1	2	1	1	0	0	20
51	Baer, Nicholas	5-11	1-7	0-0	4	7	11	1	11	3	2	2	1	28
	Team				1	2	3							
	Totals	28-58	6-20	7-9	10	33	43	17	69	14	13	2	4	200

FG % 1st Half: 15-30 50.0% 2nd half: 13-28 46.4% Game: 28-58 48.3% 3FG % 1st Half: 4-10 40.0% 2nd half: 2-10 20.0% Game: 6-20 30.0% FT % 1st Half: 0-2 0.0% 2nd half: 7-7 10.0.0 Game: 7-9 77.8%

Deadball Rebounds 0

Officials: Bo Boroski, D.J. Carstensen, Kelly Pfeifer Technical fouls: UNI-None. Iowa-None. Attendance: 15028 2016 Hy-Vee Classic, Game 1 Fouled Out: none

Score by periods	1st	2nd	Total
UNI	16	30	46
Iowa	34	35	69

Last FG - LINT 2nd-00:22 IOWA 2nd-00:45 Largest lead - UNI by 3 1st-18:27, IOWA by 27 2nd-15:23. UNI led for 02:50. IOWA led for 36:08. Game was tied for 01:02.

Off 2nd Fast T/O Chance Break Bench 5 1 6 16 8 11 0 19 Points

Score tied - 1 time. Lead changed - 2 times.

Game 12 - Iowa 84, North Dakota 73

Official Basketball Box Score -- Game Totals -- Final Statistics 12/20/16 8:05 p.m. at Carver-Hawkeye Arena - Iowa City, IA

North Dakota 73 • 5-5

		Total	3-Ptr		Rel	ooun	ds .							
##	Player	FG-FGA	FG-FGA	FT-FTA	Off	Def	Tot	PF	TP	Α	TO	Blk	Stl	Min
32	Avants, Conner f	8-13	0-1	1-2	4	2	6	3	17	1	0	0	0	28
43	Bernstine, Drick f	3-10	0-0	4-4	4	10	14	4	10	8	4	1	3	38
00	Crandall, Geno g	5-11	1-4	0-0	0	3	3	5	11	4	5	0	3	36
01	Baldwin, Corey g	3-7	2-5	0-0	2	1	3	2	8	0	2	0	1	14
21	Hooker, Quinton g	4-10	3-6	7-7	0	3	3	4	18	3	3	0	0	35
02	Collins, Josh	2-6	1-3	0-0	0	2	2	3	5	0	1	0	0	18
03	Brown, Billy	0-3	0-2	0-0	0	2	2	0	0	1	0	0	0	12
05	Shanks, Carson	1-2	0-0	0-1	0	2	2	3	2	1	1	0	0	12
15	Seales, Cortez	1-3	0-0	0-0	0	1	1	0	2	0	0	0	0	7
	Team				1	0	1							
	Totals	27-65	7-21	12-14	11	26	37	24	73	18	16	1	7	200

Iowa 84 ● 7-5

		lotai	3-Ptr		. ĸe	bour	ıas į							
##	Player	FG-FG/	FG-FGA	FT-FTA	Off	Def	Tot	PF	TP	Α	TO	Blk	Stl	Min
00	Wagner, Ahmad	3-6	0-0	2-4	0	0	0	3	8	2	1	1	1	21
25	Uhl, Dom	1-4	0-1	0-0	3	1	4	2	2	3	2	0	0	15
03	Bohannon, Jordan	5-9	2-4	6-8	0	3	3	1	18	3	3	0	0	34
04	Moss, Isaiah	3-6	1-1	2-2	0	3	3	0	9	2	0	0	1	26
14	Jok, Peter	4-15	0-3	10-10	1	7	8	4	18	4	1	0	1	32
10	Williams, Christian	0-1	0-0	0-0	0	0	0	0	0	0	0	0	0	6
15	Kriener, Ryan	1-1	0-0	0-0	0	0	0	0	2	0	0	0	1	2
24	Ellingson, Brady	4-5	0-0	2-2	0	1	1	1	10	1	0	0	0	18
35	Pemsl, Cordell	4-7	0-0	1-8	4	7	11	4	9	1	1	1	1	24
51	Baer, Nicholas	3-6	2-3	0-0	2	5	7	3	8	1	2	2	3	22
	Team				2	2	4							
	Totals	28-60	5-12	23-34	12	29	41	18	84	17	10	4	8	200

FG % 1st Half: 18-40 45.0% 2nd half: 10-20 50.0% Game: 28-60 46.7% 3FG % 1st Half: 3-7 42.9% 2nd half: 2-5 40.0% Game: 5-12 41.7% FT % 1st Half: 2-4 50.0% 2nd half: 21-30 70.0% Game: 23-34 67.6%

Officials: Lamont Simpson, Donnie Eppley, Steve McJunkins Technical fouls: North Dakota-None. Iowa-Bohannon, Jordan. Attendance: 11099 Fouled Out - North Dakota: Crandall (00:53)

 1st
 2nd
 Total

 30
 43
 73

 41
 43
 84
 Score by periods

Last FG - UND 2nd-01:04, IOWA 2nd-01:52. Largest lead - UND by 2 1st-19:25, IOWA by 19 1st-03:26. UND led for 00:47. IOWA led for 37:31. Game was tied for 01:41.

2nd Fast Chance Break 10 8 10 6









Game 13 - Iowa 89, Delaware State 57

Official Basketball Box Score -- Game Totals -- Final Statistics

12/22/16 8:05 p.m. at Carver-Hawkeye Arena - Iowa City, IA

Delaware State 57 • 3-11

		Total	3-Ptr		Rel	ooun	ıds							
##	Player	FG-FGA	FG-FGA	FT-FTA	Off	Def	Tot	PF	TP	Α	TO	Blk	Stl	Min
10	Waller, Kavon f	2-7	1-3	2-2	5	3	8	2	7	2	2	0	0	23
44	Mallory, DeVaughn f	3-9	0-0	1-2	5	1	6	5	7	0	2	0	3	21
50	Onifade. Demola c	0-6	0-0	0-2	1	2	3	5	0	0	1	0	0	19
01	Haywood, DeAndre g	2-10	0-3	3-4	1	3	4	1	7	1	2	0	1	26
22	Morgan, Devin g	7-16	4-10	6-6	0	0	0	2	24	2	1	0	2	38
03	Lewis, Joe	0-3	0-1	1-2	1	3	4	1	1	0	3	0	0	12
05	Gantz, Kobe	0-3	0-3	0-0	0	0	0	3	0	3	4	0	0	20
20	Gasevic, Mrdjan	0-6	0-0	3-4	4	6	10	3	3	0	1	0	1	15
21	Raysor, Dana	0-2	0-2	2-2	0	0	0	0	2	1	2	0	0	12
24	Tavakalyn, Artem	2-4	1-2	1-2	0	2	2	0	6	0	0	0	0	14
	Team				1	2	3							
	Totals	16-66	6-24	19-26	18	22	40	22	57	9	18	0	7	200

FG % 1st Half: 5-33 15.2% 2nd half: 11-33 33.3% Game: 16-66 24.2% 3FG % 1st Half: 2-12 16.7% 2nd half: 4-12 33.3% Game: 6-24 25.0% FT % 1st Half: 8-10 80.0% 2nd half: 11-16 68.8% Game: 19-26 73.1%

Iowa 89 • 8-5

			TOLAI	3-Pu		. Rei	Jour	ius .							
##	Player		FG-FGA	FG-FGA	FT-FTA	Off	Def	Tot	PF	TP	Α	TO	Blk	Stl	Min
00	Wagner, Ahmad	f	5-5	0-0	2-6	1	3	4	2	12	3	1	2	2	22
35	Pemsl, Cordell	f	2-3	0-0	4-5	1	2	3	3	8	2	2	1	2	20
03	Bohannon, Jordan	g	2-5	1-2	0-0	0	1	1	0	5	5	2	0	1	20
04	Moss, Isaiah	g	3-5	0-2	4-5	0	2	2	3	10	0	4	0	1	16
14	Jok, Peter	g	5-11	3-6	4-4	0	2	2	1	17	1	0	0	3	15
01	Dailey, Maishe		3-8	2-7	0-0	1	6	7	0	8	2	1	0	0	21
10	Williams, Christian		4-6	0-1	1-2	0	0	0	1	9	2	2	0	3	24
11	Rose, Charlie		0-0	0-0	0-0	0	0	0	0	0	1	0	0	0	1
15	Kriener, Ryan		2-2	0-0	1-3	1	5	6	3	5	0	1	0	0	14
24	Ellingson, Brady		2-3	2-2	2-2	0	1	1	2	8	0	1	0	0	18
25	Uhl, Dom		1-2	0-0	5-8	1	6	7	2	7	1	2	0	0	20
51	Baer, Nicholas		0-1	0-0	0-0	0	4	4	3	0	0	1	1	0	9
	Team					0	2	2							
	Totals		29-51	8-20	23-35	5	34	39	20	89	17	17	4	12	200

FG % 1st Half: 14-27 51.9% 2nd half: 15-24 62.5% Game: 29-51 56.9% 3FG % 1st Half: 5-12 41.7% 2nd half: 3-8 37.5% Game: 8-20 40.0% FT % 1st Half: 10-16 62.5% 2nd half: 13-19 68.4% Game: 23-35 65.5%

Officials: Rob Riley, Bill Ek, Brooks Wells

Technical fouls: Delaware State-None. Iowa-None.

Attendance: 11886 Fouled Out - Delaware State: Mallory (11:14), Onifade (03:06)

Score by periods	1st	2nd	Total
Delaware State	20	37	57
Iowa	43	46	89

Last FG - DSU 2nd-00:05, IOWA 2nd-00:20. Largest lead - DSU None, IOWA by 35 2nd-00:20. DSU led for 00:00. IOWA led for 39:33. Game wa was tied for 00:27.

	In	Off	2nd	Fast	
Points	Paint	T/O	Chance	Break	Bench
DSU	16	12	13	0	12
IOWA	38	33	4	21	37

Game 14 - #15 Purdue 89, Iowa 67

Official Basketball Box Score -- Game Totals -- Final Statistics 12/28/16 8:35 PM at Mackey Arena - West Lafayette, IN

Towa 67 • 8-6, 0-1

		Total	3-Ptr		Rel	ooun	ds							
##	Player	FG-FGA	FG-FGA	FT-FTA	Off	Def	Tot	PF	TP	Α	TO	Blk	Stl	Min
00	Wagner, Ahmad f	0-2	0-0	0-0	0	1	1	0	0	0	0	1	1	13
35	Pemsl, Cordell f	4-8	0-0	2-2	3	1	4	4	10	1	3	0	0	16
03	Bohannon, Jordan g	2-8	0-4	2-2	0	1	1	0	6	4	0	0	1	23
04	Moss, Isaiah g	0-4	0-1	0-0	0	0	0	1	0	0	2	0	0	18
14	Jok, Peter g	4-15	1-7	4-4	0	6	6	2	13	2	3	0	2	22
01	Dailey, Maishe	1-1	0-0	0-0	0	0	0	0	2	0	0	0	0	7
05	Cook, Tyler	6-10	0-1	0-0	0	2	2	4	12	1	1	0	2	22
10	Williams, Christian	0-5	0-0	2-2	1	1	2	0	2	3	2	0	1	17
15	Kriener, Ryan	1-2	0-0	0-0	0	2	2	0	2	0	0	0	0	8
24	Ellingson, Brady	3-4	3-3	2-2	0	1	1	2	11	2	1	0	0	17
25	Uhl, Dom	1-2	0-0	0-0	0	2	2	0	2	1	1	0	1	10
51	Baer, Nicholas	3-6	0-1	1-1	2	5	7	1	7	2	1	0	1	27
	Team				4	3	7							
	Totals	25-67	4-17	13-13	10	25	35	14	67	16	14	1	9	200

FG % 1st Half: 10-32 31.3% 2nd half: 15-35 42.9% 3FG % 1st Half: 0-7 0.0% 2nd half: 4-10 40.0% FT % 1st Half: 5-5 100.0 2nd half: 8-8 100.0 Game: 25-67 37.3% Game: 4-17 23.5% Game: 13-13 100.0

Purdue 89 • 12-2, 1-0

			Total	3-Ptr		Rel	ooun	ds							
##	Player		FG-FGA	FG-FGA	FT-FTA	Off	Def	Tot	PF	TP	Α	TO	Blk	Stl	Min
50	Swanigan, Caleb	f	4-12	0-3	3-3	1	9	10	1	11	3	0	2	0	29
44	Haas, Isaac	С	7-9	0-0	2-3	1	6	7	2	16	2	1	1	1	16
03	Edwards, Carsen	g	7-13	3-6	2-2	1	3	4	3	19	5	3	0	2	26
11	Thompson, P.J.	g	2-5	1-3	0-0	0	1	1	1	5	6	1	0	0	32
31	Mathias, Dakota	g	6-11	4-7	1-1	0	1	1	2	17	4	2	0	2	29
02	McKeeman, Jon		0-0	0-0	0-0	0	0	0	1	0	0	0	0	0	1
05	Smotherman, Basil		0-1	0-0	0-0	0	0	0	1	0	0	1	0	0	9
12	Edwards, Vincent		6-10	2-4	1-1	1	6	7	1	15	5	1	2	2	28
14	Cline, Ryan		2-6	2-6	0-0	0	1	1	1	6	2	2	1	0	27
15	Luce, Tommy		0-0	0-0	0-0	0	0	0	0	0	0	2	0	0	1
24	Eifert, Grady		0-0	0-0	0-0	0	0	0	0	0	0	0	0	0	2
	Team					2	4	6				1			
	Totals		34-67	12-29	9-10	6	31	37	13	89	27	14	6	7	200

FG % 1st Half: 19-34 55.9% 2nd half: 15-33 45.5% 3FG % 1st Half: 10-17 58.8% 2nd half: 2-12 16.7% FT % 1st Half: 1-1 100.0 2nd half: 8-9 88.9%

Officials: Terry Wymer, Gene Steratore, Paul Szelc Technical fouls: Iowa-Pemsl, Cordell. Purdue-None Attendance: 14804

Score by periods	1st	2nd	Total
Iowa	25	42	67
Purdue	49	40	89

Last FG - IOWA 2nd-00:02, PURDUE 2nd-02:47. Largest lead - IOWA None, PURDUE by 31 2nd-13:01. IOWA led for 00:00. PURDUE led for 39:07. Game was tied for 00:53.

Score tied - 0 times. Lead changed - 0 times.

Game 15 - Iowa 86, Michigan 83 (OT)

Official Basketball Box Score -- Game Totals -- Final Statistics 01/01/17 1:20 p.m. at Carver-Hawkeye Arena - Iowa City, IA

Michigan 83 • 10-4. 0-1

			Total	3-Ptr	Rebounds										
##	Player		FG-FGA	FG-FGA	FT-FTA	Off	Def	Tot	PF	TP	Α	TO	Blk	Stl	Min
05	Wilson, DJ	f	11-18	4-8	2-2	6	8	14	3	28	6	1	1	0	44
13	Wagner, Moritz	f	6-10	0-2	0-0	2	2	4	4	12	0	0	1	3	35
21	Irvin, Zak	f	5-15	2-6	0-0	3	3	6	0	12	6	4	0	0	44
10	Walton Jr., Derrick	9	5-13	3-8	0-1	0	5	5	3	13	3	2	0	1	36
12	Abdur-Rahkman, M-A	9	0-2	0-1	0-0	0	0	0	2	0	1	0	0	0	8
03	Simpson, Xavier		0-1	0-1	0-0	0	0	0	1	0	1	1	0	1	9
20	Lonergan, Sean		0-1	0-0	0-0	0	0	0	1	0	0	0	0	0	1
22	Robinson, Duncan		6-12	3-9	0-0	0	4	4	1	15	3	0	0	2	36
34	Donnal, Mark		1-2	0-0	1-2	2	1	3	1	3	1	0	0	0	12
	Team					1	2	3							
	Totals		34-74	12-35	3-5	14	25	39	16	83	21	8	2	7	225

FG % 1st Half: 14-35 40.0% 2nd half: 16-31 51.6% OT: 4-8 50.0% 3FG % 1st Half: 5-15 33.3% 2nd half: 6-15 40.0% OT: 1-5 20.0% FT % 1st Half: 3-5 60.0% 2nd half: 0-0 0.0% OT: 0-0 0.0% Game: 34-74 45.9% Deadball Game: 12-35 34.3%

Iowa 86 • 9-6, 1-1

		Total 3-Ptr Rebounds												
##	Player	FG-FGA	FG-FGA	FT-FTA	Off	Def	Tot	PF	TP	Α	TO	Blk	Stl	Min
05	Cook, Tyler f	5-12	0-0	1-3	3	5	8	1	11	0	1	0	0	31
35	Pemsl, Cordell f	2-8	0-0	0-0	3	5	8	2	4	3	1	2	3	31
03	Bohannon, Jordan g	6-8	3-5	2-2	1	3	4	2	17	6	0	0	0	31
04	Moss, Isaiah g	3-4	1-1	0-0	0	3	3	1	7	0	0	0	0	20
14	Jok, Peter g	9-18	4-7	3-4	1	4	5	3	25	3	3	0	0	34
00	Wagner, Ahmad	1-4	0-0	0-0	2	1	3	1	2	0	1	0	1	14
10	Williams, Christian	0-1	0-0	0-0	0	2	2	1	0	1	1	0	0	8
24	Ellingson, Brady	2-4	0-1	2-2	0	1	1	1	6	0	0	0	0	15
25	Uhl, Dom	1-4	0-1	0-0	0	2	2	0	2	1	1	0	1	14
51	Baer, Nicholas	4-6	3-4	1-4	3	2	5	1	12	1	1	1	1	27
	Team				1	0	1							
	Totals	33-69	11-19	9-15	14	28	42	13	86	15	9	3	6	225

FG % 1st Half: 16-30 53.3% 2nd half: 13-31 41.9% OT: 4-8 50.0% Game: 33-69 47.8% Deadball 3FG % 1st Half: 6-11 54.5% 2nd half: 3-5 60.0% OT: 2-3 66.7% Game: 11-19 57.9% Rebounds FT % 1st Half: 1-2 50.0% 2nd half: 6-11 54.5% OT: 2-2 100.0 Game: 9-15 60.0% 3

Officials: D.J. Carstensen, Bo Boroski, Larry Scirotto Technical fouls: Michigan-None. Iowa-None. Attendance: 13988

Score by periods	1st	2nd	ОТ	Total
Michigan	36	38	9	83
Iowa	39	35	12	86

Last FG - MICH OT-00:23, IOWA OT-01:18. Largest lead - MICH by 7 2nd-10:31, IOWA by 7 1st-07:34. MICH led for 14:01. IOWA led for 26:13. Game was tied for 04:46.

Points MICH IOWA	In Paint 36 36	Off T/O 11 8	2nd Chance 13 15	Fast Break 10 2	Bench 18 22
------------------------	-------------------------	-----------------------	---------------------------	--------------------------	-------------------

Score tied - 8 times. Lead changed - 11 times.

Game 16 - Nebraska 93, Iowa 90 (20T)

Official Basketball Box Score -- Game Totals -- Final Statistics 01/05/17 8:06 p.m. at Pinnacle Bank Arena (Lincoln, Neb.)

Towa 90 • 9-7, 1-2

		Total 3-Ptr Rebounds												
##	Player	FG-FGA	FG-FGA	FT-FTA	Off	Def	Tot	PF	TP	Α	TO	Blk	Stl	Min
05	Cook, Tyler f	6-8	0-0	2-3	3	4	7	4	14	0	2	0	2	26
35	Pemsl, Cordell f	3-6	0-0	4-6	1	5	6	2	10	1	4	0	0	34
03	Bohannon, Jordan g	2-10	2-7	0-0	2	3	5	1	6	3	3	1	0	40
04	Moss, Isaiah g	7-15	1-5	2-2	1	3	4	3	17	1	2	1	0	37
14	Jok, Peter g	12-24	5-11	5-6	1	5	6	5	34	1	5	0	0	41
00	Wagner, Ahmad	1-3	0-0	0-0	1	0	1	2	2	0	0	0	1	8
10	Williams, Christian	0-3	0-1	0-0	0	0	0	2	0	1	0	0	0	7
24	Ellingson, Brady	0-3	0-2	0-0	0	2	2	0	0	2	1	0	1	17
25	Uhl, Dom	1-1	0-0	0-0	1	2	3	0	2	0	0	0	0	6
51	Baer, Nicholas	2-4	1-3	0-0	2	9	11	4	5	2	2	6	0	34
	Team				5	1	6							
	Totals	34-77	9-29	13-17	17	34	51	23	٩n	11	19	R	4	250

FG % 1st Half: 15-35 42.9% 2nd half: 13-27 48.1% OT: 6-15 40.0% Game: 34-77 44.2% Deadball 3FG % 1st Half: 2-7 28.6% 2nd half: 5-16 31.3% OT: 2-6 33.3% Game: 9-29 31.0% Rebounds FT % 1st Half: 2-4 50.0% 2nd half: 9-11 81.8% OT: 2-2 100.0 Game: 13-17 76.5% 2

Nebraska 93 • 9-6, 3-0

		Total 3-Ptr Rebounds												
##	Player	FG-FGA	FG-FGA	FT-FTA	Off	Def	Tot	PF	TP	Α	TO	Blk	Stl	Min
12	Jacobson, Michael f	3-9	0-0	1-2	7	6	13	1	7	2	0	3	2	35
30	Morrow Jr., Ed f	4-5	0-0	1-4	3	3	6	3	9	0	2	2	1	37
00	Webster, Tai g	7-16	1-4	8-12	1	5	6	4	23	7	3	1	4	49
05	Watson Jr., Glynn g	11-18	7-8	5-6	0	3	3	5	34	4	3	0	3	40
11	Taylor, Evan g	3-9	0-1	0-5	1	4	5	2	6	3	0	1	2	42
02	Horne, Jeriah	3-11	2-10	4-6	0	3	3	0	12	1	1	0	1	27
10	McVeigh, Jack	1-1	0-0	0-0	0	0	0	0	2	0	0	0	0	6
15	Roby, Isaiah	0-0	0-0	0-0	0	2	2	3	0	1	2	0	1	8
32	Tshimanga, Jordy	0-1	0-0	0-0	0	0	0	0	0	0	1	0	0	6
	Team				2	2	4				2			
	Totals	32-70	10-23	19-35	14	28	42	18	93	18	14	7	14	250

Officials: Terry Wymer, Steve McJunkins, Donnie Eppley Technical fouls: Iowa-None. Nebraska-None. Attendance: 14939 Actual Attendance:14,156

1st 2nd OT OT2 Total Score by periods 34 40 9 7 **90** 37 37 9 10 **93**

Last FG - IOWA OT2-01:25, NEB OT2-03:36. Largest lead - IOWA by 4 1st-08:37, NEB by 9 2nd-16:50. IOWA led for 12:34. NEB led for 30:08. Game was tied for 07:18.

 Off T/O
 2nd Chance
 Fast Break Bench 0
 Bench 9

 20
 27
 0
 9

 26
 5
 10
 14

Score tied - 14 times. Lead changed - 12 times.







Game 17 - Iowa 68, Rutgers 62

Official Basketball Box Score -- Game Totals -- Final Statistics Rutgers vs Iowa 01/08/16 3:35 p.m. at Carver-Hawkeye Arena - Iowa City, IA

Rutgers 62 • 11-6, 0-4

		Total	3-Ptr Rebounds											
##	Player	FG-FGA	FG-FGA	FT-FTA	Off	Def	Tot	PF	TP	Α	TO	Blk	Stl	Min
11	Omoruyi, Eugene	0-0	0-0	0-0	0	0	0	0	0	0	0	0	0	5
33	Freeman, Deshawn	9-13	1-1	0-0	5	8	13	2	19	1	2	0	5	31
34	Gettys, C.J.	1-6	0-0	0-0	3	4	7	2	2	2	2	1	0	20
00	Johnson, Nigel	5-16	1-6	2-2	1	4	5	0	13	2	4	0	1	36
03	Sanders, Corey	6-17	1-2	0-2	1	2	3	4	13	5	4	0	2	36
02	Doorson, Shaquille	0-0	0-0	0-0	0	0	0	0	0	1	0	0	0	2
04	Laurent, Jonathan	4-6	0-0	0-0	1	0	1	3	8	1	1	0	0	17
05	Williams, Mike	0-4	0-3	0-0	2	2	4	2	0	0	3	0	0	20
21	Sa, Candido	1-5	0-0	0-0	0	2	2	3	2	0	0	0	1	17
32	Diallo, Ibrahima	1-3	0-0	0-0	3	0	3	5	2	1	0	2	1	9
35	Thiam, Issa	1-3	1-3	0-0	0	0	0	1	3	0	1	0	0	7
	Team				3	3	6							
	Totals	28-73	4-15	2-4	19	25	44	22	62	13	17	3	10	200

FG % 1st Half: 15-34 44.1% 2nd half: 13-39 33.3% 3FG % 1st Half: 2-6 33.3% 2nd half: 2-9 22.2% FT % 1st Half: 0-0 0.0% 2nd half: 2-4 50.0%

Deadball Rebounds

Iowa 68 • 10-7, 2-2

		lotal	3-Ptr											
##	Player	FG-FGA	FG-FGA	FT-FTA	Off	Def	Tot	PF	TP	Α	TO	Blk	Stl	Min
05	Cook, Tyler f	1-6	0-0	2-4	0	2	2	1	4	0	1	1	1	21
35	Pemsl, Cordell f	5-8	0-0	3-5	0	2	2	3	13	1	2	3	0	31
03	Bohannon, Jordan g	2-5	0-2	4-4	0	1	1	2	8	8	4	0	1	29
04	Moss, Isaiah g	3-4	2-3	0-0	1	1	2	0	8	0	2	0	0	18
14	Jok, Peter g	7-18	2-10	2-2	1	10	11	2	18	2	3	0	2	30
00	Wagner, Ahmad	1-1	0-0	0-0	0	0	0	1	2	1	0	0	0	4
10	Williams, Christian	0-2	0-0	0-0	1	1	2	1	0	1	3	0	3	11
24	Ellingson, Brady	0-1	0-1	0-0	0	2	2	0	0	1	0	0	0	8
25	Uhl, Dom	2-4	1-2	5-8	3	5	8	0	10	1	1	5	0	23
51	Baer, Nicholas	2-4	1-2	0-0	3	2	5	2	5	1	2	0	3	25
	Team				0	1	1							
	Totals	23-53	6-20	16-23	9	27	36	12	68	16	18	9	10	200

FG % 1st Half: 13-28 46.4% 2nd half: 10-25 40.0% 3FG % 1st Half: 6-15 40.0% 2nd half: 0-5 0.0% FT % 1st Half: 0-2 0.0% 2nd half: 16-21 76.2% Game: 23-53 43.4% Game: 6-20 30.0% Game: 16-23 69.6%

Deadball Rebounds

Officials: Tom Eades, Gene Steratore, Rob Kueneman Technical fouls: Rutgers-None. Iowa-None. Attendance: 11347 Fouled Out - Rutgers: Diallo (5:42)

Score by periods	1st	2nd	Total
Rutgers	32	30	62
Iowa	32	36	68

Last FG - RUTGERS 2nd-00:01, IOWA 2nd-01:09. Largest lead - RUTGERS by 9 2nd-10:12, IOWA by 9 2nd-00:11. RUTGERS led for 23:29. IOWA led for 14:57. Game was tied for 01:34.

Score tied - 4 times. Lead changed - 8 times.

Game 18 - Iowa 83, #17/19 Purdue 78

Official Basketball Box Score -- Game Totals -- Final Statistics 01/12/16 8:05 p.m. at Carver-Hawkeye Arena - Iowa City, IA

Purdue 78 • 14-4, 3-2

		Total	3-Ptr	1 1		ds								
##	Player	FG-FGA	FG-FGA	FT-FTA	Off	Def	Tot	PF	TP	Α	TO	Blk	Stl	Min
12	Edwards, Vincent f	2-8	1-3	8-8	1	2	3	1	13	4	2	1	2	28
50	Swanigan, Caleb f	6-9	2-2	3-4	1	7	8	4	17	3	3	0	0	35
03	Edwards, Carsen g	3-7	1-4	1-1	0	4	4	2	8	3	1	0	0	19
11	Thompson, P.J. g	2-5	1-4	0-0	3	1	4	1	5	2	1	0	0	30
31	Mathias, Dakota g	2-7	2-7	4-4	0	0	0	3	10	4	1	0	2	30
14	Cline, Ryan	4-8	4-8	0-2	0	0	0	1	12	0	1	0	0	23
44	Haas, Isaac	4-8	0-0	5-6	2	4	6	4	13	1	2	0	1	25
55	Albrecht, Spike	0-1	0-0	0-0	0	2	2	0	0	1	0	0	0	10
	Team				0	1	1							
	Totals	23-53	11-28	21-25	7	21	28	16	78	18	11	1	5	200

FG % 1st Half: 14-25 56.0% 2nd half: 9-28 32.1% 3FG % 1st Half: 7-12 58.3% 2nd half: 4-16 25.0% FT % 1st Half: 12-13 92.3% 2nd half: 9-12 75.0% Deadball Rebounds 1 Game: 11-28 39.3% Game: 21-25 84.0%

		TOtal	J-F (I		IVE	Journ	us							
##	Player	FG-FGA	FG-FGA	FT-FTA	Off	Def	Tot	PF	TP	Α	TO	Blk	Stl	Min
05	Cook, Tyler f	7-10	0-0	2-5	3	3	6	2	16	2	2	0	2	33
35	Pemsl, Cordell f	2-5	0-0	0-3	3	5	8	3	4	1	1	1	0	20
03	Bohannon, Jordan g	4-7	2-3	2-2	0	1	1	3	12	9	1	0	1	36
04	Moss, Isaiah g	1-4	0-1	0-0	0	0	0	1	2	0	0	0	0	16
14	Jok, Peter g	11-19	4-7	3-4	1	5	6	2	29	8	3	1	1	35
00	Wagner, Ahmad	2-3	0-0	0-0	0	0	0	2	4	0	1	0	0	9
10	Williams, Christian	2-2	0-0	0-0	0	0	0	0	4	0	0	0	0	4
15	Kriener, Ryan	3-4	0-0	0-0	0	2	2	2	6	0	0	0	0	8
24	Ellingson, Brady	0-1	0-1	0-0	0	0	0	0	0	0	0	0	0	5
25	Uhl, Dom	1-3	0-1	0-0	0	1	1	0	2	0	2	0	0	15
51	Baer, Nicholas	1-2	0-1	2-4	1	9	10	3	4	2	0	1	1	19
	Team				1	0	1							
	Totals	34-60	6-14	9-18	9	26	35	18	83	22	10	3	5	200

FG % 1st Half: 18-36 50.0% 2nd half: 16-24 66.7% 3FG % 1st Half: 2-6 33.3% 2nd half: 4-8 50.0% FT % 1st Half: 0-5 0.0% 2nd half: 9-13 69.2%

Officials: Bo Boroski, Paul Szelc, Terry Oglesby Technical fouls: Purdue-None. Iowa-None. Attendance: 10752

Score by periods	1st	2nd	Total
Purdue	47	31	78
Iowa	38	45	83

Last FG - PURDUE 2nd-02:47, IOWA 2nd-03:02. Largest lead - PURDUE by 9 1st-01:33, IOWA by 5 2nd-00:01. PURDUE led for 27:29. IOWA led for 07:28. Game was tied for 05:03.

Score tied - 12 times. Lead changed - 20 times.

Game 19 - Northwestern 89, Iowa 54

Official Basketball Box Score -- Game Totals -- Final Statistics Iowa vs Northwestern 01/15/17 6:30 p.m. at Evanston, Ill. (Welsh-Ryan Arena)

Iowa 54 • 11-8, 3-3 B1G

			Total	3-Ptr		Reb	oun	ds .							
##	Player		FG-FGA	FG-FGA	FT-FTA	Off	Def	Tot	PF	TP	Α	TO	Blk	StI	Min
35	Pemsl, Cordell	f	0-2	0-0	2-4	1	0	1	0	2	0	2	0	1	13
5	Cook, Tyler	f	3-8	0-0	8-9	0	5	5	2	14	1	2	0	1	29
14	Jok, Peter	g	2-9	0-4	0-0	1	2	3	2	4	0	1	0	0	21
3	Bohannon, Jordan	g	2-7	2-6	0-0	0	3	3	0	6	2	3	0	0	31
4	Moss, Isaiah	g	1-4	0-0	0-0	0	0	0	1	2	1	3	0	0	16
0	Wagner, Ahmad		1-1	0-0	0-2	0	1	1	2	2	5	1	0	0	13
10	Williams, Christian		2-5	0-0	1-3	2	1	3	1	5	1	0	0	2	18
15	Kriener, Ryan		6-7	1-2	1-2	2	0	2	1	14	0	1	0	0	22
24	Ellingson, Brady		0-4	0-3	2-2	0	0	0	1	2	2	0	0	1	19
51	Baer, Nicholas		1-4	1-2	0-0	1	1	2	3	3	0	1	0	1	18
	Team					1	3	4							
	Totals		18-51	4-17	14-22	8	16	24	13	54	12	14	0	6	200

FG % 1st Half: 10-24 41.7% 2nd half: 8-27 29.6% 3FG % 1st Half: 2-8 25.0% 2nd half: 2-9 22.2% FT % 1st Half: 10-14 71.4% 2nd half: 4-8 50.0%

3-Ptr

Deadball Rebounds 4

Northwestern 89 • 15-4, 4-2 B1G

			. '	Ottai				Journ	us .							
1	##	Player	FG	G-FGA	FG-FGA	FT-FTA	Off	Def	Tot	PF	TP	Α	TO	Blk	Stl	Min
3	34	Lumpkin, Sanjay f		2-2	1-1	0-2	1	6	7	1	5	5	1	0	1	28
4	4	Law, Vic f	!	5-9	2-4	0-0	1	1	2	2	12	3	3	0	1	26
	5	Pardon, Dererk c	7	7-12	0-0	0-2	5	4	9	3	14	2	1	2	2	32
2	20	Lindsey, Scottie g	8	3-15	3-7	3-3	1	7	8	2	22	5	1	0	3	33
2	30	McIntosh, Bryant g	9	9-11	2-3	0-0	0	1	1	1	20	10	1	0	1	32
1	10	Hall, Charlie	(0-1	0-1	0-0	0	1	1	0	0	0	0	0	0	1
1	12	Brown, Isiah	:	3-5	1-2	0-0	0	2	2	3	7	1	2	0	1	16
2	23	Ash, Jordan	1	1-1	1-1	0-0	0	1	1	0	3	0	0	0	0	2
- 2	25	Benson, Barret	(0-0	0-0	0-0	0	0	0	1	0	0	0	0	0	3
3	32	Taphorn, Nathan	(0-3	0-3	0-0	0	1	1	2	0	1	0	0	0	11
4	14	Skelly, Gavin		2-3	1-2	1-2	2	0	2	3	6	2	1	2	1	16
		Team					1	4	5				2			
		Totals	3:	7-62	11-24	4-9	11	28	39	18	89	29	12	4	10	200

Rehounds

FG % 1st Half: 19-35 54.3% 2nd half: 18-27 66.7% 3FG % 1st Half: 5-12 41.7% 2nd half: 6-12 50.0% FT % 1st Half: 1-3 33.3% 2nd half: 3-6 50.0%

Officials: Brian Dorsey, Donnie Eppley, Steve McJunkins Technical fouls: Iowa-None. Northwestern-None. Attendance: 7732

1st	2nd	Total
32	22	54
44	45	89
	32 44	1st 2nd 32 22 44 45

Last FG - IOWA 2nd-03:49, NU 2nd-01:39. Largest lead - IOWA None, NU by 36 2nd-01:39. IOWA led for 00:00. NU led for 39:27. Game was tied for 00:33.

facebook.com/hawkeyehoops

Game 20 - #25 Maryland 84, Iowa 76

Official Basketball Box Score -- Game Totals -- Final Statistics Maryland vs Iowa 01/19/17 6:05 p.m. at Carver-Hawkeye Arena - Iowa City, IA

Maryland 84 • 17-2, 5-1

		Total	3-PLF		Rei	ooun	ius .							
##	Player	FG-FGA	FG-FGA	FT-FTA	Off	Def	Tot	PF	TP	Α	TO	Blk	Stl	Min
21	Jackson, Justin f	4-9	0-2	4-4	2	7	9	2	12	4	3	2	6	28
35	Dodd, Damonte f	4-5	0-0	2-2	1	0	1	5	10	1	1	1	2	17
00	Cowan, Anthony g	5-6	1-1	4-6	0	3	3	3	15	6	8	0	3	31
02	Trimble, Melo g	6-12	5-9	3-4	0	5	5	2	20	5	4	0	1	34
04	Huerter, Kevin g	2-6	1-3	0-0	0	6	6	2	5	4	2	0	1	30
01	Brantley, Jaylen	4-7	2-5	0-0	0	1	1	2	10	2	2	0	0	20
10	Gill, L.G.	0-1	0-0	0-2	0	1	1	1	0	0	0	1	0	12
11	Nickens, Jared	2-3	2-3	0-0	0	1	1	2	6	0	0	0	0	7
13	Bender, Ivan	3-4	0-0	0-0	1	7	8	2	6	1	1	0	1	21
	Team				2	0	2							
	Totals	30-53	11-23	13-18	6	31	37	21	84	23	21	4	14	200

Iowa 76 • 11-9, 3-4

			Total	3-Ptr		Reb	ooun	ds							
##	Player		FG-FGA	FG-FGA	FT-FTA	Off	Def	Tot	PF	TP	Α	TO	Blk	Stl	Min
05	Cook, Tyler	f	1-6	0-0	6-8	6	1	7	3	8	1	4	0	0	20
35	Pemsl, Cordell	f	4-8	0-0	1-2	1	3	4	3	9	0	2	2	1	18
03	Bohannon, Jordan	g	4-14	3-11	0-0	0	3	3	2	11	5	3	0	4	38
04	Moss, Isaiah	g	3-8	0-3	2-2	0	1	1	0	8	0	0	0	1	15
14	Jok, Peter	g	4-12	2-8	4-4	1	3	4	2	14	3	3	0	4	31
00	Wagner, Ahmad		3-5	0-0	6-8	5	1	6	2	12	2	0	0	1	15
10	Williams, Christian		0-0	0-0	0-0	0	0	0	0	0	0	2	0	0	2
15	Kriener, Ryan		2-6	0-0	0-0	2	4	6	4	4	1	2	0	1	15
23	Jones, Dale		0-2	0-2	0-0	0	2	2	0	0	0	0	0	0	4
24	Ellingson, Brady		1-3	1-1	0-0	1	0	1	0	3	0	0	0	0	12
51	Baer, Nicholas		3-6	1-3	0-1	3	2	5	0	7	4	0	2	2	30
	Team					1	0	1							
	Totals		25-70	7-28	19-25	20	20	40	16	76	16	16	4	14	200

FG % 1st Half: 9-31 29.0% 2nd half: 16-39 41.0% Game: 25-70 35.7% 3FG % 1st Half: 5-17 29.4% 2nd half: 2-11 18.2% Game: 7-28 25.0% FT % 1st Half: 9-10 90.0% 2nd half: 10-15 66.7% Game: 19-25 76.0%

Officials: Gene Steratore, Larry Scirotto, Lamont Simpson Technical fouls: Maryland-None. Iowa-None. Attendance: 11040 Fouled Out - Maryland: Dodd (3:37)

Score by periods 1st 2nd Total 41 43 **84** 32 44 **76** Maryland

Last FG - UMD 2nd-00:02, IOWA 2nd-00:23. Largest lead - UMD by 15 1st-04:55, IOWA by 3 2nd-04:37. UMD led for 35:45. IOWA led for 01:54. Game was tied for 02:21

Off 2nd Fast T/O Chance Break 19 7 7 30 19 8

Score tied - 4 times. Lead changed - 2 times.









Game 21 - Illinois 76, Iowa 64

01/25/17 8:05 p.m. at State Farm Center - Champaign, IL

Iowa 64 • 11-10, 3-5

	•	Total	3-Ptr		Reb	oun	ds							
##	Player	FG-FGA	FG-FGA	FT-FTA	Off	Def	Tot	PF	TP	Α	TO	Blk	Stl	Min
05	Cook, Tyler f	2-6	0-0	1-2	2	1	3	1	5	1	4	0	0	17
35	Pemsl, Cordell f	3-5	0-0	0-1	3	1	4	3	6	0	0	0	0	11
03	Bohannon, Jordan g	1-9	1-7	0-0	1	0	1	2	3	4	2	0	1	21
04	Moss, Isaiah g	0-0	0-0	0-0	0	0	0	0	0	0	1	0	0	6
14	Jok, Peter g	3-9	1-5	3-3	2	0	2	1	10	1	4	0	0	32
00	Wagner, Ahmad	5-8	0-0	2-5	3	2	5	4	12	3	0	1	1	21
01	Dailey, Maishe	1-2	0-1	0-0	0	1	1	0	2	1	0	0	0	6
10	Williams, Christian	3-7	0-1	1-5	1	2	3	1	7	1	1	0	1	16
15	Kriener, Ryan	2-6	0-1	0-0	0	3	3	3	4	0	0	0	0	11
23	Jones, Dale	0-0	0-0	0-0	0	0	0	0	0	0	0	0	0	0+
24	Ellingson, Brady	0-0	0-0	0-0	0	1	1	1	0	2	0	0	0	8
25	Uhl, Dom	1-3	1-2	0-0	0	4	4	1	3	1	0	1	0	21
51	Baer, Nicholas	5-10	2-6	0-0	3	4	7	2	12	0	1	2	0	30
	Team				1	1	2							
	Totals	26-65	5-23	7-16	16	20	36	19	64	14	13	4	3	200

FG % 1st Half: 10-27 37.0% 2nd half: 16-38 42.1% Game: 26-65 40.0% 3FG % 1st Half: 16- 16.7% 2nd half: 4-17 23.5% Game: 5-23 21.7% FT% 1st Half: 3-9 33.3% 2nd half: 4-7 57.1% Game: 7-16 43.7%

Illinois 76 • 13-8, 3-5

			lotai	3-Ptr		. Kei	ooun	as .							
##	Player		FG-FGA	FG-FGA	FT-FTA	Off	Def	Tot	PF	TP	Α	TO	Blk	Stl	Min
12	Black, Leron	f	4-6	0-0	2-3	2	5	7	1	10	0	0	0	0	18
22	Morgan, Maverick	С	4-8	0-0	4-5	4	3	7	2	12	1	0	1	0	29
03	Lucas, Te'Jon	g	1-4	1-1	3-4	0	2	2	2	6	6	2	0	2	27
05	Coleman-Lands, Jalen	g	2-7	2-4	0-0	0	2	2	3	6	4	0	0	2	20
21	Hill, Malcolm	g	4-7	1-2	2-2	1	5	6	4	11	3	2	0	2	27
01	Tate, Jaylon		1-1	0-0	1-1	0	1	1	0	3	3	1	0	0	15
02	Nichols, Kipper		1-5	1-2	1-2	1	1	2	3	4	0	0	0	1	16
13	Abrams, Tracy		2-9	1-5	2-2	0	3	3	2	7	1	1	0	1	17
33	Thorne Jr., Mike		0-1	0-0	0-0	1	0	1	1	0	0	1	1	0	10
43	Finke, Michael		7-10	3-5	0-0	2	3	5	1	17	0	2	0	0	21
	Team					2	0	2				3			
	Totals		26-58	9-19	15-19	13	25	38	19	76	18	12	2	8	200

FG % 1st Half: 16-29 55.2% 2nd half: 10-29 34.5% Game: 26-58 44.8% 3FG % 1st Half: 6-11 54.5% 2nd half: 3-8 37.5% Game: 9-19 47.4% FT % 1st Half: 2-2 100.0 2nd half: 13-17 76.5% Game: 15-19 78.9%

Deadball Rebounds 2,3

Officials: D.J. Carstensen, Rob Riley, Kelly Pfeifer Technical fouls: Iowa-None. Illinois-None. Attendance: 11787

Score by periods	1st	2nd	Total
Iowa	24	40	64
Illinois	40	36	76

Last FG - IOWA 2nd-00:32, ILL 2nd-01:31. Largest lead - IOWA None, ILL by 19 1st-04:44. IOWA led for 00:00. ILL led for 38:53. Game w was tied for 00:54.

Game 23 - Iowa 83, Rutgers 63

Iowa vs Rutgers 01/31/17 7 p.m. at The RAC - Piscataway, NJ

Iowa 83 • 13-10, 5-5

		Total	3-Ptr		Rel	boun	ds							
##	Player	FG-FGA	FG-FGA	FT-FTA	Off	Def	Tot	PF	TP	Α	то	Blk	Stl	Min
00	Wagner, Ahmad f	4-5	0-0	1-4	1	1	2	2	9	1	3	0	2	21
05	Cook, Tyler f	4-8	0-0	2-3	0	5	5	4	10	2	3	0	3	21
51	Baer, Nicholas f	1-6	1-4	0-0	1	4	5	2	3	5	0	2	4	25
03	Bohannon, Jordan g	6-9	5-7	0-0	0	0	0	0	17	4	0	0	1	26
04	Moss, Isaiah g	3-7	2-3	3-4	0	1	1	1	11	3	1	0	2	16
01	Dailey, Maishe	0-1	0-0	2-2	0	0	0	2	2	1	1	0	1	10
10	Williams, Christian	2-5	0-0	1-1	0	2	2	1	5	1	1	0	0	14
11	Rose, Charlie	0-0	0-0	0-0	0	0	0	0	0	0	0	0	0	1
15	Kriener, Ryan	0-1	0-0	0-0	0	2	2	4	0	1	1	0	0	7
24	Ellingson, Brady	2-4	2-3	0-0	2	0	2	1	6	5	0	0	0	24
25	Uhl, Dom	2-4	1-1	0-0	0	2	2	1	5	1	1	0	0	16
35	Pemsl, Cordell	6-10	0-0	3-5	3	4	7	1	15	0	2	1	2	19
	Team				3	3	6				1			
	Totals	30-60	11-18	12-19	10	24	34	19	83	24	14	3	15	200

Rutgers 63 • 12-11, 1-9

			Total	3-Ptr		Rel	ooun	ds							
##	Player		FG-FGA	FG-FGA	FT-FTA	Off	Def	Tot	PF	TP	Α	TO	Blk	StI	Min
11	Omoruyi, Eugene	f	1-2	0-0	0-0	0	1	1	0	2	4	3	1	0	12
33	Freeman, Deshawn	f	8-14	0-0	1-5	5	8	13	3	17	2	1	1	0	32
34	Gettys, C.J.	С	2-6	0-0	0-0	2	4	6	4	4	1	2	0	0	23
00	Johnson, Nigel	g	0-4	0-1	0-0	0	2	2	0	0	0	0	0	0	6
03	Sanders, Corey	g	3-9	0-4	2-2	0	3	3	2	8	2	5	0	0	22
02	Doorson, Shaquille		1-2	0-0	0-0	2	0	2	1	2	0	1	1	0	10
05	Williams, Mike		5-15	2-4	4-4	6	3	9	2	16	4	1	0	4	32
15	Dadika, Jake		1-2	0-0	0-0	0	1	1	1	2	2	3	0	1	20
21	Sa, Candido		2-2	0-0	2-3	0	1	1	2	6	0	0	2	1	10
23	Batie, Khalil		0-0	0-0	0-0	0	0	0	0	0	0	0	0	0	2
32	Diallo, Ibrahima		0-2	0-0	0-0	0	0	0	1	0	0	0	1	0	5
35	Thiam, Issa		2-6	2-6	0-0	1	1	2	0	6	1	1	0	0	26
	Team					3	1	4							
	Totals		25-64	4-15	9-14	19	25	44	16	63	16	17	6	6	200

FG % 1st Half: 12-30 40.0% 2nd half: 13-34 38.2% Game: 25-64 39.1% 3FG % 1st Half: 1-8 12.5% 2nd half: 3-7 42.9% Game: 4-15 26.7% FT % 1st Half: 5-6 83.3% 2nd half: 4-8 50.0% Game: 9-14 64.3%

Officials: Larry Scirotto, Bill Ek, Lewis Garrison Technical fouls: Iowa-None. Rutgers-None. Attendance: 4389

Score by periods	1st	2nd	Total
Iowa	48	35	83
Rutgers	30	33	63

Last FG - IOWA 2nd-00:40, RUTGERS 2nd-01:05. Largest lead - IOWA by 28 2nd-07:27, RUTGERS None. IOWA led for 39:00. RUTGERS led for 00:00. Game was tied for 01:00.

2nd Fast Chance Break 18 13 8 8 Off T/O 20 12

Game 22 - Iowa 85, Ohio State 72

Official Basketball Box Score -- Game Totals -- Final Statistics Ohio State vs Iowa

01/28/17 7:05 p.m. at Carver-Hawkeye Arena - Iowa City, IA

Ohio State 72 • 13-9, 3-6

011	110 State / 2 4 13-3, 3-	•													
			Total	3-Ptr		Rel	ooun	ds							
##	Player		FG-FGA	FG-FGA	FT-FTA	Off	Def	Tot	PF	TP	Α	TO	Blk	Stl	Min
01	Tate, Jae'Sean	f	8-10	0-0	1-2	0	7	7	4	17	1	4	0	1	29
02	Loving, Marc	f	4-11	1-4	0-0	1	4	5	2	9	3	1	0	0	32
32	Thompson, Trevor	С	0-2	0-0	0-0	3	3	6	5	0	0	2	0	1	13
13	Lyle, JaQuan	g	4-12	1-6	3-4	1	1	2	0	12	6	0	0	1	29
15	Williams, Kam	g	5-14	3-7	1-1	1	1	2	3	14	4	3	0	1	37
00	Potter, Micah		2-3	0-0	0-0	1	1	2	2	4	1	1	0	0	18
03	Jackson, C.J.		2-4	1-2	1-2	1	2	3	2	6	4	1	0	0	18
10	Bell, David		1-3	0-0	3-4	2	2	4	1	5	0	0	0	0	7
24	Wesson, Andre		1-4	1-3	2-4	1	1	2	0	5	0	0	0	0	17
	Team					1	2	3							
	Totals		27-63	7-22	11-17	12	24	36	19	72	19	12	0	4	200

FG % 1st Half: 11-32 34.4% 2nd half: 16-31 51.6% 3FG % 1st Half: 2-11 18.2% 2nd half: 5-11 45.5% FT % 1st Half: 5-8 62.5% 2nd half: 6-9 66.7% Game: 27-63 42.9% Game: 7-22 31.8% Game: 11-17 64.7%

Deadball Rebounds

Iowa 85 • 12-10, 4-5

		Total	3-Ptr		Rel	ooun	ıds							
##	Player	FG-FGA	FG-FGA	FT-FTA	Off	Def	Tot	PF	TP	Α	TO	Blk	Stl	Min
00	Wagner, Ahmad f	2-5	0-1	0-2	4	2	6	1	4	1	1	0	0	17
05	Cook, Tyler f	5-9	1-1	2-5	1	0	1	3	13	0	2	0	0	16
51	Baer, Nicholas f	3-9	0-3	0-0	2	6	8	0	6	3	0	3	0	26
03	Bohannon, Jordan g	4-10	4-10	0-0	1	3	4	0	12	1	2	0	2	29
04	Moss, Isaiah g	2-8	0-1	2-3	0	2	2	3	6	0	1	0	0	19
10	Williams, Christian	0-1	0-0	1-2	0	1	1	1	1	0	1	0	1	11
15	Kriener, Ryan	6-7	0-0	2-2	2	5	7	3	14	2	0	1	0	21
24	Ellingson, Brady	6-9	5-7	0-0	0	4	4	0	17	3	0	0	1	25
25	Uhl, Dom	1-3	0-0	4-6	2	3	5	1	6	6	1	0	1	21
35	Pemsl, Cordell	3-3	0-0	0-0	0	2	2	3	6	5	1	1	0	15
	Team				0	1	1							
	Totals	32-64	10-23	11-20	12	29	41	15	85	21	9	5	5	200

FG % 1st Half: 15-30 50.0% 2nd half: 17-34 50.0% Game: 32-64 50.0% 3FG % 1st Half: 6-14 42.9% 2nd half: 4-9 44.4% Game: 10-23 43.5% FT % 1st Half: 4-8 50.0% 2nd half: 7-12 58.3% Game: 11-20 50.0% 2nd half: 7-12 58.3% Game: 11-20 50.0% 2nd half: 7-12 50.3% 2nd 11-20 50.0% 2nd half: 7-12 50.0% 2nd half:

Deadball Rebounds 5

Officials: Donnie Eppley, Paul Szelc, Steve McJunkins Technical fouls: Ohio State-None. Iowa-None. Attendance: 15138 Fouled Out - Ohio State: Thompson (6:43)

 Score by periods
 1st
 2nd
 Total

 Ohio State
 29
 43
 72

 Iowa
 40
 45
 85

Last FG - OSU 2nd-00:29, IOWA 2nd-02:06 Largest lead - OSU by 2 1st-19:08, IOWA by 20 2nd-07:14. OSU led for 01:47. IOWA led for 36:49. Game was tied for 01:24. Off 2nd Fast T/O Chance Break 6 6 4 18 17 9

Score tied - 2 times. Lead changed - 1 time.

Game 24 - Iowa 81, Nebraska 70

Official Basketball Box Score -- Game Totals -- Final Statistics Nebraska vs Iowa 02/05/17 1:05 p.m. at Carver-Hawkeye Arena - Iowa City, IA

T-4-1 2 D4--

Nebraska 70 • 10-13, 4-7

		lotal	3-Ptr		Ret	ooun	ıds .							
##	Player	FG-FGA	FG-FGA	FT-FTA	Off	Def	Tot	PF	TP	Α	TO	Blk	Stl	Min
10	McVeigh, Jack f	7-13	2-6	0-0	1	1	2	1	16	2	0	1	0	34
12	Jacobson, Michael f	4-7	0-0	1-1	5	2	7	4	9	0	0	0	1	22
32	Tshimanga, Jordy c	4-6	0-0	2-4	5	3	8	5	10	1	4	0	1	17
00	Webster, Tai g	6-18	0-6	2-2	2	4	6	4	14	6	4	0	1	35
11	Taylor, Evan g	2-5	0-2	3-3	0	4	4	2	7	1	2	0	1	32
02	Horne, Jeriah	2-6	1-4	2-2	1	4	5	1	7	0	3	0	0	19
05	Watson Jr., Glynn	0-4	0-2	3-4	0	4	4	1	3	0	0	0	1	18
15	Roby, Isaiah	1-4	0-0	0-0	0	1	1	4	2	1	1	0	0	14
23	Fuller, Nick	1-1	0-0	0-0	0	1	1	2	2	0	0	0	0	9
	Team				2	1	3							
	Totals	27-64	3-20	13-16	16	25	41	24	70	11	14	1	5	200

Iowa 81 • 14-10, 6-5

		Total	3-Ptr		Rel	ooun	ıds							
##	Player	FG-FGA	FG-FGA	FT-FTA	Off	Def	Tot	PF	TP	Α	TO	Blk	Stl	Min
00	Wagner, Ahmad f	3-8	0-0	0-1	3	0	3	1	6	1	1	1	1	15
05	Cook, Tyler f	6-10	0-0	1-3	2	1	3	4	13	2	1	0	0	17
03	Bohannon, Jordan g	4-7	4-6	3-4	0	5	5	3	15	2	2	0	1	33
04	Moss, Isaiah g	1-4	0-1	0-0	0	1	1	1	2	1	1	0	1	14
14	Jok, Peter g	2-7	0-4	8-8	0	5	5	2	12	5	3	0	0	30
10	Williams, Christian	0-0	0-0	2-2	0	0	0	1	2	0	1	0	0	6
15	Kriener, Ryan	0-2	0-0	0-0	0	0	0	0	0	1	0	0	0	5
24	Ellingson, Brady	4-6	3-4	0-0	0	1	1	0	11	5	0	0	1	25
25	Uhl, Dom	2-2	1-1	2-2	1	2	3	0	7	1	0	0	0	15
35	Pemsl, Cordell	2-5	0-0	2-3	2	2	4	3	6	2	1	0	1	16
51	Baer, Nicholas	3-7	1-3	0-0	2	4	6	2	7	2	1	3	1	24
	Team				1	1	2							
	Totals	27-58	9-19	18-23	11	22	33	17	81	22	11	4	6	200

FG % 1st Half: 15-32 46.9% 2nd half: 12-26 46.2% Game: 27-58 46.6% 3FG % 1st Half: 4-8 50.0% 2nd half: 5-11 45.5% Game: 9-19 47.4% FT % 1st Half: 4-7 57.1% 2nd half: 14-16 87.5% Game: 18-23 78.3%

Officials: Gene Steratore, Tom Eades, Brian Dorsey Technical fouls: Nebraska-None. Iowa-None. Attendance: 13495 Fouled Out - Nebraska: Tshimanga (03:31)

 Score by periods
 1st
 2nd
 Total

 Nebraska
 36
 34
 70

 Iowa
 38
 43
 81

Last FG - NEB 2nd-00:24, IOWA 2nd-01:23. Largest lead - NEB by 6 1st-14:13, IOWA by 11 2nd-00:11. NEB led for 13:31. IOWA led for 21:06. Game was tied for 05:23.







Game 25 - Minnesota 101, Iowa 89 (20T)

Official Basketball Box Score -- Game Totals -- Final Statistics Iowa vs Minnesota 02/08/17 8:05 p.m. at Williams Arena - Minneapolis, MN

Iowa 89 • 14-11, 6-6

		Total	3-Ptr		Rel	boun	ıds							
##	Player	FG-FGA	FG-FGA	FT-FTA	Off	Def	Tot	PF	TP	Α	TO	Blk	StI	Min
05	Cook, Tyler f	2-5	0-0	1-3	0	3	Ω	3	5	1	1	0	1	21
00	Wagner, Ahmad c	2-4	0-0	1-3	1	3	4	3	5	0	1	0	0	13
03	Bohannon, Jordan g	5-11	2-6	0-0	1	0	1	3	12	8	1	1	2	45
04	Moss, Isaiah g	7-12	3-5	2-3	2	1	3	2	19	2	3	2	0	24
14	Jok, Peter g	8-20	3-6	9-9	1	8	9	4	28	3	5	1	2	40
01	Dailey, Maishe	0-0	0-0	0-0	0	0	0	1	0	0	1	0	0	1
10	Williams, Christian	0-1	0-0	0-0	0	2	2	2	0	1	1	0	0	5
15	Kriener, Ryan	0-3	0-0	0-0	0	1	1	1	0	0	0	0	0	5
24	Ellingson, Brady	2-6	1-2	0-0	2	2	4	1	5	2	2	0	2	26
25	Uhl, Dom	1-5	0-3	2-2	2	3	5	2	4	1	0	0	0	18
35	Pemsl, Cordell	2-2	0-0	5-7	2	4	6	3	9	0	2	0	0	22
51	Baer, Nicholas	1-6	0-4	0-1	1	2	3	1	2	2	1	2	2	30
	Team				4	4	8							
	Totals	30-75	9-26	20-28	16	33	49	26	89	20	18	6	9	250

FG % 1st Half: 12-31 38.7% 2nd half: 15-34 44.1% OT: 3-10 30.0% Game: 30-75 40.0% Deadball 3FG % 1st Half: 2-6 33.3% 2nd half: 6-14 42.9% OT: 1-6 16-7% Game: 9-2-6 34.6% Rebounds FT % 1st Half: 3-4 75.0% 2nd half: 12-19 63.2% OT: 5-5 100.0 Game: 20-28 71.4% 4

Minnesota 101 • 17-7, 5-6

		lotai	. 3-Ptr		. Kei	ooun	ias .							
##	Player	FG-FGA	FG-FGA	FT-FTA	Off	Def	Tot	PF	TP	Α	TO	Blk	Stl	Min
03	Murphy, Jordan	10-13	0-0	5-7	6	13	19	5	25	1	1	4	1	39
22	Lynch, Reggie	1-9	0-0	1-1	4	8	12	5	3	0	1	6	0	31
00	Springs, Akeem	5-14	5-8	2-2	1	1	2	2	17	3	4	0	4	39
02	Mason, Nate	9-21	2-8	5-5	2	3	5	2	25	7	1	2	0	45
05	Coffey, Amir	4-12	1-5	4-8	0	2	2	2	13	6	1	0	3	45
01	McBrayer, Dupree	3-6	0-0	2-4	0	2	2	0	8	1	3	1	1	20
15	Sharp, Stephon	0-0	0-0	0-0	0	0	0	0	0	0	0	0	0	1
21	Konate, Bakary	0-0	0-0	0-0	0	1	1	3	0	0	0	1	0	4
24	Curry, Eric	4-6	0-2	1-2	3	0	3	2	9	2	1	0	0	24
32	Gilbert, Ahmad	0-1	0-1	1-2	1	0	1	0	1	0	0	0	1	2
	Team				3	3	6				2			
	Totals	36-82	8-24	21-31	20	33	53	21	101	20	14	14	10	250

FG % 1st Half: 15-33 45.5% 2nd half: 12-31 38.7% OT: 9-18 50.0% Game: 36-82 43.9% Deadball 3FG % 1st Half: 6-13 46.2% 2nd half: 2-7 28.6% OT: 0-4 0.0% Game: 8-24 33.3% Rebounds FT% 1st Half: 4-7 57-1% 2nd half: 11-16 68.8% OT: 6-8 75.0% Game: 21-31 67.7% 3

Officials: Terry Wymer, Larry Scirotto, Chris Beaver Technical fouls: Iowa-None. Minnesota-None. Attendance: 11481

Score by periods	1st	2nd	ОТ	OT2	Total
Iowa	29	48	7	5	89
Minnesota	40	37	7	17	101

Last FG - IOWA OT2-04:14, MINN OT2-01:13. Largest lead - IOWA by 4 2nd-07:19, MINN by 14 2nd-16:44. IOWA led for 08:12. MINN led for 29:58. Game was tied for 11:47.

Off 2nd Fast T/O Chance Break Bench 17 21 6 20 24 22 12 18

Score tied - 14 times. Lead changed - 18 times.

Game 27 - Illinois 70, Iowa 66

Official Basketball Box Score -- Game Totals -- Final Statistics Illinois vs Iowa 02/18/17 1:05 p.m. at Carver-Hawkeye Arena - Iowa City, IA

Illinois 70 • 15-12, 5-9

			Total	3-Ptr		Re	boun	ıds į							
##	Player		FG-FGA	FG-FGA	FT-FTA	Off	Def	Tot	PF	TP	Α	TO	Blk	Stl	Min
12	Black, Leron	f	1-4	0-0	0-0	1	2	3	4	2	1	0	0	0	8
22	Morgan, Maverick	С	3-5	0-0	0-0	4	3	7	2	6	1	2	2	0	34
03	Lucas, Te'Jon	g	4-5	1-1	3-7	1	2	3	2	12	2	4	1	0	33
13	Abrams, Tracy	g	1-5	1-4	0-0	0	2	2	1	3	1	0	0	1	14
21	Hill, Malcolm	g	8-16	2-5	3-4	1	7	8	3	21	4	2	0	2	36
01	Tate, Jaylon		0-0	0-0	0-0	0	0	0	2	0	0	2	0	0	7
02	Nichols, Kipper		1-2	0-1	0-0	0	2	2	4	2	0	2	0	0	10
05	Coleman-Lands, Jalen		4-12	4-10	0-0	0	6	6	2	12	1	2	0	3	28
43	Finke, Michael		5-8	1-4	1-3	0	2	2	2	12	5	0	0	0	30
	Team					1	1	2				3			
	Totals		27-57	9-25	7-14	8	27	35	22	70	15	17	3	6	200

FG % 1st Half: 11-28 39.3% 2nd half: 16-29 55.2% Game: 27-57 47.4% 3FG % 1st Half: 3-11 27.3% 2nd half: 61-44 42.9% Game: 9-25 66.0% FT % 1st Half: 0-0 0.0% 2nd half: 7-14 50.0% Game: 7-14 50.0%

Iowa 66 • 14-13, 6-8

		TOLAI	3-PU		Rei	Jour	ius .							
##	Player	FG-FGA	FG-FGA	FT-FTA	Off	Def	Tot	PF	TP	Α	TO	Blk	Stl	Min
00	Wagner, Ahmad f	1-3	0-0	2-2	3	1	4	1	4	0	0	1	0	12
05	Cook, Tyler f	5-7	0-0	4-5	0	3	3	4	14	0	3	0	0	24
03	Bohannon, Jordan g	3-6	3-4	2-4	0	1	1	3	11	2	2	0	1	29
04	Moss, Isaiah g	1-6	0-1	0-0	0	2	2	1	2	0	0	0	0	17
14	Jok, Peter g	4-8	2-5	6-7	4	6	10	2	16	4	5	0	1	33
10	Williams, Christian	1-3	0-1	0-0	0	2	2	0	2	0	1	0	1	11
15	Kriener, Ryan	1-1	0-0	0-0	0	1	1	1	2	0	1	0	0	4
24	Ellingson, Brady	1-4	0-2	0-0	0	0	0	1	2	0	1	0	0	13
25	Uhl, Dom	0-2	0-1	0-0	1	2	3	1	0	1	0	0	0	12
35	Pemsl, Cordell	1-4	0-0	3-4	0	2	2	2	5	2	1	1	2	21
51	Baer, Nicholas	3-10	2-7	0-0	2	5	7	4	8	2	1	0	1	24
	Team				0	0	0							
	Totals	21-54	7-21	17-22	10	25	35	20	66	11	15	2	6	200

FG % 1st Half: 11-22 50.0% 2nd half: 10-32 31.3% Game: 21-54 38.9% 3FG % 1st Half: 3-6 50.0% 2nd half: 4-15 26.7% Game: 7-21 33.3% FT % 1st Half: 4-5 80.0% 2nd half: 13-17 76.5% Game: 17-22 73.3% Deadball Rebounds 1

Officials: Donnie Eppley, Kelly Pfeifer, John Gaffney Technical fouls: Illinois-None. Iowa-None.

Attendance: 15400

Score by periods	1st	2nd	Total
Illinois	25	45	70
Iowa	29	37	66

Last FG - ILL 2nd-01:32, IOWA 2nd-00:01. Largest lead - ILL by 6 1st-14:43, IOWA by 8 1st-02:59. ILL led for 12:47. IOWA led for 25:58. Game was tied for 01:15.

Off 2nd Fast T/O Chance Break Bench 18 10 4 26 12 11 7 19 Paint 32 22 Points

Score tied - 1 time. Lead changed - 11 times

Game 26 - Michigan State 77, Iowa 66

Official Basketball Box Score -- Game Totals -- Final Statistics Iowa vs Michigan State 02/11/17 6:05 p.m. at Breslin Center - East Lansing, MI

Iowa 66 • 14-12, 6-7

			Total	3-Ptr		Rel	ooun	ıds							
##	Player		FG-FGA	FG-FGA	FT-FTA	Off	Def	Tot	PF	TP	Α	TO	Blk	Stl	Min
00	Wagner, Ahmad		3-5	0-0	1-3	4	0	4	1	7	1	1	0	2	23
05	Cook, Tyler	F	5-9	0-0	3-4	3	0	3	1	13	0	1	1	0	24
03	Bohannon, Jordan	9	0-8	0-6	0-0	0	3	3	2	0	1	1	0	1	18
04	Moss, Isaiah	9	1-6	0-1	0-0	1	0	1	2	2	0	0	0	1	16
14	Jok, Peter	9	2-11	0-5	9-11	1	4	5	3	13	8	1	0	2	32
10	Williams, Christian		2-5	0-0	0-0	0	0	0	1	4	3	0	0	3	22
15	Kriener, Ryan		2-3	0-0	0-0	1	1	2	1	4	0	2	1	0	6
24	Ellingson, Brady		0-2	0-1	0-0	0	0	0	0	0	0	0	0	1	10
25	Uhl, Dom		1-3	1-3	1-2	0	1	1	2	4	3	0	0	0	10
35	Pemsl, Cordell		2-6	0-0	6-7	3	4	7	1	10	0	0	0	1	17
51	Baer, Nicholas		3-6	3-5	0-0	1	3	4	4	9	1	2	0	1	22
	Team					0	2	2							
	Totals		21-64	4-21	20-27	14	18	32	18	66	17	8	2	12	200

Michigan State 77 • 15-10, 7-5

		Total	3-Ptr		Rel	ooun	ıds							
##	Player	FG-FGA	FG-FGA	FT-FTA	Off	Def	Tot	PF	TP	Α	TO	Blk	Stl	Min
22	Bridges, Miles f	7-14	2-6	0-1	4	7	11	1	16	3	1	4	1	37
25	Goins, Kenny f	1-3	0-0	1-1	3	7	10	1	3	2	2	0	1	22
01	Langford, Joshua g	4-8	3-6	0-0	0	5	5	2	11	3	1	0	0	21
11	Nairn Jr., Lourawls g	3-3	0-0	0-0	0	2	2	3	6	2	2	0	1	23
14	Harris, Eron g	3-9	0-2	0-0	0	3	3	2	6	2	5	0	0	18
00	Ahrens, Kyle	0-0	0-0	0-0	0	0	0	1	0	0	0	0	0	3
03	Ellis III, Alvin	1-5	1-3	0-1	2	1	3	2	3	3	2	0	1	23
05	Winston, Cassius	3-3	2-2	4-5	0	2	2	3	12	5	2	0	1	16
20	McQuaid, Matt	2-9	1-7	1-2	2	1	3	0	6	3	1	0	0	18
30	Van Dyk, Matt	0-0	0-0	0-0	0	0	0	1	0	0	0	0	0	3
44	Ward, Nick	5-6	0-0	4-4	2	3	5	3	14	1	2	1	0	16
	Team				1	1	2				3			
	Totals	29-60	9-26	10-14	14	32	46	19	77	24	21	5	5	200

FG % 1st Half: 13-31 41.9% 2nd half: 16-29 55.2% Game: 29-60 48.3% 3FG % 1st Half: 4-12 33.3% 2nd half: 5-14 35.7% Game: 9-26 34.6% FT % 1st Half: 1-4 25.0% 2nd half: 9-10 90.0% Game: 10-14 71.4% Deadball Rebounds

Officials: Mike Eades, DJ Carstensen, Bo Boroski Technical fouls: Iowa-None. Michigan State-None. Attendance: 14797

ore by periods	1st	2nd	Total	In	n Off	2nd
	32	34	66	Points Paint	int T/O	Chance
	32	16		IOWA 30	0 21	11
igan State	31	46	//	MSU 36	6 11	18

Last FG - IOWA 2nd-01:40, MSU 2nd-01:05. Largest lead - IOWA by 4 1st-18:42, MSU by 15 2nd-03:53. IOWA led for 07:38. MSU led for 27:58. Game was tied for 03:51.

Score tied - 6 times. Lead changed - 15 times.





IOWA HAWKEYE BASKETBALL Iowa Combined Team Statistics (as of Feb 21, 2017) Conference games

RECORD:	OVERALL	HOME	AWAY	NEUTRAL
ALL GAMES	7-8	6-2	1-6	0-0
CONFERENCE	7-8	6-2	1-6	0-0
NON-CONFERENCE	0-0	0-0	0-0	0-0

					Total		3-Poir	nt	F-Thro	W	I	Rebou	nds									
##	Player	gp-gs	min	avg	fg-fga	fg%	3fg-fga	3fg%	ft-fta	ft%	off	def	tot	avg	pf	dq	а	to	blk	stl	pts	avg
14	Jok, Peter	13-13	419	32.2	74-182	.407	25-85	.294	78-85	.918	15	62	77	5.9	32	1	41	39	2	17	251	19.3
05	Cook, Tyler	15-14	353	23.5	61-125	.488	1-2	.500	43-68	.632	25	38	63	4.2	39	0	12	30	3	12	166	11.1
03	Bohannon, Jordan	15-15	456	30.4	46-124	.371	32-88	.364	21-24	.875	6	28	34	2.3	24	0	65	27	2	20	145	9.7
35	Pemsl, Cordell	15-8	300	20.0	42-83	.506	0-0	.000	34-53	.642	27	41	68	4.5	37	0	17	25	11	11	118	7.9
51	Baer, Nicholas	15-2	396	26.4	39-93	.419	18-52	.346	4-12	.333	31	61	92	6.1	31	0	30	14	24	19	100	6.7
04	Moss, Isaiah	15-15	257	17.1	33-87	.379	9-27	.333	11-14	.786	5	16	21	1.4	17	0	8	17	3	5	86	5.7
00	Wagner, Ahmad	15-8	208	13.9	30-58	.517	0-1	.000	13-30	.433	28	13	41	2.7	25	0	16	12	4	10	73	4.9
15	Kriener, Ryan	12-0	130	10.8	25-44	.568	1-3	.333	3-4	.750	8	23	31	2.6	22	0	6	8	5	2	54	4.5
24	Ellingson, Brady	15-0	238	15.9	22-55	.400	16-35	.457	6-6	1.000	5	16	21	1.4	9	0	25	6	0	7	66	4.4
25	Uhl, Dom	13-0	186	14.3	14-38	.368	5-17	.294	14-20	.700	10	31	41	3.2	10	0	17	9	6	3	47	3.6
10	Williams, Christian	15-0	173	11.5	17-46	.370	0-4	.000	8-17	.471	6	16	22	1.5	14	0	14	14	0	13	42	2.8
01	Dailey, Maishe	4-0	24	6.0	2-4	.500	0-1	.000	2-2	1.000	0	1	1	0.3	3	0	2	2	0	1	6	1.5
23	Jones, Dale	3-0	9	3.0	0-4	.000	0-4	.000	0-0	.000	0	2	2	0.7	2	0	0	1	0	0	0	0.0
11	Rose, Charlie	1-0	1	1.0	0-0	.000	0-0	.000	0-0	.000	0	0	0	0.0	0	0	0	0	0	0	0	0.0
	Team										23	20	43					1				
	Total	15	3150		405-943	.429	107-319	.335	237-335	.707	189	368	557	37.1	265	1	253	205	60	120	1154	76.9
	Opponents	15	3150		447-968	.462	130-357	.364	173-250	.692	195	403	598	39.9	299	11	290	226	62	121	1197	79.8

TEAM STATISTICS	IOWA	OPP
SCORING	1154	1197
Points per game	76.9	79.8
Scoring margin	-2.9	-
FIELD ĞOALS-ATT	405-943	447-968
Field goal pct	.429	.462
3 POINT FG-ATT	107-319	130-357
3-point FG pct	.335	.364
3-pt FG made per game	7.1	8.7
FREE THROWS-ATT	237-335	173-250
Free throw pct	.707	.692
F-Throws made per game	15.8	11.5
REBOUNDS	557	598
Rebounds per game	37.1	39.9
Rebounding margin	-2.7	-
ASSISTS	253	290
Assists per game	16.9	19.3
TURNOVERS	205	226
Turnovers per game	13.7	15.1
Turnover margin	+1.4	-
Assist/turnover ratio	1.2	1.3
STEALS	120	121
Steals per game	8.0	8.1
BLOCKS	60	62
Blocks per game	4.0	4.1
ATTENDANCE	102532	79929
Home games-Avg/Game	8-12816	7-11418
Neutral site-Avg/Game	-	0-0

Score by Periods	1st	2nd	OT	OT2	Totals
lowa	504	589	49	12	1154
Opponents	550	580	40	27	1197

	Date	Opponent		Score	Att.
*	12/28/16	at Purdue	L	67-89	14804
*	01/01/17	MICHIGAN	Wot	86-83	13988
*	01/05/17	at Nebraska	Lo2	90-93	14939
*	01/08/17	RUTGERS	W	68-62	11347
*	01/12/17	PURDUE	W	83-78	10752
*	01/15/17	at Northwestern	L	54-89	7732
*	01/19/17	MARYLAND	L	76-84	11040
*	01/25/17	at Illinois	L	64-76	11787
*	01/28/17	OHIO STATE	W	85-72	15138
*	01/31/17	at Rutgers	W	83-63	4389
*	02/05/17	NEBRASKA	W	81-70	13495
*	02/08/17	at Minnesota	Lo2	89-101	11481
*	02/11/17	at Michigan State	L	66-77	14797
*	02/18/17	ILLINOIŠ	L	66-70	15400
*	02/21/17	INDIANA	Wot	96-90	11372

^{* =} Conference game
^ = Emerald Coast Classic - Niceville, Florida
= The Hy-Vee Classic - Des Moines, Iowa

IOWA HAWKEYE BASKETBALL Iowa Combined Team Statistics (as of Feb 21, 2017) All games

RECORD:	OVERALL	HOME	AWAY	NEUTRAL
ALL GAMES	15-13	13-4	1-7	1-2
CONFERENCE	7-8	6-2	1-6	0-0
NON-CONFERENCE	8-5	7-2	0-1	1-2

					Total		3-Poir	nt	F-Thro	W		Rebou	nds									
##	Player	gp-gs	min	avg	fg-fga	fg%	3fg-fga	3fg%	ft-fta	ft%	off	def	tot	avg	pf	dq	а	to	blk	stl	pts	avg
14	Jok, Peter	26-26	795	30.6	169-392	.431	67-185	.362	140-152	.921	27	130	157	6.0	56	1	70	62	2	32	545	21.0
05	Cook, Tyler	21-20	507	24.1	92-180	.511	2-8	.250	62-100	.620	40	55	95	4.5	49	0	20	48	6	15	248	11.8
03	Bohannon, Jordan	28-22	796	28.4	81-231	.351	60-162	.370	36-42	.857	8	56	64	2.3	43	0	126	59	2	26	258	9.2
35	Pemsl, Cordell	28-14	540	19.3	94-153	.614	0-1	.000	63-109	.578	48	88	136	4.9	67	0	30	44	22	18	251	9.0
51	Baer, Nicholas	28-10	668	23.9	68-163	.417	30-91	.330	24-39	.615	60	109	169	6.0	66	1	55	24	39	38	190	6.8
04	Moss, Isaiah	28-22	470	16.8	69-163	.423	23-64	.359	23-29	.793	8	36	44	1.6	39	1	21	31	9	11	184	6.6
00	Wagner, Ahmad	28-13	442	15.8	53-104	.510	0-2	.000	35-74	.473	49	43	92	3.3	60	0	40	26	14	21	141	5.0
24	Ellingson, Brady	28-0	427	15.3	46-94	.489	29-57	.509	18-18	1.000	6	26	32	1.1	26	0	31	11	0	10	139	5.0
25	Uhl, Dom	26-7	413	15.9	33-93	.355	10-41	.244	35-52	.673	28	68	96	3.7	28	0	33	29	9	5	111	4.3
15	Kriener, Ryan	22-0	198	9.0	36-64	.563	1-5	.200	9-14	.643	15	42	57	2.6	34	0	9	15	9	5	82	3.7
10	Williams, Christian	28-6	384	13.7	31-85	.365	2-13	.154	12-23	.522	10	38	48	1.7	28	0	44	27	1	24	76	2.7
01	Dailey, Maishe	11-0	90	8.2	10-22	.455	4-12	.333	3-6	.500	3	16	19	1.7	6	0	5	5	1	4	27	2.5
11	Rose, Charlie	7-0	9	1.3	1-3	.333	0-1	.000	0-0	.000	0	1	1	0.1	3	0	1	1	0	0	2	0.3
23	Jones, Dale	4-0	11	2.8	0-5	.000	0-4	.000	0-0	.000	0	3	3	8.0	3	0	1	2	0	0	0	0.0
	Team										36	37	73		1			1				
	Total	28	5750		783-1752	.447	228-646	.353	460-658	.699	338	748	1086	38.8	509	3	486	385	114	209	2254	80.5
	Opponents	28	5750		800-1825	.438	235-661	.356	350-506	.692	366	740	1106	39.5	568	17	479	409	91	214	2185	78.0

SCORING 2254 218 Points per game 80.5 78 Scoring margin +2.5 78 FIELD GOALS-ATT 783-1752 800-182 Field goal pct .447 .43 3 POINT FG-ATT 228-646 235-66 3-point FG pct .353 .35 3-pt FG made per game 8.1 8 FREE THROWS-ATT 460-658 350-50 Free throw pct .699 .69 F-Throws made per game 16.4 12 ReBOUNDS 1086 110 Rebounds per game 38.8 39 Rebounding margin -0.7 ASSISTS Assists per game 17.4 17 TURNOVERS 385 40 Turnover per game 13.8 14 Turnover margin +0.9 Assist/turnover ratio 1.3 1 STEALS 209 21
Scoring margin +2.5 FIELD GOALS-ATT 783-1752 800-182 Field goal pct .447 .43 3 POINT FG-ATT 228-646 235-66 3-point FG pct .353 .35 3-pt FG made per game 8.1 8 FREE THROWS-ATT 460-658 350-50 Free throw pct .699 .69 F-Throws made per game 16.4 12 REBOUNDS 1086 110 Rebounds per game 38.8 39 Rebounding margin -0.7 ASSISTS 486 47 Assists per game 17.4 17 TURNOVERS 385 40 Turnovers per game 13.8 14 14 10 14 Assist/turnover ratio 1.3 1 1 3 1 3 1 3 1 3 3 1 3 3 3 3 3 3 3 3 3 3 3 3 3 3 </td
FIELD GOALS-ATT 783-1752 800-182 Field goal pct .447 .43 3 POINT FG-ATT 228-646 235-66 3-point FG pct .353 .35 3-pt FG made per game 8.1 8 FREE THROWS-ATT 460-658 350-50 Free throw pct .699 .69 F-Throws made per game 16.4 12 REBOUNDS 1086 110 Rebounds per game 38.8 39 Rebounding margin -0.7 ASSISTS 486 47 Assists per game 17.4 17 TURNOVERS 385 40 Turnover per game 13.8 14 Turnover margin +0.9 Assist/turnover ratio 1.3 1 STEALS 209 24
Field goal pct .447 .43 3 POINT FG-ATT 228-646 235-66 3-point FG pct .353 .35 3-pt FG made per game 8.1 8 FREE THROWS-ATT 460-658 350-50 Free throw pct .699 .69 F-Throws made per game 16.4 12 REBOUNDS 1086 110 Rebounds per game 38.8 39 Rebounding margin -0.7 ASSISTS 486 47 Assists per game 17.4 17 TURNOVERS 385 40 Turnover per game 13.8 14 Turnover margin +0.9 Assist/turnover ratio 1.3 1 STEALS 209 24
3 POINT FG-ATT 228-646 235-66 3-point FG pct .353 .35 3-pt FG made per game 8.1 8 FREE THROWS-ATT 460-658 350-50 Free throw pct .699 .69 F-Throws made per game 16.4 12 REBOUNDS 1086 110 Rebounds per game 38.8 39 Rebounding margin -0.7 ASSISTS 486 47 Assists per game 17.4 17 TURNOVERS 385 40 Turnovers per game 13.8 14 Turnover margin +0.9 Assist/turnover ratio 1.3 1 STEALS 209 24
3-point FG pct .353 .35 3-pt FG made per game 8.1 8 FREE THROWS-ATT 460-658 350-50 Free throw pct .699 .69 F-Throws made per game 16.4 12 REBOUNDS 1086 110 Rebounds per game 38.8 39 Rebounding margin -0.7 ASSISTS 486 47 Assists per game 17.4 17 TURNOVERS 385 40 Turnover per game 13.8 14 Turnover margin +0.9 Assist/turnover ratio 1.3 1 STEALS 209 24
3-pt FG made per game 8.1 8 FREE THROWS-ATT 460-658 350-50 Free throw pct .699 .69 F-Throws made per game 16.4 12 REBOUNDS 1086 110 Rebounds per game 38.8 39 Rebounding margin -0.7 ASSISTS 486 47 Assists per game 17.4 17 TURNOVERS 385 40 Turnovers per game 13.8 14 Turnover margin +0.9 Assist/turnover ratio 1.3 1 STEALS 209 24
FREE THROWS-ATT 460-658 350-50 Free throw pct .699 .69 F-Throws made per game 16.4 12 REBOUNDS 1086 110 Rebounds per game 38.8 39 Rebounding margin -0.7 ASSISTS 486 47 Assists per game 17.4 17 TURNOVERS 385 40 Turnovers per game 13.8 14 Turnover margin +0.9 Assist/turnover ratio 1.3 1 STEALS 209 24
Free throw pct .699 .69 F-Throws made per game 16.4 12 REBOUNDS 1086 110 Rebounds per game 38.8 39 Rebounding margin -0.7 486 ASSISTS 486 47 Assists per game 17.4 17 TURNOVERS 385 40 Turnovers per game 13.8 14 Turnover margin +0.9 Assist/turnover ratio 1.3 1 STEALS 209 24
F-Throws made per game 16.4 12 REBOUNDS 1086 110 Rebounds per game 38.8 39 Rebounding margin -0.7 ASSISTS 486 47 Assists per game 17.4 17 TURNOVERS 385 40 Turnovers per game 13.8 14 Turnover margin +0.9 Assist/turnover ratio 1.3 1 STEALS 209 21
REBOUNDS 1086 110 Rebounds per game 38.8 39 Rebounding margin -0.7 ASSISTS 486 47 Assists per game 17.4 17 TURNOVERS 385 40 Turnovers per game 13.8 14 Turnover margin +0.9 Assist/turnover ratio 1.3 1 STEALS 209 21
REBOUNDS 1086 110 Rebounds per game 38.8 39 Rebounding margin -0.7 ASSISTS 486 47 Assists per game 17.4 17 TURNOVERS 385 40 Turnovers per game 13.8 14 Turnover margin +0.9 Assist/turnover ratio 1.3 1 STEALS 209 21
Rebounding margin -0.7 ASSISTS 486 47 Assists per game 17.4 17 TURNOVERS 385 40 Turnovers per game 13.8 14 Turnover margin +0.9 Assist/turnover ratio 1.3 1 STEALS 209 21
ASSISTS 486 47 Assists per game 17.4 17 TURNOVERS 385 40 Turnovers per game 13.8 14 Turnover margin +0.9 Assist/turnover ratio 1.3 1 STEALS 209 21
Assists per game 17.4 17 TURNOVERS 385 40 Turnovers per game 13.8 14 Turnover margin +0.9 Assist/turnover ratio 1.3 1 STEALS 209 21
TURNOVERS 385 40 Turnovers per game 13.8 14 Turnover margin +0.9 Assist/turnover ratio 1.3 1 STEALS 209 21
Turnovers per game 13.8 14 Turnover margin +0.9 Assist/turnover ratio 1.3 1 STEALS 209 21
Turnover margin +0.9 Assist/turnover ratio 1.3 1 STEALS 209 21
Turnover margin +0.9 Assist/turnover ratio 1.3 1 STEALS 209 21
STEALS 209 21
0
Steals per game 7.5 7
BLOCKS 114 S
Blocks per game 4.1 3
ATTENDANCE 207295 10700
Home games-Avg/Game 17-12194 8-1094
Neutral site-Avg/Game - 3-647

Score by Periods	1st	2nd	OT	OT2	Totals
lowa	1058	1135	49	12	2254
Opponents	999	1119	40	27	2185

	Date	Opponent		Score	Att.
	11/11/16	KENNESAW STATE	W	91-74	13007
	11/13/16	SAVANNAH STATE	W	116-84	11371
	11/17/16	SETON HALL	L	83-91	10391
	11/20/16	UT RIO GRANDE VALLEY	W	95-67	11596
٨	11/25/16	vs Virginia	L	41-74	2196
٨	11/26/16	vs Memphis	L	92-100	2196
	11/29/16	at Notre Dame	L	78-92	7660
	12/03/16	OMAHA	L	89-98	11618
	12/05/16	STETSON	W	95-68	9839
	12/08/16	IOWA STATE	W	78-64	13956
#	12/17/16	vs Northern Iowa	W	69-46	15028
	12/20/16	NORTH DAKOTA	W	84-73	11099
	12/22/16	DELAWARE STATE	W	89-57	11886
*	12/28/16	at Purdue	L	67-89	14804
*	01/01/17	MICHIGAN	Wot	86-83	13988
*	01/05/17	at Nebraska	Lo2	90-93	14939
*	01/08/17	RUTGERS	W	68-62	11347
*	01/12/17	PURDUE	W	83-78	10752
*	01/15/17	at Northwestern	L	54-89	7732
*	01/19/17	MARYLAND	L	76-84	11040
*	01/25/17	at Illinois	L	64-76	11787
*	01/28/17	OHIO STATE	W	85-72	15138
*	01/31/17	at Rutgers	W	83-63	4389
*	02/05/17	NEBRASKA	W	81-70	13495
*	02/08/17	at Minnesota	Lo2	89-101	11481
*	02/11/17	at Michigan State	L	66-77	14797
*	02/18/17	ILLINOIS	L	66-70	15400
*	02/21/17	INDIANA	Wot	96-90	11372

^{* =} Conference game
^ = Emerald Coast Classic - Niceville, Florida
= The Hy-Vee Classic - Des Moines, Iowa