S IOWA HAWKEYES 20-5 Overall, 9-5 Big Ten

3 FINAL FOURS | 8 BIG TEN CHAMPIONSHIPS | 2 BIG TEN TOURNAMENT TITLES | 25 NCAA TOURNAMENTS

#24/25 MARYLAND (19-7, 10-5) vs. #21/19 IOWA (20-5, 9-5) Feb. 19, 2019 // Iowa City, Iowa // Carver-Hawkeye Arena (15,056) // 7 p.m. CT

Pos.	No.	Name	Ht.	Wt.	Yr.	Hometown	Statistical Summary
G	1	Anthony Cowan	6-0	170	Jr.	Bowie, Md.	15.8 ppg, 3.8 rpg, 4.5 apg
G	5	Eric Ayala	6-5	205	Fr.	Wilmington, Del.	8.8 ppg, 2.8 rpg, 2.3 apg
G	11	Darryl Morsell	6-5	200	So.	Baltimore, Md.	7.6 ppg, 2.9 rpg, 1.6 apg
F	23	Bruno Fernando	6-10	240	So.	Luanda, Angola	15.5 ppg, 10.6 rpg, 1.9 bpg
F	25	Jalen Smith	6-10	215	Fr.	Baltimore, Md.	11.8 ppg, 6.8 rpg, 1.0 bpg
Head	Coach	: Mark Turgeon (Kansas,	1987); Ei	ghth Se	eason a	t Maryland (176-88); 21s	st Season Overall (426-247)
		5				, , ,	
IOWA	HAWI	KEYES					
_							

Pos.	No.	Name	Ht.	Wt.	Yr.	Hometown	Statistical Summary	
G	3	Jordan Bohannon	6-1	185	Jr.	Marion, Iowa	11.4 ppg, 2.1 rpg, 3.5 apg	
G	4	Isaiah Moss	6-5	208	RS-Jr.	Chicago, III.	9.9 ppg, 2.6 rpg, 2.0 apg	
G	10	Joe Wieskamp	6-6	205	Fr.	Muscatine, Iowa	11.8 ppg, 4.8 rpg, 1.0 apg	
F	25	Tyler Cook	6-9	250	Jr.	St. Louis, Mo.	16.3 ppg, 8.1 rpg, 2.5 apg	
F	55	Luka Garza	6-11	245	So.	Washington, D.C.	13.5 ppg, 4.8 rpg, 0.9 apg	
Head Coach: Fran McCaffery (Penn, 1979); Ninth Season at Iowa (171-125); 23rd Season Overall (422-302)								

GAME #26 STORYLINES

- Tuesday will be Iowa's 600th game inside Carver-Hawkeye Arena (457-142, .763).
- Iowa has posted back-to-back buzzer beaters for the first time since 2002. Both of • Iowa's buzzer beaters over Northwestern (Bohannon) and Rutgers (Wieskamp) were 3-pointers. Both buzzer beaters in 2002 were made by Luke Recker.
- The Hawkeyes have won nine of their last 11 games, dating back to Jan. 6. Iowa has also won four of their last five road games (Northwestern, Penn State, Indiana, Rutgers).
- Tuesday's game features the top two free throw shooting teams in the Big Ten. In conference games only, Maryland ranks first (.757) followed by Iowa (.755).
- Saturday's last-second win at Rutgers was Iowa's 20th of the season. Fran McCaffery has guided the Hawkeyes to 20 wins or more in five of the last seven seasons.
- lowa has four Quad 1 wins and six Quad 2 wins. All five lowa losses are Quad 1 losses. ٠
- The Hawkeyes have already more than doubled their conference win total from a year ago with six league contests remaining. Iowa won four games in 2018, and enter Tuesday's game with a 9-5 record in the Big Ten.
- Joe Wieskamp has made 44.9 percent of his 3-point attempts (44-of-98). The school record for 3-point percentage in a single season for a freshman is 43.5 percent (30-of-69) by Jake Kelly in 2007-08.
- Jordan Bohannon (1,101 points) surpassed brother Matt (1,092 at Northern Iowa) with his 18-point total at Rutgers on Saturday and is closing in on Jason (1,170 at Wisconsin) for most points scored in a career by a Bohannon.
- Tyler Cook's 14 career double-doubles tie for 15th most in program history.
- Iowa has been nationally ranked the last 15 weeks (Nov. 19-present). Iowa is ranked • No. 21 in this week's AP and 19th in the Coaches poll.
- Junior Jordan Bohannon shot 29 percent (14-of-48) from 3-point range over the first nine games, but is 46.7 percent (43-of-92) from long distance over the last 16 contests.
- Senior Nicholas Baer is the only player in program history to total 700 points, 500 rebounds, 100 blocked shots, 100 steals, and 100 3-pointers.
- Junior Tyler Cook is one of 13 Hawkeyes to total 1,200 points and 500 rebounds.
- Iowa won all of its non-conference games for the first time since the 1986-87 season.

MULTIMEDIA GAME INFORMATION

MOBILE APPS/ONLINE FOXSPORTSGO Dave Revsine (PxP)

- RADIO
- Hawkeye Radio Network • Sirius 135; XM 195
 - Gary Dolphin (PxP) Bob Hansen (analyst)

2019-19 SCHEDULE/RESULTS

Date	Opponent (TV)	Time
Nov. 8	UMKC^	W, 77-63
Nov. 11	Green Bay^	W, 93-82
Nov. 15	vs. #13 Oregon#	W, 77-69
Nov. 16	vs. Connecticut#	W, 91-72
Nov. 21	Alabama State	W, 105-78
Nov. 27	Pitt%	W, 69-68
Nov. 30	#22/22 Wisconsin	L, 66-72
Dec. 3	at #9/8 Michigan State	L, 68-90
Dec. 6	Iowa State+	W, 98-84
Dec. 15	vs. Northern Iowa*	W, 77-54
Dec. 18	Western Carolina	W, 78-60
Dec. 22	Savannah State	W, 110-64
Dec. 29	Bryant	W, 72-67
Jan. 3	at Purdue	L, 70-86
Jan. 6	#24/23 Nebraska	W, 93-84
Jan. 9	at Northwestern	W, 73-63
Jan. 12	#16/17 Ohio State	W, 72-62
Jan. 16	at Penn State	W, 89-82
Jan. 20	Illinois	W, 95-71
Jan. 24	#6/5 Michigan State	L, 67-82
Jan. 27	at Minnesota	L, 87-92
Feb. 1	#5/5 Michigan	W, 74-59
Feb. 7	at Indiana	W, 77-72
Feb. 10	Northwestern	W, 80-79
Feb. 16	at Rutgers	W, 71-69
Feb. 19	#24/25 Maryland (BTN)	7:05 p.m.
Feb. 22	Indiana (FS1)	8:15 p.m.
Feb. 26	at Ohio State (BTN)	6 p.m.
March 2	Rutgers (BTN)	4 p.m.
March 7	at Wisconsin (ESPN/2)	6 p.m.
March 10	at Nebraska (BTN)	1 p.m.

all times listed are central

- ^ -- 2K Empire Classic Preliminary Game
- # -- 2K Empire Classic New York City
- % -- ACC/Big Ten Challenge
- + -- Iowa Corn Cy-Hawk Series
- * -- The Hy-Vee Classic Des Moines, Iowa

PRONUNCIATION GUIDE

Kirk Speraw	SPEAR-awe
Michael/Nicholas Baer	BEAR
Maishe Dailey	MAY-she
Luka Garza	LOU-kah
Ryan Kriener	KREEN-ir
Jack NungeNONE-gee (rhyme	es with bungee)
Cordell Pemsl	PEM-sul
Joe Wieskamp	WEEZ-camp

LIVE STATISTICS

StatBroadcast

hawkeyesports.com

Robbie Hummel (analyst)

TELEVISION

• BTN

twitter.com/iowahoops 👧 facebook.com/hawkeyehoops 👧

hawkeyebasketball.com



INSIDE THE NUMBERS

	IOWA	UMD
Scoring Average	81.2	72.8
Scoring Defense	73.0	64.6
Scoring Margin	+8.2	+8.2
FG%	.474	.462
FG% Defense	.443	.396
FT%	.751	.737
3-PT FG%	.380	.362
3-PT FG% Defense	.314	.316
Rebound Margin	+2.2	+9.9
Assists Per Game	16.2	13.6
Turnovers Per Game	12.1	13.2
Steals Per Game	6.6	4.4
Blocks Per Game	3.4	4.7

MISCELLEANOUS STATS

Double-Figure Sc Player Tyler Cook Jordan Bohannon Isaiah Moss Luka Garza Nicholas Baer Cordell Pemsl Joe Wieskamp Ryan Kriener Jack Nunge Maishe Dailey Connor McCaffery Riley Till 20-Point Scoring (15-16	16-17 19 17 9 10 15 2 	17-18 25 22 19 20 5 8 2 7 4	19 14 12 14 5 16 6 1 3 1	Career 63 53 40 34 25 23 16 10 7 5 3 1
20-Point Scoring of Player Tyler Cook Jordan Bohannon Luka Garza Isaiah Moss Joe Wieskamp	 	5 1 	8 4 3	18-19 4 2 6 3 4	Career 15 15 10 7 4
Nicholas Baer Luka Garza Cordell Pemsl Joe Wieskamp Isaiah Moss Ryan Kriener	15-16	ng Game 16-17 3 6 2 	17-18	18-19 6 1 1 1 1 1	Career 16 10 6 3 1 1 1
Double-Doubles Player Tyler Cook Jordan Bohannon Luka Garza Nicholas Baer Cordell Pemsl Joe Wieskamp Isaiah Moss Ryan Kriener	15-16 	2 3 1 	17-18 7 3 4 1 	18-19 5 1 1 1 1 1 1	Career 14 6 5 4 1 1 1 1
4+ Three-Pointer Player Jordan Bohannon Isaiah Moss Nicholas Baer Joe Wieskamp	15-16	16-17 8 2 3	17-18 14 5 	18-19 5 4 1 4	Career 27 11 5 4
5+ Assists Games Player Jordan Bohannon Connor McCaffen Tyler Cook Isaiah Moss Nicholas Baer Cordell Pemsl Maishe Dailey Joe Wieskamp Ryan Kriener	15-16	16-17 20 1 2 1 	17-18 22 2 1 1 1 		Career 51 7 5 5 3 2 1 1 1
3+ Steals Games. Player Nicholas Baer Jordan Bohannon Tyler Cook Isaiah Moss Cordell Pemsl Jack Nunge Luka Garza Joe Wieskamp Connor McCaffer	15-16 	16-17	17-18 8 3 2 2 2 2 1 	18-19 2 1 1 1 1	Career 10 4 3 2 2 1 1 1
3+ Blocks Games. Player Nicholas Baer Luka Garza Ryan Kriener Jack Nunge Cordell Pemsl Tyler Cook	15-16 1 	16-17 6 2 1 	17-18 1 4 2 	18-19 3 1 1 1	Career 11 5 3 2 1 1

MARGIN OF VICTORY/DEFEAT												
Points	1	2	3	4	5	6	7	8	9	10+	15+	20+
Wins	2	1	0	0	2	0	1	1	1	5	3	4
Losses	0	0	0	0	1	1	0	0	0	0	2	1

THE SETTING

No. 21/19 Iowa (20-5, 9-5) will entertain No. 24/25 Maryland (19-7, 10-5) on Tuesday. Tipoff is set for 7:05 p.m. (CT) on Mediacom Court at Carver-Hawkeye Arena. Tickets are available for purchase by clicking the following link: bit.ly/2DPY8DW.

Tuesday will be the only regular season meeting between Iowa and Maryland. The Terrapins are the last Big Ten opponent Iowa will see this season.

ON THE AIR

Radio: Iowa games are broadcast on the Hawkeye Radio Network. Gary Dolphin (play-byplay) and Bob Hansen (analysis) call the action. The network includes more than 40 stations that blanket the state of Iowa and include portions of Illinois, Nebraska, Minnesota, Missouri and Wisconsin. The Hawkeye Radio Network coverage includes a 60-minute pregame show. TV: Tuesday night's game will be televised nationally on BTN (FOXSPORTSGO). Dave Revsine and Robbie Hummel will call the action.

LAST SECOND 3-POINTER LIFTS IOWA OVER RUTGERS

Freshman Joe Wieskamp made his first 3-pointer of the game on a banked 3-pointer with 0.2 seconds left to propel the visiting Hawkeyes to a 71-69 win at Rutgers on Saturday.

- Iowa led the Scarlet Knights by two points (68-66) in the closing seconds before Geo Baker rattled home a 3-pointer with 3.3 seconds remaining to give Rutgers a one-point advantage (69-68) before Wieskamp's heroics.
- Nicholas Baer had six points and four rebounds, but he had a +12 plus-minus, and tipped Connor McCaffery's long inbounds pass from underneath lowa's own basket to Joe Wieskamp for the game-winner.
- Three Hawkeyes netted double figures: Jordan Bohannon (18), Isaiah Moss (17), and Tyler Cook (12).
- Jordan Bohannon made three 3-pointers to move into sole possession of second place on Iowa's all-time 3-pointers made list. Bohannon netted 15 of his 18 points in the second half.
- The game featured eight ties and 13 lead changes.
- Four Rutgers players scored in double figures: Ron Harper Jr. (16), Geo Baker (13), Myles Johnson (10), and Eugene Omoruyi (10). Omoruyi also grabbed a game-high 11 rebounds for a double-double.
- Iowa improved to 5-1 in games decided by five points or less.

DOUBLE THE EXCITEMENT

Iowa is one of three schools from Power 5 conferences to have its men's and women's basketball teams with 20 wins or more. Joining Iowa is Kentucky from the SEC and Florida State from the ACC.

No.	Name	Pos.	Ht.	Wt.	Yr.	Hometown (High School)
0	Michael Baer	F	6-6	200	So.	Bettendorf, Iowa (Bettendorf)
1	Maishe Dailey	G	6-7	200	Jr.	Beachwood, Ohio (Beachwood)
2	Jack Nunge	F	6-11	235	So.	Newburgh, Ind. (Castle)
3	Jordan Bohannon	G	6-1	185	Jr.	Marion, Iowa (Linn-Mar)
4	Isaiah Moss	G	6-5	208	RS-Jr.	Chicago, III. (Simeon)
5	CJ Fredrick	G	6-3	190	Fr.	Cincinnati, Kentucky (Covington Catholic)
10	Joe Wieskamp	G	6-6	205	Fr.	Muscatine, Iowa (Muscatine)
13	Austin Ash	G	6-2	170	RS-Fr.	Cedar Rapids, Iowa (Mount Vernon)
15	Ryan Kriener	F	6-9	255	Jr.	Spirit Lake, Iowa (Spirit Lake)
20	Riley Till	F	6-7	205	RS-So.	Dubuque, Iowa (Wahlert)
24	Nicolas Hobbs	G	6-2	200	So.	Chicago, III. (Fenwick)
25	Tyler Cook	F	6-9	250	Jr.	St. Louis, Mo. (Chaminade Prep)
30	Connor McCaffery	G	6-5	205	RS-Fr.	Iowa City, Iowa (West)
35	Cordell Pemsl	F	6-8	230	Jr.	Dubuque, Iowa (Wahlert)
51	Nicholas Baer	F	6-7	218	Sr.^	Bettendorf, Iowa (Bettendorf)
55	Luka Garza	F	6-11	245	So.	Washington, D.C. (Maret)

Head Coach: Fran McCaffery

Assistant Coaches: Kirk Speraw, Sherman Dillard, Andrew Francis





HEAD COACH FRAN McCAFFERY

Fran McCaffery, who is signed through the 2023 season, is in his ninth season as the head basketball coach at the University of Iowa and his 23rd year overall as a college head coach. McCaffery has reached the 20-win plateau eight of the last 12 seasons, including four of the last six years.

McCaffery spent five seasons (2005-10) as the head coach at Siena, six years at UNC-Greensboro (1999-2005) and three seasons at Lehigh (1985-88) before joining the Hawkeyes.

McCaffery has three decades of Division I coaching experience. He completed his 36th season as a

collegiate coach in 2018, which includes 22 years as a head coach and 14 as an assistant. McCaffery is one of 12 coaches to lead four different Division I teams to the NCAA Tournament.

McCaffery, 59, holds a career mark of 421-302 (.582) and guided his teams to 11 postseason appearances (seven NCAA & four NIT). He is 170-125 (.576) at Iowa; the third winningest coach in program history. McCaffery led Iowa to NCAA Tournament wins in two of the last four years (2015 & 2016), the first time Hawkeye teams have won tournament games in consecutive seasons since 1996-97.

Since taking over the Iowa program in 2010, the Hawkeyes have earned six postseason tournament berths (3 NCAA, 3 NIT). McCaffery coached Iowa to 25 victories in 2013, equaling the second-most win total in program history. McCaffery has guided five different Hawkeyes to all-conference honors, including four straight first team honorees. The last time lowa had four consecutive first-team all-league honorees was 1945-48.

McCaffery has posted upper division finishes in five of the last six seasons at Iowa and 17 of 22 seasons as a head coach. He has posted 20 wins or more eight of the last 12 seasons, including four of the last six years at Iowa (2013, 2014, 2015, and 2016).

McCaffery and the Hawkeyes have made Carver-Hawkeye Arena one of the most feared arenas to play nationally. Fans have embraced McCaffery and his team's style of play with attendance increasing by more than 50 percent since 2010. The Hawkeyes boast a 82-23 (.781) home record the last six seasons, which includes a school-record 18 wins in 2014.

McCaffery's five years at Siena were the best in its 70-year history. He led the Saints on an incredible run that ended with three straight Metro Atlantic Athletic Conference championships and NCAA Tournament appearances.

McCaffery's Saints owned a 112-51 (.687) record in his five years with the program. He guided the Saints to four consecutive 20-win seasons. McCaffery's achievements earned the head coach Siena Hall of Fame recognition in 2017.

The 2009 MAAC Coach of the Year and 2010 District I Coach of the Year is the third winningest coach, by percentage, in league history (68-22, .756). He is the only coach to guide a MAAC program to two NCAA Tournament wins. McCaffery led his 2008 and 2009 teams to first round NCAA Tournament victories over Vanderbilt and Ohio State, respectively.

In his final two seasons at Siena, he coached the Saints to back-to-back 27-win campaigns and boasted a combined 39-3 (.929) record against MAAC opponents, which included MAAC Tournament contests.

McCaffery began his coaching career as an assistant at Penn (1982-83) and Lehigh (1983-85). After three seasons as head coach at Lehigh, he spent 11 seasons as an assistant at Notre Dame (1988-99).

McCaffery played basketball at Wake Forest his freshman year (1977-78) and then concluded his collegiate playing career at Penn his final three seasons (1979-82).

He earned his B.S. degree in Economics from The Wharton School (Penn) in 1982. McCaffery also earned a Master of Education from Lehigh in 1985.

COACHING HONORS

NABC District I Coach of the Year, 2009-10 MAAC Coach of the Year, 2008-09

HEAD COACHING EXPERIENCE

Lehigh (1985-88):49	-39 (.557); 8-6 (.571) League
UNC-Greensboro (1999-05)90	-87 (.508); 49-47 (.510) League
Siena (2005-10)11	.2-51 (.687); 68-22 (.756) League
Iowa (2010-present):17	'0-125 (.576); 76-81 (.484) League

THE McCAFFERY FILE

Born:	May 23, 1959
Hometown:	Philadelphia, Pennsylvania
High School:	LaSalle, 1977
College:	B.S. in Economics, The Wharton School (Penn), 1982
	Master of Education, Lehigh, 1985
Family:	Wife, Margaret
	Sons, Connor, Patrick and Jonathan Francis
	Daughter, Marit Katherine
	Brother, Jack (sportswriter in Philadelphia area)

Coaching Honors

MAAC Coach of the Year, 2009 NABC District I Coach of the Year, 2009-10

Coaching History (36 years)

1982-83	Assistant Coach, Penn
1983-85	Assistant Coach, Lehigh
1985-88	Head Coach, Lehigh
1988-99	Assistant Coach, Notre Dame
1999-05	Head Coach, UNC-Greensboro
2005-10	Head Coach, Siena
2010-present	Head Coach, University of Iowa

Coaching Chart

Overall (23 seasons): 421-302 (.582) At Iowa (nine seasons): 170-125 (.576) At Siena (five seasons): 112-51 (.688) At UNCG (six seasons): 90-87 (.508) At Lehigh (three seasons): 49-40 (.551) NCAA Tournament (eight appearances*): 4-8 NIT (four appearances): 6-4

*McCaffery is the first coach to bring three different programs from one-bid leagues to the NCAA Tournament (conferences that sent just one team the year his program advanced).

McCaffery in Postseason Play

1988	NCAA Tournament Lehigh
1989	NCAA Tournament Notre Dame
1990	NCAA Tournament Notre Dame
1992	NIT Notre Dame
1997	NIT Notre Dame
2001	NCAA Tournament UNC-Greensboro
2002	NIT UNC-Greensboro
2008	NCAA Tournament Siena
2009	NCAA Tournament Siena
2010	NCAA Tournament Siena
2012	NIT Iowa
2013	NIT Iowa
2014	NCAA Tournament Iowa
2015	NCAA Tournament Iowa
2016	NCAA Tournament Iowa
2017	NIT Iowa

Playing Experience

Wake Forest, 1977-78 Penn, 1979-82



Big Ten Standings/Schedule

Team	Big Ten	Pct.	Overall	Pct.
Michigan	12-3	.800	23-3	.885
Michigan State	e 12-3	.800	21-5	.808
Purdue	11-3	.786	18-7	.720
Maryland	10-5	.667	19-7	.731
Wisconsin	9-5	.643	17-8	.680
IOWA	9-5	.643	20-5	.800
Minnesota	7-8	.467	17-9	.654
Ohio State	6-8	.429	16-9	.640
Illinois	6-8	.429	10-15	.400
Nebraska	5-10	.333	15-11	.577
Rutgers	5-10	.333	12-13	.480
Indiana	4-10	.286	13-12	.520
Northwestern	3-11	.214	12-13	.480
Penn State	2-12	.143	9-16	.360

Monday, Feb. 18

Illinois at Wisconsin, 7 p.m.

Tuesday, Feb. 19

Purdue at Indiana, 6 p.m. Nebraska at Penn State, 6 p.m. Maryland at IOWA, 7:05 p.m.

Wednesday, Feb. 20

Rutgers at Michigan State, 5:30 p.m. Northwestern at Ohio State, 7:30 p.m.

Thursday, Feb. 21 Michigan at Minnesota, 6 p.m.

Friday, Feb. 22 Indiana at IOWA, 8:15 p.m.

All times are central

National Rankings

AP Poll	USA Today Poll
Feb. 18	Feb. 18
1. Duke (58)	1. Duke (28)
2. Gonzaga (6)	2. Gonzaga (4)
3. Virginia	3. Virginia
4. Kentucky	4. Kentucky
5. Tennessee	5. Tennessee
6. Nevada	6. Nevada
7. Michigan	7. Michigan
8. North Carolina	8. Houston
9. Houston	9. North Carolina
10. Michigan State	10. Marquette
11. Marquette	11. Michigan State
12. Kansas	12. Kansas
13. LSU	13. Purdue
14. Texas Tech	14. Texas Tech
15. Purdue	15. LSU
16. Florida State	16. Villanova
17. Villanova	17. Florida State
18. Louisville	18. Virginia Tech
19. Iowa State	19. IOWA
20. Virginia Tech	20. Iowa State
21. IOWA	21. Kansas State
22. Wisconsin	22. Louiville
23. Kansas State	23. Wisconsin
24. Maryland	24. Buffalo
25. Buffalo	25. Maryland/Cincinnati

2018-19 IOWA CAPTAINS

Iowa captains are senior Nicholas Baer, and juniors Jordan Bohannon and Tyler Cook.

ALL-TIME SERIES RECORDS

Tuesday will be the ninth all-time meeting between lowa and Maryland. The Terrapins own a 5-3 advantage in the series. Maryland won last year's only meeting, 91-73, in College Park, Maryland.

Tuesday will be Maryland's third visit to Iowa City. Iowa won the first meeting inside Carver-Hawkeye Arena on Feb. 8, 2015 (71-55), while the Terrapins were victorious on their last trip to Iowa City (84-76) over two years ago on Jan. 19, 2017.

The first three meetings between lowa and Maryland were played on neutral floors: Honolulu (1984), Baltimore (1999), and New York City (2013).

SCOUTING MARYLAND

- Maryland enters Tuesday's game having won 10 of its last 14 basketball games. The Terrapins dropped its last outing, 65-52, at nationally-ranked Michigan.
- The Terrapins are 5-4 in true road games, including a 4-4 record in road contests during conference play. Tuesday will be the fourth time Maryland will be on the road in five contests.
- In Maryland's last game against the Wolverines, the Terrapins shot 36 percent (20-of-55) from the field, including 27 percent (6-of-22) from 3-point range. Three Terrapins netted double figures: Aaron Wiggins (15), Bruno Fernando (12), and Anthony Cowan (10). Michigan led by as many as 15 points in the first half. Maryland out-rebounded the Wolverines by nine (39-30).
- Three starters average in double figures for Maryland: Anthony Cowan (15.8), Bruno Fernando (14.5), and Jalen Smith (11.8). Fernando also leads the team in rebounding (10.6) and blocked shots (1.9). Two Terrapins have made 50 or more 3-pointers: Aaron Wiggins (52-of-122, .426) and Anthony Cowan (51-of-154, .331).
- Maryland ranks first in the Big Ten in rebound margin (+9.9); second in blocked shots (4.7) and field goal percentage defense (.396); third in free throw percentage (.737); and fifth in 3-point percentage (.362), scoring defense (64.6) and scoring offense (72.8). Individually, Bruno Fernando ranks first in the conference in field goal percentage (.661), second in rebounding (10.6), third in blocked shots (1.9), and 16th in scoring (14.5). Anthony Cowan Jr. ranks fourth in the league in assists (4.5), fifth in free throw accuracy (.832), and eighth in scoring (15.8).
- Tuesday's game features three of the Big Ten's top 3-point shooters. Iowa's Isaiah Moss (.453) and Joe Wieskamp (.449) rank first and second, respectively, followed by Maryland's Eric Ayala (.448), who is third.
- Mark Turgeon is in his eighth season as head coach at Maryland (176-88, .667) and 21st year overall as a head coach (426-247, .633).
- Iowa assistant coach Sherman Dillard began his coaching career at Maryland, spending six seasons (1979-85) as an assistant coach. Dillard helped coach the Terrapins to four 20-win seasons and five NCAA Tournaments. The 1980, 1984 and 1985 squads reached the Sweet 16, while the 1984 team won the ACC Tournament.

LAST MEETING

Six Maryland players scored in double figures in a 91-73 win over Iowa on Jan. 7, 2018, inside the XFINITY Center in College Park, Maryland.

- Iowa made 10 of its first 14 3-point attempts, finishing the game making 52 percent (11-of-21) from long distance. The Hawkeyes made seven more triples than Maryland.
- Sophomore Isaiah Moss led all scorers with a career-high 25 points, bolstered by 4-of-6 shooting from 3-point range. Backcourt mate Jordan Bohannon contributed 17 points and five assists. Bohannon scored 15 of his 17 points via the 3-point shot.
- lowa led 64-61 midway through the second half before Maryland ended the game on a 30-9 run covering the final 10:17.
- Maryland attempted 15 more free throws and made 13 more foul shots than Iowa.
- The Terrapins shot 56.7 percent from the field, making 34 of their 60 attempts.
- Anthony Cowan had 15 points, seven assists and zero turnovers directing Maryland's offense. Other Terrapins in double figures included Bruno Fernando (21), Darryl Morsell (14), Mical Cekovsky (13), and Kevin Huerter (12).
- The game featured four ties and eight lead changes.
- This contest was the only meeting between Iowa and Maryland last season.

RELIVING BACK-TO-BACK BUZZER BEATERS

Iowa won its last two contests in thrilling fashion, upending Northwestern and Rutgers on last-second 3-pointers. The last time the Hawkeyes won back-to-back games at the buzzer was 2002. Luke Recker sank game-winning baskets over Wisconsin (58-56) and Indiana (62-60) at the Big Ten Tournament in Indianapolis.

- Junior Jordan Bohannon scored the game-winning 3-pointer with 0.6 seconds remaining to lift the Hawkeyes to an 80-79 win over Northwestern on Feb. 10. Bohannon scored all 15 of his points in the second half, including 13 points in the final 3:20. Northwestern led Iowa by 15 points (72-57) with 4:30 left in the game and 11 points (76-65) with 2:09 remaining. Iowa out-scored Northwestern 23-7 to rally for the victory.
- Freshman Joe Wieskamp made his first 3-pointer of the game on a banked 3-pointer with 0.2 seconds left to propel the visiting Hawkeyes to a 71-69 win at Rutgers on Feb. 16. Iowa led the Scarlet Knights by two points in the closing seconds before Geo Baker rattled home a 3-pointer with 3.3 seconds remaining to give Rutgers a one-point advantage before Wieskamp's heroics.

BOHANNON'S WEEK

Bohannon led Iowa to a pair of victories over Indiana (Feb. 7) and Northwestern (Feb. 10), averaging 20 points, 4.5 assists and one steal, while shooting 66.7 percent (8-12) from 3-point range and 54.5 percent (12-22) from the field.

The native of Marion, Iowa, tied a season best with 25 points and also dished out a team-best six assists with no turnovers in a 77-72 win at Indiana. Bohannon scored Iowa's final 11 points, including going 5-of-6 from the free throw line, over the final 90 seconds to preserve the win at Assembly Hall.

Bohannon netted all 15 of his points over the final 5:28 of Sunday's win over Northwestern to cap a 15-point Iowa comeback over the final 4:30, including sinking the game-winning 3-pointer with 0.6 seconds remaining. The last second win was Iowa's first since Adam Woodbury's last second game-winner over Temple on March 18, 2016, in the first round of the NCAA Tournament. Bohannon's game-winning triple was the 239th of his career to tie Matt Gatens for second all-time in program history. Bohannon made two treys in the final 25 seconds against the Wildcats.

McCAFFERY RECORDS WIN NO. 20

Fran McCaffery and the Iowa Hawkeyes reached the 20-win plateau for the fifth time in seven seasons with its win at Rutgers. McCaffery joins Lute Olson (6) and Tom Davis (10) as the only Iowa head coaches to win 20 or more games in at least five seasons. Both Olson and Davis had 20+ wins over a span of six of seven seasons.

MOSS FILLIN' IT UP

Redshirt junior Isaiah Moss has been on fire shooting the basketball the last eight games. Moss is 18-of-30 (.600) from 3-point range during that span. The Chicago native made all four 3-point attempts at Penn State -- all in the first half -- was 5-of-6 from long distance versus Illinois and 6-of-10 at Minnesota on Jan. 27.

Moss ranks first in the Big Ten in 3-point accuracy (.453).

COOK. BOHANNON JOIN 1.000-POINT CLUB

Jordan Bohannon joined classmate Tyler Cook in the 1,000-point club on Jan. 12. Bohannon is 60 assists from becoming the sixth Hawkeye to amass 1,000 points and 500 assists. Bohannon also surpassed Matt Gatens for second in career triples made as a Hawkeye with his three treys in Iowa's road victory at Rutgers on Saturday.

Cook became the 13th Hawkeye to total 1,200 points and 500 rebounds with his scoring totals in Iowa's win over Northwestern on Feb. 10. Cook is one of 15 players in Iowa history to have 14 or more double-doubles.

COOK ELEVATING HIS GAME

Tyler Cook has led the Hawkeyes in rebounding in 12 of Iowa's last 17 games. Cook recorded career point No. 1,000, in Iowa's win over Northern Iowa on Dec. 15. He netted 15+ points and 5+ rebounds in ten straight contests played, dating back to the Michigan State road game on Dec. 3. He is the first Hawkeye to accomplish the feat since James Winters 25 years ago (1993-94).

Cook is one of two Big Ten student-athletes to average better than 16 points and eight rebounds per game (Wisconsin's Ethan Happ). Cook ranks in the top ten in the league in scoring (seventh), rebounding (fifth), and ninth in field goal percentage (.552). The St. Louis native registered his fifth double-double of the season in Iowa's comeback win over Northwestern on Feb. 10.

RYAN KRIENER TAKING THE NEXT STEP

Junior Ryan Kriener posted his first career double-double in Iowa's 15-point win over No. 5 Michigan on Feb. 1. Kriener was 6-of-9 shooting from the field, including making his only 3-point attempt, and was 2-of-4 from the foul line.

Kriener has registered single-season bests in nearly every statistical category as a junior. His scoring (5.3) and rebounding (3.0) averages have improved, along with his shooting percentages. His 3-point accuracy (.364) has nearly doubled from his freshman (.200) and sophomore (.200) seasons.

The native of Spirit Lake, Iowa, has tallied double figures six times this season.

	FOUR-GAME WIN STREAK STATISTICS																					
					Total		3-Poi	nt	F-Thr	w	I	Rebou	nds									
#	Player	gp-gs	min	avg	fg-fga	fg%	3fg-fga	3fg%	ft-fta	ft%	off	def	tot	avg	pf	dq	а	to	blk	stl	pts	avg
3	Jordan Bohannon	4-4	129	32.2	19-39	.487	13-23	.565	15-18	.833	0	3	3	0.8	8	0	16	6	0	4	66	16.5
0	Joe Wieskamp	4-4	121	30.3	21-34	.618	9-17	.529	8-10	.800	3	13	16	4.0	6	0	5	3	0	6	59	14.8
5	Tyler Cook	4-4	137	34.2	20-46	.435	0-0	.000	19-28	.679	6	27	33	8.3	9	0	8	8	2	3	59	14.8
4	Isaiah Moss	4-4	94	23.5	13-35	.371	3-8	.375	4-6	.667	3	6	9	2.3	4	0	2	6	1	5	33	8.3
5	Luka Garza	4-4	82	20.5	12-30	.400	2-9	.222	4-6	.667	9	12	21	5.3	13	1	3	5	3	0	30	7.5
5	Ryan Kriener	4-0	55	13.8	8-16	.500	1-3	.333	3-6	.500	6	9	15	3.8	7	0	3	4	1	3	20	5.0
1	Nicholas Baer	4-0	82	20.5	6-16	.375	4-13	.308	3-4	.750	4	14	18	4.5	7	0	4	4	5	1	19	4.8
0	Connor McCaffery	4-0	66	16.5	3-7	.429	1-3	.333	5-6	.833	0	4	4	1.0	6	0	5	4	0	5	12	3.0
1	Maishe Dailey	4-0	34	8.5	2-3	.667	0-1	.000	0-0	.000	0	5	5	1.3	2	0	3	4	0	0	4	1.0
	Team										5	8	13					1				
	Total	4	800		104-226	.460	33-77	.429	61-84	.726	36	101	137	34.2	62	1	49	45	12	27	302	75.5
	Opponents	4	800		102-231	.442	30-97	.309	45-66	.682	38	102	140	35.0	76	1	55	48	8	27	279	69.8

Р

03

10 J

25 Т

04 ls 55

15

51

30 01

twitter.com/iowahoops 👧 facebook.com/hawkeyehoops 👧 hawkeyebasketball.com

hawkeyesports.com

IOWA IN BIG TEN STATISTICS

	All G	ames	Con	f Only	NCAA		
Category	Stat	Rank	Stat	Rank	Stat	Rank	
Free Throw %	.751	1st	.755	2nd	.751	29th	
Scoring Offense	81.2	1st	77.3	1st	81.2	27th	
Assists	16.2	2nd	15.3	2nd	16.2	21st	
Field Goal %	.474	2nd	.461	2nd	.474	44th	
3-Pt. FG Per Gan	ne 8.4	3rd	7.9	2nd	8.4	107th	
3-Pt. Field Goal	.380	3rd	.388	1st	.380	32nd	
Steals	6.6	4th	6.4	5th	6.6	133rd	
3-PT FG Defense	.314	5th	.324	7th	.314	50th	
Assist/TO Ratio	1.3	6th	1.3	4th	1.3	30th	
Rebound Margir	+2.2	6th	+0.2	7th	+2.2	116th	
Turnover Margin	+1.0	7th	0.0	7th	+1.0	118th	
Scoring Margin	+8.2	6th	+1.4	6th	+8.2	52nd	
Blocked Shots	3.4	12th	3.0	12th	3.4	166th	
FG% Defense	.443	12th	.461	13th	.443	214th	
Scoring Defense	73.0	13th	76.9	14th	73.0	223rd	
•			All Ga		NCA		
Category	Player		Stat	Rank	Stat	Rank	
FG%	Tyler Cook		.552	9th	.552	47th	
Dahaunalina	Luka Garza		.524	14th	.524	63rd	
Rebounding	Tyler Cook		8.1	5th	8.1	87th	
Scoring	Tyler Cook		16.3	7th	16.3	172nd	
	Luka Garza		13.5	22nd			
Assists	Jordan Boha	innon	3.5	T-6th			
3-point FG%	Isaiah Moss		.453	1st			
	Joe Wieskar		.449	2nd			
ci l	Jordan Boha		.407	13th			
Steals	Nicholas Ba		1.2	T-11th			
3-pointers	Jordan Boha		2.3	T-6th	2.3	200th	
FT%	Jordan Boha	innon	.855	3rd	.855	44th	
	Luka Garza		.853	4th	.853	61st	
	Connor McC	,	.795	8th	.795	193rd	
Blocked Shots	Nicholas Ba		1.1	T-13th	1.1	200th	
Assist/TO Ratio	Jordan Boha	innon	2.4	T-3rd	2.4	41st	

IMPROVING HAWKEYES

Last season, Iowa posted a 14-19 overall record, including a 4-14 mark in conference play. The Hawkeyes have already more than doubled its Big Ten win total from a year ago and have six more victories than last season with six regular season games remaining.

Iowa's overall win total improvement and conference improvement from a year ago both rank among the best in the country among schools in Power 5 conferences.

Iowa's all-time winning coach, Tom Davis (1987-1999), had his lowest win total as a lowa's coach in his eighth season (11 wins) and rebounded in his ninth year with 21 victories. Fran McCaffery also had his lowest win total as Iowa's coach in his eighth year (14 wins) and has rebounded this season with 20 wins and counting.

IOWA'S STATISTICAL COMPARISONS

	All Games	Big Ten	Home Games	Away Games	lowa Wins	lowa Losses
Record	20-5	9-5	13-2	7-3	20-0	0-5
Points	81.2	77.3	83.3	78.0	83.6	71.6
Opp. Pts	73.0	75.9	71.7	74.9	70.1	84.4
FG%	.474	.458	.485	.458	.488	.421
FG Def.	.443	.461	.435	.456	.424	.526
3-PT%	.380	.388	.385	.372	.395	.314
3-pt. Def.	.314	.324	.325	.294	.305	.361
FT%	.751	.755	.749	.755	.755	.732
REB	35.7	34.3	35.5	36.0	36.7	32.0
AST	16.2	15.3	16.7	15.4	16.6	14.6
ТО	12.1	11.5	11.9	12.4	12.4	11.2
STL	6.6	6.4	6.9	6.3	6.9	5.6
BLK	3.4	3.0	4.3	2.2	3.7	2.4

FAST START FOR WIESKAMP

Joe Wieskamp is off to a fast start for the Hawkeyes as a freshman. The shooting guard ranks third on the team in scoring (11.8 ppg), second in rebounding (4.8 rpg), and third in steals (24). Wieskamp is shooting at a team-best 45 percent clip from 3-point range (44of-98) and 51.9 percent overall from the field (98-of-189).

Wieskamp has been the Big Ten Freshman of the Week two of the last five weeks. The native of Muscatine, Iowa, sank his first 3-pointer of the game with 0.2 seconds remaining and Iowa trailing by one point to propel the Hawkeyes to a 71-69 heart-stopping win at Rutgers on Saturday.

Wieskamp matched a personal-best with 24 points in Iowa's win over Illinois. His efforts in Iowa's two victories five weeks ago earned Wieskamp, Big Ten Freshman of the Week accolades on Jan. 21. The rookie helped Iowa set a Carver-Hawkeye Arena team record for field goal percentage, making 68 percent of its attempts (34-of-50) versus the Fighting Illini. He also helped the Hawkeyes total 89 points at Penn State, its highest point total ever at State College, dating back to 1955.

Wieskamp earned Big Ten Freshman of the Week laurels for the second time after totaling 16 points, seven rebounds, five steals, and two assists in Iowa's 15-point win over No. 5 Michigan. The five steals are the most by a Hawkeye in a Big Ten game in two years. Wieskamp became the fourth freshman nationally to register 16+ points, 7+ rebounds and 5+ steals versus a ranked opponent in the last five seasons (LSU's Ben Simmons; NC State's Dennis Smith, Jr.; Pitt's Trey McGowens).

Two weeks ago, Wieskamp had a 13-point effort in Iowa's win at Indiana -- making all four of his 3-point attempts in the first half -- and scored a team-best 21 points in the comeback victory over Northwestern.

Wieskamp posted his first career double-double versus Pittsburgh on Nov. 27, totaling a team-best in points (18) and rebounds (11).

BOHANNON RECEIVED MUSIAL AWARD

Jordan Bohannon was one of the honorees at the 2018 Musial Awards, which celebrated the greatest moments of sportsmanship and those in sports who embody class and character.

Last February, Bohannon, an Iowa sophomore, was approaching the Hawkeyes' consecutive free throws made record. The record was held by the late Chris Street, an Iowa basketball legend who died in a car accident in 1993 at age 20. With a chance to break the record, Bohannon intentionally -- and selflessly -- missed a free throw to honor Street and keep the record in his name.

The awards ceremony took place in St. Louis on Nov. 17. Bohannon traveled with the Street family from New York to St. Louis after Iowa's two games in New York City.

Other honorees included recently-inducted Baseball Hall of Famer Jim Thome, Loyola men's basketball team chaplain Sister Jean Dolores Schmidt, Florida State softball head coach Lonni Alameda, Minnesota high school pitcher Ty Koehn, and Hall of Fame shortstop Ozzie Smith.

The event is named for Stan Musial, the late St. Louis Cardinals legend who was beloved for his approach on and off the field. The mission of the Musial Awards is to encourage selflessness, integrity and civility in sports and society -- and to inspire people across the country to be good sports.



IOWA SIGNS 2 PREP STANDOUTS

Joe Toussaint and Patrick McCaffery signed a National Letter of Intent to attend the University of Iowa on Nov. 14, 2018.

Joe Toussaint (pronounced TOO-saunt) Guard, 6-foot, 165 pounds

Bronx, New York (Cardinal Hayes High School)

- Averaged 22.5 points, 5.3 assists, 4.7 rebounds, and 1.7 assists helping lead Cardinal Hayes High School to a 21-8 record and a berth in the Catholic High School Athletic Association (CHSAA) semifinals
- Helped lead Cardinal Hayes HS to its first CHSAA city championship on the "AA" level since 1990 in 2017, earning MVP honors as a sophomore
- Enters his senior year with 1,059 points, 279 assists, 202 rebounds, 112 steals
- No. 5 ranked player in the state of New York, according to 247Sports
- Competed on varsity all four years
- Played with the PSA Cardinals on the Nike EYBL circuit, averaging 5.7 points and 4.2 assists per game helping lead the team to a berth at the 2018 Nike Peach Jam
- Averaged 5.4 points, 3.4 assists, and three rebounds in five games at the Nike Peach Jam
- Selected to participate in the Pangos All-American Camp and the NBPA Top 100 Camp along with Iowa recruit Patrick McCaffery

FRAN McCAFFERY ON JOE TOUSSAINT

"I love Joe's game. Joe can score, he's quick, defends, and loves moving the ball. His speed is at another level. He's special. Joe can really push the tempo and is incredibly unselfish, but he can also score. He'll impact the game in a variety of ways, not the least of which is his ability to pressure the ball. Joe has a great temperament; he's a terrific young man and has a great family. We are thrilled to have somebody of his ability, but more importantly his character join the program."

Patrick McCaffery

Forward, 6-foot-9, 190 pounds Iowa City, Iowa (West High School)

- Became Iowa City West High School's all-time leading scorer last week.
- First team all-state, first team all-conference, and first team all-sub state as a junior
- Second team all-state, first team all-conference, and first team all-sub state as a sophomore
- Helped lead West High School to the 2017 4A State Championship; state runner-up finishes in 2016 and 2018
- Ranked as the 58th-best recruit in the nation according to ESPN.com
- Two-time team captain (2018, 2019)
- Played on teams that won 20 or more games each of the last three years: 21 (2016), 23 (2017), and 21 (2018)
- Shooting the basketball better than 50 percent during his prep career
- Averaged 19.9 points and six rebounds per game as a junior, and 13.8 points and five rebounds as a sophomore
- Invited for USA Basketball U18 Trials
- Member of the USA Basketball 3-on-3 Youth Olympics team that competed in Brazil in October, 2018
- Three-year starter and four-year letterwinner
- Competed on D1 Minnesota's AAU team last year
- Will join older brother, Connor, on Iowa's 2019-20 roster

FRAN McCAFFERY ON PATRICK McCAFFERY

"I'm really excited to have Patrick join our team. I think he's a great fit. He has grown up being in the locker room, at practice and games, and traveling with the team. To finally be able to put the Hawkeye jersey on is exciting for our entire family. His game continues to mature. Patrick had a terrific summer. He has had some great opportunities with USA Basketball, his AAU program, and West High School. One of his strengths is his versatility. He's doing so much more off the dribble and his 3-point shot is getting better. I think his complete skill set is going to be beneficial to our team."

MAKING THE FREEBIES

Iowa has made 42 more free throws than any other Big Ten team. The Hawkeyes have made 477 fouls shots, while Minnesota is second behind Iowa with 435 makes. The Hawkeyes rank first in the country in free throw makes (474) and 10th nationally in free throw attempts (635).

The Hawkeyes are the only team with three players ranked in the top 10 in the league free throw percentage. Jordan Bohannon ranks third (.855, 71-of-83), Luka Garza is fourth (.853, 64-of-75), and Connor McCaffery is eighth (.795, 62-of-78).

SHOOTING FOR PERFECTION

Iowa had a player make all his 3-point attempts in the first half (min. four attempts) four times this season.

Freshman Joe Wieskamp made all four of his 3-point attempts at Indiana (Feb. 7) and was 4-of-4 vs. Illinois (Jan. 20). Junior Isaiah Moss was 4-of-4 at Penn State (Jan. 16) and was 5-of-5 vs. Illinois (Jan. 20).

IOWA HISTORY

Iowa has played 2,798 games since beginning basketball in 1902. Iowa's overall record is 1,646-1,151 (.588). Iowa's 1,646 wins are 41st most among Division I programs. That includes a 1,052-368 (.740) record in home games, a 588-781 (.429) record in contests away from Iowa City, a 775-783 (.497) mark in Big Ten games and a 457-142 (.763) record in Carver-Hawkeye Arena.

HAWKEYES RETURN EXPERIENCE

Iowa returns 90.5 percent of minutes played a year ago, a percentage that is fourth most in the country: Washington (95.2 percent), Wisconsin (93.9 percent), and Syracuse (90.8 percent). Returning Iowa players scored 94.9 percent (2,496 of 2,630) of its offense a year ago and a combined 4,246 career points entering the 2018-19 season.

Iowa is one of four schools nationally to have all five starters return with all five being its top five scorers in 2017-18 (Syracuse, Brown, Harvard).

FAMILY AFFAIR

In addition to brothers Nicholas and Michael Baer on the Iowa men's basketball team, the Baers have two cousins competing on other sports at the University of Iowa. Molly Kelly is a senior on the volleyball team, while Joe Kelly is a freshman on the Iowa wrestling team. Additionally, cousin Kristin Baer is a senior on the Notre Dame volleyball team.


McCAFFERY REACHES MILESTONES

Iowa's regular season opener against UMKC was Fran McCaffery's 700th career game as a head coach. The 2018-19 season is McCaffery's ninth as Iowa's head coach and 23rd overall as a collegiate head coach. McCaffery has 421 overall wins and 171 victories while on the Iowa sidelines. He recently surpassed Lute Olson for second on Iowa's coaching win chart with Iowa's win at Indiana on Feb. 7. Tom Davis is Iowa's all-time winningest coach with 269 wins.

RECENT GRADUATES PLAYING PROFESSIONAL BASKETBALL

A number of recent Iowa basketball graduates are playing professionally: Devyn Marble (Italy), Anthony Clemmons (Kazakhstan), Gabriel Olaseni (Germany), Jarrod Uthoff (Russia), Melsahn Basabe (Israel), Peter Jok (NBA G League: Northern Arizona Suns), Adam Woodbury (NBA G League: Stockton Kings), and Aaron White (Lithuania).

twitter.com/iowahoops 👧 facebook.com/hawkeyehoops



UI ATHLETIC COMMUNICATIONS

S300 Carver-Hawkeye Arena, Iowa City, IA 52242 hawkeyesports.com • hawkeyebasketball.com

MBB CONTACT: MATTHEW WEITZEL

office: 319-335-6590 • cell: 319-430-8176 email: matthew-weitzel@hawkeyesports.com Twitter: @BigWeitz

UI IN THE RANKINGS

NCAA NET	
KenPom	25
Sagarin	31
BPI	

UI CAREER 3-POINT FGM

1.	262	Jeff Horner	2003-06
2.	242	Jordan Bohannon	2016-
3.	239	Matt Gatens	2009-12
4.	226	Chris Kingsbury	1994-96

UI CAREER SCORING

20.	1,298	Jarrod Uthoff	2014-16
21.	1,248	Jeff Moe	1985-88
22.	1,230	Kenyon Murray	1993-96
23.	1,212	Tyler Cook	2016-
24.	1,189	Kevin Boyle	1979-82
25.	1,188	Dave Gunther	1957-59
26.	1,188	Bill Logan	1954-56
27.	1,181	Val Barnes	1991-93
28.	1,176	Sam Williams	1967-68
29.	1,172	John Johnson	1969-70
30.	1,168	Chad Calabria	1968-70
31.	1,145	Kevin Kunnert	1971-73
	1,145	Bob Hansen	1980-83
33.	1,119	Melsahn Basabe	2011-14
34.	1,118	Chris Kingsbury	1994-96
	1,118	Michael Payne	1982-85
36.	1,112	Kenny Arnold	1979-82
37.	1,101	Jordan Bohannon	2016-
38.	1,094	Charles Darling	1950-52
39.	1,091	Fred Brown	1970-71
40.	1,090	Ryan Bowen	1995-98

UI CAREER ASSISTS

1.	612	Jeff Horner	2003-06
2.	575	Andre Woolridge	1995-97
3.	561	Dean Oliver	1998-01
4.	557	Mike Gesell	2012-16
5.	517	B.J. Armstrong	1986-89
6.	480	Ronnie Lester	1977-80
7.	440	Jordan Bohannon	2016-

UI CAREER BLOCKED SHOTS

1.	365	Acie Earl	1990-93
2.	229	Greg Stokes	1982-85
3.	212	Erek Hansen	2004-06
4.	177	Jarrod Uthoff	2013-16
5.	148	Melsahn Basabe	2011-14
6.	141	Gabriel Olaseni	2011-15
7.	124	Ryan Bowen	1995-98
8.	120	Michael Payne	1982-85
9.	113	Nicholas Baer	2015-

UI CAREER B1G COACHING WINS

1.	125	Tom Davis	1986-99
2.	92	Lute Olson	1975-83
3.	77	Fran McCaffery	2010-

UI CAREER COACHING WINS

1.	269	Tom Davis	1986-99
2.	171	Fran McCaffery	2010-
3.	168	Lute Olson	1975-83

COACHING EXPERIENCE

Fran McCaffery has the most experienced coaching staffs in the country. The lowa men's basketball staff has 58 years of combined collegiate head coaching experience and more than 125 years of collegiate coaching under their belts. Listed below are the number of years of head coaching experience on the Iowa staff.

Coach	Years
Fran McCaffery	22 years
Kirk Speraw	20 years
Sherman Dillard	10 years
Andrew Francis	2 years
Al Seibert	5 years

COOK ATTENDS NIKE BASKETBALL ACADEMY

Tyler Cook attended the prestigious Nike Basketball Academy last summer in California. The camp provided Cook the opportunity to train alongside some of the best NBA players and coaches. The prestigious skills development camp was limited to 25 of the nation's top collegiate players, which included a combine experience, drills, off-court workouts, film sessions, and competition.

Cook is the fourth Hawkeye in five years to be invited to this elite basketball camp, joining Aaron White (2014), Jarrod Uthoff (2015), and Peter Jok (2016).

CONNOR MCCAFFERY RETURNS HEALTHY

Guard Connor McCaffery received a medical redshirt following last season. McCaffery (6foot-5, 205 pounds) has four years of men's basketball eligibility remaining after averaging 13.3 minutes in only four games last December as a true freshman. The native of Iowa City missed two games due to a sprained ankle, eight contests due to mononucleosis, and 19 games after undergoing a tonsillectomy in December.

McCaffery is the son of head coach Fran McCaffery. Iowa is one of 12 Division I teams in which the head coach has a son on the 2018-19 roster (Alabama, Cal State Bakersfield, Central Connecticut State, Central Florida, Detroit Mercy, Kentucky, Oregon State, Portland, Syracuse, Southern Illinois, Tennessee Martin).

McCaffery is believed to be one of three Division I men's basketball student-athletes who are dual-sport athletes in 2018-19. McCaffery (basketball and baseball), joins South Carolina junior Evan Hinson (football and basketball) and Buffalo sophomore Dominic Johnson (football and basketball).

Iowa is 23-5 in games in which Connor McCaffery has played, dating back to last season. McCaffery is second on the team in assists (71) and eighth in scoring (4.8 ppg).

LIST OF HISTORIC COMEBACKS IN PROGRAM HISTORY

Iowa rallied from a 15-point deficit with 4:15 remaining to win 80-79 over Northwestern on Feb. 10, 2019. Below is a list of some other historic comebacks by the Hawkeyes over the years:

vs. Gardner-Webb (Nov. 17, 2012): Trailed 38-15 (23 points) with 13 seconds left in first half; won 65-56

at Illinois (Jan. 14, 1987): Trailed 61-39 (22 points) with approximately 16 minutes left; won 91-88 (OT)

at Illinois (Jan. 11, 2018): Trailed 49-29 (20 points) with 3:53 remaining in the first half; won 104-97 (OT)

at Purdue (Jan. 2, 2016): Trailed 37-18 (19 points) with 2:21 remaining in the first half; won 70-63

at Kansas (Dec. 8, 1988): Trailed 59-41 (18 points) with 12:52 left in the second half; won 85-81

at Michigan State (Jan. 28, 1993): Trailed by 17 points with 5:32 left; won 96-90 (OT)

vs. George Washington (March 15, 1996): Trailed 73-56 (17 points) with 8:21 remaining, won 81-79 (NCAA Tournament game)

vs. Northwestern (Feb. 10, 2019): Trailed 72-57 (15 points) with 4:15 remaining, won 80-79

MEASURING THE HAWKEYES

Iowa has four players with wingspans over seven feet: Ryan Kriener (7-3), Jack Nunge (7-2), Luka Garza (7-1.5), and Tyler Cook (7-1). Guards Maishe Dailey (6-11) and Joe Wieskamp (6-11) have longest wingspans among backcourt players.



HAWKEYE FASTBREAKS

- Iowa's 74 points versus No. 5 Michigan are the most the Wolverines have allowed in Big Ten play this year and the second most this season (78 vs. South Carolina). The Hawkeyes also limited the Wolverines to a season-low 32.3 percent (21-of-65) shooting from the field on Feb. 1.
- Riley Till and Michael Baer earned Dean's List recognition for their academic achievements in the Fall of 2018.
- Iowa started the year 16-3, matching its best start in the Fran McCaffery era (2015-16).
- Iowa posted back-to-back wins over Michigan and Indiana for the first time since 2007.
- Iowa established a Carver-Hawkeye Arena field goal percentage record, making 68 percent of its attempts (34-of-50) in a 95-71 convincing victory over Illinois on Jan. 20.
- In both Iowa home Big Ten losses (Wisconsin and Michigan State), the Hawkeyes had eight point leads in the second half, but were unable to extend their advantage to double digits before the visitors came back to win.
- Iowa's 89 points in a seven-point win at Penn State on Jan. 16, are the most scored by the Hawkeyes in State College, dating back to 1955. The previous high was 86 on Jan. 6, 2001.
- Iowa has scored 94 points or more in the last three games versus ٠ Illinois (104 at Illinois on Jan. 11, 2018; 96 in New York on Feb. 28, 2018; 95 in Iowa City on Jan. 20, 2019).
- Iowa is one of 20 schools nationally to have five or more redshirts on their roster. Iowa's five redshirts are tied for second most in the B1G with Michigan State (Wisconsin, 8).
- Two Hawkeyes were named to the 2K Empire Classic All-Tournament Team: Luka Garza (MVP) and Tyler Cook. Cook averaged 16.5 points and nine rebounds, while Garza averaged 16 points and 6.5 rebounds in the two victories. Iowa trailed for only two minutes in the two victories over No. 13 Oregon and Connecticut.
- Iowa won the 2K Empire Classic in New York City with wins over Oregon and Connecticut. The last time Iowa won an in-season tournament outside of the state of Iowa was the 1998 San Juan Christmas Shootout.
- Iowa is 85-20 when scoring 80 points or more, the last nine seasons. The Hawkeyes are 70-2 when holding opponents to fewer than 61 points, the last eight years.
- Iowa has won 59 of its last 63 nonconference home games, dating back to 2012.
- Iowa made a school record with 19 3-pointers made versus Savannah State on Dec. 22, besting the previous mark of 18 previously set in 2016 against Savannah State.
- Iowa posted 98 points in its 14-point win over Iowa State. The last time lowa scored 90 points or more against lowa State was Dec. 10, 1988, in Iowa City (Iowa won 91-71).
- Iowa improved to 6-1 all-time in The Hy-Vee Classic with its 77-54 • win over UNI on Dec. 15 in Des Moines. In the seven-year history of four-team Hy-Vee Classic, Nicholas Baer is the only player to win four games in four years. Baer averaged 10 points, nine rebounds, 2.75 assists, 2.5 blocked shots, and two steals in four games played.
- ٠ Iowa's 105 points versus Alabama State, equaled the fourth highest point total in a single-game in the Fran McCaffery era.
- Iowa torched Alabama State for 68 first-half points, the most points scored by Iowa in a half in the Fran McCaffery era besting a 63-point outburst in the second half at Minnesota a year ago.
- Fran McCaffery has guided Iowa to upper division finishes in the Big Ten in five of the last six seasons. McCaffery has accumulated 17 first division finishes in 22 years as a head coach.

IOWA VS. RANKED TEAMS

The Hawkeyes are 4-3 against nationally-ranked teams, beating No. 13 Oregon in New York City, No. 24 Nebraska, No. 16 Ohio State, and No. 5 Michigan in Iowa City. Iowa lost to No. 22 Wisconsin in Iowa City, No. 10 Michigan State in East Lansing, and No. 6 Michigan State in Iowa City.

Iowa's 15-point win over No. 5 Michigan is its highest win over a ranked opponent since beating No. 4 Michigan State on Jan. 14, 2016. Additionally, it marked the first time an unranked lowa team (AP Poll) beat an AP Top 5 team by 15+ points since beating then-No. 5 Purdue, 88-69, on Feb. 18, 1998.

Below are Iowa's most recent results versus nationally-ranked opponents:

At Home:	74-59 win over 5th-ranked Michigan, 2/1/19 82-67 loss to 6th-ranked Michigan State, 1/24/19 72-62 win over 16th-ranked Ohio State, 1/12/19 93-84 win over 24th-ranked Nebraska, 1/6/19 72-66 loss to 22nd-ranked Wisconsin, 11/30/18 96-93 loss to 4th-ranked Michigan State, 2/6/18 87-64 loss to 3rd-ranked Purdue, 1/20/18 84-76 loss to 25th-ranked Maryland, 1/19/17 83-78 win over 17th-ranked Purdue, 1/12/17 78-64 win over 25th-ranked Iowa State, 12/8/16
On the Road:	90-68 loss to 10th-ranked Michigan State, 12/3/18 74-59 loss to 21st-ranked Michigan, 2/14/18 82-64 loss to 14th-ranked Ohio State, 2/10/18 59-57 win over 21st-ranked Wisconsin, 3/2/17 83-69 win over 24th-ranked Maryland, 2/25/17 89-67 loss to 15th-ranked Purdue, 12/28/16 83-82 loss to 2nd-ranked Iowa State, 12/10/15 76-59 win over 4th-ranked Michigan State, 1/14/16
Neutral Court:	77-69 win over 13th-ranked Oregon, 11/15/18 77-71 (OT) loss to 15th-ranked Michigan, 3/1/18 74-41 loss to 6th-ranked Virginia, 11/25/16 87-68 loss to 6th-ranked Villanova, 3/20/16 68-62 loss to 17th-ranked Notre Dame, 11/27/15 84-61 win over 20th-ranked Wichita State, 11/29/15

PEMSL HAS SEASON ENDING SURGERY

Junior Cordell Pemsl underwent season-ending surgery on Dec. 18. "Cordell's procedure removed hardware near his knee from a

previous surgery when he was in high school," said McCaffery. Pemsl saw action in only two games this season, playing 13 minutes against UMKC (Nov. 8) and 18 minutes versus Iowa State (Dec. 6).

"I tried to give playing this season another shot in the Iowa State game, but after a week of rest and recovery, the chronic irritation caused by the hardware has remained resulting in my inability to play in Saturday's game versus UNI. After further discussions with the medical staff, we determined that the best course of action is to correct the problem at this time."

The native of Dubuque, Iowa, has played in 68 career games, averaging 7.2 points and 4.7 rebounds per game.

NUNGE, FREDRICK TO REDSHIRT

Sophomore forward Jack Nunge and freshman guard CJ Fredrick plan to redshirt the 2018-19 season. Nunge, one of seven forwards on this season's roster, saw action in all 33 games a year ago, ranking second on the team in blocked shots (25), fourth in steals (21), and fifth in scoring (5.7). Fredrick was the 2018 Kentucky Gatorade Player of the Year his senior year at Covington Catholic High School.

ON THE HORIZON

The Hawkeyes remain in Iowa City on Friday, hosting Indiana at 8 p.m. (CT). Tickets are available for Iowa's remaining home contests versus Indiana (Friday, Feb. 22); and Rutgers (Saturday, March, 2) at hawkeyesports.com/tickets.



51 NICHOLAS BAER

EIII IDTATA

POINTS

Season: 16 vs. Pittsburgh (11/27/18) Career: 20 vs. Penn State (3/5/17)

REBOUNDS

Season: 10 at Northwestern (1/9/19) Career: 14 vs. Drake (12/16/17)

ASSISTS

Season: 3, 4x, last vs. Michigan State (1/24/19) Career: 6 vs. Savannah State (11/13/16)

BLOCKS

Season: 5 vs. Bryant (12/29/18) Career: 6, 2x, last at Nebraska (1/5/17)

STEALS

Season: 4 vs. Nebraska (1/6/19) Career: 5 vs. Drake (12/16/17)

MINUTES

Season: 34 vs. Bryant (12/29/18) Career: 35 vs. Indiana (2/21/17)

FIELD GOALS MADE SEASON: 5 VS. IOWA STATE (12/6/18) CAREER: 8 VS. TENNESSEE TECH (12/22/15)

FIELD GOALS ATTEMPTED

Season: 10 vs. Michigan State (1/24/19) Career: 13 vs. Villanova (3/20/16)

3-POINT FIELD GOALS MADE

Season: 4 vs. Iowa State (12/6/18) Career: 4, 5x, last vs. Iowa State (12/6/18)

3-POINT FIELD GOALS ATTEMPTED

Season: 7, 2x, last vs. Michigan State (1/24/19) Career: 7, 4x, last vs. Michigan State (1/24/19)

FREE THROWS MADE

Season: 5, 2x, last vs. Pittsburgh (11/11/18) Career: 6 vs. Iowa State (12/8/16)

FREE THROWS ATTEMPTED SEASON: 8 VS. GREEN BAY (11/11/18) CAREER: 8 VS. GREEN BAY (11/11/18)

CAREER STATS

YEAR	G/GS	FG-A	РСТ	3-PT	РСТ	FT-A	РСТ	RB	AVG	PF-FO	AS	то	BK	ST	PTS	AVG
Fresh.	33/0	61-123	.496	26-66	.394	10-15	.667	85	2.6	49-0	17	17	19	23	158	4.8
Soph.	34/10	91-203	.448	46-116	.397	27-44	.614	197	5.8	78-1	59	27	43	48	255	7.5
Junior	27/17	53-132	.402	23-75	.307	13-22	.591	134	5.0	54-1	49	29	23	27	142	5.3
Senior	25/5	51-119	.429	28-77	.364	31-48	.646	114	4.6	37-0	32	21	28	29	161	6.4
TOTALS	119/32	256-577	.444	123-334	.368	81-129	.628	530	4.5	218-2	157	94	113	127	716	6.0

2018-19 GAME-BY-GAME STATS

				Total	1	3-Poin	ters	Free th	rows		Rebou	nds								
Opponent	Date	gs	min	fg-fga	pct	3fg-fga	pct	ft-fta	pct	off	def	tot	avg	pf	а	t/o	blk	stl	pts	avg
UMKC	11/08/18		15	1-2	.500	0-1	.000	1-4	.250	0	6	6	6.0	1	0	1	1	2	3	3.0
GREEN BAY	11/11/18		19	3-5	.600	1-2	.500	5-8	.625	1	5	6	6.0	2	0	1	1	1	12	7.5
vs Oregon	11/15/18		16	1-7	.143	1-7	.143	4-4	1.000	2	2	4	5.3	2	0	0	0	1	7	7.3
vs Connecticut	11/16/18		20	1-4	.250	0-0	.000	0-0	.000	3	5	8	6.0	0	1	4	1	1	2	6.0
ALABAMA STATE	11/21/18		11	0-3	.000	0-2	.000	0-0	.000	0	3	3	5.4	0	1	0	1	1	0	4.8
PITTSBURGH	11/27/18		18	4-7	.571	3-5	.600	5-7	.714	2	3	5	5.3	2	0	2	0	1	16	6.7
WISCONSIN	11/30/18		23	2-4	.500	2-4	.500	2-4	.500	3	3	6	5.4	1	1	2	3	1	8	6.9
at Michigan State	12/03/18		11	2-4	.500	0-1	.000	0-0	.000	0	1	1	4.9	4	0	0	0	0	4	6.5
IOWA STATE	12/06/18		24	5-6	.833	4-5	.800	0-0	.000	4	3	7	5.1	2	3	2	0	1	14	7.3
vs Northern Iowa	12/15/18		20	2-5	.400	1-4	.250	0-0	.000	1	3	4	5.0	2	1	0	1	1	5	7.1
WESTERN CAROLINA	12/18/18		24	1-2	.500	1-2	.500	1-2	.500	1	1	2	4.7	1	1	0	4	3	4	6.8
SAVANNAH STATE	12/22/18	*	17	1-2	.500	0-0	.000	2-2	1.000	0	5	5	4.8	1	3	0	1	1	4	6.6
BRYANT	12/29/18	*	34	4-9	.444	2-4	.500	2-4	.500	0	4	4	4.7	1	2	0	5	2	12	7.0
at Purdue	01/03/19	*	26	2-4	.500	1-3	.333	1-2	.500	0	3	3	4.6	2	2	0	2	1	6	6.9
NEBRASKA	01/06/19		14	1-4	.250	1-3	.333	1-2	.500	0	1	1	4.3	2	0	0	1	4	4	6.7
at Northwestern	01/09/19	*	27	3-6	.500	2-4	.500	1-1	1.000	1	9	10	4.7	2	2	0	0	2	9	6.9
OHIO STATE	01/12/19		16	2-8	.250	0-4	.000	0-0	.000	2	3	5	4.7	0	3	1	0	1	4	6.7
at Penn State	01/16/19	*	21	1-4	.250	0-2	.000	1-2	.500	0	5	5	4.7	0	2	2	0	2	3	6.5
ILLINOIS	01/20/19		14	2-3	.667	2-3	.667	0-0	.000	0	3	3	4.6	1	1	1	1	0	6	6.5
MICHIGAN STATE	01/24/19		20	4-10	.400	2-7	.286	0-0	.000	3	0	3	4.6	1	3	0	0	1	10	6.7
at Minnesota	01/27/19		16	3-4	.750	1-1	1.000	2-2	1.000	3	2	5	4.6	3	2	1	1	1	9	6.8
MICHIGAN	02/01/19		19	1-2	.500	1-2	.500	2-2	1.000	0	6	6	4.6	0	1	0	2	0	5	6.7
at Indiana	02/07/19		25	2-7	.286	1-6	.167	0-0	.000	3	3	6	4.7	3	1	1	1	1	5	6.6
NORTHWESTERN	02/10/19		20	1-3	.333	0-1	.000	1-2	.500	0	2	2	4.6	1	2	2	0	0	3	6.5
at Rutgers	02/16/19		18	2-4	.500	2-4	.500	0-0	.000	1	3	4	4.6	3	0	1	2	0	6	6.4
Totals		5	488	51-119	.429	28-77	.364	31-48	.646	30	84	114	4.6	37	32	21	28	29	161	6.4

RS-Senior • Forward • 6-7 • 218

Bettendorf, Iowa • Bettendorf HS

- First Hawkeye to lead the team in steals in back-to-back seasons (1.3 spg in 2017 and 1.0 spg in 2018) since Jeff Horner in 2005 and 2006
- Only player in program history to surpass 700 points, 500 rebounds, 100 steals, 100 blocks, and 100 3-pointers
- Only player to win all four games in the seven-year history of the four-team Hy-Vee Classic
- Leads team in blocks (1.1) and steals (1.2), and tied for third in rebounding (4.6) as a reserve
- Leading scorer off the bench (6.4)
- Scored 14 of his season-high 16 points in the second half to help lowa edge Pitt in the ACC/Big Ten Challenge
- Made a season-high four 3-pointers in win over Iowa State
- Directed the ball to Joe Wieskamp in the corner to assist Iowa's buzzer-beating win at Rutgers last Saturday

Career

26

5

1 4

10

9 13

2

21

1

32

45

4

PRODUCTION TRACKER

	Season
Scored 10+ Points:	5
Scored 15+ Points:	1
Scored 20+ Points:	0
Had 5+ Assists:	0
Had 3+ Blocks:	2
Had 3+ Steals:	1
Made 3+ 3-Pointers:	2
Led Team in Scoring:	0
Led Team in Rebounding:	2
Led Team in Assists:	0
Led Team in Steals:	8
Led Team in Blocks:	11
Double-Double:	0



JORDAN BOHANNON 3

Junior • Guard • 6-1 • 185 Marion, Iowa • Linn-Mar HS



POINTS

SEASON: 25, 2x, LAST AT INDIANA (2/7/19) CAREER: 30 VS. UAB (11/22/17)

REBOUNDS

SEASON: 4, 4x, LAST VS. OHIO STATE (1/12/19) CAREER: 6, 2X, LAST VS. NORTHWESTERN (2/25/18)

ASSISTS

SEASON: 8, 2x, LAST VS. OHIO STATE (1/12/19) CAREER: 13 VS. TCU (3/19/17)

BLOCKS

SEASON: --CAREER: 1, 2X, LAST AT MINNESOTA (2/8/17)

STEALS

SEASON: 6 VS. PITTSBURGH (11/27/18) CAREER: 6 VS. PITTSBURGH (11/27/18)

MINUTES

SEASON: 38 VS. BRYANT (12/29/18) CAREER: 45 AT MINNESOTA (2/8/17)

FIELD GOALS MADE SEASON: 7 AT INDIANA (2/7/19) CAREER: 9 VS. UAB (11/22/17)

FIELD GOALS ATTEMPTED SEASON: 14 VS. SAVANNAH STATE (12/22/18) CAREER: 18 AT NOTRE DAME (11/29/16)

3-POINT FIELD GOALS MADE

SEASON: 6 VS. SAVANNAH STATE (12/22/18) CAREER: 8 AT MARYLAND (2/25/17)

3-POINT FIELD GOALS ATTEMPTED

SEASON: 14 VS. SAVANNAH STATE (12/22/18) CAREER: 15 AT NOTRE DAME (11/29/16)

FREE THROWS MADE SEASON: 10 VS. NEBRASKA (1/6/19) CAREER: 10, 2x, LAST VS. NEBRASKA (1/6/19)

FREE THROWS ATTEMPTED SEASON: 10, 2x, LAST VS. NEBRASKA (1/7/19) CAREER: 10, 4x, LAST VS. NEBRASKA (1/7/19)

2018-19 GAME-BY-GAME STATS

				Total		3-Pointers Free thro		rows	I	Rebou	nds									
Opponent	Date	gs	min	fg-fga	pct	3fg-fga	pct	ft-fta	pct	off	def	tot	avg	pf	а	t/o	blk	stl	pts	avg
UMKC	11/08/18	*	25	2-6	.333	1-5	.200	7-8	.875	0	4	4	4.0	3	3	4	0	0	12	12.0
GREEN BAY	11/11/18	*	36	4-8	.500	3-6	.500	2-3	.667	0	4	4	4.0	1	3	0	0	1	13	12.5
vs Oregon	11/15/18	*	34	3-8	.375	1-5	.200	9-10	.900	0	4	4	4.0	2	8	4	0	2	16	13.7
vs Connecticut	11/16/18	*	23	1-4	.250	0-2	.000	5-6	.833	0	1	1	3.3	3	2	1	0	0	7	12.0
ALABAMA STATE	11/21/18	*	20	0-2	.000	0-1	.000	0-0	.000	0	2	2	3.0	0	3	1	0	0	0	9.6
PITTSBURGH	11/27/18	*	37	4-12	.333	3-9	.333	1-2	.500	0	2	2	2.8	3	2	3	0	6	12	10.0
WISCONSIN	11/30/18	*	33	3-12	.250	3-8	.375	2-2	1.000	0	3	3	2.9	1	0	0	0	0	11	10.1
at Michigan State	12/03/18	*	25	4-12	.333	2-7	.286	1-2	.500	0	1	1	2.6	1	0	1	0	0	11	10.3
IOWA STATE	12/06/18	*	26	2-7	.286	1-5	.200	2-2	1.000	1	1	2	2.6	3	5	2	0	0	7	9.9
vs Northern Iowa	12/15/18	*	23	3-6	.500	3-5	.600	0-0	.000	0	2	2	2.5	1	1	0	0	0	9	9.8
WESTERN CAROLINA	12/18/18	*	26	1-4	.250	1-3	.333	1-2	.500	0	1	1	2.4	1	1	1	0	0	4	9.3
SAVANNAH STATE	12/22/18	*	26	6-14	.429	6-14	.429	0-0	.000	0	3	3	2.4	1	4	0	0	0	18	10.0
BRYANT	12/29/18	*	38	5-12	.417	5-12	.417	2-2	1.000	0	2	2	2.4	2	2	0	0	1	17	10.5
at Purdue	01/03/19	*	33	2-5	.400	1-3	.333	3-4	.750	1	2	3	2.4	0	5	3	0	1	8	10.4
NEBRASKA	01/06/19	*	35	5-11	.455	5-8	.625	10-10	1.000	0	3	3	2.5	2	5	2	0	0	25	11.3
at Northwestern	01/09/19	*	32	2-7	.286	0-4	.000	4-4	1.000	0	1	1	2.4	1	1	0	0	0	8	11.1
OHIO STATE	01/12/19	*	34	1-7	.143	1-3	.333	3-4	.750	1	3	4	2.5	2	8	2	0	2	6	10.8
at Penn State	01/16/19	*	34	6-10	.600	5-8	.625	2-2	1.000	1	2	3	2.5	2	6	1	0	0	19	11.3
ILLINOIS	01/20/19	*	22	3-4	.750	2-2	1.000	2-2	1.000	0	3	3	2.5	1	4	1	0	1	10	11.2
MICHIGAN STATE	01/24/19	*	34	1-7	.143	1-7	.143	0-0	.000	1	1	2	2.5	1	3	1	0	0	3	10.8
at Minnesota	01/27/19	*	21	1-3	.333	0-0	.000	0-0	.000	0	0	0	2.4	2	5	3	0	0	2	10.4
MICHIGAN	02/01/19	*	28	2-6	.333	2-4	.500	2-2	1.000	0	1	1	2.3	1	2	2	0	0	8	10.3
at Indiana	02/07/19	*	36	7-13	.538	5-8	.625	6-7	.857	0	0	0	2.2	1	6	0	0	1	25	10.9
NORTHWESTERN	02/10/19	*	29	5-9	.556	3-4	.750	2-2	1.000	0	0	0	2.1	3	3	1	0	1	15	11.1
at Rutgers	02/16/19	*	36	5-11	.455	3-7	.429	5-7	.714	0	2	2	2.1	3	5	3	0	2	18	11.4
Totals		25	746	78-200	.390	57-140	.407	71-83	.855	5	48	53	2.1	41	87	36	0	18	284	11.4

His six career double-doubles in points/assists are the most in program history

- . Shooting 56.5 percent (13-of-23) from 3-point range during lowa's four-game winning streak
- Scored 15 or more points in three straight games
- Dished out three assists or more in eight of the last nine outings •
- Leads team in assists (3.5) and is fourth on the team in scoring (11.4)
- Ranks sixth in the Big Ten with a team-leading 57 3-pointers made, third in the conference in free throw accuracy (.855, 71-of-83), tied for fourth in assist-to-turnover-ratio (2.4), and tied for sixth in assists (3.5)
- Moved into second place on Iowa's all-time three-pointers made (242) list, eclipsing Matt Gatens

- Scored Iowa's last 11 points in the final 90 seconds in road win over Indiana to tie a season-high 25 points (5-8 3FG), while adding six assists with no turnovers
- Completed Iowa's comeback home win over Northwestern by nailing a game-winning 3-pointer with 0.6 left on the clock after scoring all of his 15 points in the final 5:28
- Scored a game-high 18 points (15 in the second half) in Iowa's fourth straight Big Ten win Saturday at Rutgers

PRODUCTION TRACKER

	Season	Career
	Jeason	Career
Scored 10+ Points:	14	53
Scored 15+ Points:	8	32
Scored 20+ Points:	2	15
Had 5+ Assists:	8	46
Had 3+ Blocks:	0	0
Had 3+ Steals:	1	4
Made 3+ 3-Pointers:	11	41
Led Team in Scoring:	4	19
Led Team in Rebounding:	0	0
Led Team in Assists:	11	61
Led Team in Steals:	5	60
Led Team in Blocks:	0	0
Double-Double:	0	6



unnuu	· DIALD															
YEAR	G/GS	FG-A	РСТ	3-PT	РСТ	FT-A	РСТ	RB	AVG	PF-FO	AS	то	BK	ST	PTS	AVG
Fresh.	34/28	118-304	.388	89-214	.416	47-55	.855	76	2.2	55-0	175	76	2	29	372	10.9
Soph.	33/33	137-324	.423	96-223	.430	75-83	.904	74	2.2	59-0	178	68	0	22	445	13.5
Junior	25/25	78-200	.390	57-140	.407	71-83	.855	53	2.1	41-0	87	36	0	18	284	11.4
TOTALS	82/86	333-828	.402	242-577	.419	193-221	.873	203	2.2	155-0	440	180	2	69	1,101	12.0

CADEED CTATC

TYLER COOK



POINTS

SEASON: 26, 2x, LAST VS. IOWA STATE (12/6/18) CAREER: 29 VS. UAB (11/22/17)

REBOUINDS

SEASON: 15 VS. WISCONSIN (11/30/18) CAREER: 15 VS. WISCONSIN (11/30/18)

ASSISTS

SEASON: 6 VS. BRYANT (12/29/18) CAREER: 6, 2x, LAST VS. BRYANT (12/29/18)

BLOCKS SEASON: 3 VS. UMKC (11/8/18) CAREER: 3 VS. UMKC (11/8/18)

STEALS

SEASON: 3 VS. GREEN BAY (11/11/18) CAREER: 3, 3x, LAST VS. GREEN BAY (11/11/18)

MINUTES

SEASON: 40 VS. BRYANT (12/29/18) SEASON: 40 VS. BRYANT (12/29/18)

FIELD GOALS MADE

SEASON: 12 VS. IOWA STATE (12/6/18) CAREER: 12 VS. IOWA STATE (12/6/18)

FIELD GOALS ATTEMPTED

SEASON: 17, 2x, LAST AT INDIANA (2/7/19) CAREER: 22 VS. MICHIGAN STATE (2/6/18)

3-POINT FIELD GOALS MADE

SEASON: --CAREER: 1, 3X, LAST AT INDIANA (12/4/17)

3-POINT FIELD GOALS ATTEMPTED SEASON: 2 VS. ALABAMA STATE (11/21/18) CAREER: 3 VS. SETON HALL (11/17/16)

FREE THROWS MADE SEASON: 9, 3X, LAST VS. NORTHWESTERN (2/10/19) CAREER: 13 VS. UAB (11/22/17)

FREE THROWS ATTEMPTED SEASON: 13, 2x, LAST VS. NORTHWESTERN (2/10/19)

CAREER: 16 VS. UAB (11/22/17)

GAREE	K STATS															
YEAR	G/GS	FG-A	РСТ	3-PT	РСТ	FT-A	РСТ	RB	AVG	PF-FO	AS	то	ВК	ST	PTS	AVG
Fresh.	27/26	128-231	.554	2-8	.250	73-122	.598	143	5.3	67-0	26	65	11	18	331	12.3
Soph.	33/33	192-339	.566	1-7	.143	121-183	.661	224	6.8	87-2	58	82	20	21	506	15.3
Junior	23/23	133-241	.552	0-4	.000	109-159	.686	187	8.1	47-0	59	70	13	17	375	16.3
TOTALS	83/82	453-811	.559	3-19	.158	303-464	.653	554	6.7	201-2	143	217	44	56	1,212	14.6

Junior • Forward • 6-9 • 250 St. Louis, Missouri • Chaminade Prep

2018-19 GAME-BY-GAME STATS

					. 1		1		1				1							
Opponent	Date	as	min	Tota fg-fga	ll pct	3-Point 3fg-fga	ers pct	Free thr ft-fta	ows pct	off	Rebou def	nds tot	avq	pf	а	t/o	blk	oti	pts	01/0
UMKC	11/08/18	<u>ys</u> *	30	<u>19-19a</u> 4-7	.571	0-1	.000	4-7	.571	3	<u>ue</u> 5	8	8.0	3	<u>a</u> 5	2	3	0	12	avg 12.0
GREEN BAY	11/11/18	*	25	4-6	.667	0-0	.000	9-11	.818	1	5	6	7.0	2	1	6	0	3	17	14.5
vs Oregon	11/15/18	*	29	3-8	.375	0-0	.000	3-4	.750	2	8	10	8.0	3	0	4	0	1	9	12.7
vs Connecticut	11/16/18	*	38	10-14	.714	0-0	.000	6-10	.600	3	5	8	8.0	1	2	2	0	1	26	16.0
ALABAMA STATE	11/21/18	*	22	6-11	.545	0-2	.000	4-4	1.000	0	2	2	6.8	0	3	3	0	0	16	16.0
PITTSBURGH	11/27/18	*	31	1-5	.200	0-1	.000	7-12	.583	5	3	8	7.0	1	3	0	1	0	9	14.8
WISCONSIN	11/30/18	*	37	8-15	.533	0-0	.000	3-4	.750	6	9	15	8.1	3	4	4	0	0	19	15.4
at Michigan State	12/03/18	*	37	6-13	.462	0-0	.000	3-5	.600	1	7	8	8.1	4	3	2	0	2	15	15.4
IOWA STATE	12/06/18	*	36	12-16	.750	0-0	.000	2-4	.500	7	4	11	8.4	0	2	4	0	0	26	16.6
vs Northern Iowa	12/15/18	*	28	6-7	.857	0-0	.000	5-6	.833	2	11	13	8.9	2	5	3	0	0	17	16.6
WESTERN CAROLINA	12/18/18	*	33	6-12	.500	0-0	.000	6-8	.750	2	3	5	8.5	2	2	4	1	2	18	16.7
SAVANNAH STATE	12/22/18	*	18	6-8	.750	0-0	.000	4-6	.667	3	2	5	8.3	1	4	1	0	1	16	16.7
BRYANT	12/29/18	*	40	5-8	.625	0-0	.000	9-13	.692	6	6	12	8.5	2	6	4	1	0	19	16.8
at Purdue	01/03/19	*	33	9-16	.563	0-0	.000	6-7	.857	3	3	6	8.4	3	0	2	2	0	24	17.4
NEBRASKA	01/06/19	*	30	4-6	.667	0-0	.000	8-9	.889	2	5	7	8.3	4	1	5	0	1	16	17.3
OHIO STATE	01/12/19	*	30	5-10	.500	0-0	.000	5-9	.556	2	6	8	8.3	1	0	5	2	2	15	17.1
ILLINOIS	01/20/19	*	29	2-2	1.000	0-0	.000	3-4	.750	0	7	7	8.2	2	4	5	1	0	7	16.5
MICHIGAN STATE	01/24/19	*	35	8-17	.471	0-0	.000	1-1	1.000	2	4	6	8.1	2	2	1	0	1	17	16.6
at Minnesota	01/27/19	*	31	8-14	.571	0-0	.000	2-7	.286	0	9	9	8.1	2	4	5	0	0	18	16.6
MICHIGAN	02/01/19	*	26	2-9	.222	0-0	.000	3-6	.500	1	7	8	8.1	2	0	2	1	0	7	16.2
at Indiana	02/07/19	*	37	9-17	.529	0-0	.000	3-4	.750	1	6	7	8.0	3	4	2	0	2	21	16.4
NORTHWESTERN	02/10/19	*	37	5-13	.385	0-0	.000	9-13	.692	2	9	11	8.2	3	0	2	0	0	19	16.5
at Rutgers	02/16/19	*	37	4-7	.571	0-0	.000	4-5	.800	2	5	7	8.1	1	4	2	1	1	12	16.3
Totals		23	729	133-241	.552	0-4	.000	109-159	.686	56	131	187	8.1	47	59	70	13	17	375	16.3

- Recorded least 15 points and five rebounds over 10-game span from Nov. 30 (vs. Wisconsin) to Jan. 12 (vs. Ohio State), becoming the first Hawkeye to do so in 10 straight games since James Winters (1993-94)
- . Named to the 2K Empire Classic All-Tournament Team, averaging 17.5 points and 9.0 rebounds in two wins
- Leads team in scoring (16.3), rebounding (8.1) and FG% (.552), all ranking in the top 10 in the conference
- Shooting a team-best 55.1 percent (133-of-241) from the floor, which ranks ninth best in the Big Ten

- Attempted a team-best 159 free throws (6.9 per game), the third most in the Big Ten
- Five double-doubles (Wisconsin, Iowa State, Northern Iowa, Bryant, Northwestern) are eighth most in the conference
- Drew 12 fouls in comeback home win over Northwestern, while knocking down 9-of-13 free throws to record his fifth double-double (19 points, 11 rebounds) of the season
- Cook's 1,212 career points rank 23rd most in program history, while his 14 career double-doubles ties for 15th

RODUCTION TRACKER

	Season	Career
Scored 10+ Points:	19	63
Scored 15+ Points:	17	41
Scored 20+ Points:	4	15
Had 5+ Assists:	3	5
Had 3+ Blocks:	1	1
Had 3+ Steals:	1	3
Made 3+ 3-Pointers:	0	0
Led Team in Scoring:	7	17
Led Team in Rebounding:	15	40
Led Team in Assists:	5	8
Led Team in Steals:	3	13
Led Team in Blocks:	3	21
Double-Double:	5	14



MAISHE DAILEY



POINTS

SEASON: 11 VS. UMKC (11/8/18) CAREER: 16 VS. COLORADO (12/22/17)

REBOUNDS

SEASON: 5 VS. SAVANNAH STATE (12/22/18) CAREER: 7 VS. DELAWARE STATE (12/22/16)

ASSISTS

SEASON: 3, 2x, LAST VS. UNI (12/15/18) CAREER: 6 AT MINNESOTA (2/21/18)

BLOCKS

SEASON: ---CAREER: 1, 3X, LAST VS. ILLINOIS (2/28/18)

STEALS

SEASON: 1, 5x, LAST AT MINNESOTA (1/27/19) CAREER: 2, 2X, LAST VS. ALABAMA ST (11/12/17)

MINUTES

SEASON: 24 VS. SAVANNAH STATE (12/22/18) CAREER: 28 AT MINNESOTA (2/21/18)

FIELD GOALS MADE

SEASON: 3, 2x, LAST VS. UNI (12/15/18) CAREER: 5, 2x, LAST VS. MICH STATE (2/6/18)

FIELD GOALS ATTEMPTED

SEASON: 7 VS. UNI (12/15/18) CAREER: 10, 2X, LAST VS. OHIO STATE (1/4/18)

3-POINT FIELD GOALS MADE

SEASON: 1, 8x, LAST AT PENN STATE (1/16/19) CAREER: 3, 2X, LAST VS. MICH STATE (2/6/18)

3-POINT FIELD GOALS ATTEMPTED

SEASON: 5 VS. SAVANNAH STATE (12/22/18) CAREER: 7 VS. DELAWARE STATE (12/22/16)

FREE THROWS MADE SEASON: 4 VS. UMKC (11/8/18) CAREER: 4, 3x, LAST VS. UMKC (11/8/18)

FREE THROWS ATTEMPTED SEASON: 4, 2x, LAST VS. W. CAROLINA (12/18/18) CAREER: 6 VS. COLORADO (12/22/17)

ī.

2018-19 GAME-BY-GAME STATS

Junior • Guard • 6-7 • 200

Beachwood, Ohio • Beachwood HS

				Tota	al	3-Point	ers	Free th	rows		Rebou	nds								
Opponent	Date	gs	min	fg-fga	pct	3fg-fga	pct	ft-fta	pct	off	def	tot	avg	pf	а	t/o	blk	stl	pts	avg
UMKC	11/08/18		21	3-6	.500	1-4	.250	4-4	1.000	0	0	0	0.0	0	2	2	0	0	11	11.0
GREEN BAY	11/11/18		14	0-2	.000	0-1	.000	2-2	1.000	0	2	2	1.0	1	3	2	0	0	2	6.5
vs Oregon	11/15/18		14	1-2	.500	1-2	.500	0-1	.000	0	3	3	1.7	2	1	0	0	1	3	5.3
vs Connecticut	11/16/18		13	0-1	.000	0-1	.000	0-0	.000	0	0	0	1.3	0	2	1	0	0	0	4.0
ALABAMA STATE	11/21/18		20	2-5	.400	1-4	.250	3-3	1.000	0	3	3	1.6	0	1	0	0	0	8	4.8
PITTSBURGH	11/27/18		18	1-5	.200	1-4	.250	1-1	1.000	0	1	1	1.5	0	0	1	0	0	4	4.7
WISCONSIN	11/30/18		9	0-0	.000	0-0	.000	0-0	.000	0	1	1	1.4	0	0	0	0	0	0	4.0
at Michigan State	12/03/18		14	2-4	.500	1-3	.333	0-0	.000	0	0	0	1.3	1	0	0	0	1	5	4.1
IOWA STATE	12/06/18		4	0-0	.000	0-0	.000	0-0	.000	0	2	2	1.3	2	1	0	0	0	0	3.7
vs Northern Iowa	12/15/18		16	3-7	.429	1-4	.250	0-0	.000	0	0	0	1.2	2	3	1	0	1	7	4.0
WESTERN CAROLINA	12/18/18		16	1-3	.333	0-2	.000	2-4	.500	0	0	0	1.1	0	1	1	0	0	4	4.0
SAVANNAH STATE	12/22/18		24	1-6	.167	1-5	.200	1-2	.500	0	5	5	1.4	0	2	0	0	0	4	4.0
BRYANT	12/29/18		20	1-3	.333	0-1	.000	0-0	.000	0	3	3	1.5	0	1	0	0	1	2	3.8
at Purdue	01/03/19		12	0-2	.000	0-1	.000	0-0	.000	0	1	1	1.5	2	1	1	0	0	0	3.6
NEBRASKA	01/06/19		13	2-3	.667	0-1	.000	0-0	.000	0	2	2	1.5	2	0	2	0	0	4	3.6
at Northwestern	01/09/19		17	1-1	1.000	0-0	.000	0-0	.000	0	3	3	1.6	3	2	1	0	1	2	3.5
OHIO STATE	01/12/19		8	0-1	.000	0-0	.000	0-0	.000	0	2	2	1.6	1	1	1	0	1	0	3.3
at Penn State	01/16/19		14	1-4	.250	1-4	.250	0-0	.000	0	2	2	1.7	1	1	0	0	0	3	3.3
ILLINOIS	01/20/19		12	2-2	1.000	0-0	.000	0-0	.000	0	0	0	1.6	0	0	0	0	0	4	3.3
MICHIGAN STATE	01/24/19		8	1-3	.333	0-1	.000	0-0	.000	0	0	0	1.5	1	0	0	0	0	2	3.3
at Minnesota	01/27/19		11	0-1	.000	0-0	.000	0-0	.000	1	0	1	1.5	3	1	0	0	1	0	3.1
MICHIGAN	02/01/19		12	0-0	.000	0-0	.000	0-0	.000	0	2	2	1.5	1	2	0	0	0	0	3.0
at Indiana	02/07/19		13	2-3	.667	0-1	.000	0-0	.000	0	3	3	1.6	0	0	1	0	0	4	3.0
NORTHWESTERN	02/10/19		7	0-0	.000	0-0	.000	0-0	.000	0	0	0	1.5	0	1	2	0	0	0	2.9
at Rutgers	02/16/19		2	0-0	.000	0-0	.000	0-0	.000	0	0	0	1.4	1	0	1	0	0	0	2.8
Totals		0	332	24-64	.375	8-39	.205	13-17	.765	1	35	36	1.4	23	26	17	0	7	69	2.8

Netted a season-best 11 points and had two assists in season opening victory over UMKC

- Scored seven points, all in the second half in win over Northern Iowa
- . Grabbed a season-high five rebounds in win over Savannah State

PRODUCTION TRACKER

	Season	Career	
Scored 10+ Points:	1	5	
Scored 15+ Points:	0	1	
Scored 20+ Points:	0	0	
Had 5+ Assists:	0	1	IDWA
Had 3+ Blocks:	0	0	
Had 3+ Steals:	0	0	
Made 3+ 3-Pointers:	0	2	
Led Team in Scoring:	0	1	
Led Team in Rebounding:	0	1	
Led Team in Assists:	2	6	
Led Team in Steals:	0	5	
Led Team in Blocks:	0	2	
Double-Double:	0	0	

YEAR	G/GS	FG-A	РСТ	3-PT	РСТ	FT-A	РСТ	RB	AVG	PF-FO	AS	то	ВК	ST	PTS	AVG
Fresh.	12/0	10-22	.455	4-12	.333	3-6	.500	19	1.6	6-0	5	5	1	4	27	2.3
Soph.	33/0	58-136	.426	28-72	.389	19-33	.576	64	1.9	23-0	52	29	2	10	163	4.9
Junior	25/0	24-64	.375	8-39	.205	13-17	.765	36	1.4	23-0	26	17	0	7	69	2.8
TOTALS	70/0	92-222	.414	40-123	.325	35-56	.625	119	1.7	52-0	83	51	3	21	259	3.7

twitter.c	om/iowa	hoop
-----------	---------	------

CAREER STATS

ps 👧 facebook.com/hawkeyehoops 👧 hawkeyebasketball.com 👧 hawkeyesports.com

55 LUKA GARZA



POINTS

SEASON: 25 AT MINNESOTA (1/27/19) CAREER: 25, 2x, LAST AT MINNESOTA (1/27/19)

REBOUNDS

SEASON: 12 AT PENN STATE (1/16/19) CAREER: 16 VS. WISCONSIN (1/23/17)

ASSISTS

SEASON: 3 AT MICHIGAN STATE (12/3/18) CAREER: 3, 5x, AT MICHIGAN STATE (12/3/18)

BLOCKS

SEASON: 3 VS. GREEN BAY (11/11/18) CAREER: 5 VS. NORTHERN ILLINOIS (12/29/17)

STEALS

SEASON: 2, 3X, LAST VS. WESTERN CARO. (12/18/18) CAREER: 3 VS. DRAKE (12/16/17)

MINUTES

SEASON: 31 VS. CONNECTICUT (11/16/18) CAREER: 31, 2X, LAST VS. CONNECTICUT (11/16/18)

FIELD GOALS MADE

SEASON: 9, 2x, LAST AT MINNESOTA (1/27/19) CAREER: 10 AT MICHIGAN (2/14/18)

FIELD GOALS ATTEMPTED SEASON: 15 VS. ILLINOIS (1/20/19) CAREER: 16 AT MICHIGAN (2/14/18)

3-POINT FIELD GOALS MADE SEASON: 3 AT MINNESOTA (1/27/19)

CAREER: 3, 2x, LAST AT MINNESOTA (1/27/19)

3-POINT FIELD GOALS ATTEMPTED SEASON: 5, 2x, vs. UNI (12/15/18) CAREER: 5, 3X, LAST VS. UNI (12/15/18)

FREE THROWS MADE SEASON: 10 AT NORTHWESTERN (1/9/19) CAREER: 10 AT NORTHWESTERN (1/9/19)

FREE THROWS ATTEMPTED

SEASON: 11 AT NORTHWESTERN (1/9/19) CAREER: 11, 2X, LAST AT NORTHWESTERN (1/9/19)

Sophomore • Forward • 6-11 • 245 Washington, D.C. • Maret School

2018-19 GAME-BY-GAME STATS

				Tota	ı	3-Pointers		Free th	rows	I	Rebou	nds	- 1							
Opponent	Date	gs	min	fg-fga	pct	3fg-fga	pct	ft-fta	pct	off	def	tot	avg	pf	а	t/o	blk	stl	pts	avg
UMKC	11/08/18	*	17	2-5	.400	0-2	.000	4-4	1.000	1	2	3	3.0	2	0	1	0	0	8	8.0
GREEN BAY	11/11/18	*	26	8-12	.667	0-1	.000	1-3	.333	1	4	5	4.0	2	2	1	3	2	17	12.5
vs Oregon	11/15/18	*	25	3-5	.600	2-2	1.000	4-4	1.000	2	5	7	5.0	3	0	1	0	0	12	12.3
vs Connecticut	11/16/18	*	31	7-14	.500	2-5	.400	6-6	1.000	3	3	6	5.3	1	0	2	1	0	22	14.8
ALABAMA STATE	11/21/18	*	21	8-8	1.000	1-1	1.000	5-6	.833	2	2	4	5.0	2	1	1	2	2	22	16.2
PITTSBURGH	11/27/18	*	17	2-4	.500	1-1	1.000	0-0	.000	0	2	2	4.5	2	2	1	0	0	5	14.3
WISCONSIN	11/30/18	*	24	4-8	.500	0-3	.000	3-4	.750	1	2	3	4.3	4	2	1	0	0	11	13.9
at Michigan State	12/03/18	*	22	1-10	.100	1-3	.333	4-4	1.000	6	3	9	4.9	3	3	2	1	0	7	13.0
IOWA STATE	12/06/18	*	16	2-6	.333	0-1	.000	0-0	.000	1	3	4	4.8	2	0	2	0	0	4	12.0
vs Northern Iowa	12/15/18	*	26	7-14	.500	2-5	.400	1-2	.500	2	2	4	4.7	2	1	2	0	0	17	12.5
WESTERN CAROLINA	12/18/18	*	22	5-9	.556	1-3	.333	4-5	.800	2	4	6	4.8	3	0	0	0	2	15	12.7
NEBRASKA	01/06/19		10	3-6	.500	0-1	.000	2-2	1.000	1	1	2	4.6	2	1	1	0	0	8	12.3
at Northwestern	01/09/19		25	3-9	.333	0-3	.000	10-11	.909	2	3	5	4.6	3	0	2	0	0	16	12.6
OHIO STATE	01/12/19	*	27	6-7	.857	1-2	.500	3-4	.750	1	3	4	4.6	3	1	1	1	1	16	12.9
at Penn State	01/16/19	*	30	9-17	.529	0-2	.000	4-5	.800	3	9	12	5.1	3	0	4	0	0	22	13.5
ILLINOIS	01/20/19	*	30	9-15	.600	0-3	.000	2-2	1.000	0	2	2	4.9	0	2	1	2	0	20	13.9
MICHIGAN STATE	01/24/19	*	26	8-14	.571	1-2	.500	3-3	1.000	0	3	3	4.8	2	0	1	0	1	20	14.2
at Minnesota	01/27/19	*	28	9-13	.692	3-4	.750	4-4	1.000	1	2	3	4.7	4	1	2	0	0	25	14.8
MICHIGAN	02/01/19	*	21	8-12	.667	1-3	.333	2-4	.500	2	6	8	4.8	3	0	1	2	0	19	15.1
at Indiana	02/07/19	*	13	1-4	.250	0-0	.000	2-2	1.000	4	1	5	4.9	5	0	1	0	0	4	14.5
NORTHWESTERN	02/10/19	*	17	0-4	.000	0-2	.000	0-0	.000	1	0	1	4.7	4	2	0	0	0	0	13.8
at Rutgers	02/16/19	*	31	3-10	.300	1-4	.250	0-0	.000	2	5	7	4.8	1	1	3	1	0	7	13.5
Totals		20	505	108-206	.524	17-53	.321	64-75	.853	38	67	105	4.8	56	19	31	13	8	297	13.5

- Named to the 2K Empire Classic MVP, averaging 17 points & 6.5 rebounds in two wins
- Reached 20 or more points in four straight games (at Penn State, Illinois, #6 Michigan State, at Minnesota), becoming the first Hawkeye to do so since Aaron White in 2015
- Ranks second on the team in scoring (13.5) and tied for second in rebounding (4.8) •
- Fourth in the Big Ten in free throw percentage (.853, 64-of-75)
- Ranks 12th in the conference in field goal percentage (.536, 105-of-196) •
- Made all 10 free throw attempts in the second half at Northwestern to help lead lowa to its first road win
- Posted first double-double of the season (22 points, 12 rebounds) in win at Penn State
- Scored a game-high 19 points (8-of-12 FG) in home win over #5 Michigan
- Matched a career-high 25 points (9-13 FG, 3-4 3FG, 4-4 FT) against Minnesota

PRODUCTION TRACKER

	Season	Career
Scored 10+ Points:	14	34
Scored 15+ Points:	12	25
Scored 20+ Points:	6	10
Had 5+ Assists:	0	0
Had 3+ Blocks:	1	5
Had 3+ Steals:	0	1
Made 3+ 3-Pointers:	1	1
Led Team in Scoring:	7	13
Led Team in Rebounding:	4	16
Led Team in Assists:	1	3
Led Team in Steals:	1	4
Led Team in Blocks:	6	18
Double-Double:	1	5



CAREER	CAREER STATS															
YEAR	G/GS	FG-A	РСТ	3-PT	РСТ	FT-A	РСТ	RB	AVG	PF-FO	AS	то	ВК	ST	PTS	AVG
Fresh.	33/26	146-262	.557	16-46	.348	92-135	.681	211	6.4	80-2	35	35	32	11	400	12.1
Soph.	22/20	108-206	.524	17-53	.321	64-75	.853	105	4.8	56-1	19	31	13	8	297	13.5
TOTALS	55/46	254-468	.543	33-99	.333	156-210	.743	316	5.7	136-3	54	66	45	19	697	12.7

15 RYAN KRIENER |



POINTS

SEASON: 15, 2x, LAST VS. MICHIGAN (2/1/19) CAREER: 15, 3x, LAST VS. MICHIGAN (2/1/19)

REBOUNDS

SEASON: 10 VS. MICHIGAN (2/1/19) CAREER: 10 VS. MICHIGAN (2/1/19)

ASSISTS

SEASON: 5 AT PENN STATE (1/16/19) CAREER: 5 AT PENN STATE (1/16/19)

BLOCKS

SEASON: 3 VS. NEBRASKA (1/6/19) CAREER: 3, 3X, LAST VS. NEBRASKA (1/6/19)

STEALS

SEASON: 2, 2X, LAST AT PENN STATE (1/16/19) CAREER: 2, 6X, LAST AT PENN STATE (1/16/19)

MINUTES

SEASON: 26 VS. NEBRASKA (1/6/19) CAREER: 26, 2x, LAST VS. NEBRASKA (1/6/19)

FIELD GOALS MADE

SEASON: 6, 2x, LAST VS. MICHIGAN (2/1/19) CAREER: 7 AT MINNESOTA (2/21/18)

FIELD GOALS ATTEMPTED

SEASON: 9 VS. MICHIGAN (2/1/19) CAREER: 11 AT MINNESOTA (2/21/18)

3-POINT FIELD GOALS MADE

SEASON: 2 AT PENN STATE (1/16/19) CAREER: 2 AT PENN STATE (1/16/19)

3-POINT FIELD GOALS ATTEMPTED

SEASON: 3, 3x, LAST AT PENN STATE (1/16/19) CAREER: 3, 3X, LAST AT PENN STATE (1/16/19)

FREE THROWS MADE SEASON: 4 AT PURDUE (1/3/19) CAREER: 4 AT PURDUE (1/3/19)

FREE THROWS ATTEMPTED SEASON: 4, 3x, LAST VS. MICHIGAN (2/1/19) CAREER: 4, 4X, LAST VS. MICHIGAN (2/1/19)

2018-19 GAME-BY-GAME STATS

			Tot	al			Free th	rows		Rebou	nds								
Opponent	Date	gs min	fg-fga	pct	3fg-fga	pct	ft-fta	pct	off	def	tot	avg	pf	а	t/o	blk	stl	pts	avg
UMKC	11/08/18	16	2-5	.400	0-3	.000	2-4	.500	1	7	8	8.0	0	0	2	1	0	6	6.0
GREEN BAY	11/11/18	8	3-5	.600	1-2	.500	1-2	.500	0	1	1	4.5	1	0	0	0	0	8	7.0
vs Oregon	11/15/18	17	4-8	.500	1-3	.333	2-2	1.000	0	3	3	4.0	0	0	0	1	1	11	8.3
vs Connecticut	11/16/18	10	3-4	.750	0-0	.000	0-0	.000	2	0	2	3.5	2	1	1	0	0	6	7.8
ALABAMA STATE	11/21/18	16	3-4	.750	1-1	1.000	1-1	1.000	1	2	3	3.4	2	1	0	2	1	8	7.8
PITTSBURGH	11/27/18	9	0-0	.000	0-0	.000	0-0	.000	0	1	1	3.0	2	0	1	0	2	0	6.5
WISCONSIN	11/30/18	7	0-1	.000	0-1	.000	1-2	.500	0	0	0	2.6	1	0	2	0	0	1	5.7
at Michigan State	12/03/18	12	0-3	.000	0-2	.000	1-2	.500	0	1	1	2.4	2	0	0	1	1	1	5.1
IOWA STATE	12/06/18	4	0-1	.000	0-0	.000	0-0	.000	0	1	1	2.2	1	0	0	0	0	0	4.6
vs Northern Iowa	12/15/18	18	2-3	.667	0-0	.000	1-2	.500	0	4	4	2.4	1	1	1	0	1	5	4.6
WESTERN CAROLINA	12/18/18	12	2-3	.667	0-1	.000	1-1	1.000	0	4	4	2.5	2	1	1	1	1	5	4.6
SAVANNAH STATE	12/22/18	18	1-2	.500	0-0	.000	0-1	.000	1	8	9	3.1	3	4	1	0	1	2	4.4
BRYANT	12/29/18	3	0-0	.000	0-0	.000	2-2	1.000	0	1	1	2.9	0	0	1	0	0	2	4.2
at Purdue	01/03/19	17	3-3	1.000	0-0	.000	4-4	1.000	0	3	3	2.9	2	2	4	0	1	10	4.6
NEBRASKA	01/06/19	* 26	5-8	.625	1-1	1.000	3-3	1.000	1	2	3	2.9	4	1	0	3	0	14	5.3
at Northwestern	01/09/19	* 15	1-6	.167	0-1	.000	0-0	.000	2	2	4	3.0	1	0	1	0	0	2	5.1
OHIO STATE	01/12/19	13	5-7	.714	1-1	1.000	0-0	.000	1	1	2	2.9	1	0	2	1	0	11	5.4
at Penn State	01/16/19	21	6-8	.750	2-3	.667	1-3	.333	1	2	3	2.9	2	5	1	0	2	15	5.9
ILLINOIS	01/20/19	10	0-1	.000	0-0	.000	0-0	.000	1	0	1	2.8	3	1	3	0	0	0	5.6
MICHIGAN STATE	01/24/19	11	0-0	.000	0-0	.000	0-0	.000	1	3	4	2.9	3	0	0	0	0	0	5.4
at Minnesota	01/27/19	17	3-6	.500	0-0	.000	0-0	.000	3	0	3	2.9	1	3	1	0	0	6	5.4
MICHIGAN	02/01/19	22	6-9	.667	1-1	1.000	2-4	.500	3	7	10	3.2	2	1	2	0	1	15	5.8
at Indiana	02/07/19	13	1-4	.250	0-2	.000	0-0	.000	0	1	1	3.1	3	2	1	1	1	2	5.7
NORTHWESTERN	02/10/19	9	1-2	.500	0-0	.000	1-2	.500	0	0	0	3.0	1	0	1	0	1	3	5.5
at Rutgers	02/16/19	11	0-1	.000	0-0	.000	0-0	.000	3	1	4	3.0	1	0	0	0	0	0	5.3
Totals		2 335	51-94	.543	8-22	.364	23-35	.657	21	55	76	3.0	41	23	26	11	14	133	5.3

Junior • Forward • 6-9 • 255

Spirit Lake, Iowa • Spirit Lake HS

Has posted single-season bests in nearly every statistical category 25 games into his junior season

- Led team in rebounding for the first time in his career in win over Savannah State, grabbing a then career-best nine boards to go along with a season-high four assists
- Scored 14 points and swatted a career-high three shots in first career start in win over Nebraska
- . Posted first career double-double in home win over #5 Michigan, tying a career-high 15 points and grabbing a career-high and team-high 10 rebounds


PRODUCTION TRACKER

L		Season	Career	
L	Scored 10+ Points:	6	10	
L	Scored 15+ Points:	2	3	
L	Scored 20+ Points:	0	0	
L	Had 5+ Assists:	1	1	
L	Had 3+ Blocks:	1	3	
L	Had 3+ Steals:	0	0	
L	Made 3+ 3-Pointers:	0	0	
L	Led Team in Scoring:	1	2	
L	Led Team in Rebounding:	2	2	A N
L	Led Team in Assists:	0	0	IS V
L	Led Team in Steals:	8	8	
L	Led Team in Blocks:	7	10	
	Double-Double:	1	1	

VEAD	0/00	50.4	DOT	2.07	DOT	FT A	DOT		11/0	BE 50	4.0	70		67	DTC	11/0
YEAR	G/GS	FG-A	РСТ	3-PT	РСТ	FT-A	РСТ	RB	AVG	PF-FO	AS	то	BK	ST	PTS	AVG
Fresh.	28/0	38-69	.551	1-5	.200	9-15	.600	61	2.2	39-0	11	18	9	6	86	3.1
Soph.	27/0	43-78	.551	2-10	.200	8-21	.381	52	1.9	48-1	26	20	7	13	96	3.6
Junior	25/2	51-94	.543	8-22	.364	23-35	.657	76	3.0	41-0	23	26	11	14	133	5.3
TOTALS	80/2	132-241	.548	11-37	.297	40-71	.563	189	2.4	128-1	60	64	27	33	315	3.9

CAREER STATS

30 CONNOR MCCAFFERY RS-Freshman • Guard • 6-5 • 205 Iowa City, Iowa • Iowa West HS



POINTS

SEASON: 19 VS. CONNECTICUT (11/16/18) CAREER: 19 VS. CONNECTICUT (11/16/18)

REBOUNDS

SEASON: 4 AT MICHIGAN STATE (12/3/18) CAREER: 4 AT MICHIGAN STATE (12/3/18)

ASSISTS

SEASON: 8 VS. ILLINOIS (1/20/19) CAREER: 8 VS. ILLINOIS (1/29/19)

BLOCKS

SEASON: 1, 2X, LAST VS. BRYANT (12/29/18) CAREER: 1, 2X, LAST VS. BRYANT (12/29/18)

STEALS

SEASON: 3 AT INDIANA (2/7/19) CAREER: 3 AT INDIANA (2/7/19)

MINUTES

SEASON: 29 VS. CONNECTICUT (11/16/18) CAREER: 29 VS. CONNECTICUT (11/16/18)

FIELD GOALS MADE

SEASON: 5 VS. CONNECTICUT (11/16/18) CAREER: 5 VS. CONNECTICUT (11/16/18)

FIELD GOALS ATTEMPTED SEASON: 8 VS. CONNECTICUT (11/16/18) CAREER: 8 VS. CONNECTICUT (11/16/18)

3-POINT FIELD GOALS MADE

SEASON: 1, 2x, LAST VS. NORTHWESTERN (2/10/19) CAREER: 1, 3x, LAST VS. NORTHWESTERN (2/10/19)

3-POINT FIELD GOALS ATTEMPTED SEASON: 2, 2X, LAST AT PENN STATE (1/16/19) CAREER: 2, 2X, LAST AT PENN STATE (1/16/19)

FREE THROWS MADE SEASON: 9 VS. CONNECTICUT (11/16/18) CAREER: 9 VS. CONNECTICUT (11/16/18)

FREE THROWS ATTEMPTED SEASON: 11 VS. CONNECTICUT (11/16/18)

CAREER: 11 VS. CONNECTICUT (11/16/18)

2018-19 GAME-BY-GAME STATS

				Tota	al	3-Poin	ters	Free th	rows		Rebou	nds								
Opponent	Date	gs	min	fg-fga	pct	3fg-fga	pct	ft-fta	pct	off	def	tot	avg	pf	а	t/o	blk	stl	pts	avg
UMKC	11/08/18		19	1-2	.500	0-1	.000	5-5	1.000	0	0	0	0.0	1	3	0	0	0	7	7.0
GREEN BAY	11/11/18		25	2-4	.500	0-1	.000	7-8	.875	0	1	1	0.5	3	3	1	0	2	11	9.0
vs Oregon	11/15/18		15	1-3	.333	1-1	1.000	4-4	1.000	0	1	1	0.7	4	1	1	0	0	7	8.3
vs Connecticut	11/16/18		29	5-8	.625	0-1	.000	9-11	.818	1	2	3	1.3	3	5	1	0	0	19	11.0
ALABAMA STATE	11/21/18		22	3-4	.750	0-0	.000	3-4	.750	0	1	1	1.2	2	7	2	0	1	9	10.6
PITTSBURGH	11/27/18		20	0-3	.000	0-1	.000	1-2	.500	0	2	2	1.3	3	4	0	0	0	1	9.0
WISCONSIN	11/30/18		22	2-3	.667	0-1	.000	2-2	1.000	0	1	1	1.3	1	1	1	0	0	6	8.6
at Michigan State	12/03/18		19	0-5	.000	0-2	.000	1-3	.333	3	1	4	1.6	3	3	1	0	0	1	7.6
IOWA STATE	12/06/18		21	2-5	.400	0-0	.000	8-8	1.000	1	2	3	1.8	3	5	2	1	0	12	8.1
vs Northern Iowa	12/15/18		19	0-1	.000	0-0	.000	0-0	.000	0	3	3	1.9	0	1	2	0	2	0	7.3
WESTERN CAROLINA	12/18/18		23	1-1	1.000	0-0	.000	7-10	.700	0	3	3	2.0	0	5	2	0	1	9	7.5
BRYANT	12/29/18		12	0-0	.000	0-0	.000	3-4	.750	0	0	0	1.8	3	2	1	1	1	3	7.1
at Purdue	01/03/19		18	0-3	.000	0-1	.000	0-0	.000	1	2	3	1.9	0	3	1	0	0	0	6.5
NEBRASKA	01/06/19		12	0-1	.000	0-0	.000	0-0	.000	1	2	3	2.0	4	1	1	0	0	0	6.1
at Northwestern	01/09/19		18	2-6	.333	0-0	.000	1-1	1.000	0	2	2	2.0	1	4	1	0	1	5	6.0
OHIO STATE	01/12/19		14	0-1	.000	0-0	.000	1-2	.500	1	0	1	1.9	1	0	1	0	1	1	5.7
at Penn State	01/16/19		25	1-4	.250	0-2	.000	1-2	.500	0	2	2	1.9	1	2	1	0	2	3	5.5
ILLINOIS	01/20/19		21	1-2	.500	0-0	.000	1-2	.500	0	1	1	1.9	2	8	2	0	0	3	5.4
MICHIGAN STATE	01/24/19		21	1-5	.200	0-0	.000	2-2	1.000	2	0	2	1.9	2	5	0	0	1	4	5.3
at Minnesota	01/27/19		19	0-1	.000	0-1	.000	1-2	.500	0	1	1	1.9	3	3	0	0	1	1	5.1
MICHIGAN	02/01/19		17	1-2	.500	0-0	.000	2-2	1.000	0	1	1	1.8	3	0	1	0	1	4	5.0
at Indiana	02/07/19		15	1-1	1.000	0-0	.000	1-2	.500	0	1	1	1.8	0	0	1	0	3	3	5.0
NORTHWESTERN	02/10/19		18	1-2	.500	1-2	.500	0-0	.000	0	2	2	1.8	2	5	1	0	1	3	4.9
at Rutgers	02/16/19		16	0-2	.000	0-1	.000	2-2	1.000	0	0	0	1.7	1	0	1	0	0	2	4.8
Totals		0	460	25-69	.362	2-15	.133	62-78	.795	10	31	41	1.7	46	71	25	2	18	114	4.8

. Iowa is 23-5 in games in which Connor McCaffery has played, dating back to last season

- Second on team in assists (3.0)
- Ranks eighth in the Big Ten in FT% (.795, 62-of-78)
- Tallied a season-best 19 points, bolstered by 9-of-11 at the FT line, in 2K Empire Classic title game vs. Connecticut
- Made 8-of-8 free throws down the stretch in win over instate rival Iowa State
- Recorded a career best and game-high eight assists in Iowa's fifth straight Big Ten win over Illinois ٠

- Dished out a team-best five assists in home loss to #6 Michigan State
- Registered a career-high three steals in road win over Indiana
- Registered a team-high five assists in comeback home win over Northwestern, including the game-winning inbounds pass to Jordan Bohannon in the final second
- Threw the inbounds baseball pass that deflected off Nicholas Baer towards Joe Wieskamp for the buzzer-beating win over Rutgers on Saturday

PRODUCTION TRACKER

	Season	Career
Scored 10+ Points:	3	3
Scored 15+ Points:	1	1
Scored 20+ Points:	0	0
Had 5+ Assists:	6	6
Had 3+ Blocks:	0	0
Had 3+ Steals:	0	0
Made 3+ 3-Pointers:	0	0
Led Team in Scoring:	0	0
Led Team in Rebounding:	0	0
Led Team in Assists:	10	10
Led Team in Steals:	3	3
Led Team in Blocks:	1	1
Double-Double:	0	0



CAREER STATS															
G/GS	FG-A	РСТ	3-PT	РСТ	FT-A	РСТ	RB	AVG	PF-FO	AS	то	ВК	ST	PTS	AVG
4/0	2-3	.667	1-2	.500	3-4	.750	4	1.0	2-0	7	4	0	2	8	2.0
24/0	35-69	.362	2-15	.133	62-78	.795	41	1.7	46-0	71	25	2	18	114	4.8
28/0	27-72	.375	3-17	.176	65-82	.793	45	1.6	48-0	78	29	2	20	122	4.4
	G/GS 4/0 24/0	G/GS FG-A 4/0 2-3 24/0 35-69	G/GSFG-APCT4/02-3.66724/035-69.362	G/GSFG-APCT3-PT4/02-3.6671-224/035-69.3622-15	G/GS FG-A PCT 3-PT PCT 4/0 2-3 .667 1-2 .500 24/0 35-69 .362 2-15 .133	G/GS FG-A PCT 3-PT PCT FT-A 4/0 2-3 .667 1-2 .500 3-4 24/0 35-69 .362 2-15 .133 62-78	G/GS FG-A PCT 3-PT PCT FT-A PCT 4/0 2-3 .667 1-2 .500 3-4 .750 24/0 35-69 .362 2-15 .133 62-78 .795	G/GS FG-A PCT 3-PT PCT FT-A PCT RB 4/0 2-3 .667 1-2 .500 3-4 .750 4 24/0 35-69 .362 2-15 .133 62-78 .795 41	G/GS FG-A PCT 3-PT PCT FT-A PCT RB AVG 4/0 2-3 .667 1-2 .500 3-4 .750 4 1.0 24/0 35-69 .362 2-15 .133 62-78 .795 41 1.7	G/GS FG-A PCT 3-PT PCT FT-A PCT RB AVG PF-FO 4/0 2-3 .667 1-2 .500 3-4 .750 4 1.0 2-0 24/0 35-69 .362 2-15 .133 62-78 .795 41 1.7 46-0	G/GS FG-A PCT 3-PT PCT FT-A PCT RB AVG PF-FO AS 4/0 2-3 .667 1-2 .500 3-4 .750 4 1.0 2-0 7 24/0 35-69 .362 2-15 .133 62-78 .795 41 1.7 46-0 71	G/GS FG-A PCT 3-PT PCT FT-A PCT RB AVG PF-FO AS TO 4/0 2-3 .667 1-2 .500 3-4 .750 4 1.0 2-0 7 4 24/0 35-69 .362 2-15 .133 62-78 .795 41 1.7 46-0 71 25	G/GS FG-A PCT 3-PT PCT FT-A PCT RB AVG PF-FO AS TO BK 4/0 2-3 .667 1-2 .500 3-4 .750 4 1.0 2-0 7 4 0 24/0 35-69 .362 2-15 .133 62-78 .795 41 1.7 46-0 71 25 2	G/GS FG-A PCT 3-PT PCT FT-A PCT RB AVG PF-FO AS TO BK ST 4/0 2-3 .667 1-2 .500 3-4 .750 4 1.0 2-0 7 4 0 2 24/0 35-69 .362 2-15 .133 62-78 .795 41 1.7 46-0 71 25 2 18	G/GS FG-A PCT 3-PT PCT FT-A PCT RB AVG PF-FO AS TO BK ST PTS 4/0 2-3 .667 1-2 .500 3-4 .750 4 1.0 2-0 7 4 0 2 8 24/0 35-69 .362 2-15 .133 62-78 .795 41 1.7 46-0 71 25 2 18 114

ISAIAH MOSS



POINTS

Season: 23 at Minnesota (1/27/19) CAREER: 32 AT MINNESOTA (2/21/18)

REBOUNDS

SEASON: 10 VS. NEBRASKA (1/6/19) CAREER: 10 VS. NEBRASKA (1/6/19)

ASSISTS

SEASON: 6, 2x, LAST VS. ILLINOIS (1/20/19) CAREER: 6, 2X, LAST VS. ILLINOIS (1/20/19)

BLOCKS

SEASON: 2 VS. WESTERN CARO. (12/18/18) CAREER: 2, 4X, LAST VS. WESTERN CARO. (12/18/18)

STEALS

SEASON: 3 AT RUTGERS (2/16/19) CRAEER: 5 VS. INDIANA (3/9/17)

MINUTES

SEASON: 34 AT NORTHWESTERN (1/9/19) CAREER: 37 AT NEBRASKA (1/5/17)

FIELD GOALS MADE

SEASON: 8, 2x, LAST AT MINNESOTA (1/27/19) CAREER: 12 AT MINNESOTA (2/21/18)

FIELD GOALS ATTEMPTED SEASON: 14 AT MINNESOTA (1/27/19) CAREER: 18 AT MINNESOTA (2/21/18)

3-POINT FIELD GOALS MADE SEASON: 6 AT MINNESOTA (1/27/19)

CAREER: 6 AT MINNESOTA (1/27/19)

3-POINT FIELD GOALS ATTEMPTED SEASON: 10 AT MINNESOTA (1/27/19) CAREER: 10 AT MINNESOTA (1/27/19)

FREE THROWS MADE SEASON: 5 VS. NEBRASKA (1/6/19) CAREER: 10 VS. LOUISIANA (11/20/17)

FREE THROWS ATTEMPTED SEASON: 6 VS. NEBRASKA (1/6/19) CAREER: 10 VS. LOUISIANA (11/20/17)

CAREER STATS

rs avg
S AVG
20 6.5
55 11.1
18 9.9
33 9.1
6 4

2018-19 GAME-BY-GAME STATS

RS-Junior • Guard • 6-5 • 208

Chicago, Illinois • Simeon HS

			1				. 1		1				1							
Opponent	Date	as	min	Total fg-fga	pct	3-Poin 3fg-fga	ters pct	Free th ft-fta	rows pct	off	Rebou def	nds tot	avq	pf	а	t/o	blk	stl	pts	
UMKC	11/08/18	<u>ys</u> *	15	1-4	.250	<u>- 3ig-iga</u> 1-2	.500	0-0	.000	0	2	2	2.0	1 1	a 0	1	0	1	3	<u>avg</u> 3.0
GREEN BAY	11/11/18	*	16	0-5	.000	0-3	.000	3-4	.750	0	1	1	1.5	1	2	2	0	1	3	3.0
vs Oregon	11/15/18	*	17	2-5	.400	2-5	.400	2-2	1.000	0	3	3	2.0	2	2	1	0	0	8	4.7
vs Connecticut	11/16/18	*	17	2-6	.333	2-3	.667	2-2	1.000	0	1	1	1.8	3	0	2	0	1	8	5.5
ALABAMA STATE	11/21/18	*	20	6-9	.667	3-4	.750	0-0	.000	0	2	2	1.8	0	0	0	0	2	15	7.4
PITTSBURGH	11/27/18	*	16	0-3	.000	0-2	.000	4-4	1.000	1	0	1	1.7	4	1	4	1	1	4	6.8
WISCONSIN	11/30/18	*	12	1-5	.200	0-3	.000	0-0	.000	0	1	1	1.6	2	1	1	0	0	2	6.1
at Michigan State	12/03/18	*	33	4-8	.500	2-3	.667	3-3	1.000	1	0	1	1.5	1	3	2	0	1	13	7.0
IOWA STATE	12/06/18	*	31	8-12	.667	4-5	.800	0-0	.000	0	7	7	2.1	3	2	1	0	2	20	8.4
vs Northern Iowa	12/15/18	*	21	1-4	.250	0-3	.000	2-2	1.000	0	4	4	2.3	1	4	0	0	1	4	8.0
WESTERN CAROLINA	12/18/18	*	24	3-8	.375	1-4	.250	2-2	1.000	0	0	0	2.1	3	4	1	2	0	9	8.1
SAVANNAH STATE	12/22/18	*	25	6-10	.600	2-5	.400	1-2	.500	1	3	4	2.3	2	6	1	1	1	15	8.7
BRYANT	12/29/18	*	26	3-7	.429	1-3	.333	0-0	.000	0	4	4	2.4	2	2	1	0	1	7	8.5
at Purdue	01/03/19	*	31	5-9	.556	1-3	.333	2-2	1.000	0	0	0	2.2	2	2	3	0	0	13	8.9
NEBRASKA	01/06/19	*	31	3-10	.300	1-4	.250	5-6	.833	3	7	10	2.7	0	5	1	1	1	12	9.1
at Northwestern	01/09/19	*	34	5-12	.417	0-0	.000	2-4	.500	2	2	4	2.8	2	4	1	0	1	12	9.3
OHIO STATE	01/12/19	*	26	3-7	.429	1-4	.250	2-2	1.000	0	1	1	2.7	4	0	0	0	1	9	9.2
at Penn State	01/16/19	*	21	4-6	.667	4-4	1.000	0-0	.000	0	0	0	2.6	0	2	1	0	1	12	9.4
ILLINOIS	01/20/19	*	23	7-12	.583	5-6	.833	2-2	1.000	0	3	3	2.6	1	6	0	1	0	21	10.0
MICHIGAN STATE	01/24/19	*	18	1-7	.143	0-2	.000	0-0	.000	0	0	0	2.5	1	0	1	0	2	2	9.6
at Minnesota	01/27/19	*	33	8-14	.571	6-10	.600	1-2	.500	1	5	6	2.6	3	3	1	0	2	23	10.2
MICHIGAN	02/01/19	*	23	0-7	.000	0-1	.000	0-0	.000	0	2	2	2.6	0	2	0	0	0	0	9.8
at Indiana	02/07/19	*	14	0-4	.000	0-2	.000	0-0	.000	1	1	2	2.6	2	0	2	0	0	0	9.3
NORTHWESTERN	02/10/19	*	31	6-12	.500	2-3	.667	2-2	1.000	1	2	3	2.6	0	0	1	0	2	16	9.6
at Rutgers	02/16/19	*	26	7-12	.583	1-2	.500	2-4	.500	1	1	2	2.6	2	0	3	1	3	17	9.9
Totals		25	584	86-198	.434	39-86	.453	37-45	.822	12	52	64	2.6	42	51	31	7	25	248	9.9

Leads the Big Ten in 3-point field goal percentage (.453, 39-of-86) ٠

- Made 18 of his last 30 3-point attempts (.600) over the last eight games
- Sank four straight 3-point field goals in three games this season (Penn State, Illinois, Minnesota)
- Recorded first career double-double (12 points, 10 rebounds) and added five assists in win over Nebraska
- Scored 18 first-half points en route to 20 points with four 3-pointers made in win over Iowa State
- Made all four 3-point attempts, all in the first half, in win at Penn State .
- Sank 5-of-6 3-point attempts, netting a then season-best 21 points, while tying a career-high six assists with zero turnovers versus Illinois
- Scored a season-best 23 points on a career-best six 3-point field goals made at Minnesota

PRODUCTION TRACKER

	Season	Career	
Scored 10+ Points:	12	40	
Scored 15+ Points:	7	20	
Scored 20+ Points:	3	7	
Had 5+ Assists:	3	6	
Had 3+ Blocks:	0	0	
Had 3+ Steals:	1	3	
Made 3+ 3-Pointers:	5	16	
Led Team in Scoring:	0	5	
Led Team in Rebounding:	1	1	62
Led Team in Assists:	4	7	
Led Team in Steals:	6	17	
Led Team in Blocks:	1	13	1
Double-Double:	1	1	



20 RILEY TILL

RS-Sophomore • Forward • 6-7 • 205 **Dubuque, Iowa • Wahlert HS**



POINTS

SEASON: 10 VS. SAVANNAH STATE (12/22/18) CAREER: 10 VS. SAVANNAH STATE (12/22/18)

REBOUNDS

SEASON: 3, 2x, LAST VS. SAVANNAH ST. (12/22/18) CAREER: 3, 2x, LAST VS. SAVANNAH ST. (12/22/18)

ASSISTS

SEASON: 2 VS. SAVANNAH STATE (12/22/18) CAREER: 2 VS. SAVANNAH STATE (12/22/18)

BLOCKS

SEASON: 1, 2X, LAST VS. OREGON (11/15/18) CAREER: 1, 2X, LAST VS. OREGON (11/15/18)

STEALS

SEASON: 2 VS. SAVANNAH STATE (12/22/18) CAREER: 2 VS. SAVANNAH STATE (12/22/18)

MINUTES

SEASON: 20 VS. SAVANNAH STATE (12/22/18) CAREER: 20 VS. SAVANNAH STATE (12/22/18)

FIELD GOALS MADE

SEASON: 4 VS. SAVANNAH STATE (12/22/18) CAREER: 4 VS. SAVANNAH STATE (12/22/18)

FIELD GOALS ATTEMPTED SEASON: 5 VS. SAVANNAH STATE (12/22/18)

CAREER: 5 VS. SAVANNAH STATE (12/22/18) **3-POINT FIELD GOALS MADE**

SEASON: ---CAREER: ----

3-POINT FIELD GOALS ATTEMPTED SEASON: 2 VS. ALABAMA STATE (11/21/18)

CAREER: 2, 2X, LAST VS. ALABAMA STATE (11/21/18)

FREE THROWS MADE SEASON: 3 AT MICHIGAN STATE (12/3/18) CAREER: 3 AT MICHIGAN STATE (12/3/18)

FREE THROWS ATTEMPTED SEASON: 5 VS. SAVANNAH STATE (12/22/18) CAREER: 5 VS. SAVANNAH STATE (12/22/18)

2018-19 GAME-BY-GAME STATS

				Tota	al	3-Point	ers	Free th	rows		Rebou	nds								
Opponent	Date	gs	min	fg-fga	pct	3fg-fga	pct	ft-fta	pct	off	def	tot	avg	pf	а	t/o	blk	stl	pts	avg
UMKC	11/08/18		1	0-0	.000	0-0	.000	0-0	.000	0	0	0	0.0	0	0	0	1	0	0	0.0
vs Oregon	11/15/18		6	0-0	.000	0-0	.000	0-0	.000	3	0	3	1.5	0	1	0	1	0	0	0.0
ALABAMA STATE	11/21/18		16	0-3	.000	0-2	.000	1-2	.500	0	2	2	1.7	3	0	1	0	0	1	0.3
at Michigan State	12/03/18		4	0-0	.000	0-0	.000	3-4	.750	1	0	1	1.5	2	0	0	0	0	3	1.0
vs Northern Iowa	12/15/18		6	0-0	.000	0-0	.000	0-0	.000	0	0	0	1.2	0	0	1	0	0	0	0.8
SAVANNAH STATE	12/22/18		20	4-5	.800	0-0	.000	2-5	.400	1	2	3	1.5	2	2	1	0	2	10	2.3
at Purdue	01/03/19		2	0-0	.000	0-0	.000	0-0	.000	0	0	0	1.3	3	0	0	0	0	0	2.0
NEBRASKA	01/06/19		0	0-0	.000	0-0	.000	0-0	.000	0	0	0	1.1	1	0	0	0	0	0	1.8
at Penn State	01/16/19		3	1-1	1.000	0-0	.000	0-0	.000	0	0	0	1.0	0	0	0	0	0	2	1.8
ILLINOIS	01/20/19		2	0-0	.000	0-0	.000	0-0	.000	0	0	0	0.9	0	0	0	0	0	0	1.6
MICHIGAN STATE	01/24/19		2	1-1	1.000	0-0	.000	2-2	1.000	0	0	0	0.8	0	0	0	0	1	4	1.8
at Minnesota	01/27/19		4	0-1	.000	0-1	.000	0-0	.000	0	0	0	0.8	0	0	0	0	1	0	1.7
Totals		0	66	6-11	.545	0-3	.000	8-13	.615	5	4	9	0.8	11	3	3	2	4	20	1.7

- Non-scholarship athlete
- Played six meaningful minutes, grabbing three offensive rebounds, blocking one shot and collecting an assist in • win over #13 Oregon at 2K Empire Classic game in New York City
- Posted career highs in minutes (20), points (10), assists (2), steals (2), and field goals made and attempted (4of-5) in win over Savannah State

Scored two meaningful points during Iowa's second half comeback at Penn State •

PRODUCTION TRACKER

	Season	Career
Scored 10+ Points:	0	0
Scored 15+ Points:	0	0
Scored 20+ Points:	0	0
Had 5+ Assists:	0	0
Had 3+ Blocks:	0	0
Had 3+ Steals:	0	0
Made 3+ 3-Pointers:	0	0
Led Team in Scoring:	0	0
Led Team in Rebounding:	0	0
Led Team in Assists:	0	0
Led Team in Steals:	1	1
Led Team in Blocks:	1	1
Double-Double:	0	0



CAREE	R STATS	5														
YEAR	G/GS	FG-A	РСТ	3-PT	РСТ	FT-A	РСТ	RB	AVG	PF-FO	AS	то	ВК	ST	PTS	AVG
Fresh.	8/0	1-5	.200	0-4	.000	0-0	.000	1	0.1	2-0	0	1	0	2	2	0.3
Soph.	12/0	6-11	.545	0-3	.000	8-13	.615	9	0.8	11-0	3	3	2	4	20	1.7
TOTALS	20/0	7-16	.438	0-7	.000	8-13	.615	10	0.5	13-0	3	4	2	6	22	1.1

JOE WIESKAMP 10



SEASON / CAREER	ASSISTS SEASON: 3, 2X, LAST VS. ILLINOIS (1/20/19) BLOCKS SEASON: 2, 2X, LAST VS. OHIO STATE (1/12/19) STEALS SEASON: 5 VS. MICHIGAN (2/1/19) MINUTES SEASON: 34, 2X, LAST AT INDIANA (2/7/19) FIELD GOALS MADE SEASON: 8, 2X, LAST VS. ILLINOIS (1/20/19) FIELD GOALS ATTEMPTED	at Rutgers Totals • Two-time Big • Reached doul • Second in the • Shooting 52.9 • Third on the t • Recorded firs	ble figures ir Big Ten in 3 percent (9- eam in scori	an of t n 13 of B-point eof-17) ing (12	he Weel 15 hom field go from 3- I.8) and	e games al percen point rang tied for se	tage (.4 ge duri econd i	449, 44 ng Iow in rebo	va's fou oundin	, ir-game g (4.8)	e win	4.8 4		992	0 9 11.7 4 294 11.7	8
	SEASON: 13 VS. PITTSBURGH (11/27/18) 3-POINT FIELD GOALS MADE SEASON: 6 VS. ILLINOIS (1/20/19) 3-POINT FIELD GOALS ATTEMPTED SEASON: 8 VS. PITTSBURGH (11/27/18)	 Tied a person (1995, at Ohio) Joined Michig NBA, as the o Became one of five or more s Banked in a b 	o State) for I an's Nik Sta nly Big Ten f of five freshr teals versus uzzer-beatin	owa's uskas reshm nen in a ran ng corr	program (2012-13 ien to go the last ked oppo ier 3-poi	a record for b) and Oh 6-of-6 or five seaso onent in h	or 3-po io State better ons to r iome w	int per e's D'Ar from record vin ove	rcenta ngelo I 3-poin 16 or I er #5 N	ge in a s Russell t range nore po lichigar	single (2014 in a pints,	e gam 4-15), game , seve	e versu who ai over th	s Illinc re curr ne last	is ently in tl 10 seaso	he ns
	FREE THROWS MADE	PRODUCTI		KER				utgers	to ma	kë it ba	ck-to	-back	last se	cond v	vins	
	FREE THROWS MADE SEASON: 6 VS. ALABAMA STATE (11/21/18) FREE THROWS ATTEMPTED SEASON: 7, 2X, LAST AT MICHIGAN STATE (12/3/18)	Scored 10+ Poin Scored 15+ Poin Scored 20+ Poin Had 5+ Assists: Had 3+ Blocks: Had 3+ Steals: Made 3+ 3-Poin Led Team in Sco Led Team in Reb Led Team in Stea Led Team in Stea Led Team in Bloc	ts: ts: ts: ters: ring: ounding: sts: als:	Sea 1	Ison .6 8 4 0 0 0 6 5 5 3 1 1 8 3 1	Caree 16 8 4 0 0 0 6 5 3 1 8 3 1 8 3 1	r		toma	ke it ba	Ck-to	-back	last se	cond v	vins	

2018-19 GAME-BY-GAME STATS

as min

*

*

*

*

*

28

31

27

19

20

34

33

23

22

18

19

27

Date

11/08/18

11/15/18

11/16/18

11/21/18

11/27/18 *

11/30/18 *

12/03/18 *

12/06/18

12/15/18 * 18

12/18/18

12/29/18

12/22/18 *

11/11/18 *

Opponent

GREEN BAY

vs Connecticut

PITTSBURGH

WISCONSIN

at Michigan State

vs Northern Iowa

WESTERN CAROLINA

SAVANNAH STATE

IOWA STATE

BRYANT

ALABAMA STATE

vs Oregon

UMKC

Freshman • Guard • 6-6 • 205

pct

.500 4-6

.500 0-2

.167 1-4

.000 0-1

.857 2-3

.538 4-8

.273 1-4

.400 0-1

.400 0-2

.800 2-3

.500 1-3

.800

.429 1-5

5-7

Total

fg-fga

5-10

3-6

1-6

0-2

6-7

7-13

3-11

2-5

2-5

4-5

3-6

8-10

3-7

Muscatine, Iowa • Muscatine HS

3-Pointers

pct

.667 1-2

.000 4-4 1.000

.250 1-2

.000 1-2

667 6-7

.500 0-0

.250 1-1 1.000

.000 4-7

.000 3-5

.667 0-1

.333 3-3 1.000

.714

.200 3-6

3-4

3fg-fga

Free throws

pct off

.500

.500 0 3 3 4.7 2 0 3 1 0

.500 1 4

.857

.000

.571 2 2 4 5.9 2 1 2 1 2

.600

.000

.750

.500

ft-fta

Rebounds

ava pf

7 5.5

5 4.8

5.3 2 2 2 0 0

4 4.6

4.6 3

1

5

4 4.0 2 t/o blk stl

1 1

2 2 4 0 0

2 1 3 0 2

0 1 0 0

1

2

1 2 1

1

1 24 11.3

0 10 11.2

0

0 0 pts avg

15 15.0

10 12.5

4 9.7

1 7.5

18 11.3

8 10.9

8 10.5

7 10.1

10 10.1

def tot

4 3

> 4 5 4.8 2 3 0 0 1 20 10.0

9 11 5.8 1 0

7 8 6.1 3 0 0 1

0

0 1 4.9 3 0 2 0 0

1 2 4.6 1 0 0 0 1 10 10.1

3

2

1 3

1

2

1

1

1

1

3





GAME-BY-GAME RESULTS

	Overall:	20-5 Big Ten:	9-5	Home:	13-2 Away:	4-3	Neutral:	3-0
	Date	Opponent	Result	Attend.	Top Scorer		Top Rebounder	
	Nov. 8	UMKC	W, 77-63	9,317	Joe Wieskamp, 15		Tyler Cook, 9	
	Nov. 11	Green Bay	W, 93-82	10,597	Garza/Cook, 17		Joe Wieskamp, 7	
۸	Nov. 15	vs. #13 Oregon	W, 77-69	14,417	Jordan Bohannon, 16		Tyler Cook, 10	
۸	Nov. 16	vs. Connecticut	W, 91-72	10,909	Tyler Cook, 26		Cook, Baer, 8	
	Nov. 21	Alabama State	W, 105-78	12,939	Luka Garza, 22		Joe Wieskamp, 5	
\$	Nov. 27	Pittsburgh	W, 69-68	10,158	Joe Wieskamp, 18		Joe Wieskamp,11	
*	Nov. 30	#22 Wisconsin	L, 66-72	15,056	Tyler Cook, 19		Tyler Cook, 15	
*	Dec. 3	at #10 Michigan State	L, 68-90	14,797	Tyler Cook, 15		Luka Garza, 15	
+	Dec. 6	Iowa State	W, 98-84	13,414	Tyler Cook, 26		Tyler Cook, 11	
#	Dec. 15	vs. Northern Iowa	W, 77-54	12,236	Garza/Cook, 17		Tyler Cook, 13	
	Dec. 18	Western Carolina	W, 78-60	9,642	Tyler Cook, 18		Luka Garza, 6	
	Dec. 22	Savannah State	W, 110-64	13,444	Joe Wieskamp, 24		Ryan Kriener, 9	
	Dec. 29	Bryant	W, 72-67	13,726	Tyler Cook, 19		Tyler Cook, 12	
*	Jan. 3	at Purdue	L, 70-86	13,701	Tyler Cook, 24		Tyler Cook, 6	
*	Jan. 6	Nebraska	W, 93-84	11,782	Jordan Bohannon, 25		Isaiah Moss, 10	
*	Jan. 9	at Northwestern	W, 73-63	7,039	Joe Wieskamp, 19		Nicholas Baer, 10	
*	Jan. 12	#16 Ohio State	W, 72-62	14,528	Luka Garza, 16		Joe Wieskamp, 7	
*	Jan. 16	at Penn State	W, 89-82	7,733	Luka Garza, 22		Luka Garza, 12	
*	Jan. 20	Illinois	W, 95-71	13,589	Joe Wieskamp, 24		Tyler Cook, 7	
*	Jan. 24	#5 Michigan State	L, 67-82	14,416	Luka Garza, 20		Tyler Cook, 6	
*	Jan. 27	at Minnesota	L, 87-92	11,582	Luka Garza, 25		Tyler Cook, 9	
*	Feb. 1	#5 Michigan	W, 74-59	15,056	Luka Garza, 19		Ryan Kriener, 10	
*	Feb. 7	at Indiana	W, 77-72	17,222	Jordan Bohannon, 25		Tyler Cook, 7	
*	Feb. 10	Northwestern	W, 80-79	11,888	Joe Wieskamp, 21		Tyler Cook, 11	
*	Feb. 16	at Rutgers	W, 71-69	8,000	Jordan Bohannon, 18		Garza/Cook, 7	

^ - 2K Empire Classic -- New York City

\$ - ACC/Big Ten Challenge

+ - Iowa Corn Cy-Hawk Series

- # The Hy-Vee Classic -- Des Moines, Iowa
- * Big Ten Conference Game
- % Big Ten Tournament -- Chicago

Attendance Summary	Games	Totals	Average
Home	15	189,552	12,637
Away	7	80,074	11,439
Neutral	3	37,472	12,491
Totals	25	307,098	12,284





😪 🛛 GAME-BY-GAME STATISTICS

Team	Score	FG-A	РСТ	3-PT. FG	РСТ	FT-FTA	РСТ	REB	PF	AST	то	BLK	STL
at Iowa	77	21-47	.447	7-25	.280	28-38	.737	38	15	15	16	6	3
UMKC	63	23-64	.359	9-27	.333	8-12	.667	36	27	10	12	0	11
at Iowa	93	27-53	,509	5-18	.278	34-45	.756	38	15	16	17	4	10
<u>Green Bay</u>	82	32-69	.464	7-26	.269	11-16	.688	32	30	17	20	2	9
Iowa	77	19-52	.365	10-29	.345	29-33	.879	45	20	13	14	3	6
vs. #13 Oregon	69	23-64	.359	6-19	.316	17-24	.708	35	24	14	9	6	8
Iowa	91	29-57	.509	4-13	.308	29-37	.784	43	15	14	18	2	5
vs. Connecticut	72	29-69	.420	4-26	.154	10-15	.667	31	24	10	15	0	11
at Iowa	105	36-61	.590	9-23	.391	24-29	.828	30	13	20	8	5	8
<u>Alabama State</u>	78	33-73	.452	10-29	.345	2-8	.250	40	19	19	18	1	3
at Iowa	69	19-52	.365	12-31	.387	19-28	.679	36	18	12	14	4	11
Pitt	68	26-55	.473	8-19	.421	8-13	.615	37	23	13	17	2	5
at Iowa	66	23-59	.390	6-24	.250	14-19	.737	38	16	9	11	4	2
#22 Wisconsin	72	27-56	.482	8-24	.333	10-14	.714	32	24	13	9	1	5
Iowa	68	21-64	.328	6-22	.273	20-30	.667	37	23	13	11	3	7
<u>at #10 Michigan Stat</u>		31-60	.517	3-12	.250	25-32	.781	44	25	28	8	6	7
at Iowa	98	35-61	.574	9-18	.500	19-23	.826	44	21	21	18	2	3
lowa State	84	30-64	.469	6-23	.261	18-29	.621	24	21	14	11	2	11
Iowa	77	29-54	.537	10-25	.400	9-14	.643	36	14	18	12	1	6
vs. Northern Iowa	54	20-55	.364	6-29	.207	8-15	.533	28	16	12	12	0	3
at Iowa	78	23-49	.469	5-18	.278	27-37	.730	26	13	15	10	8	10
Western Carolina	60	21-43	.488	7-16	.438	11-18	.611	30	24	11	26	0	4
at Iowa	110	39-70	.557	19-42	.452	13-22	.591	45	10	30	6	2	8
Savannah State	64	25-68	.368	9-33	.273	5-9	.556	36	17	16	16	1	3
at Iowa	72	21-46	.457	9-25	.360	21-31	.677	32	13	16	9	7	6
Bryant	67	25-58	.431	10-26	.385	7-12	.583	32	23	10	13	0	3
Iowa	70	24-50	.480	6-17	.353	16-19	.842	25	15	15	14	4	3
<u>at Purdue</u>	86	33-62	.532	9-24	.375	11-12	.917	28	18	22	7	3	4
at Iowa	93	27-59	.458	10-22	.455	29-32	.906	40	22	16	13	6	6
<u>Nebraska</u>	84	30-65	.462	4-23	.174	20-26	.769	31	25	17	8	3	8
Iowa	73	24-58	.414	4-17	.235	21-26	.808	40	15	14	7	0	6
at Northwestern	63	22-57	.386	7-27	.259	12-16	.750	32	21	13	8	4	4
at Iowa	72	25-55	.455	4-16	.250	18-25	.720	37	15	15	14	6	11
#16 Ohio State	62	22-59	.373	10-25	.400	8-11	.727	37	23	14	21	1	9
Iowa	89	32-64	.500	12-28	.429	13-18	.722	37	11	18	11	1	9
at Penn State	82	30-64	.469	12-35	.343	10-13	.769	35	20	23	12	5	6
at Iowa	95	34-50	.680	15-21	.714	12-16	.750	29	11	29	15	5	3
Illinois	71	27-69	.391	11-32	.344	6-9	.667	30	18	15	12	3	9
at Iowa	67	27-70	.386	5-24	.208	8-8	1.000	26	16	13	7	0	9
<u>#5 Michigan State</u>	82	27-51	.529	8-19	.421	20-21	.952	42	13	16	19	2	3
Iowa	87	32-59	.542	10-18	.556	13-21	.619	34	23	23	13	1	7
<u>at Minnesota</u>	92	32-56	.571	7-18	.389	21-31	.677	26	17	25	9	3	7
at Iowa	74	26-57	.456	6-14	.429	16-24	.667	48	14	10	10	5	7
<u>#5 Michigan</u>	59	21-65	.323	8-33	.242	9-12	.750	36	20	11	8	3	5
Iowa	77	27-60	.450	10-25	.400	13-17	.765	30	18	14	9	2	8
<u>at Indiana</u>	72	26-53	.491	7-21	.333	13-18	.722	33	15	17	12	3	7
at Iowa	80	26-55	.473	9-17	.529	19-25	.760	26	15	13	11	0	6
Northwestern													
	79	29-56	.518	8-23	.348	13-18	.722	37	23	13	15	0	5
Iowa			.518 .463	<u>8-23</u> 8-21	.348 .381 .350	<u>13-18</u> 13-18	.722 .722	<u>37</u> 33	23 15 18	<u>13</u> 12 14	<u>15</u> 15	<u>0</u> 5	<u>5</u> 6





SEASON & CAREER BESTS/THE LAST TIME...

Season Bests

Player	Points	3-Pointers	Rebounds	Assists	Blocks	<u>Steals</u>
Austin Ash	9, Savannah State	3, Savannah State	1, three times	2, Savannah State		1, twice
Michael Baer	3, twice	1, Savannah State	2, Savannah State			
Nicholas Baer	16, Pitt	4, Iowa State	10, Northwestern	3, four times	5, Bryant	4, Nebraska
Jordan Bohannon	25, twice	6, Savannah State	4, four times	8, twice		6, Pitt
Tyler Cook	26, twice		15, Wisconsin	6, Bryant	3, UMKC	3, Green Bay
Maishe Dailey	11, UMKC	1, seven times	5, Savannah State	3, twice		1, seven times
Luka Garza	25, Minnesota	3, Minnesota	12, Penn State	3, Michigan State	3, Green Bay	2, three times
Niko Hobbs	5, Savannah State	1, Savannah State	1, Savannah State	2, Savannah State		
Ryan Kriener	15, twice	2, Penn State	10, Michigan	5, Penn State	3, Nebraska	2, twice
Connor McCaffery	19, UConn	1, Oregon	4, Michigan State	8, Illinois	1, twice	3, Indiana
Isaiah Moss	23, Minnesota	6, Minnesota	10, Nebraska	6, twice	2, Western Carolina	2, five times
Cordell Pemsl	8, Iowa State		6, Iowa State	1, twice	1, Iowa State	
Riley Till	10, Savannah State		3, twice	2, Savannah State	1, twice	2, Savannah State
Joe Wieskamp	24, twice	6, Illinois	11, Pitt	3, twice	2, twice	5, Michigan

Career Bests

Player	Points	3-Pointers	Rebounds	Assists	Blocks	<u>Steals</u>
Austin Ash	9, Savannah St., '18	3, Savannah St., '18	1, three times	2, Savannah St., '18		1, twice
Michael Baer	3, twice	1, Savannah St., '18	2, Savannah St., '18			
Nicholas Baer	20, Penn State, '17	4, four times	14, Drake, '17	6, Savannah St, '16	6, twice	5, Drake, '17
Jordan Bohannon	30, UAB, '17	8, Maryland, '17	6, Colorado, '17	13, TCU, '17	1, Nebraska '17	6, Pitt, '18
Tyler Cook	29, UAB, '17	1, three times	15, Wisconsin '18	6, twice	3, twice	3, three times
Maishe Dailey	16, Colorado, '17	3, twice	7, Delaware St, '16	6, Minnesota, '18	1, three times	2, twice
Luka Garza	25, twice	3, twice	16, Wisconsin, '18	3, five times	5, NIU, '17	3, Drake, '17
Niko Hobbs	5, Savannah St., '18	1, Savannah St., '18	1, Savannah St., '18	2, Savannah St., '18		
Ryan Kriener	15, three times	2, Penn State, '19	10, Michigan, '19	5, Penn State, '19	3, twice	2, six times
Connor McCaffery	19, UConn, '18	1, twice	4, Michigan St., '18	8, Illinois, '18	1, twice	3, Indiana, '19
Isaiah Moss	32, Minnesota, '18	6, Minnesota, '19	10, Nebraska, '19	6, twice	2, four times	5, Indiana, '17
Jack Nunge	18, Ohio State, '18	3, Grambling St, '17	8, Iowa State, '17	4, twice	4, Southern, '17	4, Chicago St, '17
Cordell Pemsl	21, Stetson, '16		14, Virginia Tech, '17	6, Virginia Tech, '17	3, Rutgers, '17	4, South Dakota, '17
Riley Till	10, Savannah St., '18	3	3, twice	2, Savannah St., '18	1, three times	2, Savannah St., '18
Joe Wieskamp	24, twice	6, Illinois, '18	11, Pitt, '18	3, twice	2, twice	5, Michigan, '19

The Last Time a Player . . . Had 30 or more points

Iowa -- 32, Isaiah Moss at Minnesota, 2/21/18 Opponent -- 31, Kipper Nichols, Illinois, 2/28/18

Made at least 90% of his FGA (10 att.) Iowa -- .900 (9-10), Aaron White vs. Md.-Eastern Shore, 11/14/13 Opponent -- .900 (9-10), Mike Watkins, Penn State, 2/3/18

Made 100% of his FTA (10 att.)

Iowa -- 1.000 (10-10), Jordan Bohannon vs. Nebraska 1/6/19 Opponent -- 1.000 (12-12), Bonzie Colson, Notre Dame, 11/29/16

Had 15 or more rebounds

Iowa -- 15, Tyler Cook vs. Wisconsin, 11/30/18 Opponent --17, Jordan Murphy, Minnesota 1/30/18

Had 10 or more assists

Iowa -- 10, Jordan Bohannon vs. Minnesota, 1/30/18 Opponent -- 10, Nick Weiler-Babb, Iowa State, 12/7/17

Had 5 or more blocks

Iowa -- 5, Nicholas Baer vs. Bryant, 12/29/18 Opponent -- 5, Bol Bol, Oregon, 11/15/18

Had 5 or more steals

Iowa -- 5, Joe Wieskamp vs. Michigan, 2/1/19 Opponent -- 5, Geo Baker, Rutgers, 2/16/19

twitter.com/iowahoops 👧 facebook.com/hawkeyehoops 👧 hawkeyebasketball.com 👧 hawkeyesports.com





The Last Time a Team . . .

Iowa -- 110 vs. Savannah State, 12/22/18

Opponent -- 39 by UNC Wilmington, 11/8/13

Opponent -- 77-71 (OT) by Michigan, 3/1/18

Opponent -- .603 (35-58) by Indiana, 3/9/17

Made at least 50% of its 3-pt. FGA (8 att.)

Iowa -- .529 (9-17) vs. Northwestern, 2/10/19

Opponent -- .520 (13-25) by Northwestern, 2/25/18

Opponents -- .952 (20-21) by Michigan State, 1/24/19

Opponent -- 101 by Minnesota, 2/8/17

Iowa -- 104-97 (OT) at Illinois, 1/11/18

Made at least 60% of its FGA (20 att.)

lowa -- .680 (34-50) vs. Illinois, 1/20/19

Made at least 90% of its FTA (10 att.)

Iowa -- .906 (29-32) vs. Nebraska, 1/6/19

Scored 100 or more points

Scored 40 or fewer points

Won an overtime game

Iowa -- 40 at Wisconsin, 3/3/10





SEASON HIGHS & LOWS/SPECIALITY STATS

CATEGORY			IOWA	
Points .	High	110	Savannah State	
	Low	66	Wisconsin	
FG Made	High	39	Savannah State	
	Low	19	Oregon/Pitt	
FG Att.	High	70	Savannah State	
	Low	46	Bryant	
<u>FG%</u>	High	.680	Illinois	
	Low	.328	Michigan State	
3FG Made	High	19	Savannah State	
	Low	4	three times	
3FG Att.	High	42	Savannah State	
	Low	13	UConn	
<u>3FG%</u>	High	.714	Illinois	
	Low	.235	Northwestern	
<u>FTM</u>	High	34	Green Bay	
	Low	9	Northern Iowa	
<u>FTA</u>	High	45	Green Bay	
	Low	14	Northern Iowa	
<u>FT% (min. 10)</u>	High	.906	Nebraska	
	Low	.591	Savannah State	
Off. Reb.	High	21	Michigan State	
	Low	3	Illinois	
Def. Reb.	High	41	Michigan	
	Low	16	Michigan State	
Total Reb.	High	48	Michigan	
	Low	25	Purdue	
<u>Assists</u>	High	30	Savannah State	
	Low	9	Wisconsin	
<u>Steals</u>	High	11	Pitt/Ohio State	
	Low	2	Wisconsin	
<u>Blocks</u>	High	8	Western Carolina	
	Low	0	Northwestern, twice	
Turnovers	High	18	UConn/Iowa State	
	Low	6	Savannah State	
<u>Fouls</u>	High	23	Michigan State	
	Low	10	Savannah State	

OPPONENTS

	OFFORENTS
90	Michigan State
54	Northern Iowa
33	Alabama State/Purdue
20	Northern Iowa
73	Alabama State
43	Western Carolina
.532	Purdue
.323	Michigan
12	Penn State
3	Michigan State
35	Penn State
12	Michigan State
.438	Western Carolina
.154	UConn
25	Michigan State
2	Alabama State
32	Michigan State
8	Alabama State
.917	Purdue
.250	Alabama State
17	Alabama State/Illinois
5	Wisconsin
30	Pitt/Michigan
11	Iowa State
44	Michigan State
24	Iowa State
28	Michigan State
10	UMKC/UConn/Bryant
11	UMKC/UConn/Iowa State
3	four teams
6	Oregon/Michigan State
0	six teams
26	Western Carolina
7	Purdue
30	Green Bay
16	Northern Iowa

GAME-BY-GAME SPECIALTY STATS

		Pts. Off	Pts. in	2nd	Bench
		TO's	Paint	Chance	Points
<u>Date</u>	Opponent				
11/8	ИМКС	11	22	12	27
11/11	Green Bay	17	42	16	33
11/15	vs. #13 Oregon	8	16	16	28
11/16	vs. Connecticut	13	44	20	27
11/21	Alabama State	29	52	6	32
11/27	Pitt	9	14	9	21
11/30	#22 Wisconsin	7	26	15	15
12/3	at #10 Mich State	11	20	16	14
12/6	Iowa State	11	42	21	34
12/15	vs. Northern Iowa	13	26	11	20
12/18	Western Carolina	28	34	10	22
12/22	Savannah State	23	34	13	33
12/29	Bryant	17	22	15	7
1/3	at Purdue	4	30	11	10
1/6	Nebraska	7	34	18	16
1/9	at Northwestern	9	30	15	23
1/12	#16 Ohio State	18	36	10	16
1/16	at Penn State	18	40	11	23
1/20	Illinois	20	32	5	13
1/24	#5 Michigan State	9	40	14	20
1/27	at Minnesota	10	38	16	16
2/1	#5 Michigan	7	40	11	24
2/7	at Indiana	19	32	2	14
2/10	Northwestern	18	30	5	9
<u>2/16</u>	at Rutgers	20	34	12	8
AVG.		15.2	32.3	12.4	20.2

IOWA AND OPPONENT INDIVIDUAL HIGH PERFORMANCES

CATEGORY

Points	2
Field Goals Made	12 (12-1
Field Goals Attempted	17 (9-1
Field Goal Percentage (min. 5 made)	1.000 (8-
3-Point Field Goals Made	
3-Point Field Goals Attempted	14 (6-1-
3-Point Field Goals Pct. (min. 5 made)	1.000 (6-
Free Throws Made	1
Free Throws Attempted	13 (9-1
Free Throw Pct. (min. 7 made)	1.00
Offensive Rebounds	
Defensive Rebounds	1
Total Rebounds	1
Assists	
Steals	
Blocks	
Turnovers	

	IOWA	
26	Tyler Cook vs. UConn/Iowa State	26
16)	Tyler Cook vs. Iowa State	10 (10-10)
17)	Garza at Penn State/Cook at Indiana	20 (9-20)
8-8)	Luka Garza vs. Alabama State 1.00	00 (10-10)
6	3 players, last by Moss at Minnesota	5
14)	Jordan Bohannon vs. Savannah State	12
5-6)	Joe Wieskamp vs. Illinois	.625 (5-8)
10	Bohannon vs. Nebraska/Garza at Northwestern	8
13)	Tyler Cook vs. Bryant/Northwestern	11
000	2 players	1.000
7	Tyler Cook vs. Iowa State	10
11	Tyler Cook vs. UNI	12
15	Tyler Cook vs. Wisconsin	14
8	Bohannon vs. Ohio State/McCaffery vs. Illinois	5 12
6	Jordan Bohannon vs. Pitt	5
5	Nicholas Baer vs. Bryant	4
6	Tyler Cook vs. Green Bay	6

OPPONENTS

	Nick Ward (Michigan State)
	Jalen Adams (UConn)
	Adam Grant (Bryant)
	Nick Ward (Michigan State)
	3 players, last by Vic Law (Northwestern)
	Adam Grant (Bryant)
	Ehab Amin (Oregon)/Vic Law (Northwestern)
	Palmer (Nebraska)/Winston (Michigan St.)
	Ward (Michigan State)/Palmer (Nebraska)
)	3 players, last by Winston/Ward (Michigan St)
)	Fausto Pichardo (Alabama State)
	Kenny Goins (Michigan State)
	Goins (Michigan State)/Dotson (Savannah State)
	Cassius Winston (Michigan State)
	Geo Baker (Rutgers)
	3 players, last by Mike Watkins (Penn State)
,	4 players, last by Vic Law (Northwestern)





2018-19 IOWA RECORD WHEN...

When playing at home:13-2When playing on the road:4-3When playing on a neutral court:3-0	When leading at the h When trailing at the h When tied at the half:	alf: 5-3	When wearing When wearing When wearing When wearing	Black: Gold:	11-0 5-3 1-1 3-1
When lowa scores 100 points or more: When lowa scores 90-99 points: When lowa scores 80-89 points: When lowa scores 70-79 points: When lowa scores under 70 points:	2-0 5-0 2-1 10-1 1-3	Iowa field goal pe Iowa 3-point perc Iowa 3-point perc Iowa free throw p	entage at home:	409-848 262-518 131-338 80-215 292-396 176-215	.482 .572 .388 .372 .737 .819
When opponent scores 100 points or more: When opponent scores 90-99 points: When opponent scores 80-89 points: When opponent scores 70-79 points: When opponent scores 60-69 points: When opponent scores fewer than 60 points When lowa shoots at least 50% from the fiel	d: 8-1	On Sunday: On Monday: On Tuesday: On Wednesday: On Thursday: On Friday: On Saturday:	4-1 0-1 2-0 3-0 4-2 3-1 4-0	170-213	.019
When Iowa shoots less than 50% from the fi When opponent shoots at least 50% from th When opponent shoots less than 50% from t When Iowa has higher FG% than opponent: When opponent has higher FG%: When FG% is equal:	e field: 1-4	On BTN: On CBS: On ESPN: On ESPN2: On ESPNU: On BTN Plus: On FS1 On CBS SN:	9-2 0-0 1-0 2-0 2-0 3-0 3-3 0-0		
When lowa outrebounds opponent: When opponent has more rebounds: When rebounds are equal:	11-2 7-3 2-0	On NBC SN: truTV:	0-0 0-0		
When lowa shoots at least 80% from the line When lowa shoots less than 80% from the line When opponent shoots at least 80% from the When opponent shoots less than 80% from the When lowa shoots more free throws than op When opponent shoots more free throws: When free throws attempts are equal: When lowa has higher FT% than opponent: When opponent has higher FT%: When FT% is equal:	ne: 16-3 e line: 0-2 the line: 20-3	Fewest Points, First Most Points Allow Fewest Points Allow Most Points, Seco Fewest Points, Sec Most Points Allow Fewest Points Allow Largest Halftime A	Half: 68 vs. Alabama st Half: 24 vs. Ohio Si ved, First Half: 55 by wed, First Half: 18 by I nd Half: 56 vs. Illinoi cond Half: 29 vs. Pitt, ed, Second Half: 51 by owed, Second Half: 2 dvantage: 31 vs. Alab Deficit: 10 vs. Michiga	tate Minnesota Northern Iowa s /Bryant v Michigan State 2 by Pitt ama State	2
When Iowa shoots at least 50% from 3-point When Iowa shoots less than 50% from 3-point When opponent shoots at least 50% from 3- When opponent shoots less than 50% from 3 When Iowa has a higher 3-point FG% than op When opponent has a higher 3-point FG%: When 3-point FG% is equal:	nt range: point range: 3-point range:	3-1 17-4 0-0 20-5 14-2 6-3 0-0			
When Iowa has more assists than opponent: When opponent has more assists: When assists are equal:		11-0 8-5 1-0			
When Iowa has fewer turnovers than oppon When opponent has fewer turnovers: When turnovers are equal: When Iowa has more steals than opponent: When opponent has more steals: When steals are equal:		10-1 9-4 1-0 13-1 7-2 0-2			





🗞 UNDER McCAFFERY... IOWA RECORD WHEN...

When playing on the road:	33-59 Whe	en leading at th en trailing at th en tied at the h	ne half:	142-34 24-87 4-3	When wearing When wearing When wearing When wearing	Black: Gold:	109-38 41-76 18-9 3-1
When Iowa scores 100 points or mor When Iowa scores 90-99 points: When Iowa scores 80-89 points: When Iowa scores 70-79 points: When Iowa scores under 70 points:	e:	9-0 31-5 48-14 57-33 26-73	lowa lowa lowa	field goal per 3-point perce 3-point perce	centage at home: centage on road: entage at home: entage on road: ercentage at home:	4182-9024 3526-8171 1059-2908 878-2576 2729-3807	.463 .432 .364 .341 .717
When opponent scores 100 points or	r more:	0-4			ercentage on road:	1966-2647	.743
When opponent scores 90-99 points		3-20		unday:	32-21		
When opponent scores 80-89 points:		9-33		londay:	10-5		
When opponent scores 70-79 points:	:	43-43	On T	uesday:	25-18		
When opponent scores 60-69 points:	:	57-23	On W	/ednesday:	19-20		
When opponent scores fewer than 6	0 points:	59-2		hursday: riday:	24-28 20-11		
When Iowa shoots at least 50% from	the field:	57-14		aturday:	39-21		
When Iowa shoots less than 50% from	m the field:	114-111		,			
When opponent shoots at least 50%		4-53	On B	TN:	71-62		
When opponent shoots less than 509		25-72	On C		1-2		
When Iowa has higher FG% than opp		24-21	On E	-	11-16		
When opponent has higher FG%:		22-101		SPN2:	15-16		
When FG% is equal:		2-2		SPNU:	16-9		
·			On F	S1	5-4		
			On M	1ediacom:	12-0		
When Iowa outrebounds opponent:		125-51	On C	BS SN:	1-3		
When opponent has more rebounds:	:	41-68	ON N	IBC SN:	2-1		
When rebounds are equal:		5-6	truT\	/:	1-0		
When Iowa shoots at least 80% from When Iowa shoots less than 80% froi		42-25 129-98			Ialf: 68 vs. Alabama S t Half: 14 vs. Indiana		
When opponent shoots at least 80%		29-26			d, First Half: 55, twice		esota, '19
When opponent shoots less than 809		143-98			ved, First Half: 12 vs.		
When Iowa shoots more free throws		141-54			nd Half: 63 at Minnes		0 ,
When opponent shoots more free th		23-67			ond Half: 15 vs. Nort		14
When free throws attempts are equa		7-4			ed, Second Half: 61 a		
When Iowa has higher FT% than opp		115-55			wed, Second Half: 16		
When opponent has higher FT%:		53-67			dvantage: 37 vs. Arka		
When FT% is equal:		3-3	Large	est Halftime D	eficit: 31 vs. Purdue,	, ' 18	
When Iowa shoots at least 50% from			24-9				
When Iowa shoots less than 50% from			146-117				
When opponent shoots at least 50%			3-22				
When opponent shoots less than 509		nge:	169-103				
When Iowa has a higher 3-point FG%			122-40				
When opponent has a higher 3-point	FG%:		44-87				
When 3-point FG% is equal:			0-1				
When Iowa has more assists than op	ponent:		125-32				
When opponent has more assists:			40-82				
When assists are equal:			6-10				
When Iowa has fewer turnovers than			110-41				
When opponent has fewer turnovers	:		51-73				
When turnovers are equal:			11-11				
When Iowa has more steals than opp	onent:		104-41				
When opponent has more steals:			51-71				
When steals are equal:			16-12				





IOWA SUPERLATIVES UNDER McCAFFERY

Field Goals Made

Field Goals Attempted

3-Point FG Made

Most Rebounds:

Most Assists

Most Blocks

1.

5.

3.

2.

4.

3.

5.

9

Id Goals Made
12 -- Isaiah Moss at Minnesota (2/21/18)
12 -- Jarrod Uthoff vs. Iowa State (12/10/15)
12 -- Matt Gatens vs Wisconsin (2/23/12)
12 -- Peter Jok vs. Nebraska (1/5/17)
11 -- Tyler Cook vs. Michigan State (2/6/18)
11 -- Jarrod Uthoff vs. Michigan (3/5/16)
11 -- Aaron White vs. Davidson (3/20/15)
11 -- Parer Jok vs. Memphis (11/26/16)

11 -- Peter Jok vs. Memphis (11/26/16) 11 -- Peter Jok vs. Seton Hall (11/17/16)

24 -- Devyn Marble vs. Wisconsin (1/5/14) 24 -- Devyn Marble vs. Wisconsin (1/5/14)
 24 -- Peter Jok vs. Nebraska (1/5/17)
 23 -- Devyn Marble vs. Xavier (11/28/13)
 23 -- Devyn Marble vs. Villanova (11/30/13)
 22 -- Tyler Cook vs. Michigan State (2/6/18)

8 --- Peter Jok vs. Memphis (11/26/16) 8 -- Jordan Bohannon vs. Maryland (2/25/17) 7 -- Jordan Bohannon vs. N'western (2/25/18)

7 -- Jordan Bohannon vs Notre Dame (11/29/16)

15 – Jordan Bohannon at Notre Dame (12/3/16) **14 – Jordan Bohannon vs. Savannah St. (12/22/18)** 14 – Jordan Bohannon vs. N'western (2/25/18) 12 – Jordan Bohannon at Illinois (1/11/18)

12 -- Jordan Bohannon vs. Omaha (12/3/16)

 Free Throws Made

 1. 22 -- Peter Jok vs. Indiana (2/21/17) *

 2. 14 -- Roy Devyn Marble vs. UNI (12/15/12) 14 -- Aaron White vs. Texas (11/20/14)

 4. 13 -- Tyler Cook vs. UAB (11/22/17) 13 -- Aaron White vs. Wisconsin (1/19/13)

ost Rebounds: 18 -- Adam Woodbury vs. Wisconsin (2/24/16) 17 -- Aaron White vs. Iowa State (12/13/13) 16 -- Luka Garza vs. Wisconsin (1/23/18) 16 -- Gabriel Olaseni at Purude (1/24/15) 15 -- Luka Garza at Michigan State (12/3/18) 15 -- Jarrod Uthoff vs. Minnesota (2/14/16) 15 -- Adam Woodbury vs. Indiana (2/11/16) 15 -- Adam Woodbury vs. Penn State (2/3/16) 15 -- Aaron White vs. Omaha (11/10/13)

ost Assists 13 -- Jordan Bohannon vs. TCU (3/19/17) 12 -- Mike Gesell vs. Minnesota (2/14/16) 12 -- Mike Gesell vs. Coppin State (11/15/15) 11 -- Jordan Bohannon vs. Wisconsin (1/23/18) 11 -- Jordan Bohannon vs. South Dakota (3/15/17) 11 -- Mike Gesell vs. Michigan (3/5/16) 11 -- Devyn Marble vs. Wisconsin (2/22/14) 11 -- Bryce Cartwright vs. Dayton (3/13/12) 10 -- Jordan Bohannon vs. Minnesota (1/30/18) 10 -- Jordan Bohannon vs. Ohio State (1/4/18)

10 -- Jordan Boahnnon vs. Ohio State (1/4/18) 10 -- Jordan Boahnnon vs. Ohio State (1/4/18) 10 -- Jordan Bohannon vs. Indiana (3/9/17) 10 -- Mike Gesell vs. Nebraska (1/5/16) 10 -- Mike Gesell vs. Tenn. Tech (12/22/15)

Most Steals 1. 7 -- Eric May vs. SIUE (11/26/10) 2. 6 -- Jordan Bohannon vs. Pitt (11/27/18) 6 -- Roy Devyn Marble vs. Penn (11/22/13) 6 -- Eric May at Wake Forest (11/30/10) 4. 5 -- Nicholas Baer vs. Drake (12/16/17) 5 -- Isaiah Moss vs. Indiana (3/9/17) 5 -- Jarryd Cole at Mich St (3/2/11) 5 -- Matt Gatens vs. Idaho St (12/4/10) 5 -- Aaron White vs. North Florida (12/22/14)

5 -- Mike Gesell at Penn State (2/28/15)

-- Aaron White vs. North Florida (12/22/14)

ost Blocks 7 -- Melsahn Basabe vs. Iowa St (12/10/10) 7 -- Gabriel Olaseni vs. Illinois (3/5/13) 6 -- Nicholas Baer at Nebraska (1/5/17) 6 -- Jarrod Uthoff vs. Minnesota (2/14/16) 6 -- Nicholas Baer vs. Drake (12/19/15) 6 -- Nicholas Baer vs. Drake (12/19/15) 6 -- Nicholas Baer vs. Drake (12/19/15)

-- Melsahn Basabe vs. Ohio St (1/4/11)

7 - Jordan Bohannon vs TCU (3/19/17)
7 - Devyn Marble vs Oregon (3/18/12)
7 - Matt Gatens vs Wisconsin (2/23/12)
7 - Matt Gatens vs Indiana (2/19/12)

3-Point Field Goals Attempted

TEAM

Most Points Scored

- 116 -- Savannah State (11/13/16) 1.
- 2. 111 -- SIU Edwardsville (11/26/10) 3. 110 -- Savannah State (12/22/18)
- 4. 109 -- Md. Eastern Shore (11/14/13)
 5. 105 -- Alabama State (11/21/18)
- 105 Central Arkansas (12/19/11)

Fewest Points Allowed

- 36 -- Howard (11/15/12) 1.
- 2.
- 39 -- UNC Wilmington (11/8/13) 39 -- Northern Iowa (12/7/10)
- 4. 40 -- Louisiana Monroe (11/16/10) 5. 41 -- Abilene Christian (11/17/13)

Field Goals Made

- 42 -- Savannah State (11/13/16) 1.
- 42 -- Central Arkansas (12/19/11)
- 3 40 -- Coppin State (11/15/15)
- 39 -- Savannah State (12/22/18) 4.
- 5. 38 -- Abilene Christian (11/17/13)

Field Goals Attempted

- 1. 87 -- Savannah State (11/13/16)
- 2. 79 -- Oregon (3/18/12)
- 3. 77 -- Nebraska (1/5/17)
- 76 -- Central Arkansas (12/19/11) 4. 76 -- South Dakota (12/4/12)

Field Goal Percentage (20 Made)

- 1. .680 -- Illinois (1/20/19)
- .643 -- Maryland (2/8/15) 2.
- 3. .630 Indiana (1/29/12)
- .627 -- Michigan (2/5/15) 4.
- 5. .623 -- Abilene Christian (11/17/13)
- .617 -- Arkansas-Pine Bluff (12/22/13) 6.

3-Point Field Goals Made

- 19 -- Savannah State (12/22/18)*
 18 -- Savannah State (11/13/16)
- 3. 16 -- Maryland (2/25/17) 16 -- TCU (3/19/17)

- **5. 15** -- **Illinois (1/20/19)** 6. 14 -- Omaha (12/3/16) 5. 13 -- Southern (12/10/17)
- 13 -- Northern Illinois (11/17/11)

3-Point Field Goals Attempted

- 1. 43 -- Savannah State (11/13/16) * 2. 42 -- Savannah State (12/22/18)
- 3. 36 -- Iowa State (12/7/17)
- 4. 35 -- Notre Dame (11/29/16)
- 5. 34 -- Omaha (12/3/16)

3-Point FG Percentage (10 Made)

- 1. .714 (15-21) Illinois (1/20/19)
- .619 (13-21) Northern Illinois (11/17/11) 2.
- .615 (16-26) Maryland (2/25/17) 3.
- 4. .611 (11-18) Rutgers (1/31/17)
- .588 (10-17) Arkansas-Pine Bluff (12/22/13) 5. .588 (10-17) Michigan (2/1/14)

Free Throws Made

- 1. 39 -- Indiana (2/21/17)
- 2. 38 -- Omaha (11/10/13)
- **34 -- Green Bay (11/11/18)** 34 -- Illinois (2/28/18) 3.
- 5. 33 -- Illinois (1/11/18)
- 6. 32 -- Md. Eastern Shore (11/14/13)

Free Throws Attempted

- 1. 49 -- Omaha (11/10/13) 2. 47 -- Indiana (2/21/17)
- 3. 45 -- Green Bay (11/11/18)
- 43 -- UM Eastern Shore (11/14/13) 4.
- 43 -- Michigan State (1/28/14)
 6. 41 -- Illinois (2/28/18)
 7. 40 -- Illinois (1/11/18)
 (2/28/18)
- 40 -- Penn State (2/15/14)

Free Throw Percentage (10 Made)

- 1.000 (15-15) Virginia (3/27/13) 1.000 (13-13) Purdue (12/28/16)
- 2
- 3. .929 (26-28) North Florida (12/22/14)
- .926 (25-27) Penn State (2/28/15) .923 (12-13) Iowa State (12/12/14) 4.
- 5.
- .917 (11-12) Michigan St (3/15/13)

Most Rebounds

- 57 -- Md. Eastern Shore (11/14/13)
- 56 -- UNC Wilmington (11/8/13)
- 56 Brown (12/3/11)
- 56 -- SC State (12/19/12) 54 -- Fairleigh Dickinson (12/9/13)
- 5. 54 -- Coppin State (12/22/12)

Most Assists

- 34 -- Northern Illinois (12/29/17) 1.
- 33 -- Savannah State (11/13/16) 32 -- Central Arkansas (12/19/11) 2.
- 3.

- 32 -- Central Arkansas (12/19/11)
 31 -- Coppin State (11/15/15)
 30 -- Savannah State (12/22/18)
 629 -- Illinois (1/20/19)
 26 -- Northern Illinois (11/17/11) 26 -- TCU (3/19/17)
 25 -- Southern Utah (12/19/17)

Most Steals

- 1. 19 SIU Edwardsville (11/26/10)
- 2. 16 -- UMBC (12/6/14)
- 15 -- Rutgers (1/31/17)
 14 -- Maryland (1/19/17) 14 -- Marquette (11/19/15)
- 14 -- Penn (11/22/13)
- 14 Idaho St (12/4/10)
- 14 Chicago St (11/11/11) 13 -- Rutgers (2/19/15) 13 IPFW (11/26/11) 9.

1. 14 -- Drake (12/19/15) *

13 -- Illinois (3/5/13) 12 -- UNC Wilmington (11/8/13)

Most Blocked Shots

Fewest Turnovers

6.

13 -- UT-Pan American (11/9/12)

12 -- Northern Illinois (11/26/14) 11 -- Michigan State (12/29/15)

10 -- Penn State (2/15/14) 10 -- UT-Pan American (11/9/12)

Fewest Turnovers 1. 3 -- Temple (3/18/16) 3 -- Drake (12/19/15) 3. 4 -- Michigan (1/17/16) 4 -- Northwestern (2/15/15) 5. 5 -- Stetson (12/5/16) 5 -- Davidson (3/20/15) 5 -- Abilene Christian (11/17/13) 5 -- Drake (12/7/13) 5 -- UTEP (11/29/13) 5 -- Purdue (3/2/14)

INDIVIDUAL

1. 42 -- Peter Jok vs. Memphis (11/26/16)

35 -- Peter Jok vs. Indiana (2/21/17)

34 -- Peter Jok vs. Nebraska (1/5/17)

33 -- Peter Jok vs. Omaha (12/3/16)

33 -- Matt Gatens vs. Wisconsin (2/23/12) 32 -- Isaiah Moss at Minnesota (2/21/18)

32 -- Jarrod Uthoff vs. Iowa State (12/10/15) 31 -- Devyn Marble vs. Oregon (3/18/12)

twitter.com/iowahoops 👧 facebook.com/hawkeyehoops 👧 hawkeyebasketball.com 👧 hawkeyesports.com

5 -- Purdue (3/2/14) 5 – Boise St (12/22/11)

* -- denotes school record

Most Points:

2.

3.

6.

8.

Game 1 - Iowa 77, UMKC 63

Official Basketball Box Score -- Game Totals -- Final Statistics UMKC vs Iowa 11/08/18 7:00 p.m. at Carver-Hawkeye Arena - Iowa City, IA

UMKC 63 • 0-2 Total 3-Ptr Rebounds

			TOLAT	J-FU		ile.	boun	us							
##	Player		FG-FGA	FG-FGA	FT-FTA	Off	Def	Tot	PF	TP	A	то	Blk	Stl	Min
04	Danny Dixon	f	1-2	0-0	3-4	1	1	2	5	5	0	0	0	1	12
05	Jordan Giles	f	2-6	1-3	0-0	0	3	3	3	5	1	1	0	1	26
30	Aleer Leek	f	2-4	1-1	0-1	3	3	6	1	5	0	1	0	1	19
00	Xavier Bishop	g	6-17	2-7	0-0	1	3	4	5	14	4	1	0	1	30
03	Brandon McKissic	g	5-13	2-4	2-2	1	4	5	4	14	2	1	0	0	30
02	Rob Whitfield		3-13	2-8	0-0	0	2	2	3	8	1	2	0	3	31
12	Kaleb Roy		0-0	0-0	0-0	0	1	1	0	0	0	0	0	0	4
13	Jamel Allen		2-4	1-3	1-3	0	2	2	2	6	1	1	0	0	18
22	Brandon Suggs		0-0	0-0	0-0	1	1	2	2	0	0	2	0	3	18
25	Steve Dulley		1-3	0-1	2-2	1	0	1	1	4	0	0	0	1	4
33	Marvin Nesbitt Jr.		1-2	0-0	0-0	1	1	2	1	2	1	0	0	0	8
	Team					3	3	6				3			
	Totals		23-64	9-27	8-12	12	24	36	27	63	10	12	0	11	200
3FC FT	FG % 1st Half: 10-32 31.3% 2nd half: 13-32 40.6% Game: 23-64 35.9% Deadball 3FG % 1st Half: 3-14 21.4% 2nd half: 6-13 46.2% Game: 9-27 33.3% Rebounds FT % 1st Half: 3-5 60.0% 2nd half: 5-7 71.4% Game: 8-12 66.7% 2 Iowa 77< 1-0 10 2 10 2 10 2														
			Total	3-Ptr		Re	boun	ds							

			Iotai	3-Ptr		кер	oun	as							
##	Player		FG-FGA	FG-FGA	FT-FTA	Off I	Def	Tot	PF	TP	Α	то	Blk	Stl	Min
55	Luka Garza	f	2-5	0-2	4-4	1	2	3	2	8	0	1	0	0	17
25	Tyler Cook	с	4-7	0-1	4-7	3	5	8	3	12	5	2	3	0	30
03	Jordan Bohannon	g	2-6	1-5	7-8	0	4	4	3	12	3	4	0	0	25
04	Isaiah Moss	g	1-4	1-2	0-0	0	2	2	1	3	0	1	0	1	15
10	Joe Wieskamp	g	5-10	4-6	1-2	1	3	4	2	15	1	1	0	0	28
01	Maishe Dailey		3-6	1-4	4-4	0	0	0	0	11	2	2	0	0	21
15	Ryan Kriener		2-5	0-3	2-4	1	7	8	0	6	0	2	1	0	16
20	Riley Till		0-0	0-0	0-0	0	0	0	0	0	0	0	1	0	1
30	Connor McCaffery		1-2	0-1	5-5	0	0	0	1	7	3	0	0	0	19
35	Cordell Pemsl		0-0	0-0	0-0	1	1	2	2	0	1	2	0	0	13
51	Nicholas Baer		1-2	0-1	1-4	0	6	6	1	3	0	1	1	2	15
	Team					0	1	1							
	Totals		21-47	7-25	28-38	7	31	38	15	77	15	16	6	3	200
3F0	FG % 1st Half: 8-25 32.0% 2nd half: 13-22 59.1% Game: 21-47 44.7% Deadball 3FG % 1st Half: 5-17 29.4% 2nd half: 2-8 25.0% Game: 7-25 28.0% Rebounds FT % 1st Half: 13-16 13.0% 2nd half: 15-22 62.8% Game: 2-8.38 73.7% 5														
	Officials: Terry Oglesby, Rob Riley, John Floyd Technical fouls: UMKC-None. Iowa-None.														

Attendance: 9317 2K Empire Classic - Iowa City Regional Round - Game 1

1st 2nd Total Score by periods

26 37 63 34 43 77 UMKC Iowa

Game 3 - Iowa 77, #13 Oregon 69

Official Basketball Box Score -- Game Totals -- Final Statistics

11/15/18 9:35 p.m. at Madison Square Garden - New York, NY

Iowa 77 • 3-0

10/	Na // • 3-0														
			Total	3-Ptr		Reb	ooun	ds							
##	Player		FG-FGA	FG-FGA	FT-FTA	Off	Def	Tot	PF	TP	Α	то	Blk	Stl	Min
03	Bohannon, Jordan	f	3-8	1-5	9-10	0	4	4	2	16	8	4	0	2	34
04	Moss, Isaiah	f	2-5	2-5	2-2	0	3	3	2	8	2	1	0	0	17
10	Joe Wieskamp	f	1-6	1-4	1-2	0	3	3	2	4	0	3	1	0	27
55	Luka Garza	f	3-5	2-2	4-4	2	5	7	3	12	0	1	0	0	25
25	Tyler Cook	g	3-8	0-0	3-4	2	8	10	3	9	0	4	0	1	29
01	Dailey, Maishe		1-2	1-2	0-1	0	3	3	2	3	1	0	0	1	14
15	Ryan Kriener		4-8	1-3	2-2	0	3	3	0	11	0	0	1	1	17
20	Riley Till		0-0	0-0	0-0	3	0	3	0	0	1	0	1	0	6
30	Connor McCaffery		1-3	1-1	4-4	0	1	1	4	7	1	1	0	0	15
51	Nicholas Baer		1-7	1-7	4-4	2	2	4	2	7	0	0	0	1	16
	Team					3	1	4							
	Totals		19-52	10-29	29-33	12	33	45	20	77	13	14	3	6	200
3FG	FG % 1st Half: 15-31 48.4% 2nd half: 4-21 19.0% Game: 19-52 36.5% Deadball 3FG % 1st Half: 8-17 47.1% 2nd half: 2-1 16.7% Game: 10-29 34.5% Rebounds FT % 1st Half: 1-33.3% 2nd half: 28-30 33.3% Game: 28-33 87.9% 2														

Oregon 69 • 2-1

			Total	3-Ptr		Rep	oun	us .							
##	Player		FG-FGA	FG-FGA	FT-FTA	Off	Def	Tot	PF	TP	Α	то	Blk	Stl	Min
13	WHITE, PAUL	f	3-13	0-4	1-2	1	6	7	1	7	2	0	1	1	35
14	WOOTEN, KENNY	f	1-4	0-0	0-0	2	4	6	4	2	0	1	0	0	14
01	BOL,BOL	с	5-11	0-1	4-6	3	4	7	1	14	1	0	4	0	25
03	PRITCHARD, PAYTON	g	1-9	0-4	3-6	1	5	6	5	5	5	2	0	0	35
04	AMIN, EHAB	g	7-16	5-8	6-7	1	0	1	2	25	1	3	1	3	29
00	RICHARDSON, WILL		0-1	0-0	0-0	0	1	1	2	0	1	2	0	2	18
10	BAILEY JR, VICTOR		4-8	1-2	3-3	1	1	2	4	12	1	0	0	1	20
24	KIGAB,ABU		2-2	0-0	0-0	2	0	2	3	4	4	0	0	1	18
33	OKORO, FRANCIS		0-0	0-0	0-0	1	0	1	2	0	0	0	0	0	6
	Team					0	2	2							
	Totals		23-64	6-19	17-24	12	23	35	24	69	15	8	6	8	200
3FC	FG % 1st Half: 8-33 24.2% 2nd half: 15-31 48.4% Game: 23-64 35.9% Deadball 3FG % 1st Half: 1st Half: 2-11 18.2% 2nd half: 4-8 50.0% Game: 6-19 31.6% Rebounds FT % 1st Half: 10-13 7-11 63.6% Game: 7-24 70.8% 3														

Debounde

Total 2 Dtr

Officials: Larry Scirotto, Bill Ek, Lewis Garrison Technical fouls: Iowa-None. Oregon-None. Attendance: 14417 2K Empire Classic

2K	Empire	Classi

Score by periods	1st	2nd	Total
Iowa	39	38	77
Oregon	28	41	69

Game 2 - Iowa 93, Green Bay 82

Official Basketball Box Score -- Game Totals -- Final Statistics Green Bay vs Iowa 11/11/18 2:00 pm at Carver-Hawkeye Arena - Iowa City, IA

Green Bay 82 • 1-2

			Total	3-Ptr		Reb	oun	ds							
##	Player		FG-FGA	FG-FGA	FT-FTA	Off	Def	Tot	PF	TP	Α	то	Blk	Stl	Min
10	ShanQuan Hemphill	f	4-5	0-0	0-1	3	1	4	3	8	0	0	0	1	20
01	Sandy Cohen III	g	7-12	2-6	1-2	0	6	6	3	17	8	3	1	3	37
21	Kameron Hankerson	g	2-6	1-4	2-2	1	1	2	2	7	1	3	0	1	20
24	Jevon Smith	g	0-0	0-0	1-2	0	2		3	1	2	2	0	0	12
33	Cody Schwartz	g	1-6	1-4	0-0	1	2	3	4		1	3	0	1	22
00	TJ Parham		0-3	0-2	0-0	1	0	1	0	0	0	0	0	1	6
02	Pj Pipes		2-8	0-4	2-2	0	0	0	4	6	0	2	0	1	14
11	JayQuan McCloud		3-10	2-5	0-0	1	1	2	2	8	3	2	1	0	25
12	Josh McNair		2-3	0-0	1-1	0	3	3	1	5	1	1	0	0	11
13	Trevian Bell		4-4	1-1	1-3	1	0	1	4	10	0	1	0	0	9
15	Manny Patterson	_	7-12	0-0	3-3	3	2	5	3	17	1	1	0	0	21
30	Hunter Crist		0-0	0-0	0-0	0	0	0	1	0	0	2	0	1	3
	Team	_				0	3	3							
	Totals		32-69	7-26	11-16	11	21	32	30	82	17	20	2	9	200
3FC	6 % 1st Half: 5-16 31.3% 2	nd		-29 48.3 10 20.0 -7 85.7	% Gan	ne: 3 ne: 3 ne: 1	7-26	26	.4% .9% .8%						Deadball tebounds 1
Io	wa 93 • 2-0														
			Total	3-Ptr			oun								
##	Player	_		FG-FGA						TP	A	-	Blk		
55		f	8-12	0-1	1-3	1	4	5	2	17	2	1	3	2	26
25		с	4-6	0-0	9-11	1	5	6	2	17	1	6	0	3	25
03		g	4-8	3-6	2-3	0	4	4	1	13	3	0	0	1	36
04	Isaiah Moss	q	0-5	0-3	3-4	0	1	1	1	3	2	2	0	1	16

03	Jordan Bohannon	g	4-8	3-6	2-3	0	4	4	1	13	3	0	0	1	36
04	Isaiah Moss	g	0-5	0-3	3-4	0	1	1	1	3	2	2	0	1	16
10	Joe Wieskamp	g	3-6	0-2	4-4	3	4	7	2	10	2	4	0	0	31
01	Maishe Dailey		0-2	0-1	2-2	0	2	2	1	2	3	2	0	0	14
15	Ryan Kriener		3-5	1-2	1-2	0	1	1	1	8	0	0	0	0	8
30	Connor McCaffery		2-4	0-1	7-8	0	1	1	3	11	3	1	0	2	25
51	Nicholas Baer		3-5	1-2	5-8	1	5	6	2	12	0	1	1	1	19
	Team					2	3	5							
	Totals		27-53	5-18	34-45	8	30	38	15	93	16	17	4	10	200
3F0	5 % 1st Half: 14-28 50.0% 5 % 1st Half: 1-8 12.5% 5 % 1st Half: 18-24 75.0%	2nd		10 40.0	9% Gan	ne: 2 ne: 5 ne: 3	5-18	27	.8%						Deadball tebounds 8

3FG % 1st Half: 1-8 12.5% 2nd half: 4-10 40.0% Game: 5-18 27.8% FT % 1st Half: 18-24 75.0% 2nd half: 16-21 76.2% Game: 34-45 75.6%

Officials: Paul Szelc, Rob Kueneman, Kelly Pfeifer Technical fouls: Green Bay-None. Iowa-None. Attendance: 10597 2K Empire Classic - Iowa City Regional Round - Game 2

		 ,				
Score by	noriodo	 	1 at	2.4	Tetal	

Score by perious	151	Zilu	TULAI
Green Bay	46	36	82
Iowa	47	46	93

Game 4 - Iowa 91, Connecticut 72

Official Basketball Box Score -- Game Totals -- Final Statistics

Connecticut vs Iowa 11/16/18 7 p.m. at Madison Square Garden - New York, NY

Connecticut 72 • 3-1

Total 3-Ptr Rebounds															
##	Player		FG-FGA	FG-FGA	FT-FTA	Off	Def	Tot	PF	TP	Α	то	Blk	Stl	Min
12	POLLEY, TYLER	f	2-7	0-1	0-0	2	1	3	4	4	0	1	0	1	20
25	CARLTON, JOSH	f	0-2	0-0	2-2	1	1	2	1	2	0	1	0	0	10
01	VITAL, CHRISTIAN	g	3-7	1-3	3-5	0	0	0	5	10	1	2	0	1	23
03	GILBERT,ALTERIQUE	g	5-14	1-9	1-2	0	5	5	2	12	4	4	0	2	33
04	ADAMS, JALEN	g	8-18	2-6	2-2	1	1	2	2	20	2	3	0	1	37
00	COBB,ERIC		7-8	0-0	2-3	6	1	7	4	16	0	1	0	2	23
02	SMITH, TARIN		2-9	0-6	0-1	0	2	2	1	4	1	2	0	4	29
05	WHALEY, ISAIAH		0-0	0-0	0-0	0	0	0	2	0	0	0	0	0	3
10	ADAMS, BRENDAN		1-2	0-1	0-0	1	1	2	0	2	2	0	0	0	10
14	YAKWE,KASSOUM		1-2	0-0	0-0	1	1	2	3	2	0	0	0	0	10
22	WILLIAMS, KWINTIN		0-0	0-0	0-0	0	0	0	0	0	0	0	0	0	1
45	AIYEGBUSI,TEMI		0-0	0-0	0-0	0	0	0	0	0	0	0	0	0	1
	Team					4	2	6				1			
	Totals		29-69	4-26	10-15	16	15	31	24	72	10	15	0	11	200
3FC	6 % 1st Half: 11-30 36.7% 6 % 1st Half: 0-8 0.0% 7 % 1st Half: 5-8 62.5%	2nc		-39 46.2 -18 22.2 -7 71.4	% Gan	ne: 2 ne: 1 ne: 1	4-26	15	.0% .4% .7%						Deadball ebounds 1

Iowa 91 • 4-0

			Total	3-Ptr		Reb	ooun	ds							
##	Player		FG-FGA	FG-FGA	FT-FTA	Off	Def	Tot	PF	TP	Α	то	Blk	Stl	Min
03	BOHANNON, JORDAN	f	1-4	0-2	5-6	0	1	1	3	7	2	1	0	0	23
04	MOSS, ISAIAH	f	2-6	2-3	2-2	0	1	1	3	8	0	2	0	1	17
10	Joe Wieskamp	f	0-2	0-1	1-2	1	4	5	2	1	1	3	0	2	19
55	Luka Garza	f	7-14	2-5	6-6	3	3	6	1	22	0	2	1	0	31
25	Tyler Cook	g	10-14	0-0	6-10	3	5	8	1	26	2	2	0	1	38
01	DAILEY, MAISHE		0-1	0-1	0-0	0	0	0	0	0	2	1	0	0	13
15	Ryan Kriener		3-4	0-0	0-0	2	0	2	2	6	1	1	0	0	10
30	Connor McCaffery		5-8	0-1	9-11	1	2	3	3	19	5	1	0	0	29
51	Nicholas Baer		1-4	0-0	0-0	3	5	8	0	2	1	4	1	1	20
	Team					3	6	9				1			
	Totals		29-57	4-13	29-37	16	27	43	15	91	14	18	2	5	200
FG % 1st Half: 14-31 45.2% 2nd half: 15-26 57.7% Game: 29-57 50.9% Deadball 3FG % 1st Half: 4-10 40.0% 2nd half: 0.3 0.0% Game: 4-13 30.8% Rebounds FT % 1st Half: 11-17 64.7% 2nd half: 18-20 90.0% Game: 29-37 78.4% 6															
Offic	ials: Terry Oglesby, Bo Boros	ki, E	Brandon Ci	ruz											

Technical fouls: Connecticut-TEAM. Iowa-TEAM.

Attendance: 10909 2K EMPIRE CLASSIC-CHAMPIONSHIP CLASSIC All Tournament Team- Jalen Carey Syracuse, Bol Bol Oregon, Eric Cobb UConn

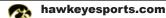
Luka Garza -MVP-Iowa	

Score by periods 1st 2nd Total
 Connecticut
 27
 45
 72

 Iowa
 43
 48
 91

Points UCONN IOWA	In Paint 46 44	Off T/O 20 13	2nd Chance 13 20	Fast Break 10 6	Bench 24 27
			- 1 time. ged - 3 ti	mes.	

Last FG - UCONN 2nd-00:31, IOWA 2nd-00:04. Largest lead - UCONN by 2 1st-19:01, IOWA by 25 2nd-07:04. UCONN led for 01:57. IOWA led for 36:25. Game was tied for 01:38.



Official Basketball Box Score -- Game Totals -- Final Statistics Alabama St. vs Iowa

11/21/18 7:37 p.m. at Carver-Hawkeye Arena - Iowa City, IA

Alabama	St.	78	٠	2-3	
---------	-----	----	---	-----	--

				Total	3-Ptr		Rel	ooun	ds							
##	Player			FG-FGA	FG-FGA	FT-FTA	Off	Def	Tot	PF	TP	Α	то	Blk	Stl	Min
15	Fausto Pichardo		f	5-9	0-0	2-5	10	3	13	5	12	0	3	0	1	17
24	Branden Johnson		с	3-5	0-0	0-2	1	5	6	2	6	0	2	0	0	23
10	Jacoby Ross		g	5-10	4-7	0-0	0	1	1	1	14	5	4	0	1	25
11	Austin Rogers		g	1-5	0-2	0-1	0	0	0	0	2	5	0	0	0	18
12	Reginald Gee		g	6-12	4-7	0-0	1	2	3	2	16	2	1	0	0	30
01	Therrell Gosier			0-0	0-0	0-0	0	0	0	1	0	0	0	0	0	5
02	Kevin Holston			1-1	0-0	0-0	0	0	0	0	2	0	2	0	0	2
03	Gene Davis			1-2	0-1	0-0	0	2	2	4	2	4	2	0	0	16
04	Leon Daniels			1-6	1-4	0-0	1	1	2	0	3	1	2	0	0	13
05	Tobi Ewuosho			2-8	0-3	0-0	2	3	5	0	4	1	1	1	1	22
13	AJ Farrar			2-4	1-3	0-0	1	2	3	0	5	0	0	0	0	7
14	Ed Jones			6-11	0-2	0-0	0	2	2	4	12	1	1	0	0	22
	Team						1	2	3							
	Totals			33-73	10-29	2-8	17	23	40	19	78	19	18	1	3	200
3FC	5 % 1st Half: 16-34 5 % 1st Half: 4-13 7 % 1st Half: 1-3	30.8% 2	nd		-39 43.6 -16 37.5 -5 20.0	5% Gan		3-73 0-29 2-8	34	.2% .5% .0%						Deadball Lebounds 3

Iowa 105 • 5-0

	Total 3-Ptr Rebounds														
##	Player		FG-FGA	FG-FGA	FT-FTA	Off	Def	Tot	PF	TP	Α	то	Blk	Stl	Min
55	Luka Garza	f	8-8	1-1	5-6	2	2	4	2	22	1	1	2	2	21
25	Tyler Cook	с	6-11	0-2	4-4	0	2	2	0	16	3	3	0	0	22
03	Jordan Bohannon	g	0-2	0-1	0-0	0	2	2	0	0	3	1	0	0	20
04	Isaiah Moss	g	6-9	3-4	0-0	0	2	2	0	15	0	0	0	2	20
10	Joe Wieskamp	g	6-7	2-3	6-7	1	4	5	2	20	3	0	0	1	20
00	Michael Baer		1-2	0-0	1-2	0	1	1	1	3	0	0	0	0	3
01	Maishe Dailey		2-5	1-4	3-3	0	3	3	0	8	1	0	0	0	20
13	Austin Ash		1-3	1-3	0-0	0	1	1	1	3	0	0	0	0	7
15	Ryan Kriener		3-4	1-1	1-1	1	2	3	2	8	1	0	2	1	16
20	Riley Till		0-3	0-2	1-2	0	2	2	3	1	0	1	0	0	16
24	Nicolas Hobbs		0-0	0-0	0-0	0	0	0	0	0	0	0	0	0	2
30	Connor McCaffery		3-4	0-0	3-4	0	1	1	2	9	7	2	0	1	22
51	Nicholas Baer		0-3	0-2	0-0	0	3	3	0	0	1	0	1	1	11
	Team					0	1	1							
	Totals		36-61	9-23	24-29	4	26	30	13	105	20	8	5	8	200
3FC	6 % 1st Half: 23-35 65.7 6 % 1st Half: 8-15 53.7 7 % 1st Half: 14-15 93.7	3% 2nd	half: 1	-26 50.0 -8 12.5 -14 71.4	% Gan	ne: 3 ne: 9 ne: 2	9-23	39	.0% .1% 8%						Deadball Bebounds 3
Tech Atte	cials: Edwin Young,Brando nnical fouls: Alabama St ndance: 12939		wa-None.												
Sco	ore by periods	1st		otal					In	Of		2nd		st	
Ala	bama St.	37		78			Point ASU		Paint 42	T/		Chanc 14		eak Ə	Bench 28
Iow	а	68	37 1	05			IOW		52	29		6	2		32
Larg	Last FG - ASU 2nd-00:21, IOWA 2nd-01:49. Score tied - 0 times. Largest lead - ASU None, IOWA by 38 2nd-04:17. Lead changed - 0 times. ASU lead for 0.000, IOWA leid for 20:45. Groups user tied for 00:14.														

Last FG - ASU 2nd-00:21, IOWA 2nd-01:49. Largest lead - ASU None, IOWA by 38 2nd-04:17. ASU led for 00:00. IOWA led for 39:46. Game was tied for 00:14.

Game: 27-56 48.2% Game: 8-24 33.3% Game: 10-14 71.4%

Deadball Rebounds

Game 7 - #22 Wisconsin 72, Iowa 66

Official Basketball Box Score -- Game Totals -- Final Statistics Wisconsin vs Iowa 11/30/18 7:11 p.m. at Carver-Hawkeye Arena - Iowa City, IA

Wi	sconsin 72 • 7-1, 1-0														
			Total	3-Ptr		Ret	ooun	ıds							
##	Player		FG-FGA	FG-FGA	FT-FTA	Off	Def	Tot	PF	TP	Α	то	Blk	Stl	Min
22	Ethan Happ	f	6-10	0-0	1-4	0	7	7	5	13	5	2	1	2	32
35	Nate Reuvers	f	1-3	0-2	0-0	0	2	2	4	2	0	1	0	0	12
00	D'Mitrik Trice	g	6-14	4-8	4-4	0	7	7	3	20	1	3	0	1	36
21	Khalil Iverson	g	2-3	0-0	3-4	1	2	3	3	7	2	1	0	1	23
34	Brad Davison	g	3-8	1-4	2-2	1	3	4	3	9	1	1	0	0	27
01	Brevin Pritzl		5-9	2-6	0-0	1	3	4	1	12	0	0	0	1	29
02	Aleem Ford		2-4	0-1	0-0	1	0	1	4	4	1	0	0	0	11
12	Trevor Anderson		1-1	0-0	0-0	0	0	0	0	2	0	0	0	0	3
13	Tai Strickland		0-0	0-0	0-0	0	0	0	1	0	0	1	0	0	1
15	Charles Thomas IV		0-0	0-0	0-0	0	1	1	0	0	0	0	0	0	3
23	Kobe King		1-4	1-3	0-0	0	2	2	0	3	3	0	0	0	23
	Team					1	0	1							
	Totals		27-56	8-24	10-14	5	27	32	24	72	13	9	1	5	200

 FG % 1st Half:
 11-25
 44.0%
 2nd half:
 16-31
 51.6%

 3FG % 1st Half:
 3-11
 27.3%
 2nd half:
 5-13
 38.5%

 FT % 1st Half:
 2-5
 40.0%
 2nd half:
 8-9
 88.9%
 Iowa 66 • 6-1, 0-1

Total 3-Ptr Rebounds															
			Total	3-Ptr		Reb	oun	ids .							
##	Player		FG-FGA	FG-FGA	FT-FTA	Off I	Def	Tot	PF	TP	Α	то	Blk	Stl	Min
55	Luka Garza	f	4-8	0-3	3-4	1	2	3	4	11	2	1	0	0	24
25	Tyler Cook	с	8-15	0-0	3-4	6	9	15	3	19	4	4	0	0	37
03	Jordan Bohannon	g	3-12	3-8	2-2	0	3	3	1	11	0	0	0	0	33
04	Isaiah Moss	g	1-5	0-3	0-0	0	1	1	2	2	1	1	0	0	12
10	Joe Wieskamp	g	3-11	1-4	1-1	1	7	8	3	8	0	0	1	1	33
01	Maishe Dailey		0-0	0-0	0-0	0	1	1	0	0	0	0	0	0	9
15	Ryan Kriener		0-1	0-1	1-2	0	0	0	1	1	0	2	0	0	7
30	Connor McCaffery		2-3	0-1	2-2	0	1	1	1	6	1	1	0	0	22
51	Nicholas Baer		2-4	2-4	2-4	3	3	6	1	8	1	2	3	1	23
	Team					0	0	0							1
	Totals		23-59	6-24	14-19	11	27	38	16	66	9	11	4	2	200
3FG	5 % 1st Half: 11-30 36.7% 5 % 1st Half: 2-12 16.7% 7 % 1st Half: 3-4 75.0%	2nd	d half: 12 d half: 4 d half: 11	12 33.3	3% Gan	ne: 2 ne: 6 ne: 1	5-24	25	.0% .0% .7%						Deadball ebounds 3

Officials: Steve McJunkins, Bill Ek, Bo Boroski Technical fouls: Wisconsin-None. Iowa-None. Attendance: 15056

Score by periods	1st	2nd	Total		In	Off	2nd	Fast	
Wisconsin	27	45	72	Points	Paint	T/0	Chance	Break	
Iowa	27	39	66	WISC IOWA	38 26	13	4	8 18	1

Last FG - WISC 2nd-00:20, IOWA 2nd-00:16. Largest lead - WISC by 6 1st-06:32, IOWA by 8 2nd-12:56. WISC led for 19:31. IOWA led for 16:02. Game was tied for 04:27.

Game 6 - Iowa 69, Pittsburgh 68

Official Basketball Box Score -- Game Totals -- Final Statistics Pittsburgh vs Iowa 11/27/18 8:05 p.m. at Carver-Hawkeye Arena - Iowa City, IA

Pittsburgh 68 • 6-1

			Total	3-Ptr		Reb	oun	ds							
##	Player		FG-FGA	FG-FGA	FT-FTA	Off	Def	Tot	PF	TP	Α	то	Blk	Stl	Min
15	Kene Chukwuka	f	4-5	1-2	0-0	2	1	3	4	9	0	0	1	0	23
01	Xavier Johnson	g	6-14	2-5	4-5	0	4	4	5	18	6	6	0	1	40
02	Trey McGowens	g	3-6	2-3	2-2	0	5	5	2	10	1	3	0	1	31
03	Malik Ellison	g	2-4	0-1	0-0	1	2	3	3	4	1	2	0	0	19
05	Au'diese Toney	g	2-3	0-0	0-0	0	3	3	3	4	0	2	0	0	11
04	Jared Wilson-Frame		3-6	1-2	0-0	0	5	5	3	7	0	3	0	1	19
11	Sidy N'Dir		3-11	2-5	1-4	2	3	5	1	9	3	0	0	1	32
13	Khameron Davis		1-2	0-1	0-0	0	1	1	1	2	0	0	0	1	8
21	Terrell Brown		2-4	0-0	1-2	1	5	6	1	5	2	1	1	0	17
	Team					1	1	2							
	Totals		26-55	8-19	8-13	7	30	37	23	68	13	17	2	5	200
3FC	6 % 1st Half: 19-31 61.3% 6 % 1st Half: 5-11 45.5% 7 % 1st Half: 3-3 100.0	2nd	half: 3	-24 29.2 -8 37.5 -10 50.0	% Gan	ne: 8	6-55 3-19 3-13	42	.3% .1% .5%						Deadball ebounds 1

Iowa 69 • 6-0

		Total 3-Ptr Rebounds													
##	Player		FG-FGA	FG-FGA	FT-FTA	Off	Def	Tot	PF	TP	Α	то	Blk	Stl	Min
55	Luka Garza	f	2-4	1-1	0-0	0	2	2	2	5	2	1	0	0	17
25	Tyler Cook	с	1-5	0-1	7-12	5	3	8	1	9	3	0	1	0	31
03	Jordan Bohannon	g	4-12	3-9	1-2	0	2	2	3	12	2	3	0	6	37
04	Isaiah Moss	g	0-3	0-2	4-4	1	0	1	4	4	1	4	1	1	16
10	Joe Wieskamp	g	7-13	4-8	0-0	2	9	11	1	18	0	1	2	1	34
01	Maishe Dailey		1-5	1-4	1-1	0	1	1	0	4	0	1	0	0	18
15	Ryan Kriener		0-0	0-0	0-0	0	1	1	2	0	0	1	0	2	9
30	Connor McCaffery		0-3	0-1	1-2	0	2	2	3	1	4	0	0	0	20
51	Nicholas Baer		4-7	3-5	5-7	2	3	5	2	16	0	2	0	1	18
	Team					0	3	3				1			
	Totals		19-52	12-31	19-28	10	26	36	18	69	12	14	4	11	200
IOTAIS I9-52 12 FG % 1st Half: 11-26 42.3% 2nd half: 8-26 3FG % 1st Half: 8-15 53.3% 2nd half: 4-16 FT % 1st Half: 10-13 76.9% 2nd half: 9-15					9% Gan	ne: 1 ne: 1 ne: 1	2-31	38	.7%						Deadball ebounds 2
Tecl Atte	Officials: Courtney Green,Rob Kueneman,Larry Scirotto Technical fouls: Pittsburgh-None. Iowa-None. Attendance: 10158 ACC/BIG Ten Challenge														

 Score by periods
 1st
 2nd
 Total

 Pittsburgh
 46
 22
 68

 Iowa
 40
 29
 69
 Score by periods

Iowa

Points PITT IOWA	In Paint 34 14	Off T/O 21 9	2nd Chance 6 9	Fast Break 13 11	Bench 23 21
			- 9 times ged - 14 1		

Last FG - PITT 2nd-01:09, IOWA 2nd-04:47. Largest lead - PITT by 7 1st-00:56, IOWA by 4 1st-16:41. PITT led for 20:26. IOWA led for 14:23. Game was tied for 04:52.

Game 8 - #9 Michigan State 90, Iowa 68

. . .

Official Basketball Box Score -- Game Totals -- Final Statistics 10WA vs Michigan State 12/03/18 6:30 PM ET at East Lansing, Mich. // Breslin Center

IOWA 68 • 6-2, 0-2 Big Ten **T**

Iotal 3-Ptr Rebounds															
##	Player		FG-FGA	FG-FGA	FT-FTA	Off	Def	Tot	PF	TP	Α	то	Blk	Stl	Min
10	Wieskamp,Joe	f	2-5	0-1	4-7	2	2	4	2	8	1	2	1	2	23
25	Cook,Tyler	f	6-13	0-0	3-5	1	7	8	4	15	3	2	0	2	37
55	Garza,Luka	с	1-10	1-3	4-4	6	3	9	3	7	3	2	1	0	22
03	Bohannon,Jordan	g	4-12	2-7	1-2	0	1	1	1	11	0	1	0	0	25
04	Moss,Isaiah	g	4-8	2-3	3-3	1	0	1	1	13	3	2	0	1	33
01	Dailey,Maishe		2-4	1-3	0-0	0	0	0	1	5	0	0	0	1	14
15	Kriener,Ryan		0-3	0-2	1-2	0	1	1	2	1	0	0	1	1	12
20	Till,Riley		0-0	0-0	3-4	1	0	1	2	3	0	0	0	0	4
30	McCaffery,Connor		0-5	0-2	1-3	3	1	4	3	1	3	1	0	0	19
51	Baer, Nicholas		2-4	0-1	0-0	0	1	1	4	4	0	0	0	0	11
	Team					7	0	7				1			
	Totals		21-64	6-22	20-30	21	16	37	23	68	13	11	3	7	200
3FG	5 % 1st Half: 11-27 40.7% 5 % 1st Half: 2-6 33.3% Γ % 1st Half: 9-16 56.3%	2nc		-37 27.0 -16 25.0 -14 78.6)% Gan	ne: 2 ne: 1 ne: 2	6-22	27	.8% .3% .7%						Deadball ebounds 4,1

Michigan State 90 • 7-2, 2-0 Big Ten

			Total	3-Ptr		Rel	bour	ds							
##	Player		FG-FGA	FG-FGA	FT-FTA	Off	Def	Tot	PF	TP	Α	то	Blk	Stl	Min
00	Kyle Ahrens	f	0-3	0-2	0-0	2	1	3	4	0	1	0	0	3	19
25	Kenny Goins	f	6-11	0-2	7-8	2	12	14	3	19	7	1	0	2	30
44	Nick Ward	f	10-10	0-0	6-11	4	5	9	4	26	0	3		0	23
01	Joshua Langford	g	5-13	2-4	2-2	0	1	1	2	14	5	1	0	1	31
05	Cassius Winston	g	2-9	1-3	3-4	0	0	0	1	8	12	1	0	1	30
03	Foster Loyer		0-0	0-0	0-0	0	0	0	1	0	1	1	0	0	8
10	Jack Hoiberg		0-1	0-0	0-0	0	0	0	0	0	0	0	0	0	2
11	Aaron Henry		2-3	0-0	1-1	0	0	0	3	5	0	0	0	0	20
13	Gabe Brown		0-0	0-0	2-2	0	0	0	0	2	0	0	0	0	8
15	Thomas Kithier		0-1	0-0	0-0	3	0	3	1	0	0	1	0	0	3
23	Xavier Tillman		5-6	0-0	4-4	1	7	8	4	14	1	0	4	0	18
30	Marcus Bingham Jr.		0-1	0-1	0-0	0	0	0	0	0	1	0	0	0	4
40	Braden Burke		1-2	0-0	0-0	1	0	1	1	2	0	0	0	0	2
41	Conner George		0-0	0-0	0-0	0	0	0	1	0	0	0	0	0	2
	Team					3	2	5							
	Totals		31-60	3-12	25-32	16	28	44	25	90	28	8	6	7	200
FG % 1st Half: 16-33 48.5% 2nd half: 15-27 55.6% Game: 31-60 51.7% Deadball 3FG % 1st Half: 2-7 28.6% 2nd half: 1-5 20.0% Game: 3-12 25.0% Rebounds FT % 1st Half: 9-13 69.2% 2nd half: 16-19 84.2% Game: 3-22 78.1% 3 Officials: D.J. Carstensen, Paul Szelc, Rob Kueneman Kob Kueneman </td															
Unic	lais. D.J. Carstellsell, Pdul 52el	с,	KUD KUEII	email											

Technical fouls: IOWA-None. Michigan State-None. Attendance: 14797

Score by periods	1st	2nd	Total
IOWA	33	35	68
Michigan State	43	47	90

Points IOWA MSU	In Paint 20 48	Off T/O 11 14	2nd Chance 16 14	Fast Break 8 13	Bench 14 23
			- 3 times ged - 2 tir		

hawkeyesports.com

Official Basketball Box Score -- Game Totals -- Final Statistics Iowa State vs Iowa 12/06/18 7:00 p.m. at Carver-Hawkeye Arena - Iowa City, IA

Iowa State 84 • 7-2

			Total	3-Ptr		Reb	ooun	ds							
##	Player		FG-FGA	FG-FGA	FT-FTA	Off	Def	Tot	PF	TP	Α	то	Blk	Stl	Min
12	Michael Jacobson	f	4-8	1-2	3-5	2	0	2	4	12	1	1	0	1	24
01	Nick Weiler-Babb	g	2-5	1-3	3-7	1	1	2	2	8	3	1	0	0	40
03	Marial Shayok	g	7-15	1-5	4-6	2	1	3	3	19	2	4	0	3	37
11	Talen Horton-Tucker	g	9-19	0-4	3-4	2	4	6	4	21	2	3	0	2	28
22	Tyrese Haliburton	g	3-6	2-5	2-3	0	1	1	1	10	5	1	0	3	36
02	Cameron Lard		1-3	0-0	1-2	2	1	3	5	3	1	0	1	0	11
04	George Conditt		0-0	0-0	2-2	1	1	2	1	2	0	0	1	1	7
23	Zoran Talley Jr.		2-4	0-1	0-0	0	1	1	0	4	0	0	0	1	11
24	Terrence Lewis		2-4	1-3	0-0	0	0	0	1	5	0	0	0	0	6
	Team					3	1	4				1			
	Totals		30-64	6-23	18-29	13	11	24	21	84	14	11	2	11	200
3F0	5 % 1st Half: 14-33 42.4% 5 % 1st Half: 4-13 30.8% 7 % 1st Half: 6-9 66.7%	2nd	i half: 16 i half: 2- i half: 12	10 20.0	% Gan	ne: 3 ne: 0 ne: 1	6-23	26	.9% .1% .1%						Deadball Lebounds 5

FT % 1st Half: 6-9 66.7% 2nd half: 12-20 60.0% Game: 18-29 62.1%

Iowa	98	٠	7-2	
------	----	---	-----	--

			Total	3-Ptr		Reb	oun	ds							
##	Player		FG-FGA	FG-FGA	FT-FTA	Off	Def	Tot	PF	TP	Α	то	Blk	Stl	Min
55	Luka Garza	f	2-6	0-1	0-0	1	3	4	2	4	0	2	0	0	16
25	Tyler Cook	с	12-16	0-0	2-4	7	4	11	0	26	2	4	0	0	36
03	Jordan Bohannon	g	2-7	1-5	2-2	1	1	2	3	7	5	2	0	0	26
04	Isaiah Moss	g	8-12	4-5	0-0	0	7	7	3	20	2	1	0	2	31
10	Joe Wieskamp	g	2-5	0-2	3-5	1	0	1	2	7	2	2	0	0	22
01	Maishe Dailey		0-0	0-0	0-0	0	2	2	2	0	1	0	0	0	4
15	Ryan Kriener		0-1	0-0	0-0	0	1	1	1	0	0	0	0	0	4
30	Connor McCaffery		2-5	0-0	8-8	1	2	3	3	12	5	2	1	0	21
35	Cordell Pemsl		2-3	0-0	4-4	2	4	6	3	8	1	3	1	0	16
51	Nicholas Baer		5-6	4-5	0-0	4	3	7	2	14	3	2	0	1	24
	Team					0	0	0							
	Totals		35-61	9-18	19-23	17	27	44	21	98	21	18	2	3	200
3FC	5 % 1st Half: 17-30 56.7% 5 % 1st Half: 6-10 60.0% 7 % 1st Half: 5-6 83.3%	2nd	i half: 18 i half: 3 i half: 14	-8 37.5	% Gan	ne: 3 ne: 9 ne: 1	9-18	50	.4% .0% .6%						Deadball ebounds 2

Officials: Mike Eades, Keith Kimble, Terry Wymer Technical fouls: Iowa State-Michael Jacobson. Iowa-Connor McCaffery; Cordell

Pemsl.

Attendance: 13414 Iowa Corn Cy-Hawk Series

Score by period	1st	2nd	Total
Iowa State	38	46	84
Iowa	45	53	98
	:07, IOWA 2nd-00:1 4 1st-18:53, IOWA		2nd-11

Last FG - ISU 2nd-00:07, IOWA 2nd-00:12. Largest lead - ISU by 4 1st-18:53, IOWA by 20 2nd-11:59. ISU led for 05:50. IOWA led for 32:35. Game was tied for 01:35.

Game 11 - Iowa 78, Western Carolina 60

Official Basketball Box Score -- Game Totals -- Final Statistics Western Carolina vs Iowa

12/18/18 8:07 p.m. at Carver-Hawkeye Arena - Iowa City, IA

Western Carolina 60 • 3-10, 0-1

			Total	3-Ptr		Reb	oun	ds							
##	Player		FG-FGA	FG-FGA	FT-FTA	Off	Def	Tot	PF	TP	Α	то	Blk	Stl	Min
04	Carlos Dotson	f	5-11	0-0	0-1	0	8	8	5	10	0	6	0	0	30
12	Marc Gosselin	f	5-7	2-4	5-6	5	1	6	3	17	0	3	0	1	29
33	Onno Steger	f	1-3	1-2	0-0	1	3	4	2	3	3	5	0	1	27
02	Matt Halvorsen	g	5-9	2-6	4-4	0	2	2	3	16	3	3	0	1	34
14	Kameron Gibson	g	5-8	2-2	0-2	0	2	2	3	12	2	1	0	0	29
03	Jason McMillan		0-1	0-1	0-0	0	1	1	2	0	1	2	0	1	14
05	D.J. Myers		0-1	0-0	0-0	0	4	4	2	0	0	1	0	0	13
15	Josh Cottrell		0-1	0-1	2-3	0	0	0	2	2	1	0	0	0	8
21	Marcus Thomas		0-1	0-0	0-0	0	0	0	1	0	1	1	0	0	7
44	Adam Sledd		0-1	0-0	0-2	0	0	0	1	0	0	1	0	0	9
	Team					1	2	3				3			
	Totals		21-43	7-16	11-18	7	23	30	24	60	11	26	0	4	200
3FG	% 1st Half: 4-6	66.7% 2n		-26 38.5 -10 30.0 -11 72.7	0% Gan	ne: 2 ne: 1 ne: 1	7-16	43	.8% .8% .1%						Deadball ebounds 4

Iowa 78 • 9-2, 0-2

10	wa 78 • 9-2, 0-2														
			Total	3-Ptr		Reb	oun	ds							
##	Player		FG-FGA	FG-FGA	FT-FTA	Off	Def	Tot	PF	TP	Α	то	Blk	Stl	Min
55	Luka Garza	f	5-9	1-3	4-5	2	4	6	3	15	0	0	0	2	22
25	Tyler Cook	с	6-12	0-0	6-8	2	3	5	2	18	2	4	1	2	33
03	Jordan Bohannon	g	1-4	1-3	1-2	0	1	1	1	4	1	1	0	0	26
04	Isaiah Moss	g	3-8	1-4	2-2	0	0	0	3	9	4	1	2	0	24
10	Joe Wieskamp	g	3-6	1-3	3-3	1	1	2	1	10	0	0	0	1	18
00	Michael Baer		0-0	0-0	0-0	0	0	0	0	0	0	0	0	0	1
01	Maishe Dailey		1-3	0-2	2-4	0	0	0	0	4	1	1	0	0	16
13	Austin Ash		0-1	0-0	0-0	0	0	0	0	0	0	0	0	0	1
15	Ryan Kriener		2-3	0-1	1-1	0	4	4	2	5	1	1	1	1	12
24	Nicolas Hobbs		0-0	0-0	0-0	0	0	0	0	0	0	0	0	0	0+
30	Connor McCaffery		1-1	0-0	7-10	0	3	3	0	9	5	2	0	1	23
51	Nicholas Baer		1-2	1-2	1-2	1	1	2	1	4	1	0	4	3	24
	Team					2	1	3							
	Totals		23-49	5-18	27-37	8	18	26	13	78	15	10	8	10	200
FG % 1st Half: 16-28 57.1% 2nd half: 7-21 33.3% Game: 23-49 46.9% Deadball 3FG % 1st Half: 4-8 50.0% 2nd half: 1-10 10.0% Game: 5-18 27.8% Rebounds FT % 1st Half: 12-15 0.0% 2nd half: 15-22 68.2% Game: 27-37 73.0% 5 Officials: Brian Dorsey,Kelly Pfelfer,Larry Scirotto Technical fouls: Western Carolina-None. Attendance: 5															
Sco	ore by periods	1st	2nd Te	otal					In	0		2nd		ast	

T/O Chance Break Bench 7 12 7 2 28 10 19 22 Points WCU IOWA Paint 28 34 Western Carolina 29 31 **60** 48 30 **78** Iowa

Official Basketball Box Score -- Game Totals -- Final Statistics Iowa vs Northern Iowa 12/15/18 6:04 p.m. at Wells Fargo Arena - Des Moines, Iowa

Iowa 77 • 8-2

			Total	3-Ptr		Ret	ooun	ds							
##	Player		FG-FGA	FG-FGA	FT-FTA	Off	Def	Tot	PF	TP	А	то	Blk	Stl	Min
03	Jordan Bohannon	*	3-6	3-5	0-0	0	2	2	1	9	1	0	0	0	23
04	Isaiah Moss	*	1-4	0-3	2-2	0	4	4	1	4	4	Ō	0	1	21
10	Joe Wieskamp	*	4-5	2-3	0-1	1	0	1	3	10	0	2	0	0	18
25	Tyler Cook	*	6-7	0-0	5-6	2	11	13	2	17	5	3	0	0	28
55	Luka Garza	*	7-14	2-5	1-2	2	2	4	2	17	1	2	ŏ	Ő	26
00	Michael Baer		0-0	0-0	0-0	0	0	0	0	0	0	0	0	0	2
01	Maishe Dailey		3-7	1-4	0-0	Ő	õ	ŏ	2	7	3	1	Ő	1	16
13	Austin Ash		1-1	1-1	0-1	0	1	1	0	3	0	0	0	0	2
15	Ryan Kriener		2-3	0-0	1-2	0	4	4	1	5	1	1	ŏ	1	18
20	Riley Till		0-0	0-0	0-0	0	0	0	0	0	0	1	0	0	6
20	Nicolas Hobbs		0-1	0-0	0-0	0	0	0	0	0	1	0	0	0	1
30	Connor McCaffery		0-1	0-0	0-0	0	3	3	0	0	1	2	0	2	19
	Nicholas Baer		2-5	1-4	0-0	1	3	4	2	5	1	2	1	2	20
51	Team		2-5	1-4	0-0	0	0	0	2	э	1	0	1	T	20
_	Totals		29-54	10-25	9-14	6	30	36	14	77	18	12	1	6	200
	TOLAIS		29-54	10-25	9-14	0	30	201	14	//	10	12	1	0	200
	% 1st Half: 14-26 53.8%		half: 15			ne: 2			.7%						Deadball
	% 1st Half: 5-11 45.5%			-14 35.7		ne: 1								R	ebounds
FT	% 1st Half: 6-9 66.7%	2nc	i half: 3	-5 60.0	1% Gan	ne:	9-14	64	.3%						2
No	rthern Iowa 54 • 4-6														
140			Total	3-Ptr		Det	ooun	de							
	8									TO		-		~	
##	Player				FT-FTA	-	Def		PF	TP			Blk		Min
04	Green, AJ	*	1-8	0-4	0-2	0	3	3	0	2	2	1	0	0	31
11	Berhow, Trae	*	3-8	0-4	1-1	0	5	5	3	7	1	4	0	0	23
22	Lohaus, Wyatt	*	5-7	2-3	3-6	0	2	2	3	15	1	2	0	1	27
24	Brown, Isaiah	*	3-8	3-5	0-0	0	2	2	1	9	3	1	0	0	29
34	McDonnell, Luke	*	1-2	0-0	0-0	3	0	3	3	2	0	1	0	1	7
03	Pickford, Tywhon		1-3	0-2	0-0	0	2	2	0	2	0	1	0	0	16
10	Wentzien, Miles		2-3	0-1	1-2	1	1	2	2	5	2	0	0	1	12
12	Conrey, Lincoln		0-0	0-0	0-0	0	0	0	0	0	0	0	0	0	1
15	Dahl, Justin		0-1	0-0	0-0	1	1	2	1	0	0	0	0	0	6
20	Goldman, Shandon		4-9	1-4	1-2	1	5	6	3	10	1	1	0	0	29
30	Haldeman, Spencer		0-6	0-6	2-2	0	0	0	0	2	2	0	0	0	19
	Team					0	1	1				1			
	Totals		20-55	6-29	8-15	6	22	28	16	54	12	12	0	3	200
	% 1st Half: 6-28 21.4% % 1st Half: 2-15 13.3%		i half: 14 half: 4	-27 51.9 -14 28.6		ne: 2 ne: 1			.4% .7%						Deadball ebounds
	% 1st Half: 4-6 66.7%			-9 44.4		ne:			.3%						6
	ials: Tyler Kumpf, Steve Hon														
	inical fouls: Iowa-None. North	hern	Iowa-Nor	ie.											
	ndance: 12236 3 Hv-Vee Classic														
	ankings: UI #22														
	ed Out: none														
		1st		otal			Point	he i	In Paint	01 T/		2nd banc	Fa e Bro	ist Pak	Bench
Iow		39		77			IOW		26	13	3	11		D	20
Nor	thern Iowa	18	36	54			UNI		20	1	1	4		D	19

Game 12 - Iowa 110, Savannah State 64

Official Basketball Box Score -- Game Totals -- Final Statistics Savannah State vs Iowa 12/22/18 12:00 p.m. at Carver-Hawkeye Arena - Iowa City, IA

Savannah State 64 • 3-11 Total 3-Ptr Rebounds
 TP
 A
 TO
 Bik
 Sti
 Min

 7
 8
 4
 0
 1
 34

 3
 1
 0
 1
 34

 18
 4
 2
 0
 1
 35

 5
 0
 1
 0
 0
 135

 13
 2
 4
 1
 0
 38

 8
 1
 3
 0
 0
 18

 0
 0
 0
 0
 1
 32

 13
 2
 4
 1
 0
 38

 1
 3
 0
 0
 18

 0
 0
 0
 0
 8

 10
 0
 1
 0
 20
 Player
Tyrel Harper
Zaquavian "Qua" Smit a 03 Zach Sellers 10 Adam Saeed Jaquan Dotson 11 g 02 Collins Joseph 1 1 3 5 0 1 10 26 04 John Grant Jr. 05 Romani Hansen Team Totals 36 17 9-33 5-9 25-68 64 16 16 3 200 1
 FG % 1st Half:
 10-35
 28.6%
 2nd half:
 15-33
 45.5%

 3FG % 1st Half:
 5-18
 27.8%
 2nd half:
 4-15
 26.7%

 FT % 1st Half:
 3-6
 50.0%
 2nd half:
 2-3
 66.7%
 Game: 25-68 36.8% Game: 9-33 27.3% Game: 5-9 55.6% Deadball Rebounds 2 Iowa 110 • 10-2 Total 3-Ptr Rebounds ## Player A TO Blk Stl Min 3 0 1 1 17 FG-FGA FG-FGA FT-FTA Off Def Tot PF TP 0 5 3 2 0 3 1 3 1 3 1 1 1-2 6-8 6-14 6-10 8-10 4 16 18 15 24 51 Nicholas Baer 0-0 2-2 5 5 3 4 4 2 5 1 9 3 1 3 4 4 1 0 1 1 1 1 2 0 Tyler Cook Jordan Bohannon Isaiah Moss 4-6 0-0 1-2 3-4 18 26 25 19 25 0-0 6-14 2-5 5-7 03 6 1 2 2 4 2 2 10 Joe Wieskamp 24 3 4 9 2 10 5 1-1 1-6 3-9 1-2 4-5 7 24 19 00 Michael Baer 1-1 0-0 0 0 3 2 0 1 1 2 0 1 1 0 5 0 1 1 8 1 2 0 1 2 1 Maishe Dailey 1-5 3-8 0-0 0-0 1-2 0-0 0-1 2-5 01 13 Austin Ash Ryan Kriener 18 15 20 Riley Till Nicolas Hobbs 20 2-3 1-2 0-0 0 1 Õ 24 Team 39-70 19-42 13-22 10 35 45 10 110 30 8 200 6 2 Totals
 FG % 1st Half:
 20-37
 54.1%
 2nd half:
 19-33
 57.6%

 3FG % 1st Half:
 9-21
 42.9%
 2nd half:
 10-21
 47.6%

 FT % 1st Half:
 9-14
 64.3%
 2nd half:
 4-8
 50.0%
 Game: 39-70 55.7% Game: 19-42 45.2% Game: 13-22 59.1% Deadball Rebounds Officials: Luke Schumer, Brian McNutt, Lewis Garrison Technical fouls: Savannah State-None. Iowa-None. Attendance: 13444
 1st
 2nd
 Total

 28
 36
 64

 58
 52
 110
 Score by periods Savannah State Iowa

Last FG - SSU 2nd-00:16, IOWA 2nd-00:29. Largest lead - SSU None, IOWA by 51 2nd-07:51. SSU led for 00:00. IOWA led for 39:42. Game wa s tied for 00.18

Points SSU IOWA	In Paint 28 34	Off T/O 3 23	2nd Chance 14 13	Fast Break 7 27	Bench 18 33	
			- 0 times ged - 0 tir			

twitter.com/iowahoops 👧 facebook.com/hawkeyehoops 👧 hawkeyebasketball.com



Game 13 - Iowa 72, Bryant 67

Official Basketball Box Score -- Game Totals -- Final Statistics vs Tow Bryant

12/29/18 7:05 p.m. at Carver-Hawkeye Arena - Iowa City, IA

Bryant 67 • 3-8														
		Total	3-Ptr		Reb	oun	ds							
## Player		FG-FGA	FG-FGA	FT-FTA	Off	Def	Tot	PF	TP	Α	то	Blk	Stl	Min
54 Sabastian Townes	f	2-7	0-1	1-2	4	1	5	5	5	2	0	0	0	24
03 Byron Hawkins	g	2-4	1-1	2-2	0	7	7	4	7	1	3	0	1	34
10 Taylor McHugh	g	1-4	0-2	0-1	1	3	4	0	2	1	1	0	1	24
11 Adam Grant	g	9-20	5-12	0-0	2	0	2	2	23	1	0	0	1	38
21 Tanner Johnson	g	5-10	4-9	2-3	1	4	5	4	16	1	0	0	0	36
02 Brandon Carroll		0-0	0-0	0-0	1	0	1	2	0	0	1	0	0	4
22 Joe Kasperzyk		6-12	0-1	1-2	1	3	4	2	13	2	5	0	0	25
25 Patrick Harding		0-1	0-0	1-2	1	1	2	4	1	2	0	0	0	15
Team					2	0	2				3			
Totals		25-58	10-26	7-12	13	19	32	23	67	10	13	0	3	200
3FG % 1st Half: 6-14 42.9%	2nc		-30 40.0 -12 33.3 -7 71.4	% Gan	ne: 2 ne: 1 ne: 7	0-26	38							Deadball ebounds 2
Iowa 72 • 11-2														
		Total	3-Ptr		Reb	oun	ds							
## Player		FG-FGA	FG-FGA	FT-FTA	Off	Def	Tot	PF	TP	Α	то	Blk	Stl	Min
51 Nicholas Baer	f	4-9	2-4	2-4	0	4	4	1	12	2	0	5	2	34
25 Tyler Cook	с	5-8	0-0	9-13	6	6	12	2	19	6	4	1	0	40
03 Jordan Bohannon	g	5-12	5-12	2-2	0	2	2	2	17	2	0	0	1	38
er Tabioh Maga		2 7	1 2	0.0	0		- 4	2	1	2	-	0	- 1	20

04	Isaiah Moss	g	3-7	1-3	0-0	0	4	4	2	7	2	1	0	1	26
10	Joe Wieskamp	g	3-7	1-5	3-6	3	2	5	3	10	1	2	0	0	27
01	Maishe Dailey		1-3	0-1	0-0	0	3	3	0	2	1	0	0	1	20
15	Ryan Kriener		0-0	0-0	2-2	0	1	1	0	2	0	1	0	0	3
30	Connor McCaffer	у	0-0	0-0	3-4	0	0	0	3	3	2	1	1	1	12
	Team					0	1	1							
	Totals		21-46	9-25	21-31	9	23	32	13	72	16	9	7	6	200
3FC	6 % 1st Half: 5-14	35.7% 2r	d half: 8 d half: 4 d half: 9	-11 36.4	1% Gan	ne: 2 ne: 9 ne: 2	9-25	36	.0%						Deadball ebounds 7

Officials: Rob Sneddon,Bill McCarthy,Rob Kueneman Technical fouls: Bryant-None. Iowa-None.

Attendance: 13726			
Score by periods	1st	2nd	Total
Bryant	34	33	67
Iowa	43	29	72

Points BRY IOWA	In Paint 24 22	Off T/O 11 15	2nd Chance 7 15	Fast Break 9 14	Bench 14 7
			- 6 times ged - 3 ti		

Last FG - BRY 2nd-03:08, IOWA 2nd-02:23. Largest lead - BRY by 3 1st-19:10, IOWA by 12 1st-03:28. BRY led for 00:49. IOWA led for 33:49. Game was tied for 05:22.

Game 15 - Iowa 93, Nebraska 84

Official Basketball Box Score -- Game Totals -- Final Statistics Nebraska vs Iowa

01/06/19 4:31 p.m. at Carver-Hawkeye Arena - Iowa City, IA

Nebraska 84 • 11-4, 1-3

			Total	3-Ptr		Reb	oun	ds							
##	Player		FG-FGA	FG-FGA	FT-FTA	Off	Def	Tot	PF	TP	Α	то	Blk	Stl	Min
14	Isaac Copeland	f	8-16	1-4	7-8	4	2	6	4	24	2	0	1	2	30
15	Isaiah Roby	f	8-10	1-1	0-0	2	7	9	4	17	0	0	1	0	23
00	James Palmer	g	6-15	0-5	8-11	0	2	2	3	20	4	5	0	3	39
05	Glynn Watson Jr.	g	3-10	0-5	0-0	0	2	2	4	6	5	1	0	1	30
12	Thomas Allen	g	3-8	1-4	3-4	2	2	4	2	10	4	1	0	1	35
20	Tanner Borchardt		0-0	0-0	0-0	0	0	0	4	0	0	0	1	0	14
25	Nana Akenten		2-6	1-4	2-3	0	5	5	3	7	1	0	0	1	21
34	Thorir Thorbjarnarso		0-0	0-0	0-0	0	0	0	0	0	0	0	0	0	0+
45	Brady Heiman		0-0	0-0	0-0	0	0	0	1	0	1	0	0	0	8
	Team					1	2	3				1			
	Totals		30-65	4-23	20-26	9	22	31	25	84	17	8	3	8	200
3FG FT	FG % 1st Half: 15-34 48.4% 2nd half: 15-34 44.1% Game: 30-65 46.2% Deadball FG % 1st Half: 3-13 23.1% 2nd half: 1-10 10.0% Game: 20-26 76.9% 4 FT % 1st Half: 7-9 77.8% 2nd half: 13-17 76.5% Game: 20-26 76.9% 4														
			Total	3-Ptr		Reh	oun	ds							

			Iotai	3-Ptr		Rec	oun	as							
##	Player		FG-FGA	FG-FGA	FT-FTA	Off	Def	Tot	PF	TP	Α	то	Blk	Stl	Min
15	Ryan Kriener	f	5-8	1-1	3-3	1	2	3	4	14	1	0	3	0	26
25	Tyler Cook	с	4-6	0-0	8-9	2	5	7	4	16	1	5	0	1	30
03	Jordan Bohannon	g	5-11	5-8	10-10	0	3	3	2	25	5	2	0	0	35
04	Isaiah Moss	g	3-10	1-4	5-6	3	7	10	0	12	5	1	1	1	31
10	Joe Wieskamp	g	4-10	2-4	0-0	3	4	7	1	10	2	1	1	0	29
01	Maishe Dailey		2-3	0-1	0-0	0	2	2	2	4	0	2	0	0	13
20	Riley Till		0-0	0-0	0-0	0	0	0	1	0	0	0	0	0	0+
30	Connor McCaffery		0-1	0-0	0-0	1	2	3	4	0	1	1	0	0	12
51	Nicholas Baer		1-4	1-3	1-2	0	1	1	2	4	0	0	1	4	14
55	Luka Garza		3-6	0-1	2-2	1	1	2	2	8	1	1	0	0	10
	Team					1	1	2							
	Totals		27-59	10-22	29-32	12	28	40	22	93	16	13	6	6	200
3FG FT Offic Tech	6 % 1st Half: 15-32 46.9% 6 % 1st Half: 4-9 44.4% 7 % 1st Half: 10-11 90.9% cials: Earl Walton,Bill Ek,Lar inical fouls: Nebraska-None	2nd 2nd 2nd	i half: 19 otto	13 46.2	% Gan	ne: 2 ne: 1 ne: 2	0-22	45	.5%						Deadball Lebounds 1
	ndance: 11782														
	re by periods			otal			Point	he	In Paint	Of T/		2nd hance		est Bak	Bench
	iraska	40		34			NEB		46	19	9	9	1	6	7
Iow	а	44	49 9	93			IOW	A	34	7		18	2	9	16

Score tied - 2 times. Lead changed - 10 times.

Last FG - NEB 2nd-00:07, IOWA 2nd-02:03. Largest lead - NEB by 4 1st-14:48, IOWA by 11 2nd-13:14. NEB led for 05:34. IOWA led for 33:11. Game was tied for 01:15.

Game 14 - Purdue 86, Iowa 70

Official Basketball Box Score -- Game Totals -- Final Statistics Towa vs Purdue

01/03/19 7:00 p.m. at Mackey Arena - West Lafayette, IN

Towa 70 • 11-3, 0-3

			Total	3-Ptr		Reb	oun	ds							
##	Player		FG-FGA	FG-FGA	FT-FTA	Off	Def	Tot	PF	TP	Α	то	Blk	Stl	Min
51	Nicholas Baer	f	2-4	1-3	1-2	0	3	3	2	6	2	0	2	1	26
25	Tyler Cook	с	9-16	0-0	6-7	3	3	6	3	24	0	2	2	0	33
03	Jordan Bohannon	g	2-5	1-3	3-4	1	2	3	0	8	5	3	0	1	33
04	Isaiah Moss	g	5-9	1-3	2-2	0	0	0	2	13	2	3	0	0	31
10	Joe Wieskamp	g	3-8	3-6	0-0	2	2	4	1	9	0	0	0	0	28
01	Maishe Dailey		0-2	0-1	0-0	0	1	1	2	0	1	1	0	0	12
15	Ryan Kriener		3-3	0-0	4-4	0	3	3	2	10	2	4	0	1	17
20	Riley Till		0-0	0-0	0-0	0	0	0	3	0	0	0	0	0	2
30	Connor McCaffery		0-3	0-1	0-0	1	2	3	0	0	3	1	0	0	18
	Team					0	2	2							
	Totals		24-50	6-17	16-19	7	18	25	15	70	15	14	4	3	200
3FC	FG % 1st Half: 11-25 44.0% 2nd half: 13-25 52.0% Game: 24-50 48.0% Deadball 3FG % 1st Half: 6-10 60.0% 2nd half: 0-7 0.0% Game: 6-17 35.3% Rebounds FT % 1st Half: 7-8 87.5% 2nd half: 9-11 81.8% Game: 16-19 84.2% 2,2														

Purdue 86 • 9-5, 2-1

Pu	rdue 86 • 9-5, 2-1														
			Total	3-Ptr		Reb	oun	ds							
##	Player		FG-FGA	FG-FGA	FT-FTA	Off I	Def	Tot	PF	TP	Α	то	Blk	Stl	Min
12	Evan Boudreaux	f	4-7	0-0	0-0	2	3	5	2	8	1	0	0	0	19
24	Grady Eifert	f	1-2	1-1	0-0	2	2	4	3	3	4	0	0	0	25
03	Carsen Edwards	g	8-17	3-9	2-2	0	5	5	1	21	2	1	0	1	29
14	Ryan Cline	g	2-6	2-4	0-0	0	0	0	3	6	6	0	0	0	34
20	Nojel Eastern	g	4-7	0-0	1-2	2	1	3	2	9	4	3	0	0	21
01	Aaron Wheeler		4-5	2-2	0-0	0	1	1	1	10	1	0	1	0	15
02	Eric Hunter Jr.		2-6	0-4	2-2	0	1	1	2	6	1	2	0	1	19
32	Matt Haarms		4-6	0-1	6-6	2	3	5	2	14	1	0	2	0	15
50	Trevion Williams		2-2	0-0	0-0	1	0	1	1	4	0	0	0	0	5
55	Sasha Stefanovic		2-4	1-3	0-0	0	1	1	1	5	2	1	0	2	18
	Team					0	2	2							
	Totals		33-62	9-24	11-12	9	19	28	18	86	22	7	3	4	200
FG % 1st Half: 19-30 63.3% 2nd half: 14-32 43.8% Game: 33-62 53.2% Deadball 3FG % 1st Half: 5-10 50.0% 2nd half: 4-14 28.6% Game: 9-24 37.5% Rebounds FT % 1st Half: 9-10 90.0% 2nd half: 2-2 100.0 Game: 11-12 91.7% 1,1															
Offic	ials: Brian Dorsey,Bill Ek,D.J.	_ar	stensen												

Technical fouls: Iowa-None. Purdue-None. Attendance: 13701

1st	2nd	Total		In	Off	2nd	Fast	
35	35	70	Points	Paint	T/O	Chance	Break	Be
52	34	86			4	11	10	
	1st 35 52	35 35	35 35 70	35 35 70 Points IOWA	35 35 70 Points Paint IOWA 30	35 35 70 Points Paint T/O IOWA 30 4	35 35 70 Points Paint T/O Chance IOWA 30 4 11	35 35 70 Points Paint T/O Chance Break

Largest lead - IOWA by 1 Ist-14:37, PUR by 26 2nd-07:36. IOWA led for 01:34. PUR led for 37:19. Game was tied for 01:07.

Game 16 - Iowa 73, Northwestern 63

Official Basketball Box Score -- Game Totals -- Final Statistics Iowa vs Northwestern

01/09/19 8:12 p.m. at Carver-Hawkeye Arena - Iowa City, IA

Iowa 73 • 13-3, 2-3

			Total	3-Ptr		Reb	oun	ds							
##	Player		FG-FGA	FG-FGA	FT-FTA	Off	Def	Tot	PF	TP	Α	то	Blk	Stl	Min
15	Ryan Kriener	f	1-6	0-1	0-0	2	2	4	1	2	0	1	0	0	15
51	Nicholas Baer	f	3-6	2-4	1-1	1	9	10	2	9	2	0	0	2	27
03	Jordan Bohannon	g	2-7	0-4	4-4	0	1	1	1	8	1	0	0	0	32
04	Isaiah Moss	g	5-12	0-0	2-4	2	2	4	2	12	4	1	0	1	34
10	Joe Wieskamp	g	7-11	2-5	3-5	2	5	7	2	19	1	1	0	1	32
01	Maishe Dailey		1-1	0-0	0-0	0	3	3	3	2	2	1	0	1	17
30	Connor McCaffery		2-6	0-0	1-1	0	2	2	1	5	4	1	0	1	18
55	Luka Garza		3-9	0-3	10-11	2	3	5	3	16	0	2	0	0	25
	Team					2	2	4							
	Totals		24-58	4-17	21-26	11	29	40	15	73	14	7	0	6	200
3FC	5 % 1st Half: 14-32 43.8% 5 % 1st Half: 2-11 18.2% 7 % 1st Half: 4-7 57.1%	2nc	l half: 10 l half: 2 l half: 17	-6 33.3	% Gan	ne: 2 ne: 4 ne: 2	4-17	23	.5%						Deadball ebounds 3

Northwestern 63 • 10-6, 1-4 Total 3-Ptr

140	i tiiwesteini 05 v	, 10-0,	÷	-												
				Total	3-Ptr		Rel	bour	ids _							
##	Player			FG-FGA	FG-FGA	FT-FTA	Off	Def	Tot	PF	TP	Α	то	Blk	Stl	Min
04	Vic Law		f	4-13	0-5	5-6	0	10	10	4	13	2	1	0	3	33
10	Miller Kopp		f	1-3	1-2	0-0	0	1	1	0	3	1	2	0	0	11
21	A.J. Turner		f	4-12	2-6	0-2	2	3	5	1	10	6	1	0	0	39
05	Dererk Pardon		с	3-5	0-1	0-1	3	2	5	5	6	1	1	1	0	29
14	Ryan Taylor		g	4-11	3-7	0-0	0	2	2	4	11	2	0	3	1	31
02	Ryan Greer			1-3	0-1	0-0	0	0	0	0	2	0	1	0	0	8
11	Anthony Gaines			3-3	0-0	7-7	2	4	6	2	13	1	1	0	0	29
22	Pete Nance			2-7	1-5	0-0	0	1	1	1	5	0	0	0	0	9
25	Barret Benson			0-0	0-0	0-0	0	0	0	4	0	0	1	0	0	11
	Team						0	2	2							
	Totals			22-57	7-27	12-16	7	25	32	21	63	13	8	4	4	200
3FG	FG % 1st Half: 12-31 38.7% 2nd half: 10-26 38.5% Game: 22-57 38.6% Deadball 3FG % 1st Half: 3-14 21.4% 2nd half: 4-13 30.8% Game: 7-27 25.9% Rebounds FT % 1st Half: 7-7 10.00 2nd half: 5-9 55.6% Game: 7-27 25.9% Rebounds															

Officials: Lewis Garrison, Terry Oglesby, Terry Wymer Technical fouls: Iowa-None. Northwestern-None. Attendance: 7039

Score by periods	1st	2nd	Total		In	Off	2nd	Fast	
Iowa	34	39	73	Points	Paint	T/O	Chance		Be
Northwestern	34	29	63	IOWA NW	30 28	6	15	20 10	

IOWA led for 30:09. NW led for 05:26. Game was tied for 04:25.



Deheunde

Official Basketball Box Score -- Game Totals -- Final Statistics Ohio State vs Towa 01/12/19 1:42 p.m. at Carver-Hawkeye Arena - Iowa City, IA

Tatal 2 Dta

Ohio State 62 • 12-4, 2-3

			Total	3-Ptr		Ret	ooun	ds							
##	Player		FG-FGA	FG-FGA	FT-FTA	Off	Def	Tot	PF	TP	Α	то	Blk	Stl	Min
24	Andre Wesson	f	4-7	2-3	3-4	3	0	3	4	13	4	1	1	1	19
25	Kyle Young	f	3-5	0-1	0-0	1	4	5	3	6	2	1	0	0	26
34	Kaleb Wesson	f	1-5	0-2	0-0	3	3	6	4	2	3	5	0	2	23
01	Luther Muhammad	g	2-9	1-5	2-2	0	1	1	0	7	2	1	0	1	28
32	Keyshawn Woods	g	1-5	0-1	0-0	0	5	5	0	2	0	3	0	0	18
02	Musa Jallow		3-6	2-3	0-0	2	2	4	1	8	0	2	0	3	21
03	C.J. Jackson		3-7	3-4	1-2	0	4	4	5	10	3	4	0	1	22
04	Duane Washington Jr.		1-4	0-2	0-0	0	1	1	2	2	0	3	0	0	14
10	Justin Ahrens		2-3	2-3	0-0	0	3	3	1	6	0	0	0	1	10
23	Jaedon LeDee		2-8	0-1	2-3	2	2	4	3	6	0	0	0	0	19
_	Team					1	0	1				1			
	Totals		22-59	10-25	8-11	12	25	37	23	62	14	21	1	9	200
3FC	FG % 1st Half: 10-27 37.0% 2nd half: 12-32 37.5% Game: 22-59 37.3% Deadball 3FG % 1st Half: 4-11 36.4% 2nd half: 6-14 42.9% Game: 10-25 40.0% Rebounds FT % 1st Half: 2-3 66.7% 2nd half: 6-8 75.0% Game: 8-11 72.7% 0														

Iowa 72 • 14-3, 3-3

	Nu / L + 14 5/ 5 5														
			Total	3-Ptr		Re	boun	ds							
##	Player		FG-FGA	FG-FGA	FT-FTA	Off	Def	Tot	PF	TP	Α	то	Blk	Stl	Min
55	Luka Garza	f	6-7	1-2	3-4	1	3	4	3	16	1	1	1	1	27
25	Tyler Cook	с	5-10	0-0	5-9	2	6	8	1	15	0	5	2	2	30
)3	Jordan Bohannon	g	1-7	1-3	3-4	1	3	4	2	6	8	2	0	2	34
04	Isaiah Moss	g	3-7	1-4	2-2	0	1	1	4	9	0	0	0	1	26
10	Joe Wieskamp	g	3-7	0-2	4-4	1	6	7	2	10	2	1	2	2	32
01	Maishe Dailey		0-1	0-0	0-0	0	2	2	1	0	1	1	0	1	8
15	Ryan Kriener		5-7	1-1	0-0	1	1	2	1	11	0	2	1	0	13
30	Connor McCaffery		0-1	0-0	1-2	1	0	1	1	1	0	1	0	1	14
51	Nicholas Baer		2-8	0-4	0-0	2	3	5	0	4	3	1	0	1	16
	Team					0	3	3							
	Totals		25-55	4-16	18-25	9	28	37	15	72	15	14	6	11	200
3FC	5 % 1st Half: 10-28 35.7% 5 % 1st Half: 2-10 20.0% 7 % 1st Half: 2-5 40.0%	2nd	i half: 15 i half: 2 i half: 16	-6 33.3	% Gan	ne:	25-55 4-16 18-25	25	.5% .0% .0%						eadbal ebound 3

3FG % 1st Half: 2-10 20.0% 2nd half: 2-6 33.3% Game: 4-16 25.0% FT % 1st Half: 2-5 40.0% 2nd half: 16-20 80.0% Game: 18-25 72.0%

Officials: Kelly Pfeifer,Rob Riley,Paul Szelc Technical fouls: Ohio State-None. Iowa-None. Attendance: 14528

Score by periods 1st 2	2nd	Total
Dhio State 26 3	36	62
iowa 24 4	48	72
st FG - OSU 2nd-00:39, IOWA 2nd-00:52. raest lead - OSU by 4 1st-10:13, IOWA by		2nd-05

Largest lead - OSU by 4 1st-10:13, IOWA by 16 2nd-05:14. OSU led for 13:04. IOWA led for 24:03. Game was tied for 02:53.

Game 19 - Iowa 95, Illinois 71

Official Basketball Box Score -- Game Totals -- Final Statistics

Illinois vs Iowa 01/20/19 12:00 pm at Carver-Hawkeye Arena - Iowa City, IA

Illinois	71 •	5-13,	1-6
----------	------	-------	-----

****	11013 / 1 • 5-15, 1-0														
			Total	3-Ptr		Reb	oun	ds							
##	Player		FG-FGA	FG-FGA	FT-FTA	Off	Def	Tot	PF	TP	Α	то	Blk	Stl	Min
02	Kipper Nichols	f	0-1	0-0	0-2	1	0	1	3	0	1	0	0	0	11
15	Giorgi Bezhanishvili	f	5-9	0-0	1-1	6	1	7	5	11	0	6	0	0	24
01	Trent Frazier	g	4-18	3-11	1-2	0	2	2	1	12	2	1	0	1	34
11	Ayo Dosunmu	g	6-15	1-6	2-2	2	2	4	0	15	6	1	0	2	32
20	Da'Monte Williams	g	1-4	1-3	0-0	2	0	2	0	3	1	0	0	1	27
00	Alan Griffin		3-4	2-3	0-0	0	1	1	0	8	0	1	0	1	7
04	Zach Griffith		0-0	0-0	0-0	0	1	1	0	0	0	0	0	0	3
05	Tevian Jones		1-3	1-3	0-0	1	0	1	3	3	1	0	0	2	16
10	Andres Feliz		1-4	0-0	2-2	0	1	1	0	4	0	1	0	2	14
23	Aaron Jordan		4-9	3-6	0-0	2	2	4	5	11	3	1	0	0	19
32	Tyler Underwood		0-0	0-0	0-0	0	0	0	0	0	0	0	0	0	2 8
34	Samba Kane		2-2	0-0	0-0	0	0	0	0	4	1	0	3	0	8
35	Samson Oladimeji		0-0	0-0	0-0	1	0	1	1	0	0	0	0	0	3
	Team					2	3	5				1			
	Totals		27-69	11-32	6-9	17	13	30	18	71	15	12	3	9	200
3FC	5 % 1st Half: 8-28 28.6% 5 % 1st Half: 5-18 27.8% 7 % 1st Half: 3-6 50.0%	2nd		-41 46.3 -14 42.9 -3 100	9% Gan	ne: 2 ne: 1 ne:		34	.1% .4% .7%						Deadball ebounds 2,1

Iowa 95 • 16-3, 5-3

Total 3-Ptr Rebounds ## Player FG-FGA FG-FGA FT-FTA Off Def Tot PF TP A TO Blk Stl Min 0 0 1 riayen
riayen
55 Luka Garza
25 Tyler Cook
03 Jordan Bohannon
04 Isaiah Moss
10 Joe Wieskamp
00 Michael Baer
01 Majsha Dajlay 9-15 0-3 2-2 30 2-2 3-4 2-2 2-2 2-2 0-2 0-0 2-2 3-4 0-0 2-2 5-6 6-6 0-0 0-0 0-1 0-0 29 22 g g 3-4 7-12 8-8 0-0 2-2 0-1 0-1 23 33 g 2 12 Maishe Dailey 01 13 Austin Ash 0-0 2 10 Ryan Kriener 15 Riley Till Connor McCaffery Nicholas Baer 0-0 1-2 2-3 0-0 0-0 2-3 20 0-0 2 30 51 0-0 14 Team Totals
 2
 1
 3

 34-50
 15-21
 12-16
 3
 26
 29
 11
 3 200 95 29 15 5 FG % 1st Half: 13-19 68.4% 2nd half: 21-31 67.7% Game: 34-50 68.0% 3FG % 1st Half: 5-6 83.3% 2nd half: 10-15 66.7% Game: 15-21 71.4% FT % 1st Half: 8-10 80.0% 2nd half: 4-6 66.7% Game: 12-16 75.0% Deadball Rebounds Officials: Rob Kueneman,Lamont Simpson,Larry Scirotto Technical fouls: Illinois-None. Iowa-None. Attendance: 13589 2018-19 Men's Basketball. Round: 0. Illinois vs Iowa. Played at .

Score by periods	1st	2nd	Total
Illinois	24	47	71
Iowa	39	56	95
st FG - ILL 2nd-00:19, IOWA rgest lead - ILL None, IOWA L led for 00:00. IOWA led fo	by 27 2nd-	-02:47	

Game 18 - Iowa 89, Penn State 82

Debeurde

Official Basketball Box Score -- Game Totals -- Final Statistics s Penn State 01/16/19 7:00 p.m. at Bryce Jordan Center, University Park, PA

T-+-- 2 D+--

Towa 89 • 15-3, 4-3

			lotal	3-Ptr		Ret	oun	ids _							
##	Player		FG-FGA	FG-FGA	FT-FTA	Off	Def	Tot	PF	TP	Α	то	Blk	Stl	Min
51	Nicholas Baer	f	1-4	0-2	1-2	0	5	5	0	3	2	2	0	2	21
55	Luka Garza	f	9-17	0-2	4-5	3	9	12	3	22	0	4	0	0	30
03	Jordan Bohannon	g	6-10	5-8	2-2	1	2	3	2	19	6	1	0	0	34
04	Isaiah Moss	g	4-6	4-4	0-0	0	0	0	0	12	2	1	0	1	21
10	Joe Wieskamp	g	3-10	0-3	4-4	2	5	7	2	10	0	1	1	2	31
01	Maishe Dailey		1-4	1-4	0-0	0	2	2	1	3	1	0	0	0	14
15	Ryan Kriener		6-8	2-3	1-3	1	2	3	2	15	5	1	0	2	21
20	Riley Till		1-1	0-0	0-0	0	0	0	0	2	0	0	0	0	3
30	Connor McCaffery		1-4	0-2	1-2	0	2	2	1	3	2	1	0	2	25
	Team					1	2	3							
_	Totals		32-64	12-28	13-18	8	29	37	11	89	18	11	1	9	200
Totals 32-64 12-28 13-18 8 29 37 11 89 18 11 1 9 200 FG % 1st Half: 13-31 41.9% 2nd half: 19-33 57.6% Game: 32-64 50.0% Deadball 3FG % 1st Half: 9-19 47.4% 2nd half: 3-9 33.3% Game: 12-28 42.9% Mebund FT % 1st Half: 5-6.83.3% 2nd half: 8-19 37.6% Game: 12-28 42.9% 1															

Penn State 82 • 7-11, 0-7

Pe	nn State 82 • 7-11, 0-2	/													
			Total	3-Ptr		Reb	ooun	nds							
##	Player		FG-FGA	FG-FGA	FT-FTA	Off	Def	Tot	PF	TP	Α	то	Blk	Stl	Min
11	Stevens, Lamar	f	4-18	0-5	0-0	1	7	8	2	8	4	1	1	0	37
24	Watkins, Mike	f	5-5	0-0	1-4	2	9	11	2	11	2	0	4	2	26
02	Dread, Myles	g	5-10	4-9	0-0	0	2	2	3	14	1	2	0	0	33
05	Wheeler, Jamari	g	1-4	1-3	2-2	0	4	4	3	5	7	1	0	0	21
23	Reaves, Josh	g	6-12	4-9	0-0	0	1	1	4	16	7	5	0	4	31
01	Zemgulis, Deivis		1-1	1-1	0-0	0	0	0	0	3	0	1	0	0	3
10	McCloskey, Kyle		1-2	1-2	0-0	0	0	0	0	3	0	0	0	0	8
13	Bolton, Rasir		5-10	1-6	5-5	0	1	1	3	16	2	2	0	0	27
21	Harrar, John		2-2	0-0	2-2	2	3	5	3	6	0	0	0	0	14
	Team					2	1	3							
	Totals		30-64	12-35	10-13	7	28	35	20	82	23	12	5	6	200
3FG	6 % 1st Half: 7-19 36.8%	2nc		2-28 42.9 -16 31.3 -11 72.7	3% Gan	ne: 3 ne: 1 ne: 1	2-35	5 34							Deadball tebounds 1

Officials: Bo Boroski, Steve McJunkins, Chris Beaver Technical fouls: Iowa-Luka Garza. Penn State-None. Attendance: 7733

Score by periods	1st	2nd	Total
Iowa	40	49	89
Penn State	45	37	82
ast FG - IOWA 2nd-00:36, argest lead - IOWA by 9 1s			st-18:49.

Largest lead - IOWA by 9 1st-07:34, PSU by 8 1st-18:49. IOWA led for 11:56. PSU led for 24:31. Game was tied for 03:33.

Game 20 - #6 Michigan State 82, Iowa 67

Official Basketball Box Score -- Game Totals -- Final Statistics Michigan State vs Iowa

01/24/19 6:00 pm at Carver-Hawkeye Arena - Iowa City, IA

Michigan State 82 • 18-2, 9-0

		-, -	-												
			Total	3-Ptr		Rel	oour	ds							
##	Player		FG-FGA	FG-FGA	FT-FTA	Off	Def	Tot	PF	TP	Α	то	Blk	Stl	Min
11	Aaron Henry	f	2-3	0-0	2-3	1	3	4	2	6	2	3	0	2	24
25	Kenny Goins	f	3-6	1-4	0-0	2	6	8	3	7	2	2	0	0	31
44	Nick Ward	f	7-10	0-0	7-7	1	9	10	2	21	0	3	1	0	28
05	Cassius Winston	g	6-14	3-5	8-8	0	1	1	1	23	7	3	1	0	35
20	Matt McQuaid	g	3-12	3-9	0-0	1	2	3	0	9	3	1	0	1	34
00	Kyle Ahrens		2-2	1-1	0-0	1	2	3	0	5	0	1	0	0	13
03	Foster Loyer		0-0	0-0	0-0	0	2	2	1	0	2	1	0	0	4
10	Jack Hoiberg		0-0	0-0	0-0	0	0	0	0	0	0	1	0	0	1
13	Gabe Brown		0-0	0-0	0-0	0	1	1	0	0	0	0	0	0	4
14	Brock Washington		0-0	0-0	0-0	0	0	0	0	0	0	0	0	0	1
15	Thomas Kithier		2-2	0-0	2-2	3	2	5	0	6	0	0	0	0	9
23	Xavier Tillman		2-2	0-0	1-1	2	2	4	3	5	0	1	0	0	13
30	Marcus Bingham Jr.		0-0	0-0	0-0	0	0	0	1	0	0	0	0	0	2
41	Conner George		0-0	0-0	0-0	0	0	0	0	0	0	0	0	0	1
	Team					0	1	1				3			
	Totals		27-51	8-19	20-21	11	31	42	13	82	16	19	2	3	200
FG	6 % 1st Half: 9-24 37.5%	2nd	d half: 18	-27 66.7	'% Gan	ne: 2	27-51	. 52	.9%					0	Deadball
	6 % 1st Half: 2-9 22.2%			-10 60.0			8-19		.1%					R	ebounds
FI	% 1st Half: 11-11 100.0	2nc	d half: 9	-10 90.0	1% Gan	ne: 2	20-21	. 95	.2%						0

Iowa 67 • 16-4, 5-4

10	wa 07 • 10-4, 5-4														
			Total	3-Ptr		Reb	oun	ds .							
##	Player		FG-FGA	FG-FGA	FT-FTA	Off	Def	Tot	PF	TP	Α	то	Blk	Stl	Min
55	Luka Garza	f	8-14	1-2	3-3	0	3	3	2	20	0	1	0	1	26
25	Tyler Cook	с	8-17	0-0	1-1	2	4	6	2	17	2	1	0	1	35
03	Jordan Bohannon	g	1-7	1-7	0-0	1	1	2	1	3	3	1	0	0	34
04	Isaiah Moss	g	1-7	0-2	0-0	0	0	0	1	2	0	1	0	2	18
10	Joe Wieskamp	g	2-6	1-5	0-0	1	2	3	3	5 2	0	1	0	2	25
01	Maishe Dailey		1-3	0-1	0-0	0	0	0	1	2	0	0	0	0	8
15	Ryan Kriener		0-0	0-0	0-0	1	3	4	3	0	0	0	0	0	11
20	Riley Till		1-1	0-0	2-2	0	0	0	0	4	0	0	0	1	2
30	Connor McCaffery		1-5	0-0	2-2	2	0	2	2	4	5	0	0	1	21
51	Nicholas Baer		4-10	2-7	0-0	3	0	3	1	10	3	0	0	1	20
_	Team					2	1	3				2			
	Totals		27-70	5-24	8-8	12	14	26	16	67	13	7	0	9	200
3F0 F Offi Tec Atte 201	G % 1st Half: 14-35 40.0% G % 1st Half: 4-13 30.8% T % 1st Half: 3-3 100.0 cials: Bill Ek,Kelly Pfeifer,Pat hnical fouls: Michigan State- endance: 14416 8-19 Men's Basketball. Roun	0 2n 0 2n 11 Sze None 1d: 0.	d half: 5 lc Iowa-Noi Iowa vs N	-11 9.1 5-5 100 ne. 1ichigan S	.% Gan 0.0 Gan			20	6% 8% 00.0					R	Deadball ebounds 0
							Delas								Derek
									28			nanc 14			16
Iov	/a	35	32	57			IOW	Α.	40	1	э	14	-	3	20

Official Basketball Box Score -- Game Totals -- Final Statistics Minnesota 01/27/19 4:05 p.m. at Williams Arena - Minneapolis, MN

Iowa 87 • 16-5, 5-5

			Total	3-Ptr		Rel	boun	ds							
##	Player		FG-FGA	FG-FGA	FT-FTA	Off	Def	Tot	PF	TP	Α	то	Blk	Stl	Min
55	Luka Garza	f	9-13	3-4	4-4	1	2	3	4	25	1	2	0	0	28
25	Tyler Cook	с	8-14	0-0	2-7	0	9	9	2	18	4	5	0	0	31
03	Jordan Bohannon	g	1-3	0-0	0-0	0	0	0	2	2	5	3	0	0	21
04	Isaiah Moss	g	8-14	6-10	1-2	1	5	6	3	23	3	1	0	2	33
10	Joe Wieskamp	g	0-2	0-1	3-4	0	3	3	2	3	1	0	0	1	20
01	Maishe Dailey		0-1	0-0	0-0	1	0	1	3	0	1	0	0	1	11
15	Ryan Kriener		3-6	0-0	0-0	3	0	3	1	6	3	1	0	0	17
20	Riley Till		0-1	0-1	0-0	0	0	0	0	0	0	0	0	1	4
30	Connor McCaffery		0-1	0-1	1-2	0	1	1	3	1	3	0	0	1	19
51	Nicholas Baer		3-4	1-1	2-2	3	2	5	3	9	2	1	1	1	16
	Team					1	2	3							
	Totals		32-59	10-18	13-21	10	24	34	23	87	23	13	1	7	200
3FC	6 % 1st Half: 18-30 60.0% 6 % 1st Half: 6-9 66.7% 7 % 1st Half: 4-6 66.7%	2nd		-29 48.3 -9 44.4 -15 60.0	% Gan	ne: 3 ne: 1 ne: 1	0-18	55	.2% .6% .9%						eadball ebounds 5

Minnesota 92 • 15-5, 5-4

			Total	3-Ptr		Reb	oun	ıds							
##	Player		FG-FGA	FG-FGA	FT-FTA	Off	Def	Tot	PF	TP	Α	то	Blk	Stl	Min
03	Jordan Murphy	f	7-9	1-1	8-11	5	6	11	3	23	6	1	2	0	34
24	Eric Curry	f	3-4	0-0	2-4	0	2	2	1	8	3	2	0	1	28
01	Dupree McBrayer	g	1-4	0-2	4-7	0	4	4	4	6	7	1	0	2	31
05	Amir Coffey	g	8-15	2-4	5-7	0	3	3	2	23	5	3	0	1	36
22	Gabe Kalscheur	g	7-16	3-10	2-2	0	1	1	1	19	3	0	1	2	36
11	Isaiah Washington		3-4	1-1	0-0	0	0	0	1	7	0	2	0	0	13
21	Jarvis Omersa		0-0	0-0	0-0	0	0	0	2	0	0	0	0	0	2
31	Brock Stull		0-0	0-0	0-0	0	0	0	0	0	1	0	0	0	4
35	Matz Stockman		3-4	0-0	0-0	1	1	2	3	6	0	0	0	1	16
	Team					0	3	3							
	Totals		32-56	7-18	21-31	6	20	26	17	92	25	9	3	7	200
3FC	Totals 32-56 7-18 21-31 6 20 26 17 92 25 9 3 7 200 FG % 1st Half: 21-32 65.6% 2nd half: 11-24 45.8% Game: 32-56 57.1% Deadball Deadball Rebounds Rebounds FT % 1st Half: 511 45.5% Chan half: 2-7 8.6% Game: 21-31 67.7% 4 4														

Officials: Rob Kueneman, Steve McJunkins, Terry Wymer Technical fouls: Iowa-None. Minnesota-None. Attendance: 11582

re by periods	1st	2nd	Total		In	Off	2nd	Fast	
wa	46	41	87	Points	Paint	T/O 10	Chance 16	Break 13	E
innesota	55	37	92	IOWA MINN	38 40	10	10	18	

Largest lead - IOWA by 1 1st-10:53, MINN by 10 2nd-03:50. IOWA led for 02:02. MINN led for 36:20. Game was tied for 01:38.

Game 23 - Iowa 77, Indiana 72

Official Basketball Box Score -- Game Totals -- Final Statistics Iowa vs Indiana 02/07/19 9:05 p.m. at Assembly Hall - Bloomington, IN

Iowa 77 • 18-5, 7-5

			Total	3-Ptr		Reb	oun	ds							
##	Player		FG-FGA	FG-FGA	FT-FTA	Off	Def	Tot	PF	TP	А	то	Blk	Stl	Min
55	Luka Garza	f	1-4	0-0	2-2	4	1	5	5	4	0	1	0	0	13
25	Tyler Cook	с	9-17	0-0	3-4	1	6	7	3	21	4	2	0	2	37
03	Jordan Bohannon	g	7-13	5-8	6-7	0	0	0	1	25	6	0	0	1	36
04	Isaiah Moss	g	0-4	0-2	0-0	1	1	2	2	0	0	2	0	0	14
10	Joe Wieskamp	g	4-7	4-6	1-2	0	2	2	1	13	1	0	0	0	34
01	Maishe Dailey		2-3	0-1	0-0	0	3	3	0	4	0	1	0	0	13
15	Ryan Kriener		1-4	0-2	0-0	0	1	1	3	2	2	1	1	1	13
30	Connor McCaffery		1-1	0-0	1-2	0	1	1	0	3	0	1	0	3	15
51	Nicholas Baer		2-7	1-6	0-0	3	3	6	3	5	1	1	1	1	25
	Team					1	2	3							
	Totals		27-60	10-25	13-17	10	20	30	18	77	14	9	2	8	200
3FG	FG % 1st Half: 17-35 48.6% 2nd half: 10-25 40.0% Game: 27-50 45.0% Deadball 3FG % 1st Half: 7-16 43.8% 2nd half: 3-9 33.3% Game: 10-25 40.0% Rebounds FF % 1st Half: 5-6 43.3% 2nd half: 8-11 72.7% Game: 13-17 76.5% 2.3														

Indiana 72 • 13-10, 4-8

Inc	diana 72 • 13-10, 4-8	8													
			Total	3-Ptr		Ret	oun	ds							
##	Player		FG-FGA	FG-FGA	FT-FTA	Off	Def	Tot	PF	TP	А	то	Blk	Stl	Min
03	Justin Smith	f	3-6	0-0	0-0	0	2	2	1	6	2	2	0	1	28
13	Juwan Morgan	f	7-9	1-2	2-3	3	1	4	4	17	1	1	0	1	22
00	Romeo Langford	g	7-12	3-7	5-7	1	4	5	2	22	2	1	0	0	38
01	Aljami Durham	g	3-8	2-5	4-4	0	2	2	1	12	1	1	2	0	35
10	Rob Phinisee	g	4-9	0-2	0-0	0	5	5	3	8	4	1	0	2	28
04	Jake Forrester		0-0	0-0	0-2	0	2	2	2	0	0	0	0	0	3
11	Devonte Green		1-5	1-3	0-0	1	2	3	0	3	0	4	1	3	17
20	De'Ron Davis		1-2	0-0	2-2	3	2	5	2	4	7	0	0	0	22
23	Damezi Anderson		0-1	0-1	0-0	0	0	0	0	0	0	1	0	0	2
55	Evan Fitzner		0-1	0-1	0-0	0	2	2	0	0	0	1	0	0	5
_	Team					0	3	3							
	Totals		26-53	7-21	13-18	8	25	33	15	72	17	12	3	7	200
3FG FT Offic Tech	w 1st Half: 13-26 50.0% w 1st Half: 4-12 33.3% w 1st Half: 6-7 85.7% tials: Rob Riley,Courtney Grunical fouls: Iow-None. nical fouls: Iow-None. Ind ndance: 17222 17222	6 2nd 6 2nd 6 een,Bi	l half: 7	-27 48.1 -9 33.3 -11 63.6	3% Gan	ne: 2 ne: 1	7-21	33	.1% .3% .2%						Deadball Bebounds 1
See	re by periods	1et	2nd Te	atal					In	0	FF	2nd	E.	act	

Score by periods	1st	2nd	Total		In	Off	2nd	Fast	
Iowa	46	31	77	Points	Paint	T/O	Chance	Break	Bench
Indiana	36	36	72	IOWA IND	32 36	19 9	2 14	8 14	14 7
Last FG - IOWA 2nd-00:43, IND 2n Largest lead - IOWA by 11 1st-06:2			1st-14:33.				- 0 times ged - 6 ti		

Largest lead - IOWA by 11 1st-06:27, IND by 4 1st-14:33. IOWA led for 36:55. IND led for 02:48. Game was tied for 00:17.

Official Basketball Box Score -- Game Totals -- Final Statistics Michigan vs Iowa

02/01/19 6:00 p.m. at Carver-Hawkeye Arena - Iowa City, IA

Michigan EQ a 20 2 0 2

Mi	Michigan 59 • 20-2, 9-2														
			Total	3-Ptr		Reb	oun	ds							
##	Player		FG-FGA	FG-FGA	FT-FTA	Off	Def	Tot	PF	TP	Α	то	Blk	Stl	Min
13	Ignas Brazdeikis	f	6-15	2-4	2-4	1	5	6	3	16	1	2	0	3	35
15	Jon Teske	с	4-7	0-1	0-1	4	4	8	5	8	1	0	1	0	13
01	Charles Matthews	q	2-12	2-7	0-0	0	7	7	2	6	1	0	0	0	36
02	Jordan Poole	g	5-12	3-9	3-3	0	2	2	3	16	1	3	0	1	27
03	Zavier Simpson	g	3-8	0-5	4-4	0	8	8	1	10	7	3	0	0	38
00	David DeJulius		0-1	0-1	0-0	1	0	1	0	0	0	0	0	0	4
04	Isaiah Livers		1-4	1-4	0-0	0	1	1	4	3	0	0	1	0	14
05	Adrien Nunez		0-0	0-0	0-0	0	0	0	0	0	0	0	0	0	1
11	Colin Castleton		0-1	0-1	0-0	0	2	2	0	0	0	0	1	0	3
23	Brandon Johns Jr.		0-1	0-0	0-0	0	0	0	1	0	0	0	0	0	10
51	Austin Davis		0-1	0-0	0-0	0	0	0	0	0	0	0	0	0	5
55	Eli Brooks		0-3	0-1	0-0	0	0	0	1	0	0	0	0	1	14
_	Team					0	1	1							
	Totals		21-65	8-33	9-12	6	30	36	20	59	11	8	3	5	200
F	3FG % 1st Half: 4-13 30.8% 2nd half: 4-20 20.0% Game: 8-33 24.2% Rebounds FT % 1st Half: 7-9 77.8% 2nd half: 2-3 66.7% Game: 9-12 75.0% 0 0 Iowa 74 • 17-5, 6-5 Total 3-Ptr Rebounds Rebounds														
			Total	3-Ptr											
##	Player			FG-FGA						TP			Blk		
55	Luka Garza	f	8-12	1-3	2-4	2	6	8	3	19	0	1	2	0	21
25	Tyler Cook	с	2-9	0-0	3-6	1	7	8	2	7	0	2	1	0	26
03	Jordan Bohannon	g	2-6	2-4	2-2	0	1	1	1	8	2	2	0	0	28
04	Isaiah Moss	g	0-7	0-1	0-0	0	2	2	0	0	2	0	0	0	23
10	Joe Wieskamp	g	6-10	1-3	3-4	1	6	7	2	16	2	1	0	5	32
01	Maishe Dailey		0-0	0-0	0-0	0	2	2	1	0	2	0	0	0	12
15	Ryan Kriener		6-9	1-1	2-4	3	7	10	2	15	1	2	0	1	22
30	Connor McCaffery		1-2	0-0	2-2	0	1	1	3	4	0	1	0	1	17
51	Nicholas Baer		1-2	1-2	2-2	0	6	6	0	5	1	0	2	0	19
_	Team					0	3	3				1			
	Totals		26-57	6-14	16-24	7	41	48	14	/4	10	10	5	7	200
3FC	6 % 1st Half: 4-7 57.1%	2nd	i half: 11 i half: 2 i half: 8-	-7 28.6	6% Gan	ne: 2 ne: 0 ne: 1	5-14	42	.9%						Deadball ebounds 2
Offic															

Score by periods	1st	2nd	Total
Michigan	29	30	59
Iowa	42	32	74

Off 2nd Fast T/O Chance Break 2 8 4 7 11 13 Points Paint MICHIG 20 IOWA 40 Bench 3 24 Score tied - 7 times. Lead changed - 6 times.

Last FG - MICHIGAN 2nd-02:22, IOWA 2nd-02:34. Largest lead - MICHIGAN by 5 1st-10:48, IOWA by 16 2nd-05:18. MICHIGAN led for 03:39. IOWA led for 30:46. Game was tied for 05:35.

Game 24 - Iowa 80, Northwestern 79

Official Basketball Box Score -- Game Totals -- Final Statistics Northwestern vs Iowa

02/10/19 5:30 p.m. at Carver-Hawkeye Arena - Iowa City, IA

Northwestern 79 • 12-11, 3-9

			Total	3-Ptr		Reb	oour	ıds							
##	Player		FG-FGA	FG-FGA	FT-FTA	Off	Def	Tot	PF	TP	Α	то	Blk	Stl	Min
04	Vic Law	f	9-14	5-8	1-2	4	6	10	2	24	3	6	0	1	36
05	Dererk Pardon	с	4-8	0-1	5-8	3	4	7	4	13	2	3	0	1	34
25	Barret Benson	с	1-4	0-1	0-0	0	5	5	4	2	0	0	0	0	12
11	Anthony Gaines	g	3-7	0-2	3-3	0	3	3	4	9	2	1	0	1	33
14	Ryan Taylor	g	6-11	2-7	2-2	2	1	3	3	16	3	1	0	1	33
02	Ryan Greer		0-2	0-0	0-0	1	0	1	1	0	1	0	0	0	2
10	Miller Kopp		0-0	0-0	0-0	0	2	2	0	0	1	1	0	0	3
21	A.J. Turner		6-8	1-2	2-3	0	2	2	3	15	1	2	0	1	35
35	Aaron Falzon		0-2	0-2	0-0	0	1	1	2	0	0	0	0	0	12
	Team					0	3	3				1			
	Totals		29-56	8-23	13-18	10	27	37	23	79	13	15	0	5	200
3FC	6 % 1st Half: 7-15 46	5.7% 2n		-26 53.8 -8 12.5 -12 75.0	5% Gan	ne: 2 ne: 3 ne: 1	8-23	34	.8% .8% .2%						Deadball Bebounds 3

Iowa 80 • 19-5, 8-5

IO	Iowa 80 • 19-5, 8-5														
			Total	3-Ptr		Reb	oour	ıds							
##	Player		FG-FGA	FG-FGA	FT-FTA	Off	Def	Tot	PF	TP	Α	то	Blk	Stl	Min
55	Luka Garza	f	0-4	0-2	0-0	1	0	1	4	0	2	0	0	0	17
25	Tyler Cook	с	5-13	0-0	9-13	2	9	11	3	19	0	2	0	0	37
03	Jordan Bohannon	g	5-9	3-4	2-2	0	0	0	3	15	3	1	0	1	29
04	Isaiah Moss	g	6-12	2-3	2-2	1	2	3	0	16	0	1	0	2	31
10	Joe Wieskamp	g	7-10	3-5	4-4	1	3	4	1	21	0	1	0	1	32
01	Maishe Dailey		0-0	0-0	0-0	0	0	0	0	0	1	2	0	0	7
15	Ryan Kriener		1-2	0-0	1-2	0	0	0	1	3	0	1	0	1	9
30	Connor McCaffery		1-2	1-2	0-0	0	2	2	2	3	5	1	0	1	18
51	Nicholas Baer		1-3	0-1	1-2	0	2	2	1	3	2	2	0	0	20
	Team					2	1	3							
	Totals		26-55	9-17	19-25	7	19	26	15	80	13	11	0	6	200
3FC	FG % 1st Half: 12-27 44.4% 2nd half: 14-28 50.0% Game: 26-55 47.3% Deadball 3FG % 1st Half: 4-10 40.0% 2nd half: 5-7 71.4% Game: 9-17 52.9% Rebounds FT % 1st Half: 7-8 87.5% 2nd half: 12-17 70.6% Game: 19-25 76.0% 1														

Officials: Brian Dorsey,D.J. Carstensen,Larry Scirotto Technical fouls: Northwestern-None. Iowa-None. Attendance: 11888

Score by periods

Northwestern

 41
 38
 79

 35
 45
 80
 Iowa

1st 2nd Total

In Points Paint NW 30 IOWA 30
 Off
 2nd
 Fast

 T/O
 Chance
 Break

 11
 12
 9

 18
 5
 19
 Bench Score tied - 2 times. Lead changed - 9 times.

Last FG - NW 2nd-02:09, IOWA 2nd-00:01. Largest lead - NW by 15 2nd-04:30, IOWA by 3 1st-14:08. NW led for 34:56. IOWA led for 03:33. Game was tied for 01:31.

Game 25 - Iowa 71, Rutgers 69

Official Basketball Box Score -- Game Totals -- Final Statistics Iowa vs Rutgers 02/16/19 6:00 p.m. at The RAC - Piscataway, NJ

Iowa 71 • 20-5, 9-5

			Total	3-Ptr		Reb	oun	ds							
##	Player		FG-FGA	FG-FGA	FT-FTA	Off [Def	Tot	PF	TP	Α	то	Blk	Stl	Min
55	Luka Garza	f	3-10	1-4	0-0	2	5	7	1	7	1	3	1	0	31
25	Tyler Cook	с	4-7	0-0	4-5	2	5	7	1	12	4	2	1	1	37
10	Joe Wieskamp	g	4-7	1-3	0-0	1	2	3	2	9	2	1	0	0	23
03	Jordan Bohannon	*	5-11	3-7	5-7	0	2	2	3	18	5	3	0	2	36
04	Isaiah Moss	*	7-12	1-2	2-4	1	1	2	2	17	0	3	1	3	26
01	Maishe Dailey		0-0	0-0	0-0	0	0	0	1	0	0	1	0	0	2
15	Ryan Kriener		0-1	0-0	0-0	3	1	4	1	0	0	0	0	0	11
30	Connor McCaffery		0-2	0-1	2-2	0	0	0	1	2	0	1	0	0	16
51	Nicholas Baer		2-4	2-4	0-0	1	3	4	3	6	0	1	2	0	18
	Team					2	2	4							
	Totals		25-54	8-21	13-18	12	21	33	15	71	12	15	5	6	200
3FC	FG % 1st Half: 13-30 43.3% 2nd half: 12-24 50.0% Game: 25-54 46.3% Deadball 3FG % 1st Half: 3-12 25.0% 2nd half: 5-56.6% Game: 8-21 38.1% Rebounds FT % 1st Half: 3-5 60.0% 2nd half: 10-13 76.9% Game: 3-18 72.2% 2														

Rutgers 69 • 12-13, 5-10

			Total	3-Ptr		Reb	oun	ids _							
##	Player		FG-FGA	FG-FGA	FT-FTA	Off	Def	Tot	PF	TP	Α	то	Blk	Stl	Min
05	Eugene Omoruyi	f	3-7	0-0	4-4	3	8	11	3	10	2	2	0	1	33
02	Shaquille Doorson	с	3-4	0-0	0-2	2	1	3	1	6	1	1	1	0	24
00	Geo Baker	g	5-13	2-8	1-2	0	6	6	3	13	6	2	0	5	35
23	Montez Mathis	g	3-11	1-2	1-4	1	1	2	2	8	0	1	0	1	25
24	Ron Harper Jr.	g	6-10	4-7	0-0	0	1	1	2	16	2	1	0	0	31
13	Matt Bullock		1-1	0-0	2-2	1	1	2	0	4	0	1	0	0	7
15	Myles Johnson		4-4	0-0	2-4	6	0	6	3	10	1	2	1	2	16
22	Caleb McConnell		1-5	0-2	0-0	0	0	0	4	2	1	1	0	1	17
32	Peter Kiss		0-2	0-1	0-0	0	0	0	0	0	1	0	0	0	8
35	Issa Thiam		0-0	0-0	0-0	0	0	0	0	0	0	0	0	0	4
	Team					1	2	3				2			
	Totals		26-57	7-20	10-18	14	20	34	18	69	14	13	2	10	200
3F0	FG % 1st Half: 13-31 41.9% 2nd half: 13-26 50.0% Game: 26-57 45.6% Deadball 3FG % 1st Half: 5-13 38.5% 2nd half: 2-7 28.6% Game: 7-20 35.0% Rebounds FT % 1st Half: 2-4 50.0% 2nd half: 8-14 57.1% Game: 10-18 55.6% 4														

Officials: Eric Curry,Rob Kueneman,D.J. Cartstensen Technical fouls: Iowa-None. Rutgers-None. Attendance: 8000

				111 011 2110	In Off 2nd Fast
71	Points				
69	RUTGER				
/1	IOWA	IOWA 34	IOWA 34 20	IOWA 34 20 12	IOWA 34 20 12 11

Last FG - IOWA 2nd-00:00, RUTGERS 2nd-00:03. Largest lead - IOWA by 5 2nd-09:51, RUTGERS by 6 1st-04:23. IOWA led for 10:43. RUTGERS led for 23:24. Game was tied for 05:53.

Score tied - 8 times. Lead changed - 15 times.



2018-19 IOWA HAWKEYES RADIO/TV ROSTER



#0 MICHAEL BAER F, 6-6, 200, So.



#1 MAISHE DAILEY G, 6-7, 200, Jr.



#2 JACK NUNGE F, 6-11, 235, So.



#3 JORDAN BOHANNON G, 6-1, 185, Jr.



#4 **ISAIAH MOSS** G, 6-5, 208, RS-Jr.



#5 **CJ FREDRICK** G, 6-3, 190, Fr.



#10 **JOE WIESKAMP** G, 6-6, 205, Fr.



#13 **AUSTIN ASH** G, 6-2, 170, RS-Fr.



#15 **RYAN KRIENER** F, 6-9, 255, Jr.



#20 **RILEY TILL** F, 6-7, 205, RS-So.



#24 NICOLAS HOBBS G, 6-2, 200, So.



#25 **TYLER COOK** F, 6-9, 250, Jr.



#30 CONNOR MCCAFFERY G, 6-5, 205, RS-Fr.



#35 **CORDELL PEMSL** F, 6-8, 230, Jr.



SHERMAN DILLARD **Assistant Coach**



#51 NICHOLAS BAER F, 6-7, 218, RS-Sr.



ANDREW FRANCIS **Assistant Coach**



#55 LUKA GARZA F, 6-11, 245, So.



FRAN MCCAFFERY **Head Coach**



KIRK SPERAW Assistant Coach





IOWA HAWKEYE BASKETBALL Iowa Combined Team Statistics (as of Feb 17, 2019) Conference games only

RECORD:	OVERALL	HOME	AWAY	NEUTRAL
ALL GAMES	9-5	5-2	4-3	0-0
CONFERENCE	9-5	5-2	4-3	0-0
NON-CONFERENCE	0-0	0-0	0-0	0-0

					Total		3-Poir	nt	F-Thro	w	I	Rebou	inds									
##	Player	gp-gs	min	avg	fg-fga	fg%	3fg-fga	3fg%	ft-fta	ft%	off	def	tot	avg	pf	dq	а	to	blk	stl	pts	avg
25	Tyler Cook	12-12	399	33.2	70-139	.504	0-0	.000	50-74	.676	22	77	99	8.3	30	0	26	37	7	9	190	15.8
55	Luka Garza	13-11	304	23.4	64-129	.496	8-32	.250	39-45	.867	24	40	64	4.9	37	1	13	20	7	2	175	13.5
03	Jordan Bohannon	14-14	432	30.9	47-117	.402	33-73	.452	42-48	.875	4	22	26	1.9	21	0	53	20	0	8	169	12.1
10	Joe Wieskamp	14-14	407	29.1	56-112	.500	24-54	.444	29-37	.784	17	54	71	5.1	25	0	15	11	6	18	165	11.8
04	Isaiah Moss	14-14	356	25.4	54-125	.432	23-47	.489	21-27	.778	10	25	35	2.5	20	0	28	17	3	14	152	10.9
51	Nicholas Baer	14-3	270	19.3	28-67	.418	15-45	.333	11-17	.647	16	44	60	4.3	23	0	20	11	13	14	82	5.9
15	Ryan Kriener	14-2	204	14.6	31-59	.525	5-12	.417	13-20	.650	16	23	39	2.8	27	0	15	18	6	7	80	5.7
30	Connor McCaffery	14-0	255	18.2	10-38	.263	1-10	.100	15-22	.682	8	16	24	1.7	24	0	35	13	0	11	36	2.6
01	Maishe Dailey	14-0	152	10.9	11-24	.458	2-11	.182	0-0	.000	1	16	17	1.2	16	0	9	9	0	4	24	1.7
20	Riley Till	7-0	17	2.4	2-3	.667	0-1	.000	5-6	.833	1	0	1	0.1	6	0	0	0	0	2	9	1.3
00	Michael Baer	1-0	2	2.0	0-0	.000	0-0	.000	0-2	.000	0	0	0	0.0	0	0	0	0	0	0	0	0.0
13	Austin Ash	1-0	2	2.0	0-1	.000	0-1	.000	0-0	.000	0	1	1	1.0	0	0	0	0	0	1	0	0.0
	Team										21	22	43					5				
	Total	14	2800		373-814	.458	111-286	.388	225-298	.755	140	340	480	34.3	229	1	214	161	42	90	1082	77.3
	Opponents	14	2800		383-830	.461	109-336	.324	188-251	.749	137	340	477	34.1	280	6	241	161	39	89	1063	75.9

TEAM STATISTICS	IOWA	OPP	Date Opponent		Score	Att.
SCORING	1082	1063	* 11/30/18 WISCONSIN	L	66-72	15056
Points per game	77.3	75.9	* 12/03/18 at Michigan State	L	68-90	14797
Scoring margin	+1.4	-	* 01/03/19 at Purdue	L	70-86	13701
FIELD GOALS-ATT	373-814	383-830	* 01/06/19 NEBRASKA	W	93-84	11782
Field goal pct	.458	.461	* 01/09/19 at Northwestern	W	73-63	7039
3 POINT FG-ATT	111-286	109-336	* 01/12/19 OHIO STATE	W	72-62	14528
3-point FG pct	.388	.324	 * 01/16/19 at Penn State 	W	89-82	7733
3-pt FG made per game	7.9	7.8	* 01/20/19 ILLINOIS	W	95-71	13589
FREE THROWS-ATT	225-298	188-251	* 01/24/19 MICHIGAN STATE	L	67-82	14416
Free throw pct	.755	.749	 * 01/27/19 at Minnesota 	L	87-92	11582
F-Throws made per game	16.1	13.4	* 02/01/19 MICHIGAN	W	74-59	15056
REBOUNDS	480	477	* 02/07/19 at Indiana	W	77-72	17222
Rebounds per game	34.3	34.1	* 02/10/19 NORTHWESTERN	W	80-79	11888
Rebounding margin	+0.2	-	* 02/16/19 at Rutgers	W	71-69	8000
ASSISTS	214	241	Ũ			
Assists per game	15.3	17.2	^ = 2K Empire Classic - New York, NY			
TURNOVERS	161	161	* = Conference game			
Turnovers per game	11.5	11.5	% = The Hy-Vee Classic - Des Moines, IA			
Turnover margin	+0.0	-	•			
Assist/turnover ratio	1.3	1.5				
STEALS	90	89				
Steals per game	6.4	6.4				
BLOCKS	42	39				
Blocks per game	3.0	2.8				
ATTENDANCE	96315	80074				
Home games-Avg/Game	7-13759	7-11439				
Neutral site-Avg/Game	-	0-0				

Score by Periods	1st	2nd	Totals
lowa	512	570	1082
Opponents	516	547	1063

IOWA HAWKEYE BASKETBALL Iowa Combined Team Statistics (as of Feb 17, 2019) All games

RECORD:	OVERALL	HOME	AWAY	NEUTRAL
ALL GAMES	20-5	13-2	4-3	3-0
CONFERENCE	9-5	5-2	4-3	0-0
NON-CONFERENCE	11-0	8-0	0-0	3-0

					Total		3-Poir	nt	F-Thro	w		Rebou	inds									
##	Player	gp-gs	min	avg	fg-fga	fg%	3fg-fga	3fg%	ft-fta	ft%	off	def	tot	avg	pf	dq	а	to	blk	stl	pts	avg
25	Tyler Cook	23-23	729	31.7	133-241	.552	0-4	.000	109-159	.686	56	131	187	8.1	47	0	59	70	13	17	375	16.3
55	Luka Garza	22-20	505	23.0	108-206	.524	17-53	.321	64-75	.853	38	67	105	4.8	56	1	19	31	13	8	297	13.5
10	Joe Wieskamp	25-25	670	26.8	98-189	.519	44-98	.449	54-73	.740	32	87	119	4.8	45	0	26	29	9	24	294	11.8
03	Jordan Bohannon	25-25	746	29.8	78-200	.390	57-140	.407	71-83	.855	5	48	53	2.1	41	0	87	36	0	18	284	11.4
04	Isaiah Moss	25-25	584	23.4	86-198	.434	39-86	.453	37-45	.822	12	52	64	2.6	42	0	51	31	7	25	248	9.9
51	Nicholas Baer	25-5	488	19.5	51-119	.429	28-77	.364	31-48	.646	30	84	114	4.6	37	0	32	21	28	29	161	6.4
15	Ryan Kriener	25-2	335	13.4	51-94	.543	8-22	.364	23-35	.657	21	55	76	3.0	41	0	23	26	11	14	133	5.3
30	Connor McCaffery	24-0	460	19.2	25-69	.362	2-15	.133	62-78	.795	10	31	41	1.7	46	0	71	25	2	18	114	4.8
35	Cordell Pemsl	2-0	29	14.5	2-3	.667	0-0	.000	4-4	1.000	3	5	8	4.0	5	0	2	5	1	0	8	4.0
13	Austin Ash	5-0	31	6.2	5-15	.333	5-13	.385	0-1	.000	0	4	4	0.8	1	0	2	0	0	2	15	3.0
01	Maishe Dailey	25-0	332	13.3	24-64	.375	8-39	.205	13-17	.765	1	35	36	1.4	23	0	26	17	0	7	69	2.8
20	Riley Till	12-0	66	5.5	6-11	.545	0-3	.000	8-13	.615	5	4	9	0.8	11	0	3	3	2	4	20	1.7
24	Nicolas Hobbs	4-0	10	2.5	2-4	.500	1-2	.500	0-0	.000	0	1	1	0.3	0	0	3	1	0	0	5	1.3
00	Michael Baer	5-0	15	3.0	2-3	.667	1-1	1.000	1-4	.250	1	2	3	0.6	1	0	0	1	0	0	6	1.2
	Team										33	40	73					7				
	Total	25	5000		671-1416	.474	210-553	.380	477-635	.751	247	646	893	35.7	396	1	404	303	86	166	2029	81.2
	Opponents	25	5000		670-1512	.443	191-609	.314	293-422	.694	261	577	838	33.5	528	15	388	329	53	160	1824	73.0

TEAM STATISTICS	IOWA	OPP		Date	Opponent		Score	Att.
SCORING	2029	1824		11/08/18	UMKC	W	77-63	9317
Points per game	81.2	73.0		11/11/18	GREEN BAY	W	93-82	10597
Scoring margin	+8.2	-	٨	11/15/18	vs Oregon	W	77-69	14417
FIELD GOALS-ATT	671-1416	670-1512	٨	11/16/18	vs Connecticut	W	91-72	10909
Field goal pct	.474	.443		11/21/18	ALABAMA STATE	W	105-78	12939
3 POINT FG-ATT	210-553	191-609		11/27/18	PITTSBURGH	W	69-68	10158
3-point FG pct	.380	.314	*	11/30/18	WISCONSIN	L	66-72	15056
3-pt FG made per game	8.4	7.6	*	12/03/18	at Michigan State	L	68-90	14797
FREE THROWS-ATT	477-635	293-422		12/06/18	IOWA STATE	W	98-84	13414
Free throw pct	.751	.694	%	12/15/18	vs Northern Iowa	W	77-54	12236
F-Throws made per game	19.1	11.7		12/18/18	WESTERN CAROLINA	W	78-60	9642
REBOUNDS	893	838		12/22/18	SAVANNAH STATE	W	110-64	13444
Rebounds per game	35.7	33.5		12/29/18	BRYANT	W	72-67	13726
Rebounding margin	+2.2	-	*	01/03/19	at Purdue	L	70-86	13701
ASSISTS	404	388	*	01/06/19	NEBRASKA	W	93-84	11782
Assists per game	16.2	15.5	*	01/09/19	at Northwestern	W	73-63	7039
TURNOVERS	303	329	*	01/12/19	OHIO STATE	W	72-62	14528
Turnovers per game	12.1	13.2	*	01/16/19	at Penn State	W	89-82	7733
Turnover margin	+1.0	-	*	01/20/19	ILLINOIS	W	95-71	13589
Assist/turnover ratio	1.3	1.2	*	01/24/19	MICHIGAN STATE	L	67-82	14416
STEALS	166	160	*	01/27/19	at Minnesota	L	87-92	11582
Steals per game	6.6	6.4	*	02/01/19	MICHIGAN	W	74-59	15056
BLOCKS	86	53	*	02/07/19	at Indiana	W	77-72	17222
Blocks per game	3.4	2.1	*	02/10/19	NORTHWESTERN	W	80-79	11888
ATTENDANCE	189552	117636	*	02/16/19	at Rutgers	W	71-69	8000
Home games-Avg/Game	15-12637	7-11439			-			
Neutral site-Avg/Game	-	3-12521	٨	= 2K Empire	Classic - New York, NY			
				= Conference				
Score by Periods 1st	2nd Totals				ee Classic - Des Moines, IA			
lowa 1016	1013 2029				•			

Score by Periods	ISU	zna	Totals
lowa	1016	1013	2029
Opponents	873	951	1824