February 8,

2007-08 Schedule/Results 16-7 Overall, 9-3 Big Ten


ame #

11/11	Dartmouth	W, 61-43
11/13	Drake	W, 62-50
11/18	at Northern Iowa	W, 77-67
11/22	vs. Mississippi State^	W, 60-54
11/23	vs. #13 Arizona State^	L, 58-60
11/28	Georgia Tech*	L, 57-76
12/2	Detroit	W, 65-42
12/5	at Iowa State\$	L, 44-58
12/8	Northern Illinois#	W, 87-43
12/9	#21 Wyoming#	L, 50-54
12/22	Western Illinois	W, 70-49
12/28	Penn State	W, 67-58
12/30	at Michigan	L, 46-63
1/3	at Minnesota	W, 68-66 (OT)
1/6	#20 Ohio State*	L, 65-73
1/10	at Michigan State*	L, 65-73
1/13	Wisconsin	W, 78-74 (OT)
1/21	at Illinois*	W, 60-58
1/24	Purdue	W, 69-53
1/27	Michigan*	W, 66-61
1/31	at Northwestern*	W, 70-55
2/3	Indiana&	W, 81-65
2/7	Michigan State	W, 82-64
2/10	at Penn State*	11:05 a.m.
2/14	at Purdue	6:05 p.m.
2/17	Minnesota*	3:35 p.m.
2/21	at Ohio State	6:05 p.m.
2/28	Northwestern	7:05 p.m.
3/2	at Wisconsin	12:05 p.m.
	bean Challenge, Cancun,	
# KCR	G-TV9 Hawkeye Challeng	ge, Iowa City
\$ HUN	on Cy Hawk Sories	

- \$ -- Hy-Vee Cy-Hawk Series
- * -- Televised on the Big Ten Network (HD)
- & -- Televised on KCRG-TV9

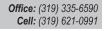
Pronunciation Guide

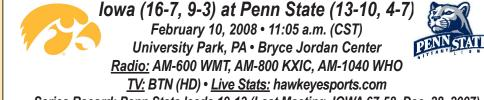
Wendy Ausdemore	AUS-de-more
Lisa Bluder	BLUE-dir
Lindsey Nyenhuis	NINE-hice
Kelsey Cermak	SIR-mack
Stacy Schlapkohl	Shh-LOP-cole
Megan Skouby	SKO-bee
Nicole VanderPol	VANDER-pole



E-Mail: matthew-weitzel@hawkeyesports.com

University of





Series Record: Penn State leads 19-13 (Last Meeting, IOWA 67-58, Dec. 28, 2007)

THE SETTING

The Iowa Hawkeyes (16-7, 9-3) will gun for their eighth-consecutive victory Sunday when they travel to University, Park, PA, to face the Penn State Lady Lions (13-10, 4-7). Tip-off is slated for 11:05 a.m. (CST) at the Bryce Jordan Center.

Penn State and their fans are teaming up in the fight against breast cancer, hosting its second annual "Think Pink" game. Penn State will be wearing solid pink jerseys, while Iowa will don white uniforms with pink trim.

lowa concludes its season with four of six road games, while Penn State begins a three-game homestand Sunday. The Lady Lions have lost six of their last seven games by an average of 20.3 points.

STREAKIN'

lowa has won seven-straight games, the longest active streak in the Big Ten. In fact, the streak is the longest by any Big Ten team this season, besting six-game winning streaks by Ohio State and Minnesota earlier this season.

The seven-game winning streak is the longest under Coach Lisa Bluder, during Big Ten play. Iowa's 2000-01 squad strung together six straight in Bluder's first season on the sidelines. The last time Iowa posted seven-straight wins was during the 1997-98 campaign -- that team was the last Hawkeye squad to capture the Big Ten regular season championship.

BLUDER APPROACHES MILESTONE

Head Coach Lisa Bluder, the dean of Big Ten coaches, is only one victory (499) from reaching her 500th career win. Bluder amassed 169 wins at St. Ambrose (1984-1990), 187 victories at Drake (1990-2000) and 143 at Iowa (2000-07).

There are currently 22 active coaches that have reached 500 career victories. Belmont's Tony Cross and George Washington Head Coach Joe McKeown eclipsed 500 wins since January.

ON THE TUBE

Sunday's contest will be televised live to a national cable audience on the Big Ten Network (HD). Paul Alexander and former Illinois Head Coach Theresa Grentz will call the action. It will be Iowa's seventh of eight regular season games to be televised on the Big Ten Network.

lowa Hawkeyes (16-7, 9-3)									
Pos.	No.	Name	Ht.	Yr.	2007-08 Statistics				
G	11	Kristi Smith	5-6	Jr.	13.2 ppg, 2.0 rpg, 3.2 apg, .405 FG%, .797 FT%				
F	32	Wendy Ausdemore	6-2	Jr.	11.4 ppg, 4.1 rpg, 1.7 apg, .458 FG%, .750 FT%				
F	34	Johanna Solverson	6-2	Sr.	8.7 ppg, 4.7 rpg, 3.0 apg, .396 FG%, .737 FT%				
F	51	Krista VandeVenter	6-2	Sr.	5.2 ppg, 5.3 rpg, 1.3 apg, .474 FG%, .628 FT%				
С	40	Stacy Schlapkohl	6-3	Sr.	6.4 ppg, 2.7 rpg, 0.8 apg, .475 FG%, .708 FT%				
			983); Eighth	Season	at Iowa (143-94); 24th Season Overall (499-236)				
		Lisa Bluder (Northern Iowa, 19 3-10, 4-7)	983); Eighth -	Season	at Iowa (143-94); 24th Season Overall (499-236)				
			983); Eighth - Ht.	Season Yr.	at Iowa (143-94); 24th Season Overall (499-236) 2007-08 Statistics				
Penn S	State (1	3-10, 4-7)	<i>,,</i> 0						
Penn S Pos.	State (1 No.	3-10, 4-7) Name	Ht.	Yr.	2007-08 Statistics				
Penn S Pos. G	State (1 No. 3	3-10, 4-7) Name Brianne O'Rourke	Ht. 5-6	Yr. Jr.	2007-08 Statistics 11.9 ppg, 2.7 rpg, 4.7 apg, .381 FG%, .832 FT%				
Penn S Pos. G G	State (1 No. 3 1	3-10, 4-7) Name Brianne O'Rourke Tyra Grant	Ht. 5-6 5-11	Yr. Jr. So.	2007-08 Statistics 11.9 ppg, 2.7 rpg, 4.7 apg, .381 FG%, .832 FT% 14.4 ppg, 4.1 rpg, 2.1 apg, .433 FG%, .674 FT%				





Inside the Numbers

	IOWA	PSU
Scoring Average	65.6	64.7
Scoring Defense	59.1	68.1
Scoring Margin	+6.5	-3.4
FG%	.436	.411
FG% Defense	.378	.420
FT%	.725	.758
3-PT FG%	.377	.319
3-PT FG% Defense	.290	.299
Rebound Margin	+4.1	-1.9
Assists Per Game	15.3	12.7
Turnovers Per Game	17.0	15.9
Steals Per Game	6.8	5.4
Blocks Per Game	3.2	3.7

Penn State vs. Iowa Series History

lowa leads series, 19-13 (last 10 meetings)

Date	Score	Site
Dec. 28, 2007	W, 67-58	Iowa City
Feb. 18, 2007	W, 79-72	Iowa City
Jan. 28, 2007	L, 71-78	State College
Jan. 26, 2006	L, 61-72	State College
Mar. 4, 2005	L, 66-68	Indianapolis
Jan. 6, 2005	L, 71-77	Iowa City
Feb. 22, 2004	L, 58-70	Iowa City
Jan. 8, 2004	L, 64-92	State College
Feb. 16, 2003	W, 80-75	Iowa City
Jan. 9, 2003	L, 52-86	State College

How Many Times a Hawkeye Player...

Scored 20 or More Points Kristi Smith
Wendy Ausdemore
Megań Skouby. Johanna Solverson
Johanna Solverson
Scored 15 or More Points Kristi Smith Wendy Ausdemore
Wendy Ausdemore Johanna Solverson
Megan Skouby
Grabbed 10 or More Rebounds Krista VandeVenter Jenee Graham
Kachine Alexander
o ,
Grabbed 7 or More Rebounds Krista Vande Venter
Johanna Solverson
Wendy Ausdemore Jenee Graham
JoAnn Hamlin
Megan Skouby
Megan Skouby Stacy Schlapkohl Kachine Alexander
Kachine Alexander
Handed out 7 or More Assists Kristi Smith
Johanna Solverson
Jenee Graham
Handad and E an Mana Assists
Handed our 5 or More Assists Johanna Solverson
Kristi Smith
Jenee Graham
Abby Emmert
Recorded 4 or More Steals
Johanna Solverson
Wendy Ausdemore
Kristi Smith
Blocked 3 or More Shots
Megan Skouby
ů ,

2007-08 Margin of Victory/Defeat												
Points	1	2	3	4	5	6	7	8	9	10+	15+	20+
Wins	0	2	0	1	1	1	0	0	1	2	5	3
Losses	0	1	0	1	0	0	0	2	0	1	2	0

<u>ON THE RADIO</u>

Brent Balbinot and Shelley Till will call Sunday's game for the Hawkeye Radio Network. Hawkeye fans can listen to the contest on WHO 1040-AM in Des Moines, WMT 600-AM in Cedar Rapids and KXIC 800-AM in Iowa City. Balbinot is in his fourth season as Iowa's play-by-play voice, while Till is in her third providing analysis.

<u>IOWA HISTORY</u>

lowa has played 961 games since beginning basketball in 1974. Overall, lowa's record is 584-377 (.608). That includes a 292-144 (.670) mark in Big Ten contests and 270-81 (.769) in Carver-Hawkeye Arena.

ALL-TIME SERIES

Sunday will be the 33rd meeting between Iowa and Penn State, with the Lady Lions leading the series 19-13. Penn State holds an 11-3 advantage in games played in University Park, including winning the last four. The Hawkeyes' last triumph (96-81) at Penn State came on Feb. 10, 2002. Penn State (.594) and Purdue (.538) are the only conference teams to have a winning percentage above .500 against Iowa.

lowa has won the last two contests in the series, with both victories coming at lowa City.

SCOUTING PENN STATE

Ten of Penn State's 13 victories have come on its home court. However, the Lady Lions have lost two (Purdue and Wisconsin) of their last three home games.

Penn State lost its last contest, 68-53, at Michigan Thursday night. The Lady Lions led by as many a nine in the first half, but the Wolverines shot 66.7 percent (16-24) from the field the final 20 minutes en route to victory. Kam Gissendanner scored a team-high 16 points, while Tyra Grant added 13 to pace the Lady Lions.

The Lady Lions are the only Big Ten team to have four players average double figures in scoring. Grant ranks seventh in league scoring (14.4) and first in team blocks (0.9). Brianne O'Rourke ranks second in team scoring (11.9) and first in Big Ten assists (4.74). Gissendanner ranks third in team scoring (11.8), while Mashea Williams ranks fourth (10.9).

Penn State ranks second in Big Ten free throw percentage (.758) and 3-point field goal defense (.299) and sixth in scoring offense (64.7) and blocked shots (3.7).

The Lady Lions average 5,088 fans per contest at the Bryce Jordan Center. Over 8,800 fans attended last year's "Think Pink" event vs. Wisconsin. The Hawkeyes played in front of 5,528 fans at Minnesota (Jan. 3) and won in overtime (68-66).

Penn State Head Coach Coquese Washington is in her first season (13-10, .565) as a collegiate head coach.

LAST MEETING

2111

9864

2211

96443311

431

652 1

2 1 1

3

Two huge second-half plays by Krista Vande Venter helped the Hawkeyes to a conference-opening 67-58 victory over Penn State in Carver-Hawkeye Arena on Dec. 28, 2007.

With 17:25 left and the shot clock ticking toward zero, VandeVenter calmly lofted a 25-footer that found nothing but net and gave the Hawkeyes a 41-27 lead. Then, with 4:45 remaining and the Lady Lions

No.	Name	Yr.	Ht.	Pos.	Hometown (High School/College)
3	Abby Emmert	Sr.	5-9	G	Winterset, IA (Winterset)
11	Kristi Smith	Jr.	5-6	G	Thornton, CO (Horizon)
21	Kachine Alexander	Fr.	5-9	G	Minneapolis, MN (Benilde-St. Margaret's)
22	Kelsey Cermak	Fr.	6-1	F	Norwalk, IA (Norwalk)
24	Jeneé Graham	Sr.	5-10	F	Bolingbrook, IL (Bolingbrook)
32	Wendy Ausdemore	Jr.	6-2	F	Neola, IA (Tri-Center)
34	Johanna Solverson*	Sr.	6-2	F	Lake Zurich, IL (Lake Zurich)
40	Stacy Schlapkohl	Sr.	6-3	С	Durant, IA (Durant)
43	Nicole VanderPol	Jr.	6-1	F	Grundy Center, IA (Grundy Center)
44	Megan Skouby	Jr.	6-6	С	Mentor, OH (Mentor)
45	JoAnn Hamlin*	So.	6-3	С	Douglass, KS (Winfield/Kansas State)
50	Lindsey Nyenhuis	Jr.	5-7	G	Grand Rapids, MI (Forest Hills Northern)
51	Krista VandeVenter	Sr.	6-2	F	Osseo, MN (Osseo)

Head Coach: Lisa Bluder Associate Head Coach: Jan Jensen Assistant Coaches: Jenni Fitzgerald and Shannon Gage



2007-08 Captains

Iowa captains this season are seniors Johanna Solverson and Abby Emmert.

within eight points (55-47), Penn State's Brianne O'Rourke raced up court with an apparent fast break, but VandeVenter held her ground defensively and drew a charging foul.

Although VandeVenter's heroics came at opportune moments, this was far from a one-player performance by the Hawkeyes. Kristi Smith poured in a game-high 19 points and Johanna Solverson added 16. Smith (3-7) and Solverson (2-7) combined to make 5-14 from 3-point range. VandeVenter chipped in with eight points, 12 rebounds and three steals. JoAnn Hamlin also added eight points for Iowa.

The Hawkeye defense played well, holding Penn State to 33.3 percent shooting from the field (18-54).

lowa grabbed 23 rebounds in the second half -- 11 on the offensive end. For the game the Hawkeyes shot 36.9 percent (24-65) from the field.

lowa forced 17 first-half turnovers and sprinted to a 34-24 halftime advantage. VandeVenter and Solverson benefitted most from the Lady Lion miscues, swiping three steals apiece. Smith added two steals.

lowa attempted 12 more field goals than Penn State during the first 20 minutes (39-27) and had a 10-point cushion despite being out-rebounded 26-19. But the most telling statistic in the early going was in the turnover category, where the Hawkeyes were plus-11.

IOWA. PENN STATE NOTES

• Iowa scored 96 points in its 15-point win at Penn State in 2002. The 96 points are the most-ever scored by a Lady Lion opponent at the Bryce Jordan Center.

• Iowa has had seven players lead the team in scoring at least once during the season (Kristi Smith, Wendy Ausdemore, Megan Skouby, Krista Vande-Venter, Stacy Schlapkohl and Lindsey Nyenhuis).

• Iowa's Johanna Solverson has dished out seven or more assists the last three games. She is tied with former Hawkeye Jolette Law (current Illinois coach) for sixth in Iowa career assists (353).

 Iowa has three players average double figures vs. Penn State in their career: Kristi Smith (14.5), Megan Skouby (11.0) and Wendy Ausdemore (10.0).

Iowa boasts an 11-3 record in home games, including 6-1 in Big Ten play.

• The Hawkeyes have defeated every Big Ten team at least once this season, except Ohio State.

• Iowa is 16-2 when scoring 60 points or more and 14-1 when having a higher field goal percentage than the opposition.

lowa has held 12 opponents to 58 points or less this season (10-2).

Kristi Smith has netted 15 points, or more, a team-best nine times this year.

• Iowa has begun playing its final 10 regular season games, a statistic that the NCAA Committee looks at when determining at-large berths for the NCAA Tournament. The Hawkeyes have started this final stretch 4-0.

Iowa has two wins over top-40 RPI rated teams (Minnesota, 27 and Purdue, 37). Iowa ranks 40th in the latest ratings, while Penn State is 52nd.

• Iowa is 116-15 when leading at the half in eight years under Coach Bluder. The Hawkeyes have led at half in 10 of their 13 conference games this year. Iowa is 97-19 when holding opponents to 69 points or less, including a 44-3 mark when opponents score 59 points or less.

• Point guard Kristi Smith has collected seven assists four times this year (Dartmouth, Mississippi State, Western Illinois and Minnesota). Johanna Solverson has dished out seven dimes each of Iowa's last two games (Northwestern and Indiana).

• Iowa played five non-conference games against teams from a major conference: SEC (Mississippi State), Pac-10 (Arizona State), ACC (Georgia Tech), Big XII (Iowa State) and MWC (Wyoming).

 Iowa's 44-point win over N. Illinois (87-43) tied the program's 17th-largest margin of victory, equaling its 93-49 win over Iowa State (Nov. 29, 1987).

NUMBER OF THE WEEK - - 3

lowa has three players who have scored over 900 career points: Johanna Solverson (1,002), Megan Skouby (968) and Kristi Smith (912). Solverson ranks 23rd in career lowa scoring, followed by Skouby (24th) and Smith (26th). Smith is 24 points from moving past Randi Peterson (936) into 25th.

Head Coach Lisa Bluder

Lisa Bluder (pronounced BLUE-dir) is in her eighth season as head coach at the University of lowa and her 24th season as a college head coach. Bluder, 46, has a career record of 499-236 (.679), including a 143-94 (.603) record at lowa, a 187-106 (.638) record in 10 seasons (1990-2000) at Drake and a six-year mark (1984-90) of 169-36 (.824) at St. Ambrose. Bluder is lowa's second all-time winningest coach and trails only C. Vivian Stringer. She has guided the Hawkeyes to six post-season



tournaments (4 NCAA, 2 WNIT) and four upper-division finishes in the Big Ten Conference.

In her first season with the Hawkeyes, Bluder transformed a struggling program into a 21-game winner. Iowa finished second in the Big Ten, won the conference tournament and advanced to the second round of the NCAA Tournament. Bluder became Iowa's third coach to be named Big Ten Coach of the Year. She was also honored as the College Coach of the Year by the Women's Basketball News Service and was named the WBCA District 6 Coach of the Year. Iowa's 2001-02 squad finished fourth in the Big Ten and advanced to the second round of the NCAA Tournament for the second consecutive year. In 2003, Bluder guided the Hawkeyes to its first-ever WNIT appearance. Iowa, which had nine underclassmen on its roster, advanced to the quarterfinals before falling to Creighton. In 2004-05, Iowa finished 23-10, starting the year 13-0 and were the last Division I undefeated team standing. In 2005-06, Bluder mentored a team plagued by injuries to a fifth-place Big Ten finish and an NCAA Tournament berth.

In her 10 years at Drake, Bluder brought great success and tradition to the Bulldog program and established herself as one of the top coaches in the country. She led Drake to five 20-plus win seasons in the last six years, including five post-season appearances. She guided the Bulldogs to eight Missouri Valley Conference Tournament appearances, reaching the semifinals six times and winning the tournament four times. Bluder was also named the Conference Coach of the Year three times as Drake.

Bluder began her coaching career at St. Ambrose, where she coached six successful seasons building the Bees into a NAIA powerhouse. During her tenure at St. Ambrose, Bluder guided the Bees to four straight national tournaments, including two consecutive Final Four appearances. The 1990 St. Ambrose team was ranked No. 1 and Bluder was named the NAIA Converse Coach of the Year.

A graduate of Linn-Mar High School in Marion, IA, Bluder was a three-year starter at Northern Iowa. She graduated from UNI in 1983 with a bachelor's degree in marketing.

Bluder and her husband David have two daughters, Hannah (10) and Emma (7) and one son, David (5).

IOWA TOPS MICHIGAN STATE. SOLVERSON NETS 1.000TH POINT

After trailing 5-0 to start the game, lowa scored 14-straight points and never looked back en route to a 82-64 victory over Michigan State Thursday in lowa City. The Hawkeyes avenged its last loss to the Spartans (Jan. 10), which was their last setback. Iowa has won a Big Ten-best seven-straight games. The win snapped a five-game losing skid to Michigan State.

Johanna Solverson netted 18 points and collected a season-high eight assists. The sixth-year senior became the 23rd Hawkeye to amass 1,000 career points when she drained a 3-pointer with 5:53 remaining in the game.

Juniors Wendy Ausdemore and Kristi Smith also had big games. Ausdemore led all scorers with 19 points, while Smith contributed 12.

For the third-straight game, the Black and Gold boasted a double-digit rebounding margin advantage. Iowa out-rebounded Michigan State by 13 (43-30). Five Hawkeyes totaled five rebounds or more.

lowa had 22 assists on its 30 field goals, one shy of a season high. Additionally, the Hawkeyes drained nine triples on 19 attempts (47.4 percent).



Charting Iowa Career Ranking

Scori	ng		
Rank	Pts	Player	Years
14	1230 .	Crystal Smith	02-06
15	1160	Tia Jackson	90-95
16	1147	Cara Consuegra	
		Jolette Law	
18	1129	Lisa Anderson	
19	1100	Shanda Berry	
20	1048 .	Kim Howard	
21	1046 .	Robin Anderson	
22	1024 .	Tiffany Gooden	
23	1002 .	Johanna Solverson	
24	968	Megan Skouby	05-
		ů ,	
Steal	s		
Rank	Stls	Player	Years
		Franthea Price	
		Laurie Aaron	
3	235	Michelle Edwards	

3	235	Michelle Edwards	84-88
4	222	Steph Schueler	87-91
5	213	Steph Schueler Crystal Smith	02-06
6	205	Jolette Law	
		Jennie Lillis	
8		Johanna Solverson	

3-Point Field Goals Made

Rank	3-pters	Player	Years
		Lindsey Meder	
		Leah Magner	
		Kristi Faulkner	
4	137	Wendy Ausdemore	05-
5	118	Nadine Domond	
6	116	Crystal Smith	02-06
		Johanna Solverson	
		Jenna Armstrong	
9	104	Kristi Smith	

Rebounding

Rank	Reb		Years
1	1067	Cindy Haugejorde	
2	887	Toni Foster	
3	859	Tangela Smith	94-98
4	848	Lisa Long	
		Jennie Lillis	
6	789	Amy Herrig	95-99
7	753	Krista VandeVenter	04-
8	745	Randi Peterson	97-01
9	726	Franthea Price	
10	691	Lisa Becker	
11	653	Shanda Berry	
12	614	Lynn Kennedy	
13	564	Necole Tunsil	
14	536	Kim Howard	
15	515	Johanna Solverson	

Assists

ASSIS	515		
Rank	Ast	Player	Years
1	576	Cara Consuegra	
2	431	Michelle Edwards	
3	387	Franthea Price	
4	367	Steph Schueler	
5	357	Nadine Domond	
6	353	Jolette Law	
	353	Johanna Solverson	
8	322	Lisa Anderson	
		Jennie Lillis	
10	280	Tricia Blair	
11	279	Laurie Aaron	
	279	Necole Tunsil	
	279	Kristi Smith	05-
Block	ks		
Rank	Blks	Player	Years
1	235	Tangela Smith	
		Toni Foster	
3	114	Jennie Lillis	
		Megan Skouby	

Big Ten Standings/Schedule

<u>Team</u> IOWA	<u>Big 10</u> 9-3	<u>Pct.</u> .750	<u>Overall</u> 16-7	<u>Pct.</u> .696
Purdue	9-3	.750	13-10	.565
Ohio State	8-4	.667	17-6	.739
Indiana	7-4	.636	14-9	.609
Minnesota	7-5	.583	16-8	.667
Michigan	6-6	.500	13-9	.591
Illinois	5-7	.417	13-10	.565
Michigan State	5-7	.417	13-11	.542
Penn State	4-7	.364	13-10	.565
Wisconsin	4-7	.364	11-10	.524
Northwestern	0-11	.000	4-19	.174

Sunday, Feb. 10

Iowa at Penn State, 11 a.m. (*BTN*) Indiana at Illinois, 1 p.m. (*BTN*) Northwestern at Minnesota, 2 p.m. Ohio State at Wisconsin, 3:30 p.m. (*ESPN2*) *Idle: Michigan*

Monday, Jan. 11 Purdue at Michigan State, 6 p.m. (BTN)

LAST OUTING TIP-INS

• Thursday's 18-point victory was Coach Bluder's 499th career win.

 Iowa shot 55.6 percent (30-54) from the field, including a blistering 62.5 percent (15-24) in the second half. Conversely, Michigan State shot only 37.3 percent (22-59), including 17.6 percent (3-17) from 3-point territory.

 Junior Lindsey Nyenhuis returned to action for the Hawkeyes tonight after missing a month in a half with a stress fracture in her left foot. Nyenhuis, who last played Dec. 9 vs. Wyoming, scored six points on 2-3 shooting from behind the arc in five minutes.

AUSDEMORE. VANDEVENTER EARN ACADEMIC HONOR

Wendy Ausdemore and Krista VandeVenter were named to the 2008 ESPN The Magazine Academic all-District third team, Feb. 7.

Ausdemore boasts a 3.67 cumulative GPA and is majoring in business. The junior ranks second in team scoring (11.0), first in Big Ten 3-point field goal percentage (.437) and second in 3-pointers made (2.36). Ausdemore, who was recognized on the all-district second team a year ago, ranks fourth in Iowa career 3-pointers (134). The native of Neola, IA, has netted double figures in 15 of Iowa's 22 games this season, including eight of the last 10.

VandeVenter has a 3.52 cumulative GPA and is majoring in integrative physiology. The senior has started 101 of 107 career games, averaging 7.4 points and 7.0 rebounds. VandeVenter is tied for seventh in Iowa career rebounding (745). The native of Osseo, MN, ranks 18th in Big Ten rebounding (5.5) this year.

lowa and Minnesota were the only Big Ten teams with at least two student-athletes honored.

CLEANING THE GLASS

Since Big Ten Conference play began, lowa ranks first in rebounds allowed (33.2) and rebounding margin (+5.7) and second in rebounding (38.8) and offenive rebounding (14.0).

lowa boasted a +15.3 rebounding margin in its last three victories. lowa boasted a +18 rebounding edge (49-34) at Northwestern, +18 (44-26) vs. Indiana and +13 (43-30) vs. Michigan State. The Hawkeyes have out-rebounded six opponents during the seven-game winning streak.

lowa's leading rebounders are Krista VandeVenter and Jenee Graham, both average 5.3 boards per contest. In fact, Iowa has four players (Graham, VandeVenter, Wendy Ausdemore and Johanna Solverson) who average better than 4.1 boards per contest.

		Hav	vkeye	e Ca	reer !	Stat	tistic	s v	s. F	Penr	ı Sta	ate				
					[3-Point	ers]										
#	Player	GP-GS	FG-FGA	PCT	FG-FGA	PCT	FT-FTA	PCT	REB	AVG	AST	TO	STL	BLK	PTS	AVG
3	Abby Emmert	6-1	0-1	.000	0-1	.000	2-2	1.00	2	0.3	5	8	0	0	2	0.3
11	Kristi Smith	4-4	21-46	.457	7-18	.389	9-11	.818	8	2.0	14	8	8	0	58	14.5
24	Jenee Graham	4-2	7-16	.438	0-1	.000	9-12	.750	24	6.0	10	1	7	1	23	5.8
32	Wendy Ausdemore	4-3	15-39	.385	7-20	.350	3-4	.750	16	4.0	2	7	2	4	40	10.0
34	Johanna Solverson	7-7	36-69	.522	8-23	.348	16-20	.800	21	3.0	22	7	12	3	96	13.7
40	Stacy Schlapkohl	4-1	0-6	.000	0-0	.000	6-8	.750	5	1.3	1	5	0	0	6	1.5
43	Nicole VanderPol	2-1	6-9	.667	0-0	.000	3-4	.750	3	1.5	1	2	2	0	15	7.5
44	Megan Skouby	4-2	17-35	.486	0-0	.000	10-16	.625	12	3.0	7	12	1	7	44	11.0
45	JoAnn Hamlin	1-0	3-5	.600	0-0	.000	2-3	.667	3	3.0	0	1	0	1	8	8.0
50	Lindsey Nyenhuis	3-0	5-11	.455	5-9	.556	1-2	.500	0	0.0	0	3	1	0	16	5.3
51	Krista VandeVenter	6-6	20-41	.488	1-1	1.000	12-16	.750	46	7.7	14	16	9	3	54	9.0

hawkeyesports.com



Big Ten Overall Individual Stats

Megan Skouby	Rank	Avg.	Kristi Smith	Rank	Avg.
Field Goal Percentage	6th	.497	3-pointers Made	7th	1.61
Blocked Shots	8th	0.96	3-point FG Percentage	7th	.349
Scoring	30th	9.2	Assist/Turnover Ratio	8th	1.28
Ŭ			Free Throw Percentage	8th	.797
Wendy Ausdemore	Rank	Avg.	Scoring	11th	13.2
3-point FG Percentage	1st	.440	Assists	12th	3.17
3-pointers Made	2nd	2.39			
Field Goal Percentage	12th	.458	Johanna Solverson	Rank	Avg.
Scoring	19th	11.4	Assists	14th	3.0

IOWA TIED FOR FIRST

lowa is tied with Purdue for first place in the Big Ten standings with 9-3 conference records. This is the latest, in a single-season, the Hawkeyes have been in first place under Coach Bluder. The last time lowa was in first place this late in the season was 1998, when the Black and Gold last won a regular season title.

IMPROVED DEFENSE

Last season lowa ranked last in Big Ten scoring defense (71.7) and field goal percentage defense (.447).

Through 23 games this year, Iowa ranks first in conference field goal percentage defense (.378) and 3-point field goal percentage defense (.295) and fourth in scoring defense (59.1).

SOLVERSON JOINS ELITE COMPANY

Johanna Solverson joined elite company Thursday night when she collected 18 points and eight assists. She is one of only two Hawkeyes to ever amass over 1,000 points, 500 rebounds, 350 assists and 175 steals (Franthea Price). Solverson currently has 1,002 points, 515 rebounds, 353 assists and 186 steals. Price totaled 1,742 points, 726 rebounds, 387 assists and 321 steals.

PROBLEM SOLVER

Sixth-year senior Johanna Solverson has played well the last month. In Iowa's last 10 games, the native of Lake Zurich, IL, averaged 11.7 points, 5.3 rebounds and 4.3 assists.

Solverson has helped lead the Hawkeyes during its current seven-game winning streak. The senior has averaged 11.4 points, 5.1 assists and 4.9 rebounds during the streak. The senior had five assists in each of Iowa's wins over Illinois and Purdue. She amassed seven assists and seven rebounds in each of Hawkeye victories over Northwestern and Indiana. Solverson led all scorers with a career-high 28 points in a five-point triumph over Michigan. She had 18 points and a season-high eight assists in lowa's 18-point win over Michigan State. Solverson has dished out seven or more assists the last three contests.

SMITH AND SOLVERSON'S NUMBERS RISE DURING BIG TEN PLAY

Point guard Kristi Smith and small forward Johanna Solverson's numbers have improved since conference play.

Smith averaged 11 points and 3.2 assists in Iowa's 11 non-conference games. In Iowa's 13 Big Ten games, she is averaging 15.3 points and 3.17 assists. Furthermore, she is averaging 16.2 points and 2.78 assists the last nine games.

Solverson, a team co-captain, averaged 5.8 points and 1.8 assists during non-league play and 11.3 points and 4.08 assists during conference action. She is Iowa's assists leader during conference play.

HOME. AWAY COMPARISONS

lowa averages 7.7 more points at home than on the road. The Black and Gold also averages 3.4 more assists and 2.7 more rebounds at home than on the road. Here are the home and away comparisons:

	FG%	3-PT%	FT%	REB	AST	то	PTS
Home	.446	.386	.723	38.4	16.6	16.6	68.6
Away	.420	.363	.728	35.7	13.2	17.4	60.9

WINS. LOSSES COMPARISONS

The Black and Gold average 15.2 more points in their victories (70.2) than their losses (55.0). Furthermore, lowa shoots 8.4 percent better from the foul line and pulls down 6.7 more rebounds in wins. Here are the wins and losses comparisons:

	FG%	3-PT%	FT%	REB	AST	то	PTS
Wins	.451	.398	.743	39.4	16.5	16.6	70.2
Losses	.402	.320	.659	32.7	12.6	18.0	55.0

Big Ten Overall Stats

Scoring Offense	
1. Ohio State	71.7 65.6
5. Iowa	05.0
Scoring Defense 1. Ohio State	57.8
4. lowa	
Scoring Margin	
1. Ohio State	+13.7
2. Iowa	+6.5
Free Throw Percentage	
1. Illinois	780 725
Field Goal Percentage 1. Ohio State	.473
2. Iowa	.436
Field Goal Percentage Defense	
1. Iowa	378
3-Point Field Goals Made	
1. Michigan	6.50
	0.07
3-Point Field Goal Percentage 1. Minnesota	402
3. lowa	.402
3-Point Field Goal Percentage Defense	
1. Iowa	.295
Rebounding	
1. Wisconsin	41.7
5. lowa	37.3
Offensive Rebounds	10.01
1. Wisconsin	16.81 12.04
Defensive Rebounds	
1. Ohio State	26.30
	25.30
Rebounding Allowed	
1. Illinois	31.2
	00.0
Rebounding Margin 1. Wisconsin	+6.2
3. Iowa	
Blocked Shots	
1. Michigan State	5.42
8. Iowa	3.22
Assists 1. Ohio State	16.49
3. lowa	
Steals	
1. Indiana	9.57
10. Iowa	6.78
Turnover Margin	0.50
1. Indiana 8. Iowa	+2.52 -1.22
Assist/Turnover Ratio 1. Ohio State	1.03
3. Iowa	0.90



Big Ten League Stats

Scoring Offense	
1. Wisconsin	_70.3 68.1
Scoring Defense	
1. Purdue	
6. Iowa	_63.6
Scoring Margin	. 0 /
1. Ohio State	_+0.4 _ +4.5
Free Throw Percentage	
1. Michigan	
5. Iowa	/09
Field Goal Percentage 1. Ohio State	477
3. Iowa	.428
Field Goal Percentage Defense	
1. Michigan	382
3-Point Field Goals Made 1. Iowa	6.42
Michigan	_6.42
3-Point Field Goal Percentage	
1. Minnesota	
3-Point Field Goal Percentage Defense 1. Ohio State	290
2. Iowa	298
Rebounding	10.1
1. Wisconsin 2. Iowa	_40.4 _ 38.8
Offensive Rebounds	
1. Wisconsin	16.73
2. Iowa	14.00
Defensive Rebounds 1. Ohio State	26.17
	24.83
Rebounding Allowed	
1. Iowa	_33.2
Rebounding Margin	
1. Iowa	_+5.7
Blocked Shots 1. Michigan State	4 50
9. Iowa	_2.42
Assists	
1. Iowa	16.08
Steals 4 Duration	0.00
1. Purdue 6. lowa	_9.92 _ 7.58
Turnover Margin	
1. Indiana	+3.91
9. Iowa	-1.08
Assist/Turnover Ratio	1.02
1. Wisconsin	0.04

Big Ten League Only Individual Stats

Wendy Ausdemore 3-pointers Made 3-point FG Percentage Scoring	Rank 5th 9th 25th	Avg. 2.08 .338 10.5	Kristi Smith 3-pointers Made 3-point FG Percentage Scoring Assist/Turnover Ratio	Rank 3rd 6th 6th 10th	Avg. 2.17 .361 15.3 1.19
Johanna Solverson Assists 3-point FG Percentage	Rank 6th 8th	Avg. 4.08 .339	Free Throw Percentage Minutes Played Assists	12th 14th 15th	.771 34.67 3.17
Assist/Turnover Ratio 3-pointers Made Defensive Rebounding Steals Rebounding	9th 9th 11th 15th 19th	1.23 1.58 4.25 1.42 5.3	Megan Skouby Free Throw Percentage Field Goal Percentage Blocked Shots	Rank 6th 9th 11th	Avg. .811 .476 0.83
Scoring	24th	11.3	Krista VandeVenter Rebounding	Rank 17th	Avg. 5.8

DOWNTOWN SUCCESS

lowa has been very accurate shooting the ball behind the arc this season. The Hawkeyes rank third in the Big Ten, shooting 37.7 percent (135-358) from 3-point range. Three Hawkeyes have combined for 118 of their 135 triples (Wendy Ausdemore, 55; Kristi Smith, 37; Johanna Solverson, 28). Iowa has shot 40 percent or better from 3-point range 11 times this year, including a season-best 62.5 percent (10-16) against Northern Illinois. Iowa was 10-20 (.500) vs. Indiana last Sunday. Last season, Iowa ranked third nationally in 3-point shooting percentage (.402).

Ausdemore ranks second in 3-pointers made by an lowa junior (55). Lindsey Meder ranks first for Hawkeye juniors with 68, established during the 2000-01 season. Ausdemore's 3-point percentage (.440) ranks 12th in the country. She has attempted the third most triples amongst the nation's leaders.

BIG TEN RANKINGS

lowa ranks in the top three in 11 Big Ten statistical categories. The Hawkeyes rank first in field goal percentage defense (.378) and 3-point field goal percentage defense (.295), second in and 3-pointers made (5.87), scoring margin (+6.5), field goal percentage (.436) and rebounds allowed (33.3) and third in assists (15.3), 3-point field goal percentage (.377), rebounding margin (+4.1), defensive rebounding (25.3) and assist/turnover ratio (0.9). Individually, Wendy Ausdemore ranks first in 3-point field goal percentage (.440), second in 3-pointers made (2.39) and 19th in scoring (11.4). Kristi Smith ranks seventh in 3-pointers made (1.61) and 3-point field goal percentage (.349), eighth in assist/turnover ratio (1.28) and free throw percentage (.797),11th in scoring (13.2) and 12th in assists (3.17).

HAWKEYES PEN FIVE TO NATIONAL LETTER OF INTENT

Hannah Draxten, Shante Jones, Kelly Krei, Tia Mays and Kamille Wahlin have signed National Letters of Intent to attend the University of Iowa.

"This is a large balanced class that covers every position," said Head Coach Lisa Bluder.

Draxten, a 6-0 wing player, has been a varsity starter since eighth grade, starting in 104 consecutive games for Fergus Falls High School in Minnesota. She has been the team's leading scorer all four years. A two-year team captain, Draxten holds the all-time Fergus Falls High School records (boys and girls) for scoring (1,830) and rebounding (755). She has averaged 17.6 points and 7.3 rebounds over her career. Draxten is a two-time Class 3A first team all-state and all-conference honoree.

Wahlin, a native of Crookston, MN, is a 5-8 left-handed point guard who averaged 19.9 points for her Crookston High School basketball team that went 24-3 a year ago. A third-year captain, she boasts career averages of 16.5 ppg, 4.8 apg and 3.0 spg. Wahlin established school records in scoring, assists, steals and field goals. Her team finished second in the Minnesota state tournament her sophomore campaign, where she was recognized on the all-tournament squad. She was tabbed Minnesota Coaches Association All-State and was her team's MVP the last two seasons. Wahlin sank 47 consecutive free throws last year. Wahlin played on the same AAU team (North Tartan Larson) as Draxten last summer.

Krei, a native of Iowa City, has averaged 17.9 points, 8.5 rebounds, 2.5 steals and 2.1 assists the last three years for City High. A two-time captain, she was a first team all-state honoree her freshman and junior years and was a second team selection as a sophomore. Krei is a three-time first team all-conference, all-district and all-area honoree. The 6-2 forward was named the 2007 Mississippi Valley Conference Player of the Year in basketball and track.

Mays, a native of Des Moines, is a four-year starter for Des Moines East High School. She was a pre-season Street & Smith's honorable mention all-American in 2006. Last season as a junior, she was an all-state, all-conference and all-district performer. A second-year captain, she helped lead her team to a school-best 19-5 record and a berth to the Girls State Tournament. A 6-1 forward, she led the Lady Scarlets in points (15 ppg), rebounds (10 rpg), blocks (4 bpg) and field goal percentage (63%).



Jones is a 5-9 guard/forward from Dayton, OH. Jones played her first two years at Stivers School for the Arts and competed for Carroll High School last season. She averaged 17.8 points her junior year and was tabbed first team all-league and second team all-conference, all-district and all-southwest. Jones was named MVP of Carroll High School her junior season. She was selected first team all-league, all-conference and all-district her sophomore campaign. Jones was the highest scorer in the area her sophomore year (28.0 ppg) and named Stivers High School MVP.

HOME GROWN HAWKEYES

Iowa's roster features five players from the state of Iowa (Wendy Ausdemore, Kelsey Cermak, Abby Emmert, Stacy Schlapkohl and Nicole VanderPol). The Hawkeyes also have two players from Illinois (Jenee Graham and Johanna Solverson) and Minnesota (Kachine Alexander and Krista VandeVenter). Iowa's 13-person roster also features players from Colorado (Kristi Smith), Kansas (JoAnn Hamlin), Michigan (Lindsey Nyenhuis) and Ohio (Megan Skouby).

SOLVERSON RETURNS FOR SIXTH SEASON

Johanna Solverson, who's next start will be the 100th of her career, has been granted a sixth year of eligibility by the NCAA after missing the last two seasons due to consecutive ACL tears in her right knee. Solverson has played with 27 different players during her six years at lowa.

The 6-2 small forward played in all but one game her first three seasons. One of Iowa's most versatile players, she boasts a career average of 8.6 points, 4.4 rebounds, 3.0 assists and 1.6 steals in 117 games.

Solverson is only the second lowa women's basketball player to receive a sixth year from the NCAA. Simone Edwards (1993-97) received a sixth year after suffering two season-ending knee injuries. Edwards played two full seasons and a partial third with the Hawkeyes after transferring to lowa from Seminole Junior College.

REACHING DOUBLE FIGURES

The following are lowa's number of double figure games in scoring and rebounding, both for the 2007-08 season and career:

	Po	oints	Rebounds			
	'07-08	Career	'07-08	Career		
Megan Skouby	11	51	1	1		
Kristi Smith	18	47	0	0		
Wendy Ausdemore	16	43	1	2		
Johanna Solverson	7	42	1	4		
Krista VandeVenter	4	30	2	20		
Stacy Schlapkohl	7	21	0	0		
Jeneé Graham	0	6	2	13		
Nicole VanderPol	0	6	0	0		
Lindsey Nyenhuis	1	5	0	0		
JoAnn Hamlin	2	2	0	0		
Abby Emmert	0	1	0	0		
Kachine Alexander	0	0	1	1		

BLOGGING

lowa Hawkeye fans will again be treated to behind-the-scenes information this season as seniors Jenee Graham and Johanna Solverson and junior Lindsey Nyenhuis will blog during the season, which will be posted on <u>hawkevesports.com</u>. The trio will share their thoughts on practices, games, road trips, and everything else concerning the program.

BIG TEN TOURNAMENT TICKETS ON SALE

All-session tickets for the 2008 Big Ten Women's Basketball Tournament presented by Xbox 360 Live are \$65, while single-session tickets range from \$12-16. Tickets can be purchased at the Conseco Fieldhouse box office, Ticketmaster outlets, ticketmaster.com or by calling Ticketmaster at (319) 363-1888.

The tournament returns to Indianapolis for the 13th time in 14 years and has attracted more than 29,000 fans for each of the last six events. The 2006 tournament attendance of 38,638 and session average of 7,728 were both event records. In the past 13 years of Big Ten Tournament play, the conference has welcomed more than 382,000 fans. Six different league representatives have become tournament champions. Purdue leads all teams with six titles followed by two championships for both Iowa and Penn State and a single title for Indiana, Michigan State and Ohio State.

IOWA INFORMATION ON THE WEB

Statistics and play-by-play accounts of all games will be available live on the internet. The statistical program allows viewers to read the play-by-play action just moments after it takes place, and to view all individual and team statistics while the game is in progress.

The program can be accessed through hawkeyesports.com and then clicking on the 'Gametracker' link.

"HAWK TALK WITH LISA BLUDER"

Catch "Hawk Talk with Lisa Bluder", the radio call-in program Monday night featuring Iowa Hawkeye Women's Head Coach Lisa Bluder, on KXIC-AM 800 in Iowa City, WHO-AM 1040 in Des Moines and WMT-AM 600 in Cedar Rapids from 6-7 p.m.

Fans can call toll-free at (800) 332-5401 or locally at (319) 365-0600. The show originates from Bob's Your Uncle restaurant on the east side of Iowa City.

HIGHLIGHTS AND SOUND BITES ON SATELLITE

Sound bites with coaches and athletes from Iowa's winter sports teams are available each week through Dec. 19 and then pick up again from Jan. 2 through March 5. The video sound bites are available from 3:30-3:45 p.m. and include all winter sports, including men's and women's basketball and wrestling. The satellite coordinates are Galaxy 26 C, Transponder 17.

LISA BLUDER PRESS CONFERENCE SCHEDULE

Head Coach Lisa Bluder hold her next press conferences at <u>noon</u> in the Press Room of Carver-Hawkeye Arena. Players interviews will be in the tunnel or near the arena floor immediately after Bluder meets with the media.

Hawkeye fans who have subscribed to "Hawkeye All-Access" can watch Coach Bluder's press conferences live or archived on hawkeyesports.com.

Players are available for interviews following Bluder's press conference. Listed below are the tentative dates for the press conferences:

 Feb:
 Tues, 5
 Tues, 12
 Tues, 19
 Tues, 26

HI-SPEED INTERNET

A majority of the press row seats inside Carver-Hawkeye Arena have data ports activated for Hi-Speed Internet access. Media members are encouraged to bring their own ethernet cords for connection. Wireless is not available in the arena.

ON THE HORIZON

The Hawkeyes remain on the road on Valentine's Day (Feb. 14) when it travels to Purdue for a 6:05 p.m. (CST) scheduled start. Iowa returns home to face Minnesota on Feb. 17.





Alexander Come by Come



Kachine Alexander

Fr., 5-9, Guard Minneapolis, MN Benilde-St. Maragaret's HS

- Played in Iowa's first 18 games of the season
- Scored two points or more in 11 games; averaged 4.8 points the last four contests
- Grabbed a team-high six rebounds and had an assist in Iowa's season opening victory over Dartmouth
- · Tallied two points, four rebounds and an assist in win over Drake
- Recorded two points in six minutes of action in triumph at UNI
- Sank both free throw attempts in win over Mississippi State at the Caribbean Challenge
- Had an assist and a steal in loss to #13 Arizona State at the Caribbean Challenge
- · Registered two points and a rebound in loss to Georgia Tech
- Scored a season-high six points and also collected two assists and a steal in victory over Detroit
- · Snagged six rebounds and scored six points at Iowa State
- Recorded two points, one rebound and one steal in win over Northern Illinois
 Posted two points, one rebound, one block, one assist and one steal in victory
- over Western Illinois
- Grabbed three crucial offensive rebounds in the second half and added an assist in home win over Penn State
- Tallied four rebounds and an assist in road loss at Michigan
- Collected four rebounds, one point, one assist and a season-high two steals in road overtime victory at Minnesota
- Posted season highs in points (9), field goals made (4) and attempted (5), steals (2) and minutes played (21) in home loss to #20 Ohio State

<u>Alexande</u>	<u>er, G</u>	ame	<u>-by-G</u>	<u>ame</u>								
Орр.	s	FG	3-PT	FT	0-D/RE	PF	ТР	Α	т	в	s	м
Dartmouth	Ň	0-0	0-0	0-1	1-5-6	0	0	1	0	0	0	13
Drake	N	1-3	0-0	0-0	0-4-4	Õ	2	1	1	1	Õ	.0
at UNI	N	1-1	0-0	0-0	0-0-0	1	2	0	2	0	0	6
vs. Miss St	N	0-0	0-0	2-2	0-0-0	0	2	0	1	0	0	2
vs. Ariz St	Ν	0-2	0-0	0-0	0-0-0	0	0	1	1	0	1	7
Georgia Tech	Ν	1-2	0-0	0-0	1-0-1	1	2	0	1	0	0	9
Detroit	Ν	1-3	0-0	4-6	1-1-2	3	6	2	3	0	1	18
at Iowa State	Ν	1-3	0-0	0-0	5-1-6	2	2	0	0	0	0	16
N. Illinois	Ν	1-1	0-0	0-1	0-1-1	0	2	0	0	0	1	10
Wyoming	Ν	0-0	0-0	0-0	0-2-2	0	0	0	1	0	0	3
W. Illinois	Ν	1-4	0-0	0-2	1-0-1	0	2	1	0	1	1	17
Penn State	Ν	0-1	0-0	0-0	3-0-3	0	0	1	0	0	0	15
at Michigan	Ν	0-5	0-1	0-0	3-1-4	3	0	1	0	0	0	12
at Minnesota	Ν	0-2	0-0	1-5	2-2-4	2	1	1	1	0	2	15
Ohio State	Ν	4-5	0-0	1-2	3-1-4	4	9	1	1	0	2	21
at Mich State	Ν	0-1	0-0	0-0	1-1-2	2	0	0	1	0	1	9
Wisconsin	Ν	2-4	0-0	2-3	4-6-10	2	6	1	0	0	1	21
at Illinois	Ν	1-3	0-0	2-2	1-1-2	1	4	1	2	0	0	15
Purdue					DNP							
Michigan					DNP							
at N'western					DNP							
Mich State					DNP							

- Secured a game and career-high 10 rebounds and also scored six points in home overtime win vs. Wisconsin
- · Had four points, two rebounds and an assist in road triumph at Illinois
- · Not certified to compete during the spring semester

Points:	9, vs. Ohio State, 1/6/08
Rebounds:	10, vs. Wisconsin, 1/13/08
FGM:	4, vs. Ohio State, 1/6/08
FGA:	5, vs. Ohio State, 1/6/08
FTM	4, vs. Detroit, 12/2/07
FTA:	6, vs. Detroit, 12/2/07
Assists:	2, vs. Detroit, 12/2/07
Steals:	2, twice, last vs. Ohio State, 1/6/08
Blocks:	1, twice, last vs. Western Illinois, 12/22/07
Minutes:	21, twice, last vs. Wisconsin, 1/13/08

CAREER	STATIST	ICS														
YEAR	G/GS	FG-A	PCT	3-PT	PCT	FT-A	PCT	RB	AVG	PF-FO	AS	то	BK	ST	PTS	AVG
Fresh.	18/0	14-40	.350	0-1	.000	12-24	.500	52	2.9	21-0	12	15	2	10	40	2.2





Ausdemore, Game-by-Game



Wendy Ausdemore Jr., 6-2, Forward Neola, IA Tri-Center HS

- Ranks fourth in Iowa career 3-pointers made (137)
- Netted double figures in 16 of Iowa's 23 games, including nine of the last 11
- Led the nation in 3-point field goal accuracy for three weeks (Dec.17-Jan. 2); currently ranks 12th in the country
- Named to the KCRG-TV9 Hawkeye Challenge All-Tournament Team
- Recognized on the ESPN The Magazine Academic all-District third team
- Ranks first in 3-point field goal percentage (.440), second in 3-pointers made (2.39) and 19th in scoring (11.4) in Big Ten all games rankings
- Recorded one double-double this season (vs. Mississippi State)
- Has made three 3-pointers or more in a game 10 times this year
- Scored all of her team-high 12 points from 3-point range (4-7) and collected four assists and two steals in season opening victory over Dartmouth
- Tallied 11 points, four rebounds and two blocks in win over Drake
- Recorded six of her eight points from the free throw line and also collected three rebounds and a block in triumph at UNI
- Shared game high scoring honors netting 17 points in 6-11 shooting from the field, including an efficient 5-8 shooting from 3-point range, and also corralled 10 rebounds to post her second career double-double in win over Mississippi State at the Caribbean Challenge
- Registered all five of her points in the second half in loss to #13 Arizona State at the Caribbean Challenge
- Posted a team-best 23 points, shooting an efficient 9-10 from the field, including 3-4 from 3-point range, and 2-3 from the foul line and also secured a team-high eight rebounds in loss to Georgia Tech
- · Had five points and five rebounds in victory over Detroit
- Netted a team-high 16 points and also had five rebounds, two assists and two blocks at lowa State
- · Recorded 12 points, four rebounds and two assists in win over Northern Illinois
- · Scored eight points and snagged three rebounds vs. #21 Wyoming
- Tallied all of her game-high 19 points in the first half, bolstered by 5-6 shooting behind the arc in the first stanza, and secured a team-high seven rebounds in triumph over Western Illinois
- · Registered three rebounds, three points and a block in hom win over Penn State
- Collected 10 points and three defensive rebounds in road loss at Michigan
- Netted 12 of her team-high 16 points in the second half and also registered five rebounds and two assists in road overtime victory at Minnesota
- Scored 10 points and equaled a career high with five assists in home loss to #20 Ohio State
- Had five points, two rebounds and a game and career-high five steals in home overtime win vs. Wisconsin

Augueine	J G ,	Quill	C-NI-	Guill	U							
Орр.	s	FG	3-PT	FT	O-D/RE	PF	ΤР	Α	т	в	s	М
Dartmouth	Υ	4-11	4-7	0-0	1-2-3	0	12	4	1	0	2	26
Drake	Υ	4-5	3-4	0-0	1-3-4	2	11	4	2	2	1	32
at UNI	Υ	1-4	0-3	6-6	1-2-3	1	8	1	2	1	0	35
vs. Miss St	Υ	6-11	5-8	0-0	3-7-10	1	17	0	5	0	1	32
vs. Ariz St	Υ	2-7	1-2	0-0	1-0-1	2	5	0	1	0	1	26
Georgia Tech	Υ	9-10	3-4	2-3	3-5-8	3	23	3	2	0	2	36
Detroit	Υ	2-5	1-3	0-0	1-4-5	1	5	1	1	1	1	28
at Iowa State	Υ	6-14	4-7	0-0	2-3-5	1	16	2	2	2	0	37
N. Illinois	Υ	5-7	2-3	0-0	0-4-4	1	12	2	1	0	1	19
Wyoming	Υ	3-6	2-2	0-1	1-2-3	1	8	1	2	0	0	36
W. Illinois	Υ	7-12	5-8	0-0	1-6-7	1	19	2	3	1	0	30
Penn State	Υ	1-7	0-6	1-2	0-3-3	3	3	0	0	1	0	27
at Michigan	Υ	4-15	2-10	0-0	0-3-3	2	10	0	1	0	0	30
at Minnesota	Υ	6-8	4-6	0-0	0-5-5	3	16	2	5	0	0	37
Ohio State	Υ	4-13	2-7	0-1	1-0-1	1	10	5	2	0	1	31
at Mich State	Υ	0-8	0-6	0-0	0-1-1	4	0	2	4	1	0	27
Wisconsin	Υ	2-7	1-5	0-0	0-2-2	0	5	1	5	0	5	24
at Illinois	Υ	3-6	2-4	2-2	1-1-2	4	10	2	2	0	0	20
Purdue	Υ	2-4	2-4	5-6	0-4-4	0	11	1	3	0	1	31
Michigan	Υ	4-9	3-7	0-0	0-3-3	1	11	2	0	0	0	29
at N'western	Υ	6-16	2-8	1-2	5-2-7	2	15	2	0	0	1	27
Indiana	Υ	5-7	4-5	2-2	2-3-5	2	16	1	2	1	1	29
Mich State	Υ	7-11	3-6	2-3	1-4-5	1	19	1	2	0	1	27

- Scored all of her 10 points in the first half and also had two rebounds and two assists in road triumph at Illinois
- · Recorded 11 points and four rebounds in home victory over Purdue
- Posted all of her 11 points in the second half and also collected three rebounds and two assists in home win over Michigan
- · Registered 15 points, seven rebounds and two assists in road victory at Northwestern
- Netted 16 points, bolstered by 4-5 shooting from long distance, and also collected five rebounds on home triumph over Indiana
- Led all scorers with 19 points and retrieved five rebounds in home win over Michigan State

Points:	29, vs. Illinois, 2/15/07
Rebounds:	11, vs. Minnesota, 1/25/07
FGM:	9, twice, last vs. Illinois, 2/15/07
FGA:	17, vs. Indiana State, 11/15/06
FTM	8, vs. Illinois, 2/15/07
FTA:	8, vs. Illinois, 2/15/07
Assists:	5, four times, last vs. Ohio State, 1/6/08
Steals:	5, vs. Wisconsin, 1/13/08
Blocks:	3, twice, last vs. Penn State, 2/18/07
Minutes:	44, vs. Minnesota, 1/25/07

CAREER	STATIST	ICS														
YEAR	G/GS	FG-A	PCT	3-PT	PCT	FT-A	PCT	RB	AVG	PF-FO	AS	TO	BK	ST	PTS	AVG
Fresh.	29/0	69-155	.445	20-58	.345	38-40	.950	74	2.6	42-0	42	59	8	19	196	6.8
Soph.	30/30	132-301	.439	62-149	.416	55-61	.902	140	4.7	68-3	73	86	15	20	381	12.7
Junior	23/23	93-203	.458	55-125	.440	21-28	.750	94	4.1	37-0	39	48	10	19	262	11.4
TOTALS	82/53	294-659	.446	137-332	.413	114-129	.884	308	3.8	147-3	154	193	33	58	839	10.2





Cermak, Game-by-Game



Kelsey Cermak Fr., 6-1, Forward

Fr., 6-1, Forward Norwalk, IA Norwalk HS

- Saw limited action in eight games
- Six of her 10 points this season have come from the foul line (6-7, .857)
- Tallied two points and two rebounds in season opening victory over Dartmouth
- Had one field goal attempt in only one minute of action in win over Drake
- Posted season highs in points (5), rebounds (3) and minutes played (6) in victory over Detroit
- · Collected one rebound and an assist in win over Northern Illinois
- Sank both free throw attempts in triumph over Western Illinois
- Secured one offensive rebound in three minutes of action in road victory at Northwestern
- Tallied one point in three minutes in home win over Michigan State

Points: Rebounds:	5, vs. Detroit, 12/2/07 3, vs. Detroit, 12/2/07
FGM:	2, vs. Detroit, 12/2/07
FGA:	2, vs. Detroit, 12/2/07
FTM	2, vs. Western Illinois, 12/22/07
FTA:	2, three times, last vs. Michigan State, 2/7/08
Assists:	1, vs. Northern Illinois, 12/8/07
Steals:	
Blocks:	
Minutes:	9, vs. Northern Illinois, 12/8/07

GOLUMAN	Gui		Gai									
Орр.	s	FG	3-PT	FT	O-D/RE	PF	ТР	Α	т	в	s	М
Dartmouth	Ν	0-0	0-0	2-2	1-1-2	2	2	0	1	0	0	3
Drake	Ν	0-1	0-0	0-0	1-0-1	0	0	0	0	0	0	1
at UNI					DNP							
vs. Miss St					DNP							
vs. Ariz St					DNP							
Georgia Tech					DNP							
Detroit	Ν	2-2	0-0	1-1	1-2-3	0	5	0	0	0	0	6
at Iowa State					DNP							
N. Illinois	Ν	0-0	0-0	0-0	1-0-1	0	0	1	0	0	0	9
Wyoming					DNP							
W. Illinois	Ν	0-1	0-0	2-2	0-0-0	0	2	0	0	0	0	3
Penn State					DNP							
at Michigan					DNP							
at Minnesota					DNP							
Ohio State					DNP							
at Mich State					DNP							
Wisconsin					DNP							
at Illinois					DNP							
Purdue					DNP							
Michigan					DNP							
at N'western	Ν	0-2	0-1	0-0	1-0-1	0	0	0	0	0	0	3
Indiana	Ν	0-0	0-0	0-0	0-0-0	0	0	0	0	0	0	1
Mich State	Ν	0-0	0-0	1-2	0-0-0	0	1	0	1	0	0	3

CAREER S	TATIST	ICS														
YEAR	G/GS	FG-A	PCT	3-PT	PCT	FT-A	PCT	RB	AVG	PF-FO	AS	то	BK	ST	PTS	AVG
Fresh.	8/0	2-6	.333	0-1	.000	6-7	.857	8	1.0	2-0	1	2	0	0	10	1.3





Emmert. Game-by-Game



Abby Emmert Sr., 5-9, Guard Winterset, IA Winterset HS

- · Team co-captian this season
- Tallied two points, two rebounds and one rebound in season opening victory over Dartmouth
- Drained a crucial 3-pointer in the second half in Iowa's triumph at UNI
- Had two assists in loss to #13 Arizona State at the Caribbean Challenge
- · Registered four points and an assist in victory over Detroit
- Collected two points and dished out a game-high five assists in win over Northern Illinois
- · Recorded two points, two assists and a rebound vs. #21 Wyoming
- Scored four points and had an assist and a steal in triumph over Western
 Illinois
- · Tallied five points and three assists in home overtime win vs. Wisconsin
- Had one rebound and an assist in home victory over Purdue
- · Netted two points in home win over Michigan
- Registered three assists, one rebound and one steal in road victory at Northwestern
- Scored three points and dished out three assists in home win over Michigan State

Points:	17, vs. Iowa State, 11/30/06
Rebounds:	8, vs. Northern Iowa, 12/5/04
FGM:	4, three times, last vs. Iowa State, 11/30/06
FGA:	9, at Creighton, 11/26/06
FTM	6, three times, last vs. Iowa State, 11/30/06
FTA:	7, vs. Indiana State, 11/15/06
Assists:	7, vs. Rider, 11/26/05
Steals:	4, at Northwestern, 2/10/05
Blocks:	1, four times, last at Iowa State, 12/8/05
Minutes:	38, at Louisiana Tech, 11/22/05

CAREER	STATIST	ICS														
YEAR	G/GS	FG-A	PCT	3-PT	PCT	FT-A	PCT	RB	AVG	PF-FO	AS	то	BK	ST	PTS	AVG
Fresh.	32/14	17-50	.340	3-6	.500	12-18	.667	58	1.8	30-0	37	41	3	15	49	1.5
Soph.	29/8	26-80	.325	6-21	.286	32-40	.800	29	1.0	33-1	58	43	1	15	90	3.1
Junior	30/0	38-110	.345	10-33	.303	29-42	.690	36	1.2	52-0	45	48	0	8	115	3.8
Senior	23/0	10-36	.278	2-14	.143	9-10	.900	12	0.5	22-0	27	22	0	5	31	1.3
TOTALS	114/22	91-276	.330	21-74	.284	82-110	.745	135	1.2	137-1	167	154	4	43	285	2.5

Орр.	S	FG	3-PT	FT	O-D/RE	PF	TP	Α	Т	В	S	Μ
Dartmouth	Ν	1-3	0-1	0-0	0-1-1	2	2	2	3	0	0	15
Drake	Ν	0-0	0-0	0-0	0-1-1	1	0	1	3	0	1	16
at UNI	Ν	1-3	1-2	0-0	0-0-0	0	3	0	0	0	0	9
vs. Miss St	Ν	0-0	0-0	0-0	0-0-0	0	0	0	2	0	0	11
vs. Ariz St	Ν	0-0	0-0	0-0	0-0-0	1	0	2	1	0	0	9
Georgia Tech	Ν	0-1	0-1	0-0	0-1-1	2	0	1	1	0	0	14
Detroit	Ν	1-3	0-2	2-2	0-0-0	3	4	1	2	0	1	19
at lowa State	Ν	0-3	0-3	0-0	0-0-0	1	0	1	0	0	0	10
N. Illinois	Ν	1-3	0-2	0-0	0-1-1	2	2	5	3	0	0	23
Wyoming	Ν	1-3	0-1	0-0	0-1-1	2	2	2	0	0	0	8
W. Illinois	Ν	2-5	0-0	0-0	0-0-0	2	4	1	0	0	1	16
Penn State	Ν	0-1	0-0	0-0	0-0-0	1	0	0	0	0	0	3
at Michigan	Ν	0-0	0-0	0-0	0-1-1	1	0	1	1	0	0	11
at Minnesota	Ν	0-0	0-0	0-0	0-1-1	0	0	0	1	0	1	3
Ohio State	Ν	0-0	0-0	2-2	0-0-0	0	2	0	0	0	0	4
at Mich State	Ν	0-0	0-0	0-0	0-0-0	0	0	0	0	0	0	1
Wisconsin	Ν	1-2	1-1	2-2	0-1-1	1	5	3	2	0	0	15
at Illinois	Ν	0-0	0-0	0-0	0-1-1	0	0	0	0	0	0	2
Purdue	Ν	0-1	0-0	0-0	0-1-1	1	0	1	0	0	0	7
Michigan	Ν	1-2	0-0	0-0	0-0-0	0	2	0	0	0	0	7
at N'western	Ν	0-2	0-0	0-0	0-1-1	1	0	3	1	0	1	13
Indiana	Ν	1-2	0-0	0-0	0-0-0	0	2	0	0	0	0	6
Mich State	Ν	0-1	0-0	3-4	0-1-1	1	3	3	2	0	0	10





Graham, Game-by-Game



Jeneé Graham

Sr., 5-10, Forward Bolingbrook, IL Bolingbrook HS

- Ranks second in team rebounding (5.3)
- Averaged 6.3 rebounds, 3.6 assists and 2.0 steals during lowa's seven-game winning streak
- Suffered a broken bone in her right hand (shooting hand) during practice on Nov. 26 and missed three games (Georgia Tech, Detroit and Iowa State)
- Grabbed five rebounds and collected four assists, two steals and two points in season opening victory over Dartmouth
- Pulled down a game-high eight rebounds, scored five points and dished out two assists in win over Drake
- Corralled a personal-best 16 rebounds and also had four assists in win over Mississippi State at the Caribbean Challenge
- Had three rebounds, two points, a steal and an assist in loss to #13 Arizona State at the Caribbean Challenge
- Recorded four points, three rebounds, two assists and a steal coming off the bench in win over Northern Illinois in her return after missing two weeks with a broken bone in her right shooting hand
- · Registered four points, four rebounds and two assists vs. #21 Wyoming
- Scored two points and recorded four rebounds and three assists in triumph over Western Illinois
- Snagged six rebounds and collected two steals and two points in road loss at Michigan
- Netted a season-high eight points, collected four rebounds and four assists and equaled a career high with three steals in home overtime win vs. Wisconsin
- Collected six rebounds, two steals and a season-high five assists in road triumph at Illinois
- Recorded six points, two steals, two assists and a game-high eight rebounds in home victory over Purdue
- · Grabbed five rebounds and scored six points in home win over Michigan

егинини/	Cal		Call									
Орр.	S	FG	3-PT	FT	O-D/RE	PF	ΤР	Α	т	в	s	М
Dartmouth	Y	1-3	0-2	0-0	2-3-5	1	2	4	0	0	2	19
Drake	Υ	1-7	0-1	3-4	3-5-8	4	5	2	1	0	1	24
at UNI	Υ	0-3	0-0	0-0	0-2-2	1	0	0	1	0	1	17
vs. Miss St	Υ	1-3	0-0	2-3	6-10-16	1	4	4	1	0	0	31
vs. Ariz St	Υ	1-3	0-0	0-0	3-0-3	1	2	1	2	0	1	21
Georgia Tech					DNP							
Detroit					DNP							
at lowa State					DNP							
N. Illinois	Ν	2-2	0-0	0-0	1-2-3	1	4	2	1	0	1	12
Wyoming	Ν	2-2	0-0	0-0	2-2-4	1	4	2	3	1	0	22
W. Illinois	Ν	1-3	0-0	0-0	1-3-4	3	2	3	3	0	0	17
Penn State	Ν	1-3	0-1	0-0	1-0-1	0	2	1	0	0	1	12
at Michigan	Ν	0-0	0-0	2-2	2-4-6	0	2	0	1	0	2	19
at Minnesota	Ν	0-1	0-0	0-0	0-2-2	1	0	0	0	0	0	10
Ohio State	Ν	0-1	0-0	2-2	1-2-3	0	2	1	0	0	0	9
at Mich State	Ν	0-1	0-0	0-0	1-3-4	0	0	2	2	0	0	12
Wisconsin	Ν	3-4	0-0	2-2	2-2-4	4	8	4	1	1	3	23
at Illinois	Ν	0-2	0-0	0-0	3-3-6	3	0	5	1	0	2	22
Purdue	Ν	3-6	0-0	0-0	2-6-8	4	6	2	1	0	2	23
Michigan	Ν	3-4	0-0	0-1	2-3-5	2	6	1	1	0	1	22
at N'western	Ν	2-6	0-1	0-0	7-4-11	1	4	7	3	0	2	29
Indiana	Ν	0-0	0-0	2-2	1-4-5	1	2	4	3	0	2	20
Mich State	Ν	1-2	0-0	2-2	1-4-5	2	4	2	4	0	2	18

- Pulled down a game-high 11 rebounds, matched a career high with seven assists and also scored four points in road victory at Northwestern
- Tallied five rebounds, four assists, two steals and two points in home triumph over Indiana
- Registered four points, five rebounds, two assists and two steals in home win over Michigan State

Points: Rebounds: FGM:	14, vs. Northern Iowa, 12/19/06 16, vs. Mississippi State, 11/22/07 6, vs. Northern Iowa, 12/19/06
FGA:	9, vs. Northern Iowa, 12/19/06
FTM	4, twice, last vs. Wisconsin, 2/25/07
FTA:	6, vs. Penn State, 1/6/06
Assists:	7, three times, last at Northwestern, 1/31/08
Steals:	3, three times, last vs. Wisconsin, 1/13/08
Blocks:	2, vs. Missouri State, 11/11/06
Minutes:	40, vs. Missouri State, 11/11/06

CAREER	STATIST	ICS														
YEAR	G/GS	FG-A	PCT	3-PT	PCT	FT-A	PCT	RB	AVG	PF-FO	AS	TO	BK	ST	PTS	AVG
Fresh.	30/4	22-44	.500	0-1	.000	17-27	.630	77	2.6	31-0	24	25	3	21	61	2.0
Soph.	19/0	4-14	.286	0-0	.000	1-3	.333	38	2.0	10-0	22	10	0	7	9	0.5
Junior	30/30	57-133	.429	0-5	.000	38-54	.704	234	7.8	75-0	91	61	7	28	152	5.1
Senior	20/5	22-56	.393	0-5	.000	15-18	.833	105	5.3	31-0	47	29	2	23	59	3.0
TOTALS	99/39	105-247	.425	0-11	.000	71-102	.696	454	4.6	147-0	184	125	12	79	281	2.8



Hamlin, Game-by-Game



Hamlin So., 6-3, Forward/Center Douglass, KS Winfield HS/Kansas State

- Netted six points or more seven times this season
- · Started her first game of the season vs. Western Illinois (Dec. 22)
- Tallied six points and three rebounds in season opening victory over Dartmouth

JoAnn

- · Had two points, two rebounds and a block in Iowa's triumph at UNI
- Recorded five rebounds and two points in win over Mississppi State at the Caribbean Challenge
- Scored six points, grabbed one rebound and blocked a shot in loss to #13 Arizona State at the Caribbean Challenge
- · Registered six points, four rebounds and two steals in victory over Detroit
- Posted a season-high 12 points and collected two steals and a career-high four assists in win over Northern Illinois
- Collected five points and team highs in rebounds (6) and blocks (2) vs. #21 Wyoming
- Tallied eight points, five rebounds, two assists and a game-high two blocks, garnering her first start of the season, in triumph over Western Illinois
- Recorded eight points, three rebounds and a block in home win over Penn State
- Had two rebounds, two points, a block and a team-high two steals in road overtime victory at Minnesota
- Registered a season-high seven rebounds and also collected three points and three assists in home loss to #20 Ohio State
- Matched a season high with seven rebounds and scored four points in home overtime win vs. Wisconsin
- Collected four rebounds, two points, an assist and a steal in home victory over Purdue

<u>11411111, (</u>	Juli	10-01	-Uum	6								
Орр.	s	FG	3-PT	FT	O-D/RE	PF	ΤР	Α	т	в	s	М
Dartmouth	Ν	3-5	0-0	0-1	1-2-3	2	6	0	0	0	1	18
Drake	Ν	0-1	0-0	0-0	0-0-0	4	0	0	1	0	0	9
at UNI	Ν	0-0	0-0	2-3	0-2-2	1	2	1	0	1	0	11
vs. Miss St	Ν	1-3	0-0	0-0	1-4-5	5	2	0	0	0	0	20
vs. Ariz St	Ν	2-3	0-0	2-2	0-1-1	1	6	0	0	1	0	15
Georgia Tech	Ν	0-0	0-0	0-0	0-1-1	2	0	0	2	0	0	9
Detroit	Ν	2-4	0-0	2-2	2-2-4	1	6	1	2	1	2	13
at Iowa State	Ν	0-0	0-0	0-0	0-1-1	1	0	0	1	0	0	6
N. Illinois	Ν	6-10	0-0	0-0	1-2-3	1	12	4	1	1	2	17
Wyoming	Ν	2-3	1-1	0-0	1-5-6	3	5	1	2	2	0	25
W. Illinois	Υ	4-9	0-0	0-0	3-2-5	1	8	2	2	2	0	19
Penn State	Ν	3-5	0-0	2-3	2-1-3	2	8	0	1	1	0	15
at Michigan	Ν	0-1	0-0	0-2	0-0-0	2	0	1	1	1	0	8
at Minnesota	Ν	1-3	0-0	0-0	0-2-2	2	2	0	0	1	2	14
Ohio State	Ν	1-2	0-0	1-3	4-3-7	4	3	3	0	1	1	27
at Mich State	Ν	1-2	1-1	0-0	1-0-1	0	3	0	3	0	0	12
Wisconsin	Ν	1-1	0-0	2-2	4-3-7	2	4	1	1	1	0	19
at Illinois	Ν	0-1	0-0	0-0	0-0-0	2	0	0	2	0	0	5
Purdue	Ν	0-4	0-0	2-2	3-1-4	1	2	1	1	0	1	11
Michigan	Ν	0-1	0-0	0-0	0-0-0	1	0	2	1	0	0	14
at N'western	Ν	1-4	0-1	0-0	0-2-2	0	2	0	1	0	0	14
Indiana	Ν	3-5	2-2	4-7	2-5-7	1	12	2	1	1	1	22
Mich State	Ν	2-2	0-0	0-0	0-0-0	0	4	0	1	2	0	14

- Tallied two points and two rebounds in road victory at Northwestern
- Matched a season high with 12 points, bolstered by 2-2 shooting from 3-point range, and also collected seven rebounds and two assists in home triumph over Indiana
- Recorded four points and a equaled a season high with two blocks in home win over Michigan State

Points:	24, vs. Detroit, 11/20/05
Rebounds:	12, vs. Fresno State, 3/22/06
FGM:	11, twice, last vs. Missouri, 2/1/06
FGA:	18, vs. Missouri, 2/1/06
FTM	10, vs. Detroit, 11/20/05
FTA:	12, vs. Detroit, 11/20/05
Assists:	4, vs. Northern Illinois, 12/8/07
Steals:	3, three times, last vs. Idaho State, 3/17/06
Blocks:	4, vs. Kansas, 3/7/06
Minutes:	35, three times, last vs. Western Kentucky, 3/28/06

CAREER	STATIST	ICS														
YEAR	G/GS	FG-A	PCT	3-PT	PCT	FT-A	PCT	RB	AVG	PF-FO	AS	ТО	BK	ST	PTS	AVG
Fresh.	33/31	139-265	.525	0-2	.000	52-77	.675	152	4.6	110-6	19	62	22	26	330	10.0
Soph.	23/1	33-69	.478	4-5	.800	17-27	.630	64	2.8	39-1	19	24	16	10	87	3.8
TOTALS	56/32	72-334	.515	4-7	.571	69-104	.663	216	3.9	149-7	38	86	38	36	417	7.4





Nyenhuis, Game-by-Game



Lindsey Nyenhuis

Jr., 5-7, Guard Grand Rapids, MI Forest Hills Northern HS

- Saw action in six games this season
- Missed a month and a half of practice and competition after being diagnosed with a stress fracture in her left foot (Dec. 19); she is cleared to play
- Blocked her first career shot in season opening victory over Dartmouth
- · Tallied three points and three rebounds in victory over Detroit
- Posted a game and career-high 14 points, bolstered by a perfect 4-4 shooting from behind the arc, in win over Northern Illinois
- Returned from injury netting six points on 2-3 shooting from behind the arc and also collecting an assist in home win over Michigan State

Points:	14, vs. Northern Illinois, 12/8/07
Rebounds:	4, three times, last vs. Northern Iowa, 12/19/06
FGM:	5, vs. Northern Illinois, 12/8/07
FGA:	11, vs. Missouri State, 11/11/06
FTM	2, at Northwestern, 1/15/06
FTA:	2, three times, last vs. Penn State, 2/18/07
Assists:	4, vs. Purdue, 1/3/07
Steals:	2, twice, last at Ohio State, 2/4/07
Blocks:	1, vs. Dartmouth, 11/11/07
Minutes:	29, vs. Quinnipiac, 11/17/06

Орр.	s	FG	3-PT	FT	O-D/RE	PF	ΤР	Α	т	в	s	М
Dartmouth	Ν	0-0	0-0	0-0	0-0-0	1	0	0	0	1	0	4
Drake	Ν	0-0	0-0	0-0	0-0-0	0	0	0	0	0	0	2
at UNI					DNP							
vs. Miss St					DNP							
vs. Ariz St					DNP							
Georgia Tech					DNP							
Detroit	Ν	1-3	1-3	0-0	1-2-3	1	3	0	0	0	0	13
at Iowa State		1-0	1-0	0-0	DNP	'	0	0	0	0	0	10
N. Illinois	Ν	5-6	4-4	0-0	1-1-2	0	14	1	0	0	1	20
Wyoming	Ν	0-2	0-2	0-0	0-0-0	0	0	0	0	0	0	3
W. Illinois					DNP							
Penn State					DNP							
at Michigan					DNP							
at Minnesota					DNP							
Ohio State					DNP							
at Mich State					DNP							
Wisconsin					DNP							
at Illinois					DNP							
Purdue					DNP							
Michigan					DNP							
at N'western					DNP							
Indiana					DNP							
	N	0.0	0.0	0.0		1	6	4	0	0	0	F
Mich State	Ν	2-3	2-3	0-0	0-0-0	1	6	1	0	0	0	5

CAREER	STATIST	ICS														
YEAR	G/GS	FG-A	PCT	3-PT	PCT	FT-A	PCT	RB	AVG	PF-FO	AS	то	BK	ST	PTS	AVG
Fresh.	14/0	10-25	.400	8-21	.381	2-2	1.000	6	0.4	4-0	6	4	0	3	30	2.1
Soph.	29/0	48-131	.366	39-110	.355	2-4	.500	44	1.5	19-0	32	15	0	10	137	4.7
Junior	6/0	8-14	.571	7-12	.583	0-0	.000	5	0.8	3-0	2	0	1	1	23	3.8
TOTALS	49/0	66-170	.388	54-143	.378	4-6	.667	55	1.1	26-0	40	19	1	14	190	3.9





Schlankohl Game-hv-Game



Stacy Schlapkohl Sr., 6-3, Center Durant, IA Durant HS

- · Netted six points or more 13 times this season
- Started the last 15 games at center for the Hawkeyes
- · Grabbed four rebounds or more in seven games this season
- Tallied four points and two rebounds in season opening victory over Dartmouth
- · Scored four points and corralled three rebounds in win over Drake
- Netted 12 points, including a perfect 6-6 from the foul line in the second half, and collected three rebounds, a steal and a block in triumph at UNI
- Collected six points, one rebound and dished out a career-high three asists in loss to #13 Arizona State at the Caribbean Challenge
- Registered nine of her 11 points in the first half and secured three rebounds in loss to Georgia Tech
- Had six points, two rebounds and blocked a career-high two shots in victory over Detroit
- Snagged four rebounds and equaled a career high with two blocks at lowa State
- Recorded seven points and two rebounds in her first start of the season in win over Northern Illinois
- · Tallied three points, two rebounds and one assist vs. #21 Wyoming
- Scored 10 points and collected four rebounds, an assist and a block in triumph over Western Illinois
- · Netted five points and corralled four rebounds in home win over Penn State
- · Registered 11 points and secured four rebounds in road loss at Michigan
- Had 10 points, three assists and two rebounds in road overtime victory at Minnesota
- · Netted 12 points and had two rebounds in road loss at Michigan State
- Posted season highs in points (14) and rebounds (7) in home overtime win vs. Wisconsin
- · Collected eight points, one rebound and an assist in road triumph at Illinois

<u>Seillahvr</u>	, 111,	uaiii	<u>c-ny-</u>	uaiii	G							
Орр.	s	FG	3-PT	FT	O-D/RE	PF	ΤР	А	т	в	s	М
Dartmouth	N	2-2	0-0	0-0	1-1-2	2	4	1	2	0	0	16
Drake	Ν	1-2	0-0	2-2	0-3-3	2	4	0	2	0	0	13
at UNI	Ν	3-4	0-0	6-6	1-2-3	3	12	0	1	1	1	18
vs. Miss St	Ν	0-3	0-0	0-0	1-0-1	3	0	0	3	0	0	15
vs. Ariz St	Ν	3-3	0-0	0-0	0-1-1	3	6	3	1	0	0	14
Georgia Tech	Ν	4-7	0-0	3-3	1-2-3	1	11	0	2	0	0	22
Detroit	Ν	3-6	0-0	0-3	1-1-2	1	6	1	1	2	1	14
at lowa State	Ν	0-5	0-0	0-0	1-3-4	1	0	0	2	2	0	19
N. Illinois	Υ	2-6	0-0	3-4	1-1-2	2	7	1	2	1	0	16
Wyoming	Υ	1-4	0-0	1-2	1-1-2	0	3	1	1	0	0	17
W. Illinois	Υ	4-5	0-0	2-2	1-3-4	3	10	1	1	1	0	21
Penn State	Υ	0-4	0-0	5-6	3-1-4	1	5	1	3	0	0	18
at Michigan	Υ	5-12	0-0	1-1	3-1-4	1	11	0	1	0	0	23
at Minnesota	Υ	5-8	0-0	0-0	0-2-2	3	10	3	1	0	0	34
Ohio State	Υ	2-5	0-0	1-2	0-0-0	3	5	0	2	0	0	22
at Mich State	Υ	6-7	0-0	0-0	2-0-2	4	12	0	5	0	1	28
Wisconsin	Υ	5-7	0-0	4-5	2-5-7	3	14	1	1	0	0	21
at Illinois	Υ	4-5	0-0	0-0	1-0-1	3	8	1	2	0	0	18
Purdue	Υ	1-6	0-0	1-2	0-1-1	1	3	1	4	0	0	18
Michigan	Υ	1-3	0-0	1-2	1-3-4	2	3	0	1	2	1	23
at N'western	Υ	0-2	0-0	0-1	2-3-5	3	0	0	1	0	0	14
Indiana	Υ	2-6	0-0	4-6	1-2-3	3	8	3	1	0	0	20
Mich State	Y	3-8	0-0	0-1	2-1-3	3	6	1	5	0	0	22

Grabbed four rebounds, scored three points and equaled a career high with two blocked shots in home win over Michigan

- · Pulled down five rebounds in road victory at Northwestern
- Tallied eight points, three rebounds and equaled a personal best with three assists in home triumph over Indiana
- Scored six points and retrieved three rebounds in home win over Michigan State

Points:	24, vs. Indiana State, 11/15/06
Rebounds:	8, twice, last vs. Michigan, 2/8/07
FGM:	9, vs. Indiana State, 11/15/06
FGA:	15, twice, last vs. Quinnipiac, 11/17/06
FTM:	6, three times, last at Northern Iowa, 11/18/07
FTA:	10, vs. Indiana State, 11/15/06
Assists:	3, three times, last vs. Indiana, 2/3/08
Steals:	2, six times, last at Wisconsin, 2/11/07
Blocks:	2, three, last vs. Michigan, 1/27/08
Minutes:	35, vs. Iowa State, 11/30/06

CAREER	STATIST	ICS														
YEAR	G/GS	FG-A	PCT	3-PT	PCT	FT-A	PCT	RB	AVG	PF-FO	AS	ТО	BK	ST	PTS	AVG
Fresh.	31/0	28-60	.467	0-0	.000	30-39	.769	34	1.1	22-0	6	25	7	6	86	2.8
Soph.	11/11	30-58	.517	0-0	.000	16-26	.615	42	3.8	22-1	9	17	4	4	76	6.9
Junior	30/14	67-157	.427	0-0	.000	43-66	.652	75	2.5	41-0	20	47	5	10	177	5.9
Senior	23/15	57-120	.475	0-0	.000	34-48	.708	63	2.7	51-0	19	45	9	4	148	6.4
TOTALS	95/40	182-395	.461	0-0	.000	123-179	.687	214	2.3	136-1	54	134	25	34	487	5.1







Megan Skouby Jr., 6-6, Center Mentor, OH Mentor HS

- Ranks fourth in Iowa career blocks (106) and 24th in scoring (968)
- Shot 55.5 percent (15-27) and 83.3 percent (15-18) from the field and foul line, respectively, in Iowa's last three victories
- Named to the KCRG-TV9 Hawkeye Challenge All-Tournament Team
- Netted double digits 11 times this season, including six of the last eight contests
- Averaged 11.9 points and 3.9 rebounds during lowa's seven-game winning streak
- Ranks sixth in free throw percentage (.811), ninth in field goal percentage (.476) and 11th in blocked shots (0.83) in Big Ten games only rankings
- · Blocked at least one shot in 14 games this season
- Tallied two points, three rebounds and a game-high three blocks in season opening victory over Dartmouth
- Scored a game-high 19 points and collected four blocks and four rebounds in win over Drake
- · Recorded 13 points, two rebounds and two assists in triumph at UNI
- Had six points and one rebound in win over Mississppi State at the Caribbean
 Challenge
- Registered five points and secured four rebounds in loss to #13 Arizona State at the Caribbean Challenge
- · Posted seven points and two rebounds in loss to Georgia Tech
- Tallied six points and four rebounds in victory over Detroit
- Netted 10 points and grabbed seven rebounds at Iowa State
- · Collected 10 points and two rebounds in win over Northern Illinois
- Recorded a game-high 15 points and also snagged four rebounds vs. #21 Wyoming
- Scored six points and collected three rebounds and two assists in triumph over Western Illinois
- · Netted six points and corralled two rebounds in home win over Penn State
- Registered eight points, three rebounds and a block in home loss to #20 Ohio State
- · Tallied 10 points and three rebounds in road loss at Michigan State
- Had 11 points, five rebounds and two blocks in home overtime win vs. Wisconsin
- · Collected 10 points and a season-high two steals in road triumph at Illinois

<u>Skouby,</u>	Gan	ne-by	-Gan	10								
0.55	s	FG	3-PT	FT	O-D/RE	PF	ΤР	Α	т	в	s	м
Opp.	э Ү			г і 0-0	1-2-3	РГ 4	2	А 0	1	р 3	3 1	
Dartmouth	ř Y	1-4	0-0	0-0 1-3		4	2 19	0	1	3 4	0	15 27
Drake	•	9-15	0-0		2-2-4	•		•		•	-	
atUNI	Y	5-9	0-0	3-4	1-1-2	5	13	2	0	0	0	18
vs. Miss St	Y	3-4	0-0	0-0	0-1-1	3	6	0	1	0	0	14
vs. Ariz St	Y	4-6	0-0	1-2	1-3-4	2	5	1	1	0	1	23
Georgia Tech	Y	2-5	0-0	3-4	0-2-2	1	7	1	3	1	0	18
Detroit	Y	2-5	0-0	2-4	0-4-4	0	6	1	3	1	1	15
at Iowa State	Y	4-12	0-0	2-2	1-6-7	1	10	0	3	1	0	20
N. Illinois	Ν	4-10	0-0	2-2	0-2-2	3	10	1	0	1	0	13
Wyoming	Ν	7-11	0-0	1-2	1-3-4	1	15	1	1	0	0	22
W. Illinois	Ν	3-4	0-0	0-0	0-3-3	2	6	2	0	1	1	10
Penn State	Ν	3-8	0-0	0-0	2-0-2	2	6	0	2	1	0	9
at Michigan	Ν	0-1	0-0	1-2	0-2-2	0	1	0	2	0	1	9
at Minnesota	Ν	0-0	0-0	0-0	0-1-1	0	0	0	0	1	0	6
Ohio State	Ν	4-9	0-0	0-0	0-3-3	1	8	0	0	1	0	17
at Mich State	Ν	3-7	0-1	4-6	2-1-3	1	10	1	1	0	1	12
Wisconsin	Ν	4-9	0-0	3-4	4-1-5	5	11	0	2	2	1	23
at Illinois	Ν	5-7	0-0	0-0	0-0-0	1	10	0	1	1	2	19
Purdue	Ν	5-7	0-0	7-7	0-2-2	3	17	0	1	3	0	22
Michigan	Ν	0-7	0-0	0-0	0-2-2	1	0	1	0	0	0	17
at N'western	Ν	7-13	0-1	9-10	5-2-7	2	23	0	1	1	0	20
Indiana	N	5-9	0-0	6-8	5-5-10	1	16	0	4	0	0	19
Mich State	N	3-5	0-0	0-0	1-0-1	4	6	2	1	0	0	15

- Recorded 17 points on 5-7 shooting from the field and a season-best 7-7 from the foul line and also rejected three shots in home victory over Purdue
- Scored a game-high 23 points (7-13 FG, 9-10 FT) and also pulled down seven rebounds in road victory at Northwestern
- Posted her first career double-double totaling 16 points and a career-high 10 rebounds in home triumph over Indiana
- · Registered six points and two assists in home win over Michigan State

Points: Rebounds:	27, Michigan State, 1/9/06 9, five times, last at Indiana, 1/11/07
FGM:	12, vs. Michigan State, 1/9/06
FGA:	20, vs. Michigan State, 1/9/06
FTM	11, twice, last vs. Indiana State, 11/15/06
FTA:	13, twice, last vs. Indiana State, 11/15/06
Assists:	5, vs. Missouri State, 11/11/06
Steals:	3, at Minnesota, 12/28/06
Blocks:	5, twice, last vs. Purdue, 2/2/06
Minutes:	42, vs. Purdue, 2/2/06

CAREER	STATIST	ICS														
YEAR	G/GS	FG-A	PCT	3-PT	PCT	FT-A	PCT	RB	AVG	PF-FO	AS	то	BK	ST	PTS	AVG
Fresh.	29/18	161-292	.551	0-0	.000	92-123	.748	146	5.0	89-4	23	44	47	14	414	14.3
Soph.	26/23	123-266	.462	0-0	.000	97-114	.851	117	4.5	69-3	31	45	37	13	343	13.2
Junior	23/8	83-167	.497	0-2	.000	45-60	.750	74	3.2	44-2	12	28	22	8	211	9.2
TOTALS	78/49	367-725	.506	0-2	.000	234-297	.788	337	4.3	202-9	66	117	106	35	968	12.4





Cmith Come by Co



Kristi Smith Jr., 5-6, Guard Thornton, CO Horizon HS

- One of only three Big Ten players to lead her team in scoring in assists (Minnesota's Emily Fox and Indiana's Jamie Braun)
- Ranks ninth in Iowa career 3-pointers made (104) and 11th in assists (279)
- Scored double figures in 18-of-23 games this season, including scoring 15 points or more a team-best nine times
- Averaged 16.2 points and 2.78 assists the last nine games
- Dished out seven assists in four games this season (Dartmouth, Mississippi State and Minnesota)
- Ranks third in 3-pointers made (2.17), sixth in 3-point field goal percentage (.361) and scoring (15.3), 10th in assist/turnover ratio (1.19), 12th in free throw percentage (.771), 14th in minutes played (34.67) and 15th in assists (3.17) in Big Ten games only rankings
- Scored a team-high 12 points and dished out a game-high seven assists in season opening victory over Dartmouth
- Netted 10 of her 12 points in the second half and collected two assists in win over Drake
- · Recorded 11 points, three assists and three steals in win at UNI
- Shared game high scoring honors netting 17 points and also dishing out a gamehigh seven assists in win over Mississippi State at the Caribbean Challenge
- Had a team-high 18 points and also collected three steals in loss to #13 Arizona State at the Caribbean Challenge
- · Posted five points and two assists in loss to Georgia Tech
- Tallied a game-high 10 points and dished out two assists in victory over Detroit
- · Netted all 14 points in the second half and had two assists at Iowa State
- Registered five points and two rebounds in win over Northern Illinois
- Scored seven of her nine points in the second half vs. #21 Wyoming
- Recorded eight points, three rebounds and dished out a game-high seven assists in triumph over Western Illinois
- Netted a game-high 19 points and collected two rebounds, three assists and two steals in home win over Penn State
- Had 13 points, four rebounds and a game-high seven assists in road overtime victory at Minnesota
- Netted a team and season-high 20 points and also had four assists and two rebounds in home loss to #20 Ohio State
- Poured in a game-high 23 points and collected four assists and three rebounds in road loss at Michigan State
- Tallied 12 points, four rebounds and two assists in home overtime win vs. Wisconsin

<u>Smith, G</u>	am	e-by-	Game	;								
0nn	s	FG	3-PT	FT	O-D/RE	PF	ΤР	Α	т	в	s	м
Opp.	Y	5-10	2-3	0-0	0-3-3	2	12	7	3	0	2	27
Dartmouth	r Y					4	12	2	3 1	0	2	
Drake		4-8	0-2	4-6	0-1-1			_		-	•	24
at UNI	Y	3-9	0-2	5-6	0-1-1	2	11	3	1	0	3	30
vs. Miss St	Y	6-11	3-5	2-2	0-0-0	1	17	7	4	0	1	29
vs. Ariz St	Y	8-14	0-2	2-2	0-0-0	4	18	1	6	0	3	33
Georgia Tech	Υ	1-7	1-3	2-2	0-0-0	3	5	2	3	0	0	29
Detroit	Y	3-7	1-2	3-4	0-0-0	0	10	2	1	0	0	21
at lowa State	Υ	5-14	1-5	3-4	0-1-1	3	14	2	3	0	0	37
N. Illinois	Υ	2-3	1-1	0-0	0-2-2	1	5	1	1	0	1	17
Wyoming	Υ	3-13	0-3	3-3	1-1-2	3	9	1	0	0	0	32
W. Illinois	Υ	2-9	2-5	2-2	0-3-3	3	8	7	2	0	1	25
Penn State	Υ	7-13	3-7	2-2	0-2-2	3	19	3	3	0	2	38
at Michigan	Y	2-10	1-3	0-0	1-1-2	4	5	3	2	0	0	29
at Minnesota	Y	5-14	0-7	3-3	0-4-4	1	13	7	5	0	1	42
Ohio State	Y	7-14	3-6	3-3	0-2-2	2	20	4	3	0	0	36
at Mich State	Y	7-11	4-8	5-9	0-3-3	4	23	4	4	0	1	39
Wisconsin	Y	4-18	0-6	4-6	1-3-4	4	12	2	3	0	1	30
at Illinois	Y	6-13	3-6	1-3	1-3-4	3	16	2	2	0	1	39
Purdue	Y	6-13	3-7	4-4	0-1-1	0	19	6	3	0	1	38
Michigan	Y	3-10	2-6	4-4	0-3-3	4	12	1	2	0	2	32
at N'western	Y	5-11	1-3	4-6	0-0-0	2	15	0	0	0	2	28
Indiana	Υ	4-11	4-7	5-6	0-2-2	3	17	2	3	0	5	33
Mich State	Υ	4-9	2-6	2-2	1-4-5	2	12	4	2	0	0	32

• Collected a team-high 16 points, including sinking the game-winning basket with 6.7 seconds left, four rebounds and two assists in road triumph at Illinois

- Recorded a game-high 19 points and a team-high six assists in home victory over Purdue
- Scored 12 points and collected three rebounds and a game-high two steals in home win over Michigan
- Netted 12 of her 15 points in the final 10 minutes and also collected two steals in road victory at Northwestern
- Equaled a personal best with five steals and also scored a team-high 17 points in home triumph over Indiana
- Tallied nine of her 12 points in the first half, retrieved a season-high five rebounds
 and also dished out four assists in home win over Michigan State

Points:	25, vs. Minnesota, 1/25/07
Rebounds:	7, at Michigan State, 1/21/07
FGM:	9, vs. Purdue, 1/3/07
FGA:	15, vs. Penn State, 2/18/07
FTM	11, twice, last vs. Wisconsin, 2/25/07
FTA:	13, vs. Wisconsin, 2/25/07
Assists:	10, at Minnesota, 12/28/06
Steals:	5, twice, last vs. Indiana, 2/3/08
Blocks:	1, three times, last vs. Minnesota, 1/25/07
Minutes:	42, twice, last at Minnesota, 1/3/08

CAREER S	STATIST	ICS														
YEAR	G/GS	FG-A	PCT	3-PT	PCT	FT-A	PCT	RB	AVG	PF-FO	AS	то	BK	ST	PTS	AVG
Fresh.	29/21	74-156	.474	22-53	.415	36-43	.837	61	2.1	45-0	82	73	1	29	206	7.1
Soph.	30/30	124-284	.437	45-91	.495	109-127	.858	66	2.2	82-3	124	98	2	49	402	13.4
Junior	23/23	102-252	.405	37-106	.349	63-79	.797	45	2.0	58-0	73	57	0	28	304	13.2
TOTALS	82/74	300-692	.434	104-250	.416	208-249	.835	172	2.1	185-3	279	228	3	106	912	11.1
	YEAR Fresh. Soph. Junior	YEAR G/GS Fresh. 29/21 Soph. 30/30 Junior 23/23	Fresh. 29/21 74-156 Soph. 30/30 124-284 Junior 23/23 102-252	YEAR G/GS FG-A PCT Fresh. 29/21 74-156 .474 Soph. 30/30 124-284 .437 Junior 23/23 102-252 .405	YEAR G/GS FG-A PCT 3-PT Fresh. 29/21 74-156 .474 22-53 Soph. 30/30 124-284 .437 45-91 Junior 23/23 102-252 .405 37-106	YEAR G/GS FG-A PCT 3-PT PCT Fresh. 29/21 74-156 .474 22-53 .415 Soph. 30/30 124-284 .437 45-91 .495 Junior 23/23 102-252 .405 37-106 .349	YEAR G/GS FG-A PCT 3-PT PCT FT-A Fresh. 29/21 74-156 .474 22-53 .415 36-43 Soph. 30/30 124-284 .437 45-91 .495 109-127 Junior 23/23 102-252 .405 37-106 .349 63-79	YEAR G/GS FG-A PCT 3-PT PCT FT-A PCT Fresh. 29/21 74-156 .474 22-53 .415 36-43 .837 Soph. 30/30 124-284 .437 45-91 .495 109-127 .858 Junior 23/23 102-252 .405 37-106 .349 63-79 .797	YEAR G/GS FG-A PCT 3-PT PCT FT-A PCT RB Fresh. 29/21 74-156 .474 22-53 .415 36-43 .837 61 Soph. 30/30 124-284 .437 45-91 .495 109-127 .858 66 Junior 23/23 102-252 .405 37-106 .349 63-79 .797 45	YEAR G/GS FG-A PCT 3-PT PCT FT-A PCT RB AVG Fresh. 29/21 74-156 .474 22-53 .415 36-43 .837 61 2.1 Soph. 30/30 124-284 .437 45-91 .495 109-127 .858 66 2.2 Junior 23/23 102-252 .405 37-106 .349 63-79 .797 45 2.0	YEAR G/GS FG-A PCT 3-PT PCT FT-A PCT RB AVG PF-FO Fresh. 29/21 74-156 .474 22-53 .415 36-43 .837 61 2.1 45-0 Soph. 30/30 124-284 .437 45-91 .495 109-127 .858 66 2.2 82-3 Junior 23/23 102-252 .405 37-106 .349 63-79 .797 45 2.0 58-0	YEAR G/GS FG-A PCT 3-PT PCT FT-A PCT RB AVG PF-FO AS Fresh. 29/21 74-156 .474 22-53 .415 36-43 .837 61 2.1 45-0 82 Soph. 30/30 124-284 .437 45-91 .495 109-127 .858 66 2.2 82-3 124 Junior 23/23 102-252 .405 37-106 .349 63-79 .797 45 2.0 58-0 73	YEAR G/GS FG-A PCT 3-PT PCT FT-A PCT RB AVG PF-FO AS TO Fresh. 29/21 74-156 .474 22-53 .415 36-43 .837 61 2.1 45-0 82 73 Soph. 30/30 124-284 .437 45-91 .495 109-127 .858 66 2.2 82-3 124 98 Junior 23/23 102-252 .405 37-106 .349 63-79 .797 45 2.0 58-0 73 57	YEAR G/GS FG-A PCT 3-PT PCT FT-A PCT RB AVG PF-FO AS TO BK Fresh. 29/21 74-156 .474 22-53 .415 36-43 .837 61 2.1 45-0 82 73 1 Soph. 30/30 124-284 .437 45-91 .495 109-127 .858 66 2.2 82-3 124 98 2 Junior 23/23 102-252 .405 37-106 .349 63-79 .797 45 2.0 58-0 73 57 0	YEARG/GSFG-APCT3-PTPCTFT-APCTRBAVGPF-FOASTOBKSTFresh.29/2174-156.47422-53.41536-43.837612.145-08273129Soph.30/30124-284.43745-91.495109-127.858662.282-312498249Junior23/23102-252.40537-106.34963-79.797452.058-07357028	YEARG/GSFG-APCT3-PTPCTFT-APCTRBAVGPF-FOASTOBKSTPTSFresh.29/2174-156.47422-53.41536-43.837612.145-08273129206Soph.30/30124-284.43745-91.495109-127.858662.282-312498249402Junior23/23102-252.40537-106.34963-79.797452.058-07357028304





Solverson Game-hy-Game



Johanna Solverson Sr., 6-2, Forward

Lake Zurich, IL Lake Zurich HS

- Team co-captain this season
- Has played with 27 different players during her six years at lowa
- One of only two Hawkeyes to amass over 1,000 points, 500 rebounds, 350 assists and 175 steals (Franthea Price)
- · Netted career point No. 1,000 in Iowa's last game vs. Michigan State
- Her next start will be the 100th of her career
- Dished out seven assists or more the last three contests
- Ranks sixth in Iowa career assists (353), seventh in 3-pointers made (111), eighth in steals (186), 15th in rebounding (515) and 23rd in scoring (1,002)
- Averaged 11.7 points, 5.3 rebounds and 4.3 assists the last 10 games
- Ranks sixth in assists (4.08), eighth in 3-point field goal percentage (.339), ninth in assist/turnover ratio (1.23) and 3-pointers made (1.58), 11th in defensive rebounding (4.25), 15th in steals (1.42), 19th in rebounding (5.3) and 24th in scoring (11.3) in Big Ten games only rankings
- Netted double figures seven times this season
- Started her first game of the season vs. Georgia Tech (Nov. 28)
- Scored eight points and grabbed two rebounds in season opening victory over Dartmouth
- · Tallied five points and corralled four rebounds in win over Drake
- Recorded a game-high 17 points and a team-high nine rebounds, all defensive, in triumph at UNI
- Snagged three rebounds and had two points in win over Mississippi State at the Caribbean Challenge
- Netted seven points, collected three rebounds and a game and season-high four steals in loss to #13 Arizona State at the Caribbean Challenge
- · Posted four points, three rebounds and a team-high two steals in loss to Georgia Tech
- · Registered four rebounds, two points and two assists in victory over Detroit
- · Had team highs in rebounds (8) and assists (3) at Iowa State
- · Collected 10 points, three rebounds and three assists in win over Northern Illinois
- · Tallied four points, three rebounds and a game-high four assists vs. #21 Wyoming
- Recorded five points and three assists in triumph over Western Illinois
- Netted 12 of her 16 points in the first half and also collected a season-high nine rebounds and a game-high four steals in home win over Penn State
- Registered 12 of her team-high 16 points in the first half, and also collected four rebounds, an assist, a block and a steal in road overtime victory at Minnesota
- Scored six points and had a team-high two steals in home loss to #20 Ohio State
- Posted her second career double-double and first of the season in road loss at Michigan State as she totaled 15 points and 13 rebounds to go along with a season-high five assists
- Tallied nine points, four rebounds and three assists in home overtime win vs. Wisconsin

<u> JOIACI 20</u>	II, C	aiiic	<u>-ni-n</u>	aiiic								
Орр.	s	FG	3-PT	FT	O-D/RE	PF	ΤР	А	т	в	s	М
Dartmouth	Ν	3-8	2-6	0-0	1-1-2	2	8	1	2	0	1	17
Drake	Ν	2-5	0-1	1-1	0-4-4	0	5	0	3	0	1	13
at UNI	Ν	5-7	3-3	4-5	0-9-9	3	17	1	6	2	0	22
vs. Miss St	Ν	0-6	0-0	2-2	0-3-3	2	2	1	4	1	0	14
vs. Ariz St	Ν	2-5	1-1	2-3	1-2-3	0	7	1	4	0	4	23
Georgia Tech	Υ	2-13	0-5	0-0	0-3-3	1	4	1	7	0	2	32
Detroit	Y	1-3	0-2	0-0	1-3-4	3	2	2	4	0	1	21
at lowa State	Υ	0-2	0-0	0-0	1-7-8	5	0	3	4	0	0	21
N. Illinois	Y	3-6	2-4	2-2	3-0-3	2	10	3	2	0	1	19
Wyoming	Y	2-6	0-0	0-0	0-3-3	2	4	4	2	0	1	16
W. Illinois	Υ	2-4	1-3	0-0	0-1-1	0	5	3	0	0	1	16
Penn State	Y	6-16	2-7	2-4	2-7-9	3	16	4	4	0	4	28
at Michigan	Y	1-7	1-5	0-1	1-1-2	2	3	2	3	0	1	22
at Minnesota	Y	6-10	3-5	1-1	1-3-4	2	16	1	3	1	1	28
Ohio State	Y	3-5	0-2	0-0	0-2-2	5	6	1	4	0	2	19
at Mich State	Y	6-12	3-4	0-1	4-9-13	5	15	5	4	0	0	32
Wisconsin	Y	3-9	0-4	3-5	0-4-4	3	9	3	2	0	0	23
at Illinois	Y	3-4	2-2	1-2	0-3-3	0	9	5	4	0	1	22
Purdue	Y	1-6	1-2	0-0	1-1-2	5	3	5	3	0	1	21
Michigan	Y	9-18	4-10	6-6	0-5-5	0	28	1	4	0	2	30
at N'western	Y	3-10	1-5	2-2	2-5-7	3	9	7	4	0	3	23
Indiana	Y	2-10	0-6	0-0	2-5-7	3	4	7	2	0	1	31
Mich State	Y	7-10	2-4	2-3	0-6-6	3	18	8	3	1	1	28

Collected nine points, three rebounds and equaled a season high with five assists in road triumph at Illinois

- · Recorded five assists, three points and two rebounds in home victory over Purdue
- Led all scorers with a career-high 28 points and also collected five rebounds and a gamehigh two steals in home win over Michigan
- Registered nine points, seven rebounds and game highs in steals (3) and assists (7) in road victory at Northwestern
- · Tallied seven rebounds, seven assists and four points in home triumph over Indiana
- Amassed 18 points, bolstered by 7-10 shooting from the field, retrieved six rebounds and dished out a season-high eight assists in home win over Michigan State

Points:	28, vs. Michigan, 1/27/08
Rebounds:	13, vs. Saint Joseph's, 11/28/03
FGM:	10, at UW-Milwaukee, 12/28/04
FGA:	21, at UW-Milwaukee, 12/28/04
FTM	11, vs. Western Illinois, 12/21/04
FTA:	13, vs. Western Illinois, 12/21/04
Assists:	10, at Michigan, 2/19/05
Steals:	6, twice, last at UW-Milwaukee, 12/28/04
Blocks:	4, vs. Wisconsin, 1/18/04
Minutes:	36, twice, last at Iowa State, 12/3/03

CAREER	STATIST	ICS														
YEAR	G/GS	FG-A	PCT	3-PT	PCT	FT-A	PCT	RB	AVG	PF-FO	AS	TO	BK	ST	PTS	AVG
Fresh.	33/27	106-279	.380	30-107	.280	43-56	.768	134	4.1	83-1	66	98	17	57	285	8.6
Soph.	28/21	57-173	.329	17-64	.266	27-33	.818	146	5.2	78-2	82	87	14	30	158	5.6
Junior	33/33	134-304	.441	36-119	.303	55-79	.696	128	3.9	70-1	136	116	10	70	359	10.9
Senior	23/18	72-182	.396	28-81	.346	28-38	.737	107	4.7	54-4	69	78	5	29	200	8.7
TOTALS	117/99	369-938	.393	111-371	.299	153-206	.743	515	4.4	285-8	353	379	46	186	1002	8.6



VanderPol. Game-by-Game



Nicole VanderPol

Jr., 6-1, Forward Grundy Center, IA Grundy Center HS

- · Played in 10 games
- Saw two minutes of action in season opening victory over Dartmouth, but had no statistics
- Saw two minutes of action in loss to #13 Arizona State at the Caribbean Challenge, but had no statistics
- Tallied six points, two assists and secured a team-high six rebounds in victory over Detroit
- Collected two rebounds at Iowa State
- Recorded five points, including making her second career 3-pointer, and secured three rebounds in win over Northern Illinois
- Grabbed two rebounds in limited action in triumph over Western Illinois
- Snagged one defensive rebound in two minutes of action in road win at Northwestern
- Tallied two points in Iowa's home triumph over Indiana
- · Retrieved one rebound in home win over Michigan State

Points:	17, vs. Wisconsin, 2/25/07
Rebounds:	9, vs. Indiana, 3/1/07
FGM:	7, vs. Wisconsin, 2/25/07
FGA:	11, vs. Wisconsin, 2/25/07
FTM	5, at Wisconsin, 2/11/07
FTA:	6, at Wisconsin, 2/11/07
Assists:	2, twice, at Ohio State, 2/4/07
Steals:	3, vs. Quinnipiac, 11/17/06
Blocks:	1, five times, last at Michigan State, 1/21/07
Minutes:	26, at Wisconsin, 2/11/07

Opp. Dartmouth Drake at UNI	S N	FG 0-0	3-PT 0-0	FT 0-0	0-0/RE 0-0-0 DNP DNP	PF 0	TP 0	A 0	T 0	B 0	S 0	M 2
vs. Miss St vs. Ariz St Georgia Tech	Ν	0-0	0-0	0-0	DNP 0-0-0 DNP	0	0	0	0	0	0	2
Detroit at Iowa State N. Illinois Wyoming W. Illinois Penn State at Michigan at Minnesota Ohio State at Mich State Wisconsin at Illinois Purdue Michigan at N'western		2-4 0-1 2-3 0-1 0-2	0-1 0-0 1-2 0-1 0-0	2-2 0-0 0-0 0-0	0-6-6 0-2-2 0-3-3 1-0-1 1-1-2 DNP DNP DNP DNP DNP DNP DNP DNP DNP DNP	2 0 2 0 1	6 0 5 0 0	2 0 1 0 0	000000000000000000000000000000000000000	000000000000000000000000000000000000000	0 0 1 0 0	13 4 13 5 5
Indiana Mich State	N N	1-1 0-0	0-0 0-0	0-1 0-0	0-0-0 0-1-1	2 1	0 0	0 0	0 0	0 0	0 0	1 3

CAREER	STATIST	ICS														
YEAR	G/GS	FG-A	PCT	3-PT	PCT	FT-A	PCT	RB	AVG	PF-FO	AS	то	BK	ST	PTS	AVG
Fresh.	18/0	15-27	.556	0-0	.000	16-21	.762	33	1.9	17-0	4	7	2	2	46	2.6
Soph.	28/5	56-114	.491	1-2	.500	32-43	.744	81	2.9	62-1	11	31	3	12	145	5.2
Junior	10/0	5-12	.417	1-4	.250	2-3	.667	16	1.6	6-0	3	0	0	1	13	1.3
TOTALS	56/5	76-153	.497	2-6	.333	50-67	.746	131	2.3	85-1	18	38	5	15	204	3.6







Krista VandeVenter

Sr., 6-2, Forward Osseo, MN Osseo HS

- Recognized on the ESPN The Magazine all-District Academic third team
- Ranks seventh in Iowa career rebounding (753)
- Pulled down double-digit rebounds twice this season and 20 times in her career
- · Reached double figures in scoring four times this season
- · Ranks 17th in overall rebounds (5.8) in Big Ten games only rankings
- · Pulled down five rebounds or more 13 times this year
- Tallied 11 points and collected five rebounds and two assists in season opening victory over Dartmouth
- Collected seven rebounds, four points and two assists in win over Drake
- Recorded nine points, five rebounds, an assist and a steal in triumph at UNI
- Netted 10 points and secured three rebounds in win over Mississippi State at the Caribbean Challenge
- Had five points and four rebounds in loss to #13 Arizona State at the Caribbean Challenge
- · Posted five points and a team-high eight rebounds in loss to Georgia Tech
- · Registered six points and three rebounds in victory over Detroit
- · Collected seven rebounds, two points and two assists at Iowa State
- Secured a team-high five rebounds and scored four points in win over Northern
 Illinois
- Scored four points and grabbed five defensive rebounds in triumph over Western
 Illinois
- Netted eight points, including sinking her first career 3-point attempt, corralled a game-high 12 rebounds and collected two assists and three steals in home win over Penn State
- Posted a game-high 14 points (7-10 FG) and grabbed a team-high nine rebounds in road loss at Michigan
- Had 10 points, three rebounds, two assists, two steals and a block in road overtime victory at Minnesota
- Snagged seven rebounds and collected four assists, two steals and two points in road loss at Michigan State
- Tallied four points and three rebounds in home overtime win vs. Wisconsin
- Grabbed a team-high 10 rebounds and collected two steals and three points in road triumph at Illinois

VandeVenter, Game-by-Game												
Орр.	s	FG	3-PT	FT	O-D/RE	PF	ТР	Α	т	в	s	м
Dartmouth	Y	5-7	0-0	1-3	3-2-5	3	11	2	3	0	1	25
Drake	Ý	1-6	0-0	2-4	1-6-7	0	4	2	3	1	0	30
at UNI	Ý	4-5	0-0	1-1	1-4-5	2	9	1	0	0	1	34
vs. Miss St	Ŷ	2-4	0-0	6-8	1-2-3	2	10	0	1	0	1	32
vs. Ariz St	Ŷ	1-3	0-0	3-4	0-4-4	2	5	1	1	0	1	23
Georgia Tech	Ŷ	2-5	0-0	1-2	3-5-8	2	5	2	4	0	0	31
Detroit	Υ	1-1	0-0	4-6	0-3-3	1	6	0	3	0	0	19
at lowa State	Υ	1-4	0-0	0-0	1-6-7	2	2	2	1	1	0	30
N. Illinois	Υ	2-3	0-0	0-0	0-5-5	1	4	1	1	1	2	12
Wyoming	Υ	0-2	0-0	0-0	0-0-0	0	0	2	1	0	0	11
W. Illinois	Υ	1-3	0-0	2-2	0-5-5	2	4	1	1	1	1	21
Penn State	Υ	3-7	1-1	1-2	3-9-12	1	8	2	2	1	3	35
at Michigan	Υ	7-10	0-0	0-1	5-4-9	2	14	1	3	0	0	37
at Minnesota	Υ	4-7	0-0	2-2	1-2-3	1	10	2	1	1	2	36
Ohio State	Υ	0-0	0-0	0-0	0-3-3	0	0	1	1	0	0	14
at Mich State	Υ	1-2	0-0	0-1	3-4-7	0	2	4	0	1	2	28
Wisconsin	Υ	1-4	0-0	2-2	1-2-3	0	4	1	4	0	0	26
at Illinois	Y	1-5	0-0	1-2	3-7-10	1	3	0	0	0	2	38
Purdue	Y	4-5	0-0	0-0	2-6-8	0	8	0	0	0	1	29
Michigan	Υ	2-4	0-0	0-2	3-2-5	1	4	4	0	0	0	26
at N'western	Y	1-4	0-1	0-0	0-1-1	1	2	0	0	0	1	27
Indiana	Y	1-3	0-0	0-0	0-0-0	1	2	0	2	0	0	18
Mich State	Υ	1-3	0-0	1-1	1-7-8	3	3	0	2	0	0	23

 Pulled down a game-high eight rebounds and also scored eight points in home victory over Purdue

- Collected five rebounds, four points and a season-high four assists in home win over Michigan
- Retrieved a game-high eight rebounds and scored three points on a conventional 3-point play in home win over Michigan State

Points: Rebounds:	23, at Drake, 12/22/06 15, at Indiana, 1/11/07
FGM:	9, vs. Creighton, 12/23/05
FGA:	14, three times, last vs. Ohio State, 12/31/06
FTM	8, twice, last at Penn State, 1/28/07
FTA:	10, at Purdue, 1/23/05
Assists:	6, five times, last vs. Penn State, 2/18/07
Steals:	6, vs. Creighton, 12/23/05
Blocks:	3, twice, last vs. Michigan State, 2/17/05
Minutes:	45, at Louisiana Tech, 11/22/05

CAREER	AREER STATISTICS															
YEAR	G/GS	FG-A	PCT	3-PT	PCT	FT-A	PCT	RB	AVG	PF-FO	AS	TO	BK	ST	PTS	AVG
Fresh.	33/33	86-191	.450	0-0	.000	70-106	.660	252	7.6	52-0	66	78	16	36	242	7.3
Soph.	29/29	104-225	.462	0-0	.000	50-82	.610	237	8.2	52-1	84	73	18	61	258	8.9
Junior	23/18	61-157	.389	0-0	.000	54-72	.750	143	6.2	45-0	49	65	10	30	176	7.7
Senior	23/22	46-97	.474	1-2	.500	27-43	.628	121	5.3	28-0	29	34	7	18	120	5.2
TOTALS	108/102	297-670	.443	1-2	.500	201-303	.663	753	7.0	177-1	228	250	51	145	796	7.4



Un versity o 7 5/

Game-by-Game Results

	Overall:	16-7	Big Ten:	9-3	5	Home:	11-3	Away:	4-3	Neutral:	1-1
	Date	Opponent		F	Result	Attend.		Top Scorer		Top Rebounde	er
	Nov. 11	Dartmouth	V	V 6	61-43	2,736		12, Ausdemore, S	mith	6, Alexander	
	Nov. 13	Drake	N	V 6	2-50	2,580		19, Skouby		8, Graham	
	Nov. 18	at Northern Iowa	N	V 7	7-67	2,490		17, Solverson		9, Solverson	
#	Nov. 22	vs. Mississippi Sta	ate V	V 6	60-54	332		17, Ausdemore, S	mith	16, Graham	
#	Nov. 23	vs. #13 Arizona S	tate	L 5	60-860	350		18, Smith		4, Skouby, Van	deVenter
	Nov. 28	Georgia Tech		L 5	7-76	2,963		23, Ausdemore		8, Ausdemore,	VandeVenter
	Dec. 2	Detroit	N	V 6	5-42	2,528		10, Smith		6, VanderPol	
	Dec. 5	Iowa State		_ 4	4-58	12,931		16, Ausdemore		8, Solverson	
۸	Dec. 8	Northern Illinois	N	V 8	37-43	2,675		14, Nyenhuis		5, VandeVente	r
۸	Dec. 9	#21 Wyoming		_ 5	60-54	2,247		15, Skouby		6, Hamlin	
	Dec. 22	Western Illinois	N	V 7	'0-49	2,612		19, Ausdemore		7, Ausdemore	
*	Dec. 28	Penn State	N	V 6	57-58	2,379		19, Smith		12, VandeVent	er
*	Dec. 30	at Michigan		_ 4	6-63	1,664		14, VandeVenter		9, VandeVente	ſ
*	Jan. 3	at Minnesota	N	V 6	66 (OT)	5,528		16, Ausdemore, S	olverson	5, Ausdemore	
*	Jan. 6	#20 Ohio State		_ 6	5-73	4,033		20, Smith		7, Hamlin	
*	Jan. 10	at Michigan State			5-73	4,759		23, Smith		13, Solverson	
*	Jan. 13	Wisconsin	N	V 7	'8-74 (OT)	4,865		14, Schlapkohl		10, Alexander	
*	Jan. 22	at Illinois			0-58	1,258		16, Smith		10, VandeVent	er
*	Jan. 24	Purdue	N	V 6	9-53	2,242		19, Smith		8, VandeVente	r, Graham
*	Jan. 27	Michigan	N	V 6	6-61	3,437		28, Solverson		5, VandeVenter, Sc	lverson, Graham
*	Jan. 31	at Northwestern			0-55	502		23, Skouby		11, Graham	
*	Feb. 3	Indiana	N		1-65	3,239		17, Smith		10, Skouby	
*	Feb. 7	Michigan State	١	V 8	2-64	2,505		19, Ausdemore		8, VandeVente	r

- Caribbean Challenge, Cancun, Mexico
 ^ - KCRG-TV9 Hawkeye Challenge, Iowa City, IA

* - Big Ten Conference Game

Attendance Summary	Games	Totals	Average
Home	14	41,041	2,932
Away	7	31,622	4,517
Neutral	2	682	341
Totals	23	71,225	3,096



University of Iowa Women & Basketball

Game-by-Game Statistics

Team	Score	FG-A	PCT	3-PT. FG	PCT	FT-A	PCT	REB	PF	AS	то	BS	ST
at Iowa	61	25-53	.472	8-19	.421	3-7	.429	37	21	22	16	4	10
Dartmouth	43	15-54	.278	7-22	.318	6-14	.429	40	15	8	18	2	7
at Iowa	62	23-53	.434	3-8	.375	13-20	.650	42	18	12	18	8	5
Drake	50	16-61	.262	3-17	.176	15-22	.682	40	17	6	15	1	11
lowa	77	23-45	.511	4-10	.400	27-31	.871	33	19	9	13	5	6
at Northern Iowa	67	21-56	.375	11-31	.355	14-22	.636	32	24	14	12	1	4
lowa	60	19-45	.422	8-13	.615	14-17	.824	39	18	12	24	1	3
vs. Mississippi State	54	21-58	.362	3-19	.158	9-20	.450	21	19	5	9	5	14
lowa	58	23-46	.500	2-5	.400	10-13	.769	17	16	10	17	1	11
vs. #13 Arizona State	60	24-43	.558	5-10	.500	7-9	.778	20	19	17	24	5	10
at Iowa	57	21-50	.420	4-13	.308	11-14	.786	32	16	10	26	1	4
Georgia Tech	76	28-59	.475	8-17	.471	12-21	.571	35	20	11	16	0	14
at Iowa	65	21-46	.457	3-13	.231	20-30	.667	44	16	13	20	5	8
Detroit	42	15-58	.259	3-17	.176	9-13	.692	31	22	5	21	6	11
lowa	44	17-58	.293	5-15	.333	5-6	.833	44	17	10	17	6	0
at Iowa State	58	23-71	.324	2-14	.143	10-13	.769	46	12	11	5	6	8
at Iowa	87	35-60	.583	10-16	.625	7-9	.778	34	16	23	12	4	11
Northern Illinois	43	16-53	.302	5-19	.263	6-10	.600	33	15	7	23	6	7
at Iowa	50	21-53	.396	3-10	.300	5-8	.625	32	13	15	13	3	1
#21 Wyoming	54	19-48	.396	6-20	.714	10-14	.714	31	14	15	13	3	6
at Iowa	70	27-61	.443	8-16	.500	8-10	.800	39	18	23	12	7	6
Western Illinois	49	18-58	.310	5-20	.250	8-11	.727	37	14	11	16	1	9
at Iowa	67	24-65	.369	6-22	.273	13-19	.684	42	16	12	15	4	10
Penn State	58	18-54	.333	5-19	.263	17-21	.810	42	19	8	23	3	7
lowa	46	19-61	.311	4-19	.211	4-9	.444	36	17	9	15	1	4
at Michigan	63	22-51	.431	6-22	.273	13-16	.812	40	13	17	14	3	7
lowa	68	27-53	.509	7-18	.389	7-11	.636	34	15	16	19	4	9
at Minnesota (OT)	66	27-65	.415	5-15	.333	7-12	.583	35	15	16	13	5	7
at Iowa	65	25-54	.463	5-15	.333	10-15	.667	30	20	16	13	2	6
#20 Ohio State	73	27-52	.519	3-9	.333	16-24	.667	32	16	9	11	1	8
lowa	65	24-51	.471	8-20	.400	9-17	.529	38	20	18	25	2	6
at Michigan State	73	24-57	.421	3-15	.200	22-28	.786	30	16	11	14	5	12
at Iowa	78	26-65	.400	2-16	.125	24-31	.774	53	24	17	22	4	11
Wisconsin (OT)	74	24-61	.393	4-15	.267	22-29	.759	32	29	11	18	4	12
lowa	60	23-46	.500	7-12	.583	7-11	.636	31	18	16	17	1	8
at Illinois	58	19-54	.352	8-24	.333	12-17	.706	29	12	12	12	1	7
at Iowa	69	22-52	.423	6-13	.462	19-21	.905	34	14	17	18	3	7
Purdue	53	18-51	.353	5-20	.250	12-18	.667	34	20	13	23	3	6
at Iowa	66	23-58	.397	9-23	.391	11-15	.733	32	12	12	9	2	6
Michigan	61	10-25	.400	9-14	.643	6-6	1.000	34	17	13	18	2	6
lowa	70	25-70	.357	4-21	.190	16-21	.762	49	15	19	11	1	10
at Northwestern	55	23-56	`.411	3-10	.300	6-11	.545	34	16	12	17	2	5
at Iowa	81	24-54	.444	10-20	.500	23-32	.719	44	15	19	18	2	10
Indiana	65	24-56	.429	5-18	.278	12-15	.800	26	24	10	16	1	10
at Iowa	82	30-54	,556	9-19	.474	13-18	.722	43	21	22	23	3	4
Michigan State	64	22-59	.373	3-17	.176	17-27	.630	30	18	10	13	4	12





Season & Career Bests

Season Bests

Player	Points	Rebounds	Assists	Blocks	Steals
Kachine Alexander	9, Ohio State	10, Wisconsin	2, Detroit	1, twice	2, twice
Wendy Ausdemore	23, Georgia Tech	10, Miss State	5, Ohio State	2, twice	5, Wisconsin
Kelsey Cermak	5, Detroit	3, Detroit	1, N. Illinois		
Abby Emmert	4, Western Illinois	1, four times	5, N. Illinois		1, four times
Jeneé Graham	8, Wisconsin	16, Miss State	7, Northwestern		3, Wisconsin
JoAnn Hamlin	12, twice	7, twice	4, N. Illinois	2, three times	2, three times
Lindsey Nyenhuis	14, N. Illinois	3, Detroit	1, twice	1, Dartmouth	1, N. Illinois
Stacy Schlapkohl	12, twice	7, Wisconsin	3, three times	2, three times	1, three times
Megan Skouby	23, Northwestern	10, Indiana	2, twice	4, Drake	1, three times
Kristi Smith	23, Michigan State	5, Michigan State	7, four times		5, Indiana
Johanna Solverson	28, Michigan	13, Michigan State	8, Michigan State	2, twice	4, twice
Nicole VanderPol	6, Detroit	6, Detroit	2, Detroit		1, N. Illinois
Krista VandeVenter	14, Michigan	12, Penn State	4, Michigan	1, seven times	3, Penn State

Career Bests

Player	Points	Rebounds	Assists	Blocks	Steals
Kachine Alexander	9, Ohio State, '08	10, Wisconsin, '08	2, Detroit, '07	1, Drake, '07	2, twice
Wendy Ausdemore	29, Illinois, '07	11, Minnesota	5, four times	3, twice	5, Wisconsin, '08
Kelsey Cermak	5, Detroit, '07	3, Detroit, '07	1, N. Illinois		
Abby Emmert	17, Iowa State, '06	8, UNI, '04	7, Rider, '05	1, four times	4, Northwestern, '05
Jeneé Graham	14, Northern Iowa, '06	16, Miss State, '07	7, twice	2, Missouri State, '06	3, three times
JoAnn Hamlin	24, Detroit, '05	12, Fresno State, '06	4, N. Illinois, '07	4, Kansas, '06	3, three times
Lindsey Nyenhuis	14, N. Illinois, '07	4, twice	4, Purdue, '07	1, Dartmouth, '07	2, twice
Stacy Schlapkohl	24, Indiana State, '06	8, twice	3, three times	2, three times	2, six times
Megan Skouby	27, Michigan State, '06	10, Indiana, '08	5, Kansas, '06	5, twice	3, Minnesota, '06
Kristi Smith	25, Minnesota, '07	7, Michigan State, '07	10, Minnesota, '06	1, twice	5, twice
Johanna Solverson	28, Michigan, '08	13, twice	10, Michigan, '05	4, Wisconsin, '04	6, twice
Nicole VanderPol	17, Wisconsin, '07	9, Indiana, '07	2, twice	1, five times	3, Quinnipiac, '06
Krista VandeVenter	23, Drake, '06	15, Indiana, '07	6, five times	3, twice	6, Creighton, '05



The Last Time...

<u>The Last Time a Player . . .</u>

Had 30 or more points

Iowa - - 46, Crystal Smith at Louisiana Tech, 11/22/05 Opponent - - 42, Jolene Andersin, Wisconsin, 1/13/08^

Made at least 80% of her FGA (10 att.)

Iowa - - .900 (9-10), Wendy Ausdemore, Georgia Tech, 11/28/07 Opponent - - .875 (14-16), Liz Shimek, Michigan State, 3/3/06

Made 100% of her FTA (10 att.)

Iowa - - 1.000 (12-12), Lindsey Meder vs. Indiana, 2/4/01 Opponent - - 1.000 (13-13), Jolene Anderson, Wisconsin, 1/13/08*

Had 15 or more rebounds

Iowa - - 16, Jenee Graham vs. Mississippi State, 11/22/07 Opponent - - 16, Jessica Davenport, Ohio State, 1/12/06

Had 10 or more assists

Iowa - - 10, Kristi Smith at Minnesota, 12/28/06 Opponent - - 11, Rae Lin D'Alie, Wisconsin, 2/11/07

Had 5 or more blocks lowa - - 5, Megan Skouby vs. Purdue, 2/2/06 Opponent - - 5, Ebony Ellis, Northern Illinois, 12/8/07

Had 5 or more steals

Iowa - - 5, Kristi Smith vs. Indiana, 2/3/08 Opponent - - 6, Brittney Thomas, Michigan State, 1/10/08

<u> The Last Time A Team . . .</u>

Scored 100 or more points lowa - - 100 vs. Minnesota, 2/12/88 Opponent - - 101, lowa State, 12/3/03

Scored 40 or fewer points

Iowa - - 40, vs. Illinois, 2/10/77 Opponent - - 39, Iowa State, 12/4/02

Won an overtime game lowa - - 78-74 (OT), vs. Wisconsin, 1/13/08

Opponent - - 95-91 (2OT), Louisiana Tech, 11/22/05

Made at least 60% of its FGA (20 att.)

Iowa - - .632 (36-57), vs. Rider, 11/26/05 Opponent - - .654 (34-52), Ohio State, 2/12/06

Made at least 50% of its 3-pt. FGA (8 att.)

lowa - - .500 (10-20), vs. Indiana, 2/3/08 Opponent - - .643 (9-14), Michigan, 2/27/08

Made at least 90% of its FTA (10 att.)

Iowa - - .905 (19-21), vs. Purdue, 1/24/08 Opponents - - .944 (17-18), Indiana, 12/29/05

^ - Tied Carver-Hawkeye Arena record

* - Carver-Hawkeye Arena record



University of l

Miscellaneous Records and Statistics

GAME-BY-GAME, POINTS-REBOUNDS-ASSISTS-STEALS

				3	11	21	22	24	32	34	40	43	44	45	50	51
# starte				Emmert	Smith	Alexander	Cermak	Graham	Ausdemore	Solverson	Schlapkohl	VanderPol	Skouby	Hamlin	Nyenhuis	
Date	Opponent	Time/W-L	Attend.	P-R-A-S	P-R-A-S	P-R-A-S	P-R-A-S	P-R-A-S	P-R-A-S	P-R-A-S	P-R-A-S	P-R-A-S	P-R-A-S	P-R-A-S	P-R-A-S	P-R-A-S
11/11	Dartmouth	W, 61-43	2,736	2-1-2-0	12-3-7-2#	0-6-1-0	2-2-0-0	2-5-4-2#	12-3-4-2#	8-2-1-1	4-2-1-0	0-0-0-0	2-3-0-1#	6-3-0-1	0-0-0-0	11-5-2-1#
11/13	Drake	W, 62-50	2,580	0-1-1-1	12-1-2-1#	2-4-1-0	0-1-0-0	5-8-2-1#	11-4-4-1#	5-4-0-1	4-3-0-0	DNP	19-4-0-0#	0-0-0-0	0-0-0-0	4-7-2-0#
11/18	at Northern Iowa	W, 77-67	2,490	3-0-0-0	11-1-3-3#	2-0-0-0	DNP	0-2-0-1#	8-3-1-0#	17-9-1-0	12-3-0-1	DNP	13-2-2-0#	2-2-1-0	DNP	9-5-1-1#
11/22	vs. Mississippi State		332	0-0-0-0	17-0-7-1#	0-0-0-0	DNP	4-16-4-0#	17-10-0-1#	2-3-1-0	0-1-0-0	DNP	6-1-0-0#	2-5-0-0	DNP	10-3-0-1#
11/23	vs. #13 Arizona Sta		350	0-0-2-0	18-0-1-3#	0-0-1-1	DNP	2-3-1-1#	5-1-0-1#	7-3-1-4	6-1-3-0	0-0-0-0	9-4-0-0#	6-1-0-0	DNP	5-4-1-1#
11/28	Georgia Tech	L, 57-76	2,963	0-1-1-0	5-0-2-0#	2-1-0-0	DNP	DNP	23-8-3-2#	4-3-1-2#	11-3-0-0	DNP	7-2-1-0#	0-1-0-0	DNP	5-8-2-0#
12/2	Detroit	W, 65-42	2,528	4-0-1-1	10-0-2-0#	6-2-2-1	5-3-0-0	DNP	5-5-1-1#	2-4-2-1#	6-2-1-1	6-6-2-0	6-4-1-1#	6-4-1-2	3-3-0-0	6-3-0-0#
12/5	at Iowa State	L, 44-58	12,931	0-0-1-0	14-1-2-0#	2-6-0-0	DNP	DNP	16-5-2-0#	0-8-3-0#	0-4-0-0	0-2-0-0	10-7-0-0#	0-1-0-0	DNP	2-7-2-0#
12/8	vs. Northern Illinois	W, 87-43	2,675	2-1-5-0	5-2-1-1#	2-1-0-1	0-1-1-0	4-3-2-1	12-4-2-1#	10-3-3-1#	7-2-1-0#	5-3-1-1	10-2-1-0	12-3-4-2	14-2-1-1	4-5-1-2#
12/9	vs. #21 Wyoming	L, 50-54	2,264	2-1-2-0	9-2-1-0#	0-2-0-0	DNP	4-4-2-0	8-3-1-0#	4-3-4-1#	3-2-1-0#	0-1-0-0	15-4-1-0	5-6-1-0	0-0-0-0	0-0-2-0#
12/22	Western Illinois	W, 70-49	2,612	4-0-1-1	8-3-7-1#	2-1-1-1	2-0-0-0	2-4-3-0	19-7-2-0#	5-1-3-1#	10-4-1-0#	0-2-0-0	6-3-2-1	8-5-2-0#	DNP	4-5-1-1
12/28	Penn State	W, 67-58	2,379	0-0-0-0	19-2-3-2#	0-3-1-0	DNP	2-1-1-1	3-3-0-0#	16-9-4-4#	5-4-1-0#	DNP	6-2-0-0	8-3-0-0	DNP	8-12-2-3#
12/30	at Michigan	L, 46-63	1,664	0-1-1-0	5-2-3-0#	0-4-1-0	DNP	2-6-0-2	10-3-0-0#	3-2-2-1#	11-4-0-0#	DNP	1-2-0-1	0-0-1-0	DNP	14-9-1-0#
1/3	at Minnesota	W, 68-66 (OT)	5,528	0-1-0-1	13-4-7-1#	1-4-1-2	DNP	0-2-0-0	16-5-2-0#	16-4-1-1#	10-2-3-0#	DNP	0-1-0-0	2-2-0-2	DNP	10-3-2-2#
1/6	#20 Ohio State	L, 65-73	4,403	2-0-0-0	20-2-4-0#	9-4-1-2	DNP	2-3-1-0	10-1-5-1#	6-2-1-2#	5-0-0-0#	DNP	8-3-0-0	3-7-3-1	DNP	0-3-1-0#
1/10	at Michigan State	L, 65-73	4,759	0-0-0-0	23-3-4-1#	0-2-0-1	DNP	0-4-2-0	0-1-2-0#	15-13-5-0#	12-2-4-2#	DNP	10-3-1-1	3-1-0-0	DNP	2-7-4-2#
1/13	Wisconsin	W, 78-74 (OT)	4,865	5-1-3-0	12-4-2-1#	6-10-1-1	DNP	8-4-4-3	5-2-1-5#	9-4-3-0#	14-7-1-0#	DNP	11-5-0-1	4-7-1-0	DNP	4-3-1-0#
1/21	at Illinois	W, 60-58	1,258	0-1-0-0	16-4-2-1#	4-2-1-0	DNP	0-6-5-2	10-2-2-0#	9-3-5-1#	8-1-1-0#	DNP	10-0-0-2	0-0-0-0	DNP	3-10-0-2#
1/24	Purdue	W, 69-53	2,242	0-1-1-0	19-1-6-1#	DNP	DNP	6-8-2-2	11-4-1-1#	3-2-5-1#	3-1-1-0#	DNP	17-2-0-0	2-4-1-1	DNP	8-8-0-1#
1/27	Michigan	W, 66-61	3,437	2-0-0-0	12-3-1-2#	DNP	DNP	6-5-1-1	11-3-2-0#	28-5-1-2#	3-4-0-1#	DNP	0-2-1-0	0-0-2-0	DNP	4-5-4-0#
1/31	at Northwestern	W, 70-55	502	0-1-3-1	15-0-0-2#	DNP	0-1-0-0	4-11-7-2	15-7-2-1#	9-7-7-3#	0-5-0-0#	0-1-0-0	23-7-0-0	2-2-0-0	DNP	2-1-0-1#
2/3	Indiana	W, 81-65	3,239	2-0-0-0	17-2-2-5#	DNP	0-0-0-0	2-5-4-2	16-5-1-1#	4-7-7-1#	8-3-3-0#	2-0-0-0	16-10-0-0	12-7-2-1	DNP	2-0-0-0#
2/7	Michigan State	W, 82-65	2,505	3-1-3-0	12-5-4-0#	DNP	1-0-0-0	4-5-2-2	19-5-1-1#	18-6-8-1#	6-3-1-0#	0-1-0-0	6-1-2-0	4-0-0-0	6-0-1-0	3-8-0-0#
2/10	at Penn State	11:05 a.m.														
2/14	at Purdue	6:05 p.m.														
2/17	Minnesota	3:35 p.m.														
2/21	at Ohio State	6:05 p.m.														
2/28	Northwestern	7:05 p.m.														
3/2	at Wisconsin	1:05 p.m.														

IOWA RECORD WHEN...

	1011				
	OVERALL	BIG TEN		OVERALL	BIG TEN
Playing at home:	11-3	6-1	lowa has more assists:	13-2	7-2
Playing on the road:	4-3	3-2	Opponent has more assists:	2-4	1-1
Playing on a neutral floor:	1-1	0-0	Assists are equal:	1-1	1-0
Leading at the half:	14-3	7-2	lowa has fewer turnovers:	8-1	4-0
Trailing at the half:	2-4	2-1	Opponent has fewer turnovers:	8-5	5-3
Tied at the half:	0-0	0-0	Turnovers are equal:	0-1	0-0
Wearing white:	12-3	6-1	lowa has more steals:	8-1	5-0
Wearing black:	4-4	3-2	Opponent has more steals:	6-6	2-3
Wearing gold:	0-0	0-0	Steals are equal:	2-0	2-0
Scoring 80 points or more:	3-0	2-0	Game is decided by 1-4 points:	3-2	3-0
Scoring 70-79 points:	4-0	2-0	Game is decided by 5-10 points:	4-2	2-2
Scoring 60-69 points:	9-2	5-2	Game is decided by 11 points or more:	9-3	4-1
Scoring 50-59 points:	0-3	0-0	Bench outscores opponent bench:	11-3	6-1
Scoring fewer than 50 points:	0-2	0-1	Playing on Sunday:	6-3	3-2
Allowing 80 points or more:	0-0	0-0	Playing on Monday:	1-0	1-0
Allowing 70-79 points:	1-3	1-2	Playing on Tuesday:	1-0	0-0
Allowing 60-69 points:	5-2	4-1	Playing on Wednesday:	0-2	0-0
Allowing 50-59 points:	6-2	4-0	Playing on Thursday:	5-1	4-1
Allowing fewer than 50 points:	4-0	0-0	Playing on Friday:	1-1	1-0
Shooting 50% or better FG:	5-1	3-0	Playing on Saturday:	2-0	0-0
Shooting less than 50% FG:	11-6	6-3	Playing on Big Ten Network:	3-3	3-2
Opponent shoots 50% FG or better:	0-2	0-1	Playing on KCRG-TV9:	3-1	2-0
Opponent shoots less than 50% FG:	16-5	9-2	Playing on opp. television:	0-1	0-0
lowa has higher FG%:	14-1	7-1	Playing on no television:	10-2	4-1
Opponent has higher FG%:	2-5	2-2	Biggest lowa lead:46, in s	second half vs. N.	Illinois, 12/8/07
FG% is equal:	0-1	0-0	Biggest Iowa deficit 19, three times (
lowa outrebounds opponent:	11-2	5-1	Biggest lead in a loss: 16, in the fir		
Opponent has more rebounds:	3-5	2-2	Biggest deficit in a win:	. 11, in first half at	Illinois, 1/21/08
Rebounds are equal:	2-0	2-0	Biggest halftime lead:		
Shoots at least 80% FT:	4-1	1-0	Biggest halftime deficit:	17, vs. Oh	io State, 1/6/08
Shoots less than 80% FT:	12-6	8-3	Best lowa 1st half FG%:		
Opponent shoots at least 80% FT:	3-1	3-1	Worst lowa 1st half FG%: 17.	2% (5-29), at lowa	State, 12/5/07
Opponent shoots less than 80% FT:	13-6	6-2	Best Iowa 2nd half FG%: 64.3		
lowa shoots more FT:	8-1	5-0	Worst 2nd half FG%:21	.1% (8-38), at Mich	nigan, 12/30/07
Opponent shoots more FT:	8-6	4-3	Best Opp. 1st half FG%:6		
FT attempts are equal:	0-0	0-0	Worst Opp. 1st half FG%:	.24.0% (6-25), N.	Illinois, 12/8/07
lowa has higher FT%:	9-2	5-0	Best Opp. 2nd half FG%:63.0		
Opponent has higher FT%:	6-4	4-2	Worst Opp. 2nd half FG%:25		
T% is equal:	1-1	0-1	Most points by Iowa in 1st half:		
Shoots at least 40% 3-pt:	9-2	4-1	Least points by Iowa in 1st half:		
Shoots less than 40% 3-pt:	7-5	5-2	Most points by opp. in 1st half:		
Opponent shoots at least 40% 3-pt:	1-2	1-0	Least points by opp. in 1st half:		
Opponent shoots less than 40% 3-pt:	15-5	8-3	Most points by lowa in 2nd half:		
owa has higher 3-pt%:	13-2	6-1	Least points by Iowa in 2nd half:		
Opponent has higher 3-pt%:	3-3	3-1	Most points by opp. in 2nd half:	51 Michigan	State 1/10/08
3-pt% is equal:	0-2	0-1	Least points by opp. in 2nd half:	19 Dorte	acuth 11/11/07

<u>STATISTI</u>	CAL CATEG	ORY LEA	DERS
LED IN SCORING: REACHED DOUBLE	FIGURES:		Smith (10) Smith (18)
LED IN SCORING: REACHED DOUBLE 30+ POINT GAMES: 20+ POINT GAMES: LED IN REBOUNDIN DOUBLE-FIGURE REE DOUBLE-FIGURE REE DOUBLE-DOUBLES: LED IN ASSISTS: LED IN STEALS: LED IN STEALS: S+ FTA GAMES: *includes ties for tea	G: SOUNDS: Ausde	VandeVen emore, Solvers	Smith (2) indeVenter (10) ter, Graham (2) son, Skouby (1)
LED IN ASSISTS: LED IN STEALS: LED IN BLOCKS: 5+ FTA GAMES: *includes ties for tea	mlead		Smith (8) Solverson (8) Skouby (10) Smith (6)
LATE GAME CI	LUTCH FREE	THROW	SHOOTING
IN FINAL FIVE MINU	TES OF GAME		_
IN FINAL FIVE MINU' Player Player Nicole VanderPol Megan Skouby Kelsey Cermak Abby Emmert Johan Hamlin Kristi Smith Stacy Schlapkohl Johanna Solverson Wendy Ausdemore Kachine Alexander Krista VandeVenter Jenee Graham	FTM 2	FTA 2	Pct. 1.000
Megan Skouby Kelsey Cermak	8	9 7	.889 .857 .833
Abby Emmert	ž	6	.833 .833
Kristi Smith	27	35	.771
Johanna Solverson	69	1 <u>3</u>	.771 .750 .692
Wendy Ausdemore Kachine Alexander	3 6	5 11	.600 .545
Krista VandeVenter	63	12 5	.545 .500 .600
Jenee Graham Nicole VanderPol TOTALS	IES OF GAME 72 86 55 27 9 3 6 9 3 6 6 3 3 8 6 8 6 8 6 8 6 8 6 8 6 8 6 8	FTA 2976635813511251 120	.000 .717
IN FINAL TWO MINU	TES OF GAME		
IN FINAL TWO MINU Player Kelsey Cermak Abby Emmert JoAnn Hamlin Stacy Schlapkohl Megan Skouby Kristi Smith Johanna Solverson Krista VandeVenter Wendy Ausdemore Kachine Alexander Jenee Graham	FTM	FTA 2 4 2 7 18 4 7 3 4 1 1 56	Pct. 1.000
Abby Emmert	3	4	.750 1.000 1.000
Stacy Schlapkohl	2	2	1.000
Megan Skouby Kristi Smith	6 14	7 18	.857 .778 .750
Johanna Solverson Krista VandeVenter	35	4 7	.750 .714
Wendy Ausdemore	22	3	.714 .667 .500
Jenee Graham Nicole VanderPol	õ	1	.000
TOTALS	TES OF GAME FTM 2 3 4 2 6 14 5 2 2 2 0 0 43	56	.000 .768
IN FINAL ONE MINU" Player Krista Vande Venter Abby Emmert Stacy Schlapkohl Kachine Alexander Megan Skouby Kristi Smith Johanna Solverson Jenee Graham Wendy Ausdemore Nicole VanderPol TOTAI S	TE OF GAME	ETA	Det
Krista VandeVenter	4	4 4	Pct. 1.000 1.000
Abby Emmert Stacy Schlapkohl	2	2	1.000 1.000
Kachine Alexander Megan Skouby	1	1 5	1.000 1.000 1.000 .800 .769
Kristi Smith	10	13	.769
Jenee Graham	1	3	.625 .333
Wendy Ausdemore Nicole VanderPol TOTALS	0	FTA 4 22 1 5 13 8 3 1 4 1 41	.000. .000
TOTALS	29	41	.707



Hawkeyesports.com

Season Highs And Lows/Speciality **Statistics**

University of Jowa

K

CATEGORY			IOWA		OPPONENTS
Points	High	87	Northern Illinois	76	Georgia Tech
	Low	44	Iowa State	42	Detroit
FG Made	High	35	Northern Illinois	28	Georgia Tech
	Low	17	Iowa State	15	Dartmouth/Detroit
FG Att.	High	70	Northwestern	71	Iowa State
	Low	45	UNI/Mississippi State	43	Arizona State
<u>FG%</u>	High	.583	Northern Illinois	.558	Arizona State
	Low	.293	Iowa State	.259	Detroit
3FG Made	High	10	Northern Illinois/Indiana	11	UNI
	Low	2	Arizona State/Wisconsin	2	Iowa State
3FG Att.	High	23	Michigan	31	UNI
	Low	5	Arizona State	9	Ohio State
<u>3FG%</u>	High	.625	Northern Illinois	.643	Michigan
	Low	.125	Wisconsin	.143	Iowa State
FTM	High	27	UNI	22	Michigan State/Wisconsin
	Low	3	Dartmouth	6	Four teams
<u>FTA</u>	High	32	Indiana	29	Wisconsin
	Low	6	Iowa State	6	Michigan
FT% (min. 10)	High	.905	Purdue	.812	Michigan
	Low	.429	Dartmouth	.429	Dartmouth
Off. Reb.	High	22	Wisconsin/Northwestern	20	Dartmouth
	Low	6	UNI	4	Michigan
Def. Reb.	High	34	Detroit	30	Michigan
	Low	22	Wyoming	12	Mississippi State
Total Reb.	High	53	Wisconsin	46	Iowa State
	Low	17	Arizona State	20	Arizona State
<u>Assists</u>	High	23	Northern Illinois/W. Illinois	17	Arizona State
	Low	9	UNI/Michigan	5	Mississippi State/Detroit
Steals	High	11	Arizona St./N. Illinois/Wisconsin	14	Mississippi State/Georgia Tech
	Low	0	Iowa State	4	UNI
Blocks	High	8	Drake	6	Detroit/Iowa State/Northern Illinois
	Low	1	Six Games	0	Georgia Tech
<u>Turnovers</u>	High	26	Georgia Tech	24	Arizona State
	Low	9	Michigan	5	Iowa State
Fouls	High	24	Wisconsin	29	Wisconsin

GAME-BY-GAME SPECIALTY STATS

		Pts. Off	Pts. in	2nd	Fast
		TO's	Paint	Chance	Break
<u>Date</u>	<u>Opponent</u>	IA-Opp.	<u>IA-Opp.</u>	<u>IA-Opp.</u>	IA-Opp.
11/11	Dartmouth	28-9	28-10	15-9	6-3
11/13	Drake	9-18	20-16	11-4	11-10
11/18	at Northern Iowa	9-13	24-16	8-10	4-6
11/22	vs. Mississippi St	15-11	8-22	21-4	4-6
11/23	vs. #13 Arizona St	18-16	32-36	4-6	4-2
11/28	Georgia Tech	8-35	30-24	12-20	4-7
12/2	Detroit	18-6	24-12	14-2	8-2
12/5	at Iowa State	5-19	16-40	7-18	2-4
12/8	Northern Illinois	29-4	32-14	11-10	14-7
12/9	#21 Wyoming	9-15	20-18	9-8	0-4
12/22	Western Illinois	11-7	14-16	10-5	14-4
12/28	Penn State	21-11	22-18	16-17	5-10
12/30	at Michigan	7-15	29-21	12-8	4-8
1/3	at Minnesota	15-13	17-31	15-0	9-6
1/6	#20 Ohio State	12-18	20-28	2-10	20-10
1/10	at Michigan State	20-36	22-28	10-16	6-8
1/13	Wisconsin	25-21	28-26	14-10	12-4
1/21	at Illinois	19-16	10-18	5-21	2-2
1/24	Purdue	18-18	22-16	10-11	14-4
1/27	Michigan	17-11	22-20	11-3	2-0
1/31	at Northwestern	22-9	28-16	18-9	8-2I
2/3	Indiana	10-18	18-32	17-8	0-7
2/7	Michigan State	19-21	24-26	11-10	5-12
2/10	at Penn State				
2/14	at Purdue				
2/17	Minnesota				
2/21	at Ohio State				
2/28	Northwestern				
3/2	at Wisconsin				

OPPONENTS

IOWA AND OPPONENT INDIVIDUAL HIGH PERFORMANCES

Iowa State/Illinois

CATEGORY Points

Low

12

Michigan

12

CATECON		IONA		
Points	28	Johanna Solverson vs. Michigan	42	Jolene Anderson (Wisconsin)
Field Goals Made	9	Three players	13 (13-27)	Jolene Anderson (Wisconsin)
Field Goals Attempted	18 (9-18)	Johanna Solverson vs. Michigan	27 (13-27)	Jolene Anderson (Wisconsin)
Field Goal Percentage (min. 5 made)	.900 (9-10)	Wendy Ausdemore vs. Georgia Tech	.667 (8-12)	Lauren Lacey (Arizona St)
3-Point Field Goals Made	5 (5-8)	Wendy Ausdemore vs. Miss St/W. Illinois	5	Two players
3-Point Field Goals Attempted	8 (5-8)	Wendy Ausdemore vs. Miss St/W. Illinois	12 (5-12)	Koren Schram (Dartmouth)
3-Point Field Goals Percentage (min. 4 made)	1.000 (4-4)	Lindsey Nyenhuis vs. Northern Illinois	.500 (4-8)	Justyna Podziemska (Wyoming)
Free Throws Made	7 (7-7)	Megan Skouby (Purdue)	13 (13-13)	Jolene Anderson (Wisconsin)
Free Throws Attempted	8 (6-8)	Krista VandeVenter vs. Mississippi St	13 (13-13)	Jolene Anderson (Wisconsin)
Free Throw Percentage (min. 7 made)	1.000 (7-7)	Megan Skouby (Purdue)	1.000 (13-13)	Jolene Anderson (Wisconsin)
Offensive Rebounds	7	Jenee Graham at Northwestern	7	Four players
Defensive Rebounds	10	Jenee Graham vs. Mississippi St	8	Janie Mitchell (Georgia Tech)
Total Rebounds	16	Jenee Graham vs. Mississippi St	13	Three players
<u>Assists</u>	8	Johanna Solverson vs. Michigan State	7	Three players
<u>Steals</u>	5	Kristi Smith (Ind.)/Wendy Ausdemore (Wise	c.) 7	Jacqua Williams (Georgia Tech)
<u>Blocks</u>	4	Megan Skouby vs. Drake	5	India Bruster (Detroit)
Turnovers	7	Johanna Solverson vs. Georgia Tech	7	Three players



2007-08 IOWA WOMEN'S BASKETBALL Iowa Combined Team Statistics (as of Feb 07, 2008) Conference games

RECORD: ALL GAMES CONFERENCE NON-CONFERENCE	• • • •	OVERALLHOME(9-3)(6-1)(9-3)(6-1)(0-0)(0-0)					AWAY (3-2) (3-2) (0-0)						NEUTRAL (0-0) (0-0) (0-0)							
## Player GP-GS	MinAvg	TOTAL 3- FG-FGA Pct 3FG-FG				FT-FTA	Pct	REBOUNDS Pct Off Def Tot					•					Pts	Avg	
11 Smith, Kristi 12-12	A16 24 7	60 147		26 72	261	37-48		4	28		2.7	32	0	38	32		16	102	15.3	
34 Solverson, Johanna. 12-12				26-72 19-56		37-48 17-25	.771 .680	13	20 51	64			3	38 49	40		17		11.3	
32 Ausdemore, Wendy 12-12				25-74	. 338		. 722	10	31		3.4			19	26	3	10		10.5	
44 Skouby, Megan 12-0	188 15.7		. 476	0-2		30-37	.811	19	19	38				4		10	5	108	9.0	
40 Schlapkohl, Stacy. 12-12			.466	0-0	.000		. 654	17	19	36				11	27	2	2	85	7.1	
50 Nyenhuis, Lindsey 1-0	5 5.0	2-3	.667	2-3	. 667	0-0	.000	0	0	0				1	0	0	0	6	6.0	
51 VandeVenter, Krista 12-12	337 28.1	26-54	.481	1-2	. 500	7-13	. 538	22	47	69	5.8	11	0	15	15	3	11	60	5.0	
45 Hamlin, JoAnn 12-0	175 14.6	13-31	.419	3-4	.750	11-19	. 579	16	17	33	2.8	17	0	10	13	8	5	40	3.3	
24 Graham, Jenee 12-0	219 18.3	13-30	. 433	0-2	.000	10-11	. 909	23	37	60	5.0	18	0	29	17	1	17	36	3.0	
	108 15.4	7–21	. 333	0-1	.000	6-12	.500	17	12	29	4.1	14	0	6	5	0	6	20	2.9	
03 Emmert, Abby 12-0	82 6.8	3-11	.273	1-1	1.000	7-8	.875	0	7		0.6			11	7	0	2		1.2	
43 VanderPol, Nicole 3-0	6 2.0	1-1	1.000	0-0	.000	0-1	.000	0	2		0.7			0	0	0	0		0.7	
22 Cermak, Kelsey 3-0	7 2.3	0-2	.000	0-1	.000	1-2	.500	1	0		0.3		0	0	1	0	0	1	0.3	
Team								26	28	54	4.5	0			7					
Total 12 Opponents 12	2450 2450	292-683 271-667		77-218 59-198		156-220 162-224														
TEAM STATISTICS		IOWA OPP			DATE				OPPONENT						I/L		SCORE AT		END	
SCORING	81	L7	763	;	*12/	28/07	PENN STATE							W		67	67-58		379	
Points per game	68.1 63.6					at Mi				L		46-63 16								
Scoring margin	+4.	+4.5			*01/	03/08	at Minnesota							W	г от	68	68-66 5528		528	
FIELD GOALS-ATT	292-68	92-683 271-667			*01/	06/07	#20 OHIO STATE								L	65	65-73 403		033	
Field goal pct	. 42	. 428 . 406		*01/10/08			at Michigan State								L	65	65-73 4759			
3 POINT FG-ATT		77-218 59-198		· · ·			WISCONSIN								I OT					
3-point FG pct	.35		. 298	· · · ·			at Illinois							W			60-58 1258			
3-pt FG made per game	6.		4.9	· · ·			PURDUE							W			69-53 2242 66-61 3437			
FREE THROWS-ATT	156-22		162-224		*01/27/08 MICHIGAN											3437				
Free throw pct	.70		.723		·. ·.			orthwe		'n				W			70-55 502 81-65 3239			
REBOUNDS	46		398 33.2			03/08		NDIANA CHIGA						W W			-64		239 505	
Rebounds per game Rebounding margin	38. +5.				~02/	07/08	M	LCHIGA	11 21	AIL				'n		02	-04	2:	505	
ASSISTS	19		142																	
Assists per game	16.		11.8																	
TURNOVERS	20		192																	
Turnovers per game	17.	.1	16.0	1																
Turnover margin	-1.	.1	-																	
Assist/turnover ratio	0.		0.7																	
STEALS		91	99																	
Steals per game	7.		8.3																	
BLOCKS		29	34																	
Blocks per game	2.		2.8																	
WINNING STREAK Home win streak		7 5	-	•																
ATTENDANCE	2270		13711																	
Home games-Avg/Game	7-324		5-2742																	
Neutral site-Avg/Game	, 52.	-	0-0																	
SCORE BY PERIODS:	1st	2nd		otal																
Iowa Opponents		401 406	16 - 10 -	817 763																

2007-08 IOWA WOMEN'S BASKETBALL Iowa Combined Team Statistics (as of Feb 07, 2008) All games

RECORD: ALL GAMES CONFERENCE NON-CONFERENCE	• • • •	OVERALLHOME(16-7)(11-3)(9-3)(6-1)(7-4)(5-2)						A (4 (3 (1		NE (1 (0 (1									
## Player GP-GS	MinAvg	•	•	3-PI 3FG-FGA	•	FT-FTA	Pct	 0ff				PF	FO	A	TO	Blk	Stl	Pts	Avg
11 Cmith Vnicti 22 22	720 31.3	102 252	405	37-106	. 349	63-79	.797	5	40	45	2.0		0	73	57	0	28	204	13.2
11 Smith, Kristi 23-23 32 Ausdemore, Wendy 23-23				55-125	. 440		.750	25	69	94				39	48	10	19		11.4
44 Skouby, Megan 23-8		83-167		0-2	.000		.750	26	48	74				12	28	22	8	211	
34 Solverson, Johanna. 23-18				28-81	.346		.737	20	87	107				69	78		29	200	
40 Schlapkohl, Stacy. 23-15				0-0	.000		.708	26	37	63				19	45	9	4	148	6.4
51 VandeVenter, Krista 23-22		46-97	. 474	1-2	.500		. 628	32	89	121			0	29	34	7	18	120	5.2
50 Nyenhuis, Lindsey 6-0	47 7.8	8-14	.571	7-12	. 583	0-0	.000	2	3	5	0.8	3	0	2	0	1	1	23	3.8
45 Hamlin, JoAnn 23-1	337 14.7	33-69	.478	4-5	.800	17-27	. 630	25	39	64	2.8	39	1	19	24	16	10	87	3.8
24 Graham, Jenee 20-5	382 19.1	22-56	. 393	0-5	.000	15-18	.833	41	64	105	5.3	31	0	47	29	2	23	59	3.0
21 Alexander, Kachine. 18-0	218 12.1	14-40	.350	0-1	.000	12-24	.500	26	26	52	2.9	21	0	12	15	2	10	40	2.2
03 Emmert, Abby 23-0	232 10.1		.278	2-14	.143	9-10	. 900	0	12	12				27	22	0	5		1.3
43 VanderPol, Nicole 10-0	50 5.0	5-12	.417	1-4	.250	2-3	. 667	2	14		1.6			3	0	0	1		1.3
22 Cermak, Kelsey 8-0	29 3.6	2-6	. 333	0-1	.000	6-7	.857	5	3	8				1	2	0	0	10	1.3
Team								42	51	93	4.0	0			10				
Total	4650 4650			135-358 117-403		279–385 268–393		277 281											65.6 59.1
TEAM STATISTICS	IOV	VA	OPE	-	DAT	E	01	PONEN	IT						¶∕L		CORE	ATT	END
SCORING	150)8	1359)	11/	11/07	DARTMOUTH							V					736
Points per game	65.	. 6	59.1		11/13/07		DRAKE						W				62-50 25		580
Scoring margin	+6.	.5	-		11/18/07		at Northern Iowa						W				77-67 249		490
FIELD GOALS-ATT	547-125	54 4	87-1287 '		^11/22/07		vs Mississippi State						V	1	60	60-54 332		332	
Field goal pct	. 43				^11/:	23/07	vs #13 Arizona State						L					58-60 350	
3 POINT FG-ATT	135-35				28/07	GEORGIA TECH						L					57-76 296		
3-point FG pct	.37		. 290			02/07		TROIT						V			5-42		528
3-pt FG made per game	5.		5.1			05/07		wa St						_	L		1-58		931
FREE THROWS-ATT	279-38		268-393			08/07		ORTHEF		LINO	IS			V			7-43		675
Free throw pct	.72		. 682			09/07		OMING		-	~				. L)-54		247
REBOUNDS	85		765			22/07		ESTERN		INOI	5			V V)-49		612 379
Rebounds per game	37. +4.		33.3			28/07 30/07		ENN SI							L		7-58 5-63		579 664
Rebounding margin	35		252			03/08		lchiga innesc						Ŀ	1 O I		3-66		528
Assists per game	15.		11.0			03/08 06/07		20 OHI		ልጥፍ				,	L		5-73		033
TURNOVERS	39		364			10/08		chiga							L		5-73		759
Turnovers per game	17.		15.8			13/08		SCONS						V			3-74		865
Turnover margin	-1					21/08		linoi						V)-58		258
Assist/turnover ratio	0.		0.7	,		24/08		JRDUE						V	1		9-53		242
STEALS	15	56	200)		27/08	M	CHIGA	N					V	1	66	5-61	3	437
Steals per game	6.	. 8	8.7	1	*01/3	31/08	at No	orthwe	ester	'n				V	V	70)-55		502
BLOCKS		74	70)		03/08	II	DIANA	1					V	1	81	L-65		239
Blocks per game	3.		3.0)	*02/	07/08	M	CHIGA	N ST	ATE				V	1	82	2-64	2	505
WINNING STREAK		7	-	-															
Home win streak		5	-	-															
ATTENDANCE	4104		29814																
Home games-Avg/Game Neutral site-Avg/Game	14-293	-	7-4162 2-341																
SCORE BY PERIODS:	1st	2nd		otal															
Iowa Opponents			16 - 10 -	1508 1359															