



4 Big Ten regular season championships 2 Big Ten Tournament championships

### May 3, 2012

# 2012 SCHEDULE (23-24, 12-6)

Neek 12

Getterman C	lassic (Waco, Texas)	
Feb. 10	vs. Wichita State	W, 11-0 (5)
Feb. 10	at #7/7 Baylor	L, 0-4
Feb. 11	vs. Arkansas	L, 2-10 (5)
Feb. 11	vs. UT Arlington	W, 1-0
Feb. 12	vs. Belmont	W, 8-0 (5)
	lassic (Tempe, Ariz.)	W, 0-0 (J)
	vs. Illinois State	1 2 7
Feb. 17	at #5/6 Arizona State	L, 3-7
Feb. 17		L, 2-5 W, 7-5
Feb. 18	vs. Central Michigan	
Feb. 18	vs. Iowa State	W, 26-5 (5)
Feb. 19	vs. Central Michigan	W, 4-2
	ty Classic (Palm Springs, Calif.)	W 7 1
Feb. 25	vs. Fresno State	W, 7-1
Feb. 25	vs. Oregon State	L, 1-2 (8)
Feb. 26	vs. Cal State Northridge	L, 0-1 (8)
Feb. 27	vs. LIU Brooklyn	W, 7-0
March 2	at NR/#23 Oklahoma State	L, 5-6 (8)
	College Softball Showcase (Oklaho	
March 3	vs. NR/#23 Oklahoma State	W, 5-3
March 3	vs. #8/9 Oklahoma	L, 3-6
March 4	at #8/9 Oklahoma	L, 2-4
March 13	at Long Beach State	L, 0-1
	Classic (Fullerton, Calif.)	
March 15	vs. Notre Dame	L, 0-2
March 15	vs. #3 Washington	L, 3-4
March 16	vs. Virginia	W, 2-0
March 16	vs. #13 Arizona	L, 1-6
March 17	vs. #11 Louisiana-Lafayette	Cancelled
March 17	at Cal State Fullerton	Cancelled
March 21	at #10 Missouri	L, 0-8 (5)
March 21	at #10 Missouri	L, 0-2
March 24	*Wisconsin (BTN.com)	L, 0-1
March 24	*Wisconsin (BTN.com)	W, 4-3
March 25	*Wisconsin (BTN.com)	L, 4-5
March 31	*Illinois (BTN.com)	W, 5-1
March 31	*Illinois (BTN.com)	W, 9-1 (6)
April 1	*Illinois (BTN.com)	W, 1-0 (10)
April 4	Drake (BTN.com)	L, 0-1
April 7	*at Northwestern (BTN)	W, 5-2
April 7	*at Northwestern (BTN)	L, 6-7
April 8	*at Northwestern (BTN.com)	L, 6-12
April 14	*Nebraska	L, 4-7
April 14	*Nebraska (KXIC)	W, 7-6
April 15	*Nebraska (BTN)	W, 6-4
April 18	+at Iowa State	L, 3-4
April 21	*at Michigan State (BTN.com)	W, 6-0
April 21	*at Michigan State (BTN.com)	W, 7-1
April 22	*at Michigan State (BTN)	W, 4-1
April 26	Northern Iowa (KXIC)	L, 3-4 (8)
April 26	Northern Iowa (KXIC)	W, 7-0
April 28	*Indiana (BTN.com)	L, 0-1 (9)
April 28	*Indiana (BTN.com)	W, 4-0
April 29	*Indiana (BTN.com)	W, 10-0 (5)
May 5	*at Ohio State (BTN) (KXIC)	5 p.m.
May 5	*at Ohio State (BTN) (KXIC)	7 p.m.
May 6	*at Ohio State (BTN.com)	1 p.m.
May 11	*at Minnesota (BTN)	7 p.m.
May 12	*at Minnesota	2 p.m.
May 12 May 12	*at Minnesota (KXIC)	4 p.m.
	(,,,,,,)	. p.m.

\* Big Ten Conference game + Iowa Corn Cy-Hawk Series BTN = Game televised on Big Ten Network. BTN.com = Games streamed on Hawkeye All Access. All times are Central and subject to change.

POSS	SIBLE IOWA LINEUP (Based o	n most ı	recent li	ne-up)									
No.	Name	Pos.	B/T	Yr.	GP	Avg.	R	H	2B	3B	HR	RBI	SB
9	Johnnie Dowling	CF	S/R	Jr.	47	.293	30	44	3	1	0	11	9
18	Bradi Wall	2B	L/R	Jr.	47	.225	14	29	5	0	0	12	4
4	Megan Blank	SS	L/R	Fr.	47	.409	31	56	17	5	2	26	5
2	Katie Keim	1B	R/R	Sr.	47	.322	31	56	17	5	2	26	5
16	Liz Watkins	C	R/R	Sr.	46	.305	19	36	8	0	4	24	2
11	Melanie Gladden	3B	R/R	Fr.	46	.183	14	23	2	1	2	13	0
14	Michelle Zoeller	DP	R/R	So.	19	.257	6	9	1	0	0	6	3
15	Maloree Grove	RF	R/R	So.	26	.216	5	11	2	1	1	6	1
6	Ashley Akers	LF	L/R	Jr.	46	.220	15	29	1	0	0	8	8
PITC	HING ROTATION												
No.	Name	Yr.	ERA	W-L		App.	GS	CG	S	HO	IP	BB	<u>S0</u>
19	Chelsea Lyon	Jr.	2.46	11-1	4	27	25	18		5	156.2	75	106
17	Kayla Massey	So.	2.15	12-1	0	28	22	20		5	156.1	71	106

### THIS WEEK

The University of Iowa softball team heads to Columbus, Ohio, for a three-game series at Ohio State. Saturday's doubleheader will begin at 5 p.m. at Buckeye Field and Sunday's finale is slated to start at 1 p.m. Saturday's games will be televised live on the BTN, while Sunday's finale will be streamed on BTN.com.

### WATCH LIVE

All three games of this weekend's three-game series at Ohio State will be available in some capacity. Saturday's doubleheader will be televised live on the BTN beginning at 5 p.m. with Lisa Byington and Jennie Ritter on the call. Sunday's finale will be streamed live on BTN.com.

### LISTEN LIVE

Fans can listen to every game for the remainder of the 2012 season via the All-Access page at hawkeyesports.com. Rob Brooks, the voice of lowa softball, will call the action. Hawkeye All-Access is a subscription service that charges \$9.95 per month. The first two games of the series will also be broadcast live on KXIC.

### **ON THE WEB**

Fans can follow the action at hawkeyesports.com, where live stats (Gametracker) will be available. The live "GT" can be found under the calendar tab on the right-hand side of the hawkeyesports.com home page, or on the softball schedule page.

### SOCIAL MEDIA

Hawkeye fans can follow the University of Iowa softball team on the social media platforms Twitter (@iowasoftball) and Facebook (facebook.com/iowahawkeyessoftball). Game updates will be tweeted during each game.

### **SCOUTING OHIO STATE**

The Buckeyes have lost their last four Big Ten series to fall to 28-20 overall and 7-10 in conference play. Last weekend, Ohio State lost 2-of-3 games at Northwestern. OSU won the opener, 6-2, before falling 3-1 and 8-5 in games two and three.

Ohio State is batting .286 as a team, and six players are hitting at least .295. Shortstop Alicia Herron is pacing the squad with a .381 average with six doubles, four triples and 12 home runs. She has scored 44 times and driven in 45, while stealing 10 bases in 11 chances. Evelyn Carrillo is hitting .321 with 41 RBIs, while Taylor Watkins and Danielle LeBeau are hitting .354 and .328, respectively.

Mikayla Endicott and Melanie Nichols have started all but one game for the Buckeyes in the circle. Endicott is 16-12 with a 2.74 ERA with three complete game shutouts. She has 165 strikeouts in 171 innings of work. Nichols is 11-8 overall with a 3.33 ERA with 74 strikeouts in 111.1 innings pitched.

### **SERIES/OPPONENT NOTES**

• Iowa leads the all-time series, 61-36. The Hawkeyes swept the series in Columbus last season, winning 5-3 and 7-2. Iowa has won 9-of-the-last-14 meetings in the series.

• Alicia Herron is tied for the Big Ten lead with 12 home runs, 44 runs scored, a .778 slugging percentage and a .547 on-base percentage. She is tied for second with four triples and 45 RBIs, and is fourth in batting average (.381).

• The Buckeyes are fifth in the Big Ten in hitting (.286), seventh in pitching (3.16) and 11th in fielding (.953).

### **QUICK FACTS**

UNIVERSITY OF IOWA INFORMATION	
Location:	lowa City, lowa
Founded:	1847
Enrollment:	30,893
Nickname:	Hawkeyes
Mascot:	Herky the Hawk
Venue:	
Conference:	
School Colors:	Black and Gold
President:	Sally Mason
Director of Athletics:	
Softball Administrator:	

#### **COACHING INFORMATION**

Head Coach:	Marla Loope		
Alma Mater/Year:	Florida State/1995		
Record at Iowa/Years:	50-48/1		
Overall Record/Years:	50-48/1		
Big Ten Record/Years:	21-17/1		
Assistant Coach:	Adrianna Baggetta		
Alma Mater/Year:	South Carolina/2002		
Assistant Coach:	Stacy May-Johnson		
Alma Mater/Year	lowa/2007		

#### **TEAM INFORMATION**

2011 Record:	27-24
Big Ten Record/Finish:	9-11/t6th
Letterwinners Returning/Lost:	10/4
Field Starters Returning/Lost:	6/3
Pitchers Returning/Lost:	2/0
Newcomers	10
Softball Office Phone:	(319) 335-9257

#### ATHLETIC COMMUNICATIONS

Softball Contact:	James Allan
Email:	james-allan@uiowa.edu
Office Phone:	319-335-6439
Cell Phone:	319-530-5792
Office Fax:	319-335-9417
Press Box Phone:	319-335-9296
Web Site:	hawkeyesports.com
Twitter:	@iowasoftball
Facebook	



### **PRONUNCIATION GUIDE**

Adrianna Baggetta	Adri-aw-na BUH-Get-UH
Nikki Gentile	Jen-teal
Katie Keim	Куте
Brianna Luna	Bri-aw-na
Michelle Zoeller	Zeller

# HEAD COACH MARLA LOOPER



Marla Looper is in her second season as the head coach for the University of Iowa softball program.

Looper guided the Hawkeyes to a 27-24 overall and a 9-11 Big Ten record in her first season in lowa City. The first-year head coach led the UI to a pair of six game winning streaks in her opening campaign and a tournament title at the Stetson Classic.

lowa opened Big Ten Conference play strong, jumping out to an 8-3 record. Among the victories was a 4-2 triumph at No. 1 Michigan. The win, which pushed the overall mark to 26-16, was lowa's first over a No. 1 ranked opponent since the 2005 season and the first over a ranked foe since 2008.

Looper's Hawkeyes were on the verge of completing a series sweep in Ann Arbor before the Wolverines rallied from a 2-0 deficit in the bottom of the seventh inning to claim the victory and halt lowa's momentum.

A pair of Hawkeyes earned All-Big Ten recognition at the conclusion of the season. Liz Watkins was tabbed as a second team selection, while Katie Keim earned third team accolades.

Looper took over the reigns of the lowa program after serving as an assistant coach at the University of Texas for 11 seasons (1999-2010). Looper helped lead the Longhorns to three College World Series appearances (2003, 2005 and 2006) and nine NCAA Tournament berths. She also helped guide Texas to back-to-back Big 12 regular season and tournament championships in 2002 and 2003 along with regular season championships in 2006 and 2010.

Looper served as Texas' pitching coach from 1999-2005 and mentored softball great Cat Osterman to the USA National Player of the Year Award in 2003, 2005 and 2006. Texas' pitching staff led the nation in earned run average in three of Looper's final four years as pitching coach, while Osterman led the country in 2003 and 2006 in both earned run average and strikeouts per seven innings. In 2006, Osterman set an NCAA record with a 15.4 strikeouts per seven innings mark and also led the nation as a freshman in 2002 with 12.7 strikeouts per seven innings. Osterman won a gold medal in the 2004 Olympic Games in Athens, Greece.

As an assistant at Texas, Looper was a part of a staff that was named the National Fastpitch Coaches Association (NFCA) Coaching Staff of the Year in 2002-03 and the Speedline/NFCA Midwest Regional Coaching Staff of the Year in 2005-06.

Looper was an assistant coach at the University of Kansas from 1996-99, where she served as recruiting coordinator and pitcher/catcher coach. She helped the Jayhawks to the NCAA Tournament in 1997 and 1999.

Prior to her stint in Lawrence, Looper was a pitcher/catcher coach at Iowa State from 1995-96.

Looper graduated from Florida State in 1995 with a bachelor's degree in nutrition and fitness. She was a pitching standout for the Seminoles, earning All-American honors as a junior in 1993. She led Florida State to the 1993 Women's College World Series and an NCAA Tournament appearance in 1994. Looper earned NCAA Regional All-Tournament honors and All-Atlantic Coast Conference honors in each of her two seasons at Florida State.

Prior to her two years in Tallahassee, Looper played at Crowder College in Neosho, Mo., where she was selected as a National Junior College All-American as a freshman and sophomore and the National Junior College Athletic Association (NJCAA) Tournament's most valuable player during her sophomore season. Looper helped Crowder to a runner-up finish in the NJCAA Tournament in both 1991 and 1992. Looper was inducted into the NJCAA Hall of Fame in 2006.

#### 2012 IOWA SOFTBALL NUMERICAL ROSTER

No.	Name	Pos.	Class	B/T	Hometown/High School (Last School)
2	Katie Keim	IF	Sr.	R/R	Chesterfield, Mo./Incarnate Word Academy
4	Megan Blank	IF	Fr.	L/R	Culver City, Calif./Marymount
5	Brianna Luna	OF/IF	So.	R/R	Indio, Calif./La Quinta
6	Ashley Akers	OF	Jr.	L/R	Tiffin, Iowa/Clear Creek Amana
7	Sydney Reynolds	OF	Fr.	R/R	Platte City, Mo./Platte County
9	Johnnie Dowling	OF	Jr.	R/R	Des Moines, Iowa/West Des Moines Valley
10	Nikki Gentile	IF/0F	So.	R/R	Martinez, Calif./Alhambra
11	Melanie Gladden	IF/P	Fr.	R/R	Asher, Okla./Konawa
12	Sam Valentine	IF	Jr.	R/R	Centerville, Iowa/English Valleys
13	Tor Hawley	IF	Fr.	R/R	Eldridge, Iowa/North Scott Senior
14	Michelle Zoeller	IF	So.	R/R	Mequon, Wis./Homestead
15	Malloree Grove	OF	So.	R/R	Indianola, Iowa/Indianola (Creighton)
16	Liz Watkins	C	Sr.	R/R	Taylor Ridge, III./Rockridge
17	Kayla Massey	Р	So.	R/R	Foothill Ranch, Calif./Trabuco Hills
18	Bradi Wall	IF	Jr.	L/R	Swift Current, Sask., Canada/SC Comp. (Iowa Western CC)
19	Chelsea Lyon	Р	Jr.	R/R	Broken Arrow, Okla./Broken Arrow
20	Katie Holmes	C	Jr.	R/R	Omaha, Neb./Millard West (Nichols State)
24	Brittanee Grove	P/1B	So.	L/L	Indianola, Iowa/Indianola (Creighton)
35	Steviee Grove	C	So.	R/R	Indianola, Iowa/Indianola (Indiana State)
55	Holly Hoffman	C/IF	Fr.	R/R	Osceola, Ind./Penn

Head Coach: Marla Looper (Florida State, 1995) - Second season Assistant Coach: Adrianna Baggetta (South Carolina, 2002) - Second season Assistant Coach: Stacy May-Johnson (Iowa, 2007) - Second season Student Managers: Cameron Cole and Ashley Vanderloo



### **BIG TEN RACE HEATS UP**

Two weekends remain in the Big Ten softball season and four conference teams are within one game of first-place Michigan. The Wolverines hold a 13-5 mark, but are just one-half game ahead of second-place Nebraska and Purdue, which hold matching 12-5 conference records. lowa and Wisconsin are tied for fourth place in the standings at 12-6 in the Big Ten, just one game back of Michigan.

Here are the remaining conference schedules for the top-five teams in the standings:

Michigan - at Wisconsin (5/5-6), Purdue (5/11-13) Purdue - at Minnesota (5/5-6), at Michigan (5/11-13) Nebraska - at Indiana (5/5-6), Wisconsin (5/11-12) Wisconsin - at Michigan (5/5-6), at Nebraska (5/11-12) lowa - at Ohio State (5/5-6), at Minnesota (5/11-12)

### **QUICK HITTERS**

• The Hawkeyes rank second in the Big Ten Conference in team pitching (2.30), third in team fielding (.966) and ninth in team batting (.262).

• lowa has won three straight Big Ten series dating back to April 14. The last time the Hawkeyes claimed three consecutive league series came during the 2005 season when the UI downed Penn State, Ohio State and Indiana. Iowa has won 7-of-its-last-8 conference games. • Sophomore Kayla Massey is 4-1 with a 0.40 ERA over her last five starts with three complete game shutouts. She has allowed two earned run in 35 innings and has 25 strikeouts. She is limiting batters to a .216 batting average during the stretch.

• Senior Katie Keim has started 200 career games -- including the last 129 straight -- and has played in every possible game (204) of her Hawkeye career. She has started games at first base, second base, shortstop, third base and designated player.

• Senior Liz Watkins is hitting .500 with three home runs, six RBIs and six runs scored over lowa's last 10 games. The catcher, who is riding a six-game hitting streak, is 13-of-26 from the plate to go along with six walks and three hit by pitches.

• Watkins currently ranks third in UI history with 27 home runs and tied for fifth with 131 RBIs. She is four RBIs shy of third place in the record books.

• Junior Johnnie Dowling is second on the team with a .371 (23-of-62) batting average in Big Ten play. The outfielder had a three-run triple in lowa's game two win over Indiana.

• During the last 10 games, lowa has out scored its opposition, 50-15. The Hawkeyes have four players hitting over .300 and are batting .290 as a team. The pitching staff has a 1.29 ERA with four shutouts during the stretch.

• Keim hit for the cycle in the three-game series at Northwestern, finishing with a .500 batting average (5-for-10). She doubled in game one, went 2-for-3 with a home run and triple in game two, and 2-for-3 with a double in the finale.

• Freshman Melanie Gladden delivered the game-winning RBI single to lift the Hawkeyes to a 7-6 win over Nebraska on April 14. It was her second game-winning hit, as she had a two-run double in the 2-0 victory over Virginia. Gladden also drew a bases loaded walk to give the Hawkeyes the 1-0, 10-inning victory over Illinois.

• In Iowa's sweeps of Illinois and Michigan State, the pitching staff was dominant. Chelsea Lyon and Massey combined to go 6-0 with a 0.48 ERA with two shutouts. The duo allowed four runs (three earned) in 44 innings.

• Massey (2.15) and Lyon (2.46) rank fourth and sixth in the Big Ten in ERA this season.

• Keim is eighth in the Big Ten in total bases (84), 10th in RBIs (36) and home runs (8) and 12th in slugging percentage (.575).

• Keim's eight home runs are tied for the 12th most in a single season in UI history.

• Iowa had five double plays in the three-game series against Indiana to give it 23 for the season. The .49 double plays per game ranks seventh nationally.

• Twenty-four of Iowa's 45 games have been decided by two runs or less. Iowa is 9-15 in such games.

• lowa is 1-9 against ranked competition in 2012 with its lone victory coming against No. 23 Oklahoma State, 6-5, on March 3 in Oklahoma City.

### **BLANK-ISMS**

• Freshman Megan Blank has reached base safely in 41-of-47 games for the Hawkeyes this season, including 20 of the last 21 games. The shortstop has tallied at least one hit in 36-of-47 games, and she is tied for the team lead with 17 multi-hit games.

• Blank is a two-time Big Ten Freshman of the Week honoree, earning the distinction Feb. 13 after hitting .583 in the season-opening Getterman Classic and April 9 after hitting .667 and reaching base in 11-of-15 plate appearances in the three-game series at Northwestern. • Blank reached base safely in nine straight plate appearances over the course of three-straight games April 4 and April 7. She walked in her final at-bat against Drake before reaching in

### 2012 BIG TEN CONFERENCE STANDINGS (as of 5/2/12)

	Big Ten	1	<b>Overall</b>	
Michigan	13-5	.722	34-15	.694
Nebraska	12-5	.706	31-18	.633
Purdue	12-5	.706	30-17	.638
Wisconsin	12-6	.667	33-15	.688
lowa	12-6	.667	23-24	.489
Indiana	8-10	.444	24-25	.490
Northwestern	8-10	.444	21-27	.438
Penn State	8-10	.444	17-27	.386
Ohio State	7-10	.412	28-20	.583
Minnesota	7-11	.389	28-19	.596
Illinois	7-11	.389	24-23	.511
Michigan State	0-17	.000	11-36	.234

### **ESPN.com/USA Softball Collegiate Top-25** (As of May 1)

2

3

	(AS OT MAY T)			
1.	California (20)	500	I	1.
2.	Arizona State	478		2.
3.	Oklahoma	450		3.
4.	Alabama	441		4.
5.	Tennessee	415		5.
5.	Louisiana-Lafayette	397		6.
7.	Florida	386		7.
8.	Louisville	335		8.
9.	Missouri	327		9.
10.	Texas	318		10.
11.	Georgia	292		11.
12.	Oregon	284		12.
13.	Arizona	248		13.
14.	Hawaii	222		14.
15.	Washington	217		15.
16.	Texas A&M	205		16.
17.	UCLA	198		17.
18.	South Florida	182		18.
19.	Florida State	129		19.
20.	North Carolina	106		20.
21.	Stanford	88		21.
22.	Oregon State	87		22.
23.	Texas Tech	55		23.
24.	LSU	47		24.
25.	Michigan	40		25.
	n Watao Tulas Comence Daula			D :

Receiving Votes: Tulsa, Syracuse, Baylor, Georgia Tech, UAB, UMASS, Kansas, Virginia Tech.

Receiving Votes: Tulsa, Syracuse, Oregon State, Massachusetts, three others receiving votes, but only appeared on one ballot.

**USA Today/NFCA** 

**Division | Top-25** 

(As of May 1)

749

721

672

657

611

598

581

527

521

487

441

414

375

370

330

307

283

248

204

168

155

109

80

54

28

California (29)

Alabama

Florida

Texas

Tennessee

Louisville

Missouri

Georgia

Hawaii

Oregon

Arizona

UCLA

Washington

South Florida

Texas A&M

Florida State

North Carolina

Stanford

LSU

Michigan

**Texas Tech** 

**Baylor** 

Oklahoma

Arizona State (1)

Louisiana-Lafayette

### **ASCENDING THE RECORD BOOKS**

Senior Liz Watkins is making her way up the the career home run and RBI list in the lowa record books.

Hor	ne Runs		RBI		
1.	Emily Nichols	37	1.	Kari Knopf	163
2.	Alicia Gerlach	29	2.	Emily Nichols	152
3.	Liz Watkins	27	3.	Alicia Gerlach	135
			4.	Debbie Bilbao	134
			5.	Christy Hebert	131
				Liz Watkins	131

twitter.com/iowasoftball 🤗 facebook.com/iowahawkeyessoftball 🧞 hawkeyesports.com





### **IOWA'S RECORD WHEN...**

1-Run Games
2-Run Games
3+-Run Games
Extra Innings
At Pearl Field
On the Road
At Neutral Site
Day Games
Night Games
Iowa Scores First
Opponent Scores First
Scoring 2 Runs Or Less
Scoring 3+ Runs
Giving Up 2 Runs Or Less
Giving up 3+ Runs
Leading After Four Innings
Leading After Five Innings
Leading After Six Innings
Ranked Opponents
Lyon Starts
Massey Starts
lowa Hits a Home Run
Opponent Hits a Home Run
lowa Outhits Opponent
Opponent Outhits Iowa
Equal Number of Hits
lowa Pitchers Record More K's
Opp. Pitchers Record More K's
Equal Number of Strikeouts
Wearing Black Uniforms
Wearing White Uniforms
Wearing Gray Uniforms
Wearing Pink Uniforms
Flying To Game
Busing To Game
On Big Ten Network
In Central Time Zone
In Eastern Tim Zone
In Mountain Time Zone
In Pacific Time Zone
On Sunday
On Monday
On Tuesday
On Wednesday
On Thursday
On Friday
On Saturday

all eight plate appearances in the Saturday doubleheader at Northwestern.

• Blank's 17 doubles are tied for the fourth most in a single season in Iowa history, while her five triples are tied for the eighth most in the record books. Her .409 batting average would be the third best in a single season all-time.

 Blank is second in the Big Ten Conference with a .409 batting average. She is also leading the league in triples (5), second in doubles (17), third in slugging percentage (.650), fifth in on-base percentage (.500) and total bases (89) and tied for fifth in hits (56).

• Blank ranks fifth nationally in doubles per game (.36), 11th in triples (5), 12th in triples per game (.11) and 39th in batting average (.409).

### **KEIM CONNECTS**

4-12

5-3

14-9

1-5

9-6

4-10

10-8

22-15

1-9

18-9

5-15

3-14

20-10

17-8

6-16

15-2

16-1

16-2

1-9

11-14

12-10

8-4

5-11

18-3

4-17

1-4

14-7

8-14

1-3

10-10

10-11

2-2

1-1

4-5

3-1

3-0

3-2

3-6

7-2

0-0

0-1

0-4

1-3

3-6

12-7

14-16

10-13

Senior Katie Keim hit her team-leading eighth home run of the season in Iowa's 10-0, run-rule victory over Indiana on Senior Day in Iowa City. The eight long balls in 2012 are more home runs than Keim hit in her first three seasons as a Hawkeye, and they are tied for the 12th most in a single season in school history.

Keim saved the best for last, posting career-best numbers in nearly every statistical category as a senior. She is hitting .322, more than 70 points above her career average. She also has 11 doubles, 36 RBIs and a .575 slugging percentage. Keim is tied for the team lead with 17 multi-hit games and nine multi-RBI games.

### LYON TIDBITS

• Junior Chelsea Lyon has allowed four hits or fewer in seven starts on the season.

• Lyon has allowed one earned run or fewer in 11 starts.

· Lyon has five shutouts on the year, which includes a 10-inning, complete game shutout in the 1-0 victory over Illinois. She scattered four hits in the 4-0 shutout of Indiana on April 28.

• Lyon had a career-high 10 strikeouts in Iowa's 7-5 victory over Central Michigan on Feb. 18. She finished with eight strikeouts -- the second most of the season -- in the 7-1 win at Michigan State.

 Lyon is limiting opposing batters to a career-low .235 batting average, and she has a career-low 2.46 ERA.

 Lyon has tossed a complete game in 18 of her 25 starts during her junior season.

### MASSEY STRIKES

 Sophomore Kayla Massey was named the Big Ten Co-Pitcher of the Week on April 23 after going 2-0 with a 0.50 ERA in lowa's three-game sweep at Michigan State. Massey scattered four hits and seven strikeouts in the complete game shutout in the series opener.

 Massev is 4-1 with a 0.40 ERA over her last five starts with three complete game shutouts. She has allowed two earned run in 35 innings and has 25 strikeouts. She is limiting batters to a .216 batting average during the stretch.

 Massey had a season-high eight strikeouts in Iowa's 7-0 win over Northern Iowa on April 26. She scattered six hits in posting her fourth complete game shutout of the season.

• Massey now has eight career shutouts, five as a sophomore and three as a freshman. She is 24-22 with a 2.71 ERA in 46 career starts.

2 Big Ten Tournament championships

• Massey has allowed one earned run or fewer in 14 of her 22 starts this season.

 Massey threw a three-hit, complete game shutout in lowa's 2-0 victory over Virginia on March 16. It was her third career seven inning three-hitter, as she accomplished the feat against Eastern Michigan and Colgate as a freshman.

· Massey allowed just two hits -- her first career two-hitter -in a five-inning complete game shutout victory over Indiana on April 29.

### **RECORD SETTING ROUT**

lowa had a record-setting 26-5 rout of lowa State on Feb. 18 at the Littlewood Classic in Tempe, Ariz. The Hawkeyes set school records for runs (26), hits (29), RBI (23), total bases (41) and single game batting average (.659). Iowa scored 13 runs in the second inning alone, which is believed to be the school record.

Senior Katie Keim set a school record with five runs scored, while senior Liz Watkins tied the single game school record with five hits.

### **DOWLING MAKES THE MOVE**

At the plate, junior Johnnie Dowling made the transition from a right-handed hitter to a left-handed slapper following the 2011 season to utilize her speed. The Des Moines, Iowa, native hit .216 with five home runs as a sophomore.

Dowling is hitting .293 this season from the left side of the plate, which is a career-best. She also has career highs in runs (28), hits (44) and walks (8).

### WALL STILL GROWING

The 2012 season will be junior Bradi Wall's third year playing softball. Growing up, she played baseball and parlayed that experience into two appearances for the Canada National Baseball Team. The last two years Wall played softball at Iowa Western Community College, where she earned All-America recognition after batting .458 with 32 doubles.

### **MAY-JOHNSON AND TEAM USA**

UI assistant coach Stacy May-Johnson was selected as the 2011 USA Softball Female Athlete of the Year. She earned the honor after helping Team USA to gold medals at the World Cup of Softball VII and the Pan American Games. May-Johnson batted a team-best .418 with team highs in home runs (six), runs (26) and RBI (36). She will play for the Red, White and Blue again in 2012.

#### HAWKEYE TRADITION

Iowa has made four Women's College World Series appearances (1995, 1996, 1997, 2001) and it has played in 16 NCAA Tournaments in school history. The 16 appearances are the second most in Big Ten history.

The Hawkeyes have won four Big Ten Conference regular season championships and two Big Ten Tournament titles.

### **IOWA SOFTBALL BY THE NUMBERS**

### lowa Team Highs

5	
Longest Winning Streak	
Longest Losing Streak	
Current Streak	
Largest Margin of Victory	
Largest Margin of Defeat	
Most At-Bats	
Most Runs Scored	
Most Hits	
Most RBI	
Most Doubles	
Most Triples	1 (10 times)
Most Home Runs	
Most Stolen Bases	
Most Strikeouts (pitchers)	
Most Errors	
Most Runs Allowed	
Most Hits Allowed	
Most Walks Allowed	

### Iowa's Individual Team Batting Leaders

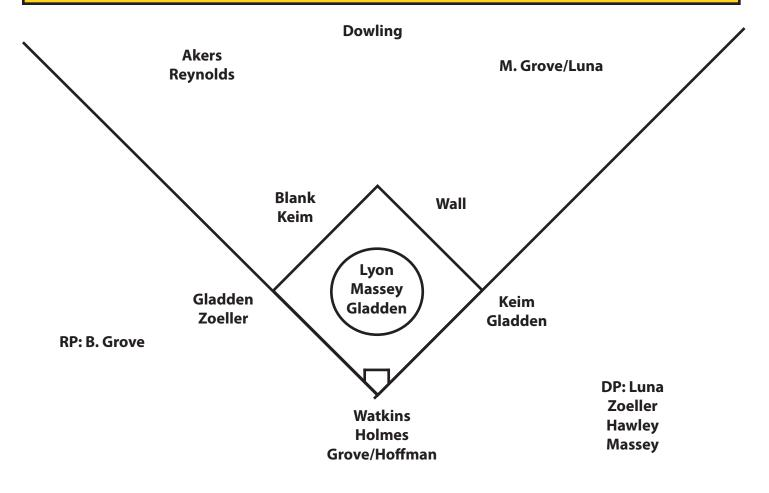
Batting Avg	
Games Played	
Games Started	47 (3 players)
At Bats	150, Johnnie Dowling
Runs	
Hits	56, Megan Blank

## HAWKEYE DEFENSIVE DEPTH CHART

	17, Megan Blank 5, Megan Blank
Total Bases	
Slugging Pct	
Walks	
Hit by Pitch	
Strikeouts	41, Melanie Gladden
On-Base Percentage	
Sacrifice Flies	2, Brianna Luna/Katie Keim/Megan Blank
Sacrifice Hits	
Stolen Bases	

### lowa's Individual Pitching Leaders

Wins 12, Kayla Massey
Appearances
Games Started25, Chelsea Lyon
Complete Games
Shutouts 5, Chelsea Lyon/Kayla Massey
Savesn/a
Innings Pitched
Strikeouts 106, Chelsea Lyon/Kayla Massey
Opponent Batting Average







4 Big Ten regular season championships 2 Big Ten Tournament championships

### 2012 Iowa Softball Overall Statistics for Iowa (as of Apr 29, 2012) (All games Sorted by Batting avg)

Record: 23-24 Home: 9-6 Away: 4-10 Neutral: 10-8 Big Ten: 12-6

Player	avg	gp-gs	ab	r	h	2b	3b	hr	rbi	tb	slg%	bb	hp	so g	jdp	ob%	sf	sh	sb-att	ро	а	е	fld%
Blank, Megan	.409	47-47	137	31	56	17	5	2	26	89	.650	24	3	10	0	.500	2	2	5-8	77	103	10	.947
Keim, Katie	.322	47-47	146	31	47	11	1	8	36	84	.575	13	0	22	1	.373	2	2	8-8	370	18	5	.987
Watkins, Liz	.305	46-45	118	19	36	8	0	4	24	56	.475	22	13	29	0	.461	1	2	2-2	218	24	4	.984
Dowling, Johnnie	.293	47-47	150	30	44	3	1	0	11	49	.327	8	3	17	0	.342	0	5	9-13	40	2	3	.933
Wall, Bradi	.225	47-46	129	14	29	5	0	0	12	34	.264	13	7	34	0	.327	1	4	4-4	97	104	9	.957
Akers, Ashley	.220	46-46	132	15	29	1	0	0	8	30	.227	5	0	29	0	.248	0	12	8-11	34	1	1	.972
Gladden, Melanie	.183	46-45	126	14	23	2	1	2	13	33	.262	8	1	41	1	.235	1	2	0-0	37	66	6	.945
Valentine, Sam	1.000	2-0	1	0	1	0	0	0	0	1	1.000	0	0	0	0	1.000	0	0	0-0	0	0	0	.000
Grove, Steviee	1.000	1-0	1	0	1	0	0	0	0	1	1.000	0	0	0	0	1.000	0	0	0-0	0	0	0	.000
Grove, Brittanee	1.000	3-0	1	0	1	0	0	0	0	1	1.000	0	0	0	0	1.000	0	0	0-0	0	0	0	.000
Zoeller, Michelle	.257	19-11	35	6	9	1	0	0	6	10	.286	3	1	9	0	.333	0	2	3-3	0	4	5	.444
Grove, Malloree	.216	26-22	51	5	11	2	1	1	6	18	.353	4	0	10	0	.268	1	2	1-2	26	1	1	.964
Massey, Kayla	.208	37-31	53	3	11	1	0	0	8	12	.226	8	0	17	1	.306	1	2	0-0	5	55	0	1.000
Luna, Brianna	.174	40-36	86	12	15	2	0	2	8	23	.267	15	11	25	0	.360	2	4	4-4	16	0	1	.941
Hawley, Tor	.097	19-10	31	0	3	0	1	0	4	5	.161	3	0	13	0	.176	0	1	0-0	1	0	0	1.000
Holmes, Katie	.000	7-3	7	1	0	0	0	0	0	0	.000	2	0	1	0	.222	0	0	0-0	14	4	0	1.000
Reynolds, Sydney	.000	25-1	1	10	0	0	0	0	0	0	.000	0	0	1	0	.000	0	0	1-1	0	0	0	.000
Gentile, Nikki	.000	33-0	0	10	0	0	0	0	0	0	.000	2	0	0	0	1.000	0	0	6-9	0	0	0	.000
Lyon, Chelsea	.000	27-25	0	0	0	0	0	0	0	0	.000	0	0	0	0	.000	0	0	0-0	5	56	4	.938
Totals	.262	47	1205	201	316	53	10	19	162	446	.370	130	39	258	3	.350	11	40	51-65	940	438	49	.966
Opponents	.233	47	1179	145	275	33	2	21	121	375	.318	146	23	212	10	.328	5	36	30-38	931	392	56	.959

### (All games Sorted by Earned run avg)

Player	era	w-l	app gs	cg	sho	sv	ip	h	r	er	bb	so	2b	3b	hr	b/avg	wp	hp	bk s	fas	sha
Massey, Kayla	2.15	12-10	28 22	20	5/0	0	156.1	135	68	48	71	106	14	1	15	.231	5	9	0	2	14
Lyon, Chelsea	2.46	11-14	27 25	18	5/0	0	156.2	139	76	55	75	106	19	1	5	.235	11	14	0	3	22
Grove, Brittanee	21.00	0-0	2 0	0	0/0	0	0.1	1	1	1	0	0	0	0	1	.500	1	0	0	0	0
Totals	2.30	23-24	47 47	38	10/0	0	313.1	275	145	103	146	212	33	2	21	.233	17	23	0	5	36
Opponents	3.50	24-23	47 47	25	9/1	4	310.1	316	201	155	130	258	53	10	19	.262	25	39	7	11	40





4 Big Ten regular season championships 2 Big Ten Tournament championships

### 2012 Iowa Softball Conference statistics for Iowa (as of Apr 29, 2012) (Big Ten games only Sorted by Batting avg)

Record: 12-6 Home: 8-4 Away: 4-2 Big Ten: 12-6

Player	avg	gp-gs	ab	r	h	2b	3b	hr	rbi	tb	slg%	bb	hp	so g	Jdp	ob%	sf	sh	sb-att	ро	а	е	fld%
Blank, Megan	.418	18-18	55	13	23	8	3	0	13	37	.673	12	2	3	0	.536	0	1	2-3	36	42	3	.963
Dowling, Johnnie	.371	18-18	62	16	23	1	1	0	6	26	.419	5	2	8	0	.435	0	0	6-8	9	1	1	.909
Keim, Katie	.291	18-18	55	14	16	4	1	4	16	34	.618	11	0	7	0	.409	0	1	2-2	135	10	1	.993
Watkins, Liz	.277	18-18	47	6	13	2	0	2	7	21	.447	10	9	9	0	.485	0	0	2-2	89	10	0	1.000
Wall, Bradi	.255	18-17	55	5	14	3	0	0	3	17	.309	8	2	12	0	.369	0	2	0-0	47	43	3	.968
Akers, Ashley	.217	17-17	46	7	10	0	0	0	3	10	.217	4	0	5	0	.280	0	7	6-6	14	1	0	1.000
Grove, Malloree	.209	18-17	43	4	9	1	1	1	6	15	.349	3	0	10	0	.255	1	1	1-2	21	1	1	.957
Gladden, Melanie	.200	18-18	55	8	11	0	1	2	8	19	.345	4	1	7	1	.262	1	0	0-0	19	24	2	.956
Hawley, Tor	.429	7-2	7	0	3	0	1	0	4	5	.714	1	0	3	0	.500	0	1	0-0	0	0	0	.000
Zoeller, Michelle	.300	11-7	20	4	6	1	0	0	4	7	.350	1	1	5	0	.364	0	2	2-2	0	0	2	.000
Luna, Brianna	.208	12-10	24	3	5	1	0	0	3	6	.250	9	2	7	0	.457	0	1	0-0	1	0	0	1.000
Massey, Kayla	.143	11-8	7	0	1	0	0	0	0	1	.143	0	0	1	0	.143	0	0	0-0	1	21	0	1.000
Holmes, Katie	.000	1-1	2	0	0	0	0	0	0	0	.000	0	0	0	0	.000	0	0	0-0	3	1	0	1.000
Reynolds, Sydney	.000	8-0	0	3	0	0	0	0	0	0	.000	0	0	0	0	.000	0	0	0-0	0	0	0	.000
Lyon, Chelsea	.000	11-10	0	0	0	0	0	0	0	0	.000	0	0	0	0	.000	0	0	0-0	3	22	2	.926
Gentile, Nikki	.000	15-0	0	5	0	0	0	0	0	0	.000	2	0	0	0	1.000	0	0	1-3	0	0	0	.000
Valentine, Sam	.000	1-0	0	0	0	0	0	0	0	0	.000	0	0	0	0	.000	0	0	0-0	0	0	0	.000
Totals	.280	18	478	88	134	21	8	9	73	198	.414	70	19	77	1	.392	2	16	22-28	378	176	15	.974
Opponents	.237	18	464	52	110	11	0	7	44	142	.306	56	13	85	7	.335	1	17	8-10	363	165	20	.964

## (Big Ten games only Sorted by Earned run avg)

Player	era	w-l	app gs	cg	sho	sv	ip	h	r	er	bb	so	2b	3b	hr	b/avg	wp	hp	bk s	fa	<u>sha</u>
Massey, Kayla	2.20	6-2	11 8	7	2/0	0	60.1	53	23	19	30	38	2	0	6	.239	3	5	0	0	7
Lyon, Chelsea	2.24	6-4	11 10	7	2/0	0	65.2	57	29	21	26	47	9	0	1	.236	3	8	0	1	10
Totals	2.22	12-6	18 18	14	4/0	0	126.0	110	52	40	56	85	11	0	7	.237	6	13	0	1	17
Opponents	4.05	6-12	18 18	8	2/0	1	121.0	134	88	70	70	77	21	8	9	.280	9	19	0	2	16





#2 Katie Keim • Sr. • 5-6 • IF • R/R Chesterfield, Mo. • Incarnate Word Academy

4 Big Ten regular season championships 2 Big Ten Tournament championships



Has reached base safely in 17 straight games, the longest streak by a Hawkeye this season ... played in every game of her lowa career, tallying 197 career starts.

 Hit .364 with three RBI and two runs scored in the threegame sweep at Michigan State... went 2-for-3 with three RBI and a run scored in game one, where she connected on her seventh home run of the season.

Hit her sixth home run of the season at Iowa State... went 2-for-3 with a run and RBI.

• Went 2-for-2 with two RBI and a run scored in Iowa's 7-6 win over Nebraska.

Hit .500 with seven RBI in the three-game series at Northwestern... hit for the cycle during the series... had three RBI in the opener, went 2-of-3 with a home run, triple and three RBI in game two, and went 2-for-3 with an RBI in the finale.

• Batted .429 with four runs scored and drew four walks in the three-game sweepof Illinois... went 3-for-3 with three runs in the 9-1 win on March 31.

• Connected on her team-leading fourth home run of the season -- a three-run shot -- in the 5-4 loss to Wisconsin on March 25.

Had two hits, going 2-for-3 with a run scored in the 2-0 . victory over Virginia.

Went 2-for-3 with a run and RBI against No. 8/9 Oklahoma. •

Batted .500 with three RBI at the Cathedral City Classic... had hits in all four games and multi-hit games in three contests.

Batted .474 with 10 RBI and seven runs scored at the Little-• wood Classic... had a 1.158 slugging percentage with seven extra base hits... had three multi-hit games, including a 4-for-6 output in the 26-5 rout of Iowa State... had two home runs, five RBI and five runs scored, which are an lowa single game record.

Had a pair of multi-hit games at the Getterman Classic, finish-. ing 2-for-3 with two runs and an RBI against Wichita State and 2-for-3 with an RBI against Belmont.

Third team All-Big Ten selection as a junior... started all 51 • games... batted .270 with seven doubles, four home runs and 15 RBI... had a 10-game hitting streak from April 10-27... hit home runs in three consecutive games from April 24-27.

Started 47-of-48 games as a sophomore, finishing with a .248 batting average.

• Third team all-Big Ten selection as a freshman, batting .306 in conference play.

· Three-time all-conference and four-time all-district selection as a prep.

Date	Opponent	Pos	AB	R	н	RBI	2B	3B	HR	BB	SB	CS HE	P SAC	SF	GDP	к	PO	А	Е	Avg
Feb 10	vs Wichita State	*1b	3	2	2	1	0	Õ	0	1	1	0	0 0	0	0	ö	10	Ö	ō	.667
Feb 10	at Baylor	*1Ď	3	ō	ō	Ó	Ŏ	Ŏ	Ŏ	Ó	Ó	Ŏ	ŏŏ	Ŏ	ŏ	Ž	8	Ĭ	Ŏ	.333
Feb 11	vs Arkansas	*1Ď	3	ŏ	ŏ	ĭ	ŏ	ŏ	ŏ	ŏ	ŏ	ŏ	ŏŏ	ŏ	ĭ	ō	3	Ó	ŏ	.222
Feb 11	vs UT-Arlington	*1Ď		Ő		Ó	ŏ	Ŏ	Ŏ	Ő	ŏ	ŏ	ŏŏ	ŏ	Ó	Ĭ	11	1	ŏ	.182
Feb 12	vs Belmont	*1b	2	ŏ	0	1	ŏ	ŏ	ŏ	ŏ	ĭ	ŏ	ŏŏ	ŏ	ŏ	ó	6	Ó	ŏ	.286
Feb 17	vs Illinois State	*1b	3	ŏ	2	1	1	ŏ	ŏ	ŏ	Ó	ŏ	ŏŏ	ŏ	ŏ	ŏ	9	1	ŏ	.353
Feb 17	at Arizona State	*1b	3	ŏ	1	2	- 1	ŏ	ŏ	ŏ	ŏ	ŏ	ŏŏ	ŏ	ŏ	1	11	ó	1	.350
Feb 18	vs Central Michigan	*1b		Ő	Ó		Ó	ŏ	ŏ	ŏ	ŏ	ŏ	0 0	Ő	ŏ	1	6	ŏ	Ó	.292
Feb 18	vs Iowa State	*1b	4	5	4	0 5	1	ŏ	2	ŏ	ŏ	ŏ	ŏŏ	ŏ	Ő	Ó	5	ŏ	ŏ	.367
Feb 19	vs Central Michigan	*1b	3	2	2	2	- 1	ŏ	1	ŏ	ŏ	ŏ	ŏŏ	ŏ	ŏ	Ő	7	Ő	2	.394
Feb 19 Feb 24	vs Central Michigan	*1b		1	2	1	0	0	0	0	2		0 0	0	0	1	10	0	2	.394
Feb 24 Feb 24	vs Fresno State	*1b	4	Ó	1	0	0	0		Ő	2	0		0	0	Ó		0	0	.405
Feb 24	vs Oregon State		4						0								11			.390
Feb 25	vs Cal State Northridge	*1b	4	0	2	0	0	0	0	0	1	0	0 0	0	0	1	.8	2	0	.400
Feb 26	vs LIU Brooklyn	*1b	3	1		2	0	0	0	0	0	0	0 0	1	0	0	10	1	0	.417
Mar 02	at Oklahoma State	*1b	4	Q	Q	Q	Q	0	0	0	0	0	0 0	Q	0	Q	10	0	0	.385
Mar 03	vs Oklahoma State	*1b	2	1	1	1	1	0	0	0	0	0	0 0	1	0	1	4	0	Q	.389
Mar 03	vs Oklahoma	*1b	3	1	2	1	1	0	0	0	0	0	0 0	0	0	1	7	0	1	.404
Mar 04	at Oklahoma	*1b	3	0	0	0	0	0	0	0	0	0	0 0	0	0	2	9	0	0	.383
Mar 13	at Long Beach State	*1b	3	0	1	0	0	0	0	0	0	0	ÕÕ	0	0	1	9	0	0	.381
Mar 15	vs Notre Dame	*1b	3	0	0	0	0	0	0	0	0	0	0 0	0	0	1	9	0	0	.364
Mar 15	vs Washington	*1b	3	0	0		0	0	0	0	0	0	0 0	0	0	1	12	0	0	.348
Mar 16	vs Virginia	*1b	3	1	2	0	0	0	0	0	1	0	0 0	0	0	1	9	2	0	.361
Mar 16	vs Arizona	*1b	2	0	0	Ó	Ó	Ó	Ó	Ó	0	Ó	0 1	Ó	Ó	0	9	0	Ó	.351
Mar 21	at Missouri-1	*1b	2	Õ	Õ	Õ	Õ	Õ	Õ	Õ	Õ	Õ	Õ Ö	Õ	Ő	Õ	6	Õ	Õ	.342
Mar 21	at Missouri-2	*1b	3	Õ	Õ	Õ	Õ	Õ	Õ	Õ	Õ	Õ	ÕÕ	Õ	Õ	Õ	6	Õ	Õ	.329
Mar 24	WISCONSIN-1	*1Ď	3	ŏ	Ŏ	Ŏ	ŏ	Ŏ	Ŏ	ŏ	Ŏ	Ŏ	ŏŏ	Ŏ	ŏ	Ĭ	12	Ĭ	Ŏ	.317
Mar 24	WISCONSIN-2	*1Ď	3	1	ŏ	ŏ	ŏ	ŏ	ŏ	ŏ	ŏ	ŏ	ŏŏ	ŏ	ŏ	1	8	1	ŏ	.306
Mar 25	WISCONSIN	*1b	4	1	ĭ	3	ŏ	ŏ	ĭ	ŏ	ŏ	ŏ	ŏŏ	ŏ	ŏ	1	7	1	ŏ	.303
Mar 31	ILLINOIS-1	*1b	2	Ó	Ó	ŏ	ŏ	ŏ	ó	1	ŏ	ŏ	ŏŏ	ŏ	ŏ	ò	7	Ó	ŏ	.297
Mar 31	ILLINOIS-2	*1b		3	3		1	ŏ	ŏ	Ó	ŏ	ŏ	ŏŏ	ŏ	ŏ	ŏ	6	1	ŏ	.319
Apr 01	ILLINOIS	*1b	3	1	ŏ	0	ó	ŏ	ŏ	3	ŏ	ŏ	ŏŏ	ŏ	ŏ	ŏ	6	1	ŏ	.312
Apr 04	DRAKE	*1b	3	Ó	1		ŏ	ŏ	Ő	Ő	Ő	ŏ	0 0	ŏ	ŏ	Ő	5	Ó		.313
Apr 04 Apr 07	at Northwestern-1	*1b	4	ŏ	1	0	1	Ő	Ő	ő	ő	Ő	0 0	Ő	Ő	2	9	Ő	0	.313
Apr 07	at Northwestern-2	*1b	3	1		3	Ó	1	1	0		0	0 0	0	Ő	Ő	6	1	Ő	.321
Apr 07		*2b/1b	3		2	3	1	Ó	0		0		0 0	Ő	Ő	ő	6	Ó	Ő	.321
Apr 08	at Northwestern	*1b	3	Ó	0	0	0	0	Ő		Ő	0		0	0	Ő	7	Ő	0	.330
Apr 14	NEBRASKA-1			1																.321
Apr 14	NEBRASKA-2	*1b	2		2	2	0	0	0	1	1	0	0 1	0	0	Q	.8	0	0	.333
Apr 15	NEBRAŠKA	*1b		0	0	0	0	0	0	1	0	0	0 0	0	0	1	12	1	0	.325
Apr 18	at Iowa State	*1b	3	1	2	1	1	0	1	0	0	0	0 0	0	0	0	8	0	0	.333
Apr 21	at Michigan State-1	*1b	4	1	2	3	1	0	1	0	0	0	0 0	0	0	0	11	0	0	.339
Apr 21	at Michigan State-2	*1b	3	1	1	0	0	0	0	1	1	0	0 0	0	0	0	2	0	Q	.339
Apr 22	at Michigan State	*1b	4	Q	1	0	0	0	0	Q	0	0	0 0	0	0	0	.8	2	1	.336
Apr 26	NORTHÉRN IOWA-1	*1b	3	1	0	0	0	0	0	1	0	0	0 0	0	0	0	11	0	0	.328
Apr 26	NORTHERN IOWA-2	*1b	3	1	2	1	0	0	0	0	0	0	0 0	0	0	0	6	0	0	.336 .326
Apr 28	INDIANA-1	*1b	4	0	0	0	0	0	0	0	0	0	0 0	0	0	1	8	0	0	.326
Apr 28	INDIANA-2	*1b/ss	3	0	0	0	0	0	Ó	0	0	0	0 0	0	0	0	4	1	Ó	.319
Apr 29	INDIANA	*1b	2	3	1	1	0	0	1	1	0	0	0 0	0	0	0	8	0	0	.322
Totals		47qs	146	31	47	36	11	1	8	13	8	0	0 2	2	1	22	370	18	5	.322
		J.																		

On base pct. .373 • Slugging pct. .575

### CAREER BESTS

Runs Scored:	5 vs. lowa State, 2/18/12
Hits:	4 vs. lowa State, 2/18/12
Doubles:	1, 29X, last at Michigan State, 4/21/12
Triples:	1 at Northwestern, 4/7/12
Home Runs:	2 vs. lowa State, 2/18/12
RBIs:	5 vs. Iowa State, 2/18/12
Stolen Bases:	2, 2X, last vs. Fresno State, 2/24/12

CAREER	STATIST	ICS																					
YEAR	Avg.	GP/GS	AB	R	Н	2B	3B	HR	RBI	TB	SLG%	BB	HBP	<b>SO</b>	GDP	<b>0B%</b>	SF	SH	SB-ATT	PO	Α	Ε	FLD%
Fresh.	.189	48/55	127	14	24	6	0	1	19	33	.260	6	1	19	0	.228	2	7	1-5	53	81	8	.944
Soph.	.248	48/47	121	10	30	5	1	0	8	37	.306	6	1	19	0	.289	0	5	4-4	56	126	12	.938
Junior	.270	51/51	174	28	47	7	0	4	15	66	.379	14	1	20	0	.326	1	4	7-7	108	138	10	.961
Senior	.322	47/47	146	31	47	11	1	8	36	84	.575	13	0	22	1	.373	2	2	8-8	370	18	5	.987
TOTALS	.261	204-200	568	83	148	29	2	13	78	220	.387	39	3	80	1	.309	5	18	20-24	587	363	35	.964

twitter.com/iowasoftball 🔗 facebook.com/iowahawkeyessoftball 🔗 hawkeyesports.com

### **KEIM GAME-BY-GAME**





#4 Megan Blank • Fr. • 5-6 • IF • L/R

Culver City, Calif. • Marymount

4 Big Ten regular season championships 2 Big Ten Tournament championships



Two-time Big Ten Freshman of the Week.

Had a 10 game hitting streak from to March 3 to March 21... reached base safely in nine consecutive at-bats -- in final at-bat against Drake through the doubleheader at Northwestern

Finished with a .444 batting average (4-of-9) with three • runs and two RBIs against Indiana... three of her four hits were doubles.

• Hit her team-leading fifth triple and had a pair of RBIs in lowa's doubleheader against Northern Iowa.

Hit .364 with four hits in the three-game sweep of Michigan State... went 2-for-4 in the opener and 2-for-3 with a run and RBI in game two.

• Connected on her second home run of the season, going 1-for-3 with a run and RBI at Iowa State.

• Hit .455 (5-of-11) against Nebraska, scoring three runs and driving in three. Had a pair of multi-hit games in the series.

• Hit .667 (4-of-6) in the three-game series at Northwestern with five RBI and four runs... walked five times and was hit by a pitch in the series... went 2-for-2 with two runs scored and an RBI in game two and had a three-run triple in the series finale, which led to her earning Big Ten Freshman of the Week honors.

Batted .400 with a double and two triples in Iowa's three-• game sweep over Illinois... had two RBI.

Went 2-for-4 with a double at No. 10 Missouri.

Went 2-for-3 with a double at Long Beach State... went 2-for-3 with a triple and two RBIs against No. 3 Washington.

Went 2-for-3 with a run and RBI againt No. 8/9 Oklahoma.

Batted .533 (8-for-15) at the Littlewood Classic... tallied • two three-hit games and hit the first home run of her career against Central Michigan.

• Earned Big Ten Co-Freshman of the Week honors on Feb. 13 after batting .583 with six runs and two steals at the Getterman Classic... also was named to all-tournament team.

Had four walks in first collegiate game against Wichita . State, which tied an lowa record... went 3-for-3 against Arkansas and had two hits in games against UTA and Belmont.

Second team NFCA all-region selection... four-time all-CIF pick and league MVP as a freshman and junior... batted above .500 in every prep season.

## **BLANK GAME-BY-GAME**

Date	Opponent	Pos	AB	R	H	RBI	2B	3B	HR	BB	SB		IBP SA			GDP	K	PQ	<b>A</b> 5	E	Avg .000
Feb 10	vs Wichita State	*ss	0	2	0	0	0	0	0	4	1	0		0	0	0	0	2	5	ō	.000
Feb 10	at Baylor	*ss	3	0	0	0	0	0	0	0	0	0	0	0	0	0	2	1	0	0	.000
Feb 11	vs Arkansas	*ss	3	1	3	1	0	0	0	0	0	0	0	0	0	0	0	2	0	0	.500
Feb 11	vs UT-Arlington	*ss	3	1	2	0	1	0	0	0	1	0	0	0	0	0	0	2	1	1	.556
Feb 12	vs Belmont	*ss	3	2	2	Õ	Ó	Õ	Õ	Õ	Ó	Õ	Õ	Õ	Õ	Õ	Õ	ō	1	Ó	.583
Feb 17	vs Illinois State	*ss	3	1	1	Ĭ	Ĭ	ŏ	Ŏ	Ĭ	Ŏ	Ŏ	ŏ	ŏ	ŏ	ŏ	Ŏ	Ž	3	ŏ	.533
Feb 17	at Arizona State	*ss	ž	1	1	Ó	Ó	ŏ	ŏ	1	ŏ	ŏ	ŏ	ŏ	ŏ	ŏ	ŏ	ī	3	ĭ	.529
Feb 18	vs Central Michigan	*ss	3	1	3	ž	ž	ŏ	ĭ	Ó	ŏ	ŏ	Ŏ	ŏ	ĭ	ŏ	ŏ	3	ŏ	Ó	.600
Feb 18	vs Iowa State	*SS	5	3	3	1	1	ŏ	ò	ŏ	ŏ	ŏ	ŏ	ŏ	ò	ŏ	ŏ	1	1	ŏ	.600
Feb 19	vs Central Michigan	*SS	2	ŏ	ŏ	Ó	Ó	ŏ	ŏ	1	ŏ	ŏ	Ő	ŏ	ŏ	ŏ	1	2	1	ŏ	.556
Feb 19 Feb 24	vs Fresno State	*SS	4	1	ŏ	Ő	Ő	ŏ	ŏ	Ó	ŏ	ŏ	Ő	ő	ŏ	ŏ	Ó	1	6	ŏ	.484
Feb 24 Feb 24	vs Oregon State	*SS	3	Ó	1	1	1	Ő	Ő	Ő	Ő	1	1	Ő	Ő	Ő	1			1	.404
Feb 24 Feb 25			3	ő	Ó	Ó	Ó	ŏ	Ő	1	1	Ó	Ó	0	ő	0	0	2	2	Ó	.471
Feb 25	vs Cal State Northridge	*ss			ő	1		Ő		0		ő		ő	ő	ő		ŏ	6		.432
	vs LIU Brooklyn	*ss	4	0			0		0		0		0	U I			0			0	.390
Mar 02	at Oklahoma State	*ss	2	1	Q	0	0	0	0	Q	0	Q	0	1	0	0	0	1	2	0	.372
Mar 03	vs Oklahoma State	*ss	2	0	1	0	0	0	0	1	0	1	0	0	0	0	0	2	4	0	.378
Mar 03	vs Oklahoma	*ss	3	1	2	1	1	0	0	0	0	0	0	0	0	0	1	0	1	0	.396
Mar 04	at Oklahoma	*ss	3	0	1	0	0	0	0	0	0	0	0	0	0	0	0	3	1	0	.392
Mar 13	at Long Beach State	*ss	3	0	2	0	1	0	0	0	0	0	0	0	0	0	0	1	2	0	.407
Mar 15	vs Notre Dame	*ss	3	0	1	0	0	0	0	0	0	0	0	0	0	0	0	2	2	1	.404
Mar 15	vs Washington	*ss	3	0	2	2	0	1	0	1	0	0	0	0	0	0	0	1	3	1	.417
Mar 16	vs Virginia	*ss	32	0	1	0	0	0	0	0	0	0	0	0	0	0	0	1	2	0	.413
Mar 16	vs Arizona	*SS	2	1	1	0	0	0	0	1	0	0	0	0	0	0	1	0	1	0	.415
Mar 21	at Missouri-1	*ss	2	0	1	Ó	Ó	Ó	Ó	0	Ó	0	0	Ó	Ó	0	1	1	3	Ó	.418
Mar 21	at Missouri-2	*ss	4	Õ	Ź	Õ	1	Õ	Õ	Õ	Õ	Õ	Õ	Õ	Õ	Õ	Ó	2	3	Õ	.423
Mar 24	WISCONSIN-1	*ss	3	Õ	Ō	Ō	Ó	Õ	Õ	Õ	Õ	Õ	Õ	Õ	Õ	Õ	Õ	2	1	Õ	.405
Mar 24	WISCONSIN-2	*ss	ĭ	Ŏ	ŏ	ŏ	ŏ	ŏ	ŏ	ž	ŏ	ŏ	ŏ	ĭ	ŏ	ŏ	ŏ	2	1	ŏ	.400
Mar 25	WISCONSIN	*ss	4	ĭ	ž	ŏ	ŏ	ŏ	ŏ	ō	ŏ	ŏ	ŏ	ò	ŏ	ŏ	ŏ	ĭ	3	ŏ	.405
Mar 31	ILLINOIS-1	*ss	2	ò	1	ĭ	ŏ	1	ŏ	ž	ŏ	ŏ	ŏ	ŏ	ŏ	ŏ	ŏ	1	ž	ŏ	.407
Mar 31	ILLINOIS-2	*SS	4	ŏ	2	1	1	1	ŏ	ō	ŏ	ŏ	ŏ	ŏ	ŏ	ŏ	ŏ	1	ō	ŏ	.412
Apr 01	ILLINOIS	*SS	4	ŏ	1	ó	Ó	Ó	ŏ	ŏ	ŏ	ŏ	1	ŏ	ŏ	ŏ	ŏ	6	3	ŏ	.404
Apr 04	DRAKE	*SS	2	ŏ	Ó	ŏ	ŏ	ŏ	ŏ	1	ŏ	ŏ	Ó	ŏ	ŏ	ŏ	ŏ	4	1	ŏ	.404
Apr 04 Apr 07	at Northwestern-1	*SS	4	1	1	1	0	Ő	0	3	0	1	0	0	ő	0	Ő	4	5	1	.402
Apr 07	at Northwestern-2	*SS	1	2	2		1	Ő	Ő	3	Ő	Ó	1	0	Ő	Ő	Ő	Ó	3	Ó	.402
Apr 07		\$5 *SS	2	4	4	3	0	1	Ő	1	1	Ő	Ó	0	ő	0	2	3	5	1	.415
Apr 08	at Northwestern				1	3	0											3	1		
Apr 14	NEBRASKA-1	*ss	4		2			0	0	0	0	0	0	0	0	0	0	1		0	.416
Apr 14	NEBRASKA-2	*ss	4	1	1	1	0	0	0	0	1	0	0	0	0	0	1	4	3	1	.410
Apr 15	NEBRASKA	*ss	3	1	2	1	1	0	Q	1	0	0	0	0	0	0	0	2 0	2	0	.417
Apr 18	at Iowa State	*ss		1		1	0	0	1	0	0	0	0	0	0	0	0			0	.414
Apr 21	at Michigan State-1	*ss	4	1	2	0	1	0	0	0	0	0	0	0	0	0	0	0	3	0	.417
Apr 21	at Michigan State-2	*ss	3	1	2	1	0	0	0	1	0	0	0	0	0	0	0	3	1	0	.424
Apr 22	at Michigan State	*ss	4	0	0	0	0	0	0	0	0	0	0	0	0	0	0	2	3	0	.410
Apr 26	NORTHÉRN IOWA-1	*ss	3	0	1	1	0	0	0	0	0	0	0	0	1	0	0	3	3	2	.408
Apr 26	NORTHERN IOWA-2	*SS	3	1	1	1	0	1	0	0	0	0	0	0	0	0	0	1	1	0	.406
Apr 28	INDIANA-1	*ss	4	Ó	1	Ó	1	Ó	Õ	Õ	Õ	Õ	Õ	Õ	Õ	Õ	Õ	3	3	Õ	.402
Apr 28	INDIANA-2	*ss	Ż	Ŏ	1	1	1	Ŏ	Ŏ	1	Ŏ	Ŏ	ŏ	ŏ	Ŏ	Ŏ	Ŏ	ž	Ž	Ŏ	.403
Apr 29	INDIANA	*SS	3	3	ż	1	1	ŏ	ŏ	Ó	ŏ	ŏ	ŏ	ŏ	ŏ	ŏ	ŏ	1	1	ŏ	.409
Totals		47gs	137	31	56	26	17	5	2	24	5	3	3	2	2	Ő	10	77	103	10	.409

On base pct. .500 • Slugging pct. .650

Runs Scored: Hits: Doubles:	3, 2X, last vs. Indiana, 4/29/12 3, 3X, last vs. Iowa State, 2/18/12 2 vs. Central Michigan, 2/18/12
Triples:	1, 5X, last vs. Northern Iowa, 4/26/12
Home Runs:	1, 2X, last at lowa State, 4/18/12
RBIs:	3 at Northwestern, 4/8/12
Stolen Bases:	1, 5X, last vs. Nebraska, 4/14/12

CAREER	STATIST	ICS																					
YEAR	Avg.	GP/GS	AB	R	Н	2B	3B	HR	RBI	TB	SLG%	BB	HBP	<b>SO</b>	GDP	<b>0B%</b>	SF	SH	SB-ATT	PO	Α	Ε	FLD%
Fresh.	.409	47/47	137	31	56	17	5	2	26	89	.650	24	3	10	0	.500	2	2	5-8	77	103	10	.947
TOTALS	.409	47/47	137	31	56	17	5	2	26	89	.650	24	3	10	0	.500	2	2	5-8	77	103	10	.947





4 Big Ten regular season championships **2** Big Ten Tournament championships



Went 1-for-2 with a run scored and two RBI in the 9-1 . win over Illinois on March 31.

Hit her first career home run -- a solo shot -- at No. 23 . Oklahoma State... hit a two-run long ball the following game in a 5-3 win over the Cowgirls.

• Went 6-for-9 in final three games of the Littlewood Classic.. went 2-for-3 with two runs and an RBI against lowa State.

• Appeared in 35 game with 27 starts... made the transition from infield to outfield midway through the season.

 Four-time all-conference selection at La Quinta High School... posted a .447 batting average as a senior with 24 RBI and three home runs.

### **CAREER BESTS**

Runs Scored:	2 vs. lowa State, 2/18/12
Hits:	2, 4X, last vs. C. Michigan, 2/19/12
Doubles:	1, 7X, last vs. Illinois, 3/31/12
Triples:	
Home Runs:	1, 2X, last vs. Oklahoma State, 3/3/12
RBIs:	2, 2X, last vs. Illinois, 3/31/12
Stolen Bases:	2 vs. Fresno State, 2/24/12

# **#5 Brianna Luna • So. • 5-4 • OF/IF • R/R** India. Calif. • La Ouinta

#### Opponent vs Wichita State at Baylor vs Arkansas vs UT-Arlington vs Belmont vs Belmont Pos \*of \*of \*of **PO** 0 Date AB RBI 2B HR BB SB CS HBP SAC SF GDP 3B 0 0 **K** E00000 R 0 0 0 A 0 0 0 Feb 10 Feb 10 Feb 11 Feb 11 Feb 12 000 000 0 000 0 ċ 'n \*dh \*of \*of \*of 0 0 0 000 0 000 0 0 000 0 000 0 000 00 000 1 vs Illinois State at Arizona State vs Central Michigan vs Iowa State vs Central Michigan Feb 17 Feb 17 0 0 0 Q 0 0 0 0 0 1 10000000000 ċ Feb 18 Feb 18 Feb 18 Feb 19 č 0000 0000000 Õ 0 vs Creptral Microgan vs Fresno State vs Cregon State vs Cal State Northridge vs LIU Brooklyn at Oklahoma State vs Oklahoma State vs Oklahoma Feb 24 Feb 24 Feb 25 Feb 25 Feb 26 Mar 02 Mar 03 Mar 03 0 Ó Ŏ ŏ ŏ ň ň ň 000000 000 0 0 2 vs Oktahoma at Oktahoma at Long Beach State vs Notre Dame vs Virginia vs Virginia vs Virginia vs Jizona at Missouri-1 WISCONSIN-1 WISCONSIN-1 WISCONSIN-1 WISCONSIN-1 ULINOIS-2 ILLINOIS-2 ILLINOIS-2 ILLINOIS-2 AKE at Northwestern-1 Mar 04 Mar 13 Mar 13 Mar 15 Mar 16 Mar 16 Mar 21 Mar 24 Mar 24 Mar 25 Mar 31 Mar 31 Apr 04 Apr 04 Apr 07 Apr 07 Apr 07 Apr 07 Apr 07 Apr 07 Apr 14 Apr 14 Apr 14 Apr 16 Apr 26 Apr 26 Apr 26 Totals 0 Õ 000000002021 0 0 000 0 0 00000000 0 0 0 0 0 0 00000 0000 00000 2000 00000 0 0 0 00000000 ŏ Ŏ Ŏ Ŏ C 00000 000 000 000 000000 000 at Northwestern-1 at Northwestern-2 at Northwestern NEBRASKA-1 NEBRASKA-2 NEBRASKA-2 NEBRASKA-2 NEBRASKA Ő Ő ph \*dh \*dh \*dh \*dh \*dh 0 0 0 0 0 0 0 0 0 0 0 0 0 0 Õ 000 20000 00000 00000 0 0 0000 00000 0 00000 000 00000 000 0 00000 000 at Iowa State NORTHERN IOWA-NORTHERN IOWA-Ŏ ŏ ŏ ŏ ŏ 3 0 Ó ph ph 36gs õ Ċ 86 12 15

**LUNA GAME-BY-GAME** 

On base pct. .360 • Slugging pct. .267

CAREER	STATIST	ICS																					
YEAR	Avg.	GP/GS	AB	R	H	2B	3B	HR	RBI	TB	SLG%	BB	HBP	<b>SO</b>	GDP	<b>0B</b> %	SF	SH	SB-ATT	PO	Α	Ε	FLD%
Fresh.	.178	35/27	73	4	13	5	0	0	6	18	.247	10	6	16	0	.322	1	2	0-2	18	22	3	.930
Soph.	.174	40/36	86	12	15	2	0	2	8	23	.267	15	11	25	0	.360	2	4	4-4	16	0	1	.941
TOTALS	.176	75/63	159	16	28	7	0	2	14	41	.258	25	17	41	0	.343	3	6	4-6	34	22	4	.933

twitter.com/iowasoftball 🧞 facebook.com/iowahawkeyessoftball 🔗 hawkeyesports.com





4 Big Ten regular season championships 2 Big Ten Tournament championships





Batted .600, going 3-for-5 with a run scored in the doubleheader split against Northern Iowa.

Went 2-for-3 with an RBI in Iowa's 6-4 series clinching • victory over Nebraska.

Collected two of Iowa's three hits in the 6-1 loss to No. • 13 Arizona against Wildcat starter Kenzie Fowler.

Tied a career-high, going 3-for-4 with a run scored at . No. 23 Oklahoma State on March 2.

Scored two runs and had two RBI in the 26-5 rout of . lowa State.

. Went 2-for-3 with two runs scored in the seasonopener against Wichita State.

Started 48 games as a sophomore, finishing with a • .250 batting average with 16 runs... went 8-for-8 on the base paths... Academic All-Big Ten selection.

Appeared in 41 games as a freshman... scored 20 • runs, including 19 as a pinch runner... stole 11 bases in 15 attempts.

First team elite all-state, all-district and all-conference • as a senior.

### **CAREER BESTS**

Runs Scored:	2, 4X, last vs. Iowa State, 2/18/12
Hits:	3, 4X, last at Oklahoma State, 3/2/12
Doubles:	1, 3X, last vs. Illinois State, 2/17/12
Triples:	
Home Runs:	
RBIs:	2, 2X, last vs. lowa State, 2/17/12
Stolen Bases:	2, 2X, last at Northwestern, 4/7/12

# #6 Ashley Akers • Jr. • 5-6 • OF • L/R Tiffin, Iowa • Clear Creek Amana

#### **AKERS GAME-BY-GAME** Opponent vs Wichita State at Baylor vs Arkansas vs UT-Arlington vs Belmont vs Illinois State at Arizona State vs Central Michie Date Feb 10 Feb 10 Feb 11 Feb 11 Feb 12 Feb 17 Feb 17 SF 0 CS GDF Pos \*of \*of \*of \*of \*of \*of AE 3B BE SE SAC PO R 2E HR HBP Ĥ A00000000 0 0 0000 0 0 000 0 000 0 0 Ő 000 000000 0 02 ŏ Ŏ Ŏ Ó Ó 000 00000 00000 000000 00000 00000 0 0022 vs Central Michigan vs Iowa State vs Central Michigan vs Fresno State Feb 18 Feb 18 Feb 19 Feb 24 \*of \*of/of 0 0 0 0 0 0 0 0 0 0 0 0 0 \*of \*of vs Oregon State vs Cal State Northridge vs LIU Brooklyn at Oklahoma State vs Oklahoma State vs Oklahoma at Oklahoma Feb 24 Feb 25 Feb 25 Feb 25 Feb 26 Mar 02 Mar 03 Mar 03 Mar 04 Mar 15 Mar 16 Mar 21 Mar 15 Mar 16 Mar 21 Mar 31 Ma 0 0 000 0 0 0 0 0 0 0 0 Õ Õ Õ Õ 000 000 00 0 at Oklahoma at Long Beach State vs Notre Dame vs Vashington vs Arizona at Missouri-1 at Missouri-1 at Missouri-1 ut Missouri-2 WISCONSIN ILLINOIS-1 ILLINOIS-2 ILLINOIS-2 ILLINOIS-2 ILLINOIS-2 at Northwestern-1 at Northwestern-1 at Northwestern Õ Õ 000 0 0 0 0 0 0 0 0 0 0 0 0 0 Õ Õ Õ 0 00000 0000 00 Õ Õ 0 0 C ŏ ŏ 0 0000 002 0 Ó at Northwestern NEBRASKA-1 NEBRASKA-2 000 0 ó NEBRASKA at Iowa State at Michigan State-1 at Michigan State-2 000 200 00 0 0 00 0 0 0 00 0 0 0 Ō 0 1 at Michigan State-2 at Michigan State NORTHERN IOWA-1 NORTHERN IOWA-2 INDIANA-2 0 0 0 0 000000 Õ 00 0 0 0 0 0 Õ 0 00000 000 000 000 0 000 Ó 0 0 000 000 Ŏ 0 INDIANA

On base pct. .248 • Slugging pct. .227

CAREER	STATIST	ICS																					
YEAR	Avg.	GP/GS	AB	R	H	2B	3B	HR	RBI	TB	SLG%	BB	HBP	<b>SO</b>	GDP	<b>0B</b> %	SF	SH	SB-ATT	PO	A	Ε	FLD%
Fresh.	.333	41/1	6	20	2	0	0	0	0	2	.333	0	0	1	0	.333	0	1	11-15	0	0	1	.000
Soph.	.250	50/48	136	16	34	2	0	0	5	36	.265	4	1	23	0	.277	0	7	8-8	40	3	1	.977
Junior	.220	46/46	132	15	29	1	0	0	8	30	.227	5	0	29	0	.248	0	12	8-11	34	1	1	.972
TOTALS	.237	137/95	274	51	65	3	0	0	13	68	.248	9	1	53	0	.264	0	20	27-34	74	4	3	.963

twitter.com/iowasoftball 🥂 facebook.com/iowahawkeyessoftball 🤼 hawkeyesports.com



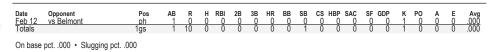


4 Big Ten regular season championships 2 Big Ten Tournament championships



# **#7 Sydney Reynolds • Fr. • 5-5 • OF • R/R** Platte City, Mo. • Platte County

## **REYNOLDS GAME-BY-GAME**



• Three-time first team all-confernece and all-district selection as a prep... led high school team to three top-four state finishes.

Runs Scored:	1, 10X, last vs. Nebraska, 4/14/12
Hits:	
Doubles:	
Triples:	
Home Runs:	
RBIs:	
Stolen Bases:	1 vs. Central Michigan, 2/19/12

CAREER	STATIST	ics					-																
YEAR	Avg.	GP/GS	AB	R	H	2B	3B	HR	RBI	ТВ	SLG%	BB	HBP	SO	GDP	<b>0B</b> %	SF	SH	SB-ATT	PO	A	E	FLD
Fresh.	.000	25/1	1	10	0	0	0	0	0	0	.000	0	0	1	0	.000	0	0	1-1	0	0	0	.000
TOTALS	.000	25/1	1	10	0	0	0	0	0	0	.000	0	0	1	0	.000	0	0	1-1	0	0	0	.00





4 Big Ten regular season championships 2 Big Ten Tournament championships





Posted a .500 batting average (5-of-10) with two runs and three RBIs against Indiana... went 2-for-3 in games two and three of the series... had a bases-clearing three-run triple in game two.

• Hit .444 with five runs scored in Iowa's series win over Nebraska... went 2-for-3 with two runs in the opener.

• Hit .375 with two runs scored in the three-game series at Northwestern... went 2-for-3 with an RBI and run scored in the series finale

 Went 2-for-4 with two RBI and a run scored in Iowa's 5-1 victory over Illinois.

• Batted .455 (5-of-11) with three runs scored in the threegame series against Wisconsin.

• Went 2-for-4 at Long Beach State -- her fifth multi-hit game this seaason.

Batted .500 with seven hits -- two doubles -- at the Cathedral City Classic... had multi-hit games in 3-of-4 games... tied a career-high with three hits against LIU Brooklyn.

Went 2-for-3 with a run and RBI against Illinois State.

• Made the transition from the right side of the plate to the left side following the 2011 season... appeared in 45 games with 39 starts... batted .216 with 21 runs, 19 RBI and five home runs... Academic All-Big Ten selection.

• Started all 48 games as a freshman, 41 in center field and seven as DP... was second on team with five home runs... swiped 13 bases, the second most on the squad.

• Four-time first team all-state selection, including elite team honors as a sophomore, junior and senior at West Des Moines Valley High School.

### CAREER BESTS

Runs Scored:	3, 2X, last at Western Illinois, 3/30/11
Hits:	3, 3X, last vs. LIU Brooklyn, 2/26/12
Doubles:	1, 7X, last vs. Illinois, 3/31/12
Triples:	1, 5X, last vs. Indiana, 4/28/12
Home Runs:	1, 10X, last vs. Illinois, 5/4/11
RBIs:	5 vs. Jackson State, 3/12/11
Stolen Bases:	2, 3X, last vs. Colgate, 3/15/11

CAREER	STATIS	<b>IICS</b>																					
YEAR	Avg.	GP/GS	AB	R	Н	2B	3B	HR	RBI	TB	SLG%	BB	HBP	<b>SO</b>	GDP	<b>0B</b> %	SF	SH	SB-ATT	PO	Α	Ε	FLD%
Fresh.	.195	48/48	113	18	22	1	2	5	18	42	.372	3	4	21	0	.242	0	6	13-15	72	7	4	.925
Soph.	.216	45/39	111	21	24	3	2	5	19	46	.414	5	10	29	0	.310	0	9	11-15	34	3	3	.925
Junior	.293	47/47	150	30	44	3	1	0	11	49	.327	8	3	17	0	.342	0	5	9-13	40	2	3	.933
TOTALS	.241	140/134	374	69	90	7	5	10	48	137	.366	16	17	67	0	.302	0	20	33-43	116	12	10	.928

# #9 Johnnie Dowling • Jr. • 5-6 • OF • S/R Des Moines, Iowa • West Des Moines Valley

				υu	VVL	ING			-D	1-0	AIVI									
Date	Opponent	Pos	AB	R	H	RBI	2B	3B	HR	BB	SB	CS HBP			GDP	ĸ	PO	A	E	Avg
Feb 10	vs Wichita State	*of	3	0	1	0	0	0	0	0	0	0 0	0	0	0	0	Q	0	0	.333
Feb 10	at Baylor	*of	2	0	0	0	0	0	0	0	0	0 0	0	0	0	0	1	0	0	.200
Feb 11	vs Arkansas	*of															2			
Feb 11	vs UT-Arlington	*of	2	0	0	0	0	0	0	0	0	0 0	0	0	0	0	1	0	0	.125
Feb 12	vs Belmont	*of				0	0		0		0	0 0		0	0				0	
Feb 17	vs Illinois State	*of *of	3	1	2	Ó	0	0	0	0	0	0 0	0	0	0	0	2	0	0	.231
Feb 17	at Arizona State		3							0			1					0		
Feb 18 Feb 18	vs Central Michigan	*of *of/of	4	0	0	0	0	0	0	0	0	0 0	Ó	0	0	0	0	0	0	.211
Feb 10	vs Iowa State vs Central Michigan	*of	3	1	- 1	Ó	Ő	Ő	ő	Ó	ő	0 0	Ő	Ő	Ő	1	3	1	Ő	.231
Feb 19 Feb 24	vs Fresno State	*of	3	1	2	1	0	0	0	0	0	0 0	1	0	0	0	3	0	0	.276
Feb 24	vs Oregon State	*of	3	1	2	0	1	Ő	ő	1	ő	0 0	Ó	ő	ő	ő	3	ő	Ő	.270
Feb 24 Feb 25	vs Cal State Northridge	*of	4	0	2	0	0	0	0	Ó	Ő	0 0	Ő	Ő	0	Ő	1	Ő	0	.278
Feb 26	vs LIU Brooklyn	*of	4	2	3	ŏ	1	Ő	ŏ	Ő	ŏ	1 0	ŏ	ŏ	ŏ	ŏ	Ó	ŏ	ŏ	.325
Mar 02	at Oklahoma State	*of	4	0	0	0	0	Ő	0	Ő	Ő	0 0	Ő	Ő	0	Ő	1	0	1	.295
Mar 02	vs Oklahoma State	*of	3	1	1	Ő	ŏ	ŏ	ŏ	Ő	ŏ	0 0	ŏ	ŏ	ŏ	ŏ	3	Ő	Ó	.295
Mar 03	vs Oklahoma	*of	4	- 1	- 1	ŏ	ŏ	ŏ	ŏ	ŏ	ŏ	0 0	ŏ	ŏ	ŏ	3	3	ŏ	ŏ	.294
Mar 04	at Oklahoma	*of	3	Ó	0	Ő	Ő	ŏ	Ő	Ő	Ő	0 0	ŏ	ŏ	ŏ	1	Ő	Ő	1	.278
Mar 13	at Long Beach State	*of	4	ŏ	0	ŏ	ŏ	ŏ	ŏ	ŏ	ŏ	0 0	ŏ	ŏ	ŏ	1	ŏ	ŏ	ó	.293
Mar 15	vs Notre Dame	*of	3	Ő	Ó	Ő	Ő	ŏ	Ő	Ő	Ő	0 0	ŏ	ŏ	ŏ	1	2	Ő	Ő	.279
Mar 15	vs Washington	*of	3	ŏ	1	ŏ	ŏ	ŏ	ŏ	ŏ	ŏ	1 0	ŏ	ŏ	ŏ	ó	Ó	ŏ	ŏ	.281
Mar 16	vs Virginia	*of	3	1	1	ŏ	ŏ	ŏ	ŏ	ŏ	1	0 0	ŏ	ŏ	ŏ	ŏ	ŏ	ŏ	ŏ	284
Mar 16	vs Arizona	*of	3	ó	ó	1	ŏ	ŏ	ŏ	ŏ	Ó	ŏŏ	ŏ	ŏ	ŏ	ŏ	ŏ	ŏ	ŏ	.284 .271
Mar 21	at Missouri-1	*of	ž	ŏ	ŏ	Ó	ŏ	ŏ	ŏ	ŏ	ŏ	ŏŏ	ŏ	ŏ	ŏ	ŏ	ŏ	ŏ	ŏ	.264
Mar 21	at Missouri-2	*of	3	ŏ	ĭ	ŏ	ŏ	ŏ	ŏ	ŏ	ŏ	ŏŏ	ŏ	ŏ	ŏ	ŏ	3	ŏ	ŏ	.267
Mar 24	WISCONSIN-1	*of	3	ŏ		ŏ	ŏ	ŏ	ŏ	ŏ	Ĭ	1 Ŏ	ŏ	ŏ	ŏ	ŏ	ŏ	ŏ	ŏ	.282
Mar 24	WISCONSIN-2	*of	4	ž	2	ŏ	ŏ	ŏ	ŏ	ŏ	ò	0 0	ŏ	ŏ	ŏ	ŏ	ŏ	ŏ	ŏ	.293
Mar 25	WISCONSIN	*of	4	1	1		ŏ	ŏ	ŏ	ŏ	ŏ	ŏŏ	ŏ	ŏ	ŏ	ŏ	ž	ŏ	Ĭ	.291
Mar 31	ILLINOIS-1	*of	4	1	ż	0	1	ŏ	ŏ	ŏ	ŏ	ŏŏ	ŏ	ŏ	ŏ	ŏ	2	ŏ	Ó	.300
Mar 31	ILLINOIS-2	*of	3	1	0	0	Ó	Õ	Õ	1	Õ	Õ Õ	Õ	Õ	Ō	Õ	1	Õ	Ō	.290
Apr 01	ILLINOIS	*of	5	Ó	Ĭ.	ŏ	ŏ	ŏ	ŏ	Ó	ŏ	ŏŏ	ŏ	ŏ	ŏ	Ĭ	Ó	ĭ	ŏ	.286
Apr 04	DRAKE	*of	4	Õ	Ó	Õ	Õ	Õ	Ō	Õ	Õ	Õ Õ	Õ	Õ	Ō	Ó	Ō	Ó	Ō	.275
Apr 07	at Northwestern-1	*of	1	1	Õ	Õ	Õ	Õ	Õ	Ž	Õ	0 Î	Õ	Õ	Õ	Õ	Õ	Õ	Õ	.272
Apr 07	at Northwestern-2	*of	4	Ó	1	Õ	Õ	Õ	Õ	0	Õ	Õ Ö	Õ	Õ	Ō	3	Ō	Õ	Ō	.271
Apr 08	at Northwestern	*of	3	1	Ź	1	Õ	Õ	Õ	Õ	Õ	ÕÕ	0	Õ	Õ	1	Õ	Õ	Õ	.282
Apr 14	NEBRASKA-1	*of	4	1	1	0	0	0	0	0	1	0 0	0	0	0	2	0	0	0	.281
Apr 14	NEBRAŠKA-2	*of	3	2	2	Ó	Ó	Ó	Ó	1	1	0 0	Ó	Ó	Ó	0	1	Ó	Ó	.291
Apr 15	NEBRAŠKA	*of	2	2	1	0	0	0	0	1	0	0 1	0	0	0	0	0	0	0	.294
Apr 18	at Iowa State	*of	3	0	0	0	0	0	0	0	0	0 0	1	0	0	0	0	0	0	.287
Apr 21	at Michigan State-1	*of	4	1	2	0	0	0	0	0	1	0 0	0	0	0	0	0	0	0	.294
Apr 21	at Michigan State-2	*of	4	1	0	0	0	0	0	0	0	0 0	0	0	0	1	1	0	0	.285
Apr 22	at Michigan State	*of	4	0	1	0	0	0	0	0	0	0 0	0	0	0	0	0	0	0	.284
Apr 26	NORTHERN IOWA-1	*of	2	1	0	0	0	0	0	0	1	0 1	1	0	0	0	1	0	0	.279
Apr 26	NORTHERN IOWA-2	*of	4	1	1	1	0	0	0	0	1	0 0	0	0	0	1	1	0	0	.279
Apr 28	INDIANA-1	*of	4	0	1	0	0	0	0	0	0	1 0	0	0	0	0	2	0	0	.278
Apr 28	INDIANA-2	*of	3	1	2	3	0	1	0	0	1	0 0	0	0	0	0	0	0	0	.286
Apr 29	INDIANA	*of	3	1		0	0	0	0	0	1	0 0	0	0	0	0	0	0	0	.293
Totals		47gs	150	30	44	11	3	1	0	8	9	4 3	5	0	0	17	40	2	3	.293

**DOWI ING GAMF-BY-GAMF** 

On base pct. .342 • Slugging pct. .327

twitter.com/iowasoftball 🧞 facebook.com/iowahawkeyessoftball 湥 hawkeyesports.com






4 Big Ten regular season championships 2 Big Ten Tournament championships



# #10 Nikki Gentile • So. • 5-8 • IF/OF • R/R Martinez, Calif. • Alhambra

## **GENTILE GAME-BY-GAME**



Played in 43 games with 34 starts as a freshman... hit • .200 with 12 runs and nine RBI ... went 3-for-3 with a run and RBI against Michigan State.

• Four-time all-conference and two-time all-East Bay selection at Alhambra High School... batted .471 with 11 RBI and 17 steals as a senior.

Runs Scored: Hits: Doubles:	2, 2X, last at Stetson, 3/15/11 3 vs. Michigan State, 4/10/11 1, 3X, last vs. Northwestern,
	4/16/11
Triples:	
Home Runs:	1, 2X, last vs. Albany, 2/25/11
RBIs:	2, 3X, last vs. UMBC, 2/26/11
Stolen Bases:	1, 8X, last at Michigan State, 4/22/12

Apr 08	at Northwestern	ph	0	1	0	0	0	0	0	1	0	0	0	0
Totals	at Northwestern	0ġs	0	10	0	0	0	0	0	2	6	3	0	0
On base	pct. 1.000 • Slugging pc	t000												

CAREER	STATIST	ICS																					
YEAR	Avg.	GP/GS	AB	R	H	2B	3B	HR	RBI	TB	SLG%	BB	HBP	<b>SO</b>	GDP	<b>0B%</b>	SF	SH	SB-ATT	PO	A	Ε	FLD%
Fresh.	.200	43/34	80	12	16	3	0	2	9	25	.313	16	5	34	1	.363	1	1	2-4	91	6	1	.990
Soph.	.000	33/0	0	10	0	0	0	0	0	0	.000	2	0	0	0	1.000	0	0	6-9	0	0	0	.000
TOTALS	.200	76/34	80	22	16	3	0	2	9	25	.313	18	5	34	1	.375	1	1	8-13	91	6	1	.990





4 Big Ten regular season championships 2 Big Ten Tournament championships



#11 Melanie Gladden • Fr. • 5-9 • P/IF • R/R Asher. Okla. • Konawa

• Had the game-winning RBI single in the 7-6 comefrom-behind win over Nebraska... went 2-for-4 with a run scored in the series opener.

• Hit .273 with two RBI in the three-game series at Northwestern... connected on a solo home run -- her second of the season -- in game two of the three-game set.

• Hit her first career home run -- a two-run shot -- in the 9-1, six inning victory over Illinois on March 31... went 1-for-2 with three RBI in the game.

• Drew a bases loaded walk in the bottom of the 10th inning to propel lowa to the 1-0 win and series sweep April 1.

• Tallied her first career triple March 25 against Wisconsin.

• Hit the game-winning two-run double in the top of the seventh inning in the 2-0 victory over Virginia.

• Had her first career multi-hit game against LIU Brooklyn, finishing 2-for-3 with two RBI.

• Tallied her first collegiate hit against Arkansas.

 Four-time all-conference selection at Konawa High School... earned all-state and conference MVP honors as

a senior after going 28-8 with nine shutouts and three no-hitters... went 70-25 with 449 stikeouts as a prep.

### **CAREER BESTS**

Runs Scored:	1, 14X, last vs. Indiana, 4/29/12
Hits:	2, 2X, last vs. Nebraska, 4/14/12
Doubles:	1, 2X, last vs. Virginia, 3/16/12
Triples:	1 vs. Wisconsin, 3/25/12
Home Runs:	1, 2X, last at Northwestern, 4/7/12
RBIs:	3 vs. Illinois, 3/31/12
Stolen Bases:	

# **GLADDEN GAME-BY-GAME**

Date	Opponent	Pos	AB	R	н	RBI	2B	3B	HR	BB	SB		HBP	SAC		GDP	к	PO	Α	Е	Avg
Feb 10	vs Wichita State	ph *3b	1	Q	Q	0	0	Q	0	0	0	0	0	Q	0	0	Q	Q	Q	0	.000
Feb 11	vs Arkansas	*3b	2	1	1	0	0	0	0	0	0	0	0	0	0	0	0	- 1	1	0	.333
Feb 11	vs UT-Arlington	*3b	2	Q	0	0	0	0	0	0	0	0	0	0	0	0	2	1	4	0	.200
Feb 12	vs Belmont	*3b	3	1	1	0	0	0	0	0	0	0	0	0	0	0	1	1	0	1	.250
Feb 17	vs Illinois State	*3b		0	0	0	0	0		0	0	0	0	0	0	0	3	0		0	
Feb 17 Feb 18	at Arizona State	*3b *3b	3	0	0	0	0	0	0	0	0	0	0	0	0	0	2	0	3	0	.143
Feb 18	vs Central Michigan vs Iowa State	*3b	3	1	1	0	0	0	Ő	1	Ő	0	0	0	0	0	2	1	0	1	.133
Feb 10	vs Central Michigan	*3b	3	Ó	ó	ŏ	ŏ	ŏ	ŏ	Ó	ŏ	Ő	ŏ	ŏ	ŏ	ŏ	4	ó	2	1	.143
Feb 24	vs Fresno State	*3b	2	ŏ	1	ŏ	ŏ	ŏ	ŏ	ŏ	ŏ	ŏ	ŏ	1	ŏ	ŏ	Ó	ŏ	2	ó	.174
Feb 24	vs Oregon State	*3b	3	ŏ	1	ŏ	ŏ	ŏ	ŏ	ŏ	ŏ	ŏ	ŏ	ò	ŏ	ŏ	1	ŏ	ō	ŏ	.192
Feb 25	vs Cal State Northridge	*3b	ž	ŏ	Ó	ŏ	ŏ	ŏ	ŏ	ĭ	ŏ	ŏ	ŏ	ŏ	ŏ	ŏ	Ó	ŏ	Ĭ	ŏ	.179
Feb 26	vs LIU Brooklyn	*3b	3	ĭ	ž	ž	ŏ	ŏ	ŏ	Ó	ŏ	ŏ	ŏ	ŏ	ŏ	ŏ	ĭ	ĭ	1	ŏ	.226
Mar 02	at Oklahoma State	*3Ď		Ó	ī	1	Ŏ	Ŏ	Ŏ	Ŏ	Ŏ	Ŏ	Ŏ	Ŏ	Ŏ	Ŏ	2	2	Ó	Ŏ	.235
Mar 03	vs Oklahoma State	*3b	2	Ó	0	0	Ó	0	Ó	1	Ó	Ó	0	0	Ó	0	1	0	2	Ó	.222
Mar 03	vs Oklahoma	*3b	3	0	0	0	0	0	0	0	0	0	0	0	0	0	1	2	0	0	.205
Mar 04	at Oklahoma	*3b	2	0	Õ	0	0	0	Ō	0	0	0	0	0	0	0	2	0	2	0	.195
Mar 13	at Long Beach State	*3b	3 2 3 2 2 2 2 2	0	0	Q	0	0	0	0	0	0	0	1	0	0	2	0	3	0	.186
Mar 15	vs Notre Dame	*3b		0	1	0	1	0	0	0	0	0	0	0	0	0	1	1	1	0	.200
Mar 15	vs Washington	*3b	3	0	0	0	Q	0	0	0	0	0	0	0	0	0	1	0	4	0	.188
Mar 16	vs Virginia	*3b		0	1	2	1	0	0	0	0	0	0	0	0	0	1	1	1	0	.196
Mar 16	vs Arizona	*3b *3b	3	0	0	0	0	0	0	0	0	0	0	0	0	0	1	2	3	0	.185
Mar 21 Mar 21	at Missouri-1 at Missouri-2	*3b	3	0	0	0	0	0	0	0	0	0	0	Ő	0	0	2	1	2	0	.182
Mar 24	WISCONSIN-1	*3b	2	0	ő	0	Ő	Ő	Ő	0	Ő	0	0	0	0	0	4	- 1	3	0	.167
Mar 24	WISCONSIN-2	*3b	2	ŏ	ŏ	Ő	ŏ	ŏ	ŏ	ŏ	ŏ	ŏ	ŏ	ŏ	ŏ	ŏ	Ó	Ó	1	ŏ	.161
Mar 25	WISCONSIN	*3b	3	ő	1	ŏ	ŏ	1	ő	ŏ	Ő	Ő	ŏ	ő	ő	ŏ	ő	0	1	ő	.169
Mar 31	ILLINOIS-1	*3b	1	1	Ó	ŏ	ŏ	Ó	ŏ	1	ŏ	ŏ	1	ŏ	ŏ	ŏ	ŏ	1	2	ŏ	.167
Mar 31	ILLINOIS-2	*3b	2	1	ĭ	3	ŏ	ŏ	ĭ	ò	ŏ	ŏ	ò	ŏ	ĭ	ŏ	ŏ	1	1	ŏ	.176
Apr 01	ILLINOIS	*3b	3	Ó	Ó	1	ŏ	ŏ	Ó		Ő	Ő	Ő	ŏ	Ó	Ő	ŏ	2	2	Ő	.169
Apr 04	DRAKE	*3b	3	Õ	Õ	Ó	Õ	Õ	0	2	Õ	Õ	Õ	Õ	Õ	Õ	3	1	2 0	Õ	.162
Apr 07	at Northwestern-1	*3b	3	1	1	1	0	0	Ó	0	Ó	0	0	Ó	Ó	0	0	0	2	0	.169
Apr 07	at Northwestern-2	*3b	4	1	1	1	0	0	1	0	0	0	0	0	0	0	1	0	0	1	.173
Apr 08	at Northwestern	*1b/3b	4	0	1	Q	0	0	0	0	0	0	0	Q	0	0	2	4	1	0	.176
Apr 14	NEBRASKA-1	*3b	4	1	2	Q	0	0	Õ	0	0	0	0	0	0	0	1	Q	Q	0	.191
Apr 14	NEBRASKA-2	*3b	4	0	1	1	0	0	0	0	0	0	0	0	0	0	2	1	1	0	.194
Apr 15	NEBRASKA	*3b	3	0	0	0	0	0	0	0	0	0	0	0	0	0	0	0	2	0	.188
Apr 18	at Iowa State	*3b	3	0	0	0	0	0	0	0	0	0	0	0	0	0	0	0	1	0	.182
Apr 21	at Michigan State-1	*3b *3b	4	0	0	0	0	0	0	0	0	0	0	0	0	0	0	0	3	0	.184 .178
Apr 21 Apr 22	at Michigan State-2 at Michigan State	*3b	4	1	0	0	0	0	0	0	0	0	0	0	0	0	0	2	1	0	.178
Apr 22 Apr 26	NORTHERN IOWA-1	*3b	3	0	1	0	0	0	0	0	0	0	0	Ő	0	0	2	2	4	0	.173
Apr 26	NORTHERN IOWA-1	*3b	3	1	1	ŏ	ŏ	ŏ	ŏ	ŏ	ŏ	Ő	ŏ	ŏ	ŏ	ŏ	1	2	2	ŏ	.179
Apr 28	INDIANA-1	*3b	4	Ó	1	Ő	Ő	ŏ	ŏ	Ő	ŏ	ŏ	ő	Ő	Ő	ŏ	Ó	1	1	Ő	.182
Apr 28	INDIANA-2	*3b/1b	2	ő	ó	ŏ	ŏ	ŏ	ŏ	1	ŏ	ŏ	ŏ	ŏ	ŏ	ŏ	ŏ	4	ó	ŏ	.179
Apr 29	INDIANA	*3b	3	ĭ	Ĭ	ĭ	ŏ	ŏ	ŏ	Ó	ŏ	ŏ	ŏ	ŏ	ŏ	ŏ	ŏ	1	2	ŏ	.183
Totals		45qs	126	14	23	13	Ž	Ť	Ž	- ĕ	ŏ	Ŏ	Ť	Ž	Ť	Ť	41	37	66	Ğ	.183

On base pct. .235 • Slugging pct. .262

CAREER	STATIST	ICS (HITT	ING)																				
YEAR	Avg.	GP/GS	AB	R	H	2B	3B	HR	RBI	TB	SLG%	BB	HBP	<b>SO</b>	GDP	<b>0B%</b>	SF	SH	SB-ATT	PO	Α	Ε	FLD%
Fresh.	.183	46/45	126	14	23	2	1	2	13	33	.262	8	1	41	1	.235	1	2	0-0	37	66	6	.945
TOTALS	.183	46/45	126	14	23	2	1	2	13	33	.262	8	1	41	1	.235	1	2	0-0	37	66	6	.945
CAREER	STATIST	ICS (PITC	HING)																				
YEAR	ERA	W-L	App.	GS	CG	SHO	SV	IP	H	R	ER	BB	SO	2B	3B	HR	BF	B/Avg	. WP	HBP	BK	SFA	SH
Fresh.	-	-	-	-	-	-	-	-	-	-	-	-	-	-	-	-	-	-	-	-	-	-	-
TOTALS	-	-	-	-	-	-	-	-	-	-	-	-	-	-	-	-	-	-	-	-	-	-	-

twitter.com/iowasoftball 🧞 facebook.com/iowahawkeyessoftball 🞊 hawkeyesports.com



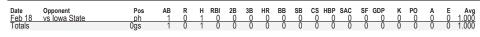


4 Big Ten regular season championships 2 Big Ten Tournament championships



# #12 Sam Valentine • Jr. • 5-2 • C • R/R Centerville, Iowa • English Valleys

### **VALENTINE GAME-BY-GAME**



On base pct. 1.000 • Slugging pct. 1.000

Academic All-Big Ten selection as a sophomore... • played in seven games with six starts... serves primarily as the team's bullpen catcher.

• Appeared in 34 games with three starts as a freshman... scored 17 runs and was 6-6 on the base paths.

• Two-time all-state selection as a prep, including second team honors as a senior and honorable mention as a junior in high school.

Runs Scored: Hits: Doubles: Triples: Home Pupe:	1, 18x, last vs. UMBC, 2/26/11 1, 2X, last vs. Iowa State, 2/18/12  
Home Runs:	
RBIs:	
Stolen Bases:	1, 6x, last vs. Penn St., 4/25/10

	STATIST																						
YEAR	Avg.	GP/GS	AB	R	н	2B	3B	HR	RBI	TB	SLG%	BB	HBP	<b>SO</b>	GDP	<b>0B</b> %	SF	SH	SB-ATT	PO	Α	E	FLD%
Fresh.	.000	34/3	2	17	0	0	0	0	0	0	.000	0	1	2	0	.333	0	0	6-6	1	2	1	.750
Soph.	.083	7/6	12	1	1	0	0	0	0	1	.083	0	0	4	0	.083	0	0	0-0	0	0	0	.000
Junior	1.000	2/0	1	0	1	0	0	0	0	1	1.000	0	0	0	0	1.000	0	0	0-0	0	0	0	.000
TOTALS	.133	43/9	15	18	2	0	0	0	0	2	.133	0	1	6	0	.188	0	0	6-6	1	2	1	.750





4 Big Ten regular season championships 2 Big Ten Tournament championships



33

• Had a pinch hit, two-run triple in lowa's 4-3 victory over Wisconsin on March 24. It was her first career hit as a Hawkeye.

• Made her first career start in the outfield on March 21 at No. 10 Missouri.

• Was a first team all-conference, all-district and second team all-state selection as a senior after batting .400 with two home runs and 24 RBI.

### **CAREER BESTS**

Runs Scored:	
Hits:	1, 3X, last at Michigan State, 4/21/12
Doubles:	
Triples:	1 vs. Wisconsin, 3/24/12
Home Runs:	
RBIs:	2 vs. Wisconsin, 3/24/12
Stolen Bases:	

# #13 Tor Hawley • Fr. • 5-5 • IF • R/R Eldridge, Iowa • North Scott Senior

#### Opponent vs Illinois State vs LiU Brooklyn at Oklahoma State vs Oklahoma State vs Oklahoma at Oklahoma at Long Reach State 3B 0 0 **SB** 0 0 SAC SF 0 0 AE 2B 0 0 **cs** 0 GDI BE Date Feb 17 Feb 18 Feb 26 Mar 02 Mar 03 Mar 03 Mar 03 Mar 04 Mar 13 Mar 16 Mar 16 Mar 24 Mar 25 HR HBP PC R00000000 κ Ő Ŏ ŏ at Oklahoma at Long Beach State vs Washington vs Virginia vs Arizona at Missouri-2 WISCONSIN-2 WISCONSIN at Northwestern-1 at Northwestern NEBRASKA-1 NEBRASKA-2 at Miching State-2 Õ Ó Õ Õ Õ Õ Apr 07 Apr 08 Apr 14 Apr 14 1 Ó Ó Õ at Michigan State-2 ph 10gs

**HAWLEY GAME-BY-GAME** 

On base pct. .176 • Slugging pct. .161

CAREER	STATIST	ICS																					
YEAR	Avg.	GP/GS	AB	R	Н	2B	3B	HR	RBI	TB	SLG%	BB	HBP	<b>SO</b>	GDP	<b>0B%</b>	SF	SH	SB-ATT	PO	Α	Ε	FLD%
Fresh.	.097	19/10	31	0	3	0	1	0	4	5	.161	3	0	13	0	.176	0	1	0-0	1	0	0	1.000
TOTALS	.097	19/10	31	0	3	0	1	0	4	5	.161	3	0	13	0	.176	0	1	0-0	1	0	0	1.000





4 Big Ten regular season championships 2 Big Ten Tournament championships



Date

• Hit .556 (5-for-9) with two RBI in the three-game series sweep at Michigan State, collecting hits in all three games... went 2-for-3 with two stolen bases in game one, went 2-for-4 with a run and RBI in game two and went 1-for-2 with an RBI in the finale.

• Started 43 games as a freshman after joining the team as a walk-on... batted .256 with 15 RBI and 14 runs... went 3-for-4 with four RBI in her second career game.

• North Shore Conference Player of the Year as a senior at Homestead High School... batted .512 with 35 RBI and seven home runs.

### **CAREER BESTS**

Runs Scored:	2, 2X, last vs. Northwestern, 4/16/11
Hits:	3 at Fla. Gulf Coast, 2/25/11
Doubles:	1, 6X, last vs. Indiana, 4/29/12
Triples:	
Home Runs:	
RBIs:	4 at Fla. Gulf Coast, 2/25/11
Stolen Bases:	2 at Michigan State, 4/21/12

# #14 Michelle Zoeller • So. • 5-7 • IF • R/R Mequon, Wis. • Homestead

#### Opponent vs Wichita State at Baylor vs Central Michigan vs lowa State vs Washington WISCONSIN-1 ILLINOIS DRAKE NEBRASKA at Michigan State-1 at Michigan State-2 at Michigan State-2 at Michigan State-2 NORTHERN IOWA-1 NORTHERN IOWA-2 INDIANA-2 INDIANA-2 Pos \*3b \*3b ph/3b **BB** 2 0 **PO** 0 0 AB RBI 2B HR SB CS HBP SAC SF GDF E H 3B 0 0 Avg 1.000 .333 .286 .250 .222 .200 .273 .250 .333 .368 .381 .320 .286 .267 .250 R 0 0 0 A 2 2 0 Feb 10 Feb 10 Feb 18 Feb 18 Feb 18 Mar 15 Mar 24 Mar 31 Apr 04 Apr 15 Apr 21 Apr 22 Apr 22 Apr 26 Apr 28 Apr 28 000 000 100 0 000 000 0 0 000 000 000 000 ph ph 000 00 000 0 0 0 1 0 0 0 0 0 ph ph/dh ph ph \*dh \*dh \*dh \*dh \*dh \*dh \*dh \*dh/3b 0 0 000 0000 0000 0000 0000 ő 0000 0 0 ŏ ň ň ň ň 000 000 0 0 0 0 0 0 0 0 0 0 0 0 0 0 0 0 'n Apr 29 Totals \*dh 11gs INDIANA <u>257</u> 257

**ZOELLER GAME-BY-GAME** 

CAREER	STATIST	ICS																					
YEAR	Avg.	GP/GS	AB	R	Н	2B	3B	HR	RBI	TB	SLG%	BB	HBP	<b>SO</b>	GDP	<b>0B%</b>	SF	SH	SB-ATT	PO	Α	Ε	FLD%
Fresh.	.256	45/43	121	14	31	5	0	0	15	36	.298	9	3	35	2	.321	1	4	5-7	37	65	11	.903
Soph.	.257	19/11	35	6	9	1	0	0	6	10	.286	3	1	9	0	.333	0	2	3-3	0	4	5	.444
TOTALS	.256	64/54	156	20	40	6	0	0	21	46	.295	12	4	44	2	.324	1	6	8-10	37	69	16	.869

twitter.com/iowasoftball
--------------------------

facebook.com/iowahawkeyessoftball hawkeyesports.com





4 Big Ten regular season championships 2 Big Ten Tournament championships



Date Op Mar 24 WI Mar 25 WI Mar 31 ILL Mar 31 ILL Apr 04 DR

• Went 1-for-2 with a triple and run scored in Iowa's 7-6 come-from-behind victory over Nebraska.

• Hit her first career home run -- a solo shot -- in lowa's 9-1, six inning victory over Illinois on March 31... went 2-for-4 in the series finale... batted .375 in the three-game sweep.

• Went 2-for-3 with a run scored against Wisconsin on March 24. She tallied her first career hit in the 4-3 victory.

• Played her first collegiate season at Creighton University... one of the "Grove triplets" along with Brittanee and Steviee... played in 43 games for the Bluejays, batting .275 with 12 runs and four RBI.

### **CAREER BESTS**

Runs Scored:	1, 5X, last vs. Indiana, 4/28/12
Hits:	2, 2X, last vs. Illinois, 3/31/12
Doubles:	1, 2X, last vs. Indiana, 4/29/12
Triples:	1 vs. Nebraska, 4/14/12
Home Runs:	1 vs. Illinois, 3/31/12
RBIs:	2 vs. Indiana, 4/29/12
Stolen Bases:	1 vs. Nebraska, 4/14/12

# #15 Malloree Grove • So. • 5-6 • OF • R/R Indianola, Iowa • Indianola • Creighton University

#### **GROVE GAME-BY-GAME** Opponent WISCONSIN-1 WISCONSIN-2 WISCONSIN ILLINOIS-1 ILLINOIS-2 AE 2E 3B HR BB SE cs HBP SAC SF GDF Date Mar 24 Mar 24 Mar 25 Mar 31 Mar 31 Apr 01 Apr 04 Apr 07 Apr 07 Apr 08 Apr 14 Apr 14 Apr 15 Apr 18 Apr 21 Apr 22 Apr 26 Apr 28 Apr 28 Apr 29 Totals Pos R 0 1 0 RB PC Avg .000 .400 .250 .222 .250 .312 .250 .231 .250 .233 .242 .222 .233 .242 .222 .223 .222 .223 .222 .223 .222 .223 .222 .223 .222 .223 .222 .223 .222 .223 .222 .223 .223 .223 .223 .223 .223 .223 .223 .233 .222 .233 .223 .233 .222 .233 .233 .222 .233 .233 .222 .233 .233 .233 .233 .233 .222 .233 .233 .233 .233 .222 .233 .233 .233 .222 .233 .233 .222 .233 .233 .222 .233 .233 .222 .233 .233 .222 .233 .233 .222 .233 .222 .233 .233 .222 .233 .233 .222 .233 .222 .233 .222 .233 .233 .222 .233 .222 .233 .222 .233 .2222 .233 .2223 .233 .2222 .233 .2223 .233 .2222 .2233 .2222 .2233 .2222 .2233 .2222 .2233 .2222 .2233 .2222 .2233 .2222 .2233 .2222 .2233 .2222 .2233 .2223 .2233 .2223 .2233 .2223 .2233 .2223 .2233 .233 000 020 00000 000 000 000 000 0000000000 000 0 0 0 ILLINOIS-2 ILLINOIS-2 ILLINOIS DRAKE at Northwestern-1 at Northwestern-1 at Northwestern-2 at Northwestern NEBRASKA-2 NEBRASKA-2 at Michigan State-1 at Michigan State-1 at Michigan State-2 at Michigan State-2 at Michigan State-2 at Michigan State-1 NORTHERN IOWA-1 NORTHERN IOWA-2 INDIANA-2 INDIANA-2 0 Ó 0 0 0 0 0 0 0 0 0 0 0 0 1 INDIANA \*o 22g

On base pct. .268 • Slugging pct. .353

						<u> </u>																
STATIST	ICS (AT IO	WA)																				
Avg.	GP/GS	AB	R	H	2B	3B	HR	RBI	TB	SLG%	BB	HBP	<b>SO</b>	GDP	<b>0B</b> %	SF	SH	SB-ATT	PO	A	Ε	FLD%
.216	26/22	51	5	11	2	1	1	6	18	.353	4	0	10	0	.268	1	2	1-2	26	1	1	.964
.216	26/22	51	5	11	2	1	1	6	18	.353	4	0	10	0	.268	1	2	1-2	26	1	1	.964
	Avg.	Avg.   GP/GS     .216   26/22	.216 26/22 51	Avg.   GP/GS   AB   R     .216   26/22   51   5	Avg.   GP/GS   AB   R   H     .216   26/22   51   5   11	Avg.   GP/GS   AB   R   H   2B     .216   26/22   51   5   11   2	Avg.   GP/GS   AB   R   H   2B   3B     .216   26/22   51   5   11   2   1	Avg.   GP/GS   AB   R   H   2B   3B   HR     .216   26/22   51   5   11   2   1   1	Avg.   GP/GS   AB   R   H   2B   3B   HR   RBI     .216   26/22   51   5   11   2   1   1   6	Avg.   GP/GS   AB   R   H   2B   3B   HR   RBI   TB     .216   26/22   51   5   11   2   1   1   6   18	Avg.   GP/GS   AB   R   H   2B   3B   HR   RBI   TB   SLG%     .216   26/22   51   5   11   2   1   1   6   18   .353	Avg.   GP/GS   AB   R   H   2B   3B   HR   RBI   TB   SLG%   BB     .216   26/22   51   5   11   2   1   1   6   18   .353   4	Avg.   GP/GS   AB   R   H   2B   3B   HR   RBI   TB   SLG%   BB   HBP     .216   26/22   51   5   11   2   1   1   6   18   .353   4   0	Avg.   GP/GS   AB   R   H   2B   3B   HR   RBI   TB   SLG%   BB   HBP   SO     .216   26/22   51   5   11   2   1   1   6   18   .353   4   0   10	Avg.   GP/GS   AB   R   H   2B   3B   HR   RBI   TB   SLG%   BB   HBP   SO   GDP     .216   26/22   51   5   11   2   1   1   6   18   .353   4   0   10   0	Avg.   GP/GS   AB   R   H   2B   3B   HR   RBI   TB   SLG%   BB   HBP   SO   GDP   OB%     .216   26/22   51   5   11   2   1   1   6   18   .353   4   0   10   0   .268	Avg.   GP/GS   AB   R   H   2B   3B   HR   RBI   TB   SLG%   BB   HBP   SO   GDP   OB%   SF     .216   26/22   51   5   11   2   1   1   6   18   .353   4   0   10   0   .268   1	Avg.   GP/GS   AB   R   H   2B   3B   HR   RBI   TB   SLG%   BB   HBP   SO   GDP   OB%   SF   SH     .216   26/22   51   5   11   2   1   1   6   18   .353   4   0   10   0   .268   1   2	Avg.   GP/GS   AB   R   H   2B   3B   HR   RBI   TB   SLG%   BB   HBP   SO   GDP   OB%   SF   SH   SB-ATT     .216   26/22   51   5   11   2   1   1   6   18   .353   4   0   10   0   .268   1   2   1-2	Avg.   GP/GS   AB   R   H   2B   3B   HR   RBI   TB   SLG%   BB   HBP   SO   GDP   OB%   SF   SH   SB-ATT   PO     .216   26/22   51   5   11   2   1   1   6   18   .353   4   0   10   0   .268   1   2   1-2   26	Avg.   GP/GS   AB   R   H   2B   3B   HR   RBI   TB   SLG%   BB   HBP   SO   GDP   OB%   SF   SH   SB-ATT   PO   A     .216   26/22   51   5   11   2   1   1   6   18   .353   4   0   10   0   .268   1   2   1-2   26   1	Avg.   GP/GS   AB   R   H   2B   3B   HR   RBI   TB   SLG%   BB   HBP   SO   GDP   OB%   SF   SH   SB-ATT   PO   A   E     .216   26/22   51   5   11   2   1   1   6   18   .353   4   0   10   0   .268   1   2   1-2   26   1   1





WATKINS GAME-BY-GAME

4 Women's College World Series appearances **16 NCAA Tournament berths** 

4 Big Ten regular season championships 2 Big Ten Tournament championships

HBP

GD



Hit .625 (5-of-8) with one run scored in the threegame series against Indiana... had multi-hit games in 2-of-the-3 games.

Went 3-for-7 (.429) with an RBI in the doubleheader • against Northern Iowa.

• Hit .333 with four runs, two RBI and four walks in the three-game sweep at Michigan State... connected on two home runs in the series.

Went 2-for-3 with a run and RBI at Iowa State... • connected on a solo home run to right field, her second long ball of the season. The home run moved her into sole possession of third place on lowa's all-time list.

Hit safely in 2-of-3 games against Wisconsin... went 1-for-3 with two RBIs in the 4-3 win on March 24.

Tied an lowa record, going 5-for-5 with four runs and five RBI in the 26-5 rout of Iowa State... hit her first home run of the season -- a three run shot.

Was named the Big Ten Player of the Week twice dur-. ing the 2011 season (March 27 and April 18).

Three-time All-Big Ten selection... was a second team selection as a junior after batting .294 with 36 RBI and nine home runs... earned second team honors as a sophomore after batting .328 with seven doubles, five triples and five home runs... earned third team honors as a freshman after batting .331 with nine doubles, nine home runs and 45 RBI.

### **CAREER BESTS**

Runs Scored:	4 vs. Iowa State, 2/18/12
Hits:	5 vs. Iowa State, 2/18/12
Doubles:	2 vs. Ohio State, 3/29/09
Triples:	1, 6x, last vs. UMBC, 2/26/11
Home Runs:	2, 2X, last vs. Northwestern, 4/17/11
RBIs:	5, 2X, last vs. lowa State, 2/18/12
Stolen Bases:	1, 3X, last at Michigan State, 4/21/12

# **#16 Liz Watlins • Sr. • 5-11 • C • R/R** Taylor Ridge, III. • Rockridge

### Opponent vs Wichita State at Baylor vs Arkansas vs UT-Arlington vs Belmont vs Illinois State at Arizona State vs Central Michiu Date Feb 10 Feb 10 Pos \*C \*C \*C \*C \*C \*C Feb 10 Feb 11 Feb 11 Feb 12 Feb 17 Feb 17 vs Central Michigan vs Iowa State Feb 18 Feb 18 \*c/dh \*c vs lowa State vs Central Michigan vs Fresno State vs Cal State Northridge vs LIU Brooklyn at Oklahoma State vs Oklahoma at Oklahoma at Uklahoma Feb 19 Feb 24 Feb 24 Feb 25 Feb 26 Mar 02 Mar 03 Mar 03 Mar 04 Mar 15 Mar 15 Mar 16 Mar 16 \*C \*C \*\*\*\*\*\*\*\*\*\*\*\*\*\*\*\*\*\*\* at Long Beach State vs Notre Dame vs Washington vs Virginia vs Arizona vs Anzona at Missouri-2 WISCONSIN-2 WISCONSIN-2 WISCONSIN ILLINOIS-1 ILLINOIS-2 ILLINOIS DRAKE Mar 21 Mar 24 Mar 25 Mar 31 Mar 31 Apr 04 Apr 07 Apr 07 Apr 07 Apr 07 Apr 07 Apr 07 Apr 14 Apr 14 Apr 14 Apr 12 Apr 21 Apr 21 Apr 26 Apr 26 Apr 28 Apr 28 Apr 28 ph \*dh \*c \*c \*c \*c \*c \*c \*c \*c \*c DRAKE at Northwestern-1 at Northwestern-2 at Northwestern NEBRASKA-1 NEBRASKA-2 NEBRASKA at lowa State at Michigan State-1 at Michigan State-2 at Michigan State-2 at Michigan State NORTHERN IOWA-1 NORTHERN IOWA-2 INDIANA-1

INDIANA-1 INDIANA-2

#### **cs** 0 0 2E BB SE SAG SF AB Avg 5,000 ,282 2,2500 ,2711 3,755 3,333 2,283 3,294 2,283 2,2850 2,250 3,312 2,250 3,312 2,250 3,312 2,250 3,312 2,250 2 A 0 0 0 0 0 0 0 0 0 0 0 000 0000 0000 Ó ΰ ΰ 0000010 000 ŏ 0 ň Ŏ Õ ň 0000 3 Ŏ 05 0 0 0 0 0 0 0 0 0 Õ Õ 0 0 0 0 00 0 0 0 0 0 0 0 0 0 0 02000 0 ŏ Ó Õ 00000 0 0 0 0 0 0 0 0 0 0 0 0 0 0 0 0 0 C 0 Q 0 2 00000000 0 0 6 000 000010 001 0000000 Ó Ó 000000 Ó 000 824974 1 2 1 0

0000

0

00000 0001

2 Ó

0

00000

00000

0

CAREER	STATIST	<b>TICS</b>																					
YEAR	Avg.	GP/GS	AB	R	Н	2B	3B	HR	RBI	TB	SLG%	BB	HBP	<b>SO</b>	GDP	<b>0B</b> %	SF	SH	SB-ATT	PO	Α	Ε	FLD%
Fresh.	.331	56/54	139	19	46	9	1	9	45	84	.604	20	9	29	0	.444	1	6	0-0	454	21	1	.998
Soph.	.328	47/46	125	21	41	7	5	5	26	73	.584	14	12	26	0	.441	1	1	0-0	164	21	1	.995
Junior	.294	51/51	126	28	37	4	1	9	36	70	.556	36	11	26	2	.486	0	0	1-1	255	38	3	.990
Senior	.305	46/45	118	19	36	8	0	4	24	56	.475	22	13	29	0	.461	1	2	2-2	218	24	4	.984
Totals	.315	200/196	508	87	160	28	7	27	131	283	.557	92	45	110	2	.458	3	9	3-3	1091	104	9	.993

twitter.com/iowasoftball 🧞 facebook.com/iowahawkeyessoftball 🔗 hawkeyesports.com





4 Big Ten regular season championships **2** Big Ten Tournament championships



#17 Kayla Massey • So. • 5-7 • P • R/R Foothill Ranch. Calif. • Trabuco Hills

#### Opponent vs Wichita State at Baylor vs Arkansas vs UT-Arlington HBP 0 0 0 0 PO 0 2 0 0 Date Feb 10 Feb 10 Feb 11 Feb 11 Feb 12 Feb 17 Feb 18 Feb 18 Feb 18 Feb 18 Feb 18 Feb 24 Feb 24 Feb 24 Feb 25 Mar 04 Mar 15 Mar 11 Mar 21 Mar 24 Pos \*dh AB R **RBI** 2 0 0 0 2B 3B 0 0 0 0 HR 0 0 0 BB SB 0 0 0 0 0 0 0 SAC SF 0 GDP K ∩ A 0 Avg .500 .250 .250 .125 .182 .143 .1188 .304 .333 .303 .294 .263 .250 .253 .227 .217 .200 E0000000 00000 2 Ö Ó \*p \*dh/p 0 1 000 1 0 4 0 0 Ő \*p \*dh \*dh \*p \*dh vs UT-Artington vs Belmont vs Blinos State at Arizona State vs Central Michigan vs Iowa State vs Central Michigan vs Fresno State vs Oregon State vs Cal State Northridge at Long Beach State Õ 000 000000 Ó Ŏ Ŏ Ő 000 0 C \*p \*p \*dh 0 0 0 0 0 0 0 0 Ŏ Õ 000 ŏ 0000 0000 0000 \*p ph/dh \*dh \*p \*p/dh \*dh Ó at Uoklahoma at Long Beach State vs Notre Dame vs Washington at Missouri-1 at Missouri-2 WISCONSIN-2 at Notheoptom 0000 0000 0000 0000 000 000 000 Ő Ő Ŏ Ö 0 0000 0000 0 0000 0000 000 000 0000 00 000 000 20 02 \*p 0 Apr 08 Totals at Northwestern nh/r 208 31g 53

**MASSEY GAME-BY-GAME** 

On base pct. .306 • Slugging pct. .226

			#	‡17 N	lasse	ey, Ka	iyla -	28 ap	peara	nces	(All	games	;)						
Date Feb 10	Opponent at Baylor	GS	<b>IР</b> 6.0	н 4	R 4	er 1	<b>BB</b> 0	so 4	<b>2B</b> 0	3B 0	HR 0	<b>WP</b>	0	нвр О	IBB 0	Score 0-4	<b>W-L</b> 0-1	Sv 0	<b>ERA NP</b> 1.17 91
Feb 11	vs Arkansas		3.1	1	1	1	Q	1	0	0	1	0	0	1	0	2-10	0-1	0	1.50 43
Feb 11	vs UT-Arlington		7.0	4	0	Q	2	3	1	Q	Q	0	Q	Q	0	1-0	1-1	0	0.86 96
Feb 17	at Arizona State	*	6.1	5	5	4	- 7	3	1	0	1	0	0	0	0	2-5	1-2	0	1.85 124
Feb 18	vs Iowa State	*	5.0	4	5	0	5	4	2	0	Q	1	0	0	0	26-5	2-2	0	1.52 126
Feb 19	vs Central Michigan		7.0	5	2	0	3	7	0	0	1	0	0	0	0	4-2	3-2	0	1.21 133
Feb 24	vs Fresno State	*	7.0	6	1	1	2	3	Q	0	1	0	0	1	0	7-1	4-2	0	1.18 110
Feb 25	vs Cal State Northridge		8.0	5	1	0	0	7	1	Q	Q	0	Q	1	0	0-1	4-3	0	0.99 119
Mar 02	at Oklahoma State		7.1	9	6	5	6	5	1	1	0	Q	0	0	0	5-6	4-4	0	1.47 151
Mar 03	vs Oklahoma		6.0	9	6	3	4	2	2	Q	1	1	Q	Q	0	3-6	4-5	0	1.67 111
Mar 15	vs Washington		6.0	6	4	4	2	3	0	0	2	0	0	0	0	3-4	4-6	0	1.93 105
Mar 16	vs Virginia	^	7.0	3	0	Q	1	5	0	0	0	0	0	0	0	2-0	5-6	0	1.75 88
Mar 16	vs Arizona		1.2	1	1	1	1	2	0	0	1	0	0	Q	0	1-6	5-6	0	1.80 35
Mar 21	at Missouri-1		4.1	7	8	8	4	4	0	0	1	0	0	1	0	0-8	5-7	0	2.39 110
Mar 24	WISCONSIN-2	×	7.0	5	3	3	3	4	0	0	0	1	0	0	0	4-3	6-7	0	2.44 123
Mar 25	WISCONSIN		1.2	0		Q	2	2	0	0	Q	0	0	Q	0	4-5	6-7	0	2.39 36
Mar 31	ILLINOIS-1	<u>.</u>	7.0	6	1	1	5	5	0	0	1	0	0	1	0	5-1	7-7	0	2.29 144
Apr 04	DRAKE		7.0	6	1	1	2	7	2	0	0	Q	0	0	0	0-1	7-8	0	2.21 114
Apr 07	at Northwestern-2	^	4.1	(	(	6	Q	6	Ŭ	Q	3	1	0	2	0	6-7	7-9	0	2.50 90
Apr 08	at Northwestern		2.2	6	2	2	1	1	0	0	1	0	0	0	0	6-12	7-9	0	2.57 55
Apr 14	NEBRASKA-1	*	2.2	2	1	1	2	1	0	0	Q	Q	0	Q	0	4-7	7-9	0	2.57 50
Apr 14	NEBRASKA-2	^	7.0	6	6	4	6	2	0	0	1	0	0	1	0	7-6	8-9	0	2.65 134
Apr 18	at Iowa State		0.0	1	0	0	0	0	0	0	0	0	0	0	0	3-4	8-9	0	2.65 4
Apr 21	at Michigan State-1 at Michigan State	<u></u>	7.0	4	Q	Q	3	(	0	0	0	Q	0	0	0	6-0	9-9	0	2.51 125
Apr 22	at Michigan State	<u>.</u>	7.0	6	1	1	3	2	0	0	0	1	0	0	0	4-1	10-9	0	2.43 111
Apr 26	NORTHERN IOWA-2		7.0	6	Q	0	2	8	2	0	0	0	0	0	0	7-0	11-9	0	2.31 115
Apr 28	INDIANA-1	*	9.0	9	1	1	3	6	2	0	0	0	0	1	0	0-1	11-10	0	2.22 159
Apr 29	INDIANA		5.0	2	0	0	2	2	0	0	0	0	0	0	0	10-0	12-10	0	2.15 69
Totals		22	156.1	135	68	48	71	106	14	1	15	5	0	9	0.	122-106	5 12-10	0	2.15 -

Named the Big Ten Co-Pitcher of the Week after going 2-0 with a 0.50 ERA against Michigan State... tossed a complete game shutout in the opener, scattering four hits and matching a season-high with seven strikeouts... alowed one run on six hits in finale with two punchouts.

Went 1-1 with a 0.50 ERA in a pair of starts against Indiana... allowed one run in nine innings in game one before scattering two hits in a complete game shutout on Sunday.

Notched her second complete game shutout in three starts, allowing six hits and striking out a season-high eight batters in the 7-0 win over Northern Iowa.

Struck out seven and allowed one run on six hits in the 1-0 loss to Drake.

Allowed six hits and one run over seven innings in the 5-1 victory over Illinois... struck out five.

Scattered three hits in the complete game shutout of Virginia... had . five strikeouts to one walk in the game.

Went 1-1 with a 0.47 ERA at the Cathedral City Classic... allowed one earned run in 15 innings... had seven strikeouts against CS Northridge... went 2-for-4 with two RBI in the win over Fresno State.

Went 4-for-4 with a run and two RBI in the 26-5 rout of Iowa State... . scattered four hits and allowed zero earned runs in the complete game victory.

Allowed five hits and zero earned runs in the 4-2 victory over Central • Michigan.

. Threw a complete game shutout, allowing four hits and striking out three against UT-Arlington... went 1-for-2 with two RBI vs. Wichita State.

Appeared uin 35 games with 24 starts... posted a team-best 3.22 ERA and had 16 complete games and three shutouts... struck out 110 batters in 169.1 innings... tossed a complete game shutout in her first collegiate start against Maryland.

ESPN Third Team All-American as a senior after posting a 0.32 ERA with a single season school record 250 strikeouts... finished with 897 strikeouts in her prep career.

#### CAREER BESTS

Inn. Pitched:	9 vs. Indiana, 4/28/12
Strikeouts:	9 vs. Maryland, 2/11/11
Runs Scored: Hits: Doubles: Triples: Home Runs: RBIs: Stolen Bases:	1, 3X, last vs. Iowa State, 2/18/12 4 vs. Iowa State, 2/18/12 1 vs. Wichita State, 2/10/12  2, 3X, last vs. Fresno State, 2/24/12

CAREERS	STATIST	ICS (HITTI	NG)																				
YEAR	Avg.	GP/GS	AB	R	Н	2B	3B	HR	RBI	TB	SLG%	BB	HBP	<b>SO</b>	GDP	<b>0B%</b>	SF	SH	SB-ATT	P0	A	E	
Fresh.	.000	36/25	4	0	0	0	0	0	0	0	.000	1	0	1	0	.200	0	0	0-0	4	53	0	
Soph.	.208	31/26	53	3	11	1	0	0	8	12	.226	8	0	17	1	.306	1	2	0-0	4	43	0	
TOTALS	.193	67/51	57	3	11	1	0	0	8	12	.211	9	0	18	1	.299	1	2	0-0	8	96	0	
CAREER S	STATIST	ICS (PITCI	HING)																				
YEAR	ERA	W-L	App.	GS	CG	SHO	SV	IP	Н	R	ER	BB	<b>SO</b>	2B	3B	HR	BF	B/Avg.	WP	HBP	BK	SF	A
Fresh.	3.22	12-12	35	24	16	3	1	169.1	168	88	78	77	110	24	4	14	764	.254	9	4	0	3	
Soph.	2.15	12-10	28	22	20	5	0	156.1	135	68	48	71	106	14	1	15	681	.231	5	9	0	2	
TOTALS	2.71	24-22	63	46	36	8	1	325.2	303	156	126	148	216	38	5	29	1445	.243	14	13	0	5	

twitter.com/iowasoftball 🤗 facebook.com/iowahawkeyessoftball 🧞 hawkeyesports.com

FLD% 1.000 1.000 1.000





4 Big Ten regular season championships **2** Big Ten Tournament championships



Hit .455 with a run and RBI at Michigan State, collecting hits in each of the three games... closed out the series by going 3-for-3 with a double.

• Batted .333 in the three-game series against Wisconsin... went 2-for-4 with a run and RBI on March 25.

Tallied hits in 4-of-5 games at the Littlewood Classic... . went 4-for-4 with five RBI in the 26-5 rout of Iowa State.

Earned All-America honors as a sophomore at Iowa . Western CC after batting .458 with 32 doubles, 72 RBI and 69 runs... didn't start playing softball until 2010... played baseball growing up... competed twice (2009, 2011) on the Canadian Women's National Baseball Team.

### **CAREER BESTS**

Runs Scored:	2, 2X, last vs. Central Michigan, 2/18/12
Hits:	4 vs. Iowa State, 2/18/12
Doubles:	1, 5X, last at Michigan State, 4/22/12
Triples:	
Home Runs:	
RBIs:	5 vs. lowa State, 2/18/12
Stolen Bases:	1, 4X, last vs. Oklahoma State, 3/2/12

# **#18 Bradi Wall • Jr. • 5-6 • IF • L/R** Swift Current, Sask., Canada. • Swift Current Comprehensive • Iowa Western CC

#### WALL GAME-BY-GAME Date Feb 10 Feb 10 Feb 11 Feb 11 Feb 12 Feb 17 Feb 17 Opponent vs Wichita State at Baylor vs Arkansas vs UT-Arlington vs Belmont vs Illinois State at Arizona State vs Central Michie PO 0 2 AB RBI 2B HR BB SB CS HBP SAC SF GDF 3B 0 0 А R 0 0 0 01000000 0 0000 0 0 00 0 0 3 0000 0 0 Ő 6 4 Ŏ Ŏ ŏ ŏ Ŏ C 0 3 3024 000 000 0 at Arizona State vs Central Michigan vs Iowa State vs Central Michigan vs Fresno State vs Oregon State vs Cal State Northridge vs LIU Brooklyn at Oklahoma State vs Oklahoma at Long Beach State Feb 18 Feb 18 Feb 19 Feb 24 Feb 24 Feb 25 Feb 26 Mar 02 Mar 03 Mar 03 Mar 04 Mar 13 Q Ó 0 0 0 0 0 0 0 0 000 0 Õ Õ at Long Beach State vs Notre Dame vs Washington Mar 15 Mar 15 Mar 16 Mar 21 Mar 24 Mar 24 Mar 24 Mar 24 Mar 24 Mar 25 Mar 31 Apr 01 Apr 07 Apr 07 Apr 07 Apr 07 Apr 07 Apr 15 Apr 14 Apr 15 Apr 14 Apr 21 Apr 22 Apr 24 Ap 0 vs Virginia vs Arizona Q 0 0 0 0 0 0 vs Arizona at Missouri-1 at Missouri-2 WISCONSIN-1 WISCONSIN-2 WISCONSIN-2 Õ Õ 0 0 0 0 0 0 ŏ WISCONSIN ILLINOIS-1 ILLINOIS-2 ILLINOIS-2 ILLINOIS DRAKE at Northwestern-1 at Northwestern-2 at Northwestern-2 at Northwestern-1 NEBRASKA-1 NEBRASKA-1 NEBRASKA-at Iowa State 0 0 0 000 0 0 0 000 0 0 0 0 0 0 0 0 1 0 0 000001 22200000000 at lowa State at Michigan State-1 at Michigan State-2 at Michigan State-2 at Michigan State NORTHERN IOWA-1 NORTHERN IOWA-2 INDIANA-1 ŏ ŏ ŏ 0000 00000 000 Q Ő 0 0 Ŏ Ŏ 0 0 0 0 1 INDIANA-2 INDIANA \*2b \*2b Ŏ Õ Õ Õ 3 Ó C 0 16as

On base pct. .327 • Slugging pct. .264

							-																
CAREER	STATIST	ICS (AT IO	WA)																				
YEAR	Avg.	GP/GS	AB	R	Н	2B	3B	HR	RBI	TB	SLG%	BB	HBP	<b>SO</b>	GDP	<b>0B</b> %	SF	SH	SB-ATT	PO	A	Ε	FLD%
Junior	.225	47/46	129	14	29	5	0	0	12	34	.264	13	7	34	0	.327	1	4	4-4	97	104	9	.957
TOTALS	.225	47/46	129	14	29	5	0	0	12	34	.264	13	7	34	0	.327	1	4	4-4	97	104	9	.957





#19 Cheisea Lyon • Jr. • 5-11 • P • R/R

Broken Arrow. Okla. • Broken Arrow

4 Big Ten regular season championships **2** Big Ten Tournament championships



Tossed her fifth complete game shutout of the season, scattering four hits and striking out three against Indiana.

Won her 10th game at Michigan State, allowing one unearned run on five hits in the complete game ... had eight strikeouts.

· Won her third straight start, allowing two runs on six hits in the 5-2 victory at Northwestern... struck out four.

• Went 2-0 with a 0.44 ERA in Iowa's three-game sweep of Illinois... scattered three hits and allowed one run in a 9-1 win on March 31, while striking out six... tossed a 10-inning, complete game shutout with seven strikeouts in Iowa's 1-0 win on April 1.

• Allowed two unearned runs in the 2-0 loss at No. 10 Missouri... allowed seven hits and had two strikeouts.

• Scattered five hits and gave up one run in 6.1 inning in the 1-0 loss at Long Beach State... struck out six.

• Went 1-1 with a 0.49 ERA at the Cathedral City Classic... tossed her third shutout of the season, scattering four hits against LIU Brooklyn.

• Struck out a career-high 10 batters in the 7-5 victory over Central Michigan.

Tossed a pair of complete game shutouts... allowed two . hits in five innings against Wichita State... scattered four hits with four strikeouts against Belmont.

Paced the team with 15 wins and 120 strikeouts as a sophomore... had 16 complete games and two shutouts... earned Big Ten Pitcher of the Week honors on April 25 after striking out seven in the complete game victory at No. 1 Michigan.

Appeared in 29 games with 14 starts as a freshman... compiled a 9-11 record with a 2.95 ERA... had 48 strikeouts and 50 walks... tossed 45.1 innings without allowing an earned run between Mar. 18 and April 14.

• Earned Louisville Slugger/NFCA High School South Central first team and third team All-American honors as a senior... also was the 2008-09 Oklahoma Gatorade Player of the Year.

### **CAREER BESTS**

Inn. Pitched: 10 vs. Illinois, 4/1/12 Strikeouts: 10 vs. Central Michigan, 2/18/12

Teb 10 vikohita State * 5.0 2 0 0 1 0 0 1 0 1 0 1 0 1 0 1 0 1 0 1 0 1 0 1 0 1 0 1 0 1 0 1 0 1 0 0 1 1 0 0 1 0 0 0 1 0 0 0 1 0 0 0 1 0 0 0 1 0 0 0 0 1 0	Dete	0	GS	ID	н		50	BB	SO	2B	3B	HR	WP	DV		IDD	C	W-L	Sv	ERA NP
Teb 11 vs Arkansas * 0.2 6 8 8 2 0 0 1 0 0 0 2.10 1.1 0 9.88 4 0 0 0 1 0 0 0 2.10 1.1 0 9.88 4 0 1 0 0 0 1 0 0 0 1 0 0 0 1 0 0 0 1 0 0 0 0 1 0 0 0 1 0 0 0 1 0 0 0 0 0 0 0 0	Date Feb 10	vs Wichita State	45			к 0	0		1	2B ()	<u>зв</u>	пк 0	WP 1		пвР 1	0				
Teb 12 vs Belmont * 5.0 3 0 0 2 4 0 0 1 0 0 8.0 2.1 0 5.25 6   reb 17 vs llinois State * 6.2 8 7 2 5 3 2 0 0 0 0 0 3.7 2.2 0 4.04 13   Feb 18 vs Central Michigan * 7.0 8 5 5 10 1 0 0 0 0 0 7.5 3.2 0 4.32 1 4 0 0 0 0 0 1 0 0 0 0 0 0 0 0 0 0 1 0 0 0 0 1 0 <td></td> <td></td> <td>*</td> <td></td> <td>6</td> <td>Ř</td> <td>Ř</td> <td>2</td> <td>Ó</td> <td>ŏ</td> <td>ŏ</td> <td>ĭ</td> <td>ò</td> <td>ŏ</td> <td>Ó</td> <td>ŏ</td> <td></td> <td></td> <td>ŏ</td> <td></td>			*		6	Ř	Ř	2	Ó	ŏ	ŏ	ĭ	ò	ŏ	Ó	ŏ			ŏ	
Teb 17 vs Illinois State * 6.2 8 7 2 5 3 2 0 0 0 0 3.7 2.2 0 4.04 13   Teb 18 vs Central Michigan * 7.0 8 5 5 10 1 0 1 0 7.5 3.2 0 4.04 13 1 0 0 0 0 0 1 0 7.5 3.2 0 4.03 13 1 0 0 0 0 0 1 0 1 0 1 0 0 1 0 1 0 0 1 0 0 0 1 0 0 0 0 1 0 0 0 0 1 0 0 1 0 0 0 0 1 0<	Feb 12		*	50	3	ŏ	ŏ	2	ă	ŏ	ŏ	Ó	ĭ	ŏ	ŏ	ŏ		2-1	ŏ	
Total * 7.0 8 5 5 5 1 1 0 1 0 7.5 3.2 0 4.32 15   Teb 26 vs Chegon State * 7.1 3 2 1 4 0 0 0 0 0 1.2 3.3 0 3.54 10   Teb 26 vs LIU Brooklyn * 7.0 4 3 3 8 4 0 0 0 0 0 1.4.3 0 2.90 18   Mar 03 vs Oklahoma * 6.0 7 4 3 2 4 1 1 0 0 0 2.24 11 1 0 0 0 2.24 2.91 13 1.4.00 1.4.0 0	Feb 17		*		8	Ž	Ž	5	3	Ž	Ŏ	Ŏ	Ó	Ő	Ŏ	Ŏ		2-2	ŏ	
Teb 24 vs Oregon State * 7.1 3 2 1 4 0 <td>Feb 18</td> <td></td> <td>*</td> <td></td> <td>8</td> <td>5</td> <td>5</td> <td>5</td> <td>10</td> <td>1</td> <td>Õ</td> <td>Õ</td> <td>1</td> <td>Õ</td> <td>1</td> <td>Õ</td> <td>7-5</td> <td>3-2</td> <td>Õ</td> <td></td>	Feb 18		*		8	5	5	5	10	1	Õ	Õ	1	Õ	1	Õ	7-5	3-2	Õ	
Teb 26 vs LIU Brooklyn * 7.0 4 0 0 1 4 0 0 0 1 0 7.0 4.3 0 2.90 8   Mar 03 vs Oklahoma State * 7.0 4 3 3 8 4 0 0 0 0 5.3 5.3 0 2.90 8 1 1 1 0 0 0 0 2.4 5.4 0 2.90 8 1 1 1 0 0 0 2.4 5.4 0 2.90 8 1 1 1 0 0 0 2.4 5.1 1 4 6 1 0 0 0 0 0 1 0 <td< td=""><td>Feb 24</td><td>vs Oregon State</td><td>*</td><td>7.1</td><td>3</td><td>2</td><td>1</td><td>4</td><td>Ő</td><td>Ó</td><td>Õ</td><td>Õ</td><td>Ó</td><td>Õ</td><td>Ó</td><td>Õ</td><td>1-2</td><td>3-3</td><td>Õ</td><td></td></td<>	Feb 24	vs Oregon State	*	7.1	3	2	1	4	Ő	Ó	Õ	Õ	Ó	Õ	Ó	Õ	1-2	3-3	Õ	
War 04 at Oklahoma * 6.0 7 4 3 2 4 1 1 0 0 0 2.4 5.4 0 2.98 11   War 13 at Long Beach State * 6.1 5 1 4 6 1 0 0 0 0 0 1.5 0 2.98 12   War 16 vs Notre Dame * 7.0 6 2 2 1 5 1 0 <t< td=""><td>Feb 26</td><td>vs LIU Brooklyn</td><td>*</td><td></td><td>- Ă</td><td>ō</td><td>Ó</td><td>1</td><td>4</td><td>Õ</td><td>Õ</td><td>Õ</td><td>Õ</td><td>Õ</td><td>1</td><td>Õ</td><td>7-0</td><td></td><td>Õ</td><td></td></t<>	Feb 26	vs LIU Brooklyn	*		- Ă	ō	Ó	1	4	Õ	Õ	Õ	Õ	Õ	1	Õ	7-0		Õ	
War 04 at Oklahoma * 6.0 7 4 3 2 4 1 1 0 0 0 2.4 5.4 0 2.98 11   War 13 at Long Beach State * 6.1 5 1 4 6 1 0 0 0 0 0 1.5 0 2.98 12   War 16 vs Notre Dame * 7.0 6 2 2 1 5 1 0 <t< td=""><td>Mar 03</td><td>vs Oklahoma State</td><td>*</td><td>7.0</td><td>4</td><td>3</td><td>3</td><td>8</td><td>4</td><td>Ó</td><td>Ó</td><td>0</td><td>Ó</td><td>0</td><td>0</td><td>Ó</td><td>5-3</td><td>5-3</td><td>0</td><td>2.91 137</td></t<>	Mar 03	vs Oklahoma State	*	7.0	4	3	3	8	4	Ó	Ó	0	Ó	0	0	Ó	5-3	5-3	0	2.91 137
Mar 13 at Long Beach State * 6.1 5 1 1 4 6 1 0 0 0 0 1.1 5.5 0 2.78 12   War 15 vs Notre Dame * 7.0 6 2 1 5 1 0 0 0 1 0.5 6 0 2.69 10   War 16 vs Arizona * 5.1 5 5 2 5 1 0 0 0 1 0 0.5 6 2.267 1   Mar 21 at Missouri-2 * 60 7 2 0	Mar 04		*	6.0	Ż	- Ă	- 3	Ž	4	1	1	1	Õ	Õ	Õ	Õ	2-4	5-4	Õ	
War 15   vs Nořře Dame   *   7.0   6   2   2   1   5   1   0   0   1   0   -2   5-6   0   2.69   1   0   0   0   1   0   -2   5-6   0   2.69   12   0   0   0   0   0   16   5-7   0   2.69   12     Mar 21   at Missouri-1   0.1   1   0	Mar 13	at Long Beach State	*	6.1	5	1	1	4	6	1	0	0	2	Ó	Ó	Ó		5-5	0	2.78 124
Mar 21 at Missouri-1 0.1 1 0			*		6	2	2	1	5	1	0	0	0	0	1	0	0-2		0	
War 21 at Missouri-2 * 6.0 7 2 0 1 2 0	Mar 16	vs Arizona	*		5	5	2	5	5	1	0	0	3	0	0	0			0	2.69 12
War 24   WISCONSIN-1   *   7.0   5   1   1   1   3   1   0   0   0   0   1   5.9   0   2.34   6     vlar 25   WISCONSIN   *   5.1   8   4   0   3   1   0   0   0   0   0   4.5   5.10   2.52   7     vlar 31   ILLINOIS-2   *   6.0   3   1   4   6   0   0   0   0   1.9   1.6-10   0   2.23   6     vpr 07   at Northwestern-1   *   7.0   6   2   1   4   0   1   0   0   0   0   0   1.0   2   5.2   8.10   0   2.19   10   4   0   1   0   0   0   0   0   0   0   0   0   1.1   0   2.23   6   1   0   1   0   5.1   0	Mar 21			0.1	1	0	0	1	0	0	0	0	0	0	1	0			0	
War 25   WISCONSIN   *   51   8   4   4   0   3   1   0   0   0   0   0   0   2.52   7.0   0   2.52   7.0   0   2.52   7.0   0   2.52   7.0   0   2.52   7.0   0   2.52   7.0   0   2.52   7.0   0   2.52   7.0   0   2.20   16   0   2.43   9   9   0   3   7   1   0   0   0   1.0   9   2.20   16   10   2.20   16   10   2.20   16   10   2.20   16   10   2.20   16   10   2.20   16   2.19   10   2.0   0   0   0   0   6.7   8.10   0   2.16   2   3.1   4   10   4   5   1   10   0   0   6.7   8.10   2.23   10   2.23   10   2.23   <	Mar 21		*	6.0	7	2	0	1	2	0	0	0	0	0	0	0		5-8	0	
Mar 31   ILLINOIS-2   *   6.0   3   1   1   4   6   0   0   0   1   0   9.1   6-10   0   2.43   9     Apr 01   ILLINOIS   *   10.0   9   0   3   7   1   0   0   0   1.0   2.42   9     Apr 07   at Northwestern-1   *   7.0   6   2   2   1   4   2   0   1   0   2   5-2   8-10   0   2.19   10     Apr 07   at Northwestern-2   1.2   0   0   0   2   0   0   0   0   6-7   8-10   0   2.16   2     Apr 18   NetBRASKA-1   *   4.1   7   6   5   3   6   0   0   1   0   4.7   8-12   0   2.62   1   1   4.1   4.1   1   4.1   4.1   1   4.1			*			1	1	1	3	1	0	0	0	0	0	0	0-1		0	
Apr 01   ILLINOIS   *   10.0   9   0   3   7   1   0   0   0   1.0   7.10   0   2/20   6     Apr 07   at Northwestern-1   *   7.0   6   2   2   1   4   2   0   1   0   2   5.2   8-10   2.19   10     Apr 07   at Northwestern-2   1.2   0   0   2   0   0   0   0   6.7   8-10   2.16   2     Apr 08   at Northwestern-2   1.2   0   0   0   0   0   0   6.12   8-11   0   2.33   10     Apr 14   NEBRASKA-1   *   4.1   7   6   5   3   6   0   0   1   0   4.7   8-12   2.54   11     Apr 15   NEBRASKA-1   *   7.0   6   4   4   4   0   0   0   3.4   9-12	Mar 25		*	5.1		4	4	0	3	1	0	0	0	0	0	0			0	
Apr 07   at Northwestern-1   *   70   6   2   2   1   4   2   0   1   0   2   0   5   2   9   10   2   0   5   2   10   10   2   0   5   2   10   0   11   0   2   0   5   2   10   0   11   0   2   0   0   0   0   0   0   0   0   0   0   0   0   6   7   8   10   0   11   0   0   0   6   7   8   10   0   11   0   0   0   6   11   0   0   0   6   12   8   11   0   10   10   4   12   12   13   14   10   0   10   0   6   12   23   10   10   10   14   12   10   10   14	Mar 31		*		3	1	1	4	6	0	0	0	0	0	1	0			0	
Apr 07   at Northwestern-2   1.2   0 <td>Apr 01</td> <td></td> <td>*</td> <td>10.0</td> <td>9</td> <td>0</td> <td>0</td> <td>3</td> <td>7</td> <td>1</td> <td>0</td> <td>0</td> <td>0</td> <td>0</td> <td>0</td> <td>0</td> <td></td> <td></td> <td>0</td> <td></td>	Apr 01		*	10.0	9	0	0	3	7	1	0	0	0	0	0	0			0	
Apr 08   at Northwestern   *   3.1   4   10   4   5   1   1   0   1   0   3   0   6-12   8-11   0   2.33   10     Apr 14   NEBRASKA-1   *   4.1   7   6   5   3   6   0   0   1   0   4.7   8-12   0   2.54   11     Apr 15   NEBRASKA-1   *   7.0   6   4   4   4   1   0   0   0   1   0   6.4   9.12   0   2.62   12     Apr 15   NEBRASKA   *   7.0   6   4   4   4   1   0   0   0   3.4   9.13   0   2.62   12     Apr 18   at lowa State   *   7.0   5   1   2   8   1   0   0   0   7.13   0   2.62   12   0   2.62   12   0   2.62   1.7<	Apr 07		*		6	2	2	1	4	2	0	1	1	0	2	0			0	
Apr 14   NEBRASKA-1   *   4.1   7   6   5   3   6   0   0   1   0   4.7   8-12   0   2.54   11     Apr 15   NEBRASKA   *   7.0   6   4   4   4   1   0   0   1   0   6.4   9-12   0   2.62   12     Apr 15   NEBRASKA   *   7.0   6   4   4   4   1   0   0   0   3.4   9-13   0   2.62   12     Apr 14   at Michigan State-2   *   7.0   5   1   0   2   0   0   0   0   3.4   9-13   0   2.57   14     Apr 21   at Michigan State-2   *   7.0   5   1   0   2   0   0   0   0   0   3.4   10-14   0   2.57   14     Apr 26   NORTHERN IOWA-1   *   8.0   7					0	0	0	0	2	0	0	0	0	0	0	0			0	
Apr 15   NEBRASKA   *   7.0   6   4   4   4   1   0   0   1   0   6.4   9.12   0   2.62   12     Apr 18   at lowa State   *   6.1   6   4   4   6   1   0   0   0   3.4   9.13   0   2.70   14     Apr 13   at lowa State   *   7.0   5   1   0   2   8   1   0   0   0   7.1   10.13   0   2.57   11     Apr 26   NDRTHERN IOWA-1   *   8.0   7   4   3   4   5   2   0   1   0   3.4   10.14   0   2.57   14     Apr 26   NDRTHERN IOWA-1   *   8.0   7   4   3   4   5   2   0   0   0   3.4   10.14   0   2.57   14     Apr 26   NDAINA-2   *   7   0<	Apr 08		*		4		4	5	1	1	0	0	1	0	3	0			0	
Apr18 at lowa State * 6.1 6 4 4 4 6 1 0 1 0 0 0 3.4 9.13 0 2.70 14 Apr21 at Michigan State-2 * 7.0 5 1 0 2 8 1 0 0 0 0 0 0 7.1 10-13 0 2.57 11 Apr26 NORTHERN IOWA-1 * 8.0 7 4 3 4 5 2 0 1 0 0 1 0 3.4 10-14 0 2.57 14 Apr28 INDIANA-2 * 7.0 4 0 0 3 3 1 0 0 0 0 0 0 4.0 11.14 0 2.57 14			*	4.1	7	6	5	3	6	0	0	0	1	0	1	0			0	
Åpr 21 at Michigan State-2 * 7.0 5 1 0 2 8 1 0 0 0 0 0 0 7-1 10-13 0 2.57 11 Åpr 26 NORTHERN IOWA-1 * 8.0 7 4 3 4 5 2 0 1 0 0 1 0 3-4 10-14 0 2.57 14 Åpr 28 INDIANA-2 * 7.0 4 0 0 3 3 1 0 0 0 0 0 4-0 11-14 0 2.46 11			*		6	4	4	4	4	1	0	0	0	0	1	0			0	
Apr 26 NORTHĚRN IOWA-1 * 8.0 7 4 3 4 5 2 0 1 0 0 1 0 3-4 10-14 0 2.57 14 Apr 28 INDIANA-2 * 7.0 4 0 0 3 3 1 0 0 0 0 0 0 4-0 11-14 0 2.46 11			*		6	4	4	4	6	1	0	1	0	0	0	0				
Apr 28 INDIANA-2 * 7.0 4 0 0 3 3 1 0 0 0 0 0 4-0 11-14 0 2.46 11			*		5	1	0	2	8	1	0	0	0	0	0	0			0	
<u>Apr 28 INDIANA-2 * 7.0 4 0 0 3 3 1 0 0 0 0 0 4-0 11-14 0 2.46 11</u> Totals 25 156.2 139 76 55 75 106 19 1 5 11 0 14 0 105-98 11-14 0 2.46	Apr 26		*		7	4	3	4	5	2	0	1	0	0	1	0			0	
Initials 25 156.2 139 76 55 75 106 19 1 5 11 0 14 0 105-98 11-14 0 2.46	<u>Apr 28</u>	INDIANA-2	*		4	_0	0	_3	3	1	<u> </u>	<u>0</u>	0	0	0	0			0	
	Totals		25	156.2	139	76	55	75	106	19	1	5	11	0	14	0	105-98	11-14	0	2.46

LYON GAME-BY-GAME

CAREER	STATISTI	CS																						
YEAR	ERA	W-L	App.	GS	CG	SHO	SV	IP	H	R	ER	BB	S0	2B	3B	HR	BF	B/Avg.	WP	HBP	BK	SFA	SHA	
Fresh.	2.95	9-11	29	14	5	0	0	102.0	103	61	43	50	48	12	5	4	466	.258	7	3	3	3	10	
Soph.	3.35	15-12	35	27	16	2	0	169.1	184	109	81	86	120	38	3	20	790	.271	16	6	0	2	16	
Junior	2.46	11-14	27	25	18	5	0	156.2	139	76	55	75	106	19	1	5	707	.235	11	14	0	3	22	
TOTALS	2.93	35-37	91	66	39	7	0	428.0	426	246	179	211	274	69	9	29	1963	.255	34	23	3	8	48	

twitter.com/iowasoftball 🧞 facebook.com/iowahawkeyessoftball 🞊 hawkeyesports.com





4 Big Ten regular season championships 2 Big Ten Tournament championships



# #20 Katie Holmes • Jr. • 5-7 • C • R/R Omaha, Neb. • Millard West• Nichols State University

## **HOLMES GAME-BY-GAME**

Date	Opponent	Pos	AB	R	Н	RBI	2B	3B	HR	BB	SB	CS H	IBP	SAC	SF	GDP	K	PO	A	E	Avg
Feb 18	vs Central Michigan	ph/c	1	Ų	Ŭ	Ŭ	Ŭ	Ŭ	Ŭ,	Ų	Ŭ	Ŭ	Ŭ,	Ŭ	Ŭ,	Ŭ	Ŭ	Ŭ	Ŭ	Ŭ	.000 .000 .000
Feb 18	vs Iowa State	ph	Q	1	Q	Q	Ū.	Q	Q	1	Q	Q	Q	Ŭ	Ũ	Q	Q	Q	Q	Q	.000
Mar 16	vs Arizona	C	1	0	0	0	0	0	0	0	0	0	0	0	0	0	0	2	0	0	.000
Mar 21	at Missouri-1	*с	1	0	0	0	0	0	0	0	0	0	0	0	0	0	0	5	2	0	.000
Mar 21	at Missouri-2	*с	2	0	0	0	0	0	0	1	0	0	0	0	0	0	1	3	1	0	.000
Mar 24	WISCONSIN-1	*c	2	0	0	0	0	0	0	0	0	0	0	0	0	0	0	3	1	0	<u>.000.</u> .000
Totals		3gs	7	1	0	0	0	0	0	2	0	0	0	0	0	0	1	14	4	0	.000

• Made her first career start behind the plate March 21 at No. 10 Missouri.

• Joined the team after playing her first two collegiate seasons at Nichols State... played in 64 games for the Colonels.

### **CAREER BESTS**

Runs Scored:	1 vs. Iowa State, 2/18/12
Hits:	
Doubles:	
Triples:	
Home Runs:	
RBIs:	
Stolen Bases:	

On base pct. .222 · Slugging pct. .000

CAREER STATISTICS (AT IOWA) YEAR Avg. GP/GS AB R H 2B 3B HR RBI TB SLG% BB HBP SO GDP OB% SF SH SB-ATT PO A E FLD9																							
YEAR	Avg.	GP/GS	AB	R	H	2B	3B	HR	RBI	TB	SLG%	BB	HBP	<b>SO</b>	GDP	<b>0B%</b>	SF	SH	SB-ATT	PO	Α	Ε	FLD%
Junior	.000	7/3	7	1	0	0	0	0	0	0	.000	2	0	1	0	.222	0	0	0-0	14	4	0	1.000
TOTALS	.000	7/3	7	1	0	0	0	0	0	0	.000	2	0	1	0	.222	0	0	0-0	14	4	0	1.000





4 Big Ten regular season championships 2 Big Ten Tournament championships



# #24 Brittanee Grove • So. • 5-11 • P/1B • L/L Indianola, Iowa • Indianola • Creighton University

## **GROVE GAME-BY-GAME**

		Date Feb 18 Totals	Opponent vs Iowa State	Pos ph Ogs	<b>AB</b> 1	<b>R</b> 0	н 1 1	<b>RBI</b> 0	<b>2B</b> 0	3B 0	HR 0	вв 0 0	<b>SB</b> 0	<b>cs</b> 0	нвр 0 0	SAC 0	<b>SF</b> 0	GDP 0	к 0	<b>РО</b> 0	A 0 0	Е 0 0	Avg 1.000 1.000
--	--	--------------------------	---------------------------	------------------	----------------	---------------	-------------	-----------------	----------------	---------	---------	--------------	----------------	----------------	---------------	----------	----------------	----------	--------	----------------	-------------	-------------	-----------------------

On base pct. 1.000 • Slugging pct. 1.000

			#2	4 Gr	rove	, Brit	tanee	e - 2 aj	ppeara	ances	s (All	game	s)						
Date Feb 11 <u>Feb 17</u> Totals	Opponent vs Arkansas vs Illinois State	GS 0	0.0 0.1 0.1	н 1 0	R 1 0	<b>ER</b> 1 0	BB 0 0	<b>so</b> 0 0	2B 0 0	3B 0 0	HR 1 0	WP 1 0	ВК 0 0	HBP 0 0	IBB 0 0	Score 2-10 3-7 5-17	<b>W-L</b> 0-0 0-0 0-0	Sv   ERA     0   999.00     0   21.00     0   21.00	NP 3 6

One of "Grove triplets", along with Malloree and ٠ Steviee... joined team after transfering from Creighton.

### **CAREER BESTS**

Inn. Pitched: Strikeouts:	0.1 vs. Illinois State, 2/17/12 
Runs Scored:	
Hits:	1 vs. Iowa State, 2/18/12
Doubles:	
Triples:	
Home Runs:	
RBIs:	
Stolen Bases:	

CAREER	STATIST	ICS (HITT	ING)																				
YEAR	Avg.	GP/GS	AB	R	Н	2B	3B	HR	RBI	TB	SLG%	BB	HBP	<b>SO</b>	GDP	<b>0B</b> %	SF	SH	SB-ATT	PO	A	Ε	FLD%
Soph.	1.000	2/0	1	0	1	0	0	0	0	1	1.000	0	0	0	0	1.000	0	0	0-0	0	0	0	.000
TOTALS	1.000	2/0	1	0	1	0	0	0	0	1	1.000	0	0	0	0	1.000	0	0	0-0	0	0	0	.000
CAREER	STATIST	ICS (AT IO	WA)																				
YEAR	ERA	W-L	App.	GS	CG	SHO	SV	IP	H	R	ER	BB	SO	2B	3B	HR	BF	B/Avg	WP	HBP	BK	SFA	SH
Soph.	21.00	0-0	2	0	0	0	0	0.1	1	1	1	0	0	0	0	1	2	.500	1	0	0	0	(
TOTALS	21.00	0-0	2	0	0	0	0	0.1	1	1	1	0	0	0	0	1	2	.500	1	0	0	0	0

twitter.com/iowasoftball 🧞 facebook.com/iowahawkeyessoftball 🔗 hawkeyesports.com



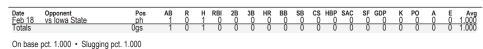


4 Big Ten regular season championships 2 Big Ten Tournament championships



# #35 Stevice Grove • So. • 5-11 • C • R/R Indianola, Iowa • Indianola • Indiana State

## **GROVE GAME-BY-GAME**



• Joined the team after playing her freshman season at Indiana State... one of the "Grove triplets" along with Brittanee and Malloree.

1 vs. Iowa State, 2/18/12

CAREER	STATIST	ICS (AT IO	WA)																				
YEAR	Avg.	GP/GS	AB	R	H	2B	3B	HR	RBI	TB	SLG%	BB	HBP	<b>SO</b>	GDP	<b>0B%</b>	SF	SH	SB-ATT	PO	A	Ε	FLD%
Soph.	1.000	1/0	1	0	1	0	0	0	0	1	1.000	0	0	0	0	1.000	0	0	0-0	0	0	0	.000
TOTALS	1.000	1/0	1	0	1	0	0	0	0	1	1.000	0	0	0	0	1.000	0	0	0-0	0	0	0	.000





4 Big Ten regular season championships 2 Big Ten Tournament championships



# #55 Holly Hoffman • Fr. • 5-7 • C • R/R Osceola, Ind. • Penn

### **HOFFMAN GAME-BY-GAME**

• Joined team in Jan. 2012 after graduating from Penn High School one semester early... is expected to redshirt this season.

• Three-time Indiana all-state, all-conference and alldistrict selection... batted .470 with 38 RBI, six home runs and 13 doubles as a junior... holds PHS records for home runs, doubles and RBI.

Runs Scored:	
Hits:	
Doubles:	
Triples:	
Home Runs:	
RBIs:	
Stolen Bases:	

CAREER	STATIST	ICS																					
YEAR	Avg.	GP/GS	AB	R	H	2B	3B	HR	RBI	TB	SLG%	BB	HBP	<b>SO</b>	GDP	<b>0B</b> %	SF	SH	SB-ATT	PO	Α	Ε	FLD%
Fresh.	-	-	-	-	-	-	-	-	-	-	-	-	-	-	-	-	-	-	-	-	-	-	-
TOTALS	-	-	-	-	-	-	-	-	-	-	-	-	-	-	-	-	-	-	-	-	-	-	-