IOWA HAWKEYES

4-6 Overall, 0-2 Big Ten

3 FINAL FOURS | 8 BIG TEN CHAMPIONSHIPS | 2 BIG TEN TOURNAMENT TITLES | 25 NCAA TOURNAMENTS

9.0 ppg, 4.4 rpg, 1.1 spg

13.3 ppg, 7.1 rpg, 1.8 apg

SOUTHERN (2-6, 0-0) at IOWA (4-6, 0-2) Dec. 10, 2017 // Iowa City, Iowa // Carver-Hawkeye Arena (15,400) // 4:01 p.m. CT

Pos.	No.	Name	Ht.	Wt.	Yr.	Hometown	Statistical Summary
G	3	Eddie Reese	6-1	15-	Jr.	Detroit, Mich.	9.1 ppg, 2.9 rpg, 2.75 apg
G	4	Chris Thomas	6-4	200	RS-Sr.	Baton Rouge, La.	4.5 ppg, 2.8 rpg, 0.5 apg
F	12	Jared Sam	6-9	230	Sr.	Baton Rouge, La.	16.6 ppg, 7.6 rpg, 1.1 spg
G	10	Jamar Sandifer	6-3	210	So.	Dallas, TX	6.4 ppg, 3.1 rpg, 1.4 apg
F	2	Emanuel Shepherd	6-8	205	Sr.	Toronto, Ontario	6.8 ppg, 5.4 rpg, 1.8 apg
Interi	т Неа	d Coach: Morris Scott (Fl	orida A&	M, 2002	2); First S	eason at Southern (2-6); F	irst Season Overall (2-6)
IOWA	HAW	KEYES					
	A HAW	KEYES Name	Ht.	Wt.	Yr.	Hometown	Statistical Summary
Pos.			Ht. 6-0	Wt. 190	Yr. So.	Hometown Marion, Iowa	Statistical Summary 13.3 ppg, 1.7 rpg, 4.4 apg
IOWA Pos. G G	No.	Name					,

GAME #11 STORYLINES

Newburgh, Ind.

St. Louis, Mo.

Iowa has won 48 of its last 52 nonconference home games, dating back to 2012. ٠

Fr.

So.

Head Coach: Fran McCaffery (Penn, 1979); Eighth Season at Iowa (141-107); 21st Season Overall (392-284)

6-11

6-9

225

255

2

5

Jack Nunge

Tyler Cook

F

С

- Thursday's game at Iowa State concluded a stretch playing six of seven away from Iowa City. The Hawkeyes will finish the nonconference slate with two home games and two contests on neutral floors.
- Sunday will be the first ever meeting between Iowa and Southern University. Sunday will also be Iowa's third contest of the season against a school from the Southwest Athletic Conference (SWAC). The Hawkeyes are 13-0 all-time against SWAC schools.
- Southern University will play a road game at Central Florida on Saturday before flying ٠ to Iowa City for Sunday's afternoon contest against the Hawkeyes.
- Point guard Jordan Bohannon is averaging 3.1 3-pointers made per game, which ranks first in the Big Ten and 17th in the country.
- Brady Ellingson netted a season-best 16 points at Indiana (Dec. 4). The 16 points are the most by the junior in a Big Ten game since scoring 17 versus Ohio State last season. Ellingson started his first career game on Thursday at Iowa State.
- Iowa has yet to play a regular season game at full strength. Ahmad Wagner missed the UAB game (shoulder). Nicholas Baer played his first game at Virginia Tech (finger). Ryan Kriener missed Iowa's game at Indiana (concussion), while Connor McCaffery has missed every game (ankle and mono).
- lowa's top seven scorers are underclassmen with sophomore Tyler Cook and Jordan Bohannon lead the pack, each averaging 13.3 points. Cook also leads the squad in rebounding (7.1). Freshman Luka Garza has a team-best 13 blocks, rookie Jack Nunge leads the team in steals (11), and Bohannon has 44 assists.
- Isaiah Moss was named to the Cayman Islands Classic All-Tournament Team after averaging 18 points, leading the team in scoring in its first two games of the tournament.
- Iowa's 38.4 shooting percentage from 3-point range is second-best in the Big Ten. Iowa shot 61.5 percent (8-of-13) from long distance versus UAB on Nov. 22, which is the best shooting performance of any Big Ten team this season.
- Fran McCaffery has 392 wins in 22 seasons as a head coach; he is eight victories from reaching the 400-win milestone.
- Iowa is 69-15 when scoring 80 points or more, the last eight seasons.

MULTIMEDIA GAME INFORMATION					
TELEVISION • BTN Jeff Levering (PxP) Stephen Bardo (analyst)	MOBILE APPS/ONLINE • <i>BTN2GO</i>	RADIO • Hawkeye Radio Network • Sirius 132, XM 195 Gary Dolphin (PxP) Bob Hansen (analyst)	LIVE STATISTICS • StatBroadcast hawkeyesports.com		
twitter.com/iowahoops 🦟	facebook.com/hawkevehoop	s 🦰 hawkevebasketball.cor	n 🦰 hawkevesports.con		

2017-18 SCHEDULE/RESULTS

Date	Opponent (TV)	<u>Time</u>
Nov. 10	Chicago State	W, 95-62
Nov. 12	Alabama State ^	W, 92-58
Nov. 16	Grambling State	W, 85-74
Nov. 20	vs. Louisiana #	L, 71-80
Nov. 21	vs. South Dakota State #	L, 72-80
Nov. 22	vs. UAB #	W, 95-85
Nov. 28	at Virginia Tech %	L, 55-79
Dec. 2	Penn State	L, 73-77
Dec. 4	at Indiana	L, 64-77
Dec. 7	at Iowa State +	L, 78-84
Dec. 10	Southern (BTN)	4:01 p.m.
Dec. 16	vs. Drake * (BTN)	1 p.m.
Dec. 19	Southern Utah (BTN)	8 p.m.
Dec. 22	vs. Colorado ! (BTN)	8 p.m.
Dec. 29	Northern Illinois (BTN Plus)	7 p.m.
Jan. 2	Michigan (ESPN/2)	6 p.m.
Jan. 4	Ohio State (ESPNU)	4 p.m.
Jan. 7	at Maryland (FS1)	7 p.m.
Jan. 11	at Illinois (FS1)	7 p.m.
Jan. 17	at Rutgers (BTN)	6 p.m.
Jan. 20	Purdue (ESPN/2)	11 a.m.
Jan. 23	Wisconsin (ESPN/2)	6 p.m.
Jan. 27	at Nebraska (BTN)	7 p.m.
Jan. 30	Minnesota (BTN)	8 p.m.
Feb. 3	at Penn State (BTN)	5/7 p.m.
Feb. 6	Michigan State (ESPN/2)	8 p.m.
Feb. 10	at Ohio State (BTN)	5/7 p.m.
Feb. 14	at Michigan (BTN)	5:30 p.m.
Feb. 17	Indiana (ESPN/2)	1 p.m.
Feb. 21	at Minnesota (BTN)	8 p.m.
Feb. 25	Northwestern (BTN)	6:30 p.m.

all times listed are central

- ^ -- Cayman Islands Classic Preliminary Game
- # -- Cayman Islands Classic Cayman Islands
- % -- Big Ten/ACC Challenge
- + -- Iowa Corn Cy-Hawk Series
- * -- The Hy-Vee Classic Des Moines, Iowa
- ! -- Played in Sioux Falls, South Dakota
- \$ -- Big Ten Tournament New York City

PRONUNCIATION GUIDE

Kirk Speraw	SPEAR-awe
Nicholas Baer	BAY-IR
Maishe Dailey	MAY-she
Luka Garza	LOU-kah
Ryan Kriener	KREEN-ir
Jack NungeNONE-gee (rhym	es with bungee)
Cordell Pemsl	PEM-sul
Dom Uhl	YULE

INSIDE THE NUMBERS

	IOWA	SOUTHERN
Scoring Average	78.0	69.0
Scoring Defense	75.6	82.4
Scoring Margin	+2.4	-13.4
FG%	.467	.387
FG% Defense	.430	.481
FT%	.636	.659
3-PT FG%	.384	.370
3-PT FG% Defense	.348	.315
Rebound Margin	+5.6	-5.4
Assists Per Game	17.9	11.8
Turnovers Per Game	14.8	12.8
Steals Per Game	5.6	5.6
Blocks Per Game	4.8	2.8

MISCELLEANOUS STATS

Double-Figure Sco Player	oring Ga 14-15		16-17	17-18	Caroor
Tyler Cook	14-15	12-10	19	7	Career 26
Jordan Bohannon			17	6	23
Cordell Pemsl			15	3	18
Isaiah Moss			9	7	16
Nicholas Baer		5	10		15
Dom Uhl Brady Ellingson	1	7 1	1 6	1	9 8
Ahmad Wagner		1	4	1	6
Jack Nunge				5	5
Luka Garza				4	4
Ryan Kriener			2		2
Maishe Dailey				2	2
20-Point Scoring (_
Player	14-15	15-16	16-17 5	17-18 2	Career 7
Jordan Bohannon Tyler Cook			2	2	4
Brady Ellingson		1	1		2
Isaiah Moss			1	1	2
Double-Figure Rel	houndir	ng Game			
Player				17-18	Career
Nicholas Baer			6		6
Tyler Cook			3	1	4
Cordell Pemsl			2	1	3
Dom Uhl		1	1		2 2
Luka Garza				2	2
Double-Doubles					
Player	14-15	15-16		17-18	Career
Nicholas Baer			3		3
Jordan Bohannon Tyler Cook			3 2	1	3 3
Dom Uhl		1			1
Cordell Pemsl			1		1
Luka Garza				1	1
4. TI D	^				
4+ Three-Pointer Plaver	Games. 14-15	 15-16	16-17	17-18	Career
4+ Inree-Pointer Player Jordan Bohannon	14-15	 15-16	16-17 8	17-18 5	Career 13
Player Jordan Bohannon Nicholas Baer	14-15 	15-16	8 3	5	13 4
Player Jordan Bohannon Nicholas Baer Isaiah Moss	14-15 	15-16	8 3 2	5	13 4 3
Player Jordan Bohannon Nicholas Baer	14-15 	15-16	8 3	5	13 4
Player Jordan Bohannon Nicholas Baer Isaiah Moss	14-15 	15-16	8 3 2	5	13 4 3
Player Jordan Bohannon Nicholas Baer Isaiah Moss Brady Ellingson 5+ Assists Games. Player	14-15 14-15	15-16 1 15-16	8 3 2 2 16-17	5 1 17-18	13 4 3 2 Career
Player Jordan Bohannon Nicholas Baer Isaiah Moss Brady Ellingson 5+ Assists Games. Player Jordan Bohannon	14-15 14-15	15-16 1 	8 3 2 2 16-17 20	5 1 1 17-18 4	13 4 3 2 Career 24
Player Jordan Bohannon Nicholas Baer Isaiah Moss Brady Ellingson 5+ Assists Games. Player Jordan Bohannon Brady Ellingson	14-15 14-15 	15-16 1 15-16 	8 3 2 2 16-17 20 2	5 1 17-18 4 1	13 4 3 2 Career 24 3
Player Jordan Bohannon Nicholas Baer Isaiah Moss Brady Ellingson 5+ Assists Games. Player Jordan Bohannon Brady Ellingson Nicholas Baer	14-15 14-15 	15-16 1 15-16 	8 3 2 2 16-17 20 2 2	5 1 17-18 4 1	13 4 3 2 Career 24 3 2
Player Jordan Bohannon Nicholas Baer Isaiah Moss Brady Ellingson S+ Assists Games. Player Jordan Bohannon Brady Ellingson Nicholas Baer Cordell Pemsl	14-15 14-15 	15-16 1 15-16 	8 3 2 2 16-17 20 2 2 2 1	5 1 17-18 4 1	13 4 3 2 Career 24 3
Player Jordan Bohannon Nicholas Baer Isaiah Moss Brady Ellingson 5+ Assists Games. Player Jordan Bohannon Brady Ellingson Nicholas Baer Cordell Pemsl Isaiah Moss Ahmad Wagner	14-15 14-15 14-15 	15-16 1 15-16 	8 3 2 2 16-17 20 2 2 1 1 1	5 1 1 1 1 	13 4 3 2 Career 24 3 2 2 1 1
Player Jordan Bohannon Nicholas Baer Isaiah Moss Brady Ellingson 5+ Assists Games. Player Jordan Bohannon Brady Ellingson Nicholas Baer Cordeil Pemsl Isaiah Moss Ahmad Wagner Dom Uhl	14-15 14-15 14-15 	15-16 1 15-16 	8 3 2 2 16-17 20 2 2 1 1 1 1 1	5 1 1 1 1 	13 4 3 2 Careeer 24 3 2 2 1 1 1
Player Jordan Bohannon Nicholas Baer Isaiah Moss Brady Ellingson 5+ Assists Games. Player Jordan Bohannon Brady Ellingson Nicholas Baer Cordell Pemsl Isaiah Moss Ahmad Wagner	14-15 14-15 14-15 	15-16 1 15-16 	8 3 2 2 16-17 20 2 2 1 1 1	5 1 1 1 1 	13 4 3 2 Career 24 3 2 2 1 1
Player Jordan Bohannon Nicholas Baer Isaiah Moss Brady Ellingson 5+ Assists Games. Player Jordan Bohannon Brady Ellingson Nicholas Baer Cordell Pemsl Isaiah Moss Ahmad Wagner Dom Uhl Tyler Cook	14-15 14-15 	15-16 1 15-16 	8 3 2 2 16-17 20 2 2 1 1 1 1 1	5 1 1 1 1 	13 4 3 2 Careeer 24 3 2 2 1 1 1
Player Jordan Bohannon Nicholas Baer Isaiah Moss Brady Ellingson 5+ Assists Games. Player Jordan Bohannon Brady Ellingson Nicholas Baer Cordell Pemsl Isaiah Moss Ahmad Wagner Dom Uhl Tyler Cook 3+ Steals Games Player	14-15 14-15 	15-16 1 15-16 	8 3 2 2 16-17 20 2 2 1 1 1 1 1 1 1 1 1 1 1 1 1 1 1 1	5 1 17-18 4 1 1 1 17-18	13 4 3 2 Careeer 24 3 2 2 1 1 1 1 2 Careeer
Player Jordan Bohannon Nicholas Baer Isaiah Moss Brady Ellingson 5+ Assists Games. Player Jordan Bohannon Brady Ellingson Nicholas Baer Cordell Pemsl Isaiah Moss Ahmad Wagner Dom Uhl Tyler Cook 3+ Steals Games Player Nicholas Baer	14-15 14-15 	15-16 1 15-16 	8 3 2 2 16-17 20 2 2 1 1 1 1 1	5 1 17-18 4 1 1 1 17-18 7	13 4 3 2 Career 24 3 2 2 1 1 1 1 1 Career 7
Player Jordan Bohannon Nicholas Baer Isaiah Moss Brady Ellingson 5+ Assists Games. Player Jordan Bohannon Brady Ellingson Nicholas Baer Cordeil Pemsl Isaiah Moss Ahmad Wagner Dom Uhl Tyler Cook 3+ Steals Games Player Nicholas Baer Jordan Bohannon	14-15 14-15 14-15 	15-16 1 15-16 15-16 15-16 	8 3 2 2 1 1 1 1 1 1 1 1 1 1 1 1 1 1 1 1 1	5 1 1 17-18 4 1 1 1 1 1 1 1 1 1 1 1 1 1 1 1 1 1 1	13 4 3 2 Career 24 3 2 2 1 1 1 1 1 2 Career 7 2
Player Jordan Bohannon Nicholas Baer Isaiah Moss Brady Ellingson 5+ Assists Games. Player Jordan Bohannon Brady Ellingson Nicholas Baer Cordell Pemsl Jsaiah Moss Ahmad Wagner Dom Uhl Tyler Cook 3+ Steals Games Player Nicholas Baer Jordan Bohannon Cordell Pemsl	14-15 14-15 	15-16 15-16 15-16 15-16 	8 3 2 2 2 1 1 1 1 1 1 1 1 1 1 1 1 1 1 1 1	5 1 1 1 1 1 1 1 1 1 1 1 1 1 1 1 1 1 1 1	13 4 3 2 Career 24 3 2 2 1 1 1 1 1 Career 7 2 2
Player Jordan Bohannon Nicholas Baer Isaiah Moss Brady Ellingson S+ Assists Games. Player Jordan Bohannon Brady Ellingson Nicholas Baer Cordell Pemsl Isaiah Moss Ahmad Wagner Dom Uhl Tyler Cook 3+ Steals Games Player Nicholas Baer Jordan Bohannon Cordell Pemsl Jack Nunge	14-15 14-15 14-15 	15-16 1 15-16 15-16 15-16 	8 3 2 2 1 1 1 1 1 1 1 1 1 1 1 1 1 1 1 1 1	5 1 1 17-18 4 1 1 1 1 1 1 1 1 1 1 1 1 1 1 1 1 1 1	13 4 3 2 Career 24 3 2 2 1 1 1 1 1 2 2 2 2 2
Player Jordan Bohannon Nicholas Baer Isaiah Moss Brady Ellingson 5+ Assists Games. Player Jordan Bohannon Brady Ellingson Nicholas Baer Cordell Pemsl Jsaiah Moss Ahmad Wagner Dom Uhl Tyler Cook 3+ Steals Games Player Nicholas Baer Jordan Bohannon Cordell Pemsl	14-15 14-15 	15-16 15-16 15-16 15-16 	8 3 2 2 2 1 1 1 1 1 1 1 1 1 1 1 1 1 1 1 1	5 1 1 1 1 1 1 1 1 1 1 1 1 1 1 1 1 1 1 1	13 4 3 2 Career 24 3 2 2 1 1 1 1 1 Career 7 2 2
Player Jordan Bohannon Nicholas Baer Isaiah Moss Brady Ellingson S+ Assists Games. Player Jordan Bohannon Brady Ellingson Nicholas Baer Cordell Pemsl Isaiah Moss Ahmad Wagner Dom Uhl Tyler Cook 3+ Steals Games Player Nicholas Baer Jordan Bohannon Cordell Pemsl Jack Nunge Dom Uhl Ahmad Wagner Tyler Cook	14-15 14-15 14-15 14-15 	15-16 15-16 15-16 15-16 	8 3 2 2 16-17 20 2 2 1 1 1 1 1 16-17	5 1 1 1 1 17-18 7 2 2 2 2 1	13 4 3 2 2 4 3 2 2 2 1 1 1 1 1 1 2 2 2 2 1 1 1 1
Player Jordan Bohannon Nicholas Baer Isaiah Moss Brady Ellingson 5+ Assists Games. Player Jordan Bohannon Brady Ellingson Nicholas Baer Cordell Pemsl Jsaiah Moss Ahmad Wagner Dom Uhl Atholas Baer Jordan Bohannon Cordell Pemsl Jack Nunge Dom Uhl Ahmad Wagner	14-15 14-15 14-15 14-15 	15-16 1 15-16 15-16 15-16 	8 3 2 2 16-17 20 2 2 1 1 1 1 1 16-17	5 1 1 1 1 1 1 1 1 1 1 1 1 1 	13 4 3 2 Career 24 3 2 2 1 1 1 1 1 Career 7 2 2 2 1 1
Player Jordan Bohannon Nicholas Baer Isaiah Moss Brady Ellingson S+ Assists Games. Player Jordan Bohannon Brady Ellingson Nicholas Baer Cordell Pemsl Isaiah Moss Ahmad Wagner Dom Uhl Tyler Cook 3+ Steals Games Player Nicholas Baer Jordan Bohannon Cordell Pemsl Jack Nunge Dom Uhl Ahmad Wagner Tyler Cook Isaiah Moss	14-15 14-15 	15-16 1 15-16 15-16 15-16 	8 3 2 2 16-17 20 2 2 1 1 1 1 1 16-17	5 1 1 1 1 17-18 7 2 2 2 2 1	13 4 3 2 2 4 3 2 2 2 1 1 1 1 1 1 2 2 2 2 1 1 1 1
Player Jordan Bohannon Nicholas Baer Isaiah Moss Brady Ellingson 5+ Assists Games. Player Jordan Bohannon Brady Ellingson Nicholas Baer Cordeil Pemsl Jsaiah Moss Ahmad Wagner Dom Uhl Tyler Cook 3+ Steals Games Player Nicholas Baer Jordan Bohannon Cordell Pemsl Jack Nunge Dom Uhl Ahmad Wagner Tyler Cook Isaiah Moss 3+ Blocks Games. Player	14-15 14-15 	15-16 1 15-16 15-16 15-16 	8 3 2 2 16-17 20 2 2 1 1 1 1 1 16-17	5 1 17-18 4 1 1 1 17-18 7 2 2 2 2 2 2 2 1 1 1 17-18	13 4 3 2 Career 24 3 2 2 1 1 1 1 1 Career 7 2 2 2 1 1 1 1 1 1 Career
Player Jordan Bohannon Nicholas Baer Isaiah Moss Brady Ellingson 5+ Assists Games. Player Jordan Bohannon Brady Ellingson Nicholas Baer Cordell Pemsl Jsaiah Moss Ahmad Wagner Dom Uhl Tyler Cook 3+ Steals Games. Player Nicholas Baer Jordan Bohannon Cordell Pemsl Jack Nunge Dom Uhl Ahmad Wagner Tyler Cook Isaiah Moss 3+ Blocks Games. Player Nicholas Baer	14-15 14-15 	15-16 1 15-16 15-16 15-16 15-16 15-16 15-16	8 3 2 2 16-17 20 2 2 1 1 1 1 1 16-17 1 1 1 6	5 1 17-18 4 1 1 17-18 7 2 2 2 2 1 1 17-18 7 2 2 2 1 1 1 17-18 7 2 2 2 1 1 1 	13 4 3 2 Career 24 3 2 2 1 1 1 1 1 2 2 2 2 1 1 1 1 1 1 2 2 2 1 1 1 1 1 2 2 2 8
Player Jordan Bohannon Nicholas Baer Isaiah Moss Brady Ellingson S+ Assists Games. Player Jordan Bohannon Brady Ellingson Nicholas Baer Cordell Pemsl Isaiah Moss Ahmad Wagner Dom Uhl Tyler Cook 3+ Steals Games Player Nicholas Baer Jordan Bohannon Cordell Pemsl Jack Nunge Dom Uhl Ahmad Wagner Tyler Cook Isaiah Moss 3+ Blocks Games. Player Nicholas Baer Luka Garza	14-15 14-15 14-15 	15-16 1 15-16 15-16 15-16 15-16 1 15-16 1 	8 3 2 2 1 6-17 2 2 2 1 1 1 1 1 1 1 1 1 1 1 1 1 1 1 1 1 1 1 1 1 1 1 1 1 1 1 1 1 	5 1 1 1 1 1 1 1 1 1 1 1 1 1 1 1 1 1 	13 4 3 2 2 4 3 2 2 2 1 1 1 1 1 2 2 2 1 1 1 1 1 2 2 2 1 1 1 1 1 1 2 2 2 2 1 1 1 1 1 1 2 2 2 3 2 2 2 3 2 2 2 3 2 2 2 3 2 2 2 3 2 2 3 2 2 3 2 2 3 2 3 2 2 3 2 3 2 3 2 3 2 3 2 3 2 3 2 3 3 2 3 2 3 3 2 3 2 3 2 3 2 3 2 3 3 2 3 2 3 2 3 2 3 2 3 2 3 2 3 2 3 2 3 3 2 3 3 2 3 3 2 3 3 2 3 3 2 3 3 2 3
Player Jordan Bohannon Nicholas Baer Isaiah Moss Brady Ellingson 5+ Assists Games. Player Jordan Bohannon Brady Ellingson Nicholas Baer Cordeil Pemsl Isaiah Moss Ahmad Wagner Dom Uhl Tyler Cook 3+ Steals Games Player Nicholas Baer Jordan Bohannon Cordell Pemsl Jack Nunge Dom Uhl Ahmad Wagner Tyler Cook Isaiah Moss 3+ Blocks Games. Player Nicholas Baer Luka Garza Dom Uhl	14-15 14-15 	15-16 1 15-16 15-16 15-16 15-16 15-16 15-16	8 3 2 2 16-17 20 2 2 1 1 1 1 1 1 1 1 1 1 1 1 1 1 1	5 1 	13 4 3 2 4 3 2 2 1 1 1 1 1 1 2 2 2 2 2 1 1 1 1 1 1
Player Jordan Bohannon Nicholas Baer Isaiah Moss Brady Ellingson 5+ Assists Games. Player Jordan Bohannon Brady Ellingson Nicholas Baer Cordell Pemsl Isaiah Moss Ahmad Wagner Dom Uhl Tyler Cook 3+ Steals Games. Player Nicholas Baer Jordan Bohannon Cordell Pemsl Jack Nunge Dom Uhl Ahmad Wagner Tyler Cook Isaiah Moss 3+ Blocks Games. Player Nicholas Baer Luka Garza Dom Uhl Ryan Kriener	14-15 14-15 14-15 	15-16 1 15-16 15-16 15-16 15-16 1 15-16 1 	8 3 2 2 1 6-17 2 2 2 1 1 1 1 1 1 1 1 1 1 1 1 1 1 1 1 1 1 1 1 1 1 1 1 1 1 1 1 1 	5 1 1 1 1 1 1 1 1 1 1 1 1 1 1 1 1 1 	13 4 3 2 2 4 3 2 2 2 1 1 1 1 1 2 2 2 1 1 1 1 1 2 2 2 1 1 1 1 1 1 2 2 2 2 1 1 1 1 1 1 2 2 2 3 2 2 2 3 2 2 2 3 2 2 2 3 2 2 2 3 2 2 3 2 2 3 2 3 2 2 3 3 2 3 3 2 3 3 2 3 3 2 3 3 2 3 3 2 3
Player Jordan Bohannon Nicholas Baer Isaiah Moss Brady Ellingson 5+ Assists Games. Player Jordan Bohannon Brady Ellingson Nicholas Baer Cordeil Pemsl Isaiah Moss Ahmad Wagner Dom Uhl Tyler Cook 3+ Steals Games Player Nicholas Baer Jordan Bohannon Cordell Pemsl Jack Nunge Dom Uhl Ahmad Wagner Tyler Cook Isaiah Moss 3+ Blocks Games. Player Nicholas Baer Luka Garza Dom Uhl Ryan Kriener Ahmad Wagner	14-15 14-15 	15-16 1 15-16 15-16 15-16 15-16 1 15-16 1 	8 3 2 2 16-17 20 2 2 1 1 1 1 1 1 1 1 1 1 1 1 1 1 1 1	5 1 	13 4 3 2 2 4 3 2 2 1 1 1 1 1 2 2 2 2 1 1 1 1 1 2 2 2 2 1 1 1 1 1 2 2 2 2 1
Player Jordan Bohannon Nicholas Baer Isaiah Moss Brady Ellingson S+ Assists Games. Player Jordan Bohannon Brady Ellingson Nicholas Baer Cordell Pemsl Isaiah Moss Ahmad Wagner Dom Uhl Tyler Cook 3+ Steals Games. Player Nicholas Baer Jordan Bohannon Cordell Pemsl Jack Nunge Dom Uhl Ahmad Wagner Tyler Cook Isaiah Moss 3+ Blocks Games. Player Nicholas Baer Luka Garza Dom Uhl Ryan Kriener Ahmad Wagner	14-15 14-15 14-15 14-15 	15-16 1 15-16 15-16 15-16 15-16 1 15-16 1 	8 3 2 2 1 6-17 2 2 2 1 1 1 1 1 1 2 2 2 1 1 1 1 1 2 2 2 1 1 1 1	5 1 17-18 4 1 1 1 17-18 7 2 2 2 1 1 1 17-18 7 2 2 2 1 1 1 1 	13 4 3 2 2 4 3 2 2 2 1 1 1 1 1 2 2 2 1 1 1 1 1 2 2 2 1 1 1 1 1 2 2 2 1 1 1 1 1 2 2 2 1 1 1 1 1 1 1 2 2 2 3 2 2 2 3 2 2 2 3 2 2 2 3 2 2 2 3 2 2 2 3 2 2 2 3 2 2 2 3 2 2 2 3 2 2 2 3 2 2 2 3 2 2 2 3 2 2 2 3 2 3 2 2 2 3 2 2 2 3 2 3 2 2 2 2 3 2 2 2 2 2 3 2

2017-18 MARGIN OF VICTORY/DEFEAT Points 1 2 3 Δ 5 6 8 9 10+ 15+ 20+ 0 0 0 0 0 0 Wins 0 0 0 2 0 2 0 0 0 1 0 1 0 1 1 0 Losses 1 1

THE SETTING

After playing six of seven games away from home, Iowa (4-6, 0-2) returns to Iowa City on Sunday to host Southern (2-6, 0-0). Tipoff is set for 4:01 p.m. (CT) inside Carver-Hawkeye Arena (15,400). Tickets are available for purchase for \$15 for adults and \$5 for UI students/youth.

ON THE AIR

Radio: Iowa games are broadcast on the Hawkeye Radio Network. Gary Dolphin handles the play-by-play, along with color commentator Bob Hansen. The network includes more than 40 stations that blanket the state of Iowa and include portions of Illinois, Nebraska, Minnesota, Missouri and Wisconsin. The Hawkeye Radio Network coverage includes a 60-minute pregame show.

TV: Sunday's game will be televised nationally on BTN (BTN2GO). Jeff Levering and Stephen Bardo will call the action.

SUNDAY PROMOTIONS AT CHA

- Break For Ball -- Starting at 2:45 p.m. (CT) on the concourse near the South Doors, the following items will be available to UI students only for FREE. Students will need to show their student ID to gain access to the items. Items will be available until approximately 4:30 p.m. (Panchero's coupons; Bruegger's Bagels coupons; Molly's Cupcakes' Cookies; Kitchen Cooked Potato Chips; Ugly Sweater T-Shirts; Iowa Phone Wallets; Iowa Water Bottles; and more random items).
- Ugly Sweaters -- All fans are encouraged to wear their favorite ugly holiday sweater to the game. Fans that do so will have a chance to be shown on the videoboard.
- **Concert Promo** -- A special promo code for the April 27 Old Dominion Concert inside Carver-Hawkeye Arena will be released.

HAWKEYES FALL AT IOWA STATE ON THURSDAY

Iowa State outscored the visiting Hawkeyes, 15-1, at the free throw line and converted 18 Hawkeye turnovers into 28 points in an 84-78 victory over Iowa Thursday in Ames, Iowa.

- Junior Brady Ellingson started the first game of his career, registering seven points and posting season bests in assists (5), rebounds (4), and steals (2).
- Iowa made 11 3-pointers in the contest, including sinking its last four attempts of the first half. The Hawkeyes attempted 36 triples, the second most in a single-game in the Fran McCaffery era.
- Iowa owned the glass, pulling down 22 more rebounds than the Cyclones (53-31).
- All 11 players who played in the game recorded at least two points for Iowa.
- Iowa leading scorer, Tyler Cook, was held to a season-low two points. However, the sophomore forward dished out a career-best five assists and grabbed eight rebounds.
- Three Cyclone starters scored in double figures: Lindell Wiggington (24), Nick Weiler-Babb (15), and Donovan Jackson (12).

	2017-18 IOWA HAWKEYES ROSTER						
No.	Name	Pos.	Ht.	Wt.	Yr.	Hometown (High School)	
0	Ahmad Wagner	F	6-7	235	Jr.	Yellow Springs, Ohio (Wayne)	
1	Maishe Dailey	G	6-7	195	So.	Beachwood, Ohio (Beachwood)	
2	Jack Nunge	F	6-11	225	Fr.	Newburgh, Ind. (Castle)	
3	Jordan Bohannon	G	6-0	180	So.	Marion, Iowa (Linn-Mar)	
4	Isaiah Moss	G	6-5	205	So.^	Chicago, III. (Simeon)	
5	Tyler Cook	F	6-9	255	So.	St. Louis, Mo. (Chaminade Prep)	
11	Charlie Rose	G	6-4	190	Sr.	Elmhurst, Ill. (York Community)	
13	Austin Ash	G	6-2	160	Fr.	Cedar Rapids, Iowa (Mount Vernon)	
15	Ryan Kriener	F	6-9	250	So.	Spirit Lake, Iowa (Spirit Lake)	
20	Riley Till	F	6-7	200	Fr.^	Dubuque, Iowa (Wahlert)	
24	Brady Ellingson	G	6-4	196	Jr.^	Menomonee Falls, Wis. (Hamilton)	
25	Dom Uhl	F	6-9	220	Sr.	Frankfurt, Germany (Point Pleasant Beach, NJ)	
30	Connor McCaffery	G	6-5	200	Fr.	Iowa City, Iowa (West)	
35	Cordell Pemsl	F	6-8	240	So.	Dubuque, Iowa (Wahlert)	
51	Nicholas Baer	F	6-7	210	Jr.^	Bettendorf, Iowa (Bettendorf)	
55	Luka Garza	F	6-11	235	Fr.	Washington, D.C. (Maret)	

Head Coach: Fran McCaffery

Assistant Coaches: Kirk Speraw, Sherman Dillard, Andrew Francis



HEAD COACH FRAN McCAFFERY

Fran McCaffery, who is signed through the 2020 season, is in his eighth season as the head basketball coach at the University of Iowa and his 22nd year overall as a college head coach. McCaffery has reached the 20-win plateau eight of the last 11 seasons, including four of the last five years.

McCaffery spent five seasons (2005-10) as the head coach at Siena, six years at UNC-Greensboro (1999-2005) and three seasons at Lehigh (1985-88) before joining the Hawkeyes.

McCaffery has three decades of Division I coaching experience. He completed his 35th season as a

collegiate coach in 2017, which includes 21 years as a head coach and 14 as an assistant. McCaffery is one of 12 coaches to lead four different Division I teams to the NCAA Tournament.

McCaffery, 57, holds a career mark of 392-283 (.580) and guided his teams to 11 postseason appearances (seven NCAA and four NIT). He is 141-107 (.569) at Iowa. McCaffery led Iowa to NCAA Tournament victories in two of the last three years (2015 and 2016), the first time Hawkeye teams have won tournament games in consecutive seasons since 1996-97.

Since taking over the Iowa program in 2010, the Hawkeyes have earned six postseason tournament berths (3 NCAA, 3 NIT). McCaffery coached Iowa to 25 victories in 2013, equaling the second-most win total in program history. McCaffery has guided five different Hawkeyes to all-conference honors, including four straight first team honorees. The last time Iowa had four consecutive first-team all-league honorees was 1945-48.

McCaffery has posted upper division finishes in each of the past five seasons at Iowa and 17 of 21 seasons as a head coach. He has posted 20 wins or more eight of the last 11 seasons, including four of the last five years at Iowa (2013, 2014, 2015, and 2016).

McCaffery and the Hawkeyes have made Carver-Hawkeye Arena one of the most feared arenas to play nationally. Fans have embraced McCaffery and his team's style of play with attendance increasing by more than 50 percent since 2010. The Hawkeyes boast a 73-17 (.811) home record the last five seasons, which includes a school-record 18 wins in 2014.

McCaffery's five years at Siena were the best in its 70-year history. He led the Saints on an incredible run that ended with three straight Metro Atlantic Athletic Conference championships and NCAA Tournament appearances. In so doing, Siena became the only program in the country to win its regular season and postseason title 2008-10.

McCaffery's Saints owned a 112-51 (.687) record in his five years with the program. He guided the Saints to four consecutive 20-win seasons.

The 2009 MAAC Coach of the Year and 2010 District I Coach of the Year is the third winningest coach, by percentage, in league history (68-22, .756). He is the only coach to guide a MAAC program to two NCAA Tournament wins. McCaffery led his 2008 and 2009 teams to first round NCAA Tournament victories over Vanderbilt and Ohio State, respectively.

In his final two seasons at Siena, he coached the Saints to back-to-back 27-win campaigns and boasted a combined 39-3 (.929) record against MAAC opponents, which included MAAC Tournament contests.

McCaffery began his coaching career as an assistant at Penn (1982-83) and Lehigh (1983-85). After three seasons as head coach at Lehigh, he spent 11 seasons as an assistant at Notre Dame (1988-99).

McCaffery played basketball at Wake Forest his freshman year (1977-78) and then concluded his collegiate playing career at Penn his final three seasons (1979-82).

He earned his B.S. degree in Economics from The Wharton School (Penn) in 1982. McCaffery also earned a Master of Education from Lehigh in 1985.

COACHING HONORS

NABC District I Coach of the Year, 2009-10 MAAC Coach of the Year, 2008-09

HEAD COACHING EXPERIENCE

Lehigh (1985-88):	49-39 (.557); 8-6 (.571) League
UNC-Greensboro (1999-05)	90-87 (.508); 49-47 (.510) League
Siena (2005-10)	112-51 (.687); 68-22 (.756) League
Iowa (2010-present):	141-107 (.569); 64-64 (.500) League

THE McCAFFERY FILE

Born:	May 23, 1959
Hometown:	Philadelphia, Pa.
High School:	LaSalle, 1977
College:	B.S. in Economics, The Wharton School (Penn), 1982
	Master of Education, Lehigh, 1985
Family:	Wife, Margaret
	Sons, Connor, Patrick and Jonathan Francis
	Daughter, Marit Katherine
	Brother, Jack (sportswriter in Philadelphia area)

Coaching Honors

MAAC Coach of the Year, 2009 NABC District I Coach of the Year, 2009-10

Coaching History (30 years)

1982-83	Assistant Coach, Penn
1983-85	Assistant Coach, Lehigh
1985-88	Head Coach, Lehigh
1988-99	Assistant Coach, Notre Dame
1999-05	Head Coach, UNC-Greensboro
2005-10	Head Coach, Siena
2010-present	Head Coach, University of Iowa

Coaching Chart

Overall (21 seasons): 392-284 (.580) At Iowa (eight seasons): 141-107 (.569) At Siena (five seasons): 112-51 (.688) At UNCG (six seasons): 90-87 (.508) At Lehigh (three seasons): 49-40 (.551) NCAA Tournament (eight appearances*): 4-8 NIT (four appearances): 6-4

*McCaffery is the first coach to bring three different programs from one-bid leagues to the NCAA Tournament (conferences that sent just one team the year his program advanced).

McCaffery in Postseason Play

1988	NCAA Tournament Lehigh
1989	NCAA Tournament Notre Dame
1990	NCAA Tournament Notre Dame
1992	NIT Notre Dame
1997	NIT Notre Dame
2001	NCAA Tournament UNC-Greensboro
2002	NIT UNC-Greensboro
2008	NCAA Tournament Siena
2009	NCAA Tournament Siena
2010	NCAA Tournament Siena
2012	NIT Iowa
2013	NIT Iowa
2014	NCAA Tournament Iowa
2015	NCAA Tournament Iowa
2016	NCAA Tournament Iowa
2017	NIT Iowa

Playing Experience

Wake Forest, 1977-78 Penn, 1979-82

n 🥋 hawk

Big Ten Standings/Schedule

Team	Big Ten	Pct.	Overall	Pct.
Michigan State	2-0	1.000	8-1	.889
Purdue	2-0	1.000	9-2	.818
Ohio State	2-0	1.000	7-3	.700
Minnesota	1-1	.500	8-2	.800
Maryland	1-1	.500	8-3	.727
Michigan	1-1	.500	7-3	.700
Nebraska	1-1	.500	7-3	.700
Penn State	1-1	.500	7-3	.700
Indiana	1-1	.500	5-4	.556
Northwestern	1-1	.500	5-4	.556
Wisconsin	1-1	.500	4-6	.400
Illinois	0-2	.000	7-3	.700
Rutgers	0-2	.000	7-3	.700
IOWA	0-2	.000	4-6	.400

Saturday, Dec. 9

UCLA at Michigan, 11 a.m. William & Mary at Ohio State, 11 a.m. Marguette at Wisconsin, 11 a.m. Gardner-Webb at Maryland, 11:30 a.m. Indiana at Louisville, 1 p.m. Nebraska at Creighton, 1:30 p.m. George Washington at Penn State, 3 p.m. Southern Utah at Michigan State, 5 p.m. Minnesota at Arkansas, 5:15 p.m. Fairleigh Dickinson at Rutgers, 6 p.m. Illinois at UNLV, 11 p.m.

Sunday, Dec. 10 Southern at IOWA, 4 p.m. IUPUI at Purdue, 6 p.m.

All times are central

National Rankings

AP F	•		Today Poll
Dec.	. 4	Dec.	4
1.	Duke	1.	Duke
2.	Kansas	2.	Kansas
3.	Michigan State	3.	Michigan Stat
4.	Villanova	4.	Villanova
5.	Florida	5.	Florida
6.	Wichita State	6.	Wichita State
	Texas A&M	7.	Kentucky
8.	Kentucky	8.	Notre Dame
9.	Notre Dame	9.	Texas A&M
10.	Miami	10.	North Carolin
11.	North Carolina	11.	Miami
12.	Gonzaga	12.	Virginia
13.	Xavier	13.	Gonzaga
14.	Minnesota	14.	Xavier
15.	Virginia	15.	Minnesota
16.	Arizona State	16.	West Virginia
17.	Cincinnati	17.	Arizona State
18.	West Virginia	18.	West Virginia
19.	Seton Hall	19.	Seton Hall
20.	TCU	20.	TCU
21.	Purdue	21.	Purdue
22.	Nevada	22.	Baylor
23.	Baylor	23.	UCLA
24.	Tennessee	24.	Nevada
25.	USC	25.	USC

2017-18 IOWA CAPTAINS

Iowa captains are senior Dom Uhl and junior Nicholas Baer.

SCOUTING SOUTHERN UNIVERSITY

- Southern University lost its first five games of the season by an average of 24 points, all on the road. The Jaguars lost their season opener, 102-55, at Illinois.
- The Jaguars have played six of their eight games on the road, losing all six. Southern will play at Central Florida on Saturday at noon (CT) and then travel to Iowa City for Sunday's nonconference game.
- Nine players on Southern's roster of 16 have redshirted. Twelve of the 16 players are upperclassmen (seven juniors and five seniors).
- Senior forward Jared Sam is the only Jaguar to average double figures in scoring, averaging 16.6 points per contest. He also leads the squad in rebounding (7.6). Sam has recorded a team-best three double-doubles this season.
- Southern has been outrebounded by an average of 5.4 rebounds per game and average 66 percent from the foul line. Junior guard Eddie Reese is the only Jaguar to have made more than 10 3-pointers (17). Reese has attempted nearly double the amount of 3-pointers than any other player on the roster.
- Morris Scott is serving as Southern's interim head coach for the 2017-18 season after stints as an assistant coach and then associate head coach for the Jaguars. Scott is in his seventh year on the Southern coaching staff. During his time on the Southern bench, the Jaguars have made two NCAA Tournament appearances (with two SWAC tournament titles - 2013 and 2016) and won a SWAC regular season championship (2014).

HAWKEYES SHOOTING THE BALL WITH ACCURACY

Other than games against Louisiana (.367), Virginia Tech (.333), and Indiana (.385), the Hawkeyes have shot the basketball well. The Hawkeyes have shot 50 percent or better in five of their 10 games, including shooting a white-hot 60 percent against UAB on Nov. 22. The Hawkeyes shot 59.6 percent against Chicago State, 54.3 percent versus Grambling State, 50.9 percent versus South Dakota State and 50.9 percent against Penn State. Iowa is shooting 47 percent from the field.

GARZA SHINES IN EARLY SEASON GAMES

Freshman Luka Garza ranks second on the team in rebounding (6.3), first in blocked shots (1.3), second in free throw attempts (39), and is fifth in scoring (7.6).

Garza became just the second Hawkeye in the last 20 years to register 16 points and five rebounds in their debut (Aaron White in 2011).

Garza followed up that performance against Chicago State (16 points, 5 rebounds) with a double-double against Alabama State. The native of Washington, D.C. had 11 points and a game-best 13 rebounds. Garza is the fifth Hawkeye to post a double-double in either his first or second game over the last 20 years, joining Dean Oliver, Reggie Evans, Devon Archie, and Aaron White. Garza's efforts in those first two wins garnered the forward Big Ten Freshman of the Week accolades.

BACK IN ACTION

ate

ina

Sophomore forward Cordell Pemsl had successful sports hernia surgery in May. Pemsl did not participate in the Prime Time League nor Iowa's exhibition games overseas.

Pemsl is averaging 5.8 points and 5.7 rebounds after 10 contests. The native of Dubuque, Iowa, reached double figures for the third time this season, scoring 10 points and snagging eight rebounds before leaving Thursday's game at lowa State due to injury.

Pemsl netted a game-high 15 points in Iowa's win over Alabama State on Nov. 12. He had a personal-best 14 rebounds and a career-best six assists at Virginia Tech. The 14 boards against the Hokies are the third most by a Big Ten player this season.

Pemsl started 14 of 34 games a year ago, averaging 8.9 points and five rebounds per contest. The forward shot a single-season school record 61.7 percent (116-of-188) from the field his during freshman campaign.

RECENT GRADUATES PLAYING PROFESSIONAL BASKETBALL

A number of recent lowa basketball graduates are playing professionally: Melsahn Basabe (Poland), Anthony Clemmons (Kazakhstan), Gabriel Olaseni (Spain), Jarrod Uthoff (NBA G League: Fort Wayne Mad Ants), Peter Jok (NBA G League: Northern Arizona Suns), Adam Woodbury (NBA G League: Westchester Knicks), and Aaron White (Lithuania).

twitter.com/iowahoops

facebook.com/hawkeyehoops

hawkeyebasketball.com

hawkeyesports.com

MOSS ELEVATING HIS GAME

Last year as a redshirt freshman playing alongside honorable mention All-American Peter Jok, Isaiah Moss averaged 6.5 points per game. Through 10 games his sophomore campaign, the native of Chicago is averaging 11.6 points per contest, a +5.1 points per game improvement.

Moss has netted double figures in seven of 10 games this season. He is shooting 42 percent from the field and has missed only one free throw in 18 attempts.

COOKIN' WITH TYLER

Tyler Cook is having a solid start to his sophomore campaign. Cook ranks first in scoring (13.3) and rebounding (7.1). Cook has made a team-best 55 percent of his field goal attempts (minimum 50 attempts). The native of St. Louis has grabbed six or more rebounds in nine of 10 games, including a career-best 12 against Penn State. He had the best game of his collegiate career against UAB on Nov. 22 (29 points on 8-of-11 shooting from the field and 13-of-16 from the free throw line).

Cook ranks 11th in the league in rebounding (7.1) and 24th in league scoring (13.3). He has one double-double to his credit this season (Penn State).

Not only has Cook done a good job getting to the free throw line, but making his foul shots. Cook ranks 44th nationally in free throw attempts (62) and 64th in free throw makes (44).

CONNOR McCAFFERY TO PLAY FRESHMAN SEASON

Freshman guard Connor McCaffery announced his decision earlier this month to play his freshman season on the basketball court. McCaffery will join the baseball team upon conclusion of the basketball season. A decision as to whether or not McCaffery will redshirt baseball this spring will be determined at that time.

However, the guard's start to his freshman year has been off to a slow start. After playing in Iowa's two exhibition games, McCaffery missed Iowa's first 10 regular season games. McCaffery sat out the first two games due to a sprained ankle, while he missed Iowa's last eight outings due to illness (mono).

BOHANNON NAMED CANDIDATE FOR BOB COUSY AWARD

Sophomore Jordan Bohannon is on the 20-player watch list for the 2018 Bob Cousy Point Guard of the Year Award. The annual honor recognizes the top point guards in Division I men's college basketball. A national committee comprised of top college basketball personnel determined the watch list of 20 candidates.

Bohannon joins Minnesota's Nate Mason and Bryant McIntosh of Northwestern as the only Big Ten student-athletes on the national list.

The native of Marion, Iowa, has had a great start to the 2017-18 campaign, dishing out a team-best 44 assists, and averaging a team-best 13.3 points. He is shooting 47.7 percent (31-of-65) from 3-point range and 84.6 percent (22-of-26) from the free throw line. He is averaging 3.1 3-pointers made per game, which ranks first in the league and 17th in the country.

Bohannon, one of five players named to the All-Big Ten Freshman Team, led the Hawkeyes in assists (175) and 3-pointers made (89), and was third in scoring (10.9 ppg). He was one of only two freshmen in the country over the last 25 seasons to register 175+ assists and 85+ 3-pointers. His 89 triples shattered Iowa's singleseason freshman record, besting Matt Gatens' previous mark of 52 set in 2009. Bohannon's 175 assists are the most by an Iowa freshman and rank eighth-best by any Hawkeye player in a single season. He finished the season by posting a school-record three straight double-doubles in points and assists (Indiana, South Dakota, and TCU). Bohannon helped lead Iowa to a win at nationallyranked Maryland, draining eight 3-pointers (8-of-10) -- the most by a Hawkeye rookie and one shy of Chris Kingsbury's school record.

TRIPLE PLAY

Jordan Bohannon finished his rookie season with a flurry, posting a school-record three straight double-doubles in points and assists.

Bohannon tallied 24 points and 10 assists against Indiana at the Big Ten Tournament on March 9. The native of Marion, Iowa, then registered 19 points and 11 assists against South Dakota on March 15 in the first round of the NIT. Bohannon bested that performance again on March 19, posting personal bests in scoring (25) and assists (13). The 13 helpers are the most by a Hawkeye in a postseason game.

LAST THREE GAMES STATISTICS

					Total	I	3-Poi	nt	F-Thr	ow	F	Rebou	nds									
##	Player	gp-gs	min	avg	fg-fga	fg%	3fg-fga	3fg%	ft-fta	ft%	off	def	tot	avg	pf	dq	а	to	blk	stl	pts	avg
05	Cook, Tyler	3-3	73	24.3	12-26	.462	1-3	.333	9-15	.600	15	10	25	8.3	6	0	9	11	0	2	34	11.3
03	Bohannon, Jordan	3-3	94	31.3	12-27	.444	9-20	.450	1-2	.500	0	7	7	2.3	6	0	10	12	0	1	34	11.3
02	Nunge, Jack	3-2	64	21.3	12-23	.522	3-9	.333	3-5	.600	5	10	15	5.0	9	0	5	2	5	1	30	10.0
24	Ellingson, Brady	3-1	60	20.0	9-20	.450	4-10	.400	1-3	.333	0	5	5	1.7	3	0	12	2	1	3	23	7.7
35	Pemsl, Cordell	3-0	54	18.0	10-16	.625	0-0	.000	2-5	.400	4	11	15	5.0	5	0	5	5	1	1	22	7.3
04	Moss, Isaiah	3-3	65	21.7	9-26	.346	1-8	.125	0-0	.000	0	9	9	3.0	2	0	4	7	1	1	19	6.3
51	Baer, Nicholas	3-1	61	20.3	6-17	.353	3-11	.273	0-0	.000	8	7	15	5.0	9	0	3	7	5	1	15	5.0
55	Garza, Luka	3-2	36	12.0	6-9	.667	0-1	.000	2-8	.250	2	8	10	3.3	4	0	2	3	0	1	14	4.7
15	Kriener, Ryan	2-0	13	6.5	3-7	.429	1-2	.500	0-0	.000	5	2	7	3.5	3	0	2	0	1	1	7	3.5
01	Dailey, Maishe	3-0	43	14.3	3-11	.273	3-7	.429	0-0	.000	0	11	11	3.7	1	0	4	1	0	0	9	3.0
00	Wagner, Ahmad	3-0	35	11.7	4-11	.364	0-1	.000	0-0	.000	4	2	6	2.0	6	0	0	2	1	1	8	2.7
25	Uhl, Dom	1-0	2	2.0	0-1	.000	0-0	.000	0-0	.000	0	0	0	0.0	0	0	0	1	0	0	0	0.0
	Team										5	4	9					1				
	Total	3	600		86-194	.443	25-72	.347	18-38	.474	48	86	134	44.7	54	0	56	54	15	13	215	71.7
	Opponents	3	600		85-195	.436	29-71	.408	39-54	.722	33	75	108	36.0	51	0	49	32	14	28	238	79.3

LOTS RETURNING

lowa is one of 16 teams in the country returning 70%+ of points, rebounds, and assists.

Team | % points | % rebounds | % assists

Bradley | 96.8 | 95.8 | 98.4 Colgate | 93 | 93.5 | 90.1 Cornell | n/a | n/a | n/a Hawai'i | 71 | 75 | 77 Idaho | 84.8 | 74.6 | 81.5 lowa | 73.7 | 82 | 77 Lipscomb | 81 | 79 | 85 Minnesota | 87.1 | 91.8 | 90.9 Navy | 82 | 73 | 87 Northern Kentucky | 77 | 84 | 84 Oakland | 82 | 82 | 82 Saint Joseph's | 89 | 82 | 88 Seton Hall | 90.5 | 89.8 | 72 SFA | 75 | 84.1 | 70.7 USC | 97.9 | 96.6 | 99.3 Wichita State | 91.2 | 91.2 | 83.5

HAWKEYES GO UNDEFEATED IN EUROPE

lowa finished its European Tour with a perfect record in August notching wins in Germany, Switzerland, and Italy.

Four Hawkeyes averaged in double figures in the four games. Freshman Luka Garza averaged a double-double (22.5 points, 10.3 rebounds), sophomore Isaiah Moss averaged 12.5 points, Cook averaged 12.3 points, while Ryan Kriener averaged 11.3 points. As a team, the Hawkeyes shot 48.6 percent from the field, out-rebounded their opponents by 18, and had a +5.8 turnover margin.

lowa played its first game in Germany, the home of Hawkeye senior Dom Uhl. The native of Frankfurt, Germany, had seven points, seven rebounds, three assists, two steals, and a block in his homecoming.

Garza led the team in scoring in all four games.

IOWA HISTORY

Iowa has played 2,750 games since beginning basketball in 1902. Iowa's overall record is 1,616-1,134 (.588). Iowa's 1,616 wins are 39th most among Division I programs. That includes a 1,033-361 (.741) record in home games, a 579-770 (.429) record in contests away from Iowa City, a 762-766 (.499) mark in Big Ten games and a 438-135 (.764) record in Carver-Hawkeye Arena.

HAWKEYE FASTBREAKS

- Iowa scored 90 points or more nine times in 2016-17. The Hawkeyes netted 90-plus points in three of their four victories.
- Iowa is one of only three teams to have posted a Big Ten record of .500 or better each of the last five seasons (Michigan State and Wisconsin).
- Iowa is 69-15 when scoring 80 points or more, the last eight seasons. The Hawkeyes are 66-2 when holding opponents to fewer than 61 points, the last eight years.
- Fran McCaffery and his coaching staff are the first in program history to win 18 games or more in six straight seasons. McCaffery's 137 victories rank second behind Tom Davis (152) for most in the first seven seasons as Iowa's head coach.
- Fran McCaffery has guided lowa to upper division finishes in the Big Ten in each of the last five seasons. McCaffery has accumulated 17 first division finishes in 21 years as a head coach.

IOWA HEADSHOTS AVAILABLE ONLINE

Up-to-date head shots of all Iowa players and coaches are available on the internet at **pics.hawkeyesports.com**.

RECENT BIG TEN SUCCESS

Below is a list of conference wins the last three years and four years. The Hawkeyes rank high in both breakdowns.

52

47 **43**

43

43

. 39 . 38

30

29

28 27

23

Las	t 3 Years (2015-17)	Las	t 4 Years (2014-17)
1.	Wisconsin40	1.	Wisconsin
2.	Purdue	2.	Michigan State
	Maryland38	3.	IOWA
4.	Michigan State 35		Michigan
5.	IOWA		Purdue
6.	Indiana31	6.	Ohio State
7.	Ohio State 29		Indiana
8.	Michigan 28	8.	Northwestern
9.	Northwestern 24	9.	Illinois
10.	Illinois22	10.	Nebraska
11.	Minnesota19	11.	Minnesota
12.	Nebraska 17	12.	Penn State
	Penn State 17		

A CLOSER LOOK AT IOWA'S FRESHMEN PRODUCTION IN 2016-17

- Iowa's six freshmen accounted for 48.8 percent of Iowa's offense, besting Iowa's 1943-44 freshmen class who averaged 40.7 points.
- Iowa freshmen scored in double figures a program-best 62 times, besting the 1997-98 squad (42).
- For the first time in program history, Iowa had four freshmen score at least 20 points in a single game: Tyler Cook (24 vs. Seton Hall; 21 at Maryland); Jordan Bohannon (24 at Maryland; 23 at Notre Dame; 24 vs. Indiana; 25 vs. TCU); Isaiah Moss (21 vs. Stetson); Cordell Pemsl (21 vs. Stetson).
- For the first time in school history, Iowa had five freshmen reach double digits in scoring in a game throughout the season: Tyler Cook, Jordan Bohannon, Cordell Pemsl, Ryan Kriener, and Isaiah Moss.
- Iowa freshmen accumulated 96 combined starts, which is the most in program history.
- Iowa rookies combined to average 15.4 rebounds per game, second behind the 2000-01 squad (16.3 rpg).

COACHING EXPERIENCE

Fran McCaffery has the most experienced coaching staffs in the country. The lowa men's basketball staff has 58 years of combined collegiate head coaching experience and more than 125 years of collegiate coaching under their belts. Listed below are the number of years of head coaching experience on the lowa staff.

Coach	Years
Fran McCaffery	21 years
Kirk Speraw	20 years
Sherman Dillard	10 years
Andrew Francis	2 years
Al Seibert	5 years

WEEKLY NEWS CONFERENCE SCHEDULE

Head coach Fran McCaffery will hold a weekly news conference and teleconferences to discuss his team preview upcoming games. Below are the upcoming dates:

News Conference Schedule

Dec. 12 (Tues., 1:30 pm); Jan. 16 (Tues.); Jan. 29 (Mon.)

Teleconferences (10:30 a.m. CT) Dec. 18 (Mon.); Dec. 21 (Thurs.)

hawkeyebasketball.com

51 NICHOLAS BAER



Season: 8 at Iowa State (12/7/17) Career: 20 vs. Penn State (3/5/17)

REBOUNDS

Season: 7 at Iowa State (12/7/17) Career: 12 at Notre Dame (11/29/16)

ASSISTS

Season: 2 at Iowa State (12/7/17) Career: 6 vs. Savannah State (11/13/16)

BLOCKS

Season: 3 at Indiana (12/4/17) Career: 6, 2x, last at Nebraska (1/5/17)

STEALS

Season: 1, 2x, last at Indiana (12/5/17) Career: 4 at Rutgers (1/31/17)

MINUTES

Season: 26 vs Penn State (12/2/17) Career: 35 vs. Indiana (2/21/17)

FIELD GOALS MADE

Season: 3 at Iowa State (12/7/17) Career: 8 vs. Tennessee Tech (12/22/15)

FIELD GOALS ATTEMPTED

Season: 9 at Virginia Tech (11/28/17) Career: 13 vs. Villanova (3/20/16)

3-POINT FIELD GOALS MADE

Season: 2 at Iowa State (12/7/17) Career: 4, 4x, last vs. TCU (3/19/17)

3-POINT FIELD GOALS ATTEMPTED SEASON: 5, 2X, LAST AT IOWA STATE (12/7/17) CAREER: 7, 2X, LAST VS. ILLINOIS (2/18/17)

FREE THROWS MADE SEASON: - - -CAREER: 6 VS. IOWA STATE (12/8/16)

FREE THROWS ATTEMPTED SEASON: - - -CAREER: 7 VS. IOWA STATE (12/8/16)

CAREER STATS

L DIAID															
G/GS	FG-A	РСТ	3-PT	РСТ	FT-A	РСТ	RB	AVG	PF-FO	AS	то	BK	ST	PTS	AVG
33/0	61-123	.496	26-66	.394	10-15	.667	85	2.6	49-0	17	17	19	23	158	4.8
34/10	91-203	.448	46-116	.397	27-44	.614	197	5.8	78-1	59	27	43	48	255	7.5
4/1	8-26	.308	4-16	.250	0-0	.000	19	4.8	11-0	3	9	5	2	20	5.0
71/11	160-352	.455	76-198	.384	37-59	.627	301	4.2	138-1	79	53	67	73	433	6.1
	G/GS 33/0 34/10 4/1	G/GSFG-A33/061-12334/1091-2034/18-26	G/GSFG-APCT33/061-123.49634/1091-203.4484/18-26.308	G/GSFG-APCT3-PT33/061-123.49626-6634/1091-203.44846-1164/18-26.3084-16	G/GSFG-APCT3-PTPCT33/061-123.49626-66.39434/1091-203.44846-116.3974/18-26.3084-16.250	G/GSFG-APCT3-PTPCTFT-A33/061-123.49626-66.39410-1534/1091-203.44846-116.39727-444/18-26.3084-16.2500-0	G/GSFG-APCT3-PTPCTFT-APCT33/061-123.49626-66.39410-15.66734/1091-203.44846-116.39727-44.6144/18-26.3084-16.2500-0.000	G/GSFG-APCT3-PTPCTFT-APCTRB33/061-123.49626-66.39410-15.6678534/1091-203.44846-116.39727-44.6141974/18-26.3084-16.2500-0.00019	G/GSFG-APCT3-PTPCTFT-APCTRBAVG33/061-123.49626-66.39410-15.667852.634/1091-203.44846-116.39727-44.6141975.84/18-26.3084-16.2500-0.000194.8	G/GSFG-APCT3-PTPCTFT-APCTRBAVGPF-FO33/061-123.49626-66.39410-15.667852.649-034/1091-203.44846-116.39727-44.6141975.878-14/18-26.3084-16.2500-0.000194.811-0	G/GSFG-APCT3-PTPCTFT-APCTRBAVGPF-FOAS33/061-123.49626-66.39410-15.667852.649-01734/1091-203.44846-116.39727-44.6141975.878-1594/18-26.3084-16.2500-0.000194.811-03	G/GSFG-APCT3-PTPCTFT-APCTRBAVGPF-FOASTO33/061-123.49626-66.39410-15.667852.649-0171734/1091-203.44846-116.39727-44.6141975.878-159274/18-26.3084-16.2500-0.000194.811-039	G/GSFG-APCT3-PTPCTFT-APCTRBAVGPF-FOASTOBK33/061-123.49626-66.39410-15.667852.649-017171934/1091-203.44846-116.39727-44.6141975.878-15927434/18-26.3084-16.2500-0.000194.811-0395	G/GSFG-APCT3-PTPCTFT-APCTRBAVGPF-FOASTOBKST33/061-123.49626-66.39410-15.667852.649-01717192334/1091-203.44846-116.39727-44.6141975.878-1592743484/18-26.3084-16.2500-0.000194.811-03952	G/GSFG-APCT3-PTPCTFT-APCTRBAVGPF-FOASTOBKSTPTS33/061-123.49626-66.39410-15.667852.649-01717192315834/1091-203.44846-116.39727-44.6141975.878-1592743482554/18-26.3084-16.2500-0.000194.811-0395220

2017-18 GAME-BY-GAME STATS

				Total	ı	3-Point	ers	Free th	rows		Rebou	nds								
Opponent	Date	gs	min	fg-fga	pct	3fg-fga	pct	ft-fta	pct	off	def	tot	avg	pf	а	t/o	blk	stl	pts	avg
at Virginia Tech	11/28/17		22	2-9	.222	1-5	.200	0-0	.000	1	3	4	4.0	2	0	2	0	1	5	5.0
PENN STATE	12/02/17	*	26	2-7	.286	0-3	.000	0-0	.000	3	2	5	4.5	1	0	2	2	0	4	4.5
at Indiana	12/04/17		14	1-3	.333	1-3	.333	0-0	.000	0	3	3	4.0	4	1	3	3	1	3	4.0
at Iowa State	12-07-17		21	3-7	.429	2-5	.400	0-0	.000	5	2	7	4.8	4	2	2	0	0	8	5.0
Totals		1	83	8-26	.308	4-16	.250	0-0	.000	9	10	19	4.8	11	3	9	5	2	20	5.0

RS-Junior • Forward • 6-7 • 210

Bettendorf, Iowa • Bettendorf HS

- Missed Iowa's first six games due to a broken pinky finger in non-shooting hand (left)
- Made at least one 3-pointer in three of four games played this season
- Played his first contest of the season at Virginia Tech, scoring five points and snagging four rebounds
- Blocked a team-best three shots at Indiana
- Posted season bests in scoring (8), rebounds (7), and assists (2) in Thursday's game at Iowa State
- Started first game of the year posting season bests in rebounds (5) and blocks (2) versus Penn State
- Awarded the 2017 Big Ten Sixth Man of the Year as a sophomore
- Two-time Academic All-Big Ten honoree
- Only Division I player in 2016-17 and only Big Ten player over the last 25 seasons to amass 250 points, 45 steals, 45 3-pointers, and 40+ blocked shots in a season

PRODUCTION TRACKER

	Season	Career	100 C
Scored 10+ Points:	0	15	
Scored 15+ Points:	0	4	
Scored 20+ Points:	0	1	and the second second second
Had 5+ Assists:	0	2	
Had 3+ Blocks:	1	8	
Had 3+ Steals:	0	7	and shares in the second
Made 3+ 3-Pointers:	0	10	
Led Team in Scoring:	0	2	
Led Team in Rebounding:	0	13	
Led Team in Assists:	0	1	
Led Team in Steals:	1	14	
Led Team in Blocks:	1	22	
Double-Double:	0	3	



facebook.com/hawkeyehoops

hawkeyebasketball.com

hawkeyesports.com

3 JORDAN BOHANNON

Sophomore • Guard • 6-0 • 180 Marion, Iowa • Linn-Mar HS

3-Pointers Free throws

Rebounds



Opponent Date gs min fg-fga

Opponent	Date	gs	min	fg-fga	pct	3fg-fga	pct	ft-fta	pct	off	def	tot	avg	pf	а	t/o	blk	stl	pts	avg
CHICAGO STATE	11/10/17	*	21	4-10	.400	4-7	.571	0-0	.000	0	1	1	1.0	1	6	0	0	1	12	12.0
ALABAMA STATE	11/12/17	*	18	1-4	.250	1-4	.250	2-2	1.000	0	1	1	1.0	1	6	1	0	0	5	8.5
GRAMBLING STATE	11/16/17	*	28	1-7	.143	1-4	.250	9-10	.900	1	1	2	1.3	2	7	1	0	2	12	9.7
vs Louisiana	11/20/17	*	36	7-16	.438	4-9	.444	3-4	.750	0	1	1	1.3	2	1	4	0	0	21	12.5
vs South Dakota State	11/21/17	*	32	2-5	.400	2-5	.400	1-2	.500	1	1	2	1.4	3	7	1	0	0	7	11.4
vs UAB	11/22/17	*	35	9-12	.750	6-8	.750	6-6	1.000	0	1	1	1.3	1	4	2	0	1	30	14.5
at Virginia Tech	11/28/17	*	36	4-12	.333	4-8	.500	0-0	.000	0	2	2	1.4	1	3	2	0	0	12	14.1
PENN STATE	12/02/17	*	34	3-6	.500	2-4	.500	0-0	.000	0	2	2	1.5	2	4	3	0	1	8	13.4
at Indiana	12/04/17	*	29	2-8	.250	2-6	.333	1-2	.500	0	4	4	1.8	1	4	5	0	0	7	12.7
at Iowa State	12-07-17	*	31	7-13	.538	5-10	.500	0-0	.000	0	1	1	1.7	3	2	4	0	0	19	13.3
Totals		10	300	40-93	.430	31-65	.477	22-26	.846	2	15	17	1.7	17	44	23	0	5	133	13.3

POINTS Season: 30 vs. UAB (11/22/17) Career: 25 vs. TCU (3/19/17)

REBOUNDS

Season: 4 at Indiana (12/4/17) Career: 5, 3x, last vs. Nebraska (2/5/17)

ASSISTS Season: 7, 2x, last vs. SDSU (11/21/17) Career: 13 vs. TCU (3/19/17)

BLOCKS Season: - - -Career: 1, 2x, last at Minnesota (2/8/17)

STEALS Season: 2, 2x, last vs. Grambling St (11/16/17)

CAREER: 4, 2x, LAST VS. INDIANA (2/21/17)

•

•

•

•

•

•

MINUTES Season: 36, 2x, last at Virginia Tech (11/28/17) Career: 45 at Minnesota (2/8/17)

FIELD GOALS MADE SEASON: 9 VS. UAB (11/22/17) CAREER: 9 VS. UAB (11/22/17)

FIELD GOALS ATTEMPTED SEASON: 16 VS. LOUISIANA (11/20/17) CAREER: 18 AT NOTRE DAME (11/29/16)

3-POINT FIELD GOALS MADE SEASON: 6 VS. UAB (11/22/17) CAREER: 8 AT MARYLAND (2/25/17)

3-POINT FIELD GOALS ATTEMPTED SEASON: 10 AT IOWA STATE (12/7/17) CAREER: 15 AT NOTRE DAME (11/29/16)

FREE THROWS MADE SEASON: 9 VS. GRAMBLING STATE (11/16/17) CAREER: 9 VS. GRAMBLING STATE (11/16/17)

FREE THROWS ATTEMPTED Season: 10 vs. Grambling State (11/16/17) Career: 10 vs. Grambling State (11/16/17)

2017-18 GAME-BY-GAME STATS

PRODUCTION TRA	CKER		
	Season	Career	

Missed only four free throws attempts (22-of-26, .846)

Scored 18 of 21 points in the second half versus Louisiana

Voted to the five-member All-Big Ten Freshman Team last season

Leads the Big Ten and ranks 17th in the country in 3-pointers made (3.1)

Made four or more 3-pointers five times, including a season-high six in victory versus UAB

Posted career bests in free throws made (9) and attempted (10) in win over Grambling State

Averaged a team-best 19.3 points and 4.0 assists in three games at the Cayman Islands Classic Scored a career-best 30 points, bolstered by 6-of-8 shooting from 3-point range, in win over UAB

One of only two freshmen nationally the last 25 years to register 175+ assists and 85+ 3-pointers

23

13 7

23

0

2

17 9

0 31

9

0

3

His 175 assists are most by a Hawkeye freshman in a single-season, besting Jeff Horner's 140 in 2003

First Hawkeye ever to post three consecutive double-doubles in points and assists

Tallied a team-best 19 points, bolstered by 5-of-10 shooting from 3-point range, in Thursday's game at Iowa St

Made first four 3-point attempts at Virginia Tech, finishing the game with 12 points on 4-of-8 from 3-point range

Scored 10+ Points:	6	
Scored 15+ Points:	3	
Scored 20+ Points:	2	
Had 5+ Assists:	4	
Had 3+ Blocks:	0	
Had 3+ Steals:	0	
Made 3+ 3-Pointers:	4	
Led Team in Scoring:	2	
Led Team in Rebounding:	0	
Led Team in Assists:	8	
Led Team in Steals:	2	
Led Team in Blocks:	0	
Double-Double:	0	



CAREER	l STATS															
YEAR	G/GS	FG-A	РСТ	3-PT	РСТ	FT-A	РСТ	RB	AVG	PF-FO	AS	то	ВК	ST	PTS	AVG
Fresh.	34/28	118-304	.388	89-214	.416	47-55	.855	76	2.2	55-0	175	76	2	29	372	10.9
Soph.	10/10	40-93	.430	31-65	.477	22-26	.846	17	1.7	17-0	44	23	0	5	133	13.3
TOTALS	44/38	158-397	.398	120-279	.430	69-81	.852	93	2.1	72-0	219	99	2	34	505	11.5

twitter.com/iowahoops

facebook.com/hawkeyehoops

hawkeyebasketball.com

TYLER COOK



POINTS

SEASON: 29 VS. UAB (11/22/17) CAREER: 30 VS. UAB (11/22/17)

REBOUNDS

SEASON: 12 VS. PENN STATE (12/2/17) CAREER: 12 VS. PENN STATE (12/2/17)

ASSISTS

SEASON: 5 AT IOWA STATE (12/7/17) CAREER: 5 AT IOWA STATE (12/7/17)

BLOCKS

SEASON: 2, 2x, LAST AT VIRGINIA TECH (11/28/17) CAREER: 2, 3X, LAST AT VIRGINIA TECH (11/28/17)

STEALS

SEASON: 1, 4X, LAST AT INDIANA (12/4/17) CAREER: 3 AT RUTGERS (1/31/17)

MINUTES

SEASON: 35 VS. UAB (11/22/17) SEASON: 35 VS. UAB (11/22/17)

FIELD GOALS MADE SEASON: 8 VS. UAB (11/22/17) CAREER: 9 VS. SETON HALL (11/17/16)

FIELD GOALS ATTEMPTED SEASON: 13 VS. PENN STATE (12/2/17) CAREER: 15 VS. SETON HALL (11/17/16)

3-POINT FIELD GOALS MADE SEASON: 1 AT INDIANA (12/4/17) CAREER: 1, 2x, LAST AT INDIANA (12/4/16)

3-POINT FIELD GOALS ATTEMPTED SEASON: 2 AT IOWA STATE (12/7/17) CAREER: 3 VS. SETON HALL (11/17/16)

FREE THROWS MADE SEASON: 13 VS. UAB (11/22/17) CAREER: 13 VS. UAB (11/22/17)

FREE THROWS ATTEMPTED SEASON: 13, 2X LAST VS. PENN STATE (12/2/17) CAREER: 13, 2X LAST VS. PENN STATE (12/2/17)

Sophomore • Forward • 6-9 • 255 St. Louis, Missouri • Chaminade Prep

2017-18 GAME-BY-GAME STATS

				Tota	al	3-Pointers		Free throws		Rebounds										
Opponent	Date	gs	min	fg-fga	pct	3fg-fga	pct	ft-fta	pct	off	def	tot	avg	pf	а	t/o	blk	stl	pts	avg
CHICAGO STATE	11/10/17	*	21	4-4	1.000	0-0	.000	4-7	.571	2	4	6	6.0	1	3	0	0	1	12	12.0
ALABAMA STATE	11/12/17	*	16	4-8	.500	0-1	.000	2-4	.500	2	4	6	6.0	2	2	0	0	1	10	11.0
GRAMBLING STATE	11/16/17	*	29	4-6	.667	0-0	.000	7-8	.875	4	3	7	6.3	4	1	3	1	1	15	12.3
vs Louisiana	11/20/17	*	22	2-5	.400	0-0	.000	2-2	1.000	2	4	6	6.3	2	0	0	0	0	6	10.8
vs South Dakota State	11/21/17	*	28	4-10	.400	0-0	.000	3-4	.750	1	5	6	6.2	5	1	1	2	0	11	10.8
vs UAB	11/22/17	*	35	8-11	.727	0-0	.000	13-16	.813	1	5	6	6.2	4	1	3	0	0	29	13.8
at Virginia Tech	11/28/17	*	29	6-10	.600	0-0	.000	4-6	.667	1	8	9	6.6	3	1	2	2	0	16	14.1
PENN STATE	12/02/17	*	34	7-13	.538	0-0	.000	9-13	.692	7	5	12	7.3	1	4	5	0	1	23	15.3
at Indiana	12/04/17	*	14	4-8	.500	1-1	1.000	0-0	.000	4	1	5	7.0	3	0	3	0	1	9	14.6
at Iowa State	12-07-17	*	25	1-5	.200	0-2	.000	0-2	.000	4	4	8	7.1	2	5	3	0	0	2	13.3
Totals		10	253	44-80	.550	1-4	.250	44-62	.710	28	43	71	7.1	27	18	20	5	5	133	13.3

- Grabbed six or more rebounds in nine of Iowa's 10 games
- Scored in double figures in seven of 10 games this season
- Making a team-best 55 percent of his field goal attempts
- Ranks 11th in the Big Ten in rebounding (7.1) and tied for 24th in scoring (13.3) .
- Scored a season-low two points at Iowa State but posted team bests in assists (5) and rebounds (8)
- Posted first double-double of the season, totaling game bests in scoring (23) and rebounding (12) vs. Penn State
- Averaged 15.3 points and six rebounds in three games at the Cayman Islands Classic
- Poured in a career-best 29 points (8-of-11 FG, 13-of-16 FT) in win over UAB
- His 13 free throws made versus UAB are the fourth most in the Fran McCaffery era (2010-present)
- Equaled a career best with two rejections versus South Dakota State at Cayman Islands Classic
- Voted to the five-member All-Big Ten Freshman Team last season
- Had his 22 consecutive field goals made streak snapped on his first attempt against Alabama State; streak spanned four games, dating back to the second half of the Indiana game at the Big Ten Tournament on March 9
- His 55.4 field goal percentage in 2016-17 ranks fifth best by an Iowa freshman in school history

PRODUCTION TRACKER

	Season	Career	
Scored 10+ Points:	7	26	- State Fal
Scored 15+ Points:	4	11	
Scored 20+ Points:	2	4	- Hektop
Had 5+ Assists:	0	0	A REAL PROPERTY AND A REAL
Had 3+ Blocks:	0	0	
Had 3+ Steals:	0	1	
Made 3+ 3-Pointers:	0	0	C B
Led Team in Scoring:	1	3	
Led Team in Rebounding:	4	14	
Led Team in Assists:	1	2	
Led Team in Steals:	2	5	
Led Team in Blocks:	2	9	
Double-Double:	1	3	

CAREER	l STATS															
YEAR	G/GS	FG-A	РСТ	3-PT	РСТ	FT-A	РСТ	RB	AVG	PF-FO	AS	то	вк	ST	PTS	AVG
Fresh.	27/26	128-231	.554	2-8	.250	73-122	.598	143	5.3	67-0	26	65	11	18	331	12.3
Soph.	10/10	44-80	.550	1-4	.250	44-62	.710	71	7.1	27-1	18	20	5	5	133	13.3
TOTALS	37/36	172-311	.553	3-12	.250	117-184	.636	214	5.8	94-1	44	85	16	23	464	12.5

twitter.com/iowahoops 🚗 facebook.com/hawkeyehoops 🧖 hawkeyebasketball.com 🧖 hawkeyesports.com

MAISHE DAILEY



POINTS

Season: 12 vs. Alabama State (11/12/17) Career: 10 vs. Chicago State (11/10/17)

REBOUNDS

Season: 6 at Iowa State (12/7/17) Career: 7 vs. Delaware State (12/22/16)

ASSISTS

Season: 4 at Indiana (12/4/17) Career: 8 vs. Alabama State (11/12/17)

BLOCKS

Season: - - -Career: 1 vs. Savannah State (11/13/16)

STEALS

Season: 2 vs. Alabama State (11/12/17) Career: 2, 2x, last vs. Alabama St (11/12/17)

MINUTES

Season: 21 at Indiana (12/4/17) Career: 21, 2X, last at Indiana (12/4/17)

FIELD GOALS MADE

Season: 4 vs. Alabama State (11/12/17) Career: 4 vs. Alabama State (11/12/17)

FIELD GOALS ATTEMPTED

Season: 10 vs. Alabama State (11/12/17) Career: 10 vs. Alabama State (11/12/17)

3-POINT FIELD GOALS MADE

Season: 2, 2x, last at Iowa State (12/7/17) Career: 2, 4x, last at Iowa State (12/7/17)

3-POINT FIELD GOALS ATTEMPTED SEASON: 6 VS. ALABAMA STATE (11/12/17) CAREER: 7 VS. DELAWARE STATE (12/22/16)

FREE THROWS MADE SEASON: 4 VS. UAB (11/22/17) CAREER: 4 VS. UAB (11/22/17)

FREE THROWS ATTEMPTED SEASON: 4 VS. UAB (11/22/17) CAREER: 4 VS. UAB (11/22/17)

2017-18 GAME-BY-GAME STATS

Sophomore • Guard • 6-7 • 195

Beachwood, Ohio • Beachwood HS

				Tota	·	3-Pointers		Free th	rows		Rebou	nds								
Opponent	Date	gs	min	fg-fga	pct	3fg-fga	pct	ft-fta	pct	off	def	tot	avg	pf	а	t/o	blk	stl	pts	avg
CHICAGO STATE	11/10/17		18	3-5	.600	1-2	.500	3-3	1.000	1	1	2	2.0	1	1	3	0	0	10	10.0
ALABAMA STATE	11/12/17		20	4-10	.400	2-6	.333	1-2	.500	0	2	2	2.0	0	3	0	0	2	11	10.5
GRAMBLING STATE	11/16/17		7	1-2	.500	1-2	.500	0-0	.000	0	0	0	1.3	0	1	0	0	0	3	8.0
vs Louisiana	11/20/17		17	1-2	.500	0-1	.000	2-2	1.000	0	1	1	1.3	0	2	0	0	0	4	7.0
vs South Dakota State	11/21/17		5	0-2	.000	0-2	.000	0-0	.000	0	0	0	1.0	0	0	0	0	0	0	5.6
vs UAB	11/22/17		20	1-2	.500	1-1	1.000	4-4	1.000	0	2	2	1.2	1	1	0	0	0	7	5.8
at Virginia Tech	11/28/17		12	2-5	.400	0-2	.000	0-0	.000	0	0	0	1.0	1	0	2	0	0	4	5.6
PENN STATE	12/02/17		4	0-0	.000	0-0	.000	0-0	.000	0	0	0	0.9	0	0	0	0	0	0	4.9
at Indiana	12/04/17		21	1-7	.143	1-4	.250	0-0	.000	0	5	5	1.3	0	4	0	0	0	3	4.7
at Iowa State	12-07-17		18	2-4	.500	2-3	.667	0-0	.000	0	6	6	1.8	1	0	1	0	0	6	4.8
Totals		0	142	15-39	.385	8-23	.348	10-11	.909	1	17	18	1.8	4	12	6	0	2	48	4.8

- Played double-digit minutes in seven of 10 games this season
- Sank at least one 3-pointer in six contests this year
- Missed only one free throw attempts this season (10-of-11, .909)
- Pulled down a season-best six rebounds to go along with six points in Thursday's game at Iowa State
- Tied a career best playing 21 minutes in Iowa's last game at Indiana on Monday, while dishing out a season-best four assists with zero turnovers
- Scored seven points, including crucial 3-pointer from the baseline late in the game, in win over UAB
- Netted double figures in two of Iowa's first six games, including scoring a career-high 11 points against Alabama State
- Tallied four points in 12 minutes at Virginia Tech
- Registered four points, two assists, and one rebound versus Louisiana

PRODUCTION TRACKER

	Season	Career
Scored 10+ Points:	2	2
Scored 15+ Points:	0	0
Scored 20+ Points:	0	0
Had 5+ Assists:	0	0
Had 3+ Blocks:	0	0
Had 3+ Steals:	0	0
Made 3+ 3-Pointers:	0	0
Led Team in Scoring:	0	0
Led Team in Rebounding:	1	1
Led Team in Assists:	2	2
Led Team in Steals:	1	1
Led Team in Blocks:	0	0
Double-Double:	0	0



CAREEI	R STATS															
YEAR	G/GS	FG-A	РСТ	3-PT	РСТ	FT-A	РСТ	RB	AVG	PF-FO	AS	то	вк	ST	PTS	AVG
Fresh.	12/0	10-22	.455	4-12	.333	3-6	.500	19	1.6	6-0	5	5	1	4	27	2.3
Soph.	10/0	15-39	.385	8-23	.348	10-11	.909	18	1.8	4-0	12	6	0	2	48	4.8
TOTALS	22/0	25-61	.410	12-35	.343	13-17	.765	37	1.7	10-0	17	11	1	6	75	3.4
twitter.com/iowahoops 🥂 facebook.com/hawkeyehoop								🥋 ł	nawkeye	basketb	all.cor	n 👩	hav	vkeye	esport	s.com

24 BRADY ELLINGSON

Opponent

vs Louisiana

at Virginia Tech

PENN STATE

at Iowa State

vs UAB

at Indiana

Totals

CHICAGO STATE

ALABAMA STATE

GRAMBLING STATE

vs South Dakota State

RS-Junior • Guard • 6-4 • 196 Menomonee Falls, Wisconsin • Hamilton HS

Free throws

000 0 1 1 1.0 0 4 1 0 0

.000 0 1

.000 0 2

.000

.000 0

.000

.000

.000

.500

.000

.333 0 11 11 1.1

0 1 1 1.3

0

0

0 1 1 0.8 1 4

0

0

ft-fta

0-0

0-0

0-0

Rebounds

pf

0 0

1 1.0 0 4 0 0 0

3

avg

1.3 0

1.2 0 0 2 0 0 0 4.0

0 0.8

Δ 1.1

2

a t/o blk stl

1 0 1

1

1 1

0

2 6 43 4.3

1 0 0 2 6.7

0 0 1 0 5.0

1 3 0 0 0

0

5

5 23 7

pts avg

> 0 3.3

0 1

2.9

4.3

0 2.5

16 4.0

9 9.0

9 9.0

def tot

> 0 0 1.0 0 0

0 0 0.9 2 0 0

0

4



POINTS

SEASON: 16 AT INDIANA (12/4/17) CAREER: 23 VS. SAVANNAH STATE (11/13/16)

REBOUNDS

SEASON: 4 AT IOWA STATE (12/7/17) CAREER: 4, 3x, LAST AT IOWA STATE (12/7/17)

ASSISTS

SEASON: 5 AT IOWA STATE (12/7/17) CAREER: 5, 3X, LAST AT IOWA STATE (12/7/17)

BLOCKS

SEASON: 1, 2X, LAST AT INDIANA (12/4/17) CAREER: 1, 2X, LAST AT INDIANA (12/4/17)

STEALS

SEASON: 2 AT IOWA STATE (12/7/17) CAREER: 2, 2X, LAST AT IOWA STATE (12/7/17)

MINUTES

SEASON: 30 AT IOWA STATE (12/7/17) CAREER: 4 AT IOWA STATE (12/7/17)

FIELD GOALS MADE SEASON: 6 AT INDIANA (12/4/17) CAREER: 7, 2x, LAST VS. SAVANNAH ST (11/13/16)

FIELD GOALS ATTEMPTED SEASON: 11 AT IOWA STATE (12/7/17) CAREER: 11 AT IOWA STATE (12/7/17)

3-POINT FIELD GOALS MADE

SEASON: 3, 3X, LAST AT INDIANA (12/4/17) CAREER: 5 VS. OHIO STATE (1/28/17)

3-POINT FIELD GOALS ATTEMPTED SEASON: 6 AT IOWA STATE (12/7/17)

CAREER: 7 VS. OHIO STATE (1/28/17)

FREE THROWS MADE SEASON: 1 AT INDIANA (12/4/17) CAREER: 5, 2x, LAST VS. SAVANNAH ST (11/13/16)

FREE THROWS ATTEMPTED

SEASON: 1 AT IOWA STATE (12/7/17) CAREER: 6 VS. COPPIN STATE (11/15/15)

CADEED STATS

G/GS	FG-A	РСТ	3-PT	РСТ	FT-A	РСТ	RB	AVG	PF-FO	AS	то	ВК	ST	PTS	AVG
7/0	4-8	.500	4-6	.667	1-2	.500	0	0.0	1-0	4	1	0	1	13	1.9
27/0	28-61	.459	12-44	.273	7-10	.700	18	0.7	21-0	12	11	0	5	75	2.9
34/0	49-111	.441	32-68	.471	18-18	1.000	39	1.1	28-0	37	14	0	11	148	4.4
10/1	16-41	.390	10-28	.357	1-3	.333	11	1.1	5-0	23	7	2	6	43	4.3
78/1	97-221	.439	58-146	.397	27-33	.818	68	0.9	55-0	76	33	2	23	279	3.6
	G/GS 7/0 27/0 34/0 10/1	G/GSFG-A7/04-827/028-6134/049-11110/116-41	G/GSFG-APCT7/04-8.50027/028-61.45934/049-111.44110/116-41.390	G/GSFG-APCT3-PT7/04-8.5004-627/028-61.45912-4434/049-111.44132-6810/116-41.39010-28	G/GSFG-APCT3-PTPCT7/04-8.5004-6.66727/028-61.45912-44.27334/049-111.44132-68.47110/116-41.39010-28.357	G/GSFG-APCT3-PTPCTFT-A7/04-8.5004-6.6671-227/028-61.45912-44.2737-1034/049-111.44132-68.47118-1810/116-41.39010-28.3571-3	G/GSFG-APCT3-PTPCTFT-APCT7/04-8.5004-6.6671-2.50027/028-61.45912-44.2737-10.70034/049-111.44132-68.47118-181.00010/116-41.39010-28.3571-3.333	G/GSFG-APCT3-PTPCTFT-APCTRB7/04-8.5004-6.6671-2.500027/028-61.45912-44.2737-10.7001834/049-111.44132-68.47118-181.0003910/116-41.39010-28.3571-3.33311	G/GSFG-APCT3-PTPCTFT-APCTRBAVG7/04-8.5004-6.6671-2.50000.027/028-61.45912-44.2737-10.700180.734/049-111.44132-68.47118-181.000391.110/116-41.39010-28.3571-3.333111.1	G/GSFG-APCT3-PTPCTFT-APCTRBAVGPF-FO7/04-8.5004-6.6671-2.50000.01-027/028-61.45912-44.2737-10.700180.721-034/049-111.44132-68.47118-181.000391.128-010/116-41.39010-28.3571-3.333111.15-0	G/GSFG-APCT3-PTPCTFT-APCTRBAVGPF-FOAS7/04-8.5004-6.6671-2.50000.01-0427/028-61.45912-44.2737-10.700180.721-01234/049-111.44132-68.47118-181.000391.128-03710/116-41.39010-28.3571-3.333111.15-023	G/GSFG-APCT3-PTPCTFT-APCTRBAVGPF-FOASTO7/04-8.5004-6.6671-2.50000.01-04127/028-61.45912-44.2737-10.700180.721-0121134/049-111.44132-68.47118-181.000391.128-0371410/116-41.39010-28.3571-3.333111.15-0237	G/GSFG-APCT3-PTPCTFT-APCTRBAVGPF-FOASTOBK7/04-8.5004-6.6671-2.50000.01-041027/028-61.45912-44.2737-10.700180.721-01211034/049-111.44132-68.47118-181.000391.128-03714010/116-41.39010-28.3571-3.333111.15-02372	G/GSFG-APCT3-PTPCTFT-APCTRBAVGPF-FOASTOBKST7/04-8.5004-6.6671-2.50000.01-0410127/028-61.45912-44.2737-10.700180.721-012110534/049-111.44132-68.47118-181.000391.128-0371401110/116-41.39010-28.3571-3.333111.15-023726	G/GSFG-APCT3-PTPCTFT-APCTRBAVGPF-FOASTOBKSTPTS7/04-8.5004-6.6671-2.50000.01-041011327/028-61.45912-44.2737-10.700180.721-01211057534/049-111.44132-68.47118-181.000391.128-0371401114810/116-41.39010-28.3571-3.333111.15-02372643

Shifted from shooting guard to point guard the first 10 games due to Connor McCaffery missing time

- Started first game in his 78 career game played at Iowa Thursday at Iowa State
- Registered season bests in rebounds (4), assists (5), and blocks (1) in Thursday's game at Iowa State
- Tallied a game and season-best 16 points, while being credited with four assists at Indiana

- Posted nine points, four assists, and one rebound in each of the first two games
- Eighteen of his 21 field goal attempts have come from 3-point territory

PRODUCTION TRACKER

2017-18 GAME-BY-GAME STATS

Date

11/10/17

11/12/17

11/16/17

11/20/17

11/21/17

11/22/17

11/28/17

12/02/17

12/04/17

12-07-17

Total

.600 3-5

.500 3-5

.333

.000 0-2

.000 0-1

.000. 0-1

.000 0-2

.000 0-0

.667 3-4

273 1-6

.390 10-28

fg-fga

3-5

3-6

1-3

0-1

0-1

0-2

0-0

6-9

3-11

16-41

28

20

15

10 0-3

9

6

6

24

30

155

3-Pointers

600 0-0

.600 0-0

.000

.000 0-0

.000 0-0

.000. 0-0

.000

.000

.750 1-2

167 0-1

.357 1-3

3fg-fga

0-2


	Season	Career
Scored 10+ Points:	1	8
Scored 15+ Points:	1	4
Scored 20+ Points:	0	2
Had 5+ Assists:	0	2
Had 3+ Blocks:	0	0
Had 3+ Steals:	0	0
Made 3+ 3-Pointers:	0	5
Led Team in Scoring:	0	3
Led Team in Rebounding:	0	0
Led Team in Assists:	2	4
Led Team in Steals:	2	5
Led Team in Blocks:	0	0
Double-Double:	0	0



facebook.com/hawkeyehoops

hawkeyebasketball.com

55 LUKA GARZA



Freshman • Forward • 6-11 • 235 Washington, D.C. • Maret School

2017-18 GAME-BY-GAME STATS

				Tota	u	3-Point	ers	Free the	ows		Rebou	nds								
Opponent	Date	gs	min	fg-fga	pct	3fg-fga	pct	ft-fta	pct	off	def	tot	avg	pf	а	t/o	blk	stl	pts	avg
CHICAGO STATE	11/10/17	*	18	6-6	1.000	0-0	.000	4-8	.500	1	4	5	5.0	1	1	1	3	0	16	16.0
ALABAMA STATE	11/12/17	*	19	2-8	.250	0-1	.000	7-11	.636	5	8	13	9.0	1	1	1	2	0	11	13.5
GRAMBLING STATE	11/16/17	*	28	6-9	.667	0-1	.000	1-4	.250	2	7	9	9.0	3	2	2	3	2	13	13.3
vs Louisiana	11/20/17	*	12	0-2	.000	0-1	.000	0-0	.000	1	4	5	8.0	2	2	2	0	1	0	10.0
vs South Dakota State	11/21/17	*	28	2-7	.286	0-2	.000	0-3	.000	2	8	10	8.4	1	1	0	1	0	4	8.8
vs UAB	11/22/17	*	29	6-8	.750	0-0	.000	2-3	.667	2	5	7	8.2	4	1	1	3	0	14	9.7
at Virginia Tech	11/28/17	*	14	2-6	.333	0-0	.000	0-2	.000	2	2	4	7.6	2	0	0	1	0	4	8.9
PENN STATE	12/02/17	*	14	2-4	.500	0-1	.000	2-4	.500	0	3	3	7.0	0	0	0	0	1	6	8.5
at Indiana	12/04/17	*	15	3-4	.750	0-0	.000	0-2	.000	1	2	3	6.6	2	1	1	0	0	6	8.2
at Iowa State	12-07-17		7	1-1	1.000	0-0	.000	0-2	.000	1	3	4	6.3	2	1	2	0	0	2	7.6
Totals		9	184	30-55	.545	0-6	.000	16-39	.410	17	46	63	6.3	18	10	10	13	4	76	7.6

	POINTS SEASON: 16 VS. CHICAGO STATE (11/10/17)	
SEASON / CAREER STATS	REBOUNDS Season: 13 vs. Alabama State (11/12/17)	
VR HE	ASSISTS Season: 2, 2x, last vs. Louisiana (11/20/17)	
1 / CA	BLOCKS SEASON: 3, 3x, LAST VS. UAB (11/22/17)	
ASON	STEALS Season: 2 vs. Grambling State (11/16/17)	
12	MINUTES SEASON: 29 VS. UAB (11/22/17)	Started the f
	FIELD GOALS MADE Season: 6, 3x, last vs. UAB (11/22/17)	Ranks seconRanks 14th i
	FIELD GOALS ATTEMPTED Season: 9 vs. Grambling State (11/16/17)	 Averaged six Led team in Grabbed a team
	3-POINT FIELD GOALS MADE SEASON:	 Tabbed Big T blocked shot Fifth Hawkey
	3-POINT FIELD GOALS ATTEMPTED SEASON: 1, 3X, LAST VS. LOUISIANA (11/20/17)	Reggie Evans
	FREE THROWS MADE Season: 7 vs. Alabama State (11/12/17)	PRODUCTI
	FREE THROWS ATTEMPTED SEASON: 11 VS. ALABAMA STATE (11/12/17)	
		Scored 10+ Poin Scored 15+ Poin Scored 20+ Poin Had 5+ Assists: Had 3+ Blocks: Had 3+ Steals: Made 3+ 3-Poin Led Team in Sco Led Team in Re Led Team in Sto Led Team in Sto Led Team in Blo Double-Double
CA	REER STATS	

• Started the first nine games of the season

- Ranks second on the team in rebounding (6.3), first in blocked shots (1.3), and fifth in scoring (7.6)
- Ranks 14th in the Big Ten rebounding (6.3) and is 13th in blocked shots (1.3)
- Averaged six points and a team-best 7.3 rebounds in three games at the Cayman Islands Classic
- Led team in rebounding (7) and blocks (3) while also scoring 14 points in win over UAB
- Grabbed a team-best 10 rebounds versus South Dakota State at Cayman Islands Classic
- Tabbed Big Ten Freshman of the Week on Nov. 13 after leading the team in scoring (13.5), rebounding (9.0), and blocked shots (2.5) in wins over Chicago State and Alabama State
- Fifth Hawkeye to post a double-double in either his first or second game over the last 20 years (Dean Oliver, Reggie Evans, Devon Archie, Aaron White)

PRODUCTION TRACKER

2/1/)		Season	Career	
	Scored 10+ Points:	4	4	10
	Scored 15+ Points:	1	1	
	Scored 20+ Points:	0	0	100 10
	Had 5+ Assists:	0	0	
	Had 3+ Blocks:	3	3	
	Had 3+ Steals:	0	0	
	Made 3+ 3-Pointers:	0	0	
	Led Team in Scoring:	1	1	
	Led Team in Rebounding:	4	4	
	Led Team in Assists:	0	0	
	Led Team in Steals:	2	2	
	Led Team in Blocks:	3	3	
	Double-Double:	1	1	

GAREE	R STATS															
YEAR	G/GS	FG-A	РСТ	3-PT	РСТ	FT-A	РСТ	RB	AVG	PF-FO	AS	то	ВК	ST	PTS	AVG
Fresh.	10/9	30-55	.545	0-6	.000	16-39	.410	63	6.3	18-0	10	10	13	4	76	7.6

15 RYAN KRIENER |



POINTS

SEASON: 5, 2X LAST VS. PENN STATE (12/2/17) CAREER: 14, 2x, LAST VS. OHIO STATE (1/28/17)

REBOUNDS

SEASON: 5 VS. PENN STATE (12/2/17) CAREER: 7 VS. OHIO STATE (1/28/17)

ASSISTS

SEASON: 4 VS. ALABAMA STATE (11/12/17) CAREER: 4 VS. ALABAMA STATE (11/12/17)

BLOCKS

SEASON: 2 VS. CHICAGO STATE (11/10/17) CAREER: 3, 2X, LAST VS. INDIANA (2/21/17)

STEALS

SEASON: 2, 2x, LAST AT VIRGINIA TECH (11/28/17) CAREER: 2, 2x, LAST AT VIRGINIA TECH (11/28/17)

MINUTES

SEASON: 26 VS. LOUISIANA (11/20/17) CAREER: 26 VS. LOUISIANA (11/20/17)

FIELD GOALS MADE

SEASON: 2, 5x, LAST VS. PENN STATE (12/2/17) CAREER: 6, 2x, LAST VS. OHIO STATE (1/28/17)

FIELD GOALS ATTEMPTED

SEASON: 5 VS. LOUISIANA (11/20/17) CAREER: 7, 2X, LAST VS. OHIO STATE (1/28/17)

3-POINT FIFLD GOALS MADE

SEASON: 1, 2x, LAST VS. PENN STATE (12/2/17) CAREER: 1, 3X, LAST VS. PENN STATE (12/2/17)

3-POINT FIELD GOALS ATTEMPTED SEASON: 1, 2x, LAST VS. PENN STATE (12/2/17) CAREER: 1, 3X, LAST VS. PENN STATE (12/2/17)

FREE THROWS MADE SEASON: 1 VS. LOUISIANA (11/20/17) CAREER: 2, 3X, LAST VS. OHIO STATE (1/28/17)

FREE THROWS ATTEMPTED

SEASON: 1 VS. CHICAGO STATE (11/10/17) CAREER: 3, 3X, LAST VS. LOUISIANA (11/20/17)

2017-18 GAME-BY-GAME STATS

				Tota	al	3-Poin	ters	Free th	rows		Rebou	nds								
Opponent	Date	gs	min	fg-fga	pct	3fg-fga	pct	ft-fta	pct	off	def	tot	avg	pf	а	t/o	blk	stl	pts	avg
CHICAGO STATE	11/10/17		14	2-3	.667	0-0	.000	0-1	.000	0	1	1	1.0	3	2	3	2	0	4	4.0
ALABAMA STATE	11/12/17		17	2-2	1.000	0-0	.000	0-0	.000	1	3	4	2.5	4	4	0	0	1	4	4.0
GRAMBLING STATE	11/16/17		11	2-2	1.000	0-0	.000	0-0	.000	1	0	1	2.0	1	1	1	0	0	4	4.0
vs Louisiana	11/20/17		26	1-5	.200	0-0	.000	1-3	.333	1	3	4	2.5	5	2	0	1	2	3	3.8
vs South Dakota State	11/21/17		10	2-2	1.000	1-1	1.000	0-0	.000	0	1	1	2.2	1	0	3	0	0	5	4.0
vs UAB	11/22/17		11	1-1	1.000	0-0	.000	0-0	.000	0	1	1	2.0	4	0	2	0	0	2	3.7
at Virginia Tech	11/28/17		5	0-1	.000	0-0	.000	0-0	.000	0	0	0	1.7	3	0	0	0	2	0	3.1
PENN STATE	12/02/17		7	2-3	.667	1-1	1.000	0-0	.000	3	1	4	2.0	2	2	0	1	1	5	3.4
at Indiana	12/04/17		dnp	-	-	-	-	-	-	-	-	-	-	-	-	-	-	-	-	-
at Iowa State	12-07-17		6	1-4	.250	0-1	.000	0-0	.000	2	1	3	2.1	1	0	0	0	0	2	3.2
Totals		0	107	13-23	.565	2-3	.667	1-4	.250	8	11	19	2.1	24	11	9	4	6	29	3.2

Sophomore • Forward • 6-9 • 250

Spirit Lake, Iowa • Spirit Lake HS

- Did not play in Iowa's game at Indiana (concussion)
- Scored four points or more in five of nine contests played
- Made both 3-point attempts this season, including only attempt versus Penn State
- Tallied five points, four rebounds, one block, and one steal before leaving game in the second half due to injury Saturday versus Penn State
- Dished out a career-best four assists in win over Alabama State
- Led team in steals (2) at Virginia Tech
- Netted a season-best five points, sinking second career 3-pointer, versus SDSU at Cayman Islands Classic
- Led team in steals (2), assists (2), and blocked shots) versus Louisiana

PRODUCTION TRACKER

	Season	Career
Scored 10+ Points:	0	2
Scored 15+ Points:	0	0
Scored 20+ Points:	0	0
Had 5+ Assists:	0	0
Had 3+ Blocks:	0	2
Had 3+ Steals:	0	0
Made 3+ 3-Pointers:	0	0
Led Team in Scoring:	0	1
Led Team in Rebounding:	0	0
Led Team in Assists:	0	0
Led Team in Steals:	3	3
Led Team in Blocks:	1	4
Double-Double:	0	0



CAREE	R STATS															
YEAR	G/GS	FG-A	РСТ	3-PT	РСТ	FT-A	РСТ	RB	AVG	PF-FO	AS	то	BK	ST	PTS	AVG
Fresh.	28/0	38-69	.551	1-5	.200	9-15	.600	61	2.2	39-0	11	18	9	6	86	3.1
Soph.	9/0	13-23	.565	2-3	.667	1-4	.250	19	2.1	24-1	11	9	4	6	29	3.2
TOTALS	37/0	51-92	.554	3-8	.375	10-19	.526	80	2.2	63-1	22	27	13	12	115	3.1

twitter.com/iowahoops 🚗 facebook.com/hawkeyehoops 🧖 hawkeyebasketball.com 🧖 hawkeyesports.com

CONNOR McCAFFERY | Freshman • Guard • 6-5 • 200 Iowa City, Iowa • Iowa West HS 30



POINTS		
SEASON:		
REBOUNDS SEASON:		
SEASON		
ASSISTS		
Season:		
BLOCKS		
SEASON:		
STEALS		
SEASON:		
MINUTES	Missed first two games du	ue to a spra
SEASON:	Did not play in Iowa's last	
	Two-sport athlete, also play	ans on play
FIELD GOALS MADE		
Season:		
FIELD GOALS ATTEMPTED		
SEASON:		
3-POINT FIELD GOALS MADE SEASON:		
SLASON		
3-POINT FIELD GOALS ATTEMPTED		
SEASON:		
FREE THROWS MADE	PRODUCTION TRAC	VED
SEASON:	PRODUCTION TRAC	REK
		Season
FREE THROWS ATTEMPTED	Scored 10+ Points:	0
SEASON:	Scored 15+ Points:	0
	Scored 20+ Points:	0
	Had 5+ Assists:	0
	Had 3+ Blocks:	0
	Had 3+ Steals:	0
	Made 3+ 3-Pointers:	0
	Led Team in Scoring:	0
	Led Team in Rebounding:	0
	Led Team in Assists:	0
	Led Team in Steals: Led Team in Blocks:	0
	Led Team in Blocks: Double-Double:	0 0
		U

Career OWA

CAREER	R STATS	5														
YEAR	G/GS	FG-A	РСТ	3-PT	РСТ	FT-A	РСТ	RB	AVG	PF-FO	AS	то	BK	ST	PTS	AVG
Fresh.	0/0	0-0	.000	0-0	.000	0-0	.000	0	0.0	0-0	0	0	0	0	0	0.0

twitter.com/iowahoops

- rained ankle

2017-18 GAME-BY-GAME STATS

- ings due to illness (mono)
- aying baseball in the spring

4 ISAIAH MOSS



POINTS

Season: 24 vs. Louisiana (11/20/17) Career: 24 vs. Louisiana (11/20/17)

REBOUNDS

Season: 4 at Indiana (12/4/17) Career: 6 vs. Stetson (12/5/16)

ASSISTS

Season: 4 vs. UAB (11/22/17) Career: 5 at Notre Dame (11/29/16)

BLOCKS

Season: 1, 2x, last at Iowa State (12/7/17) Career: 2, 3x, last vs. S. Dakota (3/15/17)

STEALS

Season: 2, 2x, last vs. SDSU (11/21/17) Craeer: 5 vs. Indiana (3/9/17)

MINUTES

Season: 32, 2x, last vs. UAB (11/22/17) Career: 37 at Nebraska (1/5/17)

FIELD GOALS MADE

Season: 8 vs. SDSU (11/21/17) Season: 8, 2x, last vs. SDSU (11/21/17)

FIELD GOALS ATTEMPTED SEASON: 17 VS. LOUISIANA (11/20/17) CAREER: 17 VS. LOUISIANA (11/20/17)

3-POINT FIELD GOALS MADE SEASON: 4 VS. CHICAGO STATE (11/10/17) CAREER: 5 VS. STETSON (12/5/16)

3-POINT FIELD GOALS ATTEMPTED SEASON: 7 VS. SDSU (11/21/17) CAREER: 9, 2x, LAST VS. S. DAKOTA (3/15/17)

FREE THROWS MADE Season: 10 vs. Louisiana (11/20/17) Career: 10 vs. Louisiana (11/20/17)

FREE THROWS ATTEMPTED Season: 10 vs. Louisiana (11/20/17) Career: 10 vs. Louisiana (11/20/17)

Chicago, Illinois • Simeon XS

RS-Sophomore • Guard • 6-5 • 205

2017-18 GAME-BY-GAME STATS

				Total		3-Point	ers	Free th	rows		Rebou	nds								
Opponent	Date	gs	min	fg-fga	pct	3fg-fga	pct	ft-fta	pct	off	def	tot	avg	pf	а	t/o	blk	stl	pts	avg
CHICAGO STATE	11/10/17	*	13	5-7	.714	4-6	.667	0-0	.000	0	1	1	1.0	2	1	1	0	1	14	14.0
ALABAMA STATE	11/12/17	*	18	4-7	.571	2-5	.400	2-2	1.000	0	2	2	1.5	3	1	2	1	0	12	13.0
GRAMBLING STATE	11/16/17	*	30	4-9	.444	3-6	.500	4-4	1.000	0	2	2	1.7	3	1	0	0	2	15	13.7
vs Louisiana	11/20/17	*	20	6-17	.353	2-5	.400	10-10	1.000	2	1	3	2.0	4	1	1	0	0	24	16.3
vs South Dakota State	11/21/17	*	32	8-16	.500	2-7	.286	0-0	.000	0	2	2	2.0	1	3	4	0	2	18	16.6
vs UAB	11/22/17	*	32	5-11	.455	1-2	.500	1-2	.500	0	2	2	2.0	2	4	1	0	1	12	15.8
at Virginia Tech	11/28/17	*	22	1-6	.167	0-2	.000	0-0	.000	0	2	2	2.0	2	1	4	0	0	2	13.9
PENN STATE	12/02/17	*	31	6-13	.462	1-3	.333	0-0	.000	0	3	3	2.1	2	2	4	0	1	13	13.8
at Indiana	12/04/17	*	17	1-5	.200	0-1	.000	0-0	.000	0	4	4	2.3	0	1	2	0	0	2	12.4
at Iowa State	12-07-17	*	17	2-8	.250	0-4	.000	0-0	.000	0	2	2	2.3	0	1	1	1	0	4	11.6
Totals		10	232	42-99	.424	15-41	.366	17-18	.944	2	21	23	2.3	19	16	20	2	7	116	11.6

- Ranks third on the team, averaging 11.6 points per game
- One of two Hawkeyes (Tyler Cook) to score in double figures in seven of 10 games this season
- Voted to the Cayman Islands Classic All-Tournament Team, averaging 18 points in three games played
- Missed only one free throw attempt this season (17-of-18, .944)
- Poured in a career-best 24 points, bolstered by a perfect 10-of-10 at the FT line, versus Louisiana
- Registered team bests in scoring (18) and steals (2) versus South Dakota State

PRODUCTION TRACKER

	Season	Career	1838 - 1
Scored 10+ Points:	7	16	- Ref
Scored 15+ Points:	3	7	
Scored 20+ Points:	1	2	-
Had 5+ Assists:	0	1	
Had 3+ Blocks:	0	0	
Had 3+ Steals:	0	1	
Made 3+ 3-Pointers:	2	6	
Led Team in Scoring:	2	2	
Led Team in Rebounding:	0	0	
Led Team in Assists:	1	1	
Led Team in Steals:	3	6	The second se
Led Team in Blocks:	1	8	
Double-Double:	0	0	

CAREEI	R STATS															
YEAR	G/GS	FG-A	РСТ	3-PT	РСТ	FT-A	РСТ	RB	AVG	PF-FO	AS	то	BK	ST	PTS	AVG
Fresh.	34/28	84-204	.412	29-81	.358	23-31	.742	55	1.6	42-1	29	36	13	19	220	6.5
Soph.	10/10	42-99	.424	15-41	.366	17-18	.944	23	2.3	19-0	16	20	2	7	116	11.6
TOTALS	44/38	126-303	.416	44-122	.361	40-49	.816	78	1.8	61-1	45	56	15	26	336	7.6

twitter.com/iowahoops

facebook.com/hawkeyehoops

hawkeyebasketball.com

hawkeyesports.com

2 JACK NUNGE



SEASON: 17 VS. GRAMBLING STATE (11/16/17)

SEASON: 8 AT IOWA STATE (12/7/17)

SEASON: 4 AT IOWA STATE (12/7/17)

SEASON: 3 VS. PENN STATE (12/2/17)

SEASON: 4 VS. CHICAGO STATE (11/10/17)

SEASON: 28 VS. LOUISIANA (11/20/17)

SEASON: 7 AT IOWA STATE (12/7/17)

SEASON: 14 AT IOWA STATE (12/7/17)

FIELD GOALS ATTEMPTED

3-POINT FIELD GOALS MADE SEASON: 3 VS. GRAMBLING STATE (11/16/17) **3-POINT FIELD GOALS ATTEMPTED** SEASON: 5, 2x, LAST AT IOWA STATE (12/7/17)

REBOUNDS

ASSISTS

BLOCKS

STEALS

MINUTES

FIELD GOALS MADE

Freshman • Forward • 6-11 • 225 Newburgh, Indiana • New Castle HS

2017-18 GAME-BY-GAME STATS

				Tota	al	3-Poin	ters	Free th	rows		Rebou	nds	1							
Opponent	Date	gs	min	fg-fga	pct	3fg-fga	pct	ft-fta	pct	off	def	tot	avg	pf	а	t/o	blk	stl	pts	avg
CHICAGO STATE	11/10/17		19	2-4	.500	0-1	.000	6-7	.857	1	3	4	4.0	1	0	2	1	4	10	10.0
ALABAMA STATE	11/12/17		20	2-6	.333	2-4	.500	0-0	.000	2	3	5	4.5	1	1	1	2	3	6	8.0
GRAMBLING STATE	11/16/17		27	6-8	.750	3-5	.600	2-4	.500	1	6	7	5.3	0	2	0	1	0	17	11.0
vs Louisiana	11/20/17		28	3-6	.500	0-1	.000	3-5	.600	2	0	2	4.5	1	0	4	0	1	9	10.5
vs South Dakota State	11/21/17		25	5-5	1.000	2-2	1.000	2-4	.500	1	1	2	4.0	2	1	2	0	1	14	11.2
vs UAB	11/22/17	*	14	0-3	.000	0-1	.000	0-0	.000	1	2	3	3.8	2	3	0	0	0	0	9.3
at Virginia Tech	11/28/17		20	2-4	.500	0-1	.000	0-0	.000	2	4	6	4.1	1	0	1	0	1	4	8.6
PENN STATE	12/02/17		15	1-1	1.000	0-0	.000	0-0	.000	0	1	1	3.8	2	0	2	3	0	2	7.8
at Indiana	12/04/17	*	26	4-8	.500	2-4	.500	2-2	1.000	1	5	6	4.0	3	1	0	1	1	12	8.2
at Iowa State	12-07-17	*	23	7-14	.500	1-5	.200	1-3	.333	4	4	8	4.4	4	4	0	1	0	16	9.0
Totals		3	217	32-59	.542	10-24	.417	16-25	.640	15	29	44	4.4	17	12	12	9	11	90	9.0

Credited with a team-best 11 steals

- Scored in double figures for the fifth time, and second straight game, at Iowa State on Thursday (16 points) ٠
- Netted 12 points and snagged a team-best six rebounds at Indiana
- Rejected a game-best three shots and made only field goal attempt versus Penn State
- Netted double figures in three of Iowa's first six games (Chicago State, Grambling State, South Dakota State) • •
- Dished out a career-best three assists in first career start in Iowa's win over UAB
- Scored 14 points, bolstered by 5-of-5 shooting from the field and 2-of-2 from 3-point range, versus SDSU Posted season bests in scoring (17), rebounding (7), and 3-pointers made (3) in win over Grambling State
- Shooting 56 percent from the field (18-of-32), 50 percent (7-of-14) from 3-point range

PRODUCTION TRACKER

	THROWS M							Season	Career							
SEASO	N: 6 VS. CHIC	AGO STATE	(11/10/17)	C 1 - 0	Delater		Season	Career							
					Scored 10			5	5	10 A	042	its the second	1	100		
FREE	THROWS AT	ГТЕМРТЕ	D		Scored 15	+ Points:		2	2	1987 -	1	And a lot of the	-		100	
SEASO	N: 7 VS. CHIC	ago State	(11/10/17	')	Scored 20	+ Points:		0	0				-	-	100	
					Had 5+ As	sists:		0	0		N	-			-	
					Had 3+ Blo	ocks:		0	0		1	Callenge -		-	5	THE
					Had 3+ St	eals:		2	2			1	-	-	-	2 100
					Made 3+3	B-Pointers:		1	1		9	- C-	100	1	VP	
					Led Team	in Scoring:		1	1			10.	78	140	1	these
					Led Team	in Rebound	ding:	2	2		-	Alka d		3	10	2.00
					Led Team	in Assists:		0	0	25		21	125		A SIL	ET Y
					Led Team	in Steals:		3	3		-1	1			345	ast
					Led Team	in Blocks:		3	3	111		100	-	-	- 1	
					Double-Do	ouble:		0	0	1		P 11				
REER	R STATS															
AR	G/GS	FG-A	РСТ	3-PT	РСТ	FT-A	РСТ	RB	AVG	PF-FO	AS	то	ВК	ST	PTS	AVG
sh.	10/3	32-59	.542	10-24	.417	16-25	.640	44	4.4	17-0	123	12	9	11	90	9.0

twitter.com/iowahoop

YEAI Fresh 35 CORDELL PEMSL

100

POINTS

SEASON: 15 VS. ALABAMA STATE (11/12/17) CAREER: 21 VS. STETSON (12/5/16)

REBOUNDS

SEASON: 14 AT VIRGINIA TECH (11/28/17) CAREER: 14 AT VIRGINIA TECH (11/28/17)

ASSISTS

SEASON: 6 AT VIRGINIA TECH (11/28/17) CAREER: 6 AT VIRGINIA TECH (11/28/17)

BLOCKS

SEASON: 1, 5x, LAST AT INDIANA (12/4/17) CAREER: 3 VS. RUTGERS (1/8/17)

STEALS

SEASON: 1, 2X, LAST AT INDIANA (12/4/17) CAREER: 4 VS. SOUTH DAKOTA (3/15/17)

MINUTES

SEASON: 24 VS. ALABAMA STATE (11/12/17) CAREER: 34 AT NEBRASKA (1/5/17)

FIFLD GOALS MADE

SEASON: 6 VS. ALABAMA STATE (11/12/17) CAREER: 9 VS. STETSON (12/5/16)

FIELD GOALS ATTEMPTED SEASON: 9 VS. ALABAMA STATE (11/12/17)

CAREER: 12 VS. INDIANA (3/9/17)

3-POINT FIELD GOALS MADE SEASON: - - -

CAREER: ---

3-POINT FIELD GOALS ATTEMPTED SEASON: - -CAREER: 1 VS. SETON HALL (11/17/16)

FREE THROWS MADE SEASON: 3, 2x, LAST VS. GRAMBLING ST (11/16/17) CAREER: 6, 2x, LAST AT MICH. ST. (2/11/17)

FREE THROWS ATTEMPTED

SEASON: 8 VS. ALABAMA STATE (11/12/17) CAREER: 8, 2X, LAST VS. ALABAMA ST (11/12/17)

2017-18 GAME-BY-GAME STATS

				Tota	ı	3-Point	ers	Free th	rows		Rebou	nds								
Opponent	Date	gs	min	fg-fga	pct	3fg-fga	pct	ft-fta	pct	off	def	tot	avg	pf	а	t/o	blk	stl	pts	avg
CHICAGO STATE	11/10/17		13	2-5	.400	0-0	.000	1-3	.333	1	4	5	5.0	4	1	2	0	0	5	5.0
ALABAMA STATE	11/12/17		24	6-9	.667	0-0	.000	3-8	.375	4	1	5	5.0	1	1	2	1	1	15	10.0
GRAMBLING STATE	11/16/17		13	0-0	.000	0-0	.000	3-4	.750	1	1	2	4.0	1	1	3	0	0	3	7.7
vs Louisiana	11/20/17		18	2-3	.667	0-0	.000	0-0	.000	1	7	8	5.0	2	1	2	1	0	4	6.8
vs South Dakota State	11/21/17		12	0-1	.000	0-0	.000	2-2	1.000	0	3	3	4.6	1	2	1	0	0	2	5.8
vs UAB	11/22/17		16	0-1	.000	0-0	.000	1-4	.250	0	5	5	4.7	0	4	0	1	0	1	5.0
at Virginia Tech	11/28/17		21	2-8	.250	0-0	.000	2-2	1.000	7	7	14	6.0	1	6	0	1	0	6	5.1
PENN STATE	12/02/17		19	4-6	.667	0-0	.000	2-4	.500	0	5	5	5.9	2	1	2	0	0	10	5.8
at Indiana	12/04/17		18	1-4	.250	0-0	.000	0-1	.000	0	2	2	5.4	2	1	2	1	1	2	5.3
at Iowa State	12-07-17		17	5-6	.833	0-0	.000	0-0	.000	4	4	8	5.7	1	3	1	0	0	10	5.8
Totals		0	171	22-43	.512	0-0	.000	14-28	.500	18	39	57	5.7	15	21	15	5	2	58	5.8

Sophomore • Forward • 6-8 • 240

Dubuque, Iowa • Wahlert HS

Attempted at least one free throw in eight of 10 games this season

- Ranks third on the squad in rebounding, pulling down 5.7 per contest
- Registered 10 points, three assists, and a team-best eight rebounds before leaving game due to a leg injury at Iowa State Thursday evening
- Posted game and career highs in rebounding (14) and assists (6), while also scoring six points and rejecting one shot at Virginia Tech
- The 14 rebounds are Virginia Tech are the third most by a Big Ten player this season
- Tallied a game-best 15 points, bolstered by 6-of-9 shooting from the field, in Iowa's win over Alabama State
- Shared team high assists honors with a season-best four in Iowa's win over UAB
- Posted team bests in rebounds (8) and blocked shots (1) versus Louisiana
- Made a school single-season record 61.7 percent of his field goal attempts as a freshman, besting Russ Millard's 60.9 percent set in 1996

Career

18

6 1

2

1

0 0

3

9 2

6

10

1

PRODUCTION TRACKER

	Season	
Scored 10+ Points:	3	
Scored 15+ Points:	1	
Scored 20+ Points:	0	
Had 5+ Assists:	1	
Had 3+ Blocks:	0	
Had 3+ Steals:	0	
Made 3+ 3-Pointers:	0	
Led Team in Scoring:	1	
Led Team in Rebounding:	3	
Led Team in Assists:	2	
Led Team in Steals:	1	
Led Team in Blocks:	1	
Double-Double:	0	



CAREE	R STATS															
YEAR	G/GS	FG-A	РСТ	3-PT	РСТ	FT-A	РСТ	RB	AVG	PF-FO	AS	то	ВК	ST	PTS	AVG
Fresh.	34/14	116-188	.617	0-1	.000	69-120	.575	169	5.0	84-0	37	53	24	25	301	8.9
Soph.	10/0	22-43	.512	0-0	.000	14-28	.500	57	5.7	15-0	21	15	5	2	58	5.8
TOTALS	44/14	138-231	.597	0-1	.000	83-148	.561	226	5.1	99-0	58	68	29	27	359	8.2

twitter.com/iowahoops 🚗 facebook.com/hawkeyehoops 🧖 hawkeyebasketball.com 🧖 hawkeyesports.com

11 CHARLIE ROSE

Senior • Guard • 6-4 • 190 Elmhurst, Illinois • York Community

3-Pointers

3fg-fga

pct

.000 0-0

.500 0-1

.500 0-1 Free throws

pct

.000

.000 1 0

.000

ft-fta

pct

.000 0-0

.000 0-0

.000 0-0

Total

fg-fga

0-0

1-2

1-2

Rebounds

0

0

1

off def tot avg pf

1 0.5

a t/o blk stl pts avg

0 0 0.0 1 0 0 0 0 0.0

1 0.5 1 0 1 0 0 2 1.0

0 0 1 0 0 2 1.0

2017-18 GAME-BY-GAME STATS

gs min

0 7

3

Λ

Date

11/10/17

11/12/17

Opponent

Totals

CHICAGO STATE

ALABAMA STATE



POINTS

SEASON: ---CAREER: 3 VS. NORTH DAKOTA ST (11/17/14)

REBOUNDS

SEASON: 1 VS. ALABAMA STATE (11/12/17) CAREER: 1, 2X, LAST VS. ALABAMA ST (11/12/17)

ASSISTS SEASON: -

CAREER: 1, 2X, LAST VS. DEL. STATE (12/22/16)

BLOCKS SEASON: - - -

CAREER: - - -

STEALS SEASON: - - -CAREER: - - -

MINUTES

SEASON: 3 VS. CHICAGO STATE (11/10/17) CAREER: 3, 4X, LAST VS. CHICAGO ST (11/10/17)

FIELD GOALS MADE SEASON: - - -CAREER: 1, 2X, LAST VS. SAVANNAH ST (11/13/16)

FIELD GOALS ATTEMPTED

SEASON: 2 VS. ALABAMA STATE (11/12/17) CAREER: 2, 2x, LAST VS. ALABAMA ST (11/12/17)

3-POINT FIELD GOALS MADE SEASON: - - -

CAREER: 1 VS. NORTH DAKOTA ST (11/17/14)

3-POINT FIELD GOALS ATTEMPTED

SEASON: 8 VS. ALABAMA STATE (11/12/17) CAREER: 1, 2x, LAST VS. ALABAMA ST (11/12/17)

FREE THROWS MADE SEASON: - - -CAREER: - - -

FREE THROWS ATTEMPTED SEASON: - - -

CAREER: - - -

CARE YEAR

Fresh.

Junior

Senior

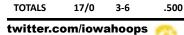
R STATS	5										
G/GS	FG-A	РСТ	3-PT	РСТ	FT-A	РСТ	RB	AVG	PF-FO	AS	
8/0	1-1	1.000	1-1	1.000	0-0	.000	0	0.0	0-0	1	
7/0	1-3	.333	0-1	.000	0-0	.000	1	0.2	3-0	1	
2/0	1-2	.500	0-1	.000	0-0	.000	1	0.5	1-0	0	

0-0

2

.000

0.1



facebook.com/hawkeyehoops

.333

1-3

4-0 hawkeyebasketball.com

1

1

1

3

2

0

0

0

0

0

0

0

0

7 hawkeyesports.com

3

2

2

0.4

0.3

1.0

0.4

Non-scholarship athlete

Played in two games this season, scoring his first bucket in Iowa's win over Alabama State .

PRODUCTION TRACKER

1										
		Season	Career							
	Scored 10+ Points:	0	0	1			-	100		
1)	Scored 15+ Points:	0	0		1000	1.00	PAL .			5
	Scored 20+ Points:	0	0	1.1			198			200
	Had 5+ Assists:	0	0	11	1.14		N.			
	Had 3+ Blocks:	0	0	1.1	16.1		-0%	3	÷	1 25
)	Had 3+ Steals:	0	0	1.00		i di B	D.	10.00	-	
	Made 3+ 3-Pointers:	0	0	12	1 1 4		P	20	12.1	 (C
	Led Team in Scoring:	0	0	- 10	AN I		6	31.7	1000	
	Led Team in Rebounding:	0	0	- A 1	-			4 4	1.2.5	
	Led Team in Assists:	0	0		1.0	101		- 21	122	
	Led Team in Steals:	0	0	1.2		10 1	- 9		1	-
	Led Team in Blocks:	0	0	1					Ante	A Contraction
	Double-Double:	0	0	5			-	-	- And and	-
B-PT	PCT FT-A PCT	RB	AVG	PF-FO	AS	то	ВК	ST	PTS	AVG

20 RILEY TILL

RS-Freshman • Forward • 6-7 • 200 Dubuque, Iowa • Wahlert HS

310

POINTS

FREE THROWS MADE

2017-18 GAME-BY-GAME STATS

				Tota	al 🛛	3-Point	ers	Free th	nrows		Rebou	nds								
Opponent	Date	gs	min	fg-fga	pct	3fg-fga	pct	ft-fta	pct	off	def	tot	avg	pf	а	t/o	blk	stl	pts	avg
CHICAGO STATE	11/10/17		5	0-0	.000	0-0	.000	0-0	.000	0	1	1	1.0	0	0	1	0	1	0	0.0
ALABAMA STATE	11/12/17		4	0-1	.000	0-1	.000	0-0	.000	0	0	0	0.5	0	0	0	0	0	0	0.0
GRAMBLING STATE	11/16/17		dnp	-	-		-		-	-	-	-	-	-	-	-	-	-	-	-
vs Louisiana	11/20/17		dnp	-	-	-	-	-	-	-	-	-	-	-	-	-	-	-	-	-
vs South Dakota State	11/21/17		0	0-0	.000	0-0	.000	0-0	.000	0	0	0	0.3	0	0	0	0	0	0	0.0
vs UAB	11/22/17		dnp	-	-	-	-	-	-	-	-	-	-	-	-	-	-	-	-	-
Totals		0	9	0-1	.000	0-1	.000	0-0	.000	0	1	1	0.3	0	0	1	0	1	0	0.0

POINTS SEASON:	
REBOUNDS Season: 1 vs. Alabama State (11/12/17)	
ASSISTS SEASON:	
BLOCKS SEASON:	
STEALS Season: 1 vs. Chicago State (11/10/17)	
MINUTES Season: 5 vs. Chicago State (11/10/17)	 Non-scholarship athlete Redshirted last season as a true freshman Played limited minutes in three games this season
FIELD GOALS MADE SEASON:	
FIELD GOALS ATTEMPTED Season: 1 vs. Alabama State (11/12/17)	
3-POINT FIELD GOALS MADE SEASON:	
3-POINT FIELD GOALS ATTEMPTED Season: 1 vs. Alabama State (11/12/17)	

PRODUCTION TRACKER

SEASON:				
		Season	Career	
FREE THROWS ATTEMPTED	Scored 10+ Points:	0	0	
Season:	Scored 15+ Points:	0	0	2007
	Scored 20+ Points:	0	0	
	Had 5+ Assists:	0	0	
	Had 3+ Blocks:	0	0	
	Had 3+ Steals:	0	0	1A
	Made 3+ 3-Pointers:	0	0	UNG S
	Led Team in Scoring:	0	0	
	Led Team in Rebounding:	0	0	
	Led Team in Assists:	0	0	
	Led Team in Steals:	0	0	
	Led Team in Blocks:	0	0	
	Double-Double:	0	0	The second
REER STATS				

LAREE	K STATS															
YEAR	G/GS	FG-A	РСТ	3-PT	РСТ	FT-A	РСТ	RB	AVG	PF-FO	AS	то	BK	ST	PTS	AVG
Fresh.	3/0	0-1	.000	0-1	.000	0-0	.000	1	0.3	0-0	0	1	0	1	0	0.0



20





Senior • Forward • 6-9 • 220 Frankfurt, Germany • Point Pleasant Beach HS (NJ)

2017-18 GAME-BY-GAME STATS

			Total		3-Point	ers	Free th	rows		Rebou	nds								
Opponent	Date gs	s min	fg-fga	pct	3fg-fga	pct	ft-fta	pct	off	def	tot	avg	pf	а	t/o	blk	stl	pts	avg
CHICAGO STATE	11/10/17	8	0-1	.000	0-1	.000	1-2	.500	0	3	3	3.0	2	0	2	1	0	1	1.0
ALABAMA STATE	11/12/17	8	1-2	.500	0-0	.000	0-2	.000	2	2	4	3.5	0	1	0	0	0	2	1.5
GRAMBLING STATE	11/16/17	dnp	-	-	-	-	-	-	-	-	-	-	-	-	-	-	-	-	-
vs Louisiana	11/20/17	dnp	-	-	-	-	-	-	-	-	-	-	-	-	-	-	-	-	-
vs South Dakota State	11/21/17	2	0-0	.000	0-0	.000	0-0	.000	0	0	0	2.3	0	0	0	0	0	0	1.0
vs UAB	11/22/17	2	0-0	.000	0-0	.000	0-0	.000	0	0	0	1.8	0	0	1	0	0	0	0.8
at Virginia Tech	11/28/17	dnp	-	-	-	-	-	-	-	-	-	-	-	-	-	-	-	-	-
PENN STATE	12/02/17	dnp	-	-	-	-	-	-	-	-	-	-	-	-	-	-	-	-	-
at Indiana	12/04/17	2	0-1	.000	0-0	.000	0-0	.000	0	0	0	1.4	0	0	1	0	0	0	0.6
Totals	0	22	1-4	.250	0-1	.000	1-4	.250	2	5	7	1.4	2	1	4	1	0	3	0.6

Season: 2 vs. Alabama State (11/12/17) Career: 18 vs. Coppin state (11/15/15)

REBOUNDS

Season: 4 vs. Alabama State (11/12/17) Career: 10, 2x, last vs. Seton Hall (11/17/16)

ASSISTS

Season: 1 vs. Alabama State (11/12/17) Career: 6 vs. Ohio State (1/28/17)

BLOCKS

Season:1 vs. Chicago State (11/10/17) Career: 5 vs. Rutgers (1/8/17)

STEALS Season: - - -Career: 3 at Marquette (11/19/15)

MINUTES

Season: 8, 2x, last vs. Alabama St (11/12/17) Career: 28 vs. Drake (12/19/15)

FIELD GOALS MADE Season: 1 vs. Alabama State (11/12/17) Career: 7 vs. Coppin State (11/15/15)

FIELD GOALS ATTEMPTED SEASON: 2 VS. ALABAMA STATE (11/12/17) CAREER: 10, 2x, LAST VS. UMKC (12/5/15)

3-POINT FIELD GOALS MADE

CAREER: 3 VS. COPPIN STATE (11/15/15)

3-POINT FIELD GOALS ATTEMPTED SEASON: 2 VS. ALABAMA STATE (11/12/17)

CAREER: 5, 2X, LAST VS. COPPIN ST (11/12/17)

FREE THROWS MADE Season: 1 vs. Chicago State (11/10/17) Career: 6, 2x, last vs. Kenn. St. (11/11/16)

FREE THROWS ATTEMPTED SEASON: 2, 2x, LAST VS. ALABAMA ST (11/12/17)

CAREER: 10, 2x, LAST VS. KENN. ST. (11/11/16)

• Played eight minutes and scored in each of Iowa's first two games of the season

Career

9

2

0

1

2

1 1

1

5

0

5

8

1

Seen limited minutes in five games

PRODUCTION TRACKER

	Season
Scored 10+ Points:	0
Scored 15+ Points:	0
Scored 20+ Points:	0
Had 5+ Assists:	0
Had 3+ Blocks:	0
Had 3+ Steals:	0
Made 3+ 3-Pointers:	0
Led Team in Scoring:	0
Led Team in Rebounding:	0
Led Team in Assists:	0
Led Team in Steals:	0
Led Team in Blocks:	0
Double-Double:	0



GAREEI	R STATS															
YEAR	G/GS	FG-A	РСТ	3-PT	РСТ	FT-A	РСТ	RB	AVG	PF-FO	AS	то	ВК	ST	PTS	AVG
Fresh.	33/0	26-72	.361	5-27	.185	11-21	.524	61	1.8	25-0	14	23	7	8	68	2.1
Soph.	33/1	69-166	.416	27-60	.450	34-58	.586	119	3.6	40-0	27	25	12	16	199	6.0
Junior	32/7	34-97	.351	10-42	.238	35-52	.673	102	3.2	31-0	38	31	9	5	113	3.5
Senior	5/0	1-4	.250	0-1	.000	1-4	.250	7	1.4	2-0	1	4	1	0	3	0.6
TOTALS	103/8	130-339	.383	42-130	.323	81-135	.600	289	2.8	98-0	80	83	29	29	383	3.7

facebook.com/hawkeyehoops

hawkeyebasketball.com

hawkeyesports.com

AHMAD WAGNER

POINTS

Season: 11 vs. SDSU (11/21/17) Career: 12, 4x, last at Illinois (1/25/17)

REBOUNDS

Season: 7 vs. Alabama State (11/12/17) Career: 9, 2x, last vs. Savannah St (11/13/16)

ASSISTS

Season: 4 vs. Chicago State (11/10/17) Career: 5 at Northwestern (1/15/17)

BLOCKS

Season: 1, 2x, last at Iowa State, 12/7/17 Career: 4 vs. Kennesaw State (11/11/16)

STEALS

Season: 1, 4x, last vs. SDSU (11/21/17) Career: 3 vs. Northwestern (1/31/16)

MINUTES

Season: 20 at Indiana (12/4/17) Career: 26 vs. Northern Iowa (12/17/16)

FIELD GOALS MADE SEASON: 5 VS. SDSU (11/21/17)

CAREER: 5, 3x, LAST VS. SDSU (11/21/17) FIELD GOALS ATTEMPTED SEASON: 8 AT INDIANA (12/4/17)

CAREER: 8, 2X, LAST AT INDIANA (12/4/17)

3-POINT FIELD GOALS MADE

Season: 1, 2x, last vs. SDSU (11/21/17) Career: 1, 2x, last vs. SDSU (11/21/17)

3-POINT FIELD GOALS ATTEMPTED

Season: 1, 3x, last at Indiana (12/4/17) Career: 1, 6x, last at Indiana (12/4/17)

FREE THROWS MADE Season: 2 vs. Chicago State (11/10/17) Career: 6 vs. Maryland (1/19/17)

FREE THROWS ATTEMPTED Season: 4 vs. Chicago State (11/10/17) Career: 8 vs. Maryland (1/19/17)

CAREER STATS

YEAR	G/GS	FG-A	РСТ	3-PT	РСТ	FT-A	РСТ	RB	AVG	PF-FO	AS	то	ВК	ST	PTS	AVG
Fresh.	32/0	32-47	.681	0-1	.000	19-37	.514	84	2.6	49-2	6	11	13	9	83	2.6
Soph.	34/18	63-123	.512	0-2	.000	38-82	.463	116	3.4	71-0	46	30	14	27	164	4.8
Junior	9/6	12-26	.462	2-3	.667	3-8	.375	26	2.9	14-0	8	10	2	5	29	3.2
TOTALS	75/24	107-196	.546	2-6	.333	60-127	.472	226	3.0	134-2	60	51	29	41	276	3.7

2017-18 GAME-BY-GAME STATS

				Tota	al	3-Poin	ters	Free th	rows		Rebou	nds								
Opponent	Date	gs	min	fg-fga	pct	3fg-fga	pct	ft-fta	pct	off	def	tot	avg	pf	а	t/o	blk	stl	pts	avg
CHICAGO STATE	11/10/17	*	19	0-2	.000	0-0	.000	2-4	.500	2	4	6	6.0	2	4	1	0	0	2	2.0
ALABAMA STATE	11/12/17	*	12	2-3	.667	1-1	1.000	0-2	.000	4	3	7	6.5	1	1	1	0	1	5	3.5
GRAMBLING STATE	11/16/17	*	12	0-0	.000	0-0	.000	1-2	.500	0	1	1	4.7	0	1	2	1	1	1	2.7
vs Louisiana	11/20/17	*	11	0-1	.000	0-0	.000	0-0	.000	0	1	1	3.8	1	1	2	0	1	0	2.0
vs South Dakota State	11/21/17	*	17	5-6	.833	1-1	1.000	0-0	.000	2	1	3	3.6	3	1	1	0	1	11	3.8
vs UAB	11/22/17		dnp	-	-	-	-	-	-	-	-	-	-	-	-	-	-	-	-	-
at Virginia Tech	11/28/17	*	12	1-3	.333	0-0	.000	0-0	.000	1	1	2	3.3	1	0	1	0	0	2	3.5
PENN STATE	12/02/17		10	1-2	.500	0-0	.000	0-0	.000	0	1	1	3.0	2	0	0	0	0	2	3.3
at Indiana	12/04/17		20	2-8	.250	0-1	.000	0-0	.000	4	0	4	3.1	4	0	1	0	1	4	3.4
at Iowa State	12-07-17		5	1-1	1.000	0-0	.000	0-0	.000	0	1	1	2.9	0	0	1	1	0	2	3.2
Totals		6	118	12-26	.462	2-3	.667	3-8	.375	13	13	26	2.9	14	8	10	2	5	29	3.2

Junior • Forward • 6-7 • 235

Yellow Springs, Ohio • Wayne HS

• Started the first five games at forward, missing the UAB due to a shoulder injury

- Made his first career 3-pointer in the first half of win over Alabama State
- Netted a season-best 11 points, including making second career triple, versus SDSU at Cayman Islands Classic

PRODUCTION TRACKER

	Season	Career	100mg
Scored 10+ Points:	1	6	and and and and
Scored 15+ Points:	0	0	(call)
Scored 20+ Points:	0	0	
Had 5+ Assists:	0	1	
Had 3+ Blocks:	0	1	Internet and the second s
Had 3+ Steals:	0	1	
Made 3+ 3-Pointers:	0	0	
Led Team in Scoring:	0	0	
Led Team in Rebounding:	1	2	
Led Team in Assists:	0	2	A DATE DO
Led Team in Steals:	1	7	
Led Team in Blocks:	1	6	
Double-Double:	0	0	STATES AND A STATES

twitter.com/iowahoops

facebook.com/hawkeyehoops

hawkeyebasketball.com

hawkeyesports.com



GAME-BY-GAME RESULTS

Overall:	4-6 Big Ten:	0-2	Home:	3-1 Away:	0-3	Neutral:	1-2
Date	Opponent	Result	Attend.	Top Scorer		Top Rebounder	
Nov. 10	Chicago State	W, 95-62	12,100	Luka Garza, 16		Wagner/Cook, 6	
Nov. 12	12 Alabama State W, 92-58 11,637 Cordell Pemsl, 15		Luka Garza, 13				
Nov. 16	Grambling State	W, 85-74	10,540	Jack Nunge, 17	Luka Garza, 9		
^ Nov. 20	vs. Louisiana	L, 71-80	1,200	Isaiah Moss, 24		Cordell Pemsl, 8	
^ Nov. 21	vs. South Dakota State	L, 72-80	1,275	Isaiah Moss, 18		Luka Garza, 10	
^ Nov. 22	vs. UAB	W, 95-85	1,020	Jordan Bohannon, 30		Luka Garza, 7	
Nov. 28	at Virginia Tech	L, 55-79	7,101	Tyler Cook, 16		Cordell Pemsl, 14	
* Dec. 2	Penn State	L, 73-77	12,805	Tyler Cook, 23		Tyler Cook, 12	
* Dec. 4	at Indiana	L, 64-77	17,222	Brady Ellingson, 16		Jack Nunge, 6	
# Dec. 7	at Iowa State	L, 78-84	14,384	Jordan Bohannon, 19		Nunge/Cook/Pemsl, 8	

^ - Cayman Islands Classic -- George Town, Cayman Islands

\$ - Big Ten/ACC Challenge

+ - Iowa Corn Cy-Hawk Series

- The Hy-Vee Classic -- Des Moines, Iowa

* - Big Ten Conference Game

% - Big Ten Tournament -- New York City

Games	Totals	Average
4	47,082	11,770
3	38,707	12,902
3	3,495	1,165
10	89,284	8,929
	4 3 3	4 47,082 3 38,707 3 3,495





😪 🛛 GAME-BY-GAME STATISTICS

Team	Score	FG-A	РСТ	3-PT. FG	РСТ	FT-A	РСТ	REB	PF	AS	то	BS	ST
at lowa	95	31-52	.596	12-22	.545	21-35	.600	38	19	23	17	7	8
Chicago State	62	23-61	.377	6-26	.231	10-18	.556	33	33	10	20	2	9
at Iowa	92	32-68	.471	11-29	.379	17-33	.515	53	14	25	9	6	9
Alabama State	58	24-64	.375	4-14	.286	6-11	.545	38	22	10	17	6	5
at Iowa	85	25-46	.543	8-20	.400	27-36	.750	36	14	20	13	6	8
Grambling State	74	29-68	.426	10-24	.417	6-6	1.000	27	25	19	11	2	7
lowa	71	22-60	.367	6-19	.316	21-26	.808	39	19	10	15	2	6
vs. Louisiana	80	30-61	.492	5-21	.238	15-22	.682	39	23	25	13	5	9
lowa	72	28-55	.509	8-21	.381	8-15	.533	35	17	16	15	3	4
vs. South Dakota State	80	27-61	.443	10-20	.500	16-19	.842	32	15	10	11	1	9
lowa	95	30-50	.600	8-13	.615	27-35	.771	29	18	18	11	4	3
vs. UAB	85	31-69	.449	7-25	.280	16-18	.889	35	22	15	9	1	7
lowa	55	22-66	.333	5-20	.250	6-10	.600	44	20	11	14	5	5
at Virginia Tech	79	25-58	.431	7-23	.304	22-28	.786	40	13	15	10	4	6
at Iowa	73	28-55	.509	4-12	.333	13-21	.619	39	15	16	18	6	5
Penn State	77	28-64	.438	12-23	.522	9-11	.818	30	22	19	14	7	8
lowa	64	25-65	.385	10-24	.417	4-9	.444	42	20	17	18	6	6
<u>at Indiana</u>	77	27-66	.409	8-21	.381	15-23	.652	47	16	14	10	6	11
lowa	78	33-74	.446	11-36	.306	1-8	.125	53	19	23	18	3	2
at Iowa State	84	30-65	.462	9-27	.333	15-20	.750	31	13	16	8	1	9





SEASON & CAREER BESTS/THE LAST TIME...

Season Bests

Player	Points	3-Pointers	Rebounds	Assists	Blocks	<u>Steals</u>
Nicholas Baer	8, Iowa State	2, Iowa State	7, Iowa State	2, Iowa State	3, Indiana	1, twice
Jordan Bohannon	30, UAB	6, UAB	4, Indiana	7, twice		2, Grambling St
Tyler Cook	29, UAB	1, Indiana	12, Penn State	5, Iowa State	2, twice	1, five times
Maishe Dailey	11, Alabama State	2, Alabama State	6, Iowa State	4, Indiana		2, Alabama State
Brady Ellingson	16, Indiana	3, three times	4, Iowa State	5, Iowa State	1, twice	2, Iowa State
Luka Garza	16, Chicago State		13, Alabama State	2, twice	3, three times	2, Grambling St
Ryan Kriener	5, twice	1, twice	4, three times	4, Alabama State	2, Chicago State	2, twice
Connor McCaffery						
Isaiah Moss	24, Louisiana	4, Chicago State	4, Indiana	4, UAB	1, twice	2, twice
Jack Nunge	17, Grambling St	3, Grambling St	8, Iowa State	4, Iowa State	3, Penn State	4, Chicago State
Cordell Pemsl	15, Alabama State		14, Virginia Tech	6, Virginia Tech	1, six times	1, twice
Charlie Rose	2, Alabama State		1, Alabama State			
Riley Till			1, Chicago State			1, Chicago State
Dom Uhl	2, Alabama State		4, Alabama State	1, Alabama State	1, Chicago State	
Ahmad Wagner	11, SDSU	1, twice	7, Alabama State	4, Chicago State	1, twice	1, five times

Career Bests

Player	Points	3-Pointers	Rebounds	Assists	Blocks	Steals
Nicholas Baer	20, Penn State, '17	4, three times	12, Notre Dame '16	6, Savannah St, '16	6, twice	4, Rutgers, '17
Jordan Bohannon	30, UAB, '17	8, Maryland, '17	5, three times	13, TCU, '17	1, Nebraska '17	4, twice
Tyler Cook	29, UAB, '17	1, three times	12, Penn State, '17	5, Iowa State, '17	2, three times	3, Rutgers, '17
Maishe Dailey	11, Alabama St, '17	2, three times	7, Delaware St, '16	4, Indiana, '17	1, Savannah St, '16	2, twice
Brady Ellingson	23, Savannah St, '16	5, Ohio State, '17	4, twice	5, three times	1, twice	2, twice
Luka Garza	16, Chicago St, '17		13, Alabama St, '17	2, twice	3, three times	2, Grambling St, '17
Ryan Kriener	14, twice	1, three times	7, Ohio State	4, Alabama St, '17	3, twice	2, twice
Connor McCaffery						
Isaiah Moss	24, Louisiana, '17	5, Stetson, '16	6, Stetson, '16	5, Notre Dame	2, three times	5, Indiana, '17
Jack Nunge	17, Grambling St, '17	3, Grambling St, '17	8, Iowa State, '17	4, Iowa State, '17	3, Penn State, '17	4, Chicago St, '17
Cordell Pemsl	21, Stetson, '16		14, Virginia Tech, '17	6, Virginia Tech, '17	3, Rutgers, '17	4, South Dakota, '17
Charlie Rose	3, NDSU, '14	1, NDSU, '14	1, twice	1, twice		
Riley Till			1, Chicago St, '17			1, Chicago State
Dom Uhl	18, Coppin St, '15	3, Coppin St, '15	10, twice	6, Ohio State, '17	5, Rutgers, '17	3, Marquette, '15
Ahmad Wagner	12, four times	1, twice	9, twice	5, Northwestern, '17	7 4, KSU, '16	3, Northwestern, '16

<u>The Last Time a Player . . .</u>

Had 30 or more points Iowa -- 30, Jordan Bohannon vs. UAB, 11/22/17 Opponent -- 34, Glynn Watson Jr., Nebraska, 1/5/17

Made at least 90% of his FGA (10 att.) Iowa -- .900 (9-10), Aaron White vs. Md.-Eastern Shore, 11/14/13 Opponent -- .900 (9-10), E.J. Singler, Oregon, 3/18/12

Made 100% of his FTA (10 att.)

Iowa -- 1.000 (10-10), Isaiah Moss vs. Louisiana, 11/20/17 Opponent -- 1.000 (12-12), Bonzie Colson, Notre Dame, 11/29/16

Had 15 or more rebounds Iowa -- 18, Adam Woodbury vs. Wisconsin, 2/24/16 Opponent --17, Bonzie Colson, Notre Dame 11/29/16

Had 10 or more assists Iowa -- 13, Jordan Bohannon vs. TCU, 3/19/17 Opponent -- 10, Nick Weiler-Babb, Iowa State, 12/7/17

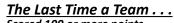
Had 5 or more blocks Iowa -- 5, Dom Uhl vs. Rutgers, 1/8/17 Opponent -- 5, Alex Olah, Northwestern, 2/15/15

Had 5 or more steals

Iowa -- 5, Isaiah Moss vs. Indiana, 3/9/17 Opponent -- 5, Tevin King, South Dakota State, 11/21/17

twitter.com/iowahoops

facebook.com/hawkeyehoops



Scored 100 or more points Iowa -- 116 vs. Savannah State, 11/13/16 Opponent -- 101 by Minneosta, 2/8/17

Scored 40 or fewer points Iowa -- 40 at Wisconsin, 3/3/10 Opponent -- 39 by UNC Wilmington, 11/8/13

Won an overtime game Iowa -- 96-90 (OT) vs. Indiana, 2/21/17 Opponent -- 95-92 (OT) by TCU, 3/19/17

Made at least 60% of its FGA (20 att.) Iowa -- .600 (30-50) vs. UAB, 11/22/17 Opponent -- .603 (35-58) by Indiana, 3/9/17

Made at least 50% of its 3-pt. FGA (8 att.) Iowa -- .615 (18-13) vs. UAB, 11/22/17 Opponent -- .500 (12-23) by Penn State, 12/1/17

Made at least 90% of its FTA (10 att.) Iowa -- 1.000 (13-13) at Purdue, 12/28/16 Opponents -- .939 (15-16) by Illinois, 2/25/15





SEASON HIGHS & LOWS/SPECIALITY STATS

CATEGORY			IOWA		OPPONENTS
<u>Points</u>	High	95	Chicago State/UAB	85	UAB
	Low	55	Virginia Tech	58	Alabama State
FG Made	High	33	Iowa State	31	UAB
	Low	22	Louisiana/Virginia Tech	23	Chicago State
FG Att.	High	74	Iowa State	69	UAB
	Low	46	Grambling State	58	Virginia Tech
<u>FG%</u>	High	.600	UAB	.492	Louisiana
	Low	.333	Virginia Tech	.375	Alabama State
3FG Made	High	12	Chicago State	12	Penn State
	Low	4	Penn State	4	Alabama State
<u>3FG Att.</u>	High	36	Iowa State	27	Iowa State
	Low	12	Penn State	14	Alabama State
<u>3FG%</u>	High	.615	UAB	.522	Penn State
	Low	.250	Virginia Tech	.231	Chicago State
<u>FTM</u>	High	27	Grambling State/UAB	22	Virginia Tech
	Low	1	Iowa State	6	Alabama State/Grambling State
<u>FTA</u>	High	36	Grambling State	28	Virginia Tech
	Low	8	Iowa State	6	Grambling State
<u>FT% (min. 10)</u>	High	.808	Louisiana	.889	UAB
	Low	.515	Alabama State	.545	Alabama State
Off. Reb.	High	22	Alabama State	16	Indiana
	Low	4	UAB	6	Iowa State
Def. Reb.	High	33	Iowa State	31	Virginia Tech/Indiana
	Low	25	UAB	14	Grambling State
Total Reb.	High	53	Alabama State/Iowa State	47	Indiana
	Low	29	UAB	23	Alabama State
<u>Assists</u>	High	25	Alabama State	25	Louisiana
	Low	10	Louisiana	10	Three times
<u>Steals</u>	High	9	Alabama State	11	Indiana
	Low	2	Iowa State	5	Alabama State
Blocks	High	7	Chicago State	7	Penn State
	Low	2	Louisiana	1	South Dakota State/UAB/Iowa St
Turnovers	High	18	Penn State/Indiana/Iowa State	20	Chicago State
	Low	9	Alabama State	8	lowa State
<u>Fouls</u>	High	20	Virginia Tech/Indiana	33	Chicago State
	Low	14	Alabama State/Grambling State	13	Virginia Tech/Iowa State
			•		

GAME-BY-GAME SPECIALTY STATS

		Pts. Off	Pts. in	2nd	Bench
		TO's	Paint	Chance	Points
Date	Opponent				
11/10	Chicago State	15	30	17	39
11/12	Alabama State	33	38	27	49
11/16	Grambling State	12	30	13	29
11/20	vs. Louisiana	14	26	13	20
11/21	vs. South Dakota St	15	28	6	21
11/22	vs. UAB	13	36	5	10
11/28	at Virginia Tech	3	30	13	19
12/2	Penn State	14	42	13	19
12/4	at Indiana	10	26	12	28
12/7	at Iowa State	9	38	16	30
AVG.		13.8	32.4	13.5	26.4

IOWA AND OPPONENT INDIVIDUAL HIGH PERFORMANCES

CATEGORY

Points	30
Field Goals Made	9 (9-12)
Field Goals Attempted	17 (6-17)
Field Goal Percentage (min. 5 made)	1.000 (6-6)
3-Point Field Goals Made	6 (6-8)
3-Point Field Goals Attempted	10 (5-10)
3-Point Field Goals Pct. (min. 4 made)	.750 (6-8)
Free Throws Made	13 (13-16)
Free Throws Attempted	16 (13-16)
Free Throw Pct. (min. 7 made)	1.000 (10-10)
Offensive Rebounds	7
Defensive Rebounds	8
<u>Total Rebounds</u>	14
Assists	7
<u>Steals</u>	4
Blocks	3
Turnovers	5

IOWA	
Jordan Bohannon vs. UAB	25
Jordan Bohannon vs. UAB	9
Isaiah Moss vs. Louisiana	18
Tyler Cook vs. Chicago State	1.000 (6-6)
Jordan Bohannon vs. UAB	4
Jordan Bohannon at Iowa State	10 (4-10)
Jordan Bohannon vs. UAB	.400 (4-10)
Tyler Cook vs. UAB	7 (7-8)
Tyler Cook vs. UAB	8 (7-8)
Isaiah Moss vs. Louisiana	.875 (7-8)
2x, last by Tyler Cook vs. Penn State	5
Luka Garza vs. Alabama St/SDSU	10
Cordell Pemsl at Virginia Tech	10
Jordan Bohannon vs. Grambling St/SE	DSU 11
Jack Nunge vs. Chicago State	5
4x, last Jack Nunge at Indiana	4
Jordan Bohannon at Indiana	4
	Jordan Bohannon vs. UAB Jordan Bohannon vs. UAB Isaiah Moss vs. Louisiana Tyler Cook vs. Chicago State Jordan Bohannon vs. UAB Jordan Bohannon at Iowa State Jordan Bohannon vs. UAB Tyler Cook vs. UAB Tyler Cook vs. UAB Isaiah Moss vs. Louisiana 2x, last by Tyler Cook vs. Penn State Luka Garza vs. Alabama St/SDSU Cordell Pemsl at Virginia Tech Jordan Bohannon vs. Grambling St/SD Jack Nunge vs. Chicago State 4x, last Jack Nunge at Indiana

25	Chris Cokely (UAB)
9	3x, last by Lindell Wigginton (Iowa State)
8	2x, last by Lindell Wigginton (Iowa State)
6)	Bryce Washington (Louisiana)
4	4x, last by Lindell Wigginton (Iowa State)
0)	Anthony Gaston (Grambling State)
0)	Anthony Gaston (Grambling State)
8)	Chris Cokely (UAB)
8)	Chris Cokely (UAB)
8)	Chris Cokely (UAB)
5	Axel Mpoyo (Grambling State)
0	Bryce Washington (Louisiana)
0	4x, last by Juwan Morgan (Indiana)
1	Marcus Stroman (Louisiana)
5	Tevin King (SDSU)
4	3x, last by De'Ron Davis (Indiana)
4	4x, last by Mike Daum (SDSU)



2017-18 IOWA RECORD WHEN...

When playing at home:	3-1		ading at the h		4-1	When wearing \		3-2
When playing on the road:	0-3		iling at the ha	alf:	0-4	When wearing E		1-4
When playing on a neutral court:	1-2	When tie	d at the half:		0-1	When wearing (Gold:	0-0
When Iowa scores 100 points or more	<u>-:</u>		0-0	lowa field	l goal per	centage at home:	116-221	.525
When Iowa scores 90-99 points:			3-0			centage on road:	160-370	.432
When Iowa scores 80-89 points:			1-0			entage at home:	35-83	.422
When Iowa scores 70-79 points:			0-4			entage on road:	48-133	.361
When Iowa scores under 70 points:			0-2			ercentage at home:	78-125	.624
			-			ercentage on road:	67-103	.650
When opponent scores 100 points or	more:		0-0		· · ·			
When opponent scores 90-99 points:			0-0	On Sunda	iv:	1-0		
When opponent scores 80-89 points:			1-3	On Mond		0-2		
When opponent scores 70-79 points:			1-3	On Tuesd		0-2		
When opponent scores 60-69 points:			1-0	On Wedn		1-0		
When opponent scores fewer than 60			1-0	On Thurs		1-1		
				On Friday		1-0		
When Iowa shoots at least 50% from	the field:		3-2	On Saturo		0-1		
When Iowa shoots less than 50% from			1-4					
When opponent shoots at least 50%			0-0	On BTN:		0-2		
When opponent shoots less than 50%			4-6	On CBS:		0-0		
When Iowa has higher FG% than opp		ficiu.	4-2	On ESPN:		0-0		
When opponent has higher FG%:	onent.		0-4	On ESPN2		0-2		
When FG% is equal:			0-0	On ESPNI		0-0		
When i Gyt is equal.			00	On BTN P		3-0		
				On FS1	105.	0-0		
				On CBS SI	N٠	0-0		
When Iowa outrebounds opponent:			3-4	On NBC S		0-0		
When opponent has more rebounds:			1-1	truTV:		0-0		
When rebounds are equal:			0-1	tiui vi		00		
When Iowa shoots at least 80% from	the line:		0-1	Most Poir	nts First H	Half: 52 vs. Chicago St	ate	
When Iowa shoots less than 80% from			4-5			t Half: 17 vs. Louisiar		
When opponent shoots at least 80%		ne.	2-3			ed, First Half: 41 by I		
When opponent shoots less than 80%			2-4			ved, First Half: 22 vs. A		<u>.</u>
When Iowa shoots more free throws			4-3			nd Half: 54 vs. Louisia		-
When opponent shoots more free thi		nent.	0-4			ond Half: 17 at Virgir		
When free throws attempts are equa			0-0			ed, Second Half: 48 b		State
When Iowa has higher FT% than oppo			1-1			wed, Second Half: 35		
When opponent has higher FT%:	ment.		3-6			dvantage: 25 vs. Chica		
When FT% is equal:			0-0			eficit: 20 vs. Louisian		
When the is equal.			00	Luigestin				
When Iowa shoots at least 50% from				2-0				
When Iowa shoots less than 50% fror				2-6				
When opponent shoots at least 50%				0-2				
When opponent shoots less than 50%				4-4				
When Iowa has a higher 3-point FG%	than oppo	onent:		3-1				
When opponent has a higher 3-point	FG%:			1-5				
When 3-point FG% is equal:				0-0				
When Iowa has more assists than opp	onent:			4-3				
When opponent has more assists:				0-3				
When assists are equal:				0-0				
When Iowa has fewer turnovers than	opponent	:		2-0				
When opponent has fewer turnovers				2-6				
When turnovers are equal:				0-0				
When Iowa has more steals than opp	onent:			1-0				
When opponent has more steals:				3-6				
When steals are equal:				0-0				



When playing at home:		/hen leading at the		120-31	When wearing		91-36
When playing on the road:	28-49 W	/hen trailing at the	e half:	17-73	When wearing		34-64
When playing on a neutral court:	15-25 W	/hen tied at the ha	alf:	3-2	When wearing	Gold:	15-6
When Iowa scores 100 points or me	ore:	6-0			centage at home:	3462-7460	.464
When Iowa scores 90-99 points:		20-4			centage on road:	2944-6935	.424
When Iowa scores 80-89 points:		44-9			entage at home:	839-2327	.361
When lowa scores 70-79 points:		46-30	lowa 3	-point perce	entage on road:	725-2148	.338
When Iowa scores under 70 points	:	25-64	lowa f	ree throw pe	ercentage at home:	2261-3176	.712
			Iowa f	ree throw pe	ercentage on road:	1616-2272	.711
When opponent scores 100 points	or more:	0-4					
When opponent scores 90-99 point	ts:	2-14	On Su	nday:	26-19		
When opponent scores 80-89 point	ts:	3-25	On Mo	onday:	10-4		
When opponent scores 70-79 point		35-39	On Tue		20-16		
When opponent scores 60-69 point		44-23		dnesday:	15-17		
When opponent scores fewer than		57-2		ursday:	19-24		
	ee pennee	<u> </u>	On Fri	•	15-10		
When Iowa shoots at least 50% fro	m the field [.]	41-10		urday:	34-16		
When Iowa shoots less than 50% fr		100-97	011 500	uruuy.	54 10		
When opponent shoots at least 509		3-41	On BT	N٠	54-53		
When opponent shoots less than 5			On CB		1-2		
		124-19	On ESI	-	10-13		
When Iowa has higher FG% than op	sponent:						
When opponent has higher FG%:		16-85	On ESI		12-15		
When FG% is equal:		2-2	On ESI		14-8		
			On FS:		1-0		
			-	ediacom:	12-0		
When Iowa outrebounds opponent		106-42	On CB		1-3		
When opponent has more rebound	ls:	33-60	ON NE		2-1		
When rebounds are equal:		2-5	truTV:		1-0		
When Iowa shoots at least 80% fro	m the line [.]	35-20	Most F	Points First H	lalf: 59 vs. Savannah	State '16	
When Iowa shoots less than 80% fr		106-87			t Half: 14 vs. Indiana		
When opponent shoots at least 809		29-22			ed, First Half: 55 vs.		o '12
When opponent shoots less than 8					wed, First Half: 12 vs.		
When Iowa shoots more free throw					nd Half: 58 vs. SIU-Ed		
		20-57			ond Half: 15 vs. Nort		
When opponent shoots more free							
When free throws attempts are equ		6-4			ed, Second Half: 61 a		-
When Iowa has higher FT% than op	ponent:	91-46			wed, Second Half: 16		.ff (1)
When opponent has higher FT%:		47-58			dvantage: 37 vs. Ark		лп, 13
When FT% is equal:		3-3	Larges	t Haiftime D	eficit: 25 vs. Villanov	/a, 16	
When Iowa shoots at least 50% fro	m 3-point range		20-7				
When Iowa shoots less than 50% fr			20-101				
When opponent shoots at least 509			2-19				
When opponent shoots less than 5			140-88				
When Iowa has a higher 3-point FG			102-35				
When opponent has a higher 3-point 10			34-74				
When 3-point FG% is equal:	III FG /0.		0-1				
When 5-point i G/6 is equal.			0-1				
When lowa has more assists than c	opponent:		107-27				
When opponent has more assists:			29-69				
When assists are equal:			5-10				
When lowa has fewer turnovers the	an onnonent:		95-38				
When opponent has fewer turnove			39-58				
When turnovers are equal:			8-10				
When Iowa has more steals than of	nnonent:		86-37				
When opponent has more steals:	pponent.		80-37 41-60				
When steals are equal:			14-9				

facebook.com/hawkeyehoops 🔗

100



IOWA SUPERLATIVES UNDER McCAFFERY

Field Goals Made 1. 12 -- Jarrod Uthoff vs. Iowa State (12/10/15) 12 -- Matt Gatens vs Wisconsin (2/23/12) 12 -- Peter Jok vs. Nebraska (1/5/17) 4. 11 -- Jarrod Uthoff vs. Michigan (3/5/16) 11 -- Aaron White vs. Davidson (3/20/15) 11 -- Aaron White vs. Iowa State (12/13/13) 11 -- Peter Jok vs. Memphis (11/26/16) 11 -- Peter Jok vs. Seton Hall (11/17/16) 11 -- Peter Jok vs. Kennesaw St. (11/11/16) 11 -- Peter Jok vs. Purdue (1/12/17)

Field Goals Attempted
1. 24 -- Devyn Marble vs. Wisconsin (1/5/14) 24 -- Peter Jok vs. Nebraska (1/5/17)
3. 23 -- Devyn Marble vs. Xavier (11/28/13) 23 -- Devyn Marble vs. Villanova (11/30/13)
5. 21 -- Jarrod Uthoff vs. Temple (3/18/16) 21 -- Matt Gatens vs. Minnesota (1/16/11) 21 -- Peter Jok vs. Seton Hall (11/17/16) 21 -- Peter Jok vs. Omaha (12/3/16)

3-Point FG Made
8 -- Peter Jok vs. Memphis (11/26/16)
8 -- Jordan Bohannon vs. Maryland (2/25/17)
7 -- Jordan Bohannon vs Notre Dame (11/29/16)
7 -- Jordan Bohannon vs TCU (3/19/17)
7 - Devyn Marble vs Oregon (3/18/12)
7 - Matt Gatens vs Wisconsin (2/23/12)
7 - Matt Gatens vs Indiana (2/19/12)

3-Point Field Goals Attempted
15 -- Jordan Bohannon at Notre Dame (12/3/16)
12 -- Jordan Bohannon vs. Omaha (12/3/16)
11 -- Peter Jok at Notre Dame (11/29/16)
11 -- Peter Jok vs. Memphis (11/26/16)
11 -- Peter Jok vs. Nebraska (1/5/17)
11 -- Peter Jok vs. Penn State (2/17/16)
11 -- Jarrod Uthoff vs. N'western (2/15/15)
11 -- Josh Oglesby at Wisconsin (2/6/13)

ee Throws Made 22 -- Peter Jok vs. Indiana (2/21/17) * 14 -- Roy Devyn Marble vs. UNI (12/15/12) 14 -- Aaron White vs. Texas (11/20/14) 13 -- Tyler Cook vs. UAB (11/22/17) 13 -- Aaron White vs. Wisconsin (1/19/13) 12 -- Peter Jok vs. Omaha (12/3/16) 12 -- Peter Jok vs. Memphis (11/26/16) 12 -- Devyn Marble vs. Indiana (12/31/12) 12 -- Aaron White vs. Nebraska (1/5/15) 13 -- Garoi vs. Nebraska (1/5/15)

12 -- Gabriel Olaseni vs. Nebraska (1/5/15)

ost Rebounds: 18 -- Adam Woodbury vs. Wisconsin (2/24/16) 17 -- Aaron White vs. Iowa State (12/13/13) 16 -- Gabriel Olaseni at Purude (1/24/15) 15 -- Jarrod Uthoff vs. Minnesota (2/14/16) 15 -- Adam Woodbury vs. Indiana (2/11/16) 15 -- Adam Woodbury vs. Penn State (2/3/16) 15 -- Aaron White vs. Omaha (11/10/13) 15 -- Jarryd Cole vs. UNI (12/7/10)

Most Assists
1. 13 -- Jordan Bohannon vs. TCU (3/19/17)
2. 12 -- Mike Gesell vs. Minnesota (2/14/16) 12 -- Mike Gesell vs. Coppin State (11/15/15)
4. 11 -- Jordan Bohannon vs. South Dakota (3/15/16) 11 -- Devyn Marble vs. Wisconsin (2/22/14) 11 -- Bryce Cartwright vs. Dayton (3/13/12)
8. 10 -- Jordan Bohannon vs. Indiana (3/9/17) 10 -- Mike Gesell vs. Nebraska (1/5/16) 10 -- Mike Gesell vs. Nebraska (1/5/16) 10 -- Mike Gesell vs. Tenn. Tech (12/22/15) 10 -- Bryce Cartwright at Oregon (3/18/12) 10 -- Bryce Cartwright vs. Mich St (2/2/11)

ost Steals 7 -- Eric May vs SIUE (11/26/10) 6 -- Roy Devyn Marble vs. Penn (11/22/13) 6 -- Eric May at Wake Forest (11/30/10) 5 -- Isaiah Moss vs. Indiana (3/9/17) 5 -- Jarryd Cole at Mich St (3/2/11) 5 -- Matt Gatens vs. Idaho St (12/4/10) 5 -- Aaron White vs. North Florida (12/22/14) 5 -- Mike Gesell at Penn State (2/28/15)

ost Blocks 7 -- Melsahn Basabe vs. Iowa St (12/10/10) 7 -- Gabriel Olaseni vs. Illinois (3/5/13) 6 -- Nicholas Baer at Nebraska (1/5/17) 6 -- Jarrod Uthoff vs. Minnesota (2/14/16) 6 -- Jarrod Uthoff vs. Michigan State (12/29/15) 6 -- Nicholas Baer vs. Drake (12/19/15) 6 -- Melsahn Basabe vs. Ohio St (1/4/11)

hawkevesports.com

Free Throws Made

Most Rebounds:

Most Steals

Most Blocks

2

4.

3

hawkeyebasketball.com

1. 2.

4.

6.

3.

4.

TEAM

Most Points Scored

- 1. 2.
- 116 -- Savannah State (11/13/16) 111 -- SIU Edwardsville (11/26/10) 109 -- Md. Eastern Shore (11/14/13) 105 -- Central Arkansas (12/19/11) 103 -- Coppin State (11/15/15) 3.
- 4
- 5.
- 103 -- Abilene Christian (11/17/13)

Fewest Points Allowed

- 36 -- Howard (11/15/12) 39 -- UNC Wilmington (11/8/13) 2.
- 39 -- Northern Iowa (12/7/10) 4. 40 Louisiana Monroe (11/16/10)
- 5. 41 -- Abilene Christian (11/17/13)

Field Goals Made

- 42 -- Savannah State (11/13/16) 1.
- 42 -- Central Arkansas (12/19/11) 40 -- Coppin State (11/15/15)
- 38 -- Abilene Christian (11/17/13) 4.
- 37 SIU Edwardsville (11/26/10) 5.
- 37 Oregon (3/18/12)

Field Goals Attempted

- 87 -- Savannah State (11/13/16) 77 -- Nebraska (1/5/17) 1.
- 2.
- 79 -- Oregon (3/18/12) 76 -- Central Arkansas (12/19/11) 4. 76 -- South Dakota (12/4/12)

- Field Goal Percentage (20 Made)

 1.
 .643 -- Maryland (2/8/15)

 2.
 .630 -- Indiana (1/29/12)

 3.
 .627 -- Michigan (2/5/15)

 4.
 .623 -- Abilene Christian (11/17/13)

 5.
 .617 -- Arkansas-Pine Bluff (12/22/13)

3-Point Field Goals Made

- 1. 18 -- Savannah State (11/13/16) *
 2. 16 -- Maryland (2/25/17) 16 -- TCU (3/19/17)
 4. 14 -- Omaha (12/3/16)
 5. 12 Morther UP: (12/3/16)

- 5. 13 -- Northern Illinois (11/17/11)

3-Point Field Goals Attempted

- 43 -- Savannah State (11/13/16) *
 36 -- Iowa State (12/7/17)
 35 -- Notre Dame (11/29/16)
 34 -- Omaha (12/3/16)
 30 -- Tennessee Tech (12/22/15) 30 -- Longwood (11/29/14) 20 TCH (2/01/17) 30 -- TCU (3/19/17)

3-Point FG Percentage (10 Made)

- .619 (13-21) Northern Illinois (11/17/11) .615 (16-26) Maryland (2/25/17) .611 (11-18) Rutgers (1/31/17) 1.

- .588 (10-17) Arkansas-Pine Bluff (12/22/13) .588 (10-17) Michigan (2/1/14) 4.

Free Throws Made

- Free Throws Made 1. 39 -- Indiana (2/21/17) 2. 38 -- Omaha (11/10/13) 3. 32 -- Md. Eastern Shore (11/14/13) 4. 31 -- Penn State (2/15/14) 31 -- Wichita State (11/21/12) 31 -- Penn State (1/31/13) 31 -- Nebraska (1/5/15)

Free Throws Attempted

- 49 -- Omaha (11/10/13)
 47 -- Indiana (2/21/17)
 43 -- UM Eastern Shore (11/14/13) 43 -- Michigan State (1/28/14)
 40 -- Penn (11/22/13)
 40 -- Penn (11/22/13)
- 40 -- Penn State (2/15/14)

twitter.com/iowahoops

Free Throw Percentage (10 Made)

- 1. 1.000 (15-15) Virginia (3/27/13)
- 2.
- 1.000 (13-13) Purdue (12/28/16) .929 (26-28) North Florida (12/22/14) .926 (25-27) Penn State (2/28/15) 3.
- 4.
- 5. .923 (12-13) Iowa State (12/12/14)
- 6. .917 (11-12) Michigan St (3/15/13)

Most Rebounds

- 1. 57 -- Md. Eastern Shore (11/14/13)
- 2. 56 -- UNC Wilmington (11/8/13) 56 – Brown (12/3/11) 56 – SC State (12/19/12)
 - 54 -- Fairleigh Dickinson (12/9/13)
- 5. 54 -- Coppin State (12/22/12)

Most Assists

- 1. 33 -- Savannah State (11/13/16)
- 32 -- Central Arkansas (12/19/11) 2.
- 31 -- Coppin State (11/15/15) 3.
- 4. 26 -- Northern Illinois (11/17/11)
- 26 -- TCU (3/19/17) 25 -- Alabama State (11/12/17) 6.
- 25 -- Abilene Christian (11/17/13)

Most Steals

- 1. 19 SIU Edwardsville (11/26/10) 2. 16 UMBC (12/6/14)
- 3. 15 -- Rutgers (1/31/17)
- 4. 14 -- Maryland (1/19/17) 14 -- Marquette (11/19/15)
 - 14 -- Penn (11/22/13)
 - 14 Idaho St (12/4/10) 14 – Chicago St (11/11/11)
- 9. 13 -- Rutgers (2/19/15)
- 13 IPFW (11/26/11)
- 13 -- UT-Pan American (11/9/12)

Most Blocked Shots

Fewest Turnovers

5.

1. 3 -- Temple (3/18/16) 3 -- Drake (12/19/15)

3. 4 -- Michigan (1/17/16) 4 -- Northwestern (2/15/15)

5 -- Stetson (12/5/16)

5 -- Drake (12/7/13)

5 -- UTEP (11/29/13) 5 -- Purdue (3/2/14)

6 – Illinois (3/8/12)

* -- denotes school record

Most Points:

facebook.com/hawkeyehoops

4.

5 - Boise St (12/22/11)

12. 6 -- Notre Dame (11/29/16) 6 -- UMKC (12/5/15) 6 -- Michigan (2/5/15) 6 -- Northwestern (3/7/15) 6 -- Penn State (2/15/14) 6 -- Tennessee (3/19/14)

5 -- Davidson (3/20/15) 5 -- Abilene Christian (11/17/13)

INDIVIDUAL

33 -- Matt Gatens vs. Wisconsin (2/23/12) 32 -- Jarrod Uthoff vs. Iowa State (12/10/15) 7. 31 -- Devyn Marble vs. Oregon (3/18/12)

1. 42 -- Peter Jok vs. Memphis (11/26/16)

35 -- Peter Jok vs. Indiana (2/21/17) 3. 34 -- Peter Jok vs. Nebraska (1/5/17) 33 -- Peter Jok vs. Omaha (12/3/16)

- 1. 14 -- Drake (12/19/15) * 2. 13 -- Illinois (3/5/13)
- 3. 12 -- UNC Wilmington (11/8/13)
- 12 -- Northern Illinois (11/26/14)
- 5. 11 -- Michigan State (12/29/15)
- 6. 10 -- Penn State (2/15/14)
- 10 -- UT-Pan American (11/9/12)

Official Basketball Box Score -- Game Totals -- Final Statistics Chicago State vs Iowa 11/10/17 8:05 p.m. at Carver-Hawkeye Arena - Iowa City, IA

Ch	icago State 62 • 0-1														
			Total	3-Ptr		Reb	our	ıds							
##	Player		FG-FGA	FG-FGA	FT-FTA	Off	Def	Tot	PF	TP	А	то	Blk	Stl	Min
10	Harris, Anthony	f	3-4	1-2	0-1	1	2	3	4	7	1	3	0	1	24
23	Szpir, Patrick	с	2-6	0-1	2-2	3	3	6	4	6	1	4	0	0	19
00	Burns, Glen	g	0-1	0-1	2-2	1	0	1	4	2	2	2	0	1	19
14	Sims, Jr., Fred	g	6-16	2-8	1-2	0	2	2	2	15	0	0	0	0	29
35	Shaw, Rob	g	5-11	0-3	0-0	0	1	1	2	10	6	3	0	4	30
02	Pruitt, Jelani		1-4	0-0	2-2	2	1	3	2	4	0	1	0	0	11
03	Simmons, Deionte		1-2	0-0	2-3	1	1	2	4	4	0	0	0	0	5
11	Townsen, Jr., Nathan		1-1	1-1	0-2	0	0	0	1	3	0	0	0	0	3
15	Henton, Simeon		0-1	0-0	1-2	0	0	0	0	1	0	0	0	1	6
21	Bowles, Cameron		1-4	0-1	0-2	2	1	3	3	2	0	2	1	1	12
30	Bell, Travon		0-5	0-4	0-0	0	3	3	1	0	0	0	0	0	11
32	Byrd, Montana		0-1	0-1	0-0	0	0	0	1	0	0	1	0	0	5
33	Joyce, John		2-4	2-4	0-0	1	0	1	2	6	0	1	0	1	14
42	Stephens-Holmes,Jale		1-1	0-0	0-0	1	2	3	3	2	0	2	1	0	12
	Team					3	2	5				1			
	Totals		23-61	6-26	10-18	15	18	33	33	62	10	20	2	9	200
3FG	w 1st Half: 11-37 29.7% w 1st Half: 0-14 0.0% w 1st Half: 5-7 71.4%	2nd		-24 50.0 -12 50.0 -11 45.5	% Gan	ne: 2 ne: (ne: 1	5-26	23	.7% .1% .6%						Deadball Lebounds 3
Ιο	wa 95 • 1-0														
			Total	3-Ptr			our								
##	Player		FG-FGA	FG-FGA	FT-FTA	Off	Def	Tot	PF	TP	A	TO	Blk	Stl	Min
00	Wagner, Ahmad	f	0-2	0-0	2-4	2	4	6	2	2	4	1	0	0	19
05	Cook, Tyler	f	4-4	0-0	4-7	2	4	6	1	12	3	0	0	1	21
55	Garza, Luka	с	6-6	0-0	4-8	1	4	5	1	16	1	1	3	0	18
0.2	Debeware landes		4 10	47			- 1		- 1	10	~	0	0	4	2.1

03	Bohannon, Jordan		g	4-10	4-7	0-0	0	1	1	1	12	6	0	0	1	21
04	Moss, Isaiah		g	5-7	4-6	0-0	0	1	1	2	14	1	1	0	1	13
01	Dailey, Maishe			3-5	1-2	3-3	1	1	2	1	10	1	3	0	0	18
02	Nunge, Jack			2-4	0-1	6-7	1	3	4	1	10	0	2	1	4	19
11	Rose, Charlie			0-0	0-0	0-0	0	0	0	1	0	0	0	0	0	3
15	Kriener, Ryan			2-3	0-0	0-1	0	1	1	3	4	2	3	2	0	14
20	Till, Riley			0-0	0-0	0-0	0	1	1	0	0	0	1	0	1	5
24	Ellingson, Brady			3-5	3-5	0-0	0	1	1	0	9	4	1	0	0	28
25	Uhl, Dom			0-1	0-1	1-2	0	3	3	2	1	0	2	1	0	8
35	Pemsl, Cordell			2-5	0-0	1-3	1	4	5	4	5	1	2	0	0	13
	Team						2	0	2							
	Totals			31-52	12-22	21-35	10	28	38	19	95	23	17	7	8	200
3FC	6 % 1st Half: 19-31 6 % 1st Half: 7-14 7 % 1st Half: 7-14	50.0%	2nc	i half: 12 I half: 5 I half: 14	-8 62.5	5% Gan	ne: 3 ne: 1 ne: 2	2-22	54							eadball ebounds 7

 3FG % 1st Half:
 7-14
 50.0%
 2nd half:
 5-8
 62.5%
 Game:
 12-22
 54.5%

 FT % 1st Half:
 7-14
 50.0%
 2nd half:
 14-21
 66.7%
 Game:
 21-35
 60.0%

Officials: Glenn Mayborg, Lewis Garrison, Brooks Wells Technical fouls: Chicago State-None. Iowa-None. Attendance: 12100

ore by periods	1st	2nd	Total		In	Off	2nd	Fast	
icago State	27	35	62	Points	Paint	T/O	Chance	Break	Be
wa	52	43	95	CSU IOWA	30 30	14 15	8 17	14 5	2 3
ast FG - CSU 2nd-00:14, I argest lead - CSU by 2 1st	-19:39, IOWA	by 40					l - 0 times iged - 1 ti		

Largest lead - CSU by 2 1st-19:39, IOWA by 40 2nd-09:36. CSU led for 00:45. IOWA led for 38:54. Game was tied for 00:21.

Game 3 - Iowa 85, Grambling State 74

Official Basketball Box Score -- Game Totals -- Final Statistics

Grambling State vs Iowa 11/16/17 7:00 p.m. at Carver-Hawkeye Arena - Iowa City, IA

Grambling State 74 • 0-2

Gra	ambling State 74 • 0-2														
			Total	3-Ptr		Reb	ooun	ds							
##	Player		FG-FGA	FG-FGA	FT-FTA	Off	Def	Tot	PF	TP	Α	то	Blk	Stl	Min
11	Mpoyo, Axel	f	8-18	1-1	4-4	5	1	6	1	21	2	1	1	2	35
32	Jackson, DeVante	f	0-2	0-1	0-0	0	1	1	3	0	1	0	0	0	15
01	Smith, Jr., Ivy	g	3-7	1-1	0-0	1	1	2	4	7	8	1	0	0	30
04	Gaston, Anthony	g	6-14	4-10	0-0	2	1	3	4	16	4	1	0	1	37
05	Thomas, Shirmane	g	2-6	1-3	0-0	1	4	5	3	5	2	3	0	1	25
02	Ribeiro, Nigel		5-9	2-3	0-0	0	0	0	2	12	2	0	0	1	16
03	Wright, Kareem		0-1	0-1	0-0	0	0	0	0	0	0	0	0	0	2
10	Wilks, Drake		0-2	0-2	0-0	0	0	0	1	0	0	1	0	0	6
12	Jackson, Bobby		0-2	0-0	0-0	2	4	6	3	0	0	1	1	1	14
23	Wol, Diing Diing		0-0	0-0	0-0	0	0	0	0	0	0	1	0	1	4
24	Jones, Diontae		5-7	1-2	2-2	0	2	2	4	13	0	2	0	0	16
	Team					2	0	2							
	Totals		29-68	10-24	6-6	13	14	27	25	74	19	11	2	7	200
3FG	6 % 1st Half: 5-10 50.0%	2nc		-36 41.7 -14 35.7 -4 100	% Gan	ne: 2 ne: 1 ne:		41	.6% .7% 00.0						Deadball ebounds 0

Iowa 85 • 3-0

IO	wa 85 • 3-0														
			Total	3-Ptr		Reb	oun	ds							
##	Player		FG-FGA	FG-FGA	FT-FTA	Off	Def	Tot	PF	TP	Α	то	Blk	Stl	Min
00	Wagner, Ahmad	f	0-0	0-0	1-2	0	1	1	0	1	1	2	1	1	12
05	Cook, Tyler	f	4-6	0-0	7-8	4	3	7	4	15	1	3	1	1	29
55	Garza, Luka	с	6-9	0-1	1-4	2	7	9	3	13	2	2	3	2	28
03	Bohannon, Jordan	g	1-7	1-4	9-10	1	1	2	2	12	7	1	0	2	28
04	Moss, Isaiah	g	4-9	3-6	4-4	0	2	2	3	15	1	0	0	2	30
01	Dailey, Maishe		1-2	1-2	0-0	0	0	0	0	3	1	0	0	0	7
02	Nunge, Jack		6-8	3-5	2-4	1	6	7	0	17	2	0	1	0	27
15	Kriener, Ryan		2-2	0-0	0-0	1	0	1	1	4	1	1	0	0	11
24	Ellingson, Brady		1-3	0-2	0-0	0	2	2	0	2	3	1	0	0	15
35	Pemsl, Cordell		0-0	0-0	3-4	1	1	2	1	3	1	3	0	0	13
	Team					0	3	3							
	Totals		25-46	8-20	27-36	10	26	36	14	85	20	13	6	8	200
3FC	6 % 1st Half: 6-14 42.9%	2nc	l half: 13 l half: 2 l half: 14	-6 33.3	% Gan	ne: 2 ne: 8 ne: 2	3-20	40	.3% .0% .0%						Deadball ebounds 6

Officials: Keith Kimble, Edwin Young, John Floyd Technical fouls: Grambling State-None. Iowa-None. Attendance: 10540

1st	2nd	Total		In	Off	2nd	Fast	
35	39	74	Points	Paint	T/O			Be
43	42	85	GRAMMB IOWA	30			5	2
	35		35 39 74	35 39 74 Points GRAMMB	35 39 74 Points Paint 42 42 85 GRAMMB 30	35 39 74 Points Paint T/O 43 42 95 GRAMMB 30 21	35 39 74 Points Paint T/O Chance 42 42 95 GRAMMB 30 21 12	35 39 74 Points Paint T/O Chance Break 43 42 95 95 96 97

Game 2 - Iowa 92, Alabama State 58

Official Basketball Box Score -- Game Totals -- Final Statistics Alabama State vs Iowa 11/12/17 3:00 p.m. at Carver-Hawkeye Arena - Iowa City, IA

Alabama State 58 • 0-2

		Total	3-Ptr		Rel	boun	ds							
## Player		FG-FGA	FG-FGA	FT-FTA	Off	Def	Tot	PF	тр	А	то	Blk	Stl	Min
14 Jones, Ed	f	2-8	0-1	1-1	1	1	2	5	5	0	0	1	0	23
24 Johnsen, Branden	f	6-8	0-0	1-4	0	7	7	3	13	0	1	4	2	34
03 Davis, Gene	q	3-6	2-2	0-1	1	1	2	1	8	2	4	0	0	21
05 Ewuosho, Tobi	g	6-14	0-0	1-2	4	6	10	4	13	4	1	0	2	32
12 Gee, Reginald	g	5-12	2-4	3-3	3	5	8	0	15	0	1	0	0	26
02 Johnson, Micah		1-1	0-0	0-0	0	1	1	1	2	2	3	0	0	7
10 Ross, Jacoby		0-3	0-3	0-0	0	0	0	0	0	1	1	0	0	12
11 Rogers, Austin		0-2	0-1	0-0	0	0	0	2	0	0	1	0	0	12
13 Deneus, Fredens		0-0	0-0	0-0	0	0	0	0	0	0	0	0	0	2
15 Pichardo, Fausto		0-1	0-0	0-0	0	0	0	4	0	0	1	0	0	5
21 Wright, Marice		1-4	0-1	0-0	4	2	6	1	2	1	0	1	1	15
30 LeFlore, Terrance		0-4	0-2	0-0	1	0	1	1	0	0	2	0	0	7
52 Rogers, Steve		0-1	0-0	0-0	0	0	0	0	0	0	1	0	0	4
Team					1	0	1				1		_	
Totals		24-64	4-14	6-11	15	23	38	22	58	10	17	6	5	200
FG % 1st Half: 10-34 29.4% 3FG % 1st Half: 1-8 12.5% FT % 1st Half: 1-4 25.0%	2nd		-6 50.0 -7 71.4	0% Gar		4-14 6-11	28	.5% .6% .5%						eadball ebounds 0
Iowa 92 • 2-0														
Iowa 92 • 2-0		Total	3-Ptr		Rel	boun	ds							
Iowa 92 • 2-0			3-Ptr FG-FGA	FT-FTA		boun Def		PF	тр	А	то	Blk	Stl	Min
	f			FT-FTA				PF 1	TP 5	A 1	<u>то</u> 1	Blk 0	Stl	Min 12
## Player	f	FG-FGA	FG-FGA		Off	Def	Tot 7 6							
## Player 00 Wagner, Ahmad		FG-FGA 2-3	FG-FGA 1-1	0-2	Off 4 2 5	Def 3 4 8	Tot 7 6 13	1 2 1	5 10 11	1 2 1	1	0 0 2	1 1 0	12
## Player 00 Wagner, Ahmad 05 Cook, Tyler	f	FG-FGA 2-3 4-8	FG-FGA 1-1 0-1 0-1 1-4	0-2 2-4	Off 4 2	Def 3 4 8 1	Tot 7 6 13 1	1 2 1 1	5 10 11 5	1 2	1 0 1	0	1 1 0 0	12 16 19 18
## Player 00 Wagner, Ahmad 05 Cook, Tyler 55 Garza, Luka 03 Bohannon, Jordan 04 Moss, Isaiah	f f	FG-FGA 2-3 4-8 2-8 1-4 4-7	FG-FGA 1-1 0-1 0-1 1-4 2-5	0-2 2-4 7-11 2-2 2-2	Off 4 2 5 0 0	Def 3 4 8 1 2	Tot 7 6 13 1 2	1 2 1 1 3	5 10 11 5 12	1 2 1 6 1	1 0 1 1 2	0 0 2 0 1	1 1 0 0	12 16 19 18 18
Player Wagner, Ahmad Scook, Tyler SGarza, Luka Bohannon, Jordan Moss, Isaiah Dailey, Maishe	f f g	FG-FGA 2-3 4-8 2-8 1-4 4-7 4-10	FG-FGA 1-1 0-1 1-4 2-5 2-6	0-2 2-4 7-11 2-2 2-2 1-2	Off 4 2 5 0 0 0	Def 3 4 8 1 2 2	Tot 7 6 13 1 2 2	1 2 1 1 3 0	5 10 11 5 12 11	1 2 1 6	1 0 1	0 0 2 0 1	1 1 0 0 0 2	12 16 19 18 18 20
## Player 00 Wagner, Ahmad 05 Cook, Tyler 55 Garza, Luka 03 Bohannon, Jordan 04 Moss, Isaiah 10 Dailey, Maishe 20 Nunge, Jack	f f g	FG-FGA 2-3 4-8 2-8 1-4 4-7 4-7 4-10 2-6	FG-FGA 1-1 0-1 0-1 1-4 2-5 2-6 2-4	0-2 2-4 7-11 2-2 2-2 1-2 0-0	Off 4 2 5 0 0 0 0 2	Def 3 4 8 1 2 2 3	Tot 7 6 13 1 2 2 5	1 2 1 1 3 0 1	5 10 11 5 12 11 6	1 2 1 6 1 3	1 0 1 1 2 0	0 2 0 1 0 2	1 1 0 0 0 2 3	12 16 19 18 18 20 20
## Player Oo Wagner, Ahmad Cook, Tyler S Garza, Luka Bohannon, Jordan Moss, Isalah D alley, Maishe Nunge, Jack I Rose, Charlie	f f g	FG-FGA 2-3 4-8 2-8 1-4 4-7 4-10 2-6 1-2	FG-FGA 1-1 0-1 0-1 1-4 2-5 2-6 2-4 0-1	0-2 2-4 7-11 2-2 2-2 1-2 0-0 0-0	Off 4 2 5 0 0 0 0 2 1	Def 3 4 8 1 2 2 3 0	Tot 7 6 13 1 2 2 5 1	1 2 1 3 0 1 0	5 10 11 5 12 11 6 2	1 2 1 6 1 3 1 0	1 0 1 2 0 1 1	0 2 0 1 0 2 0	1 1 0 0 2 3 0	12 16 19 18 18 20 20 4
## Player 00 Wagner, Ahmad 05 Cook, Tyler 55 Garza, Luka 03 Bohannon, Jordan 04 Moss, Isaiah 01 Dailey, Maishe 02 Nunge, Jack 11 Rose, Charlie 15 Kriener, Ryan	f f g	FG-FGA 2-3 4-8 2-8 1-4 4-7 4-10 2-6 1-2 2-2	FG-FGA 1-1 0-1 1-4 2-5 2-6 2-4 0-1 0-0	0-2 2-4 7-11 2-2 2-2 1-2 0-0 0-0 0-0 0-0	Off 4 2 5 0 0 0 0 2 1 1	Def 3 4 8 1 2 2 3 0 3 0 3	Tot 7 6 13 1 2 2 5 1 4	1 2 1 1 3 0 1 0 4	5 10 11 5 12 11 6 2 4	1 2 1 6 1 3 1 0 4	1 0 1 2 0 1 1 0	0 2 0 1 0 2 0 0 0	1 1 0 0 2 3 0 1	12 16 19 18 18 20 20 4 17
Player Owagner, Ahmad Cook, Tyler S Garza, Luka Bohannon, Jordan Moss, Isaiah Dailey, Maishe Nunge, Jack In Rose, Charlie S Kriener, Ryan O Till, Riley	f f g	FG-FGA 2-3 4-8 2-8 1-4 4-7 4-10 2-6 1-2 2-2 0-1	FG-FGA 1-1 0-1 1-4 2-5 2-6 2-4 0-1 0-0 0-1	0-2 2-4 7-11 2-2 2-2 1-2 0-0 0-0 0-0 0-0 0-0	Off 4 2 5 0 0 0 2 1 1 0	Def 3 4 8 1 2 2 3 0 3 0 3 0	Tot 7 6 13 1 2 2 5 1 4 0	1 2 1 1 3 0 1 0 4 0	5 10 11 5 12 11 6 2 4 0	1 2 1 6 1 3 1 0 4 0	1 0 1 2 0 1 1 0 0 0	0 0 2 0 1 0 2 0 0 0 0	1 1 0 0 2 3 0 1 0	12 16 19 18 18 20 20 4 17 4
Player Wagner, Ahmad Cook, Tyler Garza, Luka Garza, Luka Bohannon, Jordan Moss, Isaiah Dailey, Maishe Nunge, Jack Rose, Charlie Kriener, Ryan Til, Riley Ellingson, Brady	f f g	FG-FGA 2-3 4-8 2-8 1-4 4-7 4-10 2-6 1-2 2-2 0-1 3-6	FG-FGA 1-1 0-1 1-4 2-5 2-6 2-4 0-1 0-0 0-1 3-5	0-2 2-4 7-11 2-2 2-2 1-2 0-0 0-0 0-0 0-0 0-0 0-0	Off 4 2 5 0 0 0 2 1 1 0 0 0	Def 3 4 8 1 2 2 3 0 3 0 3 0 1	Tot 7 6 13 1 2 2 5 1 4 0 1	1 2 1 3 0 1 0 4 0 0	5 10 11 5 12 11 6 2 4 0 9	1 2 1 6 1 3 1 0 4 0 4	1 0 1 2 0 1 1 0 0 0 0 0	0 0 2 0 1 0 2 0 0 0 0 0 0	1 1 0 0 2 3 0 1 0 0 0	12 16 19 18 18 20 20 4 17 4 20
## Player Oo Wagner, Ahmad Cook, Tyler S Garza, Luka Bohannon, Jordan Moss, Isalah Dailey, Maishe Nunge, Jack In Rose, Charlie Kriener, Ryan O Till, Riley Ellingson, Brady S Uhl, Dom	f f g	FG-FGA 2-3 4-8 2-8 1-4 4-7 4-10 2-6 1-2 2-2 0-1 3-6 1-2	FG-FGA 1-1 0-1 0-1 1-4 2-5 2-6 2-4 0-1 0-0 0-1 3-5 0-0	0-2 2-4 7-11 2-2 2-2 1-2 0-0 0-0 0-0 0-0 0-0 0-0 0-0 0-2	Off 4 2 5 0 0 0 2 1 1 0 0 2 2	Def 3 4 8 1 2 2 3 0 3 0 1 2	Tot 7 6 13 1 2 2 5 1 4 0 1 4	1 2 1 3 0 1 0 4 0 0 0 0	5 10 11 5 12 11 6 2 4 0 9 2	1 2 1 6 1 3 1 0 4 0 4 0 4 1	1 0 1 2 0 1 1 0 0 0 0 0 0	0 0 2 0 1 0 2 0 0 0 0 0 0 0	1 1 0 0 2 3 0 1 0 0 0 0 0	12 16 19 18 18 20 20 4 17 4 20 8
## Player O Wagner, Ahmad Cook, Tyler Garza, Luka Garza, Luka Bohanon, Jordan Moss, Isalah Dailey, Maishe Nunge, Jack Till, Rose, Charlie Kriener, Ryan Till, Riley Hingson, Brady Uhi, Dom S Pemsi, Cordell	f f g	FG-FGA 2-3 4-8 2-8 1-4 4-7 4-10 2-6 1-2 2-2 0-1 3-6	FG-FGA 1-1 0-1 1-4 2-5 2-6 2-4 0-1 0-0 0-1 3-5	0-2 2-4 7-11 2-2 2-2 1-2 0-0 0-0 0-0 0-0 0-0 0-0	Off 4 2 5 0 0 0 2 1 1 1 0 0 2 4	Def 3 4 8 1 2 2 3 0 3 0 1 2 1	Tot 7 6 13 1 2 2 5 1 4 0 1 4 5	1 2 1 3 0 1 0 4 0 0	5 10 11 5 12 11 6 2 4 0 9	1 2 1 6 1 3 1 0 4 0 4	1 0 1 2 0 1 1 0 0 0 0 0	0 0 2 0 1 0 2 0 0 0 0 0 0	1 1 0 0 2 3 0 1 0 0 0	12 16 19 18 18 20 20 4 17 4 20
Player O Wagner, Ahmad Cook, Tyler Garza, Luka Garza, Luka Bohannon, Jordan Moss, Isaiah Dailey, Maishe Nunge, Jack Rose, Charlie Kriener, Ryan Till, Riley Ellingson, Brady Ellingson, Brady Uhl, Dom Semsl, Cordell Team	f f g	FG-FGA 2-3 4-8 2-8 1-4 4-7 4-10 2-6 1-2 2-2 0-1 3-6 1-2 6-9	FG-FGA 1-1 0-1 1-4 2-5 2-6 2-4 0-1 0-0 0-1 3-5 0-0 0-0	0-2 2-4 7-11 2-2 2-2 1-2 0-0 0-0 0-0 0-0 0-0 0-0 0-2 3-8	Off 4 2 5 0 0 0 2 1 1 0 0 2 4 1	Def 3 4 8 1 2 2 3 0 3 0 1 2 1 1	Tot 7 6 13 1 2 2 5 1 4 0 1 4 5 2	1 2 1 3 0 1 0 4 0 0 0 1	5 10 11 5 12 11 6 2 4 0 9 2 15	1 2 1 6 1 3 1 0 4 0 4 1 1	1 0 1 2 0 1 1 0 0 0 0 0 2	0 0 2 0 1 0 2 0 0 0 0 0 0 0 1	1 1 0 0 2 3 0 1 0 0 0 1	12 16 19 18 20 20 4 17 4 20 8 24
## Player O Wagner, Ahmad Cook, Tyler Garza, Luka Garza, Luka Bohanon, Jordan Moss, Isalah Dailey, Maishe Nunge, Jack Till, Rose, Charlie Kriener, Ryan Till, Riley Hingson, Brady Uhi, Dom S Pemsi, Cordell	f f g	FG-FGA 2-3 4-8 2-8 1-4 4-7 4-10 2-6 1-2 2-2 0-1 3-6 1-2	FG-FGA 1-1 0-1 0-1 1-4 2-5 2-6 2-4 0-1 0-0 0-1 3-5 0-0	0-2 2-4 7-11 2-2 2-2 1-2 0-0 0-0 0-0 0-0 0-0 0-0 0-0 0-2	Off 4 2 5 0 0 0 2 1 1 1 0 0 2 4	Def 3 4 8 1 2 2 3 0 3 0 1 2 1	Tot 7 6 13 1 2 2 5 1 4 0 1 4 5 2	1 2 1 3 0 1 0 4 0 0 0 0	5 10 11 5 12 11 6 2 4 0 9 2	1 2 1 6 1 3 1 0 4 0 4 1 1	1 0 1 2 0 1 1 0 0 0 0 0 0	0 0 2 0 1 0 2 0 0 0 0 0 0 0	1 1 0 0 2 3 0 1 0 0 0 0 0	12 16 19 18 20 20 4 17 4 20 8 24

Officials: Bill Ek, Rob Riley, Brian McNutt Technical fouls: Alabama State-None. Iowa-None. Attendance: 11637 Cayman Islands Classic Preliminary Game Fouled Out - Alabama State: Jones (1:09)

Iowa

Score by periods 1st 2nd Total Off 2nd Fast T/O Chance Break 9 12 6 33 27 11 Paint 36 38 Points ALST IOWA Alabama State 22 36 **58** 47 45 **92** Score tied - 1 time. Lead changed - 3 times.

Bench 4 49

Last FG - ALST 2nd-00:42, IOWA 2nd-00:18. Largest lead - ALST by 2 1st-19:02, IOWA by 42 2nd-11:12. ALST led for 00:48. IOWA led for 37:37. Game was tied for 01:35.

Game 4 - Louisiana 80, Iowa 71

Official Basketball Box Score -- Game Totals -- Final Statistics

Louisiana vs Iowa 11/20/17 Noon at Cayman Islands Classic

Louisiana	80	•	3-1		

			Total	3-Ptr		Rel	ooun	ds							
##	Player		FG-FGA	FG-FGA	FT-FTA	Off	Def	Tot	PF	TP	Α	то	Blk	Stl	Min
01	Marquetti, Malik	f	2-8	1-4	1-2	1	3	4	4	6	1	2	0	0	28
23	Gant, JaKeenan	f	7-11	0-1	2-3	0	4	4	4	16	2	2	4	0	18
32	Washington, Bryce	f	6-6	0-0	3-4	0	10	10	4	15	1	1	0	2	32
04	Bartley, Frank	g	7-13	2-6	1-4	1	3	4	4	17	4	1	1	2	30
35	Stroman, Marcus	g	0-8	0-4	2-3	1	2	3	2	2	11	4	0	4	33
00	Russell, Cedric		2-6	1-4	0-0	0	0	0	2	5	3	0	0	0	22
03	Miller, Justin		4-6	0-0	6-6	3	4	7	2	14	2	3	0	1	25
15	Hardy, P.J.		1-2	1-2	0-0	0	2	2	0	3	1	0	0	0	7
33	Stalcup, Larenz		1-1	0-0	0-0	1	0	1	1	2	0	0	0	0	5
	Team					3	1	4							
	Totals		30-61	5-21	15-22	10	29	39	23	80	25	13	5	9	200
3FG	% 1st Half: 3-8 37.5%	2nd		-30 46.7 -13 15.4 -19 68.4	% Gan	ne:	80-61 5-21 .5-22	23	.2% .8% .2%						Deadball ebounds 2

Iowa 71 • 3-1

10	wa /1 • 3-1														
			Total	3-Ptr		Reb	oun	ds							
##	Player		FG-FGA	FG-FGA	FT-FTA	Off	Def	Tot	PF	TP	Α	TO	Blk	Stl	Min
00	Wagner, Ahmad	f	0-1	0-0	0-0	0	1	1	1	0	1	2	0	1	11
05	Cook, Tyler	f	2-5	0-0	2-2	2	4	6	2	6	0	0	0	0	22
55	Garza, Luka	f	0-2	0-1	0-0	1	4	5	2	0	2	2	0	1	12
03	Bohannon, Jordan	g	7-16	4-9	3-4	0	1	1	2	21	1	4	0	0	36
04	Moss, Isaiah	g	6-17	2-5	10-10	2	1	3	4	24	1	1	0	0	20
01	Dailey, Maishe		1-2	0-1	2-2	0	1	1	0	4	2	0	0	0	17
02	Nunge, Jack		3-6	0-1	3-5	2	0	2	1	9	0	4	0	1	28
15	Kriener, Ryan		1-5	0-0	1-3	1	3	4	5	3	2	0	1	2	26
24	Ellingson, Brady		0-3	0-2	0-0	0	1	1	0	0	0	0	0	1	10
35	Pemsl, Cordell		2-3	0-0	0-0	1	7	8	2	4	1	2	1	0	18
	Team					4	3	7							
	Totals		22-60	6-19	21-26	13	26	39	19	71	10	15	2	6	200
3F0 F1 Offic Tech Atte 201	3 % 1st Half: 1-9 11.1% : 7 % 1st Half: 2-4 50.0% : ials: Doug Shows, Steve Olsen nical fouls: Louisiana-None. Io ndance: 1200 7 Cayman Islands Classic Game	2nd 2nd , R wa	I half: 5- I half: 19 ob Kuene -None. 1	nan	% Gan	ne: 2 ne: 0 ne: 2	5-19	31	.6%						Deadball ebounds 1
	re by periods 1s			otal			Point	te.	In Paint	01 T/		2nd hanc		est Pak	Bench
	isiana 3			30			LA	LS	48	10		13		6	24
Iow	a 11	/	54 7	71			IOW	A	26	14	1	16		7	20
Larg	FG - LA 2nd-00:33, IOWA 2nd-00: est lead - LA by 24 2nd-18:06, IOV	NA	by 2 1st-1							core ti ad ch					

Largest lead - LA by 24 2nd-18:06, IOWA by 2 1st-18:51. LA led for 31:15. IOWA led for 04:46. Game was tied for 03:59.

Official Basketball Box Score -- Game Totals -- Final Statistics Iowa vs South Dakota State 11/21/17 Noon at Cayman Island Classic

Iowa 72 • 3-2

			Total	3-Ptr		Reb	oun	ds							
##	Player		FG-FGA	FG-FGA	FT-FTA	Off	Def	Tot	PF	TP	Α	то	Blk	Stl	Min
00	Wagner, Ahmad	f	5-6	1-1	0-0	2	1	3	3	11	1	1	0	1	17
05	Cook, Tyler	f	4-10	0-0	3-4	1	5	6	5	11	1	1	2	0	28
55	Garza, Luka	f	2-7	0-2	0-3	2	8	10	1	4	1	0	1	0	28
03	Bohannon, Jordan	g	2-5	2-5	1-2	1	1	2	3	7	7	1	0	0	32
04	Moss, Isaiah	g	8-16	2-7	0-0	0	2	2	1	18	3	4	0	2	32
01	Dailey, Maishe		0-2	0-2	0-0	0	0	0	0	0	0	0	0	0	5
02	Nunge, Jack		5-5	2-2	2-4	1	1	2	2	14	1	2	0	1	25
15	Kriener, Ryan		2-2	1-1	0-0	0	1	1	1	5	0	3	0	0	10
20	Till, Riley		0-0	0-0	0-0	0	0	0	0	0	0	0	0	0	0+
24	Ellingson, Brady		0-1	0-1	0-0	0	1	1	0	0	0	2	0	0	9
25	Uhl, Dom		0-0	0-0	0-0	0	0	0	0	0	0	0	0	0	2
35	Pemsl, Cordell		0-1	0-0	2-2	0	3	3	1	2	2	1	0	0	12
	Team					2	3	5							
	Totals		28-55	8-21	8-15	9	26	35	17	72	16	15	3	4	200
3FC	6 % 1st Half: 14-33 42.4% 6 % 1st Half: 3-11 27.3% 7 % 1st Half: 2-2 100.0	2nc		-22 63.6 10 50.0	9% Gan	ne:	8-55 8-21 8-15	38	.9% .1% 3%						Deadball Bebounds 3

 3FG % 1st Half:
 3-11
 27.3%
 2nd half:
 5-10
 50.0%
 Game:
 8-21
 38.1%

 FT % 1st Half:
 2-2
 100.0
 2nd half:
 6-13
 46.2%
 Game:
 8-15
 53.3%

South Dakota State 80 • 4-2

			Total	3-Ptr		Reb	oun	ds							
##	Player		FG-FGA	FG-FGA	FT-FTA	Off	Def	Tot	PF	TP	Α	то	Blk	Stl	Min
23	Reed Tellinghuisen	f	4-12	2-4	5-5	0	3	3	3	15	2	0	0	0	36
24	Mike Daum	f	4-11	1-3	1-2	1	2	3	2	10	4	4	0	1	31
45	Ian Theisen	f	2-2	1-1	0-0	2	7	9	4	5	0	0	0	2	20
02	Tevin King	g	7-13	1-3	1-2	2	5	7	0	16	3	0	0	5	33
03	Chris Howell	g	0-4	0-0	0-0	0	0	0	0	0	1	1	0	0	11
00	Brandon Key		1-2	0-0	0-0	0	2	2	1	2	0	2	0	1	7
01	Skyler Flatten		0-1	0-0	0-0	0	0	0	0	0	0	0	0	0	6
05	David Jenkins Jr.		7-12	3-7	6-7	1	2	3	2	23	0	1	0	0	28
25	Lane Severyn		2-4	2-2	3-3	2	1	3	3	9	0	1	1	0	28
	Team					2	0	2				2			
	Totals		27-61	10-20	16-19	10	22	32	15	80	10	11	1	9	200
3Fi F	G % 1st Half: 12-30 40.0% G % 1st Half: 4-9 44.4% T % 1st Half: 8-8 100.0 cials: Ron Groover, Steve Olse 0	2nd 2nd	l half: 8- ob Kuene	-11 54.5 -11 72.7 nan	5% Gan	ne: 2 ne: 1 ne: 1	0-20	50	.3% .0% .2%						Deadball ebounds 1
Atte	hnical fouls: Iowa-None. South endance: 1275			e-None.					In	0		and	_	t	

Score by periods	1st	2nd	Total		In	Off	2nd	Fast	
Iowa	33	39	72	Points	Paint	T/O	Chance	Break	Bench
South Dakota State	36	44	80	IOWA SDSU	28 26	25	6 11	7	21 34
Last FG - IOWA 2nd-00:13, SDSU 2 Largest lead - IOWA by 6 1st-18:16			2nd-00:42				l - 10 tim iged - 9 ti		

Largest lead - IOWA by 6 1st-18:16, SDSU by 9 2nd-00:42. IOWA led for 09:22. SDSU led for 26:25. Game was tied for 04:13.

Game 7 - Virginia Tech 79, Iowa 55

Official Basketball Box Score -- Game Totals -- Final Statistics Iowa vs Virginia Tech 11/28/17 9:00 PM at Cassell Coliseum, Blacksburg, Va.

Iowa 55 • 4-3

			Total	3-Ptr		Reb	oun	ds							
##	Player		FG-FGA	FG-FGA	FT-FTA	Off	Def	Tot	PF	TP	А	то	Blk	Stl	Min
00	Wagner, Ahmad	*	1-3	0-0	0-0	1	1	2	1	2	0	1	0	0	12
03	Bohannon, Jordan	*	4-12	4-8	0-0	0	2	2	1	12	3	2	0	0	36
04	Moss, Isaiah	*	1-6	0-2	0-0	0	2	2	2	2	1	4	0	0	22
05	Cook, Tyler	*	6-10	0-0	4-6	1	8	9	3	16	1	2	2	0	29
55	Garza, Luka	*	2-6	0-0	0-2	2	2	4	2	4	0	0	1	0	14
01	Dailey, Maishe		2-5	0-2	0-0	0	0	0	1	4	0	2	0	0	12
02	Nunge, Jack		2-4	0-1	0-0	2	4	6	1	4	0	1	0	1	20
15	Kriener, Ryan		0-1	0-0	0-0	0	0	0	3	0	0	0	0	2	5
24	Ellingson, Brady		0-2	0-2	0-0	0	0	0	2	0	0	0	1	1	7
35	Pemsl, Cordell		2-8	0-0	2-2	7	7	14	1	6	6	0	1	0	21
51	Baer, Nicholas		2-9	1-5	0-0	1	3	4	2	5	0	2	0	1	22
	Team					1	0	1	1						
	Totals		22-66	5-20	6-10	15	29	44	20	55	11	14	5	5	200
3F0	5 % 1st Half: 15-29 51.7% 5 % 1st Half: 4-8 50.0% 7 % 1st Half: 4-4 100.0	2nc	half: 1-	37 18.9 12 8.3 -6 33.3	% Gan		2-66 5-20 5-10	25	.3% .0% .0%						Deadball ebounds 1,1

Rebounds

Total 3-Ptr

Virginia Tech 79 • 6-1

			, rocar	, 510		,	000	·							
##	Player		FG-FGA	FG-FGA	FT-FTA	Off	Def	Tot		TP	Α		Blk	Stl	Min
04	N. Alexander-Walker	*	1-4	1-2	2-2	0	4	4	2	5	1	2	2	0	22
05	Justin Robinson	*	2-8	0-1	0-0	2	5	7	2	4	6	3	0	2	30
10	Justin Bibbs	*	4-13	2-7	4-4	0	3	3	1	14	2	1	0	0	28
13	Ahmed Hill	*	6-13	3-9	3-5	1	6	7	2	18	2	0	0	1	30
24	Kerry Blackshear Jr.	*	2-3	0-1	3-4	3	7	10	3	7	0	1	1	0	17
01	Tyrie Jackson		0-0	0-0	0-0	0	2	2	0	0	1	0	0	0	5
03	Wabissa Bede		0-0	0-0	0-0	0	1	1	0	0	0	0	0	0	2
11	Devin Wilson		1-1	0-0	1-2	0	0	0	1	3	1	1	0	1	18
14	P.J. Horne		6-7	0-0	4-6	2	0	2	2	16	0	0	0	0	21
15	Chris Clarke		3-8	1-3	5-5	1	2	3	0	12	2	1	1	2	25
21	Nick Fullard		0-0	0-0	0-0	0	0	0	0	0	0	0	0	0	1
22	Justin Ammerman		0-1	0-0	0-0	0	0	0	0	0	0	0	0	0	1
	Team					0	1	1				1			
	Totals		25-58	7-23	22-28	9	31	40	13	79	15	10	4	6	200
3FG FT Offic Tech Atte	W 1st Half: 11-27 40.7% % 1st Half: 5-12 41.7% % 1st Half: 11-15 73.3% clabs: Roger Ayers, Lee Cassel vinical fouls: Iowa-TEAM. Virgindance: 7101 Ten/ACC Challenge 101	2nc 2nc II, Pa		-11 18.2 -13 84.6	% Gan	ne: 2 ne: 7 ne: 2	7-23	30	.4%						Deadball ebounds 0,1
				otal			Poin	**	In Paint	Of T/		2nd Thanc		ast Pak	Bench
Iow		38		55			IOW		30	3		13		еак 0	19
Virg	inia Tech	38	41 7	79			VT		36	1	2	13	1	2	31
Larg	FG - IOWA 2nd-02:35, VT 2nd-0 est lead - IOWA by 5 1st-15:52, A led for 11:34, VT led for 24:40	VT by	y 27 2nd-0		5.					ore ti ad ch					

Last FG - IOWA 2nd-02:35, VT 2nd-02:08. Largest lead - IOWA by 5 1st-15:52, VT by 27 2nd-04:35. IOWA led for 11:34. VT led for 24:40. Game was tied for 03:46.

Game 6 - Iowa 95, UAB 85

Official Basketball Box Score -- Game Totals -- Final Statistics Iowa vs UAB 11/22/17 Noon at Cayman Island Classic

Io	va 95 • 4-2														
			Total	3-Ptr		Reb	oun	ds							
##	Player		FG-FGA	FG-FGA	FT-FTA	Off	Def	Tot	PF	TP	А	то	Blk	Stl	Min
02	Nunge, Jack	f	0-3	0-1	0-0	1	2	3	2	0	3	0	0	0	14
05	Cook, Tyler	f	8-11	0-0	13-16	1	5	6	4	29	1	3	0	0	35
55	Garza, Luka	f	6-8	0-0	2-3	2	5	7	4	14	1	1	3	0	29
03		g	9-12	6-8	6-6	0	1	1	1	30	4	2	0	1	35
04	Moss, Isaiah	g	5-11	1-2	1-2	0	2	2	2	12	4	1	0	1	32
01	Dailey, Maishe		1-2	1-1	4-4	0	2	2	1	7	1	0	0	0	20
15	Kriener, Ryan		1-1	0-0	0-0	0	1	1	4	2	0	2	0	0	11
24	Ellingson, Brady		0-1	0-1	0-0	0	0	0	0	0	0	1	0	1	6
25	Uhl, Dom		0-0	0-0	0-0	0	0	0	0	0	0	1	0	0	2
35	Pemsl, Cordell		0-1	0-0	1-4	0	5	5	0	1	4	0	1	0	16
	Team					0	2	2							
	Totals		30-50	8-13	27-35	4	25	29	18	95	18	11	4	3	200
3FC F1	% 1st Half: 4-7 57.1% 2	nd	half: 4	-23 65.2 -6 66.7 -17 70.6	% Gan	ne: 3 ne: 8 ne: 2	3-13	61	.5%						Deadball ebounds 3
0.	00000														
			Total	3-Ptr		Reh	oun	ds							
##	Player	1	Total FG-FGA	3-Ptr FG-FGA	FT-FTA	Reb Off	ooun Def		PF	тр	A	то	Blk	Stl	Min
##		f			FT-FTA 7-8				PF 2	тр 25	A 0	<u>то</u> 0	Blk 0	Stl 1	Min 31
	COKLEY, Chris	_	FG-FGA	FG-FGA		Off	Def	Tot 8	2						
03	COKLEY, Chris LEE, William	f	FG-FGA 9-15	FG-FGA 0-0	7-8	Off 3	Def 5	Tot		25	0	0	0	1	31
03 34	COKLEY, Chris LEE, William BRYANT, Zack	f f	FG-FGA 9-15 3-12	FG-FGA 0-0 0-3	7-8 0-0	Off 3 3	Def 5 2	Tot 8 5	2 5	25 6	0	0 2	0	1 2	31 28
03 34 01	COKLEY, Chris LEE, William BRYANT, Zack NORTON, Nick	f f g	FG-FGA 9-15 3-12 4-10	FG-FGA 0-0 0-3 0-3	7-8 0-0 1-2	Off 3 3 2	Def 5 2 1	Tot 8 5 3	2 5 3	25 6 9	0 0 5	0 2 3	0 1 0	1 2 1	31 28 31
03 34 01 02	COKLEY, Chris LEE, William BRYANT, Zack NORTON, Nick	f g g	FG-FGA 9-15 3-12 4-10 3-7	FG-FGA 0-0 0-3 0-3 2-6	7-8 0-0 1-2 2-2	Off 3 3 2 0	Def 5 2 1	Tot 8 5 3	2 5 3 2	25 6 9 10	0 0 5 5	0 2 3 3	0 1 0 0	1 2 1	31 28 31 21
03 34 01 02 13	COKLEY, Chris LEE, William BRYANT, Zack NORTON, Nick DARLING, Nate	f g g	FG-FGA 9-15 3-12 4-10 3-7 5-11	FG-FGA 0-0 0-3 0-3 2-6 1-5	7-8 0-0 1-2 2-2 2-2	Off 3 3 2 0 0	Def 5 2 1 1 3 0 0	Tot 8 5 3 1 3 0 0	2 5 3 2 3	25 6 9 10 13	0 0 5 5 3	0 2 3 3 0	0 1 0 0	1 2 1 1	31 28 31 21 31
03 34 01 02 13 05	COKLEY, Chris LEE, William BRYANT, Zack NORTON, Nick DARLING, Nate LAVENDER, Deion	f g g	FG-FGA 9-15 3-12 4-10 3-7 5-11 0-0	FG-FGA 0-0 0-3 0-3 2-6 1-5 0-0	7-8 0-0 1-2 2-2 2-2 2-2 0-0	Off 3 3 2 0 0 0 0 0 0 0	Def 5 2 1 3 0 0 5	Tot 8 5 3 1 3 0 0 5	2 5 3 2 3 2 2 2 0	25 6 9 10 13 0 0 13	0 5 5 3 0	0 2 3 3 0 0	0 1 0 0 0	1 2 1 1 1	31 28 31 21 31 4
03 34 01 02 13 05 11	COKLEY, Chris LEE, William BRYANT, Zack NORTON, Nick DARLING, Nate LAVENDER, Deion GUEYE, Makhtar PERRY, Jalen SULLIVAN, Lewis	f g g	FG-FGA 9-15 3-12 4-10 3-7 5-11 0-0 0-0	FG-FGA 0-0 0-3 0-3 2-6 1-5 0-0 0-0	7-8 0-0 1-2 2-2 2-2 2-2 0-0 0-0	Off 3 3 2 0 0 0 0 0 0 0 3	Def 5 2 1 1 3 0 0 5 1	Tot 8 5 3 1 3 0 0 5 4	2 5 3 2 3 2 2 2 0 3	25 6 9 10 13 0 0	0 5 5 3 0	0 2 3 3 0 0 0	0 1 0 0 0 0 0	1 2 1 1 1 0 0	31 28 31 21 31 4 5 31 15
03 34 01 02 13 05 11 21	COKLEY, Chris LEE, William BRYANT, Zack NORTON, Nick DARLING, Nate LAVENDER, Deion GUEYE, Makhtar PERRY, Jalen	f g g	FG-FGA 9-15 3-12 4-10 3-7 5-11 0-0 0-0 3-9	FG-FGA 0-0 0-3 0-3 2-6 1-5 0-0 0-0 3-6	7-8 0-0 1-2 2-2 2-2 0-0 0-0 4-4	Off 3 3 2 0 0 0 0 0 0 0	Def 5 2 1 1 3 0 0 5 1 1	Tot 8 5 3 1 3 0 0 5	2 5 3 2 3 2 2 2 0	25 6 9 10 13 0 0 13	0 5 3 0 0 2	0 2 3 0 0 0 0	0 1 0 0 0 0 0 0	1 2 1 1 1 0 0	31 28 31 21 31 4 5 31
03 34 01 02 13 05 11 21 23	COKLEY, Chris LEE, William BRYANT, Zack NORTON, Nick DARLING, Nate LAVENDER, Deion GUEYE, Makhtar PERRY, Jalen SULLIVAN, Lewis SMALLWOOD, Thomas Team	f g g	FG-FGA 9-15 3-12 4-10 3-7 5-11 0-0 0-0 3-9 4-5 0-0	FG-FGA 0-0 0-3 2-6 1-5 0-0 0-0 3-6 1-2 0-0	7-8 0-0 1-2 2-2 2-2 0-0 0-0 4-4 0-0 0-0	Off 3 3 2 0 0 0 0 0 0 0 3 0 3 3	Def 5 2 1 1 3 0 0 5 1 1 2	Tot 8 5 3 1 3 0 0 5 4 1 5	2 5 3 2 3 2 2 0 3 0	25 6 9 10 13 0 13 9 0	0 5 5 3 0 0 2 0 0	0 2 3 0 0 0 1 0 0	0 1 0 0 0 0 0 0 0 0	1 2 1 1 0 0 1 0 0	31 28 31 21 31 4 5 31 15 3
03 34 01 02 13 05 11 21 23	COKLEY, Chris LEE, William BRYANT, Zack NORTON, Nick DARLING, Nate LAVENDER, Deion GUEYE, Makhtar PERRY, Jalen SULLIVAN, Lewis SMALLWOOD, Thomas	f g g	FG-FGA 9-15 3-12 4-10 3-7 5-11 0-0 0-0 3-9 4-5	FG-FGA 0-0 0-3 2-6 1-5 0-0 0-0 3-6 1-2 0-0	7-8 0-0 1-2 2-2 2-2 0-0 0-0 4-4 0-0	Off 3 3 2 0 0 0 0 0 0 0 3 0 3 3	Def 5 2 1 1 3 0 0 5 1 1	Tot 8 5 3 1 3 0 0 5 4 1	2 5 3 2 3 2 2 0 3 0	25 6 9 10 13 0 0 13 9	0 5 5 3 0 0 2 0 0	0 2 3 0 0 0 0 1 0	0 1 0 0 0 0 0 0 0	1 2 1 1 1 0 0 1 0	31 28 31 21 31 4 5 31 15
03 34 01 02 13 05 11 21 23 33 33 FC Offic	COKLEY, Chris LEE, William BRYANT, Zack NORTON, Nick DARLING, Nate LAVENDER, Deion GUEYE, Makhtar PERRY, Jalen SULLIVAN, Lewis SMALLWOOD, Thomas Team Totals % 1st Half: 16-33 48.5% 2 % 1st Half: 3-11 27.3% 2	f g g g s nd nd	FG-FGA 9-15 3-12 4-10 3-7 5-11 0-0 0-0 3-9 4-5 0-0 31-69 half: 15 half: 14 half: 14 Riggs	FG-FGA 0-0 0-3 0-3 2-6 1-5 0-0 0-0 3-6 1-2 0-0 7-25 -36 41.7	7-8 0-0 1-2 2-2 2-2 0-0 0-0 4-4 0-0 0-0 0-0 0-0 0-0	Off 3 3 2 0 0 0 0 0 0 0 3 0 3 3	Def 5 2 1 1 3 0 0 5 1 1 2 21 1-69 7-25	Tot 8 5 3 1 3 0 0 5 4 1 5 35 44 28	2 5 3 2 3 2 2 0 3 0 3 0 22 .9% .0%	25 6 9 10 13 0 13 9 0	0 5 5 3 0 0 2 0 0	0 2 3 0 0 0 1 0 0	0 1 0 0 0 0 0 0 0 0	1 2 1 1 0 0 1 0 7	31 28 31 21 31 4 5 31 15 3

 1st
 2nd
 Total

 49
 46
 95

 37
 48
 85
 Score by periods In Paint 36 40 Points IOWA UAB Iowa UAB Last FG - IOWA 2nd-00:42, UAB 2nd-02:42. Largest lead - IOWA by 15 2nd-16:59, UAB by 9 1st-06:35. IOWA led for 33:04. UAB led for 05:22. Game was tied for 01:34.

Game 8 - Penn State 77, Iowa 73

Official Basketball Box Score -- Game Totals -- Final Statistics Penn State vs Iowa 12/02/17 4 p.m. at Carver-Hawkeye Arena - Iowa City, IA

Penn State 77 • 7-2, 1-0

		•													
			Total	3-Ptr		Reb	oun	ds							
##	Player		FG-FGA	FG-FGA	FT-FTA	Off	Def	Tot	PF	TP	Α	то	Blk	Stl	Min
11	Stevens, Lamar	f	7-15	2-4	6-6	2	3	5	3	22	0	1	2	2	28
24	Watkins, Mike	f	9-13	0-0	1-3	3	4	7	4	19	0	3	3	1	36
10	Carr, Tony	g	5-15	4-6	2-2	2	4	6	2	16	9	2	0	1	39
23	Reaves, Josh	g	3-9	2-5	0-0	1	2	3	4	8	3	0	1	2	31
33	Garner, Shep	g	4-7	4-6	0-0	0	2	2	4	12	2	4	0	1	27
03	Pierce, Satchel		0-1	0-0	0-0	1	1	2	3	0	0	1	0	0	5
04	Bostick, Nazeer		0-1	0-0	0-0	0	1	1	0	0	1	1	0	1	8
05	Wheeler, Jamari		0-3	0-2	0-0	0	1	1	0	0	4	1	0	0	20
21	Harrar, John		0-0	0-0	0-0	0	0	0	2	0	0	0	0	0	3
44	Moore, Julian		0-0	0-0	0-0	0	1	1	0	0	0	0	1	0	3
	Team					2	0	2				1			
	Totals		28-64	12-23	9-11	11	19	30	22	77	19	14	7	8	200
3FC	5 % 1st Half: 15-31 48.4% 5 % 1st Half: 7-12 58.3% 7 % 1st Half: 2-2 100.0	2nd		-33 39.4 -11 45.5 '-9 77.8	% Gan	ne: 2 ne: 1 ne: 9		52	.8% .2% .8%						Deadball ebounds 2

Debeunde

T-t-1 2 Dt-

Iowa 73 • 4-4, 0-1

			Total	3-Ptr		Reb	oun	ds .							
##	Player		FG-FGA	FG-FGA	FT-FTA	Off	Def	Tot	PF	TP	Α	то	Blk	Stl	Min
05	Cook, Tyler	f	7-13	0-0	9-13	7	5	12	1	23	4	5	0	1	34
51	Baer, Nicholas	f	2-7	0-3	0-0	3	2	5	1	4	0	2	2	0	26
55	Garza, Luka	с	2-4	0-1	2-4	0	3	3	0	6	0	0	0	1	14
03	Bohannon, Jordan	g	3-6	2-4	0-0	0	2	2	2	8	4	3	0	1	34
04	Moss, Isaiah	g	6-13	1-3	0-0	0	3		2	13	2	4	0	1	31
00	Wagner, Ahmad		1-2	0-0	0-0	0	1	1	2	2	0	0	0	0	10
01	Dailey, Maishe		0-0	0-0	0-0	0	0	0	0	0	0	0	0	0	4
02	Nunge, Jack		1-1	0-0	0-0	0	1	1	2	2	0	2	3	0	15
15	Kriener, Ryan		2-3	1-1	0-0	3	1	4	2	5	2	0	1	1	7
24	Ellingson, Brady		0-0	0-0	0-0	0	0	0	1	0	3	0	0	0	6
35	Pemsl, Cordell		4-6	0-0	2-4	0	5	5	2	10	1	2	0	0	19
	Team					1	2	3							
	Totals		28-55	4-12	13-21	14	25	39	15	73	16	18	6	5	200
FC	5 % 1st Half: 13-29 44.8%	200	i half: 15	-26 57.7	% Gan	ne: 2	8-55	50	9%					r	Deadball
	5 % 1st Half: 1-5 20.0%			-7 42.9		ne: 4			.3%						ebounds
FI	Г % 1st Half: 7-11 63.6%	2nc	half: 6-	10 60.0	1% Gan	ne: 1	3-21	61	.9%						2
Offic	cials: D.J. Carstensen, Larry	Crirot	to Bill Ek												
	nical fouls: Penn State-Non														
	ndance: 12805		a none.												
	ore by periods	1st		otal			Point		In Paint	Of T/		2nd Chance		ast eak	Bench
	in State	39		77			PSU	.5	26	22		11		2 2	0
Iow	a	34	39 7	73			IOW	A	42	14	4	13		6	19
Lact	FG - PSU 2nd-00:20, IOWA 2nd	1-00-0	4						50	ore ti	od -	1 time			
Larg	est lead - PSU by 10 1st-17:14,	IOWA	None.									d - 0			
PSŪ	led for 39:17. IOWA led for 00:	00. Ga	ame was ti	ied for 00:4	43.										



 Off
 2nd
 Fast

 T/O
 Chance
 Break

 13
 5
 14

 11
 20
 0

Score tied - 4 times. Lead changed - 2 times.

Bench

10 22

Game 9 - Indiana 77, Iowa 64

Official Basketball Box Score -- Game Totals -- Final Statistics Iowa vs Indiana 12/04/17 8:00 p.m. at Simon Skjodt Assembly Hall

Iowa 64 • 4-5, 0-2

	nu 04 0 4 5, 0 L														
			Total	3-Ptr		Reb	oun	ds							
##	Player		FG-FGA	FG-FGA	FT-FTA	Off	Def	Tot	PF	TP	Α	то	Blk	Stl	Min
02	Nunge, Jack	f	4-8	2-4	2-2	1	5	6	3	12	1	0	1	1	26
05	Cook, Tyler	f	4-8	1-1	0-0	4	1	5	3	9	0	3	0	1	14
55	Garza, Luka	f	3-4	0-0	0-2	1	2	3	2	6	1	1	0	0	15
03	Bohannon, Jordan	g	2-8	2-6	1-2	0	4	4	1	7	4	5	0	0	29
04	Moss, Isaiah	g	1-5	0-1	0-0	0	4	4	0	2	1	2	0	0	17
00	Wagner, Ahmad		2-8	0-1	0-0	4	0	4	4	4	0	1	0	1	20
01	Dailey, Maishe		1-7	1-4	0-0	0	5	5	0	3	4	0	0	0	21
24	Ellingson, Brady		6-9	3-4	1-2	0	1	1	1	16	4	0	1	1	24
25	Uhl, Dom		0-1	0-0	0-0	0	0	0	0	0	0	1	0	0	2
35	Pemsl, Cordell		1-4	0-0	0-1	0	2	2	2	2	1	2	1	1	18
51	Baer, Nicholas		1-3	1-3	0-0	0	3	3	4	3	1	3	3	1	14
	Team					4	1	5							
_	Totals		25-65	10-24	4-9	14	28	42	20	64	17	18	6	6	200
3F0	5 % 1st Half: 9-31 29.0% 5 % 1st Half: 6-14 42.9% 7 % 1st Half: 2-5 40.0%	2nc		-34 47.1 10 40.0 -4 50.0	9% Gan	ne: 2 ne: 1 ne:		41	.5% .7% .4%						Deadball ebounds 0

Indiana 77 • 5-4, 1-1

			Total	3-Ptr		Reb	oun	ds							
##	Player		FG-FGA	FG-FGA	FT-FTA	Off	Def	Tot	PF	TP	А	то	Blk	Stl	Min
13	Morgan, Juwan	f	6-9	0-1	3-4	4	6	10	3	15	0	1	1	2	29
20	Davis, De'Ron	f	5-11	0-0	3-9	4	2	6	0	13	1	2	4	2	18
01	Aljami Durham	g	3-7	1-3	0-0	1	1	2	3	7	0	1	0	1	22
02	Newkirk, Josh	g	2-5	1-1	1-2	2	5	7	0	6	1	1	0	2	28
04	Johnson, Robert	g	2-9	1-6	4-4	0	7	7	1	9	3	2	0	1	32
03	Smith, Justin		0-4	0-0	0-0	1	1	2	0	0	1	1	1	0	7
10	Jager, Johnny		0-0	0-0	0-0	0	0	0	0	0	0	0	0	0	1
11	Green, Devonte		4-8	2-4	2-2	1	1	2	2	12	4	2	0	1	25
15	McRoberts, Zach		1-2	0-0	0-0	1	1	2	2	2	1	0	0	1	12
21	McSwain Jr., Freddie		0-1	0-0	0-0	0	2	2	2	0	1	0	0	0	4
22	Moore, Clifton		0-1	0-0	0-0	0	0	0	1	0	0	0	0	0	2
30	Hartman, Collin		4-9	3-6	2-2	0	5	5	2	13	2	0	0	1	20
35	Priller, Tim		0-0	0-0	0-0	0	0	0	0	0	0	0	0	0	0+
	Team					2	0	2							
	Totals		27-66	8-21	15-23	16	31	47	16	77	14	10	6	11	200
FC	6 % 1st Half: 14-33 42.4%	200	d half: 13	-33 39.4	- Gan	ne: 2	7-66	5 40	.9%					ſ	Deadball
	6 % 1st Half: 5-13 38.5%			-8 37.5			3-21		.1%						ebounds
FI	「% 1st Half: 8-11 72.7%	2nd	d half: 7	12 58.3	3% Gan	ne: 1	5-23	65	.2%						3
Offic	cials: Bo Boroski, Gene Sterato	ro	Keith Kim	ble											
	dene Sterate			ibic											

Technical fouls: Iowa-None. Indiana-None. Attendance: 17222

core by periods	1st	2nd	Total		In	Off	2nd	Fast	
owa	26	38	64	Points	Paint	T/O	Chance	Break	E
Indiana	41	36	77	IOWA IND	26 36	10 22	12	15	

Last FG - IOWA 2nd-00:19, IND 2nd-03:06. Largest lead - IOWA by 3 1st-19:41, IND by 22 2nd-03:06. IOWA led for 04:06. IND led for 34:52. Game was tied for 01:02.

Score tied - 3 times. Lead changed - 9 times.

Game 10 - Iowa State 84, Iowa 78

Official Basketball Box Score -- Game Totals -- Final Statistics Iowa vs Iowa State 12-07-17 7:01 p.m. at Hilton Coliseum - Ames, Iowa

104	va 78 • 4-6														
			Total	3-Ptr		Reb	ooun	ds							
##	Player		FG-FGA	FG-FGA	FT-FTA	Off	Def	Tot	PF	TP	Α	то	Blk	Stl	Min
02	Nunge, Jack	*	7-14	1-5	1-3	4	4	8	4	16	4	0	1	0	23
03	Bohannon, Jordan	*	7-13	5-10	0-0	0	1	1	3	19	2	4	0	0	31
04	Moss, Isaiah	*	2-8	0-4	0-0	0	2	2	0	4	1	1	1	0	17
05	Cook, Tyler	*	1-5	0-2	0-2	4	4	8	2	2	5	3		0	25
24	Ellingson, Brady	*	3-11	1-6	0-1	0	4	4	1	7	5	2		2	30
00	Wagner, Ahmad		1-1	0-0	0-0	0	1	1	0	2	0	1		0	5
01	Dailey, Maishe		2-4	2-3	0-0	0	6	6	1	6	0	1	0	0	18
15	Kriener, Ryan		1-4	0-1	0-0	2	1	3	1	2	0	0	0	0	6
35	Pemsl, Cordell		5-6	0-0	0-0	4	4	8	1	10	3	1	0	0	17
51	Baer, Nicholas		3-7	2-5	0-0	5	2	7	4	8	2	2		0	21
55	Garza, Luka		1-1	0-0	0-2	1	3	4	2	2	1	2	0	0	7
	Team					0	1	1				1			
	Totals		33-74	11-36	1-8	20	33	53	19	78	23	18	3	2	200
FG	% 1st Half: 17-40 42.5%	2nd	d half: 16	-34 47.1	.% Gan	ne: 3	3-74	44	.6%						Deadball
	% 1st Half: 7-18 38.9%	2nd	half: 4	18 22.2	% Gan	ne: 1	1-36	30	.6%					R	ebounds
FT	% 1st Half: 0-5 0.0%	2nd	d half: 1	-3 33.3	3% Gan	ne:	1-8	12	.5%						3
Tou	va State 84 • 6-2														
101			Total	3-Ptr		D - h									
	Player			FG-FGA			Dof		PF	тр	А	то	Blk	Stl	Min
##	Weiler-Babb, Nick	*	5-10	1-3	4-5	0	6	6	1	15	10	3	0	<u>5u</u>	37
01	Jackson, Donovan	*	4-13	2-8	2-2	0	1	1	3	12	0	2		4	34
04	Wigginton, Lindell	*	9-18	4-8	2-2	0	2	2	2	24	2	0		0	37
33	Young, Solomon	*	4-8	0-0	0-1	2	5	7	2	8	0	0	0	1	28
55	Beverly, Jeff	*	3-4	0-1	0-0	1	2	3	1	6	1	1		0	13
02	Lard, Cameron		3-5	0-0	0-1									0	12
			55					- 31	3	6		1	0		
	Long lakolby		0-0	0-0		3	0	3	3	6	0	1	-	-	3
13	Long, Jakolby		0-0	0-0	0-0	0	0	0	Õ	0	0	0	0	0	3
24	Lewis, Terrence		2-5	2-5	0-0 2-2	0			-	0	0	0	0	0	9
	Lewis, Terrence Brase, Hans				0-0	0 0 0	0 1 7	0 1 7	0	0	0	0	0	0	
24	Lewis, Terrence Brase, Hans Team		2-5 0-2	2-5 0-2	0-0 2-2 5-6	0 0 0 0 0	0 1 7 1	0 1 7 1	0 0 1	0 8 5	0 0 3	0 0 1	0 0 0	0 1 2	9 27
24 30	Lewis, Terrence Brase, Hans Team Totals		2-5 0-2 30-65	2-5 0-2 9-27	0-0 2-2 5-6 15-20	0 0 0 0 6	0 1 7 1 25	0 1 7 1 31	0 0 1 13	0	0 0 3	0	0	0 1 2 9	9 27 200
24 30 FG	Lewis, Terrence Brase, Hans Team Totals % 1st Half: 15-34 44.1%		2-5 0-2 30-65	2-5 0-2 9-27 -31 48.4	0-0 2-2 5-6 15-20	0 0 0 6 ne: 3	0 1 7 1 25 80-65	0 1 7 1 31 46	0 0 1 13 .2%	0 8 5	0 0 3	0 0 1	0 0 0	0 1 2 9	9 27 200 Deadball
24 30 FG 3FG	Lewis, Terrence Brase, Hans Team Totals % 1st Half: 15-34 44.1% % 1st Half: 3-13 23.1%	2nd	2-5 0-2 30-65 half: 15 half: 6	2-5 0-2 9-27 -31 48.4	0-0 2-2 5-6 15-20 % Gan	0 0 0 6 ne: 3 ne: 3	0 1 7 1 25 30-65 9-27	0 1 7 1 31 46 33	0 0 1 13 .2% .3%	0 8 5	0 0 3	0 0 1	0 0 0	0 1 2 9	9 27 200
24 30 FG 3FG FT	Lewis, Terrence Brase, Hans Team Totals % Ist Half: 15-34 44.1% % Ist Half: 3-13 23.1% % Ist Half: 3-5 60.0%	2nd 2nd	2-5 0-2 30-65 half: 15 half: 6 half: 12	2-5 0-2 9-27 -31 48.4	0-0 2-2 5-6 15-20 % Gan	0 0 0 6 ne: 3	0 1 7 1 25 30-65 9-27	0 1 7 1 31 46 33	0 0 1 13 .2% .3%	0 8 5	0 0 3	0 0 1	0 0 0	0 1 2 9	9 27 200 Deadball ebounds
24 30 FG 3FG FT Offic	Lewis, Terrence Brase, Hans Team Totals % 1st Half: 15-34 44.1% % 1st Half: 3-13 23.1% % 1st Half: 3-5 60.0% ist Half: 3-5 60.0%	2nd 2nd , Kei	2-5 0-2 30-65 half: 15 half: 12 half: 12	2-5 0-2 9-27 -31 48.4	0-0 2-2 5-6 15-20 % Gan	0 0 0 6 ne: 3 ne: 3	0 1 7 1 25 30-65 9-27	0 1 7 1 31 46 33	0 0 1 13 .2% .3%	0 8 5	0 0 3	0 0 1	0 0 0	0 1 2 9	9 27 200 Deadball ebounds
24 30 FG 3FG FT Offic Tech	Lewis, Terrence Brase, Hans Team Totals % Ist Half: 15-34 44.1% % Ist Half: 3-13 23.1% % Ist Half: 3-5 60.0% ials: Tom Eades, Mike Eades inical fouls: Iowa-None. Iowa	2nd 2nd , Kei	2-5 0-2 30-65 half: 15 half: 12 half: 12	2-5 0-2 9-27 -31 48.4	0-0 2-2 5-6 15-20 % Gan	0 0 0 6 ne: 3 ne: 3	0 1 7 1 25 30-65 9-27	0 1 7 1 31 46 33	0 0 1 13 .2% .3%	0 8 5	0 0 3	0 0 1	0 0 0	0 1 2 9	9 27 200 Deadball ebounds
24 30 FG 3FG FT Offic Tech Atter	Lewis, Terrence Brase, Hans Team Totals % 1st Half: 15-34 44.1% % 1st Half: 3-13 23.1% % 1st Half: 3-5 60.0% ist Half: 3-5 60.0%	2nd 2nd , Kei	2-5 0-2 30-65 half: 15 half: 12 half: 12	2-5 0-2 9-27 -31 48.4	0-0 2-2 5-6 15-20 % Gan	0 0 0 6 ne: 3 ne: 3	0 1 7 1 25 30-65 9-27	0 1 7 1 31 46 33	0 0 1 13 .2% .3%	0 8 5	0 0 3	0 0 1	0 0 0	0 1 2 9	9 27 200 Deadball ebounds
24 30 FG 3FG FT Offic Tech Atter Iowa	Lewis, Terrence Brase, Hans Team Totals % 1st Half: 15-34 44.1% % 1st Half: 3-5 60.0% % 1st Half: 3-5 60.0% ials: Tom Eades, Mike Eades nical fouls: Iowa-None. Iowa dnance: 14384	2nd 2nd , Kei	2-5 0-2 30-65 half: 15 half: 12 half: 12	2-5 0-2 9-27 -31 48.4	0-0 2-2 5-6 15-20 % Gan	0 0 0 6 ne: 3 ne: 3	0 1 7 1 25 30-65 9-27	0 1 7 1 31 46 33	0 0 1 13 .2% .3%	0 8 5	0 0 3	0 0 1	0 0 0	0 1 2 9	9 27 200 Deadball ebounds
24 30 FG 3FG FT Offic Tech Atter Iowa Fould	Lewis, Terrence Brase, Hans Team Totals % 1st Half: 15-34 44.1% % 1st Half: 3-13 23.1% % 1st Half: 3-3 60.0% ilals: Tom Eades, Mike Eades inical fouls: Jowa-None. Jowa ndance: 14384 com Cy-Hawk Series ed Out: none	2nd 2nd , Kei	2-5 0-2 30-65 d half: 15 d half: 6 d half: 12 th Kimble te-None.	2-5 0-2 9-27 -31 48.4	0-0 2-2 5-6 15-20 % Gan	0 0 0 6 ne: 3 ne: 3	0 1 7 1 25 30-65 9-27	0 1 7 1 31 46 33	0 0 1 13 .2% .3%	0 8 5	003	0 0 1	000	0 1 2 9	9 27 200 Deadball ebounds

Score by periods	1st	2nd	Total
Iowa	41	37	78
Iowa State	36	48	84

Last FG - IOWA 2nd-00:06, ISU 2nd-00:01. Largest lead - IOWA by 5 1st-00:36, ISU by 10 2nd-04:20. IOWA led for 15:20. ISU led for 21:21. Game was tied for 03:14.

Points IOWA ISU	In Paint 38 28	Off T/O 9 28	2nd Chance 16 6	Fast Break 2 2	Bench 30 19					
Score tied - 7 times. Lead changed - 17 times.										



IOWA HAWKEYE BASKETBALL Iowa Combined Team Statistics (as of Dec 07, 2017) All games

RECORD:	OVERALL	HOME	AWAY	NEUTRAL
ALL GAMES	4-6	3-1	0-3	1-2
CONFERENCE	0-2	0-1	0-1	0-0
NON-CONFERENCE	4-4	3-0	0-2	1-2

					Total		3-Poi	nt	F-Thro	w	I	Rebou	inds									
##	Player	gp-gs	min	avg	fg-fga	fg%	3fg-fga	3fg%	ft-fta	ft%	off	def	tot	avg	pf	dq	а	to	blk	stl	pts	avg
03	Bohannon, Jordan	10-10	300	30.0	40-93	.430	31-65	.477	22-26	.846	2	15	17	1.7	17	0	44	23	0	5	133	13.3
05	Cook, Tyler	10-10	253	25.3	44-80	.550	1-4	.250	44-62	.710	28	43	71	7.1	27	1	18	20	5	5	133	13.3
04	Moss, Isaiah	10-10	232	23.2	42-99	.424	15-41	.366	17-18	.944	2	21	23	2.3	19	0	16	20	2	7	116	11.6
02	Nunge, Jack	10-3	217	21.7	32-59	.542	10-24	.417	16-25	.640	15	29	44	4.4	17	0	12	12	9	11	90	9.0
55	Garza, Luka	10-9	184	18.4	30-55	.545	0-6	.000	16-39	.410	17	46	63	6.3	18	0	10	10	13	4	76	7.6
35	Pemsl, Cordell	10-0	171	17.1	22-43	.512	0-0	.000	14-28	.500	18	39	57	5.7	15	0	21	15	5	2	58	5.8
51	Baer, Nicholas	4-1	83	20.8	8-26	.308	4-16	.250	0-0	.000	9	10	19	4.8	11	0	3	9	5	2	20	5.0
01	Dailey, Maishe	10-0	142	14.2	15-39	.385	8-23	.348	10-11	.909	1	17	18	1.8	4	0	12	6	0	2	48	4.8
24	Ellingson, Brady	10-1	155	15.5	16-41	.390	10-28	.357	1-3	.333	0	11	11	1.1	5	0	23	7	2	6	43	4.3
15	Kriener, Ryan	9-0	107	11.9	13-23	.565	2-3	.667	1-4	.250	8	11	19	2.1	24	1	11	9	4	6	29	3.2
00	Wagner, Ahmad	9-6	118	13.1	12-26	.462	2-3	.667	3-8	.375	13	13	26	2.9	14	0	8	10	2	5	29	3.2
11	Rose, Charlie	2-0	7	3.5	1-2	.500	0-1	.000	0-0	.000	1	0	1	0.5	1	0	0	1	0	0	2	1.0
25	Uhl, Dom	5-0	22	4.4	1-4	.250	0-1	.000	1-4	.250	2	5	7	1.4	2	0	1	4	1	0	3	0.6
20	Till, Riley	3-0	9	3.0	0-1	.000	0-1	.000	0-0	.000	0	1	1	0.3	0	0	0	1	0	1	0	0.0
	Team										15	16	31		1			1				
	Total	10	2000		276-591	.467	83-216	.384	145-228	.636	131	277	408	40.8	175	2	179	148	48	56	780	78.0
	Opponents	10	2000		274-637	.430	78-224	.348	130-176	.739	119	233	352	35.2	204	2	153	123	35	80	756	75.6

TEAM STATISTICS	IOWA	OPP		Date	Opponent		Score	Att.
SCORING	780	756	-	11/10/17	CHICAGO STATE	W	95-62	12100
Points per game	78.0	75.6		11/12/17	ALABAMA STATE	W	92-58	11637
Scoring margin	+2.4	-		11/16/17	GRAMBLING STATE	W	85-74	10540
FIELD GOALS-ATT	276-591	274-637	#		vs Louisiana	1	71-80	1200
Field goal pct	.467	.430	*		vs South Dakota State	L .	72-80	1200
3 POINT FG-ATT	83-216	78-224	ħ	11/22/17	vs UAB	W	95-85	1020
3-point FG pct	.384	.348		11/28/17	at Virginia Tech	vv	55-79	7101
3-pt FG made per game	8.3	7.8	*		PENN STATE	L .	73-77	12805
FREE THROWS-ATT	145-228	130-176	*	12/02/17	at Indiana	L	64-77	17222
Free throw pct	.636	.739	~	2 12-07-17	at Iowa State	L	78-84	14384
F-Throws made per game	14.5	13.0	2	12-07-17	at Iowa State	L	70-04	14004
REBOUNDS	408	352	4	H - Courson la	lands Classic, George Town, Cay	man Islands		
Rebounds per game	40.8	35.2		f = Cayman is		inan islanus		
Rebounding margin	+5.6			- Conterence	game			
ASSISTS	179	153						
Assists per game	17.9	15.3						
TURNOVERS	148	123						
Turnovers per game	14.8	12.3						
Turnover margin	-2.5	-						
Assist/turnover ratio	1.2	1.2						
STEALS	56	80						
Steals per game	5.6	8.0						
BLOCKS	48	35						

Steals per game			5.6	8.0
BLOCKS			48	35
Blocks per game			4.8	3.5
ATTENDANCE			47082	42202
Home games-Avg/Gam	е	4	1-11770	3-12902
Neutral site-Avg/Game			-	3-1165
Score by Periods	1st	2nd	Totals	
lowa	380	400	780	
Opponents	348	408	756	