WEEK 10 | IOWA CITY, IOWA



IOWA HAWKEYES

ESTABLISHED 1890 | 8 BIG TEN CHAMPIONSHIPS | 5 NCAA REGIONAL APPEARANCES | 1 COLLEGE WORLD SERIES APPEARANCE | 20 ALL-AMERICANS

ESTABLISHED 1890 8 BIG TEN CHAMPIONSHIP				
	2019 SCHEDULE			
Date	Opponent	<u>Time</u>		
Feb. 15	\$ vs. George Mason	L, 2-7		
Feb. 16	\$ vs. Pittsburgh	Ŵ, 10-1		
Feb. 17	\$ vs. Marshall	W, 10-0		
Feb. 22	at Hawaii	L, 1-7		
Feb. 23	at Hawaii	W, 10-8		
Feb. 23	at Hawaii	W, 6-4		
Feb. 24	at Hawaii	L, 7-8		
March 1	at #19 Oklahoma State	L, 4-5		
March 1	at #19 Oklahoma State	W, 5-4		
March 2	at #19 Oklahoma State	W, 3-2		
March 6	Simpson College	Cancelled		
March 9	! at Evansville	W, 18-7		
March 10	! at Evansville	L, 0-6		
March 10 March 12	! at Evansville	L, 1-3 Cancelled		
March 15	Illinois-Chicago (BTN Plus) CSUN (BTN Plus)	Cancelled		
March 16	CSUN (BTN Plus)	L, 5-7		
March 17	CSUN (BTN Plus)	W, 5-4		
March 17	CSUN (BTN Plus)	W, 3-1		
March 19	Simpson College	W, 7-2		
March 20	Chicago State (BTN Plus)	W, 5-4		
March 22	*at Indiana (BTN Plus)	L, 2-3		
March 23	*at Indiana (BTN Plus)	L, 1-13		
March 24	*at Indiana (BTN Plus)	Ĺ, 1-7		
March 26	Bradley (BTN Plus)	Ŵ, 4-2		
March 29	* #23 İllinois (BTN Plus)	W, 8-4		
March 30	* #23 Illinois (BTN Plus)	W, 2-1		
March 31	* #23 Illinois (BTN Plus)	W, 3-1		
April 2	Clarke University (BTN Plus)			
April 3	Illinois State (BTN Plus)	L, 6-11		
April 5	*Rutgers (BTN Plus)	W, 6-1		
April 6	*Rutgers (BTN Plus)	W, 9-5		
April 6	*Rutgers (BTN)	L, 3-15		
April 10	at Bradley	L, 1-3		
April 12	*at Purdue (BTN Plus)	W, 10-4		
April 13 April 13	*at Purdue (BTN Plus) *at Purdue (BTN Plus)	L, 5-9 W, 6-3		
April 15 April 16	Northern Illinois (BTN Plus)			
April 19	* #30 Nebraska (BTN Plus)	6:05 p.m.		
April 20	* #30 Nebraska (BTN)	2:05 p.m.		
April 21	* #30 Nebraska (BTN Plus)	1:05 p.m.		
April 23	Milwaukee (BTN Plus)	6:05 p.m.		
April 26	*at Ohio State	5:35 p.m.		
April 27	*at Ohio State	2:05 p.m.		
April 28	*at Ohio State	12:05 p.m.		
April 30	Western Illinois (BTN Plus)	6:05 p.m.		
May 1	& Northwestern	6:05 p.m.		
May 3	#18 UC Irvine (BTN Plus)	6:05 p.m.		
May 4	#18 UC Irvine (BTN Plus)	2:05 p.m.		
May 5	#18 UC Irvine (BTN Plus)	1:05 p.m.		
May 10	*Michigan State (BTN Plus)			
May 11	*Michigan State (BTN Plus)			
May 12	*Michigan State (BTN Plus)			
May 14	at Western Illinois (BTN Plus)	12 p.m.		
May 16	*at Maryland (BTN Plus)	5:30 p.m.		
May 17	*at Maryland (BTN Plus)	1 p.m.		
May 18 May 22-26	*at Maryland (BTN Plus)	12 p.m.		
May 22-26 May 31-lune 4	# at Big Ten Tournament NCAA Regionals			

All times Central and subject to change | \$ Diamond 9 Sunshine State Classic Series (Kissimmee, Fla.) |! Played in Marion, III. | & Played in Rosemont, III. at Impact Field | * Big Ten Conference contest | # Big Ten Tournament (Omaha, Neb.) | Big Ten Network (BTN) | BTN Plus on BTN2Go (BTN Plus)

Instagram: UIBaseball

NCAA Řegionals

May 31-June 4



IOWA HAWKEYES (21-14, 7-5)

HEAD COACH | RICK HELLER (6TH SEASON) | CAREER RECORD: 884-688-4

#30 NEBRASKA CORNHUSKERS (21-11, 10-2)

HEAD COACH | DARIN ERSTAD (8TH SEASON) | CAREER RECORD: 256-180-1

LEADING OFF

- The Hawkeyes have won three straight Big Ten series over No. 23 Illinois, Rutgers, and Purdue, and sit fourth in the Big Ten standings with a 7-5 conference record. lowa is 9-4 over its last 13 games.
- lowa also has series wins over No. 19 Oklahoma State and Cal-State Northridge. lowa has suffered series losses at Evansville and at Indiana, while splitting a four-game series at Hawaii.
- With five wins over top-25 teams this season, lowa was has 13 games over ranked opponents since the start of the 2018 season.
- lowa is in the middle of the pack in batting average (.263; seventh), ERA (4.19; sixth), and fielding percentage (.967; sixth) in the Big Ten.
- lowa's 40 stolen bases are the third-most in the Big Ten. The Hawkeyes only swiped 39 bags last season. Tanner Wetrich and Ben Norman lead lowa with eight steals, while five other Hawkeyes have swiped at least three bags.
- Junior Austin Martin has the ninth-best batting average (.339) in the Big Ten, which is tops amongst league catchers. The Altoona, lowa, native leads lowa in multi-hit games (14), multi-RBI games (7), and hits (41)
- Junior Grant Judkins owns the fourth-best ERA (1.95) in the Big Ten, having allowed only three or more earned runs in two of nine starts.
- Redshirt junior Grant Leonard (2-1, 1.45 ERA) is a perfect 9-for-9 in save opportunities, which are the second most in the Big Ten conference. Leonard hasn't allowed a run in his last 9 2/3 innings pitched, while striking out at least one batter in seven of his last eight appearances. Leonard's nine saves this season are tied for the third most in a single season in school history, while his 11 career saves are tied for the eighth most in the record books.
- lowa is 12-3 at Banks this season, running its home record to 86-23 since 2015. Away from home, lowa is 7-10 this season.
- lowa has won 164 games since the start of the 2015 season, the best four-year stretch in school history. The Hawkeyes have won 185 games in the Rick Heller era (2014-present), which is the third-best five-year stretch all-time. The Hawkeyes won 178 games from 1981-85 and 175 from 1977-1981 under Duane Banks.

PITCHING PROBABLES				
Game 1	Game 2	Game 3		
lowa: RHP Cole McDonald (3-3, 3.96 ERA) NEB: RHP Matt Waldron (5-0, 1.76 ERA)	lowa: LHP Cam Baumann (2-2, 5.31 ERA) NEB: LHP Nate Fisher (4-1, 2.28 ERA)	lowa: RHP Grant Judkins (4-3, 1.95 ERA) NEB: RHP Reece Eddins (3-2, 4.37 ERA)		

MULTIMEDIA GAME INFORMATION

LIVE STREAMING/TV

BTN Plus (\$) - Friday and Sunday BTN - Saturday (Kevin Kugler, Scott Pose)

RADIO

Hawkeye Radio Network: Zach Mackey (PBP), Steve Duncan (color) (KMJM 1360 AM, KDEC 100.5 FM, WDBQ 107.5 FM, KKFD 95.9 FM, AM-800 KXIC, Hawkeye All-Access, Tuneln Radio)

LIVE STATISTICS

hawkeyesports.com



Twitter: @UIBaseball





HEAD COACH RICK HELLER 6TH SEASON | IOWA'S 3RD BASE COACH

OVERALL RECORD

- 884-688-4 (31st season)
- At lowa: 184-123-0 (6th season)
- \bullet Signed a seven-year contract extension in 2017, keeping him in lowa City through 2024
- · Coaches third base on game days

COACHING EXPERIENCE

- University of Iowa | 2014-present
- Indiana State | 2010-13
- Northern Iowa | 2000-09
- Upper Iowa | 1988-1999

EDUCATION

Upper Iowa, 1986

IOWA COACHING HIGHLIGHTS

- Two NCAA Regional appearances in three seasons (2015, 2017)
- \bullet Led lowa to first NCAA Tournament victory since 1972
- \bullet 2017 Big Ten Tournament champions -- first in school history
- Led USA Team to a silver medal at the 2017 World University Games -- USA's first medal in Universiade history
- Five straight 30-win seasons... 173 victories in five years
- Coached six All-Americans and 22 All-Big Ten selections in five seasons
- Coached 20 Major League Baseball Draft picks in five seasons

HELLER'S YEAR-BY-YEAR RECORD

No. Iowa

28-27

2006

Year	School	Record	Pct.	2007	No. Iowa	23-28	.450
1988	Upper IA	7-30	.189	2008	No. Iowa	30-24	.556
1989	Upper IA	10-23	.303	2009	No. Iowa	23-26	.469
1990	Upper IA	19-17	.527	2010	Ind. State	35-19	.648
1991	Upper IA	22-13	.629	2011	Ind. State	29-28	.509
1992	Upper IA	23-16	.590	2012	Ind. State	41-19	.683
1993	Upper IA	21-15-1	.581	2013	Ind. State	26-25	.510
1994	Upper IA	21-18-1	.538	2014	lowa	30-23	.566
1995	Upper IA	31-13	.705	2015	lowa	41-18	.695
1996	Upper IA	37-14	.725	2016	lowa	30-26	.536
1997	Upper IA	30-14	.682	2017	lowa	39-22	.639
1998	Upper IA	38-8	.826	2018	lowa	33-20	.623
1999	Upper IA	30-15-1	.663	2019	lowa	21-14	.600
2000	No. Iowa	23-33	.411	Totals	884-688-4		
2001	No. Iowa	35-28	.556				
2002	No. Iowa	30-25-1	.545				
2003	No. Iowa	27-28	.491				
2004	No. Iowa	25-31	.446				
2005	No. Iowa	26-28	.481				

Instagram: UIBaseball

ABOUT HEAD COACH RICK HELLER

Rick Heller has turned the University of Iowa baseball program into a perennial Big Ten Conference and NCAA contender in his first five seasons as the Hawkeyes' head coach.

Heller has injected new life into the lowa program, leading the Hawkeyes to the best four-year stretch in program history, winning 173 games, advancing to two NCAA Regionals, and claiming the first Big Ten Tournament title in program history. It was lowa's first conference title since winning the regular season crown in 1990.

Under Heller's watch, lowa has advanced to the postseason in five consecutive years for the first time in program history, he has coached six All-Americans and at least one first-team All-Big Ten selection each season, and lowa has had 20 Major League Baseball Draft picks in five seasons -- the most in a five-year stretch all-time.

Heller has also given the Hawkeyes an international flavor, taking the team to the Dominican Republic in 2016 and Taipei, Taiwan, as the United States representative at the 2017 World University Games. Heller led USA to a silver medal, as the team became the first American squad to medal in Universide history.

The Eldon, Iowa, native became the 20th head coach in program history in 2013 -- his fourth stop as a collegiate head coach. He has enjoyed stints at Iowa (2014-present), Indiana State (2009-13), Northern Iowa (1999-2009), and Upper Iowa (1987-99), leading all four schools to NCAA postseason play. He is one of nine coaches all-time and one of five active coaches to lead three different Division I programs to NCAA Regional play.

Heller guided lowa to an at-large berth into NCAA Regional play in 2015 -- a first for the program since 1990 -- and the team posted the school's first NCAA Tournament win since 1972. It wasn't a fluke; in the two seasons since, lowa was runner-up at the 2016



MARTY SUTHERLAND

- Associate Head Coach
- Recruiting Coordinator
- 6th Season
- Alma Mater: Northern Iowa, 2002



ROBIN LUND

- Assistant Coach
- Hitting Coach
- 1st Season
- Alma Mater: Whitworth College, 1995
- Coaches first base on game days•



TOM GORZELANNY

- Volunteeer Assistant Coach
- Pitching Coach
- 1st Season
- 12-Year MLB veteran



NIC UNGS

- Director, Baseball Operations
- 2nd Season
- Alma Mater: Northern Iowa, 2001

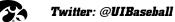
Big Ten Tournament before claiming the program's first tournament title in 2017 to lock up the school's second NCAA Regional appearance in three seasons.

lowa made just three NCAA Tournament appearances in its history prior to Heller's arrival.

Heller led Indiana State to its first outright Missouri Valley Conference title in 2012, and Northern Iowa to the MVC title and into the NCAA Tournament in 2001, the first and only regional appearance for the Panthers as a Division I program.

On the recruiting trail, Heller has turned the Hawkeyes into a major player on the national recruiting scene by keeping the best in-state players at home. lowa had the top-rated class in the Big Ten -- and 18th-best nationally -- in 2015, and the 2016 class was ranked third in the league.

In 31 seasons as a head coach, Heller owns a career record of 879-685-4. He is one of two lowa head coaches to lead the program to the NCAA Tournament.





THIS WEEK

- The University of Iowa baseball team looks for its fourth straight series win when it hosts Big Ten-leading and 30th-ranked Nebraska this weekend at Duane Banks Field.
- Friday's series opener is set for a 6:05 p.m. (CT) first pitch. Game two on Saturday will start at 2:02 p.m. (CT) and Sunday's series finale will begin at 1:05 p.m. (CT).

SERIES PROMOTIONS

Friday: Military Appreciation Night, including postgame fireworks. Baseball Bingo. **Saturday:** Hawkeye Football Day (pregame autographs with the football team, quarterback

Nate Stanley throwing out first pitch) **Sunday:** Hawkeye Egg Hunt (postgame)

FOLLOW ALONG

- Friday and Sunday's games will be streamed live on BTN Plus on BTN2Go. It is a paid subscription service.
- Game two on Saturday will be televised live on BTN with Kevin Kugler and Scott Pose on the call.
- All Iowa games will also be available via the Hawkeye Radio Network with Zach Mackey and Steve Duncan on the call. The games can be heard on Hawkeye All-Access/TuneIn Radio. Friday: AM 800 KXIC in Iowa City, KMJM 1360 AM in Cedar Rapids, KDEC-AM 1240 in Decorah, KKFD 95.9 FM in Fairfield.

Saturday: KMJM 1360 AM in Cedar Rapids; KKFD 95.9 FM in Fairfield, WDBQ FM 107.5 in Dubuque. Sunday: KMJM 1360 AM in Cedar Rapids; KKFD 95.9 FM in Fairfield, WDBQ FM 107.5 in Dubuque.

Live stats are available on hawkeyesports.
 com and fans can follow along on Twitter @
 UIBaseball.

QUICK HITTERS

- lowa has overcome deficits in its last two games, giving the Hawkeyes 11 come-frombehind victories this season.
- Seven Hawkeye pitchers combined to strike out 12 batters against Northern Illinois on April 16, while walking zero batters.
- Senior Tanner Wetrich is on a career-long and team-best seven game-hitting streak. The shortstop is hitting .478 (11-of-23) with four doubles, one triple, and three home runs during the stretch. He has eight runs, seven RBIs, and a 1.686 OPS during the stretch.
- Chris Whelan (15 games), Mitchell Boe (14 games), and Wetrich (eight games) are on career-long on-base streaks.
- Junior outfielder Ben Norman is the only Hawkeye to start all 35 games for lowa. He has started 17 games in center field, 14 in right field and four in left field.

Instagram: UIBaseball

- Norman leads lowa with 26 RBIs and is the only Hawkeye with three or more 3+ RBI games.
- Chris Whelan's 28 walks rank second in the Big Ten, while the Hawkeyes' 168 base-on-balls are the fourth-most in the conference. Iowa's .369 on-base percentage ranks third-best in the Big Ten
- The Hawkeyes were picked to finish fifth in the Big Ten by Perfect Game, sixth by D1 Baseball, and sixth by Baseball America in 2019.
- lowa will play 12 games on the road against four 2018 NCAA Tournament teams this season (at Oklahoma State, at Indiana, at Purdue, and at Ohio State).

SCOUTING NEBRASKA

- Nebraska own the best record (10-2) in the Big Ten and is 21-11 this season. The Huskers' only two conference losses were at Minnesota, while the team swept Michigan State, Purdue, and Penn State. Nebraska is 3-5 against top-25 opponents with two wins over No. 21 Baylor and a win over No. 21 Texas Tech.
- Nebraska's pitching staff owns a 3.87 ERA -fourth-best in the Big Ten -- with a conferenceleading 1.92 ERA in Big Ten play.
- Nebraska's Friday starter Matt Waldron (5-0, 1.76 ERA) leads the Big Ten in ERA and strikeout-to-walk ratio (2.56). Waldron has struck out 50 batters and only issued four walks in 51 innings and six starts. LHP Nate Fisher, (4-1, 2.28 ERA) and RHP Reece Eddins, (3-2, 4.37 ERA) round out Nebraska's rotation.
- Offensively, Nebraska owns the fifth-best batting average (.269) in the conference and ranks second in on-base percentage (.380). The Huskers score 6.4 runs per game, which is third-best in the Big Ten.
- With a .344 batting average and 11 doubles, sophomore Aaron Palensky has been Nebraska's top hitter. Junior Joe Acker boasts a .326 batting average, while senior Angelo Altavilla leads the Big Ten with 30 walks.

SERIES RESULTS

- It is the first time Nebraska has traveled to lowa City since 2015 when the Hawkeyes swept the then 25th-ranked Huskers.
- lowa owns a 20-19 advantage over Nebraska in the all-time series.
- Since taking over at lowa, head coach Rick Heller is 9-3 against Nebraska with series wins in 2014, 2015, and 2017.
- The Hawkeyes split a two-game weathershortened series at Nebraska and defeated the Huskers three times in 2017, including once in the Big Ten Tournament.

TEAM COMPARISON

Below is a look at how lowa stacks up against this week's opponent in overall statistics.

	IOWA	NEB
Overall Record	21-14	21-11
Home/Away/Neutral	12-3/7-10/2-1	8-2/12-4/1-5
Conference Record	7-5	10-2
vs. Top 25	5-1	3-5
Last 10 games	6-4	8-2
Batting Avg.	.263	.269
Runs	180	205
Hits	309	298
2B-3B-HR	57-7-17	56-4-16
RBIs	159	184
ERA	4.19	3.87
Innings	307.0	281.1
Hits	291	256
Runs-Earned	171-143	147-121
ВВ-К	165-294	97-248
Fielding Pct.	.967	.968
Errors	43	37
Double Plays	31	25

2019 B1G STANDINGS (As of 4/18)

Team	B1G	Pct.	Overall	Pct.
Nebraska	10-2	.833	21-11	.656
Indiana	7-2	.778	25-12	.676
Michigan	5-3	.625	25-11	.694
IOWA	7-5	.583	21-14	.600
Minnesota	7-5	.545	16-18	.471
Maryland	5-4	.556	18-19	.486
Northwestern	5-4	.556	16-17	.485
Rutgers	5-4	.556	13-20	.394
Purdue	5-6	.455	12-23	.343
Ohio State	4-5	.444	21-17	.553
Illinois	3-6	.333	22-13	.629
Penn State	1-10	.091	17-15	.531
Michigan State	0-8	.000	9-25	.265

April 19-21

Purdue at Rutgers Northwestern at Michigan Ohio State at Maryland Indiana at Michigan State Penn State at Illinois Nebraska at Iowa Oklahoma at Minnesota

April 23

Rutgers at Columbia
VCU at Maryland
Illinois-Chicago at Northwestern
Chicago State at Purdue
Oakland at Michigan State
Ball State at Indiana
Penn State at West Virginia
Milwaukee at Iowa
Nebraska at Creighton

April 24

lona at Rutgers IPFW at Purdue Lafayette at Penn State Toledo at Michigan State

April 26-28

Rutgers at Michigan Southeast Missouri at Purdue Minnesota at Indiana Maryland at Penn State Northwestern at Michigan State Iowa at Ohio State Illinois at Nebraska

April 30

Illinios State at Northwestern Illinois at Southern Illinois North Dakota State at Minnesota Western Illinois at Iowa



Twitter: @UIBaseball



UNIVERSITY QUICK FACTS Iowa City, Iowa Location: Enrollment: ___ _____ 33,564 1847 Founded: _ Hawkeyes Nickname: ____ Black and Gold Colors _ Conference: Big Ten NCAA, Division I National Affiliation _____ Bruce Harreld President: Director of Athletics: Gary A. Barta Baseball Secretary: ____ Kendra Wieditz Baseball Office_____ 232 Carver-Hawkeye Arena _____ Iowa City, Iowa 52242 (319) 335-9389 **BASEBALL INFORMATION Head Coach** Rick Heller/6th season Alma Mater/Year Upper Iowa/1986 Associate Head Coach/RC ___ Marty Sutherland/6th season Northern Iowa/2002 Alma Mater/Year Assistant Coach/Year _____ Robin Lund/1st Season Alma Mater/Year Whitworth College/1995 Volunteer Assistant (Pitching) Tom Gorzelanny Director of Baseball Operations _____ Nic Ungs/2nd Season Alma Mater/Year ___ Northern Iowa/2001 **2018 TEAM INFORMATION**

2018 Record	33-20
Home	20-6
Away	9-10
Neutral	4-4
Big Ten Record/Finish	13-9/6th

<u>2019 OUTLOOK</u>	
Letterwinners Returning/Lost	19/11
Starters Returning/Lost	4 + DH/4
Pitchers Returning/Lost	10/5
Newcomers	16

214DIOM INLOKWY	TITOM
Home Facility	Duane Banks Field
Capacity	3,000
Opened	1974
Dimensions	329-373-395-373-329
Surface	AstroTurf

MEDIA INFORMATION	<u>N</u>
Associate SID/Baseball Contact_	James Allan
Email	james-allan@uiowa.edu
Cell Phone	
Secondary Contact	Shane Sturtz
Email	shane-sturtz@uiowa.edu
Cell Phone	(319) 541-0119
Athletic Communications Phone	(319) 335-9411
Athletic Communications Fax	(319) 335-9417
Press Box Phone	(319) 335-9520
Website	hawkeyesports.com
Twitter	@UIBaseball
Facebook:	facebook.com/iowabaseball
Instagram:	UIBaseball

BIG TEN RACE

• After getting swept to start the Big Ten season, lowa swept No. 23 Illinois and took two-of-three games from Rutgers at home and Purdue on the road to sit at 7-5 and fourth place the conference standings.

• Nebraska (10-2) leads the Big Ten with Indiana (7-2) and Michigan (5-3) rounding out the top three.

TANNER WETRICH ON A TEAR

- In Tanner Wetrich's last nine starts, the senior shortstop is hitting .423 (11-for-26) with eight extra-base hits (four doubles, three home runs, and one triple).
- Wetrich has recorded three straight multi-hit games to increase his season total to nine, which is the second most on the team.
- The Moberly, Missouri, native has hit two home runs in his last three games to tie Ben Norman with five for the team lead.
- Wetrich's .491 slugging percentage leads the team and his two triples are tied for the second-most in the Big Ten.
- Wetrich has also shown off his speed, swiping eight bags in 10 attempts, which is tied for the team lead.

LEONARD LOCKS DOWN THE NINTH

- Closer questions lingered to start the 2019 season, but redshirt junior Grant Leonard has locked down the closer role.
- The junior right-hander has a team-leading nine saves, which are the second-most in the Big Ten.
- Leonard's nine saves this season are tied for the third most in a single season in school history and his 11 career saves are tied for eighth in the lowa record books.
- Leonard has not allowed a run since taking the loss against Indiana on March 22. Leonard's scoreless innings streak is up to 9 2/3 innings and his ERA sits at 1.45 in 16 appearances.
- The Mokena, Illinois, native hasn't walked a batter in his last five appearances while striking out eight.
- Leonard has been lowa's high leverage guy, making two appearances in one day during lowa's double-

header sweep of Cal-State Northridge to earn a win and a save.

IOWA SINGLE-SEASON SAVES

1.	Kevin Lee (2010)	13
2.	Tim Gudex (2006)	10
3.	Mike Schurz (2007)	9
	Kurt Belger (1995)	9
	Grant Leonard (2019)	9

IOWA CAREER SAVES

1. Kurt Belger (1993-97)	22
2. Tim Gudex (2004-06)	20
3. Reed Pawelk (2000-03)	18
4. Nick Hibbing (2012-15)	17
5. Kevin Lee (2008-11)	14
6. Josh Martsching (2013-17)	13
7. Mike Schurz (2007-09)	12
8. Zach Daniels (2016-18)	11
Grant Leonard (2017-pres.)	11

COLE MCDONALD IN THE BIG TEN

- In four Big Ten starts, Cole McDonald is 2-0 with a 2.45 ERA, striking out 25 in 25 1/3 innings -- the fifthmost punch outs in Big Ten play.
- McDonald has registered three quality starts in conference action.
- The senior from New Hampton, Iowa, went 1-3 in five non-conference starts with a 5.47 ERA.
- In nine total starts this season, McDonald's ERA sits at a season-best 3.96 ERA with a team-leading 46 strikeouts.

MARTIN MASH

- Junior Austin Martin leads lowa in batting average (.339), hits (41), on-base percentage (.418) among qualified hitters (3.0 AB per game).
- Martin is also tied for the team lead in runs (22), doubles (7), and total bases (56), while having the second most RBIs (21).
- Martin's .339 batting average is ninth in the confer-

2019 BIG OVERALL STATS (As of 4/18)

Batting Average

1.	Michigan	.289
2.	Illinois	.286
3.	Ohio State	.277
7.	IOWA	.263

ERA

6.	IOWA	4.19
3.	Illinois	3.63
2.	Michigan	3.38
1.	Indiana	3.35

Fielding Percentage

6.	IOWA	.967
3.	Northwestern	.972
2.	Michigan	.973
1.	Illinois	.979

Twitter: @UIBaseball

2019 B1G-ONLY OVERALL STATS (As of 4/18)

Batting Average

9.	IOWA	.247
3.	Ohio State	.274
2.	Northwestern	.302
١.	Michigan	.300

ERA

		4.00
1.	Nebraska	1.92
2.	Indiana	2.36
3.	Penn State	2.79
9.	IOWA	4.73

Fielding Percentage

7.	IOWA	.973
3.	Nebraska	.978
2.	Indiana	.979
1.	Illinois	.984

Instagram: UIBaseball



12

2019 WEEK	ENI	IN S	rat:	5															
					ATTING	i					PITCHING						F	IELDIN	G
SERIES	W-L	AVG	R	Н	2B	3B	HR	RBI	BB-SO	SB-A	ERA	IP	Н	R-ER	BB-SO	BAA	PO-A	E	FLD%
at Diamond 9	2-1	.283	22	30	10	1	3	19	25-20	4-4	2.77	26.0	10	8-8	20-41	.114	78-18	5	.950
at Hawaii	2-2	.245	24	35	5	0	2	22	24-40	13-16	6.31	35.2	37	27-25	28-24	.266	107-41	4	.974
at Oklahoma State	2-1	.245	12	25	3	1	1	11	11-26	0-1	2.70	26.2	16	11-8	18-31	.188	80-30	3	.973
at Evansville	1-2	.270	19	30	8	0	3	18	14-22	3-3	3.60	25.0	29	16-10	9-19	.290	75-30	5	.955
vs. Cal State-Northridg	e 2-1	.274	13	29	4	1	1	12	11-25	4-5	4.00	27.0	23	13-12	12-26	.230	81-40	4	.968
at Indiana	0-3	.219	4	21	1	0	1	3	5-34	0-2	7.66	24.2	30	23-21	13-31	.300	74-18	3	.968
vs. Illinois	3-0	.239	13	22	3	1	0	12	20-24	3-4	2.00	27.0	26	6-6	10-20	.255	81-35	3	.975
vs. Rutgers	2-1	.268	18	26	7	0	2	18	13-21	4-4	4.67	27.0	36	21-14	12-27	.316	81-34	5	.958
at Purdue	2-1	.263	21	25	5	0	2	17	19-17	2-5	4.85	26.0	28	16-14	13-14	.286	78-38	1	.991
vs. Nebraska																			
at Ohio State																			
vs. UC Irvine																			
vs. Michigan State																			
at Maryland																			
Midweek	5-2	.289	34	66	11	3	2	27	26-4	7-9	3.63	62.0	56	30-25	30-61	.246	186-64	10	.962

ence and tops amongst Big Ten catchers.

• Martin became the second Hawkeye to record four hits in a game this season in lowa's loss to Illinois State on April 3. The catcher went 4-for-5 with a double and three singles. Redshirt Tanner Padgett racked up four hits in lowa's series finale against Hawaii on February 24.

JUNIOR GRANT JUDKINS...

- ranks fourth in the Big Ten with a 1.95 ERA.
- has posted five quality starts (vs. Marshall, vs. CSUN, at Indiana, vs. Illinois, at Purdue) in nine chances.
- has allowed three or more runs only twice in nine starts.
- pitched five or more innings in all nine starts along with three starts of seven or more innings.
- ranks 11th in the Big Ten, allowing 6.83 hits per nine innings.
- owns a .213 batting average against, which is the best amongst lowa's starting pitchers

BACK AT THE TOP

- Senior Chris Whelan had seen his name appear in five different spots in the Hawkeyes' batting order before returning to the top of the lineup April 2 against Clarke. Whelan was lowa's primary leadoff hitter in 2018.
- In 10 games since returning to the leadoff role, Whelan is hitting .333 (11-for-33) with a .511 on-base percentage, both of which lead the team.
- Whelan does not rank among qualified hitters (3.0 AB per game), but leads the team in walks (28), hit-by-pitches (9), and on-base percentage (.459).

INNING BY INNING

- lowa is 12-5 in games decided by two runs or less.
- The Hawkeyes are 13-2 when leading after six innings and 4-12 when trailing after six innings.
- The eighth inning has been kind to lowa as the Hawkeyes have outscored opponents 30-17.

OFFENSIVELY SPEAKING

• lowa's offensive approach has produced the third-best on-base percentage in the conference (.369).

Instagram: UIBaseball

- lowa's home run count is up to 17. Ben Norman and Tanner Wetrich are tied for the team lead with five a piece.
- The Hawkeye have eclipsed 10 hits 15 times this season, including 10+ in back-to-back games. lowa's 14 hits versus Northern Illinois tied for the second most on the season, while lowa's season-high came against Evansville with 19 hits.
- lowa has scored 10+ runs in five games this season, winning all five of those games.
- Junior Zeb Adreon tied a school record, roping three doubles in the game one victory at Evansville. Chris Whelan and Adreon both have three-double games this season, which are tied for the most by a Big Ten player this season.

ON THE BUMP

- Iowa's 4.19 ERA ranks sixth in the Big Ten.
- lowa ranks seventh in the Big Ten with 8.6 strikeouts per nine innings, but lowa's 4.84 walks per nine innings rank ninth in the Big Ten. The Hawkeyes rank eighth in strikeout-to-walk ratio (1.78).
- The Hawkeye staff is allowing 8.53 hits per nine innings, which ranks seventh-best in the Big Ten.

BACK END OF THE BULLPEN

The Hawkeye bullpen has held opposing hitters to a .251 average over 135 innings with 138 strikeouts.

- Grant Leonard has converted all nine of his saves, which leads the team and are the second-most in the Big Ten. Jason Foster, Trace Hoffman, and Trenton Wallace each have one save this season.
- Trace Hoffman (4-1, 4.79 ERA) has been one of lowa's go-to guys out of the bullpen, leading the team with 18 appearances, which are the fifth-most in the Big Ten. Hoffman has 20 strikeouts in 20.2 innings to only five walks.

MCCAFFERY'S DOUBLE DUTY

Redshirt freshman multi-sport athlete Connor McCaffery made his lowa debut against Cal-State Northridge on March 16 as a pinch hitter. McCaffery made his first career start in game three of the series, finishing 3-for-

2019 QUALITY STARTS LOG

Grant Judkins (4)

vs. Marshall -- 6 IP, 0 H, 0 ER, 11 K, 0 BB vs. CSUN -- 8 IP, 3 H,1 ER, 5 K, 1 BB at Indiana -- 6 IP, 5 H, 4 R (2 ER), 4 K, 2 BB vs. Illinois -- 7 IP, 6 H, 1 ER, 5 K, 1 BB at Purdue -- 7.2 IP, 7 H, 3 ER, 3 K, 2 BB

Cole McDonald (5)

at No. 19 Oklahoma State -- 6 IP, 3 H, 1 ER, 4 K, 2 BB at Evansville -- 6 IP, 5 H, 1 ER, 5 K, 3 BB at Indiana -- 7 IP, 6 H, 2 ER, 11 K, 1 BB vs. Rutgers -- 6.1 IP, 7 H, 0 ER, 8 K, 3 BB at Purdue -- 6.0 IP, 4 H, 1 ER, 1 K, 3 BB

Cam Baumann (2)

vs. Illinois -- 6 IP, 5 H, 1 ER, 4 K, 3 BB vs. Rutgers -- 6.1 IP,8 H, 3 ER, 5 K, 1 BB

IOWA IN-SEASON ACCOLADES

Grant Judkins

Big Ten Pitcher of the Week - Feb. 18 Collegiate Baseball National Player of Week - Feb. 18 NCBWA National Pitcher of the Week - Feb. 18

Twitter: @UIBaseball



- 4 with two doubles.
- McCaffery was a reserve guard for the lowa men's basketball team that nearly completed a 25-point comeback win over second-seeded Tennessee on March 24, but fell in overtime in the Round of 32 of the NCAA Tournament. McCaffery finished the season averaging 4.4 points and 3.0 assists in 34 games.
- McCaffery is believed to be the first Hawkeye since the late 1980s to play both basketball and baseball at lowa since Randy Norton (79-82), Todd Berkenpas (82-85) Tom Norman (1979), and Kurt Stange (1983-86).
- Basketball-baseball combinations are rare. A select few who have done it recently are Notre Dame's Pat Connaughton and Washington State's Mark Hendrickson as pitchers. Other notables are Chris Young (Princeton), Kenny Lofton (Arizona), and Tony Gwynn (San Diego State).

MASTERS OF THE MIDWEEK

 lowa is 5-2 in midweek contests this season to move to 30-7 in midweek contests since the start of 2016.

DON'T COUNT 'EM OUT

The Hawkeyes have posted 11 come-from-behind victories this season, including two in walk-off fashion.

- lowa's latest comeback came against Northern Illinois after trailing 3-0 through two innings and 5-3 through four. lowa pounded out 14 hits to win 8-6.
- In two of three games against No. 23 Illinois, lowa overcame one-run defecits to complete the sweep.
- lowa scored four runs in the bottom of the eighth against Bradley after trailing 2-0 for the first seven inning to win 4-2.
- Junior Grant Judkins had a pinch-hit, RBI double, giving the Hawkeyes a 5-4 walk-off win over Cal-State Northridge on March 17. lowa trailed 4-3 heading into the ninth.
- lowa posted its second walk-off win of the season against Chicago State. Trailing 4-3 entering the ninth, Austin Martin's RBI double tied the score at four and Ben Norman's fly ball to center field was misplayed, giving the Hawkeyes their 11th win.
- The Hawkeyes have overcome deficits to win 44 games since the start of the 2017 season and posted 11 walkoffs. Twenty-four of those victories have come with lowa trailing or being tied entering or through seven innings. Sixteen have come in the final at-bat.

BANKS MAGIC

- The Hawkeyes are 86-23 at home since the start of the 2015 season.
- lowa won 20 games last season, the second-most in a single-season in school history, trailing only the 22 wins in 1977.
- Iowa has 15 walk-off victories at Duane Banks Field since the start of 2015.

ON THE MEND

· Sophomore Ben Probst will miss the remainder of the

- season with a partial tear to his UCL. He suffered the injury at Hawaii on Feb. 23.
- Junior Hunter Lee made just two appearances before going down because of injury. He had season-ending surgery in March.
- Sophomore Jack Dreyer is out for the remainder of the season with a shoulder injury. He left his start at Hawaii after three innings.
- Sophomore Tanner Padgett re-injured his hamstring on March 20. He initially suffered the injury in the series finale at Oklahoma State.

COACHING STAFF CHANGES

lowa welcomed Robin Lund and Tom Gorzelanny to the Hawkeye coaching staff after Desi Druschel and Joe Migliaccio accepted positions within the New York Yankees organization. Lund, who served as the volunteer hitting coach for the Northern lowa softball program in 2018 and UNI's volunteer strength and conditioning coach under Heller in 2005-06, replaces Migliaccio as the team's hitting coach. Gorzelanny, who pitched for six MLB teams over a 12-year span, replaces Druschel as the team's volunteer pitching coach.

TEAM CAPTAINS

Three seniors -- Mitchell Boe, Cole McDonald, and Chris Whelan -- and redshirt junior Kyle Shimp were voted team captains in January. Shimp is a team captain for a second straight season.

CHAMPIONSHIP HAWKEYES

- Chris Whelan and Lorenzo Elion won a Prospect League championship with the Terre Haute Rex in 2018. The Rex defeated Kokomo, 11-3, to claim their second title in four seasons.
- Mitchell Boe led the Fond du Lac Dock Spiders to their first Northwoods League title with a 4-3 victory over Duluth.

ROSTER BREAKDOWN

- lowa's 35-man roster features six freshmen, eight sophomores, 14 juniors, and seven seniors. Fifteen newcomers (five freshman and 10 transfers) joined lowa's roster this season.
- The Hawkeyes come from seven different states: 22 from lowa, eight from Illinois, and one from Missouri, Indiana, Ohio, Kansas, and California.
- lowa has two sets of junior college teammates. Zeb Adreon, Austin Martin, and Trace Hoffman were teammates at Southeastern CC, while Izaya Fullard, Hunter Lee, Adam Ketelsen, and Jake McLaughlin were teammates at Kirkwood CC. Junior Lorenzo Elion also played with Lee, Ketelsen, and McLaughlin at Kirkwood in 2017.
- The Hawkeyes also have two sets of teammates who played together in high school. Freshmen Brendan Sher and Duncan Davitt were teammates at Indianola, while Izaya Fullard and Connor McCaffery were teammates at Iowa City West.

Twitter: @UIBaseball

#HELLERBALL

- UI head coach Rick Heller is one of nine coaches all-time to lead three different NCAA Division I teams to regional play.
- Heller recorded his 800th career win against Lehigh
 on

March 12 at the Snowbird Classic in Florida.

- The Hawkeyes have won 30 or more games in each of Heller's five seasons as the helm of the program. It's a first for the team since winning 30 or more in seven straight seasons from 1979-85.
- Heller has led the Hawkeyes to two NCAA Regional appearances in three seasons; the program had three regional appearances in its history prior to his arrival.
- Heller is fourth in school history in career wins with 173

in his four seasons at lowa, including the second (41) and fifth-most (39) in school history.

- Heller led lowa to its first Big Ten Tournament title in 2017 -- the first conference title since 1990 -- and he guided the Hawkeyes to the Big Ten Tournament title game in consecutive seasons. Iowa has advanced to the league tournament in five straight years for the first time in program history.
- Heller has coached at least one first-team All-Big Ten selection each season, and has 20 Major League Basehall

Draft picks in four seasons -- the most in a five-year stretch in school history.

- lowa had a school-record six All-Big Ten selections in 2015 and five in 2017. The Hawkeyes have had 22 All-Big Ten honorees in five seasons under Heller.
- lowa has posted winning streaks of nine games (in 2015)

and eight games (in 2017) -- the longest streaks for the program since 2012.

FOLLOW THE HAWKEYES

lowa baseball fans can follow the Hawkeyes on Facebook @iowabaseball, Twitter @UlBaseball, and Instagram @UlBaseball in addition to coverage on hawkeyesports.com.

SEASON TICKETS ON SALE

Season tickets for the 2019 season home schedule are on sale now through the UI Athletics Ticket Office online at hawkeyesports.com or at 800-IA-HAWKS. Reserved and general admission adult tickets are \$75, while general admission youth tickets are \$40. Fans can also purchase a "30-block" season ticket, priced at \$99, where tickets can be used at any game or combination of games throughout the season.

Instagram: UIBaseball

133

1 LORENZO ELION

Jr. • IF • 6-2 • 190 Chicago, Ill. • Kirkwood CC • Simeon Academy



	١.
-	

			1	#1 EI	ion,	Lore	nzo -	21 g	ames	(All	game	es)									
Date Feb 15	Opponent vs George Mason	Pos *3b	AB 3	R 0	Н	RBI	2B ()	3B	HR ()	ВВ	SB	cs 0	НВР	SAC	SF 0	GDP ()	K 0	PO	A	E	Avg .000
Feb 17	vs Marshall	ph/3b	2	0	0	0	0	n	0	n	n	0	0	0	0	0	1	n	Ų	0	.000
Feb 22	at Hawai'i	ph/3b	2	ŏ	1	ŏ	ŏ	ŏ	ŏ	ŏ	ŏ	ŏ	ŏ	ŏ	ŏ	Õ	1	1	1	ŏ	.143
Feb 23	at Hawai'i-1	*3b	2	Ĭ	Ó	Ŏ	Ŏ	Ŏ	Ŏ	Ŏ	Ŏ	Ŏ	Ŏ	Ĭ	Ŏ	Ĭ	1	Ó	1	Ŏ	.111
Feb 24	at Hawai'i	*3b	4	0	0	1	0	0	0	0	0	0	0	0	0	0	1	1	1	0	.077
Mar 01	at Oklahoma State-2	pr	0	1	0	0	0	0	0	0	0	0	0	0	0	0	0	0	0	0	.077
Mar 02	at Oklahoma State	ph/dh	2	1	1	0	0	1	0	0	0	0	0	0	0	0	0	0	0	0	.133
Mar 09	at Evansville	*3b	2	0	0	1	0	0	0	0	0	0	0	0	0	0	0	Q	0	0	.118
Mar 16	CAL STATE NORTHRI	*3b	4	2	2	0	0	0	0	0	0	0	0	0	0	0	0	1	6	0	.190
Mar 17 Mar 19	CAL STATE NORTHRI SIMPSON COLLEGE	*3b *3b	4	1	1	0	0	Ü	0	0	0	0	0	0	0	Ü	2	1	0	0	.200
Mar 20	CHICAGO STATE	*3b	3	0	0	0	0	0	0	ı	0	0	0	0	0	0	1	ı	3	0	.179 .219
Mar 22	at Indiana	*3b	3	Ü	6	0	ő	ñ	ñ	ñ	ň	ň	Ů	ő	0	0	2	1	ñ	ñ	.200
Mar 23	at Indiana	*3b	2	ñ	ñ	ñ	Õ	ñ	Ŏ	ñ	ñ	ő	ñ	ŏ	Õ	ŏ	2	Ó	ő	ñ	.189
Mar 24	at Indiana	*3b	1	ŏ	ĭ	ŏ	ŏ	ŏ	ŏ	ŏ	ŏ	ŏ	ŏ	ŏ	ŏ	ŏ	ō	ŏ	ŏ	ĭ	.211
Mar 26	BRADLEY	ph/3b	2	Ō	Ó	Ō	Ō	Ō	Ō	Ō	Ō	Ō	Ō	Ō	Ō	Ō	Ō	Ō	1	Ó	.200
Mar 29	ILLINOIS	*3b	4	0	0	0	0	0	0	0	0	0	0	0	0	0	0	0	1	0	.182
Mar 30	ILLINOIS	3b	Ō	0	0	0	0	0	0	0	0	0	0	0	0	0	0	0	0	0	.182
Mar 31	ILLINOIS	*3b	4	Ŏ	0	0	0	0	0	0	0	0	0	0	0	0	2	0	0	0	.167
Anr 02	CLARKE LINIVERSITY	*3h	- 3	()	- 1	()	()	()	()	- 1	()	()	()	()	()	()	()	()	()	()	176

On base pct. .200 • Slugging pct. .208

2019 GAME-BY-GAME STATS

AB: 6, 2X, LAST VS. COE COLLEGE, 4/11/18

H: 5 vs. Coe College, 4/11/18

R: 4 vs. Coe College, 4/11/18

2B: 1, 3X, LAST VS. PENN STATE, 5/19/18

3B: 1, 2X, LAST AT OKLAHOMA STATE, 3/2/19

HR: 2 vs. Coe College, 4/11/18

RBIs: 6 vs. Coe College, 4/11/18

BB: 1, 6X, LAST VS. CLARKE, 4/2/19

SB: 2 vs. Oakland, 2/17/18

SEASON HIGHLIGHTS

- Has team's best infield arm... has started 15 games -- all at third base... hitting .170 (9-of-53) with six runs and two RBIs... has two multi hit games (two 2-hit)... missed the Rutgers (4/5-6) and Purdue (4/12-13) series because of injury... had his first multi-hit game of the season, finishing 2-for-4 with two runs in game one against Cal State Northridge (3/16)... had a ninth-inning triple and scored the game-winning run in the series-clinching win at No. 19 Oklahoma State (3/2).
- Started 37 games last season where he hit .275 (39-of-142) with 13 runs and 27 RBIs... hit safely in 26 games and reached safely in 29 contests... became the second Hawkeye in the last decade to hit for the cycle, finishing 5-for-6 with two home runs, six RBIs, and four runs in the 16-1 win over Coe College (4/11)... the five hits tied a single-game school record... the two home runs were the first two of his career... the five hits tied for a Big Ten high last season.

CAREE	R STATS	5											
YEAR	AVG.	G-GS	AB	R	Н	2B	3B	HR	RBIS	ВВ	HBP	so	SB-A
2018	.275	45-37	142	13	39	3	1	2	27	4	3	30	5-7
2019	.170	21-15	53	6	9	0	1	0	2	2	0	13	0-0
TOTALS	.246	66-52	195	19	48	3	2	2	29	6	3	43	5-7

Instagram: UIBaseball




Twitter: @UIBaseball



2 BRENDAN SHER

Fr. • IF • 6-1 • 190 Indianola, Iowa • Indianola HS



2019 GAME-BY-GAME STATS

				#Z 3	iiei,	Dieni	uaii =	ı y	aiiies	(All	yanıı	:5)									
Date Feb 23	Opponent at Hawai'i-2	Pos *3b	AB 2	R 0	H 0	RBI 0	2B 0	3B 0	HR 0	BB 0	SB 0	cs 0	НВР 0	SAC	SF	GDP 0	K 0	PO 0	A 2	E 0	Avg .000
Mar 09	at Evansville	ph/2b	3	Ó	- 1	1	Ó	0	0	Ó	0	0	0	0	0	0	1	Ó	4	0	.200
Mar 10	at Evansville-2	*3b	3	1	1	Ū	1	Ū	Ū	1	0	0	Ū	Ū	0	Ū	Ū	1	3	Ū	.250
Mar 17	CAL STATE NORTHRI	*3b	3	0	1	0	0	0	0	Ō	0	0	0	0	0	0	0	2	3	0	.273
Mar 19	SIMPSON COLLEGE	*ss	3	0	0	1	0	0	0	1	0	0	0	0	1	0	1	1	3	0	.214
Mar 23	at Indiana	SS	0	0	0	0	0	0	0	0	0	0	0	0	0	0	0	0	Ō	0	.214
Mar 24	at Indiana	3b	3	0	1	0	0	0	0	0	0	0	0	0	0	0	2	0	1	0	.235
Mar 26	BRADLEY	*ss	2	0	0	0	0	0	0	1	0	0	0	0	0	0	2	- 1	1	0	.211
Mar 29	ILLINOIS	SS	1	0	0	0	0	0	0	0	0	0	0	0	0	0	0	0	- 1	0	.200
Mar 30	ILLINOIS	*3b	3	0	0	0	0	0	0	0	0	0	0	0	0	0	- 1	0	1	1	.174
Apr 02	CLARKE UNIVERSITY	SS	2	0	- 1	0	0	0	0	0	0	0	0	0	0	0	- 1	2	2	0	.200
Apr 06	RUTGERS-2	ph/3b	0	0	0	0	0	0	0	1	0	0	0	0	0	0	0	0	0	0	.200
Apr 13	at Purdue-1	*3b	2	1	- 1	0	- 1	0	0	0	0	0	0	0	0	0	0	- 1	1	0	.222
Apr 13	at Purdue-2	ph *2b	1	0	0	0	0	0	0	0	0	0	0	0	0	0	0	0	0	0	.214
Apr 16	NORTHERN ILLINOIS		3	1	_1_	0	1_	0	0	1_	0	0	0	0	0	0	1_	1_	1_	0	.226
Totals		8gs	31	3	7	2	3	0	0	5	0	0	0	0	1	0	9	9	23	1	.226

On base pct. .324 • Slugging pct. .323

AB: 3, 7X, LAST VS. NORTHERN ILLINOIS, 4/16/19 H: 1, 7X, LAST VS. NORTHERN ILLINOIS, 4/16/19 R: 1, 3X, LAST VS. NORTHERN ILLINOIS, 4/16/19 2B: 1, 3X, LAST VS. NORTHERN ILLINOIS, 4/16/19 3B: - HR: - RBIS: 1, 2X, LAST VS. SIMPSON COLLEGE, 3/19/19 BB: 1, 5X, LAST VS. NORTHERN ILLINOIS, 4/16/19

SEASON HIGHLIGHTS

SB: --

- Has started six games -- four at third base and twice at shortstop... hitting .200 (5-for-25) with one run and two RBIs... went 1-for-3 with a double and run scored at Evansville (3/10)... made his lowa debut, starting game two at Hawaii (2/23).
- Four-time all-conference and two-time first-team all-state selection while at Indianola high school... named lowa High School Baseball Coaches Association Player of the Year as a senior... ranked as a top-500 prospect nationally by Perfect Game... tabbed as an "Impact Freshman" in the Big Ten by D1Baseball.com.

CAREE	R STATS	5											
YEAR	AVG.	G-GS	AB	R	Н	2B	3B	HR	RBIS	ВВ	НВР	SO	SB-A
2019	.226	15-8	31	3	7	3	0	0	2	5	0	9	0-0
TOTALS	.226	15-8	31	3	7	3	0	0	2	5	0	9	0-0









4 MITCHELL BOE

Sr. • IF • 5-10 • 175 Naperville, Ill. • Joilet Catholic HS



4	AD. 0, 2A, LAST VS. ILLINOIS, 3/29/19
드	H: 3, 3X, last vs. Illinois, 3/29/19
H.	R: 3, 3X, LAST VS. ILLINOIS, 3/29/19
AR	2B: 2 vs. Penn State, 5/18/18
<u></u>	3B: 1, 3X, LAST VS. MARSHALL, 2/17/19
	HR: 1, 2X, last vs. CS Northridge, 3/17/19
	RBIs: 3, 5X, last vs. CS Northridge, 3/17/19

				#4 B	oe,	Mitch	ell - 3	84 ga	mes	(All g	ame	s)								
Date Feb 15 Feb 16 Feb 17 Feb 22 Feb 23 Feb 23 Feb 24 Mar 01 Mar 01	Opponent vs George Mason vs Pittsburgh vs Marshall at Hawaii at Hawaii-1 at Hawaii-2 at Hawaii-2 at Klahoma State-1 at Oklahoma State-2	Pos *2b *2b *2b *2b *2b *2b *2b *2b *2b	AB 4 3 4 1 3 4 6 4 4	R 0 1 1 0 2 1 0 1 0	ое, 1 1 1 0 1 2 0 2	RBI 0 1 2 0 0 0 0 0 0 0 0 0 0 0 0 0 0 0 0 0	2B 0 1 0 0 0 0	3B 0 0 1 0 0 0	HR 0 0 0 0 0 0 0 0 0 0 0 0 0 0 0 0 0 0 0	BB 0 3 2 4 2 1 0 1 0	SB 0 1 0 1 1 1 0 0 0 0 0 0	CS F 0 0 0 0 0 0 0 0 0 0 0 0 0 0 0 0 0 0	HBP SAC 0 0 0 0 0 0 0 0 0 0 0 0 0 0 0 0 0 0	SF GI	0 0 0 0 0 0 0 0 0 0 0 0 0 0 0 0 0 0 0 0	K 1 0 0 0 0 2 1 2 3	PO 0 1 3 1 1 4 2 1 3 3	A 1 3 1 4 2 4 5 4	E 0 0 0 1 0 0 0	Avg .250 .286 .273 .250 .267 .316 .240 .276
Mar 02 Mar 09 Mar 10 Mar 10 Mar 16 Mar 17 Mar 17 Mar 19 Mar 20 Mar 22 Mar 23 Mar 24	at Oklahoma State at Evansville at Evansville-1 at Evansville-2 CAL STATE NORTHRI CAL STATE NORTHRI CAL STATE NORTHRI SIMPSON COLLEGE CHICAGO STATE at Indiana at Indiana at Indiana	*2b	4 4 4 3 5 5 3 0 4 4 3 5	0 0 0 0 0 1 2 0 0	120131101101	1 1 0 0 2 3 0 0 0 0 0 0 0 0	100000000000000000000000000000000000000	000000000000000000000000000000000000000	0 0 0 0 0 0 0 0 0 0 0 0 0 0 0 0 0 0 0 0	0 0 0 1 0 0 0 0 0 0 0 0 0 0 0 0 0 0 0 0	000000000000000000000000000000000000000	0 0 0 0 0 0 0 0 0 0 0 0 0 0 0 0 0 0 0 0	0 0 0 0 0 0 0 0 0 0 0 0 0 0 0 0 0 0 0	0 0 0 0 0 0 0	000000000000000000000000000000000000000	100000000000000000000000000000000000000	0 0 1 1 2 1 2 0 1 0 2	1 2 2 3 6 3 4 0 1 2 2	0 0 0 0 0 0 0 0 0 0 0 0 0 0 0 0 0 0 0 0	.243 .268 .244 .250 .283 .276 .279 .279 .277 .275 .264
Mar 26 Mar 29 Mar 30 Mar 31 Apr 02 Apr 03 Apr 05 Apr 06 Apr 10 Apr 12 Apr 13 Apr 13	BRADLEY ILLINOIS ILLINOIS ILLINOIS ILLINOIS CLARKE UNIVERSITY ILLINOIS STATE RUTGERS RUTGERS-1 RUTGERS-2 at Bradley at Purdue-1 at Purdue-1 at Purdue-2	*2b *2b *2b *2b *2b/ss *2b/ss *2b *2b *2b *2b *2b *2b	4 6 3 2 5 5 2 4 3 2 3 4 5	0 3 0 1 1 1 1 0 1 1 2 0	1 3 1 0 1 1 1 1 0 0 0 1 2	000000000000000000000000000000000000000	100000000000000000000000000000000000000	000000000000000000000000000000000000000	000000000000000000000000000000000000000	0002002022100	000000000000000000000000000000000000000	0 0 0 0 0 0 0 0 0	0 0 0 0 0 0 0 0 0 0 0 0 0 0 0 0 0 0 0	0 0 0 0 0 0 0 1 0 0	000000001000	1 1 0 1 0 0 0 1 2 0 0 1 0	3 3 1 0 0 4 1 2 2 2 1 3 3	4 7 2 1 1 3 4 1 0 5 3 2	0 0 0 0 0 0 0 0 0 0 0 0 0 0 0 0 0 0 0 0	259 276 278 272 268 265 269 269 261 257 250 250

On base pct. .386 • Slugging pct. .344

2019 GAME-BY-GAME STATS

SEASON HIGHLIGHTS

BB: 4, 2X, LAST AT HAWAII, 2/22/19

SB: 2 AT WESTERN ILLINOIS, 5/15/18

- Has started 33 games -- all at second base... has hit safely in 24 games... has six multi-hit games (four 2-hit, two 3-hit)... currently riding a 14-game on-base streak, tying a career best... tied for fifth in the Big Ten in walks (24)... defensively, leading the league in double plays (25) and second in assists (92)... tied for third in league games in runs (10) and tied for 10th in walks (7)... hitting .256 (32-of-125) with 22 runs and 14 RBIs... is 5-for-7 in steal attempts...has seven walks in his last seven games... had a pair of two-RBI games and two doubles in lowa's series win over Rutgers (4/5-6)... went 3-for-6 with three runs scored in series opener over No. 23 Illinois (3/29)... went 3-for-5 with two RBIs in game one against Cal State North-ridge (3/16) and went 1-for-3 with a game-tying three-run home run in game two (3/17)... it was his second career home run... went 2-for-4 with a double in game one at No. 19 Oklahoma State (3/1) and had the game-tying RBI double in the eighth in the series finale (3/2)... tied a school record with four walks against Hawaii (2/22)... it is the second time Boe has had four walks in a single game... went 1-for-4 with two RBIs and at triple against Marshall (2/17).
- One one of four team captains in 2019... is lowa's best defender... started 50 games last season -- 49 at second base and one at shortstop... hit .266 with 23 RBIs, 23 runs and 10 doubles... hit safely in 30 games and reached safely in 38 contests... had 10 multi-hit games.

CAREE	R STATS												
YEAR	AVG.	G-GS	AB	R	Н	2B	3B	HR	RBIS	ВВ	НВР	SO	SB-A
2016	.190	33-18	58	12	11	1	0	0	4	13	0	13	2-2
2017	.244	61-59	197	29	48	10	2	0	26	23	1	28	5-7
2018	.266	51-50	154	23	41	10	0	1	23	20	2	30	7-10
2019	.256	34-33	125	22	32	6	1	1	14	24	3	19	5-7
TOTALS	.247	179-160	534	86	132	27	3	2	67	80	6	90	19-26

Instagram: UIBaseball



Twitter: @UIBaseball



5 ZEB ADREON

Jr. • OF/1B • 6-2 • 210 Pleasantville, Iowa • Southeastern CC • Pleasantville HS



AB: 5 AT HAWAII, 2/23/19

H: 3, 2X, LAST VS. RUTGERS, 4/6/19

R: 2, 2X, LAST AT EVANSVILLE, 3/9/19

2B: 3 AT EVANSVILLE, 3/9/19

3B: 1 vs. Clarke, 4/2/19

HR: --

RBIs: 4, 2X, LAST VS. RUTGERS, 4/6/19

BB: 1, 7X, LAST VS. RUTGERS, 4/6/19

SB: --

a	п	u	п	٠,١			-	v	-	1		æ			ևւ	
~	ш	ш	-	н	M	1:4	ш		111	н	N.	П.	-1	ш		-

				#5	Adre	on, Z	eb - 2	8 ga	mes	(All g	ames	;)									
Date	Opponent	Pos	AB	R 0	H 0	RBI 0	2B 0	3B ()	HR 0	BB 0	SB 0	cs 0	HBP ()	SAC 0	SF ()	GDP ()	K	PO	A 0	E	Avg .000
Feb 15 Feb 16	vs George Mason vs Pittsburgh	ph/of	1	1	0	0	0	0	0	0	0	0	0	0	0	0	1	0	0	0	.000
Feb 17	vs Marshall	pr ph/1b	- 1	Ų	1	1	0	0	0	1	0	ň	Ŏ	0	ň	ň	Ų	3	0	Ŏ	.333
Feb 22	at Hawai'i	ph/of	1	ñ	'n	'n	ñ	ñ	ñ	1	ñ	ñ	ñ	Ö	ñ	ñ	1	2	Ö	ñ	.250
Feb 23	at Hawai'i-1	*of	5	2	3	1	ŏ	ŏ	ŏ	Ó	ñ	ŏ	ň	ŏ	ñ	ñ	2	2	Õ	Õ	.444
Feb 23	at Hawai'i-2	*of	4	Ō	ĭ	2	Ŏ	Õ	Õ	Õ	Õ	Õ	Õ	Ŏ	ŏ	Õ	2	2	Ŏ	Õ	.385
Feb 24	at Hawai'i	*of/1b	4	Ŏ	1	ō	Ŏ	Ŏ	Ŏ	ĭ	Ŏ	Ŏ	Ŏ	Ŏ	Ŏ	Ŏ	ī	6	Ŏ	Ŏ	.353
Mar 01	at Oklahoma State-1	*1b	4	1	2	0	0	0	0	0	0	0	0	0	0	0	1	9	0	0	.381
Mar 01	at Oklahoma State-2	*1b	4	0	0	0	0	0	0	0	0	0	0	0	0	0	3	8	1	0	.320
Mar 02	at Oklahoma State	*1b/of	3	1	1	0	0	0	0	1	0	0	0	0	0	0	1	3	0	0	.321
Mar 09	at Evansville	*1b	5	2	3	4	3	0	0	1	0	0	0	0	0	0	0	10	0	Q	.364
Mar 10	at Evansville-1	*1b	4	0	0	Ü	0	Ü	0	Ü	Ü	0	Ü	0	0	Ü	3	5	0	1	.324
Mar 10	at Evansville-2	ph *of/1b	1	Ü	0	Ų	Ü	0	Ü	Ü	0	0	Ų	0	Ü	Ü	1	Ü	0	Ü	.316 .310
Mar 16 Mar 22	CAL STATE NORTHRI at Indiana	*1b	4	0	ľ	ı	0	Ü	0	0	0	0	ı	0	Ŭ	Ü	1	S	0	Ü	.295
Mar 23	at Indiana	*1b	3	0	0	0	0	0	0	0	0	0	0	0	0	0	2	3	0	0	.293
Mar 26	BRADLEY	pr	ň	1	ň	ň	ň	ň	ñ	ň	ň	ň	ň	ñ	ň	ñ	ń	ñ	ň	ñ	.277
Mar 29	ILLINOIS	1b	ŏ	Ó	ñ	ñ	ñ	Õ	ñ	Õ	ñ	Õ	ñ	Ŏ	ñ	ñ	Ŏ	2	ñ	ñ	.277
Mar 30	ILLINOIS	1Ď	ŏ	ŏ	ŏ	ŏ	ŏ	ŏ	ŏ	ŏ	ŏ	ŏ	ŏ	ŏ	ŏ	ŏ	ŏ	1	ŏ	ŏ	.277
Mar 31	ILLINOIS	*1b	3	ĭ	Ĭ.	Ŏ	Ĭ	Ŏ	Ŏ	Ĭ.	Ŏ	Ŏ	Ŏ	Ŏ	Ŏ	Ŏ	1	10	Ŏ	Ŏ	.280
Apr 02	CLARKE UNIVERSITY	ph/of	Ť	Ó	1	Õ	Ó	Ť	Ō	Ó	Õ	Õ	Õ	Ō	Õ	Õ	Ó	3	Õ	Ō	.294
Apr 03	ILLINOIS STATE	1b	2	0	0	0	0	0	0	0	0	0	0	0	0	0	1	6	0	0	.283
Apr 05	RUTGERS	ph	1	0	0	0	0	0	0	0	0	0	0	0	0	0	0	0	0	0	.278
Apr 06	RUTGERS-1	*1b	3	1	3	4	2	0	0	1	0	0	0	0	0	0	0	13	0	0	.316
Apr 06	RUTGERS-2	*1b	2	0	0	0	0	0	0	0	0	0	0	0	0	0	2	7	0	1	.305
Apr 10	at Bradley	*dh	3	0	Ŭ	Ŭ	0	Ŏ	0	Ŭ	Ŭ	Ŭ	Ŭ	0	Ŭ	Ü	2	Q	0	Ü	.290 .286
Apr 12 Apr 16	at Purdué NORTHERN ILLINOIS	pr/1b ph/of	2	1	1	0	0	0	0	0	0	1	1	0	0	0	0	J O	0	Ú	.200
Totals	NORTHERN ILLINOIS	15gs	65	12	19	13	6	1	0	7	0	+	2	0	0	0	27	104	1	- 2	.292
iotala		1093	00	12	13	10	0	'	U	,	U	'		U	U	U	41	104	'	2	.232

On base pct. .378 • Slugging pct. .415

SEASON HIGHLIGHTS

- Has started 15 games -- 10 at first base, three in right field, one in left field, and one at designated hitter... hitting .292 (19-of-65) with 13 RBIs and 12 runs... has four multi-hit games (one 2-hit, three 3-hit)... went 3-for-3 with two doubles, four RBIs, and a run scored in series-clinching victory over Rutgers (4/6)... had a pinch-hit triple in the win over Clarke (4/2)... went 3-for-5 with three doubles, four RBIs and two runs scored in series opener at Evansville (3/9)... three doubles tie a single-game school record... went 3-for-5 with two runs and an RBI at Hawaii (2/23) for his first career multi-hit game... had his first career hit against Marshall on Feb. 17.
- Junior college transfer from Southeastern CC... two-time second-team all-region honoree... four-sport (baseball, basketball, football, track) athlete at Pleasantville High School.

CAREE	R STATS	5											
YEAR	AVG.	G-GS	AB	R	Н	2B	3B	HR	RBIS	ВВ	НВР	so	SB-A
2019	.292	28-15	65	12	19	6	1	0	13	7	2	27	0-1
TOTALS	.292	28-15	65	12	19	6	1	0	13	7	2	27	0-1

Instagram: UIBaseball




Twitter: @UIBaseball



6 JUSTIN JENKINS

Jr. • OF • 5-10 • 190 Terre Haute, Ind. • Terre Haute South HS



2	AB: 5, 4X, LAST AT EVANSVILLE, 3/9/19
Ξ	H: 2, 12X, LAST AT PURDUE, 4/12/19
	R: 2, 5X, last at Nebraska, 4/13/18
	2B: 2 AT NEBRASKA, 4/13/18
	3B: N/A
	HR: 1 vs. Indiana, 3/23/18
	RBIs: 3 vs. Cornell College, 2/27/18
	BB: 3 vs. Coe College, 4/11/18

SB: 1, 10X, LAST VS. CS NORTHRIDGE, 3/17/19

			#	6 Je	nkin	ıs, Ju	stin -	30 g	ames	s (All	gam	es)									
Date	Opponent	Pos	AB	Ŗ	H	RBI	2B	3B	HR	ВВ	SB	CS	НВР	SAC	SF	GDP	K	PO	A	Ę	Avg
Feb 16	vs Pittsburgh	*of	3	0	0	0	0	0	0	1	0	0	1	0	0	0	1	1	0	0	.000
Feb 17	vs Marshall	of	1	1	0	Ü	Ü	0	Ü	2	1	0	Ü	Ü	0	Ü	1	0	0	0	.000
Feb 22	at Hawai'i	*of	2	Q	0	0	Ŭ.	Ũ	Ũ	Q	Q	Ŭ.	0	Ü	0	Ü	Ŭ.	0	0	0	.000
Feb 23	at Hawai'i-1	*of	4	1	2	2	Ŭ	0	0	1	1	0	Ü	0	0	Ŭ	Ų	2	0	0	.200
Feb 23	at Hawaiji-2	*of	2	1	Ŭ	Ų	Ũ	0	Ũ	2	Ų	0	Ũ	Ŭ	0	Ü	1	- 1	0	0	.167
Feb 24	at Hawai'i	*of	3	0	0	1	Ü	0	Ü	2	1	0	Ü	Ŭ.	0	Ü	2	4	0	0	.133
Mar 01	at Oklahoma State-1	*of	3	0	0	Ü	Ŭ	0	Ü	Ü	0	0	Ų	0	0	Ŭ	Ŭ	1	0	0	.111
Mar 01	at Oklahoma State-2	pr/of	Ü	0	0	0	0	0	Ü	Ü	0	0	0	0	0	Ü	Ų	0	0	0	.111
Mar 02	at Oklahoma State	*of	2	Ü	0	Ü	Ü	0	Ü	Ų	Ü	0	Ü	Ü	0	0	1	2	0	0	.100
Mar 09	at Evansville	*of *of	2	0	2	0	0	0	0	ļ	0	0	0	0	0	0	1	3	0	0	.160 .154
Mar 10	at Evansville-2 CAL STATE NORTHRI		ı	0	0	0	0	0	0	0	1		0	1	0	Ü	ı			0	.154
Mar 17 Mar 17	CAL STATE NORTHRI	pr/of *of	0	ő	1	0	0	0	0	Ŭ	Ó	0	0	V	0	0	2	0	0	0	.167
Mar 19	SIMPSON COLLEGE	of	4	0		0	0	0	0	0	0	0	0	0	0	0	0	0	0	0	.161
Mar 20	CHICAGO STATE	*of	3	1	1	0	ň	0	0	1	ň	ő	Ů	ň	ő	ň	1	2	ő	ő	.176
Mar 22	at Indiana	*of	2	Ó	- 1	ň	ñ	ñ	ñ	'n	Ŏ	ň	ň	Ŏ	ň	ñ	- 1	1	Ö	Ŏ	.194
Mar 23	at Indiana	*of	1	ñ	Ó	ñ	ň	Õ	ň	ň	ő	Õ	ň	ň	ŏ	ñ	'n	2	Õ	ő	.189
Mar 24	at Indiana	*of	3	ŏ	2	Õ	Ő	Ŏ	ñ	1	Ŏ	ŏ	Ő	Õ	ŏ	Õ	1	4	Ŏ	ő	.225
Mar 26	BRADLEY	*of	ž	ŏ	ñ	ñ	ň	ŏ	ñ	ó	ŏ	ŏ	ñ	ŏ	ŏ	ŏ	ó	1	ŏ	ŏ	.214
Mar 29	ILLINOIS	*of	4	Ŏ	ĭ	ĭ	ň	Ŏ	ň	ĭ	ŏ	ŏ	ň	Ŏ	ŏ	ň	ň	2	Ŏ	Õ	.217
Mar 30	ILLINOIS	*of	4	ŏ	Ó	Ó	ŏ	ŏ	ŏ	Ó	ŏ	ŏ	ŏ	ŏ	ŏ	ŏ	ž	1	ŏ	ŏ	.200
Mar 31	ILLINOIS	of	Ó	Ŏ	Ŏ	Ŏ	Ŏ	Ŏ	Ŏ	Ŏ	Ŏ	Ŏ	Õ	Ŏ	Ŏ	Ŏ	Ō	Ó	Ŏ	Ŏ	.200
Apr 02	CLARKE UNIVERSITY	of	ŏ	Ŏ	Ŏ	Ŏ	Ŏ	Ŏ	Ŏ	Ŏ	Ŏ	Ŏ	Ŏ	ŏ	Ŏ	Ŏ	Ŏ	ĭ	Ŏ	Ŏ	.200
Apr 05	RUTGERS	of	Ō	Ō	Ō	Ö	Ō	Ō	Ō	Ö	Ō	Ō	Ō	Ö	Ō	Ō	Õ	Ó	Ō	Ō	.200
Apr 06	RUTGERS-1	of	0	0	0	0	0	0	0	0	0	0	0	0	0	0	0	0	0	0	.200
Apr 06	RUTGERS-2	of	1	0	0	0	0	0	0	0	0	0	0	0	0	0	1	0	0	0	.196
Apr 12	at Purdue	*of	4	0	2	0	0	0	0	0	0	- 1	0	1	0	0	0	1	0	0	.218
Apr 13	at Purdue-1	of	0	0	0	0	0	0	0	0	0	0	0	0	0	0	0	0	0	0	.218
Apr 13	at Purdue-2	of	1	0	0	0	0	0	0	0	0	0	0	0	0	0	0	1	0	0	.214
Apr 16	NORTHERN ILLINOIS	of	0	0	0	0	0	0	0	0	0	0	0	0	0	0	0	0	0	0	.214
Totals		18gs	56	4	12	4	0	0	0	12	4	1	1	2	0	0	17	35	0	0	.214

On base pct. .362 • Slugging pct. .214

2019 GAME-BY-GAME STATS

SEASON HIGHLIGHTS

- Has started 18 games in center field... has lowa's best outfield arm and is the Hawkeyes' best baserunner... hitting .214 (12-of-56)... has four multi-hit games (four 2-hit)... had two hits, finishing 2-for-4 in the series opener at Purdue (4/12)... went 2-for-3 with a walk in the series finale at Indiana (3/24)... went 2-for-4 with two RBIs in lowa's 10-8 win at Hawaii (2/23).
- Started 45 games last season -- all in center field... hit .245 (35-of-143) with 20 RBIs and 23 runs... drew 25 walks... hit safely in 28 games and reached safely in 36 contests... had seven multi-hit games -- all two-hit contests.

CAREER	R STATS												
YEAR	AVG.	G-GS	AB	R	н	2B	3B	HR	RBIS	ВВ	НВР	so	SB-A
2017	.148	41-6	27	7	4	2	0	0	3	5	3	10	2-2
2018	.245	50-45	143	23	35	7	0	1	20	25	7	45	4-7
2019	.214	30-18	56	4	12	0	0	0	4	12	1	17	4-5
TOTALS	.226	121-69	226	34	51	9	0	1	27	42	11	72	10-14

Instagram: UIBaseball




Twitter: @UIBaseball



7 GRANT JUDKINS

Jr. • RHP/IF • 6-3 • 200 Pella, Iowa • Pella HS



AB: 6 vs. MINNESOTA, 5/27/17

H: 2, 7X, LAST VS. MINNESOTA, 5/27/17

R: 2 vs. Northwestern, 5/28/17

2B: 1, 4X, LAST VS. CS NORTHRIDGE, 3/17/19

3B: N/A

HR: 1, 2X, LAST AT WESTERN ILLINOIS, 5/2/17

RBIs: 3 vs. Northern Illinois, 3/7/17

BB: 3 vs. Bucknell, 3/11/17

SB: 1, 2X, LAST VS. OAKLAND, 2/17/18

PITCHING

IP: 8.0 vs. CS Northridge, 3/17/19

H: 8 AT EVANSVILLE, 3/10/19

R: 6 vs. Rutgers, 4/6/19

ER: 5 vs. Northern Illinois, 3/7/17

SO: 11 vs. Marshall, 5/18/18

BB: 5 AT OKLAHOMA STATE, 3/2/19

2019 GAME-BY-GAME STATS

Date Feb 17	Opponent vs Marshall	Pos *p	AB O	R 0	Н	RBI 0	2B ()	3B ()	HR ()	ВВ	SB 0	cs 0	НВР	SAC 0	SF ()	GDP	K 0	P0	A 1	E	Avg .000
Feb 23	at Hawai'i-1	ph	ň	ň	ñ	ň	ñ	ñ	ň	1	ñ	ň	ñ	ñ	ñ	ň	ñ	'n	ń	ŏ	.000
Feb 23	at Hawai'i-2	ph	1	ň	ň	ň	ñ	ň	ň	'n	ň	ň	ň	ň	ň	ň	ň	ň	ň	ŏ	.000
Feb 24	at Hawai'i	*p	Ó	ñ	ñ	ñ	ñ	ñ	ñ	ñ	ñ	Õ	ñ	ñ	ñ	Õ	ñ	1	ñ	Ŏ	.000
Mar 01	at Oklahoma State-2	ph	ŏ	ŏ	ŏ	ŏ	ŏ	ŏ	ŏ	ĭ	ŏ	ŏ	ŏ	ŏ	ŏ	ŏ	ŏ	Ò	ŏ	ŏ	.000
Mar 02	at Oklahoma State	*p	Ŏ	Ŏ	Õ	Ŏ	Õ	Õ	Õ	Ò	Õ	Õ	Õ	Õ	Õ	Ŏ	Õ	Ŏ	1	Ŏ	.000
Mar 10	at Evansville-2	*p	Õ	Õ	Õ	Õ	Õ	Õ	Õ	Õ	Õ	Õ	Õ	Õ	Õ	Ŏ	Õ	Õ	1	Õ	.000
Mar 16	CAL STATE NORTHRI	*1b	3	Ō	Ō	Ō	Ō	Ō	Ō	Ō	Ō	Ō	Ō	Ō	Ō	Ō	1	11	1	Ō	.000
Mar 17	CAL STATE NORTHRI	ph	1	0	1	2	1	0	0	0	0	0	0	0	0	0	0	0	0	0	.200
Mar 17	CAL STATE NORTHRI	*p *1b	0	0	0	0	0	0	0	0	0	0	0	0	0	0	0	0	2	0	.200
Mar 19	SIMPSON COLLEGE		2	1	0	0	0	0	0	- 1	0	0	0	0	0	0	0	6	0	0	.143
Mar 20	CHICAGO STATE	ph	1	0	0	0	0	0	0	0	0	0	0	0	0	0	0	0	0	0	.125
Mar 22	at Indiana	ph/1b	2	0	1	Ō	0	0	0	0	0	0	0	0	0	0	- 1	3	0	0	.200
Mar 23	at Indiana	*dh	2	0	0	0	0	0	0	0	0	0	0	0	0	0	1	0	0	0	.167
Mar 24	at Indiana	*p_	Ü	Ŏ	0	Ŏ	Ŭ.	Ŭ.	Ŏ	Q	Ŏ	0	Ŏ	Ŏ	Ŭ.	0	Ŭ.	Ŭ.	3	Ŭ.	.167
Mar 26	BRADLEY	ph	Ų	Ŭ	Ų	Ü	Ü	Ü	Ŏ	1	Ũ	Ŏ	Ũ	Ũ	Ũ	Ŏ	Ũ	Ü	Ũ	Ü	.167
Mar 29	ILLINOIS	ph	1	Ü	1	2	Ü	Ü	Ü	Ü	Ü	0	Ü	Ü	Ü	0	Ų	0	0	0	.231
Mar 30	ILLINOIS	ph	1	Ü	Ü	Ü	U	Ü	Ü	0	Ü	Ü	Ü	Ü	0	Ü	1	U	Ų	0	.214
Mar 31	ILLINOIS CLARKE HAILVERGITY	*p	0	Ü	Ų	Ü	U	Ü	0	U	U	Ü	U	U	Ü	Ŭ	Ü	Ü	1	U	.214
Apr 02 Apr 03	CLARKE UNIVERSITY ILLINOIS STATE	ph *1b	ı	0	ı	0	0	0	0	0	Ü	0	Ü	Ü	Ü	Ü	1	Ū	0	0	.267
Apr 06	RUTGERS-2	*p	6	0	0	0	0	0	0	0	0	0	0	0	0	0	0	1	1	0	.235
Apr 10	at Bradley	ph	1	0	0	0	0	0	ň	0	0	0	0	0	0	0	0	Ų	Ų	0	.222
Apr 13	at Purdue-1	ph	1	n	n	0	0	n	n	0	0	0	0	0	0	1	0	0	0	n	.211
Apr 13	at I uldue-1	*pi1	,	ŏ	0	ŏ	0	ŏ	0	ŏ	Ŏ	ŏ	0	0	ŏ	,	ŏ	0	4	0	211

On base pct. .348 • Slugging pct. .263

#7 Judkins, Grant - 9 appearances (All games)

Date	Opponent	GS	IP	н	ĸ	EK	BB	50	ZB	3B	HK	WP	BK	HBP	IBB	Score	VV-L	٥v	EKA	NP
Feb 17	vs Marshall	*	6.0	0	0	0	3	11	0	0	0	0	0	1	0	10-0	1-0	0	0.00	83
Feb 24	at Hawai'i	*	5.0	3	1	1	3	3	1	0	0	0	0	0	0	7-8	1-0	0	0.82	89
Mar 02	at Oklahoma State	*	5.0	3	0	0	5	6	0	0	0	0	0	1	0	3-2	1-0	0	0.56	90
Mar 10	at Evansville-2	*	5.2	8	3	3	2	5	3	0	0	1	0	0	0	1-3	1-1	0	1.66	95
Mar 17	CAL STATE NORTHRI	*	8.0	3	1	1	1	5	1	0	0	0	0	0	0	3-1	2-1	0	1.52	102
Mar 24	at Indiana	*	6.0	5	4	2	2	4	1	0	2	1	0	0	0	1-7	2-2	0	1.77	103
Mar 31	ILLINOIS	*	7.0	6	1	1	1	5	1	1	0	0	0	0	0	3-1	3-2	0	1.69	100
Apr 06	RUTGERS-2	*	5.0	7	6	1	2	2	1	1	1	0	0	0	0	3-15	3-3	0	1.70	89
Apr 13	at Purdue-2	*	7.2	7	3	3	2	3	1	0	1_	0	0	0	0	6-3	4-3	0	1.95	113
Totals		9	55.1	42	19	12	21	44	9	2	4	2	0	2	0	37-40	4-3	0	1.95	-

SEASON HIGHLIGHTS

• lowa's No. 3 starter... is 4-3 with a 1.95 ERA with 44 strikeouts in nine starts...has also started three games at first base and one at designated hitter... has allowed three earned runs or less in all eight starts... ranks in top 12 in the Big Ten in four categories — fourth in ERA (1.95), seventh in innings (55.1), tied for ninth in wins (4), and 12th in batting average against (.213)... in Big Ten games is third in innings (25.2) and 12th in ERA (2.45)... hitting .444 (4-of-9) as a pinch hitter with four RBIs and three walks... named the Collegiate Baseball National Player of the Week (2/18), NCBWA National Pitcher of the Week Big Ten Pitcher of the Week (2/19), and Big Ten Pitcher of the Week (2/18) for his efforts against Marshall (2/17)... notched a quality start, pitching a career-high six innings of no-hit ball, allowing no runs with a career-high 11 strikeouts... went five innings, allowing one run on three hits in a no-decision at Hawaii (2/24)...tossed five shutout innings, scattering three hits and fanning six in a no-decision at No. 19 Oklahoma State (3/2)... logged a career-high eight innings, allowing one run on three hits and fanning five in a victory over Cal State Northridge (3/17) in game three of the series... had a pinch-hit, game-winning two-run double in the bottom of the ninth inning in a 5-4 win over Cal State Northridge (3/17) in game two... had a pinch-hit, two-run single in game one win over No. Illinois (3/29)... earned his third win, allowing one run on six hits and fanning five over seven innings against No. 23 Illinois (3/31)... notched his fourth win, allowing three runs on seven hits over 7 2/3 innings at Purdue (4/13).

CAREER	R STATS	5											
YEAR	AVG.	G-GS	AB	R	Н	2B	3B	HR	RBIS	ВВ	НВР	so	SB-A
2017	.270	37-31	111	11	30	1	0	2	16	19	4	27	1-3
2018	.167	18-9	30	3	5	2	0	0	3	11	2	8	1-1
2019	.211	16-4	19	1	4	1	0	0	4	4	0	5	0-0
TOTALS	.244	71-44	160	15	39	4	0	2	23	34	6	40	2-4
YEAR	ERA	W-L	APP	GS	CG	SHO	SV	IP	н	R	ER	ВВ	so
2017	7.59	1-0	10	5	0	0/0	0	21.1	28	20	18	10	23
2018	4.12	1-0	13	1	0	0/0	0	39.1	40	20	18	11	37
2019	1.95	4-3	9	9	0	0/1	0	55.1	42	19	12	21	44
TOTALS	3.72	6-3	32	15	0	0/1	0	116.0	110	59	48	42	104

Instagram: UIBaseball




Twitter: @UIBaseball



8 LUKE FARLEY

Sr. • OF • 6-0 • 200

Denver, Iowa • Waterloo Columbus HS



2019 GAME-BY-GAME STATS

				#8 I	Farie	y, Lu	ке - 1	14 ga	mes	(All g	ames	5)									
Date Feb 17	Opponent vs Marshall	Pos ph/of	AB 1	R 1	H 0	RBI 0	2B 0	3 B 0	HR 0	вв 1	SB 0	cs 0	НВР 0	SAC 0	SF 0	GDP 0	K 1	PO 0	A 0	E	Avg .000
Feb 22	at Hawai'i	of _	1	0	0	0	0	0	0	0	0	0	0	0	0	0	1	0	0	0	.000
Mar 09	at Evansville	ph/of	2	Ų	Ŏ	Ũ	0	Ŭ.	Ŭ.	Ŭ.	0	0	Ŭ.	Ú.	Ŭ.	0	2	1	Ü	0	.000
Mar 17	CAL STATE NORTHRI	*dh	3	-]	Ų	Ų	Ü	Ü	Ũ	Ũ	Ü	Ü	Ų	Ü	Ü	Ü	1	Ų	Ü	Ü	.000
Mar 19	SIMPSON COLLEGE	*of	2	1	_1_	1	Ũ	Ũ	Ũ	Ũ	Ü	Ü	1	Ŏ	Ũ	Ü	Ü	1	Ü	Ü	.111
Mar 23	at Indiana	ph/dh	2	0	1	Ü	Ü	Ü	Ü	Ų	Ü	Ü	0	Ü	Ŭ.	0	Ü	Ų	Ü	Ü	.182
Mar 26	BRADLEY	ph/of	1	Ü	Ų	Ü	Ũ	Ũ	Ũ	7	Ü	Ü	Ų	Ŏ	Ũ	Ü	Ų	1	Ü	Ü	.167
Apr 03	ILLINOIS STATE	*dh	3	Ü	1	Ü	Ü	Ũ	Ũ	Ũ	Ü	Ü	1	Ü	Ü	Ü	- 1	Ü	Ü	Ü	.200
Apr 05	RUTGERS	*dh	2	Ü	Ü	Ü	Ũ	Ũ	Ũ	Ų	Ü	Ü	1	Ŏ	Ũ	Ü	1	Ü	Ü	Ü	.176
Apr 06	RUTGERS-2	ph/of	1	Ų	0	Ų	0	0	0	1	0	0	0	0	0	0	0	0	0	0	.167
Apr 12	at Purdue	*dh	4	1	2	1	0	0	0	1	0	0	0	0	0	0	Ų	0	0	0	.227
Apr 13	at Purdue-1	ph	1	0	Ų	Ų	0	0	0	0	0	0	0	0	0	0	- 1	0	0	0	.217
Apr 13	at Purdue-2	*dh	4	0	1	1	0	0	0	0	0	0	0	0	0	0	- 1	Ü	0	0	.222
<u>Apr 16</u>	NORTHERN ILLINOIS	<u>*of</u>		<u> </u>	_1	0	<u> 0</u>	<u> 0</u>	<u> 0</u>	<u> </u>	<u> 0</u>	0	0	0	0	0	1_	_1_	<u> 0</u>	0	.241
Totals		7gs	29	4	- /	3	0	0	0	4	0	0	3	0	0	0	10	4	0	0	.241

On base pct. .389 • Slugging pct. .241

AB: 4, 3X, LAST AT PURDUE, 4/13/19

H: 2, 4X, LAST AT PURDUE, 4/12/19

R: 2, 3X, LAST VS. SAVANNAH STATE, 3/13/16

2B: 1, 6X, LAST VS. OKLAHOMA STATE, 5/5/18

3B: 1 AT ILLINOIS, 3/31/18

HR: 1 vs. Michigan, 4/23/16

RBIs: 4 vs. Northwestern College, 3/8/16

BB: 2, 2X, vs. MICHIGAN, 4/24/16

SB: 1 vs. UNLV, 3/31/17

SEASON HIGHLIGHTS

- Plays primarily as a pinch-hitter... has started seven games -- five times as the designated hitter and twice in left field... has scored four runs... has hit safely in three of his last four games... finished 2-for-4 with an RBI in series opener at Purdue (4/12)... went 1-for-3 with a run and RBI against Simpson College (3/19).
- Appeared in 20 games last season, making two starts -- once in left field and once as the DH... hit .167 (5-for-30) with four runs and two RBIs

CAREE	R STATS												
YEAR	AVG.	G-GS	AB	R	Н	2B	3B	HR	RBIS	ВВ	НВР	so	SB-A
2016	.239	29-14	46	10	11	3	0	1	12	13	2	16	1-1
2017	.235	22-7	34	3	8	1	0	0	1	7	1	18	1-2
2018	.167	20-2	30	4	5	2	1	0	2	1	1	10	0-0
2019	.241	14-7	29	4	7	0	0	0	3	4	3	10	0-0
TOTALS	.223	85-30	139	21	31	6	1	1	18	25	7	54	2-3






Twitter: @UIBaseball



BEN NORMAN

Jr. • OF • 6-2 • 200 Des Moines, Iowa • Roosevelt HS



	710.0711 10110313 311112/ 37 137 17
E E	H: 4 AT KANSAS STATE, 3/19/17
H H H	R: 3, 3X, LAST AT HAWAII, 2/24/19
AR	2B: 2 AT KANSAS STATE, 3/19/17
_	3B: 1, 4X, last vs. Indiana, 3/23/18

HR: 1, 6X, LAST AT PURDUE, 4/13/19 RBIs: 4, 2X, LAST AT PURDUE, 4/12/19

BB: 2, 7X, LAST VS. CS NORTHRIDGE, 3/16/19

SB: 2, 3X, LAST VS. CS NORTHRIDGE, 3/17/19

2019 GAME-BY-GAME STATS

				#9 I	Norm	an, B	en -	35 ga	ames	(All ç	game	s)									
Date	Opponent	Pos	AB	R	Ą	RBI	2B	3B	HR	ВВ	SB	cs		SAC		GDP	Ķ	PO	A	E	Avg .333
Feb 15	vs George Mason	*of	3	0	1	0	1	0	0	1	0	0	0	0	0	0	1	2	0	0	.333
Feb 16	vs Pittsburgh	*of	4	3	3	4	1	0	1		2	0	0	0	0	0	0	3	0	0	.571
Feb 17	vs Marshall	*of/of	2	1	0	0	0	0	0	2	0	0	0	0	0	0	0	Ü	0	0	.444
Feb 22 Feb 23	at Hawai'i at Hawai'i-1	*of/of *of	ې	0	0	0	0	0	0	1	0	0	0	0	0	0	2	0	0	0	.333
Feb 23	at Hawaii-1	*of	o A	0		1			0				0				2	4			.235
Feb 23	at Hawaii-2 at Hawaii	*of	4	3	0	0	0	0	Ų	0	0	0	0	0	0	0	2	3	0	0	.269
Mar 01	at Oklahoma State-1	*of/of	5	0	0	0	0	0	0	0	0	0	0	0	0	1	0	3	0	0	.226
Mar 01	at Oklahoma State-2	*of/of	1	0	Õ	0	ő	ő	ő	1	ő	0	Ö	ő	ő	Ó	3	- 1	Õ	0	.200
Mar 02	at Oklahoma State	*of/of	3	0	1	Ö	0	0	0	Ó	0	0	0	1	0	0	0	3	Ö	0	.211
Mar 09	at Evansville	*of	3	2	1	2	0	0	1	1	Õ	0	Õ	Ó	ő	0	1	1	Õ	0	.220
Mar 10	at Evansville-1	*of	1	0	0	0	0	0	Ó	Ó	0	0	0	0	0	0	1	6	0	0	.200
Mar 10	at Evansville-2	*of/of	5	0	2	0	0	0	0	ő	0	0	0	0	ő	0	1	1	0	Õ	.220
Mar 16	CAL STATE NORTHRI	*of	3	1	1	Ö	Ö	Ö	0	2	Ö	0	Ö	Ö	0	Ö	Ó	- 1	1	0	.226
Mar 17	CAL STATE NORTHRI	*of/of	5	1	3	Õ	ő	Õ	Õ	Ó	2	ő	Õ	Ő	Õ	Õ	1	3	Ó	ŏ	.259
Mar 17	CAL STATE NORTHRI	*of	1	Ó	1	1	0	Ö	0	0	0	1	0	0	0	Ö	Ó	1	Ö	Ö	.258
Mar 19	SIMPSON COLLEGE	*of/of	7	ň	2	1	1	Õ	ň	1	Õ	Ó	Õ	ŏ	Õ	Õ	Õ	4	Õ	Õ	.273
Mar 20	CHICAGO STATE	*of	5	ñ	1	- 1	Ó	ŏ	ŏ	Ó	Ŏ	ŏ	Ŏ	ŏ	ŏ	Ŏ	Ŏ	2	Ŏ	ŏ	.268
Mar 22	at Indiana	*of/of	ă	ĭ	- 1	ó	ŏ	ŏ	ŏ	ŏ	ŏ	ŏ	ŏ	ŏ	ŏ	ĭ	ĭ	2	ŏ	ŏ	.267
Mar 23	at Indiana	*of/of	À	1	1	1	ŏ	ŏ	ĭ	Ŏ	ŏ	Ŏ	ŏ	Ŏ	ŏ	Ó	2	2	ŏ	Ŏ	.266
Mar 24	at Indiana	*of	À	Ò	Ó	Ò	ŏ	ŏ	Ó	ĭ	ŏ	ŏ	ŏ	ŏ	ŏ	ŏ	2	1	ŏ	ĭ	.253
Mar 26	BRADLEY	*of/of	À	ĭ	3	Ŏ	ĭ	Ŏ	Ŏ	Ó	Ŏ	Ĭ.	ŏ	ŏ	Ŏ	Ŏ	1	1	Ŏ	Ó	.276
Mar 29	ILLINOIS	*of/of	4	1	ĭ	ĭ	Ó	ŏ	ŏ	ĭ	ŏ	Ó	ŏ	ŏ	ŏ	ŏ	1	i	ŏ	ŏ	.275
Mar 30	ILLINOIS	*of	2	1	Ó	Ó	Ŏ	Ŏ	Ŏ	1	Ĭ.	Ŏ	ĭ	Ŏ	Ŏ	Ŏ	1	1	Ŏ	Ŏ	.269
Mar 31	ILLINOIS	*of/of	4	Ó	ĭ	ŏ	Ŏ	Õ	Ŏ	Ó	Ó	ŏ	Ó	Ŏ	ŏ	Ŏ	ż	6	ĭ	Ŏ	.268
Apr 02	CLARKE UNIVERSITY	*of/of	3	Ō	1	1	Ō	Ō	Ō	1	Ō	Ō	Ö	Ō	Ō	Ō	0	1	Ó	Ō	.270
Apr 03	ILLINOIS STATE	*of	5	Õ	1	1	Õ	Õ	Õ	Ó	Õ	Õ	Õ	Õ	Õ	Õ	1	2	Õ	Õ	.267
Apr 05	RUTGERS	*of/of	4	Ō	Ó	Ó	Ō	Ō	Ō	Ō	Ō	Ō	Ō	Ō	Ō	Ō	2	2	Ō	Ō	.257
Apr 06	RUTGERS-1	*of/of	3	2	1	Ĭ.	1	Õ	Õ	1	Õ	Õ	Õ	Õ	Õ	Õ	0	2	Õ	Õ	.259
Apr 06	RUTGERS-2	*of	3	1	1	1	Ó	Ŏ	Ō	Ó	Ŏ	Ō	Ŏ	Ō	1	Ŏ	Ŏ	1	Ŏ	1	.261
Apr 10	at Bradley	*of	4	0	0	0	0	0	0	0	0	0	0	0	0	0	1	0	0	0	.252
Apr 12	at Purdué	*of	4	1	2	4	1	0	0	0	0	0	0	0	1	0	0	0	0	0	.260
Apr 13	at Purdue-1	*of/of	2	1	0	0	0	0	0	- 1	1	0	1	0	0	0	1	3	0	0	.256
Apr 13	at Purdue-2	*of/of	4	1	1	2	0	0	1	0	0	0	0	0	0	0	2	4	0	0	.256
Apr 16	NORTHERN ILLINOIS	*of/of	4	0	1	1	0	0	0	0	0	0	0	0	0	0	1	1	0	0	.256
Totals		35gs	133	22	34	26	7	0	5	16	8	2	3	1	2	2	31	66	2	2	.256

On base pct. .344 • Slugging pct. .421

SEASON HIGHLIGHTS

• Has started all 35 games -- 14 in right field, 13 in center field, and eight in left field... hitting .256 (34-of-133) with a team-leading five home runs, 26 RBIs, and 22 runs... has seven multihit games (three 2-hit, four 3-hit)... is tied for third in Big Ten games in runs (10) and tied for sixth in RBIs (10)... finished 2-for-4 and tied a career-high with four RBIs in game one win at Purdue (4/12)... hit his fifth home run and drove in a pair in series finale (4/13)... went 3-for-4 with a double and run scored against Bradley (3/26)... hit his fourth home run at Indiana (3/23), finishing 1-for-4... went 2-for-4 with a double and RBI against Simpson College (3/19)... went 3-for-5 with two steals in game two against Cal State Northridge (3/17)... hit his third homer at Evansville (3/9), going 1-for-3 with two runs and two RBIs... went 3-for-5 with three runs and three RBIs at Hawaii (2/24)... hit a two-run home run and had a double and steal... had a career day against Pittsburgh (2/16), finishing 3-for-4 with a home run and a career-high 4 RBIs, while tying career bests of three runs scored and two stolen bases.

• One of the best athletes on the team... started 29 games in 2018... hit safely in 16 games and reached base safely in 26 contests... hit .189 with 12 RBIs and 12 runs scored... had three triples on the season, which were tied for fourth in the Big Ten... played in the Cape Cod League for the Harwich Mariners in summer of 2018.

CAREER	STATS												
YEAR	AVG.	G-GS	AB	R	Н	2B	3B	HR	RBIS	ВВ	НВР	so	SB-A
2017	.296	59-56	206	34	61	12	1	1	20	29	6	33	14-19
2018	.189	47-29	106	12	20	5	3	0	12	12	4	31	1-2
2019	.256	35-35	133	22	34	7	0	5	26	16	3	31	8-10
TOTALS	.258	141-120	445	68	115	24	4	6	58	57	13	95	23-31

Instagram: UIBaseball




Twitter: @UIBaseball



10 DEREK LIEURANCE

RS Jr. • RHP • 6-0 • 210 Cascade, Iowa • NIACC • Cascade HS



2019 GAME-BY-GAME STATS

#10 Lieurance, Derek - 2 appearances (All games)

Date	Opponent	GS	IP	н	R	ER	BB	SO	2B	3B	HR	WP	BK	HBP	IBB	Score	W-L	Sv	ERA	NP
Feb 15	vs George Mason		0.0	0	0	0	2	0	0	0	0	0	0	0	0	2-7	0-0	0	0.00	9
Apr 03	ILLINOIŠ STATE		0.0	2	3	2	0	0	1	0	0	0	0	0	0	6-11	0-0		99.00	6
Totals		0	0.0	2	3	2	2	0	1	0	0	0	0	0	0	8-18	0-0	0.9	99.00	_

IP: 2.0 vs. COE COLLEGE, 4/11/18

H: 2 vs. Illinois State, 4/3/19

R: 2, 3X, LAST VS. ILLINOIS STATE, 4/3/19

ER: 2, 2X, LAST VS. ILLINOIS STATE, 4/3/19

SO: 2, 2X, LAST VS. MISSOURI, 5/1/18

BB: 3 AT NEBRASKA, 4/13/18

SEASON HIGHLIGHTS

- Has appeared in two games.
- Went1-0 with a 4.26 ERA in seven appearances... had seven strikeouts in 6 1/3 innings

CAREEI	R STATS												
YEAR	ERA	W-L	APP	GS	CG	SHO	SV	IP	Н	R	ER	ВВ	so
2018	4.26	1-0	7	0	0	0/0	0	6.1	2	5	3	5	7
2019	99.00	0-0	2	0	0	0/0	0	0.0	2	3	2	2	0
TOTALS	7.11	1-0	9	0	0	0/0	0	6.1	4	8	5	7	7

Instagram: UIBaseball




Twitter: @UIBaseball



11 COLE MCDONALD

Sr. • RHP • 6-1 • 220 New Hampton, Iowa • New Hampton HS



2019 GAME-BY-GAME STATS

			#	11 N	lcDo	nald,	Cole	- 9 ap	peara	nces	(All	games	s)							
Date Feb 15	Opponent vs George Mason	GŞ *	IP 4.0	н 5	R 4	ER 4	BB 2	so 4	2B 0	3B 1	HR 1	WP 1	вк 0	HBP 0	IBB 0	Score 2-7	W-L 0-1	Sv 0	ERA 9.00	NP 75
Feb 22	at Hawaî'i	*	3.2	7	5	5	2	4	2	1	0	0	0	0	0	1-7	0-2	0	10.57	85
Mar 01	at Oklahoma State-1	*	6.0	3	3	1	2	4	2	0	0	0	0	2	0	4-5	0-2	0	6.59	96
Mar 09	at Evansville	*	6.0	5	1	1	3	5	2	0	0	1	0	0	0	18-7	1-2	0	5.03	84
Mar 16	CAL STATE NORTHRI	*	5.0	6	4	4	3	4	3	0	0	0	0	0	0	5-8	1-3	0	5.47	88
Mar 22	at Indiana	*	7.0	6	2	2	1	11	1	0	1	2	0	0	0	2-3	1-3	0	4.83	108
Mar 29	ILLINOIS	*	6.0	8	4	4	3	5	4	0	0	0	0	0	0	8-4	1-3	0	5.02	95
Apr 05	RUTGERS	*	6.1	7	0	0	3	8	0	0	0	1	0	0	0	6-1	2-3	0	4.30	117
Apr 12	at Purdue	*	6.0	4	1	1	3	1	1	- 1	0	1	0	0	0	10-4	3-3	0	3.96	95
Totals		9	50.0	51	24	22	22	46	15	3	2	6	0	2	0	56-46	3-3	0	3.96	_

Ŧ2	IP: 7.0, 3X, LAST AT INDIANA, 3/22/19
音田	H: 8 vs. Illinois, 3/29/19
K	R: 5, 3X, last at Hawaii, 2/22/19
ARE	ER: 5, 3X, LAST AT HAWAII, 2/22/19
"	SO: 11 at Indiana, 3/22/19
	BB: 4, 2X, last at Illinois, 4/1/18

SEASON HIGHLIGHTS

- Friday night starter... has a low 90's fastball with a sharp breaking ball/slider and excellent command... one of four team captains... named to Big Ten Preseason Honors List... rated as the 13th-best draft prospect in the Big Ten Conference and the 335th-best prospect nationally by D1Baseball.com... is 3-3 with a 3.96 ERA in nine starts... leads the Big Ten with 20 strikeouts looking... in leagues games, leads Big Ten in strikeouts looking (14), is fourth in innings (25.1), tied for fifth in strikeouts (25), and tied for 13th in ERA (2.49)... tallied his third win, allowing one run on four hits over six innings at Purdue (4/12)... notched tallied his second win, scattering seven hits and striking out eight over 6 1/3 innings against Rutgers (4/5)... notched his third quality start at Indiana (3/22), allowing two runs on six hits over seven innings... had a career-high 11 strikeouts... notched his first win and a quality start at Evansville (3/9), allowing one run on five hits over six innings, fanning five... posted his first quality start, allowing three runs (one earned) on three hits over six innings in a no-decision at No. 19 Oklahoma State (3/1).
- Went 3-2 with a 3.23 ERA in 11 starts last season... had 52 strikeouts in 55 2/3 innings... allowed two earned runs or fewer in eight of his 11 starts... went 2-0 with a 3.00 ERA in Big Ten play... ERA ranked 13th and .196 batting average against was second-best in league games.

CAREE	R STATS	5											
YEAR	ERA	W-L	APP	GS	CG	SHO	sv	IP	н	R	ER	ВВ	so
2016	3.33	4-1	10	8	0	0/2	0	24.1	23	9	9	6	29
2017	6.96	2-4	13	11	0	0/0	0	42.2	52	34	33	22	39
2018	3.23	3-2	11	11	0	0/0	0	55.2	52	24	20	17	52
2019	3.96	3-3	9	9	0	0/0	0	50.0	51	24	22	22	46
TOTALS	4.38	12-10	43	39	0	0/2	0	54.0	68	37	35	34	54

Instagram: UIBaseball



Twitter: @UIBaseball



12 DREW IRVINE

Fr. • RHP • 6-3 • 175 Waukee, Iowa • Waukee HS



2019 GAME-BY-GAME STATS

#42	Indino	Drow	40	appearances	/ A II	aamac)	

Date	Opponent	GS	IP	Н	R	ER	BB	SO	2B	3B	HR	WP	BK	HBP	IBB	Score	W-L	Sv	ERA	NP
Feb 15	vs George Mason		1.0	0	0	0	0	1	0	0	0	0	0	0	0	2-7	0-0	0	0.00	18
Feb 23	at Hawai'i-2		2.0	0	0	0	2	0	0	0	0	0	0	0	0	6-4	1-0	0	0.00	23
Mar 16	CAL STATE NORTHRI		1.2	2	- 1	1	2	1	0	0	0	1	0	0	0	5-8	1-0	0	1.93	25
Mar 19	SIMPSON COLLEGE		1.0	0	0	0	0	0	0	0	0	0	0	0	0	7-2	1-0	0	1.59	4
Mar 22	at Indiana		1.0	1	0	0	0	0	0	0	0	0	0	0	0	2-3	1-0	0	1.35	-11
Mar 23	at Indiana		2.0	4	3	3	1	1	0	- 1	0	0	0	1	0	1-13	1-0	0	4.15	43
Mar 29	ILLINOIS		0.2	1	0	0	0	0	0	0	0	0	0	0	0	8-4	1-0	0	3.86	6
Apr 03	ILLINOIS STATE		1.1	3	2	2	0	0	1	0	0	0	0	0	0	6-11	1-0	0	5.06	27
Apr 06	RUTGERS-2		0.2	2	2	2	0	0	0	0	1	1	0	0	0	3-15	1-0	0	6.35	15
Apr 12	at Purdue		1.0	0	1	0	1	0	0	0	0	0	0	0	0	10-4	1-0	0	5.84	24
Totals		0	12.1	13	9	8	6	3	1	1	1	2	0	1	0	50-71	1-0	0	5.84	

IP: 2.0, 2X, LAST AT INDIANA, 3/23/19

H: 4 AT INDIANA, 3/23/19

R: 3 AT INDIANA, 3/23/19

ER: 3 AT INDIANA, 3/23/19

SO: 1, 3X, LAST AT INDIANA, 3/23/19

BB: 2, 2X, LAST VS. CS NORTHRIDGE, 3/16/19

SEASON HIGHLIGHTS

- Is 1-0 with a 5.84 ERA in nine appearances, spanning 12 1/3 innings... earned his first career win, pitching two scoreless innings at Hawaii (2/23)... made his Hawkeye debut against George Mason (2/15).
- Two-time all-state, all-district, and all-conference selection at Waukee High School... went 8-2 with a 1.27 ERA as a senior and 9-2 with a 1.13 ERA as a junior... ranked as a top-500 prospect nationally by Perfect Game.

CAREE	R STAT	5											
YEAR	ERA	W-L	APP	GS	CG	SHO	SV	IP	Н	R	ER	ВВ	so
2019	5.84	1-0	10	0	0	0/0	0	12.1	13	9	8	6	3
TOTALS	5.84	1-0	10	0	0	0/0	0	12.1	13	9	8	6	3

Instagram: UIBaseball




Twitter: @UIBaseball



13 MATT BERST

So. • C • 6-0 • 200 Cedar Rapids, Iowa • Cedar Rapids Kennedy HS



2019 GAME-BY-GAME STATS

				#13	Ве	rst, M	att -	9 gar	nes (All ga	ames)									
Date Feb 16	Opponent vs Pittsburgh	Pos ph	AB 1	R 0	H 0	RBI 0	2B	3B	HR 0	BB ()	SB 0	cs 0	HBP ()	SAC	SF ()	GDP ()	K 0	PO 0	A 0	E	Avg .000
Feb 17	vs Marshall	ph/dh	3	Ō	1	Ō	1	Ō	Ō	Ō	Ō	Ō	Ō	Ō	Ō	Ö	1	Ō	Ō	Ō	.250
Feb 23	at Hawai'i-1	pr/dh	1	1	0	0	0	0	0	0	1	0	0	0	0	0	1	0	0	0	.200
Feb 23	at Hawai'i-2	pr	0	1	0	0	0	0	0	0	1	0	0	0	0	0	0	0	0	0	.200
Mar 01	at Oklahoma State-2	pr	0	0	0	0	0	0	0	0	0	1	0	0	0	0	0	0	0	0	.200
Mar 09	at Evansville	ph	1	0	0	0	0	0	0	0	0	0	0	0	0	0	0	0	0	0	.167
Mar 10	at Evansville-2	*c	3	0	0	0	0	0	0	0	0	0	0	0	0	0	1	7	1	0	.111
Mar 17	CAL STATE NORTHRI	С	0	1	0	0	0	0	0	1	0	0	0	0	0	0	0	1	0	0	.111
Mar 23	at Indiana	ph	1	0	0	0	0	0	0	0	0	0	0	0	0	0	0	0	0	0	.100
Totals		1gs	10	3	1	0	1	0	0	1	2	1	0	0	0	0	3	8	1	0	.100

On base pct. .182 • Slugging pct. .200

AB: 3, 2X, LAST AT EVANSVILLE, 3/10/19

H: 2 vs. Coe College, 4/11/18

R: 1, 5X, LAST VS. CS NORTHRIDGE, 3/17/19

2B: 1 vs. Marshall, 2/17/19

3B: --

HR: --

RBIs: --

BB: 1 vs. CS Northridge, 3/17/19

SB: 1, 2X, LAST AT HAWAII, 2/23/19

SEASON HIGHLIGHTS

• Reserve catcher who is battling a shoulder injury... has started one game and appeared in nine contests, primarily as a pinch runner... hitting .100 (1-for-10) with a double.... has two steals... drew a two-out walk in the ninth inning and scored the game-tying run in the come-from-behind win over Cal State Northridge (3/17).

CAREE	R STAT	5												
YEAR	AVG.	G-GS	AB	R	Н	2B	3B	HR	RBIs	ВВ	НВР	so	SB-A	
2018	.222	10-3	9	2	2	0	0	0	0	0	0	5	0-0	
2019	.100	9-1	10	3	1	1	0	0	0	1	0	3	2-3	
TOTALS	.158	19-4	19	5	3	1	0	0	0	1	0	8	2-3	











14 BRAYDEN FRAZIER

Fr. • IF/C • 6-0 • 195 Cedar Rapids, Iowa • Cedar Rapids Jefferson HS

2019 GAME-BY-GAME STATS





SEASON HIGHLIGHTS

• Transitioned to being a catcher in the fall... two-time second-team all-state, two-time all-district, and two-time all-conference honoree at Cedar Rapids Jefferson High School...rated as the 440th-best prospect nationally by Perfect Game... ranked as the No. 6 Player in the state of lowa by Prep Baseball Report.

CAREE	R STATS	j											
YEAR	AVG.	G-GS	AB	R	н	2B	3B	HR	RBIS	ВВ	НВР	so	SB-A
2019													
TOTALS													

Instagram: UIBaseball



Twitter: @UIBaseball



16 TANNER WETRICH

Sr. • IF/OF • 6-0 • 185 Moberly, Mo. • Mineral Area CC • Moberly HS



-	AD. 3, 3A, LAST AT ONLAHUMA STATE, 3/ 1/ 13
110	H: 3, 2X, last at Evansville, 3/9/19
HER	R: 4 AT EVANSVILLE, 3/9/19
AR	2B: 2, 2X, last vat Purdue, 4/13/19

AR. 5 3X LAST AT OKLAHOMA STATE 3/1/19

3B: 1, 3X, LAST VS. NORTHERN ILLINOIS, 4/16/19
HR: 1, 6X, LAST VS. NORTHERN ILLINOIS, 4/16/19
RBIS: 4, 2X, LAST AT HAWAII, 2/23/19
BB: 3 VS. MARSHALL, 2/17/19

			#	IO VV	eun	ii, ia	mer	- 33 (yanne	S (AI	ı yan	ies)									
Date	Opponent	Pos	AB	R	Н	RBI	2B	3B	HR	BB	SB	cs	нвр	SAC	SF	GDP	K	PO	A	Ę	Avg
Feb 15	vs George Mason	*ss	4	0	0	0	0	0	0	0	0	0	0	0	0	0	0	2	0	1	.000
Feb 16	vs Pittsburgh	*ss	4	Ü	1	1	Ų	Ü	Ų	0	Ŭ	0	1	0	Ü	0	0	Ŭ	3	0	.125
Feb 17	vs Marshall	*ss	3	3	2	1	1	Ü	1	3	Ų	Ú	Ü	Ü	Ü	Ü	Ų	Ų	2	Ü	.273
Feb 22	at Hawai'i	*ss	2	Ų	2	Ų	Ü	Ü	Ü	1	1	Ü	Ü	Ŭ	Ü	0	1	1	4	Ü	.357
Feb 23	at Hawai'i-1	*ss	5	1	4	1	Ü	Ü	Ų	Ü	1	Ú	Ü	Ü	Ü	Ü	2	4	1	Ų	.368
Feb 23	at Hawai'i-2	*ss	5	1	1	4	Ü	Ü	1	Ü	Ų	Ų	Ü	Ü	Ü	0	2	1	6	1	.333
Feb 24	at Hawai'i	*ss	3	2	Ü	Ü	Ũ	Ũ	Ü	2	1	1	Ũ	Ŏ	Ŭ.	Ü	Ų	- 2	-]	Ũ	.296
Mar 01	at Oklahoma State-1	*ss	5	Ü	- 2	Ü	Ü	Ü	Ü	Ũ	Ũ	Ü	Ü	Ų	Ü	Ü	1	1	1	Ŏ	.312
Mar 01	at Oklahoma State-2	*ss	4	Ŭ	1	Ŏ	Ŭ	Ŭ	Ŭ	Ŭ	Ŭ	Ŭ	Ŭ	1	Ŭ	Ŏ	2	2	3	Ŭ	.306
Mar 02	at Oklahoma State	*ss	4	Ų	Ų	Ŭ	Ų	Ü	Ü	Ų	Ü	Ŭ	Ų	Ŭ	Ü	Ü	1	Ď	Ü	2	.2/5
Mar 09	at Evansville	*ss	4	4	3	Ŭ	1	Ü	Ŭ	1	2	Ų	1	Ŭ	Ü	Ŭ	1	5	3	1	.318
Mar 10	at Evansville-1	*ss	4	Ŭ	1	Ŭ	Ü	Ü	Ü	Ų	Ŭ	Ŭ	0	Ŭ	Ü	0	2	Ü	3	0	.312
Mar 10	at Evansville-2	*ss	4	Ŭ	Ŭ	Ŭ	Ü	Ü	Ŭ	1	Ŭ	Ų	Ŭ	Ŭ	Ü	Ŭ	2	2	1	Ü	.288
Mar 16	CAL STATE NORTHRI	*ss	4	Ŭ	Ų	Ŭ	Ü	Ų	Ü	1	Ŭ	Ŭ	Ų	Ŭ	Ü	0	4	Ŭ	3	0	.268
Mar 17	CAL STATE NORTHRI	*ss	4	Ų	1	Ŭ	Ü	1	Ŭ	Ü	Ŭ	Ų	1	Ŭ	Ü	Ŭ	1	Ü	3	2	.267
Mar 17	CAL STATE NORTHRI	*ss	2	1	Ų	Ŭ	Ü	Ü	Ü	2	Ŭ	Ŭ	Ü	Ü	Ü	Ü	1	2	4	0	.258
Mar 20	CHICAGO STATE	*ss	3	Ŭ	1	Ŭ	Ü	Ü	Ŭ	Ŭ	Ŭ	Ų	Ŭ	2	Ü	Ŭ	4	ŭ	4	Ü	.262
Mar 22	at Indiana	*ss	4	Ŭ	Ŭ	Ŭ	Ŭ	Ŭ	Ŭ	Ŭ	Ŭ	Ŭ	Ŭ	Ŭ	Ŭ	Ŭ	1	3	3	0	.246
Mar 23	at Indiana	*ss	3	Ŭ	Ŭ	Ü	Ũ	Ũ	Ũ	Ŏ	Ũ	Ũ	Ũ	Ŭ	Ŭ.	Ų	- 2	2	2	Ŏ	.236
Mar 24	at Indiana	*ss _,	4	Ų	Ŭ	Ü	Ũ	Ũ	Ũ	Ŭ	Ŭ	Ũ	Ũ	Ŭ	Ü	1	1	Ŏ	1	0	.224
Mar 26	BRADLEY	pr/ss	Ü	1	Ŭ	Ŭ	Ü	Ü	Ŭ	Ŭ	Ŭ	Ü	Ŭ	Ŭ	Ü	Ŭ	Ų	ŭ	Ď	0	.224
Mar 29	ILLINOIS	*SS	3	Ŭ	Ų	Ŭ	Ŭ	Ŭ	Ŭ	0	Ŭ	Ŭ	Ų	Ŭ	Ŭ	0	1	3	5	0	.215
Mar 30	ILLINOIS	*ss	- 1	Ŭ	1	2	Ũ	Ũ	Ũ	2	2	Ũ	1	Ŭ	Ŭ.	Ü	Ü	3	3	Ų	.225
Mar 31	ILLINOIS	*ss	4	Ü	Ŭ	Ü	Ũ	Ũ	Ũ	Ŭ	Ŭ	Ũ	0	Ŭ	Ü	Ü	2	1	4	1	.214
Apr 02	CLARKE UNIVERSITY	*ss	1	Ŭ	Ŭ	Ü	Ũ	Ũ	Ũ	Ų	Ũ	Ũ	Ũ	Ŭ	Ŭ.	Ü	Ü	Ü	Ũ	Ŏ	.212
Apr 05	RUTGERS	*ss	2	Ü	Ų	Ų	Ũ	Ũ	Ų	1	Ų	Ũ	Ų	Ŭ	Ü	0	Ų	- 2	2	0	.207
Apr 06	RUTGERS-1	*ss	3	3	1	1	Ü	Ü	1	Ü	1	Ü	1	0	0	Ŭ.	- 1	1	4	0	.211
Apr 06	RUTGERS-2	*ss	4	.l	- 2	Ü	Ų	Ü	Ü	Ü	Ũ	Ü	0	Ü	0	0	1	2	4	Ŏ	.223
Apr 10	at Bradlev	*ss	3	()	- 1	()	1	()	()	()	()	()	()	()	()	()	- 2	1	1	()	.227

On base pct. .386 • Slugging pct. .491

at Purdue at Purdue-

2019 GAME-BY-GAME STATS

SEASON HIGHLIGHTS

SB: 2, 2X, LAST VS. ILLINOIS, 3/30/19

• lowa's starting shortstop after bouncing around as a junior... started 32 games at shortstop... hitting .264 (29-for-110) with 21 runs and 16 RBIs... has hit safely in 19 games... has nine multi-hit games (eight 2-hit, one 3-hit)... is 8-of-10 in stolen base attempts... hitting .478 (11-of-23) with four doubles, one triple, and three home runs during his career-high seven-game hitting streak... has seven RBIs, eight runs, and a 1.686 OPS... is 14th in Big Ten only games in slugging percentage (.491)... went 2-for-4 with a home run, triple, two RBIs, and two runs in a midweek win over Northern Illinois (4/16)... hit .556 (5-of-9) in three-game series at Purdue (4/12-13)... went 2-for-4 with a home run and three RBIs in game two and 2-for-3 with two doubles in series finale... hit his third home run -- a solo shot -- in game two against Rutgers (4/6) before going 2-for-4 with a run scored in the series finale (4/6)... went 1-for-1 with a two-run single and two steals in a game two win over No. 23 Illinois (3/30)... went 3-for-4 with a career-high four runs and two steals in game one at Evansville (3/9)... hit a grand slam for his second home run of the season in lowa's 6-4 win at Hawaii (2/23)... went 2-for-3 with a double and home run in lowa's 10-0 win over Marshall... also walked a career-high three times.

• Started 20 games last season -- 15 in left field, two at second base and at designated hitter, and one at shortstop... hit .224 (17-of-76) with 14 runs and 11 RBIs... hit safely in 10 games with six multi-hit contests.

CAREE	R STAT	5											
YEAR	AVG.	G-GS	AB	R	Н	2B	3B	HR	RBIs	BB	НВР	SO	SB-A
2018	.224	35-20	76	14	17	4	1	1	11	10	2	25	3-5
2019	.264	33-32	110	21	29	6	2	5	16	16	6	33	8-10
TOTALS	.247	68-52	186	35	46	10	3	6	27	26	8	58	11-15

Instagram: UIBaseball




Twitter: @UIBaseball



17 CLAYTON NETTLETON

Fr. • RHP • 6-2 • 220
Davenport, Iowa • Davenport HS



2019 GAME-BY-GAME STATS

			#17	Net	ttleto	on, C	layto	n - 6 a	ippeai	rance	s (All	game	es)							
Date Feb 22	Opponent at Hawai'i	GS	1P 1.0	н 0	R 0	ER 0	вв 1	so 1	2B 0	3B 0	HR 0	WP 1	вк 0	HBP 0	IBB 0	Score 1-7	W-L 0-0	Sv 0	ERA 0.00	NP 17
Mar 09	at Evansville		2.0	0	0	0	0	2	0	0	0	0	0	0	0	18-7	0-0	0	0.00	20
Mar 19	SIMPSON COLLEGE	*	3.0	0	1	1	2	1	0	0	0	1	0	3	0	7-2	0-0	0	1.50	55
Apr 02	CLARKE UNIVERSITY		1.0	2	1	1	0	1	1	1	0	0	0	0	0	3-2	0-0	0	2.57	20
Apr 02 Apr 06	RUTGERS-2		0.2	1	1	1	3	1	0	0	0	0	0	0	0	3-15	0-0	0	3.52	22
Apr 10	at Bradley		1.0	0	0	0	1	2	0	0	0	0	0	0	0	1-3	0-0	0	3.12	12
Totals	•	1	8.2	3	3	3	7	8	1	1	0	2	0	3	0	33-36	0-0	0	3.12	_

IP: 3.0 vs. Simpson College, 3/19/19 H: 2 vs. Clarke, 4/2/19 R: 1, 3X, last vs. Rutgers, 4/6/19 ER: 1, 3X, last vs. Rutgers, 4/6/19 SO: 2 at Bradley, 4/10/19 BB: 3 vs. Rutgers, 4/6/19

SEASON HIGHLIGHTS

- Is 0-0 with a 3.12 ERA in six appearances, including one start... has eight strikeouts in 8 2/3 innings... made his first career start against Simpson College (3/19), allowing one run without allowing a hit over three innings... tossed two scoreless innings, fanning two at Evansville (3/9)... made his lowa debut Feb. 22 at Hawaii.
- Tabbed as an "Impact Freshman" by D1Baseball.com... rated as No. 245-best prospect nationally by Perfect Game... first-team all-state, all-district, and all-conference as a senior after going 5-2 with a 1.80 ERA with 103 strikeouts.

CAREE	R STATS	5											
YEAR	ERA	W-L	APP	GS	CG	SHO	SV	IP	Н	R	ER	ВВ	so
2019	3.12	0-0	6	1	0	0/0	0	8.2	3	3	3	7	8
TOTALS	3.12	0-0	6	1	0	0/0	0	8.2	3	3	3	7	8

Instagram: UIBaseball




Twitter: @UIBaseball



18 SHANE RITTER

Sr. • RHP • 6-4 • 200 Plainfield, Ill. • Plainfield South HS



2019 GAME-BY-GAME STATS

				#18	Ritte	r, Sh	ane -	9 app	earan	ices	(All ga	ames)								
Date Feb 16	Opponent vs Pittsburgh	GS	IP 1.1	н 0	R 0	ER 0	BB 2	so 2	2B 0	3 B	HR 0	WP 0	вк 0	нвр 1	IBB 0	Score 10-1	W-L 0-0	Sv 0	ERA 0.00	NP 27
Feb 24	at Hawai'i		0.2	0	0	0	0	0	0	0	0	0	0	0	0	7-8	0-0	0	0.00	6
Mar 02	at Oklahoma State		0.0	0	0	0	- 1	0	0	0	0	0	0	1	0	3-2	0-0	0	0.00	6
Mar 19	SIMPSON COLLEGE		0.0	0	0	0	2	0	0	0	0	0	0	0	0	7-2	0-0	0	0.00	- 11
Apr 02	CLARKE UNIVERSITY		1.0	0	0	0	0	1	0	0	0	0	0	0	0	3-2	0-0	0	0.00	9
Apr 03	ILLINOIS STATE		0.2	0	0	0	2	0	0	0	0	0	0	0	0	6-11	0-0	0	0.00	16
Apr 06	RUTGERS-2		0.1	0	0	0	0	1	0	0	0	0	0	0	0	3-15	0-0	0	0.00	5
Apr 13	at Purdue-1		1.0	1	0	0	0	0	0	0	0	0	0	0	0	5-9	0-0	0	0.00	12
Apr 16	NORTHERN ILLINOIS		1.0	0	0	0	0	1_	0	0	0	0	0	0	0	8-6	0-0	0	0.00	9
Totale		Λ	6.0	- 1	Λ	Λ	7		Λ	Λ	Λ	Λ	Λ	2	Λ	52.56	ΛΛ	Λ	0.00	

IP: 4.0 vs. Air Force, 4/12/16 H: 6 vs. Air Force, 4/12/16 R: 4 vs. Air Force, 4/12/16 ER: 4, 2X, last vs. Michigan, 4/23/16 SO: 6 vs. Air Force, 4/12/16 BB: 3, 3X, last vs. Missouri, 5/1/18

SEASON HIGHLIGHTS

- A right-handed reliever... is 0-0 with a 0.00 ERA in nine appearances, spanning six innings.
- Went 0-0 with a 8.31 ERA in 17 appearances last season

CAREER	R STAT	5											
YEAR	ERA	W-L	APP	GS	CG	SHO	SV	IP	Н	R	ER	ВВ	so
2016	3.00	2-1	13	2	0	0/2	0	27.0	26	10	9	14	19
2017	5.33	2-2	22	1	0	0/0	5	27.0	30	16	16	22	24
2018	8.31	0-0	17	0	0	0/1	0	13.0	13	12	12	17	9
2019	0.00	0-0	9	0	0	0/0	0	6.0	1	0	0	7	5
TOTALS	4.56	4-3	61	3	0	0/3	5	73.0	70	38	37	60	57

Instagram: UIBaseball




Twitter: @UIBaseball



19 BEN PROBST

So. • RHP • 6-1 • 200 Urbandale, Iowa • Dowling Catholic HS



2019 GAME-BY-GAME STATS

#19 Probst, Ben - 2 appearances (All games)

Opponent GS IP H R ER BB SO 2B 3B HR WP BK HBP IBB Score W-L SV ERA NP vs Pittsburgh 1.2 1 1 1 2 2 0 0 1 0 0 0 0 10-1 0-0 0 5.40 37 at Hawari-2 1.1 0 1 1 0 0 0 0 0 0 0 1 0 6-4 0-0 0 6.00 23 0 0 0 0 0 0 0 0 0 10 10 6-5 0-0 0 6.00 23

100	(0.
£	IP: 2.1 vs. Missouri, 5/1/18
HIG	H: 4, 3X, last at Northwestern, 5/13/18
Ä	R: 4 vs. Missouri, 5/1/18
ARE	ER: 4 vs. Missouri, 5/1/18
-	SO: 4 vs. Milwaukee, 4/25/18
	BB: 2, 4X, last vs. Pittsburgh, 2/16/19

SEASON HIGHLIGHTS

• Will miss the remainder of the season because of injury... had season-ending surgery on March 12... went 0-0 with a 6.00 ERA in two appearances... left his final outing at Hawaii (2/23) because of injury... has a power fastball, topping out at 96... went 1-0 with a 4.35 ERA in 16 appearances last season... had 21 strikeouts in 20 2/3 innings.

CAREE	R STAT	5											
YEAR	ERA	W-L	APP	GS	CG	SHO	sv	IP	Н	R	ER	ВВ	so
2018	4.35	1-0	16	0	0	0/1	0	20.2	25	13	10	9	21
2019	6.00	0-0	2	0	0	0/0	0	3.0	1	2	2	2	2
TOTALS	4.56	1-0	18	0	0	0/1	0	23.2	26	15	12	11	23









20 IZAYA FULLARD

So. • IF/OF • 5-10 • 235 North Liberty, Iowa • Kirkwood CC • Iowa City West HS



1	AB: 5, 6X,	LAST	VS.	RUTGERS,	4/6/	19
ı						

H: 3 vs. CHICAGO STATE, 3/20/19

R: 3, 2X, LAST VS. CHICAGO STATE, 3/20/19

2B: 1, 4X, LAST VS. BRADLEY, 3/26/19

3B: --

HR: 1, 2X, LAST VS. RUTGERS, 4/5/19

RBIs: 5 AT EVANSVILLE, 3/9/19

BB: 1, 13X, LAST VS. NORTHERN ILLINOIS, 4/16/19

SB: 2 vs. CHICAGO STATE, 3/20/19

Date	Opponent	Pos	AB	R	H	RBI	2B	3B	HR	BB	SB	CS	HBP	SAC		GDP	K	PO	Ą	Ē	Avg
Feb 15	vs George Mason	*1b	4	0	2	0	0	0	0	0	0	0	0	0	0	0	0	3	1	0	.500
Feb 16	vs Pittsburgh	*1b	5	1	1	Ū	Ū	Ū	Ū	1	Ū	0	Ū	0	Ō	Ū	Ų	6	Ü	Ū	.333
Feb 17	vs Marshall	*1b	4	1	1	0	0	0	0	0	0	0	0	0	0	0	1	2	1	0	.308
Feb 22	at Hawai'i	*1b	3	1	0	0	0	0	0	0	0	0	1	0	0	1	- 1	9	0	0	.250
Feb 23	at Hawai'i-1	*1b	5	1	2	2	1	0	0	0	0	0	0	0	0	0	- 1	8	1	1	.286
Feb 23	at Hawai'i-2	*1b	4	1	0	0	0	0	0	1	0	0	0	0	0	0	1	17	1	0	.240
Feb 24	at Hawai'i	*1b	3	1	1	0	0	0	0	1	1	0	0	0	0	0	0	3	1	1	.250
Mar 01	at Oklahoma State-1	*3b	4	1	1	0	0	0	0	0	0	0	0	0	0	0	2	0	3	0	.250
Mar 01	at Oklahoma State-2	*3b	4	1	1	0	0	0	0	0	0	0	0	0	0	0	0	0	0	0	.250
Mar 02	at Oklahoma State	*3b/1b	3	1	0	0	0	0	0	1	0	0	0	0	0	0	0	3	0	0	.231
Mar 09	at Evansville	*dh	4	3	2	5	1	0	1	1	0	0	0	0	0	0	0	0	0	0	.256
Mar 10	at Evansville-1	*dh	3	0	2	0	0	0	0	1	0	0	0	0	0	0	1	0	0	0	.283
Mar 10	at Evansville-2	*1b	5	0	1	1	0	0	0	0	0	0	0	0	0	0	0	7	1	0	.275
Mar 16	CAL STATE NORTHRI	*dh	4	0	0	0	0	0	0	0	0	0	0	0	0	1	1	0	0	0	.255
Mar 17	CAL STATE NORTHRI	*1b	5	0	2	0	0	0	0	0	0	0	0	0	0	0	0	9	0	1	.267
Mar 17	CAL STATE NORTHRI	*1b	4	0	1	0	0	0	0	0	0	0	0	0	0	0	0	8	0	1	.266
Mar 19	SIMPSON COLLEGE	1b	1	1	1	Õ	Ť	Õ	Õ	Õ	Õ	Õ	Õ	Õ	Õ	Õ	Õ	5	Õ	Ó	.277
Mar 20	CHICAGO STATE	*1b	4	3	3	1	Ó	Ō	Ō	1	2	Ō	Ö	Ō	Ō	Ō	Ō	12	Ō	Ō	.304
Mar 22	at Indiana	*dĥ	3	Õ	Ĭ.	Ó	Õ	Õ	Õ	Ó	0	Õ	1	Õ	Õ	Õ	1	0	Õ	Õ	.306
Mar 24	at Indiana	*1b	5	Ō	1	Ö	Ō	Ō	Ō	Ō	Ō	Ō	Ó	Ō	Ō	Ō	2	8	Ō	Ō	.299
Mar 26	BRADLEY	*1b	4	Õ	1	Õ	- Ĭ	Õ	Õ	Õ	Õ	Õ	Õ	Õ	Õ	Õ	0	8	Õ	Õ	.296
Mar 29	ILLINOIS	*1b	4	Ō	1	Ö	Ó	Ō	Ō	1	Ō	Ō	Ö	Ō	Ō	Ō	Ō	10	Ō	Ō	.294
Mar 30	ILLINOIS	*1b	4	Õ	1	Õ	Õ	Õ	Õ	Ò	Õ	Õ	Õ	Õ	Õ	Õ	Õ	10	Õ	Õ	.292
Apr 03	ILLINOIS STATE	2b	1	1	Ó	Ŏ	Õ	Ŏ	Õ	1	Õ	Õ	Ŏ	Õ	Õ	Ŏ	Õ	1	3	Õ	.289
Apr 05	RUTGERS	*1b	4	1	ž	š	Ŏ	ŏ	ĭ	Ó	ĭ	ŏ	ŏ	Õ	Õ	ĭ	Ŏ	Ŕ	ŏ	Ŏ	.298
Apr 06	RUTGERS-1	*dh	4	1	1	Ŏ	Õ	Ŏ	Ó	Õ	Ó	Õ	Ŏ	Õ	Õ	Ó	1	Õ	Ŏ	Õ	.296
Apr 06	RUTGERS-2	*dh	5	Ó	1	ň	ŏ	ň	ŏ	ň	ŏ	ň	ň	Õ	ň	ň	ż	ň	ŏ	ŏ	.291
Apr 10	at Bradley	*1b	3	ň	Ó	ň	ň	ň	ň	ň	ň	ň	ň	ĭ	ň	ŏ	ō	ă	ŏ	ň	.283
Apr 12	at Purdue	*1Ď	2	1	1	1	ŏ	ň	ŏ	1	ŏ	ŏ	ŏ	Ó	1	ŏ	1	6	2	Ŏ	.287
Apr 13	at Purdue-1	*1b	4	Ó	Ó	Ó	Õ	ŏ	ŏ	1	ŏ	ŏ	ŏ	ŏ	Ó	ĭ	1	9	Ō	ŏ	.277
Apr 13	at Purdue-2	*1b	3	1	1	ŏ	Õ	ň	ŏ	1	ŏ	ŏ	ŏ	ň	ň	ó	Ó	ğ	š	ŏ	.278
Apr 16	NORTHERN ILLINOIS	*1b	3	1	- 1	ž	ň	ň	ň	- 1	ň	ŏ	ŏ	ň	ĭ	ŏ	ň	ğ	ĭ	ň	.280

#20 Fullard, Izaya - 32 games (All games)

On base pct. .356 . Slugging pct. .364

2019 GAME-BY-GAME STATS

SEASON HIGHLIGHTS

- Has started 30 games -- 21 at first base, three at third base, and six at designated hitter... hitting .280 (33-of-118) with 22 runs and 15 RBIs... has hit safely in 25 games and reached safely in 30 contests... scored a run in 10 straight games from Feb. 16-March 9... has seven multi-hit contests (six 2-hit, one 3-hit)... went 2-for-3 with a three-run home run in the series opening win over Rutgers (4/5)... went 3-for-4 with three runs, an RBI and two steals against Chicago State (3/20)... scored the game-tying run in the ninth after walking and stealing two bases... went 2-for-4 with a home run, double, five RBIs, and three runs scored in game one at Evansville (3/9)... went 2-for-5 with two RBIs at Hawaii (2/23).
- lowa's top overall hitter... plays first base, second base, third base, and will DH... hit .470 at Kirkwood CC with an NJCAA-leading 102 hits, seven home runs, and 14 doubles to earn firstteam NJCAA Division II All-America honors... led Kirkwood to a conference tournament, regional title, and to the NJCAA College World Series -- the first appearance since 1999
- Two-time first-team all-state selection at lowa City West High School... played high school baseball and basketball with teammate Connor McCaffery... father played basketball at lowa from 1983-85.

CAREE	R STATS	5												
YEAR	AVG.	G-GS	AB	R	Н	2B	3B	HR	RBIS	ВВ	НВР	so	SB-A	
2019	.280	32-30	118	22	33	4	0	2	15	13	2	16	4-4	
TOTALS	.280	32-30	118	22	33	4	0	2	15	13	2	16	4-4	

Instagram: UIBaseball



Twitter: @UIBaseball




Facebook: iowabaseball

.298 .296 .291 .283 .287 .277 .278

22 TANNER PADGETT

RS So. • 1B/OF • 6-6 • 240 Wichita, Kan. • Johnson County CC • Valley Center HS



2019 GAME-BY-GAME STATS

			#4	22 P	auge	ш, та	mer	- 12	yanne	5 (AI	ı yan	ies)									
Date Feb 15	Opponent vs George Mason	Pos *dh	AB 4	R 0	Н 1	RBI 1	2B	3 B 0	HR 0	BB 0	SB 0	cs 0	НВР 0	SAC 0	SF 0	GDP 0	K 1	PO 0	A 0	E 0	Avg .250
Feb 16	vs Pittsburgh	*dh	4	1	3	1	0	0	0	0	0	0	0	0	0	0	0	0	0	0	.500
Feb 17	vs Marshall	*dh	3	0	- 1	0	0	0	0	0	0	0	0	0	0	0	1	0	0	0	.455
Feb 22	at Hawai'i	*dh	5	0	0	0	0	0	0	0	0	0	0	0	0	0	2	0	0	0	.312
Feb 23	at Hawai'i-1	*dh	3	0	- 1	1	- 1	0	0	1	0	0	0	0	0	0	0	0	0	0	.316
Feb 23	at Hawai'i-2	*dh	3	0	1	0	0	0	0	1	0	0	0	0	0	0	0	0	0	0	.318
Feb 24	at Hawai'i	*dh	5	- 1	4	2	- 1	0	0	0	0	0	0	0	0	0	1	0	0	0	.407
Mar 01	at Oklahoma State-1	*dh	5	0	2	1	0	0	0	0	0	0	0	0	0	0	1	0	0	0	.406
Mar 01	at Oklahoma State-2	*dh	4	0	2	0	0	0	0	0	0	0	0	0	0	0	1	0	0	0	.417
Mar 02	at Oklahoma State	*dh	2	0	0	0	0	0	0	0	0	0	0	0	0	0	0	0	0	0	.395
Mar 16	CAL STATE NORTHRI	ph	1	0	0	0	0	0	0	0	0	0	0	0	0	0	1	0	0	0	.385
Mar 17	CAL STATE NORTHRI	ph	00	0	0	0	0	0	0	0	0	0	1_	0	0	00	0	0	0	0	.385
Totals		10gs	39	2	15	6	3	0	0	2	0	0	1	0	0	0	8	0	0	0	.385

On base pct. .429 . Slugging pct. .462

AB: 5, 3X, LAST AT OKLAHOMA STATE, 3/1/19

H: 4 AT HAWAII, 2/24/19

R: 1, 2X, LAST AT HAWAII, 2/24/19

2B: 1, 3X, LAST AT HAWAII, 2/24/19

3B: --

HR: --

RBIs: 2 AT HAWAII, 2/24/19

BB: 1, 2X, LAST AT HAWAII, 2/23/19

SB: --

SEASON HIGHLIGHTS

- One of lowa's top power hitters... nickname is "Sarg"... has started 10 games as lowa's designated hitter... hitting a team-best .385 (15-of-39) with six RBIs and two runs scored... has four multi-hit games (two 2-hit, one 3-hit, one 4-hit)... missed series against Evansville (3/9-10), Indiana (3/22-24), Illinois (3/29-31), Rutgers (4/5-6), and Purdue (4/12-13) and was limited to pinch-hitting duties against Cal State Northridge (3/16-17) with a hamstring injury... had back-to-back two-hit games at No. 19 Oklahoma State (3/1)... had his first career multi-hit game, going 3-for-4 against Pittsburgh (2/16)... went 4-for-5 with two RBIs and a run scored at Hawaii (2/24).
- Junior college transfer from Johnson County CC... missed a majority of 2018 season with a wrist injury... first-team All-East Jayhawk Conference selection and second-team All-Region VI honoree as a designated hitter as a freshman... hit .382 with 16 home runs, 14 doubles, and 61 RBIs in 2017... his 86 hits were the most ever by a Johnson County CC freeshman and second-most in a single season in school history.

CAREER	STATS													
YEAR	AVG.	G-GS	AB	R	Н	2B	3B	HR	RBIS	ВВ	НВР	SO	SB-A	
2019	.385	12-10	39	2	15	3	0	0	6	2	1	8	0-0	
TOTALS	.385	12-10	39	2	15	3	0	0	6	2	1	8	0-0	

Instagram: UIBaseball



Twitter: @UIBaseball



24 HUNTER LEE

Jr. • RHP • 6-1 • 225
Des Moines, Iowa • Kirkwood CC • Lincoln HS



2019 GAME-BY-GAME STATS

#24 Lee, Hunter - 2 appearances (All games)

 Date
 Opponent
 GS
 IP
 H
 R
 ER
 BB
 SO
 2B
 3B
 HR
 WP
 BK
 HBP
 IBB
 Score
 W-L
 SV
 ERA
 NP

 Feb
 22
 at Hawai'i
 1.2
 2
 0
 0
 1
 0
 0
 0
 0
 0
 0
 7-8
 0-1
 0
 3.86
 15

 Totals
 0
 2.1
 4
 1
 1
 1
 0
 0
 0
 0
 0
 8-15
 0-1
 0
 3.86
 -1

IP: 1.2 AT HAWAII, 2/22/19

H: 2, 2X, LAST AT HAWAII, 2/24/19

R: 1 at Hawaii, 2/24/19

ER: 1 at Hawaii, 2/24/19

SO: 1 AT HAWAII, 2/22/19

BB: 1 AT HAWAII, 2/24/19

SEASON HIGHLIGHTS

- Will miss the remainder of the season after undergoing surgery... went 0-1 with a 3.86 ERA in two appearances... made his lowa debut at Hawaii (2/22).
- Junior college transfer from Kirkwood CC... went 9-2 with a 3.93 ERA over 12 appearance to help lead the team to the NJCAA World Series... had 79 strikeouts in 55 innings.

CAREE	R STATS	5											
YEAR	ERA	W-L	APP	GS	CG	SHO	sv	IP	Н	R	ER	ВВ	so
2019	3.86	0-1	2	0	0	0/1	0	2.1	4	1	1	1	1
TOTALS	3.86	0-1	2	0	0	0/1	0	2.1	4	1	1	1	1

Instagram: UIBaseball








26 ADAM KETELSEN

Jr. • LHP • 6-3 • 195 Mt. Vernon, Iowa • Kirkwood CC • Mount Vernon HS



2019 GAME-BY-GAME STATS #26 Ketelsen, Adam - 8 appearances (All games)

		···, 2			, pour		, (, ;	9	-,											
Date Feb 22	Opponent at Hawai'i	GS	1 P 0.2	Н 1	R 0	ER 0	BB 0	so 2	2B 1	3 B 0	HR 0	WP 0	BK 0	HBP 0	IBB 0	Score 1-7	W-L 0-0	Sv 0	ERA 0.00	NP 16
Feb 24	at Hawai'i		0.1	1	- 1	- 1	2	0	0	0	0	0	0	0	0	7-8	0-0	0	9.00	18
Mar 19	SIMPSON COLLEGE		2.2	1	1	1	2	2	0	0	0	0	0	0	0	7-2	0-0	0	4.91	48
Mar 23	at Indiana		2.0	1	0	0	0	5	1	0	0	0	0	0	0	1-13	0-0	0	3.18	37
Apr 02	CLARKE UNIVERSITY		0.2	1	1	1	2	0	0	0	1	0	0	0	0	3-2	0-0	0	4.26	21
Apr 03	ILLINOIS STATE		1.0	1	1	1	1	0	0	0	0	0	0	1	0	6-11	0-0	0	4.91	20
Apr 10	at Bradley		1.0	0	0	0	0	1	0	0	0	0	0	0	0	1-3	0-0	0	4.32	12
Apr 16	NORTHÉRN ILLINOIS		0.2	1	0	0	0	2	1	0	0	0	0	0	0	8-6	0-0	0	4.00	15
Totals		0	9.0	7	4	4	7	12	3	0	1	0	0	1	0	34-52	0-0	0	4.00	_

IP: 2.2 vs. Simpson College, 3/19/19 H: 1, 7X, last vs. Northern Illinois, 4/16/19 R: 1, 4X, last vs. Illinois State, 4/3/19 ER: 1, 4X, last vs. Illinois State, 4/3/19 SO: 5 at Indiana, 3/23/19 BB: 2, 3X, last vs. Clarke, 4/3/19

SEASON HIGHLIGHTS

- One of lowa's only left-handed relievers in the bullpen... is 0-0 with a 4.00 ERA in eight appearances, spanning 9 innings... pitched two innings at Indiana (3/23), allowing one hit and striking out a career-high five batters... logged 2 2/3 innings against Simpson College (3/19), allowing one run on one hit and fanning two... made his lowa debut against Hawaii (2/22)... junior college transfer from Kirkwood CC... all-regional selection as a sophomore, going 8-2 with a 2.92... started career at Winona State, but transferred after fall semester.
- Three-time all-state, four-time all-district, and three-time all-conference selection at Mount Vernon High School... posted 25 victories as a high schooler, tying the school record for career wins

CAREE	R STATS	5											
YEAR	ERA	W-L	APP	GS	CG	SHO	SV	IP	Н	R	ER	ВВ	so
2019	4.00	0-0	8	0	0	0/0	0	9.0	7	4	4	7	12
TOTALS	4.00	0-0	8	0	0	0/0	0	9.0	7	4	4	7	12

Instagram: UIBaseball




Twitter: @UIBaseball



27 JASON FOSTER

RS Sr. • RHP • 6-2 • 190 Grove City, Ohio • Wright State • Bishop Ready HS



2019 GAME-BY-GAME STATS

			Ŧ	F2/ F	oste	r, Jas	on -	14 ap	peara	nces	(All g	james)							
Date Feb 17	Opponent vs Marshall	GS	1.0	Н 0	R 0	ER 0	BB 0	so	2B 0	3B 0	HR 0	WP 0	BK 0	НВР 0	IBB 0	Score 10-0	W-L 0-0	Sv 0	ERA 0.00	NP 11
Feb 23 Feb 23	at Hawai'i-1 at Hawai'i-2		2.0 0.0	2	1	1	0	1	1	0	1	0	0	0	0	10-8 6-4	0-0 0-0	1	3.00	24
Feb 24	at Hawai'i		0.2	Ŏ	Ŏ	Ŏ	1	1	Ŏ	Ŏ	Ŏ	Ŏ	Ŏ	1	Ŏ	7-8	0-0	1	2.45	20
Mar 01 Mar 02	at Oklahoma State-1 at Oklahoma State		2.0 0.2	0	0	0	1	5	0	0	0	0	0	0	0	4-5 3-2	0-0 0-0	1	1.59 1.42	42 15
Mar 16	CAL STATE NORTHRI		1.0	2	3	3	1	2	1	Õ	1	Õ	Õ	Õ	Õ	5-8	0-0	1	4.91	21
Mar 20 Mar 23	CHICAGO STATE at Indiana		1.0 0.2	2	4	4	1	1	1	0	0	0	0	1	0	5-4 1-13	0-0 0-0	1	5.40 9.00	10 20
Apr 02	CLARKE UNIVERSITY		1.1	0	0	0	0	1	0	Ö	Ö	Ö	0	0	0	3-2	1-0	1	7.84	21 28
Apr 03 Apr 06	ILLINOIS STATE RUTGERS-1		2.1 0.0	2	2	2	1	0	0	0	0	0	0	0	0	6-11 9-5	1-0 1-0	1	6.39 7.82	14
Apr 10	at Bradley NORTHERN ILLINOIS		1.0	1	0	0	1	1	0	0	0	0	0	0	0	1-3 8-6	1-0 1-0	1	7.24 7.36	25 12
Apr 16 Totals	NORTHERN ILLINOIS	0	14.2	15	12	12	10	15	3	0	2	1	0	3	1	78-79	1-0	+	7.36	

IP: 2.1 vs. Illinois State, 4/3/19 H: 2, 6X, last vs. Northern Illinois, 4/16/19 R: 4 at Indiana, 3/23/19 ER: 4 at Indiana, 3/23/19 SO: 5 at Oklahoma State, 3/1/19 BB: 2 at Oklahoma State, 3/1/19

SEASON HIGHLIGHTS

- Is 1-0 with a 7.36 ERA in 14 apperances, spanning 14 2/3 innings... has 15 strikeouts to 10 walks... pitched a career-best 2 1/3 innings against Illinois State (4/3)... earned his first win as a Hawkeye, tossing 1 1/3 perfect innings against Clarke (4/2)... logged two shutout innings at No. 19 Oklahoma State, fanning five... made three appearances at Hawaii... tallied his first save at Hawaii (2/23), allowing one run on two hits over two innings.
- Graduate transfer from Wright State... made 39 appearances, posting a 3.40 ERA over 76 2/3 innings in 2017... helped team to three Horizon League titles, three NCAA Regionals, and two NCAA Regional Championships... spent last summer training at Driveline Baseball in Seattle.

CAREE	R STATS	5											
YEAR	ERA	W-L	APP	GS	CG	SHO	SV	IP	Н	R	ER	ВВ	so
2019	7.36	1-0	14	0	0	0/1	1	14.2	15	12	12	10	15
TOTALS	7.36	1-0	14	0	0	0/1	1	14.2	15	12	12	10	15

Instagram: UIBaseball



Twitter: @UIBaseball



28 CHRIS WHELAN

RS Sr. • IF/OF • 6-1 • 195 Naperville, Ill. • Parkland College • Benet



웊	AB: 6, 2X, LAST VS. MISSOURI, 5/1/18
7	H: 4 vs. Bradley, 3/28/18
FR	R: 4 vs. Bradley, 3/28/18
ARE	2B: 3 vs. Marshall, 2/17/19
<u></u>	3B: N/A
	HR: 2 vs. Rutgers, 4/22/17
	RBIs: 3, 2X, last vs. Illinois State, 4/3/19
	BB: 3, 2X, last at Northwestern, 5/13/18

	#28 Whelan, Chris - 31 games (All games)																			
Date	Opponent	Pos	AB	R	Н	RBI	2B	3B	HR	ВВ	SB	CS	HBP SAG	; SF	GDP	K	РО	Α	Е	Avg
Feb 15	vs George Mason	*of	3	1	1	0	0	0	0	1	0	0	0 (1	2	1	0	.333
Feb 16	vs Pittsburgh	*of	3	1	0	0	0	0	0	1	0	0	1 (1	0	0	0	.167
Feb 17	vs Marshall	*of/of	4	2	3	2	3	0	0	1	0	0	1 (0	1	0	0	.400
Feb 22	at Hawai'i	*of	3	0	1	0	0	0	0	1	0	0	0 (0	1	0	0	.385
Feb 24	at Hawai'i	of	1	0	0	0	0	0	0	0	0	0	0 (1	0	0	0	.357
Mar 01	at Oklahoma State-1	*of	4	- 1	2	1	0	0	0	1	0	0	0 (1	3	0	0	.389
Mar 01	at Oklahoma State-2	*of	3	0	1	2	1	0	0	2	0	0	0 (1	1	0	0	.381
Mar 02	at Oklahoma State	*of	3	Ō	0	0	0	0	0	1	0	0	0 (0	2	0	0	.333
Mar 09	at Evansville	*of	4	1	0	0	0	0	0	1	0	0	0 (0	0	0	0	.286
Mar 10	at Evansville-1	*of	3	0	Ō	0	0	0	0	0	0	0) (1	4	0	1	.258
Mar 10	at Evansville-2	*of	4	0	1	0	0	0	0	0	0	0) (Q	5	0	0	.257
Mar 16	CAL STATE NORTHRI	*of	3	1	0	Ŭ.	0	0	0	2	0	0	0 (1	0	0	0	.237
Mar 17	CAL STATE NORTHRI	*of	2	Ŭ	Ų	Ŭ	Ü	0	0	2	0	Ü) (2	Ü	Ũ	0	.225
Mar 20	CHICAGO STATE	*of	4	0	1	Ü	0	0	0	0	0	Ų	0 (1	0	Ü	0	.227
Mar 22	at Indiana	*of	2	0	Ü	Ü	U	0	0	1	0	1	0 () (2	2	Ü	0	.217
Mar 23 Mar 24	at Indiana	ph/of	4	0	0	0	0	0	0	0	0	0	0 (1	0	0	0	.208
Mar 26	at Indiana	*dh *dh	3	0	1	Ü	0		0			1	0 (2	Ü	0	0	.212
Mar 29	BRADLEY ILLINOIS	*dh	3	2	1	1	1	0	0	0	0	0	1 () (0	0	0	0	.200
Mar 30	ILLINOIS	*dh	3	0	1	0	0	0	0	0	0	0	0 (2	0	0	0	.213
Mar 31	ILLINOIS	*dh	3	Ŭ		0	0	0	0	2	0	0	1 () (0	0	0	0	.210
Apr 02	CLARKE UNIVERSITY	*of	2	0	1	1	0	Ö	0	1	Ö	Ö) 1	0	Ö	3	Ö	0	.219
Apr 03	ILLINOIS STATE	*of	7	3	2	3	1	0	1	- 1	Õ	ň		, (0	0	0	1	.235
Apr 05	RUTGERS	*of	3	2	2	ñ	'n	ő	Ó	1	ñ	ñ	ŏ			Ő	1	n	Ó	.254
Apr 06	RUTGERS-1	*of	4	1	1	ñ	ñ	ŏ	ŏ	1	ñ	ñ		Ó		Õ	'n	ñ	Õ	.253
Apr 06	RUTGERS-2	*of	3	'n	Ó	ň	ñ	ŏ	ŏ	1	Ŏ	Ŏ	ŏ			2	š	1	Ŏ	.244
Apr 10	at Bradley	*of	4	ň	2	ň	Õ	ŏ	ŏ	Ó	ŏ	ŏ	ŏ			1	5	1	ŏ	.256
Apr 12	at Purdue	*of	Ā	1	0	ñ	ñ	ŏ	ŏ	2	ñ	Õ	ŏ			Ó	3	Ó	Õ	.244
Apr 13	at Purdue-1	*of	ż	- 1	ň	ň	ň	ŏ	ŏ	2	ĭ	ň	ĭ			ň	ň	ĭ	ŏ	.239
Apr 13	at Purdue-2	*of	3	1	ĭ	Ŏ	Ŏ	Ŏ	Ŏ	1	Ó	Ŏ	Ó Ò			Ŏ	2	Ó	Ŏ	.242
Apr 16	NORTHERN ILLINOIS	*of	4	1	2	ŏ	Ŏ	ŏ	ŏ	Ó	ŏ	Ŏ	ĭ	Ò	ŏ	ŏ	ō	ŏ	ĭ	.253
Totals		29gs	95	19	24	10	6	Õ	1	28	1	2	9	1	4	21	38	4	3	.253

On base pct. .459 • Slugging pct. .347

2019 GAME-BY-GAME STATS

SEASON HIGHLIGHTS

SB: 1, 9X, LAST AT PURDUE, 4/13/19

• Has started 29 games -- 24 in left field and five times at designated hitter... hitting .253 (24-for-95) with 19 runs and 10 RBIs... is tied for second in the Big Ten in walks (28), third in the on-base percentage (.459) and tied for fourth in hit by pitches (9)... has 13 walks in Big Ten games to lead the league... has six multi-hit games (five 2-hit, one 3-hit)... currently riding a career-long 15-game reached base streak... returned to the leadoff spot April 2, where he is hitting .333 (11-of-33) with 10 runs, four multi-hit games, and a .511 on-base percentage... finished 2-for-3 with two runs scored in series opener against Rutgers (4/5)... went 2-for-4 with a three-run home run and a double and three runs scored against Illinois State (4/3)... went 1-for-3 with two runs and a double in series opener against No. 23 Illinois (3/29)... went 2-for 4 in game one (3/1) at No. 19 Oklahoma State and had a two-run double in game two (3/1)... went 3-for-4 with three doubles, two runs, and two RBIs in the win over Marshall (2/17)... the three doubles tied a school record, becoming the 10th Hawkeye to accomplish the feat.

• One of four team captains... named to the Big Ten Preseason Honors List... will move down from his leadoff spot into the middle of the order... third-team All-Big Ten selection at designated hitter last season... started 38 games -- 27 as the DH, five in left field, and six at first base... hit .308 (48-of-156) with 36 runs... hit safely in 31-of-38 games with 13 multi-hit games (nine 2-hit, two 3-hit, one 4-hit)... scored at least one run in 23 contests... Big Ten Tournament Most Outstanding Player and All-Tournament Team selection in 2017.

CAREER	R STATS												
YEAR	AVG.	G-GS	AB	R	Н	2B	3B	HR	RBIS	ВВ	НВР	so	SB-A
2017	.309	57-57	207	37	64	11	0	7	25	32	15	40	6-9
2018	.308	38-38	156	36	48	4	0	4	10	17	8	19	2-3
2019	.253	31-29	95	19	24	6	0	1	10	28	9	21	1-3
TOTALS	.297	126-124	458	92	136	21	0	12	45	77	32	80	9-15

Instagram: UIBaseball




Twitter: @UIBaseball



30 CONNOR MCCAFFERY

RS Fr. • OF/1B • 6-6 • 205 North Liberty, Iowa • Iowa City West HS



2019 GAME-BY-GAME STATS

			#30	Мс	Caff	ery, C	onno	or - 10	gan	nes (A	All ga	mes)								
Date Mar 16	Opponent CAL STATE NORTHRI	Pos ph	AB 1	R 0	H 0	RBI	2B	3 B	HR 0	BB ()	SB ()	cs 0	HBP ()	SAC	SF ()	GDP ()	K 1	PO	A 0	E	Avg .000
Mar 17	CAL STATE NORTHRI	ph	Ö	Ŏ	Ŏ	Ŏ	Ŏ	Ŏ	Ō	Ĭ	1	Ŏ	Ŏ	Ŏ	Ŏ	Ŏ	Ó	Ŏ	Ŏ	Ŏ	.000
Mar 17	CAL STATE NORTHRI	*of	4	0	3	0	2	0	0	0	0	0	0	0	0	0	1	2	0	0	.600
Mar 19	SIMPSON COLLEGE	*of	3	0	- 1	0	0	0	0	1	0	0	0	0	0	0	1	2	0	0	.500
Mar 26	BRADLEY	*of	3	0	0	0	0	0	0	1	1	0	0	0	0	0	2	1	0	0	.364
Mar 29	ILLINOIS	*of	3	0	- 1	0	0	0	0	1	0	0	0	0	0	0	1	0	0	1	.357
Mar 30	ILLINOIS	*of	4	1	1	0	0	0	0	0	0	0	0	0	0	0	3	2	0	0	.333
Mar 31	ILLINOIS	*of	3	0	- 1	0	0	0	0	1	0	1	0	0	0	0	1	3	0	0	.333
Apr 02	CLARKE UNIVERSITY	*1b/of	4	0	1	0	0	0	0	0	0	0	0	0	0	0	1	7	1	0	.320
Apr 03	ILLINOIS STATE	*of	4	0	0	0	0	0	0	0	0	0	0	0	0	0	2	2	0	1	.276
Apr 05	RUTGERS	*of	4	0	0	0	0	0	0	0	0	0	0	0	0	1	1	0	0	0	.242
Apr 06	RUTGERS-1	*of	4	1	2	0	1	0	0	0	0	0	0	0	0	0	0	3	0	0	.270
Apr 06	RUTGERS-2	*of/1b	4	0	0	1	0	0	0	0	0	0	0	0	0	0	0	2	0	1	.244
Apr 10	at Bradley	*of	3	0	0	0	0	0	0	0	0	0	0	0	0	0	2	2	0	0	.227
Apr 13	at Purdué-1	*dh	3	0	- 1	0	0	0	0	1	0	0	0	0	0	0	0	0	0	0	.234
Apr 13	at Purdue-2	*of	2	0	0	0	0	0	0	0	0	0	0	0	0	0	2	0	0	0	.224
Totals		14gs	49	2	11	1	3	0	0	6	2	1	0	0	0	1	18	26	1	3	.224

On base pct. .309 • Slugging pct. .286

AB: 4, 7X, LAST VS. RUTGERS, 4/6/1	19
------------------------------------	----

H: 3 vs. CS Northridge, 3/17/19

R: 1, 2X, LAST VS. RUTGERS, 4/6/19

2B: 2 vs. CS Northridge, 3/17/19

3B: --

HR: --

RBIs: 1 vs. Rutgers, 4/6/19

BB: 1, 6X, LAST AT PURDUE, 4/13/19

SB: 1, 2X, LAST VS. BRADLEY, 3/26/19

SEASON HIGHLIGHTS

- Has started 14 games -- 10 in right field, twice in left field, and once at first base and designated hitter... hitting .224 (11-for-49) with three doubles and six walks... finished 2-for-4 with a double in game two against Rutgers (4/6)... went 3-for-4 with two doubles in his first career start against Cal State Northridge (3/17) on Selection Sunday... made his lowa debut as a pinch-hitter against Cal State Northridge (3/16).
- Two-sport athlete at the University of Iowa -- baseball, men's basketball... officially joined the Iowa baseball program on March 26 following the Iowa men's basketball team's second round NCAA Tournament run... played in 34 games for a 23-12 team, averaging 4.4 points and 1.4 rebounds and had 102 assists... son of Iowa head men's basketball coach Fran McCaffery... played high school baseball and basketball with teammate Izaya Fullard.
- Draft eligible as a redshirt freshman... rated as the seventh-best draft prospect in the Big Ten and the 231st-best prospect nationally by D1Baseball.com.

CAREE	R STATS	5											
YEAR	AVG.	G-GS	AB	R	Н	2B	3B	HR	RBIS	ВВ	НВР	so	SB-A
2019	.224	16-14	49	2	11	3	0	0	1	6	0	18	2-3
TOTALS	22/	16 1/	40	2	11	2	0	0	1	6	0	10	2 2

Instagram: UIBaseball



Twitter: @UIBaseball



31 MATTHEW SOSA

RS Sr. • IF • 6-2 • 210 Whittier, Calif. • East Los Angeles CC • Whittier HS



웊	AB: 4, 5X, LAST VS. NORTHERN ILLINOIS, 4/16/19
	H: 2, 3X, last vs. Rutgers, 4/6/19
Ä	R: 3 vs. Simpson College, 3/19/19
AR	2B: 1 vs. SIMPSON COLLEGE, 3/19/19
-	3B: 1 vs. SIMPSON COLLEGE, 3/19/19
	HR: 1 at Evansville, 3/9/19
	RBIs: 3, 2X, last at Evansville, 3/9/19
	BB: 1, 2X, last vs. Simpson College, 3/19/19
	SR: 1 3X LAST VS RUTGERS 4/6/19

201	9 GAME-BY-6	AME	ST	ΑTI	S																
			#	31 8	Sosa,	Matt	hew -	26 g	jame	s (All	gam	es)									
Date Feb 16 Feb 17 Feb 22 Feb 23 Feb 23 Feb 24 Mar 02 Mar 02 Mar 19 Mar 17 Mar 19 Mar 20 Apr 03 Apr 05 Apr 06 Apr 06 Apr 10 Apr 12 Apr 13 Apr 13	Opponent vs Pittsburgh vs Marshall at Hawai'i- at Hawai'i-1 at Hawai'i-2 at Hawai'i-2 at Oklahoma State-2 at Oklahoma State at Evansville- at Evansville- CAL STATE NORTHRI SIMPSON COLLEGE CHICAGO STATE at Indiana BRADLEY ILLINOIS CLARKE UNIVERSITY ILLINOIS STATE RUTGERS-1 RUTGERS-2 at Bradley at Purdue-1	Pos *3b *3b *3b pr/3b 3b 3b pr/3b *3b pr/3b *3b pr/3b *3b *3b *3b *3b *3b *3b *3b *3b	## ABB 3 3 3 1 1 1 1 1 1 1 0 0 4 2 2 0 3 3 1 1 1 2 2 0 0 3 3 3 4 3 3 3 4 1	R 0 0 0 0 0 0 0 0 0 0 0 0 0 0 0 0 0 0 0	H 1 1 0 0 0 0 0 0 0 0 0 0 0 0 0 0 0 1 1 0 0 1	RBI 3 1 0 0 0 0 0 0 0 0 0 0 0 0 0 0 0 0 0 0	2B 0 0 0 0 0 0 0 0 0 0 0 0 0 0 0 0 0 0 0	3B 0 0 0 0 0 0 0 0 0 0 0 0 0 0 0 0 0 0 0	#R 0 0 0 0 0 0 0 0 0 0 0 0 0 0 0 0 0 0 0	BB 1 0 0 0 0 0 0 0 0 0 0 0 0 0 0 0 0 0 0	\$B 0 0 0 0 0 0 0 0 0 0 0 0 0 0 0 0 0 0 0	cs 0 0 0 0 0 0 0 0 0 0 0 0 0 0 0 0 0 0 0	HBP 0 0 0 1 0 0 0 0 0 0 0 0 0 0 0 0 0 0 0	SAC 0 0 0 0 0 0 0 0 0 0 0 0 0 0 0 0 0 0 0	SF 1 0 0 0 0 0 0 0 0 0 0 0 0 0 0 0 0 0 0	GDP 0 0 0 0 0 0 0 0 0 0 0 0 0 0 0 0 0 0 0	K 1 1 1 0 0 1 1 0 0 0 1 1 0 0 1 0 1 0 1	PO 0 0 0 1 1 0 0 0 0 0 1 1 1 2 0 0	A 0 2 0 1 1 1 0 0 0 0 2 0 0 3 3 2 3 1 0 4	E1000000000000000000000000000000000000	Avg .3333 .286 .250 .222 .200 .200 .200 .250 .250 .250
Apr 13 Apr 16 Totals	at Purdue-2 NORTHERN ILLINOIS	*3b *3b 14gs	4 4 52	9	1 0 13	1 0 12	0 0	0 0 1	0 0	0 0 2	0 0 3	0	0 0 3	0 0 2	0 0	0	0 2 15	1 0 10	0 5 31	0	.271 .250 .250

On base pct. .310 • Slugging pct. .365

SEASON HIGHLIGHTS

- Has started 14 games -- 12 at third base and once at second base and shortstop... hitting .250 (13-of-52) with 12 RBIs and nine runs... tallied his second two-hit game, finishing 2-for-3 with an RBI in game three against Rutgers (4/6)... finished 2-for-3 with three runs and an RBI against Simpson College (3/19), hitting a double and triple... went 2-for-4 with a home run -- an inside-the-parker -- three RBIs and two runs in series opener at Evansville (3/9)... drove in three runs, finishing 1-for-3, in his Hawkeye debut against Pittsburgh (2/16).
- Junior college transfer from East Los Angeles CC... two-time first-team All-South Coast Conference selection... hit .353 with 40 runs and 17 steals as a sophomore.

CAREE	R STATS	i											
YEAR	AVG.	G-GS	AB	R	Н	2B	3B	HR	RBIS	ВВ	НВР	so	SB-A
2019	.250	26-14	52	9	13	1	1	1	12	2	3	15	3-3
TOTALS	.250	26-14	52	9	13	1	1	1	12	2	3	15	3-3

Instagram: UIBaseball



Twitter: @UIBaseball



32 BRETT MCCLEARY

So. • C • 6-2 • 215 Iowa City, Iowa • City HS



2019 GAME-BY-GAME STATS

			π-	JZ 1VI	COIC	aiy, i	Dien	- 10 ;	ganne	3 (All	yanı	ics									
Date Feb 16	Opponent vs Pittsburgh	Pos C	AB 0	R 0	H 0	RBI 0	2B 0	3B 0	HR 0	BB 0	SB 0	cs 0	HBP 0	SAC 0	SF 0	GDP 0	K 0	P0 3	A 0	E	Avg .000
Feb 17	vs Marshall	С	2	0	0	0	0	0	0	0	0	0	0	0	0	0	2	5	0	0	.000
Feb 22	at Hawai'i	С	1	0	0	0	0	0	0	0	0	0	0	0	0	1	0	3	0	0	.000
Feb 24	at Hawai'i	*c	3	0	1	0	0	0	0	0	0	0	0	0	0	0	0	3	0	0	.167
Mar 02	at Oklahoma State	ph	1	0	0	0	0	0	0	0	0	0	0	0	0	0	0	0	0	0	.143
Mar 09	at Evansville	С	2	0	0	0	0	0	0	0	0	0	0	0	0	1	0	3	0	0	.111
Mar 10	at Evansville-1	С	0	0	0	0	0	0	0	0	0	0	0	0	0	0	0	1	0	0	.111
Mar 10	at Evansville-2	С	0	0	0	0	0	0	0	0	0	0	0	0	0	0	0	0	0	0	.111
Mar 17	CAL STATE NORTHRI	C	1	0	0	0	0	0	0	0	0	0	0	0	0	0	- 1	1	0	0	.100
Mar 19	SIMPSON COLLEGE	*c	2	1	1	1	0	0	0	1	0	0	0	0	0	0	0	6	0	0	.167
Mar 23	at Indiana	C	1	0	1	0	0	0	0	0	0	0	0	0	0	0	0	5	0	0	.231
Apr 02	CLARKE UNIVERSITY	*c	3	0	1	0	0	0	0	1	0	0	0	0	0	0	0	9	0	0	.250
Apr 03	ILLINOIS STATE	ph	1	0	0	0	0	0	0	0	0	0	0	0	0	0	1	0	0	0	.235
Apr 06	RUTGERS-2	С	1	0	0	0	0	0	0	0	0	0	0	0	0	0	0	2	0	Ō	.222
Apr 10	at Bradley	C	3	0	1	0	0	0	0	0	0	0	0	0	0	0	1	.6	0	1	.238
<u>Apr 16</u>	NORTHÉRN ILLINOIS	<u>*c</u>	4	_2_	2_	0	0	0	0	0	0	0	0	0	0	0	0	13	0	_1_	.280
Totals		4gs	25	3	7	1	0	0	0	2	0	0	0	0	0	2	5	60	0	2	.280

On base pct. .333 • Slugging pct. .280

AB: 4, 3X, LAST VS. NORTHERN ILLINOIS, 4/16	5/19
---	------

H: 2, 2X, LAST VS. NORTHERN ILLINOIS, 4/16/19

R: 2, 2X, LAST VS. NORTHERN ILLINOIS, 4/16/19

2B: --

3B: --

HR: --

RBIs: 2 vs. Cornell College, 2/27/18

BB: 2, 2x, LAST VS. SAINT LOUIS, 3/20/18

SB: --

SEASON HIGHLIGHTS

- Reserve catcher... has started four games and appeared in 16 contests... hitting .280 (7-of-25) with three runs and one RBI.... went 2-for-4 with two runs in midweek win over Northern Illinois (4/16).
- Started nine games last season -- three at designated hitter and six behind the plate... hit .172 (5-of-29) with three runs and five RBIs.

CAREE	R STATS												
YEAR	AVG.	G-GS	AB	R	Н	2B	3B	HR	RBIS	ВВ	НВР	so	SB-A
2018	.172	16-9	29	3	5	0	0	0	5	8	1	8	0-1
2019	.280	16-4	25	3	7	0	0	0	1	2	0	5	0-0
TOTALS	.222	32-13	54	6	12	0	0	0	6	10	1	13	0-1










33 JACK DREYER

So. • LHP • 6-2 • 200 Johnston, Iowa • Johnston HS



2019 GAME-BY-GAME STATS

Opponent vs Pittsburgh at Hawai'i-1 #33 Dreyer, Jack - 2 appearances (All games)

IP H R ER BB SO 2B 3B HR WP BK HBP IBB Score W-L Sv ERA N
5.1 2 0 0 4 10 0 0 0 0 0 0 10-1 1-0 0 0.00 9
2.0 4 2 2 1 1 1 0 0 1 0 0 0 10-8 1-0 0 2.45 4

5	IP: 6.0 vs. Penn State, 5/19/18
量	H: 4, 4X, last at Hawaii, 2/23/19
ER.	R: 4 vs. Missouri State, 3/14/18
ARB	ER: 3, 2X, last vs. Missouri State, 3/14/18
"	SO: 10 vs. Pittsburgh, 2/16/19
	BB: 4 vs. Pittsburgh, 2/16/19

SEASON HIGHLIGHTS

- Will miss the remainder of the season with a shoulder injury... was lowa's Saturday starter to start the season... named to the Big Ten Preseason Honors List... rated as the 17th-best draft prospect in 2020 by D1Baseball.com... pitched in the Cape Cod League in the summer of 2018... went 1-0 with a 2.45 ERA in two starts... struck out a career-high 10 batters in 5 1/3 shutout innings against Pitt en route to his first win of season.
- Went 5-2 with a 3.69 ERA in 14 appearances (four starts) last season, spanning 31 2/3 innings... had 42 strikeouts to 15 walks... went 3-1 with a 2.95 ERA as a starter last season, striking out 24 batters in 18 1/3 innings.

CAREE	R STAT	5											
YEAR	ERA	W-L	APP	GS	CG	SHO	SV	IP	Н	R	ER	ВВ	so
2018	3.69	5-2	14	4	0	0/1	0	31.2	26	18	13	15	42
2019	2.45	1-0	2	2	0	0/0	0	7.1	6	2	2	5	11
TOTALS	3.46	6-2	16	6	0	0/1	0	39.0	32	20	15	20	53

Instagram: UIBaseball



Twitter: @UIBaseball



34 AUSTIN MARTIN

Jr. • C • 6-1 • 205 Altoona, Iowa • Southeastern CC • Southeast Polk HS



7	AB: 5, 5X, LAST VS. NORTHERN ILLINOIS, 4/16/19
	H: 4 vs. Illinois State, 4/3/19
X	R: 3 at Evansville, 3/9/19
	2B: 1, 7X, last vs. Rutgers, 4/5/19
	3B: 1 vs. Illinois, 3/31/19
	HR: 1, 2X, last at Oklahoma State, 3/1/19
	RBIs: 2, 7X, last vs. Northern Illinois, 4/16/19

Date Opponent Pos AB R H RBI 2B 3B HR BB SB CS HBP SAC SF GDP K PO A E Avg Feb 15 vs George Mason *C 3 1 2 1 0 0 1 0 0 0 0 0 0
Feb 16 vs Pittsburgh
Feb 17 vs Marshall *c 3 0 0 0 0 0 0 0 1 0 0 0 0 0 0 1 11 0 0 1 300 Feb 22 at Hawaii *c 3 0 0 0 0 0 0 0 0 0 0 0 0 0 0 1 11 0 0 1 300 Feb 23 at Hawaii *c 5 1 3 1 1 0 0 0 0 0 1 0 0 0 0 0 0 0 6 0 0 .333 Feb 23 at Hawaii *c *c 4 1 2 0 0 0 0 0 0 0 1 0 0 0 0 0 0 0 0 2 2 0 .364 Feb 24 at Hawaii *c *c 4 1 2 0 0 0 0 0 0 0 0 0 0 0 0 0 0 2 2 0 .364 Feb 24 at Hawaii *c *c 4 1 2 0 0 0 0 0 0 0 0 0 0 0 0 0 0 2 2 0 .364 Mar 01 at Oklahoma State *1 *c 3 0 0 0 0 0 0 0 1 0 0 0 0 0 0 0 0 0 0 2 2 1 .296 Mar 01 at Oklahoma State *2 *c 4 2 3 2 0 0 0 1 0 0 0 0 0 0 0 0 0 0 0 0 0 0 1 0 2 1 .296 Mar 01 at Oklahoma State *c 4 0 0 0 0 0 0 0 0 0 0 0 0 0 0 0 0 0 0
Feb 22 at Hawaii
Feb 23 at Hawaiï-1 *c 5 1 3 1 1 0 0 0 0 0 6 0 0 .333 Feb 24 at Hawaiï-2 *c 4 1 2 0
Feb 23 at Hawaii*: *c 4 1 2 0
Feb 24 at Hawai¹i c 2 0
Mar 01 at Öklahoma State-1 *c 3 0
Mar 01 at Oklahoma State-2 *c 4 2 3 2 0 0 1 0 0 0 0 0 0 9 1 0 .355 Mar 02 at Oklahoma State *c 3 0 0 1 0 0 0 0 0 0 0 0 1 0 0 14 1 0 .361 Mar 10 at Evansville-1 *c 4 0
Mar 02 at Öklahoma State *c 3 0 0 1 0
Mar 09 at Evansville 1 *c 2 3 2 0 1 0 0 0 0 0 4 0 0 361 Mar 10 at Evansville-1 *c 4 0
Mar 10 at Evansville-1 *c 4 0
Mar 10 at Evansville-2 *dh 4 0 2 0
Mar 16 CAL STATE NORTHRI *c 5 1 2 0 0 0 0 0 0 0 0 0 0 0 9 1 0 .347 Mar 17 CAL STATE NORTHRI *c 2 0 0 0 0 0 0 0 0 0 0 0 1 1 10 0 0 .333
Mar 17 CAL STATE NORTHRI *c
Mar 17 CAL STATE NORTHRI *c 4 0 1 1 0 0 0 0 0 0 0 0 0 0 5 1 0 .327
Mar 19 SIMPSON COLLEGE *dh/c 4 0 0 1 0 0 0 1 0 0 0 0 1 0 0 0 305
Mar 20 CHICAGO STATE *c 4 1 2 2 1 0 0 1 1 0 0 0 0 1 10 0 0 .317
Mar 22 at Indiana *c 3 0 2 1 0 0 0 0 0 0 0 1 0 0 11 2 0 .333
Mar 23 at Indiana *c 3 0 0 0 0 0 0 0 0 0 0 0 2 5 0 0 .319
Mar 24 at Indiana *c 2 1 1 0 0 0 0 2 0 0 0 0 0 0 9 0 1 .324
Mar 26 BRADLEY *c 4 1 2 0 0 0 0 0 0 0 0 0 0 11 1 0 .333
Mar 29 ILLINOIS *c 3 2 3 2 1 0 0 1 0 0 1 0 0 0 6 4 0 .359
Mar 30 ILLINOIS *c 3 0 0 0 0 0 1 0 0 0 0 1 8 0 0 346
Mar 31 ILLINOIS *c
Apr 02 CLARKE UNIVERSITY *dh 3 1 1 0 0 0 0 0 1 0 1 0 0 2 0 0 0 345
Apr 03 ILLINOIS STATE *c
Apr 05 RUTGERS *c 4 1 2 1 1 0 0 0 0 0 0 0 1 12 1 0 .375
Apr 06 RUTGERS-1 *c 5 0 1 0
Apr 06 RUTGERS-2 *c 3 0 0 0 0 0 1 0 0 0 0 1 6 2 0 356
Apr 10 at Bradley *c 1 0 0 0 0 0 0 0 0 0 0 0 3 0 0 .352
Apr 12 at Purdue *c 3 2 0 0 0 0 2 0 0 0 0 0 1 5 1 0 .343
Apr 13 at Purdue-1 *c 4 0 0 0 0 0 1 0 0 0 0 0 1 5 1 0 .330
Apr 13 at Purdue-2 *c 4 1 1 2 0 0 0 0 0 0 0 0 0 1 4 2 0 .328
A br 16 NORTHERN ILLINOIS *dh 5 0 3 2 0 0 0 0 0 0 0 0 0 0 0 0 0 0 0 0 339 Totals 34gs 121 22 41 21 7 1 2 16 3 1 2 1 2 2 16 230 25 3 .339

On base pct. .418 • Slugging pct. .463

2019 GAME-BY-GAME STATS

SEASON HIGHLIGHTS

SB: 1, 3X, LAST VS. CLARKE, 4/2/19

BB: 2 AT INDIANA, 3/24/19

- lowa's starting catcher... has started 34 games -- 30 behind the plate and four times as the DH... hitting .339 (41-of-121) with seven doubles, one triple, and two home runs... has hit safely in 21 games... has a team-leading 14 multi-hit games (nine 2-hit, four 3-hit, one 4-hit)... is ninth the Big Ten in batting average (.339), 11th in on-base percentage (.418), and tied for 12th in hits (41)... tied for sixth in league games with nine walks... went 3-for-5 with two RBIs in midweek win over Northern Illinois (4/16)... went 3-for-3 with a double, two runs and two RBIs in series opener against No. 23 Illinois (3/29)... had a two-run triple in the series finale (3/30)... had a career-high four hits, finishing 4-for-5 with a double and two RBIs against Illinois State (4/3)... went 2-for-4 with a double and two RBIs against Chicago State (3/20)... had the game-tying RBI double in the ninth and scored the game-winning run in the 5-4 walk-off victory... had a pair of two-hit games at Evansville (3/9-10), going 2-for-2 with three runs in opener and 2-for-4 in finale... finished 3-for-5 with two RBIs, and two runs scored in the game two win at No. 19 Oklahoma State... hit his second home run of the season... had the go-ahead sacrifice fly in the ninth to give lowa a 3-2 win in the series finale (3/2) in Stillwater... went 3-for-5 with a double and RBI at Hawaii (2/23)... went 2-for-3 with his first career home run in the season opener against George Mason (2/15).
- Junior college transfer from Southeastern CC... hit .309 with 32 RBIs, 46 runs, and three home runs as a sophomore... helped guide Southeast Polk High School to back-to-back state titles in 2014 and 2015... member of Southeast Polk's Wall of Fame.

CAREE	R STATS	5											
YEAR	AVG.	G-GS	AB	R	н	2B	3B	HR	RBIS	ВВ	НВР	SO	SB-A
2019	.339	35-34	121	22	41	7	1	2	21	16	2	16	3-4
TOTALS	.339	35-34	121	22	41	7	1	2	21	16	2	16	3-4

Instagram: UIBaseball



Twitter: @UIBaseball



35 CAM BAUMANN

So. • LHP • 6-2 • 197
Fairfield, Iowa • Fairfield HS



2019 GAME-BY-GAME STATS

			7	F35 E	saum	ann,	Cam	- 9 ap	peara	nces	(All (games	5)							
Date	Opponent	GS	IP	Н	R	ER	ВВ	so	2B	3B	HR	WP	ВК	НВР	IBB	Score	W-L	Sv	ERA	NP
Feb 17	vs Marshall		1.0	0	0	0	0	1	0	0	0	0	0	0	0	10-0	0-0	0	0.00	7
Feb 23	at Hawai'i-2	*	4.0	3	2	2	7	3	0	0	0	2	0	0	0	6-4	0-0	0	3.60	80
Mar 01	at Oklahoma State-2	*	5.0	4	4	4	3	3	3	0	0	0	0	1	0	5-4	0-0	0	5.40	91
Mar 10	at Evansville-1	*	5.0	6	4	2	1	4	2	0	0	0	0	1	0	0-6	0-1	0	4.80	85
Mar 17	CAL STATE NORTHRI	*	4.1	6	3	3	1	8	2	1	0	0	1	0	0	5-4	0-1	0	5.12	101
Mar 23	at Indiana	*	2.1	4	4	4	4	3	1	0	0	0	0	0	0	1-13	0-2	0	6.23	70
Mar 30	ILLINOIS	*	6.0	5	1	1	3	4	0	0	0	0	1	1	0	2-1	1-2	0	5.20	92
Apr 06	RUTGERS-1	*	6.1	8	3	3	1	5	2	0	- 1	0	0	1	0	9-5	2-2	0	5.03	104
Apr 13	at Purdue-1	*	5.0	8	4	4	1	1	0	1	1	0	0	0	0	5-9	2-2	0	5.31	89
Totals		8	39.0	44	25	23	21	32	10	2	2	2	2	4	0	43-46	2-2	0	5.31	_

IP: 6.1 vs. Rutgers, 4/6/19 H: 8, 2X, last at Purdue, 4/13/19 R: 4, 4X, last at Purdue, 4/13/19 ER: 4, 3X, last at Purdue, 4/13/19 SO: 8 vs. CS Northridge, 3/17/19 BB: 7 at Hawaii, 2/23/19

SEASON HIGHLIGHTS

- Currently filling the role as lowa's No. 2 starter... is 2-2 with a 5.31 ERA in nine appearances (eight starts)... made his first career start, allowing two runs on three hits over four innings at Hawaii (2/23)... pitched five innings, allowing four runs on four hits at No. 19 Oklahoma State (3/1)... logged five innings allowing four runs (two earned) on six hits at Evansville (3/10)... fanned a career-high eight batters over 4 1/3 innings vs. Cal State Northridge (3/17), allowing three runs on six hits in a no-decision... earned his first win, tossing six innings of five-hit ball against No. 23 Illinois... allowed one run and fanned four... tallied his second win, logging 6 1/3 innings, allowing three runs on eight hits and striking out five against Rutgers (4/6).
- Pitched for the LaCrosse Loggers last summer... went 1-1 with a 7.20 ERA in 18 appearances, spanning 15 innings, as a freshman.

CAREE	R STAT	5											
YEAR	ERA	W-L	APP	GS	CG	SHO	sv	IP	н	R	ER	ВВ	so
2018	7.20	1-1	18	0	0	0/1	0	15.0	24	12	12	13	22
2019	5.31	2-2	9	8	0	0/1	0	39.0	44	25	23	21	32
TOTALS	5.83	3-3	27	8	0	0	0	54.0	68	37	35	34	54

Instagram: UIBaseball




Twitter: @UIBaseball



36 JAKE MCLAUGHLIN

Jr. • RHP • 6-5 • 230
Frankfort, Ill. • Kirkwood CC • Lincoln Way North HS



2019 GAME-BY-GAME STATS

#36 McLaughlin, Jake - 2 appearances (All games)

Date	Opponent	GS	IP	Н	R	ER	BB	SO	2B	3B	HR	WP	BK	HBP	IBB	Score	W-L	Sv	ERA	NP
Mar 09	at Evansville		1.0	6	6	2	0	0	1	0	0	0	0	1	0	18-7	0-0	0	18.00	27
Apr 03	ILLINOIS STATE		1.0	3	2	0	0	0	0	1	0	0	0	0	0	6-11	0-0	0	9.00	17
Totals		0	2.0	9	8	2	0	0	1	1	0	0	0	1	0	24-18	0-0	0	9.00	

IP: 1.0, 2X, LAST VS. ILLINOIS STATE, 4/3/19 H: 6 AT EVANSVILLE, 3/9/19 R: 6 AT EVANSVILLE, 3/9/19 ER: 2 AT EVANSVILLE, 3/9/19 SO: - BB: --

SEASON HIGHLIGHTS

- Has appeared in two games... made his lowa debut at Evansville (3/9).
- $\hbox{-} \ Junior college transfer from \ Kirkwood \ CC... \ helped \ team \ to \ a \ NJCAA \ World \ Series \ Appearance.$

CAREER	STATS												
YEAR	ERA	W-L	APP	GS	CG	SHO	sv	IP	н	R	ER	ВВ	so
2019	9.00	0-0	2	0	0	0/0	0	2.0	9	8	2	0	0
TOTALS	9.00	0-0	2	0	0	0/0	0	2.0	9	8	2	0	0










38 TRENTON WALLACE

So. • LHP/OF • 6-1 • 200
Rock Island, Ill. • Davenport Assumption HS



AB: 4, 3X, last at Indiana, 3/23/19

H: 2 at Indiana, 3/23/19

R: 1, 3X, LAST AT PURDUE, 4/13/19

2B: 1, 3X, LAST AT INDIANA, 3/23/19

3B: --

HR: --

RBIs: 2, 2X, LAST VS. CS NORTHRIDGE, 3/16/19

BB: 2, 2X, LAST AT PURDUE, 4/13/19

SB: --

PITCHING

IP: 4.1 vs. Bradley, 3/26/19

H: 6 vs. MILWAUKEE, 4/25/18

R: 4 at Hawaii, 2/24/19

ER: 4 AT HAWAII, 2/24/19

SO: 6, 2X, LAST VS. BRADLEY, 3/26/19

BB: 3 vs. OLD DOMINION, 2/18/18

2019 GAME-BY-GAME STATS

Date Opponent Pos AB R H RBI 2B 3B HR BB SB CS HBP SAC SF GDP K PO A E Avg Feb 15 vs George Mason *of 3 0 0 0 0 0 0 0 0 0				#3	o vv	anac	e, ire	enton	- 25	gam	es (A	ıı gan	nes)									
Feb 16				AB 3										HBP ()					PO	A 0		Avg 000
Feb 17	Feb 16			ĭ	Ŏ		Ŏ	Ŏ	Ŏ	Ŏ	Ŏ	Ŏ	Ŏ	Ŏ	Ŏ	Ŏ	Ŏ	Ŏ	Ŏ	Ŏ	Ŏ	
Feb 22				2	Õ	Õ	Õ	Õ	Õ	Õ	1	Õ	Õ	Õ	Õ	Õ	Õ	1	Ĭ.	Õ	Ŏ	
Mar 01 at Oklahoma State-2 *of 3 1 1 1 0 0 0 1 0 0 0 0 0 0 0 0 0 1 2 0 0 1.82 Mar 02 at Oklahoma State p 0 <t< td=""><td></td><td></td><td></td><td>1</td><td>Ō</td><td>Ō</td><td>Ō</td><td>Ō</td><td>Ō</td><td>Ō</td><td>Ó</td><td>Ō</td><td>Ō</td><td>Ō</td><td>Ō</td><td>Ō</td><td>Ō</td><td>Ó</td><td>Ó</td><td>Ō</td><td>Ō</td><td></td></t<>				1	Ō	Ō	Ō	Ō	Ō	Ō	Ó	Ō	Ō	Ō	Ō	Ō	Ō	Ó	Ó	Ō	Ō	
Mar 01 at Oklahoma State-2 *of 3 1 1 1 0 </td <td>Mar 01</td> <td>at Oklahoma State-1</td> <td>ph/of</td> <td>1</td> <td>0</td> <td>1</td> <td>2</td> <td>0</td> <td>1</td> <td>0</td> <td>.125</td>	Mar 01	at Oklahoma State-1	ph/of	1	0	1	2	0	0	0	0	0	0	0	0	0	0	0	0	1	0	.125
Mar 09 at Evansville 1 of volume 2 1 1 0 1 0	Mar 01	at Oklahoma State-2		3	1	1	1	0	0	0	1	0	0	0	0	0	0	1	2	0	0	.182
Mar 10 at Evansville-1 *of 3 0		at Oklahoma State	р	0	0	0	0	0	0	0	0	0	0	0	0	0	0	0	0	1	0	.182
Mar 10 at Evansville-2 ph/of 0 <td>Mar 09</td> <td></td> <td></td> <td>2</td> <td>1</td> <td>1</td> <td>0</td> <td>1</td> <td>0</td> <td>.231</td>	Mar 09			2	1	1	0	1	0	0	0	0	0	0	0	0	0	0	0	0	0	.231
Mar 16 CAL STATE NORTHRI				3	0	0	0	0	0	0	0	0	0	0	0	0	0	1	1	1	0	
Mar 17 CAL STATE NORTHRI *of 4 0 1 0 <td></td> <td></td> <td></td> <td>0</td> <td>0</td> <td>Ō</td> <td>0</td> <td>0</td> <td>0</td> <td>0</td> <td>2</td> <td>0</td> <td></td>				0	0	Ō	0	0	0	0	2	0	0	0	0	0	0	0	0	0	0	
Mar 17 CÂL STATE MÔRTHRI			ph/of	1	0	1	2	1	0	0	0	0	0	0	0	0	0	0	0	0	0	
Mar 19 SIMPSON COLLEGE ph 1 0 1 1 0				4	0	1	Ü	Ü	0	0	0	0	Ü	0	Ü	0	0	1	1	Ü	0	.238
Mar 20 CHICAGO STATE *pidh 2 0				4	0	Ų	Ü	0	0	0	0	0	0	0	0	0	0	1	0	0	0	
Mar 22 at Indiana ph/of of official part officia				1	Ŭ.	1	1	Ŭ.	Ŭ.	0	Ŭ.	0	0	Ŭ.	0	Ŭ.	Q	0	Ŭ.	Ŏ	0	
Mar 23 at Indiana *offof 4 0 2 0 0 0 0 0 0 0 0 0 3 0 0 242 Mar 24 at Indiana *of 3 0 1 1 1 0				2	Ŏ	0	Ŏ	Ŭ.	Ŏ	Ŭ.	Ŏ	Ŭ.	0	Ŏ	0	Ŭ.	Ŭ.	Ų	Ŭ.	Ŭ.	0	
Mar 24 at Indiana *of 3 0 1 1 0 0 0 0 1 0 1 0 2 0 0 2.50 Mar 39 ILLINOIS ph/of 1 0 1 1 0				1	Ŏ	Ü	Ü	Ü	Ŭ	Ü	Ũ	Ü	Ü	Ü	Ü	Ũ	Ü	1	Ü	Ũ	Ü	.207
Mar 29 ILLINOIS ph/of 1 0 1 1 0				4	Ŏ	- 2	Ų	Ų	Ũ	Ũ	Ũ	Ũ	Ü	Ų	Ü	Ũ	Ų	Ü	3	Ü	Ü	
Mar 31 ILLINOIS *of 3 0				3	Ŭ	- 1	1	1	Ŭ	Ŭ	Ų	Ŭ	Ü	1	Ü	Ŭ	1	Ŭ	2	Ü	Ü	.250
Apr 02 CLARKE UNIVERSITY *of 3 0 0 1 0 <td>Mar 29</td> <td></td> <td></td> <td>1</td> <td>Ŭ</td> <td>1</td> <td>1</td> <td>Ü</td> <td>Ŭ</td> <td>Ú</td> <td>1</td> <td>Ŭ</td> <td>Ú</td> <td>Ü</td> <td>Ú</td> <td>Ų</td> <td>Ü</td> <td>Ü</td> <td>Ų</td> <td>Ü</td> <td>Ü</td> <td></td>	Mar 29			1	Ŭ	1	1	Ü	Ŭ	Ú	1	Ŭ	Ú	Ü	Ú	Ų	Ü	Ü	Ų	Ü	Ü	
Apr 03 ILLINOIS STATE *p 0				3	Ü	Ü	U	Ü	Ü	Ü	1	Ü	Ü	Ü	U	Ü	Ü	Ü	1	Ü	Ü	.250
Apr 06 RUTGERS-2 ph/of 1 0 1 0	Apr 02		**	2	0	Ü	ı	U	0	Ü	0	Ü	Ü	Ü	U	Ü	Ü	Ü	1	0	0	
Apr 13 at Purdue-1 *of 1 1 0 0 0 0 0 2 0 0 0 0 0 1 3 0 0 .244 Apr 13 at Purdue-2 of 1 0 0 0 0 0 0 0 0 0 0 0 0 0 1 0 0 .239	Apr U3			0	Ü	Ų	Ŭ	Ü	Ü	Ü	U	Ü	Ü	Ü	Ü	Ü	Ŭ	Ü	Ŭ	ı	1	.233
Apr 13 at Purdue-2 of 1 0 0 0 0 0 0 0 0 0 0 0 0 0 1 0 0 .239	Apr Ub		pri/or	- 1	1	Ų	Ü	Ŭ	Ŭ	Ŭ	0	Ŭ	Ŭ	Ŭ	Ŭ	Ŭ	Ü	1	0	Ŭ	Ŭ	.250
	Apr 13			1	0	0	0	0	0	0	0	0	0	0	0	0	0	0	1	0	0	
	Totals	at i uiuu6-2	13gs	46	3	11	9	3	0	<u> </u>	8	0	0	1	0	0	1	7	16	4	1	.239

On base pct. .364 • Slugging pct. .304

#38 Wallace, Trenton - 8 appearances (All games)

Date	Opponent	GS	IP	Н	R	ER	BB	SO	2B	3B	HR	WP	BK	HBP	IBB	Score	W-L	Sv	ERA	NP
Feb 24	at Hawai'i		1.1	3	4	4	2	1	1	0	1	1	0	1	0	7-8	0-0	0	27.00	34
Mar 02	at Oklahoma State		0.1	0	2	1	2	0	0	0	0	1	0	0	0	3-2	0-0	0	27.00	16
Mar 20	CHICAGO STATE	*	4.0	4	3	3	1	6	0	1	0	0	0	0	0	5-4	0-0	0	12.71	74
Mar 26	BRADLEY		4.1	2	0	0	1	6	1	0	0	0	0	0	0	4-2	1-0	0	7.20	59
Mar 30	ILLINOIS		3.0	1	0	0	1	4	0	0	0	0	1	0	0	2-1	1-0	1	5.54	49
Apr 03	ILLINOIS STATE	*	2.2	5	3	3	2	4	2	0	0	1	0	0	0	6-11	1-1	1	6.32	49
Apr 10	at Bradley	*	1.0	0	0	0	1	1	0	0	0	0	0	0	0	1-3	1-1	1	5.94	17
Apr 12	at Purdue		2.0	_4_	2_	1_	2	4_	0	0	<u> 0</u>	0	0	0	0	10-4	1-1	1_	5.79	60
Totals		3	18.2	19	14	12	12	26	4	- 1	1	3	- 1	- 1	0	38-35	1-1	1	5.79	-

SEASON HIGHLIGHTS

• Two-way player... left-handed pitcher and an outfielder... has started 12 games -- nine in right field, twice in left field, and once at designated hitter... hitting .239 (11-of-46) with nine RBIs... hitting .833 (5-of-6) with six RBIs as a pinch-hitter... earned his first career save, tossing three innings of one-hit ball and fanning four against No. 23 Illinois (3/30)... logged his first win of the season, tossing 4 1/3 innings of two-hit ball against Bradley (3/26)... had six strikeouts and retired 10 straight from fourth to eighth innings... went 2-for-4 for his first career multi-hit game at Indiana (3/23)... made his first start of the season, tossing four innings and striking out six against Chicago State (3/20)... had a pinch-hit RBI single against Simpson College (3/19)... had a pinch-hit two-run double in game one against Cal State Northridge (3/16)... had a pinch-hit, two-run single in the eighth inning in game one at No. 19 Oklahoma State (3/1)... drew a walk with the bases loaded in the eighth inning for the game-winning RBI in a 5-4 game two win at Oklahoma State (3/1).

• Went 1-0 with a 3.75 ERA in 13 appearances (eight starts) last season... had 27 strikeouts against nine walks over 24.0 innings... missed the final month of the season because of injury.

CAREEI	R STATS	5											
YEAR	AVG.	G-GS	AB	R	н	2B	3B	HR	RBIS	ВВ	НВР	so	SB-A
2018	.200	8-0	5	0	1	0	0	0	0	1	0	2	0-0
2019	.239	23-12	46	3	11	3	0	0	9	8	1	7	0-0
TOTALS	.235	30-12	51	3	12	3	0	0	9	9	1	9	0-0
YEAR	ERA	W-L	APP	GS	CG	SHO	sv	IP	н	R	ER	ВВ	so
2018	3.75	1-0	13	8	0	0/1	0	24.0	25	11	10	9	27
2019	5.79	1-1	8	3	0	0/0	1	18.2	19	14	12	12	26
TOTALS	4.64	2-1	21	11	0	0/1	1	42.2	44	25	22	21	53
					_					_			

Instagram: UIBaseball



Twitter: @UIBaseball



42 TRACE HOFFMAN

Jr. • RHP • 6-1 • 195
Cascade, Iowa • Southeastern CC • Cascade HS



2019 GAME-BY-GAME STATS

			#	42 N	OHIH	an, n	ace ·	· 10 a	ppeara	ances	(All	games	5)							
Date Feb 15	Opponent vs George Mason	GS	1.0	н 1	R 1	ER 1	вв 1	so 2	2B 1	3B 0	HR 0	WP 0	вк 0	НВР 0	IBB 0	Score 2-7	W-L 0-0	Sv 0	ERA 9.00	NP 13
Feb 16	vs Pittsburgh		0.2	0	0	0	0	1	0	0	0	0	0	0	0	10-1	0-0	0	5.40	5
Feb 23	at Hawai'i-1		3.2	1	0	0	0	1	0	0	0	0	0	0	0	10-8	1-0	0	1.69	23
Feb 23	at Hawai'i-2		0.1	- 1	1	1	0	0	0	0	0	0	0	0	0	6-4	1-0	0	3.18	7
Feb 24	at Hawai'i		0.1	0	0	0	0	1	0	0	0	0	0	0	0	7-8	1-0	0	3.00	6
Mar 01	at Oklahoma State-1		0.2	3	2	2	0	0	2	0	0	0	0	0	0	4-5	1-1	0	5.40	10
Mar 02	at Oklahoma State		1.0	0	0	0	0	2	0	0	0	0	0	0	0	3-2	2-1	0	4.70	14
Mar 10	at Evansville-2		1.1	0	0	0	0	1	0	0	0	0	0	1	0	1-3	2-1	0	4.00	13
Mar 16	CAL STATE NORTHRI		0.1	1	0	0	0	0	0	0	0	0	0	0	0	5-8	2-1	0	3.86	7
Mar 19	SIMPSON COLLEGE		1.1	0	0	0	0	2	0	0	0	0	0	0	0	7-2	3-1	0	3.38	16
Mar 24	at Indiana		1.0	2	3	3	1	2	0	0	0	0	0	0	0	1-7	3-1	0	5.40	25
Mar 26	BRADLEY		1.1	- 1	1	0	0	2	0	0	0	0	0	1	0	4-2	3-1	0	4.85	28
Mar 29	ILLINOIS		1.0	1	0	0	0	1	0	0	0	0	0	0	0	8-4	3-1	0	4.50	18
Mar 31	ILLINOIS		1.0	- 1	0	0	1	0	0	0	0	0	0	0	0	3-1	3-1	0	4.20	13
Apr 05	RUTGERS		2.2	2	1	1	0	4	0	0	0	0	0	0	0	6-1	3-1	1	4.08	53
Apr 10	at Bradley		1.1	- 1	1	1	1	0	1	0	0	0	0	0	- 1	1-3	3-1	1	4.26	17
Apr 13	at Purdué-1		0.2	3	2	2	1	0	0	0	0	0	0	0	- 1	5-9	3-1	1	5.03	20
Apr 16	NORTHERN ILLINOIS		1.0	2	0	0	0	1	0	0	0	0	0	0	0	8-6	4-1	1_	4.79	13
Totals		0	20.2	20	12	11	5	20	4	0	0	0	0	2	2	91-81	4-1	1	4.79	-

IP: 3.2 AT HAWAII, 2/23/19 H: 3 AT OKLAHOMA STATE, 3/1/19 R: 3 AT INDIANA, 3/24/19 ER: 3 AT INDIANA, 3/24/19 SO: 4 vs. Rutgers, 4/5/19 BB: 1, 4X, last at Bradley, 4/6/19

SEASON HIGHLIGHTS

- A right-handed reliever... is 4-1 with a 4.79 ERA in a team-high 18 appearances, spanning 20 2/3 innings...tied for fifth in the Big Ten with 18 appearances and tied for ninth in wins (4)... recorded his fourth win, allowing two hits in one scoreless inning against Northern Illinois (4/16)... logged 2 2/3 innings and struck out four against Rutgers (4/5) to record his first career save... made two appearances, tossing two shutout innings in the sweep of No. 23 Illinois (3/29-31)... recorded his third win, tossing 1 1/3 innings of perfect relief against Simpson College (3/19)... notched his second win, pitching a perfect eighth with two strikeouts in the road win at No. 19 Oklahoma State (3/2)... earned his first career win, tossing 3 2/3 innings of one hit ball in relief at Hawaii (2/23).
- Junior college transfer from Southeastern CC, where he led the nation with 13 saves as a sophomore, going 3-3 with a 2.60 ERA over 34 2/3 innings... from Cascade, lowa, the same hometown as associate head coach Marty Sutherland and junior Derek Lieurance.

CAREE	R STAT	5											
YEAR	ERA	W-L	APP	GS	CG	SHO	SV	IP	Н	R	ER	ВВ	so
2019	4.79	4-1	18	0	0	0/0	1	20.2	20	12	11	5	20
TOTALS	4.79	4-1	18	0	0	0/0	1	20.2	20	12	11	5	20

Instagram: UIBaseball




Twitter: @UIBaseball



43 GRANT LEONARD

Jr. • RHP • 5-11 • 180 Mokena, Ill • Lincoln Way HS



2019 GAME-BY-GAME STATS

			#4	43 Le	ona	rd, G	rant -	16 ap	peara	nces	(All	games	s)							
Date Feb 15	Opponent vs George Mason	GS	1P 1.0	Н	R ∩	ER 0	BB 2	so 0	2B	3B	HR 0	WP 0	BK ∩	НВР	IBB 1	Score 2-7	W-L 0-0	Sv 0	ERA 0.00	NP 10
Feb 22 Feb 23	at Hawai'i at Hawai'i-2		1.0	4	2	2	0	1	2	Ŏ	0	0	0	0	0	1-7 6-4	0-0 0-0	0	9.00 5.40	23 14
Mar 01 Mar 02	at Oklahoma State-2 at Oklahoma State		1.0	1	Ŏ	Ŏ	Ŏ	1	Ŏ	Ŏ	Ŏ	Ŏ	Ŏ	Ŏ	0	5-4 3-2	0-0 0-0	2	4.15 3.38	16 17
Mar 17	CAL STATE NORTHRI CAL STATE NORTHRI		2.0	0	0	0	1	1	0	0	0	0	0	0	1	5-4	1-0	3	2.45	22
Mar 17 Mar 22	at Indiana		1.0 0.2	1	1	1	1	1	0	0	0	0	0	0	0	3-1 2-3	1-0 1-1	4	2.16	22
Mar 24 Mar 26	at Indiana BRADLEY		1.0 1.0	2	0	0	1	1	0	0	0	0	0	0	0	1-7 4-2	1-1 1-1	5	2.70 2.45	22 27
Mar 29 Mar 31	ILLINOIS ILLINOIS		1.1 1.0	1	0	0	0	0	1	0	0	0	0	0	0	8-4 3-1	2-1 2-1	5	2.19 2.03	21 23
Apr 06 Apr 10	RUTGERS-1 at Bradley		2.2 0.1	2	0	0	0	2	0	0	0	0	0	0	0	9-5 1-3	2-1 2-1	7 7	1.69 1.65	34
Apr 13 Apr 16	at Purdué-2 NORTHERN ILLINOIS		1.1 1.0	0	0	0	0	3	0	0	0	1	0	0	0	6-3 8-6	2-1 2-1	8	1.53 1.45	19 21
Totals		0	18.2	19	3	3	7	20	4	Ō	Ō	1	Ō	Ō	3	67-63	2-1	9	1.45	

75	IP: 6.0 at Western Illinois, 5/15/18
FIG.	H: 4, 2X, LAST AT HAWAII, 2/22/19
Ä	R: 4 vs. Missouri, 5/1/18
AR	ER: 4 vs. Missouri, 5/1/18
_	SO: 6 AT WESTERN ILLINOIS, 5/15/18
	BB: 2 vs. George Mason, 2/15/19

SEASON HIGHLIGHTS

- Has emerged as lowa's closer... is 2-1 with a 1.45 ERA with nine saves... has made 16 appearances, logging 18 2/3 innings... save total is second in the Big Ten... is tied for second in league games in saves (3) and tied for third in appearances (6)... hasn't allowed a run in his last eight appearances, spanning 9 2/3 innings... upper 80s fastball with excellent slider... ninth save came in midweek win over Northern Illinois (4/16)... recorded his eighth save to clinch series win at Purdue (4/13) with three strikeouts in 1 1/3 innings... notched his seventh save, going 2 2/3 innings, scattering two hits and fanning two in game two against Rutgers (4/6)... earned a win and a save in series sweep of No. 23 Illinois (3/29-31)... tossed 1 1/3 innings, allowing one run in opener for his second win and got final three outs in series finale to earn his sixth save... notched his fifth save against Bradley (3/26), freezing the final batter with the bases loaded... earned his first win in game two against Cal State Northridge, logging two shutout innings (3/17)... also got the final three outs in game two of the doubleheader to tally his four save... notched saves in back-to-back games at No. 19 Oklahoma State (3/1, 3/2)... pitched 1 1/3 innings fanning one to notch his first save at Hawaii (2/23).
- Went 2-1 with a 4.64 ERA with two saves in 21 appearances last season... had 23 strikeouts in 21 1/3 innings of relief.

CAREE	R STAT	5											
YEAR	ERA	W-L	APP	GS	CG	SHO	sv	IP	Н	R	ER	ВВ	so
2017	4.50	0-0	2	0	0	0/0	0	2.0	3	1	1	1	0
2018	4.64	2-1	21	0	0	0/0	2	21.1	29	13	11	5	23
2019	1.45	2-1	16	0	0	0/0	9	18.2	19	3	3	7	20
TOTALS	3.21	4-2	39	0	0	0/0	11	42.0	51	17	15	13	43

Instagram: UIBaseball



Twitter: @UIBaseball



44 DUNCAN DAVITT

Fr. • RHP • 6-3 • 200 Indianola, Iowa • Indianola HS

BIG

2019 GAME-BY-GAME STATS

On base pct. .000 • Slugging pct. .000

#44 Davitt, Duncan - 12 appearances (All games)

Date	Opponent	GS	IP	Н	R	ER	BB	SO	2B	3B	HR	WP	BK	HBP	IBB	Score	W-L	Sv	ERA	NP
Feb 17	vs Marshall		1.0	- 1	0	0	0	3	0	0	0	0	0	0	0	10-0	0-0	0	0.00	14
Feb 23	at Hawai'i-1		0.1	2	5	3	2	0	1	0	0	2	0	1	0	10-8	0-0	0	20.25	27
Mar 01	at Oklahoma State-2		3.0	- 1	0	0	2	5	0	0	0	0	0	0	0	5-4	1-0	0	6.23	59
Mar 10	at Evansville-1		3.0	3	2	2	3	1	2	0	0	1	1	1	0	0-6	1-0	0	6.14	53
Mar 17	CAL STATE NORTHRI		2.2	2	- 1	0	2	3	0	0	0	0	0	1	0	5-4	1-0	0	4.50	57
Mar 20	CHICAGO STATE		3.0	1	0	0	0	2	1	0	0	0	0	0	0	5-4	1-0	0	3.46	40
Mar 26	BRADLEY	*	2.1	3	- 1	- 1	3	2	0	0	0	0	0	1	0	4-2	1-0	0	3.52	51
Apr 02	CLARKE UNIVERSITY	*	5.0	- 1	0	0	2	6	0	0	0	0	0	0	0	3-2	1-0	0	2.66	70
Apr 06	RUTGERS-2		2.0	3	3	1	- 1	3	1	0	0	2	0	0	0	3-15	1-0	0	2.82	42
Apr 10	at Bradley		1.1	2	1	- 1	2	2	1	0	0	0	0	0	0	1-3	1-0	0	3.04	32
Apr 13	at Purdué-1		1.1	- 1	3	3	3	2	0	- 1	0	0	0	0	0	5-9	1-1	0	3.96	37
Apr 16	NORTHERN ILLINOIS	*	3.1	7	5	4	0	4	3	0	1	1	0	0	0	8-6	1-1	0	4.76	67
Totals		3	28.1	27	21	15	20	33	9	1	1	6	1	4	0	59-63	1-1	0	4.76	-

IP: 5.0 vs. Clarke, 4/2/19

H: 7 vs. Northern Illinois, 4/16/19

R: 5, 2X, LAST VS. NORTHERN ILLINOIS, 4/16/19

ER: 4 vs. Northern Illinois, 4/16/19

SO: 6 vs. CLARKE, 4/2/19

BB: 3, 2X, LAST VS. BRADLEY, 3/26/19

SEASON HIGHLIGHTS

- Is 1-0 with a 4.76 ERA in 12 appearances (three starts), spanning 28 1/3 innings... has 33 strikeouts, but has issued 20 walks... went a career-long five innings against Clarke (4/2), allowing one hit and fanning six... made his first career start against Bradley (3/26), allowing one run on three hits over 2 1/3 innings... tossed three shutout innings, allowing one hit and fanning two against Chicago State (3/20)... notched his first career win at No. 19 Oklahoma State (3/1), allowing one hit and fanning five over three shutout innings... struck out the side in Hawkeye debut against Marshall (2/17), combining for the one-hit shutout.
- Tabbed as an "Impact Freshman" in the Big Ten by D1Baseball.com... named to the All-State Super team by the lowa High School Coaches Baseball Association as a senior... went 11-1 with a 0.37 ERA, allowing 26 hits with a school-record 133 strikeouts and only 14 walks over 75 innings... ranked as a top-500 prospect nationally by Perfect Game and the No. 11 player in lowa by Prep Baseball Report.

CAREE	R STAT	5											
YEAR	ERA	W-L	APP	GS	CG	SHO	SV	IP	Н	R	ER	ВВ	so
2019	4.76	1-1	12	3	0	0/1	0	28.1	27	21	15	20	33
TOTALS	4.76	1-1	12	3	0	0/1	0	28.1	27	21	15	20	33

Instagram: UIBaseball




Twitter: @UIBaseball



45 KYLE SHIMP

RS Jr. • LHP • 6-7 • 235 Yorkville, Ill • Yorkville HS



2019 GAME-BY-GAME STATS

			;	#45	Shim	ıp, Ky	/le - 1	13 app	oearar	ices	(All g	ames)								
Date Feb 15	Opponent vs George Mason	GS	1P 1.0	H 0	R 2	ER 2	BB 2	so 3	2B 0	3 B	HR 0	WP 1	BK 0	HBP 0	IBB 0	Score 2-7	W-L 0-0	Sv 0	ERA 18.00	NP 24
Feb 23	at Hawai'i-1		1.0	0	0	0	1	2	0	0	0	0	0	0	0	10-8	0-0	0	9.00	17
Feb 23	at Hawai'i-2		0.0	1	Ų	Ų	0	0	0	1	0	0	0	0	0	6-4	0-0	0	9.00	3
Feb 24	at Hawai'i		0.2	0	1	1	2	0	0	0	0	3	0	0	0	7-8	0-0	0	10.12	21
Mar 02	at Oklahoma State		1.0	Ų	0	0	0	2	Ü	0	0	0	0	Ü	0	3-2	0-0	0	7.36	10
Mar 10	at Evansville-2		1.0	1	0	0	Ų	1	1	0	0	0	0	1	0	1-3	0-0	0	5.79	16
Mar 16	CAL STATE NORTHRI		1.0	Ü	Ũ	Ü	- 1	- 2	Ü	Ü	Ŏ	Ü	Ü	Ũ	Ũ	5-8	0-0	Ŭ	4.76	18
Mar 19	SIMPSON COLLEGE		1.0	Ü	Ü	Ü	- 1	-]	Ü	Ü	Ŭ	Ü	Ü	Ũ	Ũ	7-2	0-0	Ü	4.05	17
Mar 20	CHICAGO STATE		1.0	0	Ü	Ü	- 1	1	Ü	Ü	Ų	Ü	Ü	Ũ	Ũ	5-4	1-0	Ŭ	3.52	20
Mar 23	at Indiana		1.0	2	2	2	1	Ų	Ų	Ü	1	Ų	Ü	Ü	Ü	1-13	1-0	Ü	5.19	27
Apr 06 Apr 10	RUTGERS-2		0.1	2	3	3	1	1	1	Ų	Ų	1	Ų	Ų	Ų	3-15	1-0	Ŭ	8.00	20 22
Apr 10	at Bradley NORTHERN ILLINOIS		1.0 1.0	2	ı	ı	Ü	ı	I	Ü	Ŭ	Ų	Ų	Ü	Ü	1-3 8-6	1-1	Ŭ	8.10 7.36	15
Apr 16 Totals	NORTHERN ILLINOIS	Λ	11.0	0	0	0	10	16	2	1	1	<u> </u>	0	1	0	59-83	1-1 1-1	0	7.36	<u> 15</u>

IP: 3.0 vs. Minnesota, 5/27/17 H: 3, 3X, last at Illinois, 3/31/18 R: 4 at Illinois, 5/19/17 ER: 3, 5X, last vs. Rutgers, 4/6/19 SO: 4 vs. Loras College, 3/21/18 BB: 3, 2X, last vs. Oakland, 2/17/18

SEASON HIGHLIGHTS

- One of four team captains... two-year team captain... is 1-1 with a 7.36 ERA in 13 appearances... has 16 strikeouts in 11 innings... earned his first win against Chicago State (3/20), tossing a hitless ninth... got out of a bases loaded, nobody out jam against Simpson College (3/19).
- Battled injury as a redshirt sophomore, missing the final two months of the season... went 0-0 with a 10.24 ERA in nine appearances with one save last season... was a freshman All-American in 2017, going 5-1 with a 3.18 ERA with 26 strikeouts in 28 1/3 innings.

CAREE	R STATS												
YEAR	ERA	W-L	APP	GS	CG	SHO	sv	IP	Н	R	ER	ВВ	so
2017	3.18	5-1	18	0	0	0/0	0	28.1	18	15	10	23	26
2018	10.24	0-0	9	0	0	0/0	1	9.2	11	11	11	10	10
2019	7.36	1-1	13	0	0	0/0	0	11.0	8	9	9	10	16
TOTALS	5.51	6-2	40	0	0	0/0	1	49.0	37	35	30	43	52





Twitter: @UIBaseball



STARTING LINEUPS BY GAME

Date	Opp.	C	1B	2B	3B	SS	LF	CF	RF	DH
2/15	vs. GMU	Martin	Fullard	Boe	Elion	Wetrich	Whelan	Norman	Wallace	Padgett
2/16	vs. Pitt	Martin	Fullard	Boe	Sosa	Wetrich	Whelan	Jenkins	Norman	Padgett
2/17	vs. Marshall	Martin	Fullard	Boe	Sosa	Wetrich	Whelan	Norman	Wallace	Padgett
2/22	at Hawaii	Martin	Fullard	Boe	Sosa	Wetrich	Whelan	Jenkins	Norman	Padgett
2/23	at Hawaii	Martin	Fullard	Boe	Elion	Wetrich	Norman	Jenkins	Adreon	Padgett
2/23	at Hawaii	Martin	Fullard	Boe	Sher	Wetrich	Norman	Jenkins	Adreon	Padgett
2/24	at Hawaii	McCleary	Fullard	Boe	Elion	Wetrich	Adreon	Jenkins	Norman	Padgett
3/1	at OSU	Martin	Adreon	Boe	Fullard	Wetrich	Whelan	Jenkins	Norman	Padgett
3/1	at OSU	Martin	Adreon	Boe	Fullard	Wetrich	Whelan	Norman	Wallace	Padgett
3/2	at OSU	Martin	Adreon	Boe	Fulard	Wetrich	Whelan	Jenkins	Norman	Padgett
3/9	at UE	Martin	Adreon	Boe	Elion	Wetrich	Whelan	Jenkins	Norman	Fullard
3/9	at UE	Martin	Adreon	Boe	Sosa	Wetrich	Whelan	Norman	Wallace	Fullard
3/10	at UE	Berst	Fullard	Boe	Sher	Wetrich	Whelan	Jenkins	Norman	Martin
3/16	CSUN	Martin	Judkins	Boe	Elion	Wetrich	Whelan	Norman	Whelan	Fullard
3/17	CSUN	Martin	Fullard	Boe	Elion	Wetrich	Whelan	Norman	Wallace	Farley
3/17	CSUN	Martin	Fullard	Boe	Sher	Wetrich	McCaffery	Jenkins	Norman	Wallace
3/19	Simpson	McCleary	Judkins	Sosa	Elion	Sher	Farley	Norman	McCaffery	Martin
3/20	Chicago St.	Martin	Fullard	Boe	Elion	Wetrich	Whelan	Jenkins	Norman	Wallace
3/22	at Indiana	Martin	Adreon	Boe	Elion	Wetrich	Whelan	Jenkins	Norman	Fullard
3/23	at Indiana	Martin	Adreon	Boe	Elion	Wetrich	Wallace	Jenkins	Norman	Judkins
3/24	at Indiana	Martin	Fullard	Boe	Elion	Wetrich	Wallace	Jenkins	Norman	Whelan
3/26	Bradley	Martin	Fullard	Boe	Sosa	Sher	Norman	Jenkins	McCaffery	Whelan
3/29	Illinois	Martin	Fullard	Boe	Elion	Wetrich	Norman	Jenkins	McCaffery	Whelan
3/30	Illinois	Martin	Fullard	Boe	Sher	Wetrich	McCaffery	Jenkins	Norman	Whelan
3/31	Illinois	Martin	Adreon	Boe	Elion	Wetrich	Wallace	Norman	McCaffery	Whelan
4/2	Clarke	McCleary	McCaffery	Boe	Elion	Wetrich	Whelan	Norman	Wallace	Martin
4/3	Illinois St.	Martin	Judkins	Boe	Elion	Sosa	Whelan	Norman	McCaffery	Farley
4/5	Rutgers	Martin	Fullard	Boe	Sosa	Wetrich	Whelan	Norman	McCaffery	Farley
4/6	Rutgers	Martin	Adreon	Boe	Sosa	Wetrich	Whelan	Norman	McCaffery	Fullard
4/6	Rutgers	Martin	Adreon	Boe	Sosa	Wetrich	Whelan	Norman	McCaffery	Fullard
4/10	at Bradley	Martin	Fullard	Boe	Sosa	Wetrich	Whelan	Norman	McCaffery	Adreon
4/12	at Purdue	Martin	Fullard	Boe	Sosa	Wetrich	Whelan	Jenkins	Norman	Farley
4/13	at Purdue	Martin	Fullard	Boe	Sher	Wetrich	Whelan	Norman	Wallace	McCaffery
4/13	at Purdue	Martin	Fullard	Boe	Sosa	Wetrich	Whelan	Norman	McCaffery	Farley
4/16	N. Illinois	McCleary	Fullard	Sher	Sosa	Wetrich	Whelan	Norman	Farley	Martin

PINCH-HITTING BREAKDOWN

Player	Avg.	AB-H-RBI	2B-3B-HR	BB-HBP-SO
Zeb Adreon	.200	5-1-0	0-1-0	1-0-3
Matt Berst	.000	4-0-0	0-0-0	0-0-1
Lorenzo Elion	.000	4-0-0	0-0-0	0-0-2
Luke Farley	.000	3-0-0	0-0-0	3-0-2
Grant Judkins	.500	9-4-4	1-0-0	3-0-1
Connor McCaffery	.000	1-0-0	0-0-0	1-0-1
Brett McCleary	.000	2-0-0	0-0-0	0-0-1
Tanner Padgett	.000	2-0-0	0-0-0	0-1-1
Brendan Sher	.000	2-0-0	0-0-0	1-0-0
Matthew Sosa	.000	1-0-0	0-0-0	0-0-0
Trenton Wallace	.833	6-5-6	1-0-0	1-0-1
Chris Whelan	.000	1-0-0	0-0-0	0-0-0

STARTING LINEUPS - BATTING ORDER

- 1. Boe (24), Whelan (10), Sher (1)
- 2. Fullard (16), Boe (9), Whelan (5), Norman (5)
- 3. Martin (16), Wetrich (12), Whelan (4), Fullard (2), Norman (1)
- 4. Padgett (9), Martin (9), Fullard (7), McCaffery (5), Wallace (2), Wetrich (1), Judkins (1),
- 5. Norman (21), Martin (4), Fullard (2), Adreon (2), Wallace (2), Padgett (1), Wetrich (1), Elion (1), Whelan (1)
- 6. Wetrich (7), Whelan (6), Adreon (5), McCaffery (4), Norman (3), Fullard (2), Wallace (2), Farley (2), Martin (1), Judkins (1), Sher (1)
- 7. Wetrich (8), Adreon (4), Norman (4), Whelan (3), Elion (3), McCaffery (4), Wallace (2), Sosa (2), Martin (1), Fullard (1), Judkins (1), Berst (1)
- 8. Elion (9), Sosa (5), Martin (3), Adreon (3), Wetrich (3), Sher (3), McCleary (3), Farley (2), Jenkins (1), Norman (1), Wallace (1), McCaffery (1)
- 9. Jenkins (17), Sosa (7), Sher (3), Wallace (2), Elion (2), Farley (1), Judkins (1), McCleary (1), Adreon (1)

CAREER MULTI-HIT GAMES

Player	2016	2017	2018	2019	Total
Zeb Adron				4	4
Matt Berst			1		1
Mitchell Boe	2	12	10	6	30
Lorenzo Elion			7	2	9
Luke Farley	2		1	1	4
Izaya Fullard				7	7
Justin Jenkins			8	4	12
Grant Judkins		7			7
Austin Martin				14	14
Connor McCaffery				2	2
Brett McCleary			1	1	2
Ben Norman		18	3	7	28
Tanner Padgett				4	4
Matthew Sosa				3	3
Trenton Wallace				1	1
Tanner Wetrich			6	9	15
Chris Whelan		22	13	6	41

CAREER MULTI-RBI GAMES

Player	2016	2017	2018	2019	Total
Zeb Adron				3	3
Mitchell Boe		6	5	5	16
Lorenzo Elion			7		7
Luke Farley	3				3
Izaya Fullard				4	4
Justin Jenkins		1	5	1	7
Grant Judkins		4	1	2	7
Austin Martin				7	7
Brett McCleary			1		1
Ben Norman		7	3	5	15
Tanner Padgett				1	1
Matthew Sosa				2	2
Tanner Wetrich			3	4	7
Trenton Wallace				2	2
Chris Whelan		6	2	3	11

HITTING/ON-BASE STREAKS

Player	Hitting	Career	On-Base	Career
Zeb Adreon	1	4	1	6
Matt Berst		1		1
Mitchell Boe	2	8	14	14
Lorenzo Elion		4		6
Luke Farley	2	3	2	7
Izaya Fullard	2	9	4	13
Justin Jenkins		5		8
Grant Judkins		6		15
Austin Martin	2	5	4	10
Connor McCaffery		4		8
Brett McCleary	2	3	2	4
Ben Norman	2	8	4	15
Tanner Padgett		5	1	5
Brendan Sher	1	3	1	6
Matthew Sosa		3		3
Trenton Wallace		3		4
Tanner Wetrich	7	7	8	8
Chris Whelan	2	7	15	15

Instagram: UIBaseball



Twitter: @UIBaseball



STARTING PITCHERS

Pitcher	Date	Орр.	Dec.	IP	Н	R	ER	BB	SO	NP	Score	Final
McDonald	2/15	vs. G. Mason	L	4.0	5	4	4	2	4	75	0-3	2-7
Dreyer	2/16	vs. Pittsburgh	W	5.1	2	0	0	4	10	92	7-0	10-1
Judkins	2/17	vs. Marshall	W	6.0	0	0	0	3	11	83	6-0	10-0
McDonald	2/22	at Hawaii	L	3.2	7	5	5	2	4	85	0-5	1-7
Dreyer	2/23	at Hawaii-1	ND	2.0	4	2	2	1	1	42	0-2	10-8
Baumann	2/23	at Hawaii-2	ND	4.0	3	2	2	7	3	80	4-2	6-4
Judkins	2/24	at Hawaii	ND	5.0	3	1	1	3	3	89	6-1	7-8
McDonald	3/1	at Okla. St1	ND	6.0	3	3	1	2	4	96	2-3	4-5
Baumann	3/1	at Okla. St2	ND	5.0	4	4	4	3	3	91	4-4	5-4
Judkins	3/2	at Okla. St.	ND	5.0	3	0	0	5	6	90	1-0	3-2
McDonald	3/9	at Evansville	W	6.0	5	1	1	3	5	84	17-1	18-7
Baumann	3/9	at Evansville	L	5.0	6	4	2	1	4	85	0-4	0-6
Judkins	3/10	at Evansville	L	5.2	8	3	3	2	5	95	1-3	1-3
McDonald	3/16	CSUN	L	5.0	6	4	4	3	4	88	3-4	5-8
Baumann	3/17	CSUN	ND	4.1	6	3	3	1	8	101	0-2	5-4
Judkins	3/17	CSUN	W	8.0	3	1	1	1	5	102	3-0	3-1
Nettleton	3/19	Simpson	ND	3.0	0	1	1	2	1	55	4-1	7-2
Wallace	3/20	Chicago St.	ND	4.0	4	3	3	1	6	74	2-3	5-4
McDonald	3/22	at Indiana	ND	7.0	6	2	2	1	11	108	0-2	2-3
Baumann	3/23	at Indiana	L	2.1	4	4	4	4	3	70	0-4	1-13
Judkins	3/24	at Indiana	L	6.0	5	4	2	2	4	103	1-4	1-7
Davitt	3/26	Bradley	ND	2.1	3	1	1	3	2	51	0-0	4-2
McDonald	3/29	Illinois	ND	6.0	8	4	4	3	5	95	3-4	8-4
Baumann	3/30	Illinois	W	6.0	5	1	1	3	4	92	2-1	2-1
Judkins	3/31	Illinois	W	7.0	6	1	1	1	5	100	3-1	3-1
Davitt	4/2	Clarke	ND	5.0	1	0	0	2	6	70	2-0	3-2
Wallace	4/3	Illinois State	L	2.2	5	3	3	2	4	49	1-3	6-11
McDonald	4/5	Rutgers	W	6.1	7	0	0	3	8	117	4-0	6-1
Baumann	4/6	Rutgers	W	6.1	8	3	3	1	5	104	6-0	9-5
Judkins	4/6	Rutgers	L	5.0	7	6	1	2	2	89	1-6	3-15
Wallace	4/10	at Bradley	ND	1.0	0	0	0	1	1	17	0-0	1-3
McDonald	4/12	at Purdué	W	6.0	4	1	1	3	1	95	7-1	10-4
Baumann	4/13	at Purdue	ND	5.0	8	4	4	1	1	89	4-4	5-9
Judkins	4/13	at Purdue	W	7.2	7	3	3	2	3	113	6-2	6-3
Davitt	4/16	N. Illinois	ND	3.1	7	5	4	0	4	67	2-5	8-6

STARTING PITCHER RECORDS

Pitcher	2019	Career
Cam Baumann	2-2	2-2
Duncan Davitt	0-0	0-0
Jack Dreyer	1-0	4-1
Grant Judkins	4-3	5-3
Cole McDonald	3-3	12-9
Clayton Nettleton	0-0	0-0
Shane Ritter		0-1
Trenton Wallace	0-1	1-1

STARTING PITCHER STATS

Pitcher	Starts	IP	W-L	R-ER	BB-K	ERA	B/AVG.
Cam Baumann	8	38.0	2-2	25-23	21-31	5.45	.288
Duncan Davitt	3	10.2	0-0	6-5	5-12	4.22	.282
Jack Dreyer	2	7.1	1-0	2-2	5-11	2.45	.207
Grant Judkins	9	55.1	4-3	19-12	21-44	1.95	.213
Cole McDonald	9	50.0	3-3	24-22	22-46	3.96	.270
Clayton Nettleton	1	3.0	0-0	1-1	2-1	3.00	.000
Trenton Wallace	3	7.2	0-1	6-6	4-11	7.04	.290
TOTALS	35	172.0	10-9	83-71	80-156	3.72	.253

RUN SUPPORT

		Starts	Total Runs	Avg.
Cam Baumann		8	42	5.3
	h: 9 vs. Rutgers, 4/6/19 r: 1 at Indiana, 3/23/19			
Duncan Davitt		3	15	5.0
	h: 8 vs. Northern Illinois, 4/16 r: 3 vs. Clarke University, 4/2/1			
Jack Dreyer		2	20	10.0
	h: 10, 2X, last at Hawaii, 2/24, r: 10, 2X, last at Hawaii, 2/24/			
Grant Judkins		9	37	4.1
	h: 10 vs. Marshall, 2/16/19 r: 1, 2X, last at Indiana, 3/24/1	19		
Cole McDonald		9	56	6.2
	h: 10 at Purdue, 4/12/19 r: 1, 2X, last at Evansville, 3/9/	719		
Clayton Nettleton		1	7	7.0
	h: 7 vs. Simpson, 3/19/19 r: 7 vs. Simpson, 3/19/19			
Trenton Wallace		3	12	4.0

High: 6 vs. Illinois State, 4/3/19 **Low:** 1 vs. Bradley, 4/10/19



123

BULLPEN STATISTICS

Pitcher	W-L-S	App.	ERA	IP	Н	R	ER	BB	K	B/Avg.
Cam Baumann	0-0-0	1	0.00	1.0	0	0	0	0	1	.000
Duncan Davitt	1-1-0	9	5.09	17.2	16	15	10	15	21	.235
Jason Foster	1-0-1	14	7.36	14.2	15	12	12	10	15	.263
Trace Hoffman	4-1-1	18	4.79	20.2	20	12	11	5	20	.250
Drew Irvine	1-0-0	10	5.84	12.1	13	9	8	6	3	.295
Adam Ketelsen	0-0-0	8	4.00	9.0	7	4	4	7	12	.226
Hunter Lee	0-1-0	2	3.86	2.1	4	1	1	1	1	.400
Grant Leonard	2-1-9	16	1.45	18.2	19	3	3	7	20	.257
Derek Lieurance	0-0-0	2	99.00	0.0	2	3	2	2	0	1.000
Clayton Nettleton	0-0-0	5	3.18	5.2	3	2	2	5	7	.158
Ben Probst	0-0-0	2	6.00	3.0	1	2	2	2	2	.091
Shane Ritter	0-0-0	9	0.00	6.0	1	0	0	7	5	.063
Kyle Shimp	1-1-0	13	7.36	11.0	8	9	9	10	16	.200
Trenton Wallace	1-0-1	5	4.91	11.0	10	8	6	8	15	.250
TOTALS	11-5-12		4.80	135.0	128	88	72	85	138	.251

BULLPEN STATISTICS

Opponent	Date	W-L-S	Pitchers	lnn.	Н	R-ER	BB-SO
v. George Maso	n 2/15	0-0-0	Leonard, Shimp, Hoffman, Lieurance, Irvine	5.0	1	3-3	6-6
v. Pittsburgh	2/16	0-0-0	Hoffman, Probst, Ritter	3.2	1	1-1	4-4
v. Marshall	2/17	0-0-0	Baumann, Davitt, Foster	3.0	1	0-0	0-5
at Hawaii	2/22	0-0-0	Leonard, Ketelsen, Lee, Nettleton	4.1	7	0-0	1-4
at Hawaii	2/23	1-0-1	Davitt, Hoffman, Shimp, Foster	7.0	5	6-4	3-4
at Hawaii	2/23	1-0-1	Irvine, Probst, Hoffman, Shimp, Foster, Leonard	5.0	2	2-2	1-1
at Hawaii	2/24	0-1-0	Wallace, Ketelsen, Foster, Ritter, Shimp, Hoffman, Lee	4.2	6	7-7	8-3
at Oklahoma State	3/1	0-1-0	Foster, Hoffman	2.2	3	2-2	2-5
at Oklahoma State	3/1	1-0-1	Davitt, Leonard	4.0	2	0-0	2-6
at Oklahoma State	3/2	1-0-1	Shimp, Wallace, Foster, Ritter, Hoffman, Leonard	4.0	1	2-1	4-7
at Evansville	3/9	0-0-0	Nettleton, McLaughlin	3.0	6	6-2	0-2
at Evansville	3/9	0-0-0	Davitt	3.0	3	2-2	3-1
at Evansville	3/10	0-0-0	Shimp, Hoffman	2.1	1	0-0	0-2
CSUN	3/16	0-0-0	Shimp, Foster, Irvine, Hoffman	4.0	5	4-4	4-5
CSUN	3/17	1-0-0	Davitt, Leonard	4.2	2	1-0	3-4
CSUN	3/17	0-0-1	Leonard	1.0	1	0-0	0-0
Simpson	3/19	1-0-0	Ketelsen, Hoffman, Ritter, Shimp, Irvine	6.0	1	1-1	5-5
Chicago State	3/20	1-0-0	Davitt, Foster, Shimp	5.0	3	1-1	2-3
at Indiana	3/22	0-1-0	Irvine, Leonard	1.2	2	1-1	1-1
at Indiana	3/23	0-0-0	Shimp, Foster, Irvine, Ketelsen	5.2	9	9-9	3-7
at Indiana	3/24	0-0-0	Hoffman, Leonard	2.0	4	3-3	2-5
Bradley	3/26	1-0-1	Hoffman, Wallace, Leonard	6.2	5	1-0	2-9
Illinois	3/29	1-0-0	Hoffman, Irvine, Leonard	3.0	3	0-0	1-2
Illinois	3/30	0-0-1	Wallace	3.0	1	0-0	1-4
Illinois	3/31	0-0-1	Hoffman, Leonard	2.0	3	0-0	1-0
Clarke	4/2	1-0-0	Ritter, Nettleton, Ketelsen, Foster	4.0	3	2-2	2-3
Illinois State	4/3	0-0-0	Irvine, Ketelsen, Ritter, Foster, Lieurance, McLaughlin	6.1	11	8-5	3-1
Rutgers	4/5	0-0-1	Hoffman	2.2	2	1-1	0-4
Rutgers	4/6	0-0-1	Foster, Leonard	2.2	4	2-2	1-2
Rutgers	4/6	0-0-0	Davitt, Shimp, Irvine, Nettleton, Ritter	4.0	8	9-7	5-6
at Bradley	4/10	0-1-0	Nettleton, Ketelsen, Foster, Shimp, Davitt, Hoffman, Leonard	7.0	7	3-3	5-8
at Purdue	4/12	0-0-0	Wallace, Irvine	3.0	4	3-1	3-4
at Purdue	4/12	0-1-0	Davitt, Hoffman, Ritter	3.0	5	5-5	4-2
at Purdue	4/13	0-0-1	Leonard	1.1	0	0-0	0-3
Northern Illinois	4/16	1-0-1	Ketelsen, Ritter, Shimp, Foster, Hoffman, Leonard	5.2	6	1-1	0-8

SAVE OPPORTUNITIES

Pitcher	2019	Career
Jason Foster	1/1	1/1
Trace Hoffman	1/2	1/2
Grant Leonard	9/9	11/12
Shane Ritter		5/5
Kyle Shimp	0/1	1/2
Trenton Wallace	1/1	1/1

INHERITED RUNNERS

Pitcher	2019	Caree
Cam Baumann	0/0	13/2
Duncan Davitt	1/1	1/1
Jack Dreyer		2/2
Jason Foster	12/3	12/3
Trace Hoffman	24/6	24/6
Drew Irvine	9/3	9/3
Grant Judkins		13/5
Adam Ketelsen	7/4	7/4
Hunter Lee	1/0	1/0
Grant Leonard	19/9	52/27
Derek Lieurance	0/0	8/3
Cole McDonald		0/0
Jake McLaughlin	1/1	1/1
Clayton Nettleton	0/0	0/0
Ben Probst	0/0	7/1
Shane Ritter	9/1	32/15
Kyle Shimp	6/1	19/3
Trenton Wallace	2/0	10/1







2019 IOWA BASEBALL OVERALL STATISTICS

Record: 21-14 Home: 12-3 Away: 7-10 Neutral: 2-1 B1G: 7-5

Player	avg	gp-gs	ab	r	h	2b	3b	hr	rbi	tb	slg%	bb	hp	so	gdp	ob%	sf	sh	sb-att	ро	а	е	fld%
34 Martin, Austin	.339	35-34	121	22	41	7	1	2	21	56	.463	16	2	16	2	.418	2	1	3-4	230	25	3	.988
20 Fullard, Izaya	.280	32-30	118	22	33	4	0	2	15	43	.364	13	2	16	4	.356	2	1	4-4	174	18	4	.980
16 Wetrich, Tanner	.264	33-32	110	21	29	6	2	5	16	54	.491	16	6	33	1	.386	0	4	8-10	43	77	9	.930
4 Boe, Mitchell	.256	34-33	125	22	32	6	1	1	14	43	.344	24	3	19	2	.386	1	3	5-7	51	92	1	.993
9 Norman, Ben	.256	35-35	133	22	34	7	0	5	26	56	.421	16	3	31	2	.344	2	1	8-10	66	2	2	.971
22 Padgett, Tanner	.385	12-10	39	2	15	3	0	0	6	18	.462	2	1	8	0	.429	0	0	0-0	0	0	0	.000
5 Adreon, Zeb	.292	28-15	65	12	19	6	1	0	13	27	.415	7	2	27	0	.378	0	0	0-1	104	1	2	.981
32 McCleary, Brett	.280	16-4	25	3	7	0	0	0	1	7	.280	2	0	5	2	.333	0	0	0-0	60	0	2	.968
28 Whelan, Chris	.253	31-29	95	19	24	6	0	1	10	33	.347	28	9	21	4	.459	1	1	1-3	38	4	3	.933
31 Sosa, Matthew	.250	26-14	52	9	13	1	1	1	12	19	.365	2	3	15	0	.310	1	2	3-3	10	31	6	.872
8 Farley, Luke	.241	14-7	29	4	7	0	0	0	3	7	.241	4	3	10	0	.389	0	0	0-0	4	0	0	1.000
38 Wallace, Trenton	.239	23-12	46	3	11	3	0	0	9	14	.304	8	1	7	1	.364	0	0	0-0	16	4	1	.952
2 Sher, Brendan	.226	15-8	31	3	7	3	0	0	2	10	.323	5	0	9	0	.324	1	0	0-0	9	23	1	.970
30 McCaffery, Connor	.224	16-14	49	2	11	3	0	0	1	14	.286	6	0	18	1	.309	0	0	2-3	26	1	3	.900
6 Jenkins, Justin	.214	30-18	56	4	12	0	0	0	4	12	.214	12	1	17	0	.362	0	2	4-5	35	0	0	1.000
7 Judkins, Grant	.211	16-4	19	1	4	1	0	0	4	5	.263	4	0	5	1	.348	0	0	0-0	30	12	0	1.000
1 Elion, Lorenzo	.170	21-15	53	6	9	0	1	0	2	11	.208	2	0	13	1	.200	0	1	0-0	11	21	3	.914
13 Berst, Matt	.100	9-1	10	3	1	1	0	0	0	2	.200	1	0	3	0	.182	0	0	2-3	8	1	0	1.000
Totals	.263	35	1176	180	309	57	7	17	159	431	.366	168	36	273	21	.369	10	16	40-53	921	348	43	.967
Opponents	.252	35	1154	171	291	69	13	16	155	434	.376	165	28	294	23	.356	13	24	26-35	915	336	44	.966

LOB - Team (311), Opp (293). DPs turned - Team (31), Opp (25). CI - Team (1), Martin 1. IBB - Team (3), Martin 1, B. Norman 1, Whelan 1, Opp (6). Picked off - Boe 4, Elion 1, B. Norman 1, Sosa 1.

(All games Sorted by Earned run avg)

Player	era	w-l	app gs	cg	sho	sv	ip	h	r	er	bb	so	2b	3b	hr I	b/avg	wp	hp	bk s	sfa s	sha
7 Judkins, Grant	1.95	4-3	9 9	0	0/1	0	55.1	42	19	12	21	44	9	2	4	.213	2	2	0	2	4
11 McDonald, Cole	3.96	3-3	9 9	0	0/0	0	50.0	51	24	22	22	46	15	3	2	.270	6	2	0	1	3
35 Baumann, Cam	5.31	2-2	9 8	0	0/1	0	39.0	44	25	23	21	32	10	2	2	.282	2	4	2	1	5
18 Ritter, Shane	0.00	0-0	9 0	0	0/0	0	6.0	1	0	0	7	5	0	0	0	.063	0	2	0	1	0
43 Leonard, Grant	1.45	2-1	16 0	0	0/0	9	18.2	19	3	3	7	20	4	0	0	.257	1	0	0	1	1
33 Dreyer, Jack	2.45	1-0	2 2	0	0/0	0	7.1	6	2	2	5	11	1	0	0	.207	1	0	0	0	0
17 Nettleton, Clayton	3.12	0-0	6 1	0	0/0	0	8.2	3	3	3	7	8	1	1	0	.120	2	3	0	1	1
24 Lee, Hunter	3.86	0-1	2 0	0	0/0	0	2.1	4	1	1	1	1	0	0	0	.400	1	0	0	0	0
26 Ketelsen, Adam	4.00	0-0	8 0	0	0/0	0	9.0	7	4	4	7	12	3	0	1	.226	0	1	0	1	1
44 Davitt, Duncan	4.76	1-1	12 3	0	0/1	0	28.1	27	21	15	20	33	9	1	1	.252	6	4	1	0	2
42 Hoffman, Trace	4.79	4-1	18 0	0	0/0	1	20.2	20	12	11	5	20	4	0	0	.250	0	2	0	2	0
38 Wallace, Trenton	5.79	1-1	8 3	0	0/0	1	18.2	19	14	12	12	26	4	1	1	.268	3	1	1	0	2
12 Irvine, Drew	5.84	1-0	10 0	0	0/0	0	12.1	13	9	8	6	3	1	1	1	.295	2	1	0	1	2
19 Probst, Ben	6.00	0-0	2 0	0	0/0	0	3.0	1	2	2	2	2	0	0	1	.091	0	1	0	0	0
27 Foster, Jason	7.36	1-0	14 0	0	0/1	1	14.2	15	12	12	10	15	3	0	2	.263	1	3	0	2	1
45 Shimp, Kyle	7.36	1-1	13 0	0	0/0	0	11.0	8	9	9	10	16	3	1	1	.200	5	1	0	0	1
36 McLaughlin, Jake	9.00	0-0	2 0	0	0/0	0	2.0	9	8	2	0	0	1	1	0	.600	0	1	0	0	0
10 Lieurance, Derek	99.00	0-0	2 0	0	0/0	0	0.0	2	3	2	2	0	1	0	0	1.000	0	0	0	0	1
Totals	4.19	21-14	35 35	0	1/1	12	307.0	291	171	143	165	294	69	13	16	.252	32	28	4	13	24
Opponents	4.49	14-21	35 35	0	1/1	6	305.0	309	180	152	168	273	57	7	17	.263	23	36	2	10	16

PB - Team (12), Martin 8, McCleary 3, Berst 1, Opp (7). Pickoffs - Team (4), Judkins 3, Nettleton 1, Opp (6). SBA/ATT - Martin (19-26), McDonald (5-9), Baumann (7-7), Judkins (5-7), McCleary (6-6), Davitt (3-5), Leonard (2-2), Berst (1-2), McLaughlin (1-1), Dreyer (1-1), Foster (1-1), Wallace (1-1), Ketelsen (0-1).



123

2019 IOWA BASEBALL OVERALL STATISTICS - BIG TEN ONLY

Record: 7-5 Home: 5-1 Away: 2-4 B1G: 7-5

Player	avg	gp-gs	ab	r	h	2b	3b	hr	rbi	tb	slg%	bb	hp	so	gdp	ob%	sf	sh	sb-att	ро	а	e f	ld%
34 Martin, Austin	.275	12-12	40	8	11	2	1	0	8	15	.375	9	1	8	0	.412	1	0	0-0	83	16	1	.990
20 Fullard, Izaya	.263	10-10	38	4	10	0	0	1	4	13	.342	4	1	8	2	.341	1	0	1-1	60	5	0	1.000
4 Boe, Mitchell	.250	12-12	44	10	11	2	0	0	4	13	.295	7	2	7	0	.370	1	1	0-1	18	36	0	1.000
16 Wetrich, Tanner	.243	12-12	37	6	9	3	0	2	7	18	.486	5	3	11	1	.378	0	1	3-4	21	37	1	.983
9 Norman, Ben	.214	12-12	42	10	9	2	0	2	10	17	.405	5	2	14	1	.314	2	0	2-2	25	1	2	.929
	ı		i																				
32 McCleary, Brett	.500	2-0	2	0	1	0	0	0	0	1	.500	0	0	0	0	.500	0	0	0-0	7	0	0	1.000
38 Wallace, Trenton	.333	8-4	15	1	5	1	0	0	2	6	.400	4	1	2	1	.500	0	0	0-0	10	0	0	1.000
31 Sosa, Matthew	.300	8-5	20	2	6	0	0	0	4	6	.300	0	0	4	0	.300	0	1	2-2	5	12	1	.944
6 Jenkins, Justin	.300	12-6	20	0	6	0	0	0	1	6	.300	2	0	5	0	.364	0	1	0-1	12	0	0	1.000
8 Farley, Luke	.286	6-3	14	1	4	0	0	0	2	4	.286	2	1	3	0	.412	0	0	0-0	0	0	0	.000
7 Judkins, Grant	.286	5-1	7	0	2	0	0	0	2	2	.286	0	0	3	1	.286	0	0	0-0	6	6	0	1.000
5 Adreon, Zeb	.267	9-5	15	3	4	3	0	0	4	7	.467	2	0	6	0	.353	0	0	0-0	42	0	1	.977
30 McCaffery, Connor	.222	8-8	27	2	6	1	0	0	1	7	.259	3	0	8	1	.300	0	0	0-1	10	0	2	.833
28 Whelan, Chris	.206	12-11	34	8	7	1	0	0	1	8	.235	13	2	8	2	.449	0	1	1-3	11	2	0	1.000
2 Sher, Brendan	.200	7-2	10	1	2	1	0	0	0	3	.300	1	0	3	0	.273	0	0	0-0	1	4	1	.833
1 Elion, Lorenzo	.071	6-5	14	0	1	0	0	0	0	1	.071	0	0	6	0	.071	0	0	0-0	1	1	1	.667
13 Berst, Matt	.000	1-0	1	0	0	0	0	0	0	0	.000	0	0	0	0	.000	0	0	0-0	0	0	0	.000
Totals	.247	12	380	56	94	16	1	5	50	127	.334	57	13	96	9	.360	5	5	9-15	314	125	12	.973
Opponents	.290	12	414	66	120	18	6	9	60	177	.428	48	4	92	10	.367	3	6	8-11	309	111	15	.966

LOB - Team (95), Opp (95). DPs turned - Team (13), Opp (11). IBB - Team (3), B. Norman 1, Martin 1, Whelan 1, Opp (2). Picked off - Elion 1, Boe 1.

(B1G games only Sorted by Earned run avg)

Player	era	w-l	app gs	сg	sho	sv	ip	h	r	er	bb	so	2b	3b	hr	b/avg	wp	hp	bk s	sfa :	sha_
7 Judkins, Grant	2.45	2-2	4 4	0	0/0	0	25.2	25	14	7	7	14	4	2	4	.258	1	0	0	2	2
11 McDonald, Cole	2.49	2-0	4 4	0	0/0	0	25.1	25	7	7	10	25	6	1	1	.263	4	0	0	0	0
35 Baumann, Cam	5.49	2-1	4 4	0	0/0	0	19.2	25	12	12	9	13	3	1	2	.313	0	2	1	0	2
26 Ketelsen, Adam	0.00	0-0	1 0	0	0/0	0	2.0	1	0	0	0	5	1	0	0	.143	0	0	0	0	0
18 Ritter, Shane	0.00	0-0	2 0	0	0/0	0	1.1	1	0	0	0	1	0	0	0	.250	0	0	0	0	0
43 Leonard, Grant	1.12	1-1	6 0	0	0/0	3	8.0	8	1	1	3	10	1	0	0	.242	1	0	0	0	0
38 Wallace, Trenton	1.80	0-0	2 0	0	0/0	1	5.0	5	2	1	3	8	0	0	0	.250	0	0	1	0	0
12 Irvine, Drew	8.44	0-0	5 0	0	0/0	0	5.1	8	6	5	2	1	0	1	1	.381	1	1	0	1	1
42 Hoffman, Trace	8.53	0-0	5 0	0	0/0	1	6.1	9	6	6	3	7	0	0	0	.321	0	0	0	0	0
44 Davitt, Duncan	10.80	0-1	2 0	0	0/0	0	3.1	4	6	4	4	5	1	1	0	.308	2	0	0	0	1
17 Nettleton, Clayton	13.50	0-0	1 0	0	0/0	0	0.2	1	1	1	3	1	0	0	0	.333	0	0	0	0	0
45 Shimp, Kyle	33.75	0-0	2 0	0	0/0	0	1.1	4	5	5	2	1	1	0	1	.571	1	0	0	0	0
27 Foster, Jason	81.00	0-0	2 0	0	0/0	0	0.2	4	6	6	2	1	1	0	0	.667	0	1	0	0	0
Totals	4.73	7-5	12 12	0	0/0	5	104.2	120	66	55	48	92	18	6	9	.290	10	4	2	3	6
Opponents	3.93	5-7	12 12	0	0/0	1	103.0	94	56	45	57	96	16	1	5	.247	10	13	0	5	5

PB - Team (3), Martin 3, Opp (1). Pickoffs - Team (0), Opp (2). SBA/ATT - Martin (8-11), McDonald (1-4), Baumann (3-3), Judkins (2-2), Leonard (2-2).

Twitter: @UIBaseball Instagram: UIBaseball Facebook: iowabaseball

Score by innings IOWA Opponents	1 2 3 11 23 33 1 17 19 21 1		8 9 EX Total 30 10 0 180 17 20 1 171
Confe Non-Confe Home of Away of Neutr Day of Night of Vs Left s vs Right s 1-Run of 2-Run of Extra ii	Overall 21-14 Perence 7-5 Perence 14-9 James 7-10 Pal site 2-1 James 16-10 James 5-4 Starter 11-6 Starter 10-8 James 6-3 James 6-7 James 6-7 <tr< td=""><td>Oppone</td><td>After 6 leading 13-2 trailing 4-12 tied 4-0 After 7 leading 13-1 trailing 2-13 tied 6-0 After 8 leading 18-2 trailing 2-12 tied 1-0 Hit 0 home runs 11-9 1 home run 9-5 2+ home runs 1-0 ent 0 home runs 15-6 1 home run 6-6 2+ HRs 0-2 Made 0 errors 7-4 1 error 11-4 2+ errors 3-6 D. made 0 errors 7-6 1 error 7-3</td></tr<>	Oppone	After 6 leading 13-2 trailing 4-12 tied 4-0 After 7 leading 13-1 trailing 2-13 tied 6-0 After 8 leading 18-2 trailing 2-12 tied 1-0 Hit 0 home runs 11-9 1 home run 9-5 2+ home runs 1-0 ent 0 home runs 15-6 1 home run 6-6 2+ HRs 0-2 Made 0 errors 7-4 1 error 11-4 2+ errors 3-6 D. made 0 errors 7-6 1 error 7-3
Scored in 1st Opp. scored Score Opp. score Opp. score Record when team score Runs O 1	1 runs 0-3 1 inning 6-1 1 in 1st 5-5 2 s first 11-1 2 s first 10-13 2 3 4	Out-h Out-h 5 6	2+ errors 7-5 Out-hit opponent 15-3 -hit by opponent 4-10 Hits are tied 2-1 7 8 9 10+
Record when opponent Runs 0 1	-2 4-1 1-1 t scores: 2 3 4 -0 1-3 6-0	3-2 3-1 5 6 1-1 1-1	7 8 9 10+ 1-3 1-2 0-1 0-3
W-L 4-1 10-0 13 Record when trailing a Inn. 1 2	3 4 5 3-2 13-1 13-1 after: 3 4 5	6 7	BEFICITS OVERCOME Trailed 2-0 through 1, 7-3 through 3 at Hawaii (2/23)
Record when tied after Inn. 1 2	-9 4-11 3-11 r: 3 4 5 -3 4-2 5-2	4-12 2-13 6 7 4-0 6-0	Trailed 2-1 through 7 at Oklahoma State (3/2)
Current winning streak: Longest winning streak: Longest losing streak: 3 Home attendance: 929 Away attendance: 2023 Total attendance: 29530	5 11 (13 dates ave 39 (17 dates ave	j = 1190)	*Trailed 3-2 through 3, 4-3 through 8 vs. Chicago St. (3/20) W, 5-4 Trailed 2-0 through 8 at Indiana (3/22)

2019 IOWA BASEBALL HITTING STATS

Date	Opponent	ab	r	h	rbi	2b	3b	hr	tb			sb	cs		sac	sf	gdp	k	ро	a	е	lob	avg
Feb 15	vs George Mason	32	2	8	2	2	0	1	13	2	0	0	0	0	0	0	1	5	24	5	3	5	.250
Feb 16	vs Pittsburgh	36	10	11	10	3	0	1	17	9	0	3	0	3	0	1	1	4	27	6	1	12	.279
Feb 17	vs Marshall	38	10	11	7	5	1	1	21	14	0	1	0	1	0	0	0	11	27	7	1	16	.283
Feb 22	at Hawai'i	30	1	4	0	0	0	0	4	8	0	3	0	3	0	0	2	10	24	7	1	13	.250
Feb 23	at Hawai'i	39	10	14	9	3	0	0	17	5	0	4	1	0	1	0	1	9	27	7	1	8	.274
Feb 23	at Hawai'i	34	6	7	6	0	0	1	10	5	0	2	1	0	0	0	0	11	27	17	1	6	.263
Feb 24	at Hawai'i	40	7	10	7	2	0	1	15	6	0	4	1	0	0	0	0	10	29	10	1	9	.261
Mar 01	at Oklahoma State	38	4	12	4	1	0	0	13	3	0	0	0	0	0	0	1	8	26	13	1	10	.268
Mar 01	at Oklahoma State	34	5	9	5	1	0	1	13	5	0	0	1	0	2	0	0	14	27	13	0	9	.268
Mar 02	at Oklahoma State	30	3	4	2	1	1	0	7	3	0	0	0	0	1	1	0	4	27	4	2	5	.256
Mar 09	at Evansville	47	18	19	17	7	0	3	35	7	0	3	0	1	1	0	1	6	27	12	1	11	.274
Mar 10	at Evansville	31	0	3	0	0	0	0	3	1	0	0	0	2	1	0	0	10	24	7	4	8	.261
Mar 10	at Evansville	33	1	8	1	1	0	0	9	6	0	0	0	1	2	0	0	6	24	11	0	14	.260
Mar 16	CAL STATE NORTHRID	38	5	10	5	1	0	0	11	5	0	0	0	1	0	0	1	8	27	20	0	12	.260
Mar 17	CAL STATE NORTHRID	36	5	10	5	1	1	1	16	4	0	4	0	2	0	0	1	11	27	8	3	11	.261
Mar 17	CAL STATE NORTHRID	32	3	9	2	2	0	0	11	2	0	0	1	1	0	0	0	6	27	12	1	8	.262
Mar 19	SIMPSON COLLEGE	29	7	9	7	3	1	0	14	8	0	1	0	1	0	1	1	3	27	10	0	8	.265
Mar 20	CHICAGO STATE	35	5	12	4	1	0	0	13	4	0	3	0	0	2	0	1	6	27	10	0	11	.269
*Mar 22	at Indiana	30	2	7	1	0	0	0	7	1	0	0	1	1	0	1	1	11	26	8	0	4	.267
*Mar 23	at Indiana	32	1	5	1	0	0	1	8	0	0	0	0	0	0	0	0	14	24	4	0	4	.262
*Mar 24	at Indiana	34	1	9	1	1	0	0	10	4	0	0	1	1	0	0	2	9	24	6	3	11	.262
Mar 26	BRADLEY	31	4	7	0	3	0	0	10	4	0	1	1	1	0	0	0	9	27	11	1	8	.261
*Mar 29	ILLINOIS	37	8	13	8	2	0	0	15	8	2	0	0	1	0	0	0	4	27	15	1	14	.265
*Mar 30	ILLINOIS	28	2	5	2	0	0	0	5	4	0	3	0	3	1	0	0	11	27	11	1	10	.262
*Mar 31	ILLINOIS	27	3	4	2	1	1	0	7	8	0	0	1	1	0	0	0	9	27	9	1	9	.259
Apr 02	CLARKE UNIVERSITY	31	3	10	3	0	1	0	12	4	0	2	0	2	0	1	0	4	27	6	0	11	.261
Apr 03	ILLINOIS STATE	37	6	10	6	2	0	1	15	2	0	0	0	2	0	0	0	8	27	12	4	8	.261
*Apr 05	RUTGERS	29	6	7	6	2	0	1	12	4	0	2	0	1	0	0	2	6	27	10	1	4	.261
*Apr 06	RUTGERS	34	9	12	9	5	0	1	20	3	0	1	0	1	0	1	0	3	27	12	0	6	.264
*Apr 06	RUTGERS	34	3	7	3	0	0	0	7	6	0	1	0	0	0	1	0	12	27	12	4	11	.262
Apr 10	at Bradley	30	1	4	0	1	0	0	5	2	0	0	0	0	1	0	1	9	24	6	2	5	.258
*Apr 12	at Purdue	31	10	9	8	2	0	0	11	9	1	0	2	1	3	2	1	4	27	11	0	9	.259
*Apr 13	at Purdue	29	5	6	3	1	0	1	10	8	0	2	0	2	1	0	3	7	24	15	1	8	.258
*Apr 13	at Purdue	35	6	10	6	2	0	1	15	2	0	0	1	1	0	0	0	6	27	12	0	5	.259
Apr 16	NORTHERN ILLINOIS	35	8	14	7	1	1	1	20	2	0	0	1	2	0	1	0	5	27	9	3	8	.263
Totals		1176	180	309	159	57	7	17	431	168	3	40	13	36	16	10	21	273	921	348	43	311	.263



2019 IOWA BASEBALL PITCHING SUMMARY

Date	Opponent	ip	h	r	er	bb	so	2b	3b	hr	wp	bk	hbp	dp	ibb	score	w-l	sv	era
Feb 15	vs George Mason	8.0	6	7	7	9	10	1	1	1	2	0	0	1	1	2-7	0-1	0	7.88
Feb 16	vs Pittsburgh	9.0	3	1	1	8	15	0	0	1	0	0	1	0	0	10-1	1-1	0	4.24
Feb 17	vs Marshall	9.0	1	0	0	3	16	0	0	0	0	0	1	0	0	10-0	2-1	0	2.77
Feb 22	at Hawai'i	8.0	14	7	7	3	9	5	1	0	2	0	0	1	0	1-7	2-2	0	3.97
Feb 23	at Hawai'i	9.0	9	8	6	4	5	3	0	1	3	0	1	0	0	10-8	3-2	1	4.40
Feb 23	at Hawai'i	9.0	5	4	4	10	4	0	1	0	2	0	2	2	0	6-4	4-2	2	4.33
Feb 24	at Hawai'i	9.2	9	8	8	11	6	2	0	1	4	0	2	3	0	7-8	4-3	2	4.82
Mar 01	at Oklahoma State	8.2	6	5	3	4	9	4	0	0	0	0	2	0	0	4-5	4-4	2	4.61
Mar 01	at Oklahoma State	9.0	6	4	4	5	9	3	0	0	0	0	1	1	0	5-4	5-4	3	4.54
Mar 02	at Oklahoma State	9.0	4	2	1	9	13	0	0	0	1	0	2	0	0	3-2	6-4	4	4.18
Mar 09	at Evansville	9.0	11	7	3	3	7	3	0	0	1	0	1	2	0	18-7	7-4	4	4.07
Mar 10	at Evansville	8.0	9	6	4	4	5	4	0	0	1	1	2	1	0	0-6	7-5	4	4.10
Mar 10	at Evansville	8.0	9	3	3	2	7	4	0	0	1	0	2	1	0	1-3	7-6	4	4.05
Mar 16	CAL STATE NORTHRID	9.0	11	8	8	7	9	4	0	1	1	0	0	0	0	5-8	7-7	4	4.34
Mar 17	CAL STATE NORTHRID	9.0	8	4	3	4	12	2	1	0	0	1	1	0	1	5-4	8-7	4	4.25
Mar 17	CAL STATE NORTHRID	9.0	4	1	1	1	5	2	0	0	0	0	0	0	0	3-1	9-7	5	4.04
Mar 19	SIMPSON COLLEGE	9.0	1	2	2	7	6	0	0	0	1	0	3	1	0	7-2	10-7	5	3.92
Mar 20	CHICAGO STATE	9.0	7	4	4	3	9	1	1	0	1	0	0	0	1	5-4	11-7	5	3.92
*Mar 22	at Indiana	8.2	8	3	3	2	12	1	0	1	2	0	0	1	0	2-3	11-8	5	3.88
*Mar 23	at Indiana	8.0	13	13	13	7	10	3	1	1	0	0	2	1	0	1-13	11-9	5	4.37
*Mar 24	at Indiana	8.0	9	7	5	4	9	1	0	2	1	0	0	0	0	1-7	11-10	5	4.43
Mar 26	BRADLEY	9.0	8	2	1	5	11	1	0	0	0	0	2	1	0	4-2	12-10	6	4.27
*Mar 29	ILLINOIS	9.0	11	4	4	4	7	5	0	0	0	0	0	2	1	8-4	13-10	6	4.25
*Mar 30	ILLINOIS	9.0	6	1	1	4	8	0	0	0	0	2	1	2	0	2-1	14-10	7	4.11
*Mar 31	ILLINOIS	9.0	9	1	1	2	5	1	1	0	0	0	0	0	0	3-1	15-10	8	3.99
Apr 02	CLARKE UNIVERSITY	9.0	4	2	2	4	9	1	1	1	0	0	0	1	0	3-2	16-10	8	3.91
Apr 03	ILLINOIS STATE	9.0	16	11	8	5	5	4	1	0	1	0	1	1	0	6-11	16-11	8	4.06
*Apr 05	RUTGERS	9.0	9	1	1	3	12	0	0	0	1	0	0	1	0	6-1	17-11	9	3.95
*Apr 06	RUTGERS	9.0	12	5	5	2	7	2	0	1	0	0	1	1	0	9-5	18-11	10	3.99
*Apr 06	RUTGERS	9.0	15	15	8	7	8	3	1	2	4	0	0	1	0	3-15	18-12	10	4.12
Apr 10	at Bradley	8.0	7	3	3	6	9	3	0	0	0	0	0	1	1	1-3	18-13	10	4.10
*Apr 12	at Purdue	9.0	8	4	2	6	5	1	1	0	1	0	0	0	0	10-4	19-13	10	4.04
*Apr 13	at Purdue	8.0	13	9	9	5	3	0	2	1	0	0	0	2	1	5-9	19-14	10	4.20
*Apr 13	at Purdue	9.0	7	3	3	2	6	1	0	1	1	0	0	2	0	6-3	20-14	11	4.17
Apr 16	NORTHERN ILLINOIS	9.0	13	6	5	0	12	4	0	1	1	0	0	1	0	8-6	21-14	12	4.19
Totals		307.0	291	171	143	165	294	69	13	16	32	4	28	31	6	180-171	21-14	12	4.19





Twitter: @UIBaseball Instagram: UIBaseball

2019 IOWA BASEBALL MISCELLANEOUS STATS

Multiple Hit Games	2	3	4	5+	Total
34 Martin, Austin	9	4	1	-	14
16 Wetrich, Tanner	8	1	-	-	9
9 Norman, Ben	3	4	-	-	7
20 Fullard, Izaya	6	1	-	-	7
28 Whelan, Chris	5	1	-	-	6
4 Boe, Mitchell	4	2	-	-	6
6 Jenkins, Justin	4	-	-	-	4
22 Padgett, Tanner	2	1	1	-	4
5 Adreon, Zeb	1	3	-	-	4
31 Sosa, Matthew	3	-	-	-	3
30 McCaffery, Connor	1	1	-	-	2
1 Elion, Lorenzo	2	-	-	-	2
8 Farley, Luke	1	-	-	-	1
38 Wallace, Trenton	1	-	-	-	1
32 McCleary, Brett	1	-	-	-	1
TEAM	51	18	2	0	71

Multiple BRI Cames	2	3	1	EL	Total
Multiple RBI Games		<u> </u>	4	<u> </u>	TOLAI
34 Martin, Austin	7	-	-	-	7
9 Norman, Ben	2	1	2	-	5
4 Boe, Mitchell	4	1	-	-	5
20 Fullard, Izaya	2	1	-	1	4
16 Wetrich, Tanner	2	1	1	-	4
28 Whelan, Chris	2	1	-	-	3
5 Adreon, Zeb	1	-	2	-	3
31 Sosa, Matthew	-	2	-	-	2
7 Judkins, Grant	2	-	-	-	2
38 Wallace, Trenton	2	-	-	-	2
22 Padgett, Tanner	1	-	-	-	1
6 Jenkins, Justin	1	-	-	-	1
TEAM	26	7	5	1	39

Hitting Streaks	Longest	Current
20 Fullard, Izaya	9	2
9 Norman, Ben	8	2
16 Wetrich, Tanner	7	7
4 Boe, Mitchell	6	2
22 Padgett, Tanner	5	-
34 Martin, Austin	5	2
30 McCaffery, Connor	4	-
28 Whelan, Chris	4	2
5 Adreon, Zeb	4	1
31 Sosa, Matthew	3	-
32 McCleary, Brett	3	2
38 Wallace, Trenton	3	-
2 Sher, Brendan	3	1
6 Jenkins, Justin	2	-
1 Elion, Lorenzo	2	-
8 Farley, Luke	2	2
13 Berst, Matt	1	-
7 Judkins, Grant	1	-

Reached Base Streaks	Longest	Current
28 Whelan, Chris	15	15
9 Norman, Ben	15	4
4 Boe, Mitchell	14	14
20 Fullard, Izaya	13	4
34 Martin, Austin	10	4
16 Wetrich, Tanner	8	8
30 McCaffery, Connor	8	-
8 Farley, Luke	7	2
2 Sher, Brendan	6	1
5 Adreon, Zeb	6	1
22 Padgett, Tanner	5	1
38 Wallace, Trenton	4	-
1 Elion, Lorenzo	4	-
31 Sosa, Matthew	3	-
32 McCleary, Brett	3	2
6 Jenkins, Justin	3	-
7 Judkins, Grant	2	-
13 Berst, Matt	1	-





Twitter: @UIBaseball Instagram: UIBaseball

THE LAST TIME...

Hitting Categories:	
A Hawkeye hit a walk-off home run	
A Hawkeye hit a lead-off home run	
A Hawkeye hit a grand slam	
A Hawkeye hit an inside-the-park home run	
A Hawkeye hit for the cycle	
A Hawkeye had 8 or more at-bats	
A Hawkeye hit four home runs in a game	
A Hawkeye hit three home runs in a game	
A Hawkeye hit two home runs in a game	
A Hawkeye had five hits in a game	
A Hawkeye had three doubles in a game	
A Hawkeye hit two triples in a game	
A Hawkeye had six RBIs in a game	
A Hawkeye stole five bases in a game	
A Hawkeye stole home	
A Hawkeye walked four times in a game	
A Hawkeye scored five runs in a game	
A Hawkeye was nit by three pitches in a game	
A Hawkeye hit triples in consecutive games	
The Hawkeyes hit back-to-back triples in a game	
The Hawkeyes hit five or more home runs in a game	
The Hawkeyes hit two grand slams in the same game	
The Hawkeyes hit back-to-back-to-back home runs in same game	
The Hawkeyes left 15 or more people on base	
The Hawkeyes hit into five double plays	
The Hawkeyes lift lifto five double plays	
Pitching Categories:	
A Hawkeye pitcher threw a no-hitter (7 innings)	Rill Dramhel 1979 vs. Kansas State
A Hawkeye pitcher threw a no-hitter (9 innings)	
A Hawkeye pitcher threw a perfect game (7 innings)	
A Hawkeye pitcher threw a one-hitter (9 innings)	
A Hawkeye pitcher threw a two-hitter (7 innings)	
lowa was one hit	
lowa was no-hit	
A Hawkeye pitcher threw a complete game (7 innings)	
A Hawkeye pitcher threw a complete game (9 innings)	
A Hawkeye pitcher threw a complete game shutout (9 innings)	
The Hawkeyes were shut out	
A Hawkeye pitcher recorded nine or more wins in a season	
A Hawkeye closer recorded 10 or more saves in a season	
A Hawkeye pitcher recorded 10 or more strikeouts	
Fielding Categories:	
The Hawkeyes committed five errors or more in a game	
A Hawkeye had 20 or more putouts	
A Hawkeye had 15 or more putouts	
A Hawkeye had eight or more assists in a game	
The Hawkeyes turned five double plays in a game	
Scoring and Misc. Categories:	
The Hawkeyes recorded 20 or more hits	
The Hawkeyes scored 20 or more runs	
lowa swept a four-game Big Ten series	
lowa swept a three-game Big Ten series	
lowa swept consecutive three-game Big Ten series	
lowa was swept in a Big Ten three-game series	
lowa defeated a ranked team	
lowa swept a series over a ranked opponent	
lowa won a road series over a ranked opponent	
lowa defeated a top-10 team	
The Hawkeyes played 14 or more innings	
lowa played a game over four and a half hours	
Longest game in school history	5:40 vs. Sacramento State, 4/28/15 (W, 4-3, 18 innings)

^{*} Bolded items are from the 2019 season ^Tied school record





2019 IOWA BASEBALL ROSTER

NUMERICAL ROSTER							
No.	Name	Pos.	Ht.	Wt	Yr.	B/T	Hometown/High School (Last School)
1	Lorenzo Elion	IF	6-2	190	Jr.	R/R	Chicago, III./Simeon Academy (Kirkwood CC)
2	Brendan Sher	IF	6-1	190	Fr.	R/R	Indianola, Iowa/Indianola
4	Mitchell Boe	IF	5-10	175	Sr.	L/R	Naperville, III./Joilet Catholic
5	Zeb Adreon	0F/1B	6-2	210	Jr.	L/L	Pleasantville, Iowa/Pleasantville (Southeastern CC)
6	Justin Jenkins	0F	5-10	190	Jr.	L/L	Terre Haute, Ind./Terre Haute South
7	Grant Judkins	IF/RHP	6-3	200	Jr.	L/R	Pella, lowa/Pella
8	Luke Farley	0F	6-0	200	Sr.	R/R	Denver, Iowa/Waterloo Columbus
9	Ben Norman	0F	6-2	200	Jr.	L/R	Des Moines, Iowa/Roosevelt
10	Derek Lieurance	RHP	6-0	210	RS Jr.	R/R	Cascade, Iowa/NIACC
11	Cole McDonald	RHP	6-1	220	Sr.	L/R	New Hampton, lowa/New Hampton
12	Drew Irvine	RHP	6-3	175	Fr.	S/R	Waukee, Iowa/Waukee
13	Matt Berst	C	6-0	200	So.	R/R	Cedar Rapids, Iowa/Cedar Rapids Kennedy
14	Brayden Frazier	IF/C	6-0	195	Fr.	R/R	Cedar Rapids, Iowa/Cedar Rapids Jefferson
16	Tanner Wetrich	IF/OF	6-0	185	Sr.	R/R	Moberly, Mo./Moberly (Mineral Area CC)
17	Clayton Nettleton	RHP	6-2	220	Fr.	L/R	Davenport, Iowa/Davenport West
18	Shane Ritter	RHP	6-4	200	Sr.	R/R	Plainfield, III./Plainfield South
19	Ben Probst	RHP	6-1	200	So.	R/R	Urbandale, Iowa/Dowling Catholic
20	Izaya Fullard	IF	5-10	235	So.	R/R	North Liberty, Iowa/Iowa City West (Kirkwood CC)
22	Tanner Padgett	1B/0F	6-6	240	RS So.	R/R	Wichita, Kan./Valley Center (Johnson City CC)
24	Hunter Lee	RHP	6-1	225	Jr.	R/R	Des Moines, Iowa/Lincoln (Kirkwood CC)
26	Adam Ketelsen	LHP	6-3	195	Jr.	L/L	Mount Vernon, Iowa/Mount Vernon (Kirkwood CC)
27	Jason Foster	RHP	6-2	190	RS Sr.	R/R	Grove City, Ohio/Bishop Ready (Wright State)
28	Chris Whelan	IF/OF	6-1	195	RS Sr.	R/R	Naperville, Ill./Benet (Parkland College)
30	Connor McCaffery	0F/1B	6-6	205	RS Fr.	L/L	North Liberty, Iowa/Iowa City West
31	Matthew Sosa	IF	6-2	210	Jr.	R/R	Whittier, Calif./Whittier (East Los Angeles CC)
32	Brett McCleary	C	6-2	215	So.	R/R	lowa City, lowa/City High
33	Jack Dreyer	LHP	6-2	200	So.	R/L	Johnston, Iowa/Johnston
34	Austin Martin	C	6-1	205	Jr.	R/R	Altoona, Iowa/Southeast Polk (Southeastern CC)
35	Cam Baumann	LHP	6-2	197	So.	L/L	Fairfield, Iowa/Fairfield
36	Jake McLaughlin	RHP	6-5	230	Jr.	R/R	Frankfort, III./Lincoln Way North (Kirkwood CC)
38	Trenton Wallace	LHP/OF	6-1	200	So.	L/L	Rock Island, III./Davenport Assumption
42	Trace Hoffman	RHP	6-1	195	Jr.	R/R	Cascade, Iowa/Cascade (Southeastern CC)
43	Grant Leonard	RHP	5-11	180	Jr.	R/R	Mokena, III./Lincoln Way
44	Duncan Davitt	RHP	6-3	200	Fr.	R/R	Indianola, Iowa/Indianola
45	Kyle Shimp	LHP	6-7	235	RS Jr.	R/L	Yorkville, III./Yorkville

ALPHABETICAL ROSTER					
5	ADREON, Zeb				
35	BAUMANN, Cam				
13	BERST, Matt				
4	BOE, Mitchell				
44	DUNCAN , Davitt				
33	DREYER , Jack				
1	ELION, Lorenzo				
8	FARLEY, Luke				
27	FOSTER, Jason				
14	FRAZIER, Brayden				
20	FULLARD, Izaya				
42	HOFFMAN , Trace				
12	IRVINE, Drew				
6	JENKINS , Justin				
7	JUDKINS, Grant				
26	KETELSEN, Adam				
24	LEE, Hunter				
43	LEONARD , Grant				
10	LIEURANCE, Derek				
34	MARTIN, Austin				
30	MCCAFFERY, Connor				
32	MCCLEARY, Brett				
11	MCDONALD, Cole				
36	MCLAUGHLIN, Jake				
17	NETTLETON, Clayton				
9	NORMAN, Ben				
22	PADGETT, Tanner				
19	PROBST, Ben				
18	RITTER, Shane				
2	SHER, Brendan				
45	SHIMP, Kyle				
31lt's the	SOSA, Matthew				
38	WALLACE, Trenton				
16	WETRICH, Tanner				
28	WHELAN, Chris				

COACHING STAFF

Head Coach: #21 Rick Heller (Upper Iowa, '86, 6th year at Iowa)

Associate Head Coach/Recruiting Coordinator: #15 Marty Sutherland (Northern Iowa, '02, 6th Year at Iowa)

Assistant Coach (Hiting): #23 Robin Lund (Whitworth College, 1995, 1st year at Iowa)
Volunteer Assistant Coach (Hitting): #37 Tom Gorzelanny (1st year at Iowa)
Graduate Assistant: #38 Shane Schmidt (Truman State, '16, 2nd year at Iowa)
Director of Baseball Operations: Nic Ungs (Northern Iowa, '01, 2nd year at Iowa)

Athletic Trainer: Connor Leichtle

SUPPORT STAFF

Strength & Conditioning Coach: Zach Walrod

Equipment Manager: Kevin Foor **Academic Advisor:** Troy Wulf

Baseball Communication Contact: James Allan

Baseball Communication Secondary Contact: Shane Sturtz

Baseball Hawk Vision: Matt Nelson Baseball Marketing: Michael Murtagh

Nutritionist: Nicole White **Baseball Secretary:** Kendra Wieditz

Student Managers: Sam Bornstein, Ethan Ekstrom, T.J. Feldman, Walker Gentz, Ryan Gorman, Madeline Hoswell, Matthew Murray, Noah Peyton, Cooper Rettinger,

Adam Schuck, Haley Schulte, Jake Stone, Tyler Vanarkel

SQUAD ANALYSIS

Position Starters Returning/Lost: 4+DH/4 Letterwinners Returning/Lost: 19/11 Total Players/Newcomers: 35/15 Total Pitchers Returning/Lost: 10/5

Class Breakdown: 35 (6 - Freshmen, 8 - Sophomores, 14 -

Juniors, 7 - Seniors)

Newcomer Breakdown: 15 (5 Freshman, 10 Transfers) **States:** lowa - 22, Illinois - 8, Missouri - 1, Indiana - 1, Ohio - 1,

Kansas - 1, California - 1

How they hit: Right - 23, Left - 11, Switch - 1 How they throw: Right - 29, Left - 6 How they pitch: Right - 13 Left - 5 PRONUNCIATION GUIDE

Zeb Adreon: Adrian
Cam Baumann: Bauw-man
Lorenzo Elion: E-Lon
Izaya Fullard: Isaiah FULL-lard
Tom Gorzelanny: Gore-zeh-LAHN-ee
Derek Lieurance: La -rahn-ce
Brendan Sher: Sure

Tanner Wetrich: We-trich **Chris Whelan:** Way-lin







