WEEK 9 | IOWA CITY, IOWA 1



IOWA HAWKEYES

ESTABLISHED 1890 | 8 BIG TEN CHAMPIONSHIPS | 5 NCAA REGIONAL APPEARANCES | 1 COLLEGE WORLD SERIES APPEARANCE | 20 ALL-AMERICANS

ESTABLISI	HED 1890 8 BIG TEN CHA	MPIONSHIF
	2019 SCHEDULE	
<u>Date</u>	Opponent	<u>Time</u>
Feb. 15	\$ vs. George Mason	L, 2-7
Feb. 16	\$ vs. Pittsburgh	W, 10-1
Feb. 17	\$ vs. Marshall	W, 10-0
Feb. 22	at Hawaii	L, 1-7
Feb. 23 Feb. 23	at Hawaii at Hawaii	W, 10-8
Feb. 24	at Hawaii	W, 6-4 L, 7-8
March 1	at #19 Oklahoma State	L, 7-5
March 1	at #19 Oklahoma State	W, 5-4
March 2	at #19 Oklahoma State	W, 3-2
March 6	Simpson College	Cancelled
March 9	! at Evansville	W, 18-7
March 9	! at Evansville	L, 0-6
March 10	! at Evansville	L, 1-3
March 12 March 15	Illinois-Chicago (BTN Plus) CSUN (BTN Plus)	Cancelled Cancelled
March 16	CSUN (BTN Plus)	L, 5-7
March 17	CSUN (BTN Plus)	W, 5-4
March 17	CSUN (BTN Plus)	W, 3-1
March 19	Simpson College	W, 7-2
March 20	Chicago State (BTN Plus)	W, 5-4
March 22	*at Indiana (BTN Plus)	L, 2-3
March 23	*at Indiana (BTN Plus)	L, 1-13
March 24	*at Indiana (BTN Plus)	L, 1-7
March 26 March 29	Bradley (BTN Plus) * #23 Illinois (BTN Plus)	W, 4-2 W, 8-4
March 30	* #23 Illinois (BTN Plus)	W, 0-4 W, 2-1
March 31	* #23 Illinois (BTN Plus)	W, 3-1
April 2	Clarke University (BTN Plus)	
April 3	Illinois State (BŤN Plus)	L, 6-11
April 5	*Rutgers (BTN Plus)	W, 6-1
April 6	*Rutgers (BTN Plus)	W, 9-5
April 7	*Rutgers (BTN)	L, 3-15
April 10	at Bradley	L, 1-3
April 12 April 13	*at Purdue (BTN Plus) *at Purdue (BTN Plus)	5 p.m. 12 p.m.
April 14	*at Purdue (BTN Plus)	12 p.m.
April 16	Northern Illinois (BTN Plus)	6:05 p.m.
April 19	*Nebraska (BTN Plus)	6:05 p.m.
April 20	*Nebraska (BTN)	2:05 p.m.
April 21	*Nebraska (BTN Plus)	1:05 p.m.
April 23	Milwaukee (BTN Plus)	6:05 p.m.
April 26	*at Ohio State	5:35 p.m.
April 27	*at Ohio State *at Ohio State	2:05 p.m.
April 28 April 30	Western Illinois (BTN Plus)	12:05 p.m. 6:05 p.m.
May 1	& Northwestern	6:05 p.m.
May 3	#18 UC Irvine (BTN Plus)	6:05 p.m.
May 4	#18 UC Irvine (BTN Plus)	2:05 p.m.
May 5	#18 UC Irvine (BTN Plus)	1:05 p.m.
May 10	*Michigan State (BTN Plus)	6:05 p.m.
May 11	*Michigan State (BTN Plus)	
May 12	*Michigan State (BTN Plus)	1:05 p.m.
May 14 May 16	at Western Illinois (BTN Plus) *at Maryland (BTN Plus)	12 p.m.
May 16 May 17	*at Maryland (BTN Plus)	5:30 p.m. 1 p.m.
May 17 May 18	*at Maryland (BTN Plus)	12 p.m.
May 22-26	# at Big Ten Tournament	. – r

All times Central and subject to change | \$ Diamond 9 Sunshine State Classic Series (Kissimmee, Fla.) | ! Played in Marion, III. | & Played in Rosemont, III. at Impact Field | * Big Ten Conference contest | # Big Ten Tournament (Omaha, Neb.) | Big Ten Network (BTN) | BTN Plus on BTN2Go (BTN Plus)

NCAA Řegionals

May 31-June 4



IOWA HAWKEYES (18-13, 5-4)

HEAD COACH | RICK HELLER (6TH SEASON) | CAREER RECORD: 881-687-4

PURDUE BOILERMAKERS (10-21, 4-4)

HEAD COACH | MARK WASIKOWSKI (3RD SEASON) | CAREER RECORD: 77-69

LEADING OFF

- lowa is 7-3 in its last 10 games with series wins over No. 23 Illinois and Rutgers. The Hawkeyes also have series wins over No. 19 Oklahoma State and Cal-State Northridge. Iowa has suffered series losses at Evansville and Indiana, while splitting a four-game series at Hawaii.
- lowa's sweep of No. 23 Illinois was its first series sweep over a ranked team since 2015 when lowa took three from No. 19 Indiana.
- With five wins over top-25 teams this season, lowa was has 13 games over ranked opponents since the start of the 2018 season.
- lowa has posted nine come-from-behind wins this season.
- The Hawkeyes are 11-5 in games decided by two runs or less.
- lowa's 38 stolen bases are the fourth-most in the Big Ten. The Hawkeyes only swiped 39 bags last season. Tanner Wetrich leads lowa with eight stolen bases in nine attempts, followed by Ben Norman (6), and Mitchell Boe (5).
- Junior Austin Martin has the fourth-best batting average (.352) in the Big Ten, which is tops amongst league catchers. In Martin's last 10 games, he is hitting .412 (14-of-34) with four extra-base hits and four multi-hit games. The Altoona, lowa, native is up to a team-leading 13 multi-hit games on the season.
- Junior Grant Judkins owns the fourth-best ERA (1.70) in the Big Ten, having allowed one or fewer earned runs in six of eight starts.
- Redshirt junior Grant Leonard (2-1, 1.65 ERA) is a perfect 7-for-7 in save opportunities, which are the second most in the Big Ten conference.
- lowa is 11-3 at Banks this season, running its home record to 85-23 since 2015. The Hawkeyes own a 7-10 record away from lowa City.
- lowa has won 161 games since the start of the 2015 season, the best four-year stretch in school history. The Hawkeyes have won 182 games in the Rick Heller era (2014-present), which is the third-best five-year stretch all-time. The Hawkeyes won 178 games from 1981-85 and 175 from 1977-1981 under Duane Banks.

PITCHING PROBABLES				
Game 1	Game 2	Game 3		
lowa: RHP Cole McDonald (2-3, 5.03 ERA) PURD: LHP Patrick J. Smith (3-2, 4.76 ERA)	lowa: LHP Cam Baumann (2-2, 5.03 ERA) PURD: RHP Andrew Bohm (0-4, 6.32 ERA)	lowa: RHP Grant Judkins (3-3, 1.70 ERA) PURD: LHP Ryan Beard (0-4, 6.40 ERA)		

MULTIMEDIA GAME INFORMATION

LIVE STREAMING/TV

BTN Plus (\$)

RADIO

Hawkeye Radio Network: Zach Mackey (PBP) (KMJM 1360 AM, KDEC 100.5 FM, WDBQ 107.5 FM, KKFD 95.9 FM, AM-800 KXIC, Hawkeye All-Access, Tuneln Radio) LIVE STATISTICS

hawkeyesports.com



Twitter: @UIBaseball





HEAD COACH RICK HELLER 6TH SEASON | IOWA'S 3RD BASE COACH

OVERALL RECORD

- 881-687-4 (31st season)
- At Iowa: 181-122-0 (6th season)
- Signed a seven-year contract extension in 2017, keeping him in lowa City through 2024
- · Coaches third base on game days

COACHING EXPERIENCE

- University of Iowa | 2014-present
- Indiana State | 2010-13
- Northern Iowa | 2000-09
- Upper Iowa | 1988-1999

EDUCATION

2005 No. Iowa

2006 No. Iowa

Upper Iowa, 1986

IOWA COACHING HIGHLIGHTS

- Two NCAA Regional appearances in three seasons (2015, 2017)
- Led Iowa to first NCAA Tournament victory since 1972
- 2017 Big Ten Tournament champions -- first in school history
- · Led USA Team to a silver medal at the 2017 World University Games -- USA's first medal in Universiade history
- Five straight 30-win seasons... 173 victories in five years
- Coached six All-Americans and 22 All-Big Ten selections in five seasons
- Coached 20 Major League Baseball Draft picks in five seasons

HELLER'S YEAR-BY-YEAR RECORD

26-28

481

Year	School	Record	Pct.	2007	No. Iowa	23-28	.45
1988	Upper IA	7-30	.189	2008	No. Iowa	30-24	.55
1989	Upper IA	10-23	.303	2009	No. Iowa	23-26	.46
1990	Upper IA	19-17	.527	2010	Ind. State	35-19	.64
1991	Upper IA	22-13	.629	2011	Ind. State	29-28	.50
1992	Upper IA	23-16	.590	2012	Ind. State	41-19	.68
1993	Upper IA	21-15-1	.581	2013	Ind. State	26-25	.51
1994	Upper IA	21-18-1	.538	2014	lowa	30-23	.56
1995	Upper IA	31-13	.705	2015	lowa	41-18	.69
1996	Upper IA	37-14	.725	2016	lowa	30-26	.53
1997	Upper IA	30-14	.682	2017	lowa	39-22	.63
1998	Upper IA	38-8	.826	2018	lowa	33-20	.62
1999	Upper IA	30-15-1	.663	2019	lowa	18-13	.58
2000	No. Iowa	23-33	.411	Totals	881-687-4		
2001	No. Iowa	35-28	.556				
2002	No. Iowa	30-25-1	.545				
2003	No. Iowa	27-28	.491				
2004	No. Iowa	25-31	.446				

ABOUT HEAD COACH RICK HELLER

Rick Heller has turned the University of Iowa baseball program into a perennial Big Ten Conference and NCAA contender in his first five seasons as the Hawkeyes' head coach.

Heller has injected new life into the lowa program, leading the Hawkeyes to the best four-year stretch in program history, winning 173 games, advancing to two NCAA Regionals, and claiming the first Big Ten Tournament title in program history. It was lowa's first conference title since winning the regular season crown in 1990.

Under Heller's watch, lowa has advanced to the postseason in five consecutive years for the first time in program history, he has coached six All-Americans and at least one first-team All-Big Ten selection each season, and Iowa has had 20 Major League Baseball Draft picks in five seasons -- the most in a five-year stretch all-time.

Heller has also given the Hawkeyes an international flavor, taking the team to the Dominican Republic in 2016 and Taipei, Taiwan, as the United States representative at the 2017 World University Games. Heller led USA to a silver medal, as the team became the first American squad to medal in Universiade history.

The Eldon, lowa, native became the 20th head coach in program history in 2013 -- his fourth stop as a collegiate head coach. He has enjoyed stints at lowa (2014-present), Indiana State (2009-13), Northern lowa (1999-2009), and Upper Iowa (1987-99), leading all four schools to NCAA postseason play. He is one of nine coaches all-time and one of five active coaches to lead three different Division I programs to NCAA Regional play.

Heller guided lowa to an at-large berth into NCAA Regional play in 2015 -- a first for the program since 1990 -- and the team posted the school's first NCAA Tournament win since 1972. It wasn't a fluke; in the two seasons since, lowa was runner-up at the 2016



MARTY SUTHERLAND

- Associate Head Coach
- Recruiting Coordinator
- 6th Season
- Alma Mater: Northern Iowa, 2002



ROBIN LUND

- Assistant Coach
- Hitting Coach
- 1st Season
- Alma Mater: Whitworth College, 1995
- · Coaches first base on game days•



TOM GORZELANNY

- Volunteeer Assistant Coach
- Pitching Coach
- 1st Season
- 12-Year MLB veteran



NIC UNGS

- Director, Baseball Operations
- 2nd Season
- Alma Mater: Northern Iowa, 2001

Big Ten Tournament before claiming the program's first tournament title in 2017 to lock up the school's second NCAA Regional appearance in three seasons.

Iowa made just three NCAA Tournament appearances in its history prior to Heller's arrival.

Heller led Indiana State to its first outright Missouri Valley Conference title in 2012, and Northern Iowa to the MVC title and into the NCAA Tournament in 2001, the first and only regional appearance for the Panthers as a Division I program.

On the recruiting trail, Heller has turned the Hawkeyes into a major player on the national recruiting scene by keeping the best in-state players at home. lowa had the top-rated class in the Big Ten -- and 18th-best nationally -- in 2015, and the 2016 class was ranked third in the league.

In 31 seasons as a head coach, Heller owns a career record of 879-685-4. He is one of two lowa head coaches to lead the program to the NCAA Tournament.



Twitter: @UIBaseball Instagram: UIBaseball

THIS WEEK

- The University of Iowa baseball team continues Big Ten action with a three-game road series at Purdue on April 12-14 at Alexander Field.
- Friday's series opener is set for a 5 p.m. (CT) first pitch, followed by 12 p.m. (CT) starts for Saturday's game two and Sunday's series finale.

FOLLOW ALONG

- All games will be streamed live on BTN Plus on BTN2Go. It is a paid subscription service.
- All Iowa games will also be available via the Hawkeye Radio Network with Zach Mackey on the call: The games can be heard on Hawkeye All-Access/TuneIn Radio.

Friday: KMJM 1360 AM in Cedar Rapids, KDEC-AM 1240 in Decorah, KKFD 95.9 FM in Fairfield.
Saturday: KMJM 1360 AM in Cedar Rapids; KKFD 95.9 FM in Fairfield, WDBQ FM 107.5 in Dubuque.
Sunday: KMJM 1360 AM in Cedar Rapids; KKFD 95.9 FM in Fairfield, WDBQ FM 107.5 in Dubuque.

• Live stats are available on hawkeyesports. com and fans can follow along on Twitter @ UIBaseball.

OUICK HITTERS

- Seniors Chirs Whelan and Mitchell Boe are on 11 game on-base streaks.
- Junior outfielder Ben Norman is the only Hawkeye to start all 31 games for lowa. He has started 14 games in center field, 13 in right field, and four in left field.
- The Hawkeye pitching staff owns a 4.10 ERA, the sixth-best in the conference, along with 8.8 strikeouts per nine innings, which ranks fifth in the league.
- The Hawkeyes have walked a conference-leading 147 times this season, which has produced the third-best on-base percentage in the conference at .363.
- Three Hawkeyes -- seniors Cole McDonald and Chris Whelan and sophomore Jack Dreyer -- were selected to the Big Ten Preseason Honors list.
- The Hawkeyes return four starters, their designated hitter, 2/3 of their starting rotation, and 19 total letterwinners in 2019.
- •The Hawkeyes were picked to finish fifth in the Big Ten by Perfect Game, sixth by D1 Baseball, and sixth by Baseball America in 2019.
- lowa will play 12 games on the road against four 2018 NCAA Tournament teams this season (at Oklahoma State, at Indiana, at Purdue, and at Ohio State).

SCOUTING PURDUE

• Purdue is 10-21 overall and 4-4 in the Big Ten with wins over Northwestern and Penn State to sit one spot below lowa in sixth place of the conference standings.

- Purdue is on a five-game losing streak, starting with a midweek loss to Indiana State, followed by a sweep at Nebraska and a midweek nonconference loss at Indiana.
- The Boilermakers started the year against two ranked opponents (No. 21 Southern Miss and No. 14 Texas), going 1-6.
- Purdue's .224 team batting average is last in the Big Ten. Junior outfielder Skyler Hunter leads the Boilermakers and ranks fifth in the Big Ten with a .343 batting average. Hunter bats leadoff and plays center field.
- Purdue has only hit four home runs.
- Purdue's pitching staff has a 4.80 ERA and has struck out 276 batters in 266 innings.
- The Boilermaker rotation will feature LHP Patrick J. Smith (3-2, 4.76 ERA), RHP Andrew Bohm (0-4, 6.32 ERA), and LHP Ryan Beard (0-4, 6.40 ERA). Smith has held opposing hitters to a .229 batting average, while the other two starting pitchers have a batting average against above .300.
- Out of the bullpen, Bo Hofstra leads Purdue with three saves and a 1.50 ERA and a .195 BAA.

SERIES RESULTS

- Iowa is 98-68-1 all-time versus Purdue.
- The Hawkeyes have won the last three series since 2014, going 7-2.
- The Hawkeyes did not face Purdue last season and this is lowa's first trip to West Lafayette since 2015.

BACK IN THE BIG TEN RACE

- After getting swept to start the Big Ten season, lowa swept No. 23 Illinois and took two-of-three games from Rutgers at home to sit at 5-4 in the conference, which is good for sixth place.
- Michigan is leading the Big Ten at 4-1, followed by Nebraska and Indiana at 7-2 in the conference.

COLE MCDONALD IN THE BIG TEN

- In three Big Ten starts, Cole McDonald owns a 2.79 ERA with a 1-0 record and 24 strikeouts in 19.1 innings -- the fourth-most punch outs in Big Ten play.
- The senior from New Hampton, Iowa, went 1-3 in five nonconference starts with a 5.47 ERA.
- In eight total starts this season, McDonald's ERA sits at 4.30 and he has a team-leading 45 strikeouts.

MARTIN MASH

• Junior Austin Martin leads lowa in batting average (.352), hits (37), total bases (52), and slugging percentage (.495), and on-base percentage (.426) among qualified hitters (3.0 AB per game).

TEAM COMPARISON

Below is a look at how lowa stacks up against this week's opponent in overall statistics.

Overall Record Home/Away/Neutral Conference Record vs. Top 25 Last 10 games	10WA 18-13 11-3/5-9/2-1 5-4 5-1 7-3	PUR 10-21 4-2/4-18/2-1 4-4 1-6 4-6
Batting Avg.	.258	.224
Runs	151	112
Hits	270	224
2B-3B-HR	51-6-14	36-7-4
RBIs	135	95
ERA	4.10	4.80
Innings	272.0	266.0
Hits	250	274
Runs-Earned	149-124	180-142
ВВ-К	152-268	127-276
Fielding Pct.	.966	.966
Errors	39	38
Double Plays	26	27

2019 B1G STANDINGS (As of 4/10)

Team	B1G	Pct.	Overall	Pct.
Michigan	4-1	.800	23-9	.719
Nebraska	7-2	.778	17-10	.630
Indiana	7-2	.778	20-12	.625
Minnesota	6-3	.667	14-16	.467
Northwestern	4-2	.667	15-14	.517
IOWA	5-4	.556	18-13	.581
Purdue	4-4	.500	10-21	.323
Maryland	3-3	.500	16-16	.500
Ohio State	2-4	.333	18-16	.529
Rutgers	2-4	.333	10-19	.345
Illinois	1-5	.167	20-11	.645
Penn State	1-7	.125	17-12	.586
Michigan State	0-5	.000	8-22	.267

April 12-14

Michigan State at Rutgers Maryland at Northwestern Indiana at Evansville Iowa at Purdue Michigan at Ohio State Illinios at Minnesota Nebraska at Penn State

April 16

James Madison at Maryland
James Madison at Maryland
James Madison at Indiana
Xavier at Ohio State
Bradle at Illinois
South Dakota State at Minnesota
Butler at Purdue
Northern Illinois at Iowa
Northwestern at Notre Dame
Kansas State at Nebraska

April 17

Maryland at George mason Hofstra at Rutgers Bowling Green at Michigan West Virginia at Penn State Eastern Michigan at Michigan State Nebraska at Omaha

April 19-21

Purdue at Rutgers Northwestern at Michigan Ohio State at Maryland Indiana at Michigan State Penn State at Illinois Nebraska at Iowa Oklahoma at Minnesota



123

Twitter: @UIBaseball

UNIVERSITY QUICK FACTS

Location:	lowa City, lowa
	33,564
Founded:	1847
Nickname:	Hawkeyes
Colors	Black and Gold
	Big Ten
National Affiliation	NCAA, Division I
President:	Bruce Harreld
Director of Athletics:	Gary A. Barta
Baseball Secretary:	Kendra Wieditz
Baseball Office	232 Carver-Hawkeye Arena
	lowa City, lowa 52242
	(319) 335-9389

BASEBALL INFORMATION

Head Coach	Rick Heller/6th season
Alma Mater/Year	Upper lowa/1986
Associate Head Coach/RC	Marty Sutherland/6th season
Alma Mater/Year	Northern Iowa/2002
Assistant Coach/Year	Robin Lund/1st Season
Alma Mater/Year	Whitworth College/1995
Volunteer Assistant (Pitching)	Tom Gorzelanny
Director of Baseball Operations	s Nic Ungs/2nd Season
Alma Mater/Year	Northern Iowa/2001

2018 TEAM INFORMATION

2018 Record	33-20
Home	20-6
Away	9-10
Neutral	4-4
Big Ten Record/Finish	13-9/6th

2019 OUTLOOK

19/11
4 + DH/4
10/5
16

STADIUM INFORMATION

Home Facility	Duane Banks Field
Capacity	3,000
Opened	1974
Dimensions _	329-373-395-373-329
Surface	AstroTurf

MEDIA INFORMATION

	<u></u>
Associate SID/Baseball Contact	James Allan
Email	james-allan@uiowa.edu
Cell Phone	(319) 530-5792
Secondary Contact	Shane Sturtz
Email	shane-sturtz@uiowa.edu
Cell Phone	(319) 541-0119
Athletic Communications Phone	e (319) 335-9411
Athletic Communications Fax	(319) 335-9417
Press Box Phone	(319) 335-9520
Website	hawkeyesports.com
Twitter	
Facebook:	facebook.com/iowabaseball
Instagram:	UIBaseball

- Martin is also tied for the team lead in extra-base hits (10) and second in RBIs (17).
- Martin's .352 batting average is fourth in the conference and tops amongst Big Ten catchers.
- Martin became the second Hawkeye to record four hits in a game this season in lowa's loss to Illinois State on April 3. The catcher went 4-for-5 with a double and three singles. Redshirt sophomore Tanner Padgett racked up four hits in lowa's series finale against Hawaii on Feb. 24.

IOWA'S STARTING PITCHING

- lowa's starting rotation that features Cole McDonald, Cam Baumann, and Grant Judkins have gone 4-1 with a 2.45 ERA in lowa's last two weekend series versus No. 23 Illinois and Rutgers.
- McDonald has struck out 13 batters in 12 1/3 innings in his last two Big Ten starts.
- Baumann has gone six or more innings and earned the win in his last two starts.

JUNIOR GRANT JUDKINS...

- ranks fifth in the Big Ten with a 1.70 ERA.
- has posted a team-leading four quality starts (vs. Marshall, vs. CSUN, at Indiana, vs. Illinois) in seven chances.
- has allowed one or fewer earned runs in the six of eight starts.
- pitched five or more innings in all eight starts.
- ranks 11th in the Big Ten, allowing 6.61 hits per nine innings
- owns a .206 batting average against, which is the best amongst lowa's starting pitchers

BACK AT THE TOP

Senior Chris Whelan had seen his name appear in five different spots in the Hawkeyes' batting order before returning to the top of the lineup April 2 against Clarke. Whelan was lowa's primary leadoff hitter in 2018.

• In six games since returning to the leadoff role, Whelan is hitting .400 (8-for-20) with a .600 on-base percentage, a double, home run, four RBIs, six runs scored, and five walks.

• Whelan does not rank among qualified hitters (3.0 AB per game), but leads the team in walks (23), hit-by-pitches (7), and on-base percentage (.451).

LEONARD LOCKS DOWN THE NINTH

- Closer questions lingered to start the 2019 season, but redshirt junior Grant Leonard has secured the closer role.
- The junior right-hander has a team-leading seven saves, which are the second-most in the Big Ten.
- Leonard has not allowed a run since taking the loss against Indiana on March 22. Leonard's scoreless innings streak is up to 7 1/3 innings and his ERA sits at 1.65 in 14 appearances.
- Leonard has been lowa's high leverage guy, making two appearances in one day during lowa's doubleheader sweep of Cal-State Northridge to earn a win and a save.

INNING BY INNING

- The Hawkeyes are 12-1 when leading after six innings and 3-12 when trailing after six innings.
- lowa is outscoring opponents 52-31 in the second and third innings, but is being outscored 34-17 in the first and last innings.
- When lowa scores first, the Hawkeyes are 10-1, but are 8-12 when its opponent scores first.

OFFENSIVELY SPEAKING

- lowa's offensive approach has produced the most walks (147) in the Big Ten for the third-best on-base percentage in the conference (.363).
- With home runs by Tanner Wetrich and Izaya Fullard against Rutgers, Iowa's home run count is up to 14. Ben Norman leads the team with four homers, followed by Wetrich (3), Austin Martin (2), and Izaya Fullard (2). Matthew Sosa hit an inside-the-park home run against Evansville.
- Junior Zeb Adreon tied a school record, roping three

2019 BIG OVERALL STATS (As of 4/10)

Batting Average

7.	IOWA	.258
3.	Nebraska	.281
2.	Illinois	.286
1.	Michigan	.294

ERA

б.	IOWA	4.10
3.	Indiana	3.61
2.	Illinois	3.37
1.	Michigan	2.71

Fielding Percentage

7.	IOWA	.966
3.	Northwestern	.972
2.	Michigan	.976
1.	Illinois	.978

Twitter: @UIBaseball

2019 B1G-ONLY OVERALL STATS (As of 4/10)

Batting Average

6.	IOWA	.242
3.	Northwestern	.273
2.	Nebraska	.302
1.	Michigan	.337

ERA

9
0
6
2

Fielding Percentage

9.	IOWA	.967
3.	Michigan	.984
2.	Minnesota	.985
1.	Illinois	.985

Instagram: UIBaseball





2019 WEEK	END	IN S	rat:	5																
				В	ATTING	i					PITCHING						FI	FIELDING		
SERIES	W-L	AVG	R	Н	2B	3B	HR	RBI	BB-SO	SB-A	ERA	IP	Н	R-ER	BB-SO	BAA	PO-A	E	FLD%	
at Diamond 9	2-1	.283	22	30	10	1	3	19	25-20	4-4	2.77	26.0	10	8-8	20-41	.114	78-18	5	.950	
at Hawaii	2-2	.245	24	35	5	0	2	22	24-40	13-16	6.31	35.2	37	27-25	28-24	.266	107-41	4	.974	
at Oklahoma State	2-1	.245	12	25	3	1	1	11	11-26	0-1	2.70	26.2	16	11-8	18-31	.188	80-30	3	.973	
at Evansville	1-2	.270	19	30	8	0	3	18	14-22	3-3	3.60	25.0	29	16-10	9-19	.290	75-30	5	.955	
vs. Cal State-Northridge	e 2-1	.274	13	29	4	1	1	12	11-25	4-5	4.00	27.0	23	13-12	12-26	.230	81-40	4	.968	
at Indiana	0-3	.219	4	21	1	0	1	3	5-34	0-2	7.66	24.2	30	23-21	13-31	.300	74-18	3	.968	
vs. Illinois	3-0	.239	13	22	3	1	0	12	20-24	3-4	2.00	27.0	26	6-6	10-20	.255	81-35	3	.975	
vs. Rutgers	2-1	.268	18	26	7	0	2	18	13-21	4-4	4.67	27.0	36	21-14	12-27	.316	81-34	5	.958	
at Purdue																				
vs. Nebraska																				
at Ohio State																				
vs. UC Irvine																				
vs. Michigan State																				
at Maryland																				
Midweek	4-2	.269	26	52	10	2	1	20	24-39	7-8	3.40	53.0	43	24-20	30-49	.228	159-55	7	.968	

doubles in the game one victory at Evansville. Chris Whelan and Adreon both have three-double games this season, which are tied for the most by a Big Ten player this season.

• The Hawkeye have eclipsed 10 hits 13 times this season, registering a season-high 19 hits in game one against Evansville. Iowa has scored 10 runs in four games this season, winning all four of those games.

ON THE BUMP

- Iowa's 4.13 ERA ranks sixth in the Big Ten.
- lowa ranks fifth in the Big Ten with 8.8 strikeouts per nine innings, but lowa's 4.98 walks per nine innings rank 10th in the Big Ten. The Hawkeyes rank seventh in strikeout-to-walk ratio (1.77).
- The Hawkeye staff is allowing 8.28 hits per nine innings, which ranks sixth-best in the Big Ten.

BACK END OF THE BULLPEN

The Hawkeye bullpen has held opposing hitters to a .245 average over 115 innings with 113 strikeouts.

- Grant Leonard has converted all seven of his saves, which leads the team and are the second-most in the Big Ten. Jason Foster, Trace Hoffman, and Trenton Wallace each have one save this season.
- Leonard hasn't allowed a run in his last appearances, spanning 7 1/3 innings. He has eight strikeouts during the stretch.
- Trace Hoffman (3-1, 4.08 ERA) has been one of lowa's go-to guys out of the bullpen, leading the team with 15 appearances, which are the fourth-most in the Big Ten. Hoffman owns a .209 batting average against and has 19 strikeouts in 17 2/3 innings to only three walks.

MCCAFFERY'S DOUBLE DUTY

Redshirt freshman multi-sport athlete Connor McCaffery made his lowa debut against Cal-State Northridge on March 16 as a pinch hitter. McCaffery made his first career start in game three of the series, finishing 3-for-4 with two doubles.

 McCaffery was a reserve guard for the lowa men's basketball team that nearly completed a 25-point comeback win over second-seeded Tennessee on March

Instagram: UIBaseball

- 24, but fell in overtime in the Round of 32 of the NCAA Tournament. McCaffery finished the season averaging 4.4 points and 3.0 assists in 34 games.
- McCaffery is believed to be the first Hawkeye since the late 1980s to play both basketball and baseball at lowa since Randy Norton (79-82), Todd Berkenpas (82-85) Tom Norman (1979), and Kurt Stange (1983-86).
- Basketball-baseball combinations are rare. A select few who have done it recently are Notre Dame's Pat Connaughton and Washington State's Mark Hendrickson as pitchers. Other notables are Chris Young (Princeton), Kenny Lofton (Arizona), and Tony Gwynn (San Diego State).

MASTERS OF THE MIDWEEK

• lowa's 11-6 loss to Illinois State was lowa's sixth midweek loss in the last four years. lowa is 29-6 in midweek contests since the start of 2016.

DON'T COUNT 'EM OUT

The Hawkeyes have posted nine come-from-behind victories this season, including two in walk-off fashion.

- In two of three games against No. 23 Illinois, lowa overcame one-run defecits to complete the sweep.
- lowa scored four runs in the bottom of the eighth against Bradley after trailing 2-0 for the first seven inning to win 4-2.
- Junior Grant Judkins had a pinch-hit, RBI double, giving the Hawkeyes a 5-4 walk-off win over Cal-State Northridge on March 17. lowa trailed 4-3 heading into the ninth.
- lowa posted its second walk-off win of the season against Chicago State. Trailing 4-3 entering the ninth, Austin Martin's RBI double tied the score at four and Ben Norman's fly ball to centerfield was misplayed, giving the Hawkeyes their 11th win.
- The Hawkeyes have overcome deficits to win 42 games since the start of the 2017 season and posted 11 walkoffs. Twenty-four of those victories have come with lowa trailing or being tied entering or through seven innings. Sixteen have come in the final at-bat.

2019 QUALITY STARTS LOG

Grant Judkins (4)

vs. Marshall -- 6 IP, 0 H, 0 ER, 11 K, 0 BB vs. CSUN -- 8 IP, 3 H,1 ER, 5 K, 1 BB at Indiana -- 6 IP, 5 H, 4 R (2 ER), 4 K, 2 BB vs. Illinois -- 7 IP, 6 H, 1 ER, 5 K, 1 BB

Cole McDonald (4)

at No. 19 Oklahoma State -- 6 IP, 3 H, 1 ER, 4 K, 2 BB at Evansville -- 6 IP, 5 H, 1 ER, 5 K, 3 BB at Indiana -- 7 IP, 6 H, 2 ER, 11 K, 1 BB vs. Rutgers -- 6.1 IP, 7 H, 0 ER, 8 K, 3 BB

Cam Baumann (2)

vs. Illinois -- 6 IP, 5 H, 1 ER, 4 K, 3 BB vs. Rutgers -- 6.1 IP,8 H, 3 ER, 5 K, 1 BB

IOWA IN-SEASON ACCOLADES

Grant Judkins

Big Ten Pitcher of the Week - Feb. 18 Collegiate Baseball National Player of Week - Feb. 18 NCBWA National Pitcher of the Week - Feb. 18

Twitter: @UIBaseball



BANKS MAGIC

- The Hawkeyes are 85-23 at home since the start of the 2015 season.
- lowa won 20 games last season, the second-most in a single-season in school history, trailing only the 22 wins in 1977.
- lowa has 15 walk-off victories at Duane Banks Field since the start of 2015.

ON THE MEND

- Sophomore Ben Probst will miss the remainder of the season with a partial tear to his UCL. He suffered the injury at Hawaii on Feb. 23.
- Junior Hunter Lee made just two appearances before going down because of injury. He had season-ending surgery in March.
- Sophomore Jack Dreyer is out with a shoulder injury. He left his start at Hawaii after three innings.
- Sophomore Tanner Padgett re-injured his hamstring on March 20. He initially suffered the injury in the series finale at Oklahoma State.

COACHING STAFF CHANGES

lowa welcomed Robin Lund and Tom Gorzelanny to the Hawkeye coaching staff after Desi Druschel and Joe Migliaccio accepted positions within the New York Yankees organization. Lund, who served as the volunteer hitting coach for the Northern lowa softball program in 2018 and UNI's volunteer strength and conditioning coach under Heller in 2005-06, replaces Migliaccio as the team's hitting coach. Gorzelanny, who pitched for six MLB teams over a 12-year span, replaces Druschel as the team's volunteer pitching coach.

TEAM CAPTAINS

Three seniors -- Mitchell Boe, Cole McDonald, and Chris Whelan -- and redshirt junior Kyle Shimp were voted team captains in January. Shimp is a team captain for a second straight season.

IOWA BY THE NUMBERS

- Offensively, Iowa returns 41.9 percent (133-317) of its runs, 46.1 percent (218-472) of its hits, 38.9 percent (37-95) of its doubles, 21.9 percent (9-41) of its home runs, 40.3 percent (113-280) of its RBIs, and 58.9 percent (23-39) of its stolen bases.
- On the mound, lowa has three starters -- RHP Cole McDonald, LHP Jack Dreyer, and RHP Grant Judkins -- and 10 pitchers returning. The Hawkeyes have 45.4 percent (15-33) of their wins, 45.4 percent (214 of 471 1/3) of their innings, 46.2 percent (231-499) of their strikeouts, and 18.1 percent (2-11) of their saves back in 2019.

CHAMPIONSHIP HAWKEYES

 Chris Whelan and Lorenzo Elion won a Prospect League championship with the Terre Haute Rex in 2018. The Rex defeated Kokomo, 11-3, to claim their second title in four seasons.

Instagram: UIBaseball

 Mitchell Boe led the Fond du Lac Dock Spiders to their first Northwoods League title with a 4-3 victory over Duluth.

ROSTER BREAKDOWN

- lowa's 35-man roster features six freshmen, eight sophomores, 14 juniors, and seven seniors. Fifteen newcomers (five freshman and 10 transfers) joined lowa's roster this season.
- The Hawkeyes come from seven different states: 22 from Iowa, eight from Illinois, and one from Missouri, Indiana, Ohio, Kansas, and California.
- lowa has two sets of junior college teammates. Zeb Adreon, Austin Martin, and Trace Hoffman were teammates at Southeastern CC, while Izaya Fullard, Hunter Lee, Adam Ketelsen, and Jake McLaughlin were teammates at Kirkwood CC. Junior Lorenzo Elion also played with Lee, Ketelsen, and McLaughlin at Kirkwood in 2017.
- The Hawkeyes also have two sets of teammates who played together in high school. Freshmen Brendan Sher and Duncan Davitt were teammates at Indianola, while Izaya Fullard and Connor McCaffery were teammates at Iowa City West.

#HELLERBALL

- UI head coach Rick Heller is one of nine coaches all-time to lead three different NCAA Division I teams to regional play.
- Heller recorded his 800th career win against Lehigh

March 12 at the Snowbird Classic in Florida.

- The Hawkeyes have won 30 or more games in each of Heller's five seasons as the helm of the program. It's a first for the team since winning 30 or more in seven straight seasons from 1979-85.
- Heller has led the Hawkeyes to two NCAA Regional appearances in three seasons; the program had three regional appearances in its history prior to his arrival.
- Heller is fourth in school history in career wins with 173

in his four seasons at lowa, including the second (41) and fifth-most (39) in school history.

- Heller led lowa to its first Big Ten Tournament title in 2017 the first conference title since 1990 and he guided the Hawkeyes to the Big Ten Tournament title game in consecutive seasons. Iowa has advanced to the league tournament in five straight years for the first time in program history.
- Heller has coached at least one first-team All-Big Ten selection each season, and has 20 Major League Baseball

Draft picks in four seasons -- the most in a five-year stretch in school history.

- lowa had a school-record six All-Big Ten selections in 2015 and five in 2017. The Hawkeyes have had 22 All-Big Ten honorees in five seasons under Heller.
- lowa has posted winning streaks of nine games (in 2015)

and eight games (in 2017) -- the longest streaks for the program since 2012.

FOLLOW THE HAWKEYES

lowa baseball fans can follow the Hawkeyes on Facebook @iowabaseball, Twitter @UIBaseball, and Instagram @UIBaseball in addition to coverage on hawkeyesports.com.

SEASON TICKETS ON SALE

Season tickets for the 2019 season home schedule are on sale now through the UI Athletics Ticket Office online at hawkeyesports.com or at 800-IA-HAWKS. Reserved and general admission adult tickets are \$75, while general admission youth tickets are \$40. Fans can also purchase a "30-block" season ticket, priced at \$99, where tickets can be used at any game or combination of games throughout the season.






1 LORENZO ELION

Jr. • IF • 6-2 • 190 Chicago, Ill. • Kirkwood CC • Simeon Academy

#1 Elion, Lorenzo - 21 games (All games)



7	MS.
6)	B ig

Date Feb 15	Opponent vs George Mason	Pos *3b	AB 3	R 0	H 0	RBI ()	2B	3B ()	HR 0	BB 0	SB 0	cs 0	HBP ()	SAC ()	SF ()	GDP ()	K 0	PO 4	A 1	E 2	Avg .000
Feb 17	vs Marshall	ph/3b	2	Ō	Ō	Ō	Ō	Ō	Ō	Ō	Ō	Ō	Ö	Ō	Ō	Ō	1	Ó	Ó	0	.000
Feb 22	at Hawai'i	ph/3b	2	0	1	0	0	0	0	0	0	0	0	0	0	0	1	1	1	0	.143
Feb 23	at Hawai'i-1	*3b	2	1	0	0	0	0	0	0	0	0	0	1	0	1	1	0	1	0	.111
Feb 24	at Hawai'i	*3b	4	0	0	1	0	0	0	0	0	0	0	0	0	0	1	1	1	0	.077
Mar 01	at Oklahoma State-2	pr	0	1	0	0	0	Ō	0	0	0	0	0	0	0	0	0	0	0	0	.077
Mar 02	at Oklahoma State	ph/dh	2	1	1	0	0	1	0	0	0	0	0	0	0	0	0	0	0	0	.133
Mar 09	at Evansville	*3b	2	0	0	1	0	0	0	0	0	0	0	0	0	0	0	Ó	0	0	.118
Mar 16	CAL STATE NORTHRI	*3b	4	2	2	0	Ŏ	0	Ŭ.	Ŭ.	Ŏ	Ŭ.	Ü	Õ	Ŭ.	Ŏ	Ŭ.	1	6	0	.190
Mar 17	CAL STATE NORTHRI	*3b	4	1	1	0	Ŭ.	0	0	Q	Ŭ.	0	Ŭ.	0	0	Ŭ.	2	1	0	0	.200
Mar 19	SIMPSON COLLEGE	*3b	3	Ü	0	0	Ü	0	Ü	7	0	0	Ü	0	0	Ü	Ų	1	3	Ü	.179
Mar 20	CHICAGO STATE	*3b	4	Ŭ	2	Ŭ	0	Ü	Ü	Ŭ	Ŭ	0	Ŭ	0	Ų	Ü	1	Ų	3	Ü	.219
Mar 22 Mar 23	at Indiana	*3b *3b	3	0	Ü	0	0	0	0	0	0	0	Ü	0	Ü	Ü	2	1	Ü	U	.200
Mar 24	at Indiana	*3b	4	Ü	U	Ŭ	0	Ü	U	Ü	Ü	0	Ų	0	Ü	Ü	2	Ü	0	Ų	.189
Mar 26	at Indiana BRADLEY	ph/3b	1	0	1	0	0	0	0	0	0	0	Ŭ	0	0	0	0	0	1	ı	.211
Mar 29	ILLINOIS	*2h	4	0	0	V	0	0	0	0	0	0	Ŭ	0	0	0	0	0	1	0	.182
Mar 30	ILLINOIS	*3b 3b	0	Ŭ	Ŭ	Ŭ	0	Ŭ	Ŭ	Ŭ	Ŭ	Ŭ	Ň	Ů	Ŭ	Ŭ	Ŭ	Ŭ	Ų	0	.182
Mar 31	ILLINOIS	*3b	4	ñ	ň	ň	ñ	ň	ñ	ň	ň	ň	ň	ñ	ň	ñ	2	ň	ñ	ň	.167
Apr 02	CLARKE UNIVERSITY	*3b	3	ñ	1	Õ	Ŏ	ñ	ñ	1	ň	ň	ŏ	ñ	ñ	ň	ń	ň	ñ	ñ	.176
Apr 03	ILLINOIS STATE	*3b	ž	ň	Ò	ň	ň	ň	ŏ	Ò	ň	ň	ň	ň	ň	ň	ň	ĭ	š	ň	.170
Totals		15gs	53	6	9	2	ő	Ť	Ŏ	2	Ŏ	Ŏ	Ŏ	Ť	Ŏ	Ť	13	11	21	3	.170
		30		-	•	_			•	_	•		•		•		. •				

On base pct. .200 • Slugging pct. .208

2019 GAME-BY-GAME STATS

AB: 6, 2X, LAST VS. COE COLLEGE, 4/11/18

H: 5 vs. COE COLLEGE, 4/11/18

R: 4 vs. Coe College, 4/11/18

2B: 1, 3X, LAST VS. PENN STATE, 5/19/18

3B: 1, 2X, LAST AT OKLAHOMA STATE, 3/2/19

HR: 2 vs. Coe College, 4/11/18

RBIs: 6 vs. Coe College, 4/11/18

BB: 1, 6X, LAST VS. CLARKE, 4/2/19

SB: 2 vs. Oakland, 2/17/18

SEASON HIGHLIGHTS

- Has team's best infield arm... has started 15 games -- all at third base... hitting .170 (9-of-53) with six runs and two RBIs... has two multi hit games (two 2-hit)... missed the Rutgers series (4/5-6) because of injury... had his first multi-hit game of the season, finishing 2-for-4 with two runs in game one against Cal State Northridge (3/16)... had a ninth-inning triple and scored the game-winning run in the series-clinching win at No. 19 Oklahoma State (3/2).
- Started 37 games last season where he hit .275 (39-of-142) with 13 runs and 27 RBIs... hit safely in 26 games and reached safely in 29 contests... became the second Hawkeye in the last decade to hit for the cycle, finishing 5-for-6 with two home runs, six RBIs, and four runs in the 16-1 win over Coe College (4/11)... the five hits tied a single-game school record... the two home runs were the first two of his career... the five hits tied for a Big Ten high last season.

CAREE	R STATS	5											
YEAR	AVG.	G-GS	AB	R	Н	2B	3B	HR	RBIS	ВВ	HBP	so	SB-A
2018	.275	45-37	142	13	39	3	1	2	27	4	3	30	5-7
2019	.170	21-15	53	6	9	0	1	0	2	2	0	13	0-0
TOTALS	.246	66-52	195	19	48	3	2	2	29	6	3	43	5-7

Instagram: UIBaseball




Twitter: @UIBaseball



2 BRENDAN SHER

Fr. • IF • 6-1 • 190 Indianola, Iowa • Indianola HS



2019 GAME-BY-GAME STATS

				#2 S	her,	Bren	dan -	12 g	ames	(All	game	es)									
Date Feb 23	Opponent at Hawai'i-2	Pos *3b	AB	R	Н	RBI	2B ∩	3B	HR	ВВ	SB	CS 0	НВР	SAC	SF 0	GDP	K	PO	A	E 0	Avg .000
Mar 09	at Evansville	ph/2b	3	Ö	1	1	Ö	Ő	Ö	Ö	Ö	Ŏ	Ő	Ő	ő	Ö	1	Ő	4	Ŏ	.200
Mar 10	at Evansville-2	*3b	3	1	1	0	1	0	0	1	0	0	0	0	0	0	0	1	3	0	.250
Mar 17 Mar 19	CAL STATE NORTHRI SIMPSON COLLEGE	*3b *ss	3	0	1	0	0	0	0	0	0	0	0	0	0	0	0	2	3	0	.273
Mar 23	at Indiana	SS	0	0	0	0	0	0	0	0	0	0	0	0	0	0	0	0	0	0	.214
Mar 24	at Indiana	3b	3	ŏ	ĭ	ŏ	ŏ	ŏ	ŏ	ŏ	ŏ	ŏ	ŏ	ŏ	ŏ	ŏ	2	ŏ	ĭ	ŏ	.235
Mar 26	BRADLEY	*ss	2	0	0	0	0	0	0	1	0	0	0	0	0	0	2	1	1	0	.211
Mar 29 Mar 30	ILLINOIS ILLINOIS	ss *3b	1	0	0	0	0	0	0	0	0	0	0	0	0	0	1	0	1	0	.200
Apr 02	CLARKE UNIVERSITY	SS	2	ő	1	Ő	ő	ő	ő	ő	ő	ő	0	Ő	ő	ő	1	2	2	Ó	.200
Apr 06	RUTGERS-2	ph/3b	0	Ō	Ó	Ö	Ō	Ö	Ö	1	Ö	Ö	Ö	Ö	Ō	Ö	Ó	0	0	Ō	.200
Totals		6gs	25	1	5	2	1	0	0	4	0	0	0	0	1	0	8	7	21	1	.200

On base pct. .300 • Slugging pct. .240

AB: 3, 6X, LAST VS. ILLINOIS, 3/30/19

H: 1, 5X, LAST VS. CLARKE, 4/2/19

R: 1 at Evansville, 3/10/19

2B: 1 AT EVANSVILLE, 3/10/19

3B: --

HR: --

RBIs: 1, 2X, LAST VS. SIMPSON COLLEGE, 3/19/19

BB: 1, 4X, LAST VS. RUTGERS, 4/6/19

SB: --

SEASON HIGHLIGHTS

- Has started six games four at third base and twice at shortstop... hitting .200 (5-for-25) with one run and two RBIs... went 1-for-3 with a double and run scored at Evansville (3/10)... made his lowa debut, starting game two at Hawaii (2/23).
- Four-time all-conference and two-time first-team all-state selection while at Indianola high school... named lowa High School Baseball Coaches Association Player of the Year as a senior... ranked as a top-500 prospect nationally by Perfect Game... tabbed as an "Impact Freshman" in the Big Ten by D1Baseball.com.

CAREER	STATS													
YEAR	AVG.	G-GS	AB	R	Н	2B	3B	HR	RBIS	ВВ	НВР	so	SB-A	
2019	.200	12-6	25	1	5	1	0	0	2	4	0	8	0-0	
TOTALS	.200	12-6	25	1	5	1	0	0	2	4	0	8	0-0	

Instagram: UIBaseball




Twitter: @UIBaseball



4 MITCHELL BOE

Sr. • IF • 5-10 • 175 Naperville, Ill. • Joilet Catholic HS



7	AB: 6, 2X, LAST VS. ILLINOIS, 3/29/19
Ξ	H: 3, 3X, last vs. Illinois, 3/29/19
1	R: 3, 3X, last vs. Illinois, 3/29/19
4	2B: 2 vs. Penn State, 5/18/18
-	3B: 1, 3X, LAST VS. MARSHALL, 2/17/19
	HR: 1, 2X, last vs. CS Northridge, 3/17/19
	RBIs: 3, 5X, last vs. CS Northridge, 3/17/19
	BB: 4, 2X, last at Hawaii, 2/22/19

				#4	Boe,	wiitch	eII - 3	i ga	mes	(All g	ame	s)									
Date Feb 15	Opponent vs George Mason	Pos *2b	AB 4	R 0	н 1	RBI 0	2B 0	3B ()	HR ()	BB ()	SB ()	cs 0	НВР ()	SAC ()	SF ()	GDP 0	K 1	PO 0	A 1	E 0	Avg .250
Feb 16	vs Pittsburgh	*2b	3	1	1	1	1	0	0	3	1	0	0	0	0	0	0	1	3	0	.286
Feb 17	vs Marshall	*2b	4	1	- 1	2	0	1	0	2	0	0	0	0	0	0	0	3	1	0	.273
Feb 22	at Hawai'i	*2b	1	0	0	0	0	0	0	4	1	0	0	0	0	0	0	1	4	1	.250
Feb 23	at Hawai'i-1	*2b	3	2	1	0	0	0	0	2	1	0	0	0	0	0	0	1	2	0	.267
Feb 23	at Hawai'i-2	*2b	4	1	2	0	0	0	0	1	0	1	0	0	0	0	2	4	4	0	.316
Feb 24	at Hawai'i	*2b	6	0	0	0	0	0	0	0	0	0	0	0	0	0	1	2	5	0	.240
Mar 01	at Oklahoma State-1	*2b	4	1	2	0	1	Õ	0	1	0	Õ	Q	Ò	Õ	Q.	2	1	4	0	.276
Mar 01	at Oklahoma State-2	*2b	4	Ŭ.	Ų	Q	Ų	Ũ	0	Ŏ	Ŭ.	Ŏ	Ŭ.	1	Ŭ.	0	3	3	4	Ŭ.	.242
Mar 02	at Oklahoma State	*2b	4	Ŭ.	1	1	1	Ü	0	Ŭ.	Ŭ.	Ŏ	Ŭ.	Ŭ.	0	0	1	Ŭ.	1	0	.243
Mar 09	at Evansville	*2b	4	Ü	2	1	Ü	Ü	Ü	Ü	Ü	Ü	Ü	Ü	0	Ŭ	0	Ų	2	0	.268
Mar 10	at Evansville-1	*2b	4	0	Ų	Ŭ	Ü	0	0	Ų	Ŭ	Ü	0	Ų	0	0	Ų	7	2	Ü	.244
Mar 10	at Evansville-2	*2b	3	0	1	U	0	U	0	1	0	U	0	1	0	0	0	1	3	0	.250
Mar 16	CAL STATE NORTHRI	*2b *2b	Ď	U	J 1	2	Ü	Ü	0	U	Ü	Ü	Ü	Ü	0	Ŭ	0	4	6	0	.283
Mar 17 Mar 17	CAL STATE NORTHRI	*2b	2	2	1	0	0	0	0	0	0	0	1	0	0	0	1	2	3	0	.279
Mar 19	SIMPSON COLLEGE	pr/2b	0	6	, I	0	0	0	0	0	1	0		0	0	0	Ŭ	2	4	0	.279
Mar 20	CHICAGO STATE	*2b	4	0	1	Ŏ	0	0	Ö	1	1	0	0	0	0	1	0	1	1	0	.277
Mar 22	at Indiana	*2b	7	1	- 1	0	0	0	0	'n	Õ	0	0	ň	0	Ó	ň	ó	2	0	.275
Mar 23	at Indiana	*2b	3	Ó	'n	ñ	ñ	Ö	Ö	ñ	0	ñ	0	0	Ŏ	Ô	1	2	2	ñ	.264
Mar 24	at Indiana	*2b	5	ñ	1	ñ	ñ	ñ	ñ	ñ	ñ	ñ	ň	ñ	ñ	ň	'n	ń	1	ň	.260
Mar 26	BRADLEY	*2b	ă	Ŏ	1	ñ	1	ñ	Õ	ñ	ñ	ñ	ñ	ñ	Ŏ	ŏ	1	3	Δ	ñ	.259
Mar 29	ILLINOIS	*2b	6	3	3	ŏ	Ó	ŏ	ŏ	ŏ	ŏ	ŏ	ŏ	ŏ	ŏ	ŏ	- i	3	4	ŏ	.276
Mar 30	ILLINOIS	*2b	3	Õ	ĭ	Õ	Õ	Õ	Ŏ	Ŏ	Ŏ	Õ	ĭ	Ŏ	Ŏ	Ŏ	Ó	ĭ	ż	Ŏ	.278
Mar 31	ILLINOIS	*2b	ž	ĭ	Ó	ŏ	Ŏ	Ŏ	Ŏ	ž	ŏ	ŏ	Ó	Ŏ	Õ	ŏ	ĭ	Ó	ż	Õ	.272
Apr 02	CLARKE UNIVERSITY	*2b	5	1	1	Ō	Ō	Ō	Ō	0	1	Ō	Ō	Ō	Ō	Ö	Ó	Ö	1	Ō	.268
Apr 03	ILLINOIS STATE	*2b/ss	5	1	1	Õ	Õ	Õ	Õ	Õ	Ó	Õ	Õ	Õ	Õ	Ŏ	Õ	4	1	Õ	.265
Apr 05	RUTGERS	*2b	2	1	1	2	1	0	0	2	0	0	0	0	0	0	0	1	3	0	.269
Apr 06	RUTGERS-1	*2b	4	0	1	2	1	0	0	0	0	0	0	0	1	0	1	2	4	0	.269
Apr 06	RUTGERS-2	*2b	3	1	0	0	0	0	0	2	0	0	0	0	0	0	2	2	1	0	.261
Apr 10	at Bradley	*2b	2	_1	0	0	0	0	0	2	0	0	0	0	0	1_	0	2	0	0	.257
Totals		30gs	113	19	29	14	6	1	1	23	5	1	2	2	1	2	18	44	82	1	.257

On base pct. .388 • Slugging pct. .354

2019 GAME-BY-GAME STATS

SEASON HIGHLIGHTS

SB: 2 AT WESTERN ILLINOIS, 5/15/18

- Has started 30 games -- all at second base... has hit safely in 22 games... has five multi-hit games (three 2-hit, two 3-hit)... tied for third in the Big Ten with 23 walks... defensively, leading the league in double plays (21) and fourth in assists (82)... hitting .257 (29-of-113) with 19 runs and 14 RBIs... is 5-for-6 in steal attempts...has six walks in his last four games... had a pair of two-RBI games and two doubles in lowa's series win over Rutgers (4/5-6)... went 3-for-6 with three runs scored in series opener over No. 23 Illinois (3/29)... went 3-for-5 with two RBIs in game one against Cal State Northridge (3/16) and went 1-for-3 with a game-tying three-run home run in game two (3/17)... it was his second career home run... went 2-for-4 with a double in game one at No. 19 Oklahoma State (3/1) and had the game-tying RBI double in the eighth in the series finale (3/2)... tied a school record with four walks against Hawaii (2/22)... it is the second time Boe has had four walks in a single game... went 1-for-4 with two RBIs and at triple against Marshall (2/17).
- One one of four team captains in 2019... is lowa's best defender... started 50 games last season -- 49 at second base and one at shortstop... hit .266 with 23 RBIs, 23 runs and 10 doubles... hit safely in 30 games and reached safely in 38 contests... had 10 multi-hit games.

CAREE	R STATS	5											
YEAR	AVG.	G-GS	AB	R	Н	2B	3B	HR	RBIS	ВВ	НВР	SO	SB-A
2016	.190	33-18	58	12	11	1	0	0	4	13	0	13	2-2
2017	.244	61-59	197	29	48	10	2	0	26	23	1	28	5-7
2018	.266	51-50	154	23	41	10	0	1	23	20	2	30	7-10
2019	.257	31-30	113	19	29	6	1	1	14	23	2	18	5-6
TOTALS	.247	175-157	522	83	129	27	3	2	67	79	5	89	19-25






Twitter: @UIBaseball



5 ZEB ADREON

Jr. • OF/1B • 6-2 • 210 Pleasantville, Iowa • Southeastern CC • Pleasantville HS



AB: 5 AT HAWAII, 2	2/23/19
--------------------	---------

H: 3, 2X, LAST VS. RUTGERS, 4/6/19

R: 2, 2X, LAST AT EVANSVILLE, 3/9/19

2B: 3 AT EVANSVILLE, 3/9/19

3B: 1 vs. Clarke, 4/2/19

HR: --

RBIs: 4, 2X, LAST VS. RUTGERS, 4/6/19

BB: 1, 7X, LAST VS. RUTGERS, 4/6/19

SB: --

_	_			_	_	_		_	_	_		_		
а	п	46	т.		•	10)	v	7	1	•	44	Jì.	Lu	
_	ш			ж.	M	_	_		н.	M	-			-

				#5	Adre	on, Z	eb - 2	6 ga	mes	(All g	ames	5)									
Date Feb 15 Feb 16 Feb 17 Feb 23 Feb 23 Feb 23 Feb 23 Mar 01 Mar 01 Mar 02 Mar 10 Mar 10 Mar 16 Mar 23 Mar 26 Mar 26	Opponent vs George Mason vs Pittsburgh vs Marshall at Hawai'i-1 at Hawai'i-2 at Hawai'i-2 at Oklahoma State-1 at Oklahoma State-2 at Oklahoma State at Evansville at Evansville-1 at Evansville-1 at Evansville-1 at Evansville-2 CAL STATE NORTHRI at Indiana BRADLEY	Pos ph/of pr ph/1b ph/of of of of/1b *1b *1b *1b *1b *1b *1b *1b *1b	AB 1 1 1 5 4 4 4 4 3 5 4 1 4 2 3 0 0	R 0 1 0 0 2 0 0 1 0 1 2 0 0 0 0 1	Adre 0 0 1 0 3 1 1 2 0 1 3 0 0 1 0 0 0 0 0 0 0 0 0 0 0 0 0	RBI 0 0 1 1 2 0 0 0 4 0 0 0 1 0 0 0 0 0 0 0 0 0 0 0 0	2B 0 0 0 0 0 0 0 0 0 0 0 0 0 0 0 0 0 0 0	3B 0 0 0 0 0 0 0 0 0 0 0 0 0 0 0 0 0 0 0	HR 0 0 0 0 0 0 0 0 0 0 0 0 0 0 0 0 0 0 0	(All g BB 0 1 1 0 1 1 0 0 1 1 0 0 0	\$B 0 0 0 0 0 0 0 0 0 0 0 0 0 0 0 0 0 0 0	cs 0 0 0 0 0 0 0 0 0 0 0 0 0 0 0 0 0 0 0	0 0 0 0 0 0 0 0 0 0 0	SAC 0 0 0 0 0 0 0 0 0 0 0 0 0 0 0 0 0 0 0	000000000000000000000000000000000000000	GDP 0 0 0 0 0 0 0 0 0 0	K 1 1 0 1 2 2 1 1 3 1 0 3 1 1 1 2 0 0	PO 0 0 3 2 2 2 2 6 9 8 3 0 5 0 3 3 3 0 0	A 0 0 0 0 0 0 0 1 0 0 0 0 0 0 0 0 0 0 0	E 0 0 0 0 0 0 0 0 0 0 0 0 0 0 0 0 0 0 0	Avg .000 .000 .333 .250 .444 .385 .353 .381 .321 .324 .316 .316 .295 .277
Mar 26 Mar 29 Mar 30 Mar 31 Apr 02 Apr 03 Apr 05 Apr 06 Apr 10 Totals	BRADLEY ILLINOIS ILLINOIS ILLINOIS CLARKE UNIVERSITY ILLINOIS STATE RUTGERS RUTGERS-1 RUTGERS-2 at Bradley	pr 1b 1b *1b ph/of 1b ph *1b *1b *dh	0 0 3 1 2 1 3 2 3	0 0 1 0 0 0 1 0 0	0 0 1 1 0 0 3 0 0	0 0 0 0 0 0 0 4 0 0	0 0 1 0 0 0 2 0	0 0 0 0 0 0 0 1	0 0 0 0 0 0 0 0 0	0 0 1 0 0 0 1 0 0	0 0 0 0 0 0 0 0	0 0 0 0 0 0 0	0 0 0 0 0 0 0	0 0 0 0 0 0 0 0	0 0 0 0 0 0 0	0 0 0 0 0 0 0 0 0 0 0 0 0 0 0 0 0 0 0 0	0 0 1 0 1 0 0 2 2	1 10 3 6 0 13 7 0	0 0 0 0 0 0 0 1	0 0 0 0 0 0 0 0	.277 .277 .280 .294 .283 .278 .316 .305 .290

On base pct. .371 • Slugging pct. .419

SEASON HIGHLIGHTS

- Has started 15 games -- 10 at first base, three in right field, one in left field, and one at designated hitter... hitting .290 (18-of-62) with 13 RBIs and 10 runs... has four multi-hit games (one 2-hit, three 3-hit)... went 3-for-3 with two doubles, four RBIs, and a run scored in series-clinching victory over Rutgers (4/6)... had a pinch-hit triple in the win over Clarke (4/2)... went 3-for-5 with three doubles, four RBIs and two runs scored in series opener at Evansville (3/9)... three doubles tie a single-game school record... went 3-for-5 with two runs and an RBI at Hawaii (2/23) for his first career multi-hit game... had his first career hit against Marshall on Feb. 17.
- Junior college transfer from Southeastern CC... two-time second-team all-region honoree... four-sport (baseball, basketball, football, track) athlete at Pleasantville High School.

CAREE	R STATS	5											
YEAR	AVG.	G-GS	AB	R	Н	2B	3B	HR	RBIS	ВВ	НВР	so	SB-A
2019	.290	26-15	62	10	18	6	1	0	13	7	1	27	0-0
TOTALS	.290	26-15	62	10	18	6	1	0	13	7	1	27	0-0

Instagram: UIBaseball




Twitter: @UIBaseball



6 JUSTIN JENKINS

Jr. • OF • 5-10 • 190 Terre Haute, Ind. • Terre Haute South HS



2	AB: 5, 4X, last at Evansville, 3/9/19
三	H: 2, 11X, last at Indiana, 3/24/19
	R: 2, 5X, last at Nebraska, 4/13/18
	2B: 2 AT NEBRASKA, 4/13/18
	3B: N/A
	HR: 1 vs. Indiana, 3/23/18
	RBIs: 3 vs. Cornell College, 2/27/18
	BB: 3 vs. Coe College, 4/11/18

SB: 1, 10X, LAST VS. CS NORTHRIDGE, 3/17/19

			#	#6 Je	enkir	ıs, Ju	stin -	26 g	ames	s (All	game	es)									
Date	Opponent	Pos	AB	R	Н	RBI	2B	3B	HR	BB	SB		НВР	SAC	SF	GDP	Ķ	PO	Α	E	Avg
Feb 16	vs Pittsburgh	*of	3	Ų	0	0	0	0	0	1	Ó	0	1	0	0	0	1	1	0	0	.000
Feb 17	vs Marshall	of	1	1	0	Ü	Ü	0	0	2	1	0	0	Ü	0	Ü	1	Ü	0	0	.000
Feb 22	at Hawai'i	*of	2	Ų	0	0	0	0	0	Ü	Ó	0	0	Ü	0	0	0	0	0	0	.000
Feb 23	at Hawai'i-1	*of	4	1	2	2	Ü	0	0	1	1	0	0	Ü	0	Ü	Ų	2	0	0	.200
Feb 23	at Hawai'i-2	*of	2	1	0	Ó	0	0	0	2	Ó	0	0	Ü	0	0	1	1	0	0	.167
Feb 24	at Hawai'i	*of	3	Ü	0	1	Ü	0	0	2	1	0	0	Ü	Ŭ.	Ü	2	4	0	0	.133
Mar 01	at Oklahoma State-1	*of	3	0	0	0	0	0	0	0	0	0	0	0	0	0	0	1	0	0	.111
Mar 01	at Oklahoma State-2	pr/of	0	0	0	0	0	0	0	0	0	0	0	0	0	0	Ō	0	0	0	.111
Mar 02	at Oklahoma State	*of	2	0	0	0	0	0	0	0	0	0	0	0	0	0	1		0	0	.100
Mar 09	at Evansville	*of	5	0	2	0	0	0	0	1	0	0	0	Ō	0	0	1	3	0	0	.160
Mar 10	at Evansville-2	*of	1	0	0	0	0	0	0	0	0	0	0	1	0	0	1	0	0	0	.154
Mar 17	CAL STATE NORTHRI	pr/of	0	0	0	0	0	0	0	0	1	0	0	0	0	0	0	0	0	0	.154
Mar 17	CAL STATE NORTHRI	*of	4	0	1	0	0	0	0	0	0	0	0	0	0	0	3	5	0	0	.167
Mar 19	SIMPSON COLLEGE	of	1	0	0	0	0	0	0	0	0	0	0	0	0	0	Ō	0	0	0	.161
Mar 20	CHICAGO STATE	*of	3	1	- 1	0	0	0	0	1	0	0	0	0	0	0	1	2	0	0	.176
Mar 22	at Indiana	*of	2	0	1	0	0	0	0	0	0	0	0	0	0	0	1	1	0	0	.194
Mar 23	at Indiana	*of	1	0	0	0	0	0	0	0	0	0	0	0	0	0	0	2	0	0	.189
Mar 24	at Indiana	*of	3	0	2	0	0	0	0	1	0	0	0	0	0	0	1	4	0	0	.225
Mar 26	BRADLEY	*of	2	0	0	0	0	0	0	0	0	0	0	0	0	0	0	1	0	0	.214
Mar 29	ILLINOIS	*of	4	0	- 1	1	0	0	0	1	0	0	0	0	0	0	0	2	0	0	.217
Mar 30	ILLINOIS	*of	4	0	0	0	0	0	0	0	0	0	0	0	0	0	2	1	0	0	.200
Mar 31	ILLINOIS	of	0	0	0	0	0	0	0	0	0	0	0	0	0	0	0	0	0	0	.200
Apr 02	CLARKE UNIVERSITY	of	0	0	0	0	0	0	0	0	0	0	0	0	0	0	0	1	0	0	.200
Apr 05	RUTGERS	of	0	0	0	0	0	0	0	0	0	0	0	0	0	0	0	0	0	0	.200
Apr 06	RUTGERS-1	of	0	0	0	0	0	0	0	0	0	0	0	0	0	0	0	0	0	0	.200
Apr 06	RUTGERS-2	of	1_	0	0	0	0	0	0	0	0	0	0	0	0	0	1_	0	0	0	.196
Totals		17as	51	4	10	4	0	0	0	12	4	0	- 1	1	0	0	17	33	0	0	196


On base pct. .359 • Slugging pct. .196

2019 GAME-BY-GAME STATS

SEASON HIGHLIGHTS

- Has started 17 games in center field... has lowa's best outfield arm and is the Hawkeyes' best baserunner... hitting .196 (10-of-51)... has three multi-hit games (three 2-hit)... went 2-for-3 with a walk in the series finale at Indiana (3/24)... went 2-for-4 with two RBIs in lowa's 10-8 win at Hawaii (2/23).
- Started 45 games last season -- all in center field... hit .245 (35-of-143) with 20 RBIs and 23 runs... drew 25 walks... hit safely in 28 games and reached safely in 36 contests... had seven multi-hit games -- all two-hit contests.

CAREER	STATS												
YEAR	AVG.	G-GS	AB	R	Н	2B	3B	HR	RBIS	ВВ	НВР	so	SB-A
2017	.148	41-6	27	7	4	2	0	0	3	5	3	10	2-2
2018	.245	50-45	143	23	35	7	0	1	20	25	7	45	4-7
2019	.196	26-17	51	4	10	0	0	0	4	12	1	17	4-4
TOTALS	.222	117-68	221	34	49	9	0	1	27	42	11	72	10-13






Twitter: @UIBaseball



7 GRANT JUDKINS

Jr. • RHP/IF • 6-3 • 200 Pella, Iowa • Pella HS



AB: 6 vs. MINNESOTA, 5/27/17

H: 2, 7X, LAST VS. MINNESOTA, 5/27/17

R: 2 vs. Northwestern, 5/28/17

2B: 1, 4X, LAST VS. CS NORTHRIDGE, 3/17/19

3B: N/A

HR: 1, 2X, LAST AT WESTERN ILLINOIS, 5/2/17

RBIs: 3 vs. Northern Illinois, 3/7/17

BB: 3 vs. Bucknell, 3/11/17

SB: 1, 2X, LAST VS. OAKLAND, 2/17/18

PITCHING

IP: 8.0 vs. CS Northridge, 3/17/19

H: 8 AT EVANSVILLE, 3/10/19

R: 6 vs. Rutgers, 4/6/19

ER: 5 vs. Northern Illinois, 3/7/17

SO: 11 vs. Marshall, 5/18/18

BB: 5 AT OKLAHOMA STATE, 3/2/19

2019 GAME-BY-GAME STATS

			;	#7 Ju	ıdki	ns, Gı	rant -	23 g	ames	(All	game	es)									
Date	Opponent	Pos	AB	R	Н	RBI	2B	3B	HR	BB	SB	cs	НВР	SAC	SF	GDP	K	PO	A	E	Avg
Feb 17	vs Marshall	*p_	Ŭ	0	Ü	0	0	0	Ü	Ų	0	Ŭ	Ŭ	Ŭ	0	Ŭ	0	1	1	0	.000
Feb 23	at Hawai'i-1	ph	U	Ü	Ü	Ü	Ü	Ü	Ü	1	U	Ų	Ü	Ü	Ų	Ų	Ü	Ü	Ü	Ü	.000
Feb 23	at Hawai'i-2	ph *=	ı	0	0	Ü	Ü	0	U	U	U	0	U	Ü	0	Ü	Ü	0	Ü	Ü	.000
Feb 24	at Hawai'i	*p	Ü	Ü	Ü	Ü	Ŭ	Ŭ	Ü	Ų	Ü	Ŭ	Ŭ	Ü	Ų	Ü	Ŭ	1	Ü	Ŭ	.000
Mar 01	at Oklahoma State-2	ph	Ü	Ü	Ü	Ü	Ų	Ŭ	Ü	1	Ü	Ŭ	Ų	Ü	Ų	Ü	Ú	Ŭ	Ų	Ŭ	.000
Mar 02	at Oklahoma State	*p	Ü	Ü	Ü	Ü	Ŭ	Ŭ	Ü	Ü	Ü	Ŭ	Ŭ	Ü	Ų	Ü	Ŭ	Ŭ	- 1	0	.000
Mar 10	at Evansville-2	*p *1b	Ú	Ü	Ü	Ü	Ų	Ŭ	Ü	Ŭ	Ü	Ŭ	Ų	Ü	Ų	Ü	Ų	44	1	Ŭ	.000
Mar 16	CAL STATE NORTHRI		3	Ü	0	Ü	U	Ü	Ü	0	U	Ü	U	Ų	0	Ų	ı	11	ı	0	.000
Mar 17	CAL STATE NORTHRI	ph **	ı	0	ı	2	1	0	U	U	U	0	U	Ü	0	Ü	Ü	U	0	Ü	.200
Mar 17	CAL STATE NORTHRI	*p *1b	Ų	0	Ü	Ŭ	Ü	Ü	Ü	U	U	Ü	U	Ų	Ü	Ų	Ü	Ü	2	0	.200
Mar 19	SIMPSON COLLEGE		4	1	0	Ü	Ü	0	U	ı	U	0	U	Ü	0	Ü	Ü	Ö	Ü	Ü	.143
Mar 20	CHICAGO STATE	ph	ı	Ü	0	Ŭ	Ü	Ü	Ü	U	U	Ü	U	Ų	Ü	Ų	Ų	U	Ŭ	0	.125
Mar 22 Mar 23	at Indiana	ph/1b *dh	5	Ŭ.	ļ	Ŋ	V	V	V	V	Ü	V	V	V	V	V	- 1	Š	Ņ.	V	.200
Mar 24	at Indiana at Indiana	*p	4	0	0	Ŭ	0	0	0	0	0	0	0	Ŭ	0	0	Ų	0	0	0	.167
Mar 26	BRADLEY		0	0	0	Ŭ	0	0	0	1	0	0	0	Ŭ	0	0	0	0	0	0	.167
Mar 29	ILLINOIS	ph ph	1	0	1	0	0	0	0	, I	0	Ŭ	0	0	Ŭ	Ŭ	0	0	0	0	.231
Mar 30	ILLINOIS	ph	- 1	0	1	6	0	0	0	0	0	0	0	ň	0	0	1	0	0	0	.214
Mar 31	ILLINOIS	*p		0	0	Ŏ	ň	0	0	0	0	Ŏ	0	ň	0	Ŏ	Ų	0	1	0	.214
Apr 02	CLARKE UNIVERSITY		1	0	1	0	0	0	0	0	0	0	0	ň	0	0	0	0		0	.267
Apr 03	ILLINOIS STATE	ph *1b	2	0	'n	0	0	ň	0	0	0	ň	0	0	ň	ň	1	5	0	ň	.235
Apr 06	RUTGERS-2	*p	6	0	0	0	0	0	0	0	0	0	0	0	Ů	ň	0	1	1	0	.235
Apr 10	at Bradlev	ph	1	0	0	0	0	0	0	0	0	0	0	0	0	Ŏ	0	0	0	0	.222
ADI IU	at Diauley	UII	40	<u> </u>	<u> </u>	<u> </u>	<u> </u>	<u>V</u>	<u> </u>	<u> </u>	V V	V	<u> </u>	V V	V	<u> </u>	<u> </u>	00	44	<u> </u>	.222

On base pct. .364 • Slugging pct. .278

#7 Judkins, Grant - 8 appearances (All games)

Date	Opponent	GS	IP	н	ĸ	EK	BB	SO	2B	3B	HK	WP	BK	HBP	IBB	Score	W-L	Sv	EKA	NP
Feb 17	vs Marshall	*	6.0	0	0	0	3	11	0	0	0	0	0	1	0	10-0	1-0	0	0.00	83
Feb 24	at Hawai'i	*	5.0	3	1	1	3	3	1	0	0	0	0	0	0	7-8	1-0	0	0.82	89
Mar 02	at Oklahoma State	*	5.0	3	0	0	5	6	0	0	0	0	0	1	0	3-2	1-0	0	0.56	90
Mar 10	at Evansville-2	*	5.2	8	3	3	2	5	3	0	0	1	0	0	0	1-3	1-1	0	1.66	95
Mar 17	CAL STATE NORTHRI	*	8.0	3	1	1	1	5	1	0	0	0	0	0	0	3-1	2-1	0	1.52	102
Mar 24	at Indiana	*	6.0	5	4	2	2	4	1	0	2	1	0	0	0	1-7	2-2	0	1.77	103
Mar 31	ILLINOIS	*	7.0	6	1	1	1	5	1	1	0	0	0	0	0	3-1	3-2	0	1.69	100
Apr 06	RUTGERS-2	*	5.0	7	6	1_	2	2	1	1	1	0	0	0	0	3-15	3-3	0	1.70	89
Totals		8	47.2	35	16	9	19	41	8	2	3	2	0	2	0	31-37	3-3	0	1.70	-

SEASON HIGHLIGHTS

• lowa's No. 3 starter... is 3-3 with a 1.70 ERA with 41 strikeouts in eight starts...has also started three games at first base and one at designated hitter... has allowed three earned runs or less in all eight starts... ranks in top 11 in the Big Ten in three categories -- fourth in ERA (1.70), eighth in innings (47.2), and 11th in batting average against (.206)... hitting .500 (4-of-8) as a pinch hitter with four RBIs and three walks... named the Collegiate Baseball National Player of the Week (2/18), NCBWA National Pitcher of the Week Big Ten Pitcher of the Week (2/19), and Big Ten Pitcher of the Week (2/18) for his efforts against Marshall (2/17)... notched a quality start, pitching a career-high six innings of no-hit ball, allowing no runs with a career-high 11 strikeouts... went five innings, allowing one run on three hits in a no-decision at Hawaii (2/24)...tossed five shutout innings, scattering three hits and fanning six in a no-decision at No. 19 Oklahoma State (3/2)... logged a career-high eight innings, allowing one run on three hits and fanning five in a victory over Cal State Northridge (3/17) in game three of the series... had a pinch-hit, game-winning two-run double in the bottom of the ninth inning in a 5-4 win over Cal State Northridge (3/17) in game two... had a pinch-hit, two-run single in game one win over No. Illinois (3/29)... earned his third win, allowing one run on six hits and fanning five over seven innings against No. 23 Illinois (3/31).

CAREER	STATS												
YEAR	AVG.	G-GS	AB	R	н	2B	3B	HR	RBIS	ВВ	НВР	so	SB-A
2017	.270	37-31	111	11	30	1	0	2	16	19	4	27	1-3
2018	.167	18-9	30	3	5	2	0	0	3	11	2	8	1-1
2019	.222	15-4	18	1	4	1	0	0	4	4	0	5	0-0
TOTALS	.245	70-44	159	15	39	4	0	2	23	34	6	40	2-4
YEAR	ERA	W-L	APP	GS	CG	SHO	sv	IP	Н	R	ER	ВВ	so
2017	7.59	1-0	10	5	0	0/0	0	21.1	28	20	18	10	23
2018	4.12	1-0	13	1	0	0/0	0	39.1	40	20	18	11	37
2019	1.70	3-3	8	8	0	0/1	0	47.2	35	16	9	19	41
TOTALS	3.74	5-3	31	14	0	0/1	0	108.1	103	56	45	40	101

Instagram: UIBaseball



Twitter: @UIBaseball



8 LUKE FARLEY

Sr. • OF • 6-0 • 200

Denver, Iowa • Waterloo Columbus HS



2019 GAME-BY-GAME STATS

On base pct. .375 • Slugging pct. .167

AB: 4 vs. UNLV, 3/31/17

H: 2, 3X, LAST AT ILLINOIS, 3/31/18

R: 2, 3X, LAST VS. SAVANNAH STATE, 3/13/16

2B: 1, 6X, LAST VS. OKLAHOMA STATE, 5/5/18

3B: 1 AT ILLINOIS, 3/31/18

HR: 1 vs. Michigan, 4/23/16

RBIs: 4 vs. Northwestern College, 3/8/16

BB: 2, 2X, vs. Michigan, 4/24/16

SB: 1 vs. UNLV, 3/31/17

SEASON HIGHLIGHTS

- Plays primarily as a pinch-hitter... has started four games -- three times as the designated hitter and once in left field... has scored three runs... went 1-for-3 with a run and RBI against Simpson College (3/19).
- Appeared in 20 games last season, making two starts -- once in left field and once as the DH... hit .167 (5-for-30) with four runs and two RBIs

CAREE	R STATS	5											
YEAR	AVG.	G-GS	AB	R	Н	2B	3B	HR	RBIS	ВВ	НВР	so	SB-A
2016	.239	29-14	46	10	11	3	0	1	12	13	2	16	1-1
2017	.235	22-7	34	3	8	1	0	0	1	7	1	18	1-2
2018	.167	20-2	30	4	5	2	1	0	2	1	1	10	0-0
2019	.167	10-4	18	3	3	0	0	0	1	3	3	7	0-0
TOTALS	.211	81-27	128	20	27	6	1	1	16	24	7	51	2-3

Instagram: UIBaseball




Twitter: @UIBaseball



9 BEN NORMAN

Jr. • OF • 6-2 • 200
Des Moines, Iowa • Roosevelt HS



7	AB: 6 AT KANSAS STATE, 3/19/17
<u> </u>	H: 4 at Kansas State, 3/19/17
7. 7.	R: 3, 3X, last at Hawaii, 2/24/19
	2B: 2 AT KANSAS STATE, 3/19/17
_	3B: 1, 4X, last vs. Indiana, 3/23/18
	HR: 1, 5X, last at Indiana, 3/23/19
	RBIs: 4 vs Pittsburgh, 2/17/19
	BB: 2, 7X, last vs. CS Northridge, 3/16/19

				#9	Norm	nan, E	Ben -	31 ga	ames	(All g	jame	s)									
Date	Opponent	Pos *Of	AB 3	R 0	H	RBI ()	2B	3B ()	HR	BB	SB ()		нвр	SAC	SF 0	GDP	K	PO 2	A 0	E	Avg .333
Feb 15	vs George Mason	*of	3		1		1		1	1		0	0	0		0	1			0	.571
Feb 16 Feb 17	vs Pittsburgh vs Marshall	*of/of	2	3	3	4	0	0	Ų	2	2	0	0	0	0	0	0	3	0	0	.444
Feb 22	at Hawai'i	*of/of	2	Ó	0	0	0	0	0	1	1	0	1	Ŏ	0	0	1	0	0	0	.333
Feb 23	at Hawai'i-1	*of	5	0	0	1	0	Ô	Ů	Ų	Ó	ň	'n	0	0	ň	2	4	0	0	.235
Feb 23	at Hawai'i-2	*of	1	0	ñ	'n	n	n	ñ	n	0	ñ	ñ	ň	ň	ñ	2		n	n	.190
Feb 24	at Hawai'i	*of	5	3	3	3	1	ň	1	ŏ	1	ň	ŏ	ñ	ň	ŏ	ń	0	ñ	ñ	.269
Mar 01	at Oklahoma State-1	*of/of	5	Ŏ	Ŏ	Õ	Ó	Õ	Ó	Õ	Ó	Ŏ	ŏ	Õ	Õ	ĭ	Ŏ	1	Õ	Õ	.226
Mar 01	at Oklahoma State-2	*of/of	4	Ŏ	Ŏ	Ŏ	Ŏ	Ŏ	Ŏ	ĭ	Ŏ	Ŏ	Ŏ	Ŏ	Ŏ	Ó	š	1	Ŏ	Ŏ	.200
Mar 02	at Oklahoma State	*of/of	3	Ō	1	Õ	Ō	Ō	Ō	Ó	Ō	Ō	Ō	1	Ō	Ō	Ō	3	Õ	Ō	.211
Mar 09	at Evansville	*of	3	2	1	2	Õ	Õ	Ž	Ĭ.	Õ	Õ	Õ	Ó	Õ	Ŏ	Ž	Ĭ	Õ	Õ	.220
Mar 10	at Evansville-1	*of	4	0	0	0	0	0	0	0	0	0	0	0	0	0	1	6	0	0	.200
Mar 10	at Evansville-2	*of/of	5	0	2	0	0	0	0	0	0	0	0	0	0	0	1	1	0	0	.220
Mar 16	CAL STATE NORTHRI	*of	3	1	1	0	0	0	0	2	0	0	0	0	0	0	0	1	1	0	.226
Mar 17	CAL STATE NORTHRI	*of/of	5	1	3	0	0	0	0	0	2	0	0	0	0	0	1	3	0	0	.259
Mar 17	CAL STATE NORTHRI	*of	4	0	1	- 1	Ó	0	0	0	0	1	0	0	0	0	0	1	0	0	.258
Mar 19	SIMPSON COLLEGE	*of/of	4	0	2	- 1	1	Q	Q	1	0	Q	Q	Q	0	Ŏ	Q	4	Ŏ	Õ	.273
Mar 20	CHICAGO STATE	*of	5	0	1	1	Ü	Ü	Ų	Ü	0	Ŭ	0	Ŭ	0	Ų	Ų	2	Ŭ	0	.268
Mar 22	at Indiana	*of/of	4	1	1	Ų	Ü	0	Ų	0	0	Ü	Ü	Ü	0	1	1	2	Ü	0	.267
Mar 23 Mar 24	at Indiana at Indiana	*of/of *of	4	ľ	ı	ı	Ü	Ü	ı	1	Ü	Ü	Ŭ	Ü	0	Ŭ	2	4	Ü	1	.266 .253
Mar 26	BRADLEY	*of/of	4	1	3	0	1	0	0	0	0	1	0	0	0	0	1	1	0	Ó	.276
Mar 29	ILLINOIS	*of/of	7	1	1	1	0	0	Ů	1	ő		ň	0	0	ň	1	1	0	ő	.275
Mar 30	ILLINOIS	*of	2	1	'n	'n	ñ	0	ñ	1	1	ñ	1	ñ	Ö	ñ	1	1	ñ	Ö	.269
Mar 31	ILLINOIS	*of/of	4	Ó	1	ñ	ñ	ŏ	ñ	Ó	Ó	ň	ó	ñ	ŏ	ŏ	2	6	1	Õ	.268
Apr 02	CLARKE UNIVERSITY	*of/of	3	Ŏ	1	ĭ	Õ	Õ	Õ	ĭ	ŏ	Ŏ	Ŏ	Õ	Ŏ	ŏ	Ō	ĭ	Ó	Ŏ	.270
Apr 03	ILLINOIS STATE	*of	5	Ŏ	1	1	Ŏ	Ŏ	Ŏ	Ó	Ŏ	Ŏ	Ŏ	Ŏ	Ŏ	Ŏ	ĭ	ż	Ŏ	Ŏ	.267
Apr 05	RUTGERS	*of/of	4	Ō	Ó	Ó	Ō	Ō	Ō	Ō	Ō	Ō	Ō	Ō	Ō	Ŏ	2	2	Ō	Ō	.257
Apr 06	RUTGERS-1	*of/of	3	2	1	1	1	0	0	1	0	0	0	0	0	0	0	2	0	0	.259
Apr 06	RUTGERS-2	*of	3	1	1	1	0	0	0	0	0	0	0	0	1	0	0	1	0	1	.261
<u>Apr 10</u>	at Bradley	*of	4	0	0	0	0	0	0	0	0	0	0	0	0	0	1	0	0	0	.252
Totals		31as	119	19	30	19	6	0	4	15	7	2	2	1	- 1	2	27	58	2	2	252

On base pct. .343 • Slugging pct. .403

2019 GAME-BY-GAME STATS

SEASON HIGHLIGHTS

SB: 2, 3X, LAST VS. CS NORTHRIDGE, 3/17/19

- Has started all 31 games -- 13 in right field, 10 in center field, and eight in left field... hitting .252 (30-of-119) with a team-leading four home runs, 19 RBIs, and 19 runs... has six multi-hit games (two 2-hit, four 3-hit)... went 3-for-4 with a double and run scored against Bradley (3/26)... hit his fourth home run at Indiana (3/23), finishing 1-for-4... went 2-for-4 with a double and RBI against Simpson College (3/19)... went 3-for-5 with two steals in game two against Cal State Northridge (3/17)... hit his third homer at Evansville (3/9), going 1-for-3 with two runs and two RBIs... went 3-for-5 with three runs and three RBIs at Hawaii (2/24)... hit a two-run home run and had a double and steal... had a career day against Pittsburgh (2/16), finishing 3-for-4 with a home run and a career-high 4 RBIs, while tying career bests of three runs scored and two stolen bases.
- One of the best athletes on the team... started 29 games in 2018... hit safely in 16 games and reached base safely in 26 contests... hit .189 with 12 RBIs and 12 runs scored... had three triples on the season, which were tied for fourth in the Big Ten... played in the Cape Cod League for the Harwich Mariners in summer of 2018.

CAREER	STATS												
YEAR	AVG.	G-GS	AB	R	Н	2B	3B	HR	RBIS	ВВ	НВР	so	SB-A
2017	.296	59-56	206	34	61	12	1	1	20	29	6	33	14-19
2018	.189	47-29	106	12	20	5	3	0	12	12	4	31	1-2
2019	.252	31-31	119	19	30	6	0	4	19	15	2	27	7-9
TOTALS	.258	137-116	431	65	111	23	4	5	51	56	12	91	22-30






Twitter: @UIBaseball



10 DEREK LIEURANCE

RS Jr. • RHP • 6-0 • 210 Cascade, Iowa • NIACC • Cascade HS



2019 GAME-BY-GAME STATS

#10 Lieurance, Derek - 2 appearances (All games)

Date	Opponent	GS	IP	н	R	ER	BB	SO	2B	3B	HR	WP	BK	HBP	IBB	Score	W-L	Sv	ERA	NP
Feb 15	vs George Mason		0.0	0	0	0	2	0	0	0	0	0	0	0	0	2-7	0-0	0	0.00	9
Apr 03	ILLINOIŠ STATE		0.0	2	3	2	0	0	1	0	0	0	0	0	0	6-11	0-0		999.00	6
Totals		0	0.0	2	3	2	2	0	1	0	0	0	0	0	0	8-18	0-0	0.9	99.00	_

IP: 2.0 vs. COE COLLEGE, 4/11/18

H: 2 vs. Illinois State, 4/3/19

R: 2, 3X, LAST VS. ILLINOIS STATE, 4/3/19

ER: 2, 2X, LAST VS. ILLINOIS STATE, 4/3/19

SO: 2, 2X, LAST VS. MISSOURI, 5/1/18

BB: 3 AT NEBRASKA, 4/13/18

SEASON HIGHLIGHTS

- Has appeared in two games.
- Went1-0 with a 4.26 ERA in seven appearances... had seven strikeouts in 6 1/3 innings

CAREEI	R STATS												
YEAR	ERA	W-L	APP	GS	CG	SHO	SV	IP	Н	R	ER	ВВ	so
2018	4.26	1-0	7	0	0	0/0	0	6.1	2	5	3	5	7
2019	99.00	0-0	2	0	0	0/0	0	0.0	2	3	2	2	0
TOTALS	7.11	1-0	9	0	0	0/0	0	6.1	4	8	5	7	7

Instagram: UIBaseball




Twitter: @UIBaseball



11 COLE MCDONALD

Sr. • RHP • 6-1 • 220 New Hampton, Iowa • New Hampton HS



2019 GAME-BY-GAME STATS

	#11 McDonald, Cole - 8 appearances (All games)																			
Date Feb 15	Opponent vs George Mason	GŞ *	IP 4.0	Н 5	R 4	ER 4	BB 2	so 4	2B 0	3B 1	HR 1	WP 1	BK 0	HBP 0	IBB 0	Score 2-7	W-L 0-1	Sv 0	ERA 9.00	NP 75
Feb 22	at Hawaî'i	*	3.2	7	5	5	2	4	2	- 1	0	0	0	0	0	1-7	0-2	0	10.57	85
Mar 01	at Oklahoma State-1	*	6.0	3	3	1	2	4	2	0	0	0	0	2	0	4-5	0-2	0	6.59	96
Mar 09	at Evansville	*	6.0	5	1	1	3	5	2	0	0	1	0	0	0	18-7	1-2	0	5.03	84
Mar 16	CAL STATE NORTHRI	*	5.0	6	4	4	3	4	3	0	0	0	0	0	0	5-8	1-3	0	5.47	88
Mar 22	at Indiana	*	7.0	6	2	2	1	11	1	0	1	2	0	0	0	2-3	1-3	0	4.83	108
Mar 29	ILLINOIS	*	6.0	8	4	4	3	5	4	0	0	0	0	0	0	8-4	1-3	0	5.02	95
Apr 05	RUTGERS	*	6.1	7	0	0	3	8	0	0	0	1	0	0	0	6-1	2-3	0	4.30	117
Totals		8	44.0	47	23	21	19	45	14	2	2	5	0	2	0	46-42	2-3	0	4.30	_

IP: 7.0, 3X, LAST AT INDIANA, 3/22/19 H: 8 vs. Illinois, 3/29/19 R: 5, 3X, LAST AT HAWAII, 2/22/19 ER: 5, 3X, LAST AT HAWAII, 2/22/19 SO: 11 AT INDIANA, 3/22/19 BB: 4, 2X, LAST AT ILLINOIS, 4/1/18

SEASON HIGHLIGHTS

- Friday night starter... has a low 90's fastball with a sharp breaking ball/slider and excellent command... one of four team captains... named to Big Ten Preseason Honors List... rated as the 13th-best draft prospect in the Big Ten Conference and the 335th-best prospect nationally by D1Baseball.com... is 2-3 with a 4.30 ERA in eight starts... leads the Big Ten with 19 strikeouts looking, is 12th in strikeouts (44), and tied for 14th in innings (44.0)... tallied his third win, scattering seven hits and striking out eight over 6 1/3 innings against Rutgers (4/5)... notched his third quality start at Indiana (3/22), allowing two runs on six hits over seven innings... had a career-high 11 strikeouts... notched his first win and a quality start at Evansville (3/9), allowing one run on five hits over six innings, fanning five... posted his first quality start, allowing three runs (one earned) on three hits over six innings in a no-decision at No. 19 Oklahoma State (3/1).
- Went 3-2 with a 3.23 ERA in 11 starts last season... had 52 strikeouts in 55 2/3 innings... allowed two earned runs or fewer in eight of his 11 starts... went 2-0 with a 3.00 ERA in Big Ten play... ERA ranked 13th and .196 batting average against was second-best in league games.

CAREE	R STATS	5											
YEAR	ERA	W-L	APP	GS	CG	SHO	sv	IP	н	R	ER	ВВ	so
2016	3.33	4-1	10	8	0	0/2	0	24.1	23	9	9	6	29
2017	6.96	2-4	13	11	0	0/0	0	42.2	52	34	33	22	39
2018	3.23	3-2	11	11	0	0/0	0	55.2	52	24	20	17	52
2019	4.30	2-3	8	8	0	0/0	0	44.0	47	23	21	19	45
TOTALS	4.48	11-10	42	38	0	0/0	0	166.2	174	90	83	64	165




Twitter: @UIBaseball



12 DREW IRVINE

Fr. • RHP • 6-3 • 175 Waukee, Iowa • Waukee HS



2019 GAME-BY-GAME STATS

						.,	• • •	a mbb		, ,	g									
Date Feb 15	Opponent vs George Mason	GS	IP 1.0	Н 0	R 0	ER 0	BB 0	so 1	2B 0	3B 0	HR 0	WP 0	BK 0	HBP 0	IBB 0	Score 2-7	W-L 0-0	Sv 0	ERA 0.00	NP 18
Feb 23 Mar 16	at Hawai'i-2 CAL STATE NORTHRI		2.0	0	0	0	2	0	0	0	0	0	0	0	0	6-4 5-8	1-0 1-0	0	0.00 1.93	23 25
Mar 19	SIMPSON COLLEGE		1.0	0	0	0	0	Ó	0	0	0	Ó	0	0	0	7-2	1-0	0	1.59	4
Mar 22	at Indiana		1.0	1	0	0	Ó	Ō	0	0	0	0	0	0	0	2-3	1-0	0	1.35	11
Mar 23 Mar 29	at Indiana ILLINOIS		2.0 0.2	4	3	3	1	1	0	1	0	0	0	1	0	1-13 8-4	1-0 1-0	0	4.15 3.86	43
Apr 03	ILLINOIS STATE		1.1	3	2	2	Ö	Ö	1	0	0	Ö	0	Ö	Ö	6-11	1-0	0	5.06	27
Apr 06	RUTGERS-2		0.2	2	2	2	0	0	0	0	1	1	0	0	0	3-15	1-0	0	6.35	15
Totals		0	11.1	13	8	8	5	3	1	- 1	1	2	0	- 1	0	40-67	1-0	0	6.35	-

#12 Irvine, Drew - 9 appearances (All games)

IP: 2.0, 2X, LAST AT INDIANA, 3/23/19

H: 4 AT INDIANA, 3/23/19

R: 3 AT INDIANA, 3/23/19

ER: 3 AT INDIANA, 3/23/19

SO: 1, 3X, LAST AT INDIANA, 3/23/19

BB: 2, 2X, LAST VS. CS NORTHRIDGE, 3/16/19

SEASON HIGHLIGHTS

- Is 1-0 with a 6.35 ERA in eight appearances, spanning 11 1/3 innings... earned his first career win, pitching two scoreless innings at Hawaii (2/23)... made his Hawkeye debut against George Mason (2/15).
- Two-time all-state, all-district, and all-conference selection at Waukee High School... went 8-2 with a 1.27 ERA as a senior and 9-2 with a 1.13 ERA as a junior... ranked as a top-500 prospect nationally by Perfect Game.

CAREER	R STAT	5											
YEAR	ERA	W-L	APP	GS	CG	SHO	SV	IP	н	R	ER	ВВ	so
2019	6.35	1-0	9	0	0	0/0	0	11.1	13	8	8	5	3
TOTALS	6.35	1-0	9	0	0	0/0	0	11.1	13	8	8	5	3

Instagram: UIBaseball




Twitter: @UIBaseball



13 MATT BERST

So. • C • 6-0 • 200 Cedar Rapids, Iowa • Cedar Rapids Kennedy HS



2019 GAME-BY-GAME STATS

				#13	Ве	rst, M	att -	9 gar	nes (All ga	ames)									
Date Feb 16	Opponent vs Pittsburgh	Pos ph	AB 1	R 0	H 0	RBI 0	2B	3B	HR 0	BB ()	SB 0	cs 0	HBP ()	SAC	SF ()	GDP ()	K 0	PO 0	A 0	E	Avg .000
Feb 17	vs Marshall	ph/dh	3	Ō	1	Ō	1	Ō	Ō	Ō	Ō	Ō	Ō	Ō	Ō	Ö	1	Ō	Ō	Ō	.250
Feb 23	at Hawai'i-1	pr/dh	1	1	0	0	0	0	0	0	1	0	0	0	0	0	1	0	0	0	.200
Feb 23	at Hawai'i-2	pr	0	1	0	0	0	0	0	0	1	0	0	0	0	0	0	0	0	0	.200
Mar 01	at Oklahoma State-2	pr	0	0	0	0	0	0	0	0	0	1	0	0	0	0	0	0	0	0	.200
Mar 09	at Evansville	ph	1	0	0	0	0	0	0	0	0	0	0	0	0	0	0	0	0	0	.167
Mar 10	at Evansville-2	*c	3	0	0	0	0	0	0	0	0	0	0	0	0	0	1	7	1	0	.111
Mar 17	CAL STATE NORTHRI	С	0	1	0	0	0	0	0	1	0	0	0	0	0	0	0	1	0	0	.111
Mar 23	at Indiana	ph	1	0	0	0	0	0	0	0	0	0	0	0	0	0	0	0	0	0	.100
Totals		1gs	10	3	1	0	1	0	0	1	2	1	0	0	0	0	3	8	1	0	.100

On base pct. .182 • Slugging pct. .200

AB: 3, 2X, LAST AT EVANSVILLE, 3/10/19

H: 2 vs. Coe College, 4/11/18

R: 1, 5X, LAST VS. CS NORTHRIDGE, 3/17/19

2B: 1 vs. Marshall, 2/17/19

3B: --

HR: --

RBIs: --

BB: 1 vs. CS Northridge, 3/17/19

SB: 1, 2X, LAST AT HAWAII, 2/23/19

SEASON HIGHLIGHTS

• Reserve catcher who is battling a shoulder injury... has started one game and appeared in nine contests, primarily as a pinch runner... hitting .100 (1-for-10) with a double.... has two steals... drew a two-out walk in the ninth inning and scored the game-tying run in the come-from-behind win over Cal State Northridge (3/17).

CAREE	R STAT	5												
YEAR	AVG.	G-GS	AB	R	Н	2B	3B	HR	RBIs	ВВ	НВР	so	SB-A	
2018	.222	10-3	9	2	2	0	0	0	0	0	0	5	0-0	
2019	.100	9-1	10	3	1	1	0	0	0	1	0	3	2-3	
TOTALS	.158	19-4	19	5	3	1	0	0	0	1	0	8	2-3	











14 BRAYDEN FRAZIER

Fr. • IF/C • 6-0 • 195 Cedar Rapids, Iowa • Cedar Rapids Jefferson HS

2019 GAME-BY-GAME STATS





SEASON HIGHLIGHTS

• Transitioned to being a catcher in the fall... two-time second-team all-state, two-time all-district, and two-time all-conference honoree at Cedar Rapids Jefferson High School...rated as the 440th-best prospect nationally by Perfect Game... ranked as the No. 6 Player in the state of lowa by Prep Baseball Report.

CAREE	R STATS	j											
YEAR	AVG.	G-GS	AB	R	н	2B	3B	HR	RBIS	ВВ	НВР	so	SB-A
2019													
TOTALS													

Instagram: UIBaseball



Twitter: @UIBaseball



16 TANNER WETRICH

Sr. • IF/OF • 6-0 • 185 Moberly, Mo. • Mineral Area CC • Moberly HS



HS	AB: 5, 3X, last at Oklahoma State, 3/1/19
	H: 3, 2X, last at Evansville, 3/9/19
NA NA	R: 4 AT EVANSVILLE, 3/9/19
AR	2B: 2 vs. Evansville, 3/17/18
_	3B: 1, 2X, LAST VS. CS NORTHRIDGE, 3/17/19
	HR: 1, 4X, last vs. Rutgers, 4/6/19
	RBIs: 4, 2X, last at Hawaii, 2/23/19
	BB: 3 vs. Marshall, 2/17/19
	SB: 2, 2X, last vs. Illinois, 3/30/19

	#16 Wetrich, Tanner - 29 games (All games)																				
Date	Opponent	Pos	AB	R	Н	RBI	2B	3B	HR	ВВ	SB	CS	НВР	SAC	SF	GDP	K	РО	Α	Е	Avg
Feb 15	vs George Mason	*ss	4	0	0	0	0	0	0	0	0	0	0	0	0	0	0	2	0	1	.00Ŏ
Feb 16	vs Pittsburgh	*ss	4	0	- 1	- 1	0	0	0	0	0	0	- 1	0	0	0	0	0	3	0	.125
Feb 17	vs Marshall	*ss	3	3	2	- 1	1	0	- 1	3	0	0	0	0	0	0	0	0	2	0	.273
Feb 22	at Hawai'i	*ss	3	0	2	Q	0	0	0	1	1	0	0	0	0	0	1	1	2	0	.357
Feb 23	at Hawai'i-1	*ss	5	1	2	1	0	0	0	0	1	0	0	0	0	0	2	2	1	0	.368
Feb 23	at Hawai'i-2	*ss	5	1	1	4	0	0	1	0	Ō	0	0	0	0	0	2	1	6	1	.333
Feb 24	at Hawai'i	*ss	3	2	0	0	0	0	0	2	1	1	0	0	0	0	0	2	1	0	.296
Mar 01	at Oklahoma State-1	*ss	5	0	2	0	0	0	0	0	0	0	0	Ō	0	0	1	1	1	0	.312
Mar 01	at Oklahoma State-2	*ss	4	Õ	1	Ü	Ŏ	0	0	0	0	Ŏ	Ŏ	1	0	Õ	2	2	3	0	.306
Mar 02	at Oklahoma State	*ss	4	0	Ü	Ü	Ų	0	0	Ų	0	Ũ	Ų	Ŭ	0	0	- 1	Õ	0	2	.275
Mar 09	at Evansville	*ss	4	4	3	Ü	1	0	Ü	1	2	Ü	1	0	0	Ŭ	1	5	3	1	.318
Mar 10	at Evansville-1	*ss	4	Ü	1	Ü	Ü	0	0	Ų	Ü	Ü	Ü	Ü	0	0	2	Ü	3	0	.312
Mar 10	at Evansville-2	*ss	4	Ü	Ų	Ü	Ų	0	0	1	Ŭ	Ų	Ų	Ŭ	0	0	2	2	1	0	.288
Mar 16	CAL STATE NORTHRI	*ss	4	0	Ų	Ü	Ų	0	0	1	0	Ŭ	Ų	Ŭ	0	0	4	0	3	0	.268
Mar 17	CAL STATE NORTHRI	*ss	4	Ų	1	Ü	Ü	1	0	Ü	Ü	Ü	1	Ü	Ü	Ü	1	Ų	3	2	.267
Mar 17	CAL STATE NORTHRI	*SS	2	ļ	Ų	Ü	Ü	0	0	2	0	0	Ü	Ų	0	0	ı	2	2	0	.258
Mar 20 Mar 22	CHICAGO STATE	*ss	ې	0	1	Ü	Ü	0		U	Ü	Ü	Ü	2	0	0	4	Ü	4	0	.262
Mar 23	at Indiana	*SS	4	0	Ų	Ü	Ü	0	0	Ü	0	Ų	Ü	Ŭ	0	0	ı	3	2	0	.246
Mar 24	at Indiana at Indiana	*ss *ss	ې	Ü	Ü	Ü	Ü	0	0	U	0	0	Ü	Ŭ	0	0	4	0	4	0	.236 .224
Mar 26	BRADLEY		4	1	0	0	0	0	0	0	0	0	0	V	0	Ó	Ų	0		0	.224
Mar 29	ILLINOIS	pr/ss	0	0	0	0	0	0	0	0	0	0	0	Ŭ	0	0	1	0	5	0	.215
Mar 30	ILLINOIS	*ss *ss	3	0	1	2	0	0	0	2	2	0	1	V	0	0	Ų	3	3	0	.225
Mar 31	ILLINOIS	*SS	1	0	0	0	0	0	0	0	0	0	1	0	0	0	2	1	4	1	.214
Apr 02	CLARKE UNIVERSITY	*SS	4	ő	ň	Ŏ	0	ő	ő	0	ő	ň	Ŭ	Ň	ő	ő	6		7	Ó	.212
Apr 05	RUTGERS	*SS	2	0	0	0	0	Ö	0	1	0	0	0	Ŏ	Ö	Ö	0	2	2	Õ	.207
Apr 06	RUTGERS-1	*SS	2	3	1	1	0	0	1	Ų	1	Õ	1	Ň	0	ő	1	1	7	0	.211
Apr 06	RUTGERS-2	*SS	7	1	2	Ů	0	0	Ó	0	Ó	0		0	Ŏ	Ö	1	2	4	0	.223
Apr 10	at Bradley	*SS	3	Ó	1	0	1	0	ő	0	ő	Õ	0	0	ő	Õ	2	1	1	ñ	.227
Totals	at bradiey	28gs	97	17	22	10	3	1	3	14	8	1	5	3	0	1	31	38	67	8	.227
Totalo		2090	01			10	0		0		0		U	0	U		01	00	O I	9	!

On base pct. .353 • Slugging pct. .371

2019 GAME-BY-GAME STATS

SEASON HIGHLIGHTS

- lowa's starting shortstop after bouncing around as a junior... started 28 games at shortstop... hitting .227 (22-for-97) with 17 runs and 10 RBls... has hit safely in 15 games... has six multi-hit games (five 2-hit, one 3-hit)... is 8-of-9 in stolen base attempts, tied for ninth in the Big Ten... hit his third home run -- a solo shot -- in game two against Rutgers (4/6) before going 2-for-4 with a run scored in the series finale (4/6)... went 1-for-1 with a two-run single and two steals in a game two win over No. 23 Illinois (3/30)... went 3-for-4 with a career-high four runs and two steals in game one at Evansville (3/9)... hit a grand slam for his second home run of the season in lowa's 6-4 win at Hawaii (2/23)... went 2-for-3 with a double and home run in lowa's 10-0 win over Marshall... also walked a career-high three times.
- Started 20 games last season -- 15 in left field, two at second base and at designated hitter, and one at shortstop... hit .224 (17-of-76) with 14 runs and 11 RBIs... hit safely in 10 games with six multi-hit contests.

CAREE	R STAT	5											
YEAR	AVG.	G-GS	AB	R	Н	2B	3B	HR	RBIs	ВВ	HBP	SO	SB-A
2018	.224	35-20	76	14	17	4	1	1	11	10	2	25	3-5
2019	.227	29-28	97	17	22	3	1	3	10	14	5	31	8-9
TOTALS	.225	64-48	173	31	39	7	2	4	21	24	7	56	11-14

Instagram: UIBaseball




Twitter: @UIBaseball



17 CLAYTON NETTLETON

Fr. • RHP • 6-2 • 220
Davenport, Iowa • Davenport HS



2019 GAME-BY-GAME STATS

			#17	Net	ttleto	on, C	layto	n - 6 a	ippeai	rance	s (All	game	es)							
Date Feb 22	Opponent at Hawai'i	GS	1P 1.0	н 0	R 0	ER 0	вв 1	so 1	2B 0	3B 0	HR 0	WP 1	вк 0	HBP 0	IBB 0	Score 1-7	W-L 0-0	Sv 0	ERA 0.00	NP 17
Mar 09	at Evansville		2.0	0	0	0	0	2	0	0	0	0	0	0	0	18-7	0-0	0	0.00	20
Mar 19	SIMPSON COLLEGE	*	3.0	0	1	1	2	1	0	0	0	1	0	3	0	7-2	0-0	0	1.50	55
Apr 02	CLARKE UNIVERSITY		1.0	2	1	1	0	1	1	1	0	0	0	0	0	3-2	0-0	0	2.57	20
Apr 02 Apr 06	RUTGERS-2		0.2	1	1	1	3	1	0	0	0	0	0	0	0	3-15	0-0	0	3.52	22
Apr 10	at Bradley		1.0	0	0	0	1	2	0	0	0	0	0	0	0	1-3	0-0	0	3.12	12
Totals	•	1	8.2	3	3	3	7	8	1	1	0	2	0	3	0	33-36	0-0	0	3.12	_

IP: 3.0 vs. Simpson College, 3/19/19 H: 2 vs. Clarke, 4/2/19 R: 1, 3X, last vs. Rutgers, 4/6/19 ER: 1, 3X, last vs. Rutgers, 4/6/19 SO: 2 at Bradley, 4/10/19 BB: 3 vs. Rutgers, 4/6/19

SEASON HIGHLIGHTS

- Is 0-0 with a 3.12 ERA in six appearances, including one start... has eight strikeouts in 8 2/3 innings... made his first career start against Simpson College (3/19), allowing one run without allowing a hit over three innings... tossed two scoreless innings, fanning two at Evansville (3/9)... made his lowa debut Feb. 22 at Hawaii.
- Tabbed as an "Impact Freshman" by D1Baseball.com... rated as No. 245-best prospect nationally by Perfect Game... first-team all-state, all-district, and all-conference as a senior after going 5-2 with a 1.80 ERA with 103 strikeouts.

CAREE	R STATS	5											
YEAR	ERA	W-L	APP	GS	CG	SHO	SV	IP	Н	R	ER	ВВ	so
2019	3.12	0-0	6	1	0	0/0	0	8.2	3	3	3	7	8
TOTALS	3.12	0-0	6	1	0	0/0	0	8.2	3	3	3	7	8

Instagram: UIBaseball




Twitter: @UIBaseball



18 SHANE RITTER

Sr. • RHP • 6-4 • 200 Plainfield, Ill. • Plainfield South HS



IP: 4.0 vs. Air Force, 4/12/16 H: 6 vs. Air Force, 4/12/16 R: 4 vs. Air Force, 4/12/16 ER: 4, 2X, Last vs. Michigan, 4/23/16 SO: 6 vs. Air Force, 4/12/16 BB: 3, 3X, Last vs. Missouri, 5/1/18

SEASON HIGHLIGHTS

- A right-handed reliever... is 0-0 with a 0.00 ERA in seven appearances, spanning 4.0 innings.
- Went 0-0 with a 8.31 ERA in 17 appearances last season

CAREE	R STATS	5												
YEAR	ERA	W-L	APP	GS	CG	SHO	SV	IP	Н	R	ER	ВВ	so	
2016	3.00	2-1	13	2	0	0/2	0	27.0	26	10	9	14	19	
2017	5.33	2-2	22	1	0	0/0	5	27.0	30	16	16	22	24	
2018	8.31	0-0	17	0	0	0/1	0	13.0	13	12	12	17	9	
2019	0.00	0-0	7	0	0	0/0	0	4.0	0	0	0	7	4	
TOTALS	4.69	4-3	59	3	0	0/3	5	71.0	69	38	37	60	56	

Instagram: UIBaseball




Twitter: @UIBaseball



19 BEN PROBST

So. • RHP • 6-1 • 200 Urbandale, Iowa • Dowling Catholic HS



2019 GAME-BY-GAME STATS

#19 Probst, Ben - 2 appearances (All games)

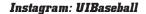
Opponent GS IP H R ER BB SO 2B 3B HR WP BK HBP IBB Score W-L SV ERA NP vs Pittsburgh 1.2 1 1 1 2 2 0 0 1 0 0 0 0 10-1 0-0 0 5.40 37 at Hawari-2 1.1 0 1 1 0 0 0 0 0 0 0 1 0 6-4 0-0 0 6.00 23 0 0 0 0 0 0 0 0 0 10 10 6-5 0-0 0 6.00 23

100	(0.
£	IP: 2.1 vs. Missouri, 5/1/18
HIG	H: 4, 3X, last at Northwestern, 5/13/18
Ä	R: 4 vs. Missouri, 5/1/18
ARE	ER: 4 vs. Missouri, 5/1/18
-	SO: 4 vs. Milwaukee, 4/25/18
	BB: 2, 4X, last vs. Pittsburgh, 2/16/19

SEASON HIGHLIGHTS

• Will miss the remainder of the season because of injury... had season-ending surgery on March 12... went 0-0 with a 6.00 ERA in two appearances... left his final outing at Hawaii (2/23) because of injury... has a power fastball, topping out at 96... went 1-0 with a 4.35 ERA in 16 appearances last season... had 21 strikeouts in 20 2/3 innings.

CAREE	R STAT	5											
YEAR	ERA	W-L	APP	GS	CG	SHO	sv	IP	Н	R	ER	ВВ	so
2018	4.35	1-0	16	0	0	0/1	0	20.2	25	13	10	9	21
2019	6.00	0-0	2	0	0	0/0	0	3.0	1	2	2	2	2
TOTALS	4.56	1-0	18	0	0	0/1	0	23.2	26	15	12	11	23









20 IZAYA FULLARD

So. • IF/OF • 5-10 • 235 North Liberty, Iowa • Kirkwood CC • Iowa City West HS



AB: 5,	6X, LAST	vs. Rutgers	, 4/6/19
--------	----------	-------------	----------

H: 3 vs. CHICAGO STATE, 3/20/19

R: 3, 2X, LAST VS. CHICAGO STATE, 3/20/19

2B: 1, 4X, LAST VS. BRADLEY, 3/26/19

3B: --

HR: 1, 2X, LAST VS. RUTGERS, 4/5/19

RBIs: 5 AT EVANSVILLE, 3/9/19

BB: 1, 9X, LAST VS. ILLINOIS STATE, 4/3/19

SB: 2 vs. CHICAGO STATE, 3/20/19

2	U	Ы	<u> 7</u>	Ϋ́	Е	ijΥ	 A	М	2	1	1	5		
										#	20	Full	ard	Ŀ

Date Feb 15	Opponent vs George Mason	Pos *1b	AB 4	R 0	Н 2	RBI ()	2B ()	3B ()	HR 0	BB 0	SB 0	cs 0	HBP 0	SAC ()	SF ()	GDP 0	K 0	PO 3	A 1	E 0	Avg .500
Feb 16	vs Pittsburgh	*1b	5	Ĭ	1	Ŏ	Ŏ	Ŏ	Ŏ	Ĭ.	Ŏ	Ŏ	Ŏ	Ŏ	Ŏ	Ŏ	Ŏ	6	Ó	Ŏ	.333
Feb 17	vs Marshall	*1b	4	1	1	Ŏ	Õ	Õ	Õ	Ó	Õ	Õ	Õ	Õ	Õ	Õ	Ĭ.	2	Ť	Ŏ	.308
Feb 22	at Hawai'i	*1b	3	1	0	0	0	0	0	0	0	0	1	0	0	1	1	9	0	0	.250
Feb 23	at Hawai'i-1	*1b	5	1	2	2	1	0	0	0	0	0	0	0	0	0	1	8	1	1	.286
Feb 23	at Hawai'i-2	*1b	4	1	0	0	0	0	0	1	0	0	0	0	0	0	1	17	1	0	.240
Feb 24	at Hawai'i	*1b	3	1	- 1	0	0	0	0	1	1	0	0	0	0	0	0	3	- 1	1	.250
Mar 01	at Oklahoma State-1	*3b	4	1	1	0	0	0	0	0	0	0	0	0	0	0	2	0	3	0	.250
Mar 01	at Oklahoma State-2	*3b	4	- 1	- 1	0	0	0	0	0	0	0	0	0	0	0	0	0	0	0	.250
Mar 02	at Oklahoma State	*3b/1b	3	1	0	0	0	0	0	1	0	0	0	0	0	0	0	3	0	0	.231
Mar 09	at Evansville	*dh	4	3	2	5	1	0	1	1	0	0	0	0	0	0	0	0	0	0	.256
Mar 10	at Evansville-1	*dh	3	0	2	0	0	0	0	1	0	0	0	0	0	Ō	1	0	Q	0	.283
Mar 10	at Evansville-2	*1b	5	0	- 1	1	0	0	0	0	0					0	0	- /	1	0	.275
Mar 16	CAL STATE NORTHRI	*dh	4	0	0	0	0	0	0	0	0	0	0	0	0	1	1	0	0	0	.255
Mar 17	CAL STATE NORTHRI	*1b	5	Ŭ.	2	Ü	0	Ŭ.	0	0	Ŏ	0	Ũ	0	0	Ũ	0	9	Ŭ.	1	.267
Mar 17	CAL STATE NORTHRI	*1b	4	0	-]	0	0	0	0	0	0	0	0	0	0	0	0	8	0	1	.266
Mar 19	SIMPSON COLLEGE	1b	- 1	1	1	Ų	1	Ũ	0	0	Ü	0	0	0	0	Ü	0	5	0	0	.277
Mar 20	CHICAGO STATE	*1b	4	3	3	1	0	0	0	1	2	0	0	0	0	0	0	12	0	0	.304
Mar 22	at Indiana	*dh	3	0	- 1	Ü	0	Ũ	0	0	0	0	1	0	0	Ü	1	0	0	0	.306
Mar 24	at Indiana	*1b	5	0	- 1	0	0	0	0	0	0	0	0	0	0	0	2	8	0	0	.299
Mar 26	BRADLEY	*1b	4	0	1	Ü	1	Ų	0	0	Ü	0	0	0	0	0	0	.8	0	0	.296
Mar 29	ILLINOIS	*1b	4	0	1	0	0	0	0	1	0	0	0	0	0	0	0	10	0	0	.294
Mar 30	ILLINOIS	*1b	4	0	1	0	0	0	0	0	0	0	0	0	0	0	0	10	0	0	.292
Apr 03	ILLINOIS STATE	2b	1	1	0	0	0	0	0	0	0	0	0	0	0	0	0	8	0	0	.289
Apr 05	RUTGERS	*1b *dh	4	1	4	0	0	Ü	1		1	0			0	ı	0	0	0	0	.296
Apr 06 Apr 06	RUTGERS-1 RUTGERS-2	*dh	4	0	1	0	0	0	0	0	0	0	0	0	0	0	2	0	0	0	.290
Apr 06 Apr 10	at Bradley	*1b	2	0	ı	0	0	0	0	0	0	0	0	1	0	0	2	0	0	0	.283
Totals	at Drauley	26gs	106	19	30	12	4	0	2	9	4	0	2	1	0	3	14	141	12	4	.283
iotalo		2090	.00	10	50	12	7	U	_	9	4	U	_		U	J	17	171	12	-	.200

On base pct. .350 • Slugging pct. .377

SEASON HIGHLIGHTS

- Has started 26 games -- 17 at first base, three at third base, and six at designated hitter... hitting .283 (30-of-106) with 19 runs and 12 RBIs... has hit safely in 22 games and reached safely in 26 contests... scored a run in 10 straight games from Feb. 16-March 9... has seven multi-hit contests (six 2-hit, one 3-hit)... went 2-for-3 with a three-run home run in the series opening win over Rutgers (4/5)... went 3-for-4 with three runs, an RBI and two steals against Chicago State (3/20)... scored the game-tying run in the ninth after walking and stealing two bases... went 2-for-4 with a home run, double, five RBIs, and three runs scored in game one at Evansville (3/9)... went 2-for-5 with two RBIs at Hawaii (2/23).
- lowa's top overall hitter... plays first base, second base, third base, and will DH... hit .470 at Kirkwood CC with an NJCAA-leading 102 hits, seven home runs, and 14 doubles to earn first team NJCAA Division II All-America honors... led Kirkwood to a conference tournament, regional title, and to the NJCAA College World Series -- the first appearance since 1999
- Two-time first-team all-state selection at lowa City West High School... played high school baseball and basketball with teammate Connor McCaffery... father played basketball at lowa from 1983-85.

CAREE	R STATS	5											
YEAR	AVG.	G-GS	AB	R	Н	2B	3B	HR	RBIS	ВВ	НВР	so	SB-A
2019	.283	28-26	106	19	30	4	0	2	12	9	2	14	4-4
TOTALS	.283	28-26	106	19	30	4	0	2	12	9	2	14	4-4

Instagram: UIBaseball



Twitter: @UIBaseball



22 TANNER PADGETT

RS So. • 1B/OF • 6-6 • 240
Wichita, Kan. • Johnson County CC • Valley Center HS



2019 GAME-BY-GAME STATS

			#4	22 P	auge	ш, га	mer	- 12	yanne	:S (AI	ı yan	ies)									
Date Feb 15	Opponent vs George Mason	Pos *dh	AB 4	R 0	н 1	RBI 1	2B	3 B	HR 0	BB 0	SB 0	cs 0	HBP 0	SAC 0	SF 0	GDP 0	K 1	PO 0	A 0	E 0	Avg .250
Feb 16	vs Pittsburgh	*dh	4	1	3	1	0	0	0	0	0	0	0	0	0	0	Q	0	0	0	.500
Feb 17	vs Marshall	*dh	3	0	1	0	0	0	0	0	0	0	0	0	0	0	1	0	0	0	.455
Feb 22	at Hawai'i	*dh	5	0	Ų	Ü	Q	Ū	Ū	Ų	0	0	Ū	Ū	0	Ū	2	Ū	Ū	0	.312
Feb 23	at Hawai'i-1	*dh	3	0	1	1	1	0	0	1	0	0	0	0	0	0	0	0	0	0	.316
Feb 23	at Hawai'i-2	*dh	3	0	1	0	0	0	0	1	0	0	0	0	0	0	0	0	0	0	.318
Feb 24	at Hawai'i	*dh	5	1	4	2	1	0	0	0	0	0	0	0	0	0	- 1	0	0	0	.407
Mar 01	at Oklahoma State-1	*dh	5	0	2	1	0	0	0	0	0	0	0	0	0	0	- 1	0	0	0	.406
Mar 01	at Oklahoma State-2	*dh	4	0	2	0	0	0	0	0	0	0	0	0	0	0	1	0	0	0	.417
Mar 02	at Oklahoma State	*dh	2	0	0	0	0	0	0	0	0	0	0	0	0	0	0	0	0	0	.395
Mar 16	CAL STATE NORTHRI	ph	1	0	0	0	0	0	0	0	0	0	0	0	0	0	1	0	0	0	.385
Mar 17	CAL STATE NORTHRI	ph	0	0	0	0	0	0	0	0	0	0	1	0	0	0	0	0	0	0	.385
Totals		10gs	39	2	15	6	3	0	0	2	0	0	1	0	0	0	8	0	0	0	.385

On base pct. .429 . Slugging pct. .462

AB: 5, 3X, LAST AT OKLAHOMA STATE, 3/1/19

H: 4 at Hawaii, 2/24/19

R: 1, 2X, LAST AT HAWAII, 2/24/19

2B: 1, 3X, LAST AT HAWAII, 2/24/19

3B: --

HR: --

RBIs: 2 AT HAWAII, 2/24/19

BB: 1, 2X, LAST AT HAWAII, 2/23/19

SB: --

SEASON HIGHLIGHTS

- One of lowa's top power hitters... nickname is "Sarg"... has started 10 games as lowa's designated hitter... hitting a team-best .385 (15-of-39) with six RBIs and two runs scored... has four multi-hit games (two 2-hit, one 3-hit, one 4-hit)... missed series against Evansville (3/9-10), Indiana (3/22-24), Illinois (3/29-31), Rutgers (4/5-6), and was limited to pinch-hitting duties against Cal State Northridge (3/16-17) with a hamstring injury... had back-to-back two-hit games at No. 19 Oklahoma State (3/1)... had his first career multi-hit game, going 3-for-4 against Pittsburgh (2/16)... went 4-for-5 with two RBIs and a run scored at Hawaii (2/24).
- Junior college transfer from Johnson County CC... missed a majority of 2018 season with a wrist injury... first-team All-East Jayhawk Conference selection and second-team All-Region VI honoree as a designated hitter as a freshman... hit .382 with 16 home runs, 14 doubles, and 61 RBIs in 2017... his 86 hits were the most ever by a Johnson County CC freeshman and second-most in a single season in school history.

CAREE	R STATS	5											
YEAR	AVG.	G-GS	AB	R	Н	2B	3B	HR	RBIS	ВВ	НВР	so	SB-A
2019	.385	12-10	39	2	15	3	0	0	6	2	1	8	0-0
TOTALS	.385	12-10	39	2	15	3	0	0	6	2	1	8	0-0

Instagram: UIBaseball



Twitter: @UIBaseball



24 HUNTER LEE

Jr. • RHP • 6-1 • 225
Des Moines, Iowa • Kirkwood CC • Lincoln HS



2019 GAME-BY-GAME STATS

#24 Lee, Hunter - 2 appearances (All games)

 Date
 Opponent
 GS
 IP
 H
 R
 ER
 BB
 SO
 2B
 3B
 HR
 WP
 BK
 HBP
 IBB
 Score
 W-L
 SV
 ERA
 NP

 Feb
 22
 at Hawai'i
 1.2
 2
 0
 0
 1
 0
 0
 0
 0
 0
 0
 7-8
 0-1
 0
 3.86
 15

 Totals
 0
 2.1
 4
 1
 1
 1
 0
 0
 0
 0
 0
 8-15
 0-1
 0
 3.86
 -1

IP: 1.2 AT HAWAII, 2/22/19

H: 2, 2X, LAST AT HAWAII, 2/24/19

R: 1 at Hawaii, 2/24/19

ER: 1 at Hawaii, 2/24/19

SO: 1 AT HAWAII, 2/22/19

BB: 1 AT HAWAII, 2/24/19

SEASON HIGHLIGHTS

- Will miss the remainder of the season after undergoing surgery... went 0-1 with a 3.86 ERA in two appearances... made his lowa debut at Hawaii (2/22).
- Junior college transfer from Kirkwood CC... went 9-2 with a 3.93 ERA over 12 appearance to help lead the team to the NJCAA World Series... had 79 strikeouts in 55 innings.

CAREE	R STATS	5											
YEAR	ERA	W-L	APP	GS	CG	SHO	sv	IP	Н	R	ER	ВВ	so
2019	3.86	0-1	2	0	0	0/1	0	2.1	4	1	1	1	1
TOTALS	3.86	0-1	2	0	0	0/1	0	2.1	4	1	1	1	1

Instagram: UIBaseball








26 ADAM KETELSEN

Jr. • LHP • 6-3 • 195 Mt. Vernon, Iowa • Kirkwood CC • Mount Vernon HS



IP: 2.2 vs. Simpson College, 3/19/19 H: 1, 6X, last vs. Illinois State, 4/3/19 R: 1, 4X, last vs. Illinois State, 4/3/19 ER: 1, 4X, last vs. Illinois State, 4/3/19 SO: 5 at Indiana, 3/23/19 BB: 2, 3X, last vs. Clarke, 4/3/19

SEASON HIGHLIGHTS

- One of lowa's only left-handed relievers in the bullpen... is 0-0 with a 4.32 ERA in seven appearances, spanning 8 1/3 innings... pitched two innings at Indiana (3/23), allowing one hit and striking out a career-high five batters... logged 2 2/3 innings against Simpson College (3/19), allowing one run on one hit and fanning two... made his lowa debut against Hawaii (2/22)... junior college transfer from Kirkwood CC... all-regional selection as a sophomore, going 8-2 with a 2.92... started career at Winona State, but transferred after fall semester.
- Three-time all-state, four-time all-district, and three-time all-conference selection at Mount Vernon High School... posted 25 victories as a high schooler, tying the school record for career wins

CAREE	R STATS	•											
YEAR	ERA	W-L	APP	GS	CG	SHO	sv	IP	Н	R	ER	ВВ	so
2019	4.32	0-0	7	0	0	0/0	0	8.1	6	4	4	7	10
TOTALS	4.32	0-0	7	0	0	0/0	0	8.1	6	4	4	7	10

Instagram: UIBaseball




Twitter: @UIBaseball



27 JASON FOSTER

RS Sr. • RHP • 6-2 • 190 Grove City, Ohio • Wright State • Bishop Ready HS



201	9 GAME-BY-0	AN	Œ S	TΑ	II S															
			#	27 F	oste	r, Jas	son -	13 ap	peara	nces	(All g	ames)							
Date Feb 17	Opponent vs Marshall	GS	IP 1.0	H 0	R 0	ER 0	BB ()	so 1	2B 0	3B ()	HR 0	WP 0	BK ()	HBP ()	IBB ()	Score 10-0	W-L 0-0	Sv ()	ERA 0.00	NP 11
Feb 23 Feb 23	at Hawai'i-1 at Hawai'i-2		2.0	2	1	1	0	1	1	0	1	0	0	0	0	10-8 6-4	0-0 0-0	1	3.00	24
Feb 24	at Hawai'i		0.2	Õ	Õ	Õ	1	1	0	Õ	Õ	Õ	Ö	1	Õ	7-8	0-0	1	2.45	20
Mar 01 Mar 02	at Oklahoma State-1 at Oklahoma State		2.0 0.2	0	0	0	2	5 1	0	0	0	0	0	0	0	4-5 3-2	0-0 0-0	1	1.59 1.42	42 15
Mar 16 Mar 20	CAL STATE NORTHRI CHICAGO STATE		1.0	Ž	3	3	1	2	1	Ŏ	1	Ŏ	Ŏ	0	Ŏ	5-8 5-4	0-0 0-0	1	4.91 5.40	21 10
Mar 23	at Indiana		0.2	2	4	4	1	1	1	0	0	Ó	0	1	0	1-13	0-0	1	9.00	20
Apr 02 Apr 03	CLARKE UNIVERSITY ILLINOIS STATE		1.1 2.1	0	0	0	0	1	0	0	0	0	0	0	0	3-2 6-11	1-0 1-0	1	7.84 6.39	21 28
Apr 06	RUTGERS-1		0.0	2	2	2	1	Ó	Ŏ	Ŏ	Ŏ	Ŏ	Ŏ	Ŏ	Ŏ	9-5	1-0	į	7.82	14
Apr 10	at Bradley	Λ	12.0	12	11	11	10	15	0	0	2	1	0	0	1	70.73	1-0	1	7.24	25

IP: 2.1 vs. Illinois State, 4/3/19 H: 2, 5X, last vs. Illinois State, 4/3/19 R: 4 at Indiana, 3/23/19 ER: 4 at Indiana, 3/23/19 SO: 5 at Oklahoma State, 3/1/19 BB: 2 at Oklahoma State, 3/1/19

SEASON HIGHLIGHTS

- Is 1-0 with a 7.24 ERA in 13 apperances, spanning 13 2/3 innings... has 15 strikeouts to 10 walks... pitched a career-best 2 1/3 innings against Illinois State (4/3)... earned his first win as a Hawkeye, tossing 1 1/3 perfect innings against Clarke (4/2)... logged two shutout innings at No. 19 Oklahoma State, fanning five... made three appearances at Hawaii... tallied his first save at Hawaii (2/23), allowing one run on two hits over two innings.
- Graduate transfer from Wright State... made 39 appearances, posting a 3.40 ERA over 76 2/3 innings in 2017... helped team to three Horizon League titles, three NCAA Regionals, and two NCAA Regional Championships... spent last summer training at Driveline Baseball in Seattle.

CAREE	R STATS	5											
YEAR	ERA	W-L	APP	GS	CG	SHO	SV	IP	Н	R	ER	ВВ	so
2019	7.24	1-0	13	0	0	0/1	1	13.2	13	11	11	10	15
TOTALS	7.24	1-0	13	0	0	0/1	1	13.2	13	11	11	10	15

Instagram: UIBaseball



Twitter: @UIBaseball



28 CHRIS WHELAN

RS Sr. • IF/OF • 6-1 • 195 Naperville, Ill. • Parkland College • Benet



Ŧ	AB: 6, 2X, LAST VS. MISSOURI, 5/1/18
E E	H: 4 vs. Bradley, 3/28/18
H.	R: 4 vs. Bradley, 3/28/18
AR	2B: 3 vs. Marshall, 2/17/19
-	3B: N/A
	HR: 2 vs. Rutgers, 4/22/17
	RBIs: 3, 2X, last vs. Illinois State, 4/3/19
	BB: 3, 2X, last at Northwestern, 5/13/18
	SB: 1, 8X, last at Illinois, 4/1/18

			- 1	#28	Whel	an, C	hris -	27 g	ames	(All	gam	es)									
Date Feb 15	Opponent vs George Mason	Pos *of	AB 3	R 1	н 1	RBI 0	2B 0	3 B	HR 0	BB 1	SB 0	cs 0	HBP 0	SAC 0	0	GDP 1	K 1	P0 2	A 1	E	Avg .333
Feb 16	vs Pittsburgh	*of	3	1	0	0	0	0	0	1	0	0	1	0	0	1	1	0	0	0	.167
Feb 17 Feb 22	vs Marshall at Hawai'i	*of/of *of	3	0	3	2	0	0	0	1	0	0	0	0	0	0	0	1	0	0	.400 .385
Feb 24	at Hawai'i	of	1	ŏ	Ó	Õ	Õ	Õ	ŏ	Ó	Õ	Õ	Õ	Õ	Õ	ŏ	1	Ó	ñ	ñ	.357
Mar 01	at Oklahoma State-1	*of	4	ĭ	2	ĭ	Ŏ	Ŏ	Ŏ	ĭ	Ŏ	Ŏ	Ŏ	Ŏ	Ŏ	Ŏ	1	3	Ŏ	ŏ	.389
Mar 01	at Oklahoma State-2	*of	3	Ó	1	2	Ĭ.	0	0	2	Õ	Õ	Õ	Ŏ	0	0	1	Ž	0	Ŏ	.381
Mar 02	at Oklahoma State	*of	3	0	0	0	0	0	0	1	0	0	0	0	0	0	0	2	0	0	.333
Mar 09	at Evansville	*of	4	1	0	0	0	0	0	1	0	0	0	0	0	0	0	0	0	0	.286
Mar 10 Mar 10	at Evansville-1	*of *of	3	0	0	0	0	0	0	Ü	0	0	1	0	0	0	1	4	0	1	.258 .257
Mar 16	at Evansville-2 CAL STATE NORTHRI	*of	3	1	I I	0	0	0	0	2	0	0	0	0	0	0	1	0	0	0	.237
Mar 17	CAL STATE NORTHRI	*of	2	ó	Õ	Õ	Õ	ŏ	ŏ	2	Ő	Õ	Õ	Õ	ő	ŏ	2	ŏ	Õ	Õ	.225
Mar 20	CHICAGO STATE	*of	4	ŏ	ĭ	Ŏ	Ŏ	Ŏ	Ŏ	ō	ŏ	Ŏ	Ŏ	Ŏ	Ŏ	Ŏ	1	Ŏ	Ŏ	Ŏ	.227
Mar 22	at Indiana	*of	2	Õ	Ó	Õ	Ō	Ō	Õ	Ĭ	Ō	Ž	Õ	Ŏ	Õ	Õ	2	2	Õ	Ō	.217
Mar 23	at Indiana	ph/of	2	0	0	0	0	0	0	0	0	0	0	0	0	0	1	0	0	0	.208
Mar 24	at Indiana	*dh	4	0	1	0	0	0	0	0	0	1	0	0	0	0	1	0	0	0	.212
Mar 26	BRADLEY	*dh	3	0	0	0	0	0	0	0	0	0	1	0	0	0	2	0	0	0	.200
Mar 29 Mar 30	ILLINOIS ILLINOIS	*dh *dh	3	0	1	0	0	0	0	2	0	0	0	1	0	0	2	0	0	0	.207
Mar 31	ILLINOIS	*dh	1	Õ	Ų	0	Ů	0	Ő	2	0	ñ	1	'n	ň	Õ	ń	Ů	ñ	0	.210
Apr 02	CLARKE UNIVERSITY	*of	2	Õ	1	1	Õ	ŏ	Õ	1	Õ	Õ	1	Õ	1	Õ	Õ	3	Õ	Õ	.219
Apr 03	ILLINOIS STATE	*of	4	ž	ż	3	ĭ	Ŏ	ĭ	1	ŏ	Ŏ	Ó	Ŏ	Ó	Ŏ	Ŏ	Ŏ	Ŏ	ĭ	.235
Apr 05	RUTGERS	*of	3	2	2	0	0	0	0	1	0	0	0	0	0	0	0	1	0	0	.254
Apr 06	RUTGERS-1	*of	4	1	1	0	0	0	0	1	0	0	0	0	0	0	0	0	0	0	.253
Apr 06	RUTGERS-2	*of	3	0	0	0	0	0	0	1	0	0	0	0	0	0	2	3	1	0	.244
Apr 10 Totals	at Bradley	*of 25gs	82	15	21	10	6	0	1	23	0	2	7	1	1	2	21	33	3	2	.256 .256
Totals		2095	02	10	41	10	U	U	- 1	20	U		- 1	- 1	- 1		41	00	J		.230

On base pct. .451 • Slugging pct. .366

2019 GAME-BY-GAME STATS

SEASON HIGHLIGHTS

- Has started 25 games -- 20 in left field and five times at designated hitter... hitting .256 (21-for-82) with 15 runs and 10 RBIs... is third in the Big Ten in on-base percentage (.451), tied for third in walks (23), and seventh in hit by pitches (7)... has five multi-hit games (four 2-hit, one 3-hit)... returned to the leadoff spot April 2, where he is hitting .400 (8-of-20) with six runs, three multi-hit games, and a .519 on-base percentage... finished 2-for-3 with two runs scored in series opener against Rutgers (4/5)...went 2-for-4 with a three-run home run and a double and three runs scored against Illinois State (4/3)... went 1-for-3 with two runs and a double in series opener against No. 23 Illinois (3/29)... went 2-for 4 in game one (3/1) at No. 19 Oklahoma State and had a two-run double in game two (3/1)... went 3-for-4 with three doubles, two runs, and two RBIs in the win over Marshall (2/17)... the three doubles tied a school record, becoming the 10th Hawkeye to accomplish the feat.
- One of four team captains... named to the Big Ten Preseason Honors List... will move down from his leadoff spot into the middle of the order... third-team All-Big Ten selection at designated hitter last season... started 38 games -- 27 as the DH, five in left field, and six at first base... hit .308 (48-of-156) with 36 runs... hit safely in 31-of-38 games with 13 multi-hit games (nine 2-hit, two 3-hit, one 4-hit)... scored at least one run in 23 contests... Big Ten Tournament Most Outstanding Player and All-Tournament Team selection in 2017.

CAREER	R STATS												
YEAR	AVG.	G-GS	AB	R	Н	2B	3B	HR	RBIS	ВВ	НВР	so	SB-A
2017	.309	57-57	207	37	64	11	0	7	25	32	15	40	6-9
2018	.308	38-38	156	36	48	4	0	4	10	17	8	19	2-3
2019	.256	27-25	82	15	21	6	0	1	10	23	7	21	0-2
TOTALS	.299	122-120	445	88	133	21	0	12	45	72	30	80	8-14

Instagram: UIBaseball



Twitter: @UIBaseball



30 CONNOR MCCAFFERY

RS Fr. • OF/1B • 6-6 • 205 North Liberty, Iowa • Iowa City West HS



2019 GAME-BY-GAME STATS

			#30	IVIC	Call	ery, C	OHILIC	01 - 14	+ yan	ies (A	-tii ga	mes)								
Date Mar 16	Opponent CAL STATE NORTHRI	Pos ph	AB 1	R 0	H 0	RBI 0	2B 0	3B 0	HR 0	BB 0	SB 0	cs 0	НВР 0	SAC	SF 0	GDP 0	K 1	PO 0	A 0	E	Avg .000
Mar 17	CAL STATE NORTHRI	ph	Ō	0	0	0	0	0	0	1	1	0	0	0	0	0	Ó	0	0	0	.000
Mar 17	CAL STATE NORTHRI	*of	4	0	3	0	2	0	0	0	0	0	0	0	0	0	1	2	0	0	.600
Mar 19	SIMPSON COLLEGE	*of	3	0	1	0	0	0	0	1	Ō	0	0	0	0	0	1	2	0	0	.500
Mar 26	BRADLEY	*of	3	0	0	0	0	0	0	1	1	0	0	0	0	0	2	1	0	0	.364
Mar 29	ILLINOIS	*of	3	0	1	0	0	0	0	1	0	0	0	0	0	0	1	0	0	1	.357
Mar 30	ILLINOIS	*of	4	1	1	0	0	0	0	0	0	0	0	0	0	0	3	2	0	0	.333
Mar 31	ILLINOIS	*of	3	0	1	0	0	0	0	1	0	1	0	0	0	0	1	3	0	0	.333
Apr 02	CLARKE UNIVERSITY	*1b/of	4	0	- 1	0	0	0	0	0	0	0	0	0	0	0	- 1	7	1	0	.320
Apr 03	ILLINOIS STATE	*of	4	0	0	0	0	0	0	0	0	0	0	0	0	0	2	2	0	1	.276
Apr 05	RUTGERS	*of	4	0	0	0	0	0	0	0	0	0	0	0	0	1	1	0	0	0	.242
Apr 06	RUTGERS-1	*of	4	1	2	0	- 1	0	0	0	0	0	0	0	0	0	0	3	0	0	.270
Apr 06	RUTGERS-2	*of/1b	4	0	0	1	0	0	0	0	0	0	0	0	0	0	0	2	0	- 1	.244
Apr 10	at Bradley	*of	3	0	0	0	0	0	0	0	0	0	0	0	0	0	2	2	0	0	.227
Totals	·	12gs	44	2	10	1	3	0	0	5	2	1	0	0	0	1	16	26	1	3	.227

On base pct. .306 • Slugging pct. .295

AB: 4, 7X, LAST VS. RUTGERS, 4/6/19

H: 3 vs. CS Northridge, 3/17/19

R: 1, 2X, LAST VS. RUTGERS, 4/6/19

2B: 2 vs. CS Northridge, 3/17/19

3B: --

HR: --

RBIs: 1 vs. Rutgers, 4/6/19

BB: 1, 5X, LAST VS. ILLINOIS, 3/31/19

SB: 1, 2X, LAST VS. BRADLEY, 3/26/19

SEASON HIGHLIGHTS

- Has started 12 games -- nine in right field, twice in left field, and once at first base... hitting .227 (10-for-44) with three doubles and five walks... finished 2-for-4 with a double in game two against Rutgers (4/6)... went 3-for-4 with two doubles in his first career start against Cal State Northridge (3/17) on Selection Sunday... made his lowa debut as a pinch-hitter against Cal State Northridge (3/16).
- Two-sport athlete at the University of Iowa -- baseball, men's basketball... officially joined the Iowa baseball program on March 26 following the Iowa men's basketball team's second round NCAA Tournament run... played in 34 games for a 23-12 team, averaging 4.4 points and 1.4 rebounds and had 102 assists... son of Iowa head men's basketball coach Fran McCaffery... played high school baseball and basketball with teammate Izaya Fullard.
- Draft eligible as a redshirt freshman... rated as the seventh-best draft prospect in the Big Ten and the 231st-best prospect nationally by D1Baseball.com.

CAREEI	R STATS	5											
YEAR	AVG.	G-GS	AB	R	Н	2B	3B	HR	RBIS	ВВ	НВР	SO	SB-A
2019	.227	14-12	44	2	10	3	0	0	1	5	0	16	2-3
TOTALS	.227	14-12	44	2	10	3	0	0	1	5	0	16	2-3

Instagram: UIBaseball



Twitter: @UIBaseball



31 MATTHEW SOSA

RS Sr. • IF • 6-2 • 210 Whittier, Calif. • East Los Angeles CC • Whittier HS



201	I9 GAME-BY-(GAME	ST	W	5																
			#	31 8	Sosa	Matt	hew	- 22 g	game	s (All	gam	es)									
Date Feb 16	Opponent vs Pittsburah	Pos *3b	AB 3	R 0	H	RBI	2B	3B	HR 0	BB	SB ()	cs 0	HBP	SAC 0	SF	GDP ()	K	PO ()	A 0	E	Avg .333
Feb 10	vs Marshall	*3b	3	0	1	ى 1	0	0	0	Ó	0	0	0	0	0	0	1	0	2	Ó	.333
Feb 22	at Hawai'i	*3b	1	ň			0	0	0	0	0	Ŏ	1	Ŏ	Ŏ	Ŏ	- 1	0	6	ő	.286
Feb 23	at Hawai'i-1	pr/3b	1	ñ	ñ	ň	ñ	n	n	n	ñ	ñ		ň	ñ	ň	'n	1	1	Ö	.250
Feb 23	at Hawai'i-2	pr/3b	1	ň	ň	ñ	ñ	ň	ñ	ñ	ň	ň	ő	ñ	Õ	ñ	1	'n	1	Õ	.222
Feb 24	at Hawai'i	3b	- 1	ŏ	Õ	ŏ	ñ	ñ	ŏ	Ŏ	ŏ	ñ	ŏ	ő	ñ	Ŏ	1	1	2	Ŏ	.200
Mar 01	at Oklahoma State-2	3b	ó	ŏ	ŏ	ŏ	ŏ	ŏ	ŏ	ŏ	ŏ	ŏ	ŏ	ŏ	ŏ	ŏ	Ó	Ò	Ō	ŏ	.200
Mar 02	at Oklahoma State	3b	ŏ	Ŏ	Õ	Õ	Ŏ	Ŏ	Ŏ	Õ	Õ	Õ	ŏ	Õ	ŏ	Õ	Õ	ŏ	Õ	ŏ	.200
Mar 09	at Evansville	pr/3b	4	ž	2	š	Ŏ	Ŏ	ĭ	Ŏ	ĭ	Ŏ	Ŏ	Ŏ	Ŏ	Ŏ	Ŏ	Ŏ	ĭ	Ŏ	.286
Mar 10	at Evansville-1	*3b	2	ō	ō	Ŏ	Ŏ	Ŏ	Ó	Ŏ	Ó	Ŏ	Ĭ	Ĭ	Ŏ	Ŏ	Ĭ.	Ŏ	1	2	.250
Mar 17	CAL STATE NORTHRI		Ō	Õ	Õ	Õ	Õ	Õ	Õ	Õ	Õ	Õ	Ó	Ó	Õ	Õ	Ó	Õ	Ó	0	.250
Mar 19	SIMPSON COLLEGE	pr *2b	3	3	2	1	1	1	0	1	0	0	0	0	0	0	1	1	0	0	.316
Mar 20	CHICAGO STATE	ph	1	0	0	0	0	0	0	0	0	0	0	0	0	0	0	0	0	0	.300
Mar 23	at Indiana	3b	1	0	0	0	0	0	0	0	0	0	0	0	0	0	1	0	0	0	.286
Mar 26	BRADLEY	*3b	2	0	0	0	0	0	0	0	0	0	0	0	0	0	- 1	0	2	1	.261
Mar 29	ILLINOIS	pr/3b	0	0	0	0	0	0	0	0	0	0	0	0	0	0	0	0	0	0	.261
Apr 02	CLARKE UNIVERSITY	pr/ss	0	1	0	0	0	0	0	0	0	0	0	0	0	0	0	0	0	0	.261
Apr 03 Apr 05	ILLINOIS STATE	*ss/3b	3	1	- 1	0	0	0	0	0	0	0	1	0	0	0	1	1	3	0	.269
Apr 05	RUTGERS	*3b	3	1	0	0	0	0	0	0	1	0	0	0	0	0	1	1	3	1	.241
Apr 06	RUTGERS-1	*3b	4	0	- 1	1	0	0	0	0	0	0	0	0	0	0	0	0	2	0	.242
Apr 06	RUTGERS-2	*3b	3	0	2	1	0	0	0	0	1	0	0	0	0	0	1	1	3	0	.278
Apr 10	at Bradley	*3b	3	0	0	0	0	0	0	0	0	0	0	0	0	0	0_		1	1	.256

On base pct. .333 • Slugging pct. .410

AB: 4, 2X, LAST VS. RUTGERS, 4/6/19

H: 2, 3X, LAST VS. RUTGERS, 4/6/19

R: 3 vs. SIMPSON COLLEGE, 3/19/19

2B: 1 vs. SIMPSON COLLEGE, 3/19/19

3B: 1 vs. SIMPSON COLLEGE, 3/19/19

HR: 1 AT EVANSVILLE, 3/9/19

RBIs: 3, 2X, LAST AT EVANSVILLE, 3/9/19

BB: 1, 2X, LAST VS. SIMPSON COLLEGE, 3/19/19

SB: 1, 3X, LAST VS. RUTGERS, 4/6/19

SEASON HIGHLIGHTS

- Has started 11 games nine at third base and once at second base and shortstop... hitting .256 (10-of-39) with eight RBIs and 10 runs... tallied his second two-hit game, finishing 2-for-3 with an RBI in game three against Rutgers (4/6)... finished 2-for-3 with three runs and an RBI against Simpson College (3/19), hitting a double and triple... went 2-for-4 with a home run an inside-the-parker three RBIs and two runs in series opener at Evansville (3/9)... drove in three runs, finishing 1-for-3, in his Hawkeye debut against Pittsburgh (2/16).
- Junior college transfer from East Los Angeles CC... two-time first-team All-South Coast Conference selection... hit .353 with 40 runs and 17 steals as a sophomore.

CAREE	R STATS	5											
YEAR	AVG.	G-GS	AB	R	Н	2B	3B	HR	RBIS	ВВ	НВР	so	SB-A
2019	.256	22-11	39	8	10	1	1	1	10	2	3	12	3-3
TOTALS	256	22-11	39	8	10	1	1	1	10	2	3	12	3-3

Instagram: UIBaseball




Twitter: @UIBaseball



32 BRETT MCCLEARY

So. • C • 6-2 • 215 Iowa City, Iowa • City HS



2019 GAME-BY-GAME STATS

			#	3Z IV	COIC	aiy, i	Diett	- 13 (yanne	5 (All	yan	162)									
Date Feb 16	Opponent vs Pittsburgh	Pos	AB	R	Н	RBI	2B	3B	HR	BB	SB	cs	HBP	SAC	SF	GDP	K	PO	A	E 0	Avg .000
Feb 10	vs Marshall	C	2	0	0	0	0	0	0	0	0	0	0	0	0	0	2	5	0	0	.000
Feb 22	at Hawai'i	C	1	0	0	0	0	0	0	0	0	0	0	0	0	1	0	3	0	0	.000
Feb 24	at Hawai'i	*c	3	0	1	0	0	0	0	0	0	0	0	0	0	0	0	3	0	0	.167
Mar 02	at Oklahoma State	ph	1	0	0	0	0	0	0	0	0	0	0	0	0	0	0	0	0	0	.143
Mar 09	at Evansville	С	2	0	0	0	0	0	0	0	0	0	0	0	0	1	0	3	0	0	.111
Mar 10	at Evansville-1	С	0	Ŭ.	0	Ŏ	0	Ŭ.	Ŭ.	Ŭ.	Ŭ.	0	Ŭ.	Ú.	0	0	0	1	Ŭ.	0	.111
Mar 10	at Evansville-2	С	Ų	0	Ü	Ü	Ü	Ü	Ü	Ü	Ü	Ü	Ü	Ü	0	0	Ų	Ų	Ü	Ü	.111
Mar 17	CAL STATE NORTHRI	C	1	Ų	Ų	Ų	Ú	Ų	Ŭ	Ų	Ŭ	Ú	Ü	Ü	Ų	Ü	1	1	Ú	Ŭ	.100
Mar 19 Mar 23	SIMPSON COLLEGE	*c	2	1	1	1	Ü	Ü	Ü	1	Ü	Ü	Ü	Ü	Ü	0	Ü	6	Ü	Ü	.167
Apr 02	at Indiana CLARKE UNIVERSITY	°C *C	1	0	1	0	0	0	0	1	0	0	0	0	0	0	0	0	0	0	.231
Apr 02 Apr 03	ILLINOIS STATE		J 1	0	1	0	0	0	0	Ų	0	0	0	0	0	0	1	9	0	0	.235
Apr 06	RUTGERS-2	ph C	- 1	0	0	0	0	0	0	n	0	0	0	0	0	ň	0	2	0	0	.222
Apr 10	at Bradley	C	3	Õ	1	Õ	ñ	Õ	Õ	ñ	Õ	Õ	Õ	Õ	Õ	ñ	1	6	ñ	1	.238
Totals	at Diaglot	3gs	21	1	5	1	Ö	Ö	Ö	2	Ö	Ö	Ö	Ö	Ö	2	5	47	Ŏ	1	.238

On base pct. .304 • Slugging pct. .238

AB: 4, 2X, LAST AT UNLV, 3/11/18

H: 2 vs. Cornell College, 2/27/18

R: 2 vs. Cornell College, 2/27/18

2B: --

3B: --

HR: --

RBIs: 2 vs. Cornell College, 2/27/18

BB: 2, 2x, LAST VS. SAINT LOUIS, 3/20/18

SB: --

SEASON HIGHLIGHTS

- Reserve catcher... has started three games and appeared in 15 contests... hitting .238 (5-of-21) with one run and one RBI.
- Started nine games last season -- three at designated hitter and six behind the plate... hit .172 (5-of-29) with three runs and five RBIs.

CAREE	R STATS												
YEAR	AVG.	G-GS	AB	R	н	2B	3B	HR	RBIS	ВВ	НВР	so	SB-A
2018	.172	16-9	29	3	5	0	0	0	5	8	1	8	0-1
2019	.238	15-3	21	1	5	0	0	0	1	2	0	5	0-0
TOTALS	.200	31-12	50	4	10	0	0	0	6	10	1	13	0-1










33 JACK DREYER

So. • LHP • 6-2 • 200 Johnston, Iowa • Johnston HS



2019 GAME-BY-GAME STATS


Opponent vs Pittsburgh at Hawai'i-1

IP: 6.0 vs. Penn State, 5/19/18 H: 4, 4X, last at Hawaii, 2/23/19 R: 4 vs. Missouri State, 3/14/18 ER: 3, 2X, last vs. Missouri State, 3/14/18 S0: 10 vs. Pittsburgh, 2/16/19 BB: 4 vs. Pittsburgh, 2/16/19

SEASON HIGHLIGHTS

- Will be sidelined for at least a month because of injury... was lowa's Saturday starter to start the season... named to the Big Ten Preseason Honors List... rated as the 17th-best draft prospect in 2020 by D1Baseball.com... pitched in the Cape Cod League in the summer of 2018... is 1-0 with a 2.45 ERA in two start... struck out a career-high 10 batters in 5 1/3 shutout innings against Pitt en route to his first win of season.
- Went 5-2 with a 3.69 ERA in 14 appearances (four starts) last season, spanning 31 2/3 innings... had 42 strikeouts to 15 walks... went 3-1 with a 2.95 ERA as a starter last season, striking out 24 batters in 18 1/3 innings.

CAREE	R STAT	5											
YEAR	ERA	W-L	APP	GS	CG	SHO	SV	IP	Н	R	ER	ВВ	SO
2018	3.69	5-2	14	4	0	0/1	0	31.2	26	18	13	15	42
2019	2.45	1-0	2	2	0	0/0	0	7.1	6	2	2	5	11
TOTALS	3.46	6-2	16	6	0	0/1	0	39.0	32	20	15	20	53






Twitter: @UIBaseball



34 AUSTIN MARTIN

Jr. • C • 6-1 • 205 Altoona, Iowa • Southeastern CC • Southeast Polk HS



1	AB: 5, 4X, LAST VS. RUTGERS, 4/6/19
1	
1	H. 4 vs. ILLINOIS STATE 4/3/19

R: 3 AT EVANSVILLE, 3/9/19

2B: 1, 7X, LAST VS. RUTGERS, 4/5/19

3B: 1 vs. Illinois, 3/31/19

HR: 1, 2X, LAST AT OKLAHOMA STATE, 3/1/19

RBIs: 2, 5X, LAST VS. ILLINOIS STATE, 4/3/19

BB: 2 AT INDIANA, 3/24/19

SB: 1, 3X, LAST VS. CLARKE, 4/2/19

Date	Opponent	Pos	AB	R	Н	RBI	2B	3B	HR	BB	SB	CS	HBP	SAC	SF	GDP	K	PO	Α	Е	Avg
Feb 15	vs George Mason	*c	3	1	2	1	0	0	1	0	0	0	0	0	0	0	0	10	0	0	.667
Feb 16	vs Pittsburgh	*c	4	2	1	0	1	0	0	1	0	0	0	0	0	0	0	13	0	0	.429
Feb 17	vs Marshall	*c	3	0	Ó	Õ	Ó	Õ	Õ	1	Õ	Õ	Õ	Õ	Õ	Õ	1	11	Õ	1	.300
Feb 22	at Hawai'i	*c	3	Ō	Ō	Ō	Ō	Ō	Ō	Ò	Ō	Õ	Ō	Õ	Ō	Ō	1	6	Ō	Ò	.231
Feb 23	at Hawai'i-1	*c	5	ĭ	3	ĭ	ĭ	ŏ	Ŏ	Ŏ	Ŏ	1	ŏ	Ŏ	ŏ	ŏ	Ó	6	Ŏ	Ŏ	.333
Feb 23	at Hawai'i-2	*c	4	1	ž	Ó	Ó	Õ	Õ	Õ	ĭ	Ó	Ŏ	Õ	Õ	Ŏ	Õ	ž	ž	Õ	.364
Feb 24	at Hawai'i	Ċ	ż	Ó	ō	ŏ	Õ	ŏ	Ŏ	Ŏ	Ó	Ŏ	ŏ	Ŏ	ŏ	ŏ	ž	3	ō	Ŏ	.333
Mar 01	at Oklahoma State-1	*c	3	Õ	Õ	Ŏ	Õ	Õ	Õ	ĭ	Ŏ	Õ	Ŏ	Õ	Õ	Ŏ	ō	10	ž	1	.296
Mar 01	at Oklahoma State-2	*c	4	ž	3	ž	Õ	ŏ	ĭ	Ó	ŏ	Ŏ	ŏ	Ŏ	ŏ	ŏ	ŏ	. 9	1	Ó	.355
Mar 02	at Oklahoma State	*c	3	Ō	Õ	1	Õ	Õ	Ò	Õ	Ŏ	Õ	Ŏ	Õ	ĭ	Ŏ	Õ	14	1	Õ	.324
Mar 09	at Evansville	*c	ž	š	2	Ó	ĭ	ň	ŏ	ĭ	ŏ	Õ	ň	ĭ	Ó	ŏ	ň	4	Ó	ŏ	.361
Mar 10	at Evansville-1	*C	4	ñ	Ō	ň	Ó	ň	ň	Ó	ň	ň	ŏ	Ó	ň	ň	ň	6	ň	ň	.325
Mar 10	at Evansville-2	*dh	À	ň	ž	ň	ň	ň	ŏ	ĭ	ň	ŏ	ň	ň	ň	ň	ň	ň	ň	ň	.341
Mar 16	CAL STATE NORTHRI	*C	5	1	2	ň	ň	ň	ň	'n	ň	ň	ň	ň	ň	ň	ň	ă	1	ň	.347
Mar 17	CAL STATE NORTHRI	*c	ž	ń	ń	ň	ñ	ň	ñ	ň	ň	ň	ň	ñ	ň	1	1	10	'n	ñ	.333
Mar 17	CAL STATE NORTHRI	*c	7	ñ	1	1	ň	ñ	ň	ň	ň	ñ	ň	ň	ñ	'n	'n	5	1	ň	.327
Mar 19	SIMPSON COLLEGE	*dh/c	7	ň	'n	1	ň	ň	ň	1	ň	ň	ň	ň	ň	1	ň	ň	'n	ň	.305
Mar 20	CHICAGO STATE	*C	7	1	2	2	1	ñ	n	1	1	ñ	ñ	n	ñ	'n	1	10	n	n	.317
Mar 22	at Indiana	*c	3	'n	2	1	^	0	ň	ή.	ή.	0	ň	ň	1	ň	'n	11	2	ň	.333
Mar 23	at Indiana	*c	3	0	0		0	0	0	0	0	0	0	0	0	0	2	- 5	0	0	.319
Mar 24	at Indiana	*c	3	1	1	ň	0	Ŏ	0	2	0	0	Ŏ	0	ň	Ŏ	6	9	0	1	.324
Mar 26	BRADLEY	*c	7	1	2	Ŏ	0	0	0	6	Ŏ	0	0	Ŏ	0	0	0		1		.333
			4	1	2	Ų	0	0	Ŭ	0	V	V	0	V	V	Ü	0	11	1	Ŭ.	
Mar 29	ILLINOIS	*c	3	2	3	2	1	0	U	1	0	Ü	ı	0	Ü	0	0	6	4	U	.359
Mar 30	ILLINOIS	*c	3	Ó	Ų	Ü	Ü	Ų	Ü	1	Ü	Ü	0	Ü	Ü	Ü	1	8	Ų	Ú	.346

#34 Martin, Austin - 31 games (All games)

On base pct. .426 • Slugging pct. .495

2019 GAME-BY-GAME STATS

SEASON HIGHLIGHTS

• lowa's starting catcher... has started 30 games -- 27 behind the plate and three times as the DH... hitting .352 (37-of-105) with seven doubles, one triple, and two home runs... has hit safely in 19 games... has a team-leading 13 multi-hit games (nine 2-hit, three 3-hit, one 4-hit)... is fourth the Big Ten in batting average (.352), tied for sixth in on-base percentage (.426) and hits (37), and 14th in slugging (.495)... went 3-for-3 with a double, two runs and two RBIs in series opener against No. 23 Illinois (3/29)... had a two-run triple in the series finale (3/30)... had a career-high four hits, finishing 4-for-5 with a double and two RBIs against Illinois State (4/3)... went 2-for-4 with a double and two RBIs against Chicago State (3/20)... had the game-tying RBI double in the ninth and scored the game-winning run in the 5-4 walk-off victory... had a pair of two-hit games at Evansville (3/9-10), going 2-for-2 with three runs in opener and 2-for-4 in finale... finished 3-for-5 with two RBIs, and two runs scored in the game two win at No. 19 Oklahoma State... hit his second home run of the season... had the goahead sacrifice fly in the ninth to give lowa a 3-2 win in the series finale (3/2) in Stillwater... went 3-for-5 with a double and RBI at Hawaii (2/23)... went 2-for-3 with his first career home run in the season opener against George Mason (2/15).

• Junior college transfer from Southeastern CC... hit .309 with 32 RBIs, 46 runs, and three home runs as a sophomore... helped guide Southeast Polk High School to back-to-back state titles in 2014 and 2015... member of Southeast Polk's Wall of Fame.

CAREE	R STATS	5											
YEAR	AVG.	G-GS	AB	R	Н	2B	3B	HR	RBIS	ВВ	НВР	so	SB-A
2019	.352	31-30	105	19	37	7	1	2	17	13	2	13	3-4
TOTALS	.352	31-30	105	19	37	7	1	2	17	13	2	13	3-4

Instagram: UIBaseball



Twitter: @UIBaseball



35 CAM BAUMANN

So. • LHP • 6-2 • 197
Fairfield, Iowa • Fairfield HS



201	9 GAME-BY-	AN	Œ S	TA	n S															
			#	35 B	aum	ann,	Cam	- 8 ap	peara	nces	(All ç	james	5)							
Pate Feb 17 Feb 23 Mar 01 Mar 10 Mar 17 Mar 23 Mar 30 Apr 06 Totals	Opponent vs Marshall at Hawaii-2 at Oklahoma State-2 at Evansville-1 CAL STATE NORTHRI at Indiana ILLINOIS RUTGERS-1	* * * * * * * * * * * * * * * * * * *	1P 1.0 4.0 5.0 5.0 4.1 2.1 6.0 6.1	H 0 3 4 6 6 4 5 8 36	R 0 2 4 4 3 4 1 3	ER 0 2 4 2 3 4 1 3	BB 0 7 3 1 1 4 3 1 20	so 1 3 4 8 3 4 5	2B 0 0 3 2 2 1 0 2	3B 0 0 0 0 1 0	HR 0 0 0 0 0 0 0 1 1	WP 0 2 0 0 0 0 0 0 0 0 0 0 0 0 0 0 0 0 0	8K 0 0 0 0 1 0	HBP 0 0 1 1 0 0 1	1BB 0 0 0 0 0 0	Score 10-0 6-4 5-4 0-6 5-4 1-13 2-1 9-5	W-L 0-0 0-0 0-0 0-1 0-1 0-2 1-2 2-2	Sv 0 0 0 0 0 0	ERA 0.00 3.60 5.40 4.80 5.12 6.23 5.20 5.03	NP 7 80 91 85 101 70 92 104

IP: 6.1 vs. Rutgers, 4/6/19 H: 8 vs. Rutgers, 4/6/19 R: 4, 3X, last at Indiana, 3/23/19 ER: 4, 2X, last at Indiana, 3/23/19 SO: 8 vs. CS Northridge, 3/17/19 BB: 7 at Hawaii, 2/23/19

SEASON HIGHLIGHTS

- Currently filling the role as lowa's No. 2 starter... is 2-2 with a 5.03 ERA in eight appearances (seven starts)... made his first career start, allowing two runs on three hits over four innings at Hawaii (2/23)... pitched five innings, allowing four runs on four hits at No. 19 Oklahoma State (3/1)... logged five innings allowing four runs (two earned) on six hits at Evansville (3/10)... fanned a career-high eight batters over 4 1/3 innings vs. Cal State Northridge (3/17), allowing three runs on six hits in a no-decision... earned his first win, tossing six innings of five-hit ball against No. 23 Illinois... allowed one run and fanned four... tallied his second win, logging 6 1/3 innings, allowing three runs on eight hits and striking out five against Rutgers (4/6).
- Pitched for the LaCrosse Loggers last summer... went 1-1 with a 7.20 ERA in 18 appearances, spanning 15 innings, as a freshman.

CAREE	R STAT	5											
YEAR	ERA	W-L	APP	GS	CG	SHO	sv	IP	н	R	ER	ВВ	so
2018	7.20	1-1	18	0	0	0/1	0	15.0	24	12	12	13	22
2019	5.03	2-2	8	7	0	0/1	0	34.0	36	21	19	20	31
TOTALS	5.69	3-3	26	7	0	0/2	0	49.0	60	33	31	33	53

Instagram: UIBaseball




Twitter: @UIBaseball



36 JAKE MCLAUGHLIN

Jr. • RHP • 6-5 • 230
Frankfort, Ill. • Kirkwood CC • Lincoln Way North HS



2019 GAME-BY-GAME STATS

#36 McLaughlin, Jake - 2 appearances (All games)

Date	Opponent	GS	IP	Н	R	ER	BB	SO	2B	3B	HR	WP	BK	HBP	IBB	Score	W-L	Sv	ERA	NP
Mar 09	ať Evansville		1.0	6	6	2	0	0	1	0	0	0	0	1	0	18-7	0-0	0	18.00	27
Apr 03	ILLINOIS STATE		1.0	3	2	0	0	0	0	1	0	0	0	0	0	6-11	0-0	0	9.00	17
Totals		0	2.0	9	8	2	0	0	1	1	0	0	0	1	0	24-18	0-0	0	9.00	

IP: 1.0, 2X, LAST VS. ILLINOIS STATE, 4/3/19 H: 6 AT EVANSVILLE, 3/9/19 R: 6 AT EVANSVILLE, 3/9/19 ER: 2 AT EVANSVILLE, 3/9/19 SO: -BB: --

SEASON HIGHLIGHTS

- Has appeared in two games... made his lowa debut at Evansville (3/9).
- $\hbox{-} \ Junior college transfer from \ Kirkwood \ CC... \ helped \ team \ to \ a \ NJCAA \ World \ Series \ Appearance.$

CAREER	STATS												
YEAR	ERA	W-L	APP	GS	CG	SHO	sv	IP	н	R	ER	ВВ	so
2019	9.00	0-0	2	0	0	0/0	0	2.0	9	8	2	0	0
TOTALS	9.00	0-0	2	0	0	0/0	0	2.0	9	8	2	0	0










38 TRENTON WALLACE

So. • LHP/OF • 6-1 • 200
Rock Island, Ill. • Davenport Assumption HS



AD 4	21/			2/22	110
AB: 4.	3Χ.	LAST AT	INDIANA.	3/23	5/19

H: 2 AT INDIANA, 3/23/19

R: 1, 2X, LAST AT EVANSVILLE, 3/9/19

2B: 1, 3X, LAST AT INDIANA, 3/23/19

3B: --

HR: --

RBIs: 2, 2X, LAST VS. CS NORTHRIDGE, 3/16/19

BB: 2 AT EVANSVILLE, 3/10/19

SB: --

PITCHING

IP: 4.1 vs. Bradley, 3/26/19

H: 6 vs. MILWAUKEE, 4/25/18

R: 4 at Hawaii, 2/24/19

ER: 4 AT HAWAII, 2/24/19

SO: 6, 2X, LAST VS. BRADLEY, 3/26/19

BB: 3 vs. OLD DOMINION, 2/18/18

2019 GAME-BY-GAME STATS

			#3	8 W	allac	e, Tre	enton	- 23	gam	es (A	II gar	nes)									
Date Feb 15	Opponent vs George Mason	Pos *of	AB	R	Н 0	RBI ()	2B 0	3B ()	HR 0	BB ()	SB ()	cs 0	НВР	SAC 0	SF ()	GDP ()	K 0	PO	A 0	E 0	Avg .000
Feb 16		of	3	0	0	0	0	0	0	0	0	0	0	0	0	0	0	0	0	0	.000
Feb 16	vs Pittsburgh vs Marshall	*of	1	0	0	Ŭ	0	0	0	1	0	0	Ŭ	0	0	0	1	1	0	0	.000
			4	0	Ü	Ŭ	V	0	Ŭ,	1	0	0	Ŭ	V	0	Ü	1	1	Ŭ,		
Feb 22	at Hawai'i	of .	1	Ü	Ų	Ü	Ü	Ų	Ŭ	0	Ų	Ų	Ü	0	Ų	Ü	Ų	Ü	Ų	0	.000
Mar 01	at Oklahoma State-1	_ph/of	1	Ų	- 1	- 4	0	Ŭ	Ŭ	0	Ŭ	Ŭ	Ŭ	0	Ŭ	Ŭ	Ų	U	1	0	.125
Mar 01	at Oklahoma State-2	*of	3	1	1	1	Ü	Ŭ	Ü	1	Ũ	0	Ü	0	Ŏ	0	1	2	0	0	.182
Mar 02	at Oklahoma State	p,	Ü	Ų	Ų	Ü	Ų	Ŏ	Ü	Ŏ	Ũ	Ü	Ü	Ũ	Ũ	Ü	Ŏ	Ü	1	0	.182
Mar 09	at Evansville	of	2	1	1	Ŭ	1	Ŏ	Ŭ	0	Ŏ	Ŏ	Ŏ	Ŭ	Ŏ	0	Ų	Ų	Ų	Õ	.231
Mar 10	at Evansville-1	*of	3	Ü	Ũ	Ü	Ü	Ü	Ü	Ü	Ü	Ü	Ü	Ü	Ü	Ü	1	1	1	Ü	.188
Mar 10	at Evansville-2	ph/of	Ó	0	Ų	0	Ų	0	Ü	2	0	0	0	0	Ü	0	Ü	Ü	0	0	.188
Mar 16	CAL STATE NORTHRI	ph/of	1	0	1	2	1	0	0	0	0	0	0	0	0	0	Ų	Ó	0	0	.235
Mar 17	CAL STATE NORTHRI	*of	4	0	1	Ū	Ū	Ū	Ū	0	0	0	Ū	0	0	0	1	1	0	0	.238
Mar 17	CAL STATE NORTHRI	*dh	4	0	0	0	0	0	0	0	0	0	0	0	0	0	1	0	0	0	.200
Mar 19	SIMPSON COLLEGE	ph	1	0	1	1	0	0	0	0	0	0	0	0	0	0	0	0	0	0	.231
Mar 20	CHICAGO STATE	*p/dh	2	0	0	0	0	0	0	0	0	0	0	0	0	0	0	0	0	0	.214
Mar 22	at Indiana	ph/of	1	0	0	0	0	0	0	0	0	0	0	0	0	0	1	0	0	0	.207
Mar 23	at Indiana	*of/of	4	0	2	0	0	0	0	0	0	0	0	0	0	0	0	3	0	0	.242
Mar 24	at Indiana	*of	3	0	1	1	1	0	0	0	0	0	1	0	0	1	0	2	0	0	.250
Mar 29	ILLINOIS	ph/of	1	0	1	1	0	0	0	1	0	0	0	0	0	0	0	0	0	0	.270
Mar 31	ILLINOIS	*of	3	0	0	0	0	0	0	1	0	0	0	0	0	0	0	1	0	0	.250
Apr 02	CLARKE UNIVERSITY	*of	3	0	0	1	0	0	0	0	0	0	0	0	0	0	0	1	0	0	.233
Apr 03	ILLINOIS STATE	*р	0	0	0	0	0	0	0	0	0	0	0	0	0	0	0	0	1	1	.233
Apr 06	RUTGERS-2	ph/of	1	0	1	0	0	0	0	0	0	0	0	0	0	0	0	0	0	0	.250
Totals		12qs	44	2	11	9	3	0	0	6	0	0	1	0	0	1	6	12	4	1	.250

On base pct. .353 • Slugging pct. .318

#38 Wallace, Trenton - 7 appearances (All games)

Date Feb 24	Opponent at Hawai'i	GS	IP 1.1	H 3	R 4	ER 4	BB 2	so 1	2B 1	3B 0	HR 1	WP 1	BK 0	HBP 1	IBB 0	Score 7-8	W-L 0-0	Sv 0	ERA 27.00	NP 34
Mar 02	at Oklahoma State		0.1	0	2	1	2	0	0	0	0	1	0	0	0	3-2	0-0	0	27.00	16
Mar 20	CHICAGO STATE	*	4.0	4	3	3	1	6	0	1	0	0	0	0	0	5-4	0-0	0	12.71	74
Mar 26	BRADLEY		4.1	2	0	0	1	6	1	0	0	0	0	0	0	4-2	1-0	0	7.20	59
Mar 30	ILLINOIS		3.0	1	0	0	1	4	0	0	0	0	- 1	0	0	2-1	1-0	1	5.54	49
Apr 03	ILLINOIS STATE	*	2.2	5	3	3	2	4	2	0	0	1	0	0	0	6-11	1-1	1	6.32	49
Apr 10	at Bradley	*	1.0	0	0	0	1	1	0	0	0	0	0	0	0	1-3	1-1	1	5.94	17
Totals		3	16.2	15	12	11	10	22	4	1	1	3	1	1	0	28-31	1-1	1	5.94	-

SEASON HIGHLIGHTS

- Two-way player... left-handed pitcher and an outfielder... has started 11 games eight in right field, twice in left field, and once at designated hitter... hitting .250 (11-of-44) with nine RBIs... hitting .833 (5-of-6) with six RBIs as a pinch-hitter... earned his first career save, tossing three innings of one-hit ball and fanning four against No. 23 Illinois (3/30)... logged his first win of the season, tossing 4 1/3 innings of two-hit ball against Bradley (3/26)... had six strikeouts and retired 10 straight from fourth to eighth innings... went 2-for-4 for his first career multi-hit game at Indiana (3/23)... made his first start of the season, tossing four innings and striking out six against Chicago State (3/20)... had a pinch-hit RBI single against Simpson College (3/19)... had a pinch-hit two-run double in game one against Cal State Northridge (3/16)... had a pinch-hit, two-run single in the eighth inning in game one at No. 19 Oklahoma State (3/1)... drew a walk with the bases loaded in the eighth inning for the game-winning RBI in a 5-4 game two win at Oklahoma State (3/1).
- Went 1-0 with a 3.75 ERA in 13 appearances (eight starts) last season... had 27 strikeouts against nine walks over 24.0 innings... missed the final month of the season because of injury.

CAREE	R STATS	5											
YEAR	AVG.	G-GS	AB	R	Н	2B	3B	HR	RBIS	ВВ	НВР	so	SB-A
2018	.200	8-0	5	0	1	0	0	0	0	1	0	2	0-0
2019	.250	21-11	44	2	11	3	0	0	9	6	1	6	0-0
TOTALS	.245	28-11	49	2	12	3	0	0	9	7	1	8	0-0
YEAR	ERA	W-L	APP	GS	CG	SHO	sv	IP	н	R	ER	ВВ	so
2018	3.75	1-0	13	8	0	0/1	0	24.0	25	11	10	9	27
2019	5.94	1-1	7	3	0	0/0	1	16.2	15	12	11	10	22
TOTALS	4.65	2-1	20	11	0	0/1	1	40.2	40	23	21	19	49

Instagram: UIBaseball



Twitter: @UIBaseball



42 TRACE HOFFMAN

Jr. • RHP • 6-1 • 195 Cascade, Iowa • Southeastern CC • Cascade HS



2019 GAME-BY-GAME STATS

			#*	+2 N	OHIH	aii, ii	ace	10 a	ppeara	inces	(All	games	s)							
Date Feb 15	Opponent vs George Mason	GS	1P 1.0	Н 1	R 1	ER 1	вв 1	so 2	2B	3B 0	HR 0	WP 0	BK 0	НВР 0	IBB 0	Score 2-7	W-L 0-0	Sv 0	ERA 9.00	NP 13
Feb 16	vs Pittsburgh		0.2	0	0	0	0	1	0	0	0	0	0	0	0	10-1	0-0	0	5.40	_5
Feb 23	at Hawai'i-1		3.2	1	0	0	0	1	0	0	0	0	0	0	0	10-8	1-0	0	1.69	23
Feb 23	at Hawai'i-2		0.1	1	1	1	0	0	0	0	0	0	0	0	0	6-4	1-0	0	3.18	7
Feb 24	at Hawai'i		0.1	0	0	0	0	1	0	0	0	0	0	0	0	7-8	1-0	0	3.00	6
Mar 01	at Oklahoma State-1		0.2	3	2	2	0	0	2	0	0	0	0	0	0	4-5	1-1	0	5.40	10
Mar 02	at Oklahoma State		1.0	0	0	0	0	2	0	0	0	0	0	0	0	3-2	2-1	0	4.70	14
Mar 10	at Evansville-2		1.1	0	0	0	0	1	0	0	0	0	0	1	0	1-3	2-1	0	4.00	13
Mar 16	CAL STATE NORTHRI		0.1	1	0	0	0	0	0	0	0	0	0	0	0	5-8	2-1	0	3.86	7
Mar 19	SIMPSON COLLEGE		1.1	0	0	0	0	2	0	0	0	0	0	0	0	7-2	3-1	0	3.38	16
Mar 24	at Indiana		1.0	2	3	3	1	2	0	0	0	0	0	0	0	1-7	3-1	0	5.40	25
Mar 26	BRADLEY		1.1	1	1	0	0	2	0	0	0	0	0	1	0	4-2	3-1	0	4.85	28
Mar 29	ILLINOIS		1.0	1	0	0	0	1	0	0	0	0	0	0	0	8-4	3-1	0	4.50	18
Mar 31	ILLINOIS		1.0	1	0	0	1	0	0	0	0	0	0	0	0	3-1	3-1	0	4.20	13
Apr 05	RUTGERS		2.2	2	- 1	1	0	4	0	0	0	0	0	0	0	6-1	3-1	1	4.08	53
Apr 10	at Bradley		1.1	1	- 1	1	- 1	0	1	0	0	0	0	0	1	1-3	3-1	1	4.26	17
Totals	•	0	19.0	15	10	9	4	19	4	0	0	0	0	2	1	78-66	3-1	1	4.26	

꿒	IP: 3.2 at Hawaii, 2/23/19
H IG	H: 3 at Oklahoma State, 3/1/19
E E	R: 3 at Indiana, 3/24/19
AR	ER: 3 at Indiana, 3/24/19
	SO: 4 vs. Rutgers, 4/5/19
	BB: 1, 4X, last at Bradley, 4/6/19

SEASON HIGHLIGHTS

- A right-handed reliever... is 3-1 with a 4.26 ERA in a team-high 16 appearances, spanning 19 innings...tied for fourth in the Big Ten with 16 appearances... logged 2 2/3 innings and struck out four against Rutgers (4/5) to record his first career save... made two appearances, tossing two shutout innings in the sweep of No. 23 Illinois (3/29-31)... recorded his third win, tossing 1 1/3 innings of perfect relief against Simpson College (3/19)... notched his second win, pitching a perfect eighth with two strikeouts in the road win at No. 19 Oklahoma State (3/2)... earned his first career win, tossing 3 2/3 innings of one hit ball in relief at Hawaii (2/23).
- Junior college transfer from Southeastern CC, where he led the nation with 13 saves as a sophomore, going 3-3 with a 2.60 ERA over 34 2/3 innings... from Cascade, lowa, the same hometown as associate head coach Marty Sutherland and junior Derek Lieurance.

CAREE	R STATS	5											
YEAR	ERA	W-L	APP	GS	CG	SHO	SV	IP	Н	R	ER	ВВ	so
2019	4.26	3-1	16	0	0	0/0	1	19.0	15	10	9	4	19
TOTALS	4.26	3-1	16	0	0	0/0	1	19.0	15	10	9	4	19

Instagram: UIBaseball




Twitter: @UIBaseball



43 GRANT LEONARD

Jr. • RHP • 5-11 • 180 Mokena, Ill • Lincoln Way HS



2019 GAME-BY-GAME STATS

			#4	13 Le	ona	rd, G	rant -	14 ap	opeara	nces	(All	game	s)							
Date Feb 15	Opponent vs George Mason	GS	IP 1.0	н 0	R 0	ER 0	вв 2	so 0	2B 0	3B 0	HR 0	WP 0	BK 0	HBP 0	IBB 1	Score 2-7	W-L 0-0	Sv 0	ERA 0.00	NP 10
Feb 22 Feb 23	at Hawai'i at Hawai'i-2		1.0 1.1	4	2	2	0	1	2	0	0	0	0	0	0	1-7 6-4	0-0 0-0	0	9.00 5.40	23 14
Mar 01 Mar 02	at Oklahoma State-2 at Oklahoma State		1.0 1.0	1	0	0	0	1	0	0	0	0	0	0	0	5-4 3-2	0-0 0-0	3	4.15 3.38	16 17
Mar 17 Mar 17	CAL STATE NORTHRI		2.0 1.0	1	0	0	0	0	1	0	0	0	0	0	0	5-4 3-1	1-0 1-0	3	2.45	22 13
Mar 22 Mar 24	at Indiana at Indiana		0.2 1.0	2	0	0	1	3	0	0	0	0	0	0	0	2-3 1-7	1-1 1-1	4	3.00	22
Mar 26 Mar 29	BRADLEY ILLINOIS		1.0 1.1	1	0	0	1	1	1	0	0	0	0	0	1	4-2 8-4	1-1 2-1	5	2.45	27
Mar 31 Apr 06	ILLINOIS RUTGERS-1		1.0	2	0	0	0	2	0	0	0	0	0	0	0	3-1 9-5	2-1 2-1	7	2.03 1.69	23 34
Apr 10 Totals	at Bradley	0	0.1 16.1	18	3	3	7	15	4	0	0	0	0	0	3	1-3 53-54	2-1 2-1	7	1.65 1.65	9

¥.	IP: 6.0 at Western Illinois, 5/15/18
HG	H: 4, 2X, last at Hawaii, 2/22/19
H.	R: 4 vs. Missouri, 5/1/18
ARE	ER: 4 vs. Missouri, 5/1/18
"	SO: 6 at Western Illinois, 5/15/18
	BB: 2 vs. George Mason, 2/15/19

SEASON HIGHLIGHTS

- Has emerged as lowa's closer... is 2-1 with a 1.65 ERA with seven saves... has made 13 appearances, logging 16 1/3 innings... save total is second in the Big Ten... hasn't allowed a run in his last six appearances, spanning 7 1/3 innings... upper 80s fastball with excellent slider... notched his seven save, going 2 2/3 innings, scattering two hits and fanning two in game two against Rutgers (4/6)... earned a win and a save in series sweep of No. 23 Illinois (3/29-31)... tossed 1 1/3 innings, allowing one run in opener for his second win and got final three outs in series finale to earn his sixth save... notched his fifth save against Bradley (3/26), freezing the final batter with the bases loaded... earned his first win in game two against Cal State Northridge, logging two shutout innings (3/17)... also got the final three outs in game two of the doubleheader to tally his four save... notched saves in back-to-back games at No. 19 Oklahoma State (3/1, 3/2)... pitched 1 1/3 innings -- fanning one -- to notch his first save at Hawaii (2/23).
- Went 2-1 with a 4.64 ERA with two saves in 21 appearances last season... had 23 strikeouts in 21 1/3 innings of relief.

CAREE	R STAT	5											
YEAR	ERA	W-L	APP	GS	CG	SHO	sv	IP	Н	R	ER	ВВ	so
2017	4.50	0-0	2	0	0	0/0	0	2.0	3	1	1	1	0
2018	4.64	2-1	21	0	0	0/0	2	21.1	29	13	11	5	23
2019	1.65	2-1	14	0	0	0/0	7	16.1	18	3	3	7	15
TOTALS	3.40	4-2	37	0	0	0/0	9	39.2	50	17	15	13	38

Instagram: UIBaseball




Twitter: @UIBaseball



44 DUNCAN DAVITT

Fr. • RHP • 6-3 • 200 Indianola, Iowa • Indianola HS



2019 GAME-BY-GAME STATS

#11	Davitt	Duncan.	- 10	appearances	/AII	namae
#44	Davill.	Duncan .	- 10	appearances	IAII	uallies

Date	Opponent	GS	IP	Н	R	ER	BB	SO	2B	3B	HR	WP	BK	HBP	IBB	Score	W-L	Sv	ERA	NP
Feb 17	vs Marshall		1.0	1	0	0	0	3	0	0	0	0	0	0	0	10-0	0-0	0	0.00	14
Feb 23	at Hawai'i-1		0.1	2	5	3	2	0	1	0	0	2	0	1	0	10-8	0-0	0	20.25	27
Mar 01	at Oklahoma State-2		3.0	1	0	0	2	5	0	0	0	0	0	0	0	5-4	1-0	0	6.23	59
Mar 10	at Evansville-1		3.0	3	2	2	3	1	2	0	0	1	1	1	0	0-6	1-0	0	6.14	53
Mar 17	CAL STATE NORTHRI		2.2	2	1	0	2	3	0	0	0	0	0	1	0	5-4	1-0	0	4.50	57
Mar 20	CHICAGO STATE		3.0	1	0	0	0	2	1	0	0	0	0	0	0	5-4	1-0	0	3.46	40
Mar 26	BRADLEY	*	2.1	3	1	1	3	2	0	0	0	0	0	1	0	4-2	1-0	0	3.52	51
Apr 02 Apr 06	CLARKE UNIVERSITY	*	5.0	1	0	0	2	6	0	0	0	0	0	0	0	3-2	1-0	0	2.66	70
	RUTGERS-2		2.0	3	3	1	- 1	3	1	0	0	2	0	0	0	3-15	1-0	0	2.82	42
Apr 10	at Bradley		1.1	2	1	1	2	2	1	0	0	0	0	0	0	1-3	1-0	0	3.04	32
Totals	-	2	23.2	19	13	8	17	27	6	0	0	5	1	4	0	46-48	1-0	0	3.04	-

IP: 5.0 vs. Clarke, 4/2/19

H: 3, 3X, LAST VS. RUTGERS, 4/6/19

R: 5 at Hawaii, 2/23/19

ER: 3 at Hawaii, 2/23/19

SO: 6 vs. Clarke, 4/2/19

BB: 3, 2X, LAST VS. BRADLEY, 3/26/19

SEASON HIGHLIGHTS

- Is 1-0 with a 3.04 ERA in 10 appearances (two starts), spanning 23 2/3 innings... has 27 strikeouts, but has issued 17 walks... went a career-long five innings against Clarke (4/2), allowing one hit and fanning six... made his first career start against Bradley (3/26), allowing one run on three hits over 2 1/3 innings... tossed three shutout innings, allowing one hit and fanning two against Chicago State (3/20)... notched his first career win at No. 19 Oklahoma State (3/1), allowing one hit and fanning five over three shutout innings... struck out the side in Hawkeye debut against Marshall (2/17), combining for the one-hit shutout.
- Tabbed as an "Impact Freshman" in the Big Ten by D1Baseball.com... named to the All-State Super team by the lowa High School Coaches Baseball Association as a senior... went 11-1 with a 0.37 ERA, allowing 26 hits with a school-record 133 strikeouts and only 14 walks over 75 innings... ranked as a top-500 prospect nationally by Perfect Game and the No. 11 player in lowa by Prep Baseball Report.

CAREE	R STATS	5											
YEAR	ERA	W-L	APP	GS	CG	SHO	SV	IP	Н	R	ER	ВВ	so
2019	3.04	1-0	10	2	0	0/1	0	23.2	19	13	8	17	27
TOTALS	3.04	1-0	10	2	0	0/1	0	23.2	19	13	8	17	27

Instagram: UIBaseball




Twitter: @UIBaseball



45 KYLE SHIMP

RS Jr. • LHP • 6-7 • 235 Yorkville, Ill • Yorkville HS



2019 GAME-BY-GAME STATS

				#4J	OIIIIII	p, m	/16 -	ız apı	Jearan	CCS	(All g	aiiies								
Date Feb 15	Opponent vs George Mason	GS	1P 1.0	Н 0	R 2	ER 2	BB 2	so 3	2B 0	3B 0	HR 0	WP 1	BK 0	HBP 0	IBB 0	Score 2-7	W-L 0-0	Sv 0	ERA 18.00	NP 24
Feb 23	at Hawai'i-1		1.0	0	0	0	1	2	0	0	0	0	0	0	0	10-8	0-0	0	9.00	17
Feb 23	at Hawai'i-2		0.0	1	0	0	0	0	0	1	0	0	0	0	0	6-4	0-0	0	9.00	3
Feb 24	at Hawai'i		0.2	0	1	1	2	0	0	0	0	3	0	0	0	7-8	0-0	0	10.12	21
Mar 02	at Oklahoma State		1.0	0	0	0	0	2	0	0	0	0	0	0	0	3-2	0-0	0	7.36	10
Mar 10	at Evansville-2		1.0	1	0	0	0	1	1	0	0	0	0	1	0	1-3	0-0	0	5.79	16
Mar 16	CAL STATE NORTHRI		1.0	0	0	0	- 1	2	0	0	0	0	0	0	0	5-8	0-0	0	4.76	18
Mar 19	SIMPSON COLLEGE		1.0	0	0	0	1	1	0	0	0	0	0	0	0	7-2	0-0	0	4.05	17
Mar 20	CHICAGO STATE		1.0	0	0	0	1	1	0	0	0	0	0	0	0	5-4	1-0	0	3.52	20
Mar 23	at Indiana		1.0	2	2	2	1	Ō	0	0	1	0	0	0	0	1-13	1-0	0	5.19	27
Apr 06	RUTGERS-2		0.1	2	3	3	1	1	1	0	0	1	0	0	0	3-15	1-0	0	8.00	20
Apr 10	at Bradley	_	1.0	2	1_	1_	- 0	1_	1_	Ú	<u> 0</u>	0	0	Ú	0	1-3	1-1	0	8.10	22
Totals		0	10.0	8	9	9	10	14	3	1	1	5	0	1	0	51-77	1-1	0	8.10	-

IP: 3.0 vs. Minnesota, 5/27/17 H: 3, 3X, last at Illinois, 3/31/18 R: 4 at Illinois, 5/19/17 ER: 3, 5X, last vs. Rutgers, 4/6/19 SO: 4 vs. Loras College, 3/21/18 BB: 3, 2X, last vs. Oakland, 2/17/18

SEASON HIGHLIGHTS

- One of four team captains... two-year team captain... is 1-1 with a 8.10 ERA in 12 appearances... has 14 strikeouts in 10 innings... earned his first win against Chicago State (3/20), tossing a hitless ninth... got out of a bases loaded, nobody out jam against Simpson College (3/19).
- Battled injury as a redshirt sophomore, missing the final two months of the season... went 0-0 with a 10.24 ERA in nine appearances with one save last season... was a freshman All-American in 2017, going 5-1 with a 3.18 ERA with 26 strikeouts in 28 1/3 innings.

CAREE	CAREER STATS												
YEAR	ERA	W-L	APP	GS	CG	SHO	sv	IP	Н	R	ER	ВВ	so
2017	3.18	5-1	18	0	0	0/0	0	28.1	18	15	10	23	26
2018	10.24	0-0	9	0	0	0/0	1	9.2	11	11	11	10	10
2019	8.10	1-1	12	0	0	0/0	0	10.0	8	9	9	10	14
TOTALS	5.62	6-2	39	0	0	0/0	1	48.0	37	35	30	43	50

Instagram: UIBaseball



Twitter: @UIBaseball



STARTING LINEUPS BY GAME

Date	Орр.	C	1B	2B	3B	SS	LF	CF	RF	DH
2/15	vs. GMU	Martin	Fullard	Boe	Elion	Wetrich	Whelan	Norman	Wallace	Padgett
2/16	vs. Pitt	Martin	Fullard	Boe	Sosa	Wetrich	Whelan	Jenkins	Norman	Padgett
2/17	vs. Marshall	Martin	Fullard	Boe	Sosa	Wetrich	Whelan	Norman	Wallace	Padgett
2/22	at Hawaii	Martin	Fullard	Boe	Sosa	Wetrich	Whelan	Jenkins	Norman	Padgett
2/23	at Hawaii	Martin	Fullard	Boe	Elion	Wetrich	Norman	Jenkins	Adreon	Padgett
2/23	at Hawaii	Martin	Fullard	Boe	Sher	Wetrich	Norman	Jenkins	Adreon	Padgett
2/24	at Hawaii	McCleary	Fullard	Boe	Elion	Wetrich	Adreon	Jenkins	Norman	Padgett
3/1	at OSU	Martin	Adreon	Boe	Fullard	Wetrich	Whelan	Jenkins	Norman	Padgett
3/1	at OSU	Martin	Adreon	Boe	Fullard	Wetrich	Whelan	Norman	Wallace	Padgett
3/2	at OSU	Martin	Adreon	Boe	Fulard	Wetrich	Whelan	Jenkins	Norman	Padgett
3/9	at UE	Martin	Adreon	Boe	Elion	Wetrich	Whelan	Jenkins	Norman	Fullard
3/9	at UE	Martin	Adreon	Boe	Sosa	Wetrich	Whelan	Norman	Wallace	Fullard
3/10	at UE	Berst	Fullard	Boe	Sher	Wetrich	Whelan	Jenkins	Norman	Martin
3/16	CSUN	Martin	Judkins	Boe	Elion	Wetrich	Whelan	Norman	Whelan	Fullard
3/17	CSUN	Martin	Fullard	Boe	Elion	Wetrich	Whelan	Norman	Wallace	Farley
3/17	CSUN	Martin	Fullard	Boe	Sher	Wetrich	McCaffery	Jenkins	Norman	Wallace
3/19	Simpson	McCleary	Judkins	Sosa	Elion	Sher	Farley	Norman	McCaffery	Martin
3/20	Chicago St.	Martin	Fullard	Boe	Elion	Wetrich	Whelan	Jenkins	Norman	Wallace
3/22	at Indiana	Martin	Adreon	Boe	Elion	Wetrich	Whelan	Jenkins	Norman	Fullard
3/23	at Indiana	Martin	Adreon	Boe	Elion	Wetrich	Wallace	Jenkins	Norman	Judkins
3/24	at Indiana	Martin	Fullard	Boe	Elion	Wetrich	Wallace	Jenkins	Norman	Whelan
3/26	Bradley	Martin	Fullard	Boe	Sosa	Sher	Norman	Jenkins	McCaffery	Whelan
3/29	Illinois	Martin	Fullard	Boe	Elion	Wetrich	Norman	Jenkins	McCaffery	Whelan
3/30	Illinois	Martin	Fullard	Boe	Sher	Wetrich	McCaffery	Jenkins	Norman	Whelan
3/31	Illinois	Martin	Adreon	Boe	Elion	Wetrich	Wallace	Norman	McCaffery	Whelan
4/2	Clarke	McCleary	McCaffery	Boe	Elion	Wetrich	Whelan	Norman	Wallace	Martin
4/3	Illinois St.	Martin	Judkins	Boe	Elion	Sosa	Whelan	Norman	McCaffery	
4/5	Rutgers	Martin	Fullard	Boe	Sosa	Wetrich	Whelan	Norman	McCaffery	Farley
4/6	Rutgers	Martin	Adreon	Boe	Sosa	Wetrich	Whelan	Norman	McCaffery	
4/6	Rutgers	Martin	Adreon	Boe	Sosa	Wetrich	Whelan	Norman	McCaffery	
4/10	at Bradley	Martin	Fullard	Boe	Sosa	Wetrich	Whelan	Norman	McCaffery	Adreon

PINCH-HITTING BREAKDOWN

Player	Avg.	AB-H-RBI	2B-3B-HR	BB-HBP-SO
Zeb Adreon	.200	5-1-0	0-1-0	1-0-3
Matt Berst	.000	4-0-0	0-0-0	0-0-1
Lorenzo Elion	.000	4-0-0	0-0-0	0-0-2
Luke Farley	.000	2-0-0	0-0-0	3-0-1
Grant Judkins	.500	8-4-4	1-0-0	3-0-1
Connor McCaffery	.000	1-0-0	0-0-0	1-0-1
Brett McCleary	.000	2-0-0	0-0-0	0-0-1
Tanner Padgett	.000	1-0-0	0-0-0	0-1-1
Brendan Sher	.000	1-0-0	0-0-0	1-0-0
Matthew Sosa	.000	1-0-0	0-0-0	0-0-0
Trenton Wallace	.833	6-5-6	1-0-0	1-0-1
Chris Whelan	.000	1-0-0	0-0-0	0-0-0

STARTING LINEUPS - BATTING ORDER

- 1. Boe (24), Whelan (6), Sher (1)
- 2. Fullard (15), Boe (6), Whelan (5), Norman (5)
- 3. Wetrich (12), Martin (12), Whelan (4), Fullard (2), Norman (1)
- 4. Padgett (9), Martin (9), McCaffery (5), Fullard (4), Wallace (2), Wetrich (1), Judkins (1)
- 5. Norman (17), Martin (4), Fullard (2), Adreon (2), Wallace (2), Padgett (1), Wetrich (1), Elion (1), Whelan (1)
- 6. Whelan (6), Adreon (5), Wetrich (4), McCaffery (4), Norman (3), Fullard (2), Wallace (2), Farley (2), Martin (1), Judkins (1), Sher (1)
- 7. Adreon (4), Norman (4), Whelan (3), Elion (3), McCaffery (3), Wetrich (3), Wallace (2), Martin (1), Fullard (1), Sosa (1), Judkins (1)
- 8. Elion (9), Sosa (4), Martin (3), Adreon (3), Wetrich (3), Sher (3), McCleary (2), Jenkins (1), Norman (1), Wallace (1), Farley (1)
- 9. Jenkins (16), Sosa (6), Wallace (2), Elion (2), Farley (1), Judkins (1), Sher (1), McCleary (1), Adreon (1)

CAREER MULTI-HIT GAMES

Player	2016	2017	2018	2019	Total
Zeb Adron				4	4
Matt Berst			1		1
Mitchell Boe	2	12	10	5	29
Lorenzo Elion			7	2	9
Luke Farley	2		1		3
Izaya Fullard				7	7
Justin Jenkins			8	3	11
Grant Judkins		7			7
Austin Martin				13	13
Connor McCaffery				2	2
Brett McCleary			1		1
Ben Norman		18	3	6	27
Tanner Padgett				4	4
Matthew Sosa				3	3
Trenton Wallace				1	1
Tanner Wetrich			6	6	12
Chris Whelan		22	13	5	40

CAREER MULTI-RBI GAMES

Player	2016	2017	2018	2019	Total
Zeb Adron				3	3
Mitchell Boe		6	5	5	16
Lorenzo Elion			7		7
Luke Farley	3				3
Izaya Fullard				3	3
Justin Jenkins		1	5	1	7
Grant Judkins		4	1	2	7
Austin Martin				5	5
Brett McCleary			1		1
Ben Norman		7	3	3	13
Tanner Padgett				1	1
Matthew Sosa				2	2
Tanner Wetrich			3	2	5
Trenton Wallace				2	2
Chris Whelan		6	2	3	11

HITTING/ON-BASE STREAKS

Player	Hitting	Career	On-Base	Career
Zeb Adreon		4		6
Matt Berst		1		1
Mitchell Boe		8	11	14
Lorenzo Elion		4		6
Luke Farley		3	6	6
Izaya Fullard		9		13
Justin Jenkins		5		8
Grant Judkins		6		15
Austin Martin		5		10
Connor McCaffery		4		8
Brett McCleary	1	3	1	4
Ben Norman		8		15
Tanner Padgett		5	1	5
Brendan Sher	1	3	2	6
Matthew Sosa		2		3
Trenton Wallace	1	3	1	4
Tanner Wetrich	3	5	4	8
Chris Whelan	1	7	11	14

Instagram: UIBaseball



Twitter: @UIBaseball



STARTING PITCHERS

<u>Pitcher</u>	Date	Орр.	Dec.	IP	Н	R	ER	BB	S0	NP	Score	Final
McDonald	2/15	vs. G. Mason	L	4.0	5	4	4	2	4	75	0-3	2-7
Dreyer	2/16	vs. Pittsburgh	W	5.1	2	0	0	4	10	92	7-0	10-1
Judkins	2/17	vs. Marshall	W	6.0	0	0	0	3	11	83	6-0	10-0
McDonald	2/22	at Hawaii	L	3.2	7	5	5	2	4	85	0-5	1-7
Dreyer	2/23	at Hawaii-1	ND	2.0	4	2	2	1	1	42	0-2	10-8
Baumann	2/23	at Hawaii-2	ND	4.0	3	2	2	7	3	80	4-2	6-4
Judkins	2/24	at Hawaii	ND	5.0	3	1	1	3	3	89	6-1	7-8
McDonald	3/1	at Okla. St1	ND	6.0	3	3	1	2	4	96	2-3	4-5
Baumann	3/1	at Okla. St2	ND	5.0	4	4	4	3	3	91	4-4	5-4
Judkins	3/2	at Okla. St.	ND	5.0	3	0	0	5	6	90	1-0	3-2
McDonald	3/9	at Evansville	W	6.0	5	1	1	3	5	84	17-1	18-7
Baumann	3/9	at Evansville	L	5.0	6	4	2	1	4	85	0-4	0-6
Judkins	3/10	at Evansville	L	5.2	8	3	3	2	5	95	1-3	1-3
McDonald	3/16	CSUN	L	5.0	6	4	4	3	4	88	3-4	5-8
Baumann	3/17	CSUN	ND	4.1	6	3	3	1	8	101	0-2	5-4
Judkins	3/17	CSUN	W	8.0	3	1	1	1	5	102	3-0	3-1
Nettleton	3/19	Simpson	ND	3.0	0	1	1	2	1	55	4-1	7-2
Wallace	3/20	Chicago St.	ND	4.0	4	3	3	1	6	74	2-3	5-4
McDonald	3/22	at Indiana	ND	7.0	6	2	2	1	11	108	0-2	2-3
Baumann	3/23	at Indiana	L	2.1	4	4	4	4	3	70	0-4	1-13
Judkins	3/24	at Indiana	L	6.0	5	4	2	2	4	103	1-4	1-7
Davitt	3/26	Bradley	ND	2.1	3	1	1	3	2	51	0-0	4-2
McDonald	3/29	Illinois	ND	6.0	8	4	4	3	5	95	3-4	8-4
Baumann	3/30	Illinois	W	6.0	5	1	1	3	4	92	2-1	2-1
Judkins	3/31	Illinois	W	7.0	6	1	1	1	5	100	3-1	3-1
Davitt	4/2	Clarke	ND	5.0	1	0	0	2	6	70	2-0	3-2
Wallace	4/3	Illinois State	L	2.2	5	3	3	2	4	49	1-3	6-11
McDonald	4/5	Rutgers	W	6.1	7	0	0	3	8	117	4-0	6-1
Baumann	4/6	Rutgers	W	6.1	8	3	3	1	5	104	6-0	9-5
Judkins	4/6	Rutgers	L	5.0	7	6	1	2	2	89	1-6	3-15
Wallace	4/10	at Bradley	ND	1.0	0	0	0	1	1	17	0-0	1-3

STARTING PITCHER RECORDS

Pitcher	2019	Career
Cam Baumann	2-2	2-2
Duncan Davitt	0-0	0-0
Jack Dreyer	1-0	4-1
Grant Judkins	3-3	4-3
Cole McDonald	2-3	11-9
Clayton Nettleton	0-0	0-0
Shane Ritter		0-1
Trenton Wallace	0-1	1-1

STARTING PITCHER STATS

Pitcher	Starts	IP	W-L	R-ER	BB-K	ERA	B/AVG.
Cam Baumann	7	33.0	2-2	21-19	20-30	5.18	.273
Duncan Davitt	2	7.1	0-0	1-1	5-8	1.23	.182
Jack Dreyer	2	7.1	1-0	2-2	5-11	2.45	.207
Grant Judkins	8	47.2	3-3	16-9	19-41	1.70	.206
Cole McDonald	8	44.0	2-3	23-21	19-45	4.30	.280
Clayton Nettleton	1	3.0	0-0	1-1	2-1	3.00	.000
Trenton Wallace	3	7.2	0-1	6-6	4-11	7.04	.290
TOTALS	31	150.0	8-9	70-59	74-147	3.54	.246

RUN SUPPORT

		Starts	Total Runs	Avg.
Cam Bauman	n	7	32	4.6
	High: 9 vs. Rutgers, 4/6/19 Low: 1 at Indiana, 3/23/19			
Duncan Davit	t	2	7	3.5
	High: 4 vs. Bradley, 3/26/19 Low: 3 vs. Clarke University, 4/2	//19		
Jack Dreyer		2	20	10.0
	High: 10, 2X, last at Hawaii, 2/2 Low: 10, 2X, last at Hawaii, 2/2			
Grant Judkins	;	8	31	3.9
	High: 10 vs. Marshall, 2/16/19 Low: 1, 2X, last at Indiana, 3/24	1/19		
Cole McDonal	d	8	46	5.8
	High: 8 vs. Illinois, 3/29/19 Low: 1, 2X, last at Evansville, 3/	9/19		
Clayton Nettl	eton	1	7	7.0
	High: 7 vs. Simpson, 3/19/19 Low: 7 vs. Simpson, 3/19/19			
Trenton Walla	ace	3	12	4.0

High: 6 vs. Illinois State, 4/3/19 **Low:** 1 vs. Bradley, 4/10/19



BULLPEN STATISTICS

Pitcher	W-L-S	App.	ERA	IP	Н	R	ER	BB	K	B/Avg.
Cam Baumann	0-0-0	1	0.00	1.0	0	0	0	0	1	.000
Duncan Davitt	1-0-0	8	3.86	16.1	15	12	7	12	19	.234
Jason Foster	1-0-1	13	7.24	13.2	13	11	11	10	15	.245
Trace Hoffman	3-1-1	16	4.26	19.0	15	10	9	4	19	.208
Drew Irvine	1-0-0	9	6.35	11.1	13	8	8	5	3	.317
Adam Ketelsen	0-0-0	7	4.32	8.1	6	4	4	7	10	.214
Hunter Lee	0-1-0	2	3.86	2.1	4	1	1	1	1	.400
Grant Leonard	2-1-7	14	1.65	16.1	18	3	3	7	15	.281
Derek Lieurance	0-0-0	2	99.00	0.0	2	3	2	2	0	1.000
Clayton Nettleton	0-0-0	5	3.18	5.2	3	2	2	5	7	.158
Ben Probst	0-0-0	2	6.00	3.0	1	2	2	2	2	.091
Shane Ritter	0-0-0	7	0.00	4.0	0	0	0	7	4	.000
Kyle Shimp	1-1-0	12	8.10	10.0	8	9	9	10	14	.216
Trenton Wallace	1-0-1	4	5.00	9.0	6	6	5	6	11	.200
TOTALS	10-4-10		4.80	122.0	113	79	65	78	121	.246

BULLPEN STATISTICS

Opponent	Date	W-L-S	Pitchers	Inn.	Н	R-ER	BB-SO
v. George Masor	12/15	0-0-0	Leonard, Shimp, Hoffman, Lieurance, Irvine	5.0	1	3-3	6-6
v. Pittsburgh	2/16	0-0-0	Hoffman, Probst, Ritter	3.2	1	1-1	4-4
v. Marshall	2/17	0-0-0	Baumann, Davitt, Foster	3.0	1	0-0	0-5
at Hawaii	2/22	0-0-0	Leonard, Ketelsen, Lee, Nettleton	4.1	7	0-0	1-4
at Hawaii	2/23	1-0-1	Davitt, Hoffman, Shimp, Foster	7.0	5	6-4	3-4
at Hawaii	2/23	1-0-1	Irvine, Probst, Hoffman, Shimp, Foster, Leonard	5.0	2	2-2	1-1
at Hawaii	2/24	0-1-0	Wallace, Ketelsen, Foster, Ritter, Shimp, Hoffman, Lee	4.2	6	7-7	8-3
at Oklahoma State	3/1	0-1-0	Foster, Hoffman	2.2	3	2-2	2-5
at Oklahoma State	3/1	1-0-1	Davitt, Leonard	4.0	2	0-0	2-6
at Oklahoma State	3/2	1-0-1	Shimp, Wallace, Foster, Ritter, Hoffman, Leonard	4.0	1	2-1	4-7
at Evansville	3/9	0-0-0	Nettleton, McLaughlin	3.0	6	6-2	0-2
at Evansville	3/9	0-0-0	Davitt	3.0	3	2-2	3-1
at Evansville	3/10	0-0-0	Shimp, Hoffman	2.1	1	0-0	0-2
CSUN	3/16	0-0-0	Shimp, Foster, Irvine, Hoffman	4.0	5	4-4	4-5
CSUN	3/17	1-0-0	Davitt, Leonard	4.2	2	1-0	3-4
CSUN	3/17	0-0-1	Leonard	1.0	1	0-0	0-0
Simpson	3/19	1-0-0	Ketelsen, Hoffman, Ritter, Shimp, Irvine	6.0	1	1-1	5-5
Chicago State	3/20	1-0-0	Davitt, Foster, Shimp	5.0	3	1-1	2-3
at Indiana	3/22	0-1-0	Irvine, Leonard	1.2	2	1-1	1-1
at Indiana	3/23	0-0-0	Shimp, Foster, Irvine, Ketelsen	5.2	9	9-9	3-7
at Indiana	3/24	0-0-0	Hoffman, Leonard	2.0	4	3-3	2-5
Bradley	3/26	1-0-1	Hoffman, Wallace, Leonard	6.2	5	1-0	2-9
Illinois	3/29	1-0-0	Hoffman, Irvine, Leonard	3.0	3	0-0	1-2
Illinois	3/30	0-0-1	Wallace	3.0	1	0-0	1-4
Illinois	3/31	0-0-1	Hoffman, Leonard	2.0	3	0-0	1-0
Clarke	4/2	1-0-0	Ritter, Nettleton, Ketelsen, Foster	4.0	3	2-2	2-3
Illinois State	4/3	0-0-0	Irvine, Ketelsen, Ritter, Foster, Lieurance, McLaughlin	6.1	11	8-5	3-1
Rutgers	4/5	0-0-1	Hoffman	2.2	2	1-1	0-4
Rutgers	4/6	0-0-1	Foster, Leonard	2.2	4	2-2	1-2
Rutgers	4/6	0-0-0	Davitt, Shimp, Irvine, Nettleton, Ritter	4.0	8	9-7	5-6
at Bradley	4/10	0-1-0	Nettleton, Ketelsen, Foster, Shimp, Davitt, Hoffman, Leonard	7.0	7	3-3	5-8

SAVE OPPORTUNITIES

Pitcher	2019	Career
Jason Foster	1/1	1/1
Trace Hoffman	1/2	1/2
Grant Leonard	7/7	9/10
Shane Ritter		5/5
Kyle Shimp	0/1	1/2
Trenton Wallace	1/1	1/1

INHERITED RUNNERS

Pitcher	2019	Caree
Cam Baumann	0/0	13/2
Duncan Davitt	1/1	1/1
Jack Dreyer		2/2
Jason Foster	12/3	12/3
Trace Hoffman	23/5	23/5
Drew Irvine	9/3	9/3
Grant Judkins		13/5
Adam Ketelsen	5/2	5/2
Hunter Lee	1/0	1/0
Grant Leonard	17/9	48/27
Derek Lieurance	0/0	8/3
Cole McDonald		0/0
Jake McLaughlin	1/1	1/1
Clayton Nettleton	0/0	0/0
Ben Probst	0/0	7/1
Shane Ritter	9/1	32/1
Kyle Shimp	6/1	19/3
Trenton Wallace	2/0	10/1







2019 IOWA BASEBALL OVERALL STATISTICS

Record: 18-13 Home: 11-3 Away: 5-9 Neutral: 2-1 B1G: 5-4

Player	avg	gp-gs	ab	r	h	2b	3b	hr	rbi	tb	slg%	bb	hp	so (gdp	ob%	sf	sh	sb-att	ро	а	e	fld%
34 Martin, Austin	.352	31-30	105	19	37	7	1	2	17	52	.495	13	2	13	2	.426	2	1	3-4	216	21	3	.988
20 Fullard, Izaya	.283	28-26	106	19	30	4	0	2	12	40	.377	9	2	14	3	.350	0	1	4-4	141	12	4	.975
4 Boe, Mitchell	.257	31-30	113	19	29	6	1	1	14	40	.354	23	2	18	2	.388	1	2	5-6	44	82	1	.992
9 Norman, Ben	.252	31-31	119	19	30	6	0	4	19	48	.403	15	2	27	2	.343	1	1	7-9	58	2	2	.968
16 Wetrich, Tanner	.227	29-28	97	17	22	3	1	3	10	36	.371	14	5	31	1	.353	0	3	8-9	38	67	8	.929
22 Padgett, Tanner	.385	12-10	39	2	15	3	0	0	6	18	.462	2	1	8	0	.429	0	0	0-0	0	0	0	.000
5 Adreon, Zeb	.290	26-15	62	10	18	6	1	0	13	26	.419	7	1	27	0	.371	0	0	0-0	101	1	2	.981
31 Sosa, Matthew	.256	22-11	39	8	10	1	1	1	10	16	.410	2	3	12	0	.333	1	1	3-3	7	22	6	.829
28 Whelan, Chris	.256	27-25	82	15	21	6	0	1	10	30	.366	23	7	21	2	.451	1	1	0-2	33	3	2	.947
38 Wallace, Trenton	.250	21-11	44	2	11	3	0	0	9	14	.318	6	1	6	1	.353	0	0	0-0	12	4	1	.941
32 McCleary, Brett	.238	15-3	21	1	5	0	0	0	1	5	.238	2	0	5	2	.304	0	0	0-0	47	0	1	.979
30 McCaffery, Connor	.227	14-12	44	2	10	3	0	0	1	13	.295	5	0	16	1	.306	0	0	2-3	26	1	3	.900
7 Judkins, Grant	.222	15-4	18	1	4	1	0	0	4	5	.278	4	0	5	0	.364	0	0	0-0	28	11	0	1.000
2 Sher, Brendan	.200	12-6	25	1	5	1	0	0	2	6	.240	4	0	8	0	.300	1	0	0-0	7	21	1	.966
6 Jenkins, Justin	.196	26-17	51	4	10	0	0	0	4	10	.196	12	1	17	0	.359	0	1	4-4	33	0	0	1.000
1 Elion, Lorenzo	.170	21-15	53	6	9	0	1	0	2	11	.208	2	0	13	1	.200	0	1	0-0	11	21	3	.914
8 Farley, Luke	.167	10-4	18	3	3	0	0	0	1	3	.167	3	3	7	0	.375	0	0	0-0	3	0	0	1.000
13 Berst, Matt	.100	9-1	10	3	1	1	0	0	0	2	.200	1	0	3	0	.182	0	0	2-3	8	1	0	1.000
Totals	.258	31	1046	151	270	51	6	14	135	375	.359	147	30	251	17	.363	7	12	38-47	816	301	39	.966
Opponents	.246	31	1017	149	250	63	10	13	137	372	.366	152	28	268	18	.355	13	20	25-33	810	296	37	.968

LOB - Team (281), Opp (266). DPs turned - Team (26), Opp (21). CI - Team (1), Martin 1. IBB - Team (2), Martin 1, B. Norman 1, Opp (5). Picked off - Boe 4, Elion 1, B. Norman 1, Sosa 1.

(All games Sorted by Earned run avg)

Player	era	w-l	app gs	сg	sho	sv	ip	h	r	er	bb	so	2b	3b	hr l	b/avg	wp	hp	bk s	sfa s	sha
7 Judkins, Grant	1.70	3-3	8 8	0	0/1	0	47.2	35	16	9	19	41	8	2	3	.206	2	2	0	2	3
11 McDonald, Cole	4.30	2-3	8 8	0	0/0	0	44.0	47	23	21	19	45	14	2	2	.280	5	2	0	1	3
35 Baumann, Cam	5.03	2-2	8 7	0	0/1	0	34.0	36	21	19	20	31	10	1	1	.267	2	4	2	1	4
18 Ritter, Shane	0.00	0-0	7 0	0	0/0	0	4.0	0	0	0	7	4	0	0	0	.000	0	2	0	1	0
43 Leonard, Grant	1.65	2-1	14 0	0	0/0	7	16.1	18	3	3	7	15	4	0	0	.281	0	0	0	1	1
33 Dreyer, Jack	2.45	1-0	2 2	0	0/0	0	7.1	6	2	2	5	11	1	0	0	.207	1	0	0	0	0
44 Davitt, Duncan	3.04	1-0	10 2	0	0/1	0	23.2	19	13	8	17	27	6	0	0	.221	5	4	1	0	1
17 Nettleton, Clayton	3.12	0-0	6 1	0	0/0	0	8.2	3	3	3	7	8	1	1	0	.120	2	3	0	1	1
24 Lee, Hunter	3.86	0-1	2 0	0	0/0	0	2.1	4	1	1	1	1	0	0	0	.400	1	0	0	0	0
42 Hoffman, Trace	4.26	3-1	16 0	0	0/0	1	19.0	15	10	9	4	19	4	0	0	.208	0	2	0	2	0
26 Ketelsen, Adam	4.32	0-0	7 0	0	0/0	0	8.1	6	4	4	7	10	2	0	1	.214	0	1	0	1	1
38 Wallace, Trenton	5.94	1-1	7 3	0	0/0	1	16.2	15	12	11	10	22	4	1	1	.246	3	1	1	0	2
19 Probst, Ben	6.00	0-0	2 0	0	0/0	0	3.0	1	2	2	2	2	0	0	1	.091	0	1	0	0	0
12 Irvine, Drew	6.35	1-0	9 0	0	0/0	0	11.1	13	8	8	5	3	1	1	1	.317	2	1	0	1	2
27 Foster, Jason	7.24	1-0	13 0	0	0/1	1	13.2	13	11	11	10	15	3	0	2	.245	1	3	0	2	0
45 Shimp, Kyle	8.10	1-1	12 0	0	0/0	0	10.0	8	9	9	10	14	3	1	1	.216	5	1	0	0	1
36 McLaughlin, Jake	9.00	0-0	2 0	0	0/0	0	2.0	9	8	2	0	0	1	1	0	.600	0	1	0	0	0
10 Lieurance, Derek	99.00	0-0	2 0	0	0/0	0	0.0	2	3	2	2	0	1	0	0	1.000	0	0	0	0	1
Totals	4.10	18-13	31 31	0	1/1	10	272.0	250	149	124	152	268	63	10	13	.246	29	28	4	13	20
Opponents	4.33	13-18	31 31	0	1/1	6	270.0	270	151	130	147	251	51	6	14	.258	16	30	2	7	12

PB - Team (9), Martin 5, McCleary 3, Berst 1, Opp (7). Pickoffs - Team (4), Judkins 3, Nettleton 1, Opp (6). SBA/ATT - Martin (19-25), McDonald (5-8), Baumann (7-7), Judkins (5-7), McCleary (5-5), Davitt (2-4), Leonard (2-2), Berst (1-2), McLaughlin (1-1), Dreyer (1-1), Foster (1-1), Wallace (1-1), Ketelsen (0-1).

2019 IOWA BASEBALL OVERALL STATISTICS - BIG TEN ONLY

Record: 5-4 Home: 5-1 Away: 0-3 B1G: 5-4

Player	avg	gp-gs	ab	r	h	2b	3b	hr	rbi	tb	slg%	bb	hp	so g	gdp	ob%	sf	sh	sb-att	ро	а	e fle	d%
34 Martin, Austin	.345	9-9	29	5	10	2	1	0	6	14	.483	6	1	5	0	.459	1	0	0-0	69	12	1 .9	988
20 Fullard, Izaya	.276	7-7	29	2	8	0	0	1	3	11	.379	1	1	6	1	.323	0	0	1-1	36	0	0 1.	.000
4 Boe, Mitchell	.250	9-9	32	7	8	2	0	0	4	10	.313	6	1	6	0	.375	1	0	0-0	11	26	0 1.	.000
9 Norman, Ben	.188	9-9	32	7	6	1	0	1	4	10	.313	4	1	11	1	.289	1	0	1-1	18	1	2 .	905
16 Wetrich, Tanner	.143	9-9	28	4	4	0	0	1	3	7	.250	3	2	9	1	.273	0	0	3-3	17	28	1 .9	978
	•																						
32 McCleary, Brett	.500	2-0	2	0	1	0	0	0	0	1	.500	0	0	0	0	.500	0	0	0-0	7	0	0 1.	.000
38 Wallace, Trenton	.385	6-3	13	0	5	1	0	0	2	6	.462	2	1	1	1	.500	0	0	0-0	6	0	0 1.	.000
7 Judkins, Grant	.333	4-1	6	0	2	0	0	0	2	2	.333	0	0	3	0	.333	0	0	0-0	4	5	0 1.	.000
5 Adreon, Zeb	.286	8-5	14	2	4	3	0	0	4	7	.500	2	0	6	0	.375	0	0	0-0	39	0	1 .9	975
31 Sosa, Matthew	.273	5-3	11	1	3	0	0	0	2	3	.273	0	0	3	0	.273	0	0	2-2	2	8	1 .9	909
6 Jenkins, Justin	.267	9-5	15	0	4	0	0	0	1	4	.267	2	0	5	0	.353	0	0	0-0	10	0	0 1.	.000
28 Whelan, Chris	.240	9-8	25	5	6	1	0	0	1	7	.280	8	1	8	0	.441	0	1	0-2	6	1	0 1.	.000
30 McCaffery, Connor	.227	6-6	22	2	5	1	0	0	1	6	.273	2	0	6	1	.292	0	0	0-1	10	0	2 .	833
8 Farley, Luke	.200	3-1	5	0	1	0	0	0	0	1	.200	1	1	1	0	.429	0	0	0-0	0	0	0 .	000
2 Sher, Brendan	.143	5-1	7	0	1	0	0	0	0	1	.143	1	0	3	0	.250	0	0	0-0	0	3	1 .	750
1 Elion, Lorenzo	.071	6-5	14	0	1	0	0	0	0	1	.071	0	0	6	0	.071	0	0	0-0	1	1	1 .	667
13 Berst, Matt	.000	1-0	1	0	0	0	0	0	0	0	.000	0	0	0	0	.000	0	0	0-0	0	0	0 .	000
Totals	.242	9	285	35	69	11	1	3	33	91	.319	38	9	79	5	.346	3	1	7-10	236	87	11 .9	967
Opponents	.291	9	316	50	92	16	3	7	46	135	.427	35	4	78	6	.366	3	3	8-10	228	79	9 .	972

LOB - Team (73), Opp (75). DPs turned - Team (9), Opp (7). IBB - Team (2), Martin 1, B. Norman 1, Opp (1). Picked off - Elion 1, Boe 1.

(B1G games only Sorted by Earned run avg)

Player	era	w-l	app gs	cg	sho	sv	ip	h	r	er	bb	so	2b	3b	hr	b/avg	wp	hp	bk s	fa :	sha_
7 Judkins, Grant	2.00	1-2	3 3	0	0/0	0	18.0	18	11	4	5	11	3	2	3	.257	1	0	0	2	1
11 McDonald, Cole	2.79	1-0	3 3	0	0/0	0	19.1	21	6	6	7	24	5	0	1	.284	3	0	0	0	0
35 Baumann, Cam	4.91	2-1	3 3	0	0/0	0	14.2	17	8	8	8	12	3	0	1	.288	0	2	1	0	1
38 Wallace, Trenton	0.00	0-0	1 0	0	0/0	1	3.0	1	0	0	1	4	0	0	0	.100	0	0	1	0	0
26 Ketelsen, Adam	0.00	0-0	1 0	0	0/0	0	2.0	1	0	0	0	5	1	0	0	.143	0	0	0	0	0
18 Ritter, Shane	0.00	0-0	1 0	0	0/0	0	0.1	0	0	0	0	1	0	0	0	.000	0	0	0	0	0
43 Leonard, Grant	1.35	1-1	5 0	0	0/0	2	6.2	8	1	1	3	7	1	0	0	.286	0	0	0	0	0
44 Davitt, Duncan	4.50	0-0	1 0	0	0/0	0	2.0	3	3	1	1	3	1	0	0	.333	2	0	0	0	0
42 Hoffman, Trace	6.35	0-0	4 0	0	0/0	1	5.2	6	4	4	2	7	0	0	0	.250	0	0	0	0	0
12 Irvine, Drew	10.38	0-0	4 0	0	0/0	0	4.1	8	5	5	1	1	0	1	1	.444	1	1	0	1	1
17 Nettleton, Clayton	13.50	0-0	1 0	0	0/0	0	0.2	1	1	1	3	1	0	0	0	.333	0	0	0	0	0
45 Shimp, Kyle	33.75	0-0	2 0	0	0/0	0	1.1	4	5	5	2	1	1	0	1	.571	1	0	0	0	0
27 Foster, Jason	81.00	0-0	2 0	0	0/0	0	0.2	4	6	6	2	1	1	0	0	.667	0	1	0	0	0
Totals	4.69	5-4	9 9	0	0/0	4	78.2	92	50	41	35	78	16	3	7	.291	8	4	2	3	3
Opponents	3.67	4-5	9 9	0	0/0	1	76.0	69	35	31	38	79	11	1	3	.242	5	9	0	3	1

PB - Team (0), Opp (1). Pickoffs - Team (0), Opp (2). SBA/ATT - Martin (8-10), McDonald (1-3), Baumann (3-3), Leonard (2-2), Judkins (2-2).

Twitter: @UIBaseball Instagram: UIBaseball

Score by inn IOWA Opponents		1 2 7 21 5 12	3 4 31 13 21 15	13	13 2	7 8 1 22 1 16	9 EX 10 0 19 1	Total 151 149
O ₁	Record when Ove Confere Non-Confere Home gai Away gai Neutral Day gai Night gai vs Left sta vs Right sta 1-Run gai 2-Run gai 5+Run gai Extra inni Shuto Scoring 0-2 r 3-5 r 6-9 r 10+ r oponent 0-2 r 3-5 r 6-9 r 10+ r ored in 1st ini pp. scored in Scores Opp. scores	erall ence ence mes mes riter mes mes mes mes mus runs runs runs runs runs runs runs ru	18-13 5-4 13-9 11-3 5-9 2-1 14-9 4-4 8-6 10-7 6-3 5-2 5-7 0-1 1-1 1-8 8-3 5-2 4-0 10-0 6-4 2-6 0-3 5-1 4-4 10-1 8-12		0	After After After Hit 0 h 1 2+ h nent 0 h Mad pp. mad Out-hit ut-hit by	6 leading trailing tied 7 leading trailing trailing trailing trailing trailing trailing tied home runs home runs home runs home runs 2+ HRs le 0 errors 1 error 2+ errors le 0 errors 1 error 2+ errors apponent opponent opponent ts are tied	3-0 12-1 2-12 4-0 15-2 2-11 1-0 10-9 7-4 1-0 14-6 4-5 0-2 5-4 11-3 2-6 6-6 6-2 6-5 12-3 4-9
Record wher Runs 0 W-L 0-1	1 2 0-5 1-2	3	4 1-1	5 3-1	6 2-1	7 1-1	8 1-0	9 10+ 1-0 4-0
Record where Runs 0 W-L 1-0 Record where Inn. 1 W-L 3-1 Record where Inn. 1 W-L 3-4 Record where Inn. 1 W-L 12-8 Current losing Longest winni Longest losing Home attendar Away attendar Total attendar	1 2 5-0 4-0 I leading aft 2 3 9-0 12-2 I trailing aft 2 3 4-6 4-8 I tied after: 2 3 5-7 2-3 streak: 2 ng streak: 5 streak: 3 nce: 8672 nce: 17440	3 0-3 er: 4 12-1 er: 4 3-10 4 3-2	5 2-11 5 4-1 ates avg	= 11	7	8	DEFICITS OV Trailed 2-0 th Trailed 1-0 th Trailed 2-0 th Trailed 2-0 th Trailed 2-1 th Trailed 1-0 th Trailed 2-0 th Trailed 3-0 t *Trailed 3-0 t Trailed 3-0 t Trailed 2-0 th	PERCOME Irough 1, 7-3 through 3 at Hawaii (2/23)

2019 IOWA BASEBALL HITTING STATS

Date	Opponent	ab	r	h	rbi	2b	3b	hr	tb	bb	ibb	sb	cs	hbp	ear	sf	adp	k	ро	а	е	lob	avg
Feb 15	vs George Mason	32	<u>-</u>	8	2	2	0	1	13	2	0	0	0	0	0	0	<u>gup</u> 1	<u></u>	24	5	3	5	.250
Feb 16	vs Pittsburgh	36	10	11	10	3	0	1	17	9	0	3	0	3	0	1	1	4	27	6	1	12	.279
Feb 17	vs Marshall	38	10	11	7	5	1	1	21	14	0	1	0	1	0	0	0	11	27	7	1	16	.283
Feb 22	at Hawai'i	30	1	4	0	0	0	0	4	8	0	3	0	3	0	0	2	10	24	7	1	13	.250
Feb 23	at Hawai'i	39	10	14	9	3	0	0	17	5	0	4	1	0	1	0	1	9	27	7	1	8	.274
Feb 23	at Hawai'i	34	6	7	6	0	0	1	10	5	0	2	1	0	0	0	0	11	27	17	1	6	.263
Feb 24	at Hawai'i	40	7	10	7	2	0	1	15	6	0	4	1	0	0	0	0	10	29	10	1	9	.261
Mar 01	at Oklahoma State	38	4	12	4	1	0	0	13	3	0	0	0	0	0	0	1	8	26	13	1	10	.268
Mar 01	at Oklahoma State	34	5	9	5	1	0	1	13	5	0	0	1	0	2	0	0	14	27	13	0	9	.268
Mar 02	at Oklahoma State	30	3	4	2	1	1	0	7	3	0	0	0	0	1	1	0	4	27	4	2	5	.256
Mar 09	at Evansville	47	18	19	17	7	0	3	35	7	0	3	0	1	1	0	1	6	27	12	1	11	.274
Mar 10	at Evansville	31	0	3	0	0	0	0	3	1	0	0	0	2	1	0	0	10	24	7	4	8	.261
Mar 10	at Evansville	33	1	8	1	1	0	0	9	6	0	0	0	1	2	0	0	6	24	11	0	14	.260
Mar 16	CAL STATE NORTHRID	38	5	10	5	1	0	0	11	5	0	0	0	1	0	0	1	8	27	20	0	12	.260
Mar 17	CAL STATE NORTHRID	36	5	10	5	1	1	1	16	4	0	4	0	2	0	0	1	11	27	8	3	11	.261
Mar 17	CAL STATE NORTHRID	32	3	9	2	2	0	0	11	2	0	0	1	1	0	0	0	6	27	12	1	8	.262
Mar 19	SIMPSON COLLEGE	29	7	9	7	3	1	0	14	8	0	1	0	1	0	1	1	3	27	10	0	8	.265
Mar 20	CHICAGO STATE	35	5	12	4	1	0	0	13	4	0	3	0	0	2	0	1	6	27	10	0	11	.269
*Mar 22	at Indiana	30	2	7	1	0	0	0	7	1	0	0	1	1	0	1	1	11	26	8	0	4	.267
*Mar 23	at Indiana	32	1	5	1	0	0	1	8	0	0	0	0	0	0	0	0	14	24	4	0	4	.262
*Mar 24	at Indiana	34	1	9	1	1	0	0	10	4	0	0	1	1	0	0	2	9	24	6	3	11	.262
Mar 26	BRADLEY	31	4	7	0	3	0	0	10	4	0	1	1	1	0	0	0	9	27	11	1	8	.261
*Mar 29	ILLINOIS	37	8	13	8	2	0	0	15	8	2	0	0	1	0	0	0	4	27	15	1	14	.265
*Mar 30	ILLINOIS	28	2	5	2	0	0	0	5	4	0	3	0	3	1	0	0	11	27	11	1	10	.262
*Mar 31	ILLINOIS	27	3	4	2	1	1	0	7	8	0	0	1	1	0	0	0	9	27	9	1	9	.259
Apr 02	CLARKE UNIVERSITY	31	3	10	3	0	1	0	12	4	0	2	0	2	0	1	0	4	27	6	0	11	.261
Apr 03	ILLINOIS STATE	37	6	10	6	2	0	1	15	2	0	0	0	2	0	0	0	8	27	12	4	8	.261
*Apr 05	RUTGERS	29	6	7	6	2	0	1	12	4	0	2	0	1	0	0	2	6	27	10	1	4	.261
*Apr 06	RUTGERS	34	9	12	9	5	0	1	20	3	0	1	0	1	0	1	0	3	27	12	0	6	.264
*Apr 06	RUTGERS	34	3	7	3	0	0	0	7	6	0	1	0	0	0	1	0	12	27	12	4	11	.262
Apr 10	at Bradley	30	1	4	0	1	0	0	5	2	0	0	0	0	1	0	1	9	24	6	2	5	.258
Totals		1046	151	270	135	51	6	14	375	147	2	38	9	30	12	7	17	251	816	301	39	281	.258





2019 IOWA BASEBALL PITCHING SUMMARY

						•	•																
Date 5	Opponent	ab	<u>r</u>	<u>h</u>	<u>rbi</u>	2b	_3b_	hr_	tb	<u>bb</u>	ibb	_sb_	<u>cs</u>		sac	<u>sf</u>	gdp	<u>k</u>	po 0.4	a	<u>e</u>	lob	avg
Feb 15	vs George Mason	32	2	8	2	2	0	1	13	2	0	0	0	0	0	0	1	5	24	5	3	5	.250
Feb 16	vs Pittsburgh	36	10	11	10	3	0	1	17	9	0	3	0	3	0	1	1	4	27	6	1	12	.279
Feb 17	vs Marshall	38	10	11	7	5	1	1	21	14	0	1	0	1	0	0	0	11	27	7	1	16	.283
Feb 22	at Hawai'i	30	1	4	0	0	0	0	4	8	0	3	0	3	0	0	2	10	24	7	1	13	.250
Feb 23	at Hawai'i	39	10	14	9	3	0	0	17	5	0	4	1	0	1	0	1	9	27	7	1	8	.274
Feb 23	at Hawai'i	34	6	7	6	0	0	1	10	5	0	2	1	0	0	0	0	11	27	17	1	6	.263
Feb 24	at Hawai'i	40	7	10	7	2	0	1	15	6	0	4	1	0	0	0	0	10	29	10	1	9	.261
Mar 01	at Oklahoma State	38	4	12	4	1	0	0	13	3	0	0	0	0	0	0	1	8	26	13	1	10	.268
Mar 01	at Oklahoma State	34	5	9	5	1	0	1	13	5	0	0	1	0	2	0	0	14	27	13	0	9	.268
Mar 02	at Oklahoma State	30	3	4	2	1	1	0	7	3	0	0	0	0	1	1	0	4	27	4	2	5	.256
Mar 09	at Evansville	47	18	19	17	7	0	3	35	7	0	3	0	1	1	0	1	6	27	12	1	11	.274
Mar 10	at Evansville	31	0	3	0	0	0	0	3	1	0	0	0	2	1	0	0	10	24	7	4	8	.261
Mar 10	at Evansville	33	1	8	1	1	0	0	9	6	0	0	0	1	2	0	0	6	24	11	0	14	.260
Mar 16	CAL STATE NORTHRID	38	5	10	5	1	0	0	11	5	0	0	0	1	0	0	1	8	27	20	0	12	.260
Mar 17	CAL STATE NORTHRID	36	5	10	5	1	1	1	16	4	0	4	0	2	0	0	1	11	27	8	3	11	.261
Mar 17	CAL STATE NORTHRID	32	3	9	2	2	0	0	11	2	0	0	1	1	0	0	0	6	27	12	1	8	.262
Mar 19	SIMPSON COLLEGE	29	7	9	7	3	1	0	14	8	0	1	0	1	0	1	1	3	27	10	0	8	.265
Mar 20	CHICAGO STATE	35	5	12	4	1	0	0	13	4	0	3	0	0	2	0	1	6	27	10	0	11	.269
*Mar 22	at Indiana	30	2	7	1	0	0	0	7	1	0	0	1	1	0	1	1	11	26	8	0	4	.267
*Mar 23	at Indiana	32	1	5	1	0	0	1	8	0	0	0	0	0	0	0	0	14	24	4	0	4	.262
*Mar 24	at Indiana	34	1	9	1	1	0	0	10	4	0	0	1	1	0	0	2	9	24	6	3	11	.262
Mar 26	BRADLEY	31	4	7	0	3	0	0	10	4	0	1	1	1	0	0	0	9	27	11	1	8	.261
*Mar 29	ILLINOIS	37	8	13	8	2	0	0	15	8	2	0	0	1	0	0	0	4	27	15	1	14	.265
*Mar 30	ILLINOIS	28	2	5	2	0	0	0	5	4	0	3	0	3	1	0	0	11	27	11	1	10	.262
*Mar 31	ILLINOIS	27	3	4	2	1	1	0	7	8	0	0	1	1	0	0	0	9	27	9	1	9	.259
Apr 02	CLARKE UNIVERSITY	31	3	10	3	0	1	0	12	4	0	2	0	2	0	1	0	4	27	6	0	11	.261
Apr 03	ILLINOIS STATE	37	6	10	6	2	0	1	15	2	0	0	0	2	0	0	0	8	27	12	4	8	.261
*Apr 05	RUTGERS	29	6	7	6	2	0	1	12	4	0	2	0	1	0	0	2	6	27	10	1	4	.261
*Apr 06	RUTGERS	34	9	12	9	5	0	1	20	3	0	1	0	1	0	1	0	3	27	12	0	6	.264
*Apr 06	RUTGERS	34	3	7	3	0	0	0	7	6	0	1	0	0	0	1	0	12	27	12	4	11	.262
-	at Bradley	30	1	4	0	1	0	0	5	2	0	0	0	0	1	0	1	9	24	6	2	5	.258
Apr 10	at Drauley		151			F1					Ť				10	7	17						
Totals		1046	151	270	135	51	6	14	375	147	2	38	9	30	12	1	17	251	816	301	39	281	.258





2019 IOWA BASEBALL MISCELLANEOUS STATS

Multiple Hit Games	2	3	4	5+	Total	Multiple RBI Games	2	3	4	5+	Total
34 Martin, Austin	9	3	1	-	13	4 Boe, Mitchell	4	1	-	-	5
20 Fullard, Izaya	6	1	-	-	7	34 Martin, Austin	5	-	-	-	5
16 Wetrich, Tanner	5	1	-	-	6	20 Fullard, Izaya	1	1	-	1	3
9 Norman, Ben	2	4	-	-	6	28 Whelan, Chris	2	1	-	-	3
28 Whelan, Chris	4	1	-	-	5	9 Norman, Ben	1	1	1	-	3
4 Boe, Mitchell	3	2	-	-	5	5 Adreon, Zeb	1	-	2	-	3
22 Padgett, Tanner	2	1	1	-	4	31 Sosa, Matthew	-	2	-	-	2
5 Adreon, Zeb	1	3	-	-	4	7 Judkins, Grant	2	-	-	-	2
6 Jenkins, Justin	3	-	-	-	3	38 Wallace, Trenton	2	-	-	-	2
31 Sosa, Matthew	3	-	-	-	3	16 Wetrich, Tanner	1	-	1	-	2
1 Elion, Lorenzo	2	-	-	-	2	6 Jenkins, Justin	1	-	-	-	1
30 McCaffery, Connor	1	1	-	-	2	22 Padgett, Tanner	1	-	-	-	1
38 Wallace, Trenton	1	-	-	-	1	TEAM	21	6	4	1	32
TEAM	42	17	2	0	61						

Hitting Streaks	Longest	Current	Reached Base Streaks	Longest	Current
20 Fullard, Izaya	9	-	9 Norman, Ben	15	-
9 Norman, Ben	8	-	20 Fullard, Izaya	13	-
4 Boe, Mitchell	6	-	28 Whelan, Chris	11	11
16 Wetrich, Tanner	5	3	4 Boe, Mitchell	11	11
34 Martin, Austin	5	-	34 Martin, Austin	10	-
22 Padgett, Tanner	5	-	16 Wetrich, Tanner	8	4
28 Whelan, Chris	4	1	30 McCaffery, Connor	8	-
5 Adreon, Zeb	4	-	2 Sher, Brendan	6	2
30 McCaffery, Connor	4	-	5 Adreon, Zeb	6	-
2 Sher, Brendan	3	1	8 Farley, Luke	6	6
38 Wallace, Trenton	3	1	22 Padgett, Tanner	5	1
32 McCleary, Brett	3	1	1 Elion, Lorenzo	4	-
6 Jenkins, Justin	2	-	38 Wallace, Trenton	4	1
31 Sosa, Matthew	2	-	6 Jenkins, Justin	3	-
8 Farley, Luke	2	-	32 McCleary, Brett	3	1
1 Elion, Lorenzo	2	-	31 Sosa, Matthew	3	-
13 Berst, Matt	1	-	7 Judkins, Grant	2	-
7 Judkins, Grant	1	-	13 Berst, Matt	1	-





Twitter: @UIBaseball Instagram: UIBaseball

THE LAST TIME...

Hitting Categories:	
A Hawkeye hit a walk-off home run	
A Hawkeye hit a lead-off home run	
A Hawkeye hit a grand slam	
A Hawkeye hit an inside-the-park home run	
A Hawkeye hit for the cycle	
A Hawkeye had 8 or more at-bats	
A Hawkeye hit four home runs in a game	
A Hawkeye hit three home runs in a game	
A Hawkeye hit two home runs in a game	
A Hawkeye had five hits in a game	
A Hawkeye had three doubles in a game	
A Hawkeye hit two triples in a game	
A Hawkeye had six RBIs in a game	
A Hawkeye stole five bases in a game	
A Hawkeye stole home	
A Hawkeye walked four times in a game	
A Hawkeye scored five runs in a game	
A Hawkeye was nit by three pitches in a game	
A Hawkeye hit triples in consecutive games	
The Hawkeyes hit back-to-back triples in a game	
The Hawkeyes hit five or more home runs in a game	
The Hawkeyes hit two grand slams in the same game	
The Hawkeyes hit back-to-back-to-back home runs in same game	
The Hawkeyes left 15 or more people on base	
The Hawkeyes hit into five double plays	
The Hawkeyes lift lifto five double plays	
Pitching Categories:	
A Hawkeye pitcher threw a no-hitter (7 innings)	Rill Dramhel 1979 vs. Kansas State
A Hawkeye pitcher threw a no-hitter (9 innings)	
A Hawkeye pitcher threw a perfect game (7 innings)	
A Hawkeye pitcher threw a one-hitter (9 innings)	
A Hawkeye pitcher threw a two-hitter (7 innings)	
lowa was one hit	
lowa was no-hit	
A Hawkeye pitcher threw a complete game (7 innings)	
A Hawkeye pitcher threw a complete game (9 innings)	
A Hawkeye pitcher threw a complete game shutout (9 innings)	
The Hawkeyes were shut out	
A Hawkeye pitcher recorded nine or more wins in a season	
A Hawkeye closer recorded 10 or more saves in a season	
A Hawkeye pitcher recorded 10 or more strikeouts	
Fielding Categories:	
The Hawkeyes committed five errors or more in a game	
A Hawkeye had 20 or more putouts	
A Hawkeye had 15 or more putouts	
A Hawkeye had eight or more assists in a game	
The Hawkeyes turned five double plays in a game	
Scoring and Misc. Categories:	
The Hawkeyes recorded 20 or more hits	
The Hawkeyes scored 20 or more runs	
lowa swept a four-game Big Ten series	
lowa swept a three-game Big Ten series	
lowa swept consecutive three-game Big Ten series	
lowa was swept in a Big Ten three-game series	
lowa defeated a ranked team	
lowa swept a series over a ranked opponent	
lowa won a road series over a ranked opponent	
lowa defeated a top-10 team	
The Hawkeyes played 14 or more innings	
lowa played a game over four and a half hours	
Longest game in school history	5:40 vs. Sacramento State, 4/28/15 (W, 4-3, 18 innings)

^{*} Bolded items are from the 2019 season ^Tied school record





2019 IOWA BASEBALL ROSTER

NUMERIC	AL ROSTER						
No.	Name	Pos.	Ht.	Wt	Yr.	B/T	Hometown/High School (Last School)
1	Lorenzo Elion	IF	6-2	190	Jr.	R/R	Chicago, III./Simeon Academy (Kirkwood CC)
2	Brendan Sher	IF	6-1	190	Fr.	R/R	Indianola, lowa/Indianola
4	Mitchell Boe	IF	5-10	175	Sr.	L/R	Naperville, III./Joilet Catholic
5	Zeb Adreon	0F/1B	6-2	210	Jr.	L/L	Pleasantville, Iowa/Pleasantville (Southeastern CC)
6	Justin Jenkins	OF	5-10	190	Jr.	L/L	Terre Haute, Ind./Terre Haute South
7	Grant Judkins	IF/RHP	6-3	200	Jr.	L/R	Pella, Iowa/Pella
8	Luke Farley	OF	6-0	200	Sr.	R/R	Denver, Iowa/Waterloo Columbus
9	Ben Norman	OF	6-2	200	Jr.	L/R	Des Moines, Iowa/Roosevelt
10	Derek Lieurance	RHP	6-0	210	RS Jr.	R/R	Cascade, Iowa/NIACC
11	Cole McDonald	RHP	6-1	220	Sr.	L/R	New Hampton, Iowa/New Hampton
12	Drew Irvine	RHP	6-3	175	Fr.	S/R	Waukee, Iowa/Waukee
13	Matt Berst	C	6-0	200	So.	R/R	Cedar Rapids, Iowa/Cedar Rapids Kennedy
14	Brayden Frazier	IF/C	6-0	195	Fr.	R/R	Cedar Rapids, Iowa/Cedar Rapids Jefferson
16	Tanner Wetrich	IF/OF	6-0	185	Sr.	R/R	Moberly, Mo./Moberly (Mineral Area CC)
17	Clayton Nettleton	RHP	6-2	220	Fr.	L/R	Davenport, Iowa/Davenport West
18	Shane Ritter	RHP	6-4	200	Sr.	R/R	Plainfield, III./Plainfield South
19	Ben Probst	RHP	6-1	200	So.	R/R	Urbandale, Iowa/Dowling Catholic
20	Izaya Fullard	IF	5-10	235	So.	R/R	North Liberty, Iowa/Iowa City West (Kirkwood CC)
22	Tanner Padgett	1B/0F	6-6	240	RS So.	R/R	Wichita, Kan./Valley Center (Johnson City CC)
24	Hunter Lee	RHP	6-1	225	Jr.	R/R	Des Moines, Iowa/Lincoln (Kirkwood CC)
26	Adam Ketelsen	LHP	6-3	195	Jr.	L/L	Mount Vernon, Iowa/Mount Vernon (Kirkwood CC)
27	Jason Foster	RHP	6-2	190	RS Sr.	R/R	Grove City, Ohio/Bishop Ready (Wright State)
28	Chris Whelan	IF/OF	6-1	195	RS Sr.	R/R	Naperville, III./Benet (Parkland College)
30	Connor McCaffery	0F/1B	6-6	205	RS Fr.	L/L	North Liberty, Iowa/Iowa City West
31	Matthew Sosa	IF	6-2	210	Jr.	R/R	Whittier, Calif./Whittier (East Los Angeles CC)
32	Brett McCleary	C	6-2	215	So.	R/R	lowa City, lowa/City High
33	Jack Dreyer	LHP	6-2	200	So.	R/L	Johnston, Iowa/Johnston
34	Austin Martin	C	6-1	205	Jr.	R/R	Altoona, Iowa/Southeast Polk (Southeastern CC)
35	Cam Baumann	LHP	6-2	197	So.	L/L	Fairfield, Iowa/Fairfield
36	Jake McLaughlin	RHP	6-5	230	Jr.	R/R	Frankfort, III./Lincoln Way North (Kirkwood CC)
38	Trenton Wallace	LHP/OF	6-1	200	So.	L/L	Rock Island, III./Davenport Assumption
42	Trace Hoffman	RHP	6-1	195	Jr.	R/R	Cascade, Iowa/Cascade (Southeastern CC)
43	Grant Leonard	RHP	5-11	180	Jr.	R/R	Mokena, III./Lincoln Way
44	Duncan Davitt	RHP	6-3	200	Fr.	R/R	Indianola, lowa/Indianola
45	Kyle Shimp	LHP	6-7	235	RS Jr.	R/L	Yorkville, III./Yorkville

5 ADREON, Zeb 35 BAUMANN, Cam 13 BERST, Matt 4 BOE, Mitchell 44 DUNCAN, Davitt 33 DREYER, Jack 1 ELION, Lorenzo 8 FARLEY, Luke 27 FOSTER, Jason 14 FRAZIER, Brayden
13 BERST, Matt 4 BOE, Mitchell 44 DUNCAN, Davitt 33 DREYER, Jack 1 ELION, Lorenzo 8 FARLEY, Luke 27 FOSTER, Jason
4 BOE, Mitchell 44 DUNCAN, Davitt 33 DREYER, Jack 1 ELION, Lorenzo 8 FARLEY, Luke 27 FOSTER, Jason
44 DUNCAN , Davitt 33 DREYER , Jack 1 ELION , Lorenzo 8 FARLEY , Luke 27 FOSTER , Jason
33 DREYER, Jack 1 ELION, Lorenzo 8 FARLEY, Luke 27 FOSTER, Jason
1 ELION, Lorenzo 8 FARLEY, Luke 27 FOSTER, Jason
8 FARLEY , Luke 27 FOSTER , Jason
27 FOSTER , Jason
14 FRAZIFR Brayden
it inneren, biayacii
20 FULLARD , Izaya
42 HOFFMAN , Trace
12 IRVINE , Drew
6 JENKINS , Justin
7 JUDKINS , Grant
26 KETELSEN , Adam
24 LEE , Hunter
43 LEONARD , Grant
10 LIEURANCE , Derek
34 MARTIN , Austin
30 MCCAFFERY, Connor
32 MCCLEARY , Brett
11 MCDONALD , Cole
36 MCLAUGHLIN , Jake
17 NETTLETON, Clayton
9 NORMAN , Ben
22 PADGETT , Tanner
19 PROBST , Ben
18 RITTER , Shane
2 SHER, Brendan
45 SHIMP , Kyle
31It's the SOSA , Matthew
38 WALLACE , Trenton
16 WETRICH , Tanner
28 WHELAN , Chris

ALPHABETICAL ROSTER

COACHING STAFF

Head Coach: #21 Rick Heller (Upper Iowa, '86, 6th year at Iowa)

Associate Head Coach/Recruiting Coordinator: #15 Marty Sutherland (Northern Iowa, '02, 6th Year at Iowa)

Assistant Coach (Hiting): #23 Robin Lund (Whitworth College, 1995, 1st year at lowa)
Volunteer Assistant Coach (Hitting): #37 Tom Gorzelanny (1st year at lowa)
Graduate Assistant: #38 Shane Schmidt (Truman State, '16, 2nd year at lowa)
Director of Baseball Operations: Nic Ungs (Northern Iowa, '01, 2nd year at lowa)

Athletic Trainer: Connor Leichtle

SUPPORT STAFF

Strength & Conditioning Coach: Zach Walrod

Equipment Manager: Kevin Foor **Academic Advisor:** Troy Wulf

Baseball Communication Contact: James Allan

Baseball Communication Secondary Contact: Shane Sturtz

Baseball Hawk Vision: Matt Nelson Baseball Marketing: Michael Murtagh

Nutritionist: Nicole White **Baseball Secretary:** Kendra Wieditz

Student Managers: Sam Bornstein, Ethan Ekstrom, T.J. Feldman, Walker Gentz, Ryan Gorman, Madeline Hoswell, Matthew Murray, Noah Peyton, Cooper Rettinger,

Adam Schuck, Haley Schulte, Jake Stone, Tyler Vanarkel

SQUAD ANALYSIS

Position Starters Returning/Lost: 4+DH/4 Letterwinners Returning/Lost: 19/11 Total Players/Newcomers: 35/15 Total Pitchers Returning/Lost: 10/5

Class Breakdown: 35 (6 - Freshmen, 8 - Sophomores, 14 -

Juniors, 7 - Seniors)

Newcomer Breakdown: 15 (5 Freshman, 10 Transfers) **States:** lowa - 22, Illinois - 8, Missouri - 1, Indiana - 1, Ohio - 1,

Kansas - 1, California - 1

How they hit: Right - 23, Left - 11, Switch - 1 How they throw: Right - 29, Left - 6 How they pitch: Right - 13 Left - 5 PRONUNCIATION GUIDE

Zeb Adreon: Adrian
Cam Baumann: Bauw-man
Lorenzo Elion: E-Lon
Izaya Fullard: Isaiah FULL-lard
Tom Gorzelanny: Gore-zeh-LAHN-ee
Derek Lieurance: La -rahn-ce
Brendan Sher: Sure

Tanner Wetrich: We-trich **Chris Whelan:** Way-lin







