

# University of lova Women & Basketball

Game #32 March 7, 2010

## 2009-10 Schedule/Results 19-12 Overall, 10-8 Big Ten

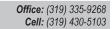
11/14	vs. Santa Clara^	W, 67-51
11/15	vs. Illinois State^	W, 75-67
11/18	vs. #19 Kansas	L, 66-55
11/22	at Northern Iowa	W, 81-70
11/24	William & Mary	W, 78-54
11/27	vs. West Virginia#	L, 66-69
11/28	vs. Columbia#	W, 72-69
12/2	vs. Boston College\$	L, 67-72
12/6	vs. Michigan	L, 51-54
12/10	at Iowa State+	L, 66-85
12/20	vs. Drake	W, 73-61
12/22	vs. South Dakota Stat	e W, 82-69
12/28	at Penn State	L, 73-77 (OT)
12/31	vs. Wisconsin	W, 61-51
1/3	at Minnesota	L, 69-72 (OT)
1/7	at Michigan	L, 46-63
1/14	vs. Penn State	L, 62-68
1/17	at Purdue	L, 59-81
1/21	at Illinois	W, 75-64
1/24	vs. Northwestern	W, 78-69
1/31	vs. Purdue	W, 70-50
2/4	at #8 Ohio State	L, 82-86
2/7	vs. Michigan State	W, 77-66
2/11	at Indiana	W, 71-67
2/14	vs. Illinois	W, 77-67
2/18	vs. Minnesota	W, 75-54
2/21	at Northwestern	L, 66-72
2/25	vs. Indiana	W, 76-64
2/28	at Wisconsin	W, 68-60 (OT)
3/5	vs. Penn State*	W, 72-65
3/6	vs. #23 Michigan State	e* W, 59-54
3/7	vs. #10 Ohio State*	3:30 p.m.

- ^ -- KCRG-TV9 Hawkeye Challenge, Iowa City
- # -- Nugget Classic, Reno, NV
- \$ -- ACC/Big Ten Challenge
- + -- Hy-Vee Cy-Hawk Series
- \* -- at Big Ten Tournament, Indianapolis, IN

#### Pronunciation Guide

Kachine Alexander	Kah-SHEEN
Lisa Bluder	BLUE-dir
Megan Considine	CAHN-sih-dine
Kelsey Cermak	SIR-mack
Kamille Wahlin	. Kah-MEAL Wah-LEEN
Kelly Krei	CRY
Gabby Machado	Muh-CHA-doe
Theairra Taylor	thee-AIR-uh

SID Contact: Aaron Blau E-Mail: aaron-blau@hawkeyesports.com





Ohio State (29-4, 15-3) vs. Iowa, (19-12, 10-8)

March 7, 2010 • 3:30 p.m.

Conseco Fieldhouse • Indianapolis, IN Radio: AM-800 KXIC, AM-600 WMT

<u>TV:</u> ESPN2 • <u>Webcast:</u> None • <u>Live Stats:</u> hawkeyesports.com Series Record: lowa trails, 27-25

#### THE SETTING

The Iowa Hawkeyes (19-12, 10-8) will face the Ohio State Buckeyes (29-4, 15-3) Sunday in the Big Ten Tournament championship. Tip-off is scheduled for 3:30 p.m. (CT).

#### **ON YOUR TELEVISION**

The Big Ten Tournament championship will be broadcast live to a national audience on ESPN2. Pam Ward and Stephanie White will call the action.

#### **ON YOUR RADIO**

Brent Balbinot and Shelley Till will call all Big Ten Tournament games for the Hawkeye Radio Network. The games can be heard on AM-800 KXIC, AM-600 WMT, and also on the Hawkeye All-Access page of <a href="https://hawkeyesports.com">hawkeyesports.com</a>. Balbinot is in his sixth season as Iowa's play-by-play voice, while Till is in her fifth year providing analysis.

#### **ON YOUR COMPUTER**

Hawkeye fans can follow the game via live stats (Gametracker). The Gametracker link can be accessed under the "Calendar" tab on the front page of <a href="https://example.com">hawkeyesports.com</a> or on the women's basketball schedule page.

#### **IOWA HISTORY**

Iowa has played 1,033 games, since beginning basketball in 1974. Iowa's overall record is 629-404 (.609). That includes a 318-158 (.668) mark in regular season Big Ten contests and a 297-87 (.773) mark in Carver-Hawkeye Arena.

## Tentative Starting Lineup (2009-10 averages)

Iowa H	lawkey	es (19-12, 10-8 Big Ten)			
Pos.	No.	Name	Ht.	Yr.	Statistical Summary
G	2	Kamille Wahlin - Scored double figures in 12	<b>5-8</b> 2-straigh	<b>So.</b> It game	<b>14.3 ppg, 3.6 rpg, 3.2 apg, .414 FG%, .878 FT%</b>
G	24	Jaime Printy - Scored 20 or more points f	<b>5-11</b> or the ni		15.1 ppg, 4.1 rpg, 3.0 apg, .423 FG%, .875 FT% ne this season against Penn State
G	21	Kachine Alexander - Scored 12 of her 14 points	<b>5-9</b> in the se	<b>Jr.</b> econd F	15.6 ppg, 10.8 rpg, 3.7 apg, .420 FG%, .788 FT% nalf against Michigan State
F	20	Kelly Krei - Reached the 20-point mark	<b>6-2</b> k for the		8.5 ppg, 4.6 rpg, 1.2 spg, .402 FG%, .754 FT% me in her career Friday agianst Penn State
С	12	Morgan Johnson - Team-best .496 field goal p	<b>6-5</b> percenta	<b>Fr.</b> ge	8.9 ppg, 6.6 rpg, 2.5 bpg, .496 FG%, .588 FT%

Head Coach: Lisa Bluder (Northern Iowa, 1983); 10th Season at Iowa (188-121); 26th Season Overall (544-263)



## Inside the Numbers

	IOWA	OSU
Scoring Average	69.6	78.1
Scoring Defense	66.1	61.1
Scoring Margin	+3.5	+17.0
FG%	.415	.459
FG% Defense	.400	.387
FT%	.770	.751
3-PT FG%	.369	.400
3-PT FG% Defense	.337	.320
Rebound Margin	+2.6	+5.4
Assists Per Game	14.0	17.1
Turnovers Per Game	17.1	14.8
Turnover Margin	-1.6	+2.9
Steals Per Game	6.2	8.6
Blocks Per Game	4.4	3.9

# lowa vs. Ohio State Series History

#### lowa trails, 27-25 Last 10 meetings listed below

Date	Score	Site
Feb. 4, 2010	L, 82-86	Columbus
Mar. 7, 2009	L, 52-76	Indianapolis
Feb. 12, 2009	W, 85-75	Iowa City
Feb. 21, 2008	L, 56-69	Columbus
Jan. 6, 2007	L, 65-73	Iowa City
Feb. 4, 2007	L, 49-85	Columbus
Dec. 31, 2006	L, 67-73	Iowa City
Feb. 12, 2006	L, 77-88	Columbus
Jan. 12, 2006	L, 62-72	Iowa City
Feb. 13, 2005	L, 60-67	Iowa City

# How Many Times a Hawkeye Player...

Scored 30 or More Points
Kamille Wahlin1
Scored 20 or More Points           Jaime Printy         9           Kachine Alexander         7           Kamille Wahlin         6           Kelly Krei         1
Scored 15 or More Points
Jaime Printy
Kachine Alexander 13 Morgan Johnson 6
Morgan Johnson 6 Kelly Krei 3 Theairra Taylor 1
Grabbed 10 or More Rebounds
Kachine Alexander
Morgan Johnson
Grabbed 7 or More Rebounds
Kachine Alexander 20 Morgan Johnson 15
Morgan Johnson 15 Kelly Krei 5 Theairra Taylor 4
Jaime Printý3
Gabby Machado
Dished out 7 or More Assists Jaime Printy
Dished our 5 or More Assists Kamille Wahlin6
Kachine Alexander
Theairra Taýlor1
Recorded 4 or More Steals Kachine Alexander2
Kally Krei       1         Kamille Wahlin       1
Blocked 3 or More Shots
Morgan Johnson 11 Theairra Taylor 2
Thealita Taylor

2009-10 Margin of Victory/Defeat												
Points	1	2	3	4	5	6	7	8	9	10-14	15-19	20+
Wins	0	0	1	1	1	0	1	2	2	7	1	3
Losses	0	0	3	2	1	2	0	0	0	1	2	1

#### **HAWKEYE BIG TEN TOURNAMENT FACTS**

- Iowa is 16-13 overall in the Big Ten Tournament, which includes championships in 1997 and 2001.
- The Hawkeyes are 13-13 in Conesco Fieldhouse. Iowa won the 2001 tournament when it was hosted in Grand Rapids, MI, which was Coach Bluder's first season at Iowa and the only year the tournament was not hosted in Indianapolis.
- Coach Bluder holds an 10-8 record in Big Ten Tournament games.
- This year marks the first time in the tournament's 16-year history that lowa will compete as the No. 3 seed.
- The No. 3 seed has won the Big Ten Tournament three times, all of which were won by Purdue (2000, 2003, 2008).
- No. 3 seeds have a combined record of 21-12 in the Big Ten Tournament.
- The Hawkeyes are 2-0 when playing in the Big Ten Tournament championship. Iowa defeated Illinois for the 1997 title, and Purdue in the 2001 championship game.
- Iowa is 1-1 all-time vs. Ohio State in the Big Ten Tournament. The Hawkeyes defeated Ohio State in the 1998 quarterfinals, and lost in the 2009 semifinals (72-54, 56-76).

#### **ALL-TIME SERIES**

Sunday will be the 53rd meeting between the two schools, with Ohio State holding a slim, 27-25 advantage in the all-time series. Ohio State has won 12 of the last 13 meetings, dating back to the 2002-03 season. Iowa's lone win in that stretch came last season by 10 points in Iowa City (85-75, Feb. 12, 2009).

#### LAST MEETING

Iowa gave the No. 8 ranked Ohio State Buckeyes all they could handle Feb. 4 in Columbus, but couldn't come away with the upset, as the Buckeyes escaped with an 86-82 win.

Iowa jumped out to an early 13-6 lead after Kelly Krei nailed two long-distance shots, along with a Kamille Wahlin trey. The Hawkeyes led by as many as nine in the first half, but Ohio State trimmed the Iowa lead to just one point heading into halftime.

The Buckeyes eventually regained the lead in the second half, converting from the free throw line. Ohio State took 17 trips to the charity strip in the second half, converting 15. The Buckeyes also turned 11 lowa second half turnovers into 11 points.

The Hawkeyes kept the game close in the final minute, trailing by only four points with 12 seconds left. Ohio State managed to hit two crucial free throws in the final 12 seconds to seal the win.

lowa was led by Jaime Printy, who scored a game-high 22 points on 9-11 shooting, including a perfect 4-4 from behind the arc. Kachine Alexander added another double-double with 20 points and 10 boards. Kamille Wahlin added 18 points.

2009-10 Iowa Hawkeye Roster						
					_	
No.	Name	Yr.	Ht.	Pos.	Hometown (High School/College)	
2	Kamille Wahlin	So.	5-8	G	Crookston, MN (Crookston)	
11	Trisha Nesbitt	Fr.	5-7	G	Ames, IA (Ames)	
12	Morgan Johnson	Fr.	6-5	С	Platte City, MO (Platte County)	
20	Kelly Krei	So.	6-2	F	Iowa City, IA (City)	
21	Kachine Alexander	Jr.	5-9	G	Minneapolis, MN (Benilde-St. Margaret's)	
22	Kelsey Cermak	Jr.	6-1	F	Norwalk, IA (Norwalk)	
23	Theairra Taylor	Fr.	5-11	G	St. Paul, MN (Central)	
24	Jaime Printy	Fr.	5-11	G	Marion, IA (Linn-Mar)	
31	Hannah Draxten	So.	6-0	G/F	Fergus Falls, MN (Fergus Falls)	
33	Danni Huss	Sr.	5-8	G	Fort Doge, IA (St. Edmonds/Iowa Central CC)	
45	JoAnn Hamlin	Sr.	6-3	F/C	Douglass, KS (Winfield/Kansas State)	
50	Gabby Machado	Fr.	6-0	F	Pontiac, MI (Northern)	
54	Megan Considine	So.	5-8	G	Byron, IL (Byron)	
Head Coach: Lisa Bluder Associate Head Coach: Jan Jensen Assistant Coaches: Jenni Fitzgerald and Shannon Gage						



#### HAWKEYES KNOCK OFF MICHIGAN STATE, ADVANCE TO FINALS

Iowa defeated Michigan State, 59-54, Saturday in the semifinals of the Big Ten Tournament.

lowa trailed by one point at halftime, but put together a solid second half for the win. lowa converted all 12 free throw attempts in the second half, and turned 15 offensive rebounds in 19 second chance points.

Four Hawkeyes scored double figures, including Kachine Alexander (14), Kamille Wahlin (13), Trisha Nesbitt (10) and Jaime Printy (10).

#### JOHNSON SETS SCHOOL BLOCKS RECORD

With three blocks against Michigan State Saturday, Morgan Johnson set both the school and freshmen record for single-season blocks. Johnson now has 76 blocks, and broke the previous record held by Tangela Smith (1994-95).

#### **IOWA VS. MICHIGAN STATE TIP-INS**

- Iowa's 59 points in Saturday's win over Michigan State was the lowest point total in a victory this season. The previous low was 61 vs. Wisconsin Dec. 31.
- Saturday marked the first time this season the Hawkeyes recorded a victory without a player scoring 15 or more points. Iowa was 0-3 entering Saturday's game without having a 15-plus point scorer (two losses vs. Michigan, loss at Iowa State).
- Freshman Trisha Nesbitt scored a career-high 10 points (eight in the first half) in Saturday's win vs. Michigan State. Nesbitt finished 4-6 from the field, including 2-3 from three-point distance.

#### WHO'S KREI'ING NOW

Sophomore Kelly Krei poured in a career-high 20 points in Iowa's quarterfinal win over Penn State Friday.

Krei nailed a career-best five three-pointers, and finished 6-9 from the field, including 5-7 from distance. The Iowa City native netted 14 of her 20 points in the second half.

#### **HAWKEYES TIE BIG TEN TOURNAMENT RECORD**

lowa tied the Big Ten Tournament record for three-pointers made in a game with 11 Friday against Penn State. The record is shared with Northwestern and Purdue in games played during the 1996 tournament.

#### **ANOTHER CHARITY STRIPE RECORD**

The Hawkeyes shot .955 (21-22) from the free throw line Friday against Penn State, which set a new school record for free throw percentage in a game (minimum 20 attempts).

lowa went a perfect 16-16 from the free throw line against Columbia Nov. 28, which tied the school record for team free throw percentage (1.000).

Iowa established a new school record for free throw percentage (minimum 20 attempts) at Minnesota Jan. 3, shooting .952 from the line (20-21), before Friday's performance.

#### **HOT AT THE RIGHT TIME**

The Hawkeyes have won 10 of their last 12 games, including Saturday's win over Michigan State in the Big Ten Tournament. Iowa jumped from last place in the Big Ten (1-6 entering game at Illinois Jan. 21), to a tie for third place.

In addition, Iowa is guaranteed to finish with a winning record for the ninth time in 10 seasons under Head Coach Lisa Bluder. Iowa's third place finish in the Big Ten is also the seventh time under Bluder the Hawkeyes recorded an upper-division finish in the conference.

## Head Coach Lisa Bluder

Lisa Bluder (pronounced BLUE-dir) is in her 10th season as head coach at the University of Iowa and her 26th season as a college head coach. She is a three-time Big Ten and two-time WBCA Regional Coach of the Year.

Bluder, 47, has a career record of 544-263 (.674), including a 188-121 (.607) record at lowa, a 187-106 (.638) record in 10 seasons (1990-2000) at Drake and a six-year mark (1984-90) of 169-36 (.824) at St. Ambrose.



Bluder is Iowa's second all-time winningest coach and trails only C. Vivian Stringer. She has guided the Hawkeyes to six post-season tournaments (4 NCAA, 2 WNIT) and six upper-division finishes in the Big Ten Conference, including winning a share of the league championship in 2008 and tying for second place in 2009.

In her first season with the Hawkeyes, Bluder transformed a struggling program into a 21-game winner. Iowa finished second in the Big Ten, won the conference tournament and advanced to the second round of the NCAA Tournament. Bluder became Iowa's third coach to be named Big Ten Coach of the Year. She was also honored as the College Coach of the Year by the *Women's Basketball News Service* and was named the WBCA District 6 Coach of the Year. Iowa's 2001-02 squad finished fourth in the Big Ten and advanced to the second round of the NCAA Tournament for the second consecutive year. In 2003, Bluder guided the Hawkeyes to their first-ever WNIT appearance. Iowa, which had nine underclassmen on its roster, advanced to the quarterfinals before falling to Creighton. In 2004-05, Iowa finished 23-10, starting the year 13-0 and was the last Division I undefeated team standing. In 2005-06, Bluder mentored a team plagued by injuries to a fifth-place Big Ten finish and an NCAA Tournament berth.

In her 10 years at Drake, Bluder brought great success and tradition to the Bulldog program and established herself as one of the top coaches in the country. She led Drake to five 20-plus win seasons in her last six years, including five post-season appearances. She guided the Bulldogs to eight Missouri Valley Conference Tournament appearances, reaching the semifinals six times and winning the tournament four times. Bluder was also named the Conference Coach of the Year three times at Drake.

Bluder began her coaching career at St. Ambrose, where she coached six successful seasons, building the Bees into a NAIA powerhouse. During her tenure at St. Ambrose, Bluder guided the Bees to four straight national tournaments, including two consecutive Final Four appearances. The 1990 St. Ambrose team was ranked No. 1 and Bluder was named the NAIA Converse Coach of the Year.

A graduate of Linn-Mar High School in Marion, IA, Bluder was a three-year starter at Northern Iowa. She graduated from UNI in 1983 with a bachelor's degree in marketing.





## Career Double-Doubles in Iowa History

I	RankNo	Player	Years
l	1 35	Lisa Long	1983-87
l	2 27	Tangela Smith	1994-98
l	3 27	Toni Foster	1989-93
l	4 24	Amy Herrig	1995-99
l	24	Kachine Alexander	2007-
l	6 21	Shanda Berry	1985-89
l	7 18	Jennie Lillis	2000-04
l	8 17	Randi Peterson	1997-00
	9 13	Jerica Watson	1999-02
	10 13	Franthea Price	1986-90

## Single-Season Double-Doubles in Iowa History

Rank	.No	Player	Years
1	16	Amy Herrig	1998-99
2	.15	Kachine Alexander	2009-10
3	12	Lisa Long	1984-85
T4	11	Randi Peterson	2000-01
	11	Shanda Berry	1987-88
	11	Lisa Long	1986-87
T7	10	Jerica Watson	2001-02
	10	Tangela Smith	1997-98
	10	Toni Foster	1991-92
	10	Shanda Berry	1988-89
T11	9	Kachine Alexander	2008-09
	9	Jamie Cavey	2004-05
	9	Jennie Lillis	2002-03
14	8	Toni Foster	1990-91

## Hawkeyes in NCAA Stats (Entering Big Ten Tournament)

Iowa	Rank	<b>Avg.</b>
3-Pointers Made	12th	7.8
3-Point Percentage	25th	.370
Kachine Alexander	Rank	<b>Avg.</b>
Rebounding	8th	11.3
Double-Doubles	20th	14
Kamille Wahlin	Rank	<b>Avg.</b>
3-Pointers Made	31st	2.7
3-Point Percentage	56th	.387
Jaime Printy 3-Point Percentage 3-Pointers Made	Rank 47th 54th	<b>Avg.</b> .397 2.4
Morgan Johnson Blocked Shots	Rank 18th	<b>Avg.</b> 2.5

# Big Ten Standings/Schedule (Entering Big Ten Tournament)

<u>Team</u>	Big Ten	Pct.	<u>Overall</u>	Pct.	Thursday, March 4
Ohio State	15-3	.833	27-4	.871	Game 1: #7 Michigan vs. #10 Northwestern Game 2: #6Penn State vs. #11 Minnesota
Michigan Sta	ate12-6	.667	21-8	.724	Game 3: #8 Indiana vs. #9 Illinois
Wisconsin	10-8	.556	20-9	.690	Friday, March 5
Iowa	10-8	.556	17-12	.586	Game 4: #2 Michigan State vs. Game 1 Winner
Purdue	9-9	.500	14-15	.483	Game 5: #3 Iowa vs. Game 2 Winner Game 6: #1 Ohio State vs. Game 3 Winner
Michigan	8-10	.444	16-12	.571	Game 7: #4 Wisconsin vs. #5 Purdue
Penn State	8-10	.444	16-12	.571	Saturday, March 6
Northwester	rn 7-11	.389	16-13	.552	Game 8: Game 4 Winner vs. Game 5 Winner
Illinois	7-11	.389	15-13	.536	Game 9: Game 6 Winner vs. Game 7 Winner
Indiana	7-11	.389	14-15	.483	Sunday, March 7
Minnesota	6-12	.333	13-16	.448	Game 10: Game 8 Winner vs. Game 9 Winner

#### **FOUR HAWKEYES EARN ALL-BIG TEN HONORS**

The 2009-10 all-Big Ten awards were announced March 1, with Head Coach Lisa Bluder, freshman Jaime Printy, junior Kachine Alexander and sophomore Kamille Wahlin taking

Bluder was named Big Ten Coach of the Year by the media, while Printy was tabbed Big Ten Freshman of the Year by both the league coaches and media. Printy was also a media second team all-Big Ten pick, a third team coaches all-Big Ten selection, and was a unanimous selection on the coaches all-Freshmen team.

Alexander was a first team all-Big Ten pick by the coaches and a second team all-Big Ten honoree by the league media. Alexander was also selected to the coaches' all-Defensive team. Wahlin was a third team all-Big Ten selection by both the coaches and media.

#### KASH IN THE BANK

- As a 5-9 guard, junior Kachine Alexander leads the Big Ten and ranked eighth nationally with 11.3 rebounds per game, entering the Big Ten Tournament.
- Alexander claimed the Big Ten rebounding title, averaging 11.1 boards per game in league
- Alexander is the top rebounding guard in the country, and is one of only two guards in the entire country to average a double-double (15.6 points, 10.8 rebounds per game). She is also one of only three Big Ten players to average a double-double, with the other two being post
- Alexander has 15 double-doubles this season and 24 in her career.
- Alexander has scored double figures in 19 of 24 games played, including seven 20-plus point performances. She has 10 or more rebounds in 17 of those games, with an impressive 10 games with 12 or more boards.

#### HAWKEYES BREAK NUMEROUS INDIVIDUAL RECORDS

Members of the Iowa women's basketball team have either set or tied many individual records this season.

- Morgan Johnson broke both the school and freshmen record for single-season blocks. Johnson currently has 76 blocks.
- · Jaime Printy shattered the freshmen scoring record at Iowa. Printy broke the previous record (Lisa Becker, 416 points, 1983-84) against Indiana Feb. 25. She currently has 468
- · Printy also set the freshmen record for three-pointers made Feb. 4 at Ohio State. She broke Lindsey Meder's record of 49, set during the 1998-99 season. Printy currently has 77 made treys.
- Sophomore Kamille Wahlin now holds the record for three-pointers made by a sophomore. She broke Wendy Ausdemore's previous record of 62 made three's set during the 2006-07 season, Feb. 18 vs Minnesota. Wahlin has made 78 three-pointers this season.
- Wahlin also went 7-15 from three-point range against Penn State Dec. 28, which set a new school record for three-point attempts in a game and tied the school record for threepointers made in a single game.



<b>Big</b>	Ten Ov	/erall	Individual 5	itats 💮	
(Er	itering	Big Te	en Tournami	ent)	
Kachine Alexander	Rank	Avg.	Kamille Wahlin	Rank	Avg.
Rebounding	1st	11.3	3-Pointers Made	1st	2.68
Offensive Rebounds	1st	3.59	Minutes Played	4th	35.43
Defensive Rebounds	3rd	7.68	Scoring	10th	14.4
Scoring	7th	15.6	3-Point Percentage	10th	.387
Assists	7th	3.77	Assists	T-11th	3.18
Minutes Played	7th	34.50	Assist/Turnover Ratio	14th	0.93
Assist/Turnover Ratio	10th	1.24			
Free Throw Percentage Steals	14th	.744	Morgan Johnson	Rank	Avg.
Stears	15th	1.50	Field Goal Percentage	2nd	.500
Jaime Printy	Rank	Avg.	Blocked Shots	3rd	2.48
Free Throw Percentage	1st	.873	Rebounding	6th	6.7
3-Pointers Made	2nd	2.45	Offensive Rebounds	6th	2.38
Scoring	8th	15.0	Defensive Rebounds	11th	4.28
3-Point Percentage	8th	.397	Scoring	25th	9.3
Assist/Turnover Ratio	11th	1.18			
Minutes Played	12th	33.52	Kelly Krei	Rank	Avg.
Field Goal Percentage	13th	.431	3-Point Percentage	9th	.396
Assists	15th	3.00	3-Pointers Made	T-15th	1.45

- Junior Kachine Alexander set two school records and a Big Ten mark from the free throw line Feb. 14 vs. Illinois. Alexander was 17-20 from the charity stripe, setting new school marks for makes and attempts. In addition, her 17 made free throws are the most by a single player in a Big Ten game.
- Freshman Morgan Johnson broke both the school and Carver-Hawkeye Arena record for blocks in a single game with eight against Minnesota Feb. 18. The previous record was seven, which she had already tied twice.

#### **TEAM RECORDS FALLING. TOO**

The 2009-10 Hawkeyes have also put their names in the team records book as well.

- Iowa shattered the single season record for three-pointers made and attempted. Iowa has made 244 treys and attempted 661. The previous mark for made three-pointers was 199 and attempts was 554, both set during the 2001-02 season.
- The Hawkeyes broke the school record for team blocks in a single game with 13 against MInnesota Feb. 18. The old mark was 12, set at Drake in 2009.
- Iowa tied the school record for three-pointers made in a game twice, by draining 12 triples Nov. 28 vs. Columbia and vs. Illinois Feb. 14. Iowa's 34 three-point attempts at Penn State Dec. 28 also tied a school record.
- Iowa went a perfect 16-16 from the free throw line against Columbia Nov. 28, which tied the school record for team free throw percentage (1.000). In addition, Iowa set a new mark for free throw percentage (minimum 20 attempts) vs. Penn State in the quarterfinals of the Big Ten Tournament (20-21, .955).

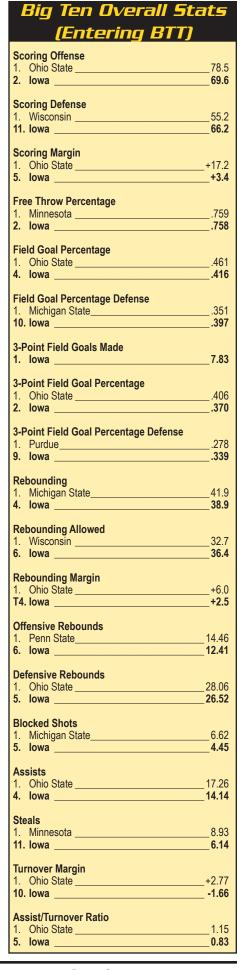
#### **CLIMBING THE RECORDS LADDER**

- Jaime Printy's 93 assists the second most among Iowa freshmen. She trails Cara Consuegra (94) for first place.
- Johnson's 206 rebounds are third among freshman. She trails Cindy Haugejorde (237) for second place.
- Kachine Alexander's 260 rebounds rank second among juniors in lowa history. She strials Shanda Berry (263) for first place.
- Kamille Wahlin currently ranks sixth in sophomore scoring with 430 points. She trais Toni Foster (475) for eighth place.

#### **LEADING THE LEAGUE**

Several Hawkeyes finished the Big Ten schedule a top of statistical categories, and are currently leading in overall stats, entering the Big Ten Tournament.

- Junior Kachine Alexander claimed the Big Ten rebounding crown, averaging 11.1 boards per contest in league games. She also finished first in defensive rebounds (8.12 per game).
- Sophomore Kamille Wahlin topped the conference with 2.59 made three-pointers per game.
- Freshman Morgan Johnson led the entire conference in field goal percentage, shooting .508 from the field.
- As a team, the Hawkeyes made more treys per game (7.72) than any other league opponent during the conference season.
- In all games, Alexander ranks first in rebounding (11.3) and offensive rebounds (3.59).





Final Big Ten League 9	itats
Scoring Offense	
1. Ohio State  2. lowa	
	00.0
Scoring Defense  1. Michigan State	57.5
9. lowa	65.9
Scoring Margin	44.5
1. Ohio State	+11.5 <b>+2.7</b>
Free Throw Percentage	
1. Northwestern	
4. lowa	/49
Field Goal Percentage  1. Ohio State	431
3. lowa	.410
Field Goal Percentage Defense	
Michigan State     lowa	351
3-Point Field Goals Made  1. lowa	7.72
3-Point Field Goal Percentage	
1. Ohio State	.400
2. lowa	357
3-Point Field Goal Percentage Defense	277
<ol> <li>Michigan State</li> <li>lowa</li> </ol>	.348
Rebounding	
Michigan State	39.6
	30.0
Rebounding Allowed  1. Wisconsin	34.1
6. lowa	36.2
Rebounding Margin	
1. Ohio State  4. lowa	+3.6 + <b>2.6</b>
Offensive Rebounds	
Michigan State	14.00
5. lowa	12.33
Defensive Rebounds 1. Ohio State	27 11
2. lowa	26.44
Blocked Shots	
<ol> <li>Michigan State</li> <li>lowa</li> </ol>	5.78
Assists 1. Northwestern	15.50
4. lowa	13.39
Steals	0.04
1. Purdue	8.94 <b>6.06</b>
Turnover Margin	
1. Purdue	+2.11
T9. lowa	2.11
Assist/Turnover Ratio 1. Ohio State	0.97
5. lowa	0.79

_	,	League Sta	L <del>.S</del>	
Rank	Avg.	Kamille Wahlin	Rank	Avg.
1st	11.1	3-Pointers Made	1st	2.59
1st	8.12	Minutes Played	9th	35.18
3rd	2.94	Assists	11th	3.29
5th		Assist/Turnover Ratio	11th	0.97
7th		Scoring	15th	13.0
		3-Point Percentage	15th	.346
10th	.429			Avg.
				.508
				2.61
				2.56
				6.6
		Scoring	T-29th	8.3
		l		
				Avg.
				.375
T-15th	2.50			1.50
		Scoring	1-26th	9.0
	Rank 1st 1st 3rd 5th	Rank         Avg.           1st         11.1           1st         8.12           3rd         2.94           5th         36.18           7th         3.76           8th         15.5           8th         1.31           10th         .429           Rank         Avg.           2nd         .836           2nd         2.56           7th         15.8           8th         .393           11th         34.67           14th         .405	Rank         Avg.         Kamille Wahlin           1st         11.1         3-Pointers Made           1st         8.12         Minutes Played           3rd         2.94         Assists           5th         36.18         Assist/Turnover Ratio           7th         3.76         Scoring           8th         15.5         3-Point Percentage           8th         1.31         Morgan Johnson           Field Goal Percentage         Blocked Shots           2nd         8.36         Offensive Rebounds           2nd         2.56         Rebounding           7th         15.8         Scoring           8th         .393           1th         34.67           14th         .405	1st         11.1         3-Pointers Made         1st           1st         8.12         Minutes Played         9th           3rd         2.94         Assists         11th           5th         36.18         Assists/Turnover Ratio         11th           7th         3.76         Scoring         15th           8th         15.5         3-Point Percentage         15th           8th         1.31         Morgan Johnson         Rank           Field Goal Percentage         1st         Blocked Shots         3rd           2nd         8.36         Offensive Rebounds         6th           2nd         2.56         Rebounding         T-8th           5coring         T-29th           8th         .393           11th         34.67           4th         .405           T-15th         2.50           3-Point Percentage         1th           1th         3-Point Percentage           1th         1th           3-Point Percentage         1th           1th         3-Point Percentage

- Jaime Printy currently leads the conference in free throw percentage (.873).
- Wahlin tops the conference in three-pointers made per game (2.68).
- Iowa tops the conference with 7.83 treys made per game.

#### ONE. TWO FROM THREE

Kamille Wahlin and Jaime Printy are proving to be a potent one-two punch from behind the three-point arc.

The duo ranks first and second in the Big Ten in three pointers made per game, entering the Big Ten Tournament. Wahlin leads the league with 2.68 per game, while Printy is second at 2.45.

#### ROOKIES ON TOP

Freshmen Jaime Printy and Morgan Johnson wrapped up the conference season with some pretty impressive figures compared to their young counterparts.

Printy led all freshmen in scoring (15.8) and free throw percentage (.836), while Johnson led the way in rebounds (6.6), field goal percentage (.508) and blocks (2.61), entering the Big Ten Tournament.

In all games, Printy leads league freshmen in scoring (15.0), three-point percentage (.397) and free throw percentage (.873), while Johnson is first in rebounding (6.7), field goal percentage (.500) and blocks (2.48).

#### **UNDERCLASSMEN CONTRIBUTING**

lowa's freshmen and sophomore class are putting up big numbers for the Hawkeyes this season.

Hawkeye underclassmen are responsible for 80 percent of the teams' points and minutes played.

In addition, Iowa fields the youngest starting lineup in the Big Ten, with two freshmen, two sophomores and one junior.

#### TAKING ADVANTAGE OF FREE THROWS

Iowa, under Head Coach Lisa Bluder, is proving to be one of the best free throw shooting teams in the country.

The Hawkeyes have ranked in the top 15 in the nation four of the past five seasons. Iowa finished the 2005-06 season ranked 10th (.760), 2006-07 ranked fifth (.788) and also ranked fifth (.792) last season.

The 2009-10 campaign is no different. Iowa ranks 12th in free throw percentage across the NCAA (.758), entering the Big Ten Tournament.

#### PRINTY LEADS CHARGE AT INDIANA

Freshman Jaime Printy sparked Iowa in the second half at Indiana Feb. 11, scoring 20 of her 28 points in the final 20 minutes. Printy scored 14-straight points for the Hawkeyes between the 10:41 and 4:05 mark in the second half.



With lowa leading by just one point with 20 seconds left, Printy nailed a runner in the paint as the shot clock expired to put the Hawkeyes up three points.

#### OH. SO CLOSE

Eight of Iowa's 12 losses have been by six points or less, with three of those being by three points. Iowa has also lost two overtime games by a combined seven points.

- The Hawkeyes had a three-point attempt at the buzzer against West Virginia fall short, that would have sent the game to overtime.
- Against Boston College (Dec. 2), Iowa missed a three-pointer with seven seconds left that would have tied the game.
- Against Michigan (Dec. 6), lowa missed the front-end of a oneand-one from the free throw line with both 27 and 11 seconds left, each time trailing by only one point.
- Iowa's two overtime losses came at Penn State (Dec. 28, four point loss) and at Minnesota (Jan. 3, three point loss). In each of those games, the Hawkeyes had the potential game winning shot in regulation bounce off the iron as time expired.
- Iowa led by nine points with 9:48 remaining against Penn State (Jan. 14), but an 11-0 Lady Lion run gave them a 51-49 advantage with 7:13 left. Penn State took the lead for good with 5:36 left, as Iowa could only come within four points with 44 seconds left.
- The Hawkeyes had a 72-71 lead with 4:58 at then-No. 8 ranked Ohio State, but couldn't hold on to the win, losing by four points.
- Iowa dropped a six-point decision at Northwestern. The Hawkeyes trailed by only two with 13 seconds remaining, but clutch free throw shooting by Northwestern dealt Iowa the loss.
- In addition, Iowa led No. 19 Kansas by three points (54-51) with 6:41 remaining in the game, but the Jayhawks closed the contest with a 15-1 run.

### THREE HAWKEYES OUT FOR SEASON

Senior JoAnn Hamlin, sophomore Hannah Draxten and freshman Theairra Taylor will all miss the season with injuries.

Hamlin has missed the entire season after having a blood clot removed in her right leg. Taylor suffered a torn ACL in lowa's win over South Dakota State. Draxten has played four games this season, despite suffering from a herniated disc. It was announced after lowa's loss at Penn State that Draxten will be forced to miss the rest of the season due to the back injury.

#### **ALEXANDER NAMED BIG TEN PLAYER OF THE WEEK**

Junior Kachine Alexander was named Ten Player of the Week for the second time this season Feb. 15.

The Minneapolis, MN, native averaged 22.5 points and 11 rebounds in wins at Indiana and at home against Illinois. She shot .579 from the field and .875 from the free throw line. She scored 21 points and grabbed 16 rebounds at Indiana, and followed with 24 points, six rebounds and six asissts against Illinois.

Alexander first received the award Nov. 16, after earning MVP honors at the KCRG-TV9 Hawkeye Challenge. She tied a Hawkeye Challenge tournament record by grabbing 18 rebounds (nine offensive, nine defensive), along with netting 19 points in lowa's season-opening win over Santa Clara. Both her 19 points and 18 rebounds were game highs.

Alexander followed on Sunday with a 21 point, 12 rebound (nine offensive, three defensive) performance in the championship game against Illinois State. Alexander was clutch down the stretch at the free-throw line, making 13-16 attempts from the charity stripe.

## Hawkeyes Ink Talented Recruit

Jade Rogers has signed a National Letter of Intent to attend the University of Iowa next fall.

"We are eager to have Jade Rogers join our team," Bluder said. "Jade is a tremendous kid that loves the game, and has grown up as a Hawkeye fan. Jade will be a versatile player that can play a number of positions. She can post up or she can shoot the long ball. She is also a good rebounder. Jade has had a great career at Cedar Rapids Kennedy, and is looking forward to continuing her career as a Hawkeye."

Rogers, a 5-11 forward, is from nearby Hiawatha, IA, and attends Cedar Rapids Kennedy High School. She led the state in scoring (22.3) and rebounding (13.4) as a sophomore, and was named the Missouri Valley Conference Player of the Year. She also earned first team all-state, all-district, all-metro and all-conference honors.

Rogers suffered an ACL injury during the summer of the 2008, but returned to the court and helped lead Kennedy to the semifinal round of the state tournament. Rogers played in 17 games as a junior and averaged 17.9 points and 10.6 rebounds. She was named first team all-state, all-district, all-metro and all-conference, along with being named to the state tournament all-tournament team.

As a freshman, Rogers earned second team all-state honors, along with first team all-district, all-metro and all-conference recognition.

Rogers currently has 1,089 points (18.5 per game average), which is fourth on the all-time scoring list at Kennedy. She also holds school records for single-game rebounds (20), single-season rebounds per game (12.6) and is on pace to become Kennedy's career rebounding leader. Rogers is also a three-time team captain.

Rogers has also lettered in volleyball. She helped lead the Kennedy volleyball team to a state tournament appearance this year.

#### **PRINTY EARNS FRESHMAN OF THE WEEK HONORS**

Jaime Printy was named Big Ten Freshman of the Week for the fourth time this season, Feb. 15.

Printy averaged 22.5 points along with 4.5 rebounds in Iowa's wins at Indiana and over Illinois. She scored a career-high 28 points at Indiana, and netted 17 points vs. Illinois.

Printy led the Hawkeyes to back-to-back conference wins, as lowa defeated Illinois in Champaign, and knocked off Northwestern in lowa City. The Marion, IA, native averaged 22.5 points on the week, and shot a blistering .522 (12-23) from the field, including .400 (4-10) from three-point range and .850 (17-20) from the charity stripe. Printy led Iowa with 22 points at Illinois, including 8-8 from the free throw line, which set career highs in both makes and attempts. She also added four rebounds, four assists and two steals. Against Northwestern, Printy led the Hawkeyes with 23 points on 6-10 shooting, and played 38 minutes in the win.

Printy first earned the award Nov. 30, after a stellar performance against William & Mary, and an impressive two-game stretch at the Nugget Classic in Reno, NV. Her second accolade came Jan. 4, after the Hawkeyes defeated Wisconsin and dropped a tough overtime game at Minnesota. Her third honor came Jan. 25 after wins over Illinois and Northwestern.

#### JOHNSON EARNS FRESHMAN OF THE WEEK HONORS

Morgan Johnson was named Big Ten Freshman of the Week (Feb. 1) for her efforts in Iowa's win against Purdue.

Johnson led Iowa against the Boilermakers with her third career double-double. The Platte City, MO, native netted 16 points and 11 rebounds, and finished 7-8 from the field. She made her first seven shots of the game before missing her final attempt at the 2:10 mark in the second half. Johnson added two blocks in 24 minutes of action.



# Kamille Wahlin





# Guard, 5-8, Sophomore Crookston MN Crookston HS

- Has missed only five free throws this season (36-41, .878).
- Returned to action vs. Illinois, after missing Indiana game with concussion.
- Started the first 23 games of the season, before missing game at Indiana due to concussion.
- Scored 27 points at Penn State, and set school record for three-pointers attempted (15) and tied school record for treys made (7).
- Nugget Classic all-tournament team selection.
- Hit game-winning three-pointer with 10 seconds remaining against Columbia.
- Scored career-high 33 points (11-19 FGs, 6-10 3Pt. FGs) in win at UNI.

#### **Personal Bests**

Points: 33 at UNI (11/22/09) Rebounds: 8 vs. Wisconsin (2/19/09) FGM: 11 at UNI (11/22/09) FGA: 19 at UNI (11/22/09) 3-pt FG: 7 at Penn State (12/28/09) 3-pt FGA: 15 at Penn State (12/28/09) FTM: 6 vs. Penn State (3/5/10) FTA: 6, twice, last vs. PSU (3/5/10) Assists: 10 vs. Michigan (1/26/09) Steals: 4 vs. Wisconsin (12/31/09) Blocks: 1, twice, last vs. Minn. (2/18/10) Minutes: 43 vs. Penn State (2/1/09)

# 2009-10 Game-by-Game

				Total		3-Point	ers	Free th	rows		Rebou	nds								
Opponent	Date	gs	min	fg-fga	pct	3fg-fga	pct	ft-fta	pct	off	def	tot	avg	pf	а	t/o	blk	stl	pts	avg
SANTA CLARA	11/14/09	*	28	5-13	.385	3-10	.300	0-0	.000	0	3	3	3.0	0	1	2	0	1	13	13.0
ILLINOIS STATE	11/15/09	*	37	5-12	.417	2-5	.400	3-4	.750	0	4	4	3.5	2	2	2	0	0	15	14.0
KANSAS	11/18/09	*	37	4-13	.308	1-5	.200	0-0	.000	0	1	1	2.7	0	0	7	0	0	9	12.3
at UNI	11-22-09	*	40	11-19	.579	6-10	.600	5-6	.833	0	2	2	2.5	2	2	3	0	1	33	17.5
WILLIAM & MARY	11/24/09	*	34	8-13	.615	4-8	.500	0-0	.000	1	5	6	3.2	1	5	1	0	1	20	18.0
vs West Virginia	11/27/09	*	38	7-18	.389	2-6	.333	0-0	.000	2	2	4	3.3	2	5	7	0	1	16	17.7
vs Columbia	11/28/09	*	37	5-13	.385	4-7	.571	4-4	1.000	0	3	3	3.3	0	4	2	0	2	18	17.7
BOSTON COLLEGE	12/2/09	*	40	9-16	.563	3-6	.500	2-2	1.000	0	2	2	3.1	0	4	4	0	0	23	18.4
MICHIGAN	12/6/09	*	40	3-15	.200	1-11	.091	0-0	.000	0	7	7	3.6	1	6	6	0	1	7	17.1
at Iowa State	12/10/09	*	34	3-7	.429	1-2	.500	0-0	.000	0	4	4	3.6	1	3	5	0	0	7	16.1
DRAKE	12/20/09	*	37	5-13	.385	2-3	.667	0-0	.000	1	4	5	3.7	0	6	3	0	0	12	15.7
SOUTH DAKOTA STATE	12/22/09	*	32	6-11	.545	3-5	.600	2-2	1.000	0	4	4	3.8	4	1	2	0	0	17	15.8
at Penn State	12/28/09	*	43	9-23	.391	7-15	.467	2-2	1.000	0	2	2	3.6	0	4	2	0	3	27	16.7
WISCONSIN	12/31/09	*	35	5-11	.455	3-8	.375	0-1	.000	0	5	5	3.7	0	2	5	0	4	13	16.4
at Minnesota	01/03/10	*	41	2-12	.167	0-4	.000	0-0	.000	0	4	4	3.7	3	2	9	0	2	4	15.6
at Michigan	01/07/10	*	37	3-11	.273	2-8	.250	2-2	1.000	0	3	3	3.7	0	4	4	0	1	10	15.3
PENN STATE	1/14/10	*	32	2-9	.222	1-4	.250	0-0	.000	0	7	7	3.9	0	2	5	0	0	5	14.6
at Purdue	01/17/10	*	18	1-5	.200	1-4	.250	0-0	.000	0	2	2	3.8	0	1	4	0	0	3	14.0
at Illinois	01/21/10	*	31	4-11	.364	4-9	.444	0-0	.000	0	6	6	3.9	0	2	4	0	1	12	13.9
NORTHWESTERN	1/24/10	*	34	6-10	.600	2-3	.667	2-2	1.000	0	2	2	3.8	1	2	2	0	0	16	14.0
PURDUE	1/31/10	*	39	4-10	.400	3-7	.429	0-0	.000	2	3	5	3.9	1	4	0	0	1	11	13.9
at Ohio State	02/04/10	*	37	8-12	.667	2-5	.400	0-0	.000	0	5	5	3.9	2	4	6	0	0	18	14.0
MICHIGAN STATE	2/7/10	*	31	5-11	.455	1-5	.200	3-3	1.000	0	4	4	3.9	0	3	1	0	0	14	14.0
ILLINOIS	2/14/10	*	36	6-15	.400	4-9	.444	0-0	.000	0	1	1	3.8	0	2	2	0	2	16	14.1
MINNESOTA	2/18/10	*	31	5-12	.417	5-9	.556	0-0	.000	0	3	3	3.8	0	4	2	1	1	15	14.2
at Northwestern	02/21/10	*	38	8-17	.471	2-10	.200	2-2	1.000	0	1	1	3.7	2	6	3	0	0	20	14.4
INDIANA	2/25/10	*	35	4-11	.364	2-8	.250	0-0	.000	0	2	2	3.6	2	4	2	0	0	10	14.2
at Wisconsin	02/28/10	*	40	8-16	.500	4-8	.500	0-1	.000	0	3	3	3.6	1	4	1	0	0	20	14.4
vs Penn State	03/05/10	*	36	3-12	.250	1-5	.200	6-6	1.000	0	6	6	3.7	0	5	3	0	3	13	14.4
vs Michigan State	03/06/10	*	39	4-11	.364	2-6	.333	3-4	.750	1	2	3	3.6	1	2	4	0	1	13	14.3
Totals		30	1067	158-382	.414	78-205	.380	36-41	.878	7	102	109	3.6	26	96	103	1	26	430	14.3

Games played: 30 Minutes/game: 35.6 Points/game: 14.3 FG Pct: 41.4 3FG Pct: 38.0 FT Pct: 87.8 Rebounds/game: 3.6 Assists/game: 3.2 Turnovers/game: 3.4 Assist/turnover ratio: 0.9 Steals/game: 0.9 Blocks/game: 0.0

CAREE	R STATIST	ICS														
YEAR	G/GS	FG-A	PCT	3-PT	PCT	FT-A	PCT	O-D-REB	AVG	PF-FO	AS	то	BK	ST	PTS	AVG
Fresh.	32/14	90-191	.471	28-68	.412	35-46	.761	19-83-102	3.2	27-0	87	60	1	22	243	7.6
Soph.	30/30	158-382	.414	78-205	.380	36-41	.878	7-102-109	3.6	26-0	96	103	1	26	430	14.3
TOTALS	62/44	248-573	.433	106-273	.388	71-87	.816	26-185-211	3.4	53-0	183	163	2	48	673	10.9





# Trisha Nesbitt





# Guard, 5-7, Freshman Ames, IA Ames HS

- Has played in all 31 games this season.
- Career-high 10 points in win over Michigan State in the Big Ten Tournament.
- Recorded first career start and played a career-high 37 minutes in win at Indiana.
- Three-time all-conference and two-time first team all-district and all-state pick.
- Led the state in free throw makes (145) and attempts (207) as a senior.
- Finished prep career with 1,075 points, 424 assists and 162 steals.

#### **Personal Bests**

 Points:
 10 vs. Michigan State (3/6/10)

 Rebounds:
 3 vs. W&M (11/24/09)

 FGM:
 4 vs. Michigan State (3/6/10)

 FGA:
 8 at Indiana (2/11/10)

 3-pt FG:
 2, twice, last vs. MSU (3/6/10)

 3-pt FGA:
 4 at Indiana (2/11/10)

**FTM:** 4, twice, last vs. SDSU (12/22/09)

**FTA:** 5 at UNI (11/22/09)

**Assists:** 4, 3x, last at Iowa State (12/10/09)

Steals: 3 at Minnesota (1/3/10)

Blocks: ---

**Minutes:** 37 at Indiana (2/11/10)

# 2009-10 Game-by-Game

				Tota	al	3-Poin	iters	Free th	rows		Rebou	nds								
Opponent	Date	gs	min	fg-fga	pct	3fg-fga	pct	ft-fta	pct	off	def	tot	avg	pf	а	t/o	blk	stl	pts	avg
SANTA CLARA	11/14/09		10	0-1	.000	0-0	.000	0-0	.000	0	1	1	1.0	0	0	1	0	0	0	0.0
ILLINOIS STATE	11/15/09		3	0-1	.000	0-1	.000	0-0	.000	0	0	0	0.5	0	0	0	0	0	0	0.0
KANSAS	11/18/09		3	0-0	.000	0-0	.000	0-0	.000	0	0	0	0.3	1	0	0	0	0	0	0.0
at UNI	11-22-09		19	2-3	.667	0-1	.000	4-5	.800	0	2	2	0.8	4	4	1	0	2	8	2.0
WILLIAM & MARY	11/24/09		17	1-4	.250	0-1	.000	0-1	.000	0	3	3	1.2	0	1	0	0	0	2	2.0
vs West Virginia	11/27/09		17	1-4	.250	0-0	.000	0-0	.000	0	0	0	1.0	2	0	2	0	0	2	2.0
vs Columbia	11/28/09		21	2-4	.500	2-3	.667	0-0	.000	0	0	0	0.9	1	4	3	0	1	6	2.6
BOSTON COLLEGE	12/2/09		21	0-2	.000	0-1	.000	0-0	.000	0	0	0	0.8	3	1	2	0	0	0	2.3
MICHIGAN	12/6/09		16	1-3	.333	0-1	.000	0-0	.000	1	1	2	0.9	0	1	0	0	0	2	2.2
at Iowa State	12/10/09		21	1-4	.250	0-2	.000	3-3	1.000	1	1	2	1.0	3	4	1	0	0	5	2.5
DRAKE	12/20/09		11	0-0	.000	0-0	.000	0-0	.000	0	0	0	0.9	0	1	3	0	0	0	2.3
SOUTH DAKOTA STATE	12/22/09		12	1-3	.333	1-2	.500	4-4	1.000	0	2	2	1.0	1	3	1	0	0	7	2.7
at Penn State	12/28/09		16	0-1	.000	0-0	.000	0-0	.000	0	0	0	0.9	2	0	1	0	0	0	2.5
WISCONSIN	12/31/09		16	1-2	.500	0-1	.000	0-0	.000	0	1	1	0.9	1	0	2	0	1	2	2.4
at Minnesota	01/03/10		23	0-2	.000	0-1	.000	4-4	1.000	0	2	2	1.0	3	3	2	0	3	4	2.5
at Michigan	01/07/10		14	2-4	.500	1-2	.500	0-0	.000	0	0	0	0.9	0	0	1	0	0	5	2.7
PENN STATE	1/14/10		20	0-4	.000	0-2	.000	0-0	.000	0	1	1	0.9	0	2	3	0	0	0	2.5
at Purdue	01/17/10		28	2-4	.500	0-2	.000	2-2	1.000	0	1	1	0.9	4	3	4	0	1	6	2.7
at Illinois	01/21/10		18	2-2	1.000	1-1	1.000	0-0	.000	0	0	0	0.9	0	1	1	0	0	5	2.8
NORTHWESTERN	1/24/10		11	0-0	.000	0-0	.000	0-0	.000	0	0	0	0.9	0	1	0	0	0	0	2.7
PURDUE	1/31/10		12	0-3	.000	0-1	.000	1-2	.500	0	0	0	0.8	4	0	0	0	0	1	2.6
at Ohio State	02/04/10		13	1-3	.333	1-2	.500	0-0	.000	0	1	1	0.8	1	3	1	0	0	3	2.6
MICHIGAN STATE	2/7/10		21	1-1	1.000	0-0	.000	3-4	.750	0	0	0	0.8	2	1	2	0	1	5	2.7
at Indiana	02/11/10	*	37	0-8	.000	0-4	.000	0-0	.000	0	1	1	0.8	2	2	3	0	2	0	2.6
ILLINOIS	2/14/10		14	0-2	.000	0-1	.000	0-0	.000	0	0	0	0.8	1	1	2	0	1	0	2.5
MINNESOTA	2/18/10		18	0-1	.000	0-0	.000	2-2	1.000	0	0	0	0.7	2	1	0	0	1	2	2.5
at Northwestern	02/21/10		6	0-2	.000	0-0	.000	0-0	.000	0	0	0	0.7	0	0	0	0	0	0	2.4
INDIANA	2/25/10		14	1-2	.500	0-0	.000	0-0	.000	0	1	1	0.7	3	1	1	0	1	2	2.4
at Wisconsin	02/28/10		17	0-1	.000	0-0	.000	2-2	1.000	0	1	1	0.7	0	0	0	0	0	2	2.4
vs Penn State	03/05/10		26	0-1	.000	0-0	.000	0-0	.000	0	0	0	0.7	2	0	1	0	0	0	2.3
vs Michigan State	03/06/10		20	4-6	.667	2-3	.667	0-0	.000	0	2	2	0.7	1	2	1	0	0	10	2.5
Totals		1	515	23-78	.295	8-32	.250	25-29	.862	2	21	23	0.7	43	40	39	0	14	79	2.5

Games played: 31 Minutes/game: 16.6 Points/game: 2.5 FG Pct: 29.5 3FG Pct: 25.0 FT Pct: 86.2 Rebounds/game: 0.7 Assists/game: 1.3 Turnovers/game: 1.3 Assist/turnover ratio: 1.0 Steals/game: 0.5

CAREER S	TATIST	ICS														
YEAR	G/GS	FG-A	PCT	3-PT	PCT	FT-A	PCT	O-D-REB	AVG	PF-FO	AS	то	ВК	ST	PTS	AVG
Fresh.	31/1	23-78	.295	8-32	.250	25-29	.862	2-21-23	0.7	43-0	40	39	0	14	79	2.5





# University of lova Women & Saskerball

# Updated Iowa Player Bio

# Morgan Johnson



12

# Center, 6-5, Freshman Platte City, MO Platte County HS

- Led the Big Ten in rebounds, field goal percentage and blocked shots during the conference season.
- Tied career-high with 18 points in win over Indiana.
- Set school and Carver-Hawkeye Arena records with eight blocks in win over Minnesota.
- Named Big Ten Freshman of the Week (Feb. 1).
- Has three double-doubles this season.
- 18 points and 12 rebounds in win over Columbia for first-career double-double.
- "Miss Show Me Basketball" award winner, given to top prep senior in Missouri.
- Kansas City Star Scholar Athlete of the Year.

#### Personal Bests

Points: 18, twice, last vs. Indiana (2/25/10) Rebounds: 12 vs. Columbia (11/28/09) FGM: 9 vs. Indiana (2/25/10) FGA: 16 at Iowa State (12/10/09) 3-pt FG: 1 at Iowa State (12/10/09) 3-pt FGA: 2 at Iowa State (12/10/09) 6 vs. Columbia (11/28/09) FTM: 6, 4x, last v. Illinois (2/14/10) FTA: Assists: 4, twice, last vs. Penn St. (1/14/10)

Steals:3 at Illinois (1/21/10)Blocks:8 vs. Minnesota (2/18/10)Minutes:36 at Minnesota (1/3/10)

# 2009-10 Game-by-Game

				Tota	ıl	3-Point	ers	Free th	rows		Rebou	ınds								
Opponent	Date	gs	min	fg-fga	pct	3fg-fga	pct	ft-fta	pct	off	def	tot	avg	pf	а	t/o	blk	stl	pts	avg
SANTA CLARA	11/14/09	*	30	7-15	.467	0-0	.000	1-1	1.000	4	1	5	5.0	0	0	1	1	2	15	15.0
ILLINOIS STATE	11/15/09	*	23	2-6	.333	0-0	.000	1-2	.500	0	5	5	5.0	3	0	1	1	1	5	10.0
KANSAS	11/18/09	*	22	4-8	.500	0-0	.000	0-0	.000	3	4	7	5.7	4	2	2	2	0	8	9.3
at UNI	11-22-09	*	31	5-10	.500	0-0	.000	1-3	.333	2	6	8	6.3	1	1	2	7	0	11	9.8
WILLIAM & MARY	11/24/09	*	13	0-3	.000	0-0	.000	3-4	.750	1	1	2	5.4	2	1	2	2	0	3	8.4
vs West Virginia	11/27/09	*	27	3-5	.600	0-0	.000	0-0	.000	1	3	4	5.2	2	1	3	2	0	6	8.0
vs Columbia	11/28/09	*	30	6-8	.750	0-0	.000	6-6	1.000	3	9	12	6.1	3	0	0	0	1	18	9.4
BOSTON COLLEGE	12/2/09	*	34	6-11	.545	0-0	.000	4-6	.667	3	3	6	6.1	1	0	3	2	1	16	10.3
MICHIGAN	12/6/09	*	32	5-10	.500	0-1	.000	2-2	1.000	1	6	7	6.2	4	0	2	1	0	12	10.4
at Iowa State	12/10/09	*	28	5-16	.313	1-2	.500	2-2	1.000	0	11	11	6.7	1	4	4	3	0	13	10.7
DRAKE	12/20/09	*	29	8-10	.800	0-0	.000	0-1	.000	1	4	5	6.5	0	0	2	4	0	16	11.2
SOUTH DAKOTA STATE	12/22/09	*	23	4-10	.400	0-0	.000	3-6	.500	5	4	9	6.8	4	0	0	1	1	11	11.2
at Penn State	12/28/09	*	29	1-2	.500	0-0	.000	0-0	.000	2	5	7	6.8	2	0	4	1	0	2	10.5
WISCONSIN	12/31/09	*	29	3-8	.375	0-0	.000	2-4	.500	2	6	8	6.9	2	1	3	2	0	8	10.3
at Minnesota	01/03/10	*	36	2-4	.500	0-0	.000	0-0	.000	2	7	9	7.0	2	0	0	4	0	4	9.9
at Michigan	01/07/10	*	28	1-5	.200	0-0	.000	0-0	.000	2	4	6	6.9	4	0	1	3	0	2	9.4
PENN STATE	1/14/10	*	32	3-9	.333	0-1	.000	0-2	.000	1	5	6	6.9	3	4	1	7	1	6	9.2
at Purdue	01/17/10	*	32	3-9	.333	0-0	.000	0-2	.000	4	6	10	7.1	4	1	3	2	0	6	9.0
at Illinois	01/21/10	*	25	5-7	.714	0-0	.000	1-3	.333	2	5	7	7.1	3	1	3	1	3	11	9.1
NORTHWESTERN	1/24/10	*	24	4-9	.444	0-0	.000	2-2	1.000	4	3	7	7.1	5	0	4	1	0	10	9.2
PURDUE	1/31/10	*	24	7-8	.875	0-0	.000	2-6	.333	4	7	11	7.2	2	0	1	2	0	16	9.5
at Ohio State	02/04/10	*	25	3-6	.500	0-0	.000	2-3	.667	2	4	6	7.2	4	0	1	1	1	8	9.4
MICHIGAN STATE	2/7/10	*	31	5-7	.714	0-0	.000	0-0	.000	1	2	3	7.0	3	1	2	2	0	10	9.4
at Indiana	02/11/10	*	20	0-5	.000	0-0	.000	2-4	.500	5	3	8	7.0	1	0	2	0	0	2	9.1
ILLINOIS	2/14/10	*	18	2-2	1.000	0-0	.000	5-6	.833	1	5	6	7.0	5	0	1	4	0	9	9.1
MINNESOTA	2/18/10	*	25	6-11	.545	0-0	.000	0-2	.000	3	4	7	7.0	1	1	2	8	0	12	9.2
at Northwestern	02/21/10	*	29	3-7	.429	0-0	.000	0-0	.000	3	0	3	6.9	4	1	0	2	2	6	9.1
INDIANA	2/25/10	*	26	9-12	.750	0-0	.000	0-0	.000	3	0	3	6.7	3	0	2	3	0	18	9.4
at Wisconsin	02/28/10	*	35	3-7	.429	0-0	.000	1-1	1.000	4	1	5	6.7	4	2	1	3	1	7	9.3
vs Penn State	03/05/10	*	22	0-2	.000	0-0	.000	0-0	.000	0	2	2	6.5	1	-1	3	1	0	0	9.0
vs Michigan State	03/06/10	*	31	3-6	.500	0-0	.000	0-0	.000	5	6	11	6.6	3	1	2	3	0	6	8.9
Totals		31	843	118-238	.496	1-4	.250	40-68	.588	74	132	206	6.6	81	23	58	76	14	277	8.9

Games played: 31 Minutes/game: 27.2 Points/game: 8.9 FG Pct: 49.6 3FG Pct: 25.0 FT Pct: 58.8 Rebounds/game: 6.6 Assists/game: 0.7 Turnovers/game: 1.9 Assist/turnover ratio: 0.4 Steals/game: 0.5 Blocks/game: 2.5

CAREER	STATIST	ICS														
YEAR	G/GS	FG-A	PCT	3-PT	PCT	FT-A	PCT	O-D-REB	AVG	PF-FO	AS	то	ВК	ST	PTS	AVG
Fresh.	31/31	118-238	.496	1-4	.250	40-68	.588	74-132-206	6.6	81-2	23	58	76	14	277	8.9





# Kelly Krei



20

# Forward, 6-2, Sophomore Iowa City, IA City HS

- Career-high 20 points (5-7 3PT FG's) in win over Penn State in Big Ten Tournament.
- First career double-double in win over Indiana, with 14 points and a career-high 13 rebounds.
- 14 points and eight rebounds in win over Michigan State.
- Netted a career-high 16 points and two blocks against West Virginia.
- Played all 40 minutes in win against Illinois State, scoring 15 points (4-6 3Pt. FGs).
- Played in 27 games as a freshman.
- Missed only seven free throws in her freshman season (30-37, .811).

#### **Personal Bests**

Points: 20 vs. Penn State (3/5/10) Rebounds: 13 vs. Indiana (2/25/10) FGM: 6, twice, last vs. PSU (3/5/10) 13 vs. Michigan State (2/7/10) FGA: 3-pt FG: 5 vs. Penn State (3/5/10) 7, 3x, vs. Penn State (3/5/10) 3-pt FGA: 9 vs. Northwestern (1/24/10) FTM: FTA: 11 vs. Northwestern (1/24/10) Assists: 4, 3x, last vs. Indiana (2/25/10) Steals: 6 vs. Wisconsin (12/31/09) Blocks: 3 at Michigan (1/7/10)

Minutes: 40, twice, last vs. Kansas (11/18/09)

# 2009-10 Game-by-Game

				Tota	ıl	3-Poin	ters	Free th	rows		Rebou	nds								
Opponent	Date	gs	min	fg-fga	pct	3fg-fga	pct	ft-fta	pct	off	def	tot	avg	pf	а	t/o	blk	stl	pts	avç
SANTA CLARA	11/14/09	*	24	1-4	.250	0-1	.000	0-0	.000	0	3	3	3.0	3	4	3	0	2	2	2.0
ILLINOIS STATE	11/15/09	*	40	4-8	.500	4-6	.667	3-6	.500	1	1	2	2.5	2	0	0	0	0	15	8.5
KANSAS	11/18/09	*	40	1-7	.143	1-5	.200	3-5	.600	2	4	6	3.7	2	0	1	0	1	6	7.7
at UNI	11-22-09	*	32	1-2	.500	1-2	.500	0-0	.000	0	5	5	4.0	3	1	1	1	1	3	6.5
WILLIAM & MARY	11/24/09		25	1-6	.167	0-3	.000	0-0	.000	3	2	5	4.2	0	1	2	1	2	2	5.6
vs West Virginia	11/27/09	*	33	5-8	.625	3-5	.600	3-4	.750	0	6	6	4.5	1	1	1	2	1	16	7.3
vs Columbia	11/28/09	*	22	1-4	.250	1-3	.333	0-0	.000	0	0	0	3.9	5	2	5	0	0	3	6.7
BOSTON COLLEGE	12/2/09	*	37	3-7	.429	1-3	.333	0-0	.000	2	6	8	4.4	1	2	1	0	3	7	6.8
MICHIGAN	12/6/09	*	31	5-7	.714	2-4	.500	0-0	.000	2	1	3	4.2	2	1	1	0	1	12	7.3
at Iowa State	12/10/09	*	33	3-3	1.000	3-3	1.000	0-0	.000	0	2	2	4.0	2	0	1	2	1	9	7.5
DRAKE	12/20/09	*	33	1-3	.333	0-2	.000	0-0	.000	2	7	9	4.5	2	4	2	0	1	2	7.0
SOUTH DAKOTA STATE	12/22/09	*	32	3-5	.600	1-1	1.000	5-7	.714	4	4	8	4.8	1	1	3	1	1	12	7.4
at Penn State	12/28/09	*	30	3-10	.300	1-4	.250	2-3	.667	2	3	5	4.8	3	1	1	0	0	9	7.5
WISCONSIN	12/31/09	*	32	1-4	.250	1-4	.250	0-0	.000	1	4	5	4.8	3	1	2	1	6	3	7.2
at Minnesota	01/03/10	*	32	4-9	.444	1-4	.250	2-3	.667	0	2	2	4.6	3	1	3	0	2	11	7.5
at Michigan	01/07/10	*	29	1-4	.250	0-3	.000	0-1	.000	1	3	4	4.6	1	1	3	3	1	2	7.1
PENN STATE	1/14/10	*	28	5-10	.500	3-7	.429	0-1	.000	0	0	0	4.3	1	0	2	0	1	13	7.5
at Purdue	01/17/10	*	30	3-8	.375	2-4	.500	5-5	1.000	2	1	3	4.2	3	0	2	0	2	13	7.8
at Illinois	01/21/10	*	32	5-8	.625	2-4	.500	1-2	.500	0	1	1	4.1	4	0	1	0	1	13	8.1
NORTHWESTERN	1/24/10	*	34	1-8	.125	1-4	.250	9-11	.818	3	3	6	4.2	3	0	2	0	2	12	8.3
PURDUE	1/31/10	*	23	0-5	.000	0-2	.000	0-0	.000	0	3	3	4.1	2	2	1	0	0	0	7.9
at Ohio State	02/04/10	*	27	2-6	.333	2-5	.400	0-0	.000	0	6	6	4.2	3	2	1	0	0	6	7.8
MICHIGAN STATE	2/7/10	*	34	6-13	.462	2-5	.400	0-0	.000	3	5	8	4.3	1	1	3	0	0	14	8.0
at Indiana	02/11/10	*	27	1-6	.167	0-3	.000	6-7	.857	4	3	7	4.5	4	2	3	0	0	8	8.0
ILLINOIS	2/14/10	*	28	3-6	.500	3-4	.750	0-0	.000	0	5	5	4.5	2	1	1	2	2	9	8.1
MINNESOTA	2/18/10	*	22	3-6	.500	1-2	.500	0-0	.000	0	5	5	4.5	1	0	1	0	0	7	8.0
at Northwestern	02/21/10	*	34	4-10	.400	3-7	.429	2-3	.667	2	2	4	4.5	1	1	3	0	1	13	8.2
INDIANA	2/25/10	*	29	3-9	.333	2-5	.400	6-6	1.000	6	7	13	4.8	0	4	1	0	1	14	8.4
at Wisconsin	02/28/10	*	28	1-2	.500	1-1	1.000	0-0	.000	0	4	4	4.8	2	1	3	0	1	3	8.2
vs Penn State	03/05/10	*	30	6-9	.667	5-7	.714	3-3	1.000	0	3	3	4.7	3	1	1	1	0	20	8.6
vs Michigan State	03/06/10	*	34	1-7	.143	0-5	.000	2-2	1.000	2	1	3	4.6	1	0	2	0	3	4	8.5
Totals		30	945	82-204	.402	47-118	.398	52-69	.754	42	102	144	4.6	65	36	57	14	37	263	8.5

Games played: 31 Minutes/game: 30.5 Points/game: 8.5 FG Pct: 40.2 3FG Pct: 39.8 FT Pct: 75.4 Rebounds/game: 4.6 Assists/game: 1.2 Turnovers/game: 1.8 Assist/turnover ratio: 0.6 Steals/game: 1.2 Blocks/game: 0.5

CAREER S	STATIST	ICS														
YEAR	G/GS	FG-A	PCT	3-PT	PCT	FT-A	PCT	O-D-REB	AVG	PF-FO	AS	TO	BK	ST	PTS	AVG
Fresh.	27/0	19-54	.352	7-19	.368	30-37	.811	7-55-62	2.3	27-0	11	29	2	6	75	2.8
Soph.	31/30	82-204	.402	47-118	.398	52-69	.754	42-102-144	4.6	65-1	36	57	14	37	263	8.5
TOTALS	58/30	101-258	.391	54-137	.394	82-106	.774	49-157-206	3.6	92-1	47	86	16	43	338	5.8





# **Kachine Alexander**



21

# Guard, 5-9, Junior Minneapolis, MN Benilde-St. Margaret's HS

- Has 24 career double-doubles, including 15 this season.
- Named Big Ten Player of the Week (Feb. 15).
- Returned to action Dec. 20 vs. Drake, after missing seven games with a stress fracture in her right leg.
- Named co-Big Ten Player of the Week (11/16) after earning MVP honors of the KCRG-TV9 Hawkeye Challenge.
- Became the first Big Ten women's basketball player to record two triple-doubles in the same season when she accomplished the feat as a sophomore.

#### **Personal Bests**

Points: 26 vs. Penn State (2/1/09) Rebounds: 21 vs. Penn State (2/1/09) FGM: 8, 4x, last at Indiana (2/11/10) 21 vs. Santa Clara (11/14/09) FGA: 3-pt FG: 2 at Wisconsin (2/28/10) 5 vs. Minnesota (2/18/10) 3-pt FGA: 17 vs. Illinois (2/14/10) FTM: FTA: 20 vs. Illinois (2/14/10) Assists: 12 vs. Northwestern (1/18/09) 4, twice, last vs. NWestern (1/24/10) Steals: **Blocks:** 3 vs. Texas State (11/16/08) Minutes: 50 vs. Penn State (2/1/09)

# **2009-10 Game-by-Game**

				Total		3-Poin	ters	Free th	rows		Rebou	ınds								
Opponent	Date	gs	min	fg-fga	pct	3fg-fga	pct	ft-fta	pct	off	def	tot	avg	pf	а	t/o	blk	stl	pts	avg
SANTA CLARA	11/14/09	*	30	8-21	.381	1-4	.250	2-2	1.000	9	9	18	18.0	2	5	4	1	1	19	19.0
ILLINOIS STATE	11/15/09	*	38	4-14	.286	0-4	.000	13-16	.813	9	3	12	15.0	3	4	4	2	4	21	20.0
KANSAS	11/18/09	*	36	8-16	.500	1-2	.500	6-8	.750	7	10	17	15.7	1	4	4	0	1	23	21.0
DRAKE	12/20/09		15	4-6	.667	0-0	.000	0-0	.000	2	4	6	13.3	1	1	1	0	0	8	17.8
SOUTH DAKOTA STATE	12/22/09		25	3-13	.231	0-2	.000	3-4	.750	2	5	7	12.0	2	5	5	0	3	9	16.0
at Penn State	12/28/09	*	38	4-15	.267	0-2	.000	3-4	.750	3	5	8	11.3	4	4	2	1	3	11	15.2
WISCONSIN	12/31/09	*	34	4-8	.500	1-1	1.000	12-16	.750	2	8	10	11.1	1	3	0	0	0	21	16.0
at Minnesota	01/03/10	*	40	5-11	.455	1-2	.500	4-4	1.000	3	8	11	11.1	4	2	6	2	2	15	15.9
at Michigan	01/07/10	*	32	5-13	.385	0-2	.000	0-0	.000	5	7	12	11.2	1	2	3	0	3	10	15.2
PENN STATE	1/14/10	*	36	2-5	.400	0-0	.000	4-6	.667	4	9	13	11.4	4	4	7	0	3	8	14.5
at Purdue	01/17/10	*	30	7-12	.583	1-2	.500	3-5	.600	3	5	8	11.1	3	2	1	0	3	18	14.8
at Illinois	01/21/10	*	36	3-6	.500	0-0	.000	4-7	.571	3	9	12	11.2	2	4	4	0	0	10	14.4
NORTHWESTERN	1/24/10	*	35	3-8	.375	0-0	.000	3-4	.750	3	3	6	10.8	1	4	2	0	4	9	14.0
PURDUE	1/31/10	*	37	3-13	.231	0-4	.000	10-13	.769	2	8	10	10.7	2	3	5	0	3	16	14.1
at Ohio State	02/04/10	*	34	6-15	.400	1-2	.500	7-10	.700	3	7	10	10.7	4	1	3	1	0	20	14.5
MICHIGAN STATE	2/7/10	*	37	5-8	.625	1-2	.500	12-14	.857	2	8	10	10.6	1	4	2	0	1	23	15.1
at Indiana	02/11/10	*	40	8-12	.667	1-1	1.000	4-4	1.000	2	14	16	10.9	2	2	2	0	0	21	15.4
ILLINOIS	2/14/10	*	35	3-7	.429	1-1	1.000	17-20	.850	2	4	6	10.7	3	6	2	0	0	24	15.9
MINNESOTA	2/18/10	*	34	5-12	.417	1-5	.200	3-4	.750	5	12	17	11.0	2	7	3	0	0	14	15.8
at Northwestern	02/21/10	*	40	7-14	.500	1-1	1.000	2-3	.667	2	8	10	11.0	2	4	1	0	0	17	15.9
INDIANA	2/25/10	*	35	2-7	.286	0-1	.000	3-4	.750	4	11	15	11.1	2	8	2	0	0	7	15.4
at Wisconsin	02/28/10	*	42	6-16	.375	2-4	.500	5-7	.714	2	12	14	11.3	2	4	4	1	2	19	15.6
vs Penn State	03/05/10	*	20	6-9	.667	1-1	1.000	4-4	1.000	0	2	2	10.9	5	1	1	0	1	17	15.7
vs Michigan State	03/06/10	*	39	4-13	.308	0-2	.000	6-6	1.000	3	7	10	10.8	2	4	7	1	2	14	15.6
Totals		22	818	115-274	.420	14-45	.311	130-165	.788	82	178	260	10.8	56	88	75	9	36	374	15.6

Games played: 24 Minutes/game: 34.1 Points/game: 15.6 FG Pct: 42.0 3FG Pct: 31.1 FT Pct: 78.8 Rebounds/game: 10.8 Assists/game: 3.7 Turnovers/game: 3.1 Assist/turnover ratio: 1.2 Steals/game: 1.5 Blocks/game: 0.4

CAREER	STATIST	ICS													
YEAR	G/GS	FG-A	PCT	3-PT	PCT	FT-A PCT	O-D-REB	AVG	PF-FO	AS	то	BK	ST	PTS	AVG
Fresh.	18/0	14-40	.350	0-1	.000	12-24 .500	26-26-52	2.9	21-0	12	15	2	10	40	2.2
Soph.	32/32	93-220	.423	2-12	.167	131-176 .744	84-198-282	8.8	81-3	121	94	7	29	319	10.0
Junior	24/22	115-274	.420	14-45	.311	130-165 .788	82-178-260	10.8	56-1	88	75	9	36	374	15.6
TOTALS	74/54	222-534	.416	16-58	.276	273-365 .748	192-402-594	8.0	158-4	221	184	18	75	733	9.9





# University of lova Women & Saskerball

# Updated Iowa Player Bio

# **Kelsey Cermak**



22

# Forward, 6-1, Junior Norwalk, IA Norwalk HS

- Has played in all 31 games this season.
- Career-high 10 points in win at Indiana.
- Started first game of career in win at UNI.
- Set career-highs in rebounds (5) and minutes played (26), along with tying a career-high in points (5) in win over Santa Clara.
- Academic all-Big Ten in 2008-09.
- Played in 17 gamse as a sophomore.
- Did not see action in lowa's first four games last year due to a back injury.

10 at Indiana (2/11/10)

#### **Personal Bests**

Points:

Minutes:

Rebounds: 5 vs. Santa Clara (11/14/09) 4 at Indiana (2/11/10) FGM: FGA: 8 at Indiana (2/11/10) 3-pt FG: 2, twice, last at Wisc. (2/28/10) 3-pt FGA: 4 at Indiana (2/11/10) FTM: 2, 4x, last vs. Indiana (2/25/10) 2, 7x, last at Wisconsin (2/28/10) FTA: 2, 6x, last vs. Indiana (2/25/10) Assists: Steals: 1, 12x, last vs. Penn St. (1/14/10) **Blocks:** 2, 3x, last vs. Minn. (2/18/10)

26 vs. Santa Clara (11/14/09)

# 2009-10 Game-by-Game

				Tota	al	3-Poin	iters	Free th	rows		Rebou	nds								
Opponent	Date	gs	min	fg-fga	pct	3fg-fga	pct	ft-fta	pct	off	def	tot	avg	pf	а	t/o	blk	stl	pts	avg
SANTA CLARA	11/14/09		26	2-5	.400	0-1	.000	1-2	.500	2	3	5	5.0	3	0	0	0	0	5	5.0
ILLINOIS STATE	11/15/09		16	1-3	.333	1-3	.333	0-0	.000	2	2	4	4.5	0	0	0	1	0	3	4.0
KANSAS	11/18/09		16	1-2	.500	0-0	.000	0-0	.000	0	1	1	3.3	2	0	0	0	1	2	3.3
at UNI	11-22-09	*	17	0-1	.000	0-0	.000	0-0	.000	1	2	3	3.3	1	1	0	0	0	0	2.5
WILLIAM & MARY	11/24/09	*	23	1-5	.200	0-0	.000	1-1	1.000	2	1	3	3.2	0	1	0	0	0	3	2.6
vs West Virginia	11/27/09		7	0-0	.000	0-0	.000	0-0	.000	0	0	0	2.7	0	0	0	0	0	0	2.2
vs Columbia	11/28/09		19	0-1	.000	0-1	.000	0-0	.000	1	0	1	2.4	2	0	0	0	1	0	1.9
BOSTON COLLEGE	12/2/09		9	0-1	.000	0-0	.000	2-2	1.000	0	1	1	2.3	2	2	0	0	1	2	1.9
MICHIGAN	12/6/09		7	0-1	.000	0-1	.000	0-0	.000	0	0	0	2.0	0	0	1	0	0	0	1.7
at Iowa State	12/10/09		7	0-0	.000	0-0	.000	0-0	.000	1	0	1	1.9	1	0	0	0	0	0	1.5
DRAKE	12/20/09		7	0-0	.000	0-0	.000	0-0	.000	0	0	0	1.7	0	1	0	0	0	0	1.4
SOUTH DAKOTA STATE	12/22/09		9	0-1	.000	0-0	.000	0-0	.000	1	0	1	1.7	1	0	0	0	0	0	1.3
at Penn State	12/28/09		15	1-1	1.000	0-0	.000	0-0	.000	0	0	0	1.5	0	0	1	0	1	2	1.3
WISCONSIN	12/31/09		8	0-0	.000	0-0	.000	0-1	.000	0	0	0	1.4	0	0	2	0	0	0	1.2
at Minnesota	01/03/10		13	1-2	.500	1-2	.500	2-2	1.000	1	1	2	1.5	0	2	0	0	0	5	1.5
at Michigan	01/07/10		14	1-3	.333	0-1	.000	0-0	.000	1	2	3	1.6	0	2	0	0	1	2	1.5
PENN STATE	1/14/10		12	0-1	.000	0-0	.000	0-0	.000	0	0	0	1.5	0	1	0	0	1	0	1.4
at Purdue	01/17/10		10	0-0	.000	0-0	.000	0-0	.000	1	0	1	1.4	0	0	0	0	0	0	1.3
at Illinois	01/21/10		19	0-2	.000	0-0	.000	1-2	.500	1	2	3	1.5	2	1	0	2	0	1	1.3
NORTHWESTERN	1/24/10		6	0-0	.000	0-0	.000	0-0	.000	0	0	0	1.5	1	0	1	0	0	0	1.3
PURDUE	1/31/10		17	1-3	.333	1-2	.500	0-0	.000	0	1	1	1.4	1	0	2	0	0	3	1.3
at Ohio State	02/04/10		18	2-4	.500	1-3	.333	0-0	.000	1	0	1	1.4	2	0	0	1	0	5	1.5
MICHIGAN STATE	2/7/10		6	0-1	.000	0-1	.000	0-0	.000	0	0	0	1.3	0	0	0	0	0	0	1.4
at Indiana	02/11/10		21	4-8	.500	2-4	.500	0-0	.000	2	1	3	1.4	1	1	1	0	0	10	1.8
ILLINOIS	2/14/10		13	1-2	.500	0-0	.000	0-0	.000	2	1	3	1.5	0	2	0	0	0	2	1.8
MINNESOTA	2/18/10		18	1-2	.500	0-1	.000	0-0	.000	1	2	3	1.5	1	1	0	2	0	2	1.8
at Northwestern	02/21/10		6	0-0	.000	0-0	.000	0-0	.000	0	2	2	1.6	0	0	2	0	0	0	1.7
INDIANA	2/25/10		14	2-3	.667	0-1	.000	2-2	1.000	0	2	2	1.6	0	2	0	1	0	6	1.9
at Wisconsin	02/28/10		17	2-2	1.000	2-2	1.000	1-2	.500	0	2	2	1.6	1	0	0	0	0	7	2.1
vs Penn State	03/05/10		12	0-0	.000	0-0	.000	0-0	.000	1	0	1	1.6	0	0	0	0	0	0	2.0
vs Michigan State	03/06/10		6	0-1	.000	0-1	.000	0-0	.000	0	0	0	1.5	0	0	2	0	0	0	1.9
Totals		2	408	21-55	.382	8-24	.333	10-14	.714	21	26	47	1.5	21	17	12	7	6	60	1.9

Games played: 31 Minutes/game: 13.2 Points/game: 1.9 FG Pct: 38.2 3FG Pct: 33.3 FT Pct: 71.4 Rebounds/game: 1.5 Assists/game: 0.5 Turnovers/game: 0.4 Assist/turnover ratio: 1.4 Steals/game: 0.2 Blocks/game: 0.2

CAREER	STATIST	TICS														
YEAR	G/GS	FG-A	PCT	3-PT	PCT	FT-A	PCT	O-D-REB	AVG	PF-FO	AS	то	ВК	ST	PTS	AVG
Fresh.	10/0	2-6	.333	0-1	.000	6-7	.857	5-4-9	0.9	3-0	2	2	0	1	10	1.0
Soph.	17/0	2-9	.222	0-1	.000	0-0	.000	4-5-9	0.5	10-0	3	3	4	5	4	0.2
Junior	31/2	21-55	.382	8-24	.333	10-14	.714	21-26-47	1.5	21-0	17	12	7	6	60	1.9
TOTALS	58/2	25-70	.357	8-26	.308	16-21	.762	30-35-65	1.1	34-0	22	17	11	12	74	1.3





# Theairra Taylor



# Guard, 5-11, Freshman St. Paul, MN **Central HS**

- Will miss the remainder of the season after suffering an ACL injury in Iowa's win over South Dakota State.
- 16 points, nine rebounds, five assists and three blocks in first career start against William & Mary.
- Scored 12 points, including eight in the final two minutes in win at UNI.
- Scored three points, grabbed five rebounds and added three assists in win over Santa Clara in first collegiate action.
- Finalist for 2009 Miss Minnesota Basketball.
- Associated Press and Pioneer Press first team all-State as a senior.
- Averaged 18.6 points, 8.0 rebounds, 3.6 steals and 2.8 assists as a senior.

#### **Personal Bests**

Points: 16 vs. W&M (11/24/09) **Rebounds:** 9 vs. W&M (11/24/09) FGM: 7 vs. W&M (11/24/09) FGA: 15 vs. W&M (11/24/09) 3-pt FG: 2 vs. W&M (11/24/09) 3-pt FGA: 5 vs. Boston College (12/2/09)

FTM: 4, 3x, last vs. Columbia (11/28/09) FTA: 4, 4x, last vs. Drake (12/20/09)

Assists: 5 vs. W&M (11/24/09)

Steals: 3, twice, last vs. Mich (12/6/09) Blocks: 4, twice, last vs. Mich (12/6/09)

36 vs. W&M (11/24/09) Minutes:

# 2009-10 Game-by-Game

				Tota	al	3-Point	ers	Free th	rows		Rebou	nds	1							
Opponent	Date	gs	min	fg-fga	pct	3fg-fga	pct	ft-fta	pct	off	def	tot	avg	pf	а	t/o	blk	sti	pts	avg
SANTA CLARA	11/14/09		18	1-7	.143	0-2	.000	1-2	.500	2	3	5	5.0	1	3	1	0	1	3	3.0
at UNI	11-22-09		24	4-8	.500	0-1	.000	4-4	1.000	1	6	7	6.0	3	0	2	0	2	12	7.5
WILLIAM & MARY	11/24/09	*	36	7-15	.467	2-3	.667	0-0	.000	4	5	9	7.0	1	5	2	3	1	16	10.3
vs West Virginia	11/27/09	*	26	2-6	.333	1-2	.500	0-1	.000	0	4	4	6.3	5	2	3	1	1	5	9.0
vs Columbia	11/28/09	*	27	3-11	.273	1-4	.250	4-4	1.000	1	6	7	6.4	2	4	4	0	1	11	9.4
BOSTON COLLEGE	12/2/09	*	32	2-12	.167	2-5	.400	0-0	.000	1	2	3	5.8	4	4	4	0	3	6	8.8
MICHIGAN	12/6/09	*	32	6-12	.500	1-3	.333	0-1	.000	1	6	7	6.0	2	4	4	4	3	13	9.4
at Iowa State	12/10/09	*	27	3-7	.429	2-4	.500	2-2	1.000	2	1	3	5.6	3	0	6	1	1	10	9.5
DRAKE	12/20/09	*	17	0-7	.000	0-2	.000	3-4	.750	2	1	3	5.3	1	2	2	1	0	3	8.8
SOUTH DAKOTA STATE	12/22/09	*	8	1-1	1.000	0-0	.000	0-0	.000	1	0	1	4.9	0	0	1	0	0	2	8.1
Totals		8	247	29-86	.337	9-26	.346	14-18	.778	15	34	49	4.9	22	24	29	10	13	81	8.1

Games played: 10 Minutes/game: 24.7 Points/game: 8.1 FG Pct: 33.7 3FG Pct: 34.6 FT Pct: 77.8

Rebounds/game: 4.9 Assists/game: 2.4 Turnovers/game: 2.9 Assist/turnover ratio: 0.8 Steals/game: 1.3 Blocks/game: 1.0

1	CAREER S	TATIST	ICS														
1	YEAR	G/GS	FG-A	PCT	3-PT	PCT	FT-A	PCT	O-D-REB	AVG	PF-FO	AS	то	ВК	ST	PTS	AVG
ı	Fresh.	10/8	29-86	.337	9-26	.346	14-18	.778	15-34-49	4.9	22-1	24	29	10	13	81	8.1





# University of lova Women & Sasketball

# Updated Iowa Player Bio

# **Jaime Printy**



24

# Guard, 5-11, Freshman Marion, IA Linn-Mar HS

- Led Big Ten in scoring and three-point percentage during conference season.
- Named Big Ten Freshman of the Week (Feb. 15).
- Career-high 28 points in win at Indiana.
- Named Big Ten Freshman of the Week
- Named Big Ten co-Freshman of the Week (Jan. 4).
- Named Big Ten Freshman of the Week (Nov. 30).
- Played high school basketball at Head Coach Lisa Bluder's alma mater (Linn-Mar).
- Became youngest player (15) to ever verbally commit to the Iowa women's basketball program.

#### **Personal Bests**

 Points:
 28 at Indiana (2/11/10)

 Rebounds:
 9 vs. W&M (11/24/09)

 FGM:
 11 at Indiana (2/11/10)

 FGA:
 23 at Indiana (2/11/10)

**3-pt FG:** 4, 8x, last vs. Penn State (3/5/10) **3-pt FGA:** 12 vs. Penn State (3/5/10) **FTM:** 9 vs. Northwestern (1/24/10) **FTA:** 12 vs. Northwestern (1/24/10)

**Assists:** 8 vs. WVU (11/27/09) **Steals:** 3 vs. Illinois (2/14/10)

**Blocks:** 1, 3x, last vs. Michigan State (3/6/10) **Minutes:** 38, 4x, last vs. Penn State (3/5/10)

# 2009-10 Game-by-Game

				Total		3-Poin	ters	Free th	rows		Rebou	ınds								
Opponent	Date	gs	min	fg-fga	pct	3fg-fga	pct	ft-fta	pct	off	def	tot	avg	pf	а	t/o	blk	sti	pts	avg
SANTA CLARA	11/14/09	*	27	1-5	.200	0-4	.000	0-0	.000	1	4	5	5.0	2	6	2	0	1	2	2.0
ILLINOIS STATE	11/15/09	*	37	6-12	.500	2-7	.286	2-2	1.000	1	6	7	6.0	2	4	2	0	0	16	9.0
KANSAS	11/18/09	*	36	2-9	.222	1-7	.143	0-0	.000	1	5	6	6.0	3	5	3	0	2	5	7.7
at UNI	11-22-09	*	32	4-8	.500	1-3	.333	3-3	1.000	1	4	5	5.8	5	3	6	0	0	12	8.8
WILLIAM & MARY	11/24/09	*	33	7-13	.538	3-6	.500	3-3	1.000	1	8	9	6.4	3	5	3	1	0	20	11.0
vs West Virginia	11/27/09	*	34	5-8	.625	3-4	.750	4-4	1.000	1	5	6	6.3	4	8	5	0	2	17	12.0
vs Columbia	11/28/09	*	35	4-10	.400	4-9	.444	0-0	.000	1	4	5	6.1	2	3	3	0	0	12	12.0
BOSTON COLLEGE	12/2/09	*	27	4-11	.364	3-6	.500	2-2	1.000	1	4	5	6.0	1	1	3	0	1	13	12.1
MICHIGAN	12/6/09	*	34	1-9	.111	1-3	.333	2-3	.667	3	4	7	6.1	1	1	2	0	0	5	11.3
at Iowa State	12/10/09	*	28	5-6	.833	2-3	.667	2-2	1.000	0	0	0	5.5	4	2	0	0	0	14	11.6
DRAKE	12/20/09	*	28	8-12	.667	4-5	.800	2-2	1.000	2	2	4	5.4	0	4	0	0	2	22	12.5
SOUTH DAKOTA STATE	12/22/09	*	31	8-17	.471	2-8	.250	0-0	.000	1	1	2	5.1	0	1	3	0	2	18	13.0
at Penn State	12/28/09	*	38	6-21	.286	3-13	.231	1-1	1.000	2	3	5	5.1	4	2	2	0	2	16	13.2
WISCONSIN	12/31/09	*	35	4-10	.400	1-4	.250	3-6	.500	1	4	5	5.1	0	7	4	0	1	12	13.1
at Minnesota	01/03/10	*	31	7-13	.538	4-8	.500	8-8	1.000	0	2	2	4.9	4	3	1	0	2	26	14.0
at Michigan	01/07/10	*	34	4-15	.267	2-8	.250	2-2	1.000	1	4	5	4.9	3	0	0	0	2	12	13.9
PENN STATE	1/14/10	*	32	9-19	.474	4-8	.500	4-4	1.000	0	4	4	4.8	4	2	2	0	0	26	14.6
at Purdue	01/17/10	*	38	2-11	.182	1-5	.200	0-0	.000	1	1	2	4.7	2	2	3	1	0	5	14.1
at Illinois	01/21/10	*	33	6-13	.462	2-6	.333	8-8	1.000	3	1	4	4.6	4	4	5	0	2	22	14.5
NORTHWESTERN	1/24/10	*	38	6-10	.600	2-4	.500	9-12	.750	0	1	1	4.5	2	1	4	0	0	23	14.9
PURDUE	1/31/10	*	31	4-9	.444	1-4	.250	3-3	1.000	1	5	6	4.5	4	4	2	0	0	12	14.8
at Ohio State	02/04/10	*	36	9-11	.818	4-4	1.000	0-0	.000	0	2	2	4.4	4	2	3	0	1	22	15.1
MICHIGAN STATE	2/7/10	*	31	3-8	.375	3-6	.500	2-2	1.000	0	3	3	4.3	3	4	3	0	1	11	14.9
at Indiana	02/11/10	*	38	11-23	.478	4-10	.400	2-2	1.000	3	2	5	4.4	2	1	1	0	0	28	15.5
ILLINOIS	2/14/10	*	35	6-13	.462	4-7	.571	1-2	.500	2	2	4	4.4	1	2	2	0	3	17	15.5
MINNESOTA	2/18/10	*	32	5-10	.500	3-5	.600	2-2	1.000	0	1	1	4.2	0	3	3	0	0	15	15.5
at Northwestern	02/21/10	*	36	3-7	.429	2-4	.500	0-2	.000	0	3	3	4.2	2	3	3	0	2	8	15.2
INDIANA	2/25/10	*	36	5-14	.357	3-10	.300	4-4	1.000	1	2	3	4.1	2	2	2	0	0	17	15.3
at Wisconsin	02/28/10	*	36	3-16	.188	2-8	.250	0-0	.000	1	1	2	4.1	2	2	2	0	1	8	15.0
vs Penn State	03/05/10	*	38	6-18	.333	4-12	.333	6-7	.857	2	4	6	4.1	2	5	3	0	1	22	15.3
vs Michigan State	03/06/10	*	22	3-10	.300	2-6	.333	2-2	1.000	1	1	2	4.1	2	1	1	1	1	10	15.1
Totals		31	1032	157-371	.423	77-197	.391	77-88	.875	33	93	126	4.1	74	93	78	3	29	468	15.1

Games played: 31 Minutes/game: 33.3 Points/game: 15.1 FG Pct: 42.3 3FG Pct: 39.1 FT Pct: 87.5 Rebounds/game: 4.1 Assists/game: 3.0 Turnovers/game: 2.5 Assist/turnover ratio: 1.2 Steals/game: 0.9 Blocks/game: 0.1

CAREER S	STATIST	ICS														
YEAR	G/GS	FG-A	PCT	3-PT	PCT	FT-A	PCT	O-D-REB	AVG	PF-FO	AS	то	BK	ST	PTS	AVG
Fresh.	31/31	157-371	.423	77-197	.391	77-88	.875	33-93-126	4.1	74-1	93	78	3	29	468	15.1





# Hannah Draxten





# G/F, 6-0, Sophomore Fergus Falls, MN Fergus Falls HS

- Will miss remainder of the season due to a herniated disc in her back.
- Eight points and three rebounds in win over Drake.
- Saw first action of the season against West Virginia, after missing first five games with herniated disc in her back.
- Missed only one free throw as a freshman (10-11, .909).
- Played in 30 games and ranked fourth in team 3-pointers made (23) and attempted (65).
- Her 23 triples rank fifth-best in a singleseason by an lowa freshman.

#### **Personal Bests**

Points: 13 vs. Northwestern (1/18/09) Rebounds: 8 at Michigan State (1/29/09) 5 vs. Northwestern (1/18/09) FGM: FGA: 9 vs. Northwestern (1/18/09) 3, twice, last vs. N'Western (1/18/09) 3-pt FG: 3-pt FGA: 6 vs. Northwestern (1/18/09) 4, 4x, last vs. Ohio St. (3/7/09) FTM: FTA: 2, 5x, last vs. Ohio St. (3/7/09) 4, twice, last vs. Mich. St. (1/29/09) Assists: Steals: 2, twice, last vs. Ohio St. (3/7/09) **Blocks:** 1 vs. Minnesota (1/11/09) Minutes: 28 at Michigan State (1/29/09)

# 2009-10 Game-by-Game

				Tota	ı	3-Point	ters	Free th	rows		Rebou	nds								
Opponent	Date	gs	min	fg-fga	pct	3fg-fga	pct	ft-fta	pct	off	def	tot	avg	pf	а	t/o	blk	stl	pts	avg
vs West Virginia	11/27/09		5	0-1	.000	0-1	.000	0-0	.000	0	0	0	0.0	1	0	0	0	1	0	0.0
at Iowa State	12/10/09		10	0-1	.000	0-1	.000	0-0	.000	0	1	1	0.5	1	1	- 1	0	0	0	0.0
DRAKE	12/20/09		13	3-6	.500	2-5	.400	0-0	.000	2	1	3	1.3	1	0	2	0	1	8	2.7
SOUTH DAKOTA STATE	12/22/09		11	0-2	.000	0-1	.000	0-0	.000	1	0	1	1.3	0	0	_1	0	1	0	2.0
Totals		0	39	3-10	.300	2-8	.250	0-0	.000	3	2	5	1.3	3	1	4	0	3	8	2.0

Games played: 4 Minutes/game: 9.8 Points/game: 2.0 FG Pct: 30.0 3FG Pct: 25.0 Rebounds/game: 1.3 Assists/game: 0.3 Turnovers/game: 1.0 Assist/turnover ratio: 0.3 Steals/game: 0.8

CAREER	STATIST	ICS														
YEAR	G/GS	FG-A	PCT	3-PT	PCT	FT-A	PCT	O-D-REB	AVG	PF-FO	AS	то	ВК	ST	PTS	AVG
Fresh.	30/0	32-93	.344	23-65	.354	10-11	.909	20-41-61	2.0	35-1	33	21	1	9	97	3.2
Soph.	4/0	3-10	.300	2-8	.250	0-0	.000	3-2-5	1.3	3-0	1	4	0	3	8	2.0
TOTALS	34/0	35-103	.340	25-73	.342	10-11	.909	23-43-66	1.9	38-1	34	25	1	12	105	3.1





# **Danni Huss**



# G, 5-8, Senior Fort Dodge, IA Iowa Central CC/St. Edmonds HS

- Saw first collegiate action against Minnesota.
- Two-time NJCAA all-region selection at lowa Central Community College.
- First team all-conference and all-district selection at St. Edmonds High School.
- Joined team as a walk-on, and was cleared to dress before Iowa's game at Ohio State Feb. 4.

#### **Personal Bests**

Points: -Rebounds: -FGM: -FGA: -3-pt FG: -3-pt FGA: -FTM: -FTA: -Assists: -Steals: -Blocks: --

Minutes: 2 vs. Minnesota (2/18/10)

# 2009-10 Game-by-Game

				Total		3-Point	ters	Free th	rows		Rebou	nds								
Opponent	Date	gs	min	fg-fga	pct	3fg-fga	pct	ft-fta	pct	off	def	tot	avg	pf	а	t/o	blk	stl	pts	avg
MINNESOTA	2/18/10		2	0-0	.000	0-0	.000	0-0	.000	0	0	0	0.0	0	0	0	0	0	0	0.0
Totals		0	2	0-0	.000	0-0	.000	0-0	.000	0	0	0	0.0	0	0	0	0	0	0	0.0

Games played: 1 Minutes/game: 2.0

CAREER S	STATIST	ICS														
YEAR	G/GS	FG-A	PCT	3-PT	PCT	FT-A	PCT	O-D-REB	AVG	PF-FO	AS	то	BK	ST	PTS	AVG
Fresh.	1/0	0-0	.000	0-0	.000	0-0	.000	0-0-0	.000	0-0	0	0	0	0	0	0.0



# **JoAnn Hamlin**





F/C, 6-3, Senior Douglass, KS Kansas State/Winfield HS

- Will miss remainder of season after having blood clot removed in right leg.
- Started first 18 games of her junior year before suffering an ankle injury.
- Posted four double-doubles last season.
- Ranked second in team rebounding (6.0) and blocks (23).

#### **Personal Bests**

Points: 24 vs. Detroit (11/20/05) Rebounds: 14 vs. South Carolina (11/28/08) FGM: 11, twice, last vs. Missouri (2/1/06) FGA: 18 vs. Missouri (2/1/06) 2, 3x, last at Drake (12/20/08) 3-pt FG: 3-pt FGA: 2 vs. Indiana (2/3/08) FTM: 10 vs. Detroit (11/20/05) FTA: 12 vs. Detroit (11/20/05) Assists: 4 vs. Northern Illinois (12/8/07) Steals: 3, 3x, last vs. Idaho St. (3/17/06)

**Blocks:** 5 at Drake (12/20/08) **Minutes:** 36 vs. Minnesota (1/11/09)

2009-10 Game-by-Game

CAREER S	STATIST	ICS														
YEAR	G/GS	FG-A	PCT	3-PT	PCT	FT-A	PCT	O-D-REB	AVG	PF-FO	AS	то	BK	ST	PTS	AVG
Fresh.	33/31	139-265	.525	0-2	.000	52-77	.675	61-91-152	4.6	171-9	19	62	22	26	330	10.0
Soph.	32/1	44-95	.463	6-9	.667	23-33	.697	31-67-98	3.1	61-3	27	36	23	12	117	3.7
Junior	27/18	83-169	.491	1-7	.143	37-54	.685	49-113-162	6.0	88-5	21	71	23	11	204	7.6
Senior																
TOTALS	92/50	266-529	.503	7-18	.389	112-16	4 .683	141-271-412	4.5	320-17	67	169	68	49	651	7.1
Senior	, -															





# University of lova Women & Saskerball

# Updated Iowa Player Bio

# **Gabby Machado**





# Forward, 6-0, Freshman Pontiac, MI Northern HS

- 10 points (4-5 FG's) and four rebounds in win over Penn State in Big Ten Tournament.
- 11 points and a career high nine rebounds in win over Purdue.
- 12 points, eight rebounds, two assists and two steals in win over William & Mary.
- Saw first collegiate action against Illinois State, and grabbed one rebound.
- Ranked in the Top 10 in the state of Michigan's 2009 class.
- Holds school record for career rebounds (1,106).
- Averaged 23 points, 14 rebounds and three assists as a senior.

#### **Personal Bests**

 Points:
 12 vs. W&M (11/24/09)

 Rebounds:
 9 vs. Purdue (1/31/10)

 FGM:
 6 vs. W&M (11/24/09)

 FGA:
 10 vs. W&M (11/24/09)

3-pt FG: ---

 FTM:
 6 vs. Northwestern (1/24/10)

 FTA:
 6, twice, last vs. NWestern (1/24/10)

 Assists:
 2, 4x, last vs. Indiana (2/11/10)

 Steals:
 2, twice, last at Ohio St. (2/4/10)

 Blocks:
 2, twice, last vs. Minn (2/18/10)

Minutes: 21 vs. Illinois (2/14/10)

# 2009-10 Game-by-Game

				Tota	al	3-Point	ers	Free th	rows		Rebou	nds								
Opponent	Date	gs	min	fg-fga	pct	3fg-fga	pct	ft-fta	pct	off	def	tot	avg	pf	а	t/o	blk	stl	pts	avg
ILLINOIS STATE	11/15/09		1	0-0	.000	0-0	.000	0-0	.000	0	1	1	1.0	1	0	1	0	0	0	0.0
at UNI	11-22-09		3	1-3	.333	0-0	.000	0-0	.000	0	0	0	0.5	1	0	1	0	0	2	1.0
WILLIAM & MARY	11/24/09		19	6-10	.600	0-0	.000	0-0	.000	2	6	8	3.0	3	2	3	0	2	12	4.7
vs West Virginia	11/27/09		13	2-3	.667	0-0	.000	0-2	.000	2	1	3	3.0	4	0	1	1	0	4	4.5
vs Columbia	11/28/09		9	1-5	.200	0-0	.000	2-2	1.000	1	4	5	3.4	2	0	4	1	1	4	4.4
MICHIGAN	12/6/09		8	0-1	.000	0-0	.000	0-2	.000	0	1	1	3.0	1	0	2	0	0	0	3.7
at Iowa State	12/10/09		12	4-6	.667	0-0	.000	0-0	.000	0	2	2	2.9	4	0	1	1	0	8	4.3
DRAKE	12/20/09		10	1-4	.250	0-0	.000	0-0	.000	2	0	2	2.8	0	1	1	1	1	2	4.0
SOUTH DAKOTA STATE	12/22/09		17	1-6	.167	0-0	.000	4-6	.667	3	3	6	3.1	4	2	1	0	1	6	4.2
at Penn State	12/28/09		16	2-4	.500	0-0	.000	2-2	1.000	3	3	6	3.4	4	0	3	0	0	6	4.4
WISCONSIN	12/31/09		11	1-3	.333	0-0	.000	0-0	.000	1	1	2	3.3	3	0	3	0	0	2	4.2
at Minnesota	01/03/10		9	0-1	.000	0-0	.000	0-0	.000	0	0	0	3.0	3	0	2	0	1	0	3.8
at Michigan	01/07/10		9	1-6	.167	0-0	.000	1-2	.500	1	1	2	2.9	4	0	0	0	0	3	3.8
PENN STATE	1/14/10		8	1-1	1.000	0-0	.000	2-3	.667	2	0	2	2.9	2	0	2	0	0	4	3.8
at Purdue	01/17/10		8	2-4	.500	0-0	.000	2-2	1.000	1	1	2	2.8	5	0	0	1	0	6	3.9
at Illinois	01/21/10		6	0-0	.000	0-0	.000	0-0	.000	0	0	0	2.6	3	0	0	2	0	0	3.7
NORTHWESTERN	1/24/10		18	1-4	.250	0-0	.000	6-6	1.000	1	5	6	2.8	4	1	2	1	1	8	3.9
PURDUE	1/31/10		16	5-8	.625	0-0	.000	1-4	.250	5	4	9	3.2	1	1	3	1	1	11	4.3
at Ohio State	02/04/10		10	0-1	.000	0-0	.000	0-0	.000	0	2	2	3.1	5	0	3	0	2	0	4.1
MICHIGAN STATE	2/7/10		9	0-2	.000	0-0	.000	0-0	.000	0	2	2	3.1	2	2	1	0	0	0	3.9
at Indiana	02/11/10		15	1-2	.500	0-0	.000	0-2	.000	2	4	6	3.2	1	2	3	1	0	2	3.8
ILLINOIS	2/14/10		21	0-3	.000	0-0	.000	0-1	.000	1	4	5	3.3	4	0	6	1	1	0	3.6
MINNESOTA	2/18/10		15	3-6	.500	0-0	.000	2-2	1.000	1	3	4	3.3	1	1	0	2	0	8	3.8
at Northwestern	02/21/10		11	1-3	.333	0-0	.000	0-0	.000	2	3	5	3.4	3	1	0	0	0	2	3.8
INDIANA	2/25/10		11	1-2	.500	0-0	.000	0-0	.000	0	4	4	3.4	2	0	5	1	0	2	3.7
at Wisconsin	02/28/10		10	0-2	.000	0-0	.000	2-2	1.000	1	1	2	3.3	2	0	2	1	0	2	3.6
vs Penn State	03/05/10		16	4-5	.800	0-0	.000	2-2	1.000	1	3	4	3.4	2	1	1	0	1	10	3.9
vs Michigan State	03/06/10		9	1-1	1.000	0-0	.000	0-0	.000	0	0	0	3.3	1_	0	3	0	0	2	3.8
Totals		0	320	40-96	.417	0-0	.000	26-40	.650	32	59	91	3.3	72	14	54	15	12	106	3.8

Games played: 28 Minutes/game: 11.4 Points/game: 3.8 FG Pct: 41.7 FT Pct: 65.0 Rebounds/game: 3.3 Assists/game: 0.5 Turnovers/game: 1.9 Assist/turnover ratio: 0.3 Steals/game: 0.4 Blocks/game: 0.5

CAREER S	STATIST	ICS														
YEAR	G/GS	FG-A	PCT	3-PT	PCT	FT-A	PCT	O-D-REB	AVG	PF-FO	AS	то	BK	ST	PTS	AVG
Fresh.	28/0	40-96	.417	0-0	.000	26-40	.650	32-59-91	3.3	72-2	14	54	15	12	106	3.8





# Megan Considine



54

Guard, 5-8, Sophomore Byron, IL Byron HS

- Scored first career points and recorded first career assist at Purdue.
- Joined team as a walk-on Jan. 13, and saw three minutes of action in first collegiate game at Michigan.
- Holds school records for career points (2,077), assists (498) and steals (582) at Byron HS
- Named to 11 different all-state teams during her high school career.

#### **Personal Bests**

**Points:** 2 at Purdue (1/17/10) **Rebounds:** 2 vs. Purdue (1/31/10)

FGM: ---

**FGA:** 1, twice, last vs. Purdue (1/31/10)

3-pt FG: ---

**3-pt FGA:** 1, twice, last vs. Purdue (1/31/10)

FTM: 2 at Purdue (1/17/10) FTA: 2 at Purdue (1/17/10) Assists: 1 at Purdue (1/17/10)

Steals: --Blocks: ---

**Minutes:** 6 at Purdue (1/17/10)

# 2009-10 Game-by-Game

			Tota	al	3-Point	ters	Free th	rows		Rebou	nds								
Opponent	Date g	ıs min	fg-fga	pct	3fg-fga	pct	ft-fta	pct	off	def	tot	avg	pf	а	t/o	blk	stl	pts	avg
at Michigan	01/07/10	3	0-0	.000	0-0	.000	0-0	.000	0	0	0	0.0	0	0	0	0	0	0	0.0
at Purdue	01/17/10	6	0-1	.000	0-1	.000	2-2	1.000	0	0	0	0.0	0	1	1	0	0	2	1.0
PURDUE	1/31/10	1	0-1	.000	0-1	.000	0-0	.000	1	1	2	0.7	0	0	0	0	0	0	0.7
at Indiana	02/11/10	2	0-1	.000	0-0	.000	0-0	.000	1	0	1	0.8	0	0	0	0	0	0	0.5
MINNESOTA	2/18/10	3	0-0	.000	0-0	.000	0-0	.000	0	0	0	0.6	1	0	0	0	0	0	0.4
Totals		0 15	0-3	.000	0-2	.000	2-2	1.000	2	1	3	0.6	1	1	1	0	0	2	0.4

Games played: 5 Minutes/game: 3.0 Points/game: 0.4 FG Pct: 0.0 3FG Pct: 0.0 FT Pct: 100.0 Rebounds/game: 0.6 Assists/game: 0.2 Turnovers/game: 0.2 Assist/turnover ratio: 1.0

CAREER S	STATIST	ICS														
YEAR	G/GS	FG-A	PCT	3-PT	PCT	FT-A	PCT	O-D-REB	AVG	PF-FO	AS	то	BK	ST	PTS	AVG
Fresh.	5/0	0-3	.000	0-2	.000	2-2	1.000	2-1-3	0.6	1-0	1	1	0	0	2	0.4





# University of lova Women & Sasketball

# **Game-by-Game Results**

Overall:	19-12 B	ig Ten: 10-8	Home:	12-4	Away:	4-7	Neutral: 3-1
Date	Opponent	Result	Attend.	Top Scor	er		Top Rebounder
Nov. 14	Santa Clara^	W, 67-51	2,277		Alexander (		Kachine Alexander (18)
Nov. 15	Illinois State^	W, 75-67	2,793	Kachine	Alexander (	21)	Kachine Alexander (12)
Nov. 18	Kansas	L, 55-66	3,336	Kachine	Alexander (	23)	Kachine Alexander (17)
Nov. 22	at Northern Iowa	W, 81-70	1,607		Wahlin (33)		Morgan Johnson (8)
Nov. 24	William & Mary	W, 78-54	2,537	Wahlin,	Printy (20)		Taylor, Printy (9)
Nov. 27	vs. West Virginia#	L, 66-69	736	Jaime Pr			Krei, Printy (6)
Nov. 28	vs. Columbia#	W, 72-69	261		Johnson (18		Johnson (12)
Dec. 2	<b>Boston College\$</b>	L, 67-72	2,273		Wahlin (23)		Kelly Krei (8)
Dec. 6	Michigan*	L, 51-54	2,856		Taylor (13)		Four Players (7)
Dec. 10	at Iowa State	L, 66-85	12,244	Jaime Pr			Morgan Johnson (11)
Dec. 20	Drake	W, 73-61	4,312	Jaime Pr			Kelly Krei (9)
Dec. 22	South Dakota Stat	,	2,440		inty (18)		Morgan Johnson (9)
Dec. 28	at Penn State*	L, 73-77	4,286		Wahlin (27)		Kachine Alexander (8)
Dec. 31	Wisconsin*	W, 61-51	3,276		Alexander (	21)	Kachine Alexander (10)
Jan. 3	at Minnesota*	L, 69-72	5,008	Jaime Pr			Kachine Alexander (11)
Jan. 7	at Michigan*	L, 46-63	1,532	Jaime Pr	, , ,		Kachine Alexander (12)
Jan. 14	Penn State*	L, 62-68	3,148	Jaime Pr			Kachine Alexander (13)
Jan. 17	at Purdue*	L, 59-81	9,041		Alexander (	18)	Morgan Johnson (10)
Jan. 21	at Illinois*	W, 74-65	1,314	Jaime Pr			Kachine Alexander (12)
Jan. 24	Northwestern*	W, 78-69	3,788		inty (23)		Morgan Johnson (7)
Jan. 31	Purdue*	W, 70-50	7,737		, Alexander	(16)	Morgan Johnson (11)
Feb. 4	at Ohio State*	L, 82-86	2,926	Jaime Pr		,	Kachine Alexander (10)
Feb. 7	Michigan State*	W, 77-66	2,860		Alexander (2	23)	Kachine Alexander (10)
Feb. 11	at Indiana*	W, 71-67	1,803	Jaime Pr			Kachine Alexander (16)
Feb. 14	Illinois*	W, 77-67	5,353		Alexander (	24)	Alexander, Johnson (6)
Feb. 18	Minnesota*	W, 75-54	3,254	·	Printy (15)		Kachine Alexander (17)
Feb. 21	at Northwestern*	L, 72-66	1,471		Wahlin (20)		Kachine Alexander (10)
Feb. 25	Indiana*	W, 76-64	3,573	_	Johnson (18	5)	Kachine Alexander (15)
Feb. 28	at Wisconsin*	W, 68-60	11,369		Wahlin (20)		Kachine Alexander (14)
Mar. 5	vs. Penn State%	W, 82-75	6,219	Jaime Pr		1.4\	Printy, Wahlin (6)
Mar. 6	vs. Michigan State	% W, 59-54		Kacnine	Alexander (	14)	Morgan Johnson (11)

- ^ KCRG-TV9 Hawkeye Challenge, Iowa City, IA
- # Nugget Classic, Reno, NV
- \$ Big Ten/ACC Challenge
- \* Big Ten Conference Game
- % Big Ten Tournment, Indianapolis, IN

Attendance Summary	Games	Totals	Average
Home	16	52,987	3,312
Away	11	52,601	4,782
Neutral	3	7,216	2,405
Totals	30	115,630	3,854





# Dniversity of lova Women & Basketball

			Ga	me-by-	Game	Stati	stics						
Team	Score	FG-A	PCT	3-PT. FG	PCT	FT-A	РСТ	REB	PF	AS	то	BLK	ST
at Iowa	67	29-77	.377	4-22	.182	5-7	.714	50	12	19	15	3	9
Santa Clara	51	21-55	.382	5-20	.250	4-7	.571	34	10	14	24	2	6
at Iowa	75	22-58	.379	9-26	.346	22-30	.733	39	13	10	11	4	5
Illinois State	67	26-57	.456	4-15	.267	11-13	.846	35	23	17	15	4	<u>5</u>
at Iowa	55	21-59	.356	4-19	.211	9-14	.643	42	14	12	17	2	5
Kansas	66	26-69	.377	6-16	.375	8-12	.667	46	18	11	13	4	11
lowa	81	28-54	.519	8-17	.471	17-21	.810	34	21	12	18	8	6
at Northern Iowa	70	23-64	.359	5-21	.238	19-24	.792	42	19	14	16	0	7
at lowa	78	31-69	.449	9-21	.429	7-9	.778	49	10	21	14	7	6
William & Mary	54	23-65	.354	4-14	.286	4-14	.286	38	15	18	13	1	5
lowa	66 69	25-53	.472 .381	9-18 2-13	.500	7-11 19-22	.636 .864	33	21 15	17 10	22	6	6
vs. West Virginia	<u>69</u> 72	24-63 22-56	.393	12-27	.154 .444	16-16	1.000	36 38	17	17	14 21	5 1	<u>14</u> 7
Iowa vs. Columbia	69	24-62	.387	7-21	.333	14-22	.636	35	12	14	13	3	, 8
at Iowa	67	26-40	.400	9-21	.429	10-12	.833	30	12	14	17	2	9
Boston College	72	30-66	.455	5-21	.238	7-8	.875	45	18	14	22	1	9
at Iowa	51	21-58	.362	5-24	.208	4-8	.500	41	11	13	18	5	5
Michigan	54	23-58	.397	4-18	.222	4-9	.444	37	15	14	14	7	6
lowa	66	24-50	.480	9-17	.529	9-9	1.000	28	20	14	19	7	2
at Iowa State	85	28-62	.452	16-34	.471	13-17	.765	32	13	21	9	4	9
at Iowa	73	30-61	.492	8-17	.471	5-7	.714	42	5	20	17	6	5
Drake	61	25-61	.410	11-22	.500	0-0	.000	27	11	17	16	2	6
at Iowa	82	27-69	.391	7-19	.368	21-29	.724	46	17	13	17	2	9
South Dakota State	69	24-54	.444	5-18	.278	16-20	.800	34	26	13	23	3	7
lowa	73	26-78	.333	11-34	.324	10-12	.833	39	19	11	17	2	9
at Penn State	77	27-64	.422	2-10	.200	21-24	.875	49	18	14	0	9	9
at Iowa	61	19-46	.413	6-18	.333	17-28	.607	36	10	14	23	3	12
Wisconsin	51	19-56	.339	5-20	.250	8-12	.667	38	25	8	24	2	10
Iowa	69	21-54	.389	7-21	.333	20-21	.952	38	22	13	26	6	12
at Minnesota	72	24-61	.393	9-22	.409	15-26	.577	40	19	15	23	5	12
lowa	46	18-61	.295	5-24	.208	5-7	.714	37	13	9	12	6	8
at Michigan	63 62	21-58	.362 379	8-25 8-22	.320 .364	13-17 10-16	.765 .625	<u>46</u>	13	13 15	<u>12</u> 22	<u>6</u> 7	<u>4</u>
at Iowa Penn State	68	22-58 26-63	379	6-16	.304	10-16	.769	35 44	14 19	15	20	2	<u>8</u>
lowa	59	20-53	.370	5-18	.278	14-18	.778	30	21	10	19	4	6
at Purdue	81	27-56	.482	8-17	.471	19-25	.760	35	17	18	12	3	11
lowa	74	25-49	.510	9-20	.450	15-22	.682	37	18	13	19	5	7
at Illinois	65	25-69	.362	4-16	.250	11-18	.611	38	19	12	9	5	9
at Iowa	78	21-49	.429	5-11	.455	31-37	.838	32	17	9	17	2	7
Northwestern	69	25-51	.490	7-11	.636	12-14	.857	28	25	20	19	4	10
at Iowa	70	24-60	.400	5-21	.238	17-28	.607	49	17	14	15	3	5
Purdue	50	18-49	.367	4-13	.308	10-24	.417	35	22	9	18	3	8
lowa	82	31-58	.534	11-21	.524	9-13	.692	35	25	12	19	3	4
at Ohio State	86	25-59	.424	8-17	.471	28-34	.824	31	16	17	10	1	8
at Iowa	77	25-51	.490	7-19	.368	20-23	.870	36	12	16	16	2	3
Michigan State	66	24-57	.421	9-24	.375	9-12	.750	26	23	19	13	4	<u>5</u>
lowa	71	25-65	.385	7-22	.318	14-19	.737	53	13	10	15	1	2
at Indiana	67	22-60	.367	8-23	.348	15-18	.833	29	18	12	7	0	<u>5</u>
at Iowa	77	21-50	.420	12-22	.545	23-29	.793	38	16	14	17	7	9
Illinois	67	24-57	.421	3-12	.250	16-20	.800	29	20	12	15	5	8
at Iowa	75	28-60	.467	10-22	.455	9-12	.750	48	9	18	11	13	2
Minnesota	54	20-66	.303	10-25	.400	4-6	.667	33	15	16	8	4	<u>7</u>
lowa at Northwestern	66 72	26-60 24-49	.433 .490	8-22 9-15	.364 .600	6-10 15-20	.600 .750	30 34	14 14	16 20	12 15	2	5
at Northwestern at Iowa	72 76	27-60	.490 .450	7-25	.280	15-20 15-16	.938	<u>34</u> 46	14	21	15 16	<u>3</u> 5	4 2
Indiana	76 64	27-60	.303	7-25 5-21	.238	19-24	.938 .792	46 37	14 17	13	8	5 1	
lowa	68	23-62	.371	11-23	.478	11-15	.733	38	14	13	13	5	<u>8</u> 5
at Wisconsin	60	22-63	.349	5-24	.208	11-13	.846	43	16	13	17	4	
lowa	82	25-56	.446	11-25	.440	21-22	.955	34	15	14	14	2	6
vs. Penn State	75	29-61	.475	4-12	.333	13-17	.765	33	21	10	14	2	6
Iowa	59	20-55	.364	6-23	.261	13-14	.929	37	11	10	22	5	7
vs. Michigan State	54	23-55	.418	3-12	.250	5-6	.833	30	17	13	21	4	7



# Season & Career Bests

# **Season Bests**

<u>Player</u>	Points	3-Pointers	Rebounds	Assists	Blocks	<u>Steals</u>
Kachine Alexander	24, Illinois	2, Wisconsin	18, Santa Clara	8, Indiana	2, twice	4, Northwestern
Kelsey Cermak	10, Indiana	2, twice	5, Santa Clara	2, five times	2, twice	1, four times
Megan Considine	2, Purdue		1, Indiana	1, Purdue		
Hannah Draxten	8, Drake	2, Drake	3, Drake	1, Iowa State		1, three times
JoAnn Hamlin						
Morgan Johnson	18, twice	1, Iowa State	12, Columbia	4, twice	8, Minnesota*	3, Illinois
Kelly Krei	20, Penn State	5, Penn State	13, Indiana	4, three times	3, Michigan	6, Wisconsin
Gabby Machado	12, William & Mary		9, Purdue	2, four times	2, Minnesota	2, twice
Trisha Nesbitt	10, Michigan State	2, twice	3, William & Mary	4, three times		3, Minnesota
Jaime Printy	28, Indiana	4, eight times	9, William & Mary	8, WVU	1, three times	3, Illinois
Theairra Taylor	20, William & Mary	3, William & Mary	9, William & Mary	6, Santa Clara	4, Michigan	3, twice
Kamille Wahlin	33, UNI	7, Penn State	7, Michigan	6, three times	1, Minnesota	4, Wisconsin

# **Career Bests**

Player	Points	3-Pointers	Rebounds	Assists	Blocks	<u>Steals</u>
Kachine Alexander	26, Penn State, '09	2, Wisconsin '10	21, Penn State, '09	12, N'western, '09*	3, Texas St, '08	4, twice
Kelsey Cermak	10, Indiana, '10	2, twice	5, Santa Clara	2, five times	2, three times	1, ten times
Megan Considine	2, Purdue		1, Indiana, '10	1, Purdue		
Hannah Draxten	13, N'western, '09	3, Duke, '08	8, Mich. State, '09	4, twice	1, Minnesota, '09	2, twice
JoAnn Hamlin	24, Detroit, '05	2, Indiana, '08	14, South Florida, '08	4, N. Illinois, '07	5, Drake, '08	3, three times
Morgan Johnson	18, twice		12, Columbia	4, twice	7, twice	3, Illinois
Kelly Krei	20, Penn State	5, Penn State	13, Indiana	4, three times	3, Michigan	6, Wisconsin
Gabby Machado	12, William & Mary		9, Purdue	2, four times	2, Minnesota, '10	2, twice
Trisha Nesbitt	10, Michigan State	2, Columbia	3, William & Mary	4, three times		3, Minnesota
Jaime Printy	28, Indiana	4, eight times	9, William & Mary	8, WVU	1, three times	3, Illinois
Theairra Taylor	20, William & Mary	3, William & Mary	9, William & Mary	6, Santa Clara	4, Michigan	3, twice
Kamille Wahlin	33, UNI	7, Penn State	8, Wisconsin, '09	10, Michigan, '09	1, twice	4, Wisconsin

**BOLD** - set career best during curent season



<sup>\* - -</sup> tied school single-game and Carver-Hawkeye Arena record

### The Last Time...

# The Last Time a Player . . .

#### Had 30 or more points

Iowa - - 33, Kamille Wahlin, at Northern Iowa, 11/22/09 Opponent - - 32, Tyra Grant, vs. Penn State, 3/5/10

### Made at least 80% of her FGA (10 att.)

Iowa - - .818 (9-11), Jaime Printy, Ohio State, 2/4/10 Opponent - - .875 (14-16), Liz Shimek, Michigan State, 3/3/06

#### Made 100% of her FTA (10 att.)

Iowa - - 1.000 (10-10), Kristi Smith vs. Ohio State, 2/12/09 Opponent - - 1.000 (13-13), Jolene Anderson, Wisconsin, 1/13/08\*

#### Had 15 or more rebounds

Iowa - - 15, Kachine Alexander vs. Indiana, 2/25/10 Opponent - - 17, Jantel Lavender, Ohio State, 3/7/09

#### Had 10 or more assists

Iowa - - 10, Kachine Alexander vs. Penn State, 2/1/09 Opponent - - 10, Brittnay McCoy, Minnesota, 2/18/10

#### Had 5 or more blocks

Iowa - - 8, Morgan Johnson, Minnesota, 2/18/10\*^ Opponent - - 5, Ebony Ellis, Northern Illinois, 12/8/07

#### Had 5 or more steals

Iowa - - 6, Kelly Krei, vs. Wisconsin, 12/31/09 Opponent - - 5, Alison Lacey, Iowa State, 12/10/09

#### The Last Time A Team . . .

#### Scored 100 or more points

Iowa - - 100 vs. Minnesota, 2/12/88 Opponent - - 101, Iowa State, 12/3/03

#### Scored 40 or fewer points

Iowa - - 40, vs. Illinois, 2/10/77 Opponent - - 39, Iowa State, 12/4/02

#### Won an overtime game

Iowa - - 68-60 (OT), at Wisconsin, 2/28/10 Opponent - -72-69, at Minnesota 1/3/10

#### Made at least 60% of its FGA (20 att.)

Iowa - - .632 (36-57), vs. Rider, 11/26/05 Opponent - - .654 (34-52), Ohio State, 2/12/06

#### Made at least 50% of its 3-pt. FGA (8 att.)

Iowa - - .545 (12-22), vs. Illinois 2/14/10 Opponent - - .600 (9-15), Northwestern, 2/21/10

#### Made at least 90% of its FTA (10 att.)

Iowa - - .955 (21-22), vs. Penn State, 3/5/10 Opponents - - .944 (17-18), Indiana, 12/29/05

<sup>\* -</sup> Carver-Hawkeye Arena record ^ - ties school record





# University of lova Women & Sasketball

# **Miscellaneous Records and Statistics**

### GAME-BY-GAME, POINTS-REBOUNDS-ASSISTS-STEALS

		2	11	12	20	21	22	23	24	31	45	50	54	33
# starte	er	Wahlin	Nesbitt	Johnson	Krei	Alexander	Cermak	Taylor	Printy	Draxten	Hamlin	Machado	Considine	Huss
Date	Opponent	P-R-A-S	P-R-A-S	P-R-A-S	P-R-A-S	P-R-A-S	P-R-A-S	P-R-A-S	P-R-A-S	P-R-A-S	P-R-A-S	P-R-A-S	P-R-A-S	P-R-A-S
Nov. 14	Santa Clara	13-3-1-1#	0-1-0-0	15-5-0-2#	2-3-4-2#	19-18-5-1#	5-5-0-0	3-5-3-1	2-5-6-1#	DNP	DNP	DNP		
Nov. 15	Illinois State	15-4-2-0#	0-0-0-0	5-5-0-1#	15-2-0-0#	21-12-4-4#	3-4-0-0#	DNP	16-7-4-0#	DNP	DNP	0-1-0-0		
Nov. 18	Kansas	9-1-0-0#	0-0-0-0	8-7-2-0#	6-6-0-1#	23-17-4-1#	2-1-0-1	DNP	5-6-5-2#	DNP	DNP	DNP		
Nov. 22	at Northern Iowa	33-2-2-1#	8-2-4-2	11-8-1-0#	3-5-1-1#	DNP	0-3-1-0#	12-7-0-2	12-5-3-0#	DNP	DNP	2-0-0-0		
Nov. 24	William & Mary	20-6-5-1#	2-3-1-0	3-2-1-0#	2-5-1-2	DNP	3-3-1-0#	16-9-5-1#	20-9-5-0#	DNP	DNP	12-8-2-2		
Nov. 27	vs. West Virginia	16-4-5-1#	2-0-0-0	6-4-0-1#	16-6-1-1#	DNP	0-0-0-0	5-4-2-1#	17-6-8-2#	0-0-0-1	DNP	4-3-0-0		
Nov. 28	vs. Columbia	18-3-4-2#	6-0-4-1	18-12-0-1#	3-0-2-0#	DNP	0-1-0-1	11-7-4-1#	12-5-3-0#	DNP	DNP	4-5-0-1		
Dec. 2	Boston College	23-2-4-0#	0-0-1-0	16-6-0-1#	7-8-2-3#	DNP	2-1-2-1	6-3-4-3#	13-5-1-1#	DNP	DNP	DNP		
Dec. 6	Michigan	7-7-6-1#	5-7-1-0	12-7-0-0#	12-3-1-1#	DNP	0-0-0-0	13-7-4-3#	5-7-1-0#	DNP	DNP	0-1-0-0		
Dec. 10	at Iowa State	7-4-3-0#	5-2-4-0	13-11-4-0#	9-2-0-1#	DNP	0-1-0-0	10-3-0-1#	14-0-2-0#	0-1-1-0	DNP	8-2-0-0		
Dec 20	Drake	12-5-6-0#	0-0-1-0	16-5-0-0#	2-9-4-1#	8-4-1-0	0-0-1-0	3-3-2-0#	22-4-4-2#	8-3-0-1	DNP	2-2-1-1		
Dec. 22	South Dakota State	17-4-1-0#	7-2-3-0	11-9-0-1#	12-8-1-1#	9-7-5-3	0-1-0-0	2-1-0-0#	18-2-1-2#	0-1-0-1	DNP	6-6-2-1		
Dec. 28	at Penn State	27-2-4-3#	0-0-0-0	2-7-0-0#	9-5-1-0#	11-8-4-3#	2-0-0-1	DNP	16-5-2-2	DNP	DNP	6-6-0-0		
Dec. 31	Wisconsin	13-5-2-4#	2-1-0-1	8-8-1-0#	3-5-1-6#	21-10-3-0#	0-0-0-0	DNP	12-5-7-1#	DNP	DNP	2-2-0-0		
Jan. 3	at Minnesota	4-4-2-2#	4-2-3-3	4-9-0-0#	11-2-1-2#	15-11-2-2#	5-2-2-0	DNP	26-2-3-2	DNP	DNP	0-0-0-1		
Jan. 7	at Michigan	10-3-4-1#	5-0-0-0	2-6-0-0#	1-4-1-1#	10-12-2-3#	2-3-2-1	DNP	12-5-0-2	DNP	DNP	3-2-0-0	0-0-0-0	
Jan. 14	Penn State	5-7-2-0#	0-1-2-0	6-6-4-1#	13-0-0-1#	8-13-4-3#	0-0-1-1	DNP	26-4-2-0#	DNP	DNP	4-2-0-0	DNP	
Jan. 17	at Purdue	3-2-1-0#	6-1-3-1	6-10-1-0#	13-3-0-2#	18-8-2-3#	0-1-0-0	DNP	5-2-2-0#	DNP	DNP	6-2-0-0	2-0-1-0	
Jan. 21	at Illinois	12-6-2-1#	5-0-1-0	11-7-1-3#	13-1-0-1#	10-12-4-0#	1-3-1-0	DNP	22-4-4-2	DNP	DNP	0-0-0-0	DNP	
Jan. 24	Northwestern	16-2-2-0#	0-0-1-0	10-7-0-0#	12-6-0-2#	9-6-4-4#	0-0-0-0	DNP	23-1-1-0#	DNP	DNP	8-6-1-1	DNP	
Jan. 31	Purdue	11-5-4-1#	1-0-0-0	16-11-0-0#	0-3-2-0#	16-10-3-3#	3-1-0-0	DNP	12-6-4-0#	DNP	DNP	11-9-1-1	0-2-0-0	
Feb. 4	at Ohio State	18-5-2-1#	3-1-3-0	8-6-0-1#	6-6-2-0#	20-10-1-0#	5-1-0-0	DNP	22-2-2-1#	DNP	DNP	0-2-0-2	DNP	
Feb. 7	Michigan State	14-4-3-0#	5-0-1-1	10-3-1-0#	14-8-1-0#	23-10-4-1#	0-0-0-0	DNP	11-3-4-1#	DNP	DNP	0-2-2-0	DNP	
Feb. 11	at indiana	DNP	0-1-2-2#	2-8-0-0#	8-7-2-0#	21-16-2-0#	10-3-1-0	DNP	28-5-1-0#	DNP	DNP	2-6-2-0	0-1-0-0	
Feb. 14	Illinois	16-1-2-2#	0-0-1-1	9-6-0-0#	9-5-1-2#	24-6-6-0#	2-3-2-0	DNP	17-4-2-3#	DNP	DNP	0-5-0-1	DNP	
Feb. 18	Minnesota	15-3-4-1#	2-0-1-1	12-7-1-0#	7-5-0-0#	14-17-7-0#	2-3-1-0	DNP	15-1-3-0#	DNP	DNP	8-4-1-0	0-0-0-0	0-0-0-0
Feb. 21	at Northwestern	20-1-6-0#	0-0-0-0	6-3-1-2#	13-4-1-1#	17-10-4-0#	0-2-0-0	DNP	8-3-3-2#	DNP	DNP	2-5-1-0	DNP	DNP
Feb. 25	Indiana	10-2-4-0#	2-1-1-1	18-3-0-0#	14-13-4-1#	7-15-8-0#	6-2-2-0	DNP	17-3-2-0#	DNP	DNP	2-4-0-0	DNP	DNP
Feb. 28	Wisconsin	20-3-4-0#	2-1-0-0	7-5-2-1#	3-4-1-1#	19-14-4-2#	7-2-0-0	DNP	8-2-2-1#	DNP	DNP	2-2-0-0	DNP	DNP
Mar. 5	vs. Penn State	13-6-5-3#	0-0-0-0	0-2-1-0#	20-3-1-0#	17-2-1-1#	0-1-0-0	DNP	22-6-5-1#	DNP	DNP	10-4-1-1	DNP	DNP
Mar. 6	vs. Michigan State	13-3-2-1#	10-2-2-0	6-11-1-0#	4-3-0-3#	14-10-4-2#	0-0-0-0	DNP	10-2-1-1#	DNP	DNP	2-0-0-0	DNP	DNP
	-													

#### **IOWA RECORD WHEN...**

	OVERALL	BIG TEN		OVERALL	BIG TEN
Playing at home:	12-4	7-2	Iowa has more assists:	11-2	6-0
Playing on the road:	4-7	3-6	Opponent has more assists:	6-8	3-7
Playing on a neutral floor:	3-1	0-0	Assists are equal:	2-2	1-1
Leading at the half:	12-4	8-3	Iowa has fewer turnovers:	7-3	4-2
Trailing at the half:	6-8	1-5	Opponent has fewer turnovers:	11-8	6-5
Tied at the half:	1-0	1-0	Turnovers are equal:	1-1	0-1
Wearing white:	8-2	6-0	Iowa has more steals:	5-2	2-2
Wearing black:	6-6	3-5	Opponent has more steals:	11-6	8-4
Wearing gold:	5-3	1-2	Steals are equal:	3-3	0-2
Wearing pink:	1-1	1-1	Game is decided by 1-4 points:	2-5	1-4
Scoring 80 points or more:	3-1	0-1	Game is decided by 5-10 points:	8-3	5-2
Scoring 70-79 points:	12-1	8-1	Game is decided by 11 points or more:	9-4	4-2
Scoring 60-69 points:	3-6	2-3	Bench outscores opponent bench:	7-2	2-1
Scoring 50-59 points:	1-3	0-2	Playing on Sunday:	8-4	5-4
Scoring fewer than 50 points:	0-1	0-1	Playing on Monday:	0-1	0-1
Allowing 80 points or more:	0-3	0-2	Playing on Tuesday:	2-0	0-0
Allowing 70-79 points:	2-4	0-3	Playing on Wednesday:	0-2	0-0
Allowing 60-69 points:	10-4	7-2	Playing on Thursday:	5-4	5-3
Allowing 50-59 points:	6-1	3-1	Playing on Friday:	1-1	0-0
Allowing fewer than 50 points:	0-0	0-0	Playing on Saturday:	3-0	0-0
Shooting 50% or better FG:	2-1	1-1	Playing on ESPN2:	1-0	1-0
Shooting less than 50% FG:	17-11	9-7	Playing on Big Ten Network:	5-4	2-3
Opponent shoots 50% FG or better:	0-0	0-0	Playing on KCRG-TV9:	4-0	3-0
Opponent shoots less than 50% FG:	19-12	10-8	Playing on Mediacom Connections:	1-0	0-0
Iowa has higher FG%:	13-3	8-1	Playing on opp. television:	0-1	0-0
Opponent has higher FG%:	6-9	2-7	Playing on no television:	8-7	4-5
FG% is equal:	0-0	0-0	Biggest Iowa lead:		
Iowa outrebounds opponent:	15-2	7-2	Biggest Iowa deficit:		
Opponent has more rebounds:	4-10	3-6	Biggest lead in a loss:		
Rebounds are equal:	0-0	0-0	Biggest deficit in a win:		
Shoots at least 80% FT:	8-4	3-2	Biggest halftime lead:		
Shoots less than 80% FT:	11-8	7-6	Biggest halftime deficit:		
Opponent shoots at least 80% FT:	7-4	4-2	Best Iowa 1st half FG%:		
Opponent shoots less than 80% FT:	12-6	6-4	Worst Iowa 1st half FG%:		
Iowa shoots more FT:	13-1	8-0	Best Iowa 2nd half FG%:		
Opponent shoots more FT:	5-9	2-7	Worst 2nd half FG%:		
FT attempts are equal:	1-2	0-1	Best Opp. 1st half FG%:		
Iowa has higher FT%:	12-4	5-3	Worst Opp. 1st half FG%:		
Opponent has higher FT%:	7-8	5-5	Best Opp. 2nd half FG%:		
FT% is equal:	0-0	0-0	Worst Opp. 2nd half FG%: Most points by Iowa in 1st half:		
Shoots at least 40% 3-pt:	10-5	5-2			
Shoots less than 40% 3-pt:	9-7	5-6	Fewest points by Iowa in 1st half:  Most points by opp. in 1st half:		
Opponent shoots at least 40% 3-pt:	3-5	2-4			
Opponent shoots less than 40% 3-pt:	16-7	8-4	Fewest points by opp. in 1st half:  Most points by Iowa in 2nd half:		
lowa has higher 3-pt%:	12-5	5-2	Fewest points by Iowa in 2nd half:		
Opponent has higher 3-pt%:	6-7	4-6	Most points by opp. in 2nd half:		
3-pt% is equal:	0-0	0-0	Fewest points by opp. in 2nd half:		
- p oquan		0 0	rewest points by opp. in 2nd fidit:	20 vs. IV	ncingan (12/0/09)

<u>IN FINAL FIVE MINUT</u> Player	FTM	FTA	Pct.
Megan Considine	2	7 P. A.	1.000
Kamille Wahlin	19	21	.905
Trisha Nesbitt	7	8	.875
Kelly Krei	17	。 19	.895
Kachine Alexander	44	58	.759
Theairra Taylor	5	- 7	.714
Jaime Printy	12	17	.706
Morgan Johnson	9	13	.692
Morgan Johnson	1	2	.500
Gabby Machado	2	3	.667
Kelsey Cermak	2	4	.500
TOTALS	119	154	.773
	FFC OF CARA		
IN FINAL TWO MINUT			D.1
Player	FTM	FTA	Pct.
Kelly Krei Trisha Nesbitt	13 6	13 6	1.000 1.000
Kamille Wahlin		ט 13	.846
	11		
Kachine Alexander	24	31	.774
Theairra Taylor	5	7 13	.714
Jaime Printy	8 1		.615
Gabby Machado TOTALS	<u>1</u> 70	<u> </u>	1.000 .833
IUIALS	70	84	.833
IN FINAL ONE MINUT			
Player	FTM	FTA	Pct.
Kelly Krei	11	11	1.000
Trisha Nesbitt	4	4	1.000
Kamille Wahlin	8	9	.889
Theairra Taylor	4	5	.800
Kachine Alexander	16	20	.800
Jaime Printy	3	7	.429
TOTALS	46	56	.821





# University of lova Women & Basketball

# Season Highs And Lows/Speciality Statistics

CATEGORY			IOWA		OPPONENTS	GA	ME-BY-GAN	NE SE	ECIA	ITVS	TATS
<u>Points</u>	High	82	Ohio State/Penn State	86	Ohio State	GAI	VIL-B I-GAIV	<u>il sr</u>	LUIA	<u>LII3</u>	IAIS
	Low	51	Michigan	50	Purdue			Pts. Off	Pts. in	2nd	Fast
FG Made	High	31	Ohio State	30	Boston College			TO's	Paint	Chance	Break
	Low	18	Michigan	18	Purdue	Date	Opponent	IA-Opp.	IA-Opp.	IA-Opp.	IA-Opp.
FG Att.	High	78	Penn State	69	Kansas/Illinois		Santa Clara	19-2	38-20	13-2	16-8
	Low	46	Wisconsin	49	Purdue/Northwestern	11/15	Illinois St.	15-12	20-36	8-17	4-5
FG%	High	.534	Ohio State	.490	Northwestern (twice)	11/18	Kansas	11-11	28-30	10-15	5-8
	Low	.295	Michigan	.303	Minnesota, Indiana	11/22	at UNI	15-17	22-20	5-15	4-0
3FG Made	High	12	Illinois	16	Iowa State	11/24	William & Mary	18-10	36-26	11-9	13-8
	Low	4	Santa Clara/Kansas	2	West Virginia/Penn State	11/27	vs. West Virginia	15-19	24-44	9-21	10-12
3FG Att.	High	34	Penn State	34	Iowa State	11/28	vs. Columbia	16-26	13-28	8-11	4-13
	Low	11	Northwestern	6	Michigan State	12/2	Boston College	22-24	22-44	9-25	5-10
3FG%	High	.545	Illinois	.636	Northwestern	12/6	Michigan	10-8	14-34	14-8	2-12
	Low	.182	Santa Clara	.154	West Virginia	12/10	at Iowa State	15-29	18-18	8-21	0-0
<u>FTM</u>	High	31	Northwestern	28	Ohio State	12/20	Drake	18-15	28-22	12-2	0-2
	Low	4	Michigan	0	Drake	12/22	South Dakota State	29-17	30-26	29-11	5-4
<u>FTA</u>	High	37	Northwestern	34	Ohio State	12/28	at Penn State	12-16	20-32	8-10	2-10
	Low	7	Santa Clara/Drake/Michigan	0	Drake	12/31	Wisconsin	17-21	20-24	1-5	9-2
FT% (min. 10)	High	1.000	Columbia	.875	Penn State	1/3	at Minnesota	21-18	22-22	13-10	0-0
	Low	.500	Michigan	.286	William & Mary	1/7	at Michigan	10-11	20-22	4-14	0-0
Off. Reb.	High	21	three times	20	Illinois	1/14	Penn State	10-16	26-28	8-6	0-16
	Low	5	UNI/Iowa State	7	Santa Clara, Purdue, Nwestern	1/17	at Purdue	15-22	22-30	9-18	0-0
<u>Def. Reb.</u>	High	35	Minnesota	35	Penn State	1/21	at Illinois	10-17	24-22	16-16	4-4
	Low	18	at Purdue	17	Illinois	1/24	Northwestern	22-21	20-26	11-5	8-2
Total Reb.	High	53	Indiana	49	Penn State	1/31	Purdue	17-14	26-24	16-7	13-5
	Low	28	Iowa State	26	Michigan State	2/4	at Ohio State	6-23	24-28	13-7	2-10
<u>Assists</u>	High	21	William & Mary, Indiana	21	Iowa State	2/7	Michigan State	8-16	28-18	10-5	5-2
	Low	9	Michigan/Northwestern	8	Wisconsin	2/11	at Indiana	9-19	22-24	19-6	0-0
<u>Steals</u>	High	12	Wisconsin/Minnesota	14	West Virginia	2/14	Illinois	22-17	14-24	13-12	5-6
	Low	2	three times, last vs. Indiana	4	Michigan/Northwestern	2/18	Minnesota	11-8	27-20	10-2	5-4
<u>Blocks</u>	High	13	Minnesota	9	Penn State	2/21	at Northwestern	17-8	28-20	10-9	2-0
	Low	1	twice	0	UNI/Indiana	2/25	Indiana	11-20	34-22	16-13	12-4
<u>Turnovers</u>	High	26	Minnesota	25	Penn State	2/28	at Wisconsin	15-13	14-28	5-10	2-4
	Low	11	twice	7	Indiana	3/5	vs. Penn State	10-18	22-30 18-26	8-9 19-4	0-10 4-6
<u>Fouls</u>	High	25	Ohio State	26	South Dakota State	3/6	vs. Michigan State	14-19	18-Zb	19-4	4-6
	Low	5	Drake	10	Santa Clara						

### IOWA AND OPPONENT INDIVIDUAL HIGH PERFORMANCES

CATEGORY		IOWA		OPPONENTS
<u>Points</u>	33	Kamille Wahlin vs. UNI	32	Tyra Grant (Penn State)
Field Goals Made	11	Kamille Wahlin (UNI) & Jaime Printy (Indiana)	11	Amy Jaeschke (Northwestern)/ Tyra Grant (Penn State)
Field Goals Attempted	23	Kamille Wahlin (Penn State) & Printy (Indiana)	23	Amy Jaeschke (Northwestern)/ Tyra Grant (Penn State)
3-Point Field Goals Made	7	Kamille Wahlin vs. Penn State	8	Kelsey Bolte (Iowa State)
3-Point Field Goals Attempted	15	Kamille Wahlin vs. Penn State	14	Kiara Buford (Minnesota)
Free Throws Made	17	Kachine Alexander vs. Illinois	13	Tyra Grant (Penn State)
Free Throws Attempted	20	Kachine Alexander vs. Illinois	14	Tyra Grant (Penn State)
Offensive Rebounds	9	Kachine Alexander vs. Santa Clara/Illinois State	7	Jenna Smith (Illinois)
Defensive Rebounds	14	Kachine Alexander at Indiana	15	Veronica Hicks (Michigan)
Total Rebounds	18	Kachine Alexander vs. Santa Clara	18	Veronica Hicks (Michigan)
<u>Assists</u>	8	Printy (W. Virginia) & Alexander (Indiana)	13	Alison Lacey (Iowa State)
<u>Steals</u>	6	Kelly Krei vs. Wisconsin	5	Lacey (Iowa State)/Jones (Drake)/D'Alie(Wiscon.)
<u>Blocks</u>	8	Morgan Johnson vs. Minnesota	4	Allyssa DeHaan (Michigan State)
<u>Turnovers</u>	9	Kamille Wahlin at Minnesota	7	Kk Houser (Purdue)/ D'Alie (Wisconsin)





# iversity of Jo Un

# Season Box Scores



Official Basketball Box Score - Game Totals - Final Statistics
Santa Clara vs Iowa 11/14/09 12 pm at Carver-Hawkeye Arena



#### Santa Clara 51 • 1-1

			Total	3-Ptr		Rel	oun	ds							
##	Player		FG-FGA	FG-FGA	FT-FTA	Off	Def	Tot	PF	TP	Α	TO	Blk	Stl	Min
20	GOLDENBERGER, Magg	f	4-8	0-0	0-0	3	6	9	2	8	4	6	0	1	34
21	GIPSON, Lena	f	6-11	0-0	1-3	1	4	5	4	13	1	3	1	3	29
03	FULPS, Meagan	g	2-9	1-7	0-0	0	1	1	0	5	0	1	0	0	21
04	FAITHFULL, Rhianna	g	1-3	1-3	0-0	0	2	2	0	3	3	3	0	0	23
10	SHOJI, Alyssa	g	6-11	3-8	1-2	0	1	1	2	16	2	2	0	2	35
13	ANDERSON, Telisha		1-2	0-0	2-2	0	2	2	2	4	2	3	1	0	15
23	ARMSTRONG, Ashley		1-8	0-2	0-0	2	9	11	0	2	1	4	0	0	28
45	GOEGGEL, Kimee		0-3	0-0	0-0	1	1	2	0	0	1	2	0	0	15
	Team					0	1	1							
	Totals		21-55	5-20	4-7	7	27	34	10	51	14	24	2	6	200

#### Iowa 67 • 1-0

		Total	3-Ptr		Rel	ooun	ıds į							
##	Player	FG-FGA	FG-FGA	FT-FTA	Off	Def	Tot	PF	TP	Α	TO	Blk	Stl	Min
20	Krei, Kelly f	1-4	0-1	0-0	0	3	3	3	2	4	3	0	2	24
12	Johnson, Morgan	7-15	0-0	1-1	4	1	5	0	15	0	1	1	2	30
02	Wahlin, Kamille g	5-13	3-10	0-0	0	3	3	0	13	1	2	0	1	28
21	Alexander, Kachine	8-21	1-4	2-2	9	9	18	2	19	5	4	1	1	30
24	Printy, Jaime g	1-5	0-4	0-0	1	4	5	2	2	6	2	0	1	27
11	Nesbitt, Trisha	0-1	0-0	0-0	0	1	1	0	0	0	1	0	0	10
13	Jones, Shante	4-6	0-0	0-0	1	0	1	1	8	0	1	1	1	7
22	Cermak, Kelsey	2-5	0-1	1-2	2	3	5	3	5	0	0	0	0	26
23	Taylor, Theairra	1-7	0-2	1-2	2	3	5	1	3	3	1	0	1	18
	Team				2	2	4							
	Totals	29-77	4-22	5-7	21	29	50	12	67	19	15	3	9	200

FG % 1st Half: 14-40 35.0% 2nd half: 15-37 40.5% Game: 29-77 37.7% 3F6 % 1st Half: 2-13 15.4% 2nd half: 2-9 22.2% Game: 4-22 18.2% FT % 1st Half: 1-1 100.0 2nd half: 4-6 66.7% Game: 5-7 71.6% 2nd half: 1-1 100.0 2nd half: 4-6 60.7% Game: 5-7 71.6% 2nd half: 1-1 100.0 2nd half: 4-6 60.7% Game: 5-7 71.6% 2nd half: 1-1 100.0 2nd half: 4-6 60.7% Game: 5-7 71.6% 2nd half: 1-1 100.00 2nd half: 4-6 60.7% Game: 5-7 71.6% 2nd half: 1-1 100.00 2nd half: 1-Deadball Rebounds

Officials: Bryan Enterline, Shannon Feck, Dave Rittman Technical fouls: Santa Clara-None. Iowa-None. Attendance: 2277 KCRG-TV9 Hawkeye Challenge: Game 1

Score by periods	1st	2nd	Total
Santa Clara	26	25	51
Iowa	31	36	67

Last FG - SCU 2nd-02:16, IOWA 2nd-00:27. Largest lead - SCU by 2 1st-19:29, IOWA by 25 2nd-08:04.

Off 2nd Fast T/O Chance Break Bench 2 2 8 6 19 13 16 16

Score tied - 3 times. Lead changed - 3 times.

Official Basketball Box Score -- Game Totals -- Final Statistics Illinois State vs Iowa 11/15/09 2 pm at Carver-Hawkeye Arena



#### Illinois State 67 • 1-1

			Total	3-Ptr		Rel	ooun	ds							
##	Player		FG-FGA	FG-FGA	FT-FTA	Off	Def	Tot	PF	TP	Α	TO	Blk	Stl	Min
40	Bracey, Ashleen	f	3-7	2-4	0-0	1	2	3	4	8	2	1	0	1	23
31	Lewis, Nicolle	С	8-9	0-0	4-4	2	3	5	2	20	0	0	2	1	35
14	Clifton, Amanda	g	0-2	0-2	0-0	0	3	3	3	0	2	3	0	1	36
32	Krick, Maggie	g	10-22	2-5	2-3	1	3	4	4	24	5	4	1	1	38
33	Jackson, Shala	g	0-2	0-0	1-2	0	3	3	5	1	3	2	0	0	12
01	Jenkins, Alexis		0-1	0-0	0-0	0	1	1	0	0	2	0	0	0	7
24	Hanley, Emily		2-5	0-1	0-0	0	6	6	1	4	0	3	0	0	21
34	Spanich, Hannah		3-9	0-3	4-4	4	0	4	4	10	3	2	1	1	28
	Team					1	5	6							
	Totals		26-57	4-15	11-13	9	26	35	23	67	17	15	4	5	200

FG % 1st Half: 12-27 44.4% 2nd half: 14-30 46.7% Game: 26-57 45.6% 3FG % 1st Half: 3-7 42.9% 2nd half: 1-8 12.5% Game: 4-15 26.7% FT % 1st Half: 4-5 80.0% 2nd half: 7-8 87.5% Game: 11-13 84.6%

#### Iowa 75 • 2-0

		lotal	3-Ptr		Rel	ooun	ds .							
##	Player	FG-FGA	FG-FGA	FT-FTA	Off	Def	Tot	PF	TP	Α	TO	Blk	Stl	Min
20	Krei, Kelly f	4-8	4-6	3-6	1	1	2	2	15	0	0	0	0	40
12	Johnson, Morgan	2-6	0-0	1-2	0	5	5	3	5	0	1	1	1	23
02	Wahlin, Kamille g	5-12	2-5	3-4	0	4	4	2	15	2	2	0	0	37
21	Alexander, Kachine g	4-14	0-4	13-16	9	3	12	3	21	4	4	2	4	38
24	Printy, Jaime	6-12	2-7	2-2	1	6	7	2	16	4	2	0	0	37
11	Nesbitt, Trisha	0-1	0-1	0-0	0	0	0	0	0	0	0	0	0	3
13	Jones, Shante	0-2	0-0	0-0	0	0	0	0	0	0	0	0	0	5
22	Cermak, Kelsey	1-3	1-3	0-0	2	2	4	0	3	0	0	1	0	16
50	Machado, Gabby	0-0	0-0	0-0	0	1	1	1	0	0	1	0	0	1
	Team				2	2	4				1			
	Totals	22-58	9-26	22-30	15	24	39	13	75	10	11	4	5	200

FG % 1st Half: 12-34 35.3% 2nd half: 10-24 41.7% Game: 22-58 37.9% 3FG % 1st Half: 7-19 36.8% 2nd half: 2-7 28.6% Game: 9-26 34.6% FT % 1st Half: 5-5 10.00 2nd half: 17-25 68.0% Game: 22-30 73.8%

Officials: Laura Morris, Felicia Grinter, Bryan Enterline Technical fouls: Illinois State-None. Iowa-None. Attendance: 2793 KCRG-TV9 Hawkeye Challenge Championship Game All-Tournament Team: Alexander-IA (MVP), Gipson-SCU, Tukinainen-UCLA,

Lewis-ISU, Krick-ISU, Wahlin-IA Fouled Out: Jackson SCU #33 2:34 2nd

 
 1st
 2nd
 Total

 31
 36
 67

 36
 39
 75
 Score by periods

	ın	UII	zna	rast	
Point	ts Paint	T/O	Chance	Break	Bench
ILS	36	12	17	5	14
IOW	A 20	15	8	4	3



Official Basketball Box Score - Game Totals - Final Statistics Kansas vs Iowa 11/18/09 7:00 pm at Carver-Hawkeye Arena

Rehounds

Total 3-Ptr



#### Kansas 66 • 2-0

		1 Ocui			1100	Journ	ius							
##	Player	FG-FGA	FG-FGA	FT-FTA	Off	Def	Tot	PF	TP	Α	TO	Blk	Stl	Min
01	Sutherland, Aishah f	6-8	0-0	0-1	3	8	11	3	12	0	3	1	4	31
14	Boogaard, Krysten c	2-9	0-0	7-9	5	4	9	2	11	0	1	1	0	25
04	McCray, Danielle g	8-19	4-5	0-0	5	2	7	4	20	1	1	0	2	31
20	Morris, Sade g	4-10	1-2	1-2	0	1	1	1	10	2	3	0	4	34
23	Goodrich, Angel g	5-15	0-4	0-0	1	5	6	2	10	7	4	0	0	37
00	Jacobs, LaChelda	0-1	0-0	0-0	0	0	0	0	0	0	0	0	0	5
02	Kohn, Kelly	0-2	0-2	0-0	0	0	0	0	0	0	1	0	0	6
13	Engelman, Monica	1-3	1-1	0-0	2	2	4	1	3	0	0	0	0	7
22	Brown, Marisha	0-0	0-0	0-0	0	0	0	2	0	0	0	0	0	1
24	Smith, Nicollette	0-2	0-2	0-0	0	2	2	3	0	1	0	2	1	23
	Team				2	4	6							
	Totals	26-69	6-16	8-12	18	28	46	18	66	11	13	4	11	200

#### Towa 55 • 2-1

		Total	3-Ptr		. Kei	bour	ias .							
##	Player	FG-FGA	FG-FGA	FT-FTA	Off	Def	Tot	PF	TP	Α	TO	Blk	Stl	Min
20	Krei, Kelly f	1-7	1-5	3-5	2	4	6	2	6	0	1	0	1	40
12	Johnson, Morgan	4-8	0-0	0-0	3	4	7	4	8	2	2	2	0	22
02	Wahlin, Kamille	4-13	1-5	0-0	0	1	1	0	9	0	7	0	0	37
21	Alexander, Kachine	8-16	1-2	6-8	7	10	17	1	23	4	4	0	1	36
24	Printy, Jaime	2-9	1-7	0-0	1	5	6	3	5	5	3	0	2	36
11	Nesbitt, Trisha	0-0	0-0	0-0	0	0	0	1	0	0	0	0	0	3
13	Jones, Shante	1-4	0-0	0-1	0	2	2	1	2	1	0	0	0	10
22	Cermak, Kelsey	1-2	0-0	0-0	0	1	1	2	2	0	0	0	1	16
	Team				1	1	2							
	Totals	21-59	4-19	9-14	14	28	42	14	55	12	17	2	5	200

FG % 1st Half: 9-29 31.0% 2nd half: 12-30 40.0% Game: 21-59 35.6% 3FG % 1st Half: 2-11 18.2% 2nd half: 2-8 25.0% Game: 4-19 21.1% FT % 1st Half: 6-8 75.0% 2nd half: 3-6 50.0% Game: 9-14 64.3% Deadball Rebounds

Officials: June Courteau, Jesse Dickerson, Gina Cross Technical fouls: Kansas-None. Iowa-None. Attendance: 3336

Score by periods	1st	2nd	Total
Kansas	27	39	66
Iowa	26	29	55

Last FG - KU 2nd-01:13, IOWA 2nd-06:41. Largest lead - KU by 11 1st-15:59, IOWA by 3 1st-02:10.

Score tied - 7 times. Lead changed - 8 times



Official Basketball Box Score -- Game Totals -- Final Statistics Iowa vs UNI
11/22/09 3:05 p.m. at Cedar Falls, lowa -- McLeod Center



## Iowa 81 • 3-1

			Total	3-Ptr		Reb	ooun	ds							
##	Player		FG-FGA	FG-FGA	FT-FTA	Off	Def	Tot	PF	TP	Α	TO	Blk	Stl	Min
02	Wahlin, Kamille	*	11-19	6-10	5-6	0	2	2	2	33	2	3	0	1	40-
12	Johnson, Morgan	*	5-10	0-0	1-3	2	6	8	1	11	1	2	7	0	31
20	Krei, Kelly	*	1-2	1-2	0-0	0	5	5	3	3	1	1	1	1	32
22	Cermak, Kelsey	*	0-1	0-0	0-0	1	2	3	1	0	1	0	0	0	17
24	Printy, Jaime	*	4-8	1-3	3-3	1	4	5	5	12	3	6	0	0	32
11	Nesbitt, Trisha		2-3	0-1	4-5	0	2	2	4	8	4	1	0	2	19
13	Jones, Shante		0-0	0-0	0-0	0	0	0	1	0	0	1	0	0	2
23	Taylor, Theairra		4-8	0-1	4-4	1	6	7	3	12	0	2	0	2	24
50	Machado, Gabby		1-3	0-0	0-0	0	0	0	1	2	0	1	0	0	3
	Team					0	2	2				1			
	Totals		28-54	8-17	17-21	5	29	34	21	81	12	18	8	6	200

#### UNI 70 • 0-3

	Total	3-Ptr		Rel	boun	ıds į							
Player	FG-FGA	FG-FGA	FT-FTA	Off	Def	Tot	PF	TP	Α	TO	Blk	Stl	Min
Armstrong, K.K. *	2-7	0-2	7-8	3	6	9	3	11	2	4	0	1	32
Kalin, Jacqui *	3-10	2-7	3-4	1	3	4	2	11	3	5	0	0	30
Clausen, Nicole *	5-11	2-7	0-0	0	2	2	4	12	2	2	0	3	30
Wypiszynski, Kim *	1-8	0-0	5-7	3	3	6	1	7	2	1	0	0	28
Brocka, Erin *	3-7	1-2	2-2	1	2	3	5	9	0	0	0	2	19
Kirschbaum, Amber	3-6	0-0	0-0	2	2	4	1	6	1	2	0	0	16
Madrigal, Rachel	1-2	0-1	0-1	1	0	1	0	2	0	0	0	0	15
Boeck, Lizzie	4-12	0-2	2-2	6	2	8	1	10	0	2	0	1	16
Wubbens, Danielle	1-1	0-0	0-0	1	2	3	2	2	4	0	0	0	14
Team				0	2	2							
Totals	23-64	5-21	19-24	18	24	42	19	70	14	16	0	7	200
	Armstrong, K.K.  *Kalin, Jacqui * Clausen, Nicole * Wypiszynski, Kim * Brocka, Erin * Kirschbaum, Amber * Madrigal, Rachel * Boeck, Lizzie * Wubbens, Danielle * Team	Player         FG-FGA           Armstrong, K.K.         *         2-7           Kallin, Jacqui         *         3-10           Clausen, Nicole         *         5-11           Wypiszynski, Kim         *         1-8           Brocka, Erin         *         3-7           Kirschbaum, Amber         3-6         3-6           Madrigal, Rachel         1-2         2-2           Boeck, Lizzie         4-12         4-12           Wubbens, Danielle         1-1         1-1           Team         1-1         1-1	Player         FG-FGA         FG-FGA           Armstrong, K.K.         *         2-7         0-2           Kallin, Jacqui         *         3-10         2-7           Clausen, Nicole         *         5-11         2-7           Wypiszynski, Kim         *         1-8         0-0           Brocka, Erin         *         3-7         1-2           Kirschbaum, Amber         3-6         0-0           Madrigal, Rachel         1-2         0-1           Boeck, Lizzie         4-12         0-2           Wubbens, Danielle         1-1         0-0           Team	Player         FG-FGA         FG-FGA         FG-FGA         FT-FTA           Armstrong, K.K.         *         2-7         0-2         7-8           Kallin, Jacqui         *         3-10         2-7         3-8           Clausen, Nicole         *         5-511         2-7         0-0           Wypiszynski, Kim         *         1-8         0-0         5-7           Brocka, Erin         *         3-7         1-2         2-2           Kirschbaum, Amber         3-6         0-0         0-0           Madrigal, Rachel         1-2         0-1         0-1           Boeck, Lizzie         4-12         0-2         2-2           Wubbens, Danielle         1-1         0-0         0-0	Player         FG-FGA         FG-FGA         FT-FTA         Off           Armstrong, K.K.         *         2-7         0-2         7-8         3         1           Kallin, Jacqui         *         3-10         2-7         3-4         1         1           Clausen, Nicole         *         5-511         2-7         0-0         0         0         5-7         3           Brocka, Erin         *         1-8         0-0         5-7         3         3         1-2         2-2         1         1         Kirschbaum, Amber         Madrigal, Rachel         1-2         0-0         0-0         0 <t< td=""><td>Player         FG-FGA         FG-FGA         FT-FTA         Off Def           Armstrong, K.K.         *         2-7         0-2         7-8         3         6           Kallin, Jacqui         *         3-10         2-7         3-4         1         3         6         0-7         3-4         1         3         1         2-7         0-0         0         2         2         0         0         2         2         3-8         1         1         0-0         0         0         0         2         2         2         1         2         2         1         2         2         1         2         2         1         2         2         2         1         2         2         2         1         2         3         3         3         3         6         0-0         0         0         0         2         2         4         3         7         1-2         2-2         1         2         2         2         2         2         2         2         2         2         2         2         2         2         2         3         3         3         3         3         3         3</td><td>Player         FG-FGA         FG-FGA         FT-FTA         Off Def Tot           Armstrong, K.K.         *         2-7         0-2         7-8         3         6         9           Kallin, Jacqui         *         3-10         2-7         3-4         1         3         4           Clausen, Nicole         *         5-511         2-7         0-0         0         2         2           Wypiszynski, Kim         *         1-8         0-0         5-7         3         3         6           Brocka, Erin         *         3-6         0-0         0-0         2         2         4           Madrigal, Rachel         1-2         0-1         1         1         1         0         0         2         2         8           Wubbens, Danielle         1-1         0-0         0-0         1         2         3         8         9</td><td>Player         FG-FGA         FG-FGA         FT-FTA         Off Def Tot         PF           Armstrong, K.K.         *         2-7         0-2         7-8         3         6         9         3           Kallin, Jacqui         *         *         3-10         2-7         3-4         1         3         4         2           Clausen, Nicole         *         5-5-11         2-7         0-0         0         2         2         4         4           Wypiszynski, Kim         *         1-8         0-0         5-7         3         3         6         1         5         1         2         3         5         5         1         5         7         3         3         6         1         2         2         2         4         1         3         7         1-2         2-2         1         2         3         5         5         5         Kirschhaum, Amber         3-6         0-0         0-0         0         2         2         4         1         1         0         0         0         2         2         4         1         1         0         0         0         2         8         1</td><td>Player         FG-FGA         FG-FGA         FT-FTA         Off Def Tot         PF         TP           Armstrong, K.K.         *         2-7         0-2         7-8         3         6         9         3         11           Kallin, Jacqui         *         3-10         2-7         3-4         1         3         4         2         11           Clausen, Nicole         *         5-11         2-7         0-0         0         2         2         4         12           Wypiszynski, Kim         *         1-8         0-0         5-7         3         3         6         1         7           Kirschbaum, Amber         *         3-6         0-0         0-0         2         2         4         1         6           Madrigal, Rachel         1-2         0-1         0-1         1         0         0         2         2         4         1         0           Boeck, Lizzie         4-12         0-2         2-2         6         2         8         1         10           Wubbens, Danielle         1-1         0-0         0-0         0         2         2         4         12         0</td><td>Player         FG-FGA         FG-FGA         FT-FTA         Off Def Tot         PF         TP         A           Armstrong, K.K.         *         2-7         0-2         7-8         3         6         9         3         11         2           Kallin, Jacqui         *         3-10         2-7         3-4         1         3         4         2         11         3           Clausen, Nicole         *         5-11         2-7         0-0         0         2         2         4         12         2           Wypiszynski, Kim         *         1-8         0-0         5-7         3         3         6         1         7         2           Kirschbaum, Amber         3-6         0-0         0-0         2         2         4         1         6         1           Madrigal, Rachel         1-2         0-1         0-1         1         0         0         2         2         4         1         0         0           Boeck, Lizzie         4-12         0-2         2-2         6         2         8         1         10         0           Wubbens, Danielle         1-1         0-0         <td< td=""><td>Player         FG-FGA         FG-FGA         FT-FTA         Off Def Tot         PF         TP         A TO           Armstrong, K.K.         *         2-7         0-2         7-8         3         6         9         3         11         2         4           Kallin, Jacqui         *         3-10         2-7         3-4         1         3         4         2         11         3         5           Clausen, Nicole         *         5-11         2-7         0-0         0         2         2         4         12         2         2         Wipszynski, Kim         *         1-8         0-0         5-7         3         3         6         1         7         2         1         2         1         2         1         2         1         2         1         2         1         2         1         2         1         2         1         2         1         2         1         2         1         2         1         3         7         1         2         2         3         5         9         0         0         0         2         2         4         1         6         1         2</td></td<></td></t<> <td>Player         FG-FGA         FG-FGA         FT-FTA         Off Def Tot         PF         TP         A TO Blk           Armstrong, K.K.         *         2-7         0-2         7-8         3         6         9         3         11         2         4         0           Kallin, Jacqui         *         3-10         2-7         3-4         1         3         4         2         11         3         5         0           Clausen, Nicole         *         5-11         2-7         0-0         0         2         2         4         12         2         2         0         0         2         2         4         12         2         2         0         0         2         2         4         12         2         2         0         0         0         2         2         4         12         2         2         0         0         0         0         1         2         3         5         9         0         0         0         2         2         4         1         2         0         0         0         2         2         4         1         6         1         2         <t< td=""><td>Player         FG-FGA         FG-FGA         FT-FGA         FT-FTA         Off Def Tot         PF         TP         A TO BIK         St         St           Armstrong, K.K.         *         2-7         0-2         7-8         3         6         9         3         11         2         4         0         1           Kallin, Jacqui         *         3-10         2-7         3-4         1         3         4         2         11         3         5         0         1         2         2         4         12         2         2         0         3           Wypiszynski, Kim         *         1-8         0-0         5-7         3         3         5         9         0         0         0           Brocka, Erin         *         3-7         1-2         2-2         1         2         3         5         9         0         0         0           Kirschbaum, Amber         3-6         0-0         0-0         2         2         4         1         2         0         0         0           Madrigal, Rachel         1-2         0-1         0-1         1         1         0         2</td></t<></td>	Player         FG-FGA         FG-FGA         FT-FTA         Off Def           Armstrong, K.K.         *         2-7         0-2         7-8         3         6           Kallin, Jacqui         *         3-10         2-7         3-4         1         3         6         0-7         3-4         1         3         1         2-7         0-0         0         2         2         0         0         2         2         3-8         1         1         0-0         0         0         0         2         2         2         1         2         2         1         2         2         1         2         2         1         2         2         2         1         2         2         2         1         2         3         3         3         3         6         0-0         0         0         0         2         2         4         3         7         1-2         2-2         1         2         2         2         2         2         2         2         2         2         2         2         2         2         2         3         3         3         3         3         3         3	Player         FG-FGA         FG-FGA         FT-FTA         Off Def Tot           Armstrong, K.K.         *         2-7         0-2         7-8         3         6         9           Kallin, Jacqui         *         3-10         2-7         3-4         1         3         4           Clausen, Nicole         *         5-511         2-7         0-0         0         2         2           Wypiszynski, Kim         *         1-8         0-0         5-7         3         3         6           Brocka, Erin         *         3-6         0-0         0-0         2         2         4           Madrigal, Rachel         1-2         0-1         1         1         1         0         0         2         2         8           Wubbens, Danielle         1-1         0-0         0-0         1         2         3         8         9	Player         FG-FGA         FG-FGA         FT-FTA         Off Def Tot         PF           Armstrong, K.K.         *         2-7         0-2         7-8         3         6         9         3           Kallin, Jacqui         *         *         3-10         2-7         3-4         1         3         4         2           Clausen, Nicole         *         5-5-11         2-7         0-0         0         2         2         4         4           Wypiszynski, Kim         *         1-8         0-0         5-7         3         3         6         1         5         1         2         3         5         5         1         5         7         3         3         6         1         2         2         2         4         1         3         7         1-2         2-2         1         2         3         5         5         5         Kirschhaum, Amber         3-6         0-0         0-0         0         2         2         4         1         1         0         0         0         2         2         4         1         1         0         0         0         2         8         1	Player         FG-FGA         FG-FGA         FT-FTA         Off Def Tot         PF         TP           Armstrong, K.K.         *         2-7         0-2         7-8         3         6         9         3         11           Kallin, Jacqui         *         3-10         2-7         3-4         1         3         4         2         11           Clausen, Nicole         *         5-11         2-7         0-0         0         2         2         4         12           Wypiszynski, Kim         *         1-8         0-0         5-7         3         3         6         1         7           Kirschbaum, Amber         *         3-6         0-0         0-0         2         2         4         1         6           Madrigal, Rachel         1-2         0-1         0-1         1         0         0         2         2         4         1         0           Boeck, Lizzie         4-12         0-2         2-2         6         2         8         1         10           Wubbens, Danielle         1-1         0-0         0-0         0         2         2         4         12         0	Player         FG-FGA         FG-FGA         FT-FTA         Off Def Tot         PF         TP         A           Armstrong, K.K.         *         2-7         0-2         7-8         3         6         9         3         11         2           Kallin, Jacqui         *         3-10         2-7         3-4         1         3         4         2         11         3           Clausen, Nicole         *         5-11         2-7         0-0         0         2         2         4         12         2           Wypiszynski, Kim         *         1-8         0-0         5-7         3         3         6         1         7         2           Kirschbaum, Amber         3-6         0-0         0-0         2         2         4         1         6         1           Madrigal, Rachel         1-2         0-1         0-1         1         0         0         2         2         4         1         0         0           Boeck, Lizzie         4-12         0-2         2-2         6         2         8         1         10         0           Wubbens, Danielle         1-1         0-0 <td< td=""><td>Player         FG-FGA         FG-FGA         FT-FTA         Off Def Tot         PF         TP         A TO           Armstrong, K.K.         *         2-7         0-2         7-8         3         6         9         3         11         2         4           Kallin, Jacqui         *         3-10         2-7         3-4         1         3         4         2         11         3         5           Clausen, Nicole         *         5-11         2-7         0-0         0         2         2         4         12         2         2         Wipszynski, Kim         *         1-8         0-0         5-7         3         3         6         1         7         2         1         2         1         2         1         2         1         2         1         2         1         2         1         2         1         2         1         2         1         2         1         2         1         2         1         3         7         1         2         2         3         5         9         0         0         0         2         2         4         1         6         1         2</td></td<>	Player         FG-FGA         FG-FGA         FT-FTA         Off Def Tot         PF         TP         A TO           Armstrong, K.K.         *         2-7         0-2         7-8         3         6         9         3         11         2         4           Kallin, Jacqui         *         3-10         2-7         3-4         1         3         4         2         11         3         5           Clausen, Nicole         *         5-11         2-7         0-0         0         2         2         4         12         2         2         Wipszynski, Kim         *         1-8         0-0         5-7         3         3         6         1         7         2         1         2         1         2         1         2         1         2         1         2         1         2         1         2         1         2         1         2         1         2         1         2         1         2         1         3         7         1         2         2         3         5         9         0         0         0         2         2         4         1         6         1         2	Player         FG-FGA         FG-FGA         FT-FTA         Off Def Tot         PF         TP         A TO Blk           Armstrong, K.K.         *         2-7         0-2         7-8         3         6         9         3         11         2         4         0           Kallin, Jacqui         *         3-10         2-7         3-4         1         3         4         2         11         3         5         0           Clausen, Nicole         *         5-11         2-7         0-0         0         2         2         4         12         2         2         0         0         2         2         4         12         2         2         0         0         2         2         4         12         2         2         0         0         0         2         2         4         12         2         2         0         0         0         0         1         2         3         5         9         0         0         0         2         2         4         1         2         0         0         0         2         2         4         1         6         1         2 <t< td=""><td>Player         FG-FGA         FG-FGA         FT-FGA         FT-FTA         Off Def Tot         PF         TP         A TO BIK         St         St           Armstrong, K.K.         *         2-7         0-2         7-8         3         6         9         3         11         2         4         0         1           Kallin, Jacqui         *         3-10         2-7         3-4         1         3         4         2         11         3         5         0         1         2         2         4         12         2         2         0         3           Wypiszynski, Kim         *         1-8         0-0         5-7         3         3         5         9         0         0         0           Brocka, Erin         *         3-7         1-2         2-2         1         2         3         5         9         0         0         0           Kirschbaum, Amber         3-6         0-0         0-0         2         2         4         1         2         0         0         0           Madrigal, Rachel         1-2         0-1         0-1         1         1         0         2</td></t<>	Player         FG-FGA         FG-FGA         FT-FGA         FT-FTA         Off Def Tot         PF         TP         A TO BIK         St         St           Armstrong, K.K.         *         2-7         0-2         7-8         3         6         9         3         11         2         4         0         1           Kallin, Jacqui         *         3-10         2-7         3-4         1         3         4         2         11         3         5         0         1         2         2         4         12         2         2         0         3           Wypiszynski, Kim         *         1-8         0-0         5-7         3         3         5         9         0         0         0           Brocka, Erin         *         3-7         1-2         2-2         1         2         3         5         9         0         0         0           Kirschbaum, Amber         3-6         0-0         0-0         2         2         4         1         2         0         0         0           Madrigal, Rachel         1-2         0-1         0-1         1         1         0         2

FG % 1st Half: 13-31 41.9% 2nd half: 10-33 30.3% Game: 23-64 35-9% 35G % 1st Half: 4-14 28.6% 2nd half: 1-7 14.3% Game: 5-21 23.8% FT % 1st Half: 5-8 62.5% 2nd half: 14-16 87.5% Game: 19-24 79.2%

Officials: Debbie Adams, Rich Choponis, Scott Doberstein Technical fouls: Iowa-None. UNI-None. Attendance: 1607

Score by periods	1st	2nd	Total
Iowa	32	49	81
UNI	35	35	70

Last FG - IOWA 2nd-01:30, UNI 2nd-00:28. Largest lead - IOWA by 11 2nd-00:11, UNI by 7 1st-01:46.

Score tied - 6 times. Lead changed - 2 times.





# University of lova Women & Basketball

#### Season Box Scores



Official Basketball Box Score -- Game Totals -- Final Statistics William & Mary vs Iowa 11/24/09 7 pm at Carver-Hawkeye Arena



#### William & Mary 54 • 2-2

							JOU.								
##	Player		FG-FGA	FG-FGA	FT-FTA	Off	Def	Tot	PF	TP	Α	TO	Blk	Stl	Min
05	Correal, Emily	f	1-6	0-1	1-1	0	2	2	2	3	2	1	1	0	16
30	Aldridge, Janine	f	2-8	2-7	0-0	1	3	4	2	6	2	0	0	0	26
13	McKenna, Jaclyn	2	4-4	0-0	1-4	2	2	4	3	9	2	1	0	0	26
00	Pye, Taysha	او	8-20	0-0	2-7	3	2	5	2	18	4	3	0	1	31
25	DeHenzel, Katherine		2-7	2-6	0-0	0	7	7	3	6	5	3	0	3	34
03	Heath, Kelly	1	1-2	0-0	0-0	1	0	1	0	2	0	1	0	0	3
14	Barton, Robyn		0-0	0-0	0-0	0	0	0	0	0	0	1	0	0	3
15	Benson, Tiffany		1-5	0-0	0-2	1	1	2	2	2	0	1	0	0	11
23	Moller, Lindsey		0-1	0-0	0-0	0	0	0	1	0	1	1	0	0	9
24	Oblinger, Katy		0-0	0-0	0-0	0	0	0	0	0	0	0	0	0	6
32	Hilton, Taylor		3-9	0-0	0-0	2	5	7	0	6	1	1	0	1	23
44	Murchison, Chanel		1-3	0-0	0-0	1	0	1	0	2	1	0	0	0	12
	Team					2	3	5							
	Totals	П	23-65	4-14	4-14	13	25	38	15	54	18	13	1	Л	200

FG % 1st Half: 11-29 37.9% 2nd half: 12-36 33.3% Game: 23-65 35.4% Deadb: 3FG % 1st Half: 2-7 28.6% 2nd half: 2-7 28.6% Reboun FT % 1st Half: 3-10 30.0% 2nd half: 1-4 25.0% Game: 4-14 28.6% Second 5

#### Iowa 78 • 4-1

			Total	3-Ptr											
##	Player		FG-FGA	FG-FGA	FT-FTA	Off	Def	Tot	PF	TP	Α	TO	Blk	Stl	Min
22	Cermak, Kelsey	f	1-5	0-0	1-1	2	1	3	0	3	1	0	0	0	23
23	Taylor, Theairra	f	7-15	2-3	0-0	4	5	9	1	16	5	2	3	1	36
12	Johnson, Morgan	2	0-3	0-0	3-4	1	1	2	2	3	1	2	2	0	13
02	Wahlin, Kamille	9	8-13	4-8	0-0	1	5	6	1	20	5	1	0	1	34
24	Printy, Jaime		7-13	3-6	3-3	1	8	9	3	20	5	3	1	0	33
11	Nesbitt, Trisha	1	1-4	0-1	0-1	0	3	3	0	2	1	0	0	0	17
20	Krei, Kelly		1-6	0-3	0-0	3	2	5	0	2	1	2	1	2	25
50	Machado, Gabby		6-10	0-0	0-0	2	6	8	3	12	2	3	0	2	19
	Team					1	3	4				1			
	Totals		31-69	9-21	7-9	15	34	49	10	78	21	14	7	6	200

FG % 1st Half: 15-34 44.1% 2nd half: 16-35 45.7% Game: 31-69 44.9% Deadball 3FG % 1st Half: 4-11 36.4% 2nd half: 5-10 50.0% Game: 9-21 42.9% Rebounds FT% 1st Half: 0-0 0.0% 2nd half: 7-9 77.8% Game: 7-9 77.8% 0

Officials: Sue Blauch, Bob Trammell, Scott Fruehling Technical fouls: William & Mary-None. Iowa-None. Attendance: 2537

Score by periods	1st	2nd	Total
William & Mary	27	27	54
Iowa	34	44	78

Last FG - W&M 2nd-00:06, IOWA 2nd-00:17. Largest lead - W&M by 8 1st-16:31, IOWA by 27 2nd-01:25.

Lead changed - 8 times.



Official Basketball Box Score – Game Totals – Final Statistics West Virginia vs Iowa 11/27/09 4 p.m. at Reno, Nev. (Lawlor Events Center)

Total 2 Dtv



#### West Virginia 69 • 4-1

			rotar	3-Ptr		Rei	oour	ias							
##	Player	l	FG-FGA	FG-FGA	FT-FTA	Off	Def	Tot	PF	TP	Α	TO	Blk	Stl	Min
05	MILES, Sarah	k	4-11	0-1	2-2	0	2	2	4	10	3	1	0	4	35
10	REPELLA, Liz	k	5-12	0-5	4-6	1	5	6	3	14	2	3	1	1	39
20	BUSSIE, Asya	<b>*</b>	5-13	0-0	5-6	5	2	7	3	15	0	2	1	2	37
21	CAMPBELL, Korinne	k	4-10	1-3	6-6	5	4	9	1	15	2	2	1	3	32
44	ALI, Madina	<b>*</b>	1-5	0-0	0-0	0	5	5	4	2	1	4	0	0	20
12	HOUSE, Vanessa		3-6	1-4	0-0	1	2	3	0	7	2	1	0	0	29
15	RICHARDS, Akeema		2-5	0-0	2-2	0	1	1	0	6	0	1	1	4	5
35	BURTON, Natalie		0-1	0-0	0-0	1	0	1	0	0	0	0	1	0	3
	Team	$\perp$				2	0	2							
	Totals	Γ	24-63	2-13	19-22	15	21	36	15	69	10	14	5	14	200

FG % 1st Half: 10-30 33.3% 2nd half: 14-33 42.4% Game: 24-63 38.1% Deadball 3FG % 1st Half: 1-6 16.7% 2nd half: 1-7 14.3% Game: 2-13 15.4% Rebounds FT % 1st Half: 9-10 90.0% 2nd half: 10-12 83.3% Game: 19-22 86.4% 2

#### Town 66 a 4-7

		lotai	3-Ptr		. Kei	ooun	as .							
##	Player	FG-FGA	FG-FGA	FT-FTA	Off	Def	Tot	PF	TP	Α	TO	Blk	Stl	Min
02	Wahlin, Kamille *	7-18	2-6	0-0	2	2	4	2	16	5	7	0	1	38
12	Johnson, Morgan *	3-5	0-0	0-0	1	3	4	2	6	1	3	2	0	27
20	Krei, Kelly *	5-8	3-5	3-4	0	6	6	1	16	1	1	2	1	33
23	Taylor, Theairra *	2-6	1-2	0-1	0	4	4	5	5	2	3	1	1	26
24	Printy, Jaime *	5-8	3-4	4-4	1	5	6	4	17	8	5	0	2	34
11	Nesbitt, Trisha	1-4	0-0	0-0	0	0	0	2	2	0	2	0	0	17
22	Cermak, Kelsey	0-0	0-0	0-0	0	0	0	0	0	0	0	0	0	7
31	Draxten, Hannah	0-1	0-1	0-0	0	0	0	1	0	0	0	0	1	5
50	Machado, Gabby	2-3	0-0	0-2	2	1	3	4	4	0	1	1	0	13
	Team				3	3	6							
	Totals	25-53	9-18	7-11	9	24	33	21	66	17	22	6	6	200

FG % 1st Half: 16-29 55.2% 2nd half: 9-24 37.5% Game: 25-53 47.2% Deadba 3FG % 1st Half: 4-9 44.4% 2nd half: 5-9 55.6% Game: 9-18 50.0% Rebounc FT % 1st Half: 0-0 0.0% 2nd half: 7-11 63.6% Game: 7-11 63.6% 2.21

Officials: Brenda Pantoja, Julie Krommenhoek, Leah Gonyeau Technical fouls: West Virginia-None. Iowa-None. Attendance: 736

Score by periods	1st	2nd	Total
West Virginia	30	39	69
Iowa	36	30	66

 Points
 Paint
 T/O
 Chance
 Break
 Bench

 WVU
 44
 19
 21
 12
 13

 IOWA
 24
 15
 9
 10
 6

Last FG - WVU 2nd-02:52, IOWA 2nd-04:35. Score tied - 3 tim
Largest lead - WVU by 5 2nd-02:52, IOWA by 11 1st-11:53. Lead changed - 5



Official Basketball Box Score -- Game Totals -- Final Statistics Iowa vs Columbia 11/28/09 5 p.m. at Reno, Nev. (Lawlor Events Center)



#### Iowa 72 ● 5-2

			rotar	3-Ptr		. Kei	oour	as .							
##	Player		FG-FGA	FG-FGA	FT-FTA	Off	Def	Tot	PF	TP	Α	TO	Blk	Stl	Min
02	Wahlin, Kamille	*	5-13	4-7	4-4	0	3	3	0	18	4	2	0	2	37
12	Johnson, Morgan	*	6-8	0-0	6-6	3	9	12	3	18	0	0	0	1	30
20	Krei, Kelly	*	1-4	1-3	0-0	0	0	0	5	3	2	5	0	0	22
23	Taylor, Theairra	*	3-11	1-4	4-4	1	6	7	2	11	4	4	0	1	27
24	Printy, Jaime	*	4-10	4-9	0-0	1	4	5	2	12	3	3	0	0	35
11	Nesbitt, Trisha		2-4	2-3	0-0	0	0	0	1	6	4	3	0	1	21
22	Cermak, Kelsey		0-1	0-1	0-0	1	0	1	2	0	0	0	0	1	19
50	Machado, Gabby		1-5	0-0	2-2	1	4	5	2	4	0	4	1	1	9
	Team					2	3	5							
	Totals		22-56	12-27	16-16	9	29	38	17	72	17	21	1	7	200

FG % 1st Half: 11-31 35.5% 2nd half: 11-25 44.0% Game: 22-56 39.3% 3FG % 1st Half: 5-12 41.7% 2nd half: 17-15 46.7% Game: 12-27 44.4% FT % 1st Half: 6-6 100.0 2nd half: 10-10 100.0 Game: 16-16 100.0 Columbia 69 • 3-3

CO	uiiibia 09 • 3-3														
			Total	3-Ptr		Rel	oour	ıds							
##	Player		FG-FGA	FG-FGA	FT-FTA	Off	Def	Tot	PF	TP	Α	TO	Blk	Stl	Min
04	Browne, Danielle	*	1-4	0-0	1-2	1	2	3	2	3	6	3	0	0	31
10	Barry, Kathleen	*	3-8	1-3	2-2	1	4	5	3	9	1	1	2	1	23
14	Yee, Sara	*	2-7	2-6	1-2	0	4	4	1	7	5	4	0	2	34
21	Lomax, Judie	*	4-8	0-0	7-12	2	9	11	0	15	1	2	0	3	39
34	Dwyer, Lauren	*	8-20	1-4	3-4	3	1	4	4	20	0	2	1	1	37
01	Ball, Taylor		0-1	0-0	0-0	0	0	0	0	0	0	0	0	0	2
11	Fuller, Jazmin		0-0	0-0	0-0	0	0	0	0	0	0	0	0	0	4
15	Stachon, Caitlin		0-1	0-0	0-0	0	0	0	0	0	0	0	0	0	1
20	Simpson, Tyler		0-1	0-0	0-0	0	0	0	0	0	0	0	0	0	3
22	Shafer, Melissa		3-4	1-2	0-0	2	0	2	1	7	1	0	0	0	12
41	Beato, Mary		3-8	2-6	0-0	0	1	1	1	8	0	0	0	1	14
	Team					1	4	5				1			
	Totals		24-62	7-21	14-22	10	25	35	12	69	14	13	3	8	200

FG % 1st Half: 13-30 43.3% 2nd half: 11-32 34.4% Game: 24-62 38.7% 3FG % 1st Half: 5-10 50.0% 2nd half: 2-11 18.2% Game: 7-21 33.3% FT % 1st Half: 3-6 50.0% 2nd half: 11-16 68.8% Game: 14-22 63.6%

Rebounds 5,1

Officials: Brenda Pantoja, Leah Gonyeau, Tiffany Bird Technical fouls: Iowa-Machado, Gabby. Columbia-TEAM. Attendance: 261 flagrant foul at 7:28 (2nd period) by iowa #50 - ejected

Score by periods	1st	2nd	Total
Iowa	33	39	72
Columbia	34	35	69

ast FG - IOWA 2nd-00:16, COL 2nd-01:14. argest lead - IOWA by 5 2nd-12:13, COL by 4 1st-07:02. | In Off 2nd Fast | Points | Paint | T/O | Chance Break | Bench | 10WA | 16 | 13 | 8 | 4 | 10 | COL | 26 | 28 | 11 | 13 | 15 |

Score tied - 15 times. Lead changed - 30 times.



Official Basketball Box Score - Game Totals - Final Statistics Boston College vs Iowa 12/2/02 7:36 pm at Carver-Hawkeye Arena



#### Boston College 72 • 4-3

			rotai	3-Ptr		Kei	ooun	as							
##	Player		FG-FGA	FG-FGA	FT-FTA	Off	Def	Tot	PF	TP	Α	TO	Blk	Stl	Min
01	AYLA BROWN	f	3-7	0-0	0-0	4	6	10	3	6	2	4	0	3	34
11	JACLYN THOMAN	f	4-11	1-4	0-0	1	3	4	3	9	5	2	0	1	33
30	CAROLYN SWORDS	С	5-5	0-0	1-1	3	2	5	5	11	0	1	0	0	9
22	BRITTANNY JOHNSON	g	5-9	1-4	1-2	3	1	4	3	12	2	6	0	2	29
33	MICKEL PICCO	g	4-14	2-9	2-2	0	5	5	0	12	3	3	0	0	37
05	KELSEY REYNOLDS		0-1	0-1	0-0	0	0	0	0	0	1	0	0	1	7
10	KERRI SHIELDS		2-3	1-2	0-0	1	1	2	1	5	0	0	0	0	3
23	JASMINE GILL		1-3	0-1	0-0	0	2	2	0	2	0	3	0	0	14
24	MARY NWACHUKWU		0-0	0-0	0-0	0	0	0	0	0	0	0	0	0	3
32	STEFANIE MURPHY		6-13	0-0	3-3	4	5	9	3	15	1	3	1	2	31
	Team					1	3	4							
	Totals		30-66	5-21	7-8	17	28	45	18	72	14	22	1	9	200

FG % 1st Half: 15-36 41.7% 2nd half: 15-30 50.0% Game: 30-66 45.5% Deadball 3FG % 1st Half: 4-11 36.4% 2nd half: 1-10 10.0% Game: 5-21 23.8% Rebounds FT % 1st Half: 1-1 100.0 2nd half: 6-7 85.7% Game: 7-8 87.5% 0

#### Iowa 67 • 5-3

			TOLAI	3-PU		Rei	Journ	us .							
##	Player		FG-FGA	FG-FGA	FT-FTA	Off	Def	Tot	PF	TP	Α	TO	Blk	Stl	Min
20	Krei, Kelly	f	3-7	1-3	0-0	2	6	8	1	7	2	1	0	3	37
23	Taylor, Theairra	f	2-12	2-5	0-0	1	2	3	4	6	4	4	0	3	32
12	Johnson, Morgan	С	6-11	0-0	4-6	3	3	6	1	16	0	3	2	1	34
02	Wahlin, Kamille	g	9-16	3-6	2-2	0	2	2	0	23	4	4	0	0	40
24	Printy, Jaime	g l	4-11	3-6	2-2	1	4	5	1	13	1	3	0	1	27
11	Nesbitt, Trisha		0-2	0-1	0-0	0	0	0	3	0	1	2	0	0	21
22	Cermak, Kelsey		0-1	0-0	2-2	0	1	1	2	2	2	0	0	1	9
	Team					3	2	5							
	Totals		24-60	9-21	10-12	10	20	30	12	67	14	17	2	9	200

Officials: Beverly Roberts, Tina Napier, Kathleen Lynch Technical fouls: Boston College-None. Iowa-None. Attendance: 2273 Fouled Out: #30 Boston College 12:19 2nd

Score by periods	1st	2nd	Total
Boston College	35	37	72
Iowa	29	38	67

Last FG - BC 2nd-04:12, IOWA 2nd-01:40. Largest lead - BC by 14 2nd-15:46, IOWA by 5 1st-17:49. 
 Points
 Paint
 T/O
 Chance
 Break
 Bench

 BC
 44
 24
 25
 10
 22

 IOWA
 22
 22
 9
 5
 2

Score tied - 5 times. Lead changed - 1 time.





# iversity of J

#### eason Box Scores



Official Basketball Box Score -- Game Totals -- Final Statistics Michigan vs Iowa 12/6/09 5 p.m. at Carver-Hawkeye Arena



#### Michigan 54 • 5-2 1-0

		Total	3-Ptr		Rel	bour	ıds							
##	Player	FG-FGA	FG-FGA	FT-FTA	Off	Def	Tot	PF	TP	Α	TO	Blk	Stl	Min
24	Ryan, Jenny 1	2-5	1-3	0-1	0	10	10	0	5	5	3	3	1	38
33	Reynolds, Carmen 1	5-9	0-4	2-4	4	6	10	3	12	1	0	0	1	30
25	Phillips, Krista	7-12	0-2	1-2	1	2	3	3	15	1	3	2	2	28
03	Hicks, Veronica	4-13	2-5	1-2	2	3	5	1	11	2	1	1	0	39
13	Hollins, Dayeesha	3-14	0-2	0-0	1	2	3	3	6	3	3	0	2	33
10	Jones, Ashley	1-2	0-1	0-0	1	0	1	2	2	1	1	1	0	9
11	Arnold, Sam	0-1	0-0	0-0	0	0	0	2	0	0	1	0	0	8
12	Thompson, Kate	0-0	0-0	0-0	0	0	0	0	0	0	0	0	0	1
20	Boylan, Courtney	1-1	1-1	0-0	0	0	0	0	3	1	1	0	0	10
44	Sheffer, Rachel	0-1	0-0	0-0	0	0	0	1	0	0	1	0	0	4
	Team				2	3	5							
	Totals	23-58	4-18	4-9	11	26	37	15	54	14	14	7	6	200

FG % 1st Half: 15-33 45.5% 2nd half: 8-25 32.0% Game: 23-58 39.7% 3FG % 1st Half: 4-12 33.3% 2nd half: 0-6 0.0% Game: 4-18 22.2% FT% 1st Half: 0-0 0.0% 2nd half: 4-9 44.4% Game 4-9 44.4%

Rebounds

Total 3-Ptr

#### Iowa 51 • 5-4 0-1

##	Player	FG-FGA	FG-FGA	FT-FTA	Off	Def	Tot	PF	TP	Α	TO	Blk	StI	Min
20	Krei, Kelly	5-7	2-4	0-0	2	1	3	2	12	1	1	0	1	31
23	Taylor, Theairra	6-12	1-3	0-1	1	6	7	2	13	4	4	4	3	32
12	Johnson, Morgan	5-10	0-1	2-2	1	6	7	4	12	0	2	1	0	32
02	Wahlin, Kamille	3-15	1-11	0-0	0	7	7	1	7	6	6	0	1	40
24	Printy, Jaime	1-9	1-3	2-3	3	4	7	1	5	1	2	0	0	34
11	Nesbitt, Trisha	1-3	0-1	0-0	1	1	2	0	2	1	0	0	0	16
22	Cermak, Kelsey	0-1	0-1	0-0	0	0	0	0	0	0	1	0	0	7
50	Machado, Gabby	0-1	0-0	0-2	0	1	1	1	0	0	2	0	0	8
	Team				6	1	7							
	Totals	21-58	5-24	4-8	14	27	41	11	51	13	18	5	5	200

FG % 1st Half: 7-25 28.0% 2nd half: 14-33 42.4% Game: 21-58 36.2% 3FG % 1st Half: 2-11 18.2% 2nd half: 3-13 23.1% Game: 5-24 20.8% FT% 1st Half: 4-4 10.00 2nd half: 0-4 0.0% Game: 4-8 50.0%

Officials: Bryan Enterline, Dennis DeMayo, Shannon Feck Technical fouls: Michigan-None. Iowa-None. Attendance: 2856

Score by periods	1st	2nd	Total
Michigan	34	20	54
Iowa	20	31	51

Last FG - MICH 2nd-00:01, IOWA 2nd-02:02. Largest lead - MICH by 14 1st-00:07, IOWA None.

Score tied - 1 time. Lead changed - 0 times

Iowa vs Iowa State 12/10/09 7 p.m. at Hilton Coliseum - Ames, Iowa



#### Iowa 66 • 5-5, 0-1 Big Ten

		Total	3-Ptr		Rel	boun	ds							
##	Player	FG-FGA	FG-FGA	FT-FTA	Off	Def	Tot	PF	TP	Α	TO	Blk	Stl	Min
02	Wahlin, Kamille *	3-7	1-2	0-0	0	4	4	1	7	3	5	0	0	34
12	Johnson, Morgan *	5-16	1-2	2-2	0	11	11	1	13	4	4	3	0	28
20	Krei, Kelly *	3-3	3-3	0-0	0	2	2	2	9	0	1	2	1	33
23	Taylor, Theairra *	3-7	2-4	2-2	2	1	3	3	10	0	6	1	1	27
24	Printy, Jaime *	5-6	2-3	2-2	0	0	0	4	14	2	0	0	0	28
11	Nesbitt, Trisha	1-4	0-2	3-3	1	1	2	3	5	4	1	0	0	21
22	Cermak, Kelsey	0-0	0-0	0-0	1	0	1	1	0	0	0	0	0	7
31	Draxten, Hannah	0-1	0-1	0-0	0	1	1	1	0	1	1	0	0	10
50	Machado, Gabby	4-6	0-0	0-0	0	2	2	4	8	0	1	1	0	12
	Team				1	1	2							
	Totals	24-50	9-17	9-9	5	23	28	20	66	14	19	7	2	200

#### Iowa State 85 • 6-1, 0-0 Big 12

			Lotal	3-Ptr		Rel	ooun	ds							
##	Player		FG-FGA	FG-FGA	FT-FTA	Off	Def	Tot	PF	TP	Α	TO	Blk	Stl	Min
02	Williams, Whitney	*	5-6	4-5	0-0	0	0	0	0	14	0	1	0	1	25
04	Lacey, Alison	*	5-16	2-8	7-7	4	7	11	2	19	13	1	2	5	35
10	Stuckey, Denae	*	0-4	0-2	0-1	1	4	5	1	0	3	0	0	1	30
11	Bolte, Kelsey	*	9-14	8-13	0-0	1	1	2	1	26	2	1	0	2	35
33	Poppens, Chelsea	*	5-10	0-0	1-1	2	2	4	3	11	1	2	2	0	22
12	Schroll, Jessica		2-5	0-0	2-3	0	0	0	3	6	1	0	0	0	11
13	Florzak, Anna		0-0	0-0	0-0	0	0	0	0	0	0	0	0	0	4
22	Lightbourne, Genesis		0-1	0-0	0-0	0	0	0	1	0	0	0	0	0	4
23	Cole, Chassidy		2-4	2-4	2-3	0	4	4	1	8	0	1	0	0	15
30	Mosman, Shellie		0-0	0-0	1-2	0	0	0	0	1	0	0	0	0	5
42	Zimmerman, Amanda		0-2	0-2	0-0	1	2	3	1	0	1	2	0	0	14
	Team					2	1	3				1			
	Totals		28-62	16-34	13-17	11	21	32	13	85	21	9	4	9	200

FG % 1st Half: 16-35 45.7% 2nd half: 12-27 44.4% Game: 28-62 45.2% 3FG % 1st Half: 11-22 50.0% 2nd half: 5-12 41.7% Game: 16-34 47.1% FT % 1st Half: 0-0 0.0% 2nd half: 13-17 76.5% Game: 13-17 76.5%

Officials: Bob Trammell, Barb Smith, Amy Bonner Technical fouls: Iowa-None. Iowa State-None.

Technical rouls: 10wa-None. 10wa State-None. Attendance: 12244 Fouled out: none Alison Lacey with the 2nd triple double in school history. (J. Lobenstein)

Score by periods	1st	2nd	Total
Iowa	29	37	66
Iowa State	43	42	85



Official Basketball Box Score -- Game Totals -- Final Statistics Drake vs Iowa 12/20/09 1:06 pm at Carver-Hawkeye Arena



#### Drake 61 • 6-3

			Total	3-Ptr		Reb	ooun	ds .							
##	Player		FG-FGA	FG-FGA	FT-FTA	Off	Def	Tot	PF	TP	Α	TO	Blk	Stl	Min
22	Person, Kayla	f	1-3	1-1	0-0	1	1	2	1	3	3	4	0	0	21
45	Jones, Monique'	f	6-10	0-0	0-0	4	7	11	1	12	4	4	0	5	35
15	Hackbarth, Rachael	С	2-13	0-0	0-0	2	2	4	3	4	1	4	0	0	28
21	Plummer, Jordann	g	2-7	2-6	0-0	0	3	3	5	6	4	1	0	0	34
34	Wollschlager, Amber	g	7-12	5-8	0-0	1	3	4	0	19	4	2	0	0	34
12	Ritscher, Ellie		0-0	0-0	0-0	0	0	0	0	0	0	1	0	0	2
23	Turk, Kristin		6-13	2-6	0-0	0	1	1	1	14	1	0	1	1	30
32	Schechinger, Katie		1-3	1-1	0-0	0	2	2	0	3	0	0	1	0	16
	Team					0	0	0							
	Totals	7	25-61	11-22	0-0	8	19	27	11	61	17	16	2	6	200

FG % 1st Half: 12-30 40.0% 2nd half: 13-31 41.9% Game: 25-61 41.0% 3FG % 1st Half: 6-10 60.0% 2nd half: 5-12 41.7% Game: 11-22 50.0% FT% 1st Half: 0-0 0.0% 2nd half: 0-0 0.0% Game: 0-0 0.0%

#### Iowa 73 • 6-5

		lotal	3-Ptr		Reb	ooun	ıds .							
##	Player	FG-FGA	FG-FGA	FT-FTA	Off	Def	Tot	PF	TP	Α	TO	Blk	Stl	Min
20	Krei, Kelly f	1-3	0-2	0-0	2	7	9	2	2	4	2	0	1	33
23	Taylor, Theairra f	0-7	0-2	3-4	2	1	3	1	3	2	2	1	0	17
12	Johnson, Morgan c	8-10	0-0	0-1	1	4	5	0	16	0	2	4	0	29
02	Wahlin, Kamille g	5-13	2-3	0-0	1	4	5	0	12	6	3	0	0	37
24	Printy, Jaime g	8-12	4-5	2-2	2	2	4	0	22	4	0	0	2	28
11	Nesbitt, Trisha	0-0	0-0	0-0	0	0	0	0	0	1	3	0	0	11
21	Alexander, Kachine	4-6	0-0	0-0	2	4	6	1	8	1	1	0	0	15
22	Cermak, Kelsey	0-0	0-0	0-0	0	0	0	0	0	1	0	0	0	7
31	Draxten, Hannah	3-6	2-5	0-0	2	1	3	1	8	0	2	0	1	13
50	Machado, Gabby	1-4	0-0	0-0	2	0	2	0	2	1	1	1	1	10
	Team				0	5	5				1			
	Totals	30-61	8-17	5-7	14	28	42	5	73	20	17	6	5	200

FG % 1st Half: 11-28 39.3% 2nd half: 19-33 57.6% Game: 30-61 49.2% 31-66 % 1st Half: 3-9 33.3% 2nd half: 5-8 62.5% Game: 8-17 47.1% FT % 1st Half: 0-0 0.0% 2nd half: 5-7 71.4% Game: 5-7 71.4%

Officials: Bob Trammell, Cameron Inouye, Erika Herriman Technical fouls: Drake-None. Iowa-None. Attendance: 4312 Fouled Out: #21 Drake 2:08 2nd

Score by periods	1st	2nd	Total
Drake	30	31	61
Iowa	25	48	73

Last FG - DU 2nd-02:16, IOWA 2nd-00:44. Largest lead - DU by 8 2nd-16:29, IOWA by 12 2nd-00:44.

Off 2nd Fast T/O Chance Break Bench 15 2 2 17 18 12 0 18

Score tied - 4 times. Lead changed - 6 times



Official Basketball Box Score -- Game Totals -- Final Statistics South Dakota State vs Iowa 12/22/09 7 pm at Carver-Hawkeye Arena



# South Dakota State 69 • 5-6 Total \_ 3-Ptr

			· I Utai	J-FU		. IVE	Journ	us .							
##	Player		FG-FGA	FG-FGA	FT-FTA	Off	Def	Tot	PF	TP	Α	TO	Blk	Stl	Min
22	CORNEMANN, Ketty	f	5-7	2-3	2-2	1	4	5	3	14	3	4	0	1	26
40	BOEVER, Maria	f	6-8	0-0	1-1	2	3	5	4	13	0	2	2	0	24
02	MICHELSON, Macie	g	2-8	1-4	3-4	0	3	3	3	8	2	2	0	3	31
10	YOUNG, Jill	g	6-14	1-8	3-4	4	5	9	1	16	4	3	0	1	35
14	ROTERT, Kristin	g	2-5	1-2	0-0	0	3	3	3	5	1	4	0	1	29
05	JOHNSON, Vanessa		0-1	0-1	1-2	0	0	0	1	1	0	0	0	0	5
12	ANDERSON, Alison		0-0	0-0	0-0	0	1	1	2	0	0	0	0	0	3
15	PALUCH, Steph		0-3	0-0	0-0	0	1	1	0	0	1	0	0	0	7
21	DIETEL, Leah		0-2	0-0	0-1	0	1	1	2	0	2	0	0	1	13
30	EIDE, Ashley		0-0	0-0	0-0	0	0	0	0	0	0	1	0	0	1
31	SUNNARBORG, Jennie		1-2	0-0	6-6	0	3	3	4	8	0	3	0	0	12
42	LINGLE, Katie		2-4	0-0	0-0	1	0	1	3	4	0	3	1	0	14
	Team					0	2	2				1			
	Totals		24-54	5-18	16-20	8	26	34	26	69	13	23	3	7	200

FG % 1st Half: 15-28 53.6% 2nd half: 9-26 34.6% Game: 24-54 44.4% 3FG % 1st Half: 3-10 30.0% 2nd half: 2-8 25.0% Game: 5-18 27.8% FT % 1st Half: 5-6 83.3% 2nd half: 11-14 78.6% Game: 16-20 80.0%

Total 3-Ptr

#### Iowa 82 • 7-5

		. I Ocui				Journ	us .							
##	Player	FG-FGA	FG-FGA	FT-FTA	Off	Def	Tot	PF	TP	Α	TO	Blk	Stl	Min
20	Krei, Kelly f	3-5	1-1	5-7	4	4	8	1	12	1	3	1	1	32
23	Taylor, Theairra f	1-1	0-0	0-0	1	0	1	0	2	0	1	0	0	8
12	Johnson, Morgan c	4-10	0-0	3-6	5	4	9	4	11	0	0	1	1	23
02	Wahlin, Kamille g	6-11	3-5	2-2	0	4	4	4	17	1	2	0	0	32
24	Printy, Jaime g	8-17	2-8	0-0	1	1	2	0	18	1	3	0	2	31
11	Nesbitt, Trisha	1-3	1-2	4-4	0	2	2	1	7	3	1	0	0	12
21	Alexander, Kachine	3-13	0-2	3-4	2	5	7	2	9	5	5	0	3	25
22	Cermak, Kelsey	0-1	0-0	0-0	1	0	1	1	0	0	0	0	0	9
31	Draxten, Hannah	0-2	0-1	0-0	1	0	1	0	0	0	1	0	1	11
50	Machado, Gabby	1-6	0-0	4-6	3	3	6	4	6	2	1	0	1	17
	Team				3	2	5							
	Totals	27-69	7-19	21-29	21	25	46	17	82	13	17	2	9	200

Rehounds

FG % 1st Half: 12-35 34.3% 2nd half: 15-34 44.1% Game: 27-69 39.1% 3FG % 1st Half: 4-11 36.4% 2nd half: 3-8 37.5% Game: 7-19 36.8% FT% 1st Half: 9-11 81.8% 2nd half: 12-18 66.7% Game: 21-29 72.4%

Officials: Lisa Mattingly, Ron Dressander, Billy Smith Technical fouls: South Dakota State-None. Iowa-None Attendance: 2440

Score by periods	1st	2nd	Total
South Dakota State	38	31	69
	27	45	
Iowa	3/	45	82





# iversity of li Un

# Season Box Scores



Official Basketball Box Score – Game Totals – Final Statistics Iowa vs Penn State 12/28/09 7 p.m. at University Park, Pa.



#### Iowa 73 • 7-6 (0-2)

10	Na /3 4 /-0 (U-2)														
			Total	3-Ptr		Reb	ooun	ds .							
##	Player		FG-FGA	FG-FGA	FT-FTA	Off	Def	Tot	PF	TP	Α	TO	Blk	Stl	Min
02	Wahlin, Kamille	*	9-23	7-15	2-2	0	2	2	0	27	4	2	0	3	43
12	Johnson, Morgan	*	1-2	0-0	0-0	2	5	7	2	2	0	4	1	0	29
20	Krei, Kelly	*	3-10	1-4	2-3	2	3	5	3	9	1	1	0	0	30
21	Alexander, Kachine	*	4-15	0-2	3-4	3	5	8	4	11	4	2	1	3	38
24	Printy, Jaime	*	6-21	3-13	1-1	2	3	5	4	16	2	2	0	2	38
11	Nesbitt, Trisha		0-1	0-0	0-0	0	0	0	2	0	0	1	0	0	16
22	Cermak, Kelsey		1-1	0-0	0-0	0	0	0	0	2	0	1	0	1	15
50	Machado, Gabby		2-4	0-0	2-2	3	3	6	4	6	0	3	0	0	16
	Team					4	2	6				1			
	Totals		26-77	11-34	10-12	16	23	39	19	73	11	17	2	9	225

#### Penn State 77 • 9-3 (1-1)

		Total	3-Ptr		Rel	ooun	ıds							
##	Player	FG-FGA	FG-FGA	FT-FTA	Off	Def	Tot	PF	TP	Α	TO	Blk	Stl	Min
01	Grant, Tyra *	7-18	1-4	13-14	1	5	6	0	28	1	1	0	3	39
11	Trogele, Julia *	3-4	0-0	2-2	1	2	3	5	8	3	3	1	1	27
20	Bentley, Alex *	5-12	0-2	0-0	2	5	7	0	10	5	3	0	1	34
33	Monroe, Meredith	3-7	0-0	0-0	1	3	4	2	6	0	3	0	1	30
54	Greene, Nikki *	2-7	0-0	0-0	4	2	6	3	4	0	4	4	0	22
02	Phillips, Emily	1-3	0-1	0-0	0	2	2	2	2	1	4	0	1	17
15	Womack, Renee	3-7	1-2	0-2	4	4	8	3	7	4	4	3	2	30
25	Studevent, Gizelle	0-0	0-0	0-0	0	0	0	1	0	0	0	0	0	2
40	Wolfe, Marisa	1-2	0-0	0-0	0	1	1	0	2	0	3	0	0	6
42	Wolff, Janessa	2-3	0-0	6-6	0	8	8	2	10	0	0	1	0	18
	Team				1	3	4							
	Totals	27-63	2-9	21-24	14	35	49	18	77	14	25	9	9	225

FG % 1st Half: 15-29 51.7% 2nd half: 8-23 34.8% OT: 4-11 36.4% Game: 27-63 42.9% Deadball 3FG % 1st Half: 1-4 25.0% 2nd half: 1-4 25.0% OT: 0-1 0.0% Game: 27-9 22.2% Rebounds FT % 1st Half: 5-5 10.0 2nd half: 9-10 9.0% OT: 7-9 72.8% Game: 21-24 87.5% 2

Officials: Mark Zentz, Bill Titus, Shannon Feck Technical fouls: Iowa-Team. Penn State-None. Attendance: 4286

Score by periods	1st	2nd	ОТ	Total
Iowa	31	31	11	73
Penn State	36	26	15	77



Official Basketball Box Score -- Game Totals -- Final Statistics

Towa vs Minnesota

01/03/10 2:00 PM at Williams Arena (Minneapolis, Minn.)



#### Iowa 69 • 8-7, 1-3 Big Ten

		Total	3-Ptr		Reb	ooun	ıds							
##	Player	FG-FGA	FG-FGA	FT-FTA	Off	Def	Tot	PF	TP	Α	TO	Blk	Stl	Min
20	Krei, Kelly f	4-9	1-4	2-3	0	2	2	3	11	1	3	0	2	32
12	Johnson, Morgan	2-4	0-0	0-0	2	7	9	2	4	0	0	4	0	36
02	Wahlin, Kamille	2-12	0-4	0-0	0	4	4	3	4	2	9	0	2	41
21	Alexander, Kachine	5-11	1-2	4-4	3	8	11	4	15	2	6	2	2	40
24	Printy, Jaime	7-13	4-8	8-8	0	2	2	4	26	3	1	0	2	31
11	Nesbitt, Trisha	0-2	0-1	4-4	0	2	2	3	4	3	2	0	3	23
22	Cermak, Kelsey	1-2	1-2	2-2	1	1	2	0	5	2	0	0	0	13
50	Machado, Gabby	0-1	0-0	0-0	0	0	0	3	0	0	2	0	1	9
	Team				5	1	6				3			
	Totals	21-54	7-21	20-21	11	27	38	22	69	13	26	6	12	225

## Minnesota 72 • 9-5, 2-1 Big Ten

		Total	3-Ptr		Reb	ooun	ıds į							
##	Player	FG-FGA	FG-FGA	FT-FTA	Off	Def	Tot	PF	TP	Α	TO	Blk	Stl	Min
45	Voigt, Jackie f	3-6	0-1	3-3	2	4	6	3	9	1	3	0	1	35
21	Ellis-Milan, Ashley c	3-7	0-0	0-2	0	2	2	3	6	0	4	0	1	34
02	Antoine, China g	5-14	4-8	1-2	0	2	2	2	15	4	1	0	2	39
12	McCoy, Brittany g	5-9	1-2	3-4	2	1	3	4	14	7	4	1	2	36
30	Buford, Kiara g	7-16	3-6	4-10	4	6	10	1	21	3	3	2	4	39
11	Cotton, Leah	0-4	0-1	2-2	3	1	4	4	2	0	2	0	1	10
20	Harper, Zoe	0-1	0-0	2-3	1	1	2	2	2	0	2	1	0	14
25	Loberg, Katie	0-0	0-0	0-0	0	1	1	0	0	0	2	1	1	7
35	Ohm, Katie	1-4	1-4	0-0	0	2	2	0	3	0	1	0	0	11
	Team				5	3	8				1			
	Totals	24-61	9-22	15-26	17	23	40	19	72	15	23	5	12	225

Officials: Laura Morris, Tim Daley, Carol Comanita Technical fouls: Iowa-None. Minnesota-None. Attendance: 5008

Score by periods	1st	2nd	ОТ	Total
Iowa	42	20	7	69
Minnesota	36	26	10	72

Last FG - IOW OT-00:03, MIN OT-01:48. Largest lead - IOW by 10 1st-04:06, MIN by 9 1st-12:28.

Score tied - 7 times. Lead changed - 11 times.



Official Basketball Box Score -- Game Totals -- Final Statistics Wisconsin vs Towa 12/31/09 5:05 p.m. at Carver-Hawkeye Arena - Iowa City, IA



#### Wisconsin 51 • 11-3, 1-2

			lotal	3-Ptr		Rel	ooun	ds .							
##	Player		FG-FGA	FG-FGA	FT-FTA	Off	Def	Tot	PF	TP	Α	TO	Blk	Stl	Min
33	Zastrow, Lin	f	4-7	0-0	2-4	0	7	7	5	10	1	1	0	1	24
04	Steinbauer, Tara	С	2-5	0-0	1-2	6	4	10	3	5	0	4	0	1	26
11	D'Alie, Rae Lin	g	1-8	1-3	0-0	1	3	4	3	3	7	4	0	0	30
13	Gant, Teah	g	0-3	0-0	1-2	0	1	1	2	1	0	1	1	0	21
30	Karel, Alyssa	g	9-19	2-9	2-2	0	4	4	4	22	0	5	0	3	32
00	Davis, Jade		0-4	0-4	2-2	1	0	1	3	2	0	2	0	2	20
01	Russell, Jamie		0-0	0-0	0-0	0	0	0	0	0	0	2	0	1	6
02	Wurtz, Taylor		2-7	2-4	0-0	1	5	6	2	6	0	2	0	2	19
23	Thomas, Ashley		0-1	0-0	0-0	0	0	0	3	0	0	0	0	0	12
40	Covington, Anya		1-2	0-0	0-0	1	2	3	0	2	0	3	1	0	10
	Team					1	1	2							
	Totals	Ī	19-56	5-20	8-12	11	27	38	25	51	8	24	2	10	200

T-1-1 2 Dt-

FG % 1st Half: 8-29 27.6% 2nd half: 11-27 40.7% Game: 19-56 33.9% 3FG % 1st Half: 1-8 12.5% 2nd half: 4-12 33.3% Game: 5-20 25.0% FT % 1st Half: 1-2 50.0% 2nd half: 7-10 70.0% Game: 8-12 66.7%

#### Iowa 61 • 8-6, 1-2

		Total	3-Ptr		Rei	oun	us .							
##	Player	FG-FGA	FG-FGA	FT-FTA	Off	Def	Tot	PF	TP	Α	TO	Blk	Stl	Min
20	Krei, Kelly f	1-4	1-4	0-0	1	4	5	3	3	1	2	1	6	32
12	Johnson, Morgan c	3-8	0-0	2-4	2	6	8	2	8	1	3	2	0	29
02	Wahlin, Kamille g	5-11	3-8	0-1	0	5	5	0	13	2	5	0	4	35
21	Alexander, Kachine g	4-8	1-1	12-16	2	8	10	1	21	3	0	0	0	34
24	Printy, Jaime g	4-10	1-4	3-6	1	4	5	0	12	7	4	0	1	35
11	Nesbitt, Trisha	1-2	0-1	0-0	0	1	1	1	2	0	2	0	1	16
22	Cermak, Kelsey	0-0	0-0	0-1	0	0	0	0	0	0	2	0	0	8
50	Machado, Gabby	1-3	0-0	0-0	1	1	2	3	2	0	3	0	0	11
	Team				0	0	0				2			
	Totals	19-46	6-18	17-28	7	29	36	10	61	14	23	3	12	200

Officials: June Courteau, Teresa Dahlem, Dave Rittman Technical fouls: Wisconsin-None. Iowa-None. Attendance: 3276 Fouled Out: Zastrow (WIS) 3:10 2nd

Score by periods	1st	2nd	Total
Wisconsin	18	33	51
Iowa	27	34	61

Last FG - WIS 2nd-00:13, IOWA 2nd-00:04. Largest lead - WIS by 1 1st-19:06, IOWA by 21 2nd-13:09.

Score tied - 1 time. Lead changed - 3 times



Official Basketball Box Score -- Game Totals -- Final Statistics Iowa vs Michigan 01/07/10 7:00 PM at Crisler Arena, Ann Arbor, MI



#### Iowa 46 • 8-8, 1-4

		Total	3-Ptr		Rei	ooun	as .							
##	Player	FG-FGA	FG-FGA	FT-FTA	Off	Def	Tot	PF	TP	Α	TO	Blk	Stl	Min
20	Krei, Kelly f	1-4	0-3	0-1	1	3	4	1	2	1	3	3	1	29
12	Johnson, Morgan c	1-5	0-0	0-0	2	4	6	4	2	0	1	3	0	28
02	Wahlin, Kamille g	3-11	2-8	2-2	0	3	3	0	10	4	4	0	1	37
21	Alexander, Kachine g	5-13	0-2	0-0	5	7	12	1	10	2	3	0	3	32
24	Printy, Jaime g	4-15	2-8	2-2	1	4	5	3	12	0	0	0	2	34
11	Nesbitt, Trisha	2-4	1-2	0-0	0	0	0	0	5	0	1	0	0	14
22	Cermak, Kelsey	1-3	0-1	0-0	1	2	3	0	2	2	0	0	1	14
50	Machado, Gabby	1-6	0-0	1-2	1	1	2	4	3	0	0	0	0	9
54	Considine, Megan	0-0	0-0	0-0	0	0	0	0	0	0	0	0	0	3
	Team				1	1	2							
	Totals	18-61	5-24	5-7	12	25	37	13	46	9	12	6	8	200

FG % 1st Half: 6-33 18.2% 2nd half: 12-28 42.9% Game: 18-61 29.5% 3FG % 1st Half: 1-15 6.7% 2nd half: 4-9 44.4% Game: 5-24 20.8% FT % 1st Half: 0-0 0.0% 2nd half: 5-7 71.4% Game: 5-7 71.4%

T-4-1 2 Dt-

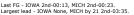
#### Michigan 63 • 10-5, 2-3

		Total	3-Ptr		Rel	boun	ds							
##	Player	FG-FGA	FG-FGA	FT-FTA	Off	Def	Tot	PF	TP	Α	TO	Blk	Stl	Min
33	Reynolds, Carmen f	5-11	3-7	0-0	1	2	3	1	13	1	1	0	0	24
25	Phillips, Krista	3-8	0-1	6-8	1	4	5	2	12	0	3	4	0	31
03	Hicks, Veronica	3-11	2-7	2-2	3	15	18	3	10	3	2	0	1	36
13	Hollins, Dayeesha	4-11	2-4	2-2	1	3	4	3	12	4	0	1	2	36
24	Ryan, Jenny	1-5	0-1	1-2	4	2	6	0	3	1	2	0	0	31
10	Jones, Ashley	0-0	0-0	0-0	0	1	1	1	0	0	2	0	0	3
11	Arnold, Sam	0-2	0-1	1-2	0	2	2	1	1	0	1	1	0	6
12	Thompson, Kate	1-1	0-0	1-1	0	2	2	0	3	0	0	0	0	8
20	Boylan, Courtney	3-7	1-4	0-0	0	0	0	2	7	4	0	0	1	21
21	Jordan, Nya	0-1	0-0	0-0	0	0	0	0	0	0	0	0	0	2
23	McPherson, Kalyn	1-1	0-0	0-0	0	1	1	0	2	0	0	0	0	2
	Team				4	0	4				1			
	Totals	21-58	8-25	13-17	14	32	46	13	63	13	12	6	4	200

FG % 1st Half: 10-27 37.0% 2nd half: 11-31 35.5% Game: 21-58 36.2% 3FG % 1st Half: 4-9 44.4% 2nd half: 4-16 25.0% Game: 22-52 32.0% FT % 1st Half: 7-9 77.8% 2nd half: 6-8 75.0% Game: 13-17 76.5%

Officials: Beverley Roberts, Felica Grinter, David Stewart Technical fouls: Iowa-None. Michigan-None. Attendance: 1532

Score by periods	1st	2nd	Total
Iowa	13	33	46
Michigan	31	32	63



Hawkeyesports.com





# iversity of J

# Season Box Scores



Official Basketball Box Score -- Game Totals -- Final Statistics Penn State vs Iowa 1/14/10 7 p.m. at Carver-Hawkeye Arena



#### enn State 68 • 12-4, 4-2

			Total	3-Ptr		Rel	bour	ıds							
##	Player		FG-FGA	FG-FGA	FT-FTA	Off	Def	Tot	PF	TP	Α	TO	Blk	Stl	Min
33	Monroe, Meredith	f	2-5	0-0	0-0	5	3	8	3	4	1	2	0	0	20
54	Greene, Nikki	۱:	6-11	0-0	0-0	2	6	8	4	12	0	5	0	0	24
01	Grant, Tyra	9 l	6-17	2-6	6-8	0	0	0	1	20	2	6	0	3	33
11	Trogele, Julia	a	2-4	2-3	2-3	1	8	9	3	8	7	1	1	2	37
20	Bentley, Alex		7-13	1-2	0-0	0	2	2	2	15	5	1	1	2	29
02	Phillips, Emily		0-4	0-2	2-2	0	1	1	1	2	0	0	0	0	16
12	Gray, Zhaque		1-3	1-3	0-0	1	0	1	1	3	0	0	0	0	7
40	Wolfe, Marisa		1-3	0-0	0-0	1	3	4	2	2	0	2	0	1	18
42	Wolff, Janessa		1-3	0-0	0-0	0	7	7	2	2	0	3	0	0	16
	Team					2	2	4							
	Totals		26-63	6-16	10-13	12	32	44	19	68	15	20	2	8	200

FG % 1st Half: 11-33 33.3% 2nd half: 15-30 50.0% Game: 26-63 41.3% 3FG % 1st Half: 1-8 12.5% 2nd half: 5-8 62.5% Game: 6-16 37.5% FT% 1st Half: 1-2 50.0% 2nd half: 9-11 81.8% Game: 10-13 76.5%

#### Iowa 62 • 8-9, 1-5

		Total	3-Ptr		Rel	boun	ids							
##	Player	FG-FGA	FG-FGA	FT-FTA	Off	Def	Tot	PF	TP	Α	TO	Blk	Stl	Min
20	Krei, Kelly f	5-10	3-7	0-1	0	0	0	1	13	0	2	0	1	28
12	Johnson, Morgan c	3-9	0-1	0-2	1	5	6	3	6	4	1	7	1	32
02	Wahlin, Kamille g	2-9	1-4	0-0	0	7	7	0	5	2	5	0	0	32
21	Alexander, Kachine g	2-5	0-0	4-6	4	9	13	4	8	4	7	0	3	36
24	Printy, Jaime g	9-19	4-8	4-4	0	4	4	4	26	2	2	0	0	32
11	Nesbitt, Trisha	0-4	0-2	0-0	0	1	1	0	0	2	3	0	0	20
22	Cermak, Kelsey	0-1	0-0	0-0	0	0	0	0	0	1	0	0	1	12
50	Machado, Gabby	1-1	0-0	2-3	2	0	2	2	4	0	2	0	0	8
	Team				1	1	2							
	Totals	22-58	8-22	10-16	8	27	35	14	62	15	22	7	6	200

Officials: Barb Smith, Roy Gulbeyan, Angie Enlund Technical fouls: Penn State-None. Iowa-None. Attendance: 3148

Score by periods	1st	2nd	Total
Penn State	24	44	68
Iowa	29	33	62

Last FG - PSU 2nd-00:44, IOWA 2nd-00:00. Largest lead - PSU by 8 2nd-00:11, IOWA by 9 1st-12:04.

	In	Off	2nd	Fast		
Points	Paint	T/O	Chance	Break	Bench	
PSU	28	16	6	16	9	

Score tied - 4 times. Lead changed - 7 times.

Official Basketball Box Score -- Game Totals -- Final Statistics Iowa vs Purdue 01/17/10 12:00 PM at Mackey Arena - West Lafayette, IN



#### Iowa 59 • 8-10 (1-6)

10/	wa 59 ● 6-10 (1-6)														
			Total	3-Ptr		Rel	ooun	ds							
##	Player		FG-FGA	FG-FGA	FT-FTA	Off	Def	Tot	PF	TP	Α	TO	Blk	Stl	Min
20	Krei, Kelly	f	3-8	2-4	5-5	2	1	3	3	13	0	2	0	2	30
12	Johnson, Morgan	С	3-9	0-0	0-2	4	6	10	4	6	1	3	2	0	32
02	Wahlin, Kamille	g	1-5	1-4	0-0	0	2	2	0	3	1	4	0	0	18
21	Alexander, Kachine	g	7-12	1-2	3-5	3	5	8	3	18	2	1	0	3	30
24	Printy, Jaime	g	2-11	1-5	0-0	1	1	2	2	5	2	3	1	0	38
11	Nesbitt, Trisha		2-4	0-2	2-2	0	1	1	4	6	3	4	0	1	28
22	Cermak, Kelsey		0-0	0-0	0-0	1	0	1	0	0	0	0	0	0	10
50	Machado, Gabby		2-4	0-0	2-2	1	1	2	5	6	0	0	1	0	8
54	Considine, Megan		0-1	0-1	2-2	0	0	0	0	2	1	1	0	0	6
	Team					0	1	1				1			
	Totals		20-54	5-18	14-18	12	18	30	21	59	10	19	4	6	200

FG % 1st Half: 10-32 31.3% 2nd half: 10-22 45.5% Game: 20-54 37.0% 3F6 % 1st Half: 2-9 22.2% 2nd half: 3-9 33.3% Game: 5-18 27.8% FT% 1st Half: 1-1 10.00 2nd half: 31-17 6.5% Game: 14-18 7.8%

#### Purdue 81 • 9-9 (4-3)

		Total	. 3-Ptr		. Kei	ooun	ias .							
##	Player	FG-FGA	FG-FGA	FT-FTA	Off	Def	Tot	PF	TP	Α	TO	Blk	Stl	Min
52	Wilson, Ashley	3-3	0-0	0-0	1	2	3	4	6	1	0	0	0	16
40	Jones, Chelsea	1-4	0-1	6-6	3	1	4	3	8	3	2	1	2	20
00	Howell, Jodi	1-3	1-3	0-0	0	1	1	0	3	0	1	1	1	20
05	Rayburn, Brittany	8-15	4-7	8-9	1	2	3	2	28	2	1	0	2	34
20	Malone, FahKara	4-8	2-4	0-0	1	1	2	1	10	4	2	0	3	31
22	Houser, Kk	2-5	0-1	2-2	2	4	6	0	6	3	3	0	0	21
32	Ostarello, Sam	4-6	0-0	1-4	1	0	1	2	9	2	1	0	1	14
41	Guyton, Alex	3-9	0-0	1-2	0	5	5	2	7	1	0	1	1	20
54	Woods, Samantha	1-2	1-1	1-2	0	3	3	1	4	2	2	0	1	17
55	Garriga, Laura	0-1	0-0	0-0	0	2	2	2	0	0	0	0	0	7
	Team				3	2	5							
	Totals	27-56	8-17	19-25	12	23	35	17	81	18	12	3	11	200

FG % 1st Half: 15-30 50.0% 2nd half: 12-26 46.2% 3FG % 1st Half: 5-10 50.0% 2nd half: 3-7 42.9% FT % 1st Half: 9-12 75.0% 2nd half: 10-13 76.9%

Officials: June Courteau, Bob Trammell, Amy Bonner Technical fouls: Iowa-None. Purdue-None. Attendance: 9041

Score by periods	1st	2nd	Total
Iowa	23	36	59
Purdue	44	37	81

Last FG - IOWA 2nd-04:08, PUR 2nd-03:12. Largest lead - IOWA None, PUR by 30 2nd-15:08. Score tied - 0 times. Lead changed - 0 times.



Official Basketball Box Score - Game Totals - Final Statistics

Iowa vs Illinois 01/21/10 7 p.m. at Assembly Hall (Champaign, Ill.)



#### Iowa 74 • 9-10, 2-6

			Total	3-Ptr		Rel	ooun	ıds							
##	Player		FG-FGA	FG-FGA	FT-FTA	Off	Def	Tot	PF	TP	Α	TO	Blk	Stl	Min
20	Krei, Kelly	f	5-8	2-4	1-2	0	1	1	4	13	0	1	0	1	32
12	Johnson, Morgan	c	5-7	0-0	1-3	2	5	7	3	11	1	3	1	3	25
02	Wahlin, Kamille	9	4-11	4-9	0-0	0	6	6	0	12	2	4	0	1	31
21	Alexander, Kachine	9 l	3-6	0-0	4-7	3	9	12	2	10	4	4	0	0	36
24	Printy, Jaime	9	6-13	2-6	8-8	3	1	4	4	22	4	5	0	2	33
11	Nesbitt, Trisha		2-2	1-1	0-0	0	0	0	0	5	1	1	0	0	18
22	Cermak, Kelsey		0-2	0-0	1-2	1	2	3	2	1	1	0	2	0	19
50	Machado, Gabby		0-0	0-0	0-0	0	0	0	3	0	0	0	2	0	6
	Team					2	2	4				1			
	Totals	Т	25-49	9-20	15-22	11	26	37	18	74	13	19	-5	7	200

FG % 1st Half: 13-27 48.1% 2nd half: 12-22 54.5% Game: 25-49 51.0% 3FG % 1st Half: 4-10 40.0% 2nd half: 5-10 50.0% Game: 9-20 45.0% FT % 1st Half: 8-10 80.0% 2nd half: 7-12 58.3% Game: 15-22 68.2%

#### Illinois 65 • 11-7, 3-5

		· IOLAI	. J-PU		. Rei	Journ	ius .							
##	Player	FG-FGA	FG-FGA	FT-FTA	Off	Def	Tot	PF	TP	Α	TO	Blk	Stl	Min
00	Penn,Karisma f	3-9	0-0	2-5	3	4	7	4	8	2	5	1	3	27
22	Simpson,Lacey f	6-16	1-3	2-3	5	4	9	3	15	5	1	0	4	39
13	Smith,Jenna d	9-15	2-3	3-3	7	5	12	3	23	0	0	1	0	40
01	Toone, Whitney	0-5	0-1	1-2	2	1	3	0	1	2	0	0	0	16
12	McCully,Lydia g	1-2	0-0	0-0	0	1	1	1	2	1	1	0	0	18
03	Josil,Fabiola	3-8	0-2	0-0	0	0	0	2	6	0	0	0	0	23
21	Blinn,Macie	2-3	1-2	0-0	0	0	0	1	5	0	1	0	1	13
24	GodBold,Adrienne	1-10	0-4	3-4	3	1	4	3	5	1	0	2	1	15
44	Magrum, Kersten	0-1	0-1	0-1	0	1	1	2	0	1	0	1	0	9
	Team				0	1	1				1			
	Totals	25-69	4-16	11-18	20	18	38	19	65	12	9	5	9	200

Pohounde

FG % 1st Half: 15-32 46.9% 2nd half: 10-37 27.0% Game: 25-69 36.2% 3FG % 1st Half: 4-7 57.1% 2nd half: 0-9 0.0% Game: 4-16 25.0% FT % 1st Half: 3-4 75.0% 2nd half: 8-14 57.1% Game: 11-18 61.1%

Officials: Mark Zentz, Felicia Grinter, David Stewart Technical fouls: Iowa-None. Illinois-None. Attendance: 1314

Score by periods	1st	2nd	Total
Iowa	38	36	74
Illinois	37	28	65

Last FG - IOWA 2nd-00:42, ILL 2nd-00:07. Largest lead - IOWA by 11 2nd-00:42, ILL by 5 1st-16:12.

Score tied - 4 times. Lead changed - 8 times.



Official Basketball Box Score -- Game Totals -- Final Statistics Northwestern vs Iowa 1/24/10 4:02 p.m. at Carver-Hawkeye Arena



#### Northwestern 69 • 11-7, 3-5

			Total	3-Ptr	r Rebounds										
##	Player		FG-FGA	FG-FGA	FT-FTA	Off	Def	Tot	PF	TP	Α	TO	Blk	Stl	Min
04	Hackney, Kendall	f	2-8	1-1	2-2	2	4	6	3	7	2	1	1	3	34
25	Orban, Brittany	f	2-3	2-3	0-0	0	2	2	4	6	1	1	0	0	29
22	Jaeschke, Amy	С	11-15	0-0	8-10	1	7	8	4	30	3	4	3	0	36
03	Marshall, Beth	g	3-7	3-6	0-0	0	2	2	0	9	4	5	0	2	39
32	Cartwright, Kristin	g	1-7	0-0	0-0	3	3	6	5	2	4	4	0	3	28
12	Mocchi, Allison		1-1	1-1	0-0	0	0	0	0	3	0	0	0	1	1
20	Reed, Meshia		3-6	0-0	2-2	0	0	0	4	8	5	1	0	1	19
24	Mocchi, Maggie		0-0	0-0	0-0	0	0	0	1	0	1	2	0	0	5
31	Diamant, Dannielle		2-4	0-0	0-0	0	1	1	3	4	0	1	0	0	9
	Team					2	1	3	1						
	Totals		25-51	7-11	12-14	R	20	28	25	69	20	19	4	10	200

FG % 1st Half: 15-25 60.0% 2nd half: 10-26 38.5% Game: 25-51 49.0% 3FG % 1st Half: 4-6 66.7% 2nd half: 3-5 60.0% Game: 7-11 63.6% FT % 1st Half: 4-5 80.0% 2nd half: 8-9 88.9% Game: 12-14 85.7%

#### Iowa 78 • 10-10, 3-6

		lotai	3-Ptr		as .									
##	Player	FG-FGA	FG-FGA	FT-FTA	Off	Def	Tot	PF	TP	Α	TO	Blk	Stl	Min
20	Krei, Kelly f	1-8	1-4	9-11	3	3	6	3	12	0	2	0	2	34
24	Printy, Jaime f	6-10	2-4	9-12	0	1	1	2	23	1	4	0	0	38
12	Johnson, Morgan c	4-9	0-0	2-2	4	3	7	5	10	0	4	1	0	24
02	Wahlin, Kamille g	6-10	2-3	2-2	0	2	2	1	16	2	2	0	0	34
21	Alexander, Kachine g	3-8	0-0	3-4	3	3	6	1	9	4	2	0	4	35
11	Nesbitt, Trisha	0-0	0-0	0-0	0	0	0	0	0	1	0	0	0	11
22	Cermak, Kelsey	0-0	0-0	0-0	0	0	0	1	0	0	1	0	0	6
50	Machado, Gabby	1-4	0-0	6-6	1	5	6	4	8	1	2	1	1	18
	Team				1	3	4							
	Totals	21-49	5-11	31-37	12	20	32	17	78	9	17	2	7	200

FG % 1st Half: 11-30 36.7% 2nd half: 10-19 52.6% Game: 21-49 42.9% 3FG % 1st Half: 3-6 50.0% 2nd half: 2-5 40.0% Game: 5-11 45.5% FT % 1st Half: 11-12 91.7% 2nd half: 20-25 80.0% Game: 31-37 83.5%

Officials: John Whitson, Angie Enlund, Dave Rittman Technical fouls: Northwestern-TEAM. Iowa-None. Attendance: 3788 Fouled Out: Northwestern - Cartwright #32 4:48 2nd, Iowa - Johnson #12 3:59 2n

ore by periods	1st	2nd	Total		In	Off	2nd	Fas
lorthwestern	38	31	69	Points	Paint	T/O	Chance	Brea
owa	36	42	78	NU IOWA	26 20	21	11	8

Last FG - NU 2nd-01:25, IOWA 2nd-01:41. Largest lead - NU by 9 2nd-14:30, IOWA by 10 2nd-07:24.

Score tied - 9 times. Lead changed - 14 times.





# versity of J

# eason Box Scores



Official Basketball Box Score -- Game Totals -- Final Statistics Purdue vs Iowa 1/31/10 2:02 p.m. at Carver-Hawkeye Arena



#### Purdue 50 • 11-11, 6-5

			Total	3-Ptr		ıds ˌ									
##	Player		FG-FGA	FG-FGA	FT-FTA	Off	Def	Tot	PF	TP	Α	TO	Blk	Stl	Min
05	Rayburn, Brittany	f	5-11	2-6	3-4	0	1	1	3	15	2	1	0	1	35
32	Ostarello, Sam	f	1-4	0-0	2-4	1	2	3	2	4	0	0	1	1	17
40	Jones, Chelsea	С	2-4	0-0	0-0	0	2	2	4	4	0	1	1	2	33
00	Howell, Jodi	g	3-9	2-5	2-2	0	0	0	3	10	0	1	0	0	16
20	Malone, FahKara	g	0-5	0-1	1-7	1	6	7	3	1	5	2	0	1	34
22	Houser, Kk		2-5	0-1	2-4	1	7	8	1	6	2	7	0	1	24
41	Guyton, Alex		0-3	0-0	0-2	2	3	5	4	0	0	2	0	0	9
52	Wilson, Ashley		2-4	0-0	0-1	1	4	5	1	4	0	2	1	1	16
54	Woods, Samantha		3-4	0-0	0-0	0	1	1	1	6	0	1	0	1	12
55	Garriga, Laura		0-0	0-0	0-0	0	0	0	0	0	0	1	0	0	4
	Team					1	2	3							
	Totals		18-49	4-13	10-24	7	28	35	22	50	9	18	3	8	200

FG % 1st Half: 6-24 25.0% 2nd half: 12-25 48.0% Game: 18-49 36.7% 3FG % 1st Half: 1-4 25.0% 2nd half: 3-9 33.3% Game: 4-13 30.8% FT % 1st Half: 7-11 63.6% 2nd half: 3-13 23.1% Game: 10-24 41.7%

#### Iowa 70 • 11-10, 4-6

		Total	3-Ptr		Rel	ooun	ıds ˌ							
##	Player	FG-FGA	FG-FGA	FT-FTA	Off	Def	Tot	PF	TP	Α	TO	Blk	Stl	Min
20	Krei, Kelly f	0-5	0-2	0-0	0	3	3	2	0	2	1	0	0	23
24	Printy, Jaime f	4-9	1-4	3-3	1	5	6	4	12	4	2	0	0	31
12	Johnson, Morgan	7-8	0-0	2-6	4	7	11	2	16	0	1	2	0	24
02	Wahlin, Kamille	4-10	3-7	0-0	2	3	5	1	11	4	0	0	1	39
21	Alexander, Kachine	3-13	0-4	10-13	2	8	10	2	16	3	5	0	3	37
11	Nesbitt, Trisha	0-3	0-1	1-2	0	0	0	4	1	0	0	0	0	12
22	Cermak, Kelsey	1-3	1-2	0-0	0	1	1	1	3	0	2	0	0	17
50	Machado, Gabby	5-8	0-0	1-4	5	4	9	1	11	1	3	1	1	16
54	Considine, Megan	0-1	0-1	0-0	1	1	2	0	0	0	0	0	0	1
	Team				2	0	2				1			
	Totals	24-60	5-21	17-28	17	32	49	17	70	14	15	3	5	200

FG % 1st Half: 11-30 36.7% 2nd half: 13-30 43.3% Game: 24-60 40.0% 3FG % 1st Half: 3-12 25.0% 2nd half: 2-9 22.2% Game: 5-21 23.8% FT % 1st Half: 8-14 57.1% 2nd half: 9-14 64.3% Game: 17-28 67.1%

Officials: Mark Zentz, Teresa Dahlem, Bruce Morris Technical fouls: Purdue-None. Iowa-None. Attendance: 7737

Score by periods	1st	2nd	Total
Purdue	20	30	50
Iowa	33	37	70

Last FG - PUR 2nd-01:21, IOWA 2nd-01:30. Largest lead - PUR None, IOWA by 23 2nd-02:51.

	ın	Off	zna	rast		
Points	Paint	T/O	Chance	Break	Bench	
PUR	24	14	7	5	16	
IOWA	26	17	16	13	15	

BIGTEN

Score by periods	1st	2nd	Total
Iowa	44	38	82
Ohio State	43	43	86

#### Official Basketball Box Score -- Game Totals -- Final Statistics Iowa vs Indiana 02/11/10 7 p.m. at Assembly Hall (Bloomington, Ind.)

# Michigan State 66 ● 15-8, 6-6 Total 3-Pt

		Total	3-Ptr											
##	Player	FG-FGA	FG-FGA	FT-FTA	Off	Def	Tot	PF	TP	Α	TO	Blk	Stl	Min
22	Jefferson, Aisha f	6-10	0-3	0-0	2	3	5	1	12	2	2	0	0	27
30	Johnson, Lykendra f	2-5	2-5	1-2	1	4	5	4	7	1	5	0	2	28
41	DeHaan,Allyssa c	5-15	1-3	2-2	2	2	4	2	13	1	1	4	0	32
01	Thomas, Jasmine g	4-6	2-3	2-4	0	0	0	3	12	1	2	0	1	22
20	Thomas, Brittney g	1-3	1-1	0-0	0	5	5	5	3	10	0	0	0	32
02	Piechowski, Mandy	0-2	0-2	0-0	0	0	0	0	0	0	0	0	0	3
03	Poole,Porsche	2-3	1-2	4-4	0	0	0	0	9	0	0	0	0	11
15	Washington,Cetera	0-1	0-0	0-0	1	0	1	0	0	2	1	0	0	14
32	Keane,Kalisha	3-10	2-5	0-0	1	2	3	4	8	2	1	0	2	24
45	Aitch,Lauren	1-2	0-0	0-0	0	2	2	4	2	0	1	0	0	7
	Team				1	0	1							
	Totals	24-57	9-24	9-12	8	18	26	23	66	19	13	4	- 5	200

Official Basketball Box Score - Game Totals - Final Statistics Michigan State vs Iowa 2/7/10 3:30 p.m. at Carver-Hawkeye Arena

FG % 1st Half: 12-26 46.2% 2nd half: 12-31 38.7% Game: 24-57 42.1% FG % 1st Half: 3-8 37.5% 2nd half: 6-16 37.5% Game: 9-24 37.5% FG % 1st Half: 2-2 10.0.0 2nd half: 7-10 70.0% Game: 9-12 75.0%

#### Iowa 77 • 12-11, 5-7

		local	J-FU	ti Kebuulus										
##	Player	FG-FGA	FG-FGA	FT-FTA	Off	Def	Tot	PF	TP	Α	TO	Blk	Stl	Min
20	Krei, Kelly f	6-13	2-5	0-0	3	5	8	1	14	1	3	0	0	34
24	Printy, Jaime f	3-8	3-6	2-2	0	3	3	3	11	4	3	0	1	31
12	Johnson, Morgan c	5-7	0-0	0-0	1	2	3	3	10	1	2	2	0	31
02	Wahlin, Kamille g	5-11	1-5	3-3	0	4	4	0	14	3	1	0	0	31
21	Alexander, Kachine g	5-8	1-2	12-14	2	8	10	1	23	4	2	0	1	37
11	Nesbitt, Trisha	1-1	0-0	3-4	0	0	0	2	5	1	2	0	1	21
22	Cermak, Kelsey	0-1	0-1	0-0	0	0	0	0	0	0	0	0	0	6
50	Machado, Gabby	0-2	0-0	0-0	0	2	2	2	0	2	1	0	0	9
	Team				3	3	6				2			
	Totals	25-51	7-19	20-23	9	27	36	12	77	16	16	2	3	200

FG % 1st Half: 13-29 44.8% 2nd half: 12-22 54.5% Game: 25-51 49.0% 3FG % 1st Half: 3-11 27.3% 2nd half: 4-8 50.0% Game: 7-9 36.8% FT% 1st Half: 1-1 10.00 2nd half: 19-22 86.4% Game: 20-23 87.0%

Officials: Bob Trammell, Caroal Comanita, Dawn Marsh Technical fouls: Michigan State-None. Iowa-None. Attendance: 2860 Fouled Out: MSU #20 Thomas at 1:43 2nd

Score by periods 1st 2nd Total 
 Michigan State
 29
 37
 66

 Iowa
 30
 47
 77

ast FG - MSU 2nd-01:29, IOWA 2nd-00:28. argest lead - MSU by 3 1st-06:22, IOWA by 15 2nd-07:14.

Score tied - 3 times. Lead changed - 11 times.



Official Basketball Box Score -- Game Totals -- Final Statistics Iowa vs Ohio State 02/04/10 7:30 p.m. at Value City Arena - Columbus, Ohio



#### Iowa 82 • 11-11, 4-7

		Total	3-Ptr	1			ds							
##	Player	FG-FGA	FG-FGA	FT-FTA	Off	Def	Tot	PF	TP	Α	TO	Blk	Stl	Min
20	Krei, Kelly f	2-6	2-5	0-0	0	6	6	3	6	2	1	0	0	27
12	Johnson, Morgan c	3-6	0-0	2-3	2	4	6	4	8	0	1	1	1	25
02	Wahlin, Kamille g	8-12	2-5	0-0	0	5	5	2	18	4	6	0	0	37
21	Alexander, Kachine g	6-15	1-2	7-10	3	7	10	4	20	1	3	1	0	34
24	Printy, Jaime g	9-11	4-4	0-0	0	2	2	4	22	2	3	0	1	36
11	Nesbitt, Trisha	1-3	1-2	0-0	0	1	1	1	3	3	1	0	0	13
22	Cermak, Kelsey	2-4	1-3	0-0	1	0	1	2	5	0	0	1	0	18
50	Machado, Gabby	0-1	0-0	0-0	0	2	2	5	0	0	3	0	2	10
	Team				2	0	2				1			
	Totals	31-58	11-21	9-13	8	27	35	25	82	12	19	3	4	200

FG % 1st Half: 15-29 51.7% 2nd half: 16-29 55.2% Game: 31-58 53.4% 3FG % 1st Half: 8-13 61.5% 2nd half: 3-8 37.5% Game: 11-21 52.4% FT % 1st Half: 6-7 85.7% 2nd half: 3-6 50.0% Game: 9-13 69.2%

#### Ohio State 86 • 22-3, 10-2

		Total	3-Ptr											
##	Player	FG-FGA	FG-FGA	FT-FTA	Off	Def	Tot	PF	TP	Α	TO	Blk	Stl	Min
43	Schulze, Sarah f	2-4	2-4	5-5	1	5	6	4	11	2	0	1	0	29
42	Lavender, Jantel c	7-19	0-0	4-5	2	7	9	1	18	2	4	0	0	38
04	Hill, Tayler g	0-2	0-1	1-2	0	0	0	2	1	1	0	0	0	23
21	Prahalis, Samantha g	6-17	2-4	8-8	1	0	1	3	22	7	4	0	2	37
40	Johnson, Brittany g	6-9	4-7	2-3	0	3	3	2	18	1	0	0	0	36
03	Stokes, Amber	0-0	0-0	0-0	0	1	1	0	0	0	0	0	1	3
12	Jackson, Alison	2-4	0-0	5-5	0	2	2	0	9	1	0	0	1	10
14	Moeller, Maria	0-1	0-1	0-0	1	0	1	0	0	2	0	0	0	7
20	Little, Shavelle	1-2	0-0	2-4	1	1	2	2	4	1	1	0	4	10
24	Daniel, Cherise	1-1	0-0	0-0	1	0	1	1	2	0	1	0	0	3
51	Walker, Andrea	0-0	0-0	1-2	0	3	3	1	1	0	0	0	0	4
	Team				2	0	2							
	Totals	25-59	8-17	28-34	9	22	31	16	86	17	10	1	8	200

FG % 1st Half: 13-26 50.0% 2nd half: 12-33 36.4% Game: 25-59 42.4% 3FG % 1st Half: 4-10 40.0% 2nd half: 4-7 57.1% Game: 8-17 47.1% FT % 1st Half: 13-17 76.5% 2nd half: 15-17 88.2% Game: 28-34 82.7%

Officials: John Whitson, Tim Daley, Gina Cross Technical fouls: Iowa-None. Ohio State-None. Attendance: 2926

Score by periods	1st	2nd	Total
Iowa	44	38	82
Ohio State	43	43	86

Last FG - IOWA 2nd-00:01, OSU 2nd-02:30. Largest lead - IOWA by 9 1st-16:15, OSU by 7 2nd-13:50.

Score tied - 9 times. Lead changed - 11 times.

# Iowa 71 • 13-11, 6-7

Ιοι	wa 71 • 13-11, 6-7														
			Total	3-Ptr		Rel	boun	ıds							
##	Player		FG-FGA	FG-FGA	FT-FTA	Off	Def	Tot	PF	TP	Α	TO	Blk	Stl	Min
20	Krei, Kelly	f	1-6	0-3	6-7	4	3	7	4	8	2	3	0	0	27
12	Johnson, Morgan	С	0-5	0-0	2-4	5	3	8	1	2	0	2	0	0	20
11	Nesbitt, Trisha	g	0-8	0-4	0-0	0	1	1	2	0	2	3	0	2	37
21	Alexander, Kachine	g	8-12	1-1	4-4	2	14	16	2	21	2	2	0	0	40
24	Printy, Jaime	g	11-23	4-10	2-2	3	2	5	2	28	1	1	0	0	38
22	Cermak, Kelsey		4-8	2-4	0-0	2	1	3	1	10	1	1	0	0	21
50	Machado, Gabby		1-2	0-0	0-2	2	4	6	1	2	2	3	1	0	15
54	Considine, Megan		0-1	0-0	0-0	1	0	1	0	0	0	0	0	0	2
	Team					2	4	6							
	Totals		25-65	7-22	14-19	21	32	53	13	71	10	15	1	2	200

FG % 1st Half: 11-28 39.3% 2nd half: 14-37 37.8% Game: 25-65 38.5% 3FG % 1st Half: 3-9 33.3% 2nd half: 4-13 30.8% Game: 7-22 31.8% FT % 1st Half: 7-10 70.0% 2nd half: 7-9 77.8% Game: 14-19 73.7%

#### Indiana 67 • 13-11, 6-7

		Total	3-Ptr		Rel	oour	ıds							
##	Player	FG-FGA	FG-FGA	FT-FTA	Off	Def	Tot	PF	TP	Α	TO	Blk	Stl	Min
14	Elam, Hope f	4-8	3-3	2-2	1	3	4	5	13	1	1	0	0	22
21	Andujar, Danilsa f	3-3	0-0	0-0	0	2	2	3	6	0	0	0	0	32
20	Lindsay, Whitney g	2-11	1-5	4-4	1	3	4	1	9	4	2	0	3	34
23	Braun, Jamie g	7-19	3-7	3-3	1	3	4	2	20	2	3	0	0	38
32	Davis, Jori g	3-11	0-2	6-9	2	5	7	2	12	5	1	0	1	38
04	Mells, Ashlee	0-0	0-0	0-0	0	0	0	0	0	0	0	0	0	1
10	McGuirt, Andrea	3-5	1-3	0-0	1	1	2	4	7	0	0	0	0	19
24	Sinclair, Aulani	0-3	0-3	0-0	0	3	3	1	0	0	0	0	1	16
	Team				2	1	3							
	Totals	22-60	8-23	15-18	8	21	29	18	67	12	7	0	- 5	200

Officials: Tina Napier, Laura Morris, Mark Zentz Technical fouls: Iowa-None. Indiana-None. Attendance: 1803 Elam (IU) fouls out at 4:05 (2nd)

Score by periods	1st	2nd	Total
Iowa	32	39	71
Indiana	32	35	67

Last FG - IOWA 2nd-00:20, IND 2nd-01:32. Largest lead - IOWA by 4 2nd-00:01, IND by 7 2nd-05:03.





# University of lo

## eason Box Scores



Official Basketball Box Score -- Game Totals -- Final Statistics Illinois vs Iowa 2/14/10 2:00 p.m. at Carver-Hawkeye Arena



#### Illinois 67 • 13-12, 5-10

			Total	3-Ptr		Reb	oun	ıds							
##	Player		FG-FGA	FG-FGA	FT-FTA	Off	Def	Tot	PF	TP	Α	TO	Blk	Stl	Min
00	Penn,Karisma	f	4-8	0-0	2-2	1	3	4	3	10	1	1	0	1	28
44	Magrum, Kersten	f	6-11	0-0	2-2	1	1	2	3	14	0	3	0	1	30
13	Smith,Jenna	С	5-8	0-0	3-4	1	6	7	4	13	4	2	1	4	40
12	McCully,Lydia	g	4-7	3-3	0-0	1	3	4	5	11	3	2	0	0	24
22	Simpson,Lacey	g	2-10	0-5	3-5	5	3	8	2	7	1	3	2	1	30
01	Toone,Whitney		1-1	0-0	2-3	1	0	1	1	4	0	1	1	0	9
03	Josil,Fabiola		0-0	0-0	0-0	0	0	0	1	0	1	1	0	0	4
11	Mitchell, Eboni		0-4	0-0	0-0	0	0	0	0	0	0	1	1	0	12
21	Blinn, Macie		1-5	0-3	4-4	0	1	1	0	6	1	1	0	0	14
24	GodBold,Adrienne		1-3	0-1	0-0	0	0	0	1	2	1	0	0	1	9
	Team					2	0	2							
	Totals		24-57	3-12	16-20	12	17	29	20	67	12	15	5	8	200

FG % 1st Half: 9-25 36.0% 2nd half: 15-32 46.9% Game: 24-57 42.1% 3FG % 1st Half: 0-3 0.0% 2nd half: 3-9 33.3% Game: 3-12 25.0% FT % 1st Half: 2-3 66.7% 2nd half: 14-17 82.4% Game: 16-20 80.0%

#### Towa 77 • 14-11, 7-7

101	Na // • 17-11, /-/														
			Total	3-Ptr		Reb	ooun	ds							
##	Player		FG-FGA	FG-FGA	FT-FTA	Off	Def	Tot	PF	TP	Α	TO	Blk	Stl	Min
20	Krei, Kelly	f	3-6	3-4	0-0	0	5	5	2	9	1	1	2	2	28
24	Printy, Jaime	f	6-13	4-7	1-2	2	2	4	1	17	2	2	0	3	35
12	Johnson, Morgan	С	2-2	0-0	5-6	1	5	6	5	9	0	1	4	0	18
02	Wahlin, Kamille	g	6-15	4-9	0-0	0	1	1	0	16	2	2	0	2	36
21	Alexander, Kachine	g	3-7	1-1	17-20	2	4	6	3	24	6	2	0	0	35
11	Nesbitt, Trisha		0-2	0-1	0-0	0	0	0	1	0	1	2	0	1	14
22	Cermak, Kelsey		1-2	0-0	0-0	2	1	3	0	2	2	0	0	0	13
50	Machado, Gabby		0-3	0-0	0-1	1	4	5	4	0	0	6	1	1	21
	Team					7	1	8				1			
	Totals		21-50	12-22	23-29	15	23	38	16	77	14	17	7	9	200

Officials: Lisa Mattingly, Rod Creech, Gina Cross Technical fouls: Illinois-None. Iowa-None.

Attendance: 5353
Fouled Out: IA #12 Johnson 4:18 2nd, IL #12 McCully :24 2nd

Score by periods	1st	2nd	Total
Illinois	20	47	67
Towa	47	30	77

Last FG - ILL 2nd-03:30, IOWA 2nd-04:41. Largest lead - ILL None, IOWA by 30 2nd-19:43.

Points	In Paint	Off T/O	2nd Chance	Fast Break	Bench
ILL	24	17	12	6	12
IOWA	14	22	13	5	2

Official Basketball Box Score - Game Totals - Final Statistics Minnesota vs Iowa 2/18/10 7:36 p.m. at Carver-Hawkeye Arena



# Minnesota 54 ● 12-14, 5-10

		lotal	3-Ptr		Rel	ooun	ds .							
##	Player	FG-FGA	FG-FGA	FT-FTA	Off	Def	Tot	PF	TP	Α	TO	Blk	Stl	Min
30	Buford, Kiara f	8-18	7-14	0-0	0	1	1	1	23	2	1	0	1	35
45	Voigt, Jackie f	0-6	0-0	0-0	1	7	8	2	0	1	0	0	0	29
21	Ellis-Milan, Ashley c	3-10	0-0	2-3	1	3	4	3	8	0	1	0	0	20
02	Antoine, China g	1-3	1-3	0-0	0	0	0	0	3	0	1	0	2	17
12	McCoy, Brittany g	2-8	0-2	1-1	1	3	4	3	5	10	3	1	1	35
11	Cotton, Leah	0-1	0-0	0-0	0	0	0	1	0	1	0	0	0	5
20	Harper, Zoe	3-11	0-0	1-2	4	3	7	2	7	0	1	2	1	20
22	Dockery, Kristen	0-0	0-0	0-0	0	0	0	0	0	0	0	0	0	2
25	Loberg, Katie	0-0	0-0	0-0	0	0	0	0	0	1	1	1	1	7
35	Ohm, Katie	2-5	2-4	0-0	0	1	1	2	6	0	0	0	1	11
41	Mastey, Brianna	1-4	0-2	0-0	0	2	2	1	2	1	0	0	0	18
43	Mastey, Nicole	0-0	0-0	0-0	1	0	1	0	0	0	0	0	0	1
	Team				4	1	5							
	Totals	20-66	10-25	4-6	12	21	33	15	54	16	8	4	7	200

FG % 1st Half: 11-36 30.6% 2nd half: 9-30 30.0% Game: 20-66 30.3% 3FG % 1st Half: 5-14 35.7% 2nd half: 5-11 45.5% Game: 10-25 40.0% FT % 1st Half: 1-1 100.0 2nd half: 3-5 60.0% Game: 4-6 66.7%

#### Iowa 75 • 15-11, 8-7

		Total	3-Ptr		Rel	ooun	ds							
##	Player	FG-FGA	FG-FGA	FT-FTA	Off	Def	Tot	PF	TP	Α	TO	Blk	Stl	Min
20	Krei, Kelly f	3-6	1-2	0-0	0	5	5	1	7	0	1	0	0	22
24	Printy, Jaime f	5-10	3-5	2-2	0	1	1	0	15	3	3	0	0	32
12	Johnson, Morgan c	6-11	0-0	0-2	3	4	7	1	12	1	2	8	0	25
02	Wahlin, Kamille g	5-12	5-9	0-0	0	3	3	0	15	4	2	1	1	31
21	Alexander, Kachine g	5-12	1-5	3-4	5	12	17	2	14	7	3	0	0	34
11	Nesbitt, Trisha	0-1	0-0	2-2	0	0	0	2	2	1	0	0	1	18
22	Cermak, Kelsey	1-2	0-1	0-0	1	2	3	1	2	1	0	2	0	18
33	Huss, Danni	0-0	0-0	0-0	0	0	0	0	0	0	0	0	0	2
50	Machado, Gabby	3-6	0-0	2-2	1	3	4	1	8	1	0	2	0	15
54	Considine, Megan	0-0	0-0	0-0	0	0	0	1	0	0	0	0	0	3
	Team				3	5	8							
	Totals	28-60	10-22	9-12	13	35	48	9	75	18	11	13	2	200

FG % 1st Half: 19-30 63.3% 2nd half: 9-30 30.0% Game: 28-60 46.7% 3FG % 1st Half: 8-13 61.5% 2nd half: 2-9 22.2% Game: 10-22 45.5% FT % 1st Half: 4-7 57.1% 2nd half: 5-5 10.0 Game: 9-12 75.0%

Officials: Felicia Grinter, Michael McConnell, Maj Forsberg Technical fouls: Minnesota-None. Iowa-None.

Off 2nd T/O Chance 6 2 14 10 Score by periods 1st 2nd Total 28 26 **54** 50 25 **75** 

Last FG - MIN 2nd-01:20, IOWA 2nd-00:48. Largest lead - MIN None, IOWA by 25 2nd-19:21.



#### Official Basketball Box Score -- Game Totals -- Final Statistics Iowa vs Northwestern 02/21/10 1 p.m. at Evanston, Ill.



#### Iowa 66 • 15-12, 8-8

			rotar	3-Ptr		Rei	ooun	ias .							
##	Player	F	G-FGA	FG-FGA	FT-FTA	Off	Def	Tot	PF	TP	Α	TO	Blk	Stl	Min
20	Krei, Kelly	f	4-10	3-7	2-3	2	2	4	1	13	1	3	0	1	34
12	Johnson, Morgan	:	3-7	0-0	0-0	3	0	3	4	6	1	0	2	2	29
2	Wahlin, Kamille	9	8-17	2-10	2-2	0	1	1	2	20	6	3	0	0	38
21	Alexander, Kachine	9	7-14	1-1	2-3	2	8	10	2	17	4	1	0	0	40
24	Printy, Jaime	9	3-7	2-4	0-2	0	3	3	2	8	3	3	0	2	36
11	Nesbitt, Trisha		0-2	0-0	0-0	0	0	0	0	0	0	0	0	0	6
22	Cermak, Kelsey		0-0	0-0	0-0	0	2	2	0	0	0	2	0	0	6
50	Machado, Gabby		1-3	0-0	0-0	2	3	5	3	2	1	0	0	0	11
	Team					1	1	2							
	Totals	П:	26-60	8-22	6-10	10	20	30	14	66	16	12	2	- 5	200

#### Northwestern 72 • 16-11, 7-9 Total 3-Ptr

		· · · · · · · ·				JOU.								
##	Player	FG-FGA	FG-FGA	FT-FTA	Off	Def	Tot	PF	TP	Α	TO	Blk	Stl	Min
25	Orban, Brittany f	2-4	1-3	0-0	1	0	1	1	5	0	2	0	0	26
4	Hackney, Kendall f	3-7	1-2	2-4	0	4	4	4	9	3	1	0	1	32
22	Jaeschke, Amy	10-23	1-2	6-8	2	9	11	2	27	2	6	3	1	35
3	Marshall, Beth g	3-5	3-5	6-6	0	4	4	1	15	7	2	0	1	36
32	Cartwright, Kristin g	2-5	2-2	1-2	2	5	7	1	7	2	0	0	1	34
12	Mocchi, Allison	0-1	0-0	0-0	0	0	0	1	0	2	0	0	0	3
20	Reed, Meshia	3-3	0-0	0-0	1	1	2	1	6	2	2	0	0	21
31	Diamant, Dannielle	1-1	1-1	0-0	0	3	3	3	3	2	2	0	0	13
	Team				1	1	2							
	Totals	24-49	9-15	15-20	7	27	34	14	72	20	15	3	4	200

FG % 1st Half: 12-30 40.0% 2nd half: 12-19 63.2% Game: 24-49 49.0% 3FG % 1st Half: 5-9 55.6% 2nd half: 4-6 65.7% Game: 9-15 60.0% FT% 1st Half: 1-2 50.0% 2nd half: 14-18 77.8% Game: 15-20 75.0%

Officials: Tina Napier, Barb Smith, Beverly Roberts Technical fouls: Iowa-None. Northwestern-None. Attendance: 1471

Score by periods	1st	2nd	Total
Iowa	28	38	66
Northwestern	30	42	72

Last FG - IOWA 2nd-01:09, NU 2nd-05:10. Largest lead - IOWA by 4 1st-16:44, NU by 10 2nd-05:10.

	In	Off	2nd	Fast	
Points	Paint	T/O	Chance	Break	Bench
IOWA	28	17	10	2	2
NU	20	8	9	0	9



Attendance: 3254

Official Basketball Box Score -- Game Totals -- Final Statistics Indiana vs Iowa 2/25/10 7:00 p.m. at Carver-Hawkeye Arena



Deadball Rebounds

#### Indiana 64 • 13-15, 6-11

		Total	Total 3-Ptr Rebounds											
##	Player	FG-FGA	FG-FGA	FT-FTA	Off	Def	Tot	PF	TP	Α	TO	Blk	Stl	Min
14	Elam, Hope f	3-8	0-2	0-0	0	1	1	3	6	1	0	0	1	18
22	Chaplin, Sasha f	3-8	0-0	5-6	4	3	7	4	11	0	0	1	1	37
20	Lindsay, Whitney g	4-12	1-5	3-4	1	3	4	1	12	4	2	0	1	33
23	Braun, Jamie g	3-11	2-7	6-8	3	3	6	4	14	5	1	0	3	39
32	Davis, Jori g	5-21	0-4	2-2	3	3	6	2	12	2	2	0	1	37
04	Mells, Ashlee	0-1	0-1	1-2	0	0	0	2	1	1	0	0	0	8
10	McGuirt, Andrea	2-4	2-2	2-2	2	2	4	1	8	0	3	0	1	22
21	Andujar, Danilsa	0-0	0-0	0-0	0	0	0	0	0	0	0	0	0	3
24	Sinclair, Aulani	0-1	0-0	0-0	0	0	0	0	0	0	0	0	0	3
	Team				6	3	9							
	Totals	20-66	5-21	19-24	19	18	37	17	64	13	8	1	8	200

FG % 1st Half: 9-31 29.0% 2nd half: 11-35 31.4% Game: 20-66 30.3% 3FG % 1st Half: 1-8 12.5% 2nd half: 4-13 30.8% Game: 5-21 23.8% FT % 1st Half: 7-8 87.5% 2nd half: 12-16 75.0% Game: 19-24 79.2%

#### Iowa 76 • 16-12, 9-8

		Total	3-Ptr	1										
##	Player	FG-FGA	FG-FGA	FT-FTA	Off	Def	Tot	PF	TP	Α	TO	Blk	Stl	Min
20	Krei, Kelly f	3-9	2-5	6-6	6	7	13	0	14	4	1	0	1	29
21	Alexander, Kachine f	2-7	0-1	3-4	4	11	15	2	7	8	2	0	0	35
12	Johnson, Morgan c	9-12	0-0	0-0	3	0	3	3	18	0	2	3	0	26
02	Wahlin, Kamille g	4-11	2-8	0-0	0	2	2	2	10	4	2	0	0	35
24	Printy, Jaime g	5-14	3-10	4-4	1	2	3	2	17	2	2	0	0	36
11	Nesbitt, Trisha	1-2	0-0	0-0	0	1	1	3	2	1	1	0	1	14
22	Cermak, Kelsey	2-3	0-1	2-2	0	2	2	0	6	2	0	1	0	14
50	Machado, Gabby	1-2	0-0	0-0	0	4	4	2	2	0	5	1	0	11
	Team				2	1	3				1			
	Totals	27-60	7-25	15-16	16	30	46	14	76	21	16	5	2	200

FG % 1st Half: 14-32 43.8% 2nd half: 13-28 46.4% Game: 27-60 45.0% 3FG % 1st Half: 4-16 25.0% 2nd half: 3-9 33.3% Game: 7-25 28.0% FT % 1st Half: 0-0 0.0% 2nd half: 15-16 93.8% Game: 15-16 93.8%

Officials: Amy Bonner, Frank Steratore, Rachelle Jones Technical fouls: Indiana-None. Iowa-None. Attendance: 3573

Score by periods	1st	2nd	Total
Indiana	26	38	64
Iowa	32	44	76

Last FG - IND 2nd-01:06, IOWA 2nd-00:44. Largest lead - IND by 5 1st-14:45. IOWA by 16 2nd-15:27





# versity of l

# Season Box Scores



Official Basketball Box Score -- Game Totals -- Final Statistics

Iowa vs Wisconsin 02/28/10 1 p.m. at Kohl Center, Madison, Wis.



#### Iowa 68 • 17-12, 10-8

			Total	3-Ptr											
##	Player		FG-FGA	FG-FGA	FT-FTA	Off	Def	Tot	PF	TP	Α	TO	Blk	Stl	Min
20	Krei, Kelly	f	1-2	1-1	0-0	0	4	4	2	3	1	3	0	1	28
12	Johnson, Morgan	С	3-7	0-0	1-1	4	1	5	4	7	2	1	3	1	35
02	Wahlin, Kamille	g	8-16	4-8	0-1	0	3	3	1	20	4	1	0	0	40-
21	Alexander, Kachine	g	6-16	2-4	5-7	2	12	14	2	19	4	4	1	2	42
24	Printy, Jaime	g	3-16	2-8	0-0	1	1	2	2	8	2	2	0	1	36
11	Nesbitt, Trisha		0-1	0-0	2-2	0	1	1	0	2	0	0	0	0	17
22	Cermak, Kelsey		2-2	2-2	1-2	0	2	2	1	7	0	0	0	0	17
50	Machado, Gabby		0-2	0-0	2-2	1	1	2	2	2	0	2	1	0	10
	Team					2	3	5							
	Totals		23-62	11-23	11-15	10	28	38	14	68	13	13	5	5	225

FG % 1st Half: 13-31 41.9% 2nd half: 8-26 30.8% OT: 2-5 40.0% Game: 23-62 37.1% Deadball 3FG % 1st Half: 5-9 55.6% 2nd half: 5-10 50.0% OT: 1-4 25.0% Game: 11-23 47.8% Rebrough FT % 1st Half: 2-2 10.0 2nd half: 2-5 40.0% OT: 7-8 87.5% Game: 11-15 73.3% 1,1

			Total	3-Ptr		ids									
##	Player		FG-FGA	FG-FGA	FT-FTA	Off	Def	Tot	PF	TP	Α	то	Blk	Stl	Min
04	Steinbauer, Tara	f	5-10	1-2	0-1	1	6	7	1	11	0	2	0	1	35
33	Zastrow, Lin	f	4-5	0-0	0-0	1	0	1	2	8	0	2	2	0	25
11	D'Alie, Rae Lin	9	5-12	3-7	2-2	0	6	6	4	15	7	7	0	5	41
13	Gant, Teah	9	2-8	0-1	3-4	1	6	7	4	7	1	1	0	0	35
30	Karel, Alyssa	9	2-15	0-8	0-0	2	2	4	1	4	1	1	2	0	38
00	Davis, Jade		1-4	1-4	0-0	1	0	1	1	3	1	1	0	0	12
02	Wurtz, Taylor		0-3	0-2	0-0	0	2	2	1	0	0	0	0	0	7
03	Neal, Emily		0-0	0-0	0-0	0	0	0	0	0	0	0	0	0	0+
23	Thomas, Ashley		0-0	0-0	0-0	0	1	1	0	0	0	1	0	0	2
40	Covington, Anya		3-6	0-0	6-6	4	7	11	2	12	3	2	0	1	30
	Team	П				3	0	3							
	Totals	Т	22-63	5-24	11-13	13	30	43	16	60	13	17	4	7	225

FG % 1st Half: 9-25 36.0% 2nd half: 11-27 40.7% OT: 2-11 18.2% Game: 22-63 34.9% Deadball 3FG % 1st Half: 2-11 18.2% Znd half: 3-7 42.9% OT: 0-6 0.0% Game: 5-24 20.8% Rebound FT % 1st Half: 1-2 50.0% Znd half: 10-10 10.00 OT: 0-1 0.0% Game: 11-13 84.6% 1,2

Officials: Cameron Inouye, Bruce Morris, Dawn Marsh Technical fouls: Iowa-None. Wisconsin-None. Attendance: 11369

Score by periods

 
 1st
 2nd
 OT
 Total

 33
 23
 12
 68

 21
 35
 4
 60
 Iowa Wisconsin

Last FG - IOWA OT-00:35, WIS OT-00:27. Largest lead - IOWA by 13 2nd-16:57, WIS by 6 1st-18:25.



Official Basketball Box Score - Game Totals - Final Statistics

Penn State vs Iowa 03/05/10 2:02nm FST at Conseco Fieldhouse - Indiananolis IN



#### Penn State 75 • 17-13

		Total	3-Ptr	Rebounds										
##	Player	FG-FGA	FG-FGA	FT-FTA	Off	Def	Tot	PF	TP	Α	TO	Blk	Stl	Min
01	Grant, Tyra *	11-23	3-8	7-9	3	6	9	1	32	1	1	1	2	35
11	Trogele, Julia *	1-3	0-1	3-4	1	1	2	3	5	0	3	0	0	22
20	Bentley, Alex *	9-15	0-1	0-0	1	3	4	4	18	6	2	0	1	32
33	Monroe, Meredith *	0-2	0-0	0-0	0	2	2	2	0	0	0	1	2	16
54	Greene, Nikki *	1-5	0-0	1-2	3	4	7	3	3	1	2	0	0	27
02	Phillips, Emily	1-4	0-1	0-0	1	2	3	0	2	2	1	0	0	14
12	Gray, Zhaque	0-1	0-0	0-0	0	0	0	1	0	0	2	0	0	6
25	Studevent, Gizelle	2-3	1-1	2-2	0	0	0	2	7	0	0	0	0	19
40	Wolfe, Marisa	2-2	0-0	0-0	0	4	4	3	4	0	2	0	1	20
42	Wolff, Janessa	2-3	0-0	0-0	1	0	1	2	4	0	1	0	0	9
	Team				0	1	1							
	Totals	29-61	4-12	13-17	10	23	33	21	75	10	14	2	6	200

FG % 1st Half: 14-31 45.2% 2nd half: 15-30 50.0% Game: 29-61 47.5% 3FG % 1st Half: 0-2 0.0% 2nd half: 4-10 40.0% Game: 4-12 33.3% FT % 1st Half: 4-6 66.7% 2nd half: 9-11 81.8% Game: 13-17 76.5%

#### Iowa 82 • 18-12

		iotai	3-F LI	.i Nebbuilus										
##	Player	FG-FGA	FG-FGA	FT-FTA	Off	Def	Tot	PF	TP	Α	TO	Blk	Stl	Min
02	Wahlin, Kamille *	3-12	1-5	6-6	0	6	6	0	13	5	3	0	3	36
12	Johnson, Morgan *	0-2	0-0	0-0	0	2	2	1	0	1	3	1	0	22
20	Krei, Kelly *	6-9	5-7	3-3	0	3	3	3	20	1	1	1	0	30
21	Alexander, Kachine *	6-9	1-1	4-4	0	2	2	5	17	1	1	0	1	20
24	Printy, Jaime *	6-18	4-12	6-7	2	4	6	2	22	5	3	0	1	38
11	Nesbitt, Trisha	0-1	0-0	0-0	0	0	0	2	0	0	1	0	0	26
22	Cermak, Kelsey	0-0	0-0	0-0	1	0	1	0	0	0	0	0	0	12
50	Machado, Gabby	4-5	0-0	2-2	1	3	4	2	10	1	1	0	1	16
	Team				5	5	10				1			
	Totals	25-56	11-25	21-22	9	25	34	15	82	14	14	2	6	200

FG % 1st Half: 9-28 32.1% 2nd half: 16-28 57.1% Game: 25-56 44.6% 3FG % 1st Half: 5-14 35.7% 2nd half: 6-11 54.5% Game: 11-25 44.0% FT % 1st Half: 7-8 87.5% 2nd half: 14-14 10.0. Game: 21-22 95.5%

Officials: June Courteau, Sue Blauch & Amy Bonner Technical fouls: Penn State-None. Iowa-None. Attendance: endance: ssion II Attendance - 6,219

Alexander (Iowa) fouls out at 3:39 (2nd)

Score by periods 1st 2nd Total

core by periods	1st	2nd	Total								
enn State	32	43	75								
owa	30	52	82								



Official Basketball Box Score -- Game Totals -- Final Statistics

Iowa vs Michigan State

03/06/10 5:00pm EST at Conseco Fieldhouse - Indianapolis, IN



Score tied - 5 times. Lead changed - 7 times.

#### Iowa 59 • 19-12

		Total	3-Ptr		ıds									
##	Player	FG-FGA	FG-FGA	FT-FTA	Off	Def	Tot	PF	TP	Α	TO	Blk	Stl	Min
02	Wahlin, Kamille *	4-11	2-6	3-4	1	2	3	1	13	2	4	0	1	39
12	Johnson, Morgan *	3-6	0-0	0-0	5	6	11	3	6	1	2	3	0	31
20	Krei, Kelly *	1-7	0-5	2-2	2	1	3	1	4	0	2	0	3	34
21	Alexander, Kachine *	4-13	0-2	6-6	3	7	10	2	14	4	7	1	2	39
24	Printy, Jaime *	3-10	2-6	2-2	1	1	2	2	10	1	1	1	1	22
11	Nesbitt, Trisha	4-6	2-3	0-0	0	2	2	1	10	2	1	0	0	20
22	Cermak, Kelsey	0-1	0-1	0-0	0	0	0	0	0	0	2	0	0	6
50	Machado, Gabby	1-1	0-0	0-0	0	0	0	1	2	0	3	0	0	9
	Team				3	3	6							
	Totals	20-55	6-23	13-14	15	22	37	11	59	10	22	- 5	7	200

FG % 1st Half: 10-29 34.5% 2nd half: 10-26 38.5% Game: 20-55 36.4% 3FG % 1st Half: 4-12 33.3% 2nd half: 2-11 18.2% Game: 6-23 26.1% FT% 1st Half: 1-2 50.0% 2nd half: 12-12 10.0.1 Game: 13-14 92.9%

Pohounde

#### Michigan State 54 • 22-9

			TOLAI	. 3-PU		Rei	Journ	ius .							
##	Player		FG-FGA	FG-FGA	FT-FTA	Off	Def	Tot	PF	TP	Α	TO	Blk	Stl	Min
01	Thomas, Jasmine	*	0-4	0-1	2-2	1	1	2	0	2	2	1	0	0	24
20	Thomas, Brittney	*	4-6	0-0	0-0	0	4	4	3	8	1	5	1	2	34
22	Jener Jon, Albira	*	10-16	2-2	1-2	1	2	3	2	23	1	1	0	1	29
30	Johnson,Lykendra	*	2-3	0-1	0-0	1	3	4	3	4	0	1	0	0	18
45	Aitch,Lauren	*	1-6	0-0	0-0	0	1	1	2	2	2	2	1	1	20
03	Poole,Porsche		2-3	1-2	0-0	0	1	1	2	5	1	2	0	0	12
15	Washington,Cetera		1-4	0-0	0-0	4	2	6	2	2	1	3	1	1	16
32	Keane,Kalisha		2-10	0-5	2-2	0	5	5	1	6	3	5	0	2	27
41	DeHaan,Allyssa		1-3	0-1	0-0	1	1	2	2	2	2	1	1	0	20
	Team					2	0	2							
	Totals		23-55	3-12	5-6	10	20	30	17	54	13	21	4	7	200

FG % 1st Half: 11-26 42.3% 2nd half: 12-29 41.4% Game: 23-55 41.8% 3FG % 1st Half: 2-7 28.6% 2nd half: 1-5 20.0% Game: 3-12 25.0% FT % 1st Half: 2-2 10.00 2nd half: 3-4 75.0% Game: 5-6 83.3%

Officials: Mark Zentz, Barb Smith & Felicia Grinter Technical fouls: Iowa-None. Michigan State-None. Attendance:

Score by periods	1st	2nd	Total
Iowa	25	34	59
Michigan State	26	28	54

Last FG - IOWA 2nd-01:04, MSU 2nd-00:12. Largest lead - IOWA by 7 1st-10:24, MSU by 2 1st-02:00.

Score tied - 7 times. Lead changed - 16 times.





## 2009-10 IOWA WOMEN'S BASKETBALL Iowa Combined Team Statistics (as of Mar 06, 2010) All games



RECORD:	OVERALL	HOME	AWAY	NEUTRAL
ALL GAMES	19-12	12-4	4-7	3-1
CONFERENCE	10-8	7-2	3-6	0-0
NON-CONFERENCE	9-4	5-2	1-1	3-1

					Total		3-Poi	nt	F-Thro	W		Rebou	ınds									
##	Player	gp-gs	min	avg	fg-fga	fg%	3fg-fga	3fg%	ft-fta	ft%	off	def	tot	avg	pf	dq	а	to	blk	stl	pts	avg
21	Alexander, Kachine	24-22	818	34.1	115-274	.420	14-45	.311	130-165	.788	82	178	260	10.8	56	1	88	75	9	36	374	15.6
24	Printy, Jaime	31-31	1032	33.3	157-371	.423	77-197	.391	77-88	.875	33	93	126	4.1	74	1	93	78	3	29	468	15.1
02	Wahlin, Kamille	30-30	1067	35.6	158-382	.414	78-205	.380	36-41	.878	7	102	109	3.6	26	0	96	103	1	26	430	14.3
12	Johnson, Morgan	31-31	843	27.2	118-238	.496	1-4	.250	40-68	.588	74	132	206	6.6	81	2	23	58	76	14	277	8.9
20	Krei, Kelly	31-30	945	30.5	82-204	.402	47-118	.398	52-69	.754	42	102	144	4.6	65	1	36	57	14	37	263	8.5
23	Taylor, Theairra	10-8	247	24.7	29-86	.337	9-26	.346	14-18	.778	15	34	49	4.9	22	1	24	29	10	13	81	8.1
50	Machado, Gabby	28-0	320	11.4	40-96	.417	0-0	.000	26-40	.650	32	59	91	3.3	72	2	14	54	15	12	106	3.8
11	Nesbitt, Trisha	31-1	515	16.6	23-78	.295	8-32	.250	25-29	.862	2	21	23	0.7	43	0	40	39	0	14	79	2.5
13	Jones, Shante	4-0	24	6.0	5-12	.417	0-0	.000	0-1	.000	1	2	3	8.0	3	0	1	2	1	1	10	2.5
31	Draxten, Hannah	4-0	39	9.8	3-10	.300	2-8	.250	0-0	.000	3	2	5	1.3	3	0	1	4	0	3	8	2.0
22	Cermak, Kelsey	31-2	408	13.2	21-55	.382	8-24	.333	10-14	.714	21	26	47	1.5	21	0	17	12	7	6	60	1.9
54	Considine, Megan	5-0	15	3.0	0-3	.000	0-2	.000	2-2	1.000	2	1	3	0.6	1	0	1	1	0	0	2	0.4
33	Huss, Danni	1-0	2	2.0	0-0	.000	0-0	.000	0-0	.000	0	0	0	0.0	0	0	0	0	0	0	0	0.0
	Team										70	64	134					19				
	Total	31	6275		751-1809	.415	244-661	.369	412-535	.770	384	816	1200	38.7	467	8	434	531	136	191	2158	69.6
	Opponents	31	6275		742-1855	.400	191-567	.337	373-511	.730	368	751	1119	36.1	549	-	446	482	106	239	2048	66.1

TEAM STATISTICS	IOWA	OPP	_	Date	Opponent		Score	Att.
SCORING	2158	2048	#	11/14/09	SANTA CLARA	W	67-51	2277
Points per game	69.6	66.1	#	11/15/09	ILLINOIS STATE	W	75-67	2793
Scoring margin	+3.5	-		11/18/09	KANSAS	L	55-66	3336
FIELD GOALS-ATT	751-1809	742-1855		11-22-09	at UNI	W	81-70	1607
Field goal pct	.415	.400		11/24/09	WILLIAM & MARY	W	78-54	2537
3 POINT FG-ATT	244-661	191-567	٨	11/27/09	vs West Virginia	L	66-69	736
3-point FG pct	.369	.337	٨	11/28/09	vs Columbia	W	72-69	261
3-pt FG made per game	7.9	6.2		12/2/09	BOSTON COLLEGE	L	67-72	2273
FREE THROWS-ATT	412-535	373-511	*	12/6/09	MICHIGAN	L	51-54	2856
Free throw pct	.770	.730		12/10/09	at Iowa State	L	66-85	12244
F-Throws made per game	13.3	12.0		12/20/09	DRAKE	W	73-61	4312
REBOUNDS	1200	1119		12/22/09	SOUTH DAKOTA STATE	W	82-69	2440
Rebounds per game	38.7	36.1	*	12/28/09	at Penn State	Lot	73-77	4286
Rebounding margin	+2.6	-	*	12/31/09	WISCONSIN	W	61-51	3276
ASSISTS	434	446	*	01/03/10	at Minnesota	Lot	69-72	5008
Assists per game	14.0	14.4	*	01/07/10	at Michigan	L	46-63	1532
TURNOVERS	531	482	*	1/14/10	PENN STATE	L	62-68	3148
Turnovers per game	17.1	15.5	*	01/17/10	at Purdue	L	59-81	9041
Turnover margin	-1.6	-	*	01/21/10	at Illinois	W	74-65	1314
Assist/turnover ratio	0.8	0.9	*	1/24/10	NORTHWESTERN	W	78-69	3788
STEALS	191	239	*	1/31/10	PURDUE	W	70-50	7737
Steals per game	6.2	7.7	*	02/04/10	at Ohio State	L	82-86	2926
BLOCKS	136	106	*	2/7/10	MICHIGAN STATE	W	77-66	2860
Blocks per game	4.4	3.4	*	02/11/10	at Indiana	W	71-67	1803
ATTENDANCE	55813	53598	*	2/14/10	ILLINOIS	W	77-67	5353
Home games-Avg/Game	16-3488	11-4782	*	2/18/10	MINNESOTA	W	75-54	3254
Neutral site-Avg/Game	-	4-249	*	02/21/10	at Northwestern	L	66-72	1471
			*	2/25/10	INDIANA	W	76-64	3573
		<u>otals</u>	*	02/28/10	at Wisconsin	Wot	68-60	11369
lowa 99		2158	+	03/05/10	vs Penn State	W	82-75	0
Opponents 96	61 1058 29	2048		03/06/10	vs Michigan State	W	59-54	0

<sup># =</sup> KCRG-TV9 Hawkeye Challenge; Iowa City, IA
^ = at Nugget Classic; Reno, NV
+ = at Big Ten Tournament; Indianapolis, IN
\* = Conference game



# 2009-10 IOWA WOMEN'S BASKETBALL Iowa Combined Team Statistics (as of Mar 06, 2010) Conference games



RECORD:	OVERALL	HOME	AWAY	NEUTRAL
ALL GAMES	10-8	7-2	3-6	0-0
CONFERENCE	10-8	7-2	3-6	0-0
NON-CONFERENCE	0-0	0-0	0-0	0-0

					Total		3-Poir	nt	F-Thro	W		Rebou	ınds									
##	Player	gp-gs	min	avg	fg-fga	fg%	3fg-fga	3fg%	ft-fta	ft%	off	def	tot	avg	pf	dq	а	to	blk	stl	pts	avg
24	Printy, Jaime	18-18	624	34.7	94-232	.405	46-117	.393	51-61	.836	19	45	64	3.6	44	0	45	44	1	17	285	15.8
21	Alexander, Kachine	17-17	615	36.2	78-182	.429	11-30	.367	96-125	.768	50	138	188	11.1	40	0	64	49	5	24	263	15.5
23	Taylor, Theairra	1-1	32	32.0	6-12	.500	1-3	.333	0-1	.000	1	6	7	7.0	2	0	4	4	4	3	13	13.0
02	Wahlin, Kamille	17-17	598	35.2	83-211	.393	44-127	.346	11-13	.846	2	60	62	3.6	13	0	56	58	1	16	221	13.0
20	Krei, Kelly	18-18	530	29.4	51-131	.389	27-72	.375	33-42	.786	26	58	84	4.7	39	0	19	34	6	21	162	9.0
12	Johnson, Morgan	18-18	500	27.8	65-128	.508	0-2	.000	19-37	.514	46	73	119	6.6	56	2	12	33	47	8	149	8.3
50	Machado, Gabby	18-0	211	11.7	19-53	.358	0-0	.000	18-28	.643	21	39	60	3.3	50	2	8	37	11	6	56	3.1
22	Cermak, Kelsey	18-0	234	13.0	16-35	.457	7-18	.389	6-9	.667	10	16	26	1.4	9	0	12	10	6	3	45	2.5
11	Nesbitt, Trisha	18-1	314	17.4	11-45	.244	3-18	.167	14-16	.875	1	10	11	0.6	25	0	20	23	0	11	39	2.2
54	Considine, Megan	5-0	15	3.0	0-3	.000	0-2	.000	2-2	1.000	2	1	3	0.6	1	0	1	1	0	0	2	0.4
33	Huss, Danni	1-0	2	2.0	0-0	.000	0-0	.000	0-0	.000	0	0	0	0.0	0	0	0	0	0	0	0	0.0
	Team										44	30	74					14				
	Total	18	3675		423-1032	.410	139-389	.357	250-334	.749	222	476	698	38.8	279	4	241	307	81	109	1235	68.6
	Opponents	18	3675		416-1061	.392	114-328	.348	240-329	.729	214	438	652	36.2	331	-	260	269	71	139	1186	65.9

TEAM STATISTICS	IOWA	OPP
SCORING	1235	1186
Points per game	68.6	65.9
Scoring margin	+2.7	-
FIELD GOALS-ATT	423-1032	416-1061
Field goal pct	.410	.392
3 POINT FG-ATT	139-389	114-328
3-point FG pct	.357	.348
3-pt FG made per game	7.7	6.3
FREE THROWS-ATT	250-334	240-329
Free throw pct	.749	.729
F-Throws made per game	13.9	13.3
REBOUNDS	698	652
Rebounds per game	38.8	36.2
Rebounding margin	+2.6	-
ASSISTS	241	260
Assists per game	13.4	14.4
TURNOVERS	307	269
Turnovers per game	17.1	14.9
Turnover margin	-2.1	-
Assist/turnover ratio	0.8	1.0
STEALS	109	139
Steals per game	6.1	7.7
BLOCKS	81	71
Blocks per game	4.5	3.9
ATTENDANCE	35845	38750
Home games-Avg/Game	9-3983	9-4306
Neutral site-Avg/Game	-	0-0

Score by Periods	1st	2nd	OT	Totals
lowa	588	617	30	1235
Opponents	547	610	29	1186

	Date	Opponent		Score	Att.
*	12/6/09	MICHIGAN	L	51-54	2856
*	12/28/09	at Penn State	Lot	73-77	4286
*	12/31/09	WISCONSIN	W	61-51	3276
*	01/03/10	at Minnesota	Lot	69-72	5008
*	01/07/10	at Michigan	L	46-63	1532
*	1/14/10	PENN STATE	L	62-68	3148
*	01/17/10	at Purdue	L	59-81	9041
*	01/21/10	at Illinois	W	74-65	1314
*	1/24/10	NORTHWESTERN	W	78-69	3788
*	1/31/10	PURDUE	W	70-50	7737
*	02/04/10	at Ohio State	L	82-86	2926
*	2/7/10	MICHIGAN STATE	W	77-66	2860
*	02/11/10	at Indiana	W	71-67	1803
*	2/14/10	ILLINOIS	W	77-67	5353
*	2/18/10	MINNESOTA	W	75-54	3254
*	02/21/10	at Northwestern	L	66-72	1471
*	2/25/10	INDIANA	W	76-64	3573
*	02/28/10	at Wisconsin	Wot	68-60	11369

<sup># =</sup> KCRG-TV9 Hawkeye Challenge; Iowa City, IA
^ = at Nugget Classic; Reno, NV
+ = at Big Ten Tournament; Indianapolis, IN
\* = Conference game