2015 MEDIA GUIDE



FOOTBALL







Facts/Information/Contents _____1-2 Athletic Director Gary Barta______ 3-4 Head Coach - Kirk Ferentz _____ 5-7 Coaching Staff ______8-16 Football Support Staff ______ 17-23 2015 Iowa Roster _____ 24-29 2015 Squad Information _____ 30-31 2015 Pronunciation Guide _____31 2015 Depth Chart______32 2015 Season Preview ______ 33-37 2015 Preseason Notes ______ 38-40 2015 Hawkeye Returnee Bios _____ 41-74 2015 Hawkeye Newcomer Bios _____ 75-77 2014 Statistics & Review______ 78-85 2014 Big Ten and NCAA Rankings _____85 Superlatives Under Ferentz ______86 2014 Final Notes 87-89 2014 Honors and Awards ______ 90-91 2014 Game Summaries ______ 92-97 Opponent SID Directory _____98 2015 Opponents ______ 99-102 All-Time Series Results _____ 103-109 All-Time Series Results vs. Conferences__109

Homecoming Results	110
All-Time Coaches Records	
Iowa Football History	
Overtime Games/Night Games	
Annual Team Statistics	
Iowa Bowl Results/Recaps	
Iowa Bowl Records	133
Kinnick Stadium Wall of Honor	134
lowa in the National Rankings	
Heisman Trophy	138
Retired Numbers	
National & Big Ten Awards	
Consensus All-Americans	142-143
Hall of Fame	144
lowa's All-Time Team	145
All-Americans	146-147
Academic Honors	
All-Big Ten/Big Ten Honors	
Iowa MVPs/Captains	152-153
NFL Draft	154-156
Hawkeyes in the Super Bowl	156
Active Pro Players	
All-Time Players in the NFL	

Table of Contents

All-Star Games	_160-161
Iowa TV Appearances	_162-164
Yearly Scores	_165-171
Yearly Record	
Lettermen	
Kinnick Stadium	
Attendance/Largest Crowds	
Kinnick Stadium Records	
Individual Records	_184-185
Team Records	
Individual Bests	_188-193
Team Bests	_194-195
Year-By-Year Leaders	
Longest Plays	_199-200
Traditions	
Media Information	
Media Outlets	204
lowa City Directory	205
2015 Composite Big Ten Schedule	
2015 Hawkeye Huddles	206
Hawkeye Visions	
Iowa Athletic Communications	
i	

Credits

The University of Iowa Athletic Department

Editors

Steve Roe, Traci Wagner, Theresa Walenta and Matt Weitzel

Design

Matt Ellison, Art Director Traci Wagner, Athletic Communications

Contributors

Matt Weitzel, James Allan, Chris Brewer, Jil Price and Darren Miller

Photographers

Brian Ray, UI Athletics Department Photographer; Darren Miller, UI Director of New Media; Jeff Becker; Chris Donahue; Bob Rasmus; Bill Adams, Valica Boudry, Tom Jorgensen, Tim Schoon, Rachel Zucker, University Communications and Marketing.

Cedar Graphics, Hiawatha, Iowa

To Order

Media guides are available from the Iowa Hawk Shop/University Book Store (319-335-3179).

UI Intercollegiate Athletics Department Mission Statement

The mission of the Department of Intercollegiate Athletics is to provide the administrative and coaching support, facilities, resources, and equipment necessary for student-athletes to graduate from The University of Iowa while competing successfully in broad-based championship caliber intercollegiate athletics. The overall well-being of the participant and integrity of the program are paramount in all that we do.

UI Nondiscrimination Statement

The University of Iowa prohibits discrimination in employment, educational programs, and activities on the basis of race, creed, color, religion, national origin, age, sex, pregnancy, disability, genetic information, status as a U.S. veteran, service in the U.S. military, sexual orientation, gender identity, associational preferences, or any other classification that deprives the person of consideration as an individual. The university also affirms its commitment to providing equal opportunities and equal access to university facilities. For additional information on nondiscrimination policies, contact the Director, Office of Equal Opportunity and Diversity, the University of Iowa, 202 Jessup Hall, Iowa City, IA, 52242-1316, 319-335-0705 (voice), 319-335-0697 (TDD), diversity@uiowa.edu.

UI Accessibility Statement

Individuals with disabilities are encouraged to attend all University of Iowa sponsored events. If you are a person with a disability who requires a reasonable accommodation in order to participate in this program, please contact the UI Athletics Ticket office (319-335-9309) or UI Athletics Event Management (319-335-9247).

On The Covers

The outside front cover features the Iowa Leadership Group, which serves in the role of team leaders. Permanent team captains are named at the conclusion of each season.

The 2015 group includes (I-r): senior DL Darian Cooper, senior WR Tevaun Smith, sophomore LB Josey Jewell, junior QB C.J. Beathard, senior DE Nate Meier, junior RB LeShun Daniels, Jr., senior DE Drew Ott, senior PK Marshall Koehn, senior TE Jake Duzey, senior DB Jordan Lomax, senior LB Travis Perry, senior FB Adam Cox, senior WR Jacob Hillyer, senior RB Jordan Canzeri, senior FB Macon Plewa, and senior OL Austin Blythe. The outside back cover features selected areas of the Stew and LeNore Hansen Football Performance Center, which became the home for Hawkeye football in January.

The inside front features center Austin Blythe, safety Jordan Lomax, defensive end Drew Ott and wide receiver Tevaun Smith. The inside back features kicker Marshall Koehn, defensive end Nate Meier, linebacker Travis Perry and offensive lineman Jordan Walsh.



2015 Schedule

	Date	Opponent	Location	Time (TV)	
#&	Sept. 5	Illinois State	lowa City	11 a.m. (BTN)	
	Sept. 12	at Iowa State	Ames, Iowa	3:30 p.m. (FOX)	
	Sept. 19	Pittsburgh	lowa City	7 p.m. (BTN)	
	Sept. 26	North Texas	lowa City	TBA	
	Oct. 3	at Wisconsin	Madison, Wisc	TBA	
*	Oct. 10	Illinois	lowa City	11 a.m. (TBA)	
	Oct. 17	at Northwestern _	Evanston, III	11 a.m. (TBA)	
	Oct. 24	Open			
\$	Oct. 31	Maryland	lowa City	TBA	
	Nov. 7	at Indiana	Bloomington, Ind	TBA	
	Nov. 14	Minnesota	lowa City	7 p.m. (BTN)	
	Nov. 21	Purdue	lowa City	TBA	
	Nov. 27	at Nebraska	Lincoln, Neb	TBA	
# -	# - Varsity Club Day; & - Fry Fest Weekend; * - Homecoming; \$ - Family				

Weekend. NOTE: Times listed are central time and subject to change

2014 Results (7-6 overall, 4-4 Big Ten)

_					
	Date	Opponent	_ Result		
	Aug. 31	Northern Iowa	_ W, 31-23		
	Sept. 6	Ball State	_ W, 17-13		
	Sept. 13	lowa State	_ L, 20-17		
	Sept. 20	at Pittsburgh	_ W, 24-20		
*	Sept. 27	at Purdue	_ W, 24-10		
*	Oct. 11	Indiana	_ W, 45-29		
*	Oct. 18	at Maryland	_ L, 38-31		
*	Nov. 1	Northwestern	_ W, 48-7		
*	Nov. 8	at Minnesota	_ L, 51-14		
*	Nov. 15	at Illinois	_ W, 30-14		
*	Nov. 22	Wisconsin	_ L, 26-24		
*	Nov. 28	Nebraska	_ L, 37-34 (OT)		
#	Jan. 2	Tennessee (n)	_ L, 45-28		

^{*--} Big Ten Conference Game, #-- 2015 TaxSlayer Bowl - Jacksonville, Florida

Fall Schedule

Tuesday, Aug. 4	Freshmen report
Wednesday, Aug. 5	Varsity players report
Thursday, Aug. 6	First practice
Saturday, Aug. 8	Media Day
Saturday, Aug. 15	Kid's Day, Open scrimmage
Monday, Aug. 24	First day of fall classes
Saturday, Sept. 5	First game vs. Illinois State

Iowa Quick Facts

Location:	lowa City, Iowa 52242
Enrollment:	31,387
Founded:	1847
President:	
Athletic Director:	Gary Barta
Nickname:	Hawkeyes
Colors:	Gold and Black
Conference:	Big Ten (West Division)
School song:	On lowa
Mascot:	Herky the Hawk
Stadium:	Kinnick Stadium (1929)
Capacity:	70,585
Surface:	Field turf
Head Coach:	Kirk Ferentz
Career Record:	127-106 (19 years)
Record at Iowa:	₋ 115-85 (16 years)
Big Ten Record:	68-60

Lettermen Returning/Lost: Offense: Defense: Specialists:	19/10 16/9	Starters Returning/Lost: Offense: Defense: Specialists:	5/6 7/4
Lettermen Breakdown:	38	Squad Breakdown by class:	119
Three-year:	11	Seniors:	20
Two-year:	11	Juniors:	17
One-year:	16	Sophomores:	25
Offense:	Multiple	Redshirt Freshmen: Freshmen:	

Big Ten Conference Football Divisions

West Division	East Division
Illinois	Indiana
IOWA	Maryland
Minnesota	Michigan
Nebraska	Michigan State
Northwestern	Ohio State
Purdue	Penn State
Wisconsin	Rutaers

Iowa Athletic Communications

Office - - (319) 335-9411 FAX - - (319) 335-9417

Press Box - - (319) 335-9466/9467

Director/FB Contact: Steve Roe 319-339-0980 (H); 319-430-6346 (C)

Secondary Football: Matt Weitzel 319-430-8176 (C)

Assistants: James Allan, Chris Brewer, Brandee Britt, Jil Price, Traci Wagner

Overnight Mailing Address:

Athletic Communications Suite 300, Carver-Hawkeye Arena

One Elliott Dr. Iowa City, IA 52242

IOWA VIDEO HIGHLIGHTS - Each Tuesday, Iowa offers video highlights of Coach Kirk Ferentz' weekly news conference, plus player clips & highlights. The video will normally be available, via the UI Drop Box, by 3 p.m. CT, or via the following link:

https://www.dropbox.com/sh/rwtnlapoyg59ngu/EYUE4OUgpS?lst

Following is the login information:

Login: Ath-media@uiowa.edu **Password:** hawkeyes15

IOWA ON THE INTERNET - Updated information on the University of lowa football team and all athletic programs is also available on the University of lowa's athletic department home page on the Internet, hawkeyesports.com. During the season, live game stats are available on the Internet through the lowa home page. Fans can also access information via twitter: @HawkeyeFootball and @thelowaHawkeyes.

E-MAIL SERVICE AVAILABLE - If you wish to receive game notes, game statistics and season statistics via e-mail, contact the Big Ten Conference (http://office.bigten.org/media), prior to the start of the season to sign up to receive information . Releases are e-mailed each Monday and all game stats, coaches' quotes and season stats are available each Saturday following the game.

MEDIA INFORMATION - Additional information concerning game day operations at Kinnick Stadium and information for obtaining media credentials for lowa home games can be found on pages 202-203 of this guide. To apply for credentials, visit online at: hawkeyesports.com/ media. The 2015 Iowa Football media guide is also available through the UI Athletic Communications office and on the UI's official website, hawkeyesports.com

ALL INTERVIEWS SHOULD BE ARRANGED THROUGH THE IOWA ATHLETIC COMMUNICATIONS OFFICE.





Gary Barta Director of Athletics

Gary Barta enters his 10th year as the director of athletics at the University of Iowa riding momentum of record-setting performances in every leg of the three-legged stool by which the Iowa Hawkeyes approach each day: Win. Graduate. Do it Right.

A big picture view of the UI's success in the "Win" category is provided by a review of the

Hawkeyes' performance in the annual Learfield Sports Directors' Cup competition. The Hawkeyes completed the 2014-15 season with 535.50 points - the most points the UI has ever accumulated in the history of the competition. That point total resulted in a 44th place finish, the third-best recorded by the UI and its best since the 2004-05 athletics year.

UI student-athletes continued to attack their work in the classroom the "Graduate" leg of the Hawkeyes' three-legged stool – with the same intensity as they pursue their opponents in competition: lowa established a record for its NCAA Graduation Success Rate in 2014-15 while again achieving a perfect score in the NCAA's Annual Progress Report.

The "Do it Right" column was filled with successes as well. Under Barta's leadership, the Hawkeyes continued their significant service and contribution to the greater lowa City area community, took a leadership position in matters related to student-athlete welfare, and remained among the handful of intercollegiate athletics programs nationally that successfully operate in the black while also maintaining its status as 100 percent self-supporting.

lowa's success in competition was highlighted by another postseason appearance by the UI football program and deep postseason runs by the Ul's wrestling, women's basketball, and men's gymnastics programs. The highlights include the following:

- The lowa football team advanced to its 12th postseason bowl game under the leadership of Kirk Ferentz. Thirteen Hawkeyes were named All-Big Ten, including Brandon Scherff, who was named the Big Ten's Offensive Lineman of the Year, became lowa's 22nd consensus All-American, and fourth Outland Trophy winner.
- Lisa Bluder's women's basketball team advanced to the Sweet 16 of the NCAA Tournament for the first time under its longtime head coach during a brilliant 26-win season - a mark that included an 18-0 record in games played on Mediacom Court in Carver-Hawkeye Arena - and its highest national ranking (11th) since the 1995-96 season. Iowa is one of 10 teams nationally that has appeared in the last eight NCAA Tournaments. Four Hawkeyes earned All-Big Ten honors, seven earned Academic All-Big Ten recognition, two garnered Academic All-America honors, and senior consensus All-American Samantha Logic became the second player in program history to be drafted in the first round of the WNBA Draft (10th selection, Atlanta Dream) and was the 12th to be drafted overall.
- Tom Brands' lowa wrestling squad finished second at this year's NCAA Tournament after sharing the Big Ten Conference tournament title and claiming another dual meet championship with a 9-0 record against conference opponents. The Hawkeyes had six wrestlers earn All-American status.
- Fran McCaffery's men's basketball team registered the program's first NCAA Tournament victory since 2001. The season also included a big road win at North Carolina during the nonconference portion of the schedule, in addition to a third-place finish in the Big Ten Conference. Three Hawkeyes earned All-Big Ten honors, including first-team selection Aaron White, who also became the second Hawkeye in two years to be selected in the annual NBA Draft.
- Rick Heller's baseball program burst onto the national stage when it raced to its first appearance in a top 25 since 1990 - the program was 20th in the final rankings, the first appearance in the final poll in school history. The Hawkeyes won 41 games – the second-most all-time -- en route to the program's first appearance in the NCAA Tournament in 25 years. Six Hawkeyes earned All-Big Ten honors, two Hawkeyes earned

three All-America honors, and five players were selected in the 2015 Major League Baseball First-Year Player Draft.

- Under first-year head coach Tyler Stith, sophomore Carson Schaake became the third Big Ten individual champion in program history and the first since 1992. Stith guided Iowa to its seventh straight NCAA Tournament appearance where the Hawkeyes finished a single stroke shy of advancing to the national championship. Two Hawkeyes earned All-Big Ten honors and three were named to the Division I PING All-Midwest Regional Team.
- Including Schaake of the UI's men's golf team, Iowa crowned eight Big Ten champions during the 2014-15 year: Dominic Patrick and Matt Hagan (men's tennis, indoor doubles), Babatunde Amosu (track and field, indoor, triple jump), Becky Stoughton (swimming and diving, 1,650-yard freestyle), Aaron Mallett (track and field, outdoor 110-meter hurdles), Elexis Guster (track and field, outdoor, 400-meters), and Amosu (track and field, outdoor, triple jump).
- Larissa Libby's GymHawks used a season-high score at the 2015 Big Ten Conference Women's Gymnastics Championship to help secure the program's seventh NCAA Regional berth in the last eight seasons. The team's score of 196.500 is the highest achieved by lowa in conference championship action since 2004, and its fifth place team result is the program's best finish since 2010. A school record four gymnasts were named to the Big Ten All-Championship Team, four earned Academic All-Big Ten distinction, and senior Sydney Hoerr was named second team All-Big Ten.
- JD Reive's UI men's gymnastics squad made its second appearance in the NCAA championship in the last three seasons a grand one by upsetting fifth-ranked Illinois en route to a sixth-place national finish. The Hawkeyes were paced by junior Jack Boyle, who earned All-America honors on still rings, and season-high performances on the high bar and floor exercise. Eight Hawkeyes were named Academic All-Big Ten, and junior Doug Sullivan earned second team All-Big Ten honors.
- Joey Woody's debut season as head coach of the UI's men's and women's track and field teams resulted in four Big Ten titles and 11 All-America honors.
- Paced by a Big Ten champion and bolstered by eight record-setting performances at their conference championship meets, Marc Long's men's and women's swimming and diving teams closed their season by scoring points at their respective national championships.
- The 2014-15 year also marked the second straight season the lowa's women's soccer team advanced to the championship game of the Big Ten Tournament. The Hawkeyes finished with 14 wins in 2014, including seven in conference play, tying the most in a single season in program history.

lowa's "Wins" also occurred at the turnstiles, where the UI continued to lead the nation in attendance for home events of the Hawkeye wrestling program and be one of only eight programs in the country to rank in the Top 25 in attendance for football, women's basketball, and men's basketball. The UI also experienced sharp increases in spectator interest in baseball and volleyball in 2014-15.

The 2014-15 year opened with affirmation of lowa's long-time commitment to the "Graduate" leg of Iowa's three-legged stool and the student-athlete experience at the UI: In October, the NCAA reported that lowa's student-athletes had set a record by posting a score of 89 percent "Graduation Success Rate" or "GSR." That mark was one point better than the previous year and seven points better than the national average.

The NCAA also noted the UI had posted a federal graduation rate of 78 percent, which was also a record and in addition was 12 points better than the national average and tops among the three State of Iowa Board of Regents' institutions.

Last May, the NCAA reported that all 24 of lowa's sports programs were comfortably above Academic Progress Rate (APR) threshold. The NCAA also singled out the UI's volleyball, soccer, women's swimming and diving, and men's golf teams for ARP scores that ranked in the top 10 percent of their peer group. Of those four, volleyball, women's swimming and diving, and men's golf registered perfect scores of 1,000.



The 2014-15 college basketball season ended not only with the UI being one of a handful of institutions nationally which had both of its program participate in their national championship, but also with the UI being the only school in the country with multiple academic All-Americans: Samantha Logic and Ally Disterhoft in women's basketball and Mike Gesell in men's basketball. The Hawkeyes also boasted an academic All-Americans in football (senior RB Mark Weisman), in addition to 153 academic All-Big Ten selections across its 24 sports programs.

"Doing it Right" for Barta and the more than 225 staff of the UI Athletics Department is a charge that encompasses a long and varied list of responsibilities, including maintaining the department's status as one of a handful of intercollegiate athletics programs nationally that successfully operates its sports programs and auxiliary enterprises in a fiscally responsible manner, and without any institutional or taxpayer financial support. The UI provides a superior experience for the more than 650 talented student-athletes who participate in the program annually, and the more than million friends and fans of the Hawkeyes and the UI who attend athletics events on the UI campus, while being responsible and productive citizens of the greater lowa City and University of Iowa community.

In 2015-16, Barta will be responsible for an annual operating budget that will exceed \$90 million, with 100 percent of the revenue side of that budget be generated by the UI Athletics Department. The majority of that revenue will come as a result of success in traditional revenue sources: Income as a result of membership in the Big Ten Conference (including television), sales of tickets to events on the UI campus, and donations to the National I-Club.

The latter has grown into a critical piece of the financial pie managed by Barta, as evidenced by back-to-back years of record-setting fundraising support exceeding \$28 million annually. That philanthropic support has been critical to the a long list of athletics facilities that have either been built or renovated during Barta's first nine years on campus.

The list includes construction of the recently-completed \$55 million home of Iowa's football program, the Stew and LeNore Hansen Football Performance Center, \$47 million revitalization of Carver-Hawkeye Arena, installation of a new videowall and video ribbon board at Kinnick Stadium, installation of a new video scoreboard and playing surface at Duane Banks Field, construction of a new indoor turf facility, renovation of the practice space inside the UI Fieldhouse used by the UI's women's and men's gymnastics teams, construction of the Hoak Family Golf Facility, turf replacement at Grant Field, the home of lowa's nationally ranked field hockey program, and resurfacing of the Klotz Tennis Center, to name a few.

lowa's contributions to the greater lowa City community go far beyond the multi-million dollars of economic impact generated as a result of the staging of hundreds of regular season, postseason and special events annually. Barta and UI student-athletes, coaches, and staff are also active citizens, logging thousands of hours of community service and also spearheading efforts to support a wide variety of causes ranging from construction of the UI's new Children's Hospital to the UI's extremely successful Dance Marathon to Coaches vs. Cancer.

lowa's annual "Day of Caring" serves as the foundation upon which all these outreach activities rest. Now in its 20th year of existence, the Day of Caring happens each April and typically involves representatives of most, if not all, of lowa's sports programs who provide a wide variety of assistance to an equally wide variety of not-for-profit organizations that service the greater lowa City community.

"Doing it Right" also encompasses efforts aimed at improving the student-athlete experience. The UI Athletics Department invested more than \$1.7 million directly into food cost for its student-athletes in 2014-15 in response to NCAA legislation aimed at providing a higher quality student-athlete experience. In 2015-16, that commitment will continue and will be complemented by increases to the value of the scholarships awarded the UI's student-athletes as part of the NCAA's effort to fully address cost of attendance.

Providing the resources for the UI's student-athletes and coaches to be successful is a priority for Barta and his senior management team. That process includes state-of-the-art facilities, which is why Barta enters the 2015-16 year working closely with institutional leadership on the finalization of a comprehensive master plan for the facilities available to the Hawkeyes.

The plan will include a comprehensive review of the north grandstand of historic Kinnick Stadium; study of the feasibility of a student-athlete dormitory and dining facility of the west side of the UI campus; a comprehensive review of Carver-Hawkeye Arena including, specifically, the scoreboards and videowalls, the creation of a main entrance and "Wall of Honor" and other enhancements to the fan experience; Phase III of the revitalization of Duane Banks Field; a comprehensive review of Finkbine Golf Course and, specifically, the clubhouse; a comprehensive review of the Gerdin Athletics Learning Center; and, development of the "Hawkeye Campus" on the western edge of the UI campus, a project that could

include new or renovated facilities for indoor and outdoor track and field,

softball, volleyball, gymnastics, soccer, field hockey, and tennis.

Barta's involvement in the UI campus and the greater lowa City communities extends beyond his position as director of the UI's intercollegiate athletics programs. He is a member of the President's Cabinet, comprised of vice presidents and other campus leaders that provide counsel to the UI's president. That group was instrumental in the Ul's response to record-setting flooding that besieged the campus and the lowa City and Coralville community in June 2008 and will be directly involved in positioning the UI for growth in the immediate and long-term future as the institution responds to the expectations of the residents of the state, members of the state legislature, and the State of Iowa Board of Regents.

Barta also represents the UI and the Hawkeyes at the conference and national level as a member of the Rose Bowl Management Committee and the College Football Playoff Advisory Committee. During his tenure at the UI, he has participated in the creation and implementation of the Big Ten Network, the expansion of the Big Ten Conference and realignment of athletics conferences nationally, and the Big Ten's postseason bowl game agreements that were successfully implemented in 2010.

Barta remains active on the conference and NCAA level. He is involved in committee work with NCAA Football, the Division IA Athletic Directors Association, and is an ongoing participant in the National Association of Collegiate Directors of Athletics (NACDA).

Barta is also involved in a variety of community groups, including the United Way of Johnson and Washington Counties and the Partnership for Alcohol Safety, a joint effort between UI campus leaders and the city of Iowa Citv.

Barta often suggests to his staff that "Hope is not a strategy," which is why the department has completed a comprehensive review and rewriting of the strategic plan for the UI Athletics Department and continues to work with the UI's leadership on a long-term financial plan.

As the director of athletics at the University of Wyoming for three years, seven different Wyoming coaches were named Mountain West Conference Coach of the Year. He also spearheaded a fund-raising effort that netted the Cowboy athletics program \$11 million in private support and \$11 million in matching state funds.

As the senior associate athletics director at the University of Washington, he directed the "Campaign for the Student-Athlete," was a participant in the design, construction and/or renovation of several Washington athletics facilities, including Bank of America Arena and the Dempsey Indoor Practice Facility. In addition to almost doubling the amount of annual private support received by Washington, Barta also managed the department's external relations division, a task that included corporate sponsorship and radio contracts.

His responsibilities at Washington expanded over time to include hiring of coaching and administrative staff, and the day-to-day oversight of several Huskie sport teams.

The roots of his development experience extend to his first two positions: director of development at his alma mater, North Dakota State University, and director of athletics development and external relations at the University of Northern Iowa.

Barta earned a bachelor of science degree in mass communication and broadcast journalism from North Dakota State in 1987. He was an option quarterback for Bison football squads that won the Division II NCAA National Championship in 1983, 1985, and 1986.

Barta, and his wife, Connie, have a son, Luke (17) and a daughter, Madison (15). He was born Sept. 4, 1963, in Minneapolis.





Kirk Ferentz **Head Football Coach** 17th Year at Iowa

Kirk Ferentz is in his 17th season as head football coach at the University of Iowa. His tenure as lowa's head football coach trails only Hayden Fry, who led the Hawkeyes for 20 seasons (1979-98). Ferentz is the longest tenured of Big Ten Conference football coaches. He is tied for second in coaching

longevity among BCS schools.

Ferentz joined the lowa staff after serving as assistant head coach and offensive line coach of the Baltimore Ravens of the National Football League. He had been a part of the Baltimore (Cleveland Browns prior to the move) organization for six years.

Ferentz' coaching career began as a student assistant (1977) at his alma mater, Connecticut. The next two years (1978-79) were spent at Worcester Academy, where he also taught English literature. He served as a graduate assistant offensive line coach at Pittsburgh during the 1980 season. That Pittsburgh team (coached by Jackie Sherrill) finished with an 11-1 record and a number two national ranking.

He joined Fry's staff in 1981 as offensive line coach and the Hawkeyes won their first conference title and Rose Bowl berth in over 20 years. A string of 19 straight non-winning seasons came to an end in 1981. Ferentz continued as Iowa's line coach thru the 1989 season.

Offensive lines under the direction of Ferentz anchored four of lowa's highest scoring offenses. Eight of lowa's top 10 offensive teams, in terms of yards gained per game, have operated with Ferentz as the head coach or offensive line coach. And, lowa's top nine passing teams of all time have occurred with Ferentz as the head coach or offensive line coach.

Eleven Hawkeyes, coached by Ferentz (the assistant), went on to play in the National Football League. They were John Alt, Rob Baxley, Dave Croston, Scott Davis, Mike Devlin, Chris Gambol, Mike Haight, Ron Hallstrom, Joel Hilgenberg, Bob Kratch and Brett Miller. Alt, Haight and Hallstrom were first round picks in the NFL Draft and five of his players were first team all-Big Ten.

Ferentz was named head coach of the Maine Bears in 1990 and held that position for three years before being hired by Bill Belichick and the Cleveland Browns.

Ferentz served as the honorary chair of the University of Iowa's 1999-00 United Way campaign and he serves on the National Advisory Board of the Bethesda Family Services Foundation. He and his wife, Mary, have given multiple major financial gifts to the University of lowa. Those gifts include a \$400,000 gift to the University's College of Liberal Arts and University Children's Hospital and a \$100,000 gift to the University's College of Liberal Arts in 2003.

The most recent gift is a commitment of \$500,000 to support the Iowa Football Legacy Campaign. The Iowa Football Legacy Campaign comprises two key projects for the Hawkeye football program: the new indoor practice facility, completed in 2012; and the Stew and LeNore Hansen Football Performance Center, completed in 2015.

Ferentz and his wife are very enthusiastic supporters of the University of Iowa Children's Hospital. From serving as advocates for the hospital across the state; to hosting and speaking at events to raise support for UI Children's Hospital; to their personal generosity in establishing the "Ferentz Family Pediatric Research and Education Endowment Fund" in 2007. In addition, the Iowa Women's Football Academy has donated more than \$1 million to the University of Iowa's new Children's Hospital, currently under construction across the street from Kinnick Stadium.

Ferentz was born Aug. 1, 1955, in Royal Oak, Michigan. He attended Upper St. Clair High School in Pittsburgh. He graduated from the University of Connecticut in 1978 with a bachelor's degree in English Education. He was a football captain and an academic all-Yankee Conference linebacker at UConn.

Ferentz received the Distinguished Alumnus Award from the Neag School of Education at the University of Connecticut in May, 2009. He was inducted into the Upper St. Clair High School Hall of Fame in September, 2002 and the Western Chapter of the Pennsylvania Sports Hall of Fame in May, 2003.

Ferentz and his wife, Mary, have five children, and one

granddaughter (Presley). They are Brian, Kelly, Joanne, James and Steven. Brian was a three-year letterman and captain (2003-05) with the Hawkeye football team and is in his fourth year as lowa's offensive line coach. He earned his bachelor's degree from lowa in 2006. James was also a three-year letterman and captain (2010-12) for the Hawkeyes. He started at center in all 38 games in his last three seasons and played for the NFL's Houston Texans last season. He earned his bachelor's degree from Iowa in 2012. Steven is in his fourth year in the Iowa football program in 2015. Joanne earned her bachelor's degree from Iowa in 2010 and Kelly earned her JD and MHA degrees from lowa in 2010 and 2011.



The Ferentz Family **Back row (I-r):** Tyler and Joanne Barnes, James and Skylar Ferentz, Brian and Nikki Ferentz, with daughter Presley. **Front row (I-r):** Kelly, Mary, Kirk and Steven Ferentz.



Coaching Career

Team	Position, Years
lowa	HC, 1999-present
Baltimore/Cleveland	OL, 1993-98
Maine	HC, 1990-92
lowa	OL, 1981-89
Pittsburgh	GA, 1980
Worcester Academy	
Connecticut	SA, 1977

Career Record

Overall: 127-106 (19 years) At lowa: 115-85 (16 years) **Big Ten:** 68-60

- Ranks ninth all-time in Big Ten in both conference and overall wins
- Ranks second all-time at Iowa in coaching victories (Hayden Fry, 143)
- One of just seven Big Ten coaches ever to guide a team to 10 wins or more in three straight seasons

Year-By-Year Record at Iowa

Year	Overall	_ (Pct.) _	Big Ten	(P)	Bowl
2014	7-6	538	4-4	500	TaxSlayer
2013	8-5	615	5-3	625	Outback
2012	4-8	333	2-6	250	
2011	7-6	538	4-4	500	Insight
2010	8-5	615	4-4	500	Insight
2009	11-2	846	6-2	750	Orange
2008	9-4	692	5-3	625	Outback
2007	6-6	500	4-4	500	
2006	6-7	462	2-6	250	Alamo
2005	7-5	583	5-3	625	Outback
2004	10-2	833	7-1	875	Capital One
2003	10-3	769	5-3	625	Outback
2002	11-2	846	8-0	_ 1.000 _	Orange
2001	7-5	583	4-4	500	Alamo
2000	3-9	250	3-5	375	
1999	1-10	091	0-8	000	
Overall _	115-85	575	68-60 _	531	12 bowl games

Coaching Honors

- 2009 Regional Coach of the Year by the American Football Coaches Association
- 2009 Dave McClain Big Ten Coach of the Year
- 2004 Big Ten Conference Coach of the Year
- · 2002 Associated Press national Coach of the Year
- 2002 Walter Camp national Coach of the Year
- 2002 Big Ten Conference Coach of the Year
- Joins Hayden Fry (Iowa), Joe Paterno (Penn State) and Bo Schembechler (Michigan) in being named Big Ten Coach of the Year at least three times

Post-Season Success

- Has guided lowa to 12 bowl appearances in 16 seasons
 - 2015 TaxSlayer Bowl
 - 2014 Outback Bowl
 - 2011 Insight Bowl
 - 2010 Insight Bowl
 - 2010 Orange Bowl
 - 2009 Outback Bowl
 - 2006 Alamo Bowl
 - 2006 Outback Bowl
 - 2005 Capital One Bowl
 - 2004 Outback Bowl
 - · 2003 Orange Bowl
 - 2001 Alamo Bowl
- Six bowl victories tie for third all-time among Big Ten coaches
- Iowa appeared in four straight January bowls from 2002-05
- lowa was just one of eight schools in the nation to appear in six January bowl games between 2002-09
- Iowa appeared in six straight bowl games between 2001 and 2006, the second longest bowl streak in school history

In The Final Rankings

2009	7th (AP) _	7th (USA Today)
2008	20th (AP)	20th (USA Today)
2004	8th (AP) _	8th (USA Today)
2003	8th (AP) _	8th (USA Today)
2002	8th (AP) _	8th (USA Today)

As Iowa Offensive Line Coach

Overall record of 73-33-4 in nine seasons

- 1988 Peach Bowl
- 1987 Holiday Bowl
- 1986 Rose Bowl
- 1986 Holiday Bowl
- 1984 Freedom Bowl
- 1983 Gator bowl
- 1982 Peach Bowl
- 1982 Rose Bowl

National Honors

- Six Hawkeyes have earned national Player of the Year honors on seven occasions
 - Brandon Scherff, 2014 Outland Trophy
 - Shonn Greene, 2008 Doak Walker Award
 - Robert Gallery, 2003 Outland Trophy
 - Brad Banks, 2002 Davey O'Brien Award
 - Brad Banks, 2002 Associated Press Player of the Year
 - Dallas Clark, 2002 John Mackey Award
 - Nate Kaeding, 2002 Lou Groza Award
 - Brad Banks, 2002 Heisman Trophy Runner-up



First Round NFL Draft Selections

- OL Brandon Scherff, 2014 (5th selection, Washington)
- OL Riley Reiff, 2012 (23rd selection, Detroit)
- DL Adrian Clayborn, 2011 (20th selection, Tampa Bay)
- OL Bryan Bulaga, 2010 (23rd selection, Green Bay)
- LB Chad Greenway, 2006 (17th selection, Minnesota)
- OL Robert Gallery, 2004 (2nd selection, Oakland)
- TE Dallas Clark, 2003 (24th selection, Indianapolis)

NFL Draft Highlights

- · Ranks ninth among active college coaches with seven first round selections
- Seven first round selections
- · Seven second round selections
- 58 NFL Draft selections overall
- 123 of 137 (90%) of lowa's senior starters the last 13 years were selected in the NFL Draft or signed to an NFL free agent contract

Consensus All-Americans (7)

- OL Brandon Scherff, 2014
- DE Adrian Clayborn, 2010
- RB Shonn Greene, 2008
- OL Robert Gallery, 2003
- PK Nate Kaeding, 2003
- OL Eric Steinbach, 2002
- TE Dallas Clark, 2002

First Team All-Americans (13)

- OL Brandon Scherff, 2014 (unanimous, consensus)
- OL Riley Reiff, 2011
- DE Adrian Clayborn, 2010
- LB Pat Angerer, 2009
- OL Bryan Bulaga, 2009
- RB Shonn Greene, 2008
- OL Robert Gallery, 2003
- PK Nate Kaeding, 2003
- · QB Brad Banks, 2002
- TE Dallas Clark, 2002
- PK Nate Kaeding, 2002
- OL Bruce Nelson, 2002
- OL Eric Steinbach, 2002

Big Ten Honors

Big Ten Most Valuable Player (2)

- RB Shonn Greene, 2008
- QB Brad Banks, 2002

Big Ten Offensive Player of the Year (2)

- RB Shonn Greene, 2008
- QB Brad Banks, 2002

Big Ten Player of the Year, by Position (9)

- Brandon Scherff, 2014 (offensive line)
- Micah Hyde, 2012 (defensive back)
- Marvin McNutt, Jr., 2011 (wide receiver)
- Bryan Bulaga, 2009 (offensive line)
- Shonn Greene, 2008 (running back)
- Mitch King, 2008 (defensive line)
- Robert Gallery, 2003 (offensive line)
- Brad Banks, 2002 (quarterback)
- Eric Steinbach, 2002 (offensive line)

Academic Honors

Academic All-America Honors (12)

- Mark Weisman, second team Academic All-America, 2014
- James Morris, NFF National Scholar-Athlete Award, 2013
- James Morris, first team Academic All-America, 2013
- Mike Klinkenborg, first team Academic All-America, 2007
- Adam Shada, first team Academic All-America, 2007
- Mike Klinkenborg, first team Academic All-America, 2006 • Adam Shada, first team Academic All-America, 2006
- Mike Elgin, first team Academic All-America, 2006
- Mike Elgin, first team Academic All-America, 2005
- Nate Kaeding, second team Academic All-America, 2002
- Aaron Kampman, first team Academic All-America, 2001
- Aaron Kampman, second team Academic All-America, 2000

Academic All-Big Ten honorees (218)

Assistant Coach Recognition

- Jim Reid, FootballScoop Linebacker Coach of the Year, 2013
- LeVar Woods, FootballScoop Linebacker Coach of the Year, 2013
- Norm Parker, AFCA Assistant Coach of the Year, 2011
- Norm Parker, Frank Broyles Award Finalist, 2005
- Norm Parker, Frank Broyles Award Finalist, 2004
- Ron Aiken, AFCA Assistant Coach of the Year, 2002

NFL All-Pro Honors (6)

- TE Dallas Clark (Indianapolis)
- LB Chad Greenway (Minnesota)
- DL Aaron Kampman (Green Bay)
- PK Nate Kaeding (San Diego)
- DB Bob Sanders (Indianapolis)
- DB Bob Sanders, 2007 NFL Defensive Player of the Year
- OL Marshal Yanda (Baltimore)



Greg Davis Offensive Coordinator & Quarterbacks Coach Fourth Year at Iowa **Recruits Quarterback position**

Greg Davis, a 41-year coaching veteran, is in his fourth year as offensive coordinator and quarterbacks coach at the University of Iowa. Davis served in the same capacity at the University of Texas for 13 seasons (1998-2010).

lowa averaged just over 400 yards total offense per game in 2014, including 237 passing yards per contest.

That total ranks ninth best for a single season at lowa. Iowa averaged 28.2 points per game while posting a 7-6 record, its highest scoring average since 2010, while earning an invitation to the 2015 TaxSlayer Bowl. Iowa's total offense surpassed 400 yards per game for the first time since 2005.

lowa's offense made strides in 2013 as the Hawkeyes won eight games, placing second in the Legends Division and earning a spot in the 2014 Outback Bowl. lowa's offense averaged 377 yards total offense per game, including 197 passing yards and 180 rushing yards per outing. In his first year as a starter, sophomore quarterback Jake Rudock passed for over 2,300 yards and 18 touchdowns.

Davis was named Frank Broyles Assistant Coach of the Year in 2005 after Texas won the BCS national championship. Texas has had just five guarterbacks start a game in the NFL, and Davis tutored three of them (Colt McCoy, Vince Young, Chris Simms).

Davis has coached in 20 bowl games, including January bowl games (Outback and TaxSlayer) with the Hawkeyes the past two seasons. He has also coached in the Holiday Bowl (four), Rose Bowl (three), Cotton (three), Gator (two), Independence (two), Fiesta, Alamo, Peach and Hall of Fame. Davis coached in the BCS national championship game twice (2006 and 2010 Rose Bowl games) and competed in the Grantland Rice Bowl as a player at McNeese State.

Under his guidance, the Texas offense produced 10 of the top 11 passing seasons, 11 of the top 13 total offense campaigns and the top nine scoring years in school history. Texas averaged 39.0 points per game from 2000-09, which ranked second nationally and first among BCS conference schools. In 2005, Texas set a then-NCAA record with 652 total points and a school record by averaging 50.2 ppg.

Under Davis, five Longhorns were named Big 12 Offensive Players of the Year, including RB Ricky Williams, 1998; QB Major Applewhite, 1999; QB Vince Young, 2005; QB Colt McCoy, 2008 and 2009. At Texas, Davis tutored three finalists for the Heisman Trophy, including two players who were second in Heisman voting, two winners each of the Walter Camp Football Foundation Players of the Year, Maxwell Award, Davey O'Brien Award, Manning Award and Archie Griffin Award. He tutored a winner of the Unitas Golden Arm Award, a Sporting News Player of the Year and Chevrolet Offensive Player of the Year.

In 2009, Texas averaged 39.3 points per game (third NCAA), 421.2 total yards (29th NCAA), 273.6 passing yards (22nd NCAA) and 147.6 yards rushing. Senior QB Colt McCoy led the nation in completion percentage (70.6) for the second straight year while taking home the WCFF Player of the Year Award, Maxwell Award, Davey O'Brien Award, Unitas Golden Arm Award and Manning Award. WR Jordan Shipley was also a finalist for the Biletnikoff Award.

In 2008, the Longhorns finished in the nation's Top 10 in pass efficiency (second/175.0), scoring offense (fifth/42.4 ppg), passing offense (seventh/308.3 ypg) and total offense (ninth/475.8 ypg). McCoy set a NCAA single-season record for completion percentage at 76.7 and set single-season school records for completions (332), yards (3,859), touchdowns (34) and passer rating (173.8). For the first time in school history and 11th in NCAA history, Texas had two receivers with at least 85 receptions and 1,000 receiving yards.

In 2007, Texas averaged 462.9 yards of total offense (13th NCAA), 207.5 yards rushing (17th NCAA) and 37.2 points per game (14th NCAA). McCoy completed 65.1 percent of his passes for 3,303 yards (No. 3 on Texas' single-season list) and

Despite breaking in a freshman quarterback in McCoy in 2006, Davis helped Texas remain one of the nation's top offenses. McCoy finished the season as a Davey O'Brien Award semifinalist and was named National Freshman of the Year by Sporting News and the Touchdown Club of Columbus. As a whole, Texas finished 2006 ranked sixth in scoring offense (35.9 ppg) and 22nd in total offense (391.5 ypg).

Behind Davis' leadership, the Texas offense had a record-breaking year in 2005, one in which Davis was recognized as the nation's top assistant coach with the Frank Broyles Award. The Longhorns' 652 points were the most scored in NCAA history. They also set the school record for total offense with 6,657 yards. Texas became only the fifth team to average over 50 points per game (50.2 ppg) and 500 yards per game (512.1 ypg) in NCAA history.

Young also flourished under Davis in 2005, winning both the Davey O'Brien and Manning Awards as the nation's top quarterback. He also won the Maxwell Award and was the runner-up for the Heisman Trophy. He became the first player in NCAA history to throw for 3,000 yards and rush for 1,000 yards in a season.

The Longhorns took advantage of a veteran offensive line and All-America RB Cedric Benson in 2004 to finish the season ranked second in the country in rushing offense (299.2 ypg), seventh in total offense (464.4 ypg) and 12th in scoring (35.3 ppg). As a sophomore, Young completed nearly 60 percent of his passes for 1,849 yards and 12 touchdowns. He also rushed for 1,079 yards and 14 scores and was the Rose Bowl MVP.

In 2003, Davis took an offense with two first-year starting quarterbacks and led it to, what was, the best total offense season in school history (5,709 yards) and a thenschool record 533 points. The 3,023 rushing yards were the most for Texas since 1977.

As a redshirt freshman, Young became the first quarterback in school history to post better than 900 yards rushing (998) and passing (1,155) while earning Big 12 Freshman of the Year honors. Junior Chance Mock had the nation's top touchdown-to-interception ratio (16 TDs/2 INTs).

Under Davis in 2002, senior quarterback Chris Simms established school single-season records for touchdown passes (26) and touchdowns accounted for (30). His 3,207 passing yards and 3,083 yards total offense ranked second best for a single season.

Simms is second in Texas history with a 58.7 completion percentage (535of-911) and second in passer efficiency rating (138.4). He ranks second on the school's all-time touchdown passes list (58) and fourth in passing yards (7,097).

One year earlier, Simms, the Big 12 leader in passing efficiency (144.25), started 12 games and threw 22 touchdown passes (No. 2 on UT's season list) as the Longhorns posted a 10-2 record in his 12 starts.

Davis spent 1999 directing an offense that was the first in school history and one of only four nationally to boast a 3,000-yard passer as well as a 1,000-yard rusher and receiver. He was named a finalist for the 1999 Frank Broyles Award as the nation's top assistant. Major Applewhite set school season marks for passing yards (3,357) and total offense (3,211) en route to Big 12 co-Offensive Player of the Year honors.

In Davis' first year at Texas in 1998, the Longhorns became just the second unit in NCAA Division I-A history to feature a 2,000-yard rusher (Ricky Williams) and passer (Applewhite), as well as a 1,000-yard receiver (Wane McGarity). An early season injury forced redshirt freshman Applewhite into the lineup. Applewhite went on to set school freshman records for passing yards (2,453) and touchdown passes (18). He was named Big 12 Freshman of the Year.

Prior to his stint at Texas, Davis helped develop the quarterback duo of Chris Keldorf and Oscar Davenport, who teamed to complete 60% of their passes for more than 2,700 yards in each of Davis' two years at North Carolina.

Davis was the head coach at Tulane for four seasons (1988-91), where he succeeded Mack Brown. He spent three seasons (1985-87) as assistant head coach and wide receivers coach at Tulane under Brown. Davis spent two seasons (1992-93) as offensive coordinator and guarterbacks coach at Arkansas and two years (1994-95) as Georgia's passing game coordinator before joining Brown at North Carolina.

While at Georgia, Davis helped lead the Bulldogs to the 1995 Peach Bowl despite injuries to the team's top two quarterbacks. He did so by preparing converted slot back Hines Ward for the starting quarterback position. Ward set a school bowl game record by completing 31-of-59 passes for 413 yards in the Peach Bowl. Davis also coached first team All-American Eric Zeier, a third-round pick of the Cleveland Browns.

Davis began his college coaching career at Texas A&M, serving as the Aggies' quarterbacks coach (1978-84). He then joined Brown as assistant head coach and wide receivers coach at Tulane in 1985.

Davis began his career in the high school ranks while working toward his master's degree. He coached at Barbe High School (Lake Charles, La.) from 1973-74 and Port Neches-Groves High School (Port Neches, Texas) from 1975-77, where he helped lead the Indians to the 1975 Texas 4A state title. The native of Groves, Texas, earned his bachelor's degree (sports administration, 1973) and master's degree (1977) from McNeese State.

Davis and his wife, Patsy, have two children, Greg Jr. and Stacey, and five grandchildren. Greg Jr. and his wife, Karen, have two daughters, Taylor and Kaylen. Stacey and her husband, Kory, have three children, a daughter, Brook, and two sons, K.J. and Davis.

Davis' Coaching Career Position, Years Team OC, QBs, 2012-present Iowa OC, QBs, 1998-2010 **Texas** North Carolina OC, QBs, 1996-97 Georgia Passing Game Coord., 1994-95 Arkansas OC, QBs, 1992-93 Tulane Head Coach, 1988-91 Ast. Head coach, WRs, 1985-87 Tulane Texas A&M_ QBs, 1978-84 Port Neches-Groves HS _ AC, 1975-77 Barbe HS AC. 1973-74





Phil Parker **Defensive Coordinator & Secondary Coach** 17th Year at Iowa **Recruits Michigan and Ohio**

Phil Parker, who served as defensive backs coach at the University of Iowa for 13 seasons, is in his fourth season as defensive coordinator. He returned to coaching lowa's defensive secondary in 2013 as well. Parker was named by Rivals.com in March, 2011, as a first team member of its College Football Assistant Coach Dream Team.

lowa has participated in 12 bowl games since 2001, including the 2015 TaxSlayer Bowl. The Hawkeyes won bowl games following the 2008, 2009 and 2010 seasons, defeating ranked opponents in both 2009 and 2010. The Hawkeyes have ranked in the final top 10 of both major polls four times in the past 13 seasons.

lowa has appeared in eight January bowl games since 2001. The Hawkeyes have won six bowl games under Kirk Ferentz and his staff, including four January bowl victories. The January Bowl wins have come over Florida (2004 Outback), LSU (2005 Capital One), South Carolina (2009 Outback) and Georgia Tech (2010

lowa has won 104 games over the past 13 seasons, including 61 Big Ten games. The Hawkeyes earned a share of the Big Ten title in both 2002 and 2004 and tied for second in 2009. Iowa has finished in the Big Ten's first division in 12 of the past 14 years.

lowa won seven games a year ago. The Hawkeyes ranked second in the Big Ten and seventh nationally in pass defense in 2014 with a defensive line-up that included three new linebackers and two first-year starters in the secondary. Seven Hawkeye defensive players earned all-Big Ten recognition.

The Hawkeyes collected eight wins in 2013, including a 5-3 Big Ten record to tie for second in the Legends Division. Iowa earned a spot in the 2014 Outback Bowl behind a solid defense that ranked among the national leaders in total defense (sixth), first downs allowed (seventh) pass defense (ninth), scoring defense (ninth), pass efficiency defense (17th) and rushing defense (19th).

Cornerback B.J. Lowery, a first team selection, was one of eight Hawkeye defensive players to earn all-Big Ten recognition in 2013, while true freshman Desmond King was named to several All-Freshman honor teams. Lowery and safety Tanner Miller were both invited to NFL camps immediately following the 2014 NFL Draft.

Following the 2012 season, senior defensive back Micah Hyde was named the recipient of the Tatum-Woodson Defensive Back of the Year in the Big Ten Conference, earning first team All-Big Ten honors. Hyde was selected by Green Bay in the fifth round of the NFL Draft and has had two very productive seasons in the NFL.

lowa's secondary in 2011 was led by senior Shaun Prater, who earned first team all-Big Ten honors for the second straight season, while Hyde earned second team honors. Over the past seven seasons, lowa ranks among the national leaders with 109 interceptions. Prater was selected by Cincinnati in the fifth round of the 2012 NFL Draft, while Jordan Bernstine was selected by Washington in the seventh round.

The defensive secondary played a key role in lowa's success in 2010. Iowa was second in the Big Ten in pass efficiency defense (115.1) and interceptions (19). Iowa tied for 11th in the nation in interceptions, returning four thefts for touchdowns. Prater and safety Tyler Sash were both named first team all-Big Ten, while Brett Greenwood earned second team honors and Hyde was honorable

Sash started the final 34 games of his career and ranks fifth in career interceptions. He declared for the NFL following his junior season in 2010 and was a sixth round selection of the New York Giants. Sash earned a Super Bowl ring in his rookie season with the Giants in 2011.

In 2009, Iowa ranked third in the nation in pass efficiency defense and fourth in pass defense, while leading the Big Ten in both categories. The Hawkeyes tied for fifth nationally with 21 interceptions while ranking eighth in scoring defense and 10th in total defense. Sash and cornerback Amari Spievey both earned first team all-Big Ten recognition, while Greenwood was a second team selection. Spievey declared for the NFL Draft following his junior season in 2009 and was selected in the third round by the Detroit Lions.

In 2008, Iowa ranked fourth in the nation while tying a school record with 23 interceptions. The Hawkeyes led the Big Ten and ranked fifth nationally in pass efficiency defense (98.3) and scoring defense (13.0). Spievey earned second team all-conference honors, while Bradley Fletcher and Greenwood claimed honorable mention recognition.

Fletcher enjoyed an outstanding senior season in 2008, starting all 13 games. He was selected by St. Louis in the third round of the 2009 NFL Draft.

Under Parker's direction, safety Bob Sanders became the ninth Iowa player to earn first team all-Big Ten honors for three seasons (2001, 2002, and 2003). Sanders earned second team All-America honors in 2003 and was taken by Indianapolis in the second round of the 2004 NFL Draft. He ranks 10th in career tackles (348). Sanders earned all-Pro recognition with the Colts in 2005 and was selected to the Pro Bowl. He was a key contributor again in 2006 as the Colts won the Super Bowl. He was named the NFL's Defensive Player of the Year in 2007 and was again an all-Pro selection.

Senior cornerback Charles Godfrey led the Iowa secondary in 2007, recording five interceptions and 65 tackles. He earned second team all-Big Ten honors. Godfrey was selected in the third round of the 2008 NFL Draft, being selected by the Carolina Panthers. He has been a starter throughout his seven NFL seasons.

In 2006, senior safeties Marcus Paschal and Miguel Merrick combined for 149 tackles to lead the Hawkeye secondary. Paschal was a second team all-Big Ten selection and signed a free agent contract with Philadelphia. Merrick signed a free agent contract with San Diego.

In 2005, senior cornerback Antwan Allen was the only player in the nation to start in four straight January bowl games. He ended his career with 235 tackles and eight interceptions. Jovon Johnson, at the opposite corner, also started throughout his career. He ranks third in career interceptions (17) and had 181 career tackles. Johnson played with the Pittsburgh Steelers and New York Jets in the NFL and currently plays in the Canadian Football League. He was the CFL's Most Outstanding Defensive Player in 2011, becoming the first defensive back to win the award. He is a two-time CFL All-Star.

Safeties Derek Pagel and Sean Considine joined the Iowa program as walk-ons and earned their way into the starting line-up. Each helped the Hawkeyes win a Big Ten title as seniors and both were NFL Draft selections. Pagel earned second team all-Big Ten honors in 2002 was selected in the fifth round of the 2003 draft. Considine was a fourth round selection in 2005 after earning honorable mention all-Big Ten recognition. He joined the Baltimore Ravens in 2012 and played a key role on special teams for the Super Bowl champions.

In 1999, Iowa's secondary was led by the play of safety Matt Bowen. Bowen led the team in tackles as both a junior and senior. He was voted second team all-Big Ten and was a sixth round selection of the St. Louis Rams in the NFL Draft. Bowen played several seasons in the NFL (Washington and Buffalo) following his college career.

Parker was the defensive backfield coach at Toledo for 11 seasons prior to joining the lowa staff. During his tenure at Toledo, Parker coached 10 all-conference selections and helped the Rockets win conference division championships in 1997 and 1998. Three of his Toledo players, Darren Anderson, Clarence Love and Kelly Herndon, went on to play in the NFL. Anderson and Love were NFL Draft selections, while Herndon signed as a free agent and played in the 2006 Super Bowl with Seattle. In 1998, Toledo ranked 19th in the nation in scorina defense.

Toledo won Mid-American Conference championships in 1990 and 1995 and competed in the 1995 Las Vegas Bowl. Toledo ranked 12th in the nation in total defense in 1990 and ninth in pass efficiency defense and 11th in rushing defense in 1992. In 1995 Toledo completed an undefeated season and was ranked 22nd in the final UPI poll and 24th in the CNN poll after leading the nation in turnover margin. Toledo also finished second to perennial power Marshall twice when Parker was a member of the Rocket staff.

Parker served as a graduate assistant coach for one year at Michigan State. He was on the Spartan staff in 1987 when MSU won the Big Ten title and defeated Southern California in the 1988 Rose Bowl.

Phil was a standout defensive back at Michigan State, earning first team all-Big Ten honors in 1983, 1984 and 1985. Parker was named defensive MVP at Michigan State in 1983 and 1985 and was invited to the Hula Bowl following his senior season. During his MSU career the Spartans competed in the 1984 Cherry Bowl and the 1985 All-American Bowl. Parker was named Most Valuable Player in the Cherry Bowl.

Parker earned his B.S. degree from Michigan State in 1986.

Parker was born March 13, 1963, in Lorain, Ohio. Phil and his wife, Sandy, have two children, Tyler and Paige.

Parker's Coaching Career	
Team	Position, Years
lowa	DC, DB, 2013-present
lowa	DC, 2012
lowa	DB, 1999-2011
Toledo	DB, 1988-98
Michigan State	GA, 1987



Brian Ferentz Offensive Line Coach Run-Game Coordinator Fourth Year at Iowa Recruits Illinois and Ohio

Brian Ferentz, a three-year letterman as an offensive lineman at the University of Iowa, is in his fourth year as lowa's offensive line coach. He also serves as lowa's run-game coordinator. Brian joined the Hawkeye staff after spending

the previous four years with the NFL's New England Patriots. He was recently recognized by ESPN.com as one of the top assistant coaches in the Big Ten Conference under the age of 40.

lowa averaged just over 400 yards total offense per game in 2014. The Hawkeyes averaged 28.2 points per game, its highest scoring average since 2010, while winning seven games and earning a spot in the TaxSlayer Bowl. Iowa surpassed 400 yards total offense per game for the first time since 2005.

Senior left tackle Brandon Scherff won the 2014 Outland Trophy, was the Rimington-Pace Offensive Lineman of the Year in the Big Ten and earned unanimous consensus All-America honors. Scherff was the fifth player selected in the 2015 NFL Draft (Washington Redskins), while senior right tackle Andrew Donnal was selected by the St. Louis Rams in the fourth round. Iowa led the Big Ten and ranked second nationally in fewest penalties and yards penalties per game.

lowa's offensive line in 2013 led the way for an offense that averaged 377 yards total offense per game, including 180 rushing yards and 197 passing yards. The Hawkeye offensive line allowed just 15 sacks in 13 games, a total that led the Big Ten and tied for 12th best in the nation. Iowa won eight games while participating in the 2014 Outback Bowl.

lowa's offensive line featured the same five starters in all 13 games in 2013, with four of those Hawkeyes earning Big Ten honors. Scherff was a first team selection, while right tackle Brett Van Sloten was second team and center Austin Blythe and left guard Conor Boffeli each were named honorable mention. Iowa led the Big Ten and ranked eighth in the nation in fewest penalties per game. Boffeli and Van Sloten signed NFL free agent contracts immediately following the 2014 NFL Draft.

Senior center James Ferentz and senior tackle/guard Matt Tobin led lowa's offensive line in 2012, as both players earned all-Big Ten recognition. In addition, Blythe earned FWAA Freshman All-America honors. Iowa's offensive line put together a string of four consecutive games without allowing a quarterback sack and allowed less than two sacks in six of 12 games overall.

Brian, the son of head coach Kirk Ferentz, served as New England's tight ends coach in 2011, helping the Patriots win the AFC championship and a spot in the 2012 Super Bowl. Brian was an offensive assistant coach in 2010, working exclusively with the tight ends. He spent 2009 as a coaching assistant after serving as a scouting assistant for the Patriots during the 2008 season.

Under his direction, two Patriot rookie tight ends made a big impact in 2010. The New England duo ranked first and second, among all rookie tight ends with 10 and six touchdown catches, respectively. They became the first pair of rookie tight ends with at least five touchdowns in the same season in NFL history. Rob Gronkowski's 10 touchdown receptions rank second in NFL history for a rookie tight end, as only Mike Ditka (12) had more touchdowns as a rookie.

Gronkowski set additional records in 2011, including individual records for receiving touchdowns by a tight end (17), total touchdowns by a tight end (18) and receiving yards by a tight end (1,327). As a tandem, the Patriot tight ends also set three NFL single season records: total touchdowns by a tight end tandem (24), receptions by a tight end tandem (169) and total yards by a tight end tandem (2,237).

Brian played both offensive guard and center during his lowa career. He earned honorable mention All-Big Ten honors as a senior in 2005, and was academic All-Big Ten in 2003. He was a team captain as a senior and played on lowa teams that were among the most successful in school history. Brian was part of two Big Ten championship teams (2002 and 2004).

Ferentz started at center in every game as a senior in 2005. He started eight games at right guard in 2004 as the Hawkeyes earned a share of the Big Ten title and a bid to the Capital One Bowl. lowa won each of the eight games he started after he missed the first four games of the year due to injury. Ferentz earned the starting center position as a sophomore and started five games before missing the second half of the season due to injury.

During his tenure as a player, Iowa participated in the BCS FedEx Orange Bowl, two Outback Bowls, and a Capital One Bowl, compiling an overall record of 38-12. The Hawkeyes defeated Florida in the 2004 Outback Bowl and defending national champion LSU in the 2005 Capital One Bowl.

Ferentz was a member of Iowa's Leadership Council and as a senior was the recipient of the Hayden Fry "Extra Heartbeat Award". The annual award goes to the Hawkeye player who gives extraordinary effort on the field. He was recognized with the "Next Man In" award as a junior.

Brian was selected to participate in the 2006 Hula Bowl following his Hawkeye career. He signed a free agent contract with Atlanta and was a member of the Falcons practice squad in 2006. He was with the New Orleans Saints throughout their 2007 training camp.

He earned his bachelor's degree in history from lowa in 2006.

Ferentz was born March 28, 1983, in Iowa City. He and his wife, Nikki, have a daughter, Presley.

Ferentz' Coaching Career						
Team Position, Years						
lowa	OL, RGC, 2015-present					
lowa	OL, 2012-15					
New England Patriots	TE's, 2011					
New England Patriots	Off. Ast. , TE's, 2010					
New England Patriots	Coaching Ast. , 2009					
New England Patriots	Scouting Ast. , 2008					





Bobby Kennedy **Wide Receivers Coach Third Year at Iowa** Recruits Dallas, Texas, Colorado and Kansas City area

Bobby Kennedy is in his third year as wide receivers coach at the University of Iowa. Kennedy joined the lowa program with 22 years of experience as a college coach. He served as wide receivers coach at the University

of Colorado in 2011 and 2012.

lowa averaged just over 400 yards total offense per game in 2014, including 237 passing yards per contest. That total ranks ninth best for a single season at lowa. Iowa averaged 28.2 points per game, its highest scoring average since 2010, while collecting seven wins and earning an invitation to the TaxSlayer Bowl. Iowa's total offense surpassed 400 yards per game for the first time since 2005.

Senior wide receiver Kevonte Martin-Manley became Iowa's career leader in pass receptions (174). Martin-Manley (517) and junior Tevaun Smith (596) both surpassed 500 receiving yards. Both Martin-Manley and senior Damond Powell signed free agent contracts immediately following the 2015 NFL Draft.

In his first year with the Hawkeyes, Kennedy assisted with an Iowa offense that averaged 377 yards total offense per game, including 197 passing yards per outing. Iowa registered eight wins, including five in the Big Ten to tie for second in the Legends Division. Iowa earned an invitation to the 2014 Outback Bowl.

Kennedy has coached four players to All-America honors, while nine of his players have earned first team all-conference recognition. He has coached in 14 bowl games, including four BCS games (two BCS championship games, one Rose Bowl and one Fiesta Bowl). In his first season at Colorado, he helped mold senior Toney Clemons into one of the nation's top receivers. Clemons was selected by Pittsburgh in the 2012 NFL Draft.

Kennedy joined the Colorado staff from the University of Texas, where he spent seven seasons (2004-10) as wide receivers coach, the last six as the assistant recruiting coordinator. In his time at Texas, Kennedy coached in two BCS National Championship games, the 2005 Rose Bowl victory over USC when the Longhorns won the national championship, and in 2009 against Alabama.

Kennedy's first season in Austin came immediately after the Longhorns had lost three wide receivers to the National Football League. He proceeded to build a receiver corps that included three Biletnikoff Award candidates, including two semifinalists and one finalist. In 2008, Jordan Shipley and Quan Crosby both surpassed 85 receptions and 1,000 yards, becoming the 11th duo in NCAA history to each surpass 1,000 yards. In 2009, Shipley was a consensus All-American, setting Texas records for catches (116) and receiving yards (1,485), while matching the school record for receiving touchdowns (13).

His receivers amassed 142 catches in 2005, helping the Longhorns to the third-best single-season passing mark in school history. With the emergence of Colt McCoy at quarterback in 2006, the receivers increased those totals to 158 receptions for 2,180 yards and 25 touchdowns. In 2007, the receivers caught 187 passes for 2,275 yards and 18 touchdowns before the emergence of Cosby and Shipley. Shipley earned All-America honors in two seasons. Kennedy also coached five receivers to seven All-Big 12 honors in seven years.

Kennedy joined the Texas program from Washington, where he tutored wide receiver Reggie Williams to two All-America campaigns before he became the No. 9 overall pick in the 2004 NFL Draft, Williams set UW's single season mark for receptions (94) and receiving yards (1,454) in 2002. The following season he was fourth in the NCAA in receptions (7.4 per game) and 16th in yardage (92.4). He finished his career as Washington's all-time leading receiver with 238 receptions and 3,536 yards.

He coached running backs at Arizona in 2001, where he coached sophomore Clarence Farmer to first-team All-Pac 10 honors. Farmer led the league in rushing (111.7 yards per game), a mark that ranked 21st nationally.

Prior to Arizona, Kennedy had a six-year tenure at Wake Forest, coaching the Demon Deacon running backs in 1999-2000 after four years (1995-98) as receivers coach. He mentored Desmond Clark, the ACC's leading receiver, and Jammie Deese, who was second in the ACC in receiving, in 1998. After moving to the running backs spot, he coached Morgan Kane, who rushed for 1,161 yards and 10 touchdowns in 1999 while becoming the third leading rusher in school history.

Kennedy's first full time coaching position came at Wyoming, where he coached the wide receivers in 1993-94. He coached two extremely talented receivers while in Laramie in Ryan Yarborough, who was second in the NCAA in receptions in 1993, and Marcus Harris, who led the nation in receiving yards in 1994. Both Harris and Yarborough earned All-America honors.

Kennedy began his coaching career in the Big Ten Conference with two graduate assistant positions. He coached at Illinois in 1990 and 1991 and at Penn State in 1992. At Penn State, he worked with the tight ends and coached two future All-Americans in Troy Drayton and Kyle Brady.

He earned his degree in Political Science in 1989 from the University of Northern Colorado, after lettering at quarterback for four seasons (1985-88). He began his coaching career at Boulder High School, his alma mater, where he lettered in football and track.

Kennedy was born Dec. 13, 1966, in Denver, before growing up in Boulder. He is married to the former LaShonda Lawrence.

Kennedy's Coaching Career					
Team Position, Years Iowa WR, 2013-present					
Colorado					
Texas					
Washington					
Arizona					
Wake Forest	RB, 1999-2000				
Wake Forest	WR, 1995-98				
Wyoming	WR, 1993-94				
Penn State	GA, 1992				
Illinois	GA, 1990-91				



Reese Morgan **Defensive Line Coach** 16th Year at Iowa Recruits Iowa, Nebraska, North Dakota and **South Dakota**

Reese Morgan, one of the most successful high school coaches in Iowa prep history, is in his 16th year as a member of the University of Iowa coaching staff. He is in his fourth year as lowa's defensive line coach. Morgan served as lowa's offensive line coach for nine seasons after spending the first three years on the staff as tight

ends coach and recruiting coordinator.

A year ago the lowa defense ranked seventh in the nation in pass defense and 22nd in total defense as the Hawkeyes posted a 7-6 record. Iowa led the Big Ten and ranked second in the nation in fewest penalties and penalty yards. Senior tackles Carl Davis and Louis Trinca-Pasat, along with junior end Drew Ott, were each named second team All-Big Ten. Davis was selected in the third round (Baltimore) of the 2015 NFL Draft, while Trinca-Pasat signed a free agent contract with St. Louis immediately following the draft.

lowa has participated in 12 bowl games since 2001, including the 2015 TaxSlayer Bowl. The Hawkeyes won bowl games following the 2008, 2009 and 2010 seasons, defeating ranked opponents in both 2009 and 2010. The Hawkeyes have ranked in the final top 10 of both major polls four times in the past 13 seasons.

lowa has appeared in eight January bowl games since 2001. The Hawkeyes have won six bowl games under Kirk Ferentz and his staff, including four January bowl victories. The January Bowl wins have come over Florida (2004 Outback), LSU (2005 Capital One), South Carolina (2009 Outback) and Georgia Tech (2010 Orange).

lowa has won 104 games over the past 13 seasons, including 61 Big Ten games. The Hawkeyes earned a share of the Big Ten title in both 2002 and 2004 and tied for second in 2009. Iowa has finished in the Big Ten's first division in 12 of the past 14 years.

Morgan has coached three Outland Trophy winners, which is presented each year to the top interior offensive lineman in college football. Brandon Scherff, who was recruited and coached by Morgan his first two years at lowa, earned the 2014 Outland Trophy. Following the 2003 season, Robert Gallery became lowa's third Outland Trophy winner. As the head coach at Benton Community HS, Morgan coached Chad Hennings, the 1987 winner, who was a defensive tackle at the Air Force Academy. Hennings is a member of the College Football Hall of Fame.

The Hawkeyes won eight games in 2013, including five in the Big Ten to tie for second in the Legends Division. Iowa earned a spot in the 2014 Outback Bowl behind a solid defense that ranked among the national leaders in total defense (sixth), first downs allowed (seventh) pass defense (ninth), scoring defense (ninth), pass efficiency defense (17th) and rushing defense (19th). Davis (second team) and Trinca-Pasat (honorable mention) earned all-conference recognition.

Among the reasons for lowa's history of success has been the play of lowa's offensive line, working under the direction of Morgan. With two new starters in 2011, the Hawkeye offensive line led the way as lowa's offense featured a 3,000yard passing quarterback and a running back and wide receiver who each gained over 1,300 yards.

In his last five seasons as Iowa's offensive line coach (2007-11), Morgan coached a Hawkeye player who would go on to be a first round selection in the NFL Draft.

Junior tackle Riley Reiff earned first team all-Big Ten honors in 2011, along with earning All-America recognition from several outlets. In addition, senior guard Adam Gettis was named second team all-Big Ten and junior center James Ferentz and senior tackle Markus Zusevics earned honorable mention recognition.

Reiff declared for the NFL Draft following his junior season and was selected in the first round by the Detroit Lions. As the 23rd overall selection, Reiff became lowa's third first round selection in three years. In addition, Gettis was selected in the fifth round by Washington and Zusevics signed an NFL free agent contract with New England the day after the draft. All three were on NFL rosters throughout the past two seasons. lowa has had at least one offensive lineman selected in nine of the last 12 NFL Drafts.

lowa's offensive line featured three first-year starters in 2010. Still, the Hawkeyes ranked among the national leaders in fewest penalties, fewest penalty yards, QB sacks allowed and fewest turnovers. Senior guard Julian Vandervelde and sophomore tackle Riley Reiff earned second team all-Big Ten honors. Vandervelde was selected in the fifth round of the 2011 NFL Draft by Philadelphia.

In 2009, tackle Bryan Bulaga was named Offensive Lineman of the Year in the Big Ten, earning first team all-conference honors. Dace Richardson returned to earn first team honors after missing over a year and a half due to injury.

Bulaga declared for the NFL Draft following his junior season in 2009 and was the 23rd player selected in the 2010 NFL Draft when he was taken by the Green Bay Packers. Tackle Kyle Calloway was selected in the sixth round by the Buffalo Bills. Bulaga earned a starting spot at right tackle for the Super Bowl champion Packers as a rookie, becoming the youngest player ever to start in the Super Bowl.

lowa, in 2008, ranked third in the Big Ten and 26th nationally in rushing yards per game (188.7). Iowa featured running back Shonn Greene, who earned the Doak

Walker Award as the top running back in the nation. Greene was the only running back in the nation to rush for over 100 yards in every game during the 2008 season.

Senior Seth Olsen led the way for the Hawkeyes in 2008, earning first team all-Big Ten honors and All-American recognition. Center Rob Bruggeman and tackles Kyle Calloway and Bryan Bulaga all earned second team all-conference recognition. Olsen was selected in the fourth round of the 2009 NFL Draft by Denver. Bruggeman signed a free agent contract with Tampa Bay immediately following the draft.

The 2006 Hawkeyes ranked third in the Big Ten in total offense (just a yard behind second place Ohio State) and second in pass offense. In 2005, Iowa boasted the Big Ten's leading rusher and the league's best red zone offense.

In the 2007 NFL Draft, Marshal Yanda (Baltimore) was selected in the third round and Mike Elgin (New England) was a seventh round selection. In addition, Mike Jones signed a free agent contract with the San Diego Chargers. Jones was a first team all-Big Ten selection, while Yanda earned second team honors. Elgin was a first team academic All-American in each of his final two seasons. Yanda has started at both guard and tackle for the Ravens over the past eight seasons. He played a key role in Baltimore's drive to the 2013 Super Bowl championship and is a four-time Pro Bowl selection. Yanda was named the second-ever winner of the prestigious Bruce Matthews award following the 2014 season, an honor bestowed upon the top offensive lineman in the NFL.

In 2005, the Hawkeyes averaged 30 points a game behind quarterback Drew Tate and Big Ten rushing leader Albert Young. Senior center Brian Ferentz started the final 20 games of his career in 2004 and 2005 and signed a free agent contract with Atlanta immediately following the 2006 NFL Draft.

Due to a number of injuries to lowa running backs in 2004, lowa developed one of the most dangerous passing attacks in the nation. The Hawkeyes scored 23 points or more in the final five games of the season, including 30 points in wins over Wisconsin and LSU. For the year, Iowa ranked second in the Big Ten in passing offense, pass efficiency and red zone offense.

Right tackle Pete McMahon was the lone senior in 2004 in the offensive line. Facing two of the more-highly regarded defensive ends in the nation in lowa's final two games, McMahon led by example by controlling his opponents, who were both first round selections in the NFL Draft. McMahon was taken in the NFL Draft by the Oakland Raiders.

Anchored by consensus All-American and Outland Trophy winner Robert Gallery at left tackle, lowa's offensive line had four new starters to start the 2003 season. By the end of the year, in which the Hawkeyes won 10 games and featured RB Fred Russell with over 1,300 rushing yards, the offensive line had meshed together as one of Iowa's strong points. The Hawkeyes ended the season by rushing for over 200 yards in a win at Wisconsin and in the Outback Bowl win over Florida. Gallery was the second player selected in the 2004 NFL Draft.

As tight ends coach in 2002, Morgan coached tight end Dallas Clark to consensus All-America honors. Clark was also named winner of the John Mackey Award, which goes annually to college football's top tight end. Clark was named to at least seven first team All-America teams. Clark earned a Super Bowl championship with the Indianapolis Colts and earned all-Pro honors in 2009. Clark had 31 receptions for 343 yards and three touchdowns for the Baltimore Ravens in 2013 before retiring

Morgan became part of the lowa staff after eight years as head coach at West HS in Iowa City. West won state Class 4A (largest class in the state) titles in 1995, 1998 and 1999. Morgan left the program with a 26-game winning streak.

Between 1994 and 1999 his West High School teams were 62-7, while his overall record at West was 67-20. He has totaled 146 career prep victories and is a member of the Iowa High School Coach's Hall of Fame. He also served as Assistant Principal and Dean of Students at West.

Reese also served as a teacher (1973-92), assistant football coach (1973-77) and head football coach (1978-91) at Benton Community High School. He led Benton Community into the state playoffs on three occasions.

Morgan attended St. Mary's High School in Lorain, Ohio. He lettered three times in football and one year in track and field. Reese was a four-year letterman (linebacker) at Wartburg College and was team captain as a senior in 1971.

Morgan earned his B.A. degree in education from Wartburg and earned a master's degree in educational administration from the University of Northern Iowa.

Morgan was born June 22, 1950. Reese and his wife, Jo, have two daughters, Jessica and Caitlin, along with granddaughters Morgan and Hayden, and grandsons Cade and Jace.

Morgan's Coaching Career				
Team	Position, Years			
lowa	_DL, 2012-present			
lowa	_OL, 2003-2011			
lowa	_RC, 2000-02			
West HS	_HC, 1992-99			
Benton Community HS	_HC, 1978-91			
Benton Community HS	_AC, 1973-77			





Jim Reid **Linebackers Coach Third Year at Iowa Recruits Chicago and Ohio**

Jim Reid is in his third year on the football coaching staff at the University of Iowa, coaching the Hawkeye linebackers. Reid has over 37 years of coaching experience at the collegiate and professional levels.

A year ago the lowa defense ranked seventh in the nation in pass defense and 22nd in total defense as the Hawkeyes won seven games while earning a spot in the 2015 TaxSlayer Bowl. Iowa led the Big Ten and ranked second in the nation in fewest penalties and penalty yards. In his first year as a starter, senior Quinton Alston ranked second on the team in tackles and earned second team all-Big Ten honors.

In his first season with the Hawkeyes, Reid joined with LeVar Woods in coaching three senior linebackers who served as the leaders of Iowa's defense. Anthony Hitchens, Christian Kirksey, and James Morris each recorded over 100 tackles while earning all-Big Ten recognition. The trio each recorded over 250 career tackles and combined for 950 total tackles in helping lowa appear in three bowl games.

Kirksey was selected in the third round of the 2014 NFL Draft by Cleveland, while Hitchens was selected by Dallas in the fourth round. Hitchens started 11 games for the Cowboys, while Kirksey started eight games in his first season. Morris signed an NFL free agent contract (New England) immediately following the draft and was with the Super Bowl champions throughout the season.

Due to the play of the Iowa defense, Reid and Woods were named by FootballScoop as national Linebackers Coaches of the Year. Iowa earned a spot in the 2014 Outback Bowl behind a solid defense that ranked among the national leaders in total defense (sixth), first downs allowed (seventh) pass defense (ninth), scoring defense (ninth), pass efficiency defense (17th) and rushing defense (19th). The Hawkeyes collected eight wins, including five in the Big Ten to tie for second in the Legends Division.

Reid joined the lowa program after serving as associate head coach and defensive coordinator at the University of Virginia for three seasons (2010-12). He has served as a head coach on the college level for 17 seasons. He served as the head coach at Virginia Military Institute (2006-07), Massachusetts (1986-91) and Richmond (1995-2003).

Reid led an improved defense his last three seasons at Virginia. In 2012, Virginia ranked fourth in the ACC in total defense (353.3), fourth in pass defense (208.4), third in first downs allowed (18.6), fourth in third down conversion defense (30.7%) and 15th in third down defense (33.5%). Virginia linebacker Steve Greer earned first team All-ACC honors while ranking second in the league with 122 tackles.

In 2011, led by first-team All-ACC selections Chase Minnifield (CB) and Matt Conrath (DT), the Cavaliers finished the season ranked No. 3 in the ACC in total defense, which was 40th among all FBS programs.

Reid coached the outside linebackers for the Miami Dolphins in 2008 and 2009. In his first season overseeing the Dolphins' outside linebackers, Joey Porter produced a career-high 17.5 sacks, a figure that ranked second in the NFL in 2008. Miami hoisted the AFC East Division Championship banner for the first time in eight seasons. It also marked the most-ever sacks by a Dolphins linebacker and thirdmost overall. For his performance, Porter was named to the AFC Pro-Bowl, the first Dolphins outside linebacker to earn that honor since 1992. Reid also coached former Hawkeye Matt Roth in his transition from defensive end to outside linebacker.

Reid's most recent head coaching position was at VMI (2006-07), where he guided that program in the two years preceding his appointment with the Dolphins.

In Reid's six years as the head coach at UMass (1986-91), the school produced a composite record of 36-29-1, as he guided the Minutemen to three Yankee Conference titles. He was named the Yankee Conference Coach of the Year in 1988 and 1990.

His nine-year run as the head coach at Richmond (1995-2003), included a pair of Atlantic 10 Conference championships and five finishes in the FCS Top 20 rankings. He was selected as the Atlantic 10 Coach of the Year on two occasions (1998, 2000) and the Yankee Conference Co-Coach of the Year in 1995. Reid left Richmond as the program's third-winningest coach with 48 victories, including leading the Spiders in 2000 to the first 10-win season in program history.

Prior to taking over the head spot at UMass, Reid spent the previous 13 seasons at the school as an assistant, including the first two as a graduate assistant. Six of those 13 seasons resulted in a Yankee Conference title. He coached outside linebackers in 1975 and defensive backs in 1976 and 1977. From 1978-85 he served as defensive coordinator and linebackers coach.

Following his tenure at UMass, Reid spent the next three seasons as a defensive coordinator, the first two at Richmond (1992-93) and the final year at Boston College (1994), helping the Eagles to the Aloha Bowl championship. Reid spent the 2004 season as an assistant at Syracuse, when the Orange were Big East co-champions and played in the Tangerine Bowl. He was an assistant at Bucknell in 2005. He coached the defensive line at both Syracuse and Bucknell.

Reid earned his bachelor of science degree in education from Maine in 1973, where he was a three-year starter as a safety (1970-72). He earned a master of science degree in sport management from Massachusetts in 1975.

Reid was born Dec. 1, 1950, and is a native of Medford, Massachusetts. He and his wife, Judy, have two daughters, Meghan and Molly, and a son, Matt, and four grandchildren.

Reid's Coaching Career				
<u>Team</u>	Position, Years			
lowa	LB, 2013-present			
Virginia	AHC, DC, 2010-12			
Miami Dolphins	OLB, 2008-09			
VMI	HC, 2006-07			
Bucknell	DL, 2005			
Syracuse	DL, 2004			
Richmond	HC, 1995-2003			
Boston College	DC, 1994			
Richmond	DC, 1992-93			
UMass				
UMass	DC, LB, 1978-85			
UMass				
UMass				
UMass	GA, 1973-74			



Seth Wallace **Recruiting Coordinator Cornerbacks & Nickelbacks Coach** Fifth Year at Iowa

Seth Wallace was named recruiting coordinator at the University of Iowa in 2014. Wallace returned to the Hawkeye coaching staff after serving as a graduate assistant coach for three seasons (2006-08). Along with serving as recruiting coordinator, Wallace will

coach lowa's cornerbacks and nickelbacks in 2015 after working with the defensive line in 2014.

A year ago Wallace assisted with an lowa defense that ranked seventh in the nation in pass defense and 22nd in total defense. lowa led the Big Ten and ranked second in the nation in fewest penalties and penalty yards. Senior tackles Carl Davis and Louis Trinca-Pasat, along with junior end Drew Ott were each named second team All-Big Ten.

Wallace returned to the Iowa staff from Valdosta State University, where he served as defensive coordinator from 2010-13. Wallace coached the Valdosta State defensive line in 2013 and the defensive backs from 2009-2012. He joined the Valdosta State staff after his three-year stint with the lowa program.

In his 14 seasons coaching on the collegiate level, Wallace has served as both offensive and defensive coordinator, coached defensive backs, defensive line and wide receivers, along with holding special teams duties in 12 of the 14 seasons.

lowa won the Outback Bowl following the 2008 season and also played in the 2006 Alamo Bowl. Valdosta State appeared in the NCAA Division II playoffs in 2010 and won the national title in 2012, while Coe College advanced to the Division III quarterfinals in 2002. He has coached 12 players who have earned All-America recognition and 16 players who have gone on to play professional football.

Wallace helped Valdosta State win the 2012 NCAA Division II national title with a 12-2 overall record. Valdosta State won the 2010 Gulf South Conference title and advanced to the NCAA playoffs. Since 2010, Valdosta State has ranked in the top 25 percent nationally in several defensive categories, including scoring defense, pass efficiency defense, red zone defense, interceptions and turnovers gained.

In both 2010 and 2011, Valdosta State ranked in the top three in the conference in seven defensive categories. The Valdosta State defense scored seven touchdowns and recorded three safeties. Valdosta State special teams led the league in kickoff coverage in 2010 and ranked second in 2011.

During his previous time on the lowa coaching staff, Wallace worked with the lowa defense, primarily the defensive secondary. The Hawkeyes posted a 9-4 record in 2008, including a win over South Carolina in the 2009 Outback Bowl. Iowa ranked fourth in the nation while tying a school record with 23 interceptions in 2008. lowa led the Big Ten and ranked fifth nationally in pass efficiency defense (98.3) and scoring defense (13.0). Iowa also led the Big Ten in fewest touchdowns allowed, turnovers gained, pass efficiency defense and punt return defense.

Wallace also gained college coaching experience at Lake Forest College (2003-05) in Lake Forest, Illinois, and Coe College (2001-02) in Cedar Rapids, Iowa. He was offensive coordinator at Lake Forest in 2004 and 2005 as the team set school records for passing offense and total offense.

Lake Forest posted an 8-2 record in 2004 after a 7-3 mark the previous season. Wallace was defensive secondary coach and special teams coordinator in 2003 as Lake Forest led the conference in scoring defense, pass defense and total defense.

He began his coaching career at Coe College in 2001, serving as wide receivers and tight ends coach, while assisting with special teams for two seasons. Coe posted a 10-2 record in 2002, winning the Iowa Conference title while ranking 14th nationally in Division III. The 10 wins set a school record for single season victories as Coe ranked first in the league in total offense in 2002 and first in passing offense in 2001. The Kohawks ranked first in the league and second in the nation in kickoff returns in 2001 and first and 11th in that category, respectively, the following season.

Wallace attended Grinnell High School in Grinnell, Iowa, and was a four-year letterman (1997-2000) in football at Coe College. He was a team captain and twice earned all-conference honors as a wide receiver at Coe. He led the league in receiving in 2000 and ranks in the top four at Coe in season and career receiving. Wallace led the nation in punt returns in 1997 and is Coe's career leader. He earned all-state honors as a prep and competed in the Iowa Shrine Bowl following his senior season.

Wallace earned his bachelor's degree in physical education from Coe College in 2001 and his master's degree in sports management from the University of Iowa in 2008.

Wallace was born Jan. 8, 1979, in Danville, Kentucky. He and his wife, Erica, have one son, Landry, and a baby daughter due in July.

Wallace's Coaching Career				
Team Iowa	Position, Years RC, CB, NB, 2015-present RC, 2014-15			
lowa Valdosta State Valdosta State	DC, 2011-13 DL, 2013			
Valdosta State lowa Lake Forest	DB, 2009-12 GA, 2006-08 OC, ST, 2004-05			
Lake ForestCoe College	DB, ST, 2003			





Chris White **Running Backs & Special Teams Coach Third Year at Iowa** Recruits New Jersey, Maryland and Pennsylvania

Chris White is in his third year as an assistant football coach at the University of Iowa. Chris spent the previous four years on the coaching staff of the Minnesota Vikings. White coaches Hawkeye running backs and coordinates

special teams. He was recognized in 2014, by Rivals.com as one of the top recruiters in the Big Ten Conference.

Over the past two seasons White worked with running back Mark Weisman, who led lowa's rushing game for the past three seasons. Weisman concluded his career with over 2,600 rushing yards, ranking sixth in career rushing and 10th in career scoring. His 16 rushing touchdowns in 2014 rank third best at Iowa for a single season. Iowa participated in the 2015 TaxSlayer Bowl and concluded the season with seven victories. Weisman signed a free agent contract with Cincinnati immediately following the 2015 NFL Draft.

While also directs lowa's special teams. The Hawkeyes led the Big Ten and ranked third in the nation in KO coverage a year ago. PK Marshall Koehn was perfect on PAT attempts, converted 75 percent of his field goal attempts, and ranked among national leaders in touchbacks.

In his first year with the Hawkeyes, White assisted with an Iowa offense that averaged 377 yards total offense per game, including 180 rushing yards per outing. Iowa posted eight wins, including five in the Big Ten to tie for second in the Legends Division. Iowa earned an invitation to the 2014 Outback Bowl.

Weisman rushed for 975 yards to lead lowa's ground game in 2013, while Jordan Canzeri gained 481 yards and Damon Bullock rushed for 467 yards. Canzeri rushed for 494 yards in 2014 and has 1,089 career rushing yards heading into his senior season.

In 2013, Kevonte Martin-Manley ranked second in the Big Ten and eighth in the nation in punt returns (15.7), returning back-to-back punts for touchdowns in a win over Western Michigan, Jordan Cotton ranked fourth in the Big Ten with a 25.2 average on KO returns, setting an Outback Bowl record with a 96-vard return.

Prior to his four seasons with the Vikings, White coached on the collegiate level for 17 years. White assisted in coaching the Viking special teams in his four years in Minnesota. In 2012, Minnesota posted a 10-6 record, earning a Wild Card playoff berth while setting a team record for biggest turnaround in victories from one season to the next.

In 2012, Minnesota's special teams were recognized with the No. 1 ranking in the well-respected Dallas Morning News season-ending special teams' evaluations. The special teams unit was headlined by rookie kicker Blair Walsh's record-setting season, as he earned All-Pro and Pro Bowl honors. His 141 points are the second-most ever by an NFL rookie and rank second in club history.

In his last two seasons in Minnesota, the Vikings' 26.8-yard kickoff return average led the NFL. Defensively, the Vikings led the NFL by allowing only 18 kickoff returns of 20-plus yards. Minnesota was third in the NFL with an average starting field position at the 24.6 yard line following kickoff returns, and had six kickoff returns of 40-plus yards. The return units earned a place in the Minnesota record book by returning both a kick and punt return for a touchdown at Detroit.

After joining the Vikings in 2009, White helped oversee a special teams unit that sent a pair of members to the Pro Bowl and made an impact on the Vikings record book along the way. The Vikings special teams were instrumental in the team winning a second consecutive NFC North title and winning 12 games in the regular season, tied for the second-best total in team history.

The 2009 special teams were represented at the Pro Bowl by returner Percy Harvin and cover man Heath Farwell. Harvin set a Vikings record by returning a pair of kickoff returns for touchdowns during the season, including a 101-yard return that ties as the secondlongest in Vikings history.

White joined the Vikings after a nine-year stint at Syracuse University where, at different times throughout his tenure, he coached wide receivers and tight ends, and was the special teams' coordinator and recruiting coordinator. White's nine seasons at Syracuse were highlighted by a 2001 Insight Bowl victory and a share of the Big East championship in 2004. A combined seven units ranked in the nation's top 20 under White's direction as special teams coordinator from 2000-03.

White served as the Orange's wide receivers coach and recruiting coordinator, a post he moved to prior to the 2005 season. He spent his first three years at Syracuse working with the tight ends and as special teams' coordinator. From the start of the 2000 season until he left his post as special teams coordinator in 2003, only seven teams in the country blocked more kicks than the Orange (22). Syracuse also scored eight touchdowns on special teams during the same time frame.

White served a dual-role at Cal Poly-San Luis Obispo in 1999, working as both defensive and special teams' coordinator. White spent three seasons at UNLV (1996-98), serving as linebackers coach and special teams' coordinator. The lone head coaching job of White's career came during a three-year stint with Bishop Manague High School in Reno from 1994-96. He was named the Northern Nevada Coach of the Year in 1996.

White's first full-time role in coaching came as the assistant quarterbacks coach for the College of the Holy Cross (Mass., 1993-94). In his two years at that post, both of the Crusaders starting quarterbacks ended their respective seasons with quarterback efficiency ratings over 100. White began his coaching career as a graduate assistant coach at Syracuse (1990-91) and Arkansas State

In his first stint at Syracuse, White worked with former Vikings quarterback coach Kevin Rogers and Paul Pasqualoni. The Orange won the 1990 Aloha and 1991 Hall of Fame bowls.

During his college career, White was a four-year starter at quarterback for Colby College (Maine) and was a team captain as a senior. As a prep, he attended Philips Exeter Academy. White earned his bachelor's degree in government in 1990 and a master's degree in education from Syracuse in 1992.

White was born June 29, 1967, and is a native of Groveland, Massachusetts. He and his wife, Angel, have two daughters, Payton and Riley.

White's Coaching Career				
Team lowa	Position, YearsRBs, ST, 2013-present			
Minnesota Vikings Syracuse Syracuse	WRs, 2005-08			
Syracuse Cal Poly-San Luis Obispo				
Nevada-Las Vegas Holy Cross Arkansas State				
Syracuse	 ' ' ' '			



LeVar Woods **Tight Ends & Special Teams Coach Eighth Year at Iowa** Recruits Dallas, Texas and Atlanta, Georgia

LeVar Woods, a three-year football letterman at the University of Iowa and a veteran of seven seasons in the National Football League, is in his first season coaching the lowa tight ends. He will continue to assist with the Hawkeye

special teams. Woods coached lowa linebackers the past three seasons and previously served as an administrative assistant with the Iowa program (2008-11).

Woods coached Iowa linebackers a year ago, as the Iowa defense ranked seventh in the nation in pass defense and 22nd in total defense. Iowa posted seven victories while earning a spot in the 2015 TaxSlayer Bowl. Iowa led the Big Ten and ranked second in the nation in fewest penalties and penalty yards. In his first year as a starter, senior Quinton Alston ranked second on the team in tackles and earned second team all-Big Ten honors.

In 2013, Woods joined with Jim Reid in coaching three senior linebackers who served as the leaders of lowa's defense. Anthony Hitchens, Christian Kirksey, and James Morris each recorded over 100 tackles while earning all-Big Ten recognition. The trio each recorded over 250 career tackles and combined for 950 total tackles in helping lowa appear in three bowl games.

Kirksey was selected in the third round of the 2014 NFL Draft by Cleveland, while Hitchens was selected by Dallas in the fourth round. Hitchens started 11 games for the Cowboys, while Kirksey started eight games in his first season. Morris signed an NFL free agent contract (New England) immediately following the draft and was with the Super Bowl champions throughout the season.

Due to the play of the Iowa defense, Reid and Woods were named by FootballScoop as national Linebackers Coaches of the Year. Iowa earned a spot in the 2014 Outback Bowl behind a solid defense that ranked among the national leaders in total defense (sixth), first downs allowed (seventh) pass defense (ninth), scoring defense (ninth), pass efficiency defense (17th) and rushing defense (19th). The Hawkeyes recorded eight wins, including five in the Big Ten to tie for second in the Legends Division.

Under the direction of Woods, Iowa's linebackers also held the top three spots on the tackle chart in 2012. Hitchens not only led Iowa in tackles, but also led the Big Ten and ranked sixth in the nation. Morris ranked third in the Big Ten and 13th in the nation. Kirksey was third on the team in tackles, while ranking second in the nation with four recovered fumbles. He was also one of eight players in the nation with two touchdowns on interception returns.

Woods served as lowa's defensive line coach in the 2011 Insight Bowl. Despite the loss to 14th-ranked Oklahoma, the Hawkeye defense held the Sooners to a season-low 275 yards total offense and just 114 net rushing yards. Iowa linemen recorded four tackles for loss, two sacks and an interception.

lowa has participated in 12 bowl games since 2001. The Hawkeyes won bowl games following the 2008, 2009 and 2010 seasons, defeating ranked opponents in both 2009 and 2010. The Hawkeyes have ranked in the final top 10 of both major polls four times in the past 13 seasons.

lowa has appeared in eight January bowl games since 2001. The Hawkeyes have won six bowl games under Kirk Ferentz and his staff, including four January bowl victories. The January Bowl wins have come over Florida (2004 Outback), LSU (2005 Capital One), South Carolina (2009 Outback) and Georgia Tech (2010 Orange).

lowa has won 104 games over the past 13 seasons, including 61 Big Ten games. The Hawkeyes earned a share of the Big Ten title in both 2002 and 2004 and tied for second in 2009, lowa has finished in the Big Ten's first division in 12 of the past 14 years.

As an administrative assistant, Woods assisted the coaching staff in compiling statistical information, gathering information on opponents and recruits and assisting in the day to day operation of the football office.

During his NFL playing career, Woods played for Arizona, Chicago, Detroit and Tennessee. Woods signed with the Cardinals as a free agent in 2001 and spent the first four years of his career in Arizona.

In 88 career games Woods totaled 168 tackles, 2.5 QB sacks, four fumble recoveries and one forced fumble.

Woods teams with fellow NFL player Kyle Vanden Bosch (both are graduates of West Lyon HS in Inwood, Iowa) in hosting a youth football camp in their hometown. He has also founded the LeVar Woods Football Academy in Okoboji, Iowa, teaching fundamentals and techniques to youth and high school athletes.

During his stint with the Cardinals, Woods was named a finalist for both the Byron "Whizzer" White and Walter Payton Man of the Year awards, recognizing his contributions to charity.

Woods has been involved with several charitable organizations throughout his career, including the Garth Brooks Teammates for Kids foundation, Homeward Bound, Soup Kitchen, Youth Christmas shopping trips and, Milk and Cookies Youth Reading Program, along with speaking engagements to elementary school children. Woods has also been instrumental in developing the Hawkeye Readers youth reading program in conjunction with the lowa City: UNESCO City of Literature, which helps promote the importance of literacy to children.

He has also been involved with the NFL's Executive and Entrepreneurship programs through the University of Pennsylvania's Wharton School of Business, the Kellogg Business School at Northwestern University and the Stanford School of Business.

Woods lettered as a member of the Hawkeye football team from 1998-2000. He was a two-year starter at outside linebacker, totaling 165 career tackles, including 18 tackles for loss and four sacks.

He was a team captain as a senior in 2000 and earned honorable mention All-Big Ten honors from both league coaches and media after recording 97 tackles. He was selected for the Blue-Gray All-Star game following his senior season.

Along with serving as defensive team captain, Woods was co-Most Valuable Player and the recipient of the Hayden Fry "Extra Heartbeat Award", given each year to the Hawkeye player who gives extraordinary effort on the field.

Woods attended West Lyon HS in Inwood, Iowa, where he earned all-state honors and was the Class 2A Player of the Year as a senior. He rushed for 1,226 yards and eight touchdowns as a senior, while totaling 50 tackles, nine QB sacks and two recovered fumbles as a defensive end.

He earned his degree in elementary education from the University of Iowa in December, 2000.

Woods was born March 15, 1978, in Cleveland, Ohio. LeVar and his wife, Meghann, have three children, daughters Sydney and Whitney, and a son, Mason.

Woods' Coaching Career				
<u>Team</u>	Position, Years			
lowa	TE, ST, 2015-present			
lowa	LB, ST, 2012-14			
lowa	AA, 2008-11			





Chris Doyle **Strength & Conditioning Coach** 17th Year at Iowa

Chris Doyle is in his 17th year as strength and conditioning coach for the University of Iowa football program.

As the head of lowa's strength and conditioning program, Doyle has helped the Hawkeye program participate in 12 bowl games since 2001, including the 2015 TaxSlayer Bowl.

The Hawkeyes posted seven wins in 2014. The Hawkeyes won bowl games following the 2008, 2009 and 2010 seasons, defeating ranked opponents in both 2009 and 2010. The Hawkeyes have ranked in the final top 10 of both major polls four times in the past 13 seasons.

lowa has appeared in eight January bowl games since 2001. The Hawkeyes have won 6-of-12 bowl games under Kirk Ferentz and his staff, including four January bowl victories. The January Bowl wins have come over Florida (2004 Outback), LSU (2005 Capital One), South Carolina (2009 Outback) and Georgia Tech (2010 Orange).

lowa has won 104 games over the past 13 seasons, including 61 Big Ten games. The Hawkeyes earned a share of the Big Ten title in both 2002 and 2004 and tied for second in 2009. Iowa has finished in the Big Ten's first division in 12 of the past 14 years.

Doyle is a certified strength and conditioning specialist with the Collegiate Strength and Conditioning Association (CSCCa). He was presented with the certification of Master Strength and Conditioning Coach in 2013. The certification is considered the highest honor that can be achieved in the coaching profession of Strength and Conditioning, and represents professionalism, knowledge, experience, expertise and longevity in the field.

The NSCA named Doyle the Big Ten Strength Coach of the Year in 1999. He was one of 20 nominees for the Professional of the Year Award, given annually and selected by the NSCA membership. The award recognizes college professionals who have shown excellence in strength training and conditioning programs.

He served as director of strength and conditioning for the University of Utah in 1998. Under Doyle's direction the Utah basketball team played in the national championship game. While in Utah, Doyle also served as state director for the NSCA.

Doyle was assistant strength and conditioning coach at the University of Wisconsin from 1996-98. He oversaw the training programs for football and hockey teams during this time. The Badger football team participated in two bowl games (Copper and Outback) and the hockey team won the WCHA championship during his tenure.

As a strength and conditioning professional, Doyle has tutored 189 student-athletes who have advanced to the professional ranks in the NFL, NHL and NBA. Iowa has had a total of 43 players selected in the past 11 NFL drafts, including six in each of the 2010, 2011 and 2012 drafts, and three in the 2014 and 2015 drafts.

Overall, 52 lowa players have been drafted in the past 13 years, with seven first round selections and 10 players being selected among the top 50 picks. In addition, 60 additional Hawkeye players signed free agent contracts in the past 11 years. Iowa, since 2003, has seen five former walk-ons selected in the NFL Draft.

Over the past 12 years, 123 of 137 (90 percent) of lowa's senior starters were selected in the NFL Draft or signed to a NFL free agent contract. Three Hawkeyes were selected in the 2015 NFL Draft, while seven additional seniors signed free agent contracts immediately following the draft. Iowa has had a first round selection in four of the past six drafts, including OL Brandon Scherff (5th selection) in the 2015 NFL Draft.

Doyle has mentored 55 former assistants who have advanced in the field of Strength and Conditioning, with 20 becoming head strength and conditioning coaches.

Doyle served as offensive line coach at Holy Cross from 1992-95. He also worked as a graduate assistant at Notre Dame in 1991 and Syracuse in 1990. Notre Dame won the 1992 Sugar Bowl following the 1991 season and Syracuse won the 1990 Aloha Bowl.

Doyle was a three-year starter on the offensive line at Boston University from 1986-88. He served as a student assistant for the football program there in 1989.

Doyle earned his B.S. in human movement from Boston University in 1990 and his M.Ed. in education from Boston University in 1991.

Doyle was born June 30, 1968. Chris is from Quincy, Massachusetts, and attended Boston College High School. He was inducted into the Boston College High School Hall of Fame in 2004. Chris and his wife, Tia, have three sons, Declan, Donovan and Dillon.

Doyle's Coaching Career						
Team Position, Years						
lowa H	ead Strength & Conditioning Coach, 1999-present					
Utah	Director of Strength & Conditioning, 1998					
Wisconsin	Assistant Strength Coach, 1996-97					
Holy Cross	Offensive Line Coach, 1992-95					
Notre Dame	Graduate Assistant, 1991					
Syracuse	Graduate Assistant, 1990					



Justin Lima Assistant Strength & Conditioning Coach Third Year at Iowa

Justin Lima is in his third year as an assistant strength and conditioning coach with the University of Iowa football program.

Iowa has participated in January bowl games the past two seasons, including the 2014 Outback Bowl and the 2015 TaxSlayer Bowl.

Lima joined the Iowa staff from the University

of Maryland, where he worked with the Terrapin football team for two seasons, assisting the Terrapins to a bowl eligible season his final year.

Lima is a strength and conditioning coach (SCCC) certified through the Collegiate Strength and Conditioning Coaches Association, and a Level 1 Exercise Nutrition Coach (Pn1) through Precision Nutrition.

Lima attended Bridgewater State University, where he played offensive line for four years. Justin earned his bachelor's degree in criminal justice and master's degree in Strength and Conditioning, both from Bridgewater State.

While working on his master's degree he served internships at Harvard University and the University of Iowa. Lima worked with the Hawkeye football program in the summer of 2012.

Lima was born May 23, 1987, and is a native of Mashpee, Massachusetts. He resides in Coralville.



Raimond Braithwaite Assistant Strength & Conditioning Coach 11th Year at Iowa

Raimond Braithwaite is in his 11th year as assistant strength and conditioning coach with the University of Iowa football program. Braithwaite was a member of the lowa staff from 2002-04 and rejoined the Hawkeye program after serving as the head strength and conditioning coach at Delaware State (2005-07).

lowa has participated in 12 bowl games since 2001, including the 2015 TaxSlayer Bowl. The Hawkeyes won bowl games following the 2008, 2009 and 2010 seasons, defeating ranked opponents in both 2009 and 2010. The Hawkeyes have ranked in the final top 10 of both major polls four times in the past 13 seasons.

lowa has appeared in eight January bowl games since 2001. The Hawkeyes have won 6-of-12 bowl games under Kirk Ferentz and his staff, including four January bowl victories. The January Bowl wins have come over Florida (2004 Outback), LSU (2005 Capital One), South Carolina (2009 Outback) and Georgia Tech (2010 Orange).

lowa has won 104 games over the past 13 seasons, including 61 Big Ten games. The Hawkeyes earned a share of the Big Ten title in both 2002 and 2004 and tied for second in 2009. Iowa has finished in the Big Ten's first division in 12 of the past 14 years.

At Delaware State, Braithwaite helped lead the Hornets to a 25-9 record in three seasons. In 2007, Delaware State finished 10-2, the best season in school history. The Hornets also won the Mid-Eastern Athletic Conference with a perfect 8-0 record. Delaware State was ranked as high as eighth during the season and finished the season ranked 15th after a loss to Delaware in the first round of the playoffs. Delaware State was 7-4 in 2005 and 8-3 in 2006.

Braithwaite assisted in opening a new 10,000 square-foot weight facility at Delaware State, which is one of the largest in the region. Delaware State was coached by Al Lavan, who served on the Baltimore Ravens staff with Iowa Coach Kirk Ferentz. Lavan finished as the runner-up for national Coach of the Year honors in 2007.

Braithwaite first joined the lowa football program after serving as a graduate assistant strength and conditioning coach at Florida State University during the 2002 spring. Braithwaite worked with the football and women's golf teams at Florida State, where his responsibilities included lifting technique instruction, organization of football lifting groups, assisting in the administration of torso development and dynamic warm-up to football lifting groups and assisting in the maintenance of equipment in the weight room facility.

Braithwaite served as an intern at Florida State during the fall of 2001, assisting in the instruction of workout programs for various FSU athletic teams, including football, softball and men's and women's golf.

Braithwaite earned a bachelor's degree in Sports Science from the University of West Florida in 1999 and earned his master's degree in Science in Exercise Physiology from Florida State University in 2001.

Braithwaite competed in both football and basketball at New Berlin Central HS in New Berlin, New York.

Raimond is a certified member of the Collegiate Strength and Conditioning Coaches Association (CSCCa).

Raimond was born November 11, 1977. in Queens, New York. His wife's name is Jenny.



Cody Myers **Assistant Strength & Conditioning Coach** Second Year at Iowa

Cody Myers is in his second year as an assistant strength and conditioning coach with the University of Iowa football program.

Myers previously served as assistant coordinator of strength and conditioning at Coe College. He was an intern with the lowa football strength and conditioning program

beginning in 2014. Iowa participated in the 2015 TaxSlayer Bowl and posted a 7-6 overall record in 2014.

At Coe, Myers designed and implemented strength and conditioning programs for the baseball and softball programs, while assisting with the football, volleyball, men's and women's basketball and wrestling teams.

Myers' duties also included physical testing and analysis, design and implementation of nutrition plan, assisting in weight room maintenance, budgeting and equipment purchases and assisting in design and implementation of Intern Development Program.

As an intern at lowa Myers assisted in daily preparation and coverage for speed and strength and conditioning stations. Myers completed a comprehensive internship program laid out by the head

Myers is a veteran of the United States Marine Corps (2003-10) and a veteran of the Iraq War and the Global War on Terrorism. While serving, he held earned the rank of Corporal and held the positions of Fire Team Leader and Vehicle Commander. He conducted security operations and escorted high ranking officials.

Myers earned his Associate Degree from Kirkwood Community College and his bachelor's degree in physical education from Coe College in 2015.

Myers was born May 8, 1984, and is a native of Keosauqua, lowa, where he attended Van Buren High School. He has a son, Gunner.

STRENGTH & CONDITIONING/OPERATIONS STAFF





Joel Welsh, Jr. **Assistant Strength & Conditioning Coach** Fourth Year at Iowa

Joel Welsh, Jr. is in his fourth year as a strength and conditioning assistant coach at the University of Iowa. He served as an intern with the lowa football program during the 2011 summer.

Iowa has participated in January bowl games the past two seasons, including the 2014

Outback Bowl and the 2015 TaxSlayer Bowl. Iowa posted an overall 8-5 record in 2013, including a 5-3 mark in the Big Ten to tie for second in the Legends Division.

Welsh served as a graduate assistant at Springfield College in 2011-12. At Springfield he designed and implemented programs for football, men's volleyball and men's and women's tennis.

Joel was the strength and conditioning coordinator at Queens College in New York from 2007-10, where he designed and implemented programs for all 15 varsity teams. He worked as an intern at Fordham University during the winter in 2010.

Welsh is certified through the Collegiate Strength and Conditioning Coaches Association (CSCCa), is a certified strength and conditioning specialist (CSCS) from the National Strength and Conditioning Association and certified sports performance coach from the United States of America Weightlifting (USAW).

Welsh earned his bachelor's degree in exercise science in 2010 from Queens College. He began pursuing his master's degree in exercise science and sport studies while at Springfield College.

Joel was born May 17, 1987, in Bronx, New York. Joel and his wife, Mara, have a son, Roman.



Paul Federici **Director of Football Operations** 12th Year at Iowa

Paul Federici is in his 12th season working with the University of Iowa football program. Federici is in his seventh year as director of football operations after serving as director of athletic training services for five years.

Federici coordinates many of the off the field logistics, as well as practice schedules and

other football related items, for Head Coach Kirk Ferentz and the Hawkeye football program.

lowa has participated in 12 bowl games since 2001, including the 2015 TaxSlayer Bowl, while winning seven games a year ago. The Hawkeves won bowl games following the 2008, 2009 and 2010 seasons, defeating ranked opponents in both 2009 and 2010. The Hawkeyes have ranked in the final top 10 of both major polls four times in the past 13 seasons.

lowa has appeared in eight January bowl games since 2001. The Hawkeyes have won 6-of-12 bowl games under Kirk Ferentz and his staff, including four January bowl victories. The January Bowl wins have come over Florida (2004 Outback), LSU (2005 Capital One), South Carolina (2009 Outback) and Georgia Tech (2010 Orange).

lowa has won 104 games over the past 13 seasons, including 61 Big Ten games. The Hawkeyes earned a share of the Big Ten title in both 2002 and 2004 and tied for second in 2009. Iowa has finished in the Big Ten's first division in 12 of the past 14 years.

In his first season as director of football operations, Federici assisted with the planning, coordination and implementation of lowa's daily operation and travel plans as the Hawkeyes concluded the 2009 season with a 24-14 win in the 2010 FedEx Orange Bowl and a national ranking of seventh in the nation.

Federici has assisted in 10 bowl games during his career, including the 2001 Senior Bowl, 2005 Capital One Bowl, 2006 Outback Bowl, 2006 Alamo Bowl, 2009 Outback Bowl, 2010 Orange Bowl, both the 2010 and 2011 Insight bowls, the 2014 Outback Bowl and the 2015 TaxSlayer Bowl.

Federici joined the Iowa Athletic Department staff in 2004 after serving as the Head Athletic Trainer for the Seattle Seahawks for five seasons. Prior to joining the Seahawks in January, 1999, Federici was the Head Athletic Trainer at Vanderbilt University from 1994-99.

As an Assistant Athletic Trainer at Vanderbilt from 1987-1993, Federici worked with football, baseball, men's basketball and men's and women's golf teams. He was named Head Athletic Trainer for the Commodores in 1994, and was recognized as the College Athletic Trainer of the Year by the Tennessee Athletic Trainers Society that year.

Certified by the National Athletic Trainers Association in 1985, Federici served as a test site administrator and host athletic trainer for the N.A.T.A. Board of Certification examinations from 1991-95. He has volunteered for the Tennessee State Amateur Games, the LPGA Sara Lee Tournament at Hermitage Golf Club, and the Senior PGA Bell South Tournament at Springhouse Golf Club. Federici was a case study presenter at the 2001 A.O.S.S.M. meeting in Phoenix, Ariz., as well as the 2002 N.A.T.A. June Symposium in Dallas, Texas.

While at Vanderbilt, Federici served on several athletic department committees, including the Mission/Vision planning team, the External Communications Committee, the Management Team of Department Heads and the Sports Nutrition Planning Team.

Federici earned his B.S. degree in Health Education from Penn State University in 1985 and his M.Ed. in Health Promotion/Education from Vanderbilt in 1991.

Federici was born in Findlay, Ohio, and grew up in Oakmont, Pennsylvania. He and his wife, Teddie, have a son, Noah.



Chic Ejiasi **Director of Player Development** 10th Year at Iowa

Chic Ejiasi is in his eighth season as the University of Iowa's Director of Player Development. Ejiasi was named to the newly-created position in 2008. He is in his 10th year as a member of the football staff after previously serving as an administrative assistant.

In his current position, Ejiasi assists Iowa student-athletes in their transition from high school to being a student-athlete at the college level, as well as helping secure employment opportunities after college graduation. Ejiasi also does extensive work in organizing community service efforts, as well as acting as a liaison between the Academic Student Services staff and Iowa's football student-athletes. Additional duties include assisting players in securing summer employment and organizing housing efforts.

lowa has participated in 12 bowl games since 2001, including the 2015 TaxSlayer Bowl. The Hawkeyes won bowl games following the 2008, 2009 and 2010 seasons, defeating ranked opponents in both 2009 and 2010. The Hawkeyes have ranked in the final top 10 of both major polls four times in the past 13 seasons.

lowa has appeared in eight January bowl games since 2001. The Hawkeyes have won 6-of-12 bowl games under Kirk Ferentz and his staff, including four January bowl victories. The January Bowl wins have come over Florida (2004 Outback), LSU (2005 Capital One), South Carolina (2009 Outback) and Georgia Tech (2010 Orange).

lowa has won 104 games over the past 13 seasons, including 61 Big Ten games. The Hawkeyes earned a share of the Big Ten title in both 2002 and 2004 and tied for second in 2009. Iowa has finished in the Big Ten's first division in 12 of the past 14 years.

As an administrative assistant, Ejiasi assisted the coaching staff in compiling statistical information, gathering information on opponents and recruits and assisting in the day to day operation of the football office.

Ejiasi returned to the lowa program after serving as the defensive backs coach and special team's coordinator at North Iowa Area Community College during the 2005 season.

Ejiasi was a four-year letterman as a defensive back during his Hawkeye playing career. He was a member of Big Ten championship teams in 2002 and 2004. The Hawkeyes competed in four bowl games, claiming three victories, during Ejiasi's career.

Ejiasi saw action in all 12 games as a senior and earned the Hustle Team Award for his play on Iowa's special teams. He recorded 17 tackles in 2003, including three solo stops against both Michigan and Minnesota. He concluded his career with 49 tackles and three pass break-ups.

Ejiasi attended Prairie High School in Cedar Rapids, Iowa. He earned second team all-state honors as a senior and was a first team all-conference selection as a junior and senior. He was team captain and MVP as a senior, playing both wide receiver and defensive back. He set school records for receiving yards in a game (190 yards) and interceptions in a game (four) and also earned four letters in wrestling and track and field.

Ejiasi earned his bachelor's degree in health and sports studies from the University of Iowa in 2005 and earned his master's degree in recreational sports management from lowa in 2012.

Ejiasi was born December 3, 1981, in Houston, Texas. His wife's name is Ellie.



Scott Southmayd **Director of Player Personnel** 14th Year at Iowa

Scott Southmayd is in his 14th season with the University of Iowa football program. He is in his second year as director of player personnel. Southmayd served as lowa's quality control director for eight years (2006-13) and administrative assistant for four years (2002-05).

As lowa's director of player personnel,

Southmayd is involved in many facets of the football program; with the focus being on assisting with lowa's recruiting efforts. His main responsibilities include prospect identification, roster management, and on-campus recruiting.

As Iowa's quality control director, Southmayd assisted the recruiting coordinator with the administration of the recruiting process, hosting prospective student-athletes during their visit to campus and gathering information on recruits. He also served as a liaison with other University administration and support areas.

As Iowa's administrative assistant, Southmayd assisted the coaching staff in compiling statistical information, gathering information on opponents and recruits and assisting in the day to day operation of the football office.

lowa has participated in 12 bowl games since 2001, including the 2014 TaxSlayer Bowl. The Hawkeyes won bowl games following the 2008, 2009 and 2010 seasons, defeating ranked opponents in both 2009 and 2010. The Hawkeyes have ranked in the final top 10 of both major polls four times in the past 13 seasons.

lowa has appeared in seven January bowl games since 2001. The Hawkeyes have won 6-of-12 bowl games under Kirk Ferentz and his staff, including four January bowl victories. The January Bowl wins have come over Florida (2004 Outback), LSU (2005 Capital One), South Carolina (2009 Outback) and Georgia Tech (2010 Orange).

lowa has won 104 games over the past 13 seasons, including 61 Big Ten games. The Hawkeyes earned a share of the Big Ten title in both 2002 and 2004 and tied for second in 2009. Iowa has finished in the Big Ten's first division in 12 of the past 14 years.

Prior to coming to the University of Iowa, Southmayd was a student coach at Central College in Pella, Iowa from 1998 to 2001. While at Central, he coached the receivers and worked primarily with the offense. In that time span, Central won three Iowa Conference football championships and participated in four NCAA Division III playoffs. In the summer of 2001, Scott served as an intern with the University of Northern Iowa football program.

Southmayd graduated cumma laude from Central College in 2002 with a B.A. in general studies. While at Central, he was the recipient of the Marjorie Giles Leadership Award. Southmayd earned a master's degree in recreation sport management and leisure studies from the University of Iowa in 2004.

A native of Readlyn, Iowa, Southmayd attended Wapsie Valley High School and played on a state championship football team coached by his father, Jerry Southmayd. Scott was awarded the National Football Foundation and College Football Hall of Fame Iowa High School Scholar-Athlete Award in 1998.

Southmayd was born in Waverly, Iowa. Scott and his wife, Elizabeth, have a son, Landon, and a daughter, Hannah.

	Southmayd's Coaching Career
lowa	DPP, 2014-present
lowa	QC, 2006-13
lowa	AA, 2002-05

SA, 1998-2001

Central College



Max Allen **Director of New Media** Second Year at Iowa

Max Allen is in his second year as lowa football's director of new media. He served as an administrative assistant for the Hawkeyes during the 2013 season.

Iowa has participated in January bowl games the past two seasons, including the 2014 Outback Bowl and the 2015 TaxSlayer Bowl.

lowa posted an overall 8-5 record in 2013, including a 5-3 mark in the Big Ten to tie for second in the Legends Division.

Allen works closely with the lowa football staff regarding design and production of print and electronic recruiting materials, management of football specific social media, and works with athletics marketing regarding football specific activities.

He joined the lowa program from the University of Colorado, where he held the position of assistant director of player personnel for three years. At Colorado he assisted with on-campus recruiting and coordinated the freshman enrollment process. Allen also spent one season as an operations intern with the Buffalo football program.

Allen graduated from Colorado in 2010, earning his bachelor's degree in business (finance).

Allen is a native of Durango, Colorado, and graduated from Durango High School. As a prep he lettered in football and baseball. Allen was born Jan. 31, 1988. He is single.



Ben Hansen **Assistant Director of Football Operations Third Year at Iowa**

Ben Hansen is in his third year as assistant director of football operations at the University of Iowa. Hansen previously worked with the lowa defensive line as a student assistant

Iowa has participated in January bowl games the past two seasons, including the 2014

Outback Bowl and the 2015 TaxSlayer Bowl. Iowa posted an overall 8-5 record in 2013, including a 5-3 mark in the Big Ten to tie for second in the Legends Division.

Prior to rejoining the Iowa program, Hansen served as a graduate teaching assistant while working towards his master's degree at the University of Tennessee. He served as a board member for Partners In Sports while earning his master's degree in sport management from Tennessee in 2013.

Hansen also served as an intern at Stanford University with facilities, operations and event management within the Cardinal Athletic Department.

In his previous stint with the Iowa football program, Hansen worked with the defensive line in 2009 and 2010, as the Hawkeyes compiled a two-year record of 19-7. Iowa won the Orange Bowl following the 2009 season and the Insight Bowl following the 2010 campaign, defeating a ranked opponent in both contests.

Hansen also served as a youth basketball and football coach through the Mercer Aquatic Center in Iowa City. He earned his bachelor's degree in recreation management from lowa in 2010.

Hansen is a native of Hampton, Iowa, and graduated from Hampton-Dumont High School. As a prep he lettered in football, basketball and track.

Hansen was born February 5, 1988, in Marshalltown, Iowa. He is single.



Kelvin Bell Director of On-Campus Recruiting Fourth Year at Iowa

Kelvin Bell, a former member of the University of Iowa football team, is in his second year as the director of on-campus recruiting. He assists in all aspects of prospect identification, assists the coaching staff in off-campus recruiting efforts and coordinates all aspects regarding on-campus recruiting activities. Bell previously

served as a graduate assistant coach for two years (2012-13) with the Hawkeyes, assisting with special teams.

lowa has participated in January bowl games the past two seasons, including the 2014 Outback Bowl and the 2015 TaxSlayer Bowl. Iowa posted an overall 8-5 record in 2013, including a 5-3 mark in the Big Ten to tie for second in the Legends Division.

lowa's special teams were highlighted in 2013 by the KO and punt return units. Kevonte Martin-Manley ranked second in the Big Ten and eighth in the nation in punt returns (15.7), returning back-toback punts for touchdowns in a win over Western Michigan. Jordan Cotton ranked fourth in the Big Ten with a 25.2 average on KO returns.

Bell joined the lowa staff after serving as an assistant coach at Trinity International University, where he served as the offensive line coach and run game coordinator in 2011. Two of his offensive linemen earned all-conference honors in 2011.

Bell served two seasons (2008-09) as offensive line coach at Wayne State College in Wayne, Neb. He helped lead the Wildcats to their first-ever appearance in the NCAA Division II playoffs in 2008 while posting a two-year record of 17-6. Bell coached five offensive linemen who went on to earn all-conference, all-region and All-American honors.

Before coaching at WSC, Bell coached the offensive line at Cornell College for two seasons (2006-2007). He gained his first coaching experience at Regina High School in Iowa City (2004-06), where he served as junior high coach, varsity weight room supervisor, and assistant varsity coach. Regina earned its first-ever state football championship in 2005 after reaching the semifinals in 2004.

Bell first joined the lowa program as a defensive lineman in 2000. He redshirted in his first year at lowa and later had his career cut short due to injury. As a prep he earned first team all-conference honors for three straight seasons as an offensive and defensive lineman. He earned all-district, all-region and all-county recognition as a senior.

Bell earned his B.A. in mathematics, with a computer science concentration, from the University of Iowa in 2005. He earned his master's degree in sports management in 2014.

Kelvin was born Aug. 24, 1982, and is a native of Olive Branch, Mississippi. His wife's name is Natalee.



Tyler Anderson **Graduate Assistant** Fifth Year at Iowa

Tyler Anderson is in his first year as a graduate assistant coach with the lowa football program after serving as a defensive office assistant the past four years as an undergraduate student. He assists with the Hawkeye linebackers.

Iowa has participated in January bowl games the past two seasons, including the 2014

Outback Bowl and the 2015 TaxSlayer Bowl. The Hawkeyes earned an invitation to the Insight Bowl following the 2011 season.

Anderson is a native of Drummond Island, Michigan, where he attended DeTour High School. As a prep he participated in football, basketball, golf, track & field and cross country.

Anderson earned his bachelor's degree in interdepartmental studies – business studies, from Iowa in 2015. He is currently pursuing his master's degree in sports and recreation management.

Anderson was born May 20, 1992, in Petoskey, Michigan. He is the grandson of the late Norm Parker, Iowa's defensive coordinator from 1999-2011. Anderson is single.



Broderick Binns Graduate Assistant Second Year at Iowa

Broderick Binns, a four-year letterman for the Hawkeyes during his playing career, is in his second year as a graduate assistant coach. He assists with the Hawkeye special teams.

Iowa participated in the 2015 TaxSlayer Bowl and posted a 7-6 overall record in 2014.

Binns enjoyed a very successful playing career as a defensive end for the Hawkeyes from 2008-11. He earned second team All-Big Ten honors as a senior and earned the Roy J. Carver Most Valuable Player Award for defense. He was a three-year member of the Iowa Leadership Group during his career.

lowa posted a 35-17 record from 2008-11, including a 3-1 record in bowl games. Iowa posted an 11-2 record in 2009, placing second in the Big Ten before defeating ACC champion Georgia Tech in the 2010 Orange Bowl. The Hawkeyes also defeated South Carolina in the 2009 Outback Bowl and Missouri in the 2010 Insight Bowl.

Binns started all 13 games as a senior, recording 32 solo tackles and 28 assists. He tied for team lead with eight pass break-ups and was second in tackles for loss (12-58) and QB sacks (5-36). He ranked among Big Ten leaders in pass break-ups, QB sacks (.4) and tackles for loss.

He saw action in 12 games as a junior, with five starts. He recorded 17 solo tackles and 19 assists, along with an interception return for a touchdown at Arizona.

Binns started all 13 games in 2009 and was named honorable mention All-Big Ten by league media and earned the Coaches Appreciation Award for defense. He was named ESPN.com Big Ten Defensive Player of the Week vs. Penn State following Iowa's 21-10 win over the fourth-ranked Nittany Lions in Happy Valley.

Binns saw action in all 13 games as a redshirt freshman in 2008, recording 20 total tackles, 2.5 tackles for loss and two pass break-ups. His career totals include 179 tackles, 13 sacks, 25.5 tackles for loss and 21 pass break-ups, four recovered fumbles and three caused fumbles.

Binns is a native of St. Paul, Minnesota, where he twice earned all-conference and all-state honors as a prep at Cretin-Derham High School. He was a team captain and completed his prep career with 157 tackles.

He earned his bachelor's degree in psychology from lowa in 2012. Binns was employed as a teacher and coach at Cretin-Derham prior to joining the lowa staff, coaching football, basketball and track. He is pursuing his master's degree in sports management.

Binns was born July 23, 1989. His fiancé is Kailey Strother.



A.J. Haase **Graduate Assistant** First Year at Iowa

A.J. Haase (HAH-see) is in his first year as a graduate assistant coach with the lowa football program. He assists with the Hawkeye offensive line.

Haase served as a graduate assistant coach at Vanderbilt University in 2014, where he worked with the offensive line. He served as defensive

line coach at Washington University in 2013, helping Washington earn a conference title with an 8-3 record. Washington earned a playoff berth and ranked in the top 10 in the nation in scoring defense (11.5), as two defensive linemen earned first team all-conference honors and two players earned second team recognition.

Haase played tight end at Yale University, where he was a fouryear letterman (2006-09). He recorded 15 receptions for 237 yards as a senior, including a 10-yard game-winning touchdown reception in the final minute of a win over Columbia. As a junior, he recorded 10 receptions for 96 yards, including three catches for 25 yards in a double-overtime win over Holy Cross. He appeared in all 10 games as a sophomore and was named Special Teams Player of the Week versus Princeton. He contributed on special teams as a freshman as Yale won the 2006 Ivy League title.

Following his playing career Haase served as a sales representative for Aspen Medical Products (2012-13) and was a research analyst with Conway Investment Research (2010-12).

Haase is a native of Sioux City, Iowa, where his father (John) was a high school football coach. After moving to Bonne Terre, Missouri, when he was 13, Haase attended North County High School. He earned four letters in football and track, and one letter in basketball. He played tight end, quarterback and linebacker as a prep. As a senior quarterback he led his team to an 11-1 record while passing for 2,053 yards and 22 touchdowns and rushing for 611 yards and six touchdowns. Haase earned all-conference honors as a junior tight end, where he was ranked as the No. 37 tight end in the nation and the 11th best player in Missouri by Rivals.com. He collected 255 career tackles and earned first team all-state honors on defense.

Haase earned his bachelor's degree in political science from Yale in 2009. He is pursuing his master's degree in sports and recreation management.

Haase was born February 20, 1987. He is single.



Terry Armstrong Assistant Coaches Secretary



Owen Cooper Offensive Office Assistant



Nick Doehrmann Assistant Director, HawkVision Productions



Rita Foley Secretary to the Head Coach



Kevin Foor Equipment Room



Russ Haynes Associate Director, Athletic Training Services



Martin Hopkins Football Analyst



Marie Kasparek Secretary to Athletic Training Services



Dean Langstaff Equipment Room



Mike Moriarity Director, HawkVision Productions



Greg Morris Equipment Room



Matt Nelson Assistant Director, HawkVision Productions



Terry Noonan Director, Athletic Training Services



Jerry Palmer Assistant Director, HawkVision Productions



Tyler Parker Defensive Office Assistant



Dr. Andrew Peterson Primary Care Team Physician



Bob Rahfeldt Director, Football Video Operations



Chris Ruth Assistant Director, Football Video Operations



Austin Showalter Football Analyst



Sara Smith Assistant Athletic Trainer



Trisha Stortz Assistant Director. HawkVision Productions



Amy Thomas Recruiting Secretary



Shane Viilo Defensive Office Assistant



Doug West Associate Director, Athletic Training Services Assistant Athletic Trainer



Dr. Brian Wolf Director of Sports Medicine Center Head Team Physician Orthopedic Surgeon



No.	Name	Pos	ш	18/4	V.	Homotourn	High Cahool/Drovious
No.	Name	Pos.	Ht. 6-0	Wt.	Yr.	Hometown	High School/Previous
47	Lane Akre	FB		220	Fr.	Geneseo, III.	Geneseo
99 16 *	Nathan Bazata	DL	6-2	284	So.	Howells, Neb.	Howells-Dodge
10	C.J. Deathard	QB	6-2	209	Jr.	Franklin, Tenn.	Battle Ground Academy
2	Brandon Bishop	WR	5-9	170	#Fr.	Sugar Grove, III.	Kaneland
4	Jacob Black	DB	6-0	205	So.	Solon, Iowa	Solon/Upper Iowa
63 ***	Additi bly the	OL	6-3	290	Sr.	Williamsburg, Iowa	Williamsburg
75	ike boettger	OL	6-6	300	So.	Cedar Falls, Iowa	Cedar Falls
41	DO DOWCI	LB	6-1	228	So.	West Branch, Iowa	West Branch
11	Ryan Boyle	QB	6-2	215	Fr.	West Des Moines, Iowa	Dowling
90	Sam Brincks	DE	6-5	260	#Fr.	Carroll, Iowa	Kuemper
33 ***	[•] Jordan Canzeri	RB	5-9	192	Sr.	Troy, N.Y.	Troy
18	Drew Cook	QB	6-5	220	Fr.	Iowa City, Iowa	Regina
97 *	Darian Cooper	DL	6-2	282	Sr.	Elkridge, Md.	DeMatha Catholic
38	f Adam Cox	FB	5-11	234	Sr.	Chana, III.	Stillman Valley
	Cole Croston	OL	6-5	295	Jr.	Sergeant Bluff, Iowa	Sergeant Bluff-Luton
78	James Daniels	OL	6-4	285	Fr.	Warren, Ohio	Harding
29	LeShun Daniels, Jr. ^	RB	6-0	225	Jr.	Warren, Ohio	Harding
7 ***		DB	6-0	190	Sr.	Cleveland, Ohio	Glenville
51	Drake Dunker	LB	6-2	235	Fr.	St. Louis, Mo.	Lafayette
87 ***		TE	6-4	248	Sr.	Troy, Mich.	Athens
56	Faith Ekakitie	DL	6-3	290	Jr.	Brampton, Ontario	Lake Forest, III. Academy
	Mick Ellis ^	K	5-10	180	So.	Allen, Texas	Lovejoy
2							
3	Jalen Embry	DB	6-0	184	#Fr.	Detroit, Mich.	King
82	Adrian Falconer	WR	6-1	180	Fr.	Leesburg, Fla.	Leesburg
54	Steve Ferentz	OL	6-2	278	Jr.	lowa City, Iowa	lowa City
76	Dalton Ferguson	OL	6-4	307	#Fr.	Solon, Iowa	Solon
36 ***	Colc Hisrici	OLB	6-2	236	Sr.	Omaha, Neb.	Millard North
28 *	Madrice Fierming	DB	6-0	205	Jr.	Chicago, III.	Curie Metropolitan
77	Daniel Gaffey	DL	6-2	260	So.	Iowa City, Iowa	Regina
12 *	Attitionly dun	DB	6-2	210	Jr.	Plano, Texas	Prestonwood Christian
22	Angelo Garbutt	LB	6-2	210	Fr.	Carrollton, Texas	Hebron
30	Jake Gervase	DB	6-1	200	#Fr.	Davenport, Iowa	Assumption
60	Jacob Giese	DL	6-3	270	Fr.	West Branch, Iowa	West Branch
23	Eric Graham	RB	5-9	195	Fr.	Prattville, Ala.	Autauga Academy
72	Brant Gressel	DL	6-2	280	So.	Centerville, Ohio	Centerville
45	Eric Grimm	LB	6-2	200	#Fr.	Damascus, Md.	Our Lady of Good Counsel
84	Andre Harris	WR	6-0	185	So.	Kirkwood, Mo.	Kirkwood
93	Terrence Harris	DE	6-3	252	#Fr.	Englewood, N.J.	Paramus Catholic
40	Parker Hesse	DE	6-3	240	#Fr.	Waukon, Iowa	Waukon
35	C.J. Hilliard	RB	5-10	195	#Fr.	Cincinnati, Ohio	St. Xavier
17 ***		WR	6-4	212	Sr.	Somerset, Texas	Somerset
48	Jack Hockaday	LB	6-1	215	Fr.	Forsyth, Ill.	Maroa-Forsyth
88	Jake Hulett	DL	6-3	265	So.	Springville, Iowa	Springville
15	Joshua Jackson	WR	6-1	185	#Fr.	Corinth, Texas	Lake Dallas
53	Garret Jansen	DL	6-2	255	Fr.	Pella, Iowa	Pella
	* Josey Jewell	OLB	6-2	230	So.	Decorah, Iowa	Decorah
21	Justin Jinning	LB	6-2	210	Fr.	The Colony, Texas	The Colony
	3					Lombard, III.	•
07	Juicer John John	DL	6-4	310	Jr.		Montini Catholic
26	Marcel Joly	RB	5-11	185	#Fr.	Hyattsville, Md.	Forestville Military Academy
14	Connor Keane	WR	6-1	195	So.	St. Paul, Minn.	Cretin-Derham Hall
41	Austin Kelly	FB	5-11	245	#Fr.	Hickory Hills, III.	Stagg
74	Mitch Keppy	OL	6-5	300	Jr.	Port Byron, III.	Riverdale
16	Dillott Ridd	Р	6-2	215	Sr.	Deerfield Beach, Fla.	North Broward Prep/El Camino CC
14 *	Desiriona King **	DB	5-11	200	Jr.	Detroit, Mich.	East English Village Prep
46 *	deorge mittle	TE	6-4	235	Jr.	Norman, Okla.	Norman
<i>) </i>	f Tyler Kluver	LS	6-0	220	So.	Marshalltown, Iowa	Marshalltown
1	* Marshall Koehn	PK	6-0	200	Sr.	Solon, Iowa	Solon
8	Isaiah Kramme	DB	6-3	205	Fr.	Ankeny, Iowa	Centennial
80 ***	Henry Krieger Coble	TE	6-4	250	Sr.	Mount Pleasant, Iowa	Mount Pleasant
45	Drake Kulick	FB	6-1	228	So.	Muscatine, Iowa	Muscatine
70	Lucas LeGrand	OL	6-5	280	#Fr.	Dubuque, Iowa	Senior
27 ***		DB	5-10	205	Sr.	Upper Marlboro, Md.	DeMatha Catholic
13	Greg Mabin	DB	6-2	200	Jr.	Fort Lauderdale, Fla.	Calvary Christian Academy
30	Steve Manders	FB	6-1	235	So.	Crofton, Md.	Fork Union Military Academy
	The remainders		0 1	233	55.	Crontony man	Tom official minutes y reducing



No.		Name	Pos.	Ht.	Wt.	Yr.	Hometown	High School/Previous
83	**	Riley McCarron	WR	5-9	186	Jr.	Dubuque, Iowa	Wahlert
34	**	Nate Meier ^	DE	6-2	252	Sr.	Tabor, Iowa	Fremont-Mills
22		John Milani	DB	6-1	185	Fr.	Iowa City, Iowa	West
31		Aaron Mends	LB	6-0	212	#Fr.	Kansas City, Mo.	Winnetonka
32		Derrick Mitchell, Jr.	RB	6-1	212	So.	St. Louis, Mo.	Vashon
52	*	Boone Myers	OL	6-5	300	So.	Webster City, Iowa	Webster City
21		Ronald Nash	WR	6-2	210	So.	Sioux City, Iowa	East/Iowa Western CC
98		Anthony Nelson	DE	6-7	220	Fr.	Urbandale, Iowa	Waukee
96		Matt Nelson	DE	6-8	270	#Fr.	Cedar Rapids, Iowa	Xavier
57		Jake Newborg	OL	6-3	280	Fr.	Inwood, Iowa	West Lyon
44	*	Ben Niemann ^	LB	6-3	225	So.	Sycamore, III.	Sycamore
6		Emmanuel Ogwo	WR	6-0	170	Fr.	Mesquite, Texas	Horn
11		Michael Ojemudia	DB	6-2	190	Fr.	Farmington Hills, Mich.	Harrison
95	**	Drew Ott ^	DL	6-4	272	Sr.	Trumbull, Neb.	Giltner
20		Jameer Outsey	LB	6-3	235	#Fr.	Somerset, N.J.	Franklin
10		Jonathan Parker	WR	5-8	185	So.	St. Louis, Mo.	Christian Brothers
68 66		Landan Paulsen Levi Paulsen	OL OL	6-5 6-5	290	Fr. Fr.	Moville, Iowa Moville, Iowa	Woodbury Central Woodbury Central
86		Peter Pekar	TE	6-3 6-4	290 245	So.	Greendale, Wis.	Greendale
39	***	Travis Perry	LB	6-3	243	Sr.	Urbandale, lowa	Urbandale
42	**	Macon Plewa	FB	6-2	244	Sr.	Franklin, Wis.	Franklin
7		Colten Rastetter	Р	6-2	205	Fr.	Guttenberg, Iowa	Clayton Ridge
91		Miguel Recinos	K	6-1	180	#Fr.	Mason City, Iowa	Mason City
91		Brady Reiff	DL	6-3	225	Fr.	Parkston, S.D.	Parkston
69		Keegan Render	OL	6-4	305	#Fr.	Indianola, Iowa	Indianola
59		Ross Reynolds	OL	6-4	300	#Fr.	Waukee, Iowa	Waukee
52		Brady Ross	LB	6-1	220	Fr.	Humboldt, Iowa	Humboldt
3		Jay Scheel	WR	6-1	195	#Fr.	Mount Auburn, Iowa	Union
5		Ryan Schmidt	QB	6-5	220	Fr.	Marion, Iowa	Linn-Mar
58	*	Eric Simmons	OL	6-2	295	Sr.	Madrid, Iowa	Madrid/Iowa Western CC
92		Blake Simons	TE	6-5	230	Fr.	Sanborn, Iowa	Hartley-Melvin-Sanborn
94		Michael Slater	DE	6-2	265	Fr.	St. Louis, Mo.	Parkway Central
9		Jerminic Smith	WR	6-1	180	Fr.	Garland, Texas	South Garland
4	***	Tevaun Smith ^	WR	6-2	205	Sr.	Toronto, Ontario	Kent School, Conn.
37		Brandon Snyder	DB	6-1	210	#Fr.	Larchwood, Iowa	West Lyon
50		Jacob Sobotka	LB	6-3	225	#Fr.	Clearfield, Iowa	Mount Ayr
49		Melvin Spears	DE	6-2	268	Sr.	Allen, Texas	Allen
20		Andrew Stone	WR	5-11	175	Sr.	Cedar Falls, Iowa	Northern U/Iowa Western CC
50		Jackson Subbert	LS	6-3	205	Fr.	Williamsburg, Iowa	Williamsburg
19	*	Miles Taylor ^	DB	6-0	195	So.	Silver Spring, Md.	Gonzaga College HS
61		Kyle Terlouw	DL	6-4	288	Jr.	Sully, Iowa	Lynnville-Sully/Iowa Central CC
5		Omar Truitt	DB	5-11	185	#Fr.	Fort Washington, Md.	St. Johns College HS
89	**	Matt VandeBerg ^	WR	6-1	185	Jr.	Brandon, S.D.	Brandon Valley
85		Nate Vejvoda	TE	6-5	215	Fr.	Homer Glen, III.	Providence Catholic
25		Akrum Wadley	RB	5-11	185	So.	Newark, N.J.	Weequahic
71	***	Brett Waechter	OL	6-5	275	Fr.	Hartley, Iowa	Hartley-Melvin-Sanborn
65		Jordan Walsh Kevin Ward	OL DB	6-4 6-1	290 205	Sr.	Glendale Heights, III. Homer Glen, III.	Glenbard West Providence Catholic
26 73	*		OL OL	6-5	203	So.	Homer Glen, III.	
32		Ryan Ward Solomon Warfield	DB	6-0	180	Jr. So.	Lorain, Ohio	Providence Catholic St. Edward
32 79	*	Sean Welsh	OL	6-3	288	So.	Springboro, Ohio	Springboro
8		Tyler Wiegers	QB	6-4	222	#Fr.	Lake Orion, Mich.	Detroit Country Day
98		Nate Wieting	TE	6-4	225	Fr.	Rockford, Ill.	Lutheran
29		Nick Wilson	LB	6-2	206	Fr.	Granger, lowa	Dowling
81		Jon Wisnieski	TE	6-5	247	#Fr.	West Des Moines, Iowa	Dowling
51		Jo., Tribilicald		0 3	,		csc Des Montes, towa	

^{* - -} indicates letters won

- - redshirt freshman

Playe	rs: 119
Seniors: 20 Juniors: 17 Sophomores: 25	Redshirt Freshmen:25 Freshmen:32

Returning Le	ettermen: 38
3-yr. Lettermen:11	Offense:20
2-yr. Lettermen: 11	Defense: 15
1-yr. Lettermen: 16	Specialty:3

 $[\]land$ - - redshirt year still available



No	•		GUIDE	114	18/4	V.,	Hamataum	High Cabaal/Draviana
No.	*	Name	Pos.	Ht.	Wt.	Yr.	Hometown	High School/Previous
1	,	Marshall Koehn	PK	6-0 5-9	200	Sr.	Solon, Iowa	Solon Kaneland
2		Brandon Bishop	WR		170	#Fr.	Sugar Grove, III.	
2		Mick Ellis ^	K	5-10	180	So.	Allen, Texas	Lovejoy
3		Jay Scheel	WR	6-1	195	#Fr.	Mount Auburn, Iowa	Union
3	***	Jalen Embry	DB	6-0	184	#Fr.	Detroit, Mich.	King
4	***	Tevaun Smith ^	WR	6-2	205	Sr.	Toronto, Ontario	Kent School, Conn.
4		Jacob Black	DB	6-0	205	So.	Solon, Iowa	Solon/Upper Iowa
5		Ryan Schmidt	QB	6-5	220	Fr.	Marion, Iowa	Linn-Mar
5		Omar Truitt	DB	5-11	185	#Fr.	Fort Washington, Md.	St. Johns College HS
6	***	Emmanuel Ogwo	WR	6-0	170	Fr.	Mesquite, Texas	Horn
7	***	Sean Draper ^	DB	6-0	190	Sr.	Cleveland, Ohio	Glenville
7		Colten Rastetter	Р	6-2	205	Fr.	Guttenberg, lowa	Clayton Ridge
8		Tyler Wiegers	QB	6-4	222	#Fr.	Lake Orion, Mich.	Detroit Country Day
8		Isaiah Kramme	DB	6-3	205	Fr.	Ankeny, Iowa	Centennial
9		Jerminic Smith	WR	6-1	180	Fr.	Garland, Texas	South Garland
10		Jonathan Parker	WR	5-8	185	So.	St. Louis, Mo.	Christian Brothers
11		Ryan Boyle	QB	6-2	215	Fr.	West Des Moines, Iowa	Dowling
11		Michael Ojemudia	DB	6-2	190	Fr.	Farmington Hills, Mich.	Harrison
12	**	Anthony Gair	DB	6-2	210	Jr.	Plano, Texas	Prestonwood Christian
13	*	Greg Mabin	DB	6-2	200	Jr.	Fort Lauderdale, Fla.	Calvary Christian Academy
14	**	Desmond King ^	DB	5-11	200	Jr.	Detroit, Mich.	East English Village Prep
14		Connor Keane	WR	6-1	195	So.	St. Paul, Minn.	Cretin-Derham Hall
15		Joshua Jackson	WR	6-1	185	#Fr.	Corinth, Texas	Lake Dallas
16	**	C.J. Beathard	QB	6-2	209	Jr.	Franklin, Tenn.	Battle Ground Academy
16	*	Dillon Kidd	Р	6-2	215	Sr.	Deerfield Beach, Fla.	North Broward Prep/El Camino CC
17	***	Jacob Hillyer	WR	6-4	212	Sr.	Somerset, Texas	Somerset
18		Drew Cook	QB	6-5	220	Fr.	Iowa City, Iowa	Regina
19	*	Miles Taylor ^	DB	6-0	195	So.	Silver Spring, Md.	Gonzaga College HS
20		Jameer Outsey	LB	6-3	235	#Fr.	Somerset, N.J.	Franklin
20		Andrew Stone	WR	5-11	175	Sr.	Cedar Falls, Iowa	Northern U/Iowa Western CC
21		Justin Jinning	LB	6-2	210	Fr.	The Colony, Texas	The Colony
21		Ronald Nash	WR	6-2	210	So.	Sioux City, Iowa	East/Iowa Western CC
22		John Milani	DB	6-1	185	Fr.	Iowa City, Iowa	West
22		Angelo Garbutt	LB	6-2	210	Fr.	Carrollton, Texas	Hebron
23		Eric Graham	RB	5-9	195	Fr.	Prattville, Ala.	Autauga Academy
25		Akrum Wadley	RB	5-11	185	So.	Newark, N.J.	Weequahic
26		Marcel Joly	RB	5-11	185	#Fr.	Hyattsville, Md.	Forestville Military Academy
26		Kevin Ward	DB	6-1	205	So.	Homer Glen, III.	Providence Catholic
27	***	Jordan Lomax	DB	5-10	205	Sr.	Upper Marlboro, Md.	DeMatha Catholic
28	**	Maurice Fleming	DB	6-0	205	Jr.	Chicago, III.	Curie Metropolitan
29		LeShun Daniels, Jr. ^	RB	6-0	225	Jr.	Warren, Ohio	Harding
29		Nick Wilson	LB	6-2	206	Fr.	Granger, lowa	Dowling
30		Jake Gervase	DB	6-1	200	#Fr.	Davenport, Iowa	Assumption
30		Steve Manders	FB	6-1	235	So.	Crofton, Md.	Fork Union Military Academy
31		Aaron Mends	LB	6-0	212	#Fr.	Kansas City, Mo.	Winnetonka
32		Derrick Mitchell, Jr.	RB	6-1	212	So.	St. Louis, Mo.	Vashon
32		Solomon Warfield	DB	6-0	180	So.	Lorain, Ohio	St. Edward
33	***	Jordan Canzeri	RB	5-9	192	Sr.	Troy, N.Y.	Troy
34	**	Nate Meier ^	DE	6-2	252	Sr.	Tabor, Iowa	Fremont-Mills
35		C.J. Hilliard	RB	5-10	195	#Fr.	Cincinnati, Ohio	St. Xavier
36	***	Cole Fisher	OLB	6-2	236	Sr.	Omaha, Neb.	Millard North
37		Brandon Snyder	DB	6-1	210	#Fr.	Larchwood, Iowa	West Lyon
38	*	Adam Cox	FB	5-11	234	Sr.	Chana, III.	Stillman Valley
39	***	Travis Perry	LB	6-3	234	Sr.	Urbandale, Iowa	Urbandale
40		Parker Hesse	DE	6-3	240	#Fr.	Waukon, Iowa	Waukon
41	*	Bo Bower	LB	6-1	228	So.	West Branch, Iowa	West Branch
41		Austin Kelly	FB	5-11	245	#Fr.	Hickory Hills, Ill.	Stagg
42	**	Macon Plewa	FB	6-2	244	Sr.	Franklin, Wis.	Franklin
43	*	Josey Jewell	OLB	6-2	230	So.	Decorah, Iowa	Decorah
44	*	Ben Niemann ^	LB	6-3	225	So.	Sycamore, III.	Sycamore
45		Drake Kulick	FB	6-1	228	So.	Muscatine, Iowa	Muscatine
45		Eric Grimm	LB	6-2	200	#Fr.	Damascus, Md.	Our Lady of Good Counsel
46	**	George Kittle	TE	6-4	235	Jr.	Norman, Okla.	Norman
47		Lane Akre	FB	6-0	220	Fr.	Geneseo, III.	Geneseo



NI-		NI	D	114	18/4	V		
No.		Name	Pos.	Ht.	Wt.	Yr.	Hometown	High School/Previous
48		Jack Hockaday	LB	6-1	215	Fr.	Forsyth, Ill.	Maroa-Forsyth
49		Melvin Spears	DE	6-2	268	Sr.	Allen, Texas	Allen
50		Jacob Sobotka	LB	6-3	225	#Fr.	Clearfield, Iowa	Mount Ayr
50		Jackson Subbert	LS	6-3	205	Fr.	Williamsburg, Iowa	Williamsburg
51		Drake Dunker	LB	6-2	235	Fr.	St. Louis, Mo.	Lafayette
52	*	Boone Myers	OL	6-5	300	So.	Webster City, Iowa	Webster City
52		Brady Ross	LB	6-1	220	Fr.	Humboldt, Iowa	Humboldt
53		Garret Jansen	DL	6-2	255	Fr.	Pella, Iowa	Pella
54		Steve Ferentz	OL	6-2	278	Jr.	Iowa City, Iowa	Iowa City
56		Faith Ekakitie	DL	6-3	290	Jr.	Brampton, Ontario	Lake Forest, III. Academy
57		Jake Newborg	OL	6-3	280	Fr.	Inwood, Iowa	West Lyon
58	*	Eric Simmons	OL	6-2	295	Sr.	Madrid, Iowa	Madrid/Iowa Western CC
59		Ross Reynolds	OL	6-4	300	#Fr.	Waukee, Iowa	Waukee
60		Jacob Giese	DL	6-3	270	Fr.	West Branch, Iowa	West Branch
61		Kyle Terlouw	DL	6-4	288	Jr.	Sully, Iowa	Lynnville-Sully/Iowa Central CC
63	***	Austin Blythe	OL	6-3	290	Sr.	Williamsburg, Iowa	Williamsburg
64	*	Cole Croston	OL	6-5	295	Jr.	Sergeant Bluff, Iowa	Sergeant Bluff-Luton
65	***	Jordan Walsh	OL	6-4	290	Sr.	Glendale Heights, Ill.	Glenbard West
66		Levi Paulsen	OL	6-5	290	Fr.	Moville, Iowa	Woodbury Central
67	*	Jaleel Johnson	DL	6-4	310	Jr.	Lombard, III.	Montini Catholic
68		Landan Paulsen	OL	6-5	290	Fr.	Moville, Iowa	Woodbury Central
69		Keegan Render	OL	6-4	305	#Fr.	Indianola, Iowa	Indianola
70		Lucas LeGrand	OL	6-5	280	#Fr.	Dubuque, Iowa	Senior
71		Brett Waechter	OL	6-5	275	#rı. Fr.	Hartley, Iowa	Hartley-Melvin-Sanborn
71			DL	6-2	280			Centerville
	*	Brant Gressel				So.	Centerville, Ohio	Providence Catholic
73		Ryan Ward	OL	6-5	290	Jr.	Homer Glen, III.	
74	*	Mitch Keppy	OL	6-5	300	Jr.	Port Byron, III.	Riverdale
75	*	Ike Boettger	OL	6-6	300	So.	Cedar Falls, Iowa	Cedar Falls
76		Dalton Ferguson	OL	6-4	307	#Fr.	Solon, Iowa	Solon
77		Daniel Gaffey	DL	6-2	260	So.	Iowa City, Iowa	Regina
78		James Daniels	OL	6-4	285	Fr.	Warren, Ohio	Harding
79	*	Sean Welsh	OL	6-3	288	So.	Springboro, Ohio	Springboro
80	***	Henry Krieger Coble	TE	6-4	250	Sr.	Mount Pleasant, Iowa	Mount Pleasant
81		Jon Wisnieski	TE	6-5	247	#Fr.	West Des Moines, Iowa	Dowling
82		Adrian Falconer	WR	6-1	180	Fr.	Leesburg, Fla.	Leesburg
83	**	Riley McCarron	WR	5-9	186	Jr.	Dubuque, Iowa	Wahlert
84		Andre Harris	WR	6-0	185	So.	Kirkwood, Mo.	Kirkwood
85		Nate Vejvoda	TE	6-5	215	Fr.	Homer Glen, III.	Providence Catholic
86		Peter Pekar	TE	6-4	245	So.	Greendale, Wis.	Greendale
87	***	Jake Duzey	TE	6-4	248	Sr.	Troy, Mich.	Athens
88		Jake Hulett	DL	6-3	265	So.	Springville, Iowa	Springville
89	**	Matt VandeBerg ^	WR	6-1	185	Jr.	Brandon, S.D.	Brandon Valley
90		Sam Brincks	DE	6-5	260	#Fr.	Carroll, Iowa	Kuemper
91		Brady Reiff	DL	6-3	225	Fr.	Parkston, S.D.	Parkston
91		Miguel Recinos	K	6-1	180	#Fr.	Mason City, Iowa	Mason City
92		Blake Simons	TE	6-5	230	Fr.	Sanborn, Iowa	Hartley-Melvin-Sanborn
93		Terrence Harris	DE	6-3	252	#Fr.	Englewood, N.J.	Paramus Catholic
94		Michael Slater	DE	6-2	265	Fr.	St. Louis, Mo.	Parkway Central
95	**	Drew Ott ^	DL	6-4	272	Sr.	Trumbull, Neb.	Giltner
96		Matt Nelson	DE	6-8	270	#Fr.	Cedar Rapids, Iowa	Xavier
97	**	Darian Cooper	DL	6-2	282	Sr.	Elkridge, Md.	DeMatha Catholic
97	*	Tyler Kluver	LS	6-0	220	So.	Marshalltown, Iowa	Marshalltown
98		Nate Wieting	TE	6-4	225	Fr.	Rockford, III.	Lutheran
98		Anthony Nelson	DE	6-7	223	Fr.	Urbandale, Iowa	Waukee
98		Nathan Bazata	DL	6-7 6-2				Howells-Dodge
99		INAUTATI DAZAIA	DL	0-2	284	So.	Howells, Neb.	Howells-Douge

^{* - -} indicates letters won

- - redshirt freshman

Player	rs: 119
Seniors: 20 Juniors: 17 Sophomores: 25	Redshirt Freshmen:25 Freshmen:32

Returning Le	ettermen: 38
3-yr. Lettermen:11	Offense:20
2-yr. Lettermen: 11	Defense:15
1-yr. Lettermen: 16	Specialty:3

^{^ - -} redshirt year still available

,	® C	2015 MEDIA	GUIDE					
No.		Name	Pos.	Ht.	Wt.	Yr.	Hometown	High School/Previous
4		Jacob Black	DB	6-0	205	So.	Solon, Iowa	Solon/Upper Iowa
7	***	Sean Draper ^	DB	6-0	190	Sr.	Cleveland, Ohio	Glenville
3		Jalen Embry	DB	6-0	184	#Fr.	Detroit, Mich.	King
28	**	Maurice Fleming	DB	6-0	205	Jr.	Chicago, III.	Curie Metropolitan
12	**	Anthony Gair	DB	6-2	210	Jr.	Plano, Texas	Prestonwood Christian
30		Jake Gervase	DB	6-1	200	#Fr.	Davenport, Iowa	Assumption
14	**	Desmond King ^	DB	5-11	200	Jr.	Detroit, Mich.	East English Village Prep
8		Isaiah Kramme	DB	6-3	205	Fr.	Ankeny, Iowa	Centennial
27	***	Jordan Lomax	DB	5-10	205	Sr.	Upper Marlboro, Md.	DeMatha Catholic
13	*	Greg Mabin	DB	6-2	200	Jr.	Fort Lauderdale, Fla.	Calvary Christian Academy
22		John Milani	DB	6-1	185	Fr.	Iowa City, Iowa	West
11		Michael Ojemudia	DB	6-2	190	Fr.	Farmington Hills, Mich.	Harrison
37		Brandon Snyder	DB	6-1	210	#Fr.	Larchwood, Iowa	West Lyon
19	*	Miles Taylor ^	DB	6-0	195	So.	Silver Spring, Md.	Gonzaga College HS
5		Omar Truitt	DB	5-11	185	#Fr.	Fort Washington, Md.	St. Johns College HS
26		Kevin Ward	DB	6-1	205	So.	Homer Glen, III.	Providence Catholic
32		Solomon Warfield	DB	6-0	180	So.	Lorain, Ohio	St. Edward
41	*	Bo Bower	LB	6-1	228	So.	West Branch, Iowa	West Branch
51		Drake Dunker	LB	6-2	235	Fr.	St. Louis, Mo.	Lafayette
36	***	Cole Fisher	OLB	6-2	236	Sr.	Omaha, Neb.	Millard North
22		Angelo Garbutt	LB	6-2	210	Fr.	Carrollton, Texas	Hebron
45		Eric Grimm	LB	6-2	200	#Fr.	Damascus, Md.	Our Lady of Good Counsel
48		Jack Hockaday	LB	6-1	215	Fr.	Forsyth, III.	Maroa-Forsyth
43	*	Josey Jewell	OLB	6-2	230	So.	Decorah, Iowa	Decorah
21		Justin Jinning	LB	6-2	210	Fr.	The Colony, Texas	The Colony
31		Aaron Mends	LB	6-0	212	#Fr.	Kansas City, Mo.	Winnetonka
44	*	Ben Niemann ^	LB	6-3	225	So.	Sycamore, III.	Sycamore
20		Jameer Outsey	LB	6-3	235	#Fr.	Somerset, N.J.	Franklin
39	***	Travis Perry	LB	6-3	234	Sr.	Urbandale, Iowa	Urbandale
52		Brady Ross	LB	6-1	220	Fr.	Humboldt, Iowa	Humboldt
50		Jacob Sobotka	LB	6-3	225	#Fr.	Clearfield, Iowa	Mount Ayr
29		Nick Wilson	LB	6-2	206	Fr.	Granger, lowa	Dowling
99		Nathan Bazata	DL	6-2	284	So.	Howells, Neb.	Howells-Dodge
90		Sam Brincks	DE	6-5	260	#Fr.	Carroll, Iowa	Kuemper
97	**	Darian Cooper	DL	6-2	282	Sr.	Elkridge, Md.	DeMatha Catholic
56		Faith Ekakitie	DL	6-3	290	Jr.	Brampton, Ontario	Lake Forest, III. Academy
77		Daniel Gaffey	DL	6-2	260	So.	Iowa City, Iowa	Regina
60		Jacob Giese	DL	6-3	270	Fr.	West Branch, Iowa	West Branch
72		Brant Gressel	DL	6-2	280	So.	Centerville, Ohio	Centerville
93		Terrence Harris	DE	6-3	252	#Fr.	Englewood, N.J.	Paramus Catholic
40		Parker Hesse	DE	6-3	240	#Fr.	Waukon, Iowa	Waukon
88		Jake Hulett	DL	6-3	265	So.	Springville, Iowa	Springville
53		Garret Jansen	DL	6-2	255	Fr.	Pella, Iowa	Pella
67	*	Jaleel Johnson	DL	6-4	310	Jr.	Lombard, III.	Montini Catholic
34	**	Nate Meier ^	DE	6-2	252	Sr.	Tabor, Iowa	Fremont-Mills
98		Anthony Nelson	DE	6-7	220	Fr.	Urbandale, Iowa	Waukee
96		Matt Nelson	DE	6-8	270	#Fr.	Cedar Rapids, Iowa	Xavier
95	**	Drew Ott ^	DL	6-4	272	Sr.	Trumbull, Neb.	Giltner
91		Brady Reiff	DL	6-3	225	Fr.	Parkston, S.D.	Parkston
94		Michael Slater	DE	6-2	265	Fr.	St. Louis, Mo.	Parkway Central
49		Melvin Spears	DE	6-2	268	Sr.	Allen, Texas	Allen
61		Kyle Terlouw	DL	6-4	288	Jr.	Sully, Iowa	Lynnville-Sully/Iowa Central CC
2		Mick Ellis ^	K	5-10	180	So.	Allen, Texas	Lovejoy
16	*	Dillon Kidd	P	6-2	215	Sr.	Deerfield Beach, Fla.	North Broward Prep/El Camino CC
97	*	Tyler Kluver	LS	6-0	220	So.	Marshalltown, lowa	Marshalltown
1	*	Marshall Koehn	PK	6-0	200	Sr.	Solon, Iowa	Solon
7		Colten Rastetter	Р	6-2	205	Fr.	Guttenberg, lowa	Clayton Ridge
91		Miguel Recinos	K	6-1	180	#Fr.	Mason City, Iowa	Mason City
50		Jackson Subbert	LS	6-3	205	Fr.	Williamsburg, Iowa	Williamsburg
20				5 5	_05			9

^{* - -} indicates letters won

^{^ - -} redshirt year still available



							2010 111	DIA GOIDE
No.		Name	Pos.	Ht.	Wt.	Yr.	Hometown	High School/Previous
16	**	C.J. Beathard	QB	6-2	209	Jr.	Franklin, Tenn.	Battle Ground Academy
								•
11		Ryan Boyle	QB	6-2	215	Fr.	West Des Moines, Iowa	Dowling
18		Drew Cook	QB	6-5	220	Fr.	Iowa City, Iowa	Regina
5		Ryan Schmidt	QB	6-5	220	Fr.	Marion, lowa	Linn-Mar
8		Tyler Wiegers	QB	6-4	222	#Fr.	Lake Orion, Mich.	Detroit Country Day
63	***	· -	OL	6-3	290	Sr.		
	*	Austin Blythe					Williamsburg, Iowa	Williamsburg
75		Ike Boettger	OL	6-6	300	So.	Cedar Falls, Iowa	Cedar Falls
64	*	Cole Croston	OL	6-5	295	Jr.	Sergeant Bluff, Iowa	Sergeant Bluff-Luton
78		James Daniels	OL	6-4	285	Fr.	Warren, Ohio	Harding
54		Steve Ferentz	OL	6-2	278	Jr.	Iowa City, Iowa	Iowa City
							•	
76		Dalton Ferguson	OL	6-4	307	#Fr.	Solon, Iowa	Solon
74		Mitch Keppy	OL	6-5	300	Jr.	Port Byron, III.	Riverdale
70		Lucas LeGrand	OL	6-5	280	#Fr.	Dubuque, Iowa	Senior
52	*	Boone Myers	OL	6-5	300	So.	Webster City, Iowa	Webster City
57			OL	6-3	280	Fr.	Inwood, Iowa	•
		Jake Newborg					, , , , , , , , , , , , , , , , , , ,	West Lyon
68		Landan Paulsen	OL	6-5	290	Fr.	Moville, Iowa	Woodbury Central
66		Levi Paulsen	OL	6-5	290	Fr.	Moville, Iowa	Woodbury Central
69		Keegan Render	OL	6-4	305	#Fr.	Indianola, Iowa	Indianola
59		Ross Reynolds	OL	6-4	300	#Fr.	Waukee, Iowa	Waukee
	v							
58	*	Eric Simmons	OL	6-2	295	Sr.	Madrid, Iowa	Madrid/Iowa Western CC
71		Brett Waechter	OL	6-5	275	Fr.	Hartley, Iowa	Hartley-Melvin-Sanborn
65	***	Jordan Walsh	OL	6-4	290	Sr.	Glendale Heights, Ill.	Glenbard West
73	*		OL	6-5	290	Jr.	Homer Glen, III.	Providence Catholic
		Ryan Ward						
79	*	Sean Welsh	OL	6-3	288	So.	Springboro, Ohio	Springboro
87	***	Jake Duzey	TE	6-4	248	Sr.	Troy, Mich.	Athens
46	**	George Kittle	TE	6-4	235	Jr.	Norman, Okla.	Norman
80	***	Henry Krieger Coble	TE	6-4	250	Sr.	Mount Pleasant, Iowa	Mount Pleasant
							-	Greendale
86		Peter Pekar	TE	6-4	245	So.	Greendale, Wis.	
92		Blake Simons	TE	6-5	230	Fr.	Sanborn, Iowa	Hartley-Melvin-Sanborn
85		Nate Vejvoda	TE	6-5	215	Fr.	Homer Glen, III.	Providence Catholic
98		Nate Wieting	TE	6-4	225	Fr.	Rockford, III.	Lutheran
81		Jon Wisnieski	TE	6-5	247	#Fr.	West Des Moines, Iowa	Dowling
22	***	landan Canani	DD	Г О	102	C.,		
33		Jordan Canzeri	RB	5-9	192	Sr.	Troy, N.Y.	Troy
29		LeShun Daniels, Jr. ^	RB	6-0	225	Jr.	Warren, Ohio	Harding
23		Eric Graham	RB	5-9	195	Fr.	Prattville, Ala.	Autauga Academy
35		C.J. Hilliard	RB	5-10	195	#Fr.	Cincinnati, Ohio	St. Xavier
26		Marcel Joly	RB	5-11	185	#Fr.	Hyattsville, Md.	Forestville Military Academy
							-	
32		Derrick Mitchell, Jr.	RB	6-1	212	So.	St. Louis, Mo.	Vashon
25		Akrum Wadley	RB	5-11	185	So.	Newark, N.J.	Weequahic
47		Lane Akre	FB	6-0	220	Fr.	Geneseo, III.	Geneseo
38	*	Adam Cox	FB	5-11	234	Sr.	Chana, III.	Stillman Valley
41		Austin Kelly	FB	5-11	245	#Fr.	Hickory Hills, III.	Stagg
		•						33
45		Drake Kulick	FB	6-1	228	So.	Muscatine, Iowa	Muscatine
30		Steve Manders	FB	6-1	235	So.	Crofton, Md.	Fork Union Military Academy
42	**	Macon Plewa	FB	6-2	244	Sr.	Franklin, Wis.	Franklin
2		Brandon Bishop	WR	5-9	170	#Fr.	Sugar Grove, III.	Kaneland
82		Adrian Falconer	WR	6-1	180	Fr.	Leesburg, Fla.	Leesburg
							Kirkwood, Mo.	Kirkwood
84		Andre Harris	WR	6-0	185	So.	•	
17	***	Jacob Hillyer	WR	6-4	212	Sr.	Somerset, Texas	Somerset
15		Joshua Jackson	WR	6-1	185	#Fr.	Corinth, Texas	Lake Dallas
14		Connor Keane	WR	6-1	195	So.	St. Paul, Minn.	Cretin-Derham Hall
83	**	Riley McCarron	WR	5-9	186	Jr.	Dubuque, Iowa	Wahlert
		•						
21		Ronald Nash	WR	6-2	210	So.	Sioux City, Iowa	East/Iowa Western CC
6		Emmanuel Ogwo	WR	6-0	170	Fr.	Mesquite, Texas	Horn
10		Jonathan Parker	WR	5-8	185	So.	St. Louis, Mo.	Christian Brothers
3		Jay Scheel	WR	6-1	195	#Fr.	Mount Auburn, Iowa	Union
9		Jerminic Smith	WR	6-1	180	Fr.	Garland, Texas	South Garland
4	***	Tevaun Smith ^	WR	6-2	205	Sr.	Toronto, Ontario	Kent School, Conn.
20		Andrew Stone	WR	5-11	175	Sr.	Cedar Falls, Iowa	Northern U/Iowa Western CC
89	**	Matt VandeBerg ^	WR	6-1	185	Jr.	Brandon, S.D.	Brandon Valley
-				٠.				



Lettermen Information

Lettermen Returning (38)

Offense (19)

Quarterback (1) Running Back (1) *** Fullback (2)

C.J. Beathard Jordan Canzeri Adam Cox

Macon Plewa

Tight End (3) Jake Duzey George Kittle

Henry Krieger Coble

Wide Receiver (4) *** Jacob Hillyer Riley McCarron

Tevaun Smith

Matt VandeBerg

Offensive Line (8) *** Austin Blythe

Ike Boettger Cole Croston

Boone Myers

Eric Simmons

Jordan Walsh Ryan Ward

Sean Welsh

Defense (16)

Defensive End (2)

Nate Meier

Drew Ott

Defensive Line (2) **

Darian Cooper Jaleel Johnson

Linebacker (5)

Bo Bower

Cole Fisher

Josey Jewell

Ben Niemann

Travis Perry

Defensive Back (7)*** Sean Draper

Maurice Fleming

Anthony Gair

Desmond King

*** Jordan Lomax

Greg Mabin

Miles Taylor

Specialists (3)

Kicker (1) Punter (1) Long Snaps (1) Marshall Koehn

Dillon Kidd Tyler Kluver

Returning Lettermen Breakdown (38)

3 year Lettermen:	_11
2 year Lettermen:	_11
1 year Lettermen:	16

Lettermen Lost (20)

Offense (10)

Ouarterback (1) Wide Receiver (3)

Jake Rudock Kevonte Martin-Manley **Damond Powell**

Drew Zaun

Running Back (2) Damon Bullock

Mark Weisman Offensive Line (3) Andrew Donnal

> *** Tommy Gaul **** **Brandon Scherff**

Tight End (1) *** Ray Hamilton

Defense (9)

Defensive End (1)

Mike Hardy Wil Rathjen

Defensive Tackle (2)

Carl Davis Louis Trinca-Pasat

Linebackers (1)

Quinton Alston

Chad Gilson John Kenny

Reggie Spearman John Lowdermilk Defensive Back (1) ****

Specialists (1)

Punter (1)

Connor Kornbrath

Starters Information

Starters Returning (12, plus 2 specialists)

Reflects 2014 final game line-up. Number of 2014 starts in (), followed by career starts

Offense (5)

Wide Receiver Tevaun Smith (9, 15) **Fullback** Macon Plewa (2, 2) Offensive Line Austin Blythe (13, 35) Jordan Walsh (10, 23) Sean Welsh (9, 9)

Defense (7)

Defensive End Nate Meier (13, 13) Drew Ott (13, 25) Linebacker Bo Bower (13, 13) Josev Jewell (4, 4) Desmond King (13, 25) **Defensive Back** Jordan Lomax (12, 13) Greg Mabin (12, 12)

Specialists (2)

Kicker Marshall Koehn (13, 13) Punter Dillon Kidd (13, 13)

Starters Lost (10)

Offense (6)

Quarterback Jake Rudock (12) **Running Back** Mark Weisman (12) Wide Receiver Kevonte Martin-Manley (10) Tight End Ray Hamilton (13) Offensive Line Andrew Donnal (13) Brandon Scherff (13)

Defense (4)

Defensive Line Carl Davis (13) Louis Trinca-Pasat (13) Linebacker Quinton Alston (13) Defensive Back John Lowdermilk (13)

Specialists (0)

Others Returning with Starting Experience

(Career starts in parenthesis)

Offense (10)

Quarterback C.J. Beathard (1) Offensive Line Ike Boettger (1) Jordan Canzeri (2) **Running Back** Jonathan Parker (1) Fullback Adam Cox (3) Tight End Jake Duzey (13) George Kittle (1) Henry Krieger Coble (4) Wide Receiver Jacob Hillyer (4) Matt VandeBerg (3)

Defense (4)

Defensive Line Darian Cooper (2) Linebacker Travis Perry (3) Defensive Back Maurice Fleming (1) Anthony Gair (1)

^{* - -} indicates letters earned



		201	5 Preseason De	epth	Chart by Class		
	Seniors (17)		Juniors (13)		Sophomores (10)	R	edshirt Freshmen (7)
OL	Austin Blythe (35)	QB	C.J. Beathard (1)	DL	Nathan Bazata	DL	Parker Hesse
RB	Jordan Canzeri (2)	OL	Cole Croston	OL	Ike Boettger (1)	LB	Aaron Mends
FB	Adam Cox (3)	RB	LeShun Daniels, Jr.	LB	Bo Bower (13)	DL	Matt Nelson
DB	Sean Draper	DL	Faith Ekakitie	PK	Mick Ellis	OL	Keagan Render
LB	Cole Fisher	DB	Maurice Fleming (1)	LB	Josey Jewell (4)	WR	Jay Scheel
WR	Jacob Hillyer (4)	DB	Anthony Gair (1)	RB	Derrick Mitchell, Jr.	DB	Brandon Snyder
Р	Dillon Kidd (13)	DL	Jaleel Johnson	OL	Boone Myers	QB	Tyler Wiegers
PK	Marshall Koehn (13)	OL	Mitch Keppy	LB	Ben Niemann		, ,
TE	Henry Krieger Coble (4)	DB	Desmond King (25)	DB	Miles Taylor		
DB	Jordan Lomax (13)	TE	George Kittle (1)	OL	Sean Welsh (9)		
DL	Nate Meier (13)	DB	Greg Mabin (2)		. ,		
DL	Drew Ott (25)	DL	Kyle Terlouw				
LB	Travis Perry (3)	WR	Matt VandeBerg (3)				
FB	Macon Plewa (2)		3 . ,				
OL	Eric Simmons			(C	areer starts in parenthesis		
WR	Tevaun Smith (15)				where applicable)		
OL	Jordan Walsh (23)						
			Pronuncia	tion	Guide		

		Pronuncia
#	Name	Pronunciation
	Head Coach Kirk Ferentz	
	Assistant Coach Brian Ferentz	
47	Lane Akre	ACHE-ree
99	Nathan Bazata	BUDGET-uh
16	C.J. Beathard	BETH-urd
63	Austin Blythe	BLYTH
75	Ike Boettger	BOT-gir
33	Jordan Canzeri	can-ZEER-ee
29	LeShun Daniels, Jr.	Luh-SEAN
87	Jake Duzey	DEW-zee
56	Faith Ekakitie	ee-KACK-uh-tee
82	Adrian Falconer	FALCON-ir
54	Steve Ferentz	FAIR-ints
77	Daniel Gaffey	GAFF-ee
22	Angelo Garbutt	GAR-but
30	Jake Gervase	
60	Jacob Giese	GEES-ee
72	Brant Gressel	GRES-uhl
40	Parker Hesse	HESS-ee
35	C.J. Hilliard	HILL-yurd
17	Jacob Hillyer	
88	Jake Hulett	HUGH-let
21	Justin Jinning	GIN-ing
26	Marcel Joly	
14	Connor Keane	KEEN
97	Tyler Kluver	
1	Marshall Koehn	CANE

Isaiah Kramme _____

#	Name	Pronunciation
80	Henry Krieger Coble	KRAY-gurr CO-bull
45	Drake Kulick	KOO-lick
27		LOW-max
13	Greg Mabin	MAY-bin
34	Nate Meier	MY-er
22		muh-LON-ee
44	Ben Niemann	KNEE-mun
6	Emmaneul Ogwo	OUG-woo
11		oh-jay-MOO-dee-uh
20	Jameer Outsey	juh-MEER OUT-see
86	Peter Pekar	PEE-kar
42	Macon Plewa	PLEV-uh
7	Colten Rastetter	RASS-tet-ir
91	Miguel Recinos	muh-GEL ray-SEE-nos
91	Brady Reiff	REEF
9	Jerminic Smith	jir-muh-NEEK
4	Tevaun Smith	tuh-VAUGHN
50	Jacob Sobotka	suh-BOT-kuh
50	Jackson Subbert	SUE-birt
61	Kyle Terlouw	TUR-lough
5	Omar Truitt	TRUE-it
85	Nate Vejvoda	vuh-VO-duh
25	Akrum Wadley	ACK-rum
71	Brett Waechter	WAX-tir
8	Tyler Wiegers	WEE-girs
98	Nate Wieting	
81	Jon Wisnieski	Wiz-NEW-skii

For audio of each pronunciation, visit the lowa football roster page on <u>hawkeyesports.com</u>.

_ KRAM-ee

OFFENSE

Pos.	No.		Name	Ht.	Wt.	Yr.	Hometown (Previous School)
SE	4	***	Tevaun Smith ^	6-2	205	Sr.	Toronto, Ontario (Kent School, Conn.)
	17	***	Jacob Hillyer	6-4	212	Sr.	Somerset, Texas (Somerset)
LT	52	*	Boone Myers	6-5	300	So.	Webster City, Iowa (Webster City)
	64	*	Cole Croston	6-5	295	Jr.	Sergeant Bluff, Iowa (Sergeant Bluff-Luton)
LG	58	*	Eric Simmons	6-2	295	Sr.	Madrid, Iowa (Iowa Western CC)
	79	*	Sean Welsh	6-3	288	So.	Springboro, Ohio (Springboro)
C	63	***	Austin Blythe	6-3	290	Sr.	Williamsburg, Iowa (Williamsburg)
	58	*	Eric Simmons	6-2	295 Sr. Madrid, Iowa (Iowa Western CC)290 Sr. Glendale Heights, Ill. (Glenbard W	Madrid, Iowa (Iowa Western CC)	
RG	65	***	Jordan Walsh	6-4	290	Sr.	Glendale Heights, Ill. (Glenbard West)
	74		Mitch Keppy	6-5	300	Jr.	Port Byron, III. (Riverdale)
RT	75	*	Ike Boettger	6-6	300	So.	Cedar Falls, Iowa (Cedar Falls)
	69		Keagan Render	6-4	305	#Fr.	Indianola, Iowa (Indianola)
TE	80	***	Henry Krieger Coble	6-4	250	Sr.	Mount Pleasant, Iowa (Mount Pleasant)
	46	**	George Kittle	6-4	235	Jr.	Norman, Okla. (Norman)
WR	89	**	Matt VandeBerg ^	6-1	185	Jr.	Brandon, S.D. (Brandon Valley)
	3		Jay Scheel	6-1	195	#Fr.	Mount Auburn, Iowa (Union)
QB	16	**	C.J. Beathard	6-2	209	Jr.	Franklin, Tenn. (Battle Ground Academy)
	8		Tyler Wiegers	6-4	222	#Fr.	Lake Orion, Mich. (Detroit Country Day)
RB	29		LeShun Daniels, Jr. ^	6-0	225	Jr.	Warren, Ohio (Harding)
	33	***	Jordan Canzeri	5-9	192	Sr.	Troy, N.Y. (Troy)
FB	42	**	Macon Plewa	6-2	244	Sr.	Franklin, Wis. (Franklin)
	38	*	Adam Cox	5-11	234	Sr.	Chana, III. (Stillman Valley)
PK	1	*	Marshall Koehn	6-0	200	Sr.	Solon, Iowa (Solon)
	2		Mick Ellis ^	5-10	180	So.	Allen, Texas (Lovejoy)

DEFENSE

		<u> </u>					
Pos.	No.		Name	Ht.	Wt.	Yr.	Hometown (Previous School)
LE	34	**	Nate Meier ^	6-2	252	Sr.	Tabor, Iowa (Fremont-Mills)
	96		Matt Nelson	6-8	270	#Fr.	Cedar Rapids, Iowa (Xavier)
LT	67	*	Jaleel Johnson	6-4	310	Jr.	Lombard, Ill. (Montini Catholic)
	56		Faith Ekakitie	6-3	290	Jr.	Brampton, Ontario (Lake Forest Academy)
RT	99		Nathan Bazata	6-2	284	So.	Howells, Neb. (Howells-Dodge)
	61		Kyle Terlouw	6-4	288	Jr.	Sully, Iowa (Iowa Central CC)
RE	95	**	Drew Ott ^	6-4	272	Sr.	Trumbull, Neb. (Giltner)
	40		Parker Hesse	6-3	240	#Fr.	Waukon, Iowa (Waukon)
OLB	44	*	Ben Niemann ^	6-3	225	So.	Sycamore, Ill. (Sycamore)
	36	***	Cole Fisher	6-2	236	Sr.	Omaha, Neb. (Millard North)
MLB	43	*	Josey Jewell	6-2	230	So.	Decorah, Iowa (Decorah)
	39	***	Travis Perry	6-3	234	Sr.	Urbandale, Iowa (Urbandale)
WLB	41	*	Bo Bower	6-1	228	So.	West Branch, Iowa (West Branch)
	31		Aaron Mends	6-0	212	#Fr.	Kansas City, Mo. (Winnetonka)
LC	13	*	Greg Mabin	6-2	200	Jr.	Ft. Lauderdale, Fla. (Calvery Christian Academy)
	28	**	Maurice Fleming	6-0	205	Jr.	Chicago, Ill. (Curie Metropolitan)
SS	19	*	Miles Taylor ^	6-0	195	So.	Silver Spring, Md. (Gonzaga College)
	29		Brandon Snyder	6-1	210	#Fr.	Larchwood, Iowa (West Lyon)
FS	27	***	Jordan Lomax	5-10	205	Sr.	Upper Marlboro, Md. (DeMatha Catholic)
	12	**	Anthony Gair	6-2	210	Jr.	Plano, Texas (Prestonwood Christian)
RC	14	**	Desmond King ^	5-11	200	Jr.	Detroit, Mich. (East English Village Prep)
	7	***	Sean Draper ^	6-0	190	Sr.	Cleveland, Ohio (Glenville)
PT	16		Dillon Kidd	6-2	215	Sr.	Deerfield Beach, Fla. (El Camino CC)
	1	*	Marshall Koehn	6-0	200	Sr.	Solon, Iowa (Solon)

^{* --} Letters won, ^ -- Redshirt year still available, # -- Indicates redshirt freshman



As the University of Iowa Hawkeyes begin preparation for the 2015 season, head coach Kirk Ferentz and his staff greet a team that includes 38 lettermen and 14 returning starters from a year ago. The Hawkeyes have seven returning starters on defense, five on offense, and key performers on special teams.

lowa closed the 2014 season with a 7-6 record, earning a second straight January bowl invitation. The Hawkeyes won at least seven games for the sixth time in the past seven seasons. The TaxSlayer Bowl marked lowa's 12th bowl appearance and eighth January bowl game since 2001, which ranks second in the Big Ten.

"We were pleased with what we saw and the progress we made in the spring," said Ferentz. "We are not ready to play right now, but we progressed and improved. As is typical for us, depth will be a concern at some positions; we have to keep improving and keep the team as healthy as possible and be ready to go in September.

"Coming out of spring, I was pleased with what I saw at the running back position. We were concerned with that position in January, but we are gaining ground. Part of that is that both Jordan Canzeri and LeShun Daniels, Jr., were healthy this spring, and looked like you would want them to look. Derrick Mitchell, Jr., also emerged; he has a chance to help us, and that isn't something we were counting on back in January."

Defensively, Ferentz was pleased with the growth shown at the linebacker position, as inexperience there was a concern a year ago.

"We feel good about the improvement the linebackers made this spring," said Ferentz. "A year ago we were inexperienced. We had five guys that played well during spring practice; we have good competition going at those positions as we prepare for the start of practice in the fall."

The Hawkeyes have posted six bowl wins (most in the Big Ten since 2001) under Ferentz, who is in his 17th season. Ferentz is tied for second among FBS coaches in longevity. He has posted a 115-85 record with the Hawkeyes, including a 113-67 record over the past 14 seasons. Iowa has played in 12 bowl games under Ferentz, posting a 6-6 record that includes four January bowl victories and a 1-1 mark in BCS bowl games. Ferentz's six bowl victories ties for third-most all-time among Big Ten coaches.

The lowa coaching staff returns intact from last season, but there have been changes in position assignments. Phil Parker (defense) and Greg Davis (offense) head into their fourth seasons as coordinators. Reese Morgan coaches defensive line. Jim Reid will continue to coach linebackers. Parker oversees the secondary, while recruiting coordinator Seth Wallace will coach cornerbacks and nickel backs.

Davis coaches the quarterbacks. Brian Ferentz, in his fourth season as offensive line coach, added run game coordinator responsibilities, while Bobby Kennedy is in his third year with the wide receivers. Chris White coaches running backs and coordinates special teams. LeVar Woods moves from linebackers to coaching tight ends and will continue to assist with special teams.

Defensively, the returning starters include ends Drew Ott and Nate Meier, linebackers Josey Jewell and Bo Bower, cornerbacks Desmond King and Greg Mabin, and free safety Jordan Lomax.

lowa must replace tackles Carl Davis and Louis Trinca-Pasat up front, along with middle linebacker Quinton Alston and strong safety John Lowdermilk. Davis was selected in the third round of the 2015 NFL Draft (Baltimore), while the St. Louis Rams signed Trinca-Pasat to a free agent contract. Lowdermilk (103 tackles) and Alston (94) ranked first and second in tackles a year ago, and both signed free agent contracts following the NFL Draft.

lowa's offense returns three linemen who have starting experience in seniors Austin Blythe and Jordan Walsh, and sophomore Sean Welsh. Fullbacks Macon Plewa and Adam Cox have starting experience, though Cox missed last season because of injury. Wide receiver Tevaun Smith returns after leading the team in receiving yardage in 2014. Canzeri, a senior, surpassed 1,000 career rushing yards in the TaxSlayer Bowl.

The losses on offense include running back Mark Weisman, who led the team in rushing each of the last three seasons while compiling 33 career touchdowns. Up front, the losses include left tackle Brandon Scherff, who earned consensus All-American honors and the 2014 Outland Trophy, and right tackle Andrew Donnal. Scherff was the fifth player selected in the NFL Draft (Washington) and Donnal was chosen by St. Louis in the fourth round.

Wide receiver Kevonte Martin-Manley completed his final season as lowa's career leader in pass receptions (174) and tight end Ray Hamilton started all 13 games last season. Quarterback Jake Rudock elected to graduate after four years and did not

With Iowa earning its 12th bowl invitation under Ferentz, a number of Hawkeyes were recognized for their efforts off the field. Weisman earned Capital One second-team Academic All-America honors, while Lomax earned All-District VI Academic All-America recognition. Under Ferentz, 24 Iowa players have been named academic All-America 44 times. In addition, 15 Hawkeyes earned Academic All-Big Ten recognition.

"Every spring you are curious to see how the team comes together, and there are a couple of things that go into that," said Ferentz. "You are eager to see how your returning veteran players are progressing. When you lose quality seniors, you are eager to see who will replace them and how they are going to project.

"The other aspect is our younger guys. What do they look like after eight months on campus? You see how things have changed for them and try to determine where they are going to fit in."

Heading into fall practice, a key point for the Hawkeyes will be replacing performers up front, including two tackles on offense (Scherff and Donnal) and two tackles on defense (Davis and Trinca-Pasat). Successfully filling those spots will be key to lowa's success in 2015.

"We are working hard to try to replace two outstanding tackles on both sides of the ball," said Ferentz. "That is where we have to start in regards to finding new players that need to be ready to go."

Here is a look at the Hawkeyes, position by position:

QUARTERBACK

Junior C.J. Beathard (6-foot-2, 209 pounds) is the only quarterback on the roster with game experience after playing in nine games a year ago and starting one. Beathard completed 52-of-92 attempts for 645 yards and five touchdowns last fall, with two interceptions.



Beathard led Iowa to a win at Purdue in the only start of his career. He reached career-high marks in attempts (37), completions (17), and yards (245) in a win over the Boilermakers. He also played the entire second half in leading lowa to a comefrom-behind 24-21 win at Pittsburgh. He threw a career-best two scoring strikes in the bowl loss to Tennessee.

Beathard has the ability to gain yards with his feet as well. He averaged 5.6 yards per carry for the season and rushed for 82 yards on eight attempts against Tennessee.

Redshirt freshman Tyler Wiegers (6-4, 222) is the other scholarship quarterback on the spring roster. Wiegers passed for more than 2,000 yards during his junior and senior seasons as a prep.

Freshmen Ryan Boyle (6-2, 215) and Drew Cook (6-5, 220) will be on the fast track to provide depth.

KIRK COMMENTS:

"C.J. continued to progress in the spring. He has always had a live arm; that is no secret. He has continued to improve in every phase of practice since he has been here. He had a strong spring a year ago, and then last fall, and during bowl prep. He looks more confident, and had a good 15 days. We feel his best football is ahead of him.

It was an important spring session for Tyler. He did a good job of improving. He had a slow start, which you would expect, but after the first week he showed improvement each week. He is a quality guy, a smart player with a good arm."

RUNNING BACK

While the Hawkeyes will be without Weisman, who ranks sixth in career rushing with 2,602 yards, four players have shown ability to contribute to the rushing attack. Iowa also lost versatile Damon Bullock, who surpassed 1,000 career rushing

Canzeri (5-9, 192) has the most experience of the group. He has 1,089 career rushing yards and was second to Weisman in rushing each of the last two seasons. Canzeri rushed 102 times for 494 yards a year ago. He led lowa's ground game in the bowl game with 12 attempts for 120 yards. He also averaged 19.3 yards on seven kickoff returns and 13.7 yards on nine pass receptions.

After missing the 2012 season because of injury, Canzeri rushed for 481 yards (6.5 yards per carry) in 2013. He rushed for two scores and added 61 yards on four pass receptions. Canzeri was second in rushing yards in 2011 (31-114), seeing action in seven games. He started the 2011 Insight Bowl and led the Hawkeyes in rushing (22-58) and receptions (6-28, one touchdown) against Oklahoma.

Daniels (6-0, 225), a junior, saw action in five games last season, missing the final five regular-season games before returning to see limited action in the bowl game. Daniels rushed 15 times for 49 yards and a touchdown after averaging 3.9 yards on 36 attempts as a true freshman in 2013.

Sophomore Akrum Wadley (5-11, 185) was third in rushing with 33 carries for 156 yards and one touchdown - he rushed for more than 100 yards in a win over Northwestern.

Mitchell (6-1, 212), a sophomore, and previously a wide receiver, moved to running back and was a bright spot in the spring.

KIRK COMMENTS:

"Jordan had a tough fall, health-wise. LeShun was doing well, and then needed surgery and that was tough to lose him for the second half of the season. LeShun has lost weight; he had his best period of football in the spring, he looked good. Jordan had a good spring as well; if we can keep him healthy, both can be counted on to do a good job.

We are happy with both guys; we have seen them produce on the game field. We have an idea of what they can do, and both have done good things. I was concerned about depth at this position in January, but I think we have made strides.

Derrick moved from wide receiver to running back, he took to it naturally and made a lot of progress in the spring. He is a player who should continue to improve as we get him more work in August. From the first practice, he looked like he had been playing the position for some time. He picked things up and executed with relative ease. He has good ball skills, good running skills. His ball security was good and he blocked well. He is not there yet, but there is reason to be optimistic about his play.

Akrum would be the next guy; I think he made strides this spring and can factor into the equation as well."

FULLBACK

Seniors Cox (5-11, 234) and Plewa (6-2, 244) return after sharing the starting duties over the last two years. Cox was listed as the starter going into last season, but suffered a major injury in the preseason and missed the entire year. He averaged 4.0 yards on four rushing attempts and had 51 yards on three receptions in 2013. Plewa, who missed five games last season because of injury, saw extensive action when healthy. He had two rushing attempts and caught seven passes for 38 yards.

KIRK COMMENTS:

"We couldn't keep Adam and Macon healthy last year and that hurt us having those two guys miss quality time. Getting Adam back is a plus. We have two dependable and productive players; both are solid leaders who are highly respected by their teammates."

TIGHT END

The Hawkeyes expect to use a number of players at tight end. The lone loss at this position was Hamilton, who had his best year as a senior in 2014. Senior Henry Krieger Coble (6-4, 250) is listed ahead of junior George Kittle (6-4, 235) on the depth chart, while senior Jake Duzey (6-4, 248) will be slowed during the early portion of the fall because of an injury. Duzey ranked third in receptions (36) and yards (392) a year ago, while sharing the team lead with three scoring receptions. Duzey, who was honorable mention All-Big Ten in 2014, added 19 receptions for 270 yards and two scores in 2013.

Krieger Coble made the most of his three receptions, scoring two touchdowns, before missing the final three games of the season because of injury. He was also limited in his participation in the spring.

Kittle played in 12 games a year ago and was a bright spot in the spring. Sophomore Peter Pekar (6-4, 245) and redshirt freshman Jon Wisnieski (6-5, 247) will battle for playing time. Wisnieski missed last season because of injury.



KIRK COMMENTS:

"It's a good group; it's unfortunate that Jake was injured in the spring. Henry, who was limited in the spring with what he could do, has developed into a very good football player. George was one of our more improved players this spring; he made as big of strides as anyone on the roster. He is getting a feel for what it is we are asking him to do.

Jon did a good job as well, along with Peter. We think it is a solid group. We are counting on getting Jake back to full speed early in the fall, and that will give us a good situation depth-wise."

WIDE RECEIVER

The Hawkeyes have to replace one of the most consistent wide receivers in school history in Martin-Manley. He ended his career as Iowa's career leader in receptions (174) and ranks 13th in receiving yards (1,799), while playing all 51 games over the past four seasons.

Seniors Smith (6-2, 205) and Jacob Hillyer (6-4, 212) are listed on the depth chart at the split end position. Smith led the team in receiving yards (596) a year ago, scoring three touchdowns among his 43 receptions. He was honorable mention All-Big Ten. Hillyer collected 11 receptions for 105 yards and a touchdown.

Junior Matt VandeBerg (6-1, 185) is listed ahead of redshirt freshman Jay Scheel (6-1, 195) at the wide receiver position. VandeBerg had 14 receptions for 256 yards and a touchdown last season, with that score coming in the TaxSlayer Bowl. He also averaged 6.8 yards per return as the primary punt returner.

Sophomore Jonathan Parker (5-8, 185) moved to wide receiver from running back. He showed his versatility while rushing for 141 yards and a touchdown. He also led the team in kickoff returns, averaging 22.1 yards on 24 returns.

Senior Andrew Stone (5-11, 175), who redshirted in 2013 after joining the program as a transfer, had three receptions for 48 yards and one touchdown last season. Junior Riley McCarron (5-9, 186) will contend for playing time after missing a large portion of last season because of injuries. He looks to contribute on punt and kickoff returns.

KIRK COMMENTS:

"Tevaun is our most experienced receiver, and along with Jake Hillyer, another senior, are the focal point of this position. Junior Matt VandeBerg also had gained valuable experience and we believe he is ready to play well. All three performed well in the spring, all have different packages to offer. We have to develop depth after that.

Riley McCarron is a guy who can help us, he has done good things despite fighting injuries much of last year; it's good to have him back. Andre Harris flashed in the spring as well. Jay Scheel, like Jon Wisnieski, being out last fall due to injury, continued to progress throughout the spring. We expect Jay to add to the group this year, and Jonathan Parker moved to wide receiver in the spring and had found a home."

OFFENSIVE LINE

While three interior players return in the offensive line, replacing Scherff and Donnal will be a challenge. Scherff was a unanimous consensus All-American a year ago and became lowa's fourth recipient of the Outland Trophy. He earned firstteam All-America honors on virtually every honor team and he was named the Rimington-Pace Offensive Lineman of the Year in the Big Ten while earning first-team honors for the second straight season.

Donnal took over at right tackle a year ago and had an outstanding season. Donnal started all 13 games and earned honorable mention All-Big Ten from league coaches. The Hawkeyes must also replace Tommy Gaul, who started the final seven games at center after seeing limited action earlier in his

The anchor of the line will be Blythe (6-3, 290), a senior who moved back to his familiar center position. Blythe moved to guard midway through last season as the Hawkeyes shuffled assignments because of injuries. Blythe never missed a beat, earning second-team All-Big Ten by vote of league coaches. Blythe has started 35 games over the past three seasons, the majority of those at center.

Walsh (6-4, 290), a senior, and Welsh (6-3, 288), a sophomore, return at guard. Walsh started 11 games at right guard last season and has 24 starts in his career. Welsh started nine games a year ago, including the first seven of the season at left guard. He later earned two starts at right guard while sharing that position with Walsh over the final portion of the season. Welsh was named to the Freshman All-Big Ten team by BTN.com.

Senior Eric Simmons (6-2, 295) is listed ahead of Welsh at left guard and behind Blythe at center, having played both positions. Junior Mitch Keppy (6-5, 300) is listed behind Walsh on the right side.

The fall depth chart lists sophomore Boone Myers (6-5, 300) ahead of junior Cole Croston (6-5, 295) at left tackle. Both joined the Hawkeye program as walk-ons. On the right side, sophomore Ike Boettger (6-6, 300) is listed ahead of redshirt freshman Keegan Render (6-4, 305).

KIRK COMMENTS:

"We saw good things this spring. Our most experienced player is Austin, and we are counting on him not only to play well, but to provide leadership for both that group and the entire team. Austin is a quality player who has played well since he has been here.

Jordan Walsh had his best period of football this spring. He has done good things for us, and we anticipate him having his best year of football as a senior. Eric Simmons got a lot of snaps and did a good job during the course of the spring at left quard.

The three guys who worked at tackle, Boone Myers, Ike Boettger and Cole Croston, progressed each day this spring. It was a good learning experience for them, competing every day against two of our most veteran players in Drew Ott and Nate Meier. They made progress in the spring, and they will continue to improve. Our challenge is to get them ready for September. We have a full month of football to do that when we start in August.

When you have young players, all you can do is compare them with players we have seen over the last 15 or 16 years, and all three guys, Boone, Ike, and Cole, have the attributes that we have seen in a number of players that have played well for us in the past. They have the work ethic, the pride, and the requisite ability.

Some of the other younger guys: Keegan Render, Dalton Ferguson, Steve Ferentz, and Mitch Keppy, all got quality snaps in the spring. James Daniels came in early from high



school and did a nice job in his first semester. Sean is back at full speed and we expect him to play a lot of quality snaps for us, which he did last year."

DEFENSIVE LINE

While the Hawkeyes return two senior defensive ends with plenty of starting experience, a number of young players will have a chance to earn playing time.

The biggest loss up front is the departure of tackles Davis and Trinca-Pasat, who each earned second-team All-Big Ten recognition while anchoring the line a year ago. Trinca-Pasat started the final 38 games of his career, while Davis started all 26 games in his final two seasons.

Trinca-Pasat was fourth on the team in tackles a year ago (69), while ranking second in both tackles for loss (11.5) and sacks (6.5). Davis collected 36 tackles, including nine tackle for loss and two sacks.

Ott (6-4, 272), a senior, started every game last season and has 25 career starts. Ott, who was second-team All-Big Ten last season, recorded 57 tackles while leading lowa in both tackles for loss (12) and sacks (eight). He also had a pass interception and returned a deflected punt for a touchdown.

Meier (6-2, 252), like Ott, a senior, has not redshirted. He moved into the lineup and started all 13 games a year ago, recording six tackles for loss and two sacks among his 57 total tackles.

The depth behind the two veteran ends includes a pair of redshirt freshmen in Matt Nelson (6-8, 270) and Parker Hesse (6-3, 240).

At tackle, junior Jaleel Johnson (6-4, 310) is listed ahead of junior Faith Ekakitie (6-3, 290) on one side. Johnson played in all 13 games last season, recording 11 tackles, including two tackles for loss. Ekakitie was hampered by injury during the season, recording two tackles in six games.

The other tackle position has sophomore Nathan Bazata (6-2, 284) listed ahead of junior Kyle Terlouw (6-4, 288). Bazata recorded four tackles in nine games in his first season. Terlouw redshirted after joining the program from Iowa Central Community College.

KIRK COMMENTS:

"Both Drew and Nate, our most experienced guys up front, practiced well in the spring. As veterans we are certainly counting on them to play well, along with providing leadership. They worked hard. It was important to bring Matt and Parker along behind them. I thought both of those players did a good job, spring was an important time for them.

Jaleel has played some and has done quality things. He's a big, strong, tough-minded guy. We thought he improved last year; I think he's ready to step in there and do a good job. Nathan practiced well throughout the spring; I thought he had a real good spring. He's a good technician and toughminded. Faith had a solid spring; hopefully he will be a guy who can rotate in there. Kyle did a good job this spring. He has a tremendous attitude and works hard anytime he is out there."

LINEBACKERS (Includes outside linebackers)

lowa returns starters in sophomores Bower and Jewell, but must replace Alston in the middle. Stepping into the starting lineup for the first time last season, Alston started all 13 games

and earned second-team All-Big Ten honors after ranking second on the team with 94 tackles. He also had six tackles for loss, 3.5 sacks, five pass breakups, and two forced fumbles.

While both Bower and Jewell were starters a year ago, they will be playing new positions this fall.

Bower (6-1, 228), a former walk-on, started all 13 games on the outside and recorded 38 tackles. He had 5.5 tackles for loss, two interceptions, and two pass breakups. He moved to the Will position in the spring.

Jewell (6-2, 230) missed the first two games of the season before playing in 11 contests and starting the final four games. He moved from Will to middle linebacker after recording 51 tackles in his first season. Jewell was Iowa's Most Valuable Player in the TaxSlayer Bowl, recording a career-best 14 tackles (seven

Senior Travis Perry (6-3, 234), a three-year letterman, is listed behind Jewell in the middle. Perry missed three games because of injury, recording 19 tackles while starting two games and playing in 10 contests.

The outside linebacker position lists sophomore Ben Niemann (6-3, 225) ahead of senior Cole Fisher (6-2, 236). Niemann played primarily on special teams as a true freshman, recording eight tackles in 13 games. He blocked a punt and returned it for a touchdown in a win over Northwestern.

Fisher collected eight tackles last season while contributing on both defense and special teams.

Aaron Mends (6-0, 212) is a redshirt freshman who is listed behind Bower. All of the linebackers have flexibility to play multiple positions.

KIRK COMMENTS:

"Once you play the position, where you have to see and communicate a lot, I think that experience has helped every one of them, including the two seniors. I think we have a good group and good position flexibility among the five older guys.

We have a depth chart set, but anything could materialize. Josey could stay inside, or he could move to Will. I think Travis will stay in the middle; that is his best position. Cole could play outside or the weak side. In the spring, I thought he practiced as well as he has since he has been here. Our preference is to keep Ben at the outside spot; that is what he is best suited to play. Bo played outside last year, we could put him out there, but we like him in the box also.

They all looked like they were playing with more confidence, playing faster. Of the young guys, Aaron did some intriguing things last year. I can see him really helping us on special teams this year, and as he figures out the defense and gains experience, I think he has a bright future. He's not far away."

DEFENSIVE BACKS

Three of the four starters return in the secondary, which may be lowa's most experienced position group.

Lomax (5-10, 205), a senior, made a successful move from cornerback to free safety a year ago. Lomax started 12 games while earning honorable mention all-conference. He was third on the team with 92 tackles, led the squad with six pass breakups, and had one interception and one forced fumble. He is listed ahead of junior Anthony Gair (6-2, 210). Gair played in all 13 games last season, with one start. He collected 11 tackles and had his only interception on the final play of lowa's win at Pittsburgh.



Sophomore Miles Taylor (6-0, 195) is listed ahead of redshirt freshman Brandon Snyder (6-1, 210) at strong safety. Taylor saw action last season as a true freshman, recording eight tackles while playing in all 13 games, primarily on special teams. Snyder joined the team as a walk-on and will be expected to contribute on special teams. Sophomore Kevin Ward (6-1, 205) is in the mix to see action at either safety position.

King (5-11, 200), a junior cornerback, has started 25 games over the past two seasons, including all but one game as a true freshman in 2013. He recorded 64 tackles last season and shared the team lead with three interceptions while being named honorable mention All-Big Ten. King had an interception return for the first touchdown of his career in Iowa's win over Indiana. King is listed ahead of senior Sean Draper (6-0, 190). Draper, a three-year letterman, had eight tackles and a pass interception a year ago while contributing on special teams.

The other cornerback spot lists Mabin (6-2, 200) ahead of Maurice Fleming (6-0, 205). Both are juniors. Mabin started 12 games and playing in all 13 in seeing the first action of his career in 2014. Mabin recorded 53 tackles, along with one interception, five breakups and two recovered fumbles. Fleming is a two-year letterman who has been used in nickel situations and on special teams. He had 11 tackles and a pass breakup last season.

KIRK COMMENTS:

"Desmond and Greg give us a good starting point at the corner positions. We are going to need Maurice and Sean to give us quality reps; they are competing for starting snaps. Jordan is a returning starter who has good leadership qualities, much like some of our other seniors. We are counting on him to make that jump in his second year as a starter.

The competition that is most open right now is strong safety. It could be Miles, Brandon, Anthony, or Kevin. All those guys are competing for that job. We will try to get our best two safeties on the field and set our depth after that.

The secondary is a good group. But, we want to take a step forward as a group. We are more experienced than last year; we have to make that an advantage for us."

SPECIAL TEAMS

lowa returns a number of key performers on special teams, but the coaching staff has its eyes on a number of young Hawkeyes who will have the chance to make a name for themselves.

Senior kicker Marshall Koehn (6-0, 200) returns after ranking second on the team in scoring last season with 74 points. After struggling early in the season, Koehn settled in to make 12-of-16 field goal attempts and all 38 PAT attempts. He made seven straight field goals after the first two games of the season, and missed just once on his last 11 attempts (that one bounced off the upright). Koehn made a 52-yard field goal in a 24-20 win at Pittsburgh. He connected from 44 yards to tie the score late in the fourth quarter against Iowa State and he made a 25-yard field goal to give Iowa a lead in overtime against Nebraska. He led the Big Ten and ranked eighth nationally in touchback percentage. Koehn is also competing for the punting position. The Hawkeyes return punter Dillon Kidd (6-2, 215). Kidd, a senior, averaged 38.5 yards on 46 punts while sharing duties a year ago.

VandeBerg led lowa with an average of 6.8 yards on 12 punt returns, while Parker averaged 22.1 yards while handling the majority of kickoff returns. Canzeri (19.3) and VandeBerg (18.0) also saw action on kickoff returns.

lowa led the nation by allowing 14.8 yards per kickoff return and also has the longest streak in the nation for consecutive games without a missed PAT.

KIRK COMMENTS:

"I thought we showed improvement and made progress in special teams this spring. It starts with attitude. I think everyone understands that we have to be better on special teams to have a successful year. We still have a lot of work to do in this area, but we took a positive step in the spring.

Marshall had a few bumps early in the year in regards to field goals, and then he came on strong. Being a senior, we are counting on him to do a good job, and we value his work on kickoffs; he does a great job there.

We worked hard on the punting aspect of things in the spring, both with punting and punt coverage, which cost us last year. Coming out of spring ball Dillon is the first-team punter, and we will let them continue to compete throughout camp. Marshall is an older player and could handle both kicking duties."

THE SCHEDULE

lowa's schedule includes nonconference home games against Illinois State, Pittsburgh, and North Texas, along with a road trip to Iowa State for the annual Iowa Corn Cy-Hawk Series contest. Pitt earned a bowl invitation a year ago, while Illinois State lost a close contest for the FCS national championship. The Hawkeyes rallied to win at Pitt a year ago, but lost at home to Iowa State on the final play of the game. North Texas is coached Dan McCarney, an Iowa City native and former Hawkeye player and assistant coach.

The Hawkeyes open the Big Ten season at Wisconsin against the defending West Division champions. Iowa also has league road games at Northwestern, Indiana, and Nebraska.

lowa's home schedule in conference play includes Illinois (Homecoming), Maryland, and Minnesota, along with the home finale against Purdue.

Five of lowa's seven home games are against teams that participated in postseason play in 2014. For the first time ever, lowa will play two night games (Pittsburgh and Minnesota) in Kinnick Stadium.

The Hawkeyes have sold out Kinnick Stadium in 62 of the last 78 games over the past 12 seasons and once again ranked among the top 25 in the nation in home attendance in 2014. lowa's 36 straight home sellouts (2003-08) is a school record. Since 2002, the Hawkeyes have a 64-24 (.727) home record.

KIRK COMMENTS:

"With Northern Iowa last year, North Dakota State next season, Illinois State this year, those were arguably the best three FCS programs in the country last year, so we have that covered. Illinois State is a well-coached, high-quality football team. Coach (Brock) Spack has Big Ten experience, along with a veteran quarterback returning. Illinois State was an outstanding football team last year and will be very good this year. It's nice that we don't have to leave the state in the nonconference, but they all are quality opponents. We're excited to have the first of our two night games with Pittsburgh; September is going to be a big month for us."



HAWKEYE HISTORY

lowa has played 1,193 games since beginning football in 1889. lowa's overall record is 613-541-39 (.530). That includes a 386-213-16 (.641) record in home games, a 227-328-23 (.413) record in games away from Iowa City, a 306-366-25 (.457) mark in Big Ten games and a 269-177-15 (.600) record in Kinnick Stadium.

RETURNING STARTERS

Based on its usual starting lineup from a year ago, lowa is expected to return 14 starters for the 2015 season, including five on offense and seven on defense, plus K Marshal Koehn and P

The returning starters on offense include OL Austin Blythe, FB Macon Plewa, WR Tevaun Smith, OL Jordan Walsh, and OL Sean Welsh.

The returning starters on defense include LB Bo Bower, LB Josey Jewell, DB Desmond King, DB Jordan Lomax, DB Greg Mabin, DL Nate Meier, and DL Drew Ott.

IOWA LEADERSHIP GROUP

The University of Iowa football program has 16 players on its 2015 Leadership Group, including 13 seniors, two juniors, and one sophomore. The purpose of the group is to assist in formulating policies, and being involved in team decision-making matters regarding the upcoming season. Players are selected by a team vote.

The seniors are OL Austin Blythe, RB Jordan Canzeri, DL Darian Cooper, FB Adam Cox, TE Jake Duzey, WR Jacob Hillyer, PK Marshall Koehn, DB Jordan Lomax, DE Nate Meier, DE Drew Ott, LB Travis Perry, FB Macon Plewa and WR Tevaun Smith. The junior class is represented by QB C.J. Beathard and RB LeShun Daniels, Jr., and LB Josey Jewell represents the sophomore class.

GLANCE AT THE SCHEDULE

- The Hawkeyes open Big Ten play at Wisconsin on Oct. 3. This marks the 13th time in Kirk Ferentz's 17 years at lowa that the Hawkeyes open the conference season on the road.
- For the first time in program history lowa plays more than one night game at Kinnick Stadium. Home games against Pitt (Sept. 19) and Minnesota (Nov. 14) kickoff at 7 p.m. (CT). The Minnesota game is televised on BTN.
- The Hawkeyes open the season Sept. 5 against Illinois State at 11 a.m. The Redbirds lost to North Dakota State in the 2014 FCS title game. Iowa opens the 2016 season hosting North Dakota State.
- Iowa will face Maryland on Oct. 31 in Iowa City. It marks Maryland's first football game in Iowa City.
- · The Hawkeyes do not face Big Ten opponents Michigan, Michigan State, Ohio State, Penn State, and Rutgers.
- Iowa's Homecoming game is Oct. 10 against Illinois at 11 a.m. lowa is 56-42-5 all-time in Homecoming contests, and has won five of its last Homecoming games.
- Three of Iowa's nonconference opponents are led by coaches who have been assistants in the Big Ten, including Illinois State's Brock Spack (Purdue), Pitt's Pat Narduzzi (Michigan State), and North Texas' Dan McCarney (Iowa, Wisconsin). Iowa State's Paul Rhoads was a graduate assistant under John Cooper at Ohio State.
- North Texas head coach Dan McCarney and North Texas quarterback Andrew McNulty are Iowa City, Iowa, natives. McNulty was North Texas' leading passer in 2014.
- North Texas head coach Dan McCarney is the second lowa City native in as many years to coach in Kinnick Stadium (Terry Allen, Missouri State). McCarney, a Hawkeye assistant from 1977-89,

- will make his seventh appearance on the opposing sideline at Kinnick. He was 3-3 as a visitor as Iowa State's head coach.
- lowa has four trophy games on its schedule in 2015: lowa State (Cy-Hawk), Minnesota (Floyd of Rosedale), Wisconsin (Heartland), and Nebraska (Heroes).

TURN ON THE LIGHTS

For the first time in program history lowa plays two night games at Kinnick Stadium. The Hawkeyes' host Pittsburgh on Saturday, Sept. 19, and Minnesota on Saturday, Nov. 14. Both games will be televised live on BTN beginning at 7 p.m. (CT).

lowa has not played a night game at Kinnick Stadium since entertaining Penn State in October, 2012. Iowa has hosted 10 evening games in Kinnick Stadium, with five of those starting after 7 p.m.

lowa is 6-4 in night games in Kinnick Stadium. Iowa has wins over Northwestern (2011), Penn State (2010), Michigan (2009), Syracuse (2007), Arizona State (2003), and Northern Illinois (1999), and losses to Penn State (2012), Ohio State (2006), Iowa State (2002), and Miami, Florida (1992).

FERENTZ AMONG TOP 10

Head coach Kirk Ferentz has 115 wins as a member of the Big Ten Conference, the ninth most in conference history. He has 68 Big Ten wins, also the ninth most in conference history. He is 1-of-8 coaches to rank among the top 10 in both categories. The others include Woody Hayes (OSU), Amos Alonzo Stagg (CHI), Bo Schembechler (MICH), Hayden Fry (IOWA), Robert Zuppke (ILL), Lloyd Carr (MICH), and Barry Alvarez (WIS).

Ferentz also has six bowl wins as a member of the Big Ten, tying Fry and Carr for No. 2 all-time. Only Alvarez has more (9).

FERENTZ SECOND IN LONGEVITY

Kirk Ferentz enters his 17th season as lowa's head football coach and ranks second in longevity among FBS head coaches. Ferentz is first among Big Ten coaches and nationally ranks behind Virginia Tech's Frank Beamer (28). Ferentz is tied for second with Bob Stoops of Oklahoma.

IOWA PROGRAM NOTES

- The Hawkeyes have earned bowl eligibility in 13 of the last 14 seasons.
- Iowa earned Big Ten Conference championships in 2002 and 2004 and placed second in 2009. Iowa (8-0, 2002) is one of four Big Ten teams to post a perfect mark in conference play since 1998 (BCS era).
- Iowa has ranked in the top 10 in the final Associated Press and CNN/USA Today coaches polls in four times since 2002, including a ranking of seventh in both polls at the conclusion of the 2009 season. Iowa ranked eighth in 2002, 2003 and 2004 and the Hawkeyes were also 20th in 2008.
- lowa established a school record with 11 wins in 2002 (11-2) and matched that record in 2009. In 2009, Iowa started 9-0 and won 10 regular season games for just the fourth time in school
- lowa won 10 or more games in three consecutive years (2002-04) for the first time in school history.
- Kirk Ferentz has been named Big Ten Coach of the Year three times (2002, 2004 & 2009) and he was named National Coach of the Year in 2002. Ferentz joins Michigan's Bo Schembechler (four), Iowa's Hayden Fry (three) and Penn State's Joe Paterno (three) as the only coaches to be honored in more than two seasons.



- Iowa has had national award winners in: Robert Gallery (2003) Outland, Top Lineman); Brad Banks (2002 Davey O'Brien, Top Quarterback; 2002 Associated Press National Player of the Year); Dallas Clark (2002 Mackey, Top Tight End); Nate Kaeding (2002 Groza, Top Kicker); Shonn Greene (2008 Doak Walker, Top Running Back); Brandon Scherff (2014 Outland, Top Lineman).
- lowa's football record in the 2000 decade was 80-45 (.640), a record that ranks as the best decade in Iowa football history, based on total wins. Iowa posted a record of 77-40-4 (.652) during the 1980's and the Hawkeyes were 62-53-2 (.538) in the 1990's.
- Part of the Hawkeyes' long term success is due to the stability in the program. Iowa has had just two head coaches since 1979. Hayden Fry took over prior to the 1979 season and coached through the 1998 season, posting a record of 143-89-6. Current coach Kirk Ferentz replaced Fry, leading the program for the 17th season. Ferentz also served as lowa's offensive line coach from 1981-89 under Fry.

IOWA FOOTBALL AND THE NFL

- There are 38 Hawkeyes currently active in the NFL.
- At least one Iowa Hawkeye has been selected in every NFL Draft since 1978.
- Kirk Ferentz has produced seven first-round draft picks, tied for ninth most among active college coaches.
- Since 2011, Iowa has had 22 players drafted in the NFL. Among Big Ten teams, only Ohio State matches Iowa's NFL total. Iowa has had five first round picks in the last six NFL drafts, tying Wisconsin (5) for the league lead.
- lowa had 22 players drafted from 2010-15, including four first round picks (OL Bryan Bulaga, 2010; DE Adrian Clayborn, 2011; OL Riley Reiff, 2012; OL Brandon Scherff, 2015).
- Iowa and Alabama were the only two college football programs to have a first round draft selection following the 2009, 2010 and 2011 seasons.
- Iowa had six players drafted in the 2012 NFL Draft, which tied for the most in the Big Ten and tied for fourth in the country.
- Former Hawkeye Marshal Yanda (Baltimore OL) is a four-time Pro-Bowler (2011-14) and was named NFL All-Pro in 2012, 2013, and 2014.
- In NFL 2011 regular season statistics, former Hawkeye linebackers Chad Greenway (Minnesota) and Pat Angerer (Indianapolis) finished third and fourth, respectively, in tackles. Greenway was named to the Pro Bowl in 2012 and 2013.
- Three former Hawkeyes were involved in the 2012 Super Bowl. DB Tyler Sash played for the Super Bowl champion New York Giants, while LB Jeff Tarpinian was on the injured reserve roster of the New England Patriots. Former Iowa center Brian Ferentz, now is his fourth year as lowa's offensive line coach, was New England's tight ends coach.
- Former Iowa DB Sean Considine and OL Marshal Yanda won Super Bowl rings with the 2012 Baltimore Ravens in the 2013 Super Bowl.
- Every lowa senior starting tight end (11) under Kirk Ferentz has been drafted in the NFL or made an NFL team in his first year as a rookie (including 2015 rookie Ray Hamilton).
- All 11 members of lowa's starting defensive unit in 2008 were either drafted or signed to NFL free agent contracts following
- Over the past 13 years, 123-of-137 (90 percent) of lowa's senior starters have been drafted in the NFL or signed NFL free agent contracts.

FIND THE NFL-ER

Since 1999, Kirk Ferentz's first year as UI head coach, the Hawkeyes have had a future NFL player start on the offensive line every season.

In each of the last eight years, an eventual NFL first-round draft pick started on the offensive line. Brandon Scherff, selected by the Washington Redskins fifth overall in 2015, was Iowa's left tackle from 2012-14. Riley Reiff, selected 23rd overall by the Detroit Lions in 2012, started at left tackle from 2010-11. Bryan Bulaga, selected 23rd overall by the Green Bay Packers in 2010, started at left guard in 2007 before moving to left tackle in 2008-09.

From 2005-06, Baltimore Ravens All-Pro Marshal Yanda shared time at tackle and guard for the Hawkeyes. Mike Elgin, a seventh round selection of New England, was lowa's starting center in 2004. Pete McMahon, drafted by Oakland in 2005, was lowa's right guard in 2003. Oakland's first round pick in 2004, Robert Gallery, was Iowa's left tackle from 2001-03. Eric Steinbach (Cincinnati) started at guard for Iowa from 2000-02, and Bruce Nelson (Carolina) was a four-year starter from 1999-02. Both players were second round draft picks in 2003.

AMONG THE BEST IN THE BIG TEN

lowa has posted a 6-6 bowl record under head coach Kirk Ferentz. Since the 2001 season, only Ohio State has won more bowl games (including the FBS championship game), than lowa. Following is the record for Big Ten teams in bowl games since 2001:

Team	Record	Pct.	Team	Record	Pct.
Ohio State	7-6	.538	Wisconsin	5-8	.385
lowa	6-6	.500	Purdue	3-5	.375
Rutgers	6-3	.667	Michigan	3-8	.273
Penn State	6-5	.545	Illinois	2-3	.400
Maryland	5-4	.555	Northwesterr	1-6	.143
Michigan State	e 5-5	.500	Minnesota	3-7	.300
Nebraska	5-7	.417	Indiana	0-1	.000

IN THE RANKINGS

Here are lowa's most recent wins vs. nationally-ranked opponents:

24-16 over #13 Michigan, 11/5/11 37-6 over #5 Michigan State, 10/30/10

24-3 over #20 Penn State, 10/02/10 Road: 38-28 over #24 Michigan, 10/16/10 21-10 over #4 Penn State, 9/26/09

Neutral: 24-14 over #9 Georgia Tech, Orange Bowl, 1/5/10

30-25 over #11 LSU, Capital One Bowl, 1/1/05

56 AND COUNTING

The Hawkeyes have played 56 consecutive games without a missed or blocked PAT, the longest streak of any school in the nation. Iowa has converted on 168 consecutive PATs during the streak.

PAULSENS ARE A FAMILIAR FACE

lowa freshmen Landan and Levi Paulsen are the sixth set of twins to play football at the University of Iowa. The offensive linemen from Woodbury High School in Northwest Iowa join the company of Leo and Lloyd Jensvold (1929-30), Harold and Herbert Shoener (1946-47), Kent and Kevin Ellis (1977-80), Aaron and Evan Kooiker (1992), and Shane and Shaun Prater (2008).

The Paulsens are one of three sets of brothers on Iowa's 2015 roster, joining DB Kevin Ward and OL Ryan Ward, and OL James Daniels and RB LeShun Daniels.



IOWA WILL RECEIVE

lowa received the opening kickoff in 12-of-13 games last season (not Maryland). In 16 seasons as lowa's head coach, Kirk Ferentz and the Hawkeye received the opening kickoff in 161-of-200 games (95-67). Iowa has started the game on defense in 38-of-200 games under Ferentz (20-18). Iowa started the game on defense one time last year (loss at Maryland, 38-31).

IOWA AMONG TOP 25 IN WINS, 2002-14

lowa has posted 104 wins since the start of the 2002 season, tied for the 21st highest total in Division I football. The list includes the following: Boise State (148); Ohio State (143); Oklahoma (137); USC (135); LSU (134); Georgia (128); Alabama (127); Texas (126); TCU (126); Oregon (126); Florida State (124); Virginia Tech (123); Wisconsin (122); Auburn (117); Florida (117); West Virginia (114); Virginia (111); Utah (112); Nebraska (110); Miami, FL (105); Iowa (104); Texas Tech (104); Michigan (102).

IOWA BOWL NOTES

lowa has appeared in 28 bowl games with a record of 14-13-1 (.518). The Hawkeyes have competed in the Rose (five times), Outback (four), Alamo (four), Holiday (three), Orange (two), Peach (two), Sun (two), Insight (two), Gator/TaxSlayer (two), and the Capital One, and Freedom bowls once.

- Iowa has played 12 bowl games under Kirk Ferentz (6-6).
- lowa has been bowl eligible 13 of the last 14 seasons under head coach Kirk Ferentz and his staff.
- lowa ranks third in Big Ten bowl appearances. Ohio State has received a conference-best 45 bowl bids, followed by Michigan (43), lowa (28) and Wisconsin (26).
- During the BCS bowl era (1998-2013), the Big Ten qualified 27 teams for BCS bowls, more than any other conference. Eight different Big Ten programs played in BCS bowl games, including two appearances by lowa (1-1).
- For just the second time in league history, 10 Big Ten Conference teams competed in bowl games in 2014 (2011). Ohio State won the inaugural College Football Playoff, while Michigan State won the Cotton Bowl, another College Football Playoff bowl.

ALL ABOARD TO KINNICK STADIUM!

The Hawkeye Express, the passenger train that transports fans from Coralville to Kinnick Stadium, is once again available for fans traveling to Kinnick Stadium on Iowa Football game days. The Hawkeye Express enters its 12th season. Adults can ride the train for \$12, round trip, while children (12-and-under) ride for free. Tickets can be purchased in advance at the UI Ticket Office or on game day at the Hawkeye Express depot located near the boarding ramp. Media credentials are accepted as well.

Free parking is located in lots near the Comfort Suites and Coral Ridge Mall. Fans can begin boarding the train three hours prior to 11 a.m. kickoffs, and four hours prior to the start of afternoon and night games. Return trips begin at the start of the fourth period and run 90 minutes after the game.

The Hawkeye Express is owned by the Iowa Northern Railway Company and operates on the Iowa Interstate Railroad.

KIRK FERENTZ RADIO SHOW

lowa Coach Kirk Ferentz is featured on "Hawk Talk with Kirk Ferentz" each week during the regular season. The 90-minute radio call-in show is hosted by Gary Dolphin, the play-by-play voice of the lowa Hawkeyes. The show airs each Wednesday evening at 7 p.m. from Carlos O'Kelly's in lowa City.

HOME GROWN HAWKEYES

lowa's roster of 119 players includes 51 players from lowa. The roster includes 14 players from Illinois; nine from Texas; seven from Maryland, Ohio; six from Missouri, five from Michigan; three from Florida, Nebraska, and New Jersey; two from South Dakota, Wisconsin, and Canada; one from Alabama, Minnesota, New York, Oklahoma, and Tennessee.

ALL IN THE FAMILY

lowa coach Kirk Ferentz has two of his three sons involved in the lowa program again in 2015. Brian, a former Hawkeye letterman and captain (2003-05), is in his fourth season as lowa's offensive line coach. Steven is an offensive lineman who is in his fourth season as a redshirt junior. James Ferentz was a three-year starter on the Hawkeye offensive line and a team captain before graduating in 2013.

FATHER'S FOOTSTEPS

lowa has nine players on its 2015 roster whose father played for the Hawkeyes. WR Brandon Bishop (Willie in 1986), QB Drew Cook (Marv in 1985-88), OL Cole Croston (Dave in 1984-86), OL Mitch Keppy (Myron in 1986-87), LS Tyler Kluver (Todd in 1986-87), TE George Kittle (Bruce in 1977-80), WR Anthony Nelson (Jeff in 1990-92), TE Peter Pekar (Jim in 1980-81), and QB Ryan Schmidt (Rick 1984-85).

MORE THAN ONE

Twelve high schools have contributed more than one player to the current Iowa football roster. Dowling Catholic HS in West Des Moines, Iowa; Providence Catholic HS in Homer Glen, Illinois; and Solon HS in Solon, Iowa, all graduated three current Hawkeyes. The schools with two current Hawkeyes include DeMatha Catholic HS (Washington, D.C.), Harding HS (Warren, Ohio), Hartley-Melvin-Sanbron HS (Hartley, Iowa), Regina HS (Iowa City, Iowa), Waukee HS (Waukee, Iowa), West Branch HS (West Branch, Iowa), West Lyon HS (Inwood, Iowa), Williamsburg HS (Williamsburg, Iowa), Woodbury Central HS (Moville, Iowa).

THE HAWKEYES, SIZE WISE

Redshirt freshman WR Brandon Bishop and freshman WR Emmanuel Ogwo are the lightest Hawkeye players at 170 pounds. Junior DL Jaleel Johnson is the heaviest at 310 pounds. A total of seven Hawkeye players are listed at 300 pounds or more.

The tallest player, at 6-8, is redshirt freshman DE Matt Nelson. The shortest player, at 5-8, is sophomore WR Jonathan Parker.

The average Hawkeye player is 6-2 and weighs 232 pounds. That is the one inch taller and two pounds heavier than the average lowa player in 2013.

IOWA AT THE HEAD OF CLASS IN COACHING LANDSCAPE

The University of Iowa has produced more active FBS head coaches than any other school. Bret Bielema (Arkansas), Bob Diaco (UCONN), Dan McCarney (North Texas), Bob Stoops (Oklahoma), and Mark Stoops (Kentucky) all earned undergraduate degrees from the University of Iowa. Bielema, Diaco, Bob Stoops, and Mark Stoops played for former UI head coach Hayden Fry. McCarney played on teams coached by Frank Lauterbur and Bob Commings. All five head coaches served as assistants under Fry.



99 - - Nathan Bazata (BUDGET-uh) **Defensive Line** 6-2, 284, Sophomore Howells, Nebraska (Howells-Dodge HS)

2015 -- Listed as first team defensive tackle following spring practice.

2014 Honors - - Academic All-Big Ten ... 2014 - - Saw action in nine games, recording four solo tackles, including a shared tackle for loss ... recorded a shared tackle for loss for first career tackle in 30-14 win at Illinois as defense allowed just 88 net rushing yards

and 235 yards total offense ... recorded two assisted tackles in 26-24 loss to No. 14 Wisconsin . . . recorded one assisted tackle in 37-34 overtime loss to Nebraska.

2013 Honors - - Team Leader Award, Defense ... 2013 - - Redshirted.

High school honors - - Nominated for Gatorade Football Player of the Year as a senior . . . named Division I Player of the Year by Huskerland Prep Reports ... earned first team all-state and all-district honors as a senior, being named honorary captain . . . two-time first team all-state honoree . . . Career - - Four-year letterman as defensive lineman and team captain as a senior as prep team posted 47-3 record in four seasons . . . helped prep team win state championships as a freshman and sophomore, while placing as runner-up as a junior and reaching guarterfinals as a senior . . . recorded 45 tackles as a senior, including nine QB sacks and 11 tackles for loss, with one touchdown on a recovered fumble . . . collected 91 tackles as a junior, with 24 tackles for loss and nine QB sacks, along with a safety . . . had 118 tackles as a sophomore, with 10 tackles for loss, four QB sacks and one safety . . . 71 tackles, including five tackles for loss and two QB sacks as a freshman \dots also four-year wrestling letterman and earned three letters in track, throwing both shot and discus.

Personal - - Born 7/15/94... open major... parents are Laurie and Dan Bazata ... member of prep Honor Roll ... high school coach was Mike Speirs.

Career Bests

Tackles:	2 vs. Wisconsin, 11/22/14
Assists:	2 vs. Wisconsin, 11/22/14
Tackles for Loss:	5 at Illinois 11/15/14

Game-by-Game Defensive Stats

2014	Solo-Ast.	2014 Solo	-Ast.
No. Iowa _	0-0	N'western	_ 0-0
Ball State_	DNP	at Minn	_ 0-0
IA State	DNP	at Illinois	_ 0-1
at Pitt	DNP	Wisconsin	_ 0-2
at Purdue _	0-0	Nebraska	_ 0-1
Indiana	DNP	Tennessee (n)	_ 0-0
at Maryland	d 0-0	Totals	0-4

Career Statistics

Defense _	_Solo	_ Ast	Total	T/Loss _	_Sacks	PBU	_QBH _	_FF _	RF
Freshman	_ 0	4	4	_ 0.5/0_	0/0	0	0	0	_ 0



16 - - **C.J. Beathard (BETH-urd) Quarterback 6-2, 209, Junior Franklin, Tennessee (Battle Ground Academy)

Hawk Item - - One of two juniors named to 2015 Leadership Group ... one of two sophomores named to 2014 Leadership Group . . . one of two redshirt freshmen named to 2013 Leadership Group.

2015 - - Listed as first team quarterback following spring practice.

2014 - - Saw action nine games, with one start . . . completed 52-92 pass attempts for 645 yards and five touchdowns, with two interceptions . . . also rushed 28 times for 156 yards . . . completed 2-3 passes for 20 yards, with only incompletion initially ruled a touchdown before being over-turned, in 17-13 win over Ball State as offense gained 455 yards total offense . . . took every offensive snap in the second half in leading rally from 17-7 deficit in 24-20 win at Pittsburgh . . . completed 7-8 passes for 98 yards, with no interceptions . . . completed 62-yard pass on first drive of third quarter that led to touchdown . . . also had two rushing attempts for five yards ... started at quarterback and played every offensive down in 24-10 win at Purdue . . . completed 17-27 pass attempts for 245 yards and a touchdown, with one interception . . . also ran eight times for 29 yards . . . scoring strike covered 23 yards to give Iowa a 17-10 lead in the third quarter . . . completed 2-5 pass attempts for nine yards and rushed four times for 28 yards in 45-29 win over Indiana . . . completed 5-6 passes for 23 yards and rushed three times for 23 yards in 48-7 win over Northwestern as offense gained 483 yards total offense... completed 3-7 passes for 32 yards and one touchdown in 51-14 loss at Minnesota, the score coming on a 24-yard completion in the final minute. .. completed 3-3 pass attempts for 73 yards and a touchdown, with a long of 53 yards in 30-14 win at Illinois as offense rushed for 304 yards and gained 587 yards total offense . . . scoring strike covered 19-yards for lowa's final score of the day ... completed 13-23 pass attempts for 145 yards and two touchdowns, with one interception in 45-28 TaxSlayer Bowl loss to Tennessee . . . rushed eight times for career-high 82 yards . . . scoring strikes covered 31 and 18 yards.

2013 - - Saw action in five games . . . completed 9-27 pass attempts for 179 yards and one touchdown, with two interceptions . . . also had 13 rushing attempts for 49 yards and two scores . . . saw first career action in 59-3 win over Western Michigan as offense gained 446 yards total offense . . . completed 1-3 passes for 54 yards and rushed four times for 30 yards vs. WMU... completed 4-15 passes for 70 yards, with one interception in 28-9 loss to Wisconsin . . . had one rushing attempt for five yards and a touchdown in 38-14 win at Purdue for first career score . . . was 0-2 passing in 38-17 win at Nebraska, with one rushing attempt for a four-yard touchdown . . . completed 4-7 pass attempts for 55 yards and one touchdown, with one interception in 21-14 Outback Bowl loss to LSU . . . also rushed three times for 11 yards . . . scoring strike covered four-yards in finals minutes to cut deficit to 21-14.

2012 Honors - - Team Leader Award, offense . . . 2012 - - Redshirted.

High school honors - - Earned first team all-state honors as a senior . . . runner-up for "Mr. Football Award" in Tennessee as a senior . . . co-captain and starting quarterback for West team in Tennessee state all-star game . . . led quarterbacks in all-star game by completing 14-of-21 attempts for 146 yards and two touchdowns, with no interceptions . . . two-time first team all-region and region MVP ... named second team all-state as a junior ... Career - - Led state of Tennessee in passing yards, completions and touchdowns as a junior and senior... passed for 2,148 yards and 23 touchdowns as a senior, completing 64 percent of pass attempts . . . totaled 2,408 yards and 19 touchdowns as a junior, completing 58 percent of pass attempts . . . passed for 900 yards and eight touchdowns in five games as a sophomore . . . team advanced to state playoffs three straight years . . . led team to D-II-AA state semifinals as a junior . .. team captain as a senior ... four-year letterman in both football and baseball.

Personal - - Born 11/16/93 . . . leisure studies (Recreation and Sport Business) major . . . member of National Honor Society . . . member of high school Honor Roll and Mu Alpha Theta (Math Honors Scholar) . . . parents are Susan and Casey Beathard . . . high school coaches were Roc Batten and Marty Euverard.

Career Passing Bests

17 at Purdue, 9/27/14
37 at Purdue, 9/27/14
245 at Purdue, 9/27/14
2 vs. Tennessee, 1/02/15
62 at Pittsburgh, 9/20/14

Career Rushing Bests

Attempts:	8, twice, last vs. Tennessee, 1/02/15
Yards:	82 vs. Tennessee, 1/02/15
Touchdowns:	1, twice, last at Nebraska, 11/29/13
Long:	33 vs. Tennessee, 1/02/15

2013 Game-By-Game Stats									
Passing_ ComAt.	Yds.	TD	Int.	_Lng	Rushing	No.	Yds.	TD.	Lng
N. Illinois DNP					N. Illinois	_DNP			
MO State DNP					MO State	_DNP			
at IA State _ DNP					at IA State_	_DNP			
W. Michigan 1-3	_ 54 .	_ 0 _	_ 0_	_ 54	W. Michigan	_4_	_ 30 _	0_	9
at Minn DNP					at Minn	_DNP			
MSU DNP					MSU	DNP			
at OSU DNP					at OSU	_DNP			
N'western _ DNP					N'western _	DNP			
Wisconsin _ 4-15 _	_ 70 .	_ 0 _	_ 1_	_ 38	Wisconsin	_ 4 _	1 _	0_	4
at Purdue0-0	0_	_ 0 _	_ 0_		at Purdue _	1	5_	_1_	5
Michigan 0-0	0_	_ 0 _	_ 0_		Michigan	0	0_	0_	
at Nebraska_0-2	0_	_ 0 _	_ 0_		at Nebraska	_1_	4	_1_	4
LSU (n)4-7	_ 55 .	_ 1 _	_ 1_	_ 35	LSU (n)	3	_ 11 _	0_	_ 11
Totals 9-27 _	_179	_1_	_ 2_	_ 54	Totals	_ 13 _	_ 49 _	2 .	_ 11

2014 Game-By-Game Stats	
Passing_ ComAt. Yds. TD IntLng	Rushing No. Yds. TD_Lng
N. Iowa DNP	N. IowaDNP
Ball State 2-3 20 _ 0 0 13	Ball State 00
IA State DNP	IA StateDNP
at Pitt7-8 98 _ 0 0 62	at Pitt 2503
at Purdue _17-37 245 _ 1 1 46	at Purdue 8 290 17
Indiana2-5 9 0 0 6	Indiana 4 280 20
at Maryland DNP	at Maryland DNP
N'western5-6 23 _ 0 0 12	N'western 3 230 13
at Minn3-7 32 _ 1 0 24	at Minn 2 _ (-11) _0
at Illinois3-3 73 _ 1 0 53	at Illinois 100
Wisconsin0-0000	Wisconsin 00
Nebraska DNP	NebraskaDNP
Tennessee (n)13-23 145 _ 2 1 31	Tennessee (n) 8 820_ 33
Totals 52-92 _645 _ 5 2 62	Totals 28 156 0 _ 33
Career Statistics	
PassingCom At PctYds	TD Int Lng
Freshman 9 27 333 179	1 2 54

Sophomore 52 ___ 92 ___.565____645 _____5 __

Rushing __At. __Yds.__Avg.___TD___Lng

Freshman _ 13 __ 49 __ 3.8 ____ 2 ___ 11

Sophomore 28 __ 156 __ 5.6 ____0 ___

Career____41 __ 205 __ 5.0 ___

Career___61 __119 __.513 __824 ___



2 - - Brandon Bishop Wide Receiver 5-9, 170, Redshirt Freshman Sugar Grove, Illinois (Kaneland HS)

2

_6 _

2015 - - Not listed on depth chart following spring practice.

2014 - - Redshirted after joining the team as a walk-

High school honors - - Earned second-team allarea and first-team all-conference recognition as a senior . . . earned second-team all-area honors for

special teams as a junior . . . Career - - Two-year letterman as wide receiver and defensive back . . . helped team reach second round of state playoffs as a junior and senior while posting combined record of 19-3 . . . career totals include 43 receptions for 684 yards and eight touchdowns . . . as a senior had 37 catches for 578 yards and six touchdowns . . . also a four-year track letterman, competing on three sprint relay units that set school records, along with setting conference record in 4-x-400 relay.

Personal - - Born 8/13/95 . . . open major . . . parents are Donna and Willie Bishop . . . father was an lowa football letterman in 1986 . . . academic all-state as a senior . . . high school coach was Brian Arersa.



63 - - ***Austin Blythe (BLYTH) Offensive Line 6-3, 290, Senior Williamsburg, Iowa (Williamsburg HS)

Hawk Item - - Moved from guard to center during 2013 spring practice . . . one of 13 seniors named to 2015 Leadership Group . . . one of three juniors named to 2014 Leadership Group . . . one of four sophomores named to 2013 Leadership Group . . . one of three redshirt freshmen named to 2012 Leadership Group.

2015 Preseason Honors - - Named to Outland Trophy and Rimington Trophy preseason watch lists . . . preseason second team All-Big Ten by Phil Steele . . . preseason third team All-Big Ten by Athlon Sports . . . 2015 - - Listed as first team center following spring practice.

2014 Honors - - Second team All-Big Ten by league coaches and honorable mention by media . . . second team All-Big Ten by College Sports Madness . . . mid-season first team All-Big Ten by Phil Steele . . . 2014 Preseason Honors - - Named to Rotary Lombardi and Rimington Award preseason watch lists .

. . preseason third team All-Big Ten by Athlon Sports, Phil Steele and College Sports Madness . . . 2014 - - Started all 13 games, including six games at center, one game at right guard and final six games at left guard . . . started at center and played every offensive down in wins over Ball State (17-13), Pittsburgh (24-20) and Purdue (24-10), and loss to lowa State (20-17) . . . moved to right guard during first offensive series of 45-29 win over Indiana and played that position the remainder of the contest . . . started at right guard and played every offensive down in win over Northwestern (48-7) and losses to Maryland (38-31), Minnesota (51-14), No. 14 Wisconsin (26-24), Nebraska (37-34 OT) and TaxSlayer Bowl-opponent Tennessee (45-28) . . . recorded one solo tackle vs. Tennessee.

2013 Honors - - Honorable mention all-Big Ten by league coaches and media . . . 2013 Preseason Honors - - Named preseason second team all-Big Ten by College Sports Madness and fourth team by Phil Steele . . . 2013 - -Started all 13 games at center . . . started at center and played every offensive down in wins over Missouri State (28-14), Iowa State (27-21), Minnesota (23-7), Northwestern (17-10 OT), Michigan (24-21), and losses to Northern Illinois (30-27), Michigan State (26-14), Ohio State (34-24), Wisconsin (28-9) and Outback Bowl-opponent LSU (21-14).

2012 - - First team Freshman All-America by Scout.com . . . 2012 - - Played in 10 games, with nine starts at right guard . . . missed two full games and one partial game due to injury . . . started at right guard and played every offensive down in win over Northern Illinois (18-17) and losses to Iowa State (9-6), Northwestern (28-17), Purdue (27-24), Michigan (42-17) and Nebraska (13-7).

2011 - - Redshirted.

62

High school honors - - Named honorable mention on Parade All-America team . . . two-time first team all-state honoree . . . three-time first team alldistrict selection . . . Ed Thomas Award nominee . . . named High School Wrestler of the Year as a senior by *Iowa City Press-Citizen* ... Career - - Helped prep squad to state playoff appearances in 2008, 2009 and 2010, compiling 28-5 overall record . . . team captain as a senior . . . completed career with 123 tackles, 40 tackles for loss, 14 QB sacks and three fumble recoveries . . . had 20 tackles, five tackles for loss and three fumble recoveries as a sophomore . . . collected 40 tackles, 17 tackles for loss and five QB sacks as a junior . . . had 63 tackles, 18 tackles for loss and nine QB sacks as a senior . . . earned three straight state heavyweight wrestling titles after placing second at state meet as a freshman...compiled 187-11 prep wrestling record and holds state record with 143 career pins . . . posted 50-1 record as a senior, becoming 72nd wrestler in state history to win three straight state titles and 43rd wrestler to reach state finals four straight years . . . earned varsity letters in football (3), wrestling (4) and track (4).

Personal -- Born 6/16/92... communication studies major... member of prep Honor Roll and National Honor Society \dots parents are Mary and Curt Blythe \dots . attended same high school as LS Jackson Subbert . . . high school coach was Curt Ritchie.



75 - - *Ike Boettger (BOT-gir) Offensive Line 6-6, 300, Sophomore Cedar Falls, Iowa (Cedar Falls HS)

Hawk Item - - Moved from tight end to offensive line

2015 - - Listed as first team right tackle following spring practice.

2014 Honors -- Academic All-Big Ten ... 2014 -- Saw action in eight games . . . saw first action of career in 31-23 win over Northern Iowa as offense gained 401

total offense . . . saw action in 17-13 win over Ball State as offense gained 455 yards total offense . . . saw action in 48-7 win over Northwestern as offense gained 483 yards total offense . . . started as second tight end in 26-24 loss to No. 14 Wisconsin as offense gained 412 yards total offense against the topranked defense in the nation.

2013 - - Redshirted.

High school honors - - Selected to compete in 2013 lowa Shrine Game . . . named first team all-state by Des Moines Register and Iowa Newspaper Association as a senior . . . first team all-conference and all-metro honors as a senior . . . first team all-metro as a junior . . . Career - - Played tight end, wide receiver, quarterback and defensive back as a prep while earning two letters ... helped prep team post 22-4 record as a junior and senior, reaching state

semifinals each season ... had 33 receptions for 452 yards and four touchdowns | Ga as a senior . . . on defense registered 61 tackles, five QB sacks, six pass breakups and two fumble recoveries . . . in seven games as a junior quarterback, completed 58-95 pass attempts for 750 yards and nine touchdowns, with one interception ... team captain in both football and basketball ... three-year basketball letterman, earning second team all-conference in basketball as a

Personal - - Born 10/05/94 . . . given name is Isaac . . . pre-business major . . . parents are Kris and Tim Boettger . . . member of prep Honor Roll with a 3.5 career GPA . . . one of two players from Cedar Falls on Iowa roster . . . high school coaches were Pat Mitchell and Brad Remmert.



41 - - *Bo Bower Linebacker 6-1, 228, Sophomore West Branch, Iowa (West Branch HS)

Hawk Item - - Put on scholarship prior to start of 2014 season after joining program as a walk-on.

2015 - - Listed as first team weakside linebacker following spring practice.

2014 Honors - - Honorable mention Freshman All-Big Ten by BTN.com... 2014 -- Started all 13 games at outside linebacker . . . collected 38 tackles, including

18 solo stops and 20 assists . . . also had 5.5 tackles for loss and one sack, two interceptions and two pass break-ups . . . started at outside linebacker in first action of career in 31-23 win over Northern lowa . . . recorded first career interception vs. UNI, along with one QB sack and two total tackles . . . recorded one solo tackle and two assists in 17-13 win over Ball State as defense allowed just two field goals and 219 yards total offense . . . collected five tackles (three solos, two assists) in 20-17 loss to lowa State. . . recorded one solo tackle and one assist as defense allowed just three points in the second half in 24-20 win at Pittsburgh . . . recorded four tackles (one solo, three assists) in 24-10 win at Purdue as defense allowed just 156 yards total offense . . . recorded three tackles, including one tackle for loss, along with second interception of the season that led to second guarter touchdown in 45-29 win over Indiana ... recorded two tackles, including a shared tackle for loss, along with one pass break-up in 38-31 loss at Maryland. . . recorded one pass break-up as defense allowed just 180 yards total offense in 48-7 win over Northwestern ... recorded one solo tackle and two assists in 51-14 loss at Minnesota ... recorded one solo tackle and one assist, including a tackle for loss in 30-14 win at Illinois as defense allowed just 88 net rushing yards and 235 yards total offense . . . collected career-best seven tackles, including three solo tackles and four assists, along with one tackle for loss and one QB pressure in 26-24 loss to No. 14 Wisconsin . . . recorded one solo tackle and one assist in 37-34 overtime loss to Nebraska . . . recorded two solo tackles and one assist, including one tackle for loss in TaxSlayer Bowl loss to Tennessee.

2013 - - Redshirted after joining program as a walk-on.

High school honors - - Named second team all-state linebacker as a senior . . . first team all-district defensive back and district MVP as a senior . . . third team all-state and first team all-district at defensive end as a junior . . . honorable mention all-district as a sophomore . . . Career - - Helped prep team post threeyear record of 29-6, while reaching playoffs all three years . . . recorded 57 tackles as a senior, with six tackles for loss and five interceptions . . . rushed for 710 yards and gained 304 receiving yards . . . 47 tackles as a junior, with four tackles for loss and two interceptions ... recorded 550 receiving yards ... as a sophomore had 32 tackles, while rushing for 220 yards and gaining 110 yards receiving . . . team captain as a senior . . . three-year football letterman while playing running back, defensive back and linebacker . . . earned four letters in baseball and track.

Personal -- Born 10/31/94... sociology major... parents are Tammy and Chris Bower . . . four-year member of prep Honor Roll . . . attended same high school as DL Jacob Giese . . . high school coach was Butch Pederson.

Career Bests

Ourcer Desis	
Tackles:	_ 7 vs. Wisconsin, 11/22/14
Solos:	_ 3, twice, last vs. Wisconsin, 11/22/14
Assists:	_ 4 vs. Wisconsin, 11/22/14
Tackle for Loss:	_ 1, four times, last vs. Tennessee, 1/02/15
QB Sack:	1 vs. Northern Iowa, 8/30/14
Interception:	_ 1, twice, last vs. Indiana, 10/11/14
Pass Break-Up:	1, twice, last time vs. Northwestern, 11/01/14

Game-bv-0	Cama Da	famaire	Ctata
Game-Dv-C	same be	iensive	Siais

2014	Solo-Ast.	2014 So	olo-Ast.
N. Iowa	1-1	N'western	0-0
Ball State_	1-2	at Minn	1-2
IA State	3-2	at Illinois	1-1
at Pitt	1-1	Wisconsin	3-4
at Purdue _	1-3	Nebraska	1-1
Indiana	2-1	Tennessee (n)	2-1
at Maryland	d 1-1	Totals	18-20

Career Statistics

Defense _	_Solo _	Ast	Total	T/Loss_	Sacks	In-Yds	PBU	FF	$_{\rm RF}$
Freshman	_18	20 _	_ 38 _	_5.5/13 _	1/6 _	2-2	_ 2_	0	0



90 - - Sam Brincks **Defensive End** 6-5, 260, Redshirt Freshman Carroll, Iowa (Kuemper HS)

2015 - - Not listed on depth chart following spring

2014 - - Redshirted after joining the team as a walk-on.

High school honors - - Earned first team allconference and all-state honors on offense as a junior and senior . . . was honorable mention all-conference as a sophomore . . . Career - - Three-year letterman

as offensive lineman and defensive end . . . led team to Class 2-A state title as a senior with perfect 14-0 record as team compiled three-year record of 36-3 . . . set school record for sacks in a game (five) . . . missed five games as a senior due to injury ... had 22.5 tackles and seven tackles for loss as a senior, with two fumble recoveries and an interception return for a touchdown ... as a junior had 80 tackles, including 19 tackles for loss, 11.5 sacks and two fumble recoveries . . . had 44 tackles as a sophomore, with 15 tackles for loss, seven sacks and one fumble recovery \dots team captain as a senior \dots also three year letterman in both basketball and track . . . two-time all-state selection in basketball.

Personal - - Born 10/20/95 ... pre-business major ... parents are Jodi and Rick Brincks . . . four-year member of prep Honor Roll . . . high school coach was Chad Klein.



33 - - ***Jordan Canzeri (CAN-zear-ee) **Running Back** 5-9, 192, Senior Troy, New York (Troy HS)

Hawk Item - - 45th player in school history to surpass 1,000 career rushing yards (207-1,089) . . . ranks 36th in career rushing yards . . . had lowa's top single game rushing performance in 2013 with 20 attempts for 165 yards and one touchdown at Purdue... one of 10 true freshmen to see action in 2011 before missing 2012 season due to injury . . . one of 13

seniors named to 2015 Leadership Group.

2015 - - Listed as second team running back following spring practice.

2014 - - Saw action in 11 games, with one start . . . ranked second in rushing yards with 102 attempts for 494 yards . . . nine pass receptions for 123 yards and one touchdown...recorded seven KO returns for 135 yards (19.3 average) ... rushed seven times for 22 yards and one reception for 13 yards in 31-23 win over Northern Iowa as offense gained 401 yards total offense . . . rushed five times for 26 yards and gained 53 yards on two receptions, along with one KO return for 30 yards in 17-13 win over Ball State as offense gained 455 yards total offense . . . had career-long pass reception (50) and KO return (30) vs. BSU) . . . rushed three times for 18 yards and had two KO returns for 43 yards in 20-17 loss to lowa State . . . rushed eight times for 23 yards in 24-20 win at Pittsburgh . . . rushed for 63 yards on 15 attempts in 24-10 win at Purdue as offense gained 420 yards total offense . . . rushed eight times for 32 yards, with a long of 11 yards in 45-29 win over Indiana as offense gained 426 yards total offense ... rushed eight times for 35 yards in 38-31 loss at Maryland as offense gained 433 yards total offense . . . rushed 12 times for 68 yards at Illinois, with a long of 20 yards, and also had one KO return for 21 yards in 30-14 win at Illinois as offense rushed for 304 yards and gained 587 yards total offense . .



. rushed eight times for 32 yards and had one reception for 27 yards and 26 yards on two KO returns in 26-24 loss to No. 14 Wisconsin as offense gained 412 yards total offense against top-ranked defense in the nation . . . rushed 16 times for 55 yards and had three receptions for 17 yards and one touchdown in 37-34 overtime loss to Nebraska . . . scored on five-yard reception with 1:49 remaining in fourth quarter to give lowa a 31-28 advantage . . . led rushing attack in TaxSlayer Bowl loss to Tennessee with 12 carries for 120 yards for second career 100-yard rushing game . . . also had two receptions for 13 yards and one KO return for 15 yards vs. Tennessee.

2013 - - Saw action in 12 games . . . rushed 74 times for 481 yards and two touchdowns, along with four receptions for 61 yards . . . also averaged 15 yards on three KO returns . . . had two rushing attempts for six yards in 30-27 opening loss to Northern Illinois . . . rushed three times for 13 yards and had one reception for five yards in 28-14 win over Missouri State as offense gained 491 yards total offense . . . rushed for 10 yards on three attempts as offense gained 378 yards total offense in 27-21 win at lowa State . . . rushed 13 times for team-leading 73 yards, including first career touchdown on 16-yard run in 59-3 win over Western Michigan as offense gained 446 yards total offense and rushed for over 200 yards in fourth straight game . . . rushed three times for 13 yards in 23-7 win at Minnesota as offense gained 464 yards total offense and rushed for over 200 yards in fifth straight outing . . . recorded two KO returns for 29 yards in 17-10 OT win over Northwestern . . . led rushing attack in 28-9 loss to Wisconsin with five attempts for 58 yards, with a long of 43 yards, the longest of his career . . . posted 20 rushing attempts for career-best 165 yards in 38-14 win at Purdue, including 2-yard touchdown and a long of 18 yards, as offense rushed for 318 yards and gained 509 yards total offense . . . rushed 12 times for 50 yards and had two receptions for 27 yards in 24-21 win over Michigan as offense gained 407 yards total offense . . . rushed six times for 59 yards in 38-17 win at Nebraska, along with a 29-yard pass reception to set up a touchdown and a 16-yard KO return . . . 37-yard run led to a fourth quarter touchdown after being stopped at two-yardline . . . rushed seven times for 34 yards in 21-14 Outback Bowl loss to LSU.

2012 - - Suffered major knee injury during spring practice and redshirted.

2011 - - Saw action in seven games, with one start . . . rushed 31 times for 114 yards and had six receptions for 28 yards and a touchdown . . . also averaged 19.5 yards on four KO returns . . . rushed five times for 30 yards, with a long of 12 yards in first action of career in 45-17 win over Louisiana-Monroe as offense gained 453 yards total offense . . . rushed four times for 26 yards, along with one KO return for 29 yards in 45-24 win over Indiana as offense gained 456 yards total offense . . . recorded one KO return for 16 yards in 22-21 loss at Minnesota . ..recorded two KO returns for 33 yards in 24-16 win over 13th-ranked Michigan ... led rushing attack with 58 yards on 22 carries and had six receptions for 28 yards and a touchdown in Insight Bowl loss to Oklahoma . . . had nine-yard scoring reception in fourth quarter to cut deficit to 21-14.

High school honors - - Earned first team all-state honors as a senior . . . offensive MVP of regional final, state semifinal and state championship game ... earned second team all-state honors as a junior ... named Section Two and Division Player of the Year as a junior . . . earned all-area honors as punt returner . . . Career - - Team advanced to state championship game as a senior and posted 21-2 record his last two seasons . . . rushed for 2,048 yards and 33 touchdowns as a senior and had five receptions for 30 yards and scored three special teams touchdowns ... recorded 36 solo tackles and 10 assists on defense, including 12 tackles for loss, three QB sacks and two interceptions . . . rushed for 1,252 yards as a junior . . . first running back at Troy HS with back-toback seasons over 1,000 rushing yards and first player with over 2,000 yards in a season ... holds school records for rushing yards and all-purpose yards ... also set single season marks for rushing touchdowns (33) and total touchdowns (36) ... team captain as a senior ... earned two football letters as running back and defensive back and competed as sprinter on track team for four years.

Personal - - Born 2/18/93 . . . sociology major . . . earned NYSPHSAA Scholar Athlete team award . . . parents are Regina and Brian Canzeri . . . high school coach was Jack Burger.

Career Rushing Bests

. 22 vs. Oklahoma, 12/30/11
165 at Purdue, 11/09/13
1, twice, last at Purdue, 11/09/13
43 vs. Wisconsin, 11/02/13

Career Receiving Bests

Receptions:	6 vs. Oklahoma, 12/30/11
Yards:	53 vs. Ball State, 9/06/14
Touchdowns:	1, twice, last vs. Nebraska, 11/28/14
Long:	50 vs. Ball State, 9/06/14

Career KO Return Bests

Number:	2, four times, last vs. Wisconsin, 11/22/14
Yards:	_ 43 (2 returns) vs. Iowa State, 9/13/14
Long:	_ 30 vs. Ball State, 9/06/14

Game-By-Game Stats

Rushing				
2011	_No	Yds	_TD	Lng
TN Tech	DNP			
at IA State	DNP			
Pitt	DNP			
ULM	5	30 _	0	_ 12
at PSU	0	_ 0	0	
N'western	DNP			
Indiana	4	_ 26	0	_ 15
at Minn	0	_ 0	0	
Michigan	0	_ 0	0	
Mich. State _	0	_ 0	0	
at Purdue	_INJ			
at Nebraska_	_INJ			
Oklahoma (n)	22_	58 _	0	_ 12
Totals	_31_	114_	0.	_ 15
Rushina				

2013 _No._ Yds._ TD _ Lng N. Illinois ____2___6 ___0___4

Totals	_74_	481	_ 2 _	43
LSU (n)	7	34	0	13
at Nebraska_	6	. 59	0	37
Michigan	_ 12 _	50	0	12
at Purdue	_ 20 _	165	1	18
Wisconsin	5	58	0	43
N'western	0	_ 0 _	0	
at OSU	DNP			
MSU	0	_ 0 _	0	
at Minn	3	13	0	_ 9
W. Michigan	_ 13 _	73	1	16
at IA State	3	10	0	_ 9
MO State	3	13	0	10
				_

Rushina

2014	_No	_Yds	$_{TD}_{D}$	Lng
N. Iowa	7	_ 22 _	0	_ 8
Ball State	5	_ 26 _	0	_ 17
IA State	3	_ 18 _	0	_ 9
at Pitt	8	_ 23 _	0	_ 8
at Purdue	_ 15 _	63	0	_ 14
Indiana	8	_ 32 _	0	_ 11
at Maryland_	8	_ 35 _	0	_ 14
N'western	_INJ			
at Minn	_INJ			
at Illinois	_ 12 _	68 _	0	_ 20
Wisconsin	8	_ 32 _	0	_ 16
Nebraska	_ 16 _	_ 55 _	0	_ 15
Tennessee (n)	12_	120	0	_ 32
Totals	102	494	_ 0 _	32

Rece	eiv	in	g
201	4		

TN Tech	DNP			
at IA State	DNP			
Pitt	DNP			
ULM	_ 0 _	0 _	0_	
at PSU				
N'western	DNP			
Indiana	_ 0 _	0 _	0_	
at Minn	_ 0 _	0 _	0_	
Michignan	_ 0 _	0 _	0_	
Mich. State	_ 0 _	0 _	0_	
at Purdue	. Inj.			
at Nebraska	. Inj.			
Oklahoma (n)	_6_	_ 28_	_ 1_	_ 12
Totals	_6_	_ 28_	_ 1_	_12
Receiving				

___ No. _Yds. _TD Lng

No.	_Yds.	_TD	Lng
_ 0 _	0 _	_ 0_	
_ 1 _	5 _	_ 0_	5
_ 0 _	0 _	_ 0_	
_ 0 _	0 _	_ 0_	
_ 0 _	0 _	_ 0_	
DNP			
_ 0 _	0 _	_ 0_	
_ 0 _	0 _	_ 0_	
_ 0 _	0 _	_ 0_	
_ 2 _	_ 27_	_ 0_	_ 17
_ 1 _	_ 29_	_ 0_	_ 29
_ 0 _	0 _	_ 0_	
4	_ 61_	_ 0_	_ 29
	_ 0 1 0 1 0 0 0 0 0 0 0 2 1 0 0 0 0 1 0 0 1 0 0 0 1 0 0 0 1 0 0 0 1 0 0 0 1 0 0 0 1 0 0	0 0 0 0 1 1 5 1 5 1 5 1 5 1 5 1 5 1 5 1	NoYdsTD 0

Receiving

2014	INO.	_ ras	ַעו	Lng
N. Iowa	_ 1 _	_ 13	_ 0 _	_ 13
Ball State	_ 2 _	_ 53	_ 0 _	_ 50
IA State	_ 0 _	0	_ 0 _	
at Pitt	_ 0 _	0	_ 0 _	
at Purdue	_ 0 _	0	_ 0 _	
Indiana	_ 0 _	0	_ 0 _	
at Maryland	_ 0 _	0	_ 0 _	
N'western	INJ			
at Minn	INJ			
at Illinois	_ 0 _	0	_ 0 _	
Wisconsin	_ 1 _	_ 27	_ 0 _	_ 27
Nebraska	_ 3 _	_ 17	_ 1	7
Tennessee (n)	_ 2 _	_ 13	_ 0 _	_ 12
Totals	_ 9 _	_123 _	_ 1_	_ 50

Game-by-Game Kickoff Returns



Gairie-by-G				
2011	_No	Yds.	_TD_	Lng
TN Tech	DNP			
at IA State	DNP			
Pitt	DNP			
ULM	0	_ 0 _	0	
at PSU				
N'western	DNP			
Indiana	1_	_ 29 _	0_	_ 29
at Minn	1_	16	0	_ 16
Michigan	2_	33	0	_ 19
Mich. State _	0_	_ 0 _	0	
at Purdue	_INJ			
at Nebraska_	_INJ			
Oklahoma (n) _0	_ 0 _	0	
Totals	_ 4 _	. 78	_ 0 _	_ 29
2014	_No	Yds.	_TD_	Lng
N. Iowa	0	_ 0 _	0	
Ball State	1_	30	0	_ 30
IA State	2_	43	0	_ 22
at Pitt				
at Purdue	0	0	0	
				_

Indiana _____0__ 0 ___0__ - - -

at Maryland___0__ 0 ___0__ - - -

INJ

at Illinois _____1__ 21 __0__ 21 Wisconsin ___2_ 26 __0__ 13

Nebraska____0__0 __0__---

Tennessee (n) _1__ 15 __0__ 15

Totals _____ 7 _ 135 _ 0 _ 30

2013	No.	_Yds.	_TD	Lng
N. Illinois	0	0 _	_ 0_	
MO State	0	0 _	_ 0_	
at IA State	0	0 _	_ 0_	
W. Michigan	0	0 _	_ 0_	
at Minn	0	0 _	_ 0_	
MSU	0	0 _	_ 0_	
at OSU	_DNP			
N'western	2	_ 29_	_ 0_	_ 17
Wisconsin	0	0 _	_ 0_	
at Purdue	0	0 _	_ 0_	
Michigan	0	0 _	_ 0_	
at Nebraska_	_ 1 _	_ 16_	_ 0_	_ 16
LSU (n)	0	0 _	_ 0_	
Totals	3	_ 45_	_ 0_	_ 17

Career Statistics

N'western ___INJ

at Minn.____

Career Stat	เรแบร				
Rushing	_No	Yds	Avg	TD	Lng
Freshman	31	114	3.7	0	15
Sophomore_	_ 74	481	6.5	2	43
Junior	102 _	494	4.8	0	32
Career	207 _	1,089	5.3	2	43
Receiving_	_No	Yds	Avg	TD	Lng
Freshman	6	28	4.7	1	12
Sophomore_	4	61	15.2	0	29
Junior	9	123	13.7	1	50
Career	_ 19	212	11.1	2	50
KO Returns_	_No	Yds	Avg	TD	Lng
Freshman	4	78	19.5	0	29
Sophomore_	3	45	15.0	0	17
Junior	7	135	19.3	0	30
Career	14	258	18.4	0	30



97 - - **Darian Cooper **Defensive Line** 6-2, 282, Senior Elkridge, Maryland (DeMatha Catholic HS)

Hawk Item - - One of 13 seniors named to 2015 Leadership Group.

2015 - - Not listed on depth chart following spring practice . . . did not participate in spring drills due to fall injury.

2014 - - Listed as second team left defensive tackle following spring practice . . . did not see action in

2014 due to injury.

2013 - - Saw action in all 13 games . . . recorded 18 tackles, including eight solo tackles and 10 assists . . . also had 1.5 tackles for loss and one OB sack . .. saw action in 30-27 opening loss to Northern Illinois, recording one solo tackle . . . recorded two assisted tackles as defense allowed just 197 yards total offense in 28-14 win over Missouri State . . . recorded one solo tackle, his first career QB sack to stop an ISU drive in the first half in 27-21 win at lowa State as defense allowed just 59 net rushing yards . . . recorded two solo tackles and two assists as defense allowed just 209 yards total offense in 59-3 win over

Western Michigan . . . recorded one assisted tackle as defense allowed just 165 yards total offense and 30 net rushing yards in 23-7 win at Minnesota . . . recorded two assisted tackles, including a shared tackle for loss in 26-14 loss to Michigan State . . . recorded one solo tackle in 34-24 loss at Ohio State, 38-14 win at Purdue and 21-14 Outback Bowl loss to LSU ... recorded one solo tackle and one assist in 17-10 OT win over Northwestern . . . recorded two assisted tackles as defense allowed just 89 net rushing yards in 38-17 win at Nebraska.

2012 - - Played in all 12 games, with two starts at defensive tackle . . . recorded 16 solo tackles and 18 assists, including 3.5 tackles for loss, two pass break-ups and one recovered fumble . . . started at defensive tackle in 18-17 win over Northern Illinois for first career action, recording one solo tackle, one assist and a pass break-up . . . recorded two solo stops and two assists, including a shared tackle for loss in 9-6 loss to lowa State . . . recorded two solo tackles in 27-16 win over Northern Iowa . . . recorded one assisted tackle in 32-31 loss to Central Michigan and 19-16 win at Michigan State . . . collected two solo tackles and three assists, along with one QB pressure in 31-13 win over Minnesota as defense allowed just 299 yards total offense and collected four turnovers . . . recorded two solo tackles and three assists to match career-best of five tackles in 38-14 loss to Penn State . . . recorded two solo tackles and one assist, including one tackle for loss in 28-17 loss at Northwestern . . . recorded one solo tackle and two assists in 27-24 loss to Purdue, including one tackle for loss . . . also had first fumble recovery of career, which led to first lowa touchdown, and added one pass break-up . . . recorded three solo tackles in 42-17 loss at Michigan . . . matched career-best with five tackles in 13-7 loss to Nebraska, including one solo tackle for loss and four assists.

2011 Honors - - Team Leader Award, Defense . . . 2011 - - Redshirted.

High school honors - - Named all-metro and metro defensive MVP in Baltimore area as a senior . . . first team all-conference and all-state as a senior . .. second team all-state as a junior ... earned third team all-conference honors as a center during junior season . . . named team defensive MVP as a senior . . . Career - - Holds single game school record with five QB sacks . . . recorded 10 QB sacks, four forced fumbles and three pass break-ups as a senior . . . collected 12 QB sacks and two pass break-ups as a junior and had eight QB sacks as a sophomore . . . helped prep team post 20-4 record in his final two seasons and advance to state playoffs in each of three seasons . . . team captain as a senior ... also competed in track, tossing shot put and discus.

Personal - - Born 1/5/93 . . . pre-business/communication studies major . . . mother is Catherine Cooper-Grogans ... high school coach was Bill McGregor.

Career Bests

13

Game-by-Game Defensive Stats

came ay c	= 0.0.	ioiro otato	
2012 9	Solo-Ast.	2013	Solo-Ast.
NIU (n)	1-1	N. Illinois	1-0
IA State	2-2	MO State	0-2
UNI	2-0	at IA State_	1-0
CMU	0-1	W. Michigan	2-2
Minn	2-3	at Minn	0-1
at MSU	0-1	MSU	0-2
PSU	2-3	at OSU	1-0
at N'western	2-1	N'western_	1-1
at Indiana _	0-0	Wisconsin	0-0
Purdue	1-2	at Purdue	1-0
at Michigan_	3-0	Michigan	0-0
Nebraska	1-4	at Nebraska	0-2
Totals	16-18	LSU (n)	1-0
		Totals	8-10

Career Statistics

Defense _	Solo	_Ast	Total	T/Loss	Sacks	_ Int-Yds.	_PBU _	FF_	_ RF
Freshman	_16 _	_ 18 _	_ 34 _	_3.5/10	0/0	0-0	2	0	_ 1
Sophomoi	re 8	_ 10 _	_ 18 _	_1.5/10	1/9	0-0	0	0	0
Career	24 _	_ 28 _	_ 52 _	_ 5/20_	1/9	0-0	2	0	_ 1



38 - - *Adam Cox **Fullback** 5-11, 234, Senior Chana, Illinois (Stillman Valley HS)

Hawk Item - - Put on scholarship prior to start of 2014 season after joining program as a walk-on . . . one of 13 seniors named to 2015 Leadership Group.

2015 - - Listed as second team fullback following spring practice.

2014 - - Did not see action in 2014 due to preseason injury.

2013 - - Played in all 13 games, with three starts . . . gained 16 yards on four rushing attempts and had three receptions for 51 yards . . . averaged 16 yards on two KO returns . . . saw first action of career in 30-27 opening loss to Northern Illinois, recording two KO returns for 32 yards . . . recording one pass reception for five yards in 59-3 win over Western Michigan, as offense gained 446 yards total offense and rushed for over 200 yards in fourth straight game ... gained 35 yards on first pass reception of career and gained five yards on only rushing attempt in 23-7 win at Minnesota as offense gained 464 yards total offense and rushed for over 200 yards in fifth straight game . . . rushed one time for four yards in 38-14 win at Purdue as offense rushed for 318 yards and gained 509 yards total offense ... recorded one reception for 11 yards as offense gained 407 yards total offense in 24-21 win over Michigan . . . recorded seven yards on two rushing attempts in 38-17 win at Nebraska.

2012 - - Did not see any game action.

2011 - - Redshirted after joining the team as a walk-on.

High school honors - - Earned all-state honorable mention and selected as Stateline Player of the Year as a senior . . . two-time first team all-conference Career - - Earned three letters in football as running back and linebacker . . . helped prep team win state title as a junior and return to title game as a senior, posting two-year record of 27-1... team captain as a senior... rushed for 1,782 yards and 34 touchdowns as a senior, while collecting 94 tackles on defense. .. gained 1,197 yards and scored 12 touchdowns as a junior, with 106 tackles and nine QB sacks as a junior . . . also lettered in basketball.

Personal - - Born 9/24/92 . . . health and human physiology major . . . parents are Lori and Jeff Cox . . . high school coach was Mike Lalor.

Career Rushing Bests

Attempts:	2 at Nebraska, 11/29/13
Yards:	7 at Nebraska, 11/29/13
Long:	5, twice, last at Nebraska, 11/29/13

Career Receiving Bests

Receptions:	1, three times, last vs. Michigan, 11/23/13
Yards:	35 at Minnesota, 9/28/13
Long:	35 at Minnesota, 9/28/13

Career KO Return Bests

Number:	2 vs. Northern IIIInois, 8/31/13
Yards:	32 (2 returns) vs. Northern Illinois, 8/31/13
Long:	16, twice, last vs. Northern Illinois, 8/31/13

Gamo-Ry-Gamo State

Gaine-by-G	aiiie	Stats	•						
Rushing					Receiving				
2013	_No.	_Yds.	_TD_	Lng	2013	No.	_Yds.	TD	Lng
N. Illinois	0_	0_	0		N. Illinois	_ 0 _	0 _	_ 0 _	
MO State	0_	0	0		MO State	_ 0 _	0 _	_ 0 _	
at IA State	0_	0_	0		at IA State	_ 0 _	0 _	_ 0 _	
W. Michigan	0_	0	0		W. Michigan _	_ 1 _	5 _	_ 0 _	_ 5
at Minn	1_	5 _	0	5	at Minn	_ 1 _	_ 35_	_ 0 _	_35
MSU	0_	0_	0		MSU	_ 0 _	0 _	_ 0 _	
at OSU	0_	0	0		at OSU	_ 0 _	0 _	_ 0 _	
N'western	0_	0_	0		N'western	_ 0 _	0 _	_ 0 _	
Wisconsin	0_	0	0		Wisconsin	_ 0 _	0 _	_ 0 _	
at Purdue	1_	4_	0	_ 4	at Purdue	_ 0 _	0 _	_ 0 _	
Michigan	0_	0_	0		Michigan	_ 1 _	_ 11_	_ 0 _	_11
at Nebraska_	2_	7 _	0	5	at Nebraska_	_ 0 _	0 _	_ 0 _	
LSU (n)	0_	0_	0		LSU (n)	_ 0 _	0 _	_ 0 _	
Totals	_ 4 .	_ 16 _	_ 0 _	_ 5	Totals	_ 3 _	_ 51_	_ 0 _	_35

KO Returns

2013	_No	Yds.	_TD_	Lng	2013	No.	_Yds.	TD	Lng
N. Illinois	2	32	0	_ 16	N'western	_ 0 _	0 _	_ 0 _	
MO State	0	_ 0 _	0		Wisconsin	_ 0 _	0 _	_ 0 _	
at IA State	0	_ 0 _	0		at Purdue	_ 0 _	0 _	_ 0 _	
W. Michigan	0	_ 0 _	0		Michigan	_ 0 _	0 _	_ 0 _	
at Minn	0	_ 0 _	0		at Nebraska	_ 0 _	0 _	_ 0 _	
MSU	0	_ 0 _	0		LSU (n)	_ 0 _	0 _	_ 0 _	
at OSU	0	_ 0 _	0		Totals	_ 2 _	_ 32_	_ 0 _	_16

Career Statistics

Career Stat	เรแบร				
Rushing	No	Yds	Avg	TD	Lng
Freshman	0	0	0.0	0	
Sophomore_	4	16	4.0	0	5
Career	_ 4	16	4.0	0	5
Receiving_	_No	Yds	Avg	TD	Lng
Freshman	0	0	0.0	0	
Sophomore_	3	51	17.0	0	35
Career	_ 3	51	17.0	0	35
KO Returns_	_No	Yds	Avg	TD	Lng
Freshman	0	0		0	
Sophomore_	2	32	16.0	0	16
Career	_ 2	32	16.0	0	16



64 - - *Cole Croston Offensive Line 6-5, 295, Junior Sergeant Bluff, Iowa (Sergeant Bluff-Luton HS)

2015 - - Listed as second team left tackle following spring practice.

2014 - - Saw action on special teams in 10 games . . . saw action at right tackle in loss at Minnesota . . . saw action in 30-14 win at Illinois as offense rushed for 304 yards and gained 587 yards total offense.

2013 - - Saw action in two games . . . saw first career action in 38-14 win at Purdue as offense rushed for 318 yards and gained 509 vards total offense.

2012 - - Redshirted after joining the team as a walk-on.

High school honors - - Earned first team all-conference honors as offensive lineman and punter . . . Career - - Earned three letters as offensive lineman and punter . . . also lettered in basketball, baseball and golf as a prep . . . helped prep team reach state playoffs as a sophomore and junior.

Personal - - Born 12/25/93 ... business direct administration major ... earned academic all-conference and all-state honors . . . parents are Kim and Dave Croston . . . his father, Dave, was a three-year letterman at lowa (1984-86) . . . high school coach was Chris Zyzda.



78 - - James Daniels Offensive Line 6-4, 285, Freshman Warren, Ohio (Harding HS)

Hawk Item - - Joined program for 2015 spring practice.

2015 - - Not listed on depth chart following spring practice.

High school honors - - Earned all-state honorable mention honors as a junior and senior . . . earned Five Blocks of Granite Award as a senior . . . first-team All-

Northeast Ohio as a junior and senior, along with first team all-conference and all-county . . . earned Buckeye Blue Chip recognition as a junior and senior . . . Career - - Three-year football letterman as offensive and defensive lineman . . . team captain as a senior . . . helped prep team reach first round of playoffs as a sophomore . . . started all 10 games as a senior, helping teammate rush for over 1,000 yards . . . started all nine games as a junior, as team rushed for over 1,500 yards . . . started all 11 games as a sophomore, as team rushed for over 2,000 yards and offensive line did not allow a single sack \dots also lettered in track, tossing shot put and discus.

Personal - - Born 9/13/97 . . . biology major . . . parents are Alicia and LeShun Daniels . . . brother of lowa running back LeShun Daniels, Jr. . . . one of three sets of brothers on the lowa roster . . . high school coach was Steve Arnold.



29 - - LeShun Daniels, Jr.^ (Luh-SEAN) **Running Back** 6-0, 225, Junior Warren, Ohio (Harding HS)

Hawk Item - - Suffered injury in practice after seventh game and missed five games before returning for limited action in bowl game . . . one of four true freshmen to see action in 2013 ... attended Harding HS as a junior and senior after attending Dekalb, Illinois HS as a freshman and sophomore . . . one of two juniors named to 2015 Leadership Group.

2015 -- Listed as first team running back following spring practice.

2014 - - Saw action in five games, missing several games due to injury . . . rushed 15 times for 49 yards and one touchdown and had one pass reception for five yards . . . rushed eight times for 15 yards and had one reception for five yards in 31-23 win over Northern Iowa, while scoring first career touchdown on 13-yard run in the first quarter . . . rushed four times for 20 yards in 17-13 win over Ball State as offense gained 455 yards total offense . . . had one rushing attempt for seven yards and a key first down as offense gained 420 yards total offense in 24-10 win at Purdue . . . had one rushing attempt for no gain as offense gained 433 yards total offense in 38-31 loss at Maryland . . . suffered injury in practice prior to 48-7 win over Northwestern and missed final five games of regular season . . . rushed once for seven yards in TaxSlayer Bowl loss to Tennessee.

2013 - - Saw action in seven games . . . rushed 36 times for 142 yards . . . saw first action of career in 28-14 win over Missouri State and offense gained 491 yards total offense . . . rushed six times for 30 yards vs. MSU, with a long of 10 yards . . . rushed 13 times for 54 yards in 59-3 win over Western Michigan to set career-best in both attempts and yards ... recorded four rushing attempts for 14 yards in 34-24 loss at Ohio State . . . rushed three times for eight yards in 17-10 OT win over Northwestern ... rushed four times for 14 yards in 28-9 loss to Wisconsin . . . rushed five times for 22 yards, with a long of 10 yards in 38-14 win at Purdue as offense rushed for 318 yards and gained 509 yards total offense.

High school honors - - Earned first team all-state, all-district, all-county and all-conference honors as a senior . . . named Lake Erie League Player of the Year as a senior . . . all-county first team as a junior . . . honorable mention all-conference and all-area as a sophomore . . . Career - - Earned three letters in football and four in track . . . rushed for 1,614 yards and 15 touchdowns on 261 attempts as a senior as team posted 9-2 record . . . rushed 165 times for 908 yards and seven touchdowns as a junior . . . totaled 243 yards and one touchdowns on KO returns as a junior . . . rushed 88 times for 406 yards and five touchdowns as a sophomore at Dekalb HS, helping team reach playoffs for first time in over 20 seasons . . . team captain as a senior . . . earned allstate honors on 400-meter relay team as a junior . . . football team captain as a senior...ranks fourth in career rushing yards at Harding HS.

Personal - - Born 6/4/95 . . . pre-physical therapy major . . . parents are Alicia and LeShun Daniels . . . member of National Honor Society and prep Honor Roll . . . brother of OL James Daniels . . . one of three sets of brothers on the Iowa roster . . . high school coach was Steve Arnold.

Career Rushing Bests

Attempts:	13 vs. Western Michigan, 9/21/13
Yards:	54 vs. Western Michigan, 9/21/13
Touchdowns:	1 vs. Northern Iowa, 8/30/14
Long:	14 vs. Western Michigan, 9/21/13
Career Receiving Be	ests

Receptions:	1 vs. Northern Iowa, 8/30/14
Yards:	5 vs. Northern Iowa, 8/30/14
Long:	5 vs. Northern Iowa, 8/30/14

Game-By-Gan	ne Stats	5						
Rushing				Receiving				
2013N		_TD_Ln	g	2013		_Yds.	_TD	Lng
N. Illinois D				N. Illinois		_	_	
MO State	6 30	0 10)	MO State	0_	0 _	_ 0_	
at IA State D	NP			at IA State		_	_	
W. Michigan _ 1		0 14		W. Michigan		0 _	_ 0_	
at Minn D				at Minn				
MSU D	NP			MSU	_DNP	_	_	
at OSU	4 14	07		at OSU	0_	0 _	_ 0_	
N'western				N'western				
Wisconsin	4 14	06		Wisconsin	0_	0 _	_ 0_	
at Purdue		0 10)	at Purdue		0 _	_ 0_	
Michigan D				Michigan	_DNP			
at Nebraska		0	-	at Nebraska_	0_	0 _	_ 0_	
LSU (n) D				LSU (n)				
Totals 3	6_142	_ 0 _ 14	ŀ	Totals	0_	0 _	_ 0_	
Rushing				Receiving				
2014N	oYds.	_TD_Ln	g	2014	_ No	_Yds.	_TD	Lng
N. Iowa			3	N. Iowa				
Ball State	4 20	08		Ball State	0	0 _	_ 0_	
IA State D	NP			IA State	_DNP			
at Pitt D				at Pitt	_DNP			
at Purdue	1 7 _	07		at Purdue	0	0 _	_ 0_	
Indiana D	NP			Indiana	_DNP			
at Maryland	10 _	0	-	at Maryland_	0	0 _	_ 0_	
N'westernII	٧J			N'western	_ INJ			
at MinnI	۷J			at Minn	_ INJ			
at IllinoisI	٧J			at Illinois	_ INJ			
WisconsinI	۷J			Wisconsin	_ INJ			
NebraskaI	٧J			Nebraska	_ INJ			
Tennessee (n) _	17_	07		Tennessee (n)	_0_	0 _	_ 0_	
Totals 1	5_49	_ 1 _ 13	3	Totals	_1_	5 _	_ 0_	_ 5
Career Statist								
RushingN	o	Yds	_ Avg.	TD	Lng			
Freshman 3	6	142	3.9_	0	14			
Sophomore 1	4	_ 42	3.0_	11	13			
Sophomore 1 Career 5	0	184	3.7_	1	14			
ReceivingN	0	Yds	_ Avg.	TD	_ Lng			
Freshman	0	0		0				
Sophomore	1	5	5.0_	0	5			
Career								



7 - - ***Sean Draper^ **Defensive Back** 6-0, 190, Senior Cleveland, Ohio (Glenville HS)

Hawk Item - - One of seven true freshmen to see action in 2012.

2015 - - Listed as second team right cornerback following spring practice.

2014 - - Saw action in 12 games . . . recorded eight tackles, including five solo stops and three assists, and had one interception for 22 yards . . . recorded

two solo tackles in 24-20 win at Pitt as defense allowed just three points in the second half . . . recorded first career interception, along with 22 yard return, in 38-31 loss at Maryland, along with one solo tackle . . . recorded one solo tackle as defense allowed just 180 yards total offense in 48-7 win over Northwestern ... recorded one solo tackle saw action in loss at Minnesota and 26-24 loss to No. 14 Wisconsin . . . recorded one assisted tackle in 30-14 win at Illinois and TaxSlayer Bowl loss to Tennessee.

2013 - - Saw action in nine games, recording four solo tackles, one assist and one pass break-up...recorded one assisted tackle as defense allowed just 197 yards total offense in 28-14 win over Missouri State . . . recorded a career-high three solo tackles as defense allowed just 209 yards total offense in 59-3 win over Western Michigan . . . recorded one solo tackle in 34-24 loss at Ohio State ... recorded one pass break-up as defense allowed just 89 net rushing yards in 38-17 win at Nebraska.



2012 - - Saw action in 11 games, recording five solo tackles, one assist and one pass break-up... recorded one pass break-up in 27-16 win over Northern Iowa ... recorded one solo tackle and one assist in 19-16 win at Michigan State... recorded one solo tackle in 32-31 loss to Central Michigan, 38-14 loss to Penn State, 28-17 loss at Northwestern and 27-24 loss to Purdue.

High school honors - - Earned honorable mention all-state honors as a senior . . . first team all-conference as a senior . . . Career - - Earned three varsity letters as defensive back and wide receiver, while also being used on punt and kickoff returns . . . helped team advance to state playoffs three straight years, compiling 31-6 record . . . team captain as a senior . . . recorded 40 tackles as a senior, with four interceptions and three forced fumbles . . . had 10 punt return touchdowns, four receiving touchdowns and an interception return touchdown . . . collected 40 tackles as a junior, with three interceptions and three forced fumbles . . . also competed in track . . . member of state championship 800-meter relay during indoor season.

Personal - - Born 6/14/94 ... pre-medicine major ... member of prep Honor Roll . . . mother is Lisa Debose . . . high school coach was Ted Ginn.

Career Defensive Bests

Tackles:	3 vs. Western Michigan, 9/21/13
Solos:	3 vs. Western Michigan, 9/21/13
Assists:	1, four times, last vs. Tennessee, 1/02/15
Interception:	1 at Maryland, 10/18/14
Pass Break-Up:	1, twice, last at Nebraska, 11/29/13

Game-by-Game Defensive Stats

2012 Solo-A	st.	2013 Sol	o-Ast.	2014 Solo-Ast	t.
NIU (n)	0-0	N. Illinois	0-0	N. lowa 0-	0
IA State	0-0	MO State	0-1	Ball State 0-	0
UNI	0-0	at IA State	0-0	IA State0-	0
CMU	1-0	W. Michigan	3-0	at Pitt2-	0
Minn	0-0	at Minn	0-0	at Purdue DN	Р
at MSU	1-1	MSU	0-0	Indiana0-	0
Penn State	1-0	at OSU	1-0	at Maryland1-	0
at N'western	1-0	N'western	_ DNP	N'western0-	1
at Indiana	0-0	Wisconsin	_ DNP	at Minn1-	0
Purdue	1-0	at Purdue	0-0	at Illinois0-	1
at Michigan	0-0	Michigan	_ DNP	Wisconsin 1-	0
NebraskaD	NP	at Nebraska	0-0	Nebraska0-	0
Totals	5-1	LSU (n)	_ DNP	Tennessee 0-	1
		Totals	4-1	Totals5-3	3

Career Statistics

Defense _	Solo	_ Ast	Total	T/Loss	_Sacks	_ Int-Yds	_PBU _	FF _	RF
Freshman _	_ 5	1	6	0/0 _	0/0 _	0-0	1	0	_ 0
Sophomore	4	1	5	0/0 _	0/0 _	0-0	1	0	_ 0
Junior	_ 5	3	8	0/0 _	0/0 _	1-22	0	0	_ 0
Career	14	5	_ 19 _	0/0	0/0	1-22_	2	0_	0



87 - - *** Jake Duzey (DEW-zee) **Tight End** 6-4, 248, Senior Troy, Michigan (Athens HS)

Hawk Item - - Led Big Ten tight ends with 36 receptions in 2014 . . . 85-yard scoring reception at Ohio State in 2013 ranks as ninth longest scoring reception in school history, including second longest reception by a tight end . . . 138 receiving yards at Ohio State in 2013 are most by a tight end under Coach Kirk Ferentz . . . one of 13 seniors named to 2015 Leadership Group.

2015 Preseason Honors - - Named to Mackey Award preseason watch list . .. preseason fourth team All-Big Ten by Phil Steele . . . 2015 - - Not listed on depth chart following spring practice due to injury.

2014 Honors - - Academic All-Big Ten . . . second team All-Big Ten by College Sports Madness ... honorable mention All-Big Ten by league media ... named CFPA honorable mention Tight End of the Week for his play in win at Illinois and home loss to No. 14 Wisconsin . . . 2014 Preseason Honors - - Named to CFPA Tight End Trophy preseason Watch List ... 2014 - - Saw action in all 13 games, with six starts . . . third on team in receptions and receiving yards (36-392) and tied for team lead with three receving touchdowns . . . posted

career-high seven receptions for 34 yards in 31-23 win over Northern Iowa as offense gained 401 yards total offense . . . had three receptions for 26 yards and one touchdown, including game-winning 12-yard scoring reception with one minute left to play in 17-13 win over Ball State as offense gained 455 yards total offense . . . had one tackle in 20-17 loss to Iowa State . . . had two receptions for 11 yards, along with one solo tackle on special teams, in 24-20 win at Pittsburgh . . . had two receptions for six yards in 24-10 win at Purdue as offense gained 420 yards total offense ... one of two tight ends in the starting line-up in 45-29 win over Indiana as offense gained 426 yards total offense . . . four receptions for 23 yards vs. Indiana, including 12-yard touchdown reception for first score of the game . . . recorded career-high eight receptions for 80 yards, with a long of 23 yards in 38-31 loss at Maryland as offense gained 433 yards total offense ... recorded one reception for two yards in 51-14 loss at Minnesota . . . caught three passes for 110 yards, including a long of 53 yards, in 30-14 win at Illinois as offense rushed for 304 yards and gained 587 yards total offense . . . had four receptions for 72 yards, including nine-yard scoring reception in the fourth guarter in 26-24 loss to No. 14 Wisconsin as offense gained 412 yards total offense against top-ranked defense in the nation . . . had two receptions for 28 yards in 37-34 overtime loss to Nebraska.

2013 Honors - - Named CFPA honorable mention Tight End of the Week for his play vs. Ohio State . . . 2013 - - Saw action in all 13 games, with seven starts as second tight end . . . recorded 19 receptions for 270 yards and two touchdowns . . . saw action in 28-14 win over Missouri State as offense gained 491 yards total offense ... career-best three receptions for 26 yards vs. Missouri State, with a long of 18 yards . . . saw action in 26-14 loss to Michigan State, recording one reception for five yards . . . one of three tight ends in starting line-up in 34-24 loss at Ohio State . . . enjoyed best game of career at OSU, with six receptions for 138 yards and first career touchdown ... 85-yard scoring reception late in third quarter tied game at 24-24 and ranks as ninth longest scoring reception in school history . . . one of two tight ends in starting line-up in 17-10 OT win over Northwestern, recording two receptions for 27 yards . . . one of two tight ends in starting line-up in 28-9 loss to Wisconsin, recording two receptions for eight yards . . . one of two tight ends in starting line-up in 38-14 win at Purdue as offense rushed for 318 yards and gained 509 yards total offense . . . one reception for three yards and a touchdown in win at Purdue . . . one of three tight end in the starting line-up in 38-17 win at Nebraska, recording one reception for five yards . . . one of two tight ends in starting line-up in 21-14 Outback Bowl loss to LSU . . . led team with 58 receiving yards on three receptions vs. LSU.

2012 - - Saw action in 11 games . . . three receptions for 16 yards . . . had first two receptions of career in 19-16 win at Michigan State for 14 yards . . . recorded one reception for two yards in 24-21 loss at Indiana.

2011 - - Redshirted.

High school honors - - Named to Rivals.com all-state Dream Team as a senior ... first team all-state, all-conference, all-region and all-area as a senior . . . first team all-conference and all-area and second team all-region as a junior . . . second team all-area and all-region as a sophomore . . . named Count on Me Player of the Year, team MVP and Hawk of the Year as a senior . . . ranked No. 10 Michigan Blue Chip Player by Detroit News . . . nominated for Mr. Football and Detroit Athletic Club Michigan High School Athlete of the Year . . . team offensive Player of the Year as a junior . . . Career - - Started at both wide receiver and defensive end as a senior . . . holds school records for receptions, receiving yards, touchdown receptions, average per reception, all-purpose yards and all-purpose yards per game . . . ranks second in career touchdown receptions . . . three-year football letterman as tight end, wide receiver, defensive end and safety ... 38 receptions for 629 yards and four touchdowns as senior, along with 34 rushing attempts for 173 yards . . . also used on punt and kickoff returns, with one kickoff return touchdown . . . 37 receptions for 535 yards and six touchdowns as a junior . . . gained 271 yards on 16 receptions and had two touchdowns as a sophomore . . . two-time team captain . . . also lettered three years in basketball and one year in baseball.

Personal - - Born 1/17/93 . . . pre-physician assistant major . . . Honor Roll and Scholar Athlete for four years . . . parents are the late Greg Duzey, Laura Duzey, and step-father Chuck Cahill ... high school coach was Josh Heppner.

Career Receiving Bests

Catches:	8 at Maryland, 10/18/14
Yards:	138 at Ohio State, 10/19/13
Long:	85 at Ohio State, 10/19/13
Touchdowns:	1, four times, last vs. Indiana, 10/11/14



Game-By-	Game	Recei	iving	Stats
2012	No.	Yds.	TD	Ina

2012	No	Yds.	_TD_	Lng
NIU (n)	0_	_0_	0	
IA State	0_	_0_	0	
UNI	0	_0_	0	
CMU	0_	_0_	0	
Minn	0_	_0_	0	
at MSU	2	14	0_	_ 11
PSU	0_	_0_	0	
at N'western	0_	_0_	0	
at Indiana _	1	_ 2 _	0	_ 2
Purdue	0_	_0_	0	
at Michigan	0	_0_	0	
Nebraska	0_	_0_	0	
Totals	_ 3 _	16	_ 0 _	11
	Totals	19	270	_ 2

	Total	s 19	270	_2
2014	No	Yds.	_TD_	Lng
N. Iowa	7_	_ 34	0_	_ 9
Ball State	3	_ 26	1_	_ 12
IA State	0	0	0_	
at Pitt	2_	_ 11	0_	6
at Purdue _	2_	6_	0_	3
Indiana	4	_ 23	1_	_ 12
at Maryland	88	80	0_	23

2013	No.	_Yds	TD Lng
N. Illinois	_ 0 _	0	_ 0
MO State	_ 3 _	_ 26	0_ 18
at IA State	_ 0 _	0	_ 0
W. Michigan _	_ 0 _	0	_ 0
at Minn	_ 0 _	0	_ 0
MSU	_ 1 _	5	_ 05
at OSU	_6_	_138 _	_ 1 85
N'western	_ 2 _	_ 27	0_ 20
Wisconsin	_ 2 _	8	0_6
at Purdue	_ 1 _	3	_ 1 3
Michigan	_ 0 _	0	_ 0
at Nebraska	_ 1 _	5	_ 05
LSU (n)	_ 3 _	_ 58_	0_ 35
85			

2014	No.	_Yds.	_TD Lng
N'western	_ 0 _	0 _	_ 0
at Minn	_ 1 _	2 _	_ 0 2
at Illinois	_ 3 _	_110 .	_ 0_ 53
Wisconsin	_4_	_ 72_	_ 1_ 33
Nebraska	_ 2 _	_ 28_	_ 0_ 15
Tennessee (n)	_ 0 _	0 _	_ 0
Totals	36	392	3 53

Career Statistics

Receiving	No	Yds	Avg	TD	Lng
Freshman	3	16	5.3	0	11
Sophomore_	19	270	14.2	2	85
Junior	36	392	10.9	3	53
Career	58	678	11.7	5	85



56 - - Faith Ekakitie (ee-KACK-uh-tee) **Defensive Line**

6-3, 290, Junior Brampton, Ontario Lake Forest, Illinois (Lake Forest, Ill. Academy)

2015 - - Listed as second team defensive tackle following spring practice.

2014 - - Saw action in six games, recording two assisted tackles, including one assisted tackle for loss ... recorded one assisted tackle as a tackle for loss

in 31-23 win over Northern Iowa . . . recorded one assisted tackle as defense allowed just three second-half points in 24-20 win at Pittsburgh \dots did not see action in final seven games of the season.

2013 - - Saw action in three games, with no statistics . . . saw first action of career in 59-3 win over Western Michigan.

2012 - - Redshirted.

High school honors - - Participated in USA vs. World All-American game and selected to US Marine All-American game . . . first team all-state as a senior by both the Chicago Sun Times and Chicago Tribune . . . named first team all-Catholic League ... Career - - Earned three varsity letters as defensive lineman ... team captain as a senior ... collected 62 tackles as a senior, with 12 sacks, four forced fumbles and one interception . . . recorded 58 tackles as a junior, including 15 sacks, while scoring one touchdown . . . also lettered in basketball

Personal - - Born 4/05/93 . . . human physiology interest major . . . parents are Grace and Jimoh Ekakitie ... one of two players from Canada on Iowa roster high school coach was Ted Stewart.

Career Defensive Bests

Tackles:	1, twice, last at Pittsburgh, 9/20/14
Assists:	1, twice, last at Pittsburgh, 9/20/14
Tackles for Loss	.5 vs. Northern Iowa, 8/30/14

Game-by-Game Defensive Stats

2013	Solo-Ast.	2014 So	Io-Ast.
N. Illinois	DNP	N. Iowa	0-1
MO State_	DNP	Ball State	0-0
at IA State _	DNP	IA State	0-0
W. Michigar	n0-0	at Pitt	0-1
at Minn	0-0	at Purdue	0-0
MSU	DNP	Indiana	0-0
at OSU	DNP	at Maryland	INJ
N'western _	DNP	N'western	_ DNP
Wisconsin _	DNP	at Minn	_ DNP
at Purdue _	0-0	at Illinois	_ DNP
Michigan_	DNP	Wisconsin	_ DNP
at Nebraska	a DNP	Nebraska	_ DNP
LSU (n)	DNP	Tennessee (n)_	_ DNP
Totals	0-0	Totals	0-2

Career Statistics

Defense _	Solo	_ Ast	Total	T/Loss	_Sacks _	QBH	_ PBU _	_FF_	RF
Freshman	_ 0	0	0	0/0 _	0/0	0	0	0	_ 0
Sophomor	e 0	2	2	_ 0.5/1_	0/0	0	0	0	_ 0
Career	_ 0	2	2	_ 0.5/1_	0-0	0	0	_ 0_	_ 0



2 - - Mick Ellis^ Kicker

5-10, 180, Sophomore Allen, Texas (Lovejoy HS)

Hawk Item - - One of three true freshmen to see action in 2014.

2015 - - Listed as second team kicker following spring practice.

2014 - - Saw first action of career in 17-13 win over Ball State . . . successful on both PAT attempts as lowa rallied in fourth quarter, but missed only field

goal attempt from 29 yards . . . was successful on 2-2 PAT attempts in 20-17 loss to Iowa State, but had no field goal attempts . . . converted all three PAT attempts in 24-20 win at Pittsburgh.

High school honors - - earned second team all-state honors as a junior . . . Career - - Connected on 13-17 field goals as a junior, including kicks of 53, 52 and 49 yards . . . had 34 touchbacks.

Personal - - Born 5/26/95 . . . open major . . . parents are Jennifer and Matt Ellis . . . one of two players from Allen, Texas on the lowa roster . . . high school coach was Matt Green.

1 vs Pall Ctate 0/06/14

Career Bests CC Attomato

rd Attempt	s:		I VS. Dali	State, 9/00)/ I '4		
PATs:		3	3 at Pittsburgh, 9/20/14				
PAT Attempts:			3 at Pittsburgh, 9/20/14				
Scoring	_ FGs _	_ Lng_	PATs	Points			
Freshman _	0-1		7-7 _	7			



3 - - Jalen Embry **Defensive Back** 6-0, 184, Redshirt Freshman **Detroit, Michigan (King HS)**

2015 - - Not listed on depth chart following spring practice.

2014 - - Redshirted.

Field Goals _ 1-19 _ 20-29 _ 30-39 _ 40-49 _ 50+ __Total __ Blk

Freshman ____0-0____ 0-1 ____ 0-0 ____ 0-0 ____ 0-1 ____ ---

High school honors - - Named first team all-state by Detroit Free Press as a senior . . . first team all-metro by Detroit News . . . first team all-city by Detroit News and Free Press . . . first team all-city and second team all-

state as a junior . . . Career - - Played defensive back and wide receiver, along with returning kicks on special teams . . . 28 tackles and four interceptions as a senior . . . recorded 53 receptions for 1,026 yards and 12 touchdowns on offense as a senior . . . 32 tackles and five interceptions as a junior . . . 22



receptions for 418 yards and four touchdowns as a junior . . . team captain as a junior and senior as team posted two-year mark of 19-6 . . . also competes in sprints and high jump for prep track team.

Personal - - Born 3/14/96 ... criminal justice major ... mother is Lilchell Arnold ... one of two players from Detroit on the lowa roster . . . high school coach was Dale Harvel.



54 - - Steve Ferentz (FAIR-ints) Offensive Line 6-2, 278, Junior Iowa City, Iowa (Iowa City HS)

Hawk Item - - Moved from tight end to offensive line prior to 2013 spring practice.

2015 - - Not listed on depth chart following spring

2014 - - Did not see any game action.

2013 - - Did not see any game action.

2012 Honors - - Team Leader Award, special teams . . . 2012 - - Redshirted after joining the team as a walk-on.

High school honors -- Team captain as a senior ... advanced to state wrestling tournament as a senior . . . Career - - Competed for highly-successful program at Iowa City HS, playing tight end, defensive line and linebacker, while also handling deep snaps on special teams . . . enjoyed successful wrestling career as a prep, advancing to state tournament as a senior.

Personal -- Born 12/04/93 ... secondary education major ... academic honors \ldots parents are Mary and Kirk Ferentz \ldots is the son of lowa head coach Kirk Ferentz... one of four players from Iowa City on the Iowa roster... high school coach was Dan Sabers.



76 - - Dalton Ferguson Offensive Line 6-4, 307, Redshirt Freshman Solon, Iowa (Solon HS)

2015 - - Not listed on depth chart following spring practice.

2014 - - Redshirted after joining the program as a walk-on.

High school honors - - Earned first team all-state and all-district honors as a senior first team alldistrict on both offense and defense as a junior . . .

second team all-district on offense as a sophomore . . . Career - - Three-year letterman as offensive lineman and defensive lineman . . . team captain as a junior and senior . . . helped prep team post three-year record of 27-6 . . . also earned three letters in both track and baseball and one letter in basketball . . . tossed shot put over 60 feet at state meet.

Personal - - Born 03/08/96 . . . education major . . . parents are Diane and Mike Ferguson . . . member of prep Honor Roll and academic all-district . . . attended same high school as DB Jacob Black and PK Marshall Koehn . . . high school coach was Kevin Miller.



36 - - ***Cole Fisher Linebacker 6-2, 236, Senior Omaha, Nebraska (Millard North HS)

2015 - - Listed as second team outside linebacker following spring practice.

2014 Honors - - Academic All-Big Ten for third straight year . . . 2014 - - Saw action in all 13 games, recording two solo tackles and six assists ... recorded career-best four tackles (one solo, three assists) in 48-7 win over Northwestern as defense allowed just

180 yards total offense . . . recorded one solo tackle in 24-10 win at Purdue . . . recorded one assisted tackle in 17-13 win over Ball State, 30-14 win at Illinois and 37-34 overtime loss to Nebraska.

2013 Honors - - Academic All-Big Ten for second straight year . . . 2013 - -Saw action in 10 games, recording one assisted tackle while playing primarily on special teams . . . saw action in 24-21 win over Michigan, recording one assisted tackle for first career tackle as defense allowed just 60 net rushing yards and 158 yards total offense.

2012 Honors - - Academic All-Big Ten . . . 2012 - - Saw action in eight games, primarily on special teams.

2011 - - Redshirted.

High school honors - - All-class first team super state selection and a twotime Class A first team all-state honoree . . . two-time first team all-conference honoree . . . Career - - Collected 246 tackles and three interceptions during his three-year prep career, playing running back and free safety . . . two-time team captain . . . led team to 2010 state championship, finishing with an 11-2 record ... also guided team to 2009 state playoffs ... recorded 62 tackles as a sophomore ... had 90 tackles and one interception as a junior ... finished with 94 tackles, three interceptions and scored one touchdown as a senior . . . earned varsity letters in football (4) and basketball (1).

Personal - - Born 8/12/92 . . . civil engineering major . . . earned four academic letters . . . parents are Cathy and Todd Fisher . . . high school coach was Fred Petito.

Career Bests

Tackles:	4 vs. Northwestern, 11/01/14
Solos:	1, twice, last vs. Northwestern, 11/01/14
Assists:	3 vs. Northwestern, 11/01/14

Game-by-Game Defensive Stats

2 012	Solo-Ast.	2013	Solo-Ast.	2014	Solo-Ast.
NIU (n)	0-0	N. Illinois _	DNP	N. Iowa	0-0
IA State	DNP	MO State _	DNP	Ball State	0-1
UNI	DNP	at IA State_	0-0	IA State	0-0
CMU	DNP	W. Michigai	n 0-0	at Pitt	0-0
Minn	DNP	at Minn	0-0	at Purdue _	1-0
at MSU	0-0	MSU	0-0	Indiana	0-0
PSU	0-0	at OSU	DNP	at Maryland	0-0
at N'western	0-0	N'western_	0-0	N'western _	1-3
at Indiana _	0-0	Wisconsin_	0-0	at Minn	0-0
Purdue	0-0	at Purdue _	0-0	at Illinois	0-1
at Michigan	0-0	Michigan _	0-1	Wisconsin _	0-0
Nebraska	0-0	at Nebraska	a 0-0	Nebraska	0-1
Totals	0-0	LSU (n)	0-0	Tennessee (r	n)0-0
		Totals	0-1	Totals	2-6

Career Statistics

Defense _	Solo	_ Ast	Total	T/Loss	Sacks	_ Int-Yds.	_PBU	FF _	RF
Freshman .	_ 0	0	0	0/0 _	0/0	0-0	0	0	_ 0
Sophomore	e 0	1	1_	0/0 _	0/0	0-0	0	0	_ 0
Junior	_ 2	6_	8	0/0 _	0/0	0-0	0	0	_ 0
Career	_ 2	7	9	0/0 _	0/0 _	0-0	0	0	_ 0



28 - - **Maurice Fleming **Defensive Back** 6-0, 205, Junior Chicago, Illinois (Curie Metropolitan HS)

2015 - - Listed as second team left cornerback following spring practice.

2014 - - Saw action in 11 games, recording eight solo tackles, three assists and one pass break-up . . . recorded two tackles in 24-20 win at Pitt (one solo, one assist) in first career start . . . recorded one solo tackle and one pass break-up as defense allowed just

180 yards total offense in 48-7 win over Northwestern . . . recorded two tackles (one solo, one assist) in 30-14 win at Illinois as defense allowed just 88 net rushing yards and 235 yards total offense . . . recorded one solo tackle in 26-24 loss to No. 14 Wisconsin . . . recorded career-high five tackles vs. Tennessee (four solo, one assist) in TaxSlayer Bowl loss to Tennessee.

2013 - - Saw action in eight games, recording three solo tackles and one forced fumble . . . saw first career action in 59-3 win over Western Michigan, recording two solo tackles and a forced fumble as defense allowed just 209 yards total offense . . . recorded one solo tackle in 21-14 Outback Bowl loss to LSU.



2012 - - Redshirted.

High school honors - - Earned all-state honors as a senior . . . was first team all-conference and all-city as a junior after earning second team all-conference honors as a sophomore . . . **Career - -** Earned four letters as defensive back and quarterback . . . team won Chicago Public League title in 2010 and advanced to state playoffs four straight years . . . team captain as a junior and senior ... completed 19-of-29 passes for 273 yards and three touchdowns as a senior, while rushing for 103 yards and a touchdown and recording 15 tackles and one interception on defense . . . as a junior rushed for 1,003 yards and 17 touchdowns while completing 165-of-265 passes for 2,011 yards and 18 touchdowns . . . recorded 47 tackles and three interceptions on defense . . . as a sophomore completed 102-of-198 passes for 1,409 yards and 14 touchdowns and rushed for 502 yards and 11 scores . . . rushed 49 times for 195 yards and a touchdown as a freshman . . . also lettered in basketball and track.

Personal - - Born 12/06/93 ... sports studies interest/pre-business major ... mother is Rochelle Harper . . . high school coach was Tyson LeBlanc.

Career Bests

Tackles:	5 vs. Tennessee, 1/02/15
Solos:	4 vs. Tennessee, 1/02/15
Assists:	1, three times, last vs. Tennessee, 1/02/15
Forced Fumble:	1 vs. Western Michigan, 9/21/13
Pass Break-un:	1 vs Northwestern 11/01/14

Game-by-Game Defensive Stats

Gaine-by-Gaine Delensive Stats								
2013	Solo-Ast.	2014 So	lo-Ast.					
N. Illinois _	Inj	N. Iowa	0-0					
MO State_	Inj	Ball State	0-0					
at IA State	Inj	IA State	0-0					
W. Michiga	ın 2-0	at Pitt	1-1					
at Minn	0-0	at Purdue	0-0					
MSU	0-0	Indiana	_ DNP					
at OSU	DNP	at Maryland	0-0					
N'western	DNP	N'western	1-0					
Wisconsin	0-0	at Minn	_ DNP					
at Purdue	0-0	at Illinois	1-1					
Michigan_	0-0	Wisconsin	1-0					
at Nebrask	a0-0	Nebraska	0-0					
LSU (n)	1-0	Tennessee (n)_	4-1					
Totals	3-0	Totals	8-3					

Career Statistics

Defense _	_Solo _	_ Ast	Total	T/Loss	_Sacks _	_ Int-Yds	_PBU _	FF _	RF
Freshman	_ 3	0	3	0/0 _	0/0	0-0	0	_ 1_	_ 0
Sophomoi	re 8	3	_ 11 _	0/0	0/0	0-0	1	0	_ 0
Career	_11 _	3	_ 14 _	0/0 _	0/0	0-0	_ 1	_ 1_	_ 0



77 - - Daniel Gaffey (GAFF-ee) **Defensive Line** 6-2, 260, Sophomore Iowa City, Iowa (Regina HS)

2015 - - Not listed on depth chart following spring

2014 - - Did not see any game action.

2013 - - Redshirted after joining program as a walk-

High school honors - - Earned first team all-state honors as a senior and was first team all-area by Cedar Rapids Gazette and runner-up for Male Athlete of the Year... first team all-conference as a junior. .. selected to compete in Iowa Shrine Bowl following senior season ... Career - - Four-year varsity player as defensive tackle and offensive guard . . . helped prep team win three consecutive state championships while posting perfect 42-0 record, that coming after a 10-2 (state quarterfinals) record during his freshman season \dots team captain as a junior and senior \dots also competed as a wrestler, winning 220-pound state title as a senior.

Personal - - Born 7/26/94 . . . open major . . . parents are Sally and Jim Gaffey ... one of four players from Iowa City on Iowa roster ... attended same high school at QB Drew Cook . . . high school coach was Marv Cook.



12 - - **Anthony Gair **Defensive Back** 6-2, 210, Junior Plano, Texas (Prestonwood Christian)

2015 - - Listed as second team free safety following spring practice.

2014 - - Saw action in all 13 games, with one start. ... recorded three solo tackles, eight assists and one interception for eight yards \ldots recorded one solo tackle and one assist in 20-17 loss to lowa State . . . started at free safety in 24-20 win at Pittsburgh for

first career start, as defense allowed just three points in the second half . . . recorded three tackles at Pitt, including one solo tackle and two assists . . . also recorded first career interception and eight yard return on the final play of the game to secure lowa victory . . . recorded two assisted tackles in 48-7 win over Northwestern as defense allowed just 180 yards total offense . . . recorded one solo tackle in loss at Minnesota ... recorded two assisted tackles in 30-14 win at Illinois as defense allowed just 88 net rushing yards and 235 yards total offense . . . recorded one assisted tackle in 26-24 loss to No. 14 Wisconsin.

2013 - - Saw action in all 13 games, recording five solo tackles and two assists. . . recorded two solo tackles and one assist for first career statistics in 59-3 win over Western Michigan as defense allowed just 209 yards total offense . . . recorded one assisted tackle in 23-7 win at Minnesota, as defense allowed just 165 yards total offense and 30 net rushing yards . . . recorded one solo tackle in 28-9 loss to Wisconsin . . . recorded one solo tackle in 38-14 win at Purdue, as defense allowed just 53 net rushing yards . . . recorded one solo tackle in 24-21 win over Michigan, as defense allowed just 60 net rushing yards and 158 yards total offense.

2012 - - Redshirted.

High school honors - - Earned all-district honors as a junior and senior . . . Newcomer of the Year as a sophomore . . . Career - - Four-year letterman as defensive back . . . member of state championship team as a sophomore and junior . . . recorded 122 tackles, two sacks and one interception as a senior . . . 116 tackles, three sacks and an interception as a junior . . . recorded 185 tackles as a sophomore, including 102 solo stops . . . also three-year track letterman, competing in sprints and relays . . . state champion in 400 meter dash.

Personal - - Born 5/18/94 in New Orleans . . . communications studies major . .. member of prep Honor Roll ... graduated Cum Laude ... earned Academic Achievement Award ... mother is Raquel Gair ... high school coach was Chris Cunningham.

Career Bests

Tackles:	_ 3, twice, last at Pittsburgh, 9/20/14
Solos:	2 vs. Western Michigan, 9/21/13
Assists:	2, three times, last at Illinois, 11/15/14
Interceptions:	_ 1 at Pittsburgh, 9/20/14

Game-by-Game Defensive Stats

2013	Solo-Ast.	2014	Solo-Ast.
N. Illinois	0-0	N. Iowa	0-0
MO State_	0-0	Ball State _	0-0
at IA State _	0-0	IA State	1-1
W. Michigar	n 2-1	at Pitt	1-2
at Minn	0-1	at Purdue _	0-0
MSU	0-0	Indiana	0-0
at OSU	0-0	at Maryland	d 0-0
N'western _	0-0	N'western_	0-2
Wisconsin _	1-0	at Minn	1-0
at Purdue _	1-0	at Illinois	0-2
Michigan	1-0	Wisconsin_	0-1
at Nebraska	0-0	Nebraska _	0-0
LSU (n)	0-0	Tennessee (n) 0-0
Totals	5-2	Totals	3-8

Career Statistics

Defense _	Solo	_ Ast	Total	T/Loss	_Sacks _	_ Int-Yds	_PBU _	FF_	RF
Freshman	_ 5	2	7	0/0	0/0	0-0	0	0	_ 0
Sophomor	e 3	8	_ 11 _	0/0	0/0	1-8	0	0	_ 0
Career	_ 8	_ 10 _	_ 18 _	0/0 _	0/0 _	1-8	0	0	_ 0



30 - - Jake Gervase (JIR-voss) **Defensive Back** 6-1, 200, Redshirt Freshman Davenport, Iowa (Assumption HS)

2015 - - Not listed on depth chart following spring practice.

2014 - - Redshirted after joining the program as a walk-on.

High school honors - - Named to Des Moines Register Elite all-state team as a defensive back as a senior . . conference Player of the Year on offense and

co-Player of the Year on defense as a senior . . . first team all-conference at quarterback and defensive back as a senior, along with honorable mention punter . . . Player of the Year and captain of All-Metro team as a senior . . . first team all-conference on defense as a junior and third team on offense. .. third team all-conference on defense as a sophomore . . . Career - - Threeyear letterman at defensive back, quarterback and punter . . . set school, conference and state records with 16 career interceptions . . . team captain as a senior . . . as a senior recorded 53.5 tackles, including 47 solo stops, and eight interceptions . . . on offense completed 73-149 pass attempts for 1,006 yards and 10 touchdowns, while rushing 150 times for 985 yards and seven scores ... as a junior recorded 44.5 tackles and five interceptions, while completing 96-159 pass attempts for 1,268 yards and 13 touchdowns and rushing 146 times for 946 yards and 11 touchdowns . . . collected 48.5 tackles and three interceptions as a sophomore, while rushing for 166 yards and passing for 85 yards . . . also enjoyed outstanding baseball career as a prep, while also earning varsity letters in basketball, wrestling and track . . . first team all-state in baseball as a senior by Iowa Newspaper Association, and named to coaches association 16-player Super Team . . . led team to Class 3A state championship ... held .398 batting average, with 21 RBI and 33 stolen bases in 39 games ... named Class 3A Baseball Player of the Year by Sports Spotlight.

Personal - - Born 9/18/95 . . . finance major . . . parents are Sheila and Steve Gervase . . . high school coach was Wade King.



72 - - Brant Gressel (GRES-uhl) **Defensive Line** 6-2, 280, Sophomore Centerville, Ohio (Centerville HS)

2015 - - Not listed on depth chart following spring practice.

2014 - - Did not see any game action.

2013 - - Redshirted.

High school honors - - Earned all-state honorable mention honors as a senior, along with being first

team all-conference and all-district ... first team all-conference and honorable mention all-district as a junior . . . Career - - Helped prep team post 30-14 record over four years, while advancing to state playoffs in three seasons . . . team captain as a senior . . . collected 38.5 tackles as a senior, including 8.5 tackles for loss and 3.5 QB sacks . . . also had two recovered fumbles and one forced fumble and one pass break-up in final season . . . 34 tackles and 4.5 sacks as a junior, while also collecting two recovered fumbles, one caused fumble and two blocked punts . . . also competed for prep baseball team.

Personal -- Born 1/17/95 ... engineering major ... parents are Lisa Gressel and Tony and Carleen Gressel ... two-time scholar athlete as a prep ... high school coach was Ron Ullery.



45 - - Eric Grimm Linebacker 6-2, 200, Redshirt Freshman Damascus, Maryland (Our Lady of Good Counsel HS)

2015 - - Not listed on depth chart following spring

2014 - - Redshirted after joining the program as a walk-on.

High school honors - - Earned second-team allconference honors as a senior . . . honorable mention

all-conference as a junior . . . Career - - Three-year letterman as tight end, linebacker and free safety . . . helped prep team advance to playoffs for three straight seasons, posting three-year record of 35-4... team captain as a senior ... recorded 104 tackles and seven touchdown receptions as a senior.

Personal - - Born 2/12/96 . . . business major . . . parents are Cindy and Donn Grimm . . . member of prep Honor Roll . . . his uncle, Ross Grimm, had Hall of Fame career with NFL's Washington Redskins . . . high school coach was Bob Milloy.



84 - - Andre Harris Wide Receiver 6-0, 185, Sophomore Kirkwood, Missouri (Kirkwood HS)

2015 - - Not listed on depth chart following spring practice.

2014 - - Did not see any game action.

2013 - - Redshirted.

High school honors - - First team all-state as a senior ... first team all-conference as a junior and senior

... Career - - Played both wide receiver and defensive back for prep team that posted three-year record of 34-5 ... prep team reached state semifinals as a sophomore, lost in championship game as a junior and won state title with perfect 13-0 record as a senior . . . totaled 600 receiving yards and five interceptions as a senior, scoring 11 touchdowns . . . totaled 300 receiving yards and four interceptions as a junior, scoring four touchdowns . . . team captain as a senior . . . also competed as a sprinter for prep track team.

Personal - - Born 8/04/95 . . . open major . . . parents are Tausha and Aaron Harris . . . high school coach was Matt Irvin.



93 - - Terrence Harris **Defensive End** 6-3, 252, Redshirt Freshman **Englewood, New Jersey (Paramus Catholic HS)**

2015 - - Not listed on depth chart following spring practice.

2014 - - Redshirted.

High school honors - - Earned first team allconference, all-county and all-state honors as a senior . . . second team all-conference as a junior . . . Career - - Three-year letterman at defensive end . .

. helped prep team post 10-2 record in both junior and senior years, winning state title both years . . . collected 82 tackles as a senior, with six sacks and two forced fumbles . . . recorded 80 tackles as a junior, with 10 sacks, four forced fumbles and one touchdown.

Personal - - Born 8/02/96 . . . open major . . . mother is Kimberly Harris . . . high school coach was Chris Partridge.





40 - - Parker Hesse (HESS-ee) **Defensive End** 6-3, 240, Redshirt Freshman Waukon, Iowa (Waukon HS)

2015 - - Listed as second team defensive end following spring practice.

2014 - - Redshirted . . . moved from linebacker to defensive end late in the season.

High school honors - - First team all-state by Des Moines Register and Iowa Newspaper Association as a senior . . . second team all-state as a junior . . . named

district MVP on offense as a senior . . . first team all-district in final three years as a prep . . . selected to participate in Iowa Shrine Game . . . Career - - Helped prep team post 21-5 mark his last two seasons, winning two playoff games as a junior and advancing to state title game as a senior . . . scored 334 career points on offense . . . recorded 59 tackles as a senior, with three sacks and two interceptions . . . completed 93-153 pass attempts for 1,439 yards and 16 touchdowns, while rushing 173 times for 1,273 yards and 23 touchdowns . . . averaged 40.6 yards per punt as a senior . . . recorded 74 tackles as a junior, with 12 tackles for loss, one sack and two interceptions . . . on offense rushed 121 times for 1,174 yards and 17 touchdowns, while completing 22-42 passes for 450 yards and four scores . . . recorded 71 tackles as a sophomore, with two sacks and one interception . . . completed 13-22 passes for 164 yards and two touchdowns, while rushing 41 times for 205 yards and four touchdowns...team captain as a senior ... earned three letters in football while playing quarterback, running back, wide receiver and defensive end . . . four-year letterman in basketball, baseball and track . . . starter on baseball team that reached state tournament as a freshman . . . qualified for state track meet twice.

Personal -- Born 5/26/95 in LaCrosse, Wisconsin ... biology major ... parents are Marcia and Perry Hesse . . . member of National Honor Society . . . high school coach was Chad Beerman.



35 - - C.J. Hilliard (HILL-yurd) **Running Back** 5-10, 195, Redshirt Freshman Cincinnati, Ohio (St. Xavier HS)

2015 - - Not listed on depth chart following spring practice.

2014 - - Redshirted.

High school honors - - Earned first team allconference honors as a junior and senior . . . Career -- Four-year letterman as running back and defensive back, helping prep team reach state playoffs four

straight years . . . recorded 40 tackles in six games as a senior, while rushing for 350 yards and four touchdowns . . . as a junior rushed for 650 yards and 10 touchdowns, with 200 receiving yards and one touchdown \dots rushed for 450 $\,$ vards as a sophomore and 250 yards as a freshman . . . team captain as a senior ... also earned two letters in both baseball and track.

Personal - - Born 8/19/95 . . . business major . . . parents are Dianne and Carl Hilliard . . . high school coach was Steve Specht.



17 - - ***Jacob Hillyer (HILL-yir) **Wide Receiver** 6-4, 212, Senior Somerset, Texas (Somerset HS)

Hawk Item - - One of 13 seniors named to 2015 Leadership Group.

2015 - - Listed as second team split end following spring practice.

2014 Honors - - Team Hustle Award, offense . . . 2014 - - Saw action in all 13 games, with four starts . . . recorded 11 receptions for 105 yards and one

touchdown . . . started at one of the three receiver positions in 31-23 win over Northern Iowa, recording one reception for nine yards as offense gained 401 yards total offense . . . had two receptions for 18 yards in 17-13 win over Ball State as offense gained 455 yards total offense . . . started at wide receiver in 20-17 loss to Iowa State . . . one reception for 10 yards vs. ISU, which came on a fourth down conversion that led to a touchdown . . . had one reception for three yards in 24-20 win at Pittsburgh, helping complete final scoring drive for winning touchdown . . . had two receptions for 35 yards in 24-10 win at Purdue, with a long of 18 yards, as offense gained 420 yards total offense . . . recorded one reception for six yards in 45-29 win over Indiana as offense gained 426 yards total offense . . . had one reception for four yards in 38-31 loss at Maryland a touchdown reception in the fourth guarter ... also recovered lowa's onside kick in the fourth period that led to a field goal . . . recorded one reception for 12 yards in 48-7 win over Northwestern, as offense gained 483 yards total offense ... started at wide receiver in TaxSlayer Bowl loss to Tennessee, recording one reception for eight yards.

2013 - - Saw action in all 13 games . . . collected 11 receptions for 135 yards and two touchdowns . . . saw action in 30-27 opening loss to Northern Illinois, collecting two receptions for 12 yards . . . caught one pass for seven yards in 28-14 win over Missouri State, as offense gained 491 yards total offense. ... also recorded one assisted tackle on special teams . . . his one reception in 27-21 win at lowa State was 26-yard scoring reception in third quarter for first career touchdown on a key third down conversion . . . had one reception in 59-3 win over Western Michigan that covered 21 yards and resulted second touchdown in two games . . . recorded one reception for 14 yards in 23-7 win at Minnesota as offense gained 464 yards total offense and rushed for over 200 yards in fifth straight outing ... recorded one reception for six yards in 17-10 OT win over Northwestern ... recorded two receptions for 10 yards as offense gained 407 yards total offense in 24-21 win over Michigan . . . two receptions for 39 yards in 21-14 Outback Bowl loss to LSU, with a long of 23 yards and both resulting in third down conversions.

2012 - - Saw action in all 12 games, recording one reception for 15 yards and recording three tackles on special teams . . . recorded first reception of career for 15 yards in 28-17 loss at Northwestern . . . recorded one assisted tackle on special teams in 24-21 loss at Indiana ... recorded one solo tackle in 13-7 loss to Nebraska.

2011 - - Redshirted.

High school honors - - First team all-state selection as a senior . . . named first team all-conference as a junior and senior . . . second team all-conference as a sophomore . . . Career - - Completed prep career with 180 receptions for 2,879 yards and 27 touchdowns . . . holds Somerset HS career records in all three categories . . . ranks second all-time in San Antonio area in career receiving yards and catches . . . led team to state quarterfinals in 2010 and bi-districts in 2008 ... team captain as a junior and senior ... recorded 87 catches for 1,647 yards and 18 touchdowns as a senior . . . had 72 catches for 1,024 yards and eight touchdowns as a junior . . . had 16 catches for 208 yards and one touchdown as a sophomore . . . earned letters in football, basketball and track . . . member of 4x400-meter relay team that set school record with a time of 4:27.20 . . . ran third leg in 50.57.

Personal - - Born 12/17/91 . . . leisure studies major . . . parents are Jeanna and Lee-Roy Hillyer... high school coach was Sonny Detmer.

Career Receiving Bests

Number:	_ 2, five times, last at Purdue, 9/27/14
Yards:	_ 39 vs. Louisiana State, 1/01/14
Touchdowns:	_ 1, three times, last at Maryland, 10/18/14
Long:	_ 26 at Iowa State, 9/14/13

Game-By-Game Receiving Stats

2012	_No	_Yds	_TD_	Lng
NIU (n)	0_	0	0	
ISU	0	0	0	
UNI	0	0	0	
CMU	0	0	0	
Minn	0	0	0	
at MSU	0	0	0	
PSU	0	0	0	
at N'western	1_	_ 15 _	0	_ 15
at Indiana	0	0	0	
Purdue	0	0	0	
at Michigan_	0	0	0	
Nebraska	0	0	0	
Totals	1	15	0	15

2013	No.	_Yds.	_TD	Lng
N. Illinois	2 _	_ 12_	_ 0_	7
MO State	1	7 _	_ 0_	7
at IA State	1	_ 26_	_ 1_	_ 26
W. Michigan _	1	_ 21_	_ 1_	_ 21
at Minn	1	_ 14_	_ 0_	_ 14
MSU	0	0 _	_ 0_	
at OSU	0	0 _	_ 0_	
N'western	1	6 _	_ 0_	6
Wisconsin	0	0 _	_ 0_	
at Purdue				
Michigan	2	_ 10_	_ 0_	6
at Nebraska_	0	0 _	_ 0_	
LSU (n)	2	_ 39_	_ 0_	_ 23
Totals	11	135	2	26

2014	_No.	_Yds.	_TD_	Lng
N. Iowa	1_	9_	9	_ 9
Ball State	2_	_ 18 _	0_	_ 12
IA State	1_	_ 10 _	0	_ 10
at Pitt	1_	3	0	3
at Purdue	2_	_ 35 _	0_	_ 18
Indiana	1_	6_	0_	6
at Maryland	1	4	1	4

2014	No.	_Yds.	_TD	Lng
N'western	_ 1 _	_ 12_	_ 0_	_ 12
at Minn	_ 0 _	0 _	_ 0_	
at Illinois	_ 0 _	0 _	_ 0_	
Wisconsin	_ 0 _	0 _	_ 0_	
Nebraska	_ 0 _	0 _	_ 0_	
Tennessee (n)	_ 1 _	8 _	_ 0_	8
Totals	11	_105	_ 1_	_ 18

Career Statistics

Receiving_	_No	Yds	Avg	TD	Lng
Freshman	1	15	15.0	0	15
Sophomore_	11	135	12.3	2	26
Junior	11	105	9.5	1	18
Career	23	255	11.1	3	26



88 - - Jake Hulett **Defensive Line** 6-3, 265, Sophomore Springville, Iowa (Springville HS)

2015 - - Not listed on depth chart following spring

2014 - - Did not see any game action.

2013 - - Redshirted after joining program as a walk-

High school honors - - Earned Wendy's Heisman

Award as a senior . . . first team all-state as a senior on both offense and defense ... second team all-state on defense as a junior ... first team all-district as a junior and senior . . . second team all-district as a sophomore and honorable mention as a freshman... Career - - Four-year football letterman while playing quarterback, fullback, tight end, defensive end and linebacker...team captain as a senior . . . helped prep team advance to second round of state playoffs as a senior as school won first-ever playoff game . . . played in 37 career games and holds school records for career receptions (59), receiving yards (905) and receiving touchdowns (13) . . . holds defensive records for career solo tackles (167), assists (191) and total tackles (358), career QB sacks and tackles for loss ... recorded 36 receptions for 581 yards and 10 touchdowns as a senior, with three rushing touchdowns . . . also had 102 tackles, including 16 tackles for loss, eight QB sacks and two recovered fumbles . . . 18 receptions for 281 yards and three touchdowns as a junior, with 106 tackles, 15 tackles for loss and nine QB sacks . . . 206 rushing yards and three touchdowns as a sophomore, while passing for 193 yards and two touchdowns . . . 90 tackles on defense as a sophomore and 60 tackles as a freshman . . . also lettered in basketball, baseball and track

Personal - - Born 4/15/95 . . . business major . . . parents are Alexis and Kevin Hulett . . . member of National Honor Society and prep Honor Roll . . . high school coach was Joe Martin.



15 - - Joshua Jackson Wide Receiver 6-1, 185, Redshirt Freshman Corinth, Texas (Lake Dallas HS)

Hawk Item - - Moved from defensive back to wide receiver during 2015 spring practice.

2015 - - Not listed on depth chart following spring practice.

2014 - - Redshirted.

High school honors - - Earned all-district honors .

. Career - - Team captain as a senior while playing both wide receiver and defensive back . . . helped team reach second round of state playoffs as a junior . . . as a senior receiver collected 24 receptions for 485 yards and nine touchdowns . . . also participated in basketball and track, qualifying for state track meet in the triple jump as a junior.

Personal - - Born 4/03/96 . . . physical therapy major . . . parents are Vanessa and Paul Jackson . . . high school coach was Michael Young.



43 - - *Josey Jewell Linebacker 6-2, 230, Sophomore Decorah, Iowa (Decorah HS)

Hawk-Item - - Only sophomore named to 2015 Leadership Group . . . one of two redshirt freshmen named to 2014 Leadership Group.

2015 - - Listed as first team middle linebacker following spring practice.

2014 Honors - - Iowa Most Valuable Player in 2015 TaxSlayer Bowl . . . named to BTN's All-Big Ten post-

season team after recording 14 tackles in bowl game ... Academic All-Big Ten. ... 2014 -- Saw action in 11 games, starting the last four games of the season ... missed opening two games of the season due to injury ... recorded 51 tackles, including 22 solo stops and 29 assists, with one tackle for loss . . . recorded two assisted tackles in 24-20 win at Pittsburgh, as defense allowed just three points in the second half . . . recorded one solo stop and one assist in 24-10 win at Purdue, including one QB sack for minus 11 yards, as defense allowed just 156 yards total offense . . . recorded one assisted tackle in 45-29 win over Indiana . . . recorded two assisted tackle in 38-31 loss at Maryland . . . recorded career-best six tackles in 48-7 win over Northwestern, including three solo stops and three assists, as defense allowed just 180 yards total offense . . . recorded career-high nine tackles in loss at Minnesota, including four solo tackles and five assists . . . earned first career start at weakside linebacker in 30-14 win at Illinois as defense allowed just 88 net rushing yards and 235 yards total offense . . . recorded five tackles at Illinois, including three solo tackles and two assists . . . recorded three assisted tackles in 26-24 loss to No. 14 Wisconsin . . . recorded seven tackles, including four solo tackles and three assists in 37-34 overtime loss to Nebraska... collected career-high 14 tackles, including seven solo tackles and seven assists in TaxSlayer Bowl loss to Tennessee.

2013 Honors - - Team Leader Award, Defense . . . 2013 - - Redshirted.

High school honors - - Named to Des Moines Register Elite all-state first team and first team all-state by Iowa Newspaper Association as a senior . . . first team all-state as a junior . . . named as all-area Player of the Year by Cedar Rapids Gazette/KCRG-TV as a senior . . . first team all-district as a junior and senior . . . second team all-district as a sophomore . . . Career - - Three-year letterman as linebacker and running back . . . helped prep team post 34-6 record in three seasons . . . team reached state playoffs as a sophomore, was state runnerup as a junior and won state title with perfect 14-0 record as a senior . . . recorded 62 solo tackles and 38 assists as a senior, with one interception and two recovered fumbles . . . 86 solo tackles and 58 assists as a junior, with one interception and one fumble recovery . . . 42 solo stops and 24 assists as a sophomore, with one interception...career totals include 190 solo tackles and 120 assists ... as a senior rushed 166 times for 1,314 yards and 21 touchdowns, along with 11 receptions for 91 yards and 15 punt returns for 250 yards and a touchdown . . . 150 rushing attempts for 1,475 yards and 18 touchdowns as a junior, with six receptions for 43 yards and one touchdown . . . gained 451 rushing yards and scored three touchdowns on 96 carries as a sophomore . . . football team captain as a senior . . . also competed in basketball, baseball and track throughout prep career . . . all-conference and all-district in discus as sophomore and junior . . . placed 18th in discus at state championships as a junior . . . all-conference in shuttle hurdle relay as a junior, placing 12th at state meet ... first team all-conference and third team all-state in baseball as a junior as prep team finished as state runner-up.

Personal - - Born 12/25/94 . . . environmental studies/business major . . . parents are Paula and Bobby Jewell ... member of National Honor Society ... earned academic all-district recognition as a junior and senior . . . high school coach was Bill Post.

Career Bests

Tackles:	14 vs. Tennessee, 1/02/15
Solos:	7 vs. Tennessee, 1/02/15
Assists:	7 vs. Tennessee, 1/02/15
QB Sack:	1 at Purdue, 9/27/14
Tackles for Loss:	1 at Purdue, 9/27/14

Game-by-Game Defensive Stats

Solo-Ast.	2014 S	olo-Ast.
INJ	N'western	3-3
INJ	at Minn	4-5
0-0	at Illinois	3-2
0-2	Wisconsin	0-3
1-1	Nebraska	4-3
0-1	Tennessee (n)) 7-7
d0-2	Totals	22-29
	INJ INJ 0-0 0-2 1-1 0-1	INJ N'western

Career Statistics

Defense _Solo _Ast. _ Total T/Loss _Sacks _ Int-Yds. _ PBU __FF _ RF Freshman _ 22 __ 29 __ 51 __ 1/11 __ 1/11 ___ 0-0 ___ 0 ___



67 - - *Jaleel Johnson **Defensive Line** 6-4, 310, Junior Lombard, Illinois (Montini Catholic HS)

2015 -- Listed as first team defensive tackle following spring practice.

2014 - - Saw action in all 13 games . . . recorded two solo tackles and nine assists, with 2.5 tacles for loss and one sack . . . recorded one assisted tackle, which was a QB sack in 31-23 win over Northern Iowa . . . saw action in 45-29 win over Indiana, recording one assisted tackle . . . recorded one solo tackle in 38-

31 loss at Maryland . . . recorded career-best three tackles in 48-7 win over Northwestern, including one solo tackle, two assists and a shared tackle for loss, as defense allowed just 180 yards total offense . . . recorded two assisted tackles in 26-24 loss to No. 14 Wisconsin, including a shared tackle for loss . . . recorded three assisted tackles in TaxSlayer Bowl loss to Tennessee, including one tackle for loss and a shared QB sack.

2013 - - Saw action in seven games, recording one assisted tackle . . . recorded one assisted tackle for first career stop in 59-3 win over Western Michigan, as defense allowed just 209 yards total offense.

2012 - - Redshirted.

High school honors - - Earned prep All-America recognition as a senior . . . first team all-state, all-conference and all-area as a senior in only season at Montini Catholic . . . first team all-area as a junior at St. Joseph's High School . .. Career - - Three-year starter as offensive and defensive lineman . . . helped prep team post 12-2 record as a senior while winning state championship. . . team captain as a senior . . . recorded 80 tackles as a senior, including five tackles for loss, three sacks and nine pressures . . . also earned two letters as a heavyweight wrestler.

Personal - - Born 7/12/94 in Brooklyn, N.Y. . . . sociology major . . . member of prep Honor Roll . . . parents are Tina and Ralph Johnson . . . high school coach was Chris Andriano.

Career Bests

Tackles:	_ 3 vs. Northwestern, 11/01/14
Solos:	1, twice, last vs. Northwestern, 11/01/14
Assists:	2, twice, last vs. Wisconsin, 11/22/14
QB Sack:	1 vs. Northern Iowa, 8/30/13
Tackle for Loss:	0.5, twice, last vs. Wisconsin, 11/22/14

Game-Bv-Game Defensive Stats

2013	Solo-Ast.	2014	Solo-Ast.
N. Illinois _	0-0	N. Iowa	0-1
MO State_	DNP	Ball State _	0-0
at IA State	DNP	IA State	0-0
W. Michiga	n 0-1	at Pitt	0-0
at Minn	0-0	at Purdue _	0-0
MSU	DNP	Indiana	0-1
at OSU	DNP	at Maryland	l 1-0
N'western	DNP	N'western_	1-2
Wisconsin	0-0	at Minn	0-0
at Purdue	0-0	at Illinois	0-0
Michigan_	0-0	Wisconsin_	0-2
at Nebrask	aDNP	Nebraska _	0-0
LSU (n)	0-0	Tennessee .	0-3
Totals	0-1	Totals	2-6

Career Statistics

Defense _S	olo _	Ast	Total	T/Loss_	_Sacks _	QBH	_PBU _	_RF	Blk
Freshman _	0	_1_	1	0/0	0/0	0	0	_ 0_	0
Sophomore	2	_ 9	_ 11 _	_ 2.5/6	1/4	0	0	0	0
Career	2	10 _	_ 12 _	2.5/6_	1/4	0	0	_ 0_	_ 0



26 - - Marcel Joly (JOLLY) Running Back

5-11, 185, Redshirt Freshman Hyattsville, Maryland (Forestville Military Acad.)

Hawk Item - - Moved from defensive back to running back during 2015 spring pratice.

2015 - - Not listed on depth chart following spring practice.

2014 - - Redshirted.

High school honors - - Team offensive Player of the Year as a sophomore and Freshman of the Year . . . Career - - Played running back and defensive back, along with being used on both KO and punt returns . .. rushed 39 times for 493 yards and nine touchdowns as a senior, with 13 solo tackles on defense . . . recorded 127 rushing attempts for 833 yards and seven touchdowns as a junior, with 23 tackles on defense . . . 42 rushing attempts for 278 yards and two touchdowns as a sophomore . . . two-time team captain . . . also ran sprints and hurdles for track team.

Personal - - Born 10/07/95 in Haiti . . . criminal justice major . . . parents are Jeanne Basille and Jules Joly . . . member of prep Honor Roll . . . high school coach was Charles Harley.



14 - - Connor Keane (KEEN) Wide Receiver 6-1, 195, Sophomore St. Paul, Minnesota (Cretin-Derham Hall HS)

2015 - - Not listed on depth chart following spring practice.

2014 - - Did not see any game action.

2013 -- Redshirted after joining program as a walk-on.

High school honors -- Earned all-conference honors as a senior while playing both wide receiver and

running back . . . Career - - Helped prep team advance to state playoffs three straight seasons \dots three-year football letterman who also lettered in track \dots career totals include 30 touchdowns and 2,300 all-purpose yards ... averaged 26.3 yards per reception while gaining over 500 receiving yards as a senior... single game bests include 153 receiving yards and three touchdowns.

Personal - - Born 10/11/94... business major... parents are Amy Kemper and Jim Keane . . . high school coach was Mike Scanlan.



41 - - Austin Kelly Fullback 5-11, 245, Redshirt Freshman Hickory Hills, Illinois (Stagg HS)

2015 - - Not listed on depth chart following spring

2014 - - Redshirted after joining the program as a walk-on.

High school honors - - Earned first team allconference and all-area honors as a senior and junior . . . all-conference selection as a sophomore and

freshman . . . Career - - three-year letterman at fullback and defensive end completed career as second leading rusher in school history . . . as a senior had 129 rushing attempts for 962 yards and seven touchdowns ... rushed 136 times for 730 yards and five touchdowns as a junior, along with six receptions for 86 yards . . . team captain in both football and basketball as a senior . . . two-year basketball letterman.

Personal - - Born 9/27/96 . . . business major . . . mother is Kristyn Kelly . . . earned Academic All-State recognition . . . high school coach was Mike Fahey.



74 - - Mitch Keppy Offensive Line 6-5, 300, Junior Port Byron, Illinois (Riverdale HS)

2015 - - Listed as second team right guard following spring practice.

2014 - - Did not see any game action.

2013 Honors - Team Leader Award, Offense . . . **2013** - Did not see any game action.

2012 - - Redshirted.

High school honors - - Named to Max Prep All-America team . . . first team all-state as a senior . . . named to all-area team four straight years by Moline Dispatch . . . named to first team and team captain on all-Western Illinois team by Quad City Times . . . first team all-conference on both offense and defense as a senior . . . first team all-conference on defense as a sophomore and junior after earning second team as a freshman . . . two-time second team all-conference on offense after earning honorable mention honors as a freshman . . . Career - - Four-year varsity letterman as offensive and defensive lineman . . . helped prep team reach state playoffs twice . . . two-time team captain . . . recorded 69 tackles as a senior, with four tackles for loss and two sacks . . . also had two recovered fumbles and scored one touchdown . . recorded 106 tackles as a junior, 73 tackles as a sophomore and 56 tackles as a freshman . . . also competed in baseball and wrestling, earning first team all-conference honors in wrestling . . . placed second in state wrestling meet as a sophomore and junior.

Personal - - Born 8/21/93 in Davenport, Iowa . . . leisure studies major . . . member of prep Honor Roll . . . parents are Lori and Myron Keppy . . . father was a former Hawkeye lineman (1985-88) . . . high school coach was Nick Schroder.



16 - - * Dillon Kidd
Punter
6-2, 215, Senior
Deerfield Beach, Florida (North Broward Prep)
El Camino CC

Hawk-Item - - Enrolled for spring classes in January, 2014 . . . originally attended Florida State for two years as a walk-on.

2015 - - Listed as first team punter following spring practice.

2014 - - Shared punting duties throughout the season . . . averaged 38.5 yards on 46 punts, with a long of 55 yards and four punts of at least 50 yards . . . averaged 36.2 yards on four punts in 31-23 win over Northern Iowa, with a long of 42 yards and one punt inside the 20 . . . averaged 36.8 yards on five punts in 17-13 win over Ball State, with a long of 48 yards and two punts inside the 20, while allowing BSU no returns . . . averaged 38.2 yards on four punts in 20-17 loss to lowa State, with a long of 48 yards three of four punts were inside the 20 and ISU had no returns ... averaged 39 yards on three punts in 24-20 win at Pittsburgh, with a long of 51 yards . . . one of three punts was inside the 20 and none were returned ... averaged 39.7 yards on seven punts in 24-10 win at Purdue, with a season-long of 52 yards ... averaged 40.9 yards on eight punts in 45-29 win over Indiana, with a long of 51 yards and three punts inside the 20... averaged 36.8 yards on four punts in 38-31 loss at Maryland, with a long of 47 yards and one inside the 20 . . . averaged 35.5 yards on two punts in 26-24 loss to No. 14 Wisconsin, with a long of 42 yards ... averaged 44.2 yards on five punts, with a season-long of 55 yards in 37-34 overtime loss to Nebraska, and one punt inside the 20 . . . averaged 32 yards on four punts, with a long of 38 yards in TaxSlayer Bowl loss to Tennessee.

Junior College - - Earned all-conference honors at El Camino Community College in Torrance, Cal., in 2013, averaging 38.2 yards on 50 punts in one season . . . had a season-long of 58 yards, with 18 punts inside the 20 and 12 punts resulting in a fair catch . . . junior college coach was John Featherstone.

High school honors - - Earned All-Broward/Dade County honors as a punter and linebacker . . . **Career** - - Played linebacker as a prep, in addition to his punting duties and holding for placements.

Personal - - Born 6/14/91 in San Diego . . . business major . . . parents are Heidi Kidd and John Kidd . . . his father, John, punted in the NFL for 16 seasons with Buffalo, San Diego, Miami and New York Jets . . . brother Garrett is WR at Miami, Fla.

Career Punting Bests

Punts:	8 vs. Indiana, 10/11/14
Average:	44.2 vs. Nebraska, 11/28/1
Long.	55 vs. Nebraska 11/28/14

Career Punting Statistics

 Punting
 No.
 Yds.
 Avg.
 Lng
 In-20
 TB
 Blk
 FC

 Junior
 46
 1,771
 38.5
 55
 12
 1
 0
 19



14 - - **Desmond King^ Defensive Back 5-11, 200, Junior Detroit, Michigan (East English Village Prep)

Hawk Item -- Tied for ninth in the Big Ten with three interceptions in 2014 . . . one of four true freshmen to see action in 2013 . . . started at cornerback in win over Missouri State, becoming first true freshman to start in defensive secondary since 2002 . . . 69 tackles were most by a Big Ten freshman in 2013 . . . tied for team lead with three interceptions in 2014.

2015 Preseason Honors - - Preseason third team All-Big Ten by Phil Steele . . . preseason fourth team All-Big Ten by Athlon Sports . . . **2015** - - Listed as first team cornerback following spring practice.

2014 Honors - - Honorable mention All-Big Ten by league media . . . midseason first team All-Big Ten by ESPN.com and Phil Steele ... 2014 Preseason Honors - - Preseason third team All-Big Ten by Athlon Sports and College Sports Madness... preseason fourth team All-Big Ten by Phil Steele... 2014 --Started all 13 games . . . recorded 64 tackles, including 42 solo stops and 22 assists . . . shared team lead with three interceptions for 72 yards and one touchdown . . . also had five pass break-ups and two tackles for loss . . . recorded three solo tackles and two assists in 31-23 win over Northern lowa, with one pass break-up...recorded three tackles in 17-13 win over Ball State, including two solo stops and one assist, as defense allowed just two field goals and 219 yards total offense . . . recorded three solo tackles and two assists in 20-17 loss to lowa State . . . recorded two solo tackles and two assists in 24-20 win at Pittsburgh, including one solo tackle for loss, as defense allowed just three points in the second half . . . recorded three solo stops and two assists in 24-10 win at Purdue as defense allowed just 156 yards total offense . . . recorded first career interception in 45-29 win over Indiana, returning theft 35 yards for a touchdown . . . also recorded six solo tackles, one assist and a pass break-up . . . recorded five solo tackles and two assists in 38-31 loss at Maryland . . . recorded one solo tackle, one assist and one pass break-up in 48-7 win over Northwestern, as defense allowed just 180 yards total offense . . . recorded six tackles in loss at Minnesota, including five solo tackles and one assist . . . recorded two solo tackles and one pass break-up in 30-14 win at Illinois, as defense allowed just 88 net rushing yards and 235 yards total offense . . . recorded two solo tackles and two assists in 26-24 loss to No. 14 Wisconsin... recorded two solo tackles and two assists in 37-34 overtime loss to Nebraska, while also collecting second interception of the season and one pass break-up . . . recorded 10 tackles in TaxSlayer Bowl loss to Tennessee, including six solo stops and four assists . . . collected third interception of the season, with a 37-yard return, and had one tackle for loss.

2013 Honors - - Next Man In Award, Defense . . . third team Freshman All-America by Athlon Sports . . . first team Freshman All-Big Ten by BTN.com . . . named Big Ten Conference Freshman of the Week for his play at Ohio State.. . 2013 - - Saw action in all 13 games, with 12 starts . . . recorded 44 solo tackles and 25 assists, including three tackles for loss . . . collected eight pass break-ups and two recovered fumbles . . . recorded two solo tackles, two assists and one pass break-up in 30-27 loss to Northern Illinois . . . recorded one solo tackle and two assists in 28-14 win over Missouri State, along with first fumble recovery of career, as defense allowed just 197 yards total offense . . . recorded four solo tackles and two assists in 27-21 win at lowa State, including one tackle for loss and one pass break-up, as defense allowed just 59 net rushing yards. .. recorded one assisted tackle and one pass break-up as defense allowed just 209 yards total offensein 59-3 win over Western Michigan . . . recorded two solo tackles and two assists in 23-7 win at Minnesota, including a shared tackle for loss, as defense allowed just 165 yards total offense and 30 net rushing yards . . . collected 11 tackles in 26-14 loss to Michigan State, including seven solo stops and four assists, along with one QB pressure . . . collected careerhigh 12 tackles in 34-24 loss at Ohio State, including 10 solo stops and two assists . . . recorded two assisted tackles in 17-10 OT win over Northwestern and was involved in two big plays late in the game, recovering a Northwestern



fumble in Iowa territory with less than four minutes remaining in regulation, then causing a pass break-up in overtime as lowa held the Wildcats without a first down to secure the win . . . recorded six solo tackles and one assist in 28-9 loss to Wisconsin . . . recorded one solo tackle and one assist in 38-14 win at Purdue, as defense allowed just 53 net rushing yards ... recorded three assisted tackles in 24-21 win over Michigan, including a shared tackle for loss, and had two pass break-ups, as defense allowed just 60 net rushing yards and 158 yards total offense . . . recorded eight tackles in 38-17 win at Nebraska, including six solo stops and two assists, along with one pass break-up, as defense allowed just 89 net rushing yards \dots recorded five solo tackles and one assist in 21-14 Outback Bowl loss to LSU, including one tackle for loss and one pass break-up, as defense allowed just 82 passing yards.

High school honors - - Earned first team all-state honors . . . also first team all-city and named to Dream Team as a senior . . . first team all-state and all-city as a junior . . . first team all-city and second team all-state as a sophomore . . . Career -- Established Michigan high school record with 29 career interceptions. ... set school record for career rushing yards ... rushed for 2,360 yards and scored 33 touchdowns as a senior . . . recorded 56 tackles and seven interceptions as a senior . . . rushed for 1,610 yards and 12 touchdowns as a junior, with 49 tackles and 12 interceptions on defense ... rushed for 811 yards and nine touchdowns as a sophomore, with 44 tackles and 10 interceptions on defense ... two-time team captain . . . competed on three teams that advanced to state playoffs, including regional championship as a senior . . . helped prep team post three-year record of 32-6... lettered four years in track, competing in sprints and relays.

Personal - - Born 12/14/94 . . . mass communications major . . . member of prep Honor Roll and Principal's List mother is Yvette Powell ... one of two players from Detroit on the Iowa roster . . . high school coach was Rod Oden.

Career Defensive Bests

Tackles:	12 at Ohio State, 10/19/13
Solo:	10 at Ohio State, 10/19/13
Assists:	4, twice, last vs. Tennessee, 1/02/15
Tackle for Loss:	1, four times, last vs. Tennessee, 1/02/15
Interceptions:	1, three times, last vs. Tennessee, 1/02/15
Touchdowns:	1 vs. Indiana, 10/11/14
Pass Break-up:	2 vs. Michigan, 11/23/13
Recovered Fumble:	1, twice, last vs. Northwestern, 10/26/13

Career Punt Return Bests

Number: ___ _____ 1, twice, last at Maryland, 10/18/14

Gamo-Ry-Gamo Dofonsivo State

Gairie-Dy-	Gaine-by-Gaine Delensive Stats							
2013	Solo-Ast.	2014	Solo-Ast.					
N. Illinois _	2-2	N. Iowa	3-2					
MO State_	1-2	Ball State _	2-1					
at IA State _	4-2	IA State	3-2					
W. Michigar	n0-1	at Pitt	2-2					
at Minn	2-2	at Purdue _	3-2					
MSU	7-4	Indiana	6-1					
at OSU	10-2	at Maryland	5-2					
N'western _	0-2	N'western_	1-1					
Wisconsin _	6-1	at Minn	5-1					
at Purdue _	1-1	at Illinois	2-0					
Michigan_	0-3	Wisconsin_	2-2					
at Nebraska	a6-2	Nebraska _	2-2					
LSU (n)	5-1	Tennessee (n) 6-4					
Totals	44-25	Totals	42-22					

omo Pu Como Bunt Boturno

Game-By-Game Punt Returns								
No	Yds	_TD	Lng					
_0	0	0						
_1	1	0						
_0	0	0						
_0	0	0						
_0	0	0						
_0	0	0						
_1	0	0						
_0	0	0						
_0	0	0						
_0	0	0						
_0	0	0						
_0	0	0						
_0	0	0						
2	(-1)	0						
	No	NoYds0	TD No. Yds. TD					

Career Statistics

Defense _Solo	_ Ast	Total	T/Loss	In-Yd-TD _	PBU	FF	RF
Freshman _44 _	_ 25 _	69 _	3/7	0-0	8	0	_ 2
Sophomore 42 _	_ 22 _	64 _	2/5	_3-72-1	5	0	0
Career86 _	_ 47 _	133_	_ 5/12_	3-72-1	_ 13	0	_ 2
Punt Returns	_ No	Yds	_ Avg	TD			
Punt Returns Freshman _ 0							
	0		0				



46 - - **George Kittle **Tight End** 6-4, 235, Junior Norman, Oklahoma (Norman HS)

2015 - - Listed as second team tight end following spring practice.

2014 Honors - - Academic All-Big Ten . . . 2014 - -Saw action in 12 games, recording one reception for 25 yards . . . recorded one assisted tackle on special teams in 17-13 win over Ball State, as offense gained 455 yards total offense . . . his reception for 25 yards

in 38-31 loss at Maryland was first reception of season.

2013 Honors - - Academic All-Big Ten . . . 2013 - - Saw action in 12 games, with five receptions for 108 yards . . . first career reception in 28-14 win over Missouri State covered 47 yards for his only reception of the game . . . recorded one reception for 24 yards in 34-24 loss at Ohio State . . . led receivers with three receptions for 37 yards in 38-14 win at Purdue as offense rushed for 318 yards and gained 509 yards total offense.

2012 Honors - - Team Leader Award, special teams . . . 2012 - - Redshirted.

High school honors - - Earned all-state, all-district and all-conference honors as a senior . . . Career - - Earned two varsity letters while playing tight end, wide receiver, linebacker and defensive back . . . helped prep team reach state playoffs as a junior and senior . . . team captain as a senior . . . averaged 11.6 yards on 26 receptions as a senior, with five touchdowns, and also recorded five interceptions on defense . . . recorded 24 receptions and scored five touchdowns as a junior and had five interceptions . . . also earned two letters as basketball power forward.

Personal - - Born 10/09/93 in Madison, Wisconsin . . . communications major ... member of Dean's List ... parents are Jan Krieger and Bruce Kittle ... his father, Bruce Kittle, is former lowa offensive lineman (1977-79, 1981) and was co-captain of Iowa's 1982 Rose Bowl team . . . cousin of Iowa tight end Henry Krieger Coble . . . high school coach was Greg Nation.

Career Receiving Bests

Number:	3 at Purdue, 11/09/13
Yards:	47 vs. Missouri State, 9/07/13
Long:	47 vs. Missouri State, 9/07/13

Game-By-Game Receiving Stats

cume by cume more and cume										
	2013	_No	_Yds	_TD_I	Lng	2014	No.	_Yds.	_TD	Lng
	N. Illinois	0	0	0		N. lowa	_ 0 _	0 _	_ 0_	
	MO State	1_	_ 47 _	0	47	Ball State	_ 0 _	0 _	_ 0_	
	at IA State	0	0	0		IA State	_ 0 _	0 _	_ 0_	
	W. Michigan	0	0	0		at Pitt	_ 0 _	0 _	_ 0_	
	at Minn	0	0	0		at Purdue	_ 0 _	0 _	_ 0_	
	MSU	0	0	0		Indiana	_ 0 _	0 _	_ 0_	
	at OSU	1_	_ 24 _	0	24	at Maryland	_ 1 _	_ 25_	_ 0_	_ 25
	N'western	0	0	0		N'western	INJ			
	Wisconsin	0	0	0		at Minn	_ 0 _	0 _	_ 0_	
	at Purdue	3	_ 37 _	0	19	at Illinois	_ 0 _	0 _	_ 0_	
	Michigan	_INJ				Wisconsin	_ 0 _	0 _	_ 0_	
	at Nebraska_	0	0	0		Nebraska	_ 0 _	0 _	_ 0_	
	LSU (n)	0	0	0		Tennessee (n)	_0_	0 _	_ 0_	
	Totals	_ 5 _	108_	0 _	47	Totals	_1_	_ 25_	_ 0_	_25

Career Statistics

Receiving	_No	Yds	Avg	TD	Lng
Freshman	5	108	21.6	0	47
Sophomore_	1	25	25.0	0	25
Career	_ 6	133	22.2	0	47



97 - - *Tyler Kluver (CLUE-vir) **Long Snapper** 6-0, 220, Sophomore

Marshalltown, Iowa (Marshalltown HS)

2015 - - Listed as first team long snapper following spring practice.

2014 - - Handled all deep snaps for punts, field goal and PAT attempts throughout the season . . . handled all deep snaps for punts, PAT and field goal attempts in 31-23 win over Northern lowa in first career action . . . recorded one solo tackle on punt coverage in 45-29 win

over Indiana ... recorded one assisted tackle in 30-14 win at Illinois.

2013 - - Redshirted after joining program as a walk-on.

High school honors - - Named Under Armour All-America long snapper as a senior . . . earned third team all-state honors as a senior . . . first team all-conference as a junior and senior . . . second team all-conference as a sophomore . . . selected to lowa Shrine Bowl following senior season . . . Career - - Four-year football letterman as linebacker and running back, along with long snapper duties . . . two-time team captain . . . ranked second in career tackles (315) ... helped team advance to playoffs four straight seasons, posting 31-15 record ... recorded 115 tackles and scored one touchdown as a senior . . . recorded 104 tackles and one interceptions as a junior . . . 96 tackles and three interceptions as a sophomore . . . two-year letterman in basketball.

Personal - - Born 9/25/94 . . . exercise science major . . . parents are Shelly and Todd Kluver . . . his father, Todd Kluver, also played football at Iowa . . . high school coach was Dave Holdiman.



1 - - *Marshall Koehn (CANE) Kicker 6-0, 200, Senior Solon, Iowa (Solon HS)

Hawk Item - - Led the Big Ten and ranked eighth nationally in touchback percentage (63.2%) . . . 74 points in 2014 ranks as 24th best single-season scoring total in school history . . . tied for first in Big Ten in PAT percentage (100%), ranked second in touchbacks (43), and seventh in field goal percentage (75%) ... 52-yard field goal in 24-20 win at Pittsburgh ties as eighth longest in school history . . . one of 13

seniors named to 2015 Leadership Group.

2015 - - Listed as first team kicker and second team punter following spring practice.

2014 Honors - - Reggie Roby Special Teams Award, specialist . . . 2014 - -Handled majority of placement duties throughout the season . . . connected on 12-16 field goals and 38-38 PAT attempts to rank second in scoring with 74 points . . . made 11-12 field goals over final 11 games, with a long of 52 yards...ranked among national leaders by averaging 59.5 yards on KO's, with 43 touchbacks . . . made 1-2 field goal attempts in 31-23 win over Northern lowa, connecting from 40 yards on first career attempt and missing from 37 yards . . . made all four PAT attempts and averaged 63.7 yards on kickoffs, with four touchbacks in six kicks . . . saw action in 17-13 win over Ball State, converting 1-3 field goal attempts . . . connected on 26-yard field goal while missing from 35 and 37 yards . . . averaged 65 yards on four KO's vs. BSU, with three touchbacks . . . made only field goal attempt in 20-17 loss to lowa State, connecting from 44 yards (career-long) with 4:08 remaining to tie game at 17-17 . . . booted all four KO's into endzone, allowing no returns . . . made only field goal attempt in 24-20 win at Pittsburgh, a career-best 52-yard kick late in the third quarter . . . also recorded a touchback on all five KO's in win at Pitt . . . converted 3-3 PAT kicks and only field goal attempt in 24-10 win at Purdue, a 28-yard kick in the second quarter... averaged 56.8 yards on five kickoffs, with three touchbacks . . . connected from 22 yards on his only field goal attempt in 45-29 win over Indiana and made all six PAT attempts . . . averaged 60.4 yards on seven KO's, with five touchbacks . . . converted 24-yard field goal in final minutes of fourth quarter on only attempt and made 4-4 PATs in 38-31 loss at Maryland . . . successfully executed one of two onside kicks . . . connected on field goals of 48 and 24 yards and made 6-6 PAT attempts in 48-7 win over Northwestern . . . averaged 61.3 yards on nine KO's, with four touchbacks . . . was successful on both PAT kicks and had no field goal attempts, while averaging 53.7 yards on three KO's, with one touchback, in loss at Minnesota... . was successful on 4-4 PAT attempts in 30-14 win at Illinois, but only field goal attempt from hit upright and was no good . . . averaged 58.6 yards on five KO's, with two touchbacks . . . made only field goal attempt from 26 yards and his only PAT attempt in 26-24 loss to No. 14 Wisconsin . . . averaged 64.2 yards on five KO's, with four touchbacks . . . connected on both field goal attempts from 22 and 25 yards, along with making all four PAT attempts in 37-34 overtime loss to Nebraska . . . booted 25-yard field goal in overtime period to give lowa a 34-31 advantage ... averaged 62.8 yards on six KO's, with four touchbacks ... handled all kickoff and PAT duties (4-4) in TaxSlayer Bowl loss to Tennessee.

2013 - - Saw first action of career in 59-3 win over Western Michigan, converting only PAT attempt and kicking 62 yards on only KO of the game.

2012 - - Did not see any game action.

2011 - - Redshirted after joining the team as a walk-on.

High school honors - - Named first team all-state as a senior after earning second team honors as a junior . . . first team all-conference as a junior and senior . . . Career - - Member of prep football team that won four straight state titles, helping team compile 41-1 record his last three seasons . . . played wide receiver and defensive back in addition to handling all kicking duties . . . made 49-56 PATs and 13-18 field goals, with a long of 48 yards, as a senior ... averaged 37.8 yards per punt and had 45 touchbacks on 82 kicks ... had 22 receptions for 298 yards and two touchdowns as a senior, while collecting 47 tackles and seven interceptions on defense . . . connected on 91-100 PATs and 2-3 field goals as a junior, along with 16 tackles on defense . . . made 21-25 PATs and 2-3 field goals as a sophomore . . . football team captain as a senior . . . also played baseball, earning all-state honors (second base) while helping prep team win two state titles . . . set state single-season record with 30 doubles as a junior . . . earned three letters in football, four in baseball and soccer and two in wrestling.

Personal - - Born 8/29/92 . . . communications studies major . . . parents are Theresa and Jay Koehn . . . attended same high school as DB Jacob Black and OL Dalton Ferguson . . . high school coach was Kevin Miller.

Career Bests

Field Goals:	_ 2, twice, last vs. Nebraska, 11/28/14
FG Attempts:	_ 3 vs. Ball State, 9/06/14
Long:	_ 52 vs. Pittsburgh, 9/20/14
PATs:	_ 6, twice, last vs. Northwestern, 11/01/14
PAT Attempts:	_ 6, twice, last vs. Northwestern, 11/01/14

Scoring	_ FGs _	_ Lng_	PATs	Points
Freshman _	0-0			0
Sophomore	0-0		1-1 _	1
Junior	_12-16_	52 _	_ 38-38	74
Career	12-16	52	39-39	75

Field Goals_	_. 1-19 _.	_ 20-29_	_ 30-39	_40-49	_ 50+ _	Total _	_ Blk
Freshman	0-0	0-0	0-0	0-0	0-0	0-0	
Sophomore_	0-0	0-0	0-0	0-0	0-0	0-0	
Junior	0-0	8-8	0-3	3-4	1-1	_ 12-16 _	
Career	0-0_	8-8	0-3	3-4	1-1	12-16	



80 - - ***Henry Krieger Coble (KRAG-ir CO-bull) **Tight End**

6-4, 250, Senior

Mount Pleasant, Iowa (Mount Pleasant HS)

2015 - - Listed as first team tight end following spring practice.

2014 - - Saw action in 10 games, with three starts ... recorded three receptions for 28 yards and two touchdowns before missing final three games due to injury . . . his one reception for 13 yards in 24-20 win

at Pittsburgh came on touchdown reception in first quarter for second career TD...had one reception for two yards in 38-31 loss at Maryland, a touchdown reception in the first quarter . . . also had a 26-yard KO return on only attempt ... did not see action in final three games due to injury.

2013 - - Saw action in all 13 games . . . recorded one KO return for eight yards in 27-21 win at lowa State, as offense gained 378 yards total offense and rushed for over 200 yards in third straight outing.



2012 - - Saw action in nine games, with one start as second tight end . . . recorded four catches for 30 yards and one touchdown, while recording one solo tackle . . . started as second tight end in 42-17 loss at Michigan for first career start . . . three receptions for 24 yards and one touchdown at Michigan . .. 16-yard touchdown reception for first career score at Michigan . . . recorded one reception for six yards and one solo tackle in 13-7 loss to Nebraska.

2011 - - Redshirted.

High school honors - - Elite all-state and first team 3A all-state honoree as a senior . . . three-time first team all-district selection . . . **Career - -** Team captain as a senior . . . helped team to 2008 state quarterfinals and to 2010 playoffs . . . finished with an 11-1 overall record as a sophomore... was a 2010 team leader as a senior . . . had 27 receptions for 518 yards and 10 touchdowns as a senior ... recorded 108 tackles on defense (57 solo), including three tackles for loss, and had one interception and a recovered fumble . . . had 34 receptions for 491 yards and six touchdowns in five games as a junior . . . recorded 37 tackles (17 solo), defensively . . . had 34 catches for 661 yards and five touchdowns as a sophomore ... recorded 110 tackles (39 solo) and one interception ... earned three varsity letters in football as wide receiver, tight end and linebacker . . . four-year letterman in basketball and baseball.

Personal - - Born 6/12/92 . . . leisure studies major . . . two-time academic allconference honoree ... parents are Amy Krieger and Mark Coble ... mother, Amy, played softball at Iowa . . . relatives Jess Settles, Brad Carlson, Emma Krieger-Kittle and Bruce Kittle all competed for the Hawkeyes, along with current team member tight end George Kittle . . . high school coach was Bob Jensen.

> 2013 N. Illinois

MSU____

Career Receiving Bests

Number:	_. 3 at Michigan, 11/17/12
Yards:	24 at Michigan, 11/17/12
Touchdowns:	1, three times, last at Maryland, 10/18/14
Long:	. 16 at Michigan, 11/17/12

Game-By-Game Receiving Stats

Cume Dy	Cumc	,,,,,,,,,,,,,,,,,,,,,,,,,,,,,,,,,,,,,,,		, olui
2012	No	Yds.	_TD_	Lng
NIU (n)	0	_ 0 _	0	
IA State	0	_ 0 _	0	
UNI	_ DNP			
CMU	0	_ 0 _	0	
Minn	0	0_	0	
at MSU	_ DNP			
PSU	0	_ 0 _	0	
at N'wester	n0_	0_	0	
at Indiana _	0	_ 0 _	0	
Purdue	0	_ 0 _	0	
at Michigar	n3_	_ 24 .	1_	_ 16
Nebraska_	1_	_6_	0	6
Totals	4 _	30	_ 1 _	16

2014	No.	_Tds.	_TD_	Lng
N. Iowa	1_	_ 13 .	0	_ 13
Ball State	0_	0_	0	
IA State	0_	0_	0	
at Pitt	1_	_ 13 .	1_	_ 13
at Purdue	0_	0	0	
Indiana	0_	0_	0	
at Maryland	1	2	1	2

Wisconsin	_ 0 _	0 _	_ 0_	
at Purdue	_ 0 _	0 _	_ 0_	
Michigan	_ 0 _	0 _	_ 0_	
at Nebraska	_ 0 _	0 _	_ 0_	
LSU (n)	_ 0 _	0 _	_ 0_	
Totals	_ 0 _	0 _	_ 0_	
2014	No.	_Tds.	_TD	Lng
N'western	^	0	Λ	
IN MESICIII	_ '	U	_ ∪_	
at Minn				_
	_ 0 _	0 _	_ 0_	
at Minn	_ 0 _ _ 0 _	0 _ 0 _	_ 0_	
at Minnat Illinois	_ 0 _ _ 0 _ _ NJ	0 _ 0 _	_ 0_	
at Minn at Illinois Wisconsin	_ 0 _ _ 0 _ _ INJ	0 _ 0 _	_ 0_	
at Minn at Illinois Wisconsin Nebraska	INJ INJ _ 0 _ _ 0 _	0	_ 0_	_

No. Yds. TD Lng

_ 0 ___0 __ 0__---

___0 __0 __0 __----

MO State _____ 0 ___ 0 ___ 0 ___ - - -

at IA State ____ 0 ___ 0 ___ 0 ___ ---

W. Michigna __ 0 ___0 __ 0__---

at Minn._____0 __0 __0 __----

at OSU _____ 0 ___ 0 ___ 0 __---

N'western ____ 0 ___ 0 ___ 0 ___ ---

Career Statistics

Receiving	No	Yds	Avg	TD	Lng
Freshman	4	30	7.5	1	16
Sophomore_	0	0		0	
Junior	3	28	9.3	2	13
Career	_ 7	58	8.3	3	16
KO Returns_	No	Yds	Avg	TD	Lng
Freshman	Λ	Λ		0	
Trestitian					
Sophomore_					
	1	8	8.0	0	8
Sophomore_	1 1	8 26	8.0 26.0	0 0	8 26



9 - - Drake Kulick (KOO-lick)

Fullback 6-1, 228, Sophomore Muscatine, Iowa (Muscatine HS)

Hawk Item - - Moved from linebacker to fullback during fall, 2014 preseason.

2015 - - Not listed on depth chart following spring practice.

2014 - - Did not see any game action.

2013 -- Redshirted after joining program as a walk-on.

High school honors - - Earned all-state honors as a senior . . . first team allconference as a linebacker and wide receiver as a senior . . . second team all-conference as a junior . . . Career - - Helped prep team advance to state playoffs three straight seasons . . . team captain as a senior . . . recorded 85 tackles as a senior, with 6.5 QB sacks and one interception . . . also had 47 receptions for 600 yards, with six receiving and seven rushing touchdowns . . . recorded 100 tackles as a junior, with five QB sacks, two interceptions and one touchdown . . . also lettered in track and swimming, competing in 200-free relay at state swimming championships.

Personal - - Born 10/06/94 ... exercise science major ... earned academic All-America recognition as a prep . . . parents are Teresa and Leo Kulick . . . high school coach was Jake Mueller.



70 - - Lucas LeGrand Offensive Line 6-5, 280, Redshirt Freshman Dubuque, Iowa (Senior HS)

2015 - - Not listed on depth chart following spring practice.

2014 - - Redshirted.

High school honors - - Named first team all-state and all-conference as a senior ... team Most Valuable Player as a senior . . . second team all-conference as a junior... Career - - Three-year letterman as offensive

and defensive lineman . . . helped prep team advance to state playoffs as a senior . . . recorded 63 tackles, 6.5 sacks and one interception as a senior . . . 35 tackles, 3.5 sacks and one interception as a junior . . . team captain as a senior ... earned three letters in track and basketball, and one letter in baseball ... helped prep basketball team reach state tournament as a junior.

Personal - - Born 10/04/95 . . . open major . . . parents are Kelly and Mark LeGrand . . . one of two players from Dubuque on the lowa roster . . . high school coach was Dale Ploessl.



27 - - ***Jordan Lomax (LOW-max) **Defensive Back** 5-10, 205, Senior

Upper Marlboro, Maryland (DeMatha Catholic HS)

Hawk Item - - Moved from cornerback to safety during 2013 spring practice . . . one of 13 seniors named to 2015 Leadership Group . . . one of three junior named to 2014 Leadership Group . . . one of four sophomores named to 2013 Leadership Group. .. one of 10 true freshmen to see action in 2011.

2015 Preseason Honors - - Named to Lott IMPACT

Trophy preseason Watch List . . . preseason fourth team All-Big Ten by Athlon Sports and Phil Steele . . . 2015 - - Listed as first team free safety following spring practice.

2014 Honors - - Honorable mention All-Big Ten by league coaches . . . Academic All-Big Ten for second straight year . . . Capital One Academic All-District 6 first team . . . Team Hustle Award, defense . . . Team Hustle Award, special teams ... 2014 - - Saw action in all 13 games, with 12 starts ... recorded 92 tackles, including 44 solo stops and 48 assists . . . led team with six pass break-ups, while also collecting one interception, one forced fumble and one tackle for loss . . . recorded nine tackles in 31-23 win over Northern Iowa, including two solo stops and seven assists . . . collected nine tackles in 1713 win over Ball State, including five solo stops and four assists, as defense allowed just two field goals and 219 yards total offense . . . recorded four solo tackles and two assists, along with a forced fumble and a pass break-up in 20-17 loss to Iowa State, before leaving game in second half due to targeting penalty . . . recorded two solo tackles and one assist, along with one pass break-up, while playing only the second half in 24-20 win at Pittsburgh as defense allowed just three points in the second half ... recorded six tackles in 24-10 win at Purdue, including four solo stops and two assists, along with one pass break-up, as defense allowed just 156 yards total offense . . . collected first career interception in 45-29 win over Indiana, stopping final drive with theft in the lowa endzone, while also collecting one assisted tackle . . . recorded career-high 11 tackles in 38-31 loss at Maryland, including six solo stops and five assists, along with one pass break-up . . . recorded seven tackles in 48-7 win over Northwestern, including two solo stops and five assists, along with one pass break-up, as defense allowed just 180 yards total offense . . . recorded eight tackles in loss at Minnesota, including four solo tackles and four assists ... recorded two solo tackles and four assists in 30-14 win at Illinois, including one tackle for loss, as defense allowed just 88 net rushing yards and 235 yards total offense ... recorded 10 tackles in 26-24 loss to No. 14 Wisconsin, matching career-high seven assists to go with three solo stops . . . led team with eight tackles in 37-34 overtime loss to Nebraska, matching career-best with six solo tackles, along with two assists ... recorded eight tackles in TaxSlayer Bowl loss to Tennessee (four solos, four assists).

2013 Honors - - Academic All-Big Ten . . . 2013 - - Saw action in nine games, with one start . . . missed four games due to injury . . . recorded four solo tackles and one assist, with one tackle for loss and two pass break-ups . . . started at right cornerback for first career start in 30-27 opening loss to Northern Illinois, recording three solo tackles, including one tackle for loss, and two pass break-ups...recorded one assisted tackle in 17-10 OT win over Northwestern . . . recorded one solo tackle in 38-14 win at Purdue, as defense allowed just 53 net rushing yards.

2012 - - Suffered shoulder injury following spring practice and redshirted.

2011 - - Saw action in 11 games, recording four solo tackles and three assists . . . saw first action of career in 34-7 opening win over Tennessee Tech, recording two solo tackles and one assist ... recorded one solo tackle as defense allowed just 59 net rushing yards in 45-17 win over Louisiana-Monroe . . . recorded two assisted tackles in 41-31 win over Northwestern . . . recorded one solo tackle in 45-24 win over Indiana.

High school honors - - Selected for Chesapeake Senior Bowl as a senior . . . named honorable mention all-Metro, second team all-county and first team all-conference as a senior . . . third team all-conference as a junior . . . Career - - Played cornerback and contributed on special teams throughout career . . . recorded 52 tackles, six pass break-ups and two interceptions as a senior, with one touchdown . . . recorded 56 tackles, eight pass break-ups, one interception and two fumble recoveries as a junior . . . team captain as a senior ... helped team advance to state playoffs in last three seasons ... team won conference title his sophomore year and placed second as junior and senior. ... also lettered in track as sprinter . . . ran opening leg on 4 x 400-meter relay team that claimed national title at 2011 New Balance Indoor Nationals in New York City with a time of 3:15.23.

Personal -- Born 10/13/93 in Fairfax, Virginia ... economics major ... Principle's List, 2010 and Academic Honors Student with 4.0 GPA . . . parents are Pamela and Earnest Lomax... high school coach was Bill McGregor.

Game-By-Game Defensive Stats

- · · · · · · - ,					
2011	Solo-Ast.	2013	Solo-Ast.	2014 :	Solo-Ast.
TN Tech	2-1	N. Illinois _	3-0	N. Iowa	2-7
at IA State	DNP	MO State _	lnj	Ball State	5-4
Pitt	DNP	at IA State_	lnj	IA State	4-2
ULM	1-0	W. Michigar	n lnj	at Pitt	2-1
at PSU	0-0	at Minn	lnj	at Purdue _	4-2
N'western	0-2	MSU	0-0	Indiana	0-1
Indiana	1-0	at OSU	0-0	at Maryland	6-5
at Minn	0-0	N'western_	0-1	N'western _	2-5
Michigan_	0-0	Wisconsin_	0-0	at Minn	4-4
Mich. State	0-0	at Purdue _	1-0	at Illinois	2-4
at Purdue _	0-0	Michigan _	0-0	Wisconsin _	3-7
at Nebraska	a0-0	at Nebraska	0-0	Nebraska	6-2
Oklahoma ((n)0-0	LSU (n)	0-0	Tennessee (r	n)4-4
Totals	4-3	Totals	4-1	Totals	44-48

Career Bests

Tackles:	. 11 at Maryland, 10/18/14
Solo:	6, twice, last vs.Nebraska, 11/28/14
Assists:	7, twice, last vs. Wisconsin, 11/22/14
Interceptions:	1 vs. Indiana, 10/11/14
Tackles for Loss:	1, twice, last at Illinois, 11/15/14
Pass Break-Ups:	2 vs. Northern Illinois, 8/31/13
Caused Fumble:	1 vs. Iowa State, 9/13/14

Career Statistics

Defense _	_Solo	_ Ast	Total	T/Loss	_ In-Yd	PBU	FF _	RF
Freshman	_ 4	3	7	0/0 _	0-0	0	0	0
Sophomo	re 4	1	5	1/1 _	0-0	2	0	0
Junior	44 _	_ 48 _	_ 92 _	1/4 _	1-0	6	1	0
Career	52 _	_ 52 _	_ 104 _	2/5 _	1-0	8	1	0



13 - - *Greg Mabin (MAY-bin) **Defensive Back** 6-2, 200, Junior

Fort Lauderdale, Florida (Calvary Christian Acad.)

Hawk Item - - Moved from wide receiver to defensive back for 2013 spring practice.

2015 - - Listed as first team left cornerback following spring practice.

2014 - - Played in all 13 games, with 12 starts . . . recorded 53 tackles, including 35 solo tackles and 18 assists, along with two tackles for loss . . . had one

interception, two recovered fumbles and five pass break-ups . . . earned first career start at cornerback in 31-23 win over Northern Iowa . . . recorded first career interception and 18 yard return on UNI final possession of the game, to go with two solo tackles, two assists and a pass break-up . . . collected six tackles (three solos, three assists) in 17-13 win over Ball State as defense allowed just two field goals and 219 yards total offense \dots recorded six tackles in 20-17 loss to Iowa State (four solos, two assists) . . . recovered an ISU fumble in the endzone to stop a first half scoring threat and also had one pass breakup...did not start in 24-20 win at Pittsburgh due to suffering injury during the week, but responded with four solo tackles, one assist and career-best three pass break-ups . . . recorded two solo tackles and one assist in 24-10 win at Purdue, as defense allowed just 156 yards total offense . . . recorded one solo tackle and one assist in 45-29 win over Indiana . . . recorded three solo tackles and one assist in 38-31 loss at Maryland . . . recorded three solo tackles and one assist in 48-7 win over Northwestern, as defense allowed just 180 yards total offense ... also recovered a fumble that led to an lowa touchdown ... recorded five tackles (three solos, two assists) in loss at Minnesota . . . matched career-best six tackles in 30-14 win at Illinois, including four solo tackles and two assists, along with a tackle for loss . . . recorded career-best seven tackles in 26-24 loss to No. 14 Wisconsin, including five solo tackles and two assists, along with one tackle for loss and one touchdown-saving tackle . . . recorded one solo tackle in TaxSlaver Bowl loss to Tennessee.

2013 - - Did not see any game action.

2012 - - Redshirted.

High school honors - - Selected to participate in Broward Beach Bowl (private vs. public schools) as a senior and earned Championship Performance Award. .. earned first team all-county honors on offense as a senior and second team honors on defense \dots honorable mention all-state as a junior and second team as a sophomore . . . two-time second team all-county . . . Career - - Earned three varsity letters while playing wide receiver and defensive back and kick returner... totaled 877 yards and 15 touchdowns on 52 receptions as a senior, with one rushing touchdown and two interceptions and a touchdown on defense . . . had 59 receptions for 1,094 yards and 12 touchdowns as a junior, with one KO return touchdown and two interceptions . . . 42 receptions for 906 yards and 10 touchdowns as a sophomore, with one interception also had punt return touchdown that led to win over fourth-ranked team in the state. ... two-time team captain ... earned two letters in basketball and track ... set school records in 100 and 200 meters.

Personal - - Born 6/25/94... heatlh and human physiology major... member of Principal's Honor Roll . . . parents are Dr. Wesley and Arlette Mabin . . . high school coach was Kirk Hoza.

Career Bests

Tackles:	_ 7 vs. Wisconsin, 11/22/14
Solo:	_ 5 vs. Wisconsin, 11/22/14
Assists:	_ 3 vs. Ball State, 9/06/14
Interception:	_ 1 vs. Northern Iowa, 8/30/14
Pass Break-Ups:	_ 3 at Pittsburgh, 9/20/14
Tackles for Loss:	1, twice, last vs. Wisconsin, 11/22/14
Recovered Fumble:	1, twice, last vs. Northwestern, 11/01/14

Game-By-Game Defensive Stats

2014	Solo-Ast.	2014 S	olo-Ast.
N. Iowa	2-2	N'western	3-1
Ball State_	3-3	at Minn	3-2
IA State	4-2	at Illinois	4-2
at Pitt	4-1	Wisconsin	5-2
at Purdue _	2-1	Nebraska	0-0
Indiana	1-1	Tennessee (n) 1-0
at Maryland	d3-1	Totals	35-18

Career Statistics

Defense _	Solo	_Ast	Total	T/Loss	_In-Yd	PBU	FF _	RF
Freshman	_ 0	0	0	0/0 _	0-0	0	0	0
Sophomor	e 35 _	_ 18 _	_ 53 _	2/5 _	_ 1-18	5	0	2
Career	_35 _	_ 18 _	_ 53 _	2/5 _	_ 1-18	5	0	2



30 - - Steve Manders **Fullback** 6-1, 235, Sophomore Crofton, Maryland (Archbishop Spalding HS) **Fork Union Military Academy**

Hawk Item - - Joined Iowa program as a walk-on after attending Fork Union Military Academy for one year . . . moved to fullback from linebacker during 2014 preseason camp.

2015 - - Not listed on depth chart following spring practice.

2014 - - Did not see any game action.

2013 - - Did not see any game action.

Prep School -- Started at fullback and linebacker in one season at prep school under Coach John Shuman.

High school honors - - Named first team all-state as a senior and third team as a junior . . . selected to Chesapeake Bowl and Maryland Crab Bowl all-star games following senior season . . . first team all-county and all-conference as a junior . . . two-time team MVP . . . Career - - Three-year starter and letterman while playing fullback, running back and linebacker, helping prep team post 26-7 record in three seasons while making state playoffs two years ... recorded 125 tackles as a senior, with 27 tackles for loss and one interception . . . had 150 rushing attempts for 789 yards and nine touchdowns, along with 121 yards and two touchdowns on 16 receptions . . . collected 115 tackles as a junior, with 25 tackles for loss, one interception and three pass break-ups . . . had 275 rushing yards on 45 attempts and 58 receiving yards on six receptions, while scoring six touchdowns...recorded 98 tackles as a sophomore, with 10 tackles for loss and two interceptions . . . rushed 65 times for 358 yards and two scores . . . two-time team captain . . . also lettered three years in wrestling and one year in lacrosse.

Personal - - Born 10/23/93 . . . exercise science major . . . parents are Debbie and Greg Manders . . . member of prep Honor Roll . . . high school coach was Mike Whittles.



83 - - **Riley McCarron Wide Receiver 5-9, 186, Junior **Dubuque, Iowa (Wahlert HS)**

2015 - - Not listed on depth chat following spring practice.

2014 Honors - - Academic All-Big Ten for second straight year . . . 2014 - - Missed first three games of the season due to preseason injury and final three regular season games due to illness . . . returned one punt for eight yards in 24-20 win at Pittsburgh . . .

handled all punt returns with fair catches in 24-10 win at Purdue, and opened game with 36-yard KO return on the first KO return of his career . . . handled all punt returns in 45-29 win over Indiana, with three returns for two yards . . . returned two punts for 13 yards, including a career-long of 11 yards, in 38-31 loss at Maryland . . . returned two punts for minus 10 yards as offense gained 483 yards total offense in 48-7 win over Northwestern.

2013 Honors - - Academic All-Big Ten . . . 2013 - - Saw action in 12 games, recording three receptions for 11 yards and eight yards on three punt returns.. . collected one reception for zero yards in 30-27 opening loss to Northern Illinois . . . returned two punts for eight yards in 59-3 win over Western Michigan as offense gained 446 yards total offense and rushed for over 200 yards in fourth straight game ... recorded two receptions for 11 yards in 26-14 loss to Michigan State . . . returned one punt for no yards in 21-14 Outback Bowl loss to LSU.

2012 - - Redshirted after joining the team as a walk-on.

High school honors - - Earned second team all-state honors as a senior . . . three-time first team all-conference . . . Career - - set school records for touchdowns in a game (six), points in a game (36), touchdown passes in a season (17) and career punt return yards (502) . . . set conference record for season punt return average (26.9 yards) . . . set school record in long jump . . . team captain as a senior . . . rushed 106 times for 628 yards and 10 touchdowns as a sophomore . . . rushed for 1,058 yards and 11 touchdowns on 160 carries as a junior and also had 10 receptions for 101 yards . . . had nine punt returns for 242 yards and two scores ... as a senior completed 113-205 pass attempts for 1,749 yards and 17 touchdowns, while rushing 112 times for 866 yards and five touchdowns . . . recorded 45 tackles and five interceptions as a senior, while gaining 263 yards on eight punt returns . . . earned three letters as quarterback, running back and defensive back . . . also lettered in basketball, track and baseball . . . two-time state long jump champion . . . won state title in 100 meters as a junior after placing second as a sophomore.

Personal - - Born 6/16/93... pre-business major... member of National Honor Society . . . two-year Student Ambassador . . . earned Eagle Achievement Award . . . parents are Michelle and Steve McCarron . . . one of two players from Dubuque on the Iowa roster . . . high school coach was Mike Mahoney.

2013 Game-By-Game Stats

Receiving	_Ño	Yds.	_TD_	Lng
N. Illinois	1_	_ 0 _	0	
MO State	0_	_ 0 _	0	
at IA State	0	_ 0 _	0	
W. Michigan	0	0	0	
at Minn	0	_ 0 _	0	
MSU	2_	. 11 .	0	6
at OSU	DNP			
N'western	0	_ 0 _	0	
Wisconsin	0	0	0	
at Purdue	0	_ 0 _	0	
Michigan	0	0	0	
at Nebraska	0	_ 0 _	0	
LSU (n)	0	0	0	
Totals	_ 3 _	. 11	_ 0 _	_ 6

2014 Game-By-Game Stats Receiving ___No._Yds._TD_Lng

N. lowa	_INJ			
Ball State	_INJ			
IA State	_INJ			
at Pitt	0	_0_	0_	
at Purdue	0	_0_	0_	
Indiana	0	_0_	0_	
at Maryland	0	0	0	

Punt Returns No. _Yds. _TD Lng N. Illinois _____ 0 ___ 0 ___ 0 __- - -MO State _____ 0 ___ 0 ___ 0 ___ - - at IA State ____ 0 ___ 0 ___ 0 ___ ---W. Michigan __ 2 ___8 __ 0 ___8 at Minn. ___ 0 __ 0 __ 0 __ - --

_ 0 ___- - -___0 ___0 __0__----MSU____ at OSU _____DNP N'western ____ 0 ___ 0 ___ 0 ___ - - -Wisconsin ____ 0 ___ 0 ___ 0 ___ --at Purdue ____ 0 ___ 0 __ 0 __ - - -Michigan _____ 0 ___ 0 ___ 0 ___ ---

at Nebraska___ 0 ___ 0 ___ 0 ___ - - -LSU (n)_____ 1 ___ 0 __ 0__---Totals _____ 3 ___ 8 __ 0__ 8

Receiving	_ No	Yds.	_TD	Lng
N'western	0	_0 _	_ 0_	
at Minn	0	0 _	_ 0_	
at Illinois	Illness			
Wisconsin	Illness			
Nebraska	Illness			
Tennessee (n	0_0	0 _	_ 0_	
Totals	0	0	0	

Punt RetNoYdsTD_Lng	KO Returns NoYdsTD
N. lowaINJ	N. Iowa INJ
Ball State INJ	Ball State INJ
IA StateINJ	IA State INJ
at Pitt1808	at Pitt 0 0 0
at Purdue0 00	at Purdue 1 36 0 36
Indiana3 20 3	Indiana 0 0 0
at Maryland2 130 11	at Maryland 00 0
N'western2(-10)0	N'western 0 0 0
at Minn0 00	at Minn 0 0 0
at Illlinois Illness	at Illinois Illness
Wisconsin _ Illness	Wisconsin Illness
NebraskaIllines	Nebraska Illness
Tennessee (n) _0 00	Tennessee (n) _ 00 0
Totals 8 _ 13 _ 0 _ 11	Totals 1 36 0 36

Career Receiving Bests

Catches:	2 vs. Michigan State, 10/05/13
Yards:	11 vs. Michigan State, 10/05/13
Long:	6 vs. Michigan State, 10/05/13

Career Punt Return Bests

Number:	. 3 vs. Indiana, 10/11/14
Yards:	13 at Maryland, 10/18/14
Long:	11 at Maryland, 10/18/14

Career KO Return Bests

Number:	1 at Purdue, 9/27/14
Yards:	36 at Purdue, 9/27/14
Lona:	36 at Purdue, 9/27/14

Career Stat	เรแตร				
Receiving_	No	Yds	Avg	TD	Lng
Freshman	3	11	3.7	0	6
Sophomore_	0	0		0	
Career	_ 3	11	3.7	0	6
Punt Return	s No	Yds	Avg	TD	Lng
Freshman	3	8	2.7	0	8
Sophomore_	8	13	1.6	0	11
Career	11	21	1.9	0	11
KO Returns_	_No	Yds	Avg	TD	Lng
Freshman	0	0		0	
Sophomore_	1	36	36.0	0	36
Career	_ 1	36	36.0	0	36



34 - - **Nate Meier^ (MYER) **Defensive End** 6-2, 252, Senior Tabor, Iowa (Fremont-Mills HS)

Hawk Item - - Moved from linebacker to defensive end for 2013 spring practice . . . one of seven true

freshmen to see action in 2012 . . . one of 13 seniors named to 2015 Leadership Group.

2015 - - Listed as first team defensive end following spring practice.

2014 - - Started all 13 games . . . recorded 57 tackles, including 18 solo stops and 39 assists . . . collected six tackles for loss and two sacks . . . started at defensive end in 31-23 win over Northern Iowa in first career start, recording one QB pressure . . . recorded six tackles (one solo, five assists) in 17-13 win over Ball State as defense allowed just two field goals and 219 yards total offense . . . recorded one solo tackle and four assists, including one tackle for loss, in 20-17 loss to Iowa State . . . recorded two solo tackles and three assists, along with one QB pressure in 24-20 win at Pittsburgh as defense allowed just three points in the second half . . . collected six tackles (three solos, three assists), including 1.5 QB sacks in 24-10 win at Purdue as defense allowed just 156 yards total offense . . . recorded career-bests in tackles (10), solo stops (4) and assists (6) in 45-29 win over Indiana . . . recorded one solo tackle and two assists, including a shared QB sack in 38-31 loss at Maryland . . . recorded five tackles (one solos, four assists) along with one tackle for loss in 48-7 win over Northwestern as defense allowed just 180 yards total offense . . . started at defensive end in loss at Minnesota, recording two assisted tackles . . . recorded seven tackles (two solos, five assists) in 30-14 win at Illinois as

defense allowed just 88 net rushing yards and 235 yards total offense . . . also had a shared tackle for loss and a QB pressure . . . recorded two assisted tackles, including one tackle for loss in 26-24 loss to No. 14 Wisconsin . . . recorded three tackles (one solo, two assists) along with one tackle for loss and one QB pressure in 37-34 overtime loss to Nebraska . . . recorded two solo tackles and one assist in TaxSlayer Bowl loss to Tennessee.

2013 - - Saw action in all 13 games, recording three solo tackles and two assists, including one QB sack and one QB pressure . . . recorded one assisted tackle in 30-27 opening loss to Northern Illinois . . . recorded one QB pressure as defense allowed just 209 yards total offense in 59-3 win over Western Michigan . . . recorded one solo tackle, a QB sack, as defense allowed just 165 yards total offense and 30 net rushing yards in 23-7 win at Minnesota . . . recorded one assisted tackle in 26-14 loss to Michigan State . . . recorded one solo tackle in 34-24 loss at Ohio State . . . recorded one solo tackle as defense allowed just 53 net rushing yards in 38-14 win at Purdue.

2012 - - Saw only action of the season in 32-31 loss to Central Michigan, recording one solo tackle on special teams.

High school honors - - Named eight-man Player of the Year as a senior . . . first team all-state running back as a junior and senior, and captain of all-state team as a senior . . . first team all-district as defensive lineman for four years and all-district running back last two seasons . . . Career - - Led team to state title as a senior and to semifinals as a junior . . . team captain as a senior . . . rushed 176 times for 2,494 yards and 57 touchdowns as a senior . . . scored 61 total touchdowns in final season . . . also collected 112 tackles on defense, including 34 tackles for loss, 12 sacks and two interceptions . . . rushed 189 times for 1,674 yards and 30 touchdowns as a junior, while recording 126 tackles, 29 tackles for loss and three fumble recoveries . . . gained 590 yards on 123 carries as a sophomore, while scoring eight touchdowns . . . also collected 115 tackles, including 13 tackles for loss, as a sophomore . . . recorded 119 tackles as a freshman, including eight tackles for loss.

Personal - - Born 7/18/94 . . . pre-business major . . . parents are Pixie and Rod Meier . . . high school coach was Jeremy Christiansen.

Career Bests

Tackles:	10 vs. Indiana, 10/11/14
Solos:	4 vs. Indiana, 10/11/14
Assists:	6 vs. Indiana, 10/11/14
QB Sacks:	1.5 at Purdue, 9/27/14
Tackle for Loss:	1.5 at Purdue, 9/27/14

Gamo-Ry-Gamo Defensive State

Game-By-G	ате ретеп	isive Stats			
2012 S	olo-Ast.	2013 Sc	lo-Ast.	2014 \$	olo-Ast.
NIU (n)	DNP	N. Illinois	0-1	N. Iowa	0-0
IA State	DNP	MO State	0-0	Ball State	1-5
UNI	DNP	at IA State	0-0	IA State	1-4
CMU	1-0	W. Michigan _	0-0	at Pitt	2-3
Minn	DNP	at Minn	1-0	at Purdue	3-3
at MSU	DNP	MSU	0-1	Indiana	4-6
PSU	DNP	at OSU	1-0	at Maryland_	1-2
at N'western	DNP	N'western	0-0	N'western	1-4
at Indiana	DNP	Wisconsin	0-0	at Minn	0-2
Purdue	DNP	at Purdue	1-0	at Illinois	2-5
at Michigan_	DNP	Michigan	0-0	Wisconsin	0-2
Nebraska	DNP	at Nebraska _	0-0	Nebraska	1-2
Totals	1-0	LSU (n)	0-0	Tennessee (n) 2-1
		Totals	3-2	Totals	_ 18-39

Career Statistics

Defense _	_Solo	_ Ast	Total	T/Loss	_Sacks _	PBU	$_{\sf QBH}$ $_{\sf L}$	FF _	RF
Freshman	_ 1	0	1	0/0	0/0	0	0	_ 0_	_ 0
						0			
Junior	18 _	_ 39 _	57 _	_ 6/17_	_ 2/11	0	4	0	_ 0
Career	22 _	_ 41 _	63 _	_ 7/23_	_ 3/17	0	5	_ 0_	_ 0



31 - - Aaron Mends Linebacker 6-0, 212, Redshirt Freshman Kansas City, Missouri (Winnetonka HS)

2015 - - Listed as second team weakside linebacker following spring practice.

2014 - - Redshirted.

High school honors - - first team all-conference and all-state as a senior . . . first team all-conference, second team all-metro and third team all-state as a junior . . . first team all-conference and first team

all-district as a sophomore . . . Career - - Career totals include 210 tackles on defense, with 1,790 rushing yards and 140 receiving yards and 29 total touchdowns . . . recorded 50 tackles as a senior, with 4.5 tackles for loss and three sacks, with one forced fumble and a pass break-up . . . rushed 69 times for 285 yards and five touchdowns, while collecting six receptions for 28 yards ... collected 74 tackles as a junior, including 38 solo and 36 assists, with 7.5 sacks, 5.5 tackles for loss, one forced fumble, one pass break-up and one blocked kick . . . rushed 131 times for 758 yards and 14 touchdowns . . . as a sophomore collected 60 tackles, including 30 solo and 30 assists, with six tackles for loss and three sacks, with one forced fumble . . . rushed 125 times for 747 yards and nine touchdowns . . . collected 26 tackles as a freshman . . . two-time team captain.

Personal - - Born 10/13/95 . . . health science major . . . parents are Anne and Othello Mends . . . high school coach was Sterling Edwards.



85 - - Derrick Mitchell, Jr. **Running Back** 6-1, 212, Sophomore St. Louis, Missouri (Vashon HS)

Hawk Item - - Moved from wide receiver to running back prior to 2015 spring practice.

2015 - - Not listed on depth chart following spring practice.

2014 - - Saw action in six games . . . saw first career action in 48-7 win over Northwestern, but had no statistics ... saw action on special teams in 30-14 win

at Illinois, recording one assisted tackle.

2013 - - Redshirted.

High school honors - - Selected to compete in Illinois vs. Missouri all-star game . . . third team all-state as a senior . . . first team all-conference and conference Athlete of the Year as a junior and senior . . . Career - - Played wide receiver, defensive back, quarterback and running back . . . helped prep team advance to state playoffs as a senior . . . totaled 712 rushing yards, 468 passing yards and 205 yards on KO returns while scoring 14 touchdowns as a senior ... scored 17 touchdowns as a junior, with 518 rushing yards, 277 receiving yards and 302 yards on KO returns . . . collected 39 tackles, two interceptions and one fumble recovery as a junior . . . as a sophomore had 17 receptions for 338 yards, while collecting 31 tackles on defense . . . football team captain as a junior and senior . . . also competed on varsity teams in basketball, baseball and track as sophomore, junior and senior.

Personal - - Born 8/18/95 . . . open major . . . father is Derrick Mitchell, Sr. . . . member of Honor Roll all four years as a prep . . . one of four players from St. Louis on the lowa roster ... high school coach was Reginald Ferguson.



52 - - *Boone Myers Offensive Line 6-5, 300, Sophomore Webster City, Iowa (Webster City HS)

Hawk Item - - Put on scholarship prior to start of 2014 season after joining program as a walk-on.

2015 - - Listed as first team left tackle following spring practice.

2014 - - Saw action in four games.

2013 Honors - - Team Leader Award, offense . . .

2013 - - Redshirted after joining program as a walk-on.

High school honors - - Earned third team all-state honors as a senior . . . first team all-conference for three straight seasons . . . Career - - Three-year letterman in football as tight end and defensive end . . . selected to compete in 2013 Iowa Shrine Bowl, where he was named Defensive MVP for the North squad . . . helped prep team post 21-10 record over three seasons . . . team captain as a senior . . . also earned four letters in track and three in basketball . .. named first team all-conference in basketball as a senior.

Personal - - Born 12/11/94 . . . environmental science major . . . parents are Maechelle and Eric Myers ... high school coach was Bob Howard.



96 - - Matt Nelson **Defensive End** 6-8, 270, Redshirt Freshman Cedar Rapids, Iowa (Xavier HS)

2015 - - Listed as second team defensive end following spring practice.

2014 - - Redshirted.

High school honors - - Names to Elite All-State team as a senior and first team all-state as a junior ... first team all-conference as a senior and second team all-conference as a junior . . . selected for lowa

Shrine Bowl . . . Career - - two-year letterman as defensive end and tight end ... helped prep team post two-year record of 25-2 while reaching Class 4-A state title game in consecutive years . . . recorded 43 tackles as a senior, with 13 tackles for loss and nine sacks . . . collected 47 tackles as a junior, with 19 tackles for loss and 11 sacks . . . recorded 13 receptions for 146 yards and four touchdowns as a senior, with 14 receptions for 162 yards and eight scores as a junior...team captain as a senior...three-year basketball letterman.

Personal - - Born 12/19/95 . . . biology major . . . mother is Julie Palmer and father is Jay Nelson . . . Academic All-State . . . four-year member of prep Honor Roll...high school coach was Duane Schulte.



44 - - *Ben Niemann^ (KNEE-mun) Linebacker 6-3, 225, Sophomore Sycamore, Illnois (Sycamore HS)

Hawk Item - - Tied for sixth in the Big Ten with one blocked punt in 2014 . . . one of three true freshmen to see action in 2014.

2015 - - Listed as first team outside linebacker following spring practice.

2014 - - Played in all 13 games, recording five solo tackles and two assists, along with a blocked

punt and return for a touchdown . . . recorded one solo tackle in 31-23 win over Northern Iowa . . . recorded one solo tackle in 38-31 loss at Maryland . . . collected one assisted tackle, while also recording a blocked punt and returning the ball for first career touchdown in 48-7 win over Northwestern ... recorded one solo tackle for two-yard loss in 51-14 loss at Minnesota ... recorded career-best three tackles (two solos, one assist) including a shared tackle for loss in TaxSlayer Bowl loss to Tennessee.

High school honors - - Earned first team all-state, all-conference and all-area honors as a senior . . . named team and conference Most Valuable Player and MVP of all-area team . . . first team all-state, all-conference and all-area as a junior . . . first team all-conference and all-area as a sophomore . . . Career

- Earned three letters as wide receiver and strong safety . . . helped prep team reach second round of playoffs twice . . . team won conference title and advanced to state semi-finals as a senior with a 12-1 record . . . recorded 78 tackles as a senior... also had 45 receptions for 1,050 yards 15 touchdowns, along with two punt return touchdowns ... 60 tackles and three interceptions as a junior, with 53 receptions for 884 yards and 13 touchdowns...as a sophomore recorded 51 receptions for 734 yards and seven touchdowns . . . two-time team captain . . . two-year letterman in basketball, earning all-conference honors.

Personal - - Born 7/27/95 in Des Moines, Iowa . . . education major . . . parents are Lou Ann and Jay Niemann...father Jay is an assistant football coach at Northern Illinois ... member of prep Honor Roll ... high school coach was Joe Ryan.

Career Bests

Tackles:	3 vs. Tennessee, 1/02/15
Solos:	2 vs. Tennessee, 1/02/15
Assists:	1, twice, last vs. Tennessee, 1/02/15
Tackle for Loss:	1 at Minnesota, 11/08/14
Blocked Punt	1 vs. Northwestern, 11/01/14
Touchdown:	1 vs. Northwestern, 11/01/14

Game-By-Game Defensive Stats

2014	Solo-Ast.	2014 Sol	o-Ast.
N. Iowa	1-0	N'western	_ 0-1
Ball State_	0-0	at Minn	1-0
IA State	0-0	at Illinois	0-0
at Pitt	0-0	Wisconsin	0-0
at Purdue	0-0	Nebraska	0-0
Indiana	0-0	Tennessee (n)	2-1
at Marylan	d1-0	Totals	_ 5-2

Career Statistics

Defense _	_Solo _	_ Ast	Total	T/Loss_	_Sacks	PBU	_ BLK	_FF	_ RF
Freshman	_ 5	2	7	_ 1.5/3_	0/0 _	0	1-17-1_	_ 0_	0



95 - - **Drew Ott^ **Defensive Line** 6-4, 272, Senior Trumbull, Nebraska (Giltner HS)

Hawk Item - - Tied for sixth in the Big Ten in QB sacks (7.5) in 2014 . . . one of 13 seniors named to 2015 Leadership Group . . . one of four sophomores named to 2013 Leadership Group . . . one of seven true freshmen to see action in 2012.

2015 Preseason Honors - - Named to Nagurski Award preseason watch lists . . . preseason second

team All-Big Ten by Athlon Sports and Phil Steele . . . 2015 - - Listed as first team defensive end following spring practice.

2014 Honors - - Academic All-Big Ten for second straight year . . . second team All-Big Ten by league media . . . third team All-Big Ten by College Sports Madness...honorable mention All-Big Ten by league coaches...Team Hustle Award, defense . . . named Big Ten Conference Defensive Player of the Week in win over Ball State . . . named honorable mention CFPA Defensive Lineman of the Week in win over Ball State ... 2014 - - Started all 13 games ... recorded 57 tackles, including 26 solo stops and 31 assists . . . led team in tackles for loss (12-54), QB sacks (8-41) and QB pressures (seven) . . . also recorded two pass break-ups, one forced fumble and a 12-yard punt return for a touchdown . . . recorded four tackles, including one QB sack and one QB pressure in 31-23 win over Northern Iowa... career-best 13 tackles (six solos, seven assists) in 17-13 win over Ball State as defense allowed just two field goals and 219 yards total offense . . . also had 2.5 tackles for loss and a QB sack, along with forcing a BSU fumble in the final minute of the game to seal the win . . . recorded one solo tackle, two assists and a pass break-up in 20-17 loss to lowa State . . . recorded two solo tackles, including a QB sack, and collected two QB pressures in 24-20 win at Pittsburgh at defense allowed just three points in the second half . . . recorded four solo tackles, including one tackle for loss in 24-10 win at Purdue as defense allowed just 156 yards total offense . . . collected five tackles, including two tackles for loss and 1.5 QB sacks, along with two QB pressures in 45-29 win over Indiana . . . recorded three tackles, including two tackles for loss and 2.5 QB sacks in 38-31 loss at Maryland . . . collected first career interception on first play of game at Maryland, which led to Iowa touchdown . . . recorded six tackles (two solo, four assists) in 48-7 win over Northwestern as defense allowed just 180 yards total offense . . . also had one QB sack, one QB pressure and one pass break-up . . . recorded two solo tackles and two assists in loss at Minnesota . . . recorded one solo tackle and three assists, including one tackle for loss in 30-14 win at Illinois as defense allowed just 88 net rushing yards and 235 yards total offense . . . recorded three assisted tackles, including a shared tackle for loss in 26-24 loss to No. 14 Wisconsin ... had four tackles (three solos, one assist) in 37-34 overtime loss to Nebraska . . . also had first career punt return following deflection and scored on a 12-yard return . . . had one solo tackle and one assist in TaxSlayer Bowl loss to Tennessee.

2013 Honors - - Academic All-Big Ten ... 2013 - - played in all 13 games, with 12 starts at defensive end . . . recorded 50 tackles, including 22 solo stops and 28 assists . . . totals include 6.5 tackles for loss and 2.5 QB sacks, while also collecting one forced fumble and four QB pressures . . . recorded seven tackles in first career start, including one solo stop and six assists, along with a shared tackle for loss in 30-27 opening loss to Northern Illinois . . . recorded one solo tackle and one assist as defense allowed just 197 yards total offense in 28-14 win over Missouri State . . . recorded two solo tackles, two assists and two QB pressures as defense allowed just 59 net rushing yards in 27-21 win at lowa State . . . recorded two solo tackles and a forced fumble as defense allowed just 209 yards total offense in 59-3 win over Western Michigan . . . recorded two assisted tackles, including a shared tackle for loss, as defense allowed just 165 yards total offense and 30 net rushing yards in 23-7 win at Minnesota . . . recorded five tackles (two solos, three assists) along with one tackle for loss and two QB pressures in 26-14 loss to Michigan State . . . recorded two solo tackles and three assists in 34-24 loss at Ohio State . . . recorded nine tackles (four solos, five assists) along with two tackles for loss and one QB sack in 17-10 OT win over Northwestern . . . recorded one solo tackle and one assist in 28-9 loss to Wisconsin . . . recorded three solo tackles and two assists, including careerbest 2.5 tackles for loss and 1.5 QB sacks in 38-14 win at Purdue as defense allowed just 53 net rushing yards . . . recorded two solo tackles and one assist as defense allowed just 60 net rushing yards and 158 yards total offense in 24-21 win over Michigan. . . recorded four tackles at Nebraska (two solo, two assists) in 38-17 win at Nebraska as defense allowed just 89 net rushing yards.

2012 - - Did not see action in first seven games . . . played in final five games, recording one solo tackle, two assists and one pass break-up... recorded one assisted tackle in 24-21 loss at Indiana . . . had one assist and one pass break-up in 27-24 loss to Purdue . . . had one solo tackle in 42-17 loss at Michigan.

High school honors - - Nebraska Gatorade Player of the Year as a senior . . . named to Parade All-America team, the 21st Nebraska high school player to earn the distinction . . . earned first team all-state honors for three straight years after earning honorable mention recognition as a freshman . . . fourtime first team all-district selection . . . Career - - helped prep team post 41-6 record over four years . . . team was state runner-up in 2009 and reached state semifinals in 2008 and 2010, before falling in quarterfinals in 2011 . . . set school records for single season (211) and career tackles (626) . . . recorded 122 tackles as a senior, with two interceptions and two recovered fumbles . . . 52 receptions as a senior for 960 yards and 18 touchdowns, along with two rushing touchdowns and a passing touchdown . . . as a junior recorded 136 tackles and one interception, along with 31 receptions for 513 yards and eight touchdowns . . . school-record 211 tackles as a sophomore, with four interceptions and two fumble recoveries ... 39 receptions for 480 yards and 10 touchdowns as a sophomore ... as a freshman had 15 receptions for 126 yards and 157 tackles . . . two-time team captain . . . four-year football letterman while playing tight end, offensive line, quarterback, linebacker and defensive end . . . also earned four letters in basketball and track.

Personal - - Born 6/26/93 . . . health and human physiology major . . . named "Mr. Football" on Nebraska Academic All-State team . . . National Honor Society member . . . parents are Sheree and Dan Ott . . . high school coach was Jeff Ashby.

Career Bests

Tackles:	₋ 13 vs. Ball State, 9/06/14
Solos:	6 vs. Ball State, 9/06/14
Assists:	7 vs. Ball State, 9/06/14
Tackles for Loss:	2.5, twice, last vs. Ball State, 9/06/14
QB Sacks:	_ 2.5 at Maryland, 10/18/14
Interception:	_ 1 at Maryland, 10/18/14
Forced Fumble:	1, twice, last vs. Ball State, 9/06/14
Pass Break-Ups:	1, three times, last vs. Northwestern, 11/01/14
Punt Return:	1 (12 yards) vs. Nebraska, 11/28/14
Touchdowns:	1 vs. Nebraska, 11/28/14



Game-By-Game Defensive Stats

2012 Sol	o-Ast.	2013 So	olo-Ast.	2014 Sol	o-Ast.
NIU (n)	DNP	N. Illinois	1-6	N. Iowa	1-3
IA State	DNP	MO State	1-1	Ball State	6-7
UNI	DNP	at IA State	2-2	IA State	1-2
CMU	DNP	W. Michigan _	2-0	at Pitt	2-0
Minn	DNP	at Minn	0-2	at Purdue	4-0
at MSU	DNP	MSU	2-3	Indiana	1-4
PSU	DNP	at OSU	2-3	at Maryland	2-1
at N'western	0-0	N'western	4-5	N'western	2-4
at Indiana	0-1	Wisconsin	1-1	at Minn	2-2
Purdue	0-1	at Purdue	3-2	at Illinois	1-3
at Michigan	1-0	Michigan	2-1	Wisconsin	0-3
Nebraska	0-0	at Nebraska _	2-2	Nebraska	3-1
Totals	1-2	LSU (n)	0-0	Tennessee (n) _	1-1
		Totals	22-28	Totals	26-31

Career Statistics

Defense _	Solo	_Ast	Total	T/Loss	_Sacks _	IN-Yd	PBU	_QBH	FF
Freshman	_ 1	2	3	0/0 _	0/0	0-0	1	0	_ 0
Sophomoi	re 22 _	_ 28 _	_ 50 _	_6.5/11	_ 2.5/5	0-0	0	4	_ 1
Junior	26	_ 31 _	_ 57 _	_ 12/54 .	_ 8/41	1-1	2	6	_ 1
Career	_49 _	_ 61 _	_110_	18.5/65	10.5/46	1-1	_ 3	10 _	_ 2



20 - - Jameer Outsev (juh-MEER OUT-see)

6-3, 235, Redshirt Freshman Somerset, New Jersey (Franklin HS)

2015 - - Not listed on depth chart following spring practice.

2014 - - Redshirted.

High school honors - - First team all-area as outside linebacker as a senior . . . first team all-area as outside linebacker and tight end as a junior . . . third team

all-conference as a sophomore . . . Career - - Three-year starter as defensive end, linebacker and tight end . . . helped prep team reach first round of state playoffs as a sophomore and second round as a junior . . . recorded 51 tackles as a senior, with 13 tackles for loss, five sacks and an interception return for a touchdown . . . 13 receptions for 193 yards and three touchdowns on offense ... collected 44 tackles as a junior, with nine tackles for loss and five sacks, to go with 223 yards on 15 receptions . . . 28 tackles, four tackles for loss, 1.5 sacks and an interception as a sophomore, along with three receptions for 42 yards. .. team captain as a senior ... also competed for prep basketball team.

Personal -- Born 9/09/96... criminal justice major... mother is Wendie Barnes ... high school coach was Lou Solomon.



10 - - Jonathan Parker Wide Receiver 5-8, 185, Sophomore St. Louis, Missouri (Christian Brothers HS)

Hawk Item - - Ranked eighth in the Big Ten in KO return average (22.1) in 2014... moved from running back to wide receiver prior to 2015 spring practice.

2015 - - Not listed on depth chart following spring practice.

2014 Honors - - First team Freshman All-Big Ten by BTN.com as kick returner, and honorable mention

as running back . . . 2014 - - Saw action in all 13 games . . . led team in KO returns with 24 returns for 531 yards (22.1 avg.) . . . rushed 16 times for 141 yards and had three receptions for 42 yards . . . saw first career action in 31-23 win over Northern Iowa as offense gained 401 yards total offense, gaining 21 yards on one rushing attempt . . . had one rushing attempt for three yards, along with two KO returns for 41 yards in 17-13 win over Ball State as offense gained 455 yards total offense . . . had one KO return for 27 yards in 20-17 loss to Iowa State . . . had one KO return for 22 yards in 24-20 win at Pittsburgh . . . caught two passes for 43 yards, had one rushing attempt for four yards and one KO return for 47 yards in 24-10 win at Purdue as offense gained 420 yards total offense . . . rushed three times for 58 yards, gained 33 yards on one

KO return and had one reception in 45-29 win over Indiana as offense gained 426 yarsds total offense . . . scored first career touchdown on 60-yard run in the first quarter . . . had two rushing attempts for eight yards and a 46-yard KO return that led to an lowa touchdown drive in 38-31 loss at Maryland as offense gained 433 yards total offense . . . returned opening kick 54 yards to set up first touchdown of the game in 48-7 win over Northwestern . . . injured on opening return and had no further statistics . . . had five KO returns for 67 yards, with a long of 23 yards, along with one rushing attempt for eight yards in loss at Minnesota . . . rushed three times for 34 yards with a long of 20 yards, while also having one KO return for 11 yards in 30-14 win at Illinois as offense rushed for 304 yards and gained 587 yards total offense . . . had five KO returns for 105 yards, with a long of 28 yards in 37-34 overtime loss to Nebraska . . . one rushing attempt for four yards vs. Nebraska . . . had four KO returns for 56 yards and one rush for one yard in TaxSlayer loss to Tennessee.

2013 - - Redshirted.

High school honors - - Second team all-conference, all-metro and all-state as a senior . . . second team all-conference as a junior . . . Named Special Teams Player of the Year twice . . . Career - - Played running back, wide receiver and linebacker, as well as returning kicks . . . helped prep team reach state playoffs for three seasons, posting a 24-2 record his final two years . . . team posted undefeated record in conference play for three straight seasons . . . rushed 162 times for 1,111 yards and 18 touchdowns as a senior, along with 16 receptions for 213 yards and one score . . . rushed 125 times for 982 yards and 10 touchdowns as a junior, with 10 receptions for 264 yards and two touchdowns . . . as a sophomore had 83 rushing attempts for 600 yards and eight touchdowns, with two receptions for 35 yards . . . career KO return totals include 18 returns for 555 yards (30.8 average) and two touchdowns . . . team captain as a senior \dots also competed in basketball and track.

Personal - - Born 3/01/95 . . . business major . . . mother is Shirley Wilson . . . one of four players from St. Louis on the lowa roster . . . high school coach was Scott Pinael.

Career Rushing Bests

Attempts:	3, twice, last at Illinois, 11/15/14
Yards:	58 vs. Indiana, 10/11/14
Touchdowns:	1 vs. Indiana, 10/11/14
Lona:	60 vs. Indiana, 10/11/14

Career Receiving Bests

Catches:	2 at Purdue, 9/27/14
Yards:	43 at Purdue, 9/27/14
Long:	34 at Purdue, 9/27/14

Career KO Return Bests

Number:	. 5, twice, last vs. Nebraska, 11/28/14
Yards:	105 (5 ret.), vs. Nebraska, 11/28/14
Long:	54 vs. Northwestern, 11/01/14

2014 Game-by-Game Stats Rushing ____No._Yds._TD_Lng

N. lowa	1	_ 21 _	0	_ 21
Ball State	_1_	_ 3 _	0	_ 3
IA State	0	0	0	
at Pitt	0	0	0	
at Purdue	_1_	_ 4 _	0	_ 4
Indiana	3	_ 58 _	1	60
at Maryland				
N'western	0	0	0	
at Minn	_1_	_8_	0	_ 8
at Illinois	3	_ 34 _	0	_ 20
Wisconsin	0	0	0	
Nebraska	_1_	_ 4 _	0	_ 4
Tennessee (n)	_1_	_ 1 _	0	_ 1
Totals	16_	141	_ 1 _	60
KO Returns_	No.	Yds.	_TD_	Lng
N. Iowa	1	_ 22 _	0	22
Ball State				
IA State	_1_	_ 27 _	0	27

at Purdue ____1__ 47 __0__ 47

at Maryland___1__ 46 __0__ 46

__1__ 22 __0__ 22

__1__ 33 __0__ 33

at Pitt__

Indiana

Receiving	No.	_Yds.	_TD	Lng
N. Iowa	_ 0 _	0 _	_ 0_	
Ball State	_ 0 _	0 _	_ 0_	
IA State	_0_	0 _	_ 0_	
at Pitt	_ 0 _	0 _	_ 0_	
at Purdue				
Indiana	_ 1 _	_ (-1)	_ 0_	
at Maryland				
N'western	_ 0 _	0 _	_ 0_	
at Minn	_ 0 _	0 _	_ 0_	
at Illinois	_ 0 _	0 _	_ 0_	
Wisconsin	_0_	0 _	_ 0_	
Nebraska	_ 0 _	0 _	_ 0_	
Tennessee (n)	_0_	0 _	_ 0_	
Totals	_ 3 _	_ 42_	_ 0_	_34
KO Returns_	No.	_Yds.	_TD	Lng
N'western	_ 1 _	_ 54_	_ 0_	_54
at Minn	_ 5 _	_ 67_	_ 0_	_23
at Illinois	_ 1 _	_ 11_	_ 0_	_11
Wisconsin	_ 0 _	0 _	_ 0_	
Nebraska	_ 5 _	_105 .	_ 0_	_28
Tennessee (n)	_4_	_ 56_	_ 0_	_19

Totals _____ 24 _531 22.1 54

Career Sta	tistics				
Rushing	No	Yds	Avg	TD	Lng
Freshman _	16	141	8.8	1	60
Receiving_	No	Yds	Avg	TD	Lng
Freshman _	3	42	14.0	0	34
KO Returns	No	Yds	Avg	TD	Lng
Erochman	24	521	22.1	Λ	E /



92 - - Peter Pekar (PEA-kar) **Tight End** 6-4, 245, Sophomore Greendale, Wisconsin (Greendale HS)

2015 - - Not listed on depth chart following spring

2014 - - Did not see any game action.

2013 - - Redshirted after joining program as a walk-on.

High school honors - - Earned first team all-state honors as a senior . . . two-time first team all-

conference and all-suburban on both offense and defense . . . first team allconference on defense as a sophomore . . . Career - - Helped prep team post three-year record of 27-6 while reaching state playoffs three straight years . . . team captain as a senior . . . recorded 650 receiving yards and six touchdowns as a senior, along with 98 tackles and three interceptions on defense . . . as a junior totaled 750 receiving yards and five touchdowns, while recording 104 tackles on defense . . . collected 55 tackles on defense as a sophomore, with four interceptions and one touchdown . . . three-year football letterman as tight end and linebacker . . . lettered twice in basketball.

Personal -- Born 11/08/94... business major... parents are Lisa and James Pekar ... member of high Honor Roll throughout prep career ... his father, James, also played football at Iowa (1980-81) ... high school coach was Rob Stoltz.



39 - - ***Travis Perry Linebacker 6-3, 234, Senior Urbandale, Iowa (Urbandale HS)

Hawk Item - - Suffered lower leg injury at Minnesota and missed final three games of 2014 regular season. .. one of 13 seniors named to 2015 Leadership Group.

2015 - - Listed as second team middle linebacker following spring practice.

2014 Honors - - Academic All-Big Ten for third straight year . . . Reggie Roby Special Teams Award,

overall ... 2014 - - Saw action in 10 games, with two starts ... collected 19 tackles (eight solos, 11 assists) \dots had 1.5 tackles for loss and one QB sack . . . collected five tackles (two solos, three assists) in 24-20 win at Pittsburgh as defense allowed just three second-half points . . . recorded one assisted tackle in wins over Northern Iowa (31-23) and Indiana (45-29), and 38-31 loss at Maryland . . . recorded five tackles (two solos, three assists) and first career sack in 48-7 win over Northwestern as defense allowed just 180 yards total offense . . . recorded career-best six tackles (four solos, two assists) along with a shared tackle for loss in loss at Minnesota.

2013 honors - - Team Hustle Award, Special Teams . . . Academic All-Big Ten for second straight year . . . 2013 - - Saw action in all 13 games, recording five solo tackles and five assists . . . recorded three assisted tackles as defense allowed just 209 yards total offense in 59-3 win over Western Michigan . . . recorded two solo tackles as defense allowed just 53 net rushing yards in 38-14 win at Purdue . . . recorded one assisted tackle in 26-14 loss to Michigan State and 17-10 OT win over Northwestern ... recorded one solo tackle in 34-24 loss at Ohio State, 38-17 win at Nebraska and 21-14 Outback Bowl loss to LSU.

2012 Honors - - Academic All-Big Ten . . . 2012 - - Saw action in 11 games, including one start . . . recorded two solo tackles and two assists . . . collected one assisted tackle for first career tackle in 38-14 loss to Penn State...recorded one solo tackle in 27-24 loss to Purdue . . . recorded one solo tackle in his first career start at outside linebacker in 42-17 loss at Michigan . . . recorded one assisted tackle in 13-7 loss to Nebraska.

2011 -- Redshirted after joining the team as a walk-on.

High school honors - - Earned first team all-state honors as a senior and third team honors as a junior . . . named first team all-conference as a junior and sophomore after being named honorable mention as a freshman . . . Career - - Earned four letters in football as defensive back and wide receiver, helping team advance to state playoffs as a junior and senior...team captain as a junior and senior . . . missed first half of senior season due to injury before rushing 47 times for 182 yards and three touchdowns . . . had 13 receptions for 123 yards and two scores ... on defense recorded 60 tackles ... had 24 receptions for 333 yards and four touchdowns as a junior, along with 64 tackles and two interceptions on defense . . . had four punt returns for 88 yards as a senior and 13 punt returns for 133 yards as a junior . . . recorded 47 tackles and two interceptions as a sophomore ... also earned four letters in basketball, earning first team all-conference and second team all-state recognition.

Personal - - Born 7/01/92 . . . communications studies major . . . earned academic all-conference honors ... four-year member of prep Honor Roll and member of National Honor Society . . . parents are Jean and Russ Perry . . . one of two players from Urbandale on the lowa roster . . . high school coach was Sam Anderson.

Career Bests

Tackles:	6 at Minnesota, 11/08/14
Solos:	4 at Minnesota, 11/08/14
Assists:	3, three times, last vs. Northwestern, 11/01/14
QB Sacks:	1 vs. Northwestern, 11/01/14
Tackle for Loss:	1, twice, last at Minnesota, 11/08/14

Game-By-Game Defensive Stats

2012 Sol	o-Ast.	2013 Sol	o-Ast.	2014 So	lo-Ast.
NIU (n)	0-0	N. Illinois	0-0	N. Iowa	0-1
IA State	0-0	MO State	0-0	Ball State	0-0
UNI	0-0	at IA State	0-0	IA State	0-0
CMU	0-0	W. Michigan	0-3	at Pitt	2-3
Minn	0-0	at Minn	0-0	at Purdue	0-0
at MSU	0-0	MSU	0-1	Indiana	0-1
PSU	0-1	at OSU	1-0	at Maryland	0-1
at N'western	0-0	N'western	0-1	N'western	2-3
at Indiana	0-0	Wisconsin	0-0	at Minn	4-2
Purdue	1-0	at Purdue	2-0	at Illinois	INJ
at Michigan	1-0	Michigan	0-0	Wisconsin	INJ
Nebraska	0-1	at Nebraska	1-0	Nebraska	INJ
Totals	2-2	LSU (n)	1-0	Tennessee (n)	0-0
		Totals	5-5	Totals	8-11

Career Statistics

Defense _	Solo	_Ast	Total	T/Loss	_In-Yd	PBU	FF _	RF
Freshman	_ 2	2	4	0/0 _	0-0	0	0	0
Sophomo								0
Junior	8	_ 11 _	19 _	_ 1.5/8_	1/8	0	0	0
Career	15	18	33	1.5/8	1/8	0	0	0



42 - - **Macon Plewa (PLEV-uh) **Fullback** 6-2, 244, Senior Franklin, Wisconsin (Franklin HS)

Hawk-Item - - Moved from linebacker to fullback prior to 2013 spring practice . . . put on scholarship prior to start of 2014 season after joining program as a walk-on . . . one of 13 seniors named to 2015 Leadership Group.

2015 - - Listed as first team fullback following spring practice.

2014 - - Academic All-Big Ten . . . 2014 - - Saw action in eight games, with two starts...collected two rushing attempts for two yards, seven receptions for 38 yards, one KO return for five yards and one solo tackle . . . had one reception for five yards, along with one solo tackle on special teams saw action in 31-23 win over Northern Iowa . . . started at fullback in 17-13 win over Ball State as offense gained 455 yards total offense, catching one pass for four yard ... did not see action in five games due to injury . . . returned to action in 45-29 win over Indiana, recording one reception for three yards as offense gained 426 yarsds total offense . . . collected one pass reception for five yards as offense gained 483 yards total offense in 48-7 win over Northwestern . . . recorded one rushing attempt for one yard and one reception for two yards in 51-14 loss



at Minnesota . . . had career-best two receptions for 19 yards n 30-14 win at Illinois, with a long of 18 yards . . . recorded one KO return for five yards and one rush for one yard in 45-28 TaxSlayer Bowl loss to Tennessee.

2013 - - Saw action in 11 games . . . one rushing attempt for seven yards, three receptions for 21 yards and two KO returns for 41 yards . . . caught one pass for seven yards as offense gained 491 yards total offense in 28-14 win over Missouri State . . . recorded one KO return for 36 vards as offense gained 446 yards total offense and rushed for over 200 yards in fourth straight game in 59-3 win over Western Michigan . . . recorded one assisted tackle in 26-14 loss to Michigan State . . . caught one pass for 12 yards in 34-24 loss at Ohio State ... caught one pass for two yardsin 17-10 OT win over Northwestern ... first career rushing attempt for seven yards and one KO return for five yards in 38-14 win at Purdue as offense rushed for 318 yards and gained 509 yards total offense . . . did not see action in two games due to injury.

2012 - - Saw action in two games, but had no statistics.

2011 - - Redshirted after joining the team as a walk-on.

High school honors - - Named third team all-state as a senior . . . named conference defensive Player of the Year as a senior . . . first team all-conference as a junior and senior after earning second team honors as a sophomore . . . Career - - Helped prep team advance to state semi-finals as a junior and senior and quarter-finals as a sophomore . . . team captain as a junior and senior . . . earned three letters in football as linebacker and tight end and three letters in basketball . . . recorded 135 tackles, including 52 solo stops, as a senior, along with four QB sacks, 11 tackles for loss and three interceptions . . . on offense had 11 receptions and scored five touchdowns . . . recorded 112 tackles as a junior, including 43 solo stops and four interceptions . . . collected 96 tackles and two interceptions as a sophomore.

Personal - - Born 9/15/92 . . . leisure studies/pre-law major . . . earned Scholar Athlete award and was member of National Honor Society as a prep...parents are Mary and John Plewa . . . high school coach was Louis Brown.

Career Rushing Bests

Attempts:	_ 1, three times, last vs. Tennessee, 1/02/15
Yards:	_ 7 at Purdue, 11/09/13
Long:	_ 7 at Purdue, 11/09/13

Career Receiving Bests

Number:	2 at Illinois, 11/15/14
Yards:	19 at Illinois, 11/15/14
Long:	12 at Illinois 11/15/14

Career KO Return Bests

Number:	1, three times, last vs. Tennessee, 1/02/15
Yards:	36 vs. Western Michigan, 9/21/13
Long.	36 vs Western Michigan 9/21/13

2013 Game-By-Game Stats

Rushing	_No.	Yds.	TD	Lng
N. Illinois	0_	0	0	
MO State	0_	0	0	
at IA State	0_	0	0	
W. Michigan	0_	0	0	
at Minn	0_	0	0	
MSU	0_	0	0	
at OSU	0_	0	0	
N'western	0_	0	0	
Wisconsin	0_	0	0	
at Purdue	1_	_7_	0	7
Michigan	_INJ			
at Nebraska_	_INJ			
LSU (n)	0_	0	0	
Totals	_ 1 _	_7_	_ 0 _	_ 0
KO Returns_	_No.	Yds.	_TD_	Lng
N. Illinois	0_	0	0	
MO State	0_	0	0	
at IA State	0_	0	0	
W. Michigan	1_	36	0	36
at Minn				
MSU	0_	0	0	
at OSU				

Receiving	No.	_Yds.	$_{TD}$	Lng
N. Illinois	_ 0 _	0 _	_ 0_	
MO State	_ 1 _	7 _	_ 0_	_ 7
at IA State	_ 0 _	0 _	_ 0_	
W. Michigan _	_ 0 _	0 _	_ 0_	
at Minn	_ 0 _	0 _	_ 0_	
MSU	_ 0 _	0 _	_ 0_	
at OSU				
N'western	_ 1 _	2 _	_ 0_	_ 2
Wisconsin	_ 0 _	0 _	_ 0_	
at Purdue	_ 0 _	0 _	_ 0_	
Michigan	_ lnj.			
at Nebraska_	_ lnj.			
LSU (n)	_ 0 _	0 _	_ 0_	
Totals	_ 3 _	_ 21_	_ 0_	_12
KO Returns_	No.	_Yds.	_TD	Lng
N.17 .	_	_		
N'western	0 _	0 _	_ 0_	
Wisconsin				
	_ 0 _	0 _	_ 0_	
Wisconsin	_ 0 _ _ 1 _	0 _	_ 0_	
Wisconsin at Purdue	0 _ 1 _ _ Inj	0 _	_ 0_	
Wisconsin at Purdue Michigan	0 _ 1 _ _ Inj _ Inj.	0 _ 5 _	_ 0_	_ 5

2014 Game-By-Game Stats

Rushing	_No	Yds.	_TD_	Lng	Receiving	No.	_Yds.	_TD	Lng
N. Iowa	0	0	0		N. Iowa	_ 1 _	5 _	_ 0_	5
Ball State	0	0	0		Ball State	_ 1 _	4 _	_ 0_	4
IA State	_INJ				IA State	INJ			
at Pitt	_INJ				at Pitt	INJ			
at Purdue	_INJ				at Purdue	INJ			
Indiana	0	0	0		Indiana	_ 1 _	3 _	_ 0_	3
at Maryland_	_INJ				at Maryland	INJ			
N'western	0	0	0		N'western	_ 1 _	5 _	_ 0_	5
at Minn	1_	_1_	0	1	at Minn	_ 1 _	2 _	_ 0_	2
at Illinois	0	0	0		at Illinois	_ 2 _	_ 19_	_ 0_	_ 18
Wisconsin	0	0	0		Wisconsin	_ 0 _	0 _	_ 0_	
Nebraska	_INJ				Nebraska	INJ			
Tennessee (n)	_1_	_1_	0	1	Tennessee (n)	_0_	0 _	_ 0_	
Totals	_ 1 _	_1_	_ 0 _	_ 1	Totals	_7_	_ 38_	_ 0_	_ 18

Caroor Statistics

Career Stat	เรแตร				
Rushing	_No	Yds	Avg	TD	Lng
Freshman	0	0		0	
Sophomore_	1	7	7.0	0	7
Junior	2	2	1.0	0	1
Career	_ 3	9	3.0	0	7
Receiving_	_No	Yds	Avg	TD	Lng
Freshman	0	0		0	
Sophomore_	3	21	7.0	0	12
Junior	7	38	5.4	0	18
Career	_ 10	57	5.7	0	18
KO Returns_	_No	Yds	Avg	TD	Lng
Freshman	0	0	0.0	0	
Sophomore_	2	41	20.5	0	36
Junior	1	5	5.0	0	5
Career	_ 3	46	15.3	0	36



91 - - Miguel Recinos (muh-GEL ray-SEE-nos) Kicker

6-1, 180, Redshirt Freshman Mason City, Iowa (Mason City HS)

2015 - - Not listed on depth chart following spring

2014 - - Redshirted after joining the team as a walk-

High school honors - - Earned all-state honors as a senior... Career - - Connected on 10-16 field goal attempts as a senior, with a long of 58 yards ... also made 18-20 PAT attempts ... had 34 touchbacks and also carried a 43.7 yard punting average.

Personal - - Born 8/07/95 . . . chemistry major . . . parents are Paula and Rene` Recinos . . . high school coach was Justin Penner.



91 - - Brady Reiff (REEF)

Defensive Line 6-3, 225, Freshman Parkston, South Dakota (Parkston HS)

Hawk Item - - Joined program for 2015 spring practice.

2015 - - Not listed on depth chart following spring practice.

High school honors - - Two-time first-team all-state honoree . . . two-time Elite 45 squad member . . . Career - - Played defensive end, linebacker, tight end

and wide receiver during prep career...two-time team captain...helped prep team reach state championship game as a junior ... won state title as a senior, the first ever football state title for Parkston High School . . . also competed in wrestling and track . . . state wrestling champion at 220 pounds as sophomore and junior . . . state Wrestler of the Year as a sophomore . . . qualified for state track meet in open 200, and 4 x 100, 4 x 200 and medley relay units.



Personal - - Born 3/25/96 . . . open major . . . parents are Jo and Tom Reiff . . . brother of former Iowa All-American offensive lineman Riley Reiff . . . high school coach was Eric Norden.



69 - - Keegan Render Offensive Line 6-4, 305, Redshirt Freshman Indianola, Iowa (Indianola HS)

2015 - - Listed as second team right tackle following spring practice.

2014 - - Redshirted.

High school honors - - Named to Elite All-State first team as a senior and junior . . . first team all-state as a senior by Iowa Newspaper Association . . . Most Valuable Offensive Lineman four straight years . . .

first team all-conference three straight years after earning honorable mention as a freshman . . . Career - - Four-year football letterman as offensive and defensive lineman . . . helped prep team reach state playoffs in three of four seasons...recorded 21 tackles as a senior, with 10 tackles for loss, one sack and one fumble recovery ... 34 tackles as a junior, including 14 tackles for loss and four sacks . . . 14 tackles, including two tackles for loss, and one interception as a freshman... played right tackle on offense four straight seasons... team captain as a senior . . . also earned three letters in track and one in basketball, while also competing for prep baseball team.

Personal - - Born 11/23/95 . . . open major . . . parents are Karen and Terry Render . . . earned three academic letters as a prep . . . high school coach was Eric Kluver.



59 - - Ross Reynolds **Offensive Line** 6-4, 300, Redshirt Freshman Waukee, Iowa (Waukee HS)

2015 - - Not listed on depth chart following spring practice.

2014 - - Redshirted.

High school honors - - Named to elite all-state team as a senior and competed in Iowa Shrine Bowl following senior season \ldots first team all-state by lowa Preps and Sports Spotlight . . . first team all-district

and All-Dallas County . . . earned first team all-district and All-Dallas County honors as a junior . . . Career - - Three-year varsity starter and letterman at left tackle . . . team captain as a senior . . . helped team post 25-7 record in three seasons . . . won district title and reached state quarterfinals as a senior after also reaching the playoffs as sophomore and junior . . . also lettered three years in track . . . named to Elite All-State track team . . . placed second in state in shot put as a senior as team won Class 4-A state track title . . . set school record in shot put by nearly three feet and holds third best throw in discus . . . district and conference shot put champion and district champion in discus as a senior . . . qualified for Drake Relays as a senior in both shot put and discus . . . named Waukee HS Thrower of the Year as sophomore and senior ... as a junior placed sixth at state in discus after also qualifying for Drake Relays . . . district champion and state qualifier in discus as a sophomore.

Personal - - Born 9/14/95 ... business major ... parents are Leslie and John Brightwell . . . member of prep Honor Roll last three years . . . earned the Waukee Foundation Award . . . high school coach was Scott Carlson.



3 - - Jay Scheel **Wide Receiver** 6-1, 195, Redshirt Freshman Mount Auburn, Iowa (Union HS)

2015 - - Listed as second team wide receiver following spring practice.

2014 - - Redshirted.

High school honors - - Earned first team all-state honors as a junior and second team honors as a senior . . . two-time all-district first team . . . second team all-district as a sophomore . . . Career - - Three-

year letterman as quarterback and wide receiver . . . helped prep team post 12-2 record as a sophomore while winning state title . . . set school record for touchdown passes in a game... as a senior completed 106-193 pass attempts for 1,650 yards and 18 touchdowns, while rushing 122 times for 493 yards and seven touchdowns . . . as a junior completed 92-149 attempts for 1,593 yards and 19 touchdowns, while rushing for 1,291 yards and 20 touchdowns on 129 attempts . . . as a sophomore completed 80-141 attempts for 1,334 yards and 12 touchdowns which rushing 75 times for 548 yards and five scores . . . team captain as a senior ... also lettered in basketball and track ... all-state honoree in basketball... placed eighth in long jump at state track meet as a freshman.

Personal - - Born 5/12/96 . . . biology major . . . parents are Dianne and David Scheel. . . three-year member of prep Honor Roll . . . named to All-Academic team three straight years . . . high school coach was Joe Hadachek.



58 - - *Eric Simmons Offensive Line 6-2, 295, Senior Madrid, Iowa (Madrid HS) **Iowa Western CC**

Hawk Item - - Enrolled in 2012 spring semester classes and participated in spring practice.

2015 - - Listed as first team left guard following spring practice.

2014 - - Saw action on special teams in all 13 games and at center in one game.

2013 - - Saw action in two games in offensive line . . . saw first action of career in 59-3 win over Western Michigan as offense gained 446 yards total offense while rushing for over 200 yards in fourth straight game.

2012 Honors - - Team Leader Award, offense . . . 2012 - - Redshirted.

Junior college - - Played one season at Iowa Western Community College . . . earned first team all-conference honors in his only season . . . earned academic all-region recognition . . . junior college coach was Scott Strohmeier.

High school honors -- Three-time first team all-state honoree ... was first team all-conference for three years after earning honorable mention recognition as a freshman . . . named to All-Toyota of Des Moines team as a senior . . . Career - - Four-year letterman as offensive and defensive lineman and linebacker . . . helped prep team reach state semifinals for three straight seasons before advancing to title game as a senior . . . helped prep team compile 46-6 record over four seasons, establishing school record for four-year period . . . team captain as a senior . . . as a senior recorded 80 tackles, including seven tackles for loss and two fumble recoveries . . . also earned four letters in track and baseball and three in basketball...holds school (60-0) and conference records (58-11) in the shot put . . . won Drake Relays title in the shot put.

Personal - - Born 8/26/92 . . . pre-business major . . . Presidential Scholar . . . parents are Cherri and Steve Simmons \dots high school coach was Randy Hinkel.



4 - - ***Tevaun Smith^ (tae-VOHN) Wide Receiver 6-2, 205, Senior Toronto, Ontario (Kent School, Conn.)

Hawk Item - - Led team in receiving yards (596), ranked second in receptions (43) and shared team lead with three scoring receptions in 2014 ... one of seven true freshmen to see action in 2012.

2015 Preseason Honors - - Preseason third team All-Big Ten by Phil Steele . . . 2015 - - Listed as first team split end following spring practice.

2014 Honors - - Honorable mention All-Big Ten by league coaches . . . 2014 - - Saw action in all 13 games, with eight starts . . . collected 43 receptions for 596 yards and three touchdowns . . . had three receptions for 17 yards, including a six-yard scoring reception, and one rushing attempt for 35 yards in 31-23 win over Northern lowa as offense gained 401 yards total offense . . . matched career-best with six receptions for 59 yards in 17-13 win over Ball State as offense gained 455 yards total offense . . . had four receptions for 34 yards and gained one yard on only rushing attempt in 20-17 loss to lowa State ... recorded one reception for 14 yards in 24-20 win at Pittsburgh ... had one reception for 27 yards in 24-10 win at Purdue as offense gained 420 yards total offense . . . led team with four receptions for 69 yards, with a long of 31 yards, and also gained seven yards on only rushing attempt, in 45-29 win over Indiana as offense gained 426 yards total offense . . . four receptions for 30 yards in 38-31 loss at Maryland as offense gained 433 yards total offense. . . four receptions for 76 yards, including 31-yard scoring reception, in 48-7 win over Northwestern as offense gained 483 yards total offense . . . had three receptions for 38 yards in 51-14 loss at Minnesota . . . three receptions for 46 yards, with a long of 21 yards and all three receptions resulting in a first down, in 30-14 win at Illinois as offense rushed for 304 yards and gained 587 yards total offense . . . caught four passes for 78 yards, with a long of 32 yards, in 26-24 loss to No. 14 Wisconsin, as offense gained 412 yards total offense against the topranked defense in the nation . . . four receptions for 71 yards, including 37-yard touchdown in the third guarter, in 37-34 overtime loss to Nebraska . . . had two receptions for 37 yards in TaxSlayer Bowl loss to Tennessee.

2013 -- Saw action in all 13 games, with six starts . . . third on team in receiving with 24 receptions for 310 yards and one touchdown . . . recorded one reception for three yards in 30-27 opening loss to Northern Illinois . . . one reception for 25 yards in 27-21 win at lowa State, giving lowa first and goal at the ISU 2 and setting up first touchdown of the game . . . recorded one reception for six yards in first career start at wide receiver in 59-3 win over Western Michigan . . . recorded one reception for 11 yards as offense gained 464 yards total offense in 23-7 win at Minnesota . . . recorded career-bests with six receptions for 59 yards, with a long of 36 yards, in 26-14 loss to Michigan State . . . recorded two receptions for nine yards in 34-24 loss at Ohio State . .. recorded three receptions for 41 yards with a long of 16 yards in 17-10 OT win over Northwestern . . . had 14-yard reception on first down in overtime as lowa scored only points in overtime period . . . recorded two receptions for 26 yards in 28-9 loss to Wisconsin . . . two receptions for 33 yards, with a long of 27 yards, in 38-14 win at Purdue as offense gained 509 yards total offense . . . recorded five receptions for career-best 97 yards, including first career touchdown on 55-yard scoring reception in third period, in 24-21 win over Michigan as offense gained 407 yards total offense.

2012 - - Saw action in nine games, recording three receptions for 31 yards . . . recorded first career reception for 16 yards in 28-17 loss at Northwestern . . . two receptions for 15 yards in 27-24 loss to Purdue.

High school honors - - Participated in USA vs. World All-American game . . . named first team all-conference and all-New England as a senior \dots Career- - Led team to undefeated regular season as a senior before losing in state championship game . . . team Most Valuable Player . . . recorded 16 receptions for 241 yards and five touchdowns in seven games as a senior \dots also had 79 $\,$ yards on six kickoff returns, with one touchdown . . . rushed 58 times for 555 yards and six touchdowns and completed 17-of-42 pass attempts for 213 yards and two scores ... recorded 19 tackles on defense, with two interceptions, five pass break-ups, one fumble recovery and one blocked kick . . . also competed for prep basketball team.

Personal - - Born 1/30/93 . . . sport studies interest major . . . parents are Maureen Smith and Denzel Forbes . . . one of two players from Canada on lowa roster ... high school coach was Todd Marble.

Career Receiving Bests

Catches:	6, twice, last vs. Ball State, 9/06/14
Yards:	97 vs. Michigan, 11/23/13
Touchdowns:	1, four times, last vs. Nebraska, 11/28/14
Lona:	55 vs. Michigan, 11/23/13

Game-by-Game Receiving Stats 2012 _No._ Yds._ TD _ Lng NIU (n) DNP IA State ____ DNP UNI DNP CMU 0__ _0___0 ___0__ - - -Minn. at MSU __0___0 ___0__ - - -PSU _ _0___0 ___0__ - - at N'western __1__ 16 __0__ 16 at Indiana ____0_ _ 0 ___0__ - - -Purdue_____2_ 15 __0___9 at Michigan___0__ 0 ___0__ - - -

2014	No.	Yds.	_TD_	Lng
N. Iowa	3	_ 17 _	_1_	8
Ball State	6	_ 59 _	0	_ 16
IA State	4	_ 34 _	0	_ 14
at Pitt	1_	_ 14 _	0	_ 14
at Purdue	1_	_ 27 _	0	_ 27
Indiana	4	69	0	_ 31
at Maryland_	4	_ 30 _		_ 14

Nebraska____0__0 __0__---

_ 3 _ 31 _ 0 _ 16

2013	No.	_Yds	_TD	Lng
N. Illinois	_ 1 _	3 _	_ 0_	3
MO State				
at IA State	_1_	_ 25_	_ 0_	_ 25
W. Michigan _	_1_	6 _	_ 0_	6
at Minn	_ 1 _	_ 11_	_ 0_	_ 11
MSU	_6_	_ 59_	_ 0_	_ 36
at OSU	_ 2 _	9 _	_ 0_	6
N'western				
Wisconsin				
at Purdue	_ 2 _	_ 33_	_ 0_	_ 27
Michigan	_ 5 _	_ 97_	_ 1_	_ 55
at Nebraska	_ 0 _	0 _	_ 0_	
LSU (n)	_ 0 _	0 _	_ 0_	
Totals	24	_310	_ 1_	_ 55
2014	No.	_Yds.	_TD	Lng
N'western	_ 4 _	_ 76_	_ 1_	_ 31
at Minn	_ 3 _	_ 38_	_ 0_	_ 20
at Illinois	_ 3 _	_ 46_	_ 0_	_ 21
Wisconsin	_4_	_ 78_	_ 0_	_ 32
Nebraska	_4_	_ 71_	_ 1_	_ 37
Tennessee (n)	_ 2 _	_ 37_	_ 0_	_ 31
Totals	43	_596	_ 3_	_ 37

Career Statistics

Totals ____

Receiving_	_No	Yds	Avg	TD	Lng
Freshman	3	31	10.3	0	16
Sophomore_	_ 24	310	12.9	1	55
Junior	_ 43	596	13.9	3	37
Career	_ 70	937	13.4	4	55



37 - - Brandon Snyder **Defensive Back** 6-1, 210, Redshirt Freshman Larchwood, Iowa (West Lyon HS)

Hawk Item -- Named Male Iowa High School Athlete of the Year as a senior by the Des Moines Register. . . Sioux City Journal Athlete of the Year and ABC Channel 9 Athlete of the Year as a senior . . . Ed Thomas Award recipient.

2015 - - Listed as second team strong safety following spring practice.

2014 Honors - - Team Leader Award, defense . . . Team Leader Award, special teams ... 2014 - - Redshirted after joining the team as a walk-on.

High school honors - - Named Class A Player of the Year by Iowa Newspaper Association . . . first team all-state by Iowa Newspaper Association and Des Moines Register as a senior . . . first team all-district and district offensive MVP as a senior . . . Most Valuable Player of Class A state championship game as a senior after leading team to state title and perfect 14-0 record. . . first team all-state by Des Moines Register and second team all-state by Iowa Newspaper Association as a junior . . . earned all-district honors on defense as a junior, while starting at quarterback, defensive back and placekicker . . . all-district special teams MVP as a sophomore . . . played defensive back and was kicker as a ninth grader as team won Class A state title . . . Career - - Starter at quarterback and defensive back, along with placekicking duties, as a senior . .. rushed for 878 yards and 13 touchdowns as a senior, while passing for 611 yards and 11 touchdowns, despite missing three games due to injury . . . was successful on 53-58 PAT attempts as kicker, along with making all three field goal attempts, with a long of 51 yards . . . rushed seven times for 181 yards and two touchdowns in title game, scoring on runs of 34 and 60 yards . . . also completed 4-5 passes for 110 yards and one touchdown, while making all seven PAT kicks . . . also lettered in basketball (4), golf (3), baseball (2), and track (2) . . . lowa Newspaper Association Class 1A basketball Player of the Year as a senior. .. unanimous first team all-conference in basketball for three straight seasons two-time all-state in basketball ... career totals include over 1,300 points and over 500 assists . . . led prep team to state title and first-ever state tournament appearance . . . captain of state tournament all-tournament team . . . first team all-conference and all-district shortstop in baseball as a sophomore . . . twotime all-conference honoree in golf . . . placed sixth in state golf tournament as individual in leading team to third place finish at state ... qualified for state track meet in four events as a senior, placing in three of the four events.

Personal - - Born 6/14/95... open major... parents are Sheri and Tim Snyder. .. member of National Honor Society ... held No. 1 academic ranking (4.0 GPA) in class of 53 students ... earned academic all-district and all-state recognition as a senior . . . attended same high school as OL Jake Newborg . . . high school coach was Jay Rozeboom.



50 - - Jacob Sobotka (suh-BOT-kuh) Linehacker 6-3, 225, Redshirt Freshman Clearfield, Iowa (Mount Ayr HS)

2015 - - Not listed on depth chart following spring

2014 - - redshirted after joining the program as a walk-on.

High school honors - - Earned second-team all-state and first-team all-conference honors as a senior . . . selected to compete in Iowa Shrine Bowl, where

he was named defensive MVP . . . first-team all-conference and all-state as a junior, being named conference offensive Player of the Year . . . first-team allconference as a sophomore and honorable mention as a freshman . . . Career - - Four-year letterman as linebacker and quarterback . . . team captain as a senior . . . helped prep team advance to state playoffs four-straight years, including a championship game appearance as a senior as team posted a 19-4 record his final two seasons . . . set single season and career records for passing yards and touchdowns, as well as career marks for rushing yards and touchdowns... as a senior completed 95-0f-178 passes for 1,175 yards and 12 touchdowns, while rushing for 819 yards and 11 touchdowns and 22.5 tackles on defense, including five tackles for loss, and one interception . . . as a junior completed 120-of-209 pass attempts for 1,668 yards and 17 touchdowns, while rushing for 1,407 yards and 24 touchdowns . . . on defense collected 50.5 tackles, including 10 tackles for loss, four sacks and one forced fumble... . completed 67-of-156 pass attempts as a sophomore for 1,050 yards and 13 touchdowns, while rushing for 1,017 yards and 11 touchdowns... on defense registered 50 tackles, including 13 tackles for loss, along with two forced fumbles and one interception . . . rushed for 506 yards and five touchdowns as a freshman ... also earned three letters in basketball and four in track.

Personal - - Born 1/30/96 . . . business major . . . parents are Michele and Dan Sobotka...four-year member of prep Honor Roll...high school coaches were Delwyn Showalter and Derek Lambert.



49 - - Melvin Spears **Defensive End** 6-2, 268, Senior Allen, Texas (Allen HS)

2015 - - Not listed on depth chart following spring practice.

2014 - - Saw action in four games, recording two solo tackles and one assist . . . recorded two solo tackles and one assist in loss at Minnesota.

2013 - - Did not see any game action.

2012 - - Saw action in five games, but had no statistics.

2011 - - Redshirted.

High school honors - - Two-time unanimous first team all-conference selection . . . 2010 district defensive Most Valuable Player . . . 2010 Collin County Defensive Most Valuable Player... Dallas Morning News Defensive Player of the Year finalist ... all-Dallas/Fort Worth first team linebacker ... second team allconference as a sophomore ... Career - - Finished with 250 tackles (159 solo), 16 tackles for loss, seven QB sacks, three interceptions and five forced fumbles during his varsity career . . . helped team post a 35-5 record, which included

an 18-1 district mark, and a 2008 state title . . . led team to two Bi-District titles ... team captain as a senior ... totaled 105 tackles (67 solo), with four tackles for loss, two QB sacks, five forced fumbles and three interceptions as a senior ... collected 91 tackles (57 solo) with 10 tackles for loss and two QB sacks as a junior... recorded 54 tackles (35 solo), with three QB sacks, as a sophomore.

Personal - - Born 11/6/92 . . . leisure studies major . . . member of the National Honor Society, graduating with a 3.50 GPA . . . parents are Christi and Melvin Spears . . . one of two players from Allen, Texas on the lowa roster . . . high school coach was Tom Westerberg.

Career Defensive Bests

Tackles:	3 at Minnesota, 11/08/14
Solos:	2 at Minnesota, 11/08/14
Assists:	1 at Minnesota, 11/08/14

Game-by-Game Defensive Stats

2012 So	olo-Ast.	2013 So	lo-Ast.	2014 Sol	o-Ast.
NIU (n)	DNP	N. Illinois	_ DNP	N. lowa	_DNP
IA State	DNP	MO State	_ DNP	Ball State	_DNP
UNI	DNP	at IA State	_ DNP	IA State	_DNP
CMU	DNP	W. Michigan	_ DNP	at Pitt	_DNP
Minn	DNP	at Minn	_ DNP	at Purdue	_DNP
at MSU	DNP	MSU	_ DNP	Indiana	0-0
PSU	0-0	at OSU	_ DNP	at Maryland	_DNP
at N'western _	DNP	N'western	_ DNP	N'western	0-0
at Indiana	0-0	Wisconsin	_ DNP	at Minn	2-1
Purdue	0-0	at Purdue	_ DNP	at Illinois	_DNP
at Michigan	0-0	Michigan	_ DNP	Wisconsin	_DNP
Nebraska	0-0	at Nebraska	_ DNP	Nebraska	_DNP
Totals	0-0	LSU (n)	_ DNP	Tennessee (n) _	0-0
		Totals	0-0	Totals	2-1

Career Statistics

Defense _	Solo	_Ast	Total	T/Loss	_Sacks _	QBH	_ PBU _	_FF_	RF
Freshman	_ 0	0	0	0/0 _	0/0	0	0	_ 0_	_ 0
Sophomor	e 0	0	0	0/0 _	0/0	0	0	_ 0_	_ 0
Junior	_ 2	1	3	0/0 _	0/0	0	0	_ 0_	_ 0
Career	_ 2	1	3	0/0 _	0/0	0	0	_ 0_	_ 0



20 - - Andrew Stone **Wide Receiver** 5-11, 175, Senior Cedar Falls, Iowa (Northern University HS) **Iowa Western CC**

2015 - - Not listed on depth chart following spring practice.

2014 - - Saw action in four games, recording three receptions for 48 yards and one touchdown . . . recorded two receptions for 33 yards, including a 24yard touchdown reception in loss at Minnesota . . .

had one reception for 15 yards in Taxslayer Bowl loss to Tennessee.

2013 - - Redshirted.

Junior college - - Played two seasons at Iowa Western CC . . . all-time reception leader at Iowa Western with 110 catches in two seasons . . . 49 receptions for 493 yards and five touchdowns as a freshman ... 61 receptions for 685 yards and nine touchdowns as a sophomore as Iowa Western claimed junior college national title . . . junior college coach was Scott Strohmeier.

High school honors - - attended Northern University HS, but played senior football season at Cedar Falls HS after Northern dropped football program ... first team all-conference as a senior at Cedar Falls HS ... first team allstate and District MVP as a junior at Northern University HS . . . first team alldistrict as a sophomore . . . Career - - Member of playoff teams that reached state semifinals twice, with each posting an 11-1 record . . . as a senior had 21 receptions for 463 yards and 11 touchdowns . . . as a junior recorded 40 receptions for 886 yards and 12 touchdowns, while recording 68 tackles and six interceptions on defense . . . collected 30 receptions for 546 yards and four touchdowns as a sophomore, along with 23 tackles and one interception on defense . . . lettered in football (4), baseball (5), basketball (3), track (2) and golf (2) as a prep... helped prep team win state golf title as a freshman... best time of 10.7 in 100 meters set school record at NU High . . . set single season record of 14 home runs in baseball as a senior and career record of 25 home runs.

Personal - - Born 4/08/93 . . . biochemistry major . . . parents are Jody and Ted Stone . . . named first team academic all-conference both years at lowa Western CC . . . one of two players from Cedar Falls on Iowa roster . . . high school coaches were Kody Asmus (NU High) and Pat Mitchell (Cedar Falls HS).

Career Receiving Bests

Catches:	2 at Minnesota, 11/08/14
Yards:	33 at Minnesota, 11/08/14
Touchdowns:	1 at Minnesota, 11/08/14
Long:	24 at Minnesota, 11/08/14

Game-by-G	ате кесе	eiving Sta	ts .					
2014	No Yds.	_TD_Lng		2014	No.	_Yds.	_TD	Lng
N. Iowa	DNP			N'western	0	0 _	_ 0_	
Ball State	_ DNP			at Minn	2	_ 33_	_ 1_	_ 24
IA State	DNP			at Illinois	_DNP			
at Pitt	_ DNP			Wisconsin	_DNP			
at Purdue _	00_	0		Nebraska	_DNP			
Indiana	_ DNP			Tennessee (n	ı) _ 1 _	_ 15_	_ 0_	_ 15
at Maryland_	_ DNP			Totals	3 _	_ 48_	_ 1_	_24
Career Stat	tistics							
Receiving_	No	Yds	Avg.	TD	_ Lng			
Junior	3	48	16.0	1	24			



19 - - *Miles Taylor^ **Defensive Back** 6-0, 195, Sophomore Silver Spring, Maryland (Gonzaga College HS)

Hawk Item - - One of three true freshmen to see action in 2014.

2015 - - Listed as first team strong safety following spring practice.

2014 - - Saw action in all 13 games, recording five tackles . . . career-best four tackles in 48-7 win over Northwestern (one solo, three assists) as defense

allowed just 180 yards total offense . . . recorded two solo tackles and one assist in loss at Minnesota . . . recorded one solo tackle in TaxSlayer Bowl loss to Tennessee.

High school honors - - First team all-conference and all-metro as a senior . .. selected to compete in Chesapeake Bowl following senior year . . . second team all-conference and honorable mention all-metro as a junior ... honorable mention all-conference as a sophomore . . . Career - - Three-year football starter and letterman . . . first player at high school to be two-time defensive MVP . . . led team in tackles twice . . . team advanced to state championship game as a junior . . . recorded 86 tackles, eight pass break-ups, two fumble recoveries and one sack as a senior, along with three interceptions and one touchdowns . . . collected 85 tackles as a junior, with 11 pass break-ups, three sacks, three fumble recoveries and four interceptions as a junior \dots recorded 35 tackles and six pass break-ups as a sophomore . . . team captain as a senior ... also competed for prep basketball team.

Personal - - Born 12/14/95 ... open major ... parents are Audrey and Chuck Taylor . . . 3.3 GPA as a prep . . . high school coach was Aaron Brady.

Career Bests

Tackles:	4 vs. Northwestern, 11/01/14
Solos:	2 at Minnesota, 11/08/14
Assists:	3 vs. Northwestern, 11/01/14

Game-By-Game Defensive Stats

2014	Solo-Ast.	2014 Solo-	Ast.
N. Iowa	0-0	N'western	1-3
Ball State_	0-0	at Minn	2-1
IA State	0-0	at Illinois	0-0
at Pitt	0-0	Wisconsin	0-0
at Purdue _	0-0	Nebraska	0-0
Indiana	0-0	Tennessee (n)	1-0
at Maryland	d 0-0	Totals	4-4

Career Statistics

Defense _	Solo	_Ast	Total	T/Loss	Sacks	In-Yds	_PBU _	FF _	RF
Freshman	4	4	8	0/0	0/0	0-0	0	0	_ 0

61 - - Kyle Terlouw (TUR-lough)

Defensive Line 6-4, 288, Junior Sully, Iowa (Lynnville-Sully HS) Iowa Central CC

2015 - - Listed as second team defensive tackle following spring practice.

2014 - - Redshirted after joining the program as a

Junior College - - Played two seasons at Iowa Central CC . . . ranked as No. 22 defensive tackle by

JC Gridiron . . . recorded 63 tackles . . . junior college coach was Kevin Twait.

High school honors - - Earned first team all-state honors as a senior . . . named District 6 defensive Most Valuable Player as a senior and participated in Iowa Shrine Bowl . . . first team all-conference as a junior . . . **Career - -** Three-year letterman as defensive end, offensive tackle and long snapper on special teams ... team captain as a senior ... helped team post 8-3 record as a senior, while reaching state playoffs . . . recorded 74 tackles and four fumble recoveries as a senior...lettered four years in wrestling and one in track.

Personal - - Born 1/30/94 . . . criminology major . . . parents are Lori and Doug Terlouw . . . high school coach was Mike Parkinson.



5 - - Omar Truitt (TRUE-it) **Defensive Back** 5-11, 185, Redshirt Freshman Fort Washington, Maryland (St. Johns College HS)

2015 - - Not listed on depth chart following spring

2014 - - Redshirted.

High school honors - - Earned first team all-state honors as a senior . . . first team all-conference and second team all-metro in Washington D.C. as a senior ... second team all-conference as a junior ... second

team all-state and first team all-conference as a sophomore ... Career - - Fouryear letterman as defensive back, wide receiver and quarterback, helping prep team reach state title game as a senior . . . team participated in conference playoffs four straight years . . . recorded 40 tackles, 10 pass break-ups and six interceptions and one touchdown on defense as a senior, along with six KO returns for 206 yards and one touchdown . . . recorded 21 tackles, four pass break-ups and two fumble recoveries as a junior . . . on offense rushed 20 times for 80 yards and had 243 yards and two scores on 19 receptions . . . also had 180 yards on 10 KO returns and four punt returns for 35 yards . . . recorded seven tackles as a sophomore along with 10 KO returns for 132 yards and three punt returns for 30 yards . . . on offense rushed 51 times for 277 yards and three touchdowns, had one passing touchdown and caught 15 passes for 174 yards and a touchdown . . . had 12 tackles on defense and five receptions for 53 yards on offense as a freshman . . . three-year track letterman.

Personal - - Born 2/23/96 . . . open major . . . parents are Carla and Olanda Truitt . . . high school coach was Joe Patterson.



89 - - **Matt VandeBerg^ Wide Receiver 6-1, 185, Junior

Brandon, South Dakota (Brandon Valley HS)

Hawk Item - - One of four true freshmen to see action in 2013.

2015 - - Listed as first team wide receiver following spring practice.

2014 Honors - - Academic All-Big Ten . . . 2014 - -Saw action in 12 games, with one start . . . recorded 14 receptions for 256 yards and one touchdown,

along with averaging 6.8 yards on 12 punt returns and 18 yards on two KO returns . . . had three punt returns for 21 yards and 32 yards on two KO returns in 31-23 win over Northern lowa . . . two receptions for 18 yards, along with one punt return for 12 yards in 17-13 win over Ball State as offense gained 455 yards total offense . . . one reception for 44 yards came on first scoring drive in the first quarter in 24-20 win at Pittsburgh . . . recorded one reception for three yards as offense gained 426 yards total offense in 45-29 win over Indiana . . . collected career-bests with five receptions for 90 yards in 48-7 win over Northwestern as offense gained 483 yards total offense . . . three punt returns for 11 yards in 30-14 win at Illinois as offense rushed for 304 yards and gained 587 yards total offense \dots three receptions for 67 yards in 26-24 loss to No. 14 Wisconsin as offense gained 412 yards total offense against top-ranked defense in the nation . . . recorded three punt returns for 32 yards in 37-34 overtime loss to Nebraska . . . two receptions for 34 yards, including 18-yard scoring reception for first career touchdown, in 45-28 TaxSlayer Bowl loss to Tennessee . . . also gained five yards on one punt return.

2013 - - Saw action in 11 games, with two starts . . . eight receptions for 59 yards in first season . . . two receptions for 17 yards in first career game, with a long of nine vards in 28-14 win over Missouri State . . . had four receptions for 36 yards in 26-14 loss to Michigan State . . . had one reception for six yards in 28-9 loss to Wisconsin . . . recorded one reception for no yards in first career start as offense gained 407 yards total offense in 24-21 win over Michigan.

High school honors - - Earned elite all-state honors as a junior and senior . . . also first team all-conference as a junior and senior ... Career - - Helped prep team finish as state runner-up as a senior with an 11-1 record . . . set record for longest interception return (105 yards), interceptions in a season (nine), career receptions (136), and season (18) and career (35) receiving touchdowns ... team captain as a senior ... recorded 65 receptions for 1,080 yards and 18 touchdowns as a senior, along with seven interceptions on defense ... returned three interceptions for touchdowns, including two returns of over 100 yards ... 67 receptions for 1,081 yards as a junior, along with nine interceptions . . . recorded 47 tackles and five interceptions as a sophomore, with six pass receptions for 200 yards . . . three-year football letterman as wide receiver and defensive back, while also returning punts and KO . . . also competed in track (sprints, long jump, triple jump).

Personal - - Born 8/01/94 in Tucson, Arizona . . . sports management major . . . mother is Mindy Pownell ... member of National Honor Society ... high school coach was Chad Garrow.

Career Receiving Bests

Receptions:	5 vs. Northwestern, 11/01/14
Yards:	90 vs. Northwestern, 11/01/14
Touchdowns:	1 vs. Tennessee, 1/02/15
Long:	44 at Pittsburgh, 9/20/14

Career Punt Return Bests

Number:	_ 3, three times, last vs. Nebraska, 11/28/14
Yards:	_ 32 (3 ret.), vs. Nebraska, 11/28/14
Long:	23 vs. Northern Iowa, 8/30/14

Career KO Return Bests

Number:	_ 2 vs. Northern Iowa, 8/30/14
Yards:	32 (2 ret.), vs. Northern Iowa, 8/30/14
Long:	23 vs. Northern Iowa, 8/30/14

Game-By-Game Stats Receiving

2013	_No	Yds.	_TD_	Lng	2014	No.	_Yds.	_TD	Lng
N. Illinois	DNP				N. Iowa	_ 0 _	0 _	_ 0_	
MO State	2_	_ 17 _	0	9	Ball State	_ 2 _	_ 18_	_ 0_	_ 19
at IA State	DNP				IA State				
W. Michigan	0	_ 0 _	0		at Pitt	_ 1 _	_ 44_	_ 0_	_ 44
at Minn	0_	_ 0 _	0		at Purdue	_ INJ			
MSU	4_	_ 36 _	0	_ 14	Indiana	_ 1 _	3 _	_ 0_	3
at OSU	0_	_ 0 _	0		at Maryland	_ 0 _	0 _	_ 0_	
N'western	0_	_ 0 _	0		N'western	_ 5 _	_ 90_	_ 0_	_ 42
Wisconsin	1_	_6_	0	6	at Minn	_ 0 _	0 _	_ 0_	
at Purdue	0_	_ 0 _	0		at Illinois	_ 0 _	0 _	_ 0_	
Michigan	1_	_ 0 _	0		Wisconsin				
at Nebraska_	0_	_ 0 _	0		Nebraska	_ 0 _	0 _	_ 0_	
LSU (n)	0_	_ 0 _	0		Tennessee (n)	_2_	_ 34_	_ 1_	_ 18
								_	
Totals	_ 8 _	_ 59 _	_ 0 _	_ 14	Totals	_ 14 _	_256	_ 1_	_ 44
Totals KO Returns	_ 8 _	_ 59 _	_ 0 _	_ 14	Totals Punt Returns		_256	_ 1_	_ 44
				_					_
KO Returns	_No	Yds.	_TD_	_Lng	Punt Returns 2014	No.	Yds.	TD	Lng
KO Returns 2014	_ No. _ 2_	Yds. 32	_ TD _ 0_	_ Lng _ 23	Punt Returns	. No. _ 3 _	_ Yds. _ 21	_ TD _ 0_	Lng _ 23
KO Returns 2014 N. lowa	_ No. _ 2 0_	Yds. 32 0	_ TD _ 0_ 0_	_ Lng _ 23 	Punt Returns 2014 N. lowa	_ No.	_ Yds. _ 21_ _ 12_	_ TD _ 0_ _ 0_	Lng _ 23 _ 12
KO Returns 2014 N. lowa Ball State	_ No. _2000	_ Yds. _ _ 32 _ _ 0 _ _ 4 _	_ TD _ _0_ _0_ _0_	_ Lng _ 23 _ 4	Punt Returns 2014 N. lowa Ball State	No. 3 _ 1 _ 0 _	_ Yds.	_ TD _ 0_ _ 0_ _ 0_	Lng _ 23 _ 12
KO Returns 2014 N. lowa Ball State IA State	_ No. _20000	Yds 32 _ 0 4 0	_ TD _ _0_ _0_ _0_	_ Lng _ 23 _ 4	Punt Returns 2014 N. Iowa Ball State IA State	No 3 1 0 0 _	_ Yds.	_ TD _ 0_ _ 0_ _ 0_	Lng _ 23 _ 12
KO Returns 2014 N. Iowa Ball State IA State at Pitt	_ No. 20001NJ	Yds. 32 _ 0 _ _ 4 _ _ 0 _	_ TD 0000000	_ Lng _ 23 _ 4	Punt Returns 2014 N. Iowa Ball State IA State at Pitt	No	_ Yds.	_ TD _ 0 0 0 0 _	Lng _ 23 _ 12
KO Returns 2014 N. lowa Ball State IA State at Pitt at Purdue		Yds. 32 _ 0 _ 4 _ 0 _	_ TD 00000000	_ Lng _ 23 _ 4	Punt Returns 2014 N. Iowa Ball State IA State at Pitt at Purdue	No. 3 _ 1 _ 0 _ 0 _ 1NJ _ 0 _ 1	_ Yds. _ 21 _ _ 12 _ _ 0 _ _ 0 _	_ TD _ 0 0 0 0 0 _	Lng _23 _12
KO Returns 2014 N. Iowa Ball State IA State at Pitt at Purdue Indiana		Yds. 32 _ 0 _ 4 _ 0 _ 0 _ 0 _	_ TD 0000000000000000	_ Lng _ 23 _ 4 	Punt Returns 2014 N. Iowa Ball State IA State at Pitt at Purdue Indiana at Maryland N'western	No. 3 _ 1 _ 0 _ 0 _ INJ 0 _ 0 _ 0 _ 0 _ 0 _ 0 _ 0 _ 0 _ 0 _ 0 _	_ Yds. _ 21 12 0 0 0 0 0 0 0 0 0 _	_ TD _ 0 _ 0 _ 0 _ 0 _ 0 _ 0 _ 0 _ 0 _ 0 _ 0	Lng _ 23 _ 12
KO Returns 2014 N. Iowa Ball State IA State at Pitt at Purdue Indiana at Maryland	No. 2 0 0 0 INJ 0 0 0	Yds. 32 0		_ Lng _ 23 _ 4 	Punt Returns 2014 N. lowa Ball State IA State at Pitt at Purdue Indiana at Maryland	No. 3 _ 1 _ 0 _ 0 _ INJ 0 _ 0 _ 0 _ 0 _ 0 _ 0 _ 0 _ 0 _ 0 _ 0 _	_ Yds. _ 21 12 0 0 0 0 0 0 0 0 0 _	_ TD _ 0 _ 0 _ 0 _ 0 _ 0 _ 0 _ 0 _ 0 _ 0 _ 0	Lng _ 23 _ 12
KO Returns 2014 N. Iowa Ball State IA State at Pitt at Purdue Indiana at Maryland N'western		_Yds 32 _ _ 0 _ _ 4 _ _ 0 _	_TD000000000000	_ Lng _ 23 _ 4 	Punt Returns 2014 N. Iowa Ball State IA State at Pitt at Purdue Indiana at Maryland N'western	No. 3 _ 1 _ 0 _ 0 _ 0 _ 1NJ _ 0 _ 0 _ 0 _ 0 _ 0 _ 0 _ 0 _ 0 _ 0 _	_Yds. _ 21 _ 12 _ 0 _ _ 0 _ _ 0 _ _ 0 _ _ 0 _ _ 0 _ _ 0 _	_ TD _ 0 _ 0 _ 0 _ 0 _ 0 _ 0 _ 0 _ 0 _ 0 _ 0	Lng _ 23 _ 12
KO Returns 2014 N. Iowa Ball State IA State at Pitt at Purdue Indiana at Maryland N'western at Minn.		Yds. 32 _ 0 _ 4 _ 0 _ 0 _ 0 _ 0 _ 0 _ 0 _ 0 _ 0 _ 0 _ 0		_ Lng _ 23 4 	Punt Returns 2014 N. Iowa Ball State IA State at Pitt at Purdue Indiana at Maryland N'western at Minn.	_ No. _ 3 1 0 0 1NJ _ 0 0 0 0 0 0 3 3	_ Yds. _ 21 12 0 0 0 0 0 0 11	_ TD _ 0 _ 0 _ 0 _ 0 _ 0 _ 0 _ 0 _ 0 _ 0 _ 0	Lng _ 23 _ 12 5

2014	No.	_Yds.	_TD	Lng
N. Iowa	_ 0 _	0 _	_ 0 _	
Ball State	_ 2 _	_ 18_	_ 0_	_ 19
IA State	_ 0 _	0 _	_ 0 _	
at Pitt	_ 1 _	_ 44_	_ 0 _	_ 44
at Purdue				
Indiana	_ 1 _	3 _	_ 0_	3
at Maryland				
N'western	_ 5 _	_ 90_	_ 0_	_ 42
at Minn	_ 0 _	0 _	_ 0_	
at Illinois	_ 0 _	0 _	_ 0_	
Wisconsin	_ 3 _	_ 67_	_ 0_	_ 28
Nebraska				
Tennessee (n)	_ 2 _	_ 34_	_ 1_	_ 18
Totals	14	_256	_ 1_	_44
Punt Returns				
2014	No.	Yds.	TD	Ina
N. lowa				
Ball State				
IA State				
. 500		— ¸ –	- 3-	_

Nebraska_____ 3 ___ 32___ 0___ 20

Tennessee (n) _ 1 ___ 5 __ 0 ___ 5 **Totals** ____ **11** _ **77**__ **0** __ **23**

Career Statistics

Nebraska_____0___0 ___0__ - - -

Tennessee (n) _0__ 0 __ 0__ ---**Totals** ____ **2** _ **36** _ **0** _ **23**

Receiving	_No	Yds	Avg	TD	Lng
Freshman	8	59	7.4	0	14
Sophomore_	14	256	18.3	1	44
Career	_ 22	315	14.3	1	44
Punt Return	s No	Yds	Avg	TD	Lng
Freshman	0	0		0	
Sophomore_	12	82	6.8	0	23
Career	_ 12	82	6.8	0	23
KO Returns_	_No	Yds	Avg	TD	Lng
Freshman	0	0		0	
Sophomore_	2	36	18.0	0	23
Career	_ 2	36	18.0	0	23



25 - - Akrum Wadley (ACK-rum) **Running Back** 5-11, 185, Sophomore

Newark, New Jersey (Weequahic HS)

2015 - - Not listed on depth chart following spring practice.

2014 Honors - - Honorable mention Freshman All-Big Ten by BTN.com . . . Big Ten Conference Freshman of the Week for his play in 48-7 win over Northwestern . . . 2014 - - Saw action in eight games . . . rushed 33 times for 186 yards and one

touchdown...led rushing attack with 15 carries for 106 yards in 48-7 win over Northwestern, including five-yard touchdown in fourth quarter . . . two rushes for over 20 yards . . . also recorded one solo tackle on special teams . . . led rushing attack with 68 yards on nine attempts in loss at Minnesota, and also had one reception . . . five rushing attempts for 11 yards in 30-14 win at Illinois as offense rushed for 304 yards and gained 587 yards total offense . . . rushed one time for no gain in 26-24 loss to No. 14 Wisconsin, as offense gained 412 yards total offense against top-ranked defense in the nation . . . rushed three times for one yard in TaxSlayer Bowl loss to Tennessee.

2013 Honors - - Team Leader Award, Offense . . . 2013 - - Redshirted.



High school honors - - Second team all-state as a senior . . . named Essex County Player of the Year as a senior . . . first team all-conference, all-city and all-county as a senior . . . first team all-conference as a junior while being named offensive Rookie of the Year . . . Career - - Played both running back and defensive back, while also competing in basketball and track as a prep ... helped team post 9-3 record as both a junior and senior, reaching state championship game each season . . . team captain as a senior . . . set school record for touchdowns in a season . . . 105 rushing attempts for 1,548 yards and 25 touchdowns as a senior, along with 11 receptions for 153 yards and two scored . . . totaled 371 yards and four touchdowns on special teams, including 95-yard return in state championship game . . . recorded two QB sacks and a fumble recovery on defense.

Personal - - Born 3/13/95 . . . communications studies major . . . parents are Sheronda Phelps and John Wadley . . . high school coach was Brian Logan.

Career Rushing Bests

Attempts:	15 vs. Northwestern, 11/01/14
Yards:	106 vs. Northwestern, 11/01/14
Touchdowns:	1 vs. Northwestern, 11/01/14
Long:	26 vs. Northwestern, 11/01/14

Career Receiving Bests

Receptions:	1 at Minnesota, 11/08/14
Yards:	(-1) at Minnesota, 11/08/14

Game-By-Game Stats

Cume by Cume Clats	
Rushing	Receiving
2014NoYdsTD_Lng	2014 NoYdsTD
N. Iowa DNP	N. IowaDNP
Ball State DNP	Ball StateDNP
IA State DNP	IA StateDNP
at Pitt DNP	at PittDNP
at Purdue DNP	at PurdueDNP
Indiana0 00	Indiana 0 0 0
at Maryland0 00	at Maryland 0 0 0
N'western 15 _ 1061 26	N'western 0 0 0
at Minn9 680 21	at Minn 1 (-1) _ 0
at Illinois5 1106	at Illinois 0 0 0
Wisconsin1 00	Wisconsin 0 0 0
Nebraska0 00	Nebraska 0 0 0
Tennessee (n) _3 10 3	Tennessee (n) _ 00 0
Totals 33 _ 186 _ 1 _ 26	Totals 1(-1) _ 0

Career Statistics

Rushing	No	Yds	Avg	TD	Lng
Freshman _	33	186	5.6	1	26
Receiving_	No	Yds	Avg	TD	Lng
Freshman	1	(-1)		Ο	



71 - - Brett Waechter (WAX-tur) Offensive Line 6-5, 275, Freshman Hartley, Iowa (Hartley-Melvin-Sanborn HS)

Hawk Item - - Joined program for 2015 spring practice.

2015 - - Not listed on depth chart following spring practice.

High school honors - - Named Class 1-A firstteam all-state as a senior by Des Moines Register and second-team all-state by Iowa Newspaper

Association . . . first-team all-district and All-Northwest lowa as a senior . . . second-team all-state as a sophomore by Iowa Newspaper Association . . . district MVP and first-team all-district and All-Northwest Iowa as a sophomore ... Career - - Four-year letterman as offensive lineman and defensive end ... missed majority of junior season due to injury . . . team captain as a senior . . . team reached state playoffs as a freshman, sophomore and junior ... recorded 41 tackles as a senior, with six sacks . . . also rushed 23 times for 154 yards and one touchdown and averaged 39 yards on 30 punts . . . collected 16 tackles, including two sacks, in an injury-shortened junior year, along with averaging 34 yards on seven punts . . . recorded 56 tackles, including 16 sacks, and averaged 30 yards on 20 punts as a sophomore . . . collected 21 tackles and two sacks as a freshman, along with three pass receptions for 61 yards . . . also lettered in basketball and track.

Personal - - Born 7/22/96 . . . engineering major . . . parents are Rhonda and Steve Waechter . . . member of National Honor Society . . . academic all-district and all-state as a senior . . . attended same high school as TE Blake Simons . . . high school coach was his father, Steve Waechter.



65 - - *** Jordan Walsh Offensive Line 6-4, 290, Senior Glendale Heights, Illinois (Glenbard West HS)

2015 Honors - - Preseason third team All-Big Ten by Athlon Sports . . . 2015 - - Listed as first team right guard following spring practice.

2014 Preseason Honors - - Preseason second team All-Big Ten by Phil Steele . . . preseason fourth team All-Big Ten by Athlon Sports . . . 2014 - - Saw action in 12 games, with 10 starts at right guard . . . started

at right guard and played every offensive down wins over Northern Iowa (31-23), Ball State (17-13), Pittsburgh (24-20) and Purdue (24-10), and loss to lowa State (20-17).

2013 - - Started at right guard in all 13 games.

2012 - - Saw action in seven games, with one start at left guard.

2011 Honors - - Team Leader Award, Offense . . . 2011 - - Redshirted.

High school honors - - Offense-Defense All-American and second team Rivals All-American as a senior . . . named first team all-state by the Illinois Coaches Association, Rivals and Chicago Tribune as both a junior and senior . . . named to six all-area teams, including the Pioneer Press, DuPage County Daily Herald, Tom Lemming/NCSA, Chicago Sun Times and ESPN Chicago, as a junior and senior . . . two-time first team all-conference selection by the West Suburban Silver coaches . . . was a junior All-American by MaxPreps . . . named the Chicago Sun Times and Sportspower.com Player of the Week during junior campaign . . . Career - - Three-year starter in offensive line at either guard or tackle, helping prep team post three-year record of 35-4 . . . led prep team to three consecutive conference championship and a runner-up state finish as a junior, a semifinal appearance as a sophomore and a quarterfinal showing as a senior . . . had 206 pancake blocks and did not allow a sack during three-year varsity career . . . earned varsity letters in football, wrestling and track.

Personal -- Born 12/11/92 ... social work interest major ... parents are Natalie and Orlando Walsh... high school coach was Chad Hetlet.



26 - - Kevin Ward **Defensive Back** 6-1, 205, Sophomore Homer Glen, Illinois (Providence Catholic HS)

2015 - - Not listed on depth chart following spring practice.

2014 - - Did not see action in first half of season due to injury ... saw action in 48-7 win over Northwestern.

2013 - - Redshirted after joining program as a walk-on.

High school honors - - Earned first team all-

conference and all-area honors as a senior . . . Career - - Helped prep team advance to state playoffs as a junior and senior . . . recorded 82 tackles as a senior . . . returned one of two interceptions for a touchdown and recovered two fumbles...also had eight punt returns for 112 yards...recorded 88 tackles as a junior, along with two forced fumbles and three fumble recoveries . . . twoyear football letterman who also lettered three years in track (400-meters).

Personal - - Born 12/12/94 . . . open major . . . member of National Honor Society and High Honor Roll as a prep...earned academic all-state honors... parents are Laurel and Brian Ward . . . his father, Brian, played college football at Illinois . . . brother of Iowa OL Ryan Ward . . . one of three sets of brothers on the lowa roster . . . one of three players from Homer Glen on the lowa roster attended same high school as TE Nate Vejvoda and OL Ryan Ward ... high school coach was Mark Coglianese.



73 - - *Ryan Ward **Offensive Line** 6-5, 290, Junior Homer Glen, Illinois (Providence Catholic HS)

Hawk Item - - One of two sophomores named to 2014 Leadership Group . . . one of two redshirt freshmen named to 2013 Leadership Group.

2015 - - Not listed on depth chart following spring

2014 Honors - - Academic All-Big Ten . . . 2014 - -Saw action in 11 games.

2013 - - Saw action on offensive line in three games.

2012 - - Redshirted.

High school honors - - Named an Army All-American . . . first team all-state, all-conference and all-area as a senior Career - - Four-year letterman as offensive lineman . . . helped prep team to state playoffs as sophomore and senior, including state runner-up finish as a sophomore . . . team captain as a senior...two-year wrestling letterman.

Personal - - Born 8/07/93 . . . human physiology major . . . Illinois Coaches Association Academic All-State . . . member of National Honor Society . . . AP Scholar . . . member of prep High Honor roll . . . parents are Laurel and Brian Ward . . . his father, Brian, played college football at Illinois . . . brother of Iowa DB Kevin Ward . . . one of three sets of brothers on the lowa roster . . . one of three players from Homer Glen on the lowa roster . . . attended same high school as TE Nate Vejvoda and WR Kevin Ward ... high school coach was Mark Coglianese.



32 - - Solomon Warfield **Defensive Back** 6-0, 180, Sophomore Lorain, Ohio (St. Edward HS)

2015 - - Not listed on depth chart following spring practice.

2014 - - Saw first action of his career in 45-29 win over Indiana, but had no statistics.

2013 - - Redshirted.

High school honors - - Earned first team all-Ohio honors as a senior . . . Career - - Helped prep team post 15-0 record and claim state title as a sophomore . . . recorded 81 tackles as a senior, with one interception, five pass break-ups and one forced fumble . . . four-year football letterman, while also competing for prep track team.

Personal - - Born 12/09/94 . . . business major . . . parents are Vernita and Ryan Warfield . . . high school coach was Rick Finotti.



79 - - *Sean Welsh Offensive Line 6-3, 288, Sophomore Springboro, Ohio (Springboro HS)

Hawk-Item - - One of two redshirt freshmen named to 2014 Leadership Group.

2015 - - Listed as second team left guard following spring practice.

2014 Honors - - First team Freshman All-Big Ten by BTN.com...**2014 --** Played in all 13 games, with seven starts at left guard and two starts at right guard.

2013 - - Redshirted.

High school honors - - Named Offense-Defense All-America as a senior . . . earned second team all-state honors as a senior, along with being first team all-district, all-conference and all-division . . . named to All-Ohio first team by JJ Huddle/Muscle Milk . . . first team all-division as a junior and second team as a sophomore . . . named first team all-area by Dayton Daily News as a junior and senior... Career - - Earned four letters in football as offensive and defensive lineman . . . team captain as a senior, helping team post perfect 10-0 record.

Personal - - Born 10/13/94 . . . business/marketing major . . . parents are Deb and Matt Welsh earned Principal's List and Scholar-Athlete honors four straight years ... high school coach was Ryan Wilhite.



8 - - Tyler Wiegers (WEE-girs) Quarterback 6-4, 222, Redshirt Freshman Lake Orion, Michigan (Detroit Country Day)

2015 -- Listed as second team quarterback following spring practice.

2014 Honors - - Team Leader Award, offense . . . **2014 - -** Redshirted.

High school honors - - Named all-state and all-Oakland County honorable mention as a junior and senior . . . selected to play in International Bowl for

U-19 Team USA . . . Career - - Three-year letterman at quarterback . . . led team to state playoffs as a sophomore, to state championship game at Ford Field as a junior and district championship as a senior . . . completed 122-192 pass attempts for 2,093 yards and 24 touchdowns as a senior, with 200 rushing yards...completed 173-285 attempts for 2,465 yards and 22 touchdowns as a junior . . . completed over 62% of pass attempts in final two prep seasons . . . team captain as a junior and senior . . . also member of prep basketball team.

Personal - - Born 3/31/95 . . . biomedical engineering major . . . parents are Marci and Matt Wiegers . . . Magna Cum Laude as a sophomore and junior . . . Blue and Gold Club Scholar Athlete of the Year . . . Silver Medal winner and Magna Cum Laude winner on National Latin exam . . . high school coach was Dan MacLean.



81 - - Jon Wisnieski (Wiz-NEW-ski) **Tight End** 6-5, 247, Redshirt Freshman West Des Moines, Iowa (Dowling HS)

Hawk Item - - Suffered injury during spring practice and missed entire 2014 season.

2015 - - Not listed on depth chart following spring practice.

2014 - - Did not see any game action due to injury.

2013 - - Redshirted.

High school honors - - Named to elite all-state first team and all-district first team as a senior . . . honorable mention all-conference as a junior . . . Career - - Member of state championship team as a sophomore . . . helped prep team post 18-6 record in final two seasons, reaching state playoffs each season while playing tight end and linebacker . . . team captain as a senior recorded 24 receptions for 234 yards and four touchdowns as a senior ... eight receptions for 119 yards and two touchdowns as a junior...recorded 36 tackles, with one interception for a touchdown, as a junior . . . also lettered in both basketball and baseball.

Personal - - Born 9/21/94 . . . business major . . . parents are Barb and Dave Wisnieski earned academic all-state honors for football . . . member of National Honor Society . . . member of prep Honor Roll . . . one of two players from West Des Moines on the Iowa roster . . . attended same high school at QB Ryan Boyle and LB Nick Wilson . . . high school coach was Tom Wilson.



11 - - Ryan Boyle

Quarterback 6-2, 215, Freshman West Des Moines, Iowa (Dowling HS)

High school honors - - Named to *Des Moines Register* Elite All-State team as a senior . . . earned first-team all-state and all-district honors as a junior and senior, including Class 4A team captain as a senior . . . Class 4A Offensive Player of the Year as a junior and senior . . . lowa Gatorade Player of the Year as a junior and senior... named to U.S. National Under-19 team... started at quarterback in National Bowl, leading team to 35-0 win over Canada by completing 10-of-21 pass attempts for 97 yards and two touchdowns, while rushing five times for 33 yards . . . selected to compete in Iowa Shrine Bowl . . . invited to NUC Senior All-American Bowl following senior year . . . was starting guarterback for Team USA in Eastbay All-American Bowl as an eighth grader ... Career - - Fouryear letterman and three-year starter at quarterback, leading team to 31-2 record as the starter... team captain as a senior...led prep team to state Class 4A state championship as a junior and senior after reaching state quarterfinals as a sophomore and freshman . . . MVP of state championship game as a junior and senior...holds school career records for pass attempts (484), completions (311), yards (4,566), passing touchdowns (45), rushing attempts (479), rushing yards (3,043), rushing touchdowns (45), total touchdowns (90), and total offense (7,609) . . . set state championship game record with six touchdowns (four rushing, two passing) . . . as a senior completed 137-of-221 attempts for 1,934 yards and 18 touchdowns, with just one interception, while rushing for 1,123 yards and 19 touchdowns on 167 attempts . . . named MVP of state title game after completing 7-of-11 passes for 68 yards and a touchdown and rushing 19 times for 144 yards and three touchdowns . . . led team to perfect 14-0 record as a junior, completing 119-of-187 pass attempts for 1,833 yards and 21 touchdowns, with three interceptions . . . also rushed 199 times for 1,332 yards and 24 touchdowns . . . was MVP of state championship game after completing 12-of-14 pass attempts for 287 yards and two touchdowns and rushing for 78 yards and four touchdowns . . . played in just five games as a sophomore due to major knee injury, completing 50-of-71 pass attempts for 709 yards and six touchdowns, with two interceptions and rushing 73 times for 233 yards and one touchdown . . . as a freshman completed 5-of-5 pass attempts for 90 yards and rushed for 355 yards and one touchdown ... also lettered in soccer.

Personal - - Born 9/13/96 . . . business major . . . parents are Marian and Ken Boyle . . . four-year member of prep Honor Roll and Dean's List . . . two-time Student Ambassador . . . one of two players from West Des Moines on the Iowa roster . . . attended same high school as LB Nick Wilson and TE Jon Wisnieski ... earned Dr. Robert Breedlove Award as a junior ... high school coach was Tom Wilson.

18 - - Drew Cook

Ouarterback 6-5, 220, Freshman Iowa City, Iowa (Regina HS)

High school honors - - Named Class 1A first-team all-state as a junior and senior by the Des Moines Register and Iowa Newspaper Association . . . twotime MVP of Class 1A state championship game . . . named Class 1A Player of the Year by Cedar Rapids Gazette and Offensive Player of the Year by Iowa City Press-Citizen as a senior . . . nominated for Ed Thomas Mr. Football Award . . . Career - - Four-year letterman for prep team that won four consecutive state championships, posting 27-1 record his final two seasons . . . member of team that set state record with 56-game winning streak . . . school records include touchdowns responsible for in a season (50 TDs as a senior), and 399 passing yards in state quarterfinals . . . team captain as a senior . . . completed 150-of-230 pass attempts (65 percent) for 2,504 yards and 31 touchdowns as a senior, with three interceptions . . . rushed for 706 yards and 16 touchdowns and had three receiving touchdowns . . . in championship game as a senior, completed 13-of-16 pass attempts for 175 yards and one touchdown, with one interception, while also rushing six times for 50 yards, catching a 24-yard scoring reception and punting once for 43 yards . . . as a junior completed 183-of-267 pass attempts (68 percent) for 2,563 yards and 22 touchdowns, with three interceptions . . . rushed for 440 yards and five touchdowns . . . in championship game as a junior, completed 13-of-13 pass attempts for 177 yards and one touchdown, while rushing for 46 yards and one touchdown. .. as a sophomore completed 29-of-52 pass attempts (55.8 percent) for 356 yards and three touchdowns, with no interceptions, and completed 4-of-6 passes for 37 yards as a freshman . . . also lettered four years in basketball, earning all-state honors . . . represented lowa in the lowa Basketball Coaches Association Rising Seniors event in Indianapolis . . . as a senior averaged 22.1 points and 8.6 rebounds on the basketball court while leading team to 22-5 overall record and state championship game . . . scored 23 points in Class 2A state title game as a senior . . . averaged 25.1 points per game as a junior.

Personal - - Born 8/30/96 . . . business major . . . parents are Tracy and Marv Cook . . . four-year member of Gold Honor Roll . . . his father, Marv Cook, earned consensus All-America honors as lowa's tight end in 1988 . . . one of four players from Iowa City on the Iowa roster... attended same high school as DL Daniel Gaffey ... high school coach was his father, Marv Cook.

82 - - Adrian Falconer (FALCON-ir)

Wide Receiver 6-1, 180, Freshman Leesburg, Florida (Leesburg HS)

High school honors - - Named to Central Florida All-Star team as a senior . . . earned team Most Valuable Player Award as a senior . . . named Outstanding Offensive Player as a junior . . . Career - - Four-year football letterman as wide receiver, defensive back and kick returner . . . team captain as a senior ... helped team win district title as a junior, posting 8-3 record ... as a senior recorded 53 receptions for 951 yards and seven touchdowns, averaging 17.9 yards per catch . . . also collected 33 tackles, one interception and one forced fumble on defense . . . as a junior recorded 55 receptions for 714 yards and six touchdowns, while recording 57 tackles on defense, along with two recovered fumbles and one forced fumble ... recorded 28 receptions for 491 yards as a sophomore, with one kickoff return touchdown, with the touchdown return forcing overtime in playoff game . . . also lettered in track and basketball . . . member of state championship basketball team as a freshman.

Personal - - Born 9/11/95 . . . mechanical engineering major . . . parents are Karen and Paul Falconer . . . high school coach was Randy Trivers.

22 - - Angelo Garbutt (GAR-but)

Linebacker 6-2, 210, Freshman Carrollton, Texas (Hebron HS)

High school honors - - first-team all-district linebacker as a junior . . . earned Dallas Morning News Player of the Week honors during junior season . . . recognized as Top 10 Performer at Dallas Nike Football Training Camp prior to senior season . . . Career - - Four-year football letterman as outside linebacker and running back . . . team captain as a senior . . . helped prep team reach playoffs as a sophomore and junior . . . also competed in track and basketball.

Personal - - Born 2/24/97 in Los Angeles . . . engineering major . . . mother is Toshika Robinson . . . high school coach was Brian Brazil.

23 - - Eric Graham

Running Back 5-9, 195, Freshman Prattville, Alabama (Autauga Academy)

High school honors - - Earned all-state recognition for three consecutive seasons . . . two-time all-metro . . . Career - - Two-year football team captain, helping prep team post 39-10 combined record over the last four seasons . . . team reached playoffs four straight years ... as a senior rushed for over 2,400 yards and scored 33 touchdowns . . . rushed for 2,300 yards as a junior . . . also lettered in soccer and basketball.

Personal - - Born 10/31/95 ... nursing major ... parents are Stephanie and Eric Graham . . . high school coach was Mike Sims.

48 - - Jack Hockaday

Linebacker 6-1, 215, Freshman Forsyth, Illinois (Maroa-Forsyth HS)

High school honors - - Two-time first-team all-state honoree . . . first-team all-conference linebacker as a senior and County Player of the Year . . . twotime first-team all-conference at quarterback and defensive back, while being named County Player of the Year twice . . . Career - - Set Illinois state record for career total yards from scrimmage (11,506) . . . four-year letterman while playing linebacker, quarterback, defensive back, and wide receiver . . . prep team earned state championship in 2012 and reached championship game



in 2014 . . . team reached state semifinals in 2011 and 2013, posting four-year record of 46-7 . . . two-time team captain . . . started at wide receiver and safety as a freshman . . . recorded 106 tackles as a senior with six interceptions and seven forced fumbles . . . on offense rushed 281 times for 2,016 yards and 32 touchdowns, while passing for 1,943 yards and 18 touchdowns ... recorded 60 tackles and six interceptions as a junior, while rushing 122 times for 822 yards and 28 touchdowns and completing 125-of-187 pass attempts for 2,156 yards and 30 touchdowns, with two interceptions . . . collected 60 tackles and seven interceptions as a sophomore, while rushing 160 times for 1,007 yards and 22 touchdowns and completing 193-of-270 pass attempts for 2,529 yards and 28 touchdowns, with four interceptions . . . as a freshman collected 50 tackles and three interceptions on defense while catching 51 passes for 704 yards and seven touchdowns . . . also lettered in basketball.

Personal - - Born 8/22/96 . . . open major . . . parents are Cheryl and John Hockaday . . . four-year member of prep Honor Roll . . . high school coach was Josh Jostes.

53 - - Garret Jansen

Defensive Line 6-2, 255, Freshman Pella, Iowa (Pella HS)

High school honors - - Named to Des Moines Register Elite All-State team as a senior . . . named first-team all-state as a junior by Des Moines Register and lowa Newspaper Association . . . earned second-team all-state honors from Des Moines Register as a sophomore . . . first-team all-district selection for three straight seasons ... Career - - Four-year varsity starter and four-year letterman ... team captain as a senior ... helped prep team win state title as a senior, collecting three solo tackles, one tackle for loss and one pass break-up in title game victory . . . recorded 59.5 tackles as a senior, with 25.5 tackles for loss and five sacks . . . also lettered in basketball, baseball, and track . . . participated in Drake Relays in discus throw in 2013 and 2014, placing seventh in 2014 . . . state qualifier in discus as sophomore and junior.

Personal - - Born 11/26/96 . . . communication disorders major . . . parents are Lisa and Ron Jansen . . . member of National Honor Society, serving as treasurer . . . member of prep Honor Roll . . . academic all-district for three years . . . academic all-state as a senior . . . received Iowa Bankers Association Outstanding Student Athlete Achievement Award . . . member of awardwinning production team for school paper and earned first place in 2014 IHSPA page design competition . . . high school coach was Jay McKinstrey.

21 - - Justin Jinning (GIN-ing)

Linebacker 6-2, 210, Freshman The Colony, Texas (The Colony HS)

High school honors - - Member of Texas Top 100 as a junior and senior . . . named unanimous first-team all-district as a junior and senior . . . district Defensive Player of the Year as a senior . . . district defensive Newcomer of the Year as a sophomore . . . Career - - Three-year letterman while helping prep team reach state playoffs as a junior and senior . . . team captain as a senior . . . recorded 104 tackles as a senior, including 18 tackles for loss, six sacks, three forced fumbles, and two recovered fumbles . . . recorded 78 tackles as a junior, with 16 tackles for loss, six sacks, three forced fumbles, and three recovered fumbles . . . collected 34 tackles as a sophomore, including six tackles for loss, one sack, and one recovered fumble . . . also competed in track, earning alldistrict honors as district champion in 110 and 300 hurdles.

Personal - - Born 12/23/96 . . . open major . . . mother is Vera McBride . . . high school coach was Rudy Rangel.

98 - - Anthony Nelson

Defensive End 6-7, 220, Freshman Urbandale, Iowa (Waukee HS)

High school honors - - Named to Des Moines Register Elite all-state team as a senior and first-team all-state by Iowa Newspaper Association . . . Class 4A Western Iowa Defensive Player of the Year as a senior and named to Elite Western Iowa team . . . first team all-district as a senior . . . Career - - Two-year starter at defensive end ... team captain as a senior ... recorded 33 solo tackles and 18 assists, with 21.5 tackles for loss and 7.5 sacks as a senior, with five

forced/recovered fumbles and 12 pass break-ups . . . recorded 29 solo tackles and 12 assists as a junior, with 7.5 tackles for loss, five sacks, five forced fumbles, four recovered fumbles, and 12 pass break-ups . . . also member of prep basketball team, serving as team captain . . . earned first-team all-conference honors as a junior . . . averaged 14.1 points and 9.3 rebounds per game as a junior, as team posted 18-5 record while winning district and conference titles.

Personal - - Born 3/04/97 ... open major ... parents are Christy and Jeff Nelson . . . earned academic all-district honors as a junior and senior . . . his father, Jeff, also played football at lowa (1990-92) . . . recorded over 100 hours of community service as part of Silver Cord organization . . . one of two players from Urbandale on the Iowa roster . . . high school coach was Scott Carlson.

57 - - Jake Newborg

Offensive Line 6-3, 280, Freshman Inwood, Iowa (West Lyon HS)

High school honors - - Named to Des Moines Register Elite All-State team on offense as a senior . . . named Class 1-A first-team all-state on defense as a junior and senior . . . earned third-team all-state honors as a sophomore . . . named District Defensive Most Valuable Player as a senior . . . first-team alldistrict for three-straight years . . . Career - - Four-year letterman as offensive and defensive lineman . . . helped prep team advance to state playoffs fourstraight years . . . team won state title in 2013 and returned to championship game in 2014 while posting four-year record of 44-8 . . . team captain as a senior . . . on offense, helped team rush for over 4,600 yards as a junior and senior... on defense, recorded 36 tackles as a senior, including 10 sacks and one fumble recovery . . . collected 25 solo tackles and nine sacks as a junior, with one fumble recovery \dots collected 57 tackles as a sophomore, with one pass interception . . . also four-year track letterman, placing third in the state in discus as a junior . . . three-year letterman in basketball and lettered one season in golf.

Personal - - Born 11/19/96 . . . education/business major . . . parents are Emma and Mike Newborg . . . attended same high school as DB Brandon Snyder . . . high school coach was Jay Rozeboom.

6 - - Emmanuel Ogwo (OUG-woo)

Wide Receiver 6-0, 170, Freshman Mesquite, Texas (Horn HS)

High school honors - - Named to Top 100 by Dallas Morning News . . . named all-district as a senior . . . Career - - Two-year letterman at wide receiver, as he did not compete in football as a junior while concentrating on track . . . recorded 35 receptions for 501 yards and four touchdowns as a senior, with four rushing attempts for 42 yards . . . as return specialist had eight kickoff returns for 240 yards . . . participated in sprint events for prep track team . . . placed fourth in Class 6A UIL State Track meet in the 400-meter dash as a junior . . . member of 400, 800 and 1,600-meter relay teams that qualified for area competition as a junior ... was Junior Olympic USATF national 400-meter champion in 2012.

Personal - - Born 12/13/96 . . . business management major . . . parents are Debra and Emmanuel Ogwo . . . high school coach was Mike Overton.

11 - - Michael Ojemudia (oh-jay-MOO-dee-uh)

Defensive Back

6-2, 190, Freshman

Farmington Hills, Michigan (Harrison HS)

High school honors - - Named to All-County Dream Team as a senior . . . selected to participate in Border Classic (Michigan vs. Ohio) for Team Michigan ... Career - - Four-year letterman as linebacker and tight end ... team captain as a senior . . . helped prep team reach state regionals as a junior and semifinals as a senior, posting two-year record of 20-5 ... led team with 105 tackles as a senior, along with three interceptions . . . recorded 80 tackles as a junior while forcing eight fumbles . . . also lettered in track, competing in hurdle events and earning all-state honors in 110-meter hurdles.

Personal - - Born 9/12/97 . . . mechanical engineering major . . . parents are Bose and Dennis Ojemudia . . . member of prep Honor Roll . . . high school coach was John Herrington.



68 - - Landan Paulsen

Offensive Line 6-5, 290, Freshman Moville, Iowa (Woodbury Central HS)

High school honors -- Named to Des Moines Register Elite All-State team as an offensive lineman as a senior . . . named Class A first-team all-state as a senior by Des Moines Register and Iowa Newspaper Association . . . All-Northwest Iowa and all-district first team as a senior, along with being named district offensive MVP . . . selected to compete in Iowa Shrine Bowl following senior season and nominee for U.S. Army All-American Bowl . . . as a junior, was secondteam all-state by Des Moines Register, first-team all-district and third-team all-Northwest Iowa . . . first-team all-district and fourth-team All-Northwest lowa as a sophomore . . . Career - - Four-year letterman as offensive guard and defensive tackle . . . team captain for final three prep seasons . . . helped prep team reach playoffs as a freshman, sophomore and senior, with 10-2 record in final prep season as team reached state guarterfinals . . . recorded 49 tackles as a senior, with 17 tackles for loss, three sacks, and two fumble recoveries ... recorded 35 tackles as a junior ... collected 52 tackles as a sophomore, with five tackles for loss, one sack, and one fumble recovery . . . as a freshman recorded 14 tackles, including two tackles for loss and one sack, along with one blocked punt \dots also lettered in wrestling (4), track (3), and baseball (2) \dots placed second at the Class 1A state wrestling tournament as a junior.

Personal - - Born 10/10/96 ... health and human physiology major ... parents are Michelle and Dan Paulsen . . . member of National Honor Society . . . earned first-team academic all-state recognition as a junior and all-district honors as a senior . . . member of high Honor Roll . . . twin brother Levi is also an offensive lineman for lowa football team . . . one of three sets of brothers on the lowa football team . . . high school coach was Kelly Manker.

66 - - Levi Paulsen

Offensive Line 6-5, 290, Freshman Moville, Iowa (Woodbury Central HS)

High school honors - - Named to Des Moines Register Elite All-State team as a defensive lineman as a senior . . . named Class A first-team all-state as a senior by Des Moines Register and Iowa Newspaper Association . . . All-Northwest Iowa and all-district first team as a senior, along with being named district defensive MVP . . . selected to compete in Iowa Shrine Bowl following senior season and nominee for U.S. Army All-American Bowl . . . as a junior, was second-team all-state by Des Moines Register, first-team all-district and second-team All-Northwest Iowa . . . first-team all-state as a sophomore by Des Moines Register and first-team all-district . . . also third-team all-state by lowa Newspaper Association and third-team All-Northwest Iowa . . . Career - - Four-year letterman as offensive tackle and defensive end . . . team captain for final three prep seasons ... helped prep team reach playoffs as a freshman, sophomore, and senior, with 10-2 record in final prep season as team reached state quarterfinals . . . recorded 56 tackles as a senior, with 28 tackles for loss, two sacks, two fumble recoveries, and one touchdown . . . recorded 30 tackles as a junior, with one sack . . . collected 52 tackles as a sophomore, with five tackles for loss and two fumble recoveries . . . as a freshman recorded 35 tackles, including four tackles for loss and one sack... also lettered in wrestling (4), track (3) and baseball . . . posted an undefeated regular season on the mat as a junior and won state Class 1A heavyweight title as a senior.

Personal - - Born 10/10/96 . . . engineering major . . . parents are Michelle and Dan Paulsen . . . member of National Honor Society and earned academic alldistrict recognition . . . member of high Honor Roll . . . twin brother Landan is also an offensive lineman for lowa football team \dots one of three sets of brothers on the Iowa football team . . . high school coach was Kelly Manker.

94 - - Michael Slater

Defensive End 6-2, 265, Freshman St. Louis, Missouri (Parkway Central HS)

High school honors - - Earned first-team all-conference honors at running back as a senior and was second-team all-district . . . third-team all-state linebacker as a junior . . . first-team all-conference all-district linebacker as a junior . . . Career - - Four-year letterman as linebacker and running back . . . helped team post four-year record of 43-9 while winning conference and district titles in 2011, 2012, and 2013 . . . prep team reached state semifinals in 2012 and 2013 and reached state championship game in 2013 . . . team captain as a senior . . . recorded 47 tackles as a senior, including 33 solo tackles, along with two tackles for loss and one interception . . . recorded 68 tackles as a junior, including 50 solo tackles, along with two interceptions and one recovered fumble . . . rushed for 811 yards as a senior, scoring 16 touchdowns ... rushed for 414 yards and nine touchdowns as a junior ... also lettered in track, throwing shot put and discus.

Personal - - Born 12/27/96 . . . sports management major . . . parents are Venessa McNeil and Michael Slater . . . one of four players from St. Louis on the lowa roster . . . high school coach was Mark Goldenberg.

9 - - Jerminic Smith (jir-muh-NEEK)

Wide Receiver

6-1, 180, Freshman

Garland, Texas (South Garland HS)

High school honors - - Earned first-team all-state honors as a senior . . . was first-team all-conference as a junior and senior after earning second-team honors as a sophomore . . . Career - - Three-year letterman as a wide receiver . .. team captain as a senior . . . set school receiving record as a senior with 1,207 yards and 13 touchdowns on 76 receptions . . . recorded 56 catches for 864 yards and 10 touchdowns as a junior . . . totaled 30 receptions for 564 yards and eight touchdowns as a sophomore.

Personal - - Born 10/12/96 . . . kinesiology major . . . mother is Anita Smith . . . high school coach was Mark Cox.

85 - - Nate Vejvoda (vuh-VO-duh)

Tight End

6-5, 215, Freshman Homer Glen, Illinois (Providence Catholic HS)

High school honors - - Named first-team all-conference in the Chicago Catholic League as a senior . . . named second-team all-area as wide receiver and named all-area honorable mention as tight end . . . Career - - Four-year letterman as tight end, wide receiver and long snapper . . . team captain as a sophomore and senior . . . helped prep team advance to state playoffs as a junior . . . helped team post 13-1 record while winning state championship as a senior . . . recorded 44 receptions for 638 yards and eight touchdowns as a senior . . . as a junior recorded 24 receptions for 352 yards and three touchdowns . . . also a four-year letterman in basketball.

Personal - - Born 9/06/96 . . . engineering major . . . parents are Nancy and Greg Vejvoda . . . named to Class 7A all-state academic team for football . . . four-year member of First Honor Roll . . . member of National Honor Society . . one of three players on the lowa roster from Homer Glen . . . attended same high school as WR Kevin Ward and OL Ryan Ward . . . high school coach was Mark Caglionese.

29 - - Nick Wilson

Linebacker

6-2, 206, Freshman Granger, Iowa (Dowling HS)

High school honors - - Named to Des Moines Register Elite all-state team as a senior . . . earned Class 4A Sports Spotlight Award as a senior . . . first-team all-conference and all-district as a senior . . . first-team all-conference and second-team all-district as a junior . . . **Career - -** Three-year football letterman as safety, wide receiver and quarterback . . . member of prep team that won back-to-back state titles as a junior and senior with a combined record of 27-1 . . . prep team posted 9-3 record and reached state quarterfinals as a sophomore . . . recorded 63 tackles as a senior, with 39 solo stops and three tackles for loss to go with three interceptions . . . recorded 53.5 tackles as a junior, with 35 solo tackles, one tackle for loss and one interception . . . also completed 7-of-12 passes for 69 yards and had one rushing touchdown . . . as a sophomore quarterback completed 56-of-90 pass attempts for 986 yards and 13 touchdowns, while rushing 52 times for 218 yards and four touchdowns . . . also participated in basketball and baseball as a prep.

Personal - - Born 12/04/96 . . . business major . . . parents are Merry and Kevin Wilson . . . attended same high school as QB Ryan Boyle and TE Jon Wisnieski . .. high school coach was Tom Wilson.



Game-By-Game Results

June 2,					Big Ten		
Date	Opponent	W/L	Score	Record	Record	Time	Attendance
Aug. 30	Northern Iowa	W	31-23	1-0	0-0	3:01	66,805
Sept. 6	Ball State	W	17-13	2-0	0-0	3:18	64,210
Sept. 13	Iowa State	L	17-20	2-1	0-0	3:12	70,585
Sept. 20	at Pittsburgh	W	24-20	3-1	0-0	3:08	48,895
Sept. 27	at Purdue *	W	24-10	4-1	1-0	3:19	36,603
Oct. 11	Indiana *	W	45-29	5-1	2-0	3:30	68,590
Oct. 18	at Maryland *	L	31-38	5-2	2-1	3:50	48,373
Nov. 1	Northwestern *	W	48-7	6-2	3-1	3:00	66,887
Nov. 8	at Minnesota *	L	14-51	6-3	3-2	3:19	49,680
Nov. 15	at Illinois *	W	30-14	7-3	4-2	3:05	50,373
Nov. 22	#16 Wisconsin *	L	24-26	7-4	4-3	3:15	68,610
Nov. 28	Nebraska *	L	34-37 (OT)	7-5	4-4	3:44	66,897
Jan. 2	vs. Tennessee \$	L	28-45	7-6	4-4	3:20	56,310

^{* --} Big Ten Conference game \$ 2015 TaxSlayer Bowl

Overall Record: 7-6 **Overall Attendance/Average:** 762,818/58,678 Score by Quarters_1st__ 2nd__ 3rd__ 4th __ OT _ Total **Big Ten Record:** 4-4 **Home Attendance/Average:** 472,584/67,512 lowa_____ 99 ___ 78 ___ 60 __ 127 ___ 3 ___ 367 Opponents _____ 69 __ 126 ___ 54 ___ 78 ___ 6 ___ 333 Home Record: 4-3 Away Attendance/Average: 233,924/46,785

Away Record: 3-2 **Neutral Attendance:** 56,310

Neutral Record: 0-1

Neutral Necord	0-1								
			()			
SCORING	_ TD _	FGs_	_ Kick _	Rush	_ Rcv_	_ Pass_	_DXP_	Saf	Pts
Weisman	16								96
Koehn		_ 12-16	_38-38_						74
Rudock	3					0-1 _			18
Duzey	3								18
Smith, T	3								18
Powell									
Hamilton	3								18
Martin-Manley _	2								12
Krieger Coble									
Canzeri	1			_ 1-1 _					8
Ellis		0-1	7-7						7
King	1								6
Willies									
Hillyer									
Wadley	1								6
Daniels, Jr									
Stone	1								6
Niemann									
Ott	1								6
Lowdermilk	1								6
VandeBerg									
Parker	1								6
Trinca-Pasat									
Total									
Opponents	_ 41 _	_ 16-21	_37-39	_ 1-1 _					333
PUNTING	_ No	Yds	_ Avg _	Long	TB	FC	_ I20 _	_ 50+ _	Blk
Kidd									
Kornbrath									
Team									
		2450							

Total	47	12-17	45-45	1-1		0-1		1	367
Opponents									
PUNTING	No.	Yds_	_ Avg _	Long	TB	FC	_ I20 _	_ 50+ _	Blk
Kidd	46_	1771 _	_ 38.5 _	55	1	19	12 _	4	0
Kornbrath	18_	674_	_ 37.4 _	_ 52 _	2	6	7	1	0
Team									
Total	65	2459	_ 37.8 _	_ 55 _	3	25	_ 19 _	5	1
Opponents									

FIELD GOALS_	_FG-Att	_ Pct_	_01-19	20-29	30-39	40-49	_50+_	Lg	_Blk
Koehn	_ 12-16 _	75.0	0-0	_ 8-8 _	0-3	3-4	_ 1-1 _	52	0
Ellis	0-1	0.0 _	0-0	0-1 _	0-0	0-0	_ 0-0 _	0	0
Total	_ 12-17 _	71.0	0-0 _	_ 8-9 _	_ 0-3_	3-4	_ 1-1 _	52	0
Opponents	_ 16-21 _	76.2	0-0	_ 5-6 _	_ 5-5_	5-8	_ 1-2 _	50	1

FG SEQUENCE	IOWA	OPPONENTS
Northern Iowa	(40), 37	(36), (37), (38
Ball State	35, (26), 37, 29	53, (42), (27)
lowa State	(44)	(47), (42)
Pittsburgh	(52)	(33), (29)
Purdue	(28)	43, (42)
Indiana	(22)	
Maryland	(24)	(41)
Northwestern	(48), (24)	
Minnesota		45, (35)
Illinois	46	
Wisconsin	(26)	(50), (22)
Nebraska	(22), (25)	49, 27, (20)
Tennessee		(28)



TEAM STATISTICS (All Games)

219 106 101 12 495 478 290 188 4.4 68.3 19
41 6-21 7-39 219 106 101 12 495 478 290 188 4.4 68.3
6-21 7-39 219 106 101 12 495 478 290 188 4.4 68.3
7-39 219 106 101 12 495 478 290 188 4.4 68.3
219 106 101 12 495 478 290 188 4.4 68.3
106 101 12 495 478 290 188 4.4 68.3
101 12 495 478 290 188 4.4 68.3
12 495 478 290 188 4.4 68.3
495 478 290 188 4.4 68.3
478 290 188 4.4 68.3
478 290 188 4.4 68.3
290 188 4.4 68.3
290 188 4.4 68.3
4.4 68.3
4.4 68.3
68.3
19
352-13
287
75.9
6.5 2.1
18
347
475
5.3
44.2
-3088
3000
36.3
270
3-370
6.1 5-227
5.1
-140
20.0
1-3
3-775
59.6 8:34
5.54
/190
)/190 37%
)/190 37% 3/12
)/190 37%
333333333333333333333333333333333333333

TEAM STATISTICS (Big Ten Games Only)

	lowa	Орр.
SCORING	250	212
Points Per Game		
Touchdowns		
Field Goals-Attempts		
PATs-Attempts		
FIRST DOWNS	169	123
Rushing	76	70
Passing		
Penalty		
RUSHING		
Rushing Attempts	335	315
Yards gained rushing	1553	1722
Yards lost rushing	203	199
Net yards Rushing	1350	1523
Average Per Rush Average Per Game	4.0	4.8
Average Per Game	168.8	190.4
TDs Rushing	14	13
PASSING		
Att-Comp-Int	156-268-4	96-197-9
Passing Yards	1988	1095
Average Per Game	248.5	136.9
Average Per Pass		
Average Per Catch	12.7	11.4
TDs Passing		
TOTAL OFFENSE		
Total Plays		
Total Yards		
Average Per Play	5.5	5.1
Average Per Game	417.2	327.2
PUNTING		
Number-Yards		
Average Per Punt		
Net Punt Average	32.8	35.8
MISCELLANEOUS		
Kickoff Returns: #-Yards	23-531	18-281
Kickoff Return Average		
Punt Returns: #-Yards		
Punt Return Average	4.6	16.1
Int. Returns: #-Yards	9-104	4-94
Int. Return Average		
Fumbles-Lost		
Penalties-Yards	27-212	45-417
Average Per Game	26.5	52.1
Time of Possession/Game	31:58	28:02
3rd-Down Conversions		
3rd-Down Pct	45	37%
4th-Down Conversions	8/15	5/6
4th-Down Pct	53%	83%
Sacks By-Yards	18-110	17-123
Misc. Yards		



RUSHING	G	Att _	Gain _	_ Loss	Net	Avg	TD	Long	Avg
Veisman	13	213	838	26	812	3.8	16	38	62.
Canzeri									44
Wadley									23.
Rudock									14.
Beathard									17.
Parker	13	16	153	12	141	8.8		60	10.
Bullock								12	7.4
Daniels									9.8
Smith	13	3	43	0	43	14.3	0	35	3.3
Powell	13	1	14	0	14	14.0	0	14	1.1
Plewa	8	2	2	0	2	1.0	0	1	0.2
Team									-3.
Total	13	514	2385	265	2120	4.1	22	60	163
Opponents							19		168
PASSING	G	Effic.	Cmp-Att-Ir	nt Pct.	Yds.	TD	Lna	Ava/G	
Rudock									
Beathard								203.0	
Total		132 52	265-437-7	50.5 7 60 6	3081	 21			
Opponents									
TOTAL OFFENSE	G	Plavs	Rush	Pass	Total	Ava/G			
Rudock		•				_			
Weisman									
Beathard									
Canzeri									
Wadley									
Parker			160 141						
Bullock									
Daniels									
Smith	フ 1つ	1 <u>3</u>	49	0	49 //2	5.0 5.0			
Powell									
Plewa									
Team									
Total Opponents									
RECEIVING									
Martin-Manley									
Smith									
Duzey							30.2		
Bullock							26.5		
Powell		19	317	16.7	3		24.4		
Hamilton			175		3		13.5		
VandeBerg			256				21.3		
Hillyer							8.1		
Canzeri							11.2		
Plewa							4.8		
Willies							14.2		
Weisman							2.8		
Kenny			27				2.5		
Stone							12.0		
Parker									
Krieger Coble						13			
Kittle		1	25	25.0	0				
Daniels						23 5			
Wadley									
Scherff			15						
JCHCHH									
Total	12	265	2001	11.6	21	72	237.0		



PUNT RETURNS		Yds	_	_ TD _	Long				
VandeBerg		82	6.8	0	23				
McCarron			1.6	0	11				
	2		0.5	0					
Ott			12.0	1	12				
Nieman			17.0	<u>'</u>	1				
Total	24	123	5.1	2	23 80				
Opponents	15	227	15.1	1	80				
KICK RETURNS	No	Yds	Avg	TD	Long				
	24	531	22.1 _	0	54				
Canzeri			19.3 _	0	30				
Weisman			29.0 _	0	50				
VandeBerg			18.0	0	23				
Krieger Coble			9.0	0	26				
	1		5.0	0	5				
	1		9.0	0	9				
McCarron		36	36.0	0	36				
Gilson	i	21 -9	21.0	0					
Kittle Total	0 42	9 869	0.0 20.7	0	0 54				
Opponents			20.7 _ 14.8 _	0					
NTERCEPTIONS			Avg	_ TD _	Long				
King Lowdermilk	3		24.0 _ 16.0 _	1 1	37 18				
	3 2		16.0 1.0	I 0					
Mabin			1.0 18.0	0	2 18				
Oraper			18.0 _ 22.0	0	10				
Gair				0					
Ott			0.0 -1.0	0	0				
omax		0	0.0	0	0				
Total			13.0	°					
Opponents				2					
ALL PURPOSE			Rec	PR	KOR	ID	Tot	_ Avg/G	
Weisman				FN 0		IR 0	Tot 936	_ AV9/G 72.0	
Canzeri		612 494		0		0	950 752	68.4	
Parker		 141	42	0	133 531	0	732 714	54.9	
	13	43	596	0	0	0	639	49.2	
Martin-Manley		0		0		0		39.8	
	13	0		0	0	0	392	30.2	
VandeBerg		0		82	36	0	374	31.2	
Powell	13	14							
		14	317	0	9	0	340	26.2	
Bullock	10	14 74	317 265	0 0	9 0	0 0	340 339	26.2 33.9	
Wadley		74							
Wadley	10	74 186	265 1	0	0 0	0	339	33.9	
Wadley Rudock	10 8 12	74 186 176	265 1	0 0	00 0 0	0	339 185	33.9 23.1	
Wadley Rudock Hamilton	10 8 12 13	74 186 176	265 1 0	0 0 0	00 0	00 0	339 185 176	33.9 23.1 14.7	
Wadley Rudock Hamilton Beathard	10 8 12 13 9 13	74 186 176 0 156 0	265	0 0 0	0 0 0 0 0	00 0 0	339 185 176 175 156 105	33.9 23.1 14.7 13.5 17.3 8.1	
Wadley Rudock Hamilton Beathard Hillyer	1081213131313	74 186 176 0 156 0	265 1 0 175 0 105 0	0 0 0 0	00 0 0 0	0 0 0 0 0	339 185 176 175 156	33.9 23.1 14.7 13.5 17.3 8.1 5.5	
Nadley Rudock Hamilton Beathard Hillyer King	10	74 186 176 0 156 0 0	265 1 0 175 0 105 0 71	00 00 00	0 0 0 0 0 0 0 0	0 0 0 0 0	339 185 176 175 156 105 71 71 71	33.9 23.1 14.7 13.5 17.3 8.1 5.5 14.2	
Wadley Rudock Hamilton Beathard Hillyer King Willies Daniels	10	74 186 176 0 156 0 0 0	265 -1 0 175 0 105 0 71 5	0	00 0	0	339 185 176 175 156 105 71 71 54	33.9 23.1 14.7 13.5 17.3 8.1 5.5 14.2 10.8	
Wadley Rudock Hamilton Beathard Hillyer King Willies Daniels McCarron	10	74 186 176 0 156 0 0 0 49 0	265 -1 0 175 0 105 0 71 5 0	0	00 00 00 00 036	0	339 185 176 175 156 105 71 71 54 49	33.9 23.1 14.7 13.5 17.3 8.1 5.5 14.2 10.8 7.0	
Wadley	10	74 186 176 0 156 0 0 0 49 0 0	265 1 0 175 0 105 0 71 5 0 48	0	0	0	339 185 176 175 156 105 71 71 54 49 48	33.9 23.1 14.7 13.5 17.3 8.1 5.5 14.2 10.8 7.0 12.0	
Wadley	10	74 186 176 0 156 0 0 0 49 0 0	265 -1 0 175 0 105 0 71 5 0 48 0	0	0	0 0 0 0 0 0 0 0 0 0 0 0 0 0 0 0 0 0 0	339 185 176 175 156 105 71 71 54 49 48 48	33.9 23.1 14.7 13.5 17.3 8.1 5.5 14.2 10.8 7.0 12.0 3.7	
Wadley Rudock Hamilton Beathard Hillyer King Willies Daniels McCarron Stone Lowdermilk Krieger Coble	10	74 186 176 0 156 0 0 0 49 0 0 0	265 -1 0 175 0 105 0 71 5 0 48 0 28	0	0	0 0 0 0 0 0 0 0 0 0 0 0 0 0 0 0 0 0 0	339 185 176 175 156 105 71 71 54 49 48 48 46	33.9 23.1 14.7 13.5 17.3 8.1 5.5 14.2 10.8 7.0 12.0 3.7 4.6	
Wadley	10	74 186 176 0 156 0 0 0 49 0 0 0 0 2	265 -1 0 175 0 105 0 71 5 0 48 0 28 38	0	0	0 0 0 0 0 0 0 0 0 0 0 0 0 0 0 0 0 0 0	339 185 176 175 156 105 71 71 54 49 48 48 48 46 45	33.9 23.1 14.7 13.5 17.3 8.1 5.5 14.2 10.8 7.0 12.0 3.7 4.6 5.6	
Wadley Rudock Hamilton Beathard Hillyer King Willies Daniels McCarron Stone Lowdermilk Krieger Coble	10	74 186 176 0 156 0 0 0 49 0 0 0 0 2	265 -1 0 175 0 105 0 71 5 0 48 0 28 38 27	0	0	0 0 0 0 0 0 0 0 0 0 0 0 0 0 0 0 0 0 0	339 185 176 175 156 105 71 71 54 49 48 48 48 46 45 27	33.9 23.1 14.7 13.5 17.3 8.1 5.5 14.2 10.8 7.0 12.0 3.7 4.6 5.6 2.5	
Wadley Rudock Hamilton Beathard Hillyer King Willies Daniels McCarron Stone Lowdermilk Krieger Coble Venny Camidock Conspany Cons	10	74 186 176 0 156 0 0 0 49 0 0 0 2 0 0	2651 0 175 0 105 0 -715 0 -480 -2838270	0	0	0 0 0 0 0 0 0 0 0 0 0 0 0 0 0 0 0 0 0	339 185 176 175 156 105 71 71 54 49 48 48 46 45 27 22	33.9 23.1 14.7 13.5 17.3 8.1 5.5 14.2 10.8 7.0 12.0 3.7 4.6 5.6 2.5 1.8	
Wadley Rudock Hamilton Beathard Hillyer King Willies Daniels McCarron Stone Lowdermilk Krieger Coble Plewa Kenny Draper Gilson	10	74 186 176 0 156 0 0 0 49 0 0 0 0 0 0 0	2651017501050715048028382700	0	0	0 0 0 0 0 0 0 0 0 0 0 0 0 0 0 0 0 0 0	339 185 176 175 156 105 71 71 54 49 48 48 46 45 27 22 21	33.9 23.1 14.7 13.5 17.3 8.1 5.5 14.2 10.8 7.0 12.0 3.7 4.6 5.6 2.5 1.8 3.0	
Wadley	10	74 186 176 0 156 0 0 0 49 0 0 0 0 0 0 0 0 0 0	265 -1 0 175 0 105 0 71 5 0 48 0 28 38 27 0 0	0	0	0 0 0 0 0 0 0 0 0 0 0 0 0 0 0 0 0 0 0	339 185 176 175 156 105 71 71 54 49 48 48 46 45 27 22 21 18		
Wadley	10	74 186 176 0 156 0 0 0 49 0 0 0 0 0 0 0 0 0 0 0 0 0	2651 0 175 0 105 0 -715 0 -48 0 -28 -38 -27 -0 0 0 0	0	0	0 0 0 0 0 0 0 0 0 0 0 0 0 0 0 0 0 0 0	339 185 176 175 156 105 71 71 54 49 48 48 46 45 27 22 21 18 17		
Wadley	10	74 186 176 0 156 0 0 0 49 0 0 0 0 0 0 0 0 0 0 0 0 0	2651 0 175 0 105 0 715 08 0 28 38 27 0 0 0 0 25	0 0 0 0 0 0 0 0 0 0 0 0 0 0 0 0 0 0 0	0	0 0 0 0 0 0 0 0 0 0 0 0 0 0 0 0 0 0 0	339 185 176 175 156 105 71 71 54 49 48 48 46 45 27 22 21 18 17 16		
Wadley	10	74 186 176 0 156 0 0 0 49 0 0 0 0 0 0 0 0 0 0 0 0 0	2651 0 175 0 105 0 -715 0 -48 0 -28 -38 -27 0 0 0 0 -0 -25	0 0 0 0 0 0 0 0 0 0 0 0 0 0 0 0 0 0 0	0	0 0 0 0 0 0 0 0 0 0 0 0 0 0 0 0 0 0 0	339 185 176 175 156 105 71 71 54 49 48 48 46 45 27 22 21 18 17	33.9 23.1 14.7 13.5 17.3 8.1 5.5 14.2 10.8 7.0 12.0 3.7 4.6 5.6 2.5 1.8 3.0 1.4 1.3 1.3	
Wadley	10	74 186 176 0 156 0 0 0 49 0 0 0 0 0 0 0 0 0 0 0 0 0	2651 0 175 0 105 0 -71 -5 0 -48 0 -28 -38 -27 0 0 0 0 -0 -15 -15 -0	0 0 0 0 0 0 0 0 0 0 0 0 0 0 0 0 0 0 0	0	0 0 0 0 0 0 0 0 0 0 0 0 0 0 0 0 0 0 0	339 185 176 175 156 105 71 71 54 49 48 48 46 45 27 22 21 18 17 16 15 11	33.9 23.1 14.7 13.5 17.3 8.1 5.5 14.2 10.8 7.0 12.0 3.7 4.6 5.6 2.5 1.8 3.0 1.4 1.3 1.3 1.2 0.8	
Wadley Rudock Hamilton Beathard Hillyer King Willies Daniels McCarron Stone Lowdermilk Krieger Coble Plewa Kenny Draper Gilson Mabin Niemann Kittle Scherff Ott	10	74 186 176 0 156 0 0 0 49 0 0 0 0 0 0 0 0 0 0 0 0 0	2651 0 175 0 105 0 -71 -5 0 -48 0 -28 -38 -27 0 0 0 0 -0 -15 -15 -0	0 0 0 0 0 0 0 0 0 0 0 0 0 0 0 0 0 0 0	0	0 0 0 0 0 0 0 0 0 0 0 0 0 0 0 0 0 0 0	339 185 176 175 156 105 71 71 54 49 48 48 46 45 27 22 21 18 17 16 15 11	33.9 23.1 14.7 13.5 17.3 8.1 5.5 14.2 10.8 7.0 12.0 3.7 4.6 5.6 2.5 1.8 3.0 1.4 1.3 1.3 1.2 0.8 0.6	
Hamilton	10	74 186 176 0 156 0 0 0 49 0 0 0 0 0 0 0 0 0 0 0 0 0	2651 0 175 0 105 0 -715 0 -480 2838270 0 0 025150 0	0 0 0 0 0 0 0 0 0 0 0 0 0 0 0 0 0 0 0	0	0 0 0 0 0 0 0 0 0 0 0 0 0 0 0 0 0 0 0	339 185 176 175 156 105 71 71 54 49 48 48 46 45 27 22 21 18 17 16 15 11	33.9 23.1 14.7 13.5 17.3 8.1 5.5 14.2 10.8 7.0 12.0 3.7 4.6 5.6 2.5 1.8 3.0 1.4 1.3 1.3 1.2 0.8 0.6 0.2	
Wadley Rudock Hamilton Beathard Hillyer King Willies Daniels McCarron Stone Lowdermilk Krieger Coble Plewa Kenny Draper Gilson Mabin Niemann Kittle Scherff Ott Gair Bower	10	74 186 176 0 156 0 0 0 0 49 0 0 0 0 0 0 0 0 0 0 0 0 0	2651 0 175 0 105 0 -71 -5 0 -48 0 -28 -38 -27 0 0 0 0 0 0 0 0 0 0 0 0 0 0 0 0 0 0 0	0 0 0 0 0 0 0 0 0 0 0 0 0 0 0 0 0 0 0	0	0 0 0 0 0 0 0 0 0 0 0 0 0 0 0 0 0 0 0	339 185 176 175 156 105 71 71 54 49 48 48 46 45 27 22 21 18 17 16 15 11	33.9 23.1 14.7 13.5 17.3 8.1 5.5 14.2 10.8 7.0 12.0 3.7 4.6 5.6 2.5 1.8 3.0 1.4 1.3 1.3 1.2 0.8 0.6	



DEFENSIVE STATISTICS

Plaver	GP		kles AT	Total	TEI	Sacks No-Vards	Pass Int-Vds		UBI	Fumbles Rcv-Yds	FF	Blkd Kick	Saf
								-				NICK	Sa
Lowdermilk											2		
Alston													
Lomax	13			92			1-0				1		
Trinca-Pasat						6.5-46						-	1
King	13												
Meier													
Ott	13					8.0-41					1		
Mabin													
Jewell													
Spearman													
Bower													
Davis												1	
Perry	10	8	11	19	1.5-8_	1.0-8							
Hardy	13	7	10	17	3.0-11 _								
Fleming	11	8	3	11				1					
Gair	13	3	8	11			1-8						
lohnson	13	2	9	11	2.5-6_	1.0-4							
Oraper	12	5	3	8			1-22						
Niemann	13	6	2	8	1.5-3_							1	
Fisher	13	2	6	8									
Taylor	13	4	4	8									
Rucker	6	3	2	5	0.5-1								
Bazata	9		4	4	0.5-0								
Spears	4	2	1	3									
Gaul	8	2		2									
Duzey	13	2		2									
Kluver	13	1	1	2									
Ekakitie	6		2	2	0.5-1_								
Plewa												-	
Blythe		1	-	1	-	-	_	-	-	_	-	_	_
Kidd						-		_		-			
Kittle													
Nadley		1		1									
Mitchell													
Scherff													
McMinn													
Total												2	1
Opponents													



INDIVIDUAL

Points	18	Mark Weisman vs. Northwestern, 11/1/14
Rushing Attempts	25 (89 yards)	Mark Weisman vs. Indiana, 10/11/14
Yards Rushing	134 (23 att.)	Mark Weisman at Illinois, 11/15/14
Pass Attempts	56 (32 comp.)	Jake Rudock at Maryland, 10/18/14
Pass Completions	33 (55 att.)	Jake Rudock vs. Ball State, 9/6/14
Yards Passing	322 (33-of-52)	Jake Rudock vs. Ball State, 9/6/14
Receptions	8	4X, last Damon Bullock/Jake Duzey at Maryland, 10/18/14
Yards Receiving	110 (3 rec.)	Jake Duzey at Illinois, 11/15/14
Yards Total Offense	358	Jake Rudock vs. Ball State, 9/6/14
All-Purpose Yards	148	Jordan Canzeri vs. Tennessee, 1/2/15
Yards Punt Returns	32 (3 returns)	Matt VandeBerg vs. Nebraska, 11/28/14
Yards Kickoff Returns	105 (5 returns)	Jonathan Parker vs. Nebraska, 11/28/14
Field Goals Made	2	Marshall Koehn, 2X, last vs. Nebraska, 11/28/14
Extra Points	6	Marshall Koehn, 2X, last vs. Northwestern, 11/1/14
Interceptions	2	John Lowdermilk at Purdue, 9/27/14
Tackles	14	Josey Jewell, vs. Tennessee, 1/2/15
Sacks	3.0	Louis Trinca-Pasat vs. Northwestern, 11/1/14
TFL's	3.0	Louis Trinca-Pasat, 2X, last vs. Northwestern, 11/1/14

TEAM OFFENSE (IOWA HIGHS)

•	•	
Points	48	vs. Northwestern, 11/1/14
Rushing Attempts	55 (304 yds.)	at Illinois, 11/15/14
Net Yards Rushing	304 (55 att.)	at Illinois, 11/15/14
Pass Attempts	56 (32 comp.)	at Maryland, 10/18/14
Pass Completions	35 (55 att.)	vs. Ball State, 9/6/14
Yards Passing	342 (35-of-55)	vs. Ball State, 9/6/14
Yards Total Offense	587	at Illinois, 11/15/14
Total Plays	88	2X, last vs. Nebraska, 11/28/14
First Downs	27	vs. Ball State, 9/6/14

TEAM DEFENSE (OPPONENTS LOWS)

Points	_7	vs. Northwestern, 11/1/14
Rushing Attempts	_25 (25 yds./88 yds.)	2X, vs. Northern Iowa, 8/30/14; at Illinois, 11/15/14
Net Yards Rushing	_25 (25 att.)	vs. Northern Iowa, 8/30/14
Pass Attempts	_14 (10/11 comp.)	_2X, at Minnesota, 11/8/14; vs. Wisconsin, 11/22/14
Pass Completions	_7 (21 att.)	_vs. Indiana, 10/11/14
Yards Passing	_72 (13-of-32)	_at Purdue, 9/27/14
Yards Total Offense	_156	_at Purdue, 9/27/14
Total Plays	_56	2X, at Illinois, 11/15/14; vs. Wisconsin, 11/22/14
First Downs	_9	_at Purdue, 9/27/14

LONGEST PLAYS

Run	60	Jonathan Parker vs. Indiana, 10/11/14
Pass		Damond Powell vs. Indiana, 10/11/14
Field Goal		Marshall Koehn at Pittsburgh, 9/20/14
Interception Return	37	Desmond King vs. Tennessee, 1/2/15
Punt Return	23	Matt VandeBerg vs. Northern Iowa, 8/30/14
Kickoff Return	54	Jonathan Parker vs. Northwestern, 11/1/14
Scoring drive	94 (7 plays, 3:18 TOP)	at Pittsburgh, 9/20/14
Non-scoring drive	83 (17 plays, 6:11 TOP)	at Purdue, 9/27/14



2014 GAME-E	RY-GAME S	TARTE	RS - OF	FENSI	=						
Opponent	WR	TE	LT	LG	- c	RG	RT	QB	RB	FB/WR/TE	WR/TE
Northern Iowa	Smith	Hamilton	Scherff	Welsh	Blythe	Walsh	Donnal	Rudock	Weisman	Hillyer I	Martin-Manley
Ball State	Smith	Hamilton	Scherff	Welsh	Blythe	Walsh	Donnal	Rudock	Weisman	•	Martin-Manley
Iowa State	Hillyer	Hamilton	Scherff	Welsh	Blythe	Walsh	Donnal	Rudock	Weisman	Duzey I	Martin-Manley
at Pittsburgh	VandeBerg	Hamilton	Scherff	Welsh	Blythe	Walsh	Donnal	Rudock	Canzeri	Duzey	Krieger-Coble
at Purdue	Martin-Manley	Hamilton	Scherff	Welsh	Blythe	Walsh	Donnal	Beathard	Weisman	•	Krieger-Coble
Indiana	Smith	Hamilton	Scherff	Welsh	Blythe	Walsh	Donnal	Rudock	Weisman	Duzey 1	Martin-Manley
at Maryland	Smith	Hamilton	Scherff	Welsh	Gaul	Blythe	Donnal	Rudock	Weisman		Krieger-Coble
Northwestern	Smith	Hamliton	Scherff	Blythe	Gaul	Walsh	Donnal	Rudock	Weisman	Duzey 1	Martin-Manley
at Minnesota	Hillyer	Hamilton	Scherff	Blythe	Gaul	Walsh	Donnal	Rudock	Weisman	Duzey	Parker
at Illinois	Smith	Hamilton	Scherff	Blythe	Gaul	Walsh	Donnal	Rudock	Weisman	Plewa 1	Martin-Manley
Wisconsin	Smith	Hamilton	Scherff	Blythe	Gaul	Welsh	Donnal	Rudock	Weisman	Boettger I	Martin-Manley
Nebraska	Smith	Hamilton	Scherff	Blythe	Gaul	Welsh	Donnal	Rudock	Weisman	Kenny 1	Martin-Manley
vs. Tennessee	Smith	Hamilton	Scherff	Blythe	Gual	Walsh	Donnal	Rudock	Weisman	Hillyer 1	Martin-Manley
Consec./Career St	arts 4/15	13/17	26/36	31/35	7/7	1/23	13/16	8/25	9/34	1/4	4/34
2014 GAME-E	SY-GAME S	TARTE	RS - DE	FENSE	E						
Opponent	RE	DT	DT	LE	OLB	MLB	WLB	СВ	СВ	SS	FS
Northern Iowa	Ott	Davis Trir	nca-Pasat	Meier	Bower	Alston	Spearma	n Mabin	King	Lowderm	ilk Lomax
Ball State	Ott	Davis Trir	nca-Pasat	Meier	Bower	Alston	Spearma	n Mabin	King	Lowderm	ilk Lomax
Iowa State	Ott	Davis Trir	nca-Pasat	Meier	Bower	Alston	Spearma	n Mabin	King	Lowderm	ilk Lomax
at Pittsburgh	Ott	Davis Trir	nca-Pasat	Meier	Bower	Alston	Spearma	n Flemin	g King	Lowderm	ilk Gair
at Purdue	Ott	Davis Trir	nca-Pasat	Meier	Bower	Alston	Spearma	n Mabin	King	Lowderm	ilk Lomax
Indiana	Ott	Davis Trir	nca-Pasat	Meier	Bower	Alston	Spearma	n Mabin	King	Lowderm	ilk Lomax
at Maryland	Ott	Davis Trir	nca-Pasat	Meier	Bower	Alston	Spearma	n Mabin	King	Lowderm	ilk Lomax
Northwestern	Ott	Davis Trir	nca-Pasat	Meier	Bower	Alston	Perry	Mabin	King	Lowderm	ilk Lomax
at Minnesota	Ott	Davis Trir	nca-Pasat	Meier	Bower	Alston	Perry	Mabin	King	Lowderm	ilk Lomax
at Illinois	Ott	Davis Tri	nca-Pasat	Meier	Bower	Alston	Jewell	Mabin	King	Lowderm	ilk Lomax
Wisconsin	Ott	Davis Tri	nca-Pasat	Meier	Bower	Alston	Jewell	Mabin	King	Lowderm	ilk Lomax
Nebraska	Ott	Davis Tri	nca-Pasat	Meier	Bower	Alston	Jewell	Mabin	King	Lowderm	ilk Lomax
vs. Tennessee	Ott	Davis Tri	nca-Pasat	Meier	Bower	Alston	Jewell	Mabin	King	Lowderm	ilk Lomax
Consec./Career St	arts 13/25	26/26	38/38	13/13	13/13	13/14	4/4	9/12	25/25	26/26	9/13

2014 GAME-BY-GAME STATISTICS

		First	Rushing	Pass.	Passing	Total	Punts-	Fum	Pen.
Game	Score	Downs	Att-Net	Yards	ComAttInt	Offense	Avg.	Lost	Yds.
at Iowa	31	26	36-151	250	31-41-0	401	4-36.2	1-1	4-35
Northern Iowa	23	13	25-25	380	17-37-2	405	5-42.8	0-0	16-128
at Iowa	17	27	29-113	342	35-55-0	455	5-36.8	2-2	3-30
Ball State	13	13	36-90	129	15-30-0	219	8-40.8	1-1	6-45
at Iowa	17	18	44-129	146	16-24-1	275	4-38.2	1-1	6-50
Iowa State	20	19	26-82	255	25-37-0	337	4-41.0	2-1	4-50
lowa	24	17	35-133	178	12-18-1	311	3-39.0	0-0	2-20
at Pittsburgh	20	24	42-185	196	19-30-1	435	3-35.7	0-0	8-80
lowa	24	22	51-175	245	17-37-1	420	7-39.7	0-0	3-14
at Purdue	10	9	30-84	72	13-32-2	156	9-42.3	1-0	3-19
at Iowa	45	22	44-207	219	21-32-0	426	8-40.9	0-0	4-30
Indiana	29	13	39-316	116	7-21-3	432	9-44.8	3-0	9-110
lowa	31	19	31-116	317	32-56-1	433	9-37.1	3-2	7-65
at Maryland	38	22	46-212	206	17-33-2	418	9-37.8	0-0	6-50
at Iowa	48	24	46-221	262	17-25-0	483	2-37.0	4-1	5-35
Northwestern	7	13	43-105	75	9-24-0	180	8-34.5	1-1	5-53
lowa	14	13	30-84	121	13-26-1	205	7-35.1	2-2	1-15
at Minnesota	51	23	59-291	138	10-14-0	429	3-38.0	1-0	2-17
lowa	30	26	55-304	283	17-24-0	587	2-31.5	3-1	1-10
at Illinois	14	12	25-88	147	17-31-0	235	8-39.9	1-0	8-59
at Iowa	24	19	28-101	311	20-30-0	412	3-34.0	1-1	3-22
#16 Wisconsin	26	18	42-266	139	11-14-0	405	3-39.3	1-0	7-60
at Iowa	34	24	50-142	230	19-38-1	372	5-44.2	3-3	3-21
Nebraska	37	13	31-161	202	12-28-2	363	6-29.5	0-0	5-49
lowa	28	23	35-244	177	15-31-1	421	6-35.8	1-1	4-37
vs. Tennessee	45	27	51-283	178	17-22-1	461	4-37.2	0-0	4-55



				20°	14 Re	d Zo	ne Sta	ıts					
	Times	Times	Total		Rush	Pass	FGs		- Failed to S	core insi	de 20		
	In 20	Scored	Pts	TDs	TDs	TDs	Made	FGA	Downs	Int	Fum	Half	Game
at Iowa	6	4	28	4	2	2	0	1	1	0	0	0	0
Northern Iowa	3	3	9	0	0	0	3	0	0	0	0	0	0
at Iowa	6	3	17	2	0	2	1	3	0	0	0	0	0
Ball State	2	2	6	0	0	0	2	0	0	0	0	0	0
Iowa	2	2	14	2	2	0	0	0	0	0	0	0	0
at Iowa State	2	1	7	1	0	1	0	0	0	0	1	0	0
Iowa	3	3	21	3	2	1	0	0	0	0	0	0	0
at Pittsburgh	4	4	20	2	2	0	2	0	0	0	0	0	0
lowa	5	3	17	2	2	0	1	0	2	0	0	0	0
at Purdue	1	1	3	0	0	0	1	0	0	0	0	0	0
at Iowa	4	4	24	3	2	1	1	0	0	0	0	0	0
<u>Indiana</u>	2	1	7	1	0	1	0	0	0	1	0	0	0
lowa	5	5	31	4	2	2	1	0	0	0	0	0	0
at Maryland	3	3	17	2	2	0	1	0	0	0	0	0	0
at Iowa	5	5	31	4	4	0	1	0	0	0	0	0	0
Northwestern	2	1	7	1	1	0	0	0	1	0	0	0	0
Iowa	1	1	7	1	1	0	0	0	0	0	0	0	0
at Minnesota	7	7	44	6	3	3	1	0	0	0	0	0	0
lowa	6	4	28	4	1	3	0	0	1	0	0	1	0
at Illinois	0	0	0	0	0	0	0	0	0	0	0	0	0
at Iowa	4	4	24	3	1	2	1	0	0	0	0	0	0
Wisconsin	2	2	10	1	1	0	1	0	0	0	0	0	0
at lowa	5	3	13	1	0	1	2	0	0	1	1	0	0
Nebraska	4	3	16	2	0	2	1	1	0	0	0	0	0
lowa (n)	4	3	21	3	2	1	0	0	0	1	0	0	0
Tennessee	5	5	31	4	3	1	1	0	0	0	0	0	0
Iowa Totals	56	44	276	36	21	15	8	4	4	2	1	1	0
Opponent Totals	37	33	177	20	12	8	13	1	1	1	1	0	0
lowa Percentage:	78.6% (44	of 56)	Oppor	ent Per	centage:	89.2% (33	3 of 37)						
						,							

Iowa in Final Big Ten and NCAA Rankings (Includes All Games)

INDIVIDUAL				
Player	Category	Stats_	Big Ten_	_NCAA
Marshall Koehn	PAT Pct.	100.0_	_ T-1st	
Jake Rudock	Passing	203.0_	6th	65th
Jake Rudock	Total Offense	217.7_	6th	_ 72nd
Drew Ott	Sacks	7.5	_ T-6th	_T-47th
Ben Niemann	Kicks/Punts Blocked	1	_ T-6th	_T-32nd
Carl Davis	Kicks/Punts Blocked	1	_ T-6th	_T-32nd
Marshall Koehn	Field Goal Pct	75.0 _	7th	_T-55th
Jonathan Parker	Kickoff Returns	22.13_	8th	73rd
Quinton Alston	Fumbles Forced	2	_ T-8th	_T-78th
John Lowdermilk	Fumbles Forced	2	_ T-8th	_T-78th
Dillon Kidd	Punting	38.50_	9th	_ 99th
John Lowdermilk	Interceptions	3	_ T-9th	_T-73rd
Desmond King	Interception	3	_ T-9th	_T-73rd

TEAM			
Category	Stats	Big Ten	NCAA
KO Coverage	14.80	1st	1st
Fewest Yards Penalized	29.5	1st	2nd
PAT Kicking	1.000	T-1st	
Fewest Penalties/Game	3.5	T-1st	T-2nd
Passing Defense	175.9	2nd	7th
Fourth Down Conversions	60.87	3rd	T-26th
Third Down Conversions	44.78	3rd	31st
Time of Possession	31:26	4th	29th
Passing Offense	237.0	4th	56th
QB Sacks Allowed	21	T-4th	T-31st
First Downs Allowed	219	5th	T-15th
First Downs Gained	280	5th	T-51st
Pass Efficiency	132.52	5th	T-57th

TEAM (CONTINUED)			
Category	Stats	Big Ten	NCAA
Turnovers Lost	22	T-5th	T-64th
Total Defense			
Rushing Defense	168.31	6th	66th
Total Offense	400.1	6th	66th
Interceptions	13	T-6th	T-38th
Kick/Punts Blocked	2	T-6th	T-41st
Pass Efficiency Defense	117.75	7th	34th
Third Down Defense	36.84	7th	36th
Rushing Offense	163.08	7th	63rd
Scoring Offense	28.2	7th	71st
Scoring Defense	25.6	8th	T-50th
Tackles for Loss Allowed	72	8th	T-61st
Field Goal Pct.	70.6	8th	T-72nd
KO Returns	20.69	9th	67th
QB Sacks	26	10th	T-70th
Passes Defended	48	10th	T-90th
Punting Avg	37.83	10th	114th
Red Zone Defense	89.19	10th	113th
Kickoff Avg.	59.51	11th	90th
Tackles for Loss	71	T-11th	T-78th
Turnover Margin	6	12th	T-104th
Fumbles Forced	6	12th	T-116th
Red Zone Offense	78.57	13th	T-91st
Turnovers Gained	16	13th	T-102nd
Fourth Down Defense	66.67	13th	116th
Punt Returns	5.13	14th	106th
Fumbles Lost	15	14th	T-121st
Punt Return Defense	15.13	14th	123rd
Fumbles Recovered	3	14th	126th



MO	ST POINTS	MOST RUSHING YARDS	MOST PASSING YA	ARDS
1.	62 vs. Northwestern11-9-02	1. 376 vs. Akron8-31-02	1. 426 vs. Indiana	a 10-23-99
2.	59 vs. Western Michigan9-21-13	2. 365 vs. Minnesota11-16-02	2. 399 vs. Pittsbu	rgh9-17-11
	59 vs. Northwestern11-10-01	3. 318 at Purdue11-9-13	3. 380 vs. Indiana	a9-30-00
4.	57 vs. Akron8-31-02	4. 304 at Illinois11-15-14	4. 377 vs. Minnes	sota11-19-05
5.	56 vs. Ball State9-3-05	5. 301 vs. Illinois10-1-05	5. 364 at Minnes	ota11-18-06
	56 vs. Buffalo9-6-03	6. 300 vs. Utah State9-21-02	6. 357 vs. Purdue	210-8-05
		7. 298 vs. Missouri State9-7-13		
FEV	VEST POINTS ALLOWED		FEWEST PASSING	YARDS ALLOWED
1.	0 vs. Ball State9-26-10	FEWEST RUSHING YARDS ALLOWED	1. 12 vs. Georgia	Tech1-5-10
	0 vs. Minnesota11-21-09	113 vs. Kent State9-4-04	2. 54 vs. Northeri	n Illinois9-1-12
	0 at Minnesota11-22-08	2. 7 at Minnesota11-22-08	3. 56 vs. Ball State	e9-26-10
	0 vs. Florida International9-6-08	3. 10 vs. Montana9-2-06	4. 58 vs. Buffalo	9-6-03
	0 vs. Syracuse9-8-07	4. 14 vs. Miami (Ohio)9-7-02		a11-23-12
	0 vs. Ball State9-3-05	5. 19 vs. Wisconsin10-12-05	6. 72 at Purdue	9-27-14
	0 vs. Kent State9-1-01			ota11-20-04
	0 vs. Northern Illinois9-18-99	MOST PASSES ATTEMPTED		estern11-1-14
		1 61 vs. Indiana10-23-99		9-8-07
МО	ST FIRST DOWNS	2. 56 at Maryland10-18-14	10. 82 vs. LSU	1-1-14
1.	30 vs. Kent State9-1-01	3. 55 vs. Ball State9-6-14		
2.	29 vs. Indiana9-30-00	55 vs. Florida1-1-06	MOST TOTAL OFFE	
	29 vs. Indiana10-23-99	5. 51 vs. Minnesota11-20-99		sota11-19-05
4.	28 at Purdue11-9-13	6. 48 vs. Pittsburgh9-17-11		vestern11-10-01
	28 vs. Louisiana-Monroe9-24-11	7. 47 vs. Michigan State11-12-11		8-31-02
	28 vs. Ball State9-26-10	8. 46 vs. Michigan State10-5-13		11-14-14
	28 at Indiana10-11-08	46 vs. Purdue11-6-04		ite9-26-10
	28 vs. Minnesota11-19-05	10. 45 vs. Oklahoma12-30-11		a10-23-99
	28 vs. Buffalo9-6-03	45 vs. Ohio State10-30-99	7. 546 at Minnes	ota11-18-06
	VEST FIRST DOWNS ALLOWED	MOST PASSES COMPLETED 1. 36 vs. Indiana9-30-99	FEWEST TOTAL YA	
1. 2.	5 vs. Syracuse9-8-07 6 vs. Eastern Illinois9-4-10	1. 36 vs. Indiana9-30-99 2. 35 vs. Ball State9-6-14		se9-8-07
			2 110 vc Kont Ct	
				ate9-4-04
	6 at Minnesota11-22-08	3. 32 at Maryland10-18-14	3. 112 vs. Ball Sta	nte9-26-10
	6 at Minnesota11-22-08 6 vs. Penn State10-23-04	3. 32 at Maryland10-18-14 32 vs. Florida1-1-06	 112 vs. Ball Sta 134 at Minnes 	ota11-22-08
5.	6 at Minnesota	3. 32 at Maryland10-18-14 32 vs. Florida1-1-06 5. 31 vs. Northern lowa8-30-14	 112 vs. Ball Sta 134 at Minnes 144 vs. Montai 	nte9-26-10 ota11-22-08 na9-2-06
5.	6 at Minnesota	3. 32 at Maryland 10-18-14 32 vs. Florida 1-1-06 5. 31 vs. Northern Iowa 8-30-14 31 vs. Pittsburgh 9-17-11	 112 vs. Ball Sta 134 at Minnes 144 vs. Montai 	ota11-22-08
	6 at Minnesota 11-22-08 6 vs. Penn State 10-23-04 8 vs. Ball State 9-26-10 8 vs. Arizona 9-19-09 9 at Purdue 9-27-14	3. 32 at Maryland 10-18-14 32 vs. Florida 1-1-06 5. 31 vs. Northern lowa 8-30-14 31 vs. Pittsburgh 9-17-11 7. 30 vs. Indiana 9-30-00	 112 vs. Ball Sta 134 at Minnes 144 vs. Montai 144 vs. Ball Sta 	nte9-26-10 ota11-22-08 na9-2-06 nte9-3-05
5.	6 at Minnesota	3. 32 at Maryland 10-18-14 32 vs. Florida 1-1-06 5. 31 vs. Northern lowa 8-30-14 31 vs. Pittsburgh 9-17-11 7. 30 vs. Indiana 9-30-00 8. 29 vs. Ohio State 10-30-99	 3. 112 vs. Ball Sta 4. 134 at Minnes 5. 144 vs. Montai 144 vs. Ball Sta PUNTING AVERAG	nte9-26-10 ota11-22-08 na9-2-06 nte9-3-05
5.	6 at Minnesota	3. 32 at Maryland 10-18-14 32 vs. Florida 1-1-06 5. 31 vs. Northern lowa 8-30-14 31 vs. Pittsburgh 9-17-11 7. 30 vs. Indiana 9-30-00	 3. 112 vs. Ball Sta 4. 134 at Minnes 5. 144 vs. Montai 144 vs. Ball Sta PUNTING AVERAG 51.5 vs. W. Mic 	nte9-26-10 ota
5.	6 at Minnesota	3. 32 at Maryland 10-18-14 32 vs. Florida 1-1-06 5. 31 vs. Northern lowa 8-30-14 31 vs. Pittsburgh 9-17-11 7. 30 vs. Indiana 9-30-00 8. 29 vs. Ohio State 10-30-99 9. 28 vs. Minnesota 11-20-99	 3. 112 vs. Ball Sta 4. 134 at Minnes 5. 144 vs. Montai 144 vs. Ball Sta PUNTING AVERAG 51.5 vs. W. Mic 51.0 vs. Arizon 	nte
5.	6 at Minnesota	3. 32 at Maryland 10-18-14 32 vs. Florida 1-1-06 5. 31 vs. Northern lowa 8-30-14 31 vs. Pittsburgh 9-17-11 7. 30 vs. Indiana 9-30-00 8. 29 vs. Ohio State 10-30-99 9. 28 vs. Minnesota 11-20-99	 3. 112 vs. Ball Sta 4. 134 at Minnes 5. 144 vs. Montai 144 vs. Ball Sta PUNTING AVERAG 51.5 vs. W. Mic 51.0 vs. Arizon 50.2 vs. Penn S 	te
5.	6 at Minnesota	3. 32 at Maryland 10-18-14 32 vs. Florida 1-1-06 5. 31 vs. Northern lowa 8-30-14 31 vs. Pittsburgh 9-17-11 7. 30 vs. Indiana 9-30-00 8. 29 vs. Ohio State 10-30-99 9. 28 vs. Minnesota 11-20-99 FEWEST PASSES ATT., OPPONENT 1. 9 by Georgia Tech 1-5-10	 3. 112 vs. Ball Sta 4. 134 at Minnes 5. 144 vs. Montai 144 vs. Ball Sta PUNTING AVERAG 51.5 vs. W. Mic 51.0 vs. Arizon 50.2 vs. Penn S 50.0 vs. Wiscor 	ite
5. 7.	6 at Minnesota	3. 32 at Maryland 10-18-14 32 vs. Florida 1-1-06 5. 31 vs. Northern lowa 8-30-14 31 vs. Pittsburgh 9-17-11 7. 30 vs. Indiana 9-30-00 8. 29 vs. Ohio State 10-30-99 9. 28 vs. Minnesota 11-20-99 FEWEST PASSES ATT., OPPONENT 1. 9 by Georgia Tech 1-5-10 2. 10 by Northwestern 10-27-12	 3. 112 vs. Ball Sta 4. 134 at Minnes 5. 144 vs. Montai 144 vs. Ball Sta PUNTING AVERAG 51.5 vs. W. Mic 51.0 vs. Arizon 50.2 vs. Penn S 4. 50.0 vs. Wiscor 5. 49.2 vs. LSU 	te
5. 7.	6 at Minnesota	3. 32 at Maryland 10-18-14 32 vs. Florida 1-1-06 5. 31 vs. Northern lowa 8-30-14 31 vs. Pittsburgh 9-17-11 7. 30 vs. Indiana 9-30-00 8. 29 vs. Ohio State 10-30-99 9. 28 vs. Minnesota 11-20-99 FEWEST PASSES ATT., OPPONENT 1. 9 by Georgia Tech 1-5-10 2. 10 by Northwestern 10-27-12 3. 13 by Nebraska 9-23-00	 3. 112 vs. Ball Sta 4. 134 at Minnes 5. 144 vs. Montai 144 vs. Ball Sta PUNTING AVERAG 51.5 vs. W. Mic 51.0 vs. Arizon 50.2 vs. Penn S 4. 50.0 vs. Wiscor 5. 49.2 vs. LSU 	ite
5. 7. MO 1.	6 at Minnesota	3. 32 at Maryland 10-18-14 32 vs. Florida 1-1-06 5. 31 vs. Northern lowa 8-30-14 31 vs. Pittsburgh 9-17-11 7. 30 vs. Indiana 9-30-00 8. 29 vs. Ohio State 10-30-99 9. 28 vs. Minnesota 11-20-99 FEWEST PASSES ATT., OPPONENT 1. 9 by Georgia Tech 1-5-10 2. 10 by Northwestern 10-27-12 3. 13 by Nebraska 9-23-00 13 by Iowa State 9-11-99	 3. 112 vs. Ball Sta 4. 134 at Minnes 5. 144 vs. Montai 144 vs. Ball Sta PUNTING AVERAG 51.5 vs. W. Mic 51.0 vs. Arizon 50.2 vs. Penn S 4. 50.0 vs. Wiscor 5. 49.2 vs. LSU 	ite
5. 7. MO 1. 3.	6 at Minnesota	3. 32 at Maryland	 3. 112 vs. Ball Sta 4. 134 at Minnes 5. 144 vs. Montai 144 vs. Ball Sta PUNTING AVERAG 1. 51.5 vs. W. Mic 2. 51.0 vs. Arizon 3. 50.2 vs. Penn S 4. 50.0 vs. Wiscor 5. 49.2 vs. LSU 6. 49.0 vs. Miami MOST TIME OF PO 	ite
5. 7. MO 1. 3.	6 at Minnesota	3. 32 at Maryland	 3. 112 vs. Ball Sta 4. 134 at Minness 5. 144 vs. Montar 144 vs. Ball Sta PUNTING AVERAG 51.5 vs. W. Mic 51.0 vs. Arizon 50.2 vs. Penn S 40.0 vs. Wiscor 49.0 vs. Miami MOST TIME OF PO 41:53 vs. Kent 	te
5. 7. MO 1. 3. 4.	6 at Minnesota	3. 32 at Maryland 10-18-14 32 vs. Florida 1-1-06 5. 31 vs. Northern lowa 8-30-14 31 vs. Pittsburgh 9-17-11 7. 30 vs. Indiana 9-30-00 8. 29 vs. Ohio State 10-30-99 9. 28 vs. Minnesota 11-20-99 FEWEST PASSES ATT., OPPONENT 1. 9 by Georgia Tech 1-5-10 2. 10 by Northwestern 10-27-12 3. 13 by Nebraska 9-23-00 13 by lowa State 9-11-99 5. 14 by Wisconsin 11-22-14 14 by Minnesota 11-8-14 14 by Northwestern 10-26-13	 3. 112 vs. Ball Sta 4. 134 at Minnes 5. 144 vs. Montar 144 vs. Ball Sta PUNTING AVERAG 51.5 vs. W. Mic 51.0 vs. Arizon 50.2 vs. Penn Sta 50.0 vs. Wiscor 49.2 vs. LSU 49.0 vs. Miami MOST TIME OF PO 41:53 vs. Kent 38:42 vs. North 	te
5. 7. MO 1. 3. 4.	6 at Minnesota	3. 32 at Maryland 10-18-14 32 vs. Florida 1-1-06 5. 31 vs. Northern lowa 8-30-14 31 vs. Pittsburgh 9-17-11 7. 30 vs. Indiana 9-30-00 8. 29 vs. Ohio State 10-30-99 9. 28 vs. Minnesota 11-20-99 FEWEST PASSES ATT., OPPONENT 1. 9 by Georgia Tech 1-5-10 2. 10 by Northwestern 10-27-12 3. 13 by Nebraska 9-23-00 13 by lowa State 9-11-99 5. 14 by Wisconsin 11-22-14 14 by Minnesota 11-8-14 14 by Northwestern 10-26-13 14 by Nebraska 11-23-12	 3. 112 vs. Ball Sta 4. 134 at Minnes 5. 144 vs. Montar 144 vs. Ball Sta PUNTING AVERAG 51.5 vs. W. Mic 52. 51.0 vs. Arizon 50.2 vs. Penn Sta 50.0 vs. Wiscor 49.0 vs. Miami MOST TIME OF PO 41:53 vs. Kent 38:42 vs. North 38:27 vs. Michi 	te
5. 7. MO 1. 3. 4. 6. 7.	6 at Minnesota	3. 32 at Maryland 10-18-14 32 vs. Florida 1-1-06 5. 31 vs. Northern lowa 8-30-14 31 vs. Pittsburgh 9-17-11 7. 30 vs. Indiana 9-30-00 8. 29 vs. Ohio State 10-30-99 9. 28 vs. Minnesota 11-20-99 FEWEST PASSES ATT., OPPONENT 1. 9 by Georgia Tech 1-5-10 2. 10 by Northwestern 10-27-12 3. 13 by Nebraska 9-23-00 13 by lowa State 9-11-99 5. 14 by Wisconsin 11-22-14 14 by Minnesota 11-8-14 14 by Northwestern 10-26-13 14 by Nebraska 11-23-12 7. 15 by Nebraska 9-4-99	 3. 112 vs. Ball Sta 4. 134 at Minnes 5. 144 vs. Montar 144 vs. Ball Sta PUNTING AVERAG 51.5 vs. W. Mic 52. 51.0 vs. Arizon 50.2 vs. Penn Sta 50.0 vs. Wiscor 49.2 vs. LSU 49.0 vs. Miami MOST TIME OF PO 41:53 vs. Kent 38:42 vs. North 38:27 vs. Michi 48:18 vs. Misso 	te
5. 7. MO 1. 3. 4. 6. 7. 8. 9.	6 at Minnesota	3. 32 at Maryland 10-18-14 32 vs. Florida 1-1-06 5. 31 vs. Northern lowa 8-30-14 31 vs. Pittsburgh 9-17-11 7. 30 vs. Indiana 9-30-00 8. 29 vs. Ohio State 10-30-99 9. 28 vs. Minnesota 11-20-99 FEWEST PASSES ATT., OPPONENT 1. 9 by Georgia Tech 1-5-10 2. 10 by Northwestern 10-27-12 3. 13 by Nebraska 9-23-00 13 by lowa State 9-11-99 5. 14 by Wisconsin 11-22-14 14 by Minnesota 11-8-14 14 by Northwestern 10-26-13 14 by Nebraska 11-23-12 7. 15 by Nebraska 9-4-99 8. 16 by Northern Illinois 9-1-12	 3. 112 vs. Ball Sta 4. 134 at Minnes 5. 144 vs. Montar 144 vs. Ball Sta PUNTING AVERAG 51.5 vs. W. Mic 52. 51.0 vs. Arizon 50.2 vs. Penn Sta 50.0 vs. Wiscor 49.2 vs. LSU 49.0 vs. Miami MOST TIME OF PO 41:53 vs. Kent 38:42 vs. North 38:27 vs. Michit 38:18 vs. Misso 38:18 vs. Misso 38:17 at Indian 	te
5. 7. MO 1. 3. 4. 6. 7. 8. 9.	6 at Minnesota	3. 32 at Maryland 10-18-14 32 vs. Florida 1-1-06 5. 31 vs. Northern lowa 8-30-14 31 vs. Pittsburgh 9-17-11 7. 30 vs. Indiana 9-30-00 8. 29 vs. Ohio State 10-30-99 9. 28 vs. Minnesota 11-20-99 FEWEST PASSES ATT., OPPONENT 1. 9 by Georgia Tech 1-5-10 2. 10 by Northwestern 10-27-12 3. 13 by Nebraska 9-23-00 13 by lowa State 9-11-99 5. 14 by Wisconsin 11-22-14 14 by Minnesota 11-8-14 14 by Northwestern 10-26-13 14 by Nebraska 11-23-12 7. 15 by Nebraska 9-4-99	 3. 112 vs. Ball Sta 4. 134 at Minnes 5. 144 vs. Montar 144 vs. Ball Sta PUNTING AVERAG 51.5 vs. W. Mic 52. 51.0 vs. Arizon 50.2 vs. Penn Sta 50.0 vs. Wiscor 49.2 vs. LSU 49.0 vs. Miami MOST TIME OF PO 41:53 vs. Kent 38:42 vs. North 38:27 vs. Michit 38:18 vs. Misso 38:07 at Indiar 38:03 at Iowa Sta 	ite
5. 7. MO 1. 3. 4. 6. 7. 8. 9.	6 at Minnesota	3. 32 at Maryland 10-18-14 32 vs. Florida 1-1-06 5. 31 vs. Northern lowa 8-30-14 31 vs. Pittsburgh 9-17-11 7. 30 vs. Indiana 9-30-00 8. 29 vs. Ohio State 10-30-99 9. 28 vs. Minnesota 11-20-99 FEWEST PASSES ATT., OPPONENT 1. 9 by Georgia Tech 1-5-10 2. 10 by Northwestern 10-27-12 3. 13 by Nebraska 9-23-00 13 by lowa State 9-11-99 5. 14 by Wisconsin 11-22-14 14 by Minnesota 11-8-14 14 by Northwestern 10-26-13 14 by Nebraska 11-23-12 7. 15 by Nebraska 9-4-99 8. 16 by Northern Illinois 9-1-12 16 by Wisconsin 11-13-99	 3. 112 vs. Ball Sta 4. 134 at Minnes 5. 144 vs. Montar 144 vs. Ball Sta PUNTING AVERAG 51.5 vs. W. Mic 52. 51.0 vs. Arizon 50.2 vs. Penn Sta 50.0 vs. Wiscor 49.2 vs. LSU 49.0 vs. Miami MOST TIME OF PO 41:53 vs. Kent 38:42 vs. North 38:27 vs. Michit 38:18 vs. Misso 38:18 vs. Misso 38:07 at Indiar 38:03 at Iowa Str. 37:56 vs. Arizo 	ste
5. 7. MO 1. 3. 4. 6. 7. 8. 9.	6 at Minnesota	3. 32 at Maryland 10-18-14 32 vs. Florida 1-1-06 5. 31 vs. Northern lowa 8-30-14 31 vs. Pittsburgh 9-17-11 7. 30 vs. Indiana 9-30-00 8. 29 vs. Ohio State 10-30-99 9. 28 vs. Minnesota 11-20-99 FEWEST PASSES ATT., OPPONENT 1. 9 by Georgia Tech 1-5-10 2. 10 by Northwestern 10-27-12 3. 13 by Nebraska 9-23-00 13 by lowa State 9-11-99 5. 14 by Wisconsin 11-22-14 14 by Minnesota 11-8-14 14 by Northwestern 10-26-13 14 by Nebraska 11-23-12 7. 15 by Nebraska 9-4-99 8. 16 by Northern Illinois 9-1-12	 3. 112 vs. Ball Sta 4. 134 at Minnes 5. 144 vs. Montar 144 vs. Ball Sta PUNTING AVERAG 51.5 vs. W. Mic 52. 51.0 vs. Arizon 50.2 vs. Penn Sta 50.0 vs. Wiscor 49.0 vs. Miami MOST TIME OF PO 41:53 vs. Kent 38:42 vs. North 38:18 vs. Misso 38:18 vs. Misso 38:18 vs. Misso 38:07 at Indiar 38:03 at Iowa Sta 37:56 vs. Arizo 37:37 at Minnes 	ste
5. 7. MO 1. 3. 4. 6. 7. 8. 9. 10.	6 at Minnesota	3. 32 at Maryland	 3. 112 vs. Ball Sta 4. 134 at Minnes 5. 144 vs. Montar 144 vs. Ball Sta PUNTING AVERAG 51.5 vs. W. Mic 52. 51.0 vs. Arizon 50.2 vs. Penn Sta 50.0 vs. Wiscor 49.0 vs. Miami MOST TIME OF PO 41:53 vs. Kent 38:42 vs. North 38:18 vs. Misso 38:18 vs. Misso 38:18 vs. Misso 38:03 at lowas 37:56 vs. Arizo 37:37 at Minnes 37:36 vs. Nebra 	ste
5. 7. MO 1. 3. 4. 6. 7. 8. 9. 10.	6 at Minnesota	3. 32 at Maryland	 3. 112 vs. Ball Sta 4. 134 at Minnes 5. 144 vs. Montar 144 vs. Ball Sta PUNTING AVERAG 51.5 vs. W. Mic 52. 51.0 vs. Arizon 50.2 vs. Penn Sta 50.0 vs. Wiscor 49.0 vs. Miami MOST TIME OF PO 41:53 vs. Kent 38:42 vs. North 38:18 vs. Misso 38:18 vs. Misso 38:19 vs. Arizon 38:03 at lowas 37:56 vs. Arizo 37:37 at Minnes 36:11 vs. Weste 	ste
5. 7. MO 1. 3. 4. 6. 7. 8. 9. 10.	6 at Minnesota	3. 32 at Maryland	 3. 112 vs. Ball Sta 4. 134 at Minnes 5. 144 vs. Montar 144 vs. Ball Sta PUNTING AVERAG 51.5 vs. W. Mic 52. 51.0 vs. Arizon 50.2 vs. Penn Sta 50.0 vs. Wiscor 49.0 vs. Miami MOST TIME OF PO 41:53 vs. Kent 38:42 vs. North 38:18 vs. Misso 38:18 vs. Misso 38:19 vs. Arizon 38:03 at lowas 37:56 vs. Arizo 37:37 at Minnes 36:11 vs. Weste 	ste
5. 7. MO 1. 3. 4. 6. 7. 8. 9. 10. FEV 1.	6 at Minnesota	3. 32 at Maryland	 3. 112 vs. Ball Sta 4. 134 at Minnes 5. 144 vs. Montar 144 vs. Ball Sta PUNTING AVERAG 51.5 vs. W. Mic 52. 51.0 vs. Arizon 50.2 vs. Penn Sta 50.0 vs. Wiscor 49.0 vs. Miami MOST TIME OF PO 41:53 vs. Kent 38:42 vs. North 38:18 vs. Misso 38:18 vs. Misso 38:19 vs. Arizon 38:03 at lowas 37:56 vs. Arizo 37:37 at Minnes 36:11 vs. Weste 	ste
5. 7. MO 1. 3. 4. 6. 7. 8. 9. 10. FEV 1. 2.	6 at Minnesota	3. 32 at Maryland	 3. 112 vs. Ball Sta 4. 134 at Minnes 5. 144 vs. Montar 144 vs. Ball Sta PUNTING AVERAG 51.5 vs. W. Mic 52. 51.0 vs. Arizon 50.2 vs. Penn Sta 50.0 vs. Wiscor 49.0 vs. Miami MOST TIME OF PO 41:53 vs. Kent 38:42 vs. North 38:18 vs. Misso 38:18 vs. Misso 38:18 vs. Misso 38:03 at lowas 37:56 vs. Arizo 37:37 at Minnes 36:11 vs. Westo 	ste
5. 7. MO 1. 3. 4. 6. 7. 8. 9. 10. FEV 1. 2.	6 at Minnesota	3. 32 at Maryland	 3. 112 vs. Ball Sta 4. 134 at Minnes 5. 144 vs. Montar 144 vs. Ball Sta PUNTING AVERAG 51.5 vs. W. Mic 52. 51.0 vs. Arizon 50.2 vs. Penn Sta 50.0 vs. Wiscor 49.0 vs. Miami MOST TIME OF PO 41:53 vs. Kent 38:42 vs. North 38:18 vs. Misso 38:18 vs. Misso 38:18 vs. Misso 38:03 at lowas 37:56 vs. Arizo 37:37 at Minnes 36:11 vs. Westo 	ste

7 by Buffalo......9-6-03

8 by Nebraska.....11-23-12 8 by Ball State.....9-26-10 10. 9 by Northwestern.....11-1-14 9 by Maine.....8-30-08 9 by Penn State.....11-13-04 9 by Minnesota......10-23-04

20 by Utah State.....9-21-02 20 by Texas Tech.....11-29-01



2014 SEASON NOTES

(Editor's Note: Class rankings in this section are based on last season. All other references in this publication are for the upcomina season.)

- lowa finished the regular season 7-6 overall, 4-4 in the Big Ten, and bowl eligible for the 13th time in the last 14 seasons. Iowa accepted an invitation to play in the 2015 TaxSlayer Bowl, dropping a 45-28 decision to Tennessee.
- · Since 1999, the Hawkeyes have won seven or more games 11 times, including six of the last seven seasons.
- Twelve Hawkeyes earned All-Big Ten honors, including LT Brandon Scherff, who was named Rimington-Pace Offensive Lineman of the Year and first-team All-Big Ten. Second team coach's honors went to OL Austin Blythe, LB Quinton Alston, DT Carl Davis, and DT Louis Trinca-Pasat. Second team media honors went to DT Carl Davis and DL Drew Ott. TE Jake Duzey, SS John Lowdermilk, FS Jordan Lomax, DB Desmond King, WR Tevaun Smith, and RT Andrew Donnal earned honorable mention.
- lowa was the only team with three defensive linemen named to the first or second All-Big Ten teams.
- lowa scored 30 or more points in five Big Ten games (3-2) for the first time since 2002, when it scored 30 or more points in six Big Ten games. Under head coach Kirk Ferentz, lowa is 62-7 when scoring 30 or more points.
- The Hawkeyes averaged 31.2 points per game in Big Ten play, the highest average since 2002 (37.8), and the third-highest average since 1999 (2001, 32.6).
- lowa had three road wins in 2014 (3-2) and has seven road wins over the last two seasons (4-1 in 2013). It is the first time in the Ferentz era lowa has back-to-back winning seasons on the road. lowa has five winning road records since 1999 (2002, 5-0; 2004, 3-2; 2009, 4-1; 2013, 4-1; 2014, 3-2).
- lowa's passing offense of 237 yards per game ranks eighth best for a single season in program history.
- In Big Ten games only, lowa's pass offense ranked No. 2 in the league with 248.5 yards per game, its highest average since 2005 (263.5) and the third-highest average under Kirk Ferentz (2004, 263.4).
- In Big Ten games only, the Hawkeyes ranked No. 4 in total offense, averaging 417.2 yards per game, their highest average since 2005 and the second-highest average under Kirk Ferentz.
- In Big Ten games only, the Hawkeyes led the conference in pass defense, allowing 136.9 passing yards per game.
- lowa's defense allowed just 20 red-zone touchdowns, the third fewest in the league.
- Nineteen Hawkeyes caught at least one pass (eight backs, seven receivers, four tight ends). The Hawkeyes had 10 or more players record at least one catch in four of their seven wins.
- lowa converted 14 fourth-down attempts, tied for the most in the Big Ten. The Hawkeyes scored two touchdowns on fourth down (one pass, one rush).
- The Iowa defense forced 55 3-and-outs on 161 drives (33.7 percent). The Hawkeyes forced 4.2 3-and-outs per game.
- The Hawkeyes were the least penalized team in the Big Ten. lowa was flagged 46 times for an average of 29.5 yards per game.
- lowa totaled 587 yards of total offense and 304 yards rushing at Illinois. Both numbers were season highs, and both rank No. 4 in the Kirk Ferentz era.
- In four of Iowa's seven wins, the Hawkeyes recorded an interception on their opponents' final drive (CB Greg Mabin vs. UNI; FS Anthony Gair at Pitt; SS John Lowdermilk at Purdue; FS Jordan Lomax vs. Indiana).
- lowa has returned an interception for a touchdown in each of the last seven seasons and 12 of the last 14 seasons. CB Desmond King returned an interception for a touchdown (35 yards) against Indiana on Oct. 11, and SS John Lowdermilk returned an interception (17 yards) against Nebraska on Nov. 28.
- lowa used 17 first-time starters -- eight on offense (QB C.J. Beathard, C Tommy Gaul, FB John Kenny, WR Jacob Hillyer, RB Jonathan Parker, FB Macon Plewa, OL Sean Welsh, OL Ike Boettger), seven on defense (DE Nate Meier, LB Bo Bower, CB Maurice Fleming, FS Anthony Gair, LB Josey Jewell, CB Greg Mabin, LB Reggie Spearman), and two on special teams (P Dillon Kidd and K Marshall Koehn).
- Three true freshmen saw action -- K Mick Ellis, LB Ben Niemann and DB Miles Taylor.

MILESTONES

- Senior WR Kevonte Martin-Manley broke the school record for career receptions (174). Martin-Manley had 52 receptions to raise his career total to 174, passing Derrell Johnson-Koulianos on the all-time list (173). He had 517 yard receiving in 2014, raising his career total to 1,799, No. 13 all-time.
- Senior RB Mark Weisman scored 16 rushing touchdowns, raising his career total to 32, No. 3 alltime behind Sedrick Shaw (33) and Tavian Banks (33). Weisman's 32 rushing touchdown are the most in the Kirk Ferentz era. His 16 rushing scores are the third most by a Hawkeye in a single season (Shonn Greene, 20; Tavian Banks, 17). He is one of four players in school history to surpass 2,500 career rushing yards and 25 career rushing touchdowns. Weisman gained 2,602 career rushing yards, the sixth most in program history.

OFF	ENSE	
Pos.	No.	Name
SE	4 ***	Tevaun Smith ^
	17 ***	Jacob Hillyer
LT	68 ****	Brandon Scherff
	75 *	Ike Boettger
LG	63 ***	Austin Blythe
	52 *	Boone Myers
C	57 **	Tommy Gaul
	58 *	Eric Simmons
RG	79 *	Sean Welsh
	65 ***	Jordan Walsh
RT	78 ***	Andrew Donnal
	64 *	Cole Croston
TE	82 ****	Ray Hamilton ^
	87 ***	Jake Duzey
WR	11 ****	Kevonte Martin-Manley
	89 **	Matt VandeBerg ^
WR	17 ***	Jacob Hillyer
	22 **	Damond Powell ^
QB	15 **	Jake Rudock
	16 **	C.J. Beathard
RB	45 ***	Mark Weisman
	33 ***	Jordan Canzeri
FB	42 **	Macon Plewa
	47 *	John Kenny

Marshall Koehn

Mick Ellis ^

DEFENSE

DEL	EI4)	
Pos.	No.		Name
LE	34	**	Nate Meier ^
	98	***	Mike Hardy
LT	71	***	Carl Davis
	67	*	Jaleel Johnson
RT	90	***	Louis Trinca-Pasat
	99		Nathan Bazata
RE	95	**	Drew Ott ^
	49		Melvin Spears
OLB	41	*	Bo Bower
	44	*	Ben Niemann ^
MLB	52	****	Quinton Alston ^
	36	***	Cole Fisher
WLB	43	*	Josey Jewell
	6	**	Reggie Spearman ^
LC	13		Greg Mabin
	28	**	Maurice Fleming
SS	37	****	John Lowdermilk ^
	19	*	Miles Taylor ^
FS	27	***	Jordan Lomax
	12	**	Anthony Gair
RC	14	**	Desmond King ^
	7	***	Sean Draper ^
PT	98	***	Connor Kornbrath ^
	16	*	Dillon Kidd

^{* -} letters won, ^ - redshirt available lowa's depth chart for the 2015 TaxSlayer Bowl. Players listed in bold do not return for the 2015 season.



 Junior QB Jake Rudock threw for 2,436 yards to become the 10th player in program history to pass for more than 4,000 career yards. Rudock has 4,819 career passing yards, the eighth highest total in school history. He threw for 16 touchdowns, raising his career total to 34, the eighth most in program history. He had 2,612 yards of total offense, raising his career total to 5,214 career total offense yards, the eighth most in school history.

QUICK STRIKES

- lowa outscored its opponents, 99-48, in the first quarter during the regular season. Tennessee outscored lowa 21-0 in the first quarter in the TaxSlayer Bowl.
- The Hawkeyes outscored their opponents, 78-31, in the first quarter over the final seven regular season games (Indiana, Maryland, Northwestern, Minnesota, Illinois, Wisconsin and Nebraska). In Iowa's first five games, the Hawkeyes scored 21 combined first-quarter points.
- In Iowa's 48-7 win over Northwestern, first-quarter total yards favored lowa, 146-12. First-half total yard favored lowa, 298-55.
- lowa scored 38 points in the first half twice (Indiana, Northwestern).
 The only other season lowa scored 38-plus points in the first half twice in the same season under Kirk Ferentz was 2005 (Ball State and Minnesota).
- lowa scored four touchdowns in a span of 3:38 against Indiana on Oct. 11 (TE Jake Duzey reception, CB Desmond King interception, WR Damond Powell reception, and RB Jonathan Parker rush).
- lowa scored on three straight offensive plays in the first quarter against Indiana on Oct. 11. TE Jake Duzey caught a 12-yard touchdown pass from QB Jake Rudock with 4:41 left. On Iowa's next play from scrimmage, WR Damond Powell caught a 72-yard touchdown pass from Rudock. On Iowa's next play from scrimmage, RB Jonathan Parker ran for a 60-yard touchdown.
- Against Indiana on Oct. 11, Iowa scored two offensive touchdowns of 60 yards or greater (Rudock to Powell, 72 yards; Parker 60-yard rush) for the first time since Oct. 31, 2009, vs. Indiana. (Stanzi to McNutt, 92 yards; Stanzi to Johnson-Koulianos, 66 yards).

IOWA COMEBACKS

- lowa had three wins when trailing or tied at the half (trailed Ball State, 7-3; trailed Pitt, 17-7; tied Purdue, 10-10).
- lowa trailed in each of its first four wins, and erased 10-point deficits in three wins (Ball State, Pitt, Purdue).
- The Hawkeyes trailed in five wins (Northern Iowa, Ball State, Pitt, Purdue, Illinois).
- lowa had two fourth-quarter comebacks (Ball State and Pitt). lowa erased a 10-point deficit to defeat Ball State, 17-13, at home, and rallied from down 17-7 to win at Pitt, 24-20.
- lowa's win at Pitt was its first road win after trailing by 10 or more points in the second half during the Ferentz era.

IOWA BOWL NOTES

- lowa has appeared in 28 bowl games with a record of 14-13-1 (.518).
 The Hawkeyes have competed in the Rose (five times), Outback (four), Alamo (four), Holiday (three), Orange (two), Peach (two), Sun (two), Insight (two), Gator/TaxSlayer (two), and the Capital One, and Freedom bowls once.
- Iowa has played 12 bowl games under Kirk Ferentz (6-6).
- Iowa has been bowl eligible 13 of the last 14 seasons under head coach Kirk Ferentz and his staff.
- lowa ranks third in Big Ten bowl appearances. Ohio State and Michigan have received a conference-best 42 bowl bids, followed by the Hawkeyes (27) and Wisconsin (24). Iowa, OSU, and Wisconsin were bowl-eligible in 2014.
- The Hawkeyes made their 12th bowl appearance since 2001.
- Iowa (14-13-1, .518), Penn State (27-15-2, .636) and Purdue (9-8, .529) are the only Big Ten teams with a positive winning percentage in bowl games.

- During the BCS bowl era (1998-2013), the Big Ten qualified 27 teams for BCS bowls, more than any other conference. Eight different Big Ten programs played in BCS bowl games, including two appearances by Iowa (1-1).
- For just the second time in league history, 10 Big Ten Conference teams competed in bowl games (2011). Ohio State won the inaugural College Football Playoff, while Michigan State won the Cotton Bowl, another College Football Playoff bowl.

IOWA NAMES MVP'S AND CAPTAINS

Members of the lowa football team were honored at the team banquet following the regular season. The award winners include:

Forest Evashevski Academic Achievement: Mark Weisman Iron Hawk Award: Brandon Scherff Reggie Roby Special Teams Award: Marshall Koehn, specialist Travis Perry, overall

Team Leader Award: Tyler Wiegers, offense Brandon Snyder, defense and special teams

Players Choice Award: Mark Weisman, offense

Brett Greenwood Award:Mark Weisman

Former Players:
Dallas Clark and Bruce Nelson

Coaches Appreciation Award:
Brandon Scherff, offense

ward: Brandon Scherff, offense
Jake Rudock, offense
Carl Davis, defense
John Lowdermilk, defense

Quinton Alston, special teams Mark Weisman, offense Jake Hillyer, offense

Louis Trinca-Pasat, defense

Drew Ott, defense

Jordan Lomax, defense and special teams

Next Man In Award: Tommy Gaul, offense
Mike Hardy, defense
"Extra Heartbeat" Award: Brandon Scherff, offense

"Extra Heartbeat" Award:Brandon Scherff, offense
Louis Trinca-Pasat, defense

Most Valuable Player:

Brandon Scherff, offense
Louis Trinca-Pasat, defense

Permanent Team Captains:

Brandon Scherff, offense
Mark Weisman, offense
Quinton Alston, defense

Louis Trinca-Pasat, defense

2 HAWKEYES EARN ACADEMIC HONORS

Team Hustle Award:

Senior RB Mark Weisman and junior DB Jordan Lomax were named to the Capital One Academic All-District 6 first team. Weisman was later named a second-team Academic All-American.

Weisman holds a 3.32 grade point average and is majoring in health and human physiology. He earned academic All-Big Ten recognition in 2012, 2013, and 2014. He is a three-time honoree on the UI Dean's List.

Lomax earned academic All-Big Ten honors in 2013 and 2014. He is an economics major and carries a 3.52 grade point average. Lomax has also earned Dean's List recognition in three semesters.

In the last 16 seasons, under UI head coach Kirk Ferentz, 24 lowa football student-athletes have combined to earn academic All-District and All-America recognition on 45 occasions.



ACADEMIC ALL-BIG TEN

Fifteen members of the Hawkeye football team earned Academic All-Big Ten recognition in 2014. Players earning the honor for the third time in their career include LB Cole Fisher, LB Travis Perry, DL Louis Trinca-Pasat and RB Mark Weisman. Earning the honor for the second time were TE George Kittle, DB Jordan Lomax, WR Riley Mc-Carron, DE Drew Ott and QB Jake Rudock. First time recipients included DL Nathan Bazata, OL Ike Boettger, TE Jake Duzey, FB Macon Plewa, WR Matt VandeBerg and OL Ryan Ward. Players are not eligible for the honor in their first year on campus.

FERENTZ AMONG TOP 10

Head coach Kirk Ferentz has 115 wins as a member of the Big Ten Conference, the ninth most in conference history. He has 68 Big Ten wins, also the ninth most in conference history. He is 1-of-8 coaches to rank among the top 10 in both categories. The others include Woody Hayes (OSU), Amos Alonzo Stagg (CHI), Bo Schembechler (MICH), Hayden Fry (IOWA), Robert Zuppke (ILL), Lloyd Carr (MICH) and Barry Alvarez (WIS).

Ferentz also has six bowl wins as a member of the Big Ten, tying Fry and Carr for No. 2 all-time. Only Alvarez has more (9).

SCHERFF LEADS ALL-BIG TEN RECOGNITION

Senior left tackle Brandon Scherff was named the Rimington-Pace Big Ten Conference Offensive Lineman of the Year, along with earning first-team All-Big Ten honors for the second straight season.

Offensive lineman Austin Blythe, linebacker Quinton Alston and defensive tackles Carl Davis and Louis Trinca-Pasat earned secondteam honors on the coach's team. Big Ten media named DE Drew Ott to the second team. Iowa is the only team with three defensive linemen named to the first and second teams.'

Hawkeye players earning honorable mention recognition were tight end Jake Duzey, safeties John Lowdermilk and Jordan Lomax, cornerback Desmond King, wide receiver Tevaun Smith and offensive right tackle Andrew Donnal. Senior running back Mark Weisman was lowa's recipient of the Big Ten's Sportsmanship Award.

IN THE LINE OF FIRE

The Hawkeyes faced five of the nation's top 14 running backs, including (in order of appearance) Pitt's James Conner (6th/135.8 ypg), Indiana's Tevin Coleman (2nd/169.7 ypg), Minnesota's David Cobb (12th/125.2), Wisconsin's Melvin Gordon (1st/184.8), and Nebraska's Ameer Abdullah (14th/123.9).

Rank	Player	YPG	Yards vs. Iowa
1.	Melvin Gordon (WIS)	184.8	200
2.	Tevin Coleman (IND)	169.7	219
6.	James Conner (PITT)	139.6	155
12.	David Cobb (MINN)	129.0	74
14	Ameer Abdullah (NFR)	123 9	106

HAWKEYES JOIN 100 CLUB

lowa has posted 104 wins since the start of the 2002 season, tied for the 21st highest total in Division I football. The list includes the following: Boise State (148); Ohio State (143); Oklahoma (137); USC (135); LSU (134); Georgia (128); Alabama (127); Texas (126); TCU (126); Oregon (126); Florida State (124); Virginia Tech (123); Wisconsin (122); Auburn (117); Florida (117); West Virginia (114); Virginia (111); Utah (112); Nebraska (110); Miami, FL (105); Iowa (104); Texas Tech (104); Michigan (102).

WEISMAN AMONG ALL-TIME GREATS

Senior RB Mark Weisman became the third player in program history to rush for 30 touchdowns in a career when he scored from 1-vard against Minnesota on Nov. 8. He scored 16 rushing touchdowns this year, raising his career total to 32, one shy of tying the school record shared by Sedrick Shaw and Tavian Banks (33).

Weisman is one of four players in school history to surpass 2,500 career rushing yards and 25 career rushing touchdowns. The other three include Sedrick Shaw, Ladell Betts and Tavian Banks.

In 36 career games, Weisman has 32 rushing touchdowns and 2,602 yards rushing. After spending the 2010 season at Air Force, Weisman joined the Hawkeyes as a walk-on and redshirted in 2011. He saw his first action as a sophomore in 2012. He was 1-of-3 finalists for the Burlsworth Trophy, awarded to the nation's top former walkon. Weisman was also named second-team Academic All-America.

2,500-25 Club

Player (games played)	Yards	TDs	Years
Sedrick Shaw (46)	4,156	33	1993-96
Ladell Betts (46)	3,686	25	1998-01
Tavian Banks (42)	2,977	33	1994-97
Mark Weisman (35)	2,602	32	2012-pr.

KOEHN No. 1 ON KICKOFFS

Junior K Marshall Koehn led the conference and ranked eighth in the nation in touchback percentage. He recorded a touchback on 43-of-68 kickoffs (63.2 percent). His 43 touchbacks rank second in the Big Ten.

- Koehn was perfect on 38 PAT attempts, and connected on 12-of-16 field goal attempts.
- Was 2-for-2 on field goal attempts against Northwestern (24, 48), marking the first time in his career he kicked multiple field goals in the same game. He also kicked two field goals (22, 25) against Nebraska, including one in the overtime period.
- Koehn connected on seven consecutive field goal attempts before bouncing a 46-yarder off the right upright at Illinois. It was his first miss in conference play (8-of-9). He finished the season with three straight made field goals, one against Wisconsin (26) and two against Nebraska (22, 25).
- Connected on a 52-yard field goal in the third guarter (0:48) at Pitt. It was a career long and ties for the eighth longest in school history. It was Iowa's longest field goal since All-American Nate Kaeding split the uprights from 55 yards against Minnesota in 2003.
- Hit a game-tying 44-yard field goal in the fourth quarter (4:08) against lowa State, and a go-ahead field goal (25 yards) in overtime against Nebraska.

56 AND COUNTING

The Hawkeyes have played 56 consecutive games without a missed or blocked PAT, the longest streak of any school in the nation. Iowa has converted on 168 consecutive PATs during the streak.

FERENTZ SECOND IN LONGEVITY

Kirk Ferentz completed his 16th season as lowa's head football coach and ranks second in longevity among FBS head coaches. Ferentz is first among Big Ten coaches and nationally ranks behind Virginia Tech's Frank Beamer. Ferentz is tied for second with Bob Stoops of Oklahoma.



QUINTON ALSTON

Second team All-Big Ten by league coaches Second team All-Big Ten by Phil Steele Third team All-Big Ten by College Sports Madness Honorable mention All-Big Ten by league media Permanent Team Captain, defense Coaches Appreciation Award, defense

NATHAN BAZATA

Academic All-Big Ten

AUSTIN BLYTHE

Second team All-Big Ten by league coaches
Second team All-Big Ten by College Sports Madness
Third team All-Big Ten by Phil Steele
Honorable mention All-Big Ten by league media
Mid-Season first team All-Big Ten by Phil Steele
Rotary Lombardi Award preseason Watch List
Rimington Award preseason Watch List
Preseason third team All-Big Ten by Athlon Sports
Preseason third team All-Big Ten by Phil Steele
Preseason third team All-Big Ten by College Sports Madness

IKE BOETTGER

Academic All-Big Ten

BO BOWER

Honorable mention Freshman All-Big Ten by BTN.com

DAMON BULLOCK

Earl Campbell Tyler Rose Award preseason Watch List

CARL DAVIS

Second team All-Big Ten by league coaches and media Second team All-Big Ten by Phil Steele Second team All-Big Ten by College Sports Madness Senior Bowl

Senior Bowl
Coaches Appreciation Award, defense
Mid-Season second team All-America by CBSSports.com
Mid-Season first team All-Big Ten by ESPN.com
Rotary Lombardi Award preseason Watch List
Outland Trophy preseason Watch List
Bronko Nagurski Award preseason Watch List
Bednarik Award preseason Watch List
Preseason third team All-America by College Sports Madness
Preseason third team All-America by Phil Steele
Preseason fourth team All-America by Athlon Sports
Preseason first team All-Big Ten by College Sports Madness
Preseason first team All-Big Ten by College Sports Madness

ANDREW DONNAL

Honorable mention All-Big Ten by league coaches

Preseason second team All-Big Ten by Phil Steele

JAKE DUZEY

Academic All-Big Ten
Second team All-Big Ten by College Sports Madness
Honorable mention All-Big Ten by league media
CFPA honorable mention Tight End of the Week vs. Wisconsin
CFPA honorable mention Tight End of the Week vs. Illinois
CFPA Tight End Trophy preseason Watch List

COLE FISHER

Academic All-Big Ten

TOMMY GAUL

Next Man In Award, offense

RAY HAMILTON

CFPA honorable mention Tight End of the Week vs. Illinois

MIKE HARDY

Next Man In Award, defense

JAKE HILLYER

Team Hustle Award, offense

JOSEY JEWELL

Iowa MVP in 2015 TaxSlayer Bowl Honorable mention Freshman All-Big Ten by BTN.com

DESMOND KING

Honorable mention All-Big Ten by league media Mid-Seasons first team All-Big Ten by ESPN.com Mid-Season first team All-Big Ten by Phil Steele Preseason third team All-Big Ten by Athlon Sports Preseason third team All-Big Ten by College Sports Madness Preseason fourth team All-Big Ten by Phil Steele

GEORGE KITTLE

Academic All-Big Ten

MARSHALL KOEHN

Reggie Roby Special Team Award, specialist

CONNOR KORNBRATH

CFPA Punter Trophy preseason Watch List

JORDAN LOMAX

Academic All-Big Ten Honorable mention All-Big Ten by league coaches Capital One Academic All-District 6 First Team Team Hustle Award, defense Team Hustle Award, special teams

JOHN LOWDERMILK

Honorable mention All-Big Ten by league coaches and media Coaches Appreciation Award, defense CFPA honorable mention Defensive Back of the Week vs. Purdue Preseason third team All-Big Ten by Athlon Sports Preseason third team All-Big Ten by Phil Steele Preseason third team All-Big Ten by College Sports Madness

KEVONTE MARTIN-MANLEY

Paul Hornung Award preseason Watch List
CFPA Punt Returner Trophy preseason Watch List
Preseason second team All-America by Phil Steele
Preseason first team All-Big Ten specialist by Phil Steele
Preseason second team All-Big Ten specialist by Athlon Sports
Preseason second team All-Big Ten specialist by College Sports Madness
Preseason fourth team All-Big Ten wide receiver by Athlon Sports

RILEY MCCARRON

Academic All-Big Ten

DREW OTT

Academic All-Big Ten
Second team All-Big Ten by league media
Third team All-Big Ten by Phil Steele
Third team All-Big Ten by College Sports Madness
Honorable mention All-Big Ten by league coaches
Team Hustle Award, defense
Big Ten Conference Defensive Player of the Week vs. Ball State

CFPA honorable mention Defensive Lineman of the Week vs. Ball State



JONATHAN PARKER

First team Freshman All-Big Ten by BTN.com (kick return) Honorable mention Freshman All-Big Ten by BTN.com (running back)

TRAVIS PERRY

Academic All-Big Ten Reggie Roby Special Teams Award, overall

MACON PLEWA

Academic All-Big Ten

JAKE RUDOCK

Academic All-Big Ten

Coaches Appreciation Award, offense Manning Award preseason Watch List

Johnny Unitas Golden Arm Award preseason Watch List

BRANDON SCHERFF

Outland Trophy recipient

Unanimous Consensus All-American

First team All-America by American Football Coaches Association (AFCA) First team All-America by Football Writers Association of America (FWAA)

First team All-America by Associated Press

First team All-America by Walter Camp Foundation

First team All-America by Sporting News

First team All-America by Sl.com

First team All-America by Phil Steele

First team All-America by USA Today

First team All-America by CBSSports.com

First team All-America by Scout.com

First team All-America by College Sports Madness

Rimington-Pace Big Ten Offensive Lineman of the Year

First team All-Big Ten by league coaches and media

First team All-Big Ten by Phil Steele

First team All-Big Ten by College Sports Madness

Semifinalist for 2014 Rotary Lombardi Award

Most Valuable Player, offense

Permanent Team Captain, offense

Hayden Fry "Extra Heartbeat" Award, offense

Iron Hawk Award

Coaches Appreciation Award, offense

Mid-Season first team All-America by CBSSports.com

Mid-Season first team All-America by ESPN.com

Mid-Season first team All-America by SportingNews.com

Mid-Season first team All-America by Phil Steele

Mid-Season second team All-America by Sl.com

Mid-Season first team All-Big Ten by ESPN.com

Mid-Season first team All-Big Ten by Phil Steele

One of five players named to Big Ten West Division Players to Watch List

Rotary Lombardi Award preseason Watch List

Outland Trophy preseason Watch List

Preseason first team All-America by USA Today

Preseason first team All-America by BleacherReport.com

Preseason first team All-America by College Sports Madness

Preseason second team All-America by Sl.com

Preseason second team All-America by Athlon Sports

Preseason second team All-America by Phil Steele

Preseason first team All-Big Ten by Sporting News

Preseason first team All-Big Ten by Athlon Sports

Preseason first team All-Big Ten by Phil Steele

Preseason first team All-Big Ten by College Sports Madness

TEVAUN SMITH

Honorable mention All-Big Ten by league coaches

BRANDON SNYDER

Team Leader Award, defense Team Leader Award, special teams

LOUIS TRINCA-PASAT

Academic All-Big Ten

Second team All-Big Ten by league coaches

Second team All-Big Ten by Phil Steele

Third team All-Big Ten by College Sports Madness

Honorable mention All-Big Ten by league media

Permanent Team Captain, defense

Players Choice Award, defense

Most Valuable Player, defense

Hayden Fry "Extra Heartbeat" Award, offense

Senior Bowl

Co-Big Ten Defensive Player of the Week vs. Northwestern

CFPA honorable mention Defensive Lineman of the Week vs. Northwestern

CFPA honorable mention Defensive Lineman of the Week vs. Northern Iowa Preseason second team All-Big Ten by Athlon Sports

Preseason fourth team All-Big Ten by Phil Steele

MATT VANDEBERG

Academic All-Big Ten

AKRUM WADLEY

Honorable mention Freshman All-Big Ten by BTN.com Big Ten Freshman of the Week vs. Northwestern

JORDAN WALSH

Preseason second team All-Big Ten by Phil Steele Preseason fourth team All-Big Ten by Athlon Sports

RYAN WARD

Academic All-Big Ten

MARK WEISMAN

Academic All-Big Ten

Capital One Second Team Academic All-America

2015 TaxSlayer Bowl Scholar Athlete

Big Ten Conference Sportsmanship Award

One of three finalists for Burlsworth Trophy

Capital One Academic All-District 6 First Team

Permanent Team Captain, offense

Forest Evashevski Scholastic Achievement Award

Brett Greenwood Award

Players Choice Award, offense

Team Hustle Award, offense

College Sports Madness Big Ten Offensive Player of the Week vs.

Northwestern

Named to Allstate AFCA Good Works Team

CFPA Running Back Trophy preseason Watch List

Preseason fourth team All-Big Ten by Athlon Sports

Preseason fourth team All-Big Ten by Phil Steele

SEAN WELSH

First team Freshman All-Big Ten by BTN.com

TYLER WIEGERS

Team Leader Award, offense



Iowa 31, Northern Iowa 23

Aug. 30, 2014, Kinnick Stadium -- Iowa City, Iowa

Northern Iowa	3	10	_7	3	 23
lowa	7	10	_7	7	 31

GAME RECAP

lowa posted a 31-23 victory over Northern lowa in Kinnick Stadium in both team's season opener.

The Hawkeyes rushed 36 times for 151 yards and totaled 250 yards passing. QB Jake Rudock completed 31 of his 41 pass attempts to 13 different targets. The 13 different receivers are the most during the Kirk Ferentz era in a single-game. Seven Hawkeyes accounted for the 151 yards rushing, led by WR Tevaun Smith's 35 yards. Defensively, the Hawkeyes amassed nine tackles for loss, including five sacks, and held the Panthers to 25 yards rushing on 25 carries (1.0 average). The 25 yards rushing are the fewest by an lowa opponent since Minnesota had seven yards rushing against the Hawkeyes in 2008.

lowa scored first on a LeShun Daniels, Jr. 13-yard scoring run to cap a 41-yard drive on its opening possession. The scoring play was the first of Daniels' career. The opening drive was set up by a 50-yard return on the opening kick by RB Mark Weisman; the first return of his career.

UNI answered with 10-straight points to take a 10-7 advantage. Michael Schmadeke converted a 36-yard field goal, followed by a Kevin Vereen 23-yard TD reception.

Weisman crossed the goal line from 1-yard out to reclaim the lead with 5:03 left in the second quarter.

The teams exchanged field goals before the end of the half, which included lowa junior's Marshall Koehn's first career field goal (40 yards).

lowa stretched its lead to 24-13 on a 6-yard scoring strike from Rudock to Smith with 10:13 left in the third period.

UNI answered with a 70-yard pass play from QB Sawyer Kollmorgen to RB David Johnson. Schmadeke's third field goal trimmed the Hawkeye advantage to 24-23 with 12:42 left in the fourth guarter.

WR Damond Powell tallied his third career TD on a 12-yard pass from Rudock to give lowa the eight-point victory.

WR Kevonte Martin-Manley caught a game-high eight passes for 62 yards, while TE Jake Duzey caught a personal-best seven passes for 34 yards.

DT Louis Trinca-Pasat recorded career bests in tackles (10), tackles for loss (3) and sacks (1.5). DB Jordan Lomax also posted a career high in tackles (9). LB Bo Bower and CB Greg Mabin each had their first career interception.

SCORING SUMMARY

First Quarter

IA -- LeShun Daniels, Jr., 13-yard run (Koehn kick)

UNI -- Michael Schadeke, 36-yard field goal

Second Quarter

UNI -- Kevin Vereen, 23-yard pass from Sawyer Kollmorgen (Schmadeke kick)

IA -- Mark Weisman, 1-yard run (Koehn kick)

UNI -- Michael Schadeke, 37-yard field goal

IA -- Marshall Koehn, 37-yard field goal

Third Quarter

IA -- Tevaun Smith, 6-yard pass from Jake Rudock (Koehn kick)

UNI -- David Johnson, 70-yard pass from Sawyer Kollmorgen (Schmadeke kick)

Fourth Quarter

UNI -- Michael Schadeke, 38-yard field goal

IA -- Damond Powell, 12-yard pass from Jake Rudock (Koehn kick)

Attendance: 66,805

IOWA	TEAM STATS	UNI
26	First Downs	13
36-151	Rushes-Yards	25-25
250	Passing Yards	380
	Com-Att-Int	17-37-2
77-401	Total Offense	62-405
4-36.2	Punts-Avg	5-42.8
1-1	Fumbles-Lost	0-0
4-35	Penalties-Yards	16-128
33:14		26:46

INDIVIDUAL LEADERS

RUSHING:

IOWA: Smith 1-35; Weisman 10-34 UNI: Johnson 13-34; Miller 5-12

PASSING

IOWA: Rudock 31-41-250, 2 TD, 0 INT UNI: Kollmorgen 17-37-380, 2 TD, 2 INT

RECEIVING:

IOWA: Martin-Manley 8-62; Duzey 7-34 UNI: Johnson 5-203; LeMaster 4-66

TACKLES:

IOWA: Trinca-Pasat 10, Lomax 9 UNI: Farley 12: McMakin 11

Iowa 17, Ball State 13

Sept. 6, 2014, Kinnick Stadium, Iowa City, Iowa

Ball State	0	7	6	0	 13
lowa	0	3	0	14	 17

GAME RECAP

lowa rallied from a 10-point fourth-quarter deficit to upend Ball State, 17-13, in Kinnick Stadium. The comeback equaled the team's second-largest in the fourth quarter since 1999; lowa posted a 17-point comeback versus Pittsburgh in 2011 and had another 10-point rally against Indiana in 2009.

QB Jake Rudock engineered his third career fourth-quarter comeback (Northwestern and Michigan in 2013). The junior was 9-of-11 for 81 yards and two touchdowns on lowa's final two scoring drives. Rudock finished the game posting career highs in completions (33), pass attempts (52), passing yards (322), and rushing yardage (36). Rudock became the first Hawkeye QB with 30-plus completions, 300-plus pass yards and zero interceptions in a game since Jon Beutjer against Indiana in 2000.

Ball State scored for the first time in three games against lowa on a 35-yard fumble return in the second period to give the Cardinals an early 7-0 advantage. lowa answered with a Marshall Koehn 26-yard field goal to close within four points on its next possession.

Ball State scored the only points of the third quarter on two Scott Secor field goals (27 and 42 yards).

Trailing by 10 points in the fourth quarter, lowa tallied a pair of 12-yard touchdown passes in the final 2:52 of the game to notch its second victory of the season. Rudock connected with WR Derrick Willies for his first career touchdown reception with 2:52 remaining. After lowa's defense forced a three-and-out, TE Jake Duzey culminated a six-play, 59-yard drive with the game-winning TD reception from Rudock.

For the second-straight game, Kevonte Martin-Manley led the Hawkeye receiving corps, catching eight balls for 70 yards. WR Tevaun Smith caught six passes for 59 yards.

DE Drew Ott recorded a career-high 13 tackles, including 2.5 tackles for loss, and one sack. He also forced a fumble (recovered by Carl Davis) on Ball State's final offensive play with 25 seconds left. His efforts earned the junior Big Ten Defensive Player of the Week honors. SS Jordan Lomax matched a personal-best with nine tackles.

After accumulating nine tackles for loss against Northern lowa the previous week, the Hawkeye defense amassed another eight TFL's versus Ball State. DT Carl Davis and LB Quinton Alston each registered 1.5 TFL's.

SCORING SUMMARY

Second Quarter

BSU -- Blake Dueitt, 35-yard fumble return (Secor kick)

IA -- Marshall Koehn, 26-yard field goal

Third Quarter

BSU -- Scott Secor, 42-yard field goal

BSU -- Scott Secor, 27-yard field goal

Fourth Quarter

IA -- Derrick Willies, 12-yard pass from Jake Rudock (Ellis kick)

IA -- Jake Duzey, 12-yard pass from Jake Rudock (Ellis kick)

Attendance: 64,210

BSU	TEAM STATS	IOWA
	First Downs	
36-90	Rushes-Yards	29-113
129		342
	Com-Att-Int	35-55-0
66-219	Total Offense	84-455
8-40.8	Punts-Avg	5-36.8
1-1	Fumbles-Lost	2-2
6-45		3-30
28:53	Possession Time	31:07

INDIVIDUAL LEADERS

RUSHING:

IOWA: Rudock 7-36; Canzeri 5-26 BSU: Edwards 21-81; Banks 11-23

PASSING:

IOWA: Rudock 33-52-322, 2 TD, 0 INT BSU: Mann 15-30-129, 0 TD, 0 INT

RECEIVING:

IOWA: Martin-Manley 8-70; Smith 6-59; Bullock 6-32

BSU: Mabon 3-44; Shillings 2-24

TACKLES:

IOWA: Ott 13; Lomax 9; Davis 8; Trinca-Pasat 8 BSU: Ryan 1-; Patterson 9; Ingle 9



lowa State 20, lowa 17 Sept. 13, 2014, Kinnick Stadium, lowa City, lowa

lowa State	0	_3	_7	_10	 20
lowa	7	_7	_0	_ 3	 17

GAME RECAP

lowa State rallied from a 14-3 halftime deficit to edge lowa, 20-17, in front of a sold-out crowd at Kinnick Stadium.

RB Mark Weisman (one yard) and QB Jake Rudock (five yards) accounted for the Hawkeyes' first-half touchdowns. Weisman's scoring run capped a 16-play, 55-yard drive that consumed 7:54 off the play clock in the first quarter. Rudock's 5-yard run completed a 10-play drive that saw lowa convert two fourth-down plays.

lowa thwarted a Cyclone scoring threat late in the second quarter when LB Quinton Alston forced an ISU fumble at the goal line. CB Greg Mabin recovered the fumble in the end zone with 1:28 left in the first half.

lowa State quarterback Sam Richardson connected with WR EJ Bibbs in the end zone on a fourth-and-one midway through the third period to make the score 14-10. The score was the first red-zone touchdown the Hawkeyes allowed in 2014. Later in the fourth quarter, the Cyclones claimed the lead on a 27-yard touchdown pass from Richardson to RB DeVondrick Nealy.

lowa tied the game on its ensuing drive, with a 44-yard field goal from Marshall Koehn. However, the Cyclones generated a 51-yard drive that culminated with Cole Netten's game-winning 42-yard field goal with two seconds remaining. Netten also split the uprights from 47 yards in the first period.

Rudock finished the game completing 16-of-24 passes for 146 yards and 39 yards rushing on 12 attempts. Richardson completed 25-of-37 passes for 255 yards and two touchdowns for the Cyclones.

Weisman led the Hawkeye ground attack, rushing 16 times for 49 yards, while Aaron Wimberly led lowa State's ground game with 33 yards on 11 carries.

Three Hawkeyes recorded career high in tackles, including Alston (game-high 10), LB Reggie Spearman (7) and Mabin (6). Jevohn Miller led the Cyclones in tackles, amassing nine.

The visiting team has won the last three games in the series, dating back to 2011.

SCORING SUMMARY

First Quarter

IA -- Mark Weisman, 1-yard run (Ellis kick)

Second Quarter

ISU -- Cole Netten, 47-yard field goal

IA -- Jake Rudock, 5-yard run (Ellis kick)

Third Quarter

ISU -- E.J. Bibbs, 1-yard pass from Sam Richardson (Netten kick)

Fourth Quarter

ISU -- DeVondrick Nealy, 27-yard pass from Sam Richardson (Netten kick)

IA -- Marshall Koehn, 44-yard field goal

ISU -- Cole Netten, 42-yard field goal

Attendance: 70,575

ISU	TEAM STATS	IOWA
	First Downs	
26-82	Rushes-Yards	44-129
255	Passing Yards	146
	Com-Att-Int	16-24-1
63-337	Total Offense	68-275
4-41.0	Punts-Avg	4-38.2
2-1	Fumbles-Lost	1-1
4-50		6-50
26:26	Possession Time	33:34

INDIVIDUAL LEADERS

RUSHING:

IOWA: Weisman 16-49; Rudock 12-39 ISU: Wimberly 11-33; Richardson 8-29

PASSING

IOWA: Rudock 16-24-146, 0 TD, 1 INT UNI: Richardson 25-37-255, 2 TD, 0 INT

RECEIVING:

IOWA: Bullock 4-36; Smith 4-34; Hamilton 2-41 ISU: Lazard 5-53; West 4-47; Bibbs 3-32

TACKLES:

IOWA: Alston 10; Spearman 7 ISU: Miller 9; Morrissey 7; Tribune 7; Mutcherson 7

Iowa 24, Pittsburgh 20

Sept. 20, 2014, Heinz Field, Pittsburgh, Pennsylvania

lowa	7	0	10	7	 24
Pittsburah	7	10	3	0	 20

GAME RECAP

For the second time in as many meetings, lowa rallied past Pittsburgh in the fourth quarter for victory. Trailing 20-17 at the start of the fourth quarter, lowa engineered a 13-play, 52-yard touchdown drive that proved to be the gamewinning score in a 24-20 win. The win marks lowa's third straight on the road, dating back to last season.

Each team scored a touchdown in the first period. The Panthers scored first on a Chris James 14-yard rush. On the next possesion, Iowa QB Jake Rudock found TE Henry Krieger Coble, on a fourth down play, in the end zone from 13 yards out for his second career TD to even the score.

Pittsburgh dominated the second quarter, scoring 10 points on a James Connor 1-yard run and a Chris Blewitt 33-yard field goal. The Hawkeyes had possession for 2:44, running only five plays during the second period, and Pitt went into halftime with a 17-7 lead.

QB C.J. Beathard replaced an injured Rudock at the start of the second half. Beathard led lowa on three-straight scoring drives beginning with a seven-play, season-long 94-yard drive resulting in a RB Mark Weisman 10-yard scoring run to cut the deficit to 17-14.

Each team traded field goals before the end of the third quarter, including lowa PK Marshall Koehn connecting from a career-long distance of 52 yards. The 52-yard field goal equals the eighth-longest field goal in school history.

Weisman tallied his second TD of the game from one yard out with 6:56 remaining in the contest to give the Hawkeyes a 24-20 advantage.

lowa's defense stopped Pittsburgh on the Panthers' final two drives, including Anthony Gair collecting his first career interception as time expired to preserve the victory.

Weisman finished the contest with a season-high 88 yards rushing on 22 attempts. Rudock and Beathard combined to complete 12-of-18 passes for 178 yards and a TD. Beathard was 7-of-8 for 98 yards, with 62 of the 98 yards coming on a pass to WR Damond Powell, which helped set up lowa's first touchdown of the second half.

After allowing 132 yards rushing the first 30 minutes, the Hawkeye defense yielded only 53 the second half. SS John Lowdermilk led lowa with a career and game-best 11 tackles.

SCORING SUMMARY

First Quarter

PITT -- Chris James, 14-yard run (Blewitt kick)

IA -- Henry Krieger Coble, 13-yard pass from Jake Rudock (Ellis kick)

Second Quarter

PITT -- James Conner, 1-yard run (Blewitt kick)

PITT -- Chris Blewitt, 33-yard field goal

Third Quarter

IA -- Mark Weisman, 10-yard run (Ellis kick) PITT -- Chris Blewitt, 29-yard field goal

IA -- Marshall Koehn, 52-yard field goal

Fourth Quarter

IA -- Mark Weisman, 1-yard run (Ellis kick)

Attendance: 48,895

IOWA	TEAM STATS	PITT
17	First Downs	24
35-133	Rushes-Yards	42-185
178	Passing Yards	250
	Com-Att-Int	19-30-1
53-311	Total Offense	72-435
3-39.0	Punts-Avg	3-35.7
0-0	Fumbles-Lost	0-0
2-20	Penalties-Yards	8-80
27:09	Possession Time	32:51

INDIVIDUAL LEADERS

RUSHING:

IOWA: Weisman 22-88; Canzeri 8-25 PITT: Conner 29-155; James 5-19

PASSING

IOWA: Rudock 5-10-80, 1 TD, 1 INT; Beathard 7-8-98, 0 TD, 0 INT PITT: Voytik 19-29-250, 0 TD, 1 INT

RECEIVING:

IOWA: Duzey 2-11; Martin-Manley 2-11; Powell 1-62 PITT: Boyd 10-153; Garner 3-38

TACKLES:

IOWA: Lowdermilk 11; Trinca-Pasat 8, Alston 7 PITT: Galambos 9; Thomas 7; Gonzalez 7; Vinopal 7

Iowa 24, Purdue 10

Sept. 27, 2014, Ross-Ade Stadium, West Lafayette, Indiana

lowa	_0	10	7	7	 _24
Purdue	_ 7	_3	0	0	 _10

GAME RECAP

lowa scored the game's final 24 points in a 24-10 Big Ten-opening triumph over the Boilermakers at Ross-Ade Stadium in West Lafayette. The win was the second in as many years at Purdue.

lowa fell behind 10-0 after a 39-yard interception return and a 42-yard field goal. However, the Hawkeyes answered before halftime with 10 points of their own via a 2-yard RB Mark Weisman rushing score and a 28-yard field goal by K Marshall Koehn.

lowa's offense totaled 420 yards of offense. QB C.J. Beathard completed 17-of-37 passes for 245 yards with one touchdown in his first career start, while Weisman led the ground attack with 76 yards and two touchdowns on 24 carries. Weisman's totals put him over the 2,000-yard rushing plateau as he became only the seventh Hawkeye to rush for more than 2,000 yards and over 20 touchdowns.

The Hawkeyes dominated the second half, outscoring the Boilermakers 14-0. WR Kevonte Martin-Manley caught the game-winning touchdown, his first score of the season, on a 23-yard pass with 45 seconds left in the third quarter. Weisman tallied his second rushing score of the day, this time from five yards out, to put the game out of reach.

Eight different receivers caught at least one pass, with Martin-Manley leading the way with five receptions for 74 yards and scoring the game-winning touchdown. Martin-Manley's totals moved him into fifth all-time in career receptions with 148.

Beathard became the first lowa QB to win his first career start in a road game since Jason Manson in 2006 at Syracuse.

The Hawkeye defense limited Purdue to nine first downs, 156 total yards – 72 of which were in the air – forced two turnovers, six three-and-outs, and recorded six tackles for loss, including four sacks. The 72 yards passing are the sixth-fewest by a team during the Kirk Ferentz era. Also, the nine first downs tie for the seventh-fewest by an lowa opponent since 1999.

SS John Lowdermilk picked off Purdue QB Danny Etling twice in the fourth period to go along with a team-best seven tackles.

SCORING SUMMARY

First Quarter

PUR -- Frankie Williams, 39-yard interception return (Griggs kick)

Second Quarter

PUR -- Paul Griggs, 42-yard field goal

IA -- Mark Weisman, 2-yard run (Koehn kick)

IA -- Marshall Koehn, 28-yard field goal

Third Quarter

IA -- Kevonte Martin-Manley, 23-yard pass from C.J. Beathard (Koehn kick)

Fourth Quarter

IA -- Mark Weisman, 5-yard run (Koehn kick)

Attendance: 36,603

IOWA	TEAM STATS	PUR
	First Downs	
51-175	Rushes-Yards	30-84
245	Passing Yards	72
17-37-1	Com-Att-Int	13-32-2
88-420	Total Offense	62-156
7-39.7	Punts-Avg	9-42.3
0-0	Fumbles-Lost	1-0
3-14		3-19
34:30		25:30

INDIVIDUAL LEADERS

RUSHING:

IOWA: Weisman 24-76; Canzeri 15-63 PUR: Hunt 14-90

PASSING:

IOWA: Beathard 17-37-245, 1 TD, 1 INT

PUR: Etling 11-26-61, 0 TD, 1 INT; Appleby 2-6-11, 0 TD, 1 INT

RECEIVING

IOWA: Martin-Manley 5-74; Powell 2-53 PUR: Anthrop 6-33; Hunt 5-27

TACKLES:

IOWA: Lowdermilk 7; Alston 6; Lomax 6; Meier 6 PUR: Feichter 11: Williams 10

Iowa 45, Indiana 29

Oct. 11, 2014, Kinnick Stadium, Iowa City, Iowa

Indiana	_ 7	14	0	8	 _29
lowa	28	10	0	7	 45

GAME RECAP

lowa scored 38 points in the first half en route to a 45-29 victory over Indiana at Kinnick Stadium on Homecoming. Six different Hawkeyes accounted for the 45-point outburst.

The Hawkeye offense totaled 426 yards of offense, while the defense collected three interceptions and forced eight three-and-outs. After missing the last game due to injury, QB Jake Rudock returned in a starting role, completing 19-of-27 passes for 210 yards and two touchdowns.

lowa scored 28 first-quarter points for the first time since scoring 28 against Ball State in 2005. Rudock connected with TE Jake Duzey (12 yards), and hit WR Damond Powell for a season-long 72 yard scoring play. Jonathan Parker scored on a 60-yard rush, and CB Desmond King returned an interception 35 yards. lowa has recorded a defensive score in each of the last seven years.

The Hoosiers closed to within 28-21 on a 13-yard pass play from QB Nate Sudfeld to Nick Stoner and a 45-yard scoring run by Tevin Coleman, his second of the game; he had an 83-yard scoring run in the first period.

lowa closed the half with a 22-yard Marshall Koehn field goal and a 1-yard touchdown run by Mark Weisman as time expired. The Hawkeyes led 38-21 at halftime

Weisman crossed the goal line a second time from one yard out to extend lowa's advantage to 45-21 with 13:17 left in the fourth period. Indiana's Coleman added a 69-yard scoring run -- his third touchdown of the game -- to close the scoring. lowa totaled 207 rushing yards, led by Weisman's 89 yards and two scores on 25 carries. Parker rushed three times for 58 yards and a score. WR Tevaun Smith led the lowa receivers with four catches for 69 yards.

Sudfeld completed 4-of-9 passes for 85 yards and one interception before exiting the game due to injury in the second quarter. Coleman rushed for a gamehigh 219 yards on 15 attempts and three scores to lead the Hoosiers.

Nate Meier amassed a career-high 10 tackles, while Quinton Alston had eight stops and Reggie Spearman equaled a personal best with seven tackles. Bo Bower and Jordan Lomax had Iowa's other two interceptions.

SCORING SUMMARY

First Quarter

IA -- Jake Duzey, 12-yard pass from Jake Rudock (Koehn kick)

IA -- Desmond King, 35-yard interception return (Koehn kick)

IA -- Damond Powell, 72-yard pass from Jake Rudock (Koehn kick)

IND -- Tevin Coleman, 83-yard run (Oakes kick)

IA -- Jonathan Parker, 60-yard run (Koehn kick)

Second Quarter

IND -- Nick Stoner, 13-yard pass from Nate Sudfeld (Oakes kick)

IND -- Tevin Coleman, 45-yard run (Oakes kick)

IA -- Marshall Koehn, 22-yard field goal

IA -- Mark Weisman, 1-yard run (Koehn kick)

Fourth Quarter

IA -- Mark Weisman, 1-yard run (Koehn kick)

IND -- Tevin Coleman, 69-yard run (Oakes kick)

Attendance: 68,590

IND	TEAM STATS	IOWA
13	First Downs	
39-316	Rushes-Yards	44-207
116		
	Com-Att-Int	21-32-0
60-432	Total Offense	76-426
9-44.8	Punts-Avg	8-40.9
3-0	Fumbles-Lost	0-0
9-110	Penalties-Yards	4-30
24:40	Possession Time	35:20

INDIVIDUAL LEADERS RUSHING:

RUSHING: TACKLES: IOWA: Weisman 25-89; Parker 3-58 IOWA: Meio

89; Parker 3-58 IOWA: Meier 10; Alston 8; King 7; Spearman 7

IND: Coleman 15-219; Roberts 8-49 IND: Murphy 9; Mangieri 8

PASSING:

IOWA: Rudock 19-27-210, 2 TD, 0 INT; Beathard 2-5-9, 0 TD, 0 INT IND: Sudfeld 4-9-85, 1 TD, 1 INT; Covington 3-12-31, 0 TD, 2 INT

RECEIVING:

IOWA: Smith 4-69; Duzey 4-23; Powell 3-85 IND: Coleman 2-7; Wynn 1-62



Maryland 38, Iowa 31 Oct. 18, 2014, Byrd Stadium, College Park, Maryland 0 10 31 Iowa Maryland 38

GAME RECAP

Maryland rallied from a 14-point first-half deficit to hand lowa its first road loss of the season, 38-31, at Byrd Stadium in the team's first-ever meeting.

The Hawkeyes sprinted out to a 14-0 advantage in the first quarter after a RB Mark Weisman 2-yard scoring run and a TE Henry Krieger Coble 2-yard touchdown reception from QB Jake Rudock. Weisman's score came five plays after DE Drew Ott intercepted Maryland QB C.J. Brown on the first play from scrimmage -- the first theft of his career.

The Terrapins answered with 24-straight points spanning the first, second and third quarters. Jacquille Veii ran for a 23-yard touchdown, Wes Brown scored on a 1-yard rush, Stefon Diggs tallied a 53-yard TD reception and Brad Craddock kicked a 41-yard field goal to give Maryland a 24-14 lead with 4:18 remaining in the third period.

lowa closed the gap to 24-21 late in the third quarter after Weisman's second 2-yard scoring run of the game. It marked the Hawkeye senior's fourth-straight multiple TD game and eighth of his career.

Maryland extended its lead to 17 in the fourth quarter after Will Likely returned a Rudock interception 45 yards and a Brown 1-yard run.

lowa made a late push, recording a WR Jacob Hillyer 4-yard TD reception and a 24-yard Marshall Koehn field goal with 1:19 remaining following an onside kick. The Hawkeyes' attempt to recover a second consecutive onside kick was unsuccessful. Rudock completed 32-of-56 passes for 317 yards and two touchdowns, while Maryland starter C.J. Brown completed 12-of-23 passes for 120 yards.

Weisman rushed for a team-high 78 yards on 10 carries, while C.J. Brown led the Terrapins with 99 yards rushing on 21 attempts.

RB Damon Bullock and TE Jake Duzey each caught eight balls -- the most by a Hawkeye this season. Bullock's eight receptions covered a career-high 100 yards, while Duzey's totaled 80 yards.

Defensively, LB Quinton Alston (12) and FS Jordan Lomax (11) each registered career highs in tackles. In addition to his interception, Ott collected a game-high 2.5 sacks.

SCORING SUMMARY

First Quarter

IA -- Mark Weisman, 4-yard run (Koehn kick)

IA -- Henry Krieger Coble, 2-yard pass from Jake Rudock (Koehn kick)

UMD -- Jacquille Veii, 23-yard run (Craddock kick)

Second Quarter

UMD -- Brad Craddock, 41-yard field goal

UMD -- Wes Brown, 1-yard run (Craddock kick)

Third Quarter

UMD -- Stefon Diggs, 53-yard pass from Perry Hills (Craddock kick)

IA -- Mark Weisman, 2-yard run (Koehn kick)

Fourth Quarter

UMD -- Will Likely, 45-yard interception return (Craddock kick)

UMD -- Wes Brown, 1-yard run (Craddock kick)

IA -- Jacob Hillyer, 4-yard pass from Jake Rudock (Koehn kick)

IA -- Marshall Koehn, 24-yard field goal

Attendance: 48,373

IOWA	TEAM STATS	UMD
	First Downs	
31-116	Rushes-Yards	46-212
317	Passing Yards	206
	Com-Att-Int	17-33-2
87-433	Total Offense	79-418
9-37.1	Punts-Avg	9-37.8
3-2	Fumbles-Lost	0-0
7-65	Penalties-Yards	6-50
29:31	Possession Time	30:29

INDIVIDUAL LEADERS

RUSHING:

IOWA: Weisman 10-78; Canzeri 8-35 UMD: Brown 21-99; Ross 9-35; Veii 2-33 UMD: Diggs 9-130; Etta-Tawo 3-46

PASSING:

IOWA: Rudock 32-56-317, 2 TD, 1 INT UMD: Brown 12-23-120, 0 TD, 2 INT, Hills 5-10-86, 1 TD, 0 INT

RECEIVING:

IOWA: Bullock 8-100; Duzey 8-80

IOWA: Alston 12: Lomax 11: Lowdermilk 9 UMD: Farrand 11; Goree 8; Robinson 7; Ngakoue 7

Iowa 48, Northwestern 7

Nov. 1, 2014, Kinnick Stadium, Iowa City, Iowa

Northwestern	0	7	0	0	 7
lowa	24	14	0	10	 48

GAME RECAP

Mark Weisman scored three touchdowns and Jake Rudock threw for another in a 48-7 Iowa victory over Northwestern in Kinnick Stadium. The win was Iowa's sixth, making the Hawkeyes bowl eligible for the 13th time in 14 seasons.

lowa scored on its first three offensive possessions and returned a blocked punt for a touchdown to jump out to a 24-0 advantage in the first quarter. Weisman started the scoring with an 8-yard run less than two minutes into the game. Following a 48-yard Marshall Koehn field goal, Weisman found the end zone again, this time from 14 yards. Freshman Ben Niemann finished the first-quarter scoring with a 1-yard return after blocking a Northwestern punt.

The Hawkeyes added two more touchdowns in the second quarter after Northwestern's only score of the contest; Tevaun Smith caught a 31-yard touchdown pass, followed by another Weisman 8-yard run -- his third of the half.

After a scoreless third period, Koehn split the uprights from 24 yards -- his seventh straight made field goal -- and redshirt freshman Akrum Wadley scampered five yards for his first career score. Wadley, who was named Big Ten Freshman of the Week, finished the contest with 106 yards rushing on 15 carries. It marked the first time since Jordan Canzeri at Purdue (165 yards) in 2013 that a Hawkeye topped the century mark on the ground.

Rudock completed 12-of-19 passes for 239 yards and one touchdown, while C.J. Beathard completed 5-of-6 passes for 23 yards. Weisman finished with 94 yards and three scores on 20 carries. The Hawkeye senior scored multiple rushing touchdowns for the fifth-straight game. Matt VandeBerg led the Hawkeye receivers with career bests in receptions (5) and receiving yards (90).

lowa's defense was stellar, allowing only 180 total yards, including 75 yards passing. The Hawkeyes registered eight tackles for loss, including five sacks, forced and recovered a fumble. Louis Trinca-Pasat, who was tabbed Big Ten co-Defensive Player of the Week, amassed a game and career-high three sacks -- all in the first half.

Northwestern QB Trevor Siemian completed only 8-of-18 passes for 68 yards. Mike McHugh was the Wildcats' leading receiver with 24 yards on one catch.

SCORING SUMMARY

First Quarter

IA -- Mark Weisman, 8-yard run (Koehn kick)

IA -- Marshall Koehn, 48-yard field goal

IA -- Mark Weisman, 14-yard run (Koehn kick)

IA -- Ben Niemann, 1-yard blocked punt return (Koehn kick)

Second Quarter

NU -- Justin Jackson, 1-yard run (Mitchell kick)

IA -- Tevaun Smith, 31-yard pass from Jake Rudock (Koehn kick)

IA -- Mark Weisman, 8-yard run (Koehn kick)

IA -- Marshall Koehn, 24-yard field goal

IA -- Akrum Wadley, 5-yard run (Koehn kick)

Attendance: 66,887

NU	TEAM STATS	IOWA
13	First Downs	24
43-105	Rushes-Yards	46-221
75		
	Com-Att-Int	17-25-0
67-180	Total Offense	71-483
8-34.5	Punts-Avg	2-37.0
1-1	Fumbles-Lost	4-1
5-53	Penalties-Yards	5-35
27:03	Possession Time	32:57

INDIVIDUAL LEADERS

RUSHING:

IOWA: Wadley 15-106; Weisman 20-94 NU: Jackson 24-96; Long 11-55

IOWA: Rudock 12-19-239, 1 TD, 0 INT; Beathard 5-6-23, 0 TD, 0 INT NU: Siemian 8-18-68, 0 TD, 0 INT; Oliver 1-6-7, 0 TD, 0 INT

RECEIVING:

IOWA: VandeBerg 5-90; Smith 4-76 NU: Prater 3-22; Jackson 2-10; McHugh 1-24

IOWA: Lowdermilk 12: Lomax 7: Jewell 6: Ott 6 NU: Henry 14; Ariguzo 10; Walker 7; Igwebuike 7



Minnesota 51, Iowa 14

Nov. 8, 2014, TCF Bank Stadium, Minneapolis, Minn.

lowa	7	0	0	7	 14
Minnesota	7	28	7	9	 51

GAME RECAP

Minnesota snapped a two-game losing streak to lowa with a 51-14 win over the Hawkeyes at TCF Bank Stadium in Minneapolis. With the victory, the Gophers take possession of Floyd of Rosedale for the next year.

Minnesota, who has hosted the Hawkeyes four of the last five years, controlled the contest following lowa's touchdown on its opening possession. The Hawkeyes drove 76 yards in 12 plays, with running back Mark Weisman scoring a 1-yard touchdown. It marked the seventh consecutive game that Weisman scored a rushing touchdown and the 30th of his career. Only Sedrick Shaw (33) and Tavian Banks (33) have more.

The Gophers scored touchdowns on five of their first six possessions and took a 35-7 lead into halftime. Minnesota added two more touchdowns and a field goal in the second half. Iowa senior WR Andrew Stone caught a 24-yard pass from QB C.J Beathard on Iowa's final drive of the game. The score was the first of Stone's career. Minnesota outgained Iowa 429-205 in total yards, forcing three Hawkeye turnovers and blocked a punt, all in the first half.

QB Jake Rudock completed 10-of-19 passes for 89 yards and an interception, while Beathard was 3-of-7 for 32 yards and a score. Minnesota QB Mitch Leidner completed 10-of-13 passes for 138 yards and four touchdowns, and rushed for a game-high 77 yards on 11 carries.

Redshirt freshman RB Akrum Wadley led Iowa's ground attack for the secondstraight game, rushing for 68 yards on nine attempts. Running back Damon Bullock had four catches for 41 yards.

SS John Lowdermilk (13), LB Josey Jewell (9) and Travis Perry (6) each recorded career highs in tackles.

SCORING SUMMARY

First Quarter

IA -- Mark Weisman, 1-yard run (Koehn kick)

UM -- K.J. Maye, 9-yard run (Santoso kick)

Second Quarter

UM -- Donovahn Jones, 44-yard pass from Mitch Leidner (Santoso kick)

UM -- Maxx Williams, 9-yard pass from Mitch Leidner (Santoso kick)

UM -- David Cobb, 6-yard run (Santoso kick)

UM -- Maxx Williams, 4-yard pass from Mitch Leidner (Santoso kick)

Third Quarter

UM -- Maxx Williams, 3-yard pass from Mitch Leidner (Santoso kick)

Fourth Quarter

UM -- Rodrick Williams, 1-yard run (Harte kicked failed)

UM -- Ryan Santoso, 35-yard field goal

IA -- Andrew Stones, 24-yard pass from C.J. Beathard (Koehn kick)

Attendance: 49,680

IOWA	TEAM STATS	MINN
	First Downs	
30-84	Rushes-Yards	59-291
121	Passing Yards	138
13-26-1	Com-Att-Int	10-14-0
56-205	Total Offense	73-429
7-35.1	Punts-Avg	3-38.0
2-2	Fumbles-Lost	1-0
1-15	Penalties-Yards	2-17
23:18	Possession Time	36:42

INDIVIDUAL LEADERS

RUSHING:

IOWA: Wadley 9-68; Weisman 14-21 UM: Leidner 11-77; Cobb 16-74; Maye 10-66

PASSING

IOWA: Rudock 10-19-89, 1 INT; Beathard 3-7-32, 1 TD UM: Leidner 10-13-138, 4 TD, 0 INT; Rhoda 0-1-0, 0 TD

RECEIVING:

IOWA: Bullock 4-41; Smith 3-38; Stone 2-33 UM: Williams 5-46; Thomas 2-11; Jones 1-44

TACKLES:

IOWA: Lowdermilk 13; Jewell 9; Lomax 8 UM: Thompson 9; Celestin 6

Iowa 30, Illinois 14

Nov. 15, 2014, Memorial Stadium, Champaign, Illinois

lowa	2	7	7	14	 30
Illinois	7	0	0	7	 14

GAME RECAP

lowa scored 28 consecutive points, including a season-best 21 second-half points, en route to a 30-14 triumph over Illinois at Memorial Stadium in Champaign. The win was lowa's sixth in the last seven meetings against the Fighting Illini.

The Hawkeyes amassed season highs in total yards (587) and rushing yards (304); both totals rank as the fourth-highest by an Iowa team during the Kirk Ferentz era.

DT Louis Trinca-Pasat forced an Illinois safety and the defensive unit accumulated seven tackles for loss — lowa's highest total since the season opener against Northern lowa (nine).

lowa quarterbacks combined for 283 yards passing, 39 yards rushing, and four touchdowns (three passing, one rushing). Jake Rudock completed 14-of-21 passes for 210 yards and two touchdowns. Rudock also rushed eight times for 39 yards and a touchdown. The 39 yards rushing equal a career high. C.J. Beathard was 3-of-3 passing for 73 yards and a score.

Mark Weisman rushed 23 times for a season-high 134 yards. It marked the first time this season the senior topped the century mark and the ninth time in his career.

Trailing 7-2, lowa scored 28 consecutive points to grab a 30-7 advantage. TE Ray Hamilton caught touchdown passes of one and six yards; the first scores of his career. Hamilton becomes the first lowa tight end with two receiving touchdowns in a single game since Tony Moeaki in 2009 (Michigan).

Rudock scampered six yards for a score early in the fourth period, and WR Damond Powell caught a 19-yard touchdown pass from Beathard to close Iowa's scoring.

TE Jake Duzey caught three passes for 110 yards, which is the highest single-game receiving yardage total by a Hawkeye this season.

SS John Lowdermilk and DE Nate Meier led lowa with seven tackles each. LB Josey Jewell made his first career start, collecting five stops.

The Hawkeyes dominated the time of possession, holding the ball for a season-high 35:46, while the Illini maintain possession for only 24:14.

lowa converted 10-of-15 (67 percent) third down attempts, while Illinois was 6-of-16 (38 percent) and was forced to punt eight times.

SCORING SUMMARY

First Quarter

IA -- Louis Trinca-Pasat forced safety

ILL -- Mike Dudek, 31-yard pass from Wes Lunt (Reisner kick)

Second Quarter

IA -- Ray Hamilton, 1-yard pass from Jake Rudock (Koehn kick)

Third Quarter

IA -- Ray Hamilton, 6-yard pass from Jake Rudock (Koehn kick)

Fourth Quarter

IA -- Jake Rudock, 6-vard run (Koehn kick)

IA -- Damond Powell, 19-yard pass from C.J. Beathard (Koehn kick)

ILL -- Mike Dudek, 31-yard pass from Reilly O'Toole (Reisner kick)

Attendance: 50,373

IOWA	TEAM STATS	ILL
	First Downs	12
55-304	Rushes-Yards	25-88
283	Passing Yards	147
17-24-0	Com-Att-Int	17-31-0
79-587	Total Offense	56-235
2-31.5	Punts-Avg	8-39.9
3-1	Fumbles-Lost	1-0
1-10	Penalties-Yards	8-59
35:46		24:14

INDIVIDUAL LEADERS

RUSHING:

IOWA: Weisman 23-134; Canzeri 12-68; Rudock 8-39 ILL: Ferguson 9-29; O'Toole 5-29

PASSING:

IOWA: Rudock 14-21-210, 2 TD, 0 INT; Beathard 3-3-73, 1 TD ILL: Lunt 14-25-102, 1 TD, 0 INT; O'Toole 3-6-45, 1 TD, 0 INT

RECEIVING:

IOWA: Hamilton 4-20; Duzey 3-110; Smith 3-46 ILL: Dudek 6-80; Ferguson 6-12

TACKLES:

IOWA: Lowdermilk 7; Meier 7; Lomax 6; Mabin 6 ILL: Monheim 15; Petty 13; Barton 12



#16 Wisconsin, 26, Iowa 24

Nov. 22, 2014, Kinnick Stadium, Iowa City, Iowa

#16 Wisconsin	_ 3	13	3	7	 26
lowa	3	0	8	13	 24

GAME RECAP

Wisconsin's Melvin Gordon rushed for 200 yards and two touchdowns to lead No. 14 Wisconsin to a 26-24 win over Iowa in Kinnick Stadium. With the victory, the Badgers retain possession of the Heartland Trophy for the next year.

Both teams exchanged field goals in the first quarter before Wisconsin reeled-off 16 straight points in the second and third periods.

The Hawkeyes closed to within 19-17 with 11:10 remaining in the contest after a Kevonte Martin-Manley 20-yard touchdown reception and a Jake Rudock 3-yard scoring run. Jordan Canzeri converted a two-point conversion after Martin-Manley's reception, but the Hawkeyes failed to convert a second two-point conversion attempt following the Rudock score.

The Badgers answered with a Gordon 23-yard touchdown run to increase their advantage to 26-17 with 7:44 remaining. lowa quickly countered with a 7-play, 86yard drive in 2:43 that culminated with a Jake Duzey 9-yard scoring reception to close within 26-24 with 5:01 remaining. Wisconsin then converted two first downs on its final drive to run out the clock.

Rudock accounted for three touchdowns, throwing for two (20 and nine yards) and rushing for another (three yards). He completed 20-of-30 passes for 311 yards, marking the third time in his career that he surpassed 300 yards passing.

Mark Weisman and Jordan Canzeri combined for 76 yards rushing on 20 carries. WR Tevaun Smith caught four passes for a game-high 78 yards, while Duzey had four catches for 72 vards and a score.

Wisconsin kicker Rafael Gaglianone made field goals of 50 and 22 yards, while lowa's Marshall Koehn converted his only attempt (22 yards).

lowa totaled 412 yards of total offense, the most yards Wisconsin's defense yielded through 11 games.

Wisconsin was 7-of-13 on third downs and maintained possession for 33:24.

Eight different Hawkeye defenders accounted for Iowa's seven tackles for Ioss. SS John Lowdermilk led the Hawkeyes in tackles (12) for the fourth consecutive game. FS Jordan Lomax had 10 stops, while CB Greg Mabin and Bo Bower each registered seven. The seven tackles for Bower are a career high.

SCORING SUMMARY

First Quarter

WIS -- Rafael Gaglianone, 50-yard field goal

IA -- Marshall Koehn, 26-yard field goal

Second Quarter

WIS -- Tanner McEvoy, 45-yard run (Gaglianone failed kick)

WIS -- Melvin Gordan, 6-yard run (Gaglianone kick)

Third Quarter

WIS -- Rafael Gaglianone, 22-yard field goal

IA -- Kevonte Martin-Manley, 20-yard pass from Jake Rudock (Canzeri rush)

Fourth Quarter

IA -- Jake Rudock, 3-yard run (Rudock incomplete pass)

WIS -- Melvin Gordan, 23-yard run (Gaglianone kick)

IA -- Jake Duzey, 9-yard pass from Jake Rudock (Koehn kick)

Attendance: 68,610

WIS	TEAM STATS	IOWA
18	First Downs	19
42-266	Rushes-Yards	28-101
139	Passing Yards	311
	Com-Att-Int	20-30-0
56-405	Total Offense	58-412
3-39.3	Punts-Avg	3-34.0
1-0	Fumbles-Lost	1-1
7-60	Penalties-Yards	3-22
33:24	Possession Time	26:36

INDIVIDUAL LEADERS

RUSHING:

IOWA: Weisman 12-44; Canzeri 8-32 WIS: Gordan 31-200; McEvoy 6-62

IOWA: Lowdermilk 12; Lomax 10; Mabin 7; Bower 7

WIS: Caputo 11; Trotter 8; Jean 7

PASSING:

IOWA: Rudock 20-30-311, 2 TD, 0 INT WIS: Stave 11-14-139, 0 TD, 0 INT

RECEIVING:

TACKLES:

IOWA: Smith 4-78; Duzey 4-72; Martin-Manley 4-33 WIS: Gordan 4-64; Arneson 3-27

The 2015 TaxSlayer Bowl game recap is on p. 132.

Nebraska 37, Iowa 34 (OT)

Nov. 28, 2014, Kinnick Stadium, Iowa City, Iowa

Nebraska	0	7	7	17	6	 37
lowa	0	10	14	7	3	 34

GAME RECAP

Nebraska rallied from a 17-point second-half deficit to upend lowa, 37-34, in overtime at Kinnick Stadium. With the victory, the Huskers reclaim possession of the Heroes Trophy for the next year.

lowa led 10-7 at halftime despite committing four turnovers, including two inside the red zone.

After a scoreless first period, SS John Lowdermilk returned an interception 17 yards for a touchdown and Marshall Koehn kicked a 22-yard field goal in the second quarter. Nebraska got on the board when Ameer Abdullah caught a 5-yard TD pass from Tommy Armstrong Jr. with 20 seconds remaining in the first half.

lowa's lead grew to 24-7 after a 34-yard scoring strike from Jake Rudock to WR Tevaun Smith and a 12-yard Drew Ott punt return after a Husker punt was deflected off the back of another Nebraska player midway through the third quarter.

The Huskers answered with three straight touchdowns to claim a 28-24 advantage early in the fourth quarter. Armstrong Jr., connected with Taariq Allen and Kenny Bell for touchdown passes of 34 and 32 yards, respectively, and De'Mornay Pierson-El returned a punt 80 yards.

lowa's Jordan Canzeri caught a 5-yard touchdown pass from Rudock with 1:49 left in regulation to put Iowa ahead 31-28. However, Nebraska was able to even the score on a Drew Brown 30-yard field goal with eight seconds remaining to send the

lowa went on offense first and was held to a Koehn 25-yard field goal. Nebraska then won the game on a WR Kenny Bell 9-yard touchdown reception.

Rudock completed 19-of-38 passes for 230 yards and two touchdowns. Mark Weisman rushed 24 times for a team-high 82 yards, while Kevonte Martin-Manley led the Hawkeye receivers with six catches for 63 yards.

Nebraska's Armstrong Jr., threw four touchdowns and Pierson-El returned three punts for a combined 134 yards and a touchdown.

lowa maintained possession for 37:36, compared to 22:24 for Nebraska. The Hawkeyes ran 88 total plays, which equaled a season high (Purdue).

DT Carl Davis had two tackles for loss and blocked a field goal in the senior's final home game.

SCORING SUMMARY

Second Quarter

IA -- John Lowdermilk, 17-yard interception return (Koehn kick)

IA -- Marshall Koehn, 22-vard field goal

NEB -- Ameer Abdullah, 5-yard pass from Tommy Armstrong Jr. (Brown kick)

Third Quarter

IA -- Tevaun Smith, 37-yard pass from Jake Rudock (Koehn kick)

IA -- Drew Ott, 12-yard punt return (Koehn kick)

NEB -- Taariq Allen, 34-yard pass from Tommy Armstrong Jr. (Brown kick)

Fourth Quarter

NEB -- Kenny Bell, 32-yard pass from Tommy Armstrong Jr. (Brown kick)

NEB -- De'Mornay Pierson-El, 80-yard punt return (Brown kick)

IA -- Jordan Canzeri, 5-yard pass from Jake Rudock (Koehn kick)

NEB -- Drew Brown, 20-yard field goal

Overtime

IA -- Marshall Koehn, 25-yard field goal

NEB -- Kenny Bell, 9-yard pass from Tommy Armstrong Jr. (Brown kick)

Attendance: 66,897

NEB	TEAM STATS	IOWA
	First Downs	
31-161	Rushes-Yards	50-142
202	Passing Yards	230
	Com-Att-Int	19-38-1
59-363	Total Offense	88-372
6-29.5	Punts-Avg	5-44.2
0-0	Fumbles-Lost	3-3
5-49		3-21
22:24	Possession Time	37:36

INDIVIDUAL LEADERS

RUSHING:

PASSING:

IOWA: Weisman 24-82; Canzeri 16-55 NEB: Abdullah 13-106; Armstrong Jr. 11-31 NEB: Bell 3-53; Carter 2-48

NEB: Armstrong Jr. 12-27-202, 4 TD, 2 INT

IOWA: Rudock 19-38-230, 2 TD, 1 INT

RECEIVING:

IOWA: Lomax 8; Alston 8; Jewell 7

TACKLES:

IOWA: Martin-Manley 6-63; Smith 4-71



Football Contacts:	Steve Roe/Matt Weitzel
E-mail:	steven-roe@uiowa.edu
	matthew-weitzel@uiowa.edu
Web Site:	hawkeyesports.com
Office Phone:	(319) 335-9411
Roe Cell Phone:	(319) 430-6346
Weitzel Cell Phone:	(319) 430-8176
Press Row Phone:	(319) 335-9466

Illinois

Football Contact:	Kent Brown
E-mail:	kwbrown3@illinois.edu
Web Site:	fightingillini.com
Office Phone:	(217) 244-6533
Cell Phone:	(217) 493-9795
Press Row Phone:	(217) 333-1227

Illinois State

Mike Williams
mcwilli@ilstu.edu
goredbirds.com
(309) 438-7748
(309) 825-8828
(309) 438-0636

Indiana

Football Contact:	Jeff Keag
E-mail:	jkeag@indiana.edu
Web Site:	iuhoosiers.com
Office Phone:	(812) 855-6209
Cell Phone:	(812) 219-2925
Press Row Phone:	(812) 855-2754

Iowa State

Football Contact:	_ Mike Green
E-mail:	_ mgreen@iastate.ed
Web Site:	_ cyclones.com
Office Phone:	_ (515) 294-3372
Cell Phone:	_ (515) 460-5804
Press Row Phone:	_ (515) 294-8443

Maryland

Football Contact:E-mail:	Zach Bolno z-bolno@umd.edu
Office Phone:	-
	, ,
Secondary Contact:	
E-mail:	sellenby@umd.edu
Web Site:	umterps.com
Office Phone:	(301) 314-7065 or
	(301) 314-8093
Press Row Phone:	(301) 405-7810

Minnesota

Football Contact:	Paul Rovnak
E-mail:	psrovnak@umn.edu
Web Site:	www.gophersports.com
Office Phone:	(612) 625-9379
Cell Phone:	(651) 592-5741
Press Row Phone:	(612) 626-6076

Nebraska

Football Contact:	Keith Mann
E-mail:	kmann@huskers.com
Web Site:	huskers.com
Office Phone:	(402) 472-2263
Cell Phone:	(402) 540-0274
Press Row Phone:	(402) 472-2279

North Texas

Football Contact:	Steven Bartolotta
E-mail:	Steven.Bartolotta@unt.edu
Web Site:	meangreensports.com
Office Phone:	(940) 369-8329
Cell Phone:	(817) 300-1931
Press Row Phone:	(940) 369-7585

Northwestern

Football Contact:	Paul Kennedy
E-mail:	pkennedy@northwestern.edu
Web Site:	NUsports.com
Office Phone:	(847) 467-2028
Cell Phone:	(312) 497-5990
Press Row Phone:	(847) 491-8835

Pittsburgh

Football Contact:	E.J. Borghetti
E-mail:	eborghetti@athletics.pitt.edu
Web Site:	pittsburghpanthers.com
Office Phone:	(412) 648-8240
Cell Phone:	(412) 491-5110
Press Row Phone:	(412) 697-7198

Purdue

Football Contact:	_ Matt Rector
E-mail:	_ rector@purdue.edu
Web Site:	_ purduesports.com
Office Phone:	_ (765) 494-3196
Cell Phone:	_ (765) 237-1330
Press Row Phone:	(765) 494-9079 or 9080

Wisconsin

Football Contact:	Brian Lucas
E-mail:	bml@athletics.wisc.edu
Web Site:	uwbadgers.com
Office Phone:	(608) 263-5052
Cell Phone:	(608) 513-3987
Press Row Phone:	(608) 262-7766



Illinois State University

Sept. 5 - Kinnick Stadium - Iowa City, Iowa

School Facts

Location: Normal, Illinois Enrollment: 20.271 Nickname: Redbirds Colors: Red & White

Conference: Missouri Valley Football

President: Dr. Larry Dietz **Director of Athletics:** Larry Lyons **Stadium:** Hancock Stadium

Capacity: 13,391

Playing Surface: FieldTurf

Coaches Information

Head Coach: Brock Spack Alma Mater (Year): Purdue (1983) School Record (Years): 46-26 (7th) Career Record (Years): 46-26 (7th) Coaching Staff (Assignments):

Spence Nowinski (Associate Head Coach/ Defensive Coordinator/Defensive Line)

Kurt Beathard (Offensive Coordinator/

Quarterbacks)

Dan Clark (Offensive Line) Lamar Conard (Running Backs) Cody Deti (Defensive Backs) Billy Dicken (Wide Receivers) Grea McLain (Tight Ends/H-Backs)

Jack Schoonover (Linebackers/Special Teams)

Khenon Hall (Defensive Assistant) Kane Keirnan (Offensive Assistant)

Media Relations

Football Contact: Mike Williams E-Mail: mcwilli@ilstu.edu **Office Phone:** (309) 438-7748 Website: goredbirds.com

SID Mailing Address: Campus Box 2660,

Normal, IL 61790-2660

Radio Network: WJBC Country Financial Illinois

State Radio Network

Play-By-Play Announcer: Dick Luedke

Color Analyst: Ted Schmitz

Series History

This is the first meeting between Illinois State and Iowa.

Squad Information

Offensive Formation: Spread, Multiple

Defensive Formation: 4-3 2014 Record: 13-2

Conference Record (Finish): 7-1 (T-1st) 2014 Postseason: North Dakota State (L, 27-29)

in NCAA D-I FCS Championship Lettermen Returning/Lost: 40/20 Starters Returning/Lost: 11/11

Iowa State University

Sept. 12 - Jack Trice Stadium - Ames, Iowa

School Facts

Location: Ames, Iowa Enrollment: 34.732 Nickname: Cyclones Colors: Cardinal & Gold Conference: Big 12 **President:** Dr. Steven Leath **Director of Athletics:** Jamie Pollard Stadium: Jack Trice Stadium

Capacity: 61,000

Playing Surface: Natural Grass

Coaches Information

Head Coach: Paul Rhoads

Alma Mater (Year): Missouri Western (1989) School Record (Years): 29-46 (7th) Career Record (Years): 29-46 (7th) Coaching Staff (Assignments):

Wally Burnham (Defensive Coord./Linebackers) Mark Mangino (Offensive Coord./Tight Ends)

Lou Ayeni (Running Backs) Brandon Blaney (Offensive Line)

Shane Burnham (Defensive Tackles/Special

Teams)

Stan Eggen (Defensive Ends) Tommy Mangino (Wide Receivers) Todd Sturdy (Passing Game Coordinator) Maurice Linguist (Defensive Passing Game Coordinator) Clayton Oyster (Director of Strength &

Conditioning)

Athletic Communications

Football Contact: Mike Green E-Mail: mgreen@iastate.edu Office Phone: (515) 294-3372 Website: cyclones.com

SID Mailing Address: 1800 S. Fourth St., Jacobson Building, Ames, IA 50011-1140 Radio Network: Cyclone Radio Network

(Learfield)

Play-By-Play Announcer (Phone): John Walters (515) 294-9318

Color Analyst (Phone):

Eric Heft (515) 729-4781

Series History

lowa leads series: 40-22 At Iowa City: 23-14 **At Ames: 17-8**

Current Streak: Iowa State -- 1 Largest lowa win: 57-3, 1985 Largest Iowa State win: 31-0, 1978

Highest scoring game: ISU, 44-41 (3OT) in 2011 Lowest scoring game: ISU, 2-0 in 1906;

UI, 2-0 in 1910

Squad Information

Offensive Formation: Multiple **Defensive Formation:** 4-3 2014 Record: 2-10

Conference Record (Finish): 0-9 (10th) Lettermen Returning/Lost: 47/22 Starters Returning/Lost: 16/11

University of Pittsburgh

Sept. 19 - Kinnick Stadium - Iowa City, Iowa

School Facts

Location: Pittsburgh, Pennsylvania

Enrollment: 28.766 Nickname: Panthers Colors: Blue & Gold

Conference (Division): Atlantic Coast (Coastal)

Chancellor: Patrick D. Gallagher **Director of Athletics: Scott Barnes**

Stadium: Heinz Field **Capacity:** 68,400

Playing Surface: Natural Grass

Coaches Information

Head Coach: Pat Narduzzi

Alma Mater (Year): Rhode Island (1990) School Record (Years): First Season Career Record (Years): First Season Coaching Staff (Assignments):

Jim Chanev (Offensive Coord./Ouarterbacks) Josh Conklin (Defensive Coordinator)

Andre Powell (Special Teams Coordinator/

Running Backs) Rob Harley (Linebackers) Renaldo Hill (Cornerbacks) John Peterson (Offensive Line) Tim Salem (Tight Ends)

Kevin Sherman (Wide Receivers)

Tom Sims (Defensive Line)

Dave Andrews (Strength & Conditioning)

Media Relations

Football Contact: E.J. Borghetti E-Mail: eborghetti@athletics.pitt.edu Office Phone: (412) 648-8240 Website: PittsburghPanthers.com

SID Mailing Address: Petersen Events Center, 3719 Terrace Street, Pittsburgh PA 15213 Radio Network: Pitt IMG Sports Network Play-By-Play Announcer (Phone): Bill Hillgrove (412) 906-7607

Color Analyst (Phone): Pat Bostick (412) 877-0042

Series History

Series is tied: 3-3 At Iowa City: 2-1 At Pittsburgh: 1-2 Current Streak: lowa -- 2 Largest lowa win: 34-17, 1951 Largest Pittsburgh win: 20-0, 1931 Highest scoring game: UI, 31-27 in 2011 Lowest scoring game: PITT, 20-0 in 1931

Squad Information

Offensive Formation: Pro Style **Defensive Formation:** 4-3 2014 Record: 6-7

Conference Record (Division Finish):

4-4 (T-3rd in ACC Coastal)

2014 Postseason: Houston (L, 34-35) in Lockheed Martin Armed Forces Bowl Lettermen Returning/Lost: 47/17

Starters Returning/Lost: 17/7



University of North Texas

Sept. 26 - Kinnick Stadium - Iowa City, Iowa

School Facts

Location: Denton, Texas Enrollment: 36.222 Nickname: Mean Green Colors: Green & White

Conference (Division): Conference USA (West)

President: Dr. Neal Smatresk **Director of Athletics: Rick Villarreal** Stadium: Apogee Stadium

Capacity: 30,850

Playing Surface: Artificial Turf

Coaches Information

Head Coach: Dan McCarney Alma Mater (Year): lowa (1975) School Record (Years): 22-27 (5th) Career Record (Years): 78-112 (17th) Coaching Staff (Assignments):

Mike Canales (Associate Head Coach/Offensive Coordinator)

Chris Cosh (Defensive Coordinator/ Linebackers)

Mike Grant (Wide Receivers)

Tommy Perry (Running Backs/Special Teams)

Nick Quartaro (Tight Ends) Mike Simmonds (Offensive Line) Kevin Patrick (Defensive Line) Perry Carter (Safeties) LaMarcus Hicks (Cornerbacks)

Media Relations

Football Contact: Steven Bartolotta E-Mail: steven.bartolotta@unt.edu Office Phone: (940) 369-8329 Website: meangreensports.com

SID Mailing Address: 1301 S. Bonnie Brae St.,

Denton, TX 76207

Radio Network: Mean Green Radio Network Play-By-Play Announcer: Dave Barnett Color Analyst (Phone): Hank Dickenson

Series History

This is the first meeting between North Texas and Iowa.

Squad Information

Offensive Formation: Multiple **Defensive Formation: 4-3** 2014 Record: 4-8

Conference Record (Division Finish): 2-6 (5th in Conference USA West)

Lettermen Returning/Lost: 37/20 Starters Returning/Lost: 12/10

University of Wisconsin

Oct. 3 - Camp Randall Stadium - Madison, Wisc.

School Facts

Location: Madison, Wisconsin

Enrollment: 43,193 Nickname: Badgers Colors: Cardinal & White

Conference (Division): Big Ten (West) Chancellor: Rebecca M. Blank **Director of Athletics:** Barry Alvarez Stadium: Camp Randall Stadium

Capacity: 80,321

Playing Surface: FieldTurf

Coaches Information

Head Coach: Paul Chryst

Alma Mater (Year): Wisconsin (1988) School Record (Years): First Season Career Record (Years): First Season Coaching Staff (Assignments): Dave Aranda (Defensive Coordinator/

Inside Linebackers) Joe Rudolph (Offensive Coordinator/

Offensive Line) Inoke Breckterfield (Defensive Line)

Ted Gilmore (Wide Receivers) Chris Haering (Special Teams) Daronte' Jones (Defensive Backs)

John Settle (Running Backs) Tim Tibesar (Outside Linebackers)

Mickey Turner (Tight Ends)

Ross Kolodziej (Head Strength & Conditioning)

Athletic Communications

Football Contact: Brian Lucas E-Mail: bml@athletics.wisc.edu **Office Phone:** (608) 263-5052 Website: uwbadgers.com

SID Mailing Address: 1440 Monroe St.,

Madison, WI 53711

Radio Network: Badger Sports Network Play-By-Play Announcer (Phone): Matt Lepay (608) 345-4068

Color Analyst (Phone):

Mike Lucas (608) 212-4224

Series History

lowa trails series: 42-44-2 At Iowa City: 24-18-1 At Madison: 18-26-1 Current Streak: Wisconsin -- 3

Largest Iowa win: 41-0, 1968 Largest Wisconsin win: 44-0, 1894 Highest scoring game: UI, 45-28 in 1975 Lowest scoring game: UI, 6-0 in 1942;

UW, 6-0 in 1925

Squad Information

Offensive Formation: Multiple **Defensive Formation:** 3-4 2014 Record: 11-3

Conference Record (Division Finish):

7-1 (1st in Big Ten West)

2014 Postseason: #19 Auburn (W, 34-31) in

Outback Bowl

Lettermen Returning/Lost: 44/22 Starters Returning/Lost: 11/11

University of Illinois

OCt. 10 - Kinnick Stadium - Iowa City, Iowa

School Facts

Location: Urbana-Champaign, Illinois

Enrollment: 44,942 Nickname: Fighting Illini Colors: Orange & Blue

Conference (Division): Big Ten (West)

President: Timothy Killeen **Director of Athletics: Mike Thomas** Stadium: Memorial Stadium

Capacity: 60,670

Playing Surface: FieldTurf

Coaches Information

Head Coach: Tim Beckman Alma Mater (Year): Findlay (1988) School Record (Years): 12-25 (4th) Career Record (Years): 33-41 (7th) **Coaching Staff (Assignments):**

Bill Cubit (Offensive Coordinator/

Running Backs)

Tim Banks (Co-Defensive Coordinator/

Secondary)

Mike Phair (Co-Defensive Coordinator/

Defensive Line)

Mike Bellamy (Wide Receivers) Tom Brattan (Offensive Line)

Ryan Cubit (Quarterbacks/Recruiting Coord.) Alex Golesh (Tight Ends/Special Teams Coord.)

Al Seamonson (Outside Linebackers)

Mike Ward (Inside Linebackers)

Aaron Hillmann (Head Strength & Conditioning Coach)

Athletic Communications

Football Contacts: Kent Brown & Derek Neal

E-Mails: kwbrown3@illinois.edu, drneal@illinois.edu

Office Phone: (217) 333-1391 Website: FightingIllini.com

SID Mailing Address: 1700 S Fourth St.,

Champaign, IL 61820

Radio Network: Fighting Illini Sports Network

Play-By-Play Announcer (Phone): Brian Barnhart (217) 840-9915

Color Analyst (Phone):

Martin O'Donnell (217) 649-1811

Series History

lowa trails series: 30-38-2 **At Iowa City:** 16-18-2 At Champaign: 14-20 Current Streak: lowa -- 1 Largest lowa win: 59-0, 1985 Largest Illinois win: 80-0, 1902 Highest scoring game: UI, 54-28, 1990 Lowest scoring game: Tie, 0-0, 1936

Squad Information

Offensive Formation: Spread/Multiple **Defensive Formation:** Multiple

2014 Record: 6-7

Conference Record (Division Finish):

3-5 (T-5th in Big Ten West) **Lettermen Returning/Lost**: 49/24 Starters Returning/Lost: 16/8



Northwestern University

Oct. 17 - Ryan Field - Evanston, Ill.

School Facts

Location: Evanston, Illinois Enrollment: 8.367 Nickname: Wildcats Colors: Purple & White

Conference (Division): Big Ten (West) President: Morton O. Schapiro

Vice President for Athletics & Recreation:

Jim Phillips Stadium: Ryan Field **Capacity: 47,330**

Playing Surface: Natural Grass

Coaches Information

Head Coach: Pat Fitzgerald

Alma Mater (Year): Northwestern (1997) School Record (Years): 60-53 (10th) Career Record (Years): 60-53 (10th) Coaching Staff (Assignments):

Jerry Brown (Asst. Head Coach/Defensive Backs) Mick McCall (Offensive Coord./Quarterbacks) Mike Hankwitz (Defensive Coordinator)

Randy Bates (Linebackers) Adam Cushing (Offensive Line) **Bob Heffner (Superbacks)** Marty Long (Defensive Line)

Matt MacPherson (Running Backs/Recruiting Coordinator)

Dennis Springer (Wide Receivers)

Athletic Communications

Football Contact: Paul Kennedy E-Mail: pkennedy@northwestern.edu Office Phone: (847) 467-2028 Website: NUsports.com

SID Mailing Address: 1501 Central Street,

Evanston, IL 60208

Radio Network: WGN Radio 720 Play-By-Play Announcer (Phone): Dave Eanet (312) 222-2141

Color Analyst (Phone):

Ted Albrecht (847) 446-8700

Series History

lowa leads series, 49-24-3 At Iowa City: 26-9 **At Evanston: 23-15-3** Current Streak: lowa -- 2 **Largest Iowa win:** 78-6, 1913 Largest Northwestern win: 44-6, 1932

Highest scoring game: UI, 68-34 in 1968 Lowest scoring game: Tie, 0-0 in 1935

Squad Information

Offensive Formation: Spread **Defensive Formation:** Multiple 4-3

2014 Record: 5-7

Conference Record (Division Finish):

3-5 (T-5th in Big Ten West) Lettermen Returning/Lost: 62/20

University of Maryland

Oct. 31 - Kinnick Stadium - Iowa City, Iowa

School Facts

Location: College Park, Maryland

Enrollment: 37,631 **Nickname:** Terrapins

Colors: Red, White, Black & Gold Conference (Division): Big Ten (East)

President: Wallace D. Loh

Director of Athletics: Kevin Anderson Stadium: Capital One Field at Byrd Stadium

Capacity: 51,802

Playing Surface: FieldTurf

Coaches Information

Head Coach: Randy Edsall

Alma Mater (Year): Syracuse (1980) School Record (Years): 20-30 (5th) Career Record (Years): 94-100 (17th) Coaching Staff (Assignments):

Mike Lockslev (Offensive Coordinator/OBs) Keith Dudzinski (Defensive Coordinator/LBs) Lyndon Johnson (Assistant Head Coach/

Outside Linebackers)

John Dunn (Tight Ends/Recruiting Coordinator)

Keenan McCardell (Wide Receivers) Darrell Perkins (Defensive Backs) Terry Richardson (Running Backs) Greg Studrawa (Offensive Line) Chad Wilt (Defensive Line) Drew Wilson (Director of Strength & Conditioning)

Athletic Communications

Football Contact: Zach Bolno E-Mail: z-bolno@umd.edu Office Phone: (310) 314-1482

Football Contact: Sean Ellenby (Secondary)

E-Mail: sellenby@umd.edu Office Phone: (301) 314-8093 Website: umterps.com

SID Mailing Address: Gossett Football Team House, Byrd Stadium, College Park, MD 20742

Radio Network: Terrapin Sports Radio Network

Play-By-Play Announcer (Phone): Johnny Holliday (301) 946-4261

Color Analyst (Phone):

Tim Strachan (301) 370-6271

Series History

lowa trials series, 0-1 At College Park: 0-1

Current Streak: Maryland -- 1 Largest Maryland win: 38-31, 2015 Highest scoring game: MD, 38-31, 2015 Lowest scoring game: MD, 38-31, 2015

Squad Information

Offensive Formation: Multiple **Defensive Formation:** 4-3

2014 Record: 7-6

Conference Record (Division Finish):

4-4 (3rd in Big Ten East)

2014 Postseason: Stanford (L, 21-45) in Foster

Farms Bowl

Lettermen Returning/Lost: 31/23 Starters Returning/Lost: 12/14

Indiana University

Nov. 7 - Memorial Stadium - Bloomington, Ind.

School Facts

Location: Bloomington, Ind. Enrollment: 46,416 Nickname: Hoosiers Colors: Cream & Crimson

Conference (Division): Big Ten (East) President: Michael A. McRobbie **Director of Athletics:** Fred Glass Stadium: Memorial Stadium

Capacity: 52,929

Playing Surface: FieldTurf

Coaches Information

Head Coach: Kevin Wilson

Alma Mater (Year): North Carolina (1984) School Record (Years): 14-34 (5th) Career Record (Years): 14-34 (5th) Coaching Staff (Assignments):

Greg Frey (Co-Offensive Coordinator/OL) William Inge (Co-Defensive Coordinator/LB) Kevin Johns (Offensive Coordinator/QB & WR) Noah Joseph (S/Defensive Recruiting Coord.) Brian Knorr (Defensive Coordinator/DE & OLB) Deland McCullough (Running Backs)

Larry McDaniel (Defensive Line)

James Patton (TE & FB/Offensive Recruiting Coordinator)

Brandon Shelby (Cornerbacks) Mark Hill (Strength & Conditioning)

Athletic Communications

Football Contact: Jeff Keag E-Mail: ikeag@indiana.edu Office Phone: 812-855-6209 Website: IUHoosiers.com

SID Mailing Address: 1001 E. 17th St.

Bloomington, IN 47408 Radio Network: IU Radio Network Play-By-Play Announcer (Phone): Don Fischer (317) 882-4848 Color Analyst (Phone):

Buck Suhr (812) 855-9399

Series History

lowa leads series: 43-28-4 **At lowa City:** 24-10-3 At Bloomington: 19-18-1 Current Streak: lowa -- 1 Largest Iowa win: 62-0, 1997

Largest Indiana win: 32-0, 1944; 52-20, 1945 Highest scoring game: IU, 45-34, in 1988 Lowest scoring game: Tie, 0-0 in 1931 & 1934

Squad Information

Offensive Formation: Multiple **Defensive Formation:** Multiple

2014 Record: 4-8

Conference Record (Division Finish):

1-7 (7th in Big Ten East) Lettermen Returning/Lost: 51/24 Starters Returning/Lost: 14/10



University of Minnesota

Nov. 14 - Kinnick Stadium - Iowa City, Iowa

School Facts

Location: Minneapolis, Minnesota

Enrollment: 51,147 Nickname: Golden Gophers Colors: Maroon & Gold

Conference (Division): Big Ten (West)

President: Eric Kaler

Director of Athletics: Norwood Teague

Stadium: TCF Bank Stadium

Capacity: 50,805

Playing Surface: FieldTurf

Coaches Information

Head Coach: Jerry Kill

Alma Mater (Year): Southwestern College

(Kan.) (1983)

School Record (Years): 25-26 (5th)
Career Record (Years): 152-99 (22nd)
Coaching Staff (Assignments):
Tracy Claeys (Defensive Coordinator)
Matt Limegrover (Offensive Coordinator/

Offensive Line)
Brian Anderson (Wide Receivers)
Jeff Phelps (Defensive Line)
Pat Poore (Running Backs)
Rob Reeves (H-Backs/Tight Ends)

Jay Sawvel (Defensive Backs/Special Teams) Jim Zebrowski (Quarterbacks/Passing Game

Coordinator)

Mike Sherels (Linebackers) Eric Klein (Strength & Conditioning)

Athletic Communications

Football Contact: Paul Rovnak E-Mail: psrovnak@umn.edu Office Phone: (612) 625-9379 Website: gophersports.com

SID Mailing Address: Athletic Communications, 244 BFAB, 516 15th Ave. SE, Minneapolis, MN

33433 Dadia Nata

Radio Network: Gopher Sports Properties (KFAN 100.3 FM / KTCN 1130 AM)

Play-By-Play Announcer (Phone): Mike Grimm (952) 693-6224)

Color Analyst (Phone):

Darrell Thompson (612) 616-8261)

Series History

Iowa trails series: 44-62-2 At Iowa City: 28-23-1 At Minneapolis: 16-39-1 Current Streak: Minnesota -- 1 Largest Iowa win: 55-0, 2008 Largest Minnesota win: 75-0, 1903 Highest scoring game: UI, 49-42 in 1994 Lowest scoring game: UI, 6-0 in 1918

Squad Information

Offensive Formation: Multiple Defensive Formation: 4-3

2014 Record: 8-5

Conference Record (Division Finish):

5-3 (T-2nd in Big Ten West)

2014 Postseason: Missouri (L, 17-33) in Buffalo

Wild Wings Citrus Bowl Lettermen Returning/Lost: 48/29 Starters Returning/Lost: 15/11

Purdue University

Nov. 21 - Kinnick Stadium - Iowa City, Iowa

School Facts

Location: West Lafayette, Indiana

Enrollment: 38,788 **Nickname:** Boilermakers **Colors:** Old Gold & Black

Conference (Division): Big Ten (West) President: Mitchell E. Daniels, Jr. Director of Athletics: Morgan Burke

Stadium: Ross-Ade Stadium

Capacity: 62,500 Playing Surface: PAT

Coaches Information

Head Coach: Darrell Hazell

Alma Mater (Year): Muskingham College (1986)

School Record (Years): 4-20 (3rd)
Career Record (Years): 20-30 (5th)
Coaching Staff (Assignments):

Greg Hudson (Defensive Coordinator)
John Shoop (Offensive Coord./Quarterbacks)

Jim Bridge (Offensive Line) Rubin Carter (Defensive Line) Marcus Freeman (Linebackers) Taver Johnson (Defensive Backs)

Terry Malone (Tight Ends)
Gerad Parker (Wide Receivers/Recruiting

Coordinator)

Jafar Williams (Running Backs)

Athletic Communications

Football Contact: Matt Rector E-Mail: rector@purdue.edu Office Phone: (765) 494-3202 Website: purduesports.com

SID Mailing Address: Mackey Arena, Room 2235, 900 John R. Wooden Drive, West

Lafayette, IN 47907

Radio Network: Purdue Sports Network
Play-By-Play Announcer (Phone):
Tim Newton (765) 427-5494)

Color Analyst (Phone): Pete Quinn (317) 777-8013

Series History

Iowa trails series: 36-46-3 At Iowa City: 20-19-2 At West Lafayette: 16-27-1 Current Streak: Iowa -- 2 Largest Iowa win: 56-0, 1922 Largest Purdue win: 58-13, 1980 Highest scoring game: PU, 58-13 in 1980;

PU, 48-23 in 1973

Lowest scoring game: Tie, 0-0 in 1938

Squad Information

Offensive Formation: Multiple
Defensive Formation: Multiple

2014 Record: 3-9

Conference Record (Division Finish):

1-7 (7th in Big Ten West)

Lettermen Returning/Lost: 49/17

Starters Returning/Lost: 16/10

University of Nebraska

Nov. 27 - Memorial Stadium - Lincoln, Neb.

School Facts

Location: Lincoln, Nebraska Enrollment: 25,006 Nickname: Cornhuskers Colors: Scarlet & Cream

Conference (Division): Big Ten (West)

President: Dr. Hank Bounds

Director of Athletics: Shawn Eichorst

Stadium: Memorial Stadium/Tom Osborne Field

Capacity: 87,000

Playing Surface: FieldTurf

Coaches Information

Head Coach: Mike Riley

Alma Mater (Year): Alabama (1975)
School Record (Years): First Season
Career Record (Years): 93-80 (15th)
Coaching Staff (Assignments):
Mark Banker (Defensive Coordinator)
Danny Langsdorf (Offensive Coordinator/
Quarterbacks)

Bruce Read (Special Teams Coordinator)

Trent Bray (Linebackers)

Mike Cavanaugh (Offensive Line) Reggie Davis (Running Backs) Hank Hughes (Defensive Line) Brian Stewart (Defensive Backs) Keith Williams (Wide Receivers)

Mark Philipp (Head Football Strength Coach)

Athletic Communications

Football Contact: Keith Mann E-Mail: kmann@huskers.com Office Phone: (402) 472-2263 Website: huskers.com

SID Mailing Address: Athletic Media Relations, One Memorial Stadium, P.O. Box 880123,

Lincoln, NE 68588-0123

Radio Network: IMG/Husker Sports Network

Play-By-Play Announcer (Phone): Greg Sharpe (402) 742-8628

Color Analyst (Phone):

Matt Davison (402) 742-8600

Series History

lowa trails series: 13-29-3 At lowa City: 6-10 At Lincoln: 3-15-1 Neutral: 4-4-2

Current Streak: Nebraska -- 1
Largest Iowa win: 30-0, 1899
Largest Nebraska win: 57-0, 1980
Highest scoring game: UN, 51-7 in 1915
Lowest scoring game: Tie, 0-0 in 1896

Squad Information

Offensive Formation: Multiple Defensive Formation: 4-3

2014 Record: 9-4

Conference Record (Division Finish):

5-3 (T-2nd in Big Ten West)

2014 Postseason: USC (L, 42-45) in Holiday Bowl

Lettermen Returning/Lost: 58/18 Starters Returning/Lost: 17/10



Air Force (Series tied, 0-0-1)	Camp Grant (Iowa leads, 1-0)		Denver (Iowa leads, 1-0)
10/04/1958 T 13-13 home	10/10/1942 W 33-16	_ home	10/29/1927 W 15-0 home
Akron (Iowa leads, 1-0)	Carleton College (Iowa leads, 1-0)		Denver Athletic Club (Iowa trails, 0-1)
8/31/2002 W 57-21 home	9/26/1936 W 14-0	home	10/15/1893 L 0-58awa
Arkansas (Iowa leads, 1-0)	Carroll (Iowa leads, 2-0)		Des Moines (Iowa leads, 1-0)
10/03/1925 W 25-0 home	10/30/1926 W 21-0	home	11/11/1905 W 72-0 home
	9/29/1929 W 46-0	home	
Arkansas State (Iowa leads, 1-0)	3,23,1323 <u> </u>		Des Moines YMCA (Iowa leads, 1-0)
10/03/09 W 24-21 home	Centenary (lowa trails, 0-1)		11/21/1896 W 34-0awa
10/03/09 11 1101110	10/11/1930 L 12-19	home	11/21/1030 W W 310 WW.
Arizona (Iowa trails, 6-7)	10/11/1990 [2 12 19	_ 1101116	Detroit (Iowa leads, 1-0)
9/17/1966 W 31-20 home	Central Michigan (Iowa leads, 2-1)		11/01/1930 W 7-3awa
10/04/1969 W 31-19 home	9/03/1994 W 52-21	home	11/01/1930 W 7 3awa
10/03/1970 L 10-17 away	9/05/1998 W 38-0		Doane (lowa trails, 0-1)
10/06/1973 L 20-23 home	9/22/2012 L 31-32	_	10/12/1895 L 0-10 home
9/24/1977 L 7-41 home	9/22/2012 L 31-32	_ 1101116	10/12/1893 L 0-10 1101111
9/30/1978 L 3-23 away	Chicago (Iowa trails, 3-9-2)		Drake (Iowa leads, 12-3)
		214/21/	
10/04/1980 L 3-5 home 9/25/1982 W 17-14 away	10/27/1894 T 18-18 10/10/1896 L 0-6		10/03/1896 W 32-0 home 11/13/1897 W 16-0 awa
9/12/1987 W 15-14 away	10/08/1898 L 0-36		10/15/1898 L 5-18 home
9/07/1996 W 21-20 home	10/07/1899 T 5-5		10/26/1900 W 26-0 home
9/19/1998 L 11-35 away	11/02/1900 W 17-0		10/11/1901 W 6-5 away
9/19/2009 W 27-17 home	10/15/1904 L 0-39		10/11/1902 W 12-0awa
9/18/2010 L 27-34away	10/07/1905 L 0-42		10/10/1903 W 22-6 home
	10/19/1912 L 14-34		10/06/1904 W 17-0awa
Arizona State (Iowa trails, 2-1)	10/22/1913 L 6-23		11/18/1905 W 44-0 home
12/31/1997 L 7-17 El Paso, Texas	10/17/1914 L 0-7		10/26/1907 W 25-4awa
9/20/2003 W 21-2 home	11/15/1919 L 6-9		11/14/1908 L 6-12 home
9/18/2004 L 7-44away	10/23/1920 L 0-10		11/06/1909 L 14-17awa
	10/13/1928 W 13-0	away	11/12/1910 W 21-0 home
Augustana (Iowa leads, 2-0)	10/15/1938 W 27-14	away	9/27/1941 W 25-8 home
10/20/1894 W 34-0away			9/14/1985 W 58-0 home
9/27/1904 W 33-2 home	Cincinnati (lowa leads, 1-0)		
	9/15/1990 W 63-10	_ home	Eastern Illinois (Iowa leads, 1-0)
Ball State (Iowa leads, 3-0)			9/04/1910 W 37-7 home
9/03/2005 W 56-0 home	Coe (Iowa leads, 9-0)		
9/25/2010 W 45-0 home	10/21/1892 W 48-0	away	Florida (Iowa trails, 2-1)
9/06/2014 W 17-13 home	10/08/1893 W 56-0	away	12/30/1983 L 6-14Jacksonville, Fla
	10/30/1901 W 11-0	_ home	1/01/2004 W 37-17Tampa, Fla
Berg AAF (Iowa leads, 1-0)	9/29/1903 W 16-0	_ home	1/02/2006 L 24-31 Tampa, Fla
9/29/1945 W 14-13 home	9/24/1904 W 17-0	_ home	
	9/26/1905 W 27-0	_ home	Florida International (Iowa leads, 1-0)
Boston University (Iowa leads, 1-0)	11/10/1906 W 15-12	_ home	9/06/2008 W 42-0 home
11/20/1948 W 34-14away	10/10/1908 W 92-0		
	10/12/1918 W 27-0	home	George Washington (Series tied, 1-1)
Bradley Tech (Iowa leads, 5-0)			10/31/1931 W 7-0 home
9/27/1930 W 38-12 home	Colgate (Series tied, 1-1)		10/28/1932 L 6-21awa
10/1/1932 W 31-7 home	10/12/1935 W 12-6	home	
10/7/1933 W 38-0 home	10/22/1938 L 0-14		Georgia Tech (Iowa leads, 1-0)
9/28/1935 W 26-0 home		_	1/05/2010 W 24-14 Miami, Fla
10/9/1937 W 14-7 home	Colorado (Iowa trails, 0-2)		
	9/17/1988 L 21-24	home	Great Lakes (Iowa trails, 0-4)
Buffalo (Iowa leads, 1-0)	9/26/1992 L 12-28		11/03/1917 L 14-23awa
9/06/2003 W 56-7 home			9/28/1918 L 0-10 home
	Colorado Teachers (Iowa leads, 1-0)		10/03/1942 L 0-25 home
Butler (Iowa leads, 1-0)			9/25/1943 L 7-21 awa'
	10/02/1926 W 74-0	home	
11/08/1924 W 7-0 home	10/02/1926 W 24-0	_ home	3/23/1943 L / 21awa
11/08/1924 W 7-0 home		_ home	
	Cornell (Iowa leads, 13-1)		Grinnell (lowa leads, 11-5-1)
Brigham Young (Series tied, 0-0-1)	Cornell (lowa leads, 13-1) 10/24/1891 W 64-6	_ home	Grinnell (lowa leads, 11-5-1) 11/16/1889 L 0-24 awa
	Cornell (lowa leads, 13-1) 10/24/1891 W 64-6 10/13/1894 W 60-0	home away	Grinnell (lowa leads, 11-5-1) 11/16/1889 L 0-24 awa 10/18/1890 L 6-11 home
Brigham Young (Series tied, 0-0-1) 12/30/1991 T 13-13 San Diego, Ca.	Cornell (lowa leads, 13-1) 10/24/1891 W 64-6 10/13/1894 W 60-0 9/27/1903 W 6-0	_ home away _ home	Grinnell (lowa leads, 11-5-1) 11/16/1889 L 0-24 awa 10/18/1890 L 6-11 home 11/07/1891 L 4-6 awa
Brigham Young (Series tied, 0-0-1) 12/30/1991 T 13-13 San Diego, Ca. California (Iowa leads, 3-1)	Cornell (lowa leads, 13-1) 10/24/1891 W 64-6 10/13/1894 W 60-0 9/27/1903 W 6-0 10/01/1904 W 88-0	home away home home	Grinnell (lowa leads, 11-5-1) 11/16/1889 L 0-24 awa 10/18/1890 L 6-11 home 11/07/1891 L 4-6 awa 11/16/1892 W 18-12 home
Brigham Young (Series tied, 0-0-1) 12/30/1991 T 13-13 San Diego, Ca. California (Iowa leads, 3-1) 1/01/1959 W 38-12 Pasadena, Ca.	Cornell (lowa leads, 13-1) 10/24/1891 W 64-6 10/13/1894 W 60-0 9/27/1903 W 6-0 10/01/1904 W 88-0 10/09/1909 W 3-0	_ home away _ home _ home _ home	Grinnell (lowa leads, 11-5-1) 11/16/1889 L 0-24 awa 10/18/1890 L 6-11 home 11/07/1891 L 4-6 awa 11/16/1892 W 18-12 home 11/11/1893 L 14-36 awa
Brigham Young (Series tied, 0-0-1) 12/30/1991 T 13-13 San Diego, Ca. California (Iowa leads, 3-1) 1/01/1959 W 38-12 Pasadena, Ca. 9/26/1959 W 42-12 away	Cornell (lowa leads, 13-1) 10/24/1891 W 64-6 10/13/1894 W 60-0 9/27/1903 W 6-0 10/01/1904 W 88-0 10/09/1909 W 3-0 10/21/1911 L 0-3	_ home away _ home _ home _ home _ away	Grinnell (lowa leads, 11-5-1) 11/16/1889 L 0-24 awa 10/18/1890 L 6-11 home 11/07/1891 L 4-6 awa 11/16/1892 W 18-12 home 11/11/1893 L 14-36 awa 11/10/1894 W 6-0 home
Brigham Young (Series tied, 0-0-1) 12/30/1991 T 13-13 San Diego, Ca. California (Iowa leads, 3-1) 1/01/1959 W 38-12 Pasadena, Ca. 9/26/1959 W 42-12 away 9/30/1961 W 28-7 home	Cornell (lowa leads, 13-1) 10/24/1891 W 64-6 10/13/1894 W 60-0 9/27/1903 W 6-0 10/01/1904 W 88-0 10/09/1909 W 3-0 10/12/1911 L 0-3	_ home _ away _ home _ home _ home _ away _ home	Grinnell (lowa leads, 11-5-1) 11/16/1889 L 0-24 awa 10/18/1890 L 6-11 home 11/07/1891 L 4-6 awa 11/16/1892 W 18-12 home 11/11/1893 L 14-36 awa 11/10/1894 W 6-0 home 11/14/1896 W 15-6 awa
Brigham Young (Series tied, 0-0-1) 12/30/1991 T 13-13 San Diego, Ca. California (Iowa leads, 3-1) 1/01/1959 W 38-12 Pasadena, Ca. 9/26/1959 W 42-12 away	Cornell (lowa leads, 13-1) 10/24/1891 W 64-6 10/13/1894 W 60-0 9/27/1903 W 6-0 10/01/1904 W 88-0 10/09/1909 W 3-0 10/21/1911 L 0-3 10/12/1912 W 31-0	_ home _away _ home _ home _ home _ away _ home _ home _ home	Grinnell (lowa leads, 11-5-1) 11/16/1889 L 0-24 awa 10/18/1890 L 6-11 home 11/07/1891 L 4-6 awa 11/16/1892 W 18-12 home 11/11/1893 L 14-36 awa 11/10/1894 W 6-0 home 11/14/1896 W 15-6 awa 11/20/1897 W 16-12 home
Brigham Young (Series tied, 0-0-1) 12/30/1991 T 13-13 San Diego, Ca. California (Iowa leads, 3-1) 1/01/1959 W 38-12 Pasadena, Ca. 9/26/1959 W 42-12 away 9/30/1961 W 28-7 home 12/31/1993 L 3-37San Antonio, Texas	Cornell (lowa leads, 13-1) 10/24/1891 W 64-6	home _away home home away home home home away home home	Grinnell (lowa leads, 11-5-1) 11/16/1889 L 0-24 awa 10/18/1890 L 6-11 home 11/07/1891 L 4-6 awa 11/16/1892 W 18-12 home 11/11/1893 L 14-36 awa 11/10/1894 W 6-0 home 11/14/1896 W 15-6 awa 11/12/1898 T 5-5 awa
Brigham Young (Series tied, 0-0-1) 12/30/1991 T 13-13 San Diego, Ca. California (Iowa leads, 3-1) 1/01/1959 W 38-12 Pasadena, Ca. 9/26/1959 W 42-12 away 9/30/1961 W 28-7 home 12/31/1993 L 3-37San Antonio, Texas Camp Dodge (Series tied, 0-0-1)	Cornell (lowa leads, 13-1) 10/24/1891 W 64-6	home away home home away home home away home home away	Grinnell (lowa leads, 11-5-1) 11/16/1889 L 0-24 awa 10/18/1890 L 6-11 home 11/07/1891 L 4-6 awa 11/16/1892 W 18-12 home 11/11/1893 L 14-36 awa 11/10/1894 W 6-0 home 11/14/1896 W 15-6 awa 11/12/1898 T 5-5 awa 11/11/1899 W 16-0 home
Brigham Young (Series tied, 0-0-1) 12/30/1991 T 13-13 San Diego, Ca. California (Iowa leads, 3-1) 1/01/1959 W 38-12 Pasadena, Ca. 9/26/1959 W 42-12 away 9/30/1961 W 28-7 home 12/31/1993 L 3-37San Antonio, Texas	Cornell (lowa leads, 13-1) 10/24/1891	home away home home away home home away home home home home	Grinnell (lowa leads, 11-5-1) 11/16/1889 L 0-24 awa 10/18/1890 L 6-11 home 11/07/1891 L 4-6 awa 11/16/1892 W 18-12 home 11/11/1893 L 14-36 awa 11/10/1894 W 6-0 home 11/14/1896 W 15-6 awa 11/12/1898 T 5-5 awa 11/11/1899 W 16-0 home 11/16/1900 W 63-2 home
Brigham Young (Series tied, 0-0-1) 12/30/1991 T 13-13 San Diego, Ca. California (Iowa leads, 3-1) 1/01/1959 W 38-12 Pasadena, Ca. 9/26/1959 W 42-12 away 9/30/1961 W 28-7 home 12/31/1993 L 3-37San Antonio, Texas Camp Dodge (Series tied, 0-0-1)	Cornell (lowa leads, 13-1) 10/24/1891	home away home home away home home away home home home home home home	Grinnell (lowa leads, 11-5-1) 11/16/1889 L 0-24 awar 10/18/1890 L 6-11 home 11/07/1891 L 4-6 awar 11/16/1892 W 18-12 home 11/11/1893 L 14-36 awar 11/10/1894 W 6-0 home 11/14/1896 W 15-6 awar 11/20/1897 W 16-12 home 11/12/1898 T 5-5 awar 11/11/1899 W 16-0 home 11/16/1900 W 63-2 home 11/16/1901 W 17-11 home
Brigham Young (Series tied, 0-0-1) 12/30/1991 T 13-13 San Diego, Ca. California (Iowa leads, 3-1) 1/01/1959 W 38-12 Pasadena, Ca. 9/26/1959 W 42-12 away 9/30/1961 W 28-7 home 12/31/1993 L 3-37San Antonio, Texas Camp Dodge (Series tied, 0-0-1)	Cornell (lowa leads, 13-1) 10/24/1891	home away home home away home home away home home home home home home	Grinnell (lowa leads, 11-5-1) 11/16/1889 L 0-24 awa 10/18/1890 L 6-11 home 11/07/1891 L 4-6 awa 11/16/1892 W 18-12 home 11/11/1893 L 14-36 awa 11/10/1894 W 6-0 home 11/14/1896 W 15-6 awa 11/12/1898 T 5-5 awa 11/11/1899 W 16-0 home 11/16/1900 W 63-2 home



C Z U I J M E D I I		D E			
11/12/1904 W 69-0	home	11/02/1996 W 31-21	away	10/12/1996 W 31-10	away
11/04/1905 W 46-0		9/27/1997 W 38-10	home	10/25/1997 W 62-0	
10/14/1916 W 17-7		9/26/1998 W 37-14		10/17/1998 L 7-14	away
10/20/1917 L 0-10		11/06/1999 L 24-40		10/23/1999 L 31-38	
10/20/1317 E 0 10	1101116	10/14/2000 L 0-31		9/30/2000 L 33-45	
Have: (lawa landa 3.1)					
Hawaii (lowa leads, 3-1)		11/01/2003 W 41-10		10/20/2001 W 42-28	
10/20/1956 W 34-0		10/30/2004 W 23-13		10/19/2002 W 24-8	
12/01/1984 W 17-6		10/01/2005 W 35-7		10/15/2005 W 38-21	home
9/03/1988 L 24-27	away	9/23/2006 W 24-7	away	10/14/2006 L 28-31	away
9/07/1991 W 53-10		10/13/2007 W 10-6		9/29/2007 L 20-38	home
		11/01/2008 L 24-27		10/11/2008 W 45-9	
Idaho (Iowa leads 1-0)		11/15/2014 W 30-14		10/31/2009 W 42-24	
	h	11/13/2014 W 30-14	avvay		
9/26/1964 W 34-24	home			11/06/2010 W 18-13	
		Indiana (Iowa leads, 43-28-4)		10/22/2011 W 45-24	
Illinois (lowa trails, 30-38-2)		11/09/1912 W 13-6		11/03/2012 L 21-24	
11/30/1899 W 58-0	away	11/08/1913 W 60-0	home	10/11/2014 W 45-29	home
11/09/1901 L 0-27	home	10/02/1920 W 17-7	away		
11/27/1902 L 0-80	awav	11/12/1921 W 41-0	home	Iowa Preflight (Iowa trails, 0-2)	
11/21/1903 W 12-0		10/17/1931 T 0-0		10/09/1943 L 0-25	home
11/19/1904 L 0-29		10/15/1932 L 0-12		11/25/1944 L 6-30	
				11/23/1544 [0 30	1101116
11/09/1907 W 25-12			away		
11/07/1908 L 0-22		11/02/1935 T 6-6		Iowa State (Iowa leads, 40-22)	_
10/26/1918 L 0-19		10/31/1936 L 6-13		10/01/1894 L 8-16	
10/18/1919 L 7-9		11/13/1937 L 0-3		10/26/1895 L 0-24	
10/23/1920 L 3-20	away	11/12/1938 L 3-7	away	10/05/1897 L 0-6	home
10/15/1921 W 14-2		10/07/1939 W 32-29		10/28/1899 W 5-0	
10/21/1922 W 8-7		10/19/1940 L 6-10	away	10/18/1901 W 12-0	
10/20/1923 L 6-9		11/01/1941 W 13-7		11/01/1902 W 12-6	
11/01/1924 L 0-36		10/24/1942 W 14-13		10/29/1904 W 12-6	
10/17/1925 W 12-10		10/16/1943 T 7-7		11/24/1905 W 8-0	
10/16/1926 L 6-13		10/28/1944 L 0-32	away	11/23/1906 L 0-2	home
11/05/1927 L 0-14	home	10/20/1945 L 20-52	home	11/24/1907 L 14-20	away
10/20/1929 T 7-7	home	10/19/1946 W 13-0	away	11/13/1909 W 16-0	home
10/26/1935 W 19-0	awav	10/11/1947 W 27-14		11/05/1910 W 2-0	
10/17/1936 T 0-0		10/02/1948 L 0-7	away	11/18/1911 L 0-9	home
11/23/1940 W 18-7		10/15/1949 W 35-9		11/16/1912 W 20-7	
11/08/1941 W 21-0		10/07/1950 L 7-20		11/15/1913 W 45-7	
10/17/1942 L 7-12	nome	10/04/1952 L 13-20		11/14/1914 W 26-6	
11/06/1943 L 10-19	home	10/24/1953 W 19-13		11/13/1915 L 0-16	
10/14/1944 L 6-40		10/23/1954 W 27-14	away	11/18/1916 W 19-16	away
11/10/1945 L 7-48	away	10/08/1955 W 20-6	home	11/24/1917 W 6-3	home
11/02/1946 L 0-7		9/29/1956 W 27-0		11/09/1918 W 21-0	
10/04/1947 L 12-35		10/12/1957 W 47-7		11/22/1919 W 10-0	
11/06/1948 L 0-14			home	11/20/1920 W 14-10	away
10/08/1949 L 14-20		10/11/1938 W 34-13 10/14/1961 W 27-8	nome		
		1		11/04/1933 W 27-7	
11/11/1950 L 7-21	home	10/13/1962 W 14-10	away	10/20/1934 L 6-31	away
11/10/1951 L 13-40	away	10/12/1963 W 37-26	home	9/17/1977 W 12-10	
11/08/1952 L 13-33	home	10/10/1964 W 21-20	away	9/23/1978 L 0-31	
11/25/1967 L 19-21	home	10/30/1965 L 17-21	away	9/29/1979 W 30-14	home
11/23/1968 W 37-13	awav	10/29/1966 W 20-19	home	9/27/1980 L 7-10	
11/22/1969 W 40-0		10/14/1967 L 17-21		9/19/1981 L 12-23	
11/21/1970 W 22-16		1	home	9/18/1982 L 7-19	
11/20/1971 L 0-31		11/08/1969 W 28-17		9/10/1983 W 51-10	
11/25/1972 W 15-14		11/07/1970 W 42-13		9/08/1984 W 59-21	
10/27/1973 L 0-50		11/13/1971 L 7-14		9/28/1985 W 57-3	
10/26/1974 W 14-12	home	11/18/1972 L 8-16		9/13/1986 W 43-7	
9/11/1975 L 12-27	home	10/18/1975 W 20-10	away	9/19/1987 W 48-9	away
9/11/1976 L 6-24		10/16/1976 L 7-14		9/24/1988 W 10-3	
	away	11/05/1977 L 21-24		9/23/1989 W 31-21	
10/11/1980 L 14-20		11/11/1978 L 14-34		9/22/1990 W 45-35	
10/31/1981 L 7-24		9/08/1979 L 26-30		9/14/1991 W 29-10	
10/30/1982 W 14-13		9/13/1980 W 16-7		9/12/1992 W 21-7	
10/01/1983 L 0-33		10/10/1981 W 42-28		9/11/1993 W 31-28	
9/29/1984 W 21-16		10/09/1982 W 24-20	away	9/10/1994 W 37-9	home
	home	10/29/1983 W 49-3	home	9/16/1995 W 27-10	away
11/08/1986 L 16-20	awav	10/27/1984 W 24-20		9/14/1996 W 38-13	
11/04/1989 L 7-31			home	9/20/1997 W 63-20	
11/03/1990 W 54-28			away	9/12/1998 L 9-27	
10/19/1991 W 24-21			home	9/11/1999 L 10-17	
10/17/1992 W 24-14		11/07/1992 W 14-0	away	9/16/2000 L 14-24	
10/16/1993 L 3-49	home	10/09/1993 L 10-16	away	11/24/2001 L 14-17	away
10/15/1994 L 7-47	away	10/08/1994 L 20-27	home	9/14/2002 L 31-36	
11/04/1995 L 7-26		10/14/1995 W 22-13	home	9/13/2003 W 40-21	



home home home _away home _away home _away _away home home _away home _away home away _ home _away home _away _away home home away home _away home _away _away home _away home _away home _away home _away home home _away _away home home _away home

					2 (IIO WE	JIA	60111
9/11/2004 W	17-10 home	Miami, OH (Io				Michigan Stat		
	3-23away			44-19		9/26/1953		
	27-17 home			29-24		9/25/1954	_ vv	_ 14-10
	13-15away	8/30/2003	_ vv	21-3	home	10/10/1959	_ VV	_ 37-8
	17-5 home	Miami, FL (lov	a traile	0.4)		10/08/1960		
9/11/2010 W	35-3away 35-7 home			6-14	214/21/	11/06/1965 11/05/1966		
	41-44 (3OT)away			0-44		10/25/1969		
9/08/2012 L				21-48		10/23/1909		
	6-9 home 27-21 away			7-24		10/23/1971		
	17-20 home	9/03/1992		7-24	1101116	10/23/19/1		
3/13/2014 L	17-20 Horne	Michigan (lov	ua traile	1/1_//1_//)		11/24/1973		
Iowa Wesleyan (Iowa I	eads 1-0)			28-5	away	11/23/1974		
	91-0away			0-50		11/22/1975		
11/01/1000 W	31 0away	11/08/1902	_ i	0-107	away	11/20/1976		
Kansas (Iowa trails, 4-	6)			3-9		11/19/1977		
	18-14away			9-2		11/25/1978		
	4-24away			7-10		11/17/1979		
	24-35away	11/23/1929				11/22/1980		
	14-12 home			6-10		11/21/1981		
	0-54away			6-7		11/20/1982		
10/26/1896 W				7-27		11/12/1983		
	0-56away			0-6		11/10/1984		
	5-10 home			14-28		10/05/1985		
	7-20away			7-14		10/04/1986		
	21-7 home			0-21		10/03/1987		
				13-14		10/01/1988		
Kansas State (Iowa lea	ds, 5-1)			13-14		10/07/1989		
	16-0 home	10/29/1955	_ L	21-33	away	10/06/1990		
	28-7 home			14-17		10/23/1993		
10/31/1959 W	53-0 home	11/02/1957	T	21-21	away	10/22/1994	_W	19-14
9/26/1987 W	38-13 home	11/01/1958	W	37-14	away	10/07/1995		
9/10/1988 W	45-10away	11/18/1961	L	14-23	away	10/05/1996	_W	_ 37-30
8/26/2000 L	7-27 Kansas City, Mo.	11/17/1962		28-14		10/02/1999		
		11/16/1963	T	21-21	away	10/07/2000	_W	_ 21-16
Kent State (Iowa leads	, 2-0)	11/14/1964	L	20-34	home	10/13/2001	_ L	_ 28-31
	51-0 home			6-51		10/12/2002		
9/04/2004 W	39-7 home			0-55		9/27/2003		
				7-63		10/02/2004		
Knox (Iowa leads, 6-0-				0-31		10/27/2007		
	44-0 home			7-31		10/04/2008		
10/01/1898 T	0-0away	9/14/1974	_	7-24	away	10/24/2009		
11/18/1899 W	33-0away			6-23		10/30/2010		
11/02/1901 W		11/04/1978		0-34	home	11/12/2011	_ L	_ 21-37
	52-14 home	10/17/1981		9-7		10/13/2012		
	61-0 home	10/16/1982	L	7-29	home	10/05/2013	_ L	_ 14-26
10/06/1923 W	44-3 home			13-16				
	4.0)	10/20/1984_	_ w	26-0	home	Minnesota (lo		
Lawrence (lowa leads,	•			12-10		11/02/1891		
10/18/1924 W	13-5 home			17-20		10/26/1901		
		1		10-37		10/25/1902		
Louisiana Monroe (lov				17-17		10/17/1903		
9/24/2011 W	45-17 home			12-26		11/24/1904		
				24-23		10/21/1905		
Louisiana State (Serie				24-43		10/02/1909	_	
1/01/2005 W				28-52		10/28/1911		
1/01/2-14 L	14-21Tampa, Fla.			7-24		10/26/1912		
l 				14-29		10/24/1914		
Luther (lowa leads, 1-0				24-28		10/23/1915		
10/22/1893 W	32-0 home			9-12		11/04/1916		
Maino (loura leada d o	N.			26-32		11/02/1918		
Maine (lowa leads, 1-0				34-9		10/25/1919		
0/3U/2UU8 W	46-3 home			30-27		11/13/1920		
Marguette (Carice *:	I 1 1\			17-30		11/05/1921		
Marquette (Series tied				20-23 (OT)		11/11/1922		
	0-7away	1		6-20		11/17/1923		
9/23/1948 W	14-12 home			30-28		10/25/1924		
Maryland (love testle	0-1)			38-28		11/14/1925		
Maryland (lowa trails,	31-38away			24-16 17-42		11/06/1926 10/22/1927		
10, 10, 2014 L	3. 30away			24-21		10/24/1928		
		11/23/2013	_ v v	∠ , ∠	1101116	11/09/1929		
						·	v v	11

11/09/1929 ___ W ___ 9-7 __ 10/24/1931 ___ L ___ 0-34 _

home

home

home _away home _away _ home _away _away _away _away home _away _away home _away home _away home _away home _away home _away

	0 1 5	MEDIA	GVI
10/22/1932	_ L	6-21	home
10/28/1933	_ L	7-19	away
10/28/1934		12-48	home
		6-13	
11/07/1930		0-52 10-35	away home
11/05/1938	- <u>-</u>	0-28	nome
11/18/1939		13-9	home
10/26/1940 _	_ L	6-34	 away
11/15/1941	L	13-34	home
11/14/1942	L	7-27	away
11/13/1943	L	14-33	away
11/18/1944	L	0-46	home
		20-19 6-16	
11/15/1940	L	13-7	away home
11/13/1948	_ ;;	21-28	home
11/05/1949	L	7-55	away
11/04/1950	W	13-0	away
11/13/1951 _	T	20-20	home
11/11/1952	L	7-17	away
11/14/1953	_ w	27-0	home
11/13/1954	L	20-22	away
		7-0	
11/09/1957	_ w	44-20	home
11/08/1958		28-6	away
11/07/1959	W	33-0	home
11/05/1960	L	10-27	away
11/11/1961 _	L	9-16	home
11/10/1962	_ L	0-10	away
11/09/1963	_ w	27-13	home
10/16/1964	_	13-14 3-14	away
		0-17	
		0-10	
11/02/1968	W	35-28	away
11/01/1969	L	8-35	home
10/31/1970	T	14-14	away
10/16/1971	_ <u>L</u>	14-19	home
10/21/1972	_	14-43	away
10/20/19/3		23-31	_ nome
10/13/13/4	_	17-23 7-31	away home
10/23/1976		22-12	away
10/08/1977	W	18-6	home
10/14/1978	L	20-22	away
10/20/1979	_ L	7-24	home
		6-24	
10/24/1981	L	10-12	home
10/23/1982	vv	21-16	away
		17-23	
11/23/1985		31-9	home
11/22/1986	W	30-27	away
11/21/1987	W	34-20	home
11/19/1988 _	W	31-22	away
11/25/1989	_ <u>L</u>	7-43	home
11/24/1990	L	24-31	away
11/23/1991	vv	23-8	_ nome
11/21/1992	L	21-3	away home
11/19/1994	_ w	49-42	awav
11/25/1995	w	45-3	home
11/23/1996	W	43-24	away
11/22/1997	W	31-0	home
11/21/1998	_	7-49	away
11/20/1999	L	21-25	home
11/18/2000 11/17/2001	L	24-27	away
11/1//2001	w	42-24 45-21	_ nome
11/15/2003		40-22	home
11/13/2004	_ w	29-27	away
			•

JE			
11/19/2005 _	W	52-28	home
11/18/2006 _	L	24-34	away
11/10/2007 _	W	21-16	home
11/22/2008 _	W	55-0 _	away
11/21/2009 _	W	12-0 _	away home
11/27/2010_	L	24-27	away
			away
			home
9/28/2013	W	23-7 _	away
11/08/2014 _	L	14-51	away
Missouri (lov	va trails	. 6-7)	
			away
			home
			away
11/18/1895		0-34	away
11/09/1896	w	12-0	away
11/20/1902	L	0-6	away
11/14/1903	W	16-0	away
10/27/1906	W	24-4	home
10/19/1907_	W	21-6 _	home
10/17/1908_	L	5-10 _	away
			home
10/15/1910 _	L	0-5	away
12/28/2010 _	W	27-24	Tempe, Ariz.
Missouri Sta	te (lowa	leads 1	-0)
			home
Monmouth (
			home
10/01/1927 _	W _	_ 32-6 _	home
10/0//1928_	w _	_ 26-0 _	home
10/06/1929 _	vv	46-0 _	home
Montana (lo	wa lead	s, 1-0)	
10/02/1954	W	48-6	home
	W		home
9/02/2006		41-7 _	home
9/02/2006 Morningside	(lowa l	41-7 _ eads, 4-0	home
9/02/2006 Morningside 10/24/1908 _	e (lowa l W	41-7 _ eads, 4-0 16-0 _	home away
9/02/2006 Morningside 10/24/1908 _ 10/02/1910	(lowa l W _ W _	41-7 _ eads, 4-0 16-0 _ 12-0 _	home away home
9/02/2006 Morningside 10/24/1908 _ 10/02/1910 _ 10/14/1911 _	e (lowa l W W W	41-7 _ eads, 4-0 16-0 _ 12-0 _ 11-5 _	homeaway homeaway
9/02/2006 Morningside 10/24/1908 _ 10/02/1910 _ 10/14/1911 _ 10/09/1915 _	e (Iowa I W W W W	41-7 eads, 4-0 16-0 _ 12-0 _ 11-5 _ 17-6 _	home awayawayaway
9/02/2006 Morningside 10/24/1908 _ 10/02/1910 _ 10/14/1911 _ 10/09/1915 _ Nebraska (lo	e (Iowa I W W W W	eads, 4-0 16-0 _ 12-0 _ 11-5 _ 17-6 _ s, 13-29-	homeawayawayawayaway
9/02/2006 Morningside 10/24/1908 _ 10/02/1910 _ 10/14/1911 _ 10/09/1915 _ Nebraska (lo 11/25/1891 _	e (Iowa I W W W wa trail W	eads, 4-0 16-0 _ 12-0 _ 11-5 _ 17-6 _ 1s, 13-29- 22-0 _	
9/02/2006 Morningside 10/24/1908 _ 10/02/1910 _ 10/14/1911 _ 10/09/1915 _ Nebraska (lo 11/25/1891 _	e (Iowa I W W W wa trail W	eads, 4-0 16-0 _ 12-0 _ 11-5 _ 17-6 _ 1s, 13-29- 22-0 _	
9/02/2006 Morningside 10/24/1908 _ 10/02/1910 _ 10/14/1911 _ 10/09/1915 _ Nebraska (lo 11/25/1891 _ 11/24/1892 _ 11/25/1893 _	e (Iowa I W W W wa trail W T L	eads, 4-0 16-0 12-0 11-5 17-6 ls, 13-29 22-0 10-10 18-20	
9/02/2006 Morningside 10/24/1908 _ 10/02/1910 _ 10/14/1911 _ 10/09/1915 _ Nebraska (lo 11/25/1891 _ 11/24/1892 _ 11/25/1893 _ 11/29/1894 _		eads, 4-0 16-0 12-0 11-5 17-6 17-6 18, 13-29- 10-10 18-20 0-36	
9/02/2006 Morningside 10/24/1908 _ 10/02/1910 _ 10/14/1911 _ 10/09/1915 _ Nebraska (lo 11/25/1891 _ 11/24/1892 _ 11/29/1894 _ 11/19/1895 _	e (lowa l	eads, 4-C 16-0 12-0 11-5 17-6 17-6 19-10 18-20 18-20 0-36 0-6 0-6	home away homeaway away 3)Omaha, Neb. Omaha, Neb. Omaha, Neb. Omaha, Neb. Omaha, Neb. Omaha, Neb.
9/02/2006 Morningside 10/24/1908 _ 10/02/1910 _ 10/14/1911 _ 10/09/1915 _ Nebraska (lo 11/25/1891 _ 11/24/1892 _ 11/25/1893 _ 11/29/1894 _ 11/19/1895 _ 11/26/1896 _	e (lowa l	eads, 4-C 16-0 12-0 11-5 17-6 18-13-29- 22-0 10-10 18-20 0-36 0-6 0-0	home away homeaway away 3) Omaha, Neb.
9/02/2006 Morningside 10/24/1908 _ 10/02/1910 _ 10/14/1911 _ 10/09/1915 _ Nebraska (lo 11/25/1891 _ 11/24/1892 _ 11/29/1894 _ 11/19/1895 _ 11/26/1896 _ 11/28/1896	(lowa	41-7 _ eads, 4-0 16-0 12-0 11-5 17-6 _ ls, 13-29 22-0 10-10 18-20 0-36 0-6 0-0 6-0	homeawayhomeawayaway 3)Omaha, NebOmaha, NebOmaha, NebOmaha, NebOmaha, NebOmaha, NebOmaha, NebOmaha, NebOmaha, NebOmaha, Neb.
9/02/2006 Morningside 10/24/1908 _ 10/02/1910 _ 10/14/1911 _ 10/09/1915 _ Nebraska (lo 11/25/1891 _ 11/24/1892 _ 11/29/1894 _ 11/19/1895 _ 11/28/1896 _ 11/28/1896 _ 11/25/1897 _	(lowa lange W	41-7 eads, 4-C 16-0 12-0 11-5 17-6 ls, 13-29 22-0 10-10 18-20 0-36 0-6 0-6 0-6 0-6 0-6	homeawayhomeawayaway 3)Omaha, NebOmaha, Neb.
9/02/2006	(lowa l	41-7 eads, 4-0 16-0	homeawayhomeawayaway 3)Omaha, NebOmaha, Neb.
9/02/2006	(lowa	41-7 eads, 4-C 16-0 12-0 11-5 17-6 ls, 13-29 22-0 10-10 18-20 0-6 0-6 0-6 0-6 6-5 30-0	homeawayawayaway 3)Omaha, NebOmaha, Neb.
9/02/2006 Morningside 10/24/1908 _ 10/02/1910 _ 10/14/1911 _ 10/09/1915 _ Nebraska (lo 11/25/1891 _ 11/24/1892 _ 11/29/1894 _ 11/19/1895 _ 11/26/1896 _ 11/25/1897 _ 11/24/1898 _ 11/04/1899 _ 10/31/1903 _	(lowa	41-7 eads, 4-C 16-0 12-0 11-5 17-6 is, 13-29 22-0 10-10 _ 18-2036 0-6 0-6 6-0 6-5 30-0 6-17	homeawayhomeaway _away 3)Omaha, NebOmaha, Neb.
9/02/2006	(lowa	41-7 eads, 4-C 16-0 12-0 11-5 17-6 is, 13-29 22-0 10-10 _ 18-20 _ 0-36 0-6 0-6 0-6 0-6 0-6 0-6 0-6 0-6 0-6 0-6 0-6 0-7 6-17 6-17	homeawayhomeawayaway 3)Omaha, NebOmaha, Neb
9/02/2006	(lowa	41-7	homeawayhomeawayaway 3)Omaha, NebOmaha, Neb
9/02/2006	(lowa	eads, 4-C 16-0 12-0 11-5 17-6 17-6 18-20 0-36 0-6 0-0 0-6 0-6 0-6 0-6 0-7 0-6 0-7 0-7 0-7 0-7 0-7 0-7 0-7 0-7 0-7 0-7	homeawayhomeawayaway 3)Omaha, NebOmaha, Nebhomeawayhomeaway
9/02/2006	(lowa	eads, 4-C 16-0 12-0 11-5 17-6 18-20 0-36 0-6 0-0 0-6 0-6 3-0 6-17 6-17 6-17 6-17 6-12 0-12	homeawayhomeawayaway 3)Omaha, NebOmaha, NebOmaha, NebOmaha, NebOmaha, NebOmaha, Neb. Council Bluffs, Iowa Council Bluffs, Iowahomeawayhomeawayaway
9/02/2006	(lowa	eads, 4-C 16-0 12-0 11-5 17-6 17-6 18-13-29- 22-0 10-10 18-20 0-36 0-6 0-0 0-6 0-6 30-0 6-17 6-17 6-17 8-11 6-6 0-12 7-16	homeawayhomeawayaway 3)Omaha, NebOmaha,
9/02/2006	(lowa	eads, 4-C 16-0 12-0 11-5 17-6 17-6 18-13-29 22-0 10-10 18-20 0-36 0-6 0-0 0-6 0-6 0-0 0-6 16-17 6-17 6-17 8-11 6-6 0-12 7-16 7-52	homeawayhomeawayaway 3)Omaha, NebOmaha, NebOmaha, NebOmaha, NebOmaha, NebOmaha, Neb. Council Bluffs, Iowa Council Bluffs, Iowaomaha, Nebhomeawayawayawayawayawayaway
9/02/2006	(lowa	eads, 4-0 16-0 12-0 11-5 17-6 17-6 18-13-29- 22-0 10-10 18-20 0-36 0-6 0-6 0-6 0-6 6-5 30-0 6-17 6-17 8-11 6-6 0-12 7-16 7-52 17-34	homeawayhomeawayawayaway 3) Omaha, Neb home away home away home away home away home away home
9/02/2006	(lowa	eads, 4-0 16-0 12-0 11-5 17-6 17-6 18, 13-29- 22-0 10-10 18-20 0-36 0-6 0-0 0-6 6-5 30-0 6-17 6-17 8-11 6-6 0-12 7-52 17-34 0-47	homeawayhomeawayawayaway 3)Omaha, NebOmaha, Nebaway
9/02/2006	(lowa	eads, 4-0 16-0 12-0 11-5 17-6 17-6 18, 13-29- 22-0 10-10 18-20 0-36 0-6 0-0 0-6 6-5 30-0 6-17 6-17 8-11 6-6 0-12 7-52 17-34 0-47	homeawayhomeawayawayaway 3)Omaha, NebOmaha, Nebaway
9/02/2006	(lowa	eads, 4-0 16-0 12-0 11-5 17-6 18, 13-29- 22-0 10-10 18-20 0-36 0-6 0-0 0-6 6-0 0-6-17 6-17 8-11 6-6 0-12 7-52 17-34 0-47 12-0 18-0 12-7	homeawayawayawayawayaway
9/02/2006	(lowa	eads, 4-0 16-0 12-0 11-5 17-6 18, 13-29 22-0 10-10 18-20 0-6 0-6 0-6 0-6 0-6 0-6 0-7 8-11 6-6 0-12 7-52 17-34 0-47 12-0 18-0 18-0 12-7 0-7 0-7	homeawayawayawayawayawayaway 3)Omaha, NebOmaha,
9/02/2006	(lowa	41-7 _ eads, 4-C _ 16-0 12-0 11-5 17-6 _ ls, 13-29 22-0 10-10 18-20 0-36 0-6 0-6 6-5 30-0 6-17 6-17 8-11 6-6 7-52 17-34 0-47 12-0 18-0 12-7 0-7 13-14	home away home away away away away away away 3) Omaha, Neb. Abel Omaha, Neb. Omaha, Neb. Abel Abel Abel Abel Abel Abel Abel Abel
9/02/2006	(lowa	41-7 _ eads, 4-C _ 16-0 _ 11-0 _ 11-5 _ 17-6 _ 18, 13-29- 22-0 _ 10-10 _ 18-20 _ 0-36 _ 0-6 _ 0-6 _ 0-6 _ 6-5 _ 30-0 _ 6-17 _ 6-17 _ 8-11 _ 6-6 _ 7-52 _ 17-34 _ 0-47 _ 12-0 _ 18-0 _ 12-7 _ 12-7 _ 0-7 _ 13-14 _ 6-7 _ 13-14 _	homeawayawayawayawayawayaway
9/02/2006	(lowa	41-7 _ eads, 4-C _ 16-0 _ 11-0 _ 11-5 _ 17-6 _ 18, 13-29- 22-0 _ 10-10 _ 18-20 _ 0-36 _ 0-6 _ 0-6 _ 0-6 _ 0-6 _ 6-5 _ 30-0 _ 6-17 _ 6-17 _ 8-11 _ 6-6 _ 17-52 _ 17-34 _ 0-47 _ 12-0 _ 18-0 _ 12-7 _ 0-7 _ 13-14 _ 6-7 _ 13-14 _ 6-7 _ 13-14 _ 11-10 _ 13-14 _ 13-14 _ 11-10 _ 13-14 _	homeawayawayawayawayaway
9/02/2006	(lowa	41-7 _ eads, 4-C _ 16-0 _ 11-0 _ 11-5 _ 17-6 _ 18, 13-29- 22-0 _ 10-10 _ 18-20 _ 0-36 _ 0-6 _ 0-6 _ 0-6 _ 0-6 _ 6-5 _ 30-0 _ 6-17 _ 6-17 _ 8-11 _ 6-6 _ 17-52 _ 17-34 _ 0-47 _ 12-0 _ 18-0 _ 12-7 _ 0-7 _ 13-14 _ 6-7 _ 13-14 _ 0-28 _	home
9/02/2006	(lowa	41-7 _ eads, 4-C _ 16-0 _ 11-0 _ 11-5 _ 17-6 _ 18, 13-29- 22-0 _ 10-10 _ 18-20 _ 0-36 _ 0-6 _ 0-6 _ 0-6 _ 0-6 _ 6-5 _ 30-0 _ 6-17 _ 6-17 _ 8-11 _ 6-6 _ 17-52 _ 17-34 _ 0-47 _ 12-0 _ 18-0 _ 12-7 _ 0-7 _ 13-14 _ 6-7 _ 13-14 _ 0-28 _ 0-14 _	home away homeaway away 3)Omaha, Neb. Omaha, Neb. Allow away home
9/02/2006	(lowa	41-7 _ eads, 4-C _ 16-0 _ 11-0 _ 11-5 _ 17-6 _ 18, 13-29- 22-0 _ 10-10 _ 18-20 _ 0-36 _ 0-6 _ 0-6 _ 0-6 _ 0-6 _ 6-5 _ 30-0 _ 6-17 _ 6-17 _ 8-11 _ 6-6 _ 17-52 _ 17-34 _ 0-47 _ 12-0 _ 18-0 _ 12-7 _ 0-7 _ 13-14 _ 6-7 _ 13-14 _ 0-28 _ 0-14 _	home

ALL-TIM	ИΕ	SERIES R	ESULTS
11/22/1941	_ L_	13-14	away
		27-0	
11/20/1943	_ W	33-13	away
11/04/1944	_ W	27-6	home
11/24/1945	_ L_	6-13	away
		21-7	
		21-24	
		0-57	
		10-7 7-42	
		7-42 7-42	
		13-42	
		7-20	
		7-13	
11/29/2013	_ W	38-17	away
11/28/2014	_ L_	34-37 (OT) _	home
		(lowa leads, 1-0	
9/30/1995	_ W	59-21	home
Nouth Couplin	- 64		2 2)
		ate (Iowa trails, (20-28	
11/20/1905		20-26 23-28	nome
8/29/1992	_ i-	14-24 _ E. R	/ttlarita, Ga. utherford, N. J.
0,23,1332			attrettora, 11. 5.
North Dakota	(lov	va leads, 1-0)	
10/09/1926	_ W	40-7	home
		te (Iowa leads, 2	
		39-0	
9/20/1947	_ W	59-0	home
Northorn Illin	oic (lowa leads, 8-1)	
		48-20	home
		57-3	
		58-7	
11/06/1993	_ W	54-20	home
9/18/1999	_ W	24-0 24-14	home
10/28/2006	_ W	24-14	home
		16-3	
		18-17	
8/31/2013	_ L_	27-30	nome
Northern low	a (lo	wa leads, 16-1)	
		5-11	awav
9/23/1899	W	22-0	home
10/06/1900	W	69-0	home
10/05/1901	_ W	16-0	home
		26-5	
10/03/1903	_ W	29-0	home
10/22/1904	_W	11-5	home
10/28/1905	_ W	41-5	home
10/07/1912	_ vv	35-7	nome
		45-3 95-0	
9/09/1995	— vv	34-13	home
9/06/1997		66-0	home
9/17/2005	_ W	45-21	home
9/05/2009	_ W	17-16	home
9/15/2012	_ W	27-16	home
8/30/2014	_ W	31-23	home
_			
		va leads, 49-24-	
10/16/1897	_ W	12-6	away
11/23/1900 <u> </u>	_ 1_	5-5	away
10/08/1910		5-10	away

10/08/1910 L 5-10 11/25/1911 W 6-0 10/29/1913 W 78-6

11/11/1916 __ L __ 13-20 ____ 11/17/1917 __ L __ 14-25 ___ 11/16/1918 __ W __ 23-7 ____

11/07/1914 ___ W ___ 27-0 _____away 10/16/1915 W 9-6 home

___away

__ home

11/08/1919	_ W _	14-7	away
11/06/1920	_ W	20-0	home
		14-0	
		37-3	
		17-14	
		6-13	
11/29/192/	_	0-12 0-19	away
		6-19 6-44	
		7-0	
		20-7	
11/23/1935	_	0-0	away
10/03/1936	_ L	7-18	away
11/25/1939	_ T	7-7	away
10/22/1949	_ W	28-21	home
		39-14	
10/26/1957	_W _	6-0	away
		26-20	
		10-14	
10/01/1960	_ W _	42-0	away
		0-9	
10/22/1966	_	15-24	home
		24-39 68-34	
		3-28 23-12	
		15-31	
10/13/1973	_ L	35-10	away home
		24-21	
10/30/1976	_ W _	13-10	home
9/10/1977	_ w _	24-0	home
		20-3	
10/13/1979	W	58-6	away
		25-3	
		64-0	
		45-7	
10/08/1983	_W _	61-21	home
		31-3	
10/26/1985	_ W _	49-10	away
10/25/1986	_ w _	27-20	nome
		52-24	
10/29/1988	_ vv _	35-10 35-22	nome
10/26/1969	_ vv _	55-22 56-14	away
		24-10	
11/14/1992	_ w _	56-14	home
11/13/1993	_ :	23-19	away
11/12/1994	W	49-13	home
		20-31	
11/09/1996	_ L	13-40	home
11/15/1997	_ L	14-15	away
10/10/1998	_W _	26-24	home
		21-23	
		27-17	
11/10/2001	_ W _	59-16	away
11/09/2002	_ W _	62-10	home
11/05/2005	_	27-28 7-21	away
11/04/2000	_ L	7-21 28-17	Home
		17-22	
		10-17	
		17-21	
10/15/2011		41-31	home
10/27/2012	_ L	17-28	away
10/26/2013	_ W	17-10 (OT)	home
11/01/2014	_ W _	48-7	home
Notre Dame (rails, 8-13-3) 10-7	homo
10/00/1921	_ vv _	10-7 7-6	nome
11/16/1940	_ W _	7-0 7-0	away
		0-56	
		6-41	

			2 0
10/25/1947	L	0-21	away
		12-27	
		7-28	
		14-14	
11/24/1951		20-20	awav
		0-27	
		14-14	
		18-34	
11/19/1955		14-17	away
11/24/1956	- L-	48-8	away
		21-13	
11/23/1337	- VV -	31-21	away
11/22/1930	_ '' -	19-20	nome
11/19/1960	_ VV _	28-0	away
		42-21	
		12-35	
		0-28	
		6-56	
10/05/1968	_ L_	28-51	home
Ohio State (lo	wa tr	(ails 14-47-3)	
		12-9	away
11/27/1923	- W -	20-0	away
10/14/1024	- VV -	0-0	away
10/14/1924	_ '	0-0	Home
10/24/1925	_ vv _	15-0	away
		6-23	
10/08/1927	_ L	6-13	away
11/10/1928	_ VV _	14-7	away
		6-7	
		7-40	
10/07/1944	_ L	0-34	away
10/06/1945	_ L_	0-42	away
10/18/1947	_ T_	13-13	away
		14-7	
10/28/1950	_ L_	21-83	away
10/27/1951	_ L	21-47	away
10/25/1952	_ W _	8-0	home
10/16/1954	_ L_	14-20	away
11/12/1955	L	10-20	away
11/17/1956	W	6-0	home
11/16/1957	L	13-17	awav
		28-38	
11/14/1959	w	16-7	awav
11/12/1960	w	35-12	home
11/04/1961	- '' -	13-29	nome
11/03/1962	- L_	28-14	away
11/03/1962	- '' -	3-7	110111C
10/21/1064	_	19-21	away
10/31/1904		0-38	nome
11/13/1903		0-36	away
11/12/1900		10-14	nome
11/18/196/		10-21	away
		27-33	
9/11/19/1	_ L_	21-52	away
9/16/1972	_	0-21	away
11/17/1973	_ L_	13-55	away
		10-35	
		0-49	
		14-34	
10/15/1977	_ L_	6-27	home
10/21/1978	_ L_	7-31	away
		7-34	
		7-41	
9/24/1983	_ W _	20-14	home
9/22/1984	_ L	26-45	away
11/02/1985	_ L	13-22	away
11/01/1986	_ L_	10-31	home
11/14/1987	W	29-27	away
		24-24	
11/11/1989	L	0-28	awav
11/10/1990	_ L	26-27	home
11/02/1991	W	16-9	away
10/31/1992	L	15-38	home
10/31/1992			

10/28/1995 ___ L ___ 35-56 ____

I J M E I	IA	GOIDE	• ·
10/26/1996	L	26-38	home
		7-23	
		14-45	
10/20/1000	·	11 //1	2001110
10/30/1999		11-41	_away
10/21/2000		10-38	₋ nome
10/18/2003	- └	10-19	_away
10/16/2004	_W	33-7	home
9/24/2005	_ L	6-31	_away
9/30/2006	L	17-38	home
11/14/2009	1	24-27, OT	awav
11/20/2010	- 	17-20	home
10/10/2010		24-34	_ 1101116
10/19/2013			_away
Oklahoma (lov	va traile	s 0-2)	
			214/21/
9/15/19/9		6-21	_away
12/30/2011	. L	14-31 Temp	e, Arız.
Oklahoma Sta	ta (Sari	ostiad 1-1)	
0/20/1022	///	20.0	h
9/29/1923	_ vv	29-0	. nome
10/04/1930	. L	0-6	nome
Oregon (lowa	traile 1	- 2 1	
			h
10/29/1949	_ vv	. 34-31	. nome
		6-44	
9/24/1994	_ L	18-40	_away
Oregon State (lowa le	eads, 7-5)	
10/06/1956	_W	14-13	home
1/01/1957	W	35-19 Pasaden	a, Calif.
09/24/1960	W	35-19 Pasaden 22-12	home
9/29/1962	w	28-8	home
0/25/1065	· · · · · · · · · · · · · · · · · · ·	27-7	21101110
0/24/1066	- vv	217	_avvay
9/24/1900	- <u>-</u>	3-17	. nome
9/30/196/	. L	18-38 21-20	nome
9/21/1968	_W		home
9/20/1969	_ L	14-42	home
9/19/1970	L	14-21	_away
9/18/1971	L	19-33	awav
9/18/1971 9/23/1972	_ L	. 19-33 . 19-11	_away home
9/18/1971 9/23/1972	. L	. 19-33 . 19-11	_away home
9/18/1971 9/23/1972 P & S (lowa tra	_W	19-11	_away home
9/23/1972 P & S (lowa tra	. W ils, 0-1)	19-11	home
9/23/1972 P & S (lowa tra 10/23/1897	_W ils, 0-1) _ L	0-14	home
9/23/1972 P & S (lowa tra 10/23/1897 Parsons College	. W ils, 0-1) _ L je (lowa	0-14a leads, 1-0)	home home
9/23/1972 P & S (lowa tra 10/23/1897 Parsons College	. W ils, 0-1) _ L je (lowa	0-14	home home
9/23/1972 P & S (lowa tra 10/23/1897 Parsons Colleg 10/19/1895	W ils, 0-1) _ L je (lowa _ W	0-14 a leads, 1-0) 28-0	home home
9/23/1972 P & S (lowa tra 10/23/1897 Parsons College 10/19/1895 Penn College (. W ils, 0-1) . L je (lowa . W lowa le	19-11 0-14 a leads, 1-0) 28-0 ads, 2-0)	home home away
9/23/1972 P & S (lowa tra 10/23/1897 Parsons College 10/19/1895 Penn College (. W ils, 0-1) . L je (lowa . W lowa le	19-11 0-14 a leads, 1-0) 28-0 ads, 2-0)	home home away
9/23/1972 P & S (lowa tra 10/23/1897 Parsons Colleg 10/19/1895 Penn College (11/28/1895	W ils, 0-1) L je (lowa W lowa le	0-14 a leads, 1-0) 28-0	home home away away
9/23/1972 P & S (lowa tra 10/23/1897 Parsons Colleg 10/19/1895 Penn College (11/28/1895	W ils, 0-1) L je (lowa W lowa le	19-11 0-14 a leads, 1-0) 28-0 ads, 2-0) 14-12	home home away away
9/23/1972 P & S (lowa tra 10/23/1897 Parsons Colleg 10/19/1895 Penn College (11/28/1895 10/14/1899	ils, 0-1) L ge (lowa W lowa le	19-11	home home away away
9/23/1972 P & S (lowa tra 10/23/1897 Parsons College 10/19/1895 Penn College (11/28/1895 10/14/1899 Penn State (low	ils, 0-1) L ge (lowa W lowa le W W wa trail	19-11	home home away away home
9/23/1972 P & S (lowa tra 10/23/1897 Parsons College 10/19/1895 Penn College (11/28/1895 10/14/1899 Penn State (low 11/15/1930	W	19-11	home home away away home
9/23/1972 P & S (lowa tra 10/23/1897 Parsons College 10/19/1895 Penn College (11/28/1895 10/14/1899 Penn State (low 11/15/1930 9/25/1971		19-11	home home away away home home
9/23/1972 P & S (lowa tra 10/23/1897 Parsons College 10/19/1895 Penn College (11/28/1895 10/14/1899 Penn State (lot 11/15/1930 9/25/1971 9/30/1972	W ils, 0-1) _ L ge (lowa W lowa le W W wa trail W L	19-11	_ home _ away _ away _ home _ home _ home _ away
9/23/1972 P & S (lowa tra 10/23/1897 Parsons College 10/19/1895 Penn College (11/28/1895 10/14/1899 Penn State (lot 11/15/1930 9/25/1971 9/30/1972	W ils, 0-1) _ L ge (lowa W lowa le W W wa trail W L	19-11	_ home _ away _ away _ home _ home _ home _ away
9/23/1972	W	19-11	_ home _ away _ away _ home _ home _ home _ away _ away _ away
9/23/1972	W	19-11	_ home _ away _ away _ home _ home _ home _ away _ home _ away _ away _ home
9/23/1972	W	19-11	_ home _ away _ away _ home _ home _ home _ away _ away _ home
9/23/1972	W Ils, 0-1)	19-11	_ home _ away _ away _ home _ home _ away _ away _ home _ away _ home _ home _ away
9/23/1972	W	19-11	_ home _ away _ away _ home _ home _ away _ away _ home _ away _ home _ away _ away _ away _ away _ away
9/23/1972	watrail L L watrail L L L L L L L L L L L L L	19-11	_ home _ away _ away _ home _ home _ home _ away _ away _ home _ home _ away _ home _ away _ home
9/23/1972	w ils, 0-1) lowa le w w wa trail L L L L W L L L	19-11	_ home _ away _ away _ home home _ away _ home home _ away _ home _ away _ home _ home _ away _ home
9/23/1972	w ils, 0-1) lowa le w w wa trail L L L L W L L L	19-11	_ home _ away _ away _ home home _ away _ home home _ away _ home _ away _ home _ home _ away _ home
9/23/1972	w	19-11	_ home _ away _ away _ home _ home _ away _ home home _ away _ home _ away _ home _ away _ home _ away
9/23/1972	w ils, 0-1) L je (lowa le W lowa le W lowa trail W L	19-11	_ home _ away _ away _ home _ home _ away _ away _ home _ away _ home _ away _ home _ away _ home _ home
9/23/1972	w ils, 0-1) L je (lowa le W lowa le W lowa trail W L W W L L L L L L L L L L L L W W W L L L L L L L L W W W W W W L L L L L L L L W	19-11	_ home _ away _ away _ home _ home _ away _ away _ home _ away _ home _ away _ home _ away _ home _ home _ away _ home _ home _ away
9/23/1972	w ils, 0-1) L je (lowa le W lowa le L lowa le W lowa le W lowa le L lowa le L lowa le L lowa le L lowa le lo	19-11	_ home _ away _ away _ home _ home _ away _ away _ home _ away _ home _ away _ home _ away _ home _ home
9/23/1972	w	19-11	_ home _ away _ away _ home _ home _ away _ home _ away _ home _ away _ home _ home _ away
9/23/1972	w ils, 0-1) L ge (lowa le W lowa le W lowa trail	19-11	_ home _ away _ away _ home _ home _ away _ home _ away _ home _ home _ away _ home _ home _ away _ home
9/23/1972	W	19-11	_ home _ away _ away _ home _ home _ away
9/23/1972	W	19-11	_ home _ away _ away _ home _ home _ away _ home
9/23/1972	W	19-11	_ home _ away _ away _ home _ home _ away _ home
9/23/1972	W	19-11	home home away home home away
9/23/1972	W	19-11	home home away home home away
9/23/1972	W	19-11	home home away home home away
9/23/1972	W	19-11	_ home _ away _ home _ home _ home _ away _ home _ home _ away
9/23/1972	W	19-11	_ home _ away _ home _ home _ home _ away _ home _ home _ away _ home
9/23/1972	W	19-11	_ home _ away _ home _ home _ home _ away _ home _ home _ away
9/23/1972	W	19-11	_ home _ away _ home _ home _ home _ away _ home _ home _ away



Pittsburgh (So	eries ti	ied, 3-3)	
10/03/1931	_ L	0-20 34-17	home
9/26/1952	- <u>-</u> -	14-26	away
9/20/2006	_ L	20-21 31-27	away home
9/20/2014	_ w _	24-20	away
Purdue (Iowa			
		16-0	home
11/11/1911	W	11-0	away
11/06/1915	_ L	13-19	away
10/21/1916	_W _	24-6	home
10/21/1921	_W	13-6	away
10/26/1922	_ vv _	56-0 7-0	nome
11/16/1929	_ `` _	0-7	away
10/18/1930	_ L	0-20	home
		0-22	
11/12/1932	_ L	0-18	home
11/18/1933	_ vv _	14-6 6-13	away
		6-12	
11/14/1936	_ L	0-13	home
10/30/1937	_ L	0-13	away
10/29/1938	_ T	0-0	home
		4-0	
10/25/1940	_	6-21 6-7	nome
10/31/1942	_ L	13-7	home
10/23/1943	_ L	7-28	away
		7-26	
10/13/1945	_ L	0-40	away
		16-0 0-21	
10/16/1948		13-20	home
10/01/1949	W	21-7	away
10/21/1950	_W _	33-21	home
10/06/1951	- <u>-</u> -	30-34	away
10/11/1952	_ L	14-41 26-0	away
11/06/1954	- w -	20-0 25-14	away home
10/15/1955	_ T	20-20	home
10/27/1956	_ W _	21-20	away
10/24/1959	_ L	7-14	away
10/22/1960	_ W _	21-14 0-9	home
		0-9 3-26	
10/26/1963		0-14	away
10/24/1964	_ L	14-19	home
10/09/1965	_ L	14-17	home
10/08/1966	- <u>-</u> -	0-35	away
10/26/1967	_	22-41 15-44	nome
		31-35	
10/17/1970	_ L	3-24	home
10/02/1971	_ L	13-45	away
10/07/1972	_	0-24	home
11/03/19/3		23-48 14-38	nome
11/15/1975	- <u>-</u> _	18-19	away
11/13/1976	_ L	0-21	home
10/22/1977	_ L	21-34	away
		7-34	
		14-20 13-58	
11/07/1981	_ L	13-36 33-7	away home
11/06/1982	_ L	7-16	away
10/15/1983	_ W _	31-14	home
10/13/1984	_W _	40-3	away
11/16/1985	_ W/ _	27-24 42-14	away
10/24/1987	_ w _	42-14 38-14	home
.0,2 ,, 1,00,		50 .	

) E			
10/22/1988	W	_ 31-7	away
11/18/1989	W	24-0	away
		_ 38-9	
		_ 31-21	
10/24/1992	L	_ 16-27	home
		_ 26-17 _ 21-21	
11/01/1997	W	_ 35-17	away home
10/31/1998	ï —	_ 14-36	away
10/06/2001	L	14-23	away
10/05/2002	W	31-28	home
		_ 14-27	
11/06/2004	W	_ 23-21	home
10/08/2005	W	_ 34-17 _ 47-17	away
10/07/2000	VV	6-31	Home
11/15/2008	W	_ 22-17	home
11/19/2011	W	31-21	away
11/10/2012	L	24-27	home
11/09/2013	W	_ 38-14	away
11/27/2014	W	_ 24-10	away
Ripon College	(lowa i	leads, 1-0)	
		_ 61-6	home
Rush College (S	Sorios	tiod 1 1)	
		_ 11-15	21//21/
10/21/1899	W	_ 17-0	away home
St. Louis (lowa			
11/30/1905	W	_ 31-0	away
10/10/1925	W	_ 0-39 _ 41-0	away home
			1101116
San Diego Stat			C 11.C
12/30/1986	VV	_ 39-38San Die	ego, Calif.
Simpson Colleg			
		_ 12-0	home
10/12/1900	W	_ 47-0	home
10/12/1900 10/18/1902 11/06/1903	W W	_ 47-0	home
10/18/1902 11/06/1903	W	_ 47-0 _ 10-0 _ 35-2	home
10/18/1902 11/06/1903 South Carolina	W W	_ 47-0 _ 10-0 _ 35-2 leads, 1-0)	home away home
10/18/1902 11/06/1903 South Carolina	W W	_ 47-0 _ 10-0 _ 35-2	home away home
10/18/1902 11/06/1903 South Carolina 1/1/2009 South Dakota (W W (lowa W	_ 47-0	home away home mpa, Fla.
10/18/1902 11/06/1903 South Carolina 1/1/2009 South Dakota (11/10/1917	W W (lowa W lowa l	_ 47-0	home away home mpa, Fla. home
10/18/1902 11/06/1903 South Carolina 1/1/2009 South Dakota (11/10/1917 11/01/1919	W (lowa W lowa l W W	_ 47-0	homeaway home mpa, Fla home home
10/18/1902 11/06/1903 South Carolina 1/1/2009 South Dakota (11/10/1917 11/01/1919	W (lowa W lowa l W W	_ 47-0	homeaway home mpa, Fla home home
10/18/1902 11/06/1903 South Carolina 1/1/2009 South Dakota (11/10/1917 11/01/1919 11/03/1928 9/29/1934	W W (Iowa W Elowa I W W W	_ 47-0	homeaway home mpa, Fla home home home home home
10/18/1902 11/06/1903 South Carolina 1/1/2009 South Dakota (11/10/1917 11/01/1919 11/03/1928 9/29/1934 10/05/1935	W W (lowa W Ilowa l W W W W W	_ 47-0	homeaway home mpa, Fla home home home home home home
10/18/1902 11/06/1903 South Carolina 1/1/2009 South Dakota (11/10/1917 11/03/1928 9/29/1934 10/05/1935 10/10/1936	W W (Iowa W Iowa I W W W W W W	_ 47-0	homeaway home mpa, Fla home home home home home home home
10/18/1902 11/06/1903 South Carolina 1/1/2009 South Dakota (11/10/1917 11/03/1928 9/29/1934 10/05/1935 10/10/1936 9/30/1939	W W (Iowa W Ilowa I W W W W W W W W	47-0	homeaway home mpa, Fla home home home home home home home home home
10/18/1902	W W (lowa W V W _ W	47-0	homeaway home mpa, Fla home home home home home home home home home
10/18/1902	W	47-0	homeawayhome mpa, Flahomehomehomehomehomehomehomehomehome
10/18/1902	W	47-0	homeawayhome mpa, Flahomehomehomehomehomehomehomehomehome
10/18/1902	W W (Iowa I W W W W W W w	47-0	home away home home home home home home home home
10/18/1902	W W (Iowa I W W W W W W w	47-0	home away home home home home home home home home
10/18/1902	W	47-0	home away home home home home home home home home
10/18/1902	W	47-0	mpa, Fla. home home home home home home home home
10/18/1902	W	47-0	mpa, Fla. home home home home home home home home
10/18/1902	W	47-0	homeawayhome mpa, Flahomehomehomehomehomehomehomehomeawayawayawayhomehome
10/18/1902	W	47-0	mpa, Fla. home home home home home home home home
10/18/1902	W	47-0	mpa, Fla. home home home home home home home home
10/18/1902	W	47-0	mpa, Fla. home home home home home home home home
10/18/1902	W	47-0	mpa, Fla. home home home home home home home home
10/18/1902	W	47-0	homeawayhome mpa, Flahomehomehomehomehomehomehomehomeawayawayawayawayhomeawayhomeawayhomeawayliami, Fla.
10/18/1902	W	47-0	homeawayhome mpa, Flahomehomehomehomehomehomehomeawayawayawayhomeawayhomeawayliami, Flaaway
10/18/1902	W	47-0	homeawayhome mpa, Flahomehomehomehomehomehomehomeawayawayawayhomeawayhomeawayliami, Flaawayhomeawayhomeawayhomeawayhomeawayhomeawayhomeawayhomeawayhomeaway
10/18/1902	W	47-0	homeawayhome mpa, Flahomehomehomehomehomehomehomeawayawayawayhomeawayhomeawayliami, Flaawayhomeawayhomeawayhomeawayhomeawayhomeawayhomeawayhomeawayhomeaway

Temple (lowa 11/21/1936		1-0) _ 25-0	away
Tennessee (lo		ls, 1-2) _ 28-22	Atlanta Ga
8/30/1987	- ;; —	22-23 East Rutl	nerford, N. J.
1/2/2015	L	28-45Jack	sonville, Fla.
Tennessee Te 9/3/2011		a leads, 1-0) 34-7	home
Texas (Series,	tied. 1	-1)	
		55-17Ana	aheim, Calif.
12/30/2006	_ L	24-26 _ San Ar	ntonio, Calif.
Texas A&M (lo 10/10/1931		0-29	away
Texas-El Paso	(lowa l	eads 1-0)	
		_ 69-7	home
Texas Christia	an (low	a leads, 2-1)	
9/27/1958	W	_ 17-0	home
		_ 24-9	
9/28/1968	L	_ 17-28	away
Texas Tech (Io			–
		_ 27-0San An	
12/29/2001	_ w	_ 19-16 _San An	tonio, lexas
Tulsa (Iowa le			
9/30/1989	_ W	_ 30-22	home
9/04/1993	W	_ 26-25	home
9/21/1996	_ L	_ 20-27	away
9/13/1997	_ W	_ 54-16	home
UCLA (Iowa ti			
		_ 3-27	
9/26/1947	_	_ 7-22	away
		_ 25-41	
9/22/1973		13-33 18-55	away
		_ 21-10	
		16-34	
9/26/1981	w	20-7	home
		_ 28-45 Pasa	adena, Calif.
* Iowa was a	awarde	d a forfeit	
Upper Iowa (I			
10/22/1898	vv	_ 23-5 _ 57-0	home
9/28/1900	_ vv	_ 57-0	nome
Utah (lowa tra			
10/0//19/8	_	_ 9-13	nome
Utah State (Id			
9/28/1957	_ W	_ 70-14	home
9/21/2002	_W	48-7	home
Wabash Colle			
		_ 28-7	
10/15/1927	_ W	_ 38-0	home
Washington (
5/25/195/ 10/05/1063	_ L	_ 0-14 _ 17-7	away
10/03/1903	_ vv	_ 17-7 _ 28-18	away home
		0-28 Pas	
1/01/1990		_ 34-46 Pasa	adena, Calif.
		38-18 El	
		owa leads, 3-1-1	
		_ 54-12	
		_ 20-13	
		_ 14-14	
9/18/1965	_ L	_ 0-7	home
		_ 61-35	

Washington, N			
11/15/1902	_W	61-0	away
11/26/1903	_W	12-2	away
11/19/1910	_W	38-0	away
9/19/1942	_W	26-7	_ home
Western Michi			
		21-27	
11/17/2007	_ L	19-28	_ home
9/21/2013	_W	59-3	_ home
Wilton (lowa le	eads, 2	-0)	
11/04/1896	W	_ 27-0	_ home
10/02/1897	_W	22-4	_ home
Wisconsin (lov	va trails	s, 42-44-2)	
		0-44	
11/03/1906	_ L	4-18	away
11/02/1907	_ L	5-6	_ home
11/23/1911	_ L	0-12	away
		10-28	
11/27/1917	_ L	0-20	away
		21-7	
		0-6	
		10-20	
11/12/1927	_W	16-0	away
11/17/1928	_ L	0-13	_ home
10/26/1929	_W	14-0	away
10/08/1932	_ L	0-34	away
		26-7	
		_ 6-13	
10/08/1938	_ L	_ 13-31	_ home
10/28/1939	_W	_ 19-13	away
		30-12	
		0-23	
		6-0	
10/02/1943	_ L	_ 5-7	_ home
11/11/1944	_ L	7-26	away
		7-27	
		21-7	
11/08/1947	. L	_ 14-46	away

10/20/1049	14/	10.12	homo
10/30/1946	_ vv _	19-13 13-35	nome
11/12/1949		13-35 0-14	away
11/1//1951		7-34	away
		13-42	
10/31/1953	_ L	6-10	away
10/30/1954	_ w _	13-7	nome
10/01/1955	_ L	14-37	away
10/13/1956	_ W _	13-7	home
		21-7	
10/18/1958	_ W _	20-9	away
10/17/1959	_ L	16-25	away
10/15/1960	_ W _	28-21	home
		47-15	
		14-42	
10/19/1963	_ L	7-10	home
10/17/1964	_ L	21-31	away
10/02/1965	_ L	13-16	away
10/01/1966	_ L	0-7	home
10/21/1967	_ T	21-21	away
10/19/1968	_ W _	41-0	home
10/11/1969	_ L	17-23	away
10/10/1970	_ W _	24-14	home
10/30/1971_	_ W	20-16	home
11/04/1972	_ L	14-16	away
11/10/1973	_ L	7-35	away
		15-28	
11/08/1975	_ w	45-28	home
11/06/1976	_ L _	21-38	awav
11/12/1977	_ w	24-8	away
11/18/1978	_ w _	38-24	home
10/27/1979	_ w _	24-13	away
11/01/1980	W	22-13	home
		17-7	
11/13/1982	_ w _	28-14	home
11/05/1983	_ w _	34-14	away
11/03/1984	_ :: _	10-10	home
		23-13	
		23 13 17-6	
.0/11/1200_	_ * * _	, 0	1101116

10/10/1987_	W	31-10	away
10/08/1988 _	W	31-6	
		31-24	
		30-10	
10/12/1991_	W	10-6	away
		23-22	
11/18/1995 _	W	33-20	away
11/16/1996 _	W		home
11/08/1997_	L	10-13	away
10/24/1998 _	L	0-31	home
11/13/1999_	L	3-41	away
10/28/2000 _	L	7-13	home
		28-34	
11/02/2002 _	W	20-3	home
11/22/2003 _	W	27-21	away
11/20/2004 _	W	30-7	home
11/12/2005 _	W	20-10	away
11/11/2006 _	L	21-24	home
9/22/2007	L	13-17	away
10/18/2008 _	W	38-16	home
10/17/2009 _	W	20-10	away
10/23/2010 _	L	30-31	home
11/02/2013 _	L	9-28	home
11/22/2014 _	L	24-26	home
Wyoming (lo	wa lead	is, 2-0)	
10/17/1953 _	W	21-7	home
12/30/1987 _	W	20-19Sai	n Diego, Calif.
Yale (Iowa le	ads, 1-0))	
10/14/1922 _	W	6-0	away

Iowa Records vs. Major Conferences

Tulsa

Conference USA __

Texas-El Paso______ 1-0-0

W-L-T

_____ 3-1-0

Atlantic Coast	W-L-T
Georgia Tech	1-0-0
Miami, FL	0-4-0
North Carolina State	0-3-0
Pittsburgh	3-3-0
Syracuse	3-1-0
Totals (.545)	7-11-0
	—
American Athletic	W-L-T
American Athletic Cincinnati	
	1-0-0
Cincinnati	1-0-0 1-0-0
Cincinnati	1-0-0 1-0-0
Cincinnati	1-0-0 1-0-0 2-0-0
Cincinnati Temple Totals (1.000)	1-0-0 1-0-0 2-0-0 W-L-T
Cincinnati Temple Totals (1.000)	1-0-0 1-0-0 2-0-0 W-L-T 1-0-0

Big Ten	W-L-T
Illinois	
Indiana	
Maryland	0-1
Michigan	14-41-4
Michigan State	23-20-2
Minnesota	
Nebraska	13-29-3
Northwestern	
Ohio State	
Penn State	
Purdue	
Rutgers	
Wisconsin	
Totals (.450)	_ 320-393-28
Big 12	W-L-T
Iowa State	40-22-0
Kansas	
Kansas State	
Oklahoma	
Oklahoma State	
Texas	
Texas Christian	
Texas Tech	
Totals (639)	

55-34-0

Totals (.628)___

TCX03 E11 030	1 0 0
Totals (.800)	4-1-0
Mid-American	W-L-T
Akron	1-0-0
Ball State	
Buffalo	1-0-0
Central Michigan	
Kent State	2-0-0
Miami, OH	3-0-0
Northern Illinois	8-1-0
Western Michigan	1-2-0
Totals (.900)	21-4-0
Pacific-12	W-L-T
Pacific-12	
	5-6-0
Arizona	5-6-0 1-2-0
Arizona Arizona State	5-6-0 1-2-0 3-1-0
Arizona Arizona State California Colorado Oregon	5-6-0 1-2-0 3-1-0 0-2-0 1-2-0
Arizona Arizona State California Colorado	5-6-0 1-2-0 3-1-0 0-2-0 1-2-0
Arizona Arizona State California Colorado Oregon	5-6-0 1-2-0 3-1-0 0-2-0 1-2-0 7-5-0
Arizona Arizona State California Colorado Oregon Oregon State	5-6-0 1-2-0 3-1-0 0-2-0 1-2-0 7-5-0 2-7-0
Arizona Arizona State California Colorado Oregon Oregon State Southern California	5-6-0 1-2-0 3-1-0 0-2-0 1-2-0 7-5-0 2-7-0 3-6-0
Arizona	5-6-0 1-2-0 3-1-0 0-2-0 1-2-0 7-5-0 2-7-0 3-6-0 0-1-0 3-3-0
Arizona	5-6-0 1-2-0 3-1-0 0-2-0 1-2-0 7-5-0 2-7-0 3-6-0 0-1-0 3-3-0

Southeastern	W-L-T
Arkansas	
Florida	
Louisiana State	1-1-0
Missouri	6-7-0
South Carolina	1-0-0
Tennessee	
Texas A&M	
Totals (.500)	_11-13-0
Mountain West	W-L-T
Air Force	
Hawaii	
San Diego State	1-0-0
Utah State	
Wyoming	
Totals (.857)	8-1-1
Independents	W-L-T
Notre Dame	
Brigham Young	
Idaho	1-0-0
New Mexico State	1-0-0
Marquette	1-1-0
Saint Louis	2-1-0
Totals (.464)	



Date	_Opponent	Result
	Wisconsin	
	lowa State	
	Minnesota	
	_lowa State	
Nov. 25, 1916	Nebraska	_L, 17-34
Nov. 24, 1917	_lowa State	_W, 6-3
Nov. 2, 1918	_Minnesota	_W, 6-0
	_lowa State	
Nov. 13, 1920	_Minnesota	_W, 28-7
	_Illinois	
	_Minnesota	
	_Illinois	
	_Minnesota	
	_Minnesota	
	_Illinois	
	_Minnesota	
	_Penn State	
	_Indiana	
	_Minnesota	
	_Wisconsin	
	_Minnesota	
	_Minnesota	
	_lllinois	
	_Minnesota	
	_Wisconsin	
	_Minnesota	
	_Purdue _Indiana	
	 _Wisconsin	
	Purdue	
Nov 3 1945		_L,
	 _Indiana	
	Purdue	
	_Indiana	
	Purdue	
	Michigan	
Oct. 25, 1952	_	
	Indiana	
Nov. 6, 1954	Purdue	 _W, 25-14
Oct. 15, 1955	_Purdue	_T, 20-20
Nov. 3, 1956	_Michigan	_L, 14-17
	Wisconsin	
Oct. 25, 1958	_Northwestern	_W, 26-20
Oct. 10, 1959	_Michigan State	_W, 37-8
	_Purdue	
	Wisconsin	
	_Purdue	
	_Indiana	
	_Purdue	
	_Purdue	
	_Northwestern	
	_Purdue	
	_Indiana	
	_Michigan State	
	_Purdue	
	_Northwestern _Michigan State	
OCI. 20, 17/2	_wiichiigan state	_1, 0-0

Date	Opponent	Result
Oct. 20, 1973		
	Northwestern	
	Minnesota	
	Indiana	
	Ohio State	
	Purdue	
	Minnesota	
	Northwestern	
Oct. 10, 1981	_Indiana	_W, 42-28
	Northwestern	
	Northwestern	
	Illinois	
Oct. 5, 1985	Michigan State	_W, 35-31
Oct. 11, 1986	Wisconsin	_W, 17-6
Oct. 24, 1987	Purdue	_W, 38-14
	Wisconsin	
Oct. 21, 1989	Michigan	_L, 12-26
Oct. 27, 1990	Northwestern	_W, 56-14
Oct. 19, 1991	Illinois	_W, 24-21
Oct. 24, 1992	Purdue	
	Illinois	_L, 3-49
	_Indiana	
	Indiana	
Oct. 5, 1996	Michigan State	_W, 37-30
Oct. 25, 1997	Indiana	_W, 62-0
	Northwestern	_W, 26-24
	Indiana	
	Michigan State	
	Penn State	
	Purdue	_W, 31-28
Oct. 4, 2003		_W, 30-27
Oct. 2, 2004	Michigan State	
Oct. 1, 2005	Illinois	
		_W, 47-17
	Indiana	
Sept. 27, 2008	Northwestern	
Oct. 10, 2009	Michigan	
	Penn State	
	_Indiana	
	Minnesota	
	Michigan State	
	_Indiana	
Totals		56-42-5

Homecoming Record vs. All Opponents

Opponent	W-L-T
Illinois	
Indiana	
lowa State	
Michigan	
Michigan State	6-1-1
Minnesota	
Nebraska	0-1-0
Northwestern	7-3-0
Ohio State	
Penn State	
Purdue	
Wisconsin	
Totals	56-42-5



All-Time Coaches Records

Panked	According	to Total	Victories
Rankeu	According	to rotar	VICTORIES

		Ove	rall	Big 1	Гen
Name	Years	W-L	Pct.	W-L	Pct.
Hayden Fry	1979-98	143-89-6	.613	96-61-5	.608
Kirk Ferentz	1999-pr.	115-85-0	.575	68-60	.531
Forest Evashevski	1952-60	52-27-4	.651	33-21-2	.607
Howard Jones	1916-23	42-17-1	.708	21-12-0	.636
Eddie Anderson	1939-42, 1946-49	35-33-2	.514	21-24-2	.468
Burt Ingwersen	1924-31	33-27-4	.547	11-20-4	.371
Alden Knipe	1899-1902	29-11-4	.705	2-6-1	.278
John Chalmers	1903-05	24-8-0	.750	1-6-0	.143
Jess Hawley	1910-15	24-18-0	.571	8-11-0	.278
Bob Commings	1974-78	18-37-0	.327	13-27	.325
Jerry Burns	1961-65	16-27-2	.378	8-15-1	.354
Ray Nagel	1966-70	16-32-1	.340	11-22-2	.343
Ossie Solem	1932-36	15-21-4	.425	5-16-4	.280
A. E. Bull	1896	7-1-1	.833		
Mark Catlin	1906-08	7-10-0	.412	1-3-0	.250
Leonard Raffensperger	1950-51	5-10-3	.361	2-9-1	.208
Otto Wagonhurst	1897	4-4-0	.500		
Roger Sherman	1894	4-4-1	.500		
Frank Lauterbur	1971-73	4-28-1	.136	3-22-1	.135
No head coach	1889-91	4-4-0	.500		
E. A. Dalton	1892	3-2-1	.583		
Ben Donnelly	1893	3-4-0	.429		
John Griffith	1909	2-4-1	.357	0-1-0	.000
Clem Crowe	1945	2-7-0	.222	1-5-0	.167
Irl Tubbs	1937-38	2-13-1	.156	1-8-1	.150
Slip Madigan	1943-44	2-13-1	.156	0-10-1	.045

Ranked According to Overall Game Winning Percentage

		Ove	rall	Big 1	len 💮
Name	Years	W-L	Pct.	W-L	Pct.
A. E. Bull	1896	7-1-1	.833		
John Chalmers	1903-05	24-8-0	.750	1-6-0	.143
Howard Jones	1916-23	42-17-1	.708	21-12-0	.636
Alden Knipe	1899-1902	29-11-4	.705	2-6-1	.278
Forest Evashevski	1952-60	52-27-4	.651	33-21-2	.607
Hayden Fry	1979-98	143-89-6	.613	96-51-5	.648
E. A. Dalton	1892	3-2-1	.583		
Kirk Ferentz	1999-pr.	115-85-0	.575	68-60	.531
Jess Hawley	1910-15	24-18-0	.571	8-11-0	.278
Burt Ingwersen	1924-31	33-27-4	.547	11-20-4	.371
Eddie Anderson	1939-42, 1946-49	35-33-2	.514	21-24-2	.468
Roger Sherman	1894	4-4-1	.500		
Otto Wagonhurst	1897	4-4-0	.500		
No head coach	1889-91	4-4-0	.500		
Ben Donnelly	1893	3-4-0	.429		
Ossie Solem	1932-36	15-21-4	.425	5-16-4	.280
Mark Catlin	1906-08	7-10-0	.412	1-3-0	.250
Jerry Burns	1961-65	16-27-2	.378	8-15-1	.354
Leonard Raffensperger	·1950-51	5-10-3	.361	2-9-1	.208
Ray Nagel	1966-70	16-32-1	.340	11-22-2	.343
John Griffith	1909	2-4-1	.357	0-1-0	.000
Bob Commings	1974-78	18-37-0	.327	13-27	.325
Clem Crowe	1945	2-7-0	.222	1-5-0	.167
Slip Madigan	1943-44	2-13-1	.156	0-10-1	.045
Irl Tubbs	1937-38	2-13-1	.156	1-8-1	.150
Frank Lauterbur	1971-73	4-28-1	.136	3-22-1	.135

All-Time Series Results

Team	First Gan	ne W-L-T	Team
Air Force	1958	0-0-1	Detroi
Akron	2002	1-0-0	Doane
Arkansas	1925	1-0-0	Drake
Arkansas State	2009	1-0-0	Easteri
Arizona	1966	6-7-0	Florida
Arizona State	1997	1-2-0	Florida
Augustana	1894	2-0-0	George
Ball State	2005	3-0-0	Georgi
Berg AAF	1945	1-0-0	Great I
Boston University	1948	1-0-0	Grinne
Bradley Tech	1930	5-0-0	Hawaii
Buffalo	2003	1-0-0	Idaho
Butler	1924	1-0-0	Illinois
Brigham Young	1991	0-0-1	Illinois
California	1958	3-1-0	Indian
Camp Dodge	1918	0-0-1	Iowa P
Camp Grant	1942	1-0-0	Iowa S
Carleton	1936	1-0-0	Iowa V
Carroll	1926	2-0-0	Kansas
Centenary	1930	0-1-0	Kansas
Central Michigan	1994	2-1-0	Kent S
Chicago	1894	3-9-2	Knox
Cincinnati	1990	1-0-0	Lawrer
Coe	1892	9-0-0	Louisia
Colgate	1935	1-1-0	Louisia
Colorado	1988	0-2-0	Luther
Colorado Teachers	1926	1-0-0	Maine
Cornell	1891	13-1-0	Marqu
Denver	1927	1-0-0	Maryl
Denver Athletic Cl	ub 1893	0-1-0	Miami,
Des Moines	1905	1-0-0	Miami,

1896

Des Moines YMCA

<u>Team</u> Fi	rst Gar	ne W-L-T
Detroit	1930	1-0-0
Doane	1895	0-1-0
Drake	1896	12-3-0
Eastern Illinois	2010	1-0-0
Florida	1983	1-2-0
Florida International	2008	1-0-0
George Washington	1931	1-1-0
Georgia Tech	2009	1-0-0
Great Lakes	1917	0-4-0
Grinnell	1889	11-5-1
Hawaii	1956	3-1-0
Idaho	1964	1-0-0
Illinois	1899	30-38-2
Illinois State	2015	0-0-0
Indiana	1912	43-28-4
Iowa Preflight	1943	0-2-0
Iowa State	1894	40-22-0
Iowa Wesleyan	1890	1-0-0
Kansas	1891	4-6-0
Kansas State	1951	5-1-0
Kent State	2001	2-0-0
Knox	1892	6-0-1
Lawrence	1924	1-0-0
Louisiana-Monroe	2011	1-0-0
Louisiana State	2005	1-1-0
Luther	1893	1-0-0
Maine	2008	1-0-0
Marquette	1930	1-1-0
Maryland	2014	0-1-0
Miami, Fla.	1950	0-4-0
Miami, OH	2001	3-0-0

1-0-0 Michigan

<u>[eam </u>	First Gar	ne W-L-T
Michigan State	1953	23-20-2
Minnesota	1891	44-62-2
Missouri	1892	6-7-0
Missouri State	2013	1-0-0
Monmouth	1905	4-0-0
Montana	1954	2-0-0
Morningside	1908	4-0-0
Nebraska	1891	13-29-3
New Mexico State	1995	1-0-0
North Carolina State	e 1965	0-3-0
North Dakota	1926	1-0-0
North Dakota State	1946	2-0-0
Northern Illinois	1985	8-1-0
Northern Iowa	1898	16-1-0
Northwestern	1897	49-24-3
Notre Dame	1921	8-13-3
North Texas	2015	0-0-0
Ohio State	1922	14-47-3
Oklahoma	1979	0-2-0
Oklahoma State	1923	1-1-0
Oregon	1949	1-2-0
Oregon State	1956	7-5-0
P & S	1897	0-1-0
Parsons	1895	1-0-0
Penn College	1895	2-0-0
Penn State	1930	12-13-0
Pittsburgh	1931	3-3-0
Purdue	1910	36-46-3
Ripon	1928	1-0-0
Rush	1898	
St. Louis	1905	
San Diego State	1986	1-0-0

Tear	n	First Gar	ne W-L-T
Sim	oson	1898	4-0-0
Sout	th Carolina	2008	1-0-0
Sout	th Dakota	1917	8-0-0
Sout	theast Oklahoi	ma 1924	1-0-0
Sout	thern Cal	1925	2-7-0
Syra	cuse	1975	3-1-0
Tem	ple	1936	1-0-0
Tenr	nessee	1982	1-2-0
Tenr	nessee Tech	2011	1-0-0
Texa	ıs	1984	1-1-0
Texa	ıs A&M	1931	0-1-0
Texa	is El Paso	1986	1-0-0
Texa	ıs Christian	1958	2-1-0
Texa	ıs Tech	1996	2-0-0
Tuls		1989	3-1-0
UCL	A	1938	3-6-0
	er Iowa	1898	2-0-0
Utał		1978	0-1-0
	n State	1957	2-0-0
Wab		1925	2-0-0
	hington	1937	3-3-0
	hington State	1953	3-1-1
	hington, Mo.	1902	4-0-0
	tern Michigan	2000	1-2-0
Wilt		1896	2-0-0
	consin	1894	
•	ming	1953	2-0-0
Yale		1922	1-0-0

2015 opponents listed in boldface



- 1889 Played first intercollegiate game.
- Admitted to Western Conference of Big Ten on Dec. 1. First undefeated season (8-0-1) was recorded under Coach Alden Knipe. Hawkeyes posted shutouts in every game except 5-5 tie with Chicago.
- Second consecutive undefeated season highlighted by five shutouts to open the year. A 5-5 tie at Northwestern was only blemish.
- Loss to Minnesota ended string of 23 games in a row without defeat.
- 1919 Lester Belding became lowa's first consensus All-American.
- First unbeaten and untied team (7-0) won an outright Big Ten title under direction of Coach Howard Jones. Aubrey Devine was the consensus All-American quarterback. Recognized as national champions by at least one researcher (Parke Davis).
- Another perfect season (7-0) included outright conference championship and selection of consensus All-American FB Gordon Locke.
- 1923 Loss to Illinois ended string of 20 straight victories.
- Dr. Eddie Anderson coached the legendary Ironmen team to 6-1-1 mark. Halfback Nile Kinnick was recipient of the Heisman, Maxwell and Walter Camp Trophies.
- Guard Calvin Jones received the Outland Award and was consensus All-American for the second year in a row.
- Won the Big Ten race and appeared in first Rose Bowl for Coach Forest Evashevski. Finished 9-1 in all games and beat Oregon State at Pasadena. Recognized as national champions by the College Football Researchers Association.
- Consensus All-American tackle Alex Karras received the Outland Award
- Big Ten champions again and defeated California in the Rose Bowl. Recognized as national champions by the Football Writers Association and earned Grantland Rice Trophy by Look Magazine. Led the nation in total offense. Consensus All-American Randy Duncan was named the Helms Foundation Player of the Year and received Walter Camp Trophy.
- Shared Big Ten title with Minnesota and compiled 8-1 record. Recognized as national champions by three different researchers (Berryman, Boand, Litkenhous), and Sagarin.
- Notre Dame game was cancelled following the assassination of President Kennedy.
- Some 28 lowa and Big Ten offensive records were broken despite 3-6 season.
- Set Big Ten scoring and total offense marks. Ed Podolak rushed for an lowa-record 286 yards (17 attempts) against Northwestern.
- Iowa Stadium was renamed Kinnick Stadium in honor of Iowa's Heisman Trophy winner of 1939. AstroTurf was installed.
- Coach Hayden Fry's third season produced a Big Ten co-championship and Rose Bowl berth, earning lowa's first winning season in 19 years. DE Andre Tippett and P Reggie Roby were consensus All-Americans.
- Fourth straight first division Big Ten finish and a 28-22 Peach Bowl win over Tennessee.
- Offense breaks 35 school records on way to 9-3 mark and third straight bowl trip (Gator) under Coach Hayden Fry.
- Played in a postseason bowl game for the fourth straight year, defeating Texas 55-17 in the inaugural Freedom Bowl. Shut out Michigan for the first time since 1929 and won first game in 28 years at Purdue.

- Won a school-record 10 games enroute to the Big Ten championship and played in the Rose Bowl (vs. UCLA) for the second time in five seasons. Spent five weeks ranked No. 1 in the nation. QB Chuck Long (winner of the Maxwell Trophy and Davey O'Brien Quarterback Award) and Larry Station were consensus All-Americans.
- Champion of the ninth annual Holiday Bowl with a 39-38 triumph over San Diego State. A 9-3 overall mark helped Hayden Fry's Hawkeyes win at least eight games for the sixth consecutive season.
- Ten victories tied the school record and included Holiday Bowl triumph over Wyoming (20-19). Six-game winning streak to end the year earned lowa its fifth consecutive Top 20 finish.
- Iowa played North Carolina State in the Peach Bowl, the school's eighth straight postseason appearance. A 6-4-3 season set an Iowa record for ties. TE Mary Cook was a consensus All-American.
- A natural grass playing surface (PAT) was installed in Kinnick Stadium.
- The capacity of Kinnick Stadium was expanded to 70,220. Iowa earned its third Big Ten title and Rose Bowl berth under Hayden Fry, posting an 8-4 overall record. Iowa's "Road Warriors" earned the trip to Pasadena by defeating Michigan State, Michigan and Illinois, all on the road. Hawkeyes ended season ranked 18th nationally. RB Nick Bell was named Big Ten MVP.
- lowa tied the school record of 10 wins, posting a 10-1-1 record. The only loss came at the hands of Big Ten champion Michigan as the Hawkeyes were 7-1 in league play. The Hawkeyes made their third appearance in the Holiday Bowl, which ended in a 13-13 tie with BYU. DE Leroy Smith earned consensus All-America status and was named Big Ten Defensive Player of the Year. Iowa ended the season ranked 10th nationally by both the AP and *CNN/USA Today*.
- Iowa appeared in its second Kickoff Classic and hosted No. 1 Miami (FL) in first night game ever played in Kinnick Stadium. Iowa's fifth place Big Ten finish was the 13th first-division finish for Iowa in 14 seasons under Hayden Fry.
- **1993** lowa closed the regular season with four straight wins to earn an invitation to the inaugural Alamo Bowl in San Antonio, Texas. Iowa lost to California (37-3) in the bowl game and ended the season with a 6-6 record. Iowa's 21-3 win over Minnesota in the season finale not only assured the bowl invitation, but was also win No. 200 in the coaching career of Hayden Fry.
- lowa again closed the season fast, earning three wins and a tie in the last four games to post a 5-5-1 mark. The Hawkeyes fought back from injuries at the quarterback position to score 98 points in the final two games, wins over Northwestern and Minnesota. Five lowa quarterbacks were injured during the year.
- Following the trend of the past few seasons, lowa closed fast, winning its final two games of the regular season to earn an invitation to the Sun Bowl. Iowa ended the year in fine fashion, racing past Pac-10 cochampion Washington 38-18 in the Sun Bowl and ending the year with an 8-4 record, including a 4-4 Big Ten mark. Iowa was ranked in the top 25 in the final polls by the *Associated Press*, *UPI* and *CNN/USA Today*.
- **1996** Iowa posted a 9-3 record, including a 27-0 win over Texas Tech in the Builder's Square Alamo Bowl. The Hawkeyes posted a 6-2 Big Ten record, earning a tie for third place with Penn State. Iowa ended the season ranked 18th in the nation in both the AP poll and the *CNN/USA Today* coaches poll. PR Tim Dwight and DT Jared DeVries earned All-America honors and RB Sedrick Shaw rushed for over 1,000 yards for the third consecutive season.



1997 - If ever the Hawkeyes had a season that could have been, 1997 would be the year. Iowa posted a 7-5 overall record (4-4 in the Big Ten) and participated in the Norwest Sun Bowl, earning its third straight bowl invitation. But narrow road losses at national champion Michigan (28-24), Wisconsin (13-10) and Northwestern (15-14) put a damper on what could have been a great season. RB Tavian Banks, WR Tim Dwight and DT Jared DeVries earned All-America honors and Dwight led the nation in punt returns.

1998 - On Nov. 25, 1998, Hayden Fry announced his retirement as head coach after a successful 20-year career with the Hawkeyes. Fry had a record of 143-89-6 at lowa and a 232-178-10 mark over his 37 seasons as a college head football coach.

lowa struggled to a 3-8 record on the field, with five of the eight losses coming to teams ranked in the final top 25. Three Hawkeye losses came at the hands of teams ranked in the top six in the country.

Iowa was led on offense by three freshmen, as QB Kyle McCann led the team in passing, RB Ladell Betts led the team in rushing and WR Kahlil Hill led the team in receiving. Senior DT Jared DeVries earned consensus All-America honors.

1999 - Kirk Ferentz began a new coaching era as lowa finished the season with a 1-10 record while facing what was regarded as the fourth strongest schedule in the nation. Three of lowa's losses went down to the final play of the game, with the Hawkeyes allowing a score at Northwestern and failing to score from inside the 10-yardline in home losses to Indiana and Minnesota.

2000 - Iowa opened the season in the Eddie Robinson Classic against Kansas State on Aug. 26, marking the earliest date ever for an Iowa football game. The Hawkeyes, facing the sixth-strongest schedule in the nation, posted a 3-9 overall record. The Hawkeyes won their first overtime game ever, 26-23 at Penn State, in double overtime. A late season 27-17 win over Northwestern forced the Wildcats to share the Big Ten title. Iowa finished strong, winning two of final three games to set the table for the success of 2001 and 2002.

2001 - Iowa opened the season with three straight wins and ended the season winning three of its final four games, including a 19-16 victory over Texas Tech in the Alamo Bowl. The Hawkeyes posted an overall 7-5 record and tied for fourth in the Big Ten with a 4-4 mark. All five of lowa's setbacks came by less than 10 points. Iowa led the Big Ten in scoring (32. 6) as Coach Kirk Ferentz led lowa to a bowl win in just his third season.

2002 - Iowa posted a perfect 8-0 record in Big Ten play to earn a share of the conference title with Ohio State. After a 3-1 start in non-conference play, the Hawkeyes began league play with a 42-35 overtime win at Penn State and went on to earn the league title in Coach Kirk Ferentz' fourth year. Iowa posted a final mark of 11-2 after a loss to Southern California in the 2003 Orange Bowl in Miami. Iowa earned its first-ever Bowl Championship Series invitation.

Ferentz earned Big Ten and national Coach of the Year honors, while 11 Hawkeyes were named first team all-Big Ten. QB Brad Banks placed second in the voting for the Heisman Trophy and was the Big Ten Conference MVP. Banks was also the Associated Press Player of the Year and earned the Davey O'Brien Award as the top quarterback in the nation. OL Eric Steinbach was the Big Ten Lineman of the year, while TE Dallas Clark earned the John Mackey Award and PK Nate Kaeding earned the Lou Groza award.

lowa averaged over 37 points a game in leading the Big Ten in scoring for the second straight season, while the Hawkeye defense ranked fifth in the nation against the run.

2003 - For the first time in school history, lowa won 10 or more games in consecutive seasons after posting a 10-3 mark in 2003, putting an exclamation mark on the season with a 37-17 win over Florida in the

lowa's 21 wins over the past two seasons are the most ever for lowa football in a two-year period. The Hawkeyes finished the season ranked eighth in the final polls, the first back-to-back top 10 finishes for lowa football since the 1950's. Coupled with the 2003 Orange Bowl, Iowa also has played in January bowl games in consecutive seasons for the first time in the history of the program.

The Hawkeyes opened the season with four straight wins in nonconference play. After a loss at Michigan State, Iowa returned home for a 30-27 win over Michigan, handing the Wolverines their only loss in Big Ten play. After a loss at Purdue in early November, Iowa closed the regular season with wins over Minnesota and Wisconsin. The bowl win over Florida gave the Hawkeyes three straight wins over ranked opponents.

Offensive tackle Robert Gallery was named a consensus All-American and became lowa's third Outland Trophy winner as the nation's top interior lineman. PK Nate Kaeding was also a first team All-American for the second straight season, becoming lowa's all-time scoring leader while setting 14 school records during his career.

2004 - Winning its last eight games of the season, lowa posted a 10-2 record, sharing the Big Ten Conference title for the second time in three seasons. The Hawkeyes defeated Wisconsin in Kinnick Stadium on the final day of the regular season to earn the title share with Michigan.

Playing in its third straight January bowl game, lowa scored a thrilling 30-25 win over defending national champion LSU in the 2005 Capital One Bowl. The Hawkeyes scored the winning touchdown on a 56-yard pass from QB Drew Tate to senior WR Warren Holloway on the final play of the game.

lowa started the season with a 2-2 mark before making its championship run. The win over Wisconsin increased Iowa's winning streak to 18 straight home games and 13 straight conference games, both school records.

Tate, DE Matt Roth, LB Chad Greenway and LB Abdul Hodge were named first team All-Big Ten, while Coach Kirk Ferentz was named Big Ten Conference Coach of the Year for the second time in three seasons.

2005 - lowa finished the 2005 season with a 7-5 record and in a third place tie in the Big Ten standings. A pair of heartbreaking, last minute losses to Michigan and Northwestern is all that separated lowa from at least a piece of its third league title in four years. The Hawkeyes' success earned them their second Outback Bowl appearance in three years.

Despite a year of triumphs and disappointments, lowa finished the year as one of only four teams in the nation to have played in January bowl games the last four years.

LB Chad Greenway, DB Jovon Johnson and DE Kenny Iwebema were named All-Big Ten first team, while LB Abdul Hodge, RB Albert Young and PK Kyle Schlicher earned second team accolades.

2006 - Iowa started the season winning five of its first six games and becoming a fixture in the nation's top 20. The second half of the season was just the opposite as injuries took their toll and the Hawkeyes dropped five of their final six regular season contests.

But, lowa did well enough to get invited to its sixth straight bowl game and came excruciatingly close to an upset of the defending national champion Texas Longhorns in the Alamo Bowl, before succumbing (26-24). The game was played before the biggest sports crowd ever to witness a sporting event in the Alamodome.

OL Mike Jones was named to the coaches first All-Big Ten team. OL Marshal Yanda, LB Mike Klinkenborg, TE Scott Chandler and DB Marcus Paschal were second team choices.

lowa was the only team in the country to have three players (OL Mike Elgin, DB Adam Shada and LB Mike Klinkenborg) represented on the first academic All-America team.

2007 - Iowa finished the season with a 6-6 overall record. Iowa finished tied for fifth in the Big Ten with a 4-4 mark. After starting the season with a 2-4 record, lowa won four of its last six and just missed being selected for a bowl game. The Hawkeyes were bowl eligible for the seventh straight season and finished in the Big Ten's upper division for the sixth time in seven years. Iowa broke the school record for fewest turnovers in a season (13).

DT Mitch King earned first team All-Big Ten accolades by the coaches and second team honors by the media. CB Charles Godfrey was recognized on the second team by the coaches and was an honorable mention honoree by the media.

lowa's offense isn't making any excuses, but... at least 11 players who appeared on the spring, or early fall, two-deep are either off the roster or were injured for a significant amount of time. The lowa offense could have looked much different with some of the following names on the



two-deep: WR Andy Brodell, OL Dace Richardson, OL Rob Bruggeman, OL Bryan Bulaga, OL Alex Kanellis, TE Tony Moeaki, WR Colin Sandeman, WR Dominique Douglas, WR Anthony Bowman, WR Trey Stross and RB Shonn Greene.

2008 - Led by a great group of 15 seniors, lowa won five of its last six games and earned a spot in the prestigious Jan. 1 Outback Bowl against South Carolina, winning 31-10.

The 2008 Hawkeyes finished the season with a 9-4 record and were ranked 20th in both final major polls. The Outback Bowl champions became the fourth lowa team in the last seven years to win at least nine games. The Hawkeyes also played in a January bowl game for the fifth time in seven years.

Along the way, running back Shonn Greene broke seven school records and three school individual bowl records en route to becoming a consensus All-American and won the Doak Walker Award as the nation's top running back. Greene also was named the Big Ten's Most Valuable Player. On the defensive side, Mitch King also earned All-America honors and was named Big Ten Defensive Lineman of the Year.

The Hawkeyes tied for fourth (5-3 league record) and wound up as the league's only winner in the bowl season. Iowa's four losses came by a combined 12 points.

lowa ranked in the top 20, nationally, in six statistical categories (5th - Pass efficiency defense, scoring defense and fewest penalty yards; 9th rushing defense; 12th - total defense; 19th - red zone defense).

2009 - The 2009 Hawkeyes will be remembered as one of the most entertaining, talented and successful teams in Hawkeye history. The 11 wins equal (2002) the program record for victories in a season. The regular season win total of 10 was achieved for only the fourth time. For the first time ever, the Hawkeyes won their first nine games of a season. And, for the sixth time in eight years, lowa played in a January bowl game. And, more importantly, Iowa won a BCS caliber bowl game for the first time since 1959.

lowa posted an 11-2 overall record and a 6-2 Big Ten mark, good enough for a second place tie with Penn State. The Hawkeyes won at least nine games for the fifth time in the last eight years won 10 games or more for the seventh time in school history.

In addition to Iowa's 24-14 win over ninth-ranked Georgia Tech in the FedEx Orange Bowl, the Hawkeyes posted road wins at Penn State, Wisconsin, Michigan State and Iowa State. An overtime loss at eventual league champion Ohio State was the only road blemish. A seven-point home loss to Northwestern was Iowa's only other loss. The Hawkeyes posted four wins by three points or less for the first time in school history.

Another road block during the 2009 season was an unusually high number of injuries to several starters. The loss of two offensive linemen, tight end, quarterback, running backs, receivers, defensive backs and a linebacker were all part of the scenario lowa's coaching staff had to deal with. All of the above mentioned positions lost starters for at least part of the season.

The Hawkeyes ranked seventh in both major polls at the conclusion of the season, the highest final ranking for the program since 1960.

Individually, several Hawkeyes reaped the rewards of the successful season. Defensive end Adrian Clayborn was named MVP of the FedEx Orange Bowl. Coach Kirk Ferentz was named Big Ten Coach of the Year for the third time. Offensive tackle Bryan Bulaga was picked as the league's Offensive Lineman of the Year. He joined Dace Richardson (OL), Tony Moeaki (TE), Clayborn (DE), Pat Angerer (LB), Tyler Sash (DB) and Amari Spievey (DB) on the first All-Big Ten team. Six Hawkeyes were selected in the 2010 NFL Draft.

2010 - lowa concluded the season with a 27-24 win over 12th-ranked Missouri in the Insight Bowl. The Hawkeyes earned their second straight bowl victory over a top-15 opponent and won three consecutive bowl games for the first time in school history.

The Insight Bowl win over the Tigers marked Iowa's fourth 2010 victory over a ranked opponent, the most by an lowa team since 2003. Iowa played seven ranked opponents in 2010, the most for the Hawkeyes under Kirk Ferentz.

lowa posted a 7-5 regular season record, including a 4-4 mark in Big Ten Conference play (fourth). The Hawkeyes placed in the first division of the Big Ten for the ninth time in the last 10 years.

lowa's record came against one of the toughest schedules in the nation. In each of lowa's five losses, the Hawkeyes were either tied or leading in the fourth quarter. The five losses came by a total of 18 points and the four league losses were by a collective 11 points. lowa's most impressive wins were a 37-6 win over Michigan State, which shared the Big Ten title while posting an 11-2 overall record, and the Insight Bowl win over Missouri (10-3), which tied for the North Division title in the Big 12 Conference.

Freshman RB Marcus Coker was named offensive Player of the Game in the Insight Bowl, rushing 33 times for 219 yards and two touchdowns. Sophomore DB Micah Hyde was named defensive Player of the Game, as his 72-yard interception return for a touchdown in the fourth quarter provided lowa's winning margin.

Four Hawkeyes earned first team all-Big Ten honors, including DE Adrian Clayborn, DB Tyler Sash, DB Shaun Prater and WR Derrell Johnson-Koulianos. Clayborn earned consensus All-America honors and was a finalist for both the Rotary Lombardi Award and the Ted Hendricks Award. Quarterback Ricky Stanzi was a finalist for the Johnny Unitas Golden Arm Award. Punter Ryan Donahue was one of three finalists for the Ray Guy Award.

2011 - lowa completed the season with a 7-6 overall record and a 4-4 mark in Big Ten play. The Hawkeyes were bowl eligible for the 11th straight season, dropping a 31-14 decision to Oklahoma in the 2011 Insight Bowl at Tempe, Arizona.

lowa posted a 3-1 mark in nonconference action, with the only blemish being a three-overtime loss at Iowa State. The Hawkeyes were 1-3 against ranked opponents. Iowa defeated 13th-ranked Michigan (24-16) and lost to 13th-ranked Michigan State (37-21), both at home. Iowa lost at 22ndranked Nebraska (20-7) and to 14th-ranked Oklahoma at the Insight Bowl.

Iowa's offense was led by senior WR Marvin McNutt, Jr., and junior QB James Vandenberg. McNutt set single-season (1,315) and career (2,861) records for receiving yards and touchdowns (12 and 28). His 82 receptions tied the single-season record. Vandenberg threw for 3,022 yards and 25 touchdowns, completing 58.7% of his pass attempts. Marcus Coker's rushing total of 1,384 yards ranks fourth best for a single season at lowa.

Sophomore linebackers James Morris and Christian Kirksey led the Hawkeyes in tackles, each with 110. Senior DT Mike Daniels (13.5-63) and senior DE Broderick Binns (12-58) led the team in tackles for loss. Junior CB Micah Hyde and sophomore safety Tanner Miller each had three interceptions and Hyde matched Binns with eight pass break-ups.

McNutt was named the top receiver in the Big Ten Conference, while McNutt, OL Riley Reiff and DB Shaun Prater earned first team all-Big Ten recognition. For the third straight year, lowa had six players selected in the annual NFL draft, including Reiff, who gave the Hawkeyes a first round selection for the third straight year.

2012 - Iowa posted a 4-8 overall record, including a 2-6 mark in Big Ten play. The Hawkeyes were the only team in the nation to play in six games decided by three points or less during the regular season, posting a 2-4 mark in those games. Iowa had two games decided by a single point (1-1) and won at Michigan State in overtime. In two losses, at home to Central Michigan and Purdue, the visitors scored the winning points on a field goal on the final play.

The Hawkeyes played nine games against teams that were selected for bowl games, in addition to an eight-win Penn State team.

The Hawkeyes started fast in Big Ten play, earning a win over previously undefeated Minnesota (31-13) and the double-overtime win at Michigan State (19-16). Iowa then lost its final six games, including three-point losses to Indiana and Purdue, and a 13-7 decision to 14th-ranked Nebraska in the season finale.

Senior DB Micah Hyde led the Iowa defense by earning the Tatum-Woodson Award as the top defensive back in the Big Ten. Hyde was a first team All-Big Ten selection, while senior center James Ferentz earned second team honors.

Junior linebackers Anthony Hitchens led the team in tackles (124), while junior linebacker Christian Kirksey was third in tackles (95) had two pass interceptions and four recovered fumbles. Kirksey returned both of the interceptions for touchdowns.



The Iowa offense was led by sophomore running backs Mark Weisman and Damon Bullock, despite the fact that both battled injuries throughout the season. Weisman played in 10 games and rushed for 815 yards and eight scores. Bullock saw action in six games, rushing for 513 yards and three touchdowns. Quarterback James Vandenberg passed for 2,249 yards and seven touchdowns while also scoring four rushing touchdowns.

Hyde was drafted in the fifth round of the NFL Draft by the Green Bay Packers.

2013 - Iowa finished the season 8-5 overall and 5-3 in the Big Ten. The Hawkeyes placed second in the Legends Division. Iowa accepted an invitation to play in the 2014 Outback Bowl, dropping a 21-14 decision to No. 14 LSU.

The 2014 Outback Bowl marked lowa's 11th both appearance overall, and seventh January bowl appearance, since 2001. Iowa was bowl eligible for the 12th time in the last 13 seasons. Iowa's 2013 schedule included eight bowl teams, including two teams that competed in BCS bowl games. With the 8-5 final record, lowa was one of six BCS conference teams to have improved by four victories or more from 2012.

lowa's linebacker trio accounted for 10 takeaways this season. James Morris has four interceptions and one fumble recovery, while Christian Kirksey has one interception, two fumble recoveries and a forced fumble. Anthony Hitchens has three forced fumbles, one fumble recovery, and one interception.

lowa's five losses were to teams that finished with a combined record of 56-12, for a winning percentage of .824. The Hawkeyes earned four road wins, its highest total since 2009 (4). Iowa won three of four trophy games, winning at Iowa State, Minnesota and Nebraska, while falling to Wisconsin in Iowa City.

lowa rushed for 2,339 rushing yards, its highest single-season total since 2008 (2,453). Junior Mark Weisman led the ground game with 975 yards and eight touchdowns on 227 attempts. Jordan Canzeri (74-481) and Damon Bullock (118-467) each rushed for over 450 yards. Quarterback Jake Rudock completed 204-346 attempts for 2,383 yards and 18 touchdowns, while junior Kevonte Martin-Manley led the receivers with 40 receptions for 388 yards and five scores.

Three Hawkeye linebackers recorded over 100 tackles (Anthony Hitchens 112, James Morris 107, Christian Kirksey 104). It is the first time in program history three players recorded 100 tackles (tackles became official stat in 1968). Hitchens and junior OT Brandon Scherff were named the Roy J. Carver Most Valuable Players.

Three Hawkeyes were selected in the 2014 NFL Draft, including tight end C.J. Fiedorowicz (Houston, third round), Kirksey (Cleveland, third round) and Hitchens (Dallas, fourth round).

2014 - Iowa posted a 7-6 overall record, including a 4-4 record in Big Ten play. The Hawkeyes were bowl eligible for the 13th time in the last 14 seasons, dropping a 45-28 decision to Tennessee in the 2015 TaxSlayer Bowl in Jacksonville, Florida.

lowa posted a 3-1 record in non-conference action, defeating Northern lowa, Pittsburgh and Ball State while dropping a 20-17 decision to lowa State on the final play of the game. In conference action the Hawkeyes lost a two-point decision to West Division champion Wisconsin and an overtime contest to Nebraska.

The Hawkeyes had three road wins, marking the first time in the Ferentz era Iowa has had back-to-back winning seasons on the road.

Offensive tackle Brandon Scherff became Iowa's fourth recipient of the Outland Trophy, which goes annually to the top offensive lineman in college football. Scherff was named the Rimington-Pace Offensive Lineman of the Year in the Big Ten and was a unanimous consensus All-American.

Second team all-Big Ten honors went to OL Austin Blythe, LB Quinton Alston, DT Carl Davis, and DT Louis Trinca-Pasat and DL Drew Ott. TE Jake Duzey, SS John Lowdermilk, FS Jordan Lomax, DB Desmond King, WR Tevaun Smith and RT Andrew Donnal earned honorable mention.

lowa scored 30 or more points in five Big Ten games (3-2) for the first time since 2002. The Hawkeyes averaged 31.2 points per game in Big Ten play, the highest average since 2002 (37.8), and the third-highest average since 1999 (2001, 32.6). lowa's passing offense of 237 yards per game ranks eighth best for a single season in program history.

In Big Ten games only, the Hawkeyes led the conference in pass defense, allowing 136.9 passing yards per game. Iowa's defense allowed just 20 red-zone touchdowns, the third fewest in the league. In addition, the Hawkeyes were the least penalized team in the Big Ten. Iowa was flagged 46 times for an average of 29.5 yards per game.

Three Hawkeyes were selected in the 2015 NFL Draft. OL Brandon Scherff was selected by Washington in the first round, being the fifth player taken in the draft. DL Carl Davis was selected by Baltimore in the third round and OL Andrew Donnal was a fourth round selection of the St. Louis Rams.

HAWKEYES AT NIGHT

lowa has hosted 10 night games in Kinnick Stadium's history, holding a 6-4 record in those contests.

lowa lost the first night contest played in Kinnick Stadium to Miami (24-7) on Sept. 5, 1992. The Hawkeyes defeated Northern Illinois (24-0) on Sept. 18, 1999, Arizona State (21-2) on Sept. 20, 2003, Syracuse 35-0 on Sept. 8, 2007, Michigan (30-28) on Oct. 10, 2009, Penn State (24-3) on Oct. 2, 2010 and Northwestern (41-31) on Oct. 15, 2011.

lowa lost to Iowa State (36-31) on Sept. 14, 2002, to Ohio State (38-17) on Sept. 30, 2006, and to Penn State (38-14) on Oct. 20, 2012.

lowa has only played five true night games in Kinnick Stadium. Hawkeye games vs. Northern Illinois (1999), Iowa State (2002) and Arizona State (2003) were 5 p.m. starts; the Northwestern game was a 6 p.m. start and the Miami, Ohio State, Syracuse, Michigan and Penn State contests started at 7 p.m.

For the first time ever, lowa will host two night games in 2015, including Pittsburgh (Sept. 19) and Minnesota (Nov. 14). Both games have a 7 p.m. start time.

IOWA VS. TOP-RANKED OPPONENTS

lowa has played 11 games (0-10-1) against top-ranked opponents in its history. Below is a list of lowa's games vs. top-ranked foes:

Game	Date	Result, Score
Ohio State at Iowa	Sept. 30, 2006	L, 38-17
Iowa at Nebraska	Sept. 23, 2000	L, 42-13
Miami at Iowa	Sept. 5, 1992	L, 24-7
Iowa at Ohio State	Oct. 11, 1975	L, 49-0
Iowa at Ohio State	Nov. 17, 1973	L, 55-13
Michigan State at Iowa	Nov. 6, 1965	L, 35-0
Iowa at Notre Dame	Nov. 21, 1964	L, 28-0
Ohio State at Iowa	Oct. 31, 1964	L, 21-19
Iowa at Notre Dame	Nov. 21, 1953	T, 14-14
Iowa at Notre Dame	Nov. 19, 1949	L, 28-7
Minnesota at Iowa	Nov. 15, 1941	L, 34-13

IOWA IN OVERTIME

lowa holds a 6-4 record in overtime games. Iowa won its first overtime contest, defeating Penn State 26-23 on Nov. 4, 2000, in State College, Pa. The Hawkeyes are 2-3 in single overtime, 3-0 in double overtime and 1-1 in triple overtime. Iowa is 2-2 in overtime in Kinnick Stadium and 4-2 in overtime road games. Following are lowa's overtime games:

Date 11/4/2000 9/28/2002 10/22/2005 9/9/2006 10/27/2007 11/14/2009 9/10/2011 10/13/2012 10/26/2013	Result W, 26-23 W, 42-35 L, 23-20 W, 20-13 W, 34-27 L, 27-24 L, 44-41 W, 19-16 W, 17-10	OT's Double Single Single Triple Double Single Triple Double Single Single	Opponent Penn State Penn State Michigan Syracuse Michigan State Ohio State Iowa State Michigan State Michigan State Northwestern	Site State College, Pa. State College, Pa. lowa City Syracuse, N. Y. lowa City Columbus, Ohio Ames, Iowa East Lansing, Mich. lowa City
10/26/2013 11/28/2014	W, 17-10 L, 34-37	Single Single	Northwestern Nebraska	lowa City Iowa City

	Points	First	Rushing	Passing	Passing	Total Yds.	Punts-	Fum	Pen.
Year	Total-PPG	Downs	Att-Yds-YPG	Com-At-Int-TD	Yards-YPG	Plays-Yds-YPG	Avg.	Lost	Yds.
2014	367-28.5	280	514-2120-163.1	265-437-7-21	3081-237.0	951-5201-5.5	65-37.8	21-15	46-384
Орр.	333-25.6	219	495-2188-168.3	189-352-13-18	2287-175.9	847-4475-5.3	79-39.1	11-3	83-775
2013	342-26.3	256	557-2339-179.9	213-375-15-19	2562-197.1	932-4901-377.0	65-40.0	13-7	52-425
Орр.	246-18.9	207	466-1669-128.4	217-395-13-20	2271-174.7	861-3940-303.1	89-40.8	17-8	60-559
2012	232-19.3	209 237	404-1476-123.0	223-389-8-7	2249-187.4	793-3725-310.4	68-37.3	14-3	55-491 64-585
Opp. 2011	275-22. 9 358-27. 5	266	473-1945-162. 1 454-1790-137. 7	224-353-10-16 240-412-8-25	2634-219. 5 3052-234. 8	826-4579-381. 6 866-4842-372. 5	58-40. 0 53-41. 2	19-13 18-10	62-463
Орр.	310-23.8	278	549-2028-156.0	256-413-10-21	2898-222.9	962-4926-378.9	62-42.0	26-9	83-701
2010	376-28.9	261	449-1929-148.4	226-357-6-26	3049-234.5	806-4978-382.9	56-43.6	12-5	64-486
Орр.	221-17.0	249	407-1320-101.5	298-479-19-12	2297-230.5	886-4317-332.1	71-40.9	11-5	85-753
2009	301-23.2	232	454-1485-114.2	213-392-20-19	2887-222. 1	846-4372-336.3	61-40.9	11-8	57-447
Орр.	200-15.4	195	285-1607-123.6	190-383-21-9	1988-152.9	844-3595-276.5	78-40.6	20-9	72-619
2008	394-30.3	269	515-2453-188.7	187-320-11-16	2362-181.7	835-4815-370.4	51-40.9	20-13	53-34.3
Opp.	169-13.0	215	397-1222-94.0	256-463-23-9	2656-197.3	860-3787-291.3	76-39.9	17-9	65-46.5
2007	222-18.5	203 227	438-1515-126. 2	199-376-7-17	2281-190. 1 2750-229. 2	814-3796-316.3	87-40.8	13-6 19-7	67-579
Opp. 2006	225-18. 8 310-23. 8	261	454-1464-122. 0 432-1865-143. 5	247-426-14-13 248-423-19-21	3118-239.8	880-4214-351. 2 855-4983-383. 3	75-40. 8 56-37. 6	21-12	61-487 65-581
Opp.	269-20.7	250	480-1737-133.6	241-423-14-20	2732-210. 2	903-4469-343.8	66-40.9	17-6	65-575
2005	360-30.0	272	436-2096-174.7	245-404-8-23	3093-257.8	840-5189-432.4	58-38.4	15-9	52-447
Орр.	240-20.0	256	470-1512-126.0	276-445-10-18	3080-256.7	915-4592-382.7	73-40.9	14-6	65-500
2004	292-24.3	199	428-871-72.6	239-385-14-20	2881-240. 1	813-3752-312.7	66-39.9	17-5	91-675
Opp.	211-17.6	202	392-1110-92.5	234-424-17-15	2416-201.3	816-3526-293.8	67-41.2	22-15	59-485
2003	373-28.7	223	535-2241-172.4	171-320-10-19	2095-161. 2	855-4336-333.5	82-40.4	20-11	81-636
Орр.	210-16. 2	220	480-1205-92.7	257-462-13-11	2884-221.8	942-4089-314.5	93-39.8	22-12	71-651
2002	484-37. 2	270	553-2784-214.2	182-314-5-27	2734-210.3	867-5518-424.5	53-39.5	17-11	103-873
Opp. 2001	256-19. 7 391-32. 6	282 242	416-1065-81. 9 488-2104-175. 3	300-535-20-15 210-323-13-20	3554-273. 4 2618-218. 2	951-4619-355. 3 811-4722-393. 5	78-39. 4 49-35. 7	22-11 17-8	73-559 78-595
Opp.	258-21.5	211	437-1405-117.1	208-377-13-15	2496-208.0	814-3901-325.1	70-40. 2	15-8	61-491
2000	203-16.9	200	403-1090-90.8	230-404-11-16	2580-215.0	807-3670-305.8	74-42.5	22-9	78-652
Орр.	330-27.5	263	521-2331-194.3	216-381-9-21	2960-246.7	902-5291-440.9	56-39.8	21-8	73-646
1999	162-14.7	177	339-1028-93.5	202-376-9-6	2275-206.8	715-3303-300.3	73-41.9	20-8	59-451
Орр.	347-31.5	253	545-2698-245.3	167-296-6-23	2399-218. 1	841-5097-463.4	50-40. 1	12-7	69-656
1998	172-15.6	171	406-1470-80.9	153-303-15-6	2045-185.9	709-2935-266.8	77-39.3	17-8	71-600
Opp.	287-26. 1	212	473-2374-187.3	158-296-12-14	2328-211.6	769-4388-398.9	63-40.0	21-12	89-760
1997	411-34. 3 159-13. 2	211	522-2604-217.0	143-271-11-24	2263-188.6	793-4867-405.6	57-41.7	22-12	69-560
Opp. 1996	339-28.3	81 103	469-1816-119. 1 523-2154-179. 5	151-336-22-13 168-293-12-12	1875-156. 3 2120-176. 7	805-3304-275.3 816-4274-356.2	90-37. 2 59-43. 1	22-10 22-12	76-678 74-595
Opp.	243-20.3	97	464-1690-140.8	169-361-17-13	2007-167.3	825-3697-308.1	77-41. 2	34-16	60-456
1995	368-30.7	131	559-2398-199.8	176-309-16-15	2613-217.8	868-5011-417.6	54-41.5	21-8	95-857
Орр.	259-21.6	91	455-1503-125.3	186-354-18-15	2493-207.8	809-3996-333	65-39.7	18-9	66-577
1994	307-27.9	116	474-2431-221	142-264-13-12	2045-185.9	738-4476-406.9	42-39.7	24-16	75-734
Opp.	324-29.5	137	519-2415-219.6	130-249-9-12	1777-161.6	768-4192-381.1	50-38.6	20-13	67-552
1993	214-17.8	88	452-1296-108	195-330-12-11	2276-189.7	782-3572-297.7	66-40.9	24-10	62-565
Орр.	293-24. 4	130	559-2277-189.8	164-319-18-9	2064-172	878-4341-361.8	52-36.8	25-10	64-588
1992	243-20.3	94	491-1566-130.5	247-416-13-18	2723-226.9	907-4289-357.4	64-37.1	20-10	66-551
Opp. 1991	278-23. 2 343-28. 6	106 116	461-2047-170.6 514-2128-177.3	184-320-18-11 218-346-13-19	2135-177. 9 2697-224. 8	781-4182-348. 5 860-4825-402. 1	60-38. 7 54-32. 5	26-14 15-8	82-664 57-501
Орр.	179-14. 9	95	483-1464-122	160-306-12-13	1953-162.8	789-3417-284.8	72-35.5	22-11	58-495
1990	427-35.6	147	577-2699-224.9	196-322-11-17	2456-204. 7	899-5155-429.6	52-35. 2	32-16	65-552
Орр.	288-24	84	432-1317-109.8	204-374-13-16	2404-200.3	806-3721-310.1	69-38.7	29-18	87-660
1989	197-17.9	201	402-1323-120.3	196-352-17-13	2455-223. 2	754-3778-343.5	59-37	36-21	55-459
Орр.	278-25.3	215	480-1611-146.5	182-319-12-13	2233-203	799-3844-349.5	58-39.2	20-15	56-427
1988	336-25.9	278	495-1741-133.9	290-470-14-18	3752-288.6	965-5493-422.5	61-36. 1	24-16	70-581
Opp.	236-18. 2	223	586-2186-168. 2	161-326-17-11	2104-161.9	912-4290-330	73-37.7	36-18	67-537
1987	380-29. 2	278	484-1695-141.3	276-448-13-23	3796-292	971-5585-429.6	59-38.8	33-18	69-576
Opp. 1986	250-19. 2 391-32. 6	194 248	521-1514-116. 5 517-2260-188. 3	150-311-22-14 186-324-14-20	2288-176 2731-227.6	883-3802-292. 5 841-4991-415. 9	73-38. 1 52-40. 5	25-17 21-14	82-674 81-689
Opp.	214-17.8	248 187	461-1246-103.8	168-325-23-14	2200-183.3	786-3446-287. 2	52-40. 5 74-41. 4	26-16	56-540
1985	440-36.7	284	467-1896-158.0	276-420-16-30	3611-300.9	887-5507-458.9	46-38.6	20-10	60-463
Орр.	167-13.9	195	489-1446-120.5	188-347-19-9	2116-176.3	836-3562-296.8	79-37.7	27-15	59-420

	Points	First	Rushing	Passing	Passing	Total Yds.	Punts-	Fum	Pen.
Year	Total-PPG	Downs	Att-Yds-YPG	Com-At-Int-TD	Yards-YPG	Plays-Yds-YPG	Avg.	Lost	Yds.
1984	359-27.6	279	607-2105-161.9	226-348-16-23	3053-234.8	955-5158-396.8	70-38.3	33-19	70-596
Орр.	201-15.5	199	474-1308-118.9	204-385-19-15	2231-171.6	859-3539-272.2	64-41.4	29-18	64-504
1983	380-31.7	270	532-2408-200.7	194-346-14-20	3239-269.9	878-5647-470.6	52-37.2	25-12	84-710
Орр.	189-15.8	226	460-1593-132.8	205-413-21-12	2441-203.4	873-4034-336. 2	81-40.7	23-11	63-581
1982	229-19.1	224	556-2101-175.1	163-265-12-11	1873-156. 1	821-3974-331.2	68-43.8	27-14	66-587
Opp.	230-19. 2	219	419-1441-120.1	226-409-20-10	2572-214. 2	828-4013-334.4	61-42. 2	22-14	58-535
1981	260-23.6	182	520-2153-195.7	109-214-10-7	1422-129.3	734-3575-325	57-45.4	21-14	84-666
Орр.	129-11.7	161	421-956-86. 9	156-315-21-7	1834-166. 7	736-2790-253.6	71-35.1	30-15	55-489
1980	154-14	174	451-1486-135.1	154-320-13-12	1918-174.4	771-3404-309.5	67-37.6	44-21	62-685
Opp.	238-21.6	204	517-1651-150.1	141-285-14-12	1913-173.9	802-3564-324	65-37. 2	27-13	64-649
1979	239-21.7	209	526-2130-193.6	124-248-14-12	1669-151.7	774-3799-345.4	54-37.5	26-18	55-538
Opp. 1978	216-19.6	206	525-1881-171	145-282-16-9 90-220-17-4	1843-167.5	807-3724-338.5	49-36. 1	38-20 32-19	49-470
	125-11.4	144 215	522-1366-124.1		1083-98.5 1947-177	742-2449-222.6	85-36.6	37-19	63-658
Opp. 1977	291-26. 5 171-15. 5	160	547-2054-186. 7 540-1562-142	138-270-8-21 100-197-16-6	1276-116	817-4001-363. 7 737-2838-258	63-37.8 74-35.4	23-12	64-665 60-642
Opp.	229-20.8	194	566-1992-181.1	96-189-9-14	1500-136.4	755-3492-317.5	57-35. 5	44-26	57-459
1976	161-14.6	172	562-2144-194.9	60-163-15-5	972-88.4	725-3116-283.3	56-35.6	39-16	64-652
Opp.	234-21.3	181	546-2072-188.4	90-204-12-8	1151-104.6	750-3223-293	62-35.3	14-6	55-841
1975	182-16.5	166	559-2406-218.7	33-125-10-3	597-54.3	684-3003-273	56-37.9	51-14	51-550
Орр.	279-25.4	223	615-2458-223.5	90-169-6-7	1282-116.5	784-3740-340	41-37.9	29-12	55-498
1974	157-14.3	192	574-1982-180. 2	88-187-13-6	1193-108.5	761-3175-288.6	56-36.7	33-20	51-413
Орр.	308-28	202	586-3180-289. 1	50-130-6-7	723-65. 7	716-3903-354.8	46-35.8	28-18	48-503
1973	140-12.7	158	492-1599-145.4	84-217-15-5	1126-102.4	709-2725-247.7	65-35.4	43-27	46-438
Орр.	401-36.5	242	748-3848-349.8	48-107-11-7	716-65. 1	855-4564-414.9	40-37.6	30-14	53-547
1972	109-9.9	135	537-1629-148.1	72-175-15-2	825-75	712-2454-223.1	75-35.2	36-17	54-504
Орр.	208-18.9	200	626-2724-247.6	72-172-11-6	989-89.9	798-3293-299.4	56-34.9	48-24	48-415
1971	121-11	134	413-897-81.5	126-282-14-9	1495-135.9	695-2392-217.5	80-35.7	21-10	45-447
Орр.	379-34.5	278	719-3572-324.7	94-197-8-8	1400-127.3	916-4972-452	48-36.1	47-22	67-588
1970	129-11.7	154	529-1935-175.9	67-176-10-4	860-78.2	705-2795-254.1	69-36.5	25-15	45-403
Орр.	259-23.5	221	565-2858-259.8	91-183-4-11	1146-104. 2	748-4004-364	48-37	33-16	56-505
1969	255-25.5	238	474-2155-215.5	142-30913	2088-208.8	783-4243-424.3	51-36.3	27-18	43-455
Орр.	275-27.5	217	580-2205-220.5	117-23512	1614-161.4	815-3819-381.9	51-39.4	26-19	52-578
1968	322-32. 2	236	530-2528-252.8	123-22913	1876-187.6	759-4404-440.4	52-36.5	27-15	58-497
Opp.	289-28.9	237	621-2819-281.9	85-2026	1283-128.3	823-4102-410. 2	56-36.6	18-10	38-452
1967	161-16. 1	180	423-1294-129. 4	140-2979	1748-174.8	720-3042-304. 2	71-31.1	22-12	34-289
Орр.	277-27.7	190	564-2544-254.4	95-17710	1311-131.1	741-3855-385.5	56-36.5	16-10	53-487
1966	86-8.6	135	408-1385-138.5	91-226-21-3	1210-121.0	634-2595-259.5	63-34.8	28-13	41-393
Орр.	253-25.3	188	463-1990-199.0	127-234-11-13	1603-160.3	697-3593-359.3	53-35.0	24-10	51-537
1965	94-9.4	128	355-848-84.8	115-288-27-4	1241-124.1	643-2089-208.9	65-39.6	20-11	52-454
Opp.	92-9. 2	155	518-1710-171.0	92-174-8-6	1069-106.9	692-2779-277.9	63-37.3	26-13	50-487
1964	170-18.9	156	263-736-81.7	154-321- 14-9	2125-236.1	584-2873-319. 2	40-32.4	30-21	44-432
Opp. 1963	209-23. 2 126-15. 8	174 111	491-1663-184. 7 333-1047-130. 9	82-173-10-8 75-183-9-12	1154-128. 2 1165-145. 6	664-2817-313. 0 526-2212-276. 5	36-35.6 54-35.7	30-20 16-6	54-489 37-349
Opp.	112-13. 6	116	384-1329-166. 1	78-155-7-6	921-115.1	539-2250-281.3	47-37. 5	28-17	37-3 49 37-375
1962	127-14.1	132	410-1560-173.3	86-169-15-8	985-109.4	579-2545-282.8	44-34.5	20-17	39-395
Opp.	166-18.4	124	378-1308-145.3	81-170-9-6	1057-117.4	548-2365-262.7	52-36.7	16-11	42-380
1961	215-23.9	150	402-1509-167.7	94-172-17-9	1319-146.5	574-2828-314. 2	44-32.8	21-14	51-425
Орр.	162-18.0	124	413-1493-165.8	59-154-11-8	858-95.3	567-2351-261. 2	45-34.1	27-15	47-375
1960	234-26.0	143	439-2284-253.8	39-98-7-4	511-56.7	537-2795-310.5	42-32.7	23-11	42-349
Орр.	108-12.0	129	424-1492-165.7	71-149-12-1	573-63.6	573-2319-257.7	47-37.7	27-14	42-389
1959	223-25.8	175	440-2151-239.0	104-192-8-8	1248-138.6	632-3399-377.6	31-33.4	34-19	51-478
Орр.	100-11.1	113	393-1037-115. 2	74-172-13-5	1098-122.0	565-2135-237. 2	48-36. 2	24-14	36-388
1958	272-29.3	217	498-2554-255.4	124-219-11-12	1617-161.7	717-4171-417.1	36-31.3	36-20	53-536
Орр.	146-14.6	153	466-1707-170.7	84-200-15-8	1213-121.3	666-2920-292.0	51-33.9	28-18	37-321
1957	263-29. 2	174	453-2170-241.1	77-146-17-11	1303-144. 7	599-3473-385.8	19-32.9	30-18	46-429
Орр.	112-12.4	119	372-1014-112.6	70-169-14-4	967-107.4	541-1981-220.1	48-34.0	27-13	39-419
1956	219-21.9	149	499-2374-263.7	52-118-7-9	582-64.6	617-2956-328.4	43-34.9	25-17	39-327
Opp.	84-8.4	127	472-1451-161.2	74-153-15-6	913-101.4	625-1981-220.1	52-34.7	27-16	49-476
1955	166-17.4	157	470-1937-215.2	64-126-12-9	942-104.6	596-2879-319.8	39-34.3	36-18	44-436
Орр.	173-19. 2	125	362-1479-164.3	52-122-10-12	975-108. 3	484-2454-272.6	40-37.8	26-15	43-377



	Points	First	Rushing	Passing	Passing	Total Yds.	Punts-	Fum	Pen.
Year	Total-PPG	Downs	Att-Yds-YPG	Com-At-Int-TD	Yards-YPG	Plays-Yds-YPG	Avg.	Lost	Yds.
1954	192-21.3	136	442-2083-231.4	49-105-8-4	677-75.2	713-2613-290.4	4-37.0	30-20	N/A
Орр.	141-15.7	118	400-1496-166. 2	48-119-7-5	913-101.4	519-2091-232.4	20- N/A	26-17	N/A
1953	187-20.8	138	456-2147-238.6	51-115-12-7	586-65.1	571-2733-303.6	42-40. 2	31-16	55-475
Орр.	91-10.1	122	367-1050-116.7	82-181-18-9	1208-134.2	548-2528-250.9	46-39.1	21-13	48-417
1952	121-13.4	133	458-1560-173.3	73-181-20-8	985-109.4	639-2545-282.7	54-38.7	30-16	52-485
Орр.	210-24.4	159	460-1650-183.3	106-202-9-13	1523-169. 2	662-3173-352.5	51-43.0	32-21	78-677
1951	161-17.8	131	465-1692-188.0	83-188-14-11	1153-128. 1	653-2845-316.1	64-37.8	30-16	69-538
Орр.	233-25.9	144	434-1400-155.5	93-173-15-13	1508-167.5	607-2908-323.1	60-33.8	30-18	50-213
1950	121-13.4	124	425-1650-183.3	65-198-23-9	994-110.4	623-2644-293.7	58-40.9	32-18	58-543
Орр.	201-22.3	120	410-1242-138.0	74-163-16-13	1107-123.0	573-2349-261.0	68-37.3	23-14	60-530
1949	184-20.4	115	365-1475-163.8	66-194-16-13	1037-115. 2	559-2512-279.1	51-36.4	32-18	52-438
Орр.	247-30.9	137	491-2015-223.8	73-158-13- N/A	1098-122.0	649-3113-345.8	44-40.5	32-20	60-513
1948	127-14.1	100	334-1028-128.5	66-170-14- N/A	1157-144.6	504-2185-273.1	56-37.8	27-16	32-262
Орр.	142-15.7	112	421-1742-217.8	44-115-13- N/A	780-86. 7	536-2522-315.2	54-36.5	17-13	42-322
1947	145-18.1	97	359-1030-114.4	77-168-14-11	1092-121.3	547-2122-235.7	61-37.0	20-9	44-302
Орр.	179-22.4	123	407-1865-207.2	54-135-11- N/A	626-69.5	542-2491-276.7	36-34.0	31-21	32-294
1946	129-14.3	100	437-1807-200.7	39-91-12-3	352-39. 1	528-2159-239.8	46-33.1	23-17	46-353
Орр.	92-10.2	97	407-1217-135.2	47-106-16- N/A	590-65.5	513-1806-200.6	59-33.8	28-17	49-402
1945	74-8. 2	89	335-874-97.1	65-184-11-7	912-101.3	519-1786-198.4	74-28.0	27-14	48-357
Орр.	310-34.4	103	445-2310-256.6	33-80-16- N/A	512-56.8	525-2822-313.5	57-32.6	20-10	47-494
1944	53-6.6	58	299-904-113.0	21-69-7-1	205-25.6	973-1111-138.9	52-34.1	26-19	46-296
Орр.	240-30.0	89	413-1900-237.5	19-62-11- N/A	535-66. 9	475-2435-304.4	38-36.8	15-10	70-570
1943	83-10.4	80	313-1011-126.4	40-123-11- N/A	613-76.6	436-1624-203.0	45-35.6	29-15	39-246
Орр.	153-19.1	93	383-1511-188.9	43-104-14- N/A	693-86.6	487-2204-275.5	53-32.3	20-13	52-466
1942	147-18.4	98	400-1402-140. 2	45-122-12- N/A	929-92.9	522-2331-233.1	68-36.3	29-15	44-327
Орр.	135-16.9	136	507-1692-169. 2	47-134-14- N/A	655-65.5	641-2347-234.7	69-34.7	19-7	45-373
1941	91-11.4	86	388-1156-144.5	32-95-14- N/A	431-53.9	483-1587-198.4	80-28.3	21-10	37-280
Орр.	99-12.4	93	382-1365-170.6	24-89-12-N/A	365-45.6	471-1730-216.3	71-31.5	19-12	33-340
1940	125-15.6	76	376-1161-145.1	19-95-11-N/A	317-39.6	471-1478-184.8	82-35.4	23-8	43-352
Орр.	98-10.8	73	N/A-1052-131.5	41-113-12-N/A	596-74.5	N/A-1648-206.0	76-32.1	29-15	33-246
1939	130-16.3	69	318-1014-126.8	36-100-16-N/A	749-93.6	418-1763-220.4	80-38.5	14-7	30-248
Орр.	91-11.4	82	N/A-1074-134.3	39-107-13-N/A	605-75.6	N/A-1679-209.9	76-34.1	14-4	29-264
1938	46-5.8	71	283-820-102.5	48-115-15-N/A	535-66.9	398-1355-169.4	62-41.7	23-12	33-318
Орр.	135-16.9	87	N/A-1446-180.8	43-122-24-N/A	564-70.5	N/A-2010-251.3	64-37.8	26-17	26-245
1937	36-4.5	77	N/A-943-117. 9	43-121-9-N/A	676-84.5	N/A-1619-202.4	N/A-43	20-10	26-195
Орр.	120-15.0	67	N/A -950-118.8	27-68-22-N/A	517-64.6	N/A-1467-183.4	N/A-36. 2	18-11	19-194
1936	85-10.6	79	N/A-1382-172.8	26-75-13-2	430-53.8	N/A-1812-226.5	N/A-38	N/A	N/A-225
Орр.	103-12.9	82	N/A-1448-181.0	39-86-10-N/A	569-71.1	N/A-2017-252. 1	N/A-36	N/A	N/A-155
1935	122-15.3	73	316-1644-205.5	22-73-15-4	343-42.9	N/A-1987-248.4	N/A-36	N/A	N/A-305
Орр.	39-4.9	61	N/A-971-121.4	26-89-16-3	845-105.6	N/A-1616-202.0	N/A-35	N/A	N/A-242
1934	98-12.3								
Орр.	153-19.1								
1933	131-16.4								
Орр.	56-7.0								
1932	62-7.8								
Орр.	171-21.4								
1931	7-0.9								
Орр.	131-16.4								
1930	88-11.0								
Орр.	74-9.3								

Note: Detailed statistical records were not available prior to 1935, N/A= Not Available



1957 Rose Bowl

Iowa -- 35, Oregon State -- 19 Jan. 1, 1957, Rose Bowl, Pasadena, Calif.

lowa	14	7	7	7	35
Oregon State	0	6	6	7	19

GAME RECAP

Switching from the mighty defensive role they played all season (which included four shutouts), lowa put on a great offensive show to defeat Oregon State 35-19 in the 43rd Rose Bowl. It was the school's first bowl appearance. lowa assumed an early lead on game MVP Kenny Ploen's 49-yard run. Ploen also completed 9-of-10 passes. Collins Hagler scored two TDs and totaled a game-best 85 rushing yards. Iowa played Oregon State during the regular season and had also won that encounter, 14-13. The Rose Bowl win was the Big Ten's 10th win in 11 games against its west coast opponents. Over 15,000 Hawkeye fans attended the game.

SCORING SUMMARY

IA -- Ploen 49-yard run (Prescott kick)

IA -- Hagler 9-yard run (Prescott kick)

OSU -- Berry 3-yard run (kick failed)

IA -- Happel 5-yard run (Prescott kick)

IA -- Hagler 66-yard run (Prescott kick)

OSU -- Beamer 1-yard run (kick failed)

IA -- Gibbons 16-yard pass from Ploen (Prescott kick)

OSU -- Hammack 35-yard pass from Francis (Beamer run)

Attendance: 97,126

IOWA	TEAM STATISTICS	OSU
16	First Downs	16
48-301	Rushes-yards	46-166
107	Passing yards	130
11-15-1	Passes	10-14-0
63-408	Total offense	60-296
2-36	Punts-average	3-35
3-3	Fumbles-lost	4-3
5-50	Penalties-yards	6-60

INDIVIDUAL LEADERS

RUSHING

IOWA: Hagler 10-85, Dobrino 4-64, Ploen 8-59 OSU: Francis 15-73, Beamer 7-31

PASSING

IOWA: Ploen 9-10-0-83 OSU: Francis 10-12-0-130

RECEIVING

IOWA: Gibbons 5-61, Harris 2-21 OSU: Hammack 4-65, Beamer 2-31

1959 Rose Bowl

Iowa -- 38. California -- 12 Jan. 1, 1959, Rose Bowl, Pasadena, Calif.

lowa	7	13	12	6	_38
California	0	0	6	6	_12

GAME RECAP

Bob Jeter ran for 194 yards on nine carries, earned Player-of-the-Game honors and led Iowa to a 38-12 win over California in the 45th Rose Bowl. Over 18,000 Iowa fans made the trip to Pasadena. Head Coach Forest Evashevski had to get out of his sickbed to lead lowa to its second Rose Bowl win in three years. Willie Fleming tallied twice for the winners. Fleming had 85 yards (nine attempts) on the ground. The Hawkeyes set Rose Bowl records for total offense (516) and rushing offense (429). Jeter's 21. 6 yards per carry average and his 81-yard TD run were Rose Bowl records.

SCORING SUMMARY

IA -- Duncan 2-yard run (Prescott kick)

IA -- Langston 7-yard pass from Duncan (Prescott kick)

IA -- Horn 4-yard run (kick failed)

CAL -- Hart 1-yard run (pass failed)

IA -- Fleming 37-yard run (pass failed)

IA -- Jeter 81-yard run (pass failed)

IA -- Fleming 7-yard run (pass failed)

CAL -- Hart 17-yard pass from Kapp (run failed)

Attendance: 98,297

lowa	TEAM STATISTICS	CAL
	First Downs	20
55-429	Rushes-yards	53-214
87	Passing yards	130
	Passes	9-20-2
72-516	Total offense	78-344
3-41	Punts-average	5-37
3-1		2-2
5-55	Penalties-yards	5-35

INDIVIDUAL LEADERS

RUSHING

IOWA: Jeter 9-194, Fleming 9-85, Gravel 3-45, Nocera 9-37 CAL: Olquin 9-62, Patton 9-45, Kapp 10-34

PASSING

IOWA: Duncan 5-7-0-50, Ogiego 4-5-0-37 CAL: Kapp 8-17-1-126

RECEIVING

IOWA: Prescott 3-31 CAL: Hart 4-61, Garvin 1-31

Iowa Bowl Results

14-13-1

Bowl:	Score
2015 TaxSlayer:	Tennessee 45, Iowa 28
2014 Outback:	LSU 21, Iowa 14
2011 Insight:	Oklahoma, 31, Iowa 14
2010 Insight:	lowa 27, Missouri 24
2010 Orange:	Iowa 24, Georgia Tech 14
2009 Outback:	Iowa 31, South Carolina 10
2006 Alamo:	Texas 26, Iowa 24
2006 Outback:	Florida 31, Iowa 24
2005 Capital One:_	Iowa 30, LSU 25
2004 Outback:	Iowa 37, Florida 17

Bowl:	Score
2003 Orange:	USC 38, Iowa 17
2001 Alamo:	lowa 19, Texas Tech 16
1997 Sun:	_ Arizona State 17, Iowa 7
1996 Alamo:	lowa 27, Texas Tech 0
1995 Sun:	lowa 38, Washington 18
1993 Alamo:	_ California 37, Iowa 3
1991 Holiday:	lowa 13, Brigham Young 13
1991 Rose:	_ Washington 46, lowa 34
1988 Peach:	N. C. State 28, Iowa 23
1987 Holiday:	lowa 20, Wyoming 19

Bowl:	Score
1986 Holiday:	Iowa 39, San Diego State 38
1986 Rose:	UCLA 45, Iowa 28
1984 Freedom:	lowa 55, Texas 17
1983 Gator:	Florida 14, Iowa 6
1982 Peach:	lowa 28, Tennessee 22
1982 Rose:	Washington 28, Iowa 0
1959 Rose:	lowa 38, California 12
1957 Rose:	Iowa 35, Oregon State 19

1982 Rose Bowl

Washington -- 28, Iowa -- 0 Jan. 1, 1982, Rose Bowl, Pasadena, Calif.

Washington	_ 0	_ 13	_ 0	15	28
lowa	_ 0	0	_ 0	0	0

GAME RECAP

Washington's Jacque Robinson rushed for 142 yards and two touchdowns as the Huskies blanked Iowa 28-0 in the 68th Rose Bowl game. One of the key plays was late in the first half when lowa tried to convert a fourth-and-seven situation at Washington's 40-yard line. Pete Gales' pass was incomplete, and the Huskies moved the ball downfield and scored with 0:19 left for a 13-0 halftime lead. Iowa's offense turned the ball over five times while Washington had just one turnover.

SCORING SUMMARY

W -- Robinson 1-yard run (Nelson kick)

W -- Coty 1-yard run (pass failed)

W -- Robinson 34-yard run (Skansi pass from Pelleur)

W -- Cowan 3-yard run (Nelson kick)

Attendance: 105,611

WASH	TEAM STATISTICS	IOWA
22	First Downs	14
51-186	Rushes-yards	43-180
142		
15-29-1	Passes	10-21-3
80-328		64-264
7-36		
0-0	Fumbles-lost	2-2
3-28	Penalties-yards	6-73

INDIVIDUAL LEADERS

RUSHING

IOWA: Granger 13-80, Bohannon 10-44 UW: Robinson 20-142

PASSING

IOWA: Gales 4-7-1-51, Bohannon 6-14-2-33 UW: Pelleur 15-29-1-142

RECEIVING

IOWA: Brown 6-52 UW: Skansi 4-69, Allen 5-68

1982 Peach Bowl

lowa -- 28, Tennessee -- 22 Dec. 31, 1982, Fulton County Stadium, Atlanta, Ga.

lowa	0	21	7	0	28
Tennessee	7	_0	12	_3	22

GAME RECAP

A brilliant passing performance by Chuck Long led the Hawkeyes to a 28-22 Peach Bowl win over Tennessee. Long completed 14 of 17 first half passes for 231 yards and three touchdowns. Iowa led 21-7 at the intermission. Long had 304 yards passing and 306 yards total offense, both Peach Bowl records. Dave Moritz tied the bowl game record with eight receptions, all in the first half. Nineteen Peach Bowl records were tied or broken. Iowa WR Ronnie Harmon had a pair of TD receptions. The Peach Bowl was the first non-Rose Bowl postseason game in school history.

SCORING SUMMARY

TN -- Cockrell 6-yard run (Reveiz kick)

IA -- Moritz 57-yard pass from Long (Nichol kick)

IA -- Harmon 18-yard pass from Long (Nichol kick)

IA -- Harmon 8-yard pass from Long (Nichol kick)

TN -- Coleman 10-yard run (kick failed)

IA -- Phillips 2-yard run (Nichol kick)

TN -- Gault 19-yard pass from Cockrell (pass failed)

TN -- Reveiz 27-yard field goal

Attendance: 50,134

IOWA	TEAM STATISTICS	TENN
24		
43-110	Rushes-yards	38-154
304		
19-26-1		22-41-0
69-414	Total offense	
5-35	Punts-average	5-45
1-1		2-1
3-30	Penalties-yards	7-47

INDIVIDUAL LEADERS

RUSHING

IOWA: Gill 16-70, Phillips 10-34 UT: Coleman 11-103, Furnas 12-52

IOWA: Long 19-26-1-304 UT: Cockrell 22-41-0-221

RECEIVING

IOWA: Moritz 8-168, Harmon 3-44, Gill 3-39 UT: Wilson 7-62, Duncan 3-52, Miller 2-30



1983 Gator Bowl

Florida -- 14, Iowa -- 6 Dec. 30, 1983, Gator Bowl, Jacksonville, Fla.

lowa	0	3	3	0	6
Florida	_7	7	0	0	14

GAME RECAP

Cold weather stalled a couple of high-powered offenses in the 39th annual Gator Bowl as Florida defeated lowa 14-6. The wind chill at game time was 13 degrees below zero. The Hawkeyes and Gators combined for six interceptions, 19 penalties and only seven of 31 third down conversions in the ragged contest. The play of the game took place with 1:08 left in the first half. Tom Nichol, attempting to punt out of his own end zone, misplayed a high snap and Florida's Doug Drew covered it for a touchdown. Nichol scored the Hawkeyes' only points on a pair of short field goals. Owen Gill led the Hawkeye offense with 83 yards rushing.

SCORING SUMMARY

UF -- Anderson 1-yard run (Raymond kick)

IA -- Nichol 32-yard field goal

UF -- Drew fumble recovery in end zone (Raymond kick)

IA -- Nichol 31-yard field goal

Attendance: 81,293

IOWA	TEAM STATISTICS	FLORIDA
16	First Downs	14
40-114	Rushes-yards	44-168
167		92
13-30-4	Passes	9-23-2
70-281	Total offense	67-250
2-40	Punts-average	7-38
2-1	Fumbles-lost	0-0
7-44	Penalties-yards	12-105

INDIVIDUAL LEADERS

RUSHING

IOWA: Gill 10-83, Granger 9-37, Phillips 13-33 UF: Anderson 17-84, Williams 10-68

PASSING

IOWA: Long 13-28-4-167 UF: Peace 9-22-2-92

RECEIVING

IOWA: Harmon 6-90 UF: Dixon 5-55

1984 Freedom Bowl

Iowa -- 55, Texas -- 17 Dec. 26, 1984, Anaheim Stadium, Anaheim, Calif.

Texas	0	17	0	0	17
lowa	14	10	31	0	55

GAME RECAP

Chuck Long's passing performance surpassed all previous bowl games as the Hawkeyes blasted Texas 55-17 in the inaugural Freedom Bowl. Long completed 29 of 39 passes for 461 yards and six TDs despite a steady rain throughout the game. Iowa scored 31 unanswered points in the third quarter. Long's third quarter totals were 12-14 passes for 241 yards and four touchdowns. Both Robert Smith (4 catches, 115 yards) and Bill Happel (8, 104) had over 100 yards receiving.

SCORING SUMMARY

IA -- Hayes 6-yard pass from Long (Nichol kick)

IA -- Flagg 11-yard pass from Long (Nichol kick)

TX -- Bryant 11-yard pass from Dodge (Ward kick)

IA -- Bush 1-yard run (Nichol kick)

TX -- Harris 1-yard pass from Dodge (Ward kick)

TX -- Ward 46-yard field goal

IA -- Nichol 27-yard field goal

IA -- Nichol 35-yard field goal

IA -- Happel 33-yard pass from Long (Nichol kick)

IA -- Smith 49-yard pass from Long (Nichol kick)

IA -- Helverson 4-yard pass from Long (Nichol kick)

IA -- Hayes 15-yard pass from Long (Nichol kick)

Attendance: 24.093

TEXAS	TEAM STATISTICS	IOWA
15		28
35-115	Rushes-yards	41-91
185	Passing yards	469
	Passes	
69-300	Total offense	
5-43	Punts-average	4-42
3-3		
6-50	Penalties-yards	4-27

INDIVIDUAL LEADERS

RUSHING

IOWA: Gill 17-61. UT: Orr 12-67, Johnson 8-56

PASSING

IOWA: Long 29-39-0-461 UT: Dodge 16-32-2-180

IOWA: Smith 4-115, Happel 8-104, Flagg 5-71, Hayes 3-70 UT: Bryant 3-50, Duhon 1-47, Moerschell 4-40, Harris 6-37

1986 Rose Bowl

UCLA -- 45, Iowa -- 28 Jan. 1, 1986, Rose Bowl, Pasadena, Calif.

UCLA	10	_14	_ 7	_ 14	45
lowa	_7	_3	_ 7	_ 11	28

GAME RECAP

UCLA freshman tailback Eric Ball paved the way for the Bruins' 45-28 upset victory over Big Ten champion Iowa. Ball, who didn't start, rambled for 227 yards on 22 carries. Ball scored on runs of 30, 40, six and 32 yards. Iowa QB Chuck Long completed 29 of 37 attempts for 319 yards and one score. The Hawkeyes turned the ball over five times, including four times in the first half, as UCLA built a 24-10 lead. RB Ronnie Harmon caught a career-high 11 passes for 102 yards and Rob Houghtlin added field goals of 24 and 52 yards. The teams combined for 889 yards of total offense and 54 first downs.

SCORING SUMMARY

IA -- Hudson 1-yard run (Houghtlin kick)

UCLA -- Ball 30-yard run (Lee kick)

UCLA -- Lee 42-yard field goal

IA -- Houghtlin 24-yard field goal

UCLA -- Ball 40-yard run (Lee kick)

UCLA -- Ball 6-yard run (Lee kick)

IA -- Long 4-yard run (Houghtlin kick)

UCLA -- Sherrard 6-yard pass from Stevens (Lee kick)

UCLA -- Ball 32-yard run (Lee kick)

IA -- Houghtlin 52-yard field goal

UCLA -- Stevens 1-yard run (Lee kick)

IA -- Happel 11-yard pass from Long (K. Harmon run)

Attendance: 103,292

UCLA	TEAM STATISTICS	IOWA
29	First Downs	25
55-299	Rushes-yards	34-82
189		
16-26-1	Passes	29-38-1
81-488	Total offense	72-401
2-38	Punts-average	
3-2		
6-36		

INDIVIDUAL LEADERS RUSHING

IOWA: R. Harmon 14-55, Hudson 13-53 UCLA: Ball 22-227, Green 13-46, Farr 5-42

PASSING

IOWA: Long 29-37-1-319 UCLA: Stevens 16-26-1-189

RECEIVING

IOWA: R. Harmon 11-102, Happel 6-89, Flagg 3-55, Smith 4-44 UCLA: Dorrell 3-59, Sherrard 4-48, Tennell 3-30

1986 Holiday Bowl

lowa -- 39, San Diego State -- 38 Dec. 30, 1986, Jack Murphy Stadium, San Diego, Calif.

lowa	7	_6	8	18	39
San Diego State	6	15	7	10	38

GAME RECAP

Rob Houghtlin's 41-yard field goal as time expired culminated an 18-point blitz in the final 8:39 and helped lowa down San Diego State 39-38 in the ninth annual Holiday Bowl. The Hawkeyes stormed back on a pair of Mark Vlasic TD throws in the final period to take a 36-35 lead. SDSU's Kevin Rahill booted a 21-yard FG with 0:47 left to give the Aztecs a 38-36 advantage. Kevin Harmon returned the ensuing kickoff to the SDSU 37-yard line, and Houghtlin kicked the game winner four plays later. Iowa was able to win only after converting two-point conversions following two of its final three touchdowns.

SCORING SUMMARY

IA -- Bayless 5-yard run (Houghtlin kick)

SDSU -- Hardy 6-yard pass from Santos (kick failed)

SDSU -- Jackson 44-yard pass from Santos (Hardy run)

IA -- Vlasic 1-yard run (kick failed)

SDSU -- Gilbreath 28-yard pass from Santos (Rahill kick)

SDSU -- Gilmore 1-yard run (Rahill kick)

IA -- Hudson 1-yard run (Smith pass from Vlasic)

SDSU -- Hardy 6-yard run (Rahill kick)

IA -- Cook 29-yard pass from Vlasic (Flagg pass from Hartlieb)

IA -- Flagg 4-yard pass from Vlasic (Houghtlin kick)

SDSU -- Rahill 21-yard field goal

IA -- Houghtlin 41-yard field goal

Attendance: 59,473

IOWA	TEAM STATISTICS	SDSU
21	First Downs	17
41-141	Rushes-yards	36-117
222	Passing yards	298
15-29-1		21-33-2
70-363		
4-43	Punts-average	5-47
2-1		0-0
4-17	Penalties-vards	7-70

INDIVIDUAL LEADERS

RUSHING

IOWA: Bayless 19-110, Hudson 9-43 SDSU: Hardy 26-83, Gilmore 7-35

PASSING

IOWA: Vlasic 15-28-1-222 SDSU: Santos 21-33-2-298

RECEIVING

IOWA: Flagg 4-66, Early 3-57, Cook 2-51 SDSU: Jackson 2-89, Gilbreath 5-87, Gilmore 9-70



1987 Holiday Bowl

Iowa -- 20, Wyoming -- 19 Dec. 30, 1987, Jack Murphy Stadium, San Diego, Calif.

lowa	0	7	0	13	20
Wyoming	12	7	0	0	19

GAME RECAP

lowa's defense and special teams scored two touchdowns and FB David Hudson tallied on a short run in the fourth period to rally the Hawkeyes to a 20-19 triumph over Wyoming in the 10th Holiday Bowl. Merton Hanks deflected a second-period punt, the first of his two blocked kicks, and Jay Hess covered it in the end zone for a score. Anthony Wright cut the lead to 19-13 with a 33-yard interception return. Greg Worker's 52-yard FG attempt was blocked by Hanks with 46 seconds left to preserve the victory. Wright, who added six tackles, was Iowa's game MVP. Wyoming had a 12-0 lead before Hess got the Hawkeyes on the scoreboard, but lowa still trailed 19-7 at halftime before pitching a shutout in the second half.

SCORING SUMMARY

W -- Worker 43-yard field goal

W -- Worker 38-yard field goal

W -- Loving 15-yard pass from Burnett (pass failed)

IA -- Hess 10-yard blocked punt return (Houghtlin kick)

W -- Abraham 3-yard run (Worker kick)

IA -- Wright 33-yard interception return (Houghtlin kick)

IA -- Hudson 1-yard run (pass failed)

Attendance: 61.892

IOWA	TEAM STATISTICS	WYOMING
17	First Downs	19
36-94	Rushes-yards	21-43
237	Passing yards	332
	Passes	
71-331	Total offense	72-375
8-42	Punts-average	6-30
1-1	Fumbles-lost	0-0
6-57	Penalties-yards	7-61

INDIVIDUAL LEADERS RUSHING

IOWA: Harmon 12-47, Hudson 10-43 UW: Abraham 14-39

PASSING

IOWA: Hartlieb 21-35-0-237 UW: Burnett 28-51-1-332

RECEIVING

IOWA: Flagg 6-93, Watkins 4-72, Cook 6-43 UW: Sargent 8-106, Loving 5-63, Wood 4-51, Joseph 4-42

1988 Peach Bowl

N. C. State -- 28, Iowa -- 23 Dec. 31, 1988, Fulton County Stadium, Atlanta, Ga.

lowa	_3	_7	7	_6	_23
N. C. State	_7	_ 21	0	_0	_28

GAME RECAP

lowa couldn't overcome seven turnovers, including three interceptions by North Carolina State's Michael Brooks, in a 28-23 loss in the Peach Bowl. NCSU jumped out to a 28-3 lead before the Hawkeyes staged a furious comeback with 20 unanswered points. Chuck Hartlieb passed for 428 yards -- 122 to Marv Cook and 101 and two TDs to Deven Harberts -- in the catch-up effort. The Hawkeyes trailed 28-3 just 15 minutes into the game before Hartlieb worked his magic. The Wolfpack also committed seven turnovers, losing five fumbles. Freshman Tyrell Jackson scored two TDs for North Carolina State.

SCORING SUMMARY

NCSU -- Davenport 1-yard run (Hartman kick)

IA -- Murphy 30-yard field goal

NCSU -- Peebles 75-yard pass from Montgomery (Hartman kick)

NCSU -- Jackson 2-yard run (Hartman kick)

NCSU -- Jackson 30-yard run (Hartman kick)

IA -- Harberts 8-yard pass from Hartlieb (Murphy kick)

IA -- Harberts 22-yard pass from Hartlieb (Murphy kick)

IA -- Smith 7-yard pass from Hartlieb (pass failed)

Attendance: 44.635

IOWA	TEAM STATISTICS	NCSU
21	First Downs	
19-46	Rushes-yards	72-236
428	Passing yards	195
30-51-4	Passes	11-23-2
70-447	Total offense	95-401
6-36	Punts-average	5-36
4-3		
4-44	Penalties-yards	4-40

INDIVIDUAL LEADERS

RUSHING

IOWA: Saunders 6-22

NCSU: Jackson 17-86, Crite 13-53

PASSING

IOWA: Hartlieb 30-51-4-428 NCSU: Montgomery 7-10-1-152

RECEIVING

IOWA: Cook 8-122, Harberts 6-101, Bass 4-67

NCSU: Peebles 2-91

1991 Rose Bowl

Washington -- 46, Iowa -- 34 Jan. 1, 1991, Rose Bowl, Pasadena, Calif.

lowa	0	7	7	20	34
Washington	_ 10	23	6	7	46

GAME RECAP

lowa charged back from a 33-7 halftime deficit to pull within 13 (39-26) with 5:07 left, but Washington held on to defeat the Hawkeyes 46-34 in the highest-scoring game in Rose Bowl history. Nick Bell gained 64 yards to go over 1,000 for the season (1,009) and Tony Stewart became lowa's all-time leading rusher (2,562). The receiving corps was a bright spot for lowa, combining for 315 yards on 17 catches. Mike Saunders led lowa's receivers with five catches for 99 yards and Bell totaled 85 yards on three receptions. Bell and QB Matt Rodgers both rushed for two touchdowns.

SCORING SUMMARY

UW -- Hanson 23-yard field goal

UW -- Hall 27-yard return of blocked punt (Hanson kick)

IA -- Bell 15-yard run (Skillett kick)

UW -- Hanson 38-yard field goal

UW -- Mincy 37-yard return of interception (run failed)

UW -- Brunell 5-yard run (Hanson kick)

UW -- Bailey 22-yard pass from Brunell (Hanson kick)

IA -- Rodgers 7-yard run (Skillett kick)

UW -- Brunell 20-yard run (run failed)

IA -- Rodgers 9-yard run (run failed)

IA -- Bell 20-yard run (run failed)

UW -- Bailey 31-yard pass from Brunell (Hanson kick)

IA -- Saunders 12-yard pass from Rodgers (Velicer pass from Rodgers)

Attendance: 101,273

WASH	TEAM STATISTICS	IOWA
19	First Downs	19
40-222	Rushes-yards	39-139
163	Passing yards	315
	Passes	17-37-4
65-385	Total Offense	76-454
4-42	Punts-average	6-33
3-1		
5-45		8-55
30:30	Possession time	29:30

INDIVIDUAL LEADERS

RUSHING

IOWA: Bell 11-64, Montgomery 4-26, Stewart 7-21 UW: Lewis 19-128, Bryant 3-47, Brunell 10-28

PASSING

IOWA: Rodgers 15-34-3-196, Hughes 1-1-0-66, Titley 1-1-0-53 UW: Brunell 14-22-1-163

RECEIVING

IOWA: Saunders 5-99, Bell 3-85, Filloon 1-53 UW: Bailey 2-53, Turner 3-36, Pierce 4-32

1991 Holiday Bowl

lowa -- 13, Brigham Young -- 13 Dec. 30, 1991, Jack Murphy Stadium, San Diego, Calif.

lowa	6	7	0	0	13
BYU	0	6	0	7	13

GAME RECAP

lowa's attempt to become the winningest team in Hawkeye history came up just short at the hands of Ty Detmer and Brigham Young. The 1990 Heisman Trophy winner passed for 350 yards in rallying the Cougars back from a 13-0 halftime deficit. Iowa built its lead on two touchdown runs by Mike Saunders. Saunders joined Iowa's exclusive 1,000-yard in a season club. He had 103 yards on 19 carries in the Holiday Bowl to give him 1,022 for the season and 1,476 career rushing yards. Iowa QB Matt Rodgers completed 19 of 28 passes for 221 yards. Jon Filloon caught a career-high seven passes for 107 yards in his final game as a Hawkeye. All-American defensive end Leroy Smith was injured in the first half and never returned to the lowa lineup. BYU had a chance to win the game with under 30 seconds to play. The Cougars had a first down on the Iowa 18-yard line with the score tied. However, Detmer's final pass was intercepted by Carlos James at the goal line. Teddy Jo Faley led Iowa's defenders with 14 tackles, including 13 solo stops. The Hawkeyes finished the season ranked 10th in both the AP and CNN/ USA Today polls with a 10-1-1 record.

SCORING SUMMARY

IA -- Saunders 13-yard run (kick failed)

IA -- Saunders 5-yard run (Skillett kick)

BYU -- Tuipulotu 9-yard pass from Detmer (kick failed)

BYU -- Anderson 29-yard pass from Detmer (Kauffman kick)

Attendance: 60,646

BYU	TEAM STATISTICS	IOWA
26		
33-80	Rushes-yards	33-125
350	Passing yards	221
29-44-1	Passes	19-28-1
2-88	Punts-average	
0-0	Fumbles-lost	
7-60	Penalties-yards	7-61
32:23	Possession time	27:37

INDIVIDUAL LEADERS

RUSHING

IOWA: Saunders 19-103, Montgomery 7-35 BYU: Willis 13-61, Tuipulotu 12-44

PASSING

IOWA: Rodgers 19-28-1-221 BYU: Detmer 29-44-1-350

RECEIVING

IOWA: Filloon 7-107, Hughes 5-48, Cross 3-31 BYU: Tuipulotu 8-85, Rex 6-71, Drage 5-62, Nowatzke 3-60

TACKLES

IOWA: Faley 14, Polly 8, Blue 6, Clark 6, Derby 6 BYU: Hansen 9, Mitchell 9, Arnold 8, Biegel 6



1993 Alamo Bowl

California -- 37, Iowa -- 3 Dec. 31, 1993, Alamodome, San Antonio, Texas

lowa	0	0	3	0	3
California	6	17	7	7	37

GAME RECAP

California exploded for 17 points in the second quarter and defeated lowa 37-3 in the inaugural Alamo Bowl. The Golden Bears built a 9-0 lead on three field goals by Doug Brien, then expanded their advantage to 16-0 on a six-yard touchdown pass from Dave Barr to Mike Caldwell. Iowa's deficit grew when Jerrott Willard picked off a Paul Burmeister pass and ran it 61 yards for a score just before halftime. Iowa's only points in the second half came on a 42-yard field goal by Brion Hurley in the third quarter. Iowa finished the season 6-6. A bright spot was punter Nick Gallery, who averaged 43 yards on eight punts. Harold Jasper had four pass receptions for 55 yards to lead Iowa's receivers. Larry Blue received the Alamo Bowl Sportsmanship Award. The game marked Coach Hayden Fry's first return to his home state for a game since he took the lowa job 15 years earlier.

SCORING SUMMARY

Cal -- Brien 37-yard field goal

Cal -- Brien 20-yard field goal

Cal -- Brien 30-yard field goal

Cal -- Caldwell 6-yard pass from Barr (Brien kick)

Cal -- Willard 61-yard interception return (Brien kick)

IA -- Hurley 42-yard field goal

Cal -- Uwaezuoke 34-yard pass from Barr (Brien kick)

Cal -- Remington 12-yard pass from Barr (Brien kick)

Attendance: 45,716

CAL	TEAM STATISTICS	IOWA
	First Downs	5
55-179	Rushes-yards	21-20
266	Passing yards	70
445	Total offense	90
21-28-0	Passes	6-17-1
2-42	Punts-average	8-43
3-1	Fumbles-lost	1-0
5-35	Penalties-yards	10-74
43:14		16:46

INDIVIDUAL LEADERS

RUSHING

IOWA: Kahl 5-27, King 5-19, Shaw 4-14

CAL: Chapman 24-89, Edwards 6-42, Rutherford 10-40

PASSING

IOWA: Burmeister 6-17-1-37 CAL: Barr 21-28-0-266

RECEIVING

IOWA: Jasper 4-55, Dean 2-15

CAL: Caldwell 5-80, Uwaezuoke 2-55, Chapman 5-50

TACKLES

IOWA: Dailey 16, Sether 10, Hilliard 9 CAL: Willard 6, Spears 5

1995 Sun Bowl

Iowa -- 38, Washington -- 18 Dec. 29, 1995, Sun Bowl Stadium, El Paso, Texas

lowa	10	11	10	7	38
Washington	_ 0	0	6	12	18

GAME RECAP

lowa jumped out to the early lead and didn't look back, defeating Pac-10 cochampion Washington, 38-18, in the 62nd annual Sun Bowl. Sedrick Shaw started the lowa scoring by taking a handoff and running 58 yards for a touchdown only 1:52 into the game. Kickers Brion Hurley and Zach Bromert each added a pair of field goals. A snap over the punter's head led to a safety and a 21-0 halftime lead for the Hawkeyes. Hurley kicked his third field goal of the day from 50 yards out as lowa's lead climbed to 24 in the third quarter. Washington got on the board for the first time at the 8:37 mark of the third quarter when Shane Fortney hit Jerome Pathon on a 30-yard touchdown pass. Iowa fullback Michael Burger scored on runs of eight- and one-yard to increase the score to 38-6 before Washington added two late scores. The lowa defense recorded four sacks while forcing three fumbles. Hawkeye running backs Shaw (135) and Tavian Banks (122) each rushed for over 100 yards. The win moved lowa's final record to 8-4.

SCORING SUMMARY

IA -- Shaw 58-yard run (Bromert kick)

IA -- Hurley 49-yard field goal

IA -- Safety, punt snap out of endzone

IA -- Bromert 33-yard field goal

IA -- Hurley 47-yard field goal

IA -- Hurley 50-yard field goal

W -- Pathon, 30-yard pass from Fortney (pass failed)

IA -- Burger 8-yard run (Bromert kick)

IA -- Burger 1-yard run (Bromert kick)

W -- Coleman 3-yard pass from Huard (pass failed)

W -- Conwell 20-yard pass from Huard (run failed)

Attendance: 49,116

IOWA	TEAM STATISTICS	UW
18	First Downs	14
50-286	Rushes-yards	29-96
135		
421	Total offense	346
26-11-2	Passes	37-19-0
5-39. 4	Punts-average	7-27. 1
1-0	Fumbles-lost	3-3
12-106	Penalties-yards	8-58
35:32	Possession time	24:28

INDIVIDUAL LEADERS

RUSHING

IOWA: Shaw 21-135, Banks 13-122, Burger 7-39

UW: Neal 9-65, Shehee 8-38

PASSING

IOWA: Sherman 24-11-1-135

UW: Huard 26-14-0-194, Fortney 11-5-0-56

RECEIVING

IOWA: Slutzker 4-66, Dwight 3-40

UW: Conwell 4-71, Pathen 4-62, Coleman 3-33

IOWA: Rollins 8, Diaco 6, Jackson 6

UW: Aleaga 14, Devers 9, Jensen 9, Malloe 9, Davis 9



1996 Alamo Bowl

Iowa -- 27, Texas Tech -- 0 Dec. 29, 1996, Alamodome, San Antonio, Texas

lowa	_6	11	0	10	27
Texas Tech	_ 0	0	0	0	0

GAME RECAP

In its first trip back to San Antonio since losing to California 37-3 in the inaugural 1993 Alamo Bowl, Iowa's defense put on a clinic in stopping the run - one runner in particular. Iowa's group of run-stoppers, headed by sophomore linebackers Matt Hughes and Vernon Rollins, held Doak Walker Award winner and 2,000-yard rusher Byron Hanspard to 64 yards rushing on 18 attempts. In the process the Hawkeyes shut down Texas Tech for a dominating 27-0 win. Hanspard's longest run of the evening was 17 yards, as lowa controlled the line of scrimmage and limited the Red Raiders to 60 yards total rushing. The victory was lowa's second shutout of the season (the Hawkeyes also blanked Wisconsin 31-0). And while Hanspard was held in check throughout, Iowa senior Sedrick Shaw was unstoppable as he rushed for 113 yards on 20 carries and one touchdown. Shaw's second touchdown run was impressive, as he broke three tackles enroute to the end zone. Matt Sherman led a consistent Iowa offense with 126 yards passing - 105 to wide receiver Tim Dwight. The Hawkeye ground attack churned for 217 yards. Hughes finished with eight tackles, while Rollins added five. Sophomore Jared DeVries finished with two sacks and five tackles, three for a loss. Shaw and DeVries were named offensive and defensive MVP's, respectively.

SCORING SUMMARY

IA -- Sherman 1-yard run (Bromert rush failed)

IA -- Shaw 20-yard run (Knipper pass reception)

IA -- Bromert 36-yard field goal

IA -- Bromert 26-yard field goal

IA -- Filer 14-yard run (Bromert kick)

Attendance: 55,677

IOWA	TEAM STATISTICS	TTU
23	First Downs	13
52-217	Rushes-yards	31-61
139		
356	Total offense	206
10-17	Passes	14-32
0-0	Fumbles-lost	0-0
8-78	Penalties-yards	7-68
34:56	Possession time	25:04

INDIVIDUAL LEADERS RUSHING

IOWA: Shaw 20-113, Filer 4-41, Banks 13-30, Granquist 4-25 TTU: Hanspard 18-64, Lethridge 12- (-4)

IOWA: Dwight 6-105, Knipper 1-17, Willock 1-13 TTU: Hart 4-46, McKenzie 3-38, DuBuc 3-20

PASSING

IOWA: Sherman 9-16-126, Driscoll 1-1-13 TTU: 13-28-1-139. Cavazos 1-4-6

TACKLES

IOWA: Hughes 8, DeVries 5, Rollins 5, Ennis-Inge 5 TTU: Brown 7, Reagor 6, Jones 5, Johnson 5

1997 Sun Bowl

Arizona State -- 17, Iowa -- 7 Dec. 31, 1997, Sun Bowl Stadium, El Paso, Texas

Arizona State	0	10	7	0	17
lowa	0	_0	0	7	7

GAME RECAP

An incredible defensive effort by Arizona State, it picked apart Iowa's ninthranked offense and earned the Sun Devils a 17-7 win in the Norwest Sun Bowl. The Sun Devil offense overshadowed Iowa, as ASU rushed for 268 yards and compiled 377 yards total offense. RB Tavian Banks sparked the offense unit on lowa's second possession, breaking loose for a 26-yard run to the ASU 30. Unfortunately, for lowa, ASU held the nation's fourth-best rusher to only 52 yards in the game. In the second quarter ASU set a seven-play, 55-yard scoring drive into motion, and never looked back. The Sun Devils recovered an lowa fumble late in the first half and added a field goal for a 10-0 halftime advantage.

lowa was able to score on a six-play, 87-yard scoring drive, under the direction of quarterback Randy Reiners, late in the fourth quarter. LBs Raj Clark and Matt Hughes led the lowa defense, each recording 12 tackles, while CB Ed Gibson added 11. Jared DeVries contributed nine tackles, two tackles for loss and one sack. Iowa punter Jason Baker was named Sun Bowl Special Teams MVP after averaging 48.9 yards per punt, including a Sun Bowl-record 76-yarder.

SCORING SUMMARY

ASU -- Jackson 35-yard pass from Campbell (Nycz kick)

ASU -- Nycz 20-yard field goal

ASU -- Martin 1-yard run (Nycz kick)

IA -- Carter 26-yard pass from Reiners (Bromert kick)

Attendance: 49,104

IOWA	TEAM STATISTICS	ASU
10	First Downs	18
30-19	Rushes-Yards	61-268
190	Passing Yards	109
209	Total Yards	377
12-27-0	Passes	5-11-0
8-48.9	Punts-Average	9-36. 1
0-0	Fumbles-Lost	0-0
7-44	Penalities-Yards	11-90
24:31		35:29

INDIVIDUAL LEADERS

RUSHING

IOWA: Banks 14-52, Thein 3-5, Burger 1-1 ASU: Martin 27-169, Redmond 13-50

PASSING

IOWA: Sherman 8-22-0-120, Reiners 4-5-0-70 ASU: Campbell 5-11-0-109

IOWA: Gibson 3-79, Dwight 3-51, Banks 2-12 ASU: Jackson 2-44, Mitchell 1-41

TACKLES

IOWA: Clark 12, Hughes 12, Gibson 11, Cooks 10, LaFleur 10 ASU: Jackson 7, Staat 6



2001 Alamo Bowl

Iowa -- 19, Texas Tech -- 16 December 29, 2001, Alamodome, San Antonio, Texas

Texas Tech	0	3	7	6	16
lowa	3	7	3	6	19

GAME RECAP

Nate Kaeding kicked a 47-yard field goal with 44 seconds to play in the game and defensive back Bob Sanders intercepted a Texas Tech pass in the endzone on the final play as Iowa defeated the Red Raiders 19-16 in the 2001 Alamo Bowl. The Hawkeyes ended the season with a 7-5 overall record with the bowl victory. The crowd of 65,232 marked the second largest crowd in Alamo Bowl history.

The Hawkeye drove 53 yards in eight plays for the final score of the game, which was the fourth field goal of the day for Kaeding. Texas Tech had tied the score at 16-16 with 2:05 remaining before Iowa's game winning drive. Iowa QB Kyle McCann accounted for most of the yardage in the final scoring drive. He compleded three straight passes for 41 totals yards and then scrambled for 16 yards to the Tech 26-yardline to set up Kaeding's game winning kick.

Kaeding tied an lowa record with the four field goals, which came from 36, 31, 46 and 47 yards. Iowa took an early 10-0 lead in the first half, using a ball control offense to keep the Red Raider passing attack on the sidelines. Tech got on the scoreboard on the final play of the half on a 50-yard field goal and tied the score at 10-10 on its first possession of the third quarter.

An interception by lowa's Derrick Pickens led to an lowa field goal for a 13-10 advantage and good field position led to Kaeding's 46-yard effort that put lowa in front 16-10. Pickens was named the Outstanding Defensive Player of the Game, while RB Aaron Greving earned that award for offense. Filling in for the injured Ladell Betts, Greving rushed 25 times for 115 yards, including a one-yard scoring run for Iowa's only touchdown. McCann completed 19-26 passes for 161 yards, with

Along with the interception on the final play of the game, Sanders led the lowa defense with 11 tackles. Grant Steen added eight stops and Benny Sapp had seven tackles and an interception. lowa's defense held Texas Tech to just 80 net rushing yards.

SCORING SUMMARY

IA -- Kaeding 36-yard field goal

IA -- Greving 1-yard run (Kaeding kick)

TTU -- Greathouse 50-yard field goal

TTU -- Walker 20-yard pass from Kingsbury (Treece kick)

IA -- Kaeding 31-yard field goal

IA -- Kaeding 46-yard field goal

TTU -- Treece 23-yard field goal

TTU -- Treece 37-yard field goal

IA -- Kaeding 47-yard field goal

Attendance: 65,232

TTU	TEAM STATISTICS	IOWA
	First Downs	20
20-80	Rushes-Yards	44-178
309	Passing Yards	161
49-29-3	Passes (A-C-I)	26-19-0
389	Total Offense	339
5-37. 2	Punts-Average	5-36. 0
0-0		1-0
5-35	Penalties-Yards	5-26
24:57	Possession Time	35:03

INDIVIDUAL LEADERS

RUSHING

TTU: Kingsbury 9-42, Williams 9-30

IOWA: Greving 25-115, Allen 7-36, McCann 7-26

PASSING

TTU: Kinasbury 29-49-309 IOWA: McCann 19-26-161

RECEIVING

TTU: Peters 8-60, Glover 6-77, Welker 6-62, Francis 5-90 IOWA: Hill 6-49, Clark 4-30, Dodge 4-26, Allen 3-38

TACKLES

TTU: Sailor 12. Hawkins 9

IOWA: Sanders 10, Steen 8, Meyer 7, Sapp 7

2003 Orange Bowl

Southern California -- 38, Iowa -- 17 January 2, 2003, Orange Bowl, Pro Player Stadium, Miami, Fla.

lowa	_ 10	0	0	7	17
Southern Cal	7	3	14	14	38

GAME RECAP

Southern Cal's big second half lifted the Trojans past Iowa, 38-17 in the 2003 FedEx Orange Bowl. Iowa, which saw its nine-game winning streak come to an end, completed the season with an 11-2 overall record and an eighth place ranking in the final polls.

Hawkeye C. J. Jones opened the game by returning the kickoff an Orange Bowl record 100 yards, giving lowa an early 7-0 lead. The Trojans quickly answered with a four-play, 79-yard drive that ended with a Justin Fargas four-yard run.

lowa and USC each added 35-yard field goals before the half. Iowa had an opportunity to take the lead, but a seven-play, 41-yard drive stalled on the USC one-yard line as the half ended and USC blocked an lowa field goal attempt on the final play.

USC controlled the second half by scoring touchdowns on its first three possessions. USC's defense stifled the Hawkeyes. Heisman Trophy winning QB Carson Palmer led USC by completing 21 of 31 passes for 303 yards and one touchdown. He was named the Orange Bowl MVP. Fargas became only the second Hawkeye opponent to eclipse 100 rushing yards as he gained 122 in 20 attempts. His rushing numbers included a 50-yard scoring scamper that marked the longest run against the Iowa defense all season.

QB Brad Banks completed 15-36 passes for 204 yards and one touchdown. Banks threw 103 consecutive passes without an interception before USC's Jason Leach picked one off in the fourth quarter. Banks also rushed eight times for 36 yards. His 423 rushing yards is an lowa record for quarterbacks in a season.

WR Maurice Brown and TE Dallas Clark led the Iowa receivers. Brown had six receptions for 63 yards and a touchdown, while Clark tallied four receptions for 97 yards. Brown's 18-yard touchdown reception in the fourth quarter broke the school record for TD receptions in a season. Jones ran back four kickoffs for 169 yards, which is an Orange Bowl record and an lowa bowl game record for return yards.

Defensive backs Bob Sanders and Derek Pagel led Iowa's defensive unit recording 13 and 10 tackles, respectively. The lowa defense sacked Palmer four times, which included DE Matt Roth's team-leading 11th sack in the second quarter.

SCORING SUMMARY

IA -- Jones 100-yard kickoff return (Kaeding kick)

USC -- Fargas 4-yard run (Killeen kick)

IA -- Kaeding 35-yard field goal

USC -- Killeen 35-yard field goal

USC -- Williams 18-yard pass from Palmer (Killeen kick)

USC -- Fargas 50-yard run (Killeen kick)

USC -- McCullough 5-yard run (Killeen kick)

USC -- Byrd 6-yard run (Killeen kick)

IA -- Brown 18-yard pass from Banks (Kaeding kick)

Attendance: 75.971

USC	TEAM STATISTICS	IOWA
30	First Downs	18
49-247		22-119
303		204
	Passes (C-A-I)	15-36-1
550	Total Offense	323
2-37.5		5-42. 6
2-0		
6-45		13-85
38:06	Possession Time	21:54

INDIVIDUAL LEADERS

RUSHING

IOWA: Russell 9-45, Banks 8-36 USC: Fargas 20-122, McCullough 12-76

PASSING

IOWA: Banks 15-36-204 USC: Palmer 21-31-303

RECEIVING

IOWA: Clark 4-97, Brown 6-6 USC: Williams 6-99, Colbert 6-81

TACKLES

IOWA: Sanders 13, Pagel 10, Worthy 7, Cole 7 USC: Pollard 6, Grootegoed 6, Allmond 5



Iowa -- 37, Florida -- 17 January 1, 2004, Raymond James Stadium, Tampa, Fla.

lowa	_7	13	14	3	37
Florida	_7	0	3	7	17

GAME RECAP

After falling behind 7-0 in the first quarter, lowa scored 27 unanswered points en route to a 37-17 triumph over No. 17 Florida in the 2004 Outback Bowl. The victory $was \,low a's \,first \,over \,the \,Gators \,and \,its \,first \,January \,bowl \,win \,since \,the \,1959 \,Rose \,Bowl.$ After allowing an early Florida touchdown, lowa scored on three of its next four possessions to end the half.

WR Maurice Brown caught a three-yard touchdown pass from QB Nathan Chandler to even the game at 7-7 late in the first guarter. PK Nate Kaeding converted a 47-yard field goal to give Iowa the lead, and the Hawkeyes followed with a Chandler five-yard scoring run. A 32-yard Kaeding field goal gave lowa a 20-7 halftime lead.

lowa maintained momentum in the second half after holding Florida to a threeand-out on its first possession. Matt Melloy blocked the Florida punt and also recovered it in the end zone for a touchdown. It marked the first time in Iowa bowl history that a Hawkeye player both blocked and recovered a punt for a touchdown.

The Gators added a field goal on their next possession, but two possessions later Iowa RB Fred Russell, who was named Outback Bowl MVP, scampered 34 yards for a touchdown to give Iowa a commanding 34-10 advantage. Kaeding added a 38yard field goal to end lowa's scoring.

Russell finished with 204 all-purpose yards. He carried the ball 21 times for 150 yards and one touchdown and returned three kickoffs for 54 yards. Chandler completed 13-25 passes for 170 yards, one passing touchdown, one rushing score and no interceptions. Brown caught six passes for 96 yards and one score.

Defensively, Iowa held the Gators to an Outback Bowl record-low 57 rushing yards, marking the eighth time in 2003 that the Hawkeyes held their opponents to 75 yards or less on the ground. DB Sean Considine collected a game-high nine tackles (three solo, six assists). LB Abdul Hodge registered eight stops (three solo, five assists). DT Tyler Luebke, DE Matt Roth and DE Howard Hodges each recorded

SCORING SUMMARY

UF -- Kight 70-yard pass from Leak (Leach kick)

IA -- Brown 3-yard pass from Chandler (Kaeding kick)

IA -- Kaeding 47-yard field goal

IA -- Chandler 5-yard run (Kaeding kick)

IA -- Kaeding 32-yard field goal

IA -- Melloy 0-yard blocked punt return (Kaeding kick)

UF -- Leach 48-yard field goal

IA -- Russell 34-yard run (Kaeding kick)

IA -- Kaeding 38-yard field goal

UF -- Baker 25-yard pass from Leak (Leach kick)

Attendance: 65,372

IOWA	TEAM STATISTICS	UF
	First Downs	
	Rushes-Yards	
170	Passing Yards	268
	Total Offense	325
13-26-0	Passes	22-41-1
7-42.6	Punts-Average	10-40. 1
1-0		
3-15		4-43
34:10	Possession Time	25:50

INDIVIDUAL LEADERS

RUSHING

IOWA: Russell 21-150, Lewis 12-45

UF: Carthon 10-44, Fason 4-23

PASSING

IOWA: Chandler 13-25-170 UF: Leak 22-41-268

RECEIVING

IOWA: Brown 6-96, Hinkel 3-44 UF: Perez 7-70, Small 3-37

TACKI FS

IOWA: Considine 9, Hodge 8 UF: Crowder 8, Thomas 7, Bailey 7

2005 Capital One Bowl

Iowa -- 30, Louisiana State -- 25 January 1, 2005, Florida Citrus Bowl, Orlando, Fla.

LSU	0	12	0	13	25
lowa	7	_7	3	13	30

GAME RECAP

Fifth-year senior Warren Holloway caught an improbable 56-yard game-winning touchdown pass from QB Drew Tate as time expired to lift lowa to a thrilling 30-25 triumph over 11th-ranked LSU in the 2005 Capital One Bowl. The 56-yard bomb on the final play was arguably the best finish in bowl history. The reception was Holloway's first career touchdown.

lowa grabbed an early 7-0 lead when Tate connected with WR Clinton Solomon on a 57-yard score on its first possession. The 57-yarder tied lowa's longest touchdown reception in a bowl game (Dave Moritz from Chuck Long in the 1982 Peach Bowl). LSU cut the Hawkeye lead to 7-6 on a pair of field goals midway through the second quarter. Iowa extended its lead to 14-6 when Miguel Merrick blocked a punt and Sean Considine returned the ball seven yards for a touchdown. The Tigers answered on their next possession with a 74-yard touchdown run, but failed to convert the extra point.

PK Kyle Schlicher scored the only points of the third quarter on a 19-yard field goal to stretch lowa's lead to 17-12. RB Marques Simmons scored on a four-yard run with 12:48 remaining to give the Hawkeyes a 24-12 advantage. LSU rallied with a pair of touchdown passes to WR Skyler Green (22 and three yards) as the Tigers took their first lead of the game, 25-24, with 46 seconds left.

Tate drove Iowa to the 44-yard line before throwing the pass to Holloway as the final seconds clicked off the clock. The victory gave lowa its 10th win of the year, marking the third straight season the Hawkeyes have collected 10 wins or more.

Tate was named the Capital One Bowl MVP, while DL Jonathan Babineaux was recognized as Iowa's Defensive MVP. Tate completed 20-32 passes for 287 yards and two touchdowns. The scoring passes of 56 and 57 yards marked the first time an lowa quarterback has tossed two touchdowns over 50 yards in a bowl game.

WR Ed Hinkel caught a career and game-high 10 passes for 93 yards, one reception shy of an lowa bowl record. Solomon caught four passes for 81 yards and one score, while Holloway caught four passes for 72 yards and one touchdown.

Defensively, Iowa recorded 10 tackles for loss, including five sacks. LB Abdul Hodge racked up a game-high 15 tackles (10 solo), including 2. 5 sacks. LB Chad Greenway tallied nine tackles (seven solo), including one for loss. Babineaux registered seven tackles (five solo), including 4. 5 for loss and 2. 5 sacks. Additionally, the Hawkeyes' special teams blocked two punts, including returning one for a touchdown.

lowa finished the season ranked eighth for the third consecutive year. The Hawkeyes finished in the top 10 three straight seasons for only the second time ever (1956-58).

SCORING SUMMARY

IA -- Solomon 57-yard pass from Tate (Schlicher kick)

LSU -- Jackson 29-yard field goal

LSU -- Jackson 47-yard field goal

IA -- Considine 7-yard blocked punt return (Schlicher kick)

LSU -- Broussard 74-yard run (Jackson kick failed)

IA -- Schlicher 19-yard field goal

IA -- Simmons 4-yard run (Schlicher kick)

LSU -- Green 22-yard pass from Russel (Jackson kick)

LSU -- Green 3-yard pass from Russel (Russel pass failed)

IA -- Holloway 56-yard pass from Tate (no PAT attempted)

Attendance: 70,229

LSU	TEAM STATISTICS	IOWA
	First Downs	16
36-167	Rushes-Yards	29-47
228	Passing Yards	287
346	Total Offense	334
23-35-1	Passes	20-32-2
6-30. 2	Punts-Average	6-49. 2
	Fumbles-Lost	1-0
5-42	Penalties-Yards	9-50
34.12	Possession Time	25.48

INDIVIDUAL LEADERS

RUSHING

IOWA: Simmons 13-35, Mickens 5-14 LSU: Broussard 13-109, Addai 11-27

PASSING

IOWA: Tate 20-32-2-287

RECEIVING

IOWA: Hinkel 10-93, Solomon 4-81 LSU: Bowe 8-122, Green 6-59

TACKLES

IOWA: Hodge 15, Greenway 9 LSU: Russell 12-15-0-128, Randall 10-15-1-89 LSU: Daniels 7, Turner 7



Florida -- 31, Iowa -- 24 January 2, 2006, Raymond James Stadium, Tampa, Fla.

lowa	_ 0	7	0	17	24
Florida	_7	17	7	0	31

GAME RECAP

Florida scored the game's first 17 points and held off a late lowa surge to defeat the Hawkeyes 31-24 in the 2006 Outback Bowl. The Gators blocked and returned an lowa punt for a score on lowa's first possession to take a 7-0 advantage. Florida then added a 21-yard field goal and returned an interception 60 yards to take a 17-0 lead with 1:57 left in the first half.

lowa scored its first points on a 20-yard touchdown pass from QB Drew Tate to WR Clinton Solomon. However, the Gators answered the Hawkeye score with a touchdown with one second left in the period to take a 24-7 halftime advantage.

Florida added a 38-yard touchdown pass for the only score of the third quarter, but lowa rallied to score 17 fourth-quarter points to make for an exciting finish. WR Ed Hinkel caught touchdown passes of four and 14 yards from Tate, while PK Kyle Schlicher converted a 45-yard field goal to cut the Florida lead to 34-21 with 1:24 left. Iowa's comeback fell short as the Hawkeyes failed to recover an onside kick. On the previous play, lowa recovered the onside kick, only to be flagged for an offside penalty.

Tate completed 32-55 passes for 346 yards and three scores; the 32 pass completions and 55 attempts established lowa bowl records. Hinkel caught a team-high nine passes for 87 yards and tied an lowa bowl record with two touchdown receptions. Damian Sims tied an lowa bowl record with five kickoff returns for 107 yards.

Florida QB Chris Leak completed 25-40 passes for 278 yards and two TDs. Leak's two touchdown passes went to Outback Bowl MVP, WR Dallas Baker, who caught 10 passes for 147 yards.

LB Abdul Hodge amassed an Outback Bowl and Iowa bowl record 19 tackles (14 solo) to lead the Hawkeye defense. DB Antwan Allen and DB Marcus Paschal each added 10 tackles, while LB Chad Greenway recorded nine stops. Allen became the first lowa player to start in four January bowl games.

SCORING SUMMARY

UF -- McCollum 6-yard blocked punt return (Hetland kick)

UF -- Hetland 21-yard field goal

UF -- Brown 60-yard interception return (Hetland kick)

IA -- Solomon 20-yard pass from Tate (Schlicher kick)

UF -- Baker 24-yard pass from Leak (Hetland kick)

UF -- Baker 38-yard pass from Leak (Hetland kick)

IA -- Hinkel 4-yard pass from Tate (Schlicher kick)

IA -- Hinkel 14-yard pass from Tate (Schlicher kick)

IA -- Schlicher 45-yard field goal

Attendance: 65,881

IOWA	TEAM STATS	UF
23	First Downs	26
20-64	Rushes-Yards	42-169
346		278
	Total Offense	447
32-55-1	Passes	25-40-0
6-30.7	Punts-Average	3-46. 3
	Fumbles-Lost	
8-60	Penalties-Yards	5-30
24:35	Possession Time	35:25

INDIVIDUAL LEADERS

RUSHING

IOWA: Young 13-34, Tate, 3-24 UF: Moore 13-88, Wynn 8-34

PASSING

IOWA: Tate 32-55-1-346 UF: Leak 25-40-0-278

RECEIVING

IOWA: Solomon 7-96, Chandler 7-89 UF: Baker 10-147, Jackson 7-76

TACKLES

IOWA: Hodge 19, Allen 10, Paschal 10 UF: Webb 10, Brown 7, Herring 7

2006 Alamo Bowl

Texas -- 26, Iowa -- 24 December 30, 2006, Alamodome, San Antonio, Texas

Texas	_ 3	_7	10	6	26
lowa	14	_0	_ 7	3	24

GAME RECAP

Texas outscored Iowa 23-10 in the final three periods en route to a 26-24 Alamo Bowl victory over the Hawkeyes in front of a bowl-record 65,875 fans in the Alamodome. Iowa sprinted out of the gates, scoring touchdowns on its first two possessions. RB Albert Young scored on a one-yard run and WR Andy Brodell caught a 63-yard touchdown pass from QB Drew Tate. The 63-yard pass is the longest TD pass in Iowa bowl history.

After a Texas field goal, lowa looked to stretch its lead to 21-3 on a nine-yard touchdown reception by TE Scott Chandler, but a flag negated the score. Texas intercepted a Tate pass in the end zone on the very next play. The Longhorns took advantage of lowa's misfortune and turned the turnover in seven points. lowa took a 14-10 lead into the half.

The Longhorns scored the next 10 points on a 43-yard field goal and a 72-yard touchdown pass to grab a 20-14 advantage midway through the third period. lowa quickly answered with a four-play, 68-yard drive that culminated with a 23-yard touchdown reception by Brodell.

Texas responded with a touchdown on the following possession to go up 26-21. lowa added a PK Kyle Schlicher 38-yard field goal late in the fourth quarter to cut the deficit to 26-24. The Longhorns became the first team to win the Alamo Bowl when trailing at the half.

Tate completed 15-25 passes for 274 yards and two touchdowns. Brodell tied an lowa bowl record with two touchdown receptions and matched a career high with 159 receiving yards on six receptions. Furthermore, the 159 yards is an Alamo Bowl receiving record, besting Michigan's Amani Toomer's 135 yards set in 1995.

Texas QB Colt McCoy was named the Most Outstanding Offensive Player. McCoy completed 26-40 passes for 308 yards and two scores.

Four Hawkeyes recorded seven tackles or more. DB Miguel Merrick had a teamhigh eight tackles. DB Charles Godfrey and LB Ed Miles each were credited with seven stops.

SCORING SUMMARY

IA -- Young 1-yard run (Schlicker kick)

IA -- Brodell 63-yard pass from Tate (Schlicher kick)

UT -- Bailey 27-yard field goal

UT -- Sweed 20-yard pass from McCoy (Bailey kick)

UT -- Bailey 43-yard field goal

UT -- Charles 72-yard pass from McCoy (Bailey kick)

IA -- Brodell 23-yard pass from Tate (Schlicker kick)

UT -- Young 2-yard run (Bailey kick)

IA -- Schlicher 38-yard field goal

Attendance: 65,875

IOWA	TEAM STATS	UT
17		
34-89		21-70
274		308
	Total Offense	61-378
15-25-1	Passes	26-40-0
5-42. 4	Punts-Average	6-37.8
	Fumbles-Lost	2-1
8-53	Penalties-Yards	6-60
30:56	Possession Time	29:04

INDIVIDUAL LEADERS

RUSHING

IOWA: Young 13-64, Sims, 12-26 UT: Charles 4-26, Shipley 1-14

PASSING

IOWA: Tate 15-25-1-274 UT: McCoy 26-40-0-308

RECEIVING

IOWA: Brodell 6-159, Douglas 3-40 UT: Finley 8-46, Cosby 7-59

TACKLES

IOWA: Merrick 8, Godfrey 7, Milles 7, Gabelmann 7 UT: Miller 11, Griffin 10, Derry 6



lowa -- 31, South Carolina -- 10 January 1, 2009, Raymond James Stadium, Tampa, Fla.

South Carolina	_ 0	0	0	10	10
lowa	14 _	7	10	0	31

GAME RECAP

lowa forced five South Carolina turnovers and scored the game's first 31 points en route to a convincing 31-10 victory at the 2009 Outback Bowl in Raymond James Stadium. This game marked lowa's third appearance in six years at the Outback Bowl. lowa finished the season winning six of its last seven games and pushed its all-time bowl record to 12-10-1.

RB Shonn Greene was named the bowl's Most Valuable Player after rushing for 121 yards and three touchdowns on 29 carries. The 29 attempts, three rushing scores and 18 points are new lowa bowl records. Greene finished his junior campaign with a school single-season record 20 rushing touchdowns and 1,850 rushing yards. Additionally, he rushed for over 100 yards in all 13 games, also an lowa single-season record.

QB Ricky Stanzi completed 13-19 passes for 147 yards and a touchdown. He completed a six-yard touchdown to WR Trey Stross on Iowa's opening drive. Iowa's tight ends combined for seven receptions and 92 yards – Brandon Myers had four catches for 49 yards, while Tony Moeaki had three for 43 yards.

lowa led 21-0 at halftime on two Greene one-yard runs and Stross' six-yard touchdown reception. PK Daniel Murray converted an 18-yard field goal and Greene scored his third touchdown from 11 yards out to stretch lowa's cushion to 31-0. The Gamecocks scored the final 10 points on a 10-yard pass and a 48-yard field goal.

Defensively, lowa collected three interceptions, which tied an lowa bowl record, and recovered two fumbles. Four of the five South Carolina miscues came in the first 30 minutes. SS Tyler Sash tied an Outback Bowl and lowa bowl record with two thefts. He returned the two interceptions 74 total yards, which is an lowa bowl record. DB Bradley Fletcher recorded the other interception in the end zone and also forced a fumble. LB A. J. Edds recovered both South Carolina fumbles. LB Pat Angerer had six tackles and a sack and LB Jeremiha Hunter was credited with four tackles, including two for loss, and a pass break-up.

lowa dominated time of possession, controlling the ball for 35:54, compared to only 24:06 for South Carolina.

SCORING SUMMARY

IA - - Stross, 6-yard pass from Stanzi (Murray kick)

IA - - Greene, 1-yard run (Murray kick)

IA - - Greene, 1-yard run (Murray kick)

IA - - Murray, 18-yard field goal

IA - - Greene, 11-yard run (Murray kick)

SC - - Cook, 10-yard pass from Smelley (Succop kick)

SC - - Succop, 48-yard field goal

Attendance: 55,117

SC	TEAM STATISTICS	IOWA
	First Downs	22
14-43	Rushes-Yards	47-181
270	Passing Yards	147
64-313	Total Offense	66-328
26-50-3	Passes	13-19-2
2-42.5	Punts-Average	2-44. 0
2-2	Fumbles-Lost	2-1
10-100	Penalties-Yards	6-50
24:06	Possession Time	35:54

INDIVIDUAL LEADERS RUSHING

IOWA: Greene 29-121, Hampton 12-54 SC: Garcia 5-25, Maddox 3-17

PASSING

IOWA: Stanzi 13-19-1-147 SC: Garcia 9-18-0-79, Smelley 16-31-1-179

RECEIVING

IOWA: Myers 4-49, Moeaki 3-43 SC: McKinley 6-86, Barnes 5-40

TACKLES

IOWA: Angerer 6, five others with four SC: Brinkley 11, Norwood 9, Culliver 7

2010 FedEx Orange Bowl

Iowa -- 24, Georgia Tech -- 14 Jan. 5, 2010, Land Shark Stadium, Miami, Fla.

lowa	14	_0	3	7	24
Georgia Tech	_ 7	_0	7	_0	14

GAME RECAP

lowa turned in another dominating defensive performance in defeating ninth-ranked Georgia Tech, 24-14, in the 2010 FedEx Orange Bowl. The Hawkeyes won their second straight January bowl game and evened their record at 1-1 in BCS games

The lowa defense limited Georgia Tech to 155 yards total offense, including just 12 passing yards. The Yellow Jackets entered the game ranked second in the nation in rushing offense. Georgia Tech was held to just 32 net yards on 20 offensive plays in the first half.

lowa quarterback Ricky Stanzi, after missing the final two games of the regular season due to injury, completed his first eight pass attempts in leading the Hawkeyes to a 14-0 advantage in the first period. Stanzi connected with TE Tony Moeaki for a 54-yard gain to set up the first score of the game, a four-yard completion to WR Marvin McNutt.

lowa added a second touchdown on its next possession, as Stanzi connected with WR Colin Sandeman on a 21-yard scoring play. Stanzi completed 17-29 passes for 231 yards and the two scores.

Georgia Tech used a pass interception return for its only points of the first half, leaving lowa with a 14-7 advantage at the break. The Hawkeyes increased the advantage to 17-7 late in the third period on a 33-yard field goal by Daniel Murray.

After Tech narrowed the margin to 17-14 early in the final period, lowa again turned to its defense. Senior LB A. J. Edds had a pass interception and the lowa defense forced another Tech punt with 4:54 remaining. Freshman RB Brandon Wegher sealed the win with a 32-yard scoring run with 1:56 left to play.

Wegher ended the game with 113 rushing yards on 16 carries. Moeaki had 85 yards on four receptions, Sandeman had four receptions for a career-best 53 yards and Derrell Johnson-Koulianos had four receptions for 63 yards before leaving the game in the second guarter due to injury.

DE Adrian Clayborn had nine solo tackles and was named the Most Valuable Player. Senior LB Pat Angerer added 10 tackles and Clayborn had two QB sacks.

SCORING SUMMARY

IA - - Marvin McNutt, four-yard pass from Ricky Stanzi (Murray kick)

IA - - Colin Sandeman, 21-yard pass from Stanzi (Murray kick)

GT - - Jerrard Tarrant, 40-yard int. return (Blair kick)

IA - - Daniel Murray, 33-yard field goal

GT - - Anthony Allen, one-yard run (Blair kick)

IA - - Brandon Wegher, 32-yard run (Murray kick)

Attendance: 66,131

IOWA	TEAM STATS	GA TECH
21	First Downs	9
40-172	Rushes-Yards	41-143
231	Passing Yards	12
17-29-1	Passes	2-9-1
69-403	Total Offense	50-155
4-36.0	Punts-Avg	7-49. 1
2-1	Fumbles-Lost	0-0
4-25	Penalties-Yards	9-68
32:23	Possession Time	27:37

INDIVIDUAL LEADERS

RUSHING

IOWA: Wegher 16-113-1 TD; Robinson 14-59 GA TECH: Dwyer 14-49; Nesbitt 20-46

PASSING

IOWA: Stanzi 17-29-1-2TDs GA TECH: Nesbitt 2-9-1

RECEIVING

IOWA: Moeaki 4-85; Johnson-Koulianos 4-63; Sandeman 4-53-1

GATECH: Dwyer 2-12

TACKLES

IOWA: Angerer 10; Clayborn 9 GA TECH: Burnett 8; Tarrant 6



2010 Insight Bowl

Iowa 27, Missouri 24 Dec. 28, 2010, Sun Devil Stadium, Tempe, Ariz.

Missouri	3	7	14	 0	24
lowa	7	10	3	 7	27

GAME RECAP

lowa used record setting performances on both offense and defense to earn a 27-24 win over 12th-ranked Missouri in the 2010 Insight Bowl. The win was the third straight bowl victory for the Hawkeyes and the fourth of the season (in eight games) against a nationally-ranked opponent.

Freshman RB Marcus Coker was the key player for the Iowa offense, rushing 33 times for 219 yards and two touchdowns. Both the rushing attempts and yards established lowa bowl records.

Sophomore DB Micah Hyde scored the winning points with 5:32 remaining in the game on a 72-yard interception return for a touchdown. That set an lowa bowl record and ranks as the eighth longest return in school history.

Following Hyde's touchdown, Missouri drove to the Iowa 46 on its next possession, but a pass attempt on fourth-and-six was incomplete and lowa's offense maintained possession for the final 2:15. lowa ended the game at the oneyard line as time expired.

lowa won the toss and elected to start the game on offense. Coker gave the Hawkeyes an early 7-0 advantage with a one-yard scoring run to complete the opening drive. Missouri responded with a field goal on its first drive, but Coker added a 62-yard scoring run early in the second period to give lowa a 14-3 advantage.

The Hawkeyes added a 34-yard Mike Meyer field goal later in the period before Missouri scored on a 10-yard run to cut lowa's halftime advantage to 17-10. Brett Greenwood's interception in the end zone ended Missouri's final drive just before halftime.

lowa's only offensive points of the second half came midway through the third period when Meyer added a 21-yard field goal for a 20-10 advantage, capping a 93yard scoring drive. The Tigers cut the lead to 20-17 later in the third quarter and took their first advantage at 24-20 with under a minute left in the period.

Hyde's interception return, the fourth for the Hawkeyes in 13 games, was the only scoring in the final quarter.

Stanzi complemented Coker's rushing effort by completing 11-21 passes for 200 yards. Colin Sandeman (4-44) and Reisner (3-50) led Iowa's receivers.

The lowa defense was led by Greenwood, who collected 11 tackles to go with his second quarter interception. DB Shaun Prater added nine tackles and LB James Morris had seven. DL Karl Klug and DL Christian Ballard each collected a QB sack.

SCORING SUMMARY

IA - - Marcus Coker, one-yard run (Mike Meyer kick)

MIZZOU - - Grant Ressel, 23-yard field goal

IA - - Marcus Coker, 62-yard run (Mike Meyer kick)

IA - - Mike Meyer, 34-yard field goal

MIZZOU - - Henry Josey, 10-yard run (Grant Ressel kick)

IA - - Mike Meyer, 21-yard field goal

MIZZOU - - Blaine Gabbert, seven-yard run (Grant Ressel kick)

MIZZOU - - Michael Egnew, three-yard pass from B. Gabbert (G. Ressel kick)

IA - - Micah Hyde, 72-yard interception return (Mike Meyer kick)

Attendance: 53,453

MIZZOU	TEAM STATS	IOWA
24	Score	27
32	First Downs	19
29-78	Rushes-Yards	37-225
434	Passing Yards	200
41-57-2	Passes	11-21-2
86-512	Total Offense	58-425
4-42.0	Punts-Avg	3-44. 7
3-0	Fumbles-Lost	0-0
5-48	Penalties-Yards	3-19
29:49	Possession Time	30:11

INDIVIDUAL LEADERS

RUSHING

IOWA: Coker 33-219: Stanzi 2-9 MIZZOU: Lawrence 6-40; Moore 6-32

PASSING

IOWA: Stanzi 11-21-2-200 MIZZOU: Gabbert 41-57-2-434

RECEIVING

IOWA: Sandeman 4-44; Reisner 3-50 MIZZOU: Moe 15-152: Jackson 9-129

IOWA: Greenwood 11; Prater 9 MIZZOU: Ebner 9; Jackson 7; Rutland 7

2011 Insight Bowl

Oklahoma 31, Iowa 14 Dec. 30, 2011, Sun Devil Stadium, Tempe, Ariz.

lowa	0	_0	0	14	14
Oklahoma	_7	_7	7	10	_31

GAME RECAP

lowa rallied in the second half, closing to within a touchdown with 6:56 remaining, but 14th-ranked Oklahoma controlled the ball over the second half of the final period in recording a 31-14 win at the 2011 Insight Bowl.

Oklahoma built a 21-0 advantage before lowa got its offense going in the second half. lowa used a 16-play drive that consumed 7:50, scoring on a 5-yard pass from QB James Vandenberg to TE C. J. Fiedorowicz on the second play of the final quarter.

After holding Oklahoma to three plays on consecutive possessions, the lowa offense drove 78 yards in 12 plays, cutting the deficit to 21-14 on a 9-yard pass from Vandenberg to RB Jordan Canzeri. Oklahoma was able to drive to the Iowa 21 before adding a field goal with 2:33 remaining for a 24-14 advantage. After lowa failed on a fourth down attempt, the Sooners added a final touchdown in the closing minute

Oklahoma took a 7-0 lead in the first period, covering five yards in two plays following a pass interception. Oklahoma's only extended offensive drive of the second quarter covered 66 yards in 13 plays as the Sooners led 14-0 at halftime.

lowa's defense held the Sooners to just 89 yards total offense in the first half. $Oklahoma, which entered the game \, ranked \, fourth \, in \, the \, nation \, in \, total \, of fense, \, was \,$ held to 275 yards total offense, its lowest output of the season.

Vandenberg completed 23-44 passes for 216 yards and two scores, with one interception. Canzeri led Iowa's ground attack with 58 yards on 22 carries and he added six pass receptions for 28 yards and a touchdown. WR Marvin McNutt, Jr. recorded four receptions for 46 yards. He tied lowa's single-season reception record with 82 catches in 13 games.

The lowa defense was led by senior LB Tyler Nielsen with eight tackles, while LB Christian Kirksey added seven. Senior DT Mike Daniels recorded three tackles for loss and two QB sacks among his five tackles and senior DE Broderick Binns recorded lowa's only pass interception.

SCORING SUMMARY

OU - - Blake Bell, 4-yard run (Mike Hunnicutt kick)

OU - - Blake Bell, 4-yard run (Mike Hunnicutt kick)

OU - - Trent Ratterree, 3-yard pass from Landry Jones (Mike Hunnicutt kick)

IA - - C. J. Fiedorowicz, 5-yard pass from James Vandenberg (Mike Meyer kick)

IA - - Jordan Canzeri, 9-yard pass from James Vandenberg (Mike Meyer kick)

OU - - Mike Hunnicutt, 35-yard field goal

OU - - Blake Bell, 21-yard run (Mike Hunnicutt kick)

Attendance: 54,247

IOWA	TEAM STATS	ou
14	Score	31
	First Downs	
	Rushes-Yards	
216	Passing Yards	161
	Passes	16-25-1
82-292	Total Offense	62-275
6-44.3	Punts-Avg.	6-50.3
1-0	Fumbles-Lost	0-0
6-36	Penalties-Yards	6-45
33:14	Possession Time	26:46

INDIVIDUAL LEADERS

RUSHING

IOWA: Canzeri 22-58: White 4-20 OU: Bell 10-51-3 TDs; Clay 9-44

PASSING

IOWA: Vandenberg 23-44-1-216-2 TDs OU: Jones 16-25-1-161-1 TD

IOWA: Canzeri 6-28-1 TD; Davis 5-76; McNutt, Jr. 4-46

OU: Jackson 3-45; Stills 3-31

IOWA: Nielsen 8; Kirksey 7 OU: Jefferson 7; Fleming 7



LSU 21, Iowa 14

Jan. 1, 2014, Outback Bowl, Raymond James Stadium, Tampa, Fla.

lowa	00) :	77	14
LSU	77	7(07	21

GAME RECAP

No. 14 LSU scored 14-first-half points and ultimately held on to defeat lowa, 21-14, at the 2014 Outback Bowl in Tampa.

The Tigers drove 77 yards on the first possession of the game to grab a 7-0 advantage. It marked the first offensive touchdown allowed in the opening period by Iowa since the season opener against Northern Illinois (Aug. 31).

In the second quarter, LSU capitalized on a Kevonte Martin-Manley fumbled punt at the 39-yard line, scoring seven plays later on a 14-yard rush to take a 14-0 halftime lead.

John Lowdermilk provided a spark in the third quarter, intercepting QB Anthony Jennings and returning his first career theft 71 yards to the 1-yard line. The 71-yard interception return is the 12th-longest in school history. Three plays later RB Mark Weisman scored on a 2-yard rush to cut the deficit to 14-7.

Midway through the fourth quarter, lowa marched inside the LSU red zone, but a fourth down interception at the LSU 8-yard line thwarted a game-tying scoring drive.

LSU scored its third touchdown on a Jeremy Hill 37-yard rush, his second score of the game, with 1:50 left to play.

lowa's Jordon Cotton returned the ensuing kickoff a career-long 96 yards to the LSU 4-yard line. The 96-yard kickoff return is the eighth-longest return in school history and longest non-touchdown kickoff return in Iowa annals. Two plays later, QB C.J. Beathard connected with Martin-Manley in the end zone for a 4-yard touchdown for the final score. Iowa was unable to recover the ensuing onside kick.

QB Jake Rudock completed 9-of-22 passes for 102 yards before leaving in the third period due to injury. Beathard completed 4-of-7 passes for 55 yards and a score.

Weisman rushed 18 times for 37 yards, while TE C.J. Fiedorowicz caught a gamehigh four passes for 46 yards.

Cotton's 42.7 kickoff return average on three attempts broke the Outback Bowl record for kickoff return average.

lowa's defense did a good job containing Jennings and the LSU offense, collecting seven tackles for loss, including four sacks, and an interception. LB James Morris recorded eight tackles and reached 400 career tackles in his career -- becoming only the sixth Hawkeye to accomplish that feat.

SCORING SUMMARY

LSU -- Anthony Jennings, 2-yard run (Delahoussaye kick)

LSU -- Jeremy Hill, 14-yard run (Delahoussaye kick)

IA -- Mark Weisman, 2-yard run (Meyer kick)

LSU -- Jeremy Hill, 37-yard run (Delahoussaye kick)

IA -- Kevonte Martin-Manley, 4-yard pass from C.J. Beathard (Meyer kick)

Attendance: 51,296

IOWA	TEAM STATS	LSU
11	First Downs	15
37-76	Rushes-Yards	51-220
157	Passing Yards	82
13-30-2	Com-Att-Int	7-20-1
67-233	Total Offense	71-302
7-40.3	Punts-Avg	10-46.9
2-1	Fumbles-Lost	0-0
2-10	Penalties-Yards	6-53
25:06	Possession Time	34:54

INDIVIDUAL LEADERS

RUSHING

IOWA: Weisman 18-37; Canzeri 7-34

LSU: Hill 28-216

PASSING

IOWA: Rudock 9-22-102, 1 INT; Beathard 4-7-55, 1 TD LSU: Jennings 7-19-82, 1 INT

RECEIVING

IOWA: Fiedorowicz 4-46; Duzey 3-58 LSU: Odell 2-35; Jarvis 2-21

TACKLES

IOWA: Kirksey 10; Morris 8 LSU: Loston 6; Welter 6; Mills 6

2015 TaxSlayer Bowl

Tennessee 45, Iowa 28 Jan. 2, 2015, EverBank Field, Jacksonville, Fla.

lowa	0	7	0_	21_	28
Tennessee	21	14	7	3	45

GAME RECAP

Tennessee scored the game's first 28 points en route to a 45-28 win over lowa at the TaxSlayer Bowl in Jacksonville, Florida.

RB Mark Weisman rushed for two scores, while QB C.J. Beathard threw for two touchdowns to account for lowa's scoring. Weisman scored on runs of three and one yard in the second and fourth quarters, respectively. The Hawkeye senior finished his career with 32 rushing touchdowns, one shy of the school record held by Sedrick Shaw and Tavian Banks.

Beathard connected with TE Ray Hamilton (31 yards) and WR Matt VandeBerg (18 yards) in the fourth period. Beathard finished the game completing 13-of-23 passes for 145 yards. The two passing touchdowns were a single-game career best.

WR Kevonte Martin-Manley caught three passes for 23 yards. His third reception broke the school record for career catches by a Hawkeye with 174. He finished his career with 1,799 career receiving yards, No. 13 all-time. The bowl game was the 51st career game for the Hawkeye senior; Martin-Manley joins five other players to play in 51 career games during the Kirk Ferentz era.

Jordan Canzeri led the Hawkeye ground attack, rushing 12 times for 120 yards -- his second career 100-yard game. His game totals pushed him over the 1,000 yards rushing, becoming the 45th lowa player to accomplish the feat.

LB Josey Jewell led all players with a career-best 14 tackles and was named lowa's TaxSlayer Bowl MVP. Jewell, a redshirt freshman, made his fourth career start. LB Quinton Alson (11) and CB Desmond King (10) also reached double-digits in tackles. CB Maurice Fleming (five) and LB Ben Niemann (four) recorded career bests in tackles.

CB Desmond King recorded his second career interception in the third quarter (37-yard return). Iowa's defense has had at least one interception in six straight bowl games.

SCORING SUMMARY

UT -- Hurd, 3-yard run (Medley kick)

UT -- Hurd, 29-yard run (Medley kick)

UT -- Wharton, 49-yard pass from Marlin Lane (Medley kick)

UT -- Dobbs, 8-yard run (Medley kick)

IA -- Mark Weisman, 3-yard run (Koehn kick)

UT -- Person, 19-yard pass from Joshua Dobbs (Medley kick)

UT -- Dobbs, 11-yard run (Medley kick)

IA -- Mark Weisman, 1-yard run (Koehn kick)

UT -- Medley, 28-yard field goal

IA -- Ray Hamilton, 31-yard pass from C.J. Beathard (Koehn kick)

IA -- Matt VandeBerg, 18-yard pass from C.J. Beathard (Koehn kick)

Attendance: 56,310

IOWA	TEAM STATS	UT
23	First Downs	27
35-244		
177		178
15-31-1	Com-Att-Int	17-22-1
66-421	Total Offense	73-461
6-35.8	Punts-Avg	4-37.2
1-1	Fumbles-Lost	0-0
4-37	Penalties-Yards	4-55
27:52	Possession Time	32:08

INDIVIDUAL LEADERS

RUSHING:

IOWA: Canzeri 12-120; Beathard 8-82 UT: Hurd 16-122; Dobbs 13-76

PASSING:

IOWA: Beathard 13-23-145, 2 TD, 1 INT; Rudock 2-8-32 UT: Dobbs 16-21-129, 1 TD, 1 INT

RECEIVING:

IOWA: Hamilton 3-51; Martin-Manley 3-23 UT: Pearson 7-75

TACKLES:

IOWA: Jewell 14; King 10; Lowdermilk 8 UT: Reeves-Maybin 13; McNeil 7



Individual Records

Yards	33, Marcus Coker vs. Missouri ('10 Insight) 219 Marcus Coker vs. Missouri ('10 Insight) 3, Shonn Greene vs. South Carolina ('09 Outback)
TOUCHUOWIIS	5, Shorin Greene vs. South Carolina (0) Outback)
Completions	55, Drew Tate vs. Florida ('06 Outback) 32, Drew Tate vs. Florida ('06 Outback) 461, Chuck Long vs. Texas ('84 Freedom)
	6, Chuck Long vs. Texas ('84 Freedom)
Total Offense Plays	58, Drew Tate vs. Florida ('06 Outback)
	481, Chuck Long vs. Texas ('84 Freedom)
Touchdowns	6, Chuck Long vs. Texas ('84 Freedom)
Receiving	
Catches	11, Ronnie Harmon vs. UCLA ('86 Rose)
Yards	168, Dave Moritz vs. Tennessee ('82 Peach)
Touchdowns	2, Andy Brodell vs. Texas ('06 Alamo)
	2, Ed Hinkel vs. Florida ('06 Outback)
	2, Deven Harberts N.C. State ('88 Peach)
	2, Jonathan Hayes vs. Texas ('84 Freedom)
	2, Ronnie Harmon vs. Tennessee ('82 Peach)
Scoring	
Touchdowns	3, Shonn Greene vs. South Carolina ('09 Outback)
Points	18, Shonn Greene vs. South Carolina ('09 Outback)
<u>Defense</u>	
Most Tackles	19, Abdul Hodge vs. Florida ('06 Outback)
Most Tackles for Loss	7, Sean Ridley vs. Wyoming ('87 Holiday)
Most QB Sacks	2.5, Jonathan Babineaux vs. LSU ('05 Capital One)
Interceptions	2.5, Abdul Hodge vs. LSU ('05 Capital One) 2, Tyler Sash vs. South Carolina ('09 Outback)
interceptions	2, Devon Mitchell vs. Florida ('83 Gator)
	2, Tork Hook vs. N.C. State ('88 Peach)
Interception Yards	74, Tyler Sash vs. South Carolina ('09 Outback)
	, , ,
Special Teams PATs	
	7, Tom Nichol vs. Texas ('84 Freedom)
Attempted	7, Tom Nichol vs. Texas ('84 Freedom)
Field Goals	
Made	4, Nate Kaeding vs. Texas Tech ('01 Alamo)
Attempted	5, Nate Kaeding vs. Texas Tech ('01 Alamo)
Punting	
•	8, Nick Gallery vs. California ('93 Alamo)
	8, Jason Baker vs. Arizona State ('97 Sun)
Yards	391, Jason Baker vs. Arizona State ('97 Sun)
Average	52.0, Nick Gallery vs. Texas Tech ('96 Alamo)
Punt Returns	
	4, Ramon Ochoa vs. Florida ('04 Outback)
	4, Tim Dwight vs. Arizona State ('97 Sun)
Yards	50, Ramon Ochoa vs. Florida ('04 Outback)
Average (min. 3 ret.) _	12.5, Ramon Ochoa vs. Florida ('04 Outback)
Kickoff Returns	
	5, Damian Sims vs. Texas ('06 Outback)
	5, Kevin Harmon vs. UCLA ('86 Rose)
Yards	169, C.J. Jones vs. USC ('03 Orange)
	127 Jordan Cotton vs. I SII (11 Outback)

Average _____ 42.7, Jordan Cotton vs. LSU ('14 Outback)

Team Records

Rushing	
	55 vs. California ('59 Rose)
Vards	429 vs. California ('59 Rose)
	5 vs. California ('59 Rose)
	3 vs. cumornia (35 Nose)
Passing	
	55 vs. Florida ('06 Outback)
	32 vs. Florida ('06 Outback)
	469 vs. Texas ('84 Freedom)
ioucndowns	6 vs. Texas ('84 Freedom)
Total Offense	
Plays	82 vs. Oklahoma ('11 Insight)
Yards	560 vs. Texas ('84 Freedom)
Scoring	
Touchdowns	7 vs. Texas ('84 Freedom)
PATs	7 vs. Texas ('84 Freedom)
Field Goals	5 vs. Washington ('95 Sun)
Points	55 vs. Texas ('84 Freedom)
Defense	
	d 0 vs. Texas Tech ('96 Alamo)
	155 vs. Georgia Tech ('10 Orange)
	43 vs. South Carolina ('09 Outback)
•	43 vs. Wyoming ('87 Holiday)
Fewest Passing Yards	12 vs. Georgia Tech ('10 Orange)
Total Turnovers	7 vs. N. C. State ('88 Peach)
Interceptions	3 vs. South Carolina ('09 Outback)
	3 vs. Texas Tech ('01 Alamo)
Fumble Recoveries	5 vs. N. C. State ('88 Peach)
Longest Plays	
Run	81 yards, Bob Jeter vs. California ('59 Rose)
Pass Completion	66 yards, Matt Rodgers to Danan Hughes
	vs. Washington ('91 Rose)
TD Reception	63 yards, Drew Tate to Andy Brodell
	vs. Texas ('06 Alamo)
	100 yards, C.J. Jones vs. USC ('03 Orange)
Punt Return	32 yards, Collins Hagler vs. Oregon State ('57 Rose)
	72 yards, Micah Hyde vs. Missouri (10 Insight)
	25 yards, Bill Happel vs. Oregon State ('57 Rose)
	76 yards, Jason Baker vs. Arizona State ('97 Sun) 52 yards, Rob Houghtlin vs. UCLA ('86 Rose)

Hawkeyes Set Records in Bowl Games

Kickoff returner C.J. Jones (2003) set an Orange Bowl record when he returned the opening kickoff 100 yards for a touchdown against Southern California in the 2003 Orange Bowl.

Kickoff returner Jordan Cotton set an Outback Bowl record for KO return average when he averaged 42.7 yards (3 for 128 yards) per return in the 2014 Outback Bowl vs. LSU.

Linebacker Abdul Hodge set the Outback Bowl record for most tackles when he registered 19 against Florida in 2006.

Punters Nick Gallery (1996) and Jason Baker (1997) set bowl records for longest punt in two of lowa's bowl games. Gallery had a 59-yard punt in the 1996 Alamo Bowl and Baker had a 76-yard punt in the 1997 Sun Bowl.



The University of Iowa Athletics Department established the "Kinnick Stadium Wall of Honor" prior to the start of the 2013 season.

Nine former Hawkeyes have their name and jersey number displayed on the lowest ribbon adjacent the letters of the Paul W. Brechler Press Box. The numbers coincide with the jersey number each player wore their senior season.

To be considered for inclusion on the Kinnick Stadium Wall of Honor, former UI football players must be a member of the UI Varsity Club Hall of Fame, and meet one of the following three criteria:

- 1. Member of both the National Football Foundation College Football Hall of Fame and the Helms Athletic Foundation Hall of Fame*
- 2. Member of one of the two above mentioned nationally recognized Halls of Fame, and a consensus All-American
- 3. Two-time Consensus All-American

*The Helms Athletic Foundation is no longer active, rendering it invalid for future consideration.

#1 - Aubrey Devine (1919-21)

Devine won the Big Ten Conference Medal for Excellence in athletics and academics, and was quarterback and captain of lowa's 1921 Big Ten championship team. He led the Hawkeyes in rushing, passing, and scoring in 1919 and 1920. He drop-kicked a field goal to beat Notre Dame, 10-7, in 1921, as lowa earned a share of its first mythical national championship.

#25 - Randy Duncan (1956-58)

Duncan won Big Ten and Iowa MVP honors when he led the Hawkeyes to a Rose Bowl title in 1959. He finished second in the 1958 Heisman Trophy balloting. Duncan was a two-time all-conference pick, earned Walter Camp and Player of the Year honors from three organizations, and was the No. 1 pick in the 1958 NFL draft. Iowa shared the mythical national title in both 1956 and 1958, while also earning the Grantland Rice Award in 1958, symbolic of the national football championship.

#62 - Calvin Jones (1953-55)

Jones was named to 22 All-America teams in his career and in 1955 was named winner of the Outland Trophy, awarded to the nation's top interior lineman. He was Iowa's first two-time consensus All-American, and his No. 62 jersey is one of only two numbers retired by the Hawkeyes.

#77 - Alex Karras (1956-57)

Karras was a Rose Bowl champion and a consensus All-American in 1957. He was the first two-time AP All-American in Iowa history and a winner of the Outland Trophy, awarded to the nation's top interior lineman. Karras was Heisman Trophy runner-up in 1957, and a member of the inaugural class of the Iowa Lettermen's Club Hall of Fame.

#24 – Nile Kinnick (1937-39)

Kinnick won the only Heisman Trophy in school history when he swept the Heisman, Maxwell and Walter Camp awards in 1939. He was the Big Ten MVP for lowa's legendary 1939 Ironmen team. He was a Phi Beta Kappa scholar and senior class president, his No. 24 jersey is one of two retired numbers at Iowa, and in 1972 the Hawkeyes' stadium was named in his honor.

#1 - Gordon Locke (1920-22)

Locke primarily played fullback during his Hawkeye career, but in 1922 he was a Walter Camp first team All-America quarterback, and he's listed as a defensive back on Iowa's all-time football team. He scored 72 points as a senior to set a then-Big Ten record, and was awarded the Big Ten Medal of Honor (1923).

#16 - Chuck Long (1982-85)

Long quarterbacked the Hawkeyes to the 1986 Rose Bowl, the same year he became the first player in NCAA history to pass for more than 10,000 career yards. He finished runner-up in the closest Heisman Trophy contest in the award's history in 1985, and previously held the NCAA record for consecutive completions with 22 at Indiana (1984). Long was named a first team All-Big Ten performer three times, including 1985 when he was named conference MVP.

#15 – Duke Slater (1918-21)

Fred "Duke" Slater was a seven-time letterman at the University of Iowa, competing in football and track from 1918-21. He was an All-Big Ten tackle for the Hawkeyes from 1919-21, and an All-America track and field athlete from 1920-21. He is a member of Iowa's all-time team. In 1928, Slater earned his law degree from the University of Iowa, and in 1951 he became the first black player inducted into the inaugural College Football Hall of Fame.

#36 – Larry Station (1982-85)

Station was named a consensus All-American in 1984 and 1985, becoming just the second Hawkeye in program history to earn multiple honors. He is the only player in school history to lead the team in tackles four times, and in 1985 finished his career with the all-time tackles record (492). Station started the final 42 games of his career, earned All-America mention in each of his four seasons, and is a linebacker on lowa's all-time football team. He was a finalist for the Lombardi and Butkus awards in 1985, and was a three-time first team All-Big Ten honoree. He is lowa's most recent induction into the College Football Hall of Fame.

IOWA FOOTBALL IN THE NATIONAL RANKINGS



Following is a year-byyear listing of final football rankings that have included the University of Iowa.

Associated Press 1939

- Texas A&M 1.
- 2. Tennessee
- 3. Southern California
- 4. Cornell
- 5. Tulane
- 6. Missouri
- 7 **UCLA**
- 8. Duke IOWA 9.
- 10. Duquesne
- **Boston College** 11.
- 12. Clemson
- 13. Notre Dame
- 14. Santa Clara
- 15. Ohio State
- Georgia Tech 16.
- Fordham 17.
- 18. Nebraska
- 19. Oklahoma
- 20. Michigan

<u>1953</u>

- 1. Maryland
- 2. Notre Dame
- 3. Michigan State
- 4. Oklahoma
- 5. **UCLA**
- 6. Rice
- 7. Illinois
- Georgia Tech 8.
- 9. **IOWA**
- 10. West Virginia
- 11. Texas
- 12. Texas Tech
- Alabama 13.
- 14. Armv
- 15. Wisconsin
- 16. Kentucky
- 17. Auburn
- 18. Duke
- 19. Stanford
- 20. Michigan

1956

- Oklahoma 1.
- 2. Tennessee
- **IOWA** 3.
- 4. Georgia Tech
- 5. Texas A&M
- Miami (FL) 6.
- 7. Michigan
- 8. Syracuse
- 9. Michigan State
- 10. Oregon State
- 11. Baylor
- 12. Minnesota
- Pittsburgh 13.
- Texas Christian 14.
- 15. Ohio State
- 16. Navv
- George Washington 17.
- Southern California 18
- Clemson 19.
- 20. Colorado

1957

- 1. Auburn
- Ohio State 2.
- Michigan State 3.
- 4. Oklahoma
- 5. Navy
- IOWA 6.
- Mississippi 7.
- 8. Rice
- 9. Texas A&M
- 10. Notre Dame
- Texas 11.
- 12. Arizona State
- 13. Tennessee
- 14. Mississippi State
- 15. North Carolina State
- 16. Duke
- 17. Florida
- 18. Army
- 19. Wisconsin
- 20. Virginia Military

1958

- 1. Louisiana State
- 2. IOWA
- 3. Army
- Auburn 4.
- 5. Oklahoma
- 6. Air Force
- 7. Wisconsin
- 8. Ohio State
- 9. Syracuse
- 10. Texas Christian
- Mississippi 11.
- 12. Clemson
- 13. Purdue Florida 14.
- 15. South Carolina
- 16. California
- 17. Notre Dame
- 18. Southern Methodist
- 19. Oklahoma State
- 20. Rutgers

1960

- 1. Minnesota
- 2. Mississippi
- 3. **IOWA**
- 4. Navy 5. Missouri
- 6. Washington
- Arkansas 7.
- 8. Ohio State
- 9 Alabama
- 10. Duke
- 11. Kansas
- **Baylor** 12.
- 13. Auburn 14. Yale
- 15. Michigan State
- 16. Penn State
- **New Mexico State**
- 17.
- 18. Florida
- 19. Svracuse 19. Purdue

1981

- 1. Clemson
- 2. Texas
- 3. Penn State
- 4. Pittsburgh
- 5. Southern Methodist 6. Georgia
- 7. Alabama

- 8. Miami (FL)
- 9.

- 11. Nebraska
- Southern California
- 15.

- 18. IOWA
- 20. Oklahoma

- Miami (FL)

- 5. Texas
- 7. Brigham Young
- 9.
- 10. Illinois
- Southern Methodist
- Air Force 14. IOWA
- 15. Alabama
- 17. UCLA
- 19 **Boston College**

East Carolina

- 1984
 - 1. **Brigham Young**
 - 2. Washington
 - 3. Florida
 - 4. Nebraska 5.
 - 6. Oklahoma
 - 7. Oklahoma State
- UCLA 9
- 10. Southern California
- 11. South Carolina
- 12. Maryland
- 14. Auburn
- 15.
- 16. **IOWA**
- 17. Florida State
- 19. Kentucky Virginia

- 1985
- 1. Oklahoma
- 2. Michigan
- 4. Tennessee
- Texas A&M
- 7. UCLA
- 9. Miami (FL) 10. **IOWA**
- 11. Nebraska 12. Arkansas

15.

14. Ohio State

Florida State

- North Carolina
- 10. Washington
- 12. Michigan
- 13. **Brigham Young**
- 14.
- Ohio State
- 16. Arizona State
- 17. West Virginia
- 19. Missouri

- 1983
- 1. 2. Nebraska
- 3. Auburn
- 4. Georgia
- 6. Florida
- 8. Michigan
- Ohio State
- 11. Clemson
- 12. 13
- West Virginia 16.
- 18. Pittsburgh

20.

- **Boston College**
- 8. Southern Methodist

- 13. Ohio State
- Louisiana State
- 18. Miami (FL)

20.

- 3. Penn State
- 5. Florida 6.
- 8. Air Force
- 13. Alabama

- **Brigham Young** 16. 17. **Baylor**
- 18. Maryland
- 19. Georgia Tech
- 20. Louisiana State

1986

- Penn State 1.
- 2. Miami (FL) 3. Oklahoma
- 4. Arizona State
- 5. Nebraska 6. Auburn
- 7. Ohio State
- 8. Michigan 9. Alabama
- 10. Louisiana State
- Arizona 11. 12. **Baylor**
- 13. Texas A&M UCLA 14.
- 15. Arkansas 16. **IOWA**
- 17 Clemson
- Washington 18. 19. **Boston College**

Virginia Tech

20.

- 1987
 - 1. Miami (FL)
 - Florida State 2. 3. Oklahoma
 - 4. Syracuse
 - 5. Louisiana State 6. Nebraska
- 7. Auburn

Michigan State

9. **UCLA**

8.

12.

- 10. Texas A&M 11. Oklahoma State Clemson
- Georgia 13.
- 14. Tennessee South Carolina 15
- 16. **IOWA**
- Notre Dame 17. 18. Southern California
- 19. Michigan 20. Arizona State

1.

- 1990 Colorado
 - 2. Georgia Tech Miami (FL) 3.
- 4. Florida State 5. Washington
- 6. Notre Dame 7. Michigan

Tennessee

Penn State

Louisville

Texas A&M

Michigan State

Brigham Young

9. Clemson 10. Houston

8.

11.

13.

14.

15.

16.

18.

21.

- 12. Texas Florida
- 17. Oklahoma
- Auburn 19. Southern California 20. Mississippi

IOWA

22. 23. Virginia

- 24. Nebraska
- 25. Illinois

7.

- 1991 Miami (FL) 1.
 - 2. Washington
 - Penn State 3.
 - 4. Florida State
 - 5. Alabama
 - 6. Michigan Florida
- California 8.
- 9. East Carolina 10. **IOWA**
- 11. Syracuse
- 12. Texas A&M
- 13. Notre Dame
- Tennessee 14.
- 15. Nebraska 16. Oklahoma
- 17. Georgia
- 18. Clemson 19. **UCLA**
- 20. Colorado 21. Tulsa
- 22. Stanford **Brigham Young**
- 24. North Carolina State

23.

25.

5.

7.

8.

10.

12.

14.

16.

17.

20.

21.

24.

25.

1996

3.

6.

7.

9.

10.

11.

13.

16.

<u>1995</u>

Air Force

- 1. Nebraska 2. Florida
- 3. Tennessee 4. Florida State Colorado

Kansas State

Virginia Tech

Southern Cal

Northwestern

- Ohio State 6.
- 9. Kansas
- 11. Notre Dame
- 13. Penn State
- Texas 15. Texas A&M

Virginia

Michigan

18. Oregon 19. Syracuse

Miami

Alabama

- 22. Auburn 23. Texas Tech
 - Toledo **IOWA**
- Florida 1. 2. Ohio State Florida State
- 4. Arizona State 5. **Brigham Young** Nebraska

Penn State

Tennessee

North Carolina

Virginia Tech

- 8. Colorado
- Alabama 12. LSU
- Northwestern

- Washington Iowa Hawkeye Football | 135



IOWA FOOTBALL IN THE NATIONAL RANKINGS

12	
17. 18. 19. 20. 21. 22. 23. 24. 25.	Kansas State IOWA Notre Dame Michigan Syracuse Wyoming Texas Auburn Army
2002 1. 2. 3. 4. 5. 6. 7. 8. 9. 10. 11. 12. 13. 14. 15. 16. 17. 18. 19. 20. 21. 22. 23. 24. 25.	Ohio State Miami (FL) Georgia USC Oklahoma Texas Kansas State IOWA Michigan Washington Alabama North Carolii Maryland Auburn Boise State Penn State Notre Dame Virginia Tech Pittsburgh Colorado Florida State Virginia Texas Christi Marshall West Virginia
2003 1. 2. 3. 4. 5. 6. 7. 8. 9. 10.	Southern Ca Louisiana Sta Oklahoma Ohio State Miami Michigan Georgia IOWA Washington Miami, OH Florida State

24.	Auburn
25.	Army
002	
1.	Ohio State
2.	Miami (FL)
3.	Georgia
4.	USC
5.	Oklahoma
6.	Texas
7.	Kansas State
8.	IOWA
9.	Michigan
10.	Washington State
11.	Alabama
12.	North Carolina State
13.	Maryland
14.	Auburn
15.	Boise State
16.	Penn State
17.	Notre Dame
18.	Virginia Tech
19.	Pittsburgh
20.	Colorado
21.	Florida State
22.	Virginia
23.	Texas Christian
24.	Marshall
25.	West Virginia
2003	
1.	Southern Cal
2.	Louisiana State
3.	Oklahoma
4.	Ohio State
5.	Miami
6.	Michigan
7.	Georgia
8.	IOWA
9.	Washington State
10.	Miami, OH
11.	Florida State
12.	Texas
13.	Mississippi
14.	Kansas State
15.	Tennessee
16.	Boise State
4 7	AA 1 1

25. 2004

9.

17.

18.

19.

20.

21.

22.

23.

24.

2.	Auburn	
3.	Oklahoma	
4.	Utah	
5.	Texas	

California

136 | Iowa Hawkeye Football

Maryland

Nebraska

Clemson

Florida

Bowling Green

Texas Christian

Southern Cal

Minnesota

Purdue

Utah

6. Louisville 7. Georgia 8. IOWA

Virginia Tech 10.

11. Miami **Boise State**

12.

13. Tennessee

14. Michigan 15. Florida State

LSU 16.

17. Wisconsin

18. Texas Tech

19. Arizona State

20. Ohio State

Boston College 21.

22. Fresno State

23. Virginia

24. Navy

25. Pittsburgh

2008

Florida 1. 2.

Utah 3. USC

4. Texas

5. Oklahoma

Alabama 6.

7.

8. Penn State

Ohio State 9.

10. Oregon

Boise State 11 12. Texas Tech

13. Georgia

14. Mississippi

Virginia Tech 15.

Oklahoma State 16.

Cincinnati 17.

Oregon State 18.

Missouri 19.

20. **IOWA**

Florida State 21. 22. Georgia Tech

23. West Virginia

Michigan State 24.

25. BYU

2009

1. Alabama

2. Texas

3. Florida

4. **Boise State**

5. Ohio State

6. TCU

7. **IOWA** 8. Cincinnati

9 Penn State

10. Virginia Tech

11. Oregon

Brigham Young 12.

13. Georgia Tech

14. Nebraska

15. Pittsburgh

16. Wisconsin

17. LSU

18. Utah Miami, FL 19.

20. Mississippi

21. Texas Tech

USC 22.

23. Central Michigan

West Virginia 24.

25. Clemson

United Press International

1939

Not available, Iowa ranked 9th

1953

Maryland 1.

Notre Dame 2.

3. Michigan State

4. **UCLA**

5. Oklahoma

6. Rice

7. Illinois

8. Texas 9 Georgia Tech

10. **IOWA**

11. Alabama

12. Texas Tech

West Virginia 13. 14. Wisconsin

15. Kentucky

16. Army

17. Stanford

18. Duke

19. Michigan 20. Ohio State

<u>1955</u>

1. Oklahoma

2. Michigan State

Maryland 3.

4. **UCLA**

5. Ohio State

Texas Christian 6.

7. Georgia Tech

8. Auburn

9. Notre Dame 10. Mississippi

11. Pittsburgh

12. Southern Cal

13. Michigan

14. Texas A&M

15. Army

16. Duke

17. West Virginia 18. Miami (FL)

19. **IOWA**

20. Navy

Stanford 20.

Miami (OH) 20.

<u>1956</u>

Oklahoma 1.

2. Tennessee

IOWA 3.

4. Georgia Tech

5. Texas A&M

6. Miami (FL)

7. Michigan

8. Syracuse

9 Minnesota 10. Michigan State

11. **Baylor**

12. Pittsburgh

Oregon State 13

14. Texas Christian 15. Southern California

16. Wyoming

17. Yale

18. Colorado

19. Navy 20. Duke

Ohio State 1.

2. Auburn

Michigan State 3.

4. Oklahoma

5. **IOWA**

Navv 6.

7. Rice

8. Mississippi

9. Notre Dame

10. Texas A&M

11. Texas

12. Arizona State

13. Army

14. Duke

15. Wisconsin 16. Tennessee

17. Oregon

18. Clemson

19. **UCLA**

20. North Carolina State

1958

1. Louisiana State

IOWA 2.

3. Army

Auburn 4.

5. Oklahoma 6. Wisconsin

7. Ohio State

8. Air Force

9. **Texas Christian** 10. Syracuse

Purdue 11.

12. Mississippi

13. Clemson

14. Notre Dame

15. Florida 16. California

17. Northwestern

18. Southern Methodist * - - Only 18 teams ranked

1960

3. Mississippi

4. Missouri

6. Navy

7. Arkansas

9. Kansas

11. Duke

12. Baylor

Michigan State

14. Auburn 15. Purdue

16.

17. Texas 18. Yale

20. Tennessee

1981

1.

2. Pittsburgh Penn State

5. Georgia

7. Washington

10.

Brigham Young 11.

14. Oklahoma

IOWA 15.

Arkansas 16.

17.

1. Miami (FL)

3. Auburn

Georgia 4.

5. Texas

6. Florida

Brigham Young 7.

9. Michigan

Southern Methodist

UCLA 13.

14. **IOWA**

Air Force 15.

17. Penn State 18. Oklahoma State

Pittsburgh

3. Nebraska

Boston College 4.

Oklahoma

7. Florida

9. Southern Cal UCI A 10.

12. Ohio State

South Carolina 13.

IOWA 15.

17. Virginia

West Virginia 18. 19.

Oklahoma 1. Michigan

Penn State 3. 4. Tennessee

2.

8.

5. Air Force

6. Texas A&M 7.

> Miami (FL) **IOWA**

11. Ohio State

13. Florida State

15. **Baylor**

16. Fresno State

1. Minnesota

IOWA 2.

5. Washington

8. Ohio State

9. Alabama

13.

Florida

19. New Mexico State

Clemson

3. 4. Texas

6. Alabama

8. North Carolina Michigan

13. Southern Cal

Mississippi State

18. West Virginia

Southern Mississippi 19. 20. Missouri

1983

2. Nebraska

8. Ohio State

10. Illinois

11. 12. Alabama

16. West Virginia

19. 20. **Boston College**

1984 Brigham Young 1.

2. Washington

5. Oklahoma State

6.

8 Southern Methodist

11. Maryland

Auburn 14.

16. Louisiana State

Kentucky 20. Florida State

1985

UCLA

9. 10. Nebraska

12. Arkansas

14. Alabama

IOWA FOOTBALL IN THE NATIONAL RANKINGS



17.	Brigham Young
18.	Georgia Tech
19.	Maryland

Louisiana State 20.

1986

Penn State 1.

Miami (FL) 2. Oklahoma

3. 4. Nebraska

5. Arizona State

Ohio State 6.

7. Michigan

8. Auburn

9. Alabama

10. Arizona 11. Louisiana State

Texas A&M 12.

13. **Baylor**

UCLA 14. 15. **IOWA**

16.

Arkansas Washington 17

18. **Boston College**

19. Clemson

20. Florida State

1987

Miami (FL) 1.

2. Florida State Oklahoma

3. 4. Syracuse

5. Louisiana State

6. Nebraska

7. Auburn

8. Michigan State

9. Texas A&M Clemson

10. 11. LICIA

Oklahoma State 12.

13. Tennessee

Georgia 14.

15. South Carolina

IOWA 15.

17. Southern California

18. Michigan

19. Texas

20. Indiana

1990

Georgia 1.

Colorado 2. 3. Miami (FL)

4. Florida State

5. Washington

6. Notre Dame

7. Tennessee

8. Michigan

9. Clemson

10. Penn State

11. Texas

12. Louisville

13. Texas A&M

14. Michigan State

15. Virginia

IOWA 16.

Nebraska 17.

Brigham Young 17.

19. Auburn

20. San Jose State

21. Syracuse

Southern Cal 22.

23. Mississippi

24. Illinois

25. Virginia Tech

USA Today Coaches Poll

1991

Washington 1.

Miami (FL) 2.

Penn State 3. 4. Florida State

5. Alabama

Michigan 6.

California 7.

8. Florida

9. East Carolina

10. **IOWA**

Syracuse 11. 12. Notre Dame

Texas A&M

13. 14. Oklahoma

15. Tennessee

16. Nebraska

17. Clemson

UCLA 18.

19. Georgia

20. Colorado

21. Tulsa Stanford 22.

23. **Brigham Young**

24. Air Force

North Carolina State 25.

1995

Nebraska 1.

2. Tennessee

3. Florida

4. Colorado

Florida State 5.

Kansas State 6.

7. Northwestern Ohio State

8. 9. Virginia Tech

10. Kansas

11. Southern Cal

12. Penn State

13. Notre Dame

14 Texas

Texas A&M 15.

16. Syracuse Virginia

17. 18 Oregon

19. Michigan

20. Texas Tech Auburn 21.

IOWA 22.

23. East Carolina

Toledo 24.

25. Louisiana State

1996

Florida 1.

2. Ohio State

3. Florida State

4. Arizona State

5. **Brigham Young**

6. Nebraska

7. Penn State 8.

Colorado

Tennessee 9. 10. North Carolina

11. Alabama

Virginia Tech 12.

Louisiana State 13. 14. Miami (FL)

17.

15. Washington 16. Northwestern

Kansas State

IOWA 18.

19. Syracuse

20. Michigan

21. Notre Dame 22. Wyoming

23. Texas

24. Army

25. Auburn

2002

1. Ohio State

2. Miami (FL)

3. Georgia

Southern California 4.

5. Oklahoma

6. Kansas State

7. Texas

8. **IOWA**

9. Michigan Washington State

10. 11. North Carolina State

12. **Boise State**

13. Maryland

14. Virginia Tech

15. Penn State 16. Auburn

Notre Dame 17.

18. Pittsburgh

19 Marshall 20. West Virginia

21. Colorado

22. **Texas Christian**

23. Florida State 24. Florida

25.

2003

1. Louisiana State

Virginia

2. Southern Cal 3. Oklahoma

4. Ohio State

5. Miami

6. Georgia 7.

Michigan 8. **IOWA**

Washington State 9

10. Florida State

11. Texas

Miami, OH 12.

13. Kansas State 14. Mississippi

15. **Boise State**

16. Tennessee

Minnesota 17. 18. Nebraska

19. Purdue

20. Maryland

21. Utah 22. Clemson

23. **Bowling Green**

Texas Christian 24. 25. Florida

2004

7.

8.

Southern Cal 1.

2. Auburn 3. Oklahoma

4. Texas 5. Utah

6. Georgia

IOWA 9. California 10. Virginia Tech

Louisville

Miami 11.

12. Michigan

13. **Boise State**

Florida State 14.

15. Tennessee

16.

LSU Texas Tech 17.

Wisconsin 18.

19. Ohio State

20. Arizona State

21. **Boston College** Fresno State 22.

23. Virginia

Navy 24. 25. Florida

2008 Florida 1.

USC 2.

3. Texas

4. Utah

5. Oklahoma 6. Alabama

7. TCU

8. Penn State 9. Oregon

10. Georgia

11. Ohio State 12. Texas Tech

13. **Boise State**

14. Virginia Tech 15. Mississippi

Missouri Cincinnati 17.

BYU

Oklahoma State

19. Oregon State 20. IOWA

16.

18.

21.

1991

1958

1955

22. Georgia Tech

23. Florida State

Michigan State

25. California

2009

Alabama 1.

2. Texas

3. Florida

4. **Boise State**

5. Ohio State

TCU 6.

IOWA 7. 8. Penn State

9 Cincinnati

10. Virginia Tech

11. Oregon

Brigham Young 12.

13. Georgia Tech 14. Nebraska

Pittsburgh 15.

16. Wisconsin 17. LSU

18. Utah Miami (FL)

19.

23.

24.

25.

20. USC

Mississippi 21. 22. West Virginia Texas Tech

Central Michigan

Oklahoma State

lowa in the Top 25

Since the wire services began running football polls, lowa has finished the season ranked in the nation's Top Twentyfive 22 times. Additionally, the Hawkeyes were named national champions by the Football Writers Association in 1958, and by various rating services in 1921, 1956 and 1960. Here are lowa's Top Twenty-five finishes by the Associated Press, United Press International and the coaches poll.

No. 7 by AP and ESPN/USA Today 2009 2008 No. 20 by AP and ESPN/USA Today 2004 No. 8 by AP and ESPN/USA Today 2003 No. 8 by AP and ESPN/USA Today 2002 No. 8 by AP and ESPN/USA Today No. 18 by AP and CNN/USA Today 1996 No. 22 by CNN/USA Today/No. 25 by AP 1995

No. 10 by AP and CNN/USA Today

No. 2 by both wire services

No. 16 by UPI/No. 18 by AP 1990 No. 15 by UPI/No. 16 by AP 1987 1986 No. 15 by UPI/No. 16 by AP No. 9 by UPI/No. 10 by AP 1985 No. 15 by UPI/No. 16 by AP 1984 No. 14 by both wire services 1983 1981 No. 15 by UPI/No. 18 by AP 1960 No. 2 by UPI/No. 3 by AP

1957 No. 5 by UPI/No. 6 by AP 1956 No. 3 by both wire services

1953 No. 9 by AP/No. 10 by UPI 1939 No. 9 by both wire services

No. 19 by UPI

The Heisman Trophy, honoring the most outstanding college football player in the United States, is presented by the Downtown Athletic Club of New York each year. Iowa's Nile Kinnick earned the Heisman Trophy in 1939.

lowa's Nile Kinnick (1939) and Navy's Roger Staubach (1963) are the only veterans to win the Heisman Trophy. As part of its 2008 Memorial Day tribute to veterans, ESPN named Kinnick as one of its top ten college athletes to serve in the armed forces.

Along with Kinnick earning the award in 1939, lowa has had a player finish in the Top 10 in the voting on nine other occasions, including the 2002 season when QB Brad Banks placed second in the balloting. Banks became the fourth lowa player to place second in the voting, joining Alex Karras in 1957, Randy Duncan in 1958 and Chuck Long in 1985.

In 2008, RB Shonn Greene placed sixth in the voting and was the top vote getter among all running backs. Greene's sixth place finish is the highest for an Iowa running back. He was a consensus All-American and received the Doak Walker Award as the top running back in the nation.

Following are Hawkeye players who have placed in the top 10 in Heisman Trophy voting:

HB Nile Kinnick 1939 Heisman Trophy

OL Cal Jones 10th in 1955

QB Kenny Ploen 9th in 1956

DL Alex Karras 2nd in 1957

QB Randy Duncan 2nd in 1958

QB Chuck Long 7th in 1984 2nd in 1985


WR Tim Dwight 7th in 1997

QB Brad Banks 2nd in 2002

RB Shonn Greene 6th in 2008



Running back Shonn Greene placed sixth in the voting for the 2008 Heisman Trophy, becoming the most recent Hawkeye to place in the top ten in Heisman voting.



Nile Kinnick Heisman Trophy Acceptance Speech

"Thank you very, very, kindly, Mr. Holcombe. It seems to me that everyone is letting their superlatives run away with them this evening, but none the less, I want you to know that I'm mighty, mighty, happy to accept this trophy this evening.

Every football player in these United States dreams about winning that trophy, and of this fine trip to New York. Every player considers that trophy the acme in recognition of this kind. And the fact that I am actually receiving this trophy tonight almost overwhelms me, and I know that all of those boys who have gone before me must have felt somewhat the same way.

From my own personal viewpoint, I consider my winning this award as indirectly, a great tribute to the new coaching staff at the University of Iowa, headed by Dr. Eddie Anderson, and to my teammates sitting back in Iowa City. A finer man and a better coach never hit these United States, and a more courageous bunch of boys, never graced the gridirons of the Midwest, than that Iowa team in 1939. I wish that they might all be with me tonight to receive this trophy. They certainly deserve it.

I want to take this grand opportunity to thank collectively, all the sportswriters and all the sportscasters, and all those who have seen fit, have seen their way clear to cast a ballot in my favor for this trophy. And I also want to take this opportunity to thank Mr. Prince and his committee, the Heisman award committee, and all those connected with the Downtown Athletic Club for this trophy, and for the fine time that they're showing me. And not only for that, but for making this fine and worthy trophy available to the football players of this country.

Finally, if you will permit me, I'd like to make a comment which in my mind, is indicative, perhaps, of the greater significance of football, and sports emphasis in general in this country, and that is, I thank God I was warring on the gridirons of the Midwest, and not on the battlefields of Europe. I can speak confidently and positively that the players of this country, would much more, much rather struggle and fight to win the Heisman award, than the Croix de Guerre.

Thank you. "



Nile Kinnick Halfback Adel, Iowa

No single player or team captured the imagination of Hawkeye fans more than Nile Kinnick and his legendary Ironmen team

of 1939. Kinnick, a stalwart on the playing field and in the classroom was THE model Iowa football player.

As a student, Kinnick was senior class president. He was a member of Phi Beta Kappa, the national scholastic honor society.


Maintaining a 3.4 GPA while participating in two sports, Kinnick earned a degree from the College of Commerce in 1940. He enrolled in the Iowa Law College.

As a player, his achievements are unmatched in Hawkeye history. He culminated a brilliant career in 1939 by winning the Heisman, Walter Camp and Maxwell Trophies as the nation's top player.

He made virtually every all-America team and was the Big Ten MVP. Nile is a member of Iowa's all-time football team and was named its outstanding player.

Kinnick was the spirit of Coach Eddie Anderson's Ironmen unit of '39. The Hawkeyes' 6-1-1 mark included a 7-6 upset of Notre Dame when Kinnick scored every point. He also punted 16 times for 731 yards, both lowa records, versus the Fighting Irish.

Kinnick died in the Caribbean sea in a crash of his fighter plane while on a training flight June 2, 1943, as an ensign in the United States Navy.



Cal Jones Lineman Steubenville, Ohio

Jersey No. 62 was never worn more proudly than the three seasons Cal Jones donned it at Iowa.

One of the most

intimidating linemen to wear the old gold and black, Jones was a three-time first team all-Big Ten guard. He made 22 all-American teams during his career, including a record 15 in 1954.

As team captain in 1955, Jones earned the prestigious Outland Trophy, given to the nation's top interior lineman. He was a consensus all-American twice, one of only two at lowa. Cal is an elected member of the National Football Foundation. and Helms Athletic Foundation Halls of Fame.

Jones most recently was inducted into the inaugural class of Iowa Lettermen's Club Hall of Fame. He was also chosen to the Iowa all-time football team in 1989.

A physical education major at Iowa, Jones earned a 3. 0 grade-point average. He earned praise from Coach Forest Evashevski, who called him "the greatest lineman I ever coached."

The two-way guard was part of the "Steubenville Trio" (along with Frank Gilliam and Eddie Vincent) to come to Iowa from Steubenville, Ohio in the mid-1950s.

Jones died as a result of a plane crash in Canada on Dec. 9, 1956.



Throughout the years, a number of lowa football players have been honored by winning national awards for their outstanding play on the football field. The individual awards earned by the 2002 and 2003 Hawkeye football program are unprecedented in the history of lowa football as four individuals earned national awards.

A year ago, senior offensive left tackle Brandon Scherff was the recipient of the Outland Trophy, emblematic of the best offensive lineman in the nation. Scherff is the fourth lowa football player to earn the award, and the second under coach Kirk Ferentz. The native of Denison Iowa also earned unanimous consensus All-America recognition and was named the Rimington-Pace Offensive Lineman of the Year in the Big Ten Conference.

Under Ferentz, six Hawkeyes have combined to win seven individual national awards, recognizing those players as the best at their position.

In 2013, senior Linebacker James Morris gathered several honors for his play on the field and his performance in the classroom. On the field, Morris was second team All-Big Ten and fourth team All-America (Phil Steele). He was a finalist for the Lott IMPACT Trophy and the Wuerffel Trophy.

In the classroom, he was a Capital One first team Academic All-American. He was named a National Football Foundation National Scholar-Athlete, earning an \$18,000 post-graduate scholarship. Morris also earned an NCAA Post-Graduate Scholarship and earned the Big Ten Conference Sportsmanship Award.

Following the 2010 season, several Hawkeyes were candidates for national awards. DE Adrian Clayborn, who earned consensus All-America recognition, was a finalist for the Lombardi Award and the Ted Hendricks Award. QB Ricky Stanzi was a finalist for the Johnny Unitas Golden Arm Award and the Premier Player of College Football Award, while P Ryan Donahue was one of three finalists for the Ray Guy Award.

While posting an 11-2 overall record in 2009 and earning a victory in the FedEx Orange Bowl, the Hawkeyes gathered several postseason awards and honors. Bryan Bulaga was named the Offensive Lineman of the Year in the Big Ten and DE Adrian Clayborn was named national Defensive Performer of the Year by the College Football Performance Awards. Bulaga and Clayborn joined five teammates in earning first team all-Big Ten honors.

In 2008, running back Shonn Greene earned consensus all-America honors and was named the recipient of the Doak Walker Award, which goes annually to the top running back in the nation. Greene established an lowa single season rushing record and was the only running back in the nation to gain over 100 yards in every game. Greene was also named the Offensive Player of the Year in the Big Ten Conference. He placed sixth in the voting for the Heisman Trophy.

While Greene led the lowa offense in 2008, tackle Mitch King was the leader of another standout Hawkeye defensive unit. King was named as the 2008 Big Ten Conference Defensive

Offensive tackle Robert Gallery in 2003 was the recipient of the Outland Trophy. Gallery was named the Big Ten Lineman of the Year and was named a consensus all-American. He was lowa's third Outland Trophy recipient and was the second player selected in the 2004 NFL Draft.

PK Nate Kaeding earned the Lou Groza Award as the top kicker in the nation in 2002. He also earned consensus all-America honors as a senior in 2003 and was one of three finalists for the Groza Award. Kaeding earned all-Pro recognition for the second time in his professional career in 2009 and enjoyed a nine-year NFL career.

Also in 2002, Dallas Clark earned the John Mackey Award as the top tight end in the nation and QB Brad Banks was recognized with the Davey O'Brien Award as the top signal caller in the nation. Clark was named to the NFL's all-Pro team in 2009 as well.

Following the 2007 season, linebacker Mike Klinkenborg was named a National Football Foundation Scholar-Athlete, earning an \$18,000 post-graduate scholarship. A two-time first team academic all-American, Klinkenborg was also a finalist for the Draddy Award.

Along with having three players earn Player of the Year awards for their positions (QB Brad Banks, TE Dallas Clark and PK Nate Kaeding) in 2002, lowa had a total of 11 players earn first team all-Big Ten honors. In addition to earning the Davey O'Brien Award as the top quarterback, Banks was named Associated Press National Player of the Year, placed second in the Heisman Trophy voting and was named the Most Valuable Player and Offensive Player of the Year in the Big Ten Conference. Banks was also a finalist for the Maxwell Award and the Walter Camp Foundation Player of the Year.

Center Bruce Nelson in 2002 was a finalist for the Rimington Award, which goes to the top center in the nation, while Clark and OL Eric Steinbach earned consensus all-America honors. The 2002 and 2003 seasons marked just the third and fourth seasons in which lowa has had more than one consensus selection. Steinbach, in 2002, preceded Gallery as the Big Ten Lineman of the Year.

In addition to the player honors, Ferentz in 2002 was named national Coach of The Year by the Walter Camp Foundation and the Associated Press. The American Football Coaches Association (AFCA) selected Ron Aiken as the 2002 national Assistant Coach of the Year.

Ferentz repeated as the Big Ten Coach of the Year in 2004 as lowa earned its second title in three seasons. Norm Parker, Iowa's defensive coordinator, was a finalist for the Broyles Award, which recognizes the nations top Division I assistant coach, in both 2004 and 2005.

Ferentz was named the Big Ten's Coach of the Year for the third time in 2009. He was also the AFCA Region Three Coach of the Year. He was a finalist for the Liberty Mutual national Coach of the Year and a semifinalist for the George Munger Coach of the Year honor.

Outland Trophy

The Outland Trophy, selected by the Football Writers Association of America, honors the outstanding interior lineman each season.

Cal Jones, 1955 Alex Karras, 1957 Robert Gallery, 2003 Mike Devlin, Semifinalist, 1992 Brandon Scherff, 2014

Maxwell Award

Selected by the Maxwell Football Club of Philadelphia, this award is presented each season to the nation's outstanding college football player.

Nile Kinnick, 1939 Chuck Long, 1985 Brad Banks, Finalist, 2002 Shonn Greene, Semifinalist, 2008 Ricky Stanzi, Semifinalist, 2010

Davey O'Brien Award

Presented by the Davey O'Brien Educational and Charitable Trust of Fort Worth, Texas, this award honors the No. 1 quarterback in the nation each season.

Chuck Long, 1985 Brad Banks, 2002 Ricky Stanzi, Semifinalist, 2009 Ricky Stanzi, Semifinalist, 2010

Associated Press National Player of the Year

Presented by the Associated Press, this award honors the college football Player of the Year, as selected by a panel of sportswriters throughout the nation.

Brad Banks, 2002

Lou Groza Award

The Lou Groza Collegiate Place-Kicker Award goes each year to the top kicker in the nation. The award is presented by the Palm Beach County Sports Commission and is determined by a national voting panel of approximately 300 sportswriters, sportscasters, college conference officials, Division I-A head football coaches, professional football kickers and previous finalists. Along with winning the award in 2002, Nate Kaeding was one of three finalists for the 2003 award.

Nate Kaeding, 2002 Nate Kaeding, One of three finalists, 2003 Kyle Schlicher, Semifinalist, 2005 Mike Meyer, Semifinalist, 2011 Mike Meyer, Semifinalist, 2012



John Mackey Award

Presented by the Nassau County Sports Commission, the John Mackey Award goes each year to the best tight end in the nation. The winner must demonstrate outstanding athletic abilities, be in good academic standing and exhibit positive sportsmanship qualities.

Dallas Clark, 2002 Tony Moeaki, Semifinalist, 2009 Allen Reisner, Semifinalist, 2010

Walter Camp Player of the Year

Randy Duncan, National Back of the Year, 1958 Brad Banks, 2002, Finalist

Defensive Performer of the Year

This national award is presented by the College Football Performance Awards and is based on weekly defensive performance.

Adrian Clayborn, 2009

Bronko Nagurski Trophy

Pat Angerer, Finalist, 2009

Rimington Award

Bruce Nelson, 2002, Finalist

Butkus Award

Larry Station, 1985, Second Chad Greenway, 2005, Semifinalist

Ted Hendricks Award

Adrian Clayborn, Finalist, 2010

Doak Walker Award

Shonn Greene, 2008 Albert Young, 2005, Semifinalist

Rotary Lombardi Award

Jeff Drost, Semifinalist, 1986 Mike Devlin, Semifinalist, 1992 Jared DeVries, Semifinalist, 1998 Robert Gallery, Semifinalist, 2003 Adrian Clayborn, Finalist, 2010 Brandon Scherff, Semifinalist, 2014

Chuck Bednarik Defensive Player of the Year

Chad Greenway, Semifinalist, 2005 Pat Angerer, Semifinalist, 2009 Adrian Clayborn, Semifinalist, 2010

Lott Trophy

Chad Greenway, Quarterfinalist, 2005 Abdul Hodge, Quarterfinalist, 2005 James Morris, Finalist, 2013

Jim Thorpe Award

Merton Hanks, Semifinalist, 1990 Bob Sanders, Quarterfinalist, 2003 Tyler Sash, Semifinalist, 2009 Tyler Sash, Semifinalist, 2010

Ray Guy Award

Ryan Donahue, Semifinalist, 2009 Ryan Donahue, Finalist, 2010

Mosi Tatupu Special Teams Player of the Year

Kahlil Hill, 2001

Wuerffel Trophy

James Morris, Finalist, 2013

Burlsworth Trophy

Mark Weisman, Finalist, 2014

Johnny Unitas Golden Arm Award

Ricky Stanzi, Finalist, 2010

Silver Football Award as Most Valuable Player in the Big Ten

Willis Glassgow (HB, 1929) Joe Laws (QB, 1933) Nile Kinnick (HB, 1939) Bill Reichardt (FB, 1951) Ken Ploen (QB, 1956) Randy Duncan (QB, 1958) Chuck Long (QB, 1985) Nick Bell (RB, 1990) Brad Banks (QB, 2002) Shonn Greene (RB, 2008)

Big Ten Athlete of the Year

Chuck Long, 1986

Big Ten Offensive Player of the Year

Chuck Long (QB, 1985) Nick Bell (RB, 1990) Matt Rodgers (QB, 1990) Tavian Banks (RB, 1997) Brad Banks (QB, 2002) Shonn Greene (RB, 2008)

Big Ten Defensive Player of the Year

Leroy Smith (DE, 1991)

Big Ten Offensive Lineman of the Year

Mike Haight, 1985 Dave Croston, 1986 Mike Devlin, 1992 Eric Steinbach, 2002 Robert Gallery, 2003 Bryan Bulaga, 2009

Rimington-Pace Offensive Lineman of the Year

Brandon Scherff, 2014

Big Ten Defensive Lineman of the Year

Paul Hufford, 1984 Dave Haight, 1987 Leroy Smith, 1991 Jared DeVries, 1997 Mitch King, 2008

Richter-Howard Big Ten **Receiver of the Year**

Marvin McNutt, Jr., 2011

Tatum-Woodson Big Ten Defensive Back of the Year

Micah Hyde, 2012

Grantland Rice Trophy

Presented to the National Champion, the topranked team in the final Grantland Rice Super 16 Poll.

lowa 1958

(Head Coach: Forest Evashevski, Record: 8-1-1)

Draddy Award/Campbell Trophy

John Hendricks, Finalist, 1968 Bobby Elliott, Finalist, 1975 Mike Flagg, Finalist, 1987 Derek Rose, Finalist, 1998 Mike Klinkenborg, Finalist, 2007 Matt Kroul, Semifinalist, 2008 James Morris, Finalist, 2013

AFCA Academic Achievement Award

This is a team award Honorable Mention: 1998, 2000, 2001, 2004, 2006

AFCA Coach of the Year

Dr. Eddie Anderson, 1939 Kirk Ferentz, Region Three, 2002 Kirk Ferentz, Region Three, 2009

Walter Camp Coach of the Year

Kirk Ferentz, 2002

Associated Press Coach of the Year

Kirk Ferentz, 2002

FWAA Eddie Robinson Coach of the Year

Kirk Ferentz, 2002 (1 of 4 Finalists) Kirk Ferentz, 2004 (1 of 6 Finalists)

Amos Alonzo Stagg Award

Hayden Fry, 2005

Big Ten Coach of the Year

(named by coaches, 1982-91) Hayden Fry, 1990 Hayden Fry, 1991

Dave McClain Big Ten Coach of the Year

(named by media since 1972) Hayden Fry, 1981 Hayden Fry, 1990 Kirk Ferentz, 2002 Kirk Ferentz, 2004 Kirk Ferentz, 2009

Broyles Award (Assistant Coach of the Year)

Norm Parker, 2005 (one of six Finalists) Norm Parker, 2004 (one of six Finalists)

AFCA Assistant Coach of the Year

Ron Aiken, 2002 Norm Parker, 2011



LESTER BELDING

End, 1919, Mason City, Iowa

The University of Iowa's first consensus All-American ... earned first team All-American honors as a sophomore ... an Eckersall All-America pick in 1919 (third team), 1920 (second) and 1921 (third) ... first Hawkeye named to a major All-American team ... three-time first team all-Big Ten selection ... starred in track at Iowa and captained team in 1921 ... one of the nation's premier collegiate pass catchers of his era.

AUBREY DEVINE

Quarterback, 1921, Des Moines, Iowa

Member of Iowa Lettermen's Club Hall of Fame . . . on Iowa's all-time football team . . . won Big Ten Conference Medal for Excellence in athletics and academics . . . inducted to National Football Foundation Hall of Fame . . . three-time first team all-Big Ten . . . captain of 1921 Big Ten championship team . . . led Hawkeyes in rushing, passing and scoring in 1919 and 1920 . . . drop-kicked a FG to beat Notre Dame 10-7 and break the Irish' 20-game winning streak in 1921.

GORDON LOCKE

Fullback, 1922, Denison, Iowa

Member of National Football, Helms Athletic Foundation and Iowa Lettermen's Club Halls of Fame . . . a DB on Iowa's all-time football team . . . although he played primarily FB, Locke was a Walter Camp first team All-American QB in 1922 . . . scored 72 points as senior to set a Big Ten record that stood for 12 years . . . awarded Big Ten Medal of Honor in 1923 . . . team captain in 1922 . . . earned law degree from Iowa.

24 NILE KINNICK

Halfback, 1939, Adel, Iowa

Voted the best player in lowa history by fan vote . . . member of lowa Lettermen's Club Hall of Fame . . . won the Heisman, Maxwell and Walter Camp trophies in 1939 . . . Phi Beta Kappa scholar and senior class president . . . lowa's stadium was renamed in his honor in 1972 . . . Big Ten MVP for the legendary Ironmen team . . . his No. 24 is one of two retired numbers at lowa . . . member of Helms Foundation Hall of Fame.

62 CAL JONES

Lineman, 1954 and 1955, Steubenville, Ohio

First two-time consensus All-American in lowa history . . . winner of the Outland Trophy in 1955, awarded to nation's top interior lineman . . . named to 22 All-America teams in his career . . . his No. 62 is one of two retired numbers at lowa . . . an OL on lowa's all-time team . . . a three-time first team all-Big Ten pick . . . named to lowa Lettermen's Club Hall of Fame (1989) . . . member of the Helms Foundation Hall of Fame.

77 ALEX KARRAS

Lineman, 1957, Gary, Indiana

Consensus All-American (making 10 teams) in 1957... won Outland Trophy given to the nation's top interior lineman... twice an AP All-American, the first two-time pick in Iowa history... two-time first team all-Big Ten pick at tackle... named to school's all-time football team... member of inaugural class of the Iowa Lettermen's Club Hall of Fame... played on the Hawkeyes' 1956 Rose Bowl champions... former NFL star with Detroit Lions.

25 RANDY DUNCAN

Quarterback, 1958, Des Moines, Iowa

Won Big Ten and Iowa MVP honors in 1958 when he led the Hawkeyes to the Rose Bowl . . . that team won the Grantland Rice Award, symbolic of the national football championship . . . second in 1958 Heisman Trophy balloting . . . won Walter Camp Trophy and was college Player-of-the-Year by three organizations . . . two-time all-conference quarterback . . . led the Big Ten in passing as a senior . . . the No. 1 choice in the 1958 NFL Draft . . . member of National Football Foundation Hall of Fame.

99 ANDRE TIPPETT

Defensive End, 1981, Newark, New Jersey

First consensus All-American for Coach Hayden Fry . . . two-time first team all-Big Ten . . . played for Iowa's 1981 Rose Bowl squad . . . a team captain in 1981 . . . a DE on Iowa's all-time football team . . . holds Iowa record for tackles for lost yardage in a season (20 tackles for 153 yards in 1980) . . . led Big Ten in tackles for loss (20) as a junior . . . enjoyed lengthy NFL career at New England, where he was a five-time all-Pro selection.

7 REGGIE ROBY

Punter, 1981, Waterloo, Iowa

Consensus All-American punter as a junior in 1981 . . . first team All-American honors in 1982 . . . broke a 32-year-old NCAA record for punting average in a season (49. 8 in 1981) . . . also established national career average record . . . nation's leading punter twice in career . . . two-time first team all-Big Ten . . . punted for nearly four-and-a-half miles as a collegian . . . an NFL veteran with Miami, Washington and Tampa Bay . . . earned all-Pro mention.

36 LARRY STATION

Linebacker, 1984 and 1985, Omaha, Nebraska

One of just two Hawkeyes to gain consensus All-American honors twice ... academic All-American ... only player in lowa history to lead squad in tackles four times ... set school career tackle record (492) ... started his last 42 games ... finalist for Lombardi and Butkus awards in 1985 ... three-time first team all-Big Ten pick ... earned All-America mention all four years at lowa ... LB on lowa's all-time team ... drafted by Pittsburgh Steelers.

16 CHUCK LONG

Quarterback, 1985, Wheaton, Illinois

Runner-up for Heisman Trophy in closest race in the award's history . . . won Maxwell Trophy, given to nation's top college player . . . first QB in NCAA history to pass for more than 10,000 career yards . . . previously held NCAA record for consecutive completions (22 vs. Indiana, 1984) . . . three-time all-Big Ten first team . . . Big Ten MVP as senior . . . threw bowl game-record six TD passes vs. Texas in Freedom Bowl . . . first-round NFL Draft selection by Detroit.

84 MARV COOK

Tight End, 1988, West Branch, Iowa

A 1988 consensus All-America pick at TE . . . named to lowa's all-time team . . . Hawkeyes' all-time leading receiver among TEs (126 catches) . . . two-time lowa MVP . . . twice first team all-Big Ten . . . academic all-conference as junior . . . his 28-yard TD reception with six seconds left keyed lowa's first win at Ohio State (in 1987) since 1959 . . . Big Ten leader in receptions (1988) . . . drafted by New England Patriots and was a two-time all-Pro selection.

8 LEROY SMITH

Defensive End, 1991, Sicklerville, New Jersey

Consensus All-American at defensive end for Iowa's 10-1-1 team in 1991.. first team all-Big Ten and voted league Defensive Player of the Year by Big Ten coaches . . . set Big Ten record with 18 QB sacks as a senior, breaking 14-year old record . . . holds Iowa records for QB sacks in a season (18) and sacks in a game (had five in 16-9 win at Ohio State) . . . third defensive player to earn consensus honors under Hayden Fry at Iowa.



TIM DWIGHT

Wide Receiver/Return Specialist, 1997, Iowa City, Iowa

Consensus All-American as return specialist who finished seventh in Heisman Trophy voting . . . led the nation in punt return average (16. 7) ... set lowa and Big Ten record for career punt return yardage with 1,102 yards...also holds Big Ten record for career punt return TDs (five) and tied league mark with three punt return TDs in 1997 . . . ranks second at lowa in career receiving yards (2,271) and sixth in receptions (139) . . . second special teams consensus pick under Hayden Fry and first-ever consensus selection at Iowa from Iowa City.

94 **JARED DEVRIES**

Defensive Tackle, 1998, Aplington, Iowa

Consensus All-American after being named first team All-American by the American Football Coaches Association, Walter Camp and The Sporting News . . . voted as co-Most Valuable Player and was selected first team all-Big Ten by both Big Ten coaches and Big Ten media . . . holds lowa records for tackles for loss in a season (22) and career (78) and career QB sacks (42) ... a four-year starter, he recorded 260 career tackles ... was Big Ten Defensive Lineman of the Year in 1997 and earned MVP honors in the 1995 Sun Bowl and 1996 Alamo Bowl.

44 **DALLAS CLARK**

Tight End, 2002, Livermore, Iowa

Consensus All-American after being named first team All-America by the Football Writers Association of America, American Football Coaches Association, Walter Camp, Associated Press, The Sporting News, ESPN and CNN-SI . . . won the John Mackey Award as the nation's best tight end . . . first team all-Big Ten by league coaches and Big Ten media . . . finished career in 17th place on career receiving list with 1,281 yards on 81 receptions in just two seasons at tight end . . . came to lowa as a walkon linebacker and was drafted in first round of the 2003 NFL Draft by Indianapolis following his junior season.

56 **ERIC STEINBACH**

Offensive Guard, 2002, Lockport, Illinois

Consensus All-American after being named first team All-America by the American Football Coaches Association, Walter Camp Foundation, Associated Press, The Sporting News and ESPN . . . honored as the 2002 Big Ten Offensive Lineman of the Year . . . first team all-Big Ten by league coaches and Big Ten media in 2002 and first team all-Big Ten by coaches in 2001 . . . named co-Most Valuable Player on offense . . . started all 13 games in 2002 at left guard for a Hawkeye line that yielded only 12 sacks, a Big Ten best . . . as junior and senior was part of lowa offense that led the Big Ten in scoring in consecutive seasons . . . first player selected in the second round of the NFL Draft when he was taken by the Cincinnati Bengals.

78 ROBERT GALLERY

Offensive Tackle, 2003, Masonville, Iowa

Consensus All-American after being named first team all-America by American Football Coaches Association, Walter Camp Foundation, Football Writers Association of America, Associated Press, The Sporting News and ESPN . . . earned Outland Trophy, which signifies nation's best interior lineman . . . Big Ten Conference Offensive Lineman of the Year . . . earned first team all-Big Ten honors and was academic all-Big Ten for third straight year . . . earned co-Most Valuable Player honors and was permanent team captain on offense . . . recipient of Hayden Fry "Extra Heartbeat" award after leading lowa to share of 2002 Big Ten title and January bowl games following the 2002 and 2003 seasons.

NATE KAEDING 95

Place-kicker, 2003, Coralville, Iowa

Consensus All-American after being named first team all-America by American Football Coaches Association, the Associated Press, College Football News and ESPN . . . one of three finalists for Lou Groza Award in 2003 after winning the award as the top kicker in the nation in 2002. . . first team all-Big Ten . . . earned academic all-Big Ten honors for third straight season and was District VII academic all-American . . . selected as permanent team captain for special teams and was special teams co-Player of the Year . . . recipient of Hayden Fry "Extra Heartbeat" award after leading lowa to share of 2002 Big Ten title and January bowl games following the 2002 and 2003 seasons.

23 **SHONN GREENE**

Running Back, 2008, Sicklerville, New Jersey

Consensus all-American after being named first team all-America by American Football Coaches Association, Football Writers Association of America, espn. com, Walter Camp Foundation, Associated Press and The Sporting News... won the Doak Walker Award, which is given annually to the nation's top collegiate running back. . . received the Chicago Tribune's Silver Football Award, emblematic of the Big Ten Conference's Most Valuable Player. . . became lowa's first consensus all-America running back since Nile Kinnick in 1939. . . became the first lowa running back to rush for over 100 yards in all 13 games in a single-season... Greene was the only running back in the nation to eclipse 100 yards rushing in every game in 2008... finished the season ranked second nationally in rushing yardage.

94 **ADRIAN CLAYBORN**

Defensive End, 2010, St. Louis, Missouri

Consensus All-American after being named first team All-America by American Football Coaches Association and Walter Camp . . . named third team All-American by the Associated Press and Phil Steele's College Football . . . was finalist for Rotary Lombardi Award and Ted Hendricks Award and a semifinalist for the Chuck Bednarik Award . . . earned first team all-Big Ten honors for second year . . . named a Permanent Team Captain and winner of Hayden Fry "Extra Heartbeat" Award . . . three-year starter at defensive end, helping lowa post three-year record of 28-11, including three straight bowl victories for first time in school history . .. first round NFL Draft selection (20th selection overall) by Tampa Bay Buccaneers.

68 **BRANDON SCHERFF** Offensive Tackle, 2014, Denison, Iowa

Unanimous Consensus All-American after being named first team All-America by American Football Coaches Association, Football Writers Association of America, Associated Press, Walter Camp Foundation, and Sporting News . . . was also first team All-America by SI.com, USA Today, Phil Steele, CBSSports.com, Scout.com, and College Sports Madness . . . became fourth player in Iowa history to earn the Outland Trophy as the best offensive lineman in the nation . . . semifinalist for Rotary Lombardi Award . . . named Rimington-Pace Offensive Lineman of the Year in the Big Ten Conference . . . earned first team All-Big Ten honors for second straight season . . . Most Valuable Player and Permanent Team Captain, and Coaches Appreciation Award, offense... Hayden Fry "Extra Heartbeat" Award and Iron Hawk Award . . . started all 26 games over his final two seasons at left tackle . . . had 36 career starts while playing both tackle and guard . . . first round NFL Draft selection (fifth selection overall) by the Washington Redskins.



NATIONAL FOOTBALL FOUNDATION COLLEGE HALL OF FAME

lowa football is well represented in college football Halls of Fame, including the National Football Foundation, the Helms Athletic Foundation and the College Football Hall of Fame.

Seven men have been named to the Halls of both foundations: Howard Jones, coach; Nile Kinnick, player; Gordon Locke, player; Fred (Duke) Slater, player; Dr. Edward Anderson, coach; Edward (Slip) Madigan, coach; Calvin Jones, player.

Four men have been named to the Hall of the Helms Foundation: Calvin Jones, player; Ossie Solem, coach; Emlen Tunnell, professional player; Eric Wilson, publicist.

Aubrey Devine, Randy Duncan, Alex Karras, Chuck Long and Larry Station have been named to the National Football Foundation Hall as players, while Earl Banks was inducted on the merits of his long-time coaching tenure at Morgan State. Former lowa Coach Forest Evashevski was honored into the Hall of Fame in December of 2000 in New York City and Hayden Fry (2003) is the latest lowa coach to be inducted.

Evashevski coached lowa from 1952-60, compiling a 42-27-4 record. The Hawkeyes finished in the top five nationally in 1956, 1957, 1958 and 1960 under Evashevski, who later served as lowa's Athletic Director.

Fry was inducted as a member of the 2003 Hall of Fame class at the 46th annual awards dinner on Dec. 9, 2003, at the Waldorf Astoria in New York City. Fry was officially enshrined at the Hall in South Bend, Indiana, in August, 2004. The College Football Hall of Fame is now located in Atlanta, Georgia. Fry is Iowa's winningest head coach with 143 wins. He led the Hawkeyes to three Big Ten titles and Rose Bowl appearances and coached the Hawkeyes in 14 bowl games.

National Football Foundation College Football Hall of Fame

Eddie Anderson, Head Coach (1939-42, 1946-49), Inducted 1971
Earl Banks, as Head Coach, Morgan State (1960-73), Inducted 1992
Aubrey "Aub" Devine, Quarterback (1919-21), Inducted 1997
Randy Duncan, Quarterback (1956-58), Inducted 1997
Forest "Evy" Evashevski, Head Coach (1952-60), Inducted 2000
Hayden Fry, Head Coach (1979-98), Inducted 2003
Calvin Jones, Guard (1953-55), Inducted 1980
Howard Jones, Head Coach (1916-23), Inducted 1951
Alex Karras, Tackle (1955-57), Inducted 1991
Nile Kinnick, Halfback (1937-39), Inducted 1951
Gordon Locke, Fullback (1920-22), Inducted 1960
Chuck Long, Quarterback (1981-85), Inducted 1974
Duke Slater, Tackle (1918-21), Inducted 1951
Larry Station, Linebacker (1982-85), Inducted, 2009

NATIONAL IOWA VARSITY CLUB HALL OF FAME

Inductees are selected by a vote of all dues-paying members of the National Iowa Varsity Club. All former Hawkeye athletes who have won at least one major letter and completed their eligibility at least 10 years prior to selection are eligible for the Hall of Fame.

A coach or administrator must have retired or left the university at least five years prior to selection. A maximum of seven inductees may be selected to the Hall of Fame each year.

Listed below are each of the 46 inductees who have played football for the Hawkeyes or served as lowa's head football coach. Listed below each name are the years they coached or competed for the lowa football program. Several of the Hall of Fame members also competed in other sports.

Forest Evashevski Head Football Coach 1952-60

John Hayden Fry Head Football Coach 1978-98

Howard Jones Head Football Coach 1916-23

Brad Banks Football, 2001-02

Irving "Stub" Barron Football, 1913-15 Wrestling, 1914-16

Fred Becker Football, 1916

Lester BeldingFootball, 1918-21
Track, 1920-22

Craig Clemons Football, 1969-71

Marv Cook Football, 1985-88

Al Couppee Football, 1939-41

Dick Crayne Football, 1933-35 Track, 1934

Frank Cuhel Football, 1927-28 Track, 1926, 1927-28

Aubrey Devine Football, 1919-21 Basketball, 1920-22 Track, 1920-22

Jack Dittmer Football, 1946-49 Baseball, 1947-50 Basketball, 1950

Randy Duncan Football, 1956-58

Tim Dwight Football, 1994-97 Track, 1996-99

Mick Enich Football, 1938-40

Jim Gibbons Football, 1955-57

Willis Glasgow Football, 1927-29 Baseball, 1927-29

Homer Harris Football, 1935-37

Jerry Hilgenberg Football, 1951-53 Baseball, 1952-53

Bob Jeter Football, 1957-59

Calvin Jones Football, 1953-55

Alex Karras Football, 1956-57

Nate Kaeding Football, 2000-03

Nile Kinnick Football, 1937-39 Basketball, 1938

Paul Krause Football, 1961-63 Baseball, 1962-63

Joe Laws Football, 1931-33 Baseball, 1932-33

Gordon Locke Football, 1920-22

Chuck Long Football, 1982-85

Emerson "Spike" Nelson Football, 1925-27 Track, 1926-28 **John Niland** Football, 1963-65

Kenny Ploen Football, 1954-56 Track, 1955

Erwin PrasseFootball, 1937-39
Basketball, 1938-40
Baseball, 1938-40

William Reichardt Football, 1949-51

Mike Reilly Football, 1961-63

Francis William "Zud"
Schammel
Football, 1938-40

Ozzie Simmons Football, 1932, 1933

Duke Slater Football, 1918-21 Track, 1919-21

Larry Station Football, 1982-85

Walter "Stub" Stewart Football, 1907-09 Basketball, 1908-10 Baseball, 1908-10

Andre Tippett Football, 1979-81

Sherwyn Thorson Football, 1959-61 Wrestling, 1960, 1962

Emlen Tunnell Football, 1946-47

Samuel Clyde Williams Football, 1898-1901 Baseball, 1898-1901 Track, 1900-02

> **Bashir Yamini** Track, 1996-99 Football, 1998-99



In conjunction with the 100 years of Hawkeye football celebration in 1989, Iowa fans selected an all-time team. The squad features 11 players on offense and defense, two kickers and 15 special mention players who received strong fan support.

Nile Kinnick, the 1939 Heisman, Walter Camp and Maxwell Trophy winner, was voted the most outstanding player in school history.

Most Outstanding Player - Nile Kinnick, halfback

Offense

Pos	Player	Years
E	Marv Cook	1985-88
E	Jim Gibbons	1955-57
OL	Mike Enich	1938-40
OL	Calvin Jones	1953-55
OL	Jerry Hilgenberg	1951-53
OL	John Niland	1963-65
OL	Fred "Duke" Slater	1918-21
QB	Chuck Long	1982-85
RB	Ozzie Simmons	1934-36
RB	Aubrey Devine	1919-21
RB	Ronnie Harmon	1982-85
PK	Rob Houghtlin	1985-87

Special Mention

OL	Dave Croston	1984-86
OL	Joe Devlin	1973-75
QB	Randy Duncan	1956-58
RB	Larry Ferguson	1959-62
RB	Joe Laws	1931-33
RB	Ed Podolak	1966-68
RB	Bill Reichardt	1949-51
E	Erwin Prasse	1937-39

Defense

Delelise		
Pos	Player	Years
	Frank Gilliam	
E	Andre Tippett	1979-81
DL	Mark Bortz	1979-82
DL	Dave Haight	1985-88
DL	Alex Karras	1956-57
LB	Mike Reilly	1961-63
LB	Larry Station	1982-85
DB	Craig Clemons	1969-71
DB	Willis Glassgow	1927-29
DB	Gordon Locke	1920-22
DB	Ken Ploen	1954-56
P	Reggie Roby	1979-82

Special Mention

E .	Lester Belding	_1918-21
LB	Wally Hilgenberg	_1961-63
DB	Devon Mitchell	_1982-85
DE	Joe Mott	_1985-88
LB	Brad Quast	_1986-89
DB	Bill Reichardt	_1949-51
DB	Bobby Stoops	_1979-82
DB	Mike Stoops	_1981-84

Gannett News Selects All-Time Team

The Gannett News Service, in conjunction with the start of the year 2000, selected a University of Iowa All-time Football Team.

Offense

Pos	Player	Years
WR	Tim Dwight	1994-97
OL	Duke Slater	1918-21
OL	Alex Karras	1956-57
C	Jerry Hilgenberg	1951-53
OL	John Niland	1963-65
OL	John Alt	1980-83
TE	Marv Cook	1985-88
QB	Chuck Long	1981-85
RB	Nile Kinnick	1937-39
RB	Ronnie Harmon	1982-85
FB	Bill Reichardt	1949-51

Defense

Pos.	Player	Years
DL		1918-21
DL	Mike Enich	1938-40
DL	Calvin Jones	1953-55
DL	Jared DeVries	1995-98
DL	Dave Haight	1983-85
LB	Andre Tippett	1979-81
LB	Larry Station	1982-85
LB	Leroy Smith	1989-91
DB	Paul Krause	1961-63
DB	Willis Glassgow	1927-29
DB	Gordon Locke	1920-22

Chicago Sun-Times Names Iowa's Best

In October, 1961, Chicago Sun-Times sports reporter Jack Clarke selected an all-time team of Iowa Hawkeyes who played between 1919 and 1961. Following is that list of players:

Pos	Player	Year
	Lester Belding	1919
Tackle	Duke Slater	1921
Guard	Calvin Jones	1954
Center	Jerry Hilgenberg	1953
Guard	Francis Schammel	1934
Tackle	Alex Karras	1956
End	Erwin Prasse	1939
Back	Aubrey Devine	1921
Back	Nile Kinnick	1939
Back	Willis Glassgow	1929
Back	Gordon Locke	1921

7 65	2015 MEDIA	GUIDE	
Year	Player, Position	Teams	Ye
1916	Fred Becker, T	(Eck)	19
1919	Lester Belding, E*	(Men)	
1921	Duke Slater, T	(Eck, R)	19
	Aubrey Devine, QB*	(C, FW, Eck)	19
	Gordon Locke, FB	(R)	19
1922	Gordon Locke, FB*	(C, Eck, R)	19
1925	Dick Romey, E	(LM)	19
1926	Emerson Nelson, T	(NYS)	19
1928	Peter Westra, T	(F, NEA)	20
1929	Willis Glassgow, HB	(GR, NEA, FA, NYS, CP)	
1933	Francis Schammel, G	(AP, UP, NANA)	
1935	Ozzie Simmons, HB	(TSN)	
1939	Nile Kinnick, TB*	(Col, AP, UP, INS, NYS, NEA,	
		H, A-AB, CP, NYDN, TSN)	
1940	Mike Enich, T	(NYN, TSN)	20
1953	Jerry Hilgenberg, C	(L, FBW)	
	Cal Jones, G	(NBC)	
1954	Cal Jones, G*	(ABC, L, TSN, AAB, UP, Jet,	20
		NEA, CP, CBS, FBW, NYN,	20
		A-P, MP, PSN, G-R, WR)	
1955	Cal Jones, G*	(UP, TSN, L, NYN, Jet,	20
		WR, FBW, A-AB)	20
1956	Alex Karras, T	(AP, H, L, NBC, FBW, CP)	20
	Ken Ploen, QB	(NBC, ABC, FL)	
1957	Alex Karras, T*	(AP, UP, INS, L, H, NEA,	
		NBC, TSN, FBW, A-P, CP)	*_
	Jim Gibbons, E	(UP, H, TSN, T, L, FBW,	
		NYDN)	A-A
1958	Randy Duncan, QB*	(AP, UPI, NEA, TSN, L,	Pre
		FBW, Helms, NYDN, FBC)	
	Curt Merz, E	(L, NBC, FBW)	Co
1959	Don Norton, E	(L, NBC, FBW)	(
1960	Larry Ferguson, HB	(L, FBW)	CT
	Mark Manders, G	(L, FBW, NYN, TSN)	1
1961	Bill VanBuren	(TSN)	Dig
1963	Mike Reilly, G	(L, FBW)	Wo
1964	Karl Noonan, E	(NEA, FD)	(
1965	John Niland, G	(TSN, Time)	He
	Dave Long, DE	(NYN)	Sei
1971	Craig Clemons, CB	(NEA, TSN, Time)	Mc
1975	Rod Walters, T	(TSN, Time, NEA)	Mi
	Joe Devlin, G	(TSN, Time)	NA -
1979	Dennis Mosley, RB	(CF)	En
1981	Andre Tippett, DE*	(AP, UPI, FBW, FN, WTBS)	/
	Reggie Roby, P*	(AP, UPI, FN, WC, WTBS)	We
1982	Reggie Roby, P	(WC)	R
1984	Jon Hayes, TE	(G)	Tin
	Larry Station, LB*	(AP, UPI, WC, K)	Pre
1985	Ronnie Harmon, RB	(FN, Miz)	US.
	Chuck Long, QB*	(AP, UPI, FN, FBW, K, Merc,	Ra
		WC, TSN, S-H, G, Miz)	
	Larry Station, LB*	(AP, UPI, FN, FBW, K,	
		Merc, WC, S-H, Miz)	
1000	Davis Cuarter OT	(EDIAL TONI CONI)	

Year	Player, Position	Teams
1988	Marv Cook, TE*	(UPI, K, FN, G, CT)
	Dave Haight, NG	(WC, FN)
1990	Merton Hanks, DB	(NEA)
1991	Leroy Smith, DE*	(AP, K)
1992	Mike Devlin, C	(K, FBW)
1996	Tim Dwight, WR	(FBW)
1997	Tim Dwight, WR*	(AP, TSN, FBW, FBC)
1998	Jared DeVries, DT*	(FBC, TSN, WC)
2002	Brad Banks, QB	(WC)
	Dallas Clark, TE*	(FBW, FBC, WC, AP, TSN,
		ESPN, CNNSI)
	Nate Kaeding, PK	(FBW, TSN, CNNSI, ESPN)
	Bruce Nelson, C	(FBW, CNNSI)
	Eric Steinbach, OG*	(FBC, WC, AP, TSN, ESPN)
2003	Robert Gallery, OT*	(AP, WC, FBC, FWAA,
		TSN, ESPN)
	Nate Kaeding, PK*	(AP, CFN, FBC, ESPN)
2008	Shonn Greene, RB*	(AP, ESPN, FWAA, WC, TSN)
2009	Pat Angerer, LB	(FWAA, CFN)
	Bryan Bulaga, OL	(TSN)
2010	Adrian Clayborn, DE*	(AFCA, WC)
2011	Riley Reiff, OL	(PFW)
2014	Brandon Scherff, OL*	(AFCA, FWA, AP, WC, TSN,
		CNNSI, PS, USA, CBS,
		Scout, CSM)

* - - Indicates consensus all-American

-AB -- All American Board; ABC -- television; AP -- Associated ess; A-P -- All Players; BE -- Billy Evans; CBS -- radio; CF Citizen's Foundation; CFN -- College Football News; Col olliers; CNNSI -- Sports Illustrated; CP -- Central Press; CPN College & Pro Newsweekly; CSM -- College Sports Madness; T -- Chicago Tribune; Eck -- Eckersall; ESPN; F -- Farrell; FA Football Annual; FBC -- Football Coaches; FD -- Football igest; FL -- Frank Leahy; FN -- Football News; FW -- Football 'orld; FWAA -- Football Writers Association of America; G Gannett; GR -- Grantland Rice; G-R -- Gridiron Record; H -earst; Helms -- Helms Foundation; INS -- International News ervice; Jet -- Jet Magazine; K -- Kodak; L -- Look; LM -- Liberty agazine; Men -- Frank Menke Syndicate; Merc -- Mercedes; iz -- Mizlou; MP -- Metropolitan Papers; NBC -- television; ANA -- North American Newspaper Alliance; NEA -- News nterprise Association; NYDN -- New York Daily News; NYN New York News; NYS -- New York Sun; PFW - Pro Football eekly; PS -- Phil Steele Publications; PSN -- Pitts Smith News; -- Reed; Scout -- Scout.com; S-H -- Scripps Howard; T -- Today; me -- Time Magazine; TSN -- The Sporting News; UP -- United ess; UPI -- United Press International; US -- Universal Sports; SA -- USA Today; WC -- Walter Camp; WR -- Williamson ating, WTBS -- television.

Dave Croston, OT

(FBW, TSN, CPN)

1986



1912 James Trickey, T (C) 1916 Fred Becker, T (n/a) 1919 Duke Slater, T (C, Eck) 1920 Lester Belding, E (Eck) 1921 Gordon Locke, FB (Eck) 1921 Max Kadesky, E (C) 1922 Max Kadesky, E (C) 1924 John Hancock, T (BE) 1925 Dick Romey, E (GR) 1926 Emerson Nelson, T (BE, AP) 1928 Willis Glassgow, HB (CP, NANA) Peter Westra, T (NYS, NANA) 1929 Willis Glassgow, HB (UP) 1933 Joe Laws, QB (Col, NANA) Francis Schammel, G (H) 1934 Ozzie Simmons, HB (INS, NANA) 1935 Ozzie Simmons, HB (INS, NANA) 1939 Erwin Prasse, E (UP) 1940 Mike Enich, T (UP) 1948 William Kay, T (AP) 1951 Bill Reichardt, FB (A-P)	Voor	Playor Position	Tooms
1916 Fred Becker, T (n/a) 1919 Duke Slater, T (C, Eck) 1920 Lester Belding, E (Eck) 1921 Gordon Locke, FB (Eck) 1921 Gordon Locke, FB (Eck) 1921 Max Kadesky, E (C) 1922 Max Kadesky, E (C) 1924 John Hancock, T (BE) 1925 Dick Romey, E (GR) 1925 Dick Romey, E (GR) 1926 Emerson Nelson, T (BE, AP) 1928 Willis Glassgow, HB (CP, NANA) 1928 Willis Glassgow, HB (UP) 1928 Willis Glassgow, HB (UP) 1933 Joe Laws, QB (Col, NANA) Francis Schammel, G (H) 1934 Ozzie Simmons, HB (INS, NANA) 1935 Ozzie Simmons, HB (INS, NANA) 1939 Erwin Prasse, E (UP) 1940 Mike Enich, T (UP) 1944 William Kay, T (AP)	Year	Player, Position	Teams
1919 Duke Slater, T (C, Eck) 1920 Lester Belding, E (Eck) 1921 Gordon Locke, FB (Eck) 1922 Max Kadesky, E (C) 1924 John Hancock, T (BE) 1925 Dick Romey, E (GR) 1928 Willis Glassgow, HB (CP, NANA) 1929 Willis Glassgow, HB (UP) 1933 Joe Laws, QB (Col, NANA) 1940 Francis Schammel, G (H) 1934 Ozzie Simmons, HB (INS, NANA) 1935 Ozzie Simmons, HB (NEA, NANA, AP) 1939 Erwin Prasse, E (UP) 1940 Mike Enich, T (UP) 1948 William Kay, T (AP) 1951 Bill Reichardt, FB (A-P) 1953 Jerry Hilgenberg, C (AP) 1954 Cal Jones, G (AP) 1955 Cal Jones, G (AP) 1956 Alex Karras, T (UP, NEA) 1957 Ken Ploen, QB (AP) 1958 Don Norton, E (TSN, NEA) 1960 Mark Manders, G (AP, FBC, ABC) 1961 Mike Reilly, G (AP) 1963 Mike Reilly, G (AP) 1964 John Niland, G (AP) 1965 John Niland, G (AP) 1966 John Niland, G (AP) 1967 Craig Clemons, CB (CP, US) 1979 Dennis Mosley, RB (UPI) 1980 John Harty, DT (UPI, NEA) 1981 Andre Tippett, DE (NEA) 1982 Reggie Roby, P (UPI, NEA) 1983 Larry Station, LB (FN)			
1920 Lester Belding, E (Eck) 1921 Gordon Locke, FB (Eck) 1922 Max Kadesky, E (C) 1924 John Hancock, T (BE) 1925 Dick Romey, E (GR) 1926 Emerson Nelson, T (BE, AP) 1928 Willis Glassgow, HB (CP, NANA) Peter Westra, T (NYS, NANA) 1929 Willis Glassgow, HB (UP) 1933 Joe Laws, QB (Col, NANA) Francis Schammel, G (H) 1934 Ozzie Simmons, HB (INS, NANA) 1935 Ozzie Simmons, HB (INS, NANA) 1939 Erwin Prasse, E (UP) 1940 Mike Enich, T (UP) 1948 William Kay, T (AP) 1951 Bill Reichardt, FB (A-P) 1953 Jerry Hilgenberg, C (AP) 1954 Cal Jones, G (AP) 1955 Cal Jones, G (NEA, AP) 1956 Alex Karras, T (UP, NEA)		·	
1921 Gordon Locke, FB (Eck) 1922 Max Kadesky, E (C) 1924 John Hancock, T (BE) 1925 Dick Romey, E (GR) 1926 Emerson Nelson, T (BE, AP) 1928 Willis Glassgow, HB (CP, NANA) 1929 Willis Glassgow, HB (UP) 1933 Joe Laws, QB (Col, NANA) Francis Schammel, G (H) 1934 Ozzie Simmons, HB (INS, NANA) 1935 Ozzie Simmons, HB (INS, NANA) 1939 Erwin Prasse, E (UP) 1940 Mike Enich, T (UP) 1948 William Kay, T (AP) 1951 Bill Reichardt, FB (A-P) 1953 Jerry Hilgenberg, C (AP) 1954 Cal Jones, G (AP) 1955 Cal Jones, G (AP) 1955 Cal Jones, G (AP) 1956 Alex Karras, T (UP, NEA) Ken Ploen, QB (AP) Frank Gill			
Duke Slater, T (C, FW) 1922 Max Kadesky, E (C) 1924 John Hancock, T (BE) 1925 Dick Romey, E (GR) 1926 Emerson Nelson, T (BE, AP) 1928 Willis Glassgow, HB (CP, NANA) Peter Westra, T (NYS, NANA) 1929 Willis Glassgow, HB (UP) 1933 Joe Laws, QB (Col, NANA) Francis Schammel, G (H) 1934 Ozzie Simmons, HB (INS, NANA) 1935 Ozzie Simmons, HB (NEA, NANA, AP) 1939 Erwin Prasse, E (UP) 1940 Mike Enich, T (UP) 1948 William Kay, T (AP) 1951 Bill Reichardt, FB (A-P) 1953 Jerry Hilgenberg, C (AP) 1954 Cal Jones, G (NEA, AP) 1955 Cal Jones, G (NEA, AP) 1956 Alex Karras, T (UP, NEA) Ken Ploen, QB (AP) Frank Gilliam, E (NEA) Donald Suchy, C (CP, INS) 1957 Jim Gibbons, E (CP) 1959 Don Norton, E (TSN, NEA) 1960 Mark Manders, G (AP, FBC, ABC) Wilburn Hollis, QB (ABC) 1963 Mike Reilly, G (AP) 1964 John Niland, G (NEA) Karl Noonan, E (AP) 1965 John Niland, G (AP) 1971 Craig Clemons, CB (CP, US) 1979 Dennis Mosley, RB (UPI) 1980 John Harty, DT (UPI, NEA) Mark Bortz, DT (UPI) 1981 Andre Tippett, DE (NEA) Mark Bortz, DT (UPI) 1983 Larry Station, LB (FN)		_	
1922 Max Kadesky, E (C) 1924 John Hancock, T (BE) 1925 Dick Romey, E (GR) 1926 Emerson Nelson, T (BE, AP) 1928 Willis Glassgow, HB (CP, NANA) 1928 Willis Glassgow, HB (UP) 1929 Willis Glassgow, HB (UP) 1933 Joe Laws, QB (Col, NANA) Francis Schammel, G (H) 1934 Ozzie Simmons, HB (INS, NANA) 1935 Ozzie Simmons, HB (NEA, NANA, AP) 1939 Erwin Prasse, E (UP) 1940 Mike Enich, T (UP) 1948 William Kay, T (AP) 1951 Bill Reichardt, FB (A-P) 1953 Jerry Hilgenberg, C (AP) 1954 Cal Jones, G (AP) 1955 Cal Jones, G (AP) 1956 Alex Karras, T (UP, NEA) Ken Ploen, QB (AP) Frank Gilliam, E (NEA) Donald Suchy, C	1921	·	
1924 John Hancock, T (BE) 1925 Dick Romey, E (GR) 1926 Emerson Nelson, T (BE, AP) 1928 Willis Glassgow, HB (CP, NANA) 1928 Willis Glassgow, HB (UP) 1929 Willis Glassgow, HB (UP) 1933 Joe Laws, QB (Col, NANA) Francis Schammel, G (H) 1934 Ozzie Simmons, HB (INS, NANA) 1935 Ozzie Simmons, HB (NEA, NANA, AP) 1939 Erwin Prasse, E (UP) 1940 Mike Enich, T (UP) 1948 William Kay, T (AP) 1951 Bill Reichardt, FB (A-P) 1953 Jerry Hilgenberg, C (AP) 1954 Cal Jones, G (AP) 1955 Cal Jones, G (AP) 1956 Alex Karras, T (UP, NEA) Ken Ploen, QB (AP) Frank Gilliam, E (NEA) Donald Suchy, C (CP, INS) 1957 Jim Gibbons, E	1022		
1925 Dick Romey, E (GR) 1926 Emerson Nelson, T (BE, AP) 1928 Willis Glassgow, HB (CP, NANA) 1929 Willis Glassgow, HB (UP) 1933 Joe Laws, QB (Col, NANA) 1934 Ozzie Simmons, HB (INS, NANA) 1935 Ozzie Simmons, HB (NEA, NANA, AP) 1939 Erwin Prasse, E (UP) 1940 Mike Enich, T (UP) 1948 William Kay, T (AP) 1951 Bill Reichardt, FB (A-P) 1953 Jerry Hilgenberg, C (AP) 1954 Cal Jones, G (AP) 1954 Cal Jones, G (NEA, AP) 1955 Cal Jones, G (NEA, AP) 1956 Alex Karras, T (UP, NEA) Ken Ploen, QB (AP) Frank Gilliam, E (NEA) Donald Suchy, C (CP, INS) 1957 Jim Gibbons, E (CP) 1959 Don Norton, E (TSN, NEA) 1960		•	
1926 Emerson Nelson, T (BE, AP) 1928 Willis Glassgow, HB (CP, NANA) 1929 Willis Glassgow, HB (UP) 1933 Joe Laws, QB (Col, NANA) 1934 Ozzie Simmons, HB (INS, NANA) 1935 Ozzie Simmons, HB (NEA, NANA, AP) 1939 Erwin Prasse, E (UP) 1940 Mike Enich, T (UP) 1948 William Kay, T (AP) 1951 Bill Reichardt, FB (A-P) 1953 Jerry Hilgenberg, C (AP) 1954 Cal Jones, G (AP) 1955 Cal Jones, G (NEA, AP) 1956 Alex Karras, T (UP, NEA) Ken Ploen, QB (AP) Frank Gilliam, E (NEA) Donald Suchy, C (CP, INS) 1957 Jim Gibbons, E (CP) 1959 Don Norton, E (TSN, NEA) 1960 Mark Manders, G (AP, FBC, ABC) Wilburn Hollis, QB (ABC) 1963 <			
1928 Willis Glassgow, HB (CP, NANA) 1929 Willis Glassgow, HB (UP) 1933 Joe Laws, QB (Col, NANA) 1934 Ozzie Simmons, HB (INS, NANA) 1935 Ozzie Simmons, HB (INS, NANA) 1935 Ozzie Simmons, HB (NEA, NANA, AP) 1939 Erwin Prasse, E (UP) 1940 Mike Enich, T (UP) 1948 William Kay, T (AP) 1951 Bill Reichardt, FB (A-P) 1953 Jerry Hilgenberg, C (AP) 1954 Cal Jones, G (AP) 1955 Cal Jones, G (AP) 1956 Alex Karras, T (UP, NEA) Ken Ploen, QB (AP) Frank Gilliam, E (NEA) Donald Suchy, C (CP, INS) 1957 Jim Gibbons, E (CP) 1959 Don Norton, E (TSN, NEA) 1960 Mark Manders, G (AP, FBC, ABC) Wilburn Hollis, QB (ABC) 1963 <td< td=""><td></td><td>• • • • • • • • • • • • • • • • • • • •</td><td>, ,</td></td<>		• • • • • • • • • • • • • • • • • • • •	, ,
Peter Westra, T			
1929 Willis Glassgow, HB (UP) 1933 Joe Laws, QB (Col, NANA) 1934 Ozzie Simmons, HB (INS, NANA) 1935 Ozzie Simmons, HB (NEA, NANA, AP) 1939 Erwin Prasse, E (UP) 1940 Mike Enich, T (UP) 1948 William Kay, T (AP) 1951 Bill Reichardt, FB (A-P) 1953 Jerry Hilgenberg, C (AP) 1954 Cal Jones, G (AP) 1955 Cal Jones, G (AP) 1956 Alex Karras, T (UP, NEA) Ken Ploen, QB (AP) Frank Gilliam, E (NEA) Donald Suchy, C (CP, INS) 1957 Jim Gibbons, E (CP) 1959 Don Norton, E (TSN, NEA) 1960 Mark Manders, G (AP, FBC, ABC) Wilburn Hollis, QB (ABC) 1963 Mike Reilly, G (AP) 1964 John Niland, G (AP) 1971 Craig Clemons, CB <td>1928</td> <td>_</td> <td></td>	1928	_	
1933 Joe Laws, QB (Col, NANA) 1934 Ozzie Simmons, HB (INS, NANA) 1935 Ozzie Simmons, HB (INS, NANA) 1939 Erwin Prasse, E (UP) 1940 Mike Enich, T (UP) 1948 William Kay, T (AP) 1951 Bill Reichardt, FB (A-P) 1953 Jerry Hilgenberg, C (AP) 1954 Cal Jones, G (AP) 1955 Cal Jones, G (AP) 1956 Alex Karras, T (UP, NEA) Ken Ploen, QB (AP) Frank Gilliam, E (NEA) Donald Suchy, C (CP, INS) 1957 Jim Gibbons, E (CP) 1959 Don Norton, E (TSN, NEA) 1960 Mark Manders, G (AP, FBC, ABC) Wilburn Hollis, QB (ABC) 1963 Mike Reilly, G (AP) 1964 John Niland, G (AP) 1971 Craig Clemons, CB (CP, US) 1979 Dennis Mosley, RB	1020		
Francis Schammel, G		_	• •
1934 Ozzie Simmons, HB (INS, NANA) 1935 Ozzie Simmons, HB (NEA, NANA, AP) 1939 Erwin Prasse, E (UP) 1940 Mike Enich, T (UP) 1948 William Kay, T (AP) 1951 Bill Reichardt, FB (A-P) 1953 Jerry Hilgenberg, C (AP) 1954 Cal Jones, G (AP) 1955 Cal Jones, G (NEA, AP) 1956 Alex Karras, T (UP, NEA) Ken Ploen, QB (AP) Frank Gilliam, E (NEA) Donald Suchy, C (CP, INS) 1957 Jim Gibbons, E (CP) 1959 Don Norton, E (TSN, NEA) 1960 Mark Manders, G (AP, FBC, ABC) Wilburn Hollis, QB (ABC) 1963 Mike Reilly, G (AP) 1964 John Niland, G (AP) 1971 Craig Clemons, CB (CP, US) 1979 Dennis Mosley, RB (UPI) 1980 John Harty, DT	1933		
1935 Ozzie Simmons, HB (NEA, NANA, AP) 1939 Erwin Prasse, E (UP) 1940 Mike Enich, T (UP) 1948 William Kay, T (AP) 1951 Bill Reichardt, FB (A-P) 1951 Bill Reichardt, FB (A-P) 1953 Jerry Hilgenberg, C (AP) 1954 Cal Jones, G (AP) 1955 Cal Jones, G (NEA, AP) 1956 Alex Karras, T (UP, NEA) Ken Ploen, QB (AP) Frank Gilliam, E (NEA) Donald Suchy, C (CP, INS) 1957 Jim Gibbons, E (CP) 1959 Don Norton, E (TSN, NEA) 1960 Mark Manders, G (AP, FBC, ABC) Wilburn Hollis, QB (ABC) 1963 Mike Reilly, G (AP) 1964 John Niland, G (AP) 1965 John Niland, G (AP) 1971 Craig Clemons, CB (CP, US) 1979 Dennis Mosley, RB			
1939 Erwin Prasse, E (UP) 1940 Mike Enich, T (UP) 1948 William Kay, T (AP) 1951 Bill Reichardt, FB (A-P) 1953 Jerry Hilgenberg, C (AP) 1954 Cal Jones, G (AP) 1955 Cal Jones, G (NEA, AP) 1956 Alex Karras, T (UP, NEA) Ken Ploen, QB (AP) Frank Gilliam, E (NEA) Donald Suchy, C (CP, INS) 1957 Jim Gibbons, E (CP) 1959 Don Norton, E (TSN, NEA) 1960 Mark Manders, G (AP, FBC, ABC) Wilburn Hollis, QB (ABC) 1963 Mike Reilly, G (AP) 1964 John Niland, G (NEA) 1965 John Niland, G (AP) 1971 Craig Clemons, CB (CP, US) 1979 Dennis Mosley, RB (UPI) 1980 John Harty, DT (UPI, NEA) 1981 Andre Tippett, DE			
1940 Mike Enich, T (UP) 1948 William Kay, T (AP) 1951 Bill Reichardt, FB (A-P) 1953 Jerry Hilgenberg, C (AP) 1954 Cal Jones, G (AP) 1955 Cal Jones, G (NEA, AP) 1956 Alex Karras, T (UP, NEA) Ken Ploen, QB (AP) Frank Gilliam, E (NEA) Donald Suchy, C (CP, INS) 1957 Jim Gibbons, E (CP) 1959 Don Norton, E (TSN, NEA) 1960 Mark Manders, G (AP, FBC, ABC) Wilburn Hollis, QB (ABC) 1963 Mike Reilly, G (AP) 1964 John Niland, G (NEA) 1965 John Niland, G (AP) 1971 Craig Clemons, CB (CP, US) 1979 Dennis Mosley, RB (UPI) 1980 John Harty, DT (UPI, NEA) 1981 Andre Tippett, DE (NEA) Pat Dean, NG (UPI)		·	
1948 William Kay, T (AP) 1951 Bill Reichardt, FB (A-P) 1953 Jerry Hilgenberg, C (AP) 1954 Cal Jones, G (AP) 1955 Cal Jones, G (NEA, AP) 1956 Alex Karras, T (UP, NEA) Ken Ploen, QB (AP) Frank Gilliam, E (NEA) Donald Suchy, C (CP, INS) 1957 Jim Gibbons, E (CP) 1959 Don Norton, E (TSN, NEA) 1960 Mark Manders, G (AP, FBC, ABC) Wilburn Hollis, QB (ABC) 1963 Mike Reilly, G (AP) 1964 John Niland, G (NEA) Karl Noonan, E (AP) 1965 John Niland, G (AP) 1971 Craig Clemons, CB (CP, US) 1979 Dennis Mosley, RB (UPI) 1980 John Harty, DT (UPI, NEA) 1981 Andre Tippett, DE (NEA) Pat Dean, NG (UPI) 1982 Reggie Roby, P (UPI, NEA) Mark Bortz, DT (UPI) 1983 Larry Station, LB (FN)		•	
1951 Bill Reichardt, FB (A-P) 1953 Jerry Hilgenberg, C (AP) 1954 Cal Jones, G (AP) 1955 Cal Jones, G (NEA, AP) 1956 Alex Karras, T (UP, NEA) Ken Ploen, QB (AP) Frank Gilliam, E (NEA) Donald Suchy, C (CP, INS) 1957 Jim Gibbons, E (CP) 1959 Don Norton, E (TSN, NEA) 1960 Mark Manders, G (AP, FBC, ABC) Wilburn Hollis, QB (ABC) 1963 Mike Reilly, G (AP) 1964 John Niland, G (NEA) Karl Noonan, E (AP) 1965 John Niland, G (AP) 1971 Craig Clemons, CB (CP, US) 1979 Dennis Mosley, RB (UPI) 1980 John Harty, DT (UPI, NEA) 1981 Andre Tippett, DE (NEA) Pat Dean, NG (UPI) 1982 Reggie Roby, P (UPI, NEA) Mark Bortz, DT (UPI) 1983 Larry Station, LB (FN)		•	
1953 Jerry Hilgenberg, C 1954 Cal Jones, G 1955 Cal Jones, G 1956 Alex Karras, T Ken Ploen, QB Frank Gilliam, E Donald Suchy, C 1957 Jim Gibbons, E 1960 Mark Manders, G Wilburn Hollis, QB 1963 Mike Reilly, G 1964 John Niland, G Karl Noonan, E 1965 John Niland, G 1971 Craig Clemons, CB 1979 Dennis Mosley, RB 1980 John Harty, DT 1981 Andre Tippett, DE Pat Dean, NG 1982 Reggie Roby, P Mark Bortz, DT 1983 Larry Station, LB (NEA) (AP) (AP) (AP) (AP) (AP) (CP, US) (CP, US) (UPI) (UPI, NEA) (UPI) (UPI, NEA)		· ·	
1954 Cal Jones, G (AP) 1955 Cal Jones, G (NEA, AP) 1956 Alex Karras, T (UP, NEA) Ken Ploen, QB (AP) Frank Gilliam, E (NEA) Donald Suchy, C (CP, INS) 1957 Jim Gibbons, E (CP) 1959 Don Norton, E (TSN, NEA) 1960 Mark Manders, G (AP, FBC, ABC) Wilburn Hollis, QB (ABC) 1963 Mike Reilly, G (AP) 1964 John Niland, G (AP) 1965 John Niland, G (AP) 1971 Craig Clemons, CB (CP, US) 1979 Dennis Mosley, RB (UPI) 1980 John Harty, DT (UPI, NEA) 1981 Andre Tippett, DE (NEA) Pat Dean, NG (UPI) 1982 Reggie Roby, P (UPI, NEA) Mark Bortz, DT (UPI) 1983 Larry Station, LB (FN)			
1955 Cal Jones, G (NEA, AP) 1956 Alex Karras, T (UP, NEA) Ken Ploen, QB (AP) Frank Gilliam, E (NEA) Donald Suchy, C (CP, INS) 1957 Jim Gibbons, E (CP) 1959 Don Norton, E (TSN, NEA) 1960 Mark Manders, G (AP, FBC, ABC) Wilburn Hollis, QB (ABC) 1963 Mike Reilly, G (AP) 1964 John Niland, G (NEA) Karl Noonan, E (AP) 1965 John Niland, G (AP) 1971 Craig Clemons, CB (CP, US) 1979 Dennis Mosley, RB (UPI) 1980 John Harty, DT (UPI, NEA) 1981 Andre Tippett, DE (NEA) Pat Dean, NG (UPI) 1982 Reggie Roby, P (UPI, NEA) Mark Bortz, DT (UPI) 1983 Larry Station, LB (FN)		, ,	
Alex Karras, T Ken Ploen, QB Frank Gilliam, E Donald Suchy, C 1957 Jim Gibbons, E (CP) 1959 Don Norton, E (TSN, NEA) 1960 Mark Manders, G Wilburn Hollis, QB (ABC) 1963 Mike Reilly, G (AP) 1964 John Niland, G Karl Noonan, E (AP) 1971 Craig Clemons, CB (CP, US) 1979 Dennis Mosley, RB (UPI) 1980 John Harty, DT (UPI, NEA) 1982 Reggie Roby, P Mark Bortz, DT (UPI) 1983 Larry Station, LB (CP, US) (UPI) (UPI, NEA) (UPI) (UPI, NEA) (UPI) (UPI, NEA)			• •
Ken Ploen, QB Frank Gilliam, E Donald Suchy, C (CP, INS) 1957 Jim Gibbons, E (CP) 1959 Don Norton, E (TSN, NEA) 1960 Mark Manders, G Wilburn Hollis, QB (ABC) 1963 Mike Reilly, G (AP) 1964 John Niland, G (Karl Noonan, E (AP) 1965 John Niland, G (AP) 1971 Craig Clemons, CB (CP, US) 1979 Dennis Mosley, RB (UPI) 1980 John Harty, DT (UPI, NEA) Pat Dean, NG (UPI) 1982 Reggie Roby, P Mark Bortz, DT (UPI) 1983 Larry Station, LB (CP, US) (UPI) (UPI, NEA) (UPI)			
Frank Gilliam, E Donald Suchy, C (CP, INS) 1957 Jim Gibbons, E (CP) 1959 Don Norton, E (TSN, NEA) 1960 Mark Manders, G Wilburn Hollis, QB (ABC) 1963 Mike Reilly, G (AP) 1964 John Niland, G (NEA) Karl Noonan, E (AP) 1971 Craig Clemons, CB (CP, US) 1979 Dennis Mosley, RB (UPI) 1980 John Harty, DT (UPI, NEA) Pat Dean, NG (UPI) 1982 Reggie Roby, P Mark Bortz, DT (UPI) 1983 Larry Station, LB (CP, INS) (CP, US) (UPI) (UPI, NEA) (UPI)	1956		
Donald Suchy, C 1957 Jim Gibbons, E 1959 Don Norton, E 1960 Mark Manders, G Wilburn Hollis, QB 1963 Mike Reilly, G 1964 John Niland, G Karl Noonan, E 1971 Craig Clemons, CB 1979 Dennis Mosley, RB 1980 John Harty, DT 1981 Andre Tippett, DE Pat Dean, NG Park Bortz, DT 1983 Larry Station, LB (CP) (CP, INS) (AP) (AP)			
1957 Jim Gibbons, E (CP) 1959 Don Norton, E (TSN, NEA) 1960 Mark Manders, G (AP, FBC, ABC) Wilburn Hollis, QB (ABC) 1963 Mike Reilly, G (AP) 1964 John Niland, G (NEA) Karl Noonan, E (AP) 1965 John Niland, G (AP) 1971 Craig Clemons, CB (CP, US) 1979 Dennis Mosley, RB (UPI) 1980 John Harty, DT (UPI, NEA) 1981 Andre Tippett, DE (NEA) Pat Dean, NG (UPI) 1982 Reggie Roby, P (UPI, NEA) Mark Bortz, DT (UPI) 1983 Larry Station, LB (FN)			
1959 Don Norton, E (TSN, NEA) 1960 Mark Manders, G (AP, FBC, ABC) Wilburn Hollis, QB (ABC) 1963 Mike Reilly, G (AP) 1964 John Niland, G (NEA) Karl Noonan, E (AP) 1965 John Niland, G (AP) 1971 Craig Clemons, CB (CP, US) 1979 Dennis Mosley, RB (UPI) 1980 John Harty, DT (UPI, NEA) 1981 Andre Tippett, DE (NEA) Pat Dean, NG (UPI) 1982 Reggie Roby, P (UPI, NEA) Mark Bortz, DT (UPI) 1983 Larry Station, LB (FN)			
1960 Mark Manders, G (AP, FBC, ABC) Wilburn Hollis, QB (ABC) 1963 Mike Reilly, G (AP) 1964 John Niland, G (NEA) Karl Noonan, E (AP) 1965 John Niland, G (AP) 1971 Craig Clemons, CB (CP, US) 1979 Dennis Mosley, RB (UPI) 1980 John Harty, DT (UPI, NEA) 1981 Andre Tippett, DE (NEA) Pat Dean, NG (UPI) 1982 Reggie Roby, P (UPI, NEA) Mark Bortz, DT (UPI) 1983 Larry Station, LB (FN)			
Wilburn Hollis, QB (ABC) 1963 Mike Reilly, G (AP) 1964 John Niland, G (NEA) Karl Noonan, E (AP) 1965 John Niland, G (AP) 1971 Craig Clemons, CB (CP, US) 1979 Dennis Mosley, RB (UPI) 1980 John Harty, DT (UPI, NEA) 1981 Andre Tippett, DE (NEA) Pat Dean, NG (UPI) 1982 Reggie Roby, P (UPI, NEA) Mark Bortz, DT (UPI) 1983 Larry Station, LB (FN)			
1963 Mike Reilly, G (AP) 1964 John Niland, G (NEA) 1965 John Niland, G (AP) 1971 Craig Clemons, CB (CP, US) 1979 Dennis Mosley, RB (UPI) 1980 John Harty, DT (UPI, NEA) 1981 Andre Tippett, DE (NEA) Pat Dean, NG (UPI) 1982 Reggie Roby, P (UPI, NEA) Mark Bortz, DT (UPI) 1983 Larry Station, LB (FN)	1960		. , , ,
1964 John Niland, G (NEA) Karl Noonan, E (AP) 1965 John Niland, G (AP) 1971 Craig Clemons, CB (CP, US) 1979 Dennis Mosley, RB (UPI) 1980 John Harty, DT (UPI, NEA) 1981 Andre Tippett, DE (NEA) Pat Dean, NG (UPI) 1982 Reggie Roby, P (UPI, NEA) Mark Bortz, DT (UPI) 1983 Larry Station, LB (FN)			, ,
Karl Noonan, E (AP) 1965 John Niland, G (AP) 1971 Craig Clemons, CB (CP, US) 1979 Dennis Mosley, RB (UPI) 1980 John Harty, DT (UPI, NEA) 1981 Andre Tippett, DE (NEA) Pat Dean, NG (UPI) 1982 Reggie Roby, P (UPI, NEA) Mark Bortz, DT (UPI) 1983 Larry Station, LB (FN)	1963	•	• •
1965 John Niland, G (AP) 1971 Craig Clemons, CB (CP, US) 1979 Dennis Mosley, RB (UPI) 1980 John Harty, DT (UPI, NEA) 1981 Andre Tippett, DE (NEA) Pat Dean, NG (UPI) 1982 Reggie Roby, P (UPI, NEA) Mark Bortz, DT (UPI) 1983 Larry Station, LB (FN)	1964		
1971 Craig Clemons, CB (CP, US) 1979 Dennis Mosley, RB (UPI) 1980 John Harty, DT (UPI, NEA) 1981 Andre Tippett, DE (NEA) Pat Dean, NG (UPI) 1982 Reggie Roby, P (UPI, NEA) Mark Bortz, DT (UPI) 1983 Larry Station, LB (FN)		Karl Noonan, E	(AP)
1979 Dennis Mosley, RB (UPI) 1980 John Harty, DT (UPI, NEA) 1981 Andre Tippett, DE (NEA) Pat Dean, NG (UPI) 1982 Reggie Roby, P (UPI, NEA) Mark Bortz, DT (UPI) 1983 Larry Station, LB (FN)	1965		
1980 John Harty, DT (UPI, NEA) 1981 Andre Tippett, DE (NEA) Pat Dean, NG (UPI) 1982 Reggie Roby, P (UPI, NEA) Mark Bortz, DT (UPI) 1983 Larry Station, LB (FN)	1971	Craig Clemons, CB	(CP, US)
1981 Andre Tippett, DE (NEA) Pat Dean, NG (UPI) 1982 Reggie Roby, P (UPI, NEA) Mark Bortz, DT (UPI) 1983 Larry Station, LB (FN)	1979		• •
Pat Dean, NG (UPI) 1982 Reggie Roby, P (UPI, NEA) Mark Bortz, DT (UPI) 1983 Larry Station, LB (FN)	1980	John Harty, DT	(UPI, NEA)
1982 Reggie Roby, P (UPI, NEA) Mark Bortz, DT (UPI) 1983 Larry Station, LB (FN)	1981	Andre Tippett, DE	(NEA)
Mark Bortz, DT (UPI) 1983 Larry Station, LB (FN)		Pat Dean, NG	(UPI)
1983 Larry Station, LB (FN)	1982	Reggie Roby, P	(UPI, NEA)
· · · · · · · · · · · · · · · · · · ·		Mark Bortz, DT	(UPI)
Joel Hilgenberg, C (TSN)	1983	Larry Station, LB	(FN)
3 3, 1		Joel Hilgenberg, C	(TSN)

Year	Player, Position	Teams
1984	Ronnie Harmon, RB	(TSN)
1986	Dave Croston, OT	(UPI, G)
1987	Dave Haight, NG	(TSN)
1988	Marv Cook, TE	(AP)
1990	Nick Bell, RB	(FN)
1991	Leroy Smith, DE	(FN)
1996	Tim Dwight, WR	(TSN)
1997	Tavian Banks, RB	(FN)
1997	Jared DeVries, DT	(AP, FN)
1998	Jared DeVries, DT	(AP)
2002	Brad Banks, QB	(AP, TSN, CNNSI)
	Nate Kaeding, PK	(AP)
	Eric Steinbach, OG	(CNNSI)
	Colin Cole, DT	(TSN, CNNSI)
2003	Bob Sanders, SS	(AP)
2004	Chad Greenway, LB	(CNNSI)
	Matt Roth, DE	(AP, WC)
2005	Chad Greenway, LB	(AP, WC, CNNSI)
2008	Mitch King, DT	(AP, WC, ESPN. com)
	Seth Olsen, OT	(TSN)
2009	Pat Angerer, LB	(AP, WC)
	Bryan Bulaga, OL	(AP, WC)
2013	Brandon Scherff, OL	(FWAA, PS)

A-AB -- All American Board; ABC -- television; AP -- Associated Press; A-P -- All Players; BE -- Billy Evans; CBS -- radio; CF -- Citizen's Foundation; CFN -- College Football News; Col --Colliers; CNNSI -- Sports Illustrated; CP -- Central Press; CPN -- College & Pro Newsweekly; CSM -- College Sports Madness; CT -- Chicago Tribune; Eck -- Eckersall; ESPN; F -- Farrell; FA -- Football Annual; FBC -- Football Coaches; FD -- Football Digest; FL -- Frank Leahy; FN -- Football News; FW -- Football World; FWAA -- Football Writers Association of America; G -- Gannett; GR -- Grantland Rice; G-R -- Gridiron Record; H --Hearst; Helms -- Helms Foundation; INS -- International News Service; Jet -- Jet Magazine; K -- Kodak; L -- Look; LM -- Liberty Magazine; Men -- Frank Menke Syndicate; Merc -- Mercedes; Miz -- Mizlou; MP -- Metropolitan Papers; NBC -- television; NANA -- North American Newspaper Alliance; NEA -- News Enterprise Association; NYDN -- New York Daily News; NYN -- New York News; NYS -- New York Sun; PFW -- Pro Football Weekly; PS -- Phil Steele Publications; PSN -- Pitts Smith News; R -- Reed; Scout -- Scout.com; S-H -- Scripps Howard; T -- Today; Time -- Time Magazine; TSN -- The Sporting News; UP -- United Press; UPI -- United Press International; US -- Universal Sports; USA -- USA Today; WC -- Walter Camp; WR -- Williamson Rating, WTBS -- television.



Academic **All-Americans**

Year	Name, Position
1952	Bill Fenton, E *
1953	Bill Fenton, E *
.,,,,	Jerry Hilgenberg, C
1971	Dave Triplett, RB #
1974	Bob Elliott, DB #
1975	Bob Elliott, DB *
1983	Larry Station, LB #
1985	Larry Station, LB *
1987	Chuck Hartlieb, QB #
1992	Jason Olejniczak, DB #
1993	Jason Olejniczak, DB
1997	Matt Reischl, OL #
1999	Aaron Kampman, DL
	Thad Sheldon, OL
	Rob Thein, RB
2000	Aaron Kampman, DL #
	Andrew Lightfoot, OL
2001	Aaron Kampman, DL *
	Andrew Lightfoot, OL
2002	Jared Clauss, DL
	Nate Kaeding, PK #
	Andrew Lightfoot, OL
2003	Jared Clauss, DL
2004	Nate Kaeding, PK Kody Asmus, OL
2004	Mike Elgin, OL
	Sean Considine, DB
2005	Mike Elgin, OL *
2003	Andy Fenstermaker, P
	Mike Klinkenborg, LB
	Adam Shada, DB
2006	Mike Elgin, OL *
	Mike Klinkenborg, LB *
	Adam Shada, DB *
2007	Mike Klinkenborg, LB *
	Anton Narinskiy, DL
	Adam Shada, DB *
2008	Rob Bruggeman, OL
	Anton Narinskiy, DL
	Julian Vandervelde, Ol
2009	Julian Vandervelde, Ol
2010	Tyler Nielsen, LB
	Jeff Tarpinian, LB
2011	Julian Vandervelde, Ol
2011	Steve Bigach, DL Tyler Nielsen, LB
	James Vandenberg, Qf
2012	Steve Bigach, DL
2012	James Morris, LB
	James Vandenberg, Ql
2013	James Morris, LB *
	Jake Rudock, QB
	Brett Van Sloten, OL
2014	Jordan Lomax, DB
	Mark Weisman, RB #

* - - First Team honorees # - - Second Team honorees Includes all-district selections

		١	
Year 1953	Name, Position Bill Fenton, E Jerry Hilgenberg, C	Year 1987	Name, Position Marv Cook, TE Mike Flagg, TE
1954	Warren Lawson, C		Chuck Hartlieb, QB
1955	Dick Deasy, T		J. J. Puk, LB Herb Wester, OL
1956	Frank Bloomquist, G	1988	Mike Ertz, OL
1966	Bob Gibbs, HB Tony Williams, HB		Greg Fedders, OL Chuck Hartlieb, QB
1967	Tony Williams, HB	1989	Mike Ertz, OL
1968	Ray Manning, E	1990	Mike Dailey, LB
1969	Ray Manning, E Steve Penney, R Kerry Reardon, WB		Teddy Jo Faley, LB Jim Hartlieb, QB Mike Martens, WR Jason Olejniczak, DB Matt Whitaker, TE
1970	Ray Manning, E Kerry Reardon, WB	1991	Mike Dailey, LB
1971	Dave Triplett, SE		Teddy Jo Faley, LB Jim Hartlieb, QB
1974	Dave Bryant, NG Bob Elliott, DB Jim Hilgenberg, C Brandt Yocum, TE		Mike Martens, WR Jason Olejniczak, DB Matt Whitaker, TE
1975	Dennis Armington, LB Bob Elliott, DB Jim Hilgenberg, C	1992	Jim Hartlieb, QB Jason Olejniczak, DB Matt Whitaker, TE
	Nick Quartaro, PK Brandt Yocum, TE	1993	Jeff Andrews, DE Matt Eyde, QB Jason Olejniczak, DB
1976	Rod Sears, DB	1004	
1978	Greg Gilbaugh, OG Tim Gutshall, LB Mario Pace, DB	1994	Eric Hilgenberg, DE Josh McKillip, FB Jeff Westhoff, LB
1980	Dave Mayhan, OG Brad Webb, DE	1995	Trevor Bollers, FB Michael Burger, TE Aaron Granquist, FB
1981	Dave Mayhan, OG Brad Webb, DE		Kory Hauser, QB Eric Hilgenberg, DE
1983	Dave Chambers, DB		Matt Hughes, LB Aron Klein, DL
1984	Bill Happel, WR Larry Station, LB		Matt Reischl, OL Todd Romano, PK
1985	Mike Flagg, TE Bill Happel, WR Rob Houghtlin, PK Larry Station, LB		Derek Rose, OL Ted Serama, OL Jeff Westhoff, LB John Wilder, OL Chris Zdzienicki, DL
1986	Dave Croston, OL Mike Flagg, TE	Year	Name, Position

Academic All-Big Ten

Year 1996	Name, Position Trevor Bollers, FB Michael Burger, RB Bill Ennis-Inge, DE Aaron Granquistm FB Matt Hughes, LB Aron Klein, DL Matt Reischl, OL Derek Rose, OL Ted Serama, OL Rob Thein, RB
1997	Plez Atkins, DB Trevor Bollers, FB Michael Burger, FB

Matt Hughes, LB Aron Klein, DL Matt Reischl, OL Derek Rose, OL Rob Thein, RB

1998 Jay Bickford, OL Michael Burger, FB Mike Dolezal, LB Ryan Hansen, DB Matt Hughes, LB Kevin Kasper, WR Aron Klein, DL Kyle McCann, QB Roger Meyer, LB Matt Reischl, OL Derek Rose, OL Thad Sheldon, DL Joe Slattery, DB Matt Stockdale, DB Rob Thein, RB

1999 Ryan Barton, WR Jay Bickford, OL A. J. Blazek, OL Jay Dittman, DL Mike Dolezal, LB Ryan Hansen, DB Áaron Kampman, LB Kevin Kasper, WR Roger Meyer, LB Thad Sheldon, DL Joe Slattery, DB Matt Stockdale, DB Rob Thein, RB

2000 Ryan Barton, WR A. J. Blazek, OL Jared Clauss, DL Mike Dolezal, LB Ryan Hansen, DB Aaron Kampman, DL Kevin Kasper, WR Andrew Lightfoot, OL Roger Meyer, LB Bruce Nelson, C Matt Stockdale, DB Pete Traynor, OL Tony Burrier, LB

National Football Foundation Scholar-Athletes

Year	Name, Position
1968	John Charles Hendrick
1975	Bob Elliott
1987	Mike Flagg
1998	Derek Rose
2007	Mike Klinkenborg
2013	James Morris

J. J. Puk, LB

Mark Vlasic, QB



Name, Position Year 2001

Jeremy Allen, FB Tony Burrier, LB Jared Clauss, DL Sean Considine, DB Mike Dolezal, LB Robert Gallery, OT Erik Jensen, TE Nate Kaeding, PK Aaron Kampman, DL Andrew Lightfoot, OL Kyle McCann, QB Roger Meyer, LB Bruce Nelson, C Matt Stockdale, DB

2002 Tony Burrier, LB Jared Clauss, DL Sean Considine, DB Adam Densmore, OL Robert Gallery, OT Erik Jensen, TE Nate Kaeding, PK Will Lack, OL Andrew Lightfoot, OL John Mickelson, OL John Morscheiser, DL Bruce Nelson, C Pete Traynor, OL

2003 Kody Asmus, LS Nathan Chandler, OB Jared Clauss, DL Sean Considine, DB Brian Ferentz, OL Robert Gallery, OT Jacob Gancarczyk, LB Erik Jensen, TE Nate Kaeding, PK Ryan Majerus, TE Matt Melloy, WR Tom Revak, LB

2004 Kody Asmus, LS C. J. Barkema, TE Sean Considine, DB Mike Elgin, C Mike Humpal, LB Ryan Majerus, TE Matt Melloy, WR Alex Willcox, DL

2005 C. J. Barkema, TE Andrew Becker, DB Bret Chinander, LB Mike Elgin, OG Andy Fenstermaker, P Mike Humpal, LB Mike Klinkenborg, LB Matt Kroul, DL Ryan Majerus, TE Matt Melloy, WR Daniel Olszta, LS Cy Phillips, QB Kevin Sherlock, FB Adam Shada, DB Paul Wilson, FB

Name, Position Year

2006 Mike Elgin, OG Andy Fenstermaker, P Mike Humpal, LB Mike Klinkenborg, LB Matt Kroul, DL Ryan Majerus, TE Daniel Olszta, LS Adam Shada, DB

2007 Rob Bruggeman, OL A. J. Edds, LB Bryon Gattas, LB Brett Greenwood, DB Mike Humpal, LB Mike Klinkenborg, LB Matt Kroul, DL Bryan Mattison, DE Gavin McGrath, LB Brett Morse, FB Jayme Murphy, DB Daniel Murray, PK Anton Narinskiy, DL Daniel Olszta, LS Michael Sabers, TE Adam Shada, DB Jeff Tarpinian, LB

Julian Vandervelde, OL

2008 Wes Aeschliman, OL Rob Bruggeman, OL A. J. Edds, LB Matt Kroul, DT Nick Kuchel, WR Gavin McGrath, LB Brett Morse, FB Jayme Murphy, RB Daniel Murray, PK Anton Narinskiy, DL Tyler Nielsen, LB Seth Olsen, OL Michael Sabers, TE

Andy Schulze, LS

Jeff Tarpinian, LB

Julian Vandervelde, OL

2009

A. J. Edds, LB Josh Koeppel, OL Nick Kuchel, WR Travis Meade, DL Brett Morse, FB Jayme Murphy, RB Daniel Murray, PK Tyler Nielsen, LB Jack Swanson, DB Jeff Tarpinian, LB James Vandenberg, QB Julian Vandervelde, OL Jason White, DB

Name, Position Year 2010

Steve Bigach, DL Justin Greiner, DB Josh Koeppel, OL Nick Kuchel, WR Nolan MacMillan, OL Brett Morse, FB Daniel Murray, PK Tyler Nielsen, LB Ross Petersen, LB Colin Sandeman, WR Jack Swanson, DB Jeff Tarpinian, LB Brett Van Sloten, OL James Vandenberg, QB Julian Vandervelde, OL Jason White, DB

2011 Steve Bigach, DL Eric Guthrie, P Casey Kreiter, LS James Morris, LB Nick Nielsen, WR Tyler Nielsen, LB Woody Orne, OL Terrance Pryor, LB Steven Staggs, WR Kyle Steinbrecher, DB Jack Swanson, DB Brett Van Sloten, OL James Vandenberg, QB Jason White, RB

2012 Quinton Alston, LB Steve Bigach, DL Marcus Collins, LB Cole Fisher, OLB Casey Kreiter, LS James Morris, LB Nick Nielsen, WR Travis Perry, LB Don Shumpert, WR Steven Staggs, WR Jack Swanson, DB Louis Trinca-Pasat, DL Brett Van Sloten, OL James Vandenberg, OB Mark Weisman, FB

2013 Conor Boffeli, OL Cole Fisher, LB George Kittle, TE Casey Kreiter, LS Jordan Lomax, DB Nolan MacMillan, OL Riley McCarron, WR James Morris, LB

Drew Ott, DL

Year Name, Position

Travis Perry, LB Jake Rudock, QB Don Shumpert, WR Louis Trinca-Pasat, DL Brett Van Sloten, OL Mark Weisman, RB

2014 Nathan Bazata, DL Ike Boettger, OL Jake Duzey, TE Cole Fisher, LB George Kittle, TE Jordan Lomax, DB Riley McCarron, WR Drew Ott, DL Travis Perry, LB Macon Plewa, FB Jake Rudock, QB Louis Trinca-Pasat, DL Matt VandeBerg, WR Ryan Ward, OL Mark Weisman, RB



Year Name, Position
1900 Clyde Williams, QB
Joe Warner, T
1912 James Trickey, T
1913 Ralph McGinnis, FB
1916 Fred Becker, T

1918 Harry Hunzelman, G Ronald Reed, E

1919 Fred Slater, T Fred Lohman, FB Lester Belding, E Aubrey Devine, QB

1920 Fred Slater, T Aubrey Devine, QB Lester Belding, E

1921 Fred Slater, T Aubrey Devine, QB Gordon Locke, FB Lester Belding, E John Heldt, C Chester Mead, G Max Kadesky, E

1922 Gordon Locke, FB Paul Minick, G George Thompson, T

1923 Lowell Otte, E

1924 Lowell Otte, E John Hancock, T Leland Parkin, QB William Fleckenstein, G

1925 Richard Romey, E

1926 Emerson Nelson, T **1927** Emerson Nelson, T

1928 Peter Westra, T Richard Brown, C Fred Roberts, G Willis Glassgow, HB

1929 Fred Roberts, G Willis Glassgow, HB

1933 Joe Laws, QB Francis Schammel, G

1934 Ozzie Simmons, HB

1935 Ozzie Simmons, HB

1937 Nile Kinnick, TB Robert Lannon, E

1938 Erwin Prasse, E

1939 Erwin Prasse, E Nile Kinnick, HB Mike Enich, T

1940 Mike Enich, T

1942 Tom Farmer, QB

1946 Earl Banks, G Dick Hoerner, FB

1948 William Kay, T

1950 Bill Reichardt, FB

1951 Bill Reichardt, FB

1952 Bill Fenton, E

1953 Cal Jones, G Jerry Hilgenberg, C

1954 Cal Jones, G

1955 Cal Jones, G Eddie Vincent, HB

1956 Alex Karras, T Ken Ploen, QB Donald Suchy, C Frank Gilliam, E Year Name, Position

1957 Alex Karras, T Jim Gibbons, E Frank Bloomquist, G Randy Duncan, QB

1958 Randy Duncan, QB Willie Fleming, HB

1959 Don Norton, E Bill Lapham, C Bob Jeter, HB

1960 Mark Manders, G Larry Ferguson, HB Wilburn Hollis, QB

1962 Larry Ferguson, HB

1963 Mike Reilly, G Wally Hilgenberg, G

1964 Gary Snook, QB Karl Noonan, E

1965 John Niland, G

1968 Ed Podolak, TB Jon Meskimen, G

1969 Jon Meskimen, G1971 Craig Clemons, CB

1973 Brian Rollins, SE

1974 Earl Douthitt, DB1975 Rod Walters, TJoe Devlin, G

1977 Tom Rusk, LB

1979 Dennis Mosley, RB Leven Weiss, LB Jay Hilgenberg, C

1980 Andre Tippett, DE

1981 Mark Bortz, DT Mel Cole, LB Pat Dean, NG Ron Hallstrom, OT Reggie Roby, P Andre Tippett, DE Lou King, CB

1982 Mark Bortz, DT Reggie Roby, P Bobby Stoops, DB

1983 John Alt, OT Paul Hufford, DT Chuck Long, QB Dave Moritz, WR Larry Station, LB Mike Stoops, DB

1984 Ronnie Harmon, RB Paul Hufford, DT George Little, DT Chuck Long, QB

> Devon Mitchell, DB Larry Station, LB Mike Stoops, DB

1985 Jeff Drost, DT Mike Haight, OT Ronnie Harmon, RB Rob Houghtlin, K Chuck Long, QB Jay Norvell, DB Hap Peterson, NG

Larry Station, LB

1986 Rick Bayless, RB
Dave Croston, OT
Jeff Drost, DT
Dave Haight, NG
Bob Kratch, OG

Year Name, Position

1987 Kerry Burt, DB Marv Cook, TE Quinn Early, WR Dave Haight, NG Chuck Hartlieb, QB Rob Houghtlin, K

1988 Marv Cook, TE
Dave Haight, NG
Deven Harberts, WR
Chuck Hartlieb, QB
Bob Kratch, OT
Joe Mott, DE
Brad Ouast, LB

1989 Jim Johnson, DL Brad Quast, LB

1990 Nick Bell, RB Melvin Foster, LB Merton Hanks, DB Jim Johnson, DT Matt Rodgers, QB Matt Ruhland, DT Michael Titley, TE

1991 Rob Baxley, OT John Derby, LB Mike Devlin, C Ron Geater, DT Danan Hughes, WR Matt Rodgers, QB Mike Saunders, RB Leroy Smith, DE

1992 Alan Cross, TE Scott Davis, OT Mike Devlin, C Carlos James, DB Mike Wells, DT

1993 Mike Wells, DT

1995 Nick Gallery, P

1996 Jared DeVries, DT Nick Gallery, P Damien Robinson, DB Sedrick Shaw, RB Ross Verba. OT

1997 Tavian Banks, RB Jared DeVries, DL Tim Dwight, WR/KR Mike Goff, OL

1998 Jared DeVries, DT

2001 Aaron Kampman, DL Bob Sanders, DB Eric Steinbach, OL

Pric Steinbach, OL

2002 Brad Banks, QB
Fred Barr, LB
Dallas Clark, TE
Colin Cole, DT
Robert Gallery, OT
Howard Hodges, DE
Nate Kaeding, PK
Bruce Nelson, C
Fred Russell, RB
Bob Sanders, SS
Eric Steinbach, OG

2003 Robert Gallery, OT Abdul Hodge, LB Nate Kaeding, PK Matt Roth, DE Bob Sanders, DB Year Name, Position

2004 Matt Roth, DE Chad Greenway, LB Drew Tate, QB Abdul Hodge, LB Jonathan Babineaux, DL

2005 Chad Greenway, LB Kenny Iwebema, DL Jovon Johnson, DB

2006 Mike Jones, OL **2007** Mitch King, DT

2008 Shonn Greene, RB Mitch King, DT

Brandon Myers, TE Seth Olsen, OL

2009 Pat Angerer, LB
Bryan Bulaga, OL
Adrian Clayborn, DL
Tony Moeaki, TE
Dace Richardson, OL
Tyler Sash, DB
Amari Spievev, DB

2010 Adrian Clayborn, DL Derrell Johnson-Koulianos, WR Shaun Prater, DB Tyler Sash, DB

2011 Marvin McNutt, Jr., WR Shaun Prater, DB

Riley Reiff, OL **2012** Micah Hyde, DB

2013 C.J. Fiedorowicz, TE B.J. Lowery, DB Brandon Scherff, OL

2014 Brandon Scherff, OL

G



Year	Name, Position
1948	Bob McKenzie, E
1949	Jack Dittmer, E
1953	Bill Fenton, E
1954	Frank Gilliam, E
	John Hall, T
	Earl Smith, B
	Eddie Vincent, B
1955	Eddie Vincent, B
1957	Robert Cummings, G
1050	Richard Klein, T
1958	Gary Grouwinkel, G Ray Jauch, HB
	Curt Merz, E
1959	Bill Lapham, C
1939	Ray Jauch, HB
1960	Sherwyn Thorson, G
1961	Bill Van Buren, C
	Al Hinton, T
	Sherwyn Thorson, G
	Cloyd Webb, E
1962	Earl McQuiston, G
1963	Paul Krause, HB
	Cloyd Webb, E
1964	John Niland, OG
1965	Bill Briggs, DT
	Dan Hilsabeck, LB
1966	Dick Gibbs, DB
1067	Dave Moreland, LB
1967	Al Bream, E
	Silas McKinnie, FB Steve Wilson, DB
1968	Al Bream, E
1,700	Steve Wilson, DB
1969	Craig Cleamons, DB
	Larry Ely, LB
	Ray Manning, E
	Layne McDowell, DT
1970	Craig Cleamons, DB
	Layne McDowell, DT
	Levi Mitchell, HB
	John Muller, OT
1971	John Muller, OT
1972	John Muller, OT
	Earl Douthitt
	Andre Jackson, LB Rick Penny, DB
1973	Earl Douthitt, DB
1974	Joe Devlin, OG
1274	Lynn Heil, E
1975	Dave Bryant, MG
	Andre Jackson, LB
	Brady Yocum, E
1976	Tom Rusk, LB
1977	John Harty, DT
	Tom Rusk, LB
1978	Tom Rusk, LB
	Brad Reid, WR
	John Harty, DT
1979	John Harty, DT
1000	Reggie Roby, P
1980	Keith Chapelle, WR Pat Dean, MG
	Jay Hilgenberg, C
	Andre Tippet, E
1981	Todd Simonsen, LB
	,

BIG 1	ΓΕΝ
Vaan	Name Desiries
Year 1982	Name, Position John Alt, OT
	Joel Hilgenberg, C
	Brett Miller, OT
	Eddie Phillips, RB Larry Station, LB
1983	Joel Hilgenberg, C
	Joe Levelis, OG Tony Wanckett, DL
1984	Owen Gill, RB
	Jonathon Hayes, TE
	Mike Haight, OT Keith Hunterm DB
	Kevin Spitzig, LB
1985	Mike Flagg, TE
	Bill Happel, WR Tom Humphrey, OG
	Devon Mitchell, DB
1986	Mike Flagg, TE
1987	Rob Houghtlin, PK Dick Sistrunk, DB
1988	Jeff Koeppel, OLB
1989	1.1 /
	Bill Anderson, OG Merton Hanks, DB
	Matt Ruthland, DL
1990	,,
	Nick Bell, RB John Derby, Lb
	Mike Devlin, C
	Matt Ruthland, DL
1991	Mike Titley, TE Rob Baxley, OT
	John Derby, LB
	Alan Cross, TE Ron Geater, DL
	Mike Devlin, C
	Matt Rodgers, QB
1992	Mike Devlin, C Alan Cross, TE
	Scott Davis, OT
	Mike Ferroni, OG
	Danan Hughes, WR Carlos James, DB
1993	Larry Blue, DE
	Nick Gallery, P
	Matt Purdy, G Mike Wells, DL
1994	Matt Purdy, G
1995	Parker Wildeman, DL
1995	Matt Purdy, G Bobby Diaco, LB
	Scott Slutzker, TE
1996	Jared DeVries, DL Tim Dwight, WR
	Tom Knight, DB
	Damien Robinson, DB
1997	Matt Sherman, QB Tim Dwight, WR
1,797	Plez Atkins, DB
1000	Derek Rose, C
1998 1999	Eric Thigpen, DB Ladell Betts, RB
,	Matt Bowen, DB
2000	Ladell Betts, RB

Kevin Kasper, WR

Year Name, Position 2001 Ladell Betts, RB Aaron Kampman, DL David Porter, OT Bob Sanders, DB Eric Steinbach, OG 2002 David Porter, OT Fred Barr, LB Howard Hodges, DL Nate Kaeding, K Derek Pagel, DB Fred Russel, RB Grant Steen, LB 2003 Howard Hodges, DL Fred Russel, RB Chad Greenway, LB Abdul Hodge, LB 2004 Abdul Hodge, LB Jonathon Babineaux, DL Clinton Soloman, WR Drew Tate, QB 2005 Abdul Hodge, LB Jovon Johnson, DB Kyle Schlicher, K Albert Young, RB 2006 Scott Chandler, TE Mike Jones, OG Mike Klinkenborg, LB Marcus Paschal, DB Marshal Yanda, OT 2007 Charles Godfrey, DB Mike Humpal, LB Mitch King, DL Bryan Mattison, DL 2008 Pat Angerer, LB Rob Bruggeman, OL Bryan Bulaga, OL Kyle Calloway, OL Ryan Donahue, P Matt Kroul, DL Brandon Myers, TE Amari Speivey, DB 2009 Kyle Calloway, OL Ryan Donahue, P A. J. Edds, LB Rafael Eubanks, OL Brett Greenwood, DB Derrell Johnson-Koulianos, WR Tony Moeaki, TE Dace Richardson, OL Amari Spievey, DB

Year Name, Position 2010 Brett Greenwood, DB Jeremiha Hunter, LB Marvin McNutt, Jr., WR Riley Reiff, OL Allen Reisner, TE Karl Klug, DT Julian Vandervelde, OL 2011 Broderick Binns, DL Marcus Coker, RB Mike Daniels, DL Adam Gettis, OL Micah Hyde, CB 2012 James Ferentz, OL 2013 Carl Davis, DL Anthony Hitchens, LB Mike Meyer, PK James Morris, LB Brett Van Sloten, OL 2014 Ouinton Alston, LB Austin Blythe, OL Carl Davis, DL Drew Ott, DL Louis Trinca-Pasat, DL



726	2015 MED
Year	Name, Position
1924	Leland Parkin, QB
1925	Donald Graham, FB
1926	Nick Kutsch, HB
1927	Emerson Nelson, T
1928 1929 *	Willis Glassgow, HB
1727	Willis Glassgow, HB
1930	Oliver Sansen, FB
1931	Oliver Sansen, FB
1932	Joe Laws, HB
1933 *	Joe Laws, HB
1934	Dick Crayne, FB
1935	Dick Crayne, FB
1936	Homer Harris, E
1937	Bob Lannon, E
1938	Erwin Prasse, E
1939 *	Nile Kinnick, HB
1940	Mike Enich, T
1941	William Diehl, C
1942	Tom Farmer, QB
1943	Bob Liddy, G
1944	Bob Snyder, C
1945	Arthur Johnson, FB
1946	William Kay, T
1947	Harold Schoener, E
1948	Al DiMarco, QB
1949	Jack Dittmer, E
1950	Harold Bradley, T
1951 *	Bill Reichardt, FB
1952	William Fenton, E
1953	William Fenton, E
1954	Warren Lawson, C
1955	Jerry Reichow, QB
1956 *	Ken Ploen, QB
1957	Bob Commings, G
1958 *	Randy Duncan, QB
1959	Don Norton, E
1960	Bernie Wyatt, HB
1961	Al Hinton, T
1962	Larry Ferguson, HB
1963	Mike Reilly, G
1964	Karl Noonan, FL
1965	Dave Long, DE
1966	Dick Gibbs, DB
1967	Silas McKinnie, TB
1968	Ed Podolak, TB
1969	Larry Ely, LB

CBA	LL	
A GU	IDE	
Year 1970	Name, Position Dave Clement, LB	
1971	Craig Clemons, DB	
1972	Dan Dickel, DE	
1973	Brian Rollins, SE	
1974	Rob Fick, QB	
1975	Andre Jackson, LB	
1976	Butch Caldwell, QB Tom Grine, TE	
1977	Dean Moore, LB Rod Sears, DB	
1978	Brad Reid, SE	
1979	Dennis Mosley, RB	
1980	Keith Chappelle, WR	
1981	Mel Cole, LB	
1982	Bobby Stoops, DB	
1983	Norm Granger, FB Chuck Long, QB Dave Moritz, WR	
1984	Ronnie Harmon, RB	
1985	Nate Creer, DB Mike Haight, OT Bill Happel, SE Ronnie Harmon, TB Scott Helverson, WB Tom Humphrey, OG * Chuck Long, QB George Millett, DE Devon Mitchell, DB Jay Norvell, DB Kelly O'Brien, OG Hap Peterson, NG Larry Station, LB	
1986	Rick Bayless, RB	
1987	Marv Cook, TE Dave Haight, NG Chuck Hartlieb, QB	
1988	Marv Cook, TE Joe Mott, DE	
1989	Richard Bass, FB Jim Johnson, DT	
1990	Greg Aegerter, OL * Nick Bell, RB Melvin Foster, LB Merton Hanks, DB Jim Johnson, DL Mike Miller, OL Matt Ruhland, DL Sean Smith, WR Tony Stewart, RB Michael Titley, TE	

Year 1991		Name, Position Rob Baxley, OL Gary Clark, DB Rod Davis, DL John Derby, LB Jon Filloon, WR Ron Geater, DT Eddie Polly, DB Matt Rodgers, QB Mike Saunders, RB Jeff Skillett, K Leroy Smith, DL Dave Turner, OL Brian Wise, DB
1992		Mike Devlin, C Carlos James, DB Mike Wells, DT
1993		Larry Blue, DE Paul Burmeister, QB Harold Jasper, WR Mike Wells, DT
1994		Kent Kahl, FB Marquis Porter, DB Parker Wildeman, DL
1995		Bobby Diaco, LB Sedrick Shaw, RB Casey Wiegmann, C
1996		Tim Dwight, WR Damien Robinson, DB Sedrick Shaw, RB Ross Verba, OT
1997		Tavian Banks, RB Kerry Cooks, DB Jared DeVries, DL Tim Dwight, WR
1998		Jared DeVries, DL Derek Rose, C
1999		Ladell Betts, RB Matt Bowen, DB
2000		Kevin Kasper, WR LeVar Woods, LB
2001		Ladell Betts, RB Bob Sanders, DB
2002	*	Brad Banks, QB C. J. Jones, WR Andrew Lightfoot, OG Bruce Nelson, C David Porter, OT Ben Sobieski, OG Eric Steinbach, OG Fred Barr, LB Scott Boleyn, DB Colin Cole, DT D. J. Johnson, DB Derek Pagel, DB
2003		Robert Gallery, OT Bob Sanders, DB
2004		Drew Tate, QB Jonathan Babineaux, DL

Year 2005	Name, Position Abdul Hodge, LB Chad Greenway, LB Ed Hinkel, WR Albert Young, RB
2006	Mike Klinkenborg, LB Marshal Yanda, OL
2007	Mike Humpal, LB Albert Young, RB
2008 →	Shonn Greene, RB Mitch King, DT
2009	Pat Angerer, LB Ricky Stanzi, QB
2010	Karl Klug, DL Ricky Stanzi, QB
2011	Broderick Binns, DL Marvin McNutt, Jr. , WR
2012	James Ferentz, OL Micah Hyde, DB
2013	Anthony Hitchens, LB Brandon Scherff, OL
2014	Brandon Scherff, OL Louis Trinca-Pasat, DL

^{* --} won Chicago Tribune Silver Trophy given to Big Ten MVP



					2015 M	EDIA	GUIDE'
1889	Martin Sampson, HB	1962	Larry Ferguson, HB	1986	Dave Croston, OT	2002	Brad Banks, QB
1890	Arthur Smith, QB	1963	Paul Krause, HB		George Davis, LB		Fred Barr, LB
1891	Frank Pierce, QB		Wally Hilgenberg, G		Jeff Drost, DT		Colin Cole, DT
1892	Allen Sanford, HB	1964	Tony Giacobazzi, E		Ken Sims, DB		Nate Kaeding, PK
1893	Lloyd Elliott, FB	1965	Karl Noonan, FL		Mark Vlasic, QB		Bruce Nelson, C
			*	1987		2003	Robert Gallery, OT
1894	Prince Sawyer, QB	1966	Dick Gibbs, DB	1987	Kerry Burt, DB	2003	,,
1895	Kalita Leighton, G		Dan Hilsabeck, LB		Quinn Early, WR		Howard Hodges, DE
1896	Iver Iverson, C	1967	Tony Williams, DB		Mike Flagg, TE		Nate Kaeding, PK
1897	J. Walker, G		Silas McKinnie, TB		Dave Haight, NG		Fred Russell, RB
1898	Samuel Hobbs, FB	1968	Ed Podolak, TB		J. J. Puk, LB		Bob Sanders, DB
1899	Moray Eby, T		Steve Wilson, DB		Herb Wester, OT	2004	Jonathan Babineaux, DL
1900	John Griffith, FB	1969	Jon Meskimen, OL	1988	Marv Cook, TE		David Bradley, P
1901	Clyde Williams, QB		Larry Ely, LB		Dave Haight, NG		Sean Considine, DB
1902	H. S. Hollenbeck, G	1970	Ray Manning, TE		Chuck Hartlieb, QB		Ed Hinkel, WR
1903	C. H. Coulthard, E		Dan McDonald, LB		Bob Kratch, OT		Pete McMahon, OL
1904	Nyle Jones, HB	1971	Geoff Mickelson, OB		Jim Reilly, LB		Matt Roth, DE
1905	A. E. McGowan, FB		Craig Clemons, DB	1989	Bill Anderson, OL	2005	Brian Ferentz, OL
1906	George Allen, HB	1972	Craig Darling, OL		Richard Bass, FB		Chad Greenway, LB
1907	R. A. White, E		Dave Harris, TB		Jeff Koeppel, DL		Ed Hinkel, WR
1908	Charles Kirk, FB		Dave Simms, LB		Tom Poholsky, QB		Abdul Hodge, LB
1909	H. R. Gross, T	1973	Dan Dickel, DE		Brad Quast, LB		Marcus Schnoor, RB
1910	M. W. Hyland, E	1973	Brian Rollins, SE		Anthony Wright, DB	2006	Mike Elgin, OL
	•		,	1000		2000	_
1911	J. R. Murphy, FB-HB Henry Hanson, G	1074	Roger Jerrick, C	1990	Greg Aegerter, OL		Bryan Mattison, DE
1912		1974	Dan McCarney, OG		Merton Hanks, DB		Miguel Merrick, DB
1913	Ralph McGinnis, FB		Earl Douthitt, DB		Jim Johnson, DL		Mike Klinkenborg, LB
1914	A. H. Gunderson, E	1975	Andre Jackson, LB		Tony Stewart, RB		Marshal Yanda, OL
1915	Irving Barron, T		Brandt Yocom, TE	1991	Rob Baxley, OL	2007	Tom Busch, FB
1916	Charles Laun, FB	1976	Tom Grine, TE		John Derby, LB		Mike Humpal, LB
1917	J. E. Davis, HB		Jim Caldwell, DB		Matt Rodgers, QB		Bryan Mattison, DE
1918	Ronald Reed, E	1977	Jim Hilgenberg, C		Leroy Smith, DE		Daniel Olszta, OL
1919	Fred Lohman, FB		Dean Moore, LB	1992	Mike Devlin, C		Albert Young, RB
1920	William Kelly, QB	1978	Jon Lazar, FB		Bret Bielema, DL	2008	Rob Bruggeman, OL
1921	Aubrey Devine, HB		Tom Rusk, LB	1993	Larry Blue, DE		Shonn Greene, RB
1922	Gordon Locke, FB		Tim Gutshall, LB		Paul Burmeister, QB		Mitch King, DT
1923	Glenn Miller, HB		Dave Becker, DB		Mike Wells, DT		Matt Kroul, DT
1924	Leland Parking, QB	1979	Jim Molini, DE	1994	John Hartlieb, LB		Gavin McGrath, LB
1925	Harold Griffen, C	1272	Mario Pace, DB		Harold Jasper, WR	2009	Pat Angerer, LB
1926	Paul Smith, E		Sam Palladino, OT		Ryan Terry, RB	2003	Adrian Clayborn, DE
1927	Emerson Nelson, T		Cedric Shaw, DB		Parker Wildeman, DL		A. J. Edds, LB
1927	Richard Brown, C		Jim Swift, TE	1995			Tony Moeaki, TE
	-	1000	-	1995	Lloyd Bickham, DL		•
1929	Willis Glassgow, HB	1980	Kent Ellis, DB		Chris Jackson, DB	2010	Ricky Stanzi, QB
1930	Grover Higdon, G		John Harty, DT		Matt Purdy, OL	2010	Adrian Clayborn, DE
1931	Oliver Sansen, FB		Dean McKillip, FB		Casey Wiegmann, OL		Brett Greenwood, DB
1932	Marcus Magnussen, C		Matt Petrzelka, OT	1996	Bill Ennis-Inge, DE		Karl Klug, DT
1933	Tom Moore, C		Bryan Skradis, DE		Tom Knight, DB		Brett Morse, FB
1934	Russell Fisher, HB		Phil Suess, QB		Sedrick Shaw, RB		Ricky Stanzi, QB
1935	Richard Crayne, FB	1981	Tracy Crocker, DB		Ross Verba, OL	2011	Mike Daniels, DL
1936	John Hild, HB		Pete Gales, QB	1997	Kerry Cooks, DB		Eric Guthrie, P
	Ted Osmaloski, C		Bruce Kittle, OT		Tim Dwight, WR		Marvin McNutt, Jr., WR
1937	Homer Harris, E		Andre Tippett, DE		Jon LaFleur, DT		Tyler Nielsen, LB
1938	Jack Eicherly, HB		Brad Webb, DE		Matt Sherman, QB		James Vandenberg, QB
1939	Erwin Prasse, E	1982	Mark Bortz, DT	1998	Michael Burger, FB	2012	James Ferentz, OL
1940	Mike Enich, T		Norm Granger, FB		Jared DeVries, DT		Christian Kirksey, LB
1941	William Diehl, C		Mike Hufford, TE		Matt Hughes, LB		Mike Meyer, PK
1943	Robert Liddy, G		Brett Miller, OT		Derek Rose, OL		James Morris, LB
	William Barbour, E		Bobby Stoops, DB	1999	Matt Bowen, DB		James Vandenberg, QB
1952	Bill Fenton, E	1983	Norm Granger, FB		Scott Pospisil, DL	2013	Christian Kirksey, LB
1953	Andrew Houg, T		Jon Roehlk, OG		Randy Reiners, QB	20.5	Casey Kreiter, LS
1954	George Broeder, FB		Dave Strobel, DE		Travis Senters, LB		James Morris, LB
1955	Calvin Jones, G	1984	Owen Gill, RB		Rob Thein, FB		Brett Van Sloten, OL
1956	Richard Deasy, T	1,704	Jonathan Hayes, TE	2000	Jason Baker, P		Mark Weisman, RB
1730	Donald Suchy, C		Paul Hufford, DT	2000	A. J. Blazek, OL	2014	
1057			· · · · · · · · · · · · · · · · · · ·		-	2014	Quinton Alston, LB
1957	Jim Gibbons, E		Keith Hunter, DB		Anthony Herron, DL		Brandon Scherff, OL
1958	John Nocera, FB	1005	Kevin Spitzig, LB		Kevin Kasper, WR		Louis Trinca-Pasat , DL
1959	Don Norton, E	1985	Mike Haight, OT		LeVar Woods, LB		Mark Weisman, RB
	Ray Jauch, HB		Ronnie Harmon, RB	2001	Ladell Betts, RB		
1960	Jerry Mauren, HB		Chuck Long, QB		Aaron Kampman, DL		
1961	Bill Van Buren, C		Hap Peterson, NG		Kyle McCann, QB		
	Wilburn Hollis, QB		Larry Station, LB		Derek Pagel, DB		
		•		1	Matt Stockdale, DB	1	
					In	wa Haw	keve Football 153



1936 NFL Draft		1948 AAFC Draft		1959 NFL Draft
Rd. 1 Dick Crayne, Brooklyn (4th)	FB	Rd. 9 Lou King, Buffalo	QB	Rd. 1 Randy Duncan, Green Bay (1st) QB Rd. 6 Mac Lewis, Chicago Cardinals OT
1938 NFL Draft		1949 NFL Draft		Rd. 7 Mitch Ogiego, Washington
Rd. 5 Bob Lawson, Philadelphia		Rd. 4 Bill Kay, New York Giants	OL	Rd. 28 Fred Long, Baltimore
		Rd. 11 Jim Cozad, Los Angeles Rams	OL	
1939 NFL Draft		Rd. 18 Webb Halbert, Chicago Cardinals		1960 NFL Draft
Rd. 16 Frank Balazs, Green Bay	В	Rd. 25 Ralph Doran, New York Giants	HB	Rd. 2 Bob Jeter, Green Bay DB/HB
,				Rd. 3 Curt Merz, Philadelphia E
1940 NFL Draft		1949 AAFC Draft		Rd. 5 Don Norton, Philadelphia E
Rd. 2 Nile Kinnick, Brooklyn	НВ	Rd. 25 Joe Grothus, Baltimore	OL	Rd. 18 Charley Lee, Pittsburgh T
Rd. 9 Erwin Prasse, Detroit	Е			Rd. 19 Bob Hain, Philadelphia
Rd. 20 Henry Luebcke, Green Bay	OL	1950 NFL Draft		
,		Rd. 9 Don Winslow, Washington	OL	1960 AFL Draft
1941 NFL Draft				1st pick Bob Hain, L. A. Chargers
Rd. 10 Mike Enich, Green Bay	OL	1951 NFL Draft		1st pick Don Horn, L. A. Chargers
ŕ		Rd. 25 Glenn Drahn, Philadelphia	QB	1st pick Ray Jauch, Buffalo 1st pick Bob Jeter, L. A. Chargers DB/HB
1942 NFL Draft		Rd. 30 Jerry Faske, San Francisco		1st pick Bob Jeter, L. A. Chargers DB/HB 1st pick Curt Merz, New York Titans E
Rd. 3 Bill Green, Green Bay	FB			1st pick Curt Merz, New York Hans E
Rd. 10 Bill Diehl, Detroit	OL	1952 NFL Draft		1st pick Olen Treadway, Denver
Rd. 20 Al Couppee, Washington	В	Rd. 7 Bill Reichardt, Green Bay	RB	13t pick Olen Treadway, Defiver
		Rd. 8 Hubert Johnson, Washington		1961 NFL Draft
1943 NFL Draft				
Rd. 2 Tom Farmer, Cleveland	RB	1954 NFL Draft		Rd. 14 Willie Fleming, Philadelphia HB Rd. 19 Bernie Wyatt, Pittsburgh HB
Rd. 8 Bill Parker, Cleveland	Ε	Rd. 4 Jerry Hilgenberg, Cleveland	OL	Exp. Bill Lapham, Minnesota C
Rd. 16 Bill Burkett, Brooklyn	Ε	Rd. 12 Don Chelf, Baltimore	G	Exp. Dili Lapriani, Minnesota
		Rd. 14 Jim Head, Cleveland		1961 AFL Draft
1945 NFL Draft		Rd. 16 Dusty Rice, New York Giants	HB	Rd. 10 Charley Lee, Houston T
Rd. 2 Stan Mohrbacher, Detroit	OL			na. To charley Ecc, Houston
Rd. 3 Forest Masterson, Chicago Bears	C	1955 NFL Draft		1962 NFL Draft
Rd. 12 Ben Trickey, Detroit		Rd. 3 John Hall, Cleveland	Т	Rd. 4 Larry Ferguson, Detroit RB
Rd. 14 Chuck Uknes, Cleveland		Rd. 16 Don Suchy, Cleveland	OL	Rd. 7 Sherwyn Thorson, L. A. Rams OL
Rd. 16 Jim Keane, Chicago Bears	E	Rd. 20 Lou Matykiewicz, Pittsburgh	LB T	Rd. 9 Wilburn Hollis, St. Louis QB
Rd. 17 Dick Hoerner, Cleveland	RB T	Rd. 29 Dick Klein, Chicago Bears	1	Rd. 13 Bill Whisler, San Francisco E
Rd. 17 Bruno Niedziela, Chicago Bears Rd. 19 Sam Vacanti, New York Giants	'	1956 NFL Draft		
Rd. 21 Ted Curren, Brooklyn	НВ	Rd. 4 Jerry Reichow, Detroit	QB	1962 AFL Draft
nd. 21 Ted Current, brooklyn	טוו	Rd. 5 Jim Freeman, L. A. Rams	QВ	Rd. 3 Sherwyn Thorson, Boston OL
1946 NFL Draft		Rd. 9 Cal Jones, Detroit	OL	Rd. 6 Al Hinton, Dallas Texans T
Rd. 11 Tom Hand, Green Bay		Rd. 6 Eddie Vincent, L. A. Rams	OL	Rd. 13 Wilburn Hollis, New York Titans QB
nd. 11 Tom Hand, Green bay		Rd. 12 Roger Swedberg, San Francisco		Rd. 17 Larry Ferguson, Oakland HB
1047 NEL Duoff				Rd. 23 Bill VanBuren, Houston C
1947 NFL Draft Rd. 13 Bob Sullivan, Boston	НВ	1957 NFL Draft		Rd. 32 Bernie Wyatt, Houston HB
Rd. 21 Hal Schoener, N. Y. Giants	Е	Rd. 7 Frank Gilliam, Green Bay	Е	
Rd. 22 Jim Smith, Washington	QB	Rd. 10 Don Dobrino, Washington	НВ	1963 NFL Draft
	FB/E	Rd. 16 John Nocera, Philadelphia	LB	Rd. 10 Earl McQuiston, Green Bay OL
	. 5, _	Rd. 19 Ken Ploen, Cleveland	QB	Rd. 12 Bill Perkins, Dallas Cowboys FB/E
1947 AAFC Draft				Rd. 14 Joe Williams, New York Giants FB
Rd. 16 Bruno Niedziela, Chicago Rockets	s т	1958 NFL Draft		Rd. 15 Matt Szykowny, Pittsburgh QB
Rd. 17 Bob Sullivan, L. A. Dons	НВ	Rd. 1 Alex Karras, Detroit (10th)	DT	1064 NEL Dueft
Rd. 20 Russ Benda, Chicago Rockets	OL	Rd. 4 Frank Rigney, Philadelphia	Т	1964 NFL Draft Pd 2 Paul Krause Washington DR
Rd. 24 Dave Day, Chicago Rockets	OL	Rd. 5 Jim Gibbons, Cleveland	Е	Rd. 2 Paul Krause, Washington DB Rd. 4 Wally Hilgenberg LB
Dick Hoerner, Cleveland	FB	Rd. 14 Bill Lapham, Philadelphia	C	Rd. 4 Wally Hilgeriberg LB
		Rd. 17 Bill VanBuren, Philadelphia	OL	Rd. 12 Bob Sherman, Pittsburgh B
1948 NFL Draft		Rd. 18 John Burroughs, Philadelphia	T	Rd. 13 Cloyd Webb, Chicago Bears DE
Rd. 17 Joe Grothus, New York Giants	OL	Rd. 26 Frank Bloomquist, Washington	OL	Rd. 17 Gus Kasapis, Chicago Bears T
Rd. 21 Dick Woodward, N. Y. Giants	C			
Rd. 25 Jim Shoat, Boston				
				1

NOTE: Players selected in the first round of the NFL Draft have the number of their selection included.

1964 AFL Draft		1974 NFL Draft		1986 NFL Draft	
Rd. 5 Mike Reilly, Buffalo	LB	Rd. 7 Dan Dickel, Baltimore	LB	Rd. 1 Chuck Long, Detroit (12th)	QB
Rd. 8 Wally Hilgenberg, Denver	LB			Rd. 1 Ronnie Harmon, Buffalo (16th)	RB
Rd. 11 Cloyd Webb, Buffalo	DE	1975 NFL draft		Rd. 1 Mike Haight, New York Jets (22nd)	OL
Rd. 12 Paul Krause, Denver	DB	Rd. 7 Earl Douthitt, Chicago	DB	Rd. 4 Devon Mitchell, Detroit	DB
				Rd. 11 Larry Station, Pittsburgh	LB
1965 NFL Draft		1976 NFL Draft		_	
Rd. 20 Tony Giacobazzi, St. Louis	Е	Rd. 1 Rod Walters, Kansas City (14th)	OL	1987 NFL Draft	
		Rd. 2 Joe Devlin, Buffalo	OL	Rd. 3 Dave Croston, Green Bay	OL
1966 NFL Draft		Rd. 2 Jim Jensen, Dallas	RB	Rd. 3 Chris Gambol, Indianapolis	OL
Rd. 1 John Niland, Dallas (5th)	OG	Rd. 7 Rod Wellington, Kansas City	RB	Rd. 4 Mark Vlasic, San Diego Rd. 8 Jeff Drost, Green Bay	QB DL
Rd. 3 Al Randolph, San Francisco	DB	Rd. 9 Warren Peiffer, New Orleans	DT	nd. o Jen Diost, Green bay	DL
Rd. 3 Dave Long, St. Louis Rd. 4 Gary Snook, St. Louis	DE	Exp. Earl Douthitt, Tampa Bay	DB LB	1988 NFL Draft	
Rd. 4 Gary Snook, St. Louis Rd. 5 Bill Briggs, New York Giants	QB DE	Exp. Larry Ely, Tampa Bay	LD	Rd. 3 Quinn Early, San Diego	WR
Rd. 11 Cliff Wilder, New York Giants	E	1978 NFL Draft		Rd. 4 Kevin Harmon, Seattle	RB
Exp. Dave Recher, Atlanta	Ċ	Rd. 9 Dean Moore, San Francisco	LB	Rd. 5 Herb Wester, Cincinnati	OL
Exp. Bob Sherman, Atlanta	В	Rd. 10 Barry Tomasetti, Dallas	DL	Rd. 10 Joe Schuster, Philadelphia	DL
•		na. 10 barry fornasetti, banas	DL	,	
1966 AFL Draft				1989 NFL Draft	
Rd. 6 Dave Long, Houston	DE	1979 NFL Draft		Rd. 3 Marv Cook, New England	TE
Rd. 13 John Niland, Oakland	OG	Rd. 9 Tom Rusk, New York Giants	LB	Rd. 3 Bob Kratch, New York Giants	OL
		Rd. 12 Dave Becker, Chicago	DB	Rd. 3 Joe Mott, New York Jets	LB
1966 AFL Redshirt Draft				Rd. 12 Chuck Hartlieb, Houston	QB
Rd. 6 Joe Beauchamp, San Diego		1980 NFL Draft			
		Rd. 9 Dennis Mosley, Minnesota	RB	1990 NFL Draft	٥.
1967 NFL/AFL Draft		Rd. 9 Jim Swift, Seattle	TE	Rd. 7 Bill Anderson, Chicago	OL
Rd. 7 Bob Ziolkowski, Green Bay	T			Rd. 10 Brad Quast, New York Jets	LB
Rd. 13 Rich Gibbs, San Francisco	DB	1981 NFL Draft		1001 NEL Dueft	
		Rd. 2 John Harty, San Francisco	DL	1991 NFL Draft	DD
1969 NFL/AFL Draft	20	Rd. 11 Keith Chappelle, Atlanta	WR	Rd. 2 Nick Bell, LA Raiders Rd. 5 Merton Hanks, San Francisco	RB DB
Rd. 2 Ed Podolak, Kansas City	RB	Rd. 11 Matt Petrzelka, San Diego	OL	Rd. 10 Michael Titley, Miami	TE
Rd. 14 Al Bream, Kansas City	WR	1002 NEL D		Rd. 11 Tony Stewart, Seattle	RB
1970 NFL Draft		1982 NFL Draft Rd. 1 Ron Hallstrom, Green Bay (22nd)	ΟI	, , , , , , , , , , , , , , , , , , , ,	
Rd. 4 Paul Laaveg, Washington	OL	Rd. 1 Ron Hallstrom, Green Bay (22nd) Rd. 2 Andre Tippett, New England	OL LB	1992 NFL Draft	
Rd. 6 Mike Cilek, Cleveland	QB	rd. 2 Andre rippett, New England	LD	Rd. 7 Ron Geater, Denver	DL
Rd. 13 Rich Stepanek, Atlanta	OL	1983 NFL Draft		Rd. 8 Mike Saunders, Pittsburgh	RB
Rd. 16 Larry Ely, Cincinnati	LB	Rd. 5 Brett Miller, Atlanta	OL	Rd. 11 Rob Baxley, Phoenix	OL
• •		Rd. 6 Reggie Roby, Miami	P	Rd. 12 Matt Rodgers, Buffalo	QB
1971 NFL Draft		Rd. 8 Mark Bortz, Chicago	OL	_	
Rd. 6 Kerry Reardon, Kansas City	DB			1993 NFL Draft	
Rd. 9 Tim Sullivan, Minnesota	FB	1984 NFL Draft		Rd. 5 Mike Devlin, Buffalo	OL
Rd. 10 Layne McDowell, Boston	OL	Rd. 1 John Alt, Kansas City (21st)	OL	Rd. 6 Scott Davis, New York Giants	OL
		Rd. 4 Joel Hilgenberg, New Orleans	OL	Rd. 7 Danan Hughes, Kansas City	WR
1972 NFL Draft		Rd. 5 Norm Granger, Dallas	FB	1004 NEL Dueft	
Rd. 1 Craig Clemons, Chicago (12th)	DB	Rd. 6 Joe Levelis, Dallas	OL	1994 NFL Draft	DI
Rd. 6 Charles Bolden, Dallas	DB	Rd. 10 Dave Moritz, San Francisco	SE	Rd. 4 Mike Wells, Minnesota	DL
Rd. 9 Larry Horton, Chicago	DT	1005 NEL D		1005 NEL Droft	
1072 NEL Droft		1985 NFL Draft	F0	1995 NFL Draft	OI
1973 NFL Draft	O.	Rd. 2 Owen Gill, Seattle	FB	Rd. 6 Fritz Fequiere, Denver	OL
Rd. 7 John Muller, Green Bay Rd. 8 Craig Darling, Minnesota	OL OL	Rd. 2 Jon Hayes, Kansas City Rd. 3 George Little, Miami	TE DL	1996 NFL Draft	
Rd. 8 Bill Windauer, Baltimore	DT	Rd. 8 Dave Strobel, Cincinnati	DE	Rd. 3 Scott Slutzker, Indianapolis	TE
Rd. 15 Charles Cross, Pittsburgh	DB	na. 5 Dave Strobel, emerinan	DL	na. 5 Scott Slutzker, mulanapolis	1 🗆



1997	NFL Draft		2004	NFL Draft		2010	NFL Draft	
Rd. 1	Tom Knight, Arizona (9th)	DB	Rd. 1	Robert Gallery, Oakland (2nd)	OL	Rd. 1	Bryan Bulaga, Green Bay (23rd)	OL
Rd. 1	Ross Verba, Green Bay (30th)	OL	Rd. 2	Bob Sanders, Indianapolis	DB	Rd. 2	Pat Angerer, Indianapolis	LB
Rd. 3	Sedrick Shaw, New England	RB	Rd. 3	Nate Kaeding, San Diego	PK	Rd. 3	Amari Spievey, Detroit	DB
Rd. 4	Damien Robinson, Philadelphia	DB	Rd. 7	Jared Clauss, Tennessee	DL	Rd. 3	Tony Moeaki, Kansas City	TE
	·		Rd. 7	Erik Jensen, St. Louis	TE	Rd. 4	A. J. Edds, Miami	LB
1998	NFL Draft					Rd. 6	Kyle Calloway, Buffalo	OL
Rd. 3	Mike Goff, Cincinnati	OL	2005	NFL Draft			•	
Rd. 4	Tavian Banks, Jacksonville	RB		Matt Roth, Miami	DE	2011	NFL Draft	
Rd. 4	Tim Dwight, Atlanta	WR		Jonathan Babineaux, Atlanta	DL	Rd. 1	Adrian Clayborn, Tampa Bay (20th)	DE
Rd. 5	Kerry Cooks, Minnesota	DB	Rd. 4	Sean Considine, Philadelphia	DB	Rd. 4	Christian Ballard, Minnesota	DL
			Rd. 6	Tony Jackson, Seattle	TE	Rd. 5	Ricky Stanzi, Kansas City	QB
1000	NFL Draft			Pete McMahon, Oakland	OL	Rd. 5	Karl Klug, Tennessee	DL
				, , , , , , , , , , , , , , , , , , , ,		Rd. 5	Julian Vandervelde, Philadelphia	OL
Rd. 3	Jared DeVries, Detroit	DL DB	2006	NFL Draft		Rd. 6	Tyler Sash, New York Giants	DB
Rd. 6	Eric Thigpen, Atlanta	DB	Rd. 1	Chad Greenway, Minnesota (17th)	LB		,,,,,,,,,,,,,,,,,,,,,,,,,,,,,,,,,,,,,,,	
	NIEL D. G		Rd. 3	Abdul Hodge, Green Bay	LB	2012	NFL Draft	
	NFL Draft		nu. 3	Abdul Houge, Green bay	LD	Rd. 1	Riley Reiff, Detroit (23rd)	OL
	Austin Wheatley, New Orleans	TE	2007	NEL Dueft		Rd. 4	Mike Daniels, Green Bay	DL
Rd. 6	Matt Bowen, St. Louis	DB		NFL Draft		Rd. 5	Adam Gettis, Washington	OL
			Rd. 3		OL	Rd. 5	Shaun Prater, Cincinnati	DB
2001	NFL Draft			Scott Chandler, San Diego	TE	Rd. 6	Marvin McNutt, Jr. , Philadelphia	WR
Rd. 6	Kevin Kasper, Denver	WR	Rd. 7	Mike Elgin, New England	OL	Rd. 7	Jordan Bernstine, Washington	DB
	•					na. 7	Jordan bernstine, washington	טט
2002	NFL Draft			NFL Draft		2012	NEL Dueft	
	Ladell Betts, Washington	RB		Charles Godfrey, Carolina	DB		S NFL Draft	-
	Aaron Kampman, Green Bay	DL		Ken Iwebema, Arizona	DE	Rd. 5	Micah Hyde, Green Bay	DB
Rd. 6	Kahlil Hill, Atlanta	WR	Rd. 6	Mike Humpal, Pittsburgh	LB			
	, /						NFL Draft	
2003	NFL Draft		2009	NFL Draft			C.J. Fiedorowicz, Houston	TE
Rd. 1	Dallas Clark, Indianapolis (24th)	TE	Rd. 3	Shonn Greene, New York Jets	RB	Rd. 3	Christian Kirksey, Cleveland	LB
Rd. 2	Eric Steinbach, Cincinnati	OL	Rd. 3	Bradley Fletcher, St. Louis	DB	Rd. 4	Anthony Hitchens, Dallas	LB
Rd. 2	Bruce Nelson, Carolina	C	Rd. 4	Seth Olsen, Denver	OL			
Rd. 5	Derek Pagel, New York Jets	DB	Rd. 6	Brandon Myers, Oakland	TE	2015	NFL Draft	
	_	- 1		•		Rd. 1	Brandon Scherff, Washington (5th	ı) OL
Rd. 5	Ben Sobieski, Buffalo	OL				Rd. 3	Carl Davis, Baltimore	DL
		'				Rd. 4	Andrew Donnal, St. Louis	OL

Exp. - - expansion selections

Hawkeyes in the Super Bowl						
Player		Super Bowl	Player		Super Bowl	
	Chicago	-		Giants/Patriots		
Bryan Bulaga	Green Bay	2011	Paul Krause	_Minnesota	1970, 1974, 1975, 1977	
Dallas Clark	Indianapolis	2007, 2010	Curt Merz	_ Kansas City	1967	
Sean Considine_	Baltimore	2012	Tony Moeaki	_Seattle	_ 2014	
Mike Devlin	Buffalo	1994	James Morris	New England	_ 2014	
Tim Dwight	Atlanta	1999	Bruce Nelson	Carolina	_ 2004	
Melvin Foster	Dallas	1993	John Niland	_Dallas	1971, 1972	
Merton Hanks	San Francisco	1995	Karl Noonan	_Miami	1971, 1972	
Ronnie Harmon _	San Diego Chargers_	1995	Ed Podolak	_ Kansas City	_ 1970	
John Harty	San Francisco	1982	Mike Reilly	_Minnesota	_ 1970	
Jonathan Hayes _	Pittsburgh	1996	Reggie Roby	_ Miami	1985	
Jay Hilgenberg	Chicago	1986	Matt Rodgers	_Buffalo	1993	
Wally Hilgenberg	Minnesota	1970, 1974, 1975, 1977	Bob Sanders	_Indianapolis	2007, 2010	
Ken Iwebema	Arizona	2009	Tyler Sash	_ New York Giants	2012	
Erik Jensen	Pittsburgh	2006	Jeff Tarpinian	New England	_ 2012	
Jim Jensen	Denver	1978	Andre Tippett	New England	1986	
Bob Jeter	Green Bay	1967	Ross Verba	_ Green Bay	1997	
C.J. Jones	New England	2008	Marshal Yanda	_Baltimore	2012	
Kevin Kasper	New England	2005				



Hawkeyes in the NFL (as of June, 2015)

Player	Pos	Current Team	NFL Service
Jonathan Babineaux		Atlanta Falcons	10 years
Conor Boffeli			1 year
Bryan Bulaga	OL	Green Bay Packers	5 years
Scott Chandler			8 years
Adrian Clayborn	DE	Atlanta Falcons	4 years
Colin Cole			
Mike Daniels			3 years
Carl Davis	DL	Baltimore Ravens	1st year
Andrew Donnal	OL	St. Louis Rams	1st year
James Ferentz	OL	Houston Texans	1 year
C.J. Fiedorowicz	TE	Houston Texans	1 year
Bradley Fletcher	DB	Philadelphia Eagles	6 years
Adam Gettis	OL	New York Giants	3 years
Charles Godfrey	DB		
Shonn Greene	RB		
Chad Greenway	LB	Minnesota Vikings	9 years
Anthony Hitchens	LB	Dallas Cowboys	1 year
Micah Hyde	DB	Green Bay Packers	2 year
Christian Kirksey	LB	Cleveland Browns	1 year
Karl Klug	DL	Tennessee Titans	4 years
Tony Moeaki	TE	Atlanta Falcons	5 years
James Morris	LB	New England Patriots	1 year
Brandon Myers	TE		
Shaun Prater			
Riley Reiff			3 years
Allen Reisner			4 years
Brandon Scherff	OL		
Ricky Stanzi			
Jeff Tarpinian			
Matt Tobin			
Julian Vandervelde	OL		
Marshal Yanda			

Free Agents

Player	Pos	Current Team	NFL Service
Quinton Alston	LB	Tampa Bay Buccaneers	1st year
A.J. Edds	LB	New York Jets	5 years
Casey Kreiter	LS	Dallas Cowboys	1 year
John Lowdermilk	DB	San Diego Chargers	1st year
Kevonte Martin-Manley	WR	Cleveland Browns	1st year
Damond Powell	WR	Arizona Cardinals	1st year
Louis Trinca-Pasat	DL	St. Louis Rams	1st year
Mark Weisman	FB	Cincinnati Bengals	1st year
Ray Hamilton	TE	Dallas Cowboys	1st year

Hawkeyes in the Canadian Football League

Player	_Pos	_Current Team	_ CFL Service
Jovon Johnson	_ DB	Winnipeg	_ 7 years
Nolan MacMillan	_ OL	_Ottawa	_ 1 year
Drew Tate	_ QB	Calgary	_ 8 years



Name	Pos	Teams	Years	Name	_Pos	Teams	Years
Sam Aiello	_OL _	Bears	2004	Larry Ferguson	RB _	Lions	1963
		_ Chiefs		*C.J. Fiedorowicz	TE _	_ Texans	2014-
Jeremy Allen	_FB _	Vikings	2002-03	Darrell Fisher	HB _	Buffalo	1925
Pat Angerer	LB _	_ Colts	2010-13	Bill Fleckenstein	G	Bears	1925-30
*Jonathan Babineaux	DL_	Falcons	2005-	Zeron Flemister	TE _	_ Redskins, Patriots & Raiders _	2000-05
Frank Balaz	В	Packers	1939-41	*Bradley Fletcher	DB	Rams & Eagles	2009-
Jason Baker	Р	49ers, Chiefs, Colts & Panthers	2001-11	Bob Fosdick	G	Minneapolis & Rock Island	1923-24
		Vikings				New York Yankees	
		Jaguars & Saints 199		Nick Gallery	D P	lets	1997-98
		Cardinals		Robert Gallery		Jets _ Raiders, Seahawks	2004-11
Rick Rayloss	DR _	Vikings	1080	Chris Gambol	OL_	Colts, Chargers, Lions & Patriot	200 7 11
				Pon Coator	OL _	Propos	.3 _ 1007-01 1002
Las Daldina	ν _P _	Bears	1900	Kon Geater	DL _	_ Broncos _ Redskins, Steelers & Giants _	1992
Les Belding	_ E	_ Rock Island	1925	*Adam Gettis	_ UL _	_ Kedskins, Steelers & Glants _	2012-
NICK REII	_KR _	Raiders	1991-93	BIII Glasgow	HR	_ Portsmouth & Chicago Cardina	als1931
Jordan Bernstine	DR _	Redskins _ Redskins, Saints	2012	Jim Gibbons	E	_ Lions _ Bengals & Browns	1958-68
Ladell Betts	_RB _	Redskins, Saints	2002-11	Damon Gibson	_ WR _	Bengals & Browns	1998-99
*Conor Boffeli	OL _	Bears	2014-	Owen Gill	FB _	_ Seahawks, Rams & Buccaneers	1985-87
Mark Bortz	_OL _	Bears	1983 94	*Charles Godfrey	_ DB _	Falcons & Panthers	2008-
Matt Bowen	DB _	_ Rams, Packers, Redskins & Bills	2000-06	Mike Goff	OL _	_ Bengals, Chargers & Chiefs	1998-2009
		Browns & Eagles		Norm Granger	FB	_ Cowboys	1984
Bill Briggs	DF	Redskins	1966-67	*Shonn Greene	RB	Jets & Titans	2009-
Andy Brodell	WR	Packers	2009	*Chad Greenway	LR	Vikings	2006-
Maurice Brown	W/P	Saints	2009			Bears	
Pob Pruggoman	ΛΛ.Γ		2000 11				
nob bruggeman	_OL _	_ Buccaneers, Falcons, Chiefs	∠009-11	Haroid Griffen		_ Packers	1928
		Packers		Lorin Haggerty	FB _	_ Brooklyn	1930
		Bills		Mike Haight	OL _	_ Jets & Redskins	1986-92
Greg Castillo	DB _	_ Chiefs	2013	John Hall	T	Giants	1955
Edgar Cervantes	_FB _	Giants	2004	Ron Hallstrom	OL _	_ Packers & Eagles	1982-93
Nathan Chandler	QB _	Bills	2004	Merton Hanks	_ DB _	49ers & Seahawks	1991-99
*Scott Chandler	TE	Chargers, Cowboys, Bills & Pati	riots 2007-			_ Seahawks & Chiefs	
Don Chelf	G	Bills	1960-61	Ronnie Harmon	RB	Bills, Chargers & Oilers	1986-97
		Colts, Buccaneers, Ravens				_ Oilers	
		Titans					
*Advice Claubers	DE _	Bussenses & Falsons	2004-00	Jonathan Hayes	DL _	_ 49ers	1005-06
		Buccaneers & Falcons				_ Chiefs & Steelers	
		Bears				_ Columbus	
*Colin Cole	DT _	_ Vikings, Packers, Seahawks		Anthony Herron	DL _	Lions	2001-03
		& Panthers20		Brad Herman	TE _	Patriots	2012
Sean Considine	DB _	Eagles, Jaguars, Ravens	2005-12			Bears, Browns & Saints	
Marv Cook	TE _	Patriots, Bears & Rams	1989-95	Joel Hilgenberg	OL _	Saints	1984-93
Kerry Cooks	DB _	_ Vikings, Packers & Seahawks	1998-2001	Wally Hilgenberg	LB _	_ Lions & Vikings	1964-79
		Redskins		Kahlil Hill	WR	Falcons & Seahawks	2002-03
		Brooklyn		Fd Hinkel	- WR	Colts	 2006
Dave Croston	 	_ Packers	1987-89	*Anthony Hitchens	IR	_ Cowboys	2014-
*Mike Daniels	DI _	_ Packers	2012	Abdul Hodge	LD _	Packers, Bengals & Panthers	2006-10
"Cari Davis	DL _	_ Ravens	2015-			_ Chargers	
		Browns & Dolphins		DICK Hoerner	KB _	Rams	1947-51
Scott Davis	_OL _	Giants	1993-97	Larry Horton	DI _	_ Bears	19/2-/3
John Derby	_LB _	Lions	1992-93	Danan Hughes	_ WR _	Chiefs & Saints	1993-98
Joe Devlin	_OL _	Bills	1976 89			Steelers	
Mike Devlin	_OL _	Bills & Cardinals	1993-99	Jeremiha Hunter	LB _	Saints	2011
Jared DeVries	DL _	Lions	1999-2010	*Micah Hyde	_ DB _	Packers	2013-
Dan Dickel	LB	Colts & Lions	1974-78	Ken Iwebema	DE	_ Cardinals	2008-11
		Lions				Seahawks & Giants	
		Rams		Frik Jensen	 TF	Rams & Steelers	2004-05
Farl Douthitt	DB _	Bears	1075	Ernio loncon	'	_ Cleveland	1021
Latt Doutilitt	DD _	Dedis	1007.00	lim longon	I	Cleveland Cowboys, Broncos & Packers 19	1931
		_ Packers		Jim Jensen	KD _	_ COWDOYS, BIORCOS & Packers 19	10-77, 7982
		_ Cowboys		Leo Jensvoia	_ GR [_]	Bears _Packers & Bears	1931
		_ Falcons, Chargers, Patriots & Jets	1998-2006	Bob Jeter	_ DB _	Packers & Bears	1963-73
*A.J. Edds	_LB _	_ Dolphins, Colts, Patriots		D.J. Johnson	_ DB _	_ Jets	2004-06
		& Jets 2010-	2012; 2014	C.J. Jones	_ WR _	_ Browns, Seahawks, Bengals	
Quinn Early	WR	Chargers, Saints, Bills & Jets	1988-98			_ Browns, Seahawks, Bengals & Broncos	2003-09
		Patriots & Colts		Mike Jones	OL	_ Chargers & Bears	2007-08
Harold Fly	<u>-</u> -	Bears	1932	Max Kadesky	 F	Rock Island	1923
l arry Fly	. J IR	Bears 1 Bengals & Bears 1	970-71 75	Nate Kaeding	DK	_ Chargers	2004-12
Dick Evans	- ը _	_ beligais & beats l	1040 49				
DICK LVAIIS		_ Packers	1046,43	Alov Karra	D_	_ Packers & Jaguars	1050 70
ioin Farmer	_KR _	Rams & Redskins	1946-48	Alex Karras	UI _	_ Lions	1958-/0
onipley Farroh	_G	Steelers	1938	Kevin Kasper	_ WR _	_ Broncos, Cardinals, Patriots	
Brian Ferentz	OL_	Falcons	2007			& Seahawks	2001-07
	\circ	Texans	201/-	l lim Kaana	F	Bears & Packers	10/6 52

Name	_ Pos	Teams	Years
Larry Ferguson	RB _	_ Lions	1963
		Texans	
Darrell Fisher	HR _	Buffalo	1925
Zoron Flomistor	G	Bears _ Redskins, Patriots & Raiders	2000 05
*Bradley Flotcher		Neuskiis, Patriots & Naiders	2000-05
Bob Foodick	_ DB _	_ Rams & Eagles _ Minneapolis & Rock Island	1023-24
Was Fry	G RR	New York Yankees	1923-24
Nick Gallery	ND P	_ Jets	1997-98
Robert Gallery		Raiders, Seahawks	2004-11
Chris Gambol	OL	_ Colts, Chargers, Lions & Patriots _	1987-91
*Adam Gettis	OL	_ Broncos _ Redskins, Steelers & Giants	2012-
Bill Glasgow	HB _	Portsmouth & Chicago Cardinals	1931
Jim Gibbons	E	_ Lions	_ 1958-68
Damon Gibson	_ WR _	Bengals & Browns Seahawks, Rams & Buccaneers	_ 1998-99
Owen Gill	FB _	_ Seahawks, Rams & Buccaneers _	_ 1985-87
*Charles Godfrey	_ DB _	Falcons & Panthers 1 _ Bengals, Chargers & Chiefs 1	2008-
Mike Goff	OL _	_ Bengals, Chargers & Chiefs 1	998-2009
Norm Granger	FB _	_ Cowboys	1984
*Shonn Greene	RB _	_ Jets & Titans	2009-
*Chad Greenway	LB _	_ Vikings	2006-
		Bears	
Harold Griffen		_ Packers	1928
Lorin Haggerty	LR _	_ Brooklyn _ Jets & Redskins	1006.02
JOHN Hallstrom	'	_ Giants _ Packers & Eagles	1002 02
Morton Hanks	OL _	49ers & Seahawks	1902-93
		Seahawks & Chiefs	
Ronnie Harmon	RB	Bills, Chargers & Oilers	1986-97
Chuck Hartlieh	OB _	_ Oilers	1989
John Harty	_ QD _	49ers	
Jonathan Haves	TE	Chiefs & Steelers	1985-96
John Heidt	c	Columbus	1923, 26
		Lions	
Brad Herman	TE	Patriots	2012
Jay Hilgenberg	OL _	Bears, Browns & Saints	_ 1981-93
Joel Hilgenberg	OL _	Saints	_ 1984-93
Wally Hilgenberg	LB _	_ Lions & Vikings	_ 1964-79
		Falcons & Seahawks	
Ed Hinkel	_ WR _	Colts	
*Anthony Hitchens_			2014-
		Packers, Bengals & Panthers	
Howard Hodges	DE _	Chargers	_ 2004-06
Dick Hoerner	KB	Rams	_ 194/-51
		_Bears	
		_ Chiefs & Saints	
Ivilke numpal	ı b — гр –	_ Steelers _ Saints	2008
Ken lwebens	_ חב _ חם _	Packers _ Cardinals	2013- 2008 11
Tony Jackson	DL _ TF	Cardinals Seahawks & Giants	2005-11
		_ Rams & Steelers	
Frnie lensen	'	_ Cleveland	1931
		Cowboys, Broncos & Packers 1976	
		_ Bears	
Bob Jeter	DB DB	Packers & Bears	1963-73
D.J. Johnson	_ DB	_ Jets	2004-06
		Browns, Seahawks, Bengals	
		& Broncos	2003-09
Mike Jones	OL _	_ Chargers & Bears	_ 2007-08
		Rock Island	
Nate Kaeding	PK _	Chargers	2004-12
Aaron Kampman	DL _	Packers & Jaguars	_ 2002-11
Alex Karras	DT _	_ Lions	_ 1958-70
Kevin Kasper	_ WR _	_ Broncos, Cardinals, Patriots	
	_	& Seahawks	_ 2001-07



		Teams	
Matt Kelsh	E	_ Brooklyn	1930
Mitch King	DL _	_ Titans, Colts, Saints 2	009-11
"Christian Kirksey_	LB _	Browns Bears, Steelers, Patriots & Raiders 1	
*Karl Klug	'	_ Titans	2011 -
Tom Knight	DB	_ Cardinals, Patriots & Ravens 199	7-2003
		Giants & Patriots 1	
Paul Krause	DB _	_ Redskins & Vikings 1	964-80
		_ Jets 2	
Paul Laaveg	os _	_ Redskins 1	970-75
Bill Lapham	C	_ Eagles & Vikings 1	960-61
		_ Raiders & Buccaneers1	
George Lewis	QB _ I R	_ Packers 1 _ Dolphins 1	2005
Mac Lewis	OT	Bears	1958
		Dolphins1	
Chuck Long	QB _	_ Lions & Rams 1	986-94
		_ Cardinals & Saints 1	
Tyler Luebke	DL _	_ Redskins	2005
		_ Bears	
Bryan Mattican	E	_ Bears2 _ Jets, Ravens, Rams, Chiefs2	1931 1931
Jeremy McKinney	_ DE/OL.	_ Jets, Ravens, Rams, Chiefs 2 _ Rams, Browns, Texans & Cowboys 1	998-02
Pete McMahon	OL	Raiders & Browns 2	005-06
Marvin McNutt, Jr.	WR	_ Eagles, Dolphins, Panthers, Redskins 2	2012-14
Miguel Merrick	DB	_ Chargers	2007
Bus Mertes	B	Bears, Dons, Colts, & Giants 1	945-50
Curt Merz	E		962-68
Ed Miles	LB _	_ Dolphins & Falcons 2	007-08
		Falcons, Chargers and Jets1	
Paul Minnick	G	_ Falcons 1971 _ Packers 1	-/2, /4 028-20
Devon Mitchell	U DB	lions 1	986-89
Charlie Mockmore	55 _	_ Lions 1 _ Rock Island	1920
*Tony Moeaki	TE _	_ Chiefs, Bills, Seahawks & Falcons	2010-
Dean Moore	LB	_ 49ers	1978
*James Morris	LB	Patriots	_2014-
Joe Mott		1	989-93
*Brandon Myers	!_	_ Raiders, Giants & Buccaneers	_2009-
Denny Myers	т		1031
Denny Myers Bruce Nelson	T	Panthers 2	1931 003-05
Bruce Nelson	C	Panthers 2 Brooklyn	003-05
Bruce Nelson Don Nelson	C G	_ Panthers 2	003-05 1937
Bruce Nelson Don Nelson Bruno Niedziela John Niland	C G T OG _	_ Panthers 2 _ Brooklyn _ Chicago Rockets (AAFC) _ Cowboys & Eagles 1	003-05 1937 1947 966-76
Bruce Nelson Don Nelson Bruno Niedziela John Niland Jerry Niles	C G T OG _ B	_ Panthers 2 _ Brooklyn Chicago Rockets (AAFC) Cowboys & Eagles 1 _ Giants 1	003-05 1937 1947 966-76 946-47
Bruce Nelson Don Nelson Bruno Niedziela John Niland Jerry Niles John Nocera	C G T OG _ B LB _	_ Panthers 2 _ Brooklyn Chicago Rockets (AAFC) Cowboys & Eagles 1 _ Giants 1 _ Eagles & Broncos 1	003-05 1937 1947 966-76 946-47 959-63
Bruce Nelson Don Nelson Bruno Niedziela John Niland Jerry Niles John Nocera Karl Noonan	C T OG _ B LB _ E	Panthers 2 Brooklyn 2 Chicago Rockets (AAFC) 3 Cowboys & Eagles 1 Giants 1 Eagles & Broncos 1 Dolphins 1	003-05 1937 1947 966-76 946-47 959-63 966-72
Bruce Nelson	C T OG _ B LB _ E	_ Panthers 2 _ Brooklyn Chicago Rockets (AAFC) Cowboys & Eagles 1 _ Giants 1 _ Eagles & Broncos 1 _ Dolphins 1 _ Chargers 1	003-05 1937 1947 966-76 946-47 959-63 966-72 960-66
Bruce Nelson	C G T OG _ B LB _ E E LB _	Panthers 2 Brooklyn 2 Chicago Rockets (AAFC) 3 Cowboys & Eagles 1 Giants 1 Eagles & Broncos 1 Dolphins 1 Chargers 1 Bears 1	003-05 1937 1947 966-76 946-47 959-63 966-72 960-66 986-88
Bruce Nelson	C C C C F DG B LB E LB LB LB LB DL CL	Panthers 2 Brooklyn 2 Chicago Rockets (AAFC) 3 Cowboys & Eagles 1 Giants 1 Eagles & Broncos 1 Dolphins 1 Chargers 1 Bears 1 Broncos, Vikings, Colts 2	003-05 1937 1947 966-76 946-47 959-63 966-72 960-66 986-88 009-12
Bruce Nelson Don Nelson Bruno Niedziela John Niland Jerry Niles John Nocera Karl Noonan Don Norton Jay Norvell Seth Olsen Forrest Olson	C C C C C F LB E LB LB CL C C C C	Panthers 2 Brooklyn 2 Chicago Rockets (AAFC) 3 Cowboys & Eagles 1 Giants 1 Eagles & Broncos 1 Dolphins 1 Chargers 1 Bears 1 Broncos, Vikings, Colts 2 New York Yankees 2	003-05 1937 1947 966-76 946-47 959-63 966-72 960-66 986-88 009-12 1927
Bruce Nelson Don Nelson Bruno Niedziela John Niland Jerry Niles John Nocera Karl Noonan Don Norton Jay Norvell Seth Olsen Forrest Olson Glenn Olson Lowell Otte	C C C G T OG B LB E E LB OL G HB E E	Panthers 2 Brooklyn 2 Chicago Rockets (AAFC) 3 Cowboys & Eagles 1 Giants 1 Eagles & Broncos 1 Dolphins 1 Chargers 1 Bears 1 Broncos, Vikings, Colts 2 New York Yankees 2 Cleveland 8 Buffalo 9	003-05 1937 1947 966-76 946-47 959-63 966-72 960-66 986-88 009-12 1927 1940 1927
Bruce Nelson Don Nelson Bruno Niedziela John Niland Jerry Niles John Nocera Karl Noonan Don Norton Jay Norvell Seth Olsen Forrest Olson Glenn Olson Lowell Otte Derek Pagel	C C	Panthers 2 Brooklyn 2 Chicago Rockets (AAFC) 3 Cowboys & Eagles 1 Giants 1 Eagles & Broncos 1 Dolphins 1 Chargers 1 Bears 1 Broncos, Vikings, Colts 2 New York Yankees 2 Cleveland 3 Buffalo 3 Jets 2	003-05 1937 1947 966-76 946-47 959-63 966-72 960-66 986-88 009-12 1927 1940 1927 003-05
Bruce Nelson Don Nelson Bruno Niedziela John Niland Jerry Niles John Nocera Karl Noonan Don Norton Jay Norvell Seth Olsen Forrest Olson Glenn Olson Lowell Otte Derek Pagel Oran Pape	C C	Panthers	003-05
Bruce Nelson Don Nelson Bruno Niedziela John Niland Jerry Niles John Nocera Karl Noonan Don Norton Jay Norvell Seth Olsen Forrest Olson Glenn Olson Lowell Otte Derek Pagel Oran Pape Marcus Paschal	C C	Panthers	003-05 1937 1947 966-76 946-47 959-63 966-72 960-66 986-88 009-12 1927 1940 1927 003-05 0, 32-33 007-11
Bruce Nelson Don Nelson Bruno Niedziela John Niland Jerry Niles John Nocera Karl Noonan Don Norton Jay Norvell Seth Olsen Forrest Olson Glenn Olson Lowell Otte Derek Pagel Oran Pape Marcus Paschal Warren Peiffer	C C	Panthers 2 Brooklyn Chicago Rockets (AAFC) 1 Cowboys & Eagles 1 Giants 1 Eagles & Broncos 1 Dolphins 1 Chargers 1 Bears 1 Broncos, Vikings, Colts 2 New York Yankees 1 Cleveland Buffalo 1 Jets 2 Packers, Redskins & Eagles 1930 Eagles, Falcons, Ravens 2 Saints, Raiders 1	003-05 1937 1947 966-76 946-47 959-63 966-72 960-66 986-88 009-12 1927 1940 1927 003-05 0, 32-33 007-11 976-77
Bruce Nelson Don Nelson Bruno Niedziela John Niland Jerry Niles John Nocera Karl Noonan Don Norton Jay Norvell Seth Olsen Forrest Olson Glenn Olson Lowell Otte Derek Pagel Oran Pape Marcus Paschal Warren Peiffer Bill Perkins	C C	Panthers 2 Brooklyn Chicago Rockets (AAFC) 1 Cowboys & Eagles 1 Giants 1 Eagles & Broncos 1 Dolphins 1 Chargers 1 Bears 1 Broncos, Vikings, Colts 2 New York Yankees 1 Cleveland Buffalo 1 Jets 2 Packers, Redskins & Eagles 1930 Eagles, Falcons, Ravens 2 Saints, Raiders 1 Jets 1	003-05 1937 1947 966-76 946-47 959-63 966-72 960-66 986-88 009-12 1927 1940 1927 003-05 0, 32-33 007-11 976-77 1963
Bruce Nelson Don Nelson Bruno Niedziela John Niland Jerry Niles John Nocera Karl Noonan Don Norton Jay Norvell Seth Olsen Forrest Olson Glenn Olson Lowell Otte Derek Pagel Oran Pape Marcus Paschal Warren Peiffer Bill Perkins Carl Pignatelli	C C C C C C C F C C C C C C C C C C C C C C C C C D B E D B D B D T F B F B F B F B F B F B F B F B F B F B	Panthers 2 Brooklyn 2 Chicago Rockets (AAFC) 3 Cowboys & Eagles 1 Giants 1 Eagles & Broncos 1 Dolphins 1 Chargers 1 Bears 1 Broncos, Vikings, Colts 2 New York Yankees 1 Cleveland Buffalo 1 Jets 2 Packers, Redskins & Eagles 1930 Eagles, Falcons, Ravens 2 Saints, Raiders 1 Jets 1 Jets 1 Jets 1 Leveland 1 Leveland 2 Leveland 3 Leveland 4 Leveland 5 Leveland 6 Leveland 7 Leveland 8 Leveland 9 Leve	003-05 _ 1937 _ 1947 966-76 946-47 959-63 966-72 960-66 986-88 009-12 _ 1927 _ 1940 _ 1927 003-05 0, 32-33 007-11 976-77 _ 1963 _ 1931
Bruce Nelson Don Nelson Bruno Niedziela John Niland Jerry Niles John Nocera Karl Noonan Don Norton Jay Norvell Seth Olsen Forrest Olson Glenn Olson Lowell Otte Derek Pagel Oran Pape Marcus Paschal Warren Peiffer Bill Perkins Carl Pignatelli Ed Podolak	C C	Panthers 2 Brooklyn Chicago Rockets (AAFC) Cowboys & Eagles 1 Giants 1 Eagles & Broncos 1 Dolphins 1 Chargers 1 Bears 1 Bears 1 Broncos, Vikings, Colts 2 New York Yankees Cleveland Buffalo Jets 2 Packers, Redskins & Eagles 1930 Eagles, Falcons, Ravens 2 Saints, Raiders 1 Jets 1 Jets 1 Jets 1 Jets 1 Jets 1 Jets 1	003-05 _ 1937 _ 1947 966-76 946-47 959-63 966-72 960-66 986-88 009-12 _ 1927 _ 1940 _ 1927 003-05 0, 32-33 007-11 976-77 _ 1963 _ 1931 969-77
Bruce Nelson Don Nelson Bruno Niedziela John Niland Jerry Niles John Nocera Karl Noonan Don Norton Jay Norvell Seth Olsen Forrest Olson Glenn Olson Lowell Otte Derek Pagel Oran Pape Marcus Paschal Warren Peiffer Bill Perkins Carl Pignatelli Ed Podolak David Porter Scott Pospisil	C C C C G T OG B LB E DL C C HB E DB DB DT FB FB RB OL DL DG DG DL DG DG DL	Panthers 2 Brooklyn Chicago Rockets (AAFC) Cowboys & Eagles 1 Giants 1 Eagles & Broncos 1 Dolphins 1 Chargers 1 Bears 1 Broncos, Vikings, Colts 2 New York Yankees Cleveland Buffalo Jets 2 Packers, Redskins & Eagles 1930 Eagles, Falcons, Ravens 2 Saints, Raiders 1 Jets 1 Jets 1 Jets 1 Jets 2 Cleveland Chiefs 1 Jets 2 And Chiefs 1 Packers & Bills 2 Chargers 2 Comboo Sea Control C	003-0519371947 966-76 946-47 959-63 966-72 960-66 986-88 009-12192719401927 003-05 0,32-33 007-11 976-7719631931 969-77 003-04 002-03
Bruce Nelson Don Nelson Bruno Niedziela John Niland Jerry Niles John Nocera Karl Noonan Don Norton Jay Norvell Seth Olsen Forrest Olson Glenn Olson Lowell Otte Derek Pagel Oran Pape Marcus Paschal Warren Peiffer Bill Perkins Carl Pignatelli Ed Podolak David Porter Scott Pospisil *Shaun Prater	C C	Panthers 2 Brooklyn Chicago Rockets (AAFC) Cowboys & Eagles 1 Giants 1 Eagles & Broncos 1 Dolphins 1 Chargers 1 Bears 1 Broncos, Vikings, Colts 2 New York Yankees Cleveland Buffalo Jets 2 Packers, Redskins & Eagles 1930 Eagles, Falcons, Ravens 2 Saints, Raiders 1 Jets 1 Jets 1 Jets 2 Cleveland 5 Lets 2 Packers & Bills 2 Chargers 1 Packers & Bills 2 Chargers 2 Bengals, Eagles & Vikings 2	003-05 _ 1937 _ 1947 966-76 946-47 959-63 966-72 960-66 986-88 009-12 _ 1927 _ 1940 _ 1927 003-05 0, 32-33 007-11 976-77 _ 1963 _ 1931 969-77 003-04 002-03 _ 2012-
Bruce Nelson Don Nelson Bruno Niedziela John Niland Jerry Niles John Nocera Karl Noonan Don Norton Jay Norvell Seth Olsen Forrest Olson Glenn Olson Lowell Otte Derek Pagel Oran Pape Marcus Paschal Warren Peiffer Bill Perkins Carl Pignatelli Ed Podolak David Porter Scott Pospisil *Shaun Prater Ken Price	C G G T OG G G G G G G G G G G G G G G G	Panthers 2 Brooklyn Chicago Rockets (AAFC) Cowboys & Eagles 1 Giants 1 Eagles & Broncos 1 Dolphins 1 Chargers 1 Bears 1 Broncos, Vikings, Colts 2 New York Yankees Cleveland Buffalo Jets 2 Packers, Redskins & Eagles 1930 Eagles, Falcons, Ravens 2 Saints, Raiders 1 Jets 1 Jets 1 Cleveland Chiefs 1 Packers & Bills 2 Chargers 2 Bengals, Eagles & Vikings 2 Bengals, Eagles & Vikings 2 Bengals, Eagles & Vikings 2 Patriots 2 Bengals, Eagles & Vikings 2 Patriots 2 Bengals, Eagles & Vikings 2	003-0519371947 966-76 946-47 959-63 966-72 960-66 986-88 009-12192719401927 003-05 0,32-33 007-11 976-7719631931 969-77 003-04 002-03 2012- 1971
Bruce Nelson Don Nelson Bruno Niedziela John Niland Jerry Niles John Nocera Karl Noonan Don Norton Jay Norvell Seth Olsen Forrest Olson Glenn Olson Lowell Otte Derek Pagel Oran Pape Marcus Paschal Warren Peiffer Bill Perkins Carl Pignatelli Ed Podolak David Porter Scott Pospisil *Shaun Prater Ken Price Derek Price	C G G G G G G G G G G G G G G G G G G G	Panthers 2 Brooklyn Chicago Rockets (AAFC) Cowboys & Eagles 1 Giants 1 Eagles & Broncos 1 Dolphins 1 Chargers 1 Bears 1 Broncos, Vikings, Colts 2 New York Yankees Cleveland Buffalo Jets 2 Packers, Redskins & Eagles 1930 Eagles, Falcons, Ravens 2 Saints, Raiders 1 Jets 1 Cleveland Chiefs 1 Packers & Bills 2 Chargers 2 Bengals, Eagles & Vikings 2 Bengals, Eagles & Vikings 2 Patriots 1 Lions 2	003-05 _ 1937 _ 1947 966-76 946-47 959-63 966-72 960-66 986-88 009-12 _ 1927 _ 1940 _ 1927 003-05 0,32-33 007-11 976-77 _ 1963 _ 1931 969-77 003-04 002-03 _ 2012 1971 _ 1996
Bruce Nelson Don Nelson Bruno Niedziela John Niland Jerry Niles John Nocera Karl Noonan Don Norton Jay Norvell Seth Olsen Forrest Olson Glenn Olson Lowell Otte Derek Pagel Oran Pape Marcus Paschal Warren Peiffer Bill Perkins Carl Pignatelli Ed Podolak David Porter Scott Pospisil *Shaun Prater Ken Price Derek Price	C G G G G G G G G G G G G G G G G G G G	Panthers 2 Brooklyn Chicago Rockets (AAFC) Cowboys & Eagles 1 Giants 1 Eagles & Broncos 1 Dolphins 1 Chargers 1 Bears 1 Broncos, Vikings, Colts 2 New York Yankees Cleveland Buffalo Jets 2 Packers, Redskins & Eagles 1930 Eagles, Falcons, Ravens 2 Saints, Raiders 1 Jets 1 Cleveland 5 Lets 2 Packers & Bills 2 Cleveland 5 Cleveland 6 Chiefs 1 Packers & Bills 2 Chargers 2 Bengals, Eagles & Vikings 2 Patriots 1 Lions 2 Packers, Packers, Bengals, Vikings, Lio	003-05 _ 1937 _ 1947 966-76 946-47 959-63 966-72 960-66 986-88 009-12 _ 1927 _ 1940 _ 1927 003-05), 32-33 007-11 976-77 _ 1963 _ 1931 969-77 003-04 002-03 _ 2012 1971 _ 1996 ns
Bruce Nelson Don Nelson Bruno Niedziela John Niland Jerry Niles John Nocera Karl Noonan Don Norton Jay Norvell Seth Olsen Forrest Olson Glenn Olson Lowell Otte Derek Pagel Oran Pape Marcus Paschal Warren Peiffer Bill Perkins Carl Pignatelli Ed Podolak David Porter Scott Pospisil *Shaun Prater Ken Price Derek Price Alvin Randolph	C C C C C C C F C C F C	Panthers 2 Brooklyn Chicago Rockets (AAFC) Cowboys & Eagles 1 Giants 1 Eagles & Broncos 1 Dolphins 1 Chargers 1 Bears 1 Broncos, Vikings, Colts 2 New York Yankees Cleveland Buffalo Jets 2 Packers, Redskins & Eagles 1930 Eagles, Falcons, Ravens 2 Saints, Raiders 1 Jets 1 Jets 1 Cleveland 5 Cleveland 6 Chiefs 1 Packers & Bills 2 Chargers 2 Bengals, Eagles & Vikings 2 Patriots 1 Lions 4 Lions 4 Lions 4 Lyers Bengals, Vikings, Lio 8 Bills 1	003-05 _ 1937 _ 1947 966-76 946-47 959-63 966-72 960-66 986-88 009-12 _ 1927 _ 1940 _ 1927 003-05 0,32-33 007-11 976-77 _ 1963 _ 1931 969-77 003-04 002-03 _ 2012 1971 _ 1996 ns 966-74
Bruce Nelson Don Nelson Bruno Niedziela John Niland Jerry Niles John Nocera Karl Noonan Don Norton Jay Norvell Seth Olsen Forrest Olson Glenn Olson Lowell Otte Derek Pagel Oran Pape Marcus Paschal Warren Peiffer Bill Perkins Carl Pignatelli Ed Podolak David Porter Scott Pospisil *Shaun Prater Ken Price Derek Price Alvin Randolph Kerry Reardon	C C C C C C C F C	Panthers 2 Brooklyn Chicago Rockets (AAFC) Cowboys & Eagles 1 Giants 1 Eagles & Broncos 1 Dolphins 1 Chargers 1 Bears 1 Broncos, Vikings, Colts 2 New York Yankees Cleveland Buffalo Jets 2 Packers, Redskins & Eagles 1930 Eagles, Falcons, Ravens 2 Saints, Raiders 1 Jets 1 Cleveland 5 Lets 2 Packers & Bills 2 Cleveland 5 Cleveland 6 Chiefs 1 Packers & Bills 2 Chargers 2 Bengals, Eagles & Vikings 2 Patriots 1 Lions 2 Packers, Packers, Bengals, Vikings, Lio	003-0519371947 966-76 946-47 959-63 966-72 960-66 986-88 009-12192719401927 003-05 ,32-33 ,007-11 976-7719631931 969-77 003-04 002-0319711996 ns 966-74 971-76

2	0 1 3	MIBIA GUIBL O
Name	_ Pos	Years
		Packers1952
Jerry Reichow	_ QB	Lions, Eagles & Vikings 1956-64
Mike Reilly	LB	_ Bears & Vikings 1964-69
*Riley Reiff	_ OL	Lions2012-
*Allen Keisner	ᆙ-	Jaguars, Ravens & Vikings2011-
Fred Roberts	I	_ Portsmouth 1930-32 _ Buccaneers, Jets & Seahawks _ 1997-2004
Damien Robinson	_ DR _	_ Buccaneers, Jets & Seanawks _ 1997-2004
Derreck Robinson	DL	Chargers, Dolphins, Cowboys
Paggio Poby	D	& Browns 2005-10 Dolphins, Redskins, Buccaneers, Oilers
neggie noby	_ r	& 49ers 1983-98
Matt Podgors	OB	Bills 1992-93
Goorgo Poggo	_ Qb	_ Chicago Cardinals & St. Louis 1992-93 _ Chicago Cardinals & St. Louis 1931-34
Matt Roth	L	_ Chicago Caldinais & 3t. Lodis 1931-34 _ Dolphins & Browns 2005-11
Fric Rothwell	DL	
Fred Russell	OL RR	_ Chiefs 2004 _ Dolphins, Bears & Rams 2004-06
Rob Sanders	NB	Colts & Chargers 2004-10
Ollie Sansen	FB	Brooklyn1932-35
Tyler Sash	DB	_Giants 2011-12
Francis Schammel		Packers 1937
*Brandon Scherff	OL	Redskins2015-
Vin Schleusner		Portsmouth 1930-31
		Packers 1935-39
Joe Schuster	DL	Eagles 1988-89
Sedrick Shaw	RB	Patriots, Browns 1997-99
		Steelers 1964-65
Hal Schoener	E	49ers1948-50
Herb Schoener	E	
		Milwaukee, Rock Island
		& Chicago Cardinals 1922-31
Scott Slutzker	TE	Colts & Saints 1996-99
Bob Smith	B	Lions 1949-54
Ben Sobieski	OL	Bills & 49ers 2003-05
Clinton Solomon	_ WR	Rams 2006-07
Amari Spievey	_ DB	_Lions2010-12
*Ricky Stanzi	_ QB	Chiefs, Jaguars & Giants2011-
Larry Station	LB	_ Steelers1986
		_ Patriots2004
Eric Steinbach	OL	_ Bengals & Browns 2003-11
Bob Sullivan	HB	_ Pittsburgh & Brooklyn 1947-48
*Jeff Tarpinian	LB	Patriots, Texans2011-
Drew Tate	_ QB	_ Rams2007
Ryan Terry	RB	_ Cardinals1995
George Thompson	G	Rock Island 1923-25
Andre Tippett	LB	_ Patriots 1982-93
*Matt Tobin	_ OL	2013-
Chuck Tollefson	G	Packers 1944-46
Emlen Tunnell	_ DB	_ Giants & Packers 1948-61
James Vandenberg	_ QB	_ Vikings2013
*Julian Vandervelde	_ OL	_ Eagles
Koss Verba	OL	Packers, Browns & Lions 1997-05
		Chargers, Chiefs, Buccaneers 1987-93
Kod Walters	OL	_ Chiefs 1976, 78-80
IVIIKE WEIIS	DL	Lions & Bears 1994-01
		Saints & Cowboys 2000-01
Casey wiegmann		Colts, Jets, Bears, Chiefs
D:II \\/:I	DT	& Broncos
		Colts, Dolphins, Giants & Falcons 1973-76
Dick Woods	r _P	Cardinals, Bears & Lions 2001-07
DICK WOOdward		Giants & Redskins 1950-51, 53
Cuido Waland	r _R _	Rams 2004
Dachir Vancini	G	Rock Island 1920 Titans, Cowboys & Panthers 2000-01
basnir Yamini	_ WK	_ III.ans, Cowpoys & Pantners 2000-01
		Ravens 2007-
Albort Vousa	D	
Markus Zusovics	U	_ Vikings 2008-11 _ Patriots 2012-13
ivial Kus Zusevics	OL	_ rauiots 2012-13

*On 2015 NFL roster or selected in 2015 NFL Draft. Does not include 2015 free agents.

Iowa Hawkeye Football | 159



Blue-	Gray
1947	Lou King, QB
1949	Bob McKenzie, E
	Don Winslow, T
1951	Bill Reichardt, FB
1955	Roger Swedberg, T
	Roger Wiegmann, FB
1959	John Sawin, T
1960	Jerry Mauren, HB
1961	Sherwyn Thorson, G
	Bernie Wyatt, HB
1963	Lonnie Rogers, HB
	Gus Kasapis, T
1965	Dave Long, DE
	Bill Briggs, DT
1968	Al Bream, E
	Barry Crees, WB
1969	Mike Cilek, QB
	Paul Laaveg, OT
	Melvin Morris, T
1971	Craig Clemons, DB
1972	Bill Windauer, DT
	Jerry Nelson, MG
1975	Rick Penney, DB
	Dave Bryant, NG
1977	Barry Tomasetti, OT
	Jim Hilgenberg, C
1979	Dennis Mosley, RB
	Cedric Shaw, DB
	Jim Molini, DE
1980	John Harty, DT
	Jay Hilgenberg, C
1000	Keith Chappelle, WR
1989	Bill Anderson, OL
1002	Jeff Koeppel, NG Alan Cross, TE
1992	Jeff Nelson, DT
	Ted Velicer, OT
1999	Matt Bowen, DB
1999	
	Zeron Flemister, TE Tarig Holman, DB
2000	Jason Baker, P
2000	Anthony Herron, DL
	Kevin Kasper, WR
	LeVar Woods, LB
	LC vai vvoous, LD

Challenge Bowl

Tom McLaughlin, QB

Coaches' All-Star

1961	Mark Manders, G
1962	Al Hinton, T
	Sherwyn Thorson, G
1963	Larry Ferguson, HB
1964	Wally Hilgenberg, G
	Gary Fletcher, C
1976	Mark Fetter, FB

College Football All-Star Classic						
2013	Greg Castillo, DB Matt Tobin, OL					
	James Vandenberg, QB					

Last-	West offillie
1925	Wesley Fry, FB
1930	Willis Glassgow, HB
1931	Harold Ely, T
1934	Joe Laws, HB
	Francis Schammel, G
1936	Dick Crayne, HB
1941	Mike Enich, T

Ray Murphy, FB Al Couppee, QB 1942 1943 Bill Burkett, E 1944 William Baughman, C

Harold Shoener, E 1948 Bob Smith, HB 1949 Dick Woodard, C

1953 Don Chelf, T Jerry Hilgenberg, C 1954 George Broeder, FB

John Hall, T 1955 Jerry Reichow, QB

Calvin Jones, G Jim Gibbons, E 1957 Alex Karras, T

1959 Bob Jeter, HB Ray Jauch, HB Don Norton, E 1960 Mark Manders, G

1961 Bill Van Buren, C 1962 Larry Ferguson, HB Earl McQuiston, G

Mike Reilly, G 1963 Paul Krause, HB

1965 Karl Noonan, FL John Niland, G 1968 Ed Podolak, TB

1969 Larry Ely, LB 1970 Kerry Reardon, SE 1975 Rod Walters, OT

1979 Jim Swift, TE 1981 Ron Hallstrom, OL

1982 Reggie Roby, P Mark Bortz, DT 1983 Joe Levelis, OT

1985 Scott Helverson, WB 1988 Bob Kratch, OL

1989 Bill Anderson, OL 1990 Melvin Foster, LB Tony Stewart, RB

1991 Mike Saunders, RB Leroy Smith, DE 1992 Mike Devlin, C

Danan Hughes, WR 1993 Mike Wells, DT

1995 Casey Wiegmann, OL

1997 1998	Kerry Cooks, DB Derek Rose, C Eric Thigpen, DB
2000	Jason Baker, P
2002	Kahlil Hill, WR
	Aaron Kampman, DL
2003	Brad Banks, QB
	Eric Steinbach, OL
2004	Jared Clauss, DT
2005	Pete McMahon, OL
	Derreck Robinson, DE
2007	Drew Tate, QB
2008	Kenny Iwebema, DE
	Bryan Mattison, DE
2009	Seth Olsen, OL
	Bradley Fletcher, CB
2010	Kyle Calloway, OL
2011	Ryan Donahue, P
	Karl Klug, DL
2012	Shaun Prater, DB
	Markus Zusevics, OL
2013	Keenan Davis, WR
	James Ferentz, OL
	Micah Hyde, DB

Grid Iron Classic

1999 Zeron Flemister, TE 2003 Fred Barr, LB C. J. Jones, WR 2004 Maurice Brown, WR Nathan Chandler, QB Kevin Worthy, LB 2005 David Bradley, P

Hula Bowl

George Broeder, FB
Calvin Jones, G
Frank Gilliam, E
Alex Karras, T
Jim Gibbons, E
Randy Duncan, QB
Ray Jauch, HB
Mark Manders, G
Charles Lee, T
Bill Van Buren, C
Larry Ferguson, HB
Earl McQuiston, G
Mike Reilly, G
Wally Hilgenberg, G
Tony Giacobazzi, E
Karl Noonan, FL
John Niland, OG
Silas McKinnie, TB
Ed Podolak, TB
Larry Ely, LB
Kerry Reardon, SE
Dave Becker, DB
Dennis Mosley, RB

Keith Chappelle, SE

Jay Hilgenberg, C

1980

1981	Andre Tippett, DE
1983	John Alt, OT
	Norm Granger, FB
	Joel Hilgenberg, C
1984	Owen Gill, FB
1986	Ken Sims, DB
1987	Kerry Burt, DB
	Mike Flagg, TE
1988	Marv Cook, TE
	Chuck Hartlieb, QB
1990	Nick Bell, RB
	Merton Hanks, DB
1991	Leroy Smith, DE
1992	Mike Devlin, C
	Alan Cross, TE
	Danan Hughes, WR
1994	Fritz Fequiere, OL
1995	Matt Purdy, OL
	Casey Wiegmann, OL
1996	Bill Ennis-Inge, DE
1997	Tavian Banks, RB
1998	Eric Thigpen, FS
1999	Matt Bowen, DB
	Zeron Flemister, TE
	Bashir Yamini, WR
2000	Kevin Kasper, WR
2002	Kahlil Hill, WR
	Jerry Montgomery, DI
2003	Brad Banks, QB
	Derek Pagel, DB
2004	David Porter, OL
2004	Fred Russell, RB
2005	Tony Jackson, TE
2006	Antwan Allen, DB
	Brian Ferentz, OL
	Jovon Johnson, DB Ed Hinkel, WR
	-
2007	Clinton Solomon, WR
2007	Mike Elgin, OL
2008	Mike Humpal, LB



Japa	n Bowl	Nort	h-Soutl
1979	Dave Holsclaw, PK	1948	Bill Kay,
1980	Keith Chappelle, WR	1953	Bill Fento
	Jay Hilgenberg, C		George f
	John Harty, DT	1954	Warren L
1981	Andre Tippett, DE		Lou Maty
1982	Brett Miller, OT	1955	Jim Free
1983	John Alt, OT	1957	Frank Blo
	Joel Hilgenberg, C		Bob Con
1984	Owen Gill, FB		Frank Rig
1985	Bill Happel, WR	1959	Don Hor
	Ronnie Harmon, TB		Curt Mer
	Chuck Long, QB		Bill Laph
	Larry Station, LB	1960	Lloyd Hu
1986	Dave Croston, OT	1961	Bill Whis
	Jeff Drost, DT	1962	Bill Perki
	Robert Smith, WR	1963	Cloyd We
	Mark Vlasic, QB		Gary Flet
1987	Quinn Early, WR		Wally Hil
	Mike Flagg, TE	1964	Tony Gia
	Kevin Harmon, RB		Phillip D
1988	Marv Cook, TE	1969	Jon Mes
	Dave Haight, NG	1970	Layne M
	Chuck Hartlieb, QB		Tim Sulli
1989	Brad Quast, LB	1972	Craig Da
1990	Nick Bell, RB		
	Matt Ruhland, DL		
1991	Ron Geater, DT		
	Matt Rodgers, QB		
	Mike Saunders, RB		
1992	Mike Devlin, C		
	Danan Hughes, WR		
	-	1	
W :	01	1	

North	-South
1948	Bill Kay, T
1953	Bill Fenton, E
	George Rice, HB
1954	Warren Lawson, C
	Lou Matykiewicz, E
1955	Jim Freeman, E
1957	Frank Bloomquist, G
	Bob Commings, G
	Frank Rigney, T
1959	Don Horn, FB
	Curt Merz, E
	Bill Lapham, C
1960	Lloyd Humphreys, C
1961	Bill Whisler, E
1962	Bill Perkins, FB
1963	Cloyd Webb, E
	Gary Fletcher, C
	Wally Hilgenberg, G
1964	Tony Giacobazzi, E
	Phillip Deutsch, T
1969	Jon Meskimen, G
1970	Layne McDowell, DT
	Tim Sullivan, FB
1972	Craig Darling, OG

Senio	or Bowl	Trib
1952	Bill Reichardt, FB	1934
1954	Jerry Hilgenberg, C	1936
.,,,,	Don Chelf, T	1939
1956	Jerry Reichow, QB	1940
.,,,,	Jim Freeman, E	
1958	Jim Gibbons, E	
1,550	Alex Karras, T	1941
	Frank Rigney, T	1942
1960	Bill Lapham, C	.,,,,
.,,	Don Norton, E	
	Olen Treadway, QB	1943
	Curt Merz, E	
1964	Paul Krause, E	
1970	Layne McDowell, DT	1945
1971	Craig Clemons, DB	1947
1975	Rod Walters, OT	1949
	Jim Jensen, HB	
1979	Jim Swift, TE	1950
1983	Joel Hilgenberg, C	1952
1995	Scott Slutzker, TE	1954
1996	Sedrick Shaw, RB	
	Ross Verba, DB	1956
1997	Tim Dwight, WR	
	Mike Goff, OL	1958
1998	Jared DeVries, DT	
	Matt Hughes, LB	1959
2002	Ladell Betts, RB	1960
2003	Colin Cole, DT	1963
	Eric Steinbach, OL	1964
	Bruce Nelson, C	
2004	Maurice Brown, WR	
	Nate Kaeding, PK	1966
	Bob Sanders, DB	
2005	Jonathan Babineaux, DL	1969
	Sean Considine, DB	1972
	Matt Roth, DE	1976
2006	Chad Greenway, LB	
	Abdul Hodge, LB	
2007	Scott Chandler, TE	
	Marshal Yanda, OL	
2008	Charles Godfrey, DB	
2009	Mitch King, DT	
2010	A. J. Edds, LB	
2011	Christian Ballard, DL	
	Adrian Clayborn, DL	
	Ricky Stanzi, QB	
2012	Mike Daniels, DL	
	Marvin McNutt Ir M/D	1

Marvin McNutt, Jr., WR

C.J. Fiedorowicz, TE

Christian Kirksey, LB

Louis Trinca-Pasat, DL

2014 Carl Davis, DL

2013

Tribune All-Star					
1934	Joe Laws, HB				
1936	Dick Crayne, FB				
1939	Frank Balazs, FB				
1940	Nile Kinnick, HB				
	Floyd Dean, HB				
	Dick Evans, E				
1941	Ken Pettit, E				
1942	Bill Diehl, C				
	Bill Green, RB				
	Jim Walker, T				
1943	Tom Hand, C				
	Jim Youell, QB				
	Bob Penaluna, G				
1945	Stan Mohrbacher, T				
1947	Bruno Niedziela, T				
1949	Bill Kay, T				
	Al DiMarco, QB				
1950	Don Winslow, G				
1952	Bill Reichardt, FB				
1954	Jerry Hilgenberg, C				
	Bill Fenton, E				
1956	Jerry Reichow, QB				
	Edward Vincent, HB				
1958	Jim Gibbons, E				
	Alex Karras, T				
1959	Charles Lewis, T				
1960	Bill Lapham, C				
1963	Larry Ferguson, HB				
1964	Wally Hilgenberg, G				
	Mike Reilly, G				
1000	Paul Krause, HB				
1966	Al Randolph, DB John Niland, OG				
1969	Ed Podolak, HB				
1909	Craig Clemons, DB				
1972	Joe Devlin, OG				
1970	Jim Jensen, HB				
	Rod Walters, OT				
	nou waiters, Or				
l					

King Classic 1989 Brad Quast, LB

Las Vegas Classic

2004 Grant Steen, LB

All-Star Honors

Jerry Reichow

Most Valuable Player, 1955 East-West Shrine Game

Paul Krause

Most Valuable Player, 1964 Senior Bowl

Craig Clemons

Best Defensive Back, 1971 Senior Bowl

Fred Russell

Team MVP, 2004 Hula Bowl

Carl Davis

Practice Player of the Week, defense, 2015 Senior Bowl



lowa football has been a popular choice for football fans, as lowa's attendance figures would indicate. But the Hawkeyes have also been a favorite for television viewers as well, as nearly all of lowa's football games in recent seasons have been selected for television. Iowa football games were televised on five different networks six out of the last seven seasons (2008, 2009, 2011, 2012, 2013, 2014). In 2010, all 13 games were televised by ABC, ESPN or the Big Ten Network.

Every lowa game over the past 14 seasons has been televised, with 123 games being carried to a national audience. All 12 of lowa's regular season games during the 2015 season will again be televised. The Hawkeyes have a 198-137-5 overall television record, and during one stretch (1955 to 1959) went 10 games without a defeat.

1953 (1-0)	Network
10/24_ Iowa 19, Indiana 13	NBC
1954 (1-0)	Network
9/25 lowa 14, Michigan State 10) ABC
1955 (1-1)	Network
10/29_ Michigan 33, lowa 21	NBC
11/5 lowa 26, Minnesota 0	CBS
1956 (3-0)	Network
9/29 lowa 27, Indiana 0	NBC
11/10_ lowa 7, Minnesota 0	NBC
1/1 lowa 35, Oregon State 19	NBC
1957 (1-0-1)	Network
1957 (1-0-1) 11/2 lowa 21, Michigan 21	NBC
11/23_ lowa 21, Notre Dame 13_	NBC
1958 (3-0)	Network
10/18_ lowa 20, Wisconsin 9	NBC
11/22_ Iowa 31, Notre Dame 21_	
1/1 lowa 38, California 12	
1959 (1-1)	
10/10_ lowa 37, Michigan State 8	
10/24_ Purdue 14, Iowa 7	ABC
1960 (2-0)	Network
10/15 lowa 28, Wisconsin 21	ABC
11/12_ Iowa 35, Ohio State 12	
1961 (1-1)	Network
10/7 lowa 35, Southern Cal 34	ΔRC
11/11_ Minnesota 16, lowa 9	
1964 (1-0)	Network
10/3 lowa 28, Washington 18	NRC
1965 (1-1)	
9/25 lowa 27, Oregon State 7	
11/6 Michigan State 35, Iowa 0	NBC
1969 (2-0)	Network
10/25_ lowa 19, Michigan State 18	B ABC
11/8 lowa 28, Indiana 17	
1971 (0-1)	Network
9/25 Penn State 44, Iowa 14	ABC
1977 (1-1)	Notwork
9/17 lowa 12, lowa State 10	_NECWOIK
10/28_ Purdue 34, Iowa 7	ABC

1001 /1	-2)	Notwork
10/24	Minnesota 12, Iowa 10	ARC
10/24_	lowa 17, Wisconsin 7	ABC
	Washington 28, lowa 0	
1/1	washington 20, lowa 0	NDC
1982 (3	-0)	Network
10/9	lowa 24, Indiana 20	CBS
10/30_	lowa 14, Illinois 13	CBS
12/31_	Iowa 28, Tennessee 22	CBS
1983 (2	-2)	Network
9/10	Iowa 51, Iowa State 10	ABC
9/24	lowa 20, Ohio State 14	CBS
10/22_	Michigan 16, lowa 13	ABC
12/31_	Florida 14, Iowa 6	ABC
1984 (5	-3-1)	Network
9/8	Iowa 59, Iowa State 21	REG
9/22	Ohio State 45, Iowa 26	CBS
9/29	lowa 21, Illinois 16	CBS
10/20	lowa 26, Michigan 0	CBS
10/27	lowa 24, Indiana 20	REG
11/3	Iowa 10, Wisconsin 10	CBS
11/10_	Michigan State 17, Iowa 16	REG
11/17_	Minnesota 23, Iowa 17	REG
12/20		
12/26_	Iowa 55, Texas 17	_ METRO
1985 (5	-2)	Network
1985 (5 9/28	- 2) lowa State 3	Network RAYCOM
1985 (5 9/28 10/5	- 2) Lowa 57, lowa State 3 Lowa 35, Michigan State 31	Network RAYCOM CBS
1985 (5 9/28 10/5 10/19_	- 2) Iowa 57, Iowa State 3 Iowa 35, Michigan State 31 Iowa 12, Michigan 10	Network RAYCOM CBS CBS
1985 (5 9/28 10/5 10/19_ 11/2 11/16_	lowa 57, lowa State 3 lowa 35, Michigan State 31 lowa 12, Michigan 10 Ohio State 22, lowa 13 lowa 27, Purdue 24	Network RAYCOM CBS CBS CBS CBS
1985 (5 9/28 10/5 10/19_ 11/2 11/16_	- 2) Iowa 57, Iowa State 3 Iowa 35, Michigan State 31 Iowa 12, Michigan 10	Network RAYCOM CBS CBS CBS CBS
1985 (5 9/28 10/5 10/19_ 11/2 11/16_ 11/23_	lowa 57, lowa State 3 lowa 35, Michigan State 31 lowa 12, Michigan 10 Ohio State 22, lowa 13 lowa 27, Purdue 24	Network RAYCOM CBS CBS CBS CBS
1985 (5 9/28 10/5 10/19_ 11/2 11/16_ 11/23_ 1/1	lowa 57, lowa State 3 lowa 35, Michigan State 31 lowa 12, Michigan 10 Ohio State 22, lowa 13 lowa 27, Purdue 24 lowa 31, Minnesota 9 UCLA 45, lowa 28	Network RAYCOM CBS CBS CBS CBS NBC
1985 (5 9/28 10/5 10/19_ 11/2 11/16_ 11/23_ 1/1	lowa 57, lowa State 3 lowa 35, Michigan State 31 lowa 12, Michigan 10 Ohio State 22, lowa 13 lowa 27, Purdue 24 lowa 31, Minnesota 9 UCLA 45, lowa 28	Network RAYCOM CBS CBS CBS CBS NBC
1985 (5 9/28 10/5 10/19_ 11/2 11/16_ 11/23_ 1/1 1986 (4 9/13	lowa 57, lowa State 3 lowa 35, Michigan State 31 lowa 12, Michigan 10 Ohio State 22, lowa 13 lowa 27, Purdue 24 lowa 31, Minnesota 9 UCLA 45, lowa 28 lowa 43, lowa State 7	Network RAYCOM CBS CBS CBS WTBS NBC Network WTBS
1985 (5 9/28 10/5 10/19 11/2 11/16 11/23 1/1 1986 (4 9/13 10/4	lowa 57, lowa State 3 lowa 35, Michigan State 31 lowa 12, Michigan 10 Ohio State 22, lowa 13 lowa 27, Purdue 24 lowa 31, Minnesota 9 UCLA 45, lowa 28 lowa 43, lowa State 7 lowa 24, Michigan State 21	Network RAYCOM CBS CBS CBS WTBS NBC Network WTBS CBS
1985 (5 9/28 10/5 10/19 _ 11/2 11/16 _ 11/23 _ 1/1 1986 (4 9/13 10/4 10/18 _	lowa 57, lowa State 3 lowa 35, Michigan State 31 lowa 12, Michigan 10 Ohio State 22, lowa 13 lowa 27, Purdue 24 lowa 31, Minnesota 9 UCLA 45, lowa 28 lowa 43, lowa State 7 lowa 24, Michigan State 21 Michigan 20, lowa 17	Network RAYCOM CBS CBS CBS WTBS NBC Network WTBS CBS CBS
1985 (5 9/28 10/5 10/19 _ 11/2 11/16 _ 11/23 _ 1/1 1986 (4 9/13 10/4 10/18 _	lowa 57, lowa State 3 lowa 35, Michigan State 31 lowa 12, Michigan 10 Ohio State 22, lowa 13 lowa 27, Purdue 24 lowa 31, Minnesota 9 UCLA 45, lowa 28 lowa 43, lowa State 7 lowa 24, Michigan State 21 Michigan 20, lowa 17	Network RAYCOM CBS CBS CBS WTBS NBC Network WTBS CBS CBS
1985 (5 9/28 10/5 10/19 _ 11/2 11/16 _ 11/23 _ 1/1 1986 (4 9/13 10/4 10/18 _ 11/1 11/22 _	lowa 57, lowa State 3 lowa 35, Michigan State 31 lowa 12, Michigan 10 Ohio State 22, lowa 13 lowa 27, Purdue 24 lowa 31, Minnesota 9 UCLA 45, lowa 28 lowa 43, lowa State 7 lowa 24, Michigan State 21	Network RAYCOM CBS CBS CBS WTBS NBC Network WTBS CBS CBS WTBS WTBS
1985 (5 9/28 10/5 10/19 11/2 11/16 11/23 1/1 1986 (4 9/13 10/4 10/18 11/1 11/22 12/30 1987 (4	lowa 57, lowa State 3 lowa 35, Michigan State 31 lowa 12, Michigan 10 Ohio State 22, lowa 13 lowa 27, Purdue 24 lowa 31, Minnesota 9 UCLA 45, lowa 28 lowa 43, lowa State 7 lowa 24, Michigan State 21 Michigan 20, lowa 17 Ohio State 31, lowa 10 lowa 30, Minnesota 27 lowa 39, San Diego State 38	Network RAYCOM CBS CBS CBS WTBS NBC Network WTBS CBS WTBS REG Network
1985 (5 9/28 10/5 10/19 11/2 11/16 11/23 1/1 1986 (4 9/13 10/4 10/18 11/1 11/22 12/30 1987 (4	lowa 57, lowa State 3 lowa 35, Michigan State 31 lowa 12, Michigan 10 Ohio State 22, lowa 13 lowa 27, Purdue 24 lowa 31, Minnesota 9 UCLA 45, lowa 28 lowa 43, lowa State 7 lowa 24, Michigan State 21 Michigan 20, lowa 17 Ohio State 31, lowa 10 lowa 30, Minnesota 27 lowa 39, San Diego State 38	Network RAYCOM CBS CBS CBS WTBS NBC Network WTBS CBS WTBS REG Network
1985 (5 9/28 10/5 10/19 _ 11/2 11/16 _ 11/23 _ 1/1 1986 (4 9/13 10/4 10/18 _ 11/1 11/22 _ 12/30 _ 1987 (4 8/30 10/5 10/5 _ 10	lowa 57, lowa State 3 lowa 35, Michigan State 31 Ohio State 22, lowa 13 lowa 27, Purdue 24 _ lowa 31, Minnesota 9 UCLA 45, lowa 28 lowa 24, Michigan State 21 Michigan 20, lowa 17 _ Ohio State 31, lowa 10 _ lowa 30, Minnesota 27 _ lowa 39, San Diego State 38 San lowa 24, lowa 27 _ lowa 39, San Diego State 38 San lowa 39, San Diego State 38 San lowa 22 lowa 24 lowa 25 lowa 24 lowa 25 lowa 24 lowa 25 lowa 24 lowa 25	Network RAYCOM CBS CBS CBS WTBS NBC Network WTBS CBS WTBS WTBS REG Network ABC
1985 (5 9/28 10/5 10/19 _ 11/2 11/16 _ 11/23 _ 1/1 1986 (4 9/13 10/4 10/18 _ 11/1 11/22 _ 12/30 _ 1987 (4 8/30 9/19	lowa 57, lowa State 3 lowa 35, Michigan State 31 lowa 12, Michigan 10 Ohio State 22, lowa 13 lowa 27, Purdue 24 lowa 31, Minnesota 9 UCLA 45, lowa 28 lowa 43, lowa State 7 lowa 24, Michigan State 21 Michigan 20, lowa 17 Ohio State 31, lowa 10 lowa 30, Minnesota 27 lowa 39, San Diego State 38 lowa 39, San Diego State 38 lowa 48, lowa State 9 lowa 48, lowa State 9 lowa 48, lowa State 9 lowa 30 lowa 51, lowa 22 lowa 48, lowa State 9 lowa 48, lowa State 9 lowa 10 lowa 48, lowa State 9 lowa 48, lowa State 9 lowa 10 lowa 48, lowa State 9 lowa 10 lowa 48, lowa State 9 lowa 10 lowa 10 lowa 48, lowa State 9 lowa 48, lowa State 9 lowa 10 lo	Network RAYCOM CBS CBS CBS WTBS NBC Network WTBS CBS WTBS WTBS REG Network REG
1985 (5 9/28 10/5 10/19 11/2 11/16 11/23 1/1 1986 (4 9/13 10/18 11/1 11/22 12/30 1987 (4 8/30 9/19 10/3	lowa 57, lowa State 3 lowa 35, Michigan State 31 lowa 12, Michigan 10 Ohio State 22, lowa 13 lowa 27, Purdue 24 lowa 31, Minnesota 9 UCLA 45, lowa 28 lowa 43, lowa State 7 lowa 24, Michigan State 21 Michigan 20, lowa 17 Ohio State 31, lowa 10 lowa 30, Minnesota 27 lowa 39, San Diego State 38 lowa 39, San Diego State 38 lowa 48, lowa State 9 Michigan St. 19, lowa 14 lowa 14 lowa 14 lowa 51, lowa 14	Network RAYCOM CBS CBS CBS CBS NBC Network WTBS CBS WTBS MBS MTBS MBS MTBS MTBS MTBS MTBS MTB
1985 (5 9/28 10/5 10/19 11/2 11/16 11/23 1/1 1986 (4 9/13 10/4 10/18 11/1 11/22 12/30 1987 (4 8/30 9/19 10/3 10/17 10/24	lowa 57, lowa State 3 lowa 35, Michigan State 31 Ohio State 22, lowa 13 lowa 27, Purdue 24 lowa 31, Minnesota 9 UCLA 45, lowa 28 lowa 24, Michigan State 21 Michigan 20, lowa 17 lowa 30, Minnesota 27 lowa 39, San Diego State 38 lowa 48, lowa State 9 lowa 48, lowa State 9 Michigan St. 19, lowa 14 Michigan 37, lowa 10 lowa 38, Purdue 14 lowa 10 lowa 38, Purdue 14 lowa 10 lowa 38, Purdue 14 lowa 15 lowa 14 lowa 38, Purdue 14 lowa 15 lowa 16 lowa 38, Purdue 14 lowa 18 lowa 18 lowa 38, Purdue 14 lowa 18 lowa 18 lowa 38, Purdue 14 lowa 18 lowa 18 lowa 18 lowa 38, Purdue 14 lowa 18 lowa 18 lowa 18 lowa 38, Purdue 14 lowa 18	Network RAYCOM CBS CBS CBS CBS WTBS NBC Network WTBS CBS WTBS WTBS MTBS MTBS MTBS MTBS MTBS MTBS MTBS M
1985 (5 9/28 10/5 10/19 11/2 11/16 11/23 1/1 1986 (4 9/13 10/18 11/1 11/22 12/30 1987 (4 8/30 9/19 10/3 10/17 10/24 10/31	lowa 57, lowa State 3 lowa 35, Michigan State 31 lowa 12, Michigan 10 Ohio State 22, lowa 13 lowa 27, Purdue 24 lowa 31, Minnesota 9 UCLA 45, lowa 28 lowa 24, Michigan State 21 Michigan 20, lowa 17 lowa 30, Minnesota 27 lowa 39, San Diego State 38 lowa 39, San Diego State 38 lowa 48, lowa State 9 Michigan St. 19, lowa 14 Michigan 37, lowa 10 lowa 38, Purdue 14 lowa 29, Indiana 21 lowa 12 lowa 29, Indiana 21 lowa 29, Indiana 21 lowa 15 lowa 29, Indiana 21 lowa 15 lowa 29, Indiana 21 lowa 15 lowa 29, Indiana 21 lowa 29, Indiana 21 lowa 29, Indiana 21 lowa 18 lowa 18 lowa 29, Indiana 21 lowa 29, Indiana 2	Network RAYCOM CBS CBS CBS CBS NBC Network WTBS CBS WTBS WTBS MTBS MTBS MTBS MTBS MTBS MTBS MTBS M
1985 (5 9/28 10/5 10/19 11/2 11/16 11/23 1/1 1986 (4 9/13 10/18 11/1 11/22 12/30 1987 (4 8/30 9/19 10/3 10/17 10/24 10/31	lowa 57, lowa State 3 lowa 35, Michigan State 31 Ohio State 22, lowa 13 lowa 27, Purdue 24 lowa 31, Minnesota 9 UCLA 45, lowa 28 lowa 24, Michigan State 21 Michigan 20, lowa 17 Ohio State 31, lowa 10 lowa 30, Minnesota 27 lowa 39, San Diego State 38 lowa 48, lowa State 9 Michigan St. 19, lowa 14 Michigan 37, lowa 10 lowa 48, lowa State 9 Michigan St. 19, lowa 14 Michigan 37, lowa 10 lowa 17, lowa 14 Michigan 37, lowa 10 lowa 14 Michigan 37, lowa 10 lowa 15, lowa 10 lowa 17, lowa 10 lowa 17, lowa 10 lowa 18, lowa 10 lowa 19, lowa 10 lowa 19, lowa 10 l	Network RAYCOM CBS CBS CBS CBS NBC Network WTBS CBS WTBS WTBS MTBS MTBS MTBS MTBS MTBS MTBS MTBS M

1988 (3-3-3)	Network
9/3 Hawaii 27, lowa 24	REG
9/24 lowa 10, lowa State 3	
10/1 lowa 10, Michigan State	10 ABC
10/15_ lowa 17, Michigan 17	ABC
10/22_ lowa 31, Purdue 7	BIG TEN
10/29 Indiana 45, Iowa 34	ABC
11/12_ lowa 24, Ohio State 24 _	BIG TEN
11/19_ lowa 31, Minnesota 22 _ 12/31_ N. C. State 28, lowa 23 _	BIG IEN
1989 (1-3)	
9/23 lowa 31, lowa State 21 _	
10/21_ Michigan 26, lowa 12	ABC
11/4 Illinois 31, Iowa 7	ABC
11/11_ Ohio State 28, Iowa 0	ESPN
1990 (4-2)	Network
9/22 lowa 45, lowa State 35 _ 10/20 _ lowa 24, Michigan 23	REG
10/20_ lowa 24, Michigan 23	ESPN
11/3 lowa 54, Illinois 28	ABC
11/10_ Ohio State 27, Iowa 26 _	
11/17_ lowa 38, Purdue 9	ABC
Jan. 1 _ Washington 46, lowa 34	ABC
1991 (6-1-1)	
9/7 lowa 53, Hawaii 10	
9/14 lowa 29, lowa State 10 _	REG
10/5 Michigan 43, lowa 24	ABC
10/19_ lowa 24, Illinois 21	ABC
10/26_ lowa 31, Purdue 21	ESPN
11/2 lowa 16, Ohio State 9	
11/9 lowa 38, Indiana 21	
12/31_ lowa 13, BYU 13	ESPN
1992 (2-5)	
8/28 N. C. State 24, Iowa 14	
9/5 Miami (FL) 24, lowa 7	
9/12 lowa 21, lowa State 7	ESPN
9/26 Colorado 28, Iowa 12	ABC
10/3 Michigan 52, lowa 28	ARC
	ECDNI
10/17_ lowa 24, Illinois 14 10/31_ Ohio State 38, Iowa 15 _	ESPN
10/31_ Ohio State 38, lowa 15 _	ESPN ABC
10/31_ Ohio State 38, lowa 15 _ 1993 (1-4)	ESPN ABC Network
10/31 Ohio State 38, lowa 15 _ 1993 (1-4) 9/11 lowa 31, lowa State 28 _	ESPN ABC Network ABC
10/31 Ohio State 38, lowa 15 _ 1993 (1-4) 9/11 lowa 31, lowa State 28 _ 9/18 Penn State 31, lowa 0	ESPN ABC Network ABC ABC
10/31_ Ohio State 38, lowa 15 _ 1993 (1-4) 9/11 lowa 31, lowa State 28 _ 9/18 Penn State 31, lowa 0 _ 10/2 Michigan 24, lowa 7	ESPN ABC Network ABC ABC ABC ESPN
10/31 Ohio State 38, lowa 15 _ 1993 (1-4) 9/11 lowa 31, lowa State 28 _ 9/18 Penn State 31, lowa 0	ESPNABCNetworkABCABCESPN 10ESPN
10/31 _ Ohio State 38, lowa 15 _ 1993 (1-4)	ESPN ABC Network ABC ABC ESPN 10 ESPN ESPN
10/31 _ Ohio State 38, lowa 15 _ 1993 (1-4) _ 9/11 lowa 31, lowa State 28 _ 9/18 Penn State 31, lowa 0 10/2 Michigan 24, lowa 7 11/23 _ Michigan State 24, lowa 12/31 _ California 37, lowa 3 1994 (1-2)	Respn ABC Network ABC ABC ABC ESPN 10 ESPN ESPN Network
10/31 _ Ohio State 38, lowa 15 _ 1993 (1-4) _ 9/11 _ lowa 31, lowa State 28 _ 9/18 _ Penn State 31, lowa 0 _ 10/2 _ Michigan 24, lowa 7 _ 11/23 _ Michigan State 24, lowa 12/31 _ California 37, lowa 3 _ 1994 (1-2) _ 9/10 _ lowa 37, lowa State 9 _	ESPN ABC Network ABC ABC ESPN 10 ESPN ESPN Network ABC
10/31 _ Ohio State 38, lowa 15 _ 1993 (1-4) _ 9/11 lowa 31, lowa State 28 _ 9/18 Penn State 31, lowa 0 10/2 Michigan 24, lowa 7 11/23 _ Michigan State 24, lowa 12/31 _ California 37, lowa 3 1994 (1-2)	ESPN ABC Network ABC ABC ESPN 10 ESPN ESPN Network ABC ESPN2



1005 (5	5-4)Network	2000 (3-7)N		2004 (10-2) Network
	lowa 27, lowa State 10 REG	8/26 Kansas State 27, lowa 7		9/4 lowa 39, Kent State 7 E-REG
	lowa 21, Michigan St. 7 BIG TEN	9/16 lowa State 24, lowa 14		9/11 lowa 17, lowa State 10 E-REG
	lowa 22, Indiana 13 ESPN2	9/23 Nebraska 42, lowa 13		9/18 Arizona State 44, Iowa 7 E-REG
	Penn State 41, Iowa 27 ABC	9/30 Indiana 45, lowa 33		9/25 Michigan 30, lowa 17 ABC
	Ohio State 56, Iowa 35 ESPN	10/7 lowa 21, Michigan State 16 _		10/2 lowa 38, Michigan State 16 _ E-REG
	Illinois 26, Iowa 7 ESPN	10/21_ Ohio State 38, Iowa 10		10/16_ lowa 33, Ohio State 7 ABC
	Northwestern 31, Iowa 20 _ BIG TEN	10/28 Wisconsin 13, lowa 7		10/10_ lowa 55, Offio State 7 ABC 10/23_ lowa 6, Penn State 4 ESPN2
	lowa 33, Wisconsin 20 ESPN2	11/4 lowa 26, Penn St. 23 (2 OT)		10/30_ lowa 23, Illinois 13 E-REG
	lowa 38, Washington 18 CBS	11/11_ lowa 27, Northwestern 17 _		11/6 lowa 23, Purdue 21 ESPN
12/29_	lowa 30, washington 10 Cb3	11/18 _ Minnesota 27, lowa 24		11/13_ lowa 29, Minnesota 27 ESPN
1006 (9	3-3)Network	11/10_ Willinesota 27, lowa 24	LINLO	11/20_ lowa 30, Wisconsin 7 ESPN
	lowa 21, Arizona 20 ESPN	2001 (6-5)N	otwork	1/1 lowa 30, Wisconsiii / E3FN 1/1 lowa 30, LSU 25 ABC
	lowa 38, lowa State 13 ABC	9/1 lowa 51, Kent State 0	F-RFG	1/1 10wa 30, £30 23 ABC
	Tulsa 27, Iowa 20 REG	9/8 lowa 44, Miami, OH 19		2005 (7-5)Network
	lowa 37, Michigan State 30 _ ESPN2	9/29 lowa 24, Penn State 18		9/4 lowa 56, Ball State 0 E-REG
	Iowa 21, Penn State 20 ESPN2	10/6 Purdue 23, Iowa 14		9/10 lowa State 23, Iowa 3 ABC
10/19_	Ohio State 38, Iowa 26 ABC	10/13_ Michigan St. 31, lowa 28	LOUID	9/17 lowa 3tate 23, lowa 3 ABC 9/17 lowa 45, Northern lowa 21 E-REG
		10/13 Michigan 3t. 31, 10wa 28 10/20 lowa 42, Indiana 28		9/24 Ohio State 31, Iowa 6 ABC
	lowa 31, Illinois 21 BIG TEN Northwestern 40, lowa 13 ABC	10/20 lowa 42, indiana 26 10/27 Michigan 32, lowa 26		10/1 lowa 35, Illinois 7 E-REG
	lowa 31, Wisconsin 0 ESPN	10/27 Michigan 32, lowa 26 11/3 Wisconsin 34, lowa 28		10/1 lowa 35, lilinois 7 E-REG 10/8 lowa 34, Purdue 17 ESPN
	lowa 43, Minnesota 24 ESPN2	11/10_ lowa 59, Northwestern 16 _		10/15 Iowa 38, Indiana 21 E-REG
12/20_	Iowa 27, Texas Tech 0 ESPN	11/24_ lowa State 17, lowa 14		10/22 _ Michigan 23, lowa 20 (OT) ABC
1007 (5	i-5)Network	12/29_ lowa 19, Texas Tech 16	ESPIN	11/5 Northwestern 28, Iowa 27 ESPN
		2002 (11-2)N	a de consult	11/12 Iowa 20, Wisconsin 10 ESPN
	lowa 66, Northern Iowa 0 E-REG			11/19_ lowa 52, Minnesota 28 ESPN2
	lowa 63, lowa State 20ABC	8/31 lowa 57, Akron 21		1/2 Florida 31, lowa 24 ESPN
	lowa 38, Illinois 10 ESPN2	9/7 lowa 29, Miami, OH 24		2006 (6-7)Network
	Ohio State 23, Iowa 7ABC	9/14 lowa State 36, lowa 31		
	Michigan 28, Iowa 24 ESPN	9/21 lowa 48, Utah State 7		9/2 lowa 41, Montana 7 ESPNU
	lowa 62, Indiana 0 E-REG	9/28 lowa 35, Penn State 28 (OT) _		9/9 lowa 20, Syracuse 13 (2 OT) ABC
	lowa 35, Purdue 17 ESPN2	10/5 lowa 31, Purdue 28		9/16 lowa 27, lowa State 17 ESPN
	Wisconsin 13, Iowa 10 ESPN	10/12 lowa 44, Michigan State 16		9/23 lowa 24, Illinois 7 E-REG
	Northwestern 15, Iowa 14 ESPN2	10/19_ lowa 24, Indiana 6		9/30 Ohio State 38, lowa 17 ABC
12/31	Arizona State 17, Iowa 7 CBS	10/26 lowa 34, Michigan 9		10/7 lowa 47, Purdue 17ESPNU
4000 (3	\c\\\\\\\\\\\\\\\\\\\\\\\\\\\\\\\\\\\\	11/2 lowa 20, Wisconsin 3		10/14_ Indiana 31, Iowa 28 ESPN2
	Network	11/9 lowa 62, Northwestern 10		10/21_ Michigan 20, Iowa 6 ABC
	lowa 38, C. Michigan 0 E-REG	11/16 lowa 45, Minnesota 21		10/28
	lowa State 27, lowa 9 ESPN2	1/2 USC 38, lowa 17	ABC	11/4 Northwestern 21, Iowa 7 E-REG
	Arizona 35, Iowa 11 FOX	2002 (40.2)		11/11_ Wisconsin 24, lowa 21 ESPN
	lowa 37, Illinois 14 E-REG		etwork	
	Michigan 12, Iowa 9ABC	8/30 lowa 21, Miami, OH 3		12/30_ Texas 26, Iowa 24 ESPN
	lowa 26, Northwestern 24 ESPN2	9/6 lowa 56, Buffalo 7		
	Indiana 14, Iowa 7 E-REG	9/13 lowa 40, lowa State 21		2007 (6-6)Network
	Wisconsin 31, Iowa 0ABC	9/20 lowa 21, Arizona State 2		9/1 Iowa 16, N. Illinois 3ESPNU
11/14_	Ohio State 45, Iowa 14 ABC	9/27 Michigan State 20, lowa 10 _		9/8 lowa 35, Syracuse 0 BTN
		10/4 lowa 30, Michigan 27		9/15 Iowa State 15, Iowa 13 VERSUS
	-8)Network	10/18_ Ohio State 19, Iowa 10		9/22 Wisconsin 17, Iowa 13 ABC
	Nebraska 42, Iowa 7 ABC	10/25_ lowa 26, Penn State 14		9/29 Indiana 38, Iowa 20 BTN
	lowa State 17, Iowa 10 FOX	11/1 lowa 41, Illinois 10		10/6 Penn State 27, Iowa 7 ABC
	Iowa 24, Northern Illinois 0 _ E-REG	11/8 Purdue 26, lowa 14		10/13_ lowa 10, Illinois 6 ESPN2
	Michigan State 49, Iowa 3 E-REG	11/15_ lowa 40, Minnesota 22		10/20_ Purdue 31, Iowa 6 ESPN2
	Penn State 31, Iowa 7 E-REG	11/22_ lowa 27, Wisconsin 21		10/27lowa 34, Michigan St. 27 (2 OT) ESPN2
	Northwestern 23, Iowa 21 E-REG	1/1 lowa 37, Florida 17	ESPN	11/3 Iowa 28, Northwestern 17 ESPN2
10/30_	Ohio State 41, Iowa 11 E-REG			11/10_ lowa 21, Minnesota 16 BTN
	Wisconsin 41, Iowa 3 ABC			11/17_ W. Michigan 28, lowa 19 BTN
11/20_	Minnesota 25, Iowa 21 E-REG			
		1		



	2013 MLDIA	401
2008 (9	-4)N	letwork
8/30	lowa 46, Maine 3	BTN
9/6	lowa 42, Fla. International 0	BTN
9/13	lowa 17, Iowa State 5	BTN
9/20	Pittsburgh 21, lowa 20	_ ESPN2
9/27	Northwestern 22, Iowa 17 _	ESPN-C
10/4	Michigan State 16, lowa 13	_ ESPN2
10/11_	lowa 45, Indiana 9	BTN
	lowa 38, Wisconsin 16	
11/1	Illinois 27, Iowa 24	ABC
11/8	Iowa 24, Penn State 23	ABC
11/15_	lowa 22, Purdue 17	BTN
11/22_	lowa 55, Minnesota 0	BTN
1/1	Iowa 31, South Carolina 10_	ESPN
2009 (1	1-2)N	letwork
	lowa 17, Northern Iowa 16_	
	lowa 35, Iowa State 3	
9/19	lowa 27, Arizona 17	ABC
9/26	Iowa 21, Penn State 10	ABC

 10/3 ___ lowa 24, Arkansas State 21 ___ ESPN2

 10/10 _ lowa 30, Michigan 28 ____ ABC

 10/17 _ lowa 20, Wisconsin 10 ____ ESPN

 10/24 _ lowa 15, Michigan State 13 ___ BTN

 10/31 _ lowa 42, Indiana 24 ____ ESPN

 11/7 __ Northwestern 17, lowa 10 ___ ESPN

11/14_ Ohio State 27, Iowa 24 (OT) ____ ABC 11/21_ Iowa 12, Minnesota 0 _____ ESPN 1/5___ Iowa 24, Georgia Tech 14 ____ FOX

2010 (9	:-5)	Network
•	·	
9/4	Iowa 37, Eastern Illinois 7 _	BTN
9/11	lowa 35, Iowa State 7	ABC
9/18	Arizona 34, Iowa 27	ESPN
9/25	lowa 45, Ball State 0	BTN
10/2	Iowa 24, Penn State 3	ESPN
10/16_	lowa 38, Michigan 28	ABC
10/23_	Wisconsin 31, lowa 30	ABC
10/30_	Iowa 37, Michigan State 6	ABC
11/6	lowa 18, Indiana 13	BTN
11/13_	Northwestern 21, Iowa 17	ESPN
11/20_	Ohio State 20, Iowa 17	ABC
11/27_	Minnesota 27, Iowa 24	BTN
12/28_	lowa 27, Missouri 24	ESPN

2011 (7	-6)	Network
9/3	Iowa 34, Tennessee Tech 7	BTN
9/10	Iowa State 44, Iowa 41 (3OT) FSN
9/17	Iowa 31, Pittsburgh 27	ESPN2
9/24	lowa 45, ULM 17	BTN
10/8	Penn State 13, Iowa 3	ABC
10/15_	Iowa 41, Northwestern 31 _	BTN
10/22_	Iowa 45, Indiana 24	BTN
10/29_	Minnesota 22, Iowa 21	BTN
11/5	lowa 24, Michigan 16	ESPN
11/12_	Michigan State 37, Iowa 21	_ ESPN2
11/19_	Iowa 31, Purdue 21	BTN
11/25_	Nebraska 20, Iowa 7	ABC
12/30_	Oklahoma 31, Iowa 14	ESPN

2012 (4	8)	Network
9/1	Iowa 18, N. Illinois 17	_ESPNU
9/8	lowa State 9, Iowa 6	BTN
9/15	lowa 27, Northern Iowa 16_	BTN
9/22	Central Michigan 32, Iowa 3	1 BTN
9/29	lowa 31, Minnesota 13	_ ESPN2
10/13_	Iowa 19, Michigan St. 16 (20	T) ESPN
10/20_	Penn State 38, Iowa 14	BTN
10/27_	Northwestern 28, Iowa 17 _	_ ESPN2
11/3	Indiana 24, Iowa 21	BTN
11/10_	Purdue 27, Iowa 24	BTN
11/17_	Michigan 42, lowa 17	ESPN
11/23_	Nebraska 13, Iowa 7	ABC

2013 (8-5)	Network
8/31 N. Illinois 30, Iowa 27	BTN
9/7 Iowa 28, Missouri State 14	BTN
9/14 lowa 27, lowa State 21	FS1
9/21 lowa 59, W. Michigan 3	BTN
9/28 lowa 23, Minnesota 7	ABC
10/5 Michigan State 26, lowa 14	4 _ ESPN2
10/19_ Ohio State 34, Iowa 24	ABC
10/26_ lowa 17, Northwestern 10	(OT) BTN
11/2 Wisconsin 28, lowa 9	ABC
11/9 Iowa 38, Purdue 14	BTN
11/23_ lowa 24, Michigan 21	BTN
11/29_ Iowa 38, Nebraska 17	ABC
1/1 LSU 21, lowa 14	ESPN

'-6)	Network
lowa 31, Northern Iowa 23	BTN
lowa 17, Ball State 13	ESPN2
lowa State 20, lowa 17	ESPN
lowa 24, Pittsburgh 20	ESPNU
lowa 24, Purdue 10	BTN
lowa 45, Indiana 29	ESPNU
Maryland 38, Iowa 31	ESPN2
lowa 48, Northwestern 7 _	BTN
Minnesota 51, Iowa 14	ESPN2
lowa 30, Illinois 14	BTN
Wisconsin 26, Iowa 24	ABC
Nebraska 37, Iowa 34 (OT)	ABC
Tennessee 45, lowa 28	ESPN
	lowa 31, Northern Iowa 23 lowa 17, Ball State 13 lowa State 20, Iowa 17 lowa 24, Pittsburgh 20 lowa 24, Purdue 10 lowa 45, Indiana 29 Maryland 38, Iowa 31 lowa 48, Northwestern 7 Minnesota 51, Iowa 14 lowa 30, Illinois 14 Wisconsin 26, Iowa 24 Nebraska 37, Iowa 34 (OT)

Iowa's Record by Network ABC: ______36-52-1 Big Ten: 10-2-1 Big Ten Network: 25-10 CBS: 12-4-1 ESPN: ______32-22-1 ESPN2: _____20-14 ESPN Regional: _____28-16 ESPN Classic: _____1-0 FOX: ______3-5 Fox Sports 1:_____1-0 Metro:_____1-0 Mislou: _____0-1 NBC: _____10-4-1 Raycom: _____1-1 Regional: ______8-4

Legend

BTN -- Big Ten Network, Big Ten -- Big Ten Conference regional network, REG -- Iowa or opponent regional network, E-REG -- ESPN Regional, ESPN-C -- ESPN Classic, FS1 -- Fox Sports 1

			1	to Wagonhurs	t		lohn Chalmers	
1889 (0-1-0)	C : "	0.04	1897 (4-4-0)	v vari	22.4	1903 (9-2-0		
11/16L	Grinnell	0-24	10/2W		22-4	9/27	w *Cornell	6-0
			10/16W	Northwestern	12-6	9/30	W *Coe	16-0
1890 (1-1-0)	"			*P & S		10/3		s 29-0
	Grinnell		10/30L		0-56	10/9		22-6
L	lowa Medical		11/5L		0-6	10/17		0-75
11/27W	Iowa Wesleyan	91-0	11/13W	Drake	16-0	10/24\		17-0
			11/20W	*Grinnell	16-12	10/31	L *Nebraska	6-17
1891 (3-2-0)			11/25 L	Nebraska	0-6	11/6		35-2
10/24W * _	Cornell					11/14	WMissouri	16-0
11/2 L * _	Minnesota		Coach Ald	len Knipe		11/21\		12-0
11/9L			1898 (3-4-2)			11/26\	WWashington	(MO) 12-2
11/26W			10/1 T		0-0			
12/5W	Kansas	18-14	10/8L		0-38	1904 (7-4-0		
			10/15 L	*Drake	5-18	9/24		17-0
Coach E.A. I	Dalton		10/22W		23-5	9/28		33-2
1892 (3-2-1)			10/29 L	*Rush	11-15	10/1	W *Cornell	88-0
10/21W	Coe	48-0	11/5L	*lowa Teachers	5-11	10/8		17-0
10/29W * _	Knox		11/12T		5-5	10/15		0-39
11/5L			11/17W	*Simpson	12-0		W *lowa Teache	rs 11-5
11/12 L		0-22	11/24W	Nebraska	6-5	10/29\	W *lowa State _	
11/16W * _	Grinnell	18-12				11/5	LNebraska	6-17
11/24 T	Nebraska	10-10	1899 (8-0-1)			11/12		69-0
			9/23W	*lowa Teachers	22-0	11/19		0-29
Coach Ben D	Donnelly		10/7T	Chicago	5-5	11/24	LMinnesota_	0-11
1893 (3-4-0)	•		10/14W	*Penn	35-0			
10/7 W	Coe	56-0	10/21W		17-0	1905 (8-2-0))	
10/14 L			10/28W	*lowa State	5-0	9/26	W *Coe	27-0
10/21 W *	Luther	32-0	11/4W		30-0	9/30		40-0
11/4 L	Kansas	24-35	11/11W		16-6	10/7	LChicago	0-42
11/11L	Grinnell		11/18 W	* Knox	33-0	10/21	LMinnesota_	0-39
11/18W *_	Missouri		11/30W		58-0	10/28	W *lowa Teache	s 41-5
	Nebraska					11/4	W *Grinnell	45-0
			1900 (7-0-1)			11/11		72-0
Coach Roge	r Sherman		9/28 W	* Upper Iowa	57-0	11/18\	W *Drake	44-0
1894 (4-4-1)	one man		10/6 W		68-0	11/25\		8-0
	lowa State	8-16	10/13W		47-0	11/30\	WSt. Louis	31-0
10/13W * _	Cornell		10/19		cancelled			
10/13W _	Augustana	34-0	10/26 W		26-0	Coach N	/lark Catlin	
10/20W 10/27T	Chicago	3 7 0	11/2W		17-0	1906 (2-3-0		
10/27 T 10/29 L	Wisconsin	10-10	11/10W	Michigan	28-5		, W *Missouri	26-4
	Kansas		11/17 W	* Grinnell	63-2	11/3		4-18
11/3W * _	Grinnell							
11/10W _ 11/19 L			I 11/29 I	Northwestern	5-5	I 11/10 \	W * Coe	15-12
			11/29T	Northwestern	5-5	11/10\ 11/24	W *Coe I * lowa State	15-12 0-2
11/20 I		6-32		Northwestern	5-5	11/24	L *lowa State _	0-2
11/29 L	Missouri *Nebraska	6-32	1901 (6-3-0)				L *lowa State _	15-12 0-2 0-39
		6-32	1901 (6-3-0) 10/5W	*lowa Teachers	s 16-0	11/24 11/29	L *lowa State _ LSt. Louis	0-2
No coach		6-32	1901 (6-3-0) 10/5W 10/12W	*lowa Teachers Drake	5 16-0 6-5	11/24 11/29 1907 (3-2-0	L *lowa State LSt. Louis))	0-2 0-39
No coach 1895 (2-5-0)	*Nebraska	6-32 0-36	1901 (6-3-0) 10/5 W 10/12 W 10/19 W	*lowa Teachers Drake_ *lowa State	516-0 6-5 12-0	11/24 11/29 1907 (3-2-0 10/19	L *lowa State LSt. Louis)) W *Missouri	0-2 0-39
No coach 1895 (2-5-0) 10/12 L *_	*Nebraska Doane	6-32 0-36	1901 (6-3-0) 10/5 W 10/12 W 10/19 W 10/26 L	*lowa Teachers Drake *lowa State Minnesota	516-0 6-5 12-0 0-16	11/24 11/29 1907 (3-2-0 10/19 10/26	L *lowa State LSt. Louis)) W *Missouri WDrake	0-2 0-39 21-6 25-4
No coach 1895 (2-5-0) 10/12 L *_ 10/19 W	*Nebraska Doane Parsons	6-32 0-36 0-10 28-0	1901 (6-3-0) 10/5 W 10/12 W 10/19 W 10/26 L 10/30 W	*lowa Teachers Drake_ *lowa State Minnesota_ *Coe	16-0 6-5 12-0 0-16 11-0	11/24 11/29 1907 (3-2-0 10/19 10/26 11/2	L *lowa State _ LSt. Louis)) W *Missouri WDrake L *Wisconsin _	0-2 0-39 21-6 25-4 5-6
No coach 1895 (2-5-0) 10/12 L *_ 10/19 W 10/28 L *_	*NebraskaDoaneParsonslowa State	6-32 0-36 0-10 28-0 0-24	1901 (6-3-0) 10/5 W 10/12 W 10/19 W 10/26 L 10/30 W 11/2 W	*lowa Teachers Drake *lowa State Minnesota *Coe *Knox	516-0 6-5 12-0 0-16 11-0 23-6	11/24 11/29 1907 (3-2-0 10/19 10/26 11/2 11/9	L *lowa State _ LSt. Louis)) W *Missouri WDrake L *Wisconsin W *Illinois	0-2 0-39 21-6 5-6 5-6 25-12
No coach 1895 (2-5-0) 10/12	*NebraskaDoaneParsonslowa State Kansas	0-36 0-36 0-10 28-0 0-24 0-52	1901 (6-3-0) 10/5 W 10/12 W 10/19 W 10/26 L 10/30 W 11/2 W 11/9 L	*lowa Teachers Drake *lowa State Minnesota *Coe *Knox *Illinois	516-0 6-5 12-0 0-16 11-0 23-6 0-27	11/24 11/29 1907 (3-2-0 10/19 10/26 11/2	L *lowa State _ LSt. Louis)) W *Missouri WDrake L *Wisconsin W *Illinois	0-2 0-39 21-6 25-4 5-6
No coach 1895 (2-5-0) 10/12 L *_ 10/19 W 10/28 L *_ 11/2 L 11/18 L	*NebraskaDoaneParsonslowa StateKansas Missouri	6-32 0-36 0-10 28-0 0-24 0-52 0-34	1901 (6-3-0) 10/5 W 10/12 W 10/19 W 10/26 L 10/30 W 11/2 W 11/9 L 11/16 W	*lowa Teachers Drake *lowa State Minnesota *Coe *Knox *Illinois *Grinnell	16-0 6-5 12-0 0-16 11-0 23-6 0-27 17-11	11/24 11/29 1907 (3-2-0 10/19 10/26 11/2 11/9 11/23	L *lowa State LSt. Louis N *Missouri WDrake L *Wisconsin W *Illinois Llowa State	0-2 0-39 21-6 5-6 5-6 25-12
No coach 1895 (2-5-0) 10/12 L * 10/19 W 10/28 L * 11/2 L 11/18 L 11/19 W	*NebraskaDoaneParsonslowa StateKansas MissouriPenn College	6-32 0-36 0-10 28-0 0-24 0-52 0-34 14-12	1901 (6-3-0) 10/5 W 10/12 W 10/19 W 10/26 L 10/30 W 11/2 W 11/9 L	*lowa Teachers Drake *lowa State Minnesota *Coe *Knox *Illinois *Grinnell	516-0 6-5 12-0 0-16 11-0 23-6 0-27	11/24 11/29 1907 (3-2-0 10/19 10/26 11/2 11/9 11/23 1908 (2-5-0	L *lowa State LSt. Louis) W *Missouri WDrake L *Wisconsin W *Illinois Llowa State)	0-2 21-6 5-6 5-6 25-12 14-20
No coach 1895 (2-5-0) 10/12 L *_ 10/19 W 10/28 L *_ 11/2 L 11/18 L	*NebraskaDoaneParsonslowa State Kansas MissouriPenn College	6-32 0-36 0-10 28-0 0-24 0-52 0-34 14-12	1901 (6-3-0) 10/5 W 10/12 W 10/19 W 10/26 L 10/30 W 11/2 W 11/9 L 11/16 W 11/28 L	*lowa Teachers Drake *lowa State Minnesota *Coe *Knox *Illinois *Grinnell	16-0 6-5 12-0 0-16 11-0 23-6 0-27 17-11	11/24 11/29 1907 (3-2-0 10/19 10/26 11/2 11/9 11/23 1908 (2-5-0 10/10	L *lowa State L St. Louis N * Missouri W * Drake L * Wisconsin W * Illinois L lowa State N * Coe	0-2 21-6 5-6 5-6 25-12 14-20
No coach 1895 (2-5-0) 10/12	*NebraskaDoaneParsonslowa StateKansasMissouriPenn College Nebraska	6-32 0-36 0-10 28-0 0-24 0-52 0-34 14-12	1901 (6-3-0) 10/5 W 10/12 W 10/19 W 10/26 L 10/30 W 11/2 W 11/9 L 11/16 W 11/28 L	*lowa Teachers Drake *lowa State Minnesota *Coe *Knox *Illinois *Grinnell Michigan	16-0 6-5 12-0 0-16 11-0 23-6 0-27 17-11 0-50	11/24 11/29 1907 (3-2-0 10/19 10/26 11/2 11/9 11/23 1908 (2-5-0 10/10 10/17	L *lowa State LSt. Louis W *Missouri WDrake L *Wisconsin W *Illinois Llowa State W *Coe LMissouri	0-2 21-6 5-6 5-6 14-20 92-0 5-10
No coach 1895 (2-5-0) 10/12 L * 10/19 W 10/28 L * 11/2 L 11/18 L 11/19 W	*NebraskaDoaneParsonslowa StateKansasMissouriPenn College Nebraska	6-32 0-36 0-10 28-0 0-24 0-52 0-34 14-12	1901 (6-3-0) 10/5W 10/12W 10/19W 10/26 L 10/30W 11/2W 11/9 L 11/16W 11/28 L 1902 (5-4-0) 10/4W	*lowa Teachers Drake *lowa State Minnesota *Coe *Knox *Illinois *Grinnell Michigan	16-0 6-5 12-0 0-16 11-0 23-6 17-11 0-50	11/24 11/29 1907 (3-2-0 10/19 10/26 11/2 11/9 11/23 1908 (2-5-0 10/10 10/17 10/24	L *lowa State LSt. Louis W *Missouri WDrake L *Wisconsin W *Illinois Llowa State W *Coe LMissouri WMorningside	0-20-3921-65-65-614-2092-05-1016-0
No coach 1895 (2-5-0) 10/12 L *_ 10/19 W 10/28 L *_ 11/2 L 11/18 L 11/19 W 11/28 L Coach A.E. E 1896 (7-1-1)	*NebraskaDoaneParsonslowa StateKansas Missouri Penn College Nebraska	6-32 0-36 0-10 28-0 0-24 0-52 0-34 14-12 0-6	1901 (6-3-0) 10/5W 10/12W 10/19W 10/26 L 10/30W 11/2W 11/9 L 11/16W 11/28 L 1902 (5-4-0) 10/4W 10/11W	*lowa Teachers Drake *lowa State Minnesota *Coe *Knox *Illinois *Grinnell Michigan *lowa Teachers *Drake	16-0 6-5 12-0 0-16 11-0 23-6 17-11 0-50 63-5 12-0	11/24 11/29 1907 (3-2-0 10/19 10/26 11/2 11/9 11/23 1908 (2-5-0 10/10 10/17 10/24 10/31	L *lowa State LSt. Louis W *Missouri WDrake L *Wisconsin W *Illinois Llowa State W *Coe LMissouri WMorningside L *Nebraska	0-20-3921-65-65-614-2092-05-1016-08-11
No coach 1895 (2-5-0) 10/12 L * _ 10/19 W 10/28 L * _ 11/2 L 11/18 L 11/19 W 11/28 L Coach A.E. I 1896 (7-1-1) 10/3 W *	*NebraskaDoaneParsonslowa StateKansasMissouriPenn College Nebraska Bull Drake	6-32 0-36 0-10 28-0 0-24 0-52 0-34 14-12 0-6	1901 (6-3-0) 10/5	*lowa Teachers Drake *lowa State Minnesota *Coe *Knox *Illinois *Grinnell Michigan *lowa Teachers *Drake *Simpson	16-0 6-5 12-0 0-16 11-0 23-6 0-27 17-11 0-50	11/24 11/29 1907 (3-2-0 10/19 10/26 11/2 11/9 11/23 1908 (2-5-0 10/10 10/17 10/24 10/31 11/7	L *lowa State LSt. Louis)) W *Missouri WDrake L *Wisconsin W *lllinois lowa State)) W *Coe LMissouri WMorningside L *Nebraska Llllinois	0-2 0-39 21-6 5-6 5-12 92-0 5-10 16-0 8-11 0-22
No coach 1895 (2-5-0) 10/12	*NebraskaDoaneParsons lowa StateKansasMissouriPenn CollegeNebraska BullDrakeChicago	6-32 0-36 0-10 28-0 0-24 0-52 0-34 14-12 0-6	1901 (6-3-0) 10/5 W 10/12 W 10/19 W 10/26 L 10/30 W 11/2 W 11/9 L 11/16 W 11/28 L 1902 (5-4-0) 10/4 W 10/11 W 10/18 W 10/25 L	*lowa Teachers Drake *lowa State Minnesota *Coe *Knox *Illinois *Grinnell Michigan *lowa Teachers *Drake *Simpson *Minnesota	16-0 6-5 12-0 0-16 11-0 23-6 0-27 17-11 0-50 63-5 12-0 10-0 0-34	11/24 11/29 1907 (3-2-0 10/19 10/26 11/2 11/9 11/23 11/23 11/17 10/24 10/31 11/7 11/14	L *lowa State LSt. Louis W *Missouri WDrake L *Wisconsin W *Illinois Llowa State W *Coe LMissouri WMorningside L *Nebraska LIllinois L *Drake	0-20-3921-625-45-625-1214-2092-05-1016-08-110-226-12
No coach 1895 (2-5-0) 10/12	*NebraskaDoaneParsons lowa State Kansas Missouri Penn College Nebraska Bull Drake Chicago Kansas	6-32 0-36 0-10 28-0 0-52 0-52 0-34 14-12 0-6 32-0 0-6 6-0	1901 (6-3-0) 10/5	*lowa Teachers Drake *lowa State Minnesota *Coe *Knox *Illinois *Grinnell Michigan *lowa Teachers *Drake *Simpson *Minnesota *lowa State	16-0 6-5 12-0 0-16 11-0 23-6 0-27 17-11 0-50 63-5 12-0 10-0 0-34 12-6	11/24 11/29 1907 (3-2-0 10/19 10/26 11/2 11/9 11/23 1908 (2-5-0 10/10 10/17 10/24 10/31 11/7	L *lowa State LSt. Louis W *Missouri WDrake L *Wisconsin W *Illinois Llowa State W *Coe LMissouri WMorningside L *Nebraska LIllinois L *Drake	0-2 0-39 21-6 5-6 5-12 92-0 5-10 16-0 8-11 0-22
No coach 1895 (2-5-0) 10/12	*NebraskaDoaneParsons lowa State Kansas Missouri Penn College Nebraska Bull Drake Chicago Kansas Wilton	6-32 0-36 0-10 28-0 0-24 0-52 0-34 14-12 0-6 32-0 0-6 0-6 27-0	1901 (6-3-0) 10/5 W 10/12 W 10/19 W 10/26 L 10/30 W 11/2 W 11/9 L 11/16 W 11/28 L 1902 (5-4-0) 10/4 W 10/11 W 10/18 W 10/25 L 11/1 W 11/8 L	*lowa TeachersDrake *lowa StateMinnesota *Coe *Knox _*Illinois _*GrinnellMichigan *lowa Teachers *Drake *Simpson _*Minnesota *lowa StateMichigan	63-5 12-0 0-16 11-0 23-6 0-27 17-11 0-50 63-5 12-0 10-0 0-34 12-6 0-107	11/24 11/29 1907 (3-2-0 10/19 10/26 11/2 11/9 11/23 1908 (2-5-0 10/10 10/17 10/24 10/31 11/7 11/14 11/21	L *lowa State LSt. Louis W *Missouri WDrake L *Wisconsin W *Illinois Llowa State W *Coe LMissouri WMorningside L *Nebraska LIllinois L *Drake L *Drake L *Kansas	0-20-3921-625-45-625-1214-2092-05-1016-08-110-226-12
No coach 1895 (2-5-0) 10/12	*NebraskaDoaneParsons lowa State Kansas Missouri Penn College Nebraska Bull Drake Chicago Kansas Wilton Missouri	6-32 0-36 0-10 28-0 0-52 0-52 0-34 14-12 0-6 32-0 0-6 6-0 27-0 12-0	1901 (6-3-0) 10/5 W 10/12 W 10/19 W 10/26 L 10/30 W 11/2 W 11/9 L 11/16 W 11/28 L 1902 (5-4-0) 10/4 W 10/11 W 10/11 W 10/18 W 10/25 L 11/1 W 11/8 L 11/15 W	*lowa TeachersDrake *lowa StateMinnesota *Coe *Knox *Illinois *GrinnellMichigan *lowa Teachers *Drake *Simpson *Minnesota *lowa StateMichigan Washington (I	6	11/24 11/29 1907 (3-2-0 10/19 10/26 11/2 11/9 11/23 1908 (2-5-0 10/10 10/17 10/24 10/31 11/7 11/14 11/21 Coach J	L *lowa State LSt. Louis)) W *Missouri WDrake L *Wisconsin W *lllinois Llowa State)) W *Coe LMissouri WMorningside L *Nebraska Llllinois L *Drake L *Drake L *Kansas John Griffith	0-20-3921-625-45-625-1214-2092-05-1016-08-110-226-12
No coach 1895 (2-5-0) 10/12	*NebraskaDoaneParsonslowa State KansasMissouri Penn CollegeNebraska Bull DrakeChicago KansasWilton Missouri*Grinnell*	6-32 0-36 0-10 28-0 0-52 0-34 14-12 0-6 32-0 0-6 6-0 27-0 12-0 15-6	1901 (6-3-0) 10/5 W 10/12 W 10/19 W 10/26 L 10/30 W 11/2 W 11/9 L 11/16 W 11/28 L 1902 (5-4-0) 10/4 W 10/11 W 10/11 W 10/18 W 10/11 W 11/25 L 11/1 W 11/8 L 11/15 W 11/20 L	*lowa TeachersDrake *lowa StateMinnesota *Coe *Knox *Illinois*GrinnellMichigan *lowa Teachers *Drake *Simpson *Minnesota *lowa StateMichiganWashington (I	63-5 12-0 0-16 11-0 23-6 0-27 17-11 0-50 63-5 12-0 10-0 0-34 12-6 0-107 MO) 61-0 0-6	11/24 11/29 1907 (3-2-0 10/19 10/26 11/2 11/9 11/23 1908 (2-5-0 10/10 10/17 10/24 10/31 11/7 11/14 11/21 Coach J 1909 (2-4-1	L *lowa State LSt. Louis)) W *Missouri W Drake L *Wisconsin W *Illinois L lowa State O) W * Coe LMissouri WMorningside L * Nebraska L Illinois L * Drake L * Drake L * Kansas John Griffith))	0-2 21-6 5-6 5-6 14-20 5-10 16-0 8-11 6-12 5-10
No coach 1895 (2-5-0) 10/12	*NebraskaDoaneParsons lowa State Kansas Missouri Penn College Nebraska Bull Drake Chicago Kansas Wilton Missouri	6-32 0-36 0-10 28-0 0-52 0-34 14-12 0-6 32-0 0-6 6-0 27-0 12-0 15-6	1901 (6-3-0) 10/5 W 10/12 W 10/19 W 10/26 L 10/30 W 11/2 W 11/9 L 11/16 W 11/28 L 1902 (5-4-0) 10/4 W 10/11 W 10/11 W 10/18 W 10/25 L 11/1 W 11/8 L 11/15 W	*lowa TeachersDrake *lowa StateMinnesota *Coe *Knox *Illinois*GrinnellMichigan *lowa Teachers *Drake *Simpson *Minnesota *lowa StateMichiganWashington (I	63-5 12-0 0-16 11-0 23-6 0-27 17-11 0-50 63-5 12-0 10-0 0-34 12-6 0-107 MO) 61-0 0-6	11/24 11/29 1907 (3-2-0 10/19 10/26 11/2 11/9 11/23 1908 (2-5-0 10/10 10/17 10/24 10/31 11/7 11/14 11/21 Coach J 1909 (2-4-1 10/2	L *lowa State L	0-20-3921-65-65-614-2092-05-1016-08-110-226-125-106-125-10
No coach 1895 (2-5-0) 10/12	*NebraskaDoaneParsonslowa State KansasMissouri Penn CollegeNebraska Bull DrakeChicago KansasWilton Missouri*Grinnell*	6-32 0-36 0-36 0-24 0-52 0-34 14-12 0-6 32-0 0-6 6-0 27-0 12-0 15-6 34-0	1901 (6-3-0) 10/5 W 10/12 W 10/19 W 10/26 L 10/30 W 11/2 W 11/9 L 11/16 W 11/28 L 1902 (5-4-0) 10/4 W 10/11 W 10/11 W 10/18 W 10/11 W 11/25 L 11/1 W 11/8 L 11/15 W 11/20 L	*lowa TeachersDrake *lowa StateMinnesota *Coe *Knox *Illinois*GrinnellMichigan *lowa Teachers *Drake *Simpson *Minnesota *lowa StateMichiganWashington (I	63-5 12-0 0-16 11-0 23-6 0-27 17-11 0-50 63-5 12-0 10-0 0-34 12-6 0-107 MO) 61-0 0-6	11/24 11/29 1907 (3-2-0 10/19 10/26 11/2 11/9 11/23 1908 (2-5-0 10/10 10/17 10/24 10/31 11/7 11/14 11/21 Coach J 1909 (2-4-1 10/2 10/9	L *lowa State L	0-20-3921-65-65-65-125-106-125-106-125-10
No coach 1895 (2-5-0) 10/12	*NebraskaDoaneParsonslowa State KansasMissouri Penn CollegeNebraska Bull DrakeChicago KansasWilton Missouri*Grinnell**C.M.YMCA*D.M.YMCA	6-32 0-36 0-10 28-0 0-52 0-34 14-12 0-6 0-6 6-0 27-0 12-0 15-6 34-0 0-0	1901 (6-3-0) 10/5 W 10/12 W 10/19 W 10/26 L 10/30 W 11/2 W 11/9 L 11/16 W 11/28 L 1902 (5-4-0) 10/4 W 10/11 W 10/11 W 10/18 W 10/11 W 11/25 L 11/1 W 11/8 L 11/15 W 11/20 L	*lowa TeachersDrake *lowa StateMinnesota *Coe *Knox *Illinois*GrinnellMichigan *lowa Teachers *Drake *Simpson *Minnesota *lowa StateMichiganWashington (I	63-5 12-0 0-16 11-0 23-6 0-27 17-11 0-50 63-5 12-0 10-0 0-34 12-6 0-107 MO) 61-0 0-6	11/24 11/29 1907 (3-2-0 10/19 10/26 11/2 11/9 11/23 1908 (2-5-0 10/10 10/17 10/24 10/31 11/7 11/14 11/21 Coach J 1909 (2-4-1 10/2 10/9 10/23	L *lowa State L	92-0 5-10 -0-41 -0-39
No coach 1895 (2-5-0) 10/12	*Nebraska	6-32 0-36 0-10 28-0 0-52 0-34 14-12 0-6 0-6 6-0 27-0 12-0 15-6 34-0 0-0	1901 (6-3-0) 10/5 W 10/12 W 10/19 W 10/26 L 10/30 W 11/2 W 11/9 L 11/16 W 11/28 L 1902 (5-4-0) 10/4 W 10/11 W 10/11 W 10/18 W 10/11 W 11/25 L 11/1 W 11/8 L 11/15 W 11/20 L	*lowa TeachersDrake *lowa StateMinnesota *Coe *Knox *Illinois*GrinnellMichigan *lowa Teachers *Drake *Simpson *Minnesota *lowa StateMichiganWashington (I	63-5 12-0 0-16 11-0 23-6 0-27 17-11 0-50 63-5 12-0 10-0 0-34 12-6 0-107 MO) 61-0 0-6	11/24 11/29 1907 (3-2-0 10/19 10/26 11/2 11/9 11/23 1908 (2-5-0 10/10 10/17 10/24 10/31 11/7 11/14 11/21 Coach J 1909 (2-4-1 10/2 10/9 10/23 10/30	L *lowa State L	
No coach 1895 (2-5-0) 10/12	*Nebraska	6-32 0-36 0-10 28-0 0-52 0-34 14-12 0-6 0-6 6-0 27-0 12-0 15-6 34-0 0-0	1901 (6-3-0) 10/5 W 10/12 W 10/19 W 10/26 L 10/30 W 11/2 W 11/9 L 11/16 W 11/28 L 1902 (5-4-0) 10/4 W 10/11 W 10/11 W 10/18 W 10/11 W 11/25 L 11/1 W 11/8 L 11/15 W 11/20 L	*lowa TeachersDrake *lowa StateMinnesota *Coe *Knox *Illinois*GrinnellMichigan *lowa Teachers *Drake *Simpson *Minnesota *lowa StateMichiganWashington (I	63-5 12-0 0-16 11-0 23-6 0-27 17-11 0-50 63-5 12-0 10-0 0-34 12-6 0-107 MO) 61-0 0-6	11/24 11/29 1907 (3-2-0 10/19 10/26 11/2 11/9 11/23 1908 (2-5-0 10/10 10/17 10/24 10/31 11/7 11/14 11/21 Coach J 1909 (2-4-1 10/2 10/9 10/33 11/6	L *lowa State L	92-0 5-10 -0-41 -0-39

11/20____ L ____Kansas______ 7-20



Coach Jes	s Hawley		1918 (6-2-1)			1926 (3-				
1910 (5-2-0)	_		9/28L *			10/2			Colorado Teachers	
10/4W *	fMorningside	12-0	10/5W _	Nebraska	12-0	10/9		* _	North Dakota	40-7
10/8L	Northwestern	5-10	10/12W *	Coe		10/16_	L		Illinois	6-13
10/15 L	Missouri		10/19 W *			10/23	L		Ohio State	
10/22 W *		16-0	11/2L *	Illinois	0-19	10/30			Carroll	
11/5W	lowa State	2-0	11/9 W *	Minnesota (h)		11/6		*	Minnesota (h)	0-41
11/12W *			11/16 W *	lowa State		11/13_	— ī	_	Wisconsin	
11/12W 11/19 W			11/10W 11/23W *						Northwestern	
11/19VV	Washington (MO)	36-0	11/23W 11/30T	Northwestern Camp Dodge		11/20_		_	Northwestern	0-13
4044 (0.4.0)			11/301 _	Camp bodge	0-0	1007/4	4.0\			
1911 (3-4-0)	***		1919 (5-2-0)			1927 (4-				22.6
10/14W	*Morningside		10/4 W *	Nebraska	18-0				Monmouth	
	*Cornell		10/18 L	Illinois		10/8			Ohio State	
10/28 L			10/25W	Minnesota		10/15_		* -	Wabash	
11/4L		0-12	11/1W *	South Dakota		10/22			Minnesota	0-38
11/11W		11-0	11/8W	Northwestern	20-13	10/29			Denver	15-0
11/18 L *	flowa State	0-9				11/5				0-14
11/25W *	fNorthwestern	6-0	11/15L _			11/12_	W		Wisconsin	16-0
			11/22W *	lowa State (h)	10-0	11/19	L		Northwestern	
1912 (4-3-0)			1920 (5-2-0)							
10/5 W *	flowa Teachers	35-7	10/2W	Indiana	1.4-7	1928 (6-	-2-0)			
10/12W *						10/6		*	Monmouth	26-0
10/12V 10/19 L	Chicago					10/0				
10/19 L 10/26 L	Minnesota	7_56	10/16L		3-20	10/13_				61_6
10/26 L . 11/9W .	Indiana		10/23L			10/20				51-0
11/9W . 11/16 W			11/6W *	Northwestern						
			11/13W *	Minnesota (h)					South Dakota	19-0
11/23 L *	fWisconsin (h)	10-28	11/20W _	lowa State	14-10	11/10				14-/
			1021 (7.0.0)			11/1/_	<u>L</u>	* -	Wisconsin	
1913 (5-2-0)			1921 (7-0-0)	V	F2 14	11/24	L	_	Michigan	7-10
10/4W *		45-3	10/1W ^	Knox						
10/6W *	fCornell		10/8W *			1929 (4-				
10/18 L	Chicago	6-23	10/15W *	Illinois (h)		9/28	W	* _	Carroll	46-0
10/25W	Northwestern	78-6	10/29W _			10/5	W	* _	Monmouth	46-0
11/8W *	fIndiana		11/5W _	Minnesota		10/12	L		Ohio State	6-7
11/15W *	flowa State (h)		11/12W *	Indiana		10/19_	T	*	Illinois (h)	7-7
11/22L	Nebraska		11/19W _	Northwestern	14-0	10/26	W		Wisconsin	14-0
·						11/9	W	*		
1914 (4-3-0)			1922 (7-0-0)			11/16_				
10/3W * 10/10W *	[†] lowa Teachers	95-0	l	Knox		11/23				
10/10W *	fCornell	49-0		Yale		11/23_	— '			0 0
10/17L	Chicago	0-7	10/21W _	Illinois		1930 (4-	4.0\			
10/24 L *	fMinnesota (h)		10/28W *					*	Bradley Tech	20 12
11/7W			11/11W *	Minnesota (h)	28-14				brauley recri	_ 30-12
11/14 W			11/18W _	Ohio State		10/4			Oklahoma A&M	0-6
	Nebraska	7-16	11/25 W *	Northwestern	37-3	10/11	— <u>-</u>	–	Centenary	_ 12-19
		, .0				10/18_		* -		
1915 (3-4-0)			1923 (5-3-0)			11/1		_	Detroit	
10/2W *	fCornell	33-0	9/29W *	Oklahoma A&M	20-0	11/8	L		Marquette	
10/9 W	Morningside		10/6W *	Knox	44-3	11/15_	W	* -	Penn State (h)	19-0
10/16 W *	*Northwestern	9-6	10/13W *	Purdue	7-0	11/22_	W	* _	Nebraska	12-7
10/23 L			10/20 L *	Illinois (h)	6-9					
11/6L			10/27W	Ohio State		1931 (1-	-6-1)			
11/13 L *		0-16	11/3 L *	Michigan				*	Pittsburgh	0-20
	Nebraska		11/17 L	Minnesota		10/10			Texas A&M	0-29
11/20L	Nebraska	/-32	11/24W	Northwestern		10/17		*	Indiana (h)	0-0
0			''/2'** -	1101 (11111 (2)((1111	/ .7	10/1/	—;	_	Minnesota	U-34
Coach How	vara Jones		Coach Burt	Ingwersen		10/21		*	George Washington	
1916 (4-3-0)			1924 (6-1-1)	•		11/7				
10/7W *	Cornell			SE Oklahoma	43-0	11/14	— <u>-</u>	_	Purdue	0-7
10/14W *	fGrinnell			Ohio State					Purdue Northwestern	
10/21W *	⁺ Purdue	24-6	10/11 W *	Lawrence	13-5	11/21_	L	" —	northwestern	0-19
10/28 L	Minnesota	0-67	10/10W	Minnesota (h)	13-0	١		_		
11/11L	Northwestern	13-20	11/1L					sie	Solem	
	lowa State				0-36	1932 (1-				
	Nebraska (h)		11/8W *	Butler		10/1	W	* _	Bradley Tech	31-7
				Wisconsin		10/8	L		Wisconsin	0-34
1917 (3-5-0)			11/22W _	Michigan	9-2	10/15	L	_	Indiana	
	Cornell		1925 (5-3-0)						Minnesota (h)	6-21
10/13L	Nebraska	0-47		Arkansas	26.0	10/28				
10/20L *		0-10	10/3VV "	St. Louis	20-0	11/5			Nebraska	
10/27 L									Purdue	
	Great Lakes		10/1/W *	Illinois (h)		11/12_				
	South Dakota		10/24W _	Ohio State		' ' ' ' ' ' ' ' ' ' ' ' '	— -	_		0-44
	Northwestern		10/31W *		28-7					
			11/7L *	Wisconsin	0-6					
	f lowa State (h)	h-3	I .							
	flowa State (h)	6-3	11/14L							
11/24W *	·lowa State (h) Hawkeye Footba		11/14L	Minnesota Southern Cal						

		_		2 0		IN GOIDL	•
1933 (5-3-0)		1940 (4-4-0)			1947 (3-5-1)		
9/30W	Northwestern 7					*North Dakota St	
10/7W *				30-12	9/26L	UCLA	/-22
10/21W *		7 10/19L	Indiana		10/4L		12-35
10/28 L 11/4 W *			Minnesota	6-34	10/11W ⁻¹ 10/18 T		
11/4VV 11/11 L					10/181 10/25 L	Ohio State	
11/11 L 11/18W	Nichigan 6- Purdue 14		Notre Dame		10/25L 11/1L		
11/16W 11/25 L	Purdue 12 Nebraska 6	7 11/10W	Notre Dame *Illinois	/-U	11/8 L		
11/25L	Nebraska (11/23V	IIIIIIOIS	10-/	11/6L 11/15 W		
1934 (2-5-1)		1941 (3-5-0)			11/13W	wiii ii lesota	13-7
9/29W	⁶ South Dakota 34	0 9/27W	*Drake	25-8	1948 (4-5-0)		
10/6W			Michigan	0-6	9/25W	*Marquette	14-12
10/13L	Nebraska 13-	⊿ 10/18L	Wisconsin		10/2L	Indiana	0-7
10/20 L	lowa State 6-	₁ 10/25 L	Purdue		10/9W	Ohio State	
10/27 L ³		8 11/1VV			10/16 L		13-20
11/3 T	Indiana (.0 11/8W	Illinois		10/23 L	*Notre Dame	
11/10 L ³	 ⁶ Purdue 6-	₂ 11/15L			10/30W		
11/24 L	Ohio State 7-		Nebraska	13-14	11/6L	Illinois	
		1942 (6-4-0)			11/13L	*Minnesota	21-28
1935 (4-2-2)		9/19 W	*Washington (MO) _	26-7	11/20W	Boston Univ	34-14
9/28W							
10/5W *		2 10/3 L	*Great Lakes		1949 (4-5-0)		
10/12W *						*UCLA	
10/26W			*Illinois	7-12	10/1W	Purdue	
11/2T	fIndiana 6		Indiana	14-13	10/8L ¹		14-20
11/9L ·					10/15W		35-9
11/16L				6-0	10/22W		28-21
11/23 T	Northwestern (10/29W	*Oregon	
1036 (3.4.1)		11/28 L	Michigan	14-28	11/5L		
1936 (3-4-1)	6 Carlatan 14	O Coach Slip	Modigon		11/12L		
9/26W [*] 10/3L			wauigan		11/19 L	Notre Dame	/-28
10/3L 10/10 W *			Great Lakes	7 21			
10/10W						nard Raffensper	ger
10/171 10/31L	Indiana 6-		*lowa Preflight		1950 (3-5-1) 9/29 W	Southern Cal	20.14
11/7 L			*Indiana		9/29W 10/7 L		
11/14 L ³			Purdue		10/14 L	*Wisconsin	
	Tarade					*Purdue (h)	33-21
,	23	11/13L			10/28L	Ohio State	
Coach Irl 1	ubbs	11/20W	Nebraska		11/4 W	Minnesota	13-0
1937 (1-7-0)					11/11 L	*Illinois	
	Washington 0-	4 1944 (1-7-0)	011 6		11/18T		
10/9W			Ohio State Illinois	0-34	11/24 L	Miami (FL)	
10/16L	Wisconsin 6-		* Purdue (h)				
10/23 L ³	⁶ Michigan <i>6</i>	7 10/21 1	Indiana		1951 (2-5-2)		
10/30 L	Purdue 0-	3 11/4 W			9/29W	*Kansas State	16-0
11/6L [*]	⁶ Minnesota (h) 10-	5 11/11	Wisconsin		10/6L	Purdue	30-34
11/13L [*]	fIndiana (3 11/10	*Minnesota		10/13W		34-17
11/20 L	Nebraska0-		*lowa Preflight			*Michigan (h)	
		11,723		0 30	10/27 L	Ohio State	
1938 (1-6-1)		Coach Cle	m Crowe		11/3T		
9/23 L	UCLA 3-				11/10L		
	*Wisconsin (h) 13-		*Berg AAF	14-13	11/17L		
10/15W			Ohio State		11/24T	Notre Dame	20-20
10/22L *	fColgate 0-		Purdue	0-40			
10/29T →					1	est Evashevski	
11/5L	Minnesota 0-				1952 (2-7-0)		
11/12L					9/27L		
11/19L °	⁶ Nebraska 0-					Indiana	
0	in Andrews	11/17W	*Minnesota		10/11L	Purdue	14-41
	ie Anderson	11/24L	Nebraska	6-13		*Wisconsin	
1939 (6-1-1)	County Delega	. Coach Edd	lie Anderson		10/25W	*Ohio State (h)	
	South Dakota 41	·	IIV AIIMEI JUII		11/1L		/-17
10/7W *	*Indiana 32-		*North Dakota St	39-0	11/8L		
10/14L	Michigan 7-		*Purdue		11/15W		
10/28W		-	Michigan		''/22 L '	*Notre Dame	0-2/
11/4W		·			1		
11/11W ³	fNotre Dame 7 fMinnesota (h) 13	0 10/10	Indiana		1		
	wiinnesota (n)				I		
11/25 T		7 10/26 I	* Notre Dame	6-41	1		
11/25T			*Notre Dame *				
11/25T			*Illinois (h)	0-7			

1953 (5-3-1)		1959 (5-4-0)		1965 (1-9-0)		
9/26 L *Michigan State	7-21	9/26WCalifornia	42-12	9/18 L *_	Washington State	0-7
10/3 W * Washington State	54-12	10/3 L *Northwestern	10-14	9/25W	Oregon State	27-7
10/10 LMichigan	13-14	10/10W *Michigan State (h)		10/2 L	Wisconsin	
10/17W *Wyoming		10/17 LWisconsin			Purdue (h)	14-17
10/24W *Indiana (h)		10/24 LPurdue			Minnesota	
10/31 LWisconsin		10/31 W * Kansas State		10/23L	Northwestern	
11/7WPurdue		11/7W *Minnesota		10/30L	Indiana	
11/14W *Minnesota		11/14WOhio State		11/6 L *	Michigan State	0-35
11/21 TNotre Dame		11/21 L *Notre Dame		11/0L 11/13L		0 33 0-38
11/211Notic Daille	_ 14-14	11/21 LNotice Daine	_ 19-20	11/20 *	North Carolina St	
1954 (5-4-0)		1960 (8-1-0)		11/20 L _	North Calonna 5t	20-20
9/25 W *Michigan State	14-10	9/24W *Oregon State	22-12	Cooch Poy I	Magal	
10/2W *Montana	14-10	10/1WNorthwestern		Coach Ray N	vagei	
10/9 LMichigan		10/8WMichigan State		1966 (2-8-0)	A	21.20
10/16 LOhio State		10/15 W *Wisconsin			Arizona	
10/23WIndiana		10/13W *Purdue (h)			Oregon State	
				10/1L * _	Wisconsin	
				10/8L		
11/6W *Purdue (h)		11/5LMinnesota		10/15L	Minnesota	0-1/
11/13 LMinnesota		11/12W *Ohio State	_		Northwestern (h)	
11/20 L *Notre Dame	18-34	11/19WNotre Dame	28-0		Indiana	
(11/5L		
1955 (3-5-1)		Coach Jerry Burns		11/12L * _		
9/24W *Kansas State		1961 (5-4-0)		11/18 L	Miami (FL)	0-44
10/1 LWisconsin		9/30W *California	28-7			
10/8W *Indiana		10/7 WSouthern Cal	_ 35-34	1967 (1-8-1)		
10/15 T *Purdue (h)		10/14W *Indiana	27-8	9/23W * _	TX Christian	24-9
10/21 LUCLA		10/21W *Wisconsin (h)	_ 47-15		Oregon State	18-38
10/29 LMichigan		10/28 LPurdue	0-9	10/7L		6-56
11/5W *Minnesota		11/4 LOhio State	_ 13-29	10/14 L	Indiana	17-21
11/12 LOhio State		11/11 L *Minnesota	9-16	10/21T	Wisconsin	21-21
11/19 LNotre Dame	14-17	11/18 LMichigan	_ 14-23		Purdue (h)	
		11/25W *Notre Dame	_ 42-21	11/4L * _	Minnesota	
1956 (9-1-0)				11/11L		
9/29WIndiana	27-0	1962 (4-5-0)		11/18 L		
10/6 W *Oregon State		9/29 W * Oregon State	28-8		Illinois	
10/13W *Wisconsin	13-7	10/6 L *USC				_
10/20W *Hawaii		10/13WIndiana		1968 (5-5-0)		
10/27WPurdue		10/20 LWisconsin			Oregon State	21-20
11/3 L *Michigan (h)		10/27 L *Purdue (h)		9/28L		
11/10WMinnesota		11/3 W *Ohio State		10/5 L *	Notre Dame	
11/17W *Ohio State	6-0	11/10 LMinnesota		10/3 L *	Indiana (h)	20 31 34_38
11/24W *Notre Dame	48-8	11/17W *Michigan		10/12 W *	Wisconsin	
1/1W %Oregon State (n)		11/24 LNotre Dame		10/19W _ 10/26 L	Purdue	
% Rose Bowl at Pasadena, Calif.	_ 00 .,	11/24LNotic Dame	_ 12 33	11/2W		
76 Hose bow at rusuating cam.		1963 (3-3-2)		11/2W 11/9 W *	Northwestern	
1957 (7-1-1)		9/28 T *Washington State	1/-1/		Ohio State	27-33
9/28W *Utah State	70-14	10/5 W Washington	17-7			
10/5W *Washington State		10/5WWashington 10/12W *Indiana (h)	1/-/	11/23VV	Illinois	3/-13
10/12WIndiana		10/12 WIIIdiana (II) 10/19 L *Wisconsin		1969 (5-5-0)		
10/19W *Wisconsin (h)					Orogon State	14.42
10/26WNorthwestern		10/26 LPurdue 11/2 LOhio State	U-14	9/20L	Oregon State Washington State	14-4Z 61.2E
11/2TMichigan		11/2LOnio state 11/9W *Minnesota	5 ⁻ /		Washington State Arizona	
11/9W *Minnesota		11/16TMichigan		10/4VV 10/11L		
11/16 LOhio State		11/23 Notre Dame ca		10/11 L 10/18 L		
11/23WNotre Dame		11/25 Notice Daine Ca	anceneu	10/18L 10/25 W *	Michigan State (h)	31-33
11/23WNotic Buille	_ 21 13	1964 (3-6-0)				
1958 (8-1-1)			24.24		Minnesota	
9/27W *TCU	17-0	9/26W *ldaho 10/3W *Washington	_ 34-24	11/8W		
10/4 T *Air Force					Michigan	
10/11W *Indiana	_ 13 13	10/10 WIndiana 10/17 LWisconsin		11/22W	Illinois	40-0
10/18WWisconsin	20-0			1070 (2.6.1)		
10/18W *Wisconsin	26-20	10/24 L *Purdue (h)		1970 (3-6-1)	O Ctt-	14 21
11/1WMichigan	20 20 37 ₋ 11	10/31 L *Ohio State		9/19L 0/26	Oregon State	
11/8WMinnesota		11/7 LMinnesota			Southern Cal	
11/15 L *Ohio State		11/14 L *Michigan		10/3L	Arizona	
		11/21 LNotre Dame	0-28	10/10W *_		
11/22W *Notre Dame					Purdue (h)	
1/1 W %California (n)	_ 30-12			10/24L		
% Rose Bowl at Pasadena, Calif.				10/31T		
					Indiana	
				11/14L	Michigan	0-55
				11/21W *_	Illinois	22-16
		i		I		



1971 (1-10-0)	k Lauterbur		1976 (5-6-0) 9/11		Illinois	6-24	1981 (8 -9/12		Nebraska	10_7
9/11L _	Ohio State	21-52		 V *	Syracuse	0-24 //1_3	9/12			
9/18L _ 9/18L _				v - V	Penn State		9/26			
		19-33	10/2 I		Southern Cal	/-0	10/3			20-7
9/25L *	Penn State Purdue			*	Ohio State	14 24	10/3		Indiana (h)	0 4 -0
10/2 L _ 10/9 L *				*			10/10_			
				_	Indiana (h)	/-14			Michigan	
10/16L *				v V *	Minnesota		10/24			
10/23L		3-34		• -	Northwestern	13-10	10/31	L .	Illinois	/-24
10/30W *	Wisconsin		11/6l		Wisconsin	21-38	11/7			33-/
11/6L _			11/13l		Purdue		11/14			
11/13L *			11/20V	٧ _	Michigan State	30-17			Michigan State	
11/20 L _	Illinois	0-31							%Washington (n)	0-28
			1977 (5-6-0				% Rose	Bowl a	t Pasadena, Calif.	
1972 (3-7-1)			9/10V		Northwestern		1982 (8-	4-0)		
9/16L _	Ohio State			٧ * _			9/11		Nebraska	7 42
9/23W *	Oregon State	19-11		- *	Arizona	7-41	9/11			
9/30L _	Penn State	10-14	10/1V	V #.	UCLA	16-34				/-19
10/7L *		0-24	10/8V	٧ * _	Minnesota		9/25			_ 1/-14
10/14W _	Northwestern		10/15 l		Ohio State (h)	6-27	10/2	W *		
L			10/22l		Purdue		10/9	W	Indiana	
	Michigan State (h) _		10/29I		Michigan		10/16	L *	Michigan	7-29
10/20 1 11/4 L _	Wisconsin		11/5	*	Indiana	21-24	10/23_			21-16
11/4L _ 11/11L *	Michigan			v _			10/30			14-13
11/11 L " 11/18 L					Michigan State		11/6	L	Purdue	7-16
			#awarded fo			10-22	11/13_	w *	Wisconsin	28-14
11/25VV "	Illinois	15-14	#awaraea 101	ieii o	y NCAA		11/20			
			4070 (2.0.0)				12/31_		%Tennessee (n)	28-22
1973 (0-11-0)			1978 (2-9-0)		N. d.				at Atlanta, Ga.	
9/15L *		7-31			Northwestern		/ / / ca	DOWN	actitianta, Ga.	
9/22L _			9/23l		lowa State		1983 (9-	3-0)		
9/29L _			9/30 l			3-23	9/10	W	lowa State	51-10
10/6L *	Arizona	20-23	10/7 l		Utah	9-13	9/17	W	Penn State	
I0/13 L	Northwestern	15-31	10/14 l		Minnesota		9/24		Ohio State	20-14
0/20 L *		23-31	10/21l				10/1		Illinois	
0/27L	Illinois		10/28 I		Purdue (h)		10/1			
11/3 L *		23-48	11/4I	*	Michigan		10/8		Northwestern (ii)	01-21
11/3 L 11/10 L _	Wisconsin	7-35	11/11		Indiana	14-34				
			11/18 V	 V *	Wisconsin		10/22		Michigan	13-16
I1/17L _							10/29_			
11/24 L ^	Michigan State	6-15	11/251		Michigan State	/-42	11/5			
			l				11/12		Michigan State	12-6
Coach Bob	Commings		Coach H		len Fry		11/19			61-10
1974 (3-8-0)			1979 (5-6-0)				12/30	L 9	%Florida (n)	6-14
9/14 L _	Michigan		9/8l	- * .	Indiana		% Gate	or Bowl d	at Jacksonville, Fla.	
9/21W *	UCLA	21-10	9/15 l			6-21		>		
9/28L *	Penn State	0-27	9/22l		Nebraska		1984 (8-			
0/5L	Southern Cal	3-41	9/29V	٧ * _	lowa State	30-14	9/8	W *	IOWa State	59-21
10/12 W *			10/6 V		Illinois		9/15		Penn State	
10/19 L	Minnesota		10/13 V		Northwestern		9/22	L _		
10/15E _ 10/26 W *		1/23		*	Minnesota (h)		9/29	W *	Illinois (h)	21-16
10/20VV			10/201	_			10/6	W		
	Purdue	14-30	11/3l		Wisconsin Purdue	24-13	10/13			
1/9L *	Wisconsin	15-28					10/20		Michigan	26-0
1/16L *			11/10l		Ohio State		10/20			
1/23L	Michigan State	21-60	11/17V	٧ * .	Michigan State	33-23	11/3			
							11/10			
1975 (3-8-0)			1980 (4-7-0)							
9/13L *	Illinois	12-27	9/13V		Indiana		11/17	L .	Minnesota	
9/20L _	_		9/20 l		Nebraska	0-57	12/1			
9/27L *	Penn State		9/27 l	*	lowa State				%Texas (n)	55-17
L *			10/4 l				%Free	dom Bo	wl at Anaheim, Calif.	
	Ohio State		10/11I	_	Illinois		1005 /54	1 2 01		
	Indiana	20-10		- V *	Northwestern (h)		1985 (10	-	Duels	F0 ^
0/11L	Minnesota (h)		10/10V	_	Minnesota		9/14			
0/11L _ 0/18W _	INTITIC SOLUTION			 V *	Wisconsin		9/21			
0/11L _ 0/18W _ 0/25L *		/4-/	11/1V	_			9/28		lowa State	
10/11 L	Northwestern		1 11/X I		Purdue Ohio State	13-58	10/5			
10/11L _ 10/18W _ 10/25L * 11/1W _ 11/8W *	Northwestern Wisconsin	45-28			LIDIO STATO	/-41	10/12	W		23-13
0/11 L 0/18 W 0/25 L * 1/1 W 1/8 W * 1/15 L 1	Northwestern Wisconsin Purdue	45-28 18-19	11/15l							
0/11L _ 0/18W _ 0/25L * 1/1W _	Northwestern Wisconsin Purdue	45-28 18-19	11/15l	v _			10/19_		Michigan	
0/11 L 0/18 W 0/25 L * 1/1 W 1/8 W * 1/15 L 1	Northwestern Wisconsin Purdue	45-28 18-19	11/15l					W *	Michigan	12-10
0/11 L 0/18 W 0/25 L * 1/1 W 1/8 W * 1/15 L 1	Northwestern Wisconsin Purdue	45-28 18-19	11/15l				10/26	w *	Michigan Northwestern	12-10 49-10
0/11 L 0/18 W 0/25 L * 1/1 W 1/8 W * 1/15 L 1	Northwestern Wisconsin Purdue	45-28 18-19	11/15l				10/26 11/2	W * W . L .	Michigan Northwestern Ohio State	12-10 49-10 13-22
0/11 L 0/18 W 0/25 L * 1/1 W 1/8 W * 1/15 L 1	Northwestern Wisconsin Purdue	45-28 18-19	11/15l				10/26 11/2 11/9	W * W . L . W *	Michigan Northwestern Ohio State Illinois	12-10 49-10 13-22 59-0
0/11	Northwestern Wisconsin Purdue	45-28 18-19	11/15l				10/26 11/2 11/9 11/16	W * W . L . W *	definition in the control of the con	12-10 49-10 13-22 59-0 27-24
0/11 L 0/18 W 0/25 L * 1/1 W 1/8 W * 1/15 L 1	Northwestern Wisconsin Purdue	45-28 18-19	11/15l				10/26 11/2 11/9 11/16 11/23	W *WW *W *W	Michigan Northwestern Ohio State Illinois Purdue Minnesota	12-10 49-10 13-22 59-0 27-24 31-9
0/11 L 0/18 W 0/25 L * 1/1 W 1/8 W * 1/15 L 1	Northwestern Wisconsin Purdue	45-28 18-19	11/15l				10/26 11/2 11/9 11/16 11/23 1/1	W *U *W *W *W *W *	definition in the control of the con	12-10 49-10 13-22 59-0 27-24 31-9

1006 (0.3.0)		1 1001 (10 1 1)	1	1006 (0.3 (0)	
1986 (9-3-0) 9/13 W *lowa State	43-7	 1991 (10-1-1) 9/7 W *Hawaii	53-10	1996 (9-3-0 9/7	W *Arizona 2	21-20
9/20W *Northern Illinois _		9/14 W lowa State			W *lowa State 3	
9/27W *UTEP		9/28W *Northern Illinois			LTulsa 2	
10/4 W Michigan State		10/5 L *Michigan			W *Michigan State (h) 3	
10/11W *Wisconsin (h)	17-6	10/12WWisconsin	10-6		WIndiana 3	
10/18LMichigan	17-20	10/19W *Illinois (h)			WPenn State 2	
10/15 W *Northwestern		10/26WPurdue			L *Ohio State 2	
11/1 L *Ohio State		11/2WOhio State			WIllinois 3	
11/8 LIllinois		11/9W *Indiana			L *Northwestern 1	
11/15W *Purdue	42-14	11/16WNorthwestern			W *Wisconsin	
11/22 WMinnesota		11/23 W *Minnesota			WMinnesota	
12/30W %San Diego State (r		12/30 T %Brigham Young (n)			W %Texas Tech (n)	
% Holiday Bowl, at San Diego, Calif.	-	% Holiday Bowl at San Diego, Calif.		%Builders	s Square Alamo Bowl at San Antonio,	Texas
1987 (10-3-0)						
8/30 L \$Tennessee (n)	22-23	1992 (5-7-0)		1997 (7-5-0		
9/12 WArizona		8/29 L \$N.C. State (n)			W *Northern lowa	
9/19Wlowa State		9/5 L *Miami (FL)	7-24		W *Tulsa 5	
9/26W *Kansas State		9/12W *lowa State			Wlowa State 6	
10/3 L *Michigan State	14-19	9/26 LColorado			W *Illinois 3	
10/10WWisconsin	31-10	10/3LMichigan		10/4		
10/17 LMichigan		10/10 W * Wisconsin			LMichigan 2	
10/24W *Purdue (h)	38-14	10/17WIllinois			W *Indiana (h)	
10/31W *Indiana		10/24 L *Purdue (h)			W *Purdue 3	
11/7WNorthwestern		10/31 L *Ohio State			LWisconsin 1	
11/14WOhio State		11/7WIndiana		11/15		
11/21W *Minnesota		11/14W *Northwestern	56-14		W *Minnesota	
12/30W %Wyoming (n)		11/21 LMinnesota \$ Kickoff Classic at East Rutherford, N.J.	13-28		L %Arizona State (n) st Sun Bowl at El Paso, Texas	/-1/
\$ Kickoff Classic at East Rutherford, N.J.		\$ Kickoli Classic at East Rutherlora, N.J.		% NOTWes	st Sun Bowl at El Paso, Texas	
% Holiday Bowl at San Diego, Calif.		1003 (6.6.0)		1000 /3 0 /	0)	
,		1993 (6-6-0) 9/4W *Tulsa	26.25	1998 (3-8-0	W *Central Michigan	20 N
1988 (6-4-3)	24.27	9/11 W lowa State		9/12		
9/3LHawaii		9/18 L *Penn State		9/12	LArizona 1	
9/10WKansas State	45-10	10/2 LMichigan		9/19	WIllinois 3	11-33 27 ₋ 1/1
9/17 L *Colorado		10/9 LIndiana		10/3	L *Michigan	
9/24W *lowa State		10/16 L *Illinois (h)			W *Northwestern (h) 2	
10/1 TMichigan State		10/10 LMichigan State		10/10		7-14
10/8W *Wisconsin (h)	31-6					
		1 10/30 W * Purdue	26-17	l 10/24	I * Wisconsin	0-31
10/15 T *Michigan	17-17	10/30W *Purdue 11/6 W * Northern Illinois	26-17 54-20		L *Wisconsin	
10/15T	17-17 31-7	11/6W *Northern Illinois	54-20	10/31	LPurdue 1	14-36
10/15 T *Michigan 10/22 WPurdue 10/29 LIndiana	17-17 31-7 34-45	11/6W *Northern Illinois 11/13WNorthwestern	54-20 23-19	10/31 11/14	L *Ohio State 1	14-36 14-45
10/15 T *Michigan 10/22 W Purdue 10/29 LIndiana 11/5 W * Northwestern	17-17 31-7 34-45 35-10	11/6W *Northern Illinois _ 11/13WNorthwestern 11/20W *Minnesota	54-20 23-19 21-3	10/31 11/14	LPurdue 1	14-36 14-45
10/15 T *Michigan	17-17 31-7 34-45 35-10 24-24	11/6W *Northern Illinois 11/13WNorthwestern 11/20W *Minnesota 12/31 L %California (n)	54-20 23-19 21-3 3-37	10/31 11/14 11/21	L *Ohio State1 L *Ohio State1 LMinnesota	14-36 14-45
10/15 T *Michigan	17-17 31-7 34-45 35-10 24-24 31-22	11/6W *Northern Illinois _ 11/13WNorthwestern 11/20W *Minnesota	54-20 23-19 21-3 3-37	10/31 11/14 11/21 Coach	LPurdue1 L *Ohio State1 LMinnesota	14-36 14-45
10/15 T *Michigan	17-17 31-7 34-45 35-10 24-24 31-22	11/6W *Northern Illinois 11/13WNorthwestern 11/20W *Minnesota 12/31 L %California (n) %Builders Square Alamo Bowl at San An	54-20 23-19 21-3 3-37	10/31 11/14 11/21 Coach I 1999 (1-10	LPurdue 1 L *Ohio State 1 LMinnesota Kirk Ferentz)	14-36 14-45 7-49
10/15 T *Michigan	17-17 31-7 34-45 35-10 24-24 31-22	11/6W *Northern Illinois 11/13WNorthwestern 11/20W *Minnesota 12/31 L %California (n) %Builders Square Alamo Bowl at San An	54-20 23-19 21-3 3-37 otonio, Texas	10/31 11/14 11/21 Coach I 1999 (1-10 9/4	LPurdue1 L *Ohio State1 LMinnesota Kirk Ferentz) L *#5 Nebraska	14-36 14-45 7-49 7-42
10/15 T *Michigan	17-17 31-7 34-45 35-10 24-24 31-22	11/6W *Northern Illinois 11/13WNorthwestern 11/20W *Minnesota 12/31 L %California (n) %Builders Square Alamo Bowl at San An 1994 (5-5-1) 9/3 W *Central Michigan	54-20 23-19 21-3 3-37 atonio, Texas	10/31 11/14 11/21 Coach I 1999 (1-10 9/4 9/11	LPurdue	14-36 14-45 7-49 7-42 10-17
10/15 T *Michigan	17-17 31-7 34-45 35-10 24-24 31-22 (n) 23-28	11/6 W *Northern Illinois 11/13 WNorthwestern 11/20 W *Minnesota 12/31 L %California (n) %Builders Square Alamo Bowl at San An 1994 (5-5-1) 9/3 W *Central Michigan 9/10 W *lowa State	54-20 23-19 21-3 3-37 atonio, Texas 52-21 37-9	10/31 11/14 11/21 Coach I 1999 (1-10 9/4 9/11 9/18	LPurdue	14-36 14-45 7-49 7-42 10-17 24-0
10/15 T *Michigan	17-17 31-7 34-45 35-10 24-24 31-22 (n) 23-28	11/6 W *Northern Illinois 11/13 WNorthwestern 11/20 W *Minnesota 12/31 L %California (n) %Builders Square Alamo Bowl at San An 1994 (5-5-1) 9/3 W *Central Michigan 9/10 W *lowa State 9/17 LPenn State	54-20 23-19 21-3 3-37 atonio, Texas 52-21 37-9 21-61	10/31 11/14 11/21 Coach I 1999 (1-10 9/4 9/11 9/18 10/2	LPurdue1 L *Ohio State1 LMinnesota1 Kirk Ferentz) L *#5 Nebraska1 Llowa State1 W *Northern Illinois1 L#14 Michigan State1	14-36 14-45 7-49 7-42 10-17 24-0 3-49
10/15 T	17-17 31-7 34-45 35-10 24-24 31-22 (n) 23-28 6-44 31-21 30-22	11/6W *Northern Illinois	54-20 23-19 21-3 3-37 atonio, Texas 52-21 37-9 21-61 18-40	10/31 11/14 11/21 Coach I 1999 (1-10 9/4 9/11 9/18 10/2 10/9	LPurdue1 L *Ohio State1 LMinnesota1 Kirk Ferentz) L *#5 Nebraska1 Llowa State1 W *Northern Illinois L#14 Michigan State1 L *#2 Penn State	7-42 10-17 24-0 3-49 7-31
10/15 T	17-17 31-7 34-45 35-10 24-24 31-22 (n) 23-28 6-44 31-21 30-22 14-17	11/6 W *Northern Illinois 11/13 WNorthwestern 11/20 W *Minnesota 12/31 L %California (n) %Builders Square Alamo Bowl at San An 1994 (5-5-1) 9/3 W *Central Michigan 9/10 W *lowa State 9/17 LPenn State 9/24 LOregon	54-20 23-19 21-3 3-37 atonio, Texas 52-21 37-9 21-61 18-40 14-29	10/31	LPurdue1 L *Ohio State1 LMinnesota1 Kirk Ferentz) L *#5 Nebraska1 Llowa State1 W *Northern Illinois1 W *Northern Illinois1 L#14 Michigan State1 Northwestern	7-42 10-17 24-0 3-49 7-31 21-23
10/15 T	17-17 31-7 34-45 35-10 24-24 31-22 (n) 23-28 6-44 31-21 30-22 14-17 31-24	11/6 W *Northern Illinois 11/13 WNorthwestern 11/20 W *Minnesota 12/31 L %California (n) %Builders Square Alamo Bowl at San An 1994 (5-5-1) 9/3 W *Central Michigan 9/10 W *lowa State 9/17 LPenn State 9/24 LOregon 10/1 L *Michigan	54-20 23-19 21-3 3-37 atonio, Texas 52-21 37-9 21-61 18-40 14-29 20-27	10/31	L	7-42 10-17 24-0 3-49 7-31 21-23 31-38
10/15 T *Michigan	17-17 31-7 34-45 35-10 24-24 31-22 (n) 23-28 6-44 31-21 30-22 14-17 31-24 12-26	11/6 W *Northern Illinois 11/13 W Northwestern 11/20 W *Minnesota 12/31 L %California (n) % Builders Square Alamo Bowl at San An 1994 (5-5-1) 9/3 W *Central Michigan 9/10 W *Iowa State 9/17 L Penn State 9/24 L Oregon 10/1 L *Michigan 10/8 L *Indiana (h)	54-20 23-19 21-3 3-37 atonio, Texas 52-21 37-9 21-61 18-40 14-29 20-27 7-47	10/31	LPurdue	7-42 10-17 24-0 3-49 7-31 21-23 31-38
10/15 T *Michigan	17-17 31-7 34-45 35-10 24-24 31-22 (n) 23-28 6-44 31-21 30-22 14-17 31-24 12-26 35-22	11/6 W *Northern Illinois 11/13 W Northwestern 11/20 W *Minnesota 12/31 L %California (n) % Builders Square Alamo Bowl at San An 1994 (5-5-1) 9/3 W Central Michigan 9/10 W *Lowa State 9/17 L	54-20 23-19 21-3 3-37 atonio, Texas 52-21 37-9 21-61 18-40 14-29 20-27 7-47 19-14	10/31	LPurdue	7-42 10-17 24-0 3-49 7-31 21-23 31-38 11-41 24-40
10/15 T *Michigan	17-17 31-7 31-7 34-45 35-10 24-24 31-22 (n) 23-28 ——6-44 31-21 30-22 14-17 31-24 12-26 35-22 7-31	11/6 W *Northern Illinois 11/13 W Northwestern 11/20 W *Minnesota 12/31 L %California (n) % Builders Square Alamo Bowl at San An 1994 (5-5-1) 9/3 W *Central Michigan 9/10 W *Lowa State 9/17 L	54-20 23-19 21-3 3-37 atonio, Texas 52-21 37-9 21-61 18-40 14-29 20-27 7-47 19-14 21-21 49-13	10/31	LPurdue	7-42 10-17 24-0 3-49 7-31 21-23 31-38 11-41 24-40 3-41
10/15 T *Michigan	17-17 31-7 34-45 35-10 24-24 31-22 (n) 23-28 ——6-44 31-21 30-22 14-17 31-24 12-26 35-22 7-31 0-28	11/6 W *Northern Illinois 11/13 W Northwestern 11/20 W *Minnesota 12/31 L %California (n) % Builders Square Alamo Bowl at San An 1994 (5-5-1) 9/3 W Central Michigan 9/10 W *Lowa State 9/17 L	54-20 23-19 21-3 3-37 atonio, Texas 52-21 37-9 21-61 18-40 14-29 20-27 7-47 19-14 21-21 49-13	10/31	LPurdue	7-42 10-17 24-0 3-49 7-31 21-23 31-38 11-41 24-40 3-41
10/15	17-17 31-7 31-7 34-45 35-10 24-24 31-22 (n) 23-28 ——6-44 31-21 30-22 14-17 31-24 12-26 35-22 7-31 0-28 24-0	11/6 W *Northern Illinois 11/13 W Northwestern 11/20 W *Minnesota 12/31 L %California (n) % Builders Square Alamo Bowl at San An 1994 (5-5-1) 9/3 W *Central Michigan 9/10 W *Lowa State 9/17 L	54-20 23-19 21-3 3-37 atonio, Texas 52-21 37-9 21-61 18-40 14-29 20-27 7-47 19-14 21-21 49-13	10/31	LPurdue	7-42 10-17 24-0 3-49 7-31 21-23 31-38 11-41 24-40 3-41
10/15 T *Michigan	17-17 31-7 31-7 34-45 35-10 24-24 31-22 (n) 23-28 ——6-44 31-21 30-22 14-17 31-24 12-26 35-22 7-31 0-28 24-0	11/6 W *Northern Illinois 11/13 W Northwestern 11/20 W *Minnesota 12/31 L %California (n) % Builders Square Alamo Bowl at San An 1994 (5-5-1) 9/3 W *Central Michigan 9/10 W *Lowa State 9/17 L	54-20 23-19 21-3 3-37 atonio, Texas 52-21 37-9 21-61 18-40 14-29 20-27 7-47 19-14 21-21 49-13	10/31 11/14 11/21 Coach II 1999 (1-10 9/4 9/11 9/18 10/2 10/9 10/16 10/23 10/30 11/6 11/13 11/20 2000 (3-9)	LPurdue	7-42 10-17 24-0 3-49 7-31 21-23 31-38 11-41 24-40 3-41 21-25
10/15	17-17 31-7 31-7 34-45 35-10 24-24 31-22 (n) 23-28 ——6-44 31-21 30-22 14-17 31-24 12-26 35-22 7-31 0-28 24-0	11/6 W *Northern Illinois 11/13 W Northwestern 11/20 W *Minnesota 12/31 L %California (n) % Builders Square Alamo Bowl at San An 1994 (5-5-1) 9/3 W *Central Michigan 9/10 W *Lows State 9/17 L Penn State 9/24 L Oregon 10/1 L *	54-20 23-19 21-3 3-37 atonio, Texas 52-21 37-9 21-61 18-40 14-29 20-27 7-47 19-14 21-21 49-13 49-42	10/31	LPurdue	7-42 10-17 24-0 3-49 7-31 21-23 31-38 11-41 24-40 3-41 21-25
10/15	17-17 31-7 34-45 35-10 24-24 31-22 (n) 23-28	11/6 W *Northern Illinois 11/13 W Northwestern 11/20 W *Minnesota 12/31 L %California (n) % Builders Square Alamo Bowl at San An 1994 (5-5-1) 9/3 W 9/10 W	54-20 23-19 21-3 3-37 atonio, Texas 52-21 37-9 21-61 18-40 14-29 20-27 7-47 19-14 21-21 49-13 49-42 34-13 27-10	10/31	LPurdue	7-42 10-17 24-0 3-49 7-31 21-23 31-38 11-41 24-40 3-41 21-25
10/15	17-17 31-7 31-7 34-45 35-10 24-24 31-22 (n) 23-28	11/6 W *Northern Illinois 11/13 W Northwestern 11/20 W *Minnesota 12/31 L %California (n) % Builders Square Alamo Bowl at San An 1994 (5-5-1) 9/3 W 9/10 W	54-20 23-19 21-3 3-37 atonio, Texas 52-21 37-9 21-61 18-40 14-29 20-27 7-47 19-14 21-21 49-13 49-42 34-13 27-10 59-21	10/31	LPurdue	7-42 10-17 24-0 3-49 7-31 21-23 31-38 11-41 24-40 3-41 21-25
10/15 T * Michigan 10/22 W Purdue 10/29 L Indiana 11/5 W * Northwestern 11/12 T * Ohio State 11/19 W Minnesota 12/31 L % North Carolina St. % Peach Bowl, at Atlanta, Ga. 1989 (5-6-0) 9/16 L * Oregon 9/23 W lowa State 9/30 W * Tulsa 10/7 L * Michigan State 10/14 W Wisconsin 10/21 L * Michigan (h) 10/28 W Northwestern 11/4 L * Illinois 11/11 L Ohio State 11/18 W Purdue 11/25 L * Minnesota 1990 (8-4-0) 9/15 W * Cincinnati 9/22 W * lowa State	17-17 31-7 31-7 34-45 35-10 24-24 31-22 (n) 23-28	11/6 W *	54-20 23-19 21-3 3-37 atonio, Texas 52-21 37-9 21-61 18-40 14-29 20-27 7-47 19-14 21-21 49-13 49-42 34-13 27-10 59-21 21-7	10/31	LPurdue	7-42 10-17 24-0 3-49 7-31 21-23 31-38 11-41 24-40 3-41 21-25 7-27 21-27 14-24 13-42
10/15 T * Michigan 10/22 W Purdue 10/29 L Indiana 11/5 W * Northwestern 11/12 T * Ohio State 11/19 W Minnesota 12/31 L % North Carolina St. % Peach Bowl, at Atlanta, Ga. 1989 (5-6-0) 9/16 L * Oregon 9/23 W lowa State 9/30 W * Tulsa 10/7 L * Michigan State 10/14 W Wisconsin 10/21 L * Michigan (h) 10/28 W Northwestern 11/4 L * Illinois 11/11 L Ohio State 11/18 W Purdue 11/25 L * Minnesota 1990 (8-4-0) 9/15 W * Cincinnati 9/22 W * lowa State 9/29 L Miami (FL)	17-17 31-7 31-7 34-45 35-10 24-24 31-22 (n) 23-28	11/6 W *	54-20 23-19 21-3 3-37 atonio, Texas 52-21 37-9 21-61 18-40 14-29 20-27 7-47 19-14 21-21 49-13 49-42 34-13 27-10 59-21 21-7 22-13	10/31	L	7-42 10-17 24-0 3-49 7-31 21-23 31-38 11-41 24-40 3-41 21-25 7-27 21-27 14-24 13-42 33-45 21-16
10/15 T * Michigan 10/22 W Purdue 10/29 L Indiana 11/5 W * Northwestern 11/12 T * Ohio State 11/19 W Minnesota 12/31 L % North Carolina St. % Peach Bowl, at Atlanta, Ga. 1989 (5-6-0) 9/16 L * Oregon 9/23 W lowa State 9/30 W * Tulsa 10/7 L * Michigan State 10/14 W Wisconsin 10/21 L * Michigan (h) 10/28 W Northwestern 11/4 L * Illinois 11/11 L Ohio State 11/18 W Purdue 11/25 L * Minnesota 1990 (8-4-0) 9/15 W Cincinnati 9/22 W Iowa State 9/29 L Miami (FL) 10/6 W Michigan State	17-17 31-7 31-7 34-45 35-10 24-24 31-22 (n) 23-28	11/6 W * Northern Illinois 11/13 W Northwestern 11/20 W * Minnesota 12/31 L % California (n) % Builders Square Alamo Bowl at San An 1994 (5-5-1) 9/3 W * Central Michigan 9/10 W * lowa State 9/17 L Penn State 9/24 L Oregon 10/1 L * Michigan 10/8 L * Indiana (h) 10/15 L Illinois 10/22 W * Michigan State 10/29 T Purdue 11/12 W * Northwestern 11/19 W Minnesota 1995 (8-4-0) 9/9 W * Northern lowa 9/16 W lowa State 9/30 W * New Mexico State 10/7 W Michigan State 10/14 W * Indiana (h) 10/21 L * Penn State	54-20 23-19 21-3 3-37 atonio, Texas 52-21 37-9 21-61 18-40 14-29 20-27 7-47 19-14 21-21 49-13 49-42 34-13 27-10 59-21 21-7 22-13 27-41	10/31	L	7-42 10-17 24-0 3-49 7-31 21-23 31-38 11-41 24-40 3-41 21-25 7-27 21-27 14-24 13-42 33-45 21-16 0-31
10/15 T * Michigan 10/22 W Purdue 10/29 L Indiana 11/5 W * Northwestern 11/12 T * Ohio State 11/19 W Minnesota 11/19 W Minnesota 12/31 L % North Carolina St. % Peach Bowl, at Atlanta, Ga. * Peach 1989 (5-6-0) 9/16 L * Oregon 9/23 W W Iowa State 9/30 W * Tulsa 10/7 L * Michigan State 10/14 W Wisconsin 10/21 L * Michigan (h) 10/21 L * Michigan (h) 10/28 W Northwestern 11/4 L * Illinois 11/11 L Ohio State 11/18 W Purdue 11/25 L Minnesota 1990 (8-4-0) Y Ohio State <	17-17 31-7 31-7 34-45 35-10 24-24 31-22 (n) 23-28 ——6-44 31-21 30-22 14-17 31-24 12-26 35-22 7-31 0-28 24-0 7-43 ——63-10 45-35 21-48 ——12-7 30-10	11/6 W *Northern Illinois 11/13 W Northwestern 11/20 W *Minnesota 12/31 L %California (n) % Builders Square Alamo Bowl at San An 1994 (5-5-1) 9/3 W 9/10 W *Central Michigan 9/10 W *	54-20 23-19 21-3 3-37 itonio, Texas 52-21 37-9 21-61 18-40 14-29 20-27 7-47 19-14 21-21 49-13 49-42 34-13 27-10 59-21 21-7 22-13 27-41 35-56	10/31	L	7-42 10-17 24-0 3-49 7-31 21-23 31-38 11-41 24-40 3-41 21-25 7-27 21-27 14-24 13-42 33-45 21-16 0-31 10-38
10/15 T * Michigan 10/22 W Purdue 10/29 L Indiana 11/5 W * Northwestern 11/12 T Ohio State 11/19 W Minnesota 12/31 L % North Carolina St. % Peach Bowl, at Atlanta, Ga. * Page 1989 (5-6-0) 9/16 L * Oregon 9/23 W Iowa State 9/30 W * Tulsa 10/7 L * Michigan State 10/14 W Wisconsin 10/21 L * Michigan (h) 10/22 L Minnesota 11/4 L Winnesota 11/18 W Purdue 11/18 W Purdue 11/25 L Minnesota 1990 (8-4-0) 9/22 W Lowa State 9/29 L Miami (FL) 10/6 W Michigan State 10/13<	17-17 31-7 31-7 34-45 35-10 24-24 31-22 (n) 23-28 6-44 31-21 30-2214-17 31-2412-26 35-227-310-2824-07-43 63-1045-3512-730-1024-23	11/6 W *	54-20 23-19 21-3 3-37 itonio, Texas 52-21 37-9 21-61 18-40 14-29 20-27 7-47 19-14 21-21 49-13 49-42 34-13 27-10 59-21 21-7 22-13 27-41 35-56 7-26	10/31	L	7-42 10-17 24-0 3-49 7-31 21-23 31-38 11-41 24-40 3-41 21-25 7-27 21-27 14-24 13-42 33-45 21-16 0-31 10-38 7-13
10/15 T * Michigan 10/22 W Purdue 10/29 L Indiana 11/5 W * Northwestern 11/12 T Ohio State 11/19 W Minnesota 12/31 L % North Carolina St. % Peach Bowl, at Atlanta, Ga. Noregon 9/16 L * Oregon 9/23 W Iowa State 9/30 W * Tulsa 10/7 L * Michigan State 10/14 W Wisconsin 10/21 L * Michigan (h) 10/28 W Northwestern 11/4 L * Illinois 11/11 L Ohio State 11/12 L Minnesota 11/18 W Purdue 11/25 L Minnesota 1990 (8-4-0) W Lowa State 9/29 L Miami (FL) 10/6 W Michigan Sta	17-17 31-7 31-7 34-45 35-10 24-24 31-22 (n) 23-28 6-44 31-21 30-22 14-17 31-24 12-26 35-22 7-31 0-28 24-0 7-43 63-10 45-35 21-48 12-7 30-10 24-23 56-14	11/6 W *Northern Illinois 11/13 W Northwestern 11/20 W *Minnesota 12/31 L %California (n) % Builders Square Alamo Bowl at San An 1994 (5-5-1) 9/3 W 9/10 W *Central Michigan 9/10 W *	54-20 23-19 21-3 3-37 itonio, Texas 52-21 37-9 21-61 18-40 14-29 20-27 7-47 19-14 21-21 49-13 49-42 34-13 27-10 59-21 21-7 22-13 27-41 35-56 7-26 20-31	10/31	L	7-42 10-17 24-0 3-49 7-31 21-23 31-38 11-41 24-40 3-41 21-25 7-27 21-27 14-24 13-42 33-45 21-16 0-31 10-38 7-13 26-23
10/15 T * Michigan 10/22 W Purdue 10/29 L Indiana 11/5 W * Northwestern 11/12 T * Ohio State 11/19 W Minnesota 12/31 L % North Carolina St. % Peach Bowl, at Atlanta, Ga. * Peach Bowl, at Atlanta, Ga. 1989 (5-6-0) 9/16 L * Oregon 9/23 W lowa State 9/30 W * Tulsa 10/7 L * Michigan State 10/14 W Wisconsin 10/21 L * Michigan (h) 10/28 W Northwestern 11/4 L * Illinois 11/11 L Ohio State 11/12 L Minnesota 11/25 L Minnesota 11/25 L Miami (FL) 9/22 W Morthwestern 9/29 L Miami (FL) 1	17-17 31-7 31-7 34-45 35-10 24-24 31-22 (n) 23-28	11/6 W *Northern Illinois 11/13	54-20 23-19 21-3 3-37 itonio, Texas 52-21 37-9 21-61 18-40 14-29 20-27 7-47 19-14 21-21 49-13 49-42 34-13 27-10 59-21 21-7 22-13 27-41 35-56 7-26 20-31 33-20	10/31	L	7-42 10-17 24-0 3-49 7-31 21-23 31-38 11-41 24-40 3-41 21-25 7-27 21-27 14-24 13-42 33-45 21-16 0-31 10-38 7-13 26-23 27-17
10/15 T * Michigan 10/22 W Purdue 10/29 L Indiana 11/5 W * Northwestern 11/12 T * Ohio State 11/19 W Minnesota 12/31 L % North Carolina St. % Peach Bowl, at Atlanta, Ga. * Peach Bowl, at Atlanta, Ga. 1989 (5-6-0) 9/16 L * Oregon 9/23 W lowa State 9/30 W * Tulsa 10/7 L * Michigan State 10/14 W Wisconsin 10/21 L * Michigan (h) 10/28 W Northwestern 11/4 L * Illinois 11/11 L Ohio State 11/12 L Minnesota 11/25 L Minnesota 1990 (8-4-0) 9/15 W W 9/29 L Miami (FL) 10/6 W Michigan State	17-17 31-7 31-7 34-45 35-10 24-24 31-22 (n) 23-28 6-44 31-21 30-22 14-17 31-24 12-26 35-22 7-31 0-28 24-0 7-43 63-10 45-35 21-48 12-7 30-10 24-23 56-14 54-28 26-27	11/6 W *	54-20 23-19 21-3 3-37 atonio, Texas 52-21 37-9 21-61 18-40 14-29 20-27 7-47 19-14 21-21 49-13 49-42 34-13 27-10 59-21 21-7 22-13 27-41 35-56 7-26 20-31 33-20 45-3	10/31	L	7-42 10-17 24-0 3-49 7-31 21-23 31-38 11-41 24-40 3-41 21-25 7-27 21-27 14-24 13-42 33-45 21-16 0-31 10-38 7-13 26-23 27-17
10/15 T * Michigan 10/22 W Purdue 10/29 L Indiana 11/5 W * Northwestern 11/12 T * Ohio State 11/19 W Minnesota 12/31 L % North Carolina St. % Peach Bowl, at Atlanta, Ga. 1989 (5-6-0) 9/16 L * Oregon 9/23 W lowa State 9/30 W * Tulsa 10/7 L * Michigan State 10/14 W Wisconsin 10/21 L * Michigan (h) 10/28 W Northwestern 11/4 L * Illinois 11/11 L Ohio State 11/12 L Minnesota 11/25 L Minnesota 11/25 L Minnesota 1990 (8-4-0) 9/15 W W 9/29 L Miami (FL) 10/6 W	17-17 31-7 31-7 34-45 35-10 24-24 31-22 (n) 23-28 6-44 31-21 30-22 14-17 31-24 12-26 35-22 7-31 0-28 24-0 7-43 63-10 45-35 21-48 12-7 30-10 24-23 56-14 54-28 26-27 38-9	11/6 W *	54-20 23-19 21-3 3-37 atonio, Texas 52-21 37-9 21-61 18-40 14-29 20-27 7-47 19-14 21-21 49-13 49-42 34-13 27-10 59-21 21-7 22-13 27-41 35-56 7-26 20-31 33-20 45-3	10/31	L	7-42 10-17 24-0 3-49 7-31 21-23 31-38 11-41 24-40 3-41 21-25 7-27 21-27 14-24 13-42 33-45 21-16 0-31 10-38 7-13 26-23 27-17
10/15 T * Michigan 10/22 W Purdue 10/29 L Indiana 11/5 W * Northwestern 11/12 T * Ohio State 11/19 W Minnesota 12/31 L % North Carolina St. % Peach Bowl, at Atlanta, Ga. * Peach Bowl, at Atlanta, Ga. 1989 (5-6-0) 9/16 L * Oregon 9/23 W lowa State 9/30 W * Tulsa 10/7 L * Michigan State 10/14 W Wisconsin 10/21 L * Michigan (h) 10/28 W Northwestern 11/4 L * Illinois 11/11 L Ohio State 11/25 L Minnesota 11/25 L Minnesota 1990 (8-4-0) 9/15 W W 9/29 L Miami (FL) 10/6 W Michigan State	17-17 31-7 31-7 34-45 35-10 24-24 31-22 (n) 23-28 6-44 31-21 30-22 14-17 31-24 12-26 35-22 7-31 0-28 24-0 7-43 63-10 45-35 21-48 12-7 30-10 24-23 56-14 54-28 26-27 38-9 24-31	11/6 W *	54-20 23-19 21-3 3-37 atonio, Texas 52-21 37-9 21-61 18-40 14-29 20-27 7-47 19-14 21-21 49-13 49-42 34-13 27-10 59-21 21-7 22-13 27-41 35-56 7-26 20-31 33-20 45-3	10/31	L	7-42 10-17 24-0 3-49 7-31 21-23 31-38 11-41 24-40 3-41 21-25 7-27 21-27 14-24 13-42 33-45 21-16 0-31 10-38 7-13 26-23 27-17

% - - Rose Bowl at Pasadena, Calif.

2001 (7-5)		2006 (6-7)	2 (D 1 5 MEDIA GUIDE ' 🕶 💟 ' 2011 (7-6)
9/1 W *Kent State	51-0	9/2W *Montana	41-7	9/3 W *Tennessee Tech 34-7
9/8W *Miami (OH)		9/9WSyracuse (2 OT)		9/10 Llowa State 41-44
9/29 W * Penn State (h)	24-18	9/16W *lowa State	27-17	9/17W *Pittsburgh 31-27
10/6 L#18 Purdue		9/23WIllinois	24-7	9/24W *Louisiana-Monroe 45-17
10/13 LMichigan State		9/30 L *#1 Ohio State	17-38	10/8 LPenn State 3-13
10/20W *Indiana	42-28	10/7W *Purdue (h)		10/15W *Northwestern 41-31
10/27 L *#8 Michigan 11/3 LWisconsin		10/14 LIndiana 10/21 L#3 Michigan		10/22W *Indiana 45-24 10/29 LMinnesota 21-22
11/3 LWisconsin 11/10 WNorthwestern		10/28 W * Northern Illinois		10/29 LMinnesota 21-22 11/5 W *#13 Michigan 45-24
11/17W *Northwestern		11/4 L *Northwestern		11/12 L *#13 Michigan State 21-22
11/24 Llowa State		11/11 L *#15 Wisconsin	21-24	11/19WPurdue 31-21
12/29 W %Texas Tech (n)		11/18 LMinnesota		11/25 L#22 Nebraska 7-20
% SYLVANIA Alamo Bowl at San Antonio, Tex	_	12/30 L %#16 Texas (n)	24-26	12/30 L#14 Oklahoma (n) 14-31
2002 (11.2)		% Alamo Bowl at San Antonio, Texas		% Insight Bowl, at Tempe, Ariz.
2002 (11-2) 8/31 W * Akron	57-21	2007 (6-6)		
9/7WMiami (OH)		9/1 W \$ Northern Illinois (n)	16-3	2012 (4-8, 2-6)
9/14 L *lowa State		9/8W *Syracuse	35-0	9/1WNorthern Illinois 18-17 9/8 L *lowa State 6-9
9/21 W * Utah State	48-7	9/15 Llowa State		9/8 L ** lowa state 6-9 9/15 W * Northern lowa 27-16
9/28W#12 Penn State (OT)		9/22 L#7 Wisconsin		9/22 L *Central Michigan 31-32
10/5W *Purdue (h)		9/29 L *Indiana	20-38	9/29 W *Minnesota (h) 31-13
10/12W *Michigan State	44-16	10/6 LPenn State 10/13 W * #18 Illinois		10/13 WMichigan State _ 19-16 (2OT)
10/19WIndiana		10/13W *#18 Illinois 10/20 LPurdue		10/20 L *Penn State 14-38
10/26W#8 Michigan		10/20 LFurdue 10/27 W *Michigan State (2 OT		10/27 LNorthwestern 17-28
11/2W *Wisconsin 11/9W *Northwestern		11/3W		11/3 LIndiana 21-24
11/16 W Minnesota		11/10W *Minnesota		11/10 L *Purdue 24-27
1/2/03 L % #5 Southern Cal (n)	-	11/17 L *Western Michigan _		11/17 L#21 Michigan 17-4
% FedEx Orange Bowl at Miami, Fla.	_ 17 30	% Soldier Field at Chicago, III.		11/23 L *#14 Nebraska 7-13
-		2008 (9-4)		2013 (8-5, 5-3)
2003 (10-3) 8/30 W * Miami (OH)	21.2	8/30 W * Maine	46-3	8/31 L *Northern Illinois 27-30
8/30W *Miami (OH) 9/6W *Buffalo		9/6 W * Florida International		9/7 W *Missouri State 28-14
9/13 W lowa State		9/13W *lowa State	17-5	9/14Wlowa State 27-2
9/20 W *#16 Arizona State	-	9/20 LPittsburgh		9/21 W * Western Michigan 59-3
9/27 L Michigan State		9/27 L *Northwestern		9/28WMinnesota 23-7
10/4W *#9 Michigan (h)		10/4 LMichigan State		10/5 L *Michigan State (h) 14-26
10/18 L#8 Ohio State		10/11WIndiana 10/18		10/19 L#3 Ohio State 24-34
10/25W *Penn State		10/18W *Wisconsin 11/1 LIllinois		10/26W *Northwestern 17-10 (OT)
11/1W *Illinois		11/8W *#3 Penn State		11/2 L *Wisconsin 9-28 11/9 WPurdue 38-14
11/8 L#14 Purdue		11/15W *Purdue		11/9WPurdue 38-14 11/23W *Michigan 24-21
11/15W *#17 Minnesota 11/22WWisconsin		11/22WMinnesota		11/29WNebraska 38-17
1/1/04W %#17 Florida (n)		1/1W %South Carolina (n)	31-10	1/1 L %LSU (n) 14-21
% Outback Bowl at Tampa, Fla.	_ 3/ 1/	% Outback Bowl at Tampa, Fla.		% Outback Bowl at Tampa, Fla.
• •		2009 (11-2)		
2004 (10-2) 9/4W *Kent State	20.7	9/5 W *Northern lowa	17-16	2014 (7-6, 4-4)
9/4W *Kent State 9/11W *lowa State		9/12Wlowa State	35-3	8/31W *Northern lowa 31-23
9/18 LArizona State		9/19W *Arizona		9/06W *Ball State 17-13
9/25 L#18 Michigan		9/26W#4 Penn State		9/13 L *lowa State 17-20 9/20 WPittsburgh 24-20
10/2 W *Michigan State (h)		10/3W *Arkansas State		9/27WPurdue 24-10
10/16W *#23 Ohio State		10/10W *Michigan		10/11 W *Indiana (h) 45-29
10/23WPenn State	6-4	10/17WWisconsin 10/24WMichigan State		10/18 LMaryland 31-38
10/30WIllinois		10/31W *Indiana		11/01W *Northwestern 48-7
11/6W *Purdue		11/7 L *Northwestern		11/08 LMinnesota 14-51
11/13WMinnesota		11/14 L# 8 Ohio State (OT) _		11/15WIllinois 30-14
11/20W *#9 Wisconsin 1/1/05 W % #11 LSU (n)		11/21W *Minnesota	12-10	11/22 L *#14 Wisconsin 24-26
% Capital One Bowl at Orlando, Fla.	_ 30-23	1/5W %#9 Georgia Tech (n) _	24-14	11/28 L * Nebraska 34-37 (OT)
,		% FedEx Orange Bowl, at Miami, Fla.		1/02 L %Tennessee (n) 28-45 % TaxSlayer Bowl at Jacksonville, Fla.
2005 (7-5) 9/3 W *Ball State	F6 0	2010 (8-5)		i ansiayer zerri atsaciliserri indyri ali
9/3 W * Ball State 9/10 L lowa State		9/4 W * Eastern Illinois		
9/17W *Northern lowa		9/11W *lowa State		* at Iowa City
9/24 L#8 Ohio State		9/18L#18 Arizona		(h) indicates Homecoming game
10/1 W * Illinois (h)		9/25 W *Ball State 10/2 W *#20 Penn State (h)	45-0	
10/8WPurdue	34-17	10/2W *#20 Penn State (h) _ 10/16W#24 Michigan		
10/15W *Indiana	38-21	10/16W#24 Michigan 10/23 L *#10 Wisconsin		
10/22 L *Michigan (OT)		10/30W *#5 Michigan State		
11/5LNorthwestern		11/6WIndiana	18-13	
11/12W#19 Wisconsin		11/13 LNorthwestern	17-21	
10/19W *Minnesota 1/2 L %#16 Florida (n)	-	11/20 L *#7 Ohio State		
% Outback Bowl at Tampa, Fla.	_ -J	11/27 LMinnesota		Iowa Hawkaya Faathali 474
, Jacober Dom at Tampa, Fra.		12/28W %#12 Missouri (n) % Insight Bowl, at Tempe, Ariz.	2/-24	Iowa Hawkeye Football 171



			Overall Games					Bi	ig Ten Game	s
Year	Coach	W-L-T	Home	Away	Off. Avg.	Def. Avg.	W-L-T	Rank	Home	Away
889	none	0-1-0	0-0-0	0-1-0	0.0	24. 0				
890	none	1-1-0	0-1-0	1-0-0	48. 5	5.5				
891	none	3-2-0	1-1-0	2-1-0	22.4	13.6				
892	E. A. Dalton	3-2-1	2-0-0	121	20.7	11.3				
893	Ben Donnelly	3-4-0	2-0-0	1-4-0	25.4	23.0				
894	Roger Sherman	4-4-1	2-1-0	2-3-1	16. 2	17.6				
895	none	2-5-0	0-2-0-	2-3-0	6.0	20.0				
896	A. E. Bull	7-1-1	3-0-0	4-1-1	14. 7	1.3				
897	Otto Wagonhurst	4-4-0	2-2-0	2-2-0	8.3	13.0				
898	Alden Knipe	3-4-2	2-1-0	1-3-2	7.4	10.6				
899	Alden Knipe	8-0-1	5-0-0	3-0-1	24. 6	0.6				
900	Alden Knipe	7-0-1	5-0-0	2-0-1	38. 9	1.5	2-0-1	1st	0-0-0	2-0-1
901	Alden Knipe	6-3-0	5-1-0	1-2-0	9.4	12.8	0-3-0	8th	0-1-0	0-2-0
902	Alden Knipe	5-4-0	2-1-0	3-3-0	13.4	26. 4	0-3-0	7th	0-0-0	0-3-0
903	John Chalmers	9-2-0	6-1-0	3-1-0	15.5	9.3	1-1-0	5th	1-0-0	0-1-0
904	John Chalmers	7-4-0	6-0-0	1-4-0	23.4	9. 9	0-3-0	T7th	0-0-0	0-3-0
905	John Chalmers	8-2-0	6-0-0	2-2-0	30.9	8.6	0-2-0	T7th	0-0-0	0-2-0
906	Mark Catlin	2-3-0	2-1-0	0-2-0	8.6	15.0	0-1-0	7th	0-0-0	0-1-0
907	Mark Catlin	3-2-0	2-1-0	1-1-0	18.0	9.6	1-1-0	4th	1-0-0	0-1-0
908	Mark Catlin	2-5-0	1-3-0	1-2-0	18.9	9.3	0-1-0	6th	0-0-0	0-1-0
909	John Griffith	2-4-1	2-1-0	0-3-1	8.3	13. 9	0-1-0	7th	0-0-0	0-1-0
910	Jess Hawley	5-2-0	3-0-0	2-2-0	13.4	2. 1	1-1-0	4th	1-0-0	0-1-0
911	Jess Hawley	3-4-0	1-2-0	2-2-0	4. 9	7.6	2-2-0	5th	1-0-0	1-2-0
912	Jess Hawley	4-3-0	2-1-0	2-2-0	18.6	19. 7	1-3-0	7th	0-1-0	1-2-0
913	Jess Hawley	5-2-0	4-0-0	1-2-0	44. 3	7.3	2-1-0	T2nd	1-0-0	1-1-0
914	Jess Hawley	4-3-0	2-2-0	2-1-0	29. 1	5. 1	1-2-0	7th	0-1-0	1-1-(
915	Jess Hawley	3-4-0	1-1-0	2-3-0	13. 1	21.3	1-2-0	7th	1-0-0	0-2-0
916	Howard Jones	4-3-0	3-1-0	1-2-0	17.3	22. 3	1-2-0	7th	1-0-0	0-2-0
917	Howard Jones	3-5-0	3-1-0	0-4-0	11.4	17.6	0-2-0	8th	0-0-0	0-2-0
918	Howard Jones	6-2-1	5-2-0	1-0-1	13.7	4.0	2-1-0	T4th	2-1-0	0-0-0
919	Howard Jones	5-2-0	3-0-0	2-2-0	12.9	6.3	2-2-0	6th	0-0-0	2-2-(
920	Howard Jones	5-2-0	3-0-0	2-2-0	20.3	7.7	3-2-0	5th	2-0-0	1-2-0
921	Howard Jones	7-0-0	4-0-0	3-0-0	26.4	5. 1	5-0-0	1st	2-0-0	3-0-0
922	Howard Jones	7-0-0	4-0-0	3-0-0	29.7	4.7	5-0-0	1st	3-0-0	2-0-0
923	Howard Jones	5-3-0	3-2-0	2-1-0	15.5	6.9	3-3-0	6th	1-2-0	2-1-0
924	Burt Ingwersen	6-1-1	5-0-1	1-1-0	13.3	6.3	3-1-1	3rd	1-0-1	2-1-0
925	Burt Ingwersen	5-3-0	4-1-0	1-2-0	15. 1	9.3	2-2-0	T4th	1-1-0	1-1-0
926	Burt Ingwersen	3-5-0	3-1-0	0-4-0	14. 1	14. 6	0-5-0	T9th	0-2-0	0-3-0
927	Burt Ingwersen	4-4-0	3-2-0	1-2-0	13.4	10.4	1-4-0	T9th	0-2-0	1-2-0
928	Burt Ingwersen	6-2-0	4-1-0	2-1-0	18. 4	5.3	3-2-0	T4th	1-1-0	2-1-0
929	Burt Ingwersen	4-2-2	3-0-1	1-2-1	16.0	3.5	2-2-2	5th	1-0-1	1-2-1
930	Burt Ingwersen	4-4-0	3-3-0	1-1-0	11.0	9.3	0-1-0	9th	0-1-0	0-0-0
931	Burt Ingwersen	1-6-1	1-2-1	0-4-0	0.9	16. 4	0-3-1	10th	0-1-1	0-2-0
932	Ossie Solem	1-7-0	1-3-0	0-4-0	7.8	21. 4	0-5-0	10th	0-2-0	0-3-0
933	Ossie Solem	5-3-0	3-0-0	2-3-0	16.4	7.0	3-2-0	T5th	1-0-0	2-2-(
934	Ossie Solem	2-5-1	1-2-0	1-3-1	12. 3	19. 1	1-3-1	9th	0-2-0	1-1-1
935	Ossie Solem	4-2-2	3-1-1	1-1-1	15. 3	4.9	1-2-2	7th	0-1-1	1-1-
936	Ossie Solem	3-4-1	2-1-1	1-3-0	10.6	12. 9	0-4-1	T7th	0-1-1	0-3-0
937	Irl Tubbs	1-7-0	1-3-0	0-4-0	4. 5	15. 0	0-5-0	10th	0-3-0	0-2-0
938	Irl Tubbs	1-6-1	0-3-1	1-3-0	5.8	16. 9	1-3-1	7th	0-1-1	1-2-(
939	Eddie Anderson	6-1-1	4-0-0	2-1-1	16.3	11.4	4-1-1	2nd	2-0-0	2-1-1
940	Eddie Anderson	4-4-0	3-1-0	1-3-0	15.6	12. 3	2-3-0	6th	2-1-0	0-2-(
941	Eddie Anderson	3-5-0	2-1-0	1-4-0	11.4	12. 3	2-3-0	6th	1-1-0	1-3-(
942	Eddie Anderson	6-4-0	5-2-0	1-4-0	14. 7	13. 5	3-3-0	T6th	2-1-0	1-2-(
943	Slip Madigan	1-6-1	0-3-1	1-3-0	10. 4	19. 1	0-4-1	9th	0-2-1	0-2-0
943 944	Slip Madigan	1-7-0	1-3-0	0-4-0	6.6	30. 0	0-4-1	9th	0-2-1	0-2-0
9 44 945	Clem Crowe	2-7-0	2-2-0	0-4-0	8. 2	30. 0 34. 4	1-5-0	T9th	1-2-0	0-4-0
945 946		2-7-0 5-4-0	2-2-0 3-2-0		8. 2 14. 3				1-2-0 1-1-0	
	Eddie Anderson			2-2-0		10. 2	3-3-0	4th		2-2-(
947	Eddie Anderson	3-5-1	3-1-0	0-4-1	16. 1	19. 9	2-3-1	T6th	2-1-0	0-2-
948	Eddie Anderson	4-5-0	2-3-0	2-2-0	14. 1	15.8	2-4-0	T5th	1-2-0	1-2-0
949	Eddie Anderson	4-5-0	3-2-0	1-3-0	20.4	27. 4	3-3-0	T5th	2-1-0	1-2-(
950	Leonard Raffensperger		1-2-1	2-3-0	13.4	22. 3	2-4-0	6th	1-2-0	1-2-(
951	Leonard Raffensperger		2-1-1	0-4-1	17.8	25. 9	0-5-1	9th	0-1-1	0-4-0
952	Forest Evashevski	2-7-0	1-3-0	1-4-0	13.4	24. 4	2-5-0	7th	1-2-0	1-3-0
953	Forest Evashevski	5-3-1	4-1-0	1-2-1	20.8	10. 1	3-3-0	T5th	2-1-0	1-2-0



Very Coach Very Coach Very Very Coach Very Very Coach Very Ver				Overall Game				M GIO	E U I A		
	Voar	Coach				Off Ava	Def Ava	W-I-T		_	
1956 Forest Evashevski 3-51 3-0-1 0-5-0 17,4 19,2 2-3-1 7th 2-0-1 0-3-0 1957 Forest Evashevski 7-1-1 4-0-0 3-1-1 29,2 12,4 4-1-1 3rd 2-0-0 2-1-1 1958 Forest Evashevski 8-1-1 4-1-1 4-0-0 2-3-1 1.4 5-1-0 1st 2-1-0 3-0-0 1959 Forest Evashevski 5-4-0 3-2-0 2-2-0 25,8 11,1 3-3-0 6th 2-1-0 1-2-0 1959 Forest Evashevski 5-4-0 3-2-0 2-2-0 25,8 11,1 3-3-0 6th 2-1-0 1-2-0 1961 Jerry Burns 5-4-0 4-1-0 1-3-0 23,9 18,0 2-4-0 7th 2-1-0 0-3-0 1962 Jerry Burns 5-4-0 4-1-0 1-3-0 23,9 18,0 2-4-0 7th 2-1-0 0-3-0 1962 Jerry Burns 3-3-2 2-1-1 1-2-1 15,8 14,0 2-3-1 8th 2-1-0 0-2-1 1963 Jerry Burns 3-3-2 2-1-1 1-2-1 15,8 14,0 2-3-1 8th 2-1-0 0-2-1 1966 Jerry Burns 3-2 2-1-1 1-2-1 15,8 14,0 2-3-1 10th 0-3-0 0-4-0 1966 Ray Nagel 1-8-1 1-4-0 0-4-1 16,1 27,7 0-6-1 10th 0-3-0 0-4-0 1966 Ray Nagel 1-8-1 1-4-0 0-4-1 16,1 27,7 0-6-1 175th 0-3-0 0-3-1 1967 Ray Nagel 5-5-0 3-3-0 2-2-0 25,5 27,5 3-4-0 15th 1-2-0 2-2-0 1977 Frank Lauterbur 1-10-0 1-4-0 0-6-0 11,0 33,5 18-0 10th 1-3-0 0-2-1 1977 Frank Lauterbur 1-10-0 1-4-0 0-6-0 11,0 33,5 18-0 10th 1-3-0 0-2-1 1977 Ray Nagel 3-6-0 2-3-0 3-3-0 0-2-0 1-3-0											
1956 Forest Evashevski 9-1-0 5-1-0 4-0-0 21-1 92.0 12.4 4-1-1 3rd 2-0-0 2-1-1 1958 Forest Evashevski 8-1-1 4-1-1 4-0-0 29.3 14.6 5-1-0 1st 2-1-0 3-0-0 1959 Forest Evashevski 8-1-0 4-1-1 4-0-0 29.3 14.6 5-1-0 1st 2-1-0 3-0-0 1959 Forest Evashevski 8-1-0 5-0-0 3-1-0 26.0 12.0 5-1-0 1st 2-1-0 3-0-0 1950											
1958											
1958 Forest Evashevski 8-1-1											
Forest Evashevski S-40 3-20 2-20 2-58 11.1 3-30 6th 2-10 1-20											
1960 Forest Evashevski 8-1-0 5-0-0 3-1-0 2-6.0 12.0 5-1-0 1st 3-0-0 2-1-0 1961 Jerry Burns 4-5-0 3-2-0 1-3-0 1-4.1 18.0 3-2-0 7-15 12-0 1-2-0 1962 Jerry Burns 4-5-0 3-2-0 1-3-0 14.1 18.4 3-3-0 7-5 th 2-1-0 1-2-0 1963 Jerry Burns 3-6-0 2-3-0 1-3-0 14.1 18.4 3-3-0 7-5 th 2-1-0 1-2-0 1964 Jerry Burns 3-6-0 2-3-0 1-3-0 14.1 18.9 23.2 1-5-0 9th 0-3-0 1-2-0 1966 Jerry Burns 3-6-0 2-3-0 1-3-0 18.9 22.2 1-5-0 9th 0-3-0 1-2-0 1966 3-2-1 1-2-0 1-2-0 1966 3-2-1 1-2-0 1-2-0 1966 3-2-1 1-2-0 1-2-0 1966 3-2-1 1-2-0 1-2-0 1966 3-2-1 1-2-0 1-2-0 1-2-0 1966 3-2-1 1-2-0											
1962 Jerry Burns											
1963 Jerry Burns 3-2-2 2-1-1 1-2-1 15.8 14.0 2-3-1 8th 2-1-0 0-2-1 1964 Jerry Burns 1-9-0 0-5-0 1-4-0 9.4 9.2 0-7-0 10th 0-3-0 0-2-0 1965 Jerry Burns 1-9-0 0-5-0 1-4-0 9.4 9.2 0-7-0 10th 0-3-0 0-4-0 1966 Ray Nagel 1-8-1 1-4-0 0-4-1 16.1 27.7 0-6-1 19th 0-3-0 0-3-0 1967 Ray Nagel 1-8-1 1-4-0 0-4-1 16.1 27.7 0-6-1 19th 0-3-0 0-3-1 1968 Ray Nagel 5-5-0 3-3-0 2-2-0 32.2 28.9 4-3-0 T5th 1-2-0 2-2-0 1979 Ray Nagel 5-5-0 3-3-0 2-2-0 32.2 28.9 4-3-0 T5th 1-2-0 2-2-0 1970 Ray Nagel 3-6-1 3-2-0 0-4-1 11-9 2-5-9 3-3-1 4th 3-1-0 0-2-1 1971 Frank Lauterbur 1-10-0 1-4-0 0-6-0 11.0 3-5-5 1-8-0 10th 1-3-0 0-5-0 1972 Frank Lauterbur 3-7-1 2-2-1 1-5-0 10.0 19.0 2-6-1 T8th 1-2-1 1-4-0 1973 Frank Lauterbur 0-11-0 0-5-0 0-6-0 12.8 25.0 2-6-0 T7th 2-2-0 0-4-0 1974 Bob Commings 3-8-0 3-3-0 0-5-0 12.8 25.0 2-5-0 T7th 1-3-0 2-2-0 1976 Bob Commings 3-6-0 2-3-0 3-3-0 14.6 21.3 3-5-0 T7th 1-3-0 2-2-0 1978 Bob Commings 5-6-0 2-3-0 3-3-0 14.6 21.3 3-5-0 T7th 1-3-0 2-2-0 1979 Rayban Fry 4-7-0 2-4-0 2-3-0 11.4 23.4 2-6-0 8th 2-2-0 0-4-0 1980 Hayden Fry 4-7-0 2-4-0 2-3-0 11.4 23.4 2-6-0 8th 2-2-0 0-4-0 1981 Hayden Fry 8-4-0 3-2-0 5-2-0 19.1 19.2 6-2-0 3rd 3-1-0 3-1-0 1982 Hayden Fry 8-4-0 3-2-0 5-2-0 19.1 19.2 6-2-0 3rd 3-1-0 3-1-0 1988 Hayden Fry 8-4-0 3-2-0 5-2-0 19.1 19.2 6-2-0 3rd 3-1-0 3-1-0 1989 Hayden Fry 8-4-0 3-2-0 3-3-0 3-2-0 3-3-0 3-2-0 3-3-0 3-2-0 3-3-0 3-2-0 3-3-0 3-2-0 3-3-0 3-2-0 3-3-0 3-2-0 3-3-0 3-2-0 3-3-0 3-2-0 3-3-0 3-2-0 3-3-0 3-2-0 3-3-0 3-2-0 3-3-0 3-2-0 3-3-0 3-3-0 3-3-0 3-3-0 3-3-0 3-3-0 3-3-0 3-3		•									
1965 Jerry Burns 3-60 2-30 1-30 18-9 23.2 1-50 9th 0-30 0-20 1966 Ray Nagel 2-80 2-40 0-40 8.6 25.3 1-60 10th 1-30 0-30 1967 Ray Nagel 18-1 1-40 0-41 16.1 27.7 0-61 19th 0-30 0-30 1968 Ray Nagel 5-50 3-30 2-20 32.2 28.9 4-30 15th 2-20 2-10 1969 Ray Nagel 3-6-1 3-20 0-4-1 16.1 27.7 0-6-1 19th 1-30 0-30 1970 Ray Nagel 3-6-1 3-20 0-4-1 12.9 25.9 3-3-1 4th 3-10 0-2-1 1971 Ray Nagel 3-6-1 3-20 0-4-1 12.9 25.9 3-3-1 4th 3-10 0-2-1 1971 Frank Lauterbur 1-10-0 1-4-0 0-6-0 11.0 35.5 1-8-0 10th 1-3-0 0-5-0 1972 Frank Lauterbur 3-7-1 2-2-1 1-5-0 10.0 19.0 2-6-1 18th 1-2-1 1-4-0 1973 Frank Lauterbur 3-7-1 2-2-1 1-5-0 10.0 19.0 2-6-1 18th 1-2-1 1-4-0 1974 Bob Commings 3-8-0 3-3-0 0-5-0 12.8 28.0 2-6-0 17th 1-3-0 2-2-0 1976 Bob Commings 3-8-0 2-3-0 1-3-0 16.5 25.4 3-5-0 17th 1-3-0 2-2-0 1977 Bob Commings 5-6-0 2-3-0 3-3-0 14.6 21.3 3-5-0 17th 1-3-0 2-2-0 1978 Bob Commings 5-6-0 2-3-0 3-3-0 14.6 21.3 3-5-0 17th 1-3-0 2-2-0 1979 Hayden Fry 5-6-0 2-4-0 3-2-0 21.7 19.6 4-4-0 5th 1-3-0 3-1-0 1979 Hayden Fry 5-6-0 2-4-0 3-2-0 21.7 19.6 4-4-0 5th 1-3-0 3-1-0 1981 Hayden Fry 8-4-0 5-1-0 3-3-0 21.7 13.1 6-2-0 17ts 3-1-0 1982 Hayden Fry 8-4-0 5-1-0 3-3-0 21.7 13.1 6-2-0 17ts 3-1-0 1983 Hayden Fry 9-3-0 5-0-0 4-3-0 31.7 15.8 7-2-0 3rd 5-0-0 2-2-0 1985 Hayden Fry 9-3-0 5-0-0 4-3-0 31.7 15.8 7-2-0 3rd 5-0-0 2-2-0 1986 Hayden Fry 9-3-0 5-0-0 4-3-0 31.7 15.8 7-2-0 3rd 5-0-0 2-2-0 1986 Hayden Fry 9-3-0 5-0-0 4-3-0 31.7 15.8 7-2-0 3rd 3-1-0 3-1-0 1988 Hayden Fry 9-3-0 5-0-0 4-2-0 3-2-0 21.7 3-3-0 3-3-0 3-3-0											
1965 Jerry Burns 1-90 0-50 1-40 9,4 9,2 0-7-0 10th 0-3-0 0-4-0 0-60 1967 Ray Nagel 18-1 1-40 0-4-1 16.1 27.7 0-6-1 19th 0-3-0 0-3-1 1968 Ray Nagel 18-1 1-40 0-4-1 16.1 27.7 0-6-1 19th 0-3-0 0-3-1 1968 Ray Nagel 5-5-0 3-3-0 2-2-0 32.2 28.9 4-3-0 T5th 1-2-0 2-2-0 1979 Ray Nagel 5-5-0 3-3-0 2-2-0 25.5 27.5 3-4-0 T5th 1-2-0 2-2-0 1979 Ray Nagel 3-6-1 3-2-0 0-4-1 12.9 25.9 3-3-1 4th 3-1-0 0-2-1 1971 Frank Lauterbur 1-10-0 1-4-0 0-6-0 11.0 35.5 1-8-0 10th 1-3-0 0-5-0 1972 Frank Lauterbur 3-7-1 2-2-1 1-5-0 10.0 19.0 2-6-1 T8th 1-2-1 1-4-0 1973 Frank Lauterbur 0-11-0 0-5-0 0-6-0 12.7 3-6.5 0-8-0 T9th 0-4-0 0-4-0 1974 Bob Commings 3-8-0 3-3-0 0-5-0 12.8 28.0 2-6-0 T7th 2-2-0 0-4-0 1975 Bob Commings 3-8-0 2-3-0 3-3-0 16.5 25.4 3-5-0 T7th 1-3-0 2-2-0 1976 Bob Commings 5-6-0 3-4-0 2-2-0 15.0 20.8 3-5-0 T7th 1-3-0 2-2-0 1978 Bob Commings 2-9-0 2-4-0 0-5-0 11.4 23.4 2-6-0 8th 2-2-0 0-4-0 1979 Hayden Fry 4-7-0 2-4-0 2-3-0 11.4 23.4 2-6-0 8th 2-2-0 0-4-0 1980 Hayden Fry 4-7-0 2-4-0 3-2-0 15.0 15.0 15.0 3-1-0 15.9 19.9 Hayden Fry 8-4-0 3-2-0 5-2-0 19.1 19.2 6-2-0 3rd 3-1-0 3-1-0 1982 Hayden Fry 8-4-0 3-2-0 5-2-0 19.1 19.2 6-2-0 3rd 3-1-0 3-1-0 1988 Hayden Fry 9-3-0 6-1-0 3-2-0 3-3-0 15.6 15.5 5-3-1 T4th 2-1-1 3-2-0 2-2-0 1984 Hayden Fry 9-3-0 6-1-0 3-2-0 3-3-0 17.5 17.0 13.1 6-2-0 T1st 3-1-0 3-1-0 1986 Hayden Fry 9-3-0 6-1-0 3-2-0											
1966 Ray Nagel 2.8-0 2.4-0 0.4-0 8.6 25.3 1-6-0 10th 1-3-0 0.3-0 1968 Ray Nagel 1-8-1 1-4-0 0.4-1 16.1 27.7 0.6-1 1969 Ray Nagel 5.5-0 3-3-0 2.2-0 32.2 28.9 4-3-0 Tsth 2.2-0 2-1-0 1969 Ray Nagel 3-6-1 3-2-0 0.4-1 12.9 25.5 27.5 3-3-1 4th 3-1-0 0-2-1 1971 Frank Lauterbur 1-10-0 1-4-0 0-6-0 11.0 35.5 1-8-0 10th 1-3-0 0-5-0 1972 Frank Lauterbur 0-11-0 0-5-0 0-6-0 12.7 3-6.5 0-8-0 19th 0-4-0 0-4-0 1973 Frank Lauterbur 0-11-0 0-5-0 0-6-0 12.7 3-6.5 0-8-0 19th 0-4-0 0-4-0 1973 Frank Lauterbur 0-11-0 0-5-0 0-6-0 12.7 3-6.5 0-8-0 19th 0-4-0 0-4-0 1973 Frank Lauterbur 0-11-0 0-5-0 0-6-0 12.8 28.0 2-6-0 17th 1-3-0 0-4-0 1975 Bob Commings 3-8-0 3-3-0 0-5-0 12.8 28.0 2-6-0 17th 1-3-0 2-2-0 1977 Bob Commings 3-8-0 3-3-0 0-5-0 12.8 28.0 3-5-0 17th 1-3-0 2-2-0 1977 Bob Commings 5-6-0 2-3-0 3-3-0 14.6 21.3 3-5-0 17th 1-3-0 2-2-0 1977 Bob Commings 5-6-0 2-4-0 3-2-0 15.0 20.8 3-5-0 17th 1-3-0 2-2-0 1979 Bob Commings 5-6-0 2-4-0 3-2-0 21.7 13.1 6-2-0 15th 1-3-0 3-1-0 1979 Bob Commings 4-7-0 2-4-0 3-2-0 21.7 13.1 6-2-0 15th 3-1-0 3-1-0 1983 Hayden Fry 8-4-0 3-2-0 21.7 13.1 6-2-0 15th 3-1-0 3-1-0 1983 Hayden Fry 8-4-0 3-2-0 21.7 13.1 6-2-0 15th 3-1-0 3-1-0 1983 Hayden Fry 9-3-0 5-0-0 4-3-0 3-1-0 15.8 7-2-0 3-3-0 3-4-0 3		•									
1968											
1969											
1990											
1970 Ray Nagel 3-6-1 3-2-0 0-4-1 12-9 25-9 3-3-0 10th 1-3-0 0-2-1 1971 Frank Lauterbur 3-7-1 2-2-1 1-5-0 10.0 19.0 2-6-1 T8th 1-2-1 1-4-0 1973 Frank Lauterbur 0-11-0 0-5-0 0-6-0 12.7 36.5 0-8-0 T9th 1-2-1 1-4-0 1974 Bob Commings 3-8-0 3-3-0 0-5-0 12.8 28.0 2-6-0 T7th 2-2-0 0-4-0 1975 Bob Commings 3-8-0 2-5-0 1-3-0 16.5 25.4 3-5-0 T7th 1-3-0 2-2-0 1976 Bob Commings 5-6-0 2-3-0 3-3-0 14.6 21.3 3-5-0 T7th 1-3-0 2-2-0 1977 Bob Commings 5-6-0 3-4-0 2-2-0 15.0 20.8 3-5-0 T6th 1-3-0 2-2-0 1978 Bob Commings 2-9-0 2-4-0 3-2-0 21.7 19.6 4-4-0 Sth 1-3-0 2-2-0 1978 Bob Commings 2-9-0 2-4-0 3-2-0 21.7 19.6 4-4-0 Sth 1-3-0 3-1-0 1978 Bob Commings 2-9-0 2-4-0 3-2-0 21.7 19.6 4-4-0 Sth 1-3-0 3-1-0 1980 Hayden Fry 5-6-0 2-4-0 3-2-0 21.7 19.6 4-4-0 Sth 1-3-0 3-1-0 1981 Hayden Fry 8-4-0 3-1-0 3-3-0 21.7 13.1 6-2-0 T1st 3-1-0 3-1-0 1982 Hayden Fry 8-4-0 3-2-0 5-2-0 19.1 19.2 6-2-0 3rd 3-1-0 3-1-0 1983 Hayden Fry 8-4-1 3-2-1 5-2-0 21.6 15.5 5-3-1 T4th 2-1-1 3-2-0 1984 Hayden Fry 9-3-0 6-1-0 3-2-0 32.6 17.8 5-3-0 T3rd 3-1-0 2-2-0 1986 Hayden Fry 9-3-0 6-1-0 3-2-0 32.6 17.8 5-3-0 T3rd 3-1-0 2-2-0 1988 Hayden Fry 9-3-0 6-1-0 3-2-0 32.6 17.8 5-3-0 T3rd 3-1-0 2-2-0 1989 Hayden Fry 8-4-0 5-1-0 3-3-0 3.6 7.15.6 7-1-0 Tst 4-0-0 2-2-0 1989 Hayden Fry 9-3-0 6-1-0 3-2-0 32.6 17.8 5-3-0 T3rd 3-1-0 2-2-0 1989 Hayden Fry 9-3-0 6-1-0 3-2-		, ,									
1971 Frank Lauterbur 1-10-0 1-4-0 0-6-0 11,0 35.5 1-8-0 10th 1-3-0 0-5-0 1972 Frank Lauterbur 0-11-0 0-5-0 0-6-0 12.7 36.5 0-8-0 T7th 0-4-0 0-4-0 1974 80b Commings 3-8-0 3-3-0 0-5-0 12.8 28.0 2-6-0 T7th 2-2-0 0-4-0 1974 80b Commings 3-8-0 3-3-0 0-5-0 12.8 28.0 2-6-0 T7th 1-3-0 2-2-0 1976 80b Commings 5-6-0 2-3-0 3-3-0 1-15 1-5 0 20.8 3-5-0 T7th 1-3-0 2-2-0 1976 80b Commings 5-6-0 2-3-0 3-3-0 1-15 0 20.8 3-5-0 T7th 1-3-0 2-2-0 1978 80b Commings 5-6-0 2-4-0 0-5-0 11.4 23.4 2-6-0 8th 2-2-0 0-4-0 1979 Hayden Fry 5-6-0 2-4-0 3-2-0 2-1.7 19,6 4-4-0 5th 1-3-0 3-1-0 1980 Hayden Fry 4-7-0 2-4-0 2-3-0 14.0 21.6 4-4-0 4th 2-2-0 2-2-0 1881 Hayden Fry 8-4-0 5-1-0 3-3-0 2-2-0 19.1 19.2 6-2-0 3rd 3-1-0 3-1-0 1983 Hayden Fry 9-3-0 5-0-0 4-3-0 31.7 15.8 7-2-0 3rd 3-1-0 3-1-0 1983 Hayden Fry 9-3-0 5-0-0 4-3-0 31.7 15.8 7-2-0 3rd 3-1-0 3-1-0 1985 Hayden Fry 10-2-0 6-0-0 4-2-0 3-2-0 15.5 5-3-1 T4th 2-1-1 3-2-0 1985 Hayden Fry 9-3-0 6-1-0 4-2-0 3-2-0 15.6 7-1-0 15t 4-0-0 3-1-0 1985 Hayden Fry 9-3-0 6-1-0 3-2-0 32.6 17.8 5-3-0 T3rd 3-1-0 3-1-0 1985 Hayden Fry 10-3-0 6-1-0 3-2-0 32.6 17.8 5-3-0 T3rd 3-1-0 3-1-0 1985 Hayden Fry 10-3-0 6-1-0 3-2-0 32.6 17.8 5-3-0 T3rd 3-1-0 3-1-0 1985 Hayden Fry 5-6-0 1-5-0 4-1-0 17.9 25.3 3-5-0 T3rd 3-1-0 3-1-0 1992 Hayden Fry 5-6-0 1-5-0 4-1-0 17.9 25.3 3-5-0 T3rd 3-1-0 3-1-0 1992 Hayden Fry 5-6-0 1-5-0 4-1-0 17.9 25.3 3-5-0 T3rd 3-1-0 3-1-0 1992 Hayden Fry 5-7-0 3-3-0 2-4-0 2-3-0 3-3-0 2-4-0 1-3-1 3-1-0 3-1-0 3-1-0 3-1-0 3-1-0 3-1-0 3-1-0 3-1-0 3-1-0 3-1-0 3-1-0 3-1-0 3-1-0 3-1-0 3-1-0 3-1-0 3-1-0 3-1-0 3-1-0											
1972 Frank Lauterbur 3-7-1 2-2-1 1-5-0 10.0 19.0 2-6-1 78th 1-2-1 1-4-0 1-973 Frank Lauterbur 0-11-0 0-5-0 0-6-0 12.7 36.5 0-8-0 17th 0-4-0 0-4-0 0-4-0 1975 80b Commings 3-8-0 2-5-0 1-3-0 16.5 25.4 3-5-0 17th 1-3-0 2-2-0 1976 80b Commings 5-6-0 2-3-0 3-3-0 14.6 21.3 3-5-0 17th 1-3-0 2-2-0 1977 80b Commings 5-6-0 2-3-0 3-3-0 14.6 21.3 3-5-0 17th 1-3-0 2-2-0 1977 80b Commings 5-6-0 2-4-0 2-2-0 15.0 20.8 3-5-0 16th 1-3-0 2-2-0 1978 80b Commings 2-9-0 2-4-0 0-5-0 11.4 23.4 2-6-0 8th 2-2-0 0-4-0 1979 Hayden Fry 5-6-0 2-4-0 3-2-0 21.7 19.6 4-4-0 5th 1-3-0 3-1-0 1980 Hayden Fry 4-7-0 2-4-0 2-3-0 14.0 21.6 4-4-0 4th 2-2-0 2-2-0 1981 Hayden Fry 8-4-0 5-1-0 3-3-0 21.7 13.1 6-2-0 11st 3-1-0 3-1-0 1982 Hayden Fry 9-3-0 5-0-0 4-3-0 31.7 15.8 7-2-0 3rd 5-0-0 2-2-0 1984 Hayden Fry 9-3-0 5-0-0 4-3-0 31.7 15.8 7-2-0 3rd 5-0-0 2-2-0 1985 Hayden Fry 9-3-0 6-1-0 3-2-0 25.6 17.8 5-3-1 T4th 2-1-1 3-2-0 1986 Hayden Fry 9-3-0 6-1-0 3-2-0 32.6 17.8 5-3-0 T3rd 3-1-0 2-2-0 1986 Hayden Fry 9-3-0 6-1-0 3-2-0 32.6 17.8 5-3-0 T3rd 3-1-0 2-2-0 1986 Hayden Fry 9-3-0 6-1-0 3-2-0 32.6 17.8 5-3-0 T3rd 3-1-0 2-2-0 1988 Hayden Fry 9-3-0 6-1-0 3-2-0 32.6 17.8 5-3-0 T3rd 3-1-0 2-2-0 1988 Hayden Fry 9-3-0 6-1-0 3-2-0 32.6 17.8 5-3-0 T3rd 3-1-0 2-2-0 1988 Hayden Fry 5-6-0 4-1-0 3-3-0 35.6 24.0 6-2-0 T3rd 3-1-0 2-2-0 1998 Hayden Fry 5-6-0 4-1-0 3-3-0 35.6 24.0 6-2-0 T3rd 3-1-0 3-1-0 1999 Hayden Fry 5-6-0 4-2-0 3-3-0 3-5 3-5 3-4 3-1 3-1-0 3-1-0 1999 Hayden Fry 5-6-0 4-2-0 3-3-0 3-1 3-1-0 3-1-0 3-1-0 3-1-0 3-1-0 3-1-0 3-1-0 3-1-0 3-1-0 3-1-0 3-1-0 3-1-0 3-1-0 3											
1973 Frank Lauterbur 0-11-0 0-5-0 0-6-0 12.7 36.5 0-8-0 19th 0-4-0 0-4-0 1974 Bob Commings 3-8-0 3-3-0 0-5-0 12.8 28.0 2-6-0 17th 1-3-0 2-2-0 1976 Bob Commings 3-8-0 2-5-0 1-3-0 16.5 25.4 3-5-0 17th 1-3-0 2-2-0 1976 Bob Commings 5-6-0 2-3-0 3-3-0 14.6 21.3 3-5-0 17th 1-3-0 2-2-0 1978 Bob Commings 5-6-0 2-3-0 3-3-0 14.6 21.3 3-5-0 17th 1-3-0 2-2-0 1978 Bob Commings 5-6-0 2-3-0 3-3-0 14.6 21.3 3-5-0 17th 1-3-0 2-2-0 1978 Bob Commings 2-9-0 2-4-0 0-5-0 11.4 23.4 2-6-0 8th 2-2-0 0-4-0 1979 Hayden Fry 5-6-0 2-4-0 3-2-0 21.7 19.6 4-4-0 5th 1-3-0 3-1-0 1980 Hayden Fry 4-7-0 2-4-0 2-3-0 14.0 21.6 4-4-0 4th 2-2-0 2-2-0 1981 Hayden Fry 8-4-0 3-2-0 5-2-0 19.1 19.2 6-2-0 3rd 3-1-0 3-1-0 1982 Hayden Fry 8-4-0 3-2-0 5-2-0 19.1 19.2 6-2-0 3rd 3-1-0 3-1-0 1983 Hayden Fry 8-4-0 3-2-0 5-2-0 19.1 19.2 6-2-0 3rd 3-1-0 3-1-0 1983 Hayden Fry 9-3-0 5-0-0 4-3-0 31.7 15.8 7-2-0 3rd 5-0-0 2-2-0 1985 Hayden Fry 10-2-0 6-0-0 4-2-0 36.7 15.6 7-1-0 1st 4-0-0 3-1-0 1986 Hayden Fry 10-2-0 6-0-0 4-2-0 36.7 15.6 7-1-0 1st 4-0-0 3-1-0 1987 Hayden Fry 10-3-0 6-1-0 3-2-0 32.6 17.8 5-3-0 17.8 3-1-0 3-1-0 1987 Hayden Fry 10-3-0 4-1-0 6-2-0 30.0 19.3 6-2-0 17.0 3-1-0 3-1-0 1988 Hayden Fry 10-3-0 4-1-0 6-2-0 30.0 19.3 6-2-0 17.0 3-1-0 3-1-0 1990 Hayden Fry 5-6-0 1-5-0 3-3-0 35.6 24.0 6-2-0 17.1 3-1 3-1 3-1 3-1 3-1 3-1 3-1 3-1 3-1 3-											
1974 Bob Commings 3-8-0 3-3-0 0-5-0 1-2-8 28.0 2-6-0 T7th 1-3-0 2-2-0 1976 Bob Commings 3-8-0 2-5-0 3-3-0 16.5 25.4 3-5-0 T7th 1-3-0 2-2-0 1976 Bob Commings 5-6-0 2-3-0 3-3-0 14.6 21.3 3-5-0 T7th 1-3-0 2-2-0 1977 Bob Commings 5-6-0 2-3-0 3-3-0 14.6 21.3 3-5-0 T7th 1-3-0 2-2-0 1978 Bob Commings 2-9-0 2-4-0 0-5-0 15.0 20.8 3-5-0 T6th 1-3-0 2-2-0 1979 Bayden Fry 5-6-0 2-4-0 3-2-0 21.7 19.6 4-4-0 5th 1-3-0 3-1-0 1979 Bayden Fry 4-7-0 2-4-0 2-3-0 14.0 21.6 4-4-0 4th 2-2-0 2-2-0 1981 Hayden Fry 8-4-0 5-1-0 3-3-0 21.7 13.1 6-2-0 T1st 3-1-0 3-1-0 1982 Hayden Fry 8-4-0 3-2-0 5-2-0 19.1 19.2 6-2-0 3rd 3-1-0 3-1-0 1982 Hayden Fry 8-4-1 3-2-1 5-2-0 27.6 15.5 5-3-1 T4th 2-1-1 3-2-0 1984 Hayden Fry 8-4-1 3-2-1 5-2-0 27.6 15.5 5-3-1 T4th 2-1-1 3-2-0 1986 Hayden Fry 9-3-0 6-1-0 3-2-0 32.6 17.8 5-3-0 T3rd 3-1-0 2-2-0 1987 Hayden Fry 9-3-0 6-1-0 3-2-0 32.6 17.8 5-3-0 T3rd 3-1-0 2-2-0 1987 Hayden Fry 9-3-0 6-1-0 3-2-0 32.6 17.8 5-3-0 T3rd 3-1-0 3-1-0 1986 Hayden Fry 9-3-0 6-1-0 3-2-0 32.6 17.8 5-3-0 T3rd 3-1-0 3-1-0 1989 Hayden Fry 6-4-3 3-1-2 3-3-1 25.9 17.9 4-1-3 T3rd 2-0-2 2-1-1 1989 Hayden Fry 5-6-0 1-5-0 4-1-0 17.9 25.3 3-5-0 T6th 0-4-0 3-1-0 1990 Hayden Fry 5-6-0 1-5-0 4-1-0 17.9 25.3 3-5-0 T6th 0-4-0 3-1-0 1991 Hayden Fry 5-6-0 1-5-0 4-1-0 17.9 25.3 3-5-0 T6th 0-4-0 3-1-0 1992 Hayden Fry 5-6-0 1-5-0 4-1-0 17.9 25.3 3-5-0 T6th 0-4-0 3-1-0 1994 Hayden Fry 5-6-0 1-5-0 4-1-0 17.9 25.3 3-5-0 T6th 0-4-0 3-1-0 1994 Hayden Fry 5-6-0 1-5-0 4-1-0 17.9 25.3 3-5-0 T6th 0-4-0 3-1-0 1999 Hayden Fry 5-6-0 1-5-0 4-1-0 1-3-0 1-3-0 1-3-0 1-3-0 1-											
1975 Bob Commings 3-8-0 2-5-0 1-3-0 16.5 25.4 3-5-0 T7th 1-3-0 2-2-0 1976 Bob Commings 5-6-0 2-3-0 3-3-0 14.6 21.3 3-5-0 T7th 1-3-0 2-2-0 1978 Bob Commings 2-9-0 2-4-0 0-5-0 11.4 23.4 2-6-0 8th 2-2-0 0-4-0 1979 Hayden Fry 5-6-0 2-4-0 3-2-0 21.7 19.6 4-4-0 5th 1-3-0 3-1-0 1980 Hayden Fry 4-7-0 2-4-0 2-3-0 14.0 21.6 4-4-0 4th 2-2-0 2-2-0 1981 Hayden Fry 8-40 3-2-0 5-2-0 19.1 19.2 6-2-0 3rd 3-1-0 3-1-0 1982 Hayden Fry 9-3-0 5-0-0 4-3-0 31.7 15.8 7-2-0 3rd 5-0-0 2-2-0 1984 Hayden Fry 8-4-1 3-2-1 3-5-0		Bob Commings		3-3-0						2-2-0	
1977 Bob Commings 5-60 3-4-0 2-2-0 15.0 20.8 3-5-0 Tofth 1-3-0 2-2-0 1978 Bob Commings 2-9-0 2-4-0 0-5-0 11.4 23.4 2-6-0 Bith 2-2-0 0-4-0 1979 Hayden Fry 5-6-0 2-4-0 3-2-0 21.7 19.6 4-4-0 5th 1-3-0 3-1-0 1980 Hayden Fry 4-7-0 2-4-0 2-3-0 14.0 21.6 4-4-0 4th 2-2-0 2-2-0 1981 Hayden Fry 8-4-0 5-1-0 3-3-0 21.7 13.1 6-2-0 T1st 3-1-0 3-1-0 1982 Hayden Fry 8-4-0 3-2-0 5-2-0 19.1 19.2 6-2-0 3rd 3-1-0 3-1-0 1982 Hayden Fry 8-4-1 3-2-1 5-2-0 7-6 15.5 5-3-1 T4th 2-1-1 3-2-0 1984 Hayden Fry 8-4-1 3-2-1 5-2-0 27.6 15.5 5-3-1 T4th 2-1-1 3-2-0 1985 Hayden Fry 9-3-0 6-1-0 3-2-0 32.6 7.15 5-3-1 T4th 2-1-1 3-2-0 1985 Hayden Fry 9-3-0 6-1-0 3-2-0 32.6 7.15 6 7-1-0 1st 4-0-0 3-1-0 1986 Hayden Fry 9-3-0 6-1-0 3-2-0 32.6 7.18 5-3-0 T3rd 3-1-0 2-2-0 1987 Hayden Fry 9-3-0 6-1-0 3-2-0 32.6 7.18 5-3-0 T3rd 3-1-0 2-2-0 1987 Hayden Fry 9-3-0 6-1-0 3-2-0 32.6 7.18 5-3-0 T3rd 3-1-0 3-1-0 1988 Hayden Fry 9-3-0 6-1-0 3-2-0 32.6 7.8 5-3-0 T3rd 3-1-0 3-1-0 1988 Hayden Fry 9-3-0 6-1-0 3-2-0 32.6 7.9 41-3 T3rd 2-0-2 2-1-1 1989 Hayden Fry 5-6-0 1-5-0 41-0 7.9 25.3 3-5-0 T6th 0-4-0 3-1-0 1990 Hayden Fry 5-6-0 1-5-0 41-0 7.9 25.3 3-5-0 T6th 0-4-0 3-1-0 1990 Hayden Fry 5-7-0 3-3-0 2-4-0 2-3-0 3-2-0 2-2-0 T3rd 3-1-0 3-1-0 1990 Hayden Fry 5-7-0 3-3-0 2-4-0 2-3-0 3-2-0 2-2-0 1-2-1 1995 Hayden Fry 5-5-1 4-2-0 1-3-1 7.8 24.4 3-5-0 Bith 2-2-0 2-2-0 1994 Hayden Fry 5-5-1 4-2-0 1-3-	1975			2-5-0	1-3-0			3-5-0	T7th	1-3-0	2-2-0
1978 Bob Commings 2-9-0 2-4-0 0-5-0 11.4 23.4 2-6-0 8th 2-2-0 0-4-0 1979 Hayden Fry 4-7-0 2-4-0 2-3-0 14.0 21.6 4-4-0 4th 2-2-0 2-2-0 1981 Hayden Fry 4-7-0 2-4-0 2-3-0 14.0 21.6 4-4-0 4th 2-2-0 2-2-0 1981 Hayden Fry 8-4-0 3-2-0 5-2-0 19.1 19.2 6-2-0 3rd 3-1-0 3-1-0 1982 Hayden Fry 8-4-0 3-2-0 5-2-0 19.1 19.2 6-2-0 3rd 3-1-0 3-1-0 1983 Hayden Fry 9-3-0 5-0-0 4-3-0 31.7 15.8 7-2-0 3rd 5-0-0 2-2-0 1984 Hayden Fry 9-3-0 5-0-0 4-3-0 31.7 15.8 7-2-0 3rd 5-0-0 2-2-0 1984 Hayden Fry 10-2-0 6-0-0 4-2-0 36.7 15.6 7-1-0 1st 4-0-0 3-1-0 1986 Hayden Fry 10-2-0 6-0-0 4-2-0 36.7 15.6 7-1-0 1st 4-0-0 3-1-0 1986 Hayden Fry 10-3-0 4-1-0 6-2-0 30.0 19.3 6-2-0 T3rd 3-1-0 2-2-0 1987 Hayden Fry 10-3-0 4-1-0 6-2-0 30.0 19.3 6-2-0 T3rd 3-1-0 2-2-0 1988 Hayden Fry 6-4-3 3-1-2 3-3-1 25.9 17.9 4-1-3 T3rd 2-0-2 2-1-1 1989 Hayden Fry 5-6-0 1-5-0 4-1-0 17.9 25.3 3-5-0 T6th 0-4-0 3-1-0 1991 Hayden Fry 8-4-0 5-1-0 3-3-0 35.6 24.0 6-2-0 T1st 3-1-0 4-0-0 1992 Hayden Fry 6-6-0 4-2-0 2-4-0 17.8 24.4 3-5-0 8th 2-2-0 2-2-0 1994 Hayden Fry 5-5-1 4-2-0 1-3-1 28.6 14.9 7-1-0 2nd 3-1-0 4-0-0 1992 Hayden Fry 5-5-1 4-2-0 1-3-1 27.9 29.5 3-4-1 7th 2-2-0 2-2-0 1994 Hayden Fry 5-5-1 4-2-0 1-3-1 27.9 29.5 3-4-1 7th 2-2-0 1-2-1 1995 Hayden Fry 5-5-1 4-2-0 1-3-1 27.9 29.5 3-4-1 7th 2-2-0 1-2-1 1995 Hayden Fry 5-5-1 4-2-0 1-3-1 3-1-0	1976	Bob Commings	5-6-0					3-5-0	T7th		
1979 Hayden Fry	1977	Bob Commings	5-6-0	3-4-0		15.0	20.8	3-5-0	T6th		2-2-0
1980 Hayden Fry 4-7-0 2-4-0 2-3-0 14.0 21.6 4-4-0 4th 2-2-0 2-2-0 1981 Hayden Fry 8-4-0 3-2-0 5-2-0 19.1 19.2 6-2-0 3rd 3-1-0 3-1-0 1982 Hayden Fry 8-4-1 3-2-0 5-2-0 19.1 19.2 6-2-0 3rd 3-1-0 3-1-0 1983 Hayden Fry 8-4-1 3-2-1 5-2-0 27.6 15.5 5-3-1 T4th 2-1-1 3-2-0 1984 Hayden Fry 8-4-1 3-2-1 5-2-0 27.6 15.5 5-3-1 T4th 2-1-1 3-2-0 1985 Hayden Fry 10-2-0 6-0-0 4-2-0 36.7 15.6 7-1-0 1st 4-0-0 3-1-0 1986 Hayden Fry 9-3-0 6-1-0 3-2-0 32.6 17.8 5-3-0 T3rd 3-1-0 2-2-0 1987 Hayden Fry 10-3-0 4-1-0 6-2-0 30.0 19.3 6-2-0 T3rd 3-1-0 2-2-0 1988 Hayden Fry 6-4-3 3-1-2 3-3-1 25.9 17.9 4-1-3 T3rd 2-0-2 2-1-1 1989 Hayden Fry 8-4-0 5-1-0 3-3-0 35.6 24.0 6-2-0 T1st 3-1-0 3-1-0 1990 Hayden Fry 8-4-0 5-1-0 3-3-0 35.6 24.0 6-2-0 T1st 3-1-0 3-1-0 1991 Hayden Fry 5-7-0 3-3-0 2-4-0 20.3 32.2 4-4-0 5th 2-2-0 2-2-0 1993 Hayden Fry 5-7-0 3-3-0 2-4-0 20.3 32.2 4-4-0 5th 2-2-0 2-2-0 1994 Hayden Fry 5-5-1 4-2-0 1-3-1 77.9 29.5 3-4-1 7th 2-2-0 1-2-1 1995 Hayden Fry 5-5-1 4-2-0 1-3-1 77.9 29.5 3-4-1 7th 2-2-0 1-2-1 1995 Hayden Fry 5-5-1 4-2-0 1-3-1 77.9 29.5 3-4-1 7th 2-2-0 1-2-1 1995 Hayden Fry 3-8-0 4-2-0 3-1-0 3-1-0 4-0-0 1997 Hayden Fry 3-8-0 4-2-0 3-1-0 3-1-0 3-1-0 4-0-0 1997 Hayden Fry 3-8-0 4-2-0 3-1-0 3-1-0 3-1-0 3-1-0 3-1-0 1-3-0 1999 Hayden Fry 3-8-0 4-2-0 3-1	1978	Bob Commings	2-9-0	2-4-0		11.4	23.4	2-6-0	8th		0-4-0
1981 Hayden Fry 8-4-0 5-1-0 3-3-0 21.7 13.1 6-2-0 T1st 3-1-0 3-1-0 1982 Hayden Fry 9-3-0 5-0-0 4-3-0 31.7 15.8 7-2-0 3rd 3-1-0 3-1-0 1983 Hayden Fry 9-3-0 5-0-0 4-3-0 31.7 15.8 7-2-0 3rd 5-0-0 2-2-0 1984 Hayden Fry 10-2-0 6-0-0 4-2-0 36.7 15.5 5-3-1 T4th 2-1-1 3-2-0 1985 Hayden Fry 10-2-0 6-0-0 4-2-0 36.7 15.6 7-1-0 1st 4-0-0 3-1-0 1986 Hayden Fry 9-3-0 6-1-0 3-2-0 32.6 17.8 5-3-0 T3rd 3-1-0 2-2-0 1987 Hayden Fry 9-3-0 6-1-0 3-2-0 32.6 17.8 5-3-0 T3rd 3-1-0 2-2-0 1987 Hayden Fry 6-4-3 3-1-2 3-3-1 25.9 17.9 41-3 T3rd 2-0-2 2-1-1 1989 Hayden Fry 5-6-0 1-5-0 4-1-0 17.9 25.3 3-5-0 T6th 0-4-0 3-1-0 1990 Hayden Fry 10-1-1 5-1-0 5-0-1 28.6 14.9 7-1-0 2-10 3-1-0 1992 Hayden Fry 5-7-0 3-3-0 2-4-0 20.3 23.2 4-4-0 5th 2-2-0 2-2-0 1993 Hayden Fry 5-5-1 4-2-0 1-3-1 17.8 24.4 3-5-0 8th 2-2-0 1-3-0 1994 Hayden Fry 5-5-1 4-2-0 1-3-1 27.9 29.5 3-4-1 7th 2-2-0 1-2-1 1995 Hayden Fry 5-5-1 4-2-0 1-3-1 27.9 29.5 3-4-1 7th 2-2-0 1-2-1 1995 Hayden Fry 5-5-1 4-2-0 1-3-1 27.9 29.5 3-4-1 7th 2-2-0 1-2-1 1995 Hayden Fry 5-5-1 4-2-0 1-3-1 27.9 29.5 3-4-1 7th 2-2-0 1-3		Hayden Fry	5-6-0	2-4-0					5th		
1982 Hayden Fry 8-4-0 3-2-0 5-2-0 19.1 19.2 6-2-0 3rd 3-1-0 3-1-0 1983 Hayden Fry 8-4-1 3-2-1 5-2-0 27.6 15.5 5-3-1 T4th 2-1-1 3-2-0 1984 Hayden Fry 8-4-1 3-2-1 5-2-0 27.6 15.5 5-3-1 T4th 2-1-1 3-2-0 1985 Hayden Fry 9-3-0 6-1-0 3-2-0 32.6 17.8 5-3-0 T3rd 3-1-0 2-2-0 1986 Hayden Fry 9-3-0 6-1-0 3-2-0 32.6 17.8 5-3-0 T3rd 3-1-0 2-2-0 1987 Hayden Fry 10-3-0 4-1-0 6-2-0 30.0 19.3 6-2-0 T2nd 3-1-0 2-2-0 1988 Hayden Fry 10-3-0 4-1-0 6-2-0 30.0 19.3 6-2-0 T2nd 3-1-0 2-2-0 1988 Hayden Fry 5-6-0 1-5-0 4-1-0 17.9 25.3 3-5-0 T6rth 0-4-0 3-1-0 1990 Hayden Fry 8-4-0 5-1-0 3-3-0 35.6 24.0 6-2-0 T1st 3-1-0 3-1-0 1991 Hayden Fry 10-1-1 5-1-0 5-0-1 28.6 14.9 7-1-0 2nd 3-1-0 3-1-0 1992 Hayden Fry 5-7-0 3-3-0 2-4-0 20.3 23.2 4-4-0 5th 2-2-0 2-2-0 1993 Hayden Fry 5-5-1 4-2-0 1-3-1 27.9 25.3 3-4-1 7th 2-2-0 1-3-0 1994 Hayden Fry 5-5-1 4-2-0 1-3-1 27.9 25.5 3-4-1 7th 2-2-0 1-2-1 1995 Hayden Fry 8-4-0 4-2-0 4-2-0 30.7 21.6 4-4-0 6th 2-2-0 2-2-0 1996 Hayden Fry 3-8-0 4-2-0 5-1-0 28.3 20.3 6-2-0 T3rd 2-2-0 4-0-0 1997 Hayden Fry 3-8-0 4-2-0 5-1-0 28.3 20.3 6-2-0 T3rd 2-2-0 4-0-0 1998 Hayden Fry 3-8-0 2-4-0 1-4-0 15.6 26.1 2-6-0 T7th 1-3-0 1-3-0 1999 Kirk Ferentz 3-9-0 2-4-0 1-4-0 15.6 26.1 2-6-0 T7th 1-3-0 1-						14.0			4th		
1984 Hayden Fry 9-3-0 5-0-0 4-3-0 31.7 15.8 7-2-0 3rd 5-0-0 2-2-0 1984 Hayden Fry 10-2-0 6-0-0 4-2-0 36.7 15.6 7-1-0 1st 4-0-0 3-1-0 1985 Hayden Fry 10-2-0 6-0-0 4-2-0 36.7 15.6 7-1-0 1st 4-0-0 3-1-0 1986 Hayden Fry 9-3-0 6-1-0 3-2-0 32.6 17.8 5-3-0 T3rd 3-1-0 1987 Hayden Fry 10-3-0 4-1-0 6-2-0 30.0 19.3 6-2-0 T2nd 3-1-0 1988 Hayden Fry 6-4-3 3-1-2 3-3-1 25.9 17.9 4-1-3 T3rd 2-0-2 2-1-1 1989 Hayden Fry 5-6-0 1-5-0 4-1-0 17.9 25.3 3-5-0 T6th 0-4-0 1990 Hayden Fry 10-1-1 5-1-0 5-0-1 28.6 14.9 7-1-0 2nd 3-1-0 1991 Hayden Fry 5-7-0 3-3-0 2-4-0 20.3 23.2 4-4-0 5th 2-2-0 2-2-0 1994 Hayden Fry 5-5-1 4-2-0 1-3-1 27.9 29.5 3-4-1 7th 2-2-0 1-2-1 1995 Hayden Fry 5-5-1 4-2-0 1-3-1 27.9 29.5 3-4-1 7th 2-2-0 1-2-1 1995 Hayden Fry 5-5-1 4-2-0 1-3-1 27.9 29.5 3-4-1 7th 2-2-0 1-2-1 1995 Hayden Fry 3-3-0 4-2-0 4-2-0 30.7 21.6 4-4-0 6th 2-2-0 2-2-0 1997 Hayden Fry 9-3-0 4-2-0 5-1-0 28.3 20.3 6-2-0 T3rd 2-2-0 4-0-0 1998 Hayden Fry 3-8-0 2-4-0 1-5-0 34.3 13.3 4-4-0 T6th 4-0-0 0-4-0 1998 Hayden Fry 3-8-0 2-4-0 1-5-0 34.3 13.3 4-4-0 T6th 4-0-0 0-4-0 1998 Hayden Fry 3-8-0 2-4-0 1-5-0 3-10 3-10 1999 Kirk Ferentz 1-10-0 1-5-0 3-10 3-10 2001 Kirk Ferentz 1-10-0 1-5-0 3-10 3-10 3-10 2002 Kirk Ferentz 1-10-0 1-5-0 3-10 3-10 3-10 2003 Kirk Ferentz 10-3-0 6-1-0 5-1-0 2-4-0 32.6 21.5 4-4-0 T1st 4-0-0 3-1-0 2006 Kirk Ferentz 10-2-0 6-1-0 5-1-0 3-3-0 30.3 30.0 20.0 5-3-0 T3rd 3-1-0 2-2-0 2006 Kirk Ferentz 1-2-0 6-1-0 5-1-0 2-4-0 30.0 20.0 5-3-0 T3rd 3-1-0 2-2-0 2006 Kirk Ferentz 6-6-0 4-2-0 2-4-0 3-3-0 30.3 30.0 20.0											
1984 Hayden Fry 8-4-1 3-2-1 5-2-0 27.6 15.5 5-3-1 T4th 2-1-1 3-2-0 1985 Hayden Fry 10-2-0 60-0 4-2-0 36.7 15.6 7-1-0 1st 4-0-0 3-1-0 1986 Hayden Fry 9-3-0 6-1-0 3-2-0 32.6 17.8 5-3-0 T3rd 3-1-0 2-2-0 1987 Hayden Fry 10-3-0 4-1-0 6-2-0 30.0 19.3 6-2-0 T2nd 3-1-0 3-1-0 1988 Hayden Fry 5-6-0 1-5-0 4-1-0 17.9 25.3 3-5-0 T6th 0-4-0 3-1-0 1989 Hayden Fry 8-4-0 5-1-0 3-3-0 35.6 24.0 6-2-0 T1st 3-1-0 3-1-0 1990 Hayden Fry 8-4-0 5-1-0 3-3-0 35.6 24.0 6-2-0 T1st 3-1-0 3-1-0 1991 Hayden Fry 5-7-0 3-3-0 2-4-0 20.3 23.2 4-4-0 5th 2-2-0 2-2-0 1993 Hayden Fry 5-7-0 3-3-0 2-4-0 20.3 23.2 4-4-0 5th 2-2-0 2-2-0 1994 Hayden Fry 5-5-1 4-2-0 1-3-1 27.9 29.5 3-4-1 7th 2-2-0 1-3-0 1994 Hayden Fry 8-4-0 4-2-0 2-4-0 17.8 24.4 3-5-0 8th 2-2-0 1-3-0 1994 Hayden Fry 8-4-0 4-2-0 4-2-0 3-3 20.3 6-2-0 T3rd 2-2-0 1-2-1 1995 Hayden Fry 8-4-0 4-2-0 5-1-0 28.3 20.3 6-2-0 T3rd 2-2-0 4-0-0 1997 Hayden Fry 9-3-0 4-2-0 5-1-0 28.3 20.3 6-2-0 T3rd 2-2-0 4-0-0 1997 Hayden Fry 3-8-0 4-2-0 5-1-0 28.3 20.3 6-2-0 T3rd 2-2-0 4-0-0 1997 Hayden Fry 3-8-0 4-2-0 5-1-0 28.3 20.3 6-2-0 T3rd 2-2-0 4-0-0 1997 Hayden Fry 3-8-0 4-2-0 5-1-0 28.3 20.3 6-2-0 T3rd 2-2-0 4-0-0 1997 Hayden Fry 3-8-0 4-2-0 4-2-0 3-1-0 3-1-0 3-1-0 1-3-											
1985 Hayden Fry 10-2-0 6-0-0 4-2-0 36, 7 15, 6 7-1-0 1st 4-0-0 3-1-0 1986 Hayden Fry 10-3-0 6-1-0 3-2-0 32.6 17, 8 5-3-0 T3rd 3-1-0 2-2-0 1987 Hayden Fry 10-3-0 4-1-0 6-2-0 30.0 19.3 6-2-0 T2nd 3-1-0 3-1-0 1988 Hayden Fry 6-4-3 3-1-2 3-3-1 25.9 17.9 4-1-3 T3rd 2-0-2 2-1-1 1989 Hayden Fry 5-6-0 1-5-0 4-1-0 17.9 25.3 3-5-0 T6th 0-4-0 3-1-0 1991 Hayden Fry 8-4-0 5-1-0 3-3-0 35.6 24.0 6-2-0 T1st 3-1-0 4-0-0 1992 Hayden Fry 5-7-0 3-3-0 2-4-0 20.3 23.2 4-4-0 5th 2-2-0 2-2-0 1993 Hayden Fry 5-5-1 4-2-0 1-3-1											
1986 Hayden Fry 9-3-0 6-1-0 3-2-0 32.6 17.8 5-3-0 T3rd 3-1-0 2-2-0 1987 Hayden Fry 10-3-0 4-1-0 6-2-0 30.0 19.3 6-2-0 T2nd 3-1-0 3-1-0 1988 Hayden Fry 6-6-0 1-5-0 4-1-0 17.9 25.3 3-5-0 T6th 0-4-0 3-1-0 1990 Hayden Fry 8-4-0 5-1-0 3-3-0 35.6 24.0 6-2-0 T1st 3-1-0 3-1-0 1991 Hayden Fry 10-1-1 5-1-0 3-3-0 35.6 24.0 6-2-0 T1st 3-1-0 3-1-0 1991 Hayden Fry 5-7-0 3-3-0 2-4-0 20.3 23.2 4-4-0 5th 2-2-0 2-2-0 1992 Hayden Fry 5-5-1 4-2-0 2-4-0 17.8 24.4 3-5-0 8th 2-2-0 1-3-0 1994 Hayden Fry 5-5-1 4-2-0 17.9											
1987 Hayden Fry 10-3-0 4-1-0 6-2-0 30.0 19.3 6-2-0 T2nd 3-1-0 3-1-0 1988 Hayden Fry 6-4-3 3-1-2 3-3-1 25.9 17.9 4-1-3 T3rd 2-0-2 2-1-1 1989 Hayden Fry 5-6-0 1-5-0 4-1-0 17.9 25.3 3-5-0 T6th 0-4-0 3-1-0 1991 Hayden Fry 10-1-1 5-1-0 5-0-1 28.6 14.9 7-1-0 2nd 3-1-0 4-0-0 1992 Hayden Fry 5-7-0 3-3-0 2-4-0 20.3 23.2 4-4-0 5th 2-2-0 2-2-0 1993 Hayden Fry 6-6-0 4-2-0 2-4-0 17.8 24.4 3-5-0 8th 2-2-0 1-3-1 2.9 29.5 3-4-1 7th 2-2-0 1-3-1 2.9 29.5 3-4-1 7th 2-2-0 1-3-0 1994 Hayden Fry 8-4-0 4-2-0 3-0 3-2.0 <td< td=""><td></td><td></td><td></td><td></td><td></td><td></td><td></td><td></td><td></td><td></td><td></td></td<>											
1988 Hayden Fry 6-4-3 3-1-2 3-3-1 25.9 17.9 4-1-3 T3rd 2-0-2 2-1-1 1989 Hayden Fry 5-6-0 1-5-0 4-1-0 17.9 25.3 3-5-0 T6th 0-4-0 3-1-0 1990 Hayden Fry 8-4-0 5-1-0 3-3-0 35.6 24.0 6-2-0 T1st 3-1-0 3-1-0 1991 Hayden Fry 10-1-1 5-1-0 5-0-1 28.6 14.9 7-1-0 2nd 3-1-0 4-0-0 1992 Hayden Fry 5-7-0 3-3-0 2-4-0 20.3 23.2 4-4-0 5th 2-2-0 2-2-0 1993 Hayden Fry 5-5-1 4-2-0 1-3-1 27.9 29.5 3-4-1 7th 2-2-0 1-3-0 1994 Hayden Fry 5-5-1 4-2-0 1-3-1 27.9 29.5 3-4-1 7th 2-2-0 1-2-1 1995 Hayden Fry 8-4-0 4-2-0 4-2-0 30.7 21.6 4-4-0 6th 2-2-0 2-2-0 1996 Hayden Fry 9-3-0 4-2-0 5-1-0 28.3 20.3 6-2-0 T3rd 2-2-0 4-0-0 1997 Hayden Fry 3-8-0 2-4-0 1-4-0 15.6 26.1 2-6-0 T7th 1-3-0 1-3-0 1999 Kirk Ferentz 1-10-0 1-5-0 0-5-0 14.7 31.5 0-8-0 11th 0-4-0 0-4-0 2000 Kirk Ferentz 3-9-0 2-4-0 1-5-0 3-3-0 32.6 21.5 4-4-0 T4th 3-1-0 1-3-0 2001 Kirk Ferentz 11-2-0 6-1-0 5-1-0 37.2 19.7 8-0-0 T1st 4-0-0 4-0-0 2003 Kirk Ferentz 10-3-0 6-0-0 4-2-0 24.3 17.6 7-1-0 T1st 4-0-0 3-1-0 2004 Kirk Ferentz 10-3-0 6-0-0 4-2-0 24.3 17.6 7-1-0 T1st 4-0-0 3-1-0 2005 Kirk Ferentz 10-3-0 6-0-0 4-2-0 24.3 17.6 7-1-0 T1st 4-0-0 3-1-0 2006 Kirk Ferentz 10-2-0 6-0-0 4-2-0 24.3 17.6 7-1-0 T1st 4-0-0 3-1-0 2007 Kirk Ferentz 6-7-0 4-3-0 2-4-0 33.3 30.3 31.0 5-3-0 T4th 3-1-0 1-3-0 2008 Kirk Ferentz 6-6-0 4-2-0 2-4-0 38.5 38.8 4-4-0 T5-5 31-0 31-0 2009 Kirk Ferentz 6-6-0 4-2-0 2-4-0 38.5 38.8 4-4-0 T5-5 31-0 31-0 2008 Kirk Ferentz 8-5-0 6-1-0 5-1-0 27.5 23.8 4-4-0 4-4-0 4-4-0 0-4-0 2011 Kirk Ferentz 8-5-0 6-1-0 5-1-0 23.2 15.4 6-2-0 T-2nd 31-0 31-0 2013											
1989 Hayden Fry 5-6-0 1-5-0 4-1-0 17.9 25.3 3-5-0 T6th 0-4-0 3-1-0 1990 Hayden Fry 8-4-0 5-1-0 3-3-0 35.6 24.0 6-2-0 T1st 3-1-0 3-1-0 1991 Hayden Fry 10-1-1 5-1-0 5-0-1 28.6 14.9 7-1-0 2nd 3-1-0 40-0 1992 Hayden Fry 5-7-0 3-3-0 2-4-0 20.3 23.2 4-4-0 5th 2-2-0 2-2-0 1993 Hayden Fry 6-6-0 4-2-0 2-4-0 17.8 24.4 3-5-0 8th 2-2-0 1-3-0 1994 Hayden Fry 5-5-1 4-2-0 1-3-1 27.9 29.5 3-4-1 7th 2-2-0 1-2-1 1995 Hayden Fry 8-4-0 4-2-0 4-2-0 30.7 21.6 4-4-0 6th 2-2-0 2-2-0 1996 Hayden Fry 9-3-0 4-2-0 5-1-0 28.3 20.3 6-2-0 T3rd 2-2-0 4-0-0 1997 Hayden Fry 9-3-0 4-2-0 5-1-0 28.3 20.3 6-2-0 T3rd 2-2-0 4-0-0 1997 Hayden Fry 3-8-0 2-4-0 1-5-0 34.3 13.3 4-4-0 T6th 4-0-0 0-4-0 1998 Hayden Fry 3-8-0 2-4-0 1-5-0 34.3 13.3 4-4-0 T6th 4-0-0 0-4-0 2000 Kirk Ferentz 1-10-0 1-5-0 0-5-0 14.7 31.5 0-8-0 11th 0-4-0 0-4-0 2000 Kirk Ferentz 1-10-0 1-5-0 0-5-0 14.7 31.5 0-8-0 11th 0-4-0 0-4-0 2000 Kirk Ferentz 11-2-0 6-1-0 5-1-0 2-4-0 32.6 21.5 4-4-0 T4th 3-1-0 1-3-0 2002 Kirk Ferentz 11-2-0 6-1-0 5-1-0 3-3-0 28.7 16.2 5-3-0 T4th 4-0-0 4-0-0 2003 Kirk Ferentz 11-2-0 6-1-0 5-1-0 3-2-0 24.3 17.6 7-1-0 T1st 4-0-0 3-1-0 2005 Kirk Ferentz 10-3-0 7-0-0 3-3-0 28.7 16.2 5-3-0 T4th 4-0-0 1-3-0 2006 Kirk Ferentz 10-2-0 6-0-0 4-2-0 24-0 31.5 18.8 4-4-0 T-5-th 3-1-0 1-3-0 2006 Kirk Ferentz 11-2-0 6-1-0 3-3-0 30.0 20.0 5-3-0 T3rd 3-1-0 2-2-0 2007 Kirk Ferentz 11-2-0 6-1-0 3-3-0 30.0 20.0 5-3-0 T3rd 3-1-0 2-2-0 2007 Kirk Ferentz 11-2-0 6-1-0 3-3-0 30.0 20.0 5-3-0 T3rd 3-1-0 2-2-0 2009 Kirk Ferentz 11-2-0 6-1-0 3-3-0 30.0 20.0 5-3-0 T4th 4-0-0 1-3-0 2008 Kirk Ferentz 11-2-0 6-1-0 3-3-0 30.0 20.0 5-3-0 T4th 3-1-0 1-3-0 2008 Kirk Ferentz 11-2-0 6-1-0 3-3-0 30.0 20.0 5-3-0 T3rd 3-1-0 2-2-0 2009 Kirk Ferentz 11-2-0 6-1-0 3-3-0 30.0 30.0 5-3-0 T4th 3-1-0 1-3-0 2008 Kirk Ferentz 4-8-0 2-5-0 2-3-0 18.5 18.8 4-4-0 T-5-th 3-1-0 1-3-0 2-2-0 2009 Kirk Ferentz 4-8-0 2-5-0 2-3-0 19.3 22.9 2-6-0 6th-Div. 1-3-0 1-3-0 2-2-0 2006 Kirk Ferentz 8-5-0 4-2-0 2-4-0 33-0 33-0 38.9 5-3-0 2-4-0 31-0 3-1-0 3-1-0 2-2-0 31-0 2-2-0 31-0 2-2-0 31-0 2-2-0 31-0 3-2-0 31-0 3-2-0 31-0 3-2-0 3											
1990 Hayden Fry 8-4-0 5-1-0 3-3-0 35.6 24.0 6-2-0 T1st 3-1-0 3-1-0 1991 Hayden Fry 10-1-1 5-1-0 5-0-1 28.6 14.9 7-1-0 2nd 3-1-0 4-0-0 1992 Hayden Fry 5-7-0 3-3-0 2-4-0 20.3 23.2 4-4-0 5th 2-2-0 2-2-0 1993 Hayden Fry 6-6-0 4-2-0 2-4-0 17.8 24.4 3-5-0 8th 2-2-0 1-3-0 1994 Hayden Fry 5-5-1 4-2-0 1-3-1 27.9 29.5 3-4-1 7th 2-2-0 1-2-1 1995 Hayden Fry 8-4-0 4-2-0 4-2-0 30.7 21.6 4-4-0 6th 2-2-0 2-2-0 1996 Hayden Fry 9-3-0 4-2-0 5-1-0 28.3 20.3 6-2-0 T3rd 2-2-0 4-0-0 1997 Hayden Fry 7-5-0 6-0-0 1-5-0 34.3 13.3 4-4-0 T6th 4-0-0 0-4-0 1998 Hayden Fry 3-8-0 2-4-0 1-4-0 15.6 26.1 2-6-0 T7th 1-3-0 1-3-0 1999 Kirk Ferentz 1-10-0 1-5-0 0-5-0 14.7 31.5 0-8-0 11th 0-4-0 0-4-0 2000 Kirk Ferentz 3-9-0 2-4-0 1-5-0 16.9 27.5 3-5-0 8th 2-2-0 1-3-0 2002 Kirk Ferentz 11-2-0 6-1-0 5-1-0 37.2 19.7 8-0-0 T1st 4-0-0 4-0-0 2003 Kirk Ferentz 10-3-0 7-0-0 3-3-0 28.7 16.2 5-3-0 T4th 4-0-0 1-3-0 2004 Kirk Ferentz 10-3-0 7-0-0 3-3-0 28.7 16.2 5-3-0 T3td 4-0-0 3-1-0 2005 Kirk Ferentz 10-2-0 6-0-0 4-2-0 24.3 17.6 7-1-0 T1st 4-0-0 3-1-0 2005 Kirk Ferentz 10-2-0 6-0-0 4-2-0 24.3 17.6 7-1-0 T1st 4-0-0 3-1-0 2005 Kirk Ferentz 10-2-0 6-0-0 4-2-0 24.3 17.6 7-1-0 T1st 4-0-0 3-1-0 2005 Kirk Ferentz 10-2-0 6-0-0 4-2-0 24.3 17.6 7-1-0 T1st 4-0-0 3-1-0 2005 Kirk Ferentz 10-2-0 6-1-0 5-1-0 2.4-0 30.0 20.0 5-3-0 T3th 1-3-0 1-3-0 2006 Kirk Ferentz 10-2-0 6-1-0 5-1-0 2.4-0 30.0 20.0 5-3-0 T3td 3-1-0 2-2-0 2006 Kirk Ferentz 6-7-0 4-3-0 2-4-0 18.5 18.8 4-4-0 T-5th 3-1-0 1-3-0 2007 Kirk Ferentz 8-5-0 5-1-0 2-4-0 18.5 18.8 4-4-0 T-5th 3-1-0 1-3-0 2008 Kirk Ferentz 8-5-0 5-2-0 3-3-0 28.9 17.0 4-4-0 T-4th 4-0-0 0-4-0 2011 Kirk Ferentz 8-5-0 5-2-0 3-3-0 28.9 17.0 4-4-0 T-4th 4-0-0 0-4-0 2011 Kirk Ferentz 8-5-0 5-2-0 3-3-0 28.9 17.0 4-4-0 4th-Div. 2-2-0 3-1-0 2012 Kirk Ferentz 4-8-0 2-5-0 2-3-0 19.3 22.5 6 4-4-0 4th-Div. 2-2-0 3-1-0 2014 Kirk Ferentz 4-8-0 2-5-0 2-3-0 19.3 22.5 6 4-4-0 4th-Div. 2-2-0 2-2-0 2-2-0 2014 Kirk Ferentz 4-8-0 2-5-0 2-3-0 19.3 22.5 6 4-4-0 4th-Div. 2-2-0 2-2-0 2-2-0 2014 Kirk Ferentz 4-8-0 2-5-0 2-3-0 19.3 22.5 6 4-4-0 4th-Div. 2-2-0 2-2-0 2-											
1991 Hayden Fry 10-1-1 5-1-0 5-0-1 28.6 14.9 7-1-0 2nd 3-1-0 4-0-0 1992 Hayden Fry 5-7-0 3-3-0 2-4-0 20.3 23.2 4-4-0 5th 2-2-0 2-2-0 1993 Hayden Fry 6-6-0 4-2-0 2-4-0 17.8 24.4 3-5-0 8th 2-2-0 1-3-0 1994 Hayden Fry 5-5-1 4-2-0 1-3-1 27.9 29.5 3-4-1 7th 2-2-0 1-2-1 1995 Hayden Fry 8-4-0 4-2-0 4-2-0 30.7 21.6 4-4-0 6th 2-2-0 2-2-0 1996 Hayden Fry 9-3-0 4-2-0 5-1-0 28.3 20.3 6-2-0 T3rd 2-2-0 4-0-0 1997 Hayden Fry 7-5-0 6-0-0 1-5-0 34.3 13.3 4-4-0 T6th 4-0-0 0-4-0 1998 Hayden Fry 3-8-0 2-4-0 1-4-0 15.6 26.1 2-6-0 T7th 1-3-0 1-3-0 1999 Kirk Ferentz 1-10-0 1-5-0 0-5-0 14.7 31.5 0-8-0 11th 0-4-0 0-4-0 2000 Kirk Ferentz 3-9-0 2-4-0 1-5-0 16.9 27.5 3-5-0 8th 2-2-0 1-3-0 2002 Kirk Ferentz 11-2-0 6-1-0 5-1-0 37.2 19.7 8-0-0 T1st 4-0-0 4-0-0 2003 Kirk Ferentz 10-3-0 7-0-0 3-3-0 28.7 16.2 5-3-0 T4th 4-0-0 1-3-0 2004 Kirk Ferentz 10-3-0 7-0-0 3-3-0 28.7 16.2 5-3-0 T8th 1-3-0 3-1-0 2005 Kirk Ferentz 10-2-0 6-0-0 4-2-0 24-0 30.0 20.0 5-3-0 T3rd 3-1-0 2-2-0 2-2-0 2-2-0 2-2-0 2-2-0 3-3-0 28.9 17.0 4-4-0 T-5-0 T-5-0 3-1-0 2-2-0 2-2-0 3-3-0 28.9 17.0 4-4-0 T-5-0 T-5-0 3-1-0 2-2-0 2-2-0 2-2-0 2-2-0 1-3-0 2-2-0 2-2-0 2-2-0 3-3-0 28.9 17.0 4-4-0 T-5-0 T-3-0 3-1-0 2-2-0 2001 Kirk Ferentz 10-2-0 6-1-0 5-1-0 3-3-0 3-3-0 28.9 17.0 4-4-0 T-5-0 T-5-0 3-1-0 2-2-0 2006 Kirk Ferentz 7-5-0 5-1-0 2-4-0 30.3 5-3-0 T-4-0 T-5-0 T-5-0 T-3-0 T											
1992 Hayden Fry 5-7-0 3-3-0 2-4-0 20.3 23.2 4-4-0 5th 2-2-0 2-2-0 1993 Hayden Fry 6-6-0 4-2-0 2-4-0 17.8 24.4 3-5-0 8th 2-2-0 1-3-0 1994 Hayden Fry 5-5-1 4-2-0 1-3-1 27.9 29.5 3-4-1 7th 2-2-0 1-2-1 1995 Hayden Fry 8-4-0 4-2-0 4-2-0 30.7 21.6 4-4-0 6th 2-2-0 2-2-0 1996 Hayden Fry 9-3-0 4-2-0 5-1-0 28.3 20.3 6-2-0 T3rd 2-2-0 4-0-0 1997 Hayden Fry 7-5-0 6-0-0 1-5-0 34.3 13.3 4-4-0 T6th 4-0-0 0-4-0 1997 Hayden Fry 3-8-0 2-4-0 1-5-0 15.6 26.1 2-6-0 T7th 1-3-0 1997 Kirk Ferentz 1-10-0 1-5-0 0.5-0 14.7											
1993 Hayden Fry 6-6-0 4-2-0 2-4-0 17.8 24.4 3-5-0 8th 2-2-0 1-3-0 1994 Hayden Fry 5-5-1 4-2-0 1-3-1 27.9 29.5 3-4-1 7th 2-2-0 1-2-1 1995 Hayden Fry 8-4-0 4-2-0 5-1-0 28.3 20.3 6-2-0 T3rd 2-2-0 4-0-0 1996 Hayden Fry 9-3-0 4-2-0 5-1-0 28.3 20.3 6-2-0 T3rd 2-2-0 4-0-0 1997 Hayden Fry 7-5-0 6-0-0 1-5-0 28.4 313.3 4-4-0 T6th 4-0-0 0-4-0 1998 Hayden Fry 3-8-0 2-4-0 1-4-0 15.6 26.1 2-6-0 T7th 1-3-0 1-3-0 1999 Kirk Ferentz 1-10-0 1-5-0 0-5-0 14.7 31.5 0-8-0 11th 0-4-0 0-4-0 2001 Kirk Ferentz 7-5-0 5-1-0 2-4-0											
1994 Hayden Fry 5-5-1 4-2-0 1-3-1 27.9 29.5 3-4-1 7th 2-2-0 1-2-1 1995 Hayden Fry 8-4-0 4-2-0 30.7 21.6 4-4-0 6th 2-2-0 2-2-0 1996 Hayden Fry 9-3-0 4-2-0 5-1-0 28.3 20.3 6-2-0 T3rd 2-2-0 4-0-0 1997 Hayden Fry 7-5-0 6-0-0 1-5-0 34.3 13.3 4-4-0 T6th 4-0-0 0-4-0 1998 Hayden Fry 3-8-0 2-4-0 1-5-0 0-5-0 14.7 31.5 0-8-0 11th 0-4-0 0-4-0 1999 Kirk Ferentz 3-9-0 2-4-0 1-5-0 16.9 27.5 3-5-0 8th 2-2-0 1-3-0 2000 Kirk Ferentz 3-9-0 2-4-0 1-5-0 16.9 27.5 3-5-0 8th 2-2-0 1-3-0 2001 Kirk Ferentz 7-5-0 5-1-0 2-4-0		, ,									
1995 Hayden Fry 8-4-0 4-2-0 4-2-0 30.7 21.6 4-4-0 6th 2-2-0 2-2-0 1996 Hayden Fry 9-3-0 4-2-0 5-1-0 28.3 20.3 6-2-0 T3rd 2-2-0 4-0-0 1997 Hayden Fry 7-5-0 6-0-0 1-5-0 34.3 13.3 4-4-0 T6th 4-0-0 0-4-0 1998 Hayden Fry 3-8-0 2-4-0 1-4-0 15.6 26.1 2-6-0 T7th 1-3-0 1-3-0 1999 Kirk Ferentz 1-10-0 1-5-0 0-5-0 14.7 31.5 0-8-0 11th 0-4-0 0-4-0 2000 Kirk Ferentz 3-9-0 2-4-0 15-0 16.9 27.5 3-5-0 8th 2-2-0 1-3-0 2001 Kirk Ferentz 7-5-0 5-1-0 2-4-0 32.6 21.5 4-4-0 T4th 3-1-0 1-3-0 2002 Kirk Ferentz 11-2-0 6-1-0 5-1-0 <td></td>											
1996 Hayden Fry 9-3-0 4-2-0 5-1-0 28.3 20.3 6-2-0 T3rd 2-2-0 4-0-0 1997 Hayden Fry 7-5-0 6-0-0 1-5-0 34.3 13.3 4-4-0 T6th 4-0-0 0-4-0 1998 Hayden Fry 3-8-0 2-4-0 1-4-0 15.6 26.1 2-6-0 T7th 1-3-0 1-3-0 1999 Kirk Ferentz 1-10-0 1-5-0 0-5-0 14.7 31.5 0-8-0 11th 0-4-0 0-4-0 2000 Kirk Ferentz 3-9-0 2-4-0 1-5-0 16.9 27.5 3-5-0 8th 2-2-0 1-3-0 2001 Kirk Ferentz 7-5-0 5-1-0 2-4-0 32.6 21.5 4-4-0 T4th 3-1-0 1-3-0 2002 Kirk Ferentz 11-2-0 6-1-0 5-1-0 37.2 19.7 8-0-0 T1st 4-0-0 4-0-0 2003 Kirk Ferentz 10-3-0 7-0-0 3-3-											
1997 Hayden Fry 7-5-0 6-0-0 1-5-0 34.3 13.3 4-4-0 T6th 4-0-0 0-4-0 1998 Hayden Fry 3-8-0 2-4-0 1-4-0 15.6 26.1 2-6-0 T7th 1-3-0 1-3-0 1999 Kirk Ferentz 1-10-0 1-5-0 0-5-0 14.7 31.5 0-8-0 11th 0-4-0 0-4-0 2000 Kirk Ferentz 3-9-0 2-4-0 1-5-0 16.9 27.5 3-5-0 8th 2-2-0 1-3-0 2001 Kirk Ferentz 7-5-0 5-1-0 2-4-0 32.6 21.5 4-4-0 T4th 3-1-0 1-3-0 2002 Kirk Ferentz 11-2-0 6-1-0 5-1-0 37.2 19.7 8-0-0 T1st 4-0-0 4-0-0 2002 Kirk Ferentz 10-3-0 7-0-0 3-3-0 28.7 16.2 5-3-0 T4th 4-0-0 4-0-0 2004 Kirk Ferentz 10-2-0 6-0-0 4											
1998 Hayden Fry 3-8-0 2-4-0 1-4-0 15.6 26.1 2-6-0 T7th 1-3-0 1-3-0 1999 Kirk Ferentz 1-10-0 1-5-0 0-5-0 14.7 31.5 0-8-0 11th 0-4-0 0-4-0 2000 Kirk Ferentz 3-9-0 2-4-0 1-5-0 16.9 27.5 3-5-0 8th 2-2-0 1-3-0 2001 Kirk Ferentz 7-5-0 5-1-0 2-4-0 32.6 21.5 4-4-0 T4th 3-1-0 1-3-0 2002 Kirk Ferentz 11-2-0 6-1-0 5-1-0 37.2 19.7 8-0-0 T1st 4-0-0 4-0-0 2003 Kirk Ferentz 10-3-0 7-0-0 3-3-0 28.7 16.2 5-3-0 T4th 4-0-0 1-3-0 2004 Kirk Ferentz 10-2-0 6-0-0 4-2-0 24.3 17.6 7-1-0 T1st 4-0-0 3-1-0 2005 Kirk Ferentz 7-5-0 5-1-0 <td< td=""><td></td><td></td><td></td><td></td><td></td><td></td><td></td><td></td><td></td><td></td><td></td></td<>											
1999 Kirk Ferentz 1-10-0 1-5-0 0-5-0 14. 7 31. 5 0-8-0 11th 0-4-0 0-4-0 2000 Kirk Ferentz 3-9-0 2-4-0 1-5-0 16. 9 27. 5 3-5-0 8th 2-2-0 1-3-0 2001 Kirk Ferentz 7-5-0 5-1-0 2-4-0 32. 6 21. 5 4-4-0 T4th 3-1-0 1-3-0 2002 Kirk Ferentz 11-2-0 6-1-0 5-1-0 37. 2 19. 7 8-0-0 T1st 4-0-0 4-0-0 2003 Kirk Ferentz 10-3-0 7-0-0 3-3-0 28. 7 16. 2 5-3-0 T4th 4-0-0 1-3-0 2004 Kirk Ferentz 10-2-0 6-0-0 4-2-0 24. 3 17. 6 7-1-0 T1st 4-0-0 3-1-0 2005 Kirk Ferentz 7-5-0 5-1-0 2-4-0 30. 0 20. 0 5-3-0 T3rd 3-1-0 2-2-0 2005 Kirk Ferentz 6-7-0 4-3-0<											
2000 Kirk Ferentz 3-9-0 2-4-0 1-5-0 16.9 27.5 3-5-0 8th 2-2-0 1-3-0 2001 Kirk Ferentz 7-5-0 5-1-0 2-4-0 32.6 21.5 4-4-0 T4th 3-1-0 1-3-0 2002 Kirk Ferentz 11-2-0 6-1-0 5-1-0 37.2 19.7 8-0-0 T1st 4-0-0 4-0-0 2003 Kirk Ferentz 10-3-0 7-0-0 3-3-0 28.7 16.2 5-3-0 T4th 4-0-0 1-3-0 2004 Kirk Ferentz 10-2-0 6-0-0 4-2-0 24.3 17.6 7-1-0 T1st 4-0-0 3-1-0 2005 Kirk Ferentz 7-5-0 5-1-0 2-4-0 30.0 20.0 5-3-0 T3rd 3-1-0 2-2-0 2006 Kirk Ferentz 6-7-0 4-3-0 2-4-0 23.8 20.7 2-6-0 T8th 1-3-0 1-3-0 2007 Kirk Ferentz 6-6-0 4-2-0 <t< td=""><td></td><td></td><td></td><td></td><td></td><td></td><td></td><td></td><td></td><td></td><td></td></t<>											
2001 Kirk Ferentz 7-5-0 5-1-0 2-4-0 32.6 21.5 4-4-0 T4th 3-1-0 1-3-0 2002 Kirk Ferentz 11-2-0 6-1-0 5-1-0 37.2 19.7 8-0-0 T1st 4-0-0 4-0-0 2003 Kirk Ferentz 10-3-0 7-0-0 3-3-0 28.7 16.2 5-3-0 T4th 4-0-0 1-3-0 2004 Kirk Ferentz 10-2-0 6-0-0 4-2-0 24.3 17.6 7-1-0 T1st 4-0-0 3-1-0 2005 Kirk Ferentz 7-5-0 5-1-0 2-4-0 30.0 20.0 5-3-0 T3rd 3-1-0 2-2-0 2006 Kirk Ferentz 6-7-0 4-3-0 2-4-0 23.8 20.7 2-6-0 T8th 1-3-0 1-3-0 2007 Kirk Ferentz 6-6-0 4-2-0 2-4-0 18.5 18.8 4-4-0 T-5th 3-1-0 1-3-0 2008 Kirk Ferentz 9-4-0 6-1-0											
2002 Kirk Ferentz 11-2-0 6-1-0 5-1-0 37. 2 19. 7 8-0-0 T1st 4-0-0 4-0-0 2003 Kirk Ferentz 10-3-0 7-0-0 3-3-0 28. 7 16. 2 5-3-0 T4th 4-0-0 1-3-0 2004 Kirk Ferentz 10-2-0 6-0-0 4-2-0 24. 3 17. 6 7-1-0 T1st 4-0-0 3-1-0 2005 Kirk Ferentz 7-5-0 5-1-0 2-4-0 30. 0 20. 0 5-3-0 T3rd 3-1-0 2-2-0 2006 Kirk Ferentz 6-7-0 4-3-0 2-4-0 23. 8 20. 7 2-6-0 T8th 1-3-0 1-3-0 2007 Kirk Ferentz 6-6-0 4-2-0 2-4-0 18. 5 18. 8 4-4-0 T-5th 3-1-0 1-3-0 2008 Kirk Ferentz 9-4-0 6-1-0 3-3-0 30. 3 13. 0 5-3-0 T-4th 3-1-0 2-2-0 2009 Kirk Ferentz 11-2-0 6-1											
2003 Kirk Ferentz 10-3-0 7-0-0 3-3-0 28.7 16.2 5-3-0 T4th 4-0-0 1-3-0 2004 Kirk Ferentz 10-2-0 6-0-0 4-2-0 24.3 17.6 7-1-0 T1st 4-0-0 3-1-0 2005 Kirk Ferentz 7-5-0 5-1-0 2-4-0 30.0 20.0 5-3-0 T3rd 3-1-0 2-2-0 2006 Kirk Ferentz 6-7-0 4-3-0 2-4-0 23.8 20.7 2-6-0 T8th 1-3-0 1-3-0 2007 Kirk Ferentz 6-6-0 4-2-0 2-4-0 18.5 18.8 4-4-0 T-5th 3-1-0 1-3-0 2008 Kirk Ferentz 9-4-0 6-1-0 3-3-0 30.3 13.0 5-3-0 T-4th 3-1-0 1-3-0 2009 Kirk Ferentz 11-2-0 6-1-0 5-1-0 23.2 15.4 6-2-0 T-2nd 3-1-0 2010 Kirk Ferentz 8-5-0 5-2-0 3-3-0											
2004 Kirk Ferentz 10-2-0 6-0-0 4-2-0 24.3 17.6 7-1-0 T1st 4-0-0 3-1-0 2005 Kirk Ferentz 7-5-0 5-1-0 2-4-0 30.0 20.0 5-3-0 T3rd 3-1-0 2-2-0 2006 Kirk Ferentz 6-7-0 4-3-0 2-4-0 23.8 20.7 2-6-0 T8th 1-3-0 1-3-0 2007 Kirk Ferentz 6-6-0 4-2-0 2-4-0 18.5 18.8 4-4-0 T-5th 3-1-0 1-3-0 2008 Kirk Ferentz 9-4-0 6-1-0 3-3-0 30.3 13.0 5-3-0 T-4th 3-1-0 2-2-0 2009 Kirk Ferentz 11-2-0 6-1-0 5-1-0 23.2 15.4 6-2-0 T-2nd 3-1-0 3-1-0 2010 Kirk Ferentz 8-5-0 5-2-0 3-3-0 28.9 17.0 4-4-0 T-4th 4-0-0 0-4-0 2011 Kirk Ferentz 7-6-0 6-1-0											
2005 Kirk Ferentz 7-5-0 5-1-0 2-4-0 30.0 20.0 5-3-0 T3rd 3-1-0 2-2-0 2006 Kirk Ferentz 6-7-0 4-3-0 2-4-0 23.8 20.7 2-6-0 T8th 1-3-0 2007 Kirk Ferentz 6-6-0 4-2-0 2-4-0 18.5 18.8 4-4-0 T-5th 3-1-0 1-3-0 2008 Kirk Ferentz 9-4-0 6-1-0 3-3-0 30.3 13.0 5-3-0 T-4th 3-1-0 2-2-0 2009 Kirk Ferentz 11-2-0 6-1-0 5-1-0 23.2 15.4 6-2-0 T-2nd 3-1-0 3-1-0 2010 Kirk Ferentz 8-5-0 5-2-0 3-3-0 28.9 17.0 4-4-0 T-4th 4-0-0 0-4-0 2011 Kirk Ferentz 7-6-0 6-1-0 1-5-0 27.5 23.8 4-4-0 4th-Div. 3-1-0 1-3-0 2012 Kirk Ferentz 4-8-0 2-5-0 2-3-0											
2006 Kirk Ferentz 6-7-0 4-3-0 2-4-0 23.8 20.7 2-6-0 T8th 1-3-0 1-3-0 2007 Kirk Ferentz 6-6-0 4-2-0 2-4-0 18.5 18.8 4-4-0 T-5th 3-1-0 1-3-0 2008 Kirk Ferentz 9-4-0 6-1-0 3-3-0 30.3 13.0 5-3-0 T-4th 3-1-0 2-2-0 2009 Kirk Ferentz 11-2-0 6-1-0 5-1-0 23.2 15.4 6-2-0 T-2nd 3-1-0 3-1-0 2010 Kirk Ferentz 8-5-0 5-2-0 3-3-0 28.9 17.0 4-4-0 T-4th 4-0-0 0-4-0 2011 Kirk Ferentz 7-6-0 6-1-0 1-5-0 27.5 23.8 4-4-0 4th-Div. 3-1-0 1-3-0 2012 Kirk Ferentz 4-8-0 2-5-0 2-3-0 19.3 22.9 2-6-0 6th-Div. 1-3-0 1-3-0 2013 Kirk Ferentz 8-5-0 4-3-0											
2007 Kirk Ferentz 6-6-0 4-2-0 2-4-0 18.5 18.8 4-4-0 T-5th 3-1-0 1-3-0 2008 Kirk Ferentz 9-4-0 6-1-0 3-3-0 30.3 13.0 5-3-0 T-4th 3-1-0 2-2-0 2009 Kirk Ferentz 11-2-0 6-1-0 5-1-0 23.2 15.4 6-2-0 T-2nd 3-1-0 3-1-0 2010 Kirk Ferentz 8-5-0 5-2-0 3-3-0 28.9 17.0 4-4-0 T-4th 4-0-0 0-4-0 2011 Kirk Ferentz 7-6-0 6-1-0 1-5-0 27.5 23.8 4-4-0 4th-Div. 3-1-0 1-3-0 2012 Kirk Ferentz 4-8-0 2-5-0 2-3-0 19.3 22.9 2-6-0 6th-Div. 1-3-0 1-3-0 2013 Kirk Ferentz 8-5-0 4-3-0 4-1-0 26.3 18.9 5-3-0 2nd-Div. 2-2-0 3-1-0 2014 Kirk Ferentz 7-6-0 4-3-0<											
2008 Kirk Ferentz 9-4-0 6-1-0 3-3-0 30.3 13.0 5-3-0 T-4th 3-1-0 2-2-0 2009 Kirk Ferentz 11-2-0 6-1-0 5-1-0 23.2 15.4 6-2-0 T-2nd 3-1-0 3-1-0 2010 Kirk Ferentz 8-5-0 5-2-0 3-3-0 28.9 17.0 4-4-0 T-4th 4-0-0 0-4-0 2011 Kirk Ferentz 7-6-0 6-1-0 1-5-0 27.5 23.8 4-4-0 4th-Div. 3-1-0 1-3-0 2012 Kirk Ferentz 4-8-0 2-5-0 2-3-0 19.3 22.9 2-6-0 6th-Div. 1-3-0 1-3-0 2013 Kirk Ferentz 8-5-0 4-3-0 4-1-0 26.3 18.9 5-3-0 2nd-Div. 2-2-0 3-1-0 2014 Kirk Ferentz 7-6-0 4-3-0 3-3-0 28.2 25.6 4-4-0 4th-Div. 2-2-0 2-2-0				4-2-0							
2009 Kirk Ferentz 11-2-0 6-1-0 5-1-0 23.2 15.4 6-2-0 T-2nd 3-1-0 3-1-0 2010 Kirk Ferentz 8-5-0 5-2-0 3-3-0 28.9 17.0 4-4-0 T-4th 4-0-0 0-4-0 2011 Kirk Ferentz 7-6-0 6-1-0 1-5-0 27.5 23.8 4-4-0 4th-Div. 3-1-0 1-3-0 2012 Kirk Ferentz 4-8-0 2-5-0 2-3-0 19.3 22.9 2-6-0 6th-Div. 1-3-0 1-3-0 2013 Kirk Ferentz 8-5-0 4-3-0 4-1-0 26.3 18.9 5-3-0 2nd-Div. 2-2-0 3-1-0 2014 Kirk Ferentz 7-6-0 4-3-0 3-3-0 28.2 25.6 4-4-0 4th-Div. 2-2-0 2-2-0											
2011 Kirk Ferentz 7-6-0 6-1-0 1-5-0 27. 5 23. 8 4-4-0 4th-Div. 3-1-0 1-3-0 2012 Kirk Ferentz 4-8-0 2-5-0 2-3-0 19. 3 22. 9 2-6-0 6th-Div. 1-3-0 2013 Kirk Ferentz 8-5-0 4-3-0 4-1-0 26.3 18.9 5-3-0 2nd-Div. 2-2-0 3-1-0 2014 Kirk Ferentz 7-6-0 4-3-0 3-3-0 28.2 25.6 4-4-0 4th-Div. 2-2-0 2-2-0			11-2-0	6-1-0	5-1-0	23.2			T-2nd	3-1-0	3-1-0
2012 Kirk Ferentz 4-8-0 2-5-0 2-3-0 19.3 22.9 2-6-0 6th-Div. 1-3-0 2013 Kirk Ferentz 8-5-0 4-3-0 4-1-0 26.3 18.9 5-3-0 2nd-Div. 2-2-0 3-1-0 2014 Kirk Ferentz 7-6-0 4-3-0 3-3-0 28.2 25.6 4-4-0 4th-Div. 2-2-0 2-2-0	2010	Kirk Ferentz			3-3-0	28.9	17.0	4-4-0	T-4th	4-0-0	0-4-0
2013 Kirk Ferentz 8-5-0 4-3-0 4-1-0 26.3 18.9 5-3-0 2nd-Div. 2-2-0 3-1-0 2014 Kirk Ferentz 7-6-0 4-3-0 3-3-0 28.2 25.6 4-4-0 4th-Div. 2-2-0 2-2-0											
2014 Kirk Ferentz 7-6-0 4-3-0 3-3-0 28.2 25.6 4-4-0 4th-Div. 2-2-0 2-2-0											
Totals 613-541-39 386-213-16 227-327-23 306-366-25 169-140-13 137-226-12		Kirk Ferentz					25.6				
	Totals		613-541-39	386-213-16	227-327-23	3		306-366-25		169-140-13	137-226-12



-A-				
Abraham, Ryan	1994			
Adams, Mark	1987,88			
Aegerter, Greg	1988,89,90			
Aeschliman, Wes				
Age, Louis	1968			
Ahlgren, Don	1956			
Aiello, Sam	2000,01,03			
Akin, Austin				
Akin, Paul	1935			
Aldrich, Charles Alexander, Archie	1000 10 11			
Alexander, Dave	1003 05 06 07			
Allen, Antwan				
Allen, George				
Allen Grea	1991 92 94			
Allen, Greg	1998.99.2000.01			
Allen, Joseph	1893.94			
Allen, Robert	1937,38			
Allendorf, Kevin	1989			
Allison, Greg	1967,68,69			
Allison, William	1895			
Allison, William Alston, Quinton	2011,12,13,14			
Alt, John	1980,81,82,83			
Alvis, Dominic	2011,12,13			
Ambrose, Phil Anderson, Bill	1977			
Anderson, Bill	1986,87,88,89			
Anderson, Richard _				
Anderson, Robert	1965,66,67			
Anderson, Ross	1940,41,4/			
Anderson, Tim	1985,86,87,88			
Andrews, Jeff Andruska, Bruno	1029 20 40			
Angel, Kevin	1936,39,40			
Angerer, Pat	2006 08 09			
Ankeny, Gerald	1030 40 41			
Annis Darvl	1943			
Annis, Daryl Anttila, Jeff	1990.91.92.93			
Arkeilpane, James	1976,77.78			
Armil, Paul	1926,27,28			
Armington, Dennis_	1974,75			
Arzberger, Bob	1943			
Ash, William	1932,34			
Asmus, Kody	2003,04			
Atkins, Plez	1994,95,96,97			
Atkinson, William	1903,04			
Audlehelm, Joe	2011			

-B-

Babineaux, Jonathan	_ 2000,02,03,04
Bachman, Jay	1983
Bailey, Bill	
Bailey, Charles	1891
Bain, Ryan	
Baird, Burton	1911
Baker, Jason	1997,98,99,2000
Baker, Mark	
Balazs, Frank	1936,37,38
Baldwin, Marty	1992
Ball, Marty	1979,80,82
Ballard, Christian	2007,08,09,10
Balliet, Michael	
Barden, Mark	1970
Banks, Brad	2001,02
Banks, Earl	1946,47,48,49
Banks, Kirk	1982,84
Banks, Tavian	
Banton, Oscar	1910,11
Barbera, Kevin	
Barbour, William	1942,43
Barkema, C. J.	2002,04,05
Barnhart, Rod	1967,68,69
Barr, Fred	

Barron, Irving	1913,14,15
Barton, Gregory	1967
Barton, Ryan	1998,99,2000
Bash, Roy	1946
Bash, Roy	1968,69,70
Bass, Richard	1986,87,88,89
Bateman, Howard Bates, Jefferson	1905
Bates, Toney	
Batterson, Tim	1985.86.87
Baughman, Bill	1943
Baxley, Rob	1988,89,90,91
Bayless, Rick	1984,85,86,87
Beard, Jeff	1987
Beathard, C.J	2013,14
Becker, Andrew	
Belleus, Walner Becker, Dave	1076 77 79
Rocker Fred	1970,77,76
Becker, Fred Belding, Lester	1918.19.20.21
Bell, Charles	1910,19,20,21
Bell, Nick	1988,89,90
Bell, Wendell	1970,71
Benda, Russell	1946,47
Benjamin, Wendell _	1929,30
Bennett, Bernard	1950,51,52
Bennett, George	1993,94,95
Bennett, Mike Benschoter, Doug	1985
Benskin, William Bergstrom, Wallace_	1939
Bernstine, Jordan	2007 08 10 11
Berrie, Tyrone	1985.86.87.88
Berry, John	1901,02,04
Berry, John Betts, Ladell	1998,99,2000,01
Beutjer, Jon	2000
Bevill, William	1967,68,69
Bickford, Jay	1998,99
Bickham, Lloyd	1993,94,95
Bielema, Bret	1989,90,91,92
	201112
Bigach, Steve	2011,12
Bilek, Guy	1966,67
Bilek, Guy Binns, Broderick	1966,67 2008,09,10,11
Bilek, Guy Binns, Broderick Bishop, Willie	1966,67 2008,09,10,11 1986
Bilek, Guy Binns, Broderick Bishop, Willie Bjork, Donald	1966,67 2008,09,10,11 1986 1950
Bilek, Guy Binns, Broderick Bishop, Willie Bjork, Donald Blackburn, James	1966,67 2008,09,10,11 1986 1950 1915
Bilek, Guy	
Bilek, Guy Binns, Broderick Bishop, Willie Bjork, Donald Blackburn, James Blackmore, Ausman Blackmore, Ralph Blaha, Bob Blair, Fred Blatcher, Phil Blazek, A. J.	
Bilek, Guy Binns, Broderick Bishop, Willie Bjork, Donald Blackburn, James Blackmore, Ausman Blackmore, Ralph Blaha, Bob Blair, Fred Blatcher, Phil Blazek, A. J.	
Bilek, Guy Binns, Broderick Bishop, Willie Bjork, Donald Blackburn, James Blackmore, Ausman Blackmore, Ralph Blaha, Bob Blair, Fred Blatcher, Phil Blazek, A. J. Bleeker, John Block, Lawrence	
Bilek, Guy Binns, Broderick Bishop, Willie Bjork, Donald Blackburn, James Blackmore, Ausman Blackmore, Ralph Blaha, Bob Blair, Fred Blatcher, Phil Blazek, A. J. Bleeker, John Block, Lawrence	
Bilek, Guy Binns, Broderick Bishop, Willie Bjork, Donald Blackburn, James Blackmore, Ausman Blackmore, Ralph Blaha, Bob Blair, Fred Blatcher, Phil Blazek, A. J. Bleeker, John Block, Lawrence Bloomquist, Frank Blue, Larry	
Bilek, Guy Binns, Broderick Bishop, Willie Bjork, Donald Blackburn, James Blackmore, Ausman Blackmore, Ralph Blaha, Bob Blair, Fred Blatcher, Phil Blazek, A. J. Bleeker, John Block, Lawrence Bloomquist, Frank Blue, Larry Blum, Tyler	
Bilek, Guy Binns, Broderick Bishop, Willie Bjork, Donald Blackburn, James Blackmore, Ausman Blackmore, Ralph Blaha, Bob Blair, Fred Blatcher, Phil Blazek, A. J. Bleeker, John Block, Lawrence Bloomquist, Frank Blue, Larry Blum, Tyler Blythe, Austin	
Bilek, Guy Binns, Broderick Bishop, Willie Bjork, Donald Blackburn, James Blackmore, Ausman Blackmore, Ralph Blaha, Bob Blair, Fred Blatcher, Phil Blazek, A. J. Bleeker, John Block, Lawrence Bloomquist, Frank Blue, Larry Blum, Tyler Blythe, Austin Bobek, Jeff Boddicker, Dan	
Bilek, Guy Binns, Broderick Bishop, Willie Bjork, Donald Blackburn, James Blackmore, Ausman Blackmore, Ralph Blaha, Bob Blair, Fred Blatcher, Phil Blazek, A. J. Bleeker, John Block, Lawrence Bloomquist, Frank Blue, Larry Blum, Tyler Blythe, Austin Bobek, Jeff Boddicker, Dan Boettger, Ike	
Bilek, Guy Binns, Broderick Bishop, Willie Bjork, Donald Blackburn, James Blackmore, Ausman Blackmore, Ralph Blaha, Bob Blair, Fred Blatcher, Phil Blazek, A. J. Bleeker, John Block, Lawrence Bloomquist, Frank Blue, Larry Blum, Tyler Blythe, Austin Bobek, Jeff Boddicker, Dan Boettger, Ike Boettner, Scott	
Bilek, Guy Binns, Broderick Bishop, Willie Bjork, Donald Blackburn, James Blackmore, Ausman Blackmore, Ralph Blaha, Bob Blair, Fred Blatcher, Phil Blazek, A. J. Bleeker, John Block, Lawrence Bloomquist, Frank Blue, Larry Blum, Tyler Blythe, Austin Bobek, Jeff Boddicker, Dan Boettger, Ike Boettner, Scott Boffeli, Conor	
Bilek, Guy Binns, Broderick Bishop, Willie Bjork, Donald Blackburn, James Blackmore, Ausman Blackmore, Ralph Blaha, Bob Blair, Fred Blatcher, Phil Blazek, A. J. Bleeker, John Block, Lawrence Bloomquist, Frank Blue, Larry Blum, Tyler Blythe, Austin Bobek, Jeff Boddicker, Dan Boettger, Ike Boettner, Scott Boffeli, Conor Bohannon, Gordy	
Bilek, Guy Binns, Broderick Bishop, Willie Bjork, Donald Blackburn, James Blackmore, Ausman Blackmore, Ralph Blaha, Bob Blair, Fred Blatcher, Phil Blazek, A. J. Bleeker, John Block, Lawrence Bloomquist, Frank Blue, Larry Blum, Tyler Blythe, Austin Bobek, Jeff Boddicker, Dan Boettger, Ike Boettner, Scott Boffeli, Conor Bohannon, Gordy Bolan, Mike	1966,67 2008,09,10,11 1986 1950 1915 1898 1896,97 1974,76 1892 1978,79,80,81 1999,2000 1917 1917,18,19,20 1955,56,57 1989,91,92,93 2006,07,08 2012,13,14 1980 1983 2014 1975 2012,13 1979,81
Bilek, Guy Binns, Broderick Bishop, Willie Bjork, Donald Blackburn, James Blackmore, Ausman Blackmore, Ralph Blaha, Bob Blair, Fred Blatcher, Phil Blazek, A. J. Bleeker, John Block, Lawrence Bloomquist, Frank Blue, Larry Blum, Tyler Blythe, Austin Bobek, Jeff Boddicker, Dan Boettger, Ike Boettner, Scott Boffeli, Conor Bohannon, Gordy Bolan, Mike Bolden. Charles	1966,67 2008,09,10,11 1986 1950 1915 1898 1896,97 1974,76 1892 1978,79,80,81 1999,2000 1917 1917,18,19,20 1955,56,57 1989,91,92,93 2006,07,08 2012,13,14 1980 1983 2014 1975 2012,13 1979,81 1978,81
Bilek, Guy Binns, Broderick Bishop, Willie Bjork, Donald Blackburn, James Blackmore, Ausman Blackmore, Ralph Blaha, Bob Blair, Fred Blatcher, Phil Blazek, A. J. Bleeker, John Block, Lawrence Bloomquist, Frank Blue, Larry Blum, Tyler Blythe, Austin Bobek, Jeff Boddicker, Dan Boettger, Ike Boettner, Scott Boffeli, Conor Bohannon, Gordy Bolan, Mike Bolden. Charles	1966,67 2008,09,10,11 1986 1950 1915 1898 1896,97 1974,76 1892 1978,79,80,81 1999,2000 1917 1917,18,19,20 1955,56,57 1989,91,92,93 2006,07,08 2012,13,14 1980 1983 2014 1975 2012,13 1979,81 1978,81
Bilek, Guy Binns, Broderick Bishop, Willie Bjork, Donald Blackburn, James Blackmore, Ausman Blackmore, Ralph Blaha, Bob Blair, Fred Blatcher, Phil Blazek, A. J. Bleeker, John Block, Lawrence Bloomquist, Frank Blue, Larry Blum, Tyler Blythe, Austin Bobek, Jeff Boddicker, Dan Boettger, Ike Boettner, Scott Boffeli, Conor Bohannon, Gordy Bolan, Mike Bolden, Charles Boleyn, Scott Bollers, Trevor	1966,67 2008,09,10,11 1986 1950 1915 1898 1896,97 1974,76 1892 1978,79,80,81 1999,2000 1917 1917,18,19,20 1955,56,57 1989,91,92,93 2006,07,08 2012,13,14 1980 1983 2014 1975 2012,13 1979,81 1978,81 1979,81 1985,86 1986 2001,02
Bilek, Guy Binns, Broderick Bishop, Willie Bjork, Donald Blackburn, James Blackmore, Ausman Blackmore, Ralph Blaha, Bob Blair, Fred Blatcher, Phil Blazek, A. J. Bleeker, John Block, Lawrence Bloomquist, Frank Blue, Larry Blum, Tyler Blythe, Austin Bobek, Jeff Boddicker, Dan Boettger, Ike Boettner, Scott Boffeli, Conor Bohannon, Gordy Bolan, Mike Bolden, Charles Boleyn, Scott Bollers, Trevor Bolton, Leonard Bonior, David	
Bilek, Guy Binns, Broderick Bishop, Willie Bjork, Donald Blackburn, James Blackmore, Ausman Blackmore, Ralph Blaha, Bob Blair, Fred Blatcher, Phil Blazek, A. J. Bleeker, John Block, Lawrence Bloomquist, Frank Blue, Larry Blum, Tyler Blythe, Austin Bobek, Jeff Boddicker, Dan Boettger, Ike Boettner, Scott Boffeli, Conor Bohannon, Gordy Bolan, Mike Bolden, Charles Boleyn, Scott Bollers, Trevor Bolton, Leonard Bonior, David Boone, Pat	1966,67 2008,09,10,11 1986 1950 1915 1898 1896,97 1974,76 1892 1978,79,80,81 1999,2000 1917 1917,18,19,20 1955,56,57 1989,91,92,93 2006,07,08 2012,13,14 1980 1983 2014 1975 2012,13 1979,81 1978,86 1968 2001,02 1994,96,97,98 1974,75 1966
Bilek, Guy Binns, Broderick Bishop, Willie Bjork, Donald Blackburn, James Blackmore, Ausman Blackmore, Ralph Blaha, Bob Blair, Fred Blatcher, Phil Blazek, A. J. Bleeker, John Block, Lawrence Bloomquist, Frank Blue, Larry Blum, Tyler Blythe, Austin Bobek, Jeff Boddicker, Dan Boettger, Ike Boettner, Scott Boffeli, Conor Bohannon, Gordy Bolan, Mike Bolden, Charles Boleyn, Scott Bollers, Trevor Bolton, Leonard	

Barron, Irving1913,14,15	Bortz, Mark	1979.80.81.82
Barton, Gregory1967	Bostwick, Robert	1979,00,01,02
Barton, Ryan 1998,99,2000	Boudreaux, Tyrone	1992
Bartells, Del1946	Bowen, Carl	1945
Bartells, Del1946 Bash, Roy1968,69,70 Bass, Richard1986,87,88,89	Bowen, Carl T Bowen, Donald	1913
Bass, Richard 1986,87,88,89	Bowen, Donald	1955,56,57
Bateman, Howard1906	Bowen, Matt	1997,98,99
Bates, Jefferson 1993,94	Bower, Bo	
Batterson, Tim1993 Batterson, Tim1985,86,87	Bowers, Jacob Bowersox, Mike	1988
Baughman, Bill1943	Bowlin, Richard	1935.36
Baxley, Rob 1988,89,90,91	Bowlsby, Clifton	1915
Bayless, Rick 1984,85,86,87	Bowlsby, John	1975
Beard, Jeff1987	Bradley, Bill	1979,80,81
Beathard, C.J 2013,14	Bradley, David	2001,02,03,04
Becker, Andrew 2004,05	Bradley, Howard	1949,50
Belleus, Walner 2004 Becker, Dave 1976,77,78	Bradley, Phil	1989,90,91
Becker, Dave1976,77,78	Brady, Charles	1937,38
Becker, Fred1916	Brady, Mike	19/6,//,/8,/9
Belding, Lester 1918,19,20,21 Bell, Charles 1909	Brandt, Duane Bream, Allan	1949,50,51
Bell, Nick1988,89,90	Breault, Steve	
Bell, Wendell 1970,71	Bremner, William	
Benda, Russell 1946,47	Brevi, Chris	
Benjamin, Wendell 1929,30	Briggs, Charles	1901
Bennett, Bernard1950,51,52	Briggs, Charles Briggs, William	1963,64,65
Bennett, George1993,94,95	Bristol, Joe	1949,50,51
Bennett, Mike1985	Britzmann, Burt	1950,51,52
Benschoter, Doug 1975,76,77,78	Brockway, James	1898,1900
Benskin, William1944	Brodell, Andy	2005,06,07,08
Bergstrom, Wallace 1939	Broeder, George	1951,52,53,54
Bernstine, Jordan 2007,08,10,11 Berrie, Tyrone 1985,86,87,88	Broghamer, Bill Bromert, Zach	1005 06 07 08
Berry, John1901,02,04	Brooks, Dave	1969.70
Betts, Ladell1998,99,2000,01	Brooks, Rick	1971.73
Beutier, Jon 2000	Brooks, Rick Brown, Corey	1996,97,98,99
Bevill, William1967,68,69	Brown, Greg	1987,88,89,90
Bickford, Jav 1998,99	Brown, Jeff	1979,80,81
Bickham, Lloyd1993,94,95	Brown, John	
Bielema, Bret 1989,90,91,92	Brown, Maurice	2002,03
Bigach, Steve 2011,12	Brown, Mikkel	1999,2000
Bilek, Guy 1966,67 Binns, Broderick 2008,09,10,11	Brown, Steve Brown, Richard	1984
Binns, Broderick 2008,09,10,11	Brown, Richard	1926,27,28
Bishop, Willie1986	Browne, Dave Brownlee, Sam	2004.05.06
Bjork, Donald1950 Blackburn, James1915	Brueckner Carl	1913 14
Blackmore, Ausman1898	Brueckner, Carl Bruggeman, Rob	2007.08
Blackmore, Ralph 1896,97	Brugman, Francis	1907
Blaha, Bob 1974,76	Bryant, Dave	1972,73,74,75
Blair, Fred1892	Buch, Doug	1989,90,91,92
Blatcher, Phil 1978,79,80,81	Buch, Jeff	2000
Blazek, A. J 1999,2000	Buckley, Roy	1903
Bleeker, John1917	Buckley, Fred	1901,02,03
Block, Lawrence 1917,18,19,20	Buckley, George	1910,11,12
Bloomquist, Frank1955,56,57	Budzik, Bernard	1962,63,64
Blue, Larry 1989,91,92,93	Buggs, Glenn	1981,82,83
Blum, Tyler2006,07,08 Blythe, Austin2012,13,14	Bulaga, Bryan Bullock, Damon	2007,08,09 2011 12 12 14
Bobek, Jeff1980	Buntz, Andrew	
Boddicker, Dan1983	Burger, Michael	1995,96.97.98
Boettger, Ike2014	Burke, Kenny	1978
Boettner, Scott1975	Burke, Louis	1979,80
Boffeli, Conor 2012,13	Burke, Mike	1986,87,88
Bohannon, Gordy 1979,81	Burkett, Charles Burkett, Bill	1943
Bolan, Mike 1985,86		1940 41 42
	Burkett, Bill	15-10,-11,-12
Bolden, Charles1968	Burks, Shanty	1973,74,75,77
Bolden, Charles 1968 Boleyn, Scott 2001,02	Burks, Shanty Burmeister, Paul	1973,74,75,77 1992,93
Bolden, Charles 1968 Boleyn, Scott 2001,02 Bollers, Trevor 1994,96,97,98	Burks, Shanty Burmeister, Paul Burns, ?	1973,74,75,77 1992,93 1895
Bolden, Charles 1968 Boleyn, Scott 2001,02 Bollers, Trevor 1994,96,97,98 Bolton, Leonard 1974,75	Burks, Shanty Burmeister, Paul Burns, ? Burrell, Doug	1973,74,75,77 1992,93 1895 1984,85
Bolden, Charles 1968 Boleyn, Scott 2001,02 Bollers, Trevor 1994,96,97,98 Bolton, Leonard 1974,75 Bonior, David 1966	Burks, Shanty Burmeister, Paul Burns, ? Burrell, Doug Burrier, Emmett	1973,74,75,77 1992,93 1895 1984,85 1898,1900
Bolden, Charles 1968 Boleyn, Scott 2001,02 Bollers, Trevor 1994,96,97,98 Bolton, Leonard 1974,75	Burks, Shanty Burmeister, Paul Burns, ? Burrell, Doug	1973,74,75,77 1992,93 1895 1984,85 1898,1900 1999,2000,01,02

Busch, Tom	2004,05,06,07
Bush, Fred	1982,83,84,85
Bush, Larry	1973,74
Busk, Russell	1937,38,39
Butler, Dave	1974,75
Byard, Rich	1971
Byers, Clar	1926
Byers, Herbert	1944
Byrd, Joseph	1947

Byard, Rich	
Byers, Clar	1926
Byers, Herbert	1944
Byrd, Joseph	1947
•	
-C-	1070 71 72
Cabalka, Tom	1970,71,73
Caldwell, Butch	
Caldwell, Jim	
Calhoun, John	
Callaghan, Mark	
Calloway, Kyle	2007,08,09
Campbell, Johnny	1972,73,74,75
Campbell, Vince	1981,82
Canzeri, Jordan	2011,13,14
Caplan, Arnold	1949,50,51
Carberry, Joseph	1913,14
Carberry, William	
Carlsen, John	1930
Carlsen, Oakley	1927,28
Carlson, Raymond	
Carr, Spencer	
Carroll, John	
Carter, Ricchard	
	1930,31
Casey, Tyler	
Cassady, Alan	1968,69,70
Castillo, Greg	
Cato, David	
Cavole, Racior	
Cervanak, William	
Cervantes, Edgar	
Chalmers, Andrew	
Chambers, Brett	
Chambers, Dave	
Chandler, Nate	
Chandler, Scott	
Chaney, Jr. , Paul	
Chappelle, Keith	
Charlton, Clyde	1919
	1897
Chatterton, Robert	1926,27
Chelf, Donald	1951,52,53
Chinander, Bret	2005
Chinander, Erik	2002
Christensen, Jake	2006,07,08
Christian, Kennon	
Christie, Malcolm	1987
Churchill, Ray	1968
Cilek, Mike	1967.68.69
Clark, Craig	1984.85.86.87
Clark, Dallas	2000.01.02
Clark, Dallas Clark, Gary	1988 89 90 91
Clark, Jerry	1952 53
Clark, Raj	1997,98
Clark, Richard	1050
Clauson Dishard	1050.60
Clauson, Richard Clauss, Jared	2000 01 02 02
Clauss, Jared	2000,01,02,03
Clayborn, Adrian	2007,08,09,10
Clayton, Jeff	19/2
Clearman, Eugene	1931
Clement, Dave	1968,69,70
Clemons, Craig	1969,70,71
Clemons, Homer	1910,12
Cleveland, James	2007
Cmejrek, James	1964,65
Coast, Preston	
Coast, William	



Coats, Billy	1993,94,95,96
Cody, Jim Coker, Marcus	1978
Coker, Marcus	2010,11
Coldren, Clymer Coldren, Paul	1894
Coldren, Paul	1895,96
Coldren, Stevens	1000 2000 01 02
Cole, Colin	1070.00.01
Cole, Mel Coleman, Jacody	19/9,00,01
Collins, Benjamin _	1009.00
Collins, Marcus	
Collins, Tony	
Collins, William	1893.94
Comly, Ross	1908
Comly, Ross Commack, Donald_	1949,50,51
Commings, Bob	1953.56.57
Commings, Bobby J	r 1977,78
Conatser, Ron	1973
Conklin, Joe	
Connor, Edward	1907
Conrad, Carl Considine, Sean	1938
Considine, Sean	2001,02,03,04
Converse, Willard	1894
Cook, Jesse Cook, Marv	1976,77
Cook, Marv	1985,86,87,88
Cooks, Kerry	1994,95,96,97
Cooley, Clark Cooper, Darian	1927
Cooper, Darian	2012,13
Corbin, Zane	1981,82,83,84
Cotton, Jordan	2012,13
Coultbard Coorgo	1,000,03
Coulthard, George _ Couppee, Al	1020 40 41
Cox, Adam	
Cox, Adam	1889,90
Cozad, Jim	1943 46 47 48
Crain, Maurea	1990 91 92 93
Crank, Ernest	1992.93
Crayne, Dick	
Creer, Nate	
Crees, Barry	
Crocker, Tracy	
Crockett, Robbie	1999,2000,01
Cronin, Ben	2003,04,05
Cross, Alan	
Cross, Charles	
Cross, Clarence	1944
Crossley, James	1890
Croston, Cole	2014
Croston, Dave	1984,85,86
Croston, Jeff	1987,88
Crouse, Jim	1969
Crowe, Kyle	1076 77
Crull, Gary Cuhel, Frank	1976,77
Cummins, Cameron	1920,27
Cunningham, Alonz	
Cunningham Rich	1976 77
Cunningham, Rich	1940 41 42
Curran, Ted	1942.46.47
Curry, Paul	1910.11.12
Cutler, F. H.	
Cutting, Elmer	1895
-D	
Dailey, Mike	1990,92,93
Dallas, William Daniel, Lebron	2008 00 10 11
Daniels Charles	2000,03,10,11 1 <u>0</u> 52
Daniels, Charles Daniels, Mike	2000 10 11
Dalton, Harold	2007,10,11
Danner David	1943
Danzy Charles	1943 1975,76,77,78

Darling, Craig	1970,71,72
Dauber, Raymond	1923,24,25
Davis, Bruce	
Davis, Bruce	2008,09
Davis, Carl	2003,04,05,06
Davis, Carl Davis, Champ	2012,13,14
Davis, Chet	1987.88
Davis, George	1983,84,85,86
Davis, lan	1995
Davis, Jeff	l979
Davis, John	1915,16,17
Davis, Keenan	2009,10,11,12
Davis, Rod	1988,89,90,91
Davis, Scott	_ 1989,90, 91, 92
Davis, Victor Davison, Derrick	1902
Dawkins, Ma'Quan _	2003 04 05 06
Dawson, Carl	1892
Day, David	1946
Day, Shane	1993,94
Deal, Chad	1997.98.99
Dean, Anthony	1991,92,93,94
Dean, Floyd Dean, Pat DeAntona, Joseph	1937,38,39
Dean, Pat	1978,79,80,81
DeAntona, Joseph _	1963,64
Deasy, Richard Dee, Clarence	1954,55,56
Dee, Clarence	
Deems, Oren	1898
DeHeer, Floyd	1935.36.37
DellaVedova, Tullio _	1931
DeNio, Earl	1914
Denning, Charles	1949,50,51
Densmore, Adam	2002
Derby, A. J Derby, John	2011
Derby, John	1988,89,90,91
Derby, Zach	2010,11,12
DeProspero, David _ Deutsch, Phillip	1949,50,51
Devilder leff	1902,03,04
DeVilder, Jeff Devine, Aubrey	1919.20.21
Devine, Glenn	1919,20,21
Devlin, Joe	1973,74,75
Devlin, Mike	1989,90,91,92
DeVries, Jared	1995,96,97,98
Diaco, Bobby	1992,93,94,95
DiBona, Shane	2010
DiCindio, William Dick, Leo	1900,01
Dickel, Dan	1912,13
Dickerhoff, Del	1941.42
Dickerson, Voris	
Diehl, John	1965,67
Diehl, Bill	1939,40,41
Dillner, Mike	1970,71,72
DiMarco, Al	1947,48
Disser, Kelly	1969,70,71
Dittmer, Jack	1946,47,48,49
Divis, Greg Dobrino, Don	1987,88
Dodge, Tim	1999 2000 01
Doering, Dan	2007.08.09
Dolan, Bill	1977.78
Dolezal, Mike	1998,99,2000,01
Dolly, Edward	1930,31,32
Donnal, Andrew	2012,13,14
Donnelly, William	1914,15,18
Donahue, Ryan	2007,08,09,10
Donatell, Tom	2010,11,12
Donovan, Ed Donovan, Louis	19/3,/4,/5
Doran, Ralph	1948

	2013 M
Dorsey, Don Dougherty, Richard	1932
Dougherty, Richard	1962.63
Douglas, Dominique	2006
Douglas, Jim	
Douglas, Tim	1008 00
Douglas, Titt	1072 72 74
Douthitt, Earl	
Drahn, Glenn	1948,49,50
Drake, Hugh	1956,57,58
Draper, Sean	2012,13,14
Driscoll, Ryan	1994,95,96
Drost, Jeff	1983,84,85,86
Drost, Jeff Dull, Jed	1996,97,98,99
Dumont, Jason	1989,90,91,92
Duncan, Floyd	1915.16
Duncan, Randy	1956.57.58
Dunham, Doug	1977 78 79 80
Dunnigan, Pat	
Duprey, Mike	1994
Dutcher, Charles	1891
Duzey, Jake	2012,13,14
Dwight, Tim	1994,95,96,97
Dye, Charles	1900
Dye, Tyrone	1972,73,74,75
Dyer, Walter	1909
-E-	
Early, Quinn	1984,85,86,87
Early, Quinn Eby, Moray	1897,98,99,00
Edds, A. J	2006,07,08,09
Ede, Mark	1995
Edmonds, Charles	1895,96
Edson, Willis	
Edwards, Justin	
Edwards, Michael	1067 68 60
Egan, George	1,007,00,00
Chart James	1000
Ehret, James	1026 27 20
Eicherly, Jack	1936,37,38
Ejiasi, Chigozie	2001,02,03,04
Elbert, Donald	1964
Elgin, Jeff	1970
Elgin, Mike	2004,05,06
Elliott, Bob	1972,74,75
Elliott, Edward	1906,07
Elliott, Lloyd	
Ellis, Kent	1977.78.79.80
Ellis, Kevin	1977 78 79 80
Ellis, Thomas	1057
Ely, Asher	1900
Ely, Harold	1928,29,30
Ely, Larry	1967,68,69
Engeldiner, Karl English, Steve	1922
English, Steve	1997,98
Enich, Mike	1938,39,40
Ennis-Inge, Bill	1993,94,95,96
Epenesa, Epenesa	1997
Epps, Herschel	1970
Erb, James	
Ertz, Mike	
Eshareturi, George _	2004
Essy, Mark	19/3,/4
Estes, John Eubanks, Rafael	1947
Evans, Ben	2010
Evans, Gary	1976
Evans, Gary Evans, Richard	1937,38,39
Evenden, John	1966
Ewen, Ettore	
Ewen, Roger	
Eyde, Matt	1002 02
Lyue, Matt	1772,73

-F-	
Fagerlind, Paul	1944,45
Faind, Rod Fairchild, Ron	1040 50 51
Faley, Teddy Jo	1990.91.92
Farmer, Thomas	1940,41,42
Farrell, John	1970,71,72
Farroh, Mike	
Farroh, Shipley	1936,37
Faske, Jerold Favrow, Jim	1948,49,50
Fechter, Russell	1980
Fedders, Greg	1987,88,89
Fee, Joseph	1908,09
Fenstermaker, Andy	2005,06
Fenton, Bill	1951,52,53
Fequiere, Fritz Ferentz, Brian	
Ferentz, James	2010.11.12
Ferguson, James	
Ferguson, Larry	1959,60,62
Ferren, William	1891
Ferroni, Mike	1989,90,91,92
Ferry, Terry Fetter, Mark	1964,65
Feuerbach, Kerry	1972,73,74,73
Fiedorowicz, C. J.	_ 2010,11,12,13
Ficeli, John Fick, Rob	1965,66
Fick, Rob	1971,74
Filer, Rodney	1993,94,95,96
Filloon, Jon Fischer, Alan	1988,90,91 1962
Fischer, Darrell	1923,24
Fisher, Cole	2013.14
Fisher, Hugh Fisher, Raymond	1962
Fisher, Raymond	1931,32,33
Fisher, Russell	
Fisher, Scott Fitzgerald, Greg	1992
Flagg, Mike	1984,85,86,87
Fleckenstein, Bill	1923,24
Fleming, Maurice	2013,14
Fleming, Willie	1958
Flemister, Zeron Fletcher, Bradley	1996,98,99 2005 06 07 08
Fletcher, Gary	1962.63
Flood, Bud	1944
Folland, Brian Follett, Mike	1984
Follett, Mike	2002,03,04,05
Fontes, John	1971
Ford, John Forgy, Joe	1943 2011
Forto Joff	1001
Fosdick, Robert Foster, Gerald Foster, Melvin	1915,16
Foster, Gerald	1931,33,34
Foster, Melvin	1987,88,89,90
roster, Pairrier	2013
Frantz, Tom Frantz, Mike	19/9,80 197 <i>4</i>
Frazier, Chris	1992
Frazier, Chris Frazier, Jim	1977,78,80,81
Freeman, James	1953,54,55
Freeman, Marshall	2003
Frey, Harry	1943
Fritzel, Carl	1906,07 1923 24 25
Fryauf, Donald	1948
Fryauf, Donald Frye, George	1939,40,41
Frymire, Richard	1951,52
Fuahala, Hausia	1993.94
Fuhrman, John Furlong, Kevin	1927,28,29 1957 50
i dilolig, Revill	135/,38

1965 I

•		201		M	E	D	Ι
G	abelmann,	- G - Zach		2003,	04,	05,	06
	aglione, Jo						
G	aines, Rich	ard			18	95,	96
G	air, Anthon	ny			20	13,	14
G	ales, Pete_		_	1978,	79,	80,	81 27
G	allagher, Fr	rank		10	19.	36,. 24	3/ 3E
٥	allagher Is	moc		19	э э,	٥4,. 10	33 17
G	allagher, Ja allagher, W	/illiam B.		19	37.	. 1 5 39.	17 40
G	allagher, W	/illiam F.				19	43
G	allery, Johr allery, Nick	n				20	05
G	allery, Nick			1993,	94,	95,	96
G	allery, Rob	ert		2000,	01,	02,	03
G	alloway, Le	drue				19	24
G	ambol, Chi	ris			19	85,	86 02
G	ancarczyk, ardner, Dre	Jacob _		20	06	.201 07	U3 no
G	ardner, Joh			20 18	00, 05	07,1 06.1	00 07
G	armon, Gre			10	,	20, 20	ر 12
G	armon, Gre arretson, H	lerman			19	.–. 14,	15
G	ates, Ben_				20	04,	05
G	attas, Bryo	n			20	06,	07
G	aul, Tomm ear, Bruce	У			20	13,	14
G	ear, Bruce			1983,	84,	85,	86
G	eary, Chad			2006,	07,	08,	09
G	eater, Ron			19	88,	90,' 10.	91 61
G	ehrke, Del eigel, Robe	ort		1946	47	19 18	04 10
G	eorge, Leo	n	_	1340,	- +7,	40, 19	45 45
G	erleman, L	oren			19	81,	82
G	erman, Bui	rt				18	91
G	erman, Buı ettis, Adam	1			20	10,	11
G	here, Jesse iacobazzi, ⁻					19	99
G	iacobazzi, ⁻	Tony		19	62,	63,	64
G	ibbons, Jar	nes		19	55,	56, 10	57 02
G	ibbs, Frank ibbs, Richa	rd			10	.191 65 1	03 66
G	ibbs, Robe	rt		19	66	67 i	บบ หล
G	ibson, Dan	non		 19	95,	96,	97
G	ibson, Ed_			19	95,	96,	97
G	iesen, Glen ilbaugh, Gı	1				19	99
G	ilbaugh, Gı	reg		1977,	78,	79,	80
G	illeard, Bur ill, Owen _	dell				19	40
G	ill, Owen _	.1		1981,	82,	83,	84
G	illette, Cha illiam, Fran	ries		ΙQ	52	.Ιδ' 5⊿	92 56
G	ilson, Chad	I		دا	,ردر	24,. 20	JU 1⊿
G	imm. Jonat	than		20	<u></u>	.20 11.	12
G	imm, Jona insberg, Lo	uis		1945,	48,	49,	50
G	lasener, Pa	ul				19	43
G	lass, Bill				19	83,	84
G	lassgow, W	/illis		19	27,	28,	29
G	lonek, Paul				10	19	87
G	ochenour, odfrey, Cha	Ed		2004	19 05	88, 06	89 07
G	off, Mike _	aries	_	2004, 1994	05, 95	06, 96	07 97
G	olden, Pau	ı		ו טיד,	,	ر 19ء	ر 45
G	oodman, G	rant		1985,	86,	 87.	88
G	ordenier, S	heldon_			19	34,	35
G	orrell. And	rew				18	89
G	raham, Do ranger, No	nald		19	23,	24,	25
G	ranger, No	rm		1980,	81,	82,	83
G	ranquist, A	aron			19	95,	96
G	rant, Duan	e		19	66,	6/,	68 11
6	rant, Marcu	us au				2U 20	ll ∩⊿
G	ray, Lee rayson, Ler	muel		1977	78	∠∪ 70:	80 1
G	ravel, Willia	am	_	19	56	57.	58
G	reen, Denr	nis		19	68,	69,	70
G	reen, Jeff_					19	78
G	reen, Leste	r				19	54
G	reen, Steve					19	88

Green, Thomas	1905
Green, William C.	1939.40.41
Green, William F.	
Greene, Chris	
Greene, Shonn	2005.06.08
Greenway, Chad	2002.03.04.05
Greenwood, Brett	2007.08.09.10
Greenwood, Glen	
Greiner, Justin	
Greving, Aaron	
Grier, Robert	
Griffen, Harold	
Griffin, Festus	1896
Griffith, Dwight	
Griffith, John	
Grigsby, Herb	
Grimm, Lloyd	
Grine, Tom	
Griswold, Bryce	
Grogan, Tom	
Gross, Raymond	
Gross, Samuel	1913.14.15
Grothus, Joseph	_ 1943,46,47,48
Grouwinkel, Gary	1956,57,58
Grubb, Frank	1915,16
Gruver, Bob	1967,69
Gunderson, Arthur	
Guthrie, Eric	2011
Gusolis, Frank	
Gustafson, Robert	
Gutshall, Tim	1976,77,78
Guy, Willie	1993,94,95
Guzowski, Anthony _	

Haganman, Kyle _ 2010 1979 Hager, John_ Hagerty, Lorin __ 1927,29 _1955,56,57 Hagler, Collins___ Haight, Dave_ 1985,86,87,88 Haight, Mike _ ___1983,84,85 Hain, Robert __ 1958,59 Hall, John ___ ___1952,53,54 1998,99,2000,01 Hall, Shane _ Hall, Shelley_ 1891 Hallstrom, Ron 1981 Halliburton, James __ _1948 Haltom, Warren__ 1934 Haluska, Blake_ _2013 _1969 Hamilton, Chris_ Hamilton, Ray_ 2011,12,13,14 Hammann, Gregg_ _1984 Hammond, Jack _ 1945 Hampton, Jewel ____ _2008 Hancock, John _1922,23,24 Hand, Tom_ 1942,45 Hanks, Merton _ __ 1987,88,89,90 __1909 Hanlon, Thomas ____ Hanna, Tim ___ __ 1982,83 Hansen, James ___ 1998,99,2000 Hansen, Ryan _____ Hanson, Henry _ ___1909,11,12 Hantelmann, Harold_ ___ 1930,31 Happel, Bill _ 1983,84,85 Happel, William___ Haralson, Aramis____ Harberts, Deven __ _ 1987,88 Hardt, Kim_ _1971 Hardy, Mike_ _2012,13,14 Harmon, Kevin _ _1985,86,87 Harmon, Ronnie _____ 1982,83,84,85 Harrell, George _ 1959 _ 1979,80 Harrington, Herlyn _

Harris, Carl	1965
Harris, Dave	1970,71,72
Harris, Fred	1955,56,57
Harris, Homer	1060 61 62
Harris, Sammie Harthorne, Romero_	1900,01,02
Hartlieh Chuck	1986 87 88
Hartlieb, Chuck Hartlieb, Jim	1989.90.91.92
Hartlieb, John	1991.92.93.94
Hartman, Craig	1983,84
Harty, Frank	1980
Harty, John	1977,78,79,80
Hass, Wilmon	1932
Hastings, Irving	1906,07,08
Hatch, James	1952,54
Hatch, Toni	1955,56
Hauge, Gerhard	1930
Haugo, Tom	1967,68
Haussman, Robert _ Hawley, Ron	1002.03
Hawkins, Max	1902,03
Hawthorne, George	1939,40
Hay, Jim	1930,09
Hayes, Jonathan	1982.83.84
Hayes, John	1966,67
Hayes, Robert	1894
Haves, Tom	1968,69,70
Hayman, Phillip	1952
Haymen, Phil Hazard, Charles	1973
Hazard, Charles	1907,08,09
Head, James	1954
Headington, Ronald	1946,47,48
Heald, Albert	1890
Hearns, Greg	1002.03
Hedgeman, Erric Hegg, Phil	1982,83
Heil, Lynn	1970
Heldt, John	1918 19 20 21
Helgens, James	1961
Helms, Jory	2003
Helverson, Scott	1984,85
Hendricks, John	1965,66,67
Hendryx, Richard	
	1964,65
Henlon, Jason	1964,65 1993,94
Henlon, Jason Heppner, Joe	1964,65 1993,94 1973,74
Heppner, Joe Herbert, Vane	1964,65 1993,94 1973,74 1901
Heppner, Joe Herbert, Vane	1964,65 1993,94 1973,74 1901
Heppner, Joe Herbert, Vane	1964,65 1993,94 1973,74 1901
Heppner, Joe Herbert, Vane Herbst, Taylor Herington, Ken Herman, Brad	
Heppner, Joe Herbert, Vane Herbst, Taylor Herington, Ken Herman, Brad Herman, Robert	
Heppner, Joe Herbert, Vane Herbst, Taylor Herington, Ken Herman, Brad Herman, Robert Herrera, Hugo	
Heppner, Joe Herbert, Vane Herbst, Taylor Herington, Ken Herman, Brad Herman, Robert Herrera, Hugo	
Heppner, Joe Herbert, Vane Herbst, Taylor Herington, Ken Herman, Brad Herman, Robert Herrera, Hugo Herrig, Carl Herron, Anthony	
Heppner, Joe	1964,65 1993,94 1973,74 1901 2009 1970 2008,09,10,11 1937 2000 1894 1997,98,99,2000
Heppner, Joe	
Heppner, Joe	
Heppner, Joe	1964,65 1993,94 1973,74 1901 2009 1970 2008,09,10,11 1937 2000 1894 1997,98,99,2000 1951,52 1987 1894 1930,31 1929,30
Heppner, Joe	
Heppner, Joe	
Heppner, Joe	
Heppner, Joe	1964,65 1993,94 1973,74 1901 2009 1970 2008,09,10,11 1937 2000 1951,52 1987 1997,98,99,2000 1951,52 19894 1930,31 1929,30 1934,35,36 1994,95 1977,78,79,80
Heppner, Joe	1964,65 1993,94 1973,74 1901 2009 1970 2008,09,10,11 1937 2000 1951,52 1987 1997,98,99,2000 1951,52 19894 1930,31 1929,30 1934,35,36 1994,95 1977,78,79,80
Heppner, Joe	
Heppner, Joe	
Heppner, Joe_Herbert, Vane Herbest, Taylor Herington, Ken Herman, Rrad Herman, Robert Herran, Robert Herran, Anthony Hess, Jack Hess, Jay Hess, John Hickman, Randall Higdon, Grover Hild, John Hilgenberg, Jay Hilgenberg, Jay Hilgenberg, Jay Hilgenberg, Jim Hilgenberg, Joel Hilgenberg, Wally Hill, Bobby	1964,65 1993,94 1973,74 1901 2009 1970 2008,09,10,11 1937 2000 1894 1997,98,99,2000 1951,52 1987 1894 1930,31 1929,30 1934,35,36 1994,95 1977,78,98 1951,52,53 1974,75,77 1980,81,82,83 1961,62,63 1975,78,79
Heppner, Joe Herbert, Vane Herbst, Taylor Herington, Ken Herman, Brad Herman, Robert Herra, Hugo Herrig, Carl Herron, Anthony Hess, Jack Hess, Jay Hess, John Hickman, Randall Higdon, Grover Hild, John Hilgenberg, Jay Hilgenberg, Jay Hilgenberg, Jay Hilgenberg, Jerry Hilgenberg, Joel Hilgenberg, Joel Hilgenberg, Wally Hill, Bobby Hill, Kahlil	1964,65 1993,94 1973,74 1901 2009 1970 2008,09,10,11 1937 2000 1894 1997,98,99,2000 1951,52 1987 1894 1930,31 1929,30 1934,35,36 1994,95 1977,78,79,80 1951,52,53 1974,75,77 1980,81,82,83 1961,62,63 1975,78,79 1998,2000,01
Heppner, Joe_Herbert, Vane Herbest, Taylor Herington, Ken Herman, Brad Herman, Robert Herrera, Hugo Herrig, Carl Herron, Anthony Hess, Jack Hess, Jay Hess, John Hickman, Randall Higdon, Grover Hild, John Hilgenberg, Jerry Hilgenberg, Jim Hilgenberg, Jim Hilgenberg, Jim Hilgenberg, Wally Hill, Bobby Hill, Kahlil Hilliard. Loren	1964,65 1993,94 1973,74 1901 2009 1970 2008,09,10,11 2009 1894 1997,98,99,2000 1951,52 1987 1894 1930,31 1929,30 1934,35,36 1994,95 1977,78,79,80 1951,52,53 1974,75,77 1980,81,82,83 1961,62,63 1975,78,79 1998,2000,01
Heppner, Joe Herbert, Vane Herbst, Taylor Herington, Ken Herman, Brad Herman, Robert Herraa, Hugo Herrig, Carl Herron, Anthony Hess, Jack Hess, Jay Hess, John Hickman, Randall Higdon, Grover Hild, John Hilgenberg, Jay Hilgenberg, Jay Hilgenberg, Jim Hilgenberg, Jim Hilgenberg, Joel Hilgenberg, Wally Hill, Kahlil Hilliard, Loren Hilliard, Matt	1964,65 1993,94 1973,74 1901 2009 1970 2008,09,10,11 2009 1894 1997,98,99,2000 1951,52 1987 1894 1930,31 1929,30 1934,35,36 1994,95 1977,78,79,80 1951,52,53 1974,75,77 1980,81,82,83 1961,62,63 1975,78,79 1998,2000,01 1962 1990,91,92,93
Heppner, Joe_Herbert, Vane Herbest, Taylor Herington, Ken Herman, Brad Herman, Robert Herrera, Hugo Herrig, Carl Herron, Anthony Hess, Jack Hess, Jay Hess, John Hickman, Randall Higdon, Grover Hild, John Hilgenberg, Fric Hilgenberg, Jay Hilgenberg, Jay Hilgenberg, Jim Hilgenberg, Jim Hilgenberg, Wally Hill, Robby Hill, Kahlil Hilliard, Loren Hilliard, Matt Hilliard, Jacob	
Heppner, Joe Herbert, Vane Herbst, Taylor Herington, Ken Herman, Brad Herman, Robert Herraa, Hugo Herrig, Carl Herron, Anthony Hess, Jack Hess, Jay Hess, John Hickman, Randall Higdon, Grover Hild, John Hilgenberg, Jay Hilgenberg, Jay Hilgenberg, Jim Hilgenberg, Jim Hilgenberg, Joel Hilgenberg, Wally Hill, Kahlil Hilliard, Loren Hilliard, Matt	1964,65 1993,94 1973,74 1901 2009 1970 2008,09,10,11 2009 1894 1997,98,99,2000 1951,52 1987 1894 1930,31 1929,30 1934,35,36 1994,95 1977,78,79,80 1951,52,53 1974,75,77 1980,81,82,83 1961,62,63 1975,78,79 1998,2000,01 1962 1990,91,92,93 2012,13,14

LIC ALC I	1050 60 61
Hinton, Alfred Hitchens, Anthony	1959,60,61
Hitchens, Anthony	_ 2010,11,12,13
Hobbs, DarrellHobbs, Samuel	1977,78
Hodge, Abdul	2002,96,97,96
Hodges, Howard	2002,03,04,03
Hodoway, Stephen	_ 2000,01,02,03
Hoerlein, Hans	1910
Hoerner, Dick	1942.46
Hoff, Robert	1948 49 50
Hoffman, Lloyd	1933
Hoinkes, Karl	1970
Hogarty, John	1979
Holbrok, Carleton	1895,96
Hollenbeck, Henry	1901,02
Hollenbeck, Henry Hollis, Wilburn	1959,60,61
Holloway, Warren	2002,03,04
Holman, Tarig	
Holmes, Bob	1974,75
Holmes, Frank	1970,71,72
Holmes, George Holmstrom, Tim	1915
Holmstrom, Tim	1977,78
Holsclaw, Dave	1977,78,79
Holtorf, Gene	1976,79
Honnold, Brian	1991
Hook, Tork	1987,88,89
Hooks, Mike	_ 1980,82,83,84
Hoover, Dwight	1933,34,35
Horn, Donald	1957,58,59
Hornaday, Mike	1993
Hornok, Mark	1994
Horton, Larry	1970,71
Hosier, Scott	1993,94
Hough, Andrew	1951,52,53
Houghtlin, Rob	1985,86,87
Houghton, Max	1912,13,14
House, Jason	_ 1994,95,96,97
Hoveland, Jason	2002
Howard, Joseph Howard, Sherman	1943
Howald, Sherman	1940
Howell, Lloyd Hudson, David	1085 86 87 88
Hudson, James	1943
Huff, Terry	1964.67
Hufford, Joe	1976.77.78
Hufford, Mike	1980,81,82,83
Hufford, Paul	1982,83,84
Hufford, Paul Hughes, Danan	1989,90,91,92
Hughes, Matt	1995,96,97,98
Hughes, Thomas	1943
Hughes, Thomas Hujsak, Jim	1989,90,91
Hull, John	1892
Hull, John Humpal, Mike	2005,06,07
Humphrey, Tom	1984,85
Humphreys, Lloyd	1958,59,60
Humphries, Charlie Hunter, Jack Hunter, Jeremiha	1982
Hunter, Jack	1945,46
Hunter, Jeremiha	_ 2007,08,09,10
Hunter, Keith	_ 1981,82,83,84
Huntertmark, Cody	2007
Huntrods, Clint	2005,06
Hunzelman, Harry	
Hurley, Brion	_ 1993,94,95,96
Hutchinson, Roy Hyde, Micah	1952
Hyde, Micah	_ 2009,10,11,12
Hyland, Mike	1908,09,10
-I-	
Ibanez, Raul	1979,80
Ingersoll, Clarence	1893,94
Inman, Donald	
	10.0

Ireland, Robert _____

Irvine, Charles __

1937,38



lverson, lver	1894,95,96
lwebema, Kenny	2004.05.06.07
	200 1/05/00/07
-J	•
Jackson, Andre	1972,73,74,75
Jackson, Andrew	1966 67 68
Jackson, Chris	1992 93 94 95
Jackson, Dave	19/4
Jackson, Mike	19/6,//,/9
Jackson, Tony	2001,02,03,04
Jackson, Treye	1982
Jacobsen, Grover	1914,15
Jagodinski, Shawn	
Jakoubek, Frank	1934 36
James, Carlos	1000 01 02
James, Canos	1990,91,92
Janda, Jon	195/
Jansen, Jeff	
Jaqua, Franklin	1920
Jasper, Harold	1991,92,93,94
Jauch, Ray	
Jaye, John	
Jehle, Kenneth	1055
Jonkins Albort	1016 17
Jenkins, Albert	1910,17
Jenkison, Jerry	1957
Jensen, Erik	2000,01,02,03
Jensen, Jim	1972,73,74,75
Jensvold, Leo	1928,29,30
Jensvold, Lloyd	1929 30
Jerrick, Roger	1071 72 73
Jeschke, Bob	19/5
Jessen, Ernest	1926,27,28
Jeter, Bob	1957,58,59
Jewell, John	1907
Jewell, Josey	2014
Jewell, Walter	1917
Johnson, Arthur	
Johnson, Craig	1071 72
Johnson, Clary	1000 00 2001 02
Johnson, D. J.	
	1902
Johnson, Eliza	1092
Johnson, Jaleel	2014
Johnson, Jaleel	2014
Johnson, Jaleel	2014
Johnson, Jaleel Johnson, Jerry Johnson, Jim	2014 1969,70,71 1987,88,89,90
Johnson, Jaleel Johnson, Jerry Johnson, Jim Johnson, Jovon	2014 1969,70,71 1987,88,89,90 2002,03,04,05
Johnson, Jaleel Johnson, Jerry Johnson, Jim Johnson, Jovon Johnson, Troy	2014 1969,70,71 1987,88,89,90 2002,03,04,05 2007,08,09,10
Johnson, Jaleel Johnson, Jerry Johnson, Jim Johnson, Jovon Johnson, Troy Johnson-Koulianos, D	2014 1969,70,71 1987,88,89,90 2002,03,04,05 2007,08,09,10
Johnson, Jaleel Johnson, Jerry Johnson, Jim Johnson, Jovon Johnson, Troy Johnson-Koulianos, D 2007,08,09,10	
Johnson, Jaleel Johnson, Jerry Johnson, Jim Johnson, Jovon Johnson, Troy Johnson-Koulianos, D 2007,08,09,10 Johnston, Albert	
Johnson, Jaleel Johnson, Jerry Johnson, Jim Johnson, Troy Johnson-Koulianos, D 2007,08,09,10 Johnston, Albert Johnston, Ubhert	
Johnson, Jaleel Johnson, Jerry Johnson, Jim Johnson, Troy Johnson-Koulianos, D 2007,08,09,10 Johnston, Albert Johnston, Ubhert	
Johnson, Jaleel Johnson, Jerry Johnson, Jim Johnson, Troy Johnson-Koulianos, D 2007,08,09,10 Johnston, Albert Johnston, Ubhert	
Johnson, Jaleel Johnson, Jerry Johnson, Jim Johnson, Jovon Johnson, Troy Johnson-Koulianos, D 2007,08,09,10 Johnston, Albert Johnston, Ubhert _ Jones, C. J Jones, Cal	
Johnson, Jaleel Johnson, Jerry Johnson, Jim Johnson, Jovon Johnson, Troy Johnson-Koulianos, D 2007,08,09,10 Johnston, Albert Johnston, Ubhert Jones, C. J. Jones, Cal Jones, Charlie	
Johnson, Jaleel Johnson, Jerry Johnson, Jim Johnson, Jovon Johnson, Troy Johnson-Koulianos, D 2007,08,09,10 Johnston, Albert Johnston, Ubhert Jones, C. J. Jones, Cal Jones, Charlie Jones, Jamar	
Johnson, Jaleel Johnson, Jerry Johnson, Jim Johnson, Jovon Johnson, Troy Johnson, Koulianos, D 2007,08,09,10 Johnston, Albert Johnston, Ubhert Jones, C. J. Jones, Cal Jones, Jamar Jones, Jamar	
Johnson, Jaleel Johnson, Jerry Johnson, Jim Johnson, Jovon Johnson, Troy Johnson-Koulianos, D 2007,08,09,10 Johnston, Albert Johnston, Ubhert Jones, C. J Jones, Cal Jones, Charlie Jones, Jamar Jones, Kenny Jones, Mike	
Johnson, Jaleel Johnson, Jerry Johnson, Jim Johnson, Jovon Johnson, Troy Johnson, Koulianos, D 2007,08,09,10 Johnston, Albert Johnston, Ubhert Jones, C. J. Jones, Cal Jones, Jamar Jones, Jamar	
Johnson, Jaleel Johnson, Jerry Johnson, Jim Johnson, Jovon Johnson, Troy Johnson, Koulianos, D 2007,08,09,10 Johnston, Albert Johnston, Ubhert Jones, C. J Jones, Cal Jones, Charlie Jones, Jamar Jones, Kenny Jones, Mike Jones, Nyle	
Johnson, Jaleel Johnson, Jerry Johnson, Jim Johnson, Jovon Johnson, Troy Johnson, Koulianos, D 2007,08,09,10 Johnston, Albert Johnston, Ubhert Jones, C. J Jones, Cal Jones, Charlie Jones, Jamar Jones, Kenny Jones, Mike Jones, Nyle Jorden, R. E	
Johnson, Jaleel Johnson, Jerry Johnson, Jim Johnson, Jovon Johnson, Troy Johnson, Koulianos, D 2007,08,09,10 Johnston, Albert Johnston, Ubhert Jones, C. J Jones, Cal Jones, Charlie Jones, Jamar Jones, Kenny Jones, Mike Jones, Nyle	
Johnson, Jaleel Johnson, Jerry Johnson, Jim Johnson, Jovon Johnson, Troy Johnson-Koulianos, D 2007,08,09,10 Johnston, Albert Johnston, Ubhert Jones, C. J. Jones, Cal Jones, Charlie Jones, Jamar Jones, Kenny Jones, Mike Jones, Nyle Jorden, R. E. Joseph, Straun	
Johnson, Jaleel Johnson, Jerry Johnson, Jim Johnson, Jovon Johnson, Troy Johnson-Koulianos, D 2007,08,09,10 Johnston, Albert Johnston, Ubhert Jones, C. J. Jones, Cal Jones, Charlie Jones, Jamar Jones, Kenny Jones, Mike Jones, Nyle Jorden, R. E. Joseph, Straun	
Johnson, Jaleel Johnson, Jerry Johnson, Jim Johnson, Jovon Johnson, Troy Johnson-Koulianos, D 2007,08,09,10 Johnston, Albert Johnston, Ubhert Jones, C. J. Jones, Cal Jones, Charlie Jones, Jamar Jones, Kenny Jones, Mike Jones, Nyle Jorden, R. E. Joseph, Straun	
Johnson, Jaleel Johnson, Jerry Johnson, Jerry Johnson, Jovon Johnson, Troy Johnson-Koulianos, D 2007,08,09,10 Johnston, Albert Johnston, Ubhert Jones, C. J. Jones, Cal Jones, Charlie Jones, Hike Jones, Mike Jones, Nyle Jones, Nyle Jorden, R. E. Joseph, Straun	
Johnson, Jaleel Johnson, Jerry Johnson, Jim Johnson, Jovon Johnson, Troy Johnson-Koulianos, D 2007,08,09,10 Johnston, Albert Johnston, Ubhert Jones, C. J Jones, Cal Jones, Charlie Jones, Hike Jones, Mike Jones, Nyle Jones, Nyle Jorden, R. E Joseph, Straun *Kadesky, Max Kaeding, Nate Kahl, Kent	
Johnson, Jaleel Johnson, Jerry Johnson, Jim Johnson, Jovon Johnson, Troy Johnson, Koulianos, D 2007,08,09,10	
Johnson, Jaleel Johnson, Jerry Johnson, Jerry Johnson, Jovon Johnson, Troy Johnson, Koulianos, D 2007,08,09,10 Johnston, Albert Johnston, Ubhert Jones, C. J Jones, Cal Jones, Charlie Jones, Hike Jones, Mike Jones, Nyle Jones, Nyle Jorden, R. E Joseph, Straun -K Kadesky, Max Kaeding, Nate Kahl, Kent Kaisershot, Quentin	
Johnson, Jaleel Johnson, Jerry Johnson, Jerry Johnson, Jovon Johnson, Troy Johnson, Koulianos, D 2007,08,09,10	
Johnson, Jaleel Johnson, Jerry Johnson, Jerry Johnson, Jovon Johnson, Troy Johnson, Koulianos, D 2007,08,09,10	
Johnson, Jaleel Johnson, Jerry Johnson, Jerry Johnson, Jovon Johnson, Troy Johnson, Koulianos, D 2007,08,09,10 Johnston, Albert Johnston, Ubhert Jones, C. J Jones, Cal Jones, Charlie Jones, Hike Jones, Mike Jones, Nyle Jones, Nyle Jorden, R. E Joseph, Straun -K Kadesky, Max Kadesky, Max Kading, Nate Kahl, Kent Kaisershot, Quentin Kampman, Aaron Kane, Roger	
Johnson, Jaleel Johnson, Jerry Johnson, Jim Johnson, Jovon Johnson, Troy Johnson, Koulianos, D 2007,08,09,10 Johnston, Albert Jones, C. J Jones, Cal Jones, Charlie Jones, Jamar Jones, Mike Jones, Nyle Jones, Nyle Jorden, R. E Joseph, Straun -K Kadesky, Max Kadeling, Nate Kahl, Kent Kaisershot, Quentin Kampman, Aaron Kane, Roger Kanellis, Alex Kanlson, Lieven Kanellis, Alex Kanny Kanny Kanellis, Alex Kanny Kanny Kanny Kanellis, Alex Kanny Kanny Kanny Kanny Kanny Kanny	
Johnson, Jaleel Johnson, Jerry Johnson, Jim Johnson, Jovon Johnson, Troy Johnson, Koulianos, D 2007,08,09,10 Johnston, Albert Johnston, Ubhert Jones, C. J Jones, Charlie Jones, Gharlie Jones, Mike Jones, Mike Jones, Nyle Jorden, R. E Joseph, Straun	
Johnson, Jaleel Johnson, Jerry Johnson, Jerry Johnson, Jovon Johnson, Tovo Johnson-Koulianos, D 2007,08,09,10 Johnston, Albert Johnson, C Johnson, C Johnston, Ubhert Jones, C J Jones, Cal Jones, Charlie Jones, Hike Jones, Mike Johnson, Mike Johnson, Johnson, Line Kadesky, Max Kadesky, Max Kaeding, Nate Kahl, Kent Kaisers, Jim Kaisershot, Quentin Kampman, Aaron Kanellis, Alex Kanellis, Eldan Karras, Alex	2014
Johnson, Jaleel Johnson, Jerry Johnson, Jerry Johnson, Jovon Johnson, Tovo Johnson-Koulianos, D 2007,08,09,10 Johnston, Albert Johnson, C Johnson, C Johnston, Ubhert Jones, C J Jones, Cal Jones, Charlie Jones, Hike Jones, Mike Johnson, Mike Johnson, Johnson, Line Kadesky, Max Kadesky, Max Kaeding, Nate Kahl, Kent Kaisers, Jim Kaisershot, Quentin Kampman, Aaron Kanellis, Alex Kanellis, Eldan Karras, Alex	2014
Johnson, Jaleel Johnson, Jerry Johnson, Jerry Johnson, Jovon Johnson, Troy Johnson-Koulianos, D 2007,08,09,10 Johnston, Albert Johnston, Ubhert Jones, C. J. Jones, Cal Jones, Charlie Jones, Henny Jones, Mike Jones, Nyle Jorden, R. E. Joseph, Straun	
Johnson, Jaleel Johnson, Jerry Johnson, Jerry Johnson, Jovon Johnson, Troy Johnson, Troy Johnson, Troy Johnson, Albert Johnston, Albert Johnston, Ubhert Jones, Cal Jones, Charlie Jones, Charlie Jones, Hike Jones, Jamar Jones, Mike	
Johnson, Jaleel Johnson, Jerry Johnson, Jovon Johnson, Jovon Johnson, Troy Johnson-Koulianos, D 2007,08,09,10 Johnston, Albert Johnston, Ubhert Jones, C. J. Jones, Cal Jones, Charlie Jones, Henny Jones, Mike Jones, Nyle Jorden, R. E. Joseph, Straun	

lverson, lver	1894.95.96	Kay, William	1945.46.47.48
lwebema, Kenny		Keane, James	1942
 -J-		Kelley, James	1934,35,38
Jackson, Andre		Kellogg, Don	1983,84
Jackson, Andrew	1966,67,68	Kelly, Leo	
Jackson, Chris	1992,93,94,95	Kelly, William Kelly, William F	1897
Jackson, Dave	1974	Kelly William S.	1918,19,20
Jackson, Mike	1976,77,79	Kelso, Jack	1944,47
Jackson, Tony Jackson, Treye	2001,02,03,04	Kemp, Paul	1952,53
Jacobsen, Grover	1914.15	Kennedy, Rick	1992
Jagodinski, Shawn _		Kenny, John	2014
Jakoubek, Frank	1934,36	Kent, Ed Kent, Maurice	1903
James, Carlos	1990,91,92	Kepler, Richard	1894.95
Janda, Jon	1957	Keppy, Myron	1986,87
Jansen, Jeff	1980,81	Kerkhoff, Jared	1998
Jaqua, Franklin Jasper, Harold	1920	Kersten, William	1944,51
Jauch, Ray	1957.58.59	Kerwick, Joseph	1914,15
Jaye, John		Kesselring, Kyle	
Jehle, Kenneth	1955	Kidd, Dillon	2014
Jenkins, Albert	1916,17	Killbreath, James Kimber, Lloyd	
Jenkison, Jerry Jensen, Erik	1957	Kimble, Dalton	1964,65
Jensen, Erik	2000,01,02,03	Kimble, Dalton King, Cliff	1991,92,93
Jensen, Jim Jensvold, Leo	19/2,/3,/4,/5 1928 20 20	King, Desmond	2013,14
Jensvold, Lloyd	1979 30	King, Louis Jr.	1946,47
Jerrick, Roger	1971,72,73	King, Lou	_ 1978,79,80,81
Jeschke, Bob	1975	King, Mitch Kinnick, Nile	_ 2005,06,07,08
Jessen, Ernest	1926,27,28	Kirk, Archie	
Jeter, Bob	1957,58,59	Kirk, Carrol	1906,07,08
Jewell, John	1907	Kirkland, Tommy	
Jewell, Josey	2014	Kirksey, Christian	_ 2010,11,12,13
Jewell, Walter Johnson, Arthur	1917	Kittle, Bruce	_ 1977,78,79,81
Johnson, Craig	1971,73	Kittle, George	2013,14
Johnson, D. J.	1998,99,2001,02	Klein, Aron Klein, Richard	1995,96,97,98
Johnson, Eliza	1892	Klimczak Mike	1974.75
Johnson, Jaleel Johnson, Jerry	2014	Klimczak, Mike Kline, John	1991,92,93
Johnson, Jerry	1969,70,71	Klingenberg, Theodor	e1897
Johnson, Jim Johnson, Jovon	1967,00,09,90	Klinkenborg, Mike	
Johnson, Troy	2007.08.09.10	Kloewer, Delmar	1956,57
Johnson-Koulianos, D	errell	Klug, Karl Klumpar, Emil	2008,09,10
2007,08,09,10		Kluver, Tyler	
Johnston, Albert		Knapp, David	
Johnston, Ubhert		Knapp, Karl	1904
Jones, C. J. Jones, Cal	2001,02 1053 54 55	Knight, Tom	_ 1992,94,95,96
Jones, Charlie	1981	Knipper, Chris	
Jones, Jamar	1992,93	Knotts, Melvin	1957
Jones, Kenny	1991	Knowlton, Will Knutson, Thomas	1906,07 1964 65 66
Jones, Mike	2003,04,05,06	Koehn, Marshall	2014
Jones, Nyle	1901,03,04	Koehn, Marshall Koeppel, Jeff	_ 1986,87,88,89
Jorden, R. E.	1904	Koeppel, Josh	2008,09,10
Joseph, Straun	1981	Kokolus, Harry	1971,72,73
-K-		Kooiker, Aaron	1993,94,95
Kadesky, Max	1920,21,22	Koranda, Shawn Kornbrath, Connor	2000
Kaeding, Nate	2000,01,02,03	Kornbrath, Connor Kostrubala, Gary	
Kahl, Kent Kaiser, Jim	1993,94 27 71 1970	Kouba, Lumir	
Kaisershot, Quentin	1947.49	Kraguski, Paul	1923,24,25
Kampman, Aaron		Kramer, Jeff Kratch, Bob	1997,98
Kane, Roger	1942,46	Kratch, Bob	_ 1985,86,87,88
Kanellis, Alex	2005,06	Krause, Paul	1961,62,63
Kanellis, Eldan	1955	Kreamer, Robert Kreider, Andy	1962
Karras, Alex		Kreiter, Casey	2011 17 17 20 20 20 20 20 20 20 20 20 20 20 20 20
Karras, Paul	1958 1061 62 62	Kresensky, Walter	1909
Kasapis, Gus Kasper, Kevin	1998.99.2000	Kress, George	1953,55,56
Katz, Ralph Kaufmann, Robert _	1944,45	Krga, Robert Krieger Coble, Henry	1966

Krieher, Herman	1977.78
Krill, William	1065
Kill, William	1003
Kriz, Frank	191/
Kriz, Jerome Kriz, Leo	1931
Kriz. Leo	1921.22.23
Kroomer Mike	1000
Kroemer, Mike Kroul, Matt	1990
Kroul, Matt	2005,06,07,08
Krull, Dave	1969
Karl Bullet	2000 10
Kuchel, Nick	2009,10
Kuempel, Andy	2008,09
Kuhn, Marvin Kujawa, Paul Kutsch, Nocholas	1934
Karin, Marvin	1000 00 01 00
Kujawa, Paul	1989,90,91,92
Kutsch, Nocholas	1925,26
-L-	
Laaveg, Paul	1907,08,09
Lack, Will	2002
Ladick, Gary LaFleur, Dan	1974 75
La Flance Davis	1072 72 74
LaFleur, Dan	19/2,/3,/4
LaFleur, Jon	1994,95,96,97
Lage, Robert	
Lage, Nobert	1,30,31
Lagomarcino, James	1944
Lagota, John	1965
Lamb, Bush	1025 26 27
Lamb, bush	1935,30,37
Lamerton, William _	1897
Lamot, Roger	1965 66
Lambia Mamia	1000 01 03
Lampkin, Marvin	1990,91,92
Lane, Coleman	1968
Lane, Coleman Lange, Bill	1000 02 03
Larige, bili	100,02,03
Lange, J. P	1995,96,97
Langston, Jeff	1956,58,59
Lannon, Robert	1035 36 37
Lamion, Nobert	1,555,50,57
Lapham, William	1957,58,59
Larrabee, William	1891.92
Larson Plake	2004
Larsen, Blake	2004
Larsen, Gary	1965,66,67
Larson, Howard	1943
Larson, Howard Laster, Richard	1046 47 40 40
Laster, Richard	1940,47,46,49
Latta, George	1961,62,63
Laufenberg, Doug_	1992.93
Laun Charles	1015 16 17
Laun, Charles	1915,16,17
Lauterbach, Robert_	1942
Lavery Michael	1966 67
Lavery, Michael Lawrence, James	1046,47
Lawrence, James	1946,47
Lawrence, Larry	1968,69
Law, Nico	2011 12 13
Law, Nico	2011,12,13
Laws, Joe	1931,32,33
Lawson, Bobby	1976
Lawson, Bobby Lawson, Bud	1052 53 54
Lawson, Buu	1932,33,34
Lazar, Jon	
Lee, Charles	1958,59,60
Lee, J. F	
Lee, Phil	1992
Lees, Paul	1959
Legler, Charles	1060 70
Legier, Criaries	1906,70
Leighton, Kalita	1894,95,96
Leinbaugh, Lyle	1952.53
Leppert, Wade	2008,09
Leonard, Aaron	1976,77
Leshyn, John	
Lovelic Iss	1001 03 03
Levelis, Joe	1981,82,83
Lewis, Edward	1889
Lewis, Farley	1965
Lewis, Farley Lewis, George	2000 01 02 04
Lewis, George	2000,01,02,04
Lewis, Jermelle	2002,03,04
Lewis, Mac	1956 57 59
Levels, IVIAC	
Leytze, Rudolph	
LeZotte, Robert	1962,64
Liddy, Robert	10/12/12/16
Liddy, Nobert	1 242,43,40
Liggett, Eugene	1935,36
Lightfoot, Andrew _	1999,2000.01.02
Linebarger, Tom	1000
Linebarger, form	1980
Lindenmeyer, Fred _	1936,37

Lindsey, Edwin Link, Dave Littig, Victor	
Link, Dave	1951 52 53
Link, Dave	1,5,1,5,2,55
	19/0
Littia Victor	1893 94
Little, Victor	1000
Little, Ernest	1900
Little, George	1981.82.83.84
Locke, Gordon	1920,21,22
Loehlein, Harold Loftin, Ryan	1945
L G: D	10060700
Lottin, Ryan	1996,97,98
Lohman, Fred Lomax, Jordan	1918 19
Lorinian, rica	
Lomax, Jordan	2011,13,14
Long, Chuck	1082 83 84 85
Long, David	1963,64,65
Long, Jerry	1949 50
Long, Jeny	177,50
Long, Pat	1971
Longley, Earl	1020
Lorigiey, Lari	1320
Longley, Robert	1947,48,49
Lopos, Mike Loufek, Robert	107/
Lopos, Mike	19/4
Loufek, Robert	1931,32
Love Jordan, J. C.	1000 02 02 04
Love Joidan, J. C	1900,02,03,04
Lowdermilk, John	2011,12,13,14
Love William	2000.10
Lowe, William	2009,10
Lowery, B. J.	2010,11.12.13
Luobeko Hanni	1020 20 40
Luebcke, Henry	1938,39,40
Luebke, Tyler	2003.04
Lund, Ira	1945
Lutz, Richard	1970.71
	107071
Lynch, Lorin	1970,71
Lyon, Lynn	1961 62
Ly 011, Ly 1111	1701,02
-M-	
Mabin, Greg	2014
Mackey Chris	1077
Mackey, Chris MacMillan, Nolan	19//
MacMillan, Nolan	2010.12.13
M	20.0,12,10
Macy, Clarence Mady, Hal	1901
Mady, Hal	1992.93.94
Magnussen, Marcus	1929,32
Maher, John Mahmens, Mark	1940 41
	1210,11
Mahmens, Mark	19//,/8,/9
Maine Frnest	1895
Maine, Ernest Majerus, Ryan	1055
Majerus, Ryan	2003,04,05,06
Major, Phillip	1965 66 67
Major, 1 1111119	1703,00,07
Malmer, Clark	19/1
Malone, Jerry	1984
Maioric, serry	1704
Manders, Mark	1958,59,60
Manning Ray	1968 69 70
Manning, Ray	1968,69,/0
Manning, Ray Manson, Jason	1968,69,70
Manning, Ray Manson, Jason Mannino, Alfred Marchese, John Marciano, Peter	1968,69,70 2005,06 1942 1985 1986,87,88,89
Manning, Ray Manson, Jason Mannino, Alfred Marchese, John Marciano, Peter	1968,69,70 2005,06 1942 1985 1986,87,88,89
Manning, Ray Manson, Jason Mannino, Alfred Marchese, John Marciano, Peter	1968,69,70 2005,06 1942 1985 1986,87,88,89
Manning, Ray Manson, Jason Mannino, Alfred Marchese, John Marciano, Peter Maresh, George Marsh, Rick	1968,69,70 2005,06 1942 1985 1986,87,88,89 1901 1973,75
Manning, Ray Manson, Jason Mannino, Alfred Marchese, John Marciano, Peter Maresh, George Marsh, Rick Marshall, Ed	
Manning, Ray Manson, Jason Mannino, Alfred Marchese, John Marciano, Peter Maresh, George Marsh, Rick Marshall, Ed	
Manning, Ray Manson, Jason Mannino, Alfred Marchese, John Marciano, Peter Maresh, George Marsh, Rick Marshall, Ed	
Manning, Ray Manson, Jason Mannino, Alfred Marchese, John Marciano, Peter Maresh, George Marsh, Rick Marshall, Ed Martens, Mike Martin, Dennis	
Manning, Ray Manson, Jason Mannino, Alfred Marchese, John Marciano, Peter Maresh, George Marsh, Rick Marshall, Ed Martens, Mike Martin, Dennis	
Manning, Ray Manson, Jason Mannino, Alfred Marchese, John Marciano, Peter Maresh, George Marsh, Rick Marshall, Ed Martens, Mike Martin, Dennis Martin, Richard	
Manning, Ray Manson, Jason Mannino, Alfred Marchese, John Marciano, Peter Maresh, George Marsh, Rick Marshall, Ed Martens, Mike Martin, Dennis Martin, Richard Martin-Manley, Kevor	
Manning, Ray Manson, Jason Mannino, Alfred Marchese, John Marciano, Peter Maresh, George Marsh, Rick Marshall, Ed Martens, Mike Martin, Dennis Martin, Richard Martin-Manley, Kevor	
Manning, Ray Manson, Jason Mannino, Alfred Marchese, John Marciano, Peter Maresh, George Marsh, Rick Marshall, Ed Martens, Mike Martin, Dennis Martin, Richard Martin-Manley, Kevor	
Manning, Ray Manson, Jason Mannino, Alfred Marchese, John Marciano, Peter Maresh, George Marsh, Rick Marshall, Ed Martens, Mike Martin, Dennis Martin, Richard Martin-Manley, Kevor	
Manning, Ray Manson, Jason Mannino, Alfred Marchese, John Marciano, Peter Maresh, George Marsh, Rick Marshall, Ed Martens, Mike Martin, Dennis Martin, Richard Martin-Manley, Kevor Masden, Howard Mason, Wayne	
Manning, Ray Manson, Jason Mannino, Alfred Marchese, John Marciano, Peter Maresh, George Marsh, Rick Marshall, Ed Martens, Mike Martin, Dennis Martin, Richard Martin-Manley, Kevor Masden, Howard Mason, Wayne Massaquoi, Siaka	
Manning, Ray Manson, Jason Mannino, Alfred Marchese, John Marciano, Peter Maresh, George Marsh, Rick Marshall, Ed Martens, Mike Martin, Dennis Martin, Richard Martin-Manley, Kevor Masden, Howard Mason, Wayne Massaquoi, Siaka	
Manning, Ray Manson, Jason Mannino, Alfred Marchese, John Marciano, Peter Maresh, George Marsh, Rick Marshall, Ed Martens, Mike Martin, Dennis Martin, Richard Martin-Manley, Kevor Masden, Howard Mason, Wayne Massaquoi, Siaka	
Manning, Ray Manson, Jason Mannino, Alfred Marchese, John Marciano, Peter Maresh, George Marsh, Rick Marshall, Ed Martens, Mike Martin, Dennis Martin, Richard Martin-Manley, Kevor Masden, Howard Mason, Wayne Massaquoi, Siaka	
Manning, Ray Manson, Jason Mannino, Alfred Marchese, John Marciano, Peter Maresh, George Marsh, Rick Marshall, Ed Martens, Mike Martin, Dennis Martin, Richard Martin-Manley, Kevor Masden, Howard Mason, Wayne Massaquoi, Siaka	
Manning, Ray Manson, Jason Mannino, Alfred Marchese, John Marciano, Peter Maresh, George Marsh, Rick Marshall, Ed Martens, Mike Martin, Dennis Martin, Richard Martin-Manley, Kevor Masden, Howard Mason, Wayne Massaquoi, Siaka Masterson, Forrest Mastrogany, Nick Matheson, Eldean	
Manning, Ray Manson, Jason Mannino, Alfred Marchese, John Marciano, Peter Maresh, George Marsh, Rick Marshall, Ed Martens, Mike Martin, Dennis Martin, Richard Martin, Richard Martin-Manley, Kevor Masden, Howard Mason, Wayne Massaquoi, Siaka Masterson, Forrest Mastrogany, Nick Matheson, Eldean Matson, Gordon	
Manning, Ray Manson, Jason Mannino, Alfred Marchese, John Marciano, Peter Maresh, George Marsh, Rick Marshall, Ed Martens, Mike Martin, Dennis Martin, Richard Martin, Richard Martin-Manley, Kevor Masden, Howard Mason, Wayne Massaquoi, Siaka Masterson, Forrest Mastrogany, Nick Matheson, Eldean Matson, Gordon	
Manning, Ray Manson, Jason Mannino, Alfred Marchese, John Marciano, Peter Maresh, George Marsh, Rick Marshall, Ed Martens, Mike Martin, Dennis Martin, Richard Martin-Manley, Kevor Masden, Howard Mason, Wayne Massaquoi, Siaka Masterson, Forrest Mastrogany, Nick Matheson, Eldean Matson, Gordon Matter, Dan	1968,69,70 2005,06 1942 1985 1986,87,88,89 1901 1973,75 1989 1991 1980 1943 nte2011,12,13,14 1932 2000,01 1942,44 1929,30 1953,54,55 1934,36
Manning, Ray Manson, Jason Mannino, Alfred Marchese, John Marciano, Peter Maresh, George Marsh, Rick Marshall, Ed Martens, Mike Martin, Dennis Martin, Richard Martin-Manley, Kevor Masden, Howard Mason, Wayne Massaquoi, Siaka Masterson, Forrest Mastrogany, Nick Matheson, Eldean Matson, Gordon Matter, Dan	1968,69,70 2005,06 1942 1985 1986,87,88,89 1901 1973,75 1989 1991 1980 1943 nte2011,12,13,14 1932 2000,01 1942,44 1929,30 1953,54,55 1934,36
Manning, Ray Manson, Jason Mannino, Alfred Marchese, John Marciano, Peter Maresh, George Marsh, Rick Marshall, Ed Martens, Mike Martin, Dennis Martin, Richard Martin-Manley, Kevor Masden, Howard Mason, Wayne Massaquoi, Siaka Masterson, Forrest Mastrogany, Nick Matheson, Eldean Matson, Gordon Matter, Dan	1968,69,70 2005,06 1942 1985 1986,87,88,89 1901 1973,75 1989 1991 1980 1943 nte2011,12,13,14 1932 2000,01 1942,44 1929,30 1953,54,55 1934,36
Manning, Ray Manson, Jason Mannino, Alfred Marchese, John Marciano, Peter Maresh, George Marsh, Rick Marshall, Ed Martens, Mike Martin, Dennis Martin, Richard Martin-Manley, Kevor Masden, Howard Mason, Wayne Massaquoi, Siaka Masterson, Forrest Mastrogany, Nick Matheson, Eldean Matson, Gordon Matter, Dan Mattingly, Dave Mattison, Bryan	1968,69,70 2005,06 1942 1985 1986,87,88,89 1901 1973,75 1989 1991 1980 1943 1943 1943 1935,36 2000,01 1942,44 1929,30 1953,54,55 1975,76 1977 2004,05,06,07
Manning, Ray Manson, Jason Mannino, Alfred Marchese, John Marciano, Peter Maresh, George Marsh, Rick Marshall, Ed Martens, Mike Martin, Dennis Martin, Richard Martin-Manley, Kevor Masden, Howard Mason, Wayne Massaquoi, Siaka Masterson, Forrest Mastrogany, Nick Matheson, Eldean Matson, Gordon Matter, Dan Mattingly, Dave Mattison, Bryan Matykiewicz, Louis	
Manning, Ray Manson, Jason Mannino, Alfred Marchese, John Marciano, Peter Maresh, George Marsh, Rick Marshall, Ed Martens, Mike Martin, Dennis Martin, Richard Martin-Manley, Kevor Masden, Howard Mason, Wayne Massaquoi, Siaka Masterson, Forrest Mastrogany, Nick Matheson, Eldean Matson, Gordon Matter, Dan Mattingly, Dave Mattison, Bryan Matykiewicz, Louis	
Manning, Ray Manson, Jason Mannino, Alfred Marchese, John Marciano, Peter Maresh, George Marsh, Rick Marshall, Ed Martens, Mike Martin, Dennis Martin, Richard Martin-Manley, Kevor Masden, Howard Mason, Wayne Massaquoi, Siaka Masterson, Forrest Mastrogany, Nick Matheson, Eldean Matson, Gordon Matter, Dan Mattingly, Dave Mattison, Bryan Matykiewicz, Louis	
Manning, Ray Manson, Jason Mannino, Alfred Marchese, John Marciano, Peter Maresh, George Marsh, Rick Marshall, Ed Martens, Mike Martin, Dennis Martin, Richard Martin-Manley, Kevor Masden, Howard Mason, Wayne Massaquoi, Siaka Masterson, Forrest Mastrogany, Nick Matheson, Eldean Matson, Gordon Matter, Dan Mattingly, Dave Mattison, Bryan Matykiewicz, Louis	
Manning, Ray Manson, Jason Mannino, Alfred Marchese, John Marciano, Peter Maresh, George Marsh, Rick Marshall, Ed Martens, Mike Martin, Dennis Martin, Richard Martin-Manley, Kevor Masden, Howard Mason, Wayne Massaquoi, Siaka Masterson, Forrest Mastrogany, Nick Matheson, Eldean Matson, Gordon Matter, Dan Mattingly, Dave Mattison, Bryan Matykiewicz, Louis	
Manning, Ray Manson, Jason Mannino, Alfred Marchese, John Marciano, Peter Maresh, George Marsh, Rick Marshall, Ed Martens, Mike Martin, Dennis Martin, Richard Martin-Manley, Kevor Masden, Howard Mason, Wayne Massaquoi, Siaka Masterson, Forrest Mastrogany, Nick Matheson, Eldean Matson, Gordon Matter, Dan Mattingly, Dave Mattison, Bryan	1968,69,70 2005,06 1942 1985 1986,87,88,89 1901 1973,75 1989 1991 1980 1943 1e2011,12,13,14 1932 1935,36 2000,01 1942,44 1929,30 1953,54,55 1975,76 1977 2004,05,06,07 1952,53,54 1959,60 1985,86,87

Mayhan, Dave_____ 1978,79,80,81 Mazzeri, Marc _____1986,87,88

McBride, Daniel_



7		~ C	7 :	2	0	1	5		M	E	D	Ι
Μ	lcCa	nn, k	ίyle	_			19	998,	99	,20	00,	01
Μ	lcCa	rney	, Da	n	_				19	72,	73,	74
M	lcCa	rron,	Rile	ЭУ	_					20	13,	14
M	lcCa	rty, F rmic	aul	_						19	82,	83
M	lcCo	rmic	k, R	ya	ın				19	97,	98,	99
M	lcCu	lloud	ch, E	3ri	an				_	199	93,	94
M	lcCu	tche	n, W	۷il	lia	m	_		_	19	65,	66
M	ICDO	nald	I, Da	n	ıel				19	68,	59,	/0
M	ICDO	nne	II, Ja	ıcl	<u> </u>					10	19	48
IVI	ICDO	well	, FIO	y	u_ ,				_	104	54,.	33 61
IVI	CDC	well well	, ועט יב ו	יוי) ריי	, –		_		10	644)), (66
M	ICDC	well	Laı, ا ع	ıı)	/ _				19 10	68 i	รด	70
M	lcFn	irv A	, La) Natt	ha	١٨/					00,	, 18	90
M	lcFa	iry, N dder	ı. Wi	illi	an	— า					19	06
М	lcGi	nnis,	Ralı	oł	1	-			19	11.	12,	13
Μ	cGr	ath, (Gavi	in						20	07,	08
M	cGc	wan	. Kir	k							19	89
Μ	lcGc	wen	, Ea	rle	ē				19	03,	04,	05
M	lcGι	ıire, J	am	es							19	64
Μ	lcGv	vire,	Dan	_							19	87
M	cНı	ıah.	lam	٥٩							19	66
M	lcInt	yre,	Scot	tt						19	22,	23
M	lcKe	e, Ho	wa	rd						19	15,	16
M	lcKe	yre, e, Ho nzie,	Rol	ЭС	rt				19	47,	48,	49
M	lcKil	lip, L	ear)	۱_					19	78,	79,	80
M	lcKir	nley, nney,	Mic	ha	ael						18	94
M	lcKir	nney,	, Jer	er	ny	_		19	94,	95,	96,	97
M	ICKII	nnie,	Sila	S	_				19	65,	56,	6/
IVI	ICKII	nstry in, Ed	, Jar	116	25				10	27	19 [,]	40 20
IVI	ICLA	in, EC	וועעג	ı_	_		_		19	3/,.	ວວ,. 10	29 20
M	icLa Icla	in, M ughl	aye in 1	s la	ror	<u> </u>					19. 10	20 03
M	icLa Icl a	ughl	in C	iu Ir	יטו מב	'-			10	97	20	00
M	lcl a	ughl	in. J	יינ יינ	da 'da	n				201	07.	08
		ughl										
M	cLa	ughl	in, T	01	n			19	 74.	75.	76.	77
М	cLa	urin,	Maı	rq	ue	as				20	00,	01
Μ	сMа	urin, ahon	, Pe	te	r_			20	 01,	02,	03,	04
Μ	сMa	anus,	Gre	eg							19	68
Μ	lcMi	llan,	Cas	ey	/_						20	12
Μ	lcNe	eil, Ha ılty, J	arry	_							18	96
M	lcΝι	ılty, J	im_					19	73,	74,	75,	76
M	lcΝι	ıtt, Jr	. , M	laı	rvii	n_			20	09,	10,	11
M	lcQι	iistoi	n, Ea	arl					19	60,	61,	62
M	lead	, Che	este	r_					19	20,	21,	22
M	lead	e, Tra	avis							200	07,	09
M	leek	, Ken Jers, I	net	h	_					10	19.	54
IVI	legg	jers, I	-ran	١K	_				_	18	98,'	99
IVI	leiai	inge	r, Br ban	Id	n_					20	.ZU 1.2	14
IVI	eiei	, Nat	nan	' -	_		_			20	10,	07
IVI	leist	er, M ndez	Ma	II re			_		_	10	.10	97 70
M	اعات مالما	y, Ma	, ivia att	11 (.03	_			20	יכו ח אח	00, 14 i	7 U
M	lelo	y, 1416 y, Ch	arle	ς					20	19	ידיט 11	12
M	leltz	er, Sa	am am	_					_		19	31
M	lenc	lenh	all. L	e	lan	d					19	16
М	lenc	lenh	all, C	Ot	ho						19	15
Μ	lenz	el, Br	uce			_					19	92
Μ	erri	el, Br ck, N	ligu	el				20	03,	04,0	05,	06
Μ	lerte	en, Fr	anc	is							19	31
Μ	lerte	es, Bu	ıs _								19	41
Μ	lerz,	es, Bu Curt							19	57,	58,	59
M	lesk	imen	, Jo	n	_				19	67,	58,	69
M	leye	r, Mil	ke_					20	10,	11,	12,	13
M	leye	r, Ric	har	d	_					19	48,	50
M	leye	imen r, Mil r, Ric r, Ro	ger_				19	998,	99	,20	00,	01
IVI	leye	rs, Jo	sep	n						18	96,	9/
M	liche	el, Ph elose	il _	_		_			1.	19	/8,	80
M	iiche	elose	n, G	e	ott	_	_		19	ο9, 72	/0,	/ l
IVI	iiche	elose	n, Jo	OC	.K	_	_		19	12,	/ ろ, つへ	/4 02
IVI	IICKE	elson ens, <i>P</i>	, JOI	nr .r	۱ _		_		20	<u>Λ1</u>	.∠U!	02 04
١٧١	IICKE	:115, F	\ar0	111					∠U	UI,	UZ,	υ4

Middleton, G. M	1897
Middleton, Pete	1990
Mielke, Ernest	1958,59
Milani, James	1952
Milani, James Miles, Edmond	2003.04.05.06
Miller, Allan	1958.59
Miller, Brett	1981,82
Miller, Chris	1060
Miller, Craig	1968
Miller, Doug	1997,98,99
Miller, Glenn	
Miller, Henry	1941
Miller, James	1968,69,70
Miller, John	1932
Miller, Leo	1963,65
Miller, Mike	1988,89,90
Miller, Robert	
Miller, Scott	
Miller, Skip	
Miller, Tanner	2010 11 12 13
Millett, George	1002 02 05
Minist, George	1020,03,03
Minick, Paul	
Mitchell, Devon	
Mitchell, Levi	1969,70,71
Mitchell, Mark	
Mitchell, Robert	
Mix, Royce	1972,73
Mockmore, Charles_	1918,19
Moeaki, Tony	2005,06,07,09
Moffitt, Howard	1931,32
Mohrbacher, Stanley	1943.44
Molinaro, Ryan	2002
Molini, Jim	1076 77 78 70
Mallat Cara	_ 1970,77,76,79
Mollet, Gene	19/5
Monroe, Gordon	1966
Montgomery, Jerry_	1998,99,2000,01
Montgomery, Lew	_ 1989,90,91,92
Montgomery, Lew Montgomery, Marcus	1989,90,91,92 :1995
Montgomery, Lew Montgomery, Marcus	1989,90,91,92 :1995
Montgomery, Lew Montgomery, Marcus Moore, Dean	1989,90,91,92 :1995 1975,76,77
Montgomery, Lew Montgomery, Marcus Moore, Dean Moore, Fred	1989,90,91,92 1995 1975,76,77 1904,05
Montgomery, Lew Montgomery, Marcus Moore, Dean Moore, Fred Moore, Joseph	1989,90,91,92 5 1995 5 1975,76,77 5 1904,05 5 1940
Montgomery, Lew Montgomery, Marcus Moore, Dean Moore, Fred Moore, Joseph Moore, Robert	1989,90,91,92 1995 1975,76,77 1904,05 1940 1934
Montgomery, Lew Montgomery, Marcus Moore, Dean Moore, Fred Moore, Joseph Moore, Robert Moore, Robert H	1989,90,91,92 1995 1975,76,77 1904,05 1940 1934 1927,28
Montgomery, Lew Montgomery, Marcus Moore, Dean Moore, Fred Moore, Joseph Moore, Robert Moore, Robert H	1989,90,91,92 1995 1975,76,77 1904,05 1940 1934 1927,28
Montgomery, Lew Montgomery, Marcus Moore, Dean Moore, Fred Moore, Joseph Moore, Robert Moore, Robert H Moore, Thomas Moore, Thomas W.	
Montgomery, Lew Montgomery, Marcus Moore, Dean Moore, Fred Moore, Joseph Moore, Robert H Moore, Thomas M Moran, Terrance	
Montgomery, Lew Montgomery, Marcus Moore, Dean Moore, Fred Moore, Joseph Moore, Robert H Moore, Thomas M Moran, Terrance	
Montgomery, Lew Montgomery, Marcus Moore, Dean Moore, Fred Moore, Joseph Moore, Robert H Moore, Thomas Moore, Thomas W Moran, Terrance Moreland, David Moritz, Dave	
Montgomery, Lew Montgomery, Marcus Moore, Dean Moore, Fred Moore, Joseph Moore, Robert H Moore, Thomas Moore, Thomas W Moran, Terrance Moreland, David Moritz, Dave Morris, James	
Montgomery, Lew Montgomery, Marcus Moore, Dean Moore, Fred Moore, Joseph Moore, Robert H Moore, Thomas Moore, Thomas W Moran, Terrance Moreland, David Moritz, Dave Morris, James Morris, Melvin	
Montgomery, Lew Montgomery, Marcus Moore, Dean Moore, Fred Moore, Robert Moore, Robert H Moore, Thomas W Moore, Thomas W Moran, Terrance Moreland, David Moritz, Dave Morris, James Morris, Melvin Morrissev. Ed	
Montgomery, Lew Montgomery, Marcus Moore, Dean Moore, Fred Moore, Joseph Moore, Robert H Moore, Thomas W More, Thomas W Moran, Terrance Moreland, David Moritz, Dave Morris, James Morris, James Morrissey, Ed Morrissey, Ed	
Montgomery, Lew Montgomery, Marcus Moore, Dean Moore, Fred Moore, Joseph Moore, Robert H Moore, Thomas W More, Thomas W Moran, Terrance Moreland, David Moritz, Dave Morris, James Morris, James Morrissey, Ed Morrissey, Ed	
Montgomery, Lew Montgomery, Marcus Moore, Dean Moore, Fred Moore, Joseph Moore, Robert H Moore, Thomas W More, Thomas W Moran, Terrance Moreland, David Moritz, Dave Morris, James Morris, James Morrissey, Ed Morrissey, Ed	
Montgomery, Lew Montgomery, Marcus Moore, Dean Moore, Fred Moore, Joseph Moore, Robert H Moore, Thomas W Moran, Terrance Moreland, David Moritz, Dave Morris, James Morris, Melvin Morrissey, Ed Morrow, Diauntae Morse, Brett	
Montgomery, Lew Montgomery, Marcus Moore, Dean Moore, Fred Moore, Joseph Moore, Robert H Moore, Thomas W Moran, Terrance Moreland, David Moritz, Dave Morris, James Morris, Melvin Morrissey, Ed Morrow, Diauntae Morse, Brett Morse, Brett Morse, Melvin	
Montgomery, Lew Montgomery, Marcus Moore, Dean Moore, Fred Moore, Joseph Moore, Robert H Moore, Thomas W Morore, Thomas W Moran, Terrance Moreland, David Moritz, Dave Morris, James Morris, James Morris, Melvin Morrissey, Ed Morrow, Diauntae Morscheiser, John Morse, Brett Morton, Ray Morton, Rod	
Montgomery, Lew	
Montgomery, Lew Montgomery, Marcus Moore, Dean Moore, Fred Moore, Joseph Moore, Robert Moore, Robert H Moore, Thomas W Moran, Terrance Moreland, David Moritz, Dave Morris, James Morris, Melvin Morrissey, Ed Morrow, Diauntae Morscheiser, John Morse, Brett Morton, Ray Morton, Rod Moses, Dezman Mosley, Dennis Mosley, Eugene Moss, David Mossbrucker, Trent	
Montgomery, Lew Montgomery, Marcus Moore, Dean Moore, Fred Moore, Joseph Moore, Robert Moore, Robert H Moore, Thomas W Moran, Terrance Moreland, David Moritz, Dave Morris, James Morris, Melvin Morrissey, Ed Morrow, Diauntae Morscheiser, John Morse, Brett Morton, Ray Morton, Rod Moses, Dezman Moses, James Mosley, Dennis Mosley, Dennis Mossprucker, Trent Mott, Joe	
Montgomery, Lew Montgomery, Marcus Moore, Dean Moore, Fred Moore, Joseph Moore, Robert Moore, Robert H Moore, Thomas W Moran, Terrance Moreland, David Moritz, Dave Morris, James Morris, Melvin Morrissey, Ed Morrow, Diauntae Morscheiser, John Morse, Brett Morton, Ray Morton, Rod Moses, Dezman Moses, James Mosley, Dennis Mosley, Dennis Mossprucker, Trent Mott, Joe	
Montgomery, Lew Montgomery, Marcus Moore, Dean Moore, Fred Moore, Joseph Moore, Robert Moore, Robert H Moore, Thomas W Moran, Terrance Moreland, David Moritz, Dave Morris, James Morris, Melvin Morrissey, Ed Morrow, Diauntae Morscheiser, John Morse, Brett Morton, Ray Morton, Rod Moses, Dezman Moses, James Mosley, Dennis Mosley, Dennis Mossprucker, Trent Mott, Joe	
Montgomery, Lew	

Middleton, G. M1897 Middleton, Pete1990	Murphy, James Sr1909,10,11 Murphy, Jayme2007,08,09
Mielke, Ernest 1958,59	Murray, Daniel 2007,08,09,10
Milani, James1952	Myers, Boone2014 Myers, Brandon 2005,06,07,08
Miles, Edmond 2003,04,05,06	Myers, Brandon 2005,06,07,08
Miller, Allan 1958,59	Myers, Dennis1927,28,29
Miller, Brett 1981,82	Myers, Ed 1973,74 Myers, Harl 1892,93
Miller, Chris 1996 Miller, Craig 1968	Муегѕ, Пап 1892,93
Miller, Doug1997,98,99	-N-
Miller, Glenn1921,22,23	Naber, Mearl 1948,49
Miller, Henry1941	Nardo, Tom 2011 Narinskiy, Anton 2007,08
Miller, James1968,69,70	Narum, Carl1905
Miller, John1932	Nead, Wilbur 1937,38
Miller, Leo 1963,65 Miller, Mike 1988,89,90	Neal, Fred1890
Miller, Robert1944	Neidig, Milo1910
Miller, Scott1966,67,68	Nelson, Bruce 1999,2000,01,02
Miller, Skip1998	Nelson, Donald1934,35,36
Miller, Tanner 2010,11,12,13	Nelson, Doug 1972 Nelson, Emerson 1925,26,27
Millett, George1982,83,85	Nelson, Irvina 1928,29
Minick, Paul 1920,21,22	Nelson, Irving 1928,29 Nelson, Jeff 1990,91,92
Mitchell, Devon 1982,83,84,85 Mitchell, Levi 1969,70,71	Nelson, Jerry1969,70,72
Mitchell, Mark1994,95,96	Nelson, Mark1971
Mitchell, Robert1964	Nelson, Elmo1930,31
Mix, Royce 1972,73	Nemmers, Brett1994 Neubauer, Matt2003
Mockmore, Charles1918,19	Neuman, Scott1989
Moeaki, Tony 2005,06,07,09	Newland, Jeffrey 1966,67
Moffitt, Howard 1931,32 Mohrbacher, Stanley 1943,44	Ney, John 1910,11
Molinaro, Ryan2002	Nichol, Tom 1981,82,83,84
Molini, Jim 1976,77,78,79	Niedbala, William 1962,63
Mollet, Gene1975	Niedziela, Bruno 1942,46
Monroe, Gordon1966	Nielsen, Nick 2010,11,12 Nielsen, Tyler 2008,09,10,11
Montgomery, Jerry_ 1998,99,2000,01	Niemann, Ben 2014
Montgomery, Lew 1989,90,91,92	Niemann, Ben 2014 Niland, John 1963,64,65
Montgomery, Marcus1995 Moore, Dean1975,76,77	Niles, Jerry 1938,45
Moore, Fred1904,05	Noard, Galen 1967,68
Moore, Joseph1940	Noble, Dudley1950,51
Moore, Robert1934	Nocera, John 1956,57,58
Moore, Robert H 1927,28	Noonan, Karl1963,64,65 Nordman, Gerald1949,51
Moore, Thomas 1959,60	Nordmann, Don2010
Moore, Thomas W1931,32,33	Norgaard, Jens 1938,39
Moran, Terrance 1953,54 Moreland, David 1964,65,66	Norton, Donald1957,58,59
Moritz, Dave1981,82,83	Norvell, Jay1985
Morris, James 2010,11,12,13	Nourse, Craid 1964
Morris, Melvin1967,68,69	Novack, Gerald 1958,59 Nugent, Clement 1922
Morrissey, Ed	Nubent, Lee1917
Morrow, Diauntae2008 Morscheiser, John2002	
Morse, Brett 2007,08,09,10	-0-
Morton, Ray1898,99,1900	Oakes, Dave 1978,79,80,81 Oberland, Jared 2008
Morton, Rod1977,78,79	O'Brien, Kelly 1981,82,84,85
Moses, Dezman2007	O'Brien, Willis1909,10,11
Moses, James 1964,65	Ochiltree, H. E1902
Mosley, Dennis 1976,77,78,79	Ochoa, Ramon 2002,03
Mosley, Eugene 1959,60 Moss David 1965	Odems, Demo 1993,94,95,96
Moss, David 1965 Mossbrucker, Trent 2008,12	O'Donnell, Jerry 1965,66
Mott, Joe 1985,86,87,88	Ogiego, Mitchell1958 O'Hara, Richard1964,65
Moylan, Devan 2004,05,06,07	O'Hare, Cody 1998,99,2000,01
Mulherin, Mick 1992,93,94,95	Olejniczak, Jason 1990,91,92,93
Mullen, Scott1998,99,2000	Olejniczak, Lon 1979,80,82,83
Muller, John 1969,70,72	Oliver, Chris 1998,99,2000,01
Mulligan, Terry 1964,65,66 Mullins, Michael 1965	Olsen, Seth 2005,06,07,08
Murphy, Bernard1904,05,07	Olson, Forrest1923,24,26
Murphy, Dave 1985,86	Olson, Glenn 1936,37,38 Olszta, Daniel 2005,06,07
Marphy, Dave 1303.00	
Murphy, George 1986,87,88,89 Murphy, James Jr 1938,39,40	O'Meara, Paki 2007,08,09,10

Oostendorp, John	1992
Orne, Woody	2011
Ortlieb, Jon	1994,95,96
Osby, Don	1969,70,71
Osmaloski, Ted	1934,35,36
Ott, Drew	2013,14
Otte, M. Lowell	1922,23,24
Otto, J. Robert	1941
Ousley, Bobby	1972,74

Otte, M. Lowell	
Otto, J. Robert	
Ousley, Bobby	1972,74
-P-	
Pace, Mario	
Page, Bernard	
Pagel, Derek	1000 2000 01 02
Palladino, Sam	1076 77 78 70
Palmer, Bart	
Palmer, Chris	1999
Palmer, Critis	1992,93
Palmer, George Palmer, John	1952
Pairrier, John	1,00,00
Pape, Oran	1928,29
Paquette, Peter	1966,67
Parker, Guerdon	
Parker, William	
Parkin, Leland	
Parleman, Stanford_	
Parsons, Charles	1912,13,14
Parsons, Lawrence _	1932
Paschal, Marcus	2003,04,05,06
Patterson, Cornelius	1966,67
Patyk, John	1977
Paulsen, Joseph	1948,49,50
Paulson, Steve	
Payne, O. J	
Pedersen, Jim	
Pekar, Jim	1980,81
Peiffer, Warren	1972,73,75
Pellegrino, Orlando_	
Pence, Lawrence	1898
Penaluna, Robert	1941,42
Penney, Rick	1972,73,75
Penney, Steve	1969,70,71
Penningroth, Walter	1911,13
Perkins, William	1960,61,62
Perrin, Delbert	1940,50
Perrine, James	1908
Perry, Dayton	1960,61,62
Perry, Travis	
Person, George	
Person, Nate	
Petersen, Ronald	
Petersen, Ross	
Peterson, Frank	1917
Peterson, Hap	1982,83,84,85
Peterson, Tariq	1997,98,99
Petrzelka, Matt	1977.78.79.80
Pettit, Kenneth	1938.39.40
Phillips, Cy	2005
Phillips, Eddie	1980 81 82 83
Phillips, Mark	1974 75
Phillips Michael	1967.68
Phillips, Michael Phillips, Robert A	1951 52 53
Phillips, Robert	1946 47 48
Pickens, Derrick	
Pioreo Charlos	1056 57
Pierce, Charles	1930,37
Pierce, Frank	ו ל,טל,לססו
Pignatelli, Carl	1927,29
Pipkins, James	1987,88
Piro, Doug Plate, Scott	1000.01.03.03
Playe, Masse	1990,91,92,93
Plewa, Macon	2013,14
Ploen, Ken	1954,55,56
Podolak, Charles	19/0,/1
Podolak, Ed	1966,67,68



Poholsky, Tom	1096 97 99 90
Politic Filelia	1900,07,00,09
Polite, Eddie	1984
Pollio, Henry	2000
Polly, Ed Poluga, Cheter	1988,89,90,91
Poluga, Cheter	1938
Porter Ro	1002 03 04
Porter, Bo Porter, David	1992,93,94
Porter, David	2000,01,02
Pospisil, Scott	1999
Postler, Austin	2008
Postler, Austin Postler, Paul	1079 70 90 91
rostiei, raui	_ 13/0,/3,00,01
Powell, Damond	2013,14
Powell, William	1968
Powers, Howard	1895
Powers Milton	1889 90
Powers, Milton Poynton, Jim	1007,00
Poynton, Jim	1907,00,09
Prasse, Erwin	1937,38,39
Prater, Shaun	2008,09,10,11
Prescott, Robert	1956.57.58
Price, Derek	1994,93
Price, Ken	1968,/0
Pritchard, Irving Pryor, Richard	1893
Prvor. Richard	1984.85.86
Pryor, Shalor	1007
F1 yo1, 31 aloi	199/
Pryor, Terrance	
Pugh, Jevon	2007
Puk, J. J	1986.87
Pudder, Emery	1060.61
rudder, Efficiy	1900,01
Purdy, Matt	
Pyles, Arthur	1917,19
_	
-Q-	
Quartaro, Nick	1974,75,76
Quast, Brad	1086 87 88 80
Quest, Matt	1992,93
-R-	
Radloff, Fred	
Raih, David	2002
Raih, David	2002
Raih, David Raitt, Travis	2002 1998
Raih, David Raitt, Travis Randolph, Alvin	2002 1998 1964,65
Raih, David Raitt, Travis Randolph, Alvin Rath, Gordon	2002 1998 1964,65 1920
Raih, David Raitt, Travis Randolph, Alvin Rath, Gordon_ Rathjen, Wil	2002 1998 1964,65 1920 2014
Raih, David Raitt, Travis Randolph, Alvin Rath, Gordon_ Rathjen, Wil	2002 1998 1964,65 1920 2014
Raih, David Raitt, Travis Randolph, Alvin Rath, Gordon_ Rathjen, Wil	2002 1998 1964,65 1920 2014
Raih, David Raitt, Travis Randolph, Alvin Rath, Gordon Rathjen, Wil Rathke, Scott Reardon, Bill	2002 1998 1964,65 1920 2014 2001 1993,94,95,96
Raih, David Raitt, Travis Randolph, Alvin Rath, Gordon Rathjen, Wil Rathke, Scott Reardon, Bill Reardon, Jerry	
Raih, David Raitt, Travis Randolph, Alvin Rath, Gordon Rathjen, Wil Rathke, Scott Reardon, Bill Reardon, Jerry Reardon, Kerry	
Raih, David Raitt, Travis Randolph, Alvin Rath, Gordon Rathjen, Wil Rathke, Scott Reardon, Bill Reardon, Jerry Reardon, Kerry Recher, David	
Raih, David Raitt, Travis Randolph, Alvin Rath, Gordon Rathjen, Wil Reardon, Bill Reardon, Jerry Reardon, Kerry Recher, David Redman, Matt	
Raih, David Raitt, Travis Randolph, Alvin Rath, Gordon Rathjen, Wil Reardon, Bill Reardon, Jerry Reardon, Kerry Recher, David Redman, Matt	
Raih, David	
Raih, David Raitt, Travis Randolph, Alvin Rath, Gordon Rathjen, Wil Rathke, Scott Reardon, Bill Reardon, Jerry Reardon, Kerry Recher, David Redman, Matt Reed, Ronald Reedquist, Lawrence Rees, Bob Reichardt, Doug Reichardt, Bill Riechow, Garet Reichow, William Reid, Brad Reiff, Riley Reilly, Jim Reilly, Mike Reinhardt, Franklin	
Raih, David Raitt, Travis Randolph, Alvin Rath, Gordon Rathjen, Wil Rathke, Scott Reardon, Bill Reardon, Jerry Reardon, Kerry Recher, David Redman, Matt Reed, Ronald Reedquist, Lawrence Rees, Bob Reichardt, Doug Reichardt, Bill Riechow, Garet Reichow, William Reid, Brad Reiff, Riley Reilly, Jim Reilly, Mike Reinhardt, Franklin	
Raih, David Raitt, Travis Randolph, Alvin Rath, Gordon Rathjen, Wil Rathke, Scott Reardon, Bill Reardon, Jerry Reardon, Kerry Recher, David Redman, Matt Reed, Ronald Reedquist, Lawrence Rees, Bob Reichardt, Doug Reichardt, Bill Riechow, Garet Reichow, William Reid, Brad Reiff, Riley Reilly, Jim Reilly, Mike Reinhardt, Franklin	
Raih, David Raitt, Travis Randolph, Alvin Rath, Gordon Rathjen, Wil Rathke, Scott Reardon, Bill Reardon, Kerry Recher, David Redman, Matt Reed, Ronald Reedquist, Lawrence Rees, Bob Reichardt, Doug Reichardt, Bill Riechow, Garet Reichow, William Reid, Brad Reiff, Riley Reilly, Jim Reilly, Mike Reiners, Randy Reischl, Matt	
Raih, David Raitt, Travis Randolph, Alvin Rath, Gordon Rathjen, Wil Rathke, Scott Reardon, Bill Reardon, Kerry Recher, David Redman, Matt Reed, Ronald Reedquist, Lawrence Rees, Bob Reichardt, Doug Reichardt, Bill Riechow, Garet Reichow, William Reid, Brad Reiff, Riley Reilly, Jim Reilly, Mike Reiners, Randy Reischl, Matt	
Raih, David Raitt, Travis Randolph, Alvin Rath, Gordon Rathjen, Wil Rathke, Scott Reardon, Bill Reardon, Jerry Reardon, Kerry Recher, David Redman, Matt Reed, Ronald Reedquist, Lawrence Rees, Bob Reichardt, Doug Reichardt, Bill Riechow, Garet Reichow, William Reid, Brad Reiff, Riley Reilly, Jim Reilly, Mike Reinhardt, Franklin Reiners, Randy Reischl, Matt Reisen, Jacob Reisner, Allen	
Raih, David	
Raih, David Raitt, Travis Randolph, Alvin Rath, Gordon Rathjen, Wil Rathke, Scott Reardon, Bill Reardon, Kerry Recher, David Redman, Matt Reed, Ronald Reedquist, Lawrence Rees, Bob Reichardt, Doug Reichardt, Bill Riechow, Garet Reichow, William Reid, Brad Reiff, Riley Reilly, Jim Reilly, Jim Reilly, Jim Reiners, Randy Reischl, Matt Reisen, Jacob Reisner, Allen Reister, Harold Renn, Tom Repass, Maurice Restelli, William Revak, Tom Reynolds, Robert Ricciardulli, Tony Rice, George Rice, Harry	2002 1998 1964,65 1920 2014 2001 1993,94,95,96 1970,71,72 1968,69,70 1962,63,64 1997 1916,17,18 1928,29 1990,91,92 1974,75 1949,50,51 1953,54,55 1977,87,9 2009,10,11 1985,86,87,88 1966,263 1965 1997,98,99 1995,96,97,98 2012 2007,08,09,10 1951,52 1976,77,79 1910 1964,65 2003 1947 1980 1995,52,53
Raih, David	2002 1998 1964,65 1920 2014 2001 1993,94,95,96 1970,71,72 1968,69,70 1962,63,64 1997 1916,17,18 1928,29 1990,91,92 1974,75 1949,50,51 1953,54,55 1977,87,9 2009,10,11 1985,86,87,88 1966,263 1965 1997,98,99 1995,96,97,98 2012 2007,08,09,10 1951,52 1976,77,79 1910 1964,65 2003 1947 1980 1995,52,53

Richards, Joe	1933,34
Richardson, Burt Richardson, Dace	1991
Richardson, Dace	2005,06,09
Rickards, Robbertto	1999,2000
Riddle, Fred	
Ridley, Sean	1987
Rigg, George Rigney, Frank	1055 56 57
Rightrup Keith	1907
Rigtrup, Keith Riley, Donald	1949.50.51
Riley, Tom	1980
Rinderknecht, Reed	1991
Ringer, William	1960
Ritchie, Joe Roberson, Ernie	1971
Roberson, Ernie	1971,72,73
Roberts, Fred	
Roberts, Jay	1962,63
Roberts, Jermire Robertson, Cornelius _	2002,03
Robinson Adam	2009 10
Robinson, Adam Robinson, Damien	1993 94 95 96
Robinson, Derreck	2001.02.03.04
Robinson, Leonard	
Robshaw, James	1962
Robshaw, James Roby, Reggie	1979,80,81,82
Rockwood, Merle	1904,05,06
Rodawig, Don	1925
Rodgers, Matt	
Roehlk, Jon	1980,81,82,83
Rogers, Alexander	1930,31
Rogers, Alfred Rogers, Brad	2010 11 12
Rogers, Felton	1960.61
Rogers, Lonnie	1961.62.63
Rogers, Matt	1998
Rogge, George	1929,30
Roland, Charles	1965,66
Rollins, Brian	1971,72,73
Rollins, Vernon	1995,96,97,99
Romano, Todd	1992,93,94,95
Romey, Richard	1923,24,25
Rook, Robert Roos, Nate	
Rose, Bill	
Rose, Derek	1996,97,98
Rose, Kenneth	1944
Ross, Bill	1978
Ross, Thomas	1966
Roth, Matt	2001,02,03,04
Rothwell, Eric Roussell, Mark	2003
Roussell, Mark	1992,93,94
Rowell, Chris Ruck, Fred	2008,09
Rudock, Jake	
Rudolph, John	
Ruhland, Matt	1988.89.90
Rusk, Tom	1975,76,77,78
Runta, Jerry	1977
Runta, Jerry Russell, Fred	2001,02,03
Russo, Robert	1960
Ryan, Karlin	1963,64,65
Ryan, Ron	
Ryther, Bryan	2006
-S-	
Sabers, Michael	
Saidat, Ed	1998,99
Salter, Bob	1973,74,75
Sambo, Mike	1974,77
Sampson, Martin	1889,90
Samuelson, Loe Sandeman, Colin	1931,32 2007 08 00 10
Janucinan, Colli	,, ,00,03,10

Richards, Joe	1933,34	Sanford, Allen	_ 1889,90,91,92	Shumpert, Don	
Richardson, Burt	1991	Sangster, James	1950,51	Shuttleworth, V. Cra	ven _
Richardson, Dace	2005,06,09	Sangster, William	1943	Sibert, Mike	
Rickards, Robbertto _		Sansen, Oliver	1929,30,31	Siberts, Frank	
Riddle, Fred	1962.63	Santos, Moses	1988,89,90,91	Sibery, Donald	
Ridley, Sean		Sapp, Benny		Signor, Austin	
Rigg, George	1892	Sash, Tyler	2008.09.10	Simmons, Don	
Rigney, Frank	1955 56 57	Saunders, Eddie	1972	Simmons, Eric	
Rightrup Keith	1997	Saunders, Mike		Simmons, Marques	
Rigtrup, Keith Riley, Donald	10/0 50 51	Sawin, John	1059.50	Simmons, Ozzie	
Dilay Tara	1000			Similions, Ozzie	
Riley, Tom	1980	Sawyer, Emmett		Simms, Dave	
Rinderknecht, Reed _		Sawyer, Prince	1892,93,94	Simons, Obern	
Ringer, William	1960	Scanlon, George	1918	Simonsen, Todd	
Ritchie, Joe	1971	Scantlebury, Wilbur _		Simpson, Gary	
Roberson, Ernie		Schaefer, Alan	1970,71	Sims, Bob	
Roberts, Fred	1927,28,29	Schammel, Francis		Sims, Damian	2
Roberts, Jay	1962,63	Schenk, Albert	1966,68	Sims, Ken	19
Roberts, Jermire	2002,03	Scherff, Brandon	_ 2011,12,13,14	Sindlinger, Mark	19
Robertson, Cornelius	1983	Schick, Dave	1975	Sistrunk, Dwight	
Robertson, Cornelius Robinson, Adam	2009,10	Schick, Dave Schilling, Scott	1978,79,80	Six, Norman	
Robinson, Damien		Schirmer, John	1923.24.25	Skelley, lke	
Robinson, Derreck	2001 02 03 04	Schleusner, Vincent _	1927 28	Skillett, Jeff	1
Robinson, Leonard	1803	Schlicher, Kyle	2004.05.06	Skogman, Kyle	
Robshaw, James	1063			Skogilian, kyle	1
Doby Doggio	1070 00 01 02	Schlickman, Greg	1022	Skradis, Bryan	'
Roby, Reggie		Schmidt, Christian	1026.27	Slatter, Duke	'
Rockwood, Merle	1904,05,06	Schmidt, Marvin	1926,27	Slattery, Joe	
Rodawig, Don	1925	Schmidt, Rick	1984,85,86	Sleeper, Colin	
Rodgers, Matt		Schmitt, Bob	1987,88	Slowik, Eric	
Roehlk, Jon	_ 1980,81,82,83	Schneidman, Herman_	1932,34	Slutzker, Scott	1
Rogers, Alexander	1930,31	Schnoor, Marcus	2002,03,05	Smeltzer, Charles _	
Rogers, Alfred	1893	Schooley, Philip	1965	Smiley, Keaton	
Rogers, Brad	2010,11,12	Schoonover, Bill	1970,71	Smith, Arthur	
Rogers, Felton	1960,61	Schuette, Alan	1969	Smith, Bob	
Rogers, Lonnie	1961,62,63	Schultz, Bill		Smith, Cameron	
Rogers, Matt	1998	Schultz, Dan	1976	Smith, Chris	2
Rogge, George		Schulze, Andrew	2007.08.09.10	Smith, Don	
Roland Charles	1965.66	Schuster, Joe	1983 84 86 87	Smith, Earl	
Roland, Charles Rollins, Brian	1071 72 73	Schweizer, Edsel	1000,04,00,07	Smith, Frederick	
Pollins Vornan	1005 06 07 00	Schweizer, Luser	1002.04.05	Smith Cavin	
Rollins, Vernon	_ 1995,96,97,99	Schwin, Frederick	1903,04,03	Smith, Gavin	
Romano, Todd		Schwind, Mike	1992	Smith, John	
Romey, Richard		Scott, Doug	1991	Smith, John James	
Rook, Robert	1933	Scott, Homer	1916,18	Smith, Leroy	
Roos, Nate	2005	Scott, William	1958	Smith, Narty	
Rose, Bill	1970	Sears, Rod	1976,77	Smith, Nelson	
Rose, Derek		Secl, William	1933,34,35	Smith, Paul	
Rose, Kenneth	1944	Seidel, Aaron	1907,08	Smith, P. B Smith, Robert	
Ross, Bill		Seidel, Earl	1905	Smith, Robert	19
Ross, Thomas	1966	Sennott, Tim	1983,84,85	Smith, Sean	
Roth, Matt	2001.02.03.04	Senters, Travis		Smith, Tevaun	
Rothwell, Eric	2003	Serama, Ted		Smith, Tom	
Roussell, Mark		Sessi, Geno		Smith, William	
Rowell, Chris		Sether, Scott	1002 03	Smith, Willie Ray	
Ruck, Fred	1040 50 51	Saro Dominick	1057	Snider, Herman	
Pudock lake	1 5,0 6,5 74 1	Sgro, Dominick	2004 05 06 07		
Rudock, Jake	2013,14	Shada, Adam	_ 2004,05,06,07	Snook, Gary	
Rudolph, John	198/	Shakoor, Damani		Snyder, Robert	
Ruhland, Matt		Shambaugh, George		Sobieski, Ben	
Rusk, Tom		Shaw, Cedric		Sodergren, Chuck_	
Runta, Jerry	1977	Shaw, Sedrick		Soliday, Jason	
Russell, Fred	2001,02,03	Shay, Zach	1998	Solomon, Clinton _	
Russo, Robert	1960	Sheehan, Dan	1943,45	Solomon, Richard _	
Ryan, Karlin	1963,64,65	Sheeler, Ernie	1975,76,77	Somodi, Richard	
Ryan, Ron	1988,90	Sheets, Wallace		Sorensen, Robert _	
Ryther, Bryan	2006	Sheldon, Thad	1998,99	Spaan, James	
		Shelton, Adolphus		Spading, Kyle	
-S-		Sherlock, Kevin		Spanjers, Peter	
Sabers, Michael	2007,08	Sherman, Matt	1004 05 06 07	Speaker, John	
Saidat, Ed		Charman Dalant	_ 177 4 ,75,76,7/	Speaker, John	
Salter, Bob	1973.74.75	Sherman, Robert	1902,03	Spearman, Reggie	
Sambo, Mike		Shipanick, Donald		Spievey, Amari	
Sampson, Martin		Shoaf, James		Spitzig, Kevin	
Samuelson, Loe	1031 37	Shoener, Harold		Spranger, Mark	
		Shoener, Herbert	1946,47	Spurbeck, Wayne _	
Sandeman, Colin	2007,00,03,10	Shrader, ?	1898	Staak, John	
Sanders, Bob	_ ∠000,01,02,03	Shuck, Terry	1954,55	Staggs, Steven	
		-	_		

	2010 12 12
Shumpert, Don	2010,12,13
Shuttleworth, V. Crav	/en1920,21,22
Sibert, Mike	1992
Siberts, Frank	1900,01,02
Sibery, Donald	1967,69
Signor, Austin	
Simmons, Don	
Similions, Don	201.4
Simmons, Eric	2014
Simmons, Marques_	2004,05
Simmons, Marques_ Simmons, Ozzie	1934,35,36
Simms, Dave	1970,71,72
Simons, Obern	1945
Simonsen, Todd	1978 79 80 81
Simpson, Gary	1903,04,03
Sims, Bob	19/1,/2
Sims, Damian	2004,05,06,07
Sims, Ken	1983,84,85,86
Sindlinger, Mark	1983,84,85,86
Sistrunk, Dwight	1986.87
Six, Norman	105455
Skelley, Ike	
Skillett, Jeff	1988,89,90,91
Skogman, Kyle	1970,72,73
Skradis, Bryan Slater, Duke	1977,78,79,81
Slater, Duke	1918.19.20.21
Slattery, Joe	1008 00
Sleeper, Colin	2011,12
Slowik, Eric Slutzker, Scott	1991
Slutzker, Scott	1992,93,94,95
Smeltzer, Charles	1890
Smiley, Keaton	1985,86,88
Smith, Arthur	1889.90
Smith, Bob	1940,47
Smith, Cameron Smith, Chris	2000
Smith, Chris	2000,01,02,03
Smith, Don	1926,27
Smith, Earl	1953,54,55
Smith, Frederick	1937 38
Smith, Gavin	
Sitiitii, Gaviii	2013
Smith, John	19/6
Smith, John James _	1946
Smith, Leroy	1989,90,91
Smith, Narty	1973
Smith Nelson	1944.45
Smith, Nelson Smith, Paul	1925.26
Contable D.D.	1923,20
Smith, P. B	1001
	1901
Smith, Robert	1901 1983,84,85,86
Smith, Sean	1901 1983,84,85,86 1988,90
Smith, Sean	1901 1983,84,85,86 1988,90
Smith, Sean Smith, Tevaun	1901 1983,84,85,86 1988,90 2012,13,14
Smith, Sean Smith, Tevaun Smith, Tom	1901 1983,84,85,86 1988,90 2012,13,14 1969
Smith, Sean Smith, Tevaun Smith, Tom Smith, William	
Smith, Sean Smith, Tevaun Smith, Tom Smith, William Smith, Willie Ray	
Smith, Sean Smith, Tevaun Smith, Tom Smith, William Smith, Willie Ray Snider, Herman	
Smith, Sean Smith, Tevaun Smith, Tom Smith, William Smith, Willie Ray Snider, Herman	
Smith, Sean Smith, Tevaun Smith, Tom Smith, William Smith, Willie Ray Snider, Herman Snook, Gary Snyder, Robert	
Smith, Sean Smith, Tevaun Smith, Tom Smith, William Smith, Willie Ray Snider, Herman Snook, Gary Snyder, Robert	
Smith, Sean Smith, Tevaun Smith, Tom Smith, William Smith, Willie Ray Smider, Herman Snook, Gary Snyder, Robert Sobieski, Ben	
Smith, Sean Smith, Tevaun Smith, Tom Smith, William Smith, Willie Ray Snider, Herman Snook, Gary Snyder, Robert Sobieski, Ben Sodergren, Chuck	
Smith, Sean Smith, Tevaun Smith, Tom Smith, William Smith, Willie Ray Snider, Herman Snook, Gary Snyder, Robert Sobieski, Ben Sodergren, Chuck	
Smith, Sean Smith, Tevaun Smith, Tevaun Smith, William Smith, Willie Ray Snider, Herman Snook, Gary Snyder, Robert Sobieski, Ben Sodergren, Chuck Soliday, Jason Solomon, Clinton	
Smith, Sean Smith, Tevaun Smith, Tevaun Smith, William Smith, Willie Ray Snider, Herman Snook, Gary Snyder, Robert Sobieski, Ben Sodergren, Chuck Soliday, Jason Solomon, Clinton Solomon, Richard	
Smith, Sean Smith, Tevaun Smith, Tevaun Smith, William Smith, Willie Ray Snider, Herman Snook, Gary Snyder, Robert Sobieski, Ben Sodergren, Chuck Soliday, Jason Solomon, Clinton	
Smith, Sean Smith, Tevaun Smith, Tevaun Smith, William Smith, Willie Ray Snider, Herman Snook, Gary Snyder, Robert Sobieski, Ben Sodergren, Chuck Soliday, Jason Solomon, Clinton Solomon, Richard Somodi, Richard	
Smith, Sean Smith, Tevaun Smith, Tevaun Smith, William Smith, Willie Ray Snider, Herman Snook, Gary Snyder, Robert Sobieski, Ben Sodergren, Chuck Soliday, Jason Solomon, Clinton Solomon, Richard Somodi, Richard Sorensen, Robert	
Smith, Sean Smith, Tevaun Smith, Tom Smith, William Smith, Willie Ray Snider, Herman Snook, Gary Snyder, Robert Sobieski, Ben Sodergren, Chuck Soliday, Jason Solomon, Clinton Solomon, Richard Somodi, Richard Sorensen, Robert Spaan, James	
Smith, Sean Smith, Tevaun Smith, Tom Smith, William Smith, Willie Ray Snider, Herman Snook, Gary Snyder, Robert Sobieski, Ben Sodergren, Chuck Soliday, Jason Solomon, Clinton Solomon, Richard Somodi, Richard Sorensen, Robert Spaan, James	
Smith, Sean Smith, Tevaun Smith, Tevaun Smith, Tom Smith, William Smith, Willie Ray Snider, Herman Snook, Gary Snyder, Robert Sobieski, Ben Sodergren, Chuck Soliday, Jason Solomon, Clinton Solomon, Richard Somodi, Richard Sorensen, Robert Spaan, James Spading, Kyle Spanjers, Peter	
Smith, Sean Smith, Tevaun Smith, Tevaun Smith, Tom Smith, William Smith, Willie Ray Snider, Herman Snook, Gary Snyder, Robert Sobieski, Ben Sodergren, Chuck Soliday, Jason Solomon, Clinton Solomon, Richard Somodi, Richard Sorensen, Robert Spaan, James Spading, Kyle Spanjers, Peter	
Smith, Sean Smith, Tevaun Smith, Tevaun Smith, Tom Smith, William Smith, William Smith, William Snider, Herman Snook, Gary Snyder, Robert Sobieski, Ben Sodergren, Chuck Soliday, Jason Solomon, Clinton Solomon, Richard Somodi, Richard Sorensen, Robert Spaan, James Spading, Kyle Spanjers, Peter Speaker, John Spearman, Reggie	
Smith, Sean Smith, Tevaun Smith, Tevaun Smith, Tom Smith, William Smith, William Smith, William Snider, Herman Snook, Gary Snyder, Robert Sobieski, Ben Sodergren, Chuck Soliday, Jason Solomon, Clinton Solomon, Richard Somodi, Richard Sorensen, Robert Spaan, James Spading, Kyle Spanjers, Peter Speaker, John Spearman, Reggie	
Smith, Sean Smith, Tevaun Smith, Tevaun Smith, Tom Smith, William Smith, William Smith, Willie Ray Snider, Herman Snook, Gary Snyder, Robert Sobieski, Ben Sodergren, Chuck Soliday, Jason Solomon, Clinton Solomon, Richard Somodi, Richard Sorensen, Robert Spaan, James Spading, Kyle Spanjers, Peter Speaker, John Spearman, Reggie	
Smith, Sean Smith, Tevaun Smith, Tevaun Smith, Tom Smith, William Smith, William Smith, William Smith, William Snook, Gary Snyder, Robert Sobieski, Ben Sodergren, Chuck Soliday, Jason Solomon, Clinton Solomon, Richard Somodi, Richard Sorensen, Robert Spaan, James Spading, Kyle Spanjers, Peter Speaker, John Spearman, Reggie Spievey, Amari Spitzig, Kevin	
Smith, Sean Smith, Tevaun Smith, Tevaun Smith, Tom Smith, William Smith, William Smith, Willie Ray Snider, Herman Snook, Gary Snyder, Robert Sobieski, Ben Sodergren, Chuck Soliday, Jason Solomon, Clinton Solomon, Richard Somodi, Richard Sorensen, Robert Spaan, James Spading, Kyle Spanjers, Peter Speaker, John Spearman, Reggie Spievey, Amari Spitzig, Kevin Spranger, Mark	
Smith, Sean Smith, Tevaun Smith, Tevaun Smith, William Smith, William Smith, William Smith, William Snider, Herman Snook, Gary Snyder, Robert Sobieski, Ben Sodergren, Chuck Soliday, Jason Solomon, Clinton Solomon, Richard Somodi, Richard Sorensen, Robert Spaan, James Spading, Kyle Spanjers, Peter Speaker, John Spearman, Reggie Spievey, Amari Spitzig, Kevin Spranger, Mark Spurbeck, Wayne	
Smith, Sean Smith, Tevaun Smith, Tevaun Smith, Tom Smith, William Smith, William Smith, Willie Ray Snider, Herman Snook, Gary Snyder, Robert Sobieski, Ben Sodergren, Chuck Soliday, Jason Solomon, Clinton Solomon, Richard Somodi, Richard Sorensen, Robert Spaan, James Spading, Kyle Spanjers, Peter Speaker, John Spearman, Reggie Spievey, Amari Spitzig, Kevin Spranger, Mark	

Stanton, James	1895 96
Stanzi, Ricky	2008 09 10
Station, Larry	1082 83 84 85
Stauss, William	1940 41 42
Stearnes, Robert	1051 52 53 54
Stech, Roger	1074 75 77
Steen, Grant	2000 01 02 02
Steinbach, Eric	1000 2000 01 02
Steinbrecher, Kyle	2011
Steinke, Dan	1974
Stemlar, Tom Stepanek, Richard	1067.60.60
Stephens, Roger	1943
Stevenson, Mike	1978
Stewart, Tony	1987,88,89,90
Stewart, Walter	
Stiles, Frank	1891,92
Stockdale, Matt	1998,99,2000,01
Stoik, Tony	1969
Stoltenberg, Walter_	1904
Stoops, Bobby	1979,80,81,82
Stoops, Mark	
Stoops, Mike	1981,83,84
Streff, Jack	
Strobel, Dave	1981,82,84
Stross, Trey	2006,07,08,09
Stutsman, Isaac	1907,08
Stutsman, John	1931,32
Suchy, Donald	1954,55,56
Suchomel, Todd	1980
Suess, Phil	1978,79,80
Sullivan, Eddie	1982
Sullivan, Robert	1946
Sullivan, Tim	1967,68,70
Sunderman, Frank _	1971,72
Swain, Garv	1965
Swaney, Harold Swanson, Jack	1931.33
Swanson, Jack	2009.10.11.12
Swartzendruber, Dor	nald 1950.51
Swedberg, Rodger _	1953.54.55
Swenson, Roger	1968
Swift, Jim	1976 77 78 79
Sykes, Joseph	1918 20
Synhorst, John	1918
Szykowny, Matthew	1960 61 62
Jeynovity, Matthew	1,000,01,02
-Т-	

-Т-	
Tarpinian, Jeff	2007,08,09,10
Tate, Drew	
Taylor, Miles	2014
Taylor, Tyrone	1986
Tedore, John	1946,47,48
Terrell, Charles	1903
Terrell, Henry	1943
Terry, Ryan	1992,93,94
Teyro, George	1932,33,34
Theer, Richard	1956,57
Thein, Rob	1996,97,98,99
Thiele, Richard	
Thigpen, Eric	1995,96,97,98
Thomas, Brice	1928,29
Thomas, Charles	1895,96
Thomas, Floyd	1910
Thomas, John	1977
Thomas, Sidney	1972,73,74
Thomas, Steve	1986,87
Thompson, Arthur	
Thompson, Dale	
Thompson, George	1920,21,22
Thompson, Rich	
Thorson, Sherwyn	1959,60,61
Thurtle, Philp	
Tillison, Lance	2007,08,10

Tippett, Andre	1979,80,81
Titley, Michael	
Tobin, Matt	
Tofson, Duane	
Tollefson, Charles	1938,39,40
Tomasetti, Barry	
Tompkins, Nelson	
Tompras, George	
Towle, ?	
Towner, John	1949,50,51
Townsend, James	2004
Townsend, Orville	
Trappe, Christoph	
Traynor, John	
Traynor, Pete	2000,01,02
Treadway, Olen	1957,58,59
Trickey, Ben	
Trickey, James	
Trickey, Kenneth	
Trinca-Pasat, Louis	
Triplett, Dave	
Triplett, Orle	1916
Trippeer, Kyle	1998,2000
Tucker, Donald	
Tunnell, Emlen	
Tupper, William	
Turici, Richard	1961,62
Turner, Austin	1949,50,51
Turner, Dave	1988,90,91
Turner, Milton	
Turner, Stephen	
Tyrrell, William	
Tyson, Demetrius	

-U-

Ucman, Joseph _	1964
Uhlenhake, Clay	1979,80,81,82
Uknes, Charles _	1942
Urban, Albert	1942
Urchek, Mark	1972
Ure, Samuel	1892
Uselman, Joe	2000,01
Usinowicz, Paul_	1965,66,67

-V-

-v-	
Vacanti, Sam	1942
Van Briesen, B. J.	1999
Van Buren, William	1955,60,61
Vande Walle, Curtis	1965
VandeBerg, Matt	2013,14
Vandenberg, James _	2009,10,11,12
Vandervelde, Julian _	2007,08,09,10
Vang, Scott	1990
Van Meter, Harold	
VanOosterhout, Peter_	1892,93
Van Sloten, Brett	2010,11,12, 13
Vazquez, Steve	1975,76,77,78
Veit, Eugene	1956,57
Velicer, Ted	1989,90,91,92
Verba, Ross	
Vincent, Eddie	1953,54,55
Vlasic, Mark	1984,85,86
Vollenweider, Henry _	
Voltmer, Carl	1926
VonLackum, Herman _	1911,12
VonLackum, John	1917
Vrieze, Jon	1983,84,85,86

-W-

1935,36

__1995

Willey, Dan __

_ 1975,76

1973,74,75

_1976,77,78

Wagler, Scott_

Wagnen, Dave_

Wagner, Steve_

Wahls, Jason _

Walding, Lynn_

Walker, Cornelius	1934,35,36
Walker, David Walker, James Walker, James C	2003,05
Walker, James	1939,40,41
Walker, James C	1895,96,97
Walker, James H	1902
Walker, Marion	1956
Walker, Steve	19/3,/4
Wallace, Robert	1962
Wallace, Tom	1968
Walsh, Jordan Walters, Rod	2012,13,14 1072 72 7 <i>4</i> 75
Wanket, Tony	_ 1972,73,74,73 1083 8 <i>1</i>
Ward, Brian	
Ward, Ryan	2014
Ward, Tom	1987.88
Ward, Tom Warner, Joseph	1898,99,1900
Warrington, John	1930
Warrington, John Waschek, Jim	1971,72,73
Washburn, Roy Washington, Lester	1905,06
Washington, Lester	1972,73,74
Washington, Nate	1973,75,76
Watkins, David Watkins, Travis	1960,61
Watkins, Travis	1987,88,89
Watters, Bert	1899,1900,03
Waugh, Harry Webb, Brad	1943
Webb, Brad	_ 1978,79,80,81
Webb, Chris	1993,94
Webb, Cloyd	1,02,63
Webb, Ivory	1980,81
Webb, Scott Webber, Harold	2000,01,02 102 <i>4</i>
Wooks Soth	1934
Weeks, Seth Wegher, Brandon	2009
Wehrle, Roger	1963
Weiland, Frank	1901
Weires, Bill	1985
Weisman, Mark	2012,13,14
Weiss, Leven	_ 1976,77,78,79
Weller, Wendell	1945
Welk, Steve	1973
Wellington, Rod	1973,74,75
Wells, Mike	_ 1990,91,92,93
Welsh, Sean	2014
Welt, Anthony	1964
Wendling, Mike	
Werner, Jon	1991
Wessels, Ladd Wester, Herb	1989 1004 05 06 07
Westhoff, Jeff	1904,03,00,07
Weston Lee	1965
Weston, Lee Westra, Peter	1927 28 29
Wheatley, Austin	1997,98,99
Whipka, Joe	1970
Whipka, Joe Whisler, Bill	1959,60,61
Whitaker, Matt	1990,91,92
White, Edward H.	1904
White, Edward S.	1893
White, Ike	1971,72,73
White, J. D White, Jason	1989
White, Jason	2009,10,11
White, Roy Wiegmann, Casey	1904,05,07
Wiegmann, Casey	1993,94,95
Wiegmann, Roger	
Wienke, John	2011,12
Wiese, Marlin Wildeman, Parker	1964
wilder Cliffa	1993,1994
Wilker Troy	
Wilkins Glop	1989
Wilkins, Glen Willcox, Alex	1903 2004 05 07
Willer, James	200 7 ,03,07 1920
Willet, James	

Williams, Chester	1960
Williams, Dan	2001
Williams, Dwayne	1979,80
Williams, Fred	1898
Williams, Hermon	
Williams, Jerry	
Williams, Joel	1960,61
Williams, John	
Williams, Lranzie	
Williams, Louis	1962.63.64
Williams, Reggie	1994.95
Williams, Richie	2005
Williams, Samuel 1	898 99 1900 01
Williams, Tony	
Williams, Virgil	1959
Willis, Joe	1076 77
Willia Franch	19/0,//
Willis, Ernest Willock, Richard	1005.06.07
Willock, Richard	1995,96,97
Wilson, Marcus Wilson, Max	2006
wilson, wax	1913,14,15
Wilson, Paul Wilson, Robert	2005
Wilson, Robert	1949,50,51
Wilson, Steve	
Wilson, Vincent	1999
Windauer, Bill	1969,70,72
Winslow, Donald	_ 1944,47,48,49
Winton, James	1960,62
Winston, Nate	1974,75,76
Wirth, Dan	_ 1984,85,86,87
Wischmeier, Robert _	1944
Wise, Brian	_ 1988,89,90,91
Wojan, Steve	1974,76,77
Woodard, Ralph	_ 1945,47,48,49
Woodard, Richard	1944,46,47,48
Woodhause, Donald A	. 1949,50
Woodhouse, Donald E	. 1949
Woodland, Tom	1978
Woods, LeVar	1998,99,2000
Woolston, Frank	1891.92
Worthy, Kevin	2000.01.02.03
Wozniak Ben	1978.79
Wozniak, Ben Wright, Anthony	1986 87 88 89
Wright, Ben	1964
Wright, Benson	1801
Wright, Charles	1807
Wyatt, Bernie	1050 60 61
Wydii, bernie	1016
Wyland, Guido	1916
-Y-	
Yacullo, Mike	1981 <i>.</i> 82
Yamini, Bashir	
Yanda, Marshal	2005.06
Yauck, Robert	1960.61
Yegge, John Paul	1926.27
Yelton, Bob	1920,27
Yocom, Brandt	1972 74 75
Voder Scott	1007
Your lames	1040 41 42

_____1940,41,42

2005,06,07

___ 1926,27

__1971

_1943

_2014

1997

_1947

_1960

_1892

1963,64

_2009,10,11

Youel, James _ Young, Albert ___

Young, Earl ___

Young, Harry_

Zaun, Drew

Zaehringer, Paul ___

Zdzienicki, Chris_

Zender, Robert ___

Ziolkowski, Robert _

Zollman, Philip ___

Zusevics, Markus_

_1977,78,79

Zinn, Donald__



Kinnick Stadium, home for the Iowa football team, served its 85th season of hosting Hawkeve football games in 2014. One of the 25 largest college owned stadiums in the nation and one of college football's finest facilities, Kinnick Stadium is routinely filled on Saturdays each fall.

A two-year, \$90 million restoration and renovation project for the stadium was completed prior to the start of the 2006 season. The project, which was the largest such undertaking ever for lowa athletics, included an entirely new south end zone and a new press and hospitality facility. The end zone project, which included new locker rooms, training room and media facilities for the Hawkeye football team on game days, was completed prior to the 2005 season. The Paul J. Brechler Press Box, a completely new four-level press and hospitality facility, opened for the 2006 season. The facility extends the full length of the west side of the stadium. It includes 47 private viewing suites and over 1,000 club seats.

The renovation also provided a new entry plaza (Krauss Family Plaza) to the south entrance, wider seats throughout most of the stadium, new and upgraded restroom facilities and concession areas, and an upgraded sound system. It also raised the official capacity of Kinnick Stadium to 70,585.

lowa draws sellout crowds for a majority of all home games, including 63 of the last 79 games over the last 13 seasons. Iowa had a sellout streak of 36 straight games snapped in its 2008 home finale vs. Purdue (Nov. 15, 2008).

The Hawkeyes annually rank among the top 25 schools in the nation in home attendance. Iowa ranked 22nd in home attendance in 2014 with its average of 67,512. Big Ten Conference football games in 2014 drew over 6.3 million fans, setting a singleseason record while surpassing six million fans for the third straight year. The Big Ten annually ranks first or second nationally in home attendance.

Construction on the original 53,000-seat stadium was completed Oct. 5, 1929, at a cost of \$497,151.42. Original construction took six months, but it has undergone several facelifts since. Seats were added to the south end zone in 1956, raising the capacity to 60,000. The north end zone was enclosed and capacity increased to 66,000 prior to the 1983 season. With three more expansion projects completed since, Kinnick now seats 70,585. Kinnick Stadium has 20 miles of bleacher seats and is 79 rows high on each side.

Beside the expansions, an artificial surface was installed in 1972. That carpet was replaced in 1981. Prior to the 1989 season a natural grass playing field, Prescription Athletic Turf, was installed. The playing surface was replaced with new sod prior to the 1997 season and during the 2005 season.

The playing surface was replaced prior to the 2009 season, this time with state-of-theart Field Turf. Permanent practice lights were installed prior to the 2012 season.

The original five floor press box was constructed in 1958 at a cost of \$490,628.62, and was located between the 25 yard lines on the west side of the stadium. Between 1995 and 1999, the Kinnick Stadium press box underwent a \$3 million improvement and renovation project, which included the addition of 18 private viewing suites and the remodeling of all five levels. The original press box was demolished in December, 2005.

Spectators attending home games of the Iowa Hawkeyes enjoy all the benefits of watching a game on television, thanks to the installation of all new and expanded video boards and scoreboards prior to the 2013 season. The \$9 million upgrade included large scale, HD video display units, which offer spectators live game action, instant replays and other features. In addition to the expanded main board in the south end zone, two additional video boards and a video ribbon were added to the south end zone. The sound system renovation was completed prior to the 2014 season.

Kinnick Stadium has a rich history, beginning with a 46-0 Hawkeye win over Monmouth in the facility's first game. The Hawkeyes tied Illinois 7-7 in the dedication game Oct. 19, 1929.

In 1972, the name was changed from Iowa Stadium to Kinnick Stadium in honor of Iowa's 1939 Heisman Trophy winner, Nile Kinnick. His No. 24 jersey was retired by the school because of his success as a scholarathlete at the University.

Iowa's all time record in Kinnick Stadium is 269-177-15. lowa's longest home winning streak of 22 games spanned the 2002 to 2005 seasons. The Hawkeyes have had 11 undefeated home seasons, including both 2003 and 2004. Iowa posted a 6-1 home record in 2002, 2008, 2009 and 2011.

The school's all-time home total attendance record was set in 2006 (494.095 fans) and matched in both 2010 and 2011. The average per game record (70,585) was established in 2005 and matched in 2006. 2007, 2010 and 2011. lowa's record season attendance mark for all games is 905,840 set in 1990, a 75,487 per game average.

Kinnick Stadium Attendance

Year-Ry-Year

Year-By-Year				
	Home	Home_	_Season _	Season
Year_	Total	_Avg	_ Total	_Avg.
1934 _				
1935 _	_ 84,000 _ 116,000	_23,200 _	_ 193,000	_24,125
1936	_64,000	16,000	186,200	_23,275
	64,000			
	129,500_			
1940			262,730	_32,837
_	_ 88,200	29 400	199,539	
	_ 110,400			
	_ 41,200			
	_ 42,200			
1046	_ 64,100 _ 197,811	_10,023 _ 20.563	204101	
	_ 197,811_ _ 187,844			_42,688
_	_212,708_			
	218,021	_43,604 _	_ 356,352	
1950 _	_222,921_			
1951 _	_ 157,883_			_43,618
	_ 181,164			
	_ 211,109			
	_ 245,421_			_54,623
1955 _	_201,072_	_50,268 _	_ 545,025	_60,558
	_ 306,478_			
1957 _	203,709_	_50,927_	500,856	_55,651
1958 _	329,673_	_54,912_	630,262	_63,026
1959 _	279,400_	_55,880_	518,894	_57,655
1960 _	_264,100_	_52,820_		_56,288
1961	290,250_			
	230,200			
			483,697	
1965	263,700	_52,740 _		_51,319
_	_ 278,628_			
	241,993			
	211,555 <u></u> 294,126			
_	_ 204,120 _ 301,287		- '	<i>- '</i>
1970		_30,216		
_	_ 240,043 _ 233,150			
	220,833			
_	_217,846_		_ 616,884	,
1974 _	_ 291,600_		_ 571,185	_51,926
1975 _	_320,690_	_53,448 _	_ 531,319	_48,302
1976 _	_267,327_	_53,465 _		_55,853
1977 _	_377,410_		_ 651,869	_59,261
_	_ 319,289_			_54,116
1979 _	_ 358,245	_59,708		_61,326
1980 _	_ 359,750	_59,958_	_ 668,008	_60,728
1981 _	_ 360,381_	_60,064	_ 801,550	_66,796
1982 _	_ 297,766	_59,553 _	_ 692,455	_57,705
1983 _	_330,610_	_66,122 _	_ 879,338	_73,278
1984 _	396,784_	_66,131	764,793	_58,830
1985 _	396,773_	_66,129	827,795	_68,983
1986 _	*472,041	_67,434_	852,604	_71,050
1987 _	_338,500_	_67,700_	769,187	_59,168
_	406,200_			_59,476
1989	406,200_	_67,700 _		_61,834
1990	_414,349_	_69,058	*905,840	_*75,487
1991	420,424_	_70,071 _	772,358	_64,363
_	_ 420,234	_70,039		_66,419
	_ 403,842_			_62,207
1994	_ 409,516			_62,876
1774 _	_ 102,510_	_55,255_	_ 071,037	_02,070

Kinnick Stadium Attendance

	Year-By-Year - Continued				
	Home HomeSeason _Season				
Year_	Total	_Avg	_ Total	Avg.	
1995 _	_410,226_	_68,371	_ 804,265	_67,022	

1995 _ 410,22668,371 _ 804,265 _67,0)22
1996 _ 416,42569,404 _ 741,004 _61,7	750
1997 _ 405,78867,631 _ 824,701 _68,7	725
1998 _ 409,98168,330 _ 644,541 _58,5	595
1999 _ 380,78663,464 _ 711,744 _64,7	704
2000 _ 366,73761,123 _ 688,495 _57,3	375
2001 _ 387,98764,665 _ 687,476 _57,2	290
2002 _ 452,49864,643 _ 872,788 _67,1	138
2003 _ 460,58465,798 _ 896,753 _68,8	391
2004 _ 422,38270,397 _ 896,171 _74,6	581
2005 _ 423,510*70,585 831,425 _69,2	285
2006 _ 494,095*70,585 846,690 _65,1	130
2007 _ 423,510*70,585 814,403 _67,8	367
2008 _ 491,18670,169 _ 834,519 _64,1	194
2009 _ 491,49970,214 _ 913,813 _70,2	293

*indicates lowa record. No attendance figures were kept for the 1929-1933 and 1937 seasons.

2014 _ 472,584__67,512 _ 762,818 _58,678

Largest Home Crowds *Following 1990 expansion*

Attend.	Opponent	Date
70,585	Iowa State	9/13/14
70,585	Michigan State	11/12/11
70,585	Michigan	11/5/11
70,585	Indiana	10/22/11
70,585	Northwestern	10/15/11
70,585	Louisiana-Monroe	9/24/11
70,585	Pittsburgh	9/17/11
70,585	Tennessee Tech	9/8/11
70,585	Ohio State Michigan State	11/20/10
70,585	Michigan State	10/30/10
70,585	Wisconsin	10/23/10
70,585	Penn State	10/2/10
70,585	Ball State	9/25/10
70,585	Iowa State	9/11/10
	Eastern Illinois	
70,585	Minnesota	11/21/09
70,585	Northwestern	11/7/09
70,585	Indiana	10/31/09
70,585	Michigan	10/10/09
70,585	Arizona	9/19/09
	Penn State	
70,585	Wisconsin	10/18/08
70,585	Northwestern	9/27/08
70,585	Iowa State	9/13/08
70,585	FL International	9/6/08
70,585	Maine	8/30/08
	Western Michigan	
	Minnesota	
	Michigan State	
70,585	Illinois	1013/07
	Indiana	
70,585	Syracuse	9/8/07
70,585	Wisconsin	11/11/06
70,585	Northwestern	11/4/06

70,585	Northern Illinois	10/28/06
70,585	Purdue	10/7/06
70,585	Ohio State	9/30/06
	Iowa State	9/16/06
70,585		9/2/06
	Minnesota	11/19/05
70,585	Michigan	10/22/05
70,585	Indiana	10/15/05
70,585	Illinois	 10/1/05
70,585		9/17/05
	Ball State	
70,397	Wisconsin	
70,397	Purdue	
70,397	Ohio State	10/16/04
70,397	Michigan State	 10/2/04
	lowa State	9/11/04
70,397	Kent State	9/4/04
70,397	Minnesota	11/15/03
70,397	Illinois	11/1/03
70,397	Illinois Penn State	10/25/03
70,397	Michigan	
70,397	Arizona State	
70,397	Wisconsin	11/2/02
70,397	lowa State	9/14/02
70,397	Michigan	10/27/01
70,397	lowa State	
70,397	Nebraska	
70,397	Wisconsin	10/24/98
70,397	Northwestern	10/24/98 10/10/98
70,397	Michigan	
70,397	lowa State	
70,397	Purdue	
70,397	Illinois	
70,397	Northwestern	11/9/96
70,397	Ohio State	10/26/96
	Michigan State	
70,397	lowa State	10/3/90 0/1//06
70,397 70,397	Illinois	
70,397	Penn State	10/4/93 10/21/05
70,397	Northern Iowa	0/0/05
70,397	Michigan	10/1/94
70,397	Iowa State Illinois	9/10/94
70,397	IIIINOIS	10/16/93
	Penn State	
	Ohio State	
	Purdue	
	Wisconsin	
	lowa State	
	Miami (FL)	
70,389	Iowa State	9/22/90

Largest Home Crowds

Prior to 1990 expansion

Attend	_ Opponent	Date
67,700	Minnesota	11/25/89
67,700	_ Illinois	11/4/89
67,700	Michigan	10/21/89
67,700	Michigan State	10/7/89
67,700	Tulsa	9/30/89
67,700	_ Oregon	
67,700	Ohio State	11/12/88
67,700	Northwestern	11/5/88
67,700	Michigan	10/15/88
67,700	Wisconsin	
67,700	lowa State	9/24/88
67,700	_ Colorado	9/17/88
67,700		
67,700	Indiana	10/31/87
67,700	Purdue	
67,700	Michigan State	10/3/87
67,700	_ Kansas State	9/26/87
67,700	Wisconsin	
67,700	_ Iowa State	9/13/86

Largest Home Crowds

Prior to 1983 expansion

Attend	Opponent	Date
60,160	Nebraska	9/12/1981
60,150	Wisconsin	10/21/1961
60,145	Iowa State	9/27/1980
60,114	Purdue	11/7/1981
60,103	Michigan State_	11/21/1981

Largest Road Crowds

Attend.	Opponent	Date
112,784		
111,496	Michigan	_10/26/02
111,428	Michigan	9/25/04
110,923	Michigan	_10/21/06
109,316	Penn State	9/26/09
108,951	Penn State	10/6/07
108,247	Penn State	9/28/02
108,062	Penn State	_10/23/04
106,505	Michigan	_10/18/97
106,192	Michigan	10/3/92
105,915	Michigan	_10/17/81
105,897		
*105,611	Washington	1/1/82
105,517	Michigan	_10/20/90
105,455	Ohio State	_11/14/09
105,423	Michigan	10/2/93
105,406	Michigan	_10/17/87
105,225	Ohio State	9/24/05
105,044	Ohio State	_10/18/03
104,617	Michigan	_10/29/77
104,559	Michigan	_10/22/83
103,497	Penn State	
*103,292	UCLA	1/1/86
*101,273	Washington	1/1/91
	California	1/1/59
*97,126	Oregon State	1/1/57

*Rose Bowl



Individual

Scoring	41	
-	30	by Mike Northington, Purdue, 11/3/73
		by Mike Northington, Purdue, 11/3/73
		by Jeff Skillett vs. Cincinnati, 9/15/90
		by David Fuess, Tulsa, 9/30/89
Rushing		
		by Sean Glover, Indiana, 10/14/95
		by Tavian Banks vs. Tulsa, 9/13/97
TDs	5	by Mike Northington, Purdue, 11/3/73
Passing		
_	60	by Scott Mullen vs. Indiana, 10/23/99
Accompts		by Eric Hunter, Purdue, 11/17/90
Completions		by Blake Powers, Indiana, 10/15/05
		by Gino Torretta, Miami (FL), 9/5/92
		by Fred Riddle vs. Indiana, 10/12/63
		by Chuck Long vs. Northern Illinois, 9/21/85
Interceptions		by Gary Snook vs. N. Carolina St. , 11/20/65
Receiving		
Catches	14	by Dan Bitson, Tulsa, 9/30/89
Yards	235	by Dan Bitson, Tulsa, 9/30/89
TDs	4	by Ed Hinkel vs. Minnesota, 11/19/05
Total Offense		
		by Scott Mullen vs. Indiana, 10/23/99
		by Scott Mullen vs. Indiana, 10/23/99
*TDR		by Brad Banks vs. Northwestern, 11/2/02
		by Chuck Long vs. Michigan State, 10/5/85
		by Chuck Long vs. Northern Illinois, 9/21/85
		by Mike Northington, Purdue, 11/3/73
	5	by Fred Riddle vs. Indiana, 10/12/63

 $^{{\}it *indicates touch downs responsible for}$

Team		
Scoring		
Points	70	_ vs. Utah State, 9/28/57
		vs. Utah State, 9/28/57
	10	vs. Texas-El Paso, 9/27/86
PATs	9	vs. Cincinnati, 9/15/90
FGs		
Rushing		
Attempts	82	_ vs. South Dakota, 10/5/40
		by Minnesota, 10/28/34
TDs	9	vs. Cincinnati, 9/15/90
Passing		
		_ vs. Indiana, 10/23/99
		_ vs. Indiana, 10/23/99
Yards	575	vs. Northwestern, 10/8/83
		vs. Northern Illinois, 9/21/85
Interceptions	. 7	vs. North Carolina State, 11/20/65
Total Offense		
		by Notre Dame, 10/5/68
Yards	713	vs. Northwestern, 10/8/83
Miscellaneous		
First Downs	_ 36	vs. Washington State, 9/27/69
Penalty Yards	145	by Notre Dame, 11/22/52
Longest Plays		
		by Eddie Vincent vs. Purdue, 11/6/54
Pass	95_	by Brad Banks to Dallas Clark,
		vs. Purdue, 10/5/02
		by Bob Longley vs. Oregon, 10/29/49
Kickoff Return	100	
		vs. Notre Dame, 11/25/61
		by Rod Woodson, Purdue, 11/15/86
Fumble Return	84	by Dayton Perry vs. Purdue, 10/22/60
		by Jim Walker vs. Wisconsin, 10/12/40
Blk FG Return	87_	by LeVar Woods vs. Northern Illinois,
		9/18/99
Punt	96	by George O'Brien, Wisconsin,
		10/18/52
Field Goal	57	by Lee Pistor, Arizona, 9/24/77



NOTE: The lowa football records and best performances, compiled by the lowa Athletic Communications Office, begin with the 1939 season, commonly called the "Modern Era" of Big Ten and NCAA athletics. **Throughout the records section, players listed in bold face are current lowa players.**

Scoring		Touchdowns	
Points		Game	4 on five occasions
Game	_ 24 on nine occasions		(last by Shonn Greene vs. Wisconsin, 10/18/2008)
	(last by Shonn Greene vs. Wisconsin, 10/18/2008)		20 by Shonn Greene, 2008
Season	120 by Shonn Greene, 2008	Career	₋ 33 by Tavian Banks, 1994-97
	120 by Nate Kaeding, 2002		33 by Sedrick Shaw, 1993-96
Career	_ 373 by Nate Kaeding, 2000-03		
		Receiving	l
Kicking Points		Receptions	
	_ 17 by Kyle Schlicher at Minnesota, 11/13/2004	Game	13 by Kevin Kasper at Ohio State, 10/30/1999
	_ 120 by Nate Kaeding, 2002		13 by Nick Bell at Indiana, 10/29/1988
Career	_ 367 by Nate Kaeding, 2000-03	1	82 by Marvin McNutt, Jr., 2011
			82 by Kevin Kasper, 2000
Touchdowns		Career	174 by Kevonte Martin-Manley, 2011-14
	4 on nine occasions	1	
	(last by Shonn Greene vs. Wisconsin, 10/18/2008)	Yards Gained	
	_ 20 by Shonn Greene, 2008		256 by Quinn Early vs. Northwestern, 11/7/1987
	_ 36 by Tavian Banks, 1994-97		1,315 by Marvin McNutt, Jr., 2011
cons. carries	_ 3 by Aaron Greving vs. Kent State, 9/1/2001	Career	2,861 by Marvin McNutt, Jr., 2008-2011
Field Goals		Touchdowns	
	5 by Kyle Schlicher at Minnesota, 11/13/2004		4 by Ed Hinkel vs. Minnesota, 11/19/2005
	_ 21 by Kyle Schlicher, 2004		4 by Quinn Early vs. Northwestern, 11/7/1987
	21 by Rob Houghtlin, 1987		12 by Marvin McNutt, Jr., 2011
Career	_ 67 by Nate Kaeding, 2000-03	Career	28 by Marvin McNutt, Jr., 2008-2011
	_ 22 by Nate Kaeding, 2001-02	Carcer	20 by Mai VIII McNatt, 31., 2000 2011
	- , 3,	Dessins	
FG Attempts		Passing	
Game	_ 5 by Mike Meyer vs. Northern Illinois, 9/01/2012	Attempts	CO by Coott Mullon va Indiana 10/22/1000
	5 by Mike Meyer at Indiana, 11/06/2010	Game	60 by Scott Mullen vs. Indiana, 10/23/1999
	5 by Kyle Schlicher at Minnesota, 11/13/2004	Coacon	60 by Chuck Hartlieb vs. Indiana, 10/29/1988 460 by Chuck Hartlieb, 1988
	_ 30 by Rob Houghtlin, 1987		_ 1,203 by Chuck Hartileb, 1986 _ 1,203 by Chuck Long, 1981-85
Career	_ 83 by Nate Kaeding, 2000-03	Career	1,203 by Chuck Long, 1981-83
DAT 44 I		Completions	
PATs Made			44 by Chuck Hartlieb vs. Indiana, 10/29/1988
	9 on two occasions		288 by Chuck Hartlieb, 1988
	(last by Zach Bromert vs. Iowa State, 9/20/1997)		782 by Chuck Long, 1981-85
	_ 57 by Nate Kaeding, 2002	Consecutive	22 by Chuck Long vs. Indiana, 1984
	_ 167 by Nate Kaeding, 2000-03 _ 122, Mike Meyer, 2010-13		
consecutive	_ 122, Mike Meyer, 2010-13	Completion Pe	rcentage
DAT Attompts		Game	_100 by Brad Banks (10-10) vs. Northwestern, 11/09/2002
PAT Attempts	0 on six accasions		67.1 by Chuck Long (216 of 322), 1984
Gairie	_ 9 on six occasions (last by Zach Bromert vs. Indiana, 10/25/1997)		65.0 by Chuck Long (782 of 1,203), 1981-85
Season	_ 58 by Nate Kaeding, 2002		
	_ 169 by Nate Kaeding, 2002- _ 169 by Nate Kaeding, 2000-03	Yards Gained	
Career	_ 109 by Nate Raeding, 2000-05		558 by Chuck Hartlieb vs. Indiana, 10/29/1988
Duching		Season	₋ 3,738 by Chuck Hartlieb, 1988
Rushing		Career	₋ 10,461 by Chuck Long, 1981-85
Attempts	42 by Codrick Chause Michigan State 10/7/1005		
	_ 42 by Sedrick Shaw vs. Michigan State, 10/7/1995 _ 316 by Sedrick Shaw, 1995	Touchdowns	
			7 by Chuck Hartlieb vs. Northwestern, 11/7/1987
Caleel	_ 837 by Sedrick Shaw, 1993-96		27 by Chuck Long, 1985
Yards Gained		Career	₋ 74 by Chuck Long, 1981-85
	_ 314 by Tavian Banks vs. Tulsa, 9/13/1997	D F(C :	(-in 1070)
	_ 1,850 by Shonn Greene, 2008	Pass Efficiency	
	_ 4,156 by Sedrick Shaw, 1993-96		157.63 by Ricky Stanzi, 2010
	_ , ,	Career	155.53 by Brad Banks, 2001-02



Total Offense

rds		

Game_____ 516 by Chuck Hartlieb vs. Indiana, 10/29/1988

Season_____ 3,530 by Chuck Hartlieb, 1988

Career _____ 10,254 by Chuck Long, 1981-85

Punt Returns

Number

9 by Nile Kinnick vs. Indiana, 10/7/1939 Game

Season_____ 40 by Ramon Ochoa, 2003 Career _____ 124 by Peter Marciano, 1986-89

Yards Returned

Game_____ 201 by Nile Kinnick vs. Indiana, 10/7/1939

Season_____ 495 by Ramon Ochoa, 2003 Career _____ 1,102 by Tim Dwight, 1994-97

Touchdowns

Game 2 by Kevonte Martin-Manley vs. W. Michigan, 9/21/2013

Season_____ 3 by Tim Dwight, 1997

Career 5 by Tim Dwight, 1994-97

Kickoff Returns

___ 9 by Tim Dwight vs. Ohio State, 10/28/1995 Game

Season_____ 43 by Earl Douthitt, 1973 Career _____ 78 by Earl Douthitt, 1972-74

Yards Returned

Game_____ 187 by Sid Thomas vs. Michigan State, 11/23/1974

Season_____ 994 by Earl Douthitt, 1973 Career _____ 1,762 by Earl Douthitt, 1972-74

Touchdowns

Game______1, on several occasions

(last by Jordan Cotton vs. Penn State, 10/20/12)

____ 1, on several occasions

(last by Jordan Cotton vs. Penn State, 10/20/12)

Career _____ 2 by Derre1l Johnson-Koulianos, 2009 and 2010

2 by Kahlil Hill, 1998 and 2000

Punting

Number

Game_____ 16 by Nile Kinnick vs. Notre Dame, 11/11/1939

#Season_____ 86 by Ryan Donahue, 2007 Career _____ 272 by Jason Baker, 1997-00

Yards

Game_____ 731 by Nile Kinnick vs. Notre Dame, 11/11/1939

Season_____ 3,533 by Ryan Donahue, 2007

Career _____ 11,304 by Jason Baker, 1997-00

Game (min. 4) _ 55.8 by Reggie Roby vs. Nebraska, 9/12/1981

Season_____ 49.8 by Reggie Roby, 1981

Career 45.4 by Reggie Roby, 1979-82

- - Bia Ten Record

Interceptions

- NI	۱		ᆫ	
IV		m	n	e

Game___ _ 3, Tyler Sash at Iowa State, 9/12/2009

*3, Grant Steen at Indiana, 10/19/2002

8 by Lou King, 1981 Season_

8 by Nile Kinnick, 1939

18 by Devon Mitchell, 1982-85 Career

18 by Nile Kinnick, 1937-39

Return Yards

Season 203, Tyler Sash, 2009 Career _____ 392, Tyler Sash, 2008-10

Touchdowns

2 by B.J. Lowery vs. Western Michigan, 9/21/13 Game____

2 by B.J. Lowery, 2013 Season____ 2 by Christian Kirksey, 2012

2 by Micah Hyde, 2010 2 by Tom Knight, 1995 2 by Plez Atkins, 1995

___ 3 by Tom Knight, 1992, 1994-96

Tackles

Number

Game_____ 29 by Dave Clement vs. Oregon State, 9/19/1970

Season_____ 171 by Andre Jackson, 1972

Career _____ 492 by Larry Station, 1982-85

Solos

_____ 18 by George Davis vs. Minnesota, 11/17/1984

Season_____ 105 by Tom Rusk, 1977

Career _____ 308 by Larry Station, 1982-85

Assists

Game_____ 22 by Dave Clement vs. Oregon State, 9/19/1970

Season_____ 88 by Andre Jackson, 1972

Career _____ 220 by James Morris, 2010-13

For Loss

6 (23 yds.) by Leroy Smith vs. Ohio State, 11/2/1991 Season_____ 25 (93 yds.) by Jonathan Babineaux, 2004

Career _____ 79 (409 yds.) by Jared DeVries, 1995-1998

For Loss (yardage)

Game_____ 53 (4 tackles) by Ron Geater vs. Purdue, 10/25/1991

Season_____ 153 (20 tackles) by Andre Tippett, 1980

Career _____ 409 (79 tackles) by Jared DeVries, 1995-1998

QB Sacks

Game_____ 5 (21 yds.) by Leroy Smith vs. Ohio State, 11/2/1991

Season_____ 18 (101 yds.) by Leroy Smith, 1991

Career _____ 43 (323 yds.) by Jared DeVries, 1995-1998

Blocked Kicks

Game	2 by Kenny Iwebema vs. Syracuse, 9/8/2007
	2 by Kenny Iwebema vs. Illinois, 10/1/2005
	2 by Sean Considine at Iowa State, 9/13/2003
	2 by Maurea Crain vs. Minnesota, 11/21/1992
	2 by Merton Hanks vs. Wyoming, 12/30/1987
Coacon	2 by Prian Wico 1001

Season_____ 3 by Brian Wise, 1991

3 by Merton Hanks, 1990

Career ______ 7 by Merton Hanks, 1987-90

^{* - -} ties NCAA record for a linebacker



Scoring

Points

Game_____ 70 vs. Utah State, 9/28/1957 Season_____ 484 in 2002

Per game_____ 48.5 in 1890

Touchdowns

Game 10 vs. Texas-El Paso, 9/27/1986 10 vs. c __ 60 in 2002 10 vs. Utah State, 9/28/1957

Season

Field Goals

Game_____ 5 at Minnesota, 11/13/2004 5 vs. Washington, 12/29/1995 5 vs. Washington, 12/29/19 Season______ 21 in 2004, 2002 and 1987

PATs Made

Game_____ 9 vs. lowa State, 9/20/1997 9 vs. Cincinnati, 9/15/1990

___ 57 in 2002 Season____

Rushina

Attempts

Game____ 82 at Minnesota, 11/2/1968 82 vs. South Dakota, 10/5/1940 Season_____ 607 in 1984

Yards Gained

Game_____ 517 vs. Minnesota, 11/19/1983 Season_____ 2,784 in 2002

Per game_____ 255.4 in 1958

Yards/Attempt

Game_____ 11.0 vs. Minnesota, 11/19/1983 Season_____ 5.3 in 1997

Touchdowns

Game_____ 9 vs. Cincinnati, 9/15/1990 Season______ 38 in 1990

Passing

Attempts

Game_____ 62 at Indiana, 10/29/1988

Season______ 470 in 1988

Completions

Game_____ 44 at Indiana, 10/29/1988 Season_____ 290 in 1988

Completion Percentage

Game_____ 1.000 (12-12) vs. Northwestern, 11/9/2002 Season______ .657 (276-420) in 1985

Yards Gained

Game_____ 584 at Northwestern, 11/7/1987 Season_____ 3,796 in 1987

Per game_____ 300.9 in 1985

Touchdowns

Game_____ 7 at Northwestern, 11/7/1987 Season______ 30 in 1985

Total Offense

Plays

Game_____ 101 at Minnesota, 11/2/1968

Season 971 in 1987

Yards Gained

Game_____ 713 vs. Northwestern, 10/8/1983

Season_____ 5,647 in 1983

Per game 470.6 in 1983

First Downs

Number

Game_____ 36 vs. Washington State, 9/27/1969

Season_____ 284 in 1985

Per game_____ 23.7 in 1985

Kickoff Returns

Number

Season_____ 64 in 1973

Yards Returned

Season______ 1,381 in 1973 Per return _____ 29.0 in 1941

Punt Returns

Number

Season___ ___ 48 in 2003

Yards Returned

Season_____ 636 in 1997 Per return ____ 17.0 in 1940

Punting

Number

____ 16 vs. Notre Dame, 11/11/1939 Game

Season_____ 87 in 2007

Yards

Game_____ 731 vs. Notre Dame, 11/11/1939 Season______ 3,551 (87 punts, 40.8 avg.) in 2007

Yards/Punt

Game_____ 55.8 vs. Nebraska, 9/12/1981

Season_____ 45.5 in 1981



Scoring

Points

Game______ 0 on 50 occasions (last vs. Ball State, 9/25/2010)

Season_____ 5 in 1899

Per game_____ 0.6 in 1899

Touchdowns

Game 0 on 62 occasions

(last vs. Western Michigan, 9/21/2013)

(last vs. W 1 in 1899 Season____

Rushing

Attempts

____ 17 at Purdue, 11/18/1989 Game

Season_____ 362 in 1955

Yards Gained

Game_____ (-73) at Purdue, 11/18/1989

Season_____ 950 in 1937 Per game_____ 79.7 in 1981

Yards/Attempt

Game_____ (-4.2) at Purdue, 11/18/1989

Season______ 2.4 in 1981

Touchdowns

Game_____ 0 on many occasions

(last at Purdue, 11/9/2013)

Season______ 1 in 1899

Passing

Attempts

Game 1 vs. South Dakota, 10/5/1940

1 at Notre Dame, 10/27/1945

Season____ 62 in 1944

Completions

Game_____ 0 on many occasions

2 vs. Georgia Tech, 1/5/2010 2 vs. Purdue, 10/24/1992 2 vs. Michigan State, 10/3/1987

Season_____ 19 in 1944

Completion Percentage

Game______ .000 on many occasions

.200 vs. Michigan State, 10/3/1987

Season______ .270 in 1941

Yards Gained

Game_____ (-7) vs. Notre Dame, 10/23/1948

Season_____ 365 in 1941 Per game_____ 45.6 in 1941

Touchdowns

Game_____ 0 on many occasions (last vs. LSU, 1/01/2014)

Season_____ 0 on many occasions

First Downs

Number

Game_____ 2 vs. South Dakota, 10/5/1940

2 vs. Nebraska, 11/4/1944

Season_____ 67 in 1937

Per game_____ 8.4 in 1937

Tackles

For Loss

Game______ 16 vs. Northwestern (-92 yards), 11/16/1991 Season_____ 114 in 1995

OB Sacks

Game_____ 9 at Purdue (-74 yards), 11/18/1989 Season____ 61 in 1991

Turnovers

Interceptions

Game_____ 7 vs. Wisconsin, 11/13/1982

Season_____ 23 in 2008 (13 games)

23 in 1987 (13 games)

23 in 1986 (12 games)

Fumbles Recovered

Game_____ 7 at Purdue, 10/1/1949

Season_____ 26 in 1977

Total Offense

Plays

Game_____ 39 vs. Wyoming, 10/17/1953

Season 475 in 1944

Yards Gained

Game_____ 49 at Northwestern, 10/6/1984

Season______ 1,467 in 1937 Per game_____ 183.3 in 1937



Rushing (min. 175 yards)

	Name			Opponent Date
1.				Tulsa9/13/1997
2.				Northwestern 11/9/1968
3.	Marcus Coker	_32-252 _	2	Minnesota 10/29/2011
4.	Sedrick Shaw	_42-250 _	_ 1	Michigan State 10/7/1995
5.	Phil Blatcher	_ 27-247 _	2	Michigan State _ 11/21/1981
6.	Dennis Mosley _	_39-229 _	2	lowa State 9/29/1979
7.	Marcus Coker	_ 33-219 _	_ 2	Missouri12/28/2010
8.				Central Michigan 9/22/2012
	Shonn Greene	_ 25-217 _	_ 4	Wisconsin 10/18/2008
	Nick Bell	_ 31-217 _	_ 3	Wisconsin 10/14/1989
11.	Sedrick Shaw	_ 41-214 _	_ 3	Wisconsin 11/18/1995
				Purdue11/15/2008
13.	Tavian Banks	_ 18-204 _	_ 2	Northern Iowa9/6/1997
14.	Albert Young	_ 38-202 _	_ 2	Northwestern 11/5/2005
				Indiana10/18/1975
				Minnesota 10/23/1982
17.				Minnesota 11/16/2002
				lowa State 9/24/1988
				California1/1/1959
20.	Frank Holmes	_ 34-193 _	_ 2	Oregon State9/23/1972
21.	Ronnie Harmon	_ 28-191 _	_ 3	Illinois9/29/1984
22.	Rick Bayless	_ 33-183	_ 0	Northwestern 10/25/1986
				Northwestern 10/22/1949
24.				lowa State 9/14/1996
				lowa State 9/19/1987
26.				Missouri State 9/7/2013
27.	Albert Young	_ 34-179 _	_ 2	Michigan State _ 10/27/2007
28.				lowa State 9/16/1995
29.				Minnesota 9/29/2012
30.				Indiana9/13/1980
31.	Dennis Green	_ 18-175 _	_ 2	Texas Christian 9/28/1968

Receiving (min. 150 vards)

Ke	Receiving (IIIIII. 150 yards)							
	NameN	lo-Yards	$TDs_{_}$	Opponent Date				
1.	Quinn Early	10-256	_ 4	Northwestern_11/7/1987				
2.	Deven Harberts	11-233	_ 1	Indiana 10/29/1988				
3.	Bill Happel	9-207	_ 3	N. Illinois 9/21/1985				
4.	Dave Moritz	11-192	_ 2	Indiana 10/29/1983				
5.	Keith Chappelle	12-191	_ 2	Illinois 10/11/1980				
6.	Tim Dwight	8-188	_ 1	Northwestern_11/9/1996				
7.	Tim Dwight	8-187	_ 3	lowa State 11/20/1997				
8.	Marvin McNutt, Jr	6-184	_ 3	Indiana 10/22/2011				
9.	D. Johnson-Koulianos	7-181	_ 1	Minnesota 11/22/2008				
10.	Dave Moritz	8-168	_ 1	Tennessee 12/31/1982				
11.	Scott Slutzker	8-167	_ 0	Penn State 10/21/1995				
12.	Clinton Solomon	5-166	_ 2	Purdue 10/8/2005				
13.	Jim Gibbons	9-164	_ 2	Minnesota 11/9/1957				
14.	Al Bream	12-160	_ 2	Illinois 11/25/1967				
15.	Andy Brodell	6-159	_ 2	Texas12/30/2006				
	Andy Brodell	7-159	_ 1	Minnesota 11/18/2006				
	Marv Cook	9-159	_ 1	Ohio State 11/14/1987				
18.	Clinton Solomon	9-157	_ 1	Minnesota 11/13/2004				
	Dave Triplett	7-157	_ 1	Wisconsin 10/30/1971				
20.	Marvin McNutt, Jr	4-155	_ 1	Indiana 10/31/2009				
	Karl Noonan	10-155	_ 1	Wisconsin 10/17/1964				
	Emlen Tunnell	6-155	_ 3	Indiana 10/11/1947				
23.	Scott Helverson	8-154	_ 2	lowa State 9/28/1985				
24.	Marvin McNutt, Jr	9-151	_ 2	Purdue 11/19/2011				
				Minnesota 11/19/2005				
	Jack Dittmer	5-151	2	Boston U. 11/20/1948				

Passing (min. 300 yards)

Name Comp-Att Yds TDs Opponent Date							
	Name C	omp-A	tt Yds TDs	Opponent	Date		
1.	Chuck Hartlieb	44-60	_ 558 _3 _	_Indiana	10/29/1988		
2.	Chuck Hartlieb	25-32	_ 471_7 _	_Northwestern	_ 11/7/1987		
3.	Chuck Long						
4.	Chuck Hartlieb	30-51	_ 428_3 _	_N.C. State	12/31/1988		
5.	Scott Mullen	36-60	_ 426 _0 _	_Indiana	10/23/1999		
6.	Chuck Long						
7.	James Vandenberg						
	Chuck Long	19-26	_ 399_6 _	$_{ m Northwestern}$	10/26/1985		
9.	Jon Beutjer	30-47	_ 380 _4 _	_Indiana	_9/30/2000		
	Chuck Long						
11.		21-28	_ 374_2 _	_Penn State	10/21/1995		
12.		17-21	_ 369 _4 _	_Purdue	10/13/1984		
13.	Chuck Hartlieb	27-43	_ 362 _1 _	_Michigan	10/17/1987		
14.	Chuck Hartlieb	24-40	_ 360 _2 _	_Ohio State	11/12/1988		
15.	Drew Tate	19-33	_ 357 _3 _	_Purdue	_ 10/8/2005		
16.	Drew Tate	26-36	_ 354_2 _	_Minnesota	11/18/2006		
17.	Drew Tate						
18.	Drew Tate	32-55	_ 346_3 _	_Florida	1/2/2006		
19.	Chuck Long	16-30	345_2	Penn State	9/17/1983		
20.		25-37	_ 340 _1 _	_Michigan State	e 10/2/2004		
	Scott Mullen	28-51	_ 340 _3 _	_Minnesota	11/20/1999		
22.	Ricky Stanzi	13-26	_ 337 _2 _	_Indiana	10/31/2009		
23.		18-37	_ 334_2 _	_Ohio State	10/28/1995		
24.		24-39	_ 333 _2 _	_Minnesota	11/13/2004		
	Chuck Hartlieb	20-37	_ 333 _1 _	_Ohio State	11/14/1987		
26.		26-39	_ 331_3 _	_Ohio State	10/16/2004		
27.	Matt Sherman	19-24	_ 331_3 _	_Northwestern	11/12/1994		
28.	Chuck Hartlieb	26-41	_ 328 _2 _	_Minnesota	11/21/1987		
29.							
30.	Pete Gales	23-46	_ 321_1 _	_Purdue	_11/8/1980		
31.		29-37	_ 319_1 _	_UCLA	1/1/1986		
32.	Jake Rudock						
	Chuck Hartlieb	19-34	_ 317_3 _	_Purdue	10/24/1987		
34.		27-48	_ 316_2 _		11/22/1967		
35.	Scott Mullen	23-34	_ 314_2 _	_W. Michigan _	9/9/2000		
36.							
37.		26-49	_ 310_2 _	_Purdue	10/24/1964		
38.		18-36	_ 309 _2 _	_Minnesota	_11/7/1964		
39.	Jake Christensen	24-42	_ 308_3 _	Indiana	_9/29/2007		
	Jim Hartlieb Chuck Long	25-39	_ 308_3 _	_Michigan	_10/3/1992		
41.	Chuck Long	19-26	_ 304_3 _		12/31/1982		
	Olen Treadway	26-41	_ 304_1 _	Wisconsin	10/17/1959		
	•						



Total Offense (min. 350 yards)

	Name	Rush	Pass	Total	Opponent	Date
1.	Chuck Hartlieb	(-42)	558_	_ 516_	Indiana	10/29/1988
2.	Chuck Long	20 _	461_	_ 481_	Texas	12/26/1984
3.	Scott Mullen	47 _	426_	_ 473_	Indiana	10/23/1999
4.	Chuck Hartlieb	1	471_	472_	Northwestern	_11/7/1987
5.	Chuck Hartlieb	_(-18)	428_	410_	N.C. State	12/31/1988
6.	Chuck Long	6	399_	_ 405_	Northwestern	10/26/1985
7.	Chuck Long	_(-22)	420_	_ 398_	Northwestern	_10/8/1983
8.	James Vandenberg	(-8)_	399_	_ 391_	Pittsburgh	_9/17/2011
9.	Jon Beutjer	10 _	380_	_ 390_	Indiana	_9/30/2000
10.	Chuck Long	5	380_	_ 385_	Michigan State	10/5/1985
11.	Pete Gales	50 _	321_	_ 371_	Purdue	_11/8/1980
12.	Drew Tate	24 _	346_	_ 370_	_Florida	1/2/2006
13.	Drew Tate	12 _	357_	_ 369_	Purdue	_10/8/2005
14.	Drew Tate	11 _	354_	_ 365_	_Minnesota	11/18/2006
15.	Ricky Stanzi	24 _	337_	_ 361_	Indiana	10/31/2009
16.	Chuck Long	_ (-9) _	369_	_ 360_	Purdue	10/13/1984
17.	Jake Rudock	36 _	322	_ 358_	Ball State	9/6/2014
18.	Drew Tate	5	351_	_ 356_	_Minnesota	11/19/2005
19.	Drew Tate	24 _	331_	_ 355_	_Ohio State	10/16/2004

Scoring

	Name	Points	TDs-PAT	Opponent	Date
1.	Shonn Greene	24	4-0	Wisconsin	_10/18/2008
	Ed Hinkel	24	4-0	_Minnesota	11/19/2005
	Tavian Banks	24	4-0	_lowa State	9/20/1997
	Tavian Banks	24	4-0	Tulsa	9/13/1997
	Mike Saunders	24	4-0	Indiana	11/9/1991
	Quinn Early	24	4-0	_Northwestern _	11/7/1987
	Owen Gill	24	4-0	_lowa State	9/10/1983
	Dennis Mosley	24	4-0	Indiana	9/8/1979
	Larry Lawrence	24	4-0	_Minnesota	11/2/1968
10.	Nile Kinnick	23	3-5	_South Dakota _	9/30/1939
11.	37 players tied wit	:h 18			

(last time by Mark Weisman vs. Northwestern, 10/01/2014)

Interceptions

	Name	INT	Opponent	Date
1.	Tyler Sash	3	Iowa State	9/12/2009
	Grant Steen	3	Indiana	10/19/2002

Interceptions Returns for Touchdowns

	Name	TDs	Opponent	Date
1.	B.J. Lowery	2 (35 & 13 yards) _	W. Michigan_	9/21/2013

Punt Returns for Touchdowns

	Name	_TDs_	_ Opponent	Date
1.	Kevonte Martin-Manley	2	_ W. Michigan	9/21/2013
	(83 8	& 63 ya	rds)	

Tackles (min. 20 tackles)

ıa	lackies (min. 20 tackies)							
	Name	Total_	_Solo-Asst_	_Opponent Date	e			
1.	Dave Clement	_ 29	7-22	_Oregon State9/19/1970	0			
2.	Bobby Diaco	_ 26	10-16	_Indiana 10/14/1995	5			
3.	Dave Brooks	_ 26	13-13	_Illinois 11/21/1970	0			
4.	Bob Sanders	_ 25	14-11	_Indiana 10/20/2001	1			
5.	Dave Moreland_	_ 23	15-8	_Minnesota 10/15/1966	6			
6.	Greg Allison	_ 22	7-15	_Purdue 10/26/1968	8			
	Andre Jackson _	_ 22	13-9	_Michigan State 10/28/1972	2			
8.	Mike Phillips	_ 21	7-14	_Purdue 10/26/1968	8			
	Andre Jackson _	_ 21	8-13	_Ohio State 9/16/1972	2			
	Andre Jackson _	_ 21	11-10	_Purdue 11/15/1975	5			
	Larry Station	_ 21	17-4	_Minnesota11/17/1984	4			
	Jim Reilly	_ 21	14-7	_Indiana 10/29/1988	8			
13.	Abdul Hodge	_ 20	14-6	_Michigan 10/22/2005	5			
	Dave Clement	_ 20	11-9	_Illinois 11/21/1970	0			
	Andre Jackson _	_ 20	15-5	_Minnesota 10/21/1972	2			
	Andre Jackson _	_ 20	13-7	_Michigan9/15/1973	3			
	Andre Jackson _	_ 20	15-5	_UCLA 9/22/1973	3			
	Bob Salter	_ 20	12-8	_Ohio State 11/17/1973	3			
	Tom Rusk	_ 20	16-4	_UCLA 10/1/1977	7			
	Larry Station	_ 20	13-7	_Purdue 10/15/1983	3			
	George Davis	_ 20	18-2	_Minnesota11/17/1984	4			
	Larry Station	_ 20	17-3	_Michigan State _ 10/5/1985	5			
	Dave Haight	_ 20	14-6	_Michigan 10/18/1986	6			
	Brad Quast	_ 20	12-8	_lowa State 9/24/1988	8			
	Melvin Foster	_ 20	13-7	_Michigan State _ 10/6/1990	0			
	Eric Thigpen	_ 20	11-9	10/24/1998	8			

NOTE: Players listed in boldface are current players.



Rushing (min. 700 yards)

110	3111119 (11111111 7 O				
	Name				
1.	Shonn Greene	307-1,850	6.0	20	2008
2.	Tavian Banks				
3.	Sedrick Shaw				
4.	Marcus Coker	281-1,384	4.9	15	2011
5.	Fred Russell	282-1,355	4.8	7	2003
6.	Albert Young				
7.	Dennis Mosley	270-1,267	4.7	12	1979
8.	Fred Russell	220-1,264	5.7	9	2002
9.	Ronnie Harmon	223-1,166	5.2	9	1985
10.	Rick Bayless	216-1,150	5.3	10	1986
11.	Sedrick Shaw	224-1,116	5.0	9	1996
12.	Ladell Betts	232-1,090	4.7	5	2000
13.	Ladell Betts	222-1,060	4.8	10	2001
14.	Tony Stewart	215-1,036	4.8	8	1988
15.	Mike Saunders	216-1,022	4.7	10	1991
16.	Nick Bell	166-1,009	6.1	12	1990
17.	Sedrick Shaw	170-1,002	5.9	7	1994
18.	Mark Weisman				
19.	Albert Young	206-968	4.7	6	2007
20.	Adam Robinson	203-941	4.6	10	2010
21.	Ed Podolak	154-937	6.1	8	1968
22.	Owen Gill	199-920	4.6	4	1984
23.	Ronnie Harmon	190-907	4.8	11	1984
24.	Levi Mitchell	205-900	4.4	3	1970
25.	Ladell Betts	189-857	4.5	5	1999
26.	Tony Stewart	157-844	5.4	3	1990
27.	Adam Robinson	181-834	4.6	5	2009
28.	Mark Weisman	159-815	5.1	8	2012
29.	Mark Weisman				
30.	Eddie Phillips	166-806	4.9	5	1982
31.	Owen Gill	129-798	6.2	10	1983
32.					
33.					
34.	Phil Blatcher	157-737	4.7	8	1981
	Bill Reichardt				
36.	Kevin Harmon				
37.	Jermelle Lewis	123-709	5.8	8	2002

Passing (min. 1,500 yards)

	Jonny (1,0					
	Name					
1.	Chuck Hartlieb					
2.	Chuck Long	260-388	670 _	3,297_	27	1985
3.	Chuck Hartlieb					
4.	James Vandenberg_					
5.	Ricky Stanzi					
6.	Chuck Long					
7.	Drew Tate	219-352	622 _	2,828_	22	2005
8.	Drew Tate	233-375	621 _	2,786_	20	2004
9.	Drew Tate					
10.	Chuck Long					
11.	Brad Banks	170-294	578 _	2,573 _	26	2002
12.	Matt Sherman					
13.	Jake Rudock					
14.	Ricky Stanzi					
15.	Jake Rudock					
16.	Matt Rodgers	185-283	654 _	2,275 _	14	_ 1991
17.	Jake Christensen					
18.	James Vandenberg_	223-389	573 _	2,249_	7	2012
19.	Matt Rodgers					
20.	Matt Rodgers					
21.	Paul Burmeister	184-309	596 _	2,152_	10	1993
22.	Gary Snook	151-311	485 _	2,062_	11	1964
23.	Nathan Chandler	165-307	537 _	2,040_	18	2003
24.	Kyle McCann					
25.	Ricky Stanzi	150-254	591 _	1,956	14	2008
26.	Matt Sherman	154-264	583 _	1,918_	12	1996
27.	Larry Lawrence	113-239	473 _	1,680	10	1969
28.	Chuck Long	148-227	652 _	1,678_	11	1982
29.	Jim Hartlieb	144-226	637 _	1,579_	12	1992

Receiving (min. 600 yards)

	Name	No-Yards	Avg.	_ TDs _	Year
1.	Marvin McNutt, Jr.	82-1,315	16.0	12:	2011
2.	Keith Chappelle	64-1,037	16.2_	6	1980
3.	Kevin Kasper	82-1,010	12.3	7:	2000
4.	Quinn Early	63-1,004	15.9	10	1987
5.	Maurice Brown	48-966	20.1	11:	2002
6.	Karl Noonan	59-933	15.8	4	1964
7.	Dave Moritz	50-912	18.2_	5	1983
8.	Clinton Solomon	58-905	15.6	6:	2004
9.	Bill Happel	56-901	16.1_	8	1985
10.	Deven Harberts	53-880	16.6_	6	1988
11.	Marvin McNutt, Jr.	53-861	16.2_	8:	2010
12.	Kahlil Hill	59-841	14.3	8:	2001
13.	Tim Dwight	46-816	17.7_	9	1995
14.	Marv Cook	49-803	16.4	2	1987
15.	Clinton Solomon	46-800	17.4	7:	2005
16.	Marv Cook	63-767	12.2_	3	1988
17.	Danan Hughes	43-757	17.6	8	1991
18.	Tim Dwight	51-751	14.7	4	1996
19.	Derrell Johnson-Koulianos	45-750	16.7_	2:	2009
20.	Derrell Johnson-Koulianos	46-745	16.2_	10:	2010

,			
Name	No-Yards _	_Avg.	_ TDs _ Year
		11.8	72004
Dallas Clark	43-742	17.3	42002
Kerry Reardon	43-738	17.2	61969
Ronnie Harmon	35-729	20.8	51983
Andy Brodell	39-724	18.6	52006
Keenan Davis	50-713	14.3	42011
Al Bream	55-704	12.8	51967
Tim Dwight	42-704	16.8	81997
Scott Helverson	54-703	13.0	51985
Ronnie Harmon	60-699	11.7	11985
Marvin McNutt, Jr.	34-674	19.8	82009
Kevin Kasper	60-664	11.1	31999
Dominique Douglas	49-654	13.3	22006
Derrell Johnson-Koulianos	44-639	14.5	32008
Bill Happel	47-632	13.4	31984
Harold Jasper	33-621	18.8	21994
Kahlil Hill	58-619	10.7	52000
Dave Moritz	41-605	14.8	31982
Alan Cross	55-600	10.9	51992
Jim Mauro	30-600	20.0	51986
	Ed Hinkel Dallas Clark Kerry Reardon Ronnie Harmon Andy Brodell Keenan Davis Al Bream Tim Dwight Scott Helverson Ronnie Harmon Marvin McNutt, Jr. Kevin Kasper Dominique Douglas Derrell Johnson-Koulianos Bill Happel Harold Jasper Kahlil Hill Dave Moritz Alan Cross	Ed Hinkel 63-744 Dallas Clark 43-742 Kerry Reardon 43-738 Ronnie Harmon 35-729 Andy Brodell 39-724 Keenan Davis 50-713 Al Bream 55-704 Tim Dwight 42-704 Scott Helverson 54-703 Ronnie Harmon 60-699 Marvin McNutt, Jr. 34-674 Kevin Kasper 60-664 Dominique Douglas 49-654 Derrell Johnson-Koulianos 44-639 Bill Happel 47-632 Harold Jasper 33-621 Kahlil Hill 58-619 Dave Moritz 41-605 Alan Cross 55-600	



Total Offense (min. 1,600 yards)

	Marie (III				TDD*	V
	Name	Kush	_ Pass	lotal	_ IDK* _	Year
1.	Chuck Hartlieb					
2.	Chuck Long					
3.	James Vandenberg_	61	_ 3,022 _	3,083	28	2011
4.	Brad Banks	423	_ 2,573 _	2,996	31	2002
5.	Chuck Hartlieb					
6.	Drew Tate					
7.	Ricky Stanzi	(-6)	_ 3,004 _	2,998	27	2010
8.	Drew Tate	124	_ 2,623 _	2,747	18	2006
9.	Chuck Long	(-154)	2,871 _	2,717	26	1984
10.	Drew Tate	(-76)	2,786 _	2,710	22	2004
11.	Jake Rudock	176	_ 2,436 _	2,612	19	2014
12.	Jake Rudock	218	2,383 _	2,601	23	2013
13.	Chuck Long	(-60)	2,601 _	2,541	19	1983
14.	Matt Rodgers	140	2,275 _	2,415	18	1991
15.	Matt Sherman					
16.	Ricky Stanzi	(-31)	2,417 _	2,386	17	2009
17.	Matt Rodgers	64	_ 2,228 _	2,292	24	1990
18.	Jake Christensen					
19.	James Vandenberg_					
20.	Nathan Chandler					
21.	Matt Rodgers	(-74)	_ 2,222 _	2,148	14	1989
22.	Kyle McCann					
23.	Larry Lawrence					
24.	Gary Snook					
25.	Ricky Stanzi					
26.	Paul Burmeister					
27.	Shonn Greene	1,850	0	1,850	20	2008
28.	Chuck Long	121	1,678 _	1,799	15	1982
29.	Matt Sherman	(-186)	_ 1,918 _	1,732	13	1996
30.	Tavian Banks					
31.	Jim Hartlieb					

*TDR - - touchdowns responsible for

Scoring (min. 70 points)

	Name	Points	TDs-PAT-FG	Year
1.	Shonn Greene			
	Nate Kaeding	120	0-57-21	2002
3.	Tavian Banks			
4.	Nate Kaeding			
5.	Rob Houghtlin	105	0-48-19	1985
6.	Rob Houghtlin			
7.	Mark Weisman	96	16-0-0	2014
	Dennis Mosley	96	16-0-0	1979
9.	Kyle Schlicher	94	0-43-17	2005
10.	Kyle Schlicher	92	0-29-21	2004
	Sedrick Shaw			
12.	Marcus Coker			
13.	Mike Meyer	89	0-41-16	2013
	Daniel Murray			
	Tom Nichol			
16.	Mike Meyer	86	0-44-14	2011
	Tom Nichol			
18.	Nate Kaeding			
	Nick Bell	84	14-0-0	1990
20.	Jeff Skillett			
21.	Rob Houghtlin	81	0-39-14	1986
22.	Mike Saunders			
23.	Mike Meyer			
24.	Marshall Koehn	74	0-38-12	2014
25.	Mike Meyer	73	0-31-14	2010
26.	Zach Bromert			
	Ronnie Harmon	72	12-0-0	1984
	Marvin McNutt, Jr			
29.	Kyle Schlicher			
30.	Trent Mossbrucker			

Interceptions (min. 6 interceptions)

	Name	No-Yards	Avg	TDs	Year
1.	Lou King	8-62	7.8	0	1981
	Nile Kinnick	8-52	6.5	0	1939
3.	Kerry Burt	7-15	2.1	0	1987
	Jay Norvell	7-93	13.3	0	1985
	Steve Wilson	7-83	11.9	0	1967
6.	Tyler Sash	6-203	33.8	1	2009
	Jovon Johnson	6-81	13.5	0	2003
	Damien Robinson	6-99	16.5	0	1996
	Plez Atkins	6-96	16.2	2	1995
	Mike Stoops	6-154	25.7	0	1983
	Rod Sears	6-50	8.3	0	1976

Tackles (min. 115 tackles)

ıa	ckles (min. 115 ta Name		Solo-Ast	Year
1.	Andre Jackson			
2.	Abdul Hodge			
3.	Chad Greenway			
4.	Pat Angerer			
5.	Abdul Hodge			
6.	Dave Clement			
	Jim Reilly			
	Dave Simms			
9.	Larry Station			
	Tom Rusk			
11.	Larry Station			
12.	Matt Hughes			
13.	Bobby Diaco	134	62-72	1995
14.	Brad Quast			
15.	Chad Greenway			
16.	Mike Dailey			
17.	Dave Brooks	130	75-55	1970
18.	Mike Klinkenborg	129	61-68	2006
	George Davis	129	82-47	1986
	Larry Station	129	91-38	1985
21.	Dan LaFleur	127	75-52	1973
22.	Vernon Rollins			
	Dave Haight			
	Andre Jackson			
25.	Mel Cole			
26.	Anthony Hitchens			
	Rod Barnhart			
28.	Mike Humpal			
29.	Bob Sanders			
30.	Mike Phillips			
31.	Dave Simms			
32.	Abdul Hodge			
	Fred Barr			
	Bobby Diaco			
	Melvin Foster			
36.	Dan LaFleur	115	74-41	1974

NOTE: Players listed in boldface are current players.



Rushing (min. 1,000 yards)

Rus	shing (min. 1,000	yards)			
	Name	Att-Yards	_ Avg	_ TDs_	Years
1.	Sedrick Shaw	837-4,156 _	5.0	33	1993-96
2.	Ladell Betts	831-3,686 _	4.4	25	1998-01
3.	Albert Young				
4.	Tavian Banks	505-2,977 _	5.9	33 _	1994-97
5.	Fred Russell	514-2,760 _	5.4	17 _	2001-03
6.	Mark Weisman	599-2,602 _	4.3	32 _	2012-14
7.	Tony Stewart	532-2,562 _	4.8	17	1987-90
8.	Owen Gill	489-2,556 _	5.2	22	1981-84
9.	Ronnie Harmon	443-2,271 _	5.1	22	1982-85
10.	Shonn Greene	376-2,228 _	5.9	22 _	_ 2005-06, 08
11.	Eddie Phillips	465-2,177 _	4.7	19 _	1980-83
12.	Dennis Mosley				
13.	Marcus Coker	395-2,006 _	5.1	18	2010-11
14.	Levi Mitchell	425-1,927 _	4.5	10 _	1969-71
15.	Adam Robinson	384-1,775 _	4.6	15	2009-10
16.	Nick Bell				
17.	Ed Podolak				
18.	Bill Reichardt	384-1,665 _	4.3	6	1949-51
19.	Jim Jensen				
20.	David Hudson				
21.	Tim Sullivan				
22.	Rick Bayless				
23.	Damian Sims	279-1,504	5.4	13	2004-07
24.	Mike Saunders				
25.	Ryan Terry				
26.	Silas McKinnie	254-1,390 _	5.5	10 _	1965-67
27.	Eddie Vincent	227-1,373 _	6.0	11 _	1953-55
28.	Larry Ferguson	215-1,297 _	6.0	10 _	1959-62
29.	Jerry Faske				
30.	Jon Lazar				
31.	Kevin Harmon				
32.	Jermelle Lewis				
33.	Bill Green	299-1,135 _	3.8	13	1939-41
34.	Norm Granger	203-1,099 _	5.4	5	1980-83
35.	Lew Montgomery	266-1,093 _	4.1	17 _	1989-92
36.	Jordan Canzeri	207-1,089 _	5.3	2 20	11, 2013-pr.
37.	Damon Bullock	290-1,074 _	3.7	4	2011-14
38.	Marvin Lampkin	256-1,066 _	4.2	5	1989-92
39.	Phil Blatcher	213-1,061 _	5.0	10 _	1978-81
	Butch Caldwell	330-1,061 _	3.2	12 _	1972-76
41.	George Rice	238-1,050 _	4.4	12 _	1951-53
42.	George Broeder	256-1,025 _	4.0	7	1951-54
43.	Bob Jeter	171-1,016 _	5.9	7	1957-59
44.	Ray Jauch	177-1,010 _	5.7	6	1957-59
45.	Mark Fetter	242-1,006 _	4.2	6	1972-75

Passing (min. 2,000 yards)

	Name	_Comp-Att_	Pct.	_Yards_	TDs	Years
1.	Chuck Long	_ 782-1,203 _	.650	10,461	_74_	1981-85
2.	Drew Tate	_ 665-1,090 _	.610	_8,292_	_61_	2003-06
3.	Ricky Stanzi	542-907	.598	_7,377_	_ 56 _	2007-10
4.	Chuck Hartlieb	512-802	.638	_6,934_	_37 _	1986-88
5.	Matt Rodgers	550-905	.608	_6,725_	_41 _	1988-91
6.	Matt Sherman	448-776	.577	_6,399_	_ 43 _	1994-97
7.	James Vandenberg_	507-888	.571	_5,786_	_ 35 _	2009-12
8.	Jake Rudock	417-691	.604	_4,819_	_ 34 _	2012-14
9.	Kyle McCann	357-603	.592	_4,349_	_ 23 _	1998-01
10.	Gary Snook	280-631	.443	_3,738_	_ 20 _	1963-65
11.	Brad Banks	213-362	.588	_3,155_	_ 30 _	2001-02
12.	Larry Lawrence	201-395	.509	_2,987_	_ 17 _	1968-69
13.	Jake Christensen	257-468	.549	_2,950_	_21_	2006-08
14.	Paul Burmeister	242-419	.578	_2,943_	_ 16 _	1990-93
15.	Scott Mullen	229-428	.535	_2,625_	_ 11 _	1997-00
16.	Randy Duncan	186-328	.564	_2,615_	_ 23 _	1956-58
17.	Ed Podolak	172-398	.432	_2,316_	_ 8	1966-68
18.	Nathan Chandler	177-327	.541	_2,201_	_ 19 _	2002-03

19.	Phil Suess	175-325	.538	_2,196_	_ 12 _	1977-80
20.	Jim Hartlieb	181-291	.622	_2,064_	_ 17 _	1989-92
21.	Matt Szykowny	155-290	534	_2,038_	_ 14 _	1960-62
22	Randy Reiners	142-279	509	2 008	16	1996-99

Receiving (min. 1,000 yards)

	Name	No-Yards _	Avg.	TDs_	Years
1.	Marvin McNutt, Jr.	170-2,861 _	16.8	_28 _	2008-11
2.	D. Johnson-Koulianos	173-2,616 _	15.1	_17 _	2007-10
3.	Tim Dwight	139-2,271 _	16.3	_21 _	1994-97
4.	Danan Hughes				
5.	Ronnie Harmon	146-2,045 _	14.0	_10 _	1982-85
6.	Kevin Kasper	157-1,974 _	12.6	_11 _	1997-00
7.	Dave Moritz	109-1,912 _	17.5	_ 9	1980-83
8.	Kahlil Hill	152-1,892 _	12.4	_15 _	1998-01
9.	Clinton Solomon	118-1,864 _	15.8	_14 _	2002, 2004-05
10.	Harold Jasper	107-1,863 _	17.4	_ 8	1991-94
11.	Quinn Early	106-1,845 _	17.4	_13 _	1984-87
12.	Marv Cook	126-1,825 _	14.5	_ 6	1986-88
13.	Kevonte Martin-Manley_	174-1,799 _	10.3	_12 _	2011-14
14.	Travis Watkins	108-1,765 _	16.3	_10 _	1986-89
15.	Bill Happel	112-1,685 _	15.0	_10 _	1982-85
16.	Al Bream	114-1,642 _	14.4	_ 7	1966-68
17.	Ed Hinkel	135-1,588 _	11.8	_15 _	2002-05
18.	Maurice Brown				
19.	Karl Noonan	102-1,478 _	14.5	_ 4	1963-65
20.	Keenan Davis	112-1,470 _	13.1	_ 7_	2009-12
21.	Scott Chandler				
22.	Robert Smith				
23.	Andy Brodell				
24.	Keith Chappelle				
25.	Kerry Reardon				
26.	Dallas Clark				
27.	Bill Schultz				
28.	Scott Slutzker				
29.	Alan Cross				
30.	Mike Flagg				
31.	Deven Harberts				
32.	Jon Filloon				
33.	Scot Helverson				
34.	Jim Gibbons				
35.	Barry Crees				
36.	Cloyd Webb	61-1,029 _	16.9	_10 _	1961-63

Total Offense (min. 2,500 yards)

	iai Offense (iiiiii.				
	Name	Rush	Pass	Yards	Years
1.	Chuck Long	(-207)	10,461_	_ 10,254	1981-85
2.	Drew Tate	135	8,292 _	8,427	2003-06
3.	Ricky Stanzi	(-4)	7,377 _	7,373	2007-10
4.	Matt Rodgers	130	6,725 _	6,855	1988-81
5.	Chuck Hartlieb	(-364)	6,934 _	6,570	1986-88
6.	Matt Sherman	(-451)	6,399 _	5,948	1994-97
7.	James Vandenberg_	67	5,786 _	5,853	2009-12
8.	Jake Rudock	394	4,819 _	5,213	2012-14
9.	Kyle McCann	(-134)	4,349 _	4,215	1998-01
10.	Sedrick Shaw	4,156	0	4,156	1993-96
11.	Ed Podolak	1,710	2,316 _	4,026	1966-68
12.	Gary Snook	79	3,738 _	3,817	1963-65
13.	Brad Banks	574	3,155 _	3,729	2001-02
14.	Ladell Betts	3,686	23	3,709	1998-01
15.	Larry Lawrence	567	2,987 _	3,554	1968-69
16.	Jake Christensen	27	2,950 _	2,977	2006-08
	Tavian Banks	2,977	0	2,977	1994-97
18.	Randy Duncan	104	2,615 _	2,719	1956-58
19.	Butch Caldwell	1,061	1,651 _	2,712	1972-76
20.	Scott Mullen	84	2,625 _	2,709	1997-00
21.	Paul Burmeister	(-265)	2,943 _	2,678	1991-93
22.	Tony Stewart	2,562	8	2,570	1987-90
23.	Owen Gill				



All-Purpose Yards (min. 2,500 yards	All-Purpose	Yards	(min.	2,500	yards
-------------------------------------	--------------------	-------	-------	-------	-------

	Name	` _Rush_	_ Rec_	PR _	KR	_Total Year
1.	Sedrick Shaw	_4,225_	_ 438 _	0	_ 380	_5,043 _ 1993-96
2.	Ronnie Harmon	_2,271_	2,045	7	_ 662_	_4,985 _ 1982-85
3.	Tim Dwight	322 _	2,271	1,102	_1,195	_4,890 _ 1994-97
4.	Ladell Betts	_3,686_	_ 702 _	0	9	_4,397_ 1998-01
5.	D. Jn-Koulianos	65	2,616	0	_1,575 _	_4,256 _ 2007-10
6.	Tavian Banks	_2,977_	_ 388 _	5	_ 785_	_4,155 _ 1994-97
7.	Albert Young	_3,173_	_ 703 _	0	_ 245_	_4,121 _ 2004-07
8.	Kahlil Hill	9	1,892	_ 556_	_1,509	_3,966_ 1998-01
9.	Danan Hughes	(-3)	2,216	0	_1,161	_3,374_ 1989-92
10.	Tony Stewart	_2,562_	_ 387 _	0	_ 399_	_3,348_ 1991-94
11.	Harold Jasper	0	1,863	_ 532_	_ 938_	_3,333 _ 1991-94
12.	Levi Mitchell	_ 1,927 _	_ 459 _	0	_ 881_	_3,267_ 1969-71
13.	Fred Russell	_2,760_	45 _	0	_ 337	_3,142_ 2001-03
14.	Owen Gill	_2,544_	_ 475 _	0	0	_3,019_ 1981-84
15.	Marvin McNutt, Jr.	63	2,861	0	0	_2,924_ 2008-11
16.	Dennis Mosley	_2,133_	_ 339 _	0	_ 278_	_2,750_ 1976-79
17.	Eddie Phillips	_2,177_	_ 430 _	13 _	39 _	_2,659_ 1980-83

Scoring (min. 100 points)

3 C	oring (min. 100 poin			
	Name	Points	TDs-PAT-FG _	Years
1.	Nate Kaeding			
2.	Mike Meyer			
3.	Rob Houghtlin			
4.	Tom Nichol			
5.	Kyle Schlicher			
6.	Tavian Banks			
	Zach Bromert			
8.	Sedrick Shaw			
	Jeff Skillett			
10.	Mark Weisman			
11.	Tim Dwight			
	Ronnie Harmon			
13.	David Hudson	166	27-2-0	1985-88
14.	Marvin McNutt, Jr.	168	28-0-0	2008-11
15.	Ladell Betts	162	27-0-0	1998-01
16.	Daniel Murray	158	0-59-33	2007-10
17.	Albert Young	150	25-0-0	2004-07
18.	Mike Saunders	144	24-0-0	1988-91
19.	Nick Bell	132	22-0-0	1988-90
	Owen Gill	132	22-0-0	1981-84
21.	Danan Hughes	128	21-1-0	1989-92
22.	George Rice	126	21-0-0	1951-53
23.	Eddie Phillips	120	20-0-0	1980-83
24.	D. Johnson-Koulianos			
	Shonn Greene	114	19-0-0	2005-06, 08
	Kahlil Hill	114	19-0-0	1998-01
	Tony Stewart	114	19-0-0	1987-90
28.	Dennis Mosley	108	18-0-0	1976-79
	Marcus Coker	108	18-0-0	2010-11
30.	Nick Quartaro	106	0-55-17	1974-76
31.	Ed Hinkel	102	17-0-0	2002-05
	Fred Russell	102	17-0-0	2000-03
	Lew Montgomery			
	Robert Smith	102	17-0-0	1983-86
35.	Wilburn Hollis	100	16-2-0	1959-61

Interceptions (min. 8 interceptions)

	Name	No-Yards	Avg	_ TDs _	Years
1.	Devon Mitchell	18-202	11.2	0	1982-85
	Nile Kinnick	18-91	5.0	0	1937-39
3.	Jovon Johnson	17-183	10.8	1	2002-05
4.	Damien Robinson	14-196	14.0	0	1993-96
5.	Tyler Sash	13-392	30.2	1	2008-10
6.	Brett Greenwood	12-83	6.9	0	2007-10
	Steve Wilson	12-118	9.8	0	1966-68
8.	Plez Atkins	11-153	13.9	2	1994-97
	Brad Quast	11-217	19.7	1	1986-89

10.	Tom Knight	10-237	23.7	3	1993-96
	Merton Hanks	10-78	7.8	0	1987-90
	Kerry Burt	10-46	4.6	0	1984-87
	Lou King	10-90	9.0	0	1978-81
14.	Mike Stoops	9-194	21.6	0	1981-84
	Scott Plate	9-60	6.7	0	1990-93
	Rod Sears	9-166	18.4	1	1975-77
	Craig Clemons	9-23	2.6	0	1969-71
18.	Micah Hyde	8-142	17.8	2	2009-12
	Antwan Allen	8-78	9.8	0	2002-05
	Tarig Holman	8-36	4.5	0	1996-99
	Jason Olejniczak	8-43	5.4	1	1990-93
	Nate Creer	8-60	7.5	0	1982-85
	Bobby Stoops	8-80	10.0	0	1979-82
	Jim Caldwell	8-68	8.5	0	1973-76
	Rick Penney	8-100	12.5	0	1972-75

1 a	ckles (min. 225 ta Name	Total	Solo	Ast	Years
1.	Larry Station				
2.	Andre Jackson				
3.	Abdul Hodge	163 453	275 289	150	2002-05
4.	Brad Quast				
5.	Chad Greenway				
6.	James Morris	400	232 180	101	2010-13
7.	Fred Barr	100 376	100 217	220 159	1999-02
8.	Tom Rusk	370 361	247	114	1975-78
9.	Matt Hughes				
10.	Bob Sanders	348	235	113	2000-03
11.	Dave Haight				
12.	Aaron Kampman	310 342	209	133	1998-01
13.	Melvin Foster	337	155	133 182	1987-90
14.	Bobby Diaco	33, 334	175	159	1992-95
15.	George Davis	330	775 216	114	1983-86
16.	Christian Kirksey	330 315	151	164	2010-13
17.	Mike Wells	313	185	101 128	1990-93
18	Damien Robinson				
19.	Jason Olejniczak				
20.	Todd Simonsen				
21.	Anthony Hitchens	272 270	125	145	2010-13
21.	Rick Penney	270 270	123 178	92	1972-75
23.	Jeremiha Hunter	270 269	170 87	72 182	2007-10
24.	Pat Dean	265	0, 170	96	1978-81
25.	Rod Barnhart	260	1/0 165	99	1967-69
26.	John Derby	267	165 151	 111	1988-91
27.	Craig Clemons				
28.	Jared DeVries	260	164	96	1995-98
29.	Dave Simms	256	101 147	109	1971-72
30.	Dave Bryant	250 253	1 1/ 181	72	1972-75
31.	Pat Angerer	233 248	101 87	 161	2006-09
51.	Merton Hanks	210 248	0, 166	101 82	1987-90
33.	Dan LaFleur				
34.	Jim Johnson				
35.	Mel Cole	244	144	100	1978-81
36.	Leven Weiss				
37.	Micah Hyde				
٥,,	Vernon Rollins				
39.	Antwan Allen				
٥,٠	Kevin Spitzig				
41.	Matt Kroul	233 234	110	05 150	2005-08
42.	Dave Brooks	237	01 134	130	1969-70
12.	John Harty				
44.	Mark Bortz				
45.	Bobby Stoops				
46.	Brett Greenwood	230 229	117	112	2007-10
10.	Roger Meyer	227 229	140	89	1998-01
48.	Mitch King	225 226	121	105	2005-08
.0.			' _ '	~>	2005 00

NOTE: Players listed in boldface are current players.



Rushing Offense

	Opponent	Att-Yds	TD	Date
1.	Minnesota	47-517	7	_ 11-19-1983
2.	Washington State	65-464	6	9-27-1969
3.	Cincinnati	67-455	9	9-15-1990
4.	Wisconsin	69-439	5	11-8-1975
5.	Northwestern	49-431	6	11-9-1968
6.	California	55-429	5	1-1-1959
7.	Notre Dame	45-409	6	_ 11-24-1956
8.	Tulsa	51-408	4	9-13-1997
9.	Michigan State	63-397	3	_ 11-21-1981
10.	Washington State	51-396	7	10-3-1953

Passing Offense

	Opponent	_ Co-Att _	Yds	TD	Date
1.	Northwestern	32-44	584	7	11-7-1987
2.	Northwestern	28-43	575	5	10-8-1983
3.	Indiana	44-62	558	3	_ 10-29-1988
4.	Texas	30-40	469	6	_ 12-26-1984
5.	Purdue	20-29	438	4	_ 10-13-1984
6.	N.C. State	30-51	428	3	_ 12-31-1988
7.	Indiana	36-61	426	0	_ 10-23-1999
8.	Indiana	25-39	409	3	_ 10-29-1983
9.	Northwestern	19-26	399	6	_ 10-26-1985
10.	Pittsburgh	31-48	399	3	9-17-2011

Total Offense

	Opponent	Rush-Pass	Total	Date
1.	Northwestern	138-575	713	_ 10-8-1983
2.	Washington State	464-232	696	_ 9-27-1969
3.	Northwestern	90-584	674	_ 11-7-1987
4.	Cincinnati	455-207	662	_ 9-15-1990
5.	Northern Iowa	379-279	658	9-6-1997
	Indiana	249-409	658	10-29-1983
7.	Minnesota	517-139	656	11-19-1983
8.	Utah State	320-328	648	9-28-1957
9.	Northwestern	431-208	639	_ 11-9-1968
10.	Tulsa	408-217	625	_ 9-13-1997

Scoring Offense

	Opponent	Score	Date
1.	Northern Iowa	95-0	10-3-1914
2.	Coe	92-0	10-10-1908
3.	Iowa Wesleyan	91-0	11-1-1890
4.	Cornell	88-0	10-1-1904
5.	Northwestern	78-6	10-29-1913
6.	Cornell	76-0	10-15-1913
7.	Des Moines	72-0	11-11-1905
8.	Utah State	70-14	9-28-1957
9.	Texas-El Paso	69-7	9-27-1986
	Grinnell	69-0	11-12-1904

Rushing Defense

	Opponent	Att-Yds	TD	Date
1.	Purdue	17-(-73)	0	11-18-1989
2.	Drake	27-(-36)	0	9-14-1985
3.	Texas-El Paso	29-(-30)	0	9-27-1986
	Indiana	28-(-30)	0	10-12-1957
5.	Purdue	21-(-22)	1	11-17-1990
6.	Kansas State	31-(-21)	0	9-29-1951
7.	Wisconsin	20-(-18)	1	11-18-1995
8.	Kent State	19-(-13)	0	9-4-2004
	Indiana	27-(-13)	0	11-7-1992
10.	Iowa State	30-(-11)	0	9-6-1997
	Iowa State	30-(-11)	0	9-13-1986

Passing Defense

	Opponent	Co-Att	Yds	Int	Date
1.	Notre Dame	1-8	(-7)	3	10-23-1948
2.	Minnesota	0-4	0	0	10-21-1972
	Purdue	0-3	0	1	10-26-1968
	Ohio State	0-3	0	0	11-12-1955
	Kansas State	0-8	0	2	9-24-1955
	Nebraska	2-6	0	2	11-24-1945
	Wisconsin	0-5	0	1	11-3-1945
	Notre Dame	0-1	0	0	10-27-1945
	Great Lakes	0-4	0	0	10-3-1942
	Michigan	0-4	0	0	_ 10-4-1941

Total Defense

	Opponent	Rush-Pass	Total	Date
1.	Northwestern	19-30	49	10-6-1984
2.	Kansas State	67-0	67	9-24-1955
3.	Kansas State	(-21)-89	68	9-29-1951
4.	Cincinnati	23-46	69	9-15-1990
5.	N. Dakota St	40-36	76	9-21-1946
6.	Northwestern	6-72	78	10-3-1981
	Hawaii	67-11	78	10-20-1956
8.	Wisconsin	36-46	82	10-12-1991
9.	Kansas State	11-70	81	10-31-1959
	Minnesota	59-22	81	11-14-1953

Scoring Defense

0, on 50 occasions (last vs. Ball State, 9/25/10)



Rushing Offense

	Year	G	Att-Yards	TDs	Avg/G
1.	1960	9	439-2,284	29	253.8
2.	1968	10	530-2,528	32	252.8
3.	1957	9	453-2,170	27	241.1
4.	1959	9	440-2,151	24	239.0
5.	1953	9	456-2,147	21	238.6
6.	1954	9	442-2,083	25	231.4
7.	1990	12	577-2,699	38	224.9
8.	1994	11	474-2,431	26	221.0
9.	1975	11	559-2,406	18	218.7
10.	1997	12	552-2,604	25	217.0

Passing	Offense
3.7	_

	Year	G	Co-Att	Yards	Avg/G
1.	1985 _	12	276-420	3,611	300.9
2.	1987 _	13	276-448	3,796	292.0
3.	1988 _	13	290-470	3,752	288.6
4.	1983 _	12	194-346	3,239	269.9
5.	2005 _	12	245-404	3,093	257.8
6.	2004 _	12	239-385	2,881	240.1
7.	2006 _	13	248-423	3,118	239.8
8.	2014 _	13	265-437	3,081	237.0
9.	1964 _	9	154-321	2,125	236.1
10.	1984 _	13	226-348	3,053	234.8
	2011 _	13	240-412	3,052	234.8

Total Offense

	Year	G	Rush-Pass	Total	Avg/G
1.	1983 _	12	2,408-3,239	5,647	470.6
2.	1985 _	12	1,896-3,611	5,507	458.9
3.	1968 _	10	2,528-1,876	4,404	440.4
4.	2005 _	12	2,096-3,093	5,189	432.4
5.	1990 _	12	2,699-2,456	5,155	429.6
	1987 _	13	1,789-3,796	5,585	429.6
7.	2002 _	13	2,784-2,734	5,518	424.5
8.	1969 _	10	2,155-2,088	4,243	424.3
9.	1988 _	13	1,741-3,752	5,493	422.5
10.	1995 _	12	2,398-2,613	5,011	417.6

Scoring Offense (since 1940)

	Year	G`	Pts	Avg/G
1.	2002			37.2
2.	1985	12	440	36.7
3.	1990	12	427	35.6
4.	1997	12	411	34.3
5.	2001	12	391	32.6
	1986	12	391	32.6
7.	1968	10	322	32.2
8.	1983	12	380	31.7
9.	1995	12	368	30.7
10.	2005	12	360	30.0

Rushing Defense

	Year	G	Att-Yards	TDs	Avg/G
1.	1981	12	421-956	7	79.7
2.	2002 _	13	416-1065	17	81.9
3.	2004	12	392-1,110	8	92.5
4.	2003 _	13	480-1,205	10	92.7
5.	2008	12	383-1,179	7	98.2
6.	1984	13	474-1,308	7	100.6
7.	2010	13	407-1,320	13	101.5
8.	1986	12	461-1,246	9	103.8
9.	1990	12	432-1,317	16	109.8
10.	1957	9	372-1,014	12	112.7

Passing Defense

	Year	G	Co-Att	Yards	Avg/G
1.	1973	11	48-107	716	65.1
2.	1946	9	47-106	490	65.5
3.	1974	11	50-130	723	65.7
4.	1947	9	54-135	626	69.6
5.	1948	9	44-115	780	86.7
6.	1972	11	78-172	989	89.9
7.	1960	9	71-149	827	91.9
8.	1961	9	59-154	858	95.3
9.	1956	10	74-153	913	101.4
10.	1976	11	90-204	1,151	104.6

Total Defense

	Year	G	Rush-Pass	Total	Avg/G
1.	1946	9	1,217-590	1,806	200.7
2.	1957	9	1,014-967	1,981	220.1
3.	1956	10	1,285-783	2,068	229.8
4.	1981	12	956-1,834	2,790	232.5
5.	1959	9	1,037-1,098	2,135	237.2
6.	1953	9	1,050-1,208	2,528	250.9
7.	1960	9	1,492-827	2,319	257.7
8.	1950	9	1,242-1,107	2,349	261.0
9.	1961	9	1,493-858	2,351	261.2
10.	1962	9	1,308-1,057	2,365	262.8
10.	1962	9	1,308-1,057	2,365	262.8

Scoring Defense (since 1940)

	Year	G`	Pts	Avg/G
1.			84	_
2.	1953	9	91	10.1
3.	1946	9	92	10.2
4.	1959	9	100	11.1
5.	1960	9	108	12.0
6.	1940	8	98	12.3
	1941	8	99	12.3
8.	1957	9	112	12.4
9.	2008	13	169	13.0
	1981	12	157	13.0



Rushing

(ranked according to net yards gained)				
Year _	Player	Att-Yds	TDs	
1933 _	_Dick Crayne	_ 161-655	7	
1934 _	Dick Crayne	_128-432	7	
1935 _	Ozzie Simmons	_ 113-580	5	
1936 _	Ozzie Simmons	_ 98-592	5	
	Nile Kinnick			
1938 _	_Jerry Niles	_51-176	2	
1939 _	Nile Kinnick	_ 106-374	5	
1940 _	Bill Green	_ 115-483	5	
1941 _	Bill Green	_ 114-420	5	
1942 _	Charles Uknes	_ 84-445	4	
1943 _	Bill Gallagher	_72-314	_ 2	
	Bill Kersten			
1945 _	Arthur Johnson	_65-290		
1946 _	Bob Smith	_ 109-503	4	
	Bob Smith			
1948 _	_ Jerry Faske _ Ralph Doran	_ / 3- 4 91		
1949 _	_ Bill Reichardt	_ 33-3 4 2	 4	
	Bill Reichardt			
	George Broeder			
1952 _	George Broeder	_06-410	3	
	Eddie Vincent			
1955	Eddie Vincent	_ 73-381	5	
1956	Ken Ploen	_ 75 361 _ 86-487	6	
1957	Collins Hagler	67-456	3	
1958	Ray Jauch	76-524	2	
	Bob Jeter			
1960	Larry Ferguson	90-665	6	
	Bill Perkins			
	 Larry Ferguson			
1963 _	Bobby Grier	98-406	0	
1964 _	 Dalton Kimble	_68-284	6	
	Silas McKinnie			
1966 _	Silas McKinnie	_124-516	1	
1967 _	Silas McKinnie	_ 166-588	9	
	Ed Podolak			
1969 _	_Steve Penney	_ 102-484	1	
1970 _	Levi Mitchell	_205-900	3	
1971 _	Levi Mitchell	_ 149-623	3	
1972 _	Dave Harris	_ 136-621	4	
1973 _	_ Jim Jensen	_ 111-509	5	
	_Jim Jensen			
19/5 _	Dave Schick	_90-482	2	
	Jon Lazar			
	Jon Lazar			
1978 _	_ Jon Lazar _ Dennis Mosley	_ 108-423		
19/9 _	_ Jeff Brown	_	_ 12	
1900 _	Phil Blatcher	_ 132-073 145-708	'	
	Eddie Phillips			
1983	Owen Gill	_ 100 000 	10	
1984	Owen Gill	_ 129 730 <u></u> 	_ 10	
1985	Ronnie Harmon	223-1.166	·	
1986	Rick Bayless	216-1.150	10	
1987	Kevin Harmon	151-715	6	
	Tony Stewart			
1989 _	Nick Bell	_ 117-603	4	
1990	Nick Bell	166-1,009	12	
1991	Mike Saunders	_ 216-1,022 _	_ 10	
1992 _	_ Marvin Lampkin	_ 171-653	2	
1993 _	Ryan Terry	_ 157-664	5	
1994 _	Sedrick Shaw	_ 170-1,002 _	7	
1995 _	Sedrick Shaw	_316-1,477 _	_ 15	
1996 _	Sedrick Shaw	_ 224-1,116 _	9	
1997 _		_ 260-1,691 _	_ 17	

1998 _ Ladell Betts 188-679 5 1999 _ Ladell Betts 189-857 5 2000 _ Ladell Betts 232-1,090 5 2001 _ Ladell Betts 222-1,060 10 2002 _ Fred Russell 220-1,264 9 2003 _ Fred Russell 282-1,355 7 2004 _ Sam Brownlee 94-227 0 2005 _ Albert Young 249-1,334 8 2006 _ Albert Young 178-779 7 2007 _ Albert Young 206-968 6 2008 _ Shonn Greene 307-1,850 20 2009 _ Adam Robinson 181-834 5 2010 _ Adam Robinson 203-941 10 2011 _ Marcus Coker 281-1,384 15 2012 _ Mark Weisman 159-815 8 2013 _ Mark Weisman 227-975 8 2014 _ Mark Weisman 213-812 16		
2000 _ Ladell Betts 232-1,090 5 2001 _ Ladell Betts 222-1,060 10 2002 _ Fred Russell 220-1,264 9 2003 _ Fred Russell 282-1,355 7 2004 _ Sam Brownlee 94-227 0 2005 _ Albert Young 249-1,334 8 2006 _ Albert Young 178-779 7 2007 _ Albert Young 206-968 6 2008 _ Shonn Greene 307-1,850 20 2009 _ Adam Robinson 181-834 5 2010 _ Adam Robinson 203-941 10 2011 _ Marcus Coker 281-1,384 15 2012 _ Mark Weisman 159-815 8 2013 _ Mark Weisman 227-975 8	1998 _ Ladell Betts	188-679 5
2001 _ Ladell Betts 222-1,060 10 2002 _ Fred Russell 220-1,264 9 2003 _ Fred Russell 282-1,355 7 2004 _ Sam Brownlee 94-227 0 2005 _ Albert Young 249-1,334 8 2006 _ Albert Young 178-779 7 2007 _ Albert Young 206-968 6 2008 _ Shonn Greene 307-1,850 20 2009 _ Adam Robinson 181-834 5 2010 _ Adam Robinson 203-941 10 2011 _ Marcus Coker 281-1,384 15 2012 _ Mark Weisman 159-815 8 2013 _ Mark Weisman 227-975 8	1999 _ Ladell Betts	189-857 5
2002 _ Fred Russell	2000 _ Ladell Betts	232-1,090 5
2003	2001 _ Ladell Betts	222-1,060 10
2004 Sam Brownlee 94-227 0 2005 Albert Young 249-1,334 8 2006 Albert Young 178-779 7 2007 Albert Young 206-968 6 2008 Shonn Greene 307-1,850 20 2009 Adam Robinson 181-834 5 2010 Adam Robinson 203-941 10 2011 Marcus Coker 281-1,384 15 2012 Mark Weisman 159-815 8 2013 Mark Weisman 227-975 8	2002 _ Fred Russell	220-1,264 9
2005 _ Albert Young 249-1,334 _ 8 2006 _ Albert Young 178-779 _ 7 2007 _ Albert Young 206-968 _ 6 2008 _ Shonn Greene 307-1,850 _ 20 2009 _ Adam Robinson 181-834 _ 5 2010 _ Adam Robinson 203-941 _ 10 2011 _ Marcus Coker 281-1,384 _ 15 2012 _ Mark Weisman 159-815 _ 8 2013 _ Mark Weisman 227-975 _ 8	2003 _ Fred Russell	282-1,355 7
2006 _ Albert Young 178-779 7 2007 _ Albert Young 206-968 6 2008 _ Shonn Greene 307-1,850 20 2009 _ Adam Robinson 181-834 5 2010 _ Adam Robinson 203-941 10 2011 _ Marcus Coker 281-1,384 15 2012 _ Mark Weisman 159-815 8 2013 _ Mark Weisman 227-975 8	2004 _ Sam Brownlee	94-227 0
2007 _ Albert Young 206-968 6 2008 _ Shonn Greene 307-1,850 20 2009 _ Adam Robinson 181-834 5 2010 _ Adam Robinson 203-941 10 2011 _ Marcus Coker 281-1,384 15 2012 _ Mark Weisman 159-815 8 2013 _ Mark Weisman 227-975 8	2005 _ Albert Young	249-1,334 8
2008 _ Shonn Greene 307-1,850 20 2009 _ Adam Robinson 181-834 5 2010 _ Adam Robinson 203-941 10 2011 _ Marcus Coker 281-1,384 15 2012 _ Mark Weisman 159-815 8 2013 _ Mark Weisman 227-975 8	2006 _ Albert Young	178-779 7
2009 _ Adam Robinson 181-834 5 2010 _ Adam Robinson 203-941 10 2011 _ Marcus Coker 281-1,384 _ 15 2012 _ Mark Weisman 159-815 8 2013 _ Mark Weisman 227-975 8	2007 _ Albert Young	206-968 6
2010 _ Adam Robinson	2008 _ Shonn Greene	307-1,850 20
2011 _ Marcus Coker 281-1,384 _ 15 2012 _ Mark Weisman 159-815 _ 8 2013 _ Mark Weisman 227-975 _ 8	2009 _ Adam Robinson	181-834 5
2012 _ Mark Weisman 159-815 8 2013 _ Mark Weisman 227-975 8	2010 _ Adam Robinson	_203-941 10
2013 _ Mark Weisman 227-975 8	2011 _ Marcus Coker	_281-1,384 15
	2012 _ Mark Weisman	159-815 8
2014 _ Mark Weisman 213-812 16	2013 _ Mark Weisman	227-975 8
	2014 _ Mark Weisman	213-812 16
Daccina	Donaina	

Passing

(ranked according to vards gained)

(ranked according to yards gained)				
Year _	Player	Com-Att	Yards	
1943 _	Player Roger Stephens	12	231	
1944 _	Dick Woodard	11	128	
1945 _	Jerry Niles Emlen Tunnell	63	889	
1946 _	Emlen Tunnell	28-58	228	
1947 _	Al DiMarco	49-100	644	
1948	Al DiMarco	64-161	1,105	
1949	Glenn Drahn	51-145	735	
1950	Glenn Drahn	55-168	835	
1951	Burt Britzmann	68-150	942	
1952	Burt Britzmann	37-94	515	
1953	Lou Matykiewicz _	18-44	234	
1954	Jerry Reichow	34-73	386	
1955	Jerry Reichow	48-88	722	
1956	Ken Ploen	10 00 33-64	386	
1957	Randy Duncan	33 0 1 70-119	1 124	
1958	Randy Duncan	106-179	1 397	
1050 _	Olen Treadway	86-147	1 014	
1960	Wilburn Hollis	00 1 1 7 _	280	
1961	Matt Szykowny	22 02 70-120	1 078	
1062	Matt Szykowny	79-120 _ 50-115	_ 1,070 _ 737	
1063	Matt Szykowny Gary Snook	3 <i>1</i> -90	/3/ 667	
1064	Gary Snook	3 4 -90	2.062	
1065	Gary Snook	151-511	1,000	
1066	Gary SHOOK	93-230 _ 77 101	1,009	
1067	Ed Podolak Ed Podolak	//-191 _ 70 163	1,041	
1907 _	Larry Lawrence	/9-102 _	1 207	
1900 _	Larry Lawrence Larry Lawrence	00-130 _	_ 1,307	
1969 _	Larry Lawrence	113-239	_ 1,680	
1970 _	Roy Bash Frank Sunderman	32-/0	4/3	
19/1 _	Frank Sunderman .	109-233	_ 1,297	
19/2 _	Kyle Skogman Butch Caldwell	24-57	356	
19/3 _	Butch Caldwell	36-99	549	
19/4 _	Rob Fick Tom McLaughlin _	/9-165 _	_1,059	
19/5 _	Tom McLaughlin _	23-8/	358	
19/6 _	Butch Caldwell	3/-101 _	616	
19// _	Tom McLaughlin _	/8-152 _	_1,081	
19/8 _	Jeff Green	41-103 _	556	
1979 _	Phil Suess	88-159 _	_ 1,165	
1980 _	Phil Suess	87-166 _	_ 1,031	
1981 _	Gordy Bohannon _	72-142 _	999	
1982 _	Chuck Long	148-227	_1,678	
1983 _	Chuck Long	157-265	_2,601	
1984 _	Chuck Long	216-322	_2,871	
1985 _	Chuck Long	260-388	_3,297	
1986 _	Mark Vlasic	108-180	_1,456	
1987 _	Chuck Hartlieb	217-334	_3,092	
1988 _	Chuck Hartlieb	288-460	_3,738	
1989 _	Matt Rodgers	178-312	_2,222	
1990 _	Matt Rodgers	187-310	_2,228	

1991 _ Matt Rodgers	185-2832,275
1992 _ Jim Hartlieb	144-226 1,579
1993 _ Paul Burmeister	184-3092,152
1994 _ Ryan Driscoll	78-154 1,018
1995 _ Matt Sherman	170-2952,546
1996 _ Matt Sherman	154-264 1,918
1997 _ Matt Sherman	82-158 1,199
1998 _ Kyle McCann	86-159 1,179
1999 _ Scott Mullen	126-226 1,415
2000 _ Scott Mullen	
2001 _ Kyle McCann	167-2522,028
2002 _ Brad Banks	170-2942,573
2003 _ Nathan Chandler	165-307 2,040
2004 _ Drew Tate	233-3752,786
2005 _ Drew Tate	219-3522,828
2006 _ Drew Tate	207-3522,623
2007 _ Jake Christensen	198-3702,269
2008 _ Ricky Stanzi	150-254 1,956
2009 _ Ricky Stanzi	171-3042,417
2010 _ Ricky Stanzi	221-3453,004
2011 _ James Vandenberg _	237-4043,022
2012 _ James Vandenberg _	223-3892,249
2013 _ Jake Rudock	204-3062,383
2014 _ Jake Rudock	213-3452,436

Receiving
(ranked according to vards gained)

64-161 1,105	(ranked according to yards o	gained)	
51-145 735	Year _Player	No-Yds	_ TDs
55-168 835	1943 _ Bill Barbour	10-179	1
68-150 942	1944 _ John Stewart	7-46	1
37-94 515	1945 _ Harold Loehlein	11-165	1
18-44 234	1946 _ Dick Hoerner	6-72	0
34-73 386	1947 _ Emlen Tunnell	12-262	4
48-88 722	1948 _ Bob McKenzie	22-382	0
33-64 386	1949 _ Bob McKenzie	22-313	5
70-119 1,124	1950 _ Bill Reichardt	11-95	0
106-179 1,397	1951 _ Fred Ruck	25-274	2
86-147 1,014	1952 _ Dan McBride	29-448	3
22-62 289	1953 _ Frank Gilliam		
79-120 1,078	1954 _ Frank Gilliam	15-223	1
59-115 737	1955 _ Jim Gibbons	16-257	3
34-90 667	1956 _ Jim Gibbons		
151-3112,062	1957 _ Jim Gibbons		
95-2301,009	1958 _ Don Norton		
77-191 1,041	1959 _ Don Norton	30-428	4
79-162 1,014	1960 _ Felton Rogers		
_ 88-156 1,307	1961 _ Cloyd Webb		
113-2391,680	1962 _ Paul Krause	16-214	1
32-70 473	1963 _ Cloyd Webb	24-424	4
109-235 1,297	1964 _ Karl Noonan		
24-57 356	1965 _ Karl Noonan	43-545	0
24-57 356 36-99 549	1966 _ Al Bream	30-418	1
79-165 1,059	1967 _ Al Bream		
23-87 358	1968 _ Ray Manning		
37-101 616	1969 _ Kerry Reardon	43-738	2
78-152 1,081	1970 _ Kerry Reardon	27-438	2
41-103 556	1971 _ Dave Triplett		
_ 88-159 1,165	1972 _ Brian Rollins	29-378	2
87-1661,031	1973 _ Brian Rollins	33-408	1
72-142 999	1974 _ Bill Schultz		
148-227 1,678	1975 _ Bill Schultz	8-238	2
157-2652,601	1976 _ Tom Grine		
216-3222,871	1977 _ Mike Brady		
260-3883,297	1978 _ Jon Lazar	18-72	1
108-180 1,456	1979 _ Brad Reid	25-290	0
217-3343,092	1980 _ Keith Chappelle	64-1,037 _	6
_ 288-460 _ 3,738	1981 _ Jeff Brown	20-301	2
178-3122,222	1982 _ Dave Moritz	41-605	3
187-3102,228	1983 _ Dave Moritz	50-912	5
	•		



Scori	na		
	Tevaun Smith		
	K. Martin-Manley		
	Keenan Davis		
	_ Martin-Manley		
	_ Marvin McNutt, Jr		
	_ D. Johnson-Roullands _ Marvin McNutt, Jr		
	_ D. Johnson-Koulianos		
	D. Johnson-Koulianos D. Johnson-Koulianos		
2005 _	_ Clinton Solomon _ Andy Brodell	40-800	/
	_Clinton Solomon _Clinton Solomon		
	_ Maurice Brown		
	_ Maurice Brown		
	Kahlil Hill		
2000 _	Kevin Kasper	82-1,010	/
	Kevin Kasper		
_	Kahlil Hill		
	_Tim Dwight		
	_Tim Dwight		
	_Tim Dwight		
	_ Harold Jasper		
	_ Harold Jasper		
	_ Alan Cross		
	_ Danan Hughes		
	_ Danan Hughes		
	Travis Watkins		
	_Marv Cook		
1987 _	_Quinn Early	63-1,004 ′	10
1986 _	_Jim Mauro	30-600	5
	_Ronnie Harmon		
	_Bill Happel		
1004	D'III I I I I I I I I I I I I I I I I I	47.622	_

Scoring

(ranked according to points scored)

(ranked according to point		
Year _ Player	TD-FG-PAT_	Pts
1933 _ Dick Crayne	7-0-0	42
1934 _ Dick Crayne	7-0-0	42
1935 _ Dick Crayne	3-6-2	38
1936 _ Ozzie Simmons _	5-0-0	30
1937 _ Nile Kinnick	2-0-0	12
1938 _ Jerry Niles	2-0-4	16
1939 _ Nile Kinnick	5-0-11	41
1940 _ Bill Green	5-0-0	30
1941 _ Bill Green		
1942 _ Bill Burkett		
1943 _ Roger Stephens _	4-0-0	24
1944 _ Nelson Smith	3-0-0	18
1945 _ Art Johnson	3-0-0	18
1946 _ Bob Sullivan	2-1-10	25
1947 _ Bob Smith		
1948 _ Jack Dittmer	5-0-0	30
1949 _ Bill Reichardt	4-0-20	44
1950 _ Jerry Faske		
1951 _ George Rice		
1952 _ George Broeder _	3-0-0	18
Dan McBride	3-0-0	18
1953 _ George Rice	10-0-0	60
1954 _ Earl Smith		
1955 _ Eddie Vincent	5-0-0	30
1956 _ Ken Ploen	6-0-2	38
1957 _ Bob Prescott	3-1-21	42
1958 _ Willie Fleming	11-0-0	66
1959 _ Don Horn	7-0-0	42
1960 _ Wilburn Hollis	11-0-1	68
1961 _ Joe Williams	9-0-0	54
1962 _ Larry Ferguson	3-0-0	18
1963 _ Paul Krause		
1964 _ Dalton Kimble		

Year _ Player	_ No-Yards	_Avg
Voar Player	No Varde	۸
Interceptions (ranked according to num.	her)	
Intercentions		
2014 _ Mark Weisman	16-0-0	96
2013 _ Mike Meyer		
2012 _ Mike Meyer	0-17-25	76
2011 _ Marcus Coker	15-0-0	90
2010 _ Mike Meyer		
2009 _ Daniel Murray		
2008 _ Shonn Greene	20-0-0	_ 120
2007 _ Albert Young		
2006 _ Kyle Schlicher	0-13-32	
2005 _ Kyle Schlicher		
2004 _ Kyle Schlicher	0-21-29	92
2003 _ Nate Kaeding	1-20-40	_ 106
2002 Nate Kaeding	0-21-57_	120
2001 _ Nate Kaeding		
2000 _ Nate Kaeding		
1999 _ Tim Douglas	0-6-19	37
Kahlil Hill		
Zach Bromert	0-18-4	30
1998 _ Ladell Betts	5-0-0	30
1997 _ Tavian Banks		
1996 _ Tavian Banks		
1995 _ Sedrick Shaw	5	92
1994 _ Kent Kahl		
1993 _ Todd Romano	0-19-10	49
1992 _ Danan Hughes		
1991 _ Mike Saunders	13-0-0	78
1990 _ Nick Bell		
1989 _ George Murphy _	0-4-23_	35
1988 _ Jeff Skillett	0-11-31	64
1987 _ Rob Houghtlin	0-21-41	104
1986 _ Rob Houghtlin	0-14-39	81
1985 _ Rob Houghtlin	0-19-48	105
1984 _ Tom Nichol	0-16-41	89
1983 _Tom Nichol	0-14-44	86
1982 _ Tom Nichol		
1981 _ Tom Nichol	0-11-26	59
1980 _ Keith Chappelle _	6-0-0	36
1979 _ Dennis Mosley	16-0-0	96
1978 _ Brad Reid	6-0-0	36
1977 _ Dave Holsclaw		
1976 _ Nick Quartaro		
1975 _ Nick Quartaro	5	40
1974 _ Rod Wellington _	5-0-0	30
1973 _ Jim Jensen		
Frank Holmes		
1972 _ Dave Harris		
1971 _ Harry Kokolus		
1970 _ Tim Sullivan		
1969 _ Alan Schuette	10-0-0 	00
1967 _ Silas McKinnie 1968 _ Larry Lawrence		
1966 _ Bob Anderson 1967 _ Silas McKinnie		
1965 _ Bob Anderson		
1065 Rob Andorson	0.6.10	20

Year _ Player	No-Yards	Avg
1954 _ Jerry Reichow	2-0	0.0
1955 _ Jerry Reichow	3-10	3.3
1956 _ Bill Happel	4-94	23.5
1957 _ Collins Hagler	4-29	7.3
1958 _ Don Horn	4-15	3.8
1959 _ Ray Jauch	3-68	_ 22.7
1960 _ Bernie Wyatt	3-0	0.0
1961 _ not available		
1962 _ not available		
1963 _ not available		
1964 _ Ivory McDowell	4-14	3.5
1965 _ not available		

2 0	119	MEDIA GU	I I D F .	
28	1966	_ Dick Gibbs	5-68	13.6
24	1967	_ Steve Wilson	7-83	11.9
56	1968	_ Steve Wilson	5-35	7.0
60	1969	_ Chris Hamilton	3-34	11.3
45	1970	_ Craig Clemons	3-0	0.0
36	1971	_ Craig Clemons	4-23	5.8
25	1972	_ Rick Penney	5-77	15.4
24	1973	_ Earl Douthitt	2-47	23.5
24		_ Jim Caldwell		
40	1975	_ Bob Elliott	2-0	0.0
30		_ Rod Sears		
40	1977	_ Rod Sears	3-116	38.7
39	1978	_ Dave Becker	3-12	4.0
39		_ Kent Ellis		
36		Bobby Stoops	3-16	5.3
96	1980	_Tracy Crocker	3-62	20.7
36	1981	_Lou King	8-62	7.8
59		_ Bobby Stoops		
43	1983	_ Mike Stoops	6-154	25.7
86	1984	_ Devon Mitchell	 5-110	22.0
89		_ Jay Norvell		
105	1986	_ Keaton Smiley	5-45	9.0
81	1987	_ Kerry Burt	7-15	2. 1
104	1988	_ Brad Quast	4-151	37.8
64	.,,,,	Tork Hook		
35	1989	_Brad Quast	4-34	8.5
84	1990	_ Merton Hanks	4-27	6.8
78		_ Carlos James		
38		Gary Clark		
49		Scott Plate	2 3 2-4	2.0
. 54		Eddie Polly	2-3	2.0 1.5
92	1992	_ Carlos James	2 5 4-61	15 3
62	1993	_ Scott Plate	1 01 5-56	_ 13.3
114	1004	_ Marquis Porter	3 30	10.7
30	1005	_ Marquis i Ortei	5-32 6-97	16.7
30	1996	_ Plez Atkins _ Damien Robinson _	6-99	16.5
30	1997	_Eric Thigpen	0	10.5
37	1998	_Tarig Holman	3 30	_ 10.0
62	1,550	Eric Thigpen	3 0 3-17	0.0 5.7
85	1999	Tarig Holman	3 1/ 3-30	3. / 10. 0
120		_ Ryan Hansen		
106	2000	Roh Sanders	3 30 4-24	_ 15.5
92	2001	_ Bob Sanders _ Derek Pagel	4-89	0.0 22_2
94	2002	Jovon Johnson	+ 0,5 /1-71	22.2 17 Q
71	2003	_Jovon Johnson	- 7 1	17.0
42		_Antwan Allen		
120	2004	Jovon Johnson		
89	2005	_Jovon Johnson		
73	2003	Adam Shada		
90	2006	_Adam Shada	3-9	3.0 27.7
76	2006			
89		Miguel Merrick	3-/	2.3
96	2007	Mike Humpal _ Charles Godfrey	5-0	0.0
90				
	2008	_Tyler Sash	5-14/	29.4
	2000	Pat Angerer	5-134	0.8
Avg	2009	_Tyler Sash	6-203	33.8
0.0		_ Brett Greenwood		
3. 3	2011	_ Tanner Miller	5-114	38.0
3.5	2015	Micah Hyde _ Christian Kirksey	3-0	0.0
7. 3	2012	_ Christian Kirksey _	2-86	43.0
3.8	1	Tom Donatell	2-18	9.0
2.7	2015	Greg Castillo	2-2	1.0
0.0	2013	James Morris	4-29	7.3
	2014	Desmond King	3-72	24.0
	1	John Lowdermilk	3-48	16.0

Note: Players listed in boldface are current players.



Tackles

(ranked according to total tackles)

(ranked according to total tac		
Year _ Player	Solo-At	_Total
Year _ Player 1966 _ Dave Moreland	60-34	94
1967 _ Rod Barnhart	74-50	124
1968 _ Mike Phillips	77-42	119
1969 _ Dave Brooks	59-43	102
1970 _ Dave Clement	75-65	140
1971 _ Dave Simms		
1972 Andre Jackson	 83-88	171
1972 _ Andre Jackson 1973 _ Dan LeFleur	75-52	127
1974 _ Dan LeFleur	74-41	115
1975 _ Andre Jackson		
1976 _ Tom Rusk	71-43	114
1977 _ Tom Rusk	105-33	138
1978 _ Tom Rusk		
1979 _ Leven Weiss	00 30 72-40	112
1980 _ Mel Cole	72 -1 0	125
1980 _ Mel Cole	72-33	123
1981 _ Mel Cole 1982 _ Larry Station	50-36	2 4
1983 _ Larry Station	31-3/	138
1984 _ Larry Station	01-3/	130
1985 _ Larry Station	91-30	129
1986 _ George Davis 1987 _ Dave Haight	82-4/	129
1988 _ Jim Reilly	82-3/	139
1989 _ Melvin Foster 1990 _ Melvin Foster	38-78	110
1990 _ Melvili Foster	50-51	107
1991 _ John Derby 1992 _ Jason Olejniczak	09-38	107
1993 _ Mike Dailey	4 0-33	121
1994 _ Bobby Diaco	62-49	116
1995 _ Bobby Diaco 1996 _ Matt Hughes	02-72	126
1997 _ Matt Hughes	92-44	110
1998 _ Matt Bowen		
1999 _ Matt Bowen 2000 _ LeVar Woods	70-33	109
2000 _ Levai Woods	30-39	9/
2001 _ Bob Sanders	/8-44	122
2002 _ Fred Barr 2003 _ Abdul Hodge	58-50	114
2003 _ Abdul Hodge	84-5/	141
2004 _ Abdul Hodge	/9-3/	110
2005 _ Abdul Hodge	98-60	138
2006 _ Mike Klinkenborg	61-68	129
2007 _ Mike Klinkenborg		
2008 _ Pat Angerer	45-62	10/
2009 _ Pat Angerer	48-9/	145
2010 _ Jeremiha Hunter		
2011 _ James Morris	52-58	110
Christian Kirksey 2012 _ Anthony Hitchens	02-48	110
2012 Anthony Hitchens	50-08	1124
2013 _ Anthony Hitchens 2014 _ John Lowdermilk	⊃4-⊃ŏ	102
2014 _ Joilli Lowderffillk	30-43	103

Quarterback Sacks

Yr.	Player	Sacks-Yds.
1986	Dave Haight	7-51
1987	Mike Burke	3-18
1988	Joe Mott	9-69
1989	Jim Johnson	12-70
	Rod Davis	
1990	Matt Ruhland	
1991	Leroy Smith	18-101
1992	Larry Blue	
1993	Larry Blue	11-73
1994	Parker Wildeman	10-67
	Bill Ennis-Inge	12-76
1995	Jared DeVries	12-92
1996	Jared DeVries	13-104
1997	Jared DeVries	
1998	Jared DeVries	10-69
1999	Scott Pospisil	6-26
2000	Derrick Pickens	7-26
2001	Aaron Kampman	9-34
2002	Matt Roth	
2003	Matt Roth	12-83
2004	Jonathan Babineaux	
2005	Kenny lwebema	7-38
2006	Bryan Mattison	6. 5-57
2007	Bryan Mattison	9. 0-54
2008	Mitch King	4. 0-37
2009	Adrian Clayborn	
2010	Karl Klug	5. 5-47
2011	Mike Daniels	
2012	Joe Gaglione	
2013	James Morris	
2014	Drew Ott	8.0-41

Tackles For Loss

Yr.	Player	_ Tackles-Yds.
1967	Greg Allison	13-37
1968	William Bevil Daniel McDonald	2-15 *
	Daniel McDonald	2-7 *
	Layne McDowell	2-14 *
1969	Daniel McDonald	7-52 *
1970	Jerry Nelson	
1971	Craig Clemons	
	Richard Solomon	3-5 *
	Harry Young	3-6 *
1972	Dan Dickel	
1973	Dan Dickel	
1974	Lynn Heil	
1975	Dave Bryant	15-58
1976	Doug Benschoter	6-18
1977	Jim Molini	
	Steve Vazquez	
1978	Dave Becker	
1979	Bryan Skradis	
1980	Andre Tippett	20-153
1981	Andre Tippett	
1982	Mark Bortz	
1983	Tony Wancket	16-81
1984	Vernon Little	13-81
1501	Jeff Drost	15-65
1985	Larry Station	
.,,,,	Jeff Drost	
1986	Dave Haight	
1987	Dave Haight	14-50
1988	Joe Mott	
1989	Jim Johnson	21-111
1990	Rod Davis	
1991	Leroy Smith	22-119
1992	Mike Wells	
1993	Mike Wells	
1994	Parker Wildeman	
1995	Jared DeVries	
1996	Jared DeVries	22-133
1997	Jared DeVries	
1998	Jared DeVries	
1999	Scott Pospisil	9-34
2000	Jerry Montgomery	11-31
2001	Aaron Kampman	17-54
2002	Colin Cole	
2003	Jovon Johnson	16-92
2004	Jonathan Babineaux	
2005	Abdul Hodge	
2006	Mitch King	
2007	Bryan Mattison	9. 0-54
2008	Mitch King	
2009	Adrian Clayborn	
2010	Karl Klug	13 0-67
2010	Mike Daniels	13.5-63
2012	James Morris	
	Joe Gaglione	9 0-32
2013	James Morris	
2014	Drew Ott	

^{* -} not all games included



Run		Punt Return	
96		95 Bill Happel at Minnesota, 11/17/1984	
	_ Royce Mix vs. Illinois, 11/25/1972	94 Bob Longley vs. Oregon, 10/29/1949	
	_ Larry Ferguson vs. Ohio State, 11/12/1960	92 Tim Dwight vs. Indiana, 10/25/1997	
	_ Tavian Banks vs. Iowa State, 9/14/1996	90 Jovon Johnson vs. Ball State, 9/3/2005	
	Rick Bayless vs. Northern Illinois, 9/20/1986	89 Peter Marciano vs. Minnesota, 11/22/1986	
	_ Ed Podolak vs. Northwestern, 10/22/1966	86 Tim Dwight vs. Ohio State, 10/26/1996	112
	_ Ronnie Harmon vs. Iowa State, 9/8/1984 _ Larry Ferguson vs. Oregon State, 9/24/1960	83 Kevonte Martin-Manley vs. W. Michigan, 9/21/20 83 Walner Belleus at Arizona State, 9/18/2004	113
	_ Larry Ferguson vs. Oregon State, 9/24/1900 _ Tavian Banks vs. Iowa State, 9/20/1997	83 Tim Dwight vs. Penn State, 10/19/1996	
	Tom Smith vs. Washington State, 9/27/1969	82 Paul Krause vs. Michigan, 11/17/1962	
	Bob Jeter vs. California, 1/1/1959	81 Andy Brodell vs. Iowa State, 9/13/2008	
	Sedrick Shaw vs. Central Michigan, 9/3/1994	80 Gerald Mauren vs. Notre Dame, 11/21/1959	
	_ Eddie Phillips vs. Minnesota, 11/19/1983	76 Earl Smith vs. Ohio State, 10/16/1954	
	_ Brad Reid vs. Wisconsin, 11/18/1978	72 Willie Fleming vs. Michigan, 11/1/1958	
	_ Butch Caldwell vs. Michigan State, 11/24/1973	70 Ramon Ochoa vs. Buffalo, 9/6/2003	
	_ James Hatch vs. Illinois, 11/8/1952	68 Harold Jasper vs. Oregon, 9/24/1994	
	_ Dennis Mosley vs. Iowa State, 9/17/1977	67 Tony Collins vs. Illinois, 9/27/1997	
	_ Jim Jensen vs. Indiana, 10/18/1975	65 C.J. Jones vs. Michigan, 10/27/2001	
	_ Adam Robinson vs. Iowa State, 9/11/2010	64 Karl Noonan vs. Oregon State, 9/25/1965	112
/5	_ Shonn Greene vs. Purdue, 11/15/2008	63 Kevonte Martin-Manley vs. W. Michigan, 9/21/20 62 Kahlil Hill vs. Central Michigan, 9/5/1998)13
Pass		61 Tim Dwight vs. Michigan, 10/18/1997	
	_ Banks to Clark vs. Purdue, 10/5/2002	58 Ed Hinkel vs. Northwestern, 11/2/2002	
	_ Hartlieb to Early vs. Northwestern, 11/7/1987	57 Kahlil Hill vs. Illinois, 9/26/1998	
	_ Vlasic to Early vs. Northwestern, 10/25/1986	56 Andy Brodell vs. Northern Illinois, 9/1/2007	
	_ Stanzi to McNutt, Jr., vs. Indiana, 10/31/2009	55 Robert Smith vs. Purdue, 10/15/1983	
	_ Long to Smith vs. Northwestern, 10/26/1985	54 Ed Hinkel vs. Penn State, 9/28/2002	
	_ Vandenberg to McNutt, Jr., vs. Tennessee Tech, 9/3/2011	51 C.J. Jones vs. Kent State, 9/1/2001	
	_ Snook to Nourse vs. Minnesota, 11/7/1964 _ Grogan to Smith vs. Northwestern, 10/8/1983	49 Ed Hinkel at Arizona State 9/18/2004	
	_ Glogari to Smith vs. Northwestern, 10/0/1983 _ Rudock to Duzey at Ohio State, 10/19/2013	48 Kahlil Hill vs. Northwestern, 11/10/2001	
	Sunderman to Triplett vs. Wisconsin, 10/30/1971	44 Tim Dwight vs. Minnesota, 11/22/1997	
	Szykowny to Ferguson vs. Wisconsin, 10/20/1962	42 Paki O'Meara vs. Eastern Illinois, 9/04/2010	
	_ Duncan to Sessi vs. Utah State, 9/28/1957	Interception Return	
80	_ Vandenberg to McNutt, Jr., vs. Indiana, 10/22/2011	98 Adam Shada vs. Purdue, 10/7/2006	
	_ Tate to Solomon at Purdue, 10/8/2005	98 Tanner Miller vs. Northwestern, 10/15/2011	
	_ Caldwell to Schultz vs. Ohio State, 11/17/1973	94 Brad Quast at Kansas State, 9/10/1988	
	Lawrence to Reardon vs. Arizona, 10/4/1969	94 Bobby Stearns vs. Montana, 10/2/1954	
	_ Long to Harmon vs. Penn State, 9/17/1983	90 Rod Sears vs. Purdue, 10/22/1977 89 Shaun Prater vs. Tennessee Tech, 9/3/2011	
	_ Farmer to Mertes to Couppee vs. Minnesota, 11/15/1941 _ Riddle to Krause vs. Indiana, 10/12/1963	86 Tyler Sash vs. Indiana, 10/31/2009	
	_ Niddle to Madse vs. Indiana, 10/12/1903 _ Dobrino to Smith vs. Notre Dame, 11/20/1954	85 Dick Gibbs vs. Indiana, 10/30/1965	
	_ McCann to Hill vs. Indiana, 10/20/2001	81 Brian Wise vs. Kansas State, 9/10/1988	
75	Mullen to Hill vs. Western Michigan, 9/16/2000	72 Micah Hyde vs. Missouri, 12/28/2010	
	Suess to Mosley vs. Wisconsin, 10/27/1979	71 John Lowdermilk vs. LSU, 1/01/14	
W: alraf	# Detum	70 Matt Bowen vs. Indiana, 10/25/1997	
	ff Return _ C.J. Jones vs. Southern California, 1/2/2003	68 Christian Kirksey vs. Minnesota, 9/29/2012	
	C.S. Jones vs. Southern Camornia, 172/2003 Joe Williams vs. Notre Dame, 11/25/1961	66 Micah Hyde vs. Michigan State, 10/30/2010	
	George Rice vs. Purdue, 10/6/1951	62 Derek Pagel vs. Michigan State, 10/12/2002	
	Derrell Johnson-Koulianos at Ohio State, 11/14/2009	60 J.P. Lange vs. Indiana, 10/25/1997	
	Norm Granger vs. Indiana, 10/10/1981	60 Tom Knight vs. Indiana, 10/14/1995	
99	_ Bill Reichardt vs. Oregon, 10/29/1949	58 Tyler Sash at Minnesota, 11/22/2008 57 Amari Spievey at Minnesota, 11/22/2008	
97	_ Dave Schick vs. Northwestern, 11/1/1975	57 Tom Knight vs. Indiana, 10/12/1996	
	_ Jordan Cotton vs. LSU, 1/01/14	52 James Morris vs. Tennessee Tech, 9/3/2011	
	_ Kerry Reardon vs. Northwestern, 11/9/1968		
	_ Jermelle Lewis vs. Michigan State, 10/12/2002		
	_ Jermelle Lewis vs. Michigan State, 10/12/2002 _ Jordan Cotton vs. Penn State, 10/20/2012	51 Sean Considine at Penn State 10/23/2004	
	_ Jermelle Lewis vs. Michigan State, 10/12/2002 _ Jordan Cotton vs. Penn State, 10/20/2012 _ Levi Mitchell vs. Washington State, 9/27/1969	51 Sean Considine at Penn State 10/23/2004 49 James Morris vs. Iowa State, 9/08/2012	
92	_ Jermelle Lewis vs. Michigan State, 10/12/2002 _ Jordan Cotton vs. Penn State, 10/20/2012 _ Levi Mitchell vs. Washington State, 9/27/1969 _ Henry Vollenweider vs. South Dakota, 9/30/1939	51 Sean Considine at Penn State 10/23/2004 49 James Morris vs. Iowa State, 9/08/2012 48 Tyler Sash vs. South Carolina, 1/1/2009	
92 90	_ Jermelle Lewis vs. Michigan State, 10/12/2002 _ Jordan Cotton vs. Penn State, 10/20/2012 _ Levi Mitchell vs. Washington State, 9/27/1969 _ Henry Vollenweider vs. South Dakota, 9/30/1939 _ Kahlil Hill vs. Michigan State, 10/7/2000	51 Sean Considine at Penn State 10/23/2004 49 James Morris vs. Iowa State, 9/08/2012 48 Tyler Sash vs. South Carolina, 1/1/2009 47 Joe Slattery vs. Illinois, 9/26/1998 45 Tyler Sash vs. South Carolina, 1/1/2009	
92 90 88	_ Jermelle Lewis vs. Michigan State, 10/12/2002 _ Jordan Cotton vs. Penn State, 10/20/2012 _ Levi Mitchell vs. Washington State, 9/27/1969 _ Henry Vollenweider vs. South Dakota, 9/30/1939 _ Kahlil Hill vs. Michigan State, 10/7/2000 _ Derrell Johnson-Koulianos at Minnesota, 11/27/2010	51 Sean Considine at Penn State 10/23/2004 49 James Morris vs. Iowa State, 9/08/2012 48 Tyler Sash vs. South Carolina, 1/1/2009 47 Joe Slattery vs. Illinois, 9/26/1998 45 Tyler Sash vs. South Carolina, 1/1/2009 Fumble Return	
92 90 88 88	_ Jermelle Lewis vs. Michigan State, 10/12/2002 _ Jordan Cotton vs. Penn State, 10/20/2012 _ Levi Mitchell vs. Washington State, 9/27/1969 _ Henry Vollenweider vs. South Dakota, 9/30/1939 _ Kahlil Hill vs. Michigan State, 10/7/2000 _ Derrell Johnson-Koulianos at Minnesota, 11/27/2010 _ Kahlil Hill vs. Central Michigan, 9/5/1998	51 Sean Considine at Penn State 10/23/2004 49 James Morris vs. Iowa State, 9/08/2012 48 Tyler Sash vs. South Carolina, 1/1/2009 47 Joe Slattery vs. Illinois, 9/26/1998 45 Tyler Sash vs. South Carolina, 1/1/2009	
92 90 88 88	_ Jermelle Lewis vs. Michigan State, 10/12/2002 _ Jordan Cotton vs. Penn State, 10/20/2012 _ Levi Mitchell vs. Washington State, 9/27/1969 _ Henry Vollenweider vs. South Dakota, 9/30/1939 _ Kahlil Hill vs. Michigan State, 10/7/2000 _ Derrell Johnson-Koulianos at Minnesota, 11/27/2010	51 Sean Considine at Penn State 10/23/2004 49 James Morris vs. Iowa State, 9/08/2012 48 Tyler Sash vs. South Carolina, 1/1/2009 47 Joe Slattery vs. Illinois, 9/26/1998 45 Tyler Sash vs. South Carolina, 1/1/2009 Fumble Return 84 Dayton Perry vs. Purdue, 10/22/1960	
92 90 88 88 86 77	_ Jermelle Lewis vs. Michigan State, 10/12/2002 _ Jordan Cotton vs. Penn State, 10/20/2012 _ Levi Mitchell vs. Washington State, 9/27/1969 _ Henry Vollenweider vs. South Dakota, 9/30/1939 _ Kahlil Hill vs. Michigan State, 10/7/2000 _ Derrell Johnson-Koulianos at Minnesota, 11/27/2010 _ Kahlil Hill vs. Central Michigan, 9/5/1998 _ Dick Hoerner vs. Michigan, 11/28/1942 _ Tim Dodge at Michigan State, 10/2/1999 _ Bill Burkett vs. Nebraska, 11/9/1940	51 Sean Considine at Penn State 10/23/2004 49 James Morris vs. Iowa State, 9/08/2012 48 Tyler Sash vs. South Carolina, 1/1/2009 47 Joe Slattery vs. Illinois, 9/26/1998 45 Tyler Sash vs. South Carolina, 1/1/2009 Fumble Return 84 Dayton Perry vs. Purdue, 10/22/1960 72 Kevin Worthy vs. Akron, 8/31/2002 52 Christian Kirksey vs. Northern Illinois, 8/31/2013 51 Kerry Cooks vs. Iowa State, 9/10/1994	
92 90 88 88 86 77 76	_ Jermelle Lewis vs. Michigan State, 10/12/2002 _ Jordan Cotton vs. Penn State, 10/20/2012 _ Levi Mitchell vs. Washington State, 9/27/1969 _ Henry Vollenweider vs. South Dakota, 9/30/1939 _ Kahlil Hill vs. Michigan State, 10/7/2000 _ Derrell Johnson-Koulianos at Minnesota, 11/27/2010 _ Kahlil Hill vs. Central Michigan, 9/5/1998 _ Dick Hoerner vs. Michigan, 11/28/1942 _ Tim Dodge at Michigan State, 10/2/1999 _ Bill Burkett vs. Nebraska, 11/9/1940 _ Kahlil Hill vs. Penn State, 9/29/2001	51 Sean Considine at Penn State 10/23/2004 49 James Morris vs. Iowa State, 9/08/2012 48 Tyler Sash vs. South Carolina, 1/1/2009 47 Joe Slattery vs. Illinois, 9/26/1998 45 Tyler Sash vs. South Carolina, 1/1/2009 Fumble Return 84 Dayton Perry vs. Purdue, 10/22/1960 72 Kevin Worthy vs. Akron, 8/31/2002 52 Christian Kirksey vs. Northern Illinois, 8/31/2013 51 Kerry Cooks vs. Iowa State, 9/10/1994 47 Abdul Hodge vs. Penn State, 10/25/2003	
92 90 88 88 86 77 76	_ Jermelle Lewis vs. Michigan State, 10/12/2002 _ Jordan Cotton vs. Penn State, 10/20/2012 _ Levi Mitchell vs. Washington State, 9/27/1969 _ Henry Vollenweider vs. South Dakota, 9/30/1939 _ Kahlil Hill vs. Michigan State, 10/7/2000 _ Derrell Johnson-Koulianos at Minnesota, 11/27/2010 _ Kahlil Hill vs. Central Michigan, 9/5/1998 _ Dick Hoerner vs. Michigan, 11/28/1942 _ Tim Dodge at Michigan State, 10/2/1999 _ Bill Burkett vs. Nebraska, 11/9/1940	51 Sean Considine at Penn State 10/23/2004 49 James Morris vs. Iowa State, 9/08/2012 48 Tyler Sash vs. South Carolina, 1/1/2009 47 Joe Slattery vs. Illinois, 9/26/1998 45 Tyler Sash vs. South Carolina, 1/1/2009 Fumble Return 84 Dayton Perry vs. Purdue, 10/22/1960 72 Kevin Worthy vs. Akron, 8/31/2002 52 Christian Kirksey vs. Northern Illinois, 8/31/2013 51 Kerry Cooks vs. Iowa State, 9/10/1994	



	Col
Field G	_ Tim Douglas vs. Illinois, 9/26/1998
	Tom Nichol vs. Michigan, 10/22/1983
	Nate Kaeding vs. Minnesota, 11/15/2003
	Nate Kaeding vs. Penn State, 9/28/2002
	Rob Houghtlin vs. Iowa State, 9/19/1987
	_ Brion Hurley vs. lowa State, 9/14/1996
	_ Todd Romano vs. Tulsa, 9/4/1993
	_ Marshall Koehn at Pittsburgh, 9/20/2014 _ Rob Houghtlin vs. UCLA, 1/1/1986
	Nate Kaeding vs. Purdue, 10/05/2002
	Nate Kaeding vs. Utah State, 9/21/2002
51	_ Tim Douglas vs. Illinois, 9/26/1998
51	_ Tim Douglas vs. Illinois, 9/26/1998
	Brion Hurley vs. Michigan State, 10/5/1996
	_ Dave Holsclaw vs. Michigan State, 11/19/1977 _ Mike Meyer vs. Northern Illinois, 9/1/2012
	_ Mike Meyer vs. Northern fillinois, 9/1/2012 _ Mike Meyer vs. Iowa State, 9/10/2011
	Nate Kaeding at Wisconsin, 11/22/2003
50	Brion Hurley vs. Minnesota, 11/23/1996
	Brion Hurley vs. Washington, 12/29/1995
	_ Brion Hurley vs. Wisconsin, 11/18/1995
	Brion Hurley vs. Michigan State, 10/7/1995
50	_ Rob Houghtlin vs. Northern Illinois, 9/21/1985
Punt	
83	_ Lonnie Rogers vs. Oregon State, 9/26/1962 _ Ryan Donahue vs. Michigan State, 10/27/2007
	_ kyan Donanue vs. Michigan state, 10/27/2007 _ Jason Baker vs. Illinois, 9/26/1998
	_ Joe Heppner vs. Wisconsin, 11/10/1973
	_ Ryan Donahue vs. Northwestern, 11/3/2007
76	_ Jason Baker vs. Arizona State, 12/31/1997
	_ David Bradley vs. Minnesota, 11/15/2003
	Nick Gallery vs. Indiana, 10/14/1995
	_ Jason Baker vs. Illinois, 10/14/2000 _ Ryan Donahue at Northwestern, 11/13/2010
73 73	_ Ryan Donahue at Northwestern, 11/13/2010 _ Ryan Donahue vs. Northwestern, 11/07/2009
	Nick Gallery vs. Ohio State, 10/26/1996
	Nile Kinnick vs. Indiana, 10/7/1939
	_ Ryan Donahue vs. Wisconsin, 10/23/2010
	_ Nick Gallery vs. Purdue, 10/30/1993
/U	_ Gary Kostrubala vs. Michigan State, 10/5/1985 _ Jason Baker vs. Iowa State, 9/16/2000
	_ Jason Baker vs. lowa State, 9/10/2000 _ Nick Gallery vs. Indiana, 10/12/1996
	Reggie Roby vs. Purdue, 11/7/1981
69	_ Dan Matter vs. Illinois, 9/11/1976
68	_ Ryan Donahue at Purdue, 10/20/2007
Kickof	f Returns For Touchdowns
	_ C.J. Jones vs. Southern California, 1/2/2003
	_ Joe Williams vs. Notre Dame, 11/25/1961
100	_ George Rice vs. Purdue, 10/6/1951 _ Derrell Johnson-Koulianos at Ohio State, 11/14/2009
	_ Norm Granger vs. Indiana, 10/10/1981
	Bill Reichardt vs. Oregon, 10/29/1949
97	Dave Schick vs. Northwestern, 11/1/1975
	_ Kerry Reardon vs. Northwestern, 11/9/1968
94	_ Jermelle Lewis vs. Michigan State, 10/12/2002
92	_ Jordan Cotton vs. Penn State, 10/20/2012
92	_ Levi Mitchell vs. Washington State, 9/27/1969 _ Henry Vollenweider vs. South Dakota, 9/30/1939
90	_ Helly Vollenwelder Vs. 30dth Dakota, 9/30/1939 _ Kahlil Hill vs. Michigan State, 10/7/2000
88 _	Derrell Johnson-Koulianos at Minnesota, 11/27/2010
88	_ Kahlil Hill vs. Central Michigan, 9/5/1998
88	_ Dick Hoerner vs. Michigan, 11/28/1942
	Bill Burkett vs. Nebraska, 11/9/1940
	_ Ernest Crank vs. Northwestern, 11/14/1992
	ed Field Goal Returns For Touchdowns
	_ LeVar Woods vs. Northern Illinois, 9/18/1999
85	_ Antwan Allen vs. Purdue, 10/05/2002

	d PAT Return For Touchdowns D.J. Johnson vs. Penn State, 9/28/2002
Punt Re	turns For Touchdowns
	include blocked punt returns)
95	Bill Happel vs. Minnesota, 11/17/1984
	Bob Longley vs. Oregon, 10/29/1949 Tim Dwight vs. Indiana, 10/25/1997
90	Jovon Johnson vs. Ball State, 9/3/2005
89	Peter Marciano vs. Minnesota, 11/22/1986
86	Tim Dwight vs. Ohio State, 10/26/1996
	Kevonte Martin-Manley vs. W. Michigan, 9/21/2013 Walner Belleus at Arizona State, 9/18/2004
	Tim Dwight vs. Penn State, 10/19/1996
82	Paul Krause vs. Michigan, 11/17/1962
81	Andy Brodell vs. Iowa State, 9/13/2008
80	Gerald Mauren vs. Notre Dame, 11/21/1959
70	Earl Smith vs. Ohio State, 10/16/1954 Willie Fleming vs. Michigan, 11/1/1958
68	Harold Jasper vs. Oregon, 9/24/1994
67	Tony Collins vs. Illinois, 9/27/1997
65	C.J. Jones vs. Michigan, 10/27/2001
63	Karl Noonan vs. Oregon State, 9/25/1965 Kevonte Martin-Manley vs. W. Michigan, 9/21/2013
	Kahlil Hill vs. Central Michigan, 9/5/1998
61	Tim Dwight vs. Michigan, 10/18/1997
58	Ed Hinkel vs. Northwestern, 11/2/2002
57	Kahlil Hill vs. Illinois, 9/26/1998 Robert Smith vs. Purdue, 10/15/1983
	Tim Dwight vs. Minnesota, 11/22/1997
	ption Returns For Touchdowns
	Tanner Miller vs. Northwestern, 10/15/2011
98	Adam Shada vs. Purdue, 10/7/2006
	Brad Quast vs. Kansas State, 9/10/1988
	Bobby Stearns vs. Montana, 10/2/1954 Rod Sears vs. Purdue, 10/22/1977
	Shaun Prater vs. Tennessee Tech, 9/3/2011
86	Tyler Sash vs. Indiana, 10/31/2009
85	Dick Gibbs vs. Indiana, 10/30/1965
	Brian Wise vs. Kansas State, 9/10/1988 Micah Hyde vs. Missouri, 12/28/2010
	Matt Bowen vs. Indiana, 10/25/1997
68	Christian Kirksey vs. Minnesota, 9/29/2012
66	Micah Hyde vs. Michigan State, 10/30/2010
62	Derek Pagel vs. Michigan State, 10/12/2002 J.P. Lange vs. Indiana, 10/25/1997
	Tom Knight vs. Indiana, 10/23/1997
	Amari Spievey at Minnesota, 11/22/2008
	Tom Knight vs. Indiana, 10/12/1996
47	Joe Slattery vs. Illinois, 9/26/1998 Jovon Johnson vs. Northern Iowa, 9/17/2005
	Chad Greenway vs. Kent State, 9/04/2004
	Chris Smith vs. Miami, OH, 9/08/2001
	Desmond King vs. Indiana, 10/11/2014
	B.J. Lowery vs. Western Michigan, 9/21/2013
34	Jason Olejniczak vs. Wisconsin, 10/13/90 Shaun Prater vs. Penn State, 10/2/2010
	Plez Atkins vs. Northern Iowa, 9/09/95
28	Tom Knight at Northwestern, 11/11/95
23	Plez Atkins vs. New Mexico State, 9/30/95
	Broderick Binns at Arizona, 9/18/2010 Christian Kirksey at Indiana, 11/03/2012
	John Lowdermilk vs. Nebraska, 11/28/2014
	B.J. Lowery vs. Western Michigan, 9/21/2013
Fumble	Returns For Touchdowns
84	Dayton Perry vs. Purdue, 10/22/1960
72	Kevin Worthy vs. Akron, 8/31/2002
	Christian Kirksey vs. Northern Illinois, 8/31/2013 Kerry Cooks vs. Iowa State, 9/10/1994
	Micah Hyde vs. Purdue, 11/10/2012

Floyd of Rosedale Iowa vs. Minnesota

To the winner of the lowa-Minnesota football game goes possession of a statue of a pig named "Floyd of Rosedale."

A bet in 1935 between Minnesota Governor Floyd B. Olson and Iowa Governor Clyde Herring gave birth to Floyd of Rosedale. Tensions between the two state universities had been running high and a wager was made in an effort to relieve the situation.



After Iowa lost the 1935 game, Herring presented Olson with Floyd of Rosedale, a full-blooded champion pig and a brother of BlueBoy from Will Rogers' movie State Fair. Olson gave the pig to the University of Minnesota and commissioned St. Paul sculptor Charles Brioscho to capture Floyd's image.

The result is a bronze pig 21 inches long and 15 inches high and weighs in at 98.3 pounds. Floyd currently resides in Minneapolis as a result of Minnesota's 51-14 victory last season in Minneapolis. Minnesota holds a 42-36-2 advantage in the series with Floyd of Rosedale on the line. The winning university is entitled to keep the trophy until it loses the annual battle.

Cy-Hawk Trophy Iowa vs. Iowa State

When The University of Iowa resumed its football series with Iowa State in 1977, the Des Moines Athletic Club donated a trophy to be awarded to the winner of the annual in-state battle.

The original Cy-Hawk Trophy featured a football player in the classic running back pose and a likeness of both Herky the Hawkeye and Cy the Cardinal. A new Cy-Hawk Trophy, selected through a fan vote, will be introduced for the 2012 contest, which is a part of the lowa Corn Cy-Hawk Series.



The Hawkeyes hold a 40-23 advantage in the series that began in 1894, including a 24-13 margin since 1977 when the Cy-Hawk Trophy was first awarded. Iowa State regained possession of the Cy-Hawk Trophy with a 20-17 victory last season in Iowa City. The winning university is entitled to keep the trophy until it loses the annual battle.

Heartland Trophy

Iowa vs. Wisconsin

The Heartland Trophy inaugurated in 2004 and goes each year to the winner of the football battle between Iowa and Wisconsin.

The trophy was designed and crafted by artist and former lowa football player Frank Strub. The trophy, which is a bull mounted on a walnut base (native to both Wisconsin and Iowa), has been

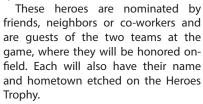


inscribed with the scores of all games in the long-time series. The teams have met 88 times, with Wisconsin holding a 44-42-2.

Wisconsin holds a 5-4 advantage since the inception of the Heartland Trophy in 2004. Wisconsin has possession of the Heartland Trophy following a 26-24 win in Iowa City in the most recent meeting in 2014. The winning university is entitled to keep the trophy until it loses the annual battle.

The Heroes Game Iowa vs. Nebraska

The Heroes Game was created to highlight the border rivalry between lowa and Nebraska. The institutions annually honor one citizen from each of their respective states who are admired for their brave deeds and noble qualities.





Nebraska holds a 29-13-3 advantage in the all-time series. The trophy resides in Lincoln after Nebraska's 37-34 overtime victory in lowa City in 2014.

Herky and the Hawkeyes

The University of Iowa borrowed its athletic nickname from the state of Iowa many years ago.

The name Hawkeye was originally applied to a hero in a fictional novel, The Last of the Mohicans, written by James Fenimore Cooper. Author Cooper had the Delaware Indians bestow the name on a white scout who lived with them.

In 1838, 12 years after the book was published, people in the territory of lowa acquired the nickname, chiefly through the efforts of Judge David Rorer of Burlington and James Edwards of Fort Madison.

Edwards, editor of the Fort Madison Patriot, moved his paper to Burlington in 1843 and renamed it the Burlington Hawk Eye. The two men continued their campaign to popularize the name and territorial officials eventually gave it their formal approval.

The Hawkeye nickname gained a tangible symbol in 1948 when a cartoon character, later to be named Herky the Hawk, was hatched. The creator was Richard Spencer III, instructor of journalism.

The impish hawk was an immediate hit and he acquired a name through a statewide contest staged by the athletic department. John Franklin, a Belle Plaine alumnus, was the man who suggested Herky.

Since his birth over 60 years ago, Herky has symbolized lowa athletics and epitomized University life. He even donned a military uniform during the Korean War and became the insignia of the 124th Fighter Squadron.

During the mid 1950s Herky came to life at a football game as the lowa mascot. Since then Herky has been a familiar figure at lowa athletic events.





The Iowa Hawkeyes play their home football games in Kinnick Stadium (capacity 70,585), located on the west campus in the heart of the University's athletic complex. It is a few minutes drive from Interstate 80 and 380 and is less than 30 minutes from the Eastern Iowa Airport in Cedar Rapids.

The Paul J. Brechler Press Box at Kinnick is on the west side and accessible by elevator or stairs. The facility is named in honor of the former UI athletic director (1947-60). It was completed prior to the 2006 season as part of the two-year, \$90 million renovation of Kinnick Stadium.

The four-level facility extends from goal line to goal line. The media section, including the press section, radio and television booths and game management operations, are located on the fourth level. Level one includes private suites and indoor club seating, level two includes outdoor club seating and level three is private suites.

Refreshments and snacks are available throughout each game. A pregame meal is served for the media, as well as sandwiches postgame.

Ferentz Conferences/Interview Requests

Coach Kirk Ferentz holds a media conference each Tuesday during the season in the Stew and LeNore Hansen Football Performance Center. Players are also available, upon request, each Tuesday.

Player requests must be made following each game, either after a Saturday game or by 9 a.m. CT Sunday morning, for the following week. Out of town media should contact the Athletic Communications office on Mondays to arrange telephone interviews.

Coach Ferentz is available each Tuesday during the Big Ten Conference coaches tele-conference (11:40 a.m., CT), and, he is also available via tele-conference for visiting media outlets. Those tele-conferences are held each Tuesday. Contact UI Athletic Communications for the tele-conference times, phone number and passcode.

Credentials

Season and single-game credential requests for lowa football may be requested online. Season requests must be received by Aug. 15 to assure a season seat in the press box. Please apply for credentials at hawkeyesports.com/media, or contact Traci Wagner (traci-wagner@hawkeyesports.com, 319-335-9411) for instructions.

Once a credential request is submitted, you will receive an automatic reply stating that your request has been received. You will receive another notification when your request has been approved or denied. Credentials will be mailed if the request is received 10 days prior to a game. Credentials may also be picked up in the Athletic Communications office before 2 p.m. on the Friday prior to game day, or left at the media will call gate (Gate I, northeast corner) at Kinnick Stadium on game day.

Reporters may not use a credential to cover the game for another newspaper, television station, radio station or internet site. Failure to comply will result in both agencies credentials being revoked for the entire season.

Credential language, which appears on all credentials issued for lowa football, is printed on the following page of this guide. All rules and regulations listed are enforced by the University of Iowa Athletics Department and the Big Ten Conference.

Parking

Requests for parking should be made when requesting credentials online. Media parking is located in the parking ramp at the northeast corner of Kinnick Stadium, at the corner of Hawkins Drive and Evashevski Drive.

Television stations needing satellite truck parking must contact Traci Wagner (319-335-9411) early in the week prior to that Saturday's game, to make arrangements.

Media Entrances

Members of the media are encouraged to enter Kinnick Stadium at the northeast corner of the stadium (Gate I, immediately across from the parking ramp) and proceed through the north and west concourses to elevator F, located at the midway point of the west stands. Media members may also enter through Gate F on the west side of Kinnick Stadium.

Photo/TV Credentials

Photo credentials must be requested following the same guidelines as mentioned above. A photographer's room is located at the northwest corner of the Kinnick Stadium playing field. Photo credentials must be presented in order to receive a vest for sideline photography. Entrance to the photo room is through the tunnel in the middle of the west concourse. From the playing field, the photo room may be accessed though the tunnel at the northwest corner of the field.

Photo vests must be returned to the photographer's room 10-15 minutes following the conclusion of each game.

Television stations are not allowed to video tape from the press box. A splitter board is available in the photo room for all TV stations to receive the overhead video provided by lowa's football video department (or the network midfield camera). TV camera personnel on the sidelines must adhere to all sideline policies.

Services

Complete play-by-play, halftime statistics, final team and individual stats, complete defensive stats, drive charts, participation charts and quotes from both head coaches are available following each home game. The Kinnick Stadium press facility closes four hours following the conclusion of post-game press conferences.

Telephone

lowa provides a limited number of telephones in the main press box area for use on a first-come, first-serve basis. Media requiring their own phone lines should call 319-335-2945 and ask for a work order clerk.

High Speed Internet Access

Hard wire high speed internet access is available at every media seat in the Kinnick Stadium press box. Wireless internet access is available, with a username and password, both in the press box and in the postgame interview rooms. Please ask for IT assistance should you need wireless access on game day.

Postgame Information via E-Mail

All game statistics, notes and quotes are e-mailed from Kinnick Stadium following lowa home games when requested. This information is filed in pdf format and is sent within 30-45 minutes following home games. To receive this information, contact a member of the lowa Athletic Communications staff. This information is also posted on the lowa website, hawkeyesports.com, following each lowa game throughout the season.

Press Conference Transcripts

Transcripts of Tuesday press conferences and home game postgame press conferences with Coach Kirk Ferentz, are provided by ASAP Transcripts. Transcripts of Ferentz press conferences are available for download via hawkeyesports.com and e-mail. Hard copy transcripts of press conferences following home games are also distributed to members of the media.



Accommodations

A directory of hotels, motels, restaurants and available air transportation can be found on page 205 of this guide. The UI Athletic Communications office does reserve a block of rooms at the Holiday Inn and Conference Center in Coralville, and those are available on a first-come, first-serve basis. Contact Erika Driessen in the UI Athletic Communications office (319-335-9411) for reservations.

Postgame Interviews

Members of the media should contact Steve Roe with player requests prior to leaving the press box. UI Athletic Communications staff will be departing the press box with approximately five minutes remaining in the game.

Both team locker room facilities are located beneath the south end zone stands. All player and coaches interviews will take place in the designated media rooms. You may follow a member of the UI Athletic Communications staff from the press box or ask for directions on getting to the postgame media rooms.

Both head coaches are available (in different interview rooms) following the cooling off period, with player interviews to follow. Coach Ferentz' postgame comments are televised on the monitors in the media section of the Brechler press box. Quotes from both head coaches are distributed following the interview sessions.

The lowa locker room is closed to the media. Requested lowa players are available in the lowa interview room.

The Hawkeye Radio Network

Fans of the University of Iowa following the Hawkeyes on radio can tune in on their favorite station throughout the state of lowa

The radio voice of the Hawkeyes is Gary Dolphin, a Cascade, Iowa native who handles all play-by-play action of both Iowa football and men's basketball. In addition, Dolphin also serves as the host of the weekly coach's shows during the season with football Coach Kirk Ferentz and men's basketball Coach Fran McCaffery. Dolphin is a three-time Iowa Sportscaster of the Year. He is in his 19th year of broadcasting Iowa football and basketball on the Hawkeye Ra-

dio Network. Dolphin, overall, is in his 43rd year of play-by-play broadcasting, which includes six years of broadcasting basketball games for Northwestern University. He served as the Network Television Coordinator for the Chicago Bears from 1989-99.

Dolphin is joined on all University of Iowa football broadcasts by former Hawkeye and NFL great Ed Podolak. A native of Atlantic, Iowa, Podolak was a three-year letterman for the Hawkeyes (1966-68) as a quarterback and running back. He enjoyed a lengthy professional career with the Kansas City Chiefs and is a member of the Chiefs Hall of Fame. He has been a part of Iowa football broadcasts for 33 years and over 400 games. Iowa's sideline reporter is Rob Brooks, son of Hall of Fame broadcaster, Bob Brooks.

The Hawkeye Radio Network, a production of Learfield Communications, Inc. of Jefferson City, Missouri, blankets the state of Iowa and bordering states with more than 50 stations providing live coverage. The Hawkeyes can also be heard on the World Wide Web (hawkeyesports.com) via Hawkeye All-Access, and on Sirius and XM satellite radio.

Credential Language

The following is the information printed on the University of lowa game day media credential. All rules and regulations listed are enforced by the University of Iowa Athletics Department and the Big Ten Conference.

Press Credential Language

This working credential is subject in all respects to the Media Credential Criteria and Policies set forth by the University of Iowa. This working credential is issued for the sole purpose of providing facility access to an accredited agency's employee who has a legitimate working function (media or game service) in conjunction with this game or games. It is non-transferable and non-assignable and any duplication or alteration of this document is prohibited. Any unauthorized use of this credential subjects the bearer to ejection from the facility and prosecution for criminal trespass. Any secondary use of any picture, photograph, audio description, video, film/ tape, drawing or other description of a game taken or made by the accredited organization or individual to whom this credential has been issued (including, but not limited to use in delayed editorial or non-editorial advertising, sales promotion or merchandising) is prohibited without prior specific written approval of the University of Iowa or the Big Ten Conference. Nothing in these terms and conditions authorizes or allows bearer to violate any of the trademarks, copyright and other proprietary rights of the University of Iowa or the Big Ten Conference.

A maximum of two minutes (2:00) of game video footage (without audio) may be utilized during the one week period following the conclusion of the game, solely within regularly scheduled bona fide news programming distributed via television, and may not be distributed via the internet, wireless or other forms of media.

ACCEPTANCE OF THIS CREDENTIAL CONSTITUTES AGREEMENT BY THE BEARER AND HIS OR HER ORGANIZATION TO ABIDE BY THE FOREGOING CONDITIONS.

In Memory



Susan Denk

Susan Denk, who was the lowa football beat writer for The Hawk Eye newspaper in Burlington, passed away on Aug. 18, 2014. She was 39.

Denk was from suburban Chicago and a graduate of the University of Wisconsin. She worked at the Ottumwa Courier from 1996-1999. She moved to The Hawk Eye in September, 1999. In addition to covering the Hawkeyes, Denk covered Southeastern Community College men's basketball and the Burlington Bees baseball team in the Class A Midwest League.



Reverend Canon Robert Holzhammer

Reverend Canon Robert E. Holzhammer, the long-time public address announcer at University of Iowa football and basketball games, passed away March 24, 2015. He was 92.

Known as 'Father Bob', Holzhammer first handled the public address announcing at Iowa football games in 1974. He added basketball announcing that same season. Holzhammer retired from the basketball announcing in 1999 and called his last football games during the 2000 season.



NEWSPAPERS

Associated Press

Telephone: 515-243-3281 or 1-800-453-2113

505 5th Ave., Suite 1000 Des Moines, Iowa 50309 Sports Editor: Luke Meredith E-mail: Imeredith@ap.org Iowa City office: 319-337-5615

The Burlington Hawk Eye

Box 10, 800 S. Main St. Burlington, Iowa 52601-0010 Telephone: 319-754-8461 Sports Editor: John Bohnenkamp Football Writer: John Bohnenkamp E-mail: jbohnenkamp@thehawkeye.com

Cedar Rapids Gazette

Telephone: 319-398-8258 500 Third Ave. SE Cedar Rapids, Iowa 52401

Iowa Football Writers: Marc Morehouse and Scott

Dochterman

E-mail: <u>marc.morehouse@thegazette.com</u> <u>scott.dochterman@thaegazette.com</u>

Columnist: Mike Hlas

E-mail: mike.hlas@thegazette.com

Daily Iowan

Telephone: 319-335-5848

E131 AJB

University of Iowa Iowa City, Iowa 52242

Sports Editors: Jordan Hansen and Ian Murphy

E-mail: jhansenmhs@gmail.com; ianmurphy18@gmail.com

Des Moines Register

Telephone: 515-284-8162 400 Locust St., Suite 500 Des Moines, Iowa 50309

Iowa Football Writers: Rick Brown and Chad Leistikow

E-mail: ribrown@dmreg.com; cleistik@dmreg.com

Hawkeye Report

Telephone: 563-508-4641 12344 71st Ave. Blue Grass, Iowa 52726 Editor: Tom Kakert E-mail: <u>Tkakert@aol.com</u>

Iowa City Press Citizen

Telephone: 319-339-7368 123 N. Linn St., Suite 2E lowa City, Iowa 52245 Sports Editor: Zack Creglow E-mail: zdcreglow@dmreg.com

Moline Dispatch

Telephone: 800-272-6397 or 309-757-4974 1720 Fifth Ave.

Moline, Ill. 61265

Iowa Football Writer: Marc Nesseler E-mail: mnessler@qconline.com

Quad City Times

Telephone: 1-800-437-4648 500 E. Third St.

Davenport, Iowa 52801

lowa Football Writer: Steve Batterson E-mail: sbatterson@qctimes.com Sports Editor/Columnist: Don Doxsie

E-mail: ddoxsie@qctimes.com

Voice of the Hawkeyes

Telephone: 319-530-2272 1614 Hughes Drive S.W. Cedar Rapids, IA 52404 Editor: Todd Brommelkamp

E-mail: editor@voiceofthehawkeyes.com

Waterloo Courier

Telephone: 319-291-1469/1-800-798-1702 100 E. 4th Street Waterloo, Iowa 50704

Iowa Football Writer: Jim Nelson E-mail: jim.nelson@wcfcourier.com

TELEVISION

KCCI-TV (CBS)

Telephone: 515-247-8811

888 Ninth St.

Des Moines, Iowa 50309 Sports Director: Andy Garman E-mail: agarman@kcci.com

E-mail: scott.saville@kcrg.com

KCRG-TV (ABC)

Telephone: 319-398-8325 or 365-9999 or 1-800-332-5443 501 Second Ave. SE Cedar Rapids, Iowa 52401 Sports Director: Scott Saville

KGAN-TV (CBS)

Telephone: 319-395-9081 or 1-800-222-5426 600 Old Marion Road NE Cedar Rapids, Iowa 52402

Interim Sports Director: Zach Hanley E-mail: zrhanleyr@sbqtv.com

KWQC-TV (NBC)

Telephone: 319-383-7037 or 1-800-927-6397 805 Brady St.

Davenport, Iowa 52803 Sports Director: Joey Donia E-mail: <u>JDonia@kwqc.com</u>

KWWL-TV (NBC)

Telephone: 319-291-1290 or 1-800-484-9639

500 E. 4th St.

Waterloo, Iowa 50703 Sports Director: Rick Coleman E-mail: <u>rcoleman@kwwl.com</u>

WHBF-TV (CBS)

Telephone: 309-786-5441, ext. 150

. 231 18th St.

Rock Island, Ill. 61201 Sports Director: Jay Kidwell E-mail: jkidwell@cbs4qc.com

WHO-TV (NBC)

Telephone: 515-242-3739 or 1-800-835-1313 1801 Grand Ave.

Des Moines, Iowa 50308
Sports Director: Keith Murphy
E-mail: keith.murphy@whotv.com

WOI-TV (ABC)

Telephone: 515-282-5555 or 1-800-858-5555 3903 West Town Parkway

West Des Moines, Iowa 50266 Sports Director: Jon Schaeffer E-mail: jschaeffer@weareiowa.com

WQAD-TV (ABC)

Telephone: 309-736-3325 or 736-3300

3003 Park 16th St. Moline, Ill. 61265

Sports Director: Matt Randazzo E-mail: matt.randazzo@wqad.com

RADIO

KCJJ

Telephone: 319-354-1242 PO Box 2118 Iowa City, Iowa 52244 Sports: Richard Podhajsky

E-mail: kcjjam@aol.com

KGYM

Telephone: 319-363-2061 1110 26th Ave. SW Cedar Rapids, Iowa 52404 Sports Director: Scott Unash E-mail: scott.unash@1600espn.com

KMRY

Telephone: 319-393-1450 1957 Blairs Ferry Road NE Cedar Rapids, Iowa 52402 Sports: Bob Brooks

E-mail: b.brooks@kmryradio.com

KRUI

Telephone: 319-335-9525

379 IMU

Iowa City, Iowa 52242 Sports Director: Austin Bramley E-mail: abramley@krui.fm

KXIC

Telephone: 319-354-9500 1 Stephen Atkins Drive Iowa City, Iowa 52240 Program Director: Jay Capron E-mail: jaycapron@iheartmedia.com

WHO/KXNO

Telephone: 1-866-469-4295 or 515-245-8828

1801 Grand Ave. Des Moines, Iowa 50312 Sports: Jim Brinson

E-mail: jimbrinson@whoradio.com

WMT

Telephone: 319-395-0530 or 1-800-933-7767

600 Old Marion Rd. NE Cedar Rapids, Iowa 52402 Sports: Andy Petersen

E-mail: andypetersen@iheartmedia.com

RADIO IOWA

Telephone: 515-282-1984 2700 Grand Ave., Suite 103 Des Moines, Iowa 50312 Sports Director: Todd Kimm E-mail: <u>radioiowa@learfield.com</u> Reporter: Dar Danielson

E-mail: <u>DDanielson@learfield.com</u>



Iowa City/Coralville Area Directory (area code is 319)

Air Transportation from Eastern Iowa Airport			800-432-13
Megiant Air	02-505-8888	United	800-864-83
Merican Eagle)0-433-/300)0-221-1212		
otilaot	00-221-1212		
lotels/Motels		Heartland Inn, 87 2nd Street, Coralville	351-81
lexis Park Inn and Suites, 1165 S. Riverside Drive, Iowa City		Holiday Inn Express, 970 25th Ave., Coralville	
mana Colonies Holiday Inn, I-80, Exit 225, Amana		Holiday Inn, 1200 1st Ave., Coralville	351-50
mericinn, 2597 Holiday Road, Coralville		Homewood Suites by Hilton, 921 E. 2nd Ave., Coralville	338-34
aymont Inn & Suites, 200 6th Street, Coralville		Hotel Vetro Studio Suites, 201 S. Linn St., Iowa City, IA	
est Western Cantebury Inn, 704 1st Ave., Coralville		Iowa House Hotel, 121 Iowa Memorial Union, Iowa City	
ig Ten Inn, 707 1st Ave., Coralville	351-6131	Marriott Hotel and Conference Center, 300 East 9th Street, Coral	
andlewood Suites, 2491 Holiday Road, Coralville		Quality Inn, 209 W. 9th Street, Coralville	351-81
larion Highlander Hotel & Conf. Center, 2525 N. Dodge St., Iowa Ci	ty 354-2000	Residence Inn, 2681 James Street, Coralville	
omfort Inn and Suites, 2431 James Street, Coralville		Riverside Golf Resort, 3184 Hwy. 22, Riverside, IA	
omfort Inn, 209 9th St., Coralville		Sheraton lowa City Hotel, 210 S. Dubuque St., Iowa City	
ountry Inn and Suites by Carlson, 2571 Heartland Place, Coralville		Sleep Inn and Suites, 485 Madison Ave., N., North Liberty	
Pays Inn, 205 2nd Street, Coralville	354-4400	Suburban Extended Stay Hotel, 2491 Holiday Road, Coralville	
airfield Inn, 214 9th Street, Coralville	337-8382	Super 8 Motel, 611 1st Ave., Coralville	
lampton Inn, 1200 1st Ave., Coralville	351-6600	The Hotel at Kirkwood Center, 7725 Kirkwood Blvd. SW, Cedar Rap	
lampton Inn, 4 Sturgis Corner Drive, Iowa City	339-8000	Travel Lodge, 2216 N. Dodge St., Iowa City	351-10
Restaurants		La Cava Mexican Restaurant, 1810 Coral St., Coralville	358-23
Ohop, 900 E. 2nd Ave., Coralville	351-3800	Linn Street Café, 121 N. Linn St., Iowa City	
gave Bar & Grill, 2781 Oakdale Blvd., Coralville	665-2524	Longhorn Steak House, 2671 James Street, Coralville	338-20
irliner, 22 S. Clinton, Iowa City		Micky's Irish Pub, 11 S. Dubuque St., Iowa City	338-68
pplebee's, 200 12th St., Coralville		Midtown Family Restaurant, 1069 Hwy. 1, Iowa City	
tlas World Grill, 127 Iowa Ave., Iowa City		Mill Restaurant, 120 E. Burlington Street, Iowa City	
ackpocket Brewing, 903 Quarry Road, Coralville		Mondo's Tomato Pie, 516 E. 2nd St., Coralville	337-3
andana's Bar-B-Q, 807 1st Ave., Coralville	512-6444	Monicas, 302 2nd Street, Coralville	
asta, 121 Iowa Avenue, Iowa City	337-2010	Okoboji Grill, 1857 Lower Muscatine Rd., Iowa City	248-1
lackstone, 502 Westbury Drive, Suite 1, Iowa City	338-1770	Old Capitol Brew Works and Pub, 525 S. Gilbert St., Iowa City	
luebird Dinner, 330 E. Market St., Iowa City	351-1470	Old Chicago, 78 Second Street, Coralville	248-1
o-James, 118 E. Washington St., Iowa City	337-4703	Olive Garden, 925 25th Ave., Coralville	339-9
obby's Live on 965, Hwy. 965, North Liberty		Otis'Tailgators, 450 1st Ave., Coralville	356-69
ob's Your Uncle Pizza Café, 2208 N. Dodge St., Iowa City	331-7400	Ox Yoke Inn, 4420 220 Trail, Amana 1-	800-233-34
read Garden Bakery & Café, 224 S. Clinton, Iowa City		Pagliai's Pizza, 302 E. Bloomington St., Iowa City	351-50
rothers Bar & Grill, 125 W. Dubuque, Iowa City		Panchero's Mexican Grill, 901 25th Ave., Coralville	248-32
rown Bottle, 115 E. Washington St., Iowa City		Panchero's Mexican Grill, 32 S. Clinton, Iowa City	
ruegger's Bagel Bakery, 404 1st Avenue, Coralville		Quinton's Bar & Deli, 215 E. Washington, Iowa City	354-70
uffalo Wild Wings, 201 Clinton Street, Iowa City		Quinton's Bar & Deli, 2500 Corridor Way, Ste. 5, Coralville	625-22
uffalo Wild Wings, 2500 Corridor Way, Coralville		Red Lobster, 2671 2nd Street, Coralville	
arl and Ernie's Good Time Pub and Grub, 161 Hwy. 1 West, Iowa Cit		Red Pepper Deli and Grill, 517 S. Riverside Drive, Iowa City	337-5
arlos O'Kelly's, 1411 S. Waterfront Drive, Iowa City		Red's Ale House, 515 S. Dubuque St., North Liberty	
harlotte's, 745 Community Drive, North Liberty		River City Beefstro, 1210 1st Ave., Coralville	
heddars, 2824 Commerce Drive, Coralville	545-3131	Rocky O'Brien's Public House, 720 Pacha Pkwy., Ste. 8, North Libe	erty 665-2
hili's, 2651 2nd St., Coralville	351-1488	The Saloon, 112 E. College St., Iowa City	
hipotle Mexican Grill, 201 S. Clinton Street, #12, Iowa City	338-1194	Sam's Pizza, 441 S. Gilbert St., Iowa City	337-8
Phop House, 223 E. Washington St., Iowa City		Sanctuary Restaurant & Pub, 405 S. Gilbert St., Iowa City	
olony Inn Restaurant, 741 47th Ave., Amana		Short's Burger and Shine, 18 S. Clinton St., Iowa City	
ulvers Frozen Custard, 2591 Heartland Place, Coralville		Short's Burgers East Side, 521 Westbury Drive, Iowa City	
ivots Bar and Grill, 1900 Country Club Drive, Coralville		Sports Column, 12 S. Dubuque Street, Iowa City	
dgewater Grille, 300 E. 9th Street, Coralville		Steak and Shake, 2806 Commerce Drive, Coralville	
l Dorado, 102 Second Street, Coralville		Stella, 1006 Melrose Ave., Iowa City	
l Ranchero, 21 Sturgis Drive, Iowa City	338-4324	Summit Restaurant & Bar, 10 S. Clinton St., Iowa City	354-7
lannigan's Bar & Grill, 501 1st Ave., Coralville		Sushi Popo, 725 Mormon Trek Blvd., Iowa City	338-7
iivanni's Café, 109 E. College St., Iowa City	338-5967	Takanami, 219 lowa Avenue, lowa City	351-5
raze, 115 E. College Street, Iowa City		Teddy's Bigger Burgers, 324 E. Washington St., Iowa City	
us' Food & Spirits, 2421 Coral Court, Coralville	545-4290	Texas Road House, 2520 Corridor Way, Coralville	
amburg Inn, 214 N. Linn St., Iowa City	337-5512	The Three Samurai, 1801 2nd St., Coralville	
ouse of Lords Restaurant & Pub, 704 1st Ave., Coralville	351-0400	Two Dogs Pub, 1705 W. 1st Ave., lowa City	
uHot Mongolian Grill, 917 25th Ave., Coralville		Vesta, 849 Quarry Road, Coralville	338-3
lunan Restaurant, 118 2nd St., Coralville		Vine Tavern, 330 E. Prentiss St., Iowa City	
HOP, 2435 James Street, Coralville	248-1122	Vine Tavern & Eatery, 39 2nd St., Coralville	338-7
owa River Power Company, 501 1st Ave., Coralville		Vito's Italian American Restaurant, 118 E. College St., Iowa City	338-1
ronhawk, 122 E. Washington St., Iowa City	333-1040	Which Wich, 925 25th Ave., Coralville	
Officiary, 122 E. Washington St., 10Wa City	354-7427	Which Wich, 23 S. Dubuque Street, Iowa City	337-0
immy Jack's Rib Shack 1940 Lower Muscatine Road Jowe City			
immy Jack's Rib Shack, 1940 Lower Muscatine Road, Iowa City oseph's Steakhouse, 212 S. Clinton St., Iowa City		Wig and Pen Pizza Pub, 1220 Hwy. 6 West, Coralville	



September 3

TCU at Minnesota Michigan at Utah

September 4

Michigan State at W. Michigan

September 5 Illinois State at Iowa

Kent State at Illinois Brigham Young at Nebraska Stanford at Northwestern Purdue at Marshall Wisconsin vs. Alabama (Arlington, Tex.) Southern Illinois at Indiana Richmond at Maryland Penn State at Temple Norfolk State at Rutgers

September 7

Ohio State at Virginia Tech

September 12 **lowa at Iowa State**

Western Illinois at Illinois Minnesota at Colorado State South Alabama at Nebraska Eastern Illinois at Northwestern Indiana State at Purdue Miami, Ohio at Wisconsin Florida International at Indiana Bowling Green at Maryland Oregon State at Michigan Oregon at Michigan State Hawaii at Ohio State Buffalo at Penn State Washington State at Rutgers

September 19 Pittsburgh at Iowa

Rutgers at Penn State Illinois at North Carolina Kent State at Minnesota Nebraska at Miami, Fla. Northwestern at Duke Virginia Tech at Purdue Troy at Wisconsin Western Kentucky at Indiana South Florida at Maryland **UNLV** at Michigan Air Force at Michigan State Northern Illinois at Ohio State

September 26 North Texas at Iowa

Mid. Tennessee State at Illinois Ohio at Minnesota S. Mississippi at Nebraska Ball State at Northwestern Bowling Green at Purdue Hawaii at Wisconsin Indiana at Wake Forest Maryland at West Virginia Brigham Young at Michigan C. Michigan at Michigan State W. Michigan at Ohio State San Diego State at Penn State Kansas at Rutgers

October 3

lowa at Wisconsin

Ohio State at Indiana Michigan at Maryland Purdue at Michigan State Nebraska at Illinois Minnesota at Northwestern Army at Penn State

October 10 Illinois at Iowa (HC)

Indiana at Penn State Maryland at Ohio State Northwestern at Michigan Michigan State at Rutgers Minnesota at Purdue Wisconsin at Nebraska

October 17 Iowa at Northwestern

Rutgers at Indiana Michigan State at Michigan Penn State at Ohio State Nebraska at Minnesota Purdue at Wisconsin

October 24

Indiana at Michigan State Penn State at Maryland **Ohio State at Rutgers** Wisconsin at Illinois Northwestern at Nebraska

October 31 Maryland at Iowa

Michigan at Minnesota Illinois at Penn State **Rutgers at Wisconsin** Nebraska at Purdue

November 7 Iowa at Indiana

Wisconsin at Maryland Rutgers at Michigan Michigan State at Nebraska Minnesota at Ohio State Penn State at Northwestern Illinois at Purdue

November 14 Minnesota at Iowa

Michigan at Indiana Maryland at Michigan State Ohio State at Illinois Nebraska at Rutgers Purdue at Northwestern

November 21

Purdue at Iowa

Indiana at Maryland Michigan at Penn State Michigan State at Ohio State Illinois at Minnesota Northwestern at Wisconsin **Rutgers at Army**

November 27 Iowa at Nebraska

November 28

Indiana at Purdue Maryland at Rutgers Ohio State at Michigan Penn State at Michigan State Northwestern at Illinois Wisconsin at Minnesota

December 5

Big Ten Championship Game (Indianapolis, Ind.)

Hawkeye Huddles

Iowa's Creative Corridor proudly presents the 2015 Iowa Football Hawkeye Huddles at all away football games this season. Hosted by the National I-Club and UI Alumni Association, Hawkeye Huddles include snacks, cash refreshments, door prizes, Herky and the lowa cheerleaders. The Hawkeye Huddles start three hours prior to kickoff, but no earlier than 9 a.m., and last for two hours. Visit jointheiclub.com for further information.

Sept. 12, Iowa State – new format!

Cost: \$25 per person (includes food & 2 drink tickets) Time: 12:00-3:00 p.m.

Jack Trice Stadium

South tent area along University Blvd. Ames, Iowa

Oct. 3, Wisconsin

Time: TBD **Union South** 1308 West Dayton Street Madison, Wisconsin

Oct. 16, Northwestern

Time: TBD Theory – Downtown 9 West Hubbard Street Chicago, Illinois

Nov. 7, Indiana

Time: TBD Indiana Memorial Union – Georgian Room 900 East 7th Street Bloomington, Indiana

Nov. 27, Nebraska

Time: TBD Embassy Suites - Downtown 1040 P Street Lincoln, Nebraska



The Hawkeye Visions Endowment Program: Hawkeye Visions is an on-going campaign, which seeks to build an endowment capable of covering the cost, via earnings, of UI student-athlete scholarships. The program currently includes almost 200 scholarships ranging from fully endowed scholarships, partially endowed, in development or scholarships pledged via an estate gift. The following Visionary and Leadership Scholarships will be awarded for the 2015-16 academic year.

Visionary Level Scholarships

Beth and Bob Allsop Point Guard Scholarship

Ray Carlson Lineman Scholarship

Mark Falb Quarterback Scholarship

Bill and John Fenton Football Scholarship

George C. and Nora Foerstner Memorial and Alex A. and

JoAnn F. Meyer Football Scholarships

Russ and Ann Gerdin Family Football Scholarships

Russ and Ann Gerdin Family Men's Basketball Scholarships

Russ and Ann Gerdin Family Women's Basketball Scholarship

Russ and Ann Gerdin Family Wrestling Scholarship

Russ and Ann Gerdin Family Athletic Scholarship

Leonard A. and Marlene S. Hadley Center Football Scholarship

Robert G. and Annalee Jacoby Hockridge Wrestling Scholarship

Jim and Rhonda Juhlin Men's Basketball Scholarship

Nile Kinnick Leadership Scholarship

Mary Lee Hawkeye Spirit Scholarships

Gus and Theo Mastrogany End Scholarship

Robert W. and Jean C. Ottilie Athletic Scholarships

Ned and Reba Postels Family Men's Basketball Scholarship

John and Peg Slusher Softball Catcher Scholarship

Arthur E. Stanley Football Scholarships

Chris Street Memorial Men's Basketball Scholarship

Dale L. Tieden Football Scholarships

Henry B. and Patricia B. Tippie Athletic Scholarships

Jim and Susan Woods Offensive Lineman Scholarship

Leadership Level Scholarships

Dr. C.F. "Larry" and Lois Barrett Football Scholarship

Micheal and Patricia Beal Women's Basketball Scholarship

John and Ruth Beckman Scholarships

P. Sue Beckwith, M.D., Women's Basketball Scholarship

P. Sue Beckwith, M.D., Rowing Scholarship

Warren and Harriet Berman Family Football Scholarship

Warren and Harriet Berman Family Men's Basketball Scholarship

Mike Boddicker Baseball Scholarship

Lester Bookey Memorial Scholarship

Patty and Tom Buroker Football Scholarship

Tom and Lori Cardella Football Scholarship

B. W. "Wayne" Carpenter Football Scholarship

Carver Scholarship/Slater Award

Gene and Jennie Clay Football Scholarship

John and Mary Ann Colloton Men's Basketball Scholarship

John and Mary Ann Colloton Football Scholarship

John and Mary Ann Colloton Women's Basketball Scholarship

John and Mary Ann Colloton Wrestling Scholarship

Catherine Nacke Cooper Men's Basketball Scholarship

Brad and Peggy Davis Golf Scholarship

Tom and Shari Davis Men's Basketball Manager Scholarship

Doran Family Gymnastics Scholarship

C. W. "Bump" Elliott Football Scholarship

Dr. Brent and Ellen Feller Men's Basketball Scholarship

John Ferentz Memorial Football Scholarship

Fitzgerald Family Women's Basketball Scholarship

Hayden Fry Captain's Scholarship

Eugene and Pat Gauron Women's Tennis Scholarship

Al Grady Memorial Football Scholarship

Carol Haupert Football Scholarship

Donald W. and Marilyn Heineking Baseball Scholarship

Donald W. and Marilyn Heineking Football Scholarship

Donald W. and Marilyn Heineking Men's Cross Country/Track Scholarship

Donald W. and Marilyn Heineking Men's Basketball Manager's Scholarship

Donald W. and Marilyn Heineking Softball Scholarship

Donald W. and Marilyn Heineking Volleyball Scholarship

Donald W. and Marilyn Heineking Women's Basketball Scholarship

Donald W. and Marilyn Heineking Wrestling Scholarship

Theo and Glenda Hitchens Football Scholarship

Theo and Glenda Hitchens Men's Basketball Scholarship

James Hoak Men's Golf Scholarship

Iowa Style Wrestling Scholarship

Richard O. Jacobson Football Scholarship Johnson County I-Club Football Scholarship

Johnson County I-Club Wrestling Scholarship

Bud and Georgia Johnson Women's Basketball Scholarship

Bud and Georgia Johnson Volleyball Scholarship

Nile Kinnick Memorial Scholarships

Nile Kinnick Scholarship for Women

Ron Kirchhoff Men's Basketball Scholarship

W. A. Krause Football Scholarship

Gary Kurdelmeier Wrestling Scholarship

Robert and Dorothy Lee Scholarship

Michael and Chelle Lehman Volleyball Scholarship Jack and Ailene Liechty Men's Golf Scholarship

Jack and Ailene Liechty Football Scholarship

Jack and Ailene Liechty Men's Basketball Scholarship

Jack and Ailene Liechty Women's Basketball Scholarship

Linn County I-Club Football Scholarship

Brad and Anne Lohaus Men's Basketball Scholarship

Paul Mason Memorial Scholarship

Kirk and Diane Mellecker Family Men's Tennis Scholarship

Bob and Jo Lynne Meskimen Family Football Scholarship

Terry and Susan Mulligan Football Scholarship

Terry and Susan Mulligan Men's Swimming Scholarship

Bucky O'Connor Men's Basketball Scholarship

Bucky O'Connor Men's Golf Scholarship

Dennis and Donna Oldorf Athletic Scholarship Robert and Ruth Olson Football Scholarship

Bob and Dorothy Otto Football Scholarship

Dave Paulson Baseball Scholarship

Whitey and Grace Piro Football Scholarship

William and Kay Pitlik Wrestling Scholarship

William and Kay Pitlik Football Scholarships

William and Kay Pitlik Softball Scholarship

William and Kay Pitlik Women's Basketball Scholarship

William and Kay Pitlik Field Hockey Scholarship

Polk County I-Club Football Scholarship

Polk County I-Club Softball Scholarship

Rigler Family Football Scholarship

Bob Root Memorial Football Scholarship

Stella Wolff Sanford Women's Scholarship Douglas D. Schnoebelen Women's Basketball Scholarship

John and Dorothy Sill Wrestling Scholarship

Val, Marilyn and Gary Skarda Family Baseball Scholarship

Roland and Esther Smith Men's Athletic Scholarships

Roland and Esther Smith Women's Athletic Scholarships

Professor Ralph I. and Barbara G. Stephens Women's Basketball Scholarship

Marshall Stewart Athletic Scholarship

Dennis and Janice Oliver Strang Football Scholarship

John Streif Men's Basketball Scholarship

Ben Trickey Memorial Scholarship Raymond K. and Susan K. Vawter Football Scholarship

W. David Ward Football Scholarship

Earl and Edna Yoder Football Scholarship

The Hawkeye Visions Endowment Program: Investing in a Winning Future!

To make a gift or for more information about the Hawkeye Visions Endowment Program, please contact Sloane R. Tyler, Director of Development, (319) 467-3410 or (800) 648-6973. Gifts made now may provide DOUBLE the impact via a matching program. To read more about the GOLDEN PLEDGE (matching gift) PROGRAM, visit www.jointheiclub.com. The UI Foundation is the preferred channel of support for private contributions to all areas of The University of Iowa.

Athletic Endowed Scholarship Gift Levels

Visionary Scholarship

\$400,000 example: The Jane Doe Women's Basketball Point Guard Scholarship

Leadership Scholarship

\$200,000 example: The Doe Family Women's Basketball Scholarship

Sustaining Scholarship

\$50,000 example: The John and Jane Doe Athletic Scholarship

*For a complete list of ALL named, endowed scholarships currently awarded, please visit <u>www.jointheiclub.com</u>.

The Athletic Communications Office is located in Suite \$300 in Carver-Hawkeye Arena. The office phone number is 319/335-9411 and the FAX number is 319/335-9417.

Your hosts in the Paul J. Brechler Press Box include UI Athletic Communications staff members Steve Roe, James Allan, Chris Brewer, Brandee Britt, Jil Price, Traci Wagner and Matthew Weitzel, along with Darren Miller, Director of New Media, and Brian Ray, UI athletics The photographer. Athletic Communications staff also includes interns Megan Rowley and Sam Stych, and student staff members Jordan Bucher, Elise Goodvin, Sydney Ocker, and Jack Rossi.

Roe was named Director of Athletic Communications in 2011, after serving

as interim director for one year. He joined the Hawkeye staff in 1990 and was named associate director in 1997. The lowa City native earned his bachelor's degree from Buena Vista University and his master's degree from Northeast Louisiana University. He is the author of "HAWKEYES FOR LIFE", published in 2007. Steve and his wife, Janet, have a daughter, Nike, and a son, James, two granddaughters, Teagan (10) and Lydia (2), and a grandson, Jack (5). Both Nike (law degree) and James (bachelor's degree) earned degrees from the University of Iowa.

Wagner is in her 17th year as an assistant after previously serving as a student assistant for four years and as an intern for two years. A native of Iowa Falls, Wagner earned her bachelor's degree in 1997 with a double major in journalism and communication studies. Traci and her husband, Jason, have a son, Nick, and a daughter, Sydney.

Weitzel was named associate director in 2012, after serving as assistant director since 1998. Weitzel graduated from the University of Iowa in 1997 with a bachelor's degree in journalism and mass communication, with an emphasis in business. The native of Mundelein, Illinois, was a student in the sports information office for three years.

Brewer is in his seventh year as an assistant director after previously serving as a student assistant for three years. In 2004, the Iowa City native earned his English degree from the University of Iowa and served as a graduate assistant with the Detroit Lions media relations department. He and his wife, Brooke, have a daughter, Elyse, and a son, Del.

Miller is in his ninth year as director of new media in the UI athletics department after spending nearly 20 years working in the newspaper and sports information professions. He is a 1984 graduate of Tipton (Iowa) High School and a 1988 graduate of Wartburg College, majoring in communication arts (journalism/ public relations). Miller and his wife Ann have four children: Ashley, Melissa, Brittney and Kyle.

Allan is in his sixth year as a fulltime assistant at lowa, joining the staff in 2010. It is Allan's second stint in the office, as he served as a student assistant from 2000-04. Allan returned to lowa City



Steve Roe



James Allan



Chris **Brewer**



Brandee Britt



Jil **Price**



Darren Miller



Brian Ray



Traci Wagner



Matthew Weitzel

after serving as the sports information director at the University of Missouri-Kansas City from 2005-10, and as the athletics media relations intern at Texas Christian University in 2004-05. The Hampton, Iowa, native earned his bachelor's degree in journalism from the University of Iowa in May, 2004. He and his wife, Mary Ann, have two sons, Jonathan and Will, and are expecting their third child in August.

Price is in her third year as assistant director, joining the lowa program after serving as a graduate assistant in the athletics media services office at Western Illinois University for two years. She is a native of Huntertown, Indiana. Price earned a bachelor's degree in communication, with minors in journalism and public relations, from Indiana University-Purdue University, Fort Wayne (IPFW) in 2011. She earned her master's degree (science in sport management) from Western Illinois in 2013.

Britt became a fulltime member of the lowa staff in July. She served as a student assistant in the Athletic Communications office during her four years as an undergraduate. Britt, a native of Plano, Illinois, earned her bachelor's degree from Iowa in journalism and sports studies in 2015.

Ray joined the UI athletics department in 2013, as the athletics department photographer. Ray previously was the lowa City chief photographer and senior visual journalist for the Cedar Rapids Gazette and is a Davenport, Iowa native. Ray earned a bachelor's degree from Iowa in journalism and psychology in 2002. Brian and his wife, Joanna, have a son, Boston, and a daughter, Joslynn.

THANK YOU THERESA!

UI Athletic Communications staff members would like to thank former administrative assistant Theresa Walenta for her years of service. Prior to her recent retirement, Walenta was a member of the Athletic Communications staff for 19 years and was employed by the University of Iowa for 37 years.



WELCOME TO HAMMENTE HILLIAMAN















