

WOMEN'S HOOPS NOTES

22 NCAA Tournaments • 5 Sweet Sixteens • 3 Elite Eights • 1993 NCAA Final Four • 11 Big Ten Titles

2013-14 Schedule/Results (10-1, 0-0)

11/8	UC Riverside ^	W, 70-56
11/10	#14 Dayton ^	W, 97-93 (OT)
11/13	Arkansas-Pine Bluff	W, 76-38
11/17	Stony Brook	W, 78-40
11/20	at #16 Colorado	L, 87-90
11/24	at Northern Iowa	W, 67-60
11/28	vs. USC #	W, 78-65
11/29	vs. Boston College #	W, 78-68
11/30	vs. UNC-Wilmington #	W, 102-65
12/5	#22 Syracuse &	W, 97-91
12/7	Idaho State	W, 95-47
12/12	at #17/11 lowa State %	7 p.m.
12/21	Drake	4 p.m.
12/28	North Dakota	2 p.m.
1/2	at Indiana	6 p.m.
1/5	Penn State	2 p.m.
1/8	Minnesota	7 p.m.
1/12	at Wisconsin	Noon
1/16	Michigan State	7 p.m.
1/19	at Ohio State	2 p.m.
1/25	Indiana	6 p.m.
1/29	at Minnesota	7 p.m.
2/1	Nebraska	2 p.m.
2/6	at Penn State	5 p.m.
2/10	Northwestern	6 p.m.
2/13	Illinois	8 p.m.
2/16	at Purdue	TBA
2/22	at Michigan	12:30 p.m.
2/27	Ohio State	6/8 p.m.
3/2	at Illinois	1/3/5 p.m.

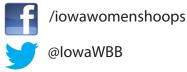
^ -- Hawkeye Challenge (Nov. 8-10)

-- Cancun Challenge (Nov. 28-30)

& -- Big Ten/ACC Challenge

% -- Iowa Corn Cy-Hawk Series

Stay Connected



@lowaWBB

Pronunciation Guide

Lisa Bluder	BLUE-dir
Ally Disterhoft	DIST-ir-hoft
Alexa Kastanek UH-LE>	(-UH kuh-STON-IK
Kali Peschel	Cal-EE PEH-shull
Hailey Schneden	SCHNAY-din
Theairra Taylor	thee-AIR-uh

Communications Contact: Patrick Sojka E-Mail: patrick-sojka@uiowa.edu

Office: (319) 353-5977 Cell: (319) 325-7932

Game 12 Information

IOWA BASKETBALL

#21/24 Iowa (10-1) at #17/11 Iowa State (8-0)



Dec. 12, 2013 • 7 p.m. (CT) **Hilton Coliseum** Ames, Iowa



TV/Web: Cvclones.tv Radio: AM-600 WMT, AM-1040 WHO (Hawkeye Radio Network) Radio Talent: Brent Balbinot and Shelley Till Live Stats/Audio: hawkeyesports.com Twitter Updates: @lowaWBB Series: lowa leads, 23-20

Quick Hits

- lowa (10-1) is off to its best start in three seasons, when it started the 2010-11 campaign with a 12-1 record.
- lowa is tied for the most wins of any team in the nation. The Hawkeyes -- 2-1 against ranked opponents this season -- have won six-straight games overall.
- lowa is averaging 84.1 points and 20.7 assists per contest, leading the Big Ten in both categories.
- Iowa has scored 294 total points over its last three games, including 95 or more in each.
- lowa tallied 28 assists on 31 made field goals in win over Idaho State. The Hawkeyes have tallied 28 or more assists in their last three games (30, 28, 28), and 28 or more four times this season. The school record for assists in a game is 31.
- lowa --1-1 in away games this season -- has had three or more players score in double figures in each of the last nine contests, including four last time out in win over Idaho State (Dixon 24, Doolittle 17, Taylor 16, Disterhoft 14).
- Five Hawkeyes are averaging double figures.
- Samantha Logic is tied for third in career assists (427) with Kamille Wahlin. Logic needs five assists to take over second place (Michelle Edwards - 431).
- Junior guard Melissa Dixon has made 20 3-pointers over the last three games -- the most in a three-game stretch in school history; she has tied the school record for 3-pointers in a game twice in the last three contests (seven).
- lowa is the only Big Ten team, and one of only 13 teams in the country, to have appeared in the last six NCAA Tournaments.
- Lisa Bluder needs nine wins to surpass Hall of Famer C. Vivian Stringer (269 wins) as Iowa's all-time winningest coach. Bluder is one of 13 active Division I coaches with 600 or more wins.

Iowa Projected Starting Lineup (Based on last game's starters)

	G • 22 • Samantha Logic 5-9 • Jr. • Racine, Wis.							
	PTS 13.5	AST 6.7	FG% .458	FT% .809				
	G • 21 • Melissa Dixon 5-8 • Jr. • Johnsburg, Ill.							
OW.	PTS 16.0	3-PT% .347	FG% .388	FT% .917				
63	14th se	I Coach I eason at lo	wa (261-	158)				

-- one of 13 active Division I coaches with 600 or more wins

	G • 23 • Theairra Taylor 5-11 • RS Sr. • St. Paul, Minn.							
	PTS 10.0	REB 4.5	FG% .437	FT% .636				
	F • 25 • Kali Peschel 6-1 • So. • Sauk Centre, Minn.							
PIOWA	PTS 7.7	REB 6.5	FG% .348	FT% .773				
	C • 51 • Bethany Doolittle 6-4 • Jr. • Oakdale, Minn.							



C • 51 • Bethany Doolit 6-4 • Jr. • Oakdale, Minn.							
PTS	REB	FG%	FT%				
14.4	5.7	.609	.643				



Inside the Numbers

	IOWA	ISU
Scoring Average	84.1	82.1
Scoring Defense	64.8	55.0
Scoring Margin	+19.3	+27.1
FG%	.455	.461
FG% Defense	.356	.348
FT%	.724	.819
3-PT FG%	.341	.387
3-PT FG% Defense	.270	.324
Rebound Margin	+1.0	+7.9
Assists Per Game	20.7	15.9
Turnovers Per Game	14.5	10.6
Turnover Margin	+2.9	+4.6
Steals Per Game	8.9	6.1
Blocks Per Game	4.9	2.9

Iowa Athletic Communications

S300 Carver-Hawkeye Arena lowa City, lowa 52242 Phone: 319-335-9411 Fax: 319-335-9417

hawkeyesports.com iowawomensbasketball.com

WBB Contact: Patrick Sojka Cell: 319-325-7932 Email: patrick-sojka@uiowa.edu

How Many Times a Hawkeye Player...

Scored 20 or More Points Samantha Logic
Melissa Dixon Bethany Doolittle
Second 15 or More Points

Scoled 15 of Mole Follits	
Bethany Doolittle	6
Melissa Dixon	
Samantha Logic	5
Ally Disterhoft Kali Peschel	1
Theairra Taylor	

Grabbed 10 or More Rebounds

Kali Peschel Bethany Doolittle ... Samantha Logic Claire Till....

Grabbed 7 or More Rebounds

Ally Disternott	. /
Samantha Logic	.4
Kali Peschel	.4
Bethany Doolittle	
Claire Tíll	
Alexa Kastanek	
Theairra Taylor	

.5

Dished out 7 or More Assists Samantha Logic

Theairra Taylor

Dished out 5 or More Assists

Samantha Logic	9
Theairra Taylor	
Melissa Dixon	
Alexa Kastanek	1
Kali Peschel	1
Recorded 4 or More Steals	
Melissa Dixon	. 1

Blocked 3 or More Shots Bethany Doolittle

2013-14 Margin of Victory/Defeat												
Points	1	2	3	4	5	6	7	8	9	10-14	15-19	20+
Wins	0	0	0	1	0	1	1	0	0	3	0	4
Losses	0	0	1	0	0	0	0	0	0	0	0	0

THE SETTING:

The 21st-ranked University of Iowa women's basketball team (10-1) travels to No. 17/11 Iowa State on Thursday for the annual lowa Corn Cy-Hawk Series matchup. Tip-off is set for 7 p.m. (CT) at Hilton Coliseum in Ames, Iowa.

IOWA OFF TO HOT START:

The Hawkeyes enter the contest on a six-game winning streak (the second-longest in the Big Ten), with an overall mark of 10-1. Iowa -- tied for the most wins of any team in the country -- is off to its best start in three seasons, when it started the 2010-11 campaign with a 12-1 record. The Hawkeyes have started 10-1 or better three times (including this season) under 14th-year UI head coach Lisa Bluder. Iowa started 13-0 in 2004-05, and 12-1 in 2010-11.

AUDIO COVERAGE:

Brent Balbinot and Shelley Till will call the action for the Hawkeye Radio Network. Hawkeye fans can listen to the contest on the Hawkeye All-Access page of hawkeyesports.com. Balbinot is in his 10th season as Iowa's play-by-play voice, while Till is in her ninth providing analysis.

FOLLOW THE ACTION:

Hawkeye fans can watch live on Cyclones.tv on Mediacom (check local listings) and online (check link on Hawkeyesports.com schedule page). Fans can also follow the action via live stats (Gametracker). The "GT" link can be accessed under the "Calendar" tab on the front page of hawkeyesports.com or on the women's basketball schedule page. Follow @lowaWBB on Twitter for game updates.

IOWA HISTORY:

lowa has played 1,143 games since beginning basketball in 1974. lowa's overall record is 702-441 (.613). That includes a 348-178 (.662) mark in regular season Big Ten contests and a 341-97 (.776) mark in Carver-Hawkeye Arena.

IOWA CORN CY-HAWK SERIES:

lowa currently leads the annual lowa Corn Cy-Hawk Series, 7-6. Six points are up for grabs this week: women's hoops (Thursday), and men's hoops and women's swimming (Friday). The Cyclones have recorded wins in volleyball, and men's and women's cross country. The Hawkeyes posted victories in soccer, wrestling and football. Each victory is worth two points, except football (three points).

IOWA-IOWA STATE SERIES NOTES:

- lowa leads the all-time series, 23-20.
- The home team has won 11 of the last 12 meetings, including the last six matchups. The Hawkeyes won last season in Iowa City, 50-42. Three Hawkeyes scored in double figures, including Theairra Taylor (11) and Melissa Dixon (11).
- The Hawkeyes and Cyclones last met as ranked teams on Dec. 9, 2010. No. 19 Iowa defeated No. 16 Iowa State, 62-40, in lowa City.
- Two experienced coaches will face off Thursday night. Lisa Bluder is the dean of Big Ten coaches, and is in her 14th season at Iowa. Bill Fennelly is the dean of Big 12 coaches, and is in his 19th year at Iowa State.
- The Cyclones have six native lowans on their roster: Lexi Albrecht (Carroll), Elly Arganbright (Panora), Madison Baier (Tama), Jadda Buckley (Mason City), Hallie Christofferson (Hamlin), and Ashley Hagedorn (Irwin).
- The Hawkeyes have three native lowans: Ally Disterhoft (lowa City), Hailey Schneden (Davenport), and Claire Till (Dubuque).

2013-14 Iowa Hawkeye Roster

No.	Name	Yr.	Ht.	Pos.	Hometown (High School)
1	Alexa Kastanek	Fr.	5-10	G	Lincoln, Neb. (Lincoln Southeast)
2	Ally Disterhoft	Fr.	6-0	G	Iowa City, Iowa (Iowa City West)
3	Claire Till	So.	6-0	F	Dubuque, Iowa (Dubuque Wahlert)
21	Melissa Dixon	Jr.	5-8	G	Johnsburg, Ill. (Johnsburg)
22	Samantha Logic	Jr.	5-9	G	Racine, Wis. (Racine J.I. Case)
23	Theairra Taylor	RS Sr.	5-11	G	St. Paul, Minn. (Central)
25	Kali Peschel	So.	6-1	F	Sauk Centre, Minn. (Sauk Centre)
33	Kathryn Reynolds	RS So.	5-7	G	Cincinnati, Ohio (Mount Notre Dame)
40	Hailey Schneden	Fr.	6-2	F	Davenport, Iowa (Assumption)
45	Nicole Smith	So.	6-4	С	Rockton, III. (Hononegah)
51	Bethany Doolittle	Jr.	6-4	С	Oakdale, Minn. (Hill-Murray)

Head Coach: Lisa Bluder

Associate Head Coach: Jan Jensen

Assistant Coaches: Jenni Fitzgerald, Lacey Goldwire Director of Basketball Operations: Abby Emmert



2013-14 Team Captains

lowa captains are senior Theairra Taylor and junior Samantha Logic.

SCOUTING IOWA STATE:

The No. 17/11 Iowa State Cyclones are 8-0 after wins over North Dakota, South Dakota, Cincinnati, Drake, Eastern Washington, Auburn, Northern Iowa and Cal-State Fullerton.

lowa State defeated Cal-State Fullerton on Sunday in its last game, 79-52. The Cyclones outscored the Titans in the paint, 30-12, and shot 51 percent from the field, limiting Fullerton to a 29.5 percentage from the field.

Hallie Christofferson led the Cyclones in scoring with 33 points. She is averaging 25 per game this season. Seanna Johnson (12.1) and Nikki Moody (11.1) are also averaging in double figures. Iowa State averages 82.1 points per game, while limiting opponents to 55 per outing.

HAWKEYES MOVE UP IN AP TOP 25 POLL/ENTER USA TODAY POLL:

lowa is ranked 21st in The Associated Press Top 25 poll this week, and sits 24th in the USA Today Coaches Poll.

Six lowa opponents are also ranked in the Associated Press/USA Today polls: Penn State (12/12), Colorado (11/15), Iowa State (17/11), Purdue (18/23), Nebraska (19/16), and Syracuse (25/RV), In addition, Dayton and Michigan State are receiving votes.

IOWA SETS NEW SINGLE-GAME 3-POINT RECORD:

The Hawkeyes won their sixth game in a row, thanks to a school-record 17 made 3-point field goals, 95-47, on Dec. 7 against Idaho State inside Carver-Hawkeye Arena.

lowa shot 56.4-percent from the field for the game and held the Bengals to 21.5-percent (11.8-percent in the second half). While the Hawkeyes made 75-percent of their two-point field goals (14-of-21), the real story was their success from long range.

Junior Melissa Dixon converted six 3-pointers, giving her 20 in the last three games. She had a school-record seven against UNC-Wilmington and Syracuse. Senior Theairra Taylor made four 3-pointers against Idaho State, freshman Ally Disterhoft had three, sophomore Kathryn Reynolds added two, and junior Samantha Logic and freshman Alexa Kastanek made one apiece.

The previous record was 14, last accomplished on Dec. 22, 2011, against Mississippi Valley State.

NOTES -- IOWA DOWNS IDAHO STATE FOR 6TH-STRAIGHT WIN:

- lowa has scored 294 total points over its last three games, including 95 or more in each (102 vs. UNC-Wilmington, 97 vs. No. 22 Syracuse)
- Iowa has scored 95 points or more, four times this season.
- Iowa has had three or more players score in double figures in each of the last nine contests, including four in the win against Idaho State (Dixon 24, Doolittle 17, Taylor 16, Disterhoft 14).
- lowa -- the Big Ten leader in assists -- tallied 28 assists on 31 made field goals. The Hawkeyes
 have tallied 28 or more assists in their last three games (30, 28, 28), and 28 or more four times
 this season. The school record for assists in a game is 31.

DIXON CATCHING FIRE:

- Junior guard Melissa Dixon finished with six 3-point field goals in Iowa's last game against Idaho State – one shy of her personal record and the school record (seven – accomplished five times, twice by Dixon).
- Dixon made seven 3-pointers in each of lowa's previous two contests, giving her 20 made 3-pointers over the last three games – the most in a three-game stretch in school history.
- After converting seven 3-pointers total during the first six games of the season (7-of-46), Dixon has made 28 over the last five games (28-of-54).
- Dixon finished with a game-high 24 points, after posting 27 in lowa's win against No. 22 Syracuse and a career-best 32 in lowa's win against UNC-Wilmington. She has scored 83 points total over the last three games (27.6/game).
- She has scored 17 points or more during the last five contests (18, 17, 32, 27, 24), for an average of 23.6 points per game.
- Prior to the Cancun Challenge, Dixon was averaging 9.7 points per game. She is now Iowa's leading scorer, averaging 16.0 points per outing.
- Dixon has 148 career 3-pointers, and needs nine to surpass Leah Magner for seventh (156) on lowa's all-time list.

CLIMBING TO THE TOP:

Lisa Bluder needs nine wins to surpass Hall of Famer C. Vivian Stringer (269) as lowa's alltime winningest coach. Bluder -- one of 13 active Division I coaches with 600 or more wins -- is 261-158 all-time as the Hawkeye head coach.

Head Coach Lisa Bluder

Lisa Bluder (pronounced BLUE-dir) is in her 14th season as head coach at the University of Iowa and her 30th season as a college head coach. She is a three-time Big Ten and two-time WBCA Regional Coach of the Year.

Bluder has a career record of 617-300 (.671), including a 261-158 (.619) record at lowa, a 187-106 (.638) record in 10 seasons (1990-2000) at Drake and a six-year mark (1984-90) of 169-36 (.824) at St. Ambrose.



Bluder is lowa's second all-time winningest coach and

trails only C. Vivian Stringer (269 wins). She has guided the Hawkeyes to 12 postseason tournaments (10 NCAA, 2 WNIT) and nine upper-division finishes in the Big Ten Conference, including winning a share of the league championship in 2008 and taking home the conference tournament title in 2001.

In her first season with the Hawkeyes, Bluder transformed a struggling program into a 21-game winner. Iowa finished second in the Big Ten, won the conference tournament and advanced to the second round of the NCAA Tournament. Bluder became Iowa's third coach to be named Big Ten Coach of the Year. She was also honored as the College Coach of the Year by the Women's Basketball News Service and was named the WBCA District 6 Coach of the Year. Iowa's 2001-02 squad finished fourth in the Big Ten and advanced to the second round of the NCAA Tournament for the second consecutive year. In 2003, Bluder guided the Hawkeyes to their first-ever WNIT appearance. Iowa, which had nine underclassmen on its roster, advanced to the quarterfinals before falling to Creighton. In 2004-05, Iowa finished 23-10, starting the year 13-0 and was the last Division I undefeated team standing. In 2005-06, Bluder mentored a team plagued by injuries to a fifth-place Big Ten finish and an NCAA Tournament berth.

In her 10 years at Drake, Bluder brought great success and tradition to the Bulldog program and established herself as one of the top coaches in the country. She led Drake to five 20-plus win seasons in her last six years, including five post-season appearances. She guided the Bulldogs to eight Missouri Valley Conference Tournament appearances, reaching the semifinals six times and winning the tournament four times. Bluder was also named the Conference Coach of the Year three times at Drake.

Bluder began her coaching career at St. Ambrose, where she coached six successful seasons, building the Bees into a NAIA powerhouse. During her tenure at St. Ambrose, Bluder guided the Bees to four straight national tournaments, including two consecutive Final Four appearances. The 1990 St. Ambrose team was ranked No. 1 and Bluder was named the NAIA Converse Coach of the Year.

A graduate of Linn-Mar High School in Marion, Iowa, Bluder was a three-year starter at Northern Iowa. She graduated from UNI in 1983 with a bachelor's degree in marketing.

> Career Coaching Record: 617-300 (.672) Record at St. Ambrose: 169-36 (.824) Record at Drake: 187-106 (.638) Record at Iowa: 261-158 (.621) Conference record at Iowa: 127-87 (.593) Conference record at Drake: 116-60 (.659)





2013-14 Big Ten Standings

<u>Team</u>	<u>Big Ten</u>	Pct.	Overal	Pct.
Indiana	0-0	.000	9-0	1.000
IOWA	0-0	.000	10-1	.909
Minnesota	0-0	.000	9-2	.818
Nebraska	0-0	.000	7-2	.778
Wisconsin	0-0	.000	6-2	.750
Northwestern	0-0	.000	6-2	.750
Penn State	0-0	.000	6-2	.750
Purdue	0-0	.000	6-2	.750
Michigan	0-0	.000	6-3	.667
Michigan Stat	e 0-0	.000	5-4	.556
Ohio State	0-0	.000	6-5	.545
Illinois	0-0	.000	6-5	.545

National Rankings

Ass	ociated Press Poll	Coa	ches Poll
Dec	.9	Dec	. 10
1.	Connecticut (36) 900	1.	Connecticut (32)800
2.	Duke	2.	Duke763
3.	Tennesssee 804	3.	Tennesssee
4.	Notre Dame774	4.	Stanford685
5.	Kentucky765	4.	Notre Dame685
6.	Stanford728	6.	Kentucky662
7.	Louisville678	7.	Louisville610
8.	Maryland646	8.	Maryland575
9.	Baylor628	9.	Baylor518
10.	South Carolina 507	10.	South Carolina 502
11.	Colorado505	11.	lowa State443
12.	Penn State	12.	Penn State 405
13.	LSU459	13.	LSU 385
14.	Oklahoma St 395	14.	North Carolina 365
15.	North Carolina 360	15.	Colorado337
16.	Georgia	16.	Nebraska 285
17.	lowa State 293	17.	Georgia 277
18.	Purdue260	18.	Oklahoma St270
19.	Nebraska237	19.	Oklahoma266
20.	Oklahoma211	20.	Texas A&M 183
21.	IOWA189	21.	California143
22.	California187	22.	Gonzaga126
23.	Gonzaga141	23.	Purdue111
24.	Texas A&M 123	24.	IOWA77
25.	Syracuse 85	25.	Florida State 60

BALANCED ATTACK:

Five Hawkeyes are averaging double figures: Melissa Dixon (16.0), Bethany Doolittle (14.4), Samantha Logic (13.5), Ally Disterhoft (11.5), and Theairra Taylor (10.0).

Six Hawkeyes scored in double figures in Iowa's overtime win against No. 14 Dayton, and Iowa has had three or more players score in double figures in each of the last nine contests.

MOVING UP CAREER CHARTS:

- Samantha Logic is tied for third in career assists (427) with Kamille Wahlin. Logic needs five assists to take over second place (Michelle Edwards - 431).
- Melissa Dixon has 148 career 3-pointers, and needs nine to surpass Leah Magner for seventh (156) on Iowa's all-time list.
- Bethany Doolittle is sixth all-time with 107 career blocks. She needs eight blocks to surpass Jennie Lillis (114) for fifth place.

B1G HONOR ROLL:

- Two Hawkeyes -- Samantha Logic and Melissa Dixon -- have been named to the Big Ten Player of the Week Honor Roll in the last three weeks. Iowa has had a player named to the Honor Roll for three-straight weeks.
- Logic was named to the Honor Roll on Nov. 25 after averaging 21.5 points, 7.5 rebounds, 4.0 assists and 2.0 steals as lowa split a pair of road contests at No. 16 Colorado and UNI.
- Dixon was honored Dec. 2 after being named MVP of the Cancun Challenge Mayan Division, where she averaged 22.3 points per game, including a career-high 32 against UNC-Wilmington.
- Dixon was honored again on Dec. 9, after helping lowa to wins over No. 22 Syracuse and Idaho State last week, averaging 25.5 points per game, while converting 13-of-21 three-point attempts.
- Logic was named Big Ten Player of Week on Nov. 12 for her efforts in Iowa's wins against UC Riverside and No. 14 Dayton.

HAWKEYES CONTINUE TREND AGAINST RANKED FOES:

- lowa is 2-1 this season against ranked opponents (the two top-25 wins are the most of any Big Ten team):
 - W vs. No. 14 Dayton (97-93 in overtime) Nov. 10
 - L at No. 16 Colorado (90-87) Nov. 20
- W vs. No. 22 Syracuse (97-91) Dec. 5
- The Hawkeyes have defeated nine top-25 opponents since the start of last season (9-5 record).
- lowa is averaging 93.7 points per game during its three contests against ranked teams this season.
- The Hawkeyes have recorded at least one win against a top-25 team in all but two seasons under Bluder. In nine of those seasons, lowa has knocked off at least one top-15 opponent.
- This year marks the seventh time in school history that lowa has played at least three ranked teams prior to conference action. lowa faced five ranked opponents in 1990 (2-3 record) and three in 2012 (last year) (3-0), 1999 (0-3), 1995 (2-1), 1993 (3-0), and 1989 (1-2).
- Last season marked just the second time in school history that lowa defeated three ranked teams prior to Big Ten play (No. 12 West Virginia, No. 22 Iowa State, No. 20 Texas). The only other time Iowa defeated three ranked opponents was in 1993 (No. 4 Louisiana Tech, No. 20 Missouri State, No. 9 Southern California).
- lowa tied the school record for number of wins over ranked teams in a season last year with seven. The Hawkeyes have accomplished the feat three other times (1995-96, 1993-94, 1992-93). Iowa faced 11 ranked teams last season, which tied for the most games against ranked opponents in a season. The only other time lowa played 11 ranked teams in a season was in 1992-93 (7-4 record).

IOWA ROLLS IN CANCUN:

Following a three-point loss at No. 16 Colorado on Nov. 20, the Hawkeyes won at Northern Iowa, 67-60, on Nov. 20. Iowa then traveled to the Cancun Challenge and finished with a 3-0 mark, defeating all three opponents -- Southern California (78-65), Boston College (78-68), and UNC-Wilmington (102-65) -- by double digits to win the Mayan Division.

During the Cancun Challenge finale, junior guard Melissa Dixon tied the school record for 3-pointers in a single game (seven). Dixon matched the record held by Lindsey Meder, Kamille Wahlin, and Jaime Printy. Dixon finished with a career-high 32 points and was named MVP of the Mayan Division; junior Samantha Logic was also named to the All-Tournament team.

lowa's 102 points against UNC-Wilmington marked the fourth-most in a single game in program history (106 is the record twice). Ten Hawkeyes played, and all 10 scored.

BLUDER GETS WIN NO. 600:

Head coach Lisa Bluder became the 42nd coach in NCAA women's basketball history (all divisions) and only the 25th Division I head coach (minimum 10 years at a DI school) to collect 600 wins Jan. 20 vs. Purdue. Bluder is one of 13 active Division I coaches with 600 or more wins.

HAWKEYES LIKE TO SHARE:

- The Hawkeyes lead the Big Ten in assists, averaging 20.7 per contest. Iowa also leads the league in assist/turnover ratio (1.4).
- Samantha Logic leads the league in assists, averaging 6.7 a game.
- As a team, lowa registered 30 assists, one shy of the school record, in the win against No. 14 Dayton on Nov. 10. lowa matched that number in its win against UNC-Wilmington in the Cancun Challenge (Nov. 30).
- lowa broke the school record for single-season assists last year in the win over Miami (March 24). The previous record of 514 was set in 2011-12. Iowa finished with 531 assists. Iowa finished second in the Big Ten and 26th in the NCAA with 15.7 assists per game. Iowa recorded at least 17 assists in 15 games, including five games with 20 or more.

Big Ten Overall Stats

Scoring Offense 1. Iowa	84.1
Scoring Defense	
1. Minnesota 6. lowa	57.1
	04.0
Scoring Margin 1. Indiana +	-19.3
1. lowa+	19.3
Free Throw Percentage	
1. Purdue	.788 .724
Field Goal Percentage	
1. Minnesota	.480
3. Iowa	.455
Field Goal Percentage Defense 1. Penn State	227
5. Iowa	.357 .356
3-Point Field Goals Made	
1. Iowa	_8.2
3-Point Field Goal Percentage	
1. Minnesota	
3-Point Field Goal Percentage Defense 1. Indiana	
4. Iowa	.270
Rebounding	
1. Penn State 3. lowa	
Rebounding Allowed 1. Michigan	31.1
	40.2
Rebounding Margin	
1. Michigan	+9.6 +1.0
Offensive Rebounds	
1. Illinois	15.1
3. Iowa	12.6
Defensive Rebounds	22.2
	32.2 28.5
Blocked Shots	
1. Northwestern	
4. Iowa	_4.9
Assists 1. Iowa	20.7
2. Michigan	18.8
Steals	
1. Illinois 5. Iowa	
	_0.9
Turnover Margin 1. Illinois	+6.0
3. Iowa	+2.9
Assist/Turnover Ratio	
1. lowa	
2	- 1.2

Big Ten Overall -- Individual Stats

Samantha Logic	Rank	Avg.	Bethany Doolittle	Rank	Avg.
Assists	1st	6.7	Blocks	2nd	2.6
Assist/Turnover Ratio	6th	1.8	Field Goal Percentage	3rd	.609
Steals	10th	1.9	Scoring	14th	14.4
Scoring	18th	13.5			
			Kali Peschel	Rank	Avg.
Melissa Dixon	Rank	Avg.	Offensive Rebounds	9th	2.6
3-Pointers Made	2nd	3.2	Rebounding	18th	6.5
Free Throw Percentage	4th	.917			
Scoring	9th	16.0	Ally Disterhoft	Rank	Avg.
			Field Goal Percentage	6th	.544
Theairra Taylor	Rank	Avg.	Rebounding	18th	6.5
Assist/Turnover Ratio	7th	1.7	-		
Assists	15th	3.5			

LOGIC BREAKS ASSIST RECORD:

- Samantha Logic recorded her 13th career double-double (16 points, 14 assists) on Nov. 10, leading the Hawkeyes to a 97-93
 overtime victory against No. 14 Dayton. Logic hit the game-tying 3-pointer with nine seconds remaining in regulation to send
 the game into overtime. The 14 assists equaled a personal best and Iowa school record, and are the most in Carver-Hawkeye
 Arena history. The previous high was 12 (three times).
- Logic --- who now has 14 career double-doubles --- became lowa's single-season assist record holder a year ago, breaking the
 mark in lowa's win at Northwestern (March 3). Logic entered the game tied with Cara Consuegra (2000-01) at 191 assists.
 Logic collected seven assists at Northwestern and finished with 217.
- Last season, Logic led the Big Ten and ranked 15th in the NCAA with 6.4 assists per game.
- Logic recorded seven or more assists in 15 games, including four games with 10 or more. She had at least five assists in 24 games.
- Logic's eight games with double digit assists are the second most in lowa history. Cara Consuegra had nine games in her career with 10 or more assists. The next closest Hawkeyes on the list are Kachine Alexander, Jolette Law and Michelle Edwards, with two career games.

NCAA STREAK LEADS THE BIG TEN:

lowa is the only Big Ten team, and one of only 13 teams in the country, to have appeared in the last six NCAA Tournaments.

REYNOLDS NOMINATED FOR ALLSTATE WBCA GOOD WORKS TEAM:

Kathryn Reynolds has been nominated for the Women's Basketball Coaches Association Allstate Good Works Team. The announcement was made Dec. 3 by the Women's Basketball Coaches Association (WBCA), the National Association of Basketball Coaches (NABC), and Allstate Insurance Company.

Reynolds is one-of-five Big Ten players nominated.

NCAA 1ST AND 2ND ROUND TICKETS ON SALE:

Tickets for the 2014 NCAA Division I Women's Basketball Championship First and Second Rounds, hosted by the University of lowa, are now on sale for UI women's basketball season ticket holders and the general public.

lowa's First and Second Round Games will be played Sunday, March 23 (4:30 and 7 p.m.) and Tuesday, March 25 (8:30 p.m.). The UI was one of 16 sites chosen to host First and Second Round Games, and 1-of-8 chosen to host in back-to-back years.

Fans can order tickets by calling 1-800-IA-HAWKS, visiting the Carver-Hawkeye Arena ticket office, or by visiting <u>hawkeye-sports.com</u>.

LOGIC NAMED PRESEASON ALL-BIG TEN:

Junior Samantha Logic was named Preseason All-Big Ten by league media, the conference office announced Thursday. Logic, a junior from Racine, Wis., started all 34 games last season and was a third team All-Big Ten selection. The 5-foot-9 guard set school records for single-season assists (217) and single-game assists (14 vs. Texas, Dec. 28). Logic tallied five double-doubles, and led the Big Ten and ranked 15th in the NCAA in assists per game (6.4).

HAWKEYE DEFENSE:

lowa limited Arkansas-Pine Bluff to 38 points on Nov. 13, the fewest total for an opponent in 19 years. The Hawkeyes then limited Stony Brook to 40 points on Nov. 17.

FOLLOW THE HAWKEYES:

Check out the lowa women's basketball Facebook page or the University of Iowa Athletics Facebook page (/iowawomen-shoops). Fans can also follow @IowaWBB or @TheIowaHawkeyes on Twitter.

UP NEXT:

The Hawkeyes conclude the month with two home matchups against in-state foe Drake (Dec. 21) and North Dakota (Dec. 28), prior to starting league play in January.





#1 Alexa Kastanek 5-10, Freshman Guard



#23 **Theairra Taylor** 5-11, Senior Guard



#51 **Bethany Doolittle** 6-4, Junior Center



Abby Emmert Director of Basketball Operations



#2 Ally Disterhoft 6-0, Freshman Guard

#25

Kali Peschel

6-1, Sophomore

Forward



#3 **Claire Till** 6-0, Sophomore Forward



5-7, Sophomore Guard



Jan Jensen Associate Head Coach



#21 **Melissa Dixon** 5-8, Junior



#22 Samantha Logic 5-9, Junior Guard



#45 **Nicole Smith** 6-4, Sophomore Center



Lacey Goldwire Assistant Coach



#33 **Kathryn Reynolds**





Lisa Bluder

Head Coach

Lindsay Davis Video Coordinator



= 2013-14 Roster



#40 **Hailey Schneden** 6-2, Freshman Forward



Jenni Fitzgerald Assistant Coach



IowaWomensBasketball.com

PLAYER BIOS

22 NCAA Tournaments • 5 Sweet Sixteens • 3 Elite Eights • 1993 NCAA Final Four • 11 Big Ten Titles

Alexa Kastanek



Guard • 5-10 • Freshman Lincoln, Neb. Southeast

• Competed in all 11 games

• Converted season-best two 3-pointers in victories against UNC-Wilmington (Nov. 30) and No. 22 Syracuse (Dec. 5)

• Saw first career action in season-opener against UC Riverside (11/8), tallying five points

• Tallied season-best 12 points and seasonhigh 23 minutes in Cancun Challenge win against UNC-Wilmington

• First player in Lincoln Southeast High School history to start and play in every game since freshman season

• ESPN HoopGurlz Top 100 recruit

					1	#01 Ka	stan	ek, Al	exa											
				Tota	ı	3-Point	ers	Free th	rows		Rebou	nds	1							
Opponent	Date	gs	min	fg-fga	pct	3fg-fga	pct	ft-fta	pct	off	def	tot	avg	pf	а	t/o	blk	stl	pts	avg
UC RIVERSIDE	11/8/13		15	1-3	.333	1-2	.500	2-2	1.000	0	0	0	0.0	0	1	0	0	3	5	5.0
DAYTON	11/10/13		6	0-1	.000	0-1	.000	0-0	.000	0	1	1	0.5	0	0	2	0	0	0	2.5
ARKANSAS-PINE BLUFF	11/13/13		21	3-8	.375	1-3	.333	1-2	.500	0	7	7	2.7	3	5	2	0	1	8	4.3
STONY BROOK	11/17/13		17	1-3	.333	0-2	.000	1-4	.250	0	1	1	2.3	2	1	3	0	0	3	4.0
at Colorado	11/20/13		12	2-5	.400	1-3	.333	1-2	.500	0	1	1	2.0	1	1	2	0	1	6	4.4
at UNI	11/24/13		10	1-5	.200	0-3	.000	2-2	1.000	1	0	1	1.8	3	1	1	0	0	4	4.3
vs USC	11/28/13		3	0-1	.000	0-1	.000	0-0	.000	0	1	1	1.7	1	0	0	0	0	0	3.7
vs Boston College	11/29/13		3	1-2	.500	0-1	.000	1-1	1.000	0	1	1	1.6	2	0	0	0	0	3	3.6
vs UNCW	11/30/13		23	5-9	.556	2-3	.667	0-0	.000	0	1	1	1.6	1	1	1	0	2	12	4.6
SYRACUSE	12/5/13		15	2-6	.333	2-4	.500	0-0	.000	1	1	2	1.6	3	2	0	0	0	6	4.7
IDAHO STATE	12/7/13		19	1-6	.167	1-4	.250	1-2	.500	0	0	0	1.5	1	4	2	1	0	4	4.6
Totals		0	144	17-49	.347	8-27	.296	9-15	.600	2	14	16	1.5	17	16	13	1	7	51	4.6

2013-14 Game-by-Game

Games played: 11 Minutes/game: 13.1 Points/game: 4.6 FG Pct: 34.7 Rebounds/game: 1.5 Assists/game: 1.5 Turnovers/game: 1.2 Assist/turnover ratio: 1.2

Personal Bests

Points:	12 vs. UNC-Wilmington (11/30/13)
Rebounds:	7 vs. Ark-Pine Bluff (11/13/13)
FGM:	5 vs. UNC-Wilmington (11/30/13)
FGA:	9 vs. UNC-Wilmington (11/30/13)
3-pt FG:	2, 2x, last vs. Syracuse (12/5/13)
3-pt FGA:	4, 2x, last vs. Idaho State (12/7/13)
FTM:	2, 2x, last at UNI (11/24/13)
FTA:	4 vs. Stony Brook (11/17/13)
Assists:	5 vs. Ark-Pine Bluff (11/13/13)
Steals:	3 vs. UC Riverside (11/8/13)
Blocks:	1 vs. Idaho State (12/7/13)
Minutes:	23 vs. UNC-Wilmington (11/30/13)

			Total		3-Point	- I	F-Throw	s		Rebo	unds								Scori	ng
Season	gp-gs	min/avg	fg-fga	pct	fg-fga	pct	ft-fta	pct	off	def	tot	avg	pf	fo	ast	to	blk	stl	pts	avg
2013-14	11-0	144/13.1	17-49	.347	8-27	.296	9-15	.600	2	14	16	1.5	17	0	16	13	1	7	51	4.6
TOTAL	11-0	144/13.1	17-49	.347	8-27	.296	9-15	.600	2	14	16	1.5	17	0	16	13	1	7	51	4.6



lowaWomensBasketball.com



PLAYER BIOS

22 NCAA Tournaments • 5 Sweet Sixteens • 3 Elite Eights • 1993 NCAA Final Four • 11 Big Ten Titles

Ally Disterhoft



Guard • 6-0 • Freshman Iowa City, Iowa West

• Averaging 11.5 points and 6.5 rebounds per contest off the bench -- Iowa's co-lead-ing rebounder and fourth-leading scorer

• Led Iowa in rebounding in three of the last five games, and four games total

• Sixth among B1G freshmen in rebounding, eighth in scoring

• Played in all 11 games, scoring in double figures in six contests

• Tallied six or more rebounds in 9-of-11 games

• Saw first career action in season-opener against UC Riverside (11/8), tallying five points

• Named to the 2013 PARADE All-America Girls Basketball Team -- one of 40 high school seniors selected to the All-America team

• Named Miss Iowa Basketball by the Iowa Newspaper Association and the Iowa Gatorade Player of the Year as a senior

• ESPN HoopGurlz Top 100 recruit

						#02 D	isterh	noft, A	lly											
				Total		3-Point		Free th			Rebou									
Opponent	Date	gs	min	fg-fga	pct	3fg-fga	pct	ft-fta	pct	off	def	tot	avg	pf	a	t/o	blk		pts	avg
UC RIVERSIDE	11/8/13		29	2-6	.333	0-0	.000	3-3	1.000	2	6	8	8.0	1	0	1	0	0	1	7.0
DAYTON	11/10/13		30	7-13	.538	2-3	.667	3-3	1.000	3	3	6	7.0	3	2	3	0	1	19	13.0
ARKANSAS-PINE BLUFF	11/13/13		23	5-12	.417	2-4	.500	0-2	.000	5	4	9	7.7	4	4	0	1	1	12	12.7
STONY BROOK	11/17/13		28	6-8	.750	2-3	.667	3-4	.750	2	7	9	8.0	2	0	2	2	2	17	13.8
at Colorado	11/20/13		26	2-3	.667	0-0	.000	4-4	1.000	0	3	3	7.0	5	1	3	0	0	8	12.6
at UNI	11/24/13		29	4-8	.500	1-2	.500	5-10	.500	1	6	7	7.0	3	0	2	1	2	14	12.8
vs USC	11/28/13		27	1-4	.250	0-2	.000	6-6	1.000	1	6	7	7.0	0	2	1	0	2	8	12.1
vs Boston College	11/29/13		24	2-5	.400	0-1	.000	2-2	1.000	2	5	7	7.0	2	2	3	0	1	6	11.4
vs UNCW	11/30/13		25	8-10	.800	0-0	.000	0-0	.000	5	3	8	7.1	1	3	2	0	1	16	11.9
SYRACUSE	12/5/13		16	1-4	.250	0-1	.000	3-3	1.000	0	2	2	6.6	3	1	1	0	0	5	11.2
IDAHO STATE	12/7/13		22	5-6	.833	3-4	.750	1-3	.333	1	5	6	6.5	1	2	1	0	0	14	11.5
Totals		0	279	43-79	.544	10-20	.500	30-40	.750	22	50	72	6.5	25	17	19	4	10	126	11.5

2013-14 Game-by-Game

Games played: 11 Minutes/game: 25.4 Points/game: 11.5 FG Pct: 54.4 3FG Pct: 50.0 FT Pct: 75.0 Rebounds/game: 6.5 Assists/game: 1.5 Turnovers/game: 1.7 Assist/turnover ratio: 0.9 Steals/game: 0.9 Blocks/game: 0.4

Points:	19 vs. Dayton (11/10/13)
Rebounds:	9, 2x, last vs. Stony Brook (11/17/13)
FGM:	8 vs. UNC-Wilmington (11/30/13)
FGA:	13 vs. Dayton (11/10/13)
3-pt FG:	3 vs. Idaho State (12/7/13)
3-pt FGA:	4, 2x, last vs. Idaho State (12/7/13)
FTM:	6 vs.USC (11/28/13)
FTA:	10 at UNI (11/24/13)
Assists:	4 vs. Ark-Pine Bluff (11/13/13)
Steals:	2, 3x, last vs. USC (11/30/13)
Blocks:	2 vs.Stony Brook (11/17/13)
Minutes:	30 vs. Dayton (11/10/13)

			Total		3-Point		F-Throw	rs		Rebo	unds								Scori	ng
Season	gp-gs	min/avg	fg-fga	pct	fg-fga	pct	ft-fta	pct	off	def	tot	avg	pf	fo	ast	to	blk	stl	pts	avg
2013-14	11-0	279/25.4	43-79	.544	10-20	.500	30-40	.750	22	50	72	6.5	25	1	17	19	4	10	126	11.5
TOTAL	11-0	279/25.4	43-79	.544	10-20	.500	30-40	.750	22	50	72	6.5	25	1	17	19	4	10	126	11.5

-		
1	~	
7	0	1

PLAYER BIOS

22 NCAA Tournaments • 5 Sweet Sixteens • 3 Elite Eights • 1993 NCAA Final Four • 11 Big Ten Titles

Claire Till



Forward • 6-0 • Sophomore Dubuque, Iowa Wahlert

- Played in all 11 games
- Averaging 4.2 rebounds off the bench
- Grabbed a career-best 12 rebounds in win against Arkansas-Pine Bluff (11/13)
- Missed a total of six games with a stress reaction in right femur last season (missed four games from Dec. 1-Dec. 28 and two games from Jan. 6-Jan.17)
- Underwent three surgeries in high school to repair injured knee

2013-14 Game-by-Game

#03 Till, Claire

				Tota	u	3-Point	ers	Free th	rows		Rebou	nds	1							
Opponent	Date	gs	min	fg-fga	pct	3fg-fga	pct	ft-fta	pct	off	def	tot	avg	pf	а	t/o	blk	stl	pts	avg
UC RIVERSIDE	11/8/13		23	2-3	.667	0-0	.000	0-1	.000	1	4	5	5.0	3	1	1	0	1	4	4.0
DAYTON	11/10/13		10	1-2	.500	1-2	.500	2-2	1.000	0	1	1	3.0	2	0	1	0	0	5	4.5
ARKANSAS-PINE BLUFF	11/13/13		25	0-5	.000	0-3	.000	0-0	.000	4	8	12	6.0	1	2	0	2	1	0	3.0
STONY BROOK	11/17/13		19	2-4	.500	0-1	.000	2-4	.500	6	1	7	6.3	4	2	1	0	0	6	3.8
at Colorado	11/20/13		20	2-3	.667	1-2	.500	1-5	.200	2	2	4	5.8	3	0	0	0	1	6	4.2
at UNI	11/24/13		12	1-2	.500	0-0	.000	1-2	.500	2	0	2	5.2	1	0	0	0	0	3	4.0
vs USC	11/28/13		24	2-3	.667	0-0	.000	3-3	1.000	0	3	3	4.9	2	1	4	0	1	7	4.4
vs Boston College	11/29/13		10	1-3	.333	0-0	.000	0-1	.000	1	2	3	4.6	2	1	1	0	0	2	4.1
vs UNCW	11/30/13		20	1-7	.143	0-1	.000	2-2	1.000	2	1	3	4.4	2	3	0	0	1	4	4.1
SYRACUSE	12/5/13		6	0-2	.000	0-1	.000	1-2	.500	1	0	1	4.1	1	0	0	1	0	1	3.8
IDAHO STATE	12/7/13		16	1-1	1.000	0-0	.000	0-4	.000	3	2	5	4.2	5	2	2	2	0	2	3.6
Totals		0	185	13-35	.371	2-10	.200	12-26	.462	22	24	46	4.2	26	12	10	5	5	40	3.6

Games played: 11 Minutes/game: 16.8 Points/game: 3.6 FG Pct: 37.1 3FG Pct: 20.0 FT Pct: 46.2 Rebounds/game: 4.2 Assists/game: 1.1 Turnovers/game: 0.9 Assist/turnover ratio: 1.2 Steals/game: 0.5 Blocks/game: 0.5

Personal Bests

Points:	7, 2x, last vs. USC (11/28/13)
Rebounds:	12 vs. Ark-Pine Bluff (11/13/13)
FGM:	2, 4x, last vs. USC (11/28/13)
FGA:	7 vs. UNC-Wilmington (11/30/13)
3-pt FG:	1, 4x, last at Colorado (11/20/13)
3-pt FGA:	3 vs. Ark-Pine Bluff (11/13/13)
FTM:	5, 2x, last vs. WVU (11/25/12)
FTA:	8 at Florida International (11/23/12)
Assists:	3 vs. UNC-Wilmington (11/30/13)
Steals:	1, 8x, last vs. UNC-Wilmington (11/13/13)
Blocks:	2, 2x, last vs. Idaho State (12/7/13)
Minutes:	25 vs. Ark-Pine Bluff (11/13/13)

			Total		3-Point		F-Throw	s		Rebo	unds								Scori	ng
Season	gp-gs	min/avg	fg-fga	pct	fg-fga	pct	ft-fta	pct	off	def	tot	avg	pf	fo	ast	to	blk	stl	pts	avg
2012-13	16-0	108/6.8	5-20	.250	2-7	.286	15-22	.682	9	17	26	1.6	11	0	3	9	3	3	27	1.7
2013-14	11-0	185/16.8	13-35	.371	2-10	.200	12-26	.462	22	24	46	4.2	26	1	12	10	5	5	40	3.6
TOTAL	27-0	293/10.9	18-55	.327	4-17	.235	27-48	.563	31	41	72	2.7	37	1	15	19	8	8	67	2.5



IowaWomensBasketball.com



PLAYER BIOS

22 NCAA Tournaments • 5 Sweet Sixteens • 3 Elite Eights • 1993 NCAA Final Four • 11 Big Ten Titles

Melissa Dixon



Guard • 5-8 • Junior Johnsburg, III. Johnsburg

• Eighth in career 3-pointers (148); needs nine to surpass Leah Magner for seventh (156)

Fourth in Big Ten free throw percentage (.917), and second in 3-pointers per game (3.2)
Converted 20 3-pointers over the last three games -- the most in a three-game stretch in school history

• Finished with seven 3-point field goals in wins over Syracuse and UNC-Wilmington, tying a personal and school record; feat has been accomplished five times in program history (twice by Dixon)

• After converting seven 3-pointers total during the first six games of the season (7-of-46), Dixon has made 28 over the last five games (28-of-54)

• Finished with a game-high 24 points, after posting 27 in Iowa's win against No. 22 Syracuse and a career-best 32 in Iowa's win against UNC-Wilmington; scored 83 points total over the last three games (27.6/game)

• Scored 17 points or more during the last five contests (18, 17, 32, 27, 24), for an average of 23.6 points per game

2013-14 Game-by-Game

				Tota	ı	3-Point	ers	Free th	rows		Rebou	nds								
Opponent	Date	gs	min	fg-fga	pct	3fg-fga	pct	ft-fta	pct	off	def	tot	avg	pf	а	t/o	blk	stl	pts	avg
UC RIVERSIDE	11/8/13	*	31	0-10	.000	0-7	.000	2-2	1.000	0	1	1	1.0	2	3	2	0	1	2	2.0
DAYTON	11/10/13	*	34	4-11	.364	2-8	.250	3-3	1.000	0	1	1	1.0	4	5	1	0	0	13	7.5
ARKANSAS-PINE BLUFF	11/13/13	*	23	6-17	.353	2-11	.182	3-4	.750	0	1	1	1.0	2	4	3	0	2	17	10.7
STONY BROOK	11/17/13	*	28	3-12	.250	2-10	.200	4-5	.800	0	3	3	1.5	4	2	1	0	5	12	11.0
at Colorado	11/20/13	*	32	2-12	.167	0-5	.000	3-4	.750	1	3	4	2.0	4	2	3	0	3	7	10.2
at UNI	11/24/13	*	24	2-7	.286	1-5	.200	2-2	1.000	0	4	4	2.3	5	2	2	0	0	7	9.7
vs USC	11/28/13	*	26	7-14	.500	3-8	.375	1-1	1.000	0	0	0	2.0	3	2	0	0	1	18	10.9
vs Boston College	11/29/13	*	32	6-16	.375	5-13	.385	0-0	.000	1	1	2	2.0	2	5	2	0	0	17	11.6
vs UNCW	11/30/13	*	24	11-18	.611	7-13	.538	3-3	1.000	0	4	4	2.2	3	1	2	0	0	32	13.9
SYRACUSE	12/5/13	*	34	7-11	.636	7-10	.700	6-6	1.000	0	2	2	2.2	4	1	4	0	2	27	15.2
IDAHO STATE	12/7/13	*	28	6-11	.545	6-11	.545	6-6	1.000	0	3	3	2.3	1	4	1	0	1	24	16.0
Totals		11	316	54-139	.388	35-101	.347	33-36	.917	2	23	25	2.3	34	31	21	0	15	176	16.0

Games played: 11 Minutes/game: 28.7 Points/game: 16.0 FG Pct: 38.8 3FG Pct: 34.7 FT Pct: 91.7 Rebounds/game: 2.3 Assists/game: 2.8 Turnovers/game: 1.9 Assist/turnover ratio: 1.5 Steals/game: 1.4

• Prior to the Cancun Challenge, Dixon was averaging 9.7 points per game; is now lowa's leading scorer, averaging 16.0 points per outing

• Named to Big Ten Player of the Week Honor Roll in each of last two weeks (Dec. 2, Dec. 9)

• Averaged 22.3 points and five 3-pointers per contest, adding six rebounds and eight assists; had at least 17 points in each of lowa's three victories in Cancun

• Finished with a career-best and gamehigh 32 points in the win against UNC-Wilmington; made seven 3-pointers, setting a personal record and tying the lowa single game record

Started all 11 games this season

• Tallied two or more 3-pointers in 8-of-11 games this season

Big Ten Sixth Player of the Year in 2013
Suffered torn meniscus at Ohio State (Jan. 2, 2012) as a freshman; missed a total of seven games

Personal Bests

Points:	32 vs. UNC-Wilmington (11/30/13)
Rebounds:	4, 6x, last vs. UNC-Wilmington (11/30/13)
FGM:	11 vs. UNC-Wilmington (11/30/13)
FGA:	18 vs. Michigan (2/26/12)
3-pt FG:	7, 2x, lastvs. Syracuse (12/5/13)
3-pt FGA:	15 vs. Michigan (2/26/12)
FTM:	6, 2x, last vs. Idaho State (12/7/13)
FTA:	6, 4x, last vs. Idaho State (12/7/13)
Assists:	5, 2x, last vs. Boston College (11/29/13)
Steals:	5 vs. Stony Brook (11/17/13)
Blocks:	1, 3x, last vs. Ill. State (11/11/12)
Minutes:	34, 5x, vs. Syracuse (12/5/13)

			Total		3-Point		F-Throw	s		Rebo	ounds								Scori	ng
Season	gp-gs	min/avg	fg-fga	pct	fg-fga	pct	ft-fta	pct	off	def	tot	avg	pf	fo	ast	to	blk	stl	pts	avg
2011-12	24-8	425/17.7	50-141	.355	35-98	.357	27-33	.818	17	25	42	1.8	47	1	18	28	2	15	162	6.8
2012-13	34-3	788/23.2	121-289	.419	78-196	.398	22-31	.710	9	42	51	1.5	72	1	33	39	1	20	342	10.1
2013-14	11-11	316/28.7	54-139	.388	35-101	.347	33-36	.917	2	23	25	2.3	34	1	31	21	0	15	176	16.0
TOTAL	69-22	1529/22.2	225-569	.395	148-395	.375	82-100	.820	28	90	118	1.7	153	3	82	88	3	50	680	9.9

Hawkeyesports.com





PLAYER BIOS

22 NCAA Tournaments • 5 Sweet Sixteens • 3 Elite Eights • 1993 NCAA Final Four • 11 Big Ten Titles

Samantha Logic



Guard • 5-9 • Junior Racine, Wis. **Racine J.I. Case**

• Tied for third in career assists (427) with Kamille Wahlin; needs five assists to take over second place (Michelle Edwards - 431).

• Leads the Big Ten in assists (6.7/game), and ranks 14th in scoring (14.4)

Started all 76 games of her career

In win against Syracuse, returned following a first-half injury to finish with 14 points and seven assists

• 1-of-2 conference juniors named Preseason All-Big Ten

• Named to B1G Player of the Week Honor Roll (Nov. 25) after averaging 21.5 points, 7.5 rebounds, 4.0 assists and 2.0 steals as lowa split a pair of road contests against No. 16 Colorado and Northern Iowa

Selected to Cancun Challenge Mayan Division All-Tournament Team

• Named tournament MVP of the Hawkeye Challenge after averaging 22 points, 9.5 assists, 6.0 rebounds, and 3.0 steals, leading lowa to the team title; went 4-of-5 from 3-point range and made 10-of-12 free throws

2013-14 Game-by-Game

				Total		3-Poin	ers	Free th	rows		Rebou	nds								
Opponent	Date	gs	min	fg-fga	pct	3fg-fga	pct	ft-fta	pct	off	def	tot	avg	pf	а	t/o	blk	stl	pts	avg
UC RIVERSIDE	11/8/13	*	32	11-20	.550	1-1	1.000	5-6	.833	1	6	7	7.0	2	5	4	2	3	28	28.0
DAYTON	11/10/13	*	43	4-10	.400	3-4	.750	5-6	.833	0	5	5	6.0	3	14	8	0	3	16	22.0
ARKANSAS-PINE BLUFF	11/13/13	*	22	0-1	.000	0-0	.000	0-0	.000	3	4	7	6.3	1	5	4	0	3	0	14.7
STONY BROOK	11/17/13	*	26	3-7	.429	0-3	.000	2-2	1.000	1	4	5	6.0	2	7	2	1	0	8	13.0
at Colorado	11/20/13	*	36	9-19	.474	1-6	.167	7-9	.778	0	5	5	5.8	4	6	6	0	2	26	15.6
at UNI	11/24/13	*	37	4-11	.364	1-4	.250	8-11	.727	1	9	10	6.5	1	2	2	1	2	17	15.8
vs USC	11/28/13	*	37	7-13	.538	4-5	.800	4-5	.800	0	3	3	6.0	3	7	4	0	1	22	16.7
vs Boston College	11/29/13	*	38	3-9	.333	1-4	.250	3-4	.750	1	3	4	5.8	1	6	4	0	3	10	15.9
vs UNCW	11/30/13	*	18	0-1	.000	0-0	.000	2-2	1.000	0	4	4	5.6	1	11	1	0	3	2	14.3
SYRACUSE	12/5/13	*	33	6-11	.545	0-3	.000	2-2	1.000	3	0	3	5.3	2	7	4	0	1	14	14.3
IDAHO STATE	12/7/13	*	25	2-5	.400	1-3	.333	0-0	.000	0	5	5	5.3	1	4	2	0	0	5	13.5
Totals		11	347	49-107	.458	12-33	.364	38-47	.809	10	48	58	5.3	21	74	41	4	21	148	13.5

Games played: 11 Minutes/game: 31.5 Points/game: 13.5 FG Pct: 45.8 3FG Pct: 36.4

Rebounds/game: 5.3 Assists/game: 6.7 Turnovers/game: 3.7 Assist/turnover ratio: 1.8 Steals/game: 1.9

• Named Big Ten Player of Week (Nov. 12) for her efforts in Iowa's wins against UC Riverside and No. 14 Dayton

• Hit the game-tying 3-pointer with nine seconds remaining in regulation to send the game into overtime in win vs. No. 14 Dayton

Recorded 14 career double-doubles, including one triple-double. 11 double-doubles are points/rebounds, two are points/assists and one is rebounds/assists.

Has eight career games with double-digit assists, the second most in Iowa history; Cara Consuegra had nine games in her career with 10 or more assists

Third team All-Big Ten by media, honorable mention All-Big Ten by coaches last season

- Academic All-Big Ten selection in 2013
- Unanimous selection for Big Ten All-Freshman Team in 2011-12
- 2013-14 team co-captain

Personal Bests

Points: Rebounds: FGM: FGA: 3-pt FG: 3-pt FGA: FTM: FTA:	28 vs. UC Riverside (11/8/13) 18 at Michigan (2/16/12) 11 vs. UC Riverside (11/8/13) 20 vs. UC Riverside (11/8/13) 4 vs. USC (11/28/13) 6 at Colorado (11/20/13) 8, 2x, last at UNI (11/24/13) 11 at UNI (11/24/13)
•	
3-pt FGA:	6 at Colorado (11/20/13)
FTM:	8, 2x, last at UNI (11/24/13)
FTA:	11 at UNI (11/24/13)
Assists:	14, 2x, last vs. Dayton (11/10/13)
Steals:	4, 2x, last vs. Nebraska (3/8/13)
Blocks:	2, 3x, last vs. UC Riverside (11/8/13)
Minutes:	43 vs. Dayton (11/10/13)

			Total		3-Point		F-Throw	s		Rebo	ounds								Scori	ng
Season	gp-gs	min/avg	fg-fga	pct	fg-fga	pct	ft-fta	pct	off	def	tot	avg	pf	fo	ast	to	blk	stl	pts	avg
2011-12	31-31	912/29.4	109-261	.418	15-49	.306	59-79	.747	87	133	220	7.1	73	1	136	113	7	47	292	9.4
2012-13	34-34	1163/34.2	125-268	.466	15-51	.294	56-85	.659	81	146	227	6.7	91	3	217	159	13	62	321	9.4
2013-14	11-11	347/31.5	49-107	.458	12-33	.364	38-47	.809	10	48	58	5.3	21	0	74	41	4	21	148	13.5
TOTAL	76-76	2422/31.9	283-636	.445	42-133	.316	153-211	.725	178	327	505	6.6	185	4	427	313	24	130	761	10.0

IowaWomensBasketball.com





PLAYER BIOS

22 NCAA Tournaments • 5 Sweet Sixteens • 3 Elite Eights • 1993 NCAA Final Four • 11 Big Ten Titles

Theairra Taylor



Guard • 5-11 • RS Senior St. Paul, Minn. Central

• Iowa's lone senior

• Posted nine points, team-best eight assists, and seven rebounds in win against No. 22 Syracuse in Big Ten/ACC Challenge

• Equaled a career best with four 3-point field goals in win over Idaho State (Dec. 7), scoring a season-high 16 points

• Started every game since start of last season

• 2013-14 team co-captain

• Started all 34 games last year, and was named team's Most Improved Player

• Played in 86 career games, with 53 starts

• Suffered third ACL in a 20-month span during preseason workouts in 2010. Missed a total of 53 games with ACL injuries from 2009 through 2011

				Tota		3-Point	ers	Free th	rows		Rebou	nds								
Opponent	Date	gs	min	fg-fga	pct	3fg-fga	pct	ft-fta	pct	off	def	tot	avg	pf	а	t/o	blk	stl	pts	avg
UC RIVERSIDE	11/8/13	*	19	3-8	.375	1-3	.333	2-4	.500	0	1	1	1.0	3	1	0	0	0	9	9.0
DAYTON	11/10/13	*	31	4-11	.364	2-4	.500	0-0	.000	1	3	4	2.5	3	5	4	0	2	10	9.5
ARKANSAS-PINE BLUFF	11/13/13	*	22	3-5	.600	0-1	.000	3-6	.500	1	4	5	3.3	2	2	2	1	1	9	9.3
STONY BROOK	11/17/13	*	24	6-13	.462	0-3	.000	2-2	1.000	3	3	6	4.0	2	2	0	1	3	14	10.5
at Colorado	11/20/13	*	21	3-7	.429	2-4	.500	4-6	.667	0	3	3	3.8	5	1	4	1	2	12	10.8
at UNI	11/24/13	*	28	2-4	.500	0-1	.000	1-2	.500	0	5	5	4.0	4	2	4	0	1	5	9.8
vs USC	11/28/13	*	33	4-13	.308	1-4	.250	2-3	.667	3	1	4	4.0	0	2	1	0	3	11	10.0
vs Boston College	11/29/13	*	28	3-6	.500	1-3	.333	3-3	1.000	3	2	5	4.1	3	4	2	0	0	10	10.0
vs UNCW	11/30/13	*	21	2-4	.500	0-1	.000	1-1	1.000	0	5	5	4.2	0	6	2	0	2	5	9.4
SYRACUSE	12/5/13	*	27	2-8	.250	2-5	.400	3-6	.500	2	5	7	4.5	2	8	1	0	1	9	9.4
IDAHO STATE	12/7/13	*	25	6-8	.750	4-6	.667	0-0	.000	0	5	5	4.5	1	5	2	2	0	16	10.0
Totals		11	279	38-87	.437	13-35	.371	21-33	.636	13	37	50	4.5	25	38	22	5	15	110	10.0

2013-14 Game-by-Game

Games played: 11 Minutes/game: 25.4 Points/game: 10.0 FG Pct: 43.7 3FG Pct: 37.1 FT Pct: 63.6 Rebounds/game: 4.5 Assists/game: 3.5 Turnovers/game: 2.0 Assist/turnover ratio: 1.7 Steals/game: 1.4 Blocks/game: 0.5

Personal Bests

Points:	22 vs. Nebraska (3/8/13)
Rebounds:	11, 2x, last at Purdue (2/17/13)
FGM:	8, 2x, last vs. Nebraska (3/8/13)
FGA:	16 vs. Nebraska (3/8/13)
3-pt FG:	4, 2x, last vs. Idaho State (12/7/13)
3-pt FGA:	6, 3x, vs. Idaho State (12/7/13)
FTM:	4, 7x, last vs. Northwestern (3/7/13)
FTA:	6, 2x, last vs. Syracuse (12/5/13)
Assists:	8 vs. Syracuse (12/5/13)
Steals:	4, 2x, last vs. Miami (3/24/13)
Blocks:	5 vs. Northwestern (3/7/13)
Minutes:	36, 4x, last vs. Nebraska (3/8/13)

			Total		3-Point		F-Throw	s		Rebo	unds								Scori	ng
Season	gp-gs	min/avg	fg-fga	pct	fg-fga	pct	ft-fta	pct	off	def	tot	avg	pf	fo	ast	to	blk	stl	pts	avg
2009-10	10-8	247/24.7	29-86	.337	9-26	.346	14-18	.778	15	34	49	4.9	22	1	24	29	10	13	81	8.1
2011-12	31-0	361/11.6	37-97	.381	2-18	.111	19-29	.655	35	57	92	3.0	53	1	30	47	11	18	95	3.1
2012-13	34-34	893/26.3	110-280	.393	28-81	.346	47-62	.758	35	119	154	4.5	56	1	80	76	26	41	295	8.7
2013-14	11-11	279/25.4	38-87	.437	13-35	.371	21-33	.636	13	37	50	4.5	25	1	38	22	5	15	110	10.0
TOTAL	86-53	1780/20.7	214-550	.389	52-160	.325	101-142	.711	98	247	345	4.0	156	4	172	174	52	87	581	6.8

P3

Hawkeyesports.com



PLAYER BIOS

22 NCAA Tournaments • 5 Sweet Sixteens • 3 Elite Eights • 1993 NCAA Final Four • 11 Big Ten Titles

Kali Peschel



Forward • 6-1 • Sophomore Sauk Centre, Minn. Sauk Centre

• Started all 11 games this season; the first starts of her career

• Ranks ninth in the Big Ten in offensive rebounds per game (2.6), and is tied for team lead in overall rebounding (6.5)

• lowa's leading rebounder in three contests, including two double-figure totals (11 vs. UC Riverside, 14 vs. Dayton)

• Had career game in win against No. 14 Dayton, tallying first career double-double (12 points, 14 rebounds)

• Named to Hawkeye Challenge All-Tournament team

• Started for her high school team as an eighth grader

• Only played 11 games as a senior in high school after suffering ACL injury between her junior and senior seasons

2013-14 Game-by-Game

				Tota	ı	3-Poin	ters	Free th	rows		Rebou	nds								
Opponent	Date	gs	min	fg-fga	pct	3fg-fga	pct	ft-fta	pct	off	def	tot	avg	pf	а	t/o	blk	stl	pts	avg
UC RIVERSIDE	11/8/13	*	28	2-4	.500	0-1	.000	3-4	.750	2	9	11	11.0	1	1	2	0	1	7	7.0
DAYTON	11/10/13	*	30	4-11	.364	2-5	.400	2-3	.667	6	8	14	12.5	3	2	2	0	1	12	9.5
ARKANSAS-PINE BLUFF	11/13/13	*	20	1-3	.333	0-2	.000	1-2	.500	3	2	5	10.0	2	0	0	1	0	3	7.3
STONY BROOK	11/17/13	*	24	1-7	.143	0-3	.000	0-0	.000	3	4	7	9.3	2	0	2	1	0	2	6.0
at Colorado	11/20/13	*	23	5-6	.833	1-1	1.000	1-1	1.000	1	1	2	7.8	5	0	0	0	1	12	7.2
at UNI	11/24/13	*	20	1-7	.143	0-2	.000	4-6	.667	2	4	6	7.5	3	2	1	0	2	6	7.0
vs USC	11/28/13	*	32	2-8	.250	1-2	.500	1-2	.500	4	2	6	7.3	3	1	3	0	1	6	6.9
vs Boston College	11/29/13	*	34	3-6	.500	1-3	.333	8-8	1.000	1	1	2	6.6	2	2	0	0	0	15	7.9
vs UNCW	11/30/13	*	23	1-3	.333	0-2	.000	5-6	.833	3	2	5	6.4	2	3	1	0	1	7	7.8
SYRACUSE	12/5/13	*	31	3-8	.375	0-1	.000	4-6	.667	2	6	8	6.6	3	6	1	2	0	10	8.0
IDAHO STATE	12/7/13	*	23	0-3	.000	0-3	.000	5-6	.833	2	4	6	6.5	4	2	2	0	0	5	7.7
Totals		11	288	23-66	.348	5-25	.200	34-44	.773	29	43	72	6.5	30	19	14	4	7	85	7.7

Games played: 11 Minutes/game: 26.2 Points/game: 7.7 FG Pct: 34.8 3FG Pct: 20.0 Rebounds/game: 6.5 Assists/game: 1.7 Turnovers/game: 1.3 Assist/turnover ratio: 1.4 Steals/game: 0.6

Personal Bests

Points:	15 vs. Boston College (11/29/13)
Rebounds:	14 vs. Dayton (11/10/13)
FGM:	5 at Colorado (11/20/13)
FGA:	11 vs. Dayton (11/10/13)
3-pt FG:	2 vs. Dayton (11/10/13)
3-pt FGA:	5 vs. Dayton (11/10/13)
FTM:	8 vs. Boston College (11/29/13)
FTA:	8 vs. Boston College (11/29/13)
Assists:	6 vs. Syracuse (12/5/13)
Steals:	2 at UNI (11/24/13)
Blocks:	2 vs. Syracuse (12/5/13)
Minutes:	34 vs. Boston College (11/29/13)

lowaWomensBasketball.com

			Total		3-Point		F-Throw	s		Rebo	unds								Scori	ng
Season	gp-gs	min/avg	fg-fga	pct	fg-fga	pct	ft-fta	pct	off	def	tot	avg	pf	fo	ast	to	blk	stl	pts	avg
2012-13	28-0	198/7.1	4-26	.154	1-11	.091	7-12	.583	18	11	29	1.0	28	0	8	9	4	6	16	0.6
2013-14	11-11	288/26.2	23-66	.348	5-25	.200	34-44	.773	29	43	72	6.5	30	1	19	14	4	7	85	7.7
TOTAL	39-11	486/12.5	27-92	.293	6-36	.167	41-56	.732	47	54	101	2.6	58	1	27	23	8	13	101	2.6





PLAYER BIOS

22 NCAA Tournaments • 5 Sweet Sixteens • 3 Elite Eights • 1993 NCAA Final Four • 11 Big Ten Titles

Kathryn Reynolds



Guard • 5-7 • RS Sophomore Cincinnati, Ohio Mount Notre Dame

• Nominated for the Women's Basketball Coaches Association (WBCA) Allstate Good Works Team; one of 84 WBCA nominees for the prestigious award; one-of-five studentathletes from Big Ten

• Played in seven contests this season

- Tallied career-best eight points in win against Arkansas-Pine Bluff (11/13)
- Academic All-Big Ten selection in 2013

• Missed entire 2012-13 season after suffering an ACL injury during offseason workouts

• Played in 21 games as a freshman in

2013-14 Game-by-Game

					1		1		1				1							
				Tota	1	3-Point	ters	Free th	rows		Rebou	nds								
Opponent	Date	gs	min	fg-fga	pct	3fg-fga	pct	ft-fta	pct	off	def	tot	avg	pf	а	t/o	blk	stl	pts	avg
UC RIVERSIDE	11/8/13		1	0-0	.000	0-0	.000	0-0	.000	0	0	0	0.0	0	0	0	0	0	0	0.0
ARKANSAS-PINE BLUFF	11/13/13		14	3-5	.600	2-4	.500	0-0	.000	0	0	0	0.0	2	1	0	0	0	8	4.0
STONY BROOK	11/17/13		9	1-3	.333	1-3	.333	2-2	1.000	0	1	1	0.3	0	0	0	0	0	5	4.3
at UNI	11/24/13		5	0-1	.000	0-1	.000	0-0	.000	0	0	0	0.3	0	0	0	0	0	0	3.3
vs Boston College	11/29/13		1	0-0	.000	0-0	.000	0-0	.000	0	0	0	0.2	0	0	0	0	0	0	2.6
vs UNCW	11/30/13		18	2-5	.400	0-2	.000	0-0	.000	0	0	0	0.2	1	2	1	0	0	4	2.8
IDAHO STATE	12/7/13		12	2-3	.667	2-3	.667	0-0	.000	0	1	1	0.3	0	1	0	0	0	6	3.3
Totals		0	60	8-17	.471	5-13	.385	2-2	1.000	0	2	2	0.3	3	4	1	0	0	23	3.3

Games played: 7 Minutes/game: 8.6 Points/game: 3.3 FG Pct: 47.1 3FG Pct: 38.5 FT Pct: 100.0 Rebounds/game: 0.3 Assists/game: 0.6 Turnovers/game: 0.1 Assist/turnover ratio: 4.0

Points:	8 vs. Ark-Pine Bluff (11/13/13)
Rebounds:	2 vs. Texas A&M (11/26/11)
FGM:	3 vs. Ark-Pine Bluff (11/13/13)
FGA:	5, 2x, last vs. UNC-Wilmington (11/30/13)
3-pt FG:	2, 2x, last vs. Idaho State (12/7/13)
3-pt FGA:	4 vs. Ark-Pine Bluff (11/13/13)
FTM:	2, 2x, last vs. Stony Brook (11/13/13)
FTA:	2, 4x, last vs. Stony Brook (11/13/13)
Assists:	5 vs. W. Illinois (12/9/11)
Steals:	
Blocks:	
Minutes:	20 vs. W. Illinois (12/9/11)


			Total		3-Point		F-Throv	vs		Rebo	unds								Scori	ng
Season	gp-gs	min/avg	fg-fga	pct	fg-fga	pct	ft-fta	pct	off	def	tot	avg	pf	fo	ast	to	blk	stl	pts	avg
2011-12	21-0	129/6.1	5-16	.313	0-7	.000	3-4	.750	1	8	9	0.4	6	0	15	11	0	0	13	0.6
2013-14	7-0	60/8.6	8-17	.471	5-13	.385	2-2	1.000	0	2	2	0.3	3	0	4	1	0	0	23	3.3
TOTAL	28-0	189/6.8	13-33	.394	5-20	.250	5-6	.833	1	10	11	0.4	9	0	19	12	0	0	36	1.3





22 NCAA Tournaments • 5 Sweet Sixteens • 3 Elite Eights • 1993 NCAA Final Four • 11 Big Ten Titles

Hailey Schneden



Forward • 6-2 • Freshman Davenport, Iowa Assumption

• Joined program as a walk-on

• Saw first career action in win over Arkansas-Pine Bluff on Nov. 13, playing six minutes

• Two-time all-state selection led Davenport Assumption to three-straight state titles, and four-straight conference championships

2013-14 Game-by-Game

				Tota	ı	3-Point	ers	Free th	rows		Rebou	nds								
Opponent	Date	gs	min	fg-fga	pct	3fg-fga	pct	ft-fta	pct	off	def	tot	avg	pf	а	t/o	blk	stl	pts	avg
ARKANSAS-PINE BLUFF	11/13/13		6	0-0	.000	0-0	.000	2-2	1.000	0	0	0	0.0	2	1	0	1	0	2	2.0
STONY BROOK	11/17/13		9	1-1	1.000	0-0	.000	0-0	.000	0	1	1	0.5	1	1	0	1	1	2	2.0
vs USC	11/28/13		1	0-0	.000	0-0	.000	0-0	.000	0	0	0	0.3	0	0	0	0	0	0	1.3
vs UNCW	11/30/13		10	1-2	.500	0-0	.000	0-2	.000	1	1	2	0.8	1	0	1	0	0	2	1.5
IDAHO STATE	12/7/13		3	1-2	.500	0-0	.000	0-0	.000	0	1	1	0.8	0	0	0	0	0	2	1.6
Totals		0	29	3-5	.600	0-0	.000	2-4	.500	1	3	4	0.8	4	2	1	2	1	8	1.6

Games played: 5 Minutes/game: 5.8 Points/game: 1.6 FG Pct: 60.0 FT Pct: 50.0 Rebounds/game: 0.8 Assists/game: 0.4 Turnovers/game: 0.2 Assist/turnover ratio: 2.0 Steals/game: 0.2 Blocks/game: 0.4

Points: Rebounds: FGM:	2, 4x, last vs. Idaho State (12/7/13) 2 vs. UNC-Wilmington (11/30/13) 1, 3x, last vs. Idaho State (12/7/13)
FGA: 3-pt FG:	2, 2x, last vs. Idaho State (12/7/13)
3-pt FGA:	
FTM:	2 vs. Ark-Pine Bluff (11/13/13)
FTA:	2, 2x, last vs. UNC-Wilmington (11/30/13)
Assists:	1, 2x, last vs. Stony Brook (11/17/13)
Steals:	1 vs. Stony Brook (11/17/13)
Blocks:	1, 2x, last vs. Stony Brook (11/17/13)
Minutes:	10 vs. UNC-Wilmington (11/30/13)

			Total		3-Point	:	F-Throw	s		Rebo	unds								Scori	ng
Season	gp-gs	min/avg	fg-fga	pct	fg-fga	pct	ft-fta	pct	off	def	tot	avg	pf	fo	ast	to	blk	stl	pts	avg
2013-14	5-0	29/5.8	3-5	.600	0-0	.000	2-4	.500	1	3	4	0.8	4	0	2	1	2	1	8	1.6
TOTAL	5-0	29/5.8	3-5	.600	0-0	.000	2-4	.500	1	3	4	0.8	4	0	2	1	2	1	8	1.6







PLAYER BIOS

22 NCAA Tournaments • 5 Sweet Sixteens • 3 Elite Eights • 1993 NCAA Final Four • 11 Big Ten Titles

Nicole Smith



Center • 6-4 • Sophomore Rockton, III. Hononegah

• Will miss approximately 10-14 weeks with injury in right knee

4 vs. Missouri State (12/19/12)
1 vs. NIU (11/9/12)
1, 2x, last vs. Texas (12/28/12)
2 vs. NIU (11/9/12)
2 vs. Missouri State (12/19/12)
2 vs. Missouri State (12/19/12)
4 vs. Missouri State (12/19/12))

			Total		3-Point		F-Throw	s		Rebo	unds								Scori	ng
Season	gp-gs	min/avg	fg-fga	pct	fg-fga	pct	ft-fta	pct	off	def	tot	avg	pf	fo	ast	to	blk	stl	pts	avg
2012-13	7-0	12/1.7	2-4	.500	0-0	.000	2-2	1.000	0	1	1	0.1	2	0	0	1	0	0	6	0.9
TOTAL	7-0	12/1.7	2-4	.500	0-0	.000	2-2	1.000	0	1	1	0.1	2	0	0	1	0	0	6	0.9





PLAYER BIOS

22 NCAA Tournaments • 5 Sweet Sixteens • 3 Elite Eights • 1993 NCAA Final Four • 11 Big Ten Titles

Bethany Doolittle



				Tota	.	3-Point	ers	Free th	rows		Rebou	nds								
Opponent	Date	gs	min	fg-fga	pct	3fg-fga	pct	ft-fta	pct	off	def	tot	avg	pf	а	t/o	blk	stl	pts	avg
UC RIVERSIDE	11/8/13	*	22	3-11	.273	0-0	.000	2-2	1.000	0	5	5	5.0	4	0	1	2	1	8	8.0
DAYTON	11/10/13	*	41	10-13	.769	0-0	.000	2-4	.500	2	3	5	5.0	3	2	0	6	3	22	15.0
ARKANSAS-PINE BLUFF	11/13/13	*	24	8-14	.571	0-0	.000	1-2	.500	1	3	4	4.7	1	2	1	4	2	17	15.7
STONY BROOK	11/17/13	*	16	4-6	.667	0-0	.000	1-2	.500	4	3	7	5.3	4	0	2	5	0	9	14.0
at Colorado	11/20/13	*	30	5-9	.556	0-0	.000	0-1	.000	4	3	7	5.6	3	0	2	1	2	10	13.2
at UNI	11/24/13	*	35	5-15	.333	0-0	.000	1-3	.333	2	6	8	6.0	3	1	2	2	3	11	12.8
vs USC	11/28/13	*	17	3-4	.750	0-0	.000	0-0	.000	3	3	6	6.0	5	0	1	0	0	6	11.9
vs Boston College	11/29/13	*	30	7-11	.636	0-0	.000	1-2	.500	0	3	3	5.6	3	3	2	1	1	15	12.3
vs UNCW	11/30/13	*	18	6-6	1.000	0-0	.000	6-6	1.000	0	2	2	5.2	2	0	2	1	1	18	12.9
SYRACUSE	12/5/13	*	38	12-16	.750	0-0	.000	1-2	.500	1	5	6	5.3	1	3	2	4	1	25	14.1
IDAHO STATE	12/7/13	*	27	7-10	.700	0-0	.000	3-4	.750	3	7	10	5.7	1	4	0	3	3	17	14.4
Totals		11	298	70-115	.609	0-0	.000	18-28	.643	20	43	63	5.7	30	15	15	29	17	158	14.4

2013-14 Game-by-Game

Games played: 11 Minutes/game: 27.1 Points/game: 14.4 FG Pct: 60.9 FT Pct: 64.3

Rebounds/game: 5.7 Assists/game: 1.4 Turnovers/game: 1.4 Assist/turnover ratio: 1.0 Steals/game: 1.5 Blocks/game: 2.6

Center • 6-4 • Junior Oakdale, Minn. **Hill-Murray**

• Seventh all-time with 107 career blocks; needs eight blocks to move past Jennie Lillis for fifth

• Posted 17 points and 10 rebounds in win against Idaho State (Dec. 7), registering her second career double-double

- Tallied three or more blocks in five games
- Second in Big Ten in blocked shots (2.6) •

Third in the Big Ten in field goal percent-• age (.609)

• Has two of the highest single-game block totals in the Big Ten this season (6 vs. Dayton, 5 vs. Stony Brook)

• Started all 11 games this season

· Named to Hawkeye Challenge All-Tournament Team

2013 Academic All-Big Ten Selection

• Started all 34 games last year, and played in all 31 as a freshman in 2011-12

Personal Bests

Points:	25 vs. Syracuse (12/5/13)
Rebounds:	12 vs. Missouri State (12/19/12)
FGM:	12 vs. Syracuse (12/5/13)
FGA:	16 vs. Syracuse (12/5/13)
3-pt FG:	
3-pt FGA:	1, 4x, last vs. Northwestern (3/7/13)
FTM:	6 vs. UNC-Wilmington (11/30/13)
FTA:	6, 2x, last vs. UNC-Wilmington (11/30/13)
Assists:	4, 2x, last vs. Idaho State (12/7/13)
Steals:	3, 6x, last vs. Idaho State (12/7/13)
Blocks:	6, 3x, last vs. Dayton (11/10/13)
Minutes:	42 vs. Ohio State (1/3/13)

			Total		3-Point		F-Throw	s		Rebo	ounds								Scori	ng
Season	gp-gs	min/avg	fg-fga	pct	fg-fga	pct	ft-fta	pct	off	def	tot	avg	pf	fo	ast	to	blk	stl	pts	avg
2011-12	31-0	366/11.8	46-99	.465	0-1	.000	24-30	.800	13	44	57	1.8	51	0	6	19	19	9	116	3.7
2012-13	34-34	966/28.4	113-267	.423	0-3	.000	19-28	.679	54	131	185	5.4	84	1	19	47	59	31	245	7.2
2013-14	11-11	298/27.1	70-115	.609	0-0	.000	18-28	.643	20	43	63	5.7	30	1	15	15	29	17	158	14.4
TOTAL	76-45	1630/21.4	229-481	.476	0-4	.000	61-86	.709	87	218	305	4.0	165	2	40	81	107	57	519	6.8



IowaWomensBasketball.com





= WOMEN'S HOOPS NOTES

		Gam	e-by-Game I	Results	
Overall: 1	0-1 Big Ten: 0-0	Hom	e: 6-0	Away: 1-1	Neutral: 3-0
Date Nov. 8 Nov. 10 Nov. 13 Nov. 17 Nov. 20 Nov. 24 Nov. 28 Nov. 29 Nov. 30 Dec. 5 Dec. 7 Dec. 12 Dec. 21 Dec. 21 Dec. 21 Dec. 21 Dec. 21 Dec. 22 Jan. 5 Jan. 2 Jan. 5 Jan. 8 Jan. 12 Jan. 16 Jan. 19 Jan. 25 Jan. 29 Feb. 1 Feb. 6 Feb. 10 Feb. 13	Opponent UC Riverside # #14 Dayton # Arkansas-Pine Bluff Stony Brook at #16 Colorado at Northern Iowa vs. USC ~ vs. Boston College ~ vs. UNC-Wilmington ~ #22 Syracuse % Idaho State at #17/11 Iowa State * Drake North Dakota at Indiana Penn State Minnesota at Wisconsin Michigan State at Ohio State Indiana at Minnesota At Ninnesota at Ninnesota at Penn State Nobraska at Penn State Nothwestern Illinois	Result W, 70-56 W, 97-93 (OT) W, 76-38 W, 78-40 L, 90-87 W, 67-60 W, 78-65 W, 78-68 W, 102-65 W, 97-91 W, 95-47	Attend. 3,162 3,370 2,810 3,470 3,501 3,502 507 934 934 3,323 3,168	Top Scorer Logic (28) Doolittle (22) Doolittle, Dixon (17) Disterhoft (17) Logic (26) Logic (17) Logic (22) Dixon (17) Dixon (32) Dixon (27) Dixon (24)	Top Rebounder Peschel (11) Peschel (14) Till (12) Disterhoft (9) Doolittle (7) Logic (10) Disterhoft (8) Disterhoft (8) Peschel (8) Doolittle (10)
Feb. 16 Feb. 22 Feb. 27 Mar. 2	at Purdue at Michigan Ohio State at Illinois				
~ - Cancuı % - Big Te	ye Challenge n Challenge n/ACC Challenge `orn Cy-Hawk Series				
Attendan Home Away Neutral Totals	ce Summary Gam 6 2 3 11	19, 7,(2,3	tals Aver 303 3,2 003 3,5 375 79 681 2,6	17 02 1	



Game-by-Game Statistics													
Team	Score	FG-A	РСТ	3-PT. FG	РСТ	FT-A	РСТ	REB	PF	AS	то	BLK	ST
UC Riverside	56	19-58	32.8%	3-21	14.3%	15-19	78.9%	45	21	10	20	2	4
at Iowa	70	24-65	36.9%	3-14	21.4%	16-24	79.2%	42	16	12	11	4	10
#14 Dayton	97	30-69	43.5%	10-26	38.5%	23-31	74.2%	40	21	17	21	5	9
at Iowa	93	34-72	47.2%	12-27	44.4%	17-21	81.0%	41	21	30	22	6	10
Arkansas-Pine Bluff	38	13-63	20.6%	3-8	37.5%	9-21	42.9%	49	20	4	17	3	7
at Iowa	76	29-70	41.4%	7-28	25.0%	11-20	55.0%	55	20	26	12	10	11
Stony Brook	40	11-59	18.6%	1-15	6.7%	17-24	70.8%	43	23	5	20	1	6
at Iowa	78	28-64	43.8%	5-28	19.9%	17-25	68.0%	50	23	15	13	11	11
lowa	87	30-64	46.9%	6-21	28.6%	21-32	65.6%	35	30	11	20	2	12
at #16 Colorado	90	27-62	43.5%	6-19	31.6%	30-40	75.0%	44	29	18	20	3	9
lowa	67	20-60	33.3%	3-18	16.7%	24-38	63.2%	46	23	10	14	4	10
at UNI	60	19-61	31.1%	7-36	19.4%	15-20	75.0%	43	30	10	18	2	3
USC	65	27-59	45.8%	3-11	27.3%	8-10	80.0%	36	25	16	18	2	9
vs. Iowa	78	22-60	43.3%	9-22	40.9%	17-20	85.0%	31	17	15	15	0	9
Boston College	68	24-54	44.4%	9-19	47.4%	11-17	64.7%	32	23	14	16	2	8
vs. Iowa	78	26-58	44.8%	8-25	32.0%	18-21	85.7%	31	17	23	14	1	5
UNC-Wilmington	65	24-60	40.0%	2-15	13.3%	15-19	78.9%	31	14	18	17	0	10
vs. Iowa	102	37-65	56.9%	9-22	40.9%	19-22	86.4%	38	14	30	13	1	11
#22 Syracuse	91	35-73	47.9%	10-30	30.0%	11-19	57.9%	43	23	21	11	5	8
at #25 Iowa	97	33-66	50%	11-25	44.0%	20-27	74.1%	38	19	28	13	7	5
Idaho State	47	14-65	21.5%	9-33	27.3%	10-16	62.5%	36	19	12	13	1	5
at #25 Iowa	95	31-55	56.4%	17-34	50.0%	16-25	64.0%	46	15	28	12	8	4





= WOMEN'S HOOPS NOTES

Season & Career Bests

IOWA BASKETBALL

Season Bests

Plaver	Points	3-Pointers	Rebounds	Assists	Blocks	Steals
#1 Alexa Kastanek	12 vs. UNCW	2, twice	7 vs. Ark. Pine Bluff	5 vs. Ark. Pine Bluff	1 vs. Idaho State	3 vs. UC Riverside
#2 Ally Disterhoft	19 vs. Dayton	3 vs. Idaho State	9, twice	4 vs. Ark. Pine Bluff	2 vs. Stony Brook	2, three times
#3 Claire Till	7 vs. USC	1, twice	12 vs. Ark. Pine Bluff	3 vs. UNCW	2, twice	1, five times
#21 Melissa Dixon	32 vs. UNCW	7, twice *	4, three times	5, twice		5 vs. Stony Brook
#22 Samantha Logic	28 vs. UC Riverside	4 vs. USC	10 at UNI	14 vs. Dayton	2 vs. UC Riverside	3, five times
#23 Theairra Taylor	16 vs. Idaho State	4 vs. Idaho State	7 vs. Syracuse	8 vs. Syracuse	2 vs. Idaho State	3, twice
#25 Kali Peschel	15 vs. Boston College	2 vs. Dayton	14 vs. Dayton	6 vs. Syracuse	2 vs. Syracuse	2 at UNI
#33 Kathryn Reynolds	8 vs. Ark. Pine Bluff	2, twice	1, twice	2 vs. UNCW		
#40 Hailey Schneden	2, four times		2 vs. UNCW	1, twice	1, twice	1 vs. Stony Brook
#45 Nicole Smith						
#51 Bethany Doolittle	25 vs. Syracuse		10 vs. Idaho State	4 vs. Idaho State	6 vs. Dayton	3, twice

Career Bests

Plaver	Points	3-Pointers	Rebounds	Assists	Blocks	Steals
#1 Alexa Kastanek	12 vs. UNCW	2, twice	7 vs. Ark. Pine Bluff	5 vs. Ark. Pine Bluff	1 vs. Idaho State	3 vs. UC Riverside
#2 Ally Disterhoft	19 vs. Dayton	3 vs. Idaho State	9, twice	4 vs. Ark. Pine Bluff	2 vs. Stony Brook	2, three times
#3 Claire Till	7, twice	1, four times	12 vs. Ark. Pine Bluff	3 vs. UNCW	2, twice	1, eight times
#21 Melissa Dixon	32 vs. UNCW	7, twice *	4, six times	5, twice	1, three times	5 vs. Stony Brook
#22 Samantha Logic	28 vs. Dayton	4 vs. USC	18 at Michigan	14, twice *	2, three times	4, twice
#23 Theairra Taylor	22 vs. Nebraska	4, twice	11, twice	8 vs. Syracuse	5 vs. Northwestern	4, twice
#25 Kali Peschel	15 vs. Boston College	2 vs. Dayton	14 vs. Dayton	6 vs. Syracuse	2 vs. Syracuse	2 at UNI
#33 Kathryn Reynolds	8 vs. Ark. Pine Bluff	2, twice	2 vs. Texas A&M	5 vs. Western Illinois		
#40 Hailey Schneden	2, four times		2 vs. UNCW	1, twice	1, twice	1 vs. Stony Brook
#45 Nicole Smith	4 vs. Missouri State		1 vs. Northern Illinois			
#51 Bethany Doolittle	25 vs. Syracuse		12 vs. Missouri State	4, twice	6, three times	3, five times

BOLD - set career best during curent season

* - - tied school single-game record



= WOMEN'S HOOPS NOTES

The Last Time...

<u> The Last Time a Player . . .</u>

Had 30 or more points

Iowa - - 32, Melissa Dixon, vs. UNCW, 11/30/13 Opponent - - 31, Aulani Sinclair, Indiana, 2/28/13

Made at least 80% of her FGA (10 att.)

Iowa - - .800 (8-10), Ally Disterhoft, vs. UNCW, 11/30/13 Opponent - - .857 (12-14), Kelsey Budd, Bradley, 12/17/11

Made 100% of her FTA (10 att.)

Iowa - - 1.000 (11-11), Morgan Johnson, at Wisconsin, 1/10/13 Opponent - - 1.000 (11-11), Courtney Vandersloot, Gonzaga, 3/19/11

Had 15 or more rebounds

Iowa - - 15, Samantha Logic, vs. Texas, 12/28/12 Opponent - - 18, Shawnice Wilson, Miami (FL), 3/24/13

Had 10 or more assists

Iowa - - 11, Samantha Logic, vs. UNCW, 11/30/13 Opponent - - 10, Brittnay McCoy, Minnesota, 2/18/10

Had 5 or more blocks

Iowa - - 5, Bethany Doolittle, vs. Stony Brook, 11/17/13 Opponent - - 5, Ebony Ellis, Northern Illinois, 12/8/07

Had 5 or more steals

Iowa - - 5, Melissa Dixon, vs. Stony Brook, 11/17/13 Opponent - - 5, Kelva Atkins, UNCW, 11/30/13

<u>The Last Time A Team . . .</u>

Scored 100 or more points Iowa - - 102 vs. UNCW, 11/30/13 Opponent - - 101, Iowa State, 12/3/03

Scored 40 or fewer points

Iowa - - 40, vs. Illinois, 2/10/77 Opponent - - 40, Stony Brook, 11/17/13

Won an overtime game

Iowa - - 97-93 vs. Dayton, 11/10/13 Opponent - -81-78, Kansas State, 12/3/11

Made at least 60% of its FGA (20 att.)

lowa - - .632 (36-57), vs. Rider, 11/26/05 Opponent - - .654 (34-52), Ohio State, 2/12/06

Made at least 50% of its 3-pt. FGA (8 att.)

lowa - - .500 (17-34), vs. Idaho State, 12/7/13 Opponent - - .500 (13-26), Indiana, 2/28/13

Made at least 90% of its FTA (10 att.)

Iowa - - .944 (17-18), at Wisconsin, 1/10/13 Opponents - .900 (9-10), Northwestern, 3/7/13

* - Carver-Hawkeye Arena record ^ - school record





= WOMEN'S HOOPS NOTES

Miscellaneous Records and Statistics

GAME-BY-GAME, POINTS-REBOUNDS-ASSISTS-STEALS

		1	2	3	21	22	23	25	33	40	45	51
# starte	er	Kastanek	Disterhoft	Till	Dixon	Logic	Taylor	Peschel	Reynolds	Schneden	Smith	Doolittle
Date	Opponent	P-R-A-S	P-R-A-S	P-R-A-S	P-R-A-S	P-R-A-S	P-R-A-S	P-R-A-S	P-R-A-S	P-R-A-S	P-R-A-S	P-R-A-S
Nov. 8	UC Riverside	5-0-1-3	7-8-0-0	4-5-1-1	2-1-3-1#	28-7-5-3#	9-1-1-0#	7-11-1-1#	0-0-0-0	DNP	DNP	8-5-0-1#
Nov. 10	#14 Dayton	0-1-0-0	19-6-2-1	5-1-0-0	13-1-5-0#	16-5-4-3#	10-4-5-2#	12-14-2-1#	DNP	DNP	DNP	22-5-2-3#
Nov. 13	Arkansas-Pine Bluff	9-5-2-1	12-9-4-1	0-12-2-1	17-1-4-2#	0-7-5-3#	9-5-2-1#	3-5-0-0#	8-0-1-0	2-0-1-0	DNP	17-4-2-2#
Nov. 17	Stony Brook	3-1-1-0	17-9-0-2	6-7-2-0	12-3-2-5#	8-5-7-0#	14-6-2-3#	2-7-0-0#	5-1-0-0	2-1-1-1	DNP	9-7-0-0#
Nov. 20	at #16 Colorado	6-1-1-1	8-3-1-0	6-4-0-1	7-4-2-3#	26-5-6-2#	12-3-1-2#	12-2-0-1#	DNP	DNP	DNP	10-7-0-2#
Nov. 24	at UNI	4-1-1-0	14-7-0-2	3-2-0-0	7-4-2-0#	17-10-2-2#	5-5-2-1#	6-6-2-2#	0-0-0-0	DNP	DNP	11-8-1-3#
Nov. 28	vs. USC	0-1-0-0	8-7-2-2	7-3-1-1	18-0-2-1#	22-3-7-1#	11-4-2-3#	6-6-1-1#	DNP	0-0-0-0	DNP	6-6-0-0#
Nov. 29	vs. Boston College	3-1-0-0	6-7-2-1	2-3-1-0	17-2-5-0#	10-4-6-3#	10-5-4-0#	15-2-2-0#	0-0-0-0	DNP	DNP	15-3-3-1#
Nov. 30	vs. UNC-Wilmington	12-1-1-2	16-8-3-1	4-3-3-1	32-4-1-0#	2-4-11-3#	5-5-6-2#	7-5-3-1#	4-0-2-0	2-2-0-0	DNP	18-2-0-1#
Dec. 5	#22 Syracuse	6-2-2-0	5-2-1-0	1-1-0-0	27-2-1-2#	14-3-7-1#	9-7-8-1#	10-8-6-0#	DNP	DNP	DNP	25-6-3-1#
Dec. 7	Idaho State	4-0-4-0	14-6-2-0	2-5-2-0	24-3-4-1#	5-5-4-0#	16-5-5-0#	5-6-2-0#	6-1-1-0	2-1-0-0	DNP	17-10-4-3#

IOWA RECORD WHEN ...

Playing at home:	lowa has
Playing on the road:1-1	Opponen
Playing on a neutral floor:	Rebound
Leading at the half:9-0	Iowa has
Trailing at the half:1-1	Opponen
Tied at the half:0-0	Assists ar
Wearing white: 6-0	lowa has
Wearing black: 4-1	Opponen
Wearing gold:0-0	Turnovers
Wearing pink:0-0	
	lowa has
Scoring 80+ points:	Opponen
Scoring 70-79 points:	Steals are
Scoring 60-69 points:1-0	
Scoring 59 or fewer points:0-0	Playing or
c .	Playing or
Allowing 80+ points:2-1	Playing o
Allowing 70-79 points:0-0	Playing or
Allowing 60-69 points:	Playing o
Allowing 59 or fewer points:	Playing or
5 I	Playing o
Shooting at least 50% FG:	
Shooting less than 50% FG:7-1	Playing o
5	Playing o
Shooting at least 80% FT:4-0	Playing o
Shooting less than 80% FT:6-1	Playing o
5	Playing o
Shooting at least 40% 3-pt. FG:	Playing o
Shooting less than 40% 3-pt. FG:5-1	Playing o
Most 1st half points:50 vs. UNC-Wilmington (Nov. 30)	Largest Ic
Most 2nd half points:60 vs. Syracuse (Dec. 5)	Largest Ic
	Largest h
	I argast h

Fewest opponent 1st half points: ..21, Stony Brok (Nov. 17) Fewest opponent 2nd half points: .18, Idaho State (Dec. 7)

Iowa has more rebounds:5-0 Opponent has more rebounds:5-1 Rebounds are equal:0-0
lowa has more assists:
lowa has fewer turnovers:
lowa has more steals:
Playing on Sunday:3-0Playing on Monday:0-0Playing on Tuesday:0-0Playing on Wednesday:1-1Playing on Thursday:2-0Playing on Friday:2-0Playing on Saturday:2-0
Playing on BTN: 1-0 Playing on CBS Sports Network: 0-0 Playing on ESPN2: 0-0 Playing on Mediacom: 1-0 Playing on BTDN 4-0 Playing on KCRG 1-0 Playing on no TV: 3-1
Largest Iowa lead:50 vs. Idaho State (Dec. 7) Largest Iowa deficit:20 at Colorado (Nov. 20) Largest halftime lead: 31 vs. Arkansas-Pine Bluff (Nov. 13) Largest halftime deficit:

LATE GAME C	LUTCH FRE	E THROW SHO	DOTING
In Final Five Minutes	of Game		
Player	FTM	FTA	Pct.
Ally Disterhoft	5	6	.833
Theairra Taylor	3	5	.600
Melissa Dixon	3		.600
Kali Peschel	3 3 1 1	5 6 2 3	.500
Bethany Doolittle	1	2	.500
Alexa Kastanek		3	.333
Claire Till	0	3	.000
TOTALS	16	30	.533
In Final Two Minutes	ofGamo		
Player	FTM	FTA	Pct.
Melissa Dixon	4	4	1.000
Alexa Kastanek	1		.500
Claire Till	Ō	2 2	.000
TOTALS	Š	7	.714
In Final One Minute of	of Game		
Player	FTM	FTA	Pct.
Melissa Dixon	2	2	1.000
Ally Disterhoft	2 7	8	.875
Kali Peschel	3	4	.750
Samantha Logic	3 3 2	4	.750
Theairra Taylor	2	4	.500
Bethany Doolittle	1	2 1	.500
Claire Till	0	1	.000
Hailey Schneden	0	2	.000
TOTALS	18	27	.667
In Overtime			
Player	FTM	FTA	Pct.
Samantha Logic	2	2	1.000
Kali Peschel	2	2	1.000
Ally Diserhoft	1	1	1.000
Bethany Doolittle	ō	1 2 7	.000
TOTALS	5	7	.714



= WOMEN'S HOOPS NOTES

Fast

Break

IA-Opp 14-0 9-6 20-0 0-2 10-4 4-2 5-8 2-5 12-4 7-11 10-0

Season Highs And Lows/Specialty Statistics

IOWA BASKETBALL

CATEGORY Points	High	10WA 102 vs. UNCW	OPPONENTS 93, Dayton		GAME-BY-GA	ME SPE		(STAT	S
	Low	67 at UNI	38, Arkansas-Pine Bluff			Pts. Off	Pts. in	2nd	<u> </u>
FG Made	High	37 vs. UNCW	35, Syracuse	Dete	0	TO's	Paint	Chance	В
	Low	20 at UNI	11, Stony Brook	Date 11/8	Opponent UC Riverside	IA-Opp. 17-8	IA-Opp. 36-16	IA-Opp. 7-12	IA:
	lliah	72 va Dautan	72 Surrounce	11/3	Dayton	36-26	32-36	14-12	-
FG Att.	High Low	72 vs. Dayton 58 vs. Boston College	73, Syracuse 54, Boston College	11/13	Arkansas-Pine Bluff	14-8	24-14	10-12	1
	LOW	Jo vs. Buston college	54, boston conege	11/17	Stony Brook	22-8	38-18	22-11	
<u>FG%</u>	High	56.9 vs. UNCW	47.9, Syracuse	11/20	Colorado	20-26	40-24	11-11	1
1 070	Low	33.3 at UNI	18.6, Stony Brook	11/24	Northern Iowa	20-9	28-22	3-4	
	2011	35.5 42 011	10.0, 510117 Brook	11/28 11/29	USC Boston College	20-19 17-15	32-40 24-20	11-11 15-7	
3FG Made	High	17 vs. Idaho State	10, twice, last Syracuse	11/29	UNC-Wilmington	26-15	24-20 46-32	11-12	1
	Low	3, twice, last at UNI	1, Stony Brook	12/5	Syracuse	14-19	30-38	9-15	
		-,	_, ,	12/7	Idaho State	22-10	16-8	12-9	1
3FG Att.	High	34 vs. Idaho State	36, UNI	12/12	Iowa State				
	Low	14 vs. UC Riverside	8, Arkansas-Pine Bluff	12/21	Drake				
			-,	12/28	North Dakota				
<u>3FG%</u>	High	50.0 vs. Idaho State	47.4, Boston College	1/2	Indiana				
	Low	16.7 at UNI	6.7, Stony Brook	1/5	Penn State				
				1/8	Minnesota				
<u>ETM</u>	High	24 at UNI	30, Colorado	1/12	Wisconsin				
	Low	11 vs. Arkansas-Pine Bluff	8, ÚSC	1/16 1/19	Michigan State Ohio State				
				1/19	Indiana				
ETA	High	38 at UNI	40, Colorado	1/29	Minnesota				
	Low	20 vs. Arkansas Pine-Bluff	10, USC	2/1	Nebraska				
				2/6	Penn State				
FT% (min. 10)	High	86.4 vs. UNCW	80.0, USC	2/10	Northwestern				
	Low	55.0 vs. Arkansas-Pine Bluff	42.9, Arkansas-Pine Bluff	2/13	Illinois				
				2/16	Purdue				
Off. Reb.	High	20 vs. Stony Brook	22, Stony Brook	2/22	Michigan				
	Low	7 vs. UC Riverside	8, UC Riverside	2/27	Ohio State				
				3/2	Illinois				
Def. Reb.	High	37 vs. Arkansas-Pine Bluff	37, twice, last UNI						
	Low	19 vs. USC	17, UNCW						
T									
Total Reb.	High	55 vs. Arkansas-Pine Bluff	49, Arkansas-Pine Bluff						
	Low	31, twice, last vs. Boston College	31, UNCW						
Assists	lliah	20 turing last via LINCW	21 Surrouse						
Assists	High	30, twice, last vs. UNCW	21, Syracuse						
	Low	10 at UNI	4, Arkansas-Pine Bluff						
Stoole	High	12 at Colorado	10. UNCW						
Steals	Low	4 vs. Idaho State							
	LOW	4 vs. Iudiiu sidle	3, UNI						
Blocks	High	11 vs. Stony Brook	5, twice, last Syracuse						
DIOUNS	Low	0 vs. USC	0, UNCW						
	LOW	0 v3. 030	0, 014044						
<u>Turnovers</u>	High	22 vs. Dayton	21, Dayton						
rannovers	Low	11 vs. UC Riverside	11, Syracuse						
	2000	II VS. OC INVEISIGE	II, Syracuse						
Fouls	High	30 at Colorado	30. UNI						
	Low	14 vs. UNCW	14, UNCW						
	2010		1, 01000						

IOWA AND OPPONENT INDIVIDUAL HIGH PERFORMANCES

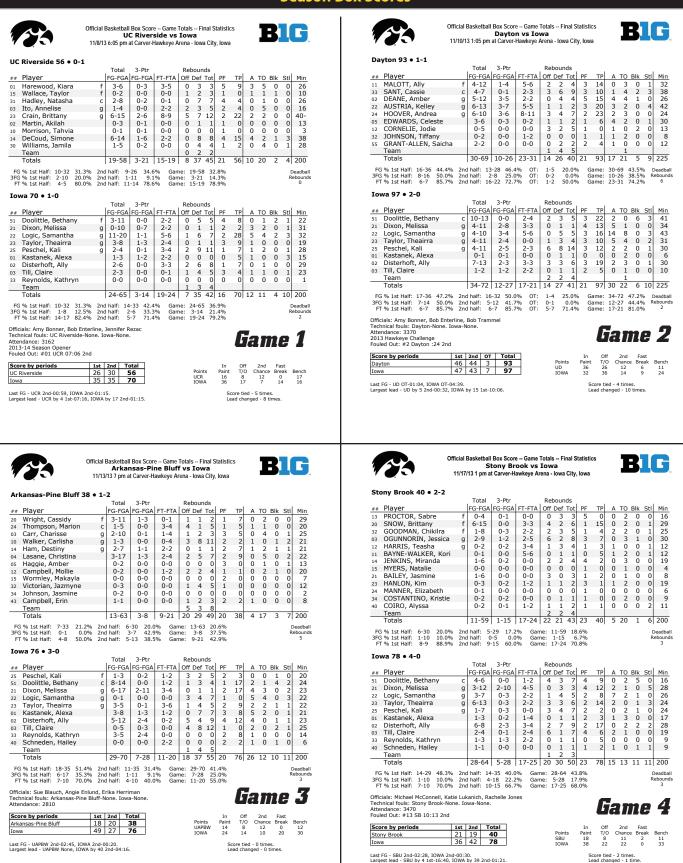
CATEGORY		IOWA		OPPONENTS
Points	32	Melissa Dixon vs. UNCW	26	Brittany Wilson, Colorado
Field Goals Made	12	Bethany Doolittle vs. Syracuse	10	Brittney Sykes, Syracuse
Field Goals Attempted	20	Samantha Logic vs. UC Riverside	17	Christina Lasane, Arkansas-Pine Bluff
3-Point Field Goals Made	7	twice, last by Melissa Dixon vs. Syracuse	5	twice, last by Kelly Hughes, Boston College
3-Point Field Goals Attempted	13	Melissa Dixon vs. UNCW	13	Amber Sorenson, UNI
Free Throws Made	8	twice, last by Kali Peschel vs. Boston College	10	Brittany Wilson, Colorado
Free Throws Attempted	11	Samantha Logic at UNI	14	Brittany Wilson, Colorado
Offensive Rebounds	6	twice, last by Claire Till vs. Stony Brook	6	three times, last by Brittney Sykes, Syracuse
Defensive Rebounds	9	twice, last by Samanta Logic at UNI	9	Hannah Schonhardt, UNI
Total Rebounds	14	Kali Peschel vs. Dayton	12	twice, last by Ryan Flowers, UNCW
Assists	14	Samantha Logic vs. Dayton	7	twice, last by Rachel Coffey, Syracuse
Steals	5	Melissa Dixon vs. Stony Brook	5	Kelva Atkins, UNCW
Blocks	6	Bethany Doolitte vs. Dayton	2	three times, last by Shakeya Leary, Syracuse





Season Box Scores

INWA BASKETBALL







Season Box Scores

		ketball Box Scor Iowa v 30 p.m. at Bould:	s Colora	ado			1	B		5	
owa 87 • 4-1	_										
# Player	FG	otal 3-Ptr -FGA FG-FGA		Rebounds Off Def To	t PF	ТР				Min	
Doolittle, Bethany Dixon, Melissa		5-9 0-0 -12 0-5	0-1 3-4		7 3	10 7	0 2 3		2 3	30 32	
2 Logic, Samantha 3 Taylor, Theairra	g 9	-19 1-6 3-7 2-4	7-9 4-6	0 5	5 4 3 5	26 12	6 6 1 4	6 0	2 2	36 21	
5 Peschel, Kali		5-6 1-1	1-1		2 5	12	0 0		1	23	
1 Kastanek, Alexa 2 Disterhoft, Ally		2-5 1-3	1-2 4-4		1 1	6	1 2		1	12 26	
3 Till, Claire		2-3 1-2	1-5	2 2	4 3	6	0 0		1	20	
Team Totals			21-32	10 25 3	6 5 30	87	11 20	2	12 2		
FG % 1st Half: 11-27 40 FG % 1st Half: 2-9 22 FT % 1st Half: 11-16 68	2% 2nd ha	lf: 19-37 51.4 lf: 4-12 33.3 lf: 10-16 62.5	3% Gam		46.9% 28.6% 55.6%				Dei Reb	adball iounds 5	
olorado 90 • 3-0	т	otal 3-Ptr		Rebounds							
# Player 2 Roberson, Arielle		-FGA FG-FGA -12 0-1	FT-FTA 9-14	Off Def To	PF 9 3	TP 17	A TC		Stl I	Min 31	
Hargis, Rachel	c 1	L-1 0-0	0-0	1 0	1 5	2	1 2		0	12	
1 Kresl, Lexy 1 Wilson, Brittany		-11 1-7 -13 2-4	3-3 10-14		2 5 5 4	12 26	3 2		0	26 30	
1 Sborov, Jasmine	g 4	1-8 0-1	2-3	2 6	8 2	10	2 3	1	2	29	
2 Wilson, Ashley 2 Smith, Haley		0-1 0-0 0-0 0-0	2-2 0-0		2 4	2	2 1 0 0		1	19 1	
4 Huggins, Lauren	3	3-7 3-6	0-0	1 4	5 0	9	2 2	0	2	23	
 Beard-Fails, Zoe Reese, Jen 		L-2 0-0 3-5 0-0	0-0 4-4		1 3 5 3	2 10	0 0		0	6 19	
o Swan, Jamee		0-2 0-0	0-0	1 1	2 0	0	0 2		Ő	4	
Team Totals	27	7-62 6-19	30-40	2 2 4	4 4 29	90	18 20) 3	9 2	200	
FG % 1st Half: 17-37 45	.9% 2nd ha .4% 2nd ha	lf: 10-25 40.0)% Gam)% Gam	e: 27-62 e: 6-19	43.5% 31.6% 75.0%				Dei	adball iounds 6	
ficials: Melissa Barlow, Kyl chnical fouls: Iowa-None.	e Bacon, Che	ryl Flores	Gall		. 5.0 /0	64	17	10	5		
tendance: 3501	1st 2nd	i Total			In	Off	2nc	i Fas	st		
owa olorado	35 52 48 42	87		Points IOWA COLO	Paint 40 24	T/O 20 26	Chan 11	ce Bre 10 4) .	ench 20 23	
				COLO						23	
st FG - IOWA 2nd-00:00, COL rgest lead - IOWA None, COL	O 2nd-03:31. O by 20 1st-01	:37.				core tier ead char					
igest lead - Town None, Coli											
		ketball Box Sco	re Game 1	Fotals Fina	I Statisti	cs					
	Official Bas	ketball Box Sco Iow PM CST at Hard	a vs US(C			I	3		3.	
1 30	Official Bas 11/28/13 7:30	Iow PM CST at Hard	a vs US(C rt (Riviera Ma	aya, Mex		I	3		3.	
10wa 78 • 6-1	Official Bas 11/28/13 7:30	Iow	a vs US(Rock Reso	C	aya, Mex		A TO	BI	Stl	B .	
Towa 78 • 6-1	Official Bas 11/28/13 7:30 FG * 7 * 7	Iow PM CST at Hard Total 3-Ptr S-FGA FG-FGA 7-14 3-8	A VS USO Rock Reso	C rt (Riviera Ma Rebounds Off Def To 0 0	aya, Mex ot PF 0 3	tico) TP 18	2 0) ()	1	26	
Rowa 78 • 6-1 ## Player 10 Dixon, Melissa 22 Logic, Samantha	Official Bas 11/28/13 7:30 FG * 7 * 7 * 7 * 4	Iow PM CST at Hard otal 3-Ptr G-FGA FG-FGA	a vs USC Rock Reso	C rt (Riviera Ma Rebounds <u>Off Def To</u> 0 0 0 3	aya, Mex	tico)		0			
towa 78 • 6-1 Player 10 Dixon, Melissa 12 Logic, Samantha 13 Taylor, Theairra 13 Feschel, Kali	Official Bas 11/28/13 7:30 FG * 7 * 7 * 7 * 4 * 4 * 4	Iow PM CST at Hard Gotal 3-Ptr G-FGA FG-FGA '-13 4-5 i-13 1-4 2-8 1-2	ET-FTA 1-1 4-5 2-3 1-2	Rebounds Off Def To 0 0 0 3 3 1 4 2	aya, Mex ot PF 0 3 3 3 4 0 6 3	TP 18 22 11 6	2 (7 4 2 1 1 3	0 0 0 0 1 0 8 0	1 1 3 1	26 37 33 32	
iowa 78 • 6-1 Player Player Di Dixon, Melissa Zagoic, Samantha Taylor, Theairra Peschel, Kali Doolittle, Bethany	Official Bas 11/28/13 7:30 FG * 7 * 7 * 4 * 4 * 2	Iow PM CST at Hard Fotal 3-Ptr G-FGA FG-FGA 7-14 3-8 7-13 4-5 1-13 1-4	ET-FTA 1-1 4-5 2-3	C rt (Riviera Ma <u>Off Def To</u> 0 0 0 3 3 1 4 2 3 3	aya, Mex ot PF 0 3 3 3 4 0	TP 18 22 11	2 (7 4 2 1	0 0 0 0 0 0 0 0	1 1 3	26 37 33	
Rowa 78 • 6-1 Player Divon, Melissa 22 Logic, Samantha 33 Taylor, Theairra 45 Peschel, Kali 41 Doolittle, Bethany 41 Sastanek, Alexa 20 Disterhoft, Ally	Official Bas 11/28/13 7:30 FG * 7 * 4 * 4 * 4 * 4 * 4 * 4 * 4 * 4 * 6	Iow PM CST at Hard 6-FGA FG-FGA 7-14 3-8 7-13 4-5 1-13 1-4 2-8 1-2 3-4 0-0 0-1 0-1 1-4 0-2	ET-FTA FT-FTA 1-1 4-5 2-3 1-2 0-0 0-0 6-6	C rt (Riviera Ma Off Def To 0 0 0 3 1 4 4 2 3 3 0 1 1 6	aya, Mex ot PF 0 3 3 3 4 0 6 3 6 5 1 1 7 0	tico) TP 18 22 11 6 6 0 8	2 0 7 4 2 1 1 3 0 1 0 0 2 1	0 0 0 0 0 0 0 0 0 0	1 3 1 0 0 2	26 37 33 32 17 3 27	
wa 78 • 6-1 • Player 1 Dixon, Melissa 2 Logic, Samantha 3 Taylor, Theairra 5 Peschel, Kali 1 Doolittle, Bethany 1 Kastanek, Alexa 2 Disterhoft, Aliy 3 Till, Claire	Official Bas 11/28/13 7:30 FG * 7 * 7 * 7 * 7 * 7 * 7 * 7 * 7 * 7 * 7	Iow PM CST at Hard Total 3-Ptr T-FGA FG-FGA 7-14 3-8 7-13 4-5 1-13 1-4 2-8 1-2 3-4 0-0 0-1 0-1	a vs USG Rock Reso FT-FTA 1-1 4-5 2-3 1-2 0-0 0-0	C rt (Riviera Ma Off Def To 0 0 0 3 3 1 4 2 3 3 0 1 1 6 0 3	aya, Mex bt PF 0 3 3 3 4 0 6 3 6 5 1 1	TP 18 22 11 6 6 0	2 0 7 4 2 1 1 3 0 1 0 0	0 0 0 0 0 0 0 0 0 0 1 0	1 1 3 1 0 0	26 37 33 32 17 3	
towa 78 • 6-1 Player Dixon, Melissa Logic, Samantha Taylor, Theairra Sechel, Kali Doolittle, Bethany Kastanek, Alexa Disterhoft, Ally Disterhoft, Ally Schneden, Hailey Team	Official Bas 11/28/13 7:30 FG 7 * 7 * 7 * 7 * 7 * 7 * 7 * 7 * 7 * 7 *	Iow PM CST at Hard *refal 3-Ptr *r-13 4-5 *r-13 1-4 2-8 1-2 3-4 0-0 0-1 0-1 1-4 0-2 2-3 0-0 0-0 0-0	a vs US4 Rock Reso FT-FTA 1-1 4-5 2-3 1-2 0-0 0-0 0-0 6-6 3-3 0-0	C rt (Riviera Mi C (F) Def Tc O 0 O 3 3 1 4 2 3 3 0 1 1 6 0 3 0 0 1 0 1 0	aya, Mex bt PF 0 3 3 3 4 0 6 3 6 5 1 1 7 0 3 2 0 0 1	tico) TP 18 22 11 6 6 0 8 7 0	2 0 7 4 2 1 1 3 0 1 0 0 2 1 1 4 0 0 0 1 0 1 1 4 0 0 1	0 0 0 0 0 0 0 0 0 0 0 0 0 0 0 0	1 1 3 1 0 0 2 1 0	26 37 33 32 17 3 27 24 1	
Player Player Player Player Dixon, Melissa Logic, Samantha 3 Taylor, Theairra 2 Peschel, Kali 1 Doolittle, Bethany Kastanek, Alexa 2 Disterhoft, Ally 1 Tid, Claire 0 Schneden, Hailey Team Totals	Official Bas 11/28/13 7:30 FG * 7 * 7 * 7 * 4 * 2 (0 0 0 0 0 0 0 0 0 0 0 0 0 0 0 0 0 0	Iow PM CST at Hard "otal 3-Ptr "-14 3-8 "-13 1-4 2-8 1-2 3-4 0-0 0-1 0-1 1-4 0-2 2-3 0-0 0-0 0-0 5-60 9-22	A VS USA Rock Reso FT-FTA 1-1 4-5 2-3 1-2 0-0 0-0 6-6 3-3 0-0 17-20	C Rebounds <u>Off Def Tc</u> 0 0 3 1 4 2 3 3 0 1 1 6 0 3 0 1 1 6 0 3 0 1 1 2 1 9 3 2 1 1 1 2 1 3 1 2 1 2 1 3 1 2 1 2 1 2 1 2 1 2 1 2 1 2 1 2	aya, Mex bt PF 0 3 3 3 4 0 6 3 6 5 1 1 7 0 3 2 0 0 1 1 17	TP 18 22 11 6 6 0 8 7	2 0 7 4 2 1 1 3 0 1 0 0 2 1 1 4 0 0 0 1 0 1 1 4 0 0 1	0 0 0 0 0 0 0 0 0 0 0 0 0 0 0 0	1 1 3 1 0 2 1 0 9 2	26 37 33 32 17 3 27 24 1	
Player Player Dixon, Melissa Logic, Samantha Taylor, Theairra Seschel, Kali Doolittle, Bethany Setheden, Hailey Team Totals Totals Fig. 12-34 55 C6 % 1st Half: 17-34 55	Official Bas 11/28/13 7:30 FG * 7 * 4 * 4 * 2 0 0 0 0 0 0 0 0 0 0 0 0 0 0 0 0 0 0 0	Iow PM CST at Hard *refal 3-Ptr *r-13 4-5 *r-13 1-4 2-8 1-2 3-4 0-0 0-1 0-1 1-4 0-2 2-3 0-0 0-0 0-0	FT-FTA 1-1 4-5 2-3 1-2 0-0 6-6 3-3 0-0 17-20 6% 64% 64% 64%	C rt (Riviera Mi C (F) Def Tc O 0 O 3 3 1 4 2 3 3 0 1 1 6 0 3 0 0 1 0 1 0	aya, Mex bt PF 0 3 3 3 4 0 6 5 1 1 7 0 3 2 0 0 1 1 1 17 43.3% 40.9%	tico) TP 18 22 11 6 6 0 8 7 0	2 0 7 4 2 1 1 3 0 1 0 0 2 1 1 4 0 0 0 1 0 1 1 4 0 0 1	0 0 0 0 0 0 0 0 0 0 0 0 0 0 0 0	1 3 1 0 2 1 0 9 2 Des	26 37 33 32 17 3 27 24 1	
Average of the second s	Official Bas 11/28/13 7:30 T FG * 7 * 4 * 2 * 4 * 2 0 0 0 0 0 0 0 0 0 0 0 0 0 0 0 0 0 0 0	Low PM CST at Hard otal 3-Ptr -FCA FCG-FCA -FCA FCG-FCA -13 4-5 -13 4-2 2-8 1-2 2-8 1-2 0-1 0-1 0-1 0-1 0-4 0-0 0-0 0-0 6-60 9-22 1f: 9-26 uff: 4-9 uff: 4-9 otal 3-Ptr	FT-FTA 1-1 4-5 2-3 1-2 0-0 0-0 6-6 3-3 0-0 17-20 6% 6% 6% 6arr 6% 6arr	C Rebounds Off Def Tc 0 0 3 4 2 3 4 2 3 1 6 0 12 19 ne: 26-60 ne: 26-20 ne: 17-20 Rebounds	bt PF 0 3 33 3 4 0 6 3 6 5 7 0 33 2 0 0 1 1 1 1 1 1 1 1 1 1 1 1 0 0 0 0 <	TP 18 22 11 6 6 0 8 7 0 78 :	2 0 7 4 2 1 1 3 0 1 0 0 2 1 1 4 0 0 1 15 15		1 3 1 0 2 1 0 9 2 0 9 2 0 0 0 0 0 0 0 0 0 0 0 0 0 0	26 37 33 32 17 3 27 24 1 200 adball sounds	
Active and a second sec	Official Bas 11/28/13 7:30 T T T T T T * 7 * 7 * 7 * 7 * 7 * 7 * 7 * 7 * 7 * 7	Low PM CST at Hard otal 3-Ptr i-FGA [FG-FGA i-14 3-8 i-13 4-5 i-13 4-5 i-28 1-2 i-4 0-0 0-1 0-1 0-1 0-1 0-0 0-0 0-0 0-0 0-0 0-0 0-0 0-0 0-0 0-0 0-0 0-0 0-0 0-0 0-0 0-0 0-0 0-0 0-0 0-0 0-0 0-0 0-0 0-0 0-0 0-0 0-0 0-0 0-0 0-0 0-0 0-0 0-0 0-0 0-0 0-0 0-1 0-1 0-1 0-1 0-1 0-1 0-1 0-1 0-1 1-1 <	FT-FTA 1-1 4-5 2-3 1-2 0-0 0-0 6-6 3-3 0-0 17-20 6% 6% 6% 6arr 6% 6arr	C rt (Riviera Mi Off Def T 0 0 3 3 1 4 2 3 3 0 1 1 6 0 3 0 0 1 0 12 19 3 ie: 2-22 ie: 17-20 i Rebounds Off Def Tc	bt PF 0 3 33 3 4 0 6 3 6 5 7 0 33 2 0 0 1 1 1 1 1 1 1 1 1 1 1 1 0 0 0 0 <	tico) TP 18 22 11 6 6 0 8 7 0	2 0 7 4 2 1 1 3 0 1 0 0 2 1 1 4 0 0 0 1 0 1 1 4 0 0 1	0 0 0 0 0 0 0 0 0 0 0 0 0 0 0 0 0 0 0 0	1 1 3 1 0 2 1 0 9 2 Desi Reb	26 37 33 32 17 3 27 24 1 200 adball sounds	
Acoura 78 • 6-1 F Player Down 78 • 6-1 F Player Dooltite, Bethany Dooltite, Bethany Dooltite, Bethany I Castanek, Alexa Disterhork, Ally Disterhork, Ally Totals FG % 1st Half: 17-34 55 JSC 65 • 3-2 F Player 1 Harberts, Cassie	Official Bas 11/28/13 7:30 T FG * 7 * 7 * 4 * 7 * 7 * 4 * 7 * 7 * 7 * 7 * 7 * 7 * 7 * 7 * 7 * 7	Low PM CST at Hard otal 3-Ptr -FGA [FG-FGA -14 3-8 -13 4-5 -14 3-8 -13 4-5 2-8 1-2 3-4 0-0 0-1 0-1 0-1 0-1 5-60 9-22 16 9-20 17 9-26 16 9-9-22 17 9-9 o-0 0-0 0-0 0 0-0 0 0-0 0 0-0 0 0-0 0 0-1 0-1 0-1 0-1 0-1 0-1 0-1 0-1 0-1 0-1 0-1 0-1	FT-FTA 1-1 4-5 2-3 1-2 0-0 6-6 3-3 0-0 17-20 6% 6% 6% 6% 6m 6% 6% 6% 6% 6% 6% 6% 67 2-2	C rt (Riviera Mi Off Def To 0 0 3 1 4 2 3 3 0 1 1 6 0 3 0 1 1 6 0 3 0 1 1 9 1 0 1 2 1 9 3 1 0 1 0 1 0 1 0 1 0 1 0 1 0 1 0	bt PF 0 3 3 3 4 0 6 5 1 1 1 1 1 1 1 1 43.3% 40.9% 855.0% bt PF 3 3 4 3	TP 18 22 11 6 6 6 6 0 8 7 0 78 7 0 78 7 11 78 11 78 11 12 11 12 11 12 11 12 11 13 12 11 14 15 16 16 16 16 16 16 16 16 16 16	2 0 7 4 2 1 1 3 0 1 0 0 2 1 1 4 0 0 1 1 4 0 0 1 1 5 15 6 2 4 3	0 0 0 0 0 0 0 0 0 0 0 0 0 0 0 0	1 1 3 1 0 0 2 1 0 0 2 1 0 0 2 1 0 0 2 2 1 0 0 2 2 1 0 0 2 2 3 1	26 37 33 32 17 3 27 24 1 200 adball bounds 1 Min 29 29	
towa 78 • 6-1 Player Dixon, Melissa Dixon, Melissa Dixon, Melissa Dixon, Melissa Dixon, Melissa Dixol, Cheaira Dischroft, Ally Dischroft, Ally Disterhoft, Ally Disterhoft, Ally Disterhoft, Ally Disterhoft, Ally Team Totals F7 % 1st Haff: 17-34 55 F7 % 1st Haff: 17-34 55 F7 % 1st Haff: 5-13 35 F7 % 1st Haff: 5-13 35 F7 % 1st Haff: 5-13 45 F7 % 1st Haff: 6-3 45 F	Official Bas 11/28/13 7:30 T FG * 7 * 4 * 7 * 4 * 7 * 4 * 7 * 7 * 4 * 7 * 7 * 7 * 7 * 7 * 7 * 7 * 7 * 7 * 7	Low PM CST at Hard otal 3-Ptr -FGA FG-FGA FG-FGA 13 4-13 4-13 4-5 -13 1-4 2-8 1-2 2-8 1-2 2-8 0-0 0-1 0-1 1-4 2-8 2-3 0-0 0-0 0-0 6-60 9-22 -11:4 -1:4 -12:3 0-0 0-0 0-0 0-0 0-0 0-1 0-1 1:4 -1:3 -2:3 0-0 0-0 0-0 0-0 0-0 0-1 0-1 1:4 -2:4 0:4 0-1 1:1:3 84 0:4 0-1 1:1:2 1-2 1:1:2 1-2 1:1:2 1-2 1:2 1-2 1:2	FT-FTA 1-1 4-5 2-3 1-2 0-0 6-6 3-3 0-0 17-20 6% Garr 4% 6m 6m 0-0 17-20 6% Garr 6% 6m 0-0 2-2 1-1	C rt (Riviera Mi Rebounds Off Def Tc 0 0 0 3 3 1 4 2 3 3 0 1 1 6 0 3 0 1 1 6 0 3 0 1 1 0 1 2 19 3 0 1 1 0 1 2 19 3 Rebounds Off Def Tc 1 2 2 Rebounds 0 0 1 0 1 1 0 1 2 19 3 Rebounds 0 1 1 1 1 0 1 2 19 7 1 0 1 1 0 1 1 0 1 2 19 7 1 0 1 1 0 1 1 0 1 1 0 1 1 0 1 2 19 7 1 0 1 1 0 1 2 19 7 1 0 1 1 0 1 2 19 7 1 0 1 1 1 0 1 1 1 0 1 1 1 1 0 1 1 1 1 1 1 1 1 1 1 1 1 1 1 1 1 1 1 1	t PF 0 3 3 3 3 3 6 5 7 0 3 2 0 1 1 17 40.9% 85.0% 55.0% 3 41 17 43.3% 40.9% 45.0% 85.0% 5 1 1 17	TP 18 22 11 6 6 0 8 7 0 78 2 11 5 14 5	2 C 7 4 2 1 1 3 0 1 0 C 2 1 1 4 0 C 2 1 1 0 C 2 1 1 1 5 15 15 15	0 0 0 0 0 0 0 0 0 0 0 0 0 0 0 0	1 1 3 1 0 0 2 1 0 0 2 1 0 0 2 1 0 0 2 2 1 0 0 2 2 2 8 8 8 8 8 8 8 8 8 8 8 8 8 8 8	26 37 33 32 17 27 24 1 200 adball sounds 1 Min 29 29 15	
Active and a second sec	Official Bas 11/28/13 7:30 * 7 * 4 * 7 * 7 * 4 * 7 * 7 * 7 * 7 * 7 * 7 * 7 * 7 * 7 * 7	Low PM CST at Hard otal 3-Ptr FEGA [FG-FGA FG-FGA 13 1-4 2-8 1-2 2-8 1-2 2-8 1-2 2-8 1-2 2-8 0-0 0-1 0-1 14 0-2 2-3 0-0 0-0 0-0 5-60 9-22 44, if: +0.9 44, if: 1-1.13 44, if: -1.2 8-2 otal 3-Ptr FGA FGA 15.9 2-6 0-0 0-2 0-1 0-1 1-1 1.3 4.4 1.4 1.5 2.4 1.2 1-2 2.4 0-1 2.4 0-1	FT-FTA 1-1 4-5 2-3 1-2 0-0 6-6 3-3 0-0 17-20 6% 6% 6arr 6% 6arr 6-7 0-0 17-20 6% 6arr 6% 6arr 6arr 10-0 17-20 10-1 10-2 10-1 10-2 1-1 1-2	C rt (Riviera Mi Rebounds Off Def Tc 0 0 0 3 3 1 4 2 3 3 0 1 1 6 0 3 0 1 1 6 0 3 0 1 1 6 0 3 1 1 6 0 3 1 1 6 0 3 1 2 1 3 1 2 1 3 1 2 1 3 1 2 1 3 1 1 6 0 3 1 2 1 3 1 1 6 0 3 1 2 1 3 1 1 6 0 3 1 2 1 3 1 2 1 3 1 2 1 3 1 2 1 3 1 1 6 0 3 1 2 1 3 1 3 1 1 6 0 0 1 2 1 9 3 3 0 0 1 2 1 9 3 3 0 1 1 2 2 1 3 3 0 0 1 1 3 3 0 1 1 3 3 0 1 1 3 3 0 1 1 3 3 0 1 1 1 3 1 3 1 3 1 1 1 1 2 1 1 3 1 1 1 3 1 1 1 3 1 1 1 3 1 1 1 1	tt PF 0 3 3 4 0 6 3 3 4 0 6 5 1 1 7 0 3 2 1 17 43.3% 85.0% 5 3 4 3 3 3 4 3 3 3 4 3 5 2 2 1	TP 18 22 11 6 6 6 0 8 8 7 0 78 7 8 7 8 7 8 7 8 7 8 7 8 7	2 C 7 4 2 1 1 3 0 1 0 2 1 1 4 0 C 1 1 4 0 C 1 1 1 5 15 6 2 4 3 3 1 2 3 1 2 0 3	0 0 0 0 0 0 0 0 0 0 0 0 0 0 0 0	1 1 3 1 0 0 2 1 0 0 2 1 0 0 0 2 1 0 0 0 2 1 0 0 0 0 2 2 1 0 0 0 0 2 1 0 0 0 0 0 2 1 0 0 0 0 0 0 0 2 1 0 0 0 0 0 0 0 0 0 0 0 0 0	26 37 33 32 17 3 27 24 1 200 adball 1 200 adball 1 29 15 29 18	
Acwa 78 • 6-1 Player Discon, Melissa 2 Logic, Samantha 2 Logic, Samantha 2 Logic, Samantha 3 Taylor, Theairra 2 Logic, Samantha 3 Taylor, Theairra 3 Taylor, Theairra 3 Taylor, Theairra 3 Taylor, Theairra 3 Taylor, Theairra 4 Kastanek, Alexa 9 Eschel, Kali 4 Kastanek, Alexa 9 Schneden, Halley Team 1 Totals Ff % 1st Half: 6-7 85 SISC 65 • 3-2 FF % 1st H	Official Bas 11/28/13 7:30 T FG * 7 * 4 * 7 * 4 * 7 * 4 * 7 * 7 * 4 * 7 * 7 * 4 * 7 * 7 * 7 * 7 * 7 * 7 * 7 * 7 * 7 * 7	Low PM CST at Hard otal 3-Ptr -FCA FCG-FCG 1-14 3-8 -13 4-5 2-8 1-2 2-8 1-2 2-8 0-2 0-1 0-1 1-1 4 0-2 3-0 0-0 0-0 6-60 9-22 117 1-3 4-4 4-4 117 1-3 0-0 0-0 6-60 9-22 116 9-22 117 9-26 117 9-4 117 1-3 0-1 1-1 1-3 0-4 0-1 0-1 1-12 1-2 1-2 1-2 1-13 0-4 2-5 0-0 3-3 0-0	FT-FTA 1-1 4-5 2-3 1-2 0-0 0-0 0-0 0-0 6-6 3-3 1-720 6% 6% 6% 6% 6% 6% 6% 6% 6% 17-20 6% 6% 6% 6% 6% 6% 17-20 17-20 17-20 17-20 17-20 17-20 17-20 17-20 17-20 17-20 17-20 17-20 17-20 17-20 1-2 1-2 1-2 1-2 1-2 1-2 1-2 1-2 1-2	C rt (Riviera Mi Rebounds <u>Off Def Tc</u> 0 0 0 3 3 1 4 2 3 3 0 1 1 6 0 3 1 1 4 2 3 3 0 1 1 2 19 3 0 0 12 19 3 12 19 1 12 19 1 12 19 3 12 19 1 12 19 19 1 12 19 19 1 12 19 19 19 19 19 19 1	tt PF 3 3 3 3 3 3 3 3 4 0 6 5 1 1 7 2 0 0 1 1 7 3 40.9% 85.0% 5 6 3 1 5 6 3 1 5 6 3 1 5 6 3 4 2	TP 18 22 11 11 6 6 8 7 7 0 7 8 7 7 8 7 7 8 7 7 8 7 7 8 7 7 8 7 8	2 C 7 4 2 1 1 3 0 C 2 1 1 4 0 C 2 1 1 4 0 C 1 1 5 15 5 5 6 2 4 3 1 2 3 0 3 0 0 1	0 0 0 0 0 0 0 0 0 0 0 0 0 0 0 0	1 1 3 1 0 0 2 1 0 0 9 2 1 0 0 0 0 2 1 0 0 0 0 2 1 0 0 0 0 0 0 2 1 0 0 0 0 0 0 0 0 0 0 0 0 0	26 37 33 32 17 3 27 24 1 200 adball 200 adball 29 29 15 29 18 12	
Active and a second sec	Official Bas 11/28/13 7:30 * 7 * 4 * 7 * 7 * 4 * 7 * 7 * 7 * 7 * 7 * 7 * 7 * 7 * 7 * 7	Low PM CST at Hard otal 3-Ptr FEGA [FG-FGA FG-FGA 13 1-4 2-8 1-2 2-8 1-2 2-8 1-2 2-8 1-2 2-8 0-0 0-1 0-1 14 0-2 2-3 0-0 0-0 0-0 5-60 9-22 44, if: +0.9 44, if: 1-1.13 44, if: -1.2 8-2 otal 3-Ptr FGA FGA 15.9 2-6 0-0 0-2 0-1 0-1 1-1 1.3 4.4 1.4 1.5 2.4 1.2 1-2 2.4 0-1 2.4 0-1	FT-FTA 1-1 4-5 2-3 1-2 0-0 6-6 3-3 0-0 17-20 6% 6% 6arr 6% 6arr 6-7 0-0 17-20 6% 6arr 6% 6arr 6arr 10-0 17-20 10-1 10-2 10-1 10-2 1-1 1-2	C rt (Riviera Mi Off Def Tc 0 0 3 3 1 1 6 0 3 3 1 0 1 0 1 0 1 0 1 0 1 0 1 0 1 0	tt PF 0 3 3 4 0 6 3 3 4 0 6 5 1 1 7 0 3 2 1 17 43.3% 85.0% 5 3 4 3 3 3 4 3 3 3 4 3 5 2 2 1	TP 18 22 11 6 6 6 0 8 8 7 0 78 7 8 7 8 7 8 7 8 7 8 7 8 7	2 C 7 4 2 1 1 3 0 1 0 2 1 1 4 0 C 1 1 4 0 C 1 1 1 5 15 6 2 4 3 3 1 2 3 1 2 0 3	0 0 0 0 0 0 0 0 0 0 0 0 0 0 0 0	1 1 3 1 0 0 2 1 0 0 2 1 0 0 0 2 1 0 0 0 2 1 0 0 0 0 2 1 0 0 0 0 2 1 0 0 0 0 0 0 2 1 0 0 0 0 0 0 0 0 0 0 0 0 0	26 37 33 32 17 3 27 24 1 200 adball 1 200 adball 1 29 15 29 18	
Active and a second sec	Official Bas 11/28/13 7:30 T FGG * 7 * 4 * 7 * 7 * 4 * 7 * 7 * 7 * 7 * 7 * 7 * 7 * 7 * 7 * 7	Low PM CST at Hard otal 3-Ptr -FGA [FG-FGA FG-FGA 13 4-5 -13 1-4 28 1-0 1-14 3-8 1-23 4-0 0-1 0-1 1-4 0-2 0-0 0-0 5-60 9-22 wift 4-9 44, tift 4-9 -13 1-4 0-0 0-0 5-60 9-22 0-0 0-0 5-60 9-22 0-10 0-1 1-14 0-2 0-23 0-0 2-4 0-1 1-13 0-4 2-5 0-0 2-4 0-1 1-13 0-2 2-5 0-2 2-2 0-2 2-2 0-2 0-2 0-0 2-4 0-2 0-2	FT-FTA 1-1 4-5 2-3 1-2 0-0 6-6 3-3 1-7-20 6-6 3-6 0-0 17-20 6-6 3-7 10-0 6-6 3-7 17-20 0-0 FT-FTA 0-0 1-1-2 0-0 0-0 0-0	C rt (Riviera Mi Comparison of the form Comparison	bt PF 0 3 3 3 3 3 4 0 3 6 5 1 1 17 7 3 2 0 1 1 7 0 3 3 4 0 0 1 1 1 5 6 3 2 1 1 5 6 3 2 1 1 1 1 3	TP 18 22 111 6 6 6 0 0 8 7 0 0 7 8 7 0 0 7 8 7 7 8 7 8 7 7 8 7 8	2 C 7 4 2 1 1 3 0 1 0 0 2 1 1 4 0 0 0 1 1 0 0 1 1 1 5 15 1 5 1 5 1 5 1 5 1 5 1 5 1 5	0 0 0 0 0 0 0 0 0 0 0 0 0 0 0 0	1 1 1 0 0 2 1 0 0 2 1 0 0 0 0 0 0 0 0 0 0 0 0 0	26 37 33 32 17 24 1 200 adball 200 adball 1 29 15 29 15 29 18 12 29 18 12 29 18 12 27 29 15 29 15 29 17 7 7	
Acoust 78 • 6-1 Player Dison, Melissa Logic, Samantha Taylor, Theairra Logic, Samantha Taylor, Theairra Toils Toil, Claire Schneiden, Hailey Team Totals Toils Schneiden, Hailey Team Totals Toils Schneiden, Hailey Team Totals Toils Schneiden, Arailey Team Totals Toils Schneiden, Arailey Toils Schneiden, Arailey Toils Toils Toils Toils Toils Toils Schneiden, Arailey Toils Toil	Official Bas 11/28/13 7:30 T FG * 7 * 4 * 2 * 2 0 0 2 0 0 2 0 0 2 0 0 2 0 0 2 0 0 2 0 0 2 0 0 2 0 0 0 2 0 0 0 2 0 0 0 2 0 0 0 2 0	Iow PM CST at Hard otal 3-Ptr -FCA FCA-FCA-FCA-FCA-FCA-FCA-FCA-FCA-FCA-FCA-	FT-FTA 1-1 1-2 2-3 1-2 0-0 0-0 0-0 0-0 0-0 0-0 1-7-20 % Gar FT-FTA 0-0 1-2 0-0 1-7-20 % Gar FT-FTA 0-0 2-2 1-2 0-0 0-0 0-0	C rt (Riviera Mi Control Control Con	th PF x1 PF x3 3 x4 0 x3 3 x4 0 x3 3 x4 0 x3 2 x4 1 x4 1 x4 1 x4 2 x4 2 x4 3 x5 0%	TP 18 22 11 6 6 0 8 7 0 78 7 78 7 78 7 78 7 78 7 78 7 6 6 0 7 0 7 0 7 7 0 7 7 7 7 7 7 7 7 7 7 7 7 7	2 C 7 4 2 1 1 3 0 1 0 0 2 1 1 4 0 0 1 1 4 0 1 1 5 15 3 1 1 2 3 1 1 2 3 1 1 0 3 0 0 2 0 1 0 0 0 0 1 0 0 0 1 0 0 0 1 0 0 0 1 0 0 0 0	0 0 0 4 0 5 0 0 0 0 0 0 0 0 0 0 0 0 0 0	1 1 1 0 0 2 1 0 0 2 1 0 0 0 2 1 0 0 0 0 0 0 0 0 0 0 0 0 0	26 37 33 32 17 32 27 24 1 200 adball 200 adball 15 29 15 29 18 12 18 21	
Image 21 Dixon, Melissa 22 Logic, Samantha 23 Taylor, Theairra 24 Disterhoft, Ally 25 Peschel, Kali 20 Disterhoft, Ally 20 Totals F6 % Ist Half: 17-34 S1 25 S65 6 3-22 26 Player 21 Adams, Jordan 11 Harberts, Cassie 25 Alofans, Jordan 21 Adams, Jordan 21 Adams, Jordan 22 Alofathi, Kiki 23 Alofathi, Kiki 24 Colour, Neeisha 23 Horn, Kaneisha 24 Edelman, Drew Team Totals 76 % 1st Hair: 15-27 S2	Official Bas 11/28/13 7:30 FG * 7 * 4 * 7 * 4 * 2 * 2 * 2 * 2 * 4 * 2 * 2 * 2 * 4 * 2 * 2 * 2 * 4 * 2 * 2 * 4 * 2 * 2 * 4 * 2 * 2 * 4 * 7 * 2 * 7 * 4 * 7 * 2 * 4 * 7 * 2 * 7 * 2 * 4 * 2 * 2 * 2 * 2 * 4 * 2 * 2 * 2 * 4 * 7 * 2 * 4 * 2 * 2 * 2 * 4 * 2 * 2 * 2 * 2 * 4 * 2 * 2 * 2 * 2 * 2 * 4 * 2 * 2 * 2 * 2 * 2 * 4 * 2 * 2 * 2 * 2 * 2 * 2 * 2 * 4 * 2 * 2 * 2 * 2 * 4 * 4 * 2 * 2 * 2 * 2 * 4 * 4 * 2 * 2 * 2 * 2 * 4 * 4 * 2 * 2 * 2 * 4 * 4 * 2 * 2 * 2 * 4 * 4 * 2 * 2 * 4 * 4 * 4 * 4 * 7 * 2 * 4 * 4 * 7 * 2 * 4 * 4 * 7 * 6 * 8 * 4 * 4 * 4 * 7 * 6 * 8 * 7 * 6 * 8 * 7 * 6 * 7 * 7 * 7 * 7 * 7 * 6 * 7 * 7 * 7 * 7 * 7 * 7 * 7 * 7 * 7 * 7	Low PM CST at Hard otal 3-Ptr -FGA [FG-FGA 13 4-5 -13 1-4 2-8 1-2 2-8 1-2 3-4 0-0 0-1 0-1 1-4 2-8 2-8 1-2 3-4 0-0 0-0 0-0 6-60 9-22 -117 1-2 0-1 1-1 1-1 1-13 6-60 9-22 -1 1-1 1-2 1-2 2-4 0-1 1-12 1-2 2-4 0-1 1-13 0-4 2-5 0-0 0-2 0-0 2-4 0-1 0-1 0-1 0-2 0-0 2-4 0-1 0-1 0-1 0-2 0-0 0-4 0-1	FT-FTA 1-1 4-5 2-3 1-2 0-0 1-2 0-0 17-20 6% 6% Gar 6% 70-0 17-20 6%	C rt (Riviera Mi Rebounds Off Def Tc 0 0 3 3 1 4 2 3 3 3 0 0 1 1 0 3 0 0 1 2 19 3 Net: 26-60 off Def Tc 1 2 19 3 Net: 9-22 1 Rebounds Off Def Tc 1 2 1 3 0 1 1 3 0 1 1 1 3 0 1 1 1 1 3 1 3 23 3 1 3 25 3 1 3 3	the PF 0 3 33 3 33 3 4 0 6 3 6 3 6 3 7 0 0 0 1 1 7 0 0 0 1 1 7 0 0 0 1 1 7 0 8 0 9 0 1 1 3 3 4 3 2 1 3 4 2 1 3 3 4 1 1 3 4 1 1 1 4 1 1 1 0 4 6 2 5 8 <td>TP 18 22 11 6 6 0 8 7 0 78 7 78 7 78 7 78 7 78 7 0 78 7 0 7 0 7 0 7 0 1 7 0 1 7 0 1 1 1 1 1 1 1 1 1 1 1 1 1</td> <td>2 C 7 4 2 1 1 3 0 1 0 0 1 1 1 4 0 C 1 1 1 4 0 C 1 1 1 5 15 1 5 1 5 1 5 1 5 1 5 1 5 1 5</td> <td>0 0 0 0 0 0 0 0 0 0 0 0 0 0 0 0</td> <td>1 1 0 0 2 1 0 0 2 1 0 0 0 0 0 0 0 0 0 0 0 0 0</td> <td>26 37 32 17 32 27 24 1 200 adball 29 29 15 29 15 29 18 12 18 21 7 19 3 3 200 adball</td> <td></td>	TP 18 22 11 6 6 0 8 7 0 78 7 78 7 78 7 78 7 78 7 0 78 7 0 7 0 7 0 7 0 1 7 0 1 7 0 1 1 1 1 1 1 1 1 1 1 1 1 1	2 C 7 4 2 1 1 3 0 1 0 0 1 1 1 4 0 C 1 1 1 4 0 C 1 1 1 5 15 1 5 1 5 1 5 1 5 1 5 1 5 1 5	0 0 0 0 0 0 0 0 0 0 0 0 0 0 0 0	1 1 0 0 2 1 0 0 2 1 0 0 0 0 0 0 0 0 0 0 0 0 0	26 37 32 17 32 27 24 1 200 adball 29 29 15 29 15 29 18 12 18 21 7 19 3 3 200 adball	
Image towa 78 • 6-1 ** Player 12 Dixon, Melissa 22 Logic, Samanha 23 Taylor, Theairra 24 District, Alli 25 District, Alli 20 District, Alli 20 Total 76 % List Half: 17-34 Si 76 % List Half: 17-34 Si 76 % List Half: 17-34 Si 77 % Ist Half: 17-34 Si 78 Gi List Half: 17-34 Si 79 % Ist Half: 17-34 Si 79 % Ist Half: 17-34 Si 20 Adoms, Jordan 11 Adams, Jordan 11 Adams, Jordan 12 Vaolotama, Alexya 20 Calhoun, Deanna 20 Joac, Courtey 21 Jaco, Courtey 21 Barrett, Brianna 24 Edelman, Drew Team Totals 26 % Ist Half: 15-2 Zi	Official Bas 11/28/13 7:30 T FG * 7 * 7 * 4 * 4 * 2 0 2(0% 2 2 0% 2 2 0% 2 2 0 0% 2 2 0 0% 2 2 0 0% 2 2 0 0% 2 2 0 0% 2 0 0 0 0 0 0 0 0 0 0 0 0 0 0 0 0 0 0 0	Low PM CST at Hard otal 3-Ptr i-FGA FG-FGA i-14 3-8 i-13 4-5 i-13 4-5 i-28 1-2 i-24 0-0 0-1 0-1 1-1 4 0-23 0-0 0-00 0-0 6-60 9-22 ift 9-26 ift 1-38 otal 3-Ptr ift 6-56 9-22 i-10 ift 1-38 otal 3-Ptr ift 6-26 ift 9-21 ift 0-1 ift 1-33 otal 3-Ptr ift 0-33 ift 0-0 ift 0-24 ift 0-0 ift 0-0 ift 0-0 ift 0-0 ift <td>rr-FTA 1-1 1-1 4-5 2-3 1-2 0-0 17-20 0-0 17-20 0-0 17-20 0-0 17-20 0-0 17-20 0-0 2-2 1-1 1-2 1-2 1-2 1-2 0-0</td> <td>C rt (Riviera Mi Rebounds <u>Off Def Tc</u> 0 0 0 3 3 1 4 2 3 3 0 1 1 6 0 3 1 1 6 0 0 1 1 2 19 3 1 0 1 2 19 3 1 1 1 1 6 0 0 1 1 1 6 0 0 1 1 2 19 3 1 0 1 2 19 3 1 1 4 2 2 0 1 1 1 1 6 0 0 1 1 2 19 3 1 2 19 3 1 1 4 2 2 1 0 1 1 1 1 6 0 0 1 0 1 2 19 3 1 2 19 3 1 2 19 3 1 2 19 3 1 2 19 3 1 2 1 2 1 3 0 1 1 1 1 2 1 3 0 1 1 1 1 3 0 1 1 1 1 3 1 3 1 3 1 3 1 3 1 3 1</td> <td>triangle pre- triangle pre- triangle</td> <td>TP 18 22 11 6 6 6 6 0 78 7 7 3 14 5 9 5 6 0 0 5 6 0 0 15 0 0 0 15 0 0 15 10 10 10 10 10 10 10 10 10 10</td> <td>2 C 7 4 2 1 1 3 0 1 0 C 1 1 4 0 C 1 1 1 4 0 C 1 1 1 5 15 6 2 2 1 1 1 3 1 3 0 3 0 1 0 0 C 1 1 4 0 C 1 1 1 5 15 6 2 1 1 1 2 1 0 1 1 0 0 C 1 1 1 1 1 1 1 1 1 1 1 1 1 1 1 1 1 1 1</td> <td>0 0 0 0 0 0 0 0 0 0 0 0 0 0 0 0</td> <td>1 1 0 0 2 1 0 0 2 1 0 0 2 1 0 0 0 0 0 0 0 0 0 0 0 0 0</td> <td>26 37 32 17 32 27 24 1 200 adball 229 15 29 18 12 29 18 12 29 18 12 29 18 12 29 18 12 29 29 15 29 29 18 21 7 3 27 29 29 29 29 29 29 29 20 29 20 20 20 20 20 20 20 20 20 20 20 20 20</td> <td></td>	rr-FTA 1-1 1-1 4-5 2-3 1-2 0-0 17-20 0-0 17-20 0-0 17-20 0-0 17-20 0-0 17-20 0-0 2-2 1-1 1-2 1-2 1-2 1-2 0-0	C rt (Riviera Mi Rebounds <u>Off Def Tc</u> 0 0 0 3 3 1 4 2 3 3 0 1 1 6 0 3 1 1 6 0 0 1 1 2 19 3 1 0 1 2 19 3 1 1 1 1 6 0 0 1 1 1 6 0 0 1 1 2 19 3 1 0 1 2 19 3 1 1 4 2 2 0 1 1 1 1 6 0 0 1 1 2 19 3 1 2 19 3 1 1 4 2 2 1 0 1 1 1 1 6 0 0 1 0 1 2 19 3 1 2 19 3 1 2 19 3 1 2 19 3 1 2 19 3 1 2 1 2 1 3 0 1 1 1 1 2 1 3 0 1 1 1 1 3 0 1 1 1 1 3 1 3 1 3 1 3 1 3 1 3 1	triangle pre- triangle	TP 18 22 11 6 6 6 6 0 78 7 7 3 14 5 9 5 6 0 0 5 6 0 0 15 0 0 0 15 0 0 15 10 10 10 10 10 10 10 10 10 10	2 C 7 4 2 1 1 3 0 1 0 C 1 1 4 0 C 1 1 1 4 0 C 1 1 1 5 15 6 2 2 1 1 1 3 1 3 0 3 0 1 0 0 C 1 1 4 0 C 1 1 1 5 15 6 2 1 1 1 2 1 0 1 1 0 0 C 1 1 1 1 1 1 1 1 1 1 1 1 1 1 1 1 1 1 1	0 0 0 0 0 0 0 0 0 0 0 0 0 0 0 0	1 1 0 0 2 1 0 0 2 1 0 0 2 1 0 0 0 0 0 0 0 0 0 0 0 0 0	26 37 32 17 32 27 24 1 200 adball 229 15 29 18 12 29 18 12 29 18 12 29 18 12 29 18 12 29 29 15 29 29 18 21 7 3 27 29 29 29 29 29 29 29 20 29 20 20 20 20 20 20 20 20 20 20 20 20 20	
Active and a second sec	Official Bas 11/28/13 7:30 T FG * 7 * 4 * 2 24 * 2 20% 2nd ha 7 7 * 4 * 2 20 20 20 20 20 20 20 20 20 2	Low PM CST at Hard otal 3-Ptr -FGA [FG-FGA FG-FGA 13 4-5 1-13 1-4 2-8 1-0 0-0 0-0 0-0 0-0 5-60 9-22 0-0 0-0 5-60 9-22 0-0 0-0 5-61 9-76 112 1-2 12-3 0-0 5-60 9-22 0-0 0-0 5-61 9-76 9-23 0-0 2-4 0-0 2-3 0-0 5-60 9-22 0-1 0-0 2-3 0-0 -11-13 84 2-5 0-0 -20 2-2 0-0 -21 1-10 0-0 -25 0-2 0-0 -14 0-1 0-0 -15 0-1 0-0 -10 0-1 0-0 <	rr-FTA 1-1 1-1 4-5 2-3 1-2 0-0 17-20 0-0 17-20 0-0 17-20 0-0 17-20 0-0 17-20 0-0 2-2 1-1 1-2 1-2 1-2 1-2 0-0	C rt (Riviera Mi Rebounds <u>Off Def Tc</u> 0 0 3 1 4 2 3 3 0 1 1 6 0 3 1 1 4 2 3 3 0 1 1 1 6 0 1 2 1 3 0 0 1 2 1 3 0 0 1 2 1 3 0 1 1 1 1 6 0 3 0 0 1 2 1 3 0 0 1 2 1 3 0 1 1 1 1 6 0 3 0 0 1 2 1 3 0 0 1 2 1 3 0 1 1 1 1 6 0 3 0 0 1 0 1 2 1 9 3 3 0 0 1 2 1 9 3 3 0 0 1 2 1 9 3 3 0 0 1 2 1 9 3 3 0 0 1 2 1 9 3 8 0 0 1 2 1 9 3 8 0 0 1 1 1 6 0 0 0 1 1 0 1 2 1 9 3 8 0 0 1 2 1 2 1 3 0 1 1 1 1 3 0 1 1 1 1 3 0 1 1 1 1 3 0 1 1 1 1 1 0 4 2 2 0 1 1 1 1 1 0 4 2 2 0 1 1 1 1 3 0 1 1 1 1 3 0 1 1 1 1 3 0 1 1 1 1 3 0 1 1 1 1 1 0 4 0 1 1 1 1 3 0 1 1 1 1 1 0 1 1 1 1 3 0 1 1 1 1 1 0 1 1 1 1 1 0 1 1 1 1	tt PF 0 3 33 3 33 3 34 0 6 3 7 1 1 1 1 1 1 1 1 1 1 1 1 1 5 2 1 5 2 2 4 2 1 0 1 5 4 2 1 0 1 5 4 2 4 2 1 0 1 0 1 0 5 4 4 2 4 4 4 4 4 4 6 25 458.9% 27.3%	TP 18 22 11 6 6 6 0 8 7 0 0 78 1 78 1 78 1 1 5 9 9 5 6 6 0 0 78 1 5 6 6 6 7 0 0 7 1 1 6 6 6 6 6 6 6 6 6 6 6 6 6	2 C 7 7 4 1 3 0 1 1 3 0 1 2 1 1 4 1 5 1 5 6 2 1 1 1 5 1 5 6 2 1 1 1 5 1 5 7 6 7 4 1 1 3 0 1 0 0 1 0 0 1 1 1 4 4 3 1 1 5 1 5 7 6 7 4 1 1 3 1 0 1 0 0 1 1 0 1 0 0 1 1 0 1 0 0 1 1 0 1 0	0 0 0 0 0 0 0 0	1 1 1 0 0 2 1 0 0 2 1 0 0 0 0 0 0 0 0 0 0 0 0 0	26 37 33 32 27 24 1 200 200 200 201 1 200 200 201 1 200 201 1 200 201 200 201 201	
Image Image Player 11 Dixon, Melissa 12 Logic, Samantha 13 Taylor, Theairra 12 Logic, Samantha 13 Taylor, Theairra 14 Player 15 Peschel, Kali 15 Peschel, Kali 16 Doolittle, Bethany 17 Kastanek, Alexa 18 Sterhoft, Ally 19 Schneden, Hailey Team Totals F6 % Ist Half: 17:34 52 JSC 65 & 3-2 ## 14 Adams, Jordan 14 Haberts, Cassie 10 Joilott, Kate 22 Jolatui, Kiki 12 Ladon, Deanna 20 Jaco, Courtney 31 Horn, Kaneisha 20 Jean, Drew Teal Totals 76 % Ist Half: 1-52 52 76 % Ist Half: 1-52 52 76 % Ist Half: 1-52 55	Official Bas 11/28/13 7:30 T FG * 7 * 4 * 7 * 4 * 7 * 4 * 7 20 20 20 20 20 20 20 20 20 20	Low PM CST at Hard otal 3-Ptr FFGA [FG-FGA 13 4-5 13 4-28 2-8 1-2 3-4 0-0 0-1 0-1 1-4 3-60 0-0 0-0 0-0 0-0 6-60 9-22 1f: 9-26 3.4 .0-1 0-1 0-1 0-1 0-0 0-0 6-60 9-22 .1f: 9-26 3.4 .00 0-0 0-2 0-0 0-3 0-0 2-4 0-1 1-13 0-4 2-5 0-0 0-2 0-0 0-1 0-1 0-1 10-1 0-2 0-0 2-4 0-1 0-1 0-1 0-2 0-0 1-4 0-0 1-4 0-0	rr-FTA 1-1 1-1 4-5 2-3 1-2 0-0 17-20 0-0 17-20 0-0 17-20 0-0 17-20 0-0 17-20 0-0 2-2 1-1 1-2 1-2 1-2 1-2 0-0	C rt (Riviera Mi Rebounds <u>Off Def Tc</u> 0 0 3 1 4 2 3 3 0 1 1 6 0 3 1 1 4 2 3 3 0 1 1 1 6 0 1 2 1 3 0 0 1 2 1 3 0 0 1 2 1 3 0 1 1 1 1 6 0 3 0 0 1 2 1 3 0 0 1 2 1 3 0 1 1 1 1 6 0 3 0 0 1 2 1 3 0 0 1 2 1 3 0 1 1 1 1 6 0 3 0 0 1 0 1 2 1 9 3 3 0 0 1 2 1 9 3 3 0 0 1 2 1 9 3 3 0 0 1 2 1 9 3 3 0 0 1 2 1 9 3 8 0 0 1 2 1 9 3 8 0 0 1 1 1 6 0 0 0 1 1 0 1 2 1 9 3 8 0 0 1 2 1 2 1 3 0 1 1 1 1 3 0 1 1 1 1 3 0 1 1 1 1 3 0 1 1 1 1 1 0 4 2 2 0 1 1 1 1 1 0 4 2 2 0 1 1 1 1 3 0 1 1 1 1 3 0 1 1 1 1 3 0 1 1 1 1 3 0 1 1 1 1 1 0 4 0 1 1 1 1 3 0 1 1 1 1 1 0 1 1 1 1 3 0 1 1 1 1 1 0 1 1 1 1 1 0 1 1 1 1	tt PF 0 3 33 3 33 3 34 0 6 3 7 1 1 1 1 1 1 1 1 1 1 1 1 1 5 2 1 5 2 2 4 2 1 0 1 5 4 2 1 0 1 5 4 2 4 2 1 0 1 0 1 0 5 4 4 2 4 4 4 4 4 4 4 4 6 25 458.9% 4	TP 18 22 11 6 6 0 78 7 78 7 78 7 78 7 78 7 78 7 78 7 78 7 78 7 78 7 78 7 78 7 7 78 7 7 7 7 7 7 7 7 7 7 7 7 7	2 C 7 7 4 1 3 0 1 1 3 0 1 2 1 1 4 1 5 1 5 6 2 1 1 1 5 1 5 6 2 1 1 1 5 1 5 7 6 7 4 1 1 3 0 1 0 0 1 0 0 1 1 1 4 4 3 1 1 5 1 5 7 6 7 4 1 1 3 1 0 1 0 0 1 1 0 1 0 0 1 1 0 1 0 0 1 1 0 1 0	0 0 0 0 0 0 0 0 0 0 0 0 0 0 0 0	1 1 1 0 0 2 1 0 0 2 1 0 0 0 0 0 0 0 0 0 0 0 0 0	26 37 33 32 27 24 1 200 200 200 201 1 200 200 201 1 200 201 1 200 201 200 201 201	
Player 10 Dixon, Melissa 12 Dixon, Melissa 12 Logic, Samantha 13 Taylor, Theairra 14 Dixon, Melissa 15 Peschel, Kali 15 Dixon, Melissa 15 Peschel, Kali 16 Doolittle, Bethany 17 Kastanek, Alexa 10 Schneden, Hailey Team Totals 16 Mans, Jordan 1 Harberts, Cassie 4 Crook, Ariya 2 Jaco, Courtey 3 Barrett, Brianna 4 Edelman, Drew Teals 70 Kait Half: 15-27 15 Go Si tat Half: 15-27 16 Stat Half: 15-27 17 Kait Half: 15-27 17 Kait Half: 15-27	Official Bas 11/28/13 7:30 T FG * 7 * 4 * 7 * 4 * 7 * 4 * 7 20 20 20 20 20 20 20 20 20 20	Low PM CST at Hard otal 3-Ptr i-FGA FGC-FGA i-14 3-8 i-13 4-5 i-28 1-2 i-4 0-0 i-10 1-1 i-4 0-2 i-4 0-0 i-10 1-1 i-4 0-2 i-7 0-0 0-0 0-0 6-60 9-22 i-10 0-0 6-60 9-22 i-10 0-0 0-2 0-0 0-1 0-1 i-11 1-1.3 i-12 1-2 i-13 0-4 0-2 0-0 2-4 2-3 1-10 0-1 0-1 0-1 0-1 0-1 0-2 0-0 2-4 2-3 i-11 0-1 0-11 1-1 0-1 0-0 </td <td>rr-FTA 1-1 1-1 4-5 2-3 1-2 0-0 17-20 0-0 17-20 0-0 17-20 0-0 17-20 0-0 17-20 0-0 2-2 1-1 1-2 1-2 1-2 1-2 0-0</td> <td>C rt (Riviera Mi Rebounds <u>Off Def Tc</u> 0 0 3 1 4 2 3 3 0 1 1 6 0 3 1 1 4 2 3 3 0 1 1 1 6 0 1 2 1 3 0 0 1 2 1 3 0 0 1 2 1 3 0 1 1 1 1 6 0 3 0 0 1 2 1 3 0 0 1 2 1 3 0 1 1 1 1 6 0 3 0 0 1 2 1 3 0 0 1 2 1 3 0 1 1 1 1 6 0 3 0 0 1 0 1 2 1 9 3 3 0 0 1 2 1 9 3 3 0 0 1 2 1 9 3 3 0 0 1 2 1 9 3 3 0 0 1 2 1 9 3 8 0 0 1 2 1 9 3 8 0 0 1 1 1 6 0 0 0 1 1 0 1 2 1 9 3 8 0 0 1 2 1 2 1 3 0 1 1 1 1 3 0 1 1 1 1 3 0 1 1 1 1 3 0 1 1 1 1 1 0 4 2 2 0 1 1 1 1 1 0 4 2 2 0 1 1 1 1 3 0 1 1 1 1 3 0 1 1 1 1 3 0 1 1 1 1 3 0 1 1 1 1 1 0 4 0 1 1 1 1 3 0 1 1 1 1 1 0 1 1 1 1 3 0 1 1 1 1 1 0 1 1 1 1 1 0 1 1 1 1</td> <td>tt PF 0 3 33 3 33 3 34 0 6 3 7 1 1 1 1 1 1 1 1 1 1 1 1 1 5 2 1 5 2 2 4 2 1 0 1 5 4 2 1 0 1 5 4 2 4 2 1 0 1 0 1 0 5 4 4 2 4 4 4 4 4 4 4 4 6 25 458.9% 4 </td> <td>TP 18 22 111 6 0 8 7 0 8 70 78 78 3144 5 6 0 6 0 6 0 6 0 6 0 6 0 65 0 65 0 65 0 65 0 65 0 65 0 65</td> <td>2 C 7 4 1 3 0 1 2 1 1 3 0 1 0 2 1 1 1 3 0 1 0 1 0 1 0 1 0 1 0 1 0 1 0 1</td> <td>0 0 0 0</td> <td>1 1 1 3 1 0 0 2 1 0 0 2 1 0 0 2 1 0 0 2 1 0 0 2 1 0 0 2 1 0 0 2 1 0 0 2 1 0 0 2 1 0 0 2 1 0 0 2 1 0 0 0 2 1 0 0 2 1 0 0 2 2 1 0 0 0 2 2 1 0 0 0 2 2 1 0 0 0 2 2 1 0 0 0 0 0 0 0 0 0 0 0 0 0</td> <td>26 37 33 32 27 24 1 200 200 200 201 1 200 200 201 1 200 201 1 200 201 200 201 201</td> <td></td>	rr-FTA 1-1 1-1 4-5 2-3 1-2 0-0 17-20 0-0 17-20 0-0 17-20 0-0 17-20 0-0 17-20 0-0 2-2 1-1 1-2 1-2 1-2 1-2 0-0	C rt (Riviera Mi Rebounds <u>Off Def Tc</u> 0 0 3 1 4 2 3 3 0 1 1 6 0 3 1 1 4 2 3 3 0 1 1 1 6 0 1 2 1 3 0 0 1 2 1 3 0 0 1 2 1 3 0 1 1 1 1 6 0 3 0 0 1 2 1 3 0 0 1 2 1 3 0 1 1 1 1 6 0 3 0 0 1 2 1 3 0 0 1 2 1 3 0 1 1 1 1 6 0 3 0 0 1 0 1 2 1 9 3 3 0 0 1 2 1 9 3 3 0 0 1 2 1 9 3 3 0 0 1 2 1 9 3 3 0 0 1 2 1 9 3 8 0 0 1 2 1 9 3 8 0 0 1 1 1 6 0 0 0 1 1 0 1 2 1 9 3 8 0 0 1 2 1 2 1 3 0 1 1 1 1 3 0 1 1 1 1 3 0 1 1 1 1 3 0 1 1 1 1 1 0 4 2 2 0 1 1 1 1 1 0 4 2 2 0 1 1 1 1 3 0 1 1 1 1 3 0 1 1 1 1 3 0 1 1 1 1 3 0 1 1 1 1 1 0 4 0 1 1 1 1 3 0 1 1 1 1 1 0 1 1 1 1 3 0 1 1 1 1 1 0 1 1 1 1 1 0 1 1 1 1	tt PF 0 3 33 3 33 3 34 0 6 3 7 1 1 1 1 1 1 1 1 1 1 1 1 1 5 2 1 5 2 2 4 2 1 0 1 5 4 2 1 0 1 5 4 2 4 2 1 0 1 0 1 0 5 4 4 2 4 4 4 4 4 4 4 4 6 25 458.9% 4	TP 18 22 111 6 0 8 7 0 8 70 78 78 3144 5 6 0 6 0 6 0 6 0 6 0 6 0 65 0 65 0 65 0 65 0 65 0 65 0 65	2 C 7 4 1 3 0 1 2 1 1 3 0 1 0 2 1 1 1 3 0 1 0 1 0 1 0 1 0 1 0 1 0 1 0 1	0 0 0 0	1 1 1 3 1 0 0 2 1 0 0 2 1 0 0 2 1 0 0 2 1 0 0 2 1 0 0 2 1 0 0 2 1 0 0 2 1 0 0 2 1 0 0 2 1 0 0 2 1 0 0 0 2 1 0 0 2 1 0 0 2 2 1 0 0 0 2 2 1 0 0 0 2 2 1 0 0 0 2 2 1 0 0 0 0 0 0 0 0 0 0 0 0 0	26 37 33 32 27 24 1 200 200 200 201 1 200 200 201 1 200 201 1 200 201 200 201 201	

	Official Basketball Box Score Game Totals Final Statistics														
7		11/2	24/13 2 p.n				Leod	Cen	ter)						
Iowa 67 • 5-1 Total 3-Ptr Rebounds															
	2		Total	3-Ptr						1					
##	Player Diver	*	FG-FGA	FG-FGA 1-5	FT-FTA		Def		PF 5	TP 7	<u>A</u>	TO		Stl	Min
21 22	Dixon, Melissa Logic, Samantha	*	2-7 4-11	1-5	2-2 8-11	0	4	4	1	17	2	2	0	0	24 37
23	Taylor, Theairra	*	2-4	0-1	1-2	Ō	5	5	4	5	2	4	0	1	28
25	Peschel, Kali	*	1-7	0-2	4-6	2	4	6	3	6	2	1	0	2	20
51	Doolittle, Bethany	*	5-15	0-0	1-3	2	6	8	3	11	1	2	2	3	35
01	Kastanek, Alexa		1-5	0-3	2-2	1	0	1	3	4	1	1	0	0	10
02 03	Disterhoft, Ally		4-8 1-2	1-2 0-0	5-10 1-2	1	6 0	7	3	14	0	2	1	2	29 12
33	Till, Claire Reynolds, Kathryn		0-1	0-0	0-0	0	0	2	0	0	0	0	0	0	5
	Team		01			1	2	3	Ŭ	Ű				Ŭ	
	Totals		20-60	3-18	24-38	10	36	46	23	67	10	14	4	10	200
FG % 1st Half: 11-32 34.4% 2nd half: 9-28 32.1% Game: 20-60 33.3% Deadball 3FG % 1st Half: 1-10 10.0% 2nd half: 2-8 25.0% Game: 3-18 16.7% Rebounds FT% 1st Half: 10-15 66.7% 2nd half: 14-23 60.9% Game: 24-38 63.2% 7.1 UNI 60 ● 2-3															
			Total	3-Ptr			oun								
##	Player	*		FG-FGA			Def		PF	TP	A	TO		Stl	Min
02 14	Weekly, Madison Davison, Stephanie	*	3-10 4-14	1-6 0-6	2-2 4-7	0	5 4	5	3	9 12	3	3	0	0	23 29
20	Schonhardt, Hannah	*	0-3	0-0	2-2	1	9	10	2	2	1	2	1	1	23
22	Brown, Brooke	*	0-1	0-1	0-0	0	0	0	3	0	0	1	0	0	13
42	Keitel, Jen	*	2-4	0-1	1-1	0	0	0	5	5	0	0	0	0	14
03	Dohnalek, Erin		2-5	1-4	2-2	1	1	2	5	7	0	1	0	0	20
05	Sorenson, Amber		5-13 1-1	5-13 0-0	0-0	0	2	2	1	15 2	1	1	0	1	22 6
12 23	Lonning, Moran Smith, Ty		0-3	0-0	3-4	0	4	4	2	2	2	3	0	0	11
32	Donaldson, Brittni		1-6	0-3	0-0	0	2	2	4	2	1	2	0	1	15
44	Johnson, Alyssa		1-1	0-0	1-2	3	3	6	3	3	Ô	1	1	Ô	24
	Team					1	7	8							
	Totals		19-61	7-36	15-20	6	37	43	30	60	10	18	2	3	200
3FG	W 1st Half: 3-16 18.8%	2nc		-32 31.3 20 20.0 -9 77.8	% Gan	ne: 1 ne: 1 ne: 1	7-36	19	.1% 9.4% 6.0%						eadball ebounds 4
Tech Atte Dixo Keite Doh	tials: Tim Daley, Erika Herriman Inical fouls: Iowa-None. UNI-Ne ndance: 3502 n (UI) fouls out with 4:29 rem el (UNI) fouls out with 2:59 rem nalek (UNI) fouls out with 0:26	one aini mai 5.4	ng in 2nd ning in 2n remaining	half d half in 2nd ha	alf								! <i>E</i>		6
Sco Iow	re by periods 1s			otal 57			Poin		In Paint	Of T/		2nd hano	Fa e Bre		Bench
UNI	2			50			IOW	A	28 22	21)	3		4	21 32
UNI 22 9 4 2 32 Last FG - IOWA 2nd-01:45, UNI 2nd-01:03. Largest lead - IOWA by 13 2nd-17:16, UNI by 1 1st-18:55.															
Official Basketball Box Score – Game Totals – Final Statistics Boston College vs Jowa 11/29/13 5:00 PM CST at Hard Rock Resort (Riviera Maya, Mexico)															
60	ston College 68 • 3-3		Total	3-Ptr		Ret	oun	ds							
##	Player			FG-FGA	FT-FTA		Def		PF	тр	А	то	Blk	Stl	Min
21	Kristen Doherty	f	5-16	1-4	5-6	1	3	4	4	16	4	4	0	2	37
44	Kat Cooper	f	1-3	0-1	1-3	0	6	6	1	3	2	4	0	1	22
45 11	Katie Zenevitch Nicole Boudreau	f	2-5 3-8	0-1 1-4	0-0 2-3	2	2	4	4	4	1	1	1	0	25 24

21	Relater Donercy		5 10	1 7	50	-	5	-		10	-	-	0	2	57
44	Kat Cooper	f	1-3	0-1	1-3	0	6	6	1	3	2	4	0	1	22
45	Katie Zenevitch	f	2-5	0-1	0-0	2	2	4	4	4	1	1	1	0	25
11	Nicole Boudreau	g	3-8	1-4	2-3	0	2	2	3	9	1	0	0	2	24
15	Lauren Engeln	g	4-8	1-1	2-2	0	1	1	3	11	4	3	0	0	31
13	Alexa Coulombe		1-2	0-0	0-1	2	2	4	1	2	0	0	1	0	15
22	Emilee Daley		1-2	1-2	0-0	1	0	1	2	3	0	1	0	0	8
23	Kelly Hughes		6-9	5-6	1-2	2	3	5	3	18	2	1	0	2	31
32	Victoria Lesko		1-1	0-0	0-0	0	0	0	2	2	0	1	0	1	7
	Team					3	2	5				1			
	Totals		24-54	9-19	11-17	11	21	32	23	68	14	16	2	8	200
FC	i % 1st Half: 13-25 52.0%	200	i half: 11	-29 37 0	9% Gan	ne: 2	4-54	44	4%						Deadball
	% 1st Half: 5-8 62.5%		half: 4			ne:									ebounds
FT	% 1st Half: 3-5 60.0%	2nd	i half: 8-	12 66.7	% Gan	ne: 1	1-17	64	.7%						3,1
.	va 78 • 7-1														
10	wa 78 • 7-1		Total	3-Ptr		Dek	oun	d							
##	Player				FT-FTA				PF	тр	A	то	Blk	C+I	Min
51	Doolittle, Bethany	с	7-11	0-0	1-2	0	3	3	3	15	3	2	1	1	30
21	Dixon, Melissa	q	6-16	5-13	0-0	1	1	2	2	17	5	2	0	0	32
21	Logic, Samantha	g	3-9	1-4	3-4	1	3	4	1	10	6	4	0	3	38
	Taylor, Theairra		3-9	1-4	3-4	3	2	5	3	10	4	2	0	0	28
23 25	Peschel, Kali	g	3-6	1-3	8-8	1	1	2	2	15	2	2	0	0	34
		g	1-2	0-1	1-1	0	1	2	2	15	0	0	0	0	34
01	Kastanek, Alexa		2-5	0-1	2-2	2	5	7	2	6	2	3	0	1	24
02	Disterhoft, Ally		1-3	0-1	0-1	2	2	3	2	2	2	1	0	0	10
03	Till, Claire		0-0		0-1	0	2	0	2	2	1	1	0	0	10
33	Reynolds, Kathryn		0-0	0-0	0-0	2	2	4	0	0	0	U	0	0	1
_	Team Totals		26-58	8-25	18-21		20	31	17	78	23	14	1	-	200
	Totals		20-58	8-25	18-21	111	20	21	11/	/8	23	14	1	S	200
	i % 1st Half: 13-33 39.4%		i half: 13			ne: 2									Deadball
	% 1st Half: 4-15 26.7%		half: 4			ne: 1			.0%					R	ebounds 2,2
F1	% 1st Half: 6-8 75.0%	200	half: 12	-13 92.3	3% Gan	ne: 1	8-21	85	.7%						2,2
Offic	ials: Brian Hall, Angie Enlun	d, Kir	n Thebo												
Tech	inical fouls: Boston College-			ne.										_	•
	ndance: 934									6	а	11			X
	3 Triple Crown Sports Cancu	n Cha	illenge							-					
May	an Tournament														
Sco	re by periods	1st		otal					In	0		2nd		ast	
Bos	ton College	34		58			Point BC	s	Paint 20	T/ 1		Chanc 7	e Br	eak 5	Bench 25
Iow	a	36	42 7	78			IOW.	A	20	1		15		2	11
Last FG - BC 2nd-00:21, IOWA 2nd-00:49. Score tied - 4 times. Largest lead - BC by 5 2nd-13:07, IOWA by 10 2nd-00:12. Lead changed - 8 times.															
Largest leau - bc by 5 2nu-15:07, TOWA by 10 2nd-00:12. Lead changed - 8 times.															



Season Box Scores

Official Basketball Box Score Game Totals Final Statistics Iowa vs UNCW 11/30/13 7:30 PM CST at Hard Rock Resort (Riviera Maya, Mexico)	Official Basketball Box Score - Game Totals Final Statistics Syracuse vs Iowa 12/5/13 6 p.m. at Carver-Hawkeye Arena - Iowa City, Iowa
Iowa 102 • 8-1	Syracuse 91 • 8-1
$\begin{array}{c c c c c c c c c c c c c c c c c c c $	$\begin{array}{c c c c c c c c c c c c c c c c c c c $
FG % 1st Half: 13-23 53.1% 2nd half: 20-33 60.6% Game: 37-65 56.9% Deadball 3FG % 1st Half: 3-9 33.3% 2nd half: 6-13 46.2% Game: 9-22 40.9% Rebounds FT % 1st Half: 13-14 92.2% 2.04.9% T 1	FG % 1st Half: 17-38 44.7% 2nd half: 18-35 51.4% Game: 35-73 47.9% Deadball 3FG % 1st Half: 6-14 42.9% 2nd half: 4-16 25.0% Game: 10-30 33.3% Rebounds FT % 1st Half: 7-8 87.5% A10 half: 4-11 36.4% Game: 11-19 57.9% 4
UNCW 65 • 1-7	Iowa 97 • 9-1
$\begin{array}{c c c c c c c c c c c c c c c c c c c $	$\begin{array}{c c c c c c c c c c c c c c c c c c c $
Moticial Basketball Box Score Game Totals Final Statistics Idaho State vs Iowa 12/7/13 2 pm at Carver-Hawkeye Arena - Iowa City, Iowa	
$\begin{array}{c c c c c c c c c c c c c c c c c c c $	
Total 3-Ptr Rebounds ## Player FG-FGA FG-FGA FT-FTA Off Def Tot PF TP A TO Blk Stl Min	
$ \begin{array}{c c c c c c c c c c c c c c c c c c c $	
FG % 1st Half: 15-29 51.7% 2nd half: 16-26 61.5% Game: 31-55 56.4% Deadball 3FG % 1st Half: 7-18 38.9% 2nd half: 10-16 62.5% Game: 17-34 50.0% Rebounds FT % 1st Half: 7-12 33.3% 2nd half: 9-13 69.2% Game: 52.5 64.9% 3	
F1 % 1st Hait: J-12 Ss.3% Znd hait: 9-13 69/2% Game: 16-25 64.0% 3 Officials: Beverly Roberts, Dawn Marsh, Katie Lukanich Technical fouls: Idab State-Hone. Jowa-None. 5 Attendance: 3168 Fould Out: *31 A 2:21 2nd 5	
Score by periods 1st 2nd Total In Off 2nd Fast Idaho State 29 18 47 Points Paint T/O Chance Bench Iowa 44 51 95 10WA 16 22 12 10 28	

Score tied - 1 time. Lead changed - 2 times.



Last FG - ISU 2nd-01:19, IOWA 2nd-00:25. Largest lead - ISU by 1 1st-17:22, IOWA by 50 2nd-00:25.





Overall Stats



IOWA WOMENS BASKETBALL Iowa Combined Team Statistics (as of Dec 07, 2013) All games



					Total		3-Poi	nt	F-Thro	W	I	Rebou	inds									
##	Player	gp-gs	min	avg	fg-fga	fg%	3fg-fga	3fg%	ft-fta	ft%	off	def	tot	avg	pf	dq	а	to	blk	stl	pts	avg
21	Dixon, Melissa	11-11	316	28.7	54-139	.388	35-101	.347	33-36	.917	2	23	25	2.3	34	1	31	21	0	15	176	16.0
51	Doolittle, Bethany	11-11	298	27.1	70-115	.609	0-0	.000	18-28	.643	20	43	63	5.7	30	1	15	15	29	17	158	14.4
22	Logic, Samantha	11-11	347	31.5	49-107	.458	12-33	.364	38-47	.809	10	48	58	5.3	21	0	74	41	4	21	148	13.5
02	Disterhoft, Ally	11-0	279	25.4	43-79	.544	10-20	.500	30-40	.750	22	50	72	6.5	25	1	17	19	4	10	126	11.5
23	Taylor, Theairra	11-11	279	25.4	38-87	.437	13-35	.371	21-33	.636	13	37	50	4.5	25	1	38	22	5	15	110	10.0
25	Peschel, Kali	11-11	288	26.2	23-66	.348	5-25	.200	34-44	.773	29	43	72	6.5	30	1	19	14	4	7	85	7.7
01	Kastanek, Alexa	11-0	144	13.1	17-49	.347	8-27	.296	9-15	.600	2	14	16	1.5	17	0	16	13	1	7	51	4.6
03	Till, Claire	11-0	185	16.8	13-35	.371	2-10	.200	12-26	.462	22	24	46	4.2	26	1	12	10	5	5	40	3.6
33	Reynolds, Kathryn	7-0	60	8.6	8-17	.471	5-13	.385	2-2	1.000	0	2	2	0.3	3	0	4	1	0	0	23	3.3
40	Schneden, Hailey	5-0	29	5.8	3-5	.600	0-0	.000	2-4	.500	1	3	4	0.8	4	0	2	1	2	1	8	1.6
	Team										18	27	45					2				
	Total	11	2225		318-699	.455	90-264	.341	199-275	.724	139	314	453	41.2	215	6	228	159	54	98	925	84.1
	Opponents	11	2225		243-683	.356	63-233	.270	164-236	.695	156	286	442	40.2	248	-	145	191	26	78	713	64.8

TEAM STATISTICS	IOWA	OPP		Date	Opponent		Score
SCORING	925	713	٨	11/8/13	UC RIVERSIDE	W	70-56
Points per game	84.1	64.8	٨	11/10/13	DAYTON	Wot	97-93
Scoring margin	+19.3	-		11/13/13	ARKANSAS-PINE BLUFF	W	76-38
FIELD GOALS-ATT	318-699	243-683		11/17/13	STONY BROOK	W	78-40
Field goal pct	.455	.356		11/20/13	at Colorado	L	87-90
3 POINT FG-ATT	90-264	63-233		11/24/13	at UNI	W	67-60
3-point FG pct	.341	.270		11/28/13	vs USC	W	78-65
3-pt FG made per game	8.2	5.7		11/29/13	vs Boston College	W	78-68
FREE THROWS-ATT	199-275	164-236		11/30/13	vs UNCW	W	102-65
Free throw pct	.724	.695		12/5/13	SYRACUSE	W	97-91
F-Throws made per game	18.1	14.9		12/7/13	IDAHO STATE	W	95-47
REBOUNDS	453	442					
Rebounds per game	41.2	40.2	٨	= Hawkeye C	Challenge		
Rebounding margin	+1.0	-	*	= Conference	e game		
ASSISTS	228	145			0		
Assists per game	20.7	13.2					
TURNOVERS	159	191					
Turnovers per game	14.5	17.4					
Turnover margin	+2.9	-					
Assist/turnover ratio	1.4	0.8					
STEALS	98	78					
Steals per game	8.9	7.1					
BLOCKS	54	26					
Blocks per game	4.9	2.4					
ATTENDANCE	19303	9378					
Home games-Avg/Game	6-3217	2-3502					

3-792

-

Score by Periods	1st	2nd	ОТ	Totals
lowa	447	471	7	925
Opponents	361	349	3	713

Neutral site-Avg/Game