

28 Bowl Games

11 Big Ten Championships

22 Consensus All-Americans

14 CFB Hall of Fame Inductees

IOWA OFFENSE

WR4	T. Smith, 9 J. Smith
LT 52	Myers, 73 Ward
LG79	Welsh, 78 Daniels
C63	Blythe, 58 Simmons
RG 65	Walsh, 76 Ferguson
RT64	Croston, 69 Render
TE80	Krieger Coble, 46 Kittle/87 Duzey
WR89	VandeBerg, 83 McCarron
WR17	Hillyer, 83 McCarron
QB16	Beathard, 8 Wiegers
RB25	Wadley/29 Daniels, Jr., 32 Mitchell, Jr.
FB42	Plewa, 38 Cox

IOWA DEFENSE

IOWA DEFENS	<u>E</u>
DE34	Meier, 96 Nelson
DT 67	Johnson, 56 Ekakitie
DT99	Bazata, 61 Terlouw
DE 40	Hesse, 49 Spears
OLB 44	Niemann, 41 Bower
MLB 43	Jewell, 39 Perry
WLB 36	Fisher, 31 Mends/48 Hockaday
LC13	Mabin, 28 Fleming
SS19	Taylor, 12 Gair
FS 27	Lomax, 37 Snyder
RC 14	King, 7 Draper/15 Jackson
PT16	Kidd, 1 Koehn
PK1	Koehn, 91 Recinos

TIME & PLACE - - 2:30 p.m. (CT), Saturday, Nov. 2, Memorial Stadium (52,929), Bloomington, Indiana.

<u>TICKETS</u> - - Tickets are available through the Indiana athletics office, http://bit.lv/1PZtPvc

<u>RADIO</u> -- (Originating Network): Learfield Communications with a network of over 40 stations. Gary Dolphin and Ed Podolak call the action, with sideline reporter Rob Brooks. KRUI (89.7 FM), the UI student radio station, and on Sirius channel 81 and XM channel 81 on satellite radio.

<u>TELEVISION</u> - - The game will be televised by ESPN. The announcers are Mike Patrick, Ed Cunningham and Dr. Jerry Punch.

THE RECORDS - - Iowa is 8-0, 4-0, with wins over Illinois State (31-14), at Iowa State (31-17), Pittsburgh (27-24), North Texas (62-16), at Wisconsin (10-6), Illinois (29-20), at Northwestern (40-10) and Maryland (31-15).

Indiana (4-4, 0-4) won its first four games of the season over Southern Illinois (48-47), Florida International (36-22), Western Kentucky (38-35) and Wake Forest (31-24). The Hoosiers have lost to Ohio State (34-27), Penn State (29-7), Rutgers (55-52) and Michigan State (52-26).

INDIANA OFFENSE

WR4	Jones, 15 Westbrook
LT78	Spriggs, 62 Knight
LG76	Martin, 71 Baker
C50	Reed, 65 Rogers
RG67	Feeney, 70 Bailey
RT77	Camiel, 57 Gardner/75 Herron
WR1	Cobbs, 80 Thornton III
WR87	Paige, 38 Graham
TE85	Cooper, 88 Corsaro, 81 Fuchs
QB7	Sudfeld, 18 Cameron, 9 Boudreau
RB8	Howard, 34 Redding, 21 Wilson

INDIANA DEFENSE

II IDIMI WA DEL	
DT98	Latham, 47 McCray III, 58 Dougherty
NT99	Rayner/93 Green III, 74 Hoff
DE56	Mangieri, 53 Heffern, 91 Robinson
LB33	Shaw, 49 Gooch, 35 Sykes
SLB41	Newton, 29 Fletcher/4 Covington
MLB2	Simmons, 43 Willis, Jr.
WLB44	Oliver, 8 Scales
LC16	Fant, 7 Bach, 3 Green
SS9	Crawford, 19 Fields, 20 Cook
FS30	Dutra, 26 Walton, 25 Swann
RC14	Brown, Jr., 18 Padmore
PT36	Toth, 86 Gedeon
PK92	Oakes, 90 Del Grosso

THE SERIES - - lowa holds a 43-28-4 advantage in the series that began with a 13-6 lowa victory in 1912. lowa has won five of the last six meetings. The Hawkeyes are 19-18-1 all-time against the Hoosiers in Bloomington. Indiana won, 24-21, the last time the Hawkeyes visited Bloomington in 2012, while lowa won at Indiana in 2010 (18-13).

<u>COACHING RECORDS</u> - - Kirk Ferentz is in his 20th year as a college head coach and his 17th year as lowa's head coach. His career record is 135-106 and he is 123-85 at lowa. He ranks eighth in the Big Ten Conference in coaching victories.

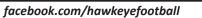
Kevin Wilson is in his fifth season as a college head coach, all at Indiana. His record is 18-38.

NEXT GAME - - lowa returns home to host Minnesota on Nov. 14 (7 p.m., BTN), and Purdue (Nov. 21, TBA). Indiana hosts Michigan (3:30 p.m. ET, TBA).



28 Bowl Games 11 Big Ten Championships 22 Consensus All-Americans 14 CFB Hall of Fame Inductees

Offense							
PosNo.		Name	Ht.	Wt.	Yr.	Н	Iometown (Previous School)
SE 4	***	Tevaun Smith ^	6-2	205	Sr.	Т	oronto, Canada (Kent School, Conn.)
9		Jerminic Smith ^	6-1	180	Fr.	G	Garland, Texas (South Garland)
LT 52	*	Boone Myers	6-5	300	So.	V	Vebster City, Iowa (Webster City)
73	*	Ryan Ward	6-5	290	Jr.	H	Homer Glen, Ill. (Providence Catholic)
LG 79	*	Sean Welsh	6-3	288	So.		Springboro, Ohio (Springboro)
78		James Daniels ^	6-4	285	Fr.	V	Varren, Ohio (Harding)
C 63	***	Austin Blythe	6-3	290	Sr.		Villiamsburg, Iowa (Williamsburg)
58	*	Eric Simmons	6-2	295	Sr.	N	Madrid, Iowa (Iowa Western CC)
RG 65	***	Jordan Walsh	6-4	290	Sr.	G	Glendale Heights, Ill. (Glenbard West)
76		Dalton Ferguson	6-4	307	#Fr.		Solon, Iowa (Solon)
RT 64	*	Cole Croston	6-5	295	Jr.		Sergeant Bluff, Iowa (Sergeant Bluff-Luton)
69		Keagan Render	6-4	305	#Fr.		ndianola, Iowa (Indianola)
TE 80	***	Henry Krieger Coble	6-4	250	Sr.		Mount Pleasant, Iowa (Mount Pleasant)
46	**	George Kittle	6-4	235	Jr.		Norman, Okla. (Norman)
OR 87	***	Jake Duzey	6-4	248	Sr.		roy, Mich. (Athens)
WR89	**	Matt VandeBerg ^	6-1	185	Jr.		Brandon, S.D. (Brandon Valley)
83	**	Riley McCarron	5-9	186	Jr.		Oubuque, Iowa (Wahlert)
WR 17	***	Jacob Hillyer	6-4	212	Sr.		Somerset, Texas (Somerset)
83	**	Riley McCarron	5-9	186	Jr.		Dubuque, Iowa (Wahlert)
QB16	**	C.J. Beathard	6-2	209	Jr.		ranklin, Tenn. (Battle Ground Academy)
8		Tyler Wiegers	6-4	222	#Fr.		ake Orion, Mich. (Detroit Country Day)
RB 25		Akrum Wadley	5-11	185	So.		Newark, N.J. (Weequahic)
OR 29		LeShun Daniels, Jr.	6-0	225	Jr.		Varren, Ohio (Harding)
32		Derrick Mitchell, Jr.	6-1	212	So.		it. Louis, Mo. (Vashon)
FB 42	**	Macon Plewa	6-2	244	Sr.		Franklin, Wis. (Franklin)
38	*	Adam Cox	5-11	234	Sr.		Chana, III. (Stillman Valley)
PK 1	*	Marshall Koehn	6-0	200	Sr.		Solon, Iowa (Solon)
91		Miguel Recinos	6-1	180	#Fr.		Mason City, Iowa (Mason City)
31		Miguel Recillos	0-1	100	#F1.	- 11	viasori City, iowa (iviasori City)
<u>Defense</u>							
PosNo.		Name	Ht.	Wt.	Yr.		Iometown (Previous School)
LE34	**	Nate Meier ^	6-2	252	Sr.		abor, Iowa (Fremont-Mills)
96		Matt Nelson	6-8	270	#Fr.		Cedar Rapids, Iowa (Xavier)
LT 67	*	Jaleel Johnson	6-4	310	Jr.		
56		Faith Ekakitie	6-3	290	Jr. Jr.		ombard, Ill. (Montini Catholic) Brampton, Ontario (Lake Forest Acad.)
RT 99		Nathan Bazata	6-2	284	So.		Howells, Neb. (Howells-Dodge)
61		Kyle Terlouw	6-4	288	Jr.		fully, Iowa (Iowa Central CC)
		• .					
RE 40		Parker Hesse	6-3	240	#Fr.		Vaukon, Iowa (Waukon)
49	*	Melvin Spears	6-2	268	Sr.		Allen, Texas (Allen)
OLB 44	*	Ben Niemann ^	6-3	225	So.		Sycamore, III. (Sycamore)
41	*	Bo Bower	6-1	228	So.		Vest Branch, Iowa (West Branch)
MLB 43	***	Josey Jewell	6-2	230	So.		Decorah, Iowa (Decorah)
39	***	Travis Perry	6-3	234	Sr.		Jrbandale, Iowa (Urbandale)
WLB 36	***	Cole Fisher	6-2	236	Sr.		Omaha, Neb. (Millard North)
31		Aaron Mends	6-0	212	#Fr.		(ansas City, Mo. (Winnetonka)
OR 48	Ψ.	Jack Hockaday ^	6-1	215	Fr.		orsyth, III. (Maroa-Forsyth)
LC 13	*	Greg Mabin	6-2	200	Jr.		tt. Lauderdale, Fla. (Calvery Christian Academy)
28		Maurice Fleming	6-0	205	Jr.		Chicago, Ill. (Curie Metropolitan)
SS19	*	Miles Taylor ^	6-0	195	So.		ilver Spring, Md. (Gonzaga College)
12		Anthony Gair	6-2	210	Jr.		Plano, Texas (Prestonwood Christian)
FS27	***	Jordan Lomax	5-10	205	Sr.		Jpper Marlboro, Md. (DeMatha Catholic)
37	dede	Brandon Snyder	6-1	210	#Fr.		archwood, Iowa (West Lyon)
RC 14	**	Desmond King ^	5-11	200	Jr.		Detroit, Mich. (East English Village)
7	***	Sean Draper ^	6-0	190	Sr.		Cleveland, Ohio (Glenville)
OR 15		Josh Jackson	6-1	185	Fr.		Corinth, Texas (Lake Dallas)
PT 16		Dillon Kidd	6-2	215	Sr.		Deerfield Beach, Fla. (El Camino CC)
1	*	Marshall Koehn	6-0	200	Sr.	S	Solon, Iowa (Solon)
Punt Returns:	1./	Dosmand King		Kiekett i	Returns:	1 /	Dosmand King
i unit neturns.	14 83	Desmond King Riley McCarron		RICKUII I	vetui iis.	14 83	Desmond King Riley McCarron
	55	cy modalion				55	ey modulon
Deep Snaps:	97	Tyler Kluver		Holder:		16	Dillon Kidd
•	96	Matt Nelson				8	Tyler Wiegers
	J.						



* - - Letters won

^ - - Redshirt year still available

- - Indicates redshirt freshman



IOWA RESULTS/SCHEDULE 8-0, 4-0 BIG TEN

9/5	Illinois State	W, 31-14
9/12	at Iowa State	W, 31-17
9/19	Pittsburgh	W, 27-24
9/26	North Texas	W, 62-16
10/3	at #18/19 Wisconsin	* W, 10-6
10/10	Illinois*	W, 29-20
10/17	at #20/21 N'western	* W, 40-10
10/31	Maryland*	W, 31-15
11/7	at Indiana*	2:30 p.m./ESPN
11/14	Minnesota*	7 p.m.
11/21	Purdue*	TBA
11/27	at Nebraska*	TBA

INDIANA RESULTS/SCHEDULE 4-4, 0-4 BIG TEN

* Big Ten Conference game

9/5	Southern Illinois	W, 48-47
9/12	Florida International	W, 36-22
9/19	Western Kentucky	W, 38-35
9/26	at Wake Forest	W, 31-24
10/3	Ohio State *	L, 27-34
10/10	at Penn State*	L, 7-29
10/17	Rutgers *	L, 52-55
10/24	at Michigan State*	L, 26-52
11/7	lowa *	2:30 p.m./ESPN
11/14	Michigan *	TBA
11/21	at Maryland*	TBA
11/28	at Purdue*	TBA
* Big Ter	n Conference game	

IOWA COACHES GAME DAY LOCATION

OFFENSE

Greg Davis (booth) Offensive Coordinator/QB's
Brian Ferentz (field) Run Game Coordinator/OL
Chris White (field) RB's/Special Teams
Bobby Kennedy (field) Wide Receivers
Broderick Binns (booth) GA/Defense
Tyler Anderson (booth) GA/Defense

DEFENSE

Phil Parker (field)	Def. Coordinator/DB's
Seth Wallace (filed)	Recruit. Coord./CB's
Reese Morgan (field)	Defensive Line
Jim Reid (booth)	Linebackers
LeVar Woods (field)	TE's/Special Teams
A.J. Haase (booth)	GA/Offense

GAME #8: #10/11 IOWA at INDIANA



IOWA HAWKEYES

Record: 8-0, 4-0 Ranking: No. 10 (AP) Ranking: No. 11 (*USA Today*) Head Coach: Kirk Ferentz Alma Mater: Connecticut Overall Record: 135-106 (20 yrs) Record at Iowa: 123-85 (17 yrs)



INDIANA HOOSIERS

Record: 0-4, 4-4
Ranking: NR (AP)
Ranking: NR (USA Today)
Head Coach: Kevin Wilson
Alma Mater: North Carolina
Overall Record: 18-38 (5 yrs)
Record at Indiana: 18-38 (5 yrs)

THE SETTING

Date: Saturday, Nov. 7, 2015 **Location:** Bloomington, Indiana **Stadium:** Memorial Stadium (52,929)

Surface: Field Turf Kickoff: 2:30 p.m. Series: Iowa leads, 43-28-4

Tickets: <u>hawkeyesports.com</u>; 1-800-IA-HAWKS

TV: ESPN

Mike Patrick, play-by-play Ed Cunningham, analyst Dr. Jerry Punch, reporter

Radio: Hawkeye Radio Network & KRUI Radio

Gary Dolphin, play-by-play Ed Podolak, color analyst Rob Brooks, sideline reporter

Live Audio: hawkeyesports.com (Hawkeye All-Access)

Live Stats: hawkeyesports.com

Twitter: @ThelowaHawkeyes / @IowaFBLive Satellite Radio: Sirius Channel 81; XM Channel 81



- The Hawkeyes are 8-0 for the first time since 2009, the second time under Kirk Ferentz, and the second time in school history. Iowa started 9-0 in 2009, its best start in school history.
- lowa is in the FBS top 10 in rush defense (5), scoring defense (6), turnover margin (6), total defense (7), defensive scoring (7), red zone defense (8), and time of possession (10).
- lowa has two road wins over ranked opponents (Wisconsin and Northwestern) for the first time since 2002 (at No. 12 Penn State, 42-35; at No. 8 Michigan, 34-9). Alabama is the only other school with two road wins over ranked opponents this season.
- lowa leads the Big Ten and ranks sixth in the country with a plus-10 turnover margin. lowa has scored 71 points off turnovers, and leads the Big Ten with 12 interceptions.
- The Hawkeyes are the only team in the country to allow just one rushing touchdown.

 The Hawkeyes yield an average of 85.8 rushing yards per game, second best in the Big

 Ten and fifth nationally.
- Junior QB C.J. Beathard is the first quarterback in school history to win his first nine career starts. He is 4-0 on the road, 5-0 at home, and 5-0 in the Big Ten.
- Junior DB Desmond King leads the Big Ten and is tied for the NCAA lead with seven interceptions. He is one interception from tying the school record (Lou King, 1981; Nile Kinnick, 1939).
- lowa is ranked 10th in the AP Poll. It is the Hawkeyes' highest appearance in the AP Poll since being ranked ninth on Sept. 12, 2010.
- lowa is 4-0 in the Big Ten for the third time under Kirk Ferentz. lowa opened 4-0 in the Big Ten in 2009 (5-0) and 2002 (8-0).
- lowa ranks third in the Big Ten with 12 scrimmage plays of 40-plus yards. The Hawkeyes had 12 scrimmage plays of 40-plus yards all of last season, and 13 such plays in 2012 and 2013 combined.

GENERAL INFORMATION

Location: Iowa City, Iowa

Founded: 1847
Enrollment: 31,065
President: Bruce Harreld
Director of Athletics: Gary Barta

Conference: Big Ten (West Division)

Nickname: Hawkeyes Mascot: Herky

Colors: Black and Gold (PMS 116) First Year of Football: 1889 All-Time Record: 621-541-39 All-Time Bowl Record: 14-13-1 National Champions: 1921, '56, '58, '60

STADIUM INFORMATION

Stadium: Kinnick Stadium

Opened: 1929 **Capacity:** 70,585

Playing Surface: Field Turf All-Time Record: 274-177-15

TEAM INFORMATION

Basic Offense: Multiple Basic Defense: 4-3 Lettermen Returning:

38 (20 offense, 15 defense, 3 specialists)

Letterman Lost:

20 (10 offense, 9 defense, 1 specialist) Starters Returning/Lost: 14/10

UI ATHLETIC COMMUNICATIONS

Office: (319) 335-9411

Director (Contact): Steve Roe

E-Mail: steven-roe@uiowa.edu
Associate (Secondary Contact): Matt Weitzel
E-Mail: matthew-weitzel@uiowa.edu

Assistant: Chris Brewer

E-Mail: ... christopher-brewer@uiowa.edu

Assistant: James Allan

E-Mail: james-allan@uiowa.edu **Administrative Assistant:** Erika Driessen **E-Mail:** erika-driessen@uiowa.edu

Mailing Address:

S300 Carver-Hawkeye Arena Iowa City, IA 52242-1020

FOLLOW THE #HAWKEYES

Hawkeye fans join the twitter conversation during each game by following @lowaFBLive and @ThelowaHawkeyes. Also, fans are encouraged to include #Hawkeyes in your tweets. Get insider information about the Iowa football team at @HawkeyeFootball.

THE SERIES

lowa holds a 43-28-4 advantage in the series that began with a 13-6 lowa victory in 1912. lowa has won five of the last six meetings.

The Hawkeyes are 19-18-1 all-time against the Hoosiers in Bloomington. Indiana won, 24-21, the last time the Hawkeyes visited Bloomington in 2012. Here are the results:

11/09/12	W	13-6	*10/12/68	L	34-38
*11/08/13	W	60-0	11/08/69	W	28-17
10/02/20	W	17-7	*11/07/70	W	42-13
*11/12/21	W	41-0	*11/13/71	L	7-14
*10/17/31	Т	0-0	11/18/72	L	8-16
10/15/32	L	0-12	10/18/75	W	20-10
11/03/34	Т	0-0	*10/16/76	L	7-14
*11/02/35	Т	6-6	*11/05/77	L	21-24
10/31/36	L	6-13	11/11/78	L	14-34
*11/13/37	L	0-3	*9/08/79	L	26-30
11/12/38	L	3-7	9/13/80	W	16-7
*10/07/39	W	32-29	*10/10/81	W	42-28
10/19/40	L	6-10	10/09/82	W	24-20
*11/01/41	W	13-7	*10/29/83	W	49-3
10/24/42	W	14-13	10/27/84	W	24-20
*10/16/43	Т	7-7	*10/31/87	W	29-21
10/28/44	L	0-32	10/29/88	L	34-45
*10/20/45	L	20-52	*11/09/91	W	38-21
10/19/46	W	13-0	11/07/92	W	14-0
*10/11/47	W	27-14	10/09/93	L	10-16
10/02/48	L	0-7	*10/08/94	L	20-27
*10/15/49	W	35-9	*10/14/95	W	22-13
10/07/50	L	7-20	10/12/96	W	31-10
10/04/52	L	13-20	*10/25/97	W	62-0
*10/24/53	W	19-13	10/17/98	L	7-14
10/23/54	W	27-14	*10/23/99	L	31-38
*10/08/55	W	20-6	9/30/00	L	33-45
9/29/56	W	27-0	*10/20/01	W	42-28
10/12/57	W	47-7	10/19/02	W	24-8
*10/11/58	W	34-13	*10/15/05	W	38-21
*10/14/61	W	27-8	10/14/06	L	28-31
10/13/62	W	14-10	*9/29/07	L	20-38
*10/12/63	W	37-26	10/11/08	W	45-9
10/10/64	W	21-20	*10/31/09	W	42-24
10/30/65	L	17-21	11/06/10	W	18-13
*10/29/66	W	20-19	*10/22/11	W	45-24
10/14/67	L	17-21	11/3/12	L	21-24
			*10/11/14	W	45-29

^{* - -} at Iowa City

IOWA/INDIANA NOTES

- Iowa averages 32.6 points per game, fifth best in the Big Ten. Indiana allows 37.2 points per game, more than any other Big Ten team.
- Indiana leads the Big Ten in total offense (467.6 yards per game). Iowa ranks third in total defense, allowing 287.6 yards per game.
- Indiana leads the Big Ten with 287 yards passing per game. Iowa leads the Big Ten with 12 interceptions.
- The Hawkeyes have 24 sacks, fifth best in the conference. Indiana has allowed the fewest sacks in the Big Ten (10).



INDIANA

29

13

39-316

116

7-21-3

60-432

9-44.8

3-0

9-110

24:40

IOWA

45

22

44-207

219

21-32-0

76-426

8-40.9

0-0

4-30

35:20

BIG TEN STANDINGS WEST DIVISION Big Ten <u>Overall</u> Pct. Team Pct. **IOWA** 4-0 1.000 8-0 1.000 4-1 Wisconsin .800 7-2 .778 Northwestern 2-2 .500 6-2 .750 Illinois .250 4-4 .500 1-3 .250 Minnesota 1-3 4-4 .500 Purdue 1-3 .250 2-6 .250 Nebraska 1-4 .200 3-6 .333 **EAST DIVISION** Pct. Big Ten Pct. <u>Overall</u> <u>Team</u> Ohio State 4-0 1.000 8-0 1.000 Michigan St. 4-0 1.000 8-0 1.000 Penn State 4-1 .800 7-2 .778

THIS WEEK IN THE BIG TEN

.750

.200

.000

.000

6-2

3-5

2-6

4-4

.750

.375

.250

.500

Saturday, November 7

Michigan

Maryland

Rutgers

Indiana

Penn State at Northwestern, 11 a.m. (ESPNU) Illinois at Purdue, 11 a.m. (BTN)

IOWA at Indiana, 2:30 p.m. (ESPN)

3-1

1-4

0 - 4

0 - 4

Wisconsin at Maryland, 2:30 p.m. (BTN) Rutgers at Michigan, 2:30 p.m. (BTN) Michigan State at Nebraska, 6 p.m. (ESPN) Minnesota at Ohio State, 7 p.m. (ABC)

	NATIONAL RANKINGS						
AP Poll			USA	Today Poll			
Nov.	1		Nov.	1			
1.	Ohio State		1.	Ohio State			
2.	Baylor			Baylor			
3.	Clemson		3.	TCU			
4.	LSU		4.				
5.	TCU		5.	Clemson			
6.	Michigan State		6.	Michigan State			
7.	Alabama		7.				
8.	Notre Dame		8.	Stanford			
9.	Stanford		9.	Notre Dame			
10.	IOWA		10.	Oklahoma State			
11.	Florida		11.	IOWA			
12.	Oklahoma State		12.	Florida			
13.	Utah		13.	Oklahoma			
14.	Oklahoma		14.	Utah			
15.	Memphis		15.	Florida State			
16.	Michigan		16.	Memphis			
17.	Florida State		17.	Michigan			
18.	Houston		18.	Houston			
19.	Ole Miss		19.	Ole Miss			
20.	Toledo			Toledo			
21.	North Carolina		21.	North Carolina			
22.	UCLA		22.	UCLA			
23.	Temple		23.	Temple			
24.	Mississippi State		24.	Texas A&M			
25.	Texas A&M		25.	Mississippi State			

- Indiana Coach Kevin Wilson was on the staff at Northwestern for three years (1999-2001), with Iowa winning 2-of-3 meetings with the Wildcats in those seasons.
- Indiana co-defensive coordinator William Inge played DE for the Hawkeyes from 1993-96.

LAST MEETING: Oct. 11, 2014, Kinnick Stadium, Iowa City, Iowa

Iowa scored 38 points in the first half en route to a 45-29 victory over Indiana at Kinnick Stadium. Six different Hawkeyes accounted for the 45-point outburst.

The Hawkeye offense totaled 426 yards of offense, while the defense collected three interceptions and forced eight three-and-outs.

Score

First Downs

Rushes-Yds.

Passing Yds.

Passes (C-A-I)

Total Offense

Fumbles-Lost

Penalties-Yards

Time of Possession

Punts-Avg.

lowa scored 28 first-quarter points. QB Jake Rudock connected with TE Jake Duzey (12 yards), and hit WR Damond Powell for a season-long 72 yard scoring play. Jonathan Parker scored on a 60-yard rush, and CB Desmond King returned an interception 35 yards.

The Hoosiers closed to within 28-21 on a 13-yard pass play from QB Nate Sudfeld to Nick Stoner and a 45-yard scoring run by Tevin Coleman, his second of the game; he had an 83-yard scoring run in the first period.

Iowa closed the half with a 22-yard Marshall

Koehn field goal and a 1-yard touchdown run by Mark Weisman as time expired. The Hawkeyes led 38-21 at halftime.

Weisman crossed the goal line a second time from one yard out to extend lowa's advantage to 45-21 with 13:17 left in the fourth period. Indiana's Coleman added a 69-yard scoring run -- his third touchdown of the game -- to close the scoring.

lowa totaled 207 rushing yards, led by Weisman's 89 yards and two scores on 25 carries. Parker rushed three times for 58 yards and a score. WR Tevaun Smith led Iowa receivers with four catches for 69 yards.

Sudfeld completed 4-of-9 passes for 85 yards and one interception before exiting the game due to injury in the second quarter. Coleman rushed for a game-high 219 yards on 15 attempts and three scores to lead the Hoosiers.

Nate Meier amassed a career-high 10 tackles. Bo Bower and Jordan Lomax also had interceptions.

POWER OF 3

Three different Hawkeyes have rushed for over 100 yards in a game this season: Jordan Canzeri (4x), and LeShun Daniels and Akrum Wadley once each. The last time the Hawkeyes had three different players rush for over 100 yards in a game in the same season was 2005: Albert Young (8x), and Shonn Greene and Damian Sims once each.

The Hawkeyes had three different running backs (Daniels, Wadley, Mitchell) score their first half touchdowns in the win over Maryland.

The Hawkeyes also have three receivers with 100-yard receiving games: Matt VandeBerg (1), Tevaun Smith (1), and Jerminic Smith (1). It is the first time since 1995 three different Hawkeyes recorded 100-yard receiving games: Tim Dwight (2x), Demo Odems (1), Scott Slutzker (1).

collegep ressbox. Com SINCE 2005 EVERYTHING BUT THE PRE-GAME MEAL

<u>collegepressbox.com</u> is the official media website for Big Ten Conference football. Access and download weekly game notes, quotes, statistics, media guides, headshots, logos and more for the conference and each of its member schools. Login information will be distributed to accredited media, or you can apply for a password by sending an e-mail to <u>password@collegepressbox.com</u>.



THE SERIES: BY THE NUMBERS

Series Record: Iowa leads, 43-28-4 at Bloomington - Iowa leads, 19-18-1

Current Streak: Iowa -- 1

Last Iowa Win: 2014 (45-29 in Iowa City)
Last Indiana Win: 2012 (24-21 in Bloomington)
Largest Margin in UI Victory: 62-0 (1997)
Largest Margin in Indiana Victory: 32-0 (1944);

2-20 (1945)

STATISTICAL COMPARISON

	IOWA	IND
Record	8-0	4-4
Scoring Average	32.6	33.1
Scoring Defense	15.3	37.3
Rushing Yards	201.38	180.63
Passing Yards	203.8	287.0
Total Offense	405.1	467.6
Rushing Defense	85.75	166.50
Passing Defense	201.9	342.1
Total Defense	287.6	508.6
Punt Return Average	12.92	10.57
KO Return Average	22.54	19.16
Turnover Margin	1.25	0.75

PRONUNCIATION GUIDE

PRONUNCIAIT	ON GOIDE
Head Coach Kirk Ferentz	FAIR-ints
Nathan Bazata	BUDGET-uh
C. J. Beathard	BETH-urd
Austin Blythe	BLYTH
Jordan Canzeri	can-ZEAR-ee
LeShun Daniels, Jr.	Luh-SEAN
Jake Duzey	DFW-zee
Faith Ekakitie	ee-KACK-uh-tee
Adrian Falconer	FAI CON-ir
Steve Ferentz	
Daniel Coffee	CAFF
Angelo Garbutt	
Jako Gorvaso	JIR-voss
Jake Gervase Brant Gressel	JIV-A022
Parker Hesse	пезз-ее
Jacob Hillyer	HILL-yir
Justin Jinning	IOLIV
Marcel Joly	JOLLY
Connor Keane	KEEN
Tyler Kluver	CLUE-vir
Marshall Koehn	KANE
Tyler Kluver Marshall Koehn Henry Krieger Coble	KRAG-ir CO-bull
Drake Kulick	KOO-IICK
Jordan Lomax	LOW-max
Greg Mabin	MAY-bin
Nate Meier	MYER
Ben Niemann	KNEE-mun
Emmaneul OgwoMichael Ojemudia	OUG-woo
Michael Ojemudia	oh-jay-MOO-dee-uh
Jaineer Outsey	Juli-Willin OO 1-see
Peter Pekar	PEE-kar
Macon PlewaColten Rastetter	PLEV-uh
Colten Rastetter	RASS-tet-ir
ivilguei Recinos	muh-GEL ray-SEE-nos
Brady Reiff	REEF
Jerminic Smith	jir-muh-NEEK
Tavaun Smith	tae-VOHN
Jackson Subbert	SUE-birt
kyle leflouw	TOR-lauw
Omar Truitt	TRUE-it
Nate Vejvoda	vuh-VO-duh
Akrum Wadley	ACK-rum
Brett Waechter	WAX-tir
Tyler Wiegers	WEE-girs
Jon Wisnieski	

WE'LL GO FIRST

lowa received the opening kickoff in seven of eight games this season, and has outscored its opponents 43-13 in the first quarter.

In 17 seasons as Iowa's head coach, Kirk Ferentz and the Hawkeyes received the opening kickoff in 169-of-208 games (102-67). Iowa has started the game on defense in 39-of-208 games under Ferentz (21-18).

THE FOURTH QUARTER

QB C.J. Beathard and the Hawkeyes' rush defense have dominated the fourth quarter in 2015. Iowa's rush defense, the No. 2 defense in the conference, has yielded 148 total rushing yards in the fourth quarter this season.

Beathard is 19-of-27 passing for 250 yards and one touchdown. He has also rushed 11 times for 28 yards and one touchdown in the fourth quarter this season. He has engineered game-winning drives in the fourth quarter two times this season (Iowa State and Pitt). He was 4-of-4 for 46 yards and a touchdown against Iowa State, and he rushed for 27 yards on three carries to set up K Marshall Koehn's 57-yard game winning field goal against Pitt.

In lowa's last nine games, including the 2015 TaxSlayer Bowl, Beathard's fourth quarter numbers include 26-of-34 passing for 345 yards and three touchdowns, and 13 carries for 66 yards and one touchdown. Beathard did not play in the fourth quarter against North Texas.

IT'S IOWA AND EVERYONE ELSE

The Hawkeyes are the only team in the country to allow just one rushing touchdown. Iowa yields an average of 85.8 rushing yards per game, second best in the Big Ten and fifth nationally.

- lowa limits its opponents to 2.8 yards per carry -- fifth best in the country.
- Iowa has held six of eight opponents to under 100 yards rushing.

6 THE OTHER WAY

lowa leads the Big Ten and with 12 interceptions. The Hawkeyes have returned three interceptions for touchdowns (Josey Jewell, 34; Bo Bower, 88; Desmond King, 88). The 88-yard interception returns by Bower and King tie for the seventh longest interception returns in school history. Iowa ranks seventh in the country with three defensive scores this season.

lowa has at least one interception return for a touchdown in each of the last eight seasons, and 13 of the last 15 seasons.

MAKING HISTORY

For the first time in school history, Iowa had a different running back rush for 200 yards in consecutive games (Akrum Wadley at Northwestern and Jordan Canzeri vs. Illinois). Wadley recorded career highs in carries (26), rushing yards (204), and touchdowns (4) against the Wildcats on Oct. 17. Canzeri amassed 256 yards rushing on a school-record 43 attempts against the Fighting Illini on Oct. 10.

The feat is the first time an FBS school had two different running backs eclipse 200 yards rushing in a game since 1996.

SHINING AT AWARDS SEASON

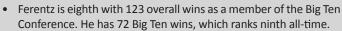
lowa has been honored with five Big Ten weekly awards this season. QB C.J. Beathard earned the offensive award following Iowa's win at Iowa State, PK Marshall Koehn was the special teams winner following Iowa's last-second victory over Pittsburgh, DB Desmond King earned co-defensive honors for his play in Iowa's win at Wisconsin, RB Jordan Canzeri earned the offensive honor for his play in a win over Illinois, and RB Akrum Wadley earned the offensive honor following Iowa's road win at Northwestern.

lowa's three offensive award winners are the most for the program since 2002, when QB Brad Banks was recognized three times and TE Dallas Clark was honored once. The last time three different offensive players earned weekly conference honors was 1997 (Tavian Banks, Tim Dwight, and Rob Thein).

HEAD COACH KIRK FERENTZ

Kirk Ferentz (pronounced FAIR-rintz, rhymes with parents) is in his 17th season as head football coach at lowa and the dean of Big Ten Conference football coaches. His latest contract extension runs through the 2020 season.

- Named Big Ten Conference Coach of the Year in 2002, 2004 and 2009, joining Hayden Fry, Bo Schembechler and Joe Paterno as the only three-time recipients.
- Guided Iowa to Big Ten titles in 2002 and 2004.



- Named the 2002 Associated Press and Walter Camp National Coach of the Year and AFCA Regional Coach of the Year.
- lowa has made two BCS bowl appearances, including a 24-14 win in the 2010 FedEx Orange Bowl.
- Iowa has played in seven January bowl games with four January bowl victories (2004 Outback Bowl, 2005 Capital One Bowl, 2009 Outback Bowl and 2010 FedEx Orange Bowl).
- Iowa has posted a 114-64 (.640) overall mark and a 67-46 (.593)
 Big Ten record since 2001. Ferentz has placed in the top one-half of the conference nine times, including Big Ten titles in 2002 and 2004, and a second-place finish in 2009.
- At Iowa, Ferentz holds an overall record of 123-85 (.591) and a 72-60 (.545) mark in Big Ten games. In his 19th season as a college head coach, he holds a career mark of 135-106 (.560). He had an overall record of 12-21 at Maine from 1990-92.
- The only Division I head coach to coach three sons at the same college. Brian, in his fourth season as lowa's offensive line coach, was a Hawkeye letterman from 2003-05. James was a three-year starter on the Hawkeye offensive line before graduating in May, 2013. Steven is an offensive lineman in his fourth season.

FERENTZ COACHING RECORD AT IOWA (17 YEARS)

YEAR	OVERALL	(PCT)	BIG TEN	(PCT)	BOWL
2015	8-0	1.000	4-0	1.000	
2014	7-6	.538	4-4	.500	TaxSlayer
2013	8-5	.615	5-3	.625	Outback
2012	4-8	.333	2-6	.250	
2011	7-6	.538	4-4	.500	Insight
2010	8-5	.615	4-4	.500	Insight
2009	11-2	.846	6-2	.750	Orange
2008	9-4	.692	5-3	.625	Outback
2007	6-6	.500	4-4	.500	
2006	6-7	.462	2-6	.250	Alamo
2005	7-5	.583	5-3	.625	Outback
2004	10-2	.833	7-1	.875	Capital One
2003	10-3	.769	5-3	.625	Outback
2002	11-2	.846	8-0	1.000	Orange
2001	7-5	.583	4-4	.500	Alamo
2000	3-9	.250	3-5	.375	
1999	1-10	.091	0-8	.000	
Overall	123-85	.591	72-60	.545	

FERENTZ MOVES UP IN VICTORIES

Head coach Kirk Ferentz has 123 wins as a member of the Big Ten Conference, eighth all-time. Ferentz has 72 Big Ten wins, tying Duffy Daugherty (Michigan State) for eighth all-time.

Only eight coaches rank in the top 10 in both categories: overall wins as a member of the Big Ten, and conference wins. The others include Woody Hayes (OSU), Amos Alonzo Stagg (CHI), Bo Schembechler (MICH), Hayden Fry (IOWA), Robert Zuppke (ILL), Lloyd Carr (MICH), and Barry Alvarez (WIS).

Ferentz also has six bowl wins as a member of the Big Ten, tying Fry and Carr for No. 2 all-time. Only Alvarez has more (9).

IOWA PROGRAM NOTES

- The Hawkeyes have earned bowl eligibility in 14 of the last 15 seasons.
- Iowa earned Big Ten Conference championships in 2002 and 2004 and placed second in 2009. Iowa (8-0, 2002) is one of four Big Ten teams to post a perfect mark in conference play since 1998 (BCS era).
- Iowa has ranked in the top 10 in the final Associated Press and CNN/USA Today coaches polls four times since 2002, including a ranking of seventh in both polls at the conclusion of the 2009 season. Iowa ranked eighth in 2002, 2003 and 2004 and the Hawkeyes were also 20th in 2008.
- Since 1936 when the first AP poll was released, Iowa has appeared the poll 302 times, the fifth highest total in the Big Ten (Ohio State, Michigan, Wisconsin, and MSU). Iowa has been the top-ranked team in the country 11 times.
- lowa established a school record with 11 wins in 2002 (11-2) and matched that record in 2009. In 2009, lowa started 9-0 and won 10 regular season games for just the fourth time in school history.
- lowa won 10 or more games in three consecutive years (2002-04) for the first time in school history.
- Kirk Ferentz has been named Big Ten Coach of the Year three times (2002, 2004 & 2009) and he was named National Coach of the Year in 2002. Ferentz joins Michigan's Bo Schembechler (four), Iowa's Hayden Fry (three) and Penn State's Joe Paterno (three) as the only coaches to be honored in more than two seasons.
- Iowa has had national award winners in: Robert Gallery (2003
 Outland, Top Lineman); Brad Banks (2002 Davey O'Brien, Top
 Quarterback; 2002 Associated Press National Player of the Year);
 Dallas Clark (2002 Mackey, Top Tight End); Nate Kaeding (2002
 Groza, Top Kicker); Shonn Greene (2008 Doak Walker, Top Running Back); Brandon Scherff (2014 Outland, Top Lineman).
- Iowa's football record in the 2000 decade was 80-45 (.640), a record that ranks as the best decade in Iowa football history, based on total wins. Iowa posted a record of 77-40-4 (.652) during the 1980's and the Hawkeyes were 62-53-2 (.538) in the 1990's.
- Part of the Hawkeyes' long term success is due to the stability in the program. lowa has had just two head coaches since 1979. Hayden Fry took over prior to the 1979 season and coached through the 1998 season, posting a record of 143-89-6. Current coach Kirk Ferentz replaced Fry, leading the program for the 17th season. Ferentz also served as lowa's offensive line coach from 1981-89 under Fry.



HAWKEYE FOOTBALL BY THE NUMBERS

100	Ferentz became the 12th coach to
	win 100 games at a Big Ten school
	(at MSU, 19-16 2OT, 10/13/12)
62	Calvin Jones' retired number, one
	of two in school history
60	NFL Draft picks under Kirk Ferentz
33	Hawkeyes who have played
	in the Super Bowl
32	Former Hawkeyes active in the NFL
28	Bowl games (14-13-1)
26	All-America honors under Ferentz
24	Heisman Trophy winner (1939)
	Nile Kinnick's retired number
24	Players have combined to earn
	Academic All-America honors
	on 44 occasions under Ferentz
23	Consensus All-Americans
	(eight under Kirk Ferentz)
22	Times finished a season ranked
14	Bowl wins, CFB Hall of Famers
14	First or second round NFL
	draft picks under Kirk Ferentz
11	Big Ten Championships
9	Former players recognized on Kinnick
	Stadium Wall of Honor
6	Bowl wins under Kirk Ferentz
6	Players under Ferentz who
	have won national awards
4	Four times finished the year ranked
	in top 10 over the past 12 seasons
3	Kirk Ferentz has been named B1G
	Coach of the Year
2	Twice won 11 games under
	Kirk Ferentz (2002 & 2009)
1	Only one Iowa coach ranks above
	Kirk Ferentz in career wins,
	Hayden Fry (143)
0	Did not lose a B1G game in

ON THE AVERAGE

2002, one of only five B1G teams

DOWN	PLAYS	AVG.
First Down	252	5.9
Second Down	185	6.2
Third Down	116	4.9
Fourth Down	9	5.3

IOWA BY QUARTERS

QUARTER	IOWA	OPPONENTS
First	43	13
Second	99	44
Third	48	22
Fourth	71	43
OT	0	0

POINTS OFF TURNOVERS

	T/O Gained	Pts Scored
Iowa	19	71
Opponents	9	30

FERENTZ SECOND IN LONGEVITY

Kirk Ferentz is in his 17th season as Iowa's head football coach and ranks second in longevity among FBS head coaches. Ferentz is first among Big Ten coaches and nationally ranks behind Virginia Tech's Frank Beamer (28), who will retire at the end of the 2015 season. Ferentz is tied for second with Bob Stoops of Oklahoma.

FIRST TIME STARTERS

The Hawkeyes have used 14 first time starters: RB LeShun Daniels, Jr., LT Boone Myers, DT Nathan Bazata, DT Jaleel Johnson, LB Cole Fisher, LB Ben Niemann, SS Miles Taylor, TE Jameer Outsey, DE Parker Hesse, WR Riley McCarron, LT Cole Croston, WR Jerminic Smith, LG James Daniels, and RB Akrum Wadley.

REMOVE THE REDSHIRT

Four true freshmen have played in 2015. OL James Daniels, WR Jerminic Smith, and WR Adrian Falconer all saw action in the season opener. LB Jack Hockaday saw his first action Week 7 at Northwestern.

Smith started at Wisconsin, becoming the first Iowa freshman to start at wide receiver since Matt VandeBerg started two games in 2013. Daniels made his first career start at Northwestern, becoming the first true freshman to start on the offensive line since Bryan Bulaga in 2007. Daniels joined the Iowa program last spring and participated in spring practice.

QB C.J. BEATHARD (JR., 6-2, 209)

Career Games Played/Starts: 22/9

Junior QB C.J. Beathard is the first quarterback in school history to win his first nine career starts.

Beathard ranks fifth in the Big Ten in total offense with 1,778 yards. He has 1,598 yards passing, and his 180 rushing yards rank third among Big Ten quarterbacks (J.T. Barrett, OSU; Tommy Armstrong, Nebraska).

- Undefeated in nine career starts (Purdue, 2014; all eight games this season). Numbers include 143-of-247 passing for 1,843 yards, 10 touchdowns, and four interceptions, and 209 yards rushing with three rushing touchdowns.
- Has won his first nine career starts, a record that includes a 4-0 mark on the road, a 5-0 mark at home, and a 5-0 mark in the Big Ten.
- Earned Co-Big Ten Offensive Player of the Week honors after helping lead Iowa to a 14-point triumph at Iowa State. Beathard totaled 292 yards (215 passing and 77 rushing) against the Cyclones.

RB LeSHUN DANIELS, JR. (JR., 6-0, 225)

Career Games Played/Starts: 18/2

Junior RB LeShun Daniels started the first two weeks of the season, but has seen limited action since leaving the Iowa State game due to injury. Daniels did not play in Week's 6 or 7, but returned in Week 8 and ran for 60 yards on 13 carries against Maryland.

Daniels in 3-2-1:

- Set career highs in carries (26), rushing yards (123), and longest rush (27) in his first career start against Illinois State on Sept. 5. It was his first career 100-yard game.
- Entered the season with 184 rushing yards in 12 games. Has 293 rushing yards in six games this season.
- He was Iowa's eighth different opening day starting running back since 2007.

RB AKRUM WADLEY (SO., 5-11, 185)

Career Games Played/Starts: 13/1

Sophomore RB Akrum Wadley made his first career start Week 8 against Maryland. He is the third different Hawkeye to start at running back this season (LeShun Daniels and Jordan Canzeri). Wadley was named Big Ten Offensive Player of the Week by the conference and College Sports Madness following Iowa's 40-10 win at No. 20 Northwestern in Week 7.



WEEKLY FOOTBALL PRESS CONFERENCE

lowa head coach Kirk Ferentz holds his weekly press conferences every Tuesday throughout the season.

The press conferences are held in the All-American Room of the Hansen Football Performance Center. Coach Ferentz addresses the media at 1:15 p.m. (CT). Player interviews are 11 a.m. each Tuesday in the front foyer of the HFPC.

Media need to submit their player interview requests to Steve Roe, via e-mail, by 9 a.m. each Sunday. True freshmen are not available for interviews.

Media can access video highlights of Ferentz's weekly press conference via the UI Drop Box. Contact the Iowa Athletic Communications office for login information.

All press conferences can be viewed on the official world wide web site of the lowa Athletic Department at hawkeyesports.com (subscription service). Each press conference is archived.

WEEKLY TELECONFERENCES

The Big Ten coaches teleconferences are held each Tuesday. The teleconference begins at 11 a.m. (CT) and each coach is available for eight minutes. To participate on the teleconference, media members should dial 1-866-392-7674. Contact the Big Ten office at 847-696-1010 for the weekly passcode. All times listed below are CT:

11:00 a.m. Pat Fitzgerald, Northwestern

11:08 a.m. Jim Harbaugh, Michigan

11:16 a.m. Paul Chryst, Wisconsin

11:24 a.m. Mike Riley, Nebraska

11:32 a.m. Mark Dantonio, Michigan State

11:40 a.m Kirk Ferentz, Iowa

11:48 a.m. Jerry Kill, Minnesota

11:56 a.m. Kyle Flood, Rutgers

12:04 p.m. Bill Cubit, Illinois

12:12 p.m. Randy Edsall, Maryland

12:20 p.m. Darrell Hazell, Purdue

12:28 p.m. James Franklin, Penn State

12:36 p.m. Urban Meyer, Ohio State

12:44 p.m. – Kevin Wilson, Indiana

HAWKEYE INJURY UPDATES

- Drew Ott -- out for the season (ACL)
- Jordan Canzeri -- day-to-day
- Ike Boettger -- day-to-day

- Set career highs in carries (26), and rushing yards (204) against Northwestern in Week 7.
- Tied school record with four rushing touchdowns against Northwestern in Week 7.
- His 204 rushing yards against Northwestern ties for the 14th best single game total in school history.

RB JORDAN CANZERI (SR., 5-9, 192)

Career Games Played/Starts: 35/6

Senior RB Jordan Canzeri did not play Week 8 against Maryland. He left the Northwestern game in Week 7 in the first quarter due to injury and did not return.

Canzeri tied a school record with four rushing touchdowns in Week 4 against North Texas. He has 10 touchdowns this season, nine rushing and one receiving.

Canzeri leads Iowa in rushing yards (698) and ranks third in receptions (17). His 891 all-purpose yards rank sixth in the conference.

- Set a single-game school record for attempts (43) and rushed for 256 yards, the third highest single-game output in school history, against Illinois in Week 6. He was named Big Ten Offensive Player of the Week by the Big Ten Conference and College Sports Madness. The 43 rushes are an FBS single-game high, and the 256 rushing yards rank fifth among all FBS running backs this season.
- Six career 100-yard rushing games, including four this season.
- Third on the team with 17 receptions. He has record at least one reception in 10 straight games played.

OL AUSTIN BLYTHE (SR., 6-3, 290)

Career Games Played/Started: 44/43

Senior C Austin Blythe is the veteran on an offensive line that rotates three sophomores and a true freshman. He has started 43 games for lowa, more than any other active Hawkeye, since debuting as lowa's starting RG as a redshirt freshman in the 2012 season opener.

- 39 consecutive starts on the offensive line.
- lowa's opening day starting center for three straight years.
- Rimington and Outland Trophy Watch Lists.

WR JERMINIC SMITH (FR., 6-1, 180)

Career Games Played/Started: 7/2

True freshman WR Jerminic Smith made his first career start at Wisconsin in Week 5 but recorded no statistics. He cracked the lineup again against Illinois in Week 6 and became the first true freshman under Kirk Ferentz to have a 100-yard receiving game. Smith had four receptions for 118 yards, all in the first half of the win over Illinois.

- Has five receptions this season, four have resulted in first downs.
- His 118 receiving yards against Illinois are the most by a Hawkeye since TE Jake Duzey in 2013 (138 vs. Ohio State). It was the highest receiving yards total by a wide receiver since Derrell Johnson-Koulianos had 119 receiving yards against Northwestern in 2007.
- Started against Wisconsin and Illinois in place of injured WR Tevaun Smith (no relation).

FS JORDAN LOMAX (SR., 5-10, 205)

Career Games Played/Starts: 41/21

Senior FS Jordan Lomax ranks fourth on the team with 48 tackles. He has one of Iowa's Big Ten best 12 interceptions.

- He has started 20 of Iowa's last 21 games.
- 10 tackles against Pitt were one shy of matching his career high (11), set at Maryland in 2014
- Saw action in 11 games as a true freshman before redshirting in 2012 with shoulder injury.

	IOWA CTATICT	ıcc		
	IOWA STATIST	ICS		
Player	Category	Stats	Big Ten	NCAA
Jordan Canzeri	Rushing	99.71	4th	35th
C.J. Beathard	Passing	199.8	7th	68th
C.J. Beathard	Total Offense	222.3	5th	64th
Nate Meier	Sacks	6.5	6th	T-19th
Drew Ott	Sacks	5.0	T-11th	T-49th
Nathan Bazata	Kicks/Punts Blocked	1	T-4th	T-15th
Aaron Mends	Kicks/Punts Blocked	1	T-4th	T-15th
Marshall Koehn	Field Goal Pct.	78.6	6th	T-42nd
Desmond King	Kickoff Returns	22.54	7th	71st
Desmond King	Interceptions	7	1st	T-1st
Team Statistics				
KO Coverage	24.28	14th		112th
Fewest Yards Penalized	409	T-5th		T-50th
PAT Kicking	90.9	12th		113th
Fewest Penalties/Game	5.5	T-5th		T-37th
Passing Defense	201.9	7th		41st
Fourth Down Conversion		3rd		T-22nd
Third Down Conversions	43.48	4th		T-35th
Time of Possession	33:12	3rd		11th
Passing Offense	203.8	11th		89th
QB Sacks Allowed	16	T-11th		T-61st
First Downs Allowed	138	5th		22nd
First Downs Gained	168	6th		T-69th
Pass Efficiency	134.70	6th		54th
Turnovers Lost	9	3rd		T-21st
Total Defense	287.6	3rd		7th
Rushing Defense	85.75	2nd		5th
Total Offense	405.1	6th		65th
Interceptions	12	1st		T-11th
Kick/Punts Blocked	2	T-4th		T-22nd
Pass Efficiency Defense	104.12	5th		14th
Third Down Defense	33.61	7th		36th
Rushing Offense	201.38	2nd		33rd
Scoring Offense	32.6	5th		T-48th
Scoring Defense	15.3	4th		6th
Tackles for Loss Allowed	45.0	9th		T-43rd
Field Goal Pct.	78.6	6th		T-43rd
KO Returns	22.54	6th		42nd
QB Sacks	24	5th		T-15th
Passes Defended	44	T-2nd		T-19th
Punting Avg.	42.78	4th		39th
Red Zone Defense	70.59	2nd		8th
Kickoff Avg.	63.36	4th		25th
Tackles for Loss	45.0	14th		T-82nd
Turnover Margin	1.25	T-1st		T-6th
Fumbles Forced	8	4th		T-34th
Red Zone Offense	88.33	T-6th		T-69th
Turnovers Gained	19	1st		T-7th
Fourth Down Defense	45.45	9th		T-53rd
Punt Returns	12.92	2nd		25th
Fumbles Lost	6	T-9th		T-69th
Punt Return Defense	10.40	9th		92nd
Fumbles Recovered	6	T-3rd		T-22nd

2017 IOWA SCHEDULE CHANGE

lowa's football schedule for 2017 has a change in a home date. The Hawkeyes will host Penn State on Saturday, Sept. 23. That game was previously scheduled for Oct. 14, which will now serve as an open date for the Hawkeyes.

CB DESMOND KING (JR., 5-11, 190)

Career Games Played/Starts: 34/33

Junior CB Desmond King recorded his seventh interception of the season against Maryland in Week 8. He returned the interception 88 yards for his second career touchdown. He is the first Hawkeye to have seven interceptions in single season since Kerry Burt in 1987.

King was named Big Ten Conference Co-Defensive Player of the Week and Jim Thorpe national Player of the Week after recording a pair of interceptions at Wisconsin. He is one of 16 semifinalists for the Jim Thorpe Award, given annually to the best defensive back in football.

Five of his seven interceptions this season have resulted in lowa scores (3 TDs, 2 FG).

- Seven interceptions lead the Big Ten and tie for the NCAA lead (Shawun Lurry, Northern Illinois). The last Hawkeye to lead the Big Ten in interceptions was Tyler Sash in 2009 (6).
- His next interception will tie the single-season school record (Lou King, 1981; Nile Kinnick 1939).
- King is lowa' primary kick and punt returner. He averages 12.9 yards per punt return, No. 3 in the league. He totaled 180 return yards against North Texas (71 punt and 109 kickoff), becoming the fourth Big Ten player in the last 20 seasons with 100-plus kickoff return yards and 70-plus punt return yards in a single game.

DE DREW OTT (SR., 6-4, 272)

Career Games Played/Started: 46/29

Senior DE Drew Ott is out for the season after suffering a torn ACL against Illinois in Week 6. He recorded one sack and two tackles-for-loss before leaving the game with an injury.

Ott left the Iowa State game in Week 2 with an injury and saw limited snaps Week 3 against Pitt. Ott's streak of 15 consecutive starts at defensive end ended Week 3 vs. Pitt.

Ott recorded three tackles in the win at Wisconsin, including 2.5 tackles for loss and a QB sack. He forced a fumble in the second quarter that led to an Iowa field goal.

Ott recorded two sacks for a loss of 20 yards and forced one fumble in Iowa's season opener. His two sacks against Illinois State are the first time a Hawkeye collected multiple sacks in a season-opener since Mitch King had a pair in 2007. Ott led the team and tied for third in the Big Ten with 8.0 sacks in 2014. He had two tackles, one sack (7 yards), and two quarterback hurries against Pitt in 2014.

- Had five sacks and 7.5 TFL before season ending injury in Week 6.
- One of 11 players on Big Ten Players to Watch List.
- Picked up a deflected punt against Nebraska in 2014 and returned it 12 yards for his first career touchdown.

INSTANT REPLAY

Listed below are all the plays that have been reviewed in an lowa game in 2015.

Game (Rvs) Reviewed Play (Confirmed/Reversed)

Illinois State	No Reviews
Iowa State	3 Reviews (2/1)
Pittsburgh	3 Reviews (2/1)
North Texas	1 Review (1/0)
Wisconsin	1 Review (1/0)
Illinois	2 Reviews (2/0)
Northwestern	2 Reviews (2/0)
Maryland	0 Reviews
Indiana	
Minnesota	
Purdue	
Nebraska	

IOWA IN OVERTIME

lowa holds a 6-3 record in overtime games. Iowa won its first overtime contest, defeating Penn State 26-23 on Nov. 4, 2000, in State College, Pa. The Hawkeyes are 2-2 in single overtime, 3-0 in double overtime and 1-1 in triple overtime. Iowa is 2-1 in overtime in Kinnick Stadium and 4-2 in overtime road games. Following are Iowa's overtime games:

Date	Result	OT's	Opponent
11/4/00	W, 26-23	Double	at Penn State
9/28/02	W, 42-35	Single	at Penn State
10/22/05	L, 23-20	Single	vs. Michigan
9/09/06	W, 20-13	Triple	at Syracuse
10/27/07	W, 34-27	Double	vs. Michigan St.
11/14/09	L, 27-24	Single	at Ohio State
9/10/11	L, 44-41	Triple	at Iowa State
10/13/12	W, 19-16	Double	at Michigan St.
10/26/13	W, 17-10	Single	vs. Northwestern

CONSECUTIVE GAMES, NOT SHUTOUT

	<u> </u>	
School	Games	Last Shutout
Ohio State	260	Nov. 20, 1993
	(28-0 at Michigan)	
Nebraska	238	Sept. 21, 1996
	(26-0 at Arizona State)	
IOWA	176	Oct. 14, 2000
	(31-0 at Illinois)	
Michigan S	tate 174	Oct. 21, 2000
	(14-0 at Michigan)	
Indiana	167	Oct. 14, 2000
	(58-0 at Michigan)	
Penn State	165	Oct. 6, 2001
	(20-0 vs. Michigan)	
Purdue	24	Nov. 2, 2013
	(56-0 vs. Ohio State)	
Michigan	18	Sept. 6, 2014
	(31-0 at Notre Dame)	
Rutgers	13	Nov. 1, 2014
	(37-0 vs. Wisconsin)	
Wisconsin	10	Dec. 6, 2014
	(59-0 vs. Ohio State)	
Minnesota	3	Oct. 3, 2015
(⁽ 27-0 at Northwestern)	
Maryland	3	Oct. 3, 2015
	(28-0 vs. Michigan)	
Northwest	ern 2	Oct. 10, 2015
	(38-0 at Michgain)	
Illinois	0	Oct. 31, 2015
	(39-0 at Penn State)	

WR TEVAUN SMITH (SR., 6-2, 205)

Career Games Played/Starts: 41/18

Senior WR Tevaun Smith returned to the starting lineup Week 8 against Maryland and had two catches for 35 yards. Smith missed the first two weeks of the Big Ten season after suffering an injury Week 4 against North Texas. His 1,207 career receiving yards rank 30th in program history.

- His 19.3 yards per catch rank third in the Big Ten and 22nd nationally.
- 11 of his 14 catches have resulted in a first down, including two touchdowns (14, 81).
- Recorded his first career 100-yard receiving game in Week 4 against North Texas. Smith had four catches for a career-high 115 yards, including a career-best 81-yard touchdown reception.

WR MATT VANDEBERG (JR., 6-1, 185)

Career Games Played/Starts: 31/10

Junior WR Matt VandeBerg has a career-high 44 receptions this season. He had 22 career receptions entering the season. VandeBerg had more catches through the first three games of the season (22) than any player in the Kirk Ferentz era (since 1999). Kevin Kasper had 21 receptions through the first three games of 2000, and Kevonte Martin-Manley, the school's all-time leader in receptions, had 19 catches through three games in 2013 and 2014.

- Leads Iowa and ranks fifth in the Big Ten with 44 receptions.
- Has six or more receptions in five games this season. Career best entering the season
 was five.
- Set career highs with nine receptions and 114 receiving yards in Iowa's 31-17 win at Iowa State on Sept. 12.

DE NATE MEIER (SR., 6-2, 252)

Career Games Played/Starts: 35/21

Senior Nate Meier leads the team and ranks sixth in the Big Ten with 6.5 sacks. Meier entered 2015 with three career sacks. His 49 tackles rank third on the team.

- Has not missed a start since the 2014 season opener (21 consecutive games).
- Meier and fellow defensive end Drew Ott were two of seven true freshmen to see action in 2012.
- One of three Hawkeye defensive linemen to play 8-man football in high school (Drew Ott, Nathan Bazata).

LB COLE FISHER (SR., 6-2, 236)

Career Games Played/Starts: 39/8

Senior LB Cole Fisher leads Iowa and ties for eighth in the Big Ten with 67 tackles. He has started every game this season (his first eight career starts).

- Has been lowa's leading tackler in five games (Illinois State, Pitt, North Texas, Wisconsin, and Northwestern).
- Recorded a career-high 14 tackles against Wisconsin in Iowa's Big Ten opener.
- Has 2.5 sacks, 4.5 tackles-for-loss, and two pass break-ups. Entered senior season with zero sacks, TFL, or break-ups.

P DILLON KIDD (SR., 6-2, 215)

Senior P Dillon Kidd shared punting duties in 2014, averaging 38.5 yards per punt. In near full-time duty in 2015 (Marshall Koehn has four of Iowa's 36 punts) Kidd is averaging 43.7 yards on 32 punts.

- Ranks fourth in the Big Ten and 30th nationally averaging 43.7 yards per punt.
- 64-yard punt against Pitt is a career long.
- 13 punts have been downed inside the 20, including three last week versus Maryland, and 10 have been 50 yards or better.

HAWKEYES UNDER FERENTZ

Overall	123-85
vs. ranked teams	
vs. unranked teams	
vs. Big Ten teams	
vs. Big Ten teams (home)	
vs. Big Ten teams (away)	
When rushing for 150 yards or more	
When rushing for 200 yards or more	
When passing for 250 yards or more	
When passing for 300 yards or more	
When lowa player rushes for 100 yards	
When opponent has 100-yard rusher	
When opponent has 300-yard passer	
When scoring 30 points or more	66-7
When scoring 20 points or more	90-37
When opponent scores 25 points or more	13-54
When holding opponent to 10 pts or less	47-1
When Iowa scores first	92-28
When Iowa leads at halftime	97-19
When Iowa trails at halftime	19-63
When game is tied at halftime	6-3
When Iowa leads after 3 quarters	.101-15
When Iowa trails after 3 quarters	14-66
When game is tied after 3 quarters	7-4
Games decided by 11 points or more	71-30
Games decided by 10 points or less	
Games decided by 7 points or less	
Games decided by 3 points or less	
When Iowa has a positive turnover margin .	
When opponent has a positive turnover margin	
When the turnover margin is equal	
When returning a punt/kickoff for a score	
Overtime games	
When temperature is 50 degrees or above.	
When temperature is below 50 degrees	
When temperature is over 90 degrees	
When raining:	11-7

BIG TEN COACHING WINS

	Coach, Team	Wins	Seasons	Years
1.	Woody Hayes, OSU	153	28	1951-78
2.	Bo Schembechler, MICH	143	21	1969-89
3.	Amos Alonzo Stagg, CHI	115	37	1896-32
4.	Hayden Fry, IOWA	96	20	1979-98
5.	Joe Paterno, PSU	95	19	1993-11
6.	Lloyd Carr, MICH	81	13	1995-07
7.	Robert Zuppke, ILL	76	29	1913-41
8.	Duffy Daugherty, MSU	72	19	1954-72
	Kirk Ferentz, IOWA	72	16	1999-pr.
10.	John Cooper	70	13	1988-00

2015 IOWA LEADERSHIP GROUP

This group helps formulate policies and enters into team decision-making matters regarding the program.

OL	Austin Blythe, Sr.
RB	Jordan Canzeri, S
DL	Darian Cooper, Si

DL Darian Cooper, Sr FB Adam Cox, Sr.

TE Jake Duzey, Sr.

WR Jacob Hillyer, Sr. K Marshall Koehn, Sr.

DB Jordan Lomax, Sr.

DE Nate Meier, Sr. DE Drew Ott, Sr.

DE Drew Ott, Sr. LB Travis Perry, Sr.

FB Macon Plewa, Sr. WR Tevaun Smith, Sr.

QB C.J. Breathard, Jr. RB LeShun Danies, Jr.

LB Josey Jewell, So.

K MARSHALL KOEHN (SR., 6-0, 200)

Senior K Marshall Koehn has 25 touchbacks, the third highest total in the conference. Koehn also dabbles in the punt game, rugby-style. He has punted four times for an average of 46.5 yards per punt. Two of his four punts have been downed inside the opponent's 10-yard line.

He was named Big Ten Special Teams Player of the Week following his game-winning 57-yard field goal against Pitt on Sept. 19.

- Has made 11-of-14 field goal attempts, and 6-of-7 from 40-plus yards this season.
- Hit a career-long 57 yard field goal as time expired to defeat Pitt, 27-24, on Sept. 19. It
 is the second longest field goal in school history (Tim Douglas, 1998) and ties a Kinnick
 Stadium record (Lee Pistor, Arizona, 1977). He has kicked two of Iowa's nine longest
 field goals in school history -- both coming against Pitt (52 at Pitt in 2014 and 57 vs. Pitt
 in 2015).
- Has 136 career points. He is the 36th player in program history with 100 career points and ranks 19th in career scoring.

THE KICK

Marshall Koehn kicked a 57-yard field goal as time expired to defeat Pitt, 27-24, on Sept. 19. The game-winning field goal was the second longest in school history and tied the Kinnick Stadium record (Arizona's Lee Pistor in 1977).

After Pitt tied the game, 24-24, with 0:52 left in the fourth quarter, Iowa DB Desmond King picked up a squib kick at the 3-yard line and returned it 27 yards to the Iowa 30. QB C.J. Beathard picked up two rushing first downs to move the ball into Pitt territory, and after a pair of sideline routes to WR Tevaun Smith fell incomplete, Beathard scrambled for eight yards to the Pitt 39-yard line. Iowa then used its final timeout to stop the clock with two seconds left.

On fourth-and-2, Pitt called a timeout to freeze Koehn. Koehn let a kick sail anyway, but it landed far short of the goal post. On the next attempt, Dillon Kidd placed a snap from Tyler Kluver on the Pitt 47-yard line, and Koehn split the uprights, giving Iowa its first walk-off field goal since 1986 (Holiday Bowl).

FIND THE NFL-ER

Since 1999, Kirk Ferentz's first year as UI head coach, the Hawkeyes have had a future NFL player start on the offensive line in every season.

In each of the last eight years, an eventual NFL first-round draft pick started on the offensive line. Brandon Scherff, selected by the Washington Redskins fifth overall in 2015, was lowa's left tackle from 2012-14. Riley Reiff, selected 23rd overall by the Detroit Lions in 2012, started at left tackle from 2010-11. Bryan Bulaga, selected 23rd overall by the Green Bay Packers in 2010, started at left guard in 2007 before moving to left tackle in 2008-09.

From 2005-06, Baltimore Ravens All-Pro Marshal Yanda shared time at tackle and guard for the Hawkeyes. Mike Elgin, a seventh round selection of New England, was lowa's starting center in 2004. Pete McMahon, drafted by Oakland in 2005, was lowa's right guard in 2003. Oakland's first round pick in 2004, Robert Gallery, was lowa's left tackle from 2001-03. Eric Steinbach (Cincinnati) started at guard for lowa from 2000-02, and Bruce Nelson (Carolina) was a four-year starter from 1999-02. Both players were second round draft picks in 2003.

OFFENSIVE-TACKLE-BY-COMMITTEE

The Hawkeyes have started four different offensive tackles this season. Three of them -- LT Boone Myers, RT Ike Boettger, LT Cole Croston -- entered the season with one combined career start (Boettger started as a second tight end against Wisconsin in 2014). OL Sean Welsh had 13 career starts at left guard before sliding out to right tackle at Northwestern.

Iowa's offensive-tackle-by-committee is being asked to replace a pair of NFL lineman -- 2014 Outland Trophy winner LT Brandon Scherff (Washington Redskins) and RT Andrew Donnal (St. Louis Rams).

Myers joined the program as a walk-on and was put on scholarship prior to the 2014 season. He saw action in four games last season. Boettger joined the team as a tight end



2015 FOOTBALL HONORS

Kirk Ferentz

Dodd Trophy Coach of the Year Midseason Watch List

Brian Ferentz

CoachingSearch.com Offensive Line Coach of the Week vs. Illinois

Chris White

CoachingSearch.com Running Backs Coach of the Week vs. NW

C.J. Beathard

Co-Big Ten Offensive Player of the Week vs. Iowa State Manning Award Quarterback of the Week vs. Iowa State

Austin Blythe

Outland Trophy Preseason Watch List Rimington Trophy Preseason Watch List Preseason second team All-Big Ten by Phil Steele Preseason third team All-Big Ten by Athlon Sports Preseason third team All-Big Ten by College Sports Madness

Jordan Canzeri

AutoNation National Offensive Player of the Week vs. Illinois Big Ten Offensive Player of the Week vs. Illinois Midseason Watch List for National Performer of the Year Trophy College Sports Madness B1G Offensive Player of the Week vs. Illinois College Sports Madness B1G Offensive Player of the Week vs. N. Texas Doak Walker Award Preseason Watch List College Sports Madness B1G Offensive Player of the Week vs. N. Texas

Jake Duzev

Mackey Award Preseason Watch List Preseason fourth team All-Big Ten by Phil Steele

Desmond King

Jim Thorpe Trophy semifinalist
Jim Thorpe Player of the Week vs. Wisconsin
Big Ten Conference Co-Defensive Player of the Week vs. Wisconsin
Preseason second team All-Big Ten by College Sports Madness
Preseason third team All-Big Ten by Phil Steele
Preseason fourth team All-Big Ten by Athlon Sports

Marshall Koehn

Big Ten Special Teams Player of the Week vs. Pittsburgh

Jordan Lomax

Lott IMPACT Trophy preseason Watch List Allstate AFCA Good Works Team Preseason fourth team All-Big Ten by Athlon Sports Preseason fourth team All-Big Ten by Phil Steele

Nate Meier

Ted Hendricks Award midseason Watch List

Drew Ott

Named to Big Ten West Division Players to Watch List Bronko Nagurski Trophy Preseason Watch List Preseason second team All-Big Ten by College Sports Madness Preseason second team All-Big Ten by Athlon Sports Preseason second team All-Big Ten by Phil Steele

Tevaun Smith

Preseason third team All-Big Ten by Phil Steele

Akrum Wadley

Big Ten Offensive Player of the Week vs. Northwestern College Sports Madness B1G Offensive Player of the Week vs. N'western

Jordan Walsh

Preseason third team All-Big Ten by Athlon Sports

but was moved to offensive line in 2013. He saw action in seven games as a redshirt freshman in 2014. Croston joined the team as a walk-on in 2012, and had played primarily on special teams prior to this season. He joined the program for the 2015 spring practice season. Welsh was a high school All-American in Springboro, Ohio, and was named first team freshman All-Big Ten by BTN in 2014.

PAULSENS ARE A FAMILIAR FACE

Freshmen Landan and Levi Paulsen are the sixth set of twins to play football at the University of Iowa. The offensive linemen from Woodbury High School in Northwest Iowa join the company of Leo and Lloyd Jensvold (1929-30), Harold and Herbert Shoener (1946-47), Kent and Kevin Ellis (1977-80), Aaron and Evan Kooiker (1992), and Shane and Shaun Prater (2008).

The Paulsens are one of three sets of brothers on Iowa's 2015 roster, joining DB Kevin Ward and OL Ryan Ward, and OL James Daniels and RB LeShun Daniels.

GLANCE AT THE SCHEDULE

- Of the 12 unbeaten FBS teams, Iowa has played the third strongest schedule, according to Jeff Sagarin's College Football Rankings.
- For the first time in program history lowa plays more than one night game at Kinnick Stadium. Iowa defeated Pitt, 27-24, in a BTN primetime game Sept. 19. The Hawkeyes host Minnesota on Nov. 14 at 7 p.m. (CT) on BTN.
- The Hawkeyes defeated Illinois State, 31-14, in the season opener. The Redbirds lost to North Dakota State in the 2014 FCS title game. Iowa opens the 2016 season hosting North Dakota State.
- The Hawkeyes do not face Big Ten opponents Michigan, Michigan State, Ohio State, Penn State, and Rutgers.
- Iowa has four trophy games on its schedule in 2015: Iowa State (Cy-Hawk: W, 31-17), Wisconsin (Heartland; W, 10-6), Minnesota (Floyd of Rosedale), and Nebraska (Heroes).

HAWKEYE HISTORY

lowa has played 1,201 games since beginning football in 1889. lowa's overall record is 621-541-39 (.533). That includes a 391-213-16 (.641) record in home games, a 230-328-23 (.413) record in games away from lowa City, a 310-366-25 (.457) mark in Big Ten games and a 274-177-15 (.600) record in Kinnick Stadium.

HOME GROWN HAWKEYES

lowa's roster of 114 players includes 49 players from Iowa. The roster includes 14 players from Illinois; nine from Texas; seven from Maryland; six from Missouri, five from Ohio; four from Michigan; three from Florida, Nebraska, and New Jersey; two from South Dakota, Wisconsin, and Canada; one from Alabama, Minnesota, New York, Oklahoma, and Tennessee.

IOWA AMONG TOP 25 IN WINS, 2002-15

lowa has posted 112 wins since the start of the 2002 season, which is the 20th highest total in FBS. The list includes the following: Boise State (155); Ohio State (150); Oklahoma (144); LSU (141); USC (139); Alabama (134); TCU (134); Georgia (133); Oregon (131); Florida State (131); Texas (129); Wisconsin (129); Virginia Tech (127); Florida (124); Auburn (121); Utah (119); West Virginia (117); Virginia (114); Nebraska (113); Iowa (112); Miami, FL (110); Texas Tech (109); Michigan (108).



IOWA CAREER RECEIVING YARDS Yards TDs Name Years Marvin McNutt, Jr. 2008-11 2,861 28 2. D. Johnson-Koulianos 2,616 17 2007-10 1994-97 Tim Dwight 2,271 21 1989-92 Danan Hughes 2.216 21 Ronnie Harmon 2,045 10 1982-85 24. Keith Chappelle 1,377 9 1978-80 1.361 11 1968-70 25. Kerry Reardon 26. Dallas Clark 1,281 8 2001-02 27. Bill Schultz 1,272 9 197.-76 28. Scott Slutzker 1,261 5 1992-95 29. Alan Cross 1,259 8 1989-92 1,207 2012-30. Tevaun Smith 6

IOWA CAREER RUSHING											
	Name	Att-Yards	TDs	Years							
1.	Sedrick Shaw	837-4,156	33	1993-96							
2.	Ladell Betts	831-3,686	25	1998-01							
3.	Albert Young	660-3,173	23	2004-07							
4.	Tavian Banks	505-2,977	33	1994-97							
5.	Fred Russell	514-2,760	17	2001-13							
6.	Mark Weisman	599-2,602	32	2012-14							
7.	Tony Stewart	532-2,562	17	1987-90							
8.	Owen Gill	489-2,556	22	1981-84							
9.	Ronnie Harmon	443-2,271	22	1982-85							
10.	Shonn Greene	376-2,228	22	2005-08							
11.	Eddie Phillips	465-2,177	19	1980-83							
12.	Dennis Mosley	458-2,133	14	1976-79							
13.	Marcus Coker	395-2,006	18	2010-11							
14.	Levi Mitchell	425-1,927	10	1969-71							
15.	Jordan Canzeri	343-1,787	11	2011-							

IOWA CAREED BLISHING

	IOWA CAREER SCORING											
	Name Pts. TD-PAT-FG											
1.	Nate Kaeding	373	1-166-67	00-03								
2.	Mike Meyer	324	0-141-61	10-13								
3.	Rob Houghtlin	290	0-128-54	85-87								
14.	Marvin McNutt	168	28-0-0	08-11								
15.	Ladell Betts	162	27-0-0	98-01								
16.	Daniel Murray	158	0-59-33	07-10								
17.	Albert Young	150	25-0-0	04-07								
18.	Mike Saunders	144	24-0-0	88-91								
19.	Marshall Koehn	135	0-67-23	2012-								
20.	Nick Bell	132	22-0-0	88-90								
	Owen Gill	132	22-0-0	81-84								

2015 ANNIVERSARIES

25 YEARS

1990 team posted an 8-4 overall record and 6-2 league mark to tie for first place in the Big Ten an earn a Rose Bowl appearance

30 YEARS

1985 team registered a 10-2 overall record and 7-1 league mark winning the Big Ten championship and compete in the Rose Bowl

55 YEARS

1960 team recorded an 8-1 overall record and 5-1 first place record in the Big Ten.

IOWA BOWL NOTES

lowa has appeared in 28 bowl games with a record of 14-13-1 (.518). The Hawkeyes have competed in the Rose (five times), Outback (four), Alamo (four), Holiday (three), Orange (two), Peach (two), Sun (two), Insight (two), Gator/TaxSlayer (two), and the Capital One, and Freedom bowls once.

- Iowa has played 12 bowl games under Kirk Ferentz (6-6).
- lowa has been bowl eligible 14 of the last 15 seasons under head coach Kirk Ferentz and his staff.
- Iowa ranks third in Big Ten bowl appearances. Ohio State has received a conference-best 45 bowl bids, followed by Michigan (43), Iowa (28) and Wisconsin (26).
- During the BCS bowl era (1998-2013), the Big Ten qualified 27 teams for BCS bowls, more than any other conference. Eight different Big Ten programs played in BCS bowl games, including two appearances by lowa (1-1).
- For just the second time in league history, 10 Big Ten Conference teams competed in bowl games in 2014 (2011). Ohio State won the inaugural College Football Playoff, while Michigan State won the Cotton Bowl, another College Football Playoff bowl. Seven Big Ten teams are bowl eligible in 2015.

KIRK FERENTZ RADIO SHOW

lowa Coach Kirk Ferentz is featured on "Hawk Talk with Kirk Ferentz" each week. The 90-minute radio call-in show is hosted by Gary Dolphin, the play-by-play voice of the lowa Hawkeyes. The show airs each Wednesday evening at 6:30 p.m. from Carlos O'Kelly's in lowa City.

IOWA LEADERSHIP GROUP

The University of Iowa football program has 16 players on its 2015 Leadership Group, including 13 seniors, two juniors, and one sophomore. The purpose of the group is to assist in formulating policies, and being involved in team decision-making matters regarding the upcoming season. Players are selected by a team vote.

The seniors are OL Austin Blythe, RB Jordan Canzeri, DL Darian Cooper, FB Adam Cox, TE Jake Duzey, WR Jacob Hillyer, PK Marshall Koehn, DB Jordan Lomax, DE Nate Meier, DE Drew Ott, LB Travis Perry, FB Macon Plewa and WR Tevaun Smith. The junior class is represented by QB C.J. Beathard and RB LeShun Daniels, Jr., and LB Josey Jewell represents the sophomore class.

ALL IN THE FAMILY

lowa coach Kirk Ferentz has two of his three sons involved in the lowa program again in 2015. Brian, a former Hawkeye letterman and captain (2003-05), is in his fourth season as lowa's offensive line coach. Steven is an offensive lineman who is in his fourth season as a redshirt junior. James Ferentz was a three-year starter on the Hawkeye offensive line and a team captain before graduating in May 2013. He is currently playing for the NFL's Denver Broncos. Ferentz is the only FBS coach ever to coach three sons at the same school.

AMONG THE BEST IN THE BIG TEN

lowa has posted a 6-6 bowl record under head coach Kirk Ferentz. Since the 2001 season, only Ohio State has won more bowl games (including the FBS championship game), than lowa. Following is the record for Big Ten teams in bowl games since 2001:

Team	Record	Pct.	Team	Record	Pct.
Ohio State	7-6	.538	Wisconsin	5-8	.385
IOWA	6-6	.500	Purdue	3-5	.375
Rutgers	6-3	.667	Michigan	3-8	.273
Penn State	6-5	.545	Illinois	2-3	.400
Maryland	5-4	.555	Northwestern	1-6	.143
Michigan State	5-5	.500	Minnesota	3-7	.300
Nebraska	5-7	.417	Indiana	0-1	.000



HAWKEYES IN THE NFL

lowa football players have a long tradition of being well prepared for professional football following their college playing careers. Since 2010, 22 Hawkeyes have been selected in the NFL Draft.

Today, 32 Hawkeyes are on active NFL rosters.

Former Hawkeye, Current NFL Team

Jonathan Babineaux, Atlanta Falcons Bryan Bulaga, Green Bay Packers Scott Chandler, New England Patriots Adrian Clayborn, Atlanta Falcons Colin Cole, Carolina Panthers Mike Daniels, Green Bay Packers Carl Davis, Baltimore Ravens Andrew Donnal, St. Louis Rams James Ferentz, Denver Broncos CJ Fiedorowicz, Houston Texans Bradley Fletcher, New England Patriots Adam Gettis, New York Giants (PS) Charles Godfrey, Atlanta Falcons Chad Greenway, Minnesota Vikings Ray Hamilton, Pittsburgh Steelers (IR) Anthony Hitchens, Dallas Cowboys Micah Hyde, Green Bay Packers Christian Kirksey, Cleveland Browns Karl Klug, Tennessee Titans Tony Moeaki. Atlanta Falcons James Morris, New York Giants (PS) Brandon Myers, Tampa Bay Buccaneers Shawn Prater, Indianapolis Colts Damond Powell, Arizona Cardinals (NFIL) Riley Reiff, Detroit Lions Allen Reisner, Baltimore Ravens (IR) Brandon Scherff, Washington Redskins Ricky Stanzi, Detroit Lions (PS) Matt Tobin, Philadelphia Eagles Louis Trinca-Pasat, St. Louis Rams (PS) Julian Vandervelde, Philadelphia Marshal Yanda, Baltimore Ravens

CAPTAINS BY WEEK

Illinois State
Iowa State
Pittsburgh
North Texas
Wisconsin
Illinois
Northwestern
Maryland
Indiana
Minnesota
Purdue
Nebraska

Beathard, Blythe, Lomax, Ott Beathard, Blythe, Lomas, Ott Beathard, Blythe, Lomas, Ott Beathard, Blythe, Lomas, Ott

IOWA FOOTBALL AND THE NFL

- There are 32 Hawkeyes currently active in the NFL.
- Five Iowa graduates are active offensive tackles in the NFL, more than any other school (Virginia also has five).
- At least one Iowa Hawkeye has been selected in every NFL Draft since 1978.
- Kirk Ferentz has produced seven first-round draft picks, tied for ninth most among active college coaches.
- Since 2011, Iowa has had 22 players drafted in the NFL. Among Big Ten teams, only Ohio State matches Iowa's NFL total. Iowa has had five first round picks in the last six NFL drafts, tying Wisconsin (5) for the league lead.
- Iowa had 22 players drafted from 2010-15, including four first round picks (OL Bryan Bulaga, 2010; DE Adrian Clayborn, 2011; OL Riley Reiff, 2012; OL Brandon Scherff, 2015).
- Iowa and Alabama were the only two college football programs to have a first round draft selection following the 2009, 2010 and 2011 seasons.
- lowa had six players drafted in the 2012 NFL Draft, which tied for the most in the Big Ten and tied for fourth in the country.
- Former Hawkeye Marshal Yanda (Baltimore OL) is a four-time Pro-Bowler (2011-14) and was named NFL All-Pro in 2012, 2013, and 2014.
- In NFL 2011 regular season statistics, former Hawkeye linebackers Chad Greenway (Minnesota) and Pat Angerer (Indianapolis) finished third and fourth, respectively, in tackles. Greenway was named to the Pro Bowl in 2012 and 2013.
- Three former Hawkeyes were involved in the 2012 Super Bowl. DB Tyler Sash played for the Super Bowl champion New York Giants, while LB Jeff Tarpinian was on the injured reserve roster of the New England Patriots. Former lowa center Brian Ferentz, now is his fourth year as Iowa's offensive line coach, was New England's tight ends coach.
- Former Iowa DB Sean Considine and OL Marshal Yanda won Super Bowl rings with the 2012 Baltimore Ravens in the 2013 Super Bowl.
- Former Iowa LB James Morris (injured reserve) earned a Super Bowl ring with the New England Patriots in 2015. Former TE Tony Moeaki played for the Seattle Seahawks in the same game.
- Every lowa senior starting tight end (11) under Kirk Ferentz has been drafted in the NFL or made an NFL team in his first year as a rookie (including 2015 rookie Ray Hamilton).
- All 11 members of lowa's starting defensive unit in 2008 were either drafted or signed to NFL free agent contracts following the drafts.
- Over the past 13 years, 123-of-137 (90 percent) of lowa's senior starters have been drafted in the NFL or signed NFL free agent contracts.

MORE THAN ONE

Eleven high schools have contributed more than one player to the current Iowa football roster. Dowling Catholic HS in West Des Moines, Iowa; and Providence Catholic HS in Homer Glen, Illinois each graduated three current Hawkeyes. The schools with two current Hawkeyes include DeMatha Catholic HS (Washington, D.C.), Harding HS (Warren, Ohio), Regina HS (Iowa City, Iowa), Solon HS (Solon, Iowa), Waukee HS (Waukee, Iowa), West Branch HS (West Branch, Iowa), West Lyon HS (Inwood, Iowa), Williamsburg HS (Williamsburg, Iowa), and Woodbury Central HS (Moville, Iowa).

THE HAWKEYES, SIZE WISE

Redshirt freshman WR Brandon Bishop and freshman WR Emmanuel Ogwo are the lightest Hawkeye players at 170 pounds. Junior DL Jaleel Johnson is the heaviest at 310 pounds. A total of seven Hawkeye players are listed at 300 pounds or more.

The tallest player at 6-8 is redshirt freshman DE Matt Nelson. The shortest player, at 5-8, is sophomore WR Jonathan Parker.

The average Hawkeye player is 6-2 and weighs 232 pounds. That is the one inch taller and two pounds heavier than the average lowa player in 2013.

FATHER'S FOOTSTEPS

lowa has nine players on its 2015 roster whose father played for the Hawkeyes. WR Brandon Bishop (Willie in 1986), QB Drew Cook (Marv in 1985-88), OL Cole Croston (Dave in 1984-86), OL Mitch Keppy (Myron in 1986-87), LS Tyler Kluver (Todd in 1986-87), TE George Kittle (Bruce in 1977-80), WR Anthony Nelson (Jeff in 1990-92), TE Peter Pekar (Jim in 1980-81), and QB Ryan Schmidt (Rick 1984-85).

FLIRTING WITH 100

Junior QB C.J. Beathard gained 111 yards but lost 34 yards rushing against Iowa State on Sept. 12. His net gain of 77 yards threatened his career-high of 82 set at the 2015 TaxSlayer Bowl. The last Iowa quarterback to rush for 100 yards in a single game was Butch Caldwell, who ran for 109 yards on 12 attempts against Michigan State on Nov. 24, 1973 in Iowa City.

BEATHARD EARNS NATIONAL MANNING AWARD

Junior quarterback C.J. Beathard was selected as the Manning Award Quarterback of the Week following his play in Iowa's 31-17 win at Iowa State. He earned the honor over seven other Manning Award Stars of the Week in the Allstate Sugar Bowl's Facebook contest.

In his third career start, the Franklin, Tennessee, native completed 15-of-25 passes for 215 yards and three touchdowns as the Hawkeyes scored 21 unanswered points in the second half to earn the road victory. His 25-yard touchdown pass to junior WR Riley McCarron in the fourth quarter gave the Hawkeyes the lead with 2:14 left in the game. Beathard also carried the ball a career high 10 times for 77 yards, showcasing his athleticism on runs of 44 and 57 yards in the first half. He was also named the Big Ten Conference Co-Offensive Player of the Week.

Beathard earned the award over Washington State's Luke Falk, who completed 47-of-66 passes for 478 yards and four touchdowns in a 37-34 win at Rutgers. Third in the voting was Paxton Lynch from Memphis, who led the Tigers to a 55-23 win at Kansas to snap a 19-game losing streak against power-five teams.

Each week during the regular season, eight quarterbacks are recognized as Manning Quarterbacks of the Week. Sixty-two players from 58 different schools were honored during the 2014 season.

BEATHARD EARNS WEEKLY B1G HONOR

Junior quarterback C.J. Beathard was named co-Offensive Player of the Week by the Big Ten after leading lowa to a 31-17 win at Iowa State on Sept. 15. He completed 15-of-25 attempts for 215 yards and three touchdowns with no interceptions. He also rushed 10 times for 77 yards, including runs of 44 and 57 yards. His scoring strikes covered three, 14, and 25 yards, with the 25-yard score giving Iowa the lead with 2:14 remaining in the fourth quarter.

The Big Ten weekly honor was the first for Beathard. He is the first Hawkeye to win the offensive honor since former WR Marvin McNutt, Jr., following a win over Indiana in 2011.

KOEHN EARNS BIG TEN HONOR

Senior K Marshall Koehn was named Big Ten Conference Special Teams Player of the Week for his performance in Iowa's 27-24 win over Pittsburgh on Sept. 19.

The Big Ten honor is the first for Koehn (6-foot, 200-pounds), a senior from Solon, Iowa (Solon HS). He is one of two Hawkeyes to earn a weekly conference honor this season (QB C.J. Beathard vs. Iowa State). He is the first Iowa kicker to earn the special teams award since Mike Meyer was recognized following a 19-16 double overtime win at Michigan State in 2012.

Koehn delivered the winning margin against Pittsburgh as he booted a 57-yard field goal as time expired. The kick tied the Kinnick Stadium record for longest field goal (Lee Pistor, Arizona, 1977) and ranks as the second longest in Iowa history (58 yards, Tim Douglas at Illinois, 1998). With a 52-yard kick in the 24-20 win at Pittsburgh in 2014, Koehn now has two of the nine longest field goals in Iowa history. It was the first walk-off field goal for Iowa football since Rob Houghtlin connected from 41 yards to win the 1986 Holiday Bowl.

KING EARNS TWO WEEKLY HONORS

Junior DB Desmond King was named Big Ten Conference Co-Defensive Player of the Week for his performance in Iowa's 10-6 win at Wisconsin on Oct. 3. He was also named the Jim Thorpe national Player of the Week.

The Big Ten honor is the second for King. He was named Freshman of the Week on Oct. 21, 2013, after recording 12 tackles in a 34-24 loss at No. 3 Ohio State.

King led lowa's defensive effort in the win at Wisconsin as the Hawkeye defense held the Badgers to two field goals in snapping Wisconsin's 10-game home winning streak. King's first interception, and 15-yard return, led to the only touchdown in the game as lowa took a 7-3 advantage. He recorded his second interception at the lowa 11-yard line to stop Wisconsin's opening drive of the third quarter.

King also had five solo tackles, four assists and two pass breakups against the Badgers. On special teams, King had three kick returns for 65 yards.

KING NAMED SEMIFINALIST FOR JIM THOPRE AWARD

DB Desmond King is one of 16 semifinalists for the 2015 Jim Thorpe Award, given to the top defensive back in college football. The junior leads the country with seven interceptions. King has multiple interceptions in two games, with two thefts in wins over Pittsburgh and Wisconsin.

King was named the Jim Thorpe national Defensive Player of the Week and Big Ten Defensive Player of the Week following Iowa's win at Wisconsin. His seven interceptions are the most for a Hawkeye in a season since Kerry Burt had seven in 1987. He is also the first Hawkeye with multiple multi-interception games in a season since Tyler Sash in 2009.

MEIER NAMED TO HENDRICKS AWARD WATCH LIST

DE Nate Meier is one of 32 players named to the midseason Watch List for the 14th edition of the Ted Hendricks Award.

Meier is a senior from Tabor, Iowa (Fremont-Mills HS). He ranks third on the team with 49 tackles, including 21 solo tackles and 28 assists. Meier leads Iowa in sacks (6.5-44) and tackles for loss (9-50). He has forced one fumble and recovered one fumble, to go with one pass break-up.

Meier is a key member of the Iowa defense that ranks fifth in the nation in rushing defense (85.8), sixth in scoring defense (15.2), and seventh in total defense (287.6). Meier has started 21 straight games over the past two seasons.

The final Mid-Season Watch List will be announced in late November. The 2015 winner will be announced Dec. 9.

CANZERI EARNS CONFERENCE HONOR

RB Jordan Canzeri was named Big Ten Conference Offensive Player of the Week for his performance in Iowa's 29-20 win over Illinois. The Big Ten honor was the first for Canzeri.

Canzeri led Iowa's offense with 256 rushing yards on 43 attempts. He also had two receptions for 15 yards. He scored twice, including a 17-yard reception in the second quarter and a 75-yard run in the third period.

Canzeri was at his best in the fourth quarter against Illinois, rushing on 11 consecutive plays for 59 yards. Iowa used 6:53 of the quarter to set up a Marshall Koehn field goal after Illinois pulled within 23-20. Following a fumble recovery, Canzeri added three additional rushing attempts before Koehn sealed the victory with his third field goal of the game.

Canzeri established an Iowa record for rushing attempts in a game, passing the previous mark of 42, which was held by Sedrick Shaw (at Michigan State, 1995). The 256 rushing yards ranks third best for a single game at Iowa.

WADLEY NAMED B1G OFFENSIVE PLAYER OF THE WEEK

RB Akrum Wadley was named Big Ten Conference Offensive Player of the Week for his performance in Iowa's 40-10 win at No. 20 Northwestern.

Wadley led Iowa's offense with 204 rushing yards on 26 attempts. He tied a single-game Iowa record with four rushing touchdowns, becoming the seventh Hawkeye to accomplish the feat. The 204 rushing yards ties as the 14th best single-game total in school history, as Wadley established career bests in rushing attempts, yards and touchdowns.

The Big Ten honor is the second weekly honor for Wadley. He was recognized as Big Ten Freshman of the Week on Nov. 3, 2014, after rushing 15 times for 106 yards and a touchdown in a 48-7 win over Northwestern in Kinnick Stadium.

HAWKEYES GETTING HELMET STICKERS

Iowa football has been recognized four times on ESPN's College Football Final, with hosts Joe Tessitore and Joey Galloway. Former Hawkeye defensive back Brett Greenwood earned a helmet sticker after leading serving as Honorary Captain and leading the Hawkeyes on the field prior to the 27-24 win over Pittsburgh. Junior defensive back Desmond King was awarded a sticker for his play in Iowa's win at Wisconsin. Senior running back Jordan Canzeri was recognized after rushing 43 times for 256 yards in a 29-20 win over Illinois, and sophomore running back Akrum Wadley earned a sticker after rushing for 204 yards and four touchdowns at Northwestern.

JOE MOORE AWARD COMES KNOCKING

lowa's offensive line is one of 14 across the country to be named to the Joe Moore Award Honor Roll, which honors offensive line units that display a high level of toughness, effort, teamwork, physicality, tone setting and finishing. The foundation announced its second quarterly honor roll Oct. 21. Semifinalists will be announced Nov. 16, with five finalists determined Nov. 30. The Joe Moore Award winner will be announced after the conclusion of the regular season.

The Hawkeyes earned a "Game Ball" from the Joe Moore Award following wins at Iowa State and against Pitt.

At Iowa State, Iowa's offense rushed for 260 yards, averaging 5.8 yards per rushing attempt. Iowa controlled the fourth quarter with 10:55 in possession time, scoring two touchdowns in the final 2:14 to earn the road win.

Against Pitt, the Hawkeyes owned more than a five minute advantage in time of possession and allowed just one sack, allowing QB C.J. Beathard to throw for then-career bests in completions (27), attempts (40), and yards (258).

Iowa's offensive line has been a center Austin Blythe, tackles Boone Myers and Ike Boettger, and guards Sean Welsh and Jordan Walsh. Blythe and Walsh are seniors, while Myers, Boettger and Welsh are sophomores. True freshman James Daniels has rotated in at the guard positions, and filled in at right tackle vs. Illinois.

The Joe Moore Award is named after Joe Moore, widely regarded as one of the best offensive line coaches in college football history, and is the only major college football award to honor a unit.

Game #9 -- at Indiana Season Statistics



IOWA FOOTBALL

28 Bowl Games

11 Big Ten Championships

22 Consensus All-Americans

14 CFB Hall of Fame Inductees

			Overall	Conference		
Date	Opponent	Score	Record	Record	Time	Attend
Sept. 5	Illinois State	W, 31-14	1-0	0-0	2:55	59,450
Sept. 12	at Iowa State	W, 31-17	2-0	0-0	3:15	61,500
Sept. 19	Pittsburgh	W, 27-24	3-0	0-0	3:05	63,636
Sept. 26	North Texas	W, 62-16	4-0	0-0	3:18	56,041
Oct. 3	at #18/19 Wisconsin	W, 10-6	5-0	1-0	3:15	80,933
Oct. 10	Illinois	W, 29-20	6-0	2-0	3:29	66,693
Oct. 17	at #20/21 Northwestern	W, 40-10	7-0	3-0	3:24	44,135
Oct. 31	Maryland	W, 31-15	8-0	4-0	3:08	62,667
Nov. 7	at Indiana					
Nov. 14	Minnesota					
Nov. 21	Purdue					
Nov. 27	at Nebraska					

^{* --} Big Ten Conference game

ALL PURPOSE YARDS

Canzeri, Jordan	7	698	193	0	0	0	891	127.3
King, Desmond	8	0	0	155	293	118	566	70.8
VandeBerg, Matt	8	0	445	0	0	0	445	55.6
Wadley, Akrum	5	306	0	0	0	0	306	61.2
Daniels, LeShun	6	286	0	0	0	0	286	47.7
Smith, Tevaun	6	0	270	0	0	0	270	45.0
Mitchell, D.	5	133	71	0	0	0	204	40.8
Krieger-Coble,H	8	0	180	0	0	0	180	22.5
Beathard, C.J.	8	180	0	0	0	0	180	22.5
Hillyer, Jacob	8	0	135	0	0	0	135	16.9
Smith, Jerminic	8	0	132	0	0	0	132	16.5
Kittle, George	8	0	117	0	0	0	117	14.6
Bower, Bo	8	0	0	0	0	88	88	11.0
McCarron, Riley	8	0	51	0	0	0	51	6.4
Jewell, Josey	8	0	0	0	0	34	34	4.2
Kulick, Drake	7	8	22	0	0	0	30	4.3
Koehn, Marshall	8	25	0	0	0	0	25	3.1
Joly, Marcel	2	13	0	0	0	0	13	6.5
Taylor, Miles	8	0	0	0	0	12	12	1.5
Outsey, Jameer	7	0	10	0	0	0	10	1.4
Plewa, Macon	8	0	3	0	0	0	3	0.4
Cox, Adam	8	0	1	0	0	0	1	0.1
Wiegers, Tyler	3	-8	0	0	0	0	-8	-2.7
Parker, J.	4	-12	0	0	0	0	-12	-3.0
Team	6	-18	0	0	0	0	-18	-3.0
Total	8	1611	1630	155	293	252	3941	492.6
Opponents	8	686	1615	104	607	47	3059	382.4



IOWA HAWKEYE FOOTBALL IOWA Overall Team Statistics (as of Oct 31, 2015) All games



Team Statistics	IOWA	OPP
SCORING	261	122
Points Per Game	32.6	15.2
Points Off Turnovers	70	30
FIRST DOWNS	168	138
Rushing	88	47
Passing	68	73
Penalty	12	18
RUSHING YARDAGE	1611	686
Yards gained rushing	1830	912
Yards lost rushing	219	226
Rushing Attempts	347	245
Average Per Rush	4.6	2.8
	201.4	85.8
Average Per Game	201.4	00.0
TDs Rushing		1615
PASSING YARDAGE	1630	
Comp-Att-Int	129-215-3	150-283-12
Average Per Pass	7.6	5.7
Average Per Catch	12.6	10.8
Average Per Game	203.8	201.9
TDs Passing	9	10
TOTAL OFFENSE	3241	2301
Total Plays	562	528
Average Per Play	5.8	4.4
Average Per Game	405.1	287.6
KICK RETURNS: #-Yards	13-293	25-607
PUNT RETURNS: #-Yards	12-155	10-104
INT RETURNS: #-Yards	12-252	3-47
KICK RETURN AVERAGE	22.5	24.3
PUNT RETURN AVERAGE	12.9	10.4
INT RETURN AVERAGE	21.0	15.7
FUMBLES-LOST	9-6	11-7
PENALTIES-Yards	44-409	43-414
Average Per Game	51.1	51.8
PUNTS-Yards	37-1583	50-2022
Average Per Punt	42.8	40.4
Net punt average	37.8	36.5
KICKOFFS-Yards	50-3168	29-1816
Average Per Kick	63.4	62.6
Net kick average	38.7	40.4
TIME OF POSSESSION/Game	33:12	26:48
3RD-DOWN Conversions	50/115	40/119
3rd-Down Pct	43%	34%
4TH-DOWN Conversions	6/9	5/11
4th-Down Pct	67%	45%
SACKS BY-Yards	24-178	16-126
MISC YARDS	0	0
TOUCHDOWNS SCORED	33	13
FIELD GOALS-ATTEMPTS	11-14	10-12
ON-SIDE KICKS	0-0	0-2
RED-ZONE SCORES	(30-36) 83%	(12-17) 71%
RED-ZONE TOUCHDOWNS	(23-36) 64%	(8-17) 47%
PAT-ATTEMPTS	(30-33) 91%	(12-12) 100%
ATTENDANCE	308487	186568
Games/Avg Per Game	5/61697	3/62189
Neutral Site Games	0,01077	0/0
Nodital Otto Gamos		3/0

Score by Quarters	1st	2nd	3rd	4th	ОТ	Total
IOWA	43	99	48	71	0	261
Opponents	13	44	22	43	0	122



I OWA HAWKEYE FOOTBALL IOWA Overall Individual Statistics (as of Oct 31, 2015) All games



Rushing	gp	att	gain	loss	net	avg	td	lg	avç	g/g
Canzeri, Jordan	7	136	730	32	698	5.1	9	75	99	
Wadley, Akrum	5	53	316	10	306	5.8	6	41	61	.2
Daniels, LeShun	6	65	293	7	286	4.4	1	27	47	'.7
Beathard, C.J.	8	57	298	118	180	3.2	3	57	22	2.5
Mitchell, D.	5	18	147	14	133	7.4	2	45	26	.6
Koehn, Marshall	8	2	25	0	25	12.5	0	17	3	3.1
Joly, Marcel	2	2	13	0	13	6.5	0	8	6	.5
Kulick, Drake	7	3	8	0	8	2.7	0	4	1	.1
Wiegers, Tyler	3	1	0	8	-8	-8.0	0	0	-2	2.7
Parker, J.	4	1	0	12	-12 -	12.0	0	0	-3	3.0
Team	6	9	0	18	-18	-2.0	0	0	-3	3.0
Total	8	347	1830	219	1611	4.6	21	75	201	.4
Opponents	8	245	912	226	686	2.8	1	28	85	8.8
Passing	gp	effi		ıp-att-in		ct	yds	td	lg	avg/g
Beathard, C.J.	8	135.2	1 126	5-210-3	60	.0 1	598	9	81	199.8
Wiegers, Tyler	3	142.2	0 3	3-4-0	75	.0	32	0	22	10.7
Team	6	0.0	0 ()-1-0	0	.0	0	0	0	0.0
Total	8	134.7	1 129	9-215-3	60	.0 1	630	9	81	203.8
Opponents	8	104.1	2 150	-283-12	2 53	.0 1	615	10	53	201.9
Receiving	gp	no.	yds	avg	td	lg	avg/			
VandeBerg, Matt	8	44	445	10.1	2	48	55.			
Krieger-Coble,H	8	18	180	10.0	0	29	22.			
Canzeri, Jordan	7	17	193	11.4	1	51	27.			
Smith, Tevaun	6	14	270	19.3	2	81	45.			
Hillyer, Jacob	8	9	135	15.0	0	32	16.			
Kittle, George	8	7	117	16.7	3	43	14.			
Mitchell, D.	5	6	71	11.8	0	23	14.			
Smith, Jerminic	8	5	132	26.4	0	49	16.	5		
McCarron, Riley	8	4	51	12.8	1	25	6.	4		
Kulick, Drake	7	1	22	22.0	0	22	3.	1		
Outsey, Jameer	7	1	10	10.0	0	10	1.	4		
Plewa, Macon	8	1	3	3.0	0	3	0.	4		
Cox, Adam	8	1	1	1.0	0	1	0.	1		
Stone, Andrew	6	1	0	0.0	0	0	0.			
Total	8	129	1630	12.6	9	81	203.	8		
Opponents	8	150	1615	10.8	10	53	201.			

no.	yds	avg	td	lg
12	155	12.9	0	38
12	155	12.9	0	38
10	104	10.4	1	28
no.	yds	avg	td	lg
7	118	16.9	1	88
1	0	0.0	0	0
1	0	0.0	0	0
1	34	34.0	1	34
1	12	12.0	0	6
1	88	0.88	1	88
12	252	21.0	3	88
3	47	15.7	0	23
no.	yds	avg	td	lg
13	293	22.5	0	40
13	293	22.5	0	40
25	607	24.3	1	100
no.	yds	avg	td	lg
0	0	0.0	0	0
0	0	0.0	_	0
	12 10 no. 7 1 1 1 1 1 2 3 no. 13 25	12 155 12 155 10 104 no. yds 7 118 1 0 1 0 1 34 1 12 1 88 12 252 3 47 no. yds 13 293 25 607 no. yds 0 0	12 155 12.9 12 155 12.9 10 104 10.4 no. yds avg 7 118 16.9 1 0 0.0 1 0 0.0 1 34 34.0 1 12 12.0 1 88 88.0 12 252 21.0 3 47 15.7 no. yds avg 13 293 22.5 13 293 22.5 25 607 24.3 no. yds avg 0 0 0.0	12 155 12.9 0 12 155 12.9 0 10 104 10.4 1 no. yds avg td 7 118 16.9 1 1 0 0.0 0 1 0 0.0 0 1 34 34.0 1 1 12 12.0 0 1 88 88.0 1 12 252 21.0 3 3 47 15.7 0 no. yds avg td 13 293 22.5 0 13 293 22.5 0 25 607 24.3 1 no. yds avg td 0 0 0.0 0





IOWA HAWKEYE FOOTBALL IOWA Overall Individual Statistics (as of Oct 31, 2015) All games

				PAT					
Scoring	td	fg	kick	rush	rcv	pass	dxp	saf	pts
Koehn, Marshall	-	11-14	28-31	-	-	-	-	-	61
Canzeri, Jordan	10	-	-	-	-	-	-	-	60
Wadley, Akrum	6	-	-	-	-	-	-	-	36
Kittle, George	3	-	-	-	-	-	-	-	18
Beathard, C.J.	3	-	-	-	-	-	-	-	18
VandeBerg, Matt	2	-	-	-	-	-	-	-	12
Mitchell, D.	2	-	-	-	-	-	-	-	12
Smith, Tevaun	2	-	-	-	-	-	-	-	12
Daniels, LeShun	1	-	-	-	-	-	-	-	6
King, Desmond	1	-	-	-	-	-	-	-	6
Jewell, Josey	1	-	-	-	-	-	-	-	6
McCarron, Riley	1	-	-	-	-	-	-	-	6
Bower, Bo	1	-	-	-	-	-	-	-	6
Recinos, Miguel	-	-	2-2	-	-	-	-	-	2
Total	33	11-14	30-33	-	-	-	-	-	261
Opponents	13	10-12	12-12	1-1	-	-	-	-	122

Total Offense	g	plays	rush	pass	total	avg/g
Beathard, C.J.	8	267	180	1598	1778	222.2
Canzeri, Jordan	7	136	698	0	698	99.7
Wadley, Akrum	5	53	306	0	306	61.2
Daniels, LeShun	6	65	286	0	286	47.7
Mitchell, D.	5	18	133	0	133	26.6
Koehn, Marshall	8	2	25	0	25	3.1
Wiegers, Tyler	3	5	-8	32	24	8.0
Joly, Marcel	2	2	13	0	13	6.5
Kulick, Drake	7	3	8	0	8	1.1
Parker, J.	4	1	-12	0	-12	-3.0
Team	6	10	-18	0	-18	-3.0
Total	8	562	1611	1630	3241	405.1
Opponents	8	528	686	1615	2301	287.6

Field Goals	fg pct. 01-	9 20-29 30-39	40-49	50-99	lg bl
Koehn, Marshall	11-14 78.6 1-	1 1-2 3-4	5-6	1-1	57
FG Sequence	IOWA	Орро	nents		
Illinois State	(40)	50			
Iowa State	(49)	(37)			
Pittsburgh	(43),(57)	(48)			
North Texas	-	(38),(38),(31))	
Wisconsin	27,(33)	(46),4	2,(46)		
Illinois	(19),(34),(40)	(37),(40)		
Northwestern	(36),34,(22)	(20)			
Maryland	45,(49)	-			

Punting	no.	yds	avg	lg	tb	fc	i20	50+	blk
Kidd, Dillon	32	1397	43.7	64	4	10	13	10	1
Koehn, Marshall	4	186	46.5	64	0	0	2	1	0
Team	1	0	0.0	0	0	0	0	0	0
Total	37	1583	42.8	64	4	10	15	11	1
Opponents	50	2022	40.4	70	2	16	16	7	1
Kickoffs	no.	yds	avg	tb	ob	retr	n n	et y	/dln
Koehn, Marshall	48	3045	63.4	25	0				
Recinos, Miguel	2	123	61.5	0	0				
Total	50	3168	63.4	25	0	24.3	38	.7	26
Opponents	29	1816	62.6	14	1	22.5	5 40	.4	24

Numbers in (parentheses) indicate field goal was made.



IOWA HAWKEYE FOOTBALL

IOWA Overall Defensive Statistics (as of Oct 31, 2015)

All games



			Ta	ackles		Sacks	Pass c	lefens	e .	Fumble	S .	blkd	
# Defensive Leaders	gp	ua	а	tot	tfl/yds	no-yds	int-yds	brup	qbh	rcv-yds	ff	kick	saf
36 Fisher, Cole	8	32	35	67	4.5-23	2.5-22		2	3				
43 Jewell, Josey	8	29	33	62	4.0-21	1.5-16	1-34	2		1-0	1		
34 Meier, Nate	8	21	28	49	9.0-50	6.5-44		1	8	1-0	1		
27 Lomax, Jordan	8	23	25	48	0.5-1		1-0	4			1		
14 King, Desmond	8	24	12	36	1.0-5		7-118	7					
19 Taylor, Miles	8	19	16	35			1-12	2		1-0			
44 Niemann, Ben	8	12	19	31	6.0-18	2.5-13		1	2				
67 Johnson, Jaleel	8	12	15	27	4.5-25	3.5-24			5	1-0			
13 Mabin, Greg	8	18	9	27	0.5-1		1-0	5			1		
99 Bazata, Nathan	8	10	16	26	3.5-11	1.5-7			1	1-0		1	
40 Hesse, Parker	8	11	11	22	2.0-6	1.0-2		1	1	1-0	1		
28 Fleming, M.	8	6	5	11				4					
95 Ott, Drew	6	8	3	11	7.5-57	5.0-50			2		3		
37 Snyder, Brandon	8	6	4	10									
39 Perry, Travis	8	4	5	9									
12 Gair, Anthony	8	5	3	8									
15 Jackson, Joshua	8	6		6				2					
7 Draper, Sean	7	3	2	5				1					
56 Ekakitie, Faith	6	1	4	5	1.0-1					1-0			
96 Nelson, Matt	7	3	2	5									
26 Ward, Kevin	8	3	1	4	1.0-5								
41 Bower, Bo	8		3	3			1-88		1				
61 Terlouw, Kyle	6	2	1	3									
31 Mends, Aaron	7	1	2	3								1	
1 Koehn, Marshall	8	2		2									
80 Krieger-Coble,H	8	2		2									
49 Spears, Melvin	3	2		2									
83 McCarron, Riley	8	1		1									
30 Gervase, Jake	3		1	1									
45 Kulick, Drake	7	1		1									
89 VandeBerg, Matt	8	1		1									
48 Hockaday, Jack	2		1	1									
92 Outsey, Jameer	7	1		1									
Total	8	269	256	525	45-224	24-178	12-252	32	23	7-0	8	2	
Opponents	8	324	258	582	45-199	16-126	3-47	13	26	6-0	8	1	



IOWA HAWKEYE FOOTBALL IOWA Red-Zone Results (as of Oct 31, 2015) All games



IOWA Inside Opponent Red-Zone

				Times	Times	Total		Rush	Pass	FGs		Failed	to sco	re inside	RZ	
Date	Opponent		Score	In RZ	Scored	Pts	TDs	TDs	TDs	Made	FGA	Down	Int	Fumb	Half	Game
Sep 05, 2015	ILLINOIS STATE	W	31-14	5	5	31	4	3	1	1	0	0	0	0	0	0
Sep 12, 2015	at Iowa State	W	31-17	3	2	14	2	1	1	0	0	0	0	1	0	0
Sep 19, 2015	PITTSBURGH	W	27-24	3	3	21	3	3	0	0	0	0	0	0	0	0
Sep 26, 2015	NORTH TEXAS	W	62-16	5	5	35	5	5	0	0	0	0	0	0	0	0
Oct 03, 2015	at Wisconsin	W	10-6	4	2	10	1	0	1	1	1	1	0	0	0	0
Oct 10, 2015	ILLINOIS	W	29-20	4	3	13	1	0	1	2	0	1	0	0	0	0
Oct 17, 2015	at Northwestern	W	40-10	8	6	34	4	4	0	2	1	0	0	0	1	0
Oct 31, 2015	MARYLAND	W	31-15	4	4	24	3	3	0	1	0	0	0	0	0	0
	Totals			36	30	182	23	19	4	7	2	2	0	1	1	0
	30 of 36 (83.3%)															

Opponents Inside IOWA Red-Zone

				Times	Times	Total		Rush	Pass	FGs		Failed	to sco	re inside	RZ	
Date	Opponent		Score	In RZ	Scored	Pts	TDs	TDs	TDs	Made	FGA	Down	Int	Fumb	Half	Game
Sep 05, 2015	ILLINOIS STATE	W	31-14	1	1	7	1	0	1	0	0	0	0	0	0	0
Sep 12, 2015	at Iowa State	W	31-17	2	2	10	1	0	1	1	0	0	0	0	0	0
Sep 19, 2015	PITTSBURGH	W	27-24	3	2	14	2	0	2	0	0	0	1	0	0	0
Sep 26, 2015	NORTH TEXAS	W	62-16	3	2	10	1	0	1	1	0	0	1	0	0	0
Oct 03, 2015	at Wisconsin	W	10-6	2	0	0	0	0	0	0	0	1	0	1	0	0
Oct 10, 2015	ILLINOIS	W	29-20	2	2	10	1	1	0	1	0	0	0	0	0	0
Oct 17, 2015	at Northwestern	W	40-10	2	2	10	1	0	1	1	0	0	0	0	0	0
Oct 31, 2015	MARYLAND	W	31-15	2	1	7	1	0	1	0	0	0	1	0	0	0
	Totals			17	12	68	8	1	7	4	0	1	3	1	0	0
	12 of 17 (70.6%)															



Defensive Leaders
43 Jewell, Josey

36 Fisher, Cole

34

27

Meier, Nate

Lomax, Jordan

IOWA HAWKEYE FOOTBALL

IOWA Combined Team Statistics (as of Oct 31, 2015)

Conference games



Date Opponent Score Att. * Oct 03, 2015 at #19 Wisconsin W 10-6 80933 * Oct 10, 2015 ILLINOIS W 29-20 66693 * Oct 17, 2015 at #20 Northwestern W 40-10 44135 * Oct 31, 2015 MARYLAND W 31-15 62667	Record: Overall All games 4-0 Conference 4-0 Non-Conference 0-0	Home Away 2-0 2-0 2-0 2-0 0-0 0-0	Neutral 0-0 0-0 0-0
Rushing gp att gain loss net avg td lg avg/g Canzeri, Jordan 3 73 403 21 382 5.2 1 75 127.3 Wadley, Akrum 3 45 281 10 271 6.0 5 41 90.3 Mitchell, D. 3 11 81 0 81 7.4 2 24 27.0 Daniels, LeShun 2 17 72 3 69 4.1 1 16 34.5 Beathard, C.J. 4 30 102 73 29 1.0 0 16 7.2 Kulick, Drake 4 3 8 0 8 2.7 0 4 2.0 Total 4 186 947 121 826 4.4 9 75 206.5 Opponents 4 118 454 104 350 3.0 1 24 87.5	Team Statistics FIRST DOWNS Rushing Passing Penalty RUSHING YARDAGE Rushing Attempts Average Per Rush Average Per Game TDs Rushing PASSING YARDAGE	10WA 79 43 27 9 826 186 4.4 206.5 9	OPP 69 20 38 11 350 118 3.0 87.5 1
Passing gp effic comp-att-int pct yds td lg avg/g Beathard, C.J. 4 110.32 51-100-2 51.0 636 3 49 159.0 Wiegers, Tyler 1 142.40 1-2-0 50.0 22 0 22 22.0 Team 3 0.00 0-1-0 0.0 0 0 0 0 0 0.0 Total 4 109.88 52-103-2 50.5 658 3 49 164.5 Opponents 4 93.71 77-147-7 52.4 772 3 53 193.0	Comp-Att-Int Average Per Pass Average Per Catch Average Per Game TDs Passing TOTAL OFFENSE Average Per Play	52-103-2 6.4 12.7 164.5 3 1484 5.1	77-147-7 5.3 10.0 193.0 3 1122 4.2
Receiving gp no. yds avg td lg avg/g VandeBerg, Matt 4 19 203 10.7 0 23 50.8 Krieger-Coble,H 4 8 75 9.4 0 19 18.8 Mitchell, D. 3 6 71 11.8 0 23 23.7 Smith, Jerminic 4 5 132 26.4 0 49 33.0 Canzeri, Jordan 3 4 48 12.0 1 19 16.0 Kittle, George 4 3 48 16.0 2 26 12.0 Hillyer, Jacob 4 3 23 7.7 0 12 5.8 Smith, Tevaun 2 2 35 17.5 0 21 17.5 Kulick, Drake 4 1 22 22.0 0 22 5.5 Cox, Adam 4 1 1 1.0 <td< td=""><td>Average Per Game KICK RETURNS: #-Yards PUNT RETURNS: #-Yards INT RETURNS: #-Yards INT RETURNS: #-Yards FUMBLES-LOST PENALTIES-Yards PUNTS-AVG TIME OF POSSESSION/Game 3RD-DOWN Conversions 4TH-DOWN Conversions</td><td>371.0 4-88 5-24 7-119 4-2 24-234 22-40.7 33:50 24/65 3/5</td><td>280.5 17-453 8-54 2-24 8-6 26-262 26-38.6 26:10 18/57 1/3</td></td<>	Average Per Game KICK RETURNS: #-Yards PUNT RETURNS: #-Yards INT RETURNS: #-Yards INT RETURNS: #-Yards FUMBLES-LOST PENALTIES-Yards PUNTS-AVG TIME OF POSSESSION/Game 3RD-DOWN Conversions 4TH-DOWN Conversions	371.0 4-88 5-24 7-119 4-2 24-234 22-40.7 33:50 24/65 3/5	280.5 17-453 8-54 2-24 8-6 26-262 26-38.6 26:10 18/57 1/3
Total 4 52 658 12.7 3 49 164.5 Opponents 4 77 772 10.0 3 53 193.0 Field Goals fg pct. 01-19 20-29 30-39 40-49 50-99 lg blk Koehn, Marshall 7-10 70.0 1-1 1-2 3-4 2-3 0-0 49 0	Interceptions no. King, Desmond 4 Mabin, Greg 1 Lomax, Jordan 1 Taylor, Miles 1	yds avg td lg 107 26.8 1 88 0 0.0 0 0 0 0.0 0 0 12 12.0 0 6	
Scoring td fg kick rush rcv pass dxp saf pts Koehn, Marshall - 7-10 11-13 - - - - 32 Wadley, Akrum 5 - - - - - 30 Kittle, George 2 - - - - - 12 Mitchell, D. 2 - - - - - 12 Canzeri, Jordan 2 - - - - - - 12	Kidd, Ďillon20 8Koehn, Marshall2Punt Returnsno.King, Desmond5Total5	22 41.Ĭ 55 0 6 10 73 36.5 46 0 0 0 yds avg td lg 24 4.8 0 16 24 4.8 0 16	
King, Desmond Daniels, LeShun 1 - - - - - 6 Total Opponents 13 7-10 11-13 - - - - - - 6 Score by Quarters IOWA 1st 2nd 3rd 4th 0T Total 10WA Total 2d 3rd 4th 0T Total 110WA Total 2d 3rd 110WA Total 110WA	Opponents 8 Kick Returns no. King, Desmond 4 Total 4 Opponents 17	54 6.8 0 18 yds avg td lg 88 22.0 0 24 88 22.0 0 24 453 26.6 1 100	
Opponents 10 10 9 22 0 51	Mitchell, D. 3 81 Total 4 826	48 0 0 0 4 0 0 0 0 2 0 24 88 107 2 203 0 0 0 2 71 0 0 0 1 658 24 88 119 17	otal avg/g 430 143.3 271 90.3 219 54.8 203 50.8 152 50.7 715 428.8 553 413.2
	Beathard, C.J. 4 Canzeri, Jordan 3 Wadley, Akrum 3 Mitchell, D. 3 Daniels, LeShun 2 Total 4		5 166.2 2 127.3 90.3 27.0

Pass defense

int-yds

1-0

Total Opponents

Sacks

no-yds 1.5-16

0.5-2 1.5-12

Tackles

18

15

14

10

16

19

10

12

4

34

34

24

22

3.5-20

1.0-2

3.0-16

0.5-1

350

Fumbles

1-0

1-0

265

qbh

658 1484 371.0 772 1122 280.5

blkd

kick



I OWA HAWKEYE FOOTBALL IOWA Overall Defensive Statistics (as of Oct 31, 2015) Conference games



			Ta	ickles		Sacks	Pass	defense	∍ .	Fumbles	5	blkd	
# Defensive Leaders	gp	ua	а	tot	tfl/yds	no-yds	int-yds	brup	qbh	rcv-yds	ff	kick	saf
43 Jewell, Josey	4	16	18	34	3.5-20	1.5-16		2		1-0	1		
36 Fisher, Cole	4	19	15	34	1.0-2	0.5-2		1	1				
34 Meier, Nate	4	10	14	24	3.0-16	1.5-12			3	1-0			
27 Lomax, Jordan	4	12	10	22	0.5-1		1-0	2			1		
19 Taylor, Miles	4	11	11	22			1-12	2		1-0			
44 Niemann, Ben	4	6	13	19	1.5-3	0.5-1			2				
14 King, Desmond	4	9	7	16			4-107	5					
67 Johnson, Jaleel	4	7	8	15	3.5-16	2.5-15			3	1-0			
99 Bazata, Nathan	4	4	9	13	1.5-7	1.5-7							
13 Mabin, Greg	4	7	6	13			1-0	2			1		
40 Hesse, Parker	4	6	4	10	1.0-4			1		1-0	1		
37 Snyder, Brandon	4	4	2	6									
95 Ott, Drew	2	4	2	6	4.5-27	2.0-20					1		
39 Perry, Travis	4	3	3	6									
28 Fleming, M.	4	2	2	4									
7 Draper, Sean	4	2	1	3									
56 Ekakitie, Faith	3	1	2	3	1.0-1					1-0			
1 Koehn, Marshall	4	2		2									
80 Krieger-Coble,H	4	2		2									
15 Jackson, Joshua	4	2		2				1					
41 Bower, Bo	4		2	2									
26 Ward, Kevin	4		1	1									
12 Gair, Anthony	4	1		1									
48 Hockaday, Jack	2		1	1									
96 Nelson, Matt	4		1	1									
61 Terlouw, Kyle	3	1		1									
31 Mends, Aaron	3											1	
Total	4	131	132	263	21-97	10-73	7-119	16	9	6-0	5	1	
Opponents	4	162	122	284	28-115	11-79	2-24	9	18	2-0	4		



28 Bowl Games 11 Big Ten Championships 22 Consensus All-Americans 14 CFB Hall of Fame Inductees

		First	Rushing	Pass.	Passing	Total	Punts-	Fum	Pen.
Game	Score	Downs	Att-Net	Yards	ComAttInt	Offense	Avg.	Lost	Yds.
Illinois State	14	14	28-35	196	16-27-0	231	5-34.2	1-0	2-10
at Iowa	31	22	44-210	221	16-25-0	431	2-47.0	1-1	<u>5-51</u>
Iowa	31	22	45-260	215	15-25-0	475	5-47.4	2-1	6-50
at Iowa State	17	18	27-63	247	19-35-1	310	7-44.4	1-0	4-45
Pittsburgh	24	15	27-55	227	21-31-2	282	4-39.2	0-0	3-35
at Iowa	27	22	29-105	258	27-40-1	363	5-46.2	0-0	5-50
North Texas	16	22	45-183	173	17-43-2	345	8-47.4	1-1	8-62
at Iowa	62	23	43-210	278	19-22-0	488	3-42.0	2-2	4-24
Iowa	10	14	40-144	77	9-21-1	221	5-41.2	2-1	6-54
at Wisconsin	6	21	34-86	234	21-38-2	320	4-31.0	3-2	8-90
Illinois	20	20	24-46	317	25-43-1	363	6-42.2	1-1	5-45
at Iowa	29	23	51-278	200	15-31-0	478	6-43.3	0-0	6-80
Iowa	40	24	51-294	198	16-27-1	492	5-39.2	1-0	5-47
at Northwestern	10	13	26-51	147	20-43-1	198	9-38.2	2-2	<u>5-55</u>
Maryland	15	15	34-167	74	11-23-3	241	7-40.4	2-1	8-72
at Iowa	31	18	44-110	110	12-24-0	293	6-38.8	1-1	7-53

Iowa

at Indiana

Game #9 -- at Indiana Top Performances



IOWA FOOTBALL

28 Bowl Games

11 Big Ten Championships

22 Consensus All-Americans

14 CFB Hall of Fame Inductees

Individual

TFL's

Points 24, 2X, Jordan Canzeri vs. North Texas, 9/26/15; Akrum Wadley at N'western, 10/17/15

Rushing Attempts 43, Jordan Canzeri vs. Illinois, 10/10/15

Yards Rushing 256 (43 att.), Jordan Canzeri vs. Illinois, 10/10/15
Pass Attempts 40 (27 comp.), C.J. Beathard vs. Pittsburgh, 9/19/15
Pass Completions 27 (40 att.), C.J. Beathard vs. Pittsburgh, 9/19/15
Yards Passing 278, C.J. Beathard vs. North Texas, 9/26/15
Receptions 9, Matt VandeBerg at Iowa State, 9/12/15
Yards Receiving 118, Jerminic Smith vs. Illinois, 10/10/15
Yards Total Offense 297, C.J. Beathard vs. Pittsburgh, 9/19/15

Yards Total Offense
297, C.J. Beathard vs. Pittsburgh, 9/19/15
All-Purpose Yards
271, Jordan Canzeri vs. Illinois, 10/10/15
Yards Punt Returns
71, Desmond King vs. North Texas, 9/26/15
Yards Kickoff Returns
109, Desmond King vs. North Texas, 9/26/15
Field Goals Made
3, Marshall Koehn vs. Illinois, 10/10/15

Extra Points 6, Marshall Koehn vs. North Texas, 9/26/15
Interceptions 2, Desmond King, 2X, last at Wisconsin, 10/3/15

Tackles 14, Cole Fisher at Wisconsin, 10/3/15
Sacks 2, 2X, last Josey Jewell at Northwester

2, 2X, last Josey Jewell at Northwestern, 10/17/15 2.5, 3X, last Josey Jewell at Northwestern, 10/17/15

Team Offense (Iowa highs)

Points 62 vs. North Texas, 9/26/15

Rushing Attempts 51, 2X, (278/294 yds.), last at Northwestern, 10/17/15

Net Yards Rushing294 (51 att.) at Northwestern, 10/17/15Pass Attempts40 (27 comp.) vs. Pittsburgh, 9/19/15Pass Completions27 (40 att.) vs. Pittsburgh, 9/19/15Yards Passing278 (19-of-22) vs. North Texas, 9/26/15

Yards Total Offense 492 at Northwestern, 10/17/15

Total Plays 82 vs. Illinois, 10/10/15
First Downs 24 at Northwestern, 10/17/15

Team Defense (Opponents lows)

Points 6 at Wisconsin, 10/3/15 Rushing Attempts 24 vs. Illinois, 10/10/15

Net Yards Rushing

35 (28 att.) vs. Illinois State, 9/5/15

Pass Attempts

23 (11 comp.) vs. Maryland, 10/31/15

Pards Passing

74 (11-of-23) vs. Maryland, 10/31/15

Yards Total Offense

198 at Northwestern, 10/17/15

Total Plays

55 vs. Illinois State, 9/5/15

Longest Plays

First Downs

Run 75 (TD) Jordan Canzeri vs. Illinois, 10/10/15
Pass 82 (TD) Tevaun Smith vs. North Texas, 9/26/15
Field Goal 57 Marshall Koehn vs. Pittsburgh, 9/19/15

13 at Northwestern, 10/17/15

Interception Return 88 (TD) 2X, Bo Bower vs. N. Texas, 9/26/15; Desmond King vs. Maryland, 10/31/15

Fumble Return

Punt Return 38 Desmond King vs. North Texas, 9/26/15 Kickoff Return 40 Desmond King vs. North Texas, 9/26/15

Scoring drive 99 (12 plays, 5:30 TOP) vs. Illinois State, 9/5/15 Non-scoring drive 93 (8 plays, 2:18 TOP) at Iowa State, 9/12/15



28 Bowl Games

11 Big Ten Championships

22 Consensus All-Americans

14 CFB Hall of Fame Inductees

A kickoff was returned for a TD . . . by lowa - - Jordan Cotton (92 yards), vs. Penn State, 10/21/12 by an opponent - - Will Likely (100 yards), Maryland, 10/31/15

A punt was returned for a TD... by Iowa - - Drew Ott (returned 12 yards), vs. Nebraska, 11/29/14 by Iowa - - Paki O'Meara (returned 42 yards after block), vs. Eastern Illinois, 9/4/10 by an opponent - - De'Mornay Pierson-El (80 yards), Nebraska, 11/28/14 by an opponent - - Tremaine McCollum (returned six yards after block), Florida, 1/2/06

Two punts were returned for a TD.

by Iowa - - Kevonte Martin-Manley (83 and 63 yards), vs. Western Michigan, 9/21/13

A punt was blocked . .

by Iowa - - Aaron Mends vs. Maryland, 10/31/15 by an opponent - - Eric Murray at Minnesota, 11/8/14

A punt was blocked and returned for a TD..

by lowa -- Ben Niemann vs. Northwestern, 11/1/14 by an opponent -- Ryan Lewis (block), Pat Amara, Jr., return (TD) vs. Pittsburgh, 9/19/15

A field goal was blocked... by Iowa - - Nathan Bazata, Illinois State, 9/5/15 by an opponent - - Jerel Worthy, Michigan State, 11/12/11

An interception was returned for a TD... by Iowa - - Desmond King (88 yards) vs. Maryland, 10/31/15 by an opponent - - William Likely (45 yards) at Maryland, 10/18/14

Two interceptions were returned for a TD... by Iowa (individual) - - B.J. Lowery (35 and 13 yards) vs. Western Michigan, 9/21/13 by Iowa (team) -- Josey Jewell (34 yards), Bo Bower (88 yards) vs. North Texas, 9/26/15

A fumble was returned for a TD... by Iowa - - Christian Kirksey (52 yards), vs. Northern Illinois, 8/31/13 by an opponent - - Blake Dueitt (35 yards), vs. Ball State, 9/6/14

A blocked PAT attempt was returned for a score . . . by Iowa - - D.J. Johnson (99 yards), at Penn State, 9/28/02 by an opponent - - Jason Simmons (85 yards), at Ohio State, 11/2/91

A safety was scored . . . by Iowa - - Opponent intentional grounding in end zone, Louis Trinca-Pasat, at Illinois, 11/15/14 by an opponent - - Iowa punter ran out of back of end zone vs. Iowa State, 9/13/08

A player rushed for over 200 yards . . . by Iowa - - Akrum Wadley (26-204), at Northwestern, 10/17/15 by an opponent - - Melvin Gordon (31-200), Wisconsin, 11/22/14

A player passed for over 300 yards... by Iowa - - Jake Rudock (311), Wisconsin, 11/22/14 by an opponent - - Wes Lunt (317), Illinois, 10/10/15

A player scored four TDs... by Iowa -- Akrum Wadley (4 rush), at Northwestern, 10/17/15 by an opponent -- Darnell Autry (3 rush, 1 rec.), Northwestern, 11/9/96

A team rushed for over 400 yards . . . by lowa - - vs. Tulsa (408 yards), 9/13/97 by an opponent - - Indiana (433 yards), 9/30/00

A team passed for over 400 yards .

by lowa - - vs. Indiana (426 yards), 10/23/99 by an opponent - - Indiana (406 yards), 11/3/12

A team gained over 600 yards of total offense . . .

by Iowa - - vs. Minnesota (613 yards), 11/19/05 by an opponent - - Wisconsin (604 yards), 11/13/99

A team scored over 50 points . . . by lowa - - vs. North Texas (62 points), 9/26/15 by an opponent - - at Minnesota (51 points), 11/8/14

A team was held under 75 yards rushing . . . by Iowa - - at Northwestern (26-51 yards), 10/17/15 by an opponent - - Michigan State (16-23 yards), 10/5/13

A team was held under 100 yards passing . . . by Iowa - - vs. Maryland (74 yards), 10/31/15 by an opponent - - Wisconsin (77 yards), 10/3/15

A team was held under 200 yards of total offense . . . by Iowa - - at Northwestern (198 yards), 10/17/15 by an opponent - - Minnesota (171 yards), 11/21/09

lowa scored 3 or more non-offensive touchdowns . . . by lowa - - vs. Western Michigan (2 punts, 2 interceptions), 9/21/13

LARGEST MARGINS

Iowa Victories

Opponent, Year		Mar.
Iowa Teachers, 1914	95-0	95
Coe, 1908	92-0	92
Iowa Wesleyan, 1890		91
Cornell, 1904	88-0	88
Cornell, 1913	76-0	76
Des Moines, 1905		72
Northwestern, 1913		72
Grinnell, 1904		69
Iowa Teachers, 1900		68
Northern Iowa, 1997	66-0	66
		64
Northwestern, 1981		
Cornell, 1920		63
Indiana, 1997	62-0	62
UTEP, 1986		62
Grinnell, 1900		61
Washington (Mo.), 1902		61
Knox, 1922		61
Cornell, 1894		60
Indiana, 1913	60-0	60
North Dakota St., 1947	59-0	59
Illinois, 1985		59
Cornell, 1891		58
Illinois, 1899		58
Drake, 1985		58
Upper Iowa, 1900		57
Western Michigan, 2013		56
Ball State, 2005		56
Coe, 1893	50 0 56-0	56
Purdue, 1922		56
		56
Utah State, 1957		55
Minnesota, 2008		
Ripon, 1928	61-6	55
lowa State, 1985		54
Northern Illinois, 1986		54
Cincinnati, 1990		53
Kansas State, 1959	53-0	53
Northwestern, 2002	62-10	52
Kent State, 2001	51-0	51
Minnesota, 1983	61-10	51
Northern Illinois, 1991	58-7	51
,		

Iowa Defeats

Opponent, year	Score	ıvıar.
Michigan, 1902	0-107	107
Illinois, 1902		80
Minnesota, 1903	0-75	75
Minnesota, 1916	0-67	67
Ohio State, 1950	21-83	62
Denver A.C., 1893	0-58	58
Nebraska, 1980	0-57	57
Michigan, 1971	7-63	56
Michigan, 1970	0-55	55
USC, 1976	0-55	55
Kansas, 1895	0-54	54
Minnesota, 1936	0-52	52
Notre Dame, 1967	6-56	50
Illinois, 1973	0-50	50



28 Bowl Games

11 Big Ten Championships

22 Consensus All-Americans

14 CFB Hall of Fame Inductees

OFFENSE

Opponent Illinois State at Iowa State Pittsburgh North Texas at Wisconsin Illinois at Northwestern Maryland at Indiana Minnesota Purdue at Nebraska	WR T. Smith VandeBerg T. Smith McCarron J. Smith J. Smith VandeBerg T. Smith	Kittle Kittle VandeBerg Krieger Coble	Myers Myers Myers Croston Croston	Welsh Welsh Welsh Welsh Welsh Welsh Daniels Welsh	Blythe Blythe Blythe Blythe Blythe Blythe Blythe Blythe Blythe	RG Walsh Walsh Walsh Walsh Walsh Walsh Walsh	Boettger Boettger Boetgger Boetgger Boetgger Welsh Croston	QB Beathard Beathard Beathard Beathard Beathard Beathard Beathard Beathard	RB Daniels Daniels Canzeri Canzeri Canzeri Canzeri Canzeri Wadley	FB/WR/TE VandeBerg Outsey VandeBerg Plewa Plewa Plewa Plewa Plewa	WR/TE Hillyer Hillyer Hillyer Hillyer VandeBerg Hillyer VandeBerg
Consec. Starts	1	3	1	8	39	9	1	8	1	5	4
Career Starts	18	9	5	17	43	31	4	9	1	7	10
<u>DEFENSE</u>											
Opponent	RE	DT	DT	LE	OLB	MLB	WLB	СВ	СВ	SS	FS
Illinois State	Ott	Johnson	Bazata	Meier	Niemann		Fisher	Mabin	King	Taylor	Lomax
at Iowa State	Ott	Johnson	Bazata	Meier	Niemann		Fisher	Mabin	King	Taylor	Lomax
Pittsburgh	Hesse	Johnson	Bazata	Meier	Niemann		Fisher	Mabin	King	Taylor	Lomax
North Texas	Ott	Johnson	Bazata	Meier	Niemann		Fisher	Mabin	King	Gair	Lomax
at Wisconsin	Ott	Johnson	Bazata	Meier	Niemann		Fisher	Mabin	King	Taylor	Lomax
Illinois	Ott	Johnson	Bazata	Meier	Niemann		Fisher	Mabin	King	Taylor	Lomax
at Northwestern	Hesse	Johnson	Bazata	Meier	Niemann		Fisher	Mabin	King	Taylor	Lomax
Maryland at Indiana Minnesota Purdue at Nebraska	Hesse	Johnson	Bazata	Meier	Niemann	Jewell	Fisher	Mabin	King	Taylor	Lomax
Consec. Starts	2	8	8	21	8	12	8	17	33	4	17
Career Starts	3	8	8	21	8	12	8	20	33	7	21

Offense Ca	reer Starts	Tight End	George Kittle (3)	Defensive Line	Nathan Bazata (8)	
Quarterback	C.J. Beathard (9)		Henry Krieger Coble (9) Jake Duzey (13)		Darian Cooper (2) Jaleel Johnson (8)	
Wide Receiver	Jacob Hillyer (10) Riley McCarron (1) Jonathan Parker (1) Jerminic Smith (2) Tevaun Smith (18) Matt VandeBerg (10)	Offensive Line	Jameer Outsey (1) Austin Blythe (43) Ike Boettger (7) Cole Croston (4) James Daniels (1) Boone Myers (5) Jordan Walsh (31)	Linebacker Defensive Back	Bo Bower (13) Cole Fisher (8) Josey Jewell (12) Ben Niemann (8) Travis Perry (4) Maurice Fleming (1) Anthony Gair (2)	
Running Back	Jordan Canzeri (7) LeShun Daniels, Jr., (2) Akrum Wadley (1)	Defense Ca Defensive End	Sean Welsh (17) Areer Starts Parker Hesse (3)		Desmond King (33) Jordan Lomax (21) Greg Mabin (20) Miles Taylor (7)	
Fullback	Adam Cox (3) Macon Plewa (7)		Nate Meier (21) Drew Ott (30)			

Game #9 -- at Indiana lowa Scoring Drives



IOWA FOOTBALL

28 Bowl Games 11 Big Ten Championships 22 Consensus All-Americans 14 CFB Hall of Fame Inductees

Opponent Illinois State (5)	Plays 13 12 5 13 10	Yards 81 99 45 57 66	7:31 5:30 0:37 6:33 5:20	Result TD TD FG TD TD TD	Qtr. 1 2 2 3 4	Play Beathard, 6-yard run Canzeri, 5-yard run Koehn, 40-yard FG VandeBerg, 9-yard pass from Beathard Beathard, 1-yard run
ISU Avg. Drive	10.6	69.6	<u>5:30</u>			
Iowa State (5)	10 9 6 7 2	51 93 62 50 25	3:42 4:10 2:51 3:54 0:39	FG TD TD TD TD	1 2 3 4 4	Koehn, 49-yard FG Smith, 14-yard pass from Beathard VandeBerg, 3-yard pass from Beathard McCarron, 25-yard pass from Beathard Canzeri, 8-yard run
ISU Avg. Drive	6.8	56.2	3:1 <u>9</u>			
Pittsburgh (5)	8 5 12 11 7	27 81 74 80 31	3:15 2:14 5:59 6:46 0:52	FG TD TD TD FG	1 2 2 4 4	Koehn, 43-yard FG Beathard, 9-yard run Canzeri, 4-yard run Canzeri, 1-yard run Koehn, 57-yard FG
PITT Avg. Drive	8.6	58.6	<u>3:57</u>			
North Texas (7)	7 2 3 1 11 12 10	70 26 59 76 80 50 83	3:24 0:36 0:57 0:12 5:37 5:23 4:48	TD TD TD TD TD TD TD TD TD	1 1 2 2 2 2 3 4	Canzeri, 16-yard run Canzeri, 10-yard run Kittle, 43-yard pass from Beathard Smith, 81-yard pass from Beathard Canzeri, 3-yard run Canzeri, 1-yard run Wadley, 2-yard run
UNT Avg. Drive	6.5	63.4	3:17			
Wisconsin (2)	5 4	31 1	2:15 1:48	TD FG	2 2	Kittle, 1-yard pass from Beathard Koehn, 33-yard FG
UW Avg. Drive	4.5	16.0	2:02			
Illinois (6)	7 5 13 1 13 4	69 58 74 75 59 7	3:30 2:12 2:30 0:11 6:53 0:58	TD TD FG TD FG FG	1 2 2 3 4 4	Kittle, 21-yard pass from Beathard Canzeri, 17-yard pass from Beathard Koehn, 19-yard FG Canzeri, 75-yard run Koehn, 34-yard FG Koehn, 40-yard FG
ILL Avg. Drive	7.2	57.0	2:49			

DRIVE	ANAL	YSIS	
lov	va	Оррс	nent
TD	FG	TD	FG
0	3	1	0
0	0	1	1
3	1	0	2
1	2	0	0
1	1	0	1
5	2	1	5
3	0	1	1
6	1	5	0
6	0	1	0
2	0	0	0
	10v TD 0 0 3 1 1 5 3 6 6	Iowa TD FG 0 3 0 0 3 1 1 2 1 1 5 2 3 0 6 1 6 0	TD FG TD 0 3 1 0 0 1 3 1 0 1 2 0 1 1 0 5 2 1 3 0 1 6 1 5 6 0 1

GAN	ΛE C	DPEN	IING	DRI	/ES	
		Iowa		Op	pone	ent
Game	Pts	Plys	Yds	Pts	Plys	Yds
Illinois St.	7	13	81	0	8	33
Iowa St.	0	3	7	0	8	10
Pittsburgh	0	3	7	0	4	12
N. Texas	7	7	70	0	3	(-9)
Wisconsin	3	12	56	0	6	28
Illinois	0	5	25	0	3	2
N'western	0	6	38	0	3	3
Maryland Indiana	0	13	44	0	4	35
Minnesota						
Purdue						
Nebraska						

SECOND	НА	LF O	PEN	IING I	DRIV	ES
		Iowa		Op	pone	nt
Game	Pts	Plys	Yds	Pts	Plys	Yds
Illinois St.	0	3	5	0	6	18
Iowa St.	7	6	62	0	3	7
Pittsburgh	0	9	25	3	10	45
N. Texas	0	4	19	3	15	61
Wisconsin	0	3	6	0	8	37
Illinois	0	5	15	3	10	57
N'western	7	12	79	0	6	20
Maryland	0	6	8	0	11	48
Indiana						
Minnesota						
Purdue						
Nebraska						

													3rd Dov	vn and													
Iowa														Орро													
YARDS	ILL ST.	ISU	PITT	UNT	WIS	ILL	NW	MARY	IND	MINN	PUR	NEB	TOTAL	YARDS	ILL ST.	ISU	PITT	UNT	WIS	ILL	NW	MARY	IND	MINN	PUR	NEB	TOTAL
1-3	5-6	3-6	3-5	3-4	2-5	2-5	5-8	3-4	0-0	0-0	0-0	0-0	26-43	1-3	2-2	0-0	1-4	3-4	2-4	2-4	4-6	1-2	0-0	0-0	0-0	0-0	15-26
4-6	0-3	1-2	3-4	1-2	2-3	0-4	4-5	2-4	0-0	0-0	0-0	0-0	13-27	4-6	2-4	1-4	2-5	1-5	1-3	2-3	1-2	0-3	0-0	0-0	0-0	0-0	10-29
7-9	0-0	2-3	0-2	2-2	1-5	0-3	0-2	0-4	0-0	0-0	0-0	0-0	5-21	7-9	3-3	0-2	0-1	1-7	1-3	1-3	0-3	0-3	0-0	0-0	0-0	0-0	6-25
10-14	1-2	0-2	1-3	0-0	0-1	1-2	0-2	1-2	0-0	0-0	0-0	0-0	4-14	10-14	0-4	2-5	1-3	1-4	0-2	0-5	2-6	0-2	0-0	0-0	0-0	0-0	6-31
15+	0-1	1-1	0-1	0-1	0-1	1-2	0-1	0-2	0-0	0-0	0-0	0-0	2-10	15+	0-1	1-3	0-0	1-1	0-1	0-0	1-2	0-0	0-0	0-0	0-0	0-0	3-8
TOTAL	6-12	7-14	7-15	6-9	5-15	4-16	9-18	6-16	0-0	0-0	0-0	0-0	50-115	TOTAL	7-14	4-14	4-13	7-21	4-13	5-15	8-19	1-10	0-0	0-0	0-0	0-0	43-119

Game #9 -- at Indiana lowa Scoring Drives



IOWA FOOTBALL

ricans

14 CFB Hall of Fame Inductees

28 Bowl Game	25	11 Big	Ten Ch	ampior	iships	22 Consensus All-Amer
Northwestern (7)	4	3	2:05	FG	1	Koehn, 36-yard FG
	7	70	3:26	TD	2	Wadley, 35-yard run
	4	41	1:25	TD	2	Wadley, 4-yard run
	12	80	6:24	TD	3	Wadley, 2-yard run
	3	21	1:11	TD	3	Wadley, 4-yard run
	7	36	3:30	FG	4	Koehn, 22-yard FG
	4	71	1:42	TD	4	Mitchell, 13-yard run
						•
NU Avg. Drive	6.8	53.7	3:11			
Maryland (4)	7	62	3:09	TD	1	Daniels, 1-yard run
	8	63	3:45	TD	2	Wadley, 11-yard run
	5	19	0:52	TD	2	Mitchell, 2-yard run
	7	14	3:33	FG	4	Koehn, 49-yard FG
MD Avg. Drive	6.8	39.5	3:00			
Season Avg. (41)	7.2	54.1	3:01			

LONGEST DRIVES

Plays: 13, 4X, last, 2X vs. Illinois (13-74, FG; 13-59, FG)

Yards: 99, vs. Illinois State (12 plays, 5:30, TD)

Time of Possession: 7:31 vs. Illinois State (13 plays, 81 yards, TD)

Game #9 -- at Indiana 20-Yard+ Plays



WA FOOTBA

28 Bowl Games

11 Big Ten Championships

22 Consensus All-Americans

14 CFB Hall of Fame Inductees

Yards	Туре	Player(s)	Opponent
88	Int. Return	Desmond King	vs. Maryland
88	Int. Return	Bo Bower	vs. North Texas
81	Pass	C.J. Beathard to Tevaun Smith	vs. North Texas
75	Run	Jordan Canzeri	vs. Illinois
57	Run	C.J. Beathard	at Iowa State
51	Pass	C.J. Beathard to Jordan Canzeri	vs. Illinois State
51	Pass	C.J. Beathard to Tevaun Smith	vs. Pittsburgh
49	Pass	C.J. Beathard to Jerminic Smith	vs. Illinois
48	Pass	C.J. Beathard to Matt VandeBerg	at Iowa State
46	Pass	C.J. Beathard to Jerminic Smith	vs. Illinois
45	Run	Derrick Mitchell, Jr.	vs. North Texas
44	Run	C.J. Beathard	at Iowa State
43	Pass	C.J. Beathard to George Kittle	vs. North Texas
41	Run	Akrum Wadley	at Northwestern
40	Kick Return	Desmond King	vs. North Texas
38	Punt Return	Desmond King	vs. North Texas
35	Run	Akrum Wadley	at Northwestern
34	Int. Return	Josey Jewell	vs. North Texas
34	Punt Return	Desmond King	at Iowa State
33	Punt Return	Desmond King	vs. North Texas
32	Run	Jordan Canzeri	vs. Illinois
32	Pass	Jacob Hiller	vs. Pittsburgh
30	Kick Return	Desmond King	vs. North Texas
29	Kick Return	Desmond King	at Iowa State
29	Pass	C.J. Beathard to Henry Krieger-Coble	at Iowa State
29	Run	Jordan Canzeri	vs. North Texas
27	Run	LeShun Daniels, Jr.	vs. Illinois State
27	Kick Return	Desmond King	vs. Pittsburgh
26	Pass	C.J. Beathard to George Kittle	vs. Maryland
25	Pass	C.J. Beathard to Riley McCarron	at Iowa State
24	Run	Derrick Mitchell, Jr.	at Northwestern
24	Run	Akrum Wadley	at Northwestern
24	Kick Return	Desmond King	at Wisconsin
24	Run	LeShun Daniels, Jr.	at Iowa State
23	Pass	C.J. Beathard to Derrick Mitchell, Jr.	at Northwestern
23	Kick Return	Desmond King	vs. Maryland
23	Pass	C.J. Beathard to Matt VandeBerg	vs. Maryland
22	Pass	Tyler Wiegers to Drake Kulick	at Northwestern
22	Pass	C.J. Beathard to Matt VandeBerg	vs. Maryland
21	Pass	C.J. Beathard to Tevaun Smith	vs. Maryland
21	Pass	C.J. Beathard to George Kittle	vs. Illinois
21	Kick Return	Desmond King	at Wisconsin
21	Pass	Matt VandeBerg	at Wisconsin
21	Pass	C.J. Beathard to Jordan Canzeri	vs. Illinois State
21	Kick Return	Desmond King	vs. Pittsburgh
20	Kick Return	Desmond King	at Wisconsin
20	Pass	Matt VandeBerg	at Wisconsin
20	Kick Return	Desmond King	vs. North Texas
20	Pass	C.J. Beathard to Jacob Hillyer	vs. Illinois State
20	Pass	C.J. Beathard to Jacob Hillyer	vs. Pittsburgh
BOLD pl	ays note touchd	owns	

В	Y LENGTH	
Yards	No.	TD
20-29	27	2
30-39	8	2
40-49	8	1
50-59	3	0
60-69	0	0
70-79	1	1
80-89	3	3
90+	0	0
TOTAL	50	9

BY PLAY	ГҮРЕ	
Туре	No.	TD
Rushing	12	2
Passing	22	4
Punt Returns	3	0
Kick Returns	10	0
Int. Returns	3	3
Fumble Returns	0	0
Other	0	0
TOTAL	50	9

LO	NG	EST	PL/	AYS	OF	201	5

	LUNGEST PLAYS U	F 2015
RUSHING		
75	Jordan Canzeri	vs. Illinois, 10/10/15
RUSHING	TOUCHDOWN	
75	Jordan Canzeri	vs. Illinois, 10/10/15
PASSING		
81	Tevaun Smith	vs. North Texas, 9/26/15
PASSING '	TOUCHDOWN	
81	Tevaun Smith	vs. North Texas, 9/26/15
PUNT RET	TURN	
38	Desmond King	vs. North Texas, 9/26/15
KICK RETU	JRN	
40	Desmond King	vs. North Texas, 9/26/15
INTERCEP	TION RETURN	
88	Bo Bower/Desmond King	vs. N. Texas, 9/26/15, vs. Maryland, 10/31/15
FUMBLE I	RETURN	
PUNT		
64	Dillon Kidd/Marshall Koehn	vs. Pittsburgh, 9/19/15

GAME-BY-GAME LONGEST PLAYS

FIELD GOAL

		GAME DI GAME		EST LEATS	
IOW	VA .		OPI	PONENT	
Yds	Opponent	Player(s)	Yds	Opponent	Player(s)
51	Illinois State	Jordan Canzeri (reception)	52	Illinois State	Christian Gibbs (reception)
57	Iowa State	C.J. Beathard (run)	53	Iowa State	Trever Ryen (reception)
51	Pittsburgh	Tevaun Smith (reception)	36	Pittsburgh	Tyler Boyd (reception)
88	North Texas	Bo Bower (Int. return-TD)	35	North Texas	A. Jimmerson (run)
24	Wisconsin	Desmond King (kick return)	27	Wisconsin	Dare Ogunbowale (pass)
75	Illinois	Jordan Canzeri (run-TD)	53	Illinois	Geranimo Allison (pass-TD)
41	Northwestern	Akrum Wadley (run)	34	Northwestern	Mike McHugh (pass)
88	Maryland	Desmond King (Int. return-TD)	100	Maryland	Will Likely (Kick Return-TD)
			I		

Marshall Koehn

vs. Pittsburgh, 9/19/15

Game #9 -- at Indiana Miscelleanous Statistics



IOWA FOOTBALL

28 Bowl Games 11 Big Ten Championships 22 Consensus All-Americans 14 CFB Hall of Fame Inductees

lowa Big Pla	Rushir	าย		Passing				Special Te	ams	
OPPONENT		30-39	40+	20-29	30-39	40-49	<i>50+</i>	FG BLK	XPT BLK	PUNT BLK
Illinois State	1	0	0	2	0	0	1	1	0	0
lowa State	1	0	2	2	0	1	0	0	0	0
Pittsburgh	0	0	0	1	1	0	1	0	0	0
North Texas	1	0	1	0	0	1	1	0	0	0
Wisconsin	0	0	0	2	0	0	0	0	0	0
Illinois	0	1	1	1	0	2	0	0	0	0
Northwestern	2	1	1	2	0	0	0	0	0	0
Maryland	0	0	0	4	0	0	0	0	0	1
Indiana	0	0	0	0	0	0	0	0	0	0
Minnesota	0	0	0	0	0	0	0	0	0	0
Purdue	0	0	0	0	0	0	0	0	0	0
Nebraska	0	0	0	0	0	0	0	0	0	0
TOTALS	5	2	5	14	1	4	3	1	0	1

Opponent Big Plays

Rushing				Passing	Passing				Special Teams			
OPPONENT	20-29	<i>30-39</i>	40+	20-29	<i>30-39</i>	40-49	<i>50+</i>	FG BLK	XPT BLK	PUNT BLK		
Illinois State	0	0	0	2	0	0	1	0	0	0		
Iowa State	0	0	0	2	1	0	1	0	0	0		
Pittsburgh	0	0	0	2	1	0	0	0	0	1		
North Texas	1	1	0	3	0	0	0	0	0	0		
Wisconsin	0	0	0	3	0	0	0	0	0	0		
Illinois	0	0	0	2	2	0	1	0	0	0		
Northwestern	0	0	0	0	1	0	0	0	0	0		
Maryland	2	0	0	0	0	0	0	0	0	0		
Indiana	0	0	0	0	0	0	0	0	0	0		
Minnesota	0	0	0	0	0	0	0	0	0	0		
Purdue	0	0	0	0	0	0	0	0	0	0		
Nebraska	0	0	0	0	0	0	0	0	0	0		
TOTALS	3	1	0	14	5	0	3	0	0	1		

Turnovers Forced										
	Iowa					Ор	ponent			
OPPONENT	FUM	INT	Тот	PTS OFF	MARGIN	FUM	INT	Тот	PTS OFF	
Illinois State	0	0	0	3	-1	1	0	1	7	
Iowa State	0	1	1	7	0	1	0	1	0	
Pittsburgh	0	2	2	3	+1	0	1	1	7	
North Texas	1	2	3	21	+1	2	0	2	10	
Wisconsin	2	2	4	10	0	1	1	2	3	
Illinois	1	1	2	3	+2	0	0	0	0	
Northwestern	2	1	3	13	0	0	1	1	3	
Maryland	1	3	4	14	0	1	0	1	0	
Indiana	0	0	0	0	0	0	0	0	0	
Minnesota	0	0	0	0	0	0	0	0	0	
Purdue	0	0	0	0	0	0	0	0	0	
Nebraska	0	0	0	0	0	0	0	0	0	
TOTALS	7	12	19	74	+10	6	3	9	30	

Game #9 -- at Indiana Drive Charts



IOWA FOOTBALL

28 Bowl Games

11 Big Ten Championships

22 Consensus All-Americans

14 CFB Hall of Fame Inductees

		IOWA	A DRIVE CH	ARTS		OPPONENT DRIVE CHARTS					rs
ILLINO	IS STATE					ILLINO	IS STATE				
QTR.	START	TIME	PLAYS-YDS	TOP	RESULT	QTR.	START	TIME	PLAYS-YDS	TOP	RESULT
1st	IA 19	15:00	13-81	7:31	TOUCHDOWN	1st	ISU 24	7:29	8-33	4:24	Punt
200	IA 1	3:05	12-99	5:30	TOUCHDOWN	2nd	ISU 25	12:35	3-(-7)	2:30	Punt
2nd	ISU 41	10:05	6-19	1:26	Downs	2.10	ISU 22	8:39	3-(-6)	1:38	Punt
Liid	ISU 42	7:01	3-4	1:32	Punt		ISU 20	5:29	12-47	4:52	Missed FG
	IA 33	0:37	5-45	0:37	FIELD GOAL	3rd	ISU 25	15:00	6-18	3:42	Punt
3rd	IA 39	11:18	3-5	1:18	Punt] 31u	ISU 20	10:00	3-1	2:05	Punt
Jiu	IA 43	7:55	13-57	6:33	TOUCHDOWN		ISU 25	1:22	8-41	3:08	Downs
4th	IA 45 IA 34	7.55 13:14	10-66	5:20	TOUCHDOWN	4th	ISU 25	7:54	6-41 5-73	2:20	TOUCHDOWN
4111			4-27	1:52	Fumble	4111	ISU 27	3:42			TOUCHDOWN
	IA 25	5:34	4-27	1:52	rumbie		150 48	3:42	8-52	2:53	TOUCHDOWN
loves	CTATE					loves	CTATE				
Iowa	_	.	D 1/	TO D		IOWA		-	D 1/	TO D	B
QTR.	START	TIME	PLAYS-YDS	TOP	RESULT	QTR.	START	TIME	PLAYS-YDS	TOP	RESULT
1st	IA 25	15:00	3-7	1:23	Punt	1st	ISU 13	13:37	8-10	4:11	Punt
	IA 18	9:26	10-51	3:42	FIELD GOAL		ISU 25	5:44	8-56	3:37	FIELD GOAL
	IA 25	2:07	3-(-10)	2:05	Punt		ISU 25	:02	6-75	1:50	TOUCHDOWN
2nd	IA 29	13:06	3-9	1:34	Punt	2nd	ISU 13	11:32	6-38	2:58	Punt
	IA 7	8:34	9-93	4:10	TOUCHDOWN		ISU 25	4:17	4-75	1:58	TOUCHDOWN
	IA 2	2:18	8-93	2:18	End of Half	3rd	ISU 25	15:00	3-7	2:04	Punt
3rd	IA 38	12:56	6-62	2:51	TOUCHDOWN		ISU 25	10:05	6-21	1:31	Punt
	IA 11	8:34	3-2	0:55	Punt		ISU 41	7:39	3-0	1:42	Punt
	IA 17	5:57	5-3	3:22	Punt		ISU 43	2:35	5-3	2:43	Punt
4th	IA 6	14:52	11-87	5:43	Fumble	4th	ISU 7	9:09	7-30	3:01	Punt
	IA 50	6:08	7-50	3:54	TOUCHDOWN		ISU 25	2:14	3-4	0:30	Interception
	ISU 25	1:44	2-25	0:39	TOUCHDOWN		ISU 23	1:00	4-1	0:21	Downs
PITTSE	BURGH					PITTSB	URGH				
QTR.	START	TIME	PLAYS-YDS	TOP	RESULT	QTR.	START	TIME	PLAYS-YDS	TOP	RESULT
1st	IA 25	15:00	3-7	0:51	Punt	1st	PITT 4	14:09	4-12	1:55	Interception
	IA 48	12:14	8-27	3:15	FIELD GOAL		PITT 25	8:59	7-70	3:39	Intereption
	IA 20	5:20	5-16	2:26	Punt		PITT 20	2:54	3-5	1:28	Punt
	IA 19	1:26	5-81	2:14	TOUCHDOWN	2nd	PITT 25	14:12	3-9	1:56	Punt
2nd	IA 19	12:16	4-14	2:02	Interception	2.10	IA 15	10:14	1-15	0:03	TOUCHDOWN
Liid	IA 25	10:11	3-(-6)	1:46	Punt		PITT 38	8:25	3-(-1)	1:42	Punt
	IA 26	6:43	12-74	5:59	TOUCHDOWN		PITT 23	0:44	6-14	0:44	Downs
3rd	IA 25	9:40	9-25	3:49	Punt	3rd	PITT 25	15:00	10-45	5:20	FIELD GOAL
Jiu	IA 23	5:51	4-19	2:42	Punt] 31u	PITT 20	3:09	9-33	5:19	Punt
4th	IA 20	12:50	11-80	6:46	TOUCHDOWN	4th	PITT 25	6:04	13-75	5:12	TOUCHDOWN
401	IA 30	0:52	7-31	0:52	FIELD GOAL	401	1111 23	0.04	15-75	3.12	TOOCHDOWN
	17.30	0.52	7-31	0.52	TILLD GOAL						
Norti	H TEXAS					Nonti	TEVAC				
QTR.	START	TIME	PLAYS-YDS	TOP	RESULT		H TEXAS	_			_
1st	IA 30	15:00	7-70	3:24	TOUCHDOWN	QTR.	START	TIME	PLAYS-YDS	TOP	RESULT
131	NT 40	10:22	3-2	2:03	Punt	1st	NT 25	11:36	3-(-9)	1:14	Punt
	NT 40	6:32	3-2 2-26		TOUCHDOWN		NT 3	8:19	3-3	1:47	Punt
				0:36			NT 25	5:56	5-19	1:48	Punt
21	IA 8	4:08	6-29	3:24	Fumble		IA 37	0:44	8-16	2:27	FIELD GOAL
2nd	IA 41	13:17	3-59	0:57	TOUCHDOWN	2nd	NT 25	12:20	3-5	1:21	Punt
	IA 24	10:59	1-76	0:12	TOUCHDOWN		NT 25	10:47	11-54	2:53	FIELD GOAL
	IA 20	7:54	1-(-14)	0:13	Fumble		IA 6	7:41	1-6	0:08	TOUCHDOWN
	IA 20	7:33	11-80	5:37	TOUCHDOWN		NT 25	1:56	8-20	1:21	Punt
3rd	IA 25	10:48	4-19	1:25	Punt	3rd	NT 25	15:00	15-61	4:12	FIELD GOAL
	IA 50	6:08	12-50	5:23	TOUCHDOWN		NT 7	9:23	11-43	3:15	Fumble
4th	IA 36	14:41	3-(-17)	2:38	Punt		NT 17	0:45	2-12	0:30	Interception
	IA 17	11:23	10-83	4:48	TOUCHDOWN		NT 25	0:15	3-1	0:34	Punt
						4th	NT 39	12:03	3-4	0:40	Punt
						-	NT 19	6:35	10-65	3:48	Interception
							NIT 47	2.47	F 44	2.17	Doorst

5-11

2:17

2:47

NT 17

Punt

Game #9 -- at Indiana Drive Charts



IOWA FOOTBALL

28 Bowl Games

11 Big Ten Championships

22 Consensus All-Americans

14 CFB Hall of Fame Inductees

IOWA DRIVE CHARTS							OPPONENT DRIVE CHARTS					
14/1000		10 447	CONIVE CIT	AIII		Week		OFFONI	INI DILIVE	CHAIN	3	
Wisco		_			_	Wisco		_			_	
QTR.	START	TIME	PLAYS-YDS	TOP	RESULT	QTR.	START	TIME	PLAYS-YDS	TOP	RESULT	
1st	IA 32	9:53	6-28	2:45	Punt	1st	UW 16	15:00	12-56	5:02	FIELD GOAL	
	IA 49	5:41	10-43	4:43	Downs		UW 11	7:08	3-7	1:27	Punt	
2nd	IA 24	11:43	10-67	5:14	Missed FG		UW 8	0:58	10-68	4:15	Missed FG	
	UW 31	5:14	5-31	2:15	TOUCHDOWN	2nd	UW 20	6:29	3-17	1:15	Interception	
0 1	UW 15	2:51	4-1	1:48	FIELD GOAL		UW 25	2:59	1-(-10)	0:08	Fumble	
3rd	IA 23	14:53	3-6	0:54	Punt		UW 23	0:58	3-5	0:43	Punt	
	IA 11	11:13	6-33	3:07	Interception	3rd	UW 31	13:59	8-37	2:46	Interception	
	IA 22	3:35	4-18	2:14	Punt		UW 45	8:06	10-27	4:26	FIELD GOAL	
4th	IA 5	14:05	7-22	3:03	Fumble		UW 28	1:21	6-39	2:16	Punt	
	IA 5	7:44	3-8	1:32	Punt	4th	IA 27	11:02	6-22	3:18	Fumble	
	IA 16	3:16	3-(-6)	0:31	Punt		UW 41	6:12	6-19	2:56	Punt	
							UW 47	2:45	7-37	2:09	Downs	
ILLINOI	s					ILLINO	IS					
QTR.	Start	TIME	PLAYS-YDS	TOP	RESULT	QTR.	START	TIME	PLAYS-YDS	TOP	RESULT	
1st	IA 25	15:00	5-25	2:14	Punt	1st	IL 23	12:46	3-2	0:46	Punt	
200	IA 31	12:00	7-69	3:30	TOUCHDOWN		IL 33	8:30	6-67	2:01	TOUCHDOWN	
	IA 25	6:29	4-24	2:37	Punt		IL 34	3:52	3-(-2)	1:02	Punt	
	IA 44	2:50	13-55	5:47	Downs	2nd	IL 1	12:03	4-18	2:01	Punt	
2nd	IA 42	10:02	5-58	2:12	TOUCHDOWN		IL 25	7:50	3-(-1)	0:54	Punt	
ZIIG	IA 36	6:56	3-4	0:55	Punt		IL 5	6:01	6-33	3:16	Punt	
	IA 25	2:45	13-74	2:30	FIELD GOAL	3rd	IL 24	15:00	10-57	3:28	FIELD GOAL	
3rd	IA 25	11:32	5-15	2:32	Punt		IL 16	9:00	7-41	2:27	Punt	
314	IA 20	6:33	4-15	1:31	Punt		IL 21	5:02	6-57	2:06	FIELD GOAL	
	IA 25	2:56	1-75	0:11	TOUCHDOWN		IL 27	2:45	8-33	2:52	Interception	
4th	IA 20	14:53	5-15	2:30	Punt	4th	IL 15	12:23	7-85	2:10	TOUCHDOWN	
401	IA 25	10:13	13-59	6:53	FIELD GOAL		IL 25	3:20	1-4	0:11	Fumble	
	IA 29	3:09	4-7	0:58	FIELD GOAL		IL 25	2:11	4-15	0:40	Downs	
	17.25	3.03	4 /	0.50	TILLE GOAL							
North	WESTERN					NORTH	IWESTERN					
QTR.	START	TIME	PLAYS-YDS	TOP	RESULT	QTR.	Start	TIME	PLAYS-YDS	TOP	RESULT	
1st	IA 25	15:00	6-38	1:51	Punt	1st	NU 12	13:09	3-3	1:05	Interception	
	NU 21	12:04	4-3	2:05	FIELD GOAL		NU 15	9:53	6-18	2:29	Punt	
	IA 25	7:24	4-26	2:47	Punt		NU 9	4:37	3-8	1:19	Punt	
	IA 30	3:18	7-70	3:26	TOUCHDOWN	2nd	NU 25	14:52	3-0	0:26	Punt	
2nd	NU 43	14:26	3-(-17)	2:15	Punt		NU 13	12:11	3-0	0:31	Punt	
	NU 41	11:40	4-41	1:25	TOUCHDOWN		NU 24	10:09	12-76	3:51	TOUCHDOWN	
	IA 17	6:17	1-0	0:15	Interception		IA 25	6:02	8-22	3:22	FIELD GOAL	
	IA 35	2:40	3-8	0:56	Punt		NU 25	1:44	3-(-8)	1:07	Punt	
	IA 47	0:37	6-37	0:37	Missed FG	3rd	NU 36	15:00	6-20	1:38	Punt	
3rd	IA 20	13:06	12-80	6:24	TOUCHDOWN		NU 25	6:42	1-(-4)	0:05	Fumble	
	NU 21	6:37	3-21	1:11	TOUCHDOWN		NU 20	5:19	6-18	1:46	Punt	
	IA 12	3:33	6-13	2:53	Punt		NU 24	0:40	5-16	1:21	Fumble	
4th	NU 40	14:19	7-36	3:30	FIELD GOAL	4th	NU 26	10:43	3-(-2)	1:06	Punt	
-	IA 29	9:37	4-71	1:42	TOUCHDOWN		NU 25	7:55	8-24	1:51	Punt	
	IA 25	6:04	11-65	6:04	End of Half							
			55			1						

Game #9 -- at Indiana Drive Charts



IOWA FOOTBALL

28 Bowl Games

11 Big Ten Championships

22 Consensus All-Americans

14 CFB Hall of Fame Inductees

IOWA DRIVE CHARTS										
MARYLAND										
QTR.	START	TIME	PLAYS-YDS	TOP	RESULT					
1st	IA 29	15:00	13-44	5:15	Missed FG					
	IA 38	7:51	7-62	3:09	TOUCHDOWN					
	MD 38	0:00	0-6	0:00	Fumble					
	IA 19	1:45	4-17	2:25	Punt					
2nd	IA 37	12:15	8-63	3:45	TOUCHDOWN					
	IA 19	5:30	6-40	3:23	Punt					
	MD 19	1:01	5-19	0:52	TOUCHDOWN					
3rd	IA 7	8:35	6-8	3:32	Punt					
	IA 3	4:20	4-19	2:04	Punt					
4th	MD 45	14:37	7-14	3:33	FIELD GOAL					
	IA 46	7:26	3-2	2:15	Punt					
	IA 36	3:53	4-22	0:57	Punt					
	IA 27	1:51	3-(-5)	1:51	Half					

OPPONENT DRIVE CHARTS										
MARYLAND										
QTR.	START	TIME	PLAYS-YDS	TOP	RESULT					
1st	MD 27	9:45	4-35	1:54	Fumble					
	MD 31	4:42	3-7	1:47	Interception					
	MD 32	2:55	3-5	1:10	Punt					
2nd	MD 23	14:20	4-(-2)	2:05	Punt					
	MD 23	8:30	6-15	3:00	Punt					
	MD 3	2:07	3-3	1:06	Punt					
3rd	MD 12	15:00	11-48	6:25	Punt					
	MD 50	5:12	2-(-2)	0:52	Interception					
	MD 36	2:16	8-64	2:39	TOUCHDOWN					
4th	MD 18	11:04	7-70	3:26	Interception					
	MD 18	5:11	3-6	1:18	Punt					
	MD 3	2:56	3-0	1:05	Punt					



DWA FOOTB

28 Bowl Games

11 Big Ten Championships

22 Consensus All-Americans

14 CFB Hall of Fame Inductees

PASSING

C.J. Beathard (Jr.)

Att: 40 vs. Pittsburgh (9/19/15) Comp: 27 vs. Pittsburgh (9/19/15) Yards: 278 vs. North Texas (9/26/15) TDs: 3 at Iowa State (9/12/15) Long: 81 vs. North Texas (9/26/15)

Tyler Wiegers (RS Fr.)

Att: 2 at Northwestern (10/17/15) Comp: 1, 3X, last at Northwestern (10/17/15) Yards: 22 at Northwestern (10/17/15)

Long: 22 at Northwestern (10/17/15)

RUSHING

C.J. Beathard (Jr.)

Att: 10 at Iowa State (9/12/15) Yards: 82 vs. Tennessee (1/2/15) Long: 57 at Iowa State (9/12/15) TDs: 2 vs. Illinois St. (9/5/15)

Jordan Canzeri (Sr.)

Att: 43 vs. Illinois (10/10/15) Yards: 256 vs. Illinois (10/10/15) Long: 75 vs. Illinois (10/10/15) TD: 4 vs. North Texas (9/26/15)

LeShun Daniels, Jr. (Jr.)

Att: 26 vs. Illinois St. (9/5/15) Yards: 123 vs. Illinois St. (9/5/15) Long: 27 vs. Illinois St. (9/5/15) TD: 1, 2X, last vs. Maryland (10/31/15)

Marcel Joly (RS Fr.)

Att: 1 vs. Illinois St. (9/5/15) Yards: 8 vs. Illinois St. (9/5/15) Long: 8 vs. Illinois St. (9/5/15) TD: --

Marshall Koehn (Sr.)

Att: 1 at Iowa State (9/12/15) Yards: 17 at Iowa State (9/12/15) Long: 17 at Iowa State (9/12/15)

Drake Kulick (So.)

Att: 3 at Northwestern (10/17/15) Yards: 8 at Northwestern (10/17/15)

Long: 6 at Northwestern (10/17/15)

Derrick Mitchell, Jr. (RS So.)

Att: 10 at Northwestern (10/17/15) Yards: 79 at Northwestern (10/17/15) Long: 45 vs. North Texas (9/26/15) TD: 1, 2X, last vs. Maryland (10/31/15)

Jonathan Parker (So.)

Att: 3, 3X, last at Illinois (11/15/14) Yards: 58 vs. Indiana (10/11/14) Long: 60 vs. Indiana (10/11/14) TD: 1 vs. Indiana (10/11/14)

Macon Plewa (Sr.)

Att: 1, 3X, last vs. Tennessee (1/2/15) Yards: 7 at Purdue (11/9/13) Long: 7 at Purdue (11/9/13)

Tevaun Smith (Sr.)

Att: 1, 2X, last vs. Indiana (10/11/14) Yards: 35 vs. Northern Iowa (8/30/14) Long: 35 vs. Northern Iowa (8/30/14)

Akrum Wadley (So.)

Att: 26 at Northwestern (10/17/15) Yards: 204 at Northwestern (10/17/15) TDs: 4 at Northwestern (10/17/15) Long: 41 at Northwestern (10/17/15)

Kevin Ward (So.)

Att: 1 vs. North Texas (9/26/15) Yards: 5 vs. North Texas (9/26/15) Long: 5 vs. North Texas (9/26/15) TD: --

RECEIVING

Jordan Canzeri (Sr.)

Catches: 7 vs. Pittsburgh (9/19/15) Yards: 90 vs. Illinois St. (9/5/15) TDs: 1, 3X, last vs. Illinois (10/10/15) Long: 51 vs. Illinois St. (9/5/15)

Adam Cox (Sr.)

Catches: 1 at Wisconsin (10/3/15) Yards: 1 at Wisconsin (10/3/15) Long: 1 at Wisconsin (10/3/15) TD: --

LeShun Daniels, Jr., (Jr.)

Catches: 1 vs. Northern Iowa (8/30/14) Yards: 5 vs. Northern Iowa (8/30/14) Long: 5 vs. Northern Iowa (8/30/14)

Jake Duzey (Sr.)

Catches: 8 at Maryland (10/18/14) Yards: 138 at Ohio State (10/19/13) Long: 85 at Ohio State (10/19/13) TD: 1, 4X, last vs. Wisconsin (11/22/14)

Jacob Hillyer (Sr.)

Catches: 2, 8X, last vs. Maryland (10/31/15) Yards: 52 vs. Pittsburgh (9/19/15) Long: 32 vs. Pittsburgh (9/19/15) TD: 1, 3X, last at Maryland (10/18/14)

George Kittle (Jr.)

Catches: 3 at Purdue (11/9/13) Yards: 62 vs. North Texas (9/26/15) Long: 47 vs. Missouri State (9/7/13) TD: 1, 3X, last vs. Illinois (10/10/15)

Henry Krieger-Coble (Sr.)

Catches: 5, 2X, last vs. Illinois (10/10/15) Yards: 48 vs. Pittsburgh (9/19/15) TDs: 1, 3X, last at Maryland (10/18/14) Long: 29 at Iowa State (9/12/15)

Drake Kulick (So.)

Catches: 1 at Northwestern (10/17/15) Yards: 22 at Northwestern (10/17/15) Long: 22 at Northwestern (10/17/15)

Riley McCarron (Jr.)

Catches: 3 vs. North Texas (9/26/15) Yards: 26 vs. North Texas (9/26/15) TDs: 1 at Iowa State (9/12/15) Long: 25 at Iowa State (9/12/15)

Derrick Mitchell, Jr. (RS So.)

Catches: 3 at Northwestern (10/17/15) Yards: 43 at Northwestern (10/17/15) Long: 23 at Northwestern (10/17/15)

Jameer Outsey (RS Fr.) Catches: 1 vs. Illinois St. (9/5/15) Yards: 10 vs. Illinois St. (9/5/15) Long: 10 vs. Illinois St. (9/5/15)

Jonathan Parker (So.)

Catches: 2 at Purdue (9/27/14) Yards: 43 at Purdue (9/27/14) Long: 34 at Purdue (9/27/14)

Macon Plewa (Sr.)

Catches: 2 at Illinois (11/15/14) Yards: 19 at Illinois (11/15/14) Long: 18 at Illinois (11/15/14)

Jerminic Smith (Fr.)

Catches: 5 vs. Illinois (10/10/15) Yards: 118 vs. Illinois (10/10/15) Long: 49 vs. Illinois (10/10/15)

Tevaun Smith (Sr.)

Catches: 6, 2X, last vs. Ball State (9/6/14) Yards: 115 vs. North Texas (9/26/15) Long: 81 vs. North Texas (9/26/15) TD: 1, 6X, vs. North Texas (9/26/15)

Andrew Stone (Sr.)

Catches: 2 at Minnesota (11/8/14) Yards: 33 at Minnesota (11/8/14) Long: 24 at Minnesota (11/8/14) TD: 1 at Minnesota (11/8/14)

Matt VandeBerg (Jr.)

Catches: 9 at Iowa State (9/12/15) Yards: 114 at Iowa State (9/12/15) Long: 48 at Iowa State (9/12/15) TD: 1, 3X, last at Iowa State (9/12/15)

Akrum Wadley (So.)

Catches: 1 at Minnesota (11/8/14)

DEFENSE

Nathan Bazata (So.)

Tackles: 4, 3X, last vs. Maryland (10/31/15) Solo: 3 vs. Illinois St. (9/5/15) Asst: 3, 3X, last vs. Maryland (10/31/15) TFL: 1.0, 3X, last vs. Illinois (10/10/15) Sack: 1 vs. Illinois (10/10/15) Blk: 1 vs. Illinois St. (9/5/15) QH: 1 at Iowa State (9/12/15) FR: 1 vs. North Texas (9/26/15)



28 Bowl Games

11 Big Ten Championships

22 Consensus All-Americans

14 CFB Hall of Fame Inductees

Bo Bower (So.)

Tackles: 7 vs. Wisconsin (11/22/14) Solos: 3, 2X, last vs. Wisconsin (11/22/14) Asst: 4 vs. Wisconsin (11/22/14) Sacks: 1 vs. Northern lowa (8/30/14) TFL: 1 vs. Tennessee (1/2/15) TFL: 1, 4X, last vs. Wisconsin (11/22/14) INT: 1, 3X, last vs. North Texas (9/26/15) PB: 1, 2X, last vs. Northwestern (11/1/14) QH: 1, 2X, last vs. North Texas (9/26/15)

Sean Draper (Sr.)

Tackles: 3 vs. W. Michigan (9/21/13) Solos: 3 vs. W. Michigan (9/21/13) Asst: 1, 5X, last vs. Illinois (10/10/15) INT: 1 at Maryland (10/18/14) PB: 1, 2X, last vs. North Texas (9/26/15)

Faith Ekakitie (Jr.)

Tackles: 2, 2X, last at Northwestern (10/17/15) Solo: 1 at Northwestern (10/17/15) Assist: 2 vs. North Texas (9/26/15) TFL: 1 at Northwestern (10/17/15) FR: 1 at Wisconsin (10/3/15)

Cole Fisher (Sr.)

Tackles: 14 at Wisconsin (10/3/15) Solos: 9 at Northwestern (10/17/15) Assist: 10 vs. Pittsburgh (9/19/15) Sack: 1, 3X, last at Wisconsin (10/3/15) TFL: 1, 4X, last at Wisconsin (10/3/15) PB: 1, 2X, last at Northwestern (10/17/15) QH: 2 vs. North Texas (9/26/15)

Maurice Fleming (Jr.)

Tackles: 5 vs. Tennessee (1/2/15) Solo: 4 vs. Tennessee (1/2/15) Asst: 2 vs. North Texas (9/26/15) FF: 1 vs. W. Michigan (9/21/13) PB: 2, 2X, last vs. North Texas (9/26/15)

Anthony Gair (Jr.)

Tackles: 7 vs. North Texas (9/26/15) Solos: 4 vs. North Texas (9/26/15) Asst: 3 vs. North Texas (9/26/15) INT: 1 at Pittsburgh (9/20/14)

Jake Gervase (RS Fr.)

Tackles: 1 vs. North Texas (9/26/15) Asst: 1 vs. North Texas (9/26/15)

Parker Hesse (RS Fr.)

Tackles: 6, 2X, last vs. Maryland (10/31/15) Solo: 4 vs. Maryland (10/31/15) Assists: 4 vs. North Texas (9/26/15) Sacks: 1 vs. Illinois St. (9/5/15) TFL: 1, 2X, last vs. Maryland (10/31/15) QH: 1 vs. Pittsburgh (9/19/15) FR: 1 at Northwestern (10/17/15) FF: 1 vs. Illinois (10/10/15) PB: 1 vs. Maryland (10/31/15)

Josh Hockaday (Fr.)

Tackles: 1 vs. Maryland (10/31/15) Asst: 1 vs. Maryland (10/31/15)

Joshua Jackson (RS Fr.)

Tackles: 2 at Iowa State (9/12/15) Solo: 1, 3X, last vs. Maryland (10/31/15) Asst: 2 at Iowa State (9/12/15) PB: 1, 2X, last at Northwestern (10/17/15)

Josey Jewell (So.)

Tackles: 14 vs. Tennessee (1/2/15) Solos: 7 vs. Tennessee (1/2/15) Asst: 7, 3X, last vs. Illinois (10/10/15) Sacks: 2 at Northwestern (10/17/15) TFL: 2.5 at Northwestern (10/17/15) INT: 1 vs. North Texas (9/26/15) FF: 1 at Northwestern (10/17/15) FR: 1 vs. Illinois (10/10/15) PB: 1, 2X, last vs. Maryland (10/31/15)

Jaleel Johnson (Jr.)

Tackles: 6 vs. Illinois (10/10/15)
Solo: 4 vs. Illinois (10/10/15)
Asst: 3, 3X, last at Wisconsin (10/3/15)
Sacks: 1, 3X, last at Northwestern (10/17/15)
TFL: 1.5 vs. Maryland (10/31/15)
FR: 1 at Northwestern (10/17/15)
QH: 1, 5X, last vs. Maryland (10/31/15)

Desmond King (Jr.)

Tackles: 12 at Ohio State (10/19/13) Solo: 10 at Ohio State (10/19/13) Asst: 4, 4X, last at Wisconsin (10/3/15) INT: 2, 2X, last at Wisconsin (10/3/15) TFL: 1, 4X, last vs. Pittsburgh (9/19/15) FR: 1, 2X, last vs. Northwestern (10/26/13) PB: 2, 3X, last at Northwestern (10/17/15) QH: 1 vs. Michigan St. (10/5/13)

Drake Kulick (So.)

Tackles: 1 vs. North Texas (9/26/15) Solo: 1 vs. North Texas (9/26/15)

Jordan Lomax (Sr.)

Tackles: 11, 2X, last vs. Pittsburgh (9/19/15) Solo: 6, 2X, last vs. Nebraska (11/28/14) Asst: 8 vs. Pittsburgh (9/19/15) INT: 1, 2X, last vs. Maryland (10/31/15) TFL: 1 at Illinois (11/15/14) FF: 1, 2X, last vs. Maryland (10/31/15) PB: 1, 10X, last vs. Maryland (10/31/15) QH: 1 vs. Ball State (9/6/14)

Greg Mabin (Jr.)

Tackles: 7, 2X, last at Wisconsin (10/3/15) Solos: 5 vs. Wisconsin (11/22/14) Asst: 5 at Wisconsin (10/3/15) TFL: 1, 2X, last vs. Wisconsin (11/22/14) INT: 1, 2X, last vs. Illinois (10/10/15) FF: 1 vs. Maryland (10/31/15) FR: 1, 2X, last vs. Northwestern (11/1/14) PB: 3 at Pittsburgh (9/20/14)

Nate Meier (Sr.)

Tackles: 10 vs. Indiana (10/11/14) Solos: 5 at Iowa State (9/12/15) Asst: 6 vs. Indiana (10/11/14) Sack: 2 vs. Pittsburgh (9/19/15) TFL: 2, 3X, last vs. Maryland (10/31/15) QH: 2, 3X, last vs. Maryland (10/31/15) FF: 1 at Iowa State (9/12/15) FR: 1 at Wisconsin (10/3/15) PB: 1 vs. North Texas (9/26/15)

Aaron Mends (RS Fr.)

Tackles: 2 vs. Illinois St. (9/5/15) Solo: 1 vs. North Texas (9/26/15) Assts. 2 vs. Illinois St. (9/5/15) Punt Block: 1 vs. Maryland (10/31/15)

Matt Nelson (RS Fr.)

Tackles: 2, 2X, last vs. North Texas (9/26/15) Solo: 2 vs. North Texas (9/26/15) Asst: 1, 2X, last at Wisconsin (10/3/15)

Ben Niemann (So.)

Tackles: 7 at Wisconsin (10/3/15) Solos: 3 vs. Tennessee (1/2/15) Asst: 5 at Wisconsin (10/3/15) Sack: 1, 3X, last at Wisconsin (10/3/15) Blk: 1 vs. Northwestern (11/1/14) TFL: 2.5 vs. Illinois St. (9/5/15) PB: 1 vs. North Texas (9/26/15) QH: 1, 2X, last at Northwestern (10/17/15)

Drew Ott (Sr.)

Tackles: 13 vs. Ball State (9/6/14) Solos: 6 vs. Ball State (9/6/14) Asst: 7 vs. Ball State (9/6/14) Sacks: 2.5 at Maryland (10/18/14) INT: 1 at Maryland (10/18/14) TFL: 2.5, 3X, last at Wisconsin (10/3/15) PB: 1, 3X, last vs. Northwestern (11/1/14) FF: 1, 5X, last at Wisconsin (10/3/15) QH: 2, 3X, last vs. Indiana (10/11/14)

Travis Perry (Sr.)

Tackles: 6 at Minnesota (11/8/14) Solos: 4 at Minnesota (11/8/14) Asst: 3, 3X, last vs. Northwestern (11/1/14) Sack: 1 vs. Northwestern (11/1/14) TFL: 1 vs. Northwestern (11/1/14)

Brandon Snyder (RS Fr.)

Tackles: 3, 3X, last at Northwestern (10/17/15) Solo: 3 at Northwestern (10/17/15) Asst: 2, 2X, last vs. Illinois (10/10/15)

Melvin Spears (Sr.)

Tackles: 3 at Minnesota (11/8/14) Solos: 2 at Minnesota (11/8/14) Asst: 1, 2X, last vs. North Texas (9/26/15)

Miles Taylor (So.)

Tackles: 8 vs. Maryland (10/31/15) Solo: 5 vs. Pittsburgh (9/19/15) Asst: 4, 2X, last vs. Maryland (10/31/15) PB: 1, 2X, last at Northwestern (10/17/15) FR: 1 vs. Maryland (10/31/15) INT: 1 vs. Maryland (10/31/15)



28 Bowl Games

11 Big Ten Championships

22 Consensus All-Americans

14 CFB Hall of Fame Inductees

Kyle Terlouw (Jr.)

Tackles: 1, 3X, last vs. Illinois (10/10/15) Solo: 1, 2X, last vs. Illinois (10/10/15) Asst: 1 vs. Illinois St. (9/5/15)

Kevin Ward (So.)

Tackles: 3 vs. North Texas (9/26/15) Solo: 3 vs. North Texas (9/26/15) Asst: 1 vs. Maryland (10/31/15) TFL: 1 vs. North Texas (9/26/15)

PUNT RETURNS

Desmond King (Jr.)

Returns: 3 vs. Illinois (10/10/15) Yards: 71 vs. North Texas (9/26/15) Long: 38 vs. North Texas (9/26/15)

Riley McCarron (Jr.)

Returns: 3 vs. Indiana (10/11/14) Yards: 13 at Maryland (10/18/14) Long: 11 at Maryland (10/18/14)

Matt VandeBerg (Jr.)

Returns: 3, 3X, last vs. Nebraska (11/28/14) Yards: 32 vs. Nebraska (11/28/14) Long: 23 vs. Northern Iowa (8/30/14)

KICKOFF RETURNS

Jordan Canzeri (Sr.)

Returns: 2, 3X, last vs. Iowa State (9/13/14) Yards: 43 vs. Iowa State (9/13/14) Long: 30 vs. Ball State (9/6/14)

Desmond King (Jr.)

Returns: 4 vs. North Texas (9/26/15) Yards: 109 vs. North Texas (9/26/15) Long: 40 vs. North Texas (9/26/15)

Henry Krieger-Coble (Sr.)

Returns: 1 at Maryland (10/18/14) Yards: 26 at Maryland (10/18/14) Long: 26 at Maryland (10/18/14)

Riley McCarron (Jr.)

Returns: 1 at Purdue (9/27/14) Yards: 36 at Purdue (9/27/14) Long: 36 at Purdue (9/27/14) Jonathan Parker (So.)

Returns: 5, 2X, last vs. Nebraska (11/28/14) Yards: 105 vs. Nebraska (11/28/14) Long: 54 vs. Northwestern (11/1/14)

Macon Plewa (Sr.)

Returns: 1, 3X, last vs. Tennessee (1/2/15) Yards: 36 vs. W. Michigan (9/21/13) Long: 36 vs. W. Michigan (9/21/13)

Matt VandeBerg (Jr.)

Returns: 2 vs. Northern Iowa (8/30/14) Yards: 32 vs. Northern Iowa (8/30/14) Long: 23 vs. Northern Iowa (8/30/14)

SPECIALISTS

Mick Ellis (So.)

FGA: 1 vs. Ball State (9/6/14) PAT: 3 at Pittsburgh (9/20/14)

Dillon Kidd (Sr.)

Punts: 8 vs. Indiana (10/11/14) Yards: 327 vs. Indiana (10/11/14) Avg: 55.7 vs. Pittsburgh (9/19/15) Long: 64 vs. Pittsburgh (9/19/15) Inside 20: 3, 5X, last vs. Maryland (10/31/15)

Marshall Koehn (Sr.)

Punts: 1, 4X, last vs. Maryland (10/31/15) Yards: 64 vs. Pittsburgh (9/19/15) Inside 20: 1, 2X, last vs. North Texas (9/26/15) Long Punt: 64 vs. Pittsburgh (9/19/15) FG: 3 vs. Illinois (10/10/15) FGA: 3, 3X, last at Northwestern (10/17/15) Long: 57 vs. Pittsburgh (9/19/15) PAT: 6, 3X, last vs. North Texas (9/26/15)

Miguel Recinos (RS Fr.)

PAT: 2 vs. North Texas (9/26/15)



28 Bowl Games 11 Big Ten Championships 22 Consensus All-Americans 14 CFB Hall of Fame Inductees

	ST POINTS			ST RUSHING YARDS	
1.	62 vs. Northwestern		1.	376 vs. Akron	
	62 vs. North Texas		2.	365 vs. Minnesota	
2.	59 vs. Northwestern		3.	318 at Purdue	
	59 vs. Western Michigan		4.	304 at Illinois	
4.	57 vs. Akron		5.	301 vs. Illinois	
5.	56 vs. Ball State		6.	300 vs. Utah State	
	56 vs. Buffalo	9-6-03	7. 8.	298 vs. Missouri State 294 at Northwestern	
CEVA	EST POINTS ALLOWED		8.	294 at Northwestern	10-17-15
rev. 1.	0 vs. Ball State	0 26 10	EE/V	VEST RUSHING YARDS ALLOWED	
Ι.	0 vs. Minnesota		1.	-13 vs. Kent State	0.4.04
	0 at Minnesota		2.	7 at Minnesota	
	0 vs. Florida International		3.	10 vs. Montana	
	0 vs. Syracuse		4.	14 vs. Miami (Ohio)	
	0 vs. Ball State		5.	19 vs. Wisconsin	
	0 vs. Kent State		ا ع.	19 VS. VVISCOIISIII	10-12-05
	0 vs. Northern Illinois		l Mo	ST PASSES ATTEMPTED	
	o vs. Northern minois	9-10-99		61 vs. Indiana	10-23-00
MΩ	ST FIRST DOWNS		2.	56 at Maryland	
1.	30 vs. Kent State	0_1_01	3.	55 vs. Florida	
2.	29 vs. Indiana] .	55 vs. Ball State	
	29 vs. Indiana		5.	51 vs. Minnesota	
1.	28 at Purdue		6.	48 vs. Pittsburgh	
	28 vs. Louisiana-Monroe		7.	47 vs. Michigan State	
	28 vs. Ball State		8.	46 vs. Michigan State	
	28 at Indiana		0.	46 vs. Purdue	
	28 vs. Minnesota		10	45 vs. Oklahoma	
	28 vs. Buffalo		10.	45 vs. Ohio State	
	20 V3. Dullalo	5-0-05		45 V3. Offio State	10-30-33
ΕW	EST FIRST DOWNS ALLOWED		I мо	ST PASSES COMPLETED	
L.	5 vs. Syracuse	9-8-07	1.	36 vs. Indiana	9-30-99
2.	6 vs. Eastern Illinois		2.	35 vs. Ball State	
	6 at Minnesota		3.	32 vs. Florida	
	6 vs. Penn State] "	32 at Maryland	
5.	8 vs. Ball State		l _{5.}	31 vs. Pittsburgh	
	8 vs. Arizona] "	31 vs. Northern Iowa	
7.	9 vs. Georgia Tech		1 7.	30 vs. Indiana	
	9 vs. Penn State		8.	29 vs. Ohio State	
	9 vs. Western Michigan		9.	28 vs. Minnesota	
	9 at Purdue		-	20 13. 1411111123014	11 20 33
			FEW	/EST PASSES ATT., OPPONENT	
MO.	ST RUSHING ATTEMPTS		1.	9 by Georgia Tech	
1.	60 vs. Kent State	9-4-04	2.	10 by Northwestern	10-27-12
	60 at Iowa State	9-14-13	3.	13 by Nebraska	
3.	59 vs. Northwestern	11-10-01	1	13 by Iowa State	
1.	58 vs. Missouri State	9-7-13	5.	14 by Nebraska	11-23-12
	58 vs. Western Michigan	9-21-13	1	14 by Northwestern	10-26-13
5 .	56 vs. Minnesota	11-16-02		14 by Minnesota	
7.	55 at Illinois		1	14 by Wisconsin	
3.	53 vs. Minnesota		7.	15 by Nebraska	
9.	52 at Purdue		8.	16 by Northern Illinois	
LO.	51 at Indiana			16 by Wisconsin	
	51 vs. Penn State		1	- 1	
	51 at Purdue		FEW	VEST PASSES COMP., OPPONENT	
	51 vs. Illinois	10-10-15	1.	2 by Georgia Tech	1-5-10
	51 at Northwestern	10-17-15	2.	6 by Northern Illinois	
				6 by Iowa State	
EΜ	EST RUSHING ATT., OPPONENT		4.	7 by Northwestern	
L.	17 by Miami (Ohio)	9-7-02	1	7 by Syracuse	
2.	19 by Kent State			7 by Buffalo	
3.	20 by Michigan State		1	7 by LSU	
	20 by Michigan		1	7 by Indiana	
	20 by Utah State		8.	8 by Nebraska	
	20 by Texas Tech		1	8 by Ball State	
	20 by Western Michigan		10.		
	~,co.co who inguit	21 13	10.	9 by Penn State	
				9 by Minnesota	
				5 67 IVIII III C 50 CU	10-23-04

МО	ST PASSING YARDS	
1.	426 vs. Indiana	10-23-99
2.	399 vs. Pittsburgh	9-17-11
2.	380 vs. Indiana	9-30-00
3.	377 vs. Minnesota	11-19-05
4.	364 at Minnesota	11-18-06
5.	357 vs. Purdue	
٥.	307 131 1 41 446 11111111111111111111111111	20 0 00
FEW	EST PASSING YARDS ALLOWED	
1.	12 vs. Georgia Tech	1-5-10
2.	54 vs. Northern Illinois	9-1-12
3.	56 vs. Ball State	9-26-10
4.	58 vs. Buffalo	9-6-03
5.	63 vs. Nebraska	
6.	72 at Purdue	
7.	73 vs. Minnesota	
8.	74 vs. Maryland	
9.	75 vs. Northwestern	
9. 10.	79 vs. Syracuse	
10.	82 vs. LSU	
11.	82 VS. LSU	1-1-14
мо	ST TOTAL OFFENSE	
1.	613 vs. Minnesota	11-19-05
2.	602 vs. Northwestern	
3.	593 vs. Akron	
4.	587 at Illinois	
5.	562 vs. Ball State	
5. 6.	552 vs. Indiana	
7.	546 at Minnesota	
/.	540 at Millinesota	11-10-00
FEW	/EST TOTAL YARDS ALLOWED	
FEW	/EST TOTAL YARDS ALLOWED 103 vs. Syracuse	9-8-07
1.	103 vs. Syracuse	9-4-04
1. 2.	103 vs. Syracuse 110 vs. Kent State	9-4-04 9-26-10
1. 2. 3.	103 vs. Syracuse	9-4-04 9-26-10 11-22-08
1. 2. 3. 4.	103 vs. Syracuse	9-4-04 9-26-10 11-22-08 9-2-06
1. 2. 3. 4. 5.	103 vs. Syracuse	9-4-04 9-26-10 11-22-08 9-2-06
1. 2. 3. 4. 5.	103 vs. Syracuse	9-4-04 9-26-10 11-22-08 9-2-06 9-3-05
1. 2. 3. 4. 5.	103 vs. Syracuse	9-4-04 9-26-10 11-22-08 9-2-06 9-3-05
1. 2. 3. 4. 5. PUN 1. 2.	103 vs. Syracuse	9-4-04 9-26-10 11-22-08 9-2-06 9-3-05
1. 2. 3. 4. 5.	103 vs. Syracuse	9-4-04 9-26-10 11-22-08 9-2-06 9-3-05 9-9-00 9-19-09
1. 2. 3. 4. 5. PUN 1. 2.	103 vs. Syracuse	9-4-04 9-26-10 11-22-08 9-2-06 9-3-05 9-9-00 9-19-09
1. 2. 3. 4. 5. PUN 1. 2. 3.	103 vs. Syracuse	9-4-04 9-26-10 11-22-08 9-2-06 9-3-05 9-9-00 9-19-09 11-4-00 11-13-99
1. 2. 3. 4. 5. PUN 1. 2. 3. 4.	103 vs. Syracuse	9-4-04 9-26-10 11-22-08 9-2-06 9-3-05 9-9-00 9-19-09 11-4-00 11-13-99
1. 2. 3. 4. 5. PUN 1. 2. 3. 4. 5.	103 vs. Syracuse	9-4-04 9-26-10 11-22-08 9-2-06 9-3-05 9-9-00 9-19-09 11-4-00 11-13-99
1. 2. 3. 4. 5. PUN 1. 2. 3. 4. 5. 6.	103 vs. Syracuse	9-4-04 9-26-10 11-22-08 9-2-06 9-3-05 9-9-90 9-19-09 11-4-00 11-13-99 1-1-05 9-7-02
1. 2. 3. 4. 5	103 vs. Syracuse	9-4-04 9-26-10 11-22-08 9-2-06 9-3-05 9-9-00 9-19-09 11-4-00 11-13-99 1-1-05
1. 2. 3. 4. 5. PUN 1. 2. 3. 4. 5. 6. MO 1. 2.	103 vs. Syracuse	9-4-04 9-26-10 11-22-08 9-2-06 9-3-05 9-9-00 1-4-00 11-13-99 1-1-05 9-7-02
1. 2. 3. 4. 5. PUN 1. 2. 3. 4. 5. 6. MO 1. 2. 3.	103 vs. Syracuse	9-4-049-26-1011-22-089-2-069-3-059-9-0011-4-0011-13-991-1-059-7-02
1. 2. 3. 4. 5. PUN 1. 2. 3. 4. 5. 6. MO 1. 2. 3. 4.	103 vs. Syracuse	9-4-049-26-1011-22-089-2-069-3-059-9-0011-4-0011-13-991-1-059-7-029-4-049-1-1210-26-02
1. 2. 3. 4. 5. PUN 1. 2. 3. 4. 5. 6. MO 1. 2. 3. 4. 5.	103 vs. Syracuse	9-4-049-26-1011-22-089-2-069-3-059-19-0911-4-0011-13-991-1-059-7-029-4-049-1-1210-26-029-7-13
1. 2. 3. 4. 5. 6. PUN 1. 2. 3. 4. 5. 6. MO 1. 2. 3. 4. 5. 6.	103 vs. Syracuse	9-4-049-26-1011-22-089-2-069-3-059-19-0911-4-0011-13-991-1-059-7-029-1-1210-26-029-7-1310-11-08
1. 2. 3. 4. 5. PUN 1. 2. 3. 4. 5. 6. MO 1. 2. 3. 4. 5. 6. 7.	103 vs. Syracuse	9-4-049-26-1011-22-089-2-069-3-059-19-0911-4-0011-13-991-1-059-1-129-1-129-1-129-1-139-1-10
1. 2. 3. 4. 5. 6. MO 1. 2. 3. 4. 5. 6. 7. 8.	103 vs. Syracuse	9-4-049-26-1011-22-089-2-069-3-059-19-0911-4-0011-13-991-1-059-1-129-1-129-1-1310-11-089-14-139-19-0911-22-08
1. 2. 3. 4. 5. 6. MO 1. 2. 3. 4. 5. 6. 7. 8. 9.	103 vs. Syracuse	9-4-049-26-1011-22-089-2-069-3-059-19-0911-4-0011-13-991-1-059-7-029-4-049-11-1210-26-0310-11-089-14-139-19-0911-22-0811-28-14
1. 2. 3. 4. 5. 6. MO 1. 2. 3. 4. 5. 6. 7. 8.	103 vs. Syracuse	9-4-049-26-1011-22-089-2-069-3-059-19-0911-4-0011-13-991-1-059-7-029-4-049-11-1210-26-0310-11-089-14-139-19-0911-22-0811-28-14
1. 2. 3. 4. 5. 6. MO 1. 2. 3. 4. 5. 6. 7. 8. 9. 10 .	103 vs. Syracuse	9-4-049-26-1011-22-089-2-069-3-059-19-0911-4-0011-13-991-1-059-7-029-4-049-11-1210-26-0310-11-089-14-139-19-0911-22-0811-28-14

9 by Northwestern11-1-14



28 Bowl Games

11 Big Ten Championships

22 Consensus All-Americans

14 CFB Hall of Fame Inductees

Iowa 31, Illinois State 14 Sept. 5, 2015, Kinnick Stadium -- Iowa City, Iowa

Illinois State	0	0	0	14	 14
lowa	7	10	7	7	 31

GAME RECAP

lowa scored the game's first 31 points en route to a 31-14 season-opening victory over Illinois State at Kinnick Stadium.

In his second career start, first at home, QB C.J. Beathard accounted for three touchdowns (two rushing and one passing), while throwing for 211 yards (15-of-24). Beathard scored on runs of six and one yard, while completing a 9-yard score to WR Matt VandeBerg. Beathard became the first Hawkeye quarterback to rush for two TD's and pass for another in a game since Brad Banks at Minnesota in 2002.

The Hawkeyes dominated the game in the trenches, rushing 44 times for 210 yards offensively, and collecting 10 tackles for loss, including five first-half sacks, defensively.

RB LeShun Daniels and RB Jordan Canzeri led the Hawkeyes offensively, combining for 241 all-purpose yards. Daniels led the Hawkeye ground attack rushing for 123 yards on 26 attempts. Canzeri had a game-best 90 yards receiving on four catches, while also rushing for 28 yards and a TD on five carries.

lowa took a 17-0 lead into halftime after PK Marshall Koehn split the uprights from 40 yards as time expired in the second quarter. The field goal followed rushing scores from Beathard (six yards) and Canzeri (five yards) earlier in the half. Canzeri's score capped off a 12-play, 99-yard drive -- lowa's first 99-yard TD drive since its game at Miami (OH) in 2002.

The only scoring in the third quarter was VandeBerg's 9-yard reception. Beathard closed out the Hawkeye scoring with a one-yard plunge midway through the fourth quarter. Illinois State added two late touchdowns against the Hawkeyes' second unit.

The Hawkeye defense was in the Illinois State backfield applying pressure most of the afternoon. DE Drew Ott had two sacks for a combined loss of 20 yards. DE Nate Meier had two tackles for loss, including a sack, while LB Ben Niemann had 2.5 tackles for loss, including a sack. LB Cole Fisher led the team with eight total tackles. DT Nathan Bazata had a sack and blocked Illinois State's 50-yard field goal attempt.

As a unit, the Hawkeyes held the Redbirds to 35 yards rushing on 28 attempts, including zero yards on 15 carries in the first half.

SCORING SUMMARY

First Quarter

IA -- C.J. Beathard, 6-yard run (Koehn kick)

Second Quarter

IA -- Jordan Canzeri, 5-yard run (Koehn kick)
IA -- Marshall Koehn, 40-yard field goal

Third Quarter

IA -- Matt VandeBerg, 9-yard pass from C.J. Beathard (Koehn kick)

Fourth Quarter

IA -- C.J. Beathard, 1-yard run (Koehn kick)

ILST -- Brady Tibbits, 1-yard pass from Jake Kolbe (Slattery kick)
ILST -- Anthony Warrum, 22-yard pass from Jake Kolbe (Slattery kick)

Attendance: 59,450

IOWA	TEAM STATS	ILL ST
22	First Downs	14
44-210	Rushes-Yards	28-35
221	Passing Yards	196
16-25-0	Com-Att-Int	16-27-0
69-431	Total Offense	55-231
2-47.0	Punts-Avg.	5-34.2
1-1	Fumbles-Lost	1-0
5-51	Penalties-Yards	2-10
32:28	Possession Time	27:32

INDIVIDUAL LEADERS

RUSHING:

IOWA: Daniels 26-123; Canzeri 5-28 ILST: Coprich 13-32; Tibbits 1-4

PASSING:

IOWA: Beathard 15-24-211, 1 TD, 0 INT

ILST: Roberson 5-12-49, 0 TD, 0 INT; Kolbe 11-15-147, 2 TD, 0 INT

RECEIVING:

IOWA: VandeBerg 6-59; Canzeri 4-90

ILST: Coprich 4-33; Warrum 3-58; Gibbs 1-52

TACKLES:

IOWA: Fisher 8; Meier 6; Mabin 5; Lomax 5 ILST: Glass 8; Meehan 7; Kocour 7; Corwin 7





28 Bowl Games

11 Big Ten Championships

22 Consensus All-Americans

14 CFB Hall of Fame Inductees

Iowa 31, Iowa State 17 Sept. 12, 2015, Jack Trice Stadium, Ames, Iowa

lowa 3 7 7 14 -- 31 lowa State 3 14 0 0 -- 17

GAME RECAP

lowa scored 21 unanswered second-half points to record a 31-17 come-from-behind road victory over lowa State at Jack Trice Stadium and reclaim possession of the Cy-Hawk Trophy.

The Hawkeyes were led offensively by QB C.J. Beathard, RB Jordan Canzeri, and WR Matt VandeBerg. Canzeri rushed a career-high 24 times for 124 yards and a TD. VandeBerg posted career highs in receptions (9) and receiving yards (114), while also scoring a TD. Beathard rushed 10 times for 77 yards, including a career-long rush of 57 yards, while also completing 15-of-25 passes for 215 yards and a career-high three touchdowns. Beathard's efforts earned the junior signal caller Manning Quarterback of the Week and Co-Big Ten Offensive Player of the Week honors.

After each team posted a field goal in the first quarter, the Cyclones grabbed a 10-3 advantage with an 11-yard touchdown pass from QB Sam Richardson to Quenton Bundrage. The Hawkeyes evened the score two possessions later with a 14-yard WR Tevaun Smith scoring reception to culminate a 93-yard drive.

lowa State took a 17-10 lead into halftime after a 29-yard scoring reception by Jauan Wesley.

The Hawkeyes controlled the second half, scoring three touchdowns and allowing lowa State only 66 total yards on 31 plays.

VandeBerg recovered a TE Henry Krieger-Coble fumble on lowa State's 3-yard line and crossed the goal line to tie the game in the third period. Riley McCarron then scored the game-winning TD, the first score of his career, on a 25-yard pass from Beathard in the back corner of the end zone with 2:14 remaining in the contest. Canzeri tallied lowa's final score on an 8-yard scamper following Desmond King's first interception of the season.

lowa's defense collected six tackles for loss, including four sacks by four different players. The Hawkeyes limited the Cyclones to 63 yards rushing on 27 attempts (2.3 avg.). DE Nate Meier and LB Josey Jewell each registered seven tackles. In addition to the interception, King had five tackles.

lowa's DE Drew Ott and RB LeShun Daniels left the game in the first and second quarters, respectively, and did not return due to injury.

SCORING SUMMARY

First Quarter

IA -- Marshall Koehn, 49-yard field goal ISU -- Cole Netten, 37-yard field goal

Second Quarter

ISU - Quenton Bundrage, 11-yard pass from Sam Richardson (Netten kick)
IA -- Tevaun Smith, 14-yard pass from C.J. Beathard (Koehn kick)
ISU -- Jauan Wesley, 29-yard pass from Sam Richardson (Netten kick)

Third Quarter

IA -- Matt VandeBerg, 3-yard pass from C.J. Beathard (Koehn kick)

Fourth Quarter

IA -- Riley McCarron, 25-yard pass from C.J. Beathard (Koehn kick) IA -- Jordan Canzeri, 8-yard run (Koehn kick)

Attendance: 61,500

IOWA	TEAM STATS	ISU
22	First Downs	18
45-260	Rushes-Yards	27-63
215	Passing Yards	247
15-25-0	Com-Att-Int	19-35-1
70-475	Total Offense	62-310
5-47.4	Punts-Avg.	7-44.4
2-1	Fumbles-Lost	1-0
6-50	Penalties-Yards	4-45
33:22	Possession Time	26:38

INDIVIDUAL LEADERS

RUSHING:

IOWA: Canzeri 24-124; Beathard 10-77

ISU: Ryen 4-23; Brown 9-19

PASSING:

IOWA: Beathard 15-25-215, 3 TD, 0 INT ISU: Richardson 19-35-247, 2 TD, 1 INT

RECEIVING:

IOWA: VandeBerg 9-114, Krieger-Coble 2-34; T. Smith 2-23

ISU: Lazard 7-71; Wesley 4-76; Daley 2-10

TACKLES:

IOWA: Meier 7; Jewell 7; King 5; Taylor 5; Johnson 5 ISU: Cotton-Moya 9; Jones 8; Harris 7; Pierson 7; Floyd 7





28 Bowl Games

11 Big Ten Championships

22 Consensus All-Americans

14 CFB Hall of Fame Inductees

Iowa 27, Pittsburgh 24

Sept. 19, 2015, Kinnick Stadium, Iowa City, Iowa

Pittsburgh	0	7	10	7	24
lowa	3	14	0	10	27

GAME RECAP

Marshall Koehn drilled a 57-yard field goal as time expired to lift lowa to a 27-24 triumph over Pittsburgh in Kinnick Stadium. The 57-yard field goal is the second longest in school history and tied a Kinnick Stadium record.

Koehn's kick marked the first time the Hawkeyes won a game with a field goal as time expired since Rob Houghtlin made a 41-yard game-winning kick in the 1986 Holiday Bowl to beat San Diego State, 39-38.

The victory marked the Hawkeyes' first 3-0 start in six seasons (2009).

C.J. Beathard improved to 4-0 as lowa's starting quarterback after posting career bests in completions (27), pass attempts (40), and passing yards (258). He also rushed for a 9-yard score in the second quarter.

With lowa leading 10-0 after a Koehn 43-yard field goal and Beathard's score, Pittsburgh cut the deficit to 10-7 after Scott Orndorff caught a 15-yard scoring reception one play after an lowa turnover. Iowa extended its advantage to 17-7 with 44 seconds remaining before halftime with a Jordan Canzeri 4-yard run -- his first of two scores of the night.

The visitors evened the score with 10 special-teams points in the third period, via a Chris Blewitt 48-yard field goal and a 28-yard return by Pat Amara following a blocked punt.

Canzeri (1-yard run) and Pittsburgh's Tyler Boyd (8-yard reception) exchanged touchdowns in the fourth period before Koehn's heroics. The winning field goal was set up after the Hawkeyes drove 31 yards in the final 52 seconds after the Panthers had tied the score. It marked the second straight week that Beathard engineered a fourth quarter game-winning drive.

WR Matt VandeBerg (45 yards) and Canzeri (30 yards) each caught seven balls, while Canzeri also rushed for a game-high 49 yards on 12 carries.

Defensively, CB Desmond King had a career-best two interceptions, both in the first quarter, to go along with eight tackles. One of King's thefts came in the end zone to thwart a Panther scoring threat. LB Cole Fisher (12) and DB Jordan Lomax (11) posted double-digit tackles.

Koehn's two field goals, along with his first career punt of 64-yards, earned the senior placekicker Big Ten Special Teams Player of the Week honors.

SCORING SUMMARY

First Quarter

IA -- Marshall Koehn, 43-yard field goal

Second Quarter

IA -- C.J. Beathard, 9-yard run (Koehn kick)

PITT -- Scott Orndorff, 15-yard pass from Nathan Peterman (Blewitt kick)

IA -- Jordan Canzeri, 4-yard run (Koehn kick)

Third Quarter

PITT -- Chris Blewitt, 48-yard field goal

PITT -- Pat Amara, 28-yard blocked punt return (Blewitt kick)

Fourth Quarter

IA -- Jordan Canzeri, 1-yard run (Koehn kick)

PITT -- Tyler Boyd, 8-yard pass from Nathan Peterman (Blewitt kick)

IA -- Marshall Koehn, 57-yard field goal

Attendance: 63,636

PITT	TEAM STATS	IOWA
15	First Downs	22
27-55	Rushes-Yards	29-105
227	Passing Yards	258
21-31-2	Com-Att-Int	27-40-1
58-282	Total Offense	69-363
4-39.2	Punts-Avg.	5-46.2
0-0	Fumbles-Lost	0-0
3-35	Penalties-Yards	5-50
27:18	Possession Time	32:42

INDIVIDUAL LEADERS

RUSHING:

IOWA: Canzeri 12-49; Beathard 8-39 PITT: Hall 14-38; Ollison 4-17

PASSING:

IOWA: Beathard 27-40-258, 0 TD, 1 INT PITT: Peterman 20-29-219, 2 TD, 2 INT

RECEIVING:

IOWA: VandeBerg 7-45; Canzeri 7-30; Krieger-Coble 5-48

PITT: Boyd 10-131; Holtz 3-37; Ford 2-33

TACKLES:

IOWA: Fisher 12; Lomax 11; King 8

PITT: Whitehead 16; Webb 10; Maddoz 9





28 Bowl Games

11 Big Ten Championships

22 Consensus All-Americans

14 CFB Hall of Fame Inductees

Iowa 62, North Texas 16 Sept. 26, 2015, Kinnick Stadium, Iowa City, Iowa

North Texas	0	13	3	0	16
lowa	14	21	13	14	62

GAME RECAP

Jordan Canzeri tied a school record with four rushing touchdowns to lead lowa to a convincing 62-16 victory over North Texas at Kinnick Stadium. The 62 points scored were the most by a Hawkeye team in 13 seasons.

Canzeri scored on runs of one, three, 10 and 16 yards to become the sixth Hawkeye running back to score four rushing touchdowns in a single game. The senior finished the game with 115 rushing yards on 22 carries.

Quarterback C.J. Beathard also had a stellar performance directing the offense, completing 18-of-21 passes for a career-high 278 yards and two touchdowns. Beathard connected on his first 15 pass attempts, becoming the first Big Ten quarterback to complete his first 15 pass attempts in a game since Wisconsin's Russell Wilson in 2011 (16-of-16).

Canzeri scored three of his four touchdowns in the first half, while lowa's other two scores came via receptions of 43 and 81 yards by George Kittle and Tevaun Smith, respectively. Smith's 81-yard strike was lowa's longest from scrimmage since an 85-yard score for Jake Duzey from Jake Rudock in 2013 at Ohio State. Smith finished the contest with a career-high 115 yards receiving on four catches.

lowa scored 13 points or more in each quarter and tallied a season-high 35 points in the first half.

After yielding a field goal on the opening drive of the second half, the Hawkeyes put on exclamation mark on the win with four unanswered touchdowns. Two of the final four touchdowns came via interception returns of 34 yards (Josey Jewell) and 88 yards (Bo Bower). It marked the first time lowa recorded two pick-sixes in a game since 2013 against Western Michigan (B.J. Lowery). Bower's 88-yard return is the seventh longest return in school history.

Desmond King had a career day on special teams, returning a total of six kicks for 180 yards. King returned four kickoffs for 109 yards and two punts for 71 yards.

Linebackers Cole Fisher and Jewell led the squad, each totaling nine tackles. DT Nathan Bazata had a career-high four tackles to go along with his first career fumble recovery.

lowa closed the nonconference portion of its schedule 4-0, marking the fourth time under Kirk Ferentz that the Hawkeyes have started a season 4-0.

SCORING SUMMARY

First Quarter

IA -- Jordan Canzeri, 16-yard run (Koehn kick)
IA -- Jordan Canzeri, 10-yard run (Koehn kick)

Second Quarter

NT -- Trevor Moore, 38-yard field goal

IA -- George Kittle, 43-yard pass from C.J. Beathard (Koehn kick)

IA -- Tevaun Smith, 81-yard pass from C.J. Beathard (Koehn kick)

NT -- Trevor Moore, 38-yard field goal

NT -- Chris Loving, 6-yard pass from Carlos Harris (Moore kick)

IA -- Jordan Canzeri, 3-yard run (Koehn kick)

Third Quarter

NT -- Trevor Moore, 31-yard field goal

IA -- Jordan Canzeri, 1-yard run (Koehn kick)

IA -- Josey Jewell, 34-yard interception return (PAT attempt failed)

Fourth Quarter

IA -- Akrum Wadley, 2-yard run (Recinos kick)

IA -- Bo Bower, 88-yard interception return (Recinos kick)

Attendance: 56,041

NT	TEAM STATS	IOWA
22	First Downs	23
45-183	Rushes-Yards	43-210
173	Passing Yards	278
17-43-2	Com-Att-Int	19-22-0
88-356	Total Offense	65-488
8-47.4	Punts-Avg.	3-42.0
1-1	Fumbles-Lost	2-2
8-62	Penalties-Yards	4-24
28:15	Possession Time	31:45

INDIVIDUAL LEADERS

RUSHING:

IOWA: Canzeri 22-115; Mitchell 7-52 NT: Wilson 14-74; Jimmerson 15-66

PASSING:

IOWA: Beathard 18-21-278, 2 TD, 0 INT NT: Mcnulty 14-36-137, 0 TD, 1 INT

RECEIVING:

IOWA: T. Smith 4-115; McCarron 3-26; VandeBerg 3-24

NT: Harris 5-43; Loving 3-37; Smith 3-22

TACKLES:

IOWA: Fisher 9; Jewell 9; Gair 7

NT: Gray 11; Mcclain 10; Scott 8; Wallace 8





28 Bowl Games

11 Big Ten Championships

22 Consensus All-Americans

14 CFB Hall of Fame Inductees

Iowa 10, #18/19 Wisconsin 6 Oct. 3, 2015, Camp Randall Stadium, Madison, Wisconsin

lowa 0 10 0 0 -- 10 Wisconsin 3 0 3 0 -- 6

GAME RECAP

lowa forced four turnovers and held No. 18/19 Wisconsin without a touchdown in a 10-6 win at Camp Randall Stadium. The victory is lowa's fifth straight to start the season and gives the Hawkeyes possession of the Heartland Trophy. It also marked lowa's first road triumph over a ranked opponent since a 38-28 win over No. 24 Michigan in 2010.

Thirteen of the 16 points in the contest, including the final 13 points, were scored following turnovers. Wisconsin scored its only first-half points on its opening possession when PK Rafael Gaglianone converted a 46-yard field goal.

lowa, who has won consecutive games in Madison and won four of its last five visits since 2004, stopped two Badger drives in the second quarter with a CB Desmond King interception and a DE Nate Meier fumble recovery -- both in Wisconsin territory that resulted in points.

TE George Kittle scored his second touchdown in as many weeks with a 1-yard reception from QB C.J. Beathard following King's first of two interceptions. PK Marshall Koehn connected from 33 yards after Meier recovered a fumble forced by DE Drew Ott.

King collected his second pick of the game on the Badgers' opening possession of the second half. The only points of the second half came on Gaglianone's second field goal (46 yards) following a Beathard interception in lowa territory.

lowa's defense held Wisconsin out of the red zone until its final two possessions of the game. With Wisconsin trailing 10-6 and on lowa's 1-yard line, Badger QB Joel Stave fumbled and lowa DT Faith Ekakitie recovered on the 4-yard line to maintain the four-point advantage.

The Badgers drove to lowa's 16-yard line on their final possession before failing to convert fourth down with 36 seconds remaining.

Jordan Canzeri rushed a career-high 26 times for 125 yards. Beathard completed 9-of-21 passes for 77 yards, with Matt VandeBerg catching six of the nine targets for 61 yards.

Linebackers Cole Fisher (14) and Josey Jewell (10) were credited with double-digit tackles. King, in addition to the two thefts, had nine tackles and two pass break-ups and was recognized as Big Ten Co-Defensive Player of the Week.

lowa's 10 points marks the fewest by any team in a win at Wisconsin since the Hawkeyes won by the identical score in 1991.

SCORING SUMMARY

First Quarter

UW -- Rafael Gaglianone, 46-yard field goal

Second Quarter

IA -- George Kittle, 1-yard pass from C.J. Beathard (Koehn kick)

IA -- Marshall Koehn, 33-yard field goal

Third Quarter

UW -- Rafael Gaglianone, 46-yard field goal

Attendance: 80,933

IOWA	TEAM STATS	WIS
14	First Downs	21
40-144	Rushes-Yards	34-86
77	Passing Yards	234
9-21-1	Com-Att-Int	21-38-2
61-221	Total Offense	72-320
5-41.2	Punts-Avg.	4-31.0
2-1	Fumbles-Lost	3-2
6-54	Penalties-Yards	8-90
29:14	Possession Time	30:46

INDIVIDUAL LEADERS

RUSHING:

IOWA: Canzeri 26-125; Beathard 9-12 UW: Deal 15-59; Ogunbowale 11-28

PASSING:

IOWA: Beathard 9-21-77, 1 TD, 1 INT UW: Stave 21-38-234, 0 TD, 2 INT

RECEIVING:

IOWA: VandeBerg 6-61; Canzeri 1-14

UW: Ogunbowale 4-43; Wheelwright 4-33; Erickson 3-30

TACKLES:

IOWA: Fisher 14; Jewell 10; King 9; Lomax 8 UW: Biegel 9; Schobert 8; Orr 8; Hillary 8



28 Bowl Games

11 Big Ten Championships

22 Consensus All-Americans

14 CFB Hall of Fame Inductees

Iowa 29, Illinois 20

Oct. 10, 2015, Kinnick Stadium, Iowa City, Iowa

Illinois	7	0	6	7	 20
lowa	6	10	7	6	 29

GAME RECAP

Jordan Canzeri rushed a school-record 43 times for 256 yards and had two touchdowns (one rush and one receiving) to lift lowa to a 29-20 homecoming victory at Kinnick Stadium. The 256 yards on the ground rank third best in school annals.

lowa grabbed an early 6-0 lead after C.J. Beathard connected with TE George Kittle for a 21-yard touchdown pass; the PAT attempt failed. Illinois answered on its next possession with a Ke'Shawn Vaughn 4-yard scoring run to grab an early 7-6 advantage. The rushing score was the first lowa's defense allowed in six games -- the Hawkeyes were the last FBS team to yield a rushing score in 2015.

lowa scored 10 second-quarter points on a Canzeri 17-yard reception and a Marshall Koehn 19-yard field goal to take a 16-7 lead into the locker room.

The visitors closed the gap to 16-13 after Taylor Zalewski field goals of 37 and 40 yards, but lowa closed the third quarter with a Canzeri 75-yard touchdown run to make the score 23-13. The 75-yard run is the longest scoring run by a Hawkeye since Shonn Greene had a 75-yarder against Purdue in 2008.

Illinois scored its final points on a 53-yard scoring strike from QB Wes Lunt to WR Geronimo Allison with 10:13 left in the fourth quarter.

lowa preserved the win with a pair of Koehn field goals (34 and 40 yards). The Hawkeyes' final three points -- making the game a two-possession game with 2:11 remaining -- was sparked by a LB Josey Jewell fumble recovery in Illinois territory, which was forced by DE Parker Hesse.

Beathard completed 15-of-31 passes for 200 yards and two touchdowns to remain perfect as a starter, winning his first seven games dating back to last season. WR Jerminic Smith had four of those catches for a personal-best 118 yards. Smith becomes the first Hawkeye true freshman to record 100 yards receiving in a single-game.

In addition to the fumble recovery, Jewell led the squad with 12 tackles.

lowa's sixth straight win to open the season results in the Hawkeyes being bowl eligible for the 14th time in the last 15 seasons.

SCORING SUMMARY

First Quarter

IA -- George Kittle, 21-yard pass from C.J. Beathard (PAT attempt failed) ILL -- Ke'Shawn Vaughn, 4-yard run (Zalewski kick)

Second Quarter

IA -- Jordan Canzeri, 17-yard pass from C.J. Beathard (Koehn kick) IA -- Marshall Koehn, 19-yard field goal

Third Quarter

ILL -- Taylor Zalewski, 37-yard field goal
ILL -- Taylor Zalewski, 40-yard field goal
IA -- Jordan Canzeri, 75-yard run (Koehn kick)

iA -- Jordan Canzen, 75-yard run (Koenn Kick)

Fourth Quarter

ILL -- Geronimo Allison, 53-yard pass from Wes Lunt (Zalewski kick)

IA -- Marshall Koehn, 34-yard field goal IA -- Marshall Koehn, 40-yard field goal

Attendance: 66,693

ILL	TEAM STATS	IOWA
20	First Downs	23
24-46	Rushes-Yards	51-278
317	Passing Yards	200
25-43-1	Com-Att-Int	15-31-0
67-363	Total Offense	82-478
6-42.2	Punts-Avg.	6-43.3
1-1	Fumbles-Lost	0-0
5-45	Penalties-Yards	6-80
24:09	Possession Time	35:51

INDIVIDUAL LEADERS

RUSHING:

IOWA: Canzeri 43-256; Beathard 5-29 ILL: Vaughn 19-67

PASSING:

IOWA: Beathard 15-31-200, 2 TD, 0 INT ILL: Lunt 25-42-317, 1 TD, 0 INT

RECEIVING:

IOWA: J. Smith 4-118; Kriger-Coble 5-32; Canzeri 2-15 ILL: Allison 8-148; Vaughn 4-49; Turner 3-53

TACKLES:

IOWA: Jewell 12; Johnson 6; Lomax 6

ILL: Neal 14; Ward 11; Fejedelem 9; Monheim 9





28 Bowl Games

11 Big Ten Championships

22 Consensus All-Americans

14 CFB Hall of Fame Inductees

Iowa 40, Northwestern 10 Oct. 17, 2015, Ryan Field, Evanston, Illinois

lowa	3	13	14	10	 40
Northwestern	0	10	0	0	 10

GAME RECAP

Running backs Akrum Wadley and Derrick Mitchell, Jr. combined for 326 all-purpose yards and five touchdowns to lift lowa to a 40-10 victory over No. 20 Northwestern at Ryan Field.

Wadley rushed a career-high 26 times for 204 yards and four touchdowns. He is the second lowa tailback in as many weeks to rush for over 200 yards -- a program first.

lowa got on the board with a K Marshall Koehn 36-yard field goal, and pushed its lead to 16-0 with a pair of Wadley second-quarter touchdowns -- the first a 35-yard dash and the second from four yards away. Wadley spelled starting running back Jordan Canzeri late in the first quarter after Canzeri sustained an injury.

The Wildcats got to within 16-10 before halftime with a field goal and 4-yard touchdown from QB Clayton Thorson to WR Christian Jones. It was all Hawkeyes in the second half, as lowa scored 24 unanswered points and held Northwestern to 80 total yards over the final 30 minutes.

Wadley scored two more touchdowns in the third quarter (two and four yards) to extend the Hawkeye advantage to 30-10. He became the seventh lowa player to rush for a school-record four scores in a single game, and second this season (Canzeri versus North Texas). Wadley's efforts earned him Big Ten Offensive Player of the Week accolades.

Koehn added a 22-yard field goal, while Mitchell crossed the goal line from 13 yards away in the fourth period.

lowa quarterback C.J. Beathard completed 15-of-25 passes for 176 yards, finding WR Matt VandeBerg on eight of his 15 completions for a game-high 78 yards. In addition to rushing 10 times for a career-high 79 yards, Mitchell caught a personal-best three passes for 43 yards.

The defense held Northwestern to 198 total yards. LB Cole Fisher paced the Hawkeye tacklers with 10, nine of which were solo stops. LB Josey Jewell had six tackles, including 2.5 for a combined loss of 18 yards, and a forced fumble. CB Desmond King collected his Big Ten-leading sixth interception of the year to go along with two pass break-ups.

The road win marked the first time in 13 years that lowa posted two road victories over ranked opponents in the same season (No. 18 Wisconsin and No. 20 Northwestern).

SCORING SUMMARY

First Quarter

IA -- Marshall Koehn, 36-yard field goal

Second Quarter

IA -- Akrum Wadley, 35-yard run (PAT attempt failed)

IA -- Akrum Wadley, 4-yard run (Koehn kick)

NU -- Christian Jones, 4-yard pass from Clayton Thorson (Mitchell kick)

NU -- Jack Mitchell, 20-yard field goal

Third Quarter

IA -- Akrum Wadley, 2-yard run (Koehn kick)

IA -- Akrum Wadley, 4-yard run (Koehn kick)

Fourth Quarter

IA -- Marshall Koehn, 22-yard field goal

IA -- Derrick Mitchell, Jr., 13-yard run (Koehn kick)

Attendance: 44,135

IOWA	TEAM STATS	NU
24	First Downs	13
51-294	Rushes-Yards	26-51
198	Passing Yards	147
16-27-1	Com-Att-Int	20-43-1
78-492	Total Offense	69-198
5-39.2	Punts-Avg.	9-38.2
1-0	Fumbles-Lost	2-2
5-47	Penalties-Yards	5-55
37:22	Possession Time	22:38

INDIVIDUAL LEADERS

RUSHING:

IOWA: Wadley 26-204; Mitchell 10-79 NU: Jackson 10-30; Thorson 11-10

PASSING:

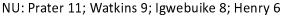
IOWA: Beathard 15-25-176, 0 TD, 1 INT NU: Thorson 17-35-125, 1 TD, 1 INT

RECEIVING:

TACKLES:

IOWA: VandeBerg 8-78; Mitchell 3-43; Krieger-Coble 2-28 NU: Jackson 5-17; Shuler 3-25; McHugh 2-43

IOWA: Fisher 10; Meier 7; Jewell 6; Niemann 4; Taylor 4







28 Bowl Games

11 Big Ten Championships

22 Consensus All-Americans

14 CFB Hall of Fame Inductees

Iowa 31, Maryland 15 Oct. 31, 2015, Kinnick Stadium, Iowa City, Iowa

Maryland	0	0	0	15	 15
lowa	7	14	0	10	 31

GAME RECAP

lowa's defense forced four turnovers and four different Hawkeyes scored touchdowns in a 31-15 triumph over Maryland at Kinnick Stadium as lowa improved to 8-0 for the second time in school history (2009).

RB LeShun Daniels scored his first touchdown of the season seven plays after SS Miles Taylor recovered his first career fumble to give the Hawkeyes a 7-0 advantage in the first quarter.

RB Akrum Wadley extended lowa's lead to 14-0 on an 11-yard run. Iowa added its third rushing score with nine seconds remaining in the first half when RB Derrick Mitchell scored on a 2-yard rush five plays after Aaron Mends blocked punt in Maryland territory.

After a scoreless third period, lowa and Maryland combined for 25 points in the final quarter. The Terrapins got on the scoreboard with a 7-yard touchdown pass to make the score 21-7. lowa's Marshall Koehn kicked a 49-yard field goal to make it a three-possession game at 24-7.

On Maryland's next possession, CB Desmond Kingthwarted a scoring threat by returning his seventh interception of the season 88 yards for a touchdown. King is the first Hawkeye with seven thefts in a single season since Kerry Burt in 1987. And, the 88-yard return ties the seventh longest in program history and is lowa's third pick-six of the season.

Maryland's Will Likely closed the scoring by returning a kickoff 100 yards for a touchdown, tying the Kinnick Stadium record (Iowa's Joe Williams, 1961).

QB C.J. Beathard completed 12-of-23 passes for 183 yards. WR Matt VandeBerg caught a game-high three passes for 54 yards. Senior punter Dillon Kidd placed three of his five punts inside the 20, allowing Maryland just four yards on one return.

The lowa defense held Maryland to 74 yards passing -- the eighth lowest total by an lowa opponent in the Kirk Ferentz era. In addition to recovering a fumble, Taylor recorded his first career interception and had a career-best eight tackles. Nate Meier had seven tackles, including two for loss and a sack.

SCORING SUMMARY

First Quarter

IA -- LeShun Daniels, 1-yard run (Koehn kick)

Second Quarter

IA -- Akrum Wadley, 11-yard run (Koehn kick)
IA -- Derrick Mitchell, 2-yard run (Koehn kick)

Fourth Quarter

MD -- Taivon Jacobs, 7-yard pass from Perry Hills (Craddock kick)

IA -- Marshall Koehn, 49-yard field goal

IA -- Desmond King, 88-yard interception return (Koehn kick)

MD -- Will Likely, 100-yard kickoff (Hills rush)

Attendance: 62,667

MD	TEAM STATS	IOWA
15	First Downs	18
34-167	Rushes-Yards	44-110
74	Passing Yards	183
11-23-3	Com-Att-Int	12-24-0
57-241	Total Offense	68-293
7-40.4	Punts-Avg.	6-38.8
2-1	Fumbles-Lost	1-1
8-72	Penalties-Yards	7-53
27:08	Possession Time	32:52

INDIVIDUAL LEADERS

RUSHING:

IOWA: Wadley 19-67; Daniels 13-60 MD: Hills 19-104; Brown 8-33

PASSING:

IOWA: Beathard 12-23-183, 0 TD, 0 INT

MD: Hills 11-22-74, 1 TD, 3 INT

RECEIVING:

IOWA: VandeBerg 3-54; T. Smith 2-35 MD: Jacobs 3-18; Edwards 2-8; Culmer 1-14

TACKLES:

IOWA: Taylor 8; Meier 7; Jewell 6; Hesse 6; Fisher 6

MD: Nixon 9; Davis 7; Brooks 7; Hendy 5



2015 Iowa Football Numerical Roster

NO.	namePos.
1 *	Marshall KoehnPK
2	Mick Ellis ^K
2	Brandon BishopWR
3	Jay ScheelWR
4 ***	Tevaun Smith ^WR
4	Jacob BlackDB
5	Omar TruittDB
5	Ronald NashWR
6	Emmanuel OgwoWR
7 ***	Sean Draper ^DB
7	Colten Rastetter P
8	Tyler Wiegers QB
8	Isaiah KrammeDB
9	Jerminic SmithWR
10	Jonathan ParkerWR
11	Ryan BoyleQB
11	Michael OjemudiaDB
12 **	Anthony GairDB
13 *	Greg MabinDB
14 **	Desmond King ^DB
14	Connor KeaneWR
15	Joshua JacksonDB
16 **	C.J. Beathard QB
16 *	Dillon Kidd P
17 ***	Jacob HillyerWR
17	Ryan SchmidtQB
18	Drew Cook QB
19 *	Miles Taylor ^DB
20	Andrew StoneWR
21	Justin JinningLB
22	Angelo GarbuttLB
22	John MilaniDB
23	Eric GrahamRB
25	Akrum WadleyRB
26	Marcel JolyRB
26	Kevin WardDB
27 ***	Jordan LomaxDB
28 **	Maurice FlemingDB

No.	Name	.Pos.
29	LeShun Daniels, Jr. ^	RB
29	Nick Wilson	LB
30	Jake Gervase	DB
30	Steve Manders	FB
31	Aaron Mends	LB
32	Derrick Mitchell, Jr	RB
33 ***	Jordan Canzeri	RB
34 **	Nate Meier ^	DE
36 ***	Cole Fisher	OLB
37	Brandon Snyder	DB
38 *	Adam Cox	FB
39 ***	Travis Perry	LB
40	Parker Hesse	DE
41 *	Bo Bower	LB
41	Austin Kelly	FB
42 **	Macon Plewa	FB
43 *	Josey Jewell	OLB
44 *	Ben Niemann ^	LB
45	Drake Kulick	FB
45	Eric Grimm	LB
46 **	George Kittle	TE
47	Lane Akre	FB
48	Jack Hockaday	
49	Melvin Spears	DE
50	Jacob Sobotka	
50	Jackson Subbert	
51	Drake Dunker	LB
52 *	Boone Myers	
52	Brady Ross	
53	Garret Jansen	DL
54	Steve Ferentz	
56	Faith Ekakitie	
57	Jake Newborg	
58 *	Eric Simmons	
59	Ross Reynolds	
60	Jacob Giese	
61	Kyle Terlouw	
63 ***	Austin Blythe	
64 *	Cole Croston	OL

,	Name	Pos

*		
	•	
*		
*		
	<u> </u>	
*		

**		
	•	
	=	

	Jake Hulett	DL
**	Matt VandeBerg ^	WR
	Brady Reiff	DL
	Miguel Recinos	K
	Jameer Outsey	TE
	Terrence Harris	DE
**		
	Darian Cooper	DL
*	•	
	Nathan Bazata	DL
	* * * * * * ** **	*** Jordan Walsh

^{* - -} indicates letters won

^{^ - -} redshirt year still available