



JENNI FITZGERALD

SSISTANT COACH

- 16th season at Iowa
- Scout coordinator, recruiting assistant
- Works with perimeter players

LACEY GOLDWIRE

ASSISTANT COACH

- 3rd season at Iowa
- Recruiting assistant
- Works with perimeter players

JAN JENSEN

ASSOCIATE HEAD COACH

- 16th season at Iowa
- Recruiting coordinator
- Works with post players



2015-16 Schedule

	<u>Date</u>	<u>Opponent</u>	<u>Time</u>	TV/Webcast
Sunday	Nov. 8	Upper Iowa (Exh.)	2 p.m.	
	,	hallenge (Nov. 13-15)		
Friday	Nov. 13	North Dakota	6 p.m.	
Sunday	Nov. 15	Tennessee-Martin	1 p.m.	
Thursday	Nov. 19	Western Illinois	7 p.m.	
Sunday	Nov. 22	at UNI	2 p.m.	
	Lone Star Sl	howcase (Nov. 26-28)		
Thursday	Nov. 26	vs. Wright State	11 a.m.	
Friday	Nov. 27	vs. George Washington	1:30 p.m.	
Saturday	Nov. 28	vs. Houston	11 a.m.	
Wednesday	Dec. 2	at Virginia #	7 p.m.	
Sunday	Dec. 6	Robert Morris	1 p.m.	
Friday	Dec. 11	at Iowa State ^	7 p.m.	
Saturday	Dec. 19	Bradley	5 p.m.	
Tuesday	Dec. 22	Drake	5 p.m.	
Thursday	Dec. 31	at Nebraska	1 p.m.	BTN Plus
Monday	Jan. 4	Rutgers	7 p.m.	BTN
Thursday	Jan. 7	at Michigan	6 p.m.	BTN Plus
Sunday	Jan. 10	Maryland	2 p.m.	ESPN2
Wednesday	Jan. 13	at Wisconsin	7 p.m.	BTN Plus
Saturday	Jan. 16	at Michigan State	3:30 p.m.	BTN
Wednesday	Jan. 20	Penn State	7 p.m.	BTN Plus
Sunday	Jan. 24	at Purdue	2 p.m.	BTN
Thursday	Jan. 28	Michigan	7 p.m.	BTN Plus
Sunday	Jan. 31	at Northwestern	2 p.m.	BTN Plus
Thursday	Feb. 4	at Indiana	6 p.m.	BTN
Sunday	Feb. 7	Michigan State	2 p.m.	BTN Plus
Thursday	Feb. 11	Ohio State	7:30 p.m.	BTN
Monday	Feb. 15	at Minnesota	7 p.m.	BTN
Thursday	Feb. 18	Purdue	7 p.m.	BTN Plus
Sunday	Feb. 21	Indiana	TBD B	TN or BTN Plus
Wednesday	Feb. 24	at Penn State	6 p.m.	BTN Plus
Saturday	Feb. 27	Illinois	5 p.m.	BTN
WedSun.	Mar. 2-6	Big Ten Tournament		BTN
		(Indianapolis, Ind.)		
FriSun.	Mar. 18-20	NCAA First/Second Ro	ounds	TBD
		(Campus Sites)		
FriSun.	Mar. 25-27	NCAA Regionals		TBD
		(TBA)		
Sunday	April 3	NCAA National Semifi	nals	TBD
•	•	(Indianapolis, Ind.)		
Tuesday	April 5	NCAA National Cham	pionship	TBD
-		(Indianapolis, Ind.)	•	
		=		

- ACC/Big Ten Challenge

^ - Iowa Corn Cy-Hawk Series

TV information will be confirmed at a later date

Note: Game times are central time and are subject to change

University of Iowa Nondiscrimation Statement

The University of Iowa prohibits discrimination in employment, educational programs, and activities on the basis of race, national origin, color, creed, religion, sex, age, disability, veteran status, sexual orientation, gender identity, or associational preference. The University also affirms its commitment to providing equal opportunities and equal access to University facilities. For additional information on nondiscrimination policies, contact the Office of Equal Opportunity and Diversity, (319) 335-0705 (voice) and (319) 335-0697 (text), 202 Jessup Hall, The University of Iowa, Iowa City, Iowa 52242-1316.

Table of Contents

2015-16 Season Preview	
Roster	
2015-16 at a Glance	
UI President Bruce Harreld	
UI Director of Athletics Gary Barta	
Head Coach Lisa Bluder	
Associate Head Coach Jan Jensen	
Assistant Coach Jenni Fitzgerald	
Assistant Coach Lacey Goldwire	
Director of Operations Abby (Emmert) Stamp/Support Staff	
Meet the Hawkeyes	
2014-15 Results/Statistics	27-28
NCAA Tournament History	
Big Ten Championship Teams	
Individual Awards and Honors	31-33
Consensus All-Americans	34-35
1,000-Point Club	
Series Records vs. Opponents	37-47
Carver-Hawkeye Arena Records	48
Individual Records	49-50
Single-Season Scoring Leaders	51
Team Records	52
Class Records	53-54
Career Leaders	55-56
Incidental Stats and Overtime Results	57
Postseason Records	58
Individual/Team Top 10	59
Iowa Coaching Records	60
All-Time Results	61-67
Year-by-Year Individual Leaders	68
Year-by-Year Team Statistics	69
All-Time Letterwinners	70
All-Time Jersey Numbers	71
Hawkeye Challenge Results	
Hawkeye Visions	
Athletic Communications	
Radio/TV Roster	

Iowa Athletic Communications

S300 Carver-Hawkeye Arena

One Elliott Drive Iowa City, IA 52242

Office Telephone: 319-335-9411 FAX Number: 319-335-9417

Jil Price, Assistant Director, Women's Basketball Contact jil-price@hawkeyesports.com

CREDITS

Publisher: The University of Iowa Athletics Department

Editor: Jil Price Design: Mindy Gardner

Photographers: Brian Ray; Darren Miller; UI Photography Services

Printer: University of Iowa Printing

To Order: Iowa Basketball Media Guides are available at the Iowa Hawk Shop. For more information call the Iowa Hawk Shop (800) 429-5746.

Lisa Bluder Q-and-A regarding the 2015-16 season:

The program had its most successful season in your tenure last year, which included a Sweet Sixteen appearance. How has that run impacted lowa women's basketball?

It has had an impact in so many ways. It helps with fan support, people love a winner and like to enjoy a team's success. Last year we went 18-0 inside Carver-Hawkeye Arena, we play an exciting style, and we win a lot. I think the fans have really paid attention to that and will support us moving forward. Recruiting is another aspect where success helps. When you're advancing deep in the tournament and make it to the third round like we did last year, recruits pay attention to that. It puts you at a different level in their eyes. We ended the season ranked No. 11 in the country and that says a lot about our program.

You ended the 2014-15 with a 14th-ranked national attendance. How important is the fan support you receive?

When the fans come out and support this team, our players appreciate it so much. Our women work extremely hard every day to put the best quality product on the floor. When people come watch them and support them, it makes it all worthwhile. It helps you get through the tired moments and when things are going bad on the floor your fans can pull you out of that. I'm sure they're a big reason we went 18-0 inside Carver-Hawkeye Arena last year.

You graduated arguably the most successful class in program history a year ago. Who do you see replacing the leadership of the Core Four?

It's funny, every year you never know who your leaders are going to be. Sometimes you have an inkling, but there are always surprises. I think we may have a surprise again this year. That leadership may come from someone that we aren't even thinking about yet. Kali Peschel and Ally Disterhoft are our team captains this season. Ally is one of our most experienced players and has been starting since she set foot on campus. Even though she is a junior, she has the experience and the leadership we need to take us back to the NCAA Tournament. Kali is a vocal leader who leads by example. She has blossomed in the last year at lowa, and I'm excited to see her put her stamp on this program. There is also the opportunity for sophomore Whitney Jennings to step up and be a leader on our team as well.

There are three starting roles up for grabs. Has the competition increased in the gym?

We're a bigger and deeper team, so the competition has been fierce. Everybody knows three starters have left our program and three spots are up for grabs. Every day we come to practice, people are playing at their very best. They have to come physically, mentally, and emotionally ready every day to compete to have a shot to start. When you're fighting like that for those positions, it raises our level of play and our level of competitiveness.

You have eight underclassmen on the 2015-16 roster. How do you see them contributing?

Our four freshmen and four sophomores are going to make a lot of noise. Our freshmen class is highly regarded coming in with a No. 17 national ranking, so everyone expects big things out of them. Tania Davis and Megan Gustafson each had good Game Time League performances this summer and were on the championship team. Our sophomore class was quiet last year because we had that Core Four senior group that occupied so much of the attention, media, playing time, and fans that they didn't have time to shine. Now is their time to shine.

The team set a single season scoring record again last year. Can Hawkeye fans expect to see the same fire from the offense?

That's our style and it's what we like to do. Our goal is to put up 80 or more points per game. To do that we need to develop that consistent three-point shooter like Melissa Dixon was for us, and an inside presence that can take the high percentage shots like Bethany Doolittle did. Those aspects are crucial if we want to score that many points per game again this season.

Your team got a head start in August with the Italian Tour and 10 practice days. How did that prepare this team?

Our Italian Tour could not have come at a better time. With eight underclassmen any extra practice time you have is a benefit. You need to get them integrated with your team, your philosophy, and what it takes to compete at this level. The sooner you can do that, the more success you'll have early in the season. You only have 30 days of practice to prepare for each regular season, so 10 extra is a significant amount. We were able to accomplish a lot in those 10 practice days.

You will have a new floor general with the exit of All-American Samantha Logic. Who do you see running the offense?

Whitney Jennings was a point guard throughout her high school career. She's used to having the ball in her hands and last year she had to learn to play without the ball in her hands. This year we're going to ask her to go back to being a point guard more. Freshman Tania Davis can also play point guard, and I like the idea of both of those players on the floor together. Whitney will definitely play point guard, but you could also see her at some off guard as well. She's going to have to relearn how to run a program and run a team, instead of focusing on her offensive production.

Ally Disterhoft has made big contributions as a freshman and sophomore. How do you see her role evolving as a junior?

Ally is going to have more of a leadership role. We know what she can do offensively and defensively. We've been challenging her more on the boards, and she has responded well to that in our 10 practice days and on our Italian Tour. She needs to be the enthusiastic and motivating leader who holds her teammates accountable. That is a role she didn't have to assume her first two years here.



Kali Peschel was a spark in several signature wins a season ago. How do you see her building on that success in a senior role?

Kali Peschel was playing the best basketball of her Hawkeye career in the last two months of our season last year. As a senior, I hope Kali gets that starting position she's been striving for in the last three years because I think we're a better team with her on the floor. She was that spark off the bench last year, but I think she's worked hard to become a more consistent cog in our wheel. I hope to see that out of her in her final season.

How else do you see the freshman class contributing right off the bat this year?

All of them have the potential to contribute right away. Tania Davis definitely at point guard and off guard. She is very good defensively, is quick, handles the ball beautifully, and sets up the team unbelievably. She has a lot of great leadership skills as a freshman. Megan Gustafson will definitely fight for playing time at the center position. She had a great summer and is somebody that wants to be down on the block. She's physical and is not going to shy away from contact. We need that presence inside, so I think Megan will be a factor this year. Hannah Stewart will definitely be able to help us because of her aggressiveness, rebounding, and shooting range, which has improved throughout the summer. Tagyn Larson has the three-point shot, the ability to put the ball on the floor, and fits in our system well. Plus at 6-1 she has the length we need.

Your coaching staff has been credited with creating the program's family atmosphere. What makes your staff fit so well together?

One thing is longevity, Jan, Jenni and I who are starting our 24th season together. But even Lacey, who is starting her third season, was such a great hire. She blended in with our philosophy, our values, and what we want to do professionally. She was just a great match for us and I think the four of us have similar values and work ethics. We all have strengths and weaknesses but we balance each other out. We are such great friends and can be an example for our players on how to be, how to act, and how to get along.

How would you describe the personality of this year's team with all of the changes?

I feel like they're more boisterous and aggressive than last year's team. Some of our younger players, like sophomore Carly Mohns, are more aggressive on the court than we have been in the past. I like that, especially when it benefits the rebounding and defensive aspects of the game.

How do you prepare for this year's schedule with such a young roster?

We've always believed in challenging ourselves with a tough nonconference season and this year is no exception. We're playing at Iowa State and we're playing the three in-state schools. Drake is going to be a very good opponent in the Missouri Valley Conference, and then we have our B1G/ACC Challenge game at Virginia. We are going to be playing in a tournament in Austin, Texas, where we'll play George Washington. That is also a team that historically strong.

You're opening up the season at home with the Hawkeye Challenge. What is it like to expose the newcomers to that environment right off the bat?

We have such confidence playing inside Carver-Hawkeye Arena. We're coming off of an 18-0 season at home, and we want to continue that tradition. We want opponents to fear playing us here and feel like they don't have a chance coming to our arena. We need to set that tone early in the season and build that trust in ourselves that we are dominant on our home court. The Hawkeye Challenge is very important for establishing that. We're also proud of our tournament. There aren't many schools that can host a tournament and have the backing we have from our administration to do that. We have one of the longest standing women's basketball tournaments in the country and we're proud of that.

lowa has made eight-straight NCAA Tournament appearances. What does the team need to do to stretch it to nine?

That is the goal. We want to return to the NCAA Tournament and I think we can do it because we have two outstanding starters returning in Whitney Jennings and Ally Disterhoft. We also have Kali Peschel returning, who was our first person off the bench and the second best three-point shooter on our team a year ago. We have a great group of freshmen and sophomores that people don't really know about yet. Our recruiting class was ranked No. 17 in the country and they are so excited to start their Hawkeye careers. I think that blend of youthful enthusiasm with the veteran experience we have returning will help get us to our ninthstraight NCAA Tournament.



Nullie	ericai				
No.	Name	Yr.	Ht.	Pos.	Hometown (High School/Last School)
1	Alexa Kastanek	Jr.	5-10	G	Lincoln, Neb. (Southeast)
2	Ally Disterhoft	Jr.	6-0	G	Iowa City, Iowa (West)
3	Claire Till	Sr.	6-0	F	Dubuque, Iowa (Wahlert)
4	Chase Coley	So.	6-3	F	Minneapolis, Minn. (Washburn)
10	Megan Gustafson	Fr.	6-3	F	Port Wing, Wis. (South Shore)
11	Tania Davis	Fr.	5-4	G	Grand Blanc, Mich. (Goodrich)
15	Whitney Jennings	So.	5-5	G	Logansport, Ind. (Logansport)
21	Hannah Stewart	Fr.	6-2	F	Minot, N.D. (Bishop Ryan Catholic)
23	Christina Buttenham	So.	6-0	F	Hamilton, Ontario, Canada (St. Mary Catholic Secondary)
24	Tagyn Larson	Fr.	6-2	F	Sioux Falls, S.D. (Roosevelt)
25	Kali Peschel	Sr.	6-1	F	Sauk Centre, Minn. (Sauk Centre)
34	Carly Mohns	So.	6-1	F	Brodhead, Wis. (Brodhead)
40	Hailey Schneden	Jr.	6-2	F	Davenport, Iowa (Assumption)
45	Nicole Smith	Sr.	6-4	C	Rockton, III. (Hononegah)

Head Coach: Lisa Bluder (16th year -- Northern Iowa, 1983) **Associate Head Coach:** Jan Jensen (16th year -- Drake, 1991) **Assistant Coach:** Jenni Fitzgerald (16th year -- Drake, 1990)

Assistant Coach: Lacey Goldwire (3rd year -- Oklahoma State, 2010)

Director of Basketball Operations: Abby (Emmert) Stamp (7th year -- Iowa, 2008)

Alphabetical

Numerical

No.	Name	Yr.	Ht.	Pos.	Hometown (High School/Last School)
23	Christina Buttenham	So.	6-0	F	Hamilton, Ontario, Canada (St. Mary Catholic Secondary)
4	Chase Coley	So.	6-3	F	Minneapolis, Minn. (Washburn)
11	Tania Davis	Fr.	5-4	G	Grand Blanc, Mich. (Goodrich)
2	Ally Disterhoft	Jr.	6-0	G	Iowa City, Iowa (West)
10	Megan Gustafson	Fr.	6-3	F	Port Wing, Wis. (South Shore)
15	Whitney Jennings	So.	5-5	G	Logansport, Ind. (Logansport)
1	Alexa Kastanek	Jr.	5-10	G	Lincoln, Neb. (Southeast)
24	Tagyn Larson	Fr.	6-2	F	Sioux Falls, S.D. (Roosevelt)
34	Carly Mohns	So.	6-1	F	Brodhead, Wis. (Brodhead)
25	Kali Peschel	Sr.	6-1	F	Sauk Centre, Minn. (Sauk Centre)
40	Hailey Schneden	Jr.	6-2	F	Davenport, Iowa (Assumption)
45	Nicole Smith	Sr.	6-4	C	Rockton, Ill. (Hononegah)
21	Hannah Stewart	Fr.	6-2	F	Minot, N.D. (Bishop Ryan Catholic)
3	Claire Till	Sr.	6-0	F	Dubuque, Iowa (Wahlert)

PRONUNCIATION GUIDE

Lisa Bluder BLUE-dir
Christina Buttenham BUTT-in-HAM
Tania Davis Tun-EYE-uh
Ally Disterhoft DIST-ir-hoft
Megan Gustafson GUS-toff-son

Alexa Kastanek UH-LEX-UH kuh-STON-IK

Tagyn Larson Tay-gun Carly Mohns MOANS

Kali Peschel Cal-EE PEH-shull Hailey Schneden SCHNAY-din



2014-15 Record: 26-8

Big Ten Conference Record: 14-4/2nd 2014-15 Postseason: NCAA Sweet Sixteen

2014-15 Final Ranking (AP/USA Today): 18th/11th

Starters Returning/Lost: 2/3

Letterwinners Returning/Lost: 10/4

Head Coach: Lisa Bluder, 16th year at lowa Alma Mater/Year: Northern Iowa/1983 **Career Record/Years:** 660-316 (.676)/31 years

Bluder at lowa/Years: 304-174 (.636)/15 years

Big Ten Record: 152-96 (.613)

Associate Head Coach:

Jan Jensen, 16th year at Iowa (Drake/1991)

Assistant Coaches:

Jenni Fitzgerald, 16th year at Iowa (Drake/1992) Lacey Goldwire, 3rd year at Iowa (Oklahoma State/2010)

Director of Basketball Operations:

Abby (Emmert) Stamp, 7th year at Iowa (Iowa/2008)

Video Coordinator:

Sean Sullivan, 1st year at lowa (lowa/2015)

Athletic Trainer:

Jennie Sertterh (Southern Illinois/1996)

Basketball Secretary: Lisa Piper

Basketball Office

N211 Carver-Hawkeye Arena

Iowa City, IA 52242

Telephone: 319-335-9258

Letterwinners Returning (10):

Nicole Smith, Sr., C, 6-4 (0.7 ppg, 0.3 rpg, 0.0 apg) Kali Peschel, Sr., F, 6-1 (5.1 ppg, 2.9 rpg, 0.6 apg) Claire Till, Sr., F, 6-0 (0.9 ppg, 1.4 rpg, 0.1 apg) Hailey Schneden, Jr., F, 6-2 (0.0 ppg, 0.7 rpg, 0.7 apg) * Ally Disterhoft, Jr., F, 6-0 (14.8 ppg, 5.9 rpg, 2.4 apg) Alexa Kastanek, Jr., G, 5-10 (2.4 ppg, 1.1 rpg, 0.8 apg)

Carly Mohns, So., F, 6-1 (0.8 ppg, 1.4 rpg, 0.2 apg) Christina Buttenham, So., F, 6-0 (2.4 ppg, 0.8 rpg, 0.3 apg)

* Whitney Jennings, So., G, 5-5, (9.1 ppg, 2.0 rpg, 2.7 apg)

Chase Coley, So., F, 6-3 (2.9 ppg, 1.6 rpg, 0.2 apg

Newcomers (4):

Megan Gustafson, Fr., F, 6-3, Port Wing, Wis. (South Shore) Tania Davis, Fr., G, 5-4, Grand Blanc, Mich. (Goodrich) Hannah Stewart, Fr., F, 6-2, Minot, N.D. (Bishop Ryan Catholic) Tagyn Larson, Fr., F, 6-2, Sioux Falls, S.D. (Roosevelt)

Letterwinners Lost (4):

- * Samantha Logic, Sr., G, 5-9 (13.4 ppg, 7.0 rpg, 8.1 apg)
- * Melissa Dixon, Sr., F, 5-8 (14.8 ppg, 2.3 rpg, 1.5 apg)
- * Bethany Doolittle, Sr., C, 6-4 (14.1 ppg, 7.0 rpg, 1.1 apg) Kathryn Reynolds, Sr., G, 5-7 (1.4 ppg, 0.2 rpg, 0.1 apg)

Personnel Breakdown

By Class:

Seniors (3): Peschel, Smith, Till

Juniors (3): Disterhoft, Kastanek, Schneden

Sophomores (4): Buttenham, Coley, Jennings, Mohns Freshmen (4): Davis, Gustafson, Larson, Stewart

By Height:

5-4: Davis

5-5: Jennings

5-10: Kastanek

6-0: Buttenham, Disterhoft, Till

6-1: Peschel, Mohns

6-2: Larson, Schneden, Stewart

6-3: Coley, Gustafson

6-4: Smith

^{*}Denotes starter

Bruce Harreld President University of Iowa

Bruce Harreld was named the 21th President of the University of Iowa on September 3. He took office on November 2, 2015.

The Board of Regents announced President Harreld, 64, as its unanimous selection to replace Sally Mason, who retired on August 1, after serving eight years as president.



"I am truly happy to be here," Harreld said. "It's an honor. It is watershed moment for a great institution. I am going to listen, and I am going to learn."

President Harreld was a Harvard Business School faculty member and corporate executive from 2008-14. He also held a variety of positions with Kraft Foods (1983-93), IBM (1995-08), and Boston Market restaurants (1993-95) before joining Harvard's entrepreneurial and strategy

units, where his work focused on innovation, corporate cultures, and management.

Jean Robillard, Ul's vice president for medical affairs, served as interim president and led the 21-member search committee charged with recruiting and vetting applicants for the position. Robillard served as interim president until Harreld took office.

"I think (Bruce Harreld) brings tremendous value to the university," Robillard says. "I think this is great for the university, it's great for the state, and, honestly, I think it's great for the country."

With just over 31,000 students, the University of Iowa is one of the nation's top public research universities, known around the world for its balanced commitment to the arts, sciences, and humanities. UI is home to one of the nation's largest academic medical centers and the world-renowned Iowa Writers' Workshop. The university is a member of the Big Ten Conference and the Association of American Universities.

President Harreld earned a bachelor's degree in Engineering from Purdue University in 1972, and a master's degree in Business Administration from Harvard University in 1975.

President Harreld is married to Mary Gillilan Harreld, an attorney. They have four adult children and six grandchildren.

Gary Barta Director of Athletics University of Iowa

Gary Barta enters his 10th year as the director of athletics at the University of Iowa riding momentum of record-setting performances in every leg of the three-legged stool by which the Iowa Hawkeyes approach each day: Win. Graduate. Do it Right.

A big picture view of the UI's success in the "Win" category is provided by a review of the Hawkeyes' performance in the annual Learfield Sports Directors' Cup competition. The Hawkeyes completed the 2014-15 season with 535.50 points - the most points the UI has ever



accumulated in the history of the competition. That point total resulted in a 44th place finish, the third-best recorded by the UI and its best since the 2004-05 athletics year.

UI student-athletes continued to attack their work in the classroom - the "Graduate" leg of the Hawkeyes' three-legged stool - with the same intensity as they pursue their opponents in competition: lowa established a record for its NCAA Graduation Success Rate in 2014-15 while again achieving a perfect score in the NCAA's Annual Progress Report.

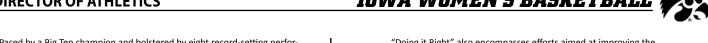
The "Do it Right" column was filled with successes as well. Under Barta's leadership, the Hawkeyes continued their significant service and contribution to the greater lowa City area community, took a leadership position in matters related to student-athlete welfare, and remained among the handful of intercollegiate athletics programs nationally that successfully operate in the black while also maintaining its status as 100 percent self-supporting.

Iowa's success in competition was highlighted by another postseason appearance by the UI football program and deep postseason runs by the UI's wrestling, women's basketball, and men's gymnastics programs. The highlights include the following:

- The lowa football team advanced to its 12th postseason bowl game under the leadership of Kirk Ferentz. Thirteen Hawkeyes were named All-Big Ten, including Brandon Scherff, who was named the Big Ten's Offensive Lineman of the Year, became lowa's 22nd consensus All-American, and fourth Outland Trophy winner.
- Lisa Bluder's women's basketball team advanced to the Sweet 16 of the NCAA Tournament for the first time under its longtime head coach during a brilliant 26-win season a mark that included an 18-0 record in games played on Mediacom Court in Carver-Hawkeye Arena and its highest national ranking (11th) since the 1995-96 season. Iowa is one of 10 teams nationally that has appeared in the last eight NCAA Tournaments. Four Hawkeyes earned All-Big Ten honors, seven earned Academic All-Big Ten recognition, two garnered Academic All-America honors, and senior consensus All-American Samantha Logic became the second player in program history to be drafted in the first

- round of the WNBA Draft (10th selection, Atlanta Dream) and was the 12th to be drafted overall.
- Tom Brands' Iowa wrestling squad finished second at this year's NCAA Tournament after sharing the Big Ten Conference tournament title and claiming another dual meet championship with a 9-0 record against conference opponents.
 The Hawkeyes had six wrestlers earn All-American status.
- Fran McCaffery's men's basketball team registered the program's first NCAA
 Tournament victory since 2001. The season also included a big road win at North
 Carolina during the nonconference portion of the schedule, in addition to a
 third-place finish in the Big Ten Conference. Three Hawkeyes earned All-Big Ten
 honors, including first-team selection Aaron White, who also became the second
 Hawkeye in two years to be selected in the annual NBA Draft.
- Rick Heller's baseball program burst onto the national stage when it raced to its
 first appearance in a top 25 since 1990 the program was 20th in the final rankings, the first appearance in the final poll in school history. The Hawkeyes won 41
 games the second-most all-time -- en route to the program's first appearance in
 the NCAA Tournament in 25 years. Six Hawkeyes earned All-Big Ten honors, two
 Hawkeyes earned three All-America honors, and five players were selected in the
 2015 Major League Baseball First-Year Player Draft.
- Under first-year head coach Tyler Stith, sophomore Carson Schaake became the
 third Big Ten individual champion in program history and the first since 1992.
 Stith guided lowa to its seventh straight NCAA Tournament appearance where
 the Hawkeyes finished a single stroke shy of advancing to the national championship. Two Hawkeyes earned All-Big Ten honors and three were named to the
 Division I PING All-Midwest Regional Team.
- Including Schaake of the UI's men's golf team, Iowa crowned eight Big Ten champions during the 2014-15 year: Dominic Patrick and Matt Hagan (men's tennis, indoor doubles), Babatunde Amosu (track and field, indoor, triple jump), Becky Stoughton (swimming and diving, 1,650-yard freestyle), Aaron Mallett (track and field, outdoor 110-meter hurdles), Elexis Guster (track and field, outdoor, 400-meters), and Amosu (track and field, outdoor, triple jump).
- Larissa Libby's GymHawks used a season-high score at the 2015 Big Ten Conference Women's Gymnastics Championship to help secure the program's seventh NCAA Regional berth in the last eight seasons. The team's score of 196.500 is the highest achieved by lowa in conference championship action since 2004, and its fifth place team result is the program's best finish since 2010. A school record four gymnasts were named to the Big Ten All-Championship Team, four earned Academic All-Big Ten distinction, and senior Sydney Hoerr was named second team All-Big Ten.
- JD Reive's UI men's gymnastics squad made its second appearance in the NCAA championship in the last three seasons a grand one by upsetting fifth-ranked Illinois en route to a sixth-place national finish. The Hawkeyes were paced by junior Jack Boyle, who earned All-America honors on still rings, and season-high performances on the high bar and floor exercise. Eight Hawkeyes were named Academic All-Big Ten, and junior Doug Sullivan earned second team All-Big Ten honors.
- Joey Woody's debut season as head coach of the UI's men's and women's track
 and field teams resulted in 10 Hawkeyes earning All-America status and a third
 place finish by the men's squad in the outdoor Big Ten championships.

<u>IOWA WOMEN'S BASKETBALL</u>



- Paced by a Big Ten champion and bolstered by eight record-setting performances at their conference championship meets, Marc Long's men's and women's swimming and diving teams closed their season by scoring points at their respective national championships.
- The 2014-15 year also marked the second straight season the lowa's women's soccer team advanced to the championship game of the Big Ten Tournament. The Hawkeyes finished with 14 wins in 2014, including seven in conference play, tying the most in a single season in program history.

lowa's "Wins" also occurred at the turnstiles, where the UI continued to lead the nation in attendance for home events of the Hawkeve wrestling program and be one of only eight programs in the country to rank in the Top 25 in attendance for football, women's basketball, and men's basketball. The UI also experienced sharp increases in spectator interest in baseball and volleyball in 2014-15.

The 2014-15 year opened with affirmation of lowa's long-time commitment to the "Graduate" leg of Iowa's three-legged stool and the student-athlete experience at the UI: In October, the NCAA reported that Iowa's student-athletes had set a record by posting a score of 89 percent "Graduation Success Rate" or "GSR." That mark was one point better than the previous year and seven points better than the national average.

The NCAA also noted the UI had posted a federal graduation rate of 78 percent, which was also a record and in addition was 12 points better than the national average and tops among the three State of Iowa Board of Regents' institu-

Last May, the NCAA reported that all 24 of Iowa's sports programs were comfortably above Academic Progress Rate (APR) threshold. The NCAA also singled out the UI's volleyball, soccer, women's swimming and diving, and men's golf teams for ARP scores that ranked in the top 10 percent of their peer group. Of those four, volleyball, women's swimming and diving, and men's golf registered perfect scores of 1,000.

The 2014-15 college basketball season ended not only with the UI being one of a handful of institutions nationally which had both of its program participate in their national championship, but also with the UI being the only school in the country with multiple academic All-Americans: Samantha Logic and Ally Disterhoft in women's basketball and Mike Gesell in men's basketball. The Hawkeyes also boasted an academic All-Americans in football (senior RB Mark Weisman), in addition to 153 academic All-Big Ten selections across its 24 sports programs.

"Doing it Right" for Barta and the more than 225 staff of the UI Athletics Department is a charge that encompasses a long and varied list of responsibilities, including maintaining the department's status as one of a handful of intercollegiate athletics programs nationally that successfully operates its sports programs and auxiliary enterprises in a fiscally responsible manner, and without any institutional or taxpayer financial support. The UI provides a superior experience for the more than 650 talented student-athletes who participate in the program annually, and the more than million friends and fans of the Hawkeyes and the UI who attend athletics events on the UI campus, while being responsible and productive citizens of the greater Iowa City and University of Iowa community.

In 2015-16, Barta will be responsible for an annual operating budget that will exceed \$90 million, with 100 percent of the revenue side of that budget will be generated by the UI Athletics Department. The majority of that revenue will come as a result of success in traditional revenue sources: Income as a result of membership in the Big Ten Conference, sales of tickets to events on the UI campus, and donations to the National I-Club.

The latter has grown into a critical piece of the financial pie managed by Barta, as evidenced by back-to-back years of record-setting fundraising support exceeding \$28 million annually. That philanthropic support has been critical to the a long list of athletics facilities that have either been built or renovated during Barta's first nine years on campus.

The list includes construction of the recently-completed \$55 million home of Iowa's football program, the Stew and LeNore Hansen Football Performance Center, \$47 million revitalization of Carver-Hawkeye Arena, installation of a new videowall and video ribbon board at Kinnick Stadium, installation of a new video scoreboard and playing surface at Duane Banks Field, construction of a new indoor turf facility, renovation of the practice space inside the UI Fieldhouse used by the UI's women's and men's gymnastics teams, construction of the Hoak Family Golf Facility, turf replacement at Grant Field, the home of Iowa's nationally ranked field hockey program, and resurfacing of the Klotz Tennis Center, to name a few.

Iowa's contributions to the greater Iowa City community go far beyond the multi-million dollars of economic impact generated as a result of the staging of hundreds of regular season, postseason and special events annually. Barta and UI student-athletes, coaches, and staff are also active citizens, logging hundreds of hours of community service and also spearheading efforts to support a wide variety of causes ranging from construction of the UI's new Children's Hospital to the UI's extremely successful Dance Marathon to Coaches vs. Cancer.

Iowa's annual "Day of Caring" serves as the foundation upon which all these outreach activities rest. Now in its 20th year of existence, the Day of Caring happens each April and typically involves representatives of most, if not all, of lowa's sports programs who provide a wide variety of assistance to an equally wide variety of not-for-profit organizations that service the greater Iowa City community.

"Doing it Right" also encompasses efforts aimed at improving the student-athlete experience. The UI Athletics Department invested more than \$1.7 million directly into food cost for its student-athletes in 2014-15 in response to NCAA legislation aimed at providing a higher quality student-athlete experience. In 2015-16, that commitment will continue and will be complemented by increases to the value of the scholarships awarded the UI's student-athletes as part of the NCAA's effort to fully address cost of attendance.

Providing the resources for the UI's student-athletes and coaches to be successful is a priority for Barta and his senior management team. That process includes state-of-the-art facilities, which is why Barta enters the 2015-16 year working closely with institutional leadership on the finalization of a comprehensive master plan for the facilities available to the Hawkeyes.

The plan would include a comprehensive review of the north grandstand of historic Kinnick Stadium; study of the feasibility of a student-athlete dormitory and dining facility of the west side of the UI campus; a comprehensive review of Carver-Hawkeye Arena including, specifically, the scoreboards and videowalls, the creation of a main entrance and "Wall of Honor" and other enhancements to the fan experience; Phase III of the revitalization of Duane Banks Field; a comprehensive review of Finkbine Golf Course and, specifically, the clubhouse; a comprehensive review of the Gerdin Athletics Learning Center; and, development of the "Hawkeye Campus" on the western edge of the UI campus, a project that could include new or renovated facilities for indoor and outdoor track and field, softball, volleyball, gymnastics, soccer, field hockey, and tennis.

Barta's involvement in the UI campus and the greater lowa City communities extends beyond his position as director of the UI's intercollegiate athletics programs. He is a member of the President's Cabinet, comprised of vice presidents and other campus leaders that provide counsel to the UI's president. That group was instrumental in the UI's response to record-setting flooding that besieged the campus and the Iowa City and Coralville community in June 2008 and will be directly involved in positioning the UI for growth in the immediate and long-term future as the institution responds to the expectations of the residents of the state, members of the state legislature, and the State of Iowa Board of Regents.

Barta also represents the UI and the Hawkeyes at the conference and national level as a member of the Rose Bowl Management Committee and the College Football Playoff Advisory Committee. During his tenure at the UI, he has participated in the creation and implementation of the Big Ten Network, the expansion of the Big Ten Conference and realignment of athletics conferences nationally, and the Big Ten's postseason bowl game agreements that were successfully implemented in 2010.

Barta remains active on the conference and NCAA level. He is involved in committee work with NCAA Football, the Division IA Athletic Directors Association, and is an ongoing participant in the National Association of Collegiate Directors of Athletics (NACDA).

Barta is also involved in a variety of community groups, including the United Way of Johnson and Washington Counties and the Partnership for Alcohol Safety, a joint effort between UI campus leaders and the city of Iowa City.

Barta often suggests to his staff that "Hope is not a strategy," which is why the department has completed a comprehensive review and rewriting of the strategic plan for the UI Athletics Department and continues to work with the UI's leadership on a long-term financial plan.

As the director of athletics at the University of Wyoming for three years, seven different Wyoming coaches were named Mountain West Conference Coach of the Year. He also spearheaded a fund-raising effort that netted the Cowboy athletics program \$11 million in private support and \$11 million in matching state funds.

As the senior associate athletics director at the University of Washington, he directed the "Campaign for the Student-Athlete," was a participant in the design, construction and/or renovation of several Washington athletics facilities, including Bank of America Arena and the Dempsey Indoor Practice Facility. In addition to almost doubling the amount of annual private support received by Washington, Barta also managed the department's external relations division, a task that included corporate sponsorship and radio contracts.

His responsibilities at Washington expanded over time to include hiring of coaching and administrative staff, and the day-to-day oversight of several Huskie sport teams. The roots of his development experience extend to his first two positions: director of development at his alma mater, North Dakota State University, and director of athletics development and external relations at the University of Northern Iowa.

Barta earned a bachelor of science degree in mass communication and broadcast journalism from North Dakota State in 1987. He was an option quarterback for Bison football squads that won the Division II NCAA National Championship in 1983, 1985, and 1986.

Barta, and his wife, Connie, have a son, Luke (17) and a daughter, Madison (15). He was born Sept. 4, 1963, in Minneapolis.

Lisa Bluder Head Coach 16th Year Northern Iowa, 1983

Lisa Bluder, the all-time winningest coach in program history, is in her 16th year as head women's basketball coach at the University of Iowa and her 32nd year overall. Under her direction, the Hawkeyes have advanced to 14 postseason appearances (12 NCAA and two WNIT) in 15 seasons, including NCAA Tourna-



ment berths in each of the last eight seasons. Iowa is the only team in the Big Ten, and one of 10 in NCAA Division I women's basketball, to qualify for the NCAA Tournament in each of the last eight years. There are 349 Division I teams.

The dean of Big Ten coaches, Bluder has posted a 304-174 (.636) record at Iowa and her 31-year record stands at 660-316 (.676). Bluder surpassed Hall of Famer C. Vivian Stringer (269 wins) as the all-time winningest coach in program history on Feb. 10, 2014, as the Hawkeyes defeated Northwestern, 90-84.

Bluder, one-of-nine active major college coaches with 600 or more wins, is a three-time Big Ten Coach of the Year (2001, 2008 and 2010) and two-time WBCA Regional Coach of the Year (2001 and 2008). She has guided lowa to a winning record in 14 of her 15 years at lowa, including 11 upper-division finishes in the challenging Big Ten Conference. Bluder, who ranks fourth among Big Ten coaches all-time in league victories (152), has led lowa to nine 20-win seasons in her 15 years, including seven of the last eight years.

Bluder has coached numerous players to different awards in her 15 years in Iowa City. She has mentored 19 players to 46 All-Big Ten honors, including 12 first team picks, 16 second, 11 third and eight honorable mention selections. She has also had two Big Ten Freshman of the Year award winners, two Big Ten Sixth Player of the Year recipients, six members of the Big Ten All-Freshman team and three players named to the Big Ten All-Defensive team, with Kachine Alexander earning the honor twice.

Five players during Bluder's tenure have earned a total of seven Women's Basketball Coaches Association (WBCA) all-region team accolades and six players have earned a total of 11 honorable mention All-America honors. Bluder coached her first consensus All-American in Samantha Logic, who earned the honor after being named a WBCA Division I Coaches All-American, US-BWA All-American, ESPN Second Team All-American, and Third Team Associated Press All-American. Logic — the only player in NCAA history to accumulate at least 1,500 career points, 800 rebounds, 800 assists, and 200 steals — was one of 12 players in the country to be invited to attend the 2015 WNBA Draft. The point guard was selected with the 10th pick in the first round by the Atlanta Dream, and was later traded to the San Antonio Stars. Logic is only the second first round draft pick in Hawkeye history, joining Toni Foster (1997 by the Phoenix Mercury — 8th pick).

With Bluder on the lowa sidelines, student-athletes have been named Academic All-Big Ten 75 times, including a program-best eight honorees in 2011 and 2012. The 75 honorees equal the third-highest total in the Big Ten during the last 15 years.

Additionally, Lindsey Meder was a two-time Academic All-American (2001 and 2002). In 2015, Ally Disterhoft and Samantha Logic also earned Academic All-American distinction. Iowa is the only Division I women's basketball team to have two studentathletes honored, and Disterhoft was the lone sophomore included on the list.

lowa made history in 2014-15, earning its sixth Sweet Sixteen appearance in program history and the first since 1996. The Hawkeyes defeated 14th-seeded American (75-67) in the first round of the NCAA Tournament before downing 11th-seeded Miami (88-70) in the second round to secure their Sweet Sixteen berth at home on Mediacom Court in Carver-Hawkeye Arena. It marks the first Sweet Sixteen appearance for Bluder and her staff. The Hawkeyes closed their season with a 26-8 record overall, a runner-up finish in Big Ten Conference play with a 14-4 mark, and a No. 11 national ranking in the USA Today Top 25 Coaches' Poll -- the highest for the program since 1995-96 (No. 7 in AP, No. 9 in USA Today). The UI was one of 13 teams nationally to finish undefeated at home with an 18-0 mark, setting a program record for wins at home in a single season.

Following the 2014-15 season, Bluder was honored with the Carol Eckman Award and named head coach of the U.S. Pan American Women's Basketball Team. Bluder led the Red, White, and Blue to four consecutive victories over Brazil, Dominican Republic, Puerto Rico, and Cuba, before falling to Pan American Games host Canada in the gold medal game. Team USA earned its fifth silver medal at the games, rebounding from a seventh place finish in 2011.

The Hawkeyes finished the 2013-14 campaign with an overall record of 27-9 and a ranking of No. 19 in the postseason AP Top 25 Poll. The Hawkeyes' 27 victories equaled the second-highest total in program history, and the most since 1996. In addition, lowa's 14 home wins equaled the second-highest single-season total in school history. The Hawkeyes made their seventh-straight NCAA Tournament appearance. Iowa, a No. 6 seed in the NCAA Tournament, defeated 11th-seeded Marist in the First Round, 87-65, marking the fourth-largest margin of victory in an NCAA Tournament win in program history.

lowa earned its sixth-straight NCAA Tournament appearance in 2012-13, finishing with a 21-13 overall record. The Hawkeyes faced 11 ranked teams during the season, marking the most games played against ranked opponents in lowa history. The Hawkeyes tied the school record for number of wins over ranked opponents with seven, along with setting school records in team assists (534) and rebounds (1,303).

lowa closed the regular season with eight-straight wins in 2011-12, securing a second place finish in the Big Ten and its fifth-straight NCAA Tournament berth. lowa's 11 conference wins were the most since 2001-02 and the fourth-most in school history (during a 16-game conference schedule). The Hawkeyes closed the regular season without their leading scorer, Jaime Printy, who suffered a torn ACL.

Bluder had one of her most successful seasons in 2010-11, leading lowa to a 22-9 overall record and a third place finish in the Big Ten at 10-6. lowa's overall win/loss record in 2010-11 was the best for an lowa team since the 1995-96 campaign. The Hawkeyes were nationally ranked for 14 weeks during the season, reaching No. 14 in the Associated Press Poll and No. 13 in the ESPN/USA Today Coaches Poll. lowa received an at-large berth into the NCAA Tournament for the fourth-straight season.



In 2009-10, Bluder led one of the youngest teams in the country to a third place finish in the Big Ten and a berth in the championship game of the Big Ten Tournament. The Hawkeyes received an at-large berth into the NCAA Tournament, where they knocked off Rutgers in the first round before falling to eventual national runner-up and No. 2 ranked Stanford. Iowa finished the 2009-10 season with a 20-14 record, including a 10-8 mark in Big Ten play.

Bluder guided the Hawkeyes to back-to-back 21-11 overall records during the 2007-08 and 2008-09 seasons. Iowa won a share of the Big Ten regular season championship in 2008 and finished in a three-way tie for second in 2009. The Hawkeyes boasted a 26-5 home record, advanced to the Big Ten Tournament semifinals and appeared in the NCAA Tournament twice during the two-year stretch.

In 2005-06, Bluder guided a young and mostly inexperienced group of Hawkeyes to a 17-12 overall record and a fifth place finish in the Big Ten. Even with a season plagued by knee injuries, the Hawkeyes persevered with strong senior leadership talented play from its freshman class. Iowa received an at-large bid into the NCAA Tournament.

Bluder mentored Iowa to a 23-10 overall record and advanced to the WNIT Final Four in 2004-05. Iowa started the 2004-05 campaign 13-0 and were the last Division I undefeated team standing. Bluder navigated the Hawkeyes through a difficult schedule and ultimately finished the season ranked 38th in the RPI.

In 2003-04, Bluder and the Hawkeyes finished with a 16-13 record while playing the 14th most difficult schedule in the nation and tied for fourth in the league with a 10-6 mark. In addition, eight of its 16 victories came on the road, marking the most road wins by a Hawkeye team since the 1993-94 season.

Bluder helped her third lowa team to another exciting run in the Big Ten Tournament and WNIT in 2002-03. The seventhseeded Hawkeyes opened the league tournament with a win over Northwestern. In the quarterfinals, lowa treated its fans to a thrilling upset over 13th-ranked and second-seeded Minnesota. The Hawkeyes opened postseason play with wins over Saint Louis and Marquette before falling the Missouri Valley Conference co-champions Creighton Bluejays in the WNIT.

In 2001-02, Bluder coached the Hawkeyes to the second round of the NCAA Tournament for the second consecutive year and a fourth place finish in the Big Ten. lowa finished with an 18-11 overall record and a 10-6 mark in league play.

In her first season with the Black and Gold, Bluder transformed a struggling program into a 21-game winner. lowa received the Big Ten's automatic bid to the NCAA Tournament with a victory over Purdue to capture the 2001 Big Ten Tournament. Furthermore, the Hawkeyes advanced to the second round of the NCAA Tournament after receiving a No. 4 seed and finished the season ranked No. 16 in the final Associated Press poll. Competing in one of the most demanding conference in the country, Bluder directed the Hawkeyes to a 21-10 overall record, a second-place finish in the conference regular season and captured lowa's second-ever Big Ten Tournament title. Iowa played the 16th toughest schedule in the country and finished the season ranked 18th in the RPI.

"Our success has always been based on playing up-tempo basketball," said Bluder. "We want to put lots of points on the board. The fast break is our number one offense. That type of basket-

ball is exciting for fans and its fun for our players. When we do get into a half court game, everyone has a role. Our goal is to have four or five players averaging in double figures. We want everyone involved. Defensively, we work hard at never letting anything be easy for our opponent. We play tough player-toplayer defense hoping to capitalize on steals to set up our break."

Her presence on the lowa sidelines turned heads across the country. Virginia and USA Basketball Head Coach Debbie Ryan chose Bluder to help coach Team USA as an assistant coach at the 2001 World University Games in Beijing, China. Team USA marched into the gold medal game against host-team China and won 87-69. Team USA finished the games with a 7-1 mark.

"This was a new experience for me," Bluder said after winning the gold medal. "Just to reach the gold medal game was a thrill. It's something I will always remember. What I think is really wonderful about this experience is each game I felt like Team USA improved. I was honored to be chosen to represent the United States and experience international coaching for the first time."

Bluder has reached several coaching milestones while at lowa. During her first season, she collected her 200th victory at the Division I level when the Hawkeyes defeated Minnesota. She garnered win No. 300 at the Division I level with Iowa's regular season finale win over Indiana in 2006. During her third season, Bluder captured career No. 400 in lowa's triumph over lowa State. Bluder won career game No. 500 vs. Penn State on Feb. 10, 2008 and No. 600 vs. Purdue on Jan. 20, 2013. Bluder surpassed Hall of Famer C. Vivian Stringer (269 wins) as the all-time winningest coach in program history on Feb. 10, 2014.

During her tenure at lowa, five former players have gone on to become coaches at the collegiate level. Cara Consuegra (Charlotte) and Jennie (Lillis) Baranczyk (Drake) are currently Division I head coaches. Randi Peterson is the head coach at Coe College; Kachine Alexander is an assistant at Concordia (St. Paul) and Wendy Ausdemore served as an assistant at Coe for one season.

Thirteen former Hawkeyes under Bluder continued their playing careers professionally after graduation. Cara Consuegra, Lindsey Meder, Crystal Smith, Kachine Alexander, and Samantha Logic all had stints in the WNBA. Smith, Alexander, Logic, Bethany Doolittle, Johanna Solverson, Kristi Smith, Megan Skouby, JoAnn Hamlin, Trisha Nesbitt, Morgan Johnson and Theairra Taylor also played professionally in Europe.

Bluder, alongside her husband David and daughter Hannah, was introduced as the Hawkeyes' fifth head coach in front of a packed press room in Carver-Hawkeye Arena on April 7, 2000. The native of Marion, lowa, came to lowa after spending 10 successful seasons at Drake University.

Bluder compiled a 187-106 (.638) record at Drake in 10 seasons and a 169-36 (.824) record in six seasons at NAIA St. Ambrose University.

In her 10 years as Drake University women's basketball coach, Bluder brought great success and tradition to the Bulldog program and established herself as one of the top coaches in the country. She led Drake to five 20-plus-win seasons in the last six years, including five post-season appearances. She guided the Bulldogs to eight Missouri Valley Conference tournament appearances, reaching the semifinals six times and winning the tournament four times. Bluder was also named the Conference Coach of the Year three times at Drake.

Bluder's 1999-2000 Drake squad registered a 23-7 record. The Bulldogs won both the MVC regular-season and tournament titles and earned the school's fourth trip to the NCAA Tournament under Bluder.

The 1997-98 team finished the season 25-5, Bluder's best record at Drake, and won the MVC regular-season title, recording Drake's best conference finish with a 17-1 record. The Bulldogs also won the MVC Tournament and advanced to the NCAA Tournament for the third time in four years. She was named the MVC Coach of the Year for the second straight year as Drake was ranked No. 22 in the final Associated Press ranking.

In 1998-99, Drake posted a 21-10 record in the MVC. It marked the fourth time in five years the Bulldogs reached the 20-win plateau, while advancing to the semifinals of the WNIT Tournament.

Bluder began her coaching career at St. Ambrose University, where she coached six successful seasons building the Bees into a NAIA powerhouse. During her tenure at St. Ambrose, Bluder recorded a 169-36 (.824) mark and guided the Bees to four straight national tournaments, including two consecutive Final Four appearances. The 1990 St. Ambrose team was ranked No. 1 and Bluder was named the NAIA Converse Coach of the Year.

While at Drake, she coached two Academic All-America Players of the Year in current Hawkeve associate head coach Jan Jensen (1991) and Tricia Wakely (1996). As a team, the Bulldogs ranked fourth in 1995 graduation rate success among teams ranked in the USA Today/CNN final top-25 Coaches' Poll. While at Iowa, Lindsey Meder became the first Hawkeye women's basketball player to be named a first team Verizon Academic All-American. Wendy Ausdemore, a 2009 graduate, and Morgan Johnson, a 2013 graduate, were two-time Academic All-District honorees.

Student-athletes who have played under Bluder and completed their eligibility have a 100 percent job placement following their career, and all of them have earned their degrees.

Bluder's successful coaching record speaks for itself, however her commitment to her players extends far beyond the records book.

During the summer of 2003, Bluder was elected Division I Midwest Representative of the WBCA Board of Directors. She has also served on the WBCA Kodak All-American selection committee for four terms and the Midwest Regional Advisory Committee for the NCAA Division I Women's Basketball Championships.

"My players are truly an extension of my family," said Bluder. "I care about them in all aspects of their lives. I want to help them succeed as athletes, but especially as people. I have an opendoor relationship with my players. Hopefully, they benefit from my perspective as their coach, as a former athlete and as a mother. They can come to me with anything and get help. Along with that aspect, I consider myself a disciplinarian. I don't have a lot of rules, but I do have a lot of expectations. Those revolve around moral and ethical values that are the foundation of our program."

A graduate of Linn-Mar High School in Marion, Iowa, Bluder was a three-year starter at Northern Iowa. She graduated from UNI in 1983 with a bachelor's degree in marketing. On Sept. 4, 2008, Bluder was inducted to the Linn-Mar Athletic Hall of Fame. She has also been inducted to the Northern Iowa and St. Ambrose Hall of Fame.

Bluder and her husband David have two daughters, Hannah and Emma and one son, David.

Bluder's Car	eer Coachin	g Record	
Year	Overall	Conf.	Place
1984-85*	18-13		
1985-86*	20-12		
1986-87*	29-3		
1987-88*	32-5		
1988-89*	36-2		
1989-90*	34-1		
1990-91#	13-17	10-8	4th
1991-92#	11-15	7-11	T-5th
1992-93#	15-13	8-8	T-4th
1993-94#	16-12	8-8	5th
1994-95#	25-6	13-5	T-2nd
1995-96#	15-14	10-8	T-4th
1996-97#	23-7	14-4	1st
1997-98#	25-5	17-1	1st
1998-99#	21-10	14-4	2nd
1999-00#	23-7	15-3	1st
2000-01^	21-10	12-4	2nd
2001-02^	18-11	10-6	4th
2002-03^	18-15	6-10	7th
2003-04^	16-13	10-6	T-4th
2004-05^	23-10	8-8	6th
2005-06^	17-12	10-6	5th
2006-07^	14-16	6-10	T-8th
2007-08^	21-11	13-5	T-1st
2008-09^	21-11	13-5	T-2nd
2009-10^	20-14	10-8	T-3rd
2010-11^	22-9	10-6	T-3rd
2011-12^	19-12	11-5	T-2nd
2012-13^	21-13	8-8	7th .
2013-14^	27-9	11-5	T-4th
2014-15^	26-8	14-4	2nd

Career Coaching Record: 660-316 (.676) *Record at St. Ambrose: 169-36 (.824) #Record at Drake: 187-106 (.638) **^Record at lowa:** 304-174 (.636)

Conference record at lowa: 152-96 (.613) **Conference record at Drake:** 116-60



Jan Jensen **Associate Head Coach** 16th Year Drake, 1991

Jan Jensen completed her 15th season with the lowa women's basketball staff in 2015, her 12th as associate head coach. A nationally known presence on the recruiting scene, Jensen serves as the recruiting coordinator and also works with the post players. Jensen completed her 26th season in women's college basketball as a player and coach in 2015.



The native of Kimballton, Iowa, has helped guide Iowa to 14 postseason appearances, including 12 NCAA Tournament berths. lowa is 1-of-10 teams nationally and the only Big Ten team to appear in the last eight NCAA Tournaments (there are 349 Division I teams). During her time at Iowa, the Hawkeyes have claimed the 2001 Big Ten Tournament championship and the 2008 Big Ten regular season title. She has also helped lead lowa to 11 upper division finishes in the Big Ten and its first trip to the Sweet Sixteen since 1996.

Jensen is integral in developing and maintaining top-level recruiting classes at lowa. Jensen helped lowa land the 11th best recruiting class in the country in 2011, according to ESPN HoopGurlz. In 2001, Jensen spearheaded lowa's efforts in landing the eighth-best recruiting class in the nation according to the Blue Star Index. In 2008, Jensen and the Hawkeyes garnered the 33rd best recruiting class, according to ESPN HoopGurlz, and in 2014, lowa landed the 28th-best class nationally, according to Blue Star Basketball. Iowa followed its Sweet Sixteen season with a 17th-best class ranking nationally in 2015 by ESPN HoopGurlz.

Jensen has recruited three McDonald's All-Americans to Iowa (Samantha Logic, Lindsay Richards and Johanna Solverson).

Under Jensen's tutelage, Hawkeye post players have received numerous honors. She has coached seven players to a total of 15 All-Big Ten honors, including two first team selections. Megan Skouby was named the 2006 Big Ten Freshman of the Year and the 2008 Big Ten Sixth Player of the Year, while Jennie Lillis was a 2003 Kodak All-District selection. Skouby, along with Krista VandeVenter, were also invited to the U.S.A. Team Trials during their time at lowa.

Most recently, Jensen guided Bethany Doolittle to back-to-back second team All-Big Ten honors and Big Ten All-Tournament Team accolades in 2014 and 2015. She ends her career second all-time in blocks (278) and is the single-season blocks leader (106). In the Big Ten, Doolittle is eighth in career blocks.

Jensen coached Morgan Johnson to numerous accolades, including two second team All-Big Ten honors. Under Jensen's guidance, Johnson became lowa's career blocks leader and finished inside the top 10 in career scoring and rebounds at lowa.

In 2014, Jensen coached Bethany Doolittle to second-team All-Big Ten and All-Defensive team honors, as Doolittle set a new program single-season record for blocks (106) while leading the conference in the category.

In 2009-10, lowa's post players broke school records for rebound-

ing and blocked shots. Morgan Johnson broke the school mark for single-season blocks, while the team broke the school record for single-season rebounding.

Before becoming a Hawkeye, Jensen also served as Coach Bluder's first assistant coach and recruiting coordinator at Drake University. Her recruiting efforts were enough to land the Bulldogs two top-13 and two top-40 classes.

As a player, Jensen was one of the best Bluder ever coached at Drake. During her senior year, she led the nation in scoring with 29.6 points per game and was the Gateway Conference Most Valuable Player. That year, she was a Kodak Honorable Mention All-American, a member of the All-Gateway team and the GTE Academic All-American Player of the Year. Jensen was also Sports Illustrated's National Player of the Week.

She currently ranks fourth on Drake's all-time scoring list (1,996), sixth in field goal percentage (.535) and eighth in rebounds (.750). Jensen is one of only two Drake players to have her number retired in the Knapp Center.

After college, Jensen played professionally in the European Professional Basketball League for BTV-Wuppertal in Germany. She played there from 1992-93 and helped her club win the German Club Championship. She then returned to the United States to begin her coaching career.

In 1993, Jensen was inducted to the Iowa Girls High School Basketball Hall of Fame after leading the nation in scoring, averaging 66 points per contest her senior campaign. Couple that with averaging 29.6 points per game her senior year at Drake, Jensen is one of the few players who can say they led the nation in scoring both in high school and at a Division I university.

Jensen graduated from Drake in 1991 with a degree in Public Relations. She earned her Master's in Higher Education five years later.

In February 2007, Jensen received the Drake Double D Award. The award is presented annually to Drake letterwinners for achievements in their chosen field or endeavor and/or community service since leaving Drake. The Double D Award is the highest honor Drake bestows on its student-athletes.

Off the court, Jensen is a leader in fundraising for the United Way of Johnson County. The 2006 campaign totaled over \$2 million -- with a nine percent increase in donations and a 9.7 percent increase in the number of donations. In 2006, she was a recipient of the Corridor Business Journal Forty Under 40 Award. In March 2007, Jensen was named the United Way of Johnson County Volunteer of the Year for her leadership of the Emerging Philanthropists Society and the Healthy Kids School-based Clinics Initiative. She served as a co-chair for this year's United Way fundraising campaign -- the campaign totaled over \$2.5 million -- and serves on the United Way board and the Shelterhouse board, in addition to working with other groups in the lowa City community.

In the spring of 2014, Jensen was named a recipient of the `Women of Influence' Award by the Corridor Business Journal. The `Women of Influence' awards identify women who have made a difference in the Corridor and who are representative role models as leaders in their fields and community.

Jensen and her partner Julie Fitzpatrick, have a son, Jack, and a daughter, Janie.

Jenni Fitzgerald **Assistant Coach** 16th Year Drake, 1990

Jenni Fitzgerald is in her 16th year as an assistant basketball coach at the University of Iowa. Fitzgerald is in her 29th season in women's college basketball as a player and coach.

The native of Long Grove, Iowa, has helped guide lowa to 14 postseason appearances, including 12 NCAA Tournament berths. Iowa is the only team in



the Big Ten, and one of 10 in NCAA Division I women's basketball, to qualify for the NCAA Tournament in each of the last eight years (there are 349 Division I teams). During her time at Iowa, the Hawkeyes have claimed the 2001 Big Ten Tournament championship and the 2008 Big Ten regular season title. She has also helped lead lowa to 11 upper division finishes in the Big Ten, and its first Sweet Sixteen appearance since 1996 in 2015.

Fitzgerald is responsible for off campus recruiting and coaches the perimeter players for the Hawkeyes. She also handles most of the film breakdown, scouting and directs the summer basketball camps.

Under Fitzgerald's tutelage, lowa's perimeter players have garnered numerous awards. She has coached 13 players to a total of 28 All-Big Ten honors, including nine first team selections and the 2010 Big Ten Freshman of the Year (Jaime Printy). Melissa Dixon was also named Big Ten Sixth Player of the Year in 2013. Fitzgerald has also mentored six players that received all-district honors and four honorable mention All-Americans (Cara Consuegra, Kachine Alexander, Printy, and Samantha Logic).

Fitzgerald coached her first consensus All-American in Samantha Logic, who earned the honor after being named a WBCA Division I Coaches All-American, USBWA All-American, ESPN Second Team All-American, and Third Team Associated Press All-American. Logic -- the only player in NCAA history to accumulate at least 1,500 career points, 800 rebounds, 800 assists, and 200 steals - was one of 12 players in the country to be invited to attend the 2015 WNBA Draft. The point guard was selected with the 10th pick in the first round by the Atlanta Dream, and was later traded to the San Antonio Stars. Logic is only the second first round draft pick in Hawkeye history, joining Toni Foster (1997 by the Phoenix Mercury - 8th pick).

The Hawkeyes have broken numerous school records during Fitzgerald's time at lowa. In 2009-10, lowa shattered both the single season and Big Ten record for three-pointers made and attempted and tied single season marks for assists, three-pointers made in a single game and free throw percentage. Iowa set the school record for team assists in 2012-13 (534), before shattering the record in 2013-14 (644). The Hawkeyes also set the school record for scoring offense in 2013-14 (78.2), leading the league in scoring while scoring the second-most points in a season in Big Ten history (2,814). For the second consecutive season, the Hawkeyes broke the scoring offense school record averaging 79.5 points per game in 2014-15. Melissa Dixon was crowned the NCAA statistical champion in 2014-15 after leading all Division I

players in 3-point field goals per game (3.65). She is the lowa record holder in career 3-pointers made (334), 3-pointers made in a season (124), and 3-pointers made in a game (10). Dixon also set or tied arena records for most 3-pointers in a game in at least five venues this season (Drake, Rutgers, Illinois, Northwestern, Iowa). Individually, Wendy Ausdemore broke or tied seven school records in her four years at Iowa while Kristi Smith became the first Hawkeye ever to amass over 400 points and 100 assists in three seasons. In 2009-10, Kachine Alexander set new school records in free throws made and attempted in a single season, Kamille Wahlin tied the school record for three-pointers made and set a new mark for three-pointers attempted and also became the first player in school history to record 400 career assists and 200 made 3-pointers. Kachine Alexander became the first player in school history, and just the fifth in Big Ten history, to collect 1,000 career points, 800 career rebounds and 300 career assists. Jaime Printy finished her career ranked inside the top 10 in points, 3-pointers made and assists at lowa, while also setting numerous singlegame, season and career free throw marks.

All-American Samantha Logic surpassed Cara Consuegra (1997-2001) as lowa's all-time assists leader and became the 31st 1,000-point scorer in program history during the 2013-14 campaign. Logic, the Big Ten leader in assists, notched three tripledoubles, becoming the first Big Ten player to record three tripledoubles in a single season.

Four former Hawkeye guards that Fitzgerald coached continued their playing careers in the WNBA, including Cara Consuegra, Lindsey Meder, Crystal Smith, Kachine Alexander, and Samantha Logic.

Fitzgerald is very familiar with both Lisa Bluder and fellow assistant Jan Jensen, both of whom she coached with for eight years at Drake University prior to coming to lowa.

While at Drake, Fitzgerald worked with the guards, directed summer camps and handled the administrative duties for the Bulldog basketball program from 1993-2000.

From 1986-91, Fitzgerald was the starting point guard for the Drake Bulldogs. She was a teammate of fellow Hawkeye assistant coach Jan Jensen. As a senior, Fitzgerald served as her team's captain and was named to the All-Gateway Conference first team. As a junior, Fitzgerald was her team's Most Valuable Player.

Fitzgerald graduated from Drake in 1990 with a bachelor's degree in business administration with a management major. In January 2009, Fitzgerald was one of three former Drake student-athletes to receive the Drake Double D Award. The award is presented annually to Drake letterwinners for achievements in their chosen field or endeavor and/or community service since leaving Drake. The Double D Award is the highest honor Drake bestows on its student-athletes.

After graduation, Fitzgerald completed her Master of Science degree in Physical Education, with an emphasis in Sport Management, from Southern Illinois University in 1992. While at Southern Illinois, Fitzgerald was a graduate assistant with the Salukis.

In high school, Fitzgerald was Iowa's Female Athlete of the Year in 1986 after being named Miss Basketball and first team all-state in basketball, volleyball and softball. In 1995, she was inducted into the Iowa Girl's Basketball Hall of Fame.

Fitzgerald is the daughter of Bob and Jan Fitzgerald. She has an older sister, Robin, and younger brother, Randy.



Lacey Goldwire Assistant Coach 3rd Year Oklahoma State, 2010

Lacey Goldwire is in her third year as an assistant women's basketball coach at the University of lowa in 2015-16.

lowa made history in 2014-15, earning its sixth Sweet Sixteen appearance in program history and the first since 1996. The Hawkeyes defeated 14th-seed-



ed American (75-67) in the first round of the NCAA Tournament before downing 11th-seeded Miami (88-70) in the second round to secure their Sweet Sixteen berth at home on Mediacom Court in Carver-Hawkeye Arena. It marks the first Sweet Sixteen appearance for Bluder and her staff. The Hawkeyes closed their season with a 26-8 record overall, a runner-up finish in Big Ten Conference play with a 14-4 mark, and a No. 11 national ranking in the USA Today Top 25 Coaches' Poll -- the highest for the program since 1995-96 (No. 7 in AP, No. 9 in USA Today). The UI was one of 13 teams nationally to finish undefeated at home with an 18-0 mark, setting a program record for wins at home in a single season.

Goldwire helped coach consensus All-American in Samantha Logic, who earned the honor after being named a WBCA Division I Coaches All-American, USBWA All-American, ESPN Second Team All-American, and Third Team Associated Press All-American. Logic -- the only player in NCAA history to accumulate at least 1,500 career points, 800 rebounds, 800 assists, and 200 steals - was one of 12 players in the country to be invited to attend the 2015 WNBA Draft. The point guard was selected with the 10th pick in the first round by the Atlanta Dream, and was later traded to the San Antonio Stars. Logic is only the second first round draft pick in Hawkeye history, joining Toni Foster (1997 by the Phoenix Mercury – 8th pick).

The Hawkeyes finished the 2013-14 campaign with an overall record of 27-9 and a ranking of No. 19 in the postseason AP Top 25 Poll during Goldwire's first year in Iowa City. The Hawkeyes' 27 victories equaled the second-highest total in program history, and the most since 1996. In addition, lowa's 14 home wins equaled the second-highest single-season total in school history. The Hawkeyes made their seventh-straight NCAA Tournament appearance. Iowa, a No. 6 seed in the NCAA Tournament, defeated 11th-seeded Marist in the First Round, 87-65, marking the fourth-largest margin of victory in an NCAA Tournament win in program history.

"We are glad to have Lacey join our women's basketball family," said Bluder after the hire. "She is enthusiastic, professional, and relates well to players and recruits. Her main responsibilities with our team will be developing our wing players, and recruiting. I have no doubt that Lacey will be a great Hawkeye."

"I cannot begin to express how excited I am to join the Hawkeye family," said Goldwire following the hire. "The University of lowa women's basketball program has proved to be top in the nation and is on the rise. Coach Bluder and the staff at Iowa are an accomplished and outstanding group of women, and I am very privileged to get to work with such an experienced staff. It is great to be a part of a program with such an amazing fan base and support system. The Hawkeye fans love women's basketball and make Carver-Hawkeye Arena a fun place to play.

"I am very appreciative of the opportunity to work at the University of Iowa, and I am thankful for those who have helped me get to this point. I am so eager to get settled in and to have the team back on campus so we can hit the floor."

Goldwire spent the 2012-13 season as an assistant coach at Morehead State. Prior to joining the Eagles' staff, Goldwire served on the Oklahoma State staff for four seasons -- two as a student assistant and two as a graduate assistant.

Following Oklahoma State's tragic loss of its head and assistant coach during a plane crash in November of 2011, Goldwire was elevated to interim assistant coach where she took on added recruiting duties. During her time with the program, the Cowgirls won 80 games and advanced to the postseason all four years, winning the 2012 WNIT championship.

Goldwire, an Oklahoma City native, played collegiately at East Central (Okla.) University where she ranks fifth in career scoring with 1,340 points. She averaged 21.1 points and 5.9 rebounds as a senior and was tabbed Lone Star Conference North co-Player of the Year and Second-Team All-South Central Region. She also earned ECU's Athlete of the Year honor in 2007-08. She was named honorable mention All-LSC following her sophomore and junior campaigns.

Goldwire, an all-state and all-city player at Del City (Okla.) High School, graduated from Oklahoma State with a bachelor of science in education and a master's degree in teaching, learning and leadership.



Abby (Emmert) Stamp **Director of Basketball Operations** 7th Year Iowa, 2008

Abby (Emmert) Stamp is in her seventh year as director of basketball operations for the University of Iowa women's basketball program.



The Winterset, Iowa, native works closely with the Hawkeye basketball staff, helping coordinate and carry out day-to-day activities of the program. Stamp is responsible for arranging team travel and activities, supervising public service opportunities for the team and coordinating summer camps and training tables.

Stamp is also lowa's chief scheduler, helping to build one of the most exciting and demanding schedules in the country for the Hawkeye program.

Stamp was a member of the lowa women's basketball team from 2005-08. She was named team co-captain in 2008, and helped lead the Hawkeyes to a Big Ten regular season championship. Stamp also received the Dr. Christine Grant Leadership Award for women's basketball as a senior.

Stamp played in 123 career games as a Hawkeye, including 22 starts. Her 123 games played are the tied for the fourthmost of any player in Iowa women's basketball history.

She scored 299 career points, collected 144 rebounds and dished out 177 assists. She scored a career-high 17 points against Iowa State as a junior in 2006.

Stamp graduated with a communications studies degree from the University of Iowa in 2008, and worked for the United Way of East Central Iowa before taking over as director of basketball operations.

Stamp married her husband, Quinn, in the summer of 2015.



Sean Sullivan Video Coordinator



Gabby Quiggle Strength and Conditioning



Lisa Piper Basketball Secretary



Paula Jantz Event Coordinator



Jil Price **Athletic Communications**



Telia Marks Recruiting Assistant



Jennie Sertterh Athletic Trainer



John Bruno Academic Coordinator



Peggy Jenn Equipment Manager



Nick Doehrmann Video Productions

IOWA WOMEN'S BASKETBALL



25 - Kali Peschel **Forward** 6-1, Senior Sauk Centre, Minn. Sauk Centre

Hawk Items... Shot 43.4% from 3-point range as a junior, the eighthbest season in program history from beyond the arc.



2015-14 as a Senior... Elected team co-captain along with junior Ally Disterhoft.

2014-15 as a Junior... Played in all 34 games this season with three starts... averaged 16.4 minutes and 5.1 points per game... shot 45.7 percent from the floor and was the second-most efficient three-point shooter with a 43.4 percentage... shot 79.1 percent from the charity stripe... made a career-high three 3-pointers three different times this season: vs Iowa State on Dec. 11, vs Nebraska on March 6, vs Ohio State on March 7 in the semifinal round of the Big Ten Tournament... shot 43.4% from 3-point range, the eighth-best season in program history from beyond the arc... led the team in 3-point field goals (3-5) in win over No. 25 Nebraska at the Big Ten Tournament on March 6... netted a career-best 19 points in win over Robert Morris on Nov. 16... shot 62.5 percent (10-16) from behind the arc during the postseason; a stretch of five games... nominated for the 2015 Allstate WBCA Good Works Team®; prestigious community service award recognizes a distinguished group of student-athletes who have demonstrated a commitment to enriching the lives of others and contributing to the greater good in their communities... Academic All-Big Ten honoree.

2013-14 as a Sophomore... Academic All-Big Ten honoree... played in all 36 games... started the first 19 games of the season; the first starts of her career... ranked fifth on the team in rebounding (3.9)... posted first career double-double in win over No. 14 Dayton (Nov. 10), tallying 12 points and 14 rebounds; 14 rebounds marked a career best... named to Hawkeye Challenge All-Tournament team... lowa's leading rebounder in four contests, including two double-figure totals (11 vs. UC Riverside, 14 vs. Dayton)... notched a career-best 15 points in win over Boston College in the Cancun Challenge, finishing a perfect 8-of-8 from the foul line (Nov. 29)... made a career-high five field goals at Colorado (Nov. 20)... handed out a career-best six assists in Big Ten/ACC Challenge win over No. 22 Syracuse (Dec. 5).

2012-13 as a Freshman... Played in 28 games... scored a seasonhigh five points at Drake (Dec. 16)... recorded five rebounds in collegiate debut against Northern Illinois (Nov. 9)... scored 16 points, grabbed 29 rebounds and added eight assists on the season.

High School... Miss Minnesota Basketball finalist... two-time allstate selection... three-time all-section pick... only played 11 games her senior season after suffering an ACL injury between her junior and senior seasons... garnered four all-conference awards, starting as an eighth grader... two-time conference MVP... St. Cloud Times and Sauk Valley Player of the Year as a sophomore and junior... led her high school team to back-to-back conference championships, section titles and state tournament appearances, including a third place finish as a junior... named to the state tournament all-tournament team... averaged 20.2 points, 7.4 rebounds and 4.9 assists as a junior, 17.9 points as a sophomore, 14.9 points as a freshman and 10.3 points as an eighth grader... holds school records for points in a single game (37), season (666) and career (2,037), assists in a single game (12), season (163) and career (404) and steals in a season (125) and career (372)... also lettered in volleyball and track... two-time all-conference volleyball selection and was named conference MVP as a junior... also named to the state tournament all-tournament team... two-time all-conference and all-state pick in track.

Personal... Parents are Patty and Donny Peschel... has two younger sisters, Kelsey and Victoria... Spanish and communications studies major.

CAREER BESTS

Points: 19 vs. Robert Morris (11/16/14) **Rebounds:** 14 vs. Dayton (11/10/13) FGM: 7 vs. Robert Morris (11/16/14) FGA: 11 vs. Dayton (11/10/13) 3-pt FG: 3, 2x, last vs. Ohio State (3/7/15) 3-pt FGA: 5, 3x, last vs. Ohio State (3/7/15) FTM: 8 vs. Boston College (11/29/13) FTA: 8 vs. Boston College (11/29/13) Assists: 6 vs. Syracuse (12/5/13) Steals: 2, 5x, last vs. Gonzaga (11/29/14) Blocks:

2, 2x, last vs. Penn State (1/5/14) Minutes: 34 vs. Boston College (11/29/13)

CAREER	STATS		Total		3-Point		F-Throw	rs		Rebo	unds								Scorin	ng
Season	gp-gs	min/avg	fg-fga	pct	fg-fga	pct	ft-fta	pct	off	def	tot	avg	pf	fo	ast	to	blk	stl	pts	avg
2013-14	28-0	198/7.1	4-26	.154	1-11	.091	7-12	.583	18	11	29	1.0	28	0	8	9	4	6	16	0.6
2014-15	36-19	659/18.3	44-127	.346	7-43	.163	65-85	.765	48	92	140	3.9	79	2	26	40	8	16	160	4.4
2015-16	34-3	556/16.4	58-127	.457	23-53	.434	34-43	.791	36	61	97	2.9	69	1	20	35	5	13	173	5.1
TOTAL	98-22	1413/14.4	106-280	.379	31-107	.290	106-140	.757	102	164	266	2.7	176	3	54	84	17	35	349	3.6



45 - Nicole Smith Center 6-4, Senior Rockton, III. Hononegah

2014-15 as a Junior... Played in three games this season, averaging 2.7 minutes off the bench... recorded a rebound in four minutes played against



USC Upstate on Nov. 14... scored her first two points of the season against Pepperdine on Nov. 21, going 1-for-1 from the floor.

2013-14 as a Sophomore... Played in five games... missed first 25 games of the season due to right knee injury... Illinois native saw first action of the season in home win over Illinois (Feb. 13), notching one rebound... scored first points of the season in win over Illinois during the first round of the Big Ten Tournament.

2012-13 as a Freshman... Played in seven games... tallied first career points against Missouri State (Dec. 19), finishing with four points... recorded one rebound in collegiate debut against Northern Illinois (Nov. 9)... finished season with six points and one rebound.

High School... Three-time all-state selection, including second team coaches poll honors... three-time all-conference pick... led her high school team to two-straight regional championships as a sophomore and junior and a conference title as a junior... averaged 15.8 points, 9.5 rebounds and 7.3 blocks as a sophomore, shooting 60 percent from the field... recorded a triple-double with 20 points (10-for-10 from the field), 10 rebounds and 10 blocks and also had 27 points, 10 blocks and nine rebounds in a regional victory... tied Illinois state record with 21 blocks in a single game a sophomore... played in 26 games as a senior before suffering an ACL injury, averaging 13 points, 7.5 rebounds, 5.2 blocks and shot 61 percent from the field... scholar athlete award.

Personal... Parents are Margaret Smith and William Smith... has one younger sister, Claire... pre-physical therapy major.

CAREER BESTS

Points: 4 vs. Missouri State (12/19/12)

Rebounds: 1, 6x, last vs. USC Upstate (11/14/14) FGM: 1, 4x, last vs. Pepperdine (11/21/14) FGA: 2 vs. Northern Illinois (11/9/12)

3-pt FG: 3-pt FGA:

FTM: 2 vs. Missouri State (12/19/12) FTA: 2 vs. Missouri State (12/19/12)

Assists: Steals:

Blocks: 1, 2x, last vs. Pepperdine (11/21/14) Minutes: 4, 2x, last vs. USC Upstate (11/14/14)

CAREER	STATS		Total		3-Point		F-Throv	vs		Rebo	unds								Scorir	ng
Season	gp-gs	min/avg	fg-fga	pct	fg-fga	pct	ft-fta	pct	off	def	tot	avg	pf	fo	ast	to	blk	stl	pts	avg
2013-14	7-0	12/1.7	2-4	.500	0-0	.000	2-2	1.000	0	1	1	0.1	2	0	0	1	0	0	6	0.9
2014-15	5-0	7/1.4	1-1	1.000	0-0	.000	0-0	.000	1	3	4	0.8	2	0	0	0	1	0	2	0.4
2015-16	3-0	8/2.7	1-1	1.000	0-0	.000	0-0	.000	0	1	1	0.3	2	0	0	1	1	0	2	0.7
TOTAL	15-0	27/1.8	4-6	.667	0-0	.000	2-2	1.000	1	5	6	0.4	6	0	0	2	2	0	10	0.7

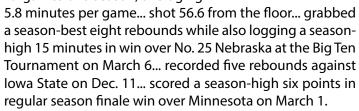
IOWA WOMEN'S BASKETBALL



3 - Claire Till **Forward** 6-0, Senior Dubuque, Iowa Wahlert

Hawk Items... Has appeared in 81 career games.

2014-15 as a Junior... Played in 29 games this season, averaging



2013-14 as a Sophomore... Played in all 36 games, recording at least one rebound in 33 games... averaged 2.7 points and 2.9 rebounds per contest off the bench... netted a career-best two 3-pointers during the Big Ten Tournament title game (Mar. 9)... notched four points and six rebounds off the bench in lowa's home win over Illinois (Feb. 13)... registered eight rebounds at home against Penn State (Jan. 5)... grabbed a career-best 12 rebounds in win against Arkansas-Pine Bluff (Nov. 13)... equaled a career high with seven points in win over USC in the Cancun Challenge (Nov. 28)... converted a career-high three field goals in win over Drake (Dec. 21)... posted a career-best two blocks in wins over Arkansas-Pine Bluff (Nov. 13) and Idaho State (Dec. 7)... played a career-high 25 minutes against Arkansas-Pine Bluff.

2012-13 as a Freshman... Played in 16 games... missed a total of six games with a stress reaction in right femur (four games from Dec. 1-Dec. 28, two games from Jan. 6-Jan. 17)... scored three points and grabbed six rebounds in collegiate debut against Northern Illinois (Nov. 9)... netted a careerhigh seven points at Florida International (Nov. 23)... scored 27 points and grabbed 26 rebounds on the season.

High School... McDonald's All-American nominee... twotime all-state selection... three-time IBCA Select Team member... four-time first team all-conference and all-district pick... helped lead her high school team to a conference title and state tournament appearance as a freshman... averaged 12.4 points as a freshman... played in only 17 games as a sophomore due to injury, averaging 15.4 points and six rebounds... scored 12.7 points and grabbed six rebounds per game as a junior... limited to just 10 games as a senior due to injury, averaging 14.4 points, eight rebounds, 2.5 assists and 2.6 blocks... third all-time leading scorer in Dubuque Wahlert history with 1,011 career points... standout in track and was a two-time all-state selection... runner-up in high jump as a freshman, tying state record... placed third as a junior and helped her team win a state title... high honor roll student.

Personal... Parents are Shelley Bardon Till and Marty Till... mother played basketball at Drake and was teammates with current assistants Jan Jensen and Jenni Fitzgerald... has one younger brother, Riley... human physiology interest major.

CAREER BESTS

Points: 7, 2x, last vs. USC (11/28/13) Rebounds: 12 vs. Ark-Pine Bluff (11/13/13) FGM: 3, 2x, last vs. Minnesota (3/1/15)

FGA: 8 vs. Drake (12/21/13) 3-pt FG: 2 vs. Nebraska (3/9/14)

3-pt FGA: 3, 2x, last vs. Nebraska (3/9/14) FTM: 5, 2x, last vs. West Virginia (11/25/12) FTA: 8 at Florida International (11/23/12) 3, 2x, last vs. Nebraska (3/9/14) Assists:

Steals: 3 vs. Drake (12/21/13)

Blocks: 2, 3x, last vs. Ohio State (3/7/15) Minutes: 25 vs. Ark-Pine Bluff (11/13/13)

CAREER	STATS		Total		3-Point		F-Throw	/S		Rebo	unds								Scori	ng
Season	gp-gs	min/avg	fg-fga	pct	fg-fga	pct	ft-fta	pct	off	def	tot	avg	pf	fo	ast	to	blk	stl	pts	avg
2013-14	16-0	108/6.8	5-20	.250	2-7	.286	15-22	.682	9	17	26	1.6	11	0	3	9	3	3	27	1.7
2014-15	36-0	504/14.0	33-87	.379	6-19	.316	25-50	.500	46	59	105	2.9	88	3	22	29	10	14	97	2.7
2015-16	29-0	167/5.8	13-23	.565	0-1	.000	0-2	.000	16	26	42	1.4	38	0	4	9	5	4	26	0.9
TOTAL	81-0	779/9.6	51-130	.392	8-27	.296	40-74	.541	71	102	173	2.1	137	3	29	47	18	21	150	1.9



2 - Ally Disterhoft 6-0, Junior **lowa City, Iowa Iowa City West**

Hawk Items... Ranks 34th in scoring at lowa with 977 points following her sophomore season... fourth-highest scoring sophomore all-time at lowa with 503 points in 2014-15... only sophomore to earn CoSIDA Capital One Academic All-American accolades in 2015 (third team)... led lowa in points (503)



and per game (14.8) along with senior Melissa Dixon in 2014-15... was 13th in the Big Ten in scoring... Iowa is 39-12 when Disterhoft starts... she has reached double figures in scoring in 45 of her 51 career starts.

2015-16 as a Junior... Elected team co-captain along with senior Kali Peschel.

2014-15 as a Sophomore... Earned her second consecutive conference honor with Second Team All-Big Ten accolades... the only sophomore nationally to be named a CoSIDA Captial One Academic All-American (third team)... was also named Academic All-Big Ten, a Big Ten Distinguished Scholar, and to the Dean's List in the fall and spring... fourth among sophomores in lowa history in scoring (503 points) and 34th in scoring overall (977 points) after two seasons played... started all 34 games this season and has started the last 51 games played (includes the last 17 games of her freshman season)... has scored in double figures in 45 of her 51 career starts... lowa is 39-12 when Disterhoft starts... tied for first on the team and 13th in the conference in scoring (14.8)... 12th in the Big Ten in free throw shooting (.78.3%)... scored in double figures in 23 of the last 26 contests... lowa's leading scorer in First Round NCAA Tournament victory (18 points)... registered her second double-double of the season and fifth of her career in an overtime victory over No. 15 Nebraska (Jan. 26), scoring 20 points while grabbing a career-best 13 boards; scored all 20 points after halftime... scored 20 or more points five times this season; included a four-game stretch from Jan 26-Feb. 5... matched a career high with three steals in victory at No. 20 Nebraska (Feb. 12)... named to the Big Ten Player of the Week Honor Roll on Feb. 2 after averaging 21.3 points and eight rebounds in Iowa's wins over No. 15 Nebraska and Northwestern and 93-88 loss at No. 5 Maryland... dished out a career-high eight assists in win over Penn State (Dec. 28)... has led the Hawkeyes in rebounds in 12 games... named to 2014 Hawkeye Challenge All-Tournament Team.

2013-14 as a Freshman... Honorable mention All-Big Ten by league coaches and media... 1-of-5 league rookies named to the All-Freshman Team... named to the Big Ten All-Tournament Team, becoming first Hawkeye freshman to be named to the team... second among freshmen in Iowa history in scoring (474 points)... third among freshmen in program history in rebounding (229)... fourth among freshmen in program history in 3-pointers (33)... played in all 36 games, starting the last 17 contests... scored in double figures in 16 of first 17 career starts, and Iowa finished with a 13-4 record when she started... Iowa's thirdleading scorer in conference play (13.7), ranking 16th in the Big Ten, and fourth among league freshmen... averaged 12 points and 5.6 rebounds per contest off the bench in Iowa's first 19 games -- Iowa's second-leading rebounder and fourth-leading scorer during the stretch... led lowa in rebounding in 17 games... fourth among Big Ten freshmen in rebounding, seventh in scoring... ninth in the Big Ten in field goal percentage (.493), 16th in rebounding (6.4), and 22nd in scoring (13.2)... scored in double figures in 28-of-36 contests, including 18 of the last 19... tallied six or more rebounds in 23-of-36 games... posted three double-doubles... made first career start in win at Ohio State (Jan. 19), posting first career double-double (24 points, 10 rebounds); finished 12-of-12 from the free throw line; 6-for-6 from the line in the final 28 seconds; her 12-for-12 marked from the line marks the third-best total (when shooting 100%) in the league

this season, and the best performance from the line in conference only action; also tied the program record for most free throws made (when making 100%) during a Big Ten game... equaled a season high with 24 points in win at No. 9 Penn State (Feb. 6), missing only one shot (8-of-9 field goals, 3-of-3 3-pointers, 5-of-5 free throws); drove to the hoop and was fouled with a second on the shot clock, and made both free throws with 8.7 seconds left for the game's final points... netted a team-high 20 points in Big Ten Tournament championship game... posted third double-double in win over Illinois (Mar. 6), notching 14 points while grabbing 12 rebounds in the first round of the Big Ten Tournament.

High School... Named to the 2013 PARADE All-America Girls Basketball Team -- one of 40 high school seniors selected to the All-America team... named Miss Iowa Basketball by the Iowa Newspaper Association and the Iowa Gatorade Player of the Year as a senior... McDonalds All-American nominee... ESPN Hoop-Gurlz Top 100 recruit... named the Iowa City Press-Citizen's Female Athlete of the Year as a senior after leading West High School to the state tournament for the third year in a row... averaged 26.3 points, 5.4 rebounds, 2.6 steals and 2.2 assists per game as a senior... Academic All-State selection... earned a total of seven all-state honors as a sophomore and junior, including six first team accolades... all-district selection as a junior and senior... two-time unanimous MVC Player of the Year and first team all-conference pick... Iowa City Press-Citizen and Gazette/KCRG Player of the Year as a junior... averaged 15 points, 3.3 rebounds and 2.2 assists as a sophomore... averaged 16.4 points, 3.5 rebounds and 3.2 assists as a junior... led West High to its first state tournament appearance in school history as a sophomore, finishing runner-up... helped the Trojans claim a state championship as a junior with a 25-1 record... named to state tournament all-tournament team in both seasons... led West High to back-to-back MVC titles... holds school records for career points (1,590), career 3-pointers made (112), career free throws made (372), career blocks (104), single season points scored (631), single season scoring average (26.3), two-point baskets made in a season (192), two-point field goal percentage in a season (63.5), single season three-point field goal percentage (47.0), single season field goal percentage (67.4), blocked shots in a season (42), two-point field goals made in a game (15), steals in a single game (10), and blocked shots in a game (five)... also lettered in track and volleyball... helped West High to a 2010 outdoor state track championship... claimed individual state title in indoor 4x800 as a sophomore... multiple event qualifier for Drake Relays... all-conference and academic all-district pick in volleyball... also excels in the classroom and is an academic all-state and all-conference selection... member of the National Honor Society and held a 4.0 cumulative grade-point average... awarded direct admission into Tippie College of Business for academic achievement.

Personal... Parents are Missy and Jeff Disterhoft... mother played basketball and softball at Drake and was teammates with current assistant coaches Jan Jensen and Jenni Fitzgerald... has a younger brother, Nate... business major.

CAREER BESTS

Points: 24, 2x, last at Penn State (2/6/14)

Rebounds: 13 vs. Nebraska (1/26/15) FGM: 11 vs. Arkansas (11/28/14) FGA: 18 vs. Ohio State (2/5/15) 3-pt FG: 4 at Northwestern (1/29/15) 3-pt FGA: 5, 9x, last vs. American (3/23/15)

FTM: 12 at Ohio State (1/19/14) FTA: 12 at Ohio State (1/19/14) 8 vs. Penn State (12/28/14) Assists: Steals: 3, 2x, last at Nebraska (2/12/15) **Blocks:** 2, 4x, last vs. Nebraska (3/6/15)

39 vs. Nebraska (3/9/14) Minutes:

CAREER	STATS		Total		3-Point		F-Throw	rs		Rebo	unds								Scori	ng
Season	gp-gs	min/avg	fg-fga	pct	fg-fga	pct	ft-fta	pct	off	def	tot	avg	pf	fo	ast	to	blk	stl	pts	avg
2014-15	36-17	1035/28.8	155-317	.489	33-97	.340	131-176	.744	71	158	229	6.4	72	2	49	77	12	24	474	13.2
2015-16	34-34	1104/32.5	163-380	.429	40-109	.367	137-175	.783	73	127	200	5.9	59	0	83	60	13	29	503	14.8
TOTAL	70-51	2139/30.6	318-697	.456	73-206	.354	268-351	.764	144	285	429	6.1	131	2	132	137	25	53	977	14.0

IOWA WOMEN'S BASKETBALL



1 - Alexa Kastanek Guard 5-10, Junior Lincoln, Neb. Southeast

2014-15 as a Sophomore... Competed in 32-of-34 games this season... scored a season-high 10 points in Iowa's win over USC Upstate on Nov. 14... netted 8 points on four oc-



casions: vs UNI on Nov. 25, at No. 7 Lousville, vs Iowa State on Dec. 11, at No. 5 Maryland on Feb. 1... dished out a season-best four assists in Iowa's victory at Northwestern on Jan. 29... Academic All-Big Ten honoree.

2013-14 as a Freshman... Competed in 34-of-36 games, missing two in the Big Ten Tournament due to injury... scored in double figures in three games, including lowa's win at Ohio State (10 points) on Jan. 19... notched first career double-figure scoring game in the Cancun Challenge in win over UNC-Wilmington, tallying a season-best 12 points and playing a season-high 23 minutes... grabbed a season-high seven rebounds in win over Arkansas-Pine Bluff (Nov. 13)... converted a season-best three 3-pointers in the win over North Dakota (Dec. 28)... posted a season-high five assists on three occasions, the last coming in the first round Big Ten Tournament victory over Illinois (March 6)... saw first career action in season-opener against UC Riverside (Nov. 8), tallying five points and a season-best three steals.

High School... ESPN HoopGurlz Top 100 recruit... first player in Lincoln Southeast High School history to start and play in every game since freshman season... all-state selection as a junior... named all-city as a freshman, sophomore and junior... selected as team captain every season since her freshman year... averaged 14.1 points, 5.3 rebounds and 2.8 steals as a sophomore... averaged 16.3 points and 5.5 rebounds as a junior... led her high school to three state tournament appearances, including runner-up finish as a junior... claimed city, conference and district championships in each of her three seasons... also excelled in the classroom as a member of the National Honor Society and honor roll student throughout high school.

Personal... Parents are Lisa and Dave Kastanek... has two older sisters, Allie and Marissa, and one younger brother, Marcus... Marissa was an All-ACC performer for the North Carolina State women's basketball team... psychology major.

CAREER BESTS

Points: 12 vs. UNC-Wilmington (11/30/13) **Rebounds:** 7 vs. Ark-Pine Bluff (11/13/13) FGM: 5 vs. UNC-Wilmington (11/30/13) 9 vs. UNC-Wilmington (11/30/13) FGA: 3-pt FG: 3 vs. North Dakota (12/28/13) 3-pt FGA: 5 vs. Northern Iowa (11/25/14) FTM: 3, 3x, last vs. Robert Morris (11/16/14)

FTA: 5 at Wisconsin (1/12/14) Assists: 5, 3x, last vs. Illinois (3/6/14) Steals: 3 vs. UC Riverside (11/8/13) Blocks: 1, 4x, last vs. Illinois (1/8/15) Minutes: 23 vs. UNC-Wilmington (11/30/13)

CAREER	STATS		Total		3-Point		F-Throw	'S		Rebo	unds								Scorir	ng
Season	gp-gs	min/avg	fg-fga	pct	fg-fga	pct	ft-fta	pct	off	def	tot	avg	pf	fo	ast	to	blk	stl	pts	avg
2014-15	34-0	433/12.7	50-136	.368	20-71	.282	20-34	.588	5	32	37	1.1	50	0	48	40	2	26	140	4.1
2015-16	32-0	263/8.2	25-73	.342	10-28	.357	17-24	.708	7	28	35	1.1	30	0	27	20	2	13	77	2.4
TOTAL	66-0	696/10.5	75-209	.359	30-99	.303	37-58	.638	12	60	72	1.1	80	0	75	60	4	39	217	3.3



40 - Hailey Schneden **Forward** 6-2, Junior Davenport, Iowa **Assumption**

2014-15 as a Sophomore... Played in three games this season... recorded a rebound in two minutes played



twice: vs USC Upstate on Nov. 14 and vs Pepperdine on Nov. 21... Big Ten Distinguished Scholar... Academic All-Big Ten honoree... appeared on the fall and spring Dean's List.

2013-14 as a Freshman... Played in 11 games... saw first career action in win over Arkansas-Pine Bluff on Nov. 13, playing six minutes and scoring first career points.

High School... Led Davenport Assumption to three-straight state titles, and four-straight conference championships, including an undefeated conference slate in 2011... as a senior, team captain averaged 9.2 points per game and blocked 76 shots on way to being named a McDonald's All-American nominee, IGCA first team all-state, INA second team all-state, first team All-QC Metro, first team all-conference, and to the 3A state tournament all-tournament team... as a junior, averaged 10.7 points per game and blocked 124 shots on way to being named captain of 3A state tournament all-tournament team, IGCA second team allstate, INA second team all-state, first team all-district, first team All-QC Metro, first team all-conference, and a nominee for Quad City Times Athlete of the Year... awarded the United States Navy Athlete Award as a senior... holds school records for blocked shots in a single game (13) and career blocks (241), and holds the 3A state tournament single game shot block record (13)... recorded a triple-double in state tournament game during junior year (12 rebounds, 10 points, 13 blocked shots)... twice named to conference all-academic team... four-year varsity letterwinner... was also a standout in volleyball and tennis... middle hitter was named Freshman MVP and earned three varsity letters while garnering honorable mention all-conference honors as a junior and senior... two-time volleyball all-academic team member and team captain guided team to conference title as a junior and state appearance as a senior... earned three letters in tennis and was named to tennis all-academic team twice... named first team all-conference in doubles as a junior and second team all-conference as a senior... as a senior, was regional doubles runner-up and a state qualifier, helping lead team to regional title and third place finish at state... member of National Honor Society during junior and senior years... awarded the 2013 President's Award for Educational Excellence... also participated in Blood Drive Committee, Red Cross Club, Fellowship of Christian Athletes, SADD, Spanish Club, Student Ambassador and Student Council.

Personal... Parents are Peggy and Bob Schneden... has a brother, Blake... pre-dentistry major.

CAREER BESTS

Points: 2, 4x, last vs. Idaho State (12/7/13) **Rebounds:** 2 vs. UNC-Wilmington (11/30/13) FGM: 1, 3x, last vs. Idaho State (12/7/13) FGA: 2, 2x, last vs. Idaho State (12/7/13)

3-pt FG: 3-pt FGA:

FTM: 2 vs. Ark-Pine Bluff (11/13/13)

FTA: 2, 2x, last vs. UNC-Wilmington (11/30/13)

Assists: 2 vs. Pepperdine (11/21/14)

Steals: 1, 2x, last vs. North Dakota (12/28/13) **Blocks:** 1, 2x, last vs. Stony Brook (11/17/13) Minutes: 10 vs. UNC-Wilmington (11/30/13)

CAREER	STATS		Total		3-Point		F-Throw	'S		Rebo	unds								Scori	ng
Season	gp-gs	min/avg	fg-fga	pct	fg-fga	pct	ft-fta	pct	off	def	tot	avg	pf	fo	ast	to	blk	stl	pts	avg
2014-15	11-0	35/3.2	3-5	.600	0-0	.000	2-4	.500	1	4	5	0.5	5	0	3	1	2	2	8	0.7
2015-16	3-0	5/1.7	0-0	.000	0-0	.000	0-0	.000	1	1	2	0.7	0	0	2	0	0	0	0	0.0
TOTAL	14-0	40/2.9	3-5	.600	0-0	.000	2-4	.500	2	5	7	0.5	5	0	5	1	2	2	8	0.6

IOWA WOMEN'S BASKETBALL



23 - Christina **Buttenham**

Forward 6-0, Sophomore Hamilton, Ontario, Canada St. Mary Catholic Secondary

Hawk Items... Named to the Canadian Junior Women's National Team in 2014 and 2015.



2014-15 as a Freshman... Appeared in 27 games, averaging six minutes off the bench... shot .458 from the floor and .348 beyond the arc... played a season-high 15 minutes, netting a season-best 11 points, in Iowa's win over Penn State on Dec. 28... scored 9 points against Robert Morris on Nov. 16 in 10 minutes played, knocking down 4 of her 6 shots attempted, and pulled down a season-high 3 rebounds for the second consecutive game... was a perfect 3-for-3 from behind the arc to record 9 points against Pepperdine on Nov. 21.

Prior to Iowa... Named to the 2014 Canadian Junior Women's National Team... led the Canadian Junior Women's National Team. to a silver medal at the FIBA Americas Women's U18 Championship at the U.S. Olympic Training Center in Colorado Springs, Colorado -- averaged 10.2 points and 6.2 rebounds during the five games, helping the team qualify for the U19 FIBA World Championships in 2015... the last seven years she competed with Hamilton Transway, the team won two consecutive JUEL (Junior Elite) League Championships (2013 and 2014) and five consecutive OBA (Ontario Basketball Association) Division One Championships (2008 to 2012)... averaged 14.5 points and 6.9 rebounds and 2.7 steals on her way to first team all-star honours... selected to play in the JUEL All-Star Game... earned first team all-star honors in four high school tournaments... two-time team MVP led St. Mary Catholic Secondary to four consecutive OFSAA Championships... awarded all-star team honor at the More Hoops, S.O.S.I. and St. Mary's Kick-Off Classic Tournaments... selected to play in the 17th annual Hamilton Spectator All-Star Classic... competed or trained with Team Ontario Provincial Team from 2010 to 2013, guiding team to gold at the Canadian Nationals in 2010 and 2011 and gold at the 2013 Canada Summer Games... earned the Hazel Miner Award, presented to the player who upholds the finest qualities of sport in their pursuit of athletic excellence... selected to the all-star team at the 2013 USJN/Nike 17U National Championships held in Washington, D.C. ... as a sophomore, was the youngest member of

the Canadian National U17 Women's Basketball Team, which won a bronze medal at the FIBA World Cadette championship in the Netherlands -- scored eight points in the game against Japan to help Team Canada earn a Bronze Medal in Amsterdam... Academic Honor Roll student.

Personal... Parents are Grant and Brenda... has two siblings, Kyle and Scott... human physiology major.

CAREER BESTS

Points: 32 vs. UNC-Wilmington (11/30/13) **Rebounds:** 4, 11x, last vs. Illinois (2/13/14) FGM: 11 vs. UNC-Wilmington (11/30/13)

FGA: 22 vs. Penn State (1/5/14)

3-pt FG: 7, 2x, last vs. Syracuse (12/5/13) 3-pt FGA: 15 vs. Michigan (2/26/12) FTM: 6, 3x, last vs. Purdue (3/7/14) FTA: 6, 5x, last vs. Purdue (3/7/14)

Assists: 5, 2x, last vs. Boston College (11/29/13)

Steals: 6 vs. Drake (12/21/13)

Blocks: 1, 4x, last at Penn State (2/6/14) Minutes: 39 vs. Penn State (1/5/14)

CAREER	STATS		Total		3-Point		F-Throw	'S		Rebo	unds							-	Scori	ng
Season	gp-gs	min/avg	fg-fga	pct	fg-fga	pct	ft-fta	pct	off	def	tot	avg	pf	fo	ast	to	blk	stl	pts	avg
2015-16	27-0	161/6.0	27-59	.458	8-23	.348	4-10	.400	4	18	22	0.8	12	0	9	14	0	6	66	2.4
TOTAL	27-0	161/6.0	27-59	.458	8-23	.348	4-10	.400	4	18	22	0.8	12	0	9	14	0	6	66	2.4



4 - Chase Coley **Forward** 6-3, Sophomore Minneapolis, Minn. Washburn

2014-15 as a Freshman... Appeared in 29 games, averaging 6.9 minutes played off the bench... shot .649 from the floor and averaged 1.6 rebounds per game...



scored 7 points and recorded 2 rebounds in her first appearance against USC Upstate on Nov. 14... notched a season-best 3 blocks against Arkansas on Nov. 28... netted 6 points in Iowa's win at No. 16 Rutgers on Jan. 4, going 3-of-4 from the field... recorded a season-high 9 points in the team's win over Indiana on Feb. 15... pulled down a season-best 5 rebounds in Iowa's loss to Ohio State on Feb. 21... posted six points off the bench in Iowa's NCAA Tournament Second Round victory over Miami on March 22.

High School... Named the 2013-14 Gatorade Minnesota Girls Basketball Player of the Year, and the 2014 Star Tribune Metro Player of the Year... Minnesota Miss Basketball nominee (2014)... ESPN HoopGurlz Top 100 recruit... roster invitee at the inaugural SchollyMe All World Game in California... 2014 McDonald's All-American Nominee... named to the 2014 Associated Press First Team Minnesota All-State Team... in 2013-2014, helped lead Washburn to back-to-back Minneapolis City Conference Titles at 12-0 and to the Class AAA MSHSL State Tournament, finishing fourth in Class AAA... in 2011-2012, helped lead Washburn to an undefeated Minneapolis City Conference Title, the first in 29 years at 12-0, and to the Class AA MSHSL State Tournament in as many years, finishing fourth... averaged 18.3 points, 14.0 rebounds, 7.4 blocks, 3.8 assists and 3.8 steals in 117 career high school games... scored 2,145 total points - ranks fourth alltime in Minneapolis City Conference and No. 23 all-time in state history... tallied 1,634 career rebounds - first all-time in Mpls. City Conference and second all-time in state history... notched 870 career blocked shots - state all-time leader in Minnesota (boys and girls), and ranks second all-time nationally for the NFHS... as a senior, averaged 24.4 points, 18.3 rebounds, 8.9 blocks, 6.1 assists and 5.4 steals per game... 805 points marked a single-season record at Washburn... 604 rebounds equaled an MSHSL single-season record...18.3 rebounds per game led state and ranked 16th nationally... 293 blocks marked an MSHSL single-season record and ranked third nationally; 8.9 blocks

per game was fourth-highest total nationally... led the conference in assists (201) and ranked eighth in the state, while also leading the conference in steals (179), while ranking fifth in the state... four-time all-conference honoree... 2014 Conference Player of the Year... three-time all-state honoree... set state record for blocks in three-straight seasons (216, 255, 293)... notched 23 blocks in a single game, the second-highest total in state history and the fourth-highest total nationally... recorded 59 career double-doubles, 24 triple-doubles, four quadrupledoubles, and one quintuple-double... volleyball, lacrosse and track standout.

Personal... Father is Tylor Coley... late mother, Kelli Jo Behrens-Coley, was a basketball standout at Minnesota... pre-business major.

CAREER BESTS

Points: 9 vs. Indiana (2/15/15 **Rebounds:** 5 at Ohio State (2/21/15) FGM: 4 vs. Indiana (2/15/15) FGA: 5, 2x, last vs. Indiana (2/15/15)

3-pt FG: 3-pt FGA:

FTM: 3 vs. USC Upstate (11/14/14) FTA: 5 vs. USC Upstate (11/14/14) Assists: 1, 7x, last vs. Miami (3/22/15) Steals: 1 vs. Arkansas (11/28/14) Blocks: 3 vs. Arkansas (11/28/14) Minutes: 20 vs. Arkansas (11/28/14)

CAREER	STATS		Total		3-Point		F-Throw	'S		Rebo	unds								Scori	ng
Season	gp-gs	min/avg	fg-fga	pct	fg-fga	pct	ft-fta	pct	off	def	tot	avg	pf	fo	ast	to	blk	stl	pts	avg
2015-16	29-0	201/6.9	37-57	.649	0-0	.000	9-17	.529	18	27	45	1.6	21	0	7	13	10	1	83	2.9
TOTAL	29-0	201/6.9	37-57	.649	0-0	.000	9-17	.529	18	27	45	1.6	21	0	7	13	10	1	83	2.9

IOWA WOMEN'S BASKETBALL



15 - Whitney Jennings **Guard** 5-5, Sophomore Logansport, Ind. Logansport

Hawk Items... Scored the thirdmost 3-pointers (36), dished out the fourth-most assists (92), recorded the fourth-most steals (35), and scored the 11th-most points (308) of all



freshmen in Iowa basketball history... competed in all 34 games in 2014-15 with 31 starts, including the final 27 of the season... Iowa is 23-8 (.742) when Jennings starts.

2014-15 as a Freshman... Competed in all 34 games in 2014-15 with 31 starts, including the final 27 of the season... lowa is 23-8 (.742) when Jennings starts... scored the third-most 3-pointers (36), dished out the fourth-most assists (92), recorded the fourthmost steals (35), and scored the 11th-most points (308) of all freshmen in Iowa basketball history... scored in double figures in 17 games this season... started her first career game in seasonopener against USC Upstate on Nov. 14, tallying seven points and five assists... tallied 15 points in Hawkeye Challenge win against Dayton on Nov. 22... posted season-best 19 points in win over Gonzaga in Las Vegas on Nov. 29... dished out a season-high six assists in home win over Northwestern on Jan. 14... sent Iowa and No. 15 Nebraska into overtime after going 1-for-2 at the free throw line with one second remaining in regulation on Jan. 26... scored 16 points in Iowa's First Round NCAA Tournament victory (lowa's 2nd-leading scorer), finishing 4-of-5 from the field, 2-of-3 from 3-point range, and 6-of-6 from the line... tallied 11 points in Iowa's Second Round win over Miami... perfect (9-of-9) from the free throw line during lowa's NCAA Tournament run (3 games).

High School... Named Indiana Miss Basketball by The Indianapolis Star... 2013-14 Gatorade Indiana Girls Basketball Player of the Year... named to the 2014 Parade All-America Girls Basketball Team; 1-of-20 high school seniors selected... concluded her prep basketball career with 2,641 points, fifth on the state's career scoring list... fourth in state history in assists with 699 and seventh in steals with 404... averaged 32 points, eight rebounds, 7.4 assists and 5.1 steals as a senior, leading the Berries (24-3) to the Class 4A state semifinals... as a junior, averaged 23.6 points, 7.8 assists, 4.5 rebounds, 4.1 steals... as a sophomore, averaged 25.4 points, 7 assists, 3.2 rebounds, 3.6 steals... as a freshman, averaged 24.2 points, 5.5 assists, 3.8 rebounds, 2.9 steals... 2013 Indiana Coaches of Girls Sports First Team All-State selection... recorded three tripledoubles and was a 2014 McDonald's All-American selection committee nominee... school's all-time leading scorer... led Logansport

to a 86-14 record during four-year career, including back-to-back undefeated conference championships... four-time Loganland Player of the Year earned four-straight all-state honors, earning honorable mention as a freshman, second team as a sophomore, and first team as a junior and senior... earned 12 varsity letters... two-time first team all-district honoree in soccer, scoring 28 goals as a senior... individual sectional singles champion in 2012 and 2013, earning honorable mention all-state honors in tennis... National Honor Society and Fellowship of Christian Athletes member.

Personal... Parents are Doug and Carol... has four siblings, Shannon, Jared, Rachel, and Matthew... pre-business major.

CAREER BESTS

Points: 19 vs. Gonzaga (11/29/14) **Rebounds:** 4, 7x, last vs. Baylor (3/27/15) FGM: 7 vs. Gonzaga (11/29/14)

13, 2x, last at Northwestern (1/29/15) FGA:

4 at Northwestern (1/29/15) 3-pt FG: 3-pt FGA: 8 at Northwestern (1/29/15) FTM: 6, 2x, last vs. American (3/20/15) 8 vs. Iowa State (12/11/14) FTA: Assists: 6 vs. Northwestern (1/14/15)

3, 5x, last at Michigan State (1/18/15) Steals: Blocks: 1, 6x, last vs. Nebraska (3/6/15) Minutes: 38 vs. Ohio State (3/7/15)

CAREER S	STATS		Total		3-Point		F-Throw	/S		Rebo	unds								Scorir	ng
Season	gp-gs	min/avg	fg-fga	pct	fg-fga	pct	ft-fta	pct	off	def	tot	avg	pf	fo	ast	to	blk	stl	pts	avg
2015-16 TOTAL	34-31 34-31	1050/30.9 1050/30.9		.385 .385		.321 .321		.700 .700	9 9	59 59	68 68	2.0 2.0	73 73	2 2		53 53	6 6	35 35	000	9.1 9.1

34 - Carly Mohns **Forward** 6-1, Sophomore Brodhead, Wis. **Brodhead**

2014-15 as a Freshman... Played in 14 games this season, averaging 4.6 minutes per game... scored a season-high six points and added three rebounds while going 3-for-3



from the field in Iowa's win over Pepperdine on Nov. 21... pulled down a season-best seven rebounds in lowa's season-opener against USC Upstate on Nov. 14.

High School... Four-time first team all-conference and first team Beloit Daily News honoree... as a junior, was named first team all-state and first team Wisconsin State Journal... led her team to four-straight conference titles... compiled 368 points, 266 rebounds, 42 assists, and 85 steals as a junior, helping her team to a 23-2 record -- 266 rebounds are a single-season school record... Academic Honor Roll student... three-time all-conference honoree in volleyball... track sectional qualifier in the high jump, discus and shot put.

Personal... Parents are Jim and Jenny... has one sibling, Mariah... open major.

CAREER BESTS

Points: 6 vs. Pepperdine (11/21/14) **Rebounds:** 7 vs. USC Upstate (11/14/14) FGM: 3 vs. Pepperdine (11/21/14) FGA: 3 vs. Pepperdine (11/21/14)

3-pt FG:

3-pt FGA: 1 vs. Gonzaga (11/29/14) FTM: 1 vs. Gonzaga (11/29/14) FTA: 6 vs. USC Upstate (11/14/14) Assists: 1, 3x, last vs. Gonzaga (11/29/14) Steals: 1, 3x, last vs. Penn State (12/28/14) **Blocks:** 1 vs. Northern Iowa (11/25/14) Minutes: 14 vs. USC Upstate (11/14/14)

CAREER	STATS		Total		3-Point		F-Throw	rs		Rebo	unds								Scori	ng
Season	gp-gs	min/avg	fg-fga	pct	fg-fga	pct	ft-fta	pct	off	def	tot	avg	pf	fo	ast	to	blk	stl	pts	avg
2015-16	14-0	64/4.6	5-10	.500	0-1	.000	1-8	.125	6	13	19	1.4	11	0	3	5	1	3	11	0.8
TOTAL	14-0	64/4.6	5-10	.500	0-1	.000	1-8	.125	6	13	19	1.4	11	0	3	5	1	3	11	8.0



11 - Tania Davis Guard 5-4, Freshman Grand Blanc, Mich. Goodrich

High School... Named Michigan Miss Basketball by the Basketball Coaches Association of Michigan and the Detroit Free Press in 2015... four-year starter at Goodrich High School... ESPN Top 40 guard (ranked



No. 36)... ESPN HoopGurlz Top 100 recruit, ranked as the 36thbest prospect nationally and the 12th-best point guard... top prospect in the 2015 class in the state of Michigan by Lady Baller Insider... two-time Flint Journal Dream Team Player of the Year (2014, 2015)... led her team to back-to-back Class B state titles as a freshman and sophomore (2012 and 2013), to regional finals as a junior (2014), and to semifinals as a senior (2015)... all-time leading scorer and assists leader at Goodrich... averaged 18.9 points. 6.3 assists, 4.2 rebounds, and 3.2 steals per game as a senior... helped Goodrich to a 100-8 record in her high school career, which included an undefeated record against Genesee Area Conference Red Division opponents, four conference championships, four district titles, and three regional championships... two-time team captain... Davis earned honorable mention all-conference honors as a freshman, leading Goodrich to a 28-0 record and a state title, playing in 28 contests while making six starts... she averaged 8.1 points, 2.1 rebounds, 2.3 assists, and 1.7 steals... as a sophomore, Davis started all 28 games while averaging 17.6 points, 2.7 rebounds, 4.0 assists, 3.2 steals, leading Goodrich to a 25-3 record and a second-consecutive state title... she earned first team all-conference, Basketball Coaches Association Class B All-State, Associated Press Class B Special Mention All-State, Detroit Free Press First Team All-State Class B, and Detroit News First Team All-State Class B honors as a sophomore... as a junior, Davis led Goodrich to a district title and a 22-3 record, averaging 19.1 points, 3.0 rebounds, 4.1 assists, and 3.2 steals, while starting all 25 games... she earned MLive (Flint) Player of the Year, Associated Press Class B Player of the Year, Basketball Coaches Association Best of the Best (top 11 players in state), Detroit Free Press First Team All-State Class B, Detroit News First Team All-State, and first team all-conference honors... Davis notched five 25-point games, including a 41-point performance... as a senior, Davis was named a Parade All-American, Associated Press Class B Player of the Year, Basketball Coaches Association Best of the Best (top 11 players in state), Detroit News First Team All-State, and first team allconference honors... a National Honor Society member, she was a member of the honor roll every semester since her freshman year... played AAU for Michigan Crossover from 2009-14.

Personal... Parents are Keyatta Anderson and Roy Davis... has one younger brother, Tyson... pre-medicine major.

10 - Megan Gustafson **Forward** 6-3, Freshman Port Wing, Wis. South Shore

High School... Ranked No. 12 at her position and No. 80 in her class by ESPN HoopGurlz... four-time first team all-conference honoree, three-



time first team all-state selection, and three-time team captain... four-year letterwinner at South Shore High School... guided her team to conference, sectional and regional championships as a sophomore... secured conference and regional championships as a junior... led her team to conference, sectional and regional championships as a senior... compiled 3,229 points, 1724 rebounds, and 628 blocks in her career... all-time scoring leader in Wisconsin, and the only player in state history to eclipse 3,000 points... scored a single game, state-record 64 points as a senior... scored more than 50 points in back-to-back nights... scored 1,127 points in a season, another record for the state of Wisconsin... ESPN Top 100 recruit... Gustafson is also a four-time all-conference selection in volleyball, and competed in the shot put, discus, triple jump, 300-meter hurdles, and 100-meter hurdles in track... Gustafson, a National Honor Society member, has been an honor roll student throughout high school... she has served as class president all four years of high school, and served as a student council member as a junior and senior... played AAU for the Viking Club for one year, Team Wisconsin for one year, and Team Wisconsin Select Black for three years... won the North Tartan Meltdown with Team Wisconsin Select Black, the eighth-best team in the country in 2014.

Personal... Parents are Eva and Clendon Gustafson... has one sister, Emily, who plays basketball at Upper Iowa... father played basketball at UW-Superior... mother played basketball and volleyball at St. Scholastica... business major.



24 - Tagyn Larson **Forward** 6-2, Freshman Sioux Falls, S.D. Roosevelt


High School... Four-time all-state, all-city, and all-conference honoree... 100th-best player and the 15th-best wing in the Class of 2015 by ESPN HoopGurlz... four-year letterwinner at Roosevelt High School... Larson



averaged 12 points and eight rebounds and registered 90 blocks as a sophomore, leading Roosevelt to a conference title... as a junior, she averaged 16 points and eight rebounds, tallying 69 blocks... she also shot 51 percent from the field and 80 percent from the foul line... Larson holds the school record for career blocks, blocks in a game, and career rebounds... Larson was also a standout outside hitter on the Roosevelt volleyball team, earning all-state, all-conference, and all-city honors... named a Hometown Hero for her high school... also involved in Spanish Club, Cancer Awareness Club, and Fellowship of Christian Athletes... played AAU with the Dakota Schoolers for three years and the South Dakota Attack for two years.

Personal... Parents are Heidi Wagner and Keith Larson... has one brother, Cody, and two sisters, Wagner and Kyra... mother played volleyball at Montana State and father played football and basketball at Augustana College... Cody (basketball) and Wagner (volleyball) are student-athletes at South Dakota State... undecided major.

21 - Hannah Stewart **Forward** 6-2, Freshman Minot, N.D. **Bishop Ryan Catholic**





Gatorade North Dakota Girls Basketball Player of the Year in 2015, after being a nominee for the same award in 2014... two-time Athlete of the Year for the state of North Dakota (2014, 2015)... three-time all-area and all-tournament team selection... threetime team captain... 82nd-best player and the 15th best forward in the Class of 2015 by ESPN HoopGurlz... led Bishop Ryan Catholic High School to three consecutive Class B state championships... four-time all-state (first team in 2013-15 and second team in 2012), all-region, and all-district honoree... three-time state tournament MVP... averaged 19.3 points, 11.8 rebounds, 5.7 steals, 4.6 blocks, and 4.3 assists per game as a senior... also shot 60.9 percent from inside the arc... record holder in career points, career rebounds, career blocks, career steals, and rebounds in a game... Stewart is also a standout volleyball player, earning all-district and all-region honors... she plays pitcher and shortstop in softball, and owns the school records for home runs, career hits, and pitching wins... Stewart tossed a no-hitter in the 2013 state tournament... she has guided Bishop Ryan to three-straight conference titles and three-consecutive state runner-up finishes, while being named all-state and state all-tournament four times and a nominee for the Gatorade Player of the Year twice... all-state volleyball honoree... named Gatorade Player of the Year in softball in 2015... maintained a 4.0 GPA in the classroom... president of the National Honors Society... Head of the Rock Team for Assistant Chaplains... also involved in Rotary Club, Speech Team, Special Olympics, S.A.D.D., and orchestra (violin)... played AAU for North Tartan 2014 Nike Elite Minnesota.

Personal... Parents are Julie and Peter Stewart... has one younger brother, Elijah, and one younger sister, Annika... mother (basketball and track and field) and father (basketball) were studentathletes at North Dakota... business major.



RECORD:	OVERALL	HOME	AWAY	NEUTRAL
ALL GAMES	26-8	18-0	6-5	2-3
CONFERENCE	14-4	9-0	5-4	0-0
NON-CONFERENCE	12-4	9-0	1-1	2-3

Date	Opponent		Score		Att.	High Points	High Rebounds
11/14/14	USC UPSTATE	W	107-56		5291	(19)Disterhoft, Ally	(10)Doolittle, Bethany
11/16/14	ROBERT MORRIS	W	85-67			(21)Dixon, Melissa	(14)Logic, Samantha
11/21/14	PEPPERDINE	W	97-68			(20)Dixon, Melissa	(10)Disterhoft, Ally
11/22/14	DAYTON	W	90-83			(23)Doolittle, Bethany	(11)Logic, Samantha
11/25/14	UNI	W	73-45			(18)Disterhoft, Ally	(7)Logic, Samantha
11/28/14	vs Arkansas		67-77	L		(23)Disterhoft, Ally	(6)Disterhoft, Ally
11/29/14	vs Gonzaga	W	79-67	=		(19)Jennings, Whitney	(12)Doolittle, Bethany
12/4/14	at LOUISVILLE	• • • • • • • • • • • • • • • • • • • •	52-86	L		(12)Doolittle, Bethany	(9)Doolittle, Bethany
12/7/14	COLORADO	W	78-63	-		(23)Dixon, Melissa	(10)Doolittle, Bethany
12/11/14	IOWA STATE	W	76-67			(16)Disterhoft, Ally	(7)Peschel, Kali
12/11/17	IOWA STATE	VV	70 07		7302	(10)Disternort, Ally	(7)Logic, Samantha
12-21-14	at Drake	W	100-98		3130	(31)Dixon, Melissa	(11)Logic, Samantha
12/28/14	*PENN STATE	W	77-52			(21)Dixon, Melissa	(11)Doolittle, Bethany
1/4/15		W	79-72			(21)Dixon, Melissa	
	*at Rutgers	VV	61-73				(8)Doolittle, Bethany
1/8/15	*at Illinois		01-/3	L	1650	(24)Dixon, Melissa	(7)Logic, Samantha
							(7)Disterhoft, Ally
	***************************************		70.50		7050	(40)5: 44 !!	(7)Doolittle, Bethany
1/11/15	*PURDUE	W	73-59		/359	(18)Dixon, Melissa	(5)Peschel, Kali
							(5)Logic, Samantha
							(5)Disterhoft, Ally
1/14/15	*NORTHWESTERN	W	83-70			(29)Doolittle, Bethany	(12)Doolittle, Bethany
01/18/15	*at Michigan State	W	52-50		8923	(13)Dixon, Melissa	(7)Disterhoft, Ally
						(13)Logic, Samantha	(7)Peschel, Kali
1/22/15	*MICHIGAN	W	76-70			(16)Dixon, Melissa	(7)Logic, Samantha
1/26/15	*NEBRASKA	Wot	78-72			(22)Logic, Samantha	(13)Disterhoft, Ally
1/29/15	*at Northwestern	W	102-99			(29)Dixon, Melissa	(6)Doolittle, Bethany
02/01/15	*at Maryland		88-93	L	5373	(22)Disterhoft, Ally	(6)Logic, Samantha
							(6)Doolittle, Bethany
							(6)Disterhoft, Ally
2/5/15	*OHIO STATE	W	73-65		4572	(21)Disterhoft, Ally	(13)Doolittle, Bethany
02/08/15	*at Wisconsin	W	87-75		11428	(30)Logic, Samantha	(7)Logic, Samantha
							(7)Disterhoft, Ally
02/12/15	*at Nebraska	W	69-61		5260	(14)Disterhoft, Ally	(7)Disterhoft, Ally
2/15/15	*INDIANA	W	81-64			(15)Dixon, Melissa	(6)Disterhoft, Ally
							(6)Logic, Samantha
02/17/15	*at Minnesota		80-93	L	3265	(26)Logic, Samantha	(11)Doolittle, Bethany
02/21/15	*at Ohio State		82-100	L		(23)Logic, Samantha	(9)Disterhoft, Ally
2/26/15	*WISCONSIN	W	78-74			(22)Doolittle, Bethany	(10)Logic, Samantha
3/1/15	*MINNESOTA	W	92-76			(27)Dixon, Melissa	(12)Doolittle, Bethany
3/6/15	vs Nebraska	W	74-65		3,20	(16)Disterhoft, Ally	(9)Disterhoft, Ally
3, 0, 13	VS NEST CONC	••	, , 05			(10)21366111016,71117	(9)Doolittle, Bethany
3/7/15	vs Ohio State		85-91	Lot	5642	(22)Dixon, Melissa	(8)Doolittle, Bethany
3/20/15	AMERICAN	W	75-67	LUC		(18)Disterhoft, Ally	(11)Logic, Samantha
03/22/15	MIAMI	W	88-70			(22)Doolittle, Bethany	(11)Doolittle, Bethany
, ,		VV	66-81		/220	(16)Doolittle, Bethany	` , , , , , , , , , , , , , , , , , , ,
3/27/15	vs BU		00-91	L		(10)Doonttie, bethany	(10)Logic, Samantha

* - Conference game

Attendance Summary	Games	Attend	Avg/Game
Home	18	95055	5281
Away	11	56883	5171
Neutral	5	6035	1207
Total	34	157973	4646

RI	ECORD:			ov	ERALL	-		НОМ	1E		A	WA	Υ		l	NE	UTR	AL		_		
ΑL	L GAMES			:	26-8			18-	0			6-5					2-3					
CC	ONFERENCE				14-4			9-0)			5-4					0-0					
NO	ON-CONFERENC	Œ			12-4			9-0)			1-1					2-3					
					Total		3-Poir	nt	F-Thro	W		Rebou	ınds									
##	Player	gp-gs	min	avg	fg-fga	fg%	3fg-fga	3fg%	ft-fta	ft%	off	def	tot	avg	pf	dq	а	to	blk	stl	pts	avg
21	Dixon, Melissa	34-34	1071	31.5	164-364	.451	124-275	.451	51-57	.895	7	72	79	2.3	82	0	52	42	1	30	503	14.8
02	Disterhoft, Ally	34-34	1104	32.5	163-380	.429	40-109	.367	137-175	.783	73	127	200	5.9	59	0	83	60	13	29	503	14.8
51	Doolittle, Bethany	34-34	977	28.7	206-422	.488	0-0	.000	68-99	.687	78	161	239	7.0	101	1	37	67	94	47	480	14.1
22	Logic, Samantha	34-34	1195	35.1	180-372	.484	28-86	.326	68-98	.694	49	188	237	7.0	76	3	276	131	12	63	456	13.4
15	Jennings, Whitney	34-31	1050	30.9	101-262	.385	36-112	.321	70-100	.700	9	59	68	2.0	73	2	92	53	6	35	308	9.1
25	Peschel, Kali	34-3	556	16.4	58-127	.457	23-53	.434	34-43	.791	36	61	97	2.9	69	1	20	35	5	13	173	5.1
04	Coley, Chase	29-0	201	6.9	37-57	.649	0-0	.000	9-17	.529	18	27	45	1.6	21	0	7	13	10	1	83	2.9
23	Buttenham, Christina	27-0	161	6.0	27-59	.458	8-23	.348	4-10	.400	4	18	22	8.0	12	0	9	14	0	6	66	2.4
01	Kastanek, Alexa	32-0	263	8.2	25-73	.342	10-28	.357	17-24	.708	7	28	35	1.1	30	0	27	20	2	13	77	2.4
33	Reynolds, Kathryn	11-0	28	2.5	5-8	.625	5-8	.625	0-0	.000	0	2	2	0.2	0	0	2	0	0	1	15	1.4
03	Till, Claire	29-0	167	5.8	13-23	.565	0-1	.000	0-2	.000	16	26	42	1.4	38	0	4	9	5	4	26	0.9
34	Mohns, Carly	14-0	64	4.6	5-10	.500	0-1	.000	1-8	.125	6	13	19	1.4	11	0	3	5	1	3	11	0.8
45	Smith, Nicole	3-0	8	2.7	1-1	1.000	0-0	.000	0-0	.000	0	1	1	0.3	2	0	0	1	1	0	2	0.7
40	Schneden, Hailey	3-0	5	1.7	0-0	.000	0-0	.000	0-0	.000	1	1	2	0.7	0	0	2	0	0	0	0	0.0
	Team										80	70	150					7				
	Total	34	6850		985-2158	.456	274-696	.394	459-633	.725	384	854	1238	36.4	574	7	614	457	150	245	2703	79.5
	Opponents	34	6850		902-2157	.418	216-644	.335	449-614	.731	491	902	1393	41.0	615	-	516	568	130	231	2469	72.6
	• •																					

Score by Periods	1st	2nd	OT	Totals
lowa	1292	1390	21	2703
Opponents	1153	1295	21	2469

OVERALL

ILCOILD!					-							• •				•			_		
ALL GAMES				14-4			9-0	1			5-4					0-0					
CONFERENCE				14-4			9-0)			5-4					0-0		•			
NON-CONFERENC	Έ			0-0			0-0)			0-0					0-0			Н	Ы	تها
				Total		3-Poir	nt	F-Thro	W		Rebou	ınds									
## Player	gp-gs	min	avg	fg-fga	fg%	3fg-fga	3fg%	ft-fta	ft%	off	def	tot	avg	pf	dq	а	to	blk	stl	pts	avg
21 Dixon, Melissa	18-18	592	32.9	89-204	.436	67-155	.432	31-35	.886	5	34	39	2.2	41	0	30	19	0	22	276	15.3
51 Doolittle, Bethany	18-18	523	29.1	119-233	.511	0-0	.000	38-53	.717	39	87	126	7.0	51	0	23	40	56	29	276	15.3
02 Disterhoft, Ally	18-18	629	34.9	85-206	.413	23-69	.333	77-93	.828	39	72	111	6.2	28	0	50	24	7	14	270	15.0
22 Logic, Samantha	18-18	660	36.7	108-211	.512	19-49	.388	30-46	.652	28	93	121	6.7	39	1	162	70	7	33	265	14.7
15 Jennings, Whitney	18-18	556	30.9	51-138	.370	18-61	.295	26-38	.684	5	29	34	1.9	39	1	50	32	2	13	146	8.1
04 Coley, Chase	16-0	101	6.3	23-31	.742	0-0	.000	2-4	.500	12	14	26	1.6	9	0	4	9	3	0	48	3.0
25 Peschel, Kali	18-0	263	14.6	19-54	.352	8-24	.333	8-9	.889	14	31	45	2.5	31	1	11	15	2	5	54	3.0
23 Buttenham, Christina	16-0	77	4.8	11-28	.393	3-11	.273	0-0	.000	3	9	12	0.8	4	0	4	9	0	1	25	1.6
01 Kastanek, Alexa	17-0	106	6.2	10-28	.357	3-10	.300	3-6	.500	4	14	18	1.1	14	0	19	13	1	6	26	1.5
03 Till, Claire	17-0	98	5.8	10-15	.667	0-1	.000	0-0	.000	9	13	22	1.3	26	0	1	5	2	2	20	1.2
33 Reynolds, Kathryn	4-0	5	1.3	1-1	1.000	1-1	1.000	0-0	.000	0	0	0	0.0	0	0	1	0	0	0	3	0.8
34 Mohns, Carly	5-0	12	2.4	1-2	.500	0-0	.000	0-0	.000	0	3	3	0.6	1	0	0	2	0	1	2	0.4
40 Schneden, Hailey	1-0	1	1.0	0-0	.000	0-0	.000	0-0	.000	0	0	0	0.0	0	0	0	0	0	0	0	0.0
45 Smith, Nicole	1-0	2	2.0	0-0	.000	0-0	.000	0-0	.000	0	0	0	0.0	0	0	0	0	0	0	0	0.0
Team										40	33	73					3				
Total	18	3625		527-1151	.458	142-381	.373	215-284	.757	198	432	630	35.0	283	3	355	241	80	126	1411	78.4
Opponents	18	3625		485-1130	.429	113-314	.360	235-315	.746	253	474	727	40.4	288	_	291	303	68	116	1318	73.2

HOME

AWAY

NEUTRAL

Score by Periods	1st	2nd	OT	Totals
lowa	692	702	17	1411
Opponents	614	693	11	1318

RECORD:



1986 Mideast Region

2nd Round - Tennessee (L), 68-73 in Knoxville, TN

1987 Midwest Region (No. 3 seed)

2nd Round - New Orleans (W), 69-46 in Iowa City Sweet 16 - Georgia (W), 62-60 in Monroe, LA Elite 8 - Louisiana Tech (L), 65-66 in Monroe, LA

1988 West Region (No. 1 seed)

2nd Round - Stephen F. Austin (W), 83-65 in Iowa City Sweet 16 - Southern Cal. (W), 76-67 in Long Beach, CA Elite 8 - Long Beach State (L), 78-98 in Long Beach, CA

1989 Midwest Region (No. 3 seed)

2nd Round - Tennessee Tech (W), 77-75 in Iowa City Sweet 16 - Stanford (L), 74-98 in Ruston, LA

1990 Mideast Region (No. 3 seed)

2nd Round - Vanderbilt (L), 56-61 in Iowa City

1991 West Region (No. 6 seed)

1st Round - Montana (W), 64-53 in Missoula, MT 2nd Round - Washington (L), 53-70 in Seattle, WA

1992 Midwest Region (No. 1 seed)

2nd Round - Missouri State (L), 60-61 (ot) in Iowa City

1993 Mideast Region (No. 2 seed)

2nd Round - Old Dominion (W), 82-56 in Norfolk, VA Sweet 16 - Auburn (W), 63-50 in Iowa City Elite 8 - Tennessee (W), 72-56 in Iowa City Final Four - Ohio State (L), 72-73 (ot) in Atlanta, GA

1994 Midwest Region (No. 3 seed)

1st Round - Mt. St. Mary's (W), 70-47 in Iowa City 2nd Round - Alabama (L), 78-84 in Iowa City

1996 Mideast Region (No. 2 seed)

1st Round - Butler (W), 72-67 in Iowa City 2nd Round - DePaul (W), 72-71 in Iowa City Sweet 16 - Vanderbilt (L), 63-74 in Rosemont, IL

1997 Midwest Region (No. 9 seed)

1st Round - North Carolina State (W), 56-50 in Storrs, CT 2nd Round - Connecticut (L), 53-72 in Storrs, CT

1998 Midwest Region (No. 4 seed)

1st Round - Massachusetts (W), 77-59, in Iowa City 2nd Round - Kansas (L), 58-62, in Iowa City

2001 Midwest Region (No. 4 seed)

1st Round - Oregon (W), 89-82 (OT), in Salt Lake City, UT 2nd Round - Utah (L), 69-78, in Salt Lake City, UT

2002 Mideast Region (No. 9 seed)

1st Round - Virginia (W), 69-62, in Storrs, CT 2nd Round - Connecticut (L), 48-86, in Storrs, CT

2004 East Region (No. 9 seed)

1st Round - Virginia Tech (L), 89-76, in Blacksburg, VA

2006 San Antonio Region (No. 10 seed)

1st Round - BYU (L), 67-62, in Denver, CO

2008 New Orleans Region (No. 9 seed)

1st Round - Georgia (L), 67-61, in Norfolk, VA

2009 Oklahoma City Region (No. 8 seed)

1st Round - Georgia Tech (L), 76-62, in Iowa City, IA

2010 Sacramento Region (No. 8 seed)

1st Round - Rutgers (W), 70-63, in Stanford, CA 2nd Round - Stanford (L), 67-96, in Stanford, CA

2011 Spokane Region (No. 6 seed)

1st Round - Gonzaga (L), 86-92, in Spokane, WA

2012 South Bend Region (No. 9 seed)

1st Round - California (L), 74-84, in South Bend, IN

2013 Norfolk Region (No. 9 seed)

1st Round - Miami (W), 69-53, in Iowa City 2nd Round - Notre Dame (L), 57-74, in Iowa City

2014 Louisville Region (No. 6 seed)

1st Round - Marist (W), 87-65, in Iowa City 2nd Round - Louisville (L), 53-83, in Iowa City

2015 Oklahoma City Region (No. 3 seed)

1st Round - American (W), 75-67, in Iowa City 2nd Round - Miami (W), 88-70, in Iowa City Sweet 16 - Baylor (L), 66-81, in Oklahoma City

> 24 NCAA Tournament appearances (Tied for 6th most all-time) 6 Sweet Sixteens 3 Elite Eights 1993 Final Four



1986-87 (26-5, 17-1)

The 1986-87 team won its first Big Ten Championship when the Hawkeyes claimed a share of the title with a 17-1 conference record. The team would go on and advance to the Elite Eight in the NCAA Tournament.

1987-88 (29-2, 17-1)

The 1987-88 Hawkeyes won their first outright Big Ten Championship with a 17-1 regular season conference mark. The team finished the season ranked No. 2 in the final Associated Press poll.

1988-89 (27-5, 16-2)

In 1988-89, the Hawkeyes claimed a share of the Big Ten Championship with a 15-3 mark. This group of Hawkeyes would extend its home winning streak to 41 games, the second-longest in the nation at the time.

1989-90 (23-6, 15-3)

During the 1989-90 season, the Hawkeyes won a share of the Big Ten Championship with a 15-3 conference record. The Hawkeyes finished the season ranked No. 10 in the final Associated Press poll.

1991-92 (25-4, 16-2)

The 1991-92 Hawkeyes won the Big Ten Championship outright with a 16-2 conference record. Iowa finished the season ranked No. 7 in the AP poll.

1992-93 (27-4, 16-2)

With a 16-2 conference record, lowa claimed a share of the Big Ten title during the 1992-93 season. This special group of Hawkeyes would go on to become the only lowa team to advance to the Final Four.

1995-96 (27-4, 15-1)

The 1995-96 Hawkeyes finished with a 15-1 mark to win their seventh Big Ten title. This group of Hawkeyes finished the season ranked No. 7 in the AP poll.

1997 Big Ten Tournament (18-12, 9-7)

The 1996-97 Hawkeyes finished fourth in the Big Ten during the regular season and needed to win the Big Ten Tournament in order to advance to the NCAA Tournament. Iowa defeated Northwestern, Indiana and Illinois to win its first Big Ten Tournament title.

1997-98 (18-11, 13-3)

lowa's 1997-98 squad finished the regular season with a 13-3 conference mark to secure its eighth Big Ten Championship. The team finished the season ranked No. 24 in the final Associated Press poll.

2001 Big Ten Tournament (21-10, 12-4)

In Lisa Bluder's first year at Iowa, the 2000-01 Hawkeyes finished second in the Big Ten. The Hawkeyes knocked off Indiana, Illinois and Purdue to win the first Big Ten Tournament crown under Bluder.

2007-08 (21-11, 13-5)

In 2008, Iowa won a share of the Big Ten regular season championship, its ninth in school history. The Hawkeyes won a Big Ten-season-best eight-straight during league play.



Naismith All-American

Michelle Edwards, 1988

Kodak All-American

Michelle Edwards, 1988 Franthea Price, 1990 Toni Foster, 1993 Cara Consuegra, 2001 (Honorable Mention) Jennie Lillis, 2003 (Honorable Mention) Crystal Smith, 2006 (Honorable Mention)

State Farm Coaches/WBCA All-American

Kachine Alexander, 2010, 2011 (Honorable Mention) Samantha Logic, 2014 (Honorable Mention), 2015

U.S. Basketball Writers' All-American

Michelle Edwards, 1988 Necole Tunsil, 1994 Samantha Logic, 2015

<u>Champion National Player of the Year</u>

Michelle Edwards, 1988

Chicago Tribune Silver Basketball Recipient

Michelle Edwards, 1988 Franthea Price, 1990 Tangela Smith, 1996

Associated Press All-American

Amy Herrig, 1999 (Honorable Mention) Cara Consuegra, 2001 (Honorable Mention) Kachine Alexander, 2010, 2011 (Honorable Mention) Jaime Printy, 2011 (Honorable Mention) Samantha Logic, 2014 (Honorable Mention), 2015 (Third Team)

WBCA District/Region All-American

Kachine Alexander, 2010, 2011 Shanda Berry, 1989 Michelle Edwards, 1987, 1988 Toni Foster, 1992, 1993 Cindy Haugejorde, 1980 Jolette Law, 1990 Jennie Lillis, 2003 Samantha Logic, 2014, 2015 Franthea Price, 1989, 1990 Necole Tunsil, 1994 Crystal Smith, 2006 Kristi Smith, 2008 Tangela Smith, 1998

Academic All-America

Ally Disterhoft, 2015 Samantha Logic, 2015 Lindsey Meder, 2001, 2002

NCAA Post-Graduate Scholarship Recipient

Jolynn Schneider, 1988 Tiffany Gooden, 1998 Shannon Perry, 1998 Cara Consuegra, 2001 Lindsev Meder, 2002 Jennie Lillis, 2004

Robin Roberts/WBCA Sports **Communications Scholarship**

Shannon Perry, 1998 Jennie Lillis, 2004

Street & Smith's Preseason All-American

Shanda Berry, 1988 Michelle Edwards, 1986, 1987 Toni Foster, 1991, 1992 Tia Jackson, 1993, 1994 Franthea Price, 1988, 1989 Stephanie Schueler, 1990

ESPN Preseason All-American

Samantha Logic, 2015 (Second Team)

Senior CLASS AWARD

Samantha Logic, 2015

Preseason Naismith Player of the Year **Honorable Mention Nominee**

Tangela Smith, 1996-97 Nadine Domond, 1997-98

United States Pan American Team

Lisa Bluder, 2015 (head coach) Amy Herrig, 1999 Michelle Edwards, 1991 Cindy Haugejorde, 1977

United States Olympic Trials

Lisa Becker, 1984 Shanda Berry, 1988, 1996 Michelle Edwards, 1988, 1992 Cindy Haugejorde, 1980 Franthea Price, 1988

United States World Junior National Team

Shanda Berry (alternate), 1985 Franthea Price, 1986

United States World University Games Team

Amy Herrig, 1997 Lisa Bluder, 2001 (Asst. Coach)

United States Team Trials

Lindsey Meder, 2001 Megan Skouby, 2006 Krista VandeVenter, 2005 Jaime Printy, 2011

<u>United States World Championship</u> <u>Qualifying Team</u>

Shanda Berry, 1993

United States Select Team

Lisa Becker, 1985, 1987 Shanda Berry, 1986, 1987 Michelle Edwards, 1986 Cindy Haugejorde, 1978 Amy Herrig, 1996 Lisa Long, 1986 Franthea Price, 1989 Tangela Smith, 1996

National Olympic Festival

Shanda Berry, 1985 Nadine Domond, 1995 Michelle Edwards, 1985 Toni Foster, 1987, 1991 Tiffany Gooden, 1995 Amy Herrig, 1995 Lisa Long, 1985 Cathy Marx, 1991 Franthea Price, 1985, 1986 Jolynn Schneider, 1986 Tangela Smith, 1995 Trisha Waugh, 1987

United States William R. Jones Cup Team

Shanda Berry, 1987 Nadine Domond, 1997 Jolette Law, 1988 Franthea Price, 1987 Tangela Smith, 1997 Angie Lee, 1998 (Asst. Coach)

Canadian Junior National Team

Christina Buttenham, 2014, 2015

First Team All-Big Ten

Kachine Alexander, 2010, 2011 Shanda Berry, 1989 Cara Consuegra, 2001 Michelle Edwards, 1986, 1987, 1988 Toni Foster, 1991, 1992, 1993 Amy Herrig, 1999 Jolette Law, 1989, 1990 Jennie Lillis, 2003 Samantha Logic, 2014, 2015 Lisa Long, 1987 Lindsey Meder, 2001, 2002 Randi Peterson, 2001 Franthea Price, 1988, 1990 Stephanie Schueler, 1991 Tangela Smith, 1996, 1998 Crystal Smith, 2006 Kristi Smith, 2008, 2009 Necole Tunsil, 1994

Second Team All-Big Ten

Kachine Alexander, 2009 Shanda Berry, 1988 Jamie Cavey, 2005 Cara Consuegra, 2000 Ally Disterhoft, 2015 Melissa Dixon, 2015 Nadine Domond, 1998 Bethany Doolittle, 2014, 2015 Tiffany Gooden, 1996 Angela Hamblin, 1998 Morgan Johnson, 2012, 2013 Lisa Long, 1985, 1986 Jennie Lillis, 2002, 2004 Lindsey Meder, 2000 Franthea Price, 1989 Jaime Printy, 2010, 2011 Stephanie Schueler, 1990 Megan Skouby, 2006 Johanna Solverson, 2008

Third Team All-Big Ten

Wendy Ausdemore, 2007, 2009 Jamie Cavey, 2004 Kristi Faulkner, 2003, 2004 Angela Hamblin, 1997 Samantha Logic, 2013 Jaime Printy, 2012 Crystal Smith, 2005 Kristi Smith, 2007 Kamille Wahlin, 2010, 2012

Honorable Mention All-Big Ten

Laurie Aaron, 1992, 1993
Wendy Ausdemore, 2008
Lisa Becker, 1985, 1987
Tricia Blair, 1987
Robin Christian, 1989
Karen Clayton, 1996
Cara Consuegra, 1999
Ally Disterhoft, 2014
Nadine Domond, 1996, 1997
Tia Jackson, 1993, 1995
Lynn Kennedy, 1985, 1986
Jolette Law, 1988
Cathy Marx, 1994
Jaime Printy, 2013



Jolynn Schneider, 1988 Megan Skouby, 2007, 2009 Tangela Smith, 1997 Necole Tunsil, 1992, 1993 Krista VandeVenter, 2006 Kamille Wahlin, 2011

Big Ten Coach of the Year

Lisa Bluder, 2001, 2008, 2010 Angie Lee, 1996 C. Vivian Stringer, 1991, 1993

Big Ten Player of the Year

Michelle Edwards, 1988 Franthea Price, 1990 Toni Foster, 1993 Tangela Smith, 1998

Big Ten Freshman of the Year

Lisa Becker, 1984 Franthea Price, 1987 Jaime Printy, 2010 Tiffany Gooden, 1995 Megan Skouby, 2006

Big Ten Sixth Player of the Year

Melissa Dixon, 2013 Megan Skouby, 2008

Big Ten All-Freshman Team

Ally Disterhoft, 2014 Samantha Logic, 2012 Jaime Printy, 2010 (unanimous) Megan Skouby, 2006 Johanna Solverson, 2002 Kamille Wahlin, 2009

Big Ten All-Defensive Team

Bethany Doolittle, 2014 Crystal Smith, 2006 Kachine Alexander, 2010, 2011

Big Ten All-Tournament Team

Angela Hamblin, 1996, 1997 * Tangela Smith, 1997, 1998 Cara Consuegra, 2001 * Randi Peterson, 2001 Kachine Alexander, 2010 Kelli Krei, 2010 Kamille Wahlin, 2010 Ally Disterhoft, 2014 Bethany Doolittle, 2014, 2015 Samantha Logic, 2014

Academic All-Big Ten

Jenna Armstrong, 2003, 2004 Wendy Ausdemore, 2007, 2008, 2009 Lisa Becker, 1986, 1987 Jamie Cavey, 2003, 2004, 2005 Kelsey Cermak, 2009, 2010, 2011 Karen Clayton, 1994, 1995, 1996 Megan Considine, 2011, 2012 Cara Consuegra, 1999, 2000, 2001 Ally Disterhoft, 2015 Bethany Doolittle, 2013, 2015 Hannah Draxten, 2010, 2011, 2012 Kristi Faulkner, 2002, 2003, 2004 Tiffany Gooden, 1996, 1997, 1998 Jenee Graham, 2006, 2007 Felicia Hall, 1989 Kalli Hansen, 2012 Amy Herrig, 1997, 1998, 1999 Morgan Johnson, 2011, 2012, 2013 Morgan Kasperek, 2004, 2005, 2006 Alexa Kastanek, 2015 Susan Koering, 1995, 1996, 1997 Kelly Krei, 2010, 2011, 2012 Jennie Lillis, 2002, 2003, 2004 Samantha Logic, 2013, 2014, 2015 Leah Magner, 2001, 2002 Becca McCann, 2002, 2003, 2004 Lindsey Meder, 2000, 2001, 2002 Trisha Nesbitt, 2011, 2012, 2013 Shannon Perry, 1996, 1997, 1998 Kali Peschel, 2014, 2015 Jaime Printy, 2011, 2012, 2013 Tiffany Reedy, 2004, 2005, 2006 Lindsay Richards, 2004 Randi Peterson, 1999, 2000, 2001 Laura Podolak, 2000 Jody Ratigan, 1988, 1989, 1990 Kathryn Reynolds, 2013, 2014, 2015 Stacy Schlapkohl, 2008 Hailey Schneden, 2015 Jolynn Schneider, 1988 Becky Shrigley, 1990, 1992 Kristi Smith, 2008 Krista VandeVenter, 2006, 2007, 2008 Kamille Wahlin, 2010, 2011, 2012 Trisha Waugh, 1990, 1991

^{*} Most Outstanding Player

Michelle Edwards (1984-88)

A native of Boston, and a Class of 2014 Women's Basketball Hall of Fame inductee, Michelle Edwards is one of the most decorated players in Iowa women's basketball history. The 5-foot-9 guard, nicknamed "Ice", amassed a career record of 97-22 from 1984-1988. During her four years, Edwards led the Hawkeyes to three NCAA Tournament appearances and two Big Ten titles. In 1988, she was named the Champion Products National Player of the Year, the highest honor in women's collegiate basketball. Edwards garnered several other honors that year including being named a Kodak All-American, a Naismith All-American, a USBWA All-American, the Big Ten Player of the Year, and the University of Iowa Athlete of the Year. In her senior season, Edwards also led Iowa to its first ever national No. 1 ranking, along with a record of 29-2 overall and 17-1 in the Big Ten. She paced the Hawkeyes, averaging 20 points, 4.8 rebounds, 4.5 assists, and 2.9 steals. The three-time first team All-Big Ten selection is the only Hawkeye to have her jersey retired (No. 30). Edwards ranks high in several lowa statistical categories, including third in career assists (431), fourth in career scoring (1,821), and third in career steals (235). She also ranks second among single season scoring leaders (621). Edwards -- inducted into the University of Iowa Athletics Hall of Fame in 2000 -- played in the National Olympic Festival in 1985 and was a member of the U.S. Select Team in 1986. In 1991, she was part of the United States Pan American Team, and she also competed in the U.S. Olympic Trials in 1988 and 1992. Upon graduation, Edwards played professionally in Italy for nine seasons before joining the WNBA during its inaugural year in 1997. She then spent three seasons with the Cleveland Rockers and two seasons with the Seattle Storm.

Franthea Price (1986-90)

Franthea Price -- a 2013 National Iowa Varsity Club Athletics Hall of Fame inductee -- played for the Hawkeyes from 1986-1990, and in her senior season, she became the second Kodak All-American in school history. The four-year starter from River Rouge, Mich., had an impressive career at lowa, which began with her being named the Big Ten Freshman of the Year in 1987. Price was named first team All-Big Ten in 1988 and 1990, and second team All-Big Ten in 1989. In her senior year, Price earned the honor of Big Ten Player of the Year and led the conference in scoring at 19.8 points per game. The 5-foot-9 forward led the Hawkeyes in several statistical categories that year including scoring (21.2), rebounding (7.1), steals (2.9), and 3-point field goals (47). A consistent contributor, Price scored in double figures in 34 of her last 35 games. She holds the school record for career steals with 321, and is tied for first for most steals in a single game with nine. Price also ranks sixth in career scoring (1,742), eighth in career assists (387), and 11th in career rebounds (726). Outside of lowa, Price was a member of the U.S. World Junior National Team in 1986 and competed in the National Olympic Festival in 1985 and 1986. In 1987, Price won a gold medal as part of the United States William R. Jones Cup team, and she was a member of the United States Select team in 1989. Price also competed in the U.S. Olympic Trials in 1988. After finishing her career at Iowa, Price played professionally in Spain for several years before joining the WNBA's Sacramento Monarchs in 1998.



Toni Foster (1989-93)

A 6-foot-1 forward from Chicago, Toni Foster was named a Kodak All-American in 1993 and was a finalist for Champion Player of the Year. Foster played for the Hawkeyes from 1989-1993, and led the team in both scoring and rebounding for three consecutive years, a feat accomplished only once previously. A three-time first team All-Big Ten selection, Foster was named the Big Ten Player of the Year in 1993. She was also named the 1993 SportsChannel Player of the Year. During her senior season, Price led Iowa in scoring (15.7), rebounding (8.2), and blocked shots (1.3). She collected 27 double-doubles during her illustrious career, including nine in her senior year. In lowa's career statistical categories, Foster ranks third in rebounds (887) and fifth in blocks (145). She also ranks seventh in scoring (1,606) and 13th in steals (167). Foster competed in the National Olympic Festival in 1987 and 1991. When the WNBA was formed in 1997, Foster was the seventh overall pick and was selected by the Phoenix Mercury. She spent two seasons with the Mercury before joining the Seattle Storm in 1999 by way of an expansion draft.

Samantha Logic (2012-15)

Samantha Logic, a four-year starter for the Hawkeyes from 2012-15, became the fourth consensus All-American in Iowa women's basketball history in 2015. Logic, the only player in NCAA history to accumulate at least 1,500 career points, 800 rebounds, 800 assists, and 200 steals, earned All-America accolades from the WBCA, Associated Press, USBWA, and ESPN after leading the Hawkeyes to their first Sweet Sixteen appearance since 1996 and the program's sixth overall. The Racine, Wisconsin, native was named to the Oklahoma City Regional All-Tournament Team after recording her sixth career triple-double against No. 5 Baylor (13 points, 10 rebounds, 14 assists); the feat marks only the 14th triple-double in the history of the NCAA Tournament and her 14 assists are an Iowa NCAA Tournament record. Success continued off the court for Logic, who was named a Capital One Academic All-American, won the Senior CLASS Award, and received the Big Ten Medal of Honor in 2015. She also earned three Academic All-Big Ten honors. Logic ends her career second in assists in Big Ten history (Samantha Prahalis of Ohio State is first (901)) and 11th in NCAA History. She ranks first in program history in career assists and starts (135), second in steals (260) and rebounds (922), and 10th in scoring (1,546). Logic led the Big Ten in assists in league play in each of her last three seasons. Her six career triple-doubles mark the second-highest total in the history of NCAA women's basketball, and the most by any player as a member of the Big Ten. She recorded 33 career double-doubles (third-most in program history), dished out double-digit assists 28 times in her career (the most in program history), and started all 135 games of her Hawkeye career. Logic, one of 12 players in the country to be invited to attend the 2015 WNBA Draft in person, was selected as the 10th pick in the first round by the Atlanta Dream. She spent a few months with the Dream before joining the San Antonio Stars. Logic is the second first round WNBA draft pick in program history and the 12th Iowa draftee overall.





1	2,059	Cindy Haugejorde	1976-80
2	1,906	Lindsey Meder	1998-02
3	1,841	Jaime Printy	2010-13
4	1,821	Michelle Edwards	1984-88
5	1,762	Jennie Lillis	2000-04
6	1,742	Franthea Price	1986-90
7	1,606	Toni Foster	1989-93
8	1,598	Tangela Smith	1994-98
9	1,582	Morgan Johnson	2010-13
10	1,546	Samantha Logic	2012-15
11	1,483	Kamille Wahlin	2009-12
12	1,480	Melissa Dixon	2012-15
13	1,455	Kristi Smith	2005-09
14	1,439	Megan Skouby	2005-09
15	1,353	Bethany Doolittle	2012-15
16	1,343	Wendy Ausdemore	2005-09
17	1,335	Lisa Becker	1983-87
18	1,319	Amy Herrig	1995-99
19	1,283	Necole Tunsil	1990-94
20	1,265	Jamie Cavey	2001-05
21	1,242	Kristi Faulkner	2001-04
22	1,239	Kachine Alexander	2008-11
23	1,230	Lisa Long	1983-87
24	1,193	Crystal Smith	2002-06
25	1,160	Tia Jackson	1990-95
26	1,147	Cara Consuegra	1997-01
27	1,137	Jolette Law	1986-90
28	1,130	Johanna Solverson	2002-05, 08
29	1,129	Lisa Anderson	1980-84
30	1,100	Shanda Berry	1985-89
31	1,048	Kim Howard	1978-82
32	1,046	Robin Anderson	1980-85
33	1,024	Tiffany Gooden	1994-98

Alabama	Boston College	Charlotte
The Series: Alabama leads, 1-0	The Series: Tied, 1-1	The Series: Iowa leads, 2-0
1993-94at lowa, L 72-84	2009-10 at lowa, L, 67-72	1992-93 at lowa, W 60-38
aciowa, 2,2 or	2013-14 at Neutral, W 78-68	2002-03 at lowa, W 85-70
Alaska	2013 11 <u></u> acrication, 11 70 00	at lowa, 11 cs 7 c
The Series: Iowa leads, 1-0	Bradley	Clarke College
1979-80at Alaska, W 73-52	The Series: Iowa leads, 5-1	The Series: Iowa leads, 1-0
1979-00at Alaska, W 73-32		
A.H	1982-83 at Bradley, W 85-82	1975-76 at lowa, W 68-32
Albany	1983-84 at lowa, W 70-46	
The Series: Iowa leads, 1-0	1985-86 at lowa, W 75-39	Coe College
2011-12 at lowa, W 82-60	1999-00 at lowa, W 92-49	The Series: Coe College leads, 3-1
	2010-11 at lowa, W, 91-53	1974-75at lowa, L 45-47
American	2011-12at Bradley, L 88-96	1975-76at lowa, L 58-59
The Series: Iowa leads, 1-0		1975-76 at lowa, W 66-48
2014-15at lowa (NCAA), W 75-67	Brigham Young	1975-76at Coe, L 51-62
	The Series: Brigham Young leads, 3-0	
Appalachian State	1979-80at lowa, L 79-103	Colorado
The Series: Iowa leads, 1-0	1980-81at Neutral, L 76-87	The Series: Colorado leads, 3-2
1995-96 at Neutral, W 68-66	2005-06at Neutral, L 62-67	1992-93at Neutral, L 70-72
·		2000-01 at lowa, W 92-66
Arizona State	Bucknell	2001-02 at Colorado, L 83-92
The Series: Arizona State leads, 1-0	The Series: Iowa leads, 1-0	2013-14 at Colorado, L 87-90
2007-08at Neutral, L 58-60	1992-93 at Neutral, W 97-39	2014-15 at lowa, W 78-63
2007 00at Neutral, 2 30 00	at Neutral, W 37 33	2014 15 at lowa, w 70 05
Arkansas	Butler	Colorado State
The Series: Arkansas leads, 3-0		The Series: Iowa leads, 1-0
	The Series: Iowa leads, 2-1	•
1997-98at Neutral, L 57-83	1995-96 at lowa, W 72-67	1979-80 at Colorado State, W 74-67
1999-00 at Arkansas, L 65-72	2003-04 at lowa, W 83-60	
2014-15at Neutral, L 67-77	2011-12at Neutral, L 74-84	Connecticut
		The Series: Connecticut leads, 4-3
Arkansa-Pine Bluff	California	1983-84 at lowa, W 78-43
The Series: Iowa leads, 1-0	The Series: California leads, 2-0	1989-90 at lowa, W 81-49
2013-14 at lowa, W 76-38	1982-83at Neutral, L 66-89	1990-91 at Connecticut, W 58-41
	2008-09at Neutral, L 43-76	1996-67at Connecticut, L 53-72
Arkansas State		1997-98at Neutral, L 55-65
The Series: Iowa leads, 2-0	Cal-Poly	1999-00 at lowa, L 45-73
2004-05 at Neutral, W 66-52	The Series: Iowa leads, 1-0	2001-02at Connecticut, L 48-86
2010-11 at Neutral, W 50-47	1981-82 at lowa, W 64-57	
		Cornell College
Auburn	Central College	The Series: Iowa leads, 1-0
The Series: Tied, 2-2	The Series: Iowa leads, 4-2	1974-75 at lowa, W 91-23
1987-88 at Neutral, W 73-69	1975-76at lowa, L 56-69	aciona, ii 51 25
1992-93 at lowa, W 63-50	1975-76 at lowa, W 57-54	Creighton
1998-99 at lowa, w 63-36	1976-77 at lowa, W 57-54	The Series: Iowa leads, 7-5
1999-00 at lowa, L 55-91		
1999-00at IOWa, L 33-91	1977-78 at lowa, W 70-44	1981-82 at Creighton, L 66-74
Paular	1977-78at Central, L 66-76	1985-86 at lowa, W 66-60
Baylor The Society Boylon Loads 1.0	1978-79 at Central, W 76-70	1994-95 at lowa, L 53-63
The Series: Baylor leads, 1-0		1995-96at Creighton, W 68-41
2014-15 at Neutral (Sweet 16), L 66-81	Central Michigan	2001-02 at lowa, W 86-43
	The Series: Iowa leads, 1-0	2002-03at lowa, L 64-70
Biola	2010-11 at lowa, W, 90-79	2002-03 at Creighton, L 82-89
The Series: Iowa leads, 1-0		2003-04 at lowa, L 72-84 (ot)
1981-82 at Neutral, W 73-68	Central Missouri	2004-05 at lowa, W 67-52
	The Series: Central Missouri leads, 5-1	2004-05 at Creighton, W 91-82 (ot)
Boise State	1975-76 at Central Missouri, L 56-72	2005-06 at lowa, W 74-64
The Series: Iowa leads, 1-0	1977-78 at lowa, L 63-70	2006-07at Creighton, W 75-60
1996-97 at Neutral, W 89-34	1978-79 at Central Missouri, L 62-72	
actioning to 55 51	1979-80at lowa, L 76-89	Cal-State Northridge
Boston	1981-82 at lowa, W 68-62	The Series: Iowa leads, 1-0
The Series: Iowa leads, 2-0	1981-82 at Iowa, w 68-62 1981-82 at Central Missouri, L 53-81	1997-98 at lowa, W 67-56
	1901-02 at Central Missouri, L 33-81	at IOWa, W 0/-50
1986-87 at lowa, W 70-48		
2008-09 at lowa, W 83-58		
		_



Dartmouth	1997-98 at lowa, W 63-60 (ot)	Georgia Tech
The Series: Iowa leads, 1-0	1998-99at Drake, L 73-86	The Series: Georgia Tech leads, 2-0
2007-08 at lowa, W 61-43	1999-00 at lowa, L 59-84	2007-08 at lowa, L 57-76
2007-08 at lowa, w 01-43	2000-01 at Drake, L 58-73	2008-09 at lowa, £ 57-76
Dayton	2001-02 at lowa, L 72-75 (ot)	at lowa, E 02 70
The Series: Iowa leads, 2-0	2002-03 at Drake, W 72-52	Gonzaga
2013-14 at lowa, W 97-93 (ot)	2003-04 at lowa, W 79-65	The Series: Iowa leads, 3-1
2014-15 at lowa, W 90-83	2004-05 at Drake, W 80-69	2001-02at Neutral, W, 69-54
2011 13 at lowa, w 50 03	2005-06 at lowa, W 92-72	2009-10 at Neutral, W 69-54
Delta State	2006-07 at Drake, W 77-70	2010-11 at Gonzaga, L 86-92
The Series: Delta State leads, 2-0	2007-08 at lowa, W 62-50	2014-15 at Neutral, W 79-67
1979-80 at lowa, L 73-77	2008-09 at Drake, W 71-53	2011 13 derreadal, W 75 07
1983-84at Delta State, L 70-93	2009-10 at lowa, W 73-61	Graceland
ut 2 s.ta 3 tate, 2 7 6 75	2010-11 at Drake, W 75-71	The Series: Graceland leads, 1-0
Denver	2011-12 at lowa, W 71-46	1975-76at lowa, L 52-54
The Series: Iowa leads, 2-0	2012-13 at Drake, W 82-65	
2001-02 at Denver, W 84-72	2013-14 at lowa, W 73-51	Grambling State
2002-03 at lowa, W 83-49	2014-15 at Drake, W 100-98	The Series: Iowa leads, 1-0
		1988-89 at Neutral, W 80-66
DePaul	Duke	
The Series: Iowa leads, 5-0	The Series: Duke leads, 1-0	Grand View
1979-80 at lowa, W 58-56	2008-09 at Duke, L 47-71	The Series: Iowa leads, 4-3
1980-81 at DePaul, W 97-87		1974-75 at Grand View, L unavailable
1989-90 at lowa, W 70-58	Eastern Kentucky	1975-76 at lowa, L 53-112
1990-91 at DePaul, W 66-52	The Series: Iowa leads, 1-0	1977-78at Grand View, W 88-73
1995-96 at lowa, W 72-71	1992-93 at Neutral, W 67-63	1978-79 at lowa, W 72-69
	·	1979-80at Grand View, W 99-66
Detroit	Evansville	1980-81 at lowa, W 81-68
The Series: Iowa leads, 1-0	The Series: Iowa leads, 1-0	1981-82 at Grand View, L 54-76
2007-08 at lowa, W 65-42	1983-84 at Neutral, W 76-64	
		Harvard
Drake	Florida	The Series: Iowa leads, 1-0
Drake The Series: Drake leads, 24-23	Florida The Series: Tied, 1-1	The Series: Iowa leads, 1-0
	1	
The Series: Drake leads, 24-23	The Series: Tied, 1-1	The Series: Iowa leads, 1-0
The Series: Drake leads, 24-23 1974-75 at Drake, L 64-75	The Series: Tied, 1-1 1996-97 at Florida, L 58-68	The Series: Iowa leads, 1-0 2011-12 at Iowa, W 90-81
The Series: Drake leads, 24-23 1974-75 at Drake, L 64-75 1975-76 at Drake, L 62-65	The Series: Tied, 1-1 1996-97 at Florida, L 58-68	The Series: Iowa leads, 1-0 2011-12 at Iowa, W 90-81 Houston
The Series: Drake leads, 24-23 1974-75 at Drake, L 64-75 1975-76 at Drake, L 62-65 1975-76 at lowa, W 67-42 1976-77 at lowa, L 59-82	The Series: Tied, 1-1 1996-97 at Florida, L 58-68 2004-05 at Neutral, W 65-62	The Series: Iowa leads, 1-0 2011-12 at lowa, W 90-81 Houston The Series: Tied, 1-1
The Series: Drake leads, 24-23 1974-75 at Drake, L 64-75 1975-76 at Drake, L 62-65 1975-76 at lowa, W 67-42 1976-77 at lowa, L 59-82 1977-78 Neutral, L 56-64 1977-78 at lowa, L 66-77	The Series: Tied, 1-1 1996-97 at Florida, L 58-68 2004-05 at Neutral, W 65-62 Florida Atlantic	The Series: Iowa leads, 1-0 2011-12 at lowa, W 90-81 Houston The Series: Tied, 1-1 1993-94 at Neutral, W 59-44
The Series: Drake leads, 24-23 1974-75 at Drake, L 64-75 1975-76 at Drake, L 62-65 1975-76 at lowa, W 67-42 1976-77 at lowa, L 59-82 1977-78 at lowa, L 66-77 1977-78 Neutral, L 60-88	The Series: Tied, 1-1 1996-97 at Florida, L 58-68 2004-05 at Neutral, W 65-62 Florida Atlantic The Series: Iowa leads, 1-0	The Series: Iowa leads, 1-0 2011-12 at lowa, W 90-81 Houston The Series: Tied, 1-1 1993-94 at Neutral, W 59-44
The Series: Drake leads, 24-23 1974-75 at Drake, L 64-75 1975-76 at Drake, L 62-65 1975-76 at lowa, W 67-42 1976-77 at lowa, L 59-82 1977-78 Neutral, L 56-64 1977-78 at lowa, L 66-77	The Series: Tied, 1-1 1996-97 at Florida, L 58-68 2004-05 at Neutral, W 65-62 Florida Atlantic The Series: Iowa leads, 1-0	The Series: Iowa leads, 1-0 2011-12 at lowa, W 90-81 Houston The Series: Tied, 1-1 1993-94 at Neutral, W 59-44 2003-04 at lowa, L 64-70 Howard The Series: Iowa leads, 1-0
The Series: Drake leads, 24-23 1974-75 at Drake, L 64-75 1975-76 at Drake, L 62-65 1975-76 at lowa, W 67-42 1976-77 at lowa, L 59-82 1977-78 at lowa, L 66-77 1977-78 Neutral, L 60-88 1978-79 at Drake, L 80-94 1978-79 at lowa, L 63-96	The Series: Tied, 1-1 1996-97 at Florida, L 58-68 2004-05 at Neutral, W 65-62 Florida Atlantic The Series: Iowa leads, 1-0 1994-95 at Neutral, W 67-42 Florida International The Series: Iowa leads, 2-1	The Series: Iowa leads, 1-0 2011-12 at lowa, W 90-81 Houston The Series: Tied, 1-1 1993-94 at Neutral, W 59-44 2003-04 at lowa, L 64-70 Howard
The Series: Drake leads, 24-23 1974-75 at Drake, L 64-75 1975-76 at Drake, L 62-65 1975-76 at lowa, W 67-42 1976-77 at lowa, L 59-82 1976-77 Neutral, L 56-64 1977-78 at lowa, L 66-77 1978-79 at Drake, L 80-94 1978-79 at lowa, L 63-96 1978-79 Neutral, L 71-101	The Series: Tied, 1-1 1996-97 at Florida, L 58-68 2004-05 at Neutral, W 65-62 Florida Atlantic The Series: Iowa leads, 1-0 1994-95 at Neutral, W 67-42 Florida International The Series: Iowa leads, 2-1 2003-04 at FIU, W 93-86	The Series: Iowa leads, 1-0 2011-12 at lowa, W 90-81 Houston The Series: Tied, 1-1 1993-94 at Neutral, W 59-44 2003-04 at lowa, L 64-70 Howard The Series: Iowa leads, 1-0
The Series: Drake leads, 24-23 1974-75 at Drake, L 64-75 1975-76 at Drake, L 62-65 1975-76 at lowa, W 67-42 1976-77 at lowa, L 59-82 1976-77 Neutral, L 56-64 1977-78 at lowa, L 66-77 1978-79 at Drake, L 80-94 1978-79 at lowa, L 63-96 1978-79 Neutral, L 71-101 1979-80 at lowa, L 62-71	The Series: Tied, 1-1 1996-97 at Florida, L 58-68 2004-05 at Neutral, W 65-62 Florida Atlantic The Series: Iowa leads, 1-0 1994-95 at Neutral, W 67-42 Florida International The Series: Iowa leads, 2-1 2003-04 at FIU, W 93-86 2006-07 at lowa, W 72-62	The Series: Iowa leads, 1-0 2011-12 at lowa, W 90-81 Houston The Series: Tied, 1-1 1993-94 at Neutral, W 59-44 2003-04 at lowa, L 64-70 Howard The Series: Iowa leads, 1-0
The Series: Drake leads, 24-23 1974-75 at Drake, L 64-75 1975-76 at Drake, L 62-65 1975-76 at lowa, W 67-42 1976-77 at lowa, L 59-82 1976-77 Neutral, L 56-64 1977-78 at lowa, L 66-77 1978-79 at Drake, L 80-94 1978-79 at lowa, L 63-96 1978-79 Neutral, L 71-101 1979-80 at lowa, L 62-71 1979-80 at Drake, L 67-76	The Series: Tied, 1-1 1996-97 at Florida, L 58-68 2004-05 at Neutral, W 65-62 Florida Atlantic The Series: Iowa leads, 1-0 1994-95 at Neutral, W 67-42 Florida International The Series: Iowa leads, 2-1 2003-04 at FIU, W 93-86	The Series: Iowa leads, 1-0 2011-12 at lowa, W 90-81 Houston The Series: Tied, 1-1 1993-94 at Neutral, W 59-44 2003-04 at lowa, L 64-70 Howard The Series: Iowa leads, 1-0 1989-90 at lowa, W 90-57 Idaho State The Series: Iowa leads, 2-0
The Series: Drake leads, 24-23 1974-75 at Drake, L 64-75 1975-76 at Drake, L 62-65 1975-76 at lowa, W 67-42 1976-77 at lowa, L 59-82 1976-77 Neutral, L 56-64 1977-78 at lowa, L 66-77 1978-79 at Drake, L 80-94 1978-79 at lowa, L 63-96 1978-79 Neutral, L 71-101 1979-80 at lowa, L 62-71 1979-80 at Drake, L 67-76 1980-81 at lowa, L 71-74	The Series: Tied, 1-1 1996-97 at Florida, L 58-68 2004-05 at Neutral, W 65-62 Florida Atlantic The Series: Iowa leads, 1-0 1994-95 at Neutral, W 67-42 Florida International The Series: Iowa leads, 2-1 2003-04 at FIU, W 93-86 2006-07 at lowa, W 72-62	The Series: Iowa leads, 1-0 2011-12 at lowa, W 90-81 Houston The Series: Tied, 1-1 1993-94 at Neutral, W 59-44 2003-04 at lowa, L 64-70 Howard The Series: Iowa leads, 1-0 1989-90 at lowa, W 90-57 Idaho State The Series: Iowa leads, 2-0 1982-83 at lowa, W 74-65
The Series: Drake leads, 24-23 1974-75 at Drake, L 64-75 1975-76 at Drake, L 62-65 1975-76 at lowa, W 67-42 1976-77 at lowa, L 59-82 1976-77 Neutral, L 56-64 1977-78 at lowa, L 66-77 1978-79 at Drake, L 80-94 1978-79 at lowa, L 63-96 1979-80 at lowa, L 62-71 1979-80 at Drake, L 67-76 1980-81 at Drake, L 56-83	The Series: Tied, 1-1 1996-97	The Series: Iowa leads, 1-0 2011-12 at lowa, W 90-81 Houston The Series: Tied, 1-1 1993-94 at Neutral, W 59-44 2003-04 at lowa, L 64-70 Howard The Series: Iowa leads, 1-0 1989-90 at lowa, W 90-57 Idaho State The Series: Iowa leads, 2-0
The Series: Drake leads, 24-23 1974-75 at Drake, L 64-75 1975-76 at lowa, W 67-42 1976-77 at lowa, L 59-82 1976-77 Neutral, L 56-64 1977-78 at lowa, L 66-77 1977-78 Neutral, L 60-88 1978-79 at Drake, L 80-94 1978-79 Neutral, L 71-101 1979-80 at lowa, L 62-71 1979-80 at Drake, L 67-76 1980-81 at lowa, L 71-74 1981-82 at lowa, L 63-77	The Series: Tied, 1-1 1996-97 at Florida, L 58-68 2004-05 at Neutral, W 65-62 Florida Atlantic The Series: Iowa leads, 1-0 1994-95 at Neutral, W 67-42 Florida International The Series: Iowa leads, 2-1 2003-04 at FIU, W 93-86 2006-07 at lowa, W 72-62 2012-13 at FIU, L 65-66 Florida State The Series: Florida State leads, 1-0	The Series: Iowa leads, 1-0 2011-12 at lowa, W 90-81 Houston The Series: Tied, 1-1 1993-94 at Neutral, W 59-44 2003-04 at lowa, L 64-70 Howard The Series: Iowa leads, 1-0 1989-90 at lowa, W 90-57 Idaho State The Series: Iowa leads, 2-0 1982-83 at lowa, W 74-65
The Series: Drake leads, 24-23 1974-75 at Drake, L 62-65 1975-76 at lowa, W 67-42 1976-77 at lowa, L 59-82 1976-77 Neutral, L 56-64 1977-78 at lowa, L 66-77 1977-78 Neutral, L 60-88 1978-79 at Drake, L 80-94 1978-79 at lowa, L 63-96 1979-80 at lowa, L 62-71 1979-80 at Drake, L 67-76 1980-81 at Drake, L 56-83 1981-82 at Drake, L 61-96	The Series: Tied, 1-1 1996-97	The Series: Iowa leads, 1-0 2011-12 at lowa, W 90-81 Houston The Series: Tied, 1-1 1993-94 at Neutral, W 59-44 2003-04 at lowa, L 64-70 Howard The Series: Iowa leads, 1-0 1989-90 at lowa, W 90-57 Idaho State The Series: Iowa leads, 2-0 1982-83 at lowa, W 74-65
The Series: Drake leads, 24-23 1974-75 at Drake, L 62-65 1975-76 at lowa, W 67-42 1976-77 at lowa, L 59-82 1976-77 Neutral, L 56-64 1977-78 at lowa, L 66-77 1977-78 Neutral, L 60-88 1978-79 at Drake, L 80-94 1978-79 at lowa, L 63-96 1979-80 at lowa, L 62-71 1979-80 at Drake, L 67-76 1980-81 at Drake, L 56-83 1981-82 at Drake, L 61-96 1982-83 at Drake, L 75-88	The Series: Tied, 1-1 1996-97 at Florida, L 58-68 2004-05 at Neutral, W 65-62 Florida Atlantic The Series: Iowa leads, 1-0 1994-95 at Neutral, W 67-42 Florida International The Series: Iowa leads, 2-1 2003-04 at FIU, W 93-86 2006-07 at FIU, L 65-66 Florida State The Series: Florida State leads, 1-0 2012-13 at Florida State, L 69-83	The Series: Iowa leads, 1-0 2011-12 at lowa, W 90-81 Houston The Series: Tied, 1-1 1993-94 at Neutral, W 59-44 2003-04 at lowa, L 64-70 Howard The Series: Iowa leads, 1-0 1989-90 at lowa, W 90-57 Idaho State The Series: Iowa leads, 2-0 1982-83 at lowa, W 74-65
The Series: Drake leads, 24-23 1974-75 at Drake, L 64-75 1975-76 at Drake, L 62-65 1975-76 at lowa, W 67-42 1976-77 at lowa, L 59-82 1976-77 Neutral, L 56-64 1977-78 at lowa, L 66-77 1978-79 at Drake, L 80-94 1978-79 at lowa, L 63-96 1979-80 at lowa, L 62-71 1979-80 at Drake, L 67-76 1980-81 at Drake, L 56-83 1981-82 at lowa, L 63-77 1982-83 at Drake, L 61-96 1983-84 at lowa, L 56-58	The Series: Tied, 1-1 1996-97 at Florida, L 58-68 2004-05 at Neutral, W 65-62 Florida Atlantic The Series: Iowa leads, 1-0 1994-95 at Neutral, W 67-42 Florida International The Series: Iowa leads, 2-1 2003-04 at FIU, W 93-86 2006-07 at lowa, W 72-62 2012-13 at FIU, L 65-66 Florida State The Series: Florida State leads, 1-0 2012-13 at Florida State, L 69-83 George Washington	The Series: Iowa leads, 1-0 2011-12 at lowa, W 90-81 Houston The Series: Tied, 1-1 1993-94 at Neutral, W 59-44 2003-04 at lowa, L 64-70 Howard The Series: Iowa leads, 1-0 1989-90 at lowa, W 90-57 Idaho State The Series: Iowa leads, 2-0 1982-83 at lowa, W 74-65
The Series: Drake leads, 24-23 1974-75 at Drake, L 64-75 1975-76 at Drake, L 62-65 1975-76 at lowa, W 67-42 1976-77 at lowa, L 59-82 1976-77 Neutral, L 56-64 1977-78 at lowa, L 66-77 1978-79 at Drake, L 80-94 1978-79 at lowa, L 63-96 1979-80 at lowa, L 62-71 1979-80 at lowa, L 67-76 1980-81 at Drake, L 56-83 1981-82 at lowa, L 63-77 1982-83 at Drake, L 61-96 1983-84 at lowa, L 56-58 1984-85 at Drake, L 59-69	The Series: Tied, 1-1 1996-97 at Florida, L 58-68 2004-05 at Neutral, W 65-62 Florida Atlantic The Series: Iowa leads, 1-0 1994-95 at Neutral, W 67-42 Florida International The Series: Iowa leads, 2-1 2003-04 at FIU, W 93-86 2006-07 at lowa, W 72-62 2012-13 at FIU, L 65-66 Florida State The Series: Florida State leads, 1-0 2012-13 at Florida State, L 69-83 George Washington The Series: George Washington leads, 1-0	The Series: Iowa leads, 1-0 2011-12 at lowa, W 90-81 Houston The Series: Tied, 1-1 1993-94 at Neutral, W 59-44 2003-04 at lowa, L 64-70 Howard The Series: Iowa leads, 1-0 1989-90 at lowa, W 90-57 Idaho State The Series: Iowa leads, 2-0 1982-83 at lowa, W 74-65
The Series: Drake leads, 24-23 1974-75 at Drake, L 64-75 1975-76 at Drake, L 62-65 1975-76 at lowa, W 67-42 1976-77 at lowa, L 59-82 1976-77 Neutral, L 56-64 1977-78 at lowa, L 66-77 1978-79 at Drake, L 80-94 1978-79 at lowa, L 63-96 1978-79 at lowa, L 62-71 1979-80 at lowa, L 67-76 1980-81 at Drake, L 67-76 1980-81 at Drake, L 56-83 1981-82 at lowa, L 63-77 1981-82 at Drake, L 61-96 1982-83 at Drake, L 75-88 1983-84 at lowa, L 56-58 1984-85 at Drake, L 59-69 1985-86 at lowa, L 63-64	The Series: Tied, 1-1 1996-97 at Florida, L 58-68 2004-05 at Neutral, W 65-62 Florida Atlantic The Series: Iowa leads, 1-0 1994-95 at Neutral, W 67-42 Florida International The Series: Iowa leads, 2-1 2003-04 at FIU, W 93-86 2006-07 at lowa, W 72-62 2012-13 at FIU, L 65-66 Florida State The Series: Florida State leads, 1-0 2012-13 at Florida State, L 69-83 George Washington	The Series: Iowa leads, 1-0 2011-12 at lowa, W 90-81 Houston The Series: Tied, 1-1 1993-94 at Neutral, W 59-44 2003-04 at lowa, L 64-70 Howard The Series: Iowa leads, 1-0 1989-90 at lowa, W 90-57 Idaho State The Series: Iowa leads, 2-0 1982-83 at lowa, W 74-65
The Series: Drake leads, 24-23 1974-75 at Drake, L 64-75 1975-76 at Drake, L 62-65 1975-76 at lowa, W 67-42 1976-77 at lowa, L 59-82 1976-77 Neutral, L 56-64 1977-78 at lowa, L 66-77 1978-79 at Drake, L 80-94 1978-79 at lowa, L 63-96 1978-79 Neutral, L 71-101 1979-80 at lowa, L 62-71 1980-81 at Drake, L 67-76 1980-81 at Drake, L 56-83 1981-82 at Drake, L 61-96 1982-83 at Drake, L 61-96 1983-84 at lowa, L 56-58 1984-85 at Drake, L 59-69 1985-86 at lowa, L 63-64 1986-87 at Drake, W 71-57	The Series: Tied, 1-1 1996-97 at Florida, L 58-68 2004-05 at Neutral, W 65-62 Florida Atlantic The Series: Iowa leads, 1-0 1994-95 at Neutral, W 67-42 Florida International The Series: Iowa leads, 2-1 2003-04 at FIU, W 93-86 2006-07 at lowa, W 72-62 2012-13 at FIU, L 65-66 Florida State The Series: Florida State leads, 1-0 2012-13 at Florida State, L 69-83 George Washington The Series: George Washington leads, 1-0 2000-01 at GW, L 64-78	The Series: Iowa leads, 1-0 2011-12 at lowa, W 90-81 Houston The Series: Tied, 1-1 1993-94 at Neutral, W 59-44 2003-04 at lowa, L 64-70 Howard The Series: Iowa leads, 1-0 1989-90 at lowa, W 90-57 Idaho State The Series: Iowa leads, 2-0 1982-83 at lowa, W 74-65
The Series: Drake leads, 24-23 1974-75 at Drake, L 64-75 1975-76 at Drake, L 62-65 1975-76 at lowa, W 67-42 1976-77 at lowa, L 59-82 1976-77 Neutral, L 56-64 1977-78 at lowa, L 66-77 1978-79 at Drake, L 80-94 1978-79 at lowa, L 63-96 1978-79 neutral, L 71-101 1979-80 at lowa, L 62-71 1980-81 at Drake, L 67-76 1980-81 at Drake, L 63-77 1981-82 at Drake, L 61-96 1982-83 at Drake, L 55-88 1983-84 at lowa, L 56-58 1984-85 at Drake, L 59-69 1985-86 at lowa, L 63-64 1987-88 at lowa, W 74-38	The Series: Tied, 1-1 1996-97 at Florida, L 58-68 2004-05 at Neutral, W 65-62 Florida Atlantic The Series: Iowa leads, 1-0 1994-95 at Neutral, W 67-42 Florida International The Series: Iowa leads, 2-1 2003-04 at FIU, W 93-86 2006-07 at Iowa, W 72-62 2012-13 at FIU, L 65-66 Florida State The Series: Florida State leads, 1-0 2012-13 at Florida State, L 69-83 George Washington The Series: George Washington leads, 1-0 2000-01 at GW, L 64-78 Georgia	The Series: Iowa leads, 1-0 2011-12 at lowa, W 90-81 Houston The Series: Tied, 1-1 1993-94 at Neutral, W 59-44 2003-04 at lowa, L 64-70 Howard The Series: Iowa leads, 1-0 1989-90 at lowa, W 90-57 Idaho State The Series: Iowa leads, 2-0 1982-83 at lowa, W 74-65
The Series: Drake leads, 24-23 1974-75 at Drake, L 64-75 1975-76 at Drake, L 62-65 1975-76 at lowa, W 67-42 1976-77 at lowa, L 59-82 1976-77 Neutral, L 56-64 1977-78 at lowa, L 66-77 1978-79 at Drake, L 80-94 1978-79 at lowa, L 63-96 1978-79 Neutral, L 71-101 1979-80 at lowa, L 62-71 1980-81 at Drake, L 67-76 1980-81 at Drake, L 56-83 1981-82 at lowa, L 63-77 1981-82 at Drake, L 61-96 1982-83 at Drake, L 55-88 1983-84 at lowa, L 56-58 1985-86 at Drake, L 59-69 1985-86 at lowa, L 63-64 1987-88 at lowa, W 74-38 1988-89 at Drake, W 97-54	The Series: Tied, 1-1 1996-97 at Florida, L 58-68 2004-05 at Neutral, W 65-62 Florida Atlantic The Series: Iowa leads, 1-0 1994-95 at Neutral, W 67-42 Florida International The Series: Iowa leads, 2-1 2003-04 at FIU, W 93-86 2006-07 at lowa, W 72-62 2012-13 at FIU, L 65-66 Florida State The Series: Florida State leads, 1-0 2012-13 at Florida State, L 69-83 George Washington The Series: George Washington leads, 1-0 2000-01 at GW, L 64-78 Georgia The Series: Georgia leads, 3-2	The Series: Iowa leads, 1-0 2011-12 at lowa, W 90-81 Houston The Series: Tied, 1-1 1993-94 at Neutral, W 59-44 2003-04 at lowa, L 64-70 Howard The Series: Iowa leads, 1-0 1989-90 at lowa, W 90-57 Idaho State The Series: Iowa leads, 2-0 1982-83 at lowa, W 74-65
The Series: Drake leads, 24-23 1974-75 at Drake, L 64-75 1975-76 at Drake, L 62-65 1975-76 at lowa, W 67-42 1976-77 at lowa, L 59-82 1976-77 Neutral, L 56-64 1977-78 at lowa, L 66-77 1977-78 Neutral, L 60-88 1978-79 at lowa, L 63-96 1978-79 at lowa, L 71-101 1979-80 at lowa, L 62-71 1979-80 at lowa, L 67-76 1980-81 at lowa, L 56-83 1981-82 at lowa, L 63-77 1981-82 at Drake, L 61-96 1982-83 at Drake, L 56-58 1983-84 at lowa, L 56-58 1984-85 at Drake, L 59-69 1985-86 at lowa, L 63-64 1986-87 at lowa, W 71-57 1987-88 at lowa, W 74-38 1988-89 at lowa, W 70-58	The Series: Tied, 1-1 1996-97 at Florida, L 58-68 2004-05 at Neutral, W 65-62 Florida Atlantic The Series: Iowa leads, 1-0 1994-95 at Neutral, W 67-42 Florida International The Series: Iowa leads, 2-1 2003-04 at FIU, W 93-86 2006-07 at lowa, W 72-62 2012-13 at FIU, L 65-66 Florida State The Series: Florida State leads, 1-0 2012-13 at Florida State, L 69-83 George Washington The Series: George Washington leads, 1-0 2000-01 at GW, L 64-78 Georgia The Series: Georgia leads, 3-2 1986-87 at Neutral, W 62-60	The Series: Iowa leads, 1-0 2011-12 at lowa, W 90-81 Houston The Series: Tied, 1-1 1993-94 at Neutral, W 59-44 2003-04 at lowa, L 64-70 Howard The Series: Iowa leads, 1-0 1989-90 at lowa, W 90-57 Idaho State The Series: Iowa leads, 2-0 1982-83 at lowa, W 74-65
The Series: Drake leads, 24-23 1974-75 at Drake, L 64-75 1975-76 at Drake, L 62-65 1975-76 at lowa, W 67-42 1976-77 at lowa, L 59-82 1976-77 Neutral, L 56-64 1977-78 at lowa, L 66-77 1977-78 Neutral, L 60-88 1978-79 at lowa, L 63-96 1978-79 Neutral, L 71-101 1979-80 at lowa, L 62-71 1979-80 at Drake, L 67-76 1980-81 at lowa, L 71-74 1980-81 at lowa, L 56-83 1981-82 at Drake, L 56-83 1981-82 at Drake, L 56-58 1982-83 at Drake, L 56-58 1983-84 at lowa, L 56-58 1984-85 at Drake, L 59-69 1985-86 at lowa, L 63-64 1986-87 at lowa, W 71-57 1987-88 at lowa, W 74-38 1988-89 at lowa, W 70-58 1990-91 at Drake, W 71-44	The Series: Tied, 1-1 1996-97 at Florida, L 58-68 2004-05 at Neutral, W 65-62 Florida Atlantic The Series: Iowa leads, 1-0 1994-95 at Neutral, W 67-42 Florida International The Series: Iowa leads, 2-1 2003-04 at Iowa, W 72-62 2012-13 at FIU, L 65-66 Florida State The Series: Florida State leads, 1-0 2012-13 at Florida State, L 69-83 George Washington The Series: George Washington leads, 1-0 2000-01 at GW, L 64-78 Georgia The Series: Georgia leads, 3-2 1986-87 at Neutral, W 62-60 1987-88 at lowa, W 65-56	The Series: Iowa leads, 1-0 2011-12 at lowa, W 90-81 Houston The Series: Tied, 1-1 1993-94 at Neutral, W 59-44 2003-04 at lowa, L 64-70 Howard The Series: Iowa leads, 1-0 1989-90 at lowa, W 90-57 Idaho State The Series: Iowa leads, 2-0 1982-83 at lowa, W 74-65
The Series: Drake leads, 24-23 1974-75 at Drake, L 64-75 1975-76 at Drake, L 62-65 1975-76 at lowa, W 67-42 1976-77 at lowa, L 59-82 1976-77 Neutral, L 56-64 1977-78 at lowa, L 66-77 1977-78 Neutral, L 60-88 1978-79 at lowa, L 63-96 1978-79 at lowa, L 71-101 1979-80 at lowa, L 62-71 1979-80 at lowa, L 67-76 1980-81 at lowa, L 56-83 1981-82 at lowa, L 63-77 1981-82 at Drake, L 61-96 1982-83 at Drake, L 56-58 1983-84 at lowa, L 56-58 1984-85 at Drake, L 59-69 1985-86 at lowa, L 63-64 1986-87 at lowa, W 71-57 1987-88 at lowa, W 74-38 1988-89 at lowa, W 70-58	The Series: Tied, 1-1 1996-97 at Florida, L 58-68 2004-05 at Neutral, W 65-62 Florida Atlantic The Series: Iowa leads, 1-0 1994-95 at Neutral, W 67-42 Florida International The Series: Iowa leads, 2-1 2003-04 at Iowa, W 72-62 2012-13 at FIU, L 65-66 Florida State The Series: Florida State leads, 1-0 2012-13 at Florida State, L 69-83 George Washington The Series: George Washington leads, 1-0 2000-01 at GW, L 64-78 Georgia The Series: Georgia leads, 3-2 1986-87 at Neutral, W 62-60 1987-88 at lowa, W 65-56	The Series: Iowa leads, 1-0 2011-12 at lowa, W 90-81 Houston The Series: Tied, 1-1 1993-94 at Neutral, W 59-44 2003-04 at lowa, L 64-70 Howard The Series: Iowa leads, 1-0 1989-90 at lowa, W 90-57 Idaho State The Series: Iowa leads, 2-0 1982-83 at lowa, W 74-65

_____at Neutral, L 52-79

____at Neutral, L 61-67

1995-96___

2007-08_

1995-96 _____ at lowa, W 67-44

1996-97 _____ at Drake, L 59-80

_____ at Drake, W 73-64

1993-94_





Illinois The Series: Iowa le	ade 52.19
	at Iowa, W 62-46
	at Illinois, W 63-54
	At Neutral, L 40-53
	at Illinois, L 54-58
	at lowa, L 60-62
	at Illinois, L 53-60
	at lowa, W 71-44
	at Illinois, L 76-78
	at lowa, L 51-76
1982-83	at lowa, L 69-71
1982-83	at Illinois, L 69-71
	at Illinois, L 55-64
	at lowa, W 74-65
	at Illinois, W 66-61
	at Iowa, W 79-66
	at lowa, W 74-57
	at Illinois, L 68-78
	at lowa, W 80-53
	at Illinois, W 70-64
	at Illinois, W 90-63
1987-88	at Iowa, W 87-36
	at Illinois, W 82-64
	at Iowa, W 82-50
	at lowa, W 85-51
	at Illinois, W 59-51
	at Iowa, W 63-47
	at Illinois, W 63-43
	at Iowa, W 68-42
	at Illinois, W 56-36
	at Illinois, W 65-57
	at Iowa, W 77-58
	at Iowa, W 53-37
	at Illinois, W 55-52
	at Iowa, W 59-51
	at Illinois, W 69-61
	at Iowa, W 73-55
	at Illinois, W 73-64
	at Big Ten, W 74-56
1996-9/	at Illinois, L 75-83
1996-9/	at Big Ten, W 63-56
	at Iowa, W 82-71
	at Iowa, W 89-86
	at Illinois, L 73-86
	at Illinois, L 60-86
1999-00	at Iowa, W 80-73
	at Illinois, W 75-64
	at Big Ten, W 86-79
	at Iowa, W 79-71
	at Iowa, L 72-82
	at Illinois, L 58-73
2003-04	at Iowa, W 91-73 at Illinois, W 89-64
2003-04	at Illinois, W 89-64
	at Illinois, W 72-58
	at Iowa, W 87-63
	at Iowa, W 84-65
	at Illinois, W 71-60
2006-07	at Iowa, L 69-74
2007-08	at Illinoia, W 60-58
	at Illinois, W 72-62
2008-09	at Iowa, W 69-56

2009-10	at Illinois, W 74-65
2009-10	at Iowa, W 77-67
2010-11	at Illinois, W 80-69
2010-11	at Iowa, W 83-64
2011-12	at Iowa, W 69-62 (OT)
2012-13	at Illinois, L 62-74
2013-14	at Iowa, W 69-55
2013-14	at Illinois, W 81-56
2013-14	at Big Ten, W 81-62
2014-15	at Illinois, L 61-73

Illinois State

The Series: Iowa leads, 6-1

1975-76	at lowa, L 48-90
1978-79	at ISU, W 82-71
1984-85	at Iowa, W 65-57
1986-87	at ISU, W 71-56
1996-97	at Iowa, W 66-41
2009-10	at Iowa, W 75-67
2012-13	at Iowa, W 74-64

Illinois-Chicago

The Series: Illinois-Chicago leads, 2-0

1980-81	at Illinois-Chicago, L 77-78
1981-82	at Iowa, W 69-52

Indian Hills CC

The Series: Iowa leads, 2-0

1976-77	at Iowa, W 70-47
1976-77	at IHCC, W 74-53

Indiana

The Series: Iowa leads, 47-16

The Series. Iowa	ieaus, 47-10
1974-75	at lowa, L 58-86
1982-83	at IU, L 51-68
1982-83	at lowa, L 59-65
1983-84	at lowa, W 54-50
1983-84	at IU, L 62-68
1984-85	at lowa, W 69-49
1984-85	at IU, L 48-63
1985-86	at IU, W 47-46
1985-86	at lowa, W 63-47
1986-87	At Neutral, W 63-56
1986-87	at IU, W 60-49
	at lowa, W 71-50
1987-88	at lowa, W 72-48
1987-88	at IU, W 71-47
1988-89	at lowa, W 77-61
1988-89	at IU, W 70-63 (ot)
1989-90	at IU, W 63-52
1989-90	at lowa, W 85-47
1990-91	at IU, L 59-74
1990-91	at Iowa, W 86-55
1991-92	at lowa, W 80-71
1991-92	at IU, W 59-57
1992-93	at lowa, W 79-50
1992-93	at IU, W 68-46
1993-94	at IU, L 58-82
1993-94	at lowa, L 59-63
1994-95	at Iowa, W 60-55
1994-95	at IU, L 49-57
1995-96	at III W 64-56

1995-96	at Iowa, W 77-51
1996-97	at UI, W 78-58
1996-97	at Big Ten, W 87-53
1997-98	at Iowa, W 82-71
	at Iowa, W 66-58
1998-99	at IU, W 73-69
	at Iowa, W 82-68
1999-00	at IU, L 67-70
2000-01	at Iowa, W 83-56
2000-01	at Big Ten, W 81-76
2001-02	at IU, W 73-65
2001-02	at Big Ten, L 76-78 (ot)
	at Iowa, W 78-62
	at IU, L 68-89
2003-04	at Iowa, W 72-65
	at IU, W 78-69
2004-05	at lowa, W 62-51
	at IU, W 56-53
	at IU, L 53-65
	at Iowa, W 78-70
2006-07	at IU, W 71-67
	at Big Ten, L 53-67
	at lowa, W 81-65
	at IU, L 54-76
	at Iowa, W 69-67
	at Indiana, W 71-67
2009-10	at Iowa, W 76-64
	at lowa, W 71-51
	at Indiana, W 93-79
	at Indiana, W 83-64
	at lowa, W 75-70
	at Indiana, L 84-86
	at Iowa, W 84-75
2014-15	at Iowa, W 81-64

Indiana State

The Series: Iowa leads, 2-0

1983-84	 at Iowa, 88-83
2006-07	_ at ISU, 82-53

lowa State	owa leads, 24-21	
	at lowa, L 47-65	
1975-76	at ISU, L 63-92	
	at lowa, L 58-71	
	at lowa, L 73-82	
1977-78	at Iowa, L 71-74 (ot)	
	at Neutral, W 77-60	
	at Neutral, L 82-87	
	at lowa, W 87-70	
	at Iowa, W 81-70	
	at Neutral, W 68-67	
	at ISU, L 69-80	
1979-80	at lowa, W 66-50	
	at Iowa, W 67-66	
	at ISU, W 66-62	
	at ISU, L 59-82	
	at lowa, W 62-44	
	at Neutral, L 52-64	
	at Neutral, 2 52 64	
	at ISU, W 86-75 (ot)	
	at lowa, W 81-41	
	at ISU, W 63-57	
1005-00	at lowa, W 70-51	
	at ISU, W 93-49	
	at lowa, W 79-46	
	at ISU, W 75-55	
	at lowa, W 70-58	
	at lowa, W 64-53 at ISU, L 57-74	
	at lowa, L 65-81	
	at ISU, L 69-79	
	at Iowa, L 76-86 at ISU, L 64-82	
	at lowa, W 64-39	
	at ISU, L 94-101 (2ot)	
	at lowa, W 89-80	
	at ISU, L 61-77	
	at lowa, L 74-80	
	at ISU, L 44-58	
	at lowa, W 66-46	
	at ISU, L 66-85	
	at lowa, W 62-40	
	at ISU, L 54-62	
	at lowa, W 50-42	
	at ISU, L 70-83	
2014-15	at lowa, W 76-67	
Iowa Wesley	/an	
The Series: T	ied, 3-3	
1974-75	at lowa, L 32-68 at lowa Wesleyan, L 58-67	
1975-76	at Iowa, W 60-54	
	at Iowa, L 47-48	
1977-78	at Iowa, W 76-48	
1977-78	at Iowa Weslevan, W 81-54	

1974-75	at Iowa, L 32-68
1974-75	at Iowa Wesleyan, L 58-67
1975-76	at lowa, W 60-54
1976-77	at Iowa, L 47-48
1977-78	at Iowa, W 76-48
1977-78	at Iowa Wesleyan, W 81-54

IUPUI

The Series: Iowa leads, 1-0

2002-03 _____ at lowa, W 84-75 (ot)

James Madison

The Series: Iowa leads, 3-0

1993-94	at JMU, W, 72-44
1994-95	at Iowa, W, 60-30
2010-11	at Neutral, W 67-61

Kansas

The Series: Kansas leads, 4-2

1988-89	at Kansas, L 63-67
1995-96	at Kansas, W 68-58 (ot)
1997-98	at lowa, L 58-62
2006-07	at Neutral, W 63-49
2008-09	at Kansas, L 55-76
2009-10	at lowa, L, 55-66

Kansas State

The Series: Kansas State leads, 4-1

1978-79	at KSU, L 80-93
2002-03	at KSU, L 60-103
2003-04	at lowa, L 60-82
2010-11	at Iowa, W 68-62
2011-12	at KSU, L 78-81 (OT)

Kent State

The Series: Iowa leads, 2-0

1998-99	 at Neutral, W 62-58
2001-02	at Iowa, W 76-65

Kentucky

The Series: Iowa leads, 1-0

1991-92 _____at UK, W 77-68

La Salle

The Series: Iowa leads, 1-0

1984-85 _____ at La Salle, W 70-51

Long Beach State

The Series: Tied 1-1

1987-88	at LBSU, L 78-98
1987-88	at Neutral W 82-75

LSU

The Series: Iowa leads, 2-1

1985-86	at LSU, L 56-57
1986-87	at Iowa, W 68-59
1990-91	at Iowa, W 73-65

Louisiana Tech

The Series: Louisiana Tech leads, 6-3

THE SELL	is. Eduisiana recirredas, o s
1986-87	at Iowa, L 65-66
1988-89	at Neutral, L 58-62
1989-90	at LTU, L 82-85
1990-91	at Iowa, W 72-57
1991-92	at LTU, W 61-57
1993-94	at Iowa, W 70-66
1997-98	at Neutral, L 58-83
2005-06	at LTU, L 91-95 (2ot)
2006-07	at Iowa, L 59-77

Louisville

The Series: Louisville leads, 2-0

2013-14	at lowa, L 53-83
2014-15	at Louisville, L 52-86

Luther

The Series: Luther leads, 3-1

1975-76	at Luther, L 45-94
1976-77	at Iowa, L 57-76
1976-77	at Iowa, W 77-71
1977-78	at Luther, L 60-72

Marist

The Series: Iowa leads 1-0

2013-14 _____ at lowa, W 87-65

Marquette

The Series: Iowa leads 5-1

1999-00	at Marquette, L 64-69
2000-01	at Iowa, W 70-57
2001-02	at Neutral, W 90-72
2002-03	at Iowa, W 76-73
2003-04	at Marquette, W 65-62
2004-05	at Iowa, W 78-72

Marshalltown CC

The Series: Iowa leads 1-0

1976-77 _____ at MCC, W 79-26

Marycrest

The Series: Iowa leads 1-0

1974-75 _____ at lowa, W 73-37

Maryland

The Series: Tied 1-1

1992-93	_. at Maryland, W 53-50
2014-15	at Maryland, L 88-93

Massachusetts

The Series: Iowa leads 1-0

1997-98_____at UMass, W 77-59

Memphis

The Series: Iowa leads 1-0

1985-86 _____ at lowa, W 77-56

Miami of Ohio

The Series: Iowa leads 1-0

1988-89 _____ at lowa, W 73-44

Miami (FL)

The Series: Iowa leads 4-0

1985-86		at Iowa, W 75-46
1985-86		at lowa, W 83-63
2012-13	at lowa	(NCAA), W 69-53
2014-15	at lowa	(NCAA), W 88-70





Michigan	2014-15 at lowa, W 7	
The Series: Iowa leads, 46-15		2013-14at lowa, L 72-88
1978-79At Neutral, W 79-70	Michigan State	2014-15 at MSU, W 52-50
1982-83 at Michigan, L 62-83	The Series: Iowa leads, 35-26	
1982-83 at lowa, W 72-50	1975-76 At Neutral, L 5	64-83 Middle Tennessee State
1983-84 at lowa, W 70-51	1979-80At Neutral, W 6	
1983-84 at Michigan, W 71-54	1982-83 at MSU, L 5	66-64 2012-13 at lowa, W 69-63 (ot)
1984-85 at lowa, W 70-45	1982-83at lowa, L 6	52-70
1984-85 at Michigan, W 79-49	1983-84 at lowa, W 7	70-62 Minnesota
1985-86 at Michigan, L 56-58	1983-84 at MSU, W 7	72-62 The Series: Iowa leads, 48-24
1985-86 at lowa, W 63-42	1984-85 at lowa, W 5	53-36 1974-75 at lowa, W 55-33
1986-87 at lowa, W 75-54	1984-85 at MSU, W 7	
1986-87 at Michigan, W 78-54	1985-86 at MSU, W 6	
1987-88 at Michigan, W 89-54	1985-86 at lowa, W 6	
1987-88 at lowa, W 76-55	1986-87 at lowa, W 8	
1988-89 at lowa, W 82-42	1986-87 at MSU, W 7	71-49 1979-80 at Iowa, W 70-68
1988-89 at Michigan, W 79-61	1987-88 at MSU, W 7	
1989-90 at Michigan, W 65-54	1987-88 at lowa, W 5	52-46 1980-81 at lowa, L 71-94
1989-90at lowa, W 78-47	1988-89 at lowa, W 8	
1990-91 at lowa, W 79-60	1988-89 at MSU, W 7	
1990-91 at Michigan, W 76-64	1989-90 at MSU, L @	
1991-92 at Michigan, W 73-61	1989-90 at lowa, W 8	36-58 1982-83 at lowa, L 62-73
1991-92 at lowa, W 81-45	1990-91at lowa, L 5	54-64 1982-83 at Minnesota, L 53-78
1992-93 at Michigan, W 84-54	1990-91 at MSU, L 4	18-49 1983-84 at Minnesota, L 55-57
1992-93 at lowa, W 71-34	1991-92 at MSU, W 7	
1993-94 at lowa, W 78-56	1991-92 at lowa, W 7	
1993-94 at Michigan, W 65-55	1992-93 at MSU, W 7	75-55 1984-85 at Minnesota, W 66-58
1994-95 at lowa, W 53-36	1992-93 at lowa, W 7	76-46 1985-86 at Minnesota, W 66-63
1994-95 at Michigan, W 71-43	1993-94 at lowa, W 5	54-46 1985-86 at lowa, W 61-51
1995-96 at Michigan, W 69-53	1993-94 at MSU, W (
1995-96 at lowa, W 74-52	1994-95 at MSU, L 70-71 (
1996-97at lowa, L 63-75	1994-95at lowa, L 5	55-62 1987-88 at Minnesota, W 84-41
1997-98at Michigan, L 65-69 (ot)	1995-96 at lowa, W 7	75-56 1987-88 at lowa, W 100-51
1998-99 at lowa, L 67-83 1998-99 at Michigan, W 78-75	1995-96 at MSU, W 7	71-65 1988-89 at lowa, W 97-54
1998-99 at Michigan, W 78-75	1996-97 at lowa, W 8	32-62 1988-89 at Minnesota, W 87-73
1999-00 at Michigan, L 78-82	1997-98 at MSU, L 6	
1999-00 at lowa, L 61-78	1998-99at MSU, L 6	
2000-01 at lowa, W 79-58	1998-99at lowa, L 6	59-81 1990-91 at lowa, W 70-51
2000-01 at Michigan, L 78-80	1999-00 at lowa, L 7	77-82 1990-91 at Minnesota, W 70-46
2001-02 at Michigan, L 74-82 2001-02 at lowa, L 80-91	1999-00 at MSU, L 6 2000-01 at lowa, W 5	54-74 1991-92 at lowa, W 85-68 50-47 1991-92 at Minnesota, W 65-47
2002-03 at Michigan, W 65-57	2000-01 at MSU, W 2	71-56 1992-93 at Minnesota, W 75-47
2003-04 at lowa, W 66-46	2001-02 at lowa, W 7	
2004-05 at lowa, W 71-63	2001-02 at MSU, W 6	
2004-05 at Michigan, W 71-63	2002-03at lowa, L 5	
2004-05 at Big Ten, W 70-42	2003-04 at MSU, W 7	
2005-06 at Michigan, W 77-63	2003-04 at Big Ten, L 5	64-81 1994-95 at Big Ten, W 57-44
2005-06 at lowa, W 67-55	2004-05 at MSU, L 5	66-68 1995-96 at lowa, W 94-51
2006-07 at lowa, W 66-49	2004-05at lowa, L 6	
2007-08 at Michigan, L 46-63	2005-06 at lowa, W 7	
2007-08 at lowa, W 66-61	2005-06 at MSU, L 7	
2007-08 at Big Ten, W 58-37	2005-06 at Big Ten, L 5	58-79 1997-98 at Minnesota, W 71-59
2008-09 at lowa, W 77-69	2006-07at lowa, L 6	53-83 1998-99 at Minnesota, W 66-58
2008-09 at Michigan, W 68-64	2006-07 at MSU, L 5	57-67 1998-99 at lowa, W 79-62
2009-10 at lowa, L 51-54	2007-08 at MSU, L @	
2009-10 at Michigan, L 46-63	2007-08 at lowa, W 8	
2010-11 at lowa, L 53-60	2008-09 at MSU, L 5	
2011-12 at Michigan, W 58-57	2009-10 at lowa, W 7	77-66 2001-02at lowa, L 83-94
2011-12 at lowa, W 79-71	2009-10 at Big Ten, W.5	59-54 2002-03 at Minnesota, L 65-94
2012-13 at lowa, L 64-68	2010-11 at MSU, L (
2012-13 at Michigan, W 63-57	2010-11 at lowa, W 6	
2013-14 at Michigan, W 74-70	2011-12 at lowa, W 7	
	1	ſ



2003-04	at lowa, W 81-61	Mt. Mercy
	at Minnesota, L 50-81	The Series: Mt. Mercy leads, 8-1
	at lowa, L 68-80	1974-75at lowa, L 59-70
	at Minnesota, W 58-56	1974-75at Mt. Mercy, L 66-76
	at Iowa, L 78-80 (ot)	1975-76at lowa, L 41-70
	at Minnesota, W 68-66 (ot)	1975-76at lowa, L 35-61
	at Iowa, W 72-69	1975-76at lowa, L 49-59
	at Iowa, W 74-57	1975-76at Mt. Mercy, L 75-90
	at Minnesota, L 58-64	1976-77 at lowa, W 65-61
	at Big Ten, W 79-64	1977-78 at Mt.Mercy, L 75-86
	at Minnesota, L 69-72 (ot)	1978-79at lowa, L 66-71
	at lowa, W 75-54	
	at Minnesota, W 89-76	National College
	at Iowa, W 64-62	The Series: Iowa leads, 2-0
	at lowa, W 75-58	1981-82 at National College, W 66-59
	at Minnesota, L 60-72	1982-83 at lowa, W 71-52
	at lowa, W 78-71	
	at Minnesota, W 64-56	Northeastern
	at Minnesota, L 80-93	The Series: Iowa leads, 1-0
	at lowa, W 92-76	2010-11 at lowa, W, 87-59
∕lississippi\	/alley State	North Carolina State
he Series: Id	owa leads 1-0	The Series: NC State leads, 1-0
2011-12	at lowa, W 86-80	2002-03 at Neutral, L 66-69 (ot
Mississippi S		North Dakota
	owa leads, 1-0	The Series: Iowa leads, 1-0
2007-08	at Neutral, W 60-54	2013-14 at lowa, W, 88-62
∕lissouri		North Iowa Area CC
	owa leads, 5-1	The Series: Iowa leads, 1-0
	at Iowa, W 85-71	1976-77at NIACC, W 70-65
998-99	at Iowa, W 75-68	
	at Missouri, W 89-62	Nebraska
	at lowa, W 87-65	The Series: Tied, 10-10
	at Missouri, L 65-75	1977-78at Neutral, L 63-71
2004-05	at lowa, W 75-54	1979-80 at Nebraska, L 66-67
		1984-85 at lowa, W 62-41
Missouri So	uthern	1986-87 at Nebraska, L 74-85
The Series: Io	owa leads, 1-0	1987-88 at lowa, W 68-58
978-79	at Neutral, W 89-84	1988-89 at Neutral, W 84-67
		1989-90 at Nebraska, W 74-55
Missouri Sta		1990-91 at lowa, W 80-46
The Series: T	= -	1991-92 at Nebraska, W 64-59
1991-92	at lowa, L 60-61 (ot)	1996-97at Neutral, L 67-73
	at lowa, W 67-55	2004-05 at Nebraska, W 71-67
	at MSU, L 48-60	2011-12 at lowa, L 72-77
	at MSU, L 87-101	2011-12 at Nebraska, L 53-60
	at lowa, W 84-64	2011-12 at Big Ten, L 68-80
	at MSU, L 80-89	2012-13at lowa, L 75-76
2006-07	at Neutral, W 79-70	2012-13 at Nebraska, L 46-66
2012-13	at lowa, W 97-43	2012-13 at Big Ten, L 61-76
		2013-14at lowa, L 67-80
Montana		2013-14 at Big Ten, L 65-72
The Series: T		2014-15 at lowa, W 78-72 (ot
1980-81	at Montana, L 54-63	2014-15 at Nebraska, W 69-6
990-91	at Montana, L 64-53	2014-15 at Big Ten, W 74-65
Mount St. M		Nebraska-Omaha
	owa leads, 2-0	The Series: Tied, 1-1
993-94	at lowa, W 70-47 at Mount St. Mary's, W 89-63	1978-79 at lowa, W 63-6
		1981-82 at UNO, L 54-64

Mt Mayer	
Mt. Mercy	. Mercy leads, 8-1
1974-75	at lowa, L 59-70
	at Mt. Mercy, L 66-76
19/5-/6	at lowa, L 41-70
	at lowa, L 35-61
	at lowa, L 49-59
	at Mt. Mercy, L 75-90
1976-77	at lowa, W 65-61
1977-78	at Mt.Mercy, L 75-86
1978-79	at lowa, L 66-71
National Colle	eae
The Series: lov	
	at National College, W 66-59
	at lowa, W 71-52
1702 05	at lowa, w 71 32
Northeastern	
The Series: lov	
2010-11	at lowa, W, 87-59
North Carolin	a State
	State leads, 1-0
	at Neutral, L 66-69 (ot)
2002-03	at Neutral, £ 00-09 (0t)
North Dakota	1
The Series: lov	va leads, 1-0
	at Iowa, W, 88-62
North Iowa A	
The Series: lov	va leads, 1-0
The Series: lov	
The Series: lov 1976-77	va leads, 1-0
The Series: Iou 1976-77 Nebraska	va leads, 1-0 at NIACC, W 70-65
The Series: low 1976-77 Nebraska The Series: Tie	va leads, 1-0 at NIACC, W 70-65
The Series: low 1976-77 Nebraska The Series: Tie 1977-78	wa leads, 1-0at NIACC, W 70-65 ed, 10-10at Neutral, L 63-71
The Series: low 1976-77 Nebraska The Series: Tie 1977-78 1979-80	va leads, 1-0at NIACC, W 70-65 ed, 10-10at Neutral, L 63-71at Nebraska, L 66-67
The Series: low 1976-77	ed, 10-10at Neutral, L 63-71at Nebraska, L 66-67at lowa, W 62-41
The Series: low 1976-77 Nebraska The Series: Tie 1977-78 1979-80 1984-85 1986-87	wa leads, 1-0at NIACC, W 70-65 ed, 10-10at Neutral, L 63-71at Nebraska, L 66-67at lowa, W 62-41at Nebraska, L 74-85
The Series: low 1976-77	ed, 10-10at Neutral, L 63-71at Nebraska, L 66-67at Nebraska, L 74-85at lowa, W 68-58
The Series: low 1976-77	ed, 10-10at Neutral, L 63-71at Nebraska, L 66-67at Nebraska, L 74-85at lowa, W 68-58at Neutral, W 84-67
The Series: low 1976-77	ed, 10-10at Neutral, L 63-71at Nebraska, L 66-67at lowa, W 62-41at Nebraska, L 74-85at lowa, W 68-58at Neutral, W 84-67at Nebraska, W 74-55
The Series: low 1976-77	ed, 10-10at Neutral, L 63-71at Nebraska, L 66-67at lowa, W 62-41at Nebraska, L 74-85at lowa, W 68-58 _at Neutral, W 84-67 _at Nebraska, W 74-55 _at lowa, W 80-46
The Series: low 1976-77	ed, 10-10at Neutral, L 63-71at Nebraska, L 66-67at lowa, W 62-41at Nebraska, L 74-85at lowa, W 68-58at Neutral, W 84-67 _at Nebraska, W 74-55 _at lowa, W 80-46 _at Nebraska, W 64-59
The Series: low 1976-77	at NIACC, W 70-65 at NIACC, W 70-65 at Neutral, L 63-71 at Nebraska, L 66-67 at Iowa, W 62-41 at Nebraska, L 74-85 at Iowa, W 68-58 at Neutral, W 84-67 at Nebraska, W 74-55 at Iowa, W 80-46 at Nebraska, W 64-59 at Neutral, L 67-73
The Series: low 1976-77	ed, 10-10at Neutral, L 63-71at Nebraska, L 66-67at lowa, W 62-41at Nebraska, L 74-85at lowa, W 68-58at Neutral, W 84-67 _at Nebraska, W 74-55 _at lowa, W 80-46 _at Nebraska, W 64-59
The Series: low 1976-77	at NIACC, W 70-65 at NIACC, W 70-65 at Neutral, L 63-71 at Nebraska, L 66-67 at Iowa, W 62-41 at Nebraska, L 74-85 at Iowa, W 68-58 at Neutral, W 84-67 at Nebraska, W 74-55 at Iowa, W 80-46 at Nebraska, W 64-59 at Neutral, L 67-73 at Nebraska, W 71-67
The Series: low 1976-77	at NIACC, W 70-65 at NIACC, W 70-65 at Neutral, L 63-71 at Nebraska, L 66-67 at Iowa, W 62-41 at Nebraska, L 74-85 at Iowa, W 68-58 at Neutral, W 84-67 at Nebraska, W 74-55 at Iowa, W 80-46 at Nebraska, W 64-59 at Neutral, L 67-73 at Nebraska, W 71-67 at Iowa, L 72-77
The Series: low 1976-77	at NIACC, W 70-65 at NIACC, W 70-65 at Neutral, L 63-71 at Nebraska, L 66-67 at Iowa, W 62-41 at Nebraska, L 74-85 at Iowa, W 68-58 at Neutral, W 84-67 at Nebraska, W 74-55 at Iowa, W 80-46 at Nebraska, W 64-59 at Neutral, L 67-73 at Nebraska, W 71-67 at Iowa, L 72-77 at Nebraska, L 53-60
The Series: low 1976-77 Nebraska The Series: Tie 1977-78 1979-80 1984-85 1986-87 1987-88 1988-89 1989-90 1990-91 1991-92 1996-97 2004-05 2011-12 2011-12	at NIACC, W 70-65 at NIACC, W 70-65 at Neutral, L 63-71 at Nebraska, L 66-67 at Iowa, W 62-41 at Nebraska, L 74-85 at Iowa, W 68-58 at Neutral, W 84-67 at Nebraska, W 74-55 at Iowa, W 80-46 at Nebraska, W 64-59 at Neutral, L 67-73 at Nebraska, W 71-67 at Iowa, L 72-77 at Nebraska, L 53-60 at Big Ten, L 68-80
The Series: low 1976-77 Nebraska The Series: Tie 1977-78 1979-80 1984-85 1986-87 1987-88 1988-89 1989-90 1990-91 1991-92 1996-97 2004-05 2011-12 2011-12 2011-12	ed, 10-10at Neutral, L 63-71at Nebraska, L 66-67at lowa, W 62-41at Nebraska, L 74-85at lowa, W 68-58at Neutral, W 84-67 _at Nebraska, W 74-55at lowa, W 80-46 _at Nebraska, W 64-59 _at Neutral, L 67-73 _at Nebraska, W 71-67 _at lowa, L 72-77 _at Nebraska, L 53-60 _at Big Ten, L 68-80 _at lowa, L 75-76
The Series: low 1976-77 Nebraska The Series: Tie 1977-78 1979-80 1984-85 1986-87 1987-88 1988-89 1989-90 1990-91 1991-92 1996-97 2004-05 2011-12 2011-12 2011-12 2012-13 2012-13	ed, 10-10at Neutral, L 63-71at Nebraska, L 66-67at lowa, W 62-41at Nebraska, L 74-85at lowa, W 68-58at Neutral, W 84-67 _at Nebraska, W 74-55at lowa, W 80-46 _at Nebraska, W 64-59at Neutral, L 67-73 _at Nebraska, W 71-67at lowa, L 72-77 _at Nebraska, L 53-60 _at Big Ten, L 68-80 _at lowa, L 75-76 _at Nebraska, L 46-66
The Series: low 1976-77 Nebraska The Series: Tie 1977-78 1979-80 1984-85 1986-87 1987-88 1988-89 1989-90 1990-91 1991-92 1996-97 2004-05 2011-12 2011-12 2011-12 2012-13 2012-13 2012-13	ed, 10-10at Neutral, L 63-71at Nebraska, L 66-67at lowa, W 62-41at Nebraska, L 74-85at lowa, W 68-58at Neutral, W 84-67 _at Nebraska, W 74-55at lowa, W 80-46 _at Nebraska, W 64-59 _at Neutral, L 67-73 _at Nebraska, W 71-67 _at lowa, L 72-77 _at Nebraska, L 53-60 _at Big Ten, L 68-80 _at Nebraska, L 46-66 _at Big Ten, L 61-76
The Series: low 1976-77 Nebraska The Series: Tie 1977-78 1979-80 1984-85 1986-87 1987-88 1988-89 1989-90 1990-91 1991-92 1996-97 2004-05 2011-12 2011-12 2011-12 2011-12 2012-13 2012-13 2012-13 2013-14	ed, 10-10at Neutral, L 63-71at Nebraska, L 66-67at lowa, W 62-41 _at Nebraska, L 74-85 _at lowa, W 68-58 _at Neutral, W 84-67 _at Nebraska, W 74-55 _at lowa, W 80-46 _at Nebraska, W 64-59 _at Neutral, L 67-73 _at Nebraska, W 71-67 _at lowa, L 72-77 _at Nebraska, L 53-60 _at Big Ten, L 68-80 _at Nebraska, L 46-66 _at Big Ten, L 61-76 _at lowa, L 67-80
The Series: low 1976-77 Nebraska The Series: Tie 1977-78 1979-80 1984-85 1986-87 1987-88 1988-89 1989-90 1990-91 1991-92 1996-97 2004-05 2011-12 2011-12 2011-12 2012-13 2012-13 2012-13 2013-14 2013-14	ed, 10-10at Neutral, L 63-71at Nebraska, L 66-67at lowa, W 62-41 _at Nebraska, L 74-85 _at lowa, W 68-58 _at Neutral, W 84-67 at Nebraska, W 74-55 _at lowa, W 80-46 _at Nebraska, W 74-59 _at Neutral, L 67-73 at Nebraska, W 71-67 _at lowa, L 72-77 at Nebraska, L 53-60 _at Big Ten, L 68-80 _at Nebraska, L 46-66 _at Big Ten, L 61-76 _at lowa, L 67-80 _at lowa, L 67-80 _at Big Ten, L 65-72
The Series: low 1976-77 Nebraska The Series: Tie 1977-78 1979-80 1984-85 1986-87 1987-88 1988-89 1989-90 1990-91 1991-92 1996-97 2004-05 2011-12 2011-12 2011-12 2012-13 2012-13 2012-13 2012-13 2013-14 2013-14 2014-15	ed, 10-10at Neutral, L 63-71at Nebraska, L 66-67at lowa, W 62-41 _at Nebraska, L 74-85 _at lowa, W 68-58 _at Neutral, W 84-67 at Nebraska, W 74-55 _at lowa, W 80-46 _at Nebraska, W 74-59 _at Neutral, L 67-73 _at Nebraska, W 71-67 _at lowa, L 72-77 _at Nebraska, L 53-60 _at Big Ten, L 68-80 _at Nebraska, L 46-66 _at Big Ten, L 61-76 _at lowa, L 67-80 _at Big Ten, L 65-72 _at lowa, W 78-72 (ot)
The Series: low 1976-77 Nebraska The Series: Tie 1977-78 1979-80 1984-85 1986-87 1987-88 1988-89 1989-90 1990-91 1991-92 1996-97 2004-05 2011-12 2011-12 2011-12 2012-13 2012-13 2012-13 2012-13 2013-14 2013-14 2014-15	ed, 10-10at Neutral, L 63-71at Nebraska, L 66-67at lowa, W 62-41 _at Nebraska, L 74-85 _at lowa, W 68-58 _at Neutral, W 84-67 at Nebraska, W 74-55 _at lowa, W 80-46 _at Nebraska, W 74-59 _at Neutral, L 67-73 at Nebraska, W 71-67 _at lowa, L 72-77 at Nebraska, L 53-60 _at Big Ten, L 68-80 _at Nebraska, L 46-66 _at Big Ten, L 61-76 _at lowa, L 67-80 _at lowa, L 67-80 _at Big Ten, L 65-72

Nevada
The Series: Iowa leads, 1-0
2000-01 at lowa, W 73-59
New Mexico State
The Series: Iowa leads, 1-0
1980-81 at New Mexico State, W 83-69
New Orleans
The Series: Iowa leads, 1-0
1986-87 at lowa, W 68-46
Nouth Carolina
North Carolina
The Series: Tied, 2-2
1989-90 at Neutral, W 106-81
1995-96 at Neutral, W 73-64
2010-11at North Carolina, L 67-79
2012-13at lowa, L 77-64
North Carolina State
The Series: Iowa leads, 1-0
1996-97 at Neutral, 56-50
Northeast Missouri
The Series: Iowa leads, 1-0
1978-79 at Northeast Missouri, W 62-50
1576 75 at Northeast Wissouri, W 62 56
Northern Illinois
The Series: Iowa leads, 6-5
1974-75 at NIU, W 58-37
1975-76 at lowa, L 53-54
1977-78 at NIU, W 96-44
1981-82 at lowa, L 57-69
1982-83at NIU, L 71-74
1983-84at lowa, L 65-69
1987-88 at NIU, W 81-73
1992-93 at lowa, W 92-59
1993-94at NIU, L 56-59
2007.00 at lows W.07.42
2007-08 at lowa, W 87-43
2012-13 at lowa, W 63-40
N. d. I
Northern Iowa
The Series: Iowa leads, 18-2
1974-75at UNI, L 39-83
1977-78 at lowa, W 74-54
1978-79 at lowa, W 106-61
1978-79 at UNI, W 90-55
1981-82at UNI, W 74-68 (ot)
1982-83 at lowa, W 66-65
1983-84 at UNI, W 71-64
2002-03 at lowa, W 98-68
2003-04 at UNI, W 76-67
2004-05 at lowa, W 77-50
2005-06 at UNI, W 65-54
2006-07at lowa, L 62-83
2007-08 at UNI, W 77-67
2008-09 at lowa, W 72-46
2009-10 at UNI, W 81-70
2010-11 at lowa, W 75-64
2011-12 at UNI, W 78-74
2012-13 at lowa, W 68-46
2013-14 at UNI, W 67-60
2014-15 at lowa, W 73-45
2011 13 at 10vva, vv / 3-43





Northwest Missouri		l 2008-09	at N'western, W 86-79	l 1999-00	at lowa, W 68-60
The Series: Tied, 2-2			at lowa, W 78-69		at OSU, L 52-79
1978-79	at Iowa W 71-63		at N'western, L 66-72		at Iowa, W 74-59
1979-80 a	_ at lowa, w 71 os		at N'western, W 86-75		at OSU, L 63-82
1979-80 at NV			at lowa, W 86-55		at lowa, W 70-65
1980-81 activ		2011-12	at N'Western, W 70-63		at OSU, L 59-74
1900 01	_ at lowa, w 65 70	2011 12	at 10 western, w 70 05	2002-03	at lowa, L 82-93
Northwestern		2012-13	at N'western, W 62-45	2003-04	at 10Wa, L 82-93
The Series: Iowa leads, 5	1 11	2012-13	at Rig Top, W 60, 55	2004-05	at OSU, L 57-80
1979-80		2012-13	at Big Ten, W 60-55 at lowa, W 90-84		at lowa, L 60-67
1980-81 at			at lowa, W 90-64		at Iowa, L 62-72 at OSU, L 77-88
			at N'western, W 102-99		
1980-81	at lowa, L 80-92	2014-15	at in western, w 102-99		at lowa, L 67-73
1982-83	dl IOWd, L 30-/ I	Notre Dame		2006-07	at OSU, L 49-85
1982-83 at		Notre Dame	D l d. 2.0	2007-08	at lowa, L 65-73
1983-84 at			re Dame leads, 2-0	2007-08	at OSU, L 56-69
1983-84	_ at lowa, W /2-61		at lowa, L 50-61		at Iowa, W 85-75
1984-85at N		2012-13	at Iowa (NCAA), L 57-74		at Big Ten, L 56-72
1984-85	_ at lowa, W 71-61		_		at OSU, L 82-86
1985-86	_ at lowa, W 72-58	NW Louisiana			at Big Ten, L 64-66
1985-86 at N'we			Louisiana State leads, 1-0		at Iowa, W 89-76
1986-87at N		1994-95	at Neutral, L 53-54		at OSU, L 67-81
1986-87					at Big Ten, L 61-71
1987-88		Ohio Universit			at OSU, L 71-84
1987-88at N			a leads, 1-0	2012-13	at lowa, W 77-71 (ot
1988-89at N		1991-92	at Iowa, W 97-52	2013-14	at OSU, W 81-74
1988-89	_ at Iowa, W 77-46			2013-14	at Iowa, W 65-61
1989-90	at lowa, L 63-64	Ohio State		2013-14	at Big Ten, W 77-73
1989-90at N	l'western, W 64-43	The Series: Ohi	o State leads, 33-31	2014-15	at Iowa, W 73-65
1990-91at N	l'western, W 64-60	1979-80	At Neutral, W 61-60	2014-15	at Ohio State, L 82-100
1990-91	_ at lowa, W 67-58	1982-83	at OSU, L 57-77	2014-15	at Big Ten, L 85-91 (ot
1991-92at N	l'western, W 90-72		at Iowa, L 57-72		-
1991-92	_ at lowa, W 73-65	1983-84	at Iowa, L 56-64	Oklahoma	
1992-93at N	l'western, W 60-55	1983-84	at OSU, L 60-82	The Series: Io	wa leads, 2-1
1992-93	_ at lowa, W 68-62		at Iowa, L 47-56	1988-89	at Neutral, W 86-69
1993-94			at OSU, L 41-64		at Neutral, W 54-47
1993-94 at			at OSU, L 54-70		at Neutral, L 68-85
1994-95			at lowa, W 75-64		,
1995-96at N	 I'western, W 64-51		at OSU, L 54-67	Old Dominio	n
1996-97at N	l'western, W 73-61	1986-87	at lowa, W 66-54	The Series: Io	wa leads. 1-0
1996-97			at Iowa, W 75-64		at Old Dominion, W 82-56
1996-97			at OSU, L 56-58		,
1997-98			at Iowa, W 84-70	Oregon	
1997-98at N			at OSU, L 57-66	The Series: Io	wa leads. 1-0
1998-99ut1	at Iowa, W 86-69	1989-90	at OSU, W 71-48		at Neutral, W 89-82 (ot
1998-99	at Neutral I 71-75	1989-90	at lowa, W 94-51	2000 01	at readial, 11 05 02 (01
1999-00 at			at OSU, W 88-68	Oregon State	•
1999-00 ut			at lowa, W 70-47	The Series: Io	
2000-01			at lowa, W 73-56		at Iowa, W 90-45
2000-01 at			at OSU, W 68-59	1500 05	at lowa, w 50 45
2001-02at N	1/wostorn W 74 47			Pacific	
		1992-93	at lowa, W 79-62 at OSU, L 60-72		nd 1 1
2001-02 2002-03	_ at lowa, W 62-06		at Final Four, L 72-73 (ot)	The Series: Tie	
					at Neutral, L 70-8´ at Neutral, W 80-60
2002-03			at OSU, W 64-61	1990-97	at Neutral, W 60-00
2003-04at N			at lowa, W 59-57		
/UU4-UD	_ at Iowa, W 81-76	1994-95	at lowa, W 57-51		
2004.05	1/11/0 ctorp 14/ CO 40	1 1445-46	at OSU, W 82-75		
2004-05at N		1006.07	. 001114440 ==		
2004-05 at N 2005-06 at N	l'western, W 80-48	1996-97	at OSU, W 69-59		
2004-05 at N 2005-06 at N 2005-06	l'western, W 80-48 _ at lowa, W 76-61	1996-97 1996-97	at Iowa, W 80-59		
2004-05 at N 2005-06 at N 2005-06 at N	l'western, W 80-48 _ at lowa, W 76-61 l'western, W 63-61	1996-97 1996-97 1997-98	at Iowa, W 80-59 at Iowa, W 66-57		
2004-05 at N 2005-06 at N 2005-06 2006-07 at N 2007-08 at N	I'western, W 80-48 _ at lowa, W 76-61 I'western, W 63-61 I'western, W 70-55	1996-97 1996-97 1997-98 1997-98	at Iowa, W 80-59 at Iowa, W 66-57 at OSU, W 74-71		
2004-05 at N 2005-06 at N 2005-06 at N	I'western, W 80-48 _ at lowa, W 76-61 I'western, W 63-61 I'western, W 70-55 _ at lowa, W 68-42	1996-97 1996-97 1997-98 1997-98	at Iowa, W 80-59 at Iowa, W 66-57		



Penn State	Princeton	2007-08at Purdue, L 46-59
The Series: Penn State leads, 26-19	The Series: Iowa leads, 1-0	2007-08 at Big Ten, L, 73-80
1984-85 at PSU, L 4		
1985-86 at lowa, W 69	5-63	2008-09 at Purdue, L 49-60
1986-87 At Neutral, L 74-78	(ot) Providence	2009-10 at Purdue, L 59-81
1990-91 at PSU, L 63		2009-10 at lowa, W 70-50
1991-92 at lowa, W 6		
1992-93 at lowa, W 84		2011-12 at Purdue, L 55-57
1992-93 at PSU, L 64		2011-12 at lowa, W 59-42
1993-94 at PSU, L 6		2012-13 at lowa, W 62-46
1993-94 at lowa, W 78		
1994-95 at PSU, L 6		2013-14 at Purdue, L 73-74
1994-95 at F30, E 0.	2.60 1077.79 at Furdue, L 63.70	
1005 06 at low W 9	2-69 1977-78 at Purdue, L 63-72	2013-14 at Big Ten, W 87-80
1995-96 at lowa, W 8		2014-15 at Purdue, W 73-59
1996-97at lowa, L 60		
1996-97 at PSU, W 60		Quinnipiac
1997-98 at PSU, W 78		The Series: Iowa leads, 1-0
1997-98 at lowa, W 7		2006-07 at lowa, W 93-77
1998-99at lowa, L 60		
1998-99 at PSU, L 64		Richmond
1999-00 at PSU, L 6	8-80 1985-86 at Purdue, W 80-63	The Series: Iowa leads, 1-0
1999-00 at lowa, L 64	I-78 1986-87 at lowa, W 68-54	1997-98at Richmond, W 78-66
2000-01 at lowa, W 79		
2001-02at PSU, W 90		Rider
2002-03 at PSU, L 5:		The Series: Iowa leads, 1-0
2002-03 at lowa, W 80		2005-06 at Neutral, W 88-41
2003-04 at PSU, L 6-		2005 00 at iveatial, w 00 41
2003-04 at lowa, L 5		
2004-05at lowa, L 7		Robert Morris
2004-05 at Big Ten, L 60		The Series: Iowa leads, 2-0
2005-06 at PSU, L 6		2012-13 at lowa, W 58-44
2006-07 at PSU, L 7		2014-15 at lowa, W 85-67
2006-07 at lowa, W 7		
2007-08 at lowa, W 6		Rutgers
2007-08 at PSU, W 7.		The Series: Tied, 2-2
2008-09at lowa, W 97-89 (2005-06 at lowa, L 51-57
2008-09 at PSU, W 6	3-57 1994-95at lowa, L 55-62	2006-07 at Rutgers, L 53-70
2009-10 at PSU, L 73-77	(ot) 1995-96 at lowa, W 68-57	2009-10 at Neutral, W 70-63
2009-10at lowa, L 6.		2014-15 at Rutgers, W 79-72
2009-10 at Big Ten, W 83	2-75 1995-96 at Big Ten, L 68-76	
2010-11 at PSU, L 59	9-68 1996-97 at Purdue, L 52-62	Saint Joseph's
2010-11at lowa, L 7		The Series: Iowa leads, 3-1
2011-12 at Penn State, L 5		1984-85 at lowa, L 60-61
2012-13at lowa, L 69	0-81 1997-98 at Purdue, W 73-67	1989-90 at Neutral, W 76-57
2013-14at lowa, L 7		1995-96 at Neutral, W 66-49
2013-14 at Penn State, W 7.		2003-04 at Neutral, W 62-58
2014-15 at lowa, W 7		2005 04 at ivedital, w 02 50
2014-13 at lowa, w 7	2000-01 at Purdue, L 58-73	Saint Louis
Downording		
Pepperdine	2000-01 at lowa, W 96-87	The Series: Iowa leads, 1-0
The Series: Iowa leads, 1-0	2000-01 at Big Ten, W 75-70	2002-03 at lowa, W 93-64
2014-15 at lowa, W 9		
	2001-02at Purdue, L 68-82	Samford
Pittsburgh	2002-03at Purdue, L 64-83	The Series: Iowa leads, 1-0
The Series: Iowa leads, 1-0	2002-03at lowa, L 68-78	2006-07 at lowa, W 66-60
1992-93 at Pittsburgh, W 70	0-59 2002-03at Big Ten, L 57-84	
-	2003-04 at lowa, L 79-90	San Diego
Portland State	2003-04at Purdue, L 55-84	The Series: Iowa leads, 1-0
The Series: Iowa leads, 1-0	2004-05 at Purdue, L 75-79	2012-13at San Diego, W 83-73
1980-81 at Neutral, W 8		
aaa., o.	2006-07at lowa, L 58-68	San Jose State
	2006-07at lowa, £ 50-06	
	2007-08 at lowa, W 69-53	

SERIES RECORD VS. OPPONENTS	IUWA WUI	MEN 5 BASKETBALL
		7 0.3
Simpson College	Stanford	UNC Wilmington
The Series: Simpson leads, 2-1	The Series: Stanford leads, 2-0	The Series: Iowa leads, 1-0
1976-77 at lowa, L 60-69	1988-89at Neutral, L 74-98	2013-14 at Neutral, W 102-65
1977-78at Simpson, L 78-84	2009-10 at Stanford, 67-96	
1978-79 at lowa, W 101-75		UC Santa Barbara
	Stephen F. Austin	The Series: Tied, 1-1
South Alabama	The Series: Iowa leads, 2-1	1994-95 at UC Santa Barbara, L 48-61
The Series: Iowa leads, 1-0	1987-88 at lowa, W 83-65	1995-96 at lowa, W 68-57
2002-03 at Neutral, W 83-62	1994-95 at SFA, L 70-79 (ot)	
	1995-96 at lowa, W 64-58	UC Riverside
South Carolina		The Series: Iowa leads, 1-0
The Series: South Carolina leads, 1-0	Stony Brook	2013-14 at lowa, W 70-56
1989-90at South Carolina, L 76-82	The Series: Iowa leads, 1-0	
	2013-14 at lowa, W 78-40	UCLA
South Dakota		The Series: Iowa leads, 1-0
The Series: South Dakota leads, 1-0	SW Louisiana	1990-91 at lowa, W 81-52
1979-80at South Dakota, W 70-48	The Series: Iowa leads, 1-0	
1980-81 at lowa, L 72-75	1984-85 at Neutral, W 62-39	UNLV
1980-81 at South Dakota, L 68-78	at Wedital, W 02 33	The Series: UNLV leads, 1-0
1900-01 at 30util Dakota, £ 00-70	Symposico	I
Courth Dollada Stata	Syracuse The Soviet James Landa 3.0	2011-12at lowa, L 59-69
South Dakota State	The Series: Iowa leads, 3-0	11
The Series: Iowa leads, 3-0	1998-99 at Syacuse, W 70-64	Upper lowa
1977-78At Neutral, W 73-63	1999-00 at lowa, W 76-73	The Series: Iowa leads, 2-0
2009-10 at lowa, W 82-69	2013-14 at lowa, W 97-91	1975-76 at lowa, W 70-40
2010-11 at South Dakota State, W 65-54		1976-77 at UIU, W 78-40
	Tennessee	
South Florida	The Series: Tennessee leads, 2-1	USC Upstate
The Series: South Florida leads, 1-0	1985-86 at Tennessee, L 68-73	The Series: Iowa leads, 1-0
2008-09at Neutral, L 79-82	1986-87at lowa, L 56-74	2014-15 at lowa, W 107-56
Southern	1992-93 at lowa, W 72-56	
The Series: Iowa leads, 1-0		Utah
2010-11at Neutral, W, 76-52	Tennessee Tech	The Series: Utah leads, 4-1
	The Series: Iowa leads, 1-0	1979-80at Utah, L 73-77
Southern California	1988-89 at Iowa, W 77-75	1980-81 at lowa, W 89-83
The Series: Iowa leads, 4-1	,	1999-00 at Utah, L 61-70
1984-85at Neutral, L 57-77	Texas	2000-01 at lowa, L 42-66
1987-88 at Neutral, W 79-67	The Series: Tied, 2-2	2000-01 at Utah, L 69-78
1993-94 at Southern California, W 50-49		at otan, 20070
1994-95 at lowa, W 65-55	1980-81 at lowa, L 62-82	UW-Platteville
2013-14 at Neutral, W 78-65	1987-88 at Neutral, W 75-65	The Series: Iowa leads, 2-0
2013 14 at Neatial, W 70 03	2012-13 at Neutral, W 86-63	1975-76 at UW-Platteville, W 91-57
Southern Illinois	2012 13 at Neutial, W 80-03	1976-77 at low-Flatteville, W 91-37
The Series: Iowa leads, 1-0	Texas A&M	at lowa, w /0-33
2004-05 at lowa, W 66-50		UW-Green Bay
2007 03 at lowa, w 00-30	The Series: Texas A&M leads, 1-0 2011-12at Neutral, L 58-74	The Series: Tied, 1-1
St Ambrosa	2011-12at Neutral, L 38-74	
St. Ambrose	Towas State	2005-06 at lowa, W 81-57
The Series: Iowa leads, 3-0	Texas State	2006-07 at UW-Green Bay, L 43-67
1975-76 at lowa, W 52-27	The Series: Iowa leads, 1-0	LINAY MACLA CONTROL OF
1976-77 at St. Ambrose, W 88-47	2008-09 at lowa, W 87-45	UW-Milwaukee
1978-79 at lowa, W 82-59		The Series: Iowa leads, 2-0
	Texas Tech	2004-05 at UW-Milwaukee, W 59-51
St. John's	The Series: Iowa leads, 1-0	2005-06 at lowa, W 82-42
The Series: Iowa leads, 1-0	2008-09 at Neutral, W 56-48	
2011-12 at Neutral, W 60-52		Vanderbilt
	Texas Women's College	The Series: Vanderbilt leads, 4-0
St. Mary's (CA)	The Series: Iowa leads, 1-0	1989-90at lowa, L 56-61
The Series: Iowa leads, 1-0	1979-80 at TWC, W 58-50	1991-92at lowa, L 65-95
1994-95 at Neutral, W 73-48		1995-96at Neutral, L 63-74
	Texas-Pan American	1997-98at Neutral, L 54-60
	The Series: Iowa leads, 1-0	

Texas-Pan American The Series: Iowa leads, 1-0

2001-02 _____ at lowa, W 86-38



Voussant	Wastern Kantuslar	1 1004 05 at Wissensin 1 62 72
Vermont The Series: Iowa leads, 1-0	Western Kentucky The Series: Tied, 3-3	1994-95 at Wisconsin, L 62-72
		1994-95 at lowa, L 55-62
2005-06 at lowa, W 79-57	1985-86 at WKU, L 67-77	1995-96 at lowa, W 68-48
Minainia	1986-87 at lowa, W 67-47	1995-96at Wisconsin, W 67-63
Virginia	1994-95at WKU, L 43-79	1996-97 at lowa, L 63-69
The Series: Iowa leads, 2-0	1995-96 at lowa, W 68-54	1996-97 at Wisconsin, L 56-59
1987-88 at Neutral, W 75-59	1996-97 at WKU, W 61-48	1997-98at Wisconsin, W 66-63
2001-02 at Neutral, W 69-62	1998-99at lowa, L 65-68	1997-98 at lowa, W 87-76
	ur the co	1998-99 at Wisconsin, L 72-79
Virginia Tech	Wichita State	1999-00 at lowa, W 66-62
The Series: Iowa leads, 2-1	The Series: Wichita State leads 1-0	2000-01 at Wisconsin, L 91-94
2003-04at VT, L 76-89	1980-81at Neutral, L 76-87	2000-01 at lowa, W 74-68
2010-11 at Neutral, W 72-43	welle 5	2001-02 at lowa, L 61-68
2011-12 at Iowa, W 58-47	William Penn	2001-02 at Wisconsin, W 76-64
w	The Series: William Penn leads 11-0	2002-03 at lowa, W 77-60
Wake Forest	1974-75at lowa, L 29-74	2002-03at Wisconsin, W 76-59
The Series: Iowa leads, 1-0	1974-75at lowa, L 22-73	2003-04 at lowa, W 66-46
1988-89 at lowa, W 78-62	1974-75 at William Penn, L 33-91 1975-76 at William Penn, L 39-96	2003-04 at Wisconsin, W 87-82 (ot)
	19/5-/6 at William Penn, L 39-96	2004-05at lowa, L 78-88
Wartburg	1976-77at lowa, L 45-76	2005-06at Wisconsin, W 68-59
The Series: Wartburg leads, 1-0	1977-78at lowa, L 53-70	2006-07 at Wisconsin, L 73-84
1974-75at lowa, L 52-60	1977-78 at William Penn, L 57-82	2006-07 at lowa, W 103-93
	1978-79 at William Penn, L 72-81	2007-08at lowa, W 78-74 (ot)
Washington	1979-80at lowa, L 68-69	2007-08 at Wisconsin, W 87-78
The Series: Washington leads, 4-2	1980-81 at William Penn, L 64-80	2008-09 at Wisconsin, W 73-63
1988-89 at Neutral, W 53-51	1981-82 at William Penn, L 68-85	2008-09 at lowa, W 72-65
1990-91 at UW, L 53-70		2009-10 at lowa, W 61-51
1990-91 at UW, L 61-71	William Woods	2009-10 at Wisconsin, W 68-60 (ot)
1991-92 at lowa, W 58-39	The Series: William Woods leads 1-0	2010-11 at lowa, W 59-44
1997-98 at lowa, L 62-63	1978-79at lowa, L 58-64	2011-12 at lowa, W 69-57
1998-99 at UW, L 76-84		2011-12 at Wisconsin, W 85-79 (ot)
	Wisconsin	2012-13 at Wisconsin, W 65-56
Washington State	The Series: Iowa leads, 45-20	2012-13 at lowa, W 71-60
The Series: Iowa leads, 1-0	1974-75at lowa, L 49-65	2013-14at Wisconsin, W 82-65
1979-80 at lowa, W 69-51	1978-79 at lowa, W 75-68	2014-15at Wisconsin, W 87-75
	1979-80 at lowa, W 68-51	2014-15 at lowa, W 78-74
Weber State	1980-81 at Wisconsin, L 69-73	
The Series: Iowa leads, 2-0	1980-81 At Neutral, L 67-88	Wright State
1998-99 at lowa, W 77-57		The Series: Iowa leads, 1-0
1999-00 at Weber State, W /3-55	1981-82at lowa, L 64-78	1991-92 at Neutral, W 87-41
	1982-83 at lowa, L 47-68	l
West Virginia	1982-83 at Wisconsin, L 44-68	Wyoming
The Series: Iowa leads, 3-1	1983-84 at Wisconsin, L 49-50	The Series: Tied, 2-2
1992-93 at lowa, W 74-44	1983-84 at lowa, W 46-37	1979-80 at Neutral, W 68-65
1993-94 at WVU, W 69-57	1984-85 at Wisconsin, L 54-65	1982-83at Neutral, L 63-79
2009-10at Neutral, L 66-69	1984-85 at lowa, W 64-52	1988-89 at Neutral, W 83-40
2012-13 at Neutral, W 79-70	1985-86 at lowa, W 68-32	2007-08at lowa, L 50-54
	1985-86 at Wisconsin, W 64-47	
Western Illinois	1986-87 at Wisconsin, W 83-44	
The Series: Iowa leads, 7-2	1986-87 at lowa, W 78-56	
1974-75 at WIU, L 50-62	1987-88 at Wisconsin, W 79-59	
1978-79 at Neutral, W 75-66	1987-88 at lowa, W 98-50	
1979-80 at lowa, W 86-55	1988-89 at Wisconsin, W 67-57	
1980-81 at WIU, L 81-83	1988-89 at lowa, W 78-52	
1981-82 at lowa, W 72-68	1989-90 at lowa, W 84-52	
2000-01 at lowa, W 99-54	1989-90 at Wisconsin, W 79-60	
2004-05 at lowa, W 76-69	1990-91 at Wisconsin, L 67-78	
2007-08 at lowa, W 70-49	1990-91 at lowa, W 85-76 (ot)	
2011-12 at lowa, W 98-45	1991-92 at Wisconsin, L 58-74	
	1991-92 at lowa, W 63-36	
	1002-03 at lows W 65-30	1

1992-93 _____ at lowa, W 65-39

____at Wisconsin, W 74-67

1993-94_



IOWA RECORDS AT CARVER-HAWKEYE ARENA

CARVER HAWKETE ARENA	
Alabama	0-1
Albany	1-0
American	1-0
Arkansas-Pine Bluff	1-0
Auburn	
Boston College	
Boston University	2-0
Bradley	4-0
Butler	2-0
CS-Northridge	
Central Michigan	
Charlotte	
Colorado	
Connecticut	
Creighton	
Dartmouth	
Dayton	
Denver	
DePaul	
Detroit	
Drake	
Florida International	
Georgia	
Georgia Tech	
Harvard	
Howard	
Houston	0-1
Idaho State	1-0
Illinois	
Illinois State	
Indiana	
Indiana State	
Iowa State	
IUPUI	
James Madison	
Kansas	
Kansas State	
Kent State	
LSU	2-0
Louisiana Tech	
Marquette	3-0
Massachusetts	1-0
Memphis	1-0
Miami (Florida)	
Miami (Ohio)	1-0
Michigan	
Michigan State	
Middle Tennessee State	
Minnesota	
Mississippi Valley State	
Missouri	
Missouri State	
Mount St. Mary's	
Nebraska	
Nevada	1-0
New Orleans	
North Carolina	
North Dakota	1-0

Northern Illinois	3-0
Northern Iowa	8-1
Northeastern	1-0
Northwestern	24-4
Notre Dame	0-1
Ohio	1-0
Ohio State	
Oregon State	
Penn State	11-9
Pepperdine	1-0
Princeton	1-0
Providence	1-0
Purdue	18-10
Quinnipiac	
Robert Morris	2-0
Rutgers	
Saint Louis	
Samford	
Santa Clara	
South Dakota State	
Southern Illinois	
Stephen F. Austin	
•	
Stony BrookSyracuse	
Tennessee	= •
Tennessee Tech	
TexPan American	
Texas State	
	1-0 1-0
UCLA	1-0 0-1
UNLV USC	1-0
USC Upstate	1-0 1-0
UC-Riverside	
UC-Santa Barbara	
Utah	1-0 0-1
1	
Vanderbilt	
Vermont	1-0
Virginia Tech	1-0
Wake Forest	1-0
Washington	1-1
Weber State	
Western Illinois	
W. Kentucky	
West Virginia	1-0
William & Mary	1-0
Wisconsin	
WisGreen Bay	
WisMilwaukee	
Wyoming	
ΤΟΤΔΙ	36/L100 (79/l)

TEAM RECORDS

Field Goals Made

44 (44-79) - PENN STATE vs. Howard, 11-26-89

Field Goals Att.

93 (33-93) - NIU vs. Washington, 11-30-91

Field Goal Pct.

.642 (34-53) - IOWA vs. Ohio State, 2-28-86

Free Throws Made

51 (51-69) - WASHINGTON vs. Northern III., 11-30-91

Free Throws Att.

69 (51-69) - WASHINGTON vs. Northern III., 11-30-91

Free Throw Pct.

1.000 (7-7) - NORTHWESTERN vs. Iowa, 3-7-87 1.000 (9-9) - IOWA vs. Wisconsin, 2-16-11 1.000 (10-10) - IOWA vs. UNLV, 11-13-11 1.000 (16-16) - IOWA vs. Wisconsin, 1-19-12

3-Pointers Made

17 (17-34) - IOWA vs. Idaho State, 12-7-13

3-Pointers Att.

35 (14-35) - IOWA vs. MVSU, 12-22-11

3-Point Pct. (Min. of 8 att.)

.875 (7-8) - IOWA vs. Penn State, 2-18-07

Points

107 - IOWA vs. USC Upstate, 11-14-14 107 - PENN STATE vs. Howard, 11-26-89

Rebounds

70 - WASHINGTON vs. Northern Illinois, 11-30-91

INDIVIDUAL RECORDS

Field Goals Made

17 (17-27), Amy Herrig (IOWA) vs. N'Western, 2-14-99

Field Goals Att.

30 (13-30), Tyra Grant (PSU) vs. Iowa, 2-1-09 30 (13-30), Heather Butler (UTM) vs. Notre Dame, 3-24-13

Field Goal Pct. (Min. of 8 attempts)

1.000 (9-9), Jamie Cavey (IOWA) vs. M'Quette, 3-23-03 1.000 (8-8), Andrea Harmon (IOWA) vs. N'Western, 1-16-94

Free Throws Made

23 (23-27), Shaunda Greene (WA) vs. NIU, 11-30-91

Free Throws Att.

27 (23-27), Shaunda Greene (WA) vs. NIU, 11-30-91

Free Throw Pct. (Min. of 10 attempts)

1.000 (13-13), Jolene Anderson (WISC) vs. Iowa, 1-13-08 1.000 (12-12), Lindsey Meder (IOWA) vs. IU, 2-4-01 1.000 (11-11), Cara Consuegra (IOWA) vs. MSU, 1-20-00 1.000 (10-10), Kachine Alexander (IOWA) vs. PSU, 2-1-09 1.000 (11-11), Jaime Printy (IOWA) vs. MTSU, 11-4-12

3-Pointers Made

10, Maxaan Reese (MSU) vs. Iowa, 1-29-99

3-Pointers Att.

16, Maxaan Reese (MSU) vs. Iowa, 1-29-99

3-Point Pct. (Min. of 5 attempts)

1.000 (5-5), Jess Walter (Indiana) vs Iowa, 2-15-15 1.000 (5-5), Jennifer Lingor (SMS) vs. lowa, 11-27-01 1.000 (5-5), Stacy Frese (IOWA) vs. Minn., 1-28-96

Rebounds

26, by Jerica Watson (IOWA), vs. Creighton, 12-15-01

Points

42, by Amy Herrig (IOWA), vs. Northwestern, 2-14-99 42 by Jolene Anderson (WISC) vs. Iowa (OT), 1-13-08

14, Samantha Logic (IOWA) vs. Dayton, 11-10-13

Steals

9, Lynn Kennedy (IOWA) vs. Indiana, 1-29-84 9, Laurie Aaron (IOWA) vs. UNC Charlotte, 12-12-92

Blocks

9, by Bethany Doolittle (IOWA) vs. Minnesota, 3-1-15

54, by Brianne O'Rourke (PSU) vs. Iowa, 2-1-09



POINTS	
Game	46, Crystal Smith at Louisiana Tech, 11-22-05
CHA (game)	42, Amy Herrig vs. Northwestern, 2-14-99
Big Ten (game)	42, Amy Herrig vs. Northwestern, 2-14-99
Season	672, Cindy Haugejorde, 1979-80
Career	2,059, Cindy Haugejorde, 1976-80
REBOUNDS	
Game	26, Jerica Watson vs. Creighton, 12-15-01
CHA (game)	26, Jerica Watson vs. Creighton, 12-15-01
Big Ten (game)	25, Amy Herrig vs. Purdue, 1-10-99
Season	306, Amy Herrig, 1998-99 1067, Cindy Haugejorde, 1976-80
Career	1007, Ciridy Haugejoide, 1970-80
ASSISTS	
Camo	14, Samantha Logic vs. Texas, 12-28-12
Game	14, Samantha Logic vs. Texas, 12-20-12
	14. Samantha Logic at Illinois, 1-8-15
	14, Samantha Logic vs. Baylor, 3-27-15
CHA (game)	14, Samantha Logic vs. Dayton, 11-10-13
Big Ten (game)	14, Samantha Logic at Illinois, 1-8-15
Season	276, Samantha Logic, 2014-15
Career	898, Samantha Logic, 201-15
BLOCKS	
Game	9, Bethany Doolittle vs. Minnesota, 3-1-15
CHA (game)Big Ten (game)	9, Bethany Doolittle vs. Minnesota, 3-1-15
Season	9, bellially Doublitle vs. Willinesola, 5-1-15
Career	100, Bethary Doonttie, 2013-14 293, Morgan Johnson, 2009-13
Curcui	255, Worgan 301113011, 2005-15
STEALS	
Game	9, Lisa Anderson vs. Bradley, 11-19-82
	9, Lynn Kennedy vs. Indiana, 1-29-84
	9, Franthea Price vs. Purdue, 2-11-90
CIII (9, Laurie Aaron vs. UNC-Charlotte, 12-12-92
CHA (game)	9, Lynn Kennedy vs. Indiana, 1-29-84
Big Ten (game)	9, Laurie Áaron vs. UNĆ-Charlotte, 12-12-92 9, Lynn Kennedy vs. Indiana, 1-29-84
big reir (gaine)	9, Franthea Price vs. Purdue, 2-11-90
Season	122. Laurie Aaron, 1992-93
Career	321, Franthea Price, 1986-90
FIELD GOALS MADE	()
Game	17 (17-27), Amy Herrig vs. Northwestern, 2-14-99
CHA (game)	17 (17-26), Tangela Smith vs. Richmond, 12-7-97 17 (17-27), Amy Herrig vs. Northwestern, 2-14-99
CHA (game) Big Ten (game)	
Season	283 (283-570) Cindy Haugeiorde 1979-80
Career	867 (867-1784). Cindy Haugejorde, 1979-80
FIELD GOALS ATTEMPTED	
Game	35 (14-35) Cindy Haugeiorde vs. Jowa State 12-2-80
CHA (game)	29 (12-29), Franthea Price vs. Howard, 11-25-89
Big Ten (game)	27 (17-27), Amy Herrig vs. Northwestern, 2-14-99
5 5 -	27 (16-27), Lisa Becker vs. Northwestern, 3-2-84
	27 (13-27), Franthea Price vs. Northwestern, 2-4-90
Season	570 (283-570), Cindy Haugejorde, 1979-80
Career	1784 (867-1784), Cindy Haugejorde, 1976-80
FIELD GOAL PERCENTAGE	
	1 000 (0 0)
Game	1.000 (9-9), Jamie Cavey vs. Marquette, 3-23-03
CHA (gamo)	1.000 (9-9), Crystal Śmith vs. Rider, 11-26-05 1.000 (9-9), Jamie Cavey vs. Marquette, 3-23-03
CHA (game)Big Ten (game)	1,000 (8-8) Andrea Harmon vs. N'western 1-16-04
Season	1.555 (5 6), / flated Halffoll vs. N Western, 1-10-54
Career	.504 (104-315), Elsa Becker, 1903-04



FREE THROWS MADE

Game	17 (17-20), Kachine Alexander vs. Illinois, 2-14-10
CIIA (mama)	17 (17-17), Jaime Printy vs. West Virginia, 11-25-12
CHA (game)	17 (17-20), Kachine Álexander vs. Illinois, 2-14-10 17 (17-20), Kachine Alexander vs. Illinois, 2-14-10
Big Ten (game)	17 (17-20), Kachine Alexander vs. Illinois, 2-14-10
Season	148 (148-199), Kachine Alexander, 2010-11
Career	422 (422-559), Jennie Lillis, 2000-04
	FREE THROWS ATTEMPTED
Game	20 (17-20), Kachine Alexander vs. Illinois, 2-14-10
CHA (game)	20 (17-20), Kachine Alexander vs. Illinois, 2-14-10
Big Ten (game)	20 (17-20), Kachine Alexander vs. Illinois, 2-14-10
Season	199 (148-199), Kachine Alexander, 2010-11
Career	559 (422-559), Jennie Lillis, 2000-04
	3-POINTERS MADE
Game	10, Melissa Dixon at Drake, 12-21-14
CHA (game)	8, Melissa Dixon vs. Minnesota, 3-1-15
Big Ten (game)	9, Melissa Dixon at Northwestern, 1-29-15
Season	124, Melissa Dixon, 2014-15
Career	334, Melissa Dixon, 2012-15
	3-POINTERS ATTEMPTED
Game	17, Melissa Dixon at Minnesota, 2-17-15
CHA (game)	15 Jaime Printy vs. Michigan, 1-2-11
a. – /	15, Melissa Dixon vs. Michigan, 2-26-12
Big Ten (game)	17, Melissa Dixon at Minnesota, 2-17-15
Season	
Career	847, Melissa Dixon, 2012-15
:	B-POINT FIELD GOAL PERCENTAGE
Game (Min. 5 attempts)	.900 (9-10), Melissa Dixon at Northwestern, 1-29-15
Season	.495 (45-91), Kristi Smith, 2006-07
Career	.407 (185-454), Kristi Smith, 2005-09
	FREE THROW PERCENTAGE
Game (Min. 10 attempts)	1.000 (12-12), Lindsey Meder vs. Indiana, 2-4-01
· · · · · · · · · · · · · · · · · · ·	1.000 (11-11), Tia Jackson vs. SW Missouri St., 12-5-93
	1.000 (11-11), Cara Consuegra vs. Michigan St., 1-20-00
	1.000 (10-10), Kachine Alexander vs. Arkansas State, 11-13-10
	1.000 (10-10), Jaime Printy at Indiana, 2-27-11
	1.000 (11-11), Crystal Smith vs. Illinois, 1-1-06
	1.000 (17-17), Jaime Printy vs. West Virginia, 11-25-12
	1.000 (11-11), Jaime Printy vs. Middle Tennessee, 11-14-12
	1.000 (11-11), Morgan Johnson at Wisconsin, 1-10-13
	1.000 (12-12), Ally Disterhoft at Ohio State, 1-19-14
CHA (game)	
	1.000 (11-11), Cara Consuegra vs. Michigan St., 1-20-00
	1.000 (11-11), Tia Jackson vs. SW Missouri St., 12-5-93
Dia Tan (nama)	1.000 (10-10), Kachine Alexander vs. Penn State, 2-1-09
Big Ten (game)	1.000 (12-12), Lindsey Meder vs. Indiana, 2-4-01
	1.000 (11-11), Cara Consuegra vs. Michigan St., 1-20-00 1.000 (11-11), Crystal Smith vs. Illinois, 1-1-06
	1.000 (11-11), Crystal Stricti vs. Illinois, 1-1-00 1.000 (10-10), Kachine Alexander vs. Penn State, 2-1-09
	1.000 (10-10), Rachine Alexander vs. Penn State, 2-1-09 1.000 (10-10), Jaime Printy at Indiana, 2-27-11
	1.000 (10-10), Jainle Printy at Indiana, 2-27-11 1.000 (12-12), Ally Disterhoft at Ohio State, 1-19-14
Season	925 (135-146), Jaime Printy, 2012-13
Career	.892 (174-195), Wendy Ausdemore, 2005-09
11.16	POINTS IN A HALF
Hair	28, Crystal Smith at Louisiana Tech, 11-22-05
	27, Melissa Dixon vs. Syracuse, 12-5-13





600	- POIN	IT CLUB		55.	414	Megan Skouby	05-06	111.	294	Megan Skouby	07-08
Rk.	Pts.	Player	Year	56.	410	Randi Peterson	00-01			Lisa Anderson	82-83
1.	693	Cindy Haugejorde _		57.	409	Robin Christian	88-89	113.	292	Samantha Logic	11-12
2.	621	Michelle Edwards		58.	402	Kristi Smith	06-07	114.	289	Nadine Domond	96-97
3.	614	Franthea Price						115.	288	Amy Herrig	96-97
•	•			300 -	POIN	IT CLUB		116.	287	Kelly Krei	10-11
500	- POIN	IT CLUB		59.	398	Kamille Wahlin	11-12	117.	285	Johanna Solverson	02-03
			07.00	60.	395	Wendy Ausdemore _		118.	275	Lisa Becker	86-87
4.	577	Tangela Smith		61.	394	Cara Ćonsuegra		119.	274	Lisa Anderson	 80-81
5.	564	Michelle Edwards		62.	388	Megan Skouby		120.		Michelle Edwards	
6.	556	Crystal Smith				Jaime Printy	11-12		263	Lisa Long	
7.	543	Jamie Cavey		64.	381	Wendy Ausdemore			262	Robin Anderson	
8.	539	Kristi Faulkner		65.	376	Lindsey Meder		123.		Jolette Law	87-88
4.0		Cindy Haugejorde _		66	372	Kamille Wahlin			258	Krista VandeVenter_	
10.	537	Jennie Lillis		67.	371	Jerica Watson		125.		Sue Beckwith	78-79
11.	523	Lindsey Meder				Wendy Ausdemore		126.		Angela Hamblin	
12	520	Jaime Printy		69.	368	Kim Howard			255	Leah Magner	
13.	516	Lindsey Meder				Lisa Long		128.		Mary Berdo	
14.	512	Bethany Doolittle				Michelle Edwards				Tangela Smith	
15.	504	Amy Herrig	98-99	72.	364	Cindy Haugejorde				Necole Tunsil	90-91
16.	503	Melissa Dixon	14-15	73.	360	Laurie Aaron		131.	249	Leah Magner	
		Ally Disterhoft	_ 14-15	74.	359	Johanna Solverson			246	Franthea Price	01 02 86-87
18.	501	Jaime Printy	09-10	′ ''	337	Nadine Domond			245	Katie Abrahamson	
				76.	357	Tia Jackson		133.	245	Bethany Doolittle	
400	- POIN	IT CLUB		77.	352	Lynn Kennedy		135	243	Kamille Wahlin	08-09
19.	499	Crystal Smith	05-06	78.	351	Diana Williams			242	Krista VandeVenter_	04-05
20.	497	Shanda Berry		79.	350	Robin Anderson			239	Randi Peterson	
21.	491	Lindsey Meder		80.	349	Tiffany Gooden	02 03 04-05	13/.	237	Tricia Blair	
22.	490	Morgan Johnson		81.	348	Tiffany Gooden Tangela Smith	7 - 75	130	234	Kristi Faulkner	01-02
23.	487	Jamie Cavey		82.	347	Cara Consuegra	00-01		233	Angie Lee	
		Toni Foster	 92-93	83.	344	Laurie Aaron		141.		Melinda Hippen	
25.	484	Cindy Haugejorde _	 77-78	84.	343	Megan Skouby		'-''	231	Lynn Kennedy	
26.	481	Tiffany Gooden		85.	342	Cathy Marx		1/13	230	Tiffany Gooden	
27.	480	Bethany Doolittle		65.	342	Melissa Dixon	93-9 4		229	LaTonya Tate	90-97 90-91
28.	477	Necole Tunsil		87.	339	Amy Herrig	07.09	145.		Lynn Kennedy	
		Samantha Logic		07.	339	Donna Freitag			224	Trisha Waugh	
30.	475	Toni Foster	90-91			Stephanie Schueler _		140.	224	Robin Christian	
31.	474	Toni Foster Ally Disterhoft	13-14			Necole Tunsil		1/10	222	Lynn Oberbillig	
32.	473	Melissa Dixon		91.	338			140.	222	Lisa Anderson	
33.	469	Kristi Faulkner		92.	333	Lisa Becker	04-03			Virgie Dillingham	63-64 93-94
		Kamille Wahlin		93.	330	Jennie Lillis Lisa Anderson	21_22	151	220	Jolynn Schneider	93-94 87-88
35.	463	Jennie Lillis) 55.	330	Nadine Domond	97-98	152.		Jane Heilskov	
36.	461	Morgan Johnson	11-12	95.	328	Johanna Solverson			216	Necole Tunsil	
37.	459	Franthea Price	 88-89	96.	327	Melinda Hippen			214	April Calhoun	
38.	456	Samantha Logic		97.	326	Robin Anderson		155.		Kelly Krei	02-03 11-12
39.	450	Lisa Long		98.	324	Morgan Johnson	80-81	156.		Tia Jackson	91-92
40.	449	Shanda Berry		99.	321	Stephanie Schueler			207	Tiffany Reedy	05-06
41.	448	Toni Foster) 55.	321	Samantha Logic		13/.	207	Jenna Armstrong	03-00 04-05
42	448	Kachine Alexander		101.		Kachine Alexander		150	206	Kristi Smith	05-06
43.	445	Jolette Law		101.		Angela Hamblin		139.	200	Cyndi Gaude	03-00
		Theairra Taylor		102.		Cara Consuegra				Angela Hamblin	95-96
45.	432	Kachine Alexander		103.		Whitney Jennings				Stacy Schlapkohl	93-90
	432	Jaime Printy						162	204		
47.	429	Jennie Lillis	01-02	105.		Lisa Becker			204	JoAnn Hamlin	08-09
48.	425	Kristi Smith	07-08	106.	3U I	Sue Beckwith	/ ୬-୪∪	104.	202	Kim Howard	
49.	424	Jolette Law	89-90	200	DOIN	IT CI LID				LaTonya Tate	91-92
50.	423	Franthea Price				IT CLUB	01 02				
51.	422	Kristi Smith		107.		Kim Howard	01-ŏZ				
		Tangela Smith		108.	291	Kelly Krei Morgan Johnson	U9-1U				
53.	418	Tia Jackson		110	205	Thesis Taylor	U9-IU 12_12				
54.	416	Lisa Becker		110.	295	Theairra Taylor	12-13				
			• .								

Field Goals Made	Points
Game 44 (44-72) vs. Simpson, 11-15-78 CHA (Game) 43 (43-86) vs. Minnesota, 2-12-88 Big Ten (Game) 43 (43-86) vs. Minnesota, 2-12-88	Game 107 vs. USC Upstate, 11-14-14 CHA (Game) 107 vs. USC Upstate, 11-14-14 Big Ten (Game) 103 vs. Wisconsin, 2-25-07
CHA (Game)43 (43-86) vs. Minnesota, 2-12-88	CHA (Game)107 vs. USC Upstate, 11-14-14
Big Ten (Game) 43 (43-86) vs. Minnesota, 2-12-88	Big Ten (Game)103 vs. Wisconsin, 2-25-07
Season 1005 (1005-2181), 2013-14	Season 2814, 2013-14
Field Goals Attempted	Field Goal Percentage in a Half
Gamo 97 (33-97) vs. Jowa Wosłovan 12-6-77	Game
Game	
Big Ten (Game)86 (43-86) vs. Minnesota, 2-12-88	Most First Half Points
Season 2181 (1005-2181), 2013-14	Game 63 vs. Ohio University, 11-30-91
	CHA (Game) 63 vs. Ohio University, 11-30-91
Field Goal Percentage	Game 63 vs. Ohio University, 11-30-91 CHA (Game) 63 vs. Ohio University, 11-30-91 Big Ten (Game) 58 at Northwestern, 1-29-15
Field Goal Percentage Game .667 (28-42) vs. Northwestern, 1-4-87 CHA (Game) .642 (34-53) vs. Ohio State, 2-28-86 Big Ten (Game) .667 (28-42) vs. Northwestern, 1-4-87 .667 (28-42) vs. Northwestern, 1-4-87	
CHA (Game)642 (34-53) vs. Ohio State, 2-28-86	Most First Half Points Allowed
Big Ten (Game)667 (28-42) vs. Northwestern, 1-4-87	Game63 at Minnesota, 1-12-03
Season501 (897-1792), 1987-88	Game 63 at Minnesota, 1-12-03 CHA (Game) 46 vs. Ohio State, 1-6-08 Big Ten (Game) 63 at Minnesota, 1-12-03
F Tl 84 - d -	Big Ten (Game)63 at Minnesota, 1-12-03
Free Throws Made	Forwart First Half Daints
Game 42 (42-50) vs. West Virginia, 11-25-12 CHA (Game) 33 (33-43) vs. Indiana State, 11-15-06 Big Ten (Game) 31 (31-38) vs. Wisconsin, 2-25-07	Fewest First Half Points
CHA (Game)33 (33-43) vs. Indiana State, 11-15-06	Game13 at UW-Green Bay, 12-7-06
Big ien (Game) 31 (31-38) vs. wisconsin, 2-25-0/	13 at 10Wa State, 12-5-0/
Season557 (557-750), 2013-14	CHA (Gdille) 10 vs. Wisconsin, 2-24-04
Free Throws Attempted	CHA (Game)
Game 50 (42-50) vs West Virginia 11-25-12	Fewest First Half Points Allowed
Game	Game 11 vs. West Virginia, 12-11-92
Big Ten (Game) 38 (31-38) vs. Wisconsin, 2-25-07	11 vs. Illinois, 3-1-92
Season750 (557-750), 2013-14	11 vs. Illinois, 3-1-92 11 vs. Wisconsin, 2-16-11
Free Throw Percentage Game 1.000 (13-13) vs Purdue, 3-1-98 1.000 (16-16) vs. Columbia, 11-28-10	CHA (Game) 11 vs. West Virginia, 12-11-92
Game1.000 (13-13) vs Purdue, 3-1-98	Big Ten (Game)11 vs. Illinois, 3-1-92
1.000 (16-16) vs. Columbia, 11-28-10	11 vs. Wisconsin, 2-16-11
1.000 (10-10) vs. UNLV 11-13-11	
1.000 (16-16) vs. Wisconsin, 1-19-12	Most Second Half Points
1.000 (13-13) at Ohio State, 2-21-15	Game 65 at Wisconsin, 12-31-00
CHA (Game) 1.000 (10-10) vs. UNLV 11-13-11	Game 65 at Wisconsin, 12-31-00 CHA (Game) 60 vs. Syracuse, 12-5-13 Big Ten (Game) 65 at Wisconsin, 12-31-00
1.000 (16-16) vs. Wisconsin, 1-19-12 1.000 (13-13) at Ohio State, 2-21-15 CHA (Game) 1.000 (10-10) vs. UNLV 11-13-11 1.000 (16-16) vs. Wisconsin, 1-19-12 Rig Ten (Game)	Big ien (Game) 65 at Wisconsin, 12-31-00
Did left (daffie) .1.000 (10-10) vs. vviscofisifi, 1-13-12	Most Second Half Points Allowed
1.000 (13-13) at Ohio State, 2-21-15 Season	Game 58 vs Stanford 3-23-80
	Jo vs. Staniora, 5 25 05
	I 58 at Northwestern, 1-29-15
3-Pointers Made	Game
3-Pointers Made Game 19 (19-28) at Northwestern, 1-29-15	CHA (Game) 58 at Northwestern, 1-29-15 CHA (Game) 57 vs. Ohio State, 2-5-04 Big Ten (Game) 58 at Northwestern, 1-29-15
Game19 (19-28) at Northwestern, 1-29-15	Big Ten (Game)58 at Northwestern, 1-29-15
Game	Big Ten (Game) 58 at Northwestern, 1-29-15 Fewest Second Half Points
3-Pointers Made Game 19 (19-28) at Northwestern, 1-29-15 CHA (Game) 17 (17-34) vs. Idaho State, 12-7-13 Big Ten (Game) 19 (19-28) at Northwestern, 1-29-15 Season 274 (274-696), 2014-15	Big Ten (Game) 58 at Northwestern, 1-29-15 Fewest Second Half Points
Game 19 (19-28) at Northwestern, 1-29-15 CHA (Game) 17 (17-34) vs. Idaho State, 12-7-13 Big Ten (Game) 19 (19-28) at Northwestern, 1-29-15 Season 274 (274-696), 2014-15	Big Ten (Game) 58 at Northwestern, 1-29-15 Fewest Second Half Points
Game 19 (19-28) at Northwestern, 1-29-15 CHA (Game) 17 (17-34) vs. Idaho State, 12-7-13 Big Ten (Game) 19 (19-28) at Northwestern, 1-29-15 Season 274 (274-696), 2014-15	Big Ten (Game) 58 at Northwestern, 1-29-15 Fewest Second Half Points
Game 19 (19-28) at Northwestern, 1-29-15 CHA (Game) 17 (17-34) vs. Idaho State, 12-7-13 Big Ten (Game) 19 (19-28) at Northwestern, 1-29-15 Season 274 (274-696), 2014-15	Sig Ten (Game)
Game	Solution State, 2-3-04
Game	Sig Ten (Game)



IOWA V	VOMEN'S BASKETBALL	
SOPHOMORE		

Scoring 1.	<u>FRESH</u>	<u>MAN</u>	
2. Ally Disterhoft (2013-14) 474 3. Lisa Becker (1983-84) 416 4. Megan Skouby (2005-06) 414 5. Lindsey Meder (1998-99) 376 6. Cindy Haugejorde (1976-77) 364 7. Diana Williams (1975-76) 351 8. Tiffany Gooden (1994-95) 349 9. Jennie Lillis (2000-01) 333 10. Robin Anderson (1980-81) 326 11. Whitney Jennings (2014-15) 308 12. Morgan Johnson (2009-10) 297 13. Samantha Logic (2011-12) 292 14. Johanna Solverson (2002-03) 285 Blocks 1. Morgan Johnson (2009-10) 79 2. Tangela Smith (1994-95) 73 3. Megan Skouby (2005-06) 47 4. Jennie Lillis (2000-01) 22 5. Bethany Doolittle (2011-12) 19 6. Toni Foster (1989-90) 49 3. Alegan Finty (2009-10) 82 2. Lindsey Meder (1998-99)	_		
3. Lisa Becker (1983-84) 416 4. Megan Skouby (2005-06) 414 5. Lindsey Meder (1998-99) 376 6. Cindy Haugejorde (1976-77) 364 7. Diana Williams (1975-76) 351 8. Tiffany Gooden (1994-95) 349 9. Jennie Lillis (2000-01) 333 10. Robin Anderson (1980-81) 326 11. Whitney Jennings (2014-15) 308 12. Morgan Johnson (2009-10) 297 13. Samantha Logic (2011-12) 292 14. Johanna Solverson (2002-03) 285 Blocks 1. Morgan Johnson (2009-10) 79 2. Tangela Smith (1994-95) 73 3. Megan Skouby (2005-06) 47 4. Jennie Lillis (2000-01) 22 5. Bethany Doolittle (2011-12) 19 6. Toni Foster (1989-90) 18 3-Pointers Made 1. Jaime Printy (2009-10) 82 2. Lindsey Meder (1998-99) 49 3. Whitney Jennings (2014-15) 36 4. Melissa Dixon (2011-12) 35 5. Ally Disterhoft (2013-14) 33 6. Johanna Solverson (2002-03) 30 7. Kamille Wahlin (2008-09) 28 8. Leah Magner (1998-99) 26 Rebounding 1. Krista VandeVenter (2004-05) 252 2. Cindy Haugejorde (1976-77) 237 3. Ally Disterhoft (2011-12) 220 5. Morgan Johnson (2001-11) 222 5. Morgan Johnson (2001-11) 222 6. Jaime Printy (2009-10) 27 6. Jennie Lillis (2000-01) 173 7. Lynn Kennedy (1983-84) 152 Assists 1. Samantha Logic (2011-12) 220 5. Morgan Johnson (2009-10) 99 3. Cara Consuegra (1997-98) 94 4. Whitney Jennings (2014-15) 92 5. Kamille Wahlin (2008-09) 87 6. Kristi Smith (2005-06) 82 7. Necole Tunsil (1990-91) 78 Steals 1. Johanna Solverson (2002-03) 57 8. Leynn Kennedy (1983-84) 55 8. Leynn Kennedy (1983-84) 39 8. Krista VandeVenter (2004-05) 36 8. Krista VandeVenter (2004-05)		Jaime Printy (2009-10)	501
4. Megan Skouby (2005-06) 414 5. Lindsey Meder (1998-99) 376 6. Cindy Haugejorde (1976-77) 364 7. Diana Williams (1975-76) 351 8. Tiffany Gooden (1994-95) 349 9. Jennie Lillis (2000-01) 333 10. Robin Anderson (1980-81) 326 11. Whitney Jennings (2014-15) 308 12. Morgan Johnson (2009-10) 297 13. Samantha Logic (2011-12) 292 14. Johanna Solverson (2002-03) 285 Blocks 1. Morgan Johnson (2009-10) 79 2. Tangela Smith (1994-95) 73 3. Megan Skouby (2005-06) 47 4. Jennie Lillis (2000-01) 22 5. Bethany Doolittle (2011-12) 19 6. Toni Foster (1989-90) 18 3-Pointers Made 1. Jaime Printy (2009-10) 82 2. Lindsey Meder (1998-99) 49 3. Whitney Jennings (2014-15) 36 4. Melissa Dixon (2011-12) 35 5. Ally Disterhoft (2013-14) 33 6. Johanna Solverson (2002-03) 30 7. Kamille Wahlin (2008-09) 28 8. Leah Magner (1998-99) 26 Rebounding 1. Krista VandeVenter (2004-05) 252 2. Cindy Haugejorde (1976-77) 237 3. Ally Disterhoft (2013-14) 229 4. Samantha Logic (2011-12) 220 5. Morgan Johnson (2009-10) 217 6. Jennie Lillis (2000-01) 173 7. Lynn Kennedy (1983-84) 152 Assists 1. Samantha Logic (2011-12) 220 5. Morgan Johnson (2009-10) 99 3. Cara Consuegra (1997-98) 94 4. Whitney Jennings (2014-15) 92 5. Kamille Wahlin (2008-09) 87 6. Krista Sists 1. Johanna Solverson (2001-01) 77 7. Lynn Kennedy (1983-84) 152 Assists 1. Johanna Solverson (2002-03) 57 7. Necole Tunsil (1990-91) 78 Steals 1. Johanna Solverson (2002-03) 57 7. Necole Tunsil (1990-91) 78 Steals 1. Johanna Solverson (2002-03) 57 7. Necole Tunsil (1990-91) 78 Steals 1. Johanna Solverson (2002-03) 57 8. Lennie Lillis (2000-01) 57 8. Johanna Solverson (2002-03) 57 8. Lennie Lillis (2000-01) 53 8.			
5. Lindsey Meder (1998-99) 376 6. Cindy Haugejorde (1976-77) 364 7. Diana Williams (1975-76) 351 8. Tiffany Gooden (1994-95) 349 9. Jennie Lillis (2000-01) 333 10. Robin Anderson (1980-81) 326 11. Whitney Jennings (2014-15) 308 12. Morgan Johnson (2009-10) 297 13. Samantha Logic (2011-12) 292 14. Johanna Solverson (2002-03) 285 Blocks Blocks Blocks Blocks Blocks Blocks Blocks Samantha Logic (2010-10) 79 2. Tangela Smith (1994-95) 73 3. Megan Skouby (2005-06) 47 4. Jennie Lillis (2000-01) 22 5. Bethany Doolittle (2011-12) 19 6. Toni Foster (1989-90) 18 3-Pointers Made 1. Jaime Printy (2009-10) 82 2. Lindsey Meder (1998-99) 49 3. Whitney Jennings (2014-15) 36 4. Melissa Dixon (2011-12) 35 5. Ally Disterhoft (2013-14) 33 6. Johanna Solverson (2002-03) 30 7. Kamille Wahlin (2008-09) 28 8. Leah Magner (1998-99) 26 Rebounding 1. Krista VandeVenter (2004-05) 25 2. Cindy Haugejorde (1976-77) 237 3. Ally Disterhoft (2013-14) 229 4. Samantha Logic (2011-12) 220 5. Morgan Johnson (2009-10) 217 6. Jennie Lillis (2000-01) 173 7. Lynn Kennedy (1983-84) 152 Assists 1. Samantha Logic (2011-12) 220 5. Morgan Johnson (2009-10) 99 3. Cara Consuegra (1997-98) 94 4. Whitney Jennings (2014-15) 92 5. Kamille Wahlin (2008-09) 87 6. Kristi Smith (2008-09) 8		Lisa Becker (1983-84)	416
6. Cindy Haugejorde (1976-77) 364 7. Diana Williams (1975-76) 351 8. Tiffany Gooden (1994-95) 349 9. Jennie Lillis (2000-01) 333 10. Robin Anderson (1980-81) 326 11. Whitney Jennings (2014-15) 308 12. Morgan Johnson (2009-10) 297 13. Samantha Logic (2011-12) 292 14. Johanna Solverson (2002-03) 285 Blocks 1. Morgan Johnson (2009-10) 79 2. Tangela Smith (1994-95) 73 3. Megan Skouby (2005-06) 47 4. Jennie Lillis (2000-01) 22 5. Bethany Doolittle (2011-12) 19 6. Toni Foster (1989-90) 18 3-Pointers Made 1. Jaime Printy (2009-10) 82 2. Lindsey Meder (1998-99) 49 3. Whitney Jennings (2014-15) 36 4. Melissa Dixon (2011-12) 35 5. Ally Disterhoft (2013-14) 33 6. Johanna Solverson (2002-03) 30 7. Kamille Wahlin (2008-09) 28 8. Leah Magner (1998-99) 26 Rebounding 1. Krista VandeVenter (2004-05) 252 2. Cindy Haugejorde (1976-77) 237 3. Ally Disterhoft (2011-12) 220 5. Morgan Johnson (2009-10) 217 6. Jennie Lillis (2000-01) 173 7. Lynn Kennedy (1983-84) 152 Assists 1. Samantha Logic (2011-12) 136 6. Krista Whitney Jennings (2014-15) 92 5. Kamille Wahlin (2008-09) 87 6. Krista Whitney Jennings (2014-15) 92 5. Kamille Wahlin (2009-10) 99 3. Cara Consuegra (1997-98) 94 4. Whitney Jennings (2014-15) 92 5. Kamille Wahlin (2008-09) 87 6. Kristi Smith (2009-01) 78 Steals 1. Johanna Solverson (2002-03) 57 Necole Tunsil (1990-91) 78 Steals 1. Johanna Solverson (2002-03) 57 Necole Tunsil (1990-91) 78		Megan Skouby (2005-06)	414
7. Diana Williams (1975-76) 351 8. Tiffany Gooden (1994-95) 349 9. Jennie Lillis (2000-01) 333 10. Robin Anderson (1980-81) 326 11. Whitney Jennings (2014-15) 308 12. Morgan Johnson (20014-15) 292 14. Johanna Solverson (2002-03) 285 Blocks 1. Morgan Johnson (2009-10) 79 2. Tangela Smith (1994-95) 73 3. Megan Skouby (2005-06) 47 4. Jennie Lillis (2000-01) 22 5. Bethany Doolittle (2011-12) 19 6. Toni Foster (1989-90) 18 3-Pointers Made 1. Jaime Printy (2009-10) 82 2. Lindsey Meder (1998-99) 49 3. Whitney Jennings (2014-15) 36 4. Melissa Dixon (2011-12) 35 5. Ally Disterhoft (2013-14) 33 6. Johanna Solverson (2002-03) 30 7. Kamille Wahlin (2008-09) 28 8. Leah Magner (1998-99) 26 Rebounding 1. Krista VandeVenter (2004-05) 252 2. Cindy Haugejorde (1976-77) 237 3. Ally Disterhoft (2013-14) 229 4. Samantha Logic (2011-12) 220 5. Morgan Johnson (2009-10) 217 6. Jennie Lillis (2000-01) 173 7. Lynn Kennedy (1983-84) 152 Assists 1. Samantha Logic (2011-12) 99 3. Cara Consuegra (1997-98) 94 4. Whitney Jennings (2014-15) 92 5. Kamille Wahlin (2008-09) 87 6. Kristi Smith (2009-10) 99 3. Cara Consuegra (1997-98) 94 4. Whitney Jennings (2014-15) 92 5. Kamille Wahlin (2008-09) 87 7. Necole Tunsil (1990-91) 78 Steals 1. Johanna Solverson (2002-03) 57 2. Lynn Kennedy (1983-84) 39 3. Krista VandeVenter (2004-05) 36 4. Whitney Jennings (2014-15) 35 5. Jennie Lillis (2000-01) 34		Lindsey Meder (1998-99)	376
8. Tiffany Gooden (1994-95) 349 9. Jennie Lillis (2000-01) 333 10. Robin Anderson (1980-81) 326 11. Whitney Jennings (2014-15) 308 12. Morgan Johnson (2009-10) 297 13. Samantha Logic (2011-12) 292 14. Johanna Solverson (2002-03) 285 Blocks 1. Morgan Johnson (2009-10) 79 2. Tangela Smith (1994-95) 73 3. Megan Skouby (2005-06) 47 4. Jennie Lillis (2000-01) 225 5. Bethany Doolittle (2011-12) 19 6. Toni Foster (1989-90) 18 3-Pointers Made 1. Jaime Printy (2009-10) 82 2. Lindsey Meder (1998-99) 49 3. Whitney Jennings (2014-15) 36 4. Melissa Dixon (2011-12) 35 5. Ally Disterhoft (2013-14) 33 6. Johanna Solverson (2002-03) 30 7. Kamille Wahlin (2008-09) 28 8. Leah Magner (1998-99) 26 Rebounding 1. Krista VandeVenter (2004-05) 252 2. Cindy Haugejorde (1976-77) 237 3. Ally Disterhoft (2013-14) 229 4. Samantha Logic (2011-12) 220 5. Morgan Johnson (2009-10) 217 6. Jennie Lillis (2000-01) 173 7. Lynn Kennedy (1983-84) 152 Assists 1. Samantha Logic (2011-12) 29 5. Kamille Wahlin (2008-09) 87 6. Jennie Lillis (2000-01) 99 3. Cara Consuegra (1997-98) 94 4. Whitney Jennings (2014-15) 92 5. Kamille Wahlin (2008-09) 87 6. Kristi Smith (2005-06) 82 7. Necole Tunsil (1990-91) 78 Steals 1. Johanna Solverson (2002-03) 57 2. Lynn Kennedy (1983-84) 39 3. Krista VandeVenter (2004-05) 36 4. Whitney Jennings (2014-15) 35 5. Jennie Lillis (2000-01) 37 5. J		Cindy Haugejorde (1976-77)	364
9. Jennie Lillis (2000-01) 333 10. Robin Anderson (1980-81) 326 11. Whitney Jennings (2014-15) 308 12. Morgan Johnson (2009-10) 297 13. Samantha Logic (2011-12) 292 14. Johanna Solverson (2002-03) 285 Blocks 1. Morgan Johnson (2009-10) 79 2. Tangela Smith (1994-95) 73 3. Megan Skouby (2005-06) 47 4. Jennie Lillis (2000-01) 22 5. Bethany Doolittle (2011-12) 19 6. Toni Foster (1989-90) 18 3-Pointers Made 1. Jaime Printy (2009-10) 82 2. Lindsey Meder (1998-99) 49 3. Whitney Jennings (2014-15) 36 4. Melissa Dixon (2011-12) 35 5. Ally Disterhoft (2013-14) 33 6. Johanna Solverson (2002-03) 30 7. Kamille Wahlin (2008-09) 28 8. Leah Magner (1998-99) 26 Rebounding 1. Krista VandeVenter (2004-05) 252 2. Cindy Haugejorde (1976-77) 237 3. Ally Disterhoft (2013-14) 229 4. Samantha Logic (2011-12) 220 5. Morgan Johnson (2009-10) 217 6. Jennie Lillis (2000-01) 173 7. Lynn Kennedy (1983-84) 152 Assists 1. Samantha Logic (2011-12) 136 2. Jaime Printy (2009-10) 99 3. Cara Consuegra (1997-98) 94 4. Whitney Jennings (2014-15) 92 5. Kamille Wahlin (2008-09) 87 6. Kristi Smith (2005-06) 82 7. Necole Tunsil (1990-91) 78 Steals 1. Johanna Solverson (2002-03) 57 2. Lynn Kennedy (1983-84) 39 3. Krista VandeVenter (2004-05) 36 4. Whitney Jennings (2014-15) 35 5. Jennie Lillis (2000-01) 57 5. Jennie Lillis (2000-01) 78			
10. Robin Anderson (1980-81) 326 11. Whitney Jennings (2014-15) 308 12. Morgan Johnson (2009-10) 297 13. Samantha Logic (2011-12) 292 14. Johanna Solverson (2002-03) 285 Blocks 1. Morgan Johnson (2009-10) 79 2. Tangela Smith (1994-95) 73 3. Megan Skouby (2005-06) 47 4. Jennie Lillis (2000-01) 22 5. Bethany Doolittle (2011-12) 19 6. Toni Foster (1989-90) 18 3-Pointers Made 1. Jaime Printy (2009-10) 82 2. Lindsey Meder (1998-99) 49 3. Whitney Jennings (2014-15) 36 4. Melissa Dixon (2011-12) 35 5. Ally Disterhoft (2013-14) 33 6. Johanna Solverson (2002-03) 30 7. Kamille Wahlin (2008-09) 28 8. Leah Magner (1998-99) 26 Rebounding 1. Krista VandeVenter (2004-05) 252 2. Cindy Haugejorde (1976-77) 237 3. Ally Disterhoft (2013-14) 229 4. Samantha Logic (2011-12) 220 5. Morgan Johnson (2009-10) 217 6. Jennie Lillis (2000-01) 173 7. Lynn Kennedy (1983-84) 152 Assists 1. Samantha Logic (2011-12) 136 2. Jaime Printy (2009-10) 99 3. Cara Consuegra (1997-98) 94 4. Whitney Jennings (2014-15) 92 5. Kamille Wahlin (2008-09) 87 6. Kristi Smith (2005-06) 82 7. Necole Tunsil (1990-91) 78 Steals 1. Johanna Solverson (2002-03) 57 2. Lynn Kennedy (1983-84) 39 3. Krista VandeVenter (2004-05) 36 4. Whitney Jennings (2014-15) 35 5. Jennie Lillis (2000-01) 34			
11. Whitney Jennings (2014-15) 308 12. Morgan Johnson (2009-10) 297 13. Samantha Logic (2011-12) 292 14. Johanna Solverson (2002-03) 285 Blocks 1. Morgan Johnson (2009-10) 79 2. Tangela Smith (1994-95) 73 3. Megan Skouby (2005-06) 47 4. Jennie Lillis (2000-01) 22 5. Bethany Doolittle (2011-12) 19 6. Toni Foster (1989-90) 18 3-Pointers Made 1. Jaime Printy (2009-10) 82 2. Lindsey Meder (1998-99) 49 3. Whitney Jennings (2014-15) 36 4. Melissa Dixon (2011-12) 35 5. Ally Disterhoft (2013-14) 33 6. Johanna Solverson (2002-03) 30 7. Kamille Wahlin (2008-09) 28 8. Leah Magner (1998-99) 26 Rebounding 1. Krista VandeVenter (2004-05) 252 2. Cindy H		Jennie Lillis (2000-01)	333
12. Morgan Johnson (2009-10) 297 13. Samantha Logic (2011-12) 292 14. Johanna Solverson (2002-03) 285 Blocks 1. Morgan Johnson (2009-10) 79 2. Tangela Smith (1994-95) 73 3. Megan Skouby (2005-06) 47 4. Jennie Lillis (2000-01) 22 5. Bethany Doolittle (2011-12) 19 6. Toni Foster (1989-90) 18 3-Pointers Made 1. Jaime Printy (2009-10) 82 2. Lindsey Meder (1998-99) 49 3. Whitney Jennings (2014-15) 36 4. Melissa Dixon (2011-12) 35 5. Ally Disterhoft (2013-14) 33 6. Johanna Solverson (2002-03) 30 7. Kamille Wahlin (2008-09) 28 8. Leah Magner (1998-99) 26 Rebounding 1. Krista VandeVenter (2004-05) 252 2. Cindy Haugejorde (1976-77) 237 3. Ally Disterhoft (2013-14) 229 4. Samantha Logic (2011-12) 220 5. Morgan Johnson (2009-10) 217 6. Jennie Lillis (2000-01) 173 7. Lynn Kennedy (1983-84) 152 Assists 1. Samantha Logic (2011-12) 136 2. Jaime Printy (2009-10) 99 3. Cara Consuegra (1997-98) 94 4. Whitney Jennings (2014-15) 92 5. Kamille Wahlin (2008-09) 87 6. Kristi Smith (2005-06) 82 7. Necole Tunsil (1990-91) 78 Steals 1. Johanna Solverson (2002-03) 57 2. Lynn Kennedy (1983-84) 39 3. Krista VandeVenter (2004-05) 36 4. Whitney Jennings (2014-15) 35 5. Jennie Lillis (2000-01) 34		Robin Anderson (1980-81)	326
13. Samantha Logic (2011-12) 292 14. Johanna Solverson (2002-03) 285 Blocks 1. Morgan Johnson (2009-10) 79 2. Tangela Smith (1994-95) 73 3. Megan Skouby (2005-06) 47 4. Jennie Lillis (2000-01) 22 5. Bethany Doolittle (2011-12) 19 6. Toni Foster (1989-90) 18 3-Pointers Made 1. Jaime Printy (2009-10) 82 2. Lindsey Meder (1998-99) 49 3. Whitney Jennings (2014-15) 36 4. Melissa Dixon (2011-12) 35 5. Ally Disterhoft (2013-14) 33 6. Johanna Solverson (2002-03) 30 7. Kamille Wahlin (2008-09) 28 8. Leah Magner (1998-99) 26 Rebounding 1. Krista VandeVenter (2004-05) 252 2. Cindy Haugejorde (1976-77) 237 3. Ally Disterhoft (2013-14) 229 4. Samantha			
14. Johanna Solverson (2002-03) 285		Morgan Johnson (2009-10)	297
Section		Samantha Logic (2011-12)	292
1. Morgan Johnson (2009-10) 79 2. Tangela Smith (1994-95) 73 3. Megan Skouby (2005-06) 47 4. Jennie Lillis (2000-01) 22 5. Bethany Doolittle (2011-12) 19 6. Toni Foster (1989-90) 18 3-Pointers Made 1. Jaime Printy (2009-10) 82 2. Lindsey Meder (1998-99) 49 3. Whitney Jennings (2014-15) 36 4. Melissa Dixon (2011-12) 35 5. Ally Disterhoft (2013-14) 33 6. Johanna Solverson (2002-03) 30 7. Kamille Wahlin (2008-09) 28 8. Leah Magner (1998-99) 26 Rebounding 1. Krista VandeVenter (2004-05) 252 2. Cindy Haugejorde (1976-77) 237 3. Ally Disterhoft (2013-14) 229 4. Samantha Logic (2011-12) 220 5. Morgan Johnson (2009-10) 217 6. Jennie Lillis (2000-01) 173	14.	Johanna Solverson (2002-03)	285
2. Tangela Smith (1994-95)			
2. Tangela Smith (1994-95)		Morgan Johnson (2009-10)	79
4. Jennie Lillis (2000-01) 22 5. Bethany Doolittle (2011-12) 19 6. Toni Foster (1989-90) 18 3-Pointers Made 1. Jaime Printy (2009-10) 82 2. Lindsey Meder (1998-99) 49 3. Whitney Jennings (2014-15) 36 4. Melissa Dixon (2011-12) 35 5. Ally Disterhoft (2013-14) 33 6. Johanna Solverson (2002-03) 30 7. Kamille Wahlin (2008-09) 28 8. Leah Magner (1998-99) 26 Rebounding 1. Krista VandeVenter (2004-05) 252 2. Cindy Haugejorde (1976-77) 237 3. Ally Disterhoft (2013-14) 229 4. Samantha Logic (2011-12) 220 5. Morgan Johnson (2009-10) 217 6. Jennie Lillis (2000-01) 173 7. Lynn Kennedy (1983-84) 152 Assists 1. Samantha Logic (2011-12) 136 2. Jaime Printy (2009-10) 99 3. Cara Consuegra (1997-98) 94 4. Whitney Jennings (2014-15) 92 5. Kamille Wahlin (2008-09) 87 6. Kristi Smith (2005-06) 82 7. Necole Tunsil (1990-91) 78 Steals 1. Johanna Solverson (2002-03) 57 2. Lynn Kennedy (1983-84) 39 3. Krista VandeVenter (2004-05) 36 4. Whitney Jennings (2014-15) 35 5. Jennie Lillis (2000-01) 34		Tangela Smith (1994-95)	73
5. Bethany Doolittle (2011-12) 19 6. Toni Foster (1989-90) 18 3-Pointers Made 1. Jaime Printy (2009-10) 82 2. Lindsey Meder (1998-99) 49 3. Whitney Jennings (2014-15) 36 4. Melissa Dixon (2011-12) 35 5. Ally Disterhoft (2013-14) 33 6. Johanna Solverson (2002-03) 30 7. Kamille Wahlin (2008-09) 28 8. Leah Magner (1998-99) 26 Rebounding 1 Krista VandeVenter (2004-05) 252 2. Cindy Haugejorde (1976-77) 237 3. Ally Disterhoft (2013-14) 229 4. Samantha Logic (2011-12) 220 5. Morgan Johnson (2009-10) 217 6. Jennie Lillis (2000-01) 173 7. Lynn Kennedy (1983-84) 152 Assists 1. Samantha Logic (2011-12) 136 2. Jaime Printy (2009-10) 99 3. Cara Consuegra (1997-98) 94	3.		
6. Toni Foster (1989-90) 18 3-Pointers Made 1. Jaime Printy (2009-10) 82 2. Lindsey Meder (1998-99) 49 3. Whitney Jennings (2014-15) 36 4. Melissa Dixon (2011-12) 35 5. Ally Disterhoft (2013-14) 33 6. Johanna Solverson (2002-03) 30 7. Kamille Wahlin (2008-09) 28 8. Leah Magner (1998-99) 26 Rebounding 1. Krista VandeVenter (2004-05) 252 2. Cindy Haugejorde (1976-77) 237 3. Ally Disterhoft (2013-14) 229 4. Samantha Logic (2011-12) 220 5. Morgan Johnson (2009-10) 217 6. Jennie Lillis (2000-01) 173 7. Lynn Kennedy (1983-84) 152 Assists 1. Samantha Logic (2011-12) 136 2. Jaime Printy (2009-10) 99 3. Cara Consuegra (1997-98) 94 4. Whitney Jenni		Jennie Lillis (2000-01)	22
3-Pointers Made 1. Jaime Printy (2009-10) 82 2. Lindsey Meder (1998-99) 49 3. Whitney Jennings (2014-15) 36 4. Melissa Dixon (2011-12) 35 5. Ally Disterhoft (2013-14) 33 6. Johanna Solverson (2002-03) 30 7. Kamille Wahlin (2008-09) 28 8. Leah Magner (1998-99) 26 Rebounding 1. Krista VandeVenter (2004-05) 252 2. Cindy Haugejorde (1976-77) 237 3. Ally Disterhoft (2013-14) 229 4. Samantha Logic (2011-12) 220 5. Morgan Johnson (2009-10) 217 6. Jennie Lillis (2000-01) 173 7. Lynn Kennedy (1983-84) 152 Assists 1. Samantha Logic (2011-12) 136 2. Jaime Printy (2009-10) 99 3. Cara Consuegra (1997-98) 94 4. Whitney Jennings (2014-15) 92 5. Kamille Wahlin (2008-09) 87 6. Kristi Smith (2005-06) 82 7. Necole Tunsil (1990-91) 78 Steals 1. Johanna Solverson (2002-03) <td>5.</td> <td>Bethany Doolittle (2011-12)</td> <td> 19</td>	5.	Bethany Doolittle (2011-12)	19
1. Jaime Printy (2009-10) 82 2. Lindsey Meder (1998-99) 49 3. Whitney Jennings (2014-15) 36 4. Melissa Dixon (2011-12) 35 5. Ally Disterhoft (2013-14) 33 6. Johanna Solverson (2002-03) 30 7. Kamille Wahlin (2008-09) 28 8. Leah Magner (1998-99) 26 Rebounding 1. Krista VandeVenter (2004-05) 252 2. Cindy Haugejorde (1976-77) 237 3. Ally Disterhoft (2013-14) 229 4. Samantha Logic (2011-12) 220 5. Morgan Johnson (2009-10) 217 6. Jennie Lillis (2000-01) 173 7. Lynn Kennedy (1983-84) 152 Assists 1. Samantha Logic (2011-12) 136 2. Jaime Printy (2009-10) 99 3. Cara Consuegra (1997-98) 94 4. Whitney Jennings (2014-15) 92 5. Kamille Wahlin (2008-09) 87	6.	Toni Foster (1989-90)	18
2. Lindsey Meder (1998-99) 49 3. Whitney Jennings (2014-15) 36 4. Melissa Dixon (2011-12) 35 5. Ally Disterhoft (2013-14) 33 6. Johanna Solverson (2002-03) 30 7. Kamille Wahlin (2008-09) 28 8. Leah Magner (1998-99) 26 Rebounding 1. Krista VandeVenter (2004-05) 252 2. Cindy Haugejorde (1976-77) 237 3. Ally Disterhoft (2013-14) 229 4. Samantha Logic (2011-12) 220 5. Morgan Johnson (2009-10) 217 6. Jennie Lillis (2000-01) 173 7. Lynn Kennedy (1983-84) 152 Assists 1. Samantha Logic (2011-12) 136 2. Jaime Printy (2009-10) 99 3. Cara Consuegra (1997-98) 94 4. Whitney Jennings (2014-15) 92 5. Kamille Wahlin (2008-09) 87 6. Kristi Smith (2005-06) 82	3-Point	ters Made	
2. Lindsey Meder (1998-99) 49 3. Whitney Jennings (2014-15) 36 4. Melissa Dixon (2011-12) 35 5. Ally Disterhoft (2013-14) 33 6. Johanna Solverson (2002-03) 30 7. Kamille Wahlin (2008-09) 28 8. Leah Magner (1998-99) 26 Rebounding 1. Krista VandeVenter (2004-05) 252 2. Cindy Haugejorde (1976-77) 237 3. Ally Disterhoft (2013-14) 229 4. Samantha Logic (2011-12) 220 5. Morgan Johnson (2009-10) 217 6. Jennie Lillis (2000-01) 173 7. Lynn Kennedy (1983-84) 152 Assists 1. Samantha Logic (2011-12) 136 2. Jaime Printy (2009-10) 99 3. Cara Consuegra (1997-98) 94 4. Whitney Jennings (2014-15) 92 5. Kamille Wahlin (2008-09) 87 6. Kristi Smith (2005-06) 82	1.	Jaime Printy (2009-10)	82
3. Whitney Jennings (2014-15) 36 4. Melissa Dixon (2011-12) 35 5. Ally Disterhoft (2013-14) 33 6. Johanna Solverson (2002-03) 30 7. Kamille Wahlin (2008-09) 28 8. Leah Magner (1998-99) 26 Rebounding 1. Krista VandeVenter (2004-05) 252 2. Cindy Haugejorde (1976-77) 237 3. Ally Disterhoft (2013-14) 229 4. Samantha Logic (2011-12) 220 5. Morgan Johnson (2009-10) 217 6. Jennie Lillis (2000-01) 173 7. Lynn Kennedy (1983-84) 152 Assists 1. Samantha Logic (2011-12) 136 2. Jaime Printy (2009-10) 99 3. Cara Consuegra (1997-98) 94 4. Whitney Jennings (2014-15) 92 5. Kamille Wahlin (2008-09) 87 6. Kristi Smith (2005-06) 82 7. Necole Tunsil (1990-91) 78	2.		
4. Melissa Dixon (2011-12) 35 5. Ally Disterhoft (2013-14) 33 6. Johanna Solverson (2002-03) 30 7. Kamille Wahlin (2008-09) 28 8. Leah Magner (1998-99) 26 Rebounding 1. Krista VandeVenter (2004-05) 252 2. Cindy Haugejorde (1976-77) 237 3. Ally Disterhoft (2013-14) 229 4. Samantha Logic (2011-12) 220 5. Morgan Johnson (2009-10) 217 6. Jennie Lillis (2000-01) 173 7. Lynn Kennedy (1983-84) 152 Assists 1. Samantha Logic (2011-12) 136 2. Jaime Printy (2009-10) 99 3. Cara Consuegra (1997-98) 94 4. Whitney Jennings (2014-15) 92 5. Kamille Wahlin (2008-09) 87 6. Kristi Smith (2005-06) 82 7. Necole Tunsil (1990-91) 78 Steals 1. Johanna Solverson (3.	Whitney Jennings (2014-15)	36
6. Johanna Solverson (2002-03) 30 7. Kamille Wahlin (2008-09) 28 8. Leah Magner (1998-99) 26 Rebounding 1. Krista VandeVenter (2004-05) 252 2. Cindy Haugejorde (1976-77) 237 3. Ally Disterhoft (2013-14) 229 4. Samantha Logic (2011-12) 220 5. Morgan Johnson (2009-10) 217 6. Jennie Lillis (2000-01) 173 7. Lynn Kennedy (1983-84) 152 Assists 1. Samantha Logic (2011-12) 136 2. Jaime Printy (2009-10) 99 3. Cara Consuegra (1997-98) 94 4. Whitney Jennings (2014-15) 92 5. Kamille Wahlin (2008-09) 87 6. Kristi Smith (2005-06) 82 7. Necole Tunsil (1990-91) 78 Steals 1. Johanna Solverson (2002-03) 57 2. Lynn Kennedy (1983-84) 39 3. Krista VandeVenter	4.	Melissa Dixon (2011-12)	35
6. Johanna Solverson (2002-03) 30 7. Kamille Wahlin (2008-09) 28 8. Leah Magner (1998-99) 26 Rebounding 1. Krista VandeVenter (2004-05) 252 2. Cindy Haugejorde (1976-77) 237 3. Ally Disterhoft (2013-14) 229 4. Samantha Logic (2011-12) 220 5. Morgan Johnson (2009-10) 217 6. Jennie Lillis (2000-01) 173 7. Lynn Kennedy (1983-84) 152 Assists 1. Samantha Logic (2011-12) 136 2. Jaime Printy (2009-10) 99 3. Cara Consuegra (1997-98) 94 4. Whitney Jennings (2014-15) 92 5. Kamille Wahlin (2008-09) 87 6. Kristi Smith (2005-06) 82 7. Necole Tunsil (1990-91) 78 Steals 1. Johanna Solverson (2002-03) 57 2. Lynn Kennedy (1983-84) 39 3. Krista VandeVenter	5.	Ally Disterhoft (2013-14)	33
7. Kamille Wahlin (2008-09) 28 8. Leah Magner (1998-99) 26 **Rebounding** 1. Krista VandeVenter (2004-05) 252 2. Cindy Haugejorde (1976-77) 237 3. Ally Disterhoft (2013-14) 229 4. Samantha Logic (2011-12) 220 5. Morgan Johnson (2009-10) 217 6. Jennie Lillis (2000-01) 173 7. Lynn Kennedy (1983-84) 152 **Assists** 1. Samantha Logic (2011-12) 136 2. Jaime Printy (2009-10) 99 3. Cara Consuegra (1997-98) 94 4. Whitney Jennings (2014-15) 92 5. Kamille Wahlin (2008-09) 87 6. Kristi Smith (2005-06) 82 7. Necole Tunsil (1990-91) 78 **Steals** 1. Johanna Solverson (2002-03) 57 2. Lynn Kennedy (1983-84) 39 3. Krista VandeVenter (2004-05) 36 4. Whitney Jennings (2014-15) 35 5. Jennie Lillis (2000-01) 34	6.	Johanna Solverson (2002-03)	30
8. Leah Magner (1998-99) 26 Rebounding 1. Krista VandeVenter (2004-05) 252 2. Cindy Haugejorde (1976-77) 237 3. Ally Disterhoft (2013-14) 229 4. Samantha Logic (2011-12) 220 5. Morgan Johnson (2009-10) 217 6. Jennie Lillis (2000-01) 173 7. Lynn Kennedy (1983-84) 152 Assists 1. Samantha Logic (2011-12) 136 2. Jaime Printy (2009-10) 99 3. Cara Consuegra (1997-98) 94 4. Whitney Jennings (2014-15) 92 5. Kamille Wahlin (2008-09) 87 6. Kristi Smith (2005-06) 82 7. Necole Tunsil (1990-91) 78 Steals 1. Johanna Solverson (2002-03) 57 2. Lynn Kennedy (1983-84) 39 3. Krista VandeVenter (2004-05) 36 4. Whitney Jennings (2014-15) 35 5. Jennie Lillis (7.		
1. Krista VandeVenter (2004-05) 252 2. Cindy Haugejorde (1976-77) 237 3. Ally Disterhoft (2013-14) 229 4. Samantha Logic (2011-12) 220 5. Morgan Johnson (2009-10) 217 6. Jennie Lillis (2000-01) 173 7. Lynn Kennedy (1983-84) 152 Assists 1. Samantha Logic (2011-12) 136 2. Jaime Printy (2009-10) 99 3. Cara Consuegra (1997-98) 94 4. Whitney Jennings (2014-15) 92 5. Kamille Wahlin (2008-09) 87 6. Kristi Smith (2005-06) 82 7. Necole Tunsil (1990-91) 78 Steals 1. Johanna Solverson (2002-03) 57 2. Lynn Kennedy (1983-84) 39 3. Krista VandeVenter (2004-05) 36 4. Whitney Jennings (2014-15) 35 5. Jennie Lillis (2000-01) 34	8.		
1. Krista VandeVenter (2004-05) 252 2. Cindy Haugejorde (1976-77) 237 3. Ally Disterhoft (2013-14) 229 4. Samantha Logic (2011-12) 220 5. Morgan Johnson (2009-10) 217 6. Jennie Lillis (2000-01) 173 7. Lynn Kennedy (1983-84) 152 Assists 1. Samantha Logic (2011-12) 136 2. Jaime Printy (2009-10) 99 3. Cara Consuegra (1997-98) 94 4. Whitney Jennings (2014-15) 92 5. Kamille Wahlin (2008-09) 87 6. Kristi Smith (2005-06) 82 7. Necole Tunsil (1990-91) 78 Steals 1. Johanna Solverson (2002-03) 57 2. Lynn Kennedy (1983-84) 39 3. Krista VandeVenter (2004-05) 36 4. Whitney Jennings (2014-15) 35 5. Jennie Lillis (2000-01) 34	Reboui	nding	
2. Cindy Haugejorde (1976-77) 237 3. Ally Disterhoft (2013-14) 229 4. Samantha Logic (2011-12) 220 5. Morgan Johnson (2009-10) 217 6. Jennie Lillis (2000-01) 173 7. Lynn Kennedy (1983-84) 152 Assists 1. Samantha Logic (2011-12) 136 2. Jaime Printy (2009-10) 99 3. Cara Consuegra (1997-98) 94 4. Whitney Jennings (2014-15) 92 5. Kamille Wahlin (2008-09) 87 6. Kristi Smith (2005-06) 82 7. Necole Tunsil (1990-91) 78 Steals 1. Johanna Solverson (2002-03) 57 2. Lynn Kennedy (1983-84) 39 3. Krista VandeVenter (2004-05) 36 4. Whitney Jennings (2014-15) 35 5. Jennie Lillis (2000-01) 34			252
3. Ally Disterhoft (2013-14) 229 4. Samantha Logic (2011-12) 220 5. Morgan Johnson (2009-10) 217 6. Jennie Lillis (2000-01) 173 7. Lynn Kennedy (1983-84) 152 Assists 1. Samantha Logic (2011-12) 136 2. Jaime Printy (2009-10) 99 3. Cara Consuegra (1997-98) 94 4. Whitney Jennings (2014-15) 92 5. Kamille Wahlin (2008-09) 87 6. Kristi Smith (2005-06) 82 7. Necole Tunsil (1990-91) 78 Steals 1. Johanna Solverson (2002-03) 57 2. Lynn Kennedy (1983-84) 39 3. Krista VandeVenter (2004-05) 36 4. Whitney Jennings (2014-15) 35 5. Jennie Lillis (2000-01) 34	2.		
4. Samantha Logic (2011-12) 220 5. Morgan Johnson (2009-10) 217 6. Jennie Lillis (2000-01) 173 7. Lynn Kennedy (1983-84) 152 Assists 1. Samantha Logic (2011-12) 136 2. Jaime Printy (2009-10) 99 3. Cara Consuegra (1997-98) 94 4. Whitney Jennings (2014-15) 92 5. Kamille Wahlin (2008-09) 87 6. Kristi Smith (2005-06) 82 7. Necole Tunsil (1990-91) 78 Steals 1. Johanna Solverson (2002-03) 57 2. Lynn Kennedy (1983-84) 39 3. Krista VandeVenter (2004-05) 36 4. Whitney Jennings (2014-15) 35 5. Jennie Lillis (2000-01) 34		Ally Disterhoft (2013-14)	229
5. Morgan Johnson (2009-10) 217 6. Jennie Lillis (2000-01) 173 7. Lynn Kennedy (1983-84) 152 Assists 1. Samantha Logic (2011-12) 136 2. Jaime Printy (2009-10) 99 3. Cara Consuegra (1997-98) 94 4. Whitney Jennings (2014-15) 92 5. Kamille Wahlin (2008-09) 87 6. Kristi Smith (2005-06) 82 7. Necole Tunsil (1990-91) 78 Steals 1. Johanna Solverson (2002-03) 57 2. Lynn Kennedy (1983-84) 39 3. Krista VandeVenter (2004-05) 36 4. Whitney Jennings (2014-15) 35 5. Jennie Lillis (2000-01) 34			
6. Jennie Lillis (2000-01) 173 7. Lynn Kennedy (1983-84) 152 Assists 1. Samantha Logic (2011-12) 136 2. Jaime Printy (2009-10) 99 3. Cara Consuegra (1997-98) 94 4. Whitney Jennings (2014-15) 92 5. Kamille Wahlin (2008-09) 87 6. Kristi Smith (2005-06) 82 7. Necole Tunsil (1990-91) 78 Steals 1. Johanna Solverson (2002-03) 57 2. Lynn Kennedy (1983-84) 39 3. Krista VandeVenter (2004-05) 36 4. Whitney Jennings (2014-15) 35 5. Jennie Lillis (2000-01) 34		Morgan Johnson (2009-10)	
7. Lynn Kennedy (1983-84) 152 Assists 1. Samantha Logic (2011-12) 136 2. Jaime Printy (2009-10) 99 3. Cara Consuegra (1997-98) 94 4. Whitney Jennings (2014-15) 92 5. Kamille Wahlin (2008-09) 87 6. Kristi Smith (2005-06) 82 7. Necole Tunsil (1990-91) 78 Steals 1. Johanna Solverson (2002-03) 57 2. Lynn Kennedy (1983-84) 39 3. Krista VandeVenter (2004-05) 36 4. Whitney Jennings (2014-15) 35 5. Jennie Lillis (2000-01) 34			
1. Samantha Logic (2011-12) 136 2. Jaime Printy (2009-10) 99 3. Cara Consuegra (1997-98) 94 4. Whitney Jennings (2014-15) 92 5. Kamille Wahlin (2008-09) 87 6. Kristi Smith (2005-06) 82 7. Necole Tunsil (1990-91) 78 Steals 1. Johanna Solverson (2002-03) 57 2. Lynn Kennedy (1983-84) 39 3. Krista VandeVenter (2004-05) 36 4. Whitney Jennings (2014-15) 35 5. Jennie Lillis (2000-01) 34		Lynn Kennedy (1983-84)	152
1. Samantha Logic (2011-12) 136 2. Jaime Printy (2009-10) 99 3. Cara Consuegra (1997-98) 94 4. Whitney Jennings (2014-15) 92 5. Kamille Wahlin (2008-09) 87 6. Kristi Smith (2005-06) 82 7. Necole Tunsil (1990-91) 78 Steals 1. Johanna Solverson (2002-03) 57 2. Lynn Kennedy (1983-84) 39 3. Krista VandeVenter (2004-05) 36 4. Whitney Jennings (2014-15) 35 5. Jennie Lillis (2000-01) 34	Δccictc		
2. Jaime Printy (2009-10) 99 3. Cara Consuegra (1997-98) 94 4. Whitney Jennings (2014-15) 92 5. Kamille Wahlin (2008-09) 87 6. Kristi Smith (2005-06) 82 7. Necole Tunsil (1990-91) 78 Steals 1. Johanna Solverson (2002-03) 57 2. Lynn Kennedy (1983-84) 39 3. Krista VandeVenter (2004-05) 36 4. Whitney Jennings (2014-15) 35 5. Jennie Lillis (2000-01) 34		Samantha Logic (2011-12)	136
3. Cara Consuegra (1997-98) 94 4. Whitney Jennings (2014-15) 92 5. Kamille Wahlin (2008-09) 87 6. Kristi Smith (2005-06) 82 7. Necole Tunsil (1990-91) 78 Steals 1. Johanna Solverson (2002-03) 57 2. Lynn Kennedy (1983-84) 39 3. Krista VandeVenter (2004-05) 36 4. Whitney Jennings (2014-15) 35 5. Jennie Lillis (2000-01) 34		Jaime Printy (2009-10)	99
4. Whitney Jennings (2014-15) 92 5. Kamille Wahlin (2008-09) 87 6. Kristi Smith (2005-06) 82 7. Necole Tunsil (1990-91) 78 Steals 1. Johanna Solverson (2002-03) 57 2. Lynn Kennedy (1983-84) 39 3. Krista VandeVenter (2004-05) 36 4. Whitney Jennings (2014-15) 35 5. Jennie Lillis (2000-01) 34		Cara Consugara (1997-98)	94
5. Kamille Wahlin (2008-09) 87 6. Kristi Smith (2005-06) 82 7. Necole Tunsil (1990-91) 78 Steals 1. Johanna Solverson (2002-03) 57 2. Lynn Kennedy (1983-84) 39 3. Krista VandeVenter (2004-05) 36 4. Whitney Jennings (2014-15) 35 5. Jennie Lillis (2000-01) 34		Whitney Jennings (2014-15)	
6. Kristi Smith (2005-06) 82 7. Necole Tunsil (1990-91) 78 Steals 1. Johanna Solverson (2002-03) 57 2. Lynn Kennedy (1983-84) 39 3. Krista VandeVenter (2004-05) 36 4. Whitney Jennings (2014-15) 35 5. Jennie Lillis (2000-01) 34		Kamillo Wahlin (2008-00)	97
7. Necole Tunsil (1990-91) 78 Steals 1. Johanna Solverson (2002-03) 57 2. Lynn Kennedy (1983-84) 39 3. Krista VandeVenter (2004-05) 36 4. Whitney Jennings (2014-15) 35 5. Jennie Lillis (2000-01) 34			
1. Johanna Solverson (2002-03) 57 2. Lynn Kennedy (1983-84) 39 3. Krista VandeVenter (2004-05) 36 4. Whitney Jennings (2014-15) 35 5. Jennie Lillis (2000-01) 34			
1. Johanna Solverson (2002-03) 57 2. Lynn Kennedy (1983-84) 39 3. Krista VandeVenter (2004-05) 36 4. Whitney Jennings (2014-15) 35 5. Jennie Lillis (2000-01) 34	Stoals		
2. Lynn Kennedy (1983-84)		Johanna Solverson (2002-03)	57
3. Krista VandeVenter (2004-05) 36 4. Whitney Jennings (2014-15) 35 5. Jennie Lillis (2000-01) 34		Junn Kannady (1002-04)	رر مر
4. Whitney Jennings (2014-15) 35 5. Jennie Lillis (2000-01) 34		Krista Vando Vantor (2004 05)	39
5. Jennie Lillis (2000-01)34			
ס. ואפרטופ ועוואוו (ואס-ארן) 33		Nocala Tupcil (1000-01)	54
	0.	ואפנטופ ועוואוו (דאשט-אדו)	33

Scoring		
1.	Kristi Faulkner (2002-03)	539
2.	Jaime Printy (2010-11)	
3.	Lindsey Meder (1999-00)	516
4.	Ally Disterhoft (2014-15)	
5.	Cindy Haugejorde (1977-78)	
6.	Tiffany Gooden (1995-96)	
7.	Toni Foster (1990-91)	
8.	Kamille Wahlin (2009-10)	
9.	Jennie Lillis (2001-02)	
10.	Franthea Price (1987-88)	
11.	Tangela Smith (1995-96)	422
Blocks		
1.	Morgan Johnson (2010-11)	
2.	Tangela Smith (1996-97)	69
3.	Bethany Doolittle (2012-13	
4.	Toni Foster (1990-91)	40
5.	Megan Skouby (2006-07)	37
6.	JoAnn Hamlin (2007-08)	23
3-Pointe	ers Made	
1.	Kamille Wahlin (2009-10)	84
2.	Melissa Dixon (2012-13	78
3.	Jaime Printy (2010-11)	70
4.	Wendy Ausdemore (2006-07)	62
5.	Lindsey Meder (1999-00)	60
6.	Kelly Krei (2009-10)	55
	•	33
Rebound	dina	33
Rebound		
1.	Cindy Haugejorde (1977-78)	300
1. 2.	Cindy Haugejorde (1977-78) Kachine Alexander (2008-09)	300 282
1.	Cindy Haugejorde (1977-78) Kachine Alexander (2008-09) Lisa Long (1984-85)	300 282 267
1. 2. 3. 4.	Cindy Haugejorde (1977-78) Kachine Alexander (2008-09) Lisa Long (1984-85) Toni Foster (1990-91)	300 282 267 247
1. 2. 3.	Cindy Haugejorde (1977-78) Kachine Alexander (2008-09) Lisa Long (1984-85)	300 282 267 247
1. 2. 3. 4. 5.	Cindy Haugejorde (1977-78) Kachine Alexander (2008-09) Lisa Long (1984-85) Toni Foster (1990-91) Krista VandeVenter (2005-06)	300 282 267 247 237
1. 2. 3. 4. 5. Assists 1.	Cindy Haugejorde (1977-78) Kachine Alexander (2008-09) Lisa Long (1984-85) Toni Foster (1990-91) Krista VandeVenter (2005-06) Samantha Logic (2012-13)	300 282 267 247 237
1. 2. 3. 4. 5.	Cindy Haugejorde (1977-78) Kachine Alexander (2008-09) Lisa Long (1984-85) Toni Foster (1990-91) Krista VandeVenter (2005-06) Samantha Logic (2012-13) Cara Consuegra (1998-99)	300 282 267 247 237 217 153
1. 2. 3. 4. 5. Assists 1. 2.	Cindy Haugejorde (1977-78) Kachine Alexander (2008-09) Lisa Long (1984-85) Toni Foster (1990-91) Krista VandeVenter (2005-06) Samantha Logic (2012-13) Cara Consuegra (1998-99) April Calhoun (2002-03)	300 282 267 247 237 217 153 153
1. 2. 3. 4. 5. Assists 1.	Cindy Haugejorde (1977-78) Kachine Alexander (2008-09) Lisa Long (1984-85) Toni Foster (1990-91) Krista VandeVenter (2005-06) Samantha Logic (2012-13) Cara Consuegra (1998-99) April Calhoun (2002-03) Kachine Alexander (2008-09)	300 282 267 247 237 217 153 153 153
1. 2. 3. 4. 5. Assists 1. 2.	Cindy Haugejorde (1977-78) Kachine Alexander (2008-09) Lisa Long (1984-85) Toni Foster (1990-91) Krista VandeVenter (2005-06) Samantha Logic (2012-13) Cara Consuegra (1998-99) April Calhoun (2002-03) Kachine Alexander (2008-09) Kristi Smith (2006-07)	300 282 267 247 237 217 153 153 121 121
1. 2. 3. 4. 5. Assists 1. 2.	Cindy Haugejorde (1977-78) Kachine Alexander (2008-09) Lisa Long (1984-85) Toni Foster (1990-91) Krista VandeVenter (2005-06) Samantha Logic (2012-13) Cara Consuegra (1998-99) April Calhoun (2002-03) Kachine Alexander (2008-09)	300 282 267 247 237 217 153 153 153 121
1. 2. 3. 4. 5. Assists 1. 2.	Cindy Haugejorde (1977-78) Kachine Alexander (2008-09) Lisa Long (1984-85) Toni Foster (1990-91) Krista VandeVenter (2005-06) Samantha Logic (2012-13) Cara Consuegra (1998-99) April Calhoun (2002-03) Kachine Alexander (2008-09) Kristi Smith (2006-07) Steph Schueler (1988-89)	300 282 267 247 237 217 153 153 121 121 105
1. 2. 3. 4. 5. Assists 1. 2. 4. 6. Steals 1.	Cindy Haugejorde (1977-78) Kachine Alexander (2008-09) Lisa Long (1984-85) Toni Foster (1990-91) Krista VandeVenter (2005-06) Samantha Logic (2012-13) Cara Consuegra (1998-99) April Calhoun (2002-03) Kachine Alexander (2008-09) Kristi Smith (2006-07) Steph Schueler (1988-89) Samantha Logic (2012-13)	300 282 267 247 237 153 153 121 105
1. 2. 3. 4. 5. Assists 1. 2. 4. 6. Steals 1. 2.	Cindy Haugejorde (1977-78) Kachine Alexander (2008-09) Lisa Long (1984-85) Toni Foster (1990-91) Krista VandeVenter (2005-06) Samantha Logic (2012-13) Cara Consuegra (1998-99) April Calhoun (2002-03) Kachine Alexander (2008-09) Kristi Smith (2006-07) Steph Schueler (1988-89) Samantha Logic (2012-13) Krista VandeVenter (2005-06)	3002822672372171531531211056261
1. 2. 3. 4. 5. Assists 1. 2. 4. 6. Steals 1. 2. 3.	Cindy Haugejorde (1977-78) Kachine Alexander (2008-09) Lisa Long (1984-85) Toni Foster (1990-91) Krista VandeVenter (2005-06) Samantha Logic (2012-13) Cara Consuegra (1998-99) April Calhoun (2002-03) Kachine Alexander (2008-09) Kristi Smith (2006-07) Steph Schueler (1988-89) Samantha Logic (2012-13) Krista VandeVenter (2005-06) Toni Foster (1990-91)	300 282 267 247 237 217 153 153 153 121 121 105
1. 2. 3. 4. 5. Assists 1. 2. 4. 6. Steals 1. 2. 3. 4.	Cindy Haugejorde (1977-78) Kachine Alexander (2008-09) Lisa Long (1984-85) Toni Foster (1990-91) Krista VandeVenter (2005-06) Samantha Logic (2012-13) Cara Consuegra (1998-99) April Calhoun (2002-03) Kachine Alexander (2008-09) Kristi Smith (2006-07) Steph Schueler (1988-89) Samantha Logic (2012-13) Krista VandeVenter (2005-06) Toni Foster (1990-91) Karen Clayton (1993-94)	300 282 267 247 237 217 153 153 121 121 105 62 61 56 55
1. 2. 3. 4. 5. Assists 1. 2. 4. 6. Steals 1. 2. 3.	Cindy Haugejorde (1977-78) Kachine Alexander (2008-09) Lisa Long (1984-85) Toni Foster (1990-91) Krista VandeVenter (2005-06) Samantha Logic (2012-13) Cara Consuegra (1998-99) April Calhoun (2002-03) Kachine Alexander (2008-09) Kristi Smith (2006-07) Steph Schueler (1988-89) Samantha Logic (2012-13) Krista VandeVenter (2005-06) Toni Foster (1990-91) Karen Clayton (1993-94) Nadine Domond (1995-96)	300 282 267 247 237 217 153 153 121 121 105 62 61 56 55 49
1. 2. 3. 4. 5. Assists 1. 2. 4. 6. Steals 1. 2. 3. 4.	Cindy Haugejorde (1977-78) Kachine Alexander (2008-09) Lisa Long (1984-85) Toni Foster (1990-91) Krista VandeVenter (2005-06) Samantha Logic (2012-13) Cara Consuegra (1998-99) April Calhoun (2002-03) Kachine Alexander (2008-09) Kristi Smith (2006-07) Steph Schueler (1988-89) Samantha Logic (2012-13) Krista VandeVenter (2005-06) Toni Foster (1990-91) Karen Clayton (1993-94) Nadine Domond (1995-96) Crystal Smith (2003-04)	300 282 267 247 237 217 153 153 121 121 105 62 61 56 55 49 49
1. 2. 3. 4. 5. Assists 1. 2. 4. 6. Steals 1. 2. 3. 4.	Cindy Haugejorde (1977-78) Kachine Alexander (2008-09) Lisa Long (1984-85) Toni Foster (1990-91) Krista VandeVenter (2005-06) Samantha Logic (2012-13) Cara Consuegra (1998-99) April Calhoun (2002-03) Kachine Alexander (2008-09) Kristi Smith (2006-07) Steph Schueler (1988-89) Samantha Logic (2012-13) Krista VandeVenter (2005-06) Toni Foster (1990-91) Karen Clayton (1993-94) Nadine Domond (1995-96)	300 282 267 247 237 217 153 153 121 121 105 62 61 56 55 49 49

JUNIOR			SENIOR		
Scoring			Scoring		
1.	Michelle Edwards (1986-87)		1.	Cindy Haugejorde (1979-80)	
2.	Crystal Smith (2004-05)	556	2.	Michelle Edwards (1987-88)	
3.	Kristi Faulkner (2002-03)	539	3.	Franthea Price (1989-90)	
	Cindy Haugejorde (1978-79)		4.	Tangela Smith (1997-98)	
5.	Jennie Lillis (2002-03)		5.	Jamie Cavey (2004-05)	
6.	Lindsey Meder (2000-01)		6.	Amy Herrig (1998-99)	504
7.	Bethany Doolittle (2013-14)	512	7.	Melissa Dixon (2014-15)	503
8.	Jamie Cavey (2003-04)	487	8.	Crystal Smith (2005-06)	499
9.	Tiffany Gooden (1996-97)	481	9.	Shanda Berry (1988-89)	497
10.	Samantha Logic (2013-14)		10.	Lindsey Meder (2001-02)	491
11.	Melissa Dixon (2013-14)	473	11.	Morgan Johnson (2012-13)	490
12.	Morgan Johnson (2011-12)	461	12.	Toni Foster (1992-93)	487
13.	Franthea Price (1988-89)	459			
DII			Blocks	D-th D 1:th- (2014-15)	0.4
Blocks	Darley - Davidula (2012-14)	100	1.	Bethany Doolittle (2014-15)	94
1.	Bethany Doolittle (2013-14)		2.	Morgan Johnson (2012-13)	68
2.	Morgan Johnson (2011-12)		3.	Jerica Watson (2001-02)	59
3.	Toni Foster (1991-92)	4/	4.	Jamie Cavey (2004-05)	58
4.	Jennie Lillis (2002-03)	40	5.	Tangela Smith (1997-98)	54
5.	Tangela Smith (1996-97)	39	6.	Megan Skouby (2008-09)	46
6.	Lisa Becker (1985-86)	28	7.	Toni Foster (1992-93)	
2 Dointe	ers Made			Cathy Marx (1993-94)	40
1.		97	3-Pointe	ers Made	
2.	Wendy Ausdemore (2007-08)	78	1.	Melissa Dixon (2014-15)	124
3.	Lindsey Meder (2000-01)		2.	Lindsey Meder (2001-02)	
4.	Kamille Wahlin (2009-10)	55	3.	Kristi Smith (2008-09)	
5.	Kelly Krei (2009-10)			Kamille Wahlin (2011-12)	62
6.	Kristi Smith (2007-08)	5 7	5.	Wendy Ausdemore (2008-09)	
0.	1413ti 3111ti (2007-00)	33	6.	Kristi Faulkner (2003-04)	57
Rebound	dina		7.	Jaime Printy (2012-13)	57
1.	Kachine Alexander (2009-10)	281	8.	Leah Magner (2001-02)	52
2.	Shanda Berry (1987-88)		0.	Lean Magner (2001 02)	5-
3.	Toni Foster (1991-92)	203	Reboun	dina	
4.	Lisa Long (1985-86)		1.	Amy Herrig (1998-99)	306
5.	Jennie Lillis (2002-03)	230	2.	Cindy Haugejorde (1979-80)	205
J.	Jennie Linis (2002-03)	239	۷.	Kachine Alexander (2010-11)	295
Assists			3.	Lisa Long (1986-87)	282
1.	Samantha Logic (2013-14)	260	4.	Lisa Long (1986-87) Shanda Berry (1988-89)	202
2.	Cara Consuegra (1999-00)		٦.	311a11da De11 y (1900-09)	2/0
3.	Johanna Solverson (2004-05)	136	Assists		
4.	Nadine Domond (1996-97)	135	1.	Samantha Logic (2014-15)	276
5.	Iolette I aw (1088-80)	133	2.	Cara Consupers (2000-01)	101
5. 6.	Jolette Law (1988-89) Laurie Aaron (1991-92)	132	3.	Cara Consuegra (2000-01) Michelle Edwards (1987-88)	1/1
0.	Michelle Edwards (1986-87)	123		Karon Clayton (1905-06)	170
	Michelle Edwards (1960-67)	123	4. 5.	Karen Clayton (1995-96)	130
Stoolo			5. 6.	Lisa Anderson (1983-84)	120
Steals	Lauria Aaran (1001 02)	101	0.	Jolette Law (1989-90)	122
1.	Laurie Aaron (1991-92)	101		Steph Schueler (1990-91)	122
2.	Franthea Price (1988-89)	95	Storle		
3.	Shanda Berry (1988-89)	89	Steals	Lauria Aarran (1002-02)	100
4.	Samantha Logic (2013-14)	88	1.	Laurie Aaron (1992-93)	122
5.	Crystal Smith (2004-05)	80	2.	Michelle Edwards (1987-88)	89
6.	Michelle Edwards (1986-87)		3.	Franthea Price (1989-90)	84
	Johanna Solverson (2004-05)	/0	4.	Steph Schueler (1990-91)	
			5.	Jerica Watson (2001-02)	/2





SCOR	ING			REBO	UNDING		
		_ Player	Years	Rank	Reb	Player	Years
1.		Cindy Haugejorde		1.		Cindy Haugejorde	
2.		Lindsey Meder		2.		Samantha Logic	
3.		Jaime Printy		3.	910	Kachine Alexander	08-11
4.		Michelle Edwards		4.		Toni Foster	
5.		Jennie Lillis		5.		Morgan Johnson	
6.		Franthea Price		6.	859	Tangela Smith	94-98
7.		Toni Foster		7.	848	Lisa Long	83-87
8.		Tangela Smith		8.		Jennie Lillis	
9.		Morgan Johnson		9.		Krista VandeVenter	
10.		Samantha Logic		10.		Amy Herrig	
11.		Kamille Wahlin		11.		Randi Peterson	
12.		Melissa Dixon		12.		Franthea Price	
13.		Kristi Smith		13.		Lisa Becker	
14.		Megan Skouby		14.		Shanda Berry	
15		Bethany Doolittle		15.		Bethany Doolittle	
16.		Wendy Ausdemore		16.		Kachiné Alexander	
17.		Lisa Becker		17.		Lynn Kennedy	
18.		Amy Herrig		18.		Johanna Solverson	
19.		Necole Tunsil		19.		Necole Tunsil	
20.		Jamie Cavey		20.		Kelly Krei	
21.		_ Kristi Faulkner		21.		Kim Howard	
22		Kachine Alexander		22.		Megan Skouby	
23.		Lisa Long		23.		Tia Jackson	
24.		_ Crystal Smith		24.		Jamie Cavey	
25.		Tia Jackson		25.		Jenee Graham	
26.		Cara Consuegra		26.		Wendy Ausdemore	
27.		Jolette Law		27.		Jerica Watson	
28.		Johanna Solverson 02-		28.		Michelle Edwards	
20. 29.		Lisa Anderson 02		20.	-102		0+ 00
30.		Shanda Berry		ASSIS	TC:		
31.		Kim Howard				Player	Vears
32.		Robin Anderson		1.		Samantha Logic	
33.		Tiffany Gooden		2.		Cara Consuegra	
34.		Ally Disterhoft		3.		Michelle Edwards	
3 5.		Randi Peterson	97-00	4.		Kamilla Wahlin	00.12
<i>JJ</i> .	930		97-00	5.		_ Kristi Smith	
STEAI	C] J.	412	Jaime Printy	10 13
		Player	Voars	7.		Johanna Solverson	
1.	221	Franthea Price	96 00	8.		Franthea Price	
2.				9.		Steph Schueler	
2. 3.	200	Samantha Logic	00 02	10.		Nadine Domond	
	240	Laurie Aaron	04.00				
4.		Michelle Edwards		11.		_ Jolette Law	
5.		Steph Schueler		12.		_ Kachine Alexander	
6.	213	Crystal Smith	02-06	13.		Lisa Anderson	
7.	205	_ Jolette Law	86-90	14.		Jennie Lillis	
8.		Johanna Solverson02-05		15.		Tricia Blair	
9.	190	Jennie Lillis	. 00-04	16.	2/9	Laurie Aaron	89-93
10.	1//	Nadine Domond	94-98	1.0	2/9	Necole Tunsil	90-94
1.2	1//	Lisa Anderson	80-84	18.		Leah Magner	
12.	168	Tia Jackson	90-95	19.		_ Kristi Faulkner	
13.		_ Toni Foster		20.		Wendy Ausdemore	
14.	166	Cara Consuegra	97-01	21.		Krista VandeVenter	
15.		Lynn Kennedy		22.	242	Lindsey Meder	98-02
16.	150	Krista VandeVenter	. 04-08				

3-POINT FIELD GOALS MADE

Rank	3-pters	Player	Years
1.	334	_ Melissa Dixon	12-15
2.	261	_ Lindsey Meder	98-02
3.	252	Jaime Printy	10-13
4.	231	Kamille Wahlin	09-12
5.	221	Wendy Ausdemore	05-09
6.	185	_ Kristi Smith	05-09
7	162	Kelly Krei	09-12
8.	156	Leah Magner	98-02
9.	138	_ Kristi Faulkner	01-04
10.	125	Johanna Solverson	02-05, 08
11.	118	Nadine Domond	94-98
12.	116	_ Crystal Smith	02-06
13.	108	Jenna Armstrong	01-05
14.	97	Franthea Price	87-90

BLOCKS

Rank	Blks	Player	_ Years
1.	293	Morgan Johnson	_ 10-13
2.	278	Bethany Doolittle	_ 12-15
3.	235	Tangela Smith	_ 94-98
4.	153	Megan Skouby	_ 05-09
5.	145	Toni Foster	_ 89-93
6.	114	Jennie Lillis	_ 02-03
7.	94	Jamie Cavey	_ 01-05
8.	86	Cathy Marx	_ 90-94
9.	83	Lisa Becker	_ 83-87
10.	82	Jerica Watson	_ 98-02
11.	78	Lisa Long	_ 83-87
12	66	Amy Herrig	_ 95-99
13.	56	Randi Peterson	97-01

TRIPLE-DOUBLES Plaver

Player	Statistics	Opponent (Date)
Cara Consuegra	17 points, 10 rebounds, 10 assists	at Indiana (2-3-00)
Kachine Alexander	10 points, 11 rebounds, 12 assists	vs. Northwestern (1-18-09)
Kachine Alexander	26 points, 21 rebounds, 10 assists	vs. Penn State (2-1-09)
Samantha Logic	13 points, 11 rebounds, 11 assists	vs. Michigan (2-26-12)
Samantha Logic	12 points, 17 rebounds, 10 assists	vs. Drake (12-21-13)
Samantha Logic	14 points, 11 rebounds, 10 assists	at Penn State (2-6-14)
Samantha Logic	18 points, 10 rebounds, 11 assists	at Purdue (2-16-14)
Samantha Logic	12 points, 11 rebounds, 10 assists	vs. Dayton (11-22-14)
Samantha Logic	13 points, 10 rebounds, 14 assists	vs. Baylor (3-27-15)





WINNING MARGIN (MORE THAN 35 POINTS)

	AN 35 POINT	rs)
Margin	(Score)	Opponent, Year
68	(91-23)	Cornell, 74-75
58	(97-39)	Bucknell, 92-93
55	(89-34)	Boise State, 96-97
54	(97-43)	Missouri State, 12-13
53	(98-45)	WIU, 11-12
53	(79-26)	Marshalltown, 76-77
52	(96-44)	NIU, 77-78
51	(87-36)	Illinois, 87-88
51	(107-56)	USC Upstate, 14-15
49	(100-51)	Minnesota, 87-88
48	(86-38)	Texas PA, 01-02
48	(98-50)	Wisconsin, 87-88
48	(95-47)	Idaho State, 13-14
47	(88-41)	Rider, 05-06
46	(87-41)	Wright State, 91-92
46	(90-44)	Drake, 92-93
45	(99-54)	WIU, 00-01
	(90-45)	Oregon State, 88-89
	(106-61)	UNI, 78-79
	(100 01) (97-52)	Ohio, 91-21
	(87-43)	NIU, 07-08
	(93-49)	Iowa State, 87-88
	(86-43)	Creighton, 01-02
43	(92-49)	Bradley, 99-00
43	(94-51)	Minnesota, 95-96
43	(83-40)	Wyoming, 88-89
43	(83-40) (97-54)	Minnesota, 88-89
43	(84-41)	Minnesota, 87-88
42	(87-41) (87-45)	Texas State, 08-09
42	(88-47)	St. Ambrose, 76-77
41	(80-47) (81-40)	Minnesota, 86-87
40	(81-40) (82-42)	UW-Mil, 05-06
40	(02- 4 2)	Northwestern, 00-01
40	(92-52)	Michigan, 88-89
40	(82-42) (89-49)	Michigan St. 88-89
40	(09-49) (01_/11)	lowa State, 84-85
38	(81-41)	N'western, 87-88
38	(81-43)	Upper Iowa, 76-77
	(78-40)	Purdue, 83-84
	(78-40)	
	(91-53)	Bradley, 10-11 Ark-Pine Bluff, 13-14
	(76-38)	, -
	(78-40)	Stony Brook, 13-14
37	(71-34)	Michigan, 92-93
37	(102-65)	UNCW, 13-14
	(91-55)	Minnesota, 97-98
	(74-38)	Drake, 87-88
36	(78-42)	Minnesota, 96-97
36	(81-45)	Michigan, 91-92
36	_(68-32)	Wisconsin, 85-86
36	(68-32)	Clarke College, 75-76
35	(89-54)	Michigan, 87-88
35	(90-55)	UNI, 78-79

LOSING MARGIN (MORE THAN 30 POINTS

____(78-43)

(INIORE I HAIN 30 POIN I 3				
Margin	(Score)	Opponent, Year		
59	(112-53)	Grandview, 75-76		
58	(91-33)	William Penn, 75-75		
57	(96-39)	William Penn, 75-76		
51	(73-22)	William Penn, 75-75		
49	(94-45)	Luther, 75-76		
47	(90-43)	Minnesota, 81-82		
45	(74-29)	William Penn, 74-75		
43	(60-103)	Kansas State, 02-03		
42	(90-48)	Illinois State, 75-76		
40	(87-47)	Penn State, 84-85		
38	(86-48)	Connecticut, 01-02		
36	(85-49)	Ohio State, 06-07		
36	(91-55)	Auburn, 99-00		
36	(79-43)	W. Kentucky, 94-95		
36	(68-32)	IA Wesleyan, 74-75		

Connecticut, 83-84

35	(96-61)	Drake, 81-82
34	(86-52)	Louisville, 14-15
34	(52-86)	Penn State, 02-03
33	(96-63)	Drake, 78-79
33	(76-43)	California, 08-09
31	(76-45)	William Penn, 76-77
31	(81-50)	Minnesota, 04-05

IOWA'S

100-POINT GAMES

107	USC Upstate (56), 14-15
106	Northern Iowa (61), 78-79
106	North Carolina (81), 89-90
103	Wisconsin (93), 06-07
102	UNC-Wilmington (65), 13-14
102	Northwestern (99), 14-15
101	Simpson (75), 78-79
100	Minnesota (51), 87-88
100	Drake (98), 14-15

OPPONENT'S 100-POINT GAMES

112	Grandview (53), 75-76
103	Kansas State (60), 02-03
103	Brigham Young (79), 79-80
101	lowa State (94) - 2ot, 03-04
101	Missouri State (87), 00-01
101	Drake (71), 78-79
100	Ohio State (82), 14-15

IOWA SII	NGLE-GAME HIGHS			
	USC Upstate (56), 14-15			
106	Northern Iowa (61), 78-79			
106	North Carolina (81), 89-90			
103	Wisconsin (93), 06-07			
102	UNC-Wilmington (65), 13-14			
102	Northwestern (99), 14-15			
	Simpson (75), 78-79			
	Minnesota (51), 87-88			
	Drake (98), 14-15			
99	Western Illinois (54), 00-01			
	Western Illinois (45), 11-12			
	Northern Iowa (68), 02-03			
98	Wisconsin (50), 87-88			
97	Missouri State (43), 12-13			
97	Penn State (89), 08-09 3OT			
97	Bucknell (39), 92-93			
	Minnesota (54), 88-89			
97	DePaul (87), 80-81			
	Ohio University (52), 91-92			
	Syracuse (91), 13-14			
97	Dayton (93), 13-14			
	Pepperdine (68), 14-15			
	Penn State (81), 01-02			
	Purdue (87), 00-01			
	Grandview (66), 79-80			
96	Northern Illinois (44), 77-78			
95	Northwestern (61), 00-01			
	Idaho State (47), 13-14			
	lowa State (101) - 2ot, 03-04			
	Minnesota (51), 95-96			
	Quinnipiac (73), 06-07			
	FIU (86), 03-04			
	Saint Louis (64), 02-03			
93	lowa State (56), 87-88			
93	Indiana (79), 10-11			
	Drake (72), 05-06			
92	Northwestern (52), 00-01			
92	Colorado (66), 00-01			
	Bradley (49), 99-00			
	Northern Illinois (59),92-93			
92	Minnesota (76), 14-15			
91	Louisiana Tech (95) - 2ot, 05-06			
91	Creighton (82), 04-05			
	Illinois (73), 03-04			
0.1	\\\\\\\\\\\\\\\\\\\\\\\\\\\\\\\\\\\\\\			

Wisconsin (94), 00-01

91 _

	/==>
91	Minnesota (55), 97-98
91	Minnesota (82), 78-79
91	WiscPlatteville (57), 75-76
91	Cornell (23), 74-75
91	Bradley (53), 01-11
90	Harvard (81), 11-12
90	Gonzaga (72), 01-02
90	Purdue (75), 01-02
90	Drake (44), 92-93
90	Oregon State (45), 88-89
90	Illinois (63), 87-88
90	Northern Iowa (55), 78-79
90	Howard (57), 89-90
90	Northwestern (72), 91-92
90	Central Michigan (79), 10-11
90	Northwestern (84), 13-14
90	Dayton (83), 14-15

OVERTIME GAMES (23-23)

(23-23)	
lowa State 74, Iowa 71	12/3/78
NW Missouri 73, Iowa 71	2/28/81
Iowa 74, Northern Iowa 68	1/27/82
Iowa 86, Iowa State 75	12/5/83
Iowa 69, Northwestern 66	2/23/86
Penn State 78, Iowa 74	12/29/86
lowa 70, Indiana 63	2/24/89
Iowa 79, Purdue 67	2/11/90
Purdue 84, Iowa 75	1/13/91
lowa 85, Wisconsin 76	3/9/91
SMS 61, lowa 60	3/22/92
Ohio State 73, Iowa 72	4/3/93
Stephen F. Austin 79, Iowa 70	12/3/94
Iowa 65, Kansas 58	12/3/95
Iowa 66, Drake 63	11/16/97
Purdue 75, Iowa 66	1/11/98
Michigan 69, lowa 65	1/25/98
Purdue 71, Iowa 69	1/10/99
lowa 89, Oregon 82	3/17/01
Drake 75, Iowa 72	11/25/01
Indiana 78, Iowa 76	3/1/02
lowa 84, IUPUI 75	11/23/02
NC State 69, Iowa 66	11/29/02
Creighton 84, Iowa 72	12/28/03
lowa 87, Wisconsin 82	2/12/04
lowa 91, Creighton 82	12/10/04
Iowa 77, Purdue 71	2/2/06
Minnesota 80, Iowa 78	1/25/07
lowa 68, Minnesota 66	1/3/08
lowa 78, Wisconsin 74	1/13/08
South Florida 82, Iowa 79	11/28/08
Penn State 77, Iowa 73	12/28/09
Minnesota 72, Iowa 69	1/3/10
lowa 68, Wisconsin 60	2/28/10
Kansas State 81, Iowa 78	12/13/11
lowa 69, Illinois 62	1/5/12
lowa 85, Wisconsin 79	2/2/12
lowa 69, Middle Tennessee 63	11/14/12
lowa 77, Ohio State 71	1/3/13
Iowa 97, Dayton 93	11/10/13
Iowa 78, Nebraska 72	
Ohio State 91, Iowa 85	3/7/15

DOUBLE OVERTIME GAMES (0-3)

Michigan State 71, Iowa 70	1/15/95
Iowa State 101, Iowa 94	12/3/03
Louisiana Tech 95, Iowa 91	11/22/05

TRIPLE OVERTIME GAMES

(1-0)

____2/1/09 Iowa 97, Penn State 89_____

NCAA TOURNAMENT Individual

	<u>-</u>
Points	32, Tangela Smith vs. UMass, 1998
FG	13, Michelle Edwards vs. S.F. Austin, 1988
FGA	22, Michelle Edwards vs. S.F. Austin, 1988
3pt. FG	5, Arneda Yarbrough vs. Mount St. Mary's, 1994
	5, Arneda Yarbrough vs. Alabama, 1994
	5, Jaime Printy vs. Gonzaga, 2011
	5, Theairra Taylor vs. Marist, 2014
3pt. FGA	13, Arneda Yarbrough vs. Mount St. Mary's, 1994
FT	11, Kachine Alexander vs. Georgia Tech, 2009
FTA	14, Kachine Alexander vs. Georgia Tech, 2009
Rebounds _	17, Shanda Berry vs. Southern California, 1988
Assists	14, Samantha Lógic vs. Baylor, 2015
Blocks	5, Tangela Smith vs. Butler, 1996
	5, Bethany Doolittle vs. Baylor, 2015
Steals	7, Laurie Áaron vs. Old Dominion, 1993

Team

Points	_89 vs. Oregon, 2001			
FG	_ 34 vs. S.F. Austin, 1988			
	_ 34 vs. Tennessee Tech, 1989			
FGA	₋ 75 vs. Alabama, 1994			
FG%	61.8% vs. Tennessee Tech (34-of-55), 1989			
3pt. FG	₋ 13 vs. Gonzaga, 2011			
3pt. FGA	_ 29 vs. Gonzaga, 2011			
FT	28 vs. Tennessee, 1993			
FTA	_ 34 vs. Tennessee, 1993			
FT%	88.9% vs. American (16-of-18), 2015			
Rebounds _	48 vs. Southern California, 1988			
Assists	24 vs. Southern California, 1988			
Blocks	_ 8 vs. Virginia Tech, 2004			
Steals	_ 18 vs. S.F. Austin, 1988			

BIG TEN TOURNAMENT *Individual*

III WI VI WWW	
Points	28, Tangela Smith vs. Ohio State, 1998
FG	12, Tangela Smith vs. Ohio State, 1998
FGA	21, Lindsey Meder vs. Northwestern, 2000
3pt. FG	6, Melissa Dixon vs. Ohio State, 2015
3pt. FGA	12, Jaime Printy vs. Penn State, 2010
	12, Melissa Dixon vs. Ohio State, 2015
FT	11, Cara Consuegra vs. Purdue, 2001
FTA	14, Cara Consuegra vs. Purdue, 2001
Rebounds _	15, Randi Peterson vs. Indiana, 2001
Assists	11, Samantha Logic vs. Purdue, 2014
Blocks	6, Morgan Johnson vs. Nebraska, 2012
	6, Bethany Doolittle vs. Ohio State, 2015
Steals	6, Randi Peterson vs. Northwestern, 2000

	-			
•	0	n		ท
•	C	и	•	,,,,,,,,,,,,,,,,,,,,,,,,,,,,,,,,,,,,,,,

ream	
Points	_87 vs. Indiana, 1997
	_87 vs. Purdue, 2014
FG	_ 31 vs. Illinois, 2001
FGA	_ 70 vs. Ohio State, 2015
FG%	58.3% vs. Minnesota (28-of-48), 2003
3pt. FG	_ 11 vs. Penn State, 2010
3pt. FGA	_ 26 vs. Nebraska, 2013
FT	_ 28 vs. Indiana, 2001
FTA	_ 35 vs. Indiana, 2001
FT%	_ 1.000 vs. Purdue (12-of-12), 1998
	.955 vs. Penn State (21-of-22), 2010 * - 20 attempts
Rebounds _	52 vs. Northwestern, 2003
Assists	_ 22 vs. Illinois, 2001
Blocks	_ 10 vs. Ohio State, 2015
	_ 10 vs. Nebraska, 2015
Steals	_ 15 vs. Illinois, 1997

WNIT Team

Points	_ 93 vs. Saint Louis, 2003
FG	_ 35 vs. Saint Louis, 2003
FGA	68 vs. Saint Louis, 2003
FG%	_ 52.9% at Nebraska (27-of-51), 2005
3pt. FG	_ 9 at SMS, 2005
3pt. FGA	_ 20 vs. Marquette, 2003
FT	_ 19 vs. Saint Louis, 2003
FTA	_ 22 vs. Saint Louis, 2003
FT%	88.2% vs. Marquette (15-of-17), 2003
Rebounds _	_ 57 vs. Saint Louis, 2003
Assists	_ 26 at SMS, 2005
Blocks	_ 4 vs. Saint Louis, 2003
	_ 4 vs. Marquette, 2003
Steals	_ 12 vs. Creighton, 2005

Individual

₋ 23, Jamie Cavey vs. Creighton, 2005
9, Jamie Cavey vs. Marquette, 2003
9, Jamie Cavey at SMS, 2005
19, Crystal Smith vs. Arkansas State, 2005
19, Jamie Cavey at SMS, 2005
_4, Jenna Armstrong at SMS, 2005
6, Kristi Faulkner vs. Marquette, 2003
6, Johanna Solverson vs. Marquette, 2003
7, Kristi Faulkner vs. Marquette, 2003
8, Jamie Cavey vs. Arkansas State, 2005
13, Jamie Cavey at SMS, 2005
8, Johanna Solverson, at SMS, 2005
_4, Jennie Lillis vs. Marquette, 2003
5, Crystal Smith vs Creighton, 2005

	I	NDIVIDUAI	-	1		TEAM	
Scori	ing				Scoring		
	Player	Pts.	Avg	Year	Year	Pts	Avg.
1	Cindy Haugejorde	672	23.2	79-80	12014-15	2703	
2 3	Franthea Price Cindy Haugejorde	614 484	21.2 21.0	89-90 77-78	22013-14 31987-88	2814 2406	78.2 77.6
1	Michelle Edwards	621	20.1	87-88	42000-01		
5	Tangela Smith	577	19.9	97-98	51978-9	2220	
5	Lindsey Meder Amy Herrig	516 504	19.1 18.7	99-00 98-99	61989-90 2001-02	2210 2209	76.2 76.2
'· 3.	Cindy Haugejorde	539	18.6	98-99 78-79	8 1988-89		76.2 75.3
9.	Crystal Smith	499	17.2	05-06		2129	
10	Crystal Smith	556	16.8	04-05	10 1992-93	2258	
	Jamie Cavey Jaime Printy	487 520	16.8 16.8	03-04 10-11	11 1980-81	1816	72.6
	•	520	10.0	10-11	Rebounding		
Kebo	ounding		_		Year	Reb.	Avg.
	Player Cindy Haugejorde	Reb 300	Avg. 13.0	Year 77-78	11977-78	965	41.9
·	Cindy Haugejorde	237	11.9	76-77	1995-96	1298	41.9
	Amy Herrig	306	11.3	98-99	3 1992-93 4. 1994-95	1297 1144	41.8 40.9
·	Kachine Alexander	281	10.4	09-10	5 1978-79	1173	
·	Cindy Haugejorde Lisa Long	295 267	10.2 9.5	79-80 84-85	61975-76	1131	
	Kachine Alexander	295		10-11		1167	
	Jerica Watson	264	9.4	01-02	82010-11	1238	
	Jenni Mayer	196	9.3	75-76	91984-85 1999-00	1105 1067	39.5 39.5
0	Shanda Berry	276	9.2	88-89	1333 00	1007	55.5
Assis	its				Assists		
	Player	Ast.	Avg	Year	Year	Ast	Avg.
	Samantha Logic	276		14-15	11981-82	287	
	Samantha Logic Samantha Logic	269 217	7.5 6.4	13-14 12-13	22000-01 3. 2014-15	572 614	
·	Samantna Logic Cara Consuegra	191	6.2	00-01	4. 2013-14	614 644	
	Cara Consuegra	153	5.8	98-99	2001-02	518	17.9
·	Cara Consuegra	138	5.1	99-00	0 2002 00		17.2
·	Lisa Anderson April Calhoun	128 153	4.7 4.6	83-84 02-03		490 486	
).).	Nadine Domond	135	4.5	96-97	8 2005-06 9. 2003-04	486 485	
0	Michelle Edwards	140	4.5	87-88		432	
1	Samantha Logic	136	4.4	11-12	2011-12	514	16.6
Steal	ls				Ctl-		
	Player	Steals	Avg	Year	Steals	Charle	
	Laurie Aaron	122		92-93	Year 1. 1988-89	Steals 414	Avg. 12.9
	Laurie Aaron Franthea Price	101 95	3.5 3.0	91-92 88-89	21987-88	393	12.7
	Franthea Price	95 84	2.9	89-90	31991-92	365	
:	Michelle Edwards	89	2.9	87-88	4 1989-90 5 1992-93	349	
	Lynn Kennedy	79	2.7	85-86	5 1992-93 6. 1986-87	345 328	
·	Jerica Watson	72 76	2.6 2.6	01-02 90-91	71985-86		
	Steph Schueler Samantha Logic		2.4	13-14	81990-91	301	
-	Crystal Smith	70	2.4	05-06	91983-84 2000-01	258 299	9.6 9.6
	Crystal Smith	80	2.4	03-04			9.0
G P	ercentage				3-PT FG Percent	aae	
-	Player	FG-FGA	Pct	Year	Year	3PT-3PTA	Pct.
	Cathy Marx	71-106	.670	91-92	12006-07	157-391	.402
<u>. </u>	Jamie Cavey Bethany Doolittle	73-114 226-409	.640 .553	02-03 13-14	2 1989-90 3. 2014-15		.400 .394
·	Lisa Becker	135-255	529	85-86	42007-08	2/4-896 197-506	.389
	Michelle Edwards	265-457	.580	87-88	51987-88	33-86	.384
i	Jamie Cavey	190-338	.562	03-04	61998-99	93-247	.377
·	Tangela Smith	240-429 205-368	.559 .557	97-98 88-89	72000-01	175-473	.370
3 9.	Shanda Berry Toni Foster	203-368	.554	90-91	82009-10 9. 1993-94	269-729 51-139	.369 .367
	Cathy Marx	139-251	.554	93-94	10 2008-09		.365
2_DT	FG Percentage				112003-04	176-483	.364
)-F I	Player	3PT-3PTA	Pct.	Year	EC Dougontago		
	Franthea Price	28-46	.608	87-88	FG Percentage	FC FC4	D-4
2	Kristi Smith	45-91	.495	06-07	Year 11987-88	FG-FGA 997-2009	Pct. 496
٠	Wendy Ausdemore	78-171	.456	07-08	2. 1985-86	846-1737	.487
ŀ	Melissa Dixon Franthea Price	124-275 47-108	.451 .451	14-15 89-90	31986-87	928-1919	.484
·	Frantnea Price Lindsey Meder	49-114	.451 .449	98-99	31988-89	977-2018	.484
:	Kristi Faulkner	57-129	.442	03-04	51990-91	822-1732 943-1702	.475
	Kali Peschel	23-53	.434	14-15	6 1991-92 7 2004-05	842-1793 858-1831	.470 .469
 0.	Lindsey Meder Wendy Ausdemore	84-194 62-149	.433 .416	01-02 06-07	81989-90	893-1922	.465
0 1	wendy Ausdemore Kristi Smith	62-149	.416	05-06	1996-97	801-1721	.465
2	Kristi Smith	65-157	.414	08-09	10 1997-98	769-1662	.463
T P	ercentage				FT Percentage		
. , ,	Player	FT-FTA	Pct.	Year	Year	FT-FTA	Pct.
	Jaime Printy	135-146	.925	12-13	12011-12	446-562	.794
	Wendy Ausdemore	55-61	.902	06-07	22008-09	462-583	.792
	Melissa Dixon	70-78	.897	13-14	32006-07	461-585	.788
	Melissa Dixon _Lindsey Meder	51-57 101-113		14-15 00-01	42009-10 52003-04	452-586 433-563	.771 .771 .769
	Jaime Printy	83-94	.883	09-10	62010-11	478-628	.761
	Kristi Faulkner	145-165	.879	02-03	72005-06	447-588	.760
	Kristi Faulkner	92-106	.868 .864	03-04	82012-13	440-582	.756
	Inima Drive			10-11	9. 1980-81	338-455	.744
3 9 0.	Jaime Printy Kristi Smith	114-132 109-127	.858	06-07	10 2013-14	557-750	.743

		Overall Ga	mes		Off.	Def.	Big Ten Ga	mes
Year	Coach	W-L	Home	Away	Avg.	Avg.	W-L	Finish
1974-75	Lark Birdsong	5-16	1-3	4-13	49.9			
1975-76	Lark Birdsong	9-18	3-7	6-11	55.2			
1976-77	Lark Birdsong	10-11	3-5	7-6	66.0			
1977-78	Lark Birdsong	8-15	3-4	5-11	70.9			
1978-79	Lark Birdsong	18-11	7-2	11-9	76.5			
1979-80	Judy McMullen	15-14	5-5	10-9	68.5			
1980-81	Judy McMullen	8-17	4-4	4-13	72.6	77.8		
1981-82	Judy McMullen	8-17	3-6	5-11	62.4	72.7		
1982-83	Judy McMullen	7-20	6-7	1-13	62.7	70.9	2-16	T-9th
1983-84	C. Vivian Stringer	17-10	10-2	7-8	65.8	58.8	11-7	T-3rd
1984-85	C. Vivian Stringer	20-8	11-1	9-7	64.2	55.4	14-4	2nd
1985-86	C. Vivian Stringer	22-7	14-1	8-6	66.7	57.0	15-3	2nd
1986-87	C. Vivian Stringer	26-5	14-1	12-4	71.1	56.9	17-1	T-1st
1987-88	C. Vivian Stringer	29-2	14-0	15-2	77.6	57.6	17-1	1st
1988-89	C. Vivian Stringer	27-5	14-0	12-5	75.3	59.8	16-2	T-1st
1989-90	C. Vivian Stringer	23-6	11-3	12-3	76.2	57.9	15-3	T-1st
1990-91	C. Vivian Stringer	21-9	11-2	10-7	67.8	59.2	13-5	T-2nd
1991-92	C. Vivian Stringer	25-4	13-1	12-3	70.7	58.0	16-2	1st
1992-93	C. Vivian Stringer	27-4	15-0	12-4	72.8	54.3	16-2	T-1st
1993-94	C. Vivian Stringer	21-7	11-2	10-5	63.9	57.8	13-5	3rd
1994-95	C. Vivian Stringer	11-17	6-5	5-12	58.7	58.6	6-10	9th
1995-96	Angie Lee	27-4	14-0	9-4	69.4	59.4	15-1	1st
1996-97	Angie Lee	18-12	6-5	12-7	67.3	59.9	9-7	T-4th
1997-98	Angie Lee	18-11	10-3	8-8	68.5	65.1	13-3	1st
1998-99	Angie Lee	12-15	7-6	5-9	70.4	72.4	7-9	8th
1999-00	Angie Lee	9-18	7-6	2-12	67.3	70.7	6-10	7th
2000-01	Lisa Bluder	21-10	12-2	9-8	76.7	69.6	12-4	T-2nd
2001-02	Lisa Bluder	18-11	9-4	9-7	76.2	70.1	10-6	4th
2002-03	Lisa Bluder	18-15	12-5	6-10	72.0	71.0	6-10	7th
2003-04	Lisa Bluder	16-13	7-6	9-7	73.4	73.4	10-6	T-4th
	Lisa Bluder	23-10	11-4	12-6	69.8	64.4	8-8	6th
	Lisa Bluder	17-12	11-3	5-6	72.3	66.0	10-6	5th
	Lisa Bluder	14-16	7-8	7-8	67.8	71.7	6-10	T-8th
2007-08	Lisa Bluder	21-11	13-3	6-5	65.7	60.2	13-5	T-1st
2008-09	Lisa Bluder	21-11	13-2	6-6	68.0	63.9	13-5	T-2nd
2009-10	Lisa Bluder	20-14	12-4	4-8	69.4	66.9	10-8	T-3rd
2010-11	Lisa Bluder	22-9	12-2	10-7	71.0	63.9	10-6	T-3rd
2011-12		19-12	13-2	5-7	71.4	65.9	11-5	T-2nd
2012-13		21-13	12-6	6-6	67.5	62.4	8-8	7th
2013-14		27-9	14-4	7-4	78.2	69.3	11-5	T-4th
	Lisa Bluder	26-8	18-0	6-5	79.5	72.6	14-4	2nd
Totals		745-457	399-136	320-302			373-187	

Coach	Overall	Conference
Lark Birdsong (74-79)	50-71 (.413)	
Judy McMullen (79-83)	38-68 (.359)	2-16 (.111)
C. Vivian Stringer (83-95)	269-84 (.762)	169-45 (.790)
Angie Lee (95-00)	84-60 (.583)	50-30 (.625)
Lisa Bluder (00-)	304-174 (.636)	152-96 (.613)



ALL-	TIME RESULTS	•	
1974	<i>-75</i>		
(5-16 -	Lark Birdsong)		
Date	Opponent	W-L	Score
11/20	at Drake	L	64-75
11/25	William Penn	L	29-74
12/3	at Grandview	L	unavailable
Big Ten	Championship		50.06
12/6	Indiana	L	58-86
12/6	Minnesota	vv	55-33
12//	IIIInois	vv	62-46
12/0	Wisconsin at Northern Illinois	L	49-03
1/17	at Mt. Mercy	vv	56-37 66-76
1/17	Wartburg	— <u>;</u> ——	52-60
1/10	at Iowa Wesleyan	— <u>;</u> ——	52-60 58-67
1/25	at Western Illinois		50-62
1/23	at William Penn	<u>-</u>	33-91
1/31	at William Penn Cornell lowa State	<u>_</u>	91-23
2/2	lowa State	;·	47-65
2/8	at Northern Iowa	<u>_</u>	39-83
	istrict Championship		
	William Penn	L	22-73
2/15	Iowa Wesleyan	L	32-68
2/17	Mt. Mercy	L	 59-70
3/1	Coe	L	45-47
3/2	Marycrest	W	73-37
1975	76		
(O-19-	-70 · Lark Birdsong)		
Date Date	Opponent	W-I	Score
11/17	Mt. Mercy	VV-L	3COTE
11/17	at Drake	— <u>;</u> ——	62-65
11/10	Upper lowa	<u>_</u>	70-40
12/2	Coe	_ ;·	58-59
12/5	at Iowa State	<u>_</u>	63-92
12/7	at Iowa State at Central Missouri		56-72
12/10	Grandview	_ <u>_</u>	53-112
12/11	Central	L	56-69
1/9	at Mt. Mercy	L	75-90
1/10	Graceland	L	52-54
1/16	Central	W	 57-54
1/18	Centralat UW - Platteville	w	91-57
1/20	at Coe	L	51-62
1/24	Illinois State	L	48-90
1/27	Clarke College	W	68-32
1/28	at Luther	L	45-94
1/31	Northern Illinois	L	53-54
2/3	at William Penn	L	39-96
Big Ten	ChampionshipIllinois		
2/4	Illinois	W	63-54
2/4	Michigan State		54-83
2/5	Durduo	1	12 52

1976-77	
(10-11 - Lark Birdson	1)

Drake

_ Purdue _

IAIAW District Championship St. Ambrose

Coe

Mt. Mercy_

Mt. Mercy_

lowa Wesleyan_

2/13_

2/14

2/14

2/15

2/16

2/16

Lark Birasong)		
Opponent	W-L	Score
at Marshalltown CC	W	79-26
at Upper Iowa	W	78-40
at St. Ambrose	W	88-47
Central	W	54-52
Drake	L	59-82
lowa Wesleyan	L	47-48
at Indian Hills CC	W	74-53
at Illinois	L	54-58
Mt. Mercy	W	65-61
UW - Platteville	W	76-53
Simpson	L	60-69
William Penn	L	45-76
at N. Iowa CC	W	70-65
at Iowa State	L	58-71
Luther	L	57-76
	Opponent at Marshalltown CC at Upper lowa at St. Ambrose Central Drake lowa Wesleyan at Indian Hills CC at Ullinois Mt. Mercy UW - Platteville Simpson William Penn at N. lowa CC at lowa State	Opponent W-L at Marshalltown CC W at Upper lowa W at St. Ambrose W Central W Drake L lowa Wesleyan L at Indian Hills CC W at Illinois L Mt. Mercy W UW - Platteville W Simpson L William Penn L

Big Ten Championships		
2/10 Illinois	L	40-53
2/11 Purdue	L	63-67
IAIAW State Championship	p	
2/15 Indian Hills CC _	W	70-47
2/18 Drake	L	56-64
2/18 Luther	W	77-71
2/18 Iowa State	L	73-82
1977-78		
(8-15 - Lark Birdsong		Score

(8-15 -	Lark Birdsong)		
Date	Opponent	_ W-L	Score
11/15	at Simpson	_ L	78-84
11/18	Drake	_ L	66-77
11/21	at Luther	_ L	60-72
11/22	at Grandview	_ W	88-73
11/29	Central	_ W	70-44
12/3	Iowa State	_ L	71-74 (ot)
12/10	at Iowa Wesleyan	_ W	81-54
12/16	William Penn	_ L	53-70
	Classic (Warrensburg, MO)		
1/12	Central Missouri	_ L	63-70
	vs. Nebraska		
1/14	vs. South Dakota State _	_ W	73-63
1/17	Iowa Wesleyan	_ W	76-48
1/21	Illinois	_ L	60-62
2/4	Northern Iowa	_ W	74-54
1/31	at Central	_ L	66-76
1/27	at Northern Illinois	_ W	96-44
1/29	at Mt. Mercy	_ L	75-86
	Championship		
2/4	Purdue	_ L	63-72
2/14	at William Penn	_ L	57-82
2/18	Minnesota	_ L	79-84
IAIAW St	tate Championship		
2/23	Iowa State	_ W	77-60
2/24	Drake	_ L	60-88
2/25	Iowa State	_ L	82-87

1978-79 (18-11 - Lark Birdsong)

42-53

52-27

35-61

66-48

60-54

49-59

W

W

L W

- Lark birasong)		_
Opponent	W-L	Score
Simpson	W	101-75
at William Penn	L	72-81
_ vs. Missouri Southern _	W	89-84
William Woods	L	58-64
Northern Iowa	W	106-61
Wisconsin	W	75-68
Iowa State	W	87-70
at Central College	W	76-70
at Drake	L	80-94
Nebraska-Omaha	W	63-61
Minnesota	W	91-82
at Central Missouri	L	62-72
at Kansas State	L	80-93
_ at Northeast Missouri _	W	62-50
at Illinois State	W	82-71
at Illinois	L	53-60
Mt. Mercy	L	66-71
at Northern Iowa	W	90-55
Drake	L	63-96
at Minnesota	L	79-90
St. Ambrose	W	82-59
Michigan	W	79-70
Minnesota	_ L	64-86
lowa State	W	81-70
Grandview	W	72-69
ate Championship		
	W	68-67
Drake	L	71-101
	Simpson at William Penn Woods Tournament (Fulto vs. Missouri Southern vs. Western Illinois William Woods Northern Iowa Wisconsin Iowa State at Central College at Drake Nebraska-Omaha Minnesota at Central Missouri at Kansas State at Northeast Missouri at Illinois Mt. Mercy at Northern Iowa Drake at Minnesota St. Ambrose Lhampionship Michigan Minnesota Iowa State Northwest Missouri Grandview ate Championship Iowa State	Michigan W Minnesota L lowa State W Northwest Missouri W Grandview W

1979 (15-14	-80 - Judy McMullen)		
	Opponent	W-L	Score
11/16	Delta State	L	73-77
11/17	Western Illinois	W	86-55
11/27	William Penn	L	68-69
11/28	Central Missouri	L	76-89
12/1	Wisconsin	W	68-51
12/4	at Grandview	W	96-66
12/11	Drake	L	62-71
12/15	at Iowa State	L	69-80
12/22	at Nebraska	L	66-67
1/3	Brigham Young	L	79-103
1/4	Washington State	W	69-51
1/5	at Utah	L	73-77
1/9	at Illinois	W	71-44
1/14	at Colorado State	W	74-67

1/16	_ at Texas Women's	_ W	58-50
1/18	at Texas	_ L	49-75
	DePaul		
1/29	Iowa State	_ W	66-50
2/2	at South Dakota	_ W	70-48
2/4	at Drake	_ L	67-76
Big Ten C	hampionship		
2/8	Ohio State	_ W	61-60
2/9	Northwestern	_ L	66-69
2/10	Michigan State	_ W	63-58
2/12	Minnesota	_ W	70-68
2/16	_ at Northwest Missouri _	_ L	50-71
2/23	_ at Minnesota	_ L	67-92
	b-Regional Championsh		
2/28	Northwest Missouri	_ L	71-73 (ot)
Northern	Lights Invitational (Ancl	orage, A	K)
3/14	vs. Wyoming	_ w	68-65
3/15	at Alaska	W	73-52

W-L

Score

62-82

1980-81 (8-17 - Judy McMullen) Opponent_

Texas

. Date _

11/13

11/13			02-02
11/15	at Wisconsin	L	69-73
11/21	South Dakota	L	72-75
11/22	Minnesota	L	71-94
11/25	at William Penn	L	64-80
12/2	Iowa State	W	67-66
	cico State Invitational (La		
12/4	vs. Portland State	W	88-82
12/5	vs. Wichita State	L	76-87
12/6	at New Mexico State	W	83-69
12/11	Utah	W	89-83
	at DePaul		
12/23	Drake	L	71-74
12/30	at Illinois	L	76-78
Lady Gri	z Insurance Classic (Misso	oula, MT)	
1/6	at Montana	L	54-63
1/7	vs. Brigham Young	L	76-87
1/10	Grand View	W	81-68
1/13	at South Dakota	L	68-78
1/21	at Iowa State	W	66-62
1/24	at Western Illinois	L	81-83
1/27	Northwest Missouri	W	83-70
1/30	at Minnesota	L	52-71
2/3	at Drake	L	56-83
Big Ten C	Championship		
2/13	Wisconsin	L	67-88
2/20	at UIC	L	77-78
2/21	at Northwestern	L	63-85

1981-82 (8-17 - Judy McMullen)

Date	Opponent	W-L	Score
11/15	Minnesota	L	52-77
Cal-Poly	Straw Hat Pizza Clas	sic (San Luis Ob	ispo, CA)
11/19	vs. Pacific	L	70-81
11/20	vs. Biola	W	73-68
11/21	Cal-Poly	W	64-57



12/2 12/6	at Iowa State	. L	59-82	2/17	at Indiana	L	62-68	1986	-87		
2/0_				2/19	at Ohio State				·o / 17-1 - C. Vivian Strin	naer)	
2/11	William Penn	L	68-85	2/24	Wisconsin			Date			Scor
2/12				2/26					Opponent Hawkeye Classic <i>(lowa Ci</i>		500
2/19		W	69-52	3/3		w	72-61				70-4
/5				3/8				11/29			
/8				3/10				11/30		— <u>-</u>	56-7
/12		w	66-59	5, 10	utegu.: state		/2 02	12/2			
	lowa State		62-44					12/3			
/23				1984	-85			12/4			
/25					14-4 - C. Vivian Stri	naer)		12/13			
/23 /27		. L	74-68 (ot)	Date			Score	12/21		W	67-4
	at Nebraska-Omaha			11/28					arolina State Classic (Rale		
/30					State Classic (San Jose,		37 07		vs. Penn State		
6 '6				11/30			57-77		vs. Indiana		
	Drake Tournament	·	03-77	12/1				1/2		W	83-4
/12			64.70	12/1				1/4		W	72- (
/17	Wisconsin at Grandview	·	04-76 54.76	12/9		w		1/7		W	68-
							01-41	1/9	Minnesota	W	81-4
′20 ′26		_ L	61-96		Tournament (Philadelph		62.20	1/19			
				12/27				1/18	Purdue	W	68-
3		. L	64-78	12/28				1/23	at Indiana	W	60-
	legion 6 Championship			12/29				1/25			
11	Iowa State	. L	52-64	1/2				1/30		W	83-
				1/4				2/1			
^-	0.3			1/6				2/6			
982				1/9	Nebraska	W	62-41	2/13			
7-20, .	2-16 - Judy McMullen)			1/10	Minnesota	W	60-38	2/15			
ate	Opponent	W-L	Score	1/17	Michigan State	W	53-36	2/13		— w ——	/0-
	at Bradley		85-82	1/19	Michigan	W	70-45	2/20			
	Iowa State			1/24						vv	/ -
/5				1/26	at Wisconsin			2/27	at wiichigan	vv	/8-
	vil/Dial Classic (Tempe, AZ)			1/31				3/1	at Michigan State	vv	/1-
	vs. California		66-89	2/3				3/4		W	70-
2/10				2/3	at Minnesota		66-58	3/7			
., 10)/11	vs. wyoming Idaho State		71-65	2/6					nampionships - Second F		
2/11 2/18								3/15			68-
				2/17				NCAA M	idwest Regional (<i>Monro</i> e	e, LA)	
	at Northern Illinois	·	/1-/4	2/22	Wisconsin	vv	04-52		vs. Georgia		
7				2/24	Northwestern	w	/1-61	3/21	Louisiana Tech	L	65-6
/9	at Michigan	. L	62-83	3/1		<u>-</u>	41-64				_
/12				3/3							
/16	Northwestern	. L	56-71	3/7	Illinois	W	79-66	1987	-88		
/21	Minnesota	L	62-73	3/9		W	85-61		17-1 - C. Vivian Strin	naer)	
/23	Wisconsin	L	47-68					Date			Sco
′28	at Ohio State	L	57-77						Opponent Hawkeye Classic (Iowa Ci		500
′30				1985				11/28			85-
4				(22-7,	15-3 - C. Vivian Stri	nger)		11/28			
′6	Purdue			Date _		W-L	Score	11/28	Georgia at Iowa State	w	66-: 93-4
11					Hawkeye Classic (Iowa C				at iowa State n Illinois Fastbreak Fest (
14				11/22			75-39				
18			59-65	11/22				12/5			
/20	Ohio State			11/25	Creighton				at Northern Illinois		
20 '23					Creignton na State Crawfish Classic				Nebraska	W	
23 27	at Misconsin at Minnesota	· i ——	53-78	11/29	vs. Miami, Fla				ing/Orange Bowl Classic		
4	at Northwestern			11/29	at Louisiana State	vv	63-63 56-57		vs. Auburn		
					at W. Kentucky	<u>-</u>		12/29	vs. Virginia	W	75-
		. W		12/2				12/30	vs. Texas		75-
	Michigan State	·	62-70	12/4	at Iowa State			1/8	at Wisconsin		
				12/8	Penn State			1/10	Northwestern	W	81-
				12/11	Drake	1		1/15	at Minnesota	W	84-
′12	-94										
983				1/3	Purdue	W		1/22	at Illinois	W _	
983. 17-10), 11-7 - C. Vivian Strin	.		1/3 1/5	Purdue Illinois	W	74-57	1/22 1/24			
983- 17-10 ate), 11-7 - C. Vivian Strin Opponent		Score	1/3 1/5 1/10	Purdue Illinois at Minnesota	W W W	74-57 66-63	1/24	at Purdue		67-
983- 17-10 ate 1/28), 11-7 - C. Vivian Strin Opponent Drake	W-Ĺ	56-58	1/3 1/5	Purdue Illinois at Minnesota at Michigan State	W W W	74-57 66-63 60-57	1/24 1/29	at Purdue Indiana	w	67- 72-
983- 17-10 ate	7, 11-7 - C. Vivian Strin Opponent Drake at Northern lowa			1/3 1/5 1/10	Purdue Illinois at Minnesota at Michigan State at Michigan at Michigan	W W W L	74-57 66-63 60-57	1/24 1/29 1/31	at Purdue Indiana Ohio State	W W	67- 72- 75-
983- 17-10 ate 2/1), 11-7 - C. Vivian Strin Opponent Drake	W-Ĺ	56-58	1/3 1/5 1/10 1/17	Purdue Illinois at Minnesota at Michigan State	W W W L	74-57 66-63 60-57	1/24 1/29 1/31 2/2	at Purdue Indiana Ohio State at Michigan State	W W W	67- 72- 75- 77-
983- 17-10 ate 1/28 2/1 2/5	7, 11-7 - C. Vivian Strin Opponent Drake at Northern lowa	W-L L W W	56-58 71-64	1/3 1/5 1/10 1/17 1/19	Purdue Illinois at Minnesota at Michigan State at Michigan at Michigan	W	74-57 66-63 60-57 56-58 72-58	1/24 1/29 1/31 2/2 2/5	at Purdue Indiana Ohio State at Michigan State at Michigan	W W W W	67- 72- 75- 77- 89-
983. 17-10 ate 1/28 2/1 2/5 diana	, 11-7 - C. Vivian Strin Opponent Drake at Northern Iowa at Iowa State	W-L L . W . W N)	56-58 71-64 86-75 (ot)	1/3 1/5 1/10 1/17 1/19 1/24	Purdue	WWWLWWWW	74-57 66-63 60-57 56-58 72-58 68-32	1/24 1/29 1/31 2/2 2/5 2/12	at Purdue Indiana Ohio State at Michigan State at Michigan Minnesota	W W W W W W W W W W W W W W W W W W W W W W W W	67- 72- 75- 77- 89- 100-
983- 17-10 ate 1/28 2/1 2/5 diana 2/9	, 11-7 - C. Vivian Strin Opponent Drake at Northern Iowa at Iowa State State Classic (Terre Haute, I	W-L L W W N)	56-58 71-64 86-75 (ot)	1/3 1/5 1/10 1/17 1/19 1/24 1/26	Purdue Illinois at Minnesota at Michigan State at Michigan Northwestern Wisconsin	W W W W W W W W W W W W W W W W W W W	74-57 66-63 60-57 56-58 72-58 68-32	1/24 1/29 1/31 2/2 2/5 2/12 2/16	at Purdue Indiana Ohio State at Michigan State at Michigan Minnesota Drake	W W W W W W W W W W W W W W W W W W W	67- 72- 75- 77- 89- 100-
983. 7-10 ate /28 //1 //5 diana //9 //10	D, 11-7 - C. Vivian Strin Opponent Drake at Northern Iowa at Iowa State State Classic (Terre Haute, I at Indiana State	W-L	56-58 71-64 86-75 (ot)	1/3 1/5 1/10 1/17 1/19 1/24 1/26 1/31 2/2	Purdue Illinois at Minnesota at Michigan State at Michigan Northwestern Wisconsin at Indiana at Ohio State	W W W W W W W W W W W W W W W W W W W	74-57 66-63 60-57 56-58 72-58 68-32 47-46 54-70	1/24 1/29 1/31 2/2 2/5 2/12 2/16 2/19	at Purdue Indiana Ohio State at Michigan State Minnesota Drake Purdue	W W W W W W W W W W W W W W W W W W W	67- 72- 75- 77- 89- 100- 74- 66-
983. 17-10 ate 1/28 2/1 2/5 diana 2/9 2/10 2/16	, 11-7 - C. Vivian Strin Opponent Drake at Northern lowa at lowa State State Classic (Terre Haute, I at Indiana State vs. Evansville Bradley	W-L	56-58 71-64 86-75 (ot) 82-53 76-64	1/3 1/5 1/10 1/17 1/19 1/24 1/26 1/31 2/2 2/7	Purdue Illinois at Minnesota at Michigan State at Michigan Northwestern Wisconsin at Indiana at Ohio State Minnesota	W W W W W W W W W W W W W W W W W W W	74-57 66-63 60-57 56-58 72-58 68-32 47-46 54-70 61-51	1/24	at Purdue Indiana Ohio State at Michigan State at Michigan Minnesota Drake Purdue Illinois	W W W W W W W W W W W W W W W W W W W	67- 72- 75- 77- 89- 100- 74- 66- 87-
983- 17-10 ate //28 2/1 diana 2/9 2/10 2/16 ial Class	D, 11-7 - C. Vivian Strin Opponent Drake at Northern Iowa at lowa State State Classic (Terre Haute, I at Indiana State vs. Evansville Bradley ssic (Miami, FL)	W-L L W W N) W W W	56-58 71-64 86-75 (ot) 82-53 76-64 70-46	1/3 1/5 1/10 1/17 1/19 1/24 1/26 1/31 2/2 2/7 2/10	Purdue Illinois at Minnesota at Michigan State at Michigan Northwestern Wisconsin at Indiana at Ohio State Minnesota Miami, Fla.	W W W W W W W W W W W W W W W W W W W	74-57 66-63 60-57 56-58 72-58 68-32 47-46 54-70 61-51 75-46	1/24	at Purdue Indiana Ohio State at Michigan State at Michigan Minnesota Drake Purdue Illinois at Ohio State	W W W W W W W W W W W W W W W W W W W	67- 72- 75- 77- 89- 100- 74- 66- 87-
983- 17-10 ate /28 2/1 2/5 diana 2/9 2/10 /16 ial Clas	D, 11-7 - C. Vivian Strin Opponent Drake at Northern Iowa at Iowa State State Classic (Terre Haute, I at Indiana State vs. Evansville Bradley Ssic (Miami, FL) Connecticut	W-L L W W N) W W W	56-58 71-64 86-75 (ot) 82-53 76-64 70-46	1/3 1/5 1/10 1/17 1/19 1/26 1/31 2/2 2/7 2/10 2/14	Purdue Illinois at Minnesota at Michigan State at Michigan Northwestern Wisconsin at Indiana at Ohio State Minnesota Miami, Fla. Michigan	W W W W W W W W W W W W W W W W W W W	74-57 66-63 60-57 56-58 72-58 68-32 47-46 54-70 61-51 75-46 63-42	1/24	at Purdue Indiana Ohio State at Michigan State at Michigan Minnesota Drake Purdue Illinois at Ohio State at Hodiana	W W W W W W W W W W W W W W W W W W W	67- 72- 75- 77- 89- 100- 74- 66- 87- 54-
983- 17-10, ate 1/28 2/1 2/5 diana 2/9 2/10 2/16 ial Class 2/30 2/31	D, 11-7 - C. Vivian Strin Opponent Drake at Northern Iowa at lowa State State Classic (Terre Haute, I at Indiana State vs. Evansville Bradley ssic (Miami, FL) Connecticut Northern Illinois	W-L	56-58 71-64 86-75 (ot) 82-53 76-64 70-46 78-43 65-69	1/3	Purdue Illinois at Minnesota at Michigan State at Michigan Northwestern Wisconsin at Indiana at Ohio State Minnesota Miami, Fla. Michigan Michigan State	W W W W W W W W W W W W W W W W W W W	74-57 66-63 60-57 56-58 72-58 68-32 47-46 54-70 61-51 75-46 63-42 61-48	1/24	at Purdue Indiana Ohio State at Michigan State Minnesota Drake Purdue Illinois at Ohio State at Holio State At Holio State at Indiana Michigan	W W W W W W W W W W W W W W W W W W W	67- 72- 75- 77- 89- 100- 74- 66- 87- 54- 71- 76-
/12	D, 11-7 - C. Vivian Strin Opponent Drake at Northern lowa at lowa State State Classic (Terre Haute, I at Indiana State vs. Evansville Bradley sssic (Miami, FL) Connecticut Northern Illinois at Delta State	W-L L W W W W W W W W W W L L L L L L L	56-58 71-64 86-75 (ot) 82-53 76-64 70-46 78-43 65-69 70-93	1/3	Purdue Illinois at Minnesota at Michigan State at Michigan Northwestern Wisconsin at Indiana at Ohio State Minnesota Miami, Fla. Michigan Michigan State at Wisconsin	W W W W W W W W W W W W W W W W W W W	74-57 66-63 60-57 56-58 72-58 68-32 47-46 54-70 61-51 75-46 63-42 61-48	1/24	at Purdue Indiana Ohio State at Michigan State at Michigan Minnesota Drake Purdue Illinois at Ohio State at Hodiana	W W W W W W W W W W W W W W W W W W W	67- 72- 75- 77- 89- 100- 74- 66- 87- 54- 71- 76- 52-
983- 17-10 ate	O, 11-7 - C. Vivian Strin Opponent Drake at Northern lowa at lowa State State Classic (Terre Haute, I at Indiana State vs. Evansville Bradley Ssic (Miami, FL) Connecticut Northern Illinois at Delta State Michigan State	W-L L W W W W W W W W W W L L L W W L L W W W L L W W W E L L	56-58 71-64 86-75 (ot) 82-53 76-64 70-46 78-43 65-69 70-93 70-62	1/3	Purdue Illinois at Minnesota at Michigan State at Michigan Northwestern Wisconsin at Indiana at Ohio State Minnesota Miami, Fla. Michigan Michigan State at Wisconsin	W W W W W W W W W W W W W W W W W W W	74-57 66-63 60-57 56-58 72-58 68-32 47-46 54-70 61-51 75-46 63-42 61-48 61-47	1/24	at Purdue Indiana Ohio State at Michigan State Minnesota Drake Purdue Illinois at Ohio State at Holio State At Holio State at Indiana Michigan	W W W W W W W W W W W W W W W W W W W	67- 72- 75- 77- 89- 100- 74- 66- 87- 54- 71- 76- 52-
983-17-10 ate	O, 11-7 - C. Vivian Strin Opponent Drake at Northern Iowa at lowa State State Classic (Terre Haute, I at Indiana State vs. Evansville Bradley ssic (Miami, FL) Connecticut Northern Illinois at Delta State Michigan State	W-L L W W W W W W W W W L L L L W W W W L L L W W W W W W W W W W W W W W W W W W W W W W W W W W W W W W W W W W W W W W W W W W W W W W W W W W W W W W W W W W W W W W W W W W W W W W W W W W W W W W W W W W W W W W W W W W W W W W W W W W W W W W W W W W W W W W W W W W W W W W W W W W W W W W W W W W W W W W W W W W W W W W W W W W W W W W W W W W W W W W W W W W W W W W W W W W W W W W W W W W W W W W W W W W W W W W W W W W W W W W W W W W W W W W W W W W W W W W W W W W W W W W W W W W W W W W W W W W W W W W W W W W W W W W W W W W W W W W W W W W W W W W W W W W W W W W W W W W W W W W W W W W W W W W W W W W W W W W W W W W W W W W W W W W W W W W W W W W W W W	56-58 71-64 86-75 (ot) 82-53 76-64 70-46 78-43 65-69 70-93 70-62 70-51	1/3	Purdue Illinois at Minnesota at Michigan State at Michigan Northwestern Wisconsin at Indiana at Ohio State Minnesota Miami, Fla. Michigan Michigan State at Wisconsin	W W W W W W W W W W W W W W W W W W W	74-57 66-63 60-57 56-58 72-58 68-32 47-46 54-70 61-51 75-46 63-42 61-47 69-66 (ot) 75-64	1/24	at Purdue Indiana Ohio State at Michigan State at Michigan Minnesota Drake Purdue Illinois at Ohio State at Indiana Michigan Michigan State	W W W W W W W W W W W W W W W W W W W	67- 72- 75- 77- 89- 100- 74- 66- 87- 54- 71- 76- 52- 76-
1/28	D, 11-7 - C. Vivian Strin Opponent Drake at Northern Iowa at lowa State State Classic (Terre Haute, I at Indiana State vs. Evansville Bradley Ssic (Miami, FL) Connecticut Northern Illinois at Delta State Michigan At Northwestern	W-L L W W W W W W W L L W L L W L L W L L W L L W L L W L L W L L W L L W L L W L L W L L W L L W L L W L L W L L W L L W L L W L L W L L W L L W L L W L L W L L W L L W L L W L L W L L W L L W L L L W L L L W L L L W L L L L L W L L L L L L L L L L L L L L L L L L L L L L L L L L L L L L L L L L L L L L L L L L L L L L L L L L L L L L L L L L L L L L L L L L L L L L L L L L L L L L L L L L L L L L L L L L L L L L L L L L L L L L L L L L L L L L L L L L L L L L L L L L L L L L L L L L L L L L L L L L L L L L L L L L L L L L L L L L L L L L L L L L L L L L L L L L L L L L L L L L L L L L L L L L L L L L L L L L L L L L L L L L L L L L L L L L L L L L L L L L L L L L L L L L L L L L L L L L L L L L L L L L L L L L L L L L L L L L L L L L L L L L L L L L L L L L L L L L L L L L L L L L L L L L	56-58 71-64 86-75 (ot) 82-53 76-64 70-46 78-43 65-69 70-93 70-62 70-51 51-59	1/3	Purdue Illinois at Minnesota at Michigan State at Michigan Northwestern Wisconsin at Indiana at Ohio State Minnesota Miami, Fla. Michigan Michigan State at Wisconsin at Northwestern Ohio State	W W W W W W W W W W W W W W W W W W W	74-57 66-63 60-57 56-58 72-58 68-32 47-46 54-70 61-51 75-46 63-42 61-48 61-47 69-66 (ot) 75-64 63-47	1/24	at Purdue Indiana Ohio State at Michigan State at Michigan Minnesota Drake Purdue Illinois at Ohio State at Indiana Michigan Michigan State at Northwestern Wisconsin	W W W W W W W W W W W W W W W W W W W	67- 72- 75- 77- 89- 100- 74- 66- 87- 54- 71- 76- 52- 76- 98-
/12	O, 11-7 - C. Vivian Strin Opponent Drake at Northern Iowa at lowa State State Classic (Terre Haute, I at Indiana State vs. Evansville Bradley ssic (Miami, FL) Connecticut Northern Illinois at Delta State Michigan State	W-L L W W W W W W W L L W L L W L L W L L W L L W L L W L L W L L W L L W L L W L L W L L W L L W L L W L L W L L W L L W L L W L L W L L W L L W L L W L L W L L W L L W L L W L L W L L W L L W L L L W L L L W L L L W L L L L L W L L L L L L L L L L L L L L L L L L L L L L L L L L L L L L L L L L L L L L L L L L L L L L L L L L L L L L L L L L L L L L L L L L L L L L L L L L L L L L L L L L L L L L L L L L L L L L L L L L L L L L L L L L L L L L L L L L L L L L L L L L L L L L L L L L L L L L L L L L L L L L L L L L L L L L L L L L L L L L L L L L L L L L L L L L L L L L L L L L L L L L L L L L L L L L L L L L L L L L L L L L L L L L L L L L L L L L L L L L L L L L L L L L L L L L L L L L L L L L L L L L L L L L L L L L L L L L L L L L L L L L L L L L L L L L L L L L L L L L L L L L L L L L	56-58 71-64 86-75 (ot) 82-53 76-64 70-46 78-43 65-69 70-93 70-62 70-51 51-59	1/3	Purdue Illinois at Minnesota at Michigan State at Michigan Northwestern Wisconsin at Indiana at Ohio State Minnesota Miami, Fla. Michigan Michigan State at Wisconsin	W W W W W W W W W W W W W W W W W W W	74-57 66-63 60-57 56-58 72-58 68-32 47-46 54-70 61-51 75-46 63-42 61-47 69-66 (ot) 75-64	1/24	at Purdue Indiana Ohio State at Michigan State at Michigan Minnesota Drake Purdue Illinois at Ohio State at Indiana Michigan Michigan State at Northwestern Wisconsin	W	67- 72- 75- 77- 89- 100- 74- 66- 87- 54- 71- 76- 52- 76- 98-
(12	D, 11-7 - C. Vivian Strin Opponent Drake at Northern Iowa at lowa State State Classic (Terre Haute, I at Indiana State vs. Evansville Bradley Ssic (Miami, FL) Connecticut Northern Illinois at Delta State Michigan At Northwestern	W-L L W W W W W L L L L L L L L L L L L L L L L L L L L L L L L L L L L L L L L L L L L L L L L L L L L L L L L L L L L L L L L L L L L L L L L L L L L L L L L L L L L L L L L L L L L L L L L L L L L L L L L L L L L L L L L L L L L L L L L L L L L L L L L L L L L L L L L L L L L L L L L L L L L L L L L L L L L L L L L L L L L L L L L L L L L L L L L L L L L L L L L L L L L L L L L L L L L L L L L L L L L L L L L L L L L L L L L L L L L L L L L L L L L L L L L L L L L L L L L L L L L L L L L L L L L L L L L L L L L L L L L L L L L L L L L L L L L L L L L L L L L L L L L L L L L L L L L L L L L L L L L L L L L L L L L L L L L L L L L L L L L L L L L L L L L L L L L L L L L L L L L L L L L L L L L L L L L L L L L L L L L L L L L L L L L L L L L L L L L L L L L L L L L L L L L L L L L L L L L L L L L L L L L L _	56-58 71-64 86-75 (ot) 82-53 76-64 70-46 78-43 65-69 70-93 70-62 70-51 51-59 55-57	1/3	Purdue Illinois at Minnesota at Michigan State at Michigan Northwestern Wisconsin at Indiana at Ohio State Minnesota Miami, Fla. Michigan Michigan State at Wisconsin at Northwestern Ohio State	W W W W W W W W W W W W W W W W W W W	74-57 66-63 60-57 56-58 72-58 68-32 47-46 54-70 61-51 75-46 63-42 61-48 61-47 69-66 (ot) 75-64 63-47	1/24	at Purdue Indiana Ohio State at Michigan State at Michigan Minnesota Drake Purdue Illinois at Ohio State at Indiana Michigan Michigan State at Northwestern Wisconsin Nampionships - Second F	W W W W W W W W W W W W W W W W W W W	67- 72- 75- 75- 89- 100- 74- 66- 87- 54- 71- 76- 52- 76- 98- a City)
/12	D, 11-7 - C. Vivian Strin Opponent Drake at Northern Iowa at lowa State State Classic (Terre Haute, I at Indiana State vs. Evansville Bradley ssic (Miami, FL) Connecticut Northern Illinois at Delta State Michigan State Michigan at Northwestern at Minnesota	W-L	56-58 71-64 86-75 (ot) 82-53 76-64 70-46 78-43 65-69 70-93 70-62 70-51 51-59 55-57 49-50	1/3	Purdue Illinois at Minnesota at Michigan State at Michigan Northwestern Wisconsin at Indiana at Ohio State Minnesota Miami, Fla. Michigan Michigan State at Wisconsin at Northwestern Ohio State Indiana at Illinois	W W W W W W W W W W W W W W W W W W W	74-57 66-63 60-57 56-58 72-58 68-32 47-46 54-70 61-51 75-46 63-42 61-48 61-47 69-66 (ot) 75-64 63-47 80-63	1/24 1/29 1/31 2/2 2/5 2/12 2/16 2/19 2/21 2/26 2/28 3/4 3/6 3/10 3/12 NCAA CI	at Purdue Indiana Ohio State at Michigan State at Michigan Minnesota Drake Purdue Illinois at Ohio State at Indiana Michigan Michigan State at Northwestern Wisconsin ampionships - Second F Stephen F. Austin est Regional (Long Beacl	W W W W W W W W W W W W W W W W W W W	67-1 72-7 75-1 89- 100- 74- 66-5 87- 54- 71- 76- 98-3 a City)
983-717-10 983-717-10 983-717-10 983-717-10 983-717-10 983-717-10 983-717-10 983-717-10 983-717-10 983-717-10 983-717-10 983-717-10 983-717-10 983-717-10 983-717-10 983-717-10 983-717-10 983-717-10 983-717-10 983-717-10 983-717-10 983-717-10 983-717-10 983-717-10 983-717-10 983-717-10 983-717-10 983-717-10 983-717-10 983-717-10 983-717-10 983-717-10 983-717-10 983-717-10 983-717-10 983-717-10 983-717-10 983-717-10 983-717-10 983-717-10 983-717-10 983-717-10 983-717-10 983-717-10 983-717-10 983-717-10 983-717-10 983-717-10 983-717-10 983-717-10 983-717-10 983-717-10 983-717-10 983-717-10 983-717-10 983-717-10 983-717-10 983-717-10 983-717-10 983-717-10 983-717-10 983-717-10 983-717-10 983-717-10 983-717-10 983-717-10 983-717-10 983-717-10 983-717-10 983-717-10 983-717-10 983-717-10 983-717-10 983-717-10 983-717-10 983-717-10 983-717-10 983-717-10 983-717-10 983-717-10 983-717-10 983-717-10 983-717-10 983-717-10 983-717-10 983-717-10 983-717-10 983-717-10 983-717-10 983-717-10 983-717-10 983-717-10 983-717-10 983-717-10 983-717-10 983-717-10 983-717-10 983-717-10 983-717-10 983-717-10 983-717-10 983-717-10 983-717-10 983-717-10 983-717-10 983-717-10 983-717-10 983-717-10 983-717-10 983-717-10 983-717-10 983-717-10 983-717-10 983-717-10 983-717-10 983-717-10 983-717-10 983-717-10 983-717-10 983-717-10 983-717-10 983-717-10 983-717-10 983-717-10 983-717-10 983-717-10 983-717-10 983-717-10 983-717-10 983-717-10 983-717-10 983-717-10 983-717-10 983-717-10 983-717-10 983-717-10 983-717-10 983-717-10 983-717-10 983-717-10 983-717-10 983-717-10 983-717-10 983-717-10 983-717-10 983-717-10 983-717-10 983-717-10 983-717-10 983-717-10 983-717-10 983-717-10 983-717-10 983-717-10 983-717-10 983-717-10 983-717-10 983-717-10 983-717-10 983-717-10 983-717-10 983-717-10 983-717-10 983-717-10 983-717-10 983-717-10 983-717-10 983-717-10 983-717-10 983-717-10 983-717-10 983-717-10 983-717-10 983-717-10 983-717-10 983-717-10 983-717-10 983-717-10 983-717-10 983-717-10 983-717-10 983-717-10 983-717-10 983-717-10 983-717-10 983-717-10	O, 11-7 - C. Vivian Strin Opponent Drake at Northern Iowa at lowa State State Classic (Terre Haute, I at Indiana State vs. Evansville Bradley ssic (Miami, FL) Connecticut Northern Illinois at Delta State Michigan State Michigan at Northwestern at Minnesota at Wisconsin Ohio State	W-L	56-58 71-64 86-75 (ot) 82-53 76-64 70-46 78-43 65-69 70-93 70-62 70-51 51-59 55-57 49-50 56-64	1/3	Purdue Illinois at Minnesota at Michigan State at Michigan Northwestern Wisconsin at Indiana at Ohio State Minnesota Miami, Fla. Michigan Michigan State at Wisconsin at Northwestern Ohio State at Wisconsin at Northwestern at Illinois at Purdue hampionships - Second	W W W W W W W W W W W W W W W W W W W	74-57 66-63 60-57 56-58 72-58 68-32 47-46 54-70 61-51 75-46 63-42 61-47 69-66 (ot) 75-64 63-47 68-78 80-63 ville, TN)	1/24 1/29 1/31 2/2 2/5 2/12 2/16 2/19 2/21 2/26 2/28 3/4 3/6 3/10 3/12 NCAA CI 3/18 NCAA W	at Purdue Indiana Ohio State at Michigan State at Michigan Minnesota Drake Purdue Illinois at Ohio State at Indiana Michigan Michigan Michigan State at Northwestern Wisconsin nampionships - Second F Stephen F. Austin est Regional (Long Beacl vs. Southern California	W W W W W W W W W W W W W W W W W W W	67-5 72-4 75-6 89-5 100-5 66-5 66-5 54-5 71-4 76-5 52-2 76-6 98-5 1 City) 83-6
/12	O, 11-7 - C. Vivian Strin Opponent Drake at Northern Iowa at lowa State State Classic (Terre Haute, I at Indiana State vs. Evansville Bradley ssic (Miami, FL) Connecticut Northern Illinois at Delta State Michigan State Michigan at Northwestern at Minnesota at Wisconsin Ohio State	W-L	56-58 71-64 86-75 (ot) 82-53 76-64 70-46 78-43 65-69 70-93 70-62 70-51 51-59 55-57 49-50 56-64	1/3	Purdue Illinois at Minnesota at Michigan State at Michigan Northwestern Wisconsin at Indiana at Ohio State Minnesota Miami, Fla. Michigan Michigan State at Wisconsin at Northwestern Ohio State at Minnesota Miami, Fla. Michigan Michigan Alichigan State at Wisconsin at Northwestern Ohio State Indiana at Illinois at Purdue	W W W W W W W W W W W W W W W W W W W	74-57 66-63 60-57 56-58 72-58 68-32 47-46 54-70 61-51 75-46 63-42 61-47 69-66 (ot) 75-64 63-47 68-78 80-63 ville, TN)	1/24 1/29 1/31 2/2 2/5 2/12 2/16 2/19 2/21 2/26 2/28 3/4 3/6 3/10 3/12 NCAA CI	at Purdue Indiana Ohio State at Michigan State at Michigan Minnesota Drake Purdue Illinois at Ohio State at Indiana Michigan Michigan Michigan State at Northwestern Wisconsin nampionships - Second F Stephen F. Austin est Regional (Long Beacl vs. Southern California	W W W W W W W W W W W W W W W W W W W	67-5 72-4 75-6 89-5 100-5 74-3 66-5 87-3 71-4 76-5 52-4 76-6 98-5 4 City) 83-6



1988-89 (27-5, 16-2 - C. Vivian Stringer)

	10-2 - C. VIVIUII 3		
	Opponent		Score
	ahine Classic <i>(Honolulu, H</i>		
	vs. Wyoming		
	vs. Louisiana Tech		
	vs. Washington		53-51
	al Soap Classic (Lawrence,		
	vs. Grambling State		
	at Kansas		
	lowa State		79-46
Amana-Ha	awkeye Classic (<i>lowa City</i>))	
12/10	Miami of Ohio	. W	73-44
12/11	Wake Forest	. W	78-62
12/22	Oregon State	W	90-45
	ng/Pepsi Classic (<i>Miami, F</i>		
12/28	vs. Oklahoma	. W	86-69
12/29	vs. Nebraska	W	84-67
1/6	Michigan	. W	82-42
1/8	_ Michigan State	. W	89-49
1/13	at Illinois	. W	82-64
1/15	Ohio State	W	84-70
1/18	at Drake	. W	71-65
1/21	Minnesota	W	97-54
1/27	Indiana	. W	77-61
1/29	at Purdue	. L	56-67
2/3	at Wisconsin	. W	67-57
2/5	at Northwestern	W	63-53
2/10	Purdue	W	66-64
2/12	Illinois	. W	82-50
2/17	at Minnesota	. W	80-73
2/21	at Ohio State at Indiana	L	57-66
2/24	at Indiana	. W 7	'0-63 (ot)
3/3	Northwestern	W	77-46
3/5	Wisconsin	W	78-52
3/9	at Michigan	W	79-61
3/11	at Michigan State	W	74-63
NCAA Cha	impionships - Second Rou	ınd (lowa Ci	ty)
3/18	Tennessee Tech	W	77-75
NCAA Mic	lwest Regional (Ruston, L	A)	
3/23	west Regional (Ruston, La vs. Stanford	L	74-98

1989-90

(23-6, 1	5-3 - C. Vivian String	jer)	
	Opponent		Score
Amana-H	awkeye Classic (Iowa City	r)	
11/25	_ Howard	_ W	90-57
11/26	Connecticut	_ W	81-49
11/29	at Nebraska	_ W	74-55
Louisiana	Tech Dial Soap Classic (R	luston, LA)	
12/1	_ vs. #21 Saint Joseph's	_ W	76-57
12/2	_ at #2 Louisiana Tech	_ L	82-85
12/8	_ DePaul	_ W	70-58
12/10	_ Drake	_ W	70-58
12/17	_ at Iowa State	_ W	75-55
	ad Island Super Shootou		
12/28	_ at #20 South Carolina	_ L	76-82
12/29	vs. North Carolina	_ W	106-81
1/5	_ at Michigan State	_ L	61-62
1/7	_ at Michigan	_ W	65-54
1/12	_ Illinois	_ W	85-51
	_ Purdue		
	_ at Minnesota		
	_ at Indiana		
	_ at Ohio State		
2/2	_ Wisconsin	_ W	84-52
	Northwestern		
2/9	at Illinois	_ W	59-51
2/11	_ at Purdue	_ W	_ 70-67 (ot)
2/16	Minnesota	_ W	87-58
	_ Ohio State		
	_ Indiana		
3/2	_ at #13 Northwestern	_ W	64-43
3/4	at Wisconsin	_ W	79-60
3/8	Michigan _ Michigan State	_ W	78-47
3/10	_ Michigan State	_ W	86-58
NCAA Ch	ampionships - Second Ro	und (lowa	City)
3/17	_ Vanderbilt	_ L	56-61

1990-91

(21-9, 13-5 - C. Vivian Stringer)

Date	Opponent	W-L	Score
Amana-l	Hawkeye Classic (Iowa Cit	ty)	
11/24	UCLA	W	81-52
11/25	#19 Louisiana State	W	73-65
	at #23 Connecticut		
	at #17 Penn State		
12/4	at Drake	W	74-49
	at DePaul		
12/16	Nebraska	W	80-46
12/30	at #16 Washington	L	61-71
	at Wisconsin		
Bia Ten -	SEC Challenge (lowa City	v)	
1/5	vs. #9 Georgia	L	51-62
1/11	Illinois	W	63-47
1/13	#8 Purdue	L	75-84 (ot)
1/18	at Indiana	L	59-74
	at Ohio State		
1/25	Minnesota	w	70-51
2/1	Michigan State	L	54-64
2/3	Michigan at #18 Northwestern	W	79-60
2/5	at #18 Northwestern	w	64-60
2/8	at #4 Purdue	W	56-53
2/10	at Illinois	W	63-43
	Ohio State		
2/17	Indiana	W	86-55
	at Minnesota		
	Louisiana Tech		
3/1	at Michigan	w	76-64
	at Michigan State		
3/7	#20 Northwestern	W	67-58
3/9	Wisconsin	w	85-76 (ot)
NCAA CH	nampionships - First Rou	nd (Missou	la, MT)
	at Montana		
NCAA CI	nampionships - Second R	ound (Seat	ttle, WA)
	at #12 Washington		

1991-92

(25-4, 16-2 - C. Vivian Stringer)

Date	Opponent	W-L	Score
11/23	at Kentucky	W	77-68
11/27	lowa State	W	70-58
	Hawkeye Classic (lowa (
	Ohio University		97-52
12/1	#21 Washington	W	58-39
Mid-Am	erica Classic (Columbia,	. MO)	
	vs. Wright State		
12/7	at Missouri	W	89-62
12/11	at Nebraska	W	64-59
	Ten Challenge (Iowa Cit		
12/28	#4 Vanderbilt	L	65-95
	#6 Penn State		
	Minnesota		
1/13	at Louisiana Tech	W	61-57
1/17	Indiana	W	80-71
1/19	Ohio State	W	73-56
1/24	at Michigan State	W	71-64
1/26	at Michigan	W	73-61
1/31	Illinois	W	68-42
2/2	#10 Purdue	W	65-64
2/7	at Wisconsin	L	58-74
	at Northwestern		
	at Ohio State		
2/16	at Indiana	W	59-57
2/21	Michigan	W	81-45
2/23	Michigan State	W	70-47
	at #14 Purdue		
3/1	at Illinois	W	56-36
3/4	Northwestern	W	73-65
3/8	#23 Wisconsin at Minnesota	W	63-36
3/12	at Minnesota	W	65-47
NCAA C	nampionships - Second	Round (lowa	City)
3/22	#10 Missouri State	L	_ 60-61 (ot)

1992-93

(27-4, 16-2 - C. Vivian Stringer)

Date	Opponent		Score
12/4	at Pittsburgh	W	70-59
12/6	at #4 Maryland	W	53-50
Amana-Ha	awkeye Classic (Iowa Cit	y)	
12/11	West Virginia	W	74-44
12/11	Charlotte	W	60-38
12/20	Drake	W	90-44
FIU Sun aı	nd Fun Classic (<i>Miami, F</i>	L)	
1/2	vs. Bucknell	W	97-39
1/3	vs. #10 Colorado	L	70-72
1/4	vs. Eastern Kentucky	W	67-63
1/8	Wisconsin	W	65-39
1/10	at Minnesota	W	75-47
1/15	at Illinois	W	65-57
1/17	at Northwestern	W	60-55
1/22	#23 Indiana	W	79-50
1/26	#24 Northern Illinois	W	92-59
1/29	at Michigan	W	84-54
1/31	_ at Michigan State	W	75-55
2/5	#6 Ohio State	W	79-62
2/7	#4 Penn State	W	84-59
2/12	Northwestern	W	68-62
2/14	Illinois	W	77-58
2/19	at Purdue	W	63-55
2/21	at Indiana	W	68-46
2/26	_ Michigan State	W	76-46
2/28	Michigan	W	71-34
3/5	at #8 Penn State	L	64-70
3/7	at #4 Ohio State	L	60-72
3/12	Minnesota	W	83-59
NCAA Cha	ampionships - Second Re	ound (Nor	folk, VA)
3/17	at Old Dominion	W	82-56
NCAA Mid	least Regional (<i>(Iowa Cit</i>	ty)	
	_ #7 Auburn		
	#2 Tennessee		72-56
NCAA Wo	men's Final Four (Atlanto	a, GA)	
4/3	vs. #4 Ohio State	L	72-73 (ot)

1993-94 (21-7, 13-5 - C. Vivian Stringer) Opponent_

Date	Opponent	W-L	_ Score
Prairie L	ights Hawkeye Classic (low	a City)	
11/28	#4 Louisiana Tech	W	_ 70-66
12/1	at Drake	W	_ 73-64
12/5	#20 Missouri State	W	_ 67-55
12/19	at James Madison	W	_ 72-44
12/21	at West Virginia	. W	_ 69-57
USC Chr	istmas Tournament <i>(Los An</i>	geles, CA)	
12/29	vs. Houston	W	_ 59-44
12/30	at #9 Southern California	W	_ 50-49
1/5	Minnesota	W	_ 69-59
1/7	at Wisconsin	W	_ 74-67
1/14	Illinois	W	_ 53-37
	#18 Northwestern		
	at Indiana		
1/25	at Northern Illinois	L	_ 56-59
1/28	Michigan	W	_ 78-56
1/30	Michigan State	W	_ 54-46
2/4	at #22 Ohio State	W	_ 64-61
2/6	at #1 Penn State	L	_ 61-63
2/11	at Northwestern	L	_ 47-55
	at Illinois		
2/18	#9 Purdue	. W	_ 62-48
2/20	Indiana	L	_ 59-63
2/25	at Michigan State	W	_ 63-56
2/27	at Michigan	W	_ 65-55
3/4	#2 Penn State	W	_ 78-68
3/6	Ohio State	W	_ 59-57
	at Minnesota		
NCAA CI	nampionships - First Round	(lowa City)	
3/16	Mount St. Mary's	W	70-47

3/20_____ #13 Alabama _____ L ___



	, 6-10 - C. Vivian String		
	Opponent		_ Score
	ights Hawkeye Classic (low		60.20
11/26	James Madison	. W	_ 60-30
	#20 Southern California _		
	at Missouri State		
•	F. Austin Dial Classic (Naco		
12/2	vs. Florida Atlantic	W	67-42
	at Stephen F. Austin		
12/8	Creighton	. L	53-63
	l Cardinal Classic (Stanford,		
	vs. NW Louisiana St		
	vs. St. Mary's (Calif.)		
	at UC Santa Barbara		
12/28	Illinois	W	59-51
12/30	Michigan	W	53-36
1/6	at Wisconsin	L	62-72
	at #13 Western Kentucky		
1/13	at #22 Purdue	L	45-63
1/15	at Michigan State	L70-7	'1 (2 ot)
1/20	Indiana	W	60-55
	Northwestern		
1/29	at Minnesota	L	56-70
2/3	Ohio State	W	67-61
	at Indiana		
2/10	Michigan State	L	55-62
2/12	#17 Purdue	L	55-62
2/17	at #11 Penn State	L	62-73
2/19	#24 Wisconsin	Ī.	55-62
2/24	at Michigan	W	71-43
2/26	at Illinois	W	69-61
Big Ten 1	Tournament (Indianapolis, I	N)	_ 00 01
	Minnesota		57-44
3/4	#8 Penn State	· · · · · · · · · · · · · · · · · · ·	62-69
٠,			_ 0_ 0)

1995-96

1994-95

(27-4,	15-1 - Angie Lee)		
Date	_ Opponent	W-L	Score
Prairie Li	ghts Hawkeye Classic <i>(Io</i> :	wa City)	
11/24	_ Stephen F. Austin	_ W	64-58
11/25	_ UC Santa Barbara	_ W	68-57
11/29	_ at Creighton	_ W	68-41
Kansas D	ial Classic (Lawrence, KS)		
12/2	_ vs. Saint Joseph's	W	66-49
12/3	_ at #13 Kansas	_ W 6	5-58 (ot)
12/7	_ Drake	W	67-44
Carolinas	Holiday Beach Classic (A	Ayrtle Beach, S	SC)
12/19	_ vs. Appalachian State	_ W	68-66
12/20	_ vs. #10 Georgia	_ L	52-79
12/21	vs. #16 North Carolina_ at Illinois	W	73-64
12/27	_ at Illinois	W	73-64
12/29	_ at Michigan	W	69-53
1/5	#17 Wisconsin	W	68-48
1/7	_ Western Kentucky	W	68-54
1/12	_ #18 Purdue	W	68-57
1/14	_ Michigan State	W	75-56
1/19	_ at Indiana _ at #17 Northwestern	W	64-56
1/21	_ at #17 Northwestern	_ W	64-51
1/28	_ Minnesota	W	94-51
2/2	_ at Ohio State	W	82-75
	_ Indiana		
2/9	_ at Michigan State	W	71-65
2/11	_ at Purdue	_ L	42-62
2/16	_ #9 Penn State	_ W	81-69
2/18	_ at #11 Wisconsin	_ W	67-63
	_ Michigan		
	_ Illinois		73-55
	ournament (Indianapolis,		
3/1	_ Illinois	_ W	74-56
3/2	_ #18 Purdue	_ L	68-76
NCAA Ch	ampionships - First Roun	d (lowa City)	
3/14	_ Butler ampionships - Second Ro	_ W	72-67
NCAA Ch	ampionships - Second Ro	ound (Iowa Cit	y)
	_ DePaul		
	deast Regional - Semifina		
3/21	vs. #12 Vanderbilt	_ L	63-74

1996-97 (18-12, 9-7 - Angie Lee) Date ____ Opponent____

Date	_	W-L	_ Score
11/15	_ Illinois State	W	_ 66-41
11/17	_ #20 Notre Dame	L	_ 50-61
11/19	_ Iowa State	W	_ 64-53
Kona Wor	men's Basketball Invitat	ional (Kailua-Ko	ona, HI)
	_ vs. Boise State		
12/7	vs. Pacific	W	_ 80-60
12/8	vs. Nebraska	L	_ 67-73
Big Ten-S	EC Challenge (Gainesvil	le, FL)	
12/13	_ at Florida	L	_ 58-68
12/21	_ at Drake	L	_ 59-80
12/28	_ at Minnesota	W	_ 61-48
12/30	_ at Ohio State	W	_ 69-59
	_ at #14 W. Kentucky		
1/5	_ #13 Wisconsin	L	_ 63-69
1/10	_ at Northwestern	W	_ 73-61
1/12	_ at Purdue	L	_ 52-62
1/21	_ Penn State	L	_ 60-61
1/24	at Indiana	W	_ 78-58
1/26	_ Michigan _ at #25 Illinois	L	_ 63-75
1/31	at #25 Illinois	L	_ 75-83
2/2	#23 Michigan State	W	82-62
2/7	_ Purdue	L	_ 48-53
2/9	Northwestern	W	_ 80-56
2/14	at #16 Wisconsin	L	_ 56-59
2/16	_ at Penn State	W	_ 66-63
2/21	Ohio State	W	80-59
2/23	Minnesota	W	_ 78-42
	ournament (Indianapoli		
2/28	Northwestern	W	_ 78-68
3/1	Indiana	W	87-53
3/2	#18 Illinois	W	_ 63-56
NCAA Ch	amnionchine - First Rou	nd (Storrs CT)	
3/14	vs. North Carolina State	e _ W	_ 56-50
3/14 vs. North Carolina State _ W 56-50 NCAA Championships - Second Round (Storrs, CT)			
	_ at #1 Connecticut		

1997-98 (18-11, 13-3 - Anaie Lee)

(18-11, 13-3 - Angie Lee)		
Date Opponent	W-L	Score
11/16 Drake	W	66-63 (ot)
Reebok Classic (Boston, MA)		
11/23 vs. Arkansas	L	57-83
11/25 vs. #6 Connecticut	L	55-65
Prairie Lights Classic (lowa City)	
11/29 CS Northridge	W	67-56
11/30 Washington	L	62-63
Central Fidelity Invite (Richmor		
12/6 vs. #4 Louisiana Tech	L	58-83
12/7 at Richmond	W	78-66
12/13 lowa State		57-74
Honda Elite Four Classic (Orlan		
12/21 vs. #8 Vanderbilt	L	54-60
12/28 Minnesota	W	91-55
12/30 Ohio State	W	66-57
1/2 at Penn State	W	78-69
1/9 Northwestern	W	65-58
1/11 #23 Purdue		
1/20 at Wisconsin	W	66-63
1/23 Indiana	W	68-61
1/25 at Michigan	L	65-69 (ot)
1/30 #8 Illinois	W	82-71
2/1 at Michigan State	L	62-66
2/6 at Purdue	W	73-67
2/8 at Northwestern	W	79-72
2/13 #19 Wisconsin	W	87-76
2/15 Penn State	W	73-49
2/20 at Ohio State	W	74-71
2/22 at Minnesota	W	71-59
Big Ten Tournament (Indianapo	olis, IN)	
2/28 Ohio State	W	72-54
3/1 #25 Purdue	L	60-61
NCAA Championships - First Ro	ound (Iowa C	ity)
3/13 Massachusetts	W	77-59
NCAA Championships - Second	l Round (low	a City)
3/15 Kansas	L	58-62

1998-99

(12-15, 7-9 - Angie Lee)

Data	Opponent	W I	Scara
11/15	Opponent	VV-L	Score
	at Washington		
	#21 lowa State		
	Weber State		
	Western Kentucky		65-68
	ights Classic (Iowa City)		
11/27	Missouri	W	75-68
	Princeton		59-44
	e Carrier Classic (Syracus		
	vs Kent State		
12/5	at Syracuse	W	70-64
12/8	at Drake	L	73-86
	at Auburn		
12/28	Illinois	W	89-86
1/3	at Wisconsin	L	72-79
	at Minnesota		
1/8	Indiana	W	77-76
	#3 Purdue		
	at #20 Penn State		
	at Michigan State		
	Michigan		
	Michigan State		
	#21 Penn State		
	at Ohio State		
	at Indiana		
2/12	Minnesota	w	79-62
2/14	Northwestern	W	86-69
2/19	at Michigan	W	78-75
2/21	at Illinois	L	73-86
	Fournament (Indianapol		
	vs. Northwestern		71-75

1999-00

(9-18, 6-10 - Angie Lee)

Date	Opponent	W-L	Score
11/19	at Marquette	L	64-69
11/21	#1 Connecticut	L	45-73
Gazette	Hawkeye Challenge (Io	wa City)	
	Bradley		
11/28	Syracuse	W	76-73
12/2	at Utah	L	61-70
12/4	at Weber State	W	73-55
12/11	at #9 Iowa State	L	69-79
12/18	#8 Auburn	L	55-91
12/20	Drake	L	59-84
12/30	at #8 Penn State	L	63-80
1/2	Indiana	W	82-68
1/7	at #15 Illinois	L	60-86
	at Northwestern		
1/13	Minnesota	W	80-51
	#6 Penn State		
1/20	Michigan State	L	77-82
1/23	at #? Michigan	L	78-82
1/27	Wisconsin	W	66-62
	at Arkansas		
	at Indiana		
2/6	at Michigan State	L	64-74
2/13	#25 Illinois	W	80-73
2/17	Ohio State	W	68-60
2/20	at Minnesota	W	77-53
	#? Michigan		
	at #21 Purdue		
	Tournament (Indianapo		
3/2	vs. Northwestern	L	59-68

2000-01

(21-10, 12-4 - Lisa Bluder)

Date	Opponent	W-L	Score
11/17	Marquette	W	70-57
11/19	Utah	L	42-66
11/22	#8 Iowa State	L	76-86
Gazette	Hawkeye Challenge (Id	owa City)	
11/25	Western Illinois	w	99-54
11/26	Nevada	W	73-59

<u>IOWA WOMEN'S BASKETBALL</u>



12/1	_ at Mount St. Mary's	W	89-63
12/3	_ at George Washington _	_ L	64-78
	at #18 Missouri State		
12/10	_ Colorado	W	92-66
12/16	_ at Drake	L	58-73
12/28	_ Northwestern	W	95-61
	_ at Wisconsin		
1/4	_ at #8 Purdue	_ L	58-73
1/7	_ Michigan	W	79-58
1/14	_ Wisconsin	W	74-68
1/17	_ at Ohio State	L	52-79
	#13 Penn State		
	_ at Northwestern		
2/1	_ at Michigan State	_ W	71-56
	_ Indiana		
2/8	_ #5 Purdue	W	96-87
	_ at Minnesota		
2/15	_ at Michigan	L	78-80
2/18	_ Ohio State	W	74-59
2/22	_ Michigan State	W	50-47
2/25	_ at Illinois	W	75-64
Big Ten To	ournament (Grand Rapid:	s, MI)	
	_ vs. Indiana		
3/3	vs. Illinois	W	86-79
3/4	_ vs. #7 Purdue	_ W	75-70
NCAA Ch	ampionships - First Roun	d (Salt La	ike City, UT)
	_ vs. Oregon		
NCAA Cha	ampionships - Second Rou	ınd (Salt L	ake City, UT)
3/19	_ at #17 Utah	_ L	69-78

2001-02 (18-11, 10-6 - Lisa Bluder)

	Opponent		Score
Great Alas	ska Shootout (Anchora	ae. AK)	5co.c
11/20	vs. Gonzaga	W	69-54
11/21	vs. Marquette	w	90-72
11/25	Drake	L	72-75 (ot)
11/27	Missouri State	W	84-64
11/30	at Denver	W	84-72
12/1	at #11 Colorado	L	83-92
Gazatta H	awkeye Challenge /lov	va City)	
12/7	_ Texas-Pan American _	Ŵ	86-38
12/8	Kent State	W	76-65
12/12	at #5 Iowa State	L	64-82
	_ Creighton		
12/22	at Northwestern	W	74-47
12/30	#14 Wisconsin	L	61-68
	at Ohio State		
1/6	#9 Purdue	W	90-75
1/10	Northwestern	W	82-68
1/13	at Indiana	W	73-65
1/20	Ohio State	W	79-65
1/24	Ohio State Michigan State	W	75-55
1/27	_ at #11 Purdue	L	68-82
1/31	_ at Michigan	L	74-82
2/3	#24 Minnesota	L	83-94
	at #16 Wisconsin		
2/10	at Penn State	W	96-81
2/14	_ Michigan	L	80-91
2/20	_ at Michigan State	W	69-59
2/24	Illinois	W	79-71
Big Ten To	urnament (Indianapol	is, IN)	
3/1	vs. Indiana	L	_ 76-78 (ot)
NCAA Cha	ampionships - First Rou	ınd <i>(Storrs,</i> C	T)
3/16	_ vs. Virginia	W	69-62
	ampionships - Second I		
3/18	Connecticut		48-86

2002-03

(18-15, 6-10 - Lisa Bluder) Opponent

Date	Opponent	W-L	Score	
KCRG TV-	9 Hawkeye Challenge	(Iowa City)		
11/23	_ IUPUI	W	84-75 (ot)	
11/24	_ Charlotte	W	85-70	
11/26	Northern Iowa	W	98-68	
LMU Thar	LMU Thanksgiving Classic (Los Angeles, CA)			
11/29	vs. NC State	L	66-69 (ot)	
11/30	_ vs. South Alabama _	W	83-62	

12/4	lowa State	_ W	64-39
12/8	at Creighton	_ L	82-89
12/12	Denver	_ W	83-49
12/21	at Drake	_ W	72-52
12/29	Missouri	_ W	87-65
	ig XII Challenge <i>(Manhat</i>		
1/5	at #4 Kansas State	_ L	60-103
1/9	at #16 Penn State	_ L	52-86
	at #9 Minnesota		
1/16	Northwestern	_ W	72-60
1/21	Wisconsin	_ W	77-60
1/23	at #11 Purdue	_ L	64-83
1/26	at Ohio State	_ L	59-74
1/30	Indiana	_ W	78-62
2/2	Illinois	_ L	72-82
2/6	at Michigan	_ W	65-57
	at Illinois		
2/13	at Indiana	_ L	68-89
2/16	_ #12 Penn State	_ W	80-75
2/20	#16 Minnesota	_ L	60-77
2/23	at Wisconsin	_ W	76-59
2/27	_ Michigan State	_ L	58-68
3/2	_ #12 Purdue	_ L	68-78
	ournament (Indianapolis,		
3/6	vs. Northwestern	_ W	70-58
3/7	_ vs. #13 Minnesota	_ W	80-77
3/9	vs. #12 Purdue st Round (<i>lowa City</i>)	_ L	57-84
WNIT - Fir	st Round (Iowa City)		
3/20	Saint Louis	_ W	93-64
	cond Round (Iowa City)		
3/23	Marquette	_ W	76-73
	ıarterfinals (Iowa City)		
3/25	_ Creighton	_ L	64-70

2003-04

(16-13, 10-6 - Lisa Bluder)

Date	Opponent	W-L	Score
KCRG TV-	Hawkeye Challenge (lo	va Citv)	
11/21	Butler	W	83-60
11/22	Houston	_ L	64-70
	sgiving Classic (<i>Miami, F</i>		
11/28	vs. Saint Joseph's	W	62-58
11/29	at Florida International _	_ W	93-86
12/3	at Iowa State	_ L	_ 94-101 (2ot)
12/5	at Marquette	_ W	65-62
	at Northern Iowa		
	#11 Kansas State		
12/21	Drake	_ W	79-65
12/28	Creighton	_ L	72-84 (ot)
12/30	at Missouri	_ L	65-75
1/2	Illinois	_ W	91-73
1/8	at #8 Penn State	_ L	64-92
	at #6 Minnesota		
	Indiana		
1/18	Wisconsin	_ W	66-46
1/25	Michigan at Northwestern	_ W	69-58
1/29	at Northwestern	_ W	76-61
	at #18 Michigan State		
2/5	Ohio State	_ L	82-93
2/10	#5 Purdue	_ L	79-90
2/12	at Wisconsin	_ W	87-82 (ot)
2/15	_ at Indiana	_ W	78-69
2/19	#11 Minnesota	_ W	81-61
	#7 Penn State		
2/26	at #4 Purdue	_ L	55-84
2/29	at Illinois	_ W	89-64
Big Ten To	urnament (Indianapolis,	IN)	
3/5	vs. #24 Michigan State	_ L	54-81
INCAA CIIa	iiiipioiisiiips - riist nouli	u (Diucks	ourg, va)
3/21	at Virginia Tech	_ L	76-89

2004-05

(23-10, 8-8 - Lisa Bluder)

Date	Opponent	W-L	Score	
KCRG-TV9 Hawkeye Challenge (lowa City)				
11/19	Southern Illinois	W	66-50	
11/20	Missouri	W	75-54	
Junkand	oo Jam (Freeport, Bahan	nas)		
11/26	vs. Florida	W	65-65	
11/27	vs. #21 Oklahoma	W	54-47	

12/1	Iowa State	W_	89-80
12/5	Northern Iowa	W_	77-50
12/8	Marquette	W	78-72
12/10	at Creighton	W	91-82 (ot)
12/18	at Drake	W_	80-69
12/21	at Drake Western Illinois	W_	76-69
12/28	at UW-Milwaukee	W_	59-51
	Indiana		
1/2	at Illinois	W_	72-58
1/6	Penn State	L	71-77
1/9	at #6 Michigan State	L	56-68
1/13	at #5 Ohio State	L	57-80
1/16	Northwestern	W_	81-76
	at #23 Purdue		
1/27	Michigan	W_	71-63
2/3	at #14 Minnesota	L	50-81
2/6	Wisconsin	L	78-88
2/10	at Northwestern	W_	60-40
2/13	#2 Ohio State	L	60-67
2/17	#9 Michigan State	L	60-67
2/19	at Michigan	W_	78-59
2/24	Illinois	W	87-63
2/27	at Indiana	W_	56-53
Big Ten To	urnament (Indianapolis, I	N)	
3/3	vs. Michigan	W_	70-42
3/4	vs. #23 Penn State	L	66-68
WNIT - Fir	st Round (Iowa City)		
3/18	Creighton	W_	67-52
WNIT - Sec	cond Round (Lincoln, NE)		
3/21	at Nebraska	W_	71-67
WNIT - Qu	arterfinals (Cedar Rapids,	IA)	
3/24	vs. Arkansas State	W _	66-52
WNIT - Sei	mifinals (Springfield, MO)		
3/28	at SW Missouri State	L_	80-89

2005-06 (17-12, 10-6 - Lisa Bluder)

Date	Opponent	W-L	Score
11/20	Opponent UW-Milwaukee	_ w	82-42
11/22	at Louisiana Tech	_ L	91-95 (2ot)
Odwalla	Classic (San Francisco, CA	 I)	
11/25	vs. #22 Oklahoma	_ L	68-85
11/26	vs. Rider	W	88-41
11/30	UW-Green Bay	W	81-57
KCRG-TV	9 Hawkeye Challenge (lo	wa City)	
12/2	Vermont	W	79-57
12/4	#6 Rutgers	L	51-57
12/8	at Iowa State	L	61-77
12/18	Drake	W	92-72
12/21	at Northern Iowa	W	65-54
12/23	Creighton	W	74-64
12/29	at Indiana	L	53-65
1/1	Illinois	W	84-65
1/5	at Michigan	W	77-63
	#9 Michigan State		
1/12	#8 Ohio State	L	62-72
1/15	at Northwestern	W	80-48
1/19	at Wisconsin	W	68-59
1/22	#12 Minnesota	L	68-80
	at Penn State		
2/2	#8 Purdue	W	77-71 (ot)
2/9	Northwestern	W	76-61
	at #7 Ohio State		
2/16	at #14 Michigan State	L	71-73
2/19	Michigan	W	67-55
2/23	at Illinois	W	71-60
	Indiana		78-70
Big Ten 1	ournament (Indianapolis)	, IN)	
	vs. #16 Michigan State _		
	nampionships - First Rour		
3/18	vs. #20 BYU	_ L	62-67

2006-07 (14-16, 6-10 - Lisa Bluder)

Date	_ Opponent	W-L	Score
	assic (Kansas City, MO)		
	vs. Missouri State		
11/12	vs. Kansas	W	63-49
11/15	Indiana State	W	88-83
	9 Hawkeye Challenge (Io		
11/17	Quinnipiac Florida International	W	93-77
11/18	Florida International	W	72-62
11/21	Louisiana Tech	L	59-77
11/26	at Creighton	W	75-60
11/30	Iowa State	L	74-80
	Samford		
	at UW-Green Bay		
12/16	at Rutgers	L	53-70
12/19	Northern Iowa	L	62-83
12/22	at Drake	W	77-70
12/28	at Minnesota	W	58-56
	#7 Ohio State		
1/2	#10 Purdue	L	58-68
1/7	at Northwestern	W	63-61
1/11	at Indiana	W	71-67
1/14	#20 Michigan State	L	63-83
	at #21 Michigan State		
1/25	Minnesota	L	78-80 (ot)
	at Penn State		
2/4	at #5 Ohio State	L	49-85
2/8	Michigan	W	66-49
2/11	at Wisconsin	L	73-84
2/15	Illinois	L	69-74
2/18	Penn State	W	79-72
2/22	at #15 Purdue	L	52-76
2/25	Wisconsin	W	103-93
	ournament (Indianapolis		
3/1	vs. Indiana	L	53-67

2007-08 (21-11, 13-5 - Lisa Bluder)

	13-3 - Lisa Diaaei)		
Date	Opponent	W-L	Score
11/11	Dartmouth	W	61-43
11/13	Drake	W	62-50
11/18	at Northern Iowa	W	77-67
Caribbea	an Challenge <i>(Cancun, Me</i>	exico)	
11/22	vs. Mississippi State	W	60-54
11/23	vs. #13 Arizona State	L	58-60
11/28	Georgia Tech	L	57-76
12/2	Detroit	W	65-42
12/5	at Iowa State	L	44-58
KCRG-TV	9 Hawkeye Challenge (Id	wa City)	
12/8	Northern Illinois	W	87-43
12/9	Wyoming	L	50-54
12/22	Western Illinois	W	70-49
12/28	Penn State	W	67-58
12/30	at Michigan	L	46-63
1/3	at Minnesota	W	_ 68-66 (ot)
1/6	#20 Ohio State	L	65-73
1/10	at Michigan State	L	65-73
1/13	Wisconsin	W	_ 78-74 (ot)
1/21	at Illinois	W	60-58
1/24	Purdue	W	69-53
1/27	Michigan	W	66-61
1/31	at Northwestern	W	70-55
2/3	Indiana	W	81-65
2/7	Michigan State	W	82-64
2/10	at Penn State	W	73-65
2/14	at Purdue	L	46-59
2/17	Minnesota	W	72-69
	at #20 Ohio State		
2/28	Northwestern	W	68-42
3/2	at Wisconsin	W	87-78
Big Ten T	ournament (Indianapolis	s, IN)	
3/7	vs. Michigan	W	58-37
3/8	vs. Purdue	L	73-80
	nampionships - First Rou		
3/23	vs. Georgia	Ĺ	61-67

2008-09 (21-11, 13-5 - Lisa Bluder)

Date	_ Opponent	W-L	Score
	Texas State		
11/18	at Kansas	L	55-76
KCRG-TV	9 Hawkeye Challenge (lowa City)	
11/22	_ Boston University	W	83-58
11/23	Providence	W	64-46
	Jam (US. Virgin Islands)		
11/27	vs. Texas Tech	W	56-48
11/28	vs. South Florida	L	79-82 (ot)
11/29	vs. #3 California	L	43-76
12/4	at #12 Duke	L	47-71
12/7	#22 Iowa State	W	66-46
	Northern Iowa		
12/20	_ at Drake	W	71-53
12/22	at Wisconsin	W	73-63
12/28	Purdue	L	60-69
1/4	at Indiana	L	54-76
1/8	at Purdue	L	49-60
	Minnesota		
1/15	at Illinois	W	72-62
1/18	Northwestern	W	74-46
1/26	Michigan	W	77-69
1/29	at Michigan State	L	56-68
2/1	Penn State	W	_ 97-89 (3ot)
2/5	Indiana	W	69-67
	at Minnesota		
	#13 Ohio State		
2/15	at Penn State	W	63-57
2/19	Wisconsin	W	72-65
2/22	at Michigan	W	68-64
2/26	Illinois	W	69-56
	at Northwestern		86-79
	ournament (<i>Indianapol</i>		
3/6	vs. Minnesota	W	79-64
3/7	vs. #12 Ohio State	L	56-72
	ampionships - First Rou		
3/22	_ Georgia Tech	L	62-76

2009-10 (20-14, 10-8 - Lisa Bluder)

Date Opponent W-L Score KCRG-TV9 Hawkeye Challenge (lowa City) 11/14 Santa Clara W 67-51 11/15 Illinois State W 75-67 11/18 #19 Kansas L 55-66 11/22 at Northern lowa W 81-70 11/24 William & Mary W 78-54 Nugget Classic (Reno, NV) Nugget Classic (Reno, NV) 11/27 vs. West Virginia L 66-69 11/28 vs. Columbia W 72-69 12/2 Boston College L 67-72 12/6 Michigan L 51-54 12/10 at lowa State L 66-85 12/20 Drake W 73-61 12/22 South Dakota State W 82-69 12/28 at Penn State L 73-71 (ot) 12/28 at Penn State L 73-77 (ot) 1/31 at Minnesota L 69-72 (ot)	(20-14,	10-6 - Lisa Biadei)		
11/14 Santa Clara W 67-51 11/15 Illinois State W 75-67 11/18 #19 Kansas L 55-66 11/24 William & Mary W 78-54 Nugget Classic (Reno, NV) 11/27 vs. West Virginia L 66-69 11/28 vs. Columbia W 72-69 12/2 Boston College L 67-72 12/6 Michigan L 51-54 12/10 at lowa State L 66-89 12/20 Drake W 73-61 12/20 Drake W 73-61 12/22 South Dakota State W 82-69 12/28 at Penn State L 73-77 (ot) 12/31 Wisconsin W 61-51 1/7 at Minchigan L 69-72 (ot) 1/7 at Michigan L 69-72 (ot) 1/17 at Purdue L 59-81 1/21 at Illinois	Date	_ Opponent	_ W-L	Score
11/15 Illinois State W 75-67 11/18 #19 Kansas L 55-66 11/22 at Northern lowa W 81-70 11/24 William & Mary W 78-54 Nugget Classic (Reno, NV) 11/27 vs. West Virginia L 66-69 11/28 vs. Columbia W 72-69 11/28 vs. Columbia W 72-69 11/28 psoton College L 66-72 12/2 Boston College L 66-72 12/6 Michigan L 51-54 12/10 at lowa State L 66-85 12/20 Drake W 73-61 12/22 South Dakota State W 32-77 12/23 at Penn State L 73-77 (ot) 12/24 at Penn State L 73-77 (ot) 1/7 at Minchigan L 69-72 (ot) 1/7 at Michigan L 69-72 (ot) 1/17				67.51
11/18 #19 Kansas L 55-66 11/22 at Northern Iowa W 81-70 11/24 William & Mary W 78-54 Nugget Classic (Reno, NV) TU/27 vs. West Virginia L 66-69 11/28 vs. Columbia W 72-69 12/2 Boston College L 67-72 12/6 Michigan L 51-54 12/10 at lowa State L 66-85 12/10 at lowa State W 73-61 12/20 Drake W 73-61 12/22 South Dakota State W 82-69 12/28 at Penn State L 73-77 (ot) 12/28 at Penn State L 69-72 (ot) 1/7 at Michigan L 46-63 1/14 Penn State L 69-72 (ot) 1/7 at Purdue L 59-81 1/21 at Illinois W 74-65 1/24 Northweste	11/14	_ Santa Clara	_ vv	6/-51
11/22 at Northern Iowa W 81-70 11/24 William & Mary W 78-54 Nugget Classic (Reno, NV) T8-54 11/27 vs. West Virginia L 66-69 11/28 vs. Columbia W 72-69 12/2 Boston College L 67-72 12/2 Michigan L 51-54 12/10 at lowa State L 66-85 12/20 Drake W 73-61 12/20 South Dakota State W 82-69 12/28 at Penn State L 73-77 (ot) 12/28 at Penn State L 73-77 (ot) 1/31 at Minnesota L 69-72 (ot) 1/7 at Minnesota L 59-81 1/12 at Illilinois W 78-69				
Nugget Classic (Reno, NV) 11/27 vs. West Virginia L 66-69 11/28 vs. Columbia W 72-69 12/2 Boston College L 67-72 12/6 Michigan L 51-54 12/10 at Iowa State L 66-89 12/22 South Dakota State W 73-61 12/22 South Dakota State W 82-69 12/28 at Penn State L 73-77 (ot) 12/31 Wisconsin W 61-51 1/3 at Minnesota L 69-72 (ot) 1/7 at Michigan L 46-63 1/14 Penn State L 59-81 1/21 at Illinois W 74-65 1/24 Northwestern W 78-69 1/24 Northwestern W 78-69 1/31 Purdue W 70-50 1/31 at Indiana W 77-66 1/31 at Indiana W 77-67 1/34 Illinois W 77-67 1/35 1/35 1/35 1/35 1/35 1/35 1/35 1/35 1/35 1/35 1/35 1/35 1/35 1/35 1/35 1/35 1/35 1/35 1/35 1/35 1/35 1/35 1/35 1/35 1/35 1/35 1/35 1/35 1/35 1/35 1/35 1/35 1/35 1/35 1/35 1/35 1/35 1/35 1/35 1/35 1/35 1/35 1/35 1/35 1/35 1/35 1/35 1/35 1/35 1/35 1/35 1/35 1/35 1/35 1/35 1/35 1/35 1/35 1/35 1/35 1/35 1/35 1/35 1/35 1/35 1/35 1/35 1/35 1/35 1/35 1/35 1/35 1/35 1/35 1/35 1/35 1/35 1/35 1/35 1/35 1/35 1/35 1/35 1/35 1/35 1/35 1/35 1/35 1/35 1/35 1/35 1/35 1/35 1/35 1/35 1/35 1/35 1/35 1/35 1/35 1/35 1/35 1/35 1/35 1/35 1/35 1/35 1/35 1/35 1/35 1/35 1/35 1/35 1/35 1/35 1/35 1/35 1/35 1/35 1/35 1/35 1/35 1/35 1/35 1/35 1/35 1/35 1/35 1/35 1/35 1/35 1/35 1/35 1/35 1/35 1/35 1/35 1/35 1/35 1/35 1/35 1/35 1/35 1/35 1/35 1/35 1/35 1/35 1/35 1/35 1/35 1/35 1/35 1/35 1/35 1/35 1/35 1/35 1/35 1/35 1/35 1/35 1/35 1/35 1/35 1/35 1/35 1/35 1/35 1/35 1/35 1/35 1/35 1/35 1/35 1/35 1/35 1/35 1/				
Nugget Classic (Reno, NV) 11/27 vs. West Virginia L 66-69 11/28 vs. Columbia W 72-69 12/2 Boston College L 67-72 12/6 Michigan L 51-54 12/10 at lowa State L 66-85 12/20 Drake W 73-61 12/22 South Dakota State W 82-69 12/28 at Penn State L 73-77 (ot) 12/31 Wisconsin W 61-51 1/3 at Minnesota L 69-72 (ot) 1/7 at Michigan L 69-72 (ot) 1/7 at Michigan L 66-63 1/17 at Purdue L 59-81 1/21 at Illinois W 74-65 1/24 Northwestern W 78-69 1/31 Purdue W 70-50 2/4 at #8 Ohio State L 82-86 2/7	11/22	_ at Northern Iowa	vv	81-70
11/27 vs. West Virginia L 66-69 11/28 vs. Columbia W 72-69 12/2 Boston College L 67-72 12/6 Michigan L 51-54 12/10 at lowa State L 66-85 12/20 Drake W 73-61 12/22 South Dakota State W 82-69 12/28 at Penn State L 73-77 (ot) 12/31 Wisconsin W 61-51 1/3 at Michigan L 69-72 (ot) 1/7 at Michigan L 46-63 1/17 at Purdue L 59-81 1/21 at Illinois W 74-65 1/21 at Illinois W 70-50 1/31 Purdue W 70-50 2/4 at #8 Ohio State L 82-86 2/7 Michigan State W 77-67 2/11 at Indiana W 71-67 <			_ vv	/6-34
11/28 vs. Columbia W 72-69 12/2 Boston College L 67-72 12/6 Michigan L 51-54 12/10 at lows State L 66-85 12/20 Drake W 73-61 12/22 South Dakota State W 82-69 12/28 at Penn State L 73-77 (ot) 12/31 Wisconsin W 61-51 1/3 at Minnesota L 69-72 (ot) 1/7 at Michigan L 46-63 1/17 at Purdue L 59-81 1/21 at Illinois W 74-65 1/21 at Illinois W 70-50 1/31 Purdue W 70-50 2/4 at #8 Ohio State L 82-86 2/7 Michigan State W 77-67 2/11 at Indiana W 71-67 2/14 Illlinois W 77-67				66.60
12/2 Boston College L 67-72 12/6 Michigan L 51-54 12/10 at lowa State L 66-85 12/20 Drake W 73-61 12/22 South Dakota State W 82-69 12/28 at Penn State L 73-77 (ot) 12/31 Wisconsin W 61-51 1/3 at Minnesota L 69-72 (ot) 1/7 at Michigan L 46-63 1/14 Penn State L 62-68 1/14 Penn State L 59-81 1/21 at Illinois W 74-65 1/24 Northwestern W 78-69 1/31 Purdue W 70-50 2/4 at #8 Ohio State L 82-86 2/7 Michigan State W 77-67 2/14 at Indiana W 77-67 2/18 Minnesota W 75-54	11/2/	vs. Columbia	_ L	72.60
12/6 Michigan L 51-54 12/10 at lowa State L 66-85 12/20 Drake W 73-61 12/22 South Dakota State W 82-69 12/28 at Penn State L 73-77 (ot) 12/31 Wisconsin W 61-51 1/3 at Minnesota L 69-72 (ot) 1/7 at Michigan L 46-63 1/14 Penn State L 62-68 1/17 at Purdue L 59-81 1/21 at Illinois W 74-65 1/24 Northwestern W 78-69 1/31 Purdue W 70-50 2/4 at #8 Ohio State L 82-86 2/7 Michigan State W 77-66 2/11 at Indiana W 77-67 2/14 Illinois W 75-54 2/21 at Northwestern L 66-72	11/20	Poston College		72-09 67.73
12/10 at lowa State L 66-85 12/20 Drake W 73-61 12/22 South Dakota State W 82-69 12/28 at Penn State L 73-77 (ot) 12/31 Wisconsin W 61-51 1/3 at Minnesota L 69-72 (ot) 1/7 at Michigan L 46-63 1/14 Penn State L 62-68 1/17 at Purdue L 59-81 1/21 at Illinois W 74-65 1/24 Northwestern W 78-69 1/31 Purdue W 70-50 2/4 at #8 Ohio State L 82-86 2/7 Michigan State W 77-67 2/11 at Indiana W 77-67 2/14 Illinois W 75-54 2/21 at Northwestern L 66-72 2/25 Indiana W 76-64 2/28 at Wisconsin W 68-60 (ot) Big Ten Tournament (I				
12/20 Drake W 73-61 12/22 South Dakota State W 82-69 12/28 at Penn State L 73-77 (ot) 12/31 Wisconsin W 61-51 1/3 at Minnesota L 69-72 (ot) 1/7 at Michigan L 46-63 1/14 Penn State L 62-68 1/17 at Purdue L 59-81 1/21 at Illinois W 74-65 1/24 Northwestern W 78-69 1/31 Purdue W 70-50 2/4 at #8 Ohio State L 82-86 2/7 Michigan State W 77-67 2/11 at Indiana W 71-67 2/14 Illinois W 77-67 2/18 Minnesota W 75-54 2/21 at Northwestern L 66-72 2/25 Indiana W 76-64				
12/22 South Dakota State W 82-69 12/28 at Penn State L 73-77 (ot) 12/31 Wisconsin W 61-51 1/3 at Minesota L 69-72 (ot) 1/7 at Michigan L 46-63 1/14 Penn State L 62-68 1/17 at Purdue L 59-81 1/21 at Illinois W 74-65 1/24 Northwestern W 78-69 1/31 Purdue W 70-50 2/4 at #8 Ohio State L 82-86 2/7 Michigan State W 77-67 2/11 at Indiana W 71-67 2/18 Minnesota W 75-54 2/21 at Northwestern L 66-72 2/25 Indiana W 76-64 2/28 at Wisconsin W 68-60 (ot) Big Ten Tournament (Indianapolis, IN) 3/5 vs.				
12/28 at Penn State L 73-77 (ot) 12/31 Wisconsin W 61-51 1/3 at Minnesota L 69-72 (ot) 1/7 at Michigan L 46-63 1/14 Penn State L 62-68 1/17 at Purdue L 59-81 1/24 Northwestern W 74-65 1/31 Purdue W 70-50 2/4 at #8 Ohio State L 82-86 2/7 Michigan State W 77-67 2/14 at Indiana W 77-67 2/14 Illiinois W 77-67 2/14 Minnesota W 75-54 2/21 at Northwestern L 66-72 2/22 Indiana W 76-64 2/28 at Wisconsin W 68-60 (ot) Big Ten Tournament (Indianapolis, IN) 3/5 vs. #23 Michigan State W 59-54 3/6 vs. #23 Michigan State W 59-54 NCAA Championships - First Round (Stanford, CA) 3/20 vs. Rutgers W 70-63 3/22 at #2 Stanford L 67-96	12/20	_ Drake	_ vv	/3-01 92.60
1/3 at Minnesota L 69-72 (ot) 1/7 at Michigan L 46-63 1/14 Penn State L 62-68 1/17 at Purdue L 59-81 1/21 at Illinois W 74-65 1/24 Northwestern W 70-50 1/31 Purdue W 70-50 2/4 at #8 Ohio State L 82-86 2/7 Michigan State W 77-66 2/11 at Indiana W 77-67 2/14 Illinois W 75-54 2/14 Minnesota W 75-54 2/21 at Northwestern L 66-72 2/25 Indiana W 76-64 2/28 at Wisconsin W 68-60 (ot) Big Ten Tournament (Indianapolis, IN) 3/5 vs. Penn State W 59-54 3/6 vs. #23 Michigan State W 59-54 3/6 vs. #23 Michigan State L 64-66 NCAA Championships - First Round (Stanford, CA	12/22	_ 30utii Dakota State	_ vv	72 77 (ot)
1/3 at Minnesota L 69-72 (ot) 1/7 at Michigan L 46-63 1/14 Penn State L 62-68 1/17 at Purdue L 59-81 1/21 at Illinois W 74-65 1/24 Northwestern W 70-50 1/31 Purdue W 70-50 2/4 at #8 Ohio State L 82-86 2/7 Michigan State W 77-66 2/11 at Indiana W 77-67 2/14 Illinois W 75-54 2/14 Minnesota W 75-54 2/21 at Northwestern L 66-72 2/25 Indiana W 76-64 2/28 at Wisconsin W 68-60 (ot) Big Ten Tournament (Indianapolis, IN) 3/5 vs. Penn State W 59-54 3/6 vs. #23 Michigan State W 59-54 3/6 vs. #23 Michigan State L 64-66 NCAA Championships - First Round (Stanford, CA	12/20	_ dt reiiii state	_ L	_ /3-// (UL) _ 61 51
1/7 at Michigan L 46-63 1/14 Penn State L 62-68 1/17 at Purdue L 59-81 1/21 at Illinois W 74-65 1/24 Northwestern W 70-50 1/31 Purdue W 70-50 2/4 at #8 Ohio State L 82-86 2/7 Michigan State W 77-66 2/11 at Indiana W 71-67 2/14 Illinois W 75-54 2/14 Illinois W 75-54 2/21 at Northwestern L 66-72 2/225 Indiana W 76-64 2/28 at Wisconsin W 68-60 (ot) Big Ten Tournament (Indianapolis, IN) 3/5 vs. Penn State W 82-75 3/6 vs. #23 Michigan State W 59-54 3/7 vs. #10 Ohio State L 64-66 NCAA Championships - First Round (Stanford, CA) 3/20 vs. Rutgers W 70-63 3/22 at #2 Stanford L 67-96	1/31	at Minnosota	_ vv	01-31
1/14 Penn State L 62-68 1/17 at Purdue L 59-81 1/21 at Illinois W 74-65 1/24 Northwestern W 78-69 1/31 Purdue W 70-50 2/4 at #8 Ohio State L 82-86 2/7 Michigan State W 77-66 2/11 at Indiana W 77-67 2/18 Minnesota W 75-54 2/21 at Northwestern L 66-72 2/25 Indiana W 76-64 2/28 at Wisconsin W 68-60 (ot) Big Ten Tournament (Indianapolis, IN) 3/5 vs. Penn State W 82-75 3/6 vs. #23 Michigan State W 59-54 3/7 vs. #10 Ohio State L 64-66 NCAA Championships - First Round (Stanford, CA) 3/20 vs. Rutgers W 70-63 3/22 at #2 Stanford L 67-96	1/3	at Michigan		_ 09-72 (01)
1/17 at Purdue L 59-81 1/21 at Illinois W 74-65 1/24 Northwestern W 78-69 1/31 Purdue W 70-50 2/4 at #8 Ohio State L 82-86 2/7 Michigan State W 77-66 2/11 at Indiana W 71-67 2/14 Illinois W 75-54 2/21 at Northwestern L 66-72 2/25 Indiana W 76-64 2/28 at Wisconsin W 68-60 (ot) Big Ten Tournament (Indianapolis, IN) 3/5 vs. Penn State W 59-54 3/6 vs. #23 Michigan State W 59-54 3/7 vs. #10 Ohio State L 64-66 NCAA Championships - First Round (Stanford, CA) 3/20 vs. Rutgers W 70-63 3/22 at #2 Stanford L 67-96	1/1/	Donn State		62-68
1/21 at Illinois W 74-65 1/24 Northwestern W 78-69 1/31 Purdue W 70-50 2/4 at #8 Ohio State L 82-86 2/7 Michigan State W 77-66 2/11 at Indiana W 71-67 2/14 Illinois W 75-54 2/21 at Northwestern L 66-72 2/25 Indiana W 76-64 2/28 at Wisconsin W 68-60 (ot) Big Ten Tournament (Indianapolis, IN) 3/5 vs. Penn State W 59-54 3/6 vs. #23 Michigan State W 59-54 3/7 vs. #10 Ohio State L 64-66 NCAA Championships - First Round (Stanford, CA) 3/20 vs. Rutgers W 70-63 3/22 at #2 Stanford L 67-96				
1/24 Northwestern W 78-69 1/31 Purdue W 70-50 2/4 at #8 Ohio State L 82-86 2/7 Michigan State W 77-66 2/11 at Indiana W 71-67 2/14 Illinois W 75-54 2/18 Minnesota W 75-54 2/21 at Northwestern L 66-72 2/25 Indiana W 76-64 2/28 at Wisconsin W 68-60 (ot) Big Ten Tournament (Indianapolis, IN) 3/5 vs. Penn State W 82-75 3/6 vs. #23 Michigan State W 59-54 3/7 vs. #10 Ohio State L 64-66 NCAA Championships - First Round (Stanford, CA) 3/20 vs. Rutgers W 70-63 3/22 at #2 Stanford L 67-96	1/1/	at Illinois	_ L	74-65
1/31 Purdue W 70-50 2/4 at #8 Ohio State L 82-86 2/7 Michigan State W 77-66 2/11 at Indiana W 71-67 2/14 Illinois W 75-54 2/21 at Northwestern L 66-72 2/25 Indiana W 76-64 2/28 at Wisconsin W 68-60 (ot) Big Ten Tournament (Indianapolis, IN) 3/5 vs. Penn State W 82-75 3/6 vs. #23 Michigan State W 59-54 3/7 vs. #10 Ohio State L 64-66 NCAA Championships - First Round (Stanford, CA) 3/20 vs. Rutgers W 70-63 3/22 at #2 Stanford L 67-96	1/24	Northwestern		78-69
2/4 at #8 Ohio State L 82-86 2/7 Michigan State W 77-66 2/11 at Indiana W 71-67 2/14 Illinois W 75-54 2/18 Minnesota W 75-54 2/21 at Northwestern L 66-72 2/25 Indiana W 76-64 2/28 at Wisconsin W 68-60 (ot) Big Ten Tournament (Indianapolis, IN) 3/5 vs. Penn State W 59-54 3/6 vs. #23 Michigan State W 59-54 3/7 vs. #10 Ohio State L 64-66 NCAA Championships - First Round (Stanford, CA) 3/20 vs. Rutgers W 70-63 3/22 at #2 Stanford L 67-96				
2/11 at Indiana W 71-67 2/14 Illinois W 77-67 2/18 Minnesota W 75-54 2/21 at Northwestern L 66-72 2/25 Indiana W 76-64 2/28 at Wisconsin W 68-60 (ot) Big Ten Tournament (Indianapolis, IN) 3/5 vs. Penn State W 82-75 3/6 vs. #23 Michigan State W 59-54 3/7 vs. #10 Ohio State L 64-66 NCAA Championships - First Round (Stanford, CA) 3/20 vs. Rutgers W 70-63 3/22 at #2 Stanford L 67-96	2/4	at #8 Ohio State	_ i'	82-86
2/11 at Indiana W 71-67 2/14 Illinois W 77-67 2/18 Minnesota W 75-54 2/21 at Northwestern L 66-72 2/25 Indiana W 76-64 2/28 at Wisconsin W 68-60 (ot) Big Ten Tournament (Indianapolis, IN) 3/5 vs. Penn State W 82-75 3/6 vs. #23 Michigan State W 59-54 3/7 vs. #10 Ohio State L 64-66 NCAA Championships - First Round (Stanford, CA) 3/20 vs. Rutgers W 70-63 3/22 at #2 Stanford L 67-96	2/7	Michigan State	_ w	77-66
2/14 Illinois W 77-67 2/18 Minnesota W 75-54 2/21 at Northwestern L 66-72 2/25 Indiana W 76-64 2/28 at Wisconsin W 68-60 (ot) Big Ten Tournament (Indianapolis, IN) 3/5 vs. Penn State W 82-75 3/6 vs. #23 Michigan State W 59-54 3/7 vs. #10 Ohio State L 64-66 NCAA Championships - First Round (Stanford, CA) 3/20 vs. Rutgers W 70-63 3/22 at #2 Stanford L 67-96	2/11	at Indiana	_ w	71-67
2/18 Minnesota W 75-54 2/21 at Northwestern L 66-72 2/25 Indiana W 76-64 2/28 at Wisconsin W 68-60 (ot) Big Ten Tournament (Indianapolis, IN) 3/5 vs. Penn State W 82-75 3/6 vs. #23 Michigan State W 59-54 3/7 vs. #10 Ohio State L 64-66 NCAA Championships - First Round (Stanford, CA) 3/20 vs. Rutgers W 70-63 3/22 at #2 Stanford L 67-96	2/14	Illinois	_ w	77-67
2/21 at Northwestern L 66-72 2/25 Indiana W 76-64 2/28 at Wisconsin W 68-60 (ot) Big Ten Tournament (Indianapolis, IN) 3/5 vs. Penn State W 82-75 3/6 vs. #23 Michigan State W 59-54 3/7 vs. #10 Ohio State L 64-66 NCAA Championships - First Round (Stanford, CA) 3/20 vs. Rutgers W 70-63 3/22 at #2 Stanford L 67-96	2/18	Minnesota	W	75-54
2/28	2/21	at Northwestern	_ L	66-72
2/28	2/25	_ Indiana	_ W	76-64
3/5 vs. Penn State W 82-75 3/6 vs. #23 Michigan State W 59-54 3/7 vs. #10 Ohio State L 64-66 NCAA Championships - First Round (Stanford, CA) 3/20 vs. Rutgers W 70-63 3/22 at #2 Stanford L 67-96	2/28	at Wisconsin	_ W	_ 68-60 (ot)
3/7 vs. #10 Ohio State L 64-66 NCAA Championships - First Round (Stanford, CA) 3/20 vs. Rutgers W 70-63 3/22 at #2 Stanford L 67-96	Big Ten To	ournament (Indianapolis,	IN)	
3/7 vs. #10 Ohio State L 64-66 NCAA Championships - First Round (Stanford, CA) 3/20 vs. Rutgers W 70-63 3/22 at #2 Stanford L 67-96	3/5	vs. Penn State	_ W	82-75
3/7 vs. #10 Ohio State L 64-66 NCAA Championships - First Round (Stanford, CA) 3/20 vs. Rutgers W 70-63 3/22 at #2 Stanford L 67-96	3/6	_ vs. #23 Michigan State _	_ w	59-54
NCAA Championships - First Round (Stanford, CA) 3/20 vs. Rutgers	3/7	vs. #10 Ohio State	_ L	64-66
3/22 at #2 Stanford L 67-96	NCAA Cha	ampionships - First Roun	d (Stanford	d, CA)
	3/22	at #2 Stanford		

2010-11 (22-9, 10-6 - Lisa Bluder)

Date	_ Opponent	W-L	Score
	ip-Off Tournament (Corp		
11/12	vs. Southern	W	_ 76-52
11/13	vs. Arkansas State	W	_ 50-47
11/16	_ Bradley	W	91-53
KCRG-TV	Hawkeye Challenge (lov	va City)	
11/20	Northeastern	W	87-59
11/21	_ Central Michigan	W	_ 90-79
Caribbea	n Challenge (Cancun, Mex	cico)	
11/25	vs. James Madison	W	_ 67-61
11/26	vs. Virginia Tech	W	_ 72-43
12/2	_ at #14 North Carolina	L	_ 67-79
12/5	Kansas State	W	_ 68-62
12/9	_ #15 lowa State	W	_ 62-40
12/18	_ at South Dakota State_	W	_ 65-54
12/20	at Drake	W	75-71
12/22	_ Northern Iowa	W	_ 75-64
12/30	_ at Penn State	L	_ 59-68
1/2	_ Michigan	L	_ 53-60
1/5	_ at Minnesota	W	_ 63-57
1/8	#20 Ohio State	W	_ 89-76
1/13	at #9 Michigan State	L	60-63
1/16	Indiana	W	_ 71-51
1/24	_ at #25 Ohio State	L	_ 67-81
1/27	_ #10 Michigan State	W	_ 66-64
1/30	_ at Illinois	W	_ 80-69
	_ at Purdue		
2/6	Penn State	_ L	_ 75-82
2/10	_ Minnesota	W	_ 64-62
2/13	_ at Northwestern	W	_ 86-75
2/16	_ Wisconsin	W	_ 59-44
2/24	_ Illinois	W	_ 83-64
2/27	_ at Indiana	W	_ 93-79
Big Ten To	ournament (Indianapolis	, IN)	
3/4	_ vs. Ohio State	L	
NCAA Ch	ampionships - First Rour	id (Spokane, W	(A)
3/19	at Gonzaga	L	86-92

2011-12 (19-12, 11-5 - Lisa Bluder)

Date	Opponent	_ W-L	Score
KCRG-TV9	Hawkeye Challenge (lov	va City)	
11/12	_ Harvard	_ W	90-81
11/13	_ UNLV	_ L	59-69
11/16	Albany	W	82-60
11/19	at Northern Iowa	_ W	78-74
Junkanoo	Jam (Freeport, Bahamas)	
11/25	_ vs. St. John's _ vs. #4 Texas A&M _ Virginia Tech	_ W	60-52
11/26	_ vs. #4 Texas A&M	_ L	58-74
11/30	_ Virginia Tech	_ W	58-47
12/3	_ at Kansas State	_ L	78-81 (ot)
	_ at Iowa State		
12/9	Western Illinois	_ W	98-45
12/17	_ at Bradley	_ L	88-96
12/20	Drake	_ W	71-46
12/22	_ Mississippi Valley State _	_ W	86-80
12/30	Northwestern	_ W	86-55
1/2	at #9 Ohio State	L	71-84
1/5	Illinois	_ W	69-62 (ot)
1/8	_ #19 Nebraska	_ L	72-77
1/15	_ at #17 Purdue	_ L	55-57
1/19	_ Wisconsin	_ W	69-57
1/22	_ at #21 Penn State	_ L	52-68
1/26	at #19 Nebraska	_ L	53-60
1/28	#13 Purdue	_ W	59-42
2/2	at Wisconsin	_ W	85-79 (ot)
2/5	_ at Indiana	_ W	83-64
2/9	Minnesota	_ W	75-58
2/12	Michigan State	W	74-57
2/16	at Michigan	W	58-57
2/23	at Northwestern Michigan	_ W	70-63
2/26	_ Michigan	_ W	79-71
Big Ten To	ournament (<i>Indianapolis,</i>	IN)	
3/2	at #24 Nebraska	_ L	68-80
NCAA Cha	ampionships - First Roun	d (South L	Bend, IN)
3/18	vs. California	L	74-84



2012-13 (21-13 R-R-Lisa Bluder)

(21-13,	8-8 - Lisa Bluder)		
Date	Opponent WNIT (<i>lowa City)</i>	W-L	Score
Preseason	WNIT (lowa City)		
11/9	Northern Illinois	_ W	_ 63-40
11/11	Illinois State	_ W	_ 74-64
11/14	Middle Tennessee State	W 69	-63 (ot)
11/18	North Carolina	_ L	_ 64-77
11/20	Robert Morris	W	_ 58-44
FIU Thank	sgiving Classic (Miami, F	L)	
11/23	at Florida International	_ L	65-66
11/25	vs. #12 West Virginia	_ W	_ 79-70
11/28	at Florida State	_ L	_ 69-83
12/1	Northern Iowa	W	68-46
12/6	#22 Iowa State	W	50-42
12/16	at Drake	_ W	82-65
12/19	Missouri State	. W	97-43
	Surf'N Slam Classic (San		
12/28	vs. #20 Texas at San Diego	W	86-63
12/30	at San Diego	_ W	83-73
1/3	#24 Ohio State	_ W 77	-71 (ot)
1/6	Michigan	L	64-68
1/10	at Wisconsin	_ W	65-56
1/17	at Michigan State	_ L	54-65
1/20	at Michigan State #11 Purdue	W	62-46
1/24	Wisconsin	_ W	_ 71-60
1/27	at #23 Michigan	W	63-57
1/31	at Illinois	_ L	62-74
2/3	Northwestern	_ L	65-67
2/7	at Minnesota	_ L	_ 60-72
	Nebraska		
2/14	#8 Penn State	_ L	69-81
2/17	_ at #18 Purdue	_ W	_ 72-52
2/24	at #24 Nebraska	1	46-66
2/28	Indiana at Northwestern	_ W	_ 75-70
3/3	at Northwestern	W	62-45
Bia Ten To	urnament (Hoffman Esta	tes. IL)	
3/7	vs. Northwestern	W	_ 60-55
3/8	_ vs. #21 Nebraska	_ L	61-76
NCAA Cha	mpionships - First Round	l (Iowa City)	
3/24	Miami mpionships - Second Ro	_ W	_ 69-53
NCAA Cha	mpionships - Second Ro	und (Iowa City	<i>'</i>)
3/26	#2 Notre Dame	_ L	_ 57-74

2013-14

(27-9, 11-5 - Lisa Bluder) Date _ _ Opponent_ W-L _ Score Hawkeye Challenge (Iowa City) _ UC Riverside _ W 70-56 11/10 #14 Dayton _ W 97-93 (ot) 11/13 Arkansas-Pine Bluff W 76-38 11/17 Stony Brook_ 78-40 at #16 Colorado_ 87-90 11/20 w 11/24 at Northern Iowa_ 67-60 Cancun Challenge (Cancun, Mexico) 11/28 _ vs. USC W 78-65 vs. Boston College 11/29 78-68 W vs. UNC-Wilmington 11/30 W 102-65 #22 Syracuse W 97-91 12/5 12/7 Idaho State W 95-47 12/12 at #11 Iowa State 70-83 12/21 Drake. W 73-51 12/28 North Dakota_ W_ 88-62 1/2_ at Indiana_ 84-86 #15 Penn State 71-87 1/8 Minnesota_ 78-71 at Wisconsin 82-65 1/12 1/16 Michigan State 72-88 1/19 at Ohio State w 81-74 Indiana_ W 84-75 1/25 at Minnesota 64-56 1/29 W_ 2/1 #23 Nebraska 67-80 at #9 Penn State 73-70 2/6 W 2/10 Northwestern W 90-84 2/13 Illinois W_ 69-55 2/16 at #23 Purdue 73-74 2/22 at Michigan _ W 74-70 __ Ohio State _ W 65-61 _ at Illinois W 81-56

Big Ten	Tournament (Indianapo	lis, IN)			
3/6	vs. Illinois	W	81-62		
3/7	vs. #16 Purdue	W	87-80		
3/8	vs. Ohio State	W	77-73		
3/9	vs. #15 Nebraska	L	65-72		
NCAA Championships - First Round (Iowa City)					
3/23	Marist	W	87-65		
NCAA C	hampionships - Second	Round (lowe	a City)		
3/25	#4 Louisville	L	53-83		

2014-15

	<i>14-4 - Lisa Bluder)</i> Opponent	W-L	Score
11/14	USC Upstate	W	107-56
11/16	Robert Morris	W	85-67
Hawkey	e Challenge (lowa City)		
11/21_	Pepperdine	W	97-68
11/22	Dayton	W	90-83
11/25	Northern Iowa	W	74-45
South P	oint Thanksgiving Shoo	tout (Las Veg	gas, NV)
11/28	vs. Arkansas	L	67-77
11/29	vs. Arkansas vs. Gonzaga	W	79-67
Big Ten/	ACC Challenge (Louisvil	le, KY)	
12/4	at #7 Louisville	L	52-86
12/7	Colorado	W	78-63
12/11	Iowa State	W	76-67
12/21	at Drake	W	100-98
12/28	Penn State	W	77-52
1/4	at #16 Rutgers	W	79-72
1/8	at Illinois	L	61-73
1/11	Purdue Northwestern	W	73-59
1/14	Northwestern	W	83-70
1/18	at Michigan State	W	52-50
1/22	Michigan	W	76-70
1/26	#15 Nebraska	W	78-72 (ot)
1/29	at Northwestern	W	102-99
2/1	at #5 Maryland	L	88-93
2/5	Ohio State	W	73-65
2/8	at Wisconsin	W	87-75
2/12	at #20 Nebraska	W	69-61
2/15	Indiana	W	81-64
2/17	at Minnesota	L	80-93
2/21	at Ohio State	L	82-100
2/26	Wisconsin	W	78-74
3/1	Minnesota	W	92-76
Big Ten	Tournament (Hoffman E	states, IL)	
3/6	vs. #25 Nebraska	W	74-65
3/7	vs. Ohio State	L	85-91 (ot)

NCAA Championships - First Round (Iowa City)

Şcorin	I g Player Kathy Potors	5 .	_
Year 74-75	Rathy Peters Diana Williams Cindy Haugejorde Lisa Anderson Robin Anderson Robin Anderson Risa Becker Lisa Long Michelle Edwards Michelle Edwar	—— Pts. ——	Avg.
75-76	Diana Williams	351	13.0
76-77 77-78	Cindy Haugejorde Cindy Haugeiorde	³⁶⁴	$\frac{18.2}{21.0}$
78-79	Cindý Haugejorde	539	18.6
79-80 80-81	Cindy Haugejorde Kim Howard	^{6/2}	23.2 15.9
81-82	Lisa Anderson	330	13.2
82-83 83-84	Kobin Anderson Lisa Becker	350 416	12.9
84-85	Lisa Long	368	13.1
85-86 86-87	Michelle Edwards Michelle Edwards	³⁶⁸	$\frac{12.7}{18.2}$
87-88	Michelle Edwards	621	20.0
89-90	Shanda Berry Franthea Price	49 7	10.0 21.2
90-91	Toni Foster	475	15.8
92-93	Toni Foster	440	— 13.3 15.7
93-94	Necole Tunsil	477	17.0
95-96	Tiffany Gooden	481	13.7
96-97	Angela Hamblin	318	13.3
98-99	Amy Herrig	504	18.7
99-00	Lindsey Meder	516	-19.1
01-02	Lindsey Meder	<u> </u>	<u> </u>
02-03	Kristi Faulkner	539	16.3
04-05	Crystal Smith	556	16.8
05-06	Crystal Smith	499 	17.2
07-08	Kristi Smith	425	
08-09 09-10	Kristi Smith Kachine Alexander	422	— 13.2 16.0
10-11	Jaime Printy	520	16.8
11-12 12-13	Jaime Printy Morgan Johnson	388	16.9
13-14	Morgan Johnson Bethany Doolittle Disterhoft/Dixon	512	14.2
14-15	Disterhoft/Dixon	503	14.8
	HIMIHM		
Year 74-75	Player Margie Rubow	Keb.	Avg. 6.4
75-76	Margie Rubow Jenni Mayer Cindy Haugejorde Cindy Haugejorde Cindy Haugejorde Cindy Haugejorde Kim Howard Donna Freitag Lynn Kennedy Lisa Long	<u> </u>	9.3
76-77 77-78	Cindy Haugejorde Cindy Haugejorde	237	— 11.9 13.0
78-79	Cindy Haugejorde	235	8.1
79-80 80-81	Cindy Haugejorde Kim Howard	295 168	— 10.2 6.7
81-82	Kim Howard	<u> 169 </u>	6.8
82-83 83-84	Donna Freitag Lvnn Kennedv	183 	— 6.8 7.6
84-85	Lisa Long	267 200 282	9.5
85-86 86-87	Lisa Long Lisa Long Lisa Long Shanda Berry Shanda Berry Franthea Price Toni Foster Toni Foster Toni Foster Toni Foster Ting Foster Tangela Smith Tangela Smith Angela Hamblin	²⁰⁰	
87-88	Shanda Berry	263	8.5 9.2
89-90	Shanda Berry Franthea Price	2 07	
90-91	Toni Foster	247	8.2
92-93	Toni Foster	243 254	8.4 8.2
93-94	Virgie Dillingham	202	7.2 7.5 7.0
95-96	Tangela Smith	218	7.0
96-97	Angela Hamblin Tangela Smith Amy Herrig	163	6.8 8.4
98-99	Amy_Herrig	306 220	11.3
99-00	Randi Peterson	<u>220</u>	8.1 8.8
01-02	Jerica Watson	<u>264</u>	9.4
02-03	Jennie Lillis	239	9.4 7.2 6.2
04-05	Krista VandeVenter	252	7.6 8.2
05-06	Krista VandeVenter	237	8.2 7.8
07-08	Johanna Solverson	162	5.1
08-09	Kachine Alexander	²⁸²	8.8 10.4
10-11	Kachine Alexander	295	9.5
11-12	Samantha Logic	²²⁰	7.1 7.5
13-14	Samantha Logic	238	6.6
14-15	Randi Peterson Randi Peterson Randi Peterson Jerica Watson Jennie Lillis Jennie Lillis Krista VandeVenter Krista VandeVenter Jenee Graham Johanna Solverson Kachine Alexander Kachine Alexander Kachine Alexander Kachine Alexander Samantha Logic Morgan Johnson Samantha Logic Bethany Doolittle	239	7.0
<u> Assist</u>	S		_
Year 74-75	Player Diana Williams	Ast.	Avg.
75-76	Shirley Vargason	<u> 40 </u>	85 1.5 1.8
76-77 77-78	Sniriey vargason Cindy Haugeiorde	⁴⁸	$\frac{1.8}{2.4}$
78-79	Unavailable		
XII-XI	_ ouavaiiable	96	3.3
79-80 —	Sue Beckwith		
79-80 81-82	Sue Beckwith R. Anderson	66	2.6
79-80 81-82 82-83 83-84	Sue Beckwith R. Anderson Lisa Anderson Lisa Anderson	66 80 128	2.6 2.9 4.7
79-80 81-82 82-83 83-84 84-85	Sue Beckwith R. Anderson Lisa Anderson Lisa Anderson Maureen McAlpine	66 80 128 89	2.6 2.9 4.7 3.3
79-80 81-82 82-83 83-84 84-85 85-86 86-87	Sue Beckwith R. Anderson Lisa Anderson Lisa Anderson Maureen McAlpine Michelle Edwards Michelle Edwards	66 80 128 89 98	2.6 2.9 4.7 3.3 3.3 4.0
81-82 82-83 83-84 84-85 85-86 86-87 87-88	Sue Beckwith R. Anderson Lisa Anderson Lisa Anderson Maureen McAlpine Michelle Edwards Michelle Edwards Michelle Edwards	66 80 128 89 98 123	2.6 2.9 4.7 3.3 3.3 4.0 4.5
81-82 82-83 83-84 84-85 85-86 86-87 87-88 88-89	Sue Beckwith R. Anderson Lisa Anderson Lisa Anderson Maureen McAlpine Michelle Edwards Michelle Edwards Michelle Edwards Jolette Law Jolette Law	66 80 128 89 98 123 140 132	2.6 2.9 4.7 3.3 3.3 4.0 4.5 4.3
81-82 82-83 83-84 85-86 86-87 87-88 88-89 89-90	Sue Beckwith R. Anderson Lisa Anderson Lisa Anderson Maureen McAlpine Michelle Edwards Michelle Edwards Michelle Edwards Jolette Law Steph Schueler	66 80 128 89 98 123 140 132 122	2.6 2.9 4.7 3.3 3.3 4.0 4.5 4.3 4.2
81-82 82-83 83-84 84-85 85-86 86-87 87-88 88-89 90-91 91-92 92-93	Sue Beckwith R. Anderson Lisa Anderson Lisa Anderson Maureen McAlpine Michelle Edwards Michelle Edwards Michelle Edwards Jolette Law Steph Schueler Laurie Aaron Laurie Aaron	66 80 128 89 98 123 140 132 122 122 122 123	2.6 2.9 4.7 3.3 4.0 4.5 4.3 4.2 4.2 4.2 3.9
81-82 82-83 83-84 84-85 85-86 86-87 87-88 89-90 90-91 91-92 92-93 93-94	Sue Beckwith R. Anderson Lisa Anderson Lisa Anderson Lisa Anderson Maureen McAlpine Michelle Edwards Michelle Edwards Michelle Edwards Jolette Law Jolette Law Steph Schueler Laurie Aaron Laurie Aaron Arneda Yarbrough	66 80 128 89 98 123 140 132 122 122 122 123 123 120 97	2.6 2.9 4.7 3.3 4.5 4.5 4.2 4.2 4.2 3.9
81-82 82-83 83-84 84-85 85-86 86-87 87-88 89-90 90-91 91-92 92-93 93-94 94-95 95-96	Player Diana Williams Shirley Vargason Shirley Vargason Cindy Haugejorde Unavailable Unavailable Sue Beckwith R. Anderson Lisa Anderson Lisa Anderson Maureen McAlpine Michelle Edwards Michelle Edwards Michelle Edwards Jolette Law Steph Schueler Laurie Aaron Laurie Aaron Arneda Yarbrough Karen Clayton	66 80 128 89 98 123 140 132 122 122 123 120 97 93 113	2.6 2.9 4.7 3.3 4.5 4.5 4.2 4.2 4.2 3.9 3.3 3.3 4.3

96-97	Nadine Domond Nadine Domond Cara Consuegra Cara Consuegra Cara Consuegra Kristi Faulkner April Calhoun Jennie Lillis Johanna Solverson Crystal Smith Kristi Smith Johanna Solverson Kachine Alexander Kachine Alexander Kachine Mexander Kamille Wahlin Samantha Logic Samantha Logic Samantha Logic	135 4.5
97-98	_ Nadine Domond	$-\frac{111}{153}$ $$ $\frac{3.8}{5.8}$
98-99	_ Cara Consuegra	$-\frac{133}{138}$ $\frac{3.8}{5.1}$
00-01	Cara Consuegra	191 6.2
01-02	Kristi Faulkner	95 3.3
02-03	_ April Calnoun	$-\frac{155}{92}$ $$ $\frac{4.0}{3.2}$
04-05	Johanna Solverson	-136 4.1
05-06	Crystal Smith	98 3.4
06-0/	_ Kristi Smith	$-\frac{124}{107}$ $\frac{4.1}{3.2}$
08-09	Kachine Alexander	-121 $$ 3.8
09-10	Kachine Alexander	98 3.6
10-11	Kamille Wahlin	117 3.8
12-13	_ Samantha Logic	
13-14	Samantha Logic	$-\frac{2}{269}$ $$ $\frac{7.7}{7.5}$
14-15	Samantha Loğic	276 8.1
Steals		
Year	Player	Steals Avg.
83-84	Lisa Anderson	50 1.9
84-85	_ Michelle Edwards	$-\frac{36}{70}$ $$ $\frac{1.3}{2.7}$
86-87	Michelle Edwards	$-\frac{70}{70}$ $\frac{2.7}{2.3}$
87-88	_Michelle Edwards	89 2.9
88-89	_ Franthea Price	$-\frac{95}{94}$ $$ $\frac{3.0}{10}$
90-90	Stenh Schueler	$-\frac{04}{76}$ $$ $\frac{2.9}{2.6}$
91-92	Laurie Aaron	
92-93	Laurie Aaron	122 3.9
93-94	_ virgie Dillingnam	$-\frac{30}{45}$ $$ 1.3
95-96	Karen Clavton	
96-97	Nadine Dómond	64 2.1
97-98	_ Nadine Domond	$-\frac{44}{30}$ $$ $\frac{1.5}{1.4}$
99-00	Cara Consuegra	$-\frac{30}{54}$ $$ $\frac{1.4}{2.0}$
00-01	Cara Consuegra	61 2.0
01-02	_ Jerica Watson	-72 2.6
02-03	_ Jennie Lillis	
04-05	Crystal Smith	$-\frac{30}{80}$ $$ $\frac{1.2}{2.4}$
05-06	Crýstal Smith	
06-07	_ Kristi Smith	$-\frac{49}{36}$ $$ 1.6
08-09	Kristi Smith	30 1.0
09-10	Kachine Alexander	42 1.6
10-11	_ Kachine Alexander	$-\frac{53}{46}$ $$ $\frac{1.7}{20}$
12-13	Samantha Logic	$-\frac{40}{62}$ $$ $\frac{2.0}{1.8}$
13-14	Samantha Logic	88 2.4
14-15	_ Samantha Logic	63 1.9
FG Per	centaae	
FG Per (Minimu	Player Lisa Anderson Michelle Edwards Lynn Kennedy Michelle Edwards Lynn Kennedy Michelle Edwards Mirgle Dillingham Mirgle Alexon Laurie Aaron Laurie Aaron Nadine Domond Nadine Domond Nadine Domond Nadine Domond Nadine Domond Cara Consuegra Lerica Watson Jennie Lillis Jennie Lillis Jennie Lillis Lennie Lillis Lennie Lillis Lennie Lillis Lennie Lillis Mirsti Smith Kristi Smith Kristi Smith Kristi Smith Kristi Smith Kachine Alexander Jaime Printy Samantha Logic	FC FCA D-
FG Per (Minimu Year	Centage Im 100 attempts) Player Becky Moessner	FG-FGA Pct.
FG Per (Minimu Year 74-75 75-76	Centage Im 100 attempts) Player Becky Moessner Lynn Oberbilling	FG-FGAPct. 68-140486 46-114403
FG Per (Minimu Year 74-75 75-76 76-77	Centage Im 100 attempts) Player Becky Moessner Lynn Oberbilling Diane Wilson	FG-FGA Pct. 68-140 .486 46-114 .403 66-122 .540
FG Per (Minimu Year 74-75 75-76 76-77 77-78	centage im 100 attempts) Player Becky Moessner Lynn Oberbilling Diane Wilson Cindy Haugejorde	FG-FGA Pct. 68-140 .486 46-114 .403 66-122 .540 194-445 .435
FG Per (Minimu Year 74-75 75-76 76-77 77-78 78-79 79-80	Centage Im 100 attempts) Player Becky Moessner Lynn Oberbilling Diane Wilson Cindy Haugejorde Cindi Gaule Cindy Haugeiorde	FG-FGA Pct. 68-140 .486 46-114 .403 66-122 .540 194-445 .435 90-163 .552 283-570 .496
FG Per (Minimu Year 74-75 75-76 76-77 77-78 78-79 79-80 80-81	Centage Im 100 attempts) Player Becky Moessner Lynn Oberbilling Diane Wilson Cindy Haugejorde Cindi Gaule Cindy Haugejorde Kim Howard	FG-FGA Pct. 68-140 .486 46-114 .403 66-122 .540 194-445 .435 90-163 .552 283-570 .496 145-292 .497
FG Per (Minimu Year 74-75 75-76 76-77 77-78 78-79 80-81 80-81 81-82	Centage Im 100 attempts) Player Becky Moessner Lynn Oberbilling Diane Wilson Cindy Haugejorde Cindi Gaule Cindy Haugejorde Kim Howard Donna Freitag	FG-FGA Pct. 68-140 486 46-114 403 66-122 540 194-445 435 90-163 552 283-570 496 145-292 497 80-176 455
FG Per (Minimu Year 74-75 75-76 76-77 77-78 78-79 980 80-81 81-82 82-83 83-84	Centage Im 100 attempts) Player Becky Moessner Lynn Oberbilling Diane Wilson Cindy Haugejorde Cindf Gaule Cindy Haugejorde Kim Howard Donna Freitag Donna Freitag	FG-FGA Pct. 68-140 .486 46-114 .403 66-122 .540 194-445 .435 90-163 .552 283-570 .496 145-292 .497 80-176 .455 146-323 .452 184-315 .584
FG Per (Minimu Year 74-75 75-76 76-77 77-78 79-80 80-81 80-81 81-82 82-83 83-84 84-85	Centage Im 100 attempts) Player Becky Moessner Lynn Oberbilling Diane Wilson Cindy Haugejorde Cindy Haugejorde Cindy Haugejorde Kim Howard Donna Freitag Lisa Becker Lisa Joong	FG-FGA Pct. 68-140 .486 46-114 .403 66-122 .540 194-445 .435 90-163 .552 283-570 .496 145-292 .497 80-176 .455 146-323 .452 184-315 .584 165-310 .532
FG Per (Minimu Year 74-75 75-76 76-77 77-78 79-80 80-81 81-82 82-83 83-84 84-85 85-86	Centage Im 100 attempts) Player Becky Moessner Lynn Oberbilling Diane Wilson Cindy Haugejorde Cindy Haugejorde Cindy Haugejorde Kim Howard Donna Freitag Donna Freitag Lisa Becker Lisa Long Lisa Becker Micholle Edward	FG-FGA Pct. 68-140486 46-114403 66-122540 194-445435 90-163552 283-570496 145-292497 80-176455 146-323452 184-315584 165-310532 135-255529
FG Per (Minimu Year 74-75 75-76 76-77 77-78 78-79 80-81 81-82 81-82 81-83 83-84 84-85 86-87 87-88	Centage Im 100 attempts) Player Becky Moessner Lynn Oberbilling Diane Wilson Cindy Haugejorde Cindi Gaule Cindy Haugejorde Cindy Haugejorde Cindy Haugejorde Donna Freitag Donna Freitag Lisa Becker Lisa Long Lisa Becker Michelle Edwards Michelle Edwards	FG-FGA Pct. 68-140 486 46-114 403 66-122 540 194-445 435 90-163 552 283-570 496 145-292 497 80-176 455 146-323 452 184-315 584 165-310 532 2135-255 529 242-451 537 265-457 580
FG Per (Minimu Year 74-75 75-76 76-77 77-78 80-81 81-81 82-83 82-83 82-83 82-83 84-84 84-85 85-86 86-87 87-88 88-89	Centage Im 100 attempts) Player Becky Moessner Lynn Oberbilling Diane Wilson Cindy Haugejorde Cindi Gaule Cindy Haugejorde Kim Howard Donna Freitag Donna Freitag Lisa Becker Lisa Long Lisa Becker Michelle Edwards Michelle Edwards Michelle Edwards Shanda Berry	FG-FGA Pct. 68-140 .486 46-114 .403 66-122 .540 194-445 .435 90-163 .552 283-570 .496 145-292 .497 80-176 .455 146-323 .452 184-315 .584 165-310 .532 135-255 .529 242-451 .537 265-457 .580 205-368 .557
FG Per (Minimu Year 74-75 75-76 76-77 77-78 80-81 81-82 82-83 83-84 84-85 85-86 87-88 88-89 88-89	Centage Im 100 attempts) Player Becky Moessner Lynn Oberbilling Diane Wilson Cindy Haugejorde Cindi Gaule Cindy Haugejorde Kim Howard Donna Freitag Donna Freitag Lisa Becker Lisa Long Lisa Becker Michelle Edwards Michelle Edwards Shanda Berry Stephanie Schueler	FG-FGA Pct. 68-140 .486 46-114 .403 66-122 .540 194-445 .435 90-163 .552 283-570 .496 145-292 .497 80-176 .455 146-323 .452 184-315 .584 165-310 .532 135-255 .529 242-451 .537 265-457 .580 205-368 .557 137-266 .515
FG Per (Minimu Year 74-75 75-76 76-77 77-78 78-79 80-81 81-82 83-84 84-85 85-86 86-87 87-88 88-89 90-90 90-91 91-92	Centage Im 100 attempts) Player Becky Moessner Lynn Oberbilling Diane Wilson Cindy Haugejorde Cindy Haugejorde Cindy Haugejorde Kim Howard Donna Freitag Donna Freitag Lisa Becker Lisa Long Lisa Becker Michelle Edwards Michelle Edwards Michelle Edwards Standa Berry Stephanie Schueler Toni Foster Cathy Marx	FG-FGA Pct. 68-140486 46-114403 66-122540 194-445435 90-163552 283-570496 145-292497 80-176455 146-323452 184-315584 165-310584 165-310582 135-255529 242-451537 265-457580 205-368557 137-266515 189-341554 71-106670
FG Per (Minimu Year 74-75 75-76 76-77 78-79 90-80 80-81 81-82 82-83 83-84 84-85 85-86 86-87 88-89 90-91 91-92 92-93	Centage Im 100 attempts) Player Becky Moessner Lynn Oberbilling Diane Wilson Cindy Haugejorde Cind Gaule Cindy Haugejorde Cindy Haugejorde Cindy Haugejorde Cindy Haugejorde Lisa Howard Donna Freitag Donna Freitag Lisa Becker Lisa Becker Lisa Becker Michelle Edwards Michelle Edwards Shanda Berry Stephanie Schueler Toni Foster Cathy Marx Cathy Marx	FG-FGA Pct. 68-140 486 46-114 403 66-122 540 194-445 435 90-163 552 283-570 496 145-292 497 80-176 455 146-323 452 184-315 584 165-310 532 242-451 537 265-457 580 205-368 557 137-266 5515 189-341 554 71-106 670 80-145 552
FG Per (Minimu Year 74-75 75-76 76-77 77-78 80-81 81-82 82-83 83-84 84-85 85-86 85-86 87 87-89 90-90 90-90 90-90 90-90 90-90 90-90	Centage Im 100 attempts) Player Becky Moessner Lynn Oberbilling Diane Wilson Cindy Haugejorde Cindi Gaule Cindy Haugejorde Kim Howard Donna Freitag Donna Freitag Lisa Becker Lisa Long Lisa Becker Michelle Edwards Michelle Edwards Shanda Berry Stephanie Schueler Toni Foster Cathy Marx Cathy Marx Cathy Marx Cathy Marx Cathy Marx Cathy Marx	FG-FGA Pct. 68-140 .486 46-114 .403 66-122 .540 194-445 .435 90-163 .552 283-570 .496 145-292 .497 80-176 .455 146-323 .452 184-315 .584 165-310 .532 242-451 .537 265-457 .580 205-368 .515 137-266 .515 189-341 .554 71-106 .670 80-145 .552
FG Per (Minimu Year 74-75 75-76 76-77 77-78 80-81 81-82 82-83 83-84 84-85 85-86 86-87 87-88 88-89 89-90 90-91 90-91 90-93 93-94 94-95 95-96	Centage Im 100 attempts) Player Becky Moessner Lynn Oberbilling Diane Wilson Cindy Haugejorde Cindi Gaule Cindy Haugejorde Kim Howard Donna Freitag Donna Freitag Lisa Becker Lisa Long Lisa Becker Michelle Edwards Michelle Edwards Michelle Edwards Michelle Edwards Cathy Marx Cathy Marx Cathy Marx Tangela Smith Shannon Perry	FG-FGA Pct. 68-140 .486 46-114 .403 66-122 .540 194-445 .435 90-163 .552 283-570 .496 145-292 .497 80-176 .455 146-323 .452 184-315 .584 165-310 .532 135-255 .529 242-451 .537 265-457 .580 205-368 .557 137-266 .515 189-341 .554 71-106 .670 80-145 .552 139-251 .554 102-225 .453 63-126 .500
FG Per (Minimu Year 74-75 75-76 76-77 77-78 80-81 81-82 82-83 83-84 84-85 85-86 88-87 87-88 88-87 87-88 88-89 90-91 90-91 91-92 92-93 93-94 94-95 95-96	Centage Im 100 attempts) Player Becky Moessner Lynn Oberbilling Diane Wilson Cindy Haugejorde Cindy Haugejorde Cindy Haugejorde Kim Howard Donna Freitag Donna Freitag Lisa Becker Lisa Long Lisa Becker Lisa Long Lisa Becker Toni Foster Cathy Marx Cathy Marx Tangela Smith Shannon Perry Jangela Smith	FG-FGA Pct. 68-140 .486 46-114 .403 66-122 .540 194-445 .435 90-163 .552 283-570 .496 145-292 .497 80-176 .455 146-323 .452 184-315 .584 165-310 .532 135-255 .529 242-451 .537 265-457 .580 205-368 .557 137-266 .515 189-341 .554 71-106 .670 80-145 .552 139-251 .554 102-225 .453 63-126 .500 149-280 .532
FG Per (Minimu Year 74-75 75-76 76-77 77-78 78-79 80 80 81 81-82 81-82 81-82 81-82 81-82 81-82 81-82 81-84 81-85 81-86 81-88 88-89 90 90-91 91-92 92-93 93-94 95-96 96-97 97-98 98-98	Centage Im 100 attempts) Player Becky Moessner Lynn Oberbilling Diane Wilson Cindy Haugejorde Cindy Gaule Cindy Haugejorde Kim Howard Donna Freitag Donna Freitag Lisa Becker Lisa Long Lisa Becker Lisa Long Lisa Becker Toni Foster Cathy Marx Cathy Marx Cathy Marx Tangela Smith Shannon Perry Tangela Smith Tangela Smith Tangela Smith Tangela Smith	FG-FGA Pct. 68-140486 46-114403 66-122540 194-445435 90-163552 283-570496 145-292497 80-176455 146-323452 184-315584 165-310532 135-255529 242-451537 265-457580 205-368557 137-266515 189-341554 71-106670 80-145552 139-251554 102-225453 63-126500 149-280532 240-429550
FG Per (Minimu Year 74-75 75-76 77-78 78-79 80 80-81 81-82-83 83-84 84-85 85-86 88-87 89-90 90-91 91-92 93 93-94 94-95 95-96 99-97-98 98-99 99-90 00	Centage Im 100 attempts) Player Becky Moessner Lynn Oberbilling Diane Wilson Cindy Haugejorde Cindi Gaule Cindy Haugejorde Cindy Haugejorde Cindy Haugejorde Cindy Haugejorde Lisa Howard Donna Freitag Donna Freitag Lisa Becker Lisa Long Lisa Becker Michelle Edwards Michelle Edwards Shanda Berry Stephanie Schueler Toni Foster Cathy Marx Cathy Marx Cathy Marx Tangela Smith Shannon Perry Tangela Smith Amy Herrig Lindsey Meder	FG-FGA Pct. 68-140 486 46-114 403 466-122 540 194-445 435 90-163 552 283-570 496 145-292 497 80-176 455 146-323 452 184-315 584 165-310 532 2135-255 529 242-451 537 205-368 557 137-266 515 189-341 554 71-106 670 80-145 552 139-251 554 71-106 570 80-145 552 139-251 554 71-106 570 80-145 552 139-251 554 71-106 570 80-145 552 139-251 554 71-106 570 80-145 552 139-251 554 71-106 570 80-145 552 139-251 554 71-106 570 80-145 552 139-251 554 71-106 570 80-145 552 139-251 554 71-106 570 80-145 552 139-251 554 71-106 570 80-145 552 139-251 554 71-106 570 80-145 552
FG Per (Minimu Year 74-75 75-76 76-77 77-78 80-81 81-82 82-83 83-84 84-85 86-87 87-88 88-89 89-90 90-91 90-92 92-93 93-94 94-95 96-96 96-97 97-98 99-90 00-01	Centage Im 100 attempts) Player Becky Moessner Lynn Oberbilling Diane Wilson Cindy Haugejorde Cindi Gaule Cindy Haugejorde Kim Howard Donna Freitag Donna Freitag Lisa Becker Lisa Long Lisa Becker Michelle Edwards Michelle Edwards Michelle Edwards Cathy Marx Cathy Marx Cathy Marx Cathy Marx Cathy Marx Tangela Smith Shannon Perry Tangela Smith Amy Herrig Lindsey Meder Randi Peterson	FG-FGA Pct. 68-140 .486 46-114 .403 66-122 .540 194-445 .435 90-163 .552 283-570 .496 145-292 .497 80-176 .455 146-323 .452 184-315 .584 165-310 .532 242-451 .537 265-457 .580 205-368 .557 137-266 .515 189-341 .554 71-106 .670 80-145 .552 139-251 .554 102-225 .453 63-126 .500 149-280 .532 240-429 .559 185-370 .500 191-459 .416 162-303 .535
FG Per (Minimu Year 74-75 75-76 76-77 77-78 78-79 79-80 80-81 81-82 82-83 83-84 84-85 85-86 87 87-88 88-89 90-91 91-92 92-93 93-94 94-95 95-96 97 97-98 99-90 00 001 01-02 00-02 00-01 01-02 00-02 00-01 01-02 00-01 00-02 00-01	Centage Im 100 attempts) Player Becky Moessner Lynn Oberbilling Diane Wilson Cindy Haugejorde Cindi Gaule Cindi Gaule Cindy Haugejorde Kim Howard Donna Freitag Donna Freitag Lisa Becker Lisa Long Lisa Becker Michelle Edwards Michelle Edwards Michelle Edwards Michelle Edwards Michelle Edwards Toni Foster Cathy Marx Cathy Marx Cathy Marx Tangela Smith	FG-FGA Pct. 68-140 .486 46-114 .403 66-122 .540 194-445 .435 90-163 .552 283-570 .496 145-292 .497 80-176 .455 146-323 .452 184-315 .584 165-310 .532 135-255 .529 242-451 .537 265-457 .580 205-368 .557 137-266 .515 189-341 .554 71-106 .670 80-145 .552 139-251 .554 102-225 .453 63-126 .500 149-280 .532 240-429 .559 185-370 .500 191-459 .416 162-303 .535 152-283 .537
FG Per (Minimu Year 74-75 75-76 76-77 77-78 78-79-80 80-81 81-82 82-83 83-84 84-85 85-86 88-87 87-88 88-89-90 90-91 91-92 92-93 93-94-95 95-96 96-97 97-98 98-98 98-98 98-98 98-98 98-98 98-98 98-98 98-98 98-98 98-98 98-98 98-98 98-98 98-98 98-98 98-98 98-98 98-98 98-98 98-98 98-98 98-98 98-98 98-98 98-98 98-98 98-98 98-98 98-98 98-98 98-98 98-98 98-98 98-98 98-98 98-98 98-98 98-98 98-98 98-98 98-98 98-98 98-98 98-98 98-98 98-98 98-98 98-98 98-98 98-98 98-98 98-98 98-98 98-98 98-98 98-98 98-98 98-98 98-98 98-98 98-98 98-98 98-98 98-98 98-98 98-98 98-98 98-98 98-98 98-98 98-98 98-98 98-98 98-98 98-98 98-98 98-98 98-98 98-98 98-98 98-98 98-98 98-98 98-98 98-98 98-98 98-98 98-98 98-98 98-98 98-98 98-98 98-98 98-98 98-98 98-98 98-98 98-98 98-98 98-98 98-98 98-98 98-98 98-98 98-98 98-98 98-98 98-98 98-98 98-98 98-98 98-98 98-98 98-98 98-98 98-98 98-98 98-98 98-98 98-98 98-98 98-98 98-98 98-98 98-98 98-98 98-98 98-98 98-98 98-98 98-98 98-98 98-98 98-98 98-98 98-98 98-98 98-98 98-98 98-98 98-98 98-98 98-98 98-98 98-98 98-98 98-98 98-98 98-98 98-98 98-98 98-98 98-98 98-98 98-98 98-98 98-98 98-98 98-98 98-98 98-98 98-98 98-98 98-98 98-98 98-98 98-98 98-98 98-98 98-98 98-98 98-98 98-98 98-98 98-98 98-98 98-98 98-98 98-98 98-98 98-98 98-98 98-98 98-98 98-98 98-98 98-98 98-98 98-98 98-98 98-98 98-98 98-98 98-98 98-98 98-98 98-98 98-98 98-98 98-98 98-98 98-98 98-98 98-98 98-98 98-98 98-98 98-98 98-98 98-98 98-98 98-98 98-98 98-98 98-98 98-98 98-98 98-98 98-98 98-98 98-98 98-98 98-98 98-98 98-98 98-98 98-98 98-98 98-98 98-98 98-98 98-98 98-98 98-98 98-98 98-98 98-98 98-98 98-98 98-98 98-98 98-98 98-98 98-98 98-98 98-98 98-98 98-98 98-98 98-98 98-98 98-98 98-98 98-98 98-98 98-98 98-98 98-98 98-98 98-98 98-98 98-98 98-98 98-98 98-98 98-98 98-98 98-98 98-98 98-98 98-98 98-98 98-98 98-98 98-98 98-98 98-98 98-98 98-98 98-98 98-98 98-98 98-98 98-98 98-98 98-98 98-98 98-98 98-98 98-98 98-98 98-98 98-98 98-98 98-98 98-98 98-98 98-98 98-98 98-98 98-98 98-98 98-98 98-98 98-98 98-98 98-98 98-98 98-98 98-98 98-98 98-98 98-98 98-98 98-98 9	Centage Im 100 attempts) Player Becky Moessner Lynn Oberbilling Diane Wilson Cindy Haugejorde Cindi Gaule Cindy Haugejorde Kim Howard Donna Freitag Donna Freitag Lisa Becker Lisa Long Lisa Becker Lisa Long Lisa Becker Toni Foster Schanda Berry Stephanie Schueler Toni Foster Cathy Marx Cathy Marx Cathy Marx Tangela Smith Shannon Perry Tangela Smith	FG-FGA Pct. 68-140 .486 46-114 .403 66-122 .540 194-445 .435 90-163 .552 283-570 .496 145-292 .497 80-176 .455 146-323 .452 183-315 .584 165-310 .532 135-255 .529 242-451 .537 265-457 .580 205-368 .557 137-266 .515 189-341 .554 71-106 .670 80-145 .552 139-251 .554 102-225 .453 63-126 .500 149-280 .532 240-429 .559 185-370 .500 191-459 .416 162-303 .535 73-114 .640
FG Per (Minimu Year 74-75 75-76 77-78 78-79-80 80-81 81-82-83 83-84 84-85 85-86 86-87-98 99-90 90-91 91-93 93-94 94-95 95-96 96-97 97-98 98-99 99-90 00-01 01-02 03 03-04 04-05	Centage Im 100 attempts) Player Becky Moessner Lynn Oberbilling Diane Wilson Cindy Haugejorde Cindi Gaule Cindy Haugejorde Cindy Haugejorde Cindy Haugejorde Cindy Haugejorde Cindy Haugejorde Lisa Becker Lisa Long Lisa Becker Lisa Long Lisa Becker Lisa Long Lisa Becker Michelle Edwards Shanda Berry Stephanie Schueler Toni Foster Cathy Marx Cathy Marx Cathy Marx Cathy Marx Tangela Smith Shannon Perry Tangela Smith Shannon Perry Tangela Smith Amy Herrig Lindsey Meder Randi Peterson Jennie Lillis Jamie Cavey Jamie Cavey Jamie Cavey	FG-FGA Pct. 68-140 486 46-114 403 66-122 540 194-445 435 90-163 552 283-570 496 145-292 497 80-176 455 146-323 452 184-315 584 165-310 532 205-368 557 137-266 515 189-341 554 71-106 670 80-145 552 139-251 554 71-106 570 80-145 552 139-251 554 71-106 570 80-145 552 139-251 554 71-106 370 80-145 552 139-251 554 71-106 370 80-145 552 139-251 554 71-106 370 80-145 552 139-251 554 71-106 370 80-145 552 139-251 554 71-106 370 80-145 552 139-251 554 71-106 370 80-145 552 139-251 554 71-106 370 80-145 552 139-251 554 71-106 370 80-145 552 139-251 554 71-106 370 80-145 552 139-251 554 71-106 370 80-145 552 139-251 554 71-106 370 80-145 552 139-251 554 71-106 370 80-145 552 139-251 554 71-106 370 80-145 552 139-251 554 71-106 370 80-145 552
FG Per (Minimu Year 74-75 75-76 77-77-78 78-79 79-80 80-81 81-82 82-83 83-84 84-85 86-87 87-88 89-90 90-91 91-92 92-93 93-94 94-95 96-96 96-97 97-98 98-99 99-00 00-01 01-02-03 03-04 00-05 05-06 96-97	Centage Im 100 attempts) Player Becky Moessner Lynn Oberbilling Diane Wilson Cindy Haugejorde Cindi Gaule Cindy Haugejorde Kim Howard Donna Freitag Donna Freitag Lisa Becker Lisa Long Lisa Becker Michelle Edwards Michelle Edwar	FG-FGA Pct. 68-140 .486 46-114 .403 66-122 .540 194-445 .435 90-163 .552 283-570 .496 145-292 .497 80-176 .455 146-323 .452 135-255 .529 242-451 .537 265-457 .580 205-368 .557 137-266 .515 189-341 .554 71-106 .670 80-145 .552 139-251 .554 71-106 .570 80-145 .552 139-251 .554 71-106 .570 80-145 .552 139-251 .554 71-106 .570 191-459 .555 137-256 .550 149-280 .532 240-429 .559 185-370 .500 191-459 .416 162-303 .535 152-283 .537 73-114 .640 190-338 .562 220-399 .551
FG Per (Minimu Year 74-75 75-76 77-77-78 78-79 79-80 80-81 81-82 82-83 83-84 84-85 85-86 87 87-88 88-89 90-91 91-92 92-93 93-94 94-94-95 95-96 97-97-98 99-90 00 001 001-02 02-03 03-04 04-05 05-06 06-07 07-08	Centage Im 100 attempts) Player Becky Moessner Lynn Oberbilling Diane Wilson Cindy Haugejorde Cindi Gaule Cindy Haugejorde Kim Howard Donna Freitag Donna Freitag Lisa Becker Lisa Long Lisa Becker Michelle Edwards Michelle Edwar	FG-FGA Pct. 68-140 .486 46-114 .403 66-122 .540 194-445 .435 90-163 .552 283-570 .496 145-292 .497 80-176 .455 146-323 .452 184-315 .584 165-310 .532 135-255 .529 242-451 .537 265-457 .580 205-368 .557 137-266 .515 189-341 .554 71-106 .670 80-145 .554 71-106 .670 80-145 .554 71-106 .500 149-280 .532 240-429 .550 149-280 .532 240-429 .550 191-459 .416 162-303 .535 152-283 .537 73-114 .640 190-338 .562 220-399 .551 161-292 .551 161-292 .551
FG Per (Minimu Year 74-75 75-76 77-78 78-78 78-79 80 80-81 81-82 82-83 83-84 84-85 85-86 88-87 90-91 91-92 92-93 93-94 94-95 95-96 97 97-98 98-99 99-00 00-01-02 02-03 00-01-02 02-03 00-01-02 02-03 00-01-02 02-03 00-01-02 02-03 00-01-02 02-03 00-01-02 02-03 00-01-02 02-03 00-01-02 02-03 00-01-02 02-03 00-01-02 02-03 00-01-02 02-03 00-01-02 02-03 00-01-02 02-03 00-01-02 02-03 00-01-03 00-05-06 00-07 07-08 08-09 09-09	Centage Im 100 attempts) Player Becky Moessner Lynn Oberbilling Diane Wilson Cindy Haugejorde Cindi Gaule Cindi Gaule Cindy Haugejorde Kim Howard Donna Freitag Donna Freitag Lisa Becker Lisa Long Lisa Becker Michelle Edwards Shanda Berry Stephanie Schueler Toni Foster Cathy Marx Cathy Marx Tangela Smith Tangel	FG-FGA Pct. 68-140 .486 46-114 .403 66-122 .540 194-445 .435 90-163 .552 283-570 .496 145-292 .497 80-176 .455 146-323 .452 184-315 .584 165-310 .532 242-451 .537 265-457 .580 205-368 .557 137-266 .515 189-341 .554 71-106 .670 80-145 .552 139-251 .554 71-106 .570 80-145 .552 139-251 .554 102-225 .453 63-126 .500 149-280 .532 240-429 .559 185-370 .500 191-459 .416 162-303 .535 152-283 .537 73-114 .640 190-338 .562 220-399 .551 161-292 .551 161-292 .551 161-292 .551 161-292 .551
FG Per (Minimu Year 74-75 75-76 76-77 77-78 78-79-80 80-81 81-82 82-83 83-84 84-85 85-86 88-89 90 90-91 91-92 92-93 93-94-95 95-96 96-97 97-98 98-98 98-98 98-98 98-98 98-98 98-98 98-98 98-98 98-98 98-98 98-98 98-98 98-98 98-98 98-98 98-98 98-98 98-98 98-98 98-98 98-98 98-98 98-98 98-98 98-98 98-98 98-98 98-98 98-98 98-98 98-98 98-98 98-98 98-98 98-98 98-98 98-98 98-98 98-98 98-98 98-98 98-98 98-98 98-98 98-98 98-98 98-98 98-98 98-98 98-98 98-98 98-98 98-98 98-98 98-98 98-98 98-98 98-98 98-98 98-98 98-98 98-98 98-98 98-98 98-98 98-98 98-98 98-98 98-98 98-98 98-98 98-98 98-98 98-98 98-98 98-98 98-98 98-98 98-98 98-98 98-98 98-98 98-98 98-98 98-98 98-98 98-98 98-98 98-98 98-98 98-98 98-98 98-98 98-98 98-98 98-98 98-98 98-98 98-98 98-98 98-98 98-98 98-98 98-98 98-98 98-98 98-98 98-98 98-98 98-98 98-98 98-98 98-98 98-98 98-98 98-98 98-98 98-98 98-98 98-98 98-98 98-98 98-98 98-98 98-98 98-98 98-98 98-98 98-98 98-98 98-98 98-98 98-98 98-98 98-98 98-98 98-98 98-98 98-98 98-98 98-98 98-98 98-98 98-98 98-98 98-98 98-98 98-98 98-98 98-98 98-98 98-98 98-98 98-98 98-98 98-98 98-98 98-98 98-98 98-98 98-98 98-98 98-98 98-98 98-98 98-98 98-98 98-98 98-98 98-98 98-98 98-98 98-98 98-98 98-98 98-98 98-98 98-98 98-98 98-98 98-98 98-98 98-98 98-98 98-98 98-98 98-98 98-98 98-98 98-98 98-98 98-98 98-98 98-98 98-98 98-98 98-98 98-98 98-98 98-98 98-98 98-98 98-98 98-98 98-98 98-98 98-98 98-98 98-98 98-98 98-98 98-98 98-98 98-98 98-98 98-98 98-98 98-98 98-98 98-98 98-98 98-98 98-98 98-98 98-98 98-98 98-98 98-98 98-98 98-98 98-98 98-98 98-98 98-98 98-98 98-98 98-98 98-98 98-98 98-98 98-98 98-98 98-98 98-98 98-98 98-98 98-98 98-98 98-98 98-98 98-98 98-98 98-98 98-98 98-98 98-98 98-98 98-98 98-98 98-98 98-98 98-98 98-98 98-98 98-98 98-98 98-98 98-98 98-98 98-98 98-98 98-98 98-98 98-98 98-98 98-98 98-98 98-98 98-98 98-98 98-98 98-98 98-98 98-98 98-98 98-98 98-98 98-98 98-98 98-98 98-98 98-98 98-98 98-98 98-98 98-98 98-98 98-98 98-98 98-98 98-98 98-98 98-98 98-98 98-98 98-98 98-98 98-98 98-98 98-98 98-98 98-98 98-98 98-98 98-98 98-98 98-98 9	Centage Im 100 attempts) Player Becky Moessner Lynn Oberbilling Diane Wilson Cindy Haugejorde Cindi Gaule Cindy Haugejorde Lisa Becker Lisa Long Lisa Becker Lisa Long Lisa Becker Michelle Edwards Michelle Edwards Shanda Berry Stephanie Schueler Toni Foster Cathy Marx Cathy Marx Cathy Marx Cathy Marx Tangela Smith Shannon Perry Tangela Smith Shannon Perry Tangela Smith Amy Herrig Lindsey Meder Randi Peterson Jennie Lillis Jamie Cavey Jamie Cavey Jamie Cavey Megan Skouby JoAnn Hamlin Morgan Johnson	FG-FGA Pct. 68-140 486 46-114 403 66-122 540 194-445 435 90-163 552 283-570 496 145-292 497 80-176 455 146-323 452 184-315 584 165-310 532 242-451 537 205-368 557 137-266 5515 189-341 554 71-106 670 80-145 552 139-251 554 102-225 453 63-126 500 149-280 532 240-429 559 185-370 500 191-459 416 162-303 535 73-114 640 190-338 562 220-399 551 161-292 551 161-292 551 161-292 551 161-292 551 161-292 551 161-292 551 161-292 551 161-292 551 161-292 551 161-292 551 161-292 551 161-292 551 161-292 551
FG Per (Minimu Year 74-75 75-76 77-77-78 78-79 79-80 80-81 81-82 82-83 88-84 84-85 86-87 87-88 89-90 99-90 99-90 99-90 99-90 99-90 99-90 99-90 99-90 99-90 99-90 99-90 99-90 99-90 99-90 99-90 99-90 99-90 99-90 99-90 99-90 99-90 99-90 99-90 99-90 99-90 99-90 99-90 99-90 99-90 99-90 99-90 99-90 99-90 99-90 99-90 99-90 99-90 99-90 99-90 99-90 99-90 99-90 99-90 99-90 99-90 99-90 99-90 99-90 99-90 99-90 99-90 99-90 99-90 99-90 99-90 99-90 99-90 99-90 99-90 99-90 99-90 99-90 99-90 99-90 99-90 99-90 99-90 99-90 99-90 99-90 99-90 99-90 99-90 99-90 99-90 99-90 99-90 99-90 99-90 99-90 99-90 99-90 99-90 99-90 99-90 99-90 99-90 99-90 99-90 99-90 99-90 99-90 99-90 99-90 99-90 99-90 99-90 99-90 99-90 99-90 99-90 99-90 99-90 99-90 99-90 99-90 99-90 99-90 99-90 99-90 99-90 99-90 99-90 99-90 99-90 99-90 99-90 99-90 99-90 99-90 99-90 99-90 99-90 99-90 99-90 99-90 99-90 99-90 99-90 99-90 99-90 99-90 99-90 99-90 99-90 99-90 99-90 99-90 99-90 99-90 99-90 99-90 99-90 99-90 99-90 99-90 99-90 99-90 99-90 99-90 99-90 99-90 99-90 99-90 99-90 99-90 99-90 99-90 99-90 99-90 99-90 99-90 99-90 99-90 99-90 99-90 99-90 99-90 99-90 99-90 99-90 99-90 99-90 99-90 99-90 99-90 99-90 99-90 99-90 99-90 99-90 99-90 99-90 99-90 99-90 99-90 99-90 99-90 99-90 99-90 99-90 99-90 99-90 99-90 99-90 99-90 99-90 99-90 99-90 99-90 99-90 99-90 99-90 99-90 99-90 99-90 99-90 99-90 99-90 99-90 99-90 99-90 99-90 99-90 99-90 99-90 99-90 99-90 99-90 99-90 99-90 99-90 99-90 99-90 99-90 99-90 99-90 99-90 99-90 99-90 99-90 99-90 99-90 99-90 99-90 99-90 99-90 99-90 99-90 99-90 99-90 99-90 99-90 99-90 99-90 99-90 99-90 99-90 99-90 99-90 99-90 99-90 99-90 99-90 99-90 99-90 99-90 99-90 99-90 99-90 99-90 99-90 99-90 99-90 99-90 99-90 99-90 99-90 99-90 99-90 99-90 99-90 99-90 99-90 99-90 99-90 99-90 99-90 99-90 99-90 99-90 99-90 99-90 99-90 99-90 99-90 99-90 99-90 99-90 99-90 99-90 99-90 99-90 99-90 99-90 99-90 99-90 99-90 99-90 99-90 99-90 99-90 99-90 99-90 99-90 99-90 99-90 99-90 99-90 99-90 99-90 99-90 99-90 99-90 99-90 99-90 99-90 99-90 99-90 99-90 99-90 99-90 99-90 99-90 9	Centage Im 100 attempts) Player Becky Moessner Lynn Oberbilling Diane Wilson Cindy Haugejorde Cindi Gaule Cindy Haugejorde Lisa Becker Lisa Long Lisa Becker Lisa Long Lisa Becker Michelle Edwards Shanda Berry Stephanie Schueler Toni Foster Cathy Marx Cathy Marx Cathy Marx Cathy Marx Tangela Smith Shannon Perry Tangela Smith Amy Herrig Lindsey Meder Randi Peterson Jennie Lillis Jamie Cavey Jamie Cavey Jamie Cavey Jamie Cavey Megan Skouby Nicole VanderPol Megan Skouby JoAnn Hamllin Morgan Johnson Morgan Johnson	FG-FGA Pct. 68-140 .486 46-114 .403 66-122 .540 194-445 .435 90-163 .552 283-570 .496 145-292 .497 80-176 .455 146-323 .452 184-315 .584 165-310 .532 2135-255 .529 242-451 .537 205-368 .557 137-266 .515 189-341 .554 71-106 .670 80-145 .552 139-251 .554 71-106 .670 80-145 .552 139-251 .554 71-106 .570 149-280 .532 240-429 .559 185-370 .500 149-280 .532 240-429 .559 185-370 .500 191-459 .551 161-292 .551 161-292 .551 161-292 .551 161-292 .551 161-292 .551
FG Per (Minimu Year 74-75 75-76 77-77-78 78-79 79-80 80-81 81-82 82-83 83-84 83-85 86-87 87-88 88-89 89-90 90-91-92 92-93 93-94 94-95 99-90 00-01 01-02-03 02-03 02-04 04-05 06-06 06-07 07-08 08-09 09-10 11-11 11-12 11-13	Centage Im 100 attempts) Player Becky Moessner Lynn Oberbilling Diane Wilson Cindy Haugejorde Cindi Gaule Cindy Haugejorde Cindy Haugejorde Kim Howard Donna Freitag Donna Freitag Lisa Becker Lisa Long Lisa Becker Lisa Long Lisa Becker Lisa Long Schuelle Edwards Michelle Edwards Marx Cathy Marx Cathy Marx Cathy Marx Tangela Smith Tangela Smith Amy Herrig Lindsey Meder Randi Peterson Jennie Lillis Jamie Cavey Jamie Cavey Jamie Cavey Jamie Cavey Jamie Cavey Jamie Cavey Megan Skouby JoAnn Hamlin Morgan Johnson Morgan Johnson Morgan Johnson	FG-FGA Pct. 68-140 .486 46-114 .403 66-122 .540 194-445 .435 90-163 .552 283-570 .496 145-292 .497 80-176 .455 146-323 .452 184-315 .584 165-310 .532 243-451 .537 265-457 .580 205-368 .557 137-266 .515 189-341 .554 71-106 .670 80-145 .552 139-251 .554 71-106 .670 80-145 .552 139-251 .554 71-106 .670 80-145 .555 137-266 .515 102-225 .453 63-126 .500 149-280 .532 240-429 .555 152-283 .537 73-114 .640 190-338 .562 220-399 .551 161-292 .551 161-292 .551 161-292 .551 161-292 .551 161-292 .551 161-292 .551 161-292 .551 161-292 .551 161-292 .551 161-292 .551 161-292 .551 161-292 .551 161-292 .551 161-292 .551 161-292 .551 161-292 .551 161-292 .551 161-292 .551 161-292 .551 161-292 .551 161-292 .551 161-293 .551
Year 74-75 74-75 75-76 76-77 77-78 80-81 81-82 83-83 83-84 84-85 85-86 88-89 90-91 91-91 91-92 912-93 93-94 94-95 95-96 96-97 97-98 98-99 99-90 00-01 01-01 01-02 02-03 03-04 04-05 05-06 05-06 05-06 05-06 05-06 05-06 05-06 05-06 05-06 05-06 05-06 05-06 05-06 05-06 05-06 05-06 05-06 05-06 05-06 05-06 05-06 05-06 05-06 05-06 05-06 05-06 05-06 05-06 05-06 05-06 05-06 05-06 05-06 05-06 05-06 05-06 05-06 05-06 05-06 05-06 05-06 05-06 05-06 05-06 05-06 05-06 05-06 05-06 05-06 05-06	Player Becky Moessner Lynn Oberbilling Diane Wilson Cindy Haugejorde Cindl Gaule Cindy Haugejorde Kim Howard Donna Freitag Donna Freitag Lisa Becker Lisa Long Lisa Becker Michelle Edwards Michelle Edwards Shanda Berry Stephanie Schueler Toni Foster Cathy Marx Cathy Marx Cathy Marx Cathy Marx Lisa Becker Lisa Long Lisa Becker Michelle Edwards Shanda Berry Stephanie Schueler Toni Foster Cathy Marx Cathy Marx Cathy Marx Lisa Long Lisa Smith Shannon Perry Tangela Smith Tangela Smith Tangela Smith Tangela Smith Lillis Jamie Cavey Megan Skouby Nicole VanderPol Megan Skouby Nicole VanderPol Megan Skouby JoAnn Hamlin Morgan Johnson Morgan Johnson Morgan Johnson Morgan Johnson Morgan Johnson Bethany Doolittle	FG-FGA Pct. 68-140 .486 68-140 .486 46-114 .403 66-122 .540 194-445 .435 90-163 .552 283-570 .496 145-292 .497 80-176 .455 146-323 .452 184-315 .584 165-310 .532 135-255 .529 242-451 .537 265-457 .580 205-368 .557 137-266 .515 189-341 .554 71-106 .670 80-145 .552 139-251 .554 102-225 .453 63-126 .500 149-280 .532 240-429 .559 185-370 .500 191-459 .416 162-303 .535 73-114 .640 190-338 .562 220-399 .551 161-292 .551 161-292 .551 161-292 .551 161-292 .551 161-292 .551 161-292 .551 161-292 .551 161-292 .551 161-292 .551 161-292 .551 161-292 .551 161-292 .551 161-292 .551 161-292 .551 161-292 .551 161-292 .551 161-292 .551 161-292 .551 161-292 .551 161-292 .551 161-292 .551 161-292 .551 161-292 .551
Year 74-75 74-75 75-76 76-77 77-78 80-81 81-82 83-83 83-84 84-85 85-86 88-89 90-91 91-91 91-92 912-93 93-94 94-95 95-96 96-97 97-98 98-99 99-90 00-01 01-01 01-02 02-03 03-04 04-05 05-06 05-06 05-06 05-06 05-06 05-06 05-06 05-06 05-06 05-06 05-06 05-06 05-06 05-06 05-06 05-06 05-06 05-06 05-06 05-06 05-06 05-06 05-06 05-06 05-06 05-06 05-06 05-06 05-06 05-06 05-06 05-06 05-06 05-06 05-06 05-06 05-06 05-06 05-06 05-06 05-06 05-06 05-06 05-06 05-06 05-06 05-06 05-06 05-06 05-06	Player Becky Moessner Lynn Oberbilling Diane Wilson Cindy Haugejorde Cindl Gaule Cindy Haugejorde Kim Howard Donna Freitag Donna Freitag Lisa Becker Lisa Long Lisa Becker Michelle Edwards Michelle Edwards Shanda Berry Stephanie Schueler Toni Foster Cathy Marx Cathy Marx Cathy Marx Cathy Marx Lisa Becker Lisa Long Lisa Becker Michelle Edwards Shanda Berry Stephanie Schueler Toni Foster Cathy Marx Cathy Marx Cathy Marx Lisa Long Lisa Smith Shannon Perry Tangela Smith Tangela Smith Tangela Smith Tangela Smith Lillis Jamie Cavey Megan Skouby Nicole VanderPol Megan Skouby Nicole VanderPol Megan Skouby JoAnn Hamlin Morgan Johnson Morgan Johnson Morgan Johnson Morgan Johnson Morgan Johnson Bethany Doolittle	FG-FGA Pct. 68-140 .486 68-140 .486 46-114 .403 66-122 .540 194-445 .435 90-163 .552 283-570 .496 145-292 .497 80-176 .455 146-323 .452 184-315 .584 165-310 .532 135-255 .529 242-451 .537 265-457 .580 205-368 .557 137-266 .515 189-341 .554 71-106 .670 80-145 .552 139-251 .554 102-225 .453 63-126 .500 149-280 .532 240-429 .559 185-370 .500 191-459 .416 162-303 .535 73-114 .640 190-338 .562 220-399 .551 161-292 .551 161-292 .551 161-292 .551 161-292 .551 161-292 .551 161-292 .551 161-292 .551 161-292 .551 161-292 .551 161-292 .551 161-292 .551 161-292 .551 161-292 .551 161-292 .551 161-292 .551 161-292 .551 161-292 .551 161-292 .551 161-292 .551 161-292 .551 161-292 .551 161-292 .551 161-292 .551
Year 74-75 74-75 75-76 76-77 77-78 80-81 81-82 83-83 83-84 84-85 85-86 88-89 90-91 91-91 91-92 912-93 93-94 94-95 95-96 96-97 97-98 98-99 99-90 00-01 01-01 01-02 02-03 03-04 04-05 05-06 05-06 05-06 05-06 05-06 05-06 05-06 05-06 05-06 05-06 05-06 05-06 05-06 05-06 05-06 05-06 05-06 05-06 05-06 05-06 05-06 05-06 05-06 05-06 05-06 05-06 05-06 05-06 05-06 05-06 05-06 05-06 05-06 05-06 05-06 05-06 05-06 05-06 05-06 05-06 05-06 05-06 05-06 05-06 05-06 05-06 05-06 05-06 05-06 05-06	Player Becky Moessner Lynn Oberbilling Diane Wilson Cindy Haugejorde Cindl Gaule Cindy Haugejorde Kim Howard Donna Freitag Donna Freitag Lisa Becker Lisa Long Lisa Becker Michelle Edwards Michelle Edwards Shanda Berry Stephanie Schueler Toni Foster Cathy Marx Cathy Marx Cathy Marx Cathy Marx Lisa Becker Lisa Long Lisa Becker Michelle Edwards Shanda Berry Stephanie Schueler Toni Foster Cathy Marx Cathy Marx Cathy Marx Lisa Long Lisa Smith Shannon Perry Tangela Smith Tangela Smith Tangela Smith Tangela Smith Lillis Jamie Cavey Megan Skouby Nicole VanderPol Megan Skouby Nicole VanderPol Megan Skouby JoAnn Hamlin Morgan Johnson Morgan Johnson Morgan Johnson Morgan Johnson Morgan Johnson Bethany Doolittle	FG-FGA Pct. 68-140 .486 68-140 .486 46-114 .403 66-122 .540 194-445 .435 90-163 .552 283-570 .496 145-292 .497 80-176 .455 146-323 .452 184-315 .584 165-310 .532 135-255 .529 242-451 .537 265-457 .580 205-368 .557 137-266 .515 189-341 .554 71-106 .670 80-145 .552 139-251 .554 102-225 .453 63-126 .500 149-280 .532 240-429 .559 185-370 .500 191-459 .416 162-303 .535 73-114 .640 190-338 .562 220-399 .551 161-292 .551 161-292 .551 161-292 .551 161-292 .551 161-292 .551 161-292 .551 161-292 .551 161-292 .551 161-292 .551 161-292 .551 161-292 .551 161-292 .551 161-292 .551 161-292 .551 161-292 .551 161-292 .551 161-292 .551 161-292 .551 161-292 .551 161-292 .551 161-292 .551 161-292 .551 161-292 .551
Year 74-75 74-75 75-76 76-77 77-78 80-81 81-82 83-83 83-84 84-85 85-86 88-89 90-91 91-91 91-92 912-93 93-94 94-95 95-96 96-97 97-98 98-99 99-90 00-01 01-01 01-02 02-03 03-04 04-05 05-06 05-06 05-06 05-06 05-06 05-06 05-06 05-06 05-06 05-06 05-06 05-06 05-06 05-06 05-06 05-06 05-06 05-06 05-06 05-06 05-06 05-06 05-06 05-06 05-06 05-06 05-06 05-06 05-06 05-06 05-06 05-06 05-06 05-06 05-06 05-06 05-06 05-06 05-06 05-06 05-06 05-06 05-06 05-06 05-06 05-06 05-06 05-06 05-06 05-06	Player Becky Moessner Lynn Oberbilling Diane Wilson Cindy Haugejorde Cindl Gaule Cindy Haugejorde Kim Howard Donna Freitag Donna Freitag Lisa Becker Lisa Long Lisa Becker Michelle Edwards Michelle Edwards Shanda Berry Stephanie Schueler Toni Foster Cathy Marx Cathy Marx Cathy Marx Cathy Marx Lisa Becker Lisa Long Lisa Becker Michelle Edwards Shanda Berry Stephanie Schueler Toni Foster Cathy Marx Cathy Marx Cathy Marx Lisa Long Lisa Smith Shannon Perry Tangela Smith Tangela Smith Tangela Smith Tangela Smith Lillis Jamie Cavey Megan Skouby Nicole VanderPol Megan Skouby Nicole VanderPol Megan Skouby JoAnn Hamlin Morgan Johnson Morgan Johnson Morgan Johnson Morgan Johnson Morgan Johnson Bethany Doolittle	FG-FGA Pct. 68-140 .486 68-140 .486 46-114 .403 66-122 .540 194-445 .435 90-163 .552 283-570 .496 145-292 .497 80-176 .455 146-323 .452 184-315 .584 165-310 .532 135-255 .529 242-451 .537 265-457 .580 205-368 .557 137-266 .515 189-341 .554 71-106 .670 80-145 .552 139-251 .554 102-225 .453 63-126 .500 149-280 .532 240-429 .559 185-370 .500 191-459 .416 162-303 .535 73-114 .640 190-338 .562 220-399 .551 161-292 .551 161-292 .551 161-292 .551 161-292 .551 161-292 .551 161-292 .551 161-292 .551 161-292 .551 161-292 .551 161-292 .551 161-292 .551 161-292 .551 161-292 .551 161-292 .551 161-292 .551 161-292 .551 161-292 .551 161-292 .551 161-292 .551 161-292 .551 161-292 .551 161-292 .551 161-292 .551
Year 74-75 74-75 75-76 76-77 77-78 80-81 81-82 83-83 83-84 84-85 85-86 88-89 90-91 91-91 91-92 912-93 93-94 94-95 95-96 96-97 97-98 98-99 99-90 00-01 01-01 01-02 02-03 03-04 04-05 05-06 05-06 05-06 05-06 05-06 05-06 05-06 05-06 05-06 05-06 05-06 05-06 05-06 05-06 05-06 05-06 05-06 05-06 05-06 05-06 05-06 05-06 05-06 05-06 05-06 05-06 05-06 05-06 05-06 05-06 05-06 05-06 05-06 05-06 05-06 05-06 05-06 05-06 05-06 05-06 05-06 05-06 05-06 05-06 05-06 05-06 05-06 05-06 05-06 05-06	Player Becky Moessner Lynn Oberbilling Diane Wilson Cindy Haugejorde Cindl Gaule Cindy Haugejorde Kim Howard Donna Freitag Donna Freitag Lisa Becker Lisa Long Lisa Becker Michelle Edwards Michelle Edwards Shanda Berry Stephanie Schueler Toni Foster Cathy Marx Cathy Marx Cathy Marx Cathy Marx Lisa Becker Lisa Long Lisa Becker Michelle Edwards Shanda Berry Stephanie Schueler Toni Foster Cathy Marx Cathy Marx Cathy Marx Lisa Long Lisa Smith Shannon Perry Tangela Smith Tangela Smith Tangela Smith Tangela Smith Lillis Jamie Cavey Megan Skouby Nicole VanderPol Megan Skouby Nicole VanderPol Megan Skouby JoAnn Hamlin Morgan Johnson Morgan Johnson Morgan Johnson Morgan Johnson Morgan Johnson Bethany Doolittle	FG-FGA Pct. 68-140 .486 68-140 .486 46-114 .403 66-122 .540 194-445 .435 90-163 .552 283-570 .496 145-292 .497 80-176 .455 146-323 .452 184-315 .584 165-310 .532 135-255 .529 242-451 .537 265-457 .580 205-368 .557 137-266 .515 189-341 .554 71-106 .670 80-145 .552 139-251 .554 102-225 .453 63-126 .500 149-280 .532 240-429 .559 185-370 .500 191-459 .416 162-303 .535 73-114 .640 190-338 .562 220-399 .551 161-292 .551 161-292 .551 161-292 .551 161-292 .551 161-292 .551 161-292 .551 161-292 .551 161-292 .551 161-292 .551 161-292 .551 161-292 .551 161-292 .551 161-292 .551 161-292 .551 161-292 .551 161-292 .551 161-292 .551 161-292 .551 161-292 .551 161-292 .551 161-292 .551 161-292 .551 161-292 .551
Year 74-75 74-75 75-76 76-77 77-78 80-81 81-82 83-83 83-84 84-85 85-86 88-89 90-91 91-91 91-92 912-93 93-94 94-95 95-96 96-97 97-98 98-99 99-90 00-01 01-01 01-02 02-03 03-04 04-05 05-06 05-06 05-06 05-06 05-06 05-06 05-06 05-06 05-06 05-06 05-06 05-06 05-06 05-06 05-06 05-06 05-06 05-06 05-06 05-06 05-06 05-06 05-06 05-06 05-06 05-06 05-06 05-06 05-06 05-06 05-06 05-06 05-06 05-06 05-06 05-06 05-06 05-06 05-06 05-06 05-06 05-06 05-06 05-06 05-06 05-06 05-06 05-06 05-06 05-06	Player Becky Moessner Lynn Oberbilling Diane Wilson Cindy Haugejorde Cindl Gaule Cindy Haugejorde Kim Howard Donna Freitag Donna Freitag Lisa Becker Lisa Long Lisa Becker Michelle Edwards Michelle Edwards Shanda Berry Stephanie Schueler Toni Foster Cathy Marx Cathy Marx Cathy Marx Cathy Marx Lisa Becker Lisa Long Lisa Becker Michelle Edwards Shanda Berry Stephanie Schueler Toni Foster Cathy Marx Cathy Marx Cathy Marx Lisa Long Lisa Smith Shannon Perry Tangela Smith Tangela Smith Tangela Smith Tangela Smith Lillis Jamie Cavey Megan Skouby Nicole VanderPol Megan Skouby Nicole VanderPol Megan Skouby JoAnn Hamlin Morgan Johnson Morgan Johnson Morgan Johnson Morgan Johnson Morgan Johnson Bethany Doolittle	FG-FGA Pct. 68-140 .486 68-140 .486 46-114 .403 66-122 .540 194-445 .435 90-163 .552 283-570 .496 145-292 .497 80-176 .455 146-323 .452 184-315 .584 165-310 .532 135-255 .529 242-451 .537 265-457 .580 205-368 .557 137-266 .515 189-341 .554 71-106 .670 80-145 .552 139-251 .554 102-225 .453 63-126 .500 149-280 .532 240-429 .559 185-370 .500 191-459 .416 162-303 .535 73-114 .640 190-338 .562 220-399 .551 161-292 .551 161-292 .551 161-292 .551 161-292 .551 161-292 .551 161-292 .551 161-292 .551 161-292 .551 161-292 .551 161-292 .551 161-292 .551 161-292 .551 161-292 .551 161-292 .551 161-292 .551 161-292 .551 161-292 .551 161-292 .551 161-292 .551 161-292 .551 161-292 .551 161-292 .551 161-292 .551
Year 74-75 74-75 75-76 76-77 77-78 80-81 81-82 83-83 83-84 84-85 85-86 88-89 90-91 91-91 91-92 912-93 93-94 94-95 95-96 96-97 97-98 98-99 99-90 00-01 01-01 01-02 02-03 03-04 04-05 05-06 05-06 05-06 05-06 05-06 05-06 05-06 05-06 05-06 05-06 05-06 05-06 05-06 05-06 05-06 05-06 05-06 05-06 05-06 05-06 05-06 05-06 05-06 05-06 05-06 05-06 05-06 05-06 05-06 05-06 05-06 05-06 05-06 05-06 05-06 05-06 05-06 05-06 05-06 05-06 05-06 05-06 05-06 05-06 05-06 05-06 05-06 05-06 05-06 05-06	Player Becky Moessner Lynn Oberbilling Diane Wilson Cindy Haugejorde Cindl Gaule Cindy Haugejorde Kim Howard Donna Freitag Donna Freitag Lisa Becker Lisa Long Lisa Becker Michelle Edwards Michelle Edwards Shanda Berry Stephanie Schueler Toni Foster Cathy Marx Cathy Marx Cathy Marx Cathy Marx Lisa Becker Lisa Long Lisa Becker Michelle Edwards Shanda Berry Stephanie Schueler Toni Foster Cathy Marx Cathy Marx Cathy Marx Lisa Long Lisa Smith Shannon Perry Tangela Smith Tangela Smith Tangela Smith Tangela Smith Lillis Jamie Cavey Megan Skouby Nicole VanderPol Megan Skouby Nicole VanderPol Megan Skouby JoAnn Hamlin Morgan Johnson Morgan Johnson Morgan Johnson Morgan Johnson Morgan Johnson Bethany Doolittle	FG-FGA Pct. 68-140 .486 68-140 .486 46-114 .403 66-122 .540 194-445 .435 90-163 .552 283-570 .496 145-292 .497 80-176 .455 146-323 .452 184-315 .584 165-310 .532 135-255 .529 242-451 .537 265-457 .580 205-368 .557 137-266 .515 189-341 .554 71-106 .670 80-145 .552 139-251 .554 102-225 .453 63-126 .500 149-280 .532 240-429 .559 185-370 .500 191-459 .416 162-303 .535 73-114 .640 190-338 .562 220-399 .551 161-292 .551 161-292 .551 161-292 .551 161-292 .551 161-292 .551 161-292 .551 161-292 .551 161-292 .551 161-292 .551 161-292 .551 161-292 .551 161-292 .551 161-292 .551 161-292 .551 161-292 .551 161-292 .551 161-292 .551 161-292 .551 161-292 .551 161-292 .551 161-292 .551 161-292 .551 161-292 .551
Year 74-75 74-75 75-76 76-77 77-78 80-81 81-82 83-83 83-84 84-85 85-86 88-89 90-91 91-91 91-92 912-93 93-94 94-95 95-96 96-97 97-98 98-99 99-90 00-01 01-01 01-02 02-03 03-04 04-05 05-06 05-06 05-06 05-06 05-06 05-06 05-06 05-06 05-06 05-06 05-06 05-06 05-06 05-06 05-06 05-06 05-06 05-06 05-06 05-06 05-06 05-06 05-06 05-06 05-06 05-06 05-06 05-06 05-06 05-06 05-06 05-06 05-06 05-06 05-06 05-06 05-06 05-06 05-06 05-06 05-06 05-06 05-06 05-06 05-06 05-06 05-06 05-06 05-06 05-06	Player Becky Moessner Lynn Oberbilling Diane Wilson Cindy Haugejorde Cindl Gaule Cindy Haugejorde Kim Howard Donna Freitag Donna Freitag Lisa Becker Lisa Long Lisa Becker Michelle Edwards Michelle Edwards Shanda Berry Stephanie Schueler Toni Foster Cathy Marx Cathy Marx Cathy Marx Cathy Marx Lisa Becker Lisa Long Lisa Becker Michelle Edwards Shanda Berry Stephanie Schueler Toni Foster Cathy Marx Cathy Marx Cathy Marx Lisa Long Lisa Smith Shannon Perry Tangela Smith Tangela Smith Tangela Smith Tangela Smith Lillis Jamie Cavey Megan Skouby Nicole VanderPol Megan Skouby Nicole VanderPol Megan Skouby JoAnn Hamlin Morgan Johnson Morgan Johnson Morgan Johnson Morgan Johnson Morgan Johnson Bethany Doolittle	FG-FGA Pct. 68-140 .486 68-140 .486 46-114 .403 66-122 .540 194-445 .435 90-163 .552 283-570 .496 145-292 .497 80-176 .455 146-323 .452 184-315 .584 165-310 .532 135-255 .529 242-451 .537 265-457 .580 205-368 .557 137-266 .515 189-341 .554 71-106 .670 80-145 .552 139-251 .554 102-225 .453 63-126 .500 149-280 .532 240-429 .559 185-370 .500 191-459 .416 162-303 .535 73-114 .640 190-338 .562 220-399 .551 161-292 .551 161-292 .551 161-292 .551 161-292 .551 161-292 .551 161-292 .551 161-292 .551 161-292 .551 161-292 .551 161-292 .551 161-292 .551 161-292 .551 161-292 .551 161-292 .551 161-292 .551 161-292 .551 161-292 .551 161-292 .551 161-292 .551 161-292 .551 161-292 .551 161-292 .551 161-292 .551
Year 74-75 74-75 75-76 76-77 77-78 80-81 81-82 83-83 83-84 84-85 85-86 88-89 90-91 91-91 91-92 912-93 93-94 94-95 95-96 96-97 97-98 98-99 99-90 00-01 01-01 01-02 02-03 03-04 04-05 05-06 05-06 05-06 05-06 05-06 05-06 05-06 05-06 05-06 05-06 05-06 05-06 05-06 05-06 05-06 05-06 05-06 05-06 05-06 05-06 05-06 05-06 05-06 05-06 05-06 05-06 05-06 05-06 05-06 05-06 05-06 05-06 05-06 05-06 05-06 05-06 05-06 05-06 05-06 05-06 05-06 05-06 05-06 05-06 05-06 05-06 05-06 05-06 05-06 05-06	Player Becky Moessner Lynn Oberbilling Diane Wilson Cindy Haugejorde Cindl Gaule Cindy Haugejorde Kim Howard Donna Freitag Donna Freitag Lisa Becker Lisa Long Lisa Becker Michelle Edwards Michelle Edwards Shanda Berry Stephanie Schueler Toni Foster Cathy Marx Cathy Marx Cathy Marx Cathy Marx Lisa Becker Lisa Long Lisa Becker Michelle Edwards Shanda Berry Stephanie Schueler Toni Foster Cathy Marx Cathy Marx Cathy Marx Lisa Long Lisa Smith Shannon Perry Tangela Smith Tangela Smith Tangela Smith Tangela Smith Lillis Jamie Cavey Megan Skouby Nicole VanderPol Megan Skouby Nicole VanderPol Megan Skouby JoAnn Hamlin Morgan Johnson Morgan Johnson Morgan Johnson Morgan Johnson Morgan Johnson Bethany Doolittle	FG-FGA Pct. 68-140 .486 68-140 .486 46-114 .403 66-122 .540 194-445 .435 90-163 .552 283-570 .496 145-292 .497 80-176 .455 146-323 .452 184-315 .584 165-310 .532 135-255 .529 242-451 .537 265-457 .580 205-368 .557 137-266 .515 189-341 .554 71-106 .670 80-145 .552 139-251 .554 102-225 .453 63-126 .500 149-280 .532 240-429 .559 185-370 .500 191-459 .416 162-303 .535 73-114 .640 190-338 .562 220-399 .551 161-292 .551 161-292 .551 161-292 .551 161-292 .551 161-292 .551 161-292 .551 161-292 .551 161-292 .551 161-292 .551 161-292 .551 161-292 .551 161-292 .551 161-292 .551 161-292 .551 161-292 .551 161-292 .551 161-292 .551 161-292 .551 161-292 .551 161-292 .551 161-292 .551 161-292 .551 161-292 .551
Year 74-75 74-75 75-76 76-77 77-78 80-81 81-82 83-83 83-84 84-85 85-86 88-89 90-91 91-91 91-92 912-93 93-94 94-95 95-96 96-97 97-98 98-99 99-90 00-01 01-01 01-02 02-03 03-04 04-05 05-06 05-06 05-06 05-06 05-06 05-06 05-06 05-06 05-06 05-06 05-06 05-06 05-06 05-06 05-06 05-06 05-06 05-06 05-06 05-06 05-06 05-06 05-06 05-06 05-06 05-06 05-06 05-06 05-06 05-06 05-06	Player Becky Moessner Lynn Oberbilling Diane Wilson Cindy Haugejorde Cindl Gaule Cindy Haugejorde Kim Howard Donna Freitag Donna Freitag Lisa Becker Lisa Long Lisa Becker Michelle Edwards Michelle Edwards Shanda Berry Stephanie Schueler Toni Foster Cathy Marx Cathy Marx Cathy Marx Cathy Marx Lisa Becker Lisa Long Lisa Becker Michelle Edwards Shanda Berry Stephanie Schueler Toni Foster Cathy Marx Cathy Marx Cathy Marx Lisa Long Lisa Smith Shannon Perry Tangela Smith Tangela Smith Tangela Smith Tangela Smith Lillis Jamie Cavey Megan Skouby Nicole VanderPol Megan Skouby Nicole VanderPol Megan Skouby JoAnn Hamlin Morgan Johnson Morgan Johnson Morgan Johnson Morgan Johnson Morgan Johnson Bethany Doolittle	FG-FGA Pct. 68-140 .486 68-140 .486 46-114 .403 66-122 .540 194-445 .435 90-163 .552 283-570 .496 145-292 .497 80-176 .455 146-323 .452 184-315 .584 165-310 .532 135-255 .529 242-451 .537 265-457 .580 205-368 .557 137-266 .515 189-341 .554 71-106 .670 80-145 .552 139-251 .554 102-225 .453 63-126 .500 149-280 .532 240-429 .559 185-370 .500 191-459 .416 162-303 .535 73-114 .640 190-338 .562 220-399 .551 161-292 .551 161-292 .551 161-292 .551 161-292 .551 161-292 .551 161-292 .551 161-292 .551 161-292 .551 161-292 .551 161-292 .551 161-292 .551 161-292 .551 161-292 .551 161-292 .551 161-292 .551 161-292 .551 161-292 .551 161-292 .551 161-292 .551 161-292 .551 161-292 .551 161-292 .551 161-292 .551
Year 74-75 74-75 75-76 76-77 77-78 80-81 81-82 83-83 83-84 84-85 85-86 88-89 90-91 91-91 91-92 912-93 93-94 94-95 95-96 96-97 97-98 98-99 99-90 00-01 01-01 01-02 02-03 03-04 04-05 05-06 05-06 05-06 05-06 05-06 05-06 05-06 05-06 05-06 05-06 05-06 05-06 05-06 05-06 05-06 05-06 05-06 05-06 05-06 05-06 05-06 05-06 05-06 05-06 05-06 05-06 05-06 05-06 05-06 05-06 05-06	Centage Im 100 attempts) Player Becky Moessner Lynn Oberbilling Diane Wilson Cindy Haugejorde Cindi Gaule Cindy Haugejorde Lisa Becker Lisa Long Lisa Becker Lisa Long Lisa Becker Michelle Edwards Michelle Edwards Shanda Berry Stephanie Schueler Toni Foster Cathy Marx Cathy Marx Cathy Marx Cathy Marx Tangela Smith Shannon Perry Tangela Smith Shannon Perry Tangela Smith Shannon Perry Tangela Smith Jamie Cavey Megan Skouby JoAnn Hamlin Morgan Johnson	FG-FGA Pct. 68-140 .486 68-140 .486 46-114 .403 66-122 .540 194-445 .435 90-163 .552 283-570 .496 145-292 .497 80-176 .455 146-323 .452 184-315 .584 165-310 .532 135-255 .529 242-451 .537 265-457 .580 205-368 .557 137-266 .515 189-341 .554 71-106 .670 80-145 .552 139-251 .554 102-225 .453 63-126 .500 149-280 .532 240-429 .559 185-370 .500 191-459 .416 162-303 .535 73-114 .640 190-338 .562 220-399 .551 161-292 .551 161-292 .551 161-292 .551 161-292 .551 161-292 .551 161-292 .551 161-292 .551 161-292 .551 161-292 .551 161-292 .551 161-292 .551 161-292 .551 161-292 .551 161-292 .551 161-292 .551 161-292 .551 161-292 .551 161-292 .551 161-292 .551 161-292 .551 161-292 .551 161-292 .551 161-292 .551

07 00		21-60 46-152	
98-99	Lindsey Meder Lindsey Meder	49-114 60-162	449
00-01 01-02	i ean waoner	48-121 84-194	
02-03 03-04	Jenna Armstrong Kristi Faulkner	29-84	345
04-05	Crystal Smith Kristi Smith	37-129 49- <u>1</u> 36	.360
04-05 05-06 06-07	_ Kristi Smith Kristi Smith	22-53 45-91	
07-08	_Wendy Ausdemore _ Kristi Smith	78-171 65-157	456 414
09-10	Kristi Smith Wendy Ausdemore Kristi Smith Kelly Krei Jaime Printy Kamille Wahlin Malica Divon	55-136	404
11-12	_ Kamille Wahlin	64-173	370
12-13 13-14	Kamille Wahlin Melissa Dixon Theairra Taylor Melissa Dixon	/8-196 48-129	398 372
14-15	_ Melissa Dixón	124-275	451
FT Per	centage im 50 attempts) Player Kathy Peters Kathy Peters Cindy Haugejorde Lynn Oberbilling Cyndi Gaule Cindy Haugejorde		
Year	Player	FT-FTA	Pct.
74-75	Kathy Peters	21-50	.420
75-76	Kathý Peters	45-77	584
76-77	_Cindy Haugejorde	52-75	693
//-/8	_ Lynn Oberbilling	56-66	848
70-79	_ Cyriui Gaule	106-131	002
00 01	_ Ciriuy riaugejorue		002

(iviiriiri	iuni 50 attempts)		_
Year	Player	FT-FTA _	Pct.
74-75	Player Kathy Peters	21-50	420
75-76	Kathy Peters	45-77	584
76-77	Cindy Haugejorde	52-75	.693
77-78	Lynn´Oberbilling	56-66	.848
78-79	Cvndi Gaule	65-81	802
79-80	Cíndy Haugeiorde	106-131	809
80-81	Lisa Ánderson	71-84	.845
81-82	Melinda Hippen	49-62	.790
82-83	Kristen Johnson	46-59	.780
83-84	Lisa Anderson	52-71	732
84-85	Lisa Becker	52-75	.693
85-86	Michelle Edwards	56-74	757
86-87	Michelle Edwards	80-108	— .741
87-88	Jolynn Schneider	91-130	— .700
88-89	Franthea Price	6i-84°	— '738
89-96-	Franthea Price	85-10 <u>4</u>	- <u>'817</u>
90-91	Stephanie Schueler	——45-57 '—	— .ŏģć
91-92 —	Kathy Peters Kathy Peters Kathy Peters Kathy Peters Cindy Haugejorde Lynn Oberbilling Cyndi Gaule Cindy Haugejorde Lisa Anderson Melinda Hippen Kristen Johnson Lisa Anderson Lisa Anderson Lisa Becker Michelle Edwards Jolynn Schneider Franthea Price Franthea Price Franthea Arion Tia Jackson Necole Tuncil	— 7 4-10 4	一 '713
65-6 5 —	Tia lackson		— ·/oc
92-94	Necole Tunsil		— 'áń
94-95-	Tia lackson		— :00 i
95-96-	Nadine Domond	67-84	— ·ŏĠġ
96-97	Angela Hamblin	⁰⁷⁻⁰⁷	一·/ji/
97-98 —	Angela Hambiii		— 'ģ'z
98-99-	Amy Herrig		— ·527
99-00-	Cara Consuegra		— '/O'
00-01	Lindsey Meder		— :01/2
01 01 —	Lindsey Meder	——61.77 I —	557
01-02	- Kristi Faulknor	1/5 165	— ·/32
02-03	- Kristi Faulknor		-0.068
03-04			000
04-03	— Crystal Smith ———		— ·/ b ?
05-00	Crystal Stilltil		— .03L
00-07	Welldy Ausdelliole		$-\frac{.902}{.000}$
07-00-	NISU SIIIUI	65-140	/ 90
08-09-	wendy Ausdemore	32-3/	912
19-10-	Jaime Printy	85-94 114 122	— ·865.
10-11-	Stephalme Schueler Laurie Aaron Tia Jackson Necole Tunsil Tia Jackson Nadine Domond Angela Hamblin Amy Herrig Cara Consuegra Lindsey Meder Lindsey Meder Lindsey Meder Kristi Faulkner Kristi Faulkner Crystal Smith Wendy Ausdemore Kristi Smith Wendy Ausdemore Jaime Printy Jaime Printy Jaime Printy Jaime Printy Melissa Dixon Melissa Dixon	114-132-	804
11-14-	Jairne Printy	111-125_	გგგ
12-13-	Jaime Printy	135-146_	925
13-14	— Melissa Rixon———	/0-/8	89/
14-15	Melissa Dixon	51-57	895



Scorin	1 q			
Year	Iowa Pts.	Avg	Opponent _	Avg.
74-75	1048	49.9	Unavailable	_
75-76	1548	_ 55.2	Unavailable	
76-77	1387	_ 66.0	Unavailable	
77-78	1631	70.9	Unavailable	
78-79	2220	_ 76.5	Unavailable	
79-80	1986	_ 68.5	Unavailable	
80-81	1816	72.6	1946	_77.8
81-82	1559	_ 62.4	1818	_ 72.7
82-83	1094	62.7	1916	
83-84	1777		1588	_ 58.8
84-85	1797	_ 64.2	1552 1654	_55.4
85-86	1935	_ 66.7		
86-87	2203	71.1	1764	_56.9
87-88	2406	_ //.6	1785 1912	_57.6
88-89	2409	75.3	1912	_ 59.8
89-90	2210	_ 76.2	1679	_57.9
90-91	2035	_ 67.8	1777	_59.2
91-92	2051	70.7	1777 1681	_58.0
92-93	2258	72.8	1683	54.3
93-94	1788 1644	63.9 58.7	1617 1641	_57.8
94-95	1644	_ 58.7		_58.6
95-96	2150	69.4	1842	_ 59.4
96-97	2018	67.3	1798	_59.9
97-98	1987	_ 68.5	1887	_65.1
98-99	1900	70.4	1955	_72.4
99-00	1816	_ 6/.3	1910	_70.7
00-01	192/	76.7	1830	
01-02	2209	_ 76.2 <u>_</u>	2032	_ /0.1
02-03	23/6	/2.0	2344	_ /1.0
03-04	2129	73.4	2130	_ / 3.4
04-05	2304	69.8	2126	_64.4
05-06	2097	_ /2.3	1913	_66.0
06-07	2034	67.8	2150	_ / ۱./
07-08	2102	65.7	1925	_60.2
08-09	2176	_ 68.0	2045	_63.9
09-10	2359	_ 69.4		_66.9
10-11	2201	71.0	1982	
11-12	2212	71.4	2042	_65.9
12-13	2296	67.5	2123	_62.4
	2814		2496	
14-15	2703	_ 79.5	2469	_ /2.6
Rebou	ındina			

Rebou	ınding			
Year	lowa Reb.	Avg.	Opponent _	Avg.
74-75	654	31.1	Unavailable	-
75-76	1131	_ 40.3 _ _ 35.4	Unavailable	
76-77	/ ¬¬¬		Unavailable	
77-78			Unavailable	
78-79	1173	40.4 _ 37.6	Unavailable	
79-80	1089 983	_ 37.6	Unavailable	
80-81	983	_ 39.0	1257	
81-82	973	38.9	1085	_ 43.4
82-83	972	_ 36.0	1199 917	_ 44.4
83-84	1016	_ 37.6 _	917	_ 33.9
84-85	1105	_ 39.5 _	1016	_ 36.3
85-86	1051	_ 36.2	1008 1060	_ 34.7 _ 34.2
	1163	_ 37.5 _	1000	_ ೨۳.೭
87-88	1210	_ 39.0 _	1087	_ 35.1
88-89	1224	_ 38.3 _	1061 1002	_ 33.2
89-90	1129	_ 38.9 _	1002	J4.U
90-91	1155	_ 38.5 _	1042	_ 34.7
91-92	1129	38.9 _ 41.8 _	1018 1046	_ 35.1
92-93	129/	_ 41.8 _	1046	_ 33.7
93-94	1086	_ 38.8 _	966	_ 34.5
94-95	1144	40.9	1066 1147	_38.1
95-96		41.9	1147	_37.0
96-97	1103	_ 36.8 _	983	_ 32.8
97-98	1156	37.5	1083	_ 34./
98-99	1022	_ 3/.9	965	_35./
99-00	1067	39.5	1059	_ 39.2
00-01	1203	38.8	1148	_3/.0
01-02	110/	_ 40.2 _	1059	_ 36.5
02-03	12/5	_ 38.6 _	1222	_37.0
03-04	1048	36.1	1094	_3/./
04-05	1220	_ 3/.Z	1091	_33.1
	1034	_ 35./ _	1068	_ 36.8
06-07	1055	35.2	1033	_34.4
07-08	1185	37.0	1067	_33.3
08-09	1212	- 37.9 —	1163	_ 36.3
09-10	1300	38.2 _ 30.0 _	1230	_36.2
10-11	1238	- 39.9 –	1127	_36.4
11-12	1229	39.9 _ 39.6 _	1182	_ 38.1
12-13			1296	_ 38.1
13-14 14-15	1308	36.3 _ 36.4	1357 1393	_ 3/./
14-15	1238	_ 30.4	1393	_41.0

Assists		A	0	A
Year	_lowa	Avg		. Avg.
79-80	_369	12.7	Unavailable	
81-82	329	13.2	396	15.8
81-82	287	19.1	362	24.1
82-83	300	11.1	380	14.0
83-84	_439	16.3	340	12.6

84-85	387	13.8	316	11.3
85-86	452	15.5	317	10.9
86-87	512	16.5	397	12.8
87-88	461	14.9	296	9.5
88-89	492	15.4	373	11.7
89-90	465	16.0	309	10.7
90-91	494	16.5	402	13.4
91-92	490	16.9	320	11.0
92-93	393	12.7	292	9.4
93-94	431	15.4	326	11.6
94-95	364	12.9	371	13.3
95-96	428	16.5	315	12.1
		15.7		
97-98	463	16.0	368	12.7
98-99	432	16.6	435	16.7
99-00	345	12.8	409	15.1
00-01	572	18.5	435	14.0
01-02	518	17.9	407	14.0
02-03	567	17.2	468	14.2
03-04	485	16.7 16.1	434	15.0
04-05	531	16.1	463	14.0
05-06	486	16.8	422	14.6
06-07		16.0		
	501	15.7	366	11.4
		15.3		
09-10	466	13.7	501	14.7
10-11	444	14.3	411	13.3
		16.6		
12-13	534	15.7	418	12.3
13-14	644	17.9	487	13.5
		18.1		

	_ • · · ·			
Steals Year	_lowa	Avg	Opponent	Δνα
81-82		6.9	191	
82-83		— 9.3 —		$-\frac{7.0}{9.2}$
83-84	_251	— 9.5 — 9.6		— 7.2
84-85	236	— 7.3 —		— 7.2 5.1
85-86	200	7.5 10.2	148	— 5.1 5.1
86-87		— 10.2 —		— 5.5
87-88	_328	— 10.0 —	— 175 ———	— 5.5 5.6
88-89	 414	— 12.7 —		— 6.9
89-90		— 12.9 —	158	— 5.5
90-91		— 12.0 —	248	— 8.3
91-92	365	— 10.0 —	187	— 6.4
92-93	305	— 12.0 —		— 6.5
93-94	_343	— †!:' —	200 191	12.0
94-95	_211	— 7.5 — 8.6	217	- 12.0 7.8
95-96	240	8.3	191	— 7.3 7.3
96-97	_210	— 8.3 — 8.2	217	— 7.3 7.2
97-98	24 /	— 6.2 —	217	— 7.2 7.7
98-99	190	— 6.3 —	223	— /./ 8.4
99-00	189	— ^{0.3} —	220	— 8.4 7.6
00-01	169	— 7.0 — 9.6 —	204	7.5
01-02	299 225	— 9.0 —	231	— 7.3 9.4
02-03	_223	— 7.8 —	338	10.2
03-04	269	— 8.8 — 8.4	338	- 10.2 9.9
04-05	244	— 8.4 —	200 314	— 9.9 9.5
05-06	252	— 8.8 —	314 254	— 9.5 8.8
06-07	233 184	— 6.0 — 6.1	254	8.8
07-08	104	— 6.1 — 6.1	203 275	8.6 8.6
08-09 09-10	162	5.1	241	7.5
	212	6.2	261	7.7
10-11	190	6.1	212	6.8
11-12	_225	7.3	272	8.8
12-13	_255	7.5	266	7.8
13-14	310	8.6	255	7.1
14-15	245	7.2	231	6.8

3-PT F	G Percen	taae		
Year	lowa		Opponent _	_Pct.
87-88	33-86	.384	41-178	.230
88-89	35-100	.350	78-180	.433
89-90	80-200	.400	73-199	.367
90-91	34-108	.315	68-212	.321
91-92	18-90	.200	107-313	.313
92-93	42-143	.294	96-314	.306
93-94	51-139	.367	125-401	.312
94-95	78-284	.275	96-356	.270
95-96	74-216	.343	97-303	.320
96-97	74-256	.289	128-414	.309
97-98	63-221	.285	139-366	.380
98-99	93-247	.377	116-385	.301
99-00	122-388	.314	119-318	.374
00-01	175-473	.370	121-437	.277
01-02	199-554	.359	125-394	.317
02-03	156-497	314	177-550	322
03-04	176-483	364	156-459	340
04-05	155-452	343 _	204-565	361
05-06	142-395	359	141-477	296
06-07	157-391	402	174-501	347
07-08	197-506	389 _	154-527	292
08-09	196-537	365 _	167-539	369
09-10	269-729	.369	210-612	343
10-11	225-705	319	173-557	311

11-12	212-669	.317	175-545	321
12-13	192-579	.332	190-635	.299
13-14	247-739	.334		.325
14-15	274-696	.394	216-644	.335
FG Pei	rcentage			
	lowa	_ Pct	Opponent _	_ Pct.
74-75	453-1177	.385	Unavailable	
75-76	664-2056_	.323	Unavailable	
76-77	581-1461	.397	Unavailable	
		404	Unavailable	
78-79	893-1967	453	Unavailable	
79-80	819-1931	424	Unavailable	
80-81	739-1707	433	820-1821	450
81-82		.397	731-1632	448
82-83	685-1729	.396	792-1733	457
83-84	745-1621	460	630-1498	420
84-85	774-1679	461		387
85-86	846-1737	487	639-1541	415
86-87	928-1919	484	701-1677	418
87-88	997-2009	496	687-1757	391
88-89	977-2018	484	747-1760	424
89-90	893-1922	.465	632-1518	416
90-91	822-1732	.475	668-1661	402
91-92	842-1793	.470	597-1528	391
92-93	890-1943	458	657-1711	384
93-94	709-1651	.429	584-1493	391
94-95	618-1640	.377	580-1502	386
95-96	809-1915	423	661-1750	378
96-97	801-1721	465	634-1589	349
97-98	769-1662_	463	668-1658	403
98-99	720-1612_	447	745-1664	448
99-00	649-1685	.385	669-1569	426
00-01	847-1927	440	783-1830	428
01-02	788-1773	.444	747-1784	419
02-03	854-1943	440	873-2061	424
03-04	760-1739	437	786-1787	440
04-05	858-1831	.469	814-1998	407
05-06	754-1655	456	742-1789	415
06-07	708-1657	427	786-1760	447
07-08	766-1736	441	688-1820	378
08-09	759-1758	.432	779-2009	388
09-10	819-1975	415	830-2039	407
10-11	749-1831	.409	750-1894	396
11-12	777-1856	.419	739-1917	385
12-13	832-1968_	.423		372
13-14	1005-2181_			406
14-15	985-2158	456	902-2157	418
ET Dou	contaco			

Year lowa Pct. Opponent Pct. 74-75 142-302 .420 Unavailable 75-76 220-400 .550 Unavailable 76-77 225-403 .558 Unavailable 77-78 329-511 .643 Unavailable 78-79 434-663 .654 Unavailable 80-81 338-455 .744 306-461 .664 81-82 309-440 .702 356-531 .670	FT Per	centage			
75-76 220-400 .550 Unavailable 76-77 225-403 .558 Unavailable 77-78 329-511 .643 Unavailable 78-79 434-663 .654 Unavailable 79-80 348-516 .667 Unavailable 80-81 338-455 .744 306-461 .664 81-82 309-440 .702 356-531 .670	Year	lowa	Pct.	Opponent	Pct.
76-77 225-403 .558 Unavailable 77-78 329-511 .643 Unavailable 78-79 434-663 .654 Unavailable 79-80 348-516 .667 Unavailable 80-81 338-455 .744 306-461 .664 81-82 309-440 .702 356-531 .670	74-75	142-302		Unavailable	_
76-77 225-403 .558 Unavailable 77-78 329-511 .643 Unavailable 78-79 434-663 .654 Unavailable 79-80 348-516 .667 Unavailable 80-81 338-455 .744 306-461 .664 81-82 309-440 .702 356-531 .670	75-76	220-400	.550	Unavailable	
78-79 434-663 .654 Unavailable 79-80 348-516 .667 Unavailable 80-81 338-455 .744 306-461 .664 81-82 309-440 .702 356-531 .670	76-77	225-403	.558	Unavailable	
79-80 348-516 .667 Unavailable 80-81 338-455 .744 306-461 .664 81-82 309-440 .702 356-531 .670	77-78	329-511	.643	Unavailable	
80-81 338-455 .744 306-461	78-79	434-663		Unavailable	
81-82309-440702 356-531670	79-80	348-516		Unavailable	
	80-81				
	81-82	309-440	.702	356-531	.670
82-83 324-467694 332-503660	82-83	324-467	.694	332-503	.660
83-84 287-463620 328-491668	83-84	287-463			
84-85249-415600 342-499685	84-85	249-415	.600	342-499	.685
85-86243-406599377-565667	85-86		599	377-565	.667
86-87 347-555 .625 360-537	86-87	347-555	.625		670
87-88 369-551670 368-539683	87-88	369-551	.670	368-539	.683
88-89 420-618 .680 340-517 .658	88-89			340-517	.658
89-90 344-499 .689 342-508 .673	89-90	344-499	.689	342-508	.673
90-91 357-556642 373-591631	90-91	357-556	.642		.631
91-92 349-535 .652 380-585 .650	91-92	349-535	.652	380-585	.650
92-93 436-647 .674 273-423 .645	92-93	436-647	.674	273-423	.645
93-94 319-477 .669 324-484 .669		319-477	.669		.669
94-95 330-512 .645 358-581	94-95	330-512	.645	358-581	.663
95-96 442-658 .672 404-575 .703	95-96				.703
96-97 342-487 .702 402-581	96-97				
97-98386-558692412-596691	97-98	386-558	.692	412-596	.691
98-99367-544675349-492709	98-99	367-544	.675	349-492	.709
99-00396-557711 453-633716	99-00			453-633	
00-01510-709719470-660712	00-01	510-709	.719	470-660	.712
01-02 434-623 .697 413-576					
02-03512-689743421-634664	02-03				
03-04 433-563 .769 402-570 .705	03-04	433-563	.769	402-570	.705
04-05433-615704 294-393748	04-05	433-615	704	294-393	.748
05-06 447-588 .760 288-415	05-06	447-588		288-415	
06-07 461-585 .788 404-564 .716	06-07	461-585	.788		
07-08 373-509 .733 395-560 .705	07-08	373-509		395-560	.705
08-09 462-583 .792 320-477	08-09	462-583		320-477	
09-10 452-586 .771 403-554 .727	09-10				
10-11 478-628 .761 309-428 .722	10-11	478-628	.761	309-428	
11-12 446-562 .794 389-563		446-562	.794		
12-13440-582756407-591689				407-591	689
13-14557-750743500-691724		557-750	743	500-691	724
14-15459-633725449-614731	14-15	459-633	725	449-614	731



Name Laurie Aaron	Years	Hometown Detroit, MI
Katie Abrahamson	88-00	Detroit, Mi
Kachine Alexander	08-11	Minneapolis, MN
Holly Andersen	81-82	Morton Grove, IL
Lisa Anderson	80-84	Oregon, WI
Robin Anderson	80-85	Brandt, SD
Jenna Armstrong	01-05	Brandt, SD Stockton, MO Neola, IA
heryl Baker isa Becker	82-84 83-87	Grinnell, KS Cedar Rapids, IA
Sue Beckwith	76-80	Boone IA
Mary Berdo	96-97, 99-01	Washington, IA
Shanda Berry	85-89	Boone, IA Washington, IA Oelwein, IA
ricia Blair	83-87	McFarland, WI
Myesha Bledsoe	1999	Milwaukee, WI
Demetria Bright	90-92	Lexington, KY
Seatrice Bullock Thristina Buttenham	98-02 15-	Oelwein, IA Oelwein, IA McFarland, Wl Milwaukee, Wl Lexington, KY Anchorage, AK Hamilton, Ontario, Canada
il Callanua	01.03	Name of the second of the
Aprii Cainoun amie Cavev	01-03 01-05	New Hope, MN
(elsey Cermak	08-11	Norwalk, IA
Robiń Christian	85-89	Roxbury, MA
Лegan Considine	10-12	Byron, IL
aren Clayton	92-96	Raleigh, NC
hase Coley	15- 97-01	Minneapolis, MN
Connie Davis	80-84	DeKalb, IL Richmond, KY
ally Disterboft	30-34	nicilliona, KY
Melissa Dixon	12-15	IOWa City, IA
ladine Domond	94-98	Bridgeport, CT
Bethany Doolittle	12-15	Oakdale. MN
lannań Draxten	08-12	lowa City, N Johnsburg, IL Bridgeport, CT Oakdale, MN Fergus Falls, MN Detroit. MI
Michelle Edwards	84-88	Boston, MA Kingston, Jamaica Winterset, IA
imone Edwards	93-97	Kingston, Jamaica
risti Faulkner	01-04	Glen Ellyn, IL Columbus, OH
/IOIIy Finn	/8-81	Columbus, OH
Jonna Freitag	81-83	Oregon WI
itacy Frese	95-96	Cedar Rapids IA
Marva Fuller	84-88	Chicago, IL Oregon, WI Cedar Rapids, IA Holly, MI
		Chillicothe, IL Burlington, IA Bloomington, IL Los Alamítos, CA Bolingbrook, IL Fort Mana, IN
yndi Gaule	78-81	Burlington, IA
úlie Genzen	81-83	Bloomington, IL
.indsay Geoffroy	01-04	Los Alamitos, CA
eneé Graham	04-08	Bolingbrook, IL
ilially doodell	94-96	FOIL Wayne, IN
li i i i ii	07.04	Shreveport, LA Gary, IN Douglass, KS Oklahoma City, OK
elicia Hall ungela Hamblin	8/-91 95-98	Shreveport, LA Gary IN
oAnn Hamlin	08-10	Douglass KS
Andrea Harmon	90-94	Oklahoma City, OK
Calli Hansen	10-12	Olin, IA
iliuy i laugejoi ue	/ 0-00	F al KVIIIC, IVIIN
ane Heilskov	79-81	Hampton, IA Dubuque, IA
my Herrig	95-99	Dubuque, IA
/lelinda Hippen	80-82	Parkersburg, IA Estherville, IA
Ia Jackson	90-95	Mardela Springs, MD Chicago, IL
lilleri lennings	96-00	CIIICAGO, IL
indy Johnson	78-81	Indianola IA
ristén Johnson	82-86	Indianola, IA Rochester, MN Platte City, MO
Norgan Johnson	10-13	Platte City, MO
irginia Johnson	12	lowa City, IA Carroll, OH
Norgan Kasperek	02-06	Hinsdale, IL Lincoln, NE
vnn Kennedy	83-87	balbelon, On Irvington NI
nn Kildahl	82-83	Tomah Wi
armen Kinrade	78-79	Maguoketa. IA
imicha Kirby	94-95	Lynwood, CA
ari Knopf	97-98	Des Moines, IA
usan Koering	93-97	Irvington, NJ Irvington, NJ Tomah, WI Maquoketa, IA Lynwood, CA Des Moines, IA Stanwood, IA
olette Law	86-90	Florence, SC
angie Lee Angie Lewis	0U-04	Paxton, IL Paxton, IL Largo, MD Urbandale, IA Racine, WI Newark, NJ Park Ridge, IL
ennie Lillis	00-03	Largo, MD
Samantha Logic	12-15	Racine WI
isa Long	83-87	Newark, NJ
erri Lusignan	78-82	Park Ridge, IL

Name	Years	Hometown
Gabby Machado	10	Pontiac, MI
Antonia Macklin Leah Magner	98-02	Palmer AK
(athy Marx	90-94	East Moline, IL
Jenni Mayer Maureen McAlpine	75-77	Boston, MA Palmer, AK East Moline, IL Winthrop Harbor, IL
Maureen McAlpine	02-00	nochester, will
Becca McCann	00-04	Saginaw, MI
Erin McGrane Tammy McKay		Dubuque, IA McFarland, Wl Pompano Beach, FL
Rena McMillon	87-89	Pompano Beach, FL
Lindsey Meder	98-02	Solon, IA
Lindsey Meder Teresa Meyer	75-79	Overland Park, KS
Becky Moessner	/5-/8	Waterloo, IA
Carly Mohns Barb Mueller	15	Brodhead, WI Paullina, IA
Barb Mueller	/5-80	Paulina, IA
Kim Nelson	81-83	Denison, IA
Trisha Nesbitt	10-13	Ames, IA
Jenny Noll	93-97	Muscatine, IA
Kim Nelson Trisha Nesbitt Jenny Noll Lindsey Nyenhuis	05-09	Grand Rapids, MI
Lynn Oberbillig Amber O'Brien Lori Offergeld	/5-/8	Northampton, MA
Lori Offergeld	99-03 77-81	Worthington, win
2011 Onergeia		cincago, iz
Shannon Perry	94-98	Carson, CA
Shannon Perry Kali Peschel	13	Sauk Centre, MN
Katharing Potors	75_78	Dubuque IA
Randi Peterson	9/-01	Cedar Falls, IA
Ebono Pono	98-00	Ottumwa IA
Franthea Price	04-00 86-90	River Rouge MI
Randi Peterson Laura Podolak Ebone Pope Franthea Price Jaime Printy	10-13	Marion, IA
Cassandra Rahming Jody Ratigan Erinn Reed	88-92	W. Palm Beach, FL
Jody Ratigan	86-90	Neola, IA
Erinn Reed	93-94	Saginaw, MI
Tiffany Reedy Jackie Regel	02-06	Dysart, IA
Joni Rensvold	/9-03	Gleff Ellyff, IL Cedar Falls, IA
Kathryn Reynolds	78-80 12-15	Cincinnati OH
Lindsay Richards	02-03	Barrington, II
Maureen Riopelle	80-81	Appleton, WI
Kathryn Reynolds Lindsay Richards Maureen Riopelle Sue Roeder Jade Rogers	78-81	Dubuque, IA
Jade Rogers	11-12	Cedar Rapids, IA
Kris Rogers Margie Rubow	76-82	lowa City, IA
Margie Rubow	/5-/8	Brighton, CO
Stacy Schlankohl	04-08	Durant IA
Stacy Schlapkohl Hailey Schneden Jolynn Schneider	14-	Davenport, IA
Jolynn Schneider	84-88	Grosse Pointe, MI
Tracy Schrupp	99-03	Gillette, WY
Stephanie Schueler	87-91	Sioux Falls, SD
Becky Shrigley	88-92	Nashua, NH
Laura Shawver	/5-/9	San Francisco, CA
Tracy Schrupp Stephanie Schueler Becky Shrigley Laura Shawer Megan Skouby Crystal Smith	03-09	Haughton I A
Ci yatai aiiiitii	02 00	Thornton, CO
Nicole Smith	13-	Rockton, IL
Nicole Smith	94-98	Chicago, IL
Johanna Solverson	02-05, 08	Lake Zurich, IL
Karen Swanson	78-79	
LaTanya Tata	88.03	Datrait MI
LaTonya Tate Jill Taylor Theairra Taylor	88-92	Detroit, MI
Theairra Taylor	10-14	St Paul MN
Kathy Thomas	13	Flint, MI
Molly Tideback	90-93	Waterloo, IA
Kathy Thomas Molly Tideback Claire Till	13	Dubuque, IA
Kayla Timmerman	<u>13</u>	Wayzata, MN
Kayla Timmerman DeDe Towe Necole Tunsil	/6-80	Alburnett, IA
Nicole VanderPol	05-09	Grundy Center IA
Krista VandeVenter	04-08	Osseo, MN
Chinvere Vann	96-97	Brooklyn, NY
Shirley Vargason	75-78	St. Charles, IL
Polly Ven Horst	76-92	Dallas, TX
Nicole VanderPol Krista VandeVenter Chinyere Vann Shirley Vargason Polly Ven Horst Amy Van Arkel	98-00	Cedar Falls, IA
Kamille Wahlin Tracy Washington	00-12 84-86	CTOOKSTON, IVIN
Jerica Watson	98-02	Milwankee Wi
Lorelei Watts	87-89	Rock Island. II
Trisha Waugh	88-91	Jefferson, IA
Jerica Watson Lorelei Watts Trisha Waugh Melinda Welter Diana Williams	75-79	Glen Ellyn, IL
Diana Williams	75-80	Chicago, IL
Pam Williams	84-88	Chicago, IL
ıvıalıkan willis	94-98	Cleveland, OH
Pam Williams Malikah Willis Diane Wilson Kris Wistrom	/U-01 70_83	New London, IA
Arneda Yarbrough Cheri Young	91-95	Racine, WI
Cheri Young	79-82	Muscatine, IA
<u> </u>		



Amber O'Brien **Alexa Kastanek**

Kristi Faulkner Zoraa Quoie Kamille Wahlin

Ally Disterhoft

Myesha Bledsoe Abby Emmert Kalli Hansen **Claire Till**

#4 Stacy Frese Kadaiya Johns **Chase Coley**

#5 Jerica Watson **April Calhoun**

#10 Arneda Yarbrough Stephanie Schueler Tracy Washington Kris Rogers Chinyere Vann Kari Knopf Lindsey Meder Crystal Smith Megan Gustafson

Karen Clayton Cassandrá Rahming Sue Roeder Jenna Armstrong Kristi Smith Trisha Nesbitt

Tania Davis

#12 Laurie Aaron Lorelei Watts Tammy McKay Maureen Riopelle Sue Beckwith Margie Rubow Leah Magner Jenna Armstrong Morgan Johnson Nadine Domond Kim Nelson

#13 **Kathy Thomas**

Whitney Jennings

#20

April Calhoun Shante Jones Felicia Hall Lynn Kennedy Lindsay Geoffroy Shannon Perry Virgie Dillingham Patrice Jennings Ebone Pope Antonia Macklin **Angie Lewis** Lindsay Richards Kelly Krei

#21 Necole Tunsil **Robin Christian** Tricia Blair Jenni Maver Cara Consuegra Kachine Alexander Melissa Dixon

Hannah Stewart

Susan Koering **Becky Shrigley** Jolynn Schneider Lisa Anderson Joni Rensvold Shirley Vargason Mary Berdo Kristi Faulkner Kelsey Cermak Samantha Logic

#23 Demetria Bright Robin Anderson Molly Finn DeDe Towe Mary Berdo Amy Van Arkel Théairra Taylor Christina Buttenham

Angela Hamblin Katie Abrahamson Rena McMillon Lisa Long Angie Lee Carmen Kinrade Melinda Welter Jeneé Graham Jaime Printy **Tagyn Larson**

#25 Franthea Price Pam DuBose Diana Williams Kali Peschel

#30

Michelle Edwards Angie Lee Polly Ven Horst

Malikah Willis Andrea Harmon Jill Taylor Donna Freitag Kris Wistrom Terri Lusignan Diane Wilson **Barb Mueller** Hannah Draxten

#32 **Natalie Chambers** Erinn Reed LaTonva Tate Pam Williams Ann Kildahl Kim Howard Angela Gallagher Tia Jackson Jody Ratigan Maureen McAlpine Wendy Ausdemore Jade Rogers

#33 Melinda Hippen Jane Heilskov **Barb Muelle Katharine Peters** Laura Podolak Deb Remmerde Kathryn Reynolds

#34 Simone Edwards Molly Tideback Jolette Law Connie Grauer **Connie Davis** Cindy Johnson Lori Ófferaeld Becky Moessner Johanna Solverson Virginia Johnson

#35 Timicha Kirby Kristen Johnson Diane Wilson Teresa Meyer

Carly Mohns

#40 Melinda Hippen Gail Hudash Erin McGrane Laura Shawver Tracy Schrupp Stacy Schlapkohl Hailey Schneden

Darlene Kandel Terri Lusignan Cheri Young Karen Swanson Lynn Oberbillig

#42 Tiffany Gooden Cathy Marx Shanda Berry Julie Genzen Diane Wilson Jackie Regel Cyndi Gaule Tiffany Reedy

#43 **Connie Davis** Cindy Haugejorde Nicole VanderPol

#44 Trisha Waugh Marva Fuller Cheryl Baker Beatrice Bullock Megan Skouby

Randi Peterson Morgan Kasperek JoAnn Hamlin **Nicole Smith**

#50 Tangela Smith Jennie Lillis Lindsey Nyenhuis Gabby Machado

#51 Lisa Becker Krista VandeVenter **Bethany Doolittle**

Holly Andersen Hilléri Jennings Jamie Cavey

#54 Amy Herriq Toni Foster Becca McCann Kayla Timmerman

#55 Jenny Noll

1985 Amana **Hawkeye Classic**

Iowa 75, Bradlev 39 Memphis State 68, NC State 58 NC State 82, Bradley 42 (3rd) Iowa 77, Memphis State 56 (1st)

1986 Amana **Hawkeve Classic**

Tennessee 86, Providence 70 Iowa 70, Boston 48 Providence 74, Boston 60 (3rd) Tennessee 74, Iowa 56 (1st)

1987 Amana Hawkeye Classic

Georgia 58, Southern Illinois 53 Iowa 85, Missouri 71 Southern Illinois 69, Missouri 51 (3rd) Iowa 66, Georgia 56 (1st)

1988 Amana Hawkeye Classic

Iowa 73, Miami of Ohio 44 Wake Forest 79, Eastern Illinois 66 Eastern Illinois 63, Miami of Ohio 59 (3rd) Iowa 78, Wake Forest 62 (1st)

1989 Amana **Hawkeye Classic**

Iowa 90, Howard 57 Connecticut 93, Penn State 84 (OT) Penn State 107, Howard 69 (3rd) Iowa 81, Connecticut 49 (1st)

1990 Amana Hawkeye Classic

Iowa 81, UCLA 52 LSU 74, Kansas 63 Kansas 76, UCLA 63 (3rd) Iowa 73, LSU 65 (OT, 1st)

1991 Amana **Hawkeye Classic**

Washington 101, Northern Illinois 91 (20T) lowa 97, Ohio 52 Northern Illinois 73, Ohio 63 (3rd) Iowa 58, Washington 39 (1st)

1992 Amana **Hawkeve Classic**

Charlotte 57, Kentucky 54 Iowa 74, West Virginia 44 Kentucky 73, West Virgina 63 (3rd) Iowa 60, UNC Charlotte 38 (1st)

1993 Prairie Lights Hawkeye Classic

Iowa 68, Laurentian 53 La. Tech 65, Butler 61 Butler 73, Laurentian 63 (3rd) Iowa 70, La. Tech 66 (1st)

1994 Prairie Lights **Hawkeye Classic**

Southern Cal 87, Marquette 76 Iowa 60, James Madison 30 Marguette 81, James Madison 65 (3rd) Iowa 65, Southern Cal 55 (1st)

1995 Prairie Lights Hawkeye Classic

UC Santa Barbara 68, Maryland 52 Iowa 64, Stephen F. Austin 58 Maryland 67, Stephen F. Austin 63 (3rd) Iowa 68, UC Santa Barbara 57 (1st)

1996 - No Classic Held

1997 Prairie Lights **Hawkeye Classic**

Washington 75, Kansas 64 Iowa 56, CS Northridge 67 Kansas 79, CS Northridge 66 (3rd) Washington 63, Iowa 62 (1st)

1998 Hawkeye Classic (Only three teams)

Missouri 80, Princeton 56 Iowa 59, Princeton 44 Iowa 75, Missouri 68 (1st)

1999 Gazette Hawkeye Classic

Iowa 92, Bradley 49 Syracuse 81, Chicago State 55 Bradley 77, Chicago State 42 (3rd) Iowa 76, Syracuse 73 (1st)

2000 Gazette Hawkeye Challenge

Iowa 99, Western Illinois 54 Nevada-Reno 82, American 59 Western Illinois 72, American 66 (3rd) Iowa 73, Nevada-Reno 59 (1st)

2001 Gazette Hawkeye Challenge

Kent State 74, UAB 59 Iowa 86, UTPA 38 UAB 102, UTPA 75 (3rd) Iowa 76, Kent State 65 (1st)

2002 KCRG-TV9 Hawkeye Challenge

Charlotte 61, Murray State 44 Iowa 84, IUPUI 75 (OT) Murray State 70, IUPUI 66 (OT, 3rd) Iowa 85, Charlotte 70 (1st)

2003 KCRG-TV9 Hawkeye Challenge

Houston 66, Gonzaga 54 Iowa 83, Butler, 60 Gonzaga 65, Butler 59 (3rd) Houston 70, Iowa 64 (1st)

2004 KCRG-TV9 **Hawkeye Challenge**

Missouri 68, Northern Illinois 61 Iowa 66, Southern Illinois 50 Northern Illinois 61, Southern Illinois 43 (3rd) Iowa 75, Missouri 54 (1st)

2005 KCRG-TV9 Hawkeve Challenae

Rutgers 76, San Jose State 64 Iowa 79, Vermont 57 Vermont 55, San Jose State 52 (3rd) Rutgers 57, Iowa 51 (1st)

2006 KCRG-TV9 **Hawkeye Challenge**

Iowa 93, Quinnipiac 77 Florida International 64, Florida A&M 50 Quinnipiac 64, Florida A&M 45 (3rd) Iowa 72, Florida International 62 (1st)

2007 KCRG-TV9 Hawkeye Challenge

Iowa 87, Northern Illinois 43 Wyoming 66, Saint Joseph's 64 Northern Illinois 90, Saint Joseph's 82 (3rd) Wyoming 54, Iowa 50 (1st)

2008 KCRG-TV9 **Hawkeye Challenge**

Iowa 83, Boston University 58 Providence 68, Portland 61 (OT) Portland 74, Boston University 62 (3rd) Iowa 64, Providence 46 (1st)

2009 KCRG-TV9 Hawkeye Challenge

Illinois State 61, UCLA 55 Iowa 67, Santa Clara 51 UCLA 77, Santa Clara 51 (3rd) Iowa 75, Illinois State 67 (1st)

2010 KCRG-TV9 **Hawkeye Challenge**

Iowa 87, Northeastern 59 Central Michigan 78, Northern Colorado 74 Northeastern 61, Northern Colorado 53 (3rd) Iowa 90, Central Michigan 79 (1st)

2011 KCRG-TV9 Hawkeye Challenge

UNLV 62, Butler 39 Iowa 90, Harvard 81 Butler 69, Harvard 68 (3rd) UNLV 69, Iowa 59 (1st)

2012 - No Classic Held

2013 Hawkeye Challenge

Iowa 70, UC Riverside 56 Dayton 89, UC Riverside 54 Iowa 97, Dayton 93 (OT)

2014 Hawkeye Challenge

Dayton 78, UT Martin 47 Iowa 97, Pepperdine 68 Pepperdine 59, UT Martin 58 (3rd) Iowa 90, Dayton 83 (1st)



The Hawkeye Visions Endowment Program: Hawkeye Visions is an on-going campaign, which seeks to build an endowment capable of covering the cost, via earnings, of UI student-athlete scholarships. The program currently includes almost 200 scholarships ranging from fully endowed scholarships, partially endowed, in development or scholarships pledged via an estate gift. The following Visionary and Leadership Scholarships will be awarded for the 2015-16 academic year.

Visionary Level Scholarships

Beth and Bob Allsop Point Guard Scholarship

Ray Carlson Lineman Scholarship

Fritz and Mary Lee Duda Hawkeye Spirit Scholarships

Mark Falb Quarterback Scholarship Bill and John Fenton Football Scholarship

George C. and Nora Foerstner Memorial and Alex A. and JoAnn F. Meyer Football Scholarships

Russ and Ann Gerdin Family Football Scholarships

Russ and Ann Gerdin Family Men's Basketball Scholarships Russ and Ann Gerdin Family Women's Basketball Scholarship

Russ and Ann Gerdin Family Wrestling Scholarship

Russ and Ann Gerdin Family Athletic Scholarship

Dr. C.F. "Larry" and Lois Barrett Football Scholarship

Micheal and Patricia Beal Women's Basketball Scholarship

John and Ruth Beckman Scholarships

P. Sue Beckwith, M.D., Women's Basketball Scholarship

P. Sue Beckwith, M.D., Rowing Scholarship

Warren and Harriet Berman Family Football Scholarship

Warren and Harriet Berman Family Men's Basketball Scholarship

Mike Boddicker Baseball Scholarship

Lester Bookey Memorial Scholarship

Patty and Tom Buroker Football Scholarship Tom and Lori Cardella Football Scholarship

B. W. "Wayne" Carpenter Football Scholarship

Carver Scholarship/Slater Award

Gene and Jennie Clay Football Scholarship

John and Mary Ann Colloton Men's Basketball Scholarship

John and Mary Ann Colloton Football Scholarship

John and Mary Ann Colloton Women's Basketball Scholarship

John and Mary Ann Colloton Wrestling Scholarship Catherine Nacke Cooper Men's Basketball Scholarship

Brad and Peggy Davis Golf Scholarship

Tom and Shari Davis Men's Basketball Manager Scholarship

Doran Family Gymnastics Scholarship

C. W. "Bump" Elliott Football Scholarship

Dr. Brent and Ellen Feller Men's Basketball Scholarship

John Ferentz Memorial Football Scholarship

Fitzgerald Family Women's Basketball Scholarship

Hayden Fry Captain's Scholarship

Eugene and Pat Gauron Women's Tennis Scholarship

Al Grady Memorial Football Scholarship

Carol Haupert Football Scholarship

Donald W. and Marilyn Heineking Baseball Scholarship

Donald W. and Marilyn Heineking Football Scholarship

Donald W. and Marilyn Heineking Men's Cross Country/Track Scholarship

Donald W. and Marilyn Heineking Men's Basketball Manager's Scholarship Donald W. and Marilyn Heineking Softball Scholarship

Donald W. and Marilyn Heineking Volleyball Scholarship

Donald W. and Marilyn Heineking Women's Basketball Scholarship

Donald W. and Marilyn Heineking Wrestling Scholarship

Theo and Glenda Hitchens Football Scholarship

Theo and Glenda Hitchens Men's Basketball Scholarship

James Hoak Men's Golf Scholarship

Iowa Style Wrestling Scholarship

Richard O. Jacobson Football Scholarship Johnson County I-Club Football Scholarship

Johnson County I-Club Wrestling Scholarship

Bud and Georgia Johnson Women's Basketball Scholarship

Bud and Georgia Johnson Volleyball Scholarship

Leonard A. and Marlene S. Hadley Center Football Scholarship Robert G. and Annalee Jacoby Hockridge Wrestling Scholarship

Jim and Rhonda Juhlin Men's Basketball Scholarship

Nile Kinnick Leadership Scholarship

Gus and Theo Mastrogany End Scholarship

Robert W. and Jean C. Ottilie Athletic Scholarships Ned and Reba Postels Family Men's Basketball Scholarship

John and Peg Slusher Softball Catcher Scholarship

Arthur E. Stanley Football Scholarships

Chris Street Memorial Men's Basketball Scholarship

Dale L. Tieden Football Scholarships

Henry B. and Patricia B. Tippie Athletic Scholarships

Jim and Susan Woods Offensive Lineman Scholarship

Leadership Level Scholarships Nile Kinnick Memorial Scholarships

Nile Kinnick Scholarship for Women

Ron Kirchhoff Men's Basketball Scholarship

W. A. Krause Football Scholarship

Gary Kurdelmeier Wrestling Scholarship

Robert and Dorothy Lee Scholarship

Michael and Chelle Lehman Volleyball Scholarship

Jack and Ailene Liechty Men's Golf Scholarship

Jack and Ailene Liechty Football Scholarship

Jack and Ailene Liechty Men's Basketball Scholarship

Jack and Ailene Liechty Women's Basketball Scholarship Linn County I-Club Football Scholarship

Brad and Anne Lohaus Men's Basketball Scholarship

Paul Mason Memorial Scholarship

Kirk and Diane Mellecker Family Men's Tennis Scholarship

Bob and Jo Lynne Meskimen Family Football Scholarship

Terry and Susan Mulligan Football Scholarship

Terry and Susan Mulligan Men's Swimming Scholarship

Bucky O'Connor Men's Basketball Scholarship

Bucky O'Connor Men's Golf Scholarship Dennis and Donna Oldorf Athletic Scholarship

Robert and Ruth Olson Football Scholarship

Bob and Dorothy Otto Football Scholarship

Dave Paulson Baseball Scholarship

Whitey and Grace Piro Football Scholarship

William and Kay Pitlik Wrestling Scholarship

William and Kay Pitlik Football Scholarships

William and Kay Pitlik Softball Scholarship

William and Kay Pitlik Women's Basketball Scholarship

William and Kay Pitlik Field Hockey Scholarship

Polk County I-Club Football Scholarship

Polk County I-Club Softball Scholarship

Rigler Family Football Scholarship Bob Root Memorial Football Scholarship

Stella Wolff Sanford Women's Scholarship

Douglas D. Schnoebelen Women's Basketball Scholarship

John and Dorothy Sill Wrestling Scholarship

Val, Marilyn and Gary Skarda Family Baseball Scholarship Roland and Esther Smith Men's Athletic Scholarships

Roland and Esther Smith Women's Athletic Scholarships Barbara G. and Professor Ralph I. Stephens Women's Basketball Scholarship

Marshall Stewart Athletic Scholarship

Dennis and Janice Oliver Strang Football Scholarship

John Streif Men's Basketball Scholarship

Ben Trickey Memorial Scholarship

Raymond K. and Susan K. Vawter Football Scholarship

W. David Ward Football Scholarship Earl and Edna Yoder Football Scholarship

The Hawkeye Visions Endowment Program: Investing in a Winning Future!

To make a gift or for more information about the Hawkeye Visions Endowment Program, please contact Sloane R. Tyler, Director of Development,

(319) 467-3401 or (800) 648-6973. Gifts made now may provide DOUBLE the impact via a matching program. To read more about the GOLDEN PLEDGE (matching gift) PROGRAM, visit jointheiclub.com. The UI Foundation is the preferred channel of support for private contributions to all areas of The University of Iowa.

Athletic Endowed Scholarship Gift Levels

Visionary Scholarship \$400,000 example: The Jane Doe Women's Basketball Point Guard Scholarship

Leadership Scholarship \$200,000 example: The Doe Family Women's Basketball Scholarship Sustaining Scholarship_ \$50,000 example: The John and Jane Doe Athletic Scholarship

For a complete list of ALL named, endowed scholarships currently awarded, please visit jointheiclub.com



















Steve Roe

James Allan

Chris **Brewer**

Darren Miller

Jil **Price**

Brandee Britt

Traci Wagner

Matthew Weitzel

Your hosts in Carver-Hawkeye Arena include UI Athletic Communications staff members Steve Roe, James Allan, Chris Brewer, Jil Price, Brandee Britt, Traci Wagner and Matthew Weitzel, along with Darren Miller, Director of New Media, and Brian Ray, UI athletics photographer. Erika Driessen is the office secretary. The athletic communications staff also includes interns Megan Rowley and Sam Stych, and student staff members Jordan Bucher, Bria Davis, Elise Goodvin, Sydney Ocker, Jack Rossi and Alex Snyder.

Roe was named Director of Athletic Communications in 2011, after serving as interim director for one year. He joined the Hawkeye staff in 1990 and was named associate director in 1997. The Iowa City native earned his bachelor's degree from Buena Vista University and his master's degree from Northeast Louisiana University. He is the author of "HAWKEYES FOR LIFE", published in 2007. Steve and his wife, Janet, have a daughter, Nike, and a son, James, two granddaughters, Teagan (10) and Lydia (2), and a grandson, Jack (5). Both Nike (law degree) and James (bachelor's degree) earned degrees from the University of Iowa.

Wagner is in her 17th year as an assistant after previously serving as a student assistant for four years and as an intern for two years. A native of Iowa Falls, Wagner earned her bachelor's degree in 1997 with a double major in journalism and communication studies. Traci and her husband, Jason, have a son, Nick, and a daughter, Sydney...

Weitzel was named associate director in 2012, after serving as assistant director since 1998. Weitzel graduated from the University of Iowa in 1997 with a bachelor's degree in journalism and mass communication, with an emphasis in business. The native of Mundelein, Illinois, was a student in the sports information office for three years.

Brewer is in his seventh year as an assistant director after previously serving as a student assistant for three years. In 2004, the lowa City native earned his English degree from the University of Iowa and served as a graduate assistant with the Detroit Lions media relations department. He and his wife, Brooke, have a daughter, Elyse, and a son, Del.

Miller is in his ninth year as director of new media in the UI athletics department after spending nearly 20 years working in the newspaper and sports information professions. He is a 1984 graduate of Tipton (Iowa) High School and a 1988 graduate of Wartburg College, majoring in communication arts (journalism/ public relations). Miller and his wife Ann have four children: Ashley, Melissa, Brittney and Kyle.

Allan is in his sixth year as a fulltime assistant at lowa, joining the staff in 2010. It is Allan's second stint in the office, as he served as a student assistant from 2000-04. Allan returned to Iowa City after serving as the sports information director at the University of Missouri-Kansas City from 2005-10, and as the athletics media relations intern at Texas Christian University in 2004-05. The Hampton, Iowa, native earned his bachelor's degree in journalism from the University of Iowa in May, 2004. He and his wife, Mary Ann, have two sons, Jonathan and Will, and are expecting their third child in August.

Price is in her third year as assistant director, joining the lowa program after serving as a graduate assistant in the athletics media services office at Western Illinois University for two years. She is a native of Huntertown, Indiana. Price earned a bachelor's degree in communication, with minors in journalism and public relations, from Indiana University-Purdue University, Fort Wayne (IPFW) in 2011. She earned her master's degree (science in sport management) from Western Illinois in 2013.

Britt became a fulltime member of the lowa staff in July. She served as a student assistant in the Athletic Communications office during her four years as an undergraduate. Britt, a native of Plano, Illinois, earned her bachelor's degree from Iowa in journalism and sports studies in 2015.

Ray joined the UI athletics department in 2013, as the athletics department photographer. Ray previously was the lowa City chief photographer and senior visual journalist for the Cedar Rapids Gazette and is a Davenport, Iowa native. Ray earned a bachelor's degree from lowa in journalism and psychology in 2002. Brian and his wife, Joanna, have a son, Boston, and a daughter, Joslynn.





#1 **Alexa Kastanek** Junior Guard



#2 **Ally Disterhoft** Junior Guard



#3 **Claire Till** Senior Forward



#4 **Chase Coley** Sophomore Forward



#10 **Megan Gustafson** Freshman Forward



#11 **Tania Davis** Freshman Guard



#15 **Whitney Jennings** Sophomore Guard



#21 **Hannah Stewart** Freshman **Forward**



#23 **Christina Buttenham** Sophomore Forward



#24 **Tagyn Larson** Freshman **Forward**



#25 Kali Peschel Senior Forward



#34 **Carly Mohns** Sophomore Forward



#40 **Hailey Schneden** Junior Forward



#45 **Nicole Smith** Senior Center



Lisa Bluder **Head Coach**



Jan Jensen Associate **Head Coach**



Jenni Fitzgerald **Assistant Coach**



Lacey Goldwire Assistant Coach



Abby Emmert Director of Basketball Operations



Sean Sullivan Video Coordinator



2015-16 IOWA WOMEN'S BASKETBALL SCHEDULE

Nov. 8	Upper lowa (Exhibition)	2 pm	Dec. 19	Bradley University	5 pm	Feb.7	Michigan State BTN Plus	2 pm	
Hawkeye Challenge (Nov. 13-15)			Dec. 22	Drake	5 pm	Feb. 11	Ohio State BTN	7:30 pm	
Nov. 13	North Dakota	6 pm	Dec. 31	at Nebraska BTN Plus	1 pm	Feb.15	at Minnesota BTN	7 pm	
Nov.15	UT-Martin	1 pm	Jan. 4	Rutgers BTN	7 pm	Feb.18	Purdue BTN Plus	7 pm	
Nov.19	Western Illinois	7 pm	Jan.7	at Michigan BTNPIus	6 pm	Feb.21	Indiana BIN or BIN Plus	TBD	
Nov. 22	at University of Northern Iowa	2 pm	Jan. 10	Maryland ESPN2	2 pm	Feb.24	at Penn State BTN Plus	6 pm	
at Lone Star Sho	wcase, Austin, TX (Nov. 26-28)		Jan.13	at Wisconsin BTN Plus	7 pm	Feb. 27	Illinois	5 pm	
Nov. 26	vs. Wright State	11 am	Jan.16	at Michigan State BTN	3:30 pm	Mar. 2-6	Big Ten Tournament BIN	TBD	
Nov. 27	vs. George Washington	1:30 pm	Jan. 20	Penn State BTN Plus	7 pm	Mar. 18-20	NCAA First/Second Rounds	TBD	
Nov. 28	vs. Houston	11 am	Jan. 24	at Purdue BTN	2 pm	Mar. 25-27	NCAA Regionals	TBD	
Dec. 2	at Virginia (B1G/ACC Challenge)	7 pm	Jan. 28	Michigan BTN Plus	7 pm	Apr. 3-4	NCAA National Semifinals	TBD	
Dec. 6	Robert Morris University	1 pm	Jan. 31	at Northwestern BTN Plus	2 pm	Apr. 5	NCAA National Championship	TBD	
Dec. 11	at Iowa State University	7 pm	Feb.4	at Indiana 81N	6 pm	All times are Ce	All times are Central and subject to change		





Iowa is the only Big Ten team, and one of 10 in NCAA Division I women's basketball, to qualify for the NCAA Tournament in each of the last eight years. There are 349 Division I teams.

24 NCAA Tournament appearances

11 Big Ten Titles **6** Sweet Sixteens

3 Elite Eights 1993 NCAA Final Four

19 All-Americans
32 All-Big Ten honorees



