14-16 Overall (7-8 Home; 5-7 Away; 2-1 Neutral) 6-10 Big Ten (3-5 Home; 3-5 Away)

Date	Opponent		Result	Attend.	Top Scorer	Top Rebounder
# Nov. 11	vs. Missouri State	W	79-70	3,523	20, Kristi Smith	10, Jenee Graham
# Nov. 12	vs. Kansas	W	63-49	1,700	17, Megan Skouby	10, Jenee Graham
Nov. 15	Indiana State	W	88-83	2,404	24, Stacy Schlapkohl	14, Jenee Graham
^ Nov. 17	Quinnipiac	W	93-77	2,420	23, Wendy Ausdemore	10, Jenee Graham
^ Nov. 18	Florida International	W	72-62	2,417	21, Smith, Skouby	8, Wendy Ausdemore
Nov. 21	Louisiana Tech	L	59-77	5,035	16, Megan Skouby	14, Jenee Graham
Nov. 26	at Creighton	W	75-69	1,678	15, Kristi Smith	9, Jenee Graham
Nov. 30	Iowa State	L	74-80	5,865	17, Abby Emmert	10, Jenee Graham
Dec. 3	Samford	W	66-60	2,914	14, Megan Skouby	12, Jenee Graham
Dec. 7	at UW-Green Bay	L	43-67	1,344	16, Kristi Smith	12, Jenee Graham
Dec. 16	at Rutgers	L	53-70	2,284	19, Megan Skouby	6, Wendy Ausdemore
Dec. 19	Northern Iowa	L	62-83	3,192	14, Jenee Graham	11, Jenee Graham
Dec. 22	at Drake	W	77-70	2,620	23, Krista VandeVenter	11, Jenee Graham
* Dec. 28	at Minnesota	W	58-56	6,028	23, Wendy Ausdemore	7, Graham, Skouby
* Dec. 31	#7 Ohio State	L	67-73	3,667	21, Kristi Smith	7, Krista VandeVenter
* Jan. 3	#10 Purdue	L	58-68	3,069	24, Kristi Smith	9, Jenee Graham
* Jan. 7	at Northwestern	W	63-61	3,121	25, Megan Skouby	9, Megan Skouby
* Jan. 11	at Indiana	W	71-67	1,161	22, Wendy Ausdemore	15, Krista VandeVenter
* Jan. 14	#20 Michigan State	L	63-83	4,370	12, Wendy Ausdemore	9, Krista VandeVenter
* Jan. 21	at #21 Michigan State	L	57-67	6,924	13, Smith, VandeVenter	7, Kristi Smith
* Jan. 25	Minnesota	L	78-80 (OT)	2,977	25, Kristi Smith	11, Wendy Ausdemore
* Jan. 28	at Penn State	L	71-78	5,757	20, Krista VandeVenter	13, Krista VandeVenter
* Feb. 4	at #5 Ohio State	L	49-85	9,799	12, Wendy Ausdemore	6, Graham, Schlapkohl
* Feb. 8	Michigan	W	66-49	3,159	16, Kristi Smith	14, Krista VandeVenter
* Feb. 11	at Wisconsin	L	73-84	5,580	27, Wendy Ausdemore	6, Jenee Graham
* Feb. 15	Illinois	L	69-74	13,688	29, Wendy Ausdemore	10, Krista VandeVenter
* Feb. 18	Penn State	W	79-72	4,246	21, Kristi Smith	5, VandeVenter, Graham
* Feb. 22	at #15 Purdue	L	52-76	7,954	11, Kristi Smith	7, Wendy Ausdemore
* Feb. 25	Wisconsin	W	103-93	2,537	24, Ausdemore, Smith	8, Nicole VanderPol
\$ Mar. 1	vs. Indiana	L	53-67	5,206	12, Nicole VanderPol	9, Nicole VanderPol

^{# -} WBCA Classic, Kansas City, MO

ATTENDANCE SUMMARY												
			Gan	nes		Tota	ıls		A	verag	е	
Home				15		61,98	7			4,132		
Away				12		54,25	0			4,521		
Neutral				3		10,24	.9			3,416		
Totals			;	30	1	29,45	9			4,315		
GAMES D	ECI	DE) ВҮ									
	1	2	3	4	5	6	7	8	9	10+	15+	20+
Wins	0	2	0	1	1	2	2	0	1	3	2	0
Losses	0	1	0	0	1	2	1	0	0	4	2	5

^{^ -} KCRG-TV9 Hawkeye Challenge, Iowa City, IA

^{* -} Big Ten Conference Game

^{\$ -} Big Ten Tournament, Indianapolis, IN

Overall	Gai	me	s (1	4-16)													
PLAYER	GP-GS	MIN	AVG	FG-FGA	PCT	3PT	PCT	FT-FTA	PCT	O-D-RB	AVG	PF-FO	Α	то	BLK	STL	PTS	AVG
Kristi Smith	30-30	1019	34.0	124-284	.437	45-91	.495	109-127	.858	10-56=66	2.2	83-3	124	98	2	49	402	13.4
Megan Skouby	26-23	702	27.0	123-266	.462	0-0	.000	97-114	.851	36-81=117	4.5	69-3	31	45	37	13	343	13.2
Wendy Ausdemore	30-30	962	32.1	132-301	.439	62-149	.416	55-61	.902	45-95=140	4.7	68-3	73	86	15	20	381	12.7
Krista VandeVenter	23-18	707	30.7	61-157	.389	0-0	.000	54-72	.750	54-89=143	6.2	45-0	49	65	10	30	176	7.7
Stacy Schlapkohl	30-14	493	16.4	67-157	.427	0-0	.000	43-66	.652	18-57=75	2.5	41-0	20	47	5	10	177	5.9
Nicole VanderPol	28-5	364	13.0	56-114	.491	1-2	.500	32-43	.744	33-48=81	2.9	62-1	11	31	3	12	145	5.2
Jenee Graham	30-30	928	30.9	57-133	.429	0-5	.000	38-54	.704	74-160=234	7.8	75-0	91	61	7	28	152	5.1
Lindsey Nyenhuis	29-0	358	12.3	48-131	.366	39-110	.355	2-4	.500	15-29=44	1.5	19-0	32	15	0	10	137	4.7
Abby Emmert	30-0	475	15.8	38-110	.345	10-33	.303	29-42	.690	11-25=36	1.2	52-0	45	48	0	8	115	3.8
Zoraa Quoie	3-0	17	5.7	2-4	.500	0-1	.000	2-2	1.000	0-2=2	0.7	1-0	3	2	0	4	6	2.0
TEAM										60-57=117	3.9			15				
IOWA TOTALS	30	6025		708-1657	.427	157-391	.402	461-585	.788	356-699=1055	35.2	514-10	479	513	79	184	2034	67.8
OPPONENTS	30	6025		786-1760	.447	174-501	.347	404-564	.716	366-667=1033	34.4	563-16	445	431	107	263	2150	71.7

Deadball Rebounds: Iowa 52, Opponents 67

Score by Periods: 2 OT1 Total 1 914 2034 Iowa 1114 6 Opponents 1001 1141 8 2150

Big Ten	Ga	me	s (I	6-10)														
PLAYER	GP-GS	MIN	AVG	FG-FGA	PCT	3PT	PCT	FT-FTA	PCT	O-D-RB	AVG	PF-FO	Α	то	BLK	STL	PTS	AVG
Wendy Ausdemore	16-16	534	33.4	82-166	.494	40-77	.519	39-40	.975	23-50=73	4.6	34-2	35	50	6	13	243	15.2
Kristi Smith	16-16	570	35.6	76-173	.439	32-54	.593	56-65	.862	5-30=35	2.2	39-1	75	52	2	28	240	15.0
Megan Skouby	12-10	320	26.7	54-123	.439	0-0	.000	42-49	.857	20-33=53	4.4	30-2	15	20	15	7	150	12.5
Krista VandeVenter	16-16	537	33.6	43-123	.350	0-0	.000	37-52	.712	45-69=114	7.1	36-0	43	50	7	23	123	7.7
Nicole VanderPol	16-2	213	13.3	37-67	.552	1-1	1.000	20-27	.741	21-25=46	2.9	37-1	6	20	2	5	95	5.9
Lindsey Nyenhuis	15-0	148	9.9	25-63	.397	19-52	.365	1-2	.500	5-7=12	0.8	7-0	13	9	0	5	70	4.7
Jenee Graham	16-16	471	29.4	24-68	.353	0-3	.000	15-23	.652	31-63=94	5.9	44-0	47	29	3	17	63	3.9
Stacy Schlapkohl	16-4	204	12.8	21-63	.333	0-0	.000	13-22	.591	6-25=31	1.9	20-0	8	15	3	7	55	3.4
Abby Emmert	16-0	228	14.3	14-55	.255	3-19	.158	7-13	.538	4-10=14	0.9	30-0	27	25	0	5	38	2.4
TEAM										39-26=65	4.1			8				
IOWA TOTALS	16	3225		376-901	.417	95-206	.461	230-293	.785	199-338=537	33.6	277-6	269	278	38	110	1077	67.3
OPPONENTS	16	3225		420-909	.462	83-241	.344	243-334	.728	199-358=557	34.8	295-8	261	245	69	148	1166	72.9

Deadball Rebounds: Iowa 31, Opponents 43

Score by Periods: 2 OT Total 1 Iowa 472 599 6 1077 536 8 Opponents 622 1166

2006-07 RESULTS

Team	Score	FG-A	PCT	3-PT. FG	PCT	FT-A	PCT	REB	PF	AS	ТО	BS	ST
lowa	79	27-60	.450	6-23	.261	19-21	.905	38	15	20	13	6	8
vs. Missouri State	70	25-62	.403	10-27	.370	10-12	.833	34	20	12	16	0	7
lowa	63	20-42	.476	4-7	.571	19-23	.826	34	12	13	19	1	9
vs. Kansas	49	22-67	.328	1-13	.077	4-5	.800	35	18	7	17	0	8
at Iowa	88	26-59	.441	3-16	.188	33-43	.767	41	20	17	9	2	4
Indiana State	83	29-60	.483	8-18	.444	17-26	.654	35	32	12	14	3	6
at Iowa	93	35-63	.556	9-13	.692	14-21	.667	39	15	29	19	1	12
Quinnipiac	77	28-65	.431	7-24	.292	14-16	.875	32	18	12	17	5	8
at Iowa	72	27-56	.482	3-5	.600	15-20	.750	39	16	17	18	5	5
Florida International	62	24-64	.375	1-9	.111	13-21	.619	38	20	13	15	4	9
at Iowa	59	21-58	.362	3-14	.214	14-19	.737	42	20	14	19	4	2
Louisiana Tech	77	28-69	.406	7-13	.538	14-23	.609	45	20	16	11	6	9
lowa	75	24-49	.490	4-7	.571	23-25	.920	36	19	13	21	2	3
at Creighton	69	26-63	.413	4-20	.200	13-18	.722	32	23	12	13	3	10
at Iowa	74	27-62	.435	7-18	.389	13-17	.765	34	15	17	13	3	4
Iowa State	80	29-60	.483	10-24	.417	12-16	.750	37	15	16	13	6	5
at Iowa	66	26-58	.448	4-17	.235	10-13	.769	44	20	21	16	4	5
Samford	60	18-53	.340	7-26	.269	17-20	.850	26	18	11	11	0	9
lowa	43	12-41	.293	4-18	.222	15-19	.789	32	13	4	22	2	4
at UW-Green Bay	67	28-60	.467	9-22	.409	2-3	.667	34	17	16	11	2	12
lowa	53	16-41	.390	6-15	.400	15-17	.882	25	17	15	22	2	3
at Rutgers	70	27-53	.509	5-9	.556	11-13	.846	27	17	15	16	5	13
at Iowa	62	22-52	.423	2-7	.286	16-20	.800	37	20	9	20	3	8
Northern Iowa	83	28-51	.549	14-25	.560	13-19	.684	24	20	19	13	0	11
lowa	77	27-53	.509	3-6	.500	20-28	.714	38	21	11	10	4	2
at Drake	70	28-65	.431	5-11	.455	9-23	.391	41	21	12	10	1	4
lowa	58	22-53	.415	4-13	.308	10-13	.769	37	14	16	22	5	12
at Minnesota	56	22-69	.319	5-18	.278	7-9	.778	44	18	11	19	4	13
at Iowa	67	25-55	.455	5-9	.556	12-18	.667	25	14	23	13	1	10
#7 Ohio State	73	28-48	.583	7-15	.467	10-13	.769	31	17	18	16	4	6
at Iowa	58	22-57	.386	8-19	.421	6-6	1.000	36	10	21	21	4	5
#10 Purdue	68	26-52	.500	8-18	.444	8-10	.800	26	12	14	14	2	13
lowa	63	24-56	.429	3-6	.500	12-15	.800	37	15	16	15	2	7
at Northwestern	61	24-62	.387	3-17	.176	10-14	.714	38	17	19	15	5	9
lowa	71	23-57	.404	6-10	.600	19-23	.826	46	18	16	15	3	3
at Indiana	67	24-65	.369	6-23	.261	13-22	.591	37	17	13	7	5	4
at Iowa	63	21-55	.382	5-13	.385	16-23	.696	33	21	12	20	2	6
#20 Michigan State	83	30-56	.536	2-9	.222	21-27	.778	34	22	19	15	8	15
lowa	57	21-56	.375	3-9	.333	12-17	.706	31	14	12	19	1	7
at #21 Michigan State	67	28-56	.500	3-12	.250	8-12	.667	37	20	19	21	7	9

Team	Score	FG-A	PCT	3-PT. FG	PCT	FT-A	PCT	REB	PF	AS	то	BS	ST
at Iowa	78	25-59	.424	7-16	.438	21-27	.778	39	17	16	17	2	4
Minnesota (OT)	80	28-59	.475	7-13	.538	17-28	.607	36	24	16	14	0	7
Iowa	71	21-60	.350	6-18	.333	23-27	.852	40	20	14	14	2	4
at Penn State	78	27-56	.482	7-15	.467	17-24	.708	32	20	16	9	1	8
lowa	49	17-50	.340	8-16	.500	7-9	.778	28	21	12	23	1	5
at #5 Ohio State	85	30-52	.577	5-15	.333	20-29	.690	35	11	22	12	6	11
at Iowa	66	24-61	.393	8-15	.533	10-14	.714	44	14	22	16	1	8
Michigan	49	19-53	.358	4-23	.174	7-13	.538	33	17	13	17	1	7
lowa	73	26-58	.448	5-9	.556	16-19	.842	24	21	16	15	1	8
at Wisconsin	84	26-52	.500	8-13	.615	24-32	.750	38	18	20	21	5	8
at Iowa	69	25-64	.391	5-13	.385	14-15	.933	31	19	16	11	3	8
Illinois	74	27-56	.482	6-15	.400	14-17	.824	37	15	19	15	6	4
at Iowa	79	28-53	.528	7-8	.875	16-24	.667	27	22	20	19	6	11
Penn State	72	21-49	.429	5-14	.357	25-32	.781	36	26	10	25	5	9
lowa	52	20-47	.426	7-19	.368	5-5	1.000	29	14	14	27	0	5
at #15 Purdue	76	30-62	.484	3-11	.273	13-18	.722	28	12	18	9	7	20
at Iowa	103	32-60	.533	8-13	.615	31-38	.816	30	23	23	11	4	7
Wisconsin	93	30-62	.484	4-10	.400	29-34	.853	35	29	14	16	3	5
lowa	53	22-62	.355	4-19	.211	5-6	.833	39	14	10	14	2	5
vs. Indiana	67	26-59	.441	3-19	.158	12-15	.800	36	9	11	9	3	4



Carver-Hawkeye Arena will celebrate its 25th anniversary in January, 2008. Iowa will play 16 regular season games at home in 2007-08.

CATEGORY High Points 103 High Low Wisconsin 93 Wisconsin FG Made High Ame 35 UW-Green Bay 49 Kansas/Michigan FG Made High Ame 35 Uu/-Green Bay 18 Samford FG Att. High G4 Illinois 69 La Tech/Minnesota FG Att. High 556 Uu/-Green Bay/Rutgers 48 Ohio State FG% High 556 Uu/-Green Bay .319 Minnesota 3FG Made High 99 Uu/-Green Bay .319 Minnesota 3FG Made High 99 Uu/-Green Bay .319 Minnesota 3FG Att. High 92 Uw/-Green Bay .319 Minnesota 3FG Mat. High 93 Minnesota .4 Northern lowa Low 5 Florida Int'l 9 Florida Int'l Wissouri State Low 5 Florida Int'l 9 Florida Int'l Rutgers/Michigan State 3FG Mt. High 875 Penn State .615 Wisconsin FTM High 98 N55 Penn State .077 Kansas FTM High 98 A3 Indiana State .077 Kansas FTM (min. 10) High 98 Penn State .20 UW/-Green Bay FTW (min. 10) High 99 Penn State .23 UW/-Green Bay <tr< th=""><th>Iowa an</th><th>d Op</th><th>pon</th><th>ent Highs and</th><th>Lows</th><th></th></tr<>	Iowa an	d Op	pon	ent Highs and	Lows	
Low	CATEGORY			IOWA		OPPONENTS
FG Made High Low 35 Low Quinnipiac 30 MSU/OSU/Purdue/Wisconsin FG Att. High 64 High 64 Illinois 69 La Tech/Minnesota Low 41 UW-Green Bay/Rutgers 48 Ohio State FG% High 556 Uuinnipiac Low 293 UW-Green Bay 319 Minnesota 3FG Made High 19 UW-Green Bay 319 Minnesota 3FG Made High 23 Missouri State 11 Kansas/Florida Int*I 3FG Att. High 23 Missouri State 27 Missouri State Low 5 Florida Int*I 9 Florida Int*I/Rutgers/Michigan State 3FG% High 875 Penn State 615 Wisconsin Low 188 Indiana State 077 Kansas FTM High 33 Indiana State 29 Wisconsin FTA High 43 Indiana State 29 Wisconsin Low 5 Purdue 34 Wisconsin FTY High 9933 Illinois 875 Quinnipiac 20 Wisconsin FT% (min. 10) High 19 Penn State 23 Minnesota Def. Reb. High 30 Drake 24 Northern Iowa Def. Reb. High 46 Indiana 45 La Tech/Iowa State/Michigan St	Points	High	103	Wisconsin	93	Wisconsin
Low		Low	43	UW-Green Bay	49	Kansas/Michigan
FG Att. High Low Low 41 UW-Green Bay/Rutgers 48 Ohio State FG% High Low	FG Made	High	35	Quinnipiac	30	MSU/OSU/Purdue/Wisconsin
Low		Low	12	UW-Green Bay	18	Samford
FG% High Low Low Low 2.93 UW-Green Bay UW-Green Bay 3.19 Minnesota Minnesota 3FG Made Low	FG Att.	High	64	Illinois	69	La Tech/Minnesota
Low 293		Low	41	UW-Green Bay/Rutgers	48	Ohio State
AFG Made High Low 9 Quinnipiac 14 Northern lowa 3FG Att. High Low 2 Northern lowa 1 Kansas/Florida Int'l 3FG Att. High Low 23 Missouri State 27 Missouri State 3FG% High Migh R75 Penn State 615 Wisconsin Low 188 Indiana State 0.077 Kansas FTM High Migh R19 33 Indiana State 29 Wisconsin ETA Low 5 Purdue/Indiana 2 UW-Green Bay FTA High P19 43 Indiana State 34 Wisconsin FTA Low 5 Purdue 3 UW-Green Bay FTM (min. 10) High P19 933 Illinois 875 Quinnipiac FTW (min. 10) High P19 Penn State 23 Minnesota Low 5 Drake 4 Northern lowa Def. Reb. High P19 7 Name 2 <th< th=""><th>FG%</th><th>High</th><th>.556</th><th>Quinnipiac</th><th>.583</th><th>Ohio State</th></th<>	FG%	High	.556	Quinnipiac	.583	Ohio State
Action 2 Northern lowa 1 Kansas/Florida Int'l 3FG Att. High Low 23 Missouri State 27 Missouri State 3FG% High Low 875 Florida Int'l 9 Florida Int'l/Rutgers/Michigan State FTM High Low 188 Indiana State .077 Kansas FTM High Low 5 Purdue/Indiana 2 UW-Green Bay FTA High Low 43 Indiana State 34 Wisconsin FTW (min. 10) High Span 933 Illinois .875 Quinnipiac FTW (min. 10) High Span 933 Illinois .875 Quinnipiac FTW (min. 10) High Span 933 Illinois .875 Quinnipiac FTW (min. 10) High Span 933 Illinois .875 Quinnipiac FTW (min. 10) High Span 93 Drake 4 Northern lowa Def. Reb. High Span 19 Penn State 28 La Tech/lowa State//Mich		Low	.293	UW-Green Bay	.319	Minnesota
Aff Akt. High Low 23 Missouri State 27 Missouri State 3FG% High Low .875 Penn State .615 Wisconsin FTM High Low .33 Indiana State .977 Kansas FTM High Low .5 Purdue/Indiana 2 UW-Green Bay FTA High Low .5 Purdue .3 UW-Green Bay FTW (min. 10) High Low .5 Purdue .3 UW-Green Bay FT% (min. 10) High Low .5 Purdue .3 UW-Green Bay FT% (min. 10) High Low .933 Illinois .875 Quinnipiac Low .667 Quinnipiac .391 Drake Off. Reb. High High .19 Penn State .23 Minnesota Def. Reb. High State .24 Northern lowa Def. Reb. High Low .24 Wisconsin .24 Northern lowa Total Reb. High Low .24 <th< th=""><th>3FG Made</th><th>High</th><th>9</th><th>Quinnipiac</th><th>14</th><th>Northern Iowa</th></th<>	3FG Made	High	9	Quinnipiac	14	Northern Iowa
Low 5 Florida Int'l Int'l 9 Florida Int'l/Rutgers/Michigan State 3FG% High 8.75 Penn State 6.15 Wisconsin FTM High 33 Indiana State 29 Wisconsin FTA High 43 Indiana State 34 Wisconsin FTA High 43 Indiana State 34 Wisconsin FTW (min. 10) High 933 Illinois 875 Quinnipiac Low 667 Quinnipiac 391 Drake Off. Reb. High 19 Penn State 23 Minnesota Low 5 Drake 4 Northern Iowa Def. Reb. High 33 Drake 28 La Tech/lowa State/Michigan State Total Reb. High 46 Indiana 45 La Tech Assists High 29 Quinnipiac 22 Ohio State Assists High 29 Quinnipiac/Minnesota 20		Low	2	Northern Iowa	1	Kansas/Florida Int'l
3FG% High Low Low Low .188 Penn State .615 Wisconsin FTM High Low Low 5 Purdue/Indiana 29 Wisconsin FTA High Low 5 Purdue/Indiana 2 UW-Green Bay FTA High Low 5 Purdue 3 UW-Green Bay FT% (min. 10) High .933 Illinois .875 Quinnipiac Low .667 Quinnipiac .391 Drake Off. Reb. High 19 Penn State 23 Minnesota Low 5 Drake 4 Northern Iowa Def. Reb. High 33 Drake 28 La Tech/lowa State/Michigan State Low 13 Ohio State 16 Samford/Wisconsin Total Reb. High 46 Indiana 45 La Tech Low 24 Wisconsin 24 Northern Iowa Assists High 29 Quinnipiac/Minnesota 22 Ohio State Low 4 UW-Green Bay 7 Kansas Steals High 20 Quinnipiac/Minnesota	3FG Att.	High	23	Missouri State	27	Missouri State
FTM Low .188 Indiana State .077 Kansas FTM High 33 Indiana State 29 Wisconsin FTA High 43 Indiana State 34 Wisconsin FTM High 43 Indiana State 34 Wisconsin FTM (min. 10) High 933 Illinois .875 Quinnipiac Low .667 Quinnipiac .391 Drake Off. Reb. High 19 Penn State 23 Minnesota Low 5 Drake 4 Northern lowa Def. Reb. High 33 Drake 28 La Tech/lowa State/Michigan State Low 13 Ohio State 16 Samford/Wisconsin Total Reb. High 46 Indiana 45 La Tech Assists High 29 Quinnipiac 22 Ohio State Low 4 UW-Green Bay 7 Kansas Steals		Low	5	Florida Int'l	9	Florida Int'l/Rutgers/Michigan State
FTM High Low 33 brack Low 29 bracker Low Wisconsin Low FTA High 43 bracker 34 bracker 34 bracker FTW (min. 10) High 933 bracker 3 bracker Off. Reb. High 19 bracker 23 bracker Off. Reb. High 33 braker 28 bracker Low 13 bracker 16 bracker Low 13 bracker 16 bracker/Wisconsin Total Reb. High 46 lndiana 45 bracker Low 24 Wisconsin 24 Northern lowa Assists High 29 Quinnipiac 22 Ohio State Steals High 12 Quinnipiac/Minnesota 20 Purdue Low 2 La Tech/Draker 4 Drake/Indiana/Illinois Blocks High 6 Missouri State/Penn State 8 Michigan State Turnovers High 27 Purdue	3FG%	High	.875	Penn State	.615	Wisconsin
FTA High High High Low 5 Purdue/Indiana State 34 Wisconsin FTW (min. 10) High Low 5 Purdue 3 UW-Green Bay FT% (min. 10) High Low .933 Illinois .875 Quinnipiac Off. Reb. High Low .667 Quinnipiac .391 Drake Off. Reb. High Low 19 Penn State 23 Minnesota Low 5 Drake 4 Northern Iowa Def. Reb. High 33 Drake 28 La Tech/Iowa State/Michigan State Low 13 Ohio State 16 Samford/Wisconsin Total Reb. High 46 Indiana 45 La Tech Low 24 Wisconsin 24 Northern Iowa Assists High 29 Quinnipiac 22 Ohio State Steals High 12 Quinnipiac/Minnesota 20 Purdue Blocks High 27 La Tech/Drake 4 Drake/Indiana/Illinois		Low	.188	Indiana State	.077	Kansas
FTA High Low 5 Purdue 3 UW-Green Bay FT% (min. 10) High 2933 Hillinois .875 Quinnipiac Quinnipiac Off. Reb. High 19 Penn State 23 Minnesota Low 5 Drake 4 Northern Iowa Def. Reb. High 33 Drake 28 La Tech/Iowa State/Michigan State Low 13 Ohio State 16 Samford/Wisconsin Total Reb. High 46 Indiana 45 La Tech Low 24 Wisconsin 24 Northern Iowa Assists High 29 Quinnipiac 22 Ohio State Low 4 UW-Green Bay 7 Kansas Steals High 12 Quinnipiac/Minnesota 20 Purdue Low 2 La Tech/Drake 4 Drake/Indiana/Illinois Blocks High 6 Missouri State/Penn State 8 Michigan State Turnovers High 27 Purdue 25 Penn State Low 9 Indiana State 7 Indiana 1 Indiana Fouls High 23 Wisconsin 32 Indiana State	FTM	High	33	Indiana State	29	Wisconsin
FT% (min. 10) High Low 5 below 5.667 Purdue Purdue 3 below 5.875 Quinnipiac Quinnipiac 3.91 Drake Drake Off. Reb. High 19 below 5 below 5 below 13 below 13 below 13 below 14 below 13 below 14 below 15		Low	5	Purdue/Indiana	2	UW-Green Bay
FT% (min. 10)High Low 667 Low 6667Quinnipiac.875QuinnipiacOff. Reb.High 19 Penn State23 MinnesotaLow 5 Drake4 Northern IowaDef. Reb.High 133 Drake28 La Tech/Iowa State/Michigan StateLow 13 Ohio State16 Samford/WisconsinTotal Reb.High 46 Indiana45 La TechLow 24 Wisconsin24 Northern IowaAssistsHigh 29 Quinnipiac22 Ohio StateLow 4 UW-Green Bay7 KansasStealsHigh 12 Quinnipiac/Minnesota20 PurdueLow 2 La Tech/Drake4 Drake/Indiana/IllinoisBlocksHigh 6 Missouri State/Penn State8 Michigan StateLow 0 Purdue0 Five teamsTurnoversHigh 27 Purdue25 Penn StateLow 9 Indiana State7 IndianaFoulsHigh 23 Wisconsin32 Indiana State	FTA	High	43	Indiana State	34	Wisconsin
Low.667Quinnipiac.391DrakeOff. Reb.High Low19Penn State23MinnesotaDef. Reb.High Low33Drake28La Tech/lowa State/Michigan StateLow13Ohio State16Samford/WisconsinTotal Reb.High Low46Indiana45La TechLow24Wisconsin24Northern lowaAssistsHigh Low29Quinnipiac22Ohio StateLow4UW-Green Bay7KansasStealsHigh Low12Quinnipiac/Minnesota20PurdueLow2La Tech/Drake4Drake/Indiana/IllinoisBlocksHigh Low6Missouri State/Penn State8Michigan StateTurnoversHigh Low27Purdue0Five teamsTurnoversHigh Low27Purdue25Penn StateFoulsHigh23Wisconsin32Indiana		Low	5	Purdue	3	UW-Green Bay
Off. Reb. High Low 19 Denn State 23 Minnesota Def. Reb. High Low 33 Drake 28 La Tech/lowa State/Michigan State Low 13 Ohio State 16 Samford/Wisconsin Total Reb. High 46 Indiana 45 La Tech Low 24 Wisconsin 24 Northern Iowa Assists High 29 Quinnipiac 22 Ohio State Low 4 UW-Green Bay 7 Kansas Steals High 12 Quinnipiac/Minnesota 20 Purdue Low 2 La Tech/Drake 4 Drake/Indiana/Illinois Blocks High 6 Missouri State/Penn State 8 Michigan State Low 0 Purdue 0 Five teams Turnovers High 27 Purdue 25 Penn State Low 9 Indiana State 7 Indiana Fouls High 23 Wisconsin 32 Indiana State	FT% (min. 10)	High	.933	Illinois	.875	Quinnipiac
Def. Reb. Low 5 Drake 4 Northern Iowa Def. Reb. High 33 Drake 28 La Tech/Iowa State/Michigan State Low 13 Ohio State 16 Samford/Wisconsin Total Reb. High 46 Indiana 45 La Tech Low 24 Wisconsin 24 Northern Iowa Assists High 29 Quinnipiac 22 Ohio State Low 4 UW-Green Bay 7 Kansas Steals High 12 Quinnipiac/Minnesota 20 Purdue Low 2 La Tech/Drake 4 Drake/Indiana/Illinois Blocks High 6 Missouri State/Penn State 8 Michigan State Turnovers High 27 Purdue 25 Penn State Low 9 Indiana State 7 Indiana Fouls High 23 Wisconsin 32 Indiana State		Low	.667	Quinnipiac	.391	Drake
Def. Reb. High Low 33 Drake 28 La Tech/lowa State/Michigan State Total Reb. High Low 46 Indiana 45 La Tech Low 24 Wisconsin 24 Northern Iowa Assists High Low 29 Quinnipiac 22 Ohio State Low 4 UW-Green Bay 7 Kansas Steals High 12 Quinnipiac/Minnesota 20 Purdue Low 2 La Tech/Drake 4 Drake/Indiana/Illinois Blocks High 6 Missouri State/Penn State 8 Michigan State Low 0 Purdue 0 Five teams Turnovers High 27 Purdue 25 Penn State Low 9 Indiana State 7 Indiana Fouls High 23 Wisconsin 32 Indiana State	Off. Reb.	High	19	Penn State	23	Minnesota
Low 13 Ohio State 16 Samford/Wisconsin Total Reb. High Low 24 46 Indiana 45 La Tech La Tech Northern Iowa Assists High Low 24 Wisconsin Wisconsin 24 Northern Iowa Assists High Low 4 UW-Green Bay UW-Green Bay Wisconsin 7 Kansas Steals High 12 Quinnipiac/Minnesota Quinnipiac/Minnesota 20 Purdue Low 2 La Tech/Drake 4 Drake/Indiana/Illinois Blocks High 6 Missouri State/Penn State 8 Michigan State Low 0 Purdue 0 Five teams Turnovers High Low 9 Indiana State 7 Indiana Fouls High 23 Wisconsin 32 Indiana State		Low	5	Drake	4	Northern Iowa
Total Reb.High Low46 Indiana45 La TechLow24 Wisconsin24 Northern IowaAssistsHigh 29 Quinnipiac22 Ohio StateLow4 UW-Green Bay7 KansasStealsHigh 12 Quinnipiac/Minnesota20 PurdueLow2 La Tech/Drake4 Drake/Indiana/IllinoisBlocksHigh 6 Missouri State/Penn State8 Michigan StateLow0 Purdue0 Five teamsTurnoversHigh 27 Purdue25 Penn StateLow9 Indiana State7 IndianaFoulsHigh 23 Wisconsin32 Indiana State	Def. Reb.	High	33	Drake	28	La Tech/Iowa State/Michigan State
Low 24 Wisconsin 24 Northern lowa Assists High Low 29 Quinnipiac 22 Ohio State Low 4 UW-Green Bay 7 Kansas Steals High Low 12 Quinnipiac/Minnesota 20 Purdue Low 2 La Tech/Drake 4 Drake/Indiana/Illinois Blocks High Low 6 Missouri State/Penn State 8 Michigan State Low 0 Purdue 0 Five teams Turnovers High Low 27 Purdue 25 Penn State Low 9 Indiana State 7 Indiana Fouls High 23 Wisconsin 32 Indiana State		Low	13	Ohio State	16	Samford/Wisconsin
AssistsHigh Low29 LowQuinnipiac22 Ohio StateStealsHigh Low12 Quinnipiac/Minnesota20 PurdueLow2 La Tech/Drake4 Drake/Indiana/IllinoisBlocksHigh 6 Missouri State/Penn State8 Michigan StateLow0 Purdue0 Five teamsTurnoversHigh 27 Purdue25 Penn StateLow9 Indiana State7 IndianaFoulsHigh 23 Wisconsin32 Indiana State	Total Reb.	High	46	Indiana	45	La Tech
Low 4 UW-Green Bay 7 Kansas Steals High 12 Quinnipiac/Minnesota 20 Purdue Low 2 La Tech/Drake 4 Drake/Indiana/Illinois Blocks High 6 Missouri State/Penn State 8 Michigan State Low 0 Purdue 0 Five teams Turnovers High 27 Purdue 25 Penn State Low 9 Indiana State 7 Indiana Fouls High 23 Wisconsin 32 Indiana State		Low		Wisconsin		Northern Iowa
StealsHigh Low12Quinnipiac/Minnesota20PurdueBlocksHigh Low6Missouri State/Penn State8Michigan StateLow0Purdue0Five teamsTurnoversHigh Low27Purdue25Penn StateLow9Indiana State7IndianaFoulsHigh23Wisconsin32Indiana State	Assists	High	29	Quinnipiac	22	Ohio State
Blocks High 6 Missouri State/Penn State 8 Michigan State Low 0 Purdue 0 Five teams Turnovers High 27 Purdue 25 Penn State Low 9 Indiana State 7 Indiana Fouls High 23 Wisconsin 32 Indiana State		Low	4	UW-Green Bay		Kansas
Blocks High Low 0 6 Missouri State/Penn State 8 Michigan State Turnovers High Low 9 9 Indiana State 25 Penn State Fouls High 23 Wisconsin 32 Indiana State	Steals	High		•		Purdue
Low 0 Purdue 0 Five teams Turnovers High 27 Purdue 25 Penn State Low 9 Indiana State 7 Indiana Fouls High 23 Wisconsin 32 Indiana State				La Tech/Drake	4	
TurnoversHigh27Purdue25Penn StateLow9Indiana State7IndianaFoulsHigh23Wisconsin32Indiana State	Blocks	High				•
Low 9 Indiana State 7 Indiana Fouls High 23 Wisconsin 32 Indiana State						
Fouls High 23 Wisconsin 32 Indiana State	Turnovers	•				
· ·						
Low 10 Purdue 11 Ohio State	Fouls	High				
		Low	10	Purdue	11	Ohio State

		Pts. Off TO's	Pts. in	2nd Chance	Fast Break
Date	Opponent	IA-Opp.	IA-Opp.	IA-Opp.	IA-Op
11/11	vs. Missouri State	23-15	24-16	12-14	6-13
11/12	vs. Kansas	15-20	20-32	3-14	4-9
11/15	Indiana State	12-13	36-24	15-12	2-14
11/17	Quinnipiac	22-16	28-24	10-8	19-4
11/18	Florida International	11-17	30-34	5-9	4-16
11/21	Louisiana Tech	1-20	20-28	4-18	6-2
11/26	at Creighton	14-15	28-28	11-12	10-5
11/30	Iowa State	14-8	22-28	10-7	2-14
12/3	Samford	19-11	22-14	17-11	4-4
12/7	at UW-Green Bay	12-27	10-36	11-5	0-6
12/16	at Rutgers	19-29	10-32	5-7	0-10
12/19	Northern Iowa	14-27	28-16	15-3	4-11
12/22	at Drake	9-6	26-38	10-12	2-7
12/28	at Minnesota	16-19	18-22	11-14	6-4
12/31	#7 Ohio State	11-12	18-28	12-13	2-2
1/3	#10 Purdue	16-18	10-28	8-5	4-13
1/7	at Northwestern	8-17	22-18	9-10	6-8
1/11	at Indiana	8-12	16-22	24-22	6-4
1/14	#20 Michigan State	10-30	10-36	11-11	4-10
1/21	at #21 Michigan State	13-18	24-42	12-9	2-6
1/25	Minnesota	21-21	16-22	13-9	3-8
1/28	at Penn State	7-17	18-28	18-13	7-8
2/4	at #5 Ohio State	17-41	4-38	8-9	0-16
2/8	Michigan	19-20	24-22	12-18	7-4
2/11	at Wisconsin	22-19	30-30	11-10	4-8
2/15	Illinois	14-8	28-36	13-13	0-2
2/18	Penn State	29-15	36-26	11-19	5-8
2/22	at #15 Purdue	3-36	14-40	4-9	6-12
2/25	Wisconsin	23-11	36-30	19-27	11-10
3/1	vs. Indiana	10-15	22-38	19-12	8-6

Iowa and Opponent Individual High Performances

CATEGORY		IOWA		OPPONENTS
<u>Points</u>	29	Wendy Ausdemore vs. Illinois	33	Tyra Grant (Penn State)
Field Goals Made	9	Five times, last by Wendy Ausdemore vs. Illin	nois 11	LaQuetta Ferguson (Florida International)
Field Goals Attempted	17	Twice by two different players	24	Tyra Grant (Penn State)
Field Goal Percentage (min. 5 made)	.778 (7-9)	Wendy Ausdemore at Minnesota	.727 (8-11)	Nicole Soulis (UW-Green Bay)
3-Point Field Goals Made	6 (6-8)	Wendy Ausdemore vs. Wisconsin	5	Six times by six different players
3-Point Field Goals Attempted	10 (3-10)	Wendy Ausdemore vs. Missouri State	11 (4-11)	Kelly Roysland (Minnesota)
3-Point Field Goals Percentage (min. 4 made)	1.000 (4-4)	Lindsey Nyenhuis vs. Penn State	1.000 (4-4)	Traci Ollendieck (Northern Iowa)
Free Throws Made	11 (11-13)	Three times, last by Kristi Smith vs. Wisc.	12 (12-14)	Tyra Grant (Penn State)
Free Throws Attempted	13 (11-13)	Three times, last by Kristi Smith vs. Wisc.	14 (12-14)	Tyra Grant (Penn State)
Free Throw Percentage (min. 7 made)	1.000 (7-7)	Megan Skouby vs. Kansas	1.000 (7-7)	Monique Lee (Quinnipiac)
Offensive Rebounds	7	Krista VandeVenter (Penn State)	7	Lasma Jekabsone (Florida International)
<u>Defensive Rebounds</u>	11	Twice, last by Krista VandeVenter at Indiana	11	Amanda Brown (Penn State)
Total Rebounds	15	Krista VandeVenter at Indiana	14	Lasma Jekabsone (Florida International)
<u>Assists</u>	10	Kristi Smith at Minnesota	11	Rae Lin D'Alie (Wisconsin)
<u>Steals</u>	5	Kristi Smith vs. Ohio State	6	Epiphanny Prince (Rutgers)
Blocks	4	Megan Skouby vs Missouri State/La Tech	7	Allyssa DeHaan (Michigan State)
Turnovers	8	Krista VandeVenter at Minnesota	6	Three times, last Tyra Grant (Penn State)


Game-By-Game, Points-Rebounds-Assists-Steals

				2	3	11	24	32	34	40	43	44	50	51
				Quoie	Emmert	Smith	Graham	Ausdemore	Solverson	Schlapkohl	VanderPol	Skouby	Nyenhuis	VandeVenter
Date	Opponent	Time/W-L	Attend.	P-R-A-S	P-R-A-S	P-R-A-S	P-R-A-S	P-R-A-S	P-R-A-S	P-R-A-S	P-R-A-S	P-R-A-S	P-R-A-S	P-R-A-S
11/11	vs. Missouri State	W, 79-70	3,523		8-2-2-0	20-3-6-2	7-10-2-3	15-6-3-1		6-1-0-0	0-0-0-1	15-6-5-1	8-2-2-0	
11/12	vs. Kansas	W, 63-49	1,700		2-0-1-1	10-2-2-3	3-10-4-1	12-6-4-1		11-4-1-0	2-0-0-1	17-8-1-0	6-2-0-2	
11/15	Indiana State	W, 88-83	2,404		7-1-1-0	11-1-4-1	8-14-2-1	19-8-5-0		24-5-2-1	2-3-1-1	17-3-1-0	0-3-1-0	
11/17	Quinnipiac	W, 93-77	2,420		8-2-6-1	4-1-5-3	4-10-7-0	23-5-5-1		16-2-1-2	4-6-2-3	22-5-0-1	12-4-3-1	
11/18	Florida International	W, 72-62	2,417		0-1-0-0	21-2-9-2	2-5-2-0	10-8-1-1		7-6-2-0	2-6-0-0	21-2-1-2	9-3-2-0	
11/21	Louisiana Tech	L, 59-77	5,035		0-0-1-0	10-1-2-1	7-14-4-0	7-5-2-0		11-7-1-0	2-0-1-0	16-9-1-0	6-0-2-1	
11/26	at Creighton	W, 75-69	1,678		10-4-1-1	15-4-2-0	10-9-4-1	12-3-3-1		12-1-2-0	6-1-0-0	8-7-1-0	2-4-0-0	
11/30	Iowa State	L, 74-80	5,865	0-0-0-0	17-1-1-0	15-1-1-2	10-10-5-1	5-3-4-0		15-2-2-0		12-7-2-0	0-3-2-0	0-3-0-1
12/3	Samford	W, 66-60	2,914	2-1-2-2	4-4-3-0	9-3-3-1	8-12-5-1	7-4-1-0		8-5-1-0	6-5-1-0	14-2-4-1	6-3-0-0	2-5-1-0
12/7	at UW-Green Bay	L, 43-67	1,344		2-2-0-0	16-4-1-1	5-12-2-1	10-4-1-0		6-3-0-0	0-1-0-0	0-0-0-1	1-0-0-1	3-3-0-0
12/16	at Rutgers	L, 53-70	2,284		2-2-0-0	8-2-3-2	0-5-4-0	15-6-3-1		2-3-0-0		19-4-0-0	0-0-3-0	7-2-2-0
12/19	Northern Iowa	L, 62-83	3,192	4-1-1-2	0-0-0-0	10-4-4-2	14-11-2-1	1-1-1-0		0-3-0-0	10-2-0-0	10-6-0-0	3-4-1-0	10-4-0-3
12/22	at Drake	W, 77-70	2,620		9-2-1-0	4-3-4-0	7-11-0-0	2-2-2-0		4-1-0-0	4-2-0-1	16-3-0-0	8-3-2-0	23-7-2-1
12/28	at Minnesota	W, 58-56	6,028		2-2-3-0	7-1-10-3	3-7-2-2	23-5-0-1		0-1-0-0	4-4-1-2	9-7-0-3	0-0-0-0	10-3-0-1
12/31	#7 Ohio State	L, 67-73	3,667		0-0-4-0	21-2-7-5	0-5-4-1	10-1-1-2		0-2-0-0	3-0-0-0	19-4-1-1	3-0-0-0	11-7-6-1
1/3	#10 Purdue	L, 58-68	3,069		0-0-1-1	24-5-7-2	0-9-1-0	12-6-2-0		2-0-2-0	2-2-0-0	10-2-1-0	6-2-4-0	2-8-3-2
1/7	at Northwestern	W, 63-61	3,121		0-0-0-0	11-3-5-2	4-7-2-2	13-5-3-0		3-0-0-0	5-2-0-0	25-9-0-0	0-1-0-0	2-6-3-3
1/11	at Indiana	W, 71-67	1,161		2-1-1-0	14-2-4-1	3-7-5-1	22-6-2-0		10-2-0-0	0-1-0-0	15-9-1-0		5-15-3-1
1/14	#20 Michigan State	L, 63-83	4,370		3-2-1-0	10-0-2-1	11-3-1-1	12-6-5-0		3-1-1-1	2-1-0-0	11-6-1-1	5-2-0-1	6-9-1-1
1/21	at #21 Michigan State	L, 57-67	6,924		0-0-0-1	13-7-2-0	2-6-1-2	6-1-4-0		5-2-0-1	8-3-0-0	8-4-3-1	2-0-1-0	13-5-1-2
1/25	Minnesota (OT)	L, 78-80	2,977		4-0-2-0	25-4-1-0	4-3-5-1	14-11-4-0		1-4-1-0	4-4-0-0	14-5-0-0	3-0-0-1	9-7-3-2
1/28	at Penn State	L, 71-78	5,757		2-0-2-0	12-0-3-2	6-11-4-1	12-5-1-1		0-1-0-0	0-0-0-0	19-4-3-0	0-0-0-0	20-13-1-0
2/4	at #5 Ohio State	L, 49-85	9,799		3-1-1-0	8-1-3-1	0-6-1-0	12-1-2-1		9-6-1-0	4-2-2-1		11-3-0-2	2-4-2-0
2/8	Michigan	W, 66-49	3,159		6-0-2-0	16-2-5-1	2-5-7-1	9-4-3-2		11-8-0-2	6-4-0-0		8-1-1-0	8-14-4-2
2/11	at Wisconsin	L, 73-84	5,580		4-2-1-2	12-2-5-1	0-6-4-0	27-1-1-1		7-2-1-2	15-5-0-0		6-0-1-1	2-1-3-1
2/15	Illinois	L, 69-74	13,688		6-1-2-0	11-1-6-0	6-4-1-2	29-5-3-3		2-0-1-1	4-5-1-0		4-0-1-0	7-10-1-2
2/18	Penn State	W, 79-72	4,246		0-2-2-0	21-2-4-2	4-5-3-2	13-4-0-0		0-0-0-0	15-3-1-2	7-1-4-1	13-0-0-0	6-5-6-4
2/22	at #15 Purdue	L, 52-76	7,954		3-2-0-1	11-1-5-3	6-5-2-0	5-7-1-1		0-2-0-0	6-2-0-0	6-1-1-0	6-2-3-0	9-3-2-0
2/25	Wisconsin	W, 103-93	2,537		3-1-3-0	24-2-6-4	12-5-4-1	24-5-3-1		2-0-1-0	17-8-1-0	7-1-0-0	3-1-1-0	11-4-4-1
3/1	vs. Indiana	L, 53-67	5,026		8-1-1-0	9-0-3-1	4-7-1-1	0-6-3-1		0-1-0-0	12-9-0-1	6-2-0-0	6-1-1-0	8-5-1-2

lowa	Pacal	rd W	hon

iowa kecora wne					
	OVERALL	BIG TEN		OVERALL	BIG TEN
Playing at home:	7-8	3-5	Iowa has more assists:	12-3	5-2
Playing on the road:	5-7	3-5	Opponent has more assists:	2-11	1-7
Playing on a neutral floor:	2-1	0-0	Assists are equal:	0-2	0-1
Leading at the half:	11-3	4-2	lowa has fewer turnovers:	5-4	3-4
Trailing at the half:	2-13	2-8	Opponent has fewer turnovers:	7-11	2-6
Tied at the half:	1-0	0-0	Turnovers are equal:	2-1	1-0
Wearing white:	6-7	3-3	lowa has more steals:	6-3	3-2
Wearing black:	6-6	3-4	Opponent has more steals:	8-12	3-7
Wearing gold:	2-3	0-3	Steals are equal:	0-1	0-1
Scoring 80 points or more:	3-0	1-0	Game is decided by 1-4 points:	3-1	3-1
Scoring 70-79 points:	6-4	2-3	Game is decided by 5-10 points	8-6	2-5
Scoring 60-69 points:	4-4	2-3	Game is decided by 11 points or more:	3-9	1-4
Scoring 50-59 points:	1-6	1-3	Bench outscores opponent bench:	5-5	1-3
Scoring fewer than 50 points:	0-2	0-1	Playing on Sunday:	6-6	3-6
Allowing 80 points or more:	2-6	1-4	Playing on Monday:	0-0	0-0
Allowing 70-79 points:	4-6	1-4	Playing on Tuesday:	0-2	0-0
Allowing 60-69 points:	5-4	2-2	Playing on Wednesday:	1-1	0-1
Allowing 50-59 points:	1-0	1-0	Playing on Thursday:	3-6	3-3
Allowing fewer than 50 points:	2-0	1-0	Playing on Friday:	2-0	0-0
Shooting 50% or better FG:	4-0	2-0	Playing on Saturday:	2-1	0-0
Shooting less than 50% FG:	10-16	4-10	Playing on Comcast Chicago:	1-3	1-2
Opponent shoots 50% FG or better:	0-7	0-5	Playing on KCRG-TV9:	1-3	1-1
Opponent shoots less than 50% FG:	14-9	6-5	Playing on opp. television:	1-2	0-1
lowa has higher FG%:	13-0	6-0	Playing on no television:	10-8	4-6
Opponent has higher FG%:	1-16	0-10	Biggest Iowa lead:26, in		
FG% is equal:	0-0	0-0	Biggest Iowa deficit:36, in		
lowa outrebounds opponent:	8-6	2-4	Biggest lead in a loss:		
Opponent has more rebounds:	6-10	4-6	Biggest deficit in a win: 17, in se		
Rebounds are equal:	0-0	0-0	Biggest halftime lead:		
Shoots at least 80% FT:	6-8	3-5	Biggest halftime deficit:		
Shoots less than 80% FT:	8-8	3-5	Best Iowa 1st half FG%:60.		
Opponent shoots at least 80% FT:	5-4	1-2	Worst Iowa 1st half FG%: 16.7% ((4-24), at UW Gr	een Bay, 12/7/06
Opponent shoots less than 80% FT:	9-12	5-8	Best Iowa 2nd half FG%: 60.7% (1	7-28), VS. FIU/IVII	nnesota, 1/25/07
lowa shoots more FT:	11-7	5-3	Worst 2nd half FG%:		
Opponent shoots more FT:	3-9	1-7	Best Opp. 1st half FG%:		
FT attempts are equal:	0-0 9-14	0-0 3-8	Worst Opp. 1st half FG%:21 Best Opp. 2nd half FG%:66.7%		
lowa has higher FT%:		3-6	Worst Opp. 2nd half FG%:30.		
Opponent has higher FT%:	5-2 0-0	3-2 0-0	Most points by Iowa in 1st half:		
FT% is equal: Shoots at least 40% 3-pt:	10-6	5-5	Least points by lowa in 1st half:		
Shoots less than 40% 3-pt.	4-10	1-5	Most points by opp. in 1st half:		
•	3-11	1-6	Least points by opp. in 1st half:		
Opponent shoots at least 40% 3-pt:	11-5	5-4	Most points by lowa in 2nd half:		
Opponent shoots less than 40% 3-pt: lowa has higher 3-pt%:	11-5	5- 4 6-5	Least points by lowa in 2nd half:		
Opponent has higher 3-pt%:	3-10	0-5	Most points by opp. in 2nd half:		
3-pt% is equal:	0-0	0-0	Least points by opp. in 2nd half:		
σ-ρενι is equal.	0-0	U-U I	Loude points by opp. III Zilu IIdii	20, VS. I	unious, 11/12/00

STATISTIC	AL CATE	GORY LEA	<u>DERS</u>
LED IN SCORING:			Smith (12)
REACHED DOUBLE F	IGURES:		Smith (23)
30+ POINT GAMES:			
20+ POINT GAMES:			
LED IN REBOUNDING	:		Graham (16)
DOUBLE-FIGURE REE	BOUNDS:		Graham (11)
DOUBLE-DOUBLES:			
LED IN ASSISTS:			
LED IN STEALS:			Smith (16)
5+ FTA GAMES:			SKOUDY (18)
*includes ties for team			3111111 (12)
LATE GAME CL	UTCH FRE	E THROW S	SHOOTING
IN FINAL FIVE MINUTE	S OF GAME		
Player	FTM	FTA	Pct.
Zoraa Quoie	2	2	1.000
Wendy Ausdemore	23	24	.958
Megan Skouby	21	22	.955
Kristi Smith	38	46	.826
Krista VandeVenter	11	16	.688
Stacy Schlapkohl Nicole VanderPol	6 3	10	.600
Jenee Graham	3 7	5 12	.600 .583
Abby Emmert	7	14	.500
TOTALS	118	149	.792
IN FINAL TWO MINUT			
IN FINAL TWO MINUT	FTM	FTA	Pct.
Player Wendy Ausdemore	10	10	1.000
Megan Skouby	6	6	1.000
Kristi Smith	20	25	.800
Krista VandeVenter	3	4	.750
Stacy Schlapkohl	4	6	.667
Jenee Graham	6	10	.600
Abby Emmert	6	12	.500
Nicole VanderPol	1	3	.333
TOTALS	56	76	.737
IN FINAL ONE MINUTE	OF GAME		
Player	FTM	FTA	Pct.
Megan Skouby	6	6	1.000
Wendy Ausdemore	6	6	1.000
Krista VandeVenter	3	4	.750
Stacy Schlapkohl	3	4	.750
Kristi Smith	21	26	.808
Jenee Graham	5	8	.625
Abby Emmert Nicole VanderPol	6 1	12 2	.500 .500
TOTALS	51	66	.500 . 773
TOTALS	31	00	.113






Although the 2006-07 season did not yield post season play, there were a number of team and individual highlights the Hawkeyes can build on. Below is a list of bright spots from last season...

- Iowa captured the WBCA Classic and KCRG-TV9 Hawkeye Challenge tourna-
- · lowa was the only Big Ten team with two underclassmen recognized on allconference teams. Wendy Ausdemore and Kristi Smith were honored on the third team. Additionally, Megan Skouby earned honorable mention laurels.
- The Hawkeyes played the 24th-most difficult schedule in the country, including one of the toughest conference schedules having to play the top three teams in the league each twice. Iowa finished only one game from fifth place in the Big Ten standings. Iowa's 24th-rated strength of schedule is its highest since playing the 12th toughest in 2003-04.
- lowa recorded seven road victories in 2006-07; the Hawkeyes tallied six in
- lowa rallied from a 17-point second-half deficit and ultimately won at Minnesota (58-56) on Dec. 28. The 17-point rally is the second-largest in school history. The win was lowa's first at Williams Arena under Coach Lisa Bluder.
- lowa broke the school record for free throw and 3-point field goal accuracy. The Hawkeyes' 78.8 percent free throw percentage and 40.2 percent 3-point field goal percentage ranks first and third in Big Ten single-season history, respectively.
- lowa finished the season ranked second in the country in 3-point accuracy and fifth in free throw percentage. Individually, Wendy Ausdemore ranked 14th nationally in 3-point field goal percentage, while Kristi Smith and Megan Skouby ranked 21st and 27th, respectively, in free throw percentage.
- · Iowa broke the school record and Carver-Hawkeye Arena record for free throws made in a single-game when it sank 33 vs. Indiana State on Nov. 15. The Hawkeyes' 43 attempts against the Sycamores is an arena record for foul shot attempts. Iowa also converted 31-38 from the charity stripe against Wisconsin at Carver-Hawkeye Arena on Feb. 25. The 31 free throws made and 38 attempts are new arena records for a Big Ten game. Not to be outdone, lowa converted 14-15 (.933) from the free throw line against Illinois on Feb. 18, which matches the lowa arena and school conference single-game record for accuracy.
- Kristi Smith finished the season converting (45-91, .495) from behind the 3point arc, a percentage that ranks second-best in lowa single-season annals. Wendy Ausdemore's 41.6 percentage (62-149) ranks seventh-best.
- lowa poured in 56 second-half points against the Badgers on Feb. 25 at Carver-Hawkeye Arena, which is an arena record for second half points.
- lowa converted 14-15 (.933) from the foul line against Illinois on Feb. 15. The 93.3 percent free throw percentage tied a Carver-Hawkeye Arena record by an lowa team. The Hawkeyes also made 14-15 (.933) against the Fighting Illini on Dec. 28, 1998.
- Wendy Ausdemore tied the Carver-Hawkeye Arena record for 3-pointers made by an lowa player when she drained five vs. Quinnipiac on Nov. 17. She bested that performance by sinking six vs. Wisconsin on Feb. 25 to establish a new arena record. The six triples was one shy of Lindsey Meder's school-record of seven treys set on Dec. 31, 2000, also against the Badgers.
- · lowa's five-member sophomore class was responsible for 69 percent of its offense (1,408 of 2,034 points).

- lowa was 7-8 (.875) from 3-point territory in its 79-72 triumph over Penn State on Feb. 18. The 87.5 percent shooting behind the arc broke the Carver-Hawkeye Arena record and tied the Big Ten single-game mark for percentage.
- · Wendy Ausdemore was named to the Academic All-District second team. The pre-business major, who boasts a 3.83 GPA, was the only sophomore named to either the first or second District team.
- Kristi Smith finished the season with 402 points and 124 assists. The sophomore became the first lowa underclassman to amass over 400 points and 100 assists in a single-season. In fact, the feat has been accomplished only four other times by two other players (Jolette Law and Michelle Edwards) in Hawkeye history.
- In her first start since recovering from a dislocated right shoulder, Krista VandeVenter netted a career-high 23 points on 8-8 shooting from the field and 7-9 from the free throw line at Drake on Dec. 22. The perfect shooting was one field goal made and attempt from equaling Jamie Cavey's (9-9, 1.000) school record, which was set on March 23, 2003 against Marquette.
- lowa's 103-point outburst vs. Wisconsin was a season high by a Big Ten team in 2006-07 and marked only the fifth time in school history the Hawkeyes netted over 100 points. The 103 points is the second-highest scoring output in school annals and is a Carver-Hawkeye Arena record.
- Wendy Ausdemore missed only one free throw attempt (39-40, .975) during the 16-game conference season; her 97.5 percent shooting from the charity stripe is a school record and ranks second in Big Ten history during league play. Additionally, she converted 55-61 (.902) from the foul line, a school record for single-season free throw accuracy.
- · lowa was the only Big Ten team with two players, both sophomores, ranked in the top-seven in scoring during conference play. Wendy Ausdemore, who averaged 10.6 points in non-conference action, improved to 15.2 per contest in Big Ten play and finished ranked fifth. Kristi Smith was only three points behind Ausdemore and was seventh, averaging 15 points per Big Ten game.
- lowa was the only league team with three players who made 39 triples or more in 2006-07. Wendy Ausdemore led the Hawkeyes with 62, followed by Kristi Smith (45) and Lindsey Nyenhuis (39). Ausdemore's 62 triples broke Lindsey Meder's (60) mark for 3-pointers in a single-season by a sophomore. Smith's 45 treys rank third by an Iowa sophomore, while Nyenhuis' 39 rank fourth.
- · Last year, after starting center Stacy Schlapkohl suffered a season-ending knee injury, Megan Skouby filled the role successfully. This year, after Megan Skouby was sidelined with an injury, Nicole VanderPol stepped in and made the most of her increased role. VanderPol averaged 3.5 points, in a limited role, in the first 24 games, but averaged 11.5 points the last six. She also posted team highs in rebounding twice and scoring once.
- With lowa's leading rebounder (Krista VandeVenter) sidelined for the first seven games of the season, Jenee Graham stepped up and filled the rebounding void. Graham pulled down double-digit rebounds 11 times and was the Hawkeyes leading rebounder 15 times. Graham finished the season ranked fourth in Big Ten rebounding (7.8).
- Kristi Smith averaged 34 minutes per contest in 2006-07, which is the highest playing average by a Hawkeye since point guard Cara Consuegra averaged 35.1 minutes during the 2000-01 season.






School records broken in 2006-07

Free Throw Percentage (Season)	461-585 (.788)*
3-Point Field Goal Percentage (Season)	157-391 (.402)
Free Throws Made (Game)	33, vs. Indiana State, 11/15/06
Free Throws Attempted (CHA)	43, vs. Indiana State, 11/15/06
Free Throws Made (CHA Big Ten Game)	31, vs. Wisconsin, 2/25/07
Free Throws Attempted (CHA Big Ten Game)_	38, vs. Wisconsin, 2/25/07
Free Throw Percentage (CHA Game)	.933 (14-15), vs. Illinois, 2/15/07
Second Half Points (CHA Record)	56, vs. Wisconsin, 2/25/07
3-Pointers Made (CHA Record by Iowa Player)	6, Wendy Ausdemore vs. Wisc., 2/25/07
Free Throw Percentage (Season)	.902 (55-61), Wendy Ausdemore
Free Throw Percentage (Big Ten Season)	.975 (39-40), Wendy Ausdemore
3-Pointers Made (Sophomore Season)	62, Wendy Ausdemore

^{*} also a Big Ten single-season record




Kristi Smith (opposite page), Megan Skouby (left) and Wendy Ausdemore (bottom right) led the Hawkeyes in 2006-07. The trio, who were all named to the 2006 WBCA Classic All-Tournament team (bottom left), are climbing the Hawkeye career charts in every statistical category.

Ausdemore was a third team all-Big Ten selection and was the lowa women's basketball nominee for the Big Ten Sportsmanship award last year. The 6-2 forward was also named Academic all-Big Ten and was the only sophomore named to the Academic All-District VII team in 2007. Ausdemore established four school records her sophomore campaign.

Despite missing action and being hampered with a broken bone in her non-shooting hand the last month of 2007, Skouby was recognized on the honorable mention all-Big Ten squad. Skouby was also a second team all-Big Ten honoree and named Big Ten Freshman of the Year in 2006.

Smith was a third team all-Big Ten selection in 2007. The 5-6 point guard contributed 402 points and 124 assists as the Hawkeye floor general. Smith became the first lowa underclassman and third player overall to amass over 400 points and 124 assists in a single-season.





2006-07 All-Big Ten Team

First Team (Media)

Jessica Davenport, Ohio State Brandie Hoskins, Ohio State Katie Gearlds, Purdue Lindsay Wisdom-Hylton, Purdue Jolene Anderson, Wisconsin

Second Team (Media)

Lori Bjork, Illinois Star Allen, Ohio State Amanda Brown, Penn State Allyssa DeHaan, Michigan State Victoria Lucas-Perry, Michigan State

Third Team (Media) Kristi Smith, Iowa

Rene Haynes, Michigan State Kelly Roysland, Minnesota Emily Fox, Minnesota Marscilla Packer, Ohio State

First Team (Coaches)

Jessica Davenport, Ohio State Katie Gearlds, Purdue Jolene Anderson, Wisconsin Amanda Brown, Penn State Lindsay Wisdom-Hylton, Purdue

Second Team (Coaches)

Lori Bjork, Illinois Allyssa DeHaan, Michigan State Emily Fox, Minnesota Brandie Hoskins, Ohio State Victoria Lucas-Perry, Michigan State Rene Haynes, Michigan State

Third Team (Coaches) Wendy Ausdemore, Iowa Kristi Smith, Iowa

Marscilla Packer, Ohio State Sarah McKay, Indiana

All-Freshman Team

Jenna Smith, Illinois Allyssa DeHaan, Michigan State Brittany McCoy, Minnesota Tyra Grant, Penn State FahKara Malone, Purdue

All-Defensive Team

Allyssa DeHaan, Michigan State Rene Haynes, Michigan State Jessica Davenport, Ohio State FahKara Malone, Purdue Lindsay Wisdom-Hylton, Purdue

Coach of the Year Jim Foster, Ohio State

Player of the Year Jessica Davenport, Ohio State

Defensive Player of the Year Lindsay Wisdom-Hylton, Purdue

Freshman of the Year Allyssa DeHaan, Michigan State 2005-06 Big Ten Standings

		Big '	Ten	Overa	ıll
		W-L	Pct.	W-L	Pct.
1.	Ohio State	15-1	.938	28-4	.875
2.	Purdue#	13-3	.812	26-7	.788
3.	Michigan State	13-3	.812	24-9	.727
4.	Illinois	8-8	.500	19-12	.613
5.	Penn State	7-9	438	15-16	.484
	Wisconsin	7-9	438	23-13	.639
	Minnesota	7-9	438	17-15	.531
8.	IOWA	6-10	.375	14-16	.467
	Indiana	6-10	375	19-14	.576
10.	Michigan	3-13	188	10-20	.333
11.	Northwestern	2-14	125	8-22	267
11.	Northwestern	2-14	125	8-22	267

-- Big Ten Tournament Champion

lowa Big Ten Conference Statistics and Rankings

Team Ranking	AII G	Big Ten		
Steals	6.13	10th	6.88	9th
Assists				1st
Scoring Offense		4th	67.3	3rd
Rebound Margin	+0.7			8th
3-pt. FG Percentage		1st	.461	1st
FG Percentage			417	4th
3-pt. FG Made per game	5.23	4th	5.94	2nd
FT Percentage			.785	2nd
Scoring Margin	3.9	9th	5.6	9th
Turnover Margin		10th	2.06	9th
Blocked Shots		10th	2.38	9th
Assist/Turnover ratio		3rd	0.97	2nd
FG Percentage Defense	447			11th
Scoring Defense	71.7	11th	72.9	11th
3-pt. FG Defense		11th	344	7th

2006-07 Big Ten Individual Rankings

Indiv. Ranking	Athlete	AII G	ames	Big Ten		
	Kristi Smith	10th	13.4	15.0		
-	Megan Skouby	12th	13.2	12.5	15th	
	Wendy Ausdemore	16th	12.7	15.2	5th	
Rebounds				5.9	16th	
	Krista VandeVenter	6.2	16th	7.1	8th	
FG %	Megan Skouby			.439		
	Wendy Ausdemore			.494	7th	
	Kristi Smith	437	15th	.439	13th	
Assists	Kristi Smith	4.13	3rd	4.69	2nd	
	Jenee Graham	3.03	12th	2.94	12th	
	Krista VandeVenter			2.69		
Free Throw %		858	2nd	.862	5th	
	Megan Skouby	851	3rd	.857	6th	
	Wendy Ausdemore			.975	1st	
Steals	Kristi Smith	1.63	15th			
Blocked Shots	Megan Skouby	1.42	8th	1.25	8th	
3-pt. FG %	Kristi Smith	491	1st	.593	1st	
	Wendy Ausdemore	416	2nd	.519	2nd	
3-pt. FG Made	Wendy Ausdemore	2.07	4th	2.50	2nd	
	Kristi Smith	1.50	10th	2.00	5th	
	Lindsey Nyenhuis	1.34	11th			
Assist/Turnover Ratio	Jenee Graham	1.49	1st			
	Kristi Smith	1.27	7th	1.44	4th	
Offensive Rebounds	Jenee Graham	2.47	10th			
	Krista VandeVenter			2.63		
Defensive Rebounds	Jenee Graham	5.33	5th	3.94	12th	
	Krista VandeVenter			4.31	10th	
Minutes Played	Kristi Smith	33.97	6th	35.62		
•	Wendy Ausdemore			33.38	13th	
	Krista VandeVenter			33.56	12th	













Sco	oring Offense	
1.	Ohio State	72.3
2.	Wisconsin	
3.	Purdue	
4.	lowa	
5.	Indiana	67.2
6.	Minnesota	66.8
7.	Illinois	65.2
8.	Michigan State	64.8
9.	Penn State	63.5
10.	Northwestern	58.1
11.	Michigan	
800	oring Defense	
1.	Purdue	54.6
2.	Ohio State	57.5
3.	Michigan State	58.7
4.	Illinois	59.2
5.	Wisconsin	62.9
6.	Minnesota	63.2
7.	Michigan	63.5
8.	Penn State	63.5
9.	Indiana	65.2
10.	Northwestern	66.6
11.	lowa	71.7
_		
	oring Margin	45.0
1.	Purdue	
2.	Ohio State	+14.8
3.	Wisconsin	+/.4
4.	Michigan State	+0.1
5.	Illinois	+5.9
6.	Minnesota	+3.0
7.	Indiana	
8.	Penn State	+0.0
9.	lowa	3.9
10. 11.	Michigan	
11.	Northwestern	-0.5
	ld Goal Percentage	
1.	Ohio State	.507
2.	Purdue	.470
3.	lowa	.427
4.	Illinois	.424
5.	Wisconsin	.417
6.	Penn State	.413
7.	Minnesota	.412
8.	Michigan State	
9.	Indiana	.402
10.	Northwestern	.392
11.	Michigan	.274
Fiel	d Goal Pct. Defense	
1.	Purdue	.354
2.	Michigan State	356
3.	Illinois	362
4.	Ohio State	377
5.	Indiana	392
6.	Michigan	394
7.	Penn State	408
8.	Minnesota	
9.	Northwestern	
10.	Wisconsin	
11.	lowa	

3-P 1.	oint Field Goal Percentage lowa	.402
2.	Purdue	.375
3.	Ohio State	.356
4.	Illinois	.348
5.	Penn State	.334
6.	Minnesota	.33′
7.	Wisconsin	.330
8.	Michigan State	.328
9.	Indiana	.318
10.	Northwestern	.297
11.	Michigan	.274
Reb	oounding Offense	
1.	Illinois	40.5
2.	Minnesota	40.4
3.	Michigan State	40.1
4.	Wisconsin	39.8
5.	Michigan	37.5
6.	Indiana	37.′
7.	Ohio State	36.7
8.	Penn State	36.4
9.	Purdue	35.9
10.	lowa	35.2
11.	Northwestern	34.5
	oounding Defense	
1.	Ohio State	32.0
2.	Wisconsin	32.5
3.	Penn State	34.′
4.	Illinois	34.2
5.	Purdue	34.4
	lowa	34.4
7.	Minnesota Michigan State	34.5
8.	Michigan State	37.2
9.	Michigan	38.6
10.	Indiana	39.5
11.	Northwestern	40.4
	oounding Margin	
1.	Wisconsin	+7.2
2.	Illinois	+6.3
3.	Minnesota	+5.9
4.	Ohio State	+4.7
5.	Michigan State	+2.9
6.	Penn State	+2.3
7.	Purdue	+1.5
8.	lowa	+0.7
9.	Michigan	1.′
10.	Indiana	2.4
11.	Northwestern	-6.0
	cked Shots	2.00
1.	Michigan State	6.39
2.	Purdue	5.27
3.	Illinois	4.87
4.	Ohio State	4.09
5.	Indiana	3.67
6.	Penn State	3.48
7.	Northwestern	3.47
8.	Wisconsin	3.28
9.	Michigan	
10.	lowa	2.63
11.	Minnesota	2.55

3-P	oint Field Goals Made	
1.	Indiana	5.67
2.	Purdue	5.38
3.	Illinois	5.26
4.	lowa	5.23
5.	Michigan State	4.73
6.	Wisconsin	4.67
Ι.	Michigan	4.67
8.	Northwestern	4.33
9.	Ohio State Penn State	3.75
10.	Penn State	3./1
11.	Minnesota	3.52
Ass	sists	
1.	Ohio State	17.47
2.	lowa	15.97
3.	Northwestern	15.77
4.	Michigan State	
5.	Purdue	15.32
6.	Wisconsin	15.06
7.	Illinois	13.58
8.	iviinnesota	13.15
9.	Penn State	12.32
10.	Indiana	11.70
11.	Michigan	10.53
Fre	e Throw Percentage	
1.	lowa	.788
2.	Michigan State	.767
3.	Illinois	.751
4.	Purdue	.749
5.	Wisconsin	.742
6.	Penn State	
7.	Northwestern	
8.	Ohio State	
9.	Indiana	
10.	Minnesota Michigan	.075
'''	Wildingan	.000
Ste	als	
1.	Purdue	10.11
2.	Indiana	10.03
3.	Wisconsin	9.36
4.	Minnesota	9.18
5.	Michigan State	9.12
6.	Northwestern	8.33
7.	Ohio State	7.84
8.	Michigan	7.83
9.	Penn State	7.13
10.	lowa	6.13
11.	Illinois	5.55
	sist/Turnover Ratio	
1.	Ohio State	1.10
2.	Purdue	0.95
3.	lowa	0.93
4.	Northwestern	0.89
5.	Wisconsin	0.88
6.	Michigan State	0.85
7.	Illinois	
8.	Indiana	0.72
9.	Minnesota	
	Penn State	0.71
11.	Michigan	0.55











Game 1 Iowa 79, Missouri State 70 Nov. 11, 2006, Municipal Auditorium

KANSAS CITY, MO - - lowa started its season with a win for the seventh time under seventh-year Head Coach Lisa Bluder with a 79-70 victory over Missouri State in the first round of the WBCA Classic.

lowa had three sophomores score double figures to lead the Hawkeyes to victory. Kristi Smith had a great game directing the Hawkeye offense. The point guard netted a team-high 20 points and collected six assists and two steals. Smith was 11-12 from the foul line, including sinking all eight of her free throw attempts in the final three minutes of the contest. Wendy Ausdemore and Megan Skouby scored 15 and grabbed six rebounds each. The duo also had eight combined assists.

The Hawkeyes grabbed a 12-point advantage (24-12) with 7:10 left in the first half, but Missouri State went on a 20-7 run the next six minutes sparked by 15 points by freshman Melissa Busby on 5-5 shooting from 3-point range. Iowa withstood the Lady Bears' charge and led by three at the break (35-32).

lowa led the entire second half. Each time Missouri State closed the gap, the Hawkeyes had an answer, including two key triples by Ausdemore in the final minutes to keep lowa in front by a comfortable margin.

lowa shot a blistering 90.5 percent (19-21) from the free throw line, including making 11-12 the final three minutes to seal the victory. The Hawkeyes also did an excellent job distributing and possessing the ball; lowa had 20 assists and only 13 turnovers.

Defensively, Iowa held Missouri State's leading scorer Tiff Terwelp to five points and two turnovers. Busby, who knocked down five straight treys in the first half, was held scoreless and had two turnovers in the second stanza by the Hawkeyes.

Junior Jenee Graham was a spark defensively for the Hawkeyes, collecting career highs in rebounds (10), blocks (2) and steals (3). She also chipped in with seven points.

Iowa (1-0)											
Player	FG	3-PT	FT	REB	PF	TP	Α	TO	BLK	S	MIN
Graham, Jenee	2-6	0-1	3-4	4-6-10	4	7	2	1	2	3	40
Ausdemore, Wendy	6-13	3-10	0-0	1-5-6	1	15	3	2	0	1	37
VanderPol, Nicole	0-2	0-1	0-0	0-0-0	3	0	0	0	0	1	10
Skouby, Megan	5-11	0-0	5-5	2-4-6	2	15	5	3	4	1	33
Smith, Kristi	4-7	1-3	11-12	1-2-3	2	20	6	3	0	2	30
Emmert, Abby	4-5	0-0	0-0	1-1-2	2	8	2	2	0	0	17
Schlapkohl, Stacy	3-5	0-0	0-0	0-1-1	0	6	0	2	0	0	14
Nyenhuis, Lindsey	3-11	2-8	0-0	0-2-2	1	8	2	0	0	0	19
TEAM				5-3-8							
TOTALS	27-60	6-23	19-21	14-24-38	15	79	20	13	6	8	200
Minner Ctate (0.4)	,										
Wissouri State (U-1											
Missouri State (0-1) Player	FG	3-PT	FT	REB	PF	TP	Α	то	BLK	S	MIN
Player Johnson, Brandi		3-PT 0-0	FT 2-2	REB 3-4-7	PF 2	TP 6	A 1	TO 3	BLK 0	S 0	MIN 30
Player	FG									-	
Player Johnson, Brandi	FG 2-4	0-0	2-2	3-4-7	2	6	1	3	0	0	30
Player Johnson, Brandi Terwelp, Tiff	FG 2-4 1-6	0-0 0-1	2-2 3-4	3-4-7 2-5-7	2	6 5	1 0	3	0	0	30 33
Player Johnson, Brandi Terwelp, Tiff Lord, Ashley	FG 2-4 1-6 2-5	0-0 0-1 0-0	2-2 3-4 0-0	3-4-7 2-5-7 2-4-6	2 5 4	6 5 4	1 0 0	3 2 2	0 0	0 0 1	30 33 24
Player Johnson, Brandi Terwelp, Tiff Lord, Ashley Morris, Tag	FG 2-4 1-6 2-5 3-6	0-0 0-1 0-0 2-3	2-2 3-4 0-0 1-2	3-4-7 2-5-7 2-4-6 1-0-1	2 5 4 2 3	6 5 4 9	1 0 0	3 2 2 1	0 0 0 0	0 0 1 4	30 33 24 25
Player Johnson, Brandi Terwelp, Tiff Lord, Ashley Morris, Tag Balerio, Tahnee	FG 2-4 1-6 2-5 3-6 8-22	0-0 0-1 0-0 2-3 3-10	2-2 3-4 0-0 1-2 4-4	3-4-7 2-5-7 2-4-6 1-0-1 1-2-3	2 5 4 2 3	6 5 4 9 23	1 0 0 0 9	3 2 2 1 2	0 0 0 0 0	0 0 1 4 2	30 33 24 25 38
Player Johnson, Brandi Terwelp, Tiff Lord, Ashley Morris, Tag Balerio, Tahnee Silas, Taylor	FG 2-4 1-6 2-5 3-6 8-22 0-1	0-0 0-1 0-0 2-3 3-10 0-1	2-2 3-4 0-0 1-2 4-4 0-0	3-4-7 2-5-7 2-4-6 1-0-1 1-2-3 0-0-0	2 5 4 2 3	6 5 4 9 23 0	1 0 0 0 9	3 2 2 1 2 0	0 0 0 0 0	0 0 1 4 2	30 33 24 25 38 6
Player Johnson, Brandi Terwelp, Tiff Lord, Ashley Morris, Tag Balerio, Tahnee Silas, Taylor Busby, Melissa	FG 2-4 1-6 2-5 3-6 8-22 0-1 5-12	0-0 0-1 0-0 2-3 3-10 0-1 5-10	2-2 3-4 0-0 1-2 4-4 0-0 0-0	3-4-7 2-5-7 2-4-6 1-0-1 1-2-3 0-0-0 1-3-4	2 5 4 2 3 1 3	6 5 4 9 23 0 15	1 0 0 0 9 0 2	3 2 2 1 2 0 3	0 0 0 0 0	0 0 1 4 2 0	30 33 24 25 38 6 25
Player Johnson, Brandi Terwelp, Tiff Lord, Ashley Morris, Tag Balerio, Tahnee Silas, Taylor Busby, Melissa Stiles, Roxanne	FG 2-4 1-6 2-5 3-6 8-22 0-1 5-12 4-6	0-0 0-1 0-0 2-3 3-10 0-1 5-10 0-2	2-2 3-4 0-0 1-2 4-4 0-0 0-0	3-4-7 2-5-7 2-4-6 1-0-1 1-2-3 0-0-0 1-3-4 0-1-1	2 5 4 2 3 1 3 0	6 5 4 9 23 0 15 8	1 0 0 0 9 0 2	3 2 2 1 2 0 3 3	0 0 0 0 0 0	0 0 1 4 2 0 0	30 33 24 25 38 6 25 15
Player Johnson, Brandi Terwelp, Tiff Lord, Ashley Morris, Tag Balerio, Tahnee Silas, Taylor Busby, Melissa Stiles, Roxanne Burgess, Whitney	FG 2-4 1-6 2-5 3-6 8-22 0-1 5-12 4-6	0-0 0-1 0-0 2-3 3-10 0-1 5-10 0-2	2-2 3-4 0-0 1-2 4-4 0-0 0-0	3-4-7 2-5-7 2-4-6 1-0-1 1-2-3 0-0-0 1-3-4 0-1-1 0-0-0	2 5 4 2 3 1 3 0	6 5 4 9 23 0 15 8	1 0 0 0 9 0 2	3 2 2 1 2 0 3 3	0 0 0 0 0 0	0 0 1 4 2 0 0	30 33 24 25 38 6 25 15
Player Johnson, Brandi Terwelp, Tiff Lord, Ashley Morris, Tag Balerio, Tahnee Silas, Taylor Busby, Melissa Stiles, Roxanne Burgess, Whitney TEAM	FG 2-4 1-6 2-5 3-6 8-22 0-1 5-12 4-6 0-0	0-0 0-1 0-0 2-3 3-10 0-1 5-10 0-2 0-0	2-2 3-4 0-0 1-2 4-4 0-0 0-0 0-0	3-4-7 2-5-7 2-4-6 1-0-1 1-2-3 0-0-0 1-3-4 0-1-1 0-0-0 3-2-5	2 5 4 2 3 1 3 0	6 5 4 9 23 0 15 8	1 0 0 9 0 2 0	3 2 2 1 2 0 3 3 0	0 0 0 0 0 0	0 0 1 4 2 0 0 0	30 33 24 25 38 6 25 15 4

Officials: Jeff Stromgren, Amy Bonner, Scott Fruehlias

SCORE BY PERIODS 2nd TOTAL 35 44 79 Iowa Missouri State

Game 2 Iowa 63, Kansas 49 Nov. 12, 2006, Municipal Auditorium

KANSAS CITY, MO - - Iowa captured the fifth-annual WBCA Classic championship with a 63-49 victory over Kansas.

Three Hawkeye sophomores earned all-tournament accolades, Wendy Ausdemore, Megan Skouby and Kristi Smith. Skouby was recognized as the tournament's Most Valuable Player.

lowa had four players post double figures. Skouby netted 11 of her game-high 17 points in the second half. Ausdemore tallied 12 points, while Smith scored 10 and Stacy Schlapkohl contributed 11 off the bench. Skouby also corralled eight rebounds, all of which were defensive.

Kansas started the game making six of its first eight field goal attempts, but lowa limited the Jayhawks to only 4-19 shooting the final 15 minutes of the half. Trailing 12-10, lowa closed the half on a 24-8 run to claim a 34-20 advantage.

The Jayhawks cut lowa's lead to 36-32, going on a 12-2 run the first seven minutes of the second half. The Hawkeyes made only one of its eight field goal attempts during that span.

Leading by only four points (48-44) midway through the second half, lowar scored nine straight points to build a 13-point cushion (57-44). For the second consecutive game the Hawkeyes converted their free throws down the stretch, making 4-6 the final four minutes.

For the game, lowa converted 82.6 percent of its foul shots, making 19-23 attempts. Kansas was only 4-5 from the charity stripe.

Jenee Graham pulled down a game-high 10 rebounds for the second consecu-

lowa shot 47.6 percent (20-42) from the field, bolstered by 57.1 percent (4-7) shooting from behind the 3-point arc. The Hawkeye defense held the Jayhawks to only 7.7 percent (1-13) from 3-point range.

lowa (2-0)											
Player	FG	3-PT	FT	REB	PF	TP	Α	TO	BLK	S	MIN
Graham, Jenee	0-1	0-0	3-4	2-8-10	3	3	4	2	0	1	34
Ausdemore, Wendy	5-12	2-5	0-0	2-4-6	1	12	4	4	1	1	35
VanderPol, Nicole	1-3	0-0	0-0	0-0-0	2	2	0	0	0	1	15
Skouby, Megan	5-12	0-0	7-7	0-8-8	2	17	1	4	0	0	37
Smith, Kristi	3-5	0-0	4-6	1-1-2	2	10	2	7	0	3	36
Emmert, Abby	1-2	0-0	0-0	0-0-0	0	2	1	0	0	1	13
Schlapkohl, Stacy	3-5	0-0	5-6	1-3-4	2	11	1	1	0	0	21
Nyenhuis, Lindsey	2-2	2-2	0-0	0-2-2	0	6	0	1	0	2	9
TEAM				1-1-2							
TOTALS	20-42	4-7	19-23	7-27-34	12	63	13	19	1	9	200
Kansas (1-1)											
Player	FG	3-PT	FT	REB	PF	TP	Α	то	BLK	s	MIN
Zinic, Marija	8-14	0-0	0-0	2-3-5	3	16	0	3	0	1	32
Morris, Sade	3-7	0-0	0-0	2-3-3	3	6	1	ა 1	0	1	21
,	3- <i>1</i> 2-12	0-2	0-0	0-2-2	ა 1	4	2	4	0		28
Kohn, Kelly	Z-1Z	0-3	0-0						-	0	28 28
Malatach Taylor	20	0.0	0.0	6 4 10	2						
McIntosh, Taylor	2-8	0-0	0-0	6-4-10	3	4	1	1	0	3	
Mosley, Shaquina	0-2	0-0	2-2	1-1-2	1	2	2	3	0	0	23
Mosley, Shaquina Jacobs, LeChelda	0-2 1-3	0-0 0-0	2-2 0-0	1-1-2 0-2-2	1	2	2	3	0	0	23 8
Mosley, Shaquina Jacobs, LeChelda Catic, Ivana	0-2 1-3 0-0	0-0 0-0 0-0	2-2 0-0 0-0	1-1-2 0-2-2 0-2-2	1 4 0	2 2 0	2 0 1	3 0 2	0 0	0 0 1	23 8 13
Mosley, Shaquina Jacobs, LeChelda Catic, Ivana McCray, Danielle	0-2 1-3 0-0 3-13	0-0 0-0 0-0 0-3	2-2 0-0 0-0 1-1	1-1-2 0-2-2 0-2-2 2-1-3	1 4 0 2	2 2 0 7	2 0 1 0	3 0 2 2	0 0 0 0	0 0 1 0	23 8 13 21
Mosley, Shaquina Jacobs, LeChelda Catic, Ivana McCray, Danielle Boyd, Jamie	0-2 1-3 0-0 3-13 1-2	0-0 0-0 0-0 0-0 0-3 0-0	2-2 0-0 0-0 1-1 1-2	1-1-2 0-2-2 0-2-2 2-1-3 3-0-3	1 4 0 2 1	2 2 0 7 3	2 0 1 0 0	3 0 2 2 1	0 0 0 0	0 0 1 0	23 8 13 21 13
Mosley, Shaquina Jacobs, LeChelda Catic, Ivana McCray, Danielle Boyd, Jamie Ballweg, Lindsay	0-2 1-3 0-0 3-13 1-2 1-5	0-0 0-0 0-0 0-3 0-0 1-5	2-2 0-0 0-0 1-1 1-2 0-0	1-1-2 0-2-2 0-2-2 2-1-3 3-0-3 0-0-0	1 4 0 2 1 0	2 2 0 7 3	2 0 1 0 0	3 0 2 2 1 0	0 0 0 0 0	0 0 1 0 1 0	23 8 13 21 13 7
Mosley, Shaquina Jacobs, LeChelda Catic, Ivana McCray, Danielle Boyd, Jamie Ballweg, Lindsay Weddington, Porscha	0-2 1-3 0-0 3-13 1-2 1-5	0-0 0-0 0-0 0-0 0-3 0-0	2-2 0-0 0-0 1-1 1-2	1-1-2 0-2-2 0-2-2 2-1-3 3-0-3 0-0-0 1-0-1	1 4 0 2 1	2 2 0 7 3	2 0 1 0 0	3 0 2 2 1	0 0 0 0	0 0 1 0	23 8 13 21 13
Mosley, Shaquina Jacobs, LeChelda Catic, Ivana McCray, Danielle Boyd, Jamie Ballweg, Lindsay Weddington, Porscha TEAM	0-2 1-3 0-0 3-13 1-2 1-5 a 1-1	0-0 0-0 0-0 0-3 0-0 1-5 0-0	2-2 0-0 0-0 1-1 1-2 0-0 0-0	1-1-2 0-2-2 0-2-2 2-1-3 3-0-3 0-0-0 1-0-1 1-1-2	1 4 0 2 1 0	2 2 0 7 3 3 2	2 0 1 0 0 0	3 0 2 2 1 0	0 0 0 0 0 0 0 0 0	0 0 1 0 1 0	23 8 13 21 13 7 6
Mosley, Shaquina Jacobs, LeChelda Catic, Ivana McCray, Danielle Boyd, Jamie Ballweg, Lindsay Weddington, Porscha TEAM TOTALS	0-2 1-3 0-0 3-13 1-2 1-5	0-0 0-0 0-0 0-3 0-0 1-5	2-2 0-0 0-0 1-1 1-2 0-0	1-1-2 0-2-2 0-2-2 2-1-3 3-0-3 0-0-0 1-0-1	1 4 0 2 1 0	2 2 0 7 3	2 0 1 0 0	3 0 2 2 1 0	0 0 0 0 0	0 0 1 0 1 0	23 8 13 21 13 7
Mosley, Shaquina Jacobs, LeChelda Catic, Ivana McCray, Danielle Boyd, Jamie Ballweg, Lindsay Weddington, Porscha TEAM	0-2 1-3 0-0 3-13 1-2 1-5 a 1-1	0-0 0-0 0-0 0-3 0-0 1-5 0-0	2-2 0-0 0-0 1-1 1-2 0-0 0-0	1-1-2 0-2-2 0-2-2 2-1-3 3-0-3 0-0-0 1-0-1 1-1-2 18-17-35	1 4 0 2 1 0	2 2 0 7 3 3 2	2 0 1 0 0 0	3 0 2 2 1 0	0 0 0 0 0 0 0 0 0	0 0 1 0 1 0	23 8 13 21 13 7 6

Game 3 **Iowa 88, Indiana State 83** Nov. 15, 2006, Carver-Hawkeye Arena

IOWA CITY - - Iowa outscored Indiana State 11-2 in the final 3:30 to escape with a thrilling 88-83 victory over the Sycamores in its home opener. The Hawkeyes improved to 7-0 in home openers under Coach Lisa Bluder.

Like its first two games, lowa needed clutch free throw shooting down the stretch to come away with a win. The Hawkeyes converted nine of their last 10 foul shots en route to victory.

lowa, who attempted 44 free throws in its first two contests, attempted 43 against Indiana State - making 33-43 (.767).

Stacy Schlapkohl netted career-high 24 points and also corralled five rebounds to lead the Hawkeyes. Wendy Ausdemore tallied a season-best 19 points and dished out a career-high five assists.

Jenee Graham had a big contribution defensively, pulling down a career-high 14 rebounds. She posted double-digit rebounds in Iowa's first three games.

lowa did a good job of handling Indiana State's full-court pressure, recording only nine turnovers in the contest.

The Sycamores had five players score double figures. Laura Rudolphi posted team highs in points (17) and rebounds (8), while Rachel Maenpaa added 14 points for Indiana State.

With Iowa trailing 81-77 with just over three minutes remaining, Skouby scored six straight points to give the Hawkeyes an 83-81 advantage with 2:30 left. Iowa did not trail again in the contest. The close game included six ties and 12 lead changes.

Megan Skouby netted 11 of her 17 points from the foul line, while Kristi Smith added 11 and four assists for the Hawkeyes.

The 171 combined points was the highest scoring game in Carver-Hawkeye Arena since a 94-83 loss to Minnesota in 2001.

Player	FG	3-PT	FT	REB	PF	TP	Α	TO	BLK	S	MIN
Maenpaa, Rachel	6-10	0-0	2-2	1-0-1	4	14	0	2	1	0	21
Rudolphi, Laura	8-13	0-0	1-3	2-6-8	5	17	0	0	2	1	22
Phillips, Angela	4-10	2-4	3-3	0-4-4	3	13	5	4	0	1	35
Bankhead, Annie	0-6	0-2	2-2	0-1-1	5	2	2	1	0	1	24
Phillips, Leah	3-6	2-4	5-6	0-1-1	2	13	3	1	0	0	34
Luna, Kelsey	3-7	3-6	1-3	2-1-3	5	10	2	1	0	2	21
Olsthoorn, Maria	3-4	1-2	1-3	1-2-3	4	8	0	3	0	0	12
Paul, Sarah	0-0	0-0	0-0	0-1-1	0	0	0	0	0	0	7
Schilli, Kara	2-3	0-0	2-4	2-4-6	1	6	0	1	0	1	19
Rivest, Laurence	0-1	0-0	0-0	0-3-3	3	0	0	1	0	0	5
TEAM				2-2-4							
TOTALS	29-60	8-18	17-26	10-25-35	32	83	12	14	3	6	200
Iowa (3-0)											
	FG	3-PT	FT	REB	PF	TP	Α	TO	BLK	s	MIN
Player Graham, Jenee	FG 3-4	3-PT 0-0	FT 2-2	REB 6-8-14	PF 1	TP 8	A 2	TO 4	BLK 0	S	MIN 34
Player											
Player Graham, Jenee	3-4	0-0	2-2	6-8-14	1	8	2	4	0	1	34
Player Graham, Jenee Ausdemore, Wendy	3-4 7-17	0-0 2-8	2-2 3-3	6-8-14 2-6-8	1 1	8 19	2 5	4	0 1	1	34 38
Player Graham, Jenee Ausdemore, Wendy Schlapkohl, Stacy	3-4 7-17 9-15	0-0 2-8 0-0	2-2 3-3 6-10	6-8-14 2-6-8 2-3-5	1 1 2	8 19 24	2 5 2	4 0 2	0 1 0	1 0 1	34 38 27
Player Graham, Jenee Ausdemore, Wendy Schlapkohl, Stacy Skouby, Megan	3-4 7-17 9-15 3-7	0-0 2-8 0-0 0-0	2-2 3-3 6-10 11-13	6-8-14 2-6-8 2-3-5 1-2-3	1 1 2 4	8 19 24 17	2 5 2 1	4 0 2 0	0 1 0 1	1 0 1 0	34 38 27 23
Player Graham, Jenee Ausdemore, Wendy Schlapkohl, Stacy Skouby, Megan Smith, Kristi	3-4 7-17 9-15 3-7 2-5	0-0 2-8 0-0 0-0 0-2	2-2 3-3 6-10 11-13 7-8	6-8-14 2-6-8 2-3-5 1-2-3 0-1-1	1 1 2 4 4	8 19 24 17 11	2 5 2 1 4	4 0 2 0 1	0 1 0 1 0	1 0 1 0	34 38 27 23 27
Player Graham, Jenee Ausdemore, Wendy Schlapkohl, Stacy Skouby, Megan Smith, Kristi Emmert, Abby	3-4 7-17 9-15 3-7 2-5 1-2	0-0 2-8 0-0 0-0 0-2 1-2	2-2 3-3 6-10 11-13 7-8 4-7	6-8-14 2-6-8 2-3-5 1-2-3 0-1-1 0-1-1	1 1 2 4 4 3	8 19 24 17 11 7	2 5 2 1 4 1	4 0 2 0 1	0 1 0 1 0	1 0 1 0 1 0	34 38 27 23 27 20
Player Graham, Jenee Ausdemore, Wendy Schlapkohl, Stacy Skouby, Megan Smith, Kristi Emmert, Abby VanderPol, Nicole	3-4 7-17 9-15 3-7 2-5 1-2 1-4	0-0 2-8 0-0 0-0 0-2 1-2 0-0	2-2 3-3 6-10 11-13 7-8 4-7 0-0	6-8-14 2-6-8 2-3-5 1-2-3 0-1-1 1-2-3	1 1 2 4 4 3 4	8 19 24 17 11 7	2 5 2 1 4 1	4 0 2 0 1 1	0 1 0 1 0 0	1 0 1 0 1 0	34 38 27 23 27 20 13
Player Graham, Jenee Ausdemore, Wendy Schlapkohl, Stacy Skouby, Megan Smith, Kristi Emmert, Abby VanderPol, Nicole Nyenhuis, Lindsey	3-4 7-17 9-15 3-7 2-5 1-2 1-4	0-0 2-8 0-0 0-0 0-2 1-2 0-0	2-2 3-3 6-10 11-13 7-8 4-7 0-0	6-8-14 2-6-8 2-3-5 1-2-3 0-1-1 0-1-1 1-2-3 2-1-3	1 1 2 4 4 3 4	8 19 24 17 11 7	2 5 2 1 4 1	4 0 2 0 1 1	0 1 0 1 0 0	1 0 1 0 1 0	34 38 27 23 27 20 13
Player Graham, Jenee Ausdemore, Wendy Schlapkohl, Stacy Skouby, Megan Smith, Kristi Emmert, Abby VanderPol, Nicole Nyenhuis, Lindsey TEAM	3-4 7-17 9-15 3-7 2-5 1-2 1-4 0-5	0-0 2-8 0-0 0-0 0-2 1-2 0-0 0-4 3-16	2-2 3-3 6-10 11-13 7-8 4-7 0-0 0-0	6-8-14 2-6-8 2-3-5 1-2-3 0-1-1 0-1-1 1-2-3 2-1-3 0-3-3 14-27-41	1 1 2 4 4 3 4 1	8 19 24 17 11 7 2	2 5 2 1 4 1 1	4 0 2 0 1 1 1 0	0 1 0 1 0 0 0	1 0 1 0 1 0 1 0	34 38 27 23 27 20 13 18

SCORE BY PERIODS 2nd TOTAL Indiana State 39 44 83 46 88

Indiana State (0-1)

Game 4 Iowa 93, Quinnipiac 77 Nov. 17, 2006, Carver-Hawkeye Arena

IOWA CITY - - Four Hawkeyes scored in double figures en route to a 93-77 victory over Quinnipiac in the first round of the 21st annual KCRG-TV9 Hawkeve Challenge in Carver-Hawkeye Arena. The 93 points is lowa's highest output since scoring 93 vs. Saint Louis in March 2003.

The Hawkeyes shot a blistering 55.6 percent (35-63) from the field, bolstered by 69.2 percent (9-13) from behind the 3-point arc. Iowa had a better shooting percentage from 3-point range (.692, 9-13) than the free throw line (.667, 14-21). The Hawkeyes shot a season-best 60.6 percent (20-33) from the floor in the second half.

lowa was led by Wendy Ausdemore, who tied a career high with 23 points on an efficient 8-12 shooting from the field and 2-2 from the foul line, including a career-high 5-7 from 3-point range. The five triples match the Carver-Hawkeye Arena record by an lowa player.

Megan Skouby tallied 22 points, while front court mate Stacy Schlapkohl added 16 points. Lindsey Nyenhuis netted a career-high 12 points on 4-5 shooting from 3-point range.

lowa did an excellent job of distributing the basketball. The Hawkeyes assisted on 29 of their 35 field goals. Iowa had four players dish out five assists or more. Posting career highs in assists were Jenee Graham (7), Nyenhuis (3) and Nicole VanderPol (2). Ausdemore tied a career high with five dimes.

With Iowa trailing 18-14 in the first half last night, Wendy Ausdemore delivered her own 10-0 run with two 3-pointers, a base-line jumper and a pair of free throws. lowa concluded the half on a 15-6 run to claim a 44-41 halftime advantage.

Graham snagged a game-high 10 rebounds in only 23 minutes of action after being whistled for two quick fouls in the first minute of the contest. Graham has posted double-digit rebounds in lowa's first four games.

lowa out-scored the Bobcats 19-4 in fast break points and out-rebounded Quinnipiac 39-22 in victory.

Quinnipiac (1-1)											
Player	FG	3-PT	FT	REB	PF	TP	Α	TO	BLK	S	MIN
Lee, Monique	9-17	0-2	7-7	2-5-7	1	25	1	4	2	0	35
Pervan, Hannalee	2-5	0-0	0-0	2-2-4	4	4	2	1	2	2	16
Kerner, Erin	7-18	3-8	2-3	1-5-6	3	19	1	5	0	1	30
Rooney, Brianna	1-4	1-4	4-4	0-0-0	4	7	0	1	0	2	22
Pennewell, Mandy	4-7	1-3	0-0	2-0-2	2	9	1	1	0	2	31
Duperron, Nicole	1-3	0-0	0-0	1-3-4	2	2	1	0	0	0	15
Barnum, Megan	2-7	2-7	0-0	0-3-3	2	6	4	3	0	0	25
Lazos, Krystal	1-1	0-0	0-0	1-0-1	0	2	0	0	0	0	7
Kaminski, Courtney	0-0	0-0	0-0	0-1-1	0	0	0	0	1	1	7
McGowan, Sarah	1-2	0-0	1-2	0-1-1	0	3	1	2	0	0	6
Steele, Charmaine	0-1	0-0	0-0	1-0-1	0	0	1	0	0	0	6
TEAM				1-1-2							
TOTALS	28-65	7-24	14-16	11-21-32	18	77	12	17	5	8	200
Iowa (4-0)											
Iowa (4-0) Player	FG	3-PT	FT	REB	PF	TP	Α	то	BLK	s	MIN
	FG 1-2	3-PT 0-0	FT 2-4	REB 4-6-10	PF 3	TP 4	A 7	TO	BLK 0	S	MIN 23
Player	1-2										
Player Graham, Jenee	1-2	0-0	2-4	4-6-10	3	4	7	1	0	0	23
Player Graham, Jenee Ausdemore, Wendy	1-2 8-12	0-0 5-7	2-4 2-2	4-6-10 3-2-5	3	4 23	7 5	1 2	0	0	23
Player Graham, Jenee Ausdemore, Wendy Schlapkohl, Stacy	1-2 8-12 8-15	0-0 5-7 0-0	2-4 2-2 0-0	4-6-10 3-2-5 0-2-2	3 3 0	4 23 16	7 5 1	1 2 7	0 0	0 1 2	23 30 28
Player Graham, Jenee Ausdemore, Wendy Schlapkohl, Stacy Skouby, Megan	1-2 8-12 8-15 8-14	0-0 5-7 0-0 0-0	2-4 2-2 0-0 6-10	4-6-10 3-2-5 0-2-2 0-5-5	3 3 0 0	4 23 16 22	7 5 1 0 5 6	1 2 7 0	0 0 0 1	0 1 2 1	23 30 28 29
Player Graham, Jenee Ausdemore, Wendy Schlapkohl, Stacy Skouby, Megan Smith, Kristi	1-2 8-12 8-15 8-14 2-4	0-0 5-7 0-0 0-0 0-0	2-4 2-2 0-0 6-10 0-1	4-6-10 3-2-5 0-2-2 0-5-5 0-1-1	3 3 0 0 5 1	4 23 16 22 4	7 5 1 0 5 6 2	1 2 7 0 5 3	0 0 0 1	0 1 2 1 3	23 30 28 29 20
Player Graham, Jenee Ausdemore, Wendy Schlapkohl, Stacy Skouby, Megan Smith, Kristi Emmert, Abby	1-2 8-12 8-15 8-14 2-4 2-6	0-0 5-7 0-0 0-0 0-0 0-1	2-4 2-2 0-0 6-10 0-1 4-4	4-6-10 3-2-5 0-2-2 0-5-5 0-1-1 1-1-2 1-5-6 1-3-4	3 3 0 0 5 1	4 23 16 22 4 8	7 5 1 0 5 6	1 2 7 0 5 3	0 0 0 1 0	0 1 2 1 3 1	23 30 28 29 20 24
Player Graham, Jenee Ausdemore, Wendy Schlapkohl, Stacy Skouby, Megan Smith, Kristi Emmert, Abby VanderPol, Nicole	1-2 8-12 8-15 8-14 2-4 2-6 2-4	0-0 5-7 0-0 0-0 0-0 0-1 0-0	2-4 2-2 0-0 6-10 0-1 4-4 0-0	4-6-10 3-2-5 0-2-2 0-5-5 0-1-1 1-1-2 1-5-6	3 3 0 0 5 1	4 23 16 22 4 8 4	7 5 1 0 5 6 2	1 2 7 0 5 3	0 0 0 1 0 0	0 1 2 1 3 1 3	23 30 28 29 20 24
Player Graham, Jenee Ausdemore, Wendy Schlapkohl, Stacy Skouby, Megan Smith, Kristi Emmert, Abby VanderPol, Nicole Nyenhuis, Lindsey	1-2 8-12 8-15 8-14 2-4 2-6 2-4	0-0 5-7 0-0 0-0 0-0 0-1 0-0	2-4 2-2 0-0 6-10 0-1 4-4 0-0	4-6-10 3-2-5 0-2-2 0-5-5 0-1-1 1-1-2 1-5-6 1-3-4	3 3 0 0 5 1	4 23 16 22 4 8 4	7 5 1 0 5 6 2	1 2 7 0 5 3	0 0 0 1 0 0	0 1 2 1 3 1 3	23 30 28 29 20 24
Player Graham, Jenee Ausdemore, Wendy Schlapkohl, Stacy Skouby, Megan Smith, Kristi Emmert, Abby VanderPol, Nicole Nyenhuis, Lindsey TEAM	1-2 8-12 8-15 8-14 2-4 2-6 2-4 4-6 35-63	0-0 5-7 0-0 0-0 0-0 0-1 0-0 4-5	2-4 2-2 0-0 6-10 0-1 4-4 0-0 0-0	4-6-10 3-2-5 0-2-2 0-5-5 0-1-1 1-1-2 1-5-6 1-3-4 2-2-4 12-27-39	3 3 0 0 5 1 1 2	4 23 16 22 4 8 4	7 5 1 0 5 6 2 3	1 2 7 0 5 3 1	0 0 0 1 0 0 0	0 1 2 1 3 1 3	23 30 28 29 20 24 17 29

SCORE BY PERIODS TOTAL 1st 2nd Quinnipiac 41 36 77 44 49 lowa

Game 5 Iowa 72, Florida International 62 Nov. 15, 2006, Carver-Hawkeye Arena

IOWA CITY - - Iowa captured the 21st annual KCRG-TV9 Hawkeye Challenge with a come-from-behind 72-62 victory over Florida International in Carver-Hawkeye Arena. The win marked the 17th time the Hawkeyes won the tournament.

Megan Skouby and Wendy Ausdemore were honored on the all-tournament team, with Skouby being named Most Valuable Player.

Kristi Smith and Skouby each scored 21 points to help lead the Hawkeyes to the championship. Smith was a perfect 7-7 from the foul line and only missed three of her field goal attempts (7-10). In addition to netting 21 points, Smith dished out a game and career-high nine assists.

lowa trailed by as many as nine in the first half, but Smith rallied her teammates by scoring the Hawkeyes' last nine points of the first half to even the score at 29-29 at the half.

The Hawkeyes carried that momentum into the second half, as they made 60.7 percent (17-28) of their field goals to pull away from the Golden Panthers. Sparking the Hawkeyes in the second stanza was Lindsey Nyenhuis. The sharp-shooter drained all three of her 3-point attempts, including banking in her first from the wing, to give lowa the lead with 10 minutes remaining. Iowa would not trail the rest of the contest.

Florida International was led by LaQuetta Ferguson and Lasma Jekabsone. both of whom were named to the all-tournament team. Ferguson scored a game-high 24 points, while Jekabsone recorded a double-double (17 points, 14 rebounds).

lowa was able to score inside and outside in the second half. The Hawkeyes' offense generated a lot of high percentage shoots. Iowa out-scored Florida International 22-12 in the paint in the second half.

Ausdemore added 10 points and a team-high eight rebounds and three blocks in the winning effort.

Florida International (2-1) FG FT REB TO BLK S Player Bernsone, Liene 3-5 1-5-6 11 3 24 5-6 Jekabsone, Lasma 6-16 0-0 5-8 7-7-14 Ciglar, Iva 0-10 1-2 3 20 Bosili, Monika 0-1-1 11-20 2 24 2 5 40 Ferguson, LaQuetta 1-3 1-3 0-0-0 0 0 0 5 Zeigler, Antonia 0-1 0-1 0-0 Carey, Elisa 0-0 0-0 0-0 0-0-0 0 0 0 0 0 0 Adley, Marquita 2-3 0-0 0-0 0-2-2 3 5 0 2 0 13 Neal, Asha 0-0 0-0 1-0-1 3 0 0 0-5 0 16 Bedalov, Gordana 1-2 0-0 0-0 1-3-4 2 2 0 0 0 0 7 TFAM 4-4-8 4 TOTALS 24-64 1-9 13-21 14-24-38 20 62 13 15 9 200 lowa (5-0) FG 3-PT FT REB TO BLK S MIN Plaver TP Α Graham, Jenee 0-0 1-4-5 2 27 1-2 0-0 3 0 10 33 Ausdemore, Wendy 3-11 0-2 4-6 2-6-8 4 4 3 0 0 27 Schlapkohl, Stacy 3-8 0-0 1-2 1-5-6 0 Skouby, Megan 9-17 0-0 3-4 2-0-2 3 21 34 Smith, Kristi 7-10 0-0 7-7 0-2-2 21 39 Emmert, Abby 0-2 0-0 0-0 0-1-1 0 0 3 0 15 VanderPol, Nicole 1-3 0-0 0-1 1-5-6 10 Nyenhuis, Lindsey 3-3 3-3 0-0 0-3-3 0 0 15 TEAM 1-5-6 72 17 5 **TOTALS** 27-56 3-5 15-20 8-31-39 16 18 200 Attendance: 2,417

Officials: Tina Napier, Ron Dressander, Mark Zentz SCORE BY PERIODS TOTAL 2nd 29 Florida International 33 62

29 43 72

Game 6 Louisiana Tech 77, Iowa 59 Nov. 21, 2006, Carver-Hawkeye Arena

IOWA CITY - - lowa lost its first game of the year, dropping a 77-59 decision to Louisiana Tech in front of 5.035 fans in Carver-Hawkeye Arena. The win was the Lady Techsters' 900th victory.

Louisiana Tech led start-to-finish. The Lady Techsters used a 23-6 run and raced out to a 20-point first half advantage. Louisiana Tech, who entered the game shooting only 31.6 percent from 3-point range, shot 66.7 percent (6-9) from behind the arc in the first half.

lowa trimmed the deficit to 12 a couple times in the second half, but would get no closer.

Louisiana Tech held lowa to season lows in points (59), field goals made (21), steals (2), offensive rebounds (13) and free throws made (14). The Hawkeyes did pull down a season-best 42 rebounds.

The Lady Techsters had two players record double-doubles: Shan Moore (24) points, 10 rebounds) and JoKierra Sneed (12 points, 10 rebounds).

The Hawkeyes were led by Megan Skouby, who tallied 16 points, nine rebounds and four blocks. Stacy Schlapkohl contributed 11 points and seven rebounds, while Kristi Smith added 10 points.

The Lady Techsters attempted 11 more field goals than the Hawkeyes. Iowa yielded 17 offensive rebounds, which turned into 18 points for Louisiana Tech. The Lady Techsters also forced 19 Hawkeye miscues and out-scored Iowa 20-1 in points off turnovers.

lowa's Jenee Graham scored seven points, pulled down a game and careerhigh 14 rebounds and dished out four assists in defeat.

Louisiana Tech (1-2)										
Player	FG	3-PT	FT	REB	PF	TP	Α	TO	BLK	S	MIN
Metoyer, Amber	2-8	1-3	2-4	2-3-5	4	7	0	2	0	1	29
Moore, Ty	7-10	0-0	0-1	4-6-10	3	14	0	2	2	1	28
Kursh, Tamika	1-4	0-0	0-0	2-2-4	4	2	0	0	1	1	12
Moore, Shan	9-18	4-8	2-2	1-2-3	1	24	2	2	0	2	30
Mangum, Eboni	3-12	0-0	1-4	1-3-4	2	7	9	2	0	2	31
Levingston, Nastassj	1-2	1-1	0-1	0-1-1	0	3	1	1	0	0	8
Pringle, Tiawana	2-2	1-1	0-0	0-0-0	0	5	1	1	0	1	8
Sneed, JoKierra	2-6	0-0	8-9	5-5-10	4	12	0	1	1	1	26
Nixon, Sierra	0-4	0-0	1-2	0-0-0	1	1	2	0	2	0	15
Dowdell, Shanavia	1-3	0-0	0-0	0-2-2	1	2	1	0	0	0	12
Lawson, Tia	0-0	0-0	0-0	0-0-0	0	0	0	0	0	0	1
TEAM				2-4-6							
TOTALS	28-69	7-13	14-23	17-28-45	20	77	16	11	6	9	200
1 (5.4)											
lowa (5-1)									D. 17		
Player	FG	3-PT	FT	REB	PF	TP	Α	то	BLK	s	MIN
Player Graham, Jenee	3-7	0-0	1-2	3-11-14	1	7	4	5	0	0	39
Player Graham, Jenee Ausdemore, Wendy	3-7 2-8	0-0 0-4	1-2 3-4	3-11-14 1-4-5	1 2	7	4	5 4	0	0	39 36
Player Graham, Jenee Ausdemore, Wendy Schlapkohl, Stacy	3-7 2-8 4-9	0-0 0-4 0-0	1-2 3-4 3-5	3-11-14 1-4-5 1-6-7	1 2 3	7 7 11	4 2 1	5 4 3	0 0 0	0 0	39 36 27
Player Graham, Jenee Ausdemore, Wendy Schlapkohl, Stacy Skouby, Megan	3-7 2-8 4-9 7-13	0-0 0-4 0-0 0-0	1-2 3-4 3-5 2-2	3-11-14 1-4-5 1-6-7 3-6-9	1 2 3 5	7 7 11 16	4 2 1	5 4 3 3	0 0 0 4	0 0 0	39 36 27 28
Player Graham, Jenee Ausdemore, Wendy Schlapkohl, Stacy Skouby, Megan Smith, Kristi	3-7 2-8 4-9 7-13 2-8	0-0 0-4 0-0 0-0 1-2	1-2 3-4 3-5 2-2 5-6	3-11-14 1-4-5 1-6-7 3-6-9 1-0-1	1 2 3 5 5	7 7 11 16 10	4 2 1 1 2	5 4 3 3	0 0 0 4 0	0 0 0 0 1	39 36 27 28 25
Player Graham, Jenee Ausdemore, Wendy Schlapkohl, Stacy Skouby, Megan Smith, Kristi Emmert, Abby	3-7 2-8 4-9 7-13 2-8 0-5	0-0 0-4 0-0 0-0 1-2 0-1	1-2 3-4 3-5 2-2 5-6 0-0	3-11-14 1-4-5 1-6-7 3-6-9 1-0-1 0-0-0	1 2 3 5 5	7 7 11 16 10 0	4 2 1 1 2	5 4 3 3 1 2	0 0 0 4 0	0 0 0 0 1	39 36 27 28 25 22
Player Graham, Jenee Ausdemore, Wendy Schlapkohl, Stacy Skouby, Megan Smith, Kristi	3-7 2-8 4-9 7-13 2-8 0-5 1-1	0-0 0-4 0-0 0-0 1-2	1-2 3-4 3-5 2-2 5-6	3-11-14 1-4-5 1-6-7 3-6-9 1-0-1 0-0-0 0-0-0	1 2 3 5 5 4 0	7 7 11 16 10 0 2	4 2 1 1 2 1 1	5 4 3 3 1 2	0 0 0 4 0	0 0 0 0 1	39 36 27 28 25 22 3
Player Graham, Jenee Ausdemore, Wendy Schlapkohl, Stacy Skouby, Megan Smith, Kristi Emmert, Abby VanderPol, Nicole Nyenhuis, Lindsey	3-7 2-8 4-9 7-13 2-8 0-5	0-0 0-4 0-0 0-0 1-2 0-1	1-2 3-4 3-5 2-2 5-6 0-0	3-11-14 1-4-5 1-6-7 3-6-9 1-0-1 0-0-0 0-0-0	1 2 3 5 5	7 7 11 16 10 0	4 2 1 1 2	5 4 3 3 1 2	0 0 0 4 0	0 0 0 0 1	39 36 27 28 25 22
Player Graham, Jenee Ausdemore, Wendy Schlapkohl, Stacy Skouby, Megan Smith, Kristi Emmert, Abby VanderPol, Nicole Nyenhuis, Lindsey TEAM	3-7 2-8 4-9 7-13 2-8 0-5 1-1 2-7	0-0 0-4 0-0 0-0 1-2 0-1 0-0 2-7	1-2 3-4 3-5 2-2 5-6 0-0 0-0	3-11-14 1-4-5 1-6-7 3-6-9 1-0-1 0-0-0 0-0-0 0-0-0 4-2-6	1 2 3 5 5 4 0	7 7 11 16 10 0 2 6	4 2 1 1 2 1 1 2	5 4 3 3 1 2 1 0	0 0 0 4 0 0 0	0 0 0 0 1 0 0	39 36 27 28 25 22 3 20
Player Graham, Jenee Ausdemore, Wendy Schlapkohl, Stacy Skouby, Megan Smith, Kristi Emmert, Abby VanderPol, Nicole Nyenhuis, Lindsey	3-7 2-8 4-9 7-13 2-8 0-5 1-1	0-0 0-4 0-0 0-0 1-2 0-1 0-0	1-2 3-4 3-5 2-2 5-6 0-0 0-0	3-11-14 1-4-5 1-6-7 3-6-9 1-0-1 0-0-0 0-0-0	1 2 3 5 5 4 0	7 7 11 16 10 0 2	4 2 1 1 2 1 1	5 4 3 3 1 2	0 0 0 0 4 0 0	0 0 0 0 1 0	39 36 27 28 25 22 3
Player Graham, Jenee Ausdemore, Wendy Schlapkohl, Stacy Skouby, Megan Smith, Kristi Emmert, Abby VanderPol, Nicole Nyenhuis, Lindsey TEAM	3-7 2-8 4-9 7-13 2-8 0-5 1-1 2-7	0-0 0-4 0-0 0-0 1-2 0-1 0-0 2-7	1-2 3-4 3-5 2-2 5-6 0-0 0-0	3-11-14 1-4-5 1-6-7 3-6-9 1-0-1 0-0-0 0-0-0 0-0-0 4-2-6	1 2 3 5 5 4 0	7 7 11 16 10 0 2 6	4 2 1 1 2 1 1 2	5 4 3 3 1 2 1 0	0 0 0 4 0 0 0	0 0 0 0 1 0 0	39 36 27 28 25 22 3 20
Player Graham, Jenee Ausdemore, Wendy Schlapkohl, Stacy Skouby, Megan Smith, Kristi Emmert, Abby VanderPol, Nicole Nyenhuis, Lindsey TEAM TOTALS	3-7 2-8 4-9 7-13 2-8 0-5 1-1 2-7 21-58	0-0 0-4 0-0 0-0 1-2 0-1 0-0 2-7	1-2 3-4 3-5 2-2 5-6 0-0 0-0 0-0	3-11-14 1-4-5 1-6-7 3-6-9 1-0-1 0-0-0 0-0-0 0-0-0 4-2-6 13-29-42	1 2 3 5 5 4 0	7 7 11 16 10 0 2 6	4 2 1 1 2 1 1 2	5 4 3 3 1 2 1 0	0 0 0 4 0 0 0	0 0 0 0 1 0 0	39 36 27 28 25 22 3 20

SCORE BY PERIODS 1st 2nd TOTAL Louisiana Tech 44 33 77

Game 7 Iowa 75, Creighton 69 Nov. 26, 2006, Omaha Civic Auditorium

OMAHA, NE - - For the first time this year, lowa had five players score double figures en route to a 75-69 victory over Creighton at the Omaha Civic Auditorium. The win was lowa's fourth-straight over the Bluejays.

Creighton led by as many as six points in the first half, but lowa was able to climb back into the game thanks to excellent free throw shooting. The Hawkeyes made their first 22 free throw attempts and finished the game 23-25 (.920) from the charity stripe.

lowa led by one (33-32) at the half and opened the second stanza on a 15-6 run to build its biggest lead 48-37 with 13:30 left in the contest. The Hawkeyes maintained their cushion by attacking Creighton's full court press and creating and sinking high percentage baskets in the second half. Iowa shot 53.8 percent from the field in the second half and finished the game shooting 49.0 percent.

Sparking the Hawkeyes were guards Kristi Smith and Abby Emmert. Smith scored nine of her game-high 15 points at the foul line. Emmert tallied all of her career-high 10 points in the second half.

The Bluejays' Michelle Kaus was 4-8 from the behind the 3-point arc in the first half, but did not attempt another triple the rest of the game. In fact, lowa's perimeter defense intensified and held Creighton to 0-9 shooting from behind the arc in the second half.

Wendy Ausdemore and Stacy Schlapkohl each contributed 12 points, while Jenee Graham added 10 points and a game-high nine rebounds for the Hawkeyes.

Creighton also had five players score double figures, led by Kaus' 14 and Ally Thrall's 12. The Bluejays forced 21 lowa turnovers and collected 10 steals in

lowa also shot a high percentage from 3-point range, making four of its seven attempts (.571).

Iowa (6-1) 3-PT Player REB **A** 4 TO BLK s MIN Graham, Jenee 4-8 0-0 2-2 3-6-9 0 10 3 0 32 Ausdemore, Wendy 5-11 2-4 0-0 1-2-3 4 12 3 2 2 37 Schlapkohl, Stacy 5-6 0-0 2-2 0-1-1 4 12 2 3 0 0 18 Skouby, Megan 2-3 0-0 4-4 0-7-7 4 8 2 0 0 33 Smith, Kristi 2-5 2-2 9-10 0-4-4 2 15 2 5 0 0 34 24 Emmert, Abby 4-9 0-0 2-3 1-3-4 0 10 Λ VanderPol, Nicole 13 1-4 0-0 4-4 0-1-1 4 6 0 2 0 0 Nyenhuis, Lindsey 1-3 0-1 0-0 1-3-4 1 2 0 2 0 0 9 **TFAM** 0 - 3 - 3TOTALS 24-49 4-7 23-25 19 75 13 2 3 200 6-30-36 21 Creighton (0-5) 3-PT FT REB PF TP TO BLK S MIN Player FG Α Neuvirth, Megan 0-0 3-4 2-1-3 4 26 4-7 11 0 4 4-10 0-0 3-4 0 2 Cain, Sara 0-3-3 11 0 25 3 24 Voss, Kristina 4-5 0-0 3-6 3-4-7 11 5 17 Herring, Chevelle 0-6 0-3 0-0 0-1-1 0 Thrall, Ally 5-11 0-3 2-2 0-1-1 3 12 38 14 Schuett, Sam 1-4 0-2 2-2 1-3-4 Crites, Kelsey 0-21-4-5 19 4-8 0-0 1-2-3 0 28 Kaus, Michelle 5-9 Bronson, Tyrai 0-2 0-2 0-0 1-0-1 0 0 0 8 Frank, Katie 0-0 0-0 0-0 0-0-0 0 0 0 1 0 0 1 TEAM 2-2-4 TOTALS 26-63 4-20 13-18 11-21-32 23 69 12 13 3 10 200 Attendance: 1,678 Officials: Greg Small, Doug Knight, Rich Choponis

SCORE BY PERIODS 1st 2nd TOTAL 33 42 75 32 37 69 Creighton

Game 8 **Iowa State 80, Iowa 74** Nov. 30, 2006, Carver-Hawkeye Arena

IOWA CITY - - Iowa State recorded an 80-74 win at Iowa Thursday night in front of a season-high 5,865 fans to trim the Hawkeyes' lead in the Hy-Vee Cy-Hawk Series to 5-4 after four events. The Cyclone victory marked the first time the visiting team has won in six games.

The Hawkeyes raced out to an 11-0 lead in the first 4:30 of the game. Iowa State chipped its way back into the game and trailed by only three at the half (38-35).

The second half was a see-saw affair that saw five ties and seven lead changes. Ultimately, is was Iowa State's hot shooting down the stretch that doomed the Hawkeyes. The Cyclones made nine of last 10 shots from the field in the last 8:30 minutes of the game to pull away. Iowa State shot 57.1 percent (16-28) from the field in the second half.

Iowa State was led by senior Lyndsey Medders, who posted game highs in points (21) and assists (8).

The Hawkeyes had five players score figures, paced by junior Abby Emmert. Emmert was 4-6 from the field and a perfect 6-6 from the foul line, netting a career-high 17 points. Junior Stacy Schlapkohl and sophomore Kristi Smith each contributed 15 points, while Megan Skouby tallied 12 and Jenee Graham 10. Graham also grabbed a game-high 10 rebounds in collecting her first career double-double.

The Cyclones hurt the Hawkeyes in transition, out-scoring lowa 14-2 in fast break points.

The game also marked the first time Krista VandeVenter (shoulder) and Zoraa Quoie (knee) saw game action after missing the first seven games to injury. VandeVenter played 14 minutes, while Quoie saw the court for a minute.

Iowa State (4-1)											
Player	FG	3-PT	FT	REB	PF	TP	Α	TO	BLK	S	MIN
Wieben, Nicky	1-3	0-0	1-2	2-4-6	4	3	0	1	5	0	21
Ronhovde, Megan	6-13	5-9	2-2	3-4-7	4	19	1	3	0	1	28
Ross, Toccara	5-10	0-0	5-6	1-3-4	2	15	1	3	0	1	24
Medders, Lyndsey	8-15	1-3	4-6	0-3-3	1	21	8	5	0	0	33
Ezell, Heather	4-7	2-4	0-0	1-3-4	1	10	4	0	0	3	32
Pierson, Rachel	2-3	0-0	0-0	1-6-7	3	4	0	1	1	0	24
Lacey, Alison	1-4	1-4	0-0	0-2-2	0	3	0	0	0	0	17
Florzak, Anna	1-2	1-2	0-0	0-2-2	0	3	0	0	0	0	7
Mosman, Shellie	0-0	0-0	0-0	0-0-0	0	0	0	0	0	0	4
Nisleit, Amanda	1-3	0-2	0-0	0-1-1	0	2	2	0	0	0	10
TEAM				1-0-1							
TOTALS	29-60	10-24	12-16	9-28-37	15	80	16	13	6	5	200
lowa (6-2)	EC	2 DT	СТ	DED	DE	TD		то	DIV		MIN
Player	FG	3-PT	FT	REB	PF	TP	A	ТО	BLK	S	MIN
Player Graham, Jenee	5-5	0-0	0-0	2-8-10	2	10	5	0	1	1	36
Player Graham, Jenee Ausdemore, Wendy	5-5 1-8	0-0 1-4	0-0 2-2	2-8-10 1-2-3	2	10 5	5 4	0	1	1	36 27
Player Graham, Jenee Ausdemore, Wendy Schlapkohl, Stacy	5-5 1-8 6-12	0-0 1-4 0-0	0-0 2-2 3-5	2-8-10 1-2-3 2-0-2	2 2 3	10 5 15	5 4 2	0 1 3	1 0 0	1 0 0	36 27 35
Player Graham, Jenee Ausdemore, Wendy Schlapkohl, Stacy Skouby, Megan	5-5 1-8 6-12 5-14	0-0 1-4 0-0 0-0	0-0 2-2 3-5 2-4	2-8-10 1-2-3 2-0-2 1-6-7	2 2 3 3	10 5 15 12	5 4 2 2	0 1 3 2	1 0 0 2	1 0 0 0	36 27 35 26
Player Graham, Jenee Ausdemore, Wendy Schlapkohl, Stacy Skouby, Megan Smith, Kristi	5-5 1-8 6-12 5-14 6-11	0-0 1-4 0-0 0-0 3-5	0-0 2-2 3-5 2-4 0-0	2-8-10 1-2-3 2-0-2 1-6-7 0-1-1	2 2 3 3 4	10 5 15 12 15	5 4 2 2 1	0 1 3 2 3	1 0 0 2 0	1 0 0 0 2	36 27 35 26 29
Player Graham, Jenee Ausdemore, Wendy Schlapkohl, Stacy Skouby, Megan Smith, Kristi Quoie, Zoraa	5-5 1-8 6-12 5-14 6-11 0-0	0-0 1-4 0-0 0-0 3-5 0-0	0-0 2-2 3-5 2-4 0-0 0-0	2-8-10 1-2-3 2-0-2 1-6-7 0-1-1 0-0-0	2 2 3 3 4 0	10 5 15 12 15 0	5 4 2 2 1 0	0 1 3 2 3 0	1 0 0 2 0	1 0 0 0 2 0	36 27 35 26 29
Player Graham, Jenee Ausdemore, Wendy Schlapkoll, Stacy Skouby, Megan Smith, Kristi Quoie, Zoraa Emmert, Abby	5-5 1-8 6-12 5-14 6-11 0-0 4-6	0-0 1-4 0-0 0-0 3-5 0-0 3-4	0-0 2-2 3-5 2-4 0-0 0-0 6-6	2-8-10 1-2-3 2-0-2 1-6-7 0-1-1 0-0-0 1-0-1	2 2 3 3 4 0	10 5 15 12 15 0	5 4 2 2 1 0	0 1 3 2 3 0	1 0 0 2 0 0	1 0 0 0 2 0 0	36 27 35 26 29 1
Player Graham, Jenee Ausdemore, Wendy Schlapkohl, Stacy Skouby, Megan Smith, Kristi Quoie, Zoraa Emmert, Abby Nyenhuis, Lindsey	5-5 1-8 6-12 5-14 6-11 0-0 4-6 0-5	0-0 1-4 0-0 0-0 3-5 0-0 3-4 0-5	0-0 2-2 3-5 2-4 0-0 0-0 6-6 0-0	2-8-10 1-2-3 2-0-2 1-6-7 0-1-1 0-0-0 1-0-1 1-2-3	2 2 3 3 4 0 0	10 5 15 12 15 0 17	5 4 2 2 1 0 1 2	0 1 3 2 3 0 1	1 0 0 2 0 0 0	1 0 0 0 2 0 0	36 27 35 26 29 1 21
Player Graham, Jenee Ausdemore, Wendy Schlapkohl, Stacy Skouby, Megan Smith, Kristi Quoie, Zoraa Emmert, Abby Nyenhuis, Lindsey VandeVenter, Krista	5-5 1-8 6-12 5-14 6-11 0-0 4-6	0-0 1-4 0-0 0-0 3-5 0-0 3-4	0-0 2-2 3-5 2-4 0-0 0-0 6-6	2-8-10 1-2-3 2-0-2 1-6-7 0-1-1 0-0-0 1-0-1 1-2-3 0-3-3	2 2 3 3 4 0	10 5 15 12 15 0	5 4 2 2 1 0	0 1 3 2 3 0 1 1	1 0 0 2 0 0	1 0 0 0 2 0 0	36 27 35 26 29 1
Player Graham, Jenee Ausdemore, Wendy Schlapkohl, Stacy Skouby, Megan Smith, Kristi Quoie, Zoraa Emmert, Abby Nyenhuis, Lindsey VandeVenter, Krista TEAM	5-5 1-8 6-12 5-14 6-11 0-0 4-6 0-5 0-1	0-0 1-4 0-0 0-0 3-5 0-0 3-4 0-5 0-0	0-0 2-2 3-5 2-4 0-0 0-0 6-6 0-0 0-0	2-8-10 1-2-3 2-0-2 1-6-7 0-1-1 0-0-0 1-0-1 1-2-3 0-3-3 2-2-4	2 2 3 3 4 0 0 0	10 5 15 12 15 0 17 0	5 4 2 2 1 0 1 2 0	0 1 3 2 3 0 1 1 1	1 0 0 2 0 0 0 0	1 0 0 0 2 0 0 0	36 27 35 26 29 1 21 12
Player Graham, Jenee Ausdemore, Wendy Schlapkohl, Stacy Skouby, Megan Smith, Kristi Quoie, Zoraa Emmert, Abby Nyenhuis, Lindsey VandeVenter, Krista TEAM TOTALS	5-5 1-8 6-12 5-14 6-11 0-0 4-6 0-5	0-0 1-4 0-0 0-0 3-5 0-0 3-4 0-5	0-0 2-2 3-5 2-4 0-0 0-0 6-6 0-0	2-8-10 1-2-3 2-0-2 1-6-7 0-1-1 0-0-0 1-0-1 1-2-3 0-3-3	2 2 3 3 4 0 0	10 5 15 12 15 0 17	5 4 2 2 1 0 1 2	0 1 3 2 3 0 1 1	1 0 0 2 0 0 0	1 0 0 0 2 0 0	36 27 35 26 29 1 21
Player Graham, Jenee Ausdemore, Wendy Schlapkohl, Stacy Skouby, Megan Smith, Kristi Quoie, Zoraa Emmert, Abby Nyenhuis, Lindsey VandeVenter, Krista TEAM TOTALS Attendance: 5,865	5-5 1-8 6-12 5-14 6-11 0-0 4-6 0-5 0-1	0-0 1-4 0-0 0-0 3-5 0-0 3-4 0-5 0-0	0-0 2-2 3-5 2-4 0-0 0-0 6-6 0-0 0-0	2-8-10 1-2-3 2-0-2 1-6-7 0-1-1 0-0-0 1-0-1 1-2-3 0-3-3 2-2-4 10-24-34	2 2 3 3 4 0 0 0 1	10 5 15 12 15 0 17 0	5 4 2 2 1 0 1 2 0	0 1 3 2 3 0 1 1 1	1 0 0 2 0 0 0 0	1 0 0 0 2 0 0 0	36 27 35 26 29 1 21 12
Player Graham, Jenee Ausdemore, Wendy Schlapkohl, Stacy Skouby, Megan Smith, Kristi Quoie, Zoraa Emmert, Abby Nyenhuis, Lindsey VandeVenter, Krista TEAM TOTALS	5-5 1-8 6-12 5-14 6-11 0-0 4-6 0-5 0-1	0-0 1-4 0-0 0-0 3-5 0-0 3-4 0-5 0-0	0-0 2-2 3-5 2-4 0-0 0-0 6-6 0-0 0-0	2-8-10 1-2-3 2-0-2 1-6-7 0-1-1 0-0-0 1-0-1 1-2-3 0-3-3 2-2-4 10-24-34	2 2 3 3 4 0 0 0 1	10 5 15 12 15 0 17 0	5 4 2 2 1 0 1 2 0	0 1 3 2 3 0 1 1 1	1 0 0 2 0 0 0 0	1 0 0 0 2 0 0 0	36 27 35 26 29 1 21 12

SCORE BY PERIODS 1st 2nd TOTAL Iowa State 35 45 ጸበ lowa 38 36 74

Game 9 Iowa 66, Samford 60 Dec. 3, 2006, Carver-Hawkeye Arena

IOWA CITY - - lowa rebounded from its loss to lowa State with a 66-60 triumph over Samford at Carver-Hawkeye Arena. Iowa led from start-to-finish en route to its seventh win of the year.

For the second consecutive contest, lowa sprinted out to a double-digit advantage in the first four minutes, scoring the first 10 points of the game. The Hawkeyes shot a blistering 60.0 percent (15-25) in the first half enabling lowa to take a 19-point lead into half (27-18). Iowa's 2-3 zone limited the Bulldogs to 21.9 percent (7-32) shooting from the field in the first stanza, including 12.5 percent (2-16) from the 3-point arc.

lowa built a 25-point (52-27) advantage with just over 12 minutes remaining, but went cold from the field. The Hawkeyes missed nine straight field goal attempts and didn't score a point in five minutes. Samford took advantage going on an 18-0 run to cut the lowa deficit to seven (52-45) with eight minutes remaining. The Bulldogs were 5-6 from the field and 7-7 from the free throw line during the

Samford continued to chip away at the Hawkeyes' lead and trailed by only two points (62-60) with just over a minute left. Up two, Megan Skouby drained a turnaround jumper to put lowa up four with just under a minute to play. After a defensive stop, Abby Emmert sank a pair of free throws to for the game's final points.

Skouby finished the game netting a game-high 14 points. Jenee Graham corralled a game-high 12 rebounds. Graham, who is the Big Ten's leading rebounder, has grabbed double figure rebounds in seven of nine games this season. Graham also scored eight points and dished out a game-high five assists.

lowa out-rebounded the Bulldogs by 18 (44-26). The 44 rebounds are the highest total of the season for the Hawkeyes.

Samford had three players post double figures. Reserves Megan Wilderotter and Monica Maxwell scored 13 and 10 points, respectively, all in the second half. Alex Munday added 11 points for the Bulldogs.

lowa point guard Kristi Smith contributed nine points and three assists, while forward Stacy Schlapkohl added eight points and pulled down five boards.

Samford (4-3)											
Player	FG	3-PT	FT	REB	PF	TP	Α	TO	BLK	S	MIN
Pike, Veronica	1-3	0-0	0-0	1-0-1	3	2	0	2	0	1	16
Munday, Alex	3-11	1-4	4-4	2-1-3	2	11	1	0	0	1	31
Towns, Taryn	2-5	2-4	2-2	0-0-0	1	8	0	1	0	1	21
Pilkerton, Tish	0-1	0-0	0-0	2-0-2	3	0	0	1	0	0	10
Insell, Chelsee	2-8	0-4	0-1	0-4-4	5	4	4	2	0	0	31
Okoli, Chika	1-1	0-0	2-2	1-1-2	0	4	0	0	0	1	12
Wilderotter, Megan	4-9	1-3	4-5	0-1-1	1	13	3	2	0	2	24
Maxwell, Monica	3-7	2-6	2-2	1-4-5	0	10	2	1	0	0	29
Smith, Karen	2-8	1-5	3-4	1-2-3	3	8	1	1	0	3	26
TEAM				2-3-5				1			
TOTALS	18-53	7-26	17-20	10-16-26	18	60	11	11	0	9	200
Jaura (7.2)											
lowa (7-2)	FG	3-PT	FT	REB	PF	TP	Α	то	BLK	s	MIN
Player	3-6	0-1	2-3	4-8-12	2	8	A 5	0	OLK O	1	32
Graham, Jenee		0- i 1-6	2-3 0-0	0-4-4	4	o 7	ე 1	1	-		32 22
Ausdemore, Wendy	3-9 2-6	0-0	0-0 4-6	0-4-4 2-3-5	2	8	1	1	0 1	0	25
Schlapkohl, Stacy					4	-				-	
Skouby, Megan	7-12	0-0	0-0	0-2-2		14	4	3	2	1	25
Smith, Kristi	4-8	1-4	0-0	0-3-3	3	9	3	5	0	1	32
Quoie, Zoraa	1-2	0-1	0-0	0-1-1	1	2	2	1	0	2	7
Emmert, Abby	1-2	0-1	2-2	2-2-4	0	4	3	3	0	0	18
Nyenhuis, Lindsey	2-4	2-4	0-0	3-0-3	2	6	0	0	0	0	11
VandeVenter, Krista	0-3	0-0	2-2	4-1-5	1	2	1	1	1	0	13
TEAM				0-0-0							
TOTALS						66	21	16	4	5	200
	26-58	4-17	10-13	18-26-44	20	00	21	10	4	J	200
Attendance: 2,914 Officials: Teresa Da						00	21	10	4	J	200

2nd

18 42 TOTAL

60

Game 10 **UW-Green Bay 67, Iowa 43** Dec. 6, 2006, Phoenix Sports Center

GREEN BAY. WI - - lowa was about as cold as the temperature outside the Phoenix Sports Complex, falling to UW-Green Bay by a 67-43 score after making only 12 field goals and shooting just 29 percent from the field.

The Phoenix, who have now won 69 of their last 78 home games with their second win of the season over a team from the Big Ten Conference, took advantage of an eight-minute stretch in the middle of the first half that it outscored the Hawkeyes 16-0 to take a commanding 26-10 lead. Jenee Graham's two free throws with 5:19 broke lowa's drought, but the home team then went on a 10-1 run to take a 36-13 lead into intermission. Iowa missed its last 14 shots from the field in the first stanza.

The Hawkeyes pulled to within 11 at 45-34 when Kristi Smith knocked down a pair of free throws with 8:36 left to play. However, lowa's offense stalled and the Phoenix outscored Lisa Bluder's squad 22-9 down the stretch. UW-Green Bay led start-to-finish en route to victory.

The Hawkeyes made just 12-41 field goal attempts and only 4-18 attempts from behind the arc. Iowa failed to make a field goal in a 16-minute period of time that spanned both halves. They also committed 22 turnovers that UW-Green Bay converted into 27 points.

Smith paced Iowa with 16 points. Wendy Ausdemore added 10. Graham led all rebounders with 12, but low was outrebounded in the game, 34-32.

UW-Green Bay attempted 19 more shots from the field than lowa - 60 - and made 28, including nine triples. Forward Nicole Soulis scored a game-high 17 to lead the Phoenix.

lowa's 43 points is its second-lowest scoring output under Coach Bluder.

lowa (7-3)											
Player	FG	3-PT	FT	REB	PF	TP	Α	TO	BLK	S	MIN
Graham, Jenee	1-6	0-0	3-4	6-6-12	3	5	2	3	0	1	36
Ausdemore, Wendy	4-11	2-9	0-0	1-3-4	2	10	1	5	1	0	27
Schlapkohl, Stacy	1-5	0-0	4-4	2-1-3	3	6	0	3	0	0	23
Skouby, Megan	0-1	0-0	0-0	0-0-0	1	0	0	1	0	1	21
Smith, Kristi	4-7	2-4	6-7	1-3-4	3	16	1	4	0	1	34
Emmert, Abby	1-3	0-0	0-0	0-2-2	0	2	0	2	0	0	13
VanderPol, Nicole	0-1	0-0	0-0	0-1-1	0	0	0	1	0	0	5
Nyenhuis, Lindsey	0-5	0-5	1-2	0-0-0	0	1	0	0	0	1	15
VandeVenter, Krista	1-2	0-0	1-2	1-2-3	1	3	0	1	1	0	26
TEAM				1-2-3				2			
TOTALS	12-41	4-18	15-19	12-20-32	13	43	4	22	2	4	200
UW-Green Bay (4-3	١										
• (,								B1.14	_	
Plaver	F(i	3.PT	FT	RFR	PF	IP	Δ	1()	RIK	S	
Player Soulis Nicole	FG 8-11	3-PT 1-1	FT 0-0	REB 0-4-4	PF ₄	TP 17	A	TO	BLK 0	S	MIN 19
Soulis, Nicole	8-11	1-1	0-0	0-4-4	4	17	0	2	0	2	19
Soulis, Nicole Popp, Amanda	8-11 4-10	1-1 1-4	0-0 0-0	0-4-4 3-1-4	4	17 9	0 3	2	0	2	19 33
Soulis, Nicole Popp, Amanda Groh, Kayla	8-11 4-10 4-9	1-1 1-4 0-1	0-0 0-0 2-2	0-4-4 3-1-4 3-1-4	4	17 9 10	0 3 1	2 2 0	0 1 0	2 2 3	19 33 34
Soulis, Nicole Popp, Amanda Groh, Kayla Berglin, Natalie	8-11 4-10 4-9 2-9	1-1 1-4 0-1 2-9	0-0 0-0 2-2 0-1	0-4-4 3-1-4 3-1-4 1-3-4	4 1 3 1	17 9 10 6	0 3 1 8	2 2 0 2	0 1 0 0	2 2 3 2	19 33 34 39
Soulis, Nicole Popp, Amanda Groh, Kayla Berglin, Natalie Porath, Rachel	8-11 4-10 4-9 2-9 5-6	1-1 1-4 0-1 2-9 4-4	0-0 0-0 2-2 0-1 0-0	0-4-4 3-1-4 3-1-4 1-3-4 1-5-6	4 1 3 1	17 9 10 6 14	0 3 1 8 0	2 2 0	0 1 0 0 1	2 2 3 2 2	19 33 34 39 26
Soulis, Nicole Popp, Amanda Groh, Kayla Berglin, Natalie Porath, Rachel Harty, Kati	8-11 4-10 4-9 2-9 5-6 1-3	1-1 1-4 0-1 2-9 4-4 1-1	0-0 0-0 2-2 0-1 0-0 0-0	0-4-4 3-1-4 3-1-4 1-3-4 1-5-6 1-1-2	4 1 3 1 1 2	17 9 10 6 14 3	0 3 1 8 0 2	2 2 0 2 2	0 1 0 0 1	2 2 3 2 2 0	19 33 34 39 26 13
Soulis, Nicole Popp, Amanda Groh, Kayla Berglin, Natalie Porath, Rachel Harty, Kati Glover, Lavesa	8-11 4-10 4-9 2-9 5-6 1-3 4-6	1-1 1-4 0-1 2-9 4-4 1-1 0-0	0-0 0-0 2-2 0-1 0-0 0-0	0-4-4 3-1-4 3-1-4 1-3-4 1-5-6 1-1-2 2-1-3	4 1 3 1 1 2 3	17 9 10 6 14 3	0 3 1 8 0 2	2 2 0 2 2 1	0 1 0 0 1 0	2 2 3 2 2 0 1	19 33 34 39 26 13
Soulis, Nicole Popp, Amanda Groh, Kayla Berglin, Natalie Porath, Rachel Harty, Kati Glover, Lavesa Legois, Trisha	8-11 4-10 4-9 2-9 5-6 1-3	1-1 1-4 0-1 2-9 4-4 1-1	0-0 0-0 2-2 0-1 0-0 0-0	0-4-4 3-1-4 3-1-4 1-3-4 1-5-6 1-1-2	4 1 3 1 1 2	17 9 10 6 14 3 8	0 3 1 8 0 2	2 2 0 2 2 1	0 1 0 0 1	2 2 3 2 2 0	19 33 34 39 26 13
Soulis, Nicole Popp, Amanda Groh, Kayla Berglin, Natalie Porath, Rachel Harty, Kati Glover, Lavesa Legois, Trisha Webster, Alex	8-11 4-10 4-9 2-9 5-6 1-3 4-6 0-0 0-2	1-1 1-4 0-1 2-9 4-4 1-1 0-0 0-0	0-0 0-0 2-2 0-1 0-0 0-0 0-0 0-0	0-4-4 3-1-4 1-3-4 1-5-6 1-1-2 2-1-3 0-1-1 0-0-0	4 1 3 1 1 2 3 0	17 9 10 6 14 3 8 0	0 3 1 8 0 2 1 0	2 2 0 2 2 1 1	0 1 0 0 1 0 0	2 2 3 2 2 0 1	19 33 34 39 26 13 21 0+
Soulis, Nicole Popp, Amanda Groh, Kayla Berglin, Natalie Porath, Rachel Harty, Kati Glover, Lavesa Legois, Trisha	8-11 4-10 4-9 2-9 5-6 1-3 4-6 0-0	1-1 1-4 0-1 2-9 4-4 1-1 0-0 0-0	0-0 0-0 2-2 0-1 0-0 0-0 0-0	0.4-4 3-1-4 1-3-4 1-5-6 1-1-2 2-1-3 0-1-1 0-0-0 0-1-1	4 1 3 1 1 2 3 0 1	17 9 10 6 14 3 8	0 3 1 8 0 2 1 0	2 2 0 2 2 2 1 1 0 0	0 1 0 0 1 0 0 0	2 2 3 2 2 0 1 0	19 33 34 39 26 13 21 0+ 3
Soulis, Nicole Popp, Amanda Groh, Kayla Berglin, Natalie Porath, Rachel Harty, Kati Glover, Lavesa Legois, Trisha Webster, Alex Templin, Erin	8-11 4-10 4-9 2-9 5-6 1-3 4-6 0-0 0-2	1-1 1-4 0-1 2-9 4-4 1-1 0-0 0-0	0-0 0-0 2-2 0-1 0-0 0-0 0-0 0-0	0-4-4 3-1-4 1-3-4 1-5-6 1-1-2 2-1-3 0-1-1 0-0-0	4 1 3 1 1 2 3 0 1	17 9 10 6 14 3 8 0	0 3 1 8 0 2 1 0	2 2 0 2 2 2 1 1 0 0	0 1 0 0 1 0 0 0	2 2 3 2 2 0 1 0	19 33 34 39 26 13 21 0+ 3
Soulis, Nicole Popp, Amanda Groh, Kayla Berglin, Natalie Porath, Rachel Harty, Kati Glover, Lavesa Legois, Trisha Webster, Alex Templin, Erin TEAM	8-11 4-10 4-9 2-9 5-6 1-3 4-6 0-0 0-2 0-4	1-1 1-4 0-1 2-9 4-4 1-1 0-0 0-0 0-1	0-0 0-0 2-2 0-1 0-0 0-0 0-0 0-0 0-0	0.4-4 3.1-4 1.3-4 1.5-6 1.1-2 2.1-3 0.1-1 0.0-0 0.1-1 2-3-5	4 1 3 1 1 2 3 0 1 1	17 9 10 6 14 3 8 0 0	0 3 1 8 0 2 1 0 1	2 2 0 2 2 2 1 1 0 0 0	0 1 0 0 1 0 0 0 0 0 0 0	2 2 3 2 2 0 1 0 0	19 33 34 39 26 13 21 0+ 3
Soulis, Nicole Popp, Amanda Groh, Kayla Berglin, Natalie Porath, Rachel Harty, Kati Glover, Lavesa Legois, Trisha Webster, Alex Templin, Erin TEAM TOTALS	8-11 4-10 4-9 2-9 5-6 1-3 4-6 0-0 0-2 0-4 28-60	1-1 1-4 0-1 2-9 4-4 1-1 0-0 0-0 0-1 0-1	0-0 0-0 2-2 0-1 0-0 0-0 0-0 0-0 0-0 0-0	0.4-4 3-1-4 3-1-4 1-3-4 1-5-6 1-1-2 2-1-3 0-1-1 0-0-0 0-1-1 2-3-5 13-21-34	4 1 3 1 1 2 3 0 1 1	17 9 10 6 14 3 8 0 0	0 3 1 8 0 2 1 0 1	2 2 0 2 2 2 1 1 0 0 0	0 1 0 0 1 0 0 0 0 0 0 0	2 2 3 2 2 0 1 0 0	19 33 34 39 26 13 21 0+ 3

SCORE BY PERIODS TOTAL **UW-Green Bay** 36 31 67

Iowa

Samford

SCORE BY PERIODS

Game 11 Rutgers 70, Iowa 53 Dec. 16, 2006, Louis Brown Athletic Center

PISCATAWAY, NJ - - Rutgers topped Iowa, 70-53, at the Louis Brown Athletic Center. The Scarlet Knights shot 51 percent (27-53) from the field en route to victory.

Rutgers jumped out to a 24-6 advantage in the first 11 minutes and never looked back. Iowa went on an 11-2 run to trim its deficit to eight (30-22) with three minutes left in the first stanza, but that was as close as the Hawkeyes would get.

Rutgers' defensive pressure hurt the Hawkeyes, as the Scarlet Knights forced an lowa season-high 22 turnovers, which they converted into 29 points, 10 of which came in transition. Rutgers was also able to score in the post, outscoring lowa 32-10 in the paint.

The Hawkeyes were led by Megan Skouby and Wendy Ausdemore. Skouby, whose family made the trip from Ohio to watch their daughter, scored nine of her game-high 19 points from the free throw line. Ausdemore, who made her first three 3-point attempts, tallied 15 points and collected a team-high six rebounds.

Iowa's Krista VandeVenter posted season highs at Rutgers. The junior, who was playing in only her fourth game after returning from a shoulder injury, posted highs in minutes (31), points (7) and assists (2).

After going to the free throw line only once in the first half, the Hawkeyes were able to attempt 16 in the second half and finished the game 15-17 (.882). Rutgers, a team that averaged 62 percent from the foul line entering the contest made 11-13 (.846).

Both teams shot the ball extremely well from behind the 3-point arc. The Scarlet Knights made 5-9 (.556), while the Hawkeyes drained 6-15 (.400).

The contest was lowa's first in nine days, coming off of final exams.

lowa (7-4)											
Player	FG	3-PT	FT	REB	PF	TP	Α	TO	BLK	S	MIN
Graham, Jenee	0-1	0-0	0-0	1-4-5	4	0	4	1	0	0	33
Ausdemore, Wendy	5-8	4-6	1-2	3-3-6	1	15	3	5	1	1	36
Schlapkohl, Stacy	1-3	0-0	0-0	1-2-3	1	2	0	2	0	0	13
Skouby, Megan	5-9	0-0	9-10	1-3-4	3	19	0	2	1	0	25
Smith, Kristi	3-10	2-7	0-0	0-2-2	4	8	3	5	0	2	38
Emmert, Abby	0-2	0-0	2-2	0-2-2	3	2	0	2	0	0	10
Nyenhuis, Lindsey	0-2	0-2	0-0	0-0-0	0	0	3	0	0	0	14
VandeVenter, Krista	2-6	0-0	3-3	0-2-2	1	7	2	4	0	0	31
TEAM				1-0-1				1			
TOTALS	16-41	6-15	15-17	7-18-25	17	53	15	22	2	3	200
Rutgers (5-4)											
Player	FG	3-PT	FT	REB	PF	TP	Α	то	BLK	s	MIN
Zurich, Heather	3-5	0-0	0-0	1-1-2	1	6	2	2	1	1	34
McCurdy, Myia	3-5	0-0	0-2	1-5-6	3	6	3	1	2	2	26
Vaughn, Kia	6-13	0-0	4-4	1-4-5	1	16	1	2	2	0	28
Prince, Epiphanny	6-12	1-4	5-5	2-4-6	4	18	4	3	0	6	39
Ray, Brittany	4-8	4-5	2-2	0-1-1	2	14	2	4	0	2	39
Adams, Katie	0-0	0-0	0-0	0-0-0	0	0	0	0	0	0	4
Ajavon, Mataa	3-7	0-0	0-0	0-1-1	1	6	3	2	0	2	18
Junaid, Rashidat	2-3	0-0	0-0	3-1-4	5	4	0	2	0	0	12
TEAM		0 0	0 0	1-1-2	•		•	-	•	•	
TOTALS	27-53	5-9	11-13	9-18-27	17	70	15	16	5	13	200
Attendance: 2.284	••				••				-	.•	
Officials: Bill Titus,	Bonita	Spence	, Jack Pl	unkett							

SCORE BY PERIODS TOTAL 31 53 Rutgers 35

Game 12 Northern Iowa 83, Iowa 62 Dec. 19, 2006, Carver-Hawkeye Arena

IOWA CITY - - Northern Iowa sank a Carver-Hawkeye Arena record 14 triples en route to an 83-62 victory over lowa.

The victory was only the second win in 12 games all-time in the series for UNI and the first in school history in Iowa City.

The Panthers were in command from start-to-finish in good measure as a result of their hot shooting. The visitors drained 28-51 from the field, including a school-record 14-25 (.560) from behind the arc. UNI's previous record for triples in a game was 11. The previous record for treys by a team in Carver-Hawkeye Arena was 11. Iowa nailed 11 against Colorado during the 2000-01 season.

The Hawkeyes committed 20 turnovers in the game, but 12 came in the first half alone when the visitors were racing to leads that often reached the mid-20s. lowa managed to trim the margin to 42-27 at intermission.

However, the Panthers went right back to the well in the second stanza, taking a 47-27 lead at the 18:22 mark of the second half when Tara King knocked down a three. The Panthers' lead surpassed 30 five minutes later when King followed a 3-pointer by Megan Keefe with one of her own to put UNI ahead 66-35.

Keefe paced a group of four Panthers who scored double figures with 19 points. Sarah Larsen added 15, Jessie Biggs 12 and Traci Ollendieck 12.

Ollendieck, who was a perfect 4-4 from behind the arc, was one of seven different Panthers who made 3-point baskets: King, Larsen, Biggs and Nicole Clausen each had two.

lowa was led in scoring by Jenee Graham's career-high 14 points. The small forward also grabbed a game-high 11 rebounds to register her second doubledouble as a Hawkeye. Megan Skouby, Kristi Smith, Krista VandeVenter and Nicole VanderPol each scored 10 points for the Hawkeyes.

Northern Iowa (5-5)											
Player	FG	3-PT	FT	REB	PF	TP	Α	TO	BLK	S	MIN
Keefe, Megan	8-14	1-5	2-3	0-2-2	2	19	2	0	0	1	22
King, Tara	3-10	2-4	1-2	0-6-6	4	9	3	1	0	1	34
Biggs, Jessie	4-5	2-3	3-6	0-3-3	2	13	4	1	0	1	33
Larsen, Sarah	6-9	2-4	1-2	2-3-5	4	15	5	4	0	2	29
Clausen, Nicole	2-5	2-4	2-2	0-1-1	2	8	2	1	0	3	26
Ferris, Kristyn	1-1	1-1	2-2	0-1-1	2	5	0	1	0	1	10
Norton, Jackie	0-0	0-0	0-0	0-0-0	0	0	0	1	0	0	1
lehl, Kristin	0-0	0-0	0-0	0-0-0	0	0	0	0	0	0	6
Mennen, Alexa	0-1	0-0	0-0	0-1-1	1	0	0	0	0	1	11
Wubbens, Danielle	0-0	0-0	2-2	1-0-1	0	2	0	0	0	0	2
Ollendieck, Traci	4-4	4-4	0-0	0-0-0	3	12	3	2	0	1	22
Swanson, Lindsey	0-2	0-0	0-0	0-1-1	0	0	0	1	0	0	4
TEAM				1-2-3				1			
TOTALS	28-51	14-25	13-19	4-20-24	20	83	19	13	0	11	200
lowa (7-5)											
lowa (7-5) Player	FG	3-PT	FT	RFR	PF	TP	Δ	TO	RI K	s	MIN
Player	FG 6-9	3-PT	FT 2-2	REB 4-7-11	PF 4	TP	A	TO 5	BLK 1	S	MIN 34
Player Graham, Jenee	6-9	0-0	2-2	4-7-11	4	14	2	5	1	1	34
Player Graham, Jenee Ausdemore, Wendy	6-9 0-3	0-0 0-2	2-2 1-2	4-7-11 1-0-1	4 5	14 1	2 1	5 1	1	1	34 20
Player Graham, Jenee Ausdemore, Wendy Schlapkohl, Stacy	6-9 0-3 0-3	0-0	2-2	4-7-11	4 5 1	14	2	5	1	1	34
Player Graham, Jenee Ausdemore, Wendy Schlapkohl, Stacy Skouby, Megan	6-9 0-3 0-3 0-3	0-0 0-2 0-0 0-0	2-2 1-2 0-0	4-7-11 1-0-1 0-3-3	4 5 1 3	14 1 0	2 1 0	5 1 2	1 0 0	1 0 0	34 20 17
Player Graham, Jenee Ausdemore, Wendy Schlapkohl, Stacy Skouby, Megan Smith, Kristi	6-9 0-3 0-3	0-0 0-2 0-0	2-2 1-2 0-0 0-0	4-7-11 1-0-1 0-3-3 5-1-6	4 5 1	14 1 0 10	2 1 0 0	5 1 2 4	1 0 0	1 0 0 0	34 20 17 19
Player Graham, Jenee Ausdemore, Wendy Schlapkohl, Stacy Skouby, Megan Smith, Kristi Quoie, Zoraa	6-9 0-3 0-3 0-3 3-10	0-0 0-2 0-0 0-0 1-3	2-2 1-2 0-0 0-0 3-4	4-7-11 1-0-1 0-3-3 5-1-6 1-3-4	4 5 1 3 2	14 1 0 10 10	2 1 0 0 4	5 1 2 4 4	1 0 0 1	1 0 0 0 2	34 20 17 19 36
Player Graham, Jenee Ausdemore, Wendy Schlapkohl, Stacy Skouby, Megan Smith, Kristi Quoie, Zoraa Emmert, Abby	6-9 0-3 0-3 0-3 3-10 1-2	0-0 0-2 0-0 0-0 1-3 0-0	2-2 1-2 0-0 0-0 3-4 2-2	4-7-11 1-0-1 0-3-3 5-1-6 1-3-4 0-1-1	4 5 1 3 2 0	14 1 0 10 10	2 1 0 0 4 1	5 1 2 4 4 1	1 0 0 1 0	1 0 0 0 2 2	34 20 17 19 36 9
Player Graham, Jenee Ausdemore, Wendy Schlapkohl, Stacy Skouby, Megan Smith, Kristi Quoie, Zoraa Emmert, Abby VanderPol, Nicole	6-9 0-3 0-3 0-3 3-10 1-2 0-2	0-0 0-2 0-0 0-0 1-3 0-0 0-0	2-2 1-2 0-0 0-0 3-4 2-2 0-0	4-7-11 1-0-1 0-3-3 5-1-6 1-3-4 0-1-1 0-0-0	4 5 1 3 2 0 2	14 1 0 10 10 4 0	2 1 0 0 4 1	5 1 2 4 4 1	1 0 0 1 0 0	1 0 0 0 2 2	34 20 17 19 36 9
Player Graham, Jenee Ausdemore, Wendy Schlapkohl, Stacy Skouby, Megan Smith, Kristi Quoie, Zoraa Emmert, Abby VanderPol, Nicole Nyenhuis, Lindsey	6-9 0-3 0-3 0-3 3-10 1-2 0-2 4-7	0-0 0-2 0-0 0-0 1-3 0-0 0-0	2-2 1-2 0-0 0-0 3-4 2-2 0-0 2-4	4-7-11 1-0-1 0-3-3 5-1-6 1-3-4 0-1-1 0-0-0 1-1-2	4 5 1 3 2 0 2 2	14 1 0 10 10 4 0	2 1 0 0 4 1 0 0	5 1 2 4 4 1 1	1 0 0 1 0 0 0 0	1 0 0 0 2 2 0	34 20 17 19 36 9 12
Player Graham, Jenee Ausdemore, Wendy Schlapkohl, Stacy Skouby, Megan Smith, Kristi Quoie, Zoraa Emmert, Abby VanderPol, Nicole	6-9 0-3 0-3 0-3 3-10 1-2 0-2 4-7 1-3	0-0 0-2 0-0 0-0 1-3 0-0 0-0 0-0 1-2	2-2 1-2 0-0 0-0 3-4 2-2 0-0 2-4 0-0	4-7-11 1-0-1 0-3-3 5-1-6 1-3-4 0-1-1 0-0-0 1-1-2 1-3-4	4 5 1 3 2 0 2 2 1	14 1 0 10 10 4 0 10 3	2 1 0 0 4 1 0 0	5 1 2 4 4 1 1 0	1 0 0 1 0 0 0 0 0	1 0 0 0 2 2 0 0	34 20 17 19 36 9 12 13
Player Graham, Jenee Ausdemore, Wendy Schlapkohl, Stacy Skouby, Megan Smith, Kristi Quoie, Zoraa Emmert, Abby VanderPol, Nicole Nyenhuis, Lindsey VandeVenter, Krista	6-9 0-3 0-3 0-3 3-10 1-2 0-2 4-7 1-3	0-0 0-2 0-0 0-0 1-3 0-0 0-0 0-0 1-2	2-2 1-2 0-0 0-0 3-4 2-2 0-0 2-4 0-0	4-7-11 1-0-1 0-3-3 5-1-6 1-3-4 0-1-1 0-0-0 1-1-2 1-3-4 1-3-4	4 5 1 3 2 0 2 2 1	14 1 0 10 10 4 0 10 3	2 1 0 0 4 1 0 0	5 1 2 4 4 1 1 0	1 0 0 1 0 0 0 0 0	1 0 0 0 2 2 0 0	34 20 17 19 36 9 12 13
Player Graham, Jenee Ausdemore, Wendy Schlapkohl, Stacy Skouby, Megan Smith, Kristi Quoie, Zoraa Emmert, Abby VanderPol, Nicole Nyenhuis, Lindsey Vande Venter, Krista TEAM	6-9 0-3 0-3 0-3 3-10 1-2 0-2 4-7 1-3 3-5	0-0 0-2 0-0 0-0 1-3 0-0 0-0 0-0 1-2 0-0	2-2 1-2 0-0 0-0 3-4 2-2 0-0 2-4 0-0 4-4	4-7-11 1-0-1 0-3-3 5-1-6 1-3-4 0-1-1 0-0-0 1-1-2 1-3-4 1-3-4 0-1-1	4 5 1 3 2 0 2 2 1 0	14 1 0 10 10 4 0 10 3 10	2 1 0 4 1 0 0 1	5 1 2 4 4 1 1 0 0 2	1 0 0 1 0 0 0 0 0 0	1 0 0 0 2 2 0 0 0 3	34 20 17 19 36 9 12 13 13 27

SCORE BY PERIODS 2nd TOTAL 42 41 27 35 62

Game 13 **Iowa 77, Drake 70** Dec. 22, 2006, Knapp Center

DES MOINES, IA - - Krista VandeVenter sparked the Iowa Hawkeyes scoring a game and career-high 23 points en route to a 77-70 win at Drake, snapping a three-game losing skid.

VandeVenter, who returned to the starting lineup for the first time season, made all eight of her field goal attempts and was 7-9 from the foul line in leading the Hawkeyes to their fifth consecutive win over the Bulldogs. In addition to her offensive production, VandeVenter grabbed seven rebounds and collected a

lowa, who led start-to-finish, started the game on an 18-9 run in the first nine minutes to gain control of the contest. Iowa had good balanced scoring as eight Hawkeyes scored four points or more in its non-conference finale.

lowa led by as much as 15 (31-16) in the first half, but Drake rallied with a 12-3 run to trim the deficit to six (34-28) with just over a minute remaining. However, the Hawkeyes scored the last five points of the half and reestablished an 11point advantage (39-28) at intermission.

Drake opened the second stanza on a 10-4 run in the first three minutes to cut lowa's lead to five (43-38). Iowa withstood the Bulldog early push and rebuilt a 10-point lead (60-50) midway through the half.

Drake was plagued by horrendous free throw shooting, making only 39 percent (9-23) from the charity stripe. Iowa, the nation's fourth-best free throw shooting squad, drained 71 percent (20-28) of its attempts.

Megan Skouby contributed 16 points, eight of which came in the first even minutes of the game. Abby Emmert netted nine points and sophomore Lindsey Nyenhuis added eight. Jenee Graham continued her dominance on the glass, pulling down a game-high 11 rebounds.

The Bulldogs were led by its two leading scorers, Brandy Dahir and Lindsay Whorton. Dahir scored 22 points and grabbed eight rebounds, while Whorton

lowa shot 51 percent (27-53) from the field and had only 10 turnovers.

iowa (8-5)											
Player	FG	3-PT	FT	REB	PF	TP	Α	TO	BLK	S	MIN
Graham, Jenee	2-5	0-0	3-4	1-10-11	2	7	0	2	0	0	33
VandeVenter, Krista	8-8	0-0	7-9	1-6-7	4	23	2	4	0	1	30
Ausdemore, Wendy	1-3	0-0	0-0	0-2-2	2	2	2	2	0	0	22
Skouby, Megan	6-14	0-0	4-4	1-2-3	4	16	0	0	3	0	29
Smith, Kristi	2-7	0-1	0-0	0-3-3	2	4	4	0	0	0	34
Emmert, Abby	3-4	1-1	2-5	0-2-2	2	9	1	0	0	0	18
Schlapkohl, Stacy	1-2	0-0	2-4	0-1-1	0	4	0	1	1	0	11
VanderPol, Nicole	1-4	0-0	2-2	1-1-2	3	4	0	1	0	1	10
Nyenhuis, Lindsey	3-6	2-4	0-0	1-2-3	2	8	2	0	0	0	13
TEAM				0-4-4							
TOTALS	27-53	3-6	20-28	5-33-38	21	77	11	10	4	2	200
Drake (5-5)										_	
Player	FG	3-PT	FT	REB	PF	TP	Α	TO	BLK	S	MIN
Dahir, Brandy	9-22	0-0	4-6	4-4-8	3	22	4	3	0	0	39
Jones, Monique	5-6	0-0	0-2	5-4-9	1	10	1	2	0	0	28
Runner, Tori	2-3	0-0	1-5	2-3-5	4	5	1	2	0	1	22
Whorton, Lindsay	5-14	4-8	3-5	2-4-6	5	17	0	0	0	1	36
Agee, Kaneisha	2-7	0-0	0-2	1-4-5	1	4	3	0	0	1	28
Brady, Ashleigh	3-6	0-1	1-2	0-0-0	1	7	0	0	0	1	16
Keizer, Kelsey	1-3	0-1	0-1	1-4-5	1	2	1	1	1	0	11
Dybing, Lauren	1-2	1-1	0-0	1-1-2	4	3	1	0	0	0	13
Anderson, Michelle	0-2	0-0	0-0	0-0-0	1	0	1	0	0	0	7
TEAM				0-1-1				2			
TOTALS	28-65	5-11	9-23	16-25-41	21	70	12	10	1	4	200
Attendance: 2,620											

Officials: John Whitson, Amy Bonner, Scott Fruehling SCORE BY PERIODS 2nd TOTAL

lowa 28 42

Game 14 Iowa 58, Minnesota 56 Dec. 28, 2006, Williams Arena

MINNEAPOLIS, MN - - lowa erased a 17-point second half deficit and held on to a thrilling 58-56 triumph over Minnesota in the Big Ten opener in front of 6,028 fans at Williams Arena. The win is Iowa's first in four tries at Williams Arena under Coach Bluder.

The 17-point rally marked lowa's second largest second-half comeback under Coach Bluder. The Hawkeyes previously expunged a 19-point deficit vs. Indiana in the 2001 Big Ten Tournament quarterfinals.

lowa was led by Wendy Ausdemore, who had a tremendous game sparking the Hawkeyes. Ausdemore scored 15 of her game-high 23 points in the second half. The 23 points matched a career high. Ausdemore was 7-9 from the field, including 4-5 from 3-point range, and 5-5 from the foul line.

In addition to Ausdemore's heroics, Kristi Smith collected a career-high 10 assists to go along with her seven points, all scored in the second half, and Krista VandeVenter added 10 points.

After a sluggish first half, Iowa stormed back in the second half. The Hawkeyes opened the second stanza on a 22-6 run to reclaim a one-point advantage (40-39) with 11:00 left and never looked back. Iowa out-scored Minnesota 40-23 in the second half to rally for the win.

lowa started the game making three of its first four shots from the field, but closed the half making only four of 17. A Kelly Roysland fade-away 3-pointer at the buzzer gave Minnesota a 33-18 halftime cushion. The Gophers limited lowa to only three points the last seven minutes of the half.

Minnesota was led by Roysland, who scored a team-high 16 points. Brittany McCoy and Korinne Campbell each contributed 10 points in defeat. The Gophers shot only 32 percent (22-69) from the field for the game.

lowa (9-5, 1-0)											
Player	FG	3-PT	FT	REB	PF	TP	Α	TO	BLK	S	MIN
Ausdemore, Wendy	7-9	4-5	5-5	0-5-5	0	23	0	5	0	1	32
VandeVenter, Krista	5-8	0-0	0-0	2-1-3	1	10	0	8	2	1	29
Skouby, Megan	3-10	0-0	3-3	2-5-7	3	9	0	0	3	3	35
Smith, Kristi	3-12	0-4	1-3	1-0-1	1	7	10	4	0	3	36
Graham, Jenee	1-5	0-0	1-2	1-6-7	3	3	2	1	0	2	32
Emmert, Abby	1-6	0-3	0-0	0-2-2	4	2	3	1	0	0	17
Schlapkohl, Stacy	0-0	0-0	0-0	0-1-1	0	0	0	1	0	0	5
VanderPol, Nicole	2-2	0-0	0-0	2-2-4	0	4	1	0	0	2	11
Nyenhuis, Lindsey	0-1	0-1	0-0	0-0-0	2	0	0	0	0	0	3
TEAM				3-4-7				2			
TOTALS	22-53	4-13	10-13	11-26-37	14	58	16	22	5	12	200
Minnesota (8-5, 0-1)	١										
	, FG	3-PT	FT	REB	PF	TP	Α	то	BLK	S	MIN
Player Ellis-Milan, Ashley		3-PT 0-1	FT 1-2	REB 5-5-10	PF 2	TP 3	A 1	TO 3	BLK 0	S	MIN 35
Player	FG										
Player Ellis-Milan, Ashley	FG 1-8	0-1	1-2	5-5-10	2	3	1	3	0	3	35
Player Ellis-Milan, Ashley Knight, Leslie	FG 1-8 3-7	0-1 0-0	1-2 0-0	5-5-10 2-2-4	2	3 6	1 0	3	0	3	35 16
Player Ellis-Milan, Ashley Knight, Leslie Roysland, Kelly	FG 1-8 3-7 5-15	0-1 0-0 4-11	1-2 0-0 2-2	5-5-10 2-2-4 2-5-7	2 1 4	3 6 16	1 0 3	3 3 5	0 0	3 0 2	35 16 36
Player Ellis-Milan, Ashley Knight, Leslie Roysland, Kelly Fox, Emily	FG 1-8 3-7 5-15 3-12	0-1 0-0 4-11 0-3	1-2 0-0 2-2 0-0	5-5-10 2-2-4 2-5-7 1-1-2	2 1 4 2	3 6 16 6	1 0 3 3	3 3 5 4	0 0 0 0	3 0 2 4	35 16 36 28
Player Ellis-Milan, Ashley Knight, Leslie Roysland, Kelly Fox, Emily McCoy, Brittany	FG 1-8 3-7 5-15 3-12 3-8	0-1 0-0 4-11 0-3 0-0	1-2 0-0 2-2 0-0 4-5	5-5-10 2-2-4 2-5-7 1-1-2 0-1-1	2 1 4 2 5	3 6 16 6 10	1 0 3 3 3	3 3 5 4 2	0 0 0 0 0	3 0 2 4 2	35 16 36 28 30
Player Ellis-Milan, Ashley Knight, Leslie Roysland, Kelly Fox, Emily McCoy, Brittany Campbell, Korinne	FG 1-8 3-7 5-15 3-12 3-8 5-13	0-1 0-0 4-11 0-3 0-0 0-0	1-2 0-0 2-2 0-0 4-5 0-0	5-5-10 2-2-4 2-5-7 1-1-2 0-1-1 6-1-7	2 1 4 2 5 1	3 6 16 6 10	1 0 3 3 3 0	3 5 4 2 1	0 0 0 0 0 1 3	3 0 2 4 2 1	35 16 36 28 30 24
Player Ellis-Milan, Ashley Knight, Leslie Roysland, Kelly Fox, Emily McCoy, Brittany Campbell, Korinne Salley, Breanna	FG 1-8 3-7 5-15 3-12 3-8 5-13 0-1	0-1 0-0 4-11 0-3 0-0 0-0 0-0	1-2 0-0 2-2 0-0 4-5 0-0 0-0	5-5-10 2-2-4 2-5-7 1-1-2 0-1-1 6-1-7 0-0-0	2 1 4 2 5 1 0	3 6 16 6 10 10	1 0 3 3 3 0 0	3 5 4 2 1 0	0 0 0 0 1 3	3 0 2 4 2 1 0	35 16 36 28 30 24 5
Player Ellis-Milan, Ashley Knight, Leslie Roysland, Kelly Fox, Emily McCoy, Brittany Campbell, Korinne Salley, Breanna Harper, Zoe	FG 1-8 3-7 5-15 3-12 3-8 5-13 0-1 0-1	0-1 0-0 4-11 0-3 0-0 0-0 0-0 0-0	1-2 0-0 2-2 0-0 4-5 0-0 0-0	5-5-10 2-2-4 2-5-7 1-1-2 0-1-1 6-1-7 0-0-0 1-2-3	2 1 4 2 5 1 0	3 6 16 6 10 10 0	1 0 3 3 3 0 0	3 5 4 2 1 0	0 0 0 0 1 3 0	3 0 2 4 2 1 0	35 16 36 28 30 24 5
Player Ellis-Milan, Ashley Knight, Leslie Roysland, Kelly Fox, Emily McCoy, Brittany Campbell, Korinne Salley, Breanna Harper, Zoe Barnes, Jordan	FG 1-8 3-7 5-15 3-12 3-8 5-13 0-1 0-1 0-0	0-1 0-0 4-11 0-3 0-0 0-0 0-0 0-0	1-2 0-0 2-2 0-0 4-5 0-0 0-0 0-0	5-5-10 2-2-4 2-5-7 1-1-2 0-1-1 6-1-7 0-0-0 1-2-3 1-1-2	2 1 4 2 5 1 0 1	3 6 16 6 10 10 0 0	1 0 3 3 3 0 0 0	3 5 4 2 1 0 0	0 0 0 0 1 3 0 0	3 0 2 4 2 1 0 1	35 16 36 28 30 24 5 5
Player Ellis-Milan, Ashley Knight, Leslie Roysland, Kelly Fox, Emily McCoy, Brittany Campbell, Korinne Salley, Breanna Harper, Zoe Barnes, Jordan Ohm, Katie	FG 1-8 3-7 5-15 3-12 3-8 5-13 0-1 0-1 0-0	0-1 0-0 4-11 0-3 0-0 0-0 0-0 0-0	1-2 0-0 2-2 0-0 4-5 0-0 0-0 0-0	5-5-10 2-2-4 2-5-7 1-1-2 0-1-1 6-1-7 0-0-0 1-2-3 1-1-2 1-0-1	2 1 4 2 5 1 0 1	3 6 16 6 10 10 0 0	1 0 3 3 3 0 0 0	3 5 4 2 1 0 0	0 0 0 0 1 3 0 0	3 0 2 4 2 1 0 1	35 16 36 28 30 24 5 5
Player Ellis-Milan, Ashley Knight, Leslie Roysland, Kelly Fox, Emily McCoy, Brittany Campbell, Korinne Salley, Breanna Harper, Zoe Barnes, Jordan Ohm, Katie TEAM	FG 1-8 3-7 5-15 3-12 3-8 5-13 0-1 0-1 0-0 2-4	0-1 0-0 4-11 0-3 0-0 0-0 0-0 0-0 0-0 1-3	1-2 0-0 2-2 0-0 4-5 0-0 0-0 0-0 0-0	5-5-10 2-2-4 2-5-7 1-1-2 0-1-1 6-1-7 0-0-0 1-2-3 1-1-2 1-0-1 4-3-7	2 1 4 2 5 1 0 1 0 2	3 6 16 6 10 10 0 0 0 5	1 0 3 3 3 0 0 0 1 0	3 5 4 2 1 0 0 0	0 0 0 0 1 3 0 0	3 0 2 4 2 1 0 1 0	35 16 36 28 30 24 5 5 5

SCORE BY PERIODS TOTAL 2nd lowa 18 Minnesota

Game 15 #7 Ohio State 73, Iowa 67 Dec. 31, 2006, Carver-Hawkeye Arena

IOWA CITY - - Jessica Davenport scored 24 points and Marscilla Packer added 23 as Ohio State staved off an upset bid and beat lowa 73-67 on Sunday in Carver-Hawkeye Arena. The win was the Buckeyes' seventh straight over the Hawkeves.

The No. 7 Buckeyes trailed 32-31 at halftime of their Big Ten opener, but Davenport scored 16 points after the break to help them outlast the Hawkeyes.

lowa pulled within a point with just under 10 minutes left, but a 7-0 run by the Buckeyes - which included a layup and 3-pointer by Packer - made it 61-53.

Kristi Smith answered with a 3-point play, but Packer hit another triple to push Ohio State's lead to 64-56. The Hawkeyes got within three when Smith curled around the right baseline and made a long jumper to bring the home fans to their feet. But Packer responded again with a deep shot of her own with less than two minutes remaining.

Smith sank a 3-pointer from near the top of the key with just 90 seconds to go, but Davenport caught a lob pass and put in a layup to answer. lowa didn't score

Davenport, the senior center, who came up just two points shy of tying a season high, led the Buckeyes in their first game back from an 11-day layoff after topping then-No. 3 Oklahoma on Dec. 20.

lowa had four players in double-figures, led by Smith with 21, and Megan Skouby with a season-high 19. In addition to her 21 points, Smith had seven assists and a career-high five steals.

#7 Ohio State (11-1, 1-0) 3-PT FT RFR MIN Player FG TO BI K S Allen, Star 1-2 0-0 0-0 0-4-4 4 3 0 0 13 9-13 0-0 6-7 5-6-11 4 24 3 2 37 Davenport, Jessica 2 0 3 2-2 2-2 18 0 33 0 Hoskins, Brandie 7-10 0-1-1 Moeller, Maria 0-0 0-0 0-0 0-0-0 3 0 3 0 20 0 Packer, Marscilla 0-0 23 32 9-13 5-9 1-1-2 1 0 Treilcock, Ashlee 0-1 0-1 0-0 0-1-1 0 0 0 0 0 Little. Shavelle 1-2 0-0 2-3 0-2-2 3 0 0 20 0 Blanton, Stephanie 0-3 1-0-1 0 Riley, Tamarah 0-1 0-0 0-0 2-2-4 0 0 2 12 Walker, Andrea 0-0 0-0-0 TEAM 0-5-5 **TOTALS** 17 73 28-48 7-15 9-22-31 18 16 200 Iowa (9-6, 1-1) 3-PT FT REB PF TP TO BLK S MIN Player FG Α Ausdemore, Wendy 2-3 0-0 0-1-1 2 31 10 0 VandeVenter, Krista 5-14 0-0 1-5 4-3-7 4 11 6 0 0 37 Skouby, Megan 7-13 0-0 5-5 2-2-4 3 19 31 Smith, Kristi 7-13 2-3 5-5 1-1-2 0 21 2 0 5 37 Graham, Jenee 0-2 0-0 0-2 2-3-5 2 0 4 2 0 35 0 Emmert, Abby 0-20-1 0-0 0-0-0 0 4 0 0 13 Schlapkohl, Stacy 0-1 0-0 0-0 0-2-2 0 0 2 0 0 8 1-3 0-0 1-1 0-0-0 0 VanderPol Nicole 3 0 0 4 4 0 0 1-2 0-0 0-0-0 0 3 0 0 Nyenhuis, Lindsey TEAM 3-1-4 67 23 **TOTALS** 12-18 14 10 200 25-55 5-9 12-13-25 13 Attendance: 3,667 Officials: Ray Bomeli, John Whitson, Amy Bonner

TOTAL

SCORE BY PERIODS

#7 Ohio State

1st 2nd

31

42 73

35

Game 16 #10 Purdue 68, Iowa 58 Jan. 3, 2007, Carver-Hawkeye Arena

IOWA CITY - - Purdue senior Katie Gearlds scored a game-high 27 points to help lift the 10th-ranked Boilermakers to their seventh straight victory with a 68-58 triumph over Iowa in Carver-Hawkeye Arena. The loss spoiled Lisa Bluder's 200th game as Iowa's head coach.

Gearlds shot 9-18 from the field, including 5-8 from behind the 3-point arc, and was a perfect 4-4 from the foul line. Freshman FahKara Malone contributed 12 points and a team-high six assists, while senior Erin Lawless added 11 points and five rebounds.

lowa went on a 9-0 run midway through the first half to grab a 21-19 advantage with 5:05 left. The Hawkeyes' lead was short-lived, however, as Purdue closed the half on a 13-3 run to take an eight-point lead (32-24) into intermis-

Purdue's lead swelled to as many as 14, but lowa's sophomore class fought back. Lead by point guard Kristi Smith and small forward Wendy Ausdemore, the Hawkeyes clawed back to within five points (61-56) after four straight points by Smith with 2:36 remaining in the game. But, the Boilermakers answered with seven consecutive points to rebuild their lead and hold on for the victory.

Smith posted career highs in points (24), field goals made (9) and attempted (14) and 3-pointers made (4). She also grabbed five rebounds and dished out a game-high seven assists and had only one turnover.

Ausdemore netted 12 points and corralled six rebounds, while sophomore Megan Skouby added 10 points in defeat.

Purdue's half-court trap appeared to give the Hawkeyes problems as it forced 21 Hawkeye turnovers, including 14 in the first half. The Boilermakers scored 18 points off lowa's miscues, including 14 in the first stanza.

lowa did record its second-largest rebounding of the season, outrebounding Purdue by 10 (36-26). The Hawkeyes pulled down 14 offensive boards, while limiting the Boilermakers to only five.

#40 Dunding (44.2.2	0)										
#10 Purdue (14-2, 3 Player	FG	3-PT	FT	REB	PF	TP	Α	то	BLK	s	MIN
Gearlds, Katie	9-18	5-8	4-4	0-2-2	0	27	3	2	0	2	40
Lawless, Erin	5-11	1-1	0-0	1-4-5	3	11	1	4	0	0	36
Wisdom-Hylton, L.	4-6	0-0	0-0	1-6-7	2	8	1	2	2	3	31
Howell, Jodi	1-6	1-6	2-2	0-4-4	0	5	2	0	0	0	26
Malone, FahKara	5-8	1-3	1-2	0-0-0	5	12	6	6	0	4	35
Mioton, Lauren	0-0	0-0	0-0	0-0-0	0	0	1	0	0	0	3
Campbell, Danielle	1-1	0-0	0-0	0-0-0	1	2	0	0	0	1	13
Freeman, Lakisha	1-2	0-0	1-2	1-3-4	1	3	0	0	0	3	16
TEAM				2-2-4							
TOTALS	26-52	8-18	8-10	5-21-26	12	68	14	14	2	13	200
Iowa (9-7, 1-2)											
	FG	3-PT	FT	RFB	PF	TP	Α	TO	BI K	S	MIN
Player	FG 5-9	3-PT 2-4	FT 0-0	REB 3-3-6	PF 1	TP 12	A 2	TO 2	BLK 0	S	MIN 35
	FG 5-9 1-6	3-PT 2-4 0-0		REB 3-3-6 2-6-8		TP 12 2	A 2 3		BLK 0 1	S 0 2	MIN 35 34
Player Ausdemore, Wendy VandeVenter, Krista	5-9	2-4	0-0	3-3-6	1	12	2	2	0	0	35
Player Ausdemore, Wendy	5-9 1-6	2-4 0-0	0-0 0-0	3-3-6 2-6-8	1	12 2	2	2	0	0	35 34
Player Ausdemore, Wendy VandeVenter, Krista Skouby, Megan	5-9 1-6 4-13	2-4 0-0 0-0	0-0 0-0 2-2	3-3-6 2-6-8 2-0-2	1 1 1	12 2 10	2 3 1	2 3 3	0 1 1	0 2 0	35 34 28
Player Ausdemore, Wendy VandeVenter, Krista Skouby, Megan Smith, Kristi	5-9 1-6 4-13 9-14	2-4 0-0 0-0 4-6	0-0 0-0 2-2 2-2	3-3-6 2-6-8 2-0-2 0-5-5	1 1 1 4	12 2 10 24	2 3 1 7	2 3 3 1	0 1 1 0	0 2 0 2	35 34 28 38
Player Ausdemore, Wendy VandeVenter, Krista Skouby, Megan Smith, Kristi Graham, Jenee	5-9 1-6 4-13 9-14 0-2	2-4 0-0 0-0 4-6 0-0	0-0 0-0 2-2 2-2 0-0	3-3-6 2-6-8 2-0-2 0-5-5 4-5-9	1 1 1 4 0	12 2 10 24 0 0	2 3 1 7 1	2 3 3 1 6	0 1 1 0	0 2 0 2 0	35 34 28 38 24
Player Ausdemore, Wendy VandeVenter, Krista Skouby, Megan Smith, Kristi Graham, Jenee Emmert, Abby	5-9 1-6 4-13 9-14 0-2 0-4	2-4 0-0 0-0 4-6 0-0 0-3	0-0 0-0 2-2 2-2 0-0 0-0	3-3-6 2-6-8 2-0-2 0-5-5 4-5-9 0-0-0	1 1 1 4 0	12 2 10 24 0	2 3 1 7 1	2 3 3 1 6 3	0 1 1 0 1	0 2 0 2 0 1	35 34 28 38 24 7
Player Ausdemore, Wendy VandeVenter, Krista Skouby, Megan Smith, Kristi Graham, Jenee Emmert, Abby Schlapkohl, Stacy	5-9 1-6 4-13 9-14 0-2 0-4 0-2	2-4 0-0 0-0 4-6 0-0 0-3 0-0	0-0 0-0 2-2 2-2 0-0 0-0 2-2	3-3-6 2-6-8 2-0-2 0-5-5 4-5-9 0-0-0 0-0-0	1 1 1 4 0 0	12 2 10 24 0 0	2 3 1 7 1 1 2	2 3 3 1 6 3 1	0 1 1 0 1 0 1	0 2 0 2 0 1	35 34 28 38 24 7
Player Ausdemore, Wendy VandeVenter, Krista Skouby, Megan Smith, Kristi Graham, Jenee Emmert, Abby Schlapkohl, Stacy VanderPol, Nicole	5-9 1-6 4-13 9-14 0-2 0-4 0-2 1-1	2-4 0-0 0-0 4-6 0-0 0-3 0-0 0-0	0-0 0-0 2-2 2-2 0-0 0-0 2-2 0-0	3-3-6 2-6-8 2-0-2 0-5-5 4-5-9 0-0-0 0-0-0	1 1 1 4 0 0 2 1	12 2 10 24 0 0 2 2	2 3 1 7 1 1 2 0	2 3 3 1 6 3 1	0 1 1 0 1 0 1 0	0 2 0 2 0 1 0	35 34 28 38 24 7 12 6
Player Ausdemore, Wendy VandeVenter, Krista Skouby, Megan Smith, Kristi Graham, Jenee Emmert, Abby Schlapkohl, Stacy VanderPol, Nicole Nyenhuis, Lindsey TEAM TOTALS	5-9 1-6 4-13 9-14 0-2 0-4 0-2 1-1	2-4 0-0 0-0 4-6 0-0 0-3 0-0 0-0	0-0 0-0 2-2 2-2 0-0 0-0 2-2 0-0	3-3-6 2-6-8 2-0-2 0-5-5 4-5-9 0-0-0 0-0-0 0-2-2 1-1-2	1 1 1 4 0 0 2 1	12 2 10 24 0 0 2 2	2 3 1 7 1 1 2 0	2 3 3 1 6 3 1	0 1 1 0 1 0 1 0	0 2 0 2 0 1 0	35 34 28 38 24 7 12 6
Player Ausdemore, Wendy VandeVenter, Krista Skouby, Megan Smith, Kristi Graham, Jenee Emmert, Abby Schlapkohl, Stacy VanderPol, Nicole Nyenhuis, Lindsey TEAM	5-9 1-6 4-13 9-14 0-2 0-4 0-2 1-1 2-6	2-4 0-0 0-0 4-6 0-0 0-3 0-0 0-0 2-6	0-0 0-0 2-2 2-2 0-0 0-0 2-2 0-0 0-0	3-3-6 2-6-8 2-0-2 0-5-5 4-5-9 0-0-0 0-0-0 0-2-2 1-1-2 2-0-2 14-22-36	1 1 1 4 0 0 0 2 1	12 2 10 24 0 0 2 2 2 6	2 3 1 7 1 1 2 0 4	2 3 3 1 6 3 1 0 2	0 1 1 0 1 0 1 0 1	0 2 0 2 0 1 0 0	35 34 28 38 24 7 12 6 16

Officials: Beverly Roberts, Tina Napier, Jerry Gibbons

SCORE BY PERIODS 1st 2nd TOTAL #10 Purdue 32 36 68 Iowa

Game 17 **Iowa 63, Northwestern 61** Jan. 7, 2007, Welsh-Ryan Arena

EVANSTON, IL -- Iowa's Megan Skouby scored Iowa's final eight points in the final 3:08 as the Hawkeyes held on to win their 12th straight over Northwestern with a 63-61 win at Welsh-Ryan Arena.

lowa led 63-61, but Northwestern had an opportunity to tie the score, but Beth Marshall's baseline jumper with four seconds left missed iron and lowa's Jenee Graham corralled her seventh rebound to secure the victory.

Skouby had her best game of the season scoring a game and season-high 25 points on 10-17 shooting from the field and 5-5 from the foul line, and tied a career high with nine rebounds.

lowa trailed 23-19 late in the first half, but went on a 12-2 run spanning halves to grab a six-point advantage (31-25). Leading 39-36, the Hawkeyes went on a 7-0 run to stretch their lead to 10 (46-36) midway through the second half. The Wildcats answered later in the half going on a 9-0 run to take a one-point advantage (56-55) with 3:15 left, before Skouby took over.

Kristi Smith tallied 11 points and five assists and Wendy Ausdemore added 13 points and five rebounds in helping lift lowa to its third consecutive road victory.

Northwestern had two players post double figures. A.J. Glasauer scored 12 of her team-high 17 points in the first half, while Melissa Miller netted 16 points and had eight rebounds. Kaitlin McInerney grabbed a game-high 10 rebounds in defeat.

After making only two trips to the free throw line in the first half, lowa was 11-13 (.846) from the charity stripe in the second stanza.

lowa's defense limited Northwestern to only 3-17 (.176) shooting from 3-point range in the victory. The Hawkeyes attempted only six triples, but made three (.500).

lowa (10-7, 2-2)											
Player	FG	3-PT	FT	REB	PF	TP	Α	TO	BLK	S	MIN
Ausdemore, Wendy	5-7	2-3	1-2	0-5-5	1	13	3	3	0	0	30
VandeVenter, Krista	0-8	0-0	2-2	2-4-6	2	2	3	1	0	3	32
Skouby, Megan	10-17	0-0	5-5	2-7-9	2	25	0	0	1	0	29
Smith, Kristi	5-10	1-2	0-0	0-3-3	0	11	5	3	1	2	37
Graham, Jenee	2-6	0-0	0-0	1-6-7	4	4	2	3	0	2	33
Emmert, Abby	0-1	0-0	0-0	0-0-0	2	0	2	2	0	0	14
Schlapkohl, Stacy	1-4	0-0	1-2	0-0-0	2	3	0	1	0	0	12
VanderPol, Nicole	1-2	0-0	3-4	2-0-2	2	5	0	2	0	0	8
Nyenhuis, Lindsey	0-1	0-1	0-0	0-1-1	0	0	1	0	0	0	5
TEAM				3-1-4							
TOTALS	24-56	3-6	12-15	10-27-37	15	63	16	15	2	7	200
Northwestern (C 10	0.2)										
Northwestern (6-10,	, U-3) FG	3-PT	FT	REB	PF	TP	Α	то	BLK	s	MIN
Player	гu	3-P1	ГІ	KED	PF	IP	А	10	DLN	3	
Miller Melices	7 10	0.1	2.2	2 5 0	2	16	4	2	4	^	27
Miller, Melissa	7-10	0-1	2-3	3-5-8	3	16	1	3	1	0	27
McInerney, Kaitlin	2-8	0-0	0-1	5-5-10	4	4	7	0	1	1	30
McInerney, Kaitlin Bibbs, Nadia	2-8 0-3	0-0 0-1	0-1 2-2	5-5-10 0-1-1	4	4 2	7 3	0	1	1	30 20
McInerney, Kaitlin Bibbs, Nadia Glasauer, A.J.	2-8 0-3 7-16	0-0 0-1 1-3	0-1 2-2 2-3	5-5-10 0-1-1 0-2-2	4 2 0	4 2 17	7 3 4	0 2 1	1 0 1	1 4 1	30 20 33
McInerney, Kaitlin Bibbs, Nadia Glasauer, A.J. Stutz, Sara	2-8 0-3 7-16 1-5	0-0 0-1 1-3 0-4	0-1 2-2 2-3 0-0	5-5-10 0-1-1 0-2-2 1-1-2	4 2 0 0	4 2 17 2	7 3 4 2	0 2 1 3	1 0 1 1	1 4 1 1	30 20 33 24
McInerney, Kaitlin Bibbs, Nadia Glasauer, A.J. Stutz, Sara Dickerson, Erin	2-8 0-3 7-16 1-5 0-0	0-0 0-1 1-3 0-4 0-0	0-1 2-2 2-3 0-0 0-0	5-5-10 0-1-1 0-2-2 1-1-2 0-0-0	4 2 0 0 1	4 2 17 2 0	7 3 4 2 0	0 2 1 3 1	1 0 1 1 0	1 4 1 1 0	30 20 33 24 2
McInerney, Kaitlin Bibbs, Nadia Glasauer, A.J. Stutz, Sara Dickerson, Erin Bielawski, Julie	2-8 0-3 7-16 1-5 0-0 1-3	0-0 0-1 1-3 0-4 0-0 0-0	0-1 2-2 2-3 0-0 0-0 3-4	5-5-10 0-1-1 0-2-2 1-1-2 0-0-0 0-3-3	4 2 0 0 1 4	4 2 17 2 0 5	7 3 4 2 0	0 2 1 3 1 2	1 0 1 1 0 1	1 4 1 1 0 0	30 20 33 24 2 19
McInerney, Kaitlin Bibbs, Nadia Glasauer, A.J. Stutz, Sara Dickerson, Erin Bielawski, Julie Marshall, Beth	2-8 0-3 7-16 1-5 0-0 1-3 3-8	0-0 0-1 1-3 0-4 0-0 0-0 2-5	0-1 2-2 2-3 0-0 0-0 3-4 0-0	5-5-10 0-1-1 0-2-2 1-1-2 0-0-0 0-3-3 0-1-1	4 2 0 0 1 4 1	4 2 17 2 0 5 8	7 3 4 2 0 0	0 2 1 3 1 2	1 0 1 1 0 1 0	1 4 1 1 0 0 2	30 20 33 24 2 19 21
McInerney, Kaitlin Bibbs, Nadia Glasauer, A.J. Stutz, Sara Dickerson, Erin Bielawski, Julie Marshall, Beth Cartwright, Kristin	2-8 0-3 7-16 1-5 0-0 1-3	0-0 0-1 1-3 0-4 0-0 0-0	0-1 2-2 2-3 0-0 0-0 3-4	5-5-10 0-1-1 0-2-2 1-1-2 0-0-0 0-3-3 0-1-1 1-3-4	4 2 0 0 1 4	4 2 17 2 0 5	7 3 4 2 0	0 2 1 3 1 2	1 0 1 1 0 1	1 4 1 1 0 0	30 20 33 24 2 19
McInerney, Kaitlin Bibbs, Nadia Glasauer, A.J. Stutz, Sara Dickerson, Erin Bielawski, Julie Marshall, Beth Cartwright, Kristin TEAM	2-8 0-3 7-16 1-5 0-0 1-3 3-8 3-9	0-0 0-1 1-3 0-4 0-0 0-0 2-5 0-3	0-1 2-2 2-3 0-0 0-0 3-4 0-0 1-1	5-5-10 0-1-1 0-2-2 1-1-2 0-0-0 0-3-3 0-1-1 1-3-4 4-3-7	4 2 0 0 1 4 1 2	4 2 17 2 0 5 8 7	7 3 4 2 0 0 1 1	0 2 1 3 1 2 9	1 0 1 1 0 1 9	1 4 1 1 0 0 2	30 20 33 24 2 19 21 24
McInerney, Kaitlin Bibbs, Nadia Glasauer, A.J. Stutz, Sara Dickerson, Erin Bielawski, Julie Marshall, Beth Cartwright, Kristin	2-8 0-3 7-16 1-5 0-0 1-3 3-8	0-0 0-1 1-3 0-4 0-0 0-0 2-5 0-3	0-1 2-2 2-3 0-0 0-0 3-4 0-0	5-5-10 0-1-1 0-2-2 1-1-2 0-0-0 0-3-3 0-1-1 1-3-4	4 2 0 0 1 4 1	4 2 17 2 0 5 8	7 3 4 2 0 0	0 2 1 3 1 2	1 0 1 1 0 1 0	1 4 1 1 0 0 2	30 20 33 24 2 19 21

SCORE BY PERIODS 2nd TOTAL Northwestern 25

Officials: June Courteau, Dennis Mayer, Jerry Gibbons

Game 18 Iowa 71, Indiana 67 Jan. 11, 2007, Assembly Hall

BLOOMINGTON, IN - - Iowa's Kristi Smith and Wendy Ausdemore combined to make all six of their free throw attempts in the final seconds to propel the Hawkeyes to another come-from-behind road victory in the Big Ten, 71-67 at Indiana. Lisa Bluder and the Hawkeyes collected the win in her 700th career game as a head coach.

Trailing 55-46 with eight minutes remaining, the Hawkeyes staged another furious second-half comeback. Iowa outscored Indiana 25-12 the final eight minutes to come away with its fourth consecutive road win.

The Hawkeyes had four players score in double figures en route to victory. Ausdemore led all scorers with 22. Sophomore Megan Skouby netted 14 of her 15 points in the second half, while Smith tallied 14 points, with four of her points coming at the foul line in the final seconds to help seal the victory.

Leading by only one (65-64), Smith drained two free throws, in a one-andone situation, with 19 seconds remaining to give Iowa a three-point advantage (67-64). After a timeout, Smith stole the inbounds pass and then drained another pair of free throws to give the Hawkeyes a five-point lead (69-64) with 17 seconds left. Ausdemore made two additional foul shots in the final seconds. Indiana made an insignificant 3-pointer at the buzzer to make the final score,

lowa missed 10 straight field goal attempts, failing to score for 8:30 minutes spanning halves. Indiana took advantage of the Hawkeyes' scoring drought, closing the first half on a 16-3 run to claim an eight-point halftime advantage (34-26).

The Hoosiers also had four players in double figures, led by Sarah McKay. The senior posted a double-double (17 points, 10 rebounds) and blocked a game-high five shots. Jamie Braun contributed 12 points, Kim Roberson tallied 11 points and Nikki Smith added 10.

lowa shot 83 percent (19-23) at the foul line, compared to Indiana's 59 percent (13-22). Additionally, the Hawkeyes outrebounded the Hoosiers by nine (46-37). Helping Iowa clear a season-high 46 rebounds was junior Krista VandeVenter and Skouby. VandeVenter pulled down a career-high 15 rebounds, while Skouby equaled a career best with nine boards.

lowa (11-7, 3-2)											
Player	FG	3-PT	FT	REB	PF	TP	Α	TO	BLK	S	MIN
Ausdemore, Wendy	7-15	4-7	4-4	2-4-6	2	22	2	0	0	0	39
VandeVenter, Krista	1-6	0-0	3-4	4-11-15	3	5	3	6	1	1	35
Skouby, Megan	6-13	0-0	3-4	3-6-9	5	15	1	2	2	0	27
Smith, Kristi	3-4	2-2	6-6	0-2-2	4	14	4	2	0	1	35
Graham, Jenee	1-4	0-0	1-2	3-4-7	2	3	5	2	0	1	33
Emmert, Abby	1-5	0-1	0-0	1-0-1	1	2	1	0	0	0	13
Schlapkohl, Stacy	4-7	0-0	2-3	1-1-2	1	10	0	0	0	0	13
VanderPol, Nicole	0-3	0-0	0-0	0-1-1	0	0	0	3	0	0	5
TEAM				1-2-3							
TOTALS	23-57	6-10	19-23	15-31-46	18	71	16	15	3	3	200
Indiana (13-5, 2-3)											
Player	FG	3-PT	FT	REB	PF	TP	Α	TO	BLK	S	MIN
Thomas, Whitney	2-8	0-0	5-8	4-3-7	4	9	1	1	0	0	27
Roberson, Kim	4-12	2-7	1-2	2-2-4	4	11	3	2	0	2	28
McKay, Sarah	4-12 7-14	2-7 0-1	3-4	3-7-10	4	17	1	1	5	2	36
	4-12	2-7 0-1 2-9	3-4 2-5	3-7-10 0-3-3	4	17 10	1	1	5	_	36 35
McKay, Sarah	4-12 7-14 3-11 1-4	2-7 0-1	3-4 2-5 0-1	3-7-10 0-3-3 0-3-3	4 1 3	17 10 2	1 4 2	1 0 2	5 0 0	1	36 35 36
McKay, Sarah Smith, Nikki Enterline, Leah Braun, Jamie	4-12 7-14 3-11 1-4 5-12	2-7 0-1 2-9 0-2 2-4	3-4 2-5 0-1 0-0	3-7-10 0-3-3 0-3-3 2-1-3	4 1 3 1	17 10 2 12	1 4 2 2	1 0 2 0	5 0 0	1 0 0	36 35 36 24
McKay, Sarah Smith, Nikki Enterline, Leah Braun, Jamie Smart, Vanita	4-12 7-14 3-11 1-4	2-7 0-1 2-9 0-2	3-4 2-5 0-1	3-7-10 0-3-3 0-3-3 2-1-3 0-1-1	4 1 3	17 10 2	1 4 2	1 0 2	5 0 0	1 0 0	36 35 36
McKay, Sarah Smith, Nikki Enterline, Leah Braun, Jamie Smart, Vanita TEAM	4-12 7-14 3-11 1-4 5-12 2-4	2-7 0-1 2-9 0-2 2-4 0-0	3-4 2-5 0-1 0-0 2-2	3-7-10 0-3-3 0-3-3 2-1-3 0-1-1 4-2-6	4 1 3 1 0	17 10 2 12 6	1 4 2 2 0	1 0 2 0 1	5 0 0 0	1 0 0	36 35 36 24 14
McKay, Sarah Smith, Nikki Enterline, Leah Braun, Jamie Smart, Vanita	4-12 7-14 3-11 1-4 5-12	2-7 0-1 2-9 0-2 2-4 0-0	3-4 2-5 0-1 0-0	3-7-10 0-3-3 0-3-3 2-1-3 0-1-1	4 1 3 1	17 10 2 12	1 4 2 2	1 0 2 0	5 0 0	1 0 0	36 35 36 24
McKay, Sarah Smith, Nikki Enterline, Leah Braun, Jamie Smart, Vanita TEAM	4-12 7-14 3-11 1-4 5-12 2-4	2-7 0-1 2-9 0-2 2-4 0-0	3-4 2-5 0-1 0-0 2-2	3-7-10 0-3-3 0-3-3 2-1-3 0-1-1 4-2-6	4 1 3 1 0	17 10 2 12 6	1 4 2 2 0	1 0 2 0 1	5 0 0 0	1 0 0 1 0	36 35 36 24 14

SCORE BY PERIODS 1st 2nd TOTAL 26 45 lowa

Janua (40 7 2 2)

Game 19 #20 Michigan State 83, Iowa 63 Jan. 14, 2007, Carver-Hawkeye Arena

IOWA CITY - - No. 20 Michigan State had five players score in double figures en route to an 83-63 triumph in front of 4,370 fans at Iowa's Carver-Hawkeye Arena. The win was the Spartans third straight and snapped the Hawkeyes' two-game winning streak.

Spartan freshman Allyssa DeHaan netted 16 of her game-high 20 points in the second half and also cleared six rebounds. Victoria Lucas-Perry scored 16 points and Aisha Jefferson added 13.

Michigan State closed the first half on a 19-6 run. Iowa was only able to make one field goal in the last 10:30 of the first stanza. The Spartans stretched their lead to as many as 27 points in the second half.

lowa had four players scoring double figures. Wendy Ausdemore led Iowa in scoring for the second straight game, netting 12 points. Jenee Graham and Megan Skouby each registered 11, while Kristi Smith contributed 10.

The Spartans dominated the post, as they outscored the Hawkeyes 36-10 in the paint. Michigan State also forced 20 lowa turnovers and converted the Hawkeye miscues into 30 points.

The Spartans posted lowa-opponent season highs in blocks (8), steals (15) and field goals made (30). Michigan State also made 78 percent (21-27) of its free throws in the victory.

lowa was limited to 38 percent (21-55) shooting from the field and 70 percent (16-23) from the foul line.

lowa's Krista VandeVenter pulled down a game-high nine rebounds in defeat. It was lowa's third straight home game against a ranked opponent.

#20 Michigan State (13-4, 4-1) REB Player FG 3-PT FT TO BLK S MIN 2 4 3 4 30 Haynes, Rene 4-6 0-1 2-2 0-3-3 10 0 Bannister, Myisha 6-6 0-0 0-0 0-7-7 12 0 2 25 4-4 20 21 0-0 2-4-6 8-16 DeHaan, Allyssa 2 30 Johnson, Mia 0-2 6-9 1-1-2 0-2 6 0 3 2 Lucas-Perry Victoria 7-15 2-5 0-0 16 0 27 1-3-4 0 0 0-0 0 Piechowski, Mandy 0-0 0-0 0-0-0 0 0 0 0 4 Davidson, Courtney 0-0 0-0 2-2 0-0-0 0 3 0 12 Jefferson, Aisha 3-7 0-0 3-3-6 13 15 Fortner, Takeya 0-0 0-0 0-0 0-0-0 0 0 9 Wulff, Alisa 2-4 0-1 0-0 0-1-1 2 0 2 0 9 Grantham, Katrina 1-2-3 0-2-2 **TOTALS** 30-56 2-9 21-27 22 83 19 15 15 200 Iowa (11-8, 3-3) FG 3-PT FT REB PF TP TO BLK S MIN Player Α Ausdemore, Wendy 4 2-4-6 35 VandeVenter, Krista 3-6 0-0 0-3 2-7-9 6 3 30 Skouby, Megan 4-8 0-0 3-4 3-3-6 3 11 2 28 Smith, Kristi 2-9 2-2 4-4 0-0-0 3 10 2 6 0 31 Graham, Jenee 4-5 0-0 3-4 1-2-3 3 11 3 0 29 0-0 2 Emmert, Abby 1-4 1-2 1-1-2 Λ 0 14 12 1-3 0-0 3 Schlapkohl, Stacy 1-2 0-1-1 0 0 1-2 0-0 0-1 0-1-1 2 0 0 10 VanderPol Nicole 3 0 0 0-0 0 Nyenhuis, Lindsey 1-5 1-1-2 0 5 0 0 11 TEAM 3-0-3 21 63 TOTALS 12 6 200 21-55 5-13 16-23 13-20-33 20 Attendance: 4,370 Officials: Teresa Dahlem, John Whitson, Dave Rittman

TOTAL

63

SCORE BY PERIODS

#20 Michigan State

1st 2nd

> 49 83

39

Game 20 #21 Michigan State 67, Iowa 57 Jan. 21, 2007, Breslin Center

EAST LANSING, MI - - For the second time in eight days, the lowa Hawkeyes came up on the short end of a meeting with nationally-ranked Michigan State. This time by a 67-57 score at the Breslin Center. Lisa Bluder's squad was an 83-63 victim of the Spartans on Jan. 14, at Carver-Hawkeye Arena in Iowa City.

In each game, the difference was Michigan State's Allyssa DeHaan. The freshman center scored 16 points to lead all scorers. More impressive, however, was her seven blocked shots and the fact that she held Iowa's Megan Skouby to just eight points, four of which came from the free throw line.

lowa was led in scoring by point guard Kristi Smith and forward Krista Vande-Venter, who both netted 13 points. The Hawkeyes' Wendy Ausdemore struggled from the field, hitting just 2-11 field goal attempts. Iowa shot just 38 percent from the field as a team.

Aisha Jefferson and Mia Johnson each scored 10 points for the Spartans. Victoria Lucas-Perry was credited with nine rebounds. Michigan State shot an even 50 percent from the field.

The Spartans used an 11-2 run capped by a Rene Haynes layup with 14:09 left in the second half to break the game open. The Hawkeyes never got any closer than seven points in the game's final 10 minutes.

Michigan State outrebounded lowa by seven (37-30) and dominated the Hawkeyes again in the post, outscoring lowa 42-24 in the paint.

The loss, lowa's first in four Big Ten Conference road games to date, dropped the Hawkeyes to 11-9 overall and 3-4 in league action. The win pushed Michigan State to 15-4 overall and 6-1 in Big Ten play.

lowa (11-9, 3-4)											
Player	FG	3-PT	FT	REB	PF	TP	Α	TO	BLK	S	MIN
Ausdemore, Wendy	2-11	2-5	0-0	0-1-`	1	6	4	6	0	0	33
VandeVenter, Krista	5-9	0-0	3-4	3-2-5	1	13	1	2	0	2	29
Skouby, Megan	2-8	0-0	4-4	2-2-4	0	8	3	1	0	1	28
Smith, Kristi	5-11	1-1	2-2	0-7-7	4	13	2	3	0	0	38
Graham, Jenee	1-2	0-0	0-2	1-5-6	4	2	1	2	0	2	27
Emmert, Abby	0-1	0-1	0-0	0-0-0	2	0	0	3	0	1	10
Schlapkohl, Stacy	2-4	0-0	1-2	1-1-2	0	5	0	1	0	1	12
VanderPol, Nicole	3-6	0-0	2-3	1-2-3	1	8	0	1	1	0	11
Nyenhuis, Lindsey	1-4	0-2	0-0	0-0-0	1	2	1	0	0	0	12
TEAM				2-1-3							
TOTALS	21-56	3-9	12-17	10-21-31	14	57	12	19	1	7	200
#21 Michigan State	(15-4.6)	i-1)									
										_	
Player	FG	3-PT	FT	REB	PF	TP	Α	то	BLK	S	MIN
Player Haynes, Rene	FG 2-7	3-PT 0-3	3-5	0-4-4	3	7	6	4	0	2	33
Player Haynes, Rene Bannister, Myisha	FG 2-7 2-2	3-PT 0-3 0-0	3-5 2-3	0-4-4 2-3-5	3	7	6	4	0	2	33 23
Player Haynes, Rene Bannister, Myisha DeHaan, Allyssa	FG 2-7 2-2 8-13	3-PT 0-3 0-0 0-0	3-5 2-3 0-0	0-4-4 2-3-5 1-4-5	3 2 3	7 6 16	6 1 1	4 2 2	0 0 7	2 1 1	33 23 27
Player Haynes, Rene Bannister, Myisha DeHaan, Allyssa Johnson, Mia	FG 2-7 2-2 8-13 4-7	3-PT 0-3 0-0 0-0 1-4	3-5 2-3 0-0 1-2	0-4-4 2-3-5 1-4-5 0-2-2	3 2 3 3	7 6 16 10	6 1 1 3	4 2 2 2	0 0 7 0	2 1 1 0	33 23 27 24
Player Haynes, Rene Bannister, Myisha DeHaan, Allyssa Johnson, Mia Lucas-Perry, Victoria	FG 2-7 2-2 8-13 4-7 4-15	3-PT 0-3 0-0 0-0 1-4 0-3	3-5 2-3 0-0 1-2 0-0	0-4-4 2-3-5 1-4-5 0-2-2 4-5-9	3 2 3 3 3	7 6 16 10 8	6 1 1 3 2	4 2 2 2 6	0 0 7 0	2 1 1 0 3	33 23 27 24 32
Player Haynes, Rene Bannister, Myisha DeHaan, Allyssa Johnson, Mia Lucas-Perry, Victoria Davidson, Courtney	FG 2-7 2-2 8-13 4-7 4-15 3-5	3-PT 0-3 0-0 0-0 1-4 0-3 2-2	3-5 2-3 0-0 1-2 0-0 0-0	0-4-4 2-3-5 1-4-5 0-2-2 4-5-9 0-0-0	3 2 3 3 3 2	7 6 16 10 8	6 1 1 3 2 3	4 2 2 2 6 3	0 0 7 0 0	2 1 1 0 3 0	33 23 27 24 32 17
Player Haynes, Rene Bannister, Myisha DeHaan, Allyssa Johnson, Mia Lucas-Perry, Victoria Davidson, Courtney Jefferson, Aisha	FG 2-7 2-2 8-13 4-7 4-15 3-5 4-5	3-PT 0-3 0-0 0-0 1-4 0-3 2-2 0-0	3-5 2-3 0-0 1-2 0-0 0-0 2-2	0-4-4 2-3-5 1-4-5 0-2-2 4-5-9 0-0-0 1-3-4	3 2 3 3 3 2 3	7 6 16 10 8 8	6 1 1 3 2 3 2	4 2 2 2 6 3 1	0 0 7 0 0 0	2 1 1 0 3 0 2	33 23 27 24 32 17 24
Player Haynes, Rene Bannister, Myisha DeHaan, Allyssa Johnson, Mia Lucas-Perry, Victoria Davidson, Courtney Jefferson, Aisha Wulff, Alisa	FG 2-7 2-2 8-13 4-7 4-15 3-5 4-5 0-0	3-PT 0-3 0-0 0-0 1-4 0-3 2-2 0-0 0-0	3-5 2-3 0-0 1-2 0-0 0-0 2-2 0-0	0-4-4 2-3-5 1-4-5 0-2-2 4-5-9 0-0-0 1-3-4 0-1-1	3 2 3 3 3 2 3	7 6 16 10 8 8 10	6 1 1 3 2 3 2 0	4 2 2 2 6 3 1	0 0 7 0 0 0 0	2 1 1 0 3 0 2	33 23 27 24 32 17 24 11
Player Haynes, Rene Bannister, Myisha DeHaan, Allyssa Johnson, Mia Lucas-Perry, Victoria Davidson, Courtney Jefferson, Aisha Wulff, Alisa Grantham, Katrina	FG 2-7 2-2 8-13 4-7 4-15 3-5 4-5	3-PT 0-3 0-0 0-0 1-4 0-3 2-2 0-0	3-5 2-3 0-0 1-2 0-0 0-0 2-2	0-4-4 2-3-5 1-4-5 0-2-2 4-5-9 0-0-0 1-3-4 0-1-1 0-2-2	3 2 3 3 3 2 3	7 6 16 10 8 8	6 1 1 3 2 3 2	4 2 2 2 6 3 1	0 0 7 0 0 0	2 1 1 0 3 0 2	33 23 27 24 32 17 24
Player Haynes, Rene Bannister, Myisha DeHaan, Allyssa Johnson, Mia Lucas-Perry, Victoria Davidson, Courtney Jefferson, Aisha Wulff, Alisa Grantham, Katrina TEAM	FG 2-7 2-2 8-13 4-7 4-15 3-5 4-5 0-0 1-2	3-PT 0-3 0-0 0-0 1-4 0-3 2-2 0-0 0-0	3-5 2-3 0-0 1-2 0-0 0-0 2-2 0-0 0-0	0.4-4 2-3-5 1-4-5 0-2-2 4-5-9 0-0-0 1-3-4 0-1-1 0-2-2 1-4-5	3 2 3 3 3 2 3 1 0	7 6 16 10 8 8 10 0 2	6 1 1 3 2 3 2 0 1	4 2 2 2 6 3 1 1	0 0 7 0 0 0 0 0	2 1 1 0 3 0 2 0	33 23 27 24 32 17 24 11 9
Player Haynes, Rene Bannister, Myisha DeHaan, Allyssa Johnson, Mia Lucas-Perry, Victoria Davidson, Courtney Jefferson, Aisha Wulff, Alisa Grantham, Katrina TEAM TOTALS	FG 2-7 2-2 8-13 4-7 4-15 3-5 4-5 0-0	3-PT 0-3 0-0 0-0 1-4 0-3 2-2 0-0 0-0	3-5 2-3 0-0 1-2 0-0 0-0 2-2 0-0	0-4-4 2-3-5 1-4-5 0-2-2 4-5-9 0-0-0 1-3-4 0-1-1 0-2-2	3 2 3 3 3 2 3	7 6 16 10 8 8 10	6 1 1 3 2 3 2 0	4 2 2 2 6 3 1	0 0 7 0 0 0 0	2 1 1 0 3 0 2	33 23 27 24 32 17 24 11
Player Haynes, Rene Bannister, Myisha DeHaan, Allyssa Johnson, Mia Lucas-Perry, Victoria Davidson, Courtney Jefferson, Aisha Wulff, Alisa Grantham, Katrina TEAM TOTALS Attendance: 6,924	FG 2-7 2-2 8-13 4-7 4-15 3-5 4-5 0-0 1-2 28-56	3-PT 0-3 0-0 0-0 1-4 0-3 2-2 0-0 0-0 0-0 3-12	3-5 2-3 0-0 1-2 0-0 0-0 2-2 0-0 0-0 8-12	0.4-4 2-3-5 1-4-5 0-2-2 4-5-9 0-0-0 1-3-4 0-1-1 0-2-2 1-4-5 9-28-37	3 2 3 3 3 2 3 1 0	7 6 16 10 8 8 10 0 2	6 1 1 3 2 3 2 0 1	4 2 2 2 6 3 1 1	0 0 7 0 0 0 0 0	2 1 1 0 3 0 2 0	33 23 27 24 32 17 24 11 9
Player Haynes, Rene Bannister, Myisha DeHaan, Allyssa Johnson, Mia Lucas-Perry, Victoria Davidson, Courtney Jefferson, Aisha Wulff, Alisa Grantham, Katrina TEAM TOTALS	FG 2-7 2-2 8-13 4-7 4-15 3-5 4-5 0-0 1-2 28-56	3-PT 0-3 0-0 0-0 1-4 0-3 2-2 0-0 0-0 0-0 3-12	3-5 2-3 0-0 1-2 0-0 0-0 2-2 0-0 0-0 8-12	0.4-4 2-3-5 1-4-5 0-2-2 4-5-9 0-0-0 1-3-4 0-1-1 0-2-2 1-4-5 9-28-37	3 2 3 3 3 2 3 1 0	7 6 16 10 8 8 10 0 2	6 1 1 3 2 3 2 0 1	4 2 2 2 6 3 1 1	0 0 7 0 0 0 0 0	2 1 1 0 3 0 2 0	33 23 27 24 32 17 24 11 9

SCORE BY PERIODS	1st	2nd	TOTA
lowa	27	30	57
#21 Michigan State	28	39	67

Game 21 Minnesota 80, Iowa 78 (OT) Jan. 14, 2007, Carver-Hawkeye Arena

IOWA CITY - - lowa overcame a 24-point second-half deficit against Minnesota to force overtime, but ultimately succumbed 80-78 Thursday night in Carver-Hawkeye Arena. The loss was lowa's third consecutive and fifth straight home setback.

Minnesota used a strong shooting performance the first 29 minutes to build the 24-point cushion. Down by 22 with 11:30 left in regulation, lowa made nine of its last 14 field goal attempts and 11-13 from the foul line to outscore the Gophers 34-12 to force the extra session. Sparking the Hawkeye rally was Kristi Smith, who scored 19 points the last 11 minutes of regulation. The sophomore was 6-7 from the field, including 4-4 from behind the arc, and 3-3 from the foul line down the stretch.

lowa trailed 71-68 with under a minute to play in regulation, and Smith drained her fourth straight triple to tie the game 71-71 with 41 seconds left. Minnesota's Emily Fox sank a free throw with 26 seconds left to give the Gophers a onepoint edge. Iowa's Krista VandeVenter was fouled with 11 seconds remaining and was able to split the pair of free throws to even the game at 72-72. Fox's 10-foot jumper with three seconds left was off the mark and sent the game into

lowa took its first and only lead of the game (76-74) on a Wendy Ausdemore 3-pointer with 2:34 left, but the Gophers finished the game on a 6-2 run to escape with the victory. Smith had an opportunity to tie the game at the buzzer, but her lean-in jumper in the paint didn't drop.

Smith scored a team and career-high 25 points, while Ausdemore and Megan Skouby each contributed 14 points in defeat.

All five Minnesota players posted double figures. Fox led all scorers with a career-high 30 points, bolstered by 5-6 shooting from 3-point range. Leslie Knight netted 12 points, while Brittany McCoy, Kelly Roysland and Ashley Ellis-Milan each tallied 10.

Minnesota (13-8, 5-3	3)										
Player	FG	3-PT	FT	REB	PF	TP	Α	TO	BLK	S	MIN
McCoy, Brittany	4-8	0-0	2-4	0-2-2	4	10	2	2	0	2	33
Ellis-Milan, Ashley	3-9	0-0	4-8	2-2-4	3	10	0	1	0	0	38
Knight, Leslie	4-6	0-0	4-4	3-5-8	4	12	3	3	0	0	30
Roysland, Kelly	4-7	2-4	0-0	2-0-2	1	10	4	1	0	1	23
Fox, Emily	10-18	5-6	5-6	0-4-4	3	30	5	2	0	3	44
Campbell, Korinne	2-7	0-0	1-4	3-4-7	5	5	0	4	0	1	15
Harper, Zoe	0-0	0-0	0-0	1-1-2	2	0	0	0	0	0	7
Barnes, Jordan	1-1	0-0	0-0	0-2-2	0	2	1	0	0	0	11
Ohm, Katie	0-3	0-3	1-2	0-2-2	2	1	1	0	0	0	24
TEAM				0-3-3				1			
TOTALS	28-59	7-13	17-28	11-25-36	24	80	16	14	0	7	225
lowa (11-10, 3-5)											
10 wa (11-10, 0-0)											
Player	FG	3-PT	FT	REB	PF	TP	Α	то	BLK	S	MIN
	FG 4-9	3-PT 2-6	FT 4-4	REB 5-6-11	PF 0	TP 14	A 4	TO 2	BLK 0	S 0	MIN 44
Player										-	
Player Ausdemore, Wendy	4-9	2-6	4-4	5-6-11	0	14	4	2	0	0	44
Player Ausdemore, Wendy VandeVenter, Krista	4-9 2-8	2-6 0-0	4-4 5-7	5-6-11 3-4-7	0	14 9	4	2	0	0	44 34
Player Ausdemore, Wendy VandeVenter, Krista Skouby, Megan	4-9 2-8 5-10	2-6 0-0 0-0	4-4 5-7 4-4	5-6-11 3-4-7 0-5-5	0 2 5	14 9 14	4 3 0 1 5	2 4 1	0 0 0	0 2 0	44 34 27
Player Ausdemore, Wendy VandeVenter, Krista Skouby, Megan Smith, Kristi	4-9 2-8 5-10 7-16	2-6 0-0 0-0 4-6	4-4 5-7 4-4 7-8	5-6-11 3-4-7 0-5-5 1-3-4	0 2 5 1	14 9 14 25	4 3 0 1	2 4 1 5	0 0 0 1	0 2 0 0	44 34 27 40
Player Ausdemore, Wendy VandeVenter, Krista Skouby, Megan Smith, Kristi Graham, Jenee	4-9 2-8 5-10 7-16 2-5	2-6 0-0 0-0 4-6 0-0	4-4 5-7 4-4 7-8 0-0	5-6-11 3-4-7 0-5-5 1-3-4 1-2-3	0 2 5 1 3	14 9 14 25 4	4 3 0 1 5	2 4 1 5	0 0 0 1	0 2 0 0 1	44 34 27 40 34
Player Ausdemore, Wendy VandeVenter, Krista Skouby, Megan Smith, Kristi Graham, Jenee Emmert, Abby	4-9 2-8 5-10 7-16 2-5 2-4	2-6 0-0 0-0 4-6 0-0 0-2	4-4 5-7 4-4 7-8 0-0 0-1	5-6-11 3-4-7 0-5-5 1-3-4 1-2-3 0-0-0	0 2 5 1 3 3	14 9 14 25 4	4 3 0 1 5 2	2 4 1 5 1	0 0 0 1 0	0 2 0 0 1	44 34 27 40 34 12
Player Ausdemore, Wendy VandeVenter, Krista Skouby, Megan Smith, Kristi Graham, Jenee Emmert, Abby Schlapkohl, Stacy	4-9 2-8 5-10 7-16 2-5 2-4 0-3	2-6 0-0 0-0 4-6 0-0 0-2 0-0	4-4 5-7 4-4 7-8 0-0 0-1 1-3	5-6-11 3-4-7 0-5-5 1-3-4 1-2-3 0-0-0 0-4-4	0 2 5 1 3 3	14 9 14 25 4 4	4 3 0 1 5 2	2 4 1 5 1 1 0	0 0 0 1 0 0	0 2 0 0 1 0	44 34 27 40 34 12
Player Ausdemore, Wendy VandeVenter, Krista Skouby, Megan Smith, Kristi Graham, Jenee Emmert, Abby Schlapkohl, Stacy VanderPol, Nicole	4-9 2-8 5-10 7-16 2-5 2-4 0-3 2-2	2-6 0-0 0-0 4-6 0-0 0-2 0-0 0-0	4-4 5-7 4-4 7-8 0-0 0-1 1-3 0-0	5-6-11 3-4-7 0-5-5 1-3-4 1-2-3 0-0-0 0-4-4 2-2-4	0 2 5 1 3 3 0 2	14 9 14 25 4 4 1	4 3 0 1 5 2 1 0	2 4 1 5 1 1 0 2	0 0 0 1 0 0 1 0	0 2 0 0 1 0 0	44 34 27 40 34 12 18
Player Ausdemore, Wendy VandeVenter, Krista Skouby, Megan Smith, Kristi Graham, Jenee Emmert, Abby Schlapkohl, Stacy VanderPol, Nicole Nyenhuis, Lindsey	4-9 2-8 5-10 7-16 2-5 2-4 0-3 2-2	2-6 0-0 0-0 4-6 0-0 0-2 0-0 0-0	4-4 5-7 4-4 7-8 0-0 0-1 1-3 0-0	5-6-11 3-4-7 0-5-5 1-3-4 1-2-3 0-0-0 0-4-4 2-2-4 0-0-0	0 2 5 1 3 3 0 2	14 9 14 25 4 4 1	4 3 0 1 5 2 1 0	2 4 1 5 1 1 0 2	0 0 0 1 0 0 1 0	0 2 0 0 1 0 0	44 34 27 40 34 12 18
Player Ausdemore, Wendy VandeVenter, Krista Skouby, Megan Smith, Kristi Graham, Jenee Emmert, Abby Schlapkohl, Stacy VanderPol, Nicole Nyenhuis, Lindsey TEAM	4-9 2-8 5-10 7-16 2-5 2-4 0-3 2-2 1-2	2-6 0-0 0-0 4-6 0-0 0-2 0-0 0-0 1-2	4-4 5-7 4-4 7-8 0-0 0-1 1-3 0-0 0-0	5-6-11 3-4-7 0-5-5 1-3-4 1-2-3 0-0-0 0-4-4 2-2-4 0-0-0 1-0-1	0 2 5 1 3 3 0 2	14 9 14 25 4 4 1 4 3	4 3 0 1 5 2 1 0	2 4 1 5 1 1 0 2	0 0 0 1 0 0 1 0	0 2 0 0 1 0 0 0	44 34 27 40 34 12 18 11 5
Player Ausdemore, Wendy VandeVenter, Krista Skouby, Megan Smith, Kristi Graham, Jenee Emmert, Abby Schlapkohl, Stacy	4-9 2-8 5-10 7-16 2-5 2-4 0-3	2-6 0-0 0-0 4-6 0-0 0-2 0-0	4-4 5-7 4-4 7-8 0-0 0-1 1-3	5-6-11 3-4-7 0-5-5 1-3-4 1-2-3 0-0-0 0-4-4	0 2 5 1 3 3	14 9 14 25 4 4	4 3 0 1 5 2	2 4 1 5 1 1 0	0 0 0 1 0 0	0 2 0 0 1 0	44 34 27 40 34 12

SCORE BY PERIODS OT TOTAL Minnesota 40 32 20

Game 22 Penn State 78, Iowa 71 Jan. 28, 2007, Bryce Jordan Center

UNIVERSITY PARK, PA - - Five Penn State players scored double figures en route to a 78-71 victory over Iowa at the Bryce Jordan Center. The win was the Lady Lions' sixth straight over the Hawkeyes.

lowa took command of the game early on the shoulders of Megan Skouby and Wendy Ausdemore. The duo scored 16 of Iowa's first 20 points.

The Hawkeyes built a 15-point advantage (34-19) with 6:01 left in the first half. However, lowa's double-digit lead evaporated by halftime as the Hawkeyes missed their last seven field goal attempts of the half and Penn State took advantage of lowa's scoring drought, closing the half on a 17-0 run and taking a slim two-point advantage (36-34) into the half.

A Kristi Smith 3-pointer at the 13:27 mark of the second half gave the Hawkeyes its only lead of the second half (50-49). The Lady Lions responded by going on a 22-9 run to give them their largest lead 71-59 with 4:42 left. Iowa trimmed the deficit to five in the final minute, but would get no closer.

Junior Kam Gissendanner scored a team-high 18 points to lead the Lady Lions to their ninth home win of the year. Senior Amanda Brown posted her ninth double-double of the season, collecting 14 points and 12 rebounds. Brianne O'Rourke tallied 15 points, Tyra Grant contributed 12 and Rashida Mark added 11 for the home squad.

Iowa junior Krista VandeVenter netted a game-high 20 points on 6-12 shooting from the field and 8-9 from the foul line. The native of Osseo, MN, also grabbed a game-high 13 rebounds, to register her first double-double of the season and seventh of her career.

Skouby scored 19 points, while Ausdemore and Smith each netted 12. All 12 of Ausdemore's points came in the first ten minutes of the contest when she was 4-5 from 3-point range; she missed her last seven shot attempts from the field.

Iowa out-rebounded Penn State by eight (40-32) and pulled down a season-high 19 offensive rebounds in defeat.

lowa (11-11, 3-6)											
Player	FG	3-PT	FT	REB	PF	TP	Α	TO	BLK	S	MIN
Ausdemore, Wendy	4-12	4-8	0-0	3-2-5	2	12	1	2	0	1	36
VandeVenter, Krista	6-12	0-0	8-9	7-6-13	4	20	1	3	0	0	35
Skouby, Megan	6-13	0-0	7-10	3-1-4	3	19	3	5	2	0	36
Smith, Kristi	4-12	2-6	2-2	0-0-0	5	12	3	2	0	2	36
Graham, Jenee	1-4	0-0	4-4	2-9-11	2	6	4	0	0	1	32
Emmert, Abby	0-3	0-1	2-2	0-0-0	0	2	2	0	0	0	11
Schlapkohl, Stacy	0-0	0-0	0-0	1-0-1	1	0	0	1	0	0	5
VanderPol, Nicole	0-1	0-0	0-0	0-0-0	3	0	0	0	0	0	5
Nyenhuis, Lindsey	0-3	0-3	0-0	0-0-0	0	0	0	1	0	0	4
TEAM				3-3-6							
TOTALS	21-60	6-18	23-27	19-21-40	20	71	14	14	2	4	200
Penn State (11-11, 4	-5)										
Penn State (11-11, 4 Player	-5) FG	3-PT	FT	REB	PF	TP	Α	то	BLK	s	MIN
, ,		3-PT 0-0	FT 0-1	REB 1-3-4	PF 4	TP 4	2	1	BLK 0	S	MIN 29
Player	FG									-	
Player Renfro, Charity	FG 2-3	0-0	0-1	1-3-4	4	4	2	1	0	0	29
Player Renfro, Charity Brown, Amanda	FG 2-3 4-4	0-0 0-0	0-1 6-7	1-3-4 1-11-12	4 4 3 3	4	2 2 1 4	1 2	0	0	29 30
Player Renfro, Charity Brown, Amanda Grant, Tyra	FG 2-3 4-4 4-13	0-0 0-0 2-5	0-1 6-7 2-6	1-3-4 1-11-12 2-1-3	4 4 3	4 14 12	2 2 1	1 2 2	0 0 1	0 2 1	29 30 29
Player Renfro, Charity Brown, Amanda Grant, Tyra O'Rourke, Brianne	FG 2-3 4-4 4-13 4-8	0-0 0-0 2-5 3-6	0-1 6-7 2-6 4-5	1-3-4 1-11-12 2-1-3 0-0-0	4 4 3 3	4 14 12 15	2 2 1 4	1 2 2 1	0 0 1 0	0 2 1 4	29 30 29 31
Player Renfro, Charity Brown, Amanda Grant, Tyra O'Rourke, Brianne Gissendanner, Kam	FG 2-3 4-4 4-13 4-8 6-18	0-0 0-0 2-5 3-6 2-3	0-1 6-7 2-6 4-5 4-4	1-3-4 1-11-12 2-1-3 0-0-0 1-3-4	4 4 3 3 3	4 14 12 15 18	2 2 1 4 2	1 2 2 1 1	0 0 1 0 0	0 2 1 4 0	29 30 29 31 37
Player Renfro, Charity Brown, Amanda Grant, Tyra O'Rourke, Brianne Gissendanner, Kam Molinaro, Courtney	FG 2-3 4-4 4-13 4-8 6-18 0-0	0-0 0-0 2-5 3-6 2-3 0-0	0-1 6-7 2-6 4-5 4-4 0-0	1-3-4 1-11-12 2-1-3 0-0-0 1-3-4 1-0-1	4 4 3 3 3 0	4 14 12 15 18 0	2 1 4 2 0	1 2 2 1 1 0	0 0 1 0 0	0 2 1 4 0	29 30 29 31 37 5
Player Renfro, Charity Brown, Amanda Grant, Tyra O'Rourke, Brianne Gissendanner, Kam Molinaro, Courtney Quinn, Meggan	FG 2-3 4-4 4-13 4-8 6-18 0-0 2-3	0-0 0-0 2-5 3-6 2-3 0-0 0-1	0-1 6-7 2-6 4-5 4-4 0-0 0-0	1-3-4 1-11-12 2-1-3 0-0-0 1-3-4 1-0-1 0-1-1	4 4 3 3 3 0 1	4 14 12 15 18 0 4	2 1 4 2 0 4	1 2 2 1 1 0	0 0 1 0 0 0	0 2 1 4 0 0	29 30 29 31 37 5
Player Renfro, Charity Brown, Amanda Grant, Tyra O'Rourke, Brianne Gissendanner, Kam Molinaro, Courtney Quinn, Meggan Mark, Rashida	FG 2-3 4-4 4-13 4-8 6-18 0-0 2-3	0-0 0-0 2-5 3-6 2-3 0-0 0-1	0-1 6-7 2-6 4-5 4-4 0-0 0-0	1-3-4 1-11-12 2-1-3 0-0-0 1-3-4 1-0-1 0-1-1 1-3-4	4 4 3 3 3 0 1	4 14 12 15 18 0 4	2 1 4 2 0 4	1 2 2 1 1 0	0 0 1 0 0 0	0 2 1 4 0 0	29 30 29 31 37 5
Player Renfro, Charity Brown, Amanda Grant, Tyra O'Rourke, Brianne Gissendanner, Kam Molinaro, Courtney Quinn, Meggan Mark, Rashida TEAM	FG 2-3 4-4 4-13 4-8 6-18 0-0 2-3 5-7	0-0 0-0 2-5 3-6 2-3 0-0 0-1 0-0	0-1 6-7 2-6 4-5 4-4 0-0 0-0 1-1	1-3-4 1-11-12 2-1-3 0-0-0 1-3-4 1-0-1 0-1-1 1-3-4 3-0-3	4 4 3 3 3 0 1 2	4 14 12 15 18 0 4	2 1 4 2 0 4 1	1 2 2 1 1 0 1	0 0 1 0 0 0 0	0 2 1 4 0 0 1	29 30 29 31 37 5 23 16

Officials: Art Bomengen, Ray Bomeli, Tim Daley

SCORE BY PERIODS	1st	2nd	TOTAL
Iowa	34	37	71
Penn State	36	42	78

Game 23 #5 Ohio State 85, Iowa 49 Feb. 4, 2007, Value City Arena

COLUMBUS, OH - - No. 5 Ohio State topped Iowa 85-49 at Value City Arena.

lowa was without 6-6 Megan Skouby, who broke her hand in practice a day before the game.

The win was the Buckeyes' 26th in a row at home to tie a school record. It was also Ohio State's 14th straight win since falling 75-51 at No. 9 LSU on Dec. 10, and 27th in a row against Big Ten teams.

Jessica Davenport, the conference's top scorer and rebounder, also became only the second Big Ten player with 2,000 points and 1,000 rebounds.

She hit 6-7 shots from the field, 10-11 free throws and also had five rebounds. four blocked shots and three steals in 29 minutes.

She received a standing ovation in the second half after it was announced to the crowd that she had reached 1,000 rebounds.

Brandie Hoskins added 16 points, six assists and four rebounds, Star Allen had 11 points and Marscilla Packer 10 for the Buckeyes, off to their best start ever. They have won 36 of their past 37 regular-season games.

Wendy Ausdemore had 12 points and Lindsey Nyenhuis 11 for the Hawkeyes.

Skouby is one of the few post players in the Big Ten who can match up with Davenport. She was replaced in the starting lineup by 6-3 Stacy Schlapkohl, who started her 22nd career contest.

The Hawkeyes scored first but the Buckeyes then ran off the next 16 points -- Davenport scoring seven points on the inside.

lowa recovered from that early drought of nearly six minutes to pull to 25-18 before Stephanie Blanton hit a triple from the right corner and Allen made a short shot off an assist from Maria Moeller.

Up 45-32 at the half. Ohio State went on a 14-0 run to start the second half.

The Buckeyes converted lowa's 23 turnovers into 41 points and held a 38-4 upper hand in scoring in the paint.

lowa (11-12, 3-7) Player FG 3-PT FT REB TO BLK s MIN Ausdemore, Wendy 5-12 1-0-1 3 31 VandeVenter, Krista 0-3 0-0 2-2 3-1-4 0 33 Schlapkohl, Stacy 4-12 0-0 1-1 1-5-6 4 3 0 0 28 Smith, Kristi 2-5 2-3 2-2 0-1-1 2 8 3 6 0 33 4 Graham, Jenee 0-40-0 0-0 2-4-6 0 0 0 26 Emmert, Abby 1-3 0-0 1-2 0-1-1 2 3 2 Λ 0 14 15 VanderPol. Nicole 1-2 5 2 3 1-3 1-1 1-1-2 0 0-0 11 0 2 20 Nyenhuis, Lindsey 4-8 3-7 0-3-3 0 0 TEAM 2-2-4 17-50 8-16 21 49 12 5 200 **TOTALS** 7-9 10-18-28 23 #5 Ohio State (21-1, 10-0) FG 3-PT FT REB PF TP то BI K S MIN Player Α Allen, Star 4-6 0-0 3-4 1-1-2 0 11 0 22 Davenport, Jessica 6-7 0-0 10-11 3-2-5 22 29 Hoskins, Brandie 8-12 0-0 2-2-4 3 16 6 27 0-2 2 Moeller, Maria 1-1 0-0 24 0-0-0 0 3 2 25 Packer, Mascilla 2-7 2-3 0-0 0 0 12 Trebilcock, Ashlee 1-3-4 0 Little. Shavelle 0-0 0-0 0-0 0-3-3 0 0 2 0 2 16 0-2 0-0 Daniel, Cherise 2-4 0-1-1 0 5 Jamen, Alice 0-1 0-0 0-0 0-0-0 0 0 0 5 Blanton, Stephanie 2-4 2-4 2-2 0-3-3 2 8 2 0 0 11 Riley, Tamarah 0-0 0-0 0-1 0-2-2 0 0 0 0 13 Walker, Andrea 2-3 0-0 3-6 0-3-3 7 0 0 2 2 11 **TEAM** 0 - 3 - 3TOTALS 30-52 5-15 20-29 10-25-35 11 85 22 12 11 200 Attendance: 9.799

Officials: Bob Trammell, Ron Dressander, Barb Smith

SCORE BY PERIODS TOTAL 1st 2nd 32 17 49 #5 Ohio State 45 40 85

Game 24 Iowa 66, Michigan 49 Feb. 8, 2007, Carver-Hawkeye Arena

IOWA CITY - - lowa snapped a five-game losing skid with a 66-49 triumph over Michigan Thursday night in Iowa City. The win was the Hawkeyes' eighth consecutive over the Wolverines.

Kristi Smith and Stacy Schlapkohl scored double figures to lead the Hawkeyes. Smith tallied a game-high 16 points, bolstered by a perfect 4-4 shooting performance from behind the arc, while Schlapkohl contributed 11. Smith also dished out five assists, while teammate Jenee Graham matched a career high with seven dimes and had no turnovers.

lowa led start-to-finish and took an eight-point cushion into intermission. Michigan shaved the Hawkeye advantage to just one (32-31) three minutes into the second half. The Hawkeyes responded with a 17-1 run to take a commanding 49-32 lead with 11 minutes to play. Smith sparked the Hawkeye run, netting eight of the 17 points.

Michigan was led by reserve Ta'Shia Walker, who scored 10 points. Jessica Minnfield and Krista Phillips each added eight for the visitors.

For the first time in six games, lowa had a better shooting percentage than its opponent. The Hawkeyes made 39 percent (24-61) of their field goal attempts, while the Wolverines sank 36 percent (19-53). Iowa shot 53 percent (8-15) from 3-point range, including 75 percent (6-8) in the second stanza.

lowa dominated the glass, outrebounding Michigan by 11 (44-33). Vande-Venter cleared 10 of her game-high 14 rebounds in the first half. Schlapkohl equaled a career high with eight boards.

Michigan (10-15, 3-9	9)										
Player	FG	3-PT	FT	REB	PF	TP	Α	TO	BLK	S	MIN
Whitfield, LeQuisha	2-6	1-3	0-0	2-1-3	4	5	0	4	0	1	21
Skrba, Stephany	2-3	0-0	0-0	0-1-1	2	4	1	2	0	0	16
Benson, Carly	1-8	0-5	0-0	1-2-3	3	2	1	0	0	1	24
Minnfield, Jessica	3-10	2-7	0-0	0-1-1	1	8	4	3	0	0	32
Cooper, Janelle	1-6	1-3	1-2	1-5-6	1	4	4	2	0	2	30
Jones, Ashley	0-0	0-0	0-0	0-0-0	0	0	0	0	0	0	6
McPherson, Kalyn	2-5	0-0	0-0	0-2-2	0	4	1	0	0	2	15
Clement, Krista	0-1	0-1	0-0	0-0-0	0	0	0	0	0	0	8
Phillips, Krista	4-6	0-1	0-0	1-1-2	5	8	0	2	1	1	11
Hlevey, Kelly	0-0	0-0	0-0	0-2-2	0	0	0	0	0	0	3
Walker, Ta'Shia	3-7	0-3	4-7	3-4-7	0	10	0	1	0	0	20
Queen, Melinda	1-1	0-0	2-4	2-2-4	1	4	2	3	0	0	14
TEAM				1-1-2							
TOTALS	19-53	4-23	7-13	11-22-33	17	49	13	17	1	7	200
lowa (12-12, 4-7)											
Player	FG	3-PT	FT	REB	PF	TP	Α	TO	BLK	S	MIN
Ausdemore, Wendy	4-8	1-3	0-0	2-2-4	0	9	3	3	1	2	31
VandeVenter, Krista	2-7	0-0	4-5	5-9-14	2	8	4	4	0	2	34
Schlapkohl, Stacy	4-11	0-0	3-5	1-7-8	3	11	0	1	0	2	31
Smith, Kristi	6-12	4-4	0-0	0-2-2	1	16	5	4	0	1	31
Graham, Jenee	1-4	0-0	0-0	3-2-5	3	2	7	0	0	1	32
Emmert, Abby	2-7	1-2	1-2	0-0-0	1	6	2	2	0	0	19
VanderPol, Nicole	2-5	0-0	2-2	3-1-4	3	6	0	1	0	0	14
Nyenhuis, Lindsey	3-7	2-6	0-0	0-1-1	1	8	1	0	0	0	8
TEAM				3-3-6				1			
TOTALS	24-61	8-15	10-14	17-27-44	14	66	22	16	1	8	200
Attendance: 3,159											
Officials: Tina Napi	or Davi	d Stowe	ort Lours	Marria							

1st

19 30

2nd

TOTAL

SCORE BY PERIODS

Michigan

Game 25 Wisconsin 84, Iowa 73 Feb. 11, 2007, Kohl Center

MADISON, WI - - Jolene Anderson tied a career high with 29 points to lead Wisconsin to an 84-73 triumph over lowa at the Kohl Center. The win was the Badgers first over lowa in Madison since 2000.

Anderson was 9-13 from the field, including 5-6 from behind the 3-point arc, and 6-8 from the foul line. The Big Ten leading scorer, also contributed six rebounds and five assists.

With Iowa trailing 9-8, Wisconsin went on a 13-0 run to take a 22-8 early advantage at the 10:10 mark. Iowa missed six field goals and had two turnovers during the 5:30-minute Badger surge. The Hawkeyes cut the early 14-point deficit to six at intermission (35-29).

The Black and Gold were able to get within two points twice in the second half, but the Badgers responded with runs of 11-4 and 6-0 to re-establish a comfortable cushion and ultimately register the 11-point victory.

A pair of Hawkeye sophomores had career nights, but it was not enough to overtake the Badgers -- a team that improved to 13-2 in home contests. Wendy Ausdemore poured in a team and career-high 27 points, 21 of which came in the second half. Nicole VanderPol came off the bench and netted a career-high 15 points and grabbed five rebounds in a career-high 26 minutes of action.

Badger freshman point guard Rae Lin D'Alie tallied 12 points and dished out a game and career-high 11 assists. Janese Banks contributed 16 points and Danielle Ward added 15 points and a game-high nine rebounds.

Wisconsin dominated the glass, outrebounding lowa by 14 (38-24).

lowa was 5-9 (.556) from behind the arc, marking the third consecutive game the Black and Gold shot over a 50-percent clip from 3-point range.

The Badgers sealed the victory with excellent free throw shooting down the stretch, sinking all 10 attempts in the final 1:30 of the contest.

Iowa (12-13, 4-8) FG FT REB S MIN TO BLK Plaver Ausdemore, Wendy 9-15 3-6 5 27 0-1-1 5 0 27 6-6 VandeVenter, Krista 1-6 0-0 0-0 0-1-1 37 Schlapkohl, Stacy 3-8 0-0 1-2 0-2-2 2 17 Smith, Kristi 5-11 0-1 2-3 1-1-2 37 Graham, Jenee 0-3 0-0 0-0 3-3-6 3 0 31 Emmert, Abby 1-4 0-0 2-2 VanderPol. Nicole 5-9 0-0 1-4-5 3 15 0 0 26 0-0-0 0 0 Nyenhuis, Lindsey 2-2 9 TEAM 3-2-5 TOTALS 26-58 5-9 16-19 21 73 16 15 1 200 9-15-24 Wisconsin (18-8, 7-6) FG 3-PT FT REB PF TP TO BLK S MIN Player Heins, Brittany 0-0 0-0 0-0-0 2 20 0 Gibson, Caitlin 0-0 0-0 0-0 0-4-4 0 0 0 0 0 12 Banks, Janese 4-9 1-2 7-9 3-4-7 4 16 0 0 35 D'Alie. Rae Lin 2-6 2-2 6-8 0 - 2 - 24 12 11 6 0 40 Anderson, Jolene 9-13 5-6 6-8 3-3-6 3 29 5 0 31 Ingison, Sarah 0-1 0-0 0-0 0-0-0 0 0 0 0 1-2 14 Gant, Teah 0-0 2-2 0-1-1 2 0 0 3 Dunham, Mariah 2-8 0 - 32-2 4-2-6 6 0 20 7-12 Ward, Danielle 0-0 1-3 3-6-9 15 27 0 5 TEAM 2-1-3 18 20 21 TOTALS 26-52 8-13 24-32 15-23-38 200 Attendance: 5,580 Officials: June Courteau, Carol Comanita, Cameron Inouye

Game 26 Illinois 74, Iowa 69 Feb. 15, 2007, Carver-Hawkeye Arena

IOWA CITY - - Four Illinois starters scored in double figures en route to a 74-69 come-from-behind victory over Iowa at Carver-Hawkeye Arena. The game was part of a men/women doubleheader after the Northwestern at Iowa men's game, originally scheduled one day earlier, was postponed due to severe weather and dangerous driving conditions.

lowa led by as many as 12 points in the first half on the shoulders of Wendy Ausdemore, who netted 18 of her game and career-high 29 points in the first period. The Illini closed the gap to five (34-29) by halftime.

A Lori Bjork 3-pointer at the 10:07 mark of the second half gave Illinois its first lead of the game. The last 10 minutes of the game featured nine ties and four lead changes.

A pair of Ausdemore free throws gave Iowa a two-point advantage (67-65) with 1:32 remaining. Following an Illinois timeout, the Illini found Bjork on the baseline, who sank her fourth triple of the night to give Illinois a one-point lead (68-67). The Illini expanded their lead to five by the end of the contest. Illinois shot 37 percent from the field in the first half, but was able to convert a number of high-percentage shots in the second half and shot at a 62 percent clip in the second stanza.

Illinois exploited lowa's lack of depth in the post as it scored 38 paint points, 24 in the second half. Illinois' post duo of Danyel Crutcher (17 points, 10 rebounds) and Jenna Smith (15 points, 10 rebounds) both posted double-doubles. Bjork finished the contest with 20 points to lead Illinois in scoring, while Lacey Simpson added 18 points and seven assists.

lowa's Kristi Smith contributed 11 points and a team-high six assists, while Krista VandeVenter pulled down 10 rebounds.

Both teams excelled at the free throw stripe as Iowa shot a season-high .933 (14-15) and Illinois converted .824 (14-17).

The win was only Illinois third in Carver-Hawkeye Arena in 23 tries.

Illinois (17-8, 7-6)											
Player	FG	3-PT	FT	REB	PF	TP	Α	TO	BLK	S	MIN
Crutcher, Danyel	8-11	0-0	1-2	2-8-10	3	17	3	3	1	0	35
Gordon, Chelsea	0-4	0-2	2-2	1-2-3	2	2	4	3	0	0	24
Smith, Jenna	6-10	0-0	3-4	3-7-10	1	15	2	1	2	1	31
Bjork, Lori	5-12	4-9	6-7	0-0-0	2	20	0	3	1	0	38
Simpson, Lacey	7-13	2-4	2-2	3-5-8	2	18	7	3	2	3	37
McCarthy, Erin	0-1	0-0	0-0	0-0-0	0	0	0	0	0	0	4
Harris, Rebecca	1-2	0-0	0-0	1-1-2	1	2	1	0	0	0	11
Wigley, Erin	0-2										
TEAM				1-1-2							
TOTALS	19-53	4-23	7-13	11-22-33	17	49	13	17	1	7	200
lowa (12-14, 4-9)											
Player	FG	3-PT	FT	REB	PF	TP	Α	то	BLK	s	MIN
Player Ausdemore, Wendy	9-16	3-5	8-8	0-5-5	3	29	3	5	0	3	39
Player Ausdemore, Wendy VandeVenter, Krista	9-16 3-9	3-5 0-0	8-8 1-1	0-5-5 4-6-10	3 2	29 7	3	5	0	3	39 36
Player Ausdemore, Wendy VandeVenter, Krista Schlapkohl, Stacy	9-16	3-5	8-8 1-1 0-0	0-5-5 4-6-10 0-0-0	3 2 2	29 7 2	3 1 1	5	0	3	39 36 17
Player Ausdemore, Wendy VandeVenter, Krista Schlapkohl, Stacy Smith, Kristi	9-16 3-9 1-5 2-12	3-5 0-0 0-0 2-4	8-8 1-1 0-0 5-6	0-5-5 4-6-10 0-0-0 0-1-1	3 2 2 3	29 7 2 11	3 1 1 6	5 0 0 1	0 0 1 0	3 2 1 0	39 36 17 35
Player Ausdemore, Wendy VandeVenter, Krista Schlapkohl, Stacy	9-16 3-9 1-5 2-12 3-7	3-5 0-0 0-0 2-4 0-1	8-8 1-1 0-0 5-6 0-0	0-5-5 4-6-10 0-0-0 0-1-1 1-3-4	3 2 2 3 3	29 7 2 11 6	3 1 1 6 1	5 0 0 1	0 0 1	3 2 1	39 36 17 35 26
Player Ausdemore, Wendy VandeVenter, Krista Schlapkohl, Stacy Smith, Kristi Graham, Jenee Emmert, Abby	9-16 3-9 1-5 2-12	3-5 0-0 0-0 2-4	8-8 1-1 0-0 5-6	0-5-5 4-6-10 0-0-0 0-1-1 1-3-4 0-1-1	3 2 2 3 3	29 7 2 11 6 6	3 1 1 6 1 2	5 0 0 1 0 3	0 0 1 0	3 2 1 0	39 36 17 35 26 19
Player Ausdemore, Wendy VandeVenter, Krista Schlapkohl, Stacy Smith, Kristi Graham, Jenee	9-16 3-9 1-5 2-12 3-7	3-5 0-0 0-0 2-4 0-1	8-8 1-1 0-0 5-6 0-0	0-5-5 4-6-10 0-0-0 0-1-1 1-3-4 0-1-1 3-2-5	3 2 2 3 3 1 4	29 7 2 11 6 6 4	3 1 1 6 1 2	5 0 0 1 0 3	0 0 1 0 1	3 2 1 0 2 0	39 36 17 35 26 19
Player Ausdemore, Wendy VandeVenter, Krista Schlapkohl, Stacy Smith, Kristi Graham, Jenee Emmert, Abby	9-16 3-9 1-5 2-12 3-7 3-4	3-5 0-0 0-0 2-4 0-1 0-0	8-8 1-1 0-0 5-6 0-0 0-0	0-5-5 4-6-10 0-0-0 0-1-1 1-3-4 0-1-1	3 2 2 3 3	29 7 2 11 6 6	3 1 1 6 1 2	5 0 0 1 0 3	0 0 1 0 1 0	3 2 1 0 2	39 36 17 35 26 19
Player Ausdemore, Wendy VandeVenter, Krista Schlapkohl, Stacy Smith, Kristi Graham, Jenee Emmert, Abby VanderPol, Nicole	9-16 3-9 1-5 2-12 3-7 3-4 2-5	3-5 0-0 0-0 2-4 0-1 0-0 0-0	8-8 1-1 0-0 5-6 0-0 0-0	0-5-5 4-6-10 0-0-0 0-1-1 1-3-4 0-1-1 3-2-5	3 2 2 3 3 1 4 1	29 7 2 11 6 6 4 4	3 1 1 6 1 2 1	5 0 0 1 0 3 1 0	0 0 1 0 1 0 1	3 2 1 0 2 0 0	39 36 17 35 26 19 15
Player Ausdemore, Wendy VandeVenter, Krista Schlapkohl, Stacy Smith, Kristi Graham, Jenee Emmert, Abby VanderPol, Nicole Nyenhuis, Lindsey	9-16 3-9 1-5 2-12 3-7 3-4 2-5	3-5 0-0 0-0 2-4 0-1 0-0 0-0	8-8 1-1 0-0 5-6 0-0 0-0	0-5-5 4-6-10 0-0-0 0-1-1 1-3-4 0-1-1 3-2-5 0-0-0	3 2 2 3 3 1 4	29 7 2 11 6 6 4	3 1 1 6 1 2	5 0 0 1 0 3 1	0 0 1 0 1 0	3 2 1 0 2 0	39 36 17 35 26 19

Officials: Marvin Sykes, Tim Daley, Amy Bonner

SCORE BY PERIODS TOTAL 1st 2nd Illinois 29 45 74 34 35 69

lowa

Wisconsin

SCORE BY PERIODS

1st

29

35 49

2nd

TOTAL

73

Game 27 Iowa 79, Penn State 72 Feb. 18, 2007, Carver-Hawkeye Arena

IOWA CITY - - lowa snapped a six-game losing skid to Penn State with a 79-72 win over the Lady Lions at Carver-Hawkeye Arena.

The Hawkeyes broke an arena record and tied the Big Ten single-game mark for 3-point field goal percentage. Iowa made 7-8 (.875) from behind the arc, sparked by sophomore Lindsey Nyenhuis' perfect 4-4 effort from behind the arc.

Nyenhuis finished with a career-high 13 points, while classmate Nicole VanderPol matched a career high with 15 points in only her third start of the sea-

lowa trailed by as many as nine points in the first half, but went on a 10-2 run to get back into the contest. The Hawkeyes took a two-point lead (40-38) into

A 12-2 lowa run late in the second half, bolstered by eight points by Kristi Smith, helped build the Hawkeyes' largest lead of eight (75-67) with 2:57 left. Smith finished the contest with a team-high 21 points.

Penn State was led by freshman Tyra Grant, who led all scorers with 33 points. Senior Amanda Brown collected her 12th double-double of the season (14 points, 11 rebounds) for the visitors.

The Black and Gold forced a season-high 25 turnovers and converted the Lady Lion errors into a season-high 29 points. Junior Krista VandeVenter was a force defensively for the Hawkeyes, collecting a game-high four steals and collecting a team-high five rebounds.

A bright spot for lowa was the return of center Megan Skouby. The sophomore, who suffered a broken bone in her non-shooting hand 15 days prior, played limited minutes off the bench and posted seven points and four assists for the home team.

The game featured eight ties and 11 lead changes.

Penn State (13-14, 0	6-8)										
Player	FG	3-PT	FT	REB	PF	TP	Α	TO	BLK	S	MIN
Gissendanner, Kam	2-5	2-3	0-0	0-1-1	5	6	0	3	0	1	30
Renfro, Charity	2-2	0-0	2-2	2-2-4	5	6	1	3	1	0	21
Brown, Amanda	3-6	0-0	8-10	4-7-11	4	14	2	5	3	1	36
O'Rourke, Brianne	1-4	0-1	0-0	0-3-3	3	2	4	3	0	1	33
Williams, Mashea	1-3	0-0	3-6	0-2-2	3	5	0	1	0	3	21
Grant, Tyra	9-24	3-10	12-14	1-2-3	3	33	3	6	0	2	37
Molinaro, Courtney	1-2	0-0	0-0	3-1-4	1	2	0	2	0	1	7
Mark, Rashida	2-3	0-0	0-0	2-0-2	2	4	0	2	1	0	15
TEAM				5-1-6							
TOTALS	21-49	5-14	25-32	17-19-36	26	71	10	25	5	9	200
laura (42 44 E 0)											
lowa (13-14, 5-9)											
Player	FG	3-PT	FT	REB	PF	TP	Α	то	BLK	S	MIN
Player Ausdemore, Wendy	6-10	1-1	0-0	2-2-4	5	13	0	3	3	0	27
Player			0-0 3-4	2-2-4 1-2-3	5 4	13 15	0 1	3		0	27 21
Player Ausdemore, Wendy	6-10	1-1 0-0 0-0	0-0 3-4 2-3	2-2-4 1-2-3 2-3-5	5 4 3	13 15 6	0 1 6	3 2 5	3	0 2 4	27 21 32
Player Ausdemore, Wendy VanderPol, Nicole	6-10 6-8 2-4 7-15	1-1 0-0 0-0 2-3	0-0 3-4 2-3 5-7	2-2-4 1-2-3 2-3-5 0-2-2	5 4 3 2	13 15 6 21	0 1 6 4	3 2 5 1	3 0 1 0	0 2 4 2	27 21 32 35
Player Ausdemore, Wendy VanderPol, Nicole VandeVenter, Krista	6-10 6-8 2-4 7-15 1-3	1-1 0-0 0-0	0-0 3-4 2-3 5-7 2-2	2-2-4 1-2-3 2-3-5 0-2-2 2-3-5	5 4 3 2 3	13 15 6 21 4	0 1 6 4 3	3 2 5 1	3 0 1 0	0 2 4	27 21 32 35 23
Player Ausdemore, Wendy VanderPol, Nicole VandeVenter, Krista Smith, Kristi	6-10 6-8 2-4 7-15	1-1 0-0 0-0 2-3	0-0 3-4 2-3 5-7 2-2 0-2	2-2-4 1-2-3 2-3-5 0-2-2 2-3-5 0-2-2	5 4 3 2 3 3	13 15 6 21 4	0 1 6 4 3 2	3 2 5 1 1	3 0 1 0 0	0 2 4 2	27 21 32 35 23 22
Player Ausdemore, Wendy VanderPol, Nicole VandeVenter, Krista Smith, Kristi Graham, Jenee	6-10 6-8 2-4 7-15 1-3	1-1 0-0 0-0 2-3 0-0	0-0 3-4 2-3 5-7 2-2	2-2-4 1-2-3 2-3-5 0-2-2 2-3-5 0-2-2 0-0-0	5 4 3 2 3 3 0	13 15 6 21 4 0	0 1 6 4 3 2	3 2 5 1 1 1	3 0 1 0 0 0	0 2 4 2 2 0 0	27 21 32 35 23 22 5
Player Ausdemore, Wendy VanderPol, Nicole VandeVenter, Krista Smith, Kristi Graham, Jenee Emmert, Abby	6-10 6-8 2-4 7-15 1-3 0-2	1-1 0-0 0-0 2-3 0-0 0-0	0-0 3-4 2-3 5-7 2-2 0-2	2-2-4 1-2-3 2-3-5 0-2-2 2-3-5 0-2-2	5 4 3 2 3 3	13 15 6 21 4	0 1 6 4 3 2 0 4	3 2 5 1 1 1 1 3	3 0 1 0 0	0 2 4 2 2 0	27 21 32 35 23 22
Player Ausdemore, Wendy VanderPol, Nicole VandeVenter, Krista Smith, Kristi Graham, Jenee Emmert, Abby Schlapkohl, Stacy	6-10 6-8 2-4 7-15 1-3 0-2 0-0	1-1 0-0 0-0 2-3 0-0 0-0 0-0	0-0 3-4 2-3 5-7 2-2 0-2 0-0	2-2-4 1-2-3 2-3-5 0-2-2 2-3-5 0-2-2 0-0-0	5 4 3 2 3 3 0	13 15 6 21 4 0	0 1 6 4 3 2	3 2 5 1 1 1	3 0 1 0 0 0	0 2 4 2 2 0 0	27 21 32 35 23 22 5
Player Ausdemore, Wendy VanderPol, Nicole VandeVenter, Krista Smith, Kristi Graham, Jenee Emmert, Abby Schlapkohl, Stacy Skouby, Megan	6-10 6-8 2-4 7-15 1-3 0-2 0-0 2-6	1-1 0-0 0-0 2-3 0-0 0-0 0-0 0-0	0-0 3-4 2-3 5-7 2-2 0-2 0-0 3-4	2-2-4 1-2-3 2-3-5 0-2-2 2-3-5 0-2-2 0-0-0 1-0-1	5 4 3 2 3 3 0 1	13 15 6 21 4 0 0	0 1 6 4 3 2 0 4	3 2 5 1 1 1 1 3	3 0 1 0 0 0 0	0 2 4 2 2 0 0	27 21 32 35 23 22 5 19
Player Ausdemore, Wendy VanderPol, Nicole VandeVenter, Krista Smith, Kristi Graham, Jenee Emmert, Abby Schlapkohl, Stacy Skouby, Megan Nyenhuis, Lindsey	6-10 6-8 2-4 7-15 1-3 0-2 0-0 2-6	1-1 0-0 0-0 2-3 0-0 0-0 0-0 0-0	0-0 3-4 2-3 5-7 2-2 0-2 0-0 3-4	2-2-4 1-2-3 2-3-5 0-2-2 2-3-5 0-2-2 0-0-0 1-0-1 0-0-0	5 4 3 2 3 3 0 1	13 15 6 21 4 0 0	0 1 6 4 3 2 0 4	3 2 5 1 1 1 1 3	3 0 1 0 0 0 0	0 2 4 2 2 0 0	27 21 32 35 23 22 5 19
Player Ausdemore, Wendy VanderPol, Nicole VandeVenter, Krista Smith, Kristi Graham, Jenee Emmert, Abby Schlapkohl, Stacy Skouby, Megan Nyenhuis, Lindsey TEAM	6-10 6-8 2-4 7-15 1-3 0-2 0-0 2-6 4-5	1-1 0-0 0-0 2-3 0-0 0-0 0-0 0-0 4-4	0-0 3-4 2-3 5-7 2-2 0-2 0-0 3-4 1-2	2-2-4 1-2-3 2-3-5 0-2-2 2-3-5 0-2-2 0-0-0 1-0-1 0-0-0 2-3-5 10-17-27	5 4 3 2 3 3 0 1	13 15 6 21 4 0 0 7 13	0 1 6 4 3 2 0 4 0	3 2 5 1 1 1 1 3 2	3 0 1 0 0 0 0 0	0 2 4 2 2 0 0 1	27 21 32 35 23 22 5 19

TOTAL

2nd

38 34 71

SCORE BY PERIODS

Penn State

Game 28 #15 Purdue 76, Iowa 52 Feb. 22, 2007, Mackey Arena

WEST LAFAYETTE, IN - - lowa lost its seventh consecutive game at Mackey Arena with a 76-52 setback against 15th-ranked Purdue.

A pair of seniors led the Boilermakers on their "Senior Night". Katie Gearlds, who is the co-Big Ten Player of the Week, led all scorers with 28 points. Classmate Erin Lawless posted her second double-double of the season scoring 18 points and grabbing a career-high 13 rebounds. Lawless also collected a career-high five steals.

With Iowa trailing 26-10 midway through the first half, the Hawkeyes went on a 17-6 run in 6:34 to cut the 16-point deficit to five (32-27) at the 3:46 mark. Purdue took a 38-29 lead into halftime.

Iowa sophomore Kristi Smith scored all of her team-high 11 points in the first 12:30 of the contest. She made three of her first four 3-point field goal attempts and both free throw attempts. Smith also finished the contest with a game-high five assists and a team-high three steals.

Gearlds put her team on her back and went on her own 10-2 run to stretch Purdue's lead to 15 (53-38) midway through the second period.

The Boilermakers were able to work their offense and find high-percentage shots, as 20 of their 30 field goals came in the paint.

Purdue forced 27 Hawkeye turnovers and converted the Hawkeye errors to 36 points. The Boilermakers collected a Big Ten-season-high 20 steals en route

Iowa junior Krista VandeVenter contributed nine points. Four other Hawkeyes added six points each (Jenee Graham, Nicole VanderPol, Lindsey Nyenhuis and Megan Skouby).

lowa (13-15, 5-10)											
Player	FG	3-PT	FT	REB	PF	TP	Α	TO	BLK	S	MIN
Ausdemore, Wendy	2-7	1-4	0-0	1-6-7	1	5	1	6	0	1	31
VandeVenter, Krista	3-7	0-0	3-3	0-3-3	4	9	2	2	0	0	33
Megan Skouby	3-6	0-0	0-0	0-1-1	2	6	1	2	0	0	21
Smith, Kristi	3-8	3-6	2-2	0-1-1	1	11	5	7	0	3	35
Graham, Jenee	3-6	0-2	0-0	1-4-5	1	6	2	3	0	0	24
Emmert, Abby	1-2	1-1	0-0	0-2-2	2	3	0	3	0	1	13
Schlapkohl, Stacy	0-1	0-0	0-0	1-1-2	1	0	0	2	0	0	4
VanderPol, Nicole	3-4	0-0	0-0	0-2-2	2	6	0	1	0	0	23
Nyenhuis, Lindsey	2-6	2-6	0-0	2-0-2	0	6	3	1	0	0	16
TEAM				3-1-4							
TOTALS	20-47	7-19	5-5	8-21-29	14	52	14	27	0	5	200
#15 Purdue (23-5, 1	3-2)										
Player	FĠ	3-PT	FT	REB	PF	TP	Α	TO	BLK	S	MIN
Wisdom-Hylton, L.	5-9	0-0	0-0	0-1-1	1	10	1	2	3	4	30
Lawless, Erin	6-12	0-0	6-7	7-6-13	3	18	2	1	2	5	35
Howell, Jodi	2-5	0-2	0-0	2-2-4	1	4	2	0	0	1	19
Gearlds, Katie	11-20	2-6	4-5	0-2-2	0	28	3	1	0	4	35
Malone, FahKara	2-7	1-3	1-2	0-3-3	2	6	5	3	0	4	31
Mioton, Lauren	1-1	0-0	1-2	1-0-1	1	3	1	1	0	0	9
Dildine, Brittany	0-1	0-0	0-0	0-0-0	2	0	0	0	0	1	2
Campbell, Danielle	1-2	0-0	0-0	0-1-1	2	2	0	1	1	1	13
Freeman, Lakisha	2-4	0-0	0-0	1-0-1	0	4	3	0	0	0	17
France, Kalika	0-1	0-0	0-0	0-0-0	0	0	0	0	1	0	7
Garriga, Laura	0-0	0-0	1-2	0-0-0	0	1	1	0	0	0	2
TEAM				1-1-2							
TOTALS	30-62	3-11	13-18	12-16-28	12	76	18	9	7	20	200
Attendance: 7,954											
Officials: Lisa Matti	ngly, La	ura Mo	rris, Roy	Gulbeyan							
SCORE BY PERIOD	S	1st	2nd	TOTAL							

29 23 52

lowa

#15 Purdue

Game 29 Iowa 103, Wisconsin 93 Feb. 25, 2007, Carver-Hawkeye Arena

IOWA CITY - - Five Hawkeyes scored in double figures as Iowa outlasted Wisconsin, 103-93 at Carver-Hawkeye Arena last Sunday.

The 103-point outburst by lowa is the second-highest scoring output in school history and is an arena record. The Hawkeyes reached the century mark for the first time in 18 years and only the fifth time in school history.

Sophomores Wendy Ausdemore, Kristi Smith and Nicole VanderPol combined for 65 of the 103 points. Ausdemore and Smith shared team high honors with 24 points, while VanderPol netted a career-high 17 points and hauled in a career-high eight rebounds in only her fourth start of the year.

Ausdemore drained four consecutive 3-pointers the first 5:07 of the second half to fuel the Hawkeye offense. In fact, the sophomore finished the contest 6-8 from behind the arc. The six treys is an arena record by an lowa player.

Smith tallied 11 of her 24 points from the foul line.

Wisconsin (18-11, 7-9)

SCORE BY PERIODS

Wisconsin

The Black and Gold led by as many as 18 points and led by double digits for most of the second half. The Badgers were able to cut the deficit to seven (90-83) with 4:25 left, but lowa was able to hold on for the victory.

Wisconsin was led by Jolene Anderson and Mariah Dunham. Anderson led all scorers with 26 points, while Dunham chipped in with 25. Both shared team high honors with seven rebounds.

lowa and Wisconsin combined for 72 free throw attempts and both made the most of their attempts. The Hawkeyes made their first 17 attempts and concluded the game shooting 81.6 percent (31-38). The Badgers shot at a 85.3 percent clip (29-34). Fifty-two fouls were called in the contest, 35 of which came in the second period.

Wisconsiii (10-11, 7-											
Player	FG	3-PT	FT	REB	PF	TP	Α	TO	BLK	S	MIN
Dunham, Mariah	9-16	3-5	4-4	6-1-7	4	25	1	4	0	0	24
Anderson, Jolene	9-18	1-3	7-8	2-5-7	4	26	4	2	0	1	38
Ward, Danielle	1-1	0-0	0-0	1-1-2	3	2	0	2	0	1	14
Banks, Janese	3-9	0-0	6-8	4-1-5	4	12	2	3	0	1	32
D'Alie, Rae Lin	3-7	0-2	8-9	1-4-5	4	14	7	4	0	2	35
Injison, Sarah	0-1	0-0	0-0	1-0-1	0	0	0	0	0	0	2
Gant, Teah	0-1	0-0	0-0	1-0-1	2	0	0	0	0	0	16
Heins, Brittany	3-3	0-0	0-0	1-0-1	5	6	0	1	0	0	18
Gibson, Caitlin	2-6	0-0	4-5	1-4-5	3	8	0	0	3	0	21
TEAM				1-0-1							
TOTALS	30-62	4-10	29-34	19-16-35	29	93	14	16	3	5	200
Iowa (14-15, 6-10)											
Player	FG	3-PT	FT	REB	PF	TP	Α	то	BLK	s	MIN
Ausdemore, Wendy	6-10	6-8	6-6	2-3-5	4	24	3	0	1	1	33
VanderPol, Nicole	7-11	0-0	3-4	5-3-8	3	17	1	2	0	0	28
VandeVenter, Krista	4-10	0-0	3-4	2-2-4	3	11	4	3	1	1	37
Smith, Kristi	6-9	1-1	11-13	1-1-2	4	24	6	2	0	4	36
Graham, Jenee	4-6	0-0	4-5	3-2-5	4	12	4	2	0	1	30
Emmert, Abby	1-3	0-2	1-2	1-0-1	2	3	3	1	0	0	14
Schlapkohl, Stacy	1-2	0-0	0-0	0-0-0	1	2	1	0	0	0	5
Skouby, Megan	2-6	0-0	3-4	0-1-1	2	7	0	0	2	0	11
Nyenhuis, Lindsey	1-3	1-2	0-0	1-0-1	3	1	1	0	0	6	
TEAM				0-3-3	•			•		•	
TOTALS	32-60	8-13	31-38	15-15-30	23	103	23	11	4	7	200
Attendance: 2,537											

TOTAL

103

Officials: Ron Dressander, Marvin Sykes, Scott Fruehling

47 56

Game 30 Indiana 67, Iowa 53 Mar. 1, 2007, Conseco Fieldhouse

INDIANAPOLIS, IN - - The eighth-seeded lowa Hawkeyes fell 67-53 to the ninth-seeded Indiana Hoosiers in the first round of the Big Ten Tournament. Iowa fell to 12-11 in Big Ten Tournament contests.

lowa was plagued by cold shooting, as it shot just 35 percent from the field and made only four of 19 three-point attempts in its season-ending loss to the Hoosiers. The Hawkeyes, who missed their first 11 three-point attempts, entered the contest as the second-best 3-point shooting team in the nation.

After scoring 103 points in its regular season finale vs. Wisconsin, Iowa stumbled out of the gate, falling to score in the game's first six minutes. The Hawkeyes fell behind 18-6 midway through the first half and 40-25 early in the second stanza. Indiana's biggest advantage was 16 (48-32) with eight minutes left to play.

Nicole VanderPol, who started only her fifth game of the season, was the only Hawkeye to reach double digits. The sophomore netted 12 points to go along with a game and career-high nine rebounds. Kristi Smith added nine points and Abby Emmert and Krista VandeVenter tallied eight each. Wendy Ausdemore, lowa's second-leading scorer, was held scoreless, going 0-9 from the floor.

Seven of Smith's nine points came in the first half. Her seventh point was her 400th of the season, becoming only the 22nd Hawkeye to accomplish the feat.

The Hoosiers were led by Kim Roberson and Sarah McKay. Roberson came off the bench to lead all scorers with 21 points, while McKay contributed 19 points and six rebounds.

Indiana shot 80 percent (12-15) from the foul line and 44 percent from the field (26-59).

The Hawkeyes did out-rebound the Hoosiers by three (39-36).

Indiana (18-12)											
Player	FG	3-PT	FT	REB	PF	TP	Α	TO	BLK	S	MIN
Thomas, Whitney	3-7	0-0	2-3	3-5-8	3	8	2	1	0	0	32
McKay, Sarah	8-17	1-4	2-2	2-4-6	2	19	0	0	2	0	40
Smith, Nikki	0-2	0-2	0-0	0-2-2	0	0	0	0	0	0	16
Braun, Jamie	3-9	0-4	2-2	4-5-9	1	8	3	3	0	0	32
Enterline, Leah	1-5	0-2	0-0	0-0-0	0	2	0	1	0	0	15
Billington, Shanice	3-5	0-2	1-1	1-3-4	0	7	4	1	0	2	26
Smart, Vanita	0-0	0-0	2-2	0-1-1	1	2	0	2	0	0	11
Roberson, Kim	8-14	2-5	3-5	1-1-2	2	21	2	1	1	2	28
TEAM				1-3-4							
TOTALS	26-59	3-19	12-15	12-24-36	9	67	11	9	3	4	200
Iouro (4.4.46)											
lowa (14-16)											
Player	FG	3-PT	FT	REB	PF	TP	Α	то	BLK	s	MIN
	FG 0-9	3-PT 0-5	FT 0-0	REB 4-2-6	PF 2	TP 0	A 3	TO 3	BLK 0	S	MIN 28
Player								3		-	
Player Ausdemore, Wendy	0-9	0-5	0-0	4-2-6	2	0	3	3	0	1	28
Player Ausdemore, Wendy VanderPol, Nicole	0-9 4-8	0-5 0-0	0-0 4-5	4-2-6 4-5-9	2 4	0 12	3 0	3	0	1	28 27
Player Ausdemore, Wendy VanderPol, Nicole VandeVenter, Krista	0-9 4-8 4-9	0-5 0-0 0-0	0-0 4-5 0-0	4-2-6 4-5-9 2-3-5	2 4 1	0 12 8	3 0 1	3 1 2	0 1 0	1 0 2	28 27 29
Player Ausdemore, Wendy VanderPol, Nicole VandeVenter, Krista Smith, Kristi	0-9 4-8 4-9 4-14	0-5 0-0 0-0 0-4	0-0 4-5 0-0 1-1	4-2-6 4-5-9 2-3-5 0-0-0	2 4 1 3	0 12 8 9 4 8	3 0 1 3	3 1 2 1 2 2	0 1 0 0	1 0 2 1	28 27 29 35 24 20
Player Ausdemore, Wendy VanderPol, Nicole VandeVenter, Krista Smith, Kristi Graham, Jenee	0-9 4-8 4-9 4-14 2-3	0-5 0-0 0-0 0-4 0-0	0-0 4-5 0-0 1-1 0-0	4-2-6 4-5-9 2-3-5 0-0-0 2-5-7	2 4 1 3 1	0 12 8 9 4	3 0 1 3	3 1 2 1 2	0 1 0 0 0	1 0 2 1	28 27 29 35 24
Player Ausdemore, Wendy VanderPol, Nicole VandeVenter, Krista Smith, Kristi Graham, Jenee Emmert, Abby	0-9 4-8 4-9 4-14 2-3 3-5	0-5 0-0 0-0 0-4 0-0 2-4	0-0 4-5 0-0 1-1 0-0 0-0	4-2-6 4-5-9 2-3-5 0-0-0 2-5-7 1-0-1	2 4 1 3 1	0 12 8 9 4 8	3 0 1 3 1	3 1 2 1 2 2	0 1 0 0 0	1 0 2 1 1 0	28 27 29 35 24 20
Player Ausdemore, Wendy VanderPol, Nicole VandeVenter, Krista Smith, Kristi Graham, Jenee Emmert, Abby Schlapkohl, Stacy	0-9 4-8 4-9 4-14 2-3 3-5 0-0	0-5 0-0 0-0 0-4 0-0 2-4 0-0	0-0 4-5 0-0 1-1 0-0 0-0	4-2-6 4-5-9 2-3-5 0-0-0 2-5-7 1-0-1 0-1-1	2 4 1 3 1 1 0	0 12 8 9 4 8 0	3 0 1 3 1 1 0	3 1 2 1 2 2 1	0 1 0 0 0 0	1 0 2 1 1 0 0	28 27 29 35 24 20 3
Player Ausdemore, Wendy VanderPol, Nicole VandeVenter, Krista Smith, Kristi Graham, Jenee Emmert, Abby Schlapkohl, Stacy Skouby, Megan	0-9 4-8 4-9 4-14 2-3 3-5 0-0 3-8	0-5 0-0 0-0 0-4 0-0 2-4 0-0 0-0	0-0 4-5 0-0 1-1 0-0 0-0 0-0	4-2-6 4-5-9 2-3-5 0-0-0 2-5-7 1-0-1 0-1-1 0-2-2	2 4 1 3 1 1 0	0 12 8 9 4 8 0 6	3 0 1 3 1 1 0 0	3 1 2 1 2 2 1 0	0 1 0 0 0 0 0	1 0 2 1 1 0 0	28 27 29 35 24 20 3 21
Player Ausdemore, Wendy VanderPol, Nicole VandeVenter, Krista Smith, Kristi Graham, Jenee Emmert, Abby Schlapkohl, Stacy Skouby, Megan Nyenhuis, Lindsey	0-9 4-8 4-9 4-14 2-3 3-5 0-0 3-8	0-5 0-0 0-0 0-4 0-0 2-4 0-0 0-0	0-0 4-5 0-0 1-1 0-0 0-0 0-0	4-2-6 4-5-9 2-3-5 0-0-0 2-5-7 1-0-1 0-1-1 0-2-2 0-1-1	2 4 1 3 1 1 0	0 12 8 9 4 8 0 6	3 0 1 3 1 1 0 0	3 1 2 1 2 2 1 0 1	0 1 0 0 0 0 0	1 0 2 1 1 0 0	28 27 29 35 24 20 3 21

Officials: Lisa Mattingly, Art Bomengen, Dennis DeMayo

SCORE BY PERIODS	1st	2nd	TOTAL
Indiana	34	33	67
lowa	21	32	53

2007-08 OPPONENTS







In This Section...

Arizona State

The Series: First Meeting

Dartmouth

The Series: First Meeting

Detroit

The Series: First Meeting

Drake	
The Series	: Drake leads, 26-13
1974-75	at Drake, L 64-75
1975-76	at Drake, L 62-65
1975-76	at Iowa, W 67-42
1976-77	at Iowa, L 59-82
1976-77	Neutral, L 56-64
1977-78	at Iowa, L 66-77
1977-78	Neutral, L 60-88
1978-79	at Drake, L 80-94
	at Iowa, L 63-96
1978-79	
1979-80	at lowa, L 62-71
	at Drake, L 67-76
	at lowa, L 71-74
1980-81	at Drake, L 56-83
1981-82	at Iowa, L 63-77
1981-82	at Drake, L 61-96
1982-83	at Drake, L 75-88
1983-84	at lowa, L 56-58
1984-85	at Drake, L 59-69
1985-86	
1986-87	
1987-88	at Iowa, W 74-38
	at Drake, W 97-54
1989-90	at Iowa, W 70-58
	at Drake, W 74-49
1992-93	at Iowa, W 90-44
1993-94	
	at Iowa, W 67-44
1996-97	at Drake, L 59-80

at Īowa, W 63-60 (ot)

at Drake, L 73-86

at Iowa, L 59-84

at Drake, L 58-73

at lowa, L 72-75 (ot)

at Drake, W 72-52

at Iowa, W 79-65

at Drake, W 80-69

at Iowa, W 92-72

at Drake, W 77-70

Georgia Tech

The Series: First Meeting

Illinois

1997-98

1998-99

1999-00

2000-01

2001-02

2002-03

2003-04

2004-05

2005-06

2006-07

IIIInoi	5
The Series	: Iowa leads, 40-16
1974-75	at lowa, W 62-46
1975-76	at Illinois, W 63-54
1976-77	Neutral, L 40-53
1976-77	at Illinois, L 54-58
	at Iowa, L 60-62
	at Illinois, L 53-60
	at Iowa, W 71-44
	at Illinois, L 76-78
	at lowa, L 51-76
	at lowa, L 69-71
1982-83	at Illinois, L 69-71
1983-84	at Illinois, L 55-64
1983-84	at Iowa, W 74-65
1984-85	at Illinois, W 66-61
1984-85	at Iowa, W 79-66
1985-86	at Iowa, W 74-57
	at Illinois, L 68-78
1986-87	at Iowa, W 80-53
1986-87	at Illinois, W 70-64
1987-88	at Illinois, W 90-63
	at Iowa, W 87-36
	at Illinois, W 82-64
1988-89	at Iowa, W 82-50
1989-90	at Iowa, W 85-51
1989-90	at Illinois, W 59-51
	at Iowa, W 63-47
1990-91	at Illinois, W 63-43
1991-92	at Iowa, W 68-42
1991-92	at Illinois, W 56-36
1992-93	at Illinois, W 65-57

1992-93	at Iowa, W 77-58
	at Iowa, W 53-37
	at Illinois, W 55-52
	at Iowa, W 59-51
	at Illinois, W 69-61
1995-96	at Iowa, W 73-55
	at Illinois, W 73-64
1995-96	at Big Ten, W 74-56
1996-97	at Illinois, L 75-83
	at Big Ten, W 63-56
1997-98	at Iowa, W 82-71
	at Iowa, W 89-86
	at Illinois, L 73-86
1999-00	at Illinois, L 60-86
	at Iowa, W 80-73
	at Illinois, W 75-64
2000-01	at Big Ten, W 86-79
2001-02	at Iowa, W 79-71
	at Iowa, L 72-82
	at Illinois, L 58-73
	at Iowa, W 91-73
	at Illinois, W 89-64
	at Illinois, W 72-58
2004-05	at Iowa, W 87-63
	at Iowa, W 84-65
	at Illinois, W 71-60
	at Iowa, L 69-74

Indiana

The Series: Iowa leads,	37-14
1974-75	at Iowa, L 58-86
4000 00	ot III I E4 C0

1982-83	at IU, L 51-68
1982-83	at Iowa, L 59-65
1983-84	at Iowa, W 54-50
1983-84	at IU, L 62-68
1984-85	at Iowa, W 69-49
1984-85	at IU, L 48-63
1985-86	at IU, W 47-46
1985-86	at Iowa, W 63-47
1986-87	Neutral, W 63-56
1986-87	at IU, W 60-49
1986-87	at Iowa, W 71-50
1987-88	at Iowa, W 72-48
1987-88	at IU, W 71-47
1988-89	at Iowa, W 77-61
1988-89	at IU, W 70-63 (ot
1989-90	at IU, W 63-52
1989-90	at Iowa, W 85-47
1990-91	at IU, L 59-74
1990-91	at lowa, W 86-55
1991-92	at Iowa, W 80-71
1991-92	at IU, W 59-57
1992-93	at Iowa, W 79-50
1992-93	at IU, W 68-46
1993-94	at IU, L 58-82
1993-94	at lowa, L 59-63
1994-95	at Iowa, W 60-55
1994-95	at IU, L 49-57
1995-96	at IU, W 64-56
1995-96	at Iowa, W 77-51
1996-97	at UI, W 78-58
1996-97	at Big Ten, W 87-53
1997-98	at Iowa, W 82-71
1998-99	at Iowa, W 66-58
1998-99	at IU, W 73-69
1999-00	at lowa, W 82-68
1999-00	at IU, L 67-70
2000-01	at Iowa, W 83-56
2000-01	at Big Ten, W 81-76
2001-02	at IU, W 73-65
2001-02	at Big Ten, L 76-78 (ot
2002-03	at Iowa, W 78-62
2002-03	at IU, L 68-89
2003-04	at lowa, W 72-65
2003-04	at IU, W 78-69
2004-05	at Iowa, W 62-51
2004-05	at IU, W 56-53

at IU, L 53-65

at IU, W 71-67

2000-01

2001-02

2001-02

2002-03

2003-04

at Iowa, W 78-70

at Big Ten, L 53-67

Iowa State

The Series: Iowa leads, 20-17 1974-75 at Iowa, L 47-65 1975-76 at ISU, L 63-92 1976-77 at Iowa, L 58-71 at Iowa, L 73-82 1976-77 1977-78 at Iowa, L 71-74 (ot)

1977-78 at Neutral, W 77-60 1977-78 at Neutral, L 82-87 at Iowa, W 87-70 1978-79 at Iowa, W 81-70 1978-79 1978-79 at Neutral, W 68-67 1979-80 at ISU, L 69-80 1979-80 at Iowa, W 66-50 at Iowa, W 67-66 1980-81 1980-81 at ISU, W 66-62 at ISU, L 59-82 1981-82 1981-82 at Iowa, W 62-44 1981-82 at Neutral, L 52-64 1982-83 at Iowa, W 64-59 at ISU, W 86-75 (ot) 1983-84 at Iowa, W 81-41 1984-85 1985-86 at ISU, W 63-57 at Iowa, W 70-51 1986-87 1987-88 at ISU, W 93-49

at Iowa, W 79-46

at ISU, W 75-55

at Iowa, W 70-58

at Iowa. W 64-53

at ISU, L 57-74

at ISU, L 69-79

at Iowa, L 76-86

_at ISU, L 64-82

at Iowa, W 64-39

at Iowa, W 89-80

at ISU, L 61-77

at Iowa, L 74-80

at ISU, L 94-101 (2ot)

at Iowa, L 65-81

2003-04 2004-05

1988-89 1989-90

1991-92

1996-97

1997-98

1998-99

1999-00

2000-01

2001-02

2002-03

2005-06

2006-07

Michigan

	lowa leads, 37-10
1978-79	Neutral, W 79-70
1982-83	at Michigan, L 62-83
1982-83	at Iowa, W 72-50
1983-84	at Iowa, W 70-51
1983-84	at Michigan W 71-54
1984-85	at lowa, W 70-45
1984-85	at Michigan, W 79-49
1000 00	at whoringan, E oo ot
1085_86	at Iowa W 63-43
1986-87	at Iowa, W 75-54
1986-87	at lowa, W 05-42 at lowa, W 75-54 at Michigan, W 78-54 at Michigan, W 89-54
1987-88	at Michigan, W 89-54
1987-88	at Iowa W 76-59
1988-89	at lowa, W 82-42 at Michigan, W 79-61 at Michigan, W 65-54
1988-89	at Michigan, W 79-61
1989-90	at Michigan, W 65-54
1989-90	at Iowa W 78-47
1990-91	at Iowa, W 79-60
1990-91	at lowa, W 79-60 at Michigan, W 76-64 at Michigan, W 73-61
1991-92	at Michigan, W 73-61
1991-92	at lowa, W 81-45
1992-93	at Michigan, W 84-54
1993-94	at lowa, W 78-56 at Michigan, W 65-55 at lowa, W 53-36
1993-94	at Michigan, W 65-55
1994-95	at Iowa, W 53-36 at Michigan, W 71-43
1994-95	at Michigan, W /1-43
1995-96	at Michigan, W 69-53
1995-96	at Iowa, W 74-52
1996-97	at Iowa, L 63-75 at Michigan, L 65-69 (ot
1997-98	at Michigan, L 65-69 (of
1998-99	at Iowa, L 67-83 at Michigan, W 78-75
1990-99	at Michigan, VV 78-75
1999-00	at Michigan, L 78-82
2000-01	at lowa, L 61-78
2000-01	at Iowa, W 79-58

at Michigan, L 78-80

at Michigan, L 74-82

at Michigan, W 65-57

at Iowa, L 80-91

at Iowa, W 66-46

I	2004-05	at Iowa, W 71-63
	2004-05	at Michigan, W 71-63
	2004-05	at Big Ten, W 70-42
	2005-06	at Michigan, W 77-63
	2005-06	at Iowa, W 67-55
	2006-07	at Iowa, W 66-49

2006-07	at lowa, W 67-33
Michigan	State
The Series: Iowa	leads, 29-21
	Neutral, L 54-83
1979-80	Neutral, W 63-58
1982-83	at MSU, L 56-64
1982-83	at Iowa, L 62-70
1983-84	at Iowa, W 70-62
1983-84	at MSU, W 72-62
1984-85	at Iowa, W 53-36
1984-85	at MSU, W 77-55
1985-86	at MSU, W 60-57
1985-86	at Iowa, W 61-48
1986-87	at Iowa, W 83-61
1986-87	at MSU, W 71-49
1987-88	at MSU, W 77-52
1987-88	at Iowa, W 52-46
1988-89	at Iowa, W 89-49
1988-89	at MSU, W 74-63
1989-90	at MSU, L 61-62
1989-90	at Iowa, W 86-58
1990-91	at Iowa, L 54-64
1990-91	at MSU, L 48-49
1991-92	at MSU, W 71-64
1991-92	at Iowa, W 70-47
1992-93	at MSU, W 75-55
1992-93	at Iowa, W 76-46
1993-94	at Iowa, W 54-46
1993-94	at MSU, W 63-56 at MSU, L 70-71 (2 ot)
1994-95	_ at MSU, L 70-71 (2 ot)
1994-95	at Iowa, L 55-62
1995-96	at Iowa, W 75-56
1995-96	at MSU, W 71-65
1996-97	at Iowa, W 82-62

at MSU, L 62-66

at MSU, L 64-70

at Iowa, L 69-81

at Iowa, L 77-82

at MSU. L 64-74

at Iowa, W 50-47 at MSU. W 71-56

at Iowa, W 75-55

at MSU, W 69-59

at MSU, W 78-67

at MSU, L 56-68

at Iowa, L 60-67

at Iowa, W 75-64

at MSU, L 71-73

at Iowa, L 63-83

at Iowa, L 57-67

at Big Ten, L 58-79

at Big Ten, L 54-81

at Iowa, L 58-68

2006-07 Minnesota

1997-98

1998-99

1998-99

1999-00

1999-00

2000-01

2000-01

2001-02

2001-02

2002-03

2003-04 2003-04

2004-05

2004-05

2005-06

2005-06

2005-06

2006-07

The Series: Iowa leads 36-19

Tile Series, lowe	1 leaus, 30-13
1974-75	at Iowa, W 55-33
1977-78	at Iowa, L 79-84
1978-79	at Iowa, W 91-82
1978-79	_ at Minnesota, L 79-90
1978-79	Neutral, L 64-86
1979-80	at Iowa, W 70-68
1979-80	_ at Minnesota, L 67-72
1980-81	at Iowa, L 71-94
1980-81	_ at Minnesota, L 52-71
1981-82	at Iowa, L 52-77
1981-82	_ at Minnesota, L 43-90
1982-83	at Iowa, L 62-73
1982-83	_ at Minnesota, L 53-78
1983-84	_ at Minnesota, L 55-57
1983-84	at Iowa, W 79-58
1984-85	at Iowa, W 60-38
1984-85	_at Minnesota, W 66-58
1985-86	_at Minnesota, W 66-63
1985-86	at Iowa, W 61-51
1986-87	at Iowa, W 81-40
1986-87	_at Minnesota, W 78-60
1987-88	at Minnesota, W 84-41

2005-06

2005-06

2006-07

2006-07

1987-88	at Iowa, W 100-51
1988-89	at Iowa, W 97-54
1988-89	at Minnesota, W 87-73
1989-90	at Minnesota, W 79-43
1989-90	at Iowa, W 87-58
1990-91	at Iowa, W 70-51
1990-91	at Minnesota, W 70-46
1991-92	at Iowa, W 85-68
1991-92	at Minnesota, W 65-47
1992-93	at Minnesota, W 75-47
1992-93	at Iowa, W 83-59
1993-94	at Iowa, W 69-59
1993-94	at Minnesota, L 58-64
1994-95	at Minnesota, L 56-70
1994-95	at Big Ten, W 57-44
1995-96	at Iowa, W 94-51
1996-97	at Minnesota, W 61-48
1996-97	at Iowa, W 78-42
1997-98	at Iowa, W 91-55
1997-98	at Minnesota, W 71-59
1998-99	at Minnesota, W 66-58
1998-99	at Iowa, W 79-62
	at Iowa, W 80-51
1999-00	at Minnesota, W 77-53
2000-01	at Minnesota, W 82-71
2001-02	at Iowa, L 83-94
2002-03	at Minnesota, L 65-94
2002-03	at Iowa, L 60-77
2002-03	at Big Ten, W 80-77
2003-04	at Minnesota, L 61-75
2003-04	at Iowa, W 81-61
2004-05	at Minnesota, L 50-81
2005-06	
2006-07	at Minnesota, W 58-56
2006-07	at Iowa, L 78-80 (ot)

Mississippi State The Series: First Meeting

Northern Illinois

The Seri	es: Northern Illinois leads, 5-4
1974-75	at NIU, W 58-37
1975-76	at Iowa, L 53-54
1977-78	at NIU, W 96-44
1981-82	at Iowa, L 57-69
1982-83	at NIU, L 71-74
1983-84	at Neutral, L 65-69
1987-88	at NIU, W 81-73
1992-93	at Iowa, W 92-59
1993-94	at NIU, L 56-59

Northern Iowa

The Serie	s: Iowa leads, 10-2
1974-75	at UNI, L 39-83
1977-78	at Iowa, W 74-54
1978-79 _	at Iowa, W 106-61
1978-79 _	at UNI, W 90-55
1981-82_	at UNI, W 74-68 (ot)
1982-83 _	at Iowa, W 66-65
1983-84 _	at UNI, W 71-64
2002-03_	at Iowa, W 98-68
2003-04_	at UNI, W 76-67
2004-05_	at Iowa, W 77-50
2005-06_	at UNI, W 65-54
2006-07_	at Iowa, L 62-83

Northwestern

The Seri	es: Iowa leads, 38-12
1979-80	Neutral, L 66-69
1980-81	at N'western, L 63-85
1980-81	at Iowa, L 80-92
1982-83	at Iowa, L 56-71
1982-83	at N'western, L 54-81
1983-84	at N'western, L 51-59
1983-84	at Iowa, W 72-61
1984-85	at N'western, W 70-51
1984-85	at Iowa, W 71-61
1985-86	at Iowa, W 72-58
1985-86	at N'western, W 69-66 (ot)
1986-87	at N'western, W 72-61
1986-87	at Iowa, W 70-53
1987-88	at Iowa, W 81-43
1987-88	at N'western, W 76-66
1988-89	at N'western, W 63-53
1988-89	at Iowa, W 77-46

1989-90	at Iowa, L 63-64
1989-90	at N'western, W 64-43
1990-91	at N'western, W 64-60
1990-91	at Iowa, W 67-58
1991-92	at N'western, W 90-72
1991-92	at Iowa, W 73-65
1992-93	at N'western, W 60-55
1992-93	at Iowa, W 68-62
1993-94	at Iowa, W 67-59
1993-94	at N'western, L 47-55
1994-95	at lowa, L 57-58
1995-96	at N'western, W 64-51
1996-97	at N'western, W 73-61
1996-97	at Iowa, W 80-56
1996-97	at Big Ten, W 78-68
1997-98	at Iowa, W 65-58
1997-98	at N ³ western, W 74-71
1998-99	at Iowa, W 86-69
1998-99	at Neutral, L 71-75
1999-00	at N'western, L 52-53
1999-00	at Big Ten, L 59-68
2000-01	at Iowa, W 95-61
2000-01	at N'western W 92-52
2001-02	at N'western, W 74-47
2001-02	at Iowa, W 82-68
2002-03	at Iowa, W 72-60
2002-03	at Big Ten, W 70-58
2003-04	at N'western, W 76-61
2004-05	at Iowa, W 81-76
2004-05	at N'western, W 60-40
2005-06	at N'western, W 80-48
2005-06	at Iowa, W 76-61
2006-07	at N'western, W 63-61

Ohio State

The Series: Iowa leads, 24-23

1979-80	Neutral, W 61-60
1982-83	at OSU, L 57-77
1982-83	at Iowa, L 57-72
1983-84	at Iowa, L 56-64
1983-84	at OSU, L 60-82
1984-85	at Iowa, L 47-56
	at OSU, L 41-64
1985-86	at OSU, L 54-70
1985-86	at Iowa, W 75-64
1986-87	at OSU, L 54-67
1986-87	at Iowa, W 66-54
1987-88	at Iowa. W 75-64
1987-88	at OSU, L 56-58
1988-89	at Iowa, W 84-70
1988-89	at OSU, L 57-66
1989-90	at OSU, W 71-48
1989-90	at Iowa, W 94-51
1990-91	at OSU, W 88-68
1990-91	at Iowa, W 70-47
1991-92	at Iowa, W 73-56
1991-92	at OSU, W 68-59
1992-93	at Iowa, W 79-62
1992-93	at OSU, L 60-72
1992-93	at Final Four. L 72-73 (ot)
1993-94	at OSU, W 64-61
1993-94	at Iowa, W 59-57
1994-95	at Iowa, W 57-51
1995-96	at OSU, W 82-75
1996-97	at OSU, W 69-59
1996-97	at Iowa, W 80-59
1997-98	at Iowa, W 66-57
1997-98	at OSU, W 74-71
1997-98	at Big Ten, W 72-54
1998-99	at OSU, L 66-70
1999-00	at Iowa, W 68-60
2000-01	at OSU, L 52-79
2000-01	at lowa, w 74-59
2001-02	at OSU, L 63-82
2001-02	at Iowa, W 70-65
2002-03	at OSU, L 59-74
2003-04	at Iowa, L 82-93
2004-05	at OSU, L 57-80
2004-05	at Iowa, L 60-67
2005-06	at Iowa, L 62-72
2005-06	at OSU, L 77-88
2006-07	at Iowa, L 67-73
2006-07	at OSU, L 49-85

Penn State The Series: Penn St. leads, 19-12 at PSU, L 47-87 1984-85 1985-86 at Iowa, W 65-63 1986-87 Neutral, L 74-78 (ot) 1990-91 at PSU, L 62-82 1991-92 at Iowa, W 61-53 1992-93 at Iowa, W 84-59 1992-93 at PSU, L 64-70 1993-94 at PSU, L 61-63 1993-94 at Iowa, W 78-68 1994-95 at PSU, L 62-73 1994-95 at Big Ten, L 62-69 1995-96 at Iowa, W 81-69 1996-97 _at Iowa, L 60-61 1996-97 at PSU, W 66-63 1997-98 at PSU, W 78-69 1997-98 at Iowa, W 73-49 1998-99 _at Iowa, L 60-66 1998-99 at PSU, L 64-88 1999-00 at PSU, L 63-80 1999-00 at Iowa, L 64-78 2000-01 at Iowa, W 79-64 2001-02 at PSU, W 96-81 2002-03 at PSU, L 52-86 2002-03 at Iowa, W 80-75 2003-04 at PSU, L 64-92 2003-04 at Iowa, L 58-70

Purdue

2004-05

2004-05

2005-06

2006-07

2006-07

The Series: Purdue leads 28-23

at Iowa, L 71-77

at PSU, L 61-72

at PSU, L 71-78

at Iowa, W 79-72

at Big Ten, L 66-68

The Series:	Purdue leads, 28-23
1975-76	Neutral, L 42-53
1976-77	at Purdue, L 63-67
1977-78	at Purdue, L 63-72
1982-83	at Iowa, W 76-70
1982-83	at Purdue, L 53-63
1983-84	at Purdue, W 49-39
1983-84	at Iowa, W 78-40
1984-85	at Purdue, W 68-54
1984-85	at Iowa, W 85-61
1985-86	at Iowa, W 79-52
1985-86	at Purdue, W 80-63
	at Iowa, W 68-54
	at Purdue, W 86-68
1987-88	at Purdue, W 67-57
1987-88	at Iowa, W 66-52
1988-89	at Purdue, L 56-67
1988-89	at Iowa, W 66-64
1989-90	at Iowa, L 63-66
1989-90	at Iowa, L 63-66 at Purdue, W 70-67 (ot)
1990-91	at lowa, L 75-84 (ot)
1990-91	at Purdue, W 56-53
1001 02	at lowa, W 65-64
1991-92	at lowa, vv 03-04
1991-92	at Purdue, L 64-72
1992-93	at Purdue, W 63-55
1993-94	at Iowa, W 62-48
1994-95	at Purdue, L 45-63
1994-95	at Iowa, L 55-62
1995-96	at Iowa, W 68-57
1995-96	at Purdue, L 42-62
1995-96	at Big Ten, L 68-76
	at Purdue, L 52-62
1996-97	at Iowa, L 48-53
1997-98	at lowa, L 66-75 (ot)
1997-98	at Purdue, W 73-67
1997-98	at Big Ten, L 60-61
1998-99	at Iowa, L 69-71 (ot)
1999-00	at Purdue, L 59-73
2000-01	at Purdue, L 58-73
2000-01	at Iowa, W 96-87
2000-01	at Big Ten, W 75-70
2001-02	at Iowa, W 90-75
2001-02	at Purdue, L 68-82 at Purdue, L 64-83
2002-03	at Purdue, L 64-83
2002-03	at Iowa, L 68-78
2002-03	at Big Ten, L 57-84
2003-04	at Iowa, L 79-90
2003-04	at Purdue. L 55-84
2004-05	at Purdue, L 75-79
2005-06	at Iowa, W 77-71 (ot)
2006-07	at Iowa, L 58-68
2000 07	-t D 1 50 70

Saint Joseph's

The Series: lowa trails, 3-1 1984-85 at Neutral, L 60-61 1989-90 at Neutral, W 76-57 1995-96 at Neutral, W 68-66 2003-04 at Neutral, W 62-58

Western Illinois

The Series: Iowa leads, 5-2

1974-75		_ at WIU, L 50-62		
1978-79	at	Neutral, W 75-66		
1979-80		at Iowa, W 86-55		
1980-81		_ at WIU, L 81-83		
1981-82		at Iowa, W 72-68		
2000-01		at Iowa, W 99-54		
2004-05		at Iowa, W 76-69		

Wyoming

The Series: lowa leads, 2-1 1979-80 at Neutral, W 68-65 1982-83 at Neutral, L 63-79 1988-89 at Neutral, W 83-40

Wisconsin

The Series: Iowa leads 31-20

The Serie	es: Iowa leads 51-20
1974-75 _	at lowa, L 49-65
1978-79_	at Iowa, W 75-68
1979-80 _	at Iowa, W 68-51
1980-81_	at Iowa, W 68-51 at Wisconsin, L 69-73
1980-81_	Neutral, L 67-88
1981-82_	lowa, L 64-78
1981-82	at Iowa, L 64-78
1982-83	at lowa, L 47-68
1982-83	at Wisconsin, L 44-68
1983-84	at Wisconsin, L 49-50
1983-84	at Iowa, W 46-37
1984-85_	at Wisconsin, L 54-65
1984-85	at Iowa, W 64-52 at Iowa, W 68-32
1985-86	at Iowa, W 68-32
1985-86	at Wisconsin, W 64-47
1986-87	at Wisconsin, W 83-44
1986-87	at Iowa, W 78-56
1987-88	at Wisconsin, W 79-59
1987-88	at Iowa, W 98-50
1988-89	at Wisconsin, W 67-57
1988-89	at Iowa, W 78-52
1989-90	at Iowa, W 84-52
1989-90	at Wisconsin, W 79-60
1990-91	at Wisconsin, L 67-78
1990-91	at Iowa, W 85-76 (ot)
1991-92	at Wisconsin, L 58-74
1991-92	at Iowa, W 63-36
1992-93	at Iowa, W 65-39
1993-94	at Wisconsin, W 74-67
1994-95	at Wisconsin, L 62-72
1994-95	at Iowa, L 55-62
1995-96	at Iowa, W 68-48
1995-96	at Wisconsin, W 67-63
1996-97	at Iowa, L 63-69
1996-97	at Wisconsin, L 56-59
1997-98	at Wisconsin, W 66-63
1997-98	at Iowa, W 87-76
1998-99	at Wisconsin, L 72-79
1999-00	at Iowa, W 66-62
2000-01	at Wisconsin, L 91-94
2000-01	at Iowa, W 74-68
2001-02	at Iowa, L 61-68
2001-02	at Wisconsin, W 76-64
2002-03	at Iowa, W 77-60
2002-03	at Wisconsin, W 76-59
2003-04	at Iowa, W 66-46
2003-04	at Wisconsin, W 87-82 (ot)
2004-05	at lowa, L 78-88
2005-06	at Wisconsin, W 68-59
2006-07	at Wisconsin, L 73-84
2006-07	at Iowa, W 103-93
	, , , , , , , , , , , , , , , , , , , ,

at Purdue, L 52-76

2006-07


SERIES RESULTS

Opponent	Series	Firs Yea
Alabama	0-1	93-94
Alaska Appalachian State	2-0	79-80
Appalachian State	1-0	95-96
Arizona State	0-0	07-08
Arkansas Auburn	0-2	97-98
Biola	1-0	81-8
Biola Boise State	1-0	96-9
Boston Bradley BYU	1-0	86-87
Bradley	4-0	82-8
BYU	0-2	78-79
BucknellButler	1-U	92-9
California	2-0 0-1	90-91 82-81
Cal-Northridge	1-0	97-9
California Cal-Northridge Cal Poly Cal Poly Central College Central Missouri Charlotte Clarke College Coc College Colorado Colorado State Connecticut Cornell College Creighton Delta State	1-0	81-8
Central College	4-2	75-7
Central Missouri	1-5	75-7
Charlotte	2-0	92-9
Coe College	1-0 1-3	73-7
Colorado	1-2	92-9
Colorado State	1-0	79-8
Connecticut	3-3	83-8
Cornell College	1-0	79-8
Creighton	7-5	81-8
Denver DePaul	2-0 4-0	01-0. 79 - 8
Detroit	0-0	07-0
Drake	15-24	74-7
Eastern Kentucky	1-0	92-9
Evansville	1-0	83-8
Florida Florida Atlantic Florida International	1-1	96-9
Florida Allantic	2-0	94-9 03_0
Georgia	2-0 2-2	03-0 86-8
Georgia Tech	0-0	07-0
George Washington	0-1	00-0
Gonzaga Graceland College	1-0	01-0
Graceland College	0-1	75-7
Grambling State	1-0	88-8 74 7
Grand View	4-3 1-1	93-9
Howard	1-0	89-9
Howard Idaho State Illinois	1-0	82-8
Illinois	40-16	74-7
Illinois Chicago	1-1	80-8
Illinois State	4-1	75-7
IndianaIndiana State	30-14	/4-/ 83-8
Indian Hills CC	2-0 2-0	05-0 76-7
Indian Hills CC lowa State lowa Wesleyan	20-17	74-7
lowa Wesleyan	3-3	74-7
IUPUI James Madison	1-0	02-0
James Madison	2-0	93-9
Kansas	2-2	88-8
Kansas State Kent State	0-3 1 ₋ 0	/8-/ 08-0
Kentucky	1-0	91-9
LaSalle	1-0	84-8
Kentucky	1-1	87-8
Louisiana State	2-1	85-8
Louisiana lech	4-5	86-8
Luther College Marquette	1-3	75-7
Marshalltown CC	5-1 1_N	99-0 76 7
Marvcrest College	1-0	70-7 74-7
Maryland	1-0	92-9
Massachusetts	1-0	97-9
Memphis	1-0	85-8
Miami (Fla.)	2-0	85-8
Marquette Marshalltown CC Marycrest College Maryland Massachusetts Memphis Miami (Fla.) Miami (Ohio) Michinan	1-0	88-8
Michigan State Minnesota	29-27 37-20	13-1 71.7
Mississippi State	0-0	14-7 07-0
Missouri	5-1	87-8
Missouri State		04.0

Missouri Southern	1-0	78-79
Montana Mt. Mercy	1-1 1-8	80-81 74-75
Mount St. Mary's	2-0	93-94
National College	2-0	81-82
Nebraska Nebraska-Omaha NE Missouri	6-4	77-78
Nebraska-Omaha	1-1	78-79
Nevada-Reno	1-0 1_0	78-79
New Mexico State	1-0	80-81
New Orleans	1-0	86-87
North Carolina	2-0	89-90
North Carolina State	1-1	96-97
Northern Illinois Northern Iowa	4-0 10-2	/4-/5 7/1-75
North Iowa CC	1-0	76-77
Northwestern	38-12	79-80
Northwestern La. St.	0-1	94-95
Notre DameNW Missouri	0-1	96-97
Ohio State		79-80
Ohio University	24-23	91-92
Oklahoma	2-1	88-89
Old DominionOregonOregon StatePacific	1-0	92-93
Oregon	1-0	00-01
Oregon State	1-0	88-89
Penn State	12-10	01-02
Pittsburgh	12-13	92-93
Portland State	1-0	80-81
PrincetonPurdue	1-0	98-99
Purdue	23-28	75-76
Quinnipiac Richmond	1-0	06-07
Rider	1-0 1-0	97-96 05-06
Rutgers	0-2	05-06
RutgersSt. Ambrose	3-0	75-76
Saint Joseph's St. Mary's (Calif.)	3-1	84-85
St. Mary's (Calif.)	1-0	94-95
Saint LouisSamford	1-0	02-03
San Jose State	1-0	84-85
Simpson College	1-2	76-77
Simpson CollegeSouthern Cal	3-1	84-85
Southern IllinoisSouth Alabama	1-0	04-05
South Alabama South Carolina	1-0	02-03
South Dakota	1-2	79-80
South Dakota State	1-0	77-78
South Dakota State Southwest Louisiana	1-0	84-85
Stanford	0-1	88-89
Stephen F. Austin	2-1	87-88
Syracuse Tennessee	2-0	98-99 85.86
Tennessee Tech	1-2	88-89
Tennessee Tech Texas Texas Pan-American Texas Women's UCLA	1-2	79-80
Texas Pan-American	1-0	01-02
Texas Women's	1-0	79-80
UCLA	1-0	90-91
UC-Santa Barbara Upper lowa	1-1 2-0	75-76
Utah	1-4	79-80
Vanderbilt	0-4	89-90
VermontVirginia	1-0	05-06
Virginia	2-0	87-88
Virginia Tech	0-1	98 80
Wake Forest Wartburg College	0-1	74-75
Washington	3-3	88-89
Washington State Weber State	1-0	79-80
Weber State	2-0	98-99
West Virginia Western Illinois	2-0	92-93
Western Illinois Western Kentucky	3-2	/4-/5 85-86
Wichita State	0-3	80-81
William Penn	0-11	74-75
William Woods Wisconsin	0-1	78-79
Wisconsin	31-20	74-75
WisGreen Bay WisMilwaukee	1-1	05-06
WisMilwaukee WisPlatteville	2-U 2-N	04-05 75-76
Wright State	1-0	91-92
Wright State Wyoming	2-1	79-80

CHA RESULTS	
Alabama	0-1
Auburn	1-1
Boston	1-0
Bradley	3-0
Butler	2-0
CS-Northridge	1-0
Charlotte	2-0
Colorado	1-0
Connecticut	1-1
Creighton	4-3
Denver	1-0
DePaul	2-0
Drake	7-4
Florida International	1-0
Georgia	1-1
Howard	1-0
Houston	0-1
Illinois	20-3
Illinois State	2-0
Indiana	20-2
Indiana State	1-0
Iowa State	7-4
IUPUI	1-0
James Madison	1-0
Kansas	0-1
Kansas State	0-1
Kent State	1-0
LSU	2-0
Louisiana Tech	2-1
Marquette	3-0
Massachusetts	1-0
Memphis	1-0
Miami (Ohio)	1-0
Michigan	19-4
Michigan State	13-8
Minnesota	17-5
Missouri	4-0
Mount St. Mary's	1-0

Nebraska	3-0
Nevada	1-0
New Orleans	1-0
Northern Illinois	1-0
Northern Iowa	3-1
Northwestern	18-3
Notre Dame	
Ohio	1-0
Ohio State	15-7
Oregon State	1-0
Penn State	8-5
Princeton	1-0
Purdue	13-9
Quinnipiac	1-0
Rutgers	0-1
Rutgers Saint Louis	1-0
Samioro	1-0
Southern Illinois	
SMS	2-1
Stephen F. Austin	
Syracuse	1-0
Tennessee	1-1
Tennessee Tech	1-0
TexPan American	
UCLA	1-0
USC	1-0
UC-Santa Barbara	1-0
Utah	0-1
Vanderbilt	1-1
vermont	1-0
VermontWake Forest	1-0 1-1
wasnington	1-1
Weber State	1-0 2-0
Western Illinois	2-0 2-1
W. Kentucky	
West Virginia	1-0 17-5
WisGreen Bay	1-0
WisMilwaukee	1-0



lowa ranked second and fifth in the country in 3-point field goal percentage and free throw percentage, respectively, last season.

Dartmouth GAME 1

Sunday, Nov. 11 Carver-Hawkeye Arena









Senior Sydney Scott

<u>General</u>

Location: Hanover, NH Enrollment: 4,300 President: James Wright Athletic Director: Josie Harper Nickname: Big Green Colors: Dartmouth Green and White Conference: Ivy League Arena: Leede Arena (2,100)

Team Information

Head Coach: Chris Wielgus Alma Mater: Springfield, 1974 Office: (603) 646-2449

At Dartmouth: 330-233 (.586), 22 years Overall: 367-254 (.590), 24 years

Assistant Coaches: Mary Gleason and Amy Mulligan

2006-07 Overall Record: 15-14 League Record (Finish): 9-5 (2nd) Letterwinners Returning/Lost: 7/3 Starters Returning/Lost: 4/1

Top Returning Scorer: Koren Schram (10.6) Top Returning Rebounder: Sydney Scott (8.2)

Series History

First Meeting

Sports Information

SID Contact: Dara Ely Office: (603) 646-2449 SID Fax: (603) 646-1286 Press Row: (603) 646-1088 E-Mail: dara.ely@dartmouth.edu Web Site: dartmouthsports.com

<u> 2007-0</u>	<u> 08 Schedule</u>		
11/11	at Iowa	1/26	Harvard
11/15	at Maine	2/1	Princeton
11/18	Marist	2/2	Penn
11/25	at St. John's	2/8	Brown
11/29	Northeastern	2/9	Yale
12/4	at Scared Heart	2/15	at Columbia
12/14	at Stony Brook	2/16	at Cornell
12/19	at Denver	2/22	at Penn
12/21	at Colorado	2/23	at Princeton
12/29	Marquette	2/29	Cornell
12/30	Arkansas/Delaware	3/1	Columbia
1/5	at Harvard	3/7	at Yale
1/9	New Hampshire	3/8	at Brown
1/14	at Holy Cross		
1/20	at Virgina Tech		

Drake GAME 2

Tuesday, Nov. 13 Carver-Hawkeye Arena





Head Coach Amy Stephens



General

Location: Des Moines, IA Enrollment: 5,336 President: Dr. David Maxwell Athletic Director: Sandy Hatfield Clubb

Nickname: Bulldogs Colors: Blue and White Conference: Missouri Valley Arena: Knapp Center (7,002)

Team Information

Head Coach: Amy Stephens Alma Mater: Nebraska, 1991 Office: (515) 271-2165 At Drake: 61-61 (.500), 4 years Overall: 258-104 (.713), 13 years Assistant Coaches: Allison Pohlman, Emilee Gusso, Todd Voss 2006-07 Overall Record: 14-19 League Record (Finish): 5-11 (8th) Letterwinners Returning/Lost: 11/1 Starters Returning/Lost: 5/0 Top Returning Scorer: Jill Martin (20.0 ppg) Top Returning Rebounder: Jill Martin (6.8 rpg)

Series History

Drake leads: 24-15 At Iowa City: 8-10 At Des Moines: 7-11 Neutral: 0-3 Bluder vs. Drake: 5-2 Stephens vs. Iowa: 0-4 Current Streak: lowa - 5 Iowa's Longest Win Streak: 8 Drake's Longest Win Streak: 17 lowa's Biggest Margin: 90-44, (+46), 1992 Drake's Biggest Margin: 96-61 (+35), 1981

Sports Information

SID Contact: Sean Palchick Office: (515) 271-4147 SID Fax: (515) 271-3015 Press Row: (515) 271-4878 E-Mail: sean.palchick@drake.edu Web Site: godrakebulldogs.com

2007-	08 Schedule		
11/9	Green Bay	1/20	at Evansville
11/13	at Iowa	1/24	Bradley
11/16	Sacramento State	1/27	Northern Iowa
11/18	Weber State	1/31	at Illinois State
11/23	vs. Kansas*	2/2	at Indiana State
11/24	vs. W. Michigan/SMU*	2/9	Creighton
12/2	Montana State	2/14	Evansville
12/5	at Western Illinois	2/16	Southern Illinois
12/9	Iowa State	2/21	at Bradley
12/13	at UW-Milwaukee	2/24	at Northern Iowa
12/30	UC-Davis	2/29	Indiana State
1/4	Missouri State	3/2	Illinois State
1/6	Wichita State	3/6	at Missouri State
1/12	at Creighton	3/8	at Wichita State
1/18	at Southern Illinois	* - SM	U Tournament, Dallas, TX

Northern Iowa GAME 3

Sunday, Nov. 18 McLeod Center





Head Coach Tanya Warren



Senior Megan Keefe

<u>General</u>

Location: Cedar Falls, IA Enrollment: 12,561 President: Dr. Benjamin Allen Athletic Director: Rick Hartzell Nickname: Panthers Colors: Purple and Old Gold Conference: Missouri Valley Arena: McLeod Center (7,018)

Team Information

Head Coach: Tanya Warren Alma Mater: Creighton, 1988 Office: (319) 273-6443 At Northern Iowa: First Year Overall: First Year

Assistant Coaches: Brad Nelson, Kelley Jacobs, Nate Oakland 2006-07 Overall Record: 17-13 League Record (Finish): 11-7 (T-4th) Letterwinners Returning/Lost: 8/7

Starters Returning/Lost: 2/3

Top Returning Scorer: Megan Keefe (9.2) Top Returning Rebounder: Traci Ollendieck (4.2)

Series History

lowa leads: 10-2 At Iowa City: 5-1 At Cedar Falls: 5-1 Neutral: 0-0

Bluder vs. Northern lowa: 23-3

Warren vs. lowa: 0-0

Current Streak: Northern Iowa - 1 Iowa's Longest Win Streak: 10 Northern Iowa's Longest Win Streak: 1 lowa's Biggest Margin: 106-61 (+45), 1978 Northern Iowa's Biggest Margin: 83-69 (+44), 1975

Sports Information

SID Contact: Kara Moran Office: (319) 273-5455 SID Fax: (319) 273-3602 Press Row: (319) 273-7385 E-Mail: kara.moran@uni.edu Web Site: unipanthers.com

2007-08 Schedule						
11/9	Colorado State	1/19	Wichita State			
11/13	Minnesota	1/24	at Creighton			
11/16	Weber State	1/27	at Drake			
11/18	Iowa	1/31	Southern Illinois			
11/28	at Western Illinois	2/2	Evansville			
11/30	Detroit	2/7	Illinois State			
12/7	at Maryland	2/9	Indiana State			
12/9	at UMBC	2/14	at Wichita State			
12/18	at Iowa State	2/16	at Missouri State			
12/21	at Northern Illinois	2/21	Creighton			
12/29	at South Dakota State	2/24	Drake			
1/3	Bradley	2/28	at Evansville			
1/10	at Illinois State	3/1	at Southern Illinois			
1/12	at Indiana State	3/8	at Bradley			
1/17	Missouri State		•			

Mississippi State GAME 4

Friday, Nov. 23 Cancun, Mexico Caribbean Challenge









Senior Imesia Jackson

<u>General</u>

Location: Mississippi State, MS Enrollment: 16,976 President: Dr. Robert Foglesong Athletic Director: Larry Templeton Nickname: Lady Bulldogs Colors: Maroon and White

Conference: Southeastern Arena: Humphrey Coliseum (10,500)

Team Information

Head Coach: Sharon Fanning Alma Mater: Ut-Chattanooga, 1975 Office: (662) 325-0198

At Mississippi State: 194-161 (.546), 12 years

Overall: 517-387 (.571), 31 years Assistant Coaches: Stacey Franklin, Nitra Perry, Greg Franklin 2006-07 Overall Record: 18-14 League Record (Finish): 7-7 (6th) Letterwinners Returning/Lost: 12/2

Starters Returning/Lost: 5/0 Top Returning Scorer: Imesia Jackson (12.3) Top Returning Rebounder: Bethany Washington (7.1)

Series History First Meeting

Sports Information

SID Contact: Cassie Chance Office: (662) 325-0972 SID Fax: (662) 325-2563 Press Row: (662) 325-4644

2007 08 Sahadula

E-Mail: cchance@athletics.msstate.edu Web Site: mstateathletics.com

Arizona State GAME 5

Thursday, Nov. 22 Cancun, Mexico Caribbean Challenge







Senior Jill Noe

<u>General</u>

Location: Tempe, AZ Enrollment: 63,278 President: Dr. Michael Crow Athletic Director: Lisa Love Nickname: Sun Devils Colors: Maroon and Gold Conference: Pac-10

Arena: Wells Fargo Arena (14,141)

Team Information
Head Coach: Charli Turner Thorne Alma Mater: Stanford, 1988 Office: (480) 965-6086

At Arizona State: 203-134 (.602), 11 years

Overall: 243-174 (.583), 14 years
Associate Head Coaches: Meg Sanders and Joseph Anders

Assistant Coach: Laura Hughes 2006-07 Overall Record: 31-5 League Record (Finish): 16-2 (2nd) Letterwinners Returning/Lost: 10/3 Starters Returning/Lost: 3/2

Top Returning Scorer: Briann January (10.2 ppg) Top Returning Rebounder: Jill Noe (4.9 rpg)

Series History

First Meeting

Sports Information

SID Contact: Steve Rodriguez Office: (480) 965-9780 SID Fax: (480) 965-5408 Press Row: (480) 965-7274 E-Mail: steve.rodriguez@asu.edu Web Site: thesundevils.com



Wednesday, Nov. 28 Carver-Hawkeve Arena Big Ten/ACC Challenge





Head Coach MaChelle Joseph



Senior Janie Mitchell

<u>General</u>

Location: Atlanta, GA Enrollment: 16,793

President: Dr. G. Wayne Clough Athletic Director: Dan Radakovich Nickname: Yellow Jackets, Rambling Wreck

Colors: Old Gold and White Conference: Atlantic Coast

Arena: Alexander Memorial Coliseum (9,191)

Team Information

Head Coach: MaChelle Joseph Alama Mater: Purdue, 1992 Office: (404) 894-5406

At Georgia Tech: 62-56 (.525), 4 years Overall: 62-56 (.525), 4 years Associate Head Coach: Mark Simons

Assistant Coaches: Sytia Messer and Teri Moren

2006-07 Overall Record: 21-12 League Record (Finish): 9-5 (6th) Letterwinners Returning/Lost: 8/3 Starters Returning/Lost: 4/1

Top Returning Scorer: Janie Mitchell (14.5) Top Returning Rebounder: Janie Mitchell (6.9)

Series History

First Meeting

Sports Information

SID Contact: Dan Goldberger Office: (404) 894-8213 SID Fax: (404) 894-1248 Press Row: (404) 894-5458

E-Mail: dgoldberger@athletics.gatech.edu

Web Site: ramblinwreck.com

2007	-08 Schedule		
11/9	SE Louisiana	1/13	Kentucky
11/11	Centenary	1/20	at LSI
11/15	at Belmont	1/24	Mississipp
11/18	Mercer	1/27	at Arkansas
11/22	vs. lowa*	1/31	Alabama
11/23	vs. Oklahoma*	2/3	at Auburi
11/29	Southern Mississippi	2/7	Tennesse
12/2	at Memphis	2/10	Florida
12/13	at Louisiana Tech	2/14	at Mississipp
12/16	Georgia Tech	2/17	Georgia
12/20	McNeese State	2/21	at South Carolina
12/30	Louisiana-Lafayette	2/24	at Tennessee
1/3	at UAB	3/2	LSU
1/7	Miss. Valley State	* - Carib	bean Challenge,
1/10	at Vanderbilt	Cancun,	Mexico

2007	-08 Schedule		
11/11	at North Carolina	1/12	at Arizona
11/17	UC Santa Barbara	1/17	California
11/19	Yale	1/19	Stanford
11/22	vs. lowa*	1/24	at Washington
11/23	vs. Oklahoma*	1/26	at Washington State
11/30	Gonzaga	1/31	Oregon State
12/2	Auburn/UC Riverside	2/2	Oregon
12/9	UC Davis	2/8	Arizona
12/13	at Texas Tech	2/14	at Stanford
12/17	Fresno State	2/16	at California
12/20	Texas	2/21	Washington State
12/28	USC	2/23	Washington
12/30	UCLA	2/28	at UCLA
1/3	at Oregon	3/1	at USC
1/5	at Oregon State	* - Carib	bean Challenge,
		Cancun	, Mexico

'-08 Schedule		
Davidson	1/10	Wake Forest
at Tulane	1/13	Miami
Temple	1/17	at NC State
Northwestern	1/20	at Maryland
at Iowa	1/24	Duke
at Georgia	1/31	Clemson
S. Carolina Upstate	2/3	Florida State
Georgia Southern	2/7	at Miami
at Mississippi State	2/10	North Carolina
at Miss. Valley State	2/12	Savannah State
at Georgia State	2/18	at Boston College
Chicago State	2/24	at Clemson
Harvard/Kennesaw St.	2/29	Virginia Tech
Jackson State	3/2	at Virginia
at North Carolina		
	Davidson at Tulane Temple Northwestern at Iowa at Georgia S. Carolina Upstate Georgia Southern at Mississippi State at Miss. Valley State at Georgia State Chicago State Harvard/Kennesaw St. Jackson State	Davidson at Tulane

Detroit GAME 7

Sunday, Dec. 2 Carver-Hawkeye Arena









Senior Joyce Massey

<u>General</u>

Location: Detroit, MI Enrollment: 5,600

President: Fr. Gerard L. Stockhausen, S.J.

Athletic Director: Keri Gaither

Nickname: Titans

Colors: Red, White and Blue Conference: Horizon League Arena: Calihan Hall (8,295)

Team Information

Head Coach: Mickey Barrett Alma Mater: Xavier Office: (313) 993-1723

At Detroit Mercy: 40-76 (.345), 4 years

Overall: 40-76 (.345), 4 years
Assistant Coaches: Tonya Edwards, Lee Piepho

2006-07 Overall Record: 5-26 League Record (Finish): 1-15 (9th) Letterwinners Returning/Lost: 12/2 Starters Returning/Lost: 5/0

Top Returning Scorer: Joyce Massey (14.9 ppg) Top Returning Rebounder: India Bruster (8.1 rpg)

Series History

First Meeting

Sports Information

SID Contact: Maggie Walsh Office: (313) 993-1745 SID Fax: (313) 993-1765 Press Row: (313) 993-1750 E-Mail: walshmm@udmercy.edu Web Site: detroittitans.com

2007-08 Schedule 11/9 at Western Carolina 1/19 at Youngstown State 11/11 at Auburn 1/24 Butler 11/14 Eastern Michigan 1/26 Valparaiso 11/20 at Buffalo 1/31 at Lovola at Northern Iowa at UIC 11/30 212 12/2 at lowa 2/9 at Wright State 12/5 at Toledo 2/14 Youngstown State 12/8 Albany 2/16 **Cleveland State** 12/18 Toledo at Valparaiso 2/21 at IPFW 12/21 at Butler 2/23 **UW-Green Bay** 1/3 2/28 UIC 1/5 **UW-Milwaukee** 3/1 Loyola 1/9 **IPFW** at UW-Milwaukee 3/6 1/12 Wright State at UW-Green Bay 1/17 at Cleveland State

Iowa State GAME 8

Wednesday, Dec. 5 Hilton Coliseum Hy-Vee Cy-Hawk Series





Head Coach Bill Fennelly



Senior Toccara Ross

General

Location: Ames, IA Enrollment: 26,160

President: Dr. Gregory Geoffroy Athletic Director: Jamie Pollard Nickname: Cyclones Colors: Cardinal and Gold Conference: Big 12 Arena: Hilton Coliseum (14,356)

Team Information

Head Coach: Bill Fennelly Alma Mater: William Penn College, 1979

Office: (515) 294-3436

At lowa State: 259-119 (.685), 12 years Overall: 425-172 (.712), 19 years Associate Head Coach: Jack Easley

Assistant Coaches: Latoja Schaben and Jodi Steyer

2006-07 Overall Record: 26-9 League Record (Finish): 10-6 (T-4th) Letterwinners Returning/Lost: 10/4 Starters Returning/Lost: 3/2

Top Returning Scorer: Nicky Wieben (12.0 ppg) **Top Returning Rebounder:** Toccara Ross (7.3 rpg)

Series History

lowa leads: 20-17 At Iowa City: 12-6 At Ames: 6-9 Neutral: 2-2

Bluder vs. Iowa State: 9-8 Fennelly vs. lowa: 8-3 Current Streak: Iowa State - 2 Iowa's Longest Win Streak: 10 Iowa State's Longest Win Streak: 5 lowa's Biggest Margin: 93-49 (+44), 1987 lowa State's Biggest Margin: 92-63 (+29), 1975

Sports Information

SID Contact: Erin Smith Office: (515) 294-5778 SID Fax: (515) 294-0558 Press Row: (515) 294-6178 E-Mail: resmith@iastate.com Web Site: cyclones.com

		2007-08 Schedule				
at Texas	1/16	Pepperdine	11/11			
Nebraska	1/19	Sacramento State	11/18			
at Kansas State	1/23	vs. Michigan*	11/23			
Colorado	1/30	vs. Belmont/Vanderbilt*	11/25			
at Kansas	2/2	Montana State	11/30			
Texas Tech	2/6	lowa	12/5			
Missouri	2/9	at Drake	12/9			
Kansas State	2/13	Creighton	12/16			
at Oklahoma State	2/17	Northern Iowa	12/18			
at Texas A&M	2/20	at Minnesota	12/21			
Baylor	2/23	Bowling Green	12/28			
at Missouri	2/27	Tennessee-Martin	12/29			
Kansas	3/1	Hampton	12/30			
at Nebraska	3/5	Oklahoma	1/9			
		at Colorado	1/13			

Northern Illinois

GAME 9

Saturday, Dec. 8 Carver-Hawkeve Arena KCRG-TV9 Hawkeye Challenge





Head Coach Carol Owens



Junior Jessie Wilcox

<u>General</u>

Location: DeKalb, IL Enrollment: 25,208 President: Dr. John Peters Athletic Director: Dr. Jim Phillips Nickname: Huskies

Colors: Cardinal and Black Conference: Mid-American Arena: Convocation Center (9,100)

Team Information

Head Coach: Carol Owens Alma Mater: Northern Illinois, 1990 Office: (815) 753-0586

At Northern Illinois: 31-29 (.517), 2 years Overall: 31-29 (.517), 2 years

Assistant Coaches: Molly Murray, F.C. Hill Carl Armato 2006-07 Overall Record: 19-12 League Record (Finish): 8-8 (3rd) Letterwinners Returning/Lost: 6/4

Starters Returning/Lost: 2/3

Top Returning Scorer: Jessie Wilcox (9.8 ppg) Top Returning Rebounder: Whitney Lowe (4.9 rpg)

Series History

lowa trails: 4-5 At Iowa City: 1-3 At DeKalb: 3-2 Neutral: 0-0

Bluder vs. Northern Illinois: 0-0

Owens vs. Iowa: 0-0

Current Streak: Northern Illinois - 1 Iowa's Longest Win Streak: 2 Northern Illinois' Longest Win Streak: 2 lowa's Biggest Margin: 96-44 (+52), 1978 Northern Illinois' Biggest Margin: 69-57(+12), 1982

Sports Information

SID Contact: Joe Summins Office: (815) 753-3706 SID Fax: (815) 753-9540 Press Row: (815) 752-6767 E-Mail: jsummins@niu.edu Web Site: niuhuskies.com

200	7-08 Schedule		
11/9	Bradley	1/15	Central Michigan
11/12	at Chicago State	1/19	at Western Michigan
11/15	Western Illinois	1/23	Toledo
11/21	vs. Michigan State*	1/26	at Miami (OH)
11/22	vs. Tulane*	1/31	Buffalo
11/25	at UIC	2/3	at Akron
11/28	at UW-Green Bay	2/9	at Bowling Green
12/8	at lowa^	2/13	Kent State
12/9	vs. Wyoming/St. Joseph's^	2/16	Ohio
12/17	' DePaul	2/19	at Central Michigan
12/21	Northern Iowa	2/23	at Toledo
12/29	at IUPUI	2/27	Western Michigan
12/31	at Illinois State	3/1	Eastern Michigan
1/9	at Eastern Michigan	3/5	at Ball State
1/12	Ball State		ribbean Chall., Cancun, Mexico awkeye Chall., Iowa City, IA

Wyoming **GAME 10**

Sunday, Dec. 9 Carver-Hawkeye Arena KCRG-TV9 Hawkeye Challenge (potential opponent)









Senior Hanna Zavecz

<u>General</u>

Location: Laramie, WY Enrollment: 13,207 President: Dr. Tom Buchanan Athletic Director: Tom Burman Nickname: Cowgirls Colors: Brown and Gold Conference: Mountain West Arena: Arena Auditorium (15,028)

Team Information

Head Coach: Joe Legerski Alma Mater: Wyoming, 1979 Office: (307) 766-3715 At Wyoming: 75-48 (.610), 4 years Overall: 75-48 (.610), 4 years

Associate Head Coach: Gearld Mattinson Assistant Coaches: Kristin Becker and Katie Kern

2006-07 Overall Record: 27-9 League Record (Finish): 11-5 (T-2nd) Letterwinners Returning/Lost: 10/3 Starters Returning/Lost: 5/0

Top Returning Scorer: Hanna Zavecz (13.9 ppg) Top Returning Rebounder: Justyna Podziemska (6.5 rpg)

Series History

lowa leads: 2-1 At Iowa City: 0-0 At Laramie: 0-0 Neutral: 2-1

Bluder vs. Wyoming: 0-0 Legerski vs. lowa: 0-0 Current Streak: lowa - 1 Iowa's Longest Win Streak: 1 Wyoming's Longest Win Streak: 1 lowa's Biggest Margin: 83-40 (+43), 1988 Wyoming's Biggest Margin: 79-63 (+16), 1982

Sports Information

SID Contact: Amy Dambro Office: (307) 766-2269 SID Fax: (307) 766-2346 Press Row: (307) 766-2222 E-Mail: montross@uwyo.edu Web Site: wvomingathletics.com

2007-0	08 Schedule		
11/9	Idaho State	1/16	at Air Force
11/15	Kansas State	1/19	San Diego State
11/18	at Saint Louis	1/23	UNLV
11/20	at Wisconsin	1/26	at Colorado State
11/29	Montana	1/30	Utah
12/1	Denver	2/2	at BYU
12/5	at Colorado	2/10	New Mexico
12/8	vs. Saint Joseph's*	2/13	at TCU
12/9	vs. N. Illinois/Iowa*	2/16	Air Force
12/15	vs. Texas Woman's	2/20	at San Diego State
12/17	Northern Colorado	2/23	at UNLV
12/19	Westminster	2/27	Colorado State
1/3	at San Francisco	3/2	at Utah
1/9	at New Mexico	3/5	BYU
1/12	TCU	* - Hawkeye Challenge, Iowa City, IA	

Saint Joseph's GAME 10

Sunday, Dec. 9 Carver-Hawkeye Arena KCRG-TV9 Hawkeye Challenge (potential opponent)





Head Coach Cindy Griffin



Senior Timisha Gomez

<u>General</u>

Location: Philadelphia, PA Enrollment: 4,150 President: Timothy R. Lannon, S.J. Athletic Director: Don DiJulia Nickname: Hawks Colors: Crimson and Gray Conference: Atlantic 10

Arena: Alumni Memorial Fieldhouse (3,200)

Team Information

Head Coach: Cindy Griffin Alma Mater: Saint Joseph's, 1991 Office: (610) 660-1710

At Saint Joseph's: 111-78 (.587), 5 years Overall: 159-111 (.589), 9 years Assistant Coaches: Chris Day, Susan Moran and Stephanie McCaffrey 2006-07 Overall Record: 19-14 League Record (Finish): 8-6 (5th) Letterwinners Returning/Lost: 8/5

Top Returning Scorer: Jenna Loschiavo (8.0 ppg) Top Returning Rebounder: Timisha Gomez (3.3 rpg)

Series History

Starters Returning/Lost: 1/4

lowa leads: 3-1 At Iowa City: 0-0 At Philadelphia: 0-0 Neutral: 3-1

Bluder vs. Saint Joseph's: 1-0 Griffin vs. Iowa: 0-1 Current Streak: lowa - 3 Iowa's Longest Win Streak: 3 Saint Joseph's Longest Win Streak: 1 lowa's Biggest Margin: 76-57 (+19), 1989 Saint Joseph's Biggest Margin: 61-60 (+1), 1984

Sports Information

SID Contact: Jack Jumper Office: (610) 660-3389 SID Fax: (610) 660-1724 Press Row: (610) 660-2599 E-Mail: jjumper@sju.edu
Web Site: sjuhawks.com

2007	-08 Schedule		
11/10	at Lehigh	1/16	Fordham
11/14	Drexel	1/19	at Xavier
11/18	VCU	1/26	Dayton
11/20	at Penn	1/30	at Temple
11/28	Rutgers	2/3	at Massachusetts
12/1	vs. Manhattan*	2/6	Saint Louis
12/2	vs. Brown/Howard*	2/9	Duquesne
12/5	at Villanova	2/12	at Charlotte
12/8	vs. Wyoming^	2/16	at Richmond
12/9	vs. NIU/lowa^	2/20	Temple
12/21	at Seton Hall	2/24	George Washington
12/28	vs. NJIT#	2/27	at La Salle
12/29	vs. Davidson/Auburn#	3/1	Rhode Island
1/3	Gonzaga	* - Bro	own Classic, Providence, RI
1/5	at Akron	^ - Ha	wkeye Chall., Iowa City, IA
1/12	at St. Bonaventure	# - Ha	wk Classic, Philadelphia, PA

Western Illinois

GAME 11

Saturday, Dec. 22 Carver-Hawkeye Arena





Head Coach Leslie Crane



Senior Gina Hugelier

<u>General</u>

Location: Macomb, IL Enrollment: 13,404 President: Dr. Alvin Goldfarb

Athletic Director: Dr. Tim M. Van Alstine

Nickname: Westerwinds Colors: Purple and Gold Conference: Summit League

Arena: Waste Management Court at Western Hall (5,139)

Team Information

Head Coach: Leslie Crane Alma Mater: Arkansas State, 1986 Office: (309) 298-1703

At Western Illinois: 150-107 (.583), 9 years Overall: 150-107 (.583), 9 years

Assistant Coaches: Rita Castans, Jill Lewis and Todd Schultze 2006-07 Overall Record: 10-19 League Record (Finish): 6-8 (5th) Letterwinners Returning/Lost: 9/2 Starters Returning/Lost: 4/1

Top Returning Scorer: Amanda Walker (9.0 ppg) Top Returning Rebounder: Stephanie Lovingood (7.2 rpg)

Series History

lowa leads: 5-2 At Iowa City: 4-0 At Macomb: 0-2 Neutral: 1-0

Bluder vs. Western Illinois: 6-1 Crane vs. Iowa: 0-2 Current Streak: lowa - 3 Iowa's Longest Win Streak: 3 Western Illinois' Longest Win Streak: 1 Iowa's Biggest Margin: 99-54 (+45), 2000 Western Illinois' Biggest Margin: 62-50 (+12), 1975

Sports Information

SID Contact: Teri LaJeunesse Office: (309) 298-1133 SID Fax: (309) 298-2060 Press Row: (309) 298-1227 E-Mail: TJ-LaJeunesse@wiu.edu Web Site: wiuathletics.com

_					
201	07 -	N8	Sch	ed	ule

S. Dakota State	1/14	Truman State	11/9
at Oral Roberts	1/19	at Northern Illinois	11/15
at Centenary	1/21	vs. Troy*	11/23
Oakland	1/26	vs. Tulsa/Sam Houston St.*	11/24
IPFW	1/28	Northern Iowa	11/28
Southern Utah	2/2	at Wichita State	12/1
UMKC	2/4	Drake	12/5
at S. Dakota State	2/9	IUPUI	12/8
at N. Dakota State	2/11	Robert Morris	12/16
Centenary	2/16	at Illinois State	12/19
Oral Roberts	2/18	at Iowa	12/22
at IPFW	2/23	at Kansas State	1/2
at Oakland	2/25	at UMKC	1/5
at IUPUI	3/1	at Southern Utah	1/7
Thanksgiving Tourney	* - at Tulsa	N. Dakota State	1/12

Penn State GAMES 12 & 24

Friday, Dec. 28 Carver-Hawkeve Arena Sunday, Feb. 10 **Bryce Jordan Center**









Senior Kam Gissendanner

<u>General</u>

Location: University Park, PA Enrollment: 41,795 President: Dr. Graham Spanier Athletic Director: Tim Curley Nickname: Lady Lions Colors: Blue and White Conference: Big Ten

Arena: Bryce Jordan Center (15,261)

Team Information

Head Coach: Coquese Washington Alma Mater: Notre Dame, 1992 Office: (814) 863-2672 At Penn State: First Year Overall: First Year

Assistant Coaches: Itoro Coleman, Kia Damon and Maren Walseth 2006-07 Overall Record: 15-16 League Record (Finish): 7-9 (T-5th) Letterwinners Returning/Lost: 7/3 Starters Returning/Lost: 3/2

Top Returning Scorer: Tyra Grant (14.6)

Top Returning Rebounder: Kam Gissendanner (3.1)

Series History

Penn State leads: 19-12 At Iowa City: 9-5 At University Park: 3-11 Neutral: 0-3

Bluder vs. Penn State: 4-7 Washington vs. lowa: 0-0 Current Streak: lowa - 1 Iowa's Longest Win Streak: 3 Penn State's Longest Win Streak: 5 lowa's Biggest Margin: 84-59 (+25), 1993 Penn State's Biggest Margin: 87-47 (+40), 1985

Sports Information

SID Contact: Kristina Petersen Office: (814) 865-1757 SID Fax: (814) 863-3165 Press Row: (814) 863-3294 E-Mail: kap18@psu.edu Web Site: gopsusports.com

2007-08 Schedule

12/9

12/13

12/15

12/28

1/3

1/5

11/9	Arizona	1/10	Northwestern
11/10	Charlotte	1/13	at Minnesota
11/11	Pittsburgh	1/17	Purdue
11/15	at Xavier	1/20	Michigan
11/20	at South Carolina	1/24	at Wisconsin
11/25	Drexel	1/28	at Ohio State
11/29	at Old Dominion	2/3	Wisconsin
12/2	Duke	2/7	at Michigan
12/6	at Syracuse	2/10	lowa
	,	2/10	IOWU

2/14

2/17

2/21

2/24

2/28

Minnesota

at Illinois

Ohio State

at Indiana

Michigan State

at Northwestern

Georgetown

Mississippi

at Bucknell

at Michigan State

at Iowa

Illinois



Michigan

Sunday, Dec. 30

Crisler Center

Sunday, Jan. 27

GAMES 13 & 20

Carver-Hawkeye Arena

Head Coach Kevin Borseth



Senior Janelle Coope

General

Location: Ann Arbor, MI Enrollment: 38,006 President: Mary Sue Coleman Athletic Director: William C. Martin Nickname: Wolverines

Colors: Maize and Blue Conference: Big Ten Arena: Crisler Arena (13,751)

Team Information

Head Coach: Kevin Borseth Alma Mater: Lake Superior State, 1976

Office: (734) 647-2918 At Michigan: First Year Overall: 506-210 (.707), 25 years Associate Head Coach: Dawn Plitzuweit Assistant Coaches: Tianna Kirkland, Mike Williams

2006-07 Overall Record: 10-20 League Record (Finish): 3-13 (10th) Letterwinners Returning/Lost: 13/1 Starters Returning/Lost: 5/0

Top Returning Scorer: Krista Phillips (8.0) Top Returning Rebounder: Stephany Skrba (4.4 rpg)

Series History

lowa leads: 36-10 At Iowa City: 19-4 At Ann Arbor: 16-6 Neutral: 2-0 Bluder vs. Michigan: 9-3

Borseth vs. Iowa: 1-1 Current Streak: lowa - 8 Iowa's Longest Win Streak: 21 Michigan's Longest Win Streak: 3 lowa's Biggest Margin: 82-42 (+40), 1989 Michigan's Biggest Margin: 72-50 (+22), 1983

Sports Information

SID Contact: Marc Ressler Office: (734) 936-3457 SID Fax: (734) 647-1188 Press Row: (734) 998-7188 E-Mail: mressler@umich.edu Web Site: mgoblue.com

<u>2007</u>	<u>'-08 Schedule</u>		
11/10	Akron	1/17	at Wisconsin
11/13	at Cincinnati	1/20	at Penn State
11/19	at Miami	1/24	Indiana
11/23	vs. Iowa State*	1/27	at Iowa
11/25	vs. Belmont/Vanderbilt*	1/31	at Michigan State
11/29	at Texas A&M	2/4	Illinois
12/2	at Notre Dame	2/7	Penn State
12/8	Kentucky	2/14	at Northwestern
12/10	USC	2/17	at Indiana
12/21	Ohio	2/21	Purdue
12/30	Iowa	2/24	at Illinois
1/3	at Ohio State	2/28	Wisconsin
1/6	Northwestern	3/2	Minnesota
1/10	at Purdue	* - Var	derbilt Tournament,
1/13	Michigan State	Nashv	ille, TN

Minnesota **GAMES 14 & 26**

Thursday, Jan. 3 Williams Arena Sunday, Feb. 17 Carver-Hawkeve Arena





Head Coach Pam Borton



<u>General</u>

Location: Minneapolis, MN Enrollment: 48,150 President: Robert Bruiniks Athletic Director: Joel Maturi Nickname: Golden Gophers Colors: Maroon and Gold Conference: Big Ten Arena: Williams Arena (14,625)

Team Information

Head Coach: Pam Borton Alma Mater: Defiance, 1987 Office: (612) 624-3563

At Minnesota: 112-49 (.696), 5 years Overall: 181-95 (.656), 9 years Associate Head Coach: Barb Smith

Assistant Coaches: Marisa Moseley and Ted Riverso

2006-07 Overall Record: 17-16 League Record (Finish): 7-9 (T-5th) Letterwinners Returning/Lost: 9/2 Starters Returning/Lost: 4/1 Top Returning Scorer: Emily Fox (12.9)

Top Returning Rebounder: Ashley Ellis-Milan (7.2)

Series History

lowa leads: 37-20 At Iowa City: 20-8 At Minneapolis: 15-11 Neutral: 2-1

Bluder vs. Minnesota: 4-7 Borton vs. lowa: 5-4 Current Streak: Minnesota - 1

Iowa's Longest Win Streak: 20 Minnesota's Longest Win Streak: 8 lowa's Biggest Margin: 100-51 (+49), 1988 Minnesota's Biggest Margin: 90-43 (+47), 1981

Sports Information

SID Contact: Becky Bohm Office: (612) 624-1023 SID Fax: (612) 625-0359 Press Row: (612) 626-1308 E-Mail: bohmx002@umn.edu Web Site: www.gophersports.com

		007-08 Schedule	2007-0
at Wisconsin	1/7	9 UC-Riverside	11/9
at Illinois	1/10	/13 at Northern Iowa	11/13
Penn State	1/13	/16 Western Carolina	11/16
at Indiana	1/17	/18 Louisville	11/18
Ohio State	1/24	/20 N. Dakota State	11/20
Michigan State	1/27	/23 vs. Kentucky*	11/23
at Purdue	1/31	/24 vs. Texas/Virginia*	11/24
at Ohio State	2/3	/25 vs. TBD*	11/25
Illinois	2/7	/30 at Virginia Tech	11/30
Northwestern	2/10	/2 at Charlotte	12/2
at Penn State	2/14	/8 Utah	12/8
at Iowa	2/17	/21 Iowa State	12/21
Wisconsin	2/23	/28 at Michigan State	12/28
Indiana	2/28	/30 Purdue	12/30
at Michigan	3/2	B lowa	1/3

* - Rainbow Wahine Honolulu, HI

Ohio State GAMES 15 & 27

Sunday, Jan. 6 Carver-Hawkeye Arena Thursday, Feb. 21 Value City Arena







Head Coach Jim Foster

Senior Marscilla Packer

<u>General</u>

Location: Columbus, OH Enrollment: 55,043 President: Gordon Gee Athletic Director: Eugene Smith Nickname: Buckeyes Colors: Scarlet and Gray Conference: Big Ten Arena: Value City Arena (18,500)

Team Information

Head Coach: Jim Foster Alma Mater: Temple, 1980 Office: (614) 292-9270

At Ohio State: 130-32 (.802), 5 years Overall: 634-257 (.712), 29 years Assistant Coaches: Kelley Meury, Tamika Raymond, Debbie Black 2006-07 Overall Record: 28-4 League Record (Finish): 15-1 (1st) Letterwinners Returning/Lost: 9/3 Starters Returning/Lost: 3/2

Top Returning Scorer: Marscilla Packer (10.4) Top Returning Rebounder: Star Allen (6.3)

Series History

lowa leads: 24-23 At Iowa City: 15-7 At Columbus: 7-15 Neutral: 2-1

Bluder vs. Ohio State: 2-10 Foster vs. lowa: 8-0 Current Streak: Ohio State - 8 Iowa's Longest Win Streak: 9 Ohio State's Longest Win Streak: 8 Iowa's Biggest Margin: 94-51 (+43), 1990 Ohio State's Biggest Margin: 79-52 (+27), 2001

Sports Information

SID Contact: TBA Office: (614) 292-3577 SID Fax: (614) 292-8547 Press Row: (614) 688-5330

F-Mail: TBA

Web Site: ohiostatebuckeyes.com

2007-08 Schedule						
11/11	Marist	1/13	at Northwesterr			
11/14	Tennessee State	1/17	Illinois			
11/17	at Boston	1/20	Wisconsin			
11/19	Southern	1/24	at Minnesota			
11/24	Colgate	1/28	Penn State			
11/25	Auburn/Winston-Salem	1/31	at Illinois			
11/30	at Maryland	2/3	Minnesota			
12/2	Mississippi	2/7	at Purdue			
12/16	at Washington	2/10	at Wisconsir			
12/19	Youngstown State	2/18	Purdue			
12/22	Nebraska	2/21	lowa			
12/30	at Michigan State	2/25	at Indiana			
1/3	Michigan	2/28	at Penn State			
1/6	at Iowa	3/2	Northwestern			
1/10	Indiana					

Michigan State GAMES 16 & 23

Thursday, Jan. 10 **Breslin Center** Thursday, Feb. 7 Carver-Hawkeye Arena





Head Coach Suzy Merchant



Sophomore Allyssa DeHaan

<u>General</u>

Location: East Lansing, MI Enrollment: 45,166 President: Dr. Lou Anna K. Simon Athletic Director: Ron Mason Nickname: Spartans Colors: Green and White Conference: Big Ten Arena: Breslin Center (14,759)

Team Information

Head Coach: Suzy Merchant Alma Mater: Central Michigan, 1991 Office: (517) 353-8613 At Michigan State: First Year Overall: 201-120 (.626), 12 years Assistant Coaches: Shane Clipfell, Rick Albro, Evelyn Thompson 2006-07 Overall Record: 24-9 League Record (Finish): 13-3 (3rd) Letterwinners Returning/Lost: 8/5 Starters Returning/Lost: 3/2

Top Returning Scorer: Allyssa DeHaan (12.5 ppg) Top Returning Rebounder: Allyssa DeHaan (7.5 rpg)

Series History

lowa leads: 29-20 At Iowa City: 15-8 At East Lansing: 13-10 Neutral: 1-2

Bluder vs. Michigan State: 6-5 Merchant vs. lowa: 0-0 Current Streak: Michigan State - 3 Iowa's Longest Win Streak: 12 Michigan State's Longest Win Streak: 5 lowa's Biggest Margin: 89-49 (+40), 1989 Michigan State's Biggest Margin: 83-54 (+29), 1976

Sports Information

SID Contact: Ben Phlegar Office: (517) 355-2271 SID Fax: (517) 353-9636 Press Row: (517) 353-1626 E-Mail: phlegarb@ath.msu.edu Web Site: msuspartans.com

<u>2007-0</u>	08 Schedule		
11/9	IUPUI	1/10	lowa
TBD	WNIT	1/13	at Michigan
11/21	vs. Northern Illinois*	1/17	at Northwestern
11/22	vs. Kansas State*	1/20	Indiana
11/26	at Delaware State	1/24	at Illinois
11/29	Clemson	1/27	at Minnesota
12/2	at Old Dominion	1/31	Michigan
12/8	at Indiana State	2/7	at lowa
12/16	Oklahoma	2/11	Purdue
12/20	at Providence	2/14	at Indiana
12/22	at Hartford	2/17	at Penn State
12/28	Minnesota	2/21	Northwestern
12/30	Ohio State	2/24	at Purdue
1/2	at Wisconsin	2/28	Illinois
1/5	Penn State	* - Carib	bean Chall., Cancun, Mexico

Wisconsin GAMES 17 & 29

Thursday, Jan. 13 Carver-Hawkeye Arena Sunday, Mar. 2 Kohl Center



Head Coach Lisa Stone

Senior Jolene Anderson

<u>General</u>

Location: Madison, WI Enrollment: 41,169 Chancellor: John Wiley Athletic Director: Barry Alvarez Nickname: Badgers Colors: Cardinal and White Conference: Big Ten Arena: Kohl Center (17,142)

Team Information

Head Coach: Lisa Stone Alma Mater: Iowa, 1984 Office: (608) 265-3737

At Wisconsin: 56-64 (.466), 4 years Overall: 431-182 (.703), 22 years Assistant Coaches: Donna Freitag, Tasha McDowell, Ty Margenthaler 2006-07 Overall Record: 23-13 League Record (Finish): 7-9 (T-5th) Letterwinners Returning/Lost: 12/1 Starters Returning/Lost: 5/0

Top Returning Scorer: Jolene Anderson (19.8 ppg) Top Returning Rebounder: Jolene Anderson (7.1 rpg)

Series History

lowa leads: 31-20 At Iowa City: 19-8 At Madison: 12-11 Neutral: 0-1

Bluder vs. Wisconsin: 8-6 Stone vs. Iowa: 4-5 Current Streak: lowa - 1 Iowa's Longest Win Streak: 11 Wisconsin's Longest Win Streak: 7 lowa's Biggest Margin: 98-50 (+48), 1988 Wisconsin's Biggest Margin: 68-44 (+24), 1983

Sports Information

SID Contact: Tam Flarup Office: (608) 263-5502 SID Fax: (608) 262-8184 Press Row: (608) 265-4333 E-Mail: tjf@athletics.wisc.edu Web Site: uwbadgers.com

12/28

12/30

1/2

1/7

		<u> 007-08 Schedule</u>	<u> 2007-</u>
at Iowa	1/13	9 at Cleveland State	11/9
Michigan	1/17	17 at Marquette	11/17
at Ohio State	1/20	20 Wyoming	11/20
Penn State	1/24	23 vs. Mississippi*	11/23
Northwestern	1/27	24 vs. Pepperdine/UTA*	11/24
at Indiana	1/31	30 at Virgina	11/30
at Penn State	2/3	2 IUPU-Fort Wayne	12/2
Ohio State	2/10	4 UW-Milwaukee	12/4
Illinois	2/14	/8 Air Force	12/8
at Northwestern	2/18	/11 UW-Green Bay	12/11
Indiana	2/20	14 S. Dakota State	12/14

2/23

2/28

at Purdue

at Illinois

Michigan State lowa * - Pepperdine Tournament, Minnesota Malibu CA

at Minnesota

at Michigan

Illinois **GAME 18**

Monday, Jan. 21 Assembly Hall









Junior Lori Bjork

<u>General</u>

Location: Champaign, IL Enrollment: 41,398 Chancellor: Richard Herman Athletic Director: Ron Guenther Nickname: Fighting Illini Colors: Orange and Blue Conference: Big Ten Arena: Assembly Hall (16,618)

Team Information

Head Coach: Jolette Law Alma Mater: Iowa, 1990 Office: (217) 333-6299 At Illinois: First Year Overall: First Year

Assistant Coaches: Karen Middleton. Tamika Louis, Patrick Klein 2006-07 Overall Record: 19-12 League Record (Finish): 8-8 (4th) Letterwinners Returning/Lost: 8/2 Starters Returning/Lost: 5/0

Top Returning Scorer: Lori Bjork (14.3) Top Returning Rebounder: Jenna Smith (7.8)

Series History

lowa leads: 41-16 At Iowa City: 22-5 At Champaign: 16-10 Neutral: 3-1 Bluder vs. Illinois: 9-3 Law vs. lowa: 0-0 Current Streak: Illinois - 1 Iowa's Longest Win Streak: 20 Illinois' Longest Win Streak: 5 lowa's Biggest Margin: 87-36 (+51), 1988 Illinois' Biggest Margin: 86-60 (+26), 2000

Sports Information

SID Contact: Derek Neal Office: (217) 244-3707 SID Fax: (217) 333-5540 Press Row: (217) 333-1227 F-Mail: drneal@uiuc edu Web Site: fightingillini.com

<u>2007-08</u>	Schedule	е
11/9	at Eastern	Illi

11/9 at Easter	rn Illinois 1/10	Minnesota
11/11 UW-Mil	lwaukee 1/17	at Ohio State
11/14	UAB 1/21	lowa
11/18 Southerr	n Illinois 1/24	Michigan State
11/23 vs. South 0	Carolina* 1/27	at Purdue
11/25 vs. FIU/Pro	vidence* 1/31	Ohio State
11/29 at N	NC State 2/4	at Michigan
12/2 Illinois-0	Chicago 2/7	at Minnesota
12/5 OF	klahoma 2/10	Indiana
12/8 vs. Chica	igo State 2/14	at Wisconsin
12/19 at	Missouri 2/21	Penn State
12/27 at North	nwestern 2/24	Michigan
12/30 Wi	sconsin 2/28	at Michigan State
1/2 at Pe	nn State 3/2	Purdue
1/6 a ⁻	t Indiana * - F	IU Thanksgiving Classic,
	Miar	ni, FL

Purdue GAMES 19 & 25

Thursday, Jan. 24 Carver-Hawkeye Arena Thursday, Feb. 14 Mackey Arena





Head Coach Sharon Versyp



Sophomore FahKara Malone

<u>General</u>

Location: West Lafayette, IN Enrollment: 39,102 President: France A. Córdova Athletic Director: Morgan J. Burke Nickname: Boilermakers Colors: Old Gold and Black Conference: Big Ten Arena: Mackey Arena (14,123)

Team Information

Head Coach: Sharon Versyp Alma Mater: Purdue, 1989 Office: (765) 494-0605 At Purdue: 31-6 (.838), 1 year Overall: 148-71 (.676), 7 years Assistant Coaches: Jody Benner, Martin Clapp, Nadine Morgan 2006-07 Overall Record: 31-6 League Record (Finish): 14-2 (2nd) Letterwinners Returning/Lost: 9/3 Starters Returning/Lost: 2/3 Top Returning Scorer: FahKara Malone (8.4) Top Returning Rebounder: Danielle Campbell (3.6)

Series History

Purdue leads: 28-23 At Iowa City: 13-9 At West Lafayette: 9-14 Neutral: 1-5 Bluder vs. Purdue: 4-10 Versyp vs. lowa: 3-1 Current Streak: Purdue - 2 Iowa's Longest Win Streak: 10 Purdue's Longest Win Streak: 7 lowa's Biggest Margin: 78-40 (+38), 1984 Purdue's Biggest Margin: 84-55 (+29), 2004

Sports Information

SID Contact: Sara White Office: (765) 494-6235 SID Fax: (765) 494-5447 Press Row: (765) 494-6364 E-Mail: sarawhite@purdue.edu Web Site: purduesports.com

2007-08	3 Schedule		
11/12	Valparaiso	1/14	Indiana
11/17	Butler	1/17	at Penn State
11/22	vs. Duke*	1/20	Northwestern
11/24	vs. Temple*	1/24	at Iowa
11/25	vs. TBD*	1/27	Illinois
11/29	at North Carolina	1/31	Minnesota
12/2	SE Missouri State	2/3	at Northwestern
12/8	Notre Dame	2/7	Ohio State
12/19	at Gonzaga	2/11	at Michigan State
12/21	at Washington	2/14	lowa
12/28	Wisconsin	2/18	at Ohio State
12/30	at Minnesota	2/21	at Michigan
1/3	at Indiana	2/24	Michigan State
1/6	Connecticut	3/2	at Illinois
1/10	Michigan	* - Parac	dise Jam, Virgin Islands

Northwestern GAMES 21 & 28

Thursday, Jan. 31 Welsh-Ryan Arena Thursday, Feb. 28 Carver-Hawkeye Arena





Head Coach Beth Combs



General

Location: Evanston, IL Enrollment: 7,800 President: Henry S. Bienen Athletic Director: Mark Murphy Nickname: Wildcats Colors: Purple and White Conference: Big Ten Arena: Welsh-Ryan Arena (8,117)

Team Information

Head Coach: Beth Combs Alma Mater: Illinois, 1991 Office: (847) 491-5709

At Northwestern: 19-69 (.216), 3 years Overall: 63-114 (.356), 6 years Assistant Coaches: Jim Sexton, Tempie Brown, Carol Duncan 2006-07 Overall Record: 8-22 League Record (Finish): 2-14 (11th) Letterwinners Returning/Lost: 5/1 Starters Returning/Lost: 4/1

Top Returning Scorer: Sara Stutz (11.0 ppg) Top Returning Rebounder: Kaitlin McInerney (5.5 rpg)

Series History

lowa leads: 38-12 At Iowa City: 18-4 At Evanston: 18-5 Neutral: 2-3

Bluder vs. Northwestern: 12-0 Combs vs. lowa: 0-5 Current Streak: lowa - 12 Iowa's Longest Win Streak: 12 Northwestern's Longest Win Streak: 6 lowa's Biggest Margin: 92-52 (+40), 2001 Northwestern's Biggest Margin: 81-54 (+27), 1983

Sports Information

2007 09 Sahadula

12/17

12/20

12/28

12/30

1/6

SID Contact: Julie Dunn Office: (847) 491-7503 SID Fax: (847) 491-8818 Press Row: (847) 491-8852 E-Mail: julie-dunn@northwestern.edu Web Site: nusports.com

-us scheaule		
vs. Dayton*	1/10	at Penn State
vs. Western Michigan*	1/13	Ohio State
vs. New Mexico*	1/17	Michigan State
Illinois-Chicago	1/20	at Purdue
at Georgia Tech	1/27	at Wisconsin
Loyola	1/31	lowa
Wake Forest	2/3	Purdue
Central Michigan	2/7	at Indiana
Wagner/Boston College	2/10	at Minnesota
Seton Hall	2/14	Michigan
	vs. Dayton* vs. Western Michigan* vs. New Mexico* Illinois-Chicago at Georgia Tech Loyola Wake Forest Central Michigan Wagner/Boston College	vs. Dayton* 1/10 vs. Western Michigan* 1/13 vs. New Mexico* 1/17 Illinois-Chicago 1/20 at Georgia Tech 1/27 Loyola 1/31 Wake Forest 2/3 Central Michigan 2/7 Wagner/Boston College 2/10

2/18

2/21

2/24

2/28

3/2

at Marquette

DePaul

Illinois

Indiana

at Michigan

* - WSF Classic. Las Cruces, NM Wisconsin

Penn State

at Ohio State

at Iowa

at Michigan State

Indiana GAME 22

Sunday, Feb. 3 Carver-Hawkeye Arena





Head Coach Felisha Legette-Jack



Senior Nikki Smith

General

Location: Bloomington, IN Enrollment: 38,247 President: Michael McRobbie Athletic Director: Rick Greenspan Nickname: Hoosiers Colors: Cream and Crimson Conference: Big Ten

Team Information

Arena: Assembly Hall (17,357)

Head Coach: Felisha Legette-Jack Alma Mater: Syracuse, 1989 Office: (812) 855-3013 At Indiana: 19-14 (.576), 1 year Overall: 76-77 (.497), 6 years Assistant Coaches: Cherie Hogg, Jose Mori, Marc Wilson 2006-07 Overall Record: 19-14 League Record (Finish): 6-10 (T-8th) Letterwinners Returning/Lost: 4/3 Starters Returning/Lost: 3/2

Top Returning Scorer: Nikki Smith (12.0 ppg)
Top Returning Rebounder: Whitney Thomas (8.5 rpg)


Series History lowa leads: 37-14

At lowa City: 20-3 At Bloomington: 14-9 Neutral: 3-2 Bluder vs. Indiana: 10-4 Legette-Jack vs. Iowa: 1-1 Current Streak: Indiana - 1 Iowa's Longest Win Streak: 11 Indiana's Longest Win Streak: 3 Iowa's Biggest Margin: 85-47 (+38), 1990 Indiana's Biggest Margin: 86-58 (+28), 1974

Sports Information

SID Contact: Shana Daniels Office: (812) 855-9402 SID Fax: (812) 855-9401 Press Row: (812) 855-2754 E-Mail: sldaniel@indiana.edu Web Site: iuhoosiers.com


		<u>S Scheaule</u>	2007-08
at Ohio State	1/10	Albany	11/9
at Purdue	1/14	ArkPine Bluff	11/13
Minnesota	1/17	at Ball State	11/17
at Michigan State	1/20	vs. Wake Forest*	11/22
at Michigan	1/24	vs. Wichita State*	11/23
Wisconsin	1/31	vs. Texas A&M*	11/24
at lowa	2/3	Florida State	11/30
Northwestern	2/7	at Dayton	12/5
at Illinois	2/10	at Kansas	12/9
Michigan State	2/14	Bowling Green	12/16
Michigan	2/17	at Cincinnati	12/20
at Wisconsin	2/20	West Virginia	12/22
Ohio State	2/25	at Northwestern	12/30
at Minnesota	2/28	Purdue	1/3
Penn State	3/2	Illinois	1/6
e Jam. Virgin Islands	* - Para		








IOWA HISTORY





In This Section...

Individual and Team Records	162-173
Arena Records and Incidental Stats	174-175
Year-by-Year Records	176
Year-by-Year Results	177-182
Big Ten Championships	183-185
Iowa NCAA History	186-191
Tournament Records	192
Hawkeye Challenge Results	193
All-time Honorees and Numbers	194-197
Iowa All-Americans	198
Letterwinners	199
Media Information	200-201
Endowed Scholarships	202

