Quickfacts and Table of Contents

GENERAL INFORMATION

Location	lowa City, IA
Founded	1847
Enrollment	29,697
Nickname	Hawkeyes
Home Field/Capacity	Duane Banks Field/3,000
Conference	Big Ten
Interim University President	Gary Fethke
Athletic Director	Gary Barta
Baseball Administrator	Fred Mims
Baseball Secretary	Joyce Rossie

COACHING INFORMATION

Head Coach	Jack Dahm (4th Year)
Alma Mater/Year	Creighton/1989
Record at Iowa/Years	71-97/3
Career Record/Years	
Email	jack-dahm@uiowa.edu
Pitching Coach	Nick Zumsande (4th Year)
Alma Mater/Year	lowa State/1984
Email	nick-zumsande@uiowa.edu
Assistant Coach	Ryan Brownlee (4th Year)
Alma Mater/Year	Evansville/1997
Email	ryan-brownlee@uiowa.edu
Volunteer Assistant Coach	Kris Welker
Email	kris-welker@iowabaseball.com
Director of Baseball Operations	Matt Haddy
Email	matt-haddy@iowabaseball.com

MEDIA INFORMATION

Baseball SID	Tony Wirt
Email	. tony-wirt@hawkeyesports.com
Sports Information Phone	(319) 335-9411
Sports Information Fax	(319) 335-9417
Press Box Phone	(319) 335-9520
Website	www.hawkeyesports.com

TEAM INFORMATION

23-33
12-20/9th
7/2
8/7
232 Carver-Hawkeye Arena
Iowa City, Iowa 52242
(319) 335-9389

The University of Iowa prohibits discrimination in employment, educational programs, and activities on the basis of race, national origin, color, creed, religion, sex, age, disability, veteran status, sexual orientation, gender identity, or associational preference. The University also affirms its commitment to providing equal opportunities and equal access to University facilities. For additional information, contact the Office of Equal Opportunity and Diversity, (319) 335-0705.

TABLE OF CONTENTS

Quickfacts	
Welcome Letter	
2006 Season Preview	
2006 Roster	
2006 Schedule	
Head Coach Jack Dahm	
Assistant Coach Nick Zumsande	
Assistant Coach Ryan Brownlee	
Volunteer Assistants and Director of Operations	
Support Staff and Unity Council	
Player Biographies	
Hawkeyes Around the USA	
Why lowa?	
Community Service	
Hawkeye Équipment	
2006 Opponents	
All-Time Series Records	
Hawkeyes in the Pros	44-4
Mike Boddicker Scholarship	
Cal Eldred Lights Fund	
Duane Banks Field	
2006 Results	5
2006 Overall Statistics	5
2006 Big Ten Standings and Team Statistics	5
2006 Big Ten Statistics	
Awards and Honors	54-5
Individual and Team Records	56-6
Single Season Leaders	61-6
Coaching Records	6
Academics and Learning Center	64-6
Iowa Academics	66-6
Corridor Classic	6
I-Cubs Game	6
Lead-Off Dinner	
Media Attention and Big Ten Network	
Strength and Conditioning	
Walk-ons	
Multi-Sport Athletes	
President David Skorton and Athletic Director Bob Bowlsby	
University of Iowa Athletics	
Distinguished Alumni	
The University of Iowa	
The Iowa City Community	
Hawkeye Traditions	
Year-By-Year Results	86-9

The 2007 Hawkeye Baseball Media Guide is a publication of the University of Iowa Athletic Department. The guide was written and designed by Assistant Sports Information Director Tony Wirt, with assistance from Sports Information Student Assistant Andrea Breen and Assistant Sports Information Director Matt Weitzel. Photos were provided by University of Iowa Photo Services, Dan Donovan and Iowa Baseball. The guide was printed by University Printing. The cover was designed by Matt Ellison and printed by Tru-Art, Iowa City, IA.

Have to low a Baseball Baseball



Student-athletes throughout the country each year face the difficult task of selecting a University in which to pursue their college degree while reaching their full potential academically and athletically.

Selecting a University and baseball program that is the right fit for you is a very important decision. This decision is one that will have a great impact on both the near future as well as the many years to follow your collegiate experience and baseball career.

As you begin to compare all of your options, I strongly encourage you to consider The University of lowa and our baseball program. Many of the same qualities which distinguish lowa's academic reputation are the foundation we are building within the baseball program... a commitment to excellence, tradition of success, strong community support and first class facilities.

lowa is an outstanding university with a worldwide reputation of academic excellence. The university features faculty and staff members who are committed to making your experience as a student-athlete a positive experience academically, not to mention lowa City is a classic college town that prides itself on the success of the university in every regard.

We are also looking forward to regaining the past success that lowa Baseball has had in winning seven Big Ten Championships, qualifying for three NCAA Tournaments and one appearance in the College Word Series. Our coaching staff is looking forward to taking The University of Iowa Baseball program to new heights. We believe that we have an opportunity to become one of the finest baseball programs in the nation, while helping to produce graduates who are prepared for successful careers.

The athletic department at the University of Iowa has built its reputation on the sound foundation of academic, athletic and personal integrity. These qualities are present at the very top in University President, Gary Fethke; Athletic Director, Gary Barta; and Associate Athletic Director Fred Mims (Baseball Administrator) and are embraced by each member of our coaching and administrative staff.

It is our hope that you will continue to consider The University of Iowa as a place for your future. Our program offers incredible academic opportunities combined with a Big Ten athletic experience that is unparalleled. The University of Iowa and the Iowa City Community will provide all the necessary ingredients to make your academic and athletic experiences as rewarding as possible.

We hope you will share in the excitement about The University of Iowa and our program. It's great to be a Hawkeye!

Jack Dahm

Head Baseball Coach

University of Iowa



Hawkeye Rasehall

In his fourth season with the Hawkeyes, lowa Baseball coach Jack Dahm is looking to regain the form that led lowa to the Big Ten Tournament with his deepest and most talented squad yet. With a solid nucleus of position players returning and a staff full of talented arms, the Hawkeyes are poised for a return to the upper half of the conference and a potential run at a Big Ten title.

"We are looking to take a big step forward this season," Dahm said. "We are very excited about the progress we made in every phase of the game during the offseason. Our goal is to battle for and win the Big Ten Championship every year. There are lots of questions surrounding the team, but they remind me a lot of the 2005 team, which was our most successful season to date."

STARTING PITCHING

For the Hawkeyes to have success in the 2007 season, they are going to have to get quality innings from some inexperienced arms. lowa lost its top three starters from last year in Austin Seward, Jeff Maitland and Luke O'Loughlin, who combined for 34 starts and 211 1/3 innings pitched.

Looking to step up into those roles is a trio of talented arms in David Conroy, Steve Turnbull and Nick Erdman.

"Those three guys really separated themselves during the fall," Dahm said. "Conroy, Turnbull and Erdman all throw the ball very well, and they will all be deserving to get the ball that opening weekend."

Conroy made seven starts last year as a sophomore, including games against No. 4 Nebraska and the class AAA lowa Cubs. He has good command of three pitches and pounds the strikezone.

"I am extremely impressed with David Conroy," Dahm said. "He has made strides both physically and mentally during the offseason, and he was a different pitcher this fall. David worked really hard over the summer, and has stepped up as a No. 1 starter."

Turnbull earned some experience last season as a freshman, making 15 appearances and starting four games during Big Ten play. He has one of the best arms on the team and the coaching staff feels he could turn into something special.

"Steve has the ability to be an outstanding pitcher in the Big Ten Conference," Dahm said. "We were able to get him some experience late last year, which is good because we are going to need him to throw a lot of innings for us."

The guy who has made the most progress for the Hawkeyes is Erdman. The sophomore threw a handful of innings last year, but was not at

full strength while recovering from an injury suffered during high school basketball. Now healthy and in good shape, the coaches are looking to Erdman to give them a lot of quality innings this spring.

Another arm that could see the starting rotation is Andrew Porter, who spent two years at Black Hawk Community College, then took a

redshirt year at IPFW before coming to lowa

"Porter has been a pleasant surprise for us," Dahm said. "He is a driven player who had a lot of success at Black Hawk Community College, then sat out last year at IPFW with an injury. He could contribute to the rotation or bullpen this year."

Two wildcards in the starting rotation mix are Casey O'Rourke and Danny Bales – both of whom missed last season due to health concerns.

O'Rourke returns to the hill after sitting out last year battling testicular cancer. As a sophomore, O'Rourke was one of lowa's top starters and threw 69 2/3 innings. Before getting his diagnosis last year, he was a Northwoods League All-Star and on pace to be lowa's opening day starter.

"Casey got back on the mound this fall and his arm felt outstanding," Dahm said. "His only problem is building back his strength and endurance after all he has been through. He was going to be one of our top starters last year, and we are thrilled to have him back. His strength and endurance will dictate what role he plays on our staff this year."



David Conroy

Bales has missed the last two seasons due to injury, and the coaches are hoping for good things out of him this year.

Chase Stephens returns an experienced arm for the Hawkeyes, having made 12 appearances last year and recording 15 strikeouts in 22 2/3 innings.

George Rasiarmios, Brock Alberts and Joe Singer are a trio of talented junior college transfers who could also make some midweek starts or work in long relief out of the bullpen.

"We have a lot of quality arms to provide us with depth this year," Dahm said. "There are a lot of pitchers that could start or work out of the bullpen for us."

RELIEF PITCHING

Like the starting rotation, the bullpen was hit hard by graduation. Two-time all-Big Ten closer Tim Gudex is now playing in the Texas Rangers' farm system, and late inning reliever Kevin Sunderman has graduated.

Have Baseball 2007 Season Preview

Junior Mike Schurz will attempt to fill the void left by Gudex in the closer's role. He transfers in from Radford University, and has all the tools to become a quality closer in the Big Ten.

"Mike brings Division I experience with him, and he stood out as one of our top pitchers in the fall," Dahm said. "We love his mentality. He is a high-energy guy who wants the ball late in the game. He has the makeup to get the last out."

Another key arm out of the bullpen will be that of Scott Brune, who is coming off a very successful junior campaign in which he posted a 1.88 ERA in 21 appearances.

"Brune is going to be very important to us early on because of his experience," Dahm said. "We know what we are going to get with him. He is a perfect fit or us in the middle relief and setup role – he gets a lot of ground balls and fields his position well."

Jason Belk will be looked at in the late innings as well, and brings what Dahm calls a "bulldog mentality" to the mound. While he was a closer in junior college, Belk will be used as a middle reliever or setup guy.

A pair of talented freshmen, Michael Jacobs and Kyle Heim, could also make an impact this season, along with Jordan Aurbach and Patrick Schatz.

"Michael Jacobs and Kyle Heim made a lot of progress this fall and will give us some options out of the pen," Dahm said. "Jordan Auerbach and Patrick Schatz are both talented pitchers coming off injuries, but should be full strength by the spring."

Travis Sweet and Justin Toole both saw action on the mound last year, but will be used more sparingly this season as both should see more time in the field.

"Sweet and Toole are both very valuable position players, but they also give us a lot of depth on the mound and some flexibility when putting together our travel roster," Dahm said.



Jason White



Scott Brune

INFIELD

Whereas the pitching staff will undergo a large makeover this year, there will be plenty of familiar faces in the infield. The Hawkeyes return most of their starting infield, which should serve as the foundation for the team.

At third base, sophomore Kevin Hoef returns after a solid rookie season in which he hit .295 with eight doubles and 12 stolen bases. Hoef also has built himself into one of the better defensive third basemen in the Big Ten.

"Hoef is an outstanding athlete, and plays an important part for us both offensively and defensively," Dahm said. "He just keeps making progress, and really competes at the plate. He can be a good middle of the order hitter for us."

Backing him up will be junior Kody McManis, who started ten games last year.

Senior Jason White returns at shortstop primed for a big season. White, who earned all-Big Ten honors as a sophomore at second base, hit .300 last year with eight doubles, five triples and 18 stolen bases. He will provide a steady glove and serve as lowa's leadoff hitter this season.

"White had an outstanding summer and fall for us," Dahm said. "He is a tremendous athlete that keeps getting stronger. He will really set the tone for us this year."

At second base, sophomore Justin Toole has continued to develop and will enter the season as the starter. He has a great glove and a good feel for the game, and should combine with White for a potent double play combination.

Hawkeye Rasehall 2007 Season Preview

Also in the mix will be Ryan Gryzwa, who made nine starts at second base last season. The Chicago native is extremely versatile and could see action at third base or in the outfield.

At first base, sophomore Wes Freie and junior Dusty Napoleon will hold down the first base job. As a freshman, Freie hit .261 with eight doubles and 15 RBIs.

"Wes has a lot of ability, and we feel he can step up and be a middle of the order run producer," Dahm said. "We also see him becoming an outstanding defensive first basemen after playing shortstop in high school."

Brian Burmester and T.J. Cataldo will provide depth at the position. Cataldo can also play second and third base, while Burmester will serve as the Hawkeyes' primary designated hitter.

CATCHER

The Hawkeyes come into the season with a roster stacked with talented catchers, and the position looks to be a strength of the 2007 team.

After playing first base as a freshman and splitting time between first and catcher last year, junior Dusty Napoleon enters the season as lowa's No. 1 catcher. He finished last year with a team-high 34 RBIs, and the coaches say he enters this season in the best shape of his life.

"Dusty does a great job handling the staff and gives us the intangibles that you love in a catcher," Dahm said. "He has really stepped up to be the leader of the team."

Splitting time with Napoleon will be Ben Geelan, who started 29 games behind the plate last year. Geelan is coming off an injury suffered during summer league play, so the coaches will bring him along slowly this year.

Tyson Blaser is another talented young catcher, and Coach Dahm sees a lot of Napoleon's qualities in the freshman. He will see playing time behind the plate this year.

Kody McManis, Tom Moreland, Eric Banwarth and will provide quality depth at the position.

OUTFIELD

There will be some new faces in the outfield this year, as the Hawkeyes lost several players to graduation and the professional ranks.

Junior Travis Sweet moves from second base to centerfield, where he will replace two-year starter Nate Price, who is playing in the Cubs organization. Sweet led the team with a .304 batting average last season, including eight doubles and 27 RBIs. He also had a team-high 22 stolen bases.

"Sweet is a great athlete with a strong arm who can run, so we think he can become a very good centerfielder," Dahm said. "He played some outfield for us last year, but he is still learning to make all the right decisions in center."

In leftfield, the Hawkeyes will look to junior college transfer Caleb Curry. Curry came to lowa as a shortstop, but has good baseball instincts and a lot of speed.



Dusty Napoleon

"Curry is an outstanding athlete who is extremely fast," Dahm said. "He was a very good junior college shortstop – starting the Northwoods League All-Star Game – and we think he can develop into a very good outfielder for us."

The coaching staff expects both Sweet and Curry to go through a bit of a learning curve in the outfield, but is confident they will quickly turn into dependable outfielders.

Matt Wooldrik will return to rightfield for the Hawkeyes, where he started 17 games last year. He is the best defensive outfielder on the team, and should provide a steady presence alongside two new faces.

"Woody is just Steady Eddie for us," Dahm said. "He does everything well, and knows his role on the team."

Another player looking for playing time in the outfield is Kyle Riffel, who joined the team last year after two years on the football team. He is a strong athlete who just needs at bats to produce.

Justin Brauer, Nate Greving, Nick Muhlenbruch, Stavone Martin and Tyson Blaser are all talented freshmen who will battle for playing time.

SCHEDULE

The Hawkeyes will once again face a very daunting schedule, including an early stretch with seven-of-eight games coming against NCAA Tournament teams from a year ago.

lowa starts with a three-game series at Arkansas-Little Rock, then head to the Stetson Tournament where they will take on Stetson, along with nationally ranked Nebraska and Notre Dame.

The Hawkeyes then head to Fresno for four games with Fresno State and two with Dallas Baptist.

During Big Ten play, Iowa hosts Penn State, Illinois, Indiana and Michigan, and travels to Ohio State, Minnesota, Northwestern and Purdue.

Non-conference highlights include a trip to Nebraska and the fourth annual Corridor Classic against Northern Iowa at Memorial Stadium in Cedar Rapids.

Hand Reve Baseball 2007 Hawkeye Roster

2007 Roster

No.	Name	Position	Ht./Wt.	Year	Hometown	Last School
1	Caleb Curry	IF/OF	6-0/175	JR	Alexandria, MN	Minnesota State Technical College
2	Justin Toole	Infield/Pitcher	6-0/160	SO	Council Bluffs, IA	Lewis Central
3	Dusty Napoleon	Catcher/1B	6-2/208	JR	Wilmette, IL	New Trier
4	Nate Greving	OF	5-11/190	FR	Ames, IA	Ames
5	Ryan Gryzwa	Infield	5-9/170	SO	Chicago, IL	St. Ignatius College Prep
6	Justin Brauer	OF	5-11/195	FR	Davenport, IA	Davenport West
7	Jason White	Infield	6-2/160	SR	Fort Collins, CO	Rocky Mountain
8	Wes Freie	Infield/Pitcher	6-3/215	SO	Wilton, IA	Wilton
9	Kevin Hoef	Infield	6-2/195	SO	Troy, IL	Triad
12	T.J. Cataldo	Infield	6-0/183	RS SO	Carlisle, IA	Carlisle
13	Jordan Auerbach	Pitcher	6-1/175	RS FR	Olathe, KS	Olasthe East
14	Jason Belk	RHP	5-10/180	JR	Davenport, IA	Chandler Gilbert CC
16	Kyle Riffel	Outfield	6-3/200	RS JR	Wichita, KS	Maize
17	Brock Alberts	RHP	6-0/170	JR	Swisher, IA	Southeastern CC
18	Chase Stephens	Pitcher	6-0/170	SR	Rock Island, IL	Blackhawk CC
19	Michael Jacobs	LHP	6-0/175	FR	Lenexa, KS	St. Thomas Aquinas
20	Patrick Schatz	RHP	6-0/160	FR	McHenry, IL	McHenry West
21	Stavone Martin	Outfield	6-2/205	FR	Country Club Hills, IL	Hillcrest
23	Travis Sweet	P/3B/2B	6-0/190	JR	Cedar Rapids, IA	Xavier
24	Tyson Blaser	C/OF	6-2/205	FR	Taylor Ridge, IL	Rockridge
25	Andrew Porter	LHP	5-11/185	RS JR	Moline, IL	IPFW
26	Matt Wooldrik	Outfield	5-10/185	RS SR	Iowa City, IA	City High
27	Kody McManis	Infield	6-0/190	RS SO	Bozeman, MT	Bozeman
28	Scott Brune	Pitcher	6-1/187	RS SR	Peosta, IA	Dubuque Wahlert
29	Ben Geelan	Catcher/Pitcher	6-2/183	JR	Algona, IA	Bishop Garrigan
30	Mike Schurz	RHP	6-1/195	JR	Poquoson, VA	Radford University
31	Kyle Heim	LHP	6-4/185	FR	St. Joe, MO	Benton
32	Casey O'Rourke	Pitcher	6-4/180	RS JR	Williamsburg, IA	Williamsburg
33	Danny Bales	Pitcher	6-4/199	RS SO	Cedar Rapids	Kennedy
35	David Conroy	Pitcher	6-5/205	JR	Mount Vernon, IA	Mount Vernon
36	Nick Muhlenbruch	Infield	5-10/160	RS FR	Iowa City, IA	City
37	George Rasiarmos	LHP	6-3/175	JR	Addison Trail, IL	Wabash Valley CC
38	Eric Banwarth	Catcher	5-10/172	SO	Dubuque, IA	Luther College
40	Steve Turnbull	Pitcher	6-5/190	SO	White Bear Lake, MN	White Bear Lake Area
41	Joe Singer	RHP	6-3/220	JR	Tucson, AZ	Eastern Arizona CC
44	Brian Burmester	DH/First Base	6-1/201	SR	Olympia, WA	Edmonds CC
45	Nicholas Erdman	Pitcher	6-4/208	SO	Cedar Rapids, IA	Linn-Marr
46	Tom Moreland	Catcher	6-2/224	SR	Shorewood, WI	Methodist College

Hawkeye Baseha



Scott Brune



Kevin Hoef

Feb. 23	at Arkansas-Little Rock	3:00 PM
Feb. 24	at Arkansas-Little Rock	1:00 PM
Feb. 25	at Arkansas-Little Rock	1:00 PM
March 2-4	at Stetson Tournament in DeLand, FL	
March 2	at Nebraska	12:00 PM
March 3	at Stetson	10:00 AM
March 4	at Notre Dame	11:00 AM
March 12	at Fresno State	8:05 PM
March 13	at Fresno State	8:05 PM
March 14-17	at Pepsi Johnny Quick Classic in Fresr	no, CA
March 14	at Fresno State	8:05 PM
March 16	at Dallas Baptist	4:05 PM
March 16	at Fresno State	6:05 PM
March 17	at Dallas Baptist	4:05 PM
March 23	North Dakota State	3:00 PM
March 24	North Dakota State	1:00 PM
March 25	North Dakota State	1:00 PM
March 28	at Illinois State	3:00 PM
March 30	at Ohio State	5:35 PM
March 31	at Ohio State (DH)	12:05 PM
April 1	at Ohio State	12:05 PM
April 4	UW-Milwaukee	6:00 PM
April 6	Penn State	6:00 PM
April 7	Penn State (DH)	2:00 PM
April 8	Penn State	11:30 AN
April 10	at Nebraska	6:05 PM
April 13	at Minnesota	3:05 PM
April 14	at Minnesota (DH)	1:05 PM
April 15	at Minnesota	1:05 PM
April 17	Northern Iowa	6:00 PM
April 18	Northern Illinois	6:00 PM
April 20	Illinois	6:00 PM
April 21	Illinois	2:00 PM
April 22	Illinois	1:00 PM
April 24	Illinois State	6:00 PM
April 27	at Northwestern	3:00 PM
April 28	at Northwestern (DH)	1:00 PM
April 29	at Northwestern	1:00 PM
May 1	Western Illinois	6:30 PM
May 4	Indiana	6:00 PM
May 5	Indiana (DH)	2:00 PM
May 6	Indiana	1:00 PM
May 11	at Purdue	3:00 PM
May 12 May 13	at Purdue at Purdue	12:00 PN
May 15	vs. Northern Iowa (Corridor Classic)	12:00 PM 6:30 PM
May 16	at Western Illinois	3:00 PM
May 18	Michigan	6:00 PM
May 19	Michigan (DH)	2:00 PM
May 20	Michigan (Dir)	1:00 PM
May 23-26	Big Ten Tournament	1.00 1 101
June 1-4	NCAA Regionals	
June 8-11	NCAA Super Regionals	
June 15-25	College World Series	
- 	- Sollogo World Sollos	



Dusty Napoleon



Jason White

Head Coach Jack Dahm Baseball



Jack Dahm Head Coach Fourth Year Creighton, 1989

Since taking over the lowa baseball team in July of 2003, Jack Dahm has brought excitement and optimism, along with success Hawkeye fans hadn't seen in years during his first three seasons. Now, heading into his fourth campaign, Dahm is looking to take the next step with his lowa team.

Last year, the Hawkeyes continued to build the program on and off the field and ended up with a 23-33 mark.

On the field, the team opened up the year with a 5-1 record, its best start since 1985, winning the Austin Peay Tournament and the Louisiana Cajun Classic by beating Austin Peay, Illinois State, Dayton, Northwestern State and Evansville.

Off the field, the Hawkeyes continued to shine in the classroom with 10 players named Academic All-Big Ten, giving them 26 recipients in the first three years.


Individually, closer Tim Gudex earned first-team all-Big Ten honors for the second-consecutive year, while starting pitcher Austin Seward was named to the second team.

After the season, a pair of Hawkeyes signed professional baseball contracts. Gudex was signed by the Texas Rangers, while Nate Price was signed by the Chicago Cubs.

In his second season, Coach Dahm led the Hawkeyes to their best season since 1990. Iowa posted a 28-29 mark and a 19-13 record in the Big Ten Conference – the second most conference wins in the history of the program. Dahm's squad finished the year third in the conference (just one game out of first place), and advanced to the Big Ten Tournament for just the second time in 15 years.

The Hawkeyes won five four-game series during Big Ten play, including road series at Big Ten Champion Illinois and Michigan, along with homestands against Minnesota, Penn State and Indiana.

The team's success was a reflection of the individual awards the Hawkeye earned, as lowa had five players named to the all-Big Ten



team. Gudex was named to the first team, Price was on the second team, while catcher Kris Welker, secondbaseman Jason White and shortstop Andy Lytle were all third team honorees.

Gudex was also a second team all-mideast region pick by American Baseball Coaches Association.

In Dahm's 13 years as a head coach, he has had 21 first team all-conference performers, seven freshman All-Americans and two All-Americans.. In his three years at lowa, Dahm has coached nine all-Big Ten selections, including three first teamers. Iowa had only four first team selections in the previous 14 years before his arrival in lowa City.

Four of Dahm's players signed professional contracts after the season. Lytle (25th round – Cleveland Indians) and Welker (41st round – Chicago White Sox) were both selected in the MLB Draft, while Nate Yoho (Milwaukee Brewers) and Jesse Brownell (Colorado Rockies) signed free agent contracts.

Hawkeye Head Coach Jack Dahm

Twenty-four of Dahm's players have been selected in the MLB Draft in his career, while four have gone on to play in the Major Leagues.

In the classroom, Dahm's teams have had success as well. In each of his first two seasons at lowa, the head coach saw eight of his players named to the Academic All-Big Ten team. Last year, the baseball team had a team-record ten players named Academic All-Big Ten. That is the best three-year total in the history of the program.

In his first year, the Hawkeyes went 20-35 with a very challenging schedule, and finished eighth in the Big Ten with a 12-20 record.

Dahm helped guide both Nathan Johnson and Yoho to All-Big Ten honors. Johnson was named to the first team, while Yoho earned his way onto the second team.

On the recruiting front, Dahm and his staff gained praise nationally for their first class after it was ranked in the top-50 by Jerry Ford, the National Director of Perfect Game U.S.A., and No. 44 by Collegiate Baseball, who also named it the top class in the Big Ten. Dahm and the Hawkeyes made their mark on the in-state recruiting trail when they inked six of the top eight high school prospects in the state of lowa, which included the top four pitching prospects.

In year two, another highly respected class was penned by Dahm and his assistants Ryan Brownlee and Nick Zumsande, featuring two of the top players in the Midwest – Kevin Hoef and Wes Freie. Collegiate Baseball listed it as an honorable mention class in its rankings.



Coach Dahm with Chicago Cubs Director of Player Development and former Creighton teammate Oneri Fleita and Iowa Cubs General Manager Sam Bernabe.



Coach Dahm with his former coach and Cubs GM Jim Hendry.

Since his arrival in 2003, Coach Dahm has not only been building the foundation on the field, but off it as well.

"In order to build a consistent program we must have a solid foundation and that starts with quality student-athletes who are willing to make personal sacrifices on and off the field," said Dahm. "We must also develop a level of trust and belief in each other and in the program. If we can build that solid foundation the success on the field will start to take care of itself."

Players have been busy giving back to the community by helping raise money for breast cancer and helping the lowa Children's Museum at the Crystal Ball dinner for the fourth time this year. The Hawkeyes are also involved with the UI's Dance Marathon, lowa Children's Museum, University of Iowa Children's Hospital and Iowa City Neighborhood Centers.

Dahm was also instrumental in starting the annual Corridor Classic with intrastate rival Northern Iowa. The Corridor Classic, which is held at Veterans Memorial Stadium in Cedar Rapids, has helped raise over \$250,000 for the American Diabetes Association in it's three years. It is one of the biggest ADA fundraisers in Iowa history.

Other new and exciting events have been added to the schedule. Last season, the Hawkeyes battled the Triple A lowa Cubs at Principal Park in Des Moines for the second time in three years. In 2005, lowa played on national television for the first time when they took on Nebraska on CSTV.

Head Coach Jack Dahm Baseball

Dahm also started the annual Lead-Off Dinner, which serves to kick-off the season and get fans excited about Iowa baseball. National League Manager of the Year Joe Giardi will speak at this year's dinner. The Lead-Off Dinner has also featured baseball legend Tommy Lasorda, Cubs General Manager Jim Hendry, along with Iowa Cubs owner and Pulitzer Prize-winning journalist Michael Gartner.

Before coming to Iowa City, Dahm spent 18 years as a member of the Creighton Bluejays baseball program. He left the Bluejays as the winningest coach in school history, having compiled 283 wins against 276 losses in 10 seasons as a head coach.

Dahm arrived at Creighton in 1986 to play under Hendry and spent four years as a student-athlete from 1986-89. In 1990, Dahm accepted a position as a graduate assistant coach for Hendry and spent four years helping build Creighton into a Missouri Valley Conference power.

In 1991, Dahm was promoted to a full-time assistant as he helped the Bluejays reach the College World Series. That Creighton squad ended the season as the second-highest hitting club in the nation, batting .355 as a team. The team's 60 triples in 1991 led the nation and remain a school record.

In October of 1993, Dahm was hired as Creighton's head coach, becoming the youngest head coach in Division I at the age of 25. For the next ten years, five of Dahm's ten teams would finish in the top three of the Missouri Valley Conference.

In 1999, Dahm earned his first of two Missouri Valley Conference Coach of the Year honors as the Bluejays advanced to the NCAA tournament for the first time in the Dahm era. Creighton posted 38 wins that season, the most since Dahm's first year in 1994, before being eliminated from the South Bend Regional.

In 2000, Dahm guided the Bluejays to their second consecutive NCAA Regional appearance at the Arizona State regional in Tempe, AZ, after finishing the season with a 38-23 record. During the season, Dahm led Creighton into the national spotlight as they peaked at No. 15 in the Collegiate Baseball poll and were ranked in the top 25 of the Baseball Weekly/ESPN Coaches' Poll and Baseball America.

Dahm earned his second coach of the year honor in 2002 when the Bluejays finished the season 30-24 against one of the nations toughest schedules. Victories over nationally ranked Nebraska, Notre Dame and Wichita State were overshadowed by the team's best-ever season in the Missouri Valley Conference. Despite hav-

ing a lineup top-heavy with underclassmen, Creighton finished second in MVC play with a 21-10 record.

A native of Morton Grove, IL, Dahm entered Creighton as a highly recruited infielder in 1985. As a player, Dahm shared the dugout with former Major Leaguers Mike Heathcott, Dax Jones, Scott Servais, Dan Smith and Scott Stahoviak.

Besides being a student of the game on the field, Dahm was active in community service, fundraising and his teams have strived academically as well.

The Bluejays were actively involved in the community under Dahm, as they held various free baseball clinics, raised money for the Nebraska Children's Home and were a part of "Operation Bluejay," a program that provided tutoring for young people in Omaha.

Dahm also played a large role in the planning, designing and fund raising for the \$3.5 million Creighton Sports Complex. The Kitty Gaughan Pavilion baseball facility is one of the finest indoor baseball complexes in the country. It featured a state of the art hitting facility, locker rooms, Legends View Club and coaches' offices.

Dahm's teams at Creighton not only had success on the field, but in the classroom as well. During his tenure, Dahm's players were named to 32 spots on the Missouri Valley Conference Scholar-Ath-



Hawkeye Head Coach Jack Dahm



Lindsey, Lynn, Tyler, Casey and Jack Dahm *photo by Karen Brady

lete teams, 10 Verizon Academic all-District honors and three Verizon Academic all-Americans. His teams also consistently finished with G.P.A's around 3.0.

Dahm has also been active in the advancement of college baseball by being a member of the many national committees. He was a ten-year member on the College World Series Board of Directors and served on the American Baseball Coaches Association Change of Season Committee. He was also a part of the NCAA Division I Regional Advisory Committee and was an onsite director of the NCAA Yes Baseball Clinic for 11 years.

The 40-year old Dahm and his wife, Lynn, have been married for 13 years. The couple has three children - sons Casey and Tyler and daughter Lyndsey.

"Jack is an outstanding coach. He's not just concerned with what his players do on the field, he's concerned with what they do in the classrooms. If I had a son, and he had the opportunity to play for this guy, that would make me the happiest guy in the world."

Tommy Lasorda Former Dodgers Manager

What Others Are Saying...

"lowa made an outstanding decision when they hired Jack Dahm. He understands what it takes to be successful at a northern school. He has already begun to build the excitment about the program locally and he will work to keep the best players in the state home. I expect great things from Jack and the lowa baseball program in the near future."

Jim Hendry General Manager Chicago Cubs

"lowa made a great choice in hiring Jack Dahm to be its new baseball coach. I have admired him for many years as a tough competitor, an outstanding game coach and a great person. He competes hard on the field, but he always does so with a tremendous amount of class. We had many great games against his Creighton teams and I hope we will have the same in the future with his lowa Hawkeyes. I have no doubt Jack will lead the Hawkeyes to the upper echelon of the Big Ten Conference in the near future."

Paul Mainieri Head Baseball Coach Louisiana State University

"Jack Dahm is a perfect fit for the future of the University of Iowa Baseball. He has a great understanding of the commitment it will take to have a winner in Iowa City. Jack possesses the work ethic as a coach and recruiter to make the Hawkeyes a consistent contender for the Big Ten title and NCAA Regionals."

Brian O'Connor Head Baseball Coach University of Virginia

Pitching Coach Nick Zumsande



Nick Zumsande
Pitching Coach
Fourth Year
lowa State, 1984

Nick Zumsande enters his fourth season as Iowa's pitching coach.

Under Zumsande's guidance, the Hawkeye pitching staff has flourished. lowa has had a pitcher named to the all-Big Ten first team in each of the last three years, one of only two teams to accomplish that feat.

Last season, Zumsande helped closer Tim Gudex to his second-consecutive first team all-Big Ten honors and a professional contract with the Texas Rangers. Starter Austin Seward was named to the second team under his tutelage.

In 2005, Zumsande guided Gudex to a record-breaking season in which he was named first team all-Big Ten, while Nate Johnson earned first team laurels in 2004. Johnson was drafted by the Philadelphia Phillies.

"Coach Zumsande has done a great job with our pitching staff the past three years," Head Coach Jack Dahm said. "He has been instrumental in the development of all-Big Ten performers Nate Johnson, Tim Gudex, Austin Seward and the rest of the staff. I am very confident you will see our pitching staff develop into one of the best in the Big Ten and the country in the near future under Nick's direction."

In each of his three years at lowa, Zumsande helped the lowa pitching staff lower its ERA, batting average against, along with hits, doubles and home runs allowed from the year before.

Zumsande was also a big factor in helping lowa land the top-ranked recruiting class in the Big Ten during the coaching staff's first year of recruiting.

Prior to being named Iowa's pitching coach in August of 2003, Zumsande served as a pitching instructor at Indiana State University. Zumsande joined the Sycamores in 2001 as the pitching instructor and recruiting coordinator. In his second and final season with the Sycamores in 2003, Zumsande guided the Indiana State hurlers to a 36-21 record and a 4.15 earned run average, the second lowest team ERA in the Missouri Valley Conference.

Before arriving at Terre Haute, IN, Zumsande served one year as the pitching coach at Iowa State University. In his lone year at Iowa State, the Cyclones team earned run average lowered nearly two runs and led the team to its first Big 12 Tournament appearance in school history. Zumsande's staff finished the conference season with a 4.38 ERA, which was tied for fourth with Nebraska in the conference.

Zumsande held the head coach's position at Muscatine Community College before accepting the assistant position at his alma mater, lowa State.



Zumsande headed the Muscatine program from 1988-2000, recording 431 career victories against 195 losses, a .688 winning percentage. During that period, Zumsande earned NJCAA Region IX Coach of the Year honors in 1990, 1994 and 1999.

Over 50 of Zumsande's former MCC player were sent on to major four-year colleges and 30 former players signed professional baseball contracts.

A member of the American Baseball Coaches Association and Iowa High School Baseball Coaches Association, Zumsande has twice guided his team to the NCJAA Division I World Series (1994 & 1999). In 1994, the Muscatine baseball program was awarded the Homa Thomas Team Sportsmanship Award by designated members of the media.

In the professional ranks, Zumsande spent the 1993 season working for Major League Baseball International in Northern Europe. While in Europe, he served as an ambassador as he promoted and instructed baseball for MI B

Zumsande graduated from Iowa State in 1984 with a bachelor's degree in Physical Education. He earned his master's degree in Athletic Administration from Northwest Missouri State in 1986.

Assistant Coach Ryan Brownlee



Ryan Brownlee
Assistant Coach
Fourth Year
Evansville University, 1997

Ryan Brownlee enters his fourth season as the lowa hitting, infield instructor and recruiting coordinator.

"We are very fortunate to have Ryan on the coaching staff here at lowa," Head Coach Jack Dahm said. "Ryan grew up around the game of baseball and he understands the commitment and work ethic it takes to build a championship program. He is definitely one of the bright young coaches in college baseball."

Under his guidance, the Hawkeyes have broken the single-season record for sacrifice hits and hit-by-pitch in each of the last two seasons. They have also broken records in putouts and singles in Brownlee's tenure.

In 2005, Brownlee helped the Hawkeyes to their most successful season in 15 years. Iowa went 28-29 with a 19-13 conference record. The team took third place in the Big Ten and advanced to their second conference tournament since 1990.

As hitting coach, Brownlee saw the team's batting average jump 30 points from 2004 to 2005 (.269 to .299). The team also scored more runs (273 to 352) had more RBIs (249 to 307) and walks (152 to 194).

Brownlee helped a pair of infielders to the all-Big Ten squad in 2005, with short-stop Andy Lytle and secondbaseman Jason White earning third team honors.

Over the last six seasons of coaching, Brownlee has had 11 players he coached or recruited drafted. Two more signed free agent contracts. In five years of coaching summer collegiate leagues, he has seen 30 of his players sign pro contracts including Khalil Green of the Padres and Luke Scott of the Astros.



Aimee, Norah, Jackson and Ryan Brownlee



Prior to joining the lowa staff, Brownlee served as the infield/baserunning coach and assisted with hitting and recruiting at James Madison University for four years. Brownlee did a variety of gameday assignments during his tenure at JMU, including coaching first base, bench coach, infield shifts, defensive plays and opponents' scouting reports. In back-to-back years (2001-02), Brownlee guided the Dukes to school record .967 and .968 fielding percentages. Also in 2002, the Dukes broke the school record for wins in a season with 43 and advanced to the NCAA Southeast Regional at Columbia, SC, after winning the Colonial Athletic Association crown.

Before joining the James Madison coaching staff, Brownlee served as an assistant coach under his father, James, at Evansville for two seasons. While at Evansville, Brownlee was responsible for outfield, catching and hitting instruction. Brownlee advanced to the Purple Aces' coaching ranks after excelling as a player for four seasons. A four-year starter at second base, Brownlee earned all-MCC honors in 1994 and all-MVC accolades in 1996. He was also selected to the American Baseball Coaches Association all-Region squad. In 1997, Brownlee was tabbed a TPX preseason third-team all-American and he received the University of Evansville's William V. Slyker award for the most outstanding male athlete at the university.

Brownlee, a native of Evansville, graduated with a bachelor's degree in psychology with a minor in biology in 1997. He received his Master's in athletic administration in 2002 from James Madison. He and his wife, Aimee, have two children – Jackson (4) and Norah (1).

Hawkeye Baseball



Kris Welker Volunteer Assistant Coach First Year University of Iowa, 2005



Matt Haddy
Director of Baseball Operations
Second Year
University of Iowa, 2004

Kris Welker enters his first year as the team's volunteer assistant. He will work with the Hawkeye catchers and outfielders, prepare scouting reports and coach first base.

As a player, Welker was a key member of the Hawkeyes in 2004 and 2005. As a senior, Welker earned third team all-Big Ten honors, helping lowa to a third-place finish in the Big Ten and a trip to the conference tournament. He led the team with a .354 batting average, 46 RBIs and 16 doubles.

During his junior campaign, Welker set an lowa record with 16 hit by pitch. He also led the team with 35 runs scored.

Before coming to the University of Iowa, Welker played at the College of Southern Idaho for two years, and earned first team all-conference laurels.

A catcher, Welker was drafted by the Chicago White Sox in the 41st round of the 2005 MLB Draft.

He graduated with a degree in Health, Leisure and Sports Studies in 2005.

Operations for the University of Iowa.

He assists the coaching staff with the day-to-day operations and administrative areas of the program. Haddy also serves as the travel coordinator and director of Hawkeye Baseball Camps.

Matt Haddy is in his second season as the Director of Baseball

Prior to coming to lowa, Haddy spent one year as an assistant men's basketball coach at Cornell College in Mt. Vernon, IA. While there, he helped recruit largest class in school history with 16 commitments for the Rams. Prior to his time at Cornell, Haddy spent four years at Clear Creek Amana High School as head sophomore and assistant varsity coach, during that time he was on the staff of the 2000-2001 EIHC Conference Champions who finished the year with a 17-3 record in conference play.

Haddy graduated from the University of Iowa in 2004 with a BA degree in History and Political Science.





Hawkeye Basehall



Tony Wirt Baseball SID



Joyce Rossie Baseball Secretary



Ray Gilmore Official Scorer



Troy Wulf Academic Advisor



Fred Mims Baseball Administrator



Kevin Foor Equipment Manager



Doug West Trainer



Toby Trail Sports Marketing



2007 Iowa Unity CouncilBrian Burmester, Dusty Napoleon, David Conroy, Kevin Hoef, Tyson Blaser, Justin Toole

Havkeyes Baseball



Brock Alberts
Junior
Pitcher
R/R, 6-0, 170
Swisher, IA (Southeastern CC)

Before Iowa – Comes to Iowa from Southeastern Community College... also played a year at Mount Mercy College... posted a 5-0 record at Mount Mercy.

High School – Two-time all-metro selection... all-conference in both baseball and football.

Personal - Born 5/16/86... parents are Brian and Shari Alberts... health and sports studies major.



Jordan Auerbach

Redshirt Freshman
Pitcher
R/R, 6-1, 175
Olathe, KS (Olathe East)

2006 - Redshirted

High School – Recorded 53 strikeouts in 43 1/3 innings pitched as a junior... posted a 3-1 record and 2.42 ERA... spent two years on the Principals High Honor Roll.

Personal - Born 2/24/87... parents are Robert and Jeannette Auerbach... interdepartmental studies major.



Danny Bales
Sophomore

Pitcher L/L, 6-4, 199
Cedar Rapids, IA (Kennedy)

2006 – Did not compete while recovering from shoulder surgery.

2005 – Redshirted while recovering from shoulder surgery.

High School – Gatorade and Louisville Slugger Iowa Player of the Year as a senior... third team all-american... Mississippi Valley Confernece Player of the Year as a junior... three-time first team all-state and two-time all-state Super Team... hit .340 with 11 home runs as a senior... struck out 243 batters in sophomore and junior years... led Kennedy High School to back-to-back conference titles and a runner up finish in the state tournament as a junior... four-year letterwinner and first team all-state selection in bowling... bowled two 300 games.

Personal - Born 1/4/86... parents are Paul and Diane Bales... political science major.



Eric Banwarth

Sophomore
Catcher
R/R, 5-10, 172
Dubuque, IA (Luther College)

Before Iowa – Comes to lowa after playing one year at Luther College... led the Vikings with a .500 caught stealing percentage... saw action in 12 games and started eight.

High School – Second team all-area as a senior... two-time honorable mention all-conference... first team academic all-state... also lettered two years in football.

Personal - Born 5/3/87... parents are Tom and Anne Banwarth... business major.

Hawkeye 2007 lowa Hawkeyes



Jason Belk
Junior
Pitcher
R/R, 5-10, 180
Davenport, IA (North)

Before Iowa – Played one year one year at Kirkwood Community College... named to the 2005 all-region team... led Kirkwood to a 43-15 record and seventh place in the nation as a freshman in 2005... posted a 3.07 ERA and 60 strikeouts at Kirkwood... made 22 appearances as a relief pitcher at Chandler-Gilbert CC as a sophomore, recording a 3.10 ERA and 13 pickoffs.

High School – 2004 4A Bob Feller Pitcher of the Year... first team all-state pitcher as a senior... earned second-team all-state honors as a catcher his junior year... hit .400 with five home runs and 60 RBIs as a junior... posted a 9-1 record with a 1.18 ERA as a senior... holds Davenport North records for wins, doubles and lowest ERA in a season, along with career wins.

Personal – Born 4/6/86... parents are Dave and Leanne Belk... health and sports studies major.



Tyson Blaser
Freshman
Catcher/Outfield
R/R, 6-2, 205
Taylor Ridge, IL (Rockridge)

Hawk Item – Member of the Unity Council.

High School – Two-time all-state and four-time all-conference selection... 2006 Quad City Male Athlete of the Year... posted a .460 career batting average with 16 home runs, 116 RBIs and 70 stolen bases... holds Rockridge HS records in career batting average (.460), hits (186), runs scored (166), doubles (36) and triples (14)... also a three-time all-state and four-time all-conference selection and team MVP in basketball... three-time all-conference pick in football... holds school record for career passing yards.

Personal - Born 12/8/87... parents are Mel and Susan Blaser... open major.



Justin Brauer
Freshman
Outfield
R/R, 5-11, 195
Davenport, IA (West)

High School – Two-time all-state selection, including elite all-state his senior year... two-time first team all-district and all-conference pick... honorable mention all-conference as a sophomore... finished prep career with 25 home runs, 151 RBIs and 79 stolen bases... hit over .400 in each of his final two years... also had a 13-4 record as a pitcher... was also a third team all-state running back in football and a track standout... three-time all-conference in the long jump, and placed seventh at the state meet as a junior... placed third at the lowa State Meet and fifth at the Drake Relays in the 100-meter dash.

Personal - Born 2/23/88... parents are Judy Brauer and Mike Brauer... pre-business major.

Haykeyes Baseball 2007 lowa Hawkeyes



Scott Brune Senior Pitcher R/R, 6-1, 195 Peosta, IA (Wahlert)

2006 – Made 21 appearances, all in relief... second on the team with a 1.88 ERA... saw action in eight Big Ten games and led the team with a 1.29 conference ERA.

2005 – Made 15 appearances, 14 of which were in relief... struck out 18 and walked just eight in 26 innings pitched... earned the win against Toledo (Mar. 12), striking out one in one inning pitched... started lone game against Northern lowa, throwing three and 1/3 innings for a no decision... saw action in five Big Ten games.

2004 – Made 19 appearances, 18 of which were in relief... fifth on the team with 40 innings pitched... threw 5 2/3 innings in only start of the season against Miami of Ohio (Mar. 18)... earned the win in Iowa's 6-2 win over Penn State (Apr. 25)... pitched two innings of hitless ball in Iowa's 7-6 loss against Minnesota (May 8)... saw action in nine Big Ten games.

2003 - Redshirted.

High School – Three-year varsity starter... all-state honoree as a senior... helped Dubuque Wahlert reach the Iowa High School State Tournament as a junior.

Personal - Born 2/1/84... parents are Berny and Leanna Brune... health and sport studies major.

YEAR	W-L	SV	ERA	IP	ER	Н	SO
2004	1-3	0	7.20	40	32	42	23
2005	1-1	0	7.62	26	22	31	18
2006	0-3	0	1.88	24	5	27	11
Totals	2-7	0	5.90	90	59	100	52



Hawkeye Basehall 2007 lowa Hawkeyes



Brian Burmester

Senior
DH/1B
L/R, 6-1, 201
Olympia, WA (Edmonds CC)

Hawk Item – Member of the Unity Council.

2006 – Saw action in 44 games, including 26 starts... made four starts at first base and 22 at designated hitter... made 17 starts in Big Ten play and hit .290... tied for team lead with two home runs... hit .322 with runners on base... had eight multi-hit games and a seven-game hitting streak... went 3-of-4 with three runs scored and a home run against Northwestern (Apr. 30)... went two-of-four with three runs scored, a home run and three RBIs against Illinois (Apr. 23)... hit .700 (7-of-10) with three RBIs during Illinois series (Apr. 21-23).

2005 – Saw action in 21 games, starting 12... went 3-for-5 with a double and three RBIs against Toledo (Mar. 12)... went 1-of-3 (Feb. 26) in his first career start... saw action in four Big Ten games.

Before Iowa – Second team all-NWAACC designated hitter for Edmonds Community College... hit .266 with four home runs, 18 RBIs and five doubles in 79 at bats.





High School - All-state selection as a senior after receiving all-conference and all-area laurels his junior and senior years... led his North Thurston High School team to a Washington State AAA Championship with a perfect 24-0 record as a senior and was named team MVP... holds school single-season records in home runs (10), RBIs (41) and slugging percentage (1.000).

Personal - Born 5/24/83... parents are Al and Tammy Burmester... political science and secondary education major.

YEAR	BA	G	AB	H	2B	3B	HR	RBI
2005	.196	21	46	9	1	0	0	6
2006	.280	44	107	30	6	1	2	11
Totals	.255	65	153	39	7	1	2	17

Havkeyes Baseball



T.J. Cataldo
Sophomore
Infield
L/R, 6-0, 183
Carlisle, IA (Carlisle)

2006 – Saw action in 10 games with four starts... made first-career start against Southern Illinois (Mar. 15)... got first-career hit against North Dakota State (Apr. 18), where he went 2-of-4 with a stolen base and run scored... knocked in first RBI against North Dakota State (Apr. 19)... went 1-for-2 against Michigan (May 21).

2005 - Redshirted.

High School – First team IHSBCA and second team Iowa Newspaper Association all-state selection as a senior... four-time first team all-conference and All-Record Herold team... three-time first team all-district... led Carlisle to an Iowa Class 2A State Championship as a junior, hitting two home runs in the state championship game... hit .433 with 10 home runs as a senior, .486 with eight home runs as a junior... qualified for the state track meet in the 4x100m relay.

Personal – Born 5/4/86... parents are John and Kim Cataldo... uncle Bob Cataldo played baseball for Iowa... pre-business major.

YEAR BA G AB H 2B 3B HR RBI 2006 .130 10 23 3 0 0 0 1





David Conroy
Junior
Pitcher
R/R, 6-5, 205

Mount Vernon, IA (Mount Vernon)

Hawk Item – Member of the Unity Council.

2006 – Made seven starts... earned a no-decision in all but one game, which was a loss to Illinois State (Mar. 29)... started the Hawkeyes' exhibition game against the AAA lowa Cubs...

struck out a season-high five against North Dakota State (Apr. 19)... gave up just one run off two hits in four innings of work against Dayton (Feb. 26).


2005 – Appeared in 11 games, including six starts... allowed two hits and threw three innings in first Big Ten start against Michigan State (Apr. 3)... earned first-career win by allowing four hits over six and 1/3 innings against Illinois (May 22)... finished season with a 1-0 record.

High School – Two-time first team all-conference and second team all-state as a junior... two-time all-district

selection... combined 17-3 record with 249 strikeouts from sophomore-senior years... National Honor Society.

Personal – Born 8/1/85... parents are Dan Conroy and Anne Kautzky... pre-business major.

YEAR	W-L	SV	ERA	IP	ER	Н	SO
2005	1-1	0	5.79	28	18	24	15
2006	0-1	0	9.13	22 2/3	23	25	11
Totals	1-2	0	7.28	50 2/3	41	49	26



Hawkeyes 2007 lowa Hawkeyes



Caleb Curry

Junior Infield/Outfield L/R, 6-0, 183 Carlisle, IA (Carlisle)

Before Iowa – Played two years at Minnesota State Community Technical College... two-time player of the year... two-time all-American... hit .420 with 10 home runs and 45 RBIs as a freshman, hit .430 with three home runs, 30 RBIs and 28 stolen bases as a sophomore... played both second base and shortstop... 2006 Northwoods League North Division All-Star.

Personal – Born 4/23/1983... parents are Steve and Tami Curry... education major.



Nick Erdman

Sophomore Pitcher R/R, 6-4, 208

R/R, 6-4, 208 Cedar Rapids, IA (Linn-Mar)

2006 – Saw action in two games, both in relief... threw four and 1/3 innings... recorded two strikeouts.

High School – Played on the American Legion World Series... selected to the all-tournament team... led legion team to a conference championship.

Personal – Born 1/25/1985... parents are Scott and Laurie Erdman... pre-exercise science major.

YEAR W-L SV ERA IP ER H SO 2006 0-0 0 22.85 4 1/3 11 9 2



Wes Freie

Sophomore Infield/Pitcher R/R, 6-3, 215 Wilton, IA (Wilton) 8

2006 – Saw action in 32 games, starting 27... one of three Hawkeyes to pitch and play the field... started 11 games at first base, 12 at designated hitter, four at third base and two at pitcher...

also made four relief appearances on the mound... went 3-of-4 with a double and an RBI in his first-career game (vs. Austin Peay State, Feb. 24)... went 3-for-4 with four RBIs against IPFW (Mar. 26)... went 6-of-11 with five runs scored in three games against Penn State (Apr. 7-8)... pitched in relief during lowa's exhibition against the AAA lowa Cubs and struck out former major leaguer Michael Restovich... had four multi-hit games.



High School – lowa Class 2A Player of the Year and Pitcher of the Year as a senior... three-

time first team all-conference, all-district and all-state selection... two-time member of the all-state Super Team... holds 15 career records and 13 single-season records at Wilton High School... led Wilton High School to three conference titles and the 2005 state championship as a senior... posted a career record of 39-3 with 417 strikeouts... hit over .500 final three years of prep ball... smacked 44 home runs, knocked in 209 RBIs and stole 47 bases... two-time all-state selection in basketball, all-district nominee in football and a two-time all-conference player in golf.

Personal – Born 1/31/87... parents are Jim and Sheila Freie... open major.

			3B	
			1 H	15
			20	

Haykeyes Baseball 2007 lowa Hawkeyes



Ben Geelan

Junior
Catcher
R/R, 6-2, 185
Algona, IA (Bishop Garrigan)


2006 – Played in 34 games for lowa, starting 32... tied for team lead with two home runs, both coming during conference play... played 28 games at catcher and four as designated hitter... went 1-for-4 with four runs scored against Nebraska.

2005 – One of two Hawkeyes to pitch and play the field... second on the team with a .375 batting average... hit first-career home run at Purdue (May 14)... made four appearances on the mound, striking out five in seven innings.

High School – Two-time first team all-state selection... three-time first team all-district and all-conference pick... hit .564 with 16 home runs, 62 RBIs and 15 stolen bases as a senior while going 8-1 with a 0.91 ERA and 128 strikeouts on the mound... holds Bishop Garrigan High School records for lowest season and career ERA... four-year member of the honor roll and graduated Suma Cum Laude.

Personal – Born 12/2/85... parents are Tom and Ann Geelan... political science and sports studies major.

YEAR	BA	G	AB	Н	2B	3B	HR	RBI
2005	.375	11	16	6	1	0	1	3
2006	.202	34	89	18	3	1	2	6
Totals	.229	45	105	24	4	1	3	9





Hawkeye Rasahall



Freshman
Outfield
R/R, 5-11, 190
Ames, IA (Ames)

High School – Two-time all-state selection, including first team honors as a junior... four-time all-conference pick, including first team honors as a junior and senior... two-time first team all-district... set school record with a .538 batting average as a junior... also an all-state running back in football.

Personal – Born 4/2/1988... parents are Steve and Leah Greving... older brother Aaron was a running back on the lowa football team (1999-2001) and was Offensive MVP of the 2001 Alamo Bowl... finance and pre-law major.



Freshman
Pitcher
L/L, 6-4, 185
St. Joseph, MO (Benton)

High School – First team all-state selection by coaches and sportswriters as a senior... also a first team all-conference and all-district pick... first team all-conference and all-district pitcher as a junior... two-time second team all conference as an outfielder... posted a 24-3 record with 184 strikeouts in final three seasons... also a three-time first team all-conference and all-district in cross country, and a two-time all-conference pick in basketball.

Personal - Born 9/30/87... parents are Mike and Lori Heim... pre-business major.



Ryan Gryzwa
Sophomore
Infield
L/R, 5-9, 170
Chicago, IL (St. Ignatius Prep)

2006 – Saw action in 11 games, starting nine... started six games at second base, two at designated hitter and one at third base... went 1-for-1 with two walks and an RBI in his first-career start against Southern Illinois (Mar. 16)... went 3-of-4 with an RBI and run scored against Notre Dame (Mar. 17)... struck out just twice in 31 at bats... 1-for-2 (.500) as a pinch hitter... made two starts in Big Ten play (Apr. 1 vs. OSU and Apr. 16 vs. Minnesota).

High School – Conference all-star and team co-MVP as a senior... led St. Ignatius to three-straight regional championships... four-year letterwinner... second all-time in assists at St. Ignatius... also recorded second most assists in a single season... four-year letterwinner in basketball... played legion ball for the Lombard Lightning and the Chicago Big Shots.

Personal – Born 11/9/86... parents are Kenneth and JoAnn Gryzwa... open major.

YEAR	BA	G	AB	H	2B	3 B	HR	RBI
2006	.226	11	31	7	1	0	0	5

Baseball 2007 lowa Hawkeyes



Kevin Hoef Sophomore Infield R/R, 6-2, 195 Troy, IL (Triad)

Hawk Item – Member of the Unity Council... member of the Iowa football team as a freshman (punter).

2006 – Saw action in 53 games, starting 44... made 39 starts at third base, two at shortstop and three as the designated hitter... hit .301 in conference play... had 13 multi-hit games... hit .380 with two outs... hit at every spot in the lineup but leadoff... went 6-for-8 with two RBIs and two runs scored in doubleheader with Northwestern (Apr. 30)... went 2-of-3 with a pair of doubles and three RBIs against North Dakota State (Apr. 19)... went 1-for-4 with an RBI in his first-career start (Feb. 25 vs. Illinois State).

High School – All-state nominee as a senior... two-time allmetro along with three-time all-conference and all-area... team captain as a senior... holds Triad record for home runs in a season (8)... hit .459 with eight home runs, 41 RBIs and 21 stolen bases as a senior... three-time legion all-star and was the 2005 legion player of the year.

Personal - Born 2/1/87... parents are Fred Hoef and Terri Hoef... open major.

YEAR BA G AB HR RBI 2006 .295 53 139 41 8 0 0 17



Kevin Hoef



Mike Jacobs Freshman

Pitcher R/L, 6-0, 180

Lenexa, KS (St. Thomas Aguaria)

High School - Named 2006 Kansas Pitcher of the Year and was a first team all-metro, all-county and all-state pitcher... also named first team Eastern-Kansas Leauge, first team all-Sun Country and the 2006 all-Sun Country Player of the Year... twotime team MVP... missed his junior season after breaking his leg during basketball... went 10-1 with a 0.99 ERA and 82 strikeouts as a senior... holds school records for single season ERA (0.99), wins (10) and strikeouts (82), along with a school record career ERA... also lettered in basketball and cross country... member of the honor roll every semester in high school.

Personal - Born 12/18/87... parents are Mary and Jim Jacobs... pre-business major.

Hawkeye Pasahawkeyes



Stavone Martin Freshman Outfield L/R, 6-2, 205

Country Club Hills, IL (Hillcrest)

High School – Three-time team MVP and two-time all-conference selection... set Hillcrest High School single season record for home runs (10) as a junior, then matched that total again as a senior... two-time all-conference in football, leading his Hillcrest High School team to back-to-back conference championships (2004-05)... high school honor student.

Personal – Born 12/30/87... parents are Teneya Martin and Stavone McHerron... open major.



Kody McManis

Junior Infield R/R, 6-0, 190 Bozeman, MT (Bozeman)

2006 – Saw action in 17 games, starting 10... eight of his starts came during conference play... started eight games at third, one behind the plate and one as designated hitter... went 3-of-5 with three runs scored against North Dakota State (Apr. 19).

2005 – Saw action in four games, including two starts... missed much of the season with a broken finger... went 1-of-2 with a run scored in first career start (vs SMS, 3/6)... went 1-for-5 with three runs scored and an RBI against Rider (3/14).

High School – Led his Bozeman High School team to the state tournament as a junior and senior... hit .571 including a home run at the state tournament as a senior... played for Big Sky Baseball for two years... National Honor Society Member... honor roll.

Personal – Born 12/5/85... parents are Kurt and Jena McManis... economics major.

YEAR	BA	G	AB	H	2 B	3 B	HR	RBI
2005	.222	4	9	2	0	0	0	1
2006	.182	17	33	6	0	1	0	3
Totals	.190	21	42	8	0	1	0	4



Havkeyes Baseball 2007 lowa Hawkeyes



Senior Catcher R/R, 6-2, 224 Shorewood, WI (Methodist College)



Nick Muhlenbruch
Redshirt Freshman
Infield
L/R, 5-10, 160
Iowa City, IA (City)

2006 – Made lone appearance against North Dakota State (Apr. 19)... got a hit in his only at bat... served as lowa's bullpen catcher.

2005 – Did not play.

Before Iowa – Played at both Methodist College and Bevill State Community College.

High School – Three time all-conference pick, team MVP and captain... honorable mention all-state as a senior... hit .410 as a senior with three home runs and 25 RBIs... hit .533 with 27 RBIs and 25 stolen bases as a junior... holds Shorewood High School records for RBIs, batting average and triples.

Personal – Born 2/10/84... mother is Kate Moreland... journalism and sports studies major... grandfather was National Basketball Hall of Famer Ray Krzoska.

YEAR	BA	G	AB	Н	2B	3B	HR	RBI
2005		0	0	0	0	0	0	0
2006	1.000	1	1	1	0	0	0	0
Totals	1.000	1	1	1	0	0	0	0

2006 – Redshirted.

High School – Two-time first team all-conference, all-district and all-state... set City High record with 23 doubles in a season... hit .482 with 42 RBIs and 16 stolen bases as a senior... won two state legion titles with Johnson County Legion... two-year letterwinner in track (400m hurdles)... honorable mention all-conference linebacker in football... member of the National Honor Society, academic all-conference team and four-year member of the honor roll.

Personal – Born 5/19/87... parents are Terry and Rhonda Muhlenbruch... biomedical engineering major.



Hawkeye Basehall



Dusty Napoleon

Junior
Frist Base/C
L/R, 6-2, 208
Wilmette, IL (New Trier)

Hawk Item - Member of the Unity Council.

2006 – Played in 52 games, starting 48... started 24 games at first base and 24 games at catcher... led the team with 34 RBIs and tied for the team lead with two home runs... had a team-best 19 RBIs in Big Ten play... went 3-of-4 with three RBIs and two runs scored in game two against Penn State (Apr. 8)... went 2-for-3 with three RBIs in game four against Penn State (Apr. 9)... led the team with ten multi-RBI games (eight 2-RBI games, two 3-RBI games)... had nine multi-hit games.

2005 – Played in 54 games, starting 46... started 41 games at first base, five at catcher... hit .352 in Big Ten play... hit .347 after April 1... had a 16 game hitting streak (Apr. 1 - Apr. 22)... went hitless in just five Big Ten games... hit first collegiate home run against Minnesota (May 6)... had 14 multi-hit games.

High School – 2004 Chicago Sun-Times Athlete of the Year... Central Suburban League Player of the Year as a senior... Chicago Tribune and Sun-Times first team all-state... Pioneer Press Player of the Year as a senior... hit .480 with seven home runs and 50 RBIs as a senior... all-state in football as a quarterback... holds school career records for touchdown passes and passing vards.

Personal – Born 5/21/86... parents are Mike and Melanie Napoleon... health and sports studies major.

YEAR	BA	G	AB	H	2B	3 B	HR	RBI
2005	.295	54	156	46	6	0	1	21
2006	.248	52	165	41	8	0	2	34
Totals	.271	106	321	87	14	0	3	55





2007 lowa Hawkeyes Base ball



Casey O'Rourke

Junior
Pitcher
R/R, 6-4, 180
Williamsburg, IA (Williamsburg)

2006 – Sat out the 2006 season after being diagnosed with testicular cancer.

2005 – Appeared in and started 13 games... has a team-best 2.5-1 strikeout to walk ratio... picked up wins in his first two starts of the year (Mar. 4 vs. SMS and Mar. 13 vs. Rider)... struck out a career-high seven against Michigan State (Apr. 2) and Illinois (May 21)... had a team-high 69 2/3 innings pitched.

2004 – Appeared in 11 games, making five starts... made first-career start against Army (Mar. 20)... made three appearances in Big Ten play, all in relief... struck out a career-high three in 3 1/3 innings of relief against Illinois (May 22).

High School – First team Elite all-state as a senior... first team all-state, first team all-conference and first team all-district selection as a junior and senior... team Most Valuable Player in 2002 and 2003... second team all-conference and all-district as a sophomore... holds school records for wins in a season (12), strikeouts in a season (166), game (18) and career, ERA in a season (0.96) and fewest number of walks in a season... posted an 11-1 record with 162 strikeouts as a senior with a 1.00 ERA... had a 12-2 record as a junior with 166 strikeouts and a .96 ERA... led team to a 25-10 record in 2003 and a third place finish at the 2A State Tournament... all-state and all-district selection as a quarterback in football as a senior... all-conference and all-district selection as the point guard on the basketball team... honor roll student.

Personal – Born 6/1/84… parents are Dan and Susie O'Rourke… elementary education major.

YEAR	W-L	SV	ERA	IP	ER	Н	SO
2004	0-3	0	7.76	31 1/3	27	40	16
2005	2-5	0	5.56	69 2/3	43	89	32
2006				DNP			
Totals	2-8	0	6.24	101	70	129	48



Casey O'Rourke



Andrew Porter

Junior Pitcher L/L, 5-11, 185 Moline, IL (IPFW)

Before Iowa – Pitched two years at Blackhawk Community College, then spent a redshirt year at IPFW last season.

High School – Two-time all-conference and all-metro... named Metro Player of the Year as a senior... posted a 14-3 record with 120 strikeouts.

Personal – Born 2/19/85... parents are Bryan Porter and Debbie Porter... mechanical engineering major.

Hawkeye 2007 lowa Hawkeyes



George Rasiarmos

Junior
Pitcher
L/L, 6-3, 175
Addison, IL (Addison Trail)

Before Iowa – Played two years at Wabash Valley Community College... posted a 5-2 record and 2.49 ERA last season.

High School – Two-time all-conference selection... named to the all-area team as a senior.

Personal – Born 12/31/85... parents are Peter and Colette Rasiarmos... health and sports studies major.



Kyle Riffel

Junior
Outfield
R/R, 6-3, 200
Wichita, KS (Maize)

Hawk Item – Two-year (2004-05) member of the University of lowa football team.

2006 – Saw action in two games with one start... made first-career start against Illinois State (Apr. 5)... stole a base and scored a run against North Dakota State.

High School – Two-time second team all-state and first team all-conference selection as an outfielder... helped Maize High School to the 2003 6A State Championship as a senior... two-time all-state pick as a wide receiver and two-time all-state pick as a defensive back... two-time all-league selection in basketball.

Personal – Born 1/27/85... parents are Scott and Sandy Riffel... computer science major.

YEAR BA G AB**2B** 3B HR RBI 2006 .000 2 3 0 0 0 0 0



Patrick Schatz

Freshman
Pitcher
R/R, 6-0, 160
McHenry, IL (McHenry)

High School – Posted a career record of 13-1... missed part of his junior year and all of his senior season with an injury...traveled to Australia on a Goodwill Series Team in December of 2004... also lettered in basketball... honor roll.

Personal – Born 8/16/87... parents are Sig and Patty Schatz... athletic training major.



Mike Schurz

Junior
Pitcher
R/R, 6-1, 195
Norfolk, VA (Radford University)

Before Iowa – Pitched two years at Radford University.

High School – Three-time team MVP... two-time all-district... all-conference as a senior... also earned all-district honors in volleyball and golf.

Personal – Born 9/12/86... parents are Rob and Linda Schurz... health and sports studies major.

Haykeyes Baseball 2007 lowa Hawkeyes



Joe Singer
Junior
Pitcher
L/R, 6-3, 220
Tuscon, AZ (Eastern Arizona CC)

Before Iowa – Played two years at Eastern Arizona Community College... all-conference and all-region pick... posted a 1.55 ERA in 84 innings pitched... named team MVP.

High School – Led his Catalina Foothills to four conference championships and a state-runner-up finish in 2002... also played football.

Personal – Born 7/18/85... parents are David and Lucy Singer... communication studies major.



Chase Stephens
Senior
Pitcher
R/R, 5-11, 175
Rock Island, IL (Black Hawk CC)

2006 – Made 12 appearances on the mound, including one start... made three appearances in conference play... lone start came against Illinois State (Apr. 5).

Before Iowa – Played at Black Hawk Community College... two-time all-conference pick... all-region and all-district selection as a sophomore... two-time team Pitcher of the Year and MVP... career record of 12-5 with 143 strikeouts... posted a 1.89 ERA as a sophomore, 2.01 as a freshman.

High School – Played AAU ball for the Quad City hitmen and the Rock Island Red Sox... three-year letterwinner in football.

Personal – Born 9/8/84... parents are Terry and Jacquetta... health and sports studies major.

YEAR W-L SV ERA IP ER H SO 2004 1-1 0 6.35 22 2/3 16 34 15





Hawkeye Rasehall 2007 lowa Hawkeyes



Travis Sweet Junior P/IF/OF R/R, 6-0, 190 Cedar Rapids, IA (Xavier)

2006 – One of three Hawkeyes to pitch and play the field... led the team with a .304 batting average and tied for the team lead with 17 multi-hit games... tied an lowa record with five hits against Illinois (Apr. 23)... led the team with 22 stolen bases on 29 attempts... saw action in 53 games with 52 starts... started 40 games at second base, six at pitcher, six at designated hitter, four at third base and two in the outfield... opened the season with a 3-for-5, three RBI performance against Austin Peay State (Feb. 24)... hit a game-tying, two-out, three-run home run in the bottom of the ninth off Nebraska all-American closer Brett Jensen to stretch the No. 4 Cornhuskers to extra innings (Apr. 11)... hit .278 in Big Ten play... allowed one run in five-innings of work and earned the victory against IPFW (Mar. 26).

2005 – One of two Hawkeyes to pitch and play the field... played in 21 games, starting 13 in the field... also made 17 appearances on the hill, starting four... has a team-best .413 batting average... got first-career win against Penn State after allowing three hits in five innings (Apr. 23)... picked up game-winning, walk-off single against Minnesota (May 7)... had 10 RBIs in 46 at bats... went 2-for-2 as a pinch hitter in the Big Ten Tournament.





High School – First team elite all-state as a senior... two-time first team all district and all-conference... holds Xavier single-season records for home runs (10) and batting average (.510)... as a senior, posted a 10-2 record with a 0.45 ERA, while setting single-season record for strikeouts (130)... four-year member of the honor roll.

Personal – Born 4/17/86... parents are Gary and Shelly Sweet... pre-pharmacy major.

YEAR	B	4	G AB	Н	2B	3B	HR	RBI
2005	.41	3 2	21 46	19	1	0	0	10
2006	.30)4 5	53 191	58	8	1	1	27
Totals	.32	25 7	4 237	7 77	9	1	1	37
YEAR	W-L	SV	ERA	IP	ER	Н	SO	
2005	3-3	0	6.09	34	23	30	28	
2006	1-2	0	8.53	19	18	29	12	
Totals	3-5	0	6.96	53	41	59	40	

2007 lowa Hawkeyes Base ball



Justin Toole

Sophomore
Infield/Pitcher
R/R, 6-0, 160
Council Bluffs, IA (Lewis Central)

Hawk Item – Member of the Unity Council.

2006 – One of three Hawkeyes to pitch and play the field... start-

ed six games at second base, one at pitcher and one as the designated hitter... also made 10 relief appearances on the mound... third on the team with a 2.86 ERA... got first-career hit, RBI and run scored against IPFW (Mar. 25)... went 1-for-4 with an RBI and run scored against North Dakota State (Apr. 18)... made his first-career start at the Corridor Classic against Northern Iowa (Apr. 26), allowing just one run in four innings of work.



High School – 2005 BCA/Louis-ville Slugger Iowa Player of the Year... 2005 Bob Feller Class 4A Pitcher of the Year... three-time first team all-state

and two-time all-state Super Team member... four-time all-conference, all-district, all-city and all-western lowa pick... two-time BCA all-district selection... career batting average of .420 with 102 RBIs and 103 stolen bases... posted a career record of 35-5 with a 0.88 ERA, 432 strikeouts and seven saves... holds school record for ERA in a season (0.51) and career (0.88), career shutouts (15), hits in a season (64) and career stolen bases (103)... all-conference and all-city in football and basketball... all-city goalkeeper in soccer... member of National Honor Society... graduated with honors.

Personal – Born 9/10/86... parents are Lee and Jeanine Toole... psychology and sports studies majors.

YEAR 2006									
YEAR									
2006	1-2	U	2.8	36	22	/	21	1/	



Steve Turnbull

Sophomore
Pitcher
R/R, 6-3, 190
White Bear Lake, MN (WBL Area)

2006 – Made 15 appearances with four starts... all four starts came during conference play... earned first career victory in Hawkeye debut (Feb. 24 vs. Austin Peay State)... allowed two hits and struck out four in three 2/3 scoreless innings of relief against Minnesota... threw two hitless innings of relief against Ohio State.

High School – All-state honorable mention as a senior... Minnesota Lion's all-Star MVP... hit a home run in his only prep at bat during an all-star game... three-time academic letterwinner.

Personal – Born 11/25/86... parents are Michael and Mary Jane Turnbull... pre-medicine major.

YEAR W-L SV ERA IP ER H SO 2006 1-2 0 5.82 34 22 38 22



Hawkeye 2007 lowa Hawkeyes



Jason White
Senior
Infield
L/R, 6-0, 160
Fort Collins, CO (Rocky Mountain)

2006 – Saw action in 56 games, starting 55... started 54 games at shortstop, one at second base... led the team with five triples... hit .330 with 15 RBIs in Big Ten play... had a team-best 10 game hitting streak... had 14 multi-hit games... hit .344 with runners in scoring position during Big Ten play... went 3-of-4 with three runs scored against Illinois (Apr. 23)... went 3-of-4 with three RBIs and two runs scored against Northwestern (Apr. 30)... hit .470 (8-of-17) in the four-game series against Northwestern (Apr. 28-30).

2005 – Third team all-Big Ten... played in 52 games, starting 44... hit a team-best .383 in Big Ten play, good of eighth in the conference... hit .366 against righthanded pitching... had 13 multi-hit games... hit .600 (6-of-10) in a four-game series at Purdue... went 2-of-4 with a pair of RBIs against Southwest Missouri State (3/4)... had seven multi-RBI games.

2004 – played in 37 games with 28 starts... tied for third on the team by drawing 14 walks... hit .286 in conference play... hit .364 against lefthanded pitching... scored eight runs in the four-game series with Illinois (5/21-23)... went 1-of-4 with a run scored, RBI and stolen base in his first career start against Centenary (2/27).





High School – All-Colorado first team as junior and senior... Northern Conference Player of the Year in 2002 and 2003... two-first team all-state and all-Northern Conference... set school records in slugging percentage, homeruns, batting average and hits as a junior... three-time first team academic all-state.

Personal – Born 6/7/1984... parents are Jeff and Lisa White... health and sports studeis major.

YEAR	BA	G	AB	Н	2B	3B	HR	RBI
2004	.225	37	80	18	2	1	1	13
2005	.317	52	145	46	8	4	0	26
2006	.300	56	180	54	8	5	0	24
Totals	.291	145	405	118	18	10	1	63

2007 lowa Hawkeyes Base ball



Matt Wooldrik Senior Outfield R/R, 6-0, 190 lowa City, IA (City)

2006 – Saw action in 37 games, starting 22... started 17 games in rightfield and five games in left... went 3-of-4 with two RBIs and two runs scored in his first start of the year (Feb. 24 vs. Austin Peay State)... went 3-of-5 with an RBI against Dayton (Feb. 26)... went 1-fo-2 with three RBIs off the bench against Southern Illinois (Mar. 16).

2005 – Saw action in four games, starting one... went 1-of-4 with a run scored and an RBI in his only start against Rider (3/14).

2004 – Saw action in five games, starting one... went 1-for-3 in his first career start against Michigan (4/10).

2003 - Redshirted.

High School – Four-year varsity starter... second team all-conference as a freshman... batted .441 with six home runs and 39 RBI as an all-state junior... batted .423 with 11 home runs and 36 RBI as an all-state senior... team MVP as a senior... combined 16-4 record on the mound during four-year career... holds school records for career runs scored, hits, doubles and stolen bases... Drake Relays 4x200 champion... all-state track athlete as a sophomore and junior... second team all-state football player as a senior.

Personal – Born 5/29/83... parents are Dave and Peggy Wooldrick... management major.

YEAR	BA	G	AB	H	2B	3 B	HR	RBI
2004	.250	5	8	2	0	0	0	0
2005	.167	4	6	1	0	0	0	1
2006	.185	37	81	15	0	0	0	12
Totals	.189	46	95	18	0	0	0	13



Hawkeyes Around the USA



Hawkeyes Come From Around the Country Players from 11 states make up the 2007 lowa Baseball Team

Iowa	Colorado
Bales, David Conroy, Nick Muhlenbruch, Nick Erdman, Chase Metzger, Nate Greving, Justin Brauer, Jason Belk, Brock Alberts, Eric Banwarth.	Missouri
Illinois	Montana
Patrick Schatz, Tyson Blaser, Andrew Porter, George Rasiarmos, Stavone Martin	Virginia
Kansas	Washington 1 Brian Burmester
Winnesota 2	
Steve Turnbull, Caleb Curry	Wisconsin 1
	Tom Moreland
Arizona 1	

Joe Singer

Hawkeye Baseball



"The Community of Iowa City really supports their Hawkeyes. If you can prove to the community that your team will play hard and compete consistently, the people of Iowa City will come out and support you. The University of Iowa is one of the best Universities in the country. To go along with excellent academics; the athletic atmosphere is top of the line. We have great fans that love the game of baseball and give us tremendous support. Iowa City truly loves their Hawkeyes."

Matt Wooldrik Senior Iowa City, IA

"The University of Iowa is a great institution for all student athletes. I've had the chance to grow as a baseball player, student and as a person here. The baseball coaching staff is always there with open arms and instruction.

"Last year when I was diagnosed with testicular cancer, the baseball alumni golf outing donated half of their proceeds to Testicular Cancer research here at the Holden Comprehensive Cancer Center at the University of Iowa Hospitals. As you can see, the University of Iowa gives student athletes a great atmosphere to succeed in the classroom and on the playing field."



Casey O'Rourke Junior Williamsburg, IA




"I have always wanted to play for the hawkeyes and once the opportunity came for me to sign with lowa, I never hesitated. We've got committed coaches, great fans, and a extraordinary community here at lowa that no other place measures up to."

Travis Sweet Junior Cedar Rapids, IA

"I chose the University of Iowa because of the tradition of academics and athletics the University carries. The school gives you many options on ways to become successful in life. Iowa City is centered around the University of Iowa which creates a great college atmosphere. The people in the community are passionate for Iowa athletics, which leads to a more exciting playing atmosphere. Also, Iowa is in the Big Ten and I always wanted a Big Ten education as well as a chance to compete against the Big Ten schools."

Dusty Napoleon Junior Wilmette, IL





"lowa was a great choice for me. I feel that I have always been a Hawkeye and didn't even know it. It only took one look at the school to know that this is where I wanted to be. Attending this university and being a Hawkeye has been the experience of my lifetime."

Brian Burmester Senior Olympia, WA

"I came to the University of Iowa because I felt comfortable with the coaches, the players, and the campus atmosphere. After watching the team practice, you could tell that Iowa Baseball meant a lot to the players and the coaching staff on the field, and I wanted to be a part of that. Coming out of high school, my goal in college was to be part of a successful baseball program and I wanted to win a conference championship and a national championship, and I feel like Iowa has the program where I can accomplish that while becoming the best baseball player that I can be."

Justin Toole Sophomore Council Bluffs, IA



The University of Iowa baseball team takes tremendous pride and enjoyment in it's charity and community service activities.

Since Jack Dahm took over the program in 2004, the Hawkeyes have been very active in the Iowa City Community. Iowa players have been actively involved in helping the Iowa Children's Museum, University of Iowa Dance Marathon, the Ronald McDonald House and the University of Iowa Children's Hospital.

The Hawkeyes have also raised over \$250,000 for the American Diabetes Association in the last three years at the annual Corridor Classic in Cedar Rapids, IA.

The following is a list of just some of the community service activities the Hawkeye baseball team has taken part in.

- Served as waiters for the Iowa Children's Museum's Crystal Ball Gala
- Helped with the set-up and tear-down for the University of Iowa's Dance Marathon
- Served as tutors at Roosevelt Elementary School through the Hawkeye Pride Initiative.
- Assisted with the Iowa Children's Museum's Move It, Dig It, Do It event
- Worked at the Iowa City Neighborhood Center's Haunted House
- Took part in the University of Iowa Foundation's Thank-a-thon
- Raise money for Breast Cancer research
- Raised over \$250,000 for the American Diabetes Association with the Corridor Classic

"Coach Dahm and the UI Baseball Team have partnered with The Iowa Children's Museum for the past four years, helping the museum to raise over \$500,000 to support operations by serving a five-course dinner at our Crystal Ball Gala. We're truly grateful for this partnership and promote the UI Baseball Team every chance we get!"

Deb Dunkhase Executive Director Iowa Children's Museum



Fundraisers at the annual Corridor Classic include a Harley-Davidson raffle (above) and the Kiss-a-Pig contest (below). In three years at the Corridor Classic, the Hawkeyes have helped raise over \$250,000 for the American Diabetes Association.



Hawkeye Equipr



The Hawkeyes are outfitted in only the best apparel and equipment. The following is an example of the times each Hawkeye uses...

- Grey Game Jersey
 Black Nike Game Jersey
- 3. White Nike Game Jersey4. White Pinstriped Nike Game Jersey
- 5. Grey Pinstriped Game Jersey6. Louisville Slugger Glove

- 7. Game Batting Helmet 8. Black and Gold Game Hat 9. Black Game Hat

- 10. Heavy Game Jacket11. Nike Batting Practice Top
- 12. Louisville Slugger Dynasty Bat 13. Louisville Slugger EXO Bat

- 14. Louisville Slugger Wooden Bat
- 15. Louisville Slugger Batting Gloves
- 16. TPX Wristbands
- 17. Nike Air Diamond Trainer

- 18. Nike Air Clipper Cleat
 19. Nike Air Pegasus
 20. Nike Warmup Suit
 21. Nike Long Sleeve Mock Turtleneck
 22. Nike Long sleeve under armour
 23. Nike Iowa Baseball T-Shirt

- 24. Nike Stocking Cap
- 25. Louisville Slugger Travel Bag

Arkansas-Little Rock

February 23-25 Little Rock, AR

Location	Little Rock, AR
Colors	_ Maroon, Silver and Black
Nickname	Trojans
Conference _	Sun Belt
SID	Joe Angolia
SID Phone	501/569-3449
SID Fax	501/683-7002
Home Field _	Gary Hogan Field
Press Box	501/351-1060
Web Site	UALRTrojans.com
Head Coach_	Jim Lawler

Series Record First Meeting

24-30/1

__ 202-179/7 24-30

Fresno State

Nebras<u>ka</u>

March 2 April 10 Stetson Tournament Lincoln, NE DeLand, FL

Location	Lincoln, NE
Colors	_Scarlett and Cream
	Cornhuskers
Conference	Big XII
SID	Shamus McKnight
	402/472-7772
SID Fax	402/472-2005
Home Field	Haymarket Park
Press Box	402/434-6861
Web Site	Huskers.com
Head Coach	Mike Anderson
Record at School_	182-73/4
Career Record	Same
2006 Record	42-17

Nebraska leads 9-7

L, 14-16 (13)

Stetson

March 3 Stetson Tournament DeLand, FL

Location	DeLand, FL
Colors	_Hunter Green and White
Nickname	Hatters
Conference	Atlantic Sun
SID	Brian Petrotta
SID Phone	386/822-8130
SID Fax	386/822-8132
Home Field	Conrad Park
Press Box	386/736-7360
Web Site	GoHatters.com
Head Coach	Pete Dunn
Record at Scho	ool 1,002-604-3/27
Career Record	Same
2006 Record _	38-24
Series Record	Stetson leads 4-1
Last Season	N/A

Notre Dame

March 4 Stetson Tournament DeLand, FL

Location

Colors	Gold and Blue
Nickname	Fighting Irish
Conference	BIG EAST
	Pete LaFleur
	574/631-7516
SID Fax	574/631-7941
Home Field	_ Frank Eck Stadium
Press Box	574/6331-9018
Web Site	und.com
Head Coach	Dave Schrage
Record at School	First Year
Career Record	476-553/19
	45-17-1
Series Record	ND leads 40-24-1
Last Season	ND won 3-of-4

Sound Bend, IN

Fresno State

Location

Record at School

2006 Record

Last Season_

Career Record

March 12-14, 16 Pepsi Johnny Quick Classic Fresno, CA

Colors	Red and Blue
Nickname	Bulldogs
Conference	Western Athletic
SID	Roger Kirk
	559/278-6187
SID Fax	559/278-4689
Home Field	Pete Beiden Field
Press Box	559/278-7678
Web Site	
Head Coach	Mike Batesole
Record at School	134-105/4
	390-263-1/11
2006 Record	45-18
Series Record	First Meeting
Last Season	

Dallas Baptist

Series Record

Last Season____

March 17 Pepsi Johnny Quick Classic Fresno, CA

Location	Dallas, 17
Colors	Red, White and Navy Blue
Nickname	Patriots
Conference _	Independent
SID	Larry Northcutt
	214/333-5349
	214/333-5306
Home Field _	Patriot Field
Press Box	214/33-5541
Web Site	dbu.edu
Head Coach	Eric Newman
	ool65-46
	dSame
	33-23
Series Record	LFirst Meeting
Last Season	N/A

North Dakota State

March 23-25 lowa City, IA

Location	Fargo, ND
	Yellow and Green
Nickname	Bison
Conference	Independent
SID	Ryan Perreault
	701/231-8331
	701/231-8022
Home Field	Newman Outdoor Field
Press Box	701/235-5204
Web Site	GoBison.com
Head Coach	Dr. Mitch McLeod
Record at School	331-291-4/14
Career Record_	Same
2006 Record	12-41
Series Record	lowa leads 4-1
Last Season	

Illinois State

Series Record

March 28 April 24 Bloomington, IL lowa City, IA

Location	Bloomington, IL
Colors	
Nickname	
Conference	
SID	
SID Phone	
SID Fax	
Home Field	
Press Box	309/438-3504
Web Site	GoRedbirds.com
Head Coach	Jim Brownlee
Record at School	90-123/4
Career Record	
2006 Record	20-33

Last Season___ Illinois State won 2-of-3

Illinois State leads 6-8

Hawkeye Basehall 2007 Opponents

Ohio State

March 30-April 1 Columbus, OH

Location_

Colors	Scarlett and Gre
Nickname	Buckeye
Conference	Big Te
SID	Todd Laml
	614/688-686
SID Fax	614/292-854
Home Field	Bill Davis Stadiun
Press Box	614/292-002
Web Site Oh	ioStateBuckeyes.con
Head Coach	Bob Tode
	763-385-2/19
Career Record	88-467-2/2
2006 Record	37-2
Series Record	lowa leads 69-51-
Last Season	OSU won 3-of-

UW-Milwaukee

April 4 Iowa City, IA

Columbus, OH

Location	Milwaukee, WI
Colors	Black and Gold
Nickname	Panthers
Conference	Horizon League
SID	Chris Zillis
SID Phone	414/229-4593
SID Fax	414/229-6759
Home Field	Henry Aaron Field
Press Box	N/A
Web Site	_ uwmpanthers.com
Head Coach	Scott Doffek
Record at School	First Season
Career Record	Same
2006 Record	32-25
Series Record	UW-Mil. leads 6-4
Last Season	N/A

Penn State

April 6-8 lowa City, IA

Location	_ University Park, PA
Colors	Blue and White
Nickname	Nittany Lions
Conference	Big Ten
SID	Matt Beltz
SID Phone	814/865-1757
SID Fax	814/863-3165
Home Field	Medlar Field
Press Box	814/865-2552
Web Site	_ GoPSUSports.com
Head Coach	Robbie Wine
Record at School	48-63/2
Career Record	Same
2006 Record	20-36
Series Record _ Pe	nn State leads 24-19

Last Season_____lowa won 3-of-4

Minnesota

April 13-15 lowa City, IA

Location	Ninneapolis, MN
Colors	Maroon and Gold
Nickname	Golden Gophers
Conference	Big Ten
	Steve Geller
SID Phone	612/624-9396
SID Fax	612/625-0359
Home Field	Siebert Field
Press Box	TBA
Web Site	GopherSports.com
Head Coach	John Anderson
Record at School	905-573-3/25
Career Record	Same
2006 Record	34-26
Series Record	Minn. leads 160-102
Last Season	Minnesota won 3-of-4

Northern Iowa

April 17 May 15 Iowa City, IA Corridor Classic Cedar Rapids, IA

Location	Cedar Falls, IA
Colors	_Purple and Old Gold
	Panthers
Conference	Missouri Valley
	Kara Moran
SID Phone	319/273-5455
	319/273-3642
	Riverfront Stadium
	319-232-5633
	UNIPanthers.com
Head Occab	Distribution
	Rick Heller
Record at School_	194-200-1
Career Record	485-394-4
	28-27
Series Record	lowa leads 64-22-1
Last Season	

Northern Illinois

April 18 Iowa City, IA

Location_

Nickname

Conference _

SID Phone

Colors

OID I HOHE	013/133-3313
SID Fax	815/753-8094
Home Field	Ralph McKinzie Field
Press Box	815/753-8094
Web Site	NIUHuskies.com
Head Coach	Ed Mathey
Record at School_	105-119-1/4
Career Record	310-290-3/13
2006 Record	24-31
Series Record	lowa leads 17-1
	N/A

Illinois

DeKalb, IL

Huskies

Mid-American David Brauer

815/753-9513

Cardinal and Black

April 20-22 Iowa City, IA

Location	Onampaign, iL
Colors	Orange and Blue
Nickname	Fighting Illini
Conference	Big Ten
SID	Ben Taylor
SID Phone	217/244-4982
SID Fax	217/333-5540
Home Field	Illinois Field
Press Box	217/333-1227
Web Site	FightingIllini.com
Head Coach	Dan Hartleb
Record at School	29-29/1
Career Record	Same
2006 Record	29-29
Series Record	_Illinois leads 76-116-2
Last Season	Illinois won 3-of-4

Northwestern

April 27-29 Evanston, IL

Location	Evanston, IL
Colors	Purple and White
Nickname	Wildcats
Conference	Big Ten
SID	Aaron Bongle
SID Phone	847/491-7503
SID Fax	847/491-8818
Home Field	Rocky Miller Park
Press Box	847/491-4200
Web Site	NUSports.com
Head Coach	Paul Stevens
	500-545-5/19
	Same
	26-33
Series Record	_lowa leads 122-92-2

Last Season__ Northwestern won 3-of-4

Western Illinois

May 1 May 16 lowa City, IA Macomb, IL

Location Macomb, IL Colors Purple and Gold Nickname Leathernecks Conference Mid-Continent SID **David Noblett** SID Phone 309/298-1133 SID Fax TBA Home Field ____ Alfred D. Boyer Stadium Press Box WIUAthletics.com Web Site

Series Record _____lowa leads 55-22-2 Last Season N/A

Indiana

May 4-6 lowa City, IA

Location	Bloomington, IN
Colors	Cream and Crimson
Nickname	Hoosiers
Conference	Big Ten
SID	Jeff Keag
SID Phone	812/855-6209
SID Fax	812/855-9401
Home Field	Sembower Field
Press Box	812/855-4787
Web Site	IUHoosiers.com

Head Coach_____Tracy Smith
Record at School_____First Year
Career Record_____317-220-1
2006 Record 26-30

Series Record _____ lowa leads 68-51 Last Season lowa won 3-of-4

Purdue

2006 Record

Series Record

Last Season

May 11-13 West Lafayette, IN

Location	West Lefevette IN
	_ West Lafayette, IN
Colors	_Old Gold and Black
Nickname	Boilermakers
Conference	Big Ten
SID	Mark Leddy
SID Phone	765/494-3201
SID Fax	765/494-5447
Home Field	Lamber Field
Press Box	765/494-1522
Web Site	PurdueSports.com
Head Coach	Doug Schrieber
Record at School_	231-220/8
Career Record	Same

31-27

lowa leads 77-55-1

Split four games

Michigan May 18-20

May 18-20 lowa City, IA

Location	Ann Arbor, MI
Colors	Maize and Blue
Nickname	Wolverines
Conference	Big Ten
SID	Jim Schneider
SID Phone	734/763-1381
SID Fax	734/647-1188
Home Field	Ray Fisher Stadium
Press Box	734/647-1283
Web Site	MGoBlue.com

Head Coach	Rich Maloney
Record at School	149-93/4
Career Record	405-237-1/11
2006 Record	43-21

Series Record ___ Michigan leads 89-39 Last Season___ Michigan won 4-of-4







Steve Turnbull



Chase Stephens

Hawkeye All-Time Series Records

OPPONENT	W-L-1
Air Force	1-
Amherst	1-(
Arizona	19-89-2
Arizona St.	0-
Arkansas Tech	2-(
Arkansas	0-2
Arkansas St.	1-(
Ark. Teachers	4-2
Armour Tech	1-(
Army	0-
Augustana, III.	11-(
Augustana, S.D.	1-(
Austin Peay State	1-(
Baker	1-(
Baylor	0-
Belmont	2-
Beloit	1-(
Bethune Cookman	4-2
Boston College	0-
Bowling Green	2-
Bradley	40-35-2
Briar Cliff	0-0
Brown	0-2
Bucknell	2-(
Buffalo	2-2
Butler	4-
Cal-Poly	2-(
Cal-San Diego	1-(
Canisus	 1-(
Carleton	10-3
Centenary	1-2
Central	13-0
Central Conn. St.	2-
Central Mich.	1-2
Chicago	35-19-
Cincinnati	0-
Clinton	1-(
Cochise	3-(
Coe	56-7-
College of Ozarks	2-(
Colorado St.	0-
Columbia	1-(
Concordia, III.	
Cornell, Iowa	
0 111	40.0
Dartmouth	3-(
Dayton	2-(
DePaul	1-(
Drake	21-3
Drexel	1-(
Dubuque	
E. Illinois	2-3
F Kentucky	1-0
E. MichiganE. Washington	1-2
E. Washington	1-(
Emporia	 1-(
Evangel	8-2
Evansville	

OPPONENT	W-L-T
Florida St.	0-1
Florida Southern	1-0
Fordham	3-0
Grand Canyon	2-6
Grand View	 25-8
Grinnell	32-11-2
Hawaii	1-1
Haw-Pacific	2-0
Highland Park	2
Hillsdale	1-0
Holy Cross	0-1
Illinois	76-116-2
III-Central	1-1
III-Chicago	6-8
	0-1
Illinois College	
Illinois State	6-8
Indiana	68-51
IPFW	2-1
Iowa Pre-Flight	2-0
lowa State	59-63-1
Jacksonville, FL	1-0
Kansas	7-8
Kansas State	6-7
Kean	1-0
Kentucky	1-1
Knox	6-4
Lake Forest	2-1
Leander-Clarke	1-0
Lehigh	2-0
Leplante-Chocate	1-0
Lewis	4-1
Lewis & Clark St.	0-2
Lipscomb	0-1
Lombard	0-2
Long Island	3-0
Loras	13-1
Louisiana-Lafayette	0-2
Louisiana St.	3 <u>2</u> 5-3-1
Louisiana Tech	13-9-1
Louisville	1-1
Luther Maine	90-13 3-7
Mankato State	
Massachusetts	3-2
Meiji	2-1
Memphis	
Mercer	
Mesa	3-0
Miami, Fla.	
Miami, Ohio	0-1
Michigan	
MichNormal	3-1-1
Michigan St	55-63-1
Middle Tennessee St	
Millsaps	3-2
Milton	4-1
Minnesota	
Minot State	5-1

OPPONENT	W-L-1
Mississippi	3-4
Miss. College	 2-2
Mississippi St.	1-4
Missouri_	12-2
Missouri Baptist	1-(
MO-St. Louis	1-(
MO Western	3-1-
Monmouth	 9-^
Morningside	 3-´
Mount St. Claire	 2-′
Murray State	9-{
Najoya	2-(
Nebraska	 7-9
NebOmaha	4-(
New Hampshire	1-(
New Mexico	2-1
N.M. Highlands	6-(
New Mexico St.	1-
New Orleans	2-
North Carolina	 0-´
North Dakota State	4-
NE Illinois	2-
NE Louisana	0-´
Northern Arizona	2-
Northern Colorado	
Northern Florida	0-1
Northern Illinois	17-7
Northern Iowa	64-22-
Northwestern	122-92-2
Northwestern State	1-(
NW Missouri	6-2
Notre Dame	24-40-
Oak Park	0-1
Ohio St.	69-59-
Oklahoma	 0-´
Ottumwa	1-
Pennsylvania	0-0
Penn St.	19-24
Plymouth St.	1-2
Pt. Loma	0-1
Providence	1-(
Purdue	_ 77-55-′
Quincy	5-2
Rice	1-
Rider	6-3
Rockford	1-(
Rockhurst	3-(
Rush Medical	0-´
Rutgers	1-
St. Ambrose	12-2
St. Francis, III.	
St. Francis, NY	1-(
St. Leo	0-
St. Louis	10-3
St. Mary's, Kan.	
St. Olaf, Minn.	
St. Thomas, Minn.	0-

OPPONENT	_ W-L-T
San Diego	0-2
San Diego St.	1-1
Shippensburg	1-0
Simpson	10-0
So. Alabama	1-2
So. Dakota	1-0
South Florida	0-2
So. III. (Carbon.)	5-3
So. III. (Edward.)	0-2
SE Missouri St.	5-5
So. Pacific RR	1-0
Stetson	1-4
SW Louisiana	9-2-1
SW Missouri State	14-31
[emple	0-1
Tennessee Tech	0-1
[exas	0-3
Texas A&M	0-5
Texas-Arlington	2-1
Texas-San Antonio	0-1
Toledo	2-1
Froy State	0-2
「ruman State	7-0-1
[ulane	4-1
「ulsa	1-3
Jpper lowa	21-7
J.S. International	1-1
J.S. Sub Base	1-0
J.S. Naval TD	1-0
Jtah	1-2
/anderbilt	1-1
/ermont	4-0
/inton	1-0
/irginia Tech	2-1
Wabash	2-0
Vartburg Vaseda	22-2 2-1
	2-1 6-0
Vashington (MO) Vashington State	0-0 0-1
Nayne State	0-1 5-1
V. Colorado	5-1 6-0
V. Illinois	55-22-2
V. Kentucky	_ 0-1
V. Michigan	10-19-2
Vestern State	4-3
Western State	1 -3 0-1
Vichita State	0-10
Vilamette	01-0
Villiam Penn	19-0
Vm. Patterson	13-0
Vinona State	1-0 1-0
Visconsin	69-71
ViscLaCrosse	03 7 1 4-0
ViscMilwaukee	1 0 4-6
ViscPlatteville	7-0
Visconsin St.	 1-1
Vright St.	 1-0
Myomina	

Hawkeyes in the Pros

The lowa baseball program has a long history of former athletes competing on the professional level. Over 100 lowa players have been sent into the pro ranks. Recently, under Head Coach Jack Dahm, the Hawkeye baseball program has reached new heights by combining talented student-athletes with first class facilities and superior coaching. In his career, Coach Dahm has sent 24 players to the Major Leauges.

Last year, Tim Gudex and Nate Price each signed professional contracts - Gudex with the Texas Rangers and Price with the Chicago Cubs.

Two Hawkeyes were selected in the 2005 Major League Baseball Amateur Draft. Andy Lytle was taken by the Cleveland Indians, while Kris Welker was selected by the Chicago White Sox. Another pair of Hawkeyes signed free agent contracts, with Nate Yoho joining the Milwaukee Brewers organization and Jesse Brownell getting inked by the Colorado Rockies.

In 2004, first team all-Big Ten pitcher Nate Johnson was selected by the Philadelphia Phillies in the MLB Draft.

Two Hawkeyes prolonged their 2003 baseball seasons at the professional level. Junior Kyle Thousand surrendered his final year of eligibility to pursue a professional career with the Toronto Bluejays. The two-time all-Big Ten centerfielder was selected in the 26th round of Major League Baseball's amateur draft. Former Hawkeye MVP and right-handed pitcher Reed Pawelk signed a free-agent contract with the Florida Marlins following Iowa's 2003 season.

Four Hawkeyes were drafted by the major leagues after the 1999 season. Pitcher, Wes Obermueller was drafted in the second round by the Kansas City Royals, second baseman Brian Mitchell went in the 40th round to the Toronto Blue Jays and pitcher, Matt Sawvell signed a pro contract with the New York Mets.

Obermueller started the 2002 season as a member of the Wichita Wranglers, a Double-A affiliate of the Kansas City Royals, before being promoted to the parent club and making his Major League debut September 20th, against the Cleveland Indians. In 2003, Obermueller was traded to the Milwaukee Brewers, where he won two games and struck out 34 hitters in 65 2/3 innings. He went 6-8 with a 5.80 ERA in 118 innings pitched in 2004 and 1-4 with a 5.26 ERA in 2005 before being traded to the Atlanta Braves last December.

Signed by the Tampa Bay Devil Rays, hurler Jim Magrane set Iowa's single season records for innings pitched (107.2) and strikeouts (110) during the 1999 season and is currently a member of the Durham Bulls, a Triple-A affiliate of the Devil Rays.

In 1998, Iowa infielder, Nate Frese, was drafted in the 10th round by the Chicago Cubs. He advanced to play for the Iowa Cubs, a Triple-A affiliate of the Cubs, before injuries forced him to retire.

In 1993 outfielder Bo Porter was drafted by the Chicago Cubs. During the 1999 season, Porter was brought up from the minors by the Cubs. Porter saw action in 24 games, while starting five in the outfield. Porter was the opening day centerfielder for the Texas Rangers during the 2001 season.

Outfielder Chris Hatcher was drafted following the 1990 season. He has been a member of many minor league organizations, compiling a .275 batting average in 953 games. During the 1998 season, Hatcher was a member of the Kansas City Royals, where he saw action in eight games.

Tim Costo was a first-round draft pick of the Cleveland Indians in 1990 before being traded to Cincinnati. He spent the 1995 season at the Indians AAA class Buffalo team, playing in 105 games. He was also a member of the St. Louis and Toronto organizations.

Cal Eldred was a first-round draft pick by Milwaukee in 1989 and remained there until he was traded to the White Sox in 2000. In 1994, he had the honor of being the opening day pitcher, and led the American League in starts (25). Eldred made a name for himself in 1992 by going 11-2 for Milwaukee, winning 10 straight decisions. In 1993 he led the American League in innings pitched (258). After a two-year stint on the Chicago south side, Eldred signed a free-agent contact with the St. Louis Cardinals in 2003. In 2004, he was a key part of the Cardinal team that advanced to the World Series.

Mike Boddicker, a native of Norway, Iowa earned all-Big Ten honors as a pitcher and infielder during his campaign as a Hawkeye (1976-78). In 1983, he was named the American League "Rookie of the Year." After pitching in the major leagues for 11 years, Boddicker retired in 1993. He played for the Baltimore Orioles and Kansas City Royals.



Cal Eldred

Hawkeye Hawkeyes in the Pros

Professional Signings at Iowa

1929

*Mace Brown

1949

*Jack Bruner

1950

Jack Dittmer

1970

David Krull Gary Breshears

1971

Gary Keoppel *Jim Cox

1972

Mark Tschopp
*Jim Sundberg
Fred Mims

1973

Jim Wise Charlie Raymond

1974

Dave Marshall

1975

Mark Ewell Bryan Jones Brad Trickey

1976

Tom Steen Bob Rasley Steve Stumpff

1977

Ron Hess Tom Steinmetz

1978

*Mike Boddicker Rich Carlucci

1979

Chuck Johnson *Jeff Jones

1980

Steve Rooks Troy Epping Tom Mullen Dave Hoeksema

1981

Ed Garton Tony Burley

1982

Randy Norton Jeff Green Brian Hobaugh

1984

Jeff Ott

1985

Mike Darby Tom Snowberger

1986

Kurt Stange Jeff Gurtcheff John Knapp

1989

John DeJarld Robert Driscol *Cal Eldred *Chris Hatcher Chris Malinoski

1990

Tom Anderson *Tim Costo Keith Noreen

1991

Jim Nahas John Pratt

1992

Brett Backlund Danan Hughes Matt Johnson Tim Killeen Kevin Minchk 1993

Steve Eddie Bob Morris *Bo Porter

1995

Jeremy Lewis

1996

C.J. Thieleke

1998

Jeremy Meccage Nate Frese Ryan Seinko

1999

Jim Magrane (active)
*Wes Obermueller (active)
Matt Sawvell
Brian Mitchell

2000

Ryan Prahm

2003

Reed Pawelk Kyle Thousand

2004

Nathan Johnson (active)

2005

Andy Lytle (active) Kris Welker Jesse Brownell (active) Nate Yoho (active)

2006


Tim Gudex (active) Nate Price (active)

Year Unknown

Rod Rogers



Wes Obermueller was drafted in the second round of the 1999 amatuer draft by the Kansas City Royals before being traded to the Milwaukee Brewers in July of 2003. In 2005, he was aquired by the Atlanta Braves for closer Danny Kolb.



Former Hawkeye Jim Sundberg went on to be a three-time all-star and win six Gold Glove awards in his 17 seasons in the Major Leagues. He is now an executive in the Texas Rangers' marketing department and serves as a roving catching instructor.

Mike Boddicker Scholarship

Mike Boddicker Scholarship

Former lowa standout Mike Boddicker, and his family, have established the Mike Boddicker Scholarship. The scholarship goes each year to a member of the lowa baseball team who is in good academic standing and displays outstanding character and personality.

Boddicker, a native of Norway, lowa earned all-Big Ten honors as a pitcher and infielder during his campaign as a Hawkeye (1976-78). In 1983, he was named the American League "Rookie of the Year." After pitching in the major leagues for 11 years, Boddicker retired in 1993. He played for the Baltimore Orioles and Kansas City Royals.

The Mike Boddicker Scholarship was established in 1993. Pitcher Colin Mattiace was the first recipient and held the scholarship all four years of his Hawkeye career. Infielder Nate Frese received the scholarship in 1997 and 1998, Iowa City native Brian Mitchell won the scholarship in 1999, and the 2000 and 2001 scholarships were awarded to outfielder Andy Jansen, a Bancroft, Iowa native. Four-year starter Ian Mattiace received the scholarship in 2002 and former *Louisville Slugger Freshman All-American* Reed Pawelk has benefited from the scholarship in 2003 and 2004. Kris Welker was the 2005 recipient, and Travis Sweet has gotten the scholarship the last two seasons.





Junior Travis Sweet has been the Mike Boddicker Scholarship recipient for the past two seasons.



Donald W. and Marilyn Heineking Baseball Scholarship

Don Heineking established the Donald W. and Marilyn Heineking Baseball Scholarship in 2004, with the first recipient to be named for the 2005-06 season. Don is a long-time supporter of lowa athletics, a member of the Johnson County I-Club Board of Directors and member of the lowa Scholarship Fund Board of Directors. In 2002, Don and Marilyn established scholarships in football and women's basketball. Then, in 2003, they added a wrestling scholarship and men's basketball manager's scholarship. Most recently, they added baseball, softball and volleyball scholarships.

Don lives in Iowa City and is a member of the President's Club of the UI Foundation. Marilyn passed away in February of 2004.

Hawkeye Rasehall all the Cal Eldred Lights Fund

Cal Eldred has lit up Hawkeye baseball once again. But this time, instead of employing his expert pitching, the major-league star and his wife, Christi, made a gift to fund the installation of lights at lowa's Duane Banks Field. The Cedar Rapids couple gave \$245,000 for the installation of lights at the baseball field named after Cal Eldred's former coach.

The gift, the largest ever from a current professional athlete's family to lowa athletics, allowed the project to be completed in September 2001. The Hawkeyes won the first night game played at Banks Field April 10, 2002, against Northern Illinois, 11-9. The University of Iowa officially dedicated the lights Saturday, April 13, 2002.

Former lowa Athletic Director Bob Bowlsby hailed the Eldreds' generosity, saying, "Cal and Christi's gift shows that once a Hawkeye, always a Hawkeye. Cal has been representing lowa well for years, first with the Milwaukee Brewers, then with the Chicago White Sox and now with the St. Louis Cardinals, all the while making us all proud. But the fact that he and Christi have remained true to their lowa roots in this very generous way makes us even prouder."



Christi and cal Eldred with their children from left to right, CJ, Emily and Luke. The Eldred family added a second daughter Abigail Marie in January of 2002.



Photo by Dan Donovan

Former lowa Baseball Coach Scott Broghamer noted that the Eldred's gift is another chapter in their long association with baseball in the state. "I coached Cal when he played for Urbana High School in the mid-1980's, and he and Christi have been Hawkeye supporters for years," Broghamer said. "This gift will make lowa's field one of the finest anywhere. We're very excited and grateful."

The Eldred's cited their desire to give back to lowa and to honor former Hawkeye coaches Banks and Broghamer-who they said are their good friends and longtime mentors-as reasons for making the gift. The gift was commemorated by a plaque at the field.

Cal Eldred, who grew up in Urbana and attended lowa for three years before being drafted by the Milwaukee Brewers in 1989, said, "My experience at Iowa helped shape me as a player and as a person. And Coach Banks has stayed involved in my life and has always been there for me. I couldn't be happier about making this gift for Hawkeye baseball. I hope others will consider helping out however they can."

Duane Banks Field Baseball





The Hawkeye Lockerroom



Duane Ba

In the fall of 2001, the lowa baseball field was re-named The Duane Banks Baseball Field in honor of the Hawkeyes' former head coach. Banks, the winningest coach in lowa history, served as lowa's head baseball coach from 1970-1997.

Banks Field was originally built in 1974. The 3,000-seat stadium has dimensions of 330 feet down the lines, 375 in the power alleys and 400 to centerfield. As a whole, the complex is one of the top facilities in the Big Ten and the Midwest.

During this last offseason, Banks Field underwent some renovations, including new, pro-style dugouts on the first and third base sides. In 2005, the Hawkeyes got new seating in the grandstands. The new grandstand seating may look familiar to Hawkeye fans, as it came from the North endzone of Kinnick Stadium.

In 2002, former Hawkeye and current Major Leaguer Cal Eldred donated \$245,000 to fund the installation of lights at Banks Field. It is the largest donation by a current professional athlete to Iowa Athletics.

The infield was re-designed following the 1999 season with a new playing surface and ten-foot fences were added to the outfield. The field's drainage system was also improved. Both bullpens were restructured and the hitter's background was replaced. Located next to the Hawkeye bullpen are two Astro Turf batting cages.

Hawkeye Home of the Hawkeyes



nks Field

The complex features locker rooms for both teams and umpires. In 1998, lowa's clubhouse was expanded, giving the Hawkeyes one of the best college baseball environments in the nation.

Prior to the 1996 season a Daktronics state-of-the-art scoreboard system was installed. In addition to providing spectators with pertinent game information, the system also has a marques that is capable of displaying player information.

A new press box was built in 1989 and renovated in 2002. It can accommodate several radio stations and up to 25 media members.

During inclement weather, the Hawkeyes can move to the Bubble, lowa's indoor facility located right next to Banks Field. The Bubble is a 120-yard expanse of state-of-the-art "Prestige XT" artificial surface that includes four full-size batting cages and five raised pitching mounds. The bubble gives the Hawkeyes a top-notch facility to train in year-round.



The Hawkeyes use the Bubble for all their indoor needs



Dedicated in 1998, the Pavillion at Banks Field is in memory of Diane Mitchell, mother of Hawkeye athletes David, Mark and Brian Mitchell, and wife of former football player Bob Mitchell. Diane died in an automobile accident en route to the 1996 Alamo Bowl. During her life, Diane never missed an inning or a down of her son's games and was always their biggest supporter. Her dedication to the Hawkeyes was surpassed only by her love for her family.

Date	Opposing team	Res.	Score	Inns	Pitcher of record	Apr 14	MINNESOTA	L	0-9	9	O'Loughlin (L 2-4)
Feb 24	at Austin Peay State	W	1210	9	Turnbull (W 1-0)	Apr 15	MINNESOTA	L	2-5	7	Maitland (L 4-1)
Feb 25	vs Illinois State	W	10-0	9	Seward (W 1-0)	Apr 15	MINNESOTA	W	3-1	7	Seward (W 3-3)
Feb 26	vs Dayton	W	6-3	9	Gudex (W 1-0)	Apr 16	MINNESOTA	L	1-12	9	Sweet (L 1-2)
Mar 4	at Louisiana-Lafayette		9-14	9	Seward (L 1-1)	Apr 18	NORTH DAKOTA STATE	L	8-11	9	Freie (L 0-1)
Mar 5	at Evansville	W	6-4	9	Stephens (W 1-0)	Apr 19	NORTH DAKOTA STATE	W	13-8	9	Toole (W 1-0)
Mar 3	vs Northwestern State	W	2-0	9	Maitland (W 1-0)	Apr 21	at Illinois	L	3-12	9	Maitland (L 4-2)
Mar 10	at UTSA	AL.	1-3	9	O'Loughlin (L 0-1)	Apr 22	at Illinois	L	3-4	7	O'Loughlin (L 2-5)
Mar 11	vs Notre Dame	L	2-16	9	Seward (L 1-2)	Apr 22	at Illinois	L	2-10	7	Seward (L 3-4)
Mar 12	vs Louisiana-Lafayette	L	2-3	9	Brune (L 0-1)	Apr 23	at Illinois	W	17-3	9	Gudex (W 4-1)
Mar 13	vs Notre Dame	L	2-6	9	O'Loughlin (Ĺ 0-2)	Apr 26	vs Northern Iowa	L	2-4	9	Brune (L 0-3)
Mar 15	vs Southern Illinois	W	4-3	9	Gudex (W 2-0)	Apr 28	NORTHWESTERN	L	5-9	9	Sunderman (L 0-2)
Mar 16	vs Notre Dame	L	5-7	9	Sunderman (L 0-1)	Apr 29	NORTHWESTERN	L	8-9	7	Gudex (L 4-2)
Mar 16	vs Southern Illinois	W	15-9	9	Gudex (W 3-0)	Apr 30	NORTHWESTERN	L	6-7	9	Toole (L 1-1)
Mar 17	vs Notre Dame	W	10-8	9	O'Loughlin (W 1-2)	Apr 30	NORTHWESTERN	W	16-2	7	Seward (W 4-4)
Mar 25	IPFW	W	5-1	9	Maitland (W 2-0)	May 5	at Indiana	W	3-2	9	Sunderman (W 1-2)
Mar 25	IPFW	L	0-1	(10)	Brune (L 0-2)	May 6	at Indiana	W	4-3	7	Maitland (W 5-2)
Mar 26	IPFW	W	11-1	`9 [′]	Sweet (W 1-0)	May 6	at Indiana	W	6-0	7	Seward (W 5-4)
Mar 29	REDBIRDS	L	3-7	9	Conroy (L 0-1)	May 7	at Indiana	L	5-10	9	Turnbell (L 1-1)
Mar 31	OHIO STATE	L	5-12	9	O'Loughlin (L 1-3)	May 12	PURDUE	W	4-2	9	Sunderman (W 2-2)
Apr 1	OHIO STATE	W	7-1	7	Maitland (W 3-0)	May 13	PURDUE	L	0-1	7	Maitland (L 5-3)
Apr 1	OHIO STATE	L	4-6	7	Seward (L 1-3)	May 13	PURDUE	W	2-0	7	Seward (W 6-4)
Apr 2	OHIO STATE	L	1-15	9	Sweet (L 1-1)	May 14	PURDUE	L	2-4	9	Toole (L 1-2)
Apr 5	at Illinois State	L	2-5	9	Stephens (L 1-1)	May 16	at UNI	L	2-4	9	Seward (L 6-5)
Apr 7	at Penn State	W	6-1	9	O'Loughlin (W 2-3)	May 19	at Michigan	L	1-2	9	O'Loughlin (L 2-6)
Apr 8	at Penn State	W	11-3	7	Maitland (W 4-0)	May 20	at Michigan	L	0-1	(8)	Maitland (L 5-4)
Apr 8	at Penn State	W	2-1	7	Seward (W 2-3)	May 20	at Michigan	L	1-4	`7 [′]	Seward (L 6-6)
Apr 9	at Penn State	L	10-11	6	Gudex (L 3-1)	May 21	vs Michigan	L	1-3	9	Turnbell (L 1-2)
Apr 11	NEBRASKA	L	14-16	(13)	Zinn (L 0-1)		<u> </u>				







Wes Freie



Justin Toole

Hawkeye 2006 Overall Statistics

Player A	AVG	GP	GS	AB	R	н	2B	3B	HR	RBI	ТВ	SLG%	вв	НВР	SO	GDP	ОВ%	SF	SH	SB	ATT	РО	Α	E	FLD%
Travis Sweet	.304	53	52	191	39	58	8	1	1	27	71	.372	14	11	47	1	.381	2	3	22	29	78	111	15	.926
Jason White	.300	56	55	180	37	54	8	5	0	24	72	.400	17	9	46	2	.383	3	17	18	20	87	186	12	.958
Kevin Hoef	.295	53	44	139	22	41	8	0	0	17	49	.353	17	15	18	0	.424	1	3	12	15	31	86	10	.921
Brian Burmester	.280	44	26	107	17	30	6	1	2	11	44	.411	10	2	25	1	.353	0	0	1	2	36	0	0	1.000
Nate Price	.287	56	56	212	41	59	12	4	2	33	85	.401	26	5	39	0	.370	0	4	17	25	119	0	3	.975
Jeff Engel	.267	32	24	86	15	23	4	0	0	11	27	.314	7	5	15	1	.347	3	2	2	2	32	0	0	1.000
Wes Freie	.261	32	27	92	15	24	8	1	0	15	34	.370	13	3	24	2	.367	1	0	1	2	100	14	1	.991
L.J. Mims	.250	50	35	112	12	28	5	0	0	15	33	.295	8	0	18	4	.298	1	11	2	5	58	4	1	.984
Dusty Napoleon	.248	52	48	165	19	41	8	0	2	34	55	.333	22	2	27	1	.339	3	3	3	5	313	35	6	.983
Skyler Moss	.248	50	36	121	19	30	2	0	1	23	35	.289	28	1	19	3	.386	3	2	5	7	208	24	2	.991
Ryan Grywza	.226	11	9	31	4	7	1	0	0	5	8	.258	3	1	2	0	.314	0	1	0	0	11	15	2	.929
Ben Geelan	.202	34	32	89	19	18	3	1	2	6	29	.326	15	9	27	3	.368	1	3	1	2	142	21	4	.976
	.185	37	22	81	10	15	0	0	0	12	15	.185	6	4	21	2	.272	1	3	3	5	44	2	2	.958
	.182	17	10	33	4	6	0	1	0	3	8	.242	3	1	9	0	.263	1	0	0	1	10	15	2	.926
T.J. Cataldo	.130	10	4	23	1	3	0	0	0	1	3	.130	2	0	1	2	.200	0	0	1	2	15	3	0	1.000
Kody McManis	.222	4	2	9	4	2	Ö	0	0	1	2	.222	2	0	2	0	.364	0	0	Ö	0	2	3	2	.714
Jesse Brownell	.200	42	26	95	19	19	4	0	1	9	26	.274	6	4	28	1	.269	3	4	4	4	56	0	3	.949
Justin Toole	.083	11	7	24	3	2	0	0	Ö	2	2	.083	3	1	8	3	.214	0	Ö	1	1	9	28	4	.902
Ryan Considine	.032	34	11	31	6	1	Ö	0	0	3	1	.032	7	3	8	0	.262	1	2	3	6	28	2	Ö	1.000
	-	01	•	01	J	•	Ü	Ü	Ü	J		.002		Ü	Ü	Ū	.LUL	Ċ	_	Ü	Ü	20	_	Ü	1.000
Tom Moreland	1.000	1	0	1	0	1	0	0	0	0	1	1.000	0	0	0	0	1.000	0	0	0	0	0	0	0	.000
Brett Lockas	.500	2	1	4	1	2	0	0	0	1	2	.500	1	0	1	0	.600	0	0	0	0	0	0	0	.000
Chase Metzger	.333	6	3	12	3	4	1	0	0	3	5	.417	2	2	0	1	.500	0	0	0	0	24	2	0	1.000
Neal Coleman	.200	7	0	5	2	1	0	0	0	0	1	.200	1	0	3	0	.333	0	1	0	0	3	3	4	.600
Kyle Riffel	.000	2	1	3	1	0	0	0	0	0	0	.000	1	0	1	0	.250	0	0	1	1	1	0	0	1.000
Chase Stephens	.000	1	0	1	0	0	0	0	0	0	0	.000	0	0	0	0	.000	0	0	0	0	1	5	0	1.000
Mike Mogard	.000	1	0	0	0	0	0	0	0	0	0	.000	0	0	0	0	.000	0	0	0	0	0	0	0	.000
Totals	.257	56	56	1743	290	448	74	14	10	246	580	.333	206	74	359	26	.356	21	55	93	130	1383	647	76	.964
Opponents	.281	56	56	1759		495	84	15	26	280	687	.391	217	87	285	31	.383	23	52	83		1394	640	92	.957
Opponents	770	30	00																	00	104	1007			
Орронента	7201	30	00				•									• .			UL.	00	104	1004			
	ERA	W	L	APP		CG								вв			3B	HR					вк	SFA	SHA
Player	ERA		L			CG :		СВО	sv	IP	н	R	ER		so	2B	3B 0	HR 4			rg W P	НВР	BK 0	SFA	SHA 7
Player 19 Tim Gudex	ERA 1.15	W 4	L 2	28	GS 1	0	SHO	СВО	SV 10	IP 39.0	H 19	R 12	ER 5	15	SO 47	2B 3	0		ABE 132	3/Av .144	'gWP 0	НВР 4	0	1	7
Player 19 Tim Gudex 28 Scott Brune	ERA 1.15 1.88	W	L 2 3	28 21	GS	0	SHO 0 0	СВО 2	sv 10 0	IP 39.0 24.0	H 19 27	R 12 9	ER 5 5	15 12	SO 47 11	2B 3 6		4	ABE 132 93	3/ Av .144 .290	gWP 0 2	HBP 4 5	0 0	1 2	7 3
Player 19 Tim Gudex 28 Scott Brune 2 Justin Toole	ERA 1.15 1.88 2.86	W /4 0 1	L 2 3 2	28 21 11	GS 1 0 1	0 0 0	SHO 0 0 0	CBO 2 1 1	sV 10 0	IP 39.0 24.0 22.0	H 19 27 21	R 12 9 11	ER 5 5 7	15 12 11	SO 47 11 17	2B 3 6 3	0 0	4 0 1	ABE 132 93 84	3/ Av .144 .290 .250	'gWP 0 2 5	*HBP 4 5 2	0 0 0	1 2 0	7
Player 19 Tim Gudex 28 Scott Brune 2 Justin Toole 41 Kevin Sunderman	ERA 1.15 1.88 2.86 n 3.33	W 4 0 1 2	L 2 3	28 21 11 19	GS 1 0 1 0	0 0 0	SHO 0 0	CBO 2 1	sv 10 0	IP 39.0 24.0 22.0 27.0	H 19 27 21 23	R 12 9 11	ER 5 5 7 10	15 12 11 13	SO 47 11 17 17	2B 3 6 3 1	0 0 1	4	ABE 132 93 84 98	3/ Av .144 .290 .250 .235	7 gWP 0 2 5	* HBP 4 5 2 5	0 0	1 2	7 3 2
Player 19 Tim Gudex 28 Scott Brune 2 Justin Toole	ERA 1.15 1.88 2.86	W /4 0 1	L 2 3 2 2	28 21 11 19 13	GS 1 0 1	0 0 0	SHO 0 0 0 0	2 1 1 0	SV 10 0 0 0	IP 39.0 24.0 22.0	H 19 27 21	R 12 9 11	ER 5 5 7	15 12 11	SO 47 11 17	2B 3 6 3 1 12	0 0 1 1	4 0 1 2	ABE 132 93 84	3/ Av .144 .290 .250	7 gWP 0 2 5	*HBP 4 5 2	0 0 0	1 2 0 0	7 3 2 4
Player 19 Tim Gudex 28 Scott Brune 2 Justin Toole 41 Kevin Sundermar 37 Jeff Maitland 17 Austin Seward	ERA 1.15 1.88 2.86 n 3.33 3.55 4.08	W 4 0 1 2 5	L 2 3 2 4	28 21 11 19 13 15	GS 1 0 1 0 13	0 0 0 0 3	SHO 0 0 0 0 0	CBO 2 1 1 0 1	SV 10 0 0 0 0	IP 39.0 24.0 22.0 27.0 76.0 64.0	H 19 27 21 23 81 62	R 12 9 11 12 38	ER 5 5 7 10 30	15 12 11 13 21	SO 47 11 17 17 48	2B 3 6 3 1	0 0 1 1	4 0 1 2 5	132 93 84 98 298 237	3/ Av .144 .290 .250 .235 .272	rgWP 0 2 5 8	*HBP 4 5 2 5 10	0 0 0 0	1 2 0 0 0	7 3 2 4 4
Player 19 Tim Gudex 28 Scott Brune 2 Justin Toole 41 Kevin Sundermar 37 Jeff Maitland 17 Austin Seward 43 Chris Zinn	ERA 1.15 1.88 2.86 n 3.33 3.55 4.08 4.82	W 4 0 1 2 5 6 0	L 2 3 2 4 6 1	28 21 11 19 13 15	GS 1 0 1 0 13 12 0	0 0 0 3 3	SHO 0 0 0 0 0 1	CBO 2 1 1 0 1 2	SV 10 0 0 0 0 0 0	IP 39.0 24.0 22.0 27.0 76.0 64.0 18.2	H 19 27 21 23 81 62 19	R 12 9 11 12 38 42 11	ER 5 5 7 10 30 29 10	15 12 11 13 21 24 7	SO 47 11 17 17 48 32 9	2B 3 6 3 1 12 9 2	0 0 1 1 1 0 3	4 0 1 2 5 2 2	ABE 132 93 84 98 298 237 69	3/Av .144 .290 .250 .235 .272 .262	rgWP 0 2 5 5 8 6	*HBP 4 5 2 5 10 8 3	0 0 0 0 1 2	1 2 0 0 0 2	7 3 2 4 4 8
Player 19 Tim Gudex 28 Scott Brune 2 Justin Toole 41 Kevin Sundermar 37 Jeff Maitland 17 Austin Seward 43 Chris Zinn 31 Luke O'Loughlin	ERA 1.15 1.88 2.86 n 3.33 3.55 4.08 4.82 5.17	W 4 0 1 2 5 6	L 2 3 2 4 6 1 6	28 21 11 19 13 15 13	GS 1 0 1 0 13 12	0 0 0 3 3 0	SHO 0 0 0 0 1 0	2 1 1 0 1 2 0 0	SV 10 0 0 0 0 0 0 0 0	IP 39.0 24.0 22.0 27.0 76.0 64.0 18.2 71.1	H 19 27 21 23 81 62 19 77	R 12 9 11 12 38 42 11 47	ER 5 7 10 30 29 10 41	15 12 11 13 21 24 7 37	SO 47 11 17 17 48 32 9 32	2B 3 6 3 1 12 9 2 13	0 1 1 1 0 3	4 0 1 2 5 2 2 2	132 93 84 98 298 237 69 262	3/Av .144 .290 .250 .235 .272 .262 .275 .294	rgWP 0 2 5 5 8 6 1 7	*HBP 4 5 2 5 10 8 3 19	0 0 0 1 2 0	1 2 0 0 0 2 2 7	7 3 2 4 4 8 4 6
Player 19 Tim Gudex 28 Scott Brune 2 Justin Toole 41 Kevin Sundermar 37 Jeff Maitland 17 Austin Seward 43 Chris Zinn 31 Luke O'Loughlin 40 Steve Turnbull	ERA 1.15 1.88 2.86 n 3.33 3.55 4.08 4.82 5.17 5.82	W 4 0 1 2 5 6 0 2	L 2 3 2 4 6 1	28 21 11 19 13 15 13 13	GS 1 0 1 0 13 12 0 9	0 0 0 3 3 0 1	SHO 0 0 0 0 1 0 0 0	CBO 2 1 1 0 1 2 0	sV 10 0 0 0 0 0 0 0 0 0	JP 39.0 24.0 22.0 27.0 76.0 64.0 18.2 71.1 34.0	H 19 27 21 23 81 62 19 77 38	R 12 9 11 12 38 42 11 47 24	ER 5 5 7 10 30 29 10 41 22	15 12 11 13 21 24 7 37 14	SO 47 11 17 17 48 32 9 32 22	2B 3 6 3 1 12 9 2 13 7	0 0 1 1 1 0 3 2	4 0 1 2 5 2 2 2 0	132 93 84 98 298 237 69 262 127	3/Av .144 .290 .250 .235 .272 .262 .275 .294 .299	2 9WP 0 2 5 5 8 6 1 7 6	*HBP 4 5 2 5 10 8 3 19 4	0 0 0 0 1 2	1 2 0 0 0 2 2	7 3 2 4 4 8 4 6 3
Player 19 Tim Gudex 28 Scott Brune 2 Justin Toole 41 Kevin Sundermar 37 Jeff Maitland 17 Austin Seward 43 Chris Zinn 31 Luke O'Loughlin 40 Steve Turnbull 21 Chase Stephens	ERA 1.15 1.88 2.86 n 3.33 3.55 4.08 4.82 5.17 5.82 6.35	W 4 0 1 2 5 6 0 2	L 2 3 2 2 4 6 1 6 2 1	28 21 11 19 13 15 13 15 12	GS 1 0 1 0 13 12 0 9 4 1	0 0 0 3 3 0 1	SHO 0 0 0 0 1 0 0	2 1 1 0 1 2 0 0 0	SV 10 0 0 0 0 0 0 0 0 0 0 0	IP 39.0 24.0 22.0 27.0 76.0 64.0 18.2 71.1 34.0 22.2	H 19 27 21 23 81 62 19 77 38 34	R 12 9 11 12 38 42 11 47 24 26	ER 5 5 7 10 30 29 10 41 22 16	15 12 11 13 21 24 7 37 14 13	SO 47 11 17 17 48 32 9 32 22 15	2B 3 6 3 1 12 9 2 13 7 3	0 0 1 1 1 0 3 2 1 3	4 0 1 2 5 2 2 2 0 2	132 93 84 98 298 237 69 262 127 96	3/Av .144 .290 .250 .235 .272 .262 .275 .294 .299 .354	7 9WP 0 2 5 8 6 1 7 6 1	**HBP 4 5 2 5 10 8 3 19 4 9	0 0 0 1 2 0 0	1 2 0 0 0 2 2 7 3	7 3 2 4 4 8 4 6 3 3
Player 19 Tim Gudex 28 Scott Brune 2 Justin Toole 41 Kevin Sundermar 37 Jeff Maitland 17 Austin Seward 43 Chris Zinn 31 Luke O'Loughlin 40 Steve Turnbull 21 Chase Stephens 23 Travis Sweet	ERA 1.15 1.88 2.86 n 3.33 3.55 4.08 4.82 5.17 5.82 6.35 8.53	W 4 0 1 2 5 6 0 2 1 1 1	L 2 3 2 2 4 6 1 6 2 1 2	28 21 11 19 13 15 13 15 12 7	GS 1 0 1 0 13 12 0 9 4 1 6	0 0 0 0 3 3 0 1 0 0	SHO 0 0 0 0 1 0 0 0	CBO 2 1 1 0 1 2 0 0 1 0 1 0	SV 10 0 0 0 0 0 0 0 0 0 0 0 0 0 0 0 0 0 0	IP 39.0 24.0 22.0 27.0 76.0 64.0 18.2 71.1 34.0 22.2 19.0	H 19 27 21 23 81 62 19 77 38 34 29	R 12 9 11 12 38 42 11 47 24 26 18	ER 5 5 7 10 30 29 10 41 22 16 18	15 12 11 13 21 24 7 37 14 13 15	\$0 47 11 17 48 32 9 32 22 15 12	2B 3 6 3 1 12 9 2 13 7 3 6	0 0 1 1 1 0 3 2 1 3 0	4 0 1 2 5 2 2 2 0 2 2	93 84 98 298 237 69 262 127 96 79	3/Av .144 .290 .250 .235 .272 .262 .275 .294 .299 .354	7gWP 0 2 5 5 8 6 1 7 6 1	HBP 4 5 2 5 10 8 3 19 4 9 5	0 0 0 1 2 0 0 1 0	1 2 0 0 0 2 2 7 3	7 3 2 4 4 8 4 6 3 3 2
Player 19 Tim Gudex 28 Scott Brune 2 Justin Toole 41 Kevin Sundermar 37 Jeff Maitland 17 Austin Seward 43 Chris Zinn 31 Luke O'Loughlin 40 Steve Turnbull 21 Chase Stephens 23 Travis Sweet 20 Aaron Reasland	ERA 1.15 1.88 2.86 n 3.33 3.55 4.08 4.82 5.17 5.82 6.35 8.53 9.00	X 4 0 1 2 5 6 0 2 1 1 1 0	L 2 3 2 2 4 6 1 6 2 1 2 0	28 21 11 19 13 15 13 15 12 7 4	GS 1 0 1 0 13 12 0 9 4 1 6 0	0 0 0 0 3 3 0 1 0 0	SHO 0 0 0 0 0 1 0 0 0	CBO 2 1 1 0 1 2 0 0 1 0 0 1 0 0	SV 10 0 0 0 0 0 0 0 0 0 0 0 0 0 0 0 0 0 0	JP 39.0 24.0 27.0 76.0 64.0 18.2 71.1 34.0 22.2 19.0 6.0	H 19 27 21 23 81 62 19 77 38 34 29 11	R 12 9 11 12 38 42 11 47 24 26 18 7	ER 5 5 7 10 30 29 10 41 22 16 18 6	15 12 11 13 21 24 7 37 14 13 15 4	SO 47 11 17 17 48 32 9 32 22 15 12 4	2B 3 6 3 1 12 9 2 13 7 3 6 2	0 0 1 1 1 0 3 2 1 3 0	4 0 1 2 5 2 2 2 0 2	132 93 84 98 298 237 69 262 127 96 79 28	3/Av .144 .290 .250 .235 .272 .262 .275 .294 .354 .367 .393	FgWP 0 2 5 5 8 6 1 7 6 1 1	HBP 4 5 2 5 10 8 3 19 4 9 5 1	0 0 0 1 2 0 0 1 0	1 2 0 0 0 2 2 7 3	7 3 2 4 4 8 4 6 3 3 2 1
Player 19 Tim Gudex 28 Scott Brune 2 Justin Toole 41 Kevin Sundermar 37 Jeff Maitland 17 Austin Seward 43 Chris Zinn 31 Luke O'Loughlin 40 Steve Turnbull 21 Chase Stephens 23 Travis Sweet 20 Aaron Reasland 35 David Conroy	ERA 1.15 1.88 2.86 n 3.33 3.55 4.08 4.82 5.17 5.82 6.35 8.53 9.00 9.13	W 4 0 1 2 5 6 0 2 1 1 0 0	L 2 3 2 2 4 6 1 6 2 1 2 0 1	28 21 11 19 13 15 13 15 12 7 4 7	GS 1 0 1 0 13 12 0 9 4 1 6 0 7	0 0 0 0 3 3 0 1 0 0 0	SHO 0 0 0 0 0 0 0 0 0 0 0 0	2 1 1 0 1 2 0 0 0 0 1 0 0	SV 10 0 0 0 0 0 0 0 0 0 0 0 0 0 0 0 0 0 0	39.0 24.0 22.0 27.0 76.0 64.0 18.2 71.1 34.0 22.2 19.0 6.0 22.2	H 19 27 21 23 81 62 19 77 38 34 29 11 25	R 12 9 11 12 38 42 11 47 24 26 18 7 26	ER 5 5 7 10 30 29 10 41 22 16 18 6 23	15 12 11 13 21 24 7 37 14 13 15 4 20	SO 47 11 17 48 32 9 32 22 15 12 4 11	2B 3 6 3 1 12 9 2 13 7 3 6 2 8	0 1 1 1 0 3 2 1 3 0 0 2	4 0 1 2 5 2 2 2 0 2 0 1	ABE 132 93 84 98 298 237 69 262 127 96 79 28 84	3/Av .144 .290 .250 .235 .272 .262 .275 .294 .354 .367 .393 .298	FgWP 0 2 5 5 8 6 1 7 6 1 1 2 7	HBP 4 5 2 5 10 8 3 19 4 9 5 1 9	0 0 0 0 1 2 0 0 0 1 0	1 2 0 0 0 2 2 7 3 1 1	7 3 2 4 4 8 4 6 3 3 2 1 5
Player 19 Tim Gudex 28 Scott Brune 2 Justin Toole 41 Kevin Sundermar 37 Jeff Maitland 17 Austin Seward 43 Chris Zinn 31 Luke O'Loughlin 40 Steve Turnbull 21 Chase Stephens 23 Travis Sweet 20 Aaron Reasland 35 David Conroy 8 Wes Freie	ERA 1.15 1.88 2.86 n 3.33 3.55 4.08 4.82 5.17 5.82 6.35 8.53 9.00 9.13 13.06	W 4 0 1 2 5 6 0 2 1 1 1 0 0 0 0	L 2 3 2 2 4 6 1 6 2 1 2 0	28 21 11 19 13 15 13 15 12 7 4 7 6	GS 1 0 1 0 13 12 0 9 4 1 6 0	0 0 0 0 3 3 0 1 0 0 0 0 0	SHO 0 0 0 0 0 1 0 0 0	CBO 2 1 1 0 1 2 0 0 1 0 0 1 0 0	SV 10 0 0 0 0 0 0 0 0 0 0 0 0 0 0 0 0 0 0	IP 39.0 24.0 22.0 27.0 76.0 64.0 18.2 71.1 34.0 22.2 19.0 6.0 22.2 10.1	H 19 27 21 23 81 62 19 77 38 34 29 11	R 12 9 11 12 38 42 11 47 24 26 18 7 26 17	ER 5 5 7 10 30 29 10 41 22 16 18 6 23 15	15 12 11 13 21 24 7 37 14 13 15 4	SO 47 11 17 17 48 32 9 32 22 15 12 4 11 6	2B 3 6 3 1 12 9 2 13 7 3 6 2 8 6	0 0 1 1 1 0 3 2 1 3 0	4 0 1 2 5 2 2 2 0 2 0 1 1	ABE 132 93 84 98 298 237 69 262 127 96 79 28 84 51	3/Av .144 .290 .250 .272 .262 .275 .294 .367 .393 .298 .392	PgWP 0 2 5 5 8 6 1 7 6 1 1 2 7 2	HBP 4 5 2 5 10 8 3 19 4 9 5 1	0 0 0 1 2 0 0 1 0	1 2 0 0 2 2 7 3 1 1	7 3 2 4 4 8 4 6 3 3 2 1
Player 19 Tim Gudex 28 Scott Brune 2 Justin Toole 41 Kevin Sundermar 37 Jeff Maitland 17 Austin Seward 43 Chris Zinn 31 Luke O'Loughlin 40 Steve Turnbull 21 Chase Stephens 23 Travis Sweet 20 Aaron Reasland 35 David Conroy	ERA 1.15 1.88 2.86 n 3.33 3.55 4.08 4.82 5.17 5.82 6.35 8.53 9.00 9.13	W 4 0 1 2 5 6 0 2 1 1 0 0	L 2 3 2 2 4 6 1 6 2 1 2 0 1 1	28 21 11 19 13 15 13 15 12 7 4 7	GS 1 0 1 0 13 12 0 9 4 1 6 0 7 2	0 0 0 0 3 3 0 1 0 0 0	SHO 0 0 0 0 0 0 0 0 0 0 0 0 0 0	2 1 1 0 1 2 0 0 0 1 0 0 1	sV 10 0 0 0 0 0 0 0 0 0 0 0 0 0 0 0 0 0 0	39.0 24.0 22.0 27.0 76.0 64.0 18.2 71.1 34.0 22.2 19.0 6.0 22.2	H 19 27 21 23 81 62 19 77 38 34 29 11 25 20	R 12 9 11 12 38 42 11 47 24 26 18 7 26	ER 5 5 7 10 30 29 10 41 22 16 18 6 23	15 12 11 13 21 24 7 37 14 13 15 4 20 5	SO 47 11 17 48 32 9 32 22 15 12 4 11	2B 3 6 3 1 12 9 2 13 7 3 6 2 8	0 1 1 1 0 3 2 1 3 0 0 2 1	4 0 1 2 5 2 2 2 0 2 0 1	ABE 132 93 84 98 298 237 69 262 127 96 79 28 84 51	3/Av .144 .290 .250 .235 .272 .262 .275 .294 .354 .367 .393 .298	PgWP 0 2 5 5 8 6 1 7 6 1 1 2 7 2	PHBP 4 5 2 5 10 8 3 19 4 9 5 1 9 3	0 0 0 0 1 2 0 0 0 1 0 0	1 0 0 0 2 2 7 3 1 1 1	7 3 2 4 4 8 4 6 3 3 2 1 5 0
Player 19 Tim Gudex 28 Scott Brune 2 Justin Toole 41 Kevin Sunderman 37 Jeff Maitland 17 Austin Seward 43 Chris Zinn 31 Luke O'Loughlin 40 Steve Turnbull 21 Chase Stephens 23 Travis Sweet 20 Aaron Reasland 35 David Conroy 8 Wes Freie 45 Nick Erdman	ERA 1.15 1.88 2.86 1.3.33 3.55 4.08 4.82 5.17 5.82 6.35 8.53 9.00 9.13 13.06 26.4	W 4 0 1 2 5 5 6 0 2 1 1 1 0 0 0 0 0	L 2 3 2 2 4 6 1 6 2 1 2 0 1 1 0	28 21 11 19 13 15 13 15 12 7 4 7 6 2	GS 1 0 1 0 13 12 0 9 4 1 6 0 7 2 0	0 0 0 0 3 3 0 1 0 0 0 0 0	SHO 0 0 0 0 0 0 0 0 0 0 0 0 0 0 0 0 0 0 0	CBO 2 1 1 0 0 1 2 0 0 0 1 0 0 0 1 0 0 0 1 0 0 0 1 0 0 0 1 0 0 0 1 0 0 0 0 1 0 0 0 0 1 0 0 0 0 1 0 0 0 0 0 1 0	SV 10 0 0 0 0 0 0 0 0 0 0 0 0 0 0 0 0 0 0	IP 39.0 24.0 22.0 27.0 76.0 64.0 18.2 71.1 34.0 22.2 19.0 6.0 22.2 10.1 3.4	H 19 27 21 23 81 62 19 77 38 34 29 11 25 20 9	R 12 9 11 12 38 42 11 47 24 26 18 7 26 17 11	ER 5 7 10 30 29 10 41 22 16 18 6 23 15 10	15 12 11 13 21 24 7 37 14 13 15 4 20 5 6	5O 47 11 17 17 48 32 9 32 22 15 12 4 11 6 2	2B 3 6 3 1 12 9 2 13 7 3 6 2 8 6 3	0 0 1 1 1 0 3 2 1 3 0 0 2 1 0	4 0 1 2 5 2 2 2 2 0 2 2 0 1 1 2	ABE 132 93 84 98 298 262 127 96 79 28 84 51 21	3/Av .144 .290 .250 .235 .272 .262 .275 .294 .367 .393 .298 .392 .428	rgWP 0 2 5 5 8 6 1 7 6 1 1 2 7 2 3	HBP 4 5 2 5 10 8 3 19 4 9 5 1 9 3 0	0 0 0 0 1 2 0 0 0 1 0 0 0	1 2 0 0 0 2 2 7 3 1 1 1 1	7 3 2 4 4 8 4 6 3 3 2 1 5 0
Player 19 Tim Gudex 28 Scott Brune 2 Justin Toole 41 Kevin Sundermar 37 Jeff Maitland 17 Austin Seward 43 Chris Zinn 31 Luke O'Loughlin 40 Steve Turnbull 21 Chase Stephens 23 Travis Sweet 20 Aaron Reasland 35 David Conroy 8 Wes Freie	ERA 1.15 1.88 2.86 n 3.33 3.55 4.08 4.82 5.17 5.82 6.35 8.53 9.00 9.13 13.06	W 4 0 1 2 5 5 6 0 0 2 1 1 1 0 0 0 0 0 0 23	L 2 3 2 2 4 6 1 6 2 1 2 0 1 1	28 21 11 19 13 15 13 15 12 7 4 7 6	GS 1 0 1 0 13 12 0 9 4 1 6 0 7 2	0 0 0 0 3 3 0 1 0 0 0 0 0	SHO 0 0 0 0 0 0 0 0 0 0 0 0 0 0	2 1 1 0 1 2 0 0 0 1 0 0 1	SV 10 0 0 0 0 0 0 0 0 0 0 0 0 0 0 0 0 0 0	IP 39.0 24.0 22.0 27.0 76.0 64.0 18.2 71.1 34.0 22.2 19.0 6.0 22.2 10.1	H 19 27 21 23 81 62 19 77 38 34 29 11 25 20 9	R 12 9 11 12 38 42 11 47 24 26 18 7 26 17	ER 5 5 7 10 30 29 10 41 22 16 18 6 23 15 10 247	15 12 11 13 21 24 7 37 14 13 15 4 20 5	\$\begin{align*} \$47 & 11 & 17 & 17 & 48 & 32 & 22 & 15 & 12 & 4 & 11 & 6 & 2 & 285 &	2B 3 6 3 1 12 9 2 13 7 3 6 2 8 6	0 1 1 1 0 3 2 1 3 0 0 2 1	4 0 1 2 5 2 2 2 2 0 2 2 0 1 1 2 2 2 2 2 2 2 2 2 2	ABE 132 93 84 98 298 237 69 262 127 96 79 28 84 51	3/Av144 .290 .250 .275 .272 .262 .275 .294 .367 .393 .298 .392 .428	rgWP 0 2 5 5 8 6 1 7 6 1 1 2 7 2 3	PHBP 4 5 2 5 10 8 3 19 4 9 5 1 9 3	0 0 0 0 1 2 0 0 0 1 0 0	1 0 0 0 2 2 7 3 1 1 1	7 3 2 4 4 8 4 6 3 3 2 1 5 0

H 2006 Big Ten Standing Baseball

2006 Big Ten Standings

1	Big Tei	n	Overall	
Teams	W-L	Pct.	W-L	Pct.
Michigan	23-9	0.719	43-21	0.672
Northwestern	21-11	0.656	26-33	0.441
Ohio State	19-12	0.613	37-21	0.638
Minnesota	17-14	0.548	34-26	0.567
Purdue	15-17	0.469	31-27	0.534
Illinois	15-17	0.469	29-29	0.500
Michigan State	13-19	0.406	26-30	0.464
Penn State	13-19	0.406	20-36	0.657
IOWA	12-20	0.375	23-33	0.411
Indiana	11-21	0.344	22-34	0.393



2006 Big Ten Team Statistics

Batting and Fielding

Team	AVG	G	AB	R	Н	2B	3B	HR	RBI	TB	SLG%	BB	HBP	SO	GDP	OB%	SF	SH	SB-ATT	PO	Α	E	FLD%
Ohio State	.332	58	1978	386	657	108	25	28	338	899	.455	206	30	279	48	.400	19	41	63-81	1437	556	78	.962
Michigan State	.315	56	1806	346	568	90	29	33	309	815	.415	187	46	348	23	.388	28	49	98-141	1371	613	77	.963
Illinois	.312	58	1934	348	603	97	14	23	315	797	.412	187	58	299	37	.385	23	33	87-128	1443	683	91	.959
Purdue	.302	58	1882	328	569	94	15	38	301	807	.429	165	75	319	43	.376	29	67	37-64	1434	614	85	.960
Michigan	.302	64	2075	374	626	104	11	38	349	866	.417	222	57	372	49	.379	32	39	89-124	1600	662	58	.975
Minnesota	.292	60	1952	357	570	97	16	20	327	759	.389	248	64	338	38	.385	27	33	73-92	1491	623	77	.965
Penn State	.289	56	1869	282	540	97	11	24	259	731	.391	209	42	311	46	.369	23	32	50-66	1392	515	72	.964
Indiana	.287	56	1796	270	515	77	13	15	234	663	.369	163	37	280	11	.355	20	53	135-176	1390	619	113	.947
Northwestern	.284	59	1992	289	566	67	12	39	255	774	.389	143	64	419	42	.349	17	33	49-66	1480	614	102	.954
lowa	.257	56	1743	290	448	74	14	10	246	580	.333	206	74	359	26	.356	21	55	93-130	1383	647	76	.964

Pitching

Team	ERA	W-L	G	CG	SHO/CBO	SV	IP	Н	R	ER	BB	SO	2B	3B	HR	AB	B/Avg	WP	HBP	BK	SFA	SHA
Ohio State	3.46	37-21	58	13	5/2	7	479.0	493	242	184	186	354	70	6	20	1824	.270	27	47	5	10	41
Mighican	4.03	43-21	64	11	8/5	14	533.1	577	283	239	203	349	71	8	35	2051	.281	24	50	15	17	49
Minnesota	4.04	34-26	60	5	7/5	10	497.0	483	271	223	196	421	75	9	28	1888	.256	31	47	9	23	43
Purdue	4.23	23-27	58	7	5/4	6	478.1	545	280	225	183	372	81	16	25	1885	.289	39	27	8	22	43
lowa	4.82	23-33	56	7	4/3	10	461.0	495	311	247	217	285	84	15	26	1759	.281	56	87	4	23	52
Penn State	4.93	20-36	56	9	3/0	4	464.0	539	302	254	157	349	99	19	24	1824	.296	37	67	9	22	43
Indiana	5.11	22-34	56	12	3/0	7	463.1	542	335	263	174	251	102	24	30	1858	.292	53	51	14	28	44
Illinois	5.88	29-29	58	3	0/0	14	481.0	597	371	314	174	239	114	16	35	1931	.309	53	72	10	31	61
Northwestern	6.07	26-33	59	15	4/1	11	493.1	626	401	333	233	359	106	16	42	2000	.313	81	56	13	32	38
Michigan State	6.16	26-30	56	8	2/1	2	457.0	649	369	313	170	273	113	20	32	1917	.339	31	52	8	16	59

Hawkeye 2006 Big Ten Statistics

	Overal	Record: 12-20	Home: 5-11	Away: 7-9
--	--------	---------------	------------	-----------

Player	AVG	GP	GS	AB	R	Н	2B	3B	HR	RBI	TB	SLG%	BB	HBP		GDP	OB%	SF	SH	SB	ATT	PO	Α	E	FLD%
Jeff Engel	.351	15	11	37	7	13	3	0	0	8	16	.432	2	3	3	0	.409	2	1	2	2	8	0	0	1.000
Chase Metzger	.333	4	2	9	2	3	1	0	0	2	4	.444	2	0	0	1	.455	0	0	0	0	11	1	0	1.000
Jason White	.330	32	32	100	15	33	6	2	0	15	43	.430	11	2	25	1	.400	2	10	12	14	40	108	8	.949
Skyler Moss	.324	29	22	71	11	23	2	0	0	13	25	.352	17	1	13	1	.456	1	0	1	3	116	13	0	1.000
Kevin Hoef	.301	30	25	73	10	22	4	0	0	9	26	.356	7	9	10	0	.422	1	1	5	7	20	42	4	.939
Brian Burmester	.290	23	17	62	9	18	3	1	2	9	29	.468	7	2	14	0	.380	0	0	1	1	34	0	0	1.000
Travis Sweet	.278	31	31	108	23	30	4	1	0	9	36	.333	9	8	26	1	.373	1	3	14	16	58	67	9	.933
L.J. Mims	.268	30	27	82	7	22	2	0	0	11	24	.293	4	0	14	3	.299	1	8	2	4	39	3	1	.977
Nate Price	.265	32	32	117	21	31	8	2	2	17	49	.419	13	1	26	0	.344	0	3	4	7	63	0	1	.984
Dusty Napolean	.250	29	26	80	12	20	5	0	2	19	31	.388	12	0	17	0	.340	2	3	1	2	170	17	3	.984
Wes Freie	.220	15	12	41	6	9	3	0	0	2	12	.293	1	3	12	1	.289	0	0	1	1	36	2	1	.974
Matt Wooldrik	.194	17	10	31	3	6	0	0	0	3	6	.194	1	1	7	1	.235	1	2	0	1	16	1	1	.944
Ben Geelan	.161	24	23	62	12	10	1	1	2	4	19	.306	9	6	18	2	.321	1	2	0	1	89	11	3	.971
Kody McManis	.136	9	8	22	0	3	0	0	0	1	3	.136	2	1	8	0	.231	1	0	0	1	1	12	1	.929
Ryan Gryzwa	.091	5	3	11	0	1	0	0	0	1	1	.091	0	0	1	0	.091	0	1	0	0	3	7	1	.909
Ryan Considine	.000	18	3	13	2	0	0	0	0	1	0	.000	4	1	2	0	.278	0	0	1	3	13	1	0	1.000
Brett Lockas	.500	1	1	4	1	2	0	0	0	1	2	.500	0	0	1	0	.500	0	0	0	0	0	0	0	.000
T.J. Catalod	.167	3	1	6	0	1	0	0	0	0	1	.167	0	0	1	1	.167	0	0	0	0	2	1	0	1.000
Justin Toole	.000	3	2	5	0	0	0	0	0	0	0	.000	2	1	1	1	.375	0	0	0	0	1	15	2	.889
Totals	.264	32	32	934	141	247	42	7	8	125	327	.350	103	39	200	13	.357	13	34	44	63	738	359	39	.966
Totals Opponents	.264 .291	32 32	32 32	934 954	141 165		42 42	7 8	8 16	125 149	327 384	.350 .403	103 107	39 44	200 147	13 15	.357 .384	13 13	34 26	44 41	63 50	738 747	359 340	39 50	.966 .956
						278		8											26	41					
Opponents	.291	32	32	954	165	278	42	8	16	149	384	.403	107	44	147	15	.384	13	26	41	50 gWP	747	340	50	.956
Opponents Player	.291 ERA	W 0 1	32 L 0 2	954 APP	165 GS	278 CG 0 0	42 SHO	8 CBO	16 SV	149 IP	384 H 11 13	.403 R 3 10	107 ER 1 5	BB 6 9	SO 5 25	15 2B 2 2	.384 3B 0	13 HR	26 ABI	41 8/Av	50 gwp 1	747 HBP	340 BK	50 SFA	.956 SHA
Opponents Player Scott Brune	.291 ERA 1.29	32 W 0	32 L 0	954 APP 8	GS 0	278 CG 0	42 SHO 0	8 CBO 0	16 SV 0	149 IP 7.0	384 H 11	.403 R 3	107 ER 1	BB 6	147 SO 5	15 2B 2	.384 3B 0	13 HR 0	26 ABI 31	41 3/Av 355 .165	50 gwP 1 0 3	747 HBP	340 BK 0	50 SFA 1	.956 SHA 1
Opponents Player Scott Brune Tim Gudex	.291 ERA 1.29 1.96 2.05 2.84	W 0 1	L 0 2 3 1	954 APP 8 14	GS 0 1	278 CG 0 0	42 SHO 0 0	8 CBO 0	16 SV 0 6	149 IP 7.0 23.0 44.0 12.2	H 11 13 40 11	.403 R 3 10	107 ER 1 5	BB 6 9	147 SO 5 25 21 4	2B 2 2 6 1	.384 3B 0	13 HR 0 4	ABI 31 79 162 46	3/Av .355 .165 .247	50 gwP 1 0 3	747 HBP 1 3	340 BK 0 0	50 SFA 1 0 0	.956 SHA 1 5 1
Opponents Player Scott Brune Tim Gudex Austin Seward	.291 ERA 1.29 1.96 2.05	W 0 1 5	32 L 0 2 3	954 APP 8 14 8	GS 0 1 8	CG 0 0 3	42 SHO 0 0 1	CBO 0 1 1	16 SV 0 6 0	149 IP 7.0 23.0 44.0	384 H 11 13 40	.403 R 3 10 20	107 ER 1 5 10	BB 6 9 12	SO 5 25 21 4 12	2B 2 2 6	.384 3B 0 0	13 HR 0 4 2	ABI 31 79 162	41 3/Av 355 .165	50 gwP 1 0 3	747 HBP 1 3 4	BK 0 0 2	50 SFA 1 0	.956 SHA 1 5 5
Player Scott Brune Tim Gudex Austin Seward Kevin Sunderman	.291 ERA 1.29 1.96 2.05 2.84	W 0 1 5 2	L 0 2 3 1	954 APP 8 14 8 9	GS 0 1 8 0	278 CG 0 0 3 0	SHO 0 0 1 0	CBO 0 1 1 0	16 SV 0 6 0	149 IP 7.0 23.0 44.0 12.2	H 11 13 40 11	.403 R 3 10 20 6	107 ER 1 5 10 4	BB 6 9 12 8	147 SO 5 25 21 4	2B 2 2 6 1	.384 3B 0 0 0	13 HR 0 4 2 0	ABI 31 79 162 46	3/Av .355 .165 .247	50 gwP 1 0 3 2 3	747 HBP 1 3 4 4	340 BK 0 0 2 0	50 SFA 1 0 0	.956 SHA 1 5 1
Player Scott Brune Tim Gudex Austin Seward Kevin Sunderman Justin Toole	.291 ERA 1.29 1.96 2.05 2.84 2.92	W 0 1 5 2 0	L 0 2 3 1 2	954 APP 8 14 8 9 6	GS 0 1 8 0 0	278 CG 0 0 3 0	SHO 0 0 1 0 0	CBO 0 1 1 0 0	16 SV 0 6 0 0	149 IP 7.0 23.0 44.0 12.2 12.1	H 11 13 40 11 12	.403 R 3 10 20 6 5	107 ER 1 5 10 4 4	BB 6 9 12 8 4	SO 5 25 21 4 12 27 25	2B 2 2 6 1 2	.384 3B 0 0 0 0	13 HR 0 4 2 0 0	ABI 31 79 162 46 46	3/Av .355 .165 .247 .239	50 gwP 1 0 3 2 3 5	747 HBP 1 3 4 4 1	340 BK 0 0 2 0 0	50 SFA 1 0 0 0 0	.956 SHA 1 5 1 2
Player Scott Brune Tim Gudex Austin Seward Kevin Sunderman Justin Toole Jeff Maitland	.291 ERA 1.29 1.96 2.05 2.84 2.92 4.25	W 0 1 5 2 0 3	32 L 0 2 3 1 2 4	954 APP 8 14 8 9 6 8	GS 0 1 8 0 0 8	278 CG 0 0 3 0 0 3	SHO 0 0 1 0 0 0	CBO 0 1 1 0 0 0	16 SV 0 6 0 0	149 IP 7.0 23.0 44.0 12.2 12.1 48.2	H 11 13 40 11 12 59	.403 R 3 10 20 6 5 27	107 ER 1 5 10 4 4 23	BB 6 9 12 8 4 11	SO 5 25 21 4 12 27	2B 2 2 6 1 2 7 10 3	.384 3B 0 0 0 0	13 HR 0 4 2 0 0 4	26 ABI 31 79 162 46 46 197	355 .165 .247 .239 .261	50 gwP 1 0 3 2 3 5 4	747 HBP 1 3 4 1 6	340 BK 0 0 2 0 0 1	SFA 1 0 0 0 0 5 3	.956 SHA 1 5 5 1 2 4
Player Scott Brune Tim Gudex Austin Seward Kevin Sunderman Justin Toole Jeff Maitland Luke O'Loughlin	.291 ERA 1.29 1.96 2.05 2.84 2.92 4.25 5.04	W 0 1 5 2 0 3 1	32 L 0 2 3 1 2 4 4	954 APP 8 14 8 9 6 8 9	GS 0 1 8 0 0 8 8	278 CG 0 0 3 0 0 3 1	SHO 0 0 1 0 0 0 0	CBO 0 1 1 0 0 0 0	SV 0 6 0 0 0 0 0 0	149 IP 7.0 23.0 44.0 12.2 12.1 48.2 50.0	384 H 11 13 40 11 12 59 57	.403 R 3 10 20 6 5 27 34	107 ER 1 5 10 4 4 23 28	BB 6 9 12 8 4 11 25	SO 5 25 21 4 12 27 25	2B 2 2 6 1 2 7	.384 3B 0 0 0 0 1 1 2	13 HR 0 4 2 0 0 4 1	26 31 79 162 46 46 197 187	3/Av .355 .165 .247 .239 .261 .299 .305	50 gwP 1 0 3 2 3 5 4	747 HBP 1 3 4 1 6 14	340 BK 0 0 2 0 0 1 0	50 SFA 1 0 0 0 0 0 5	.956 SHA 1 5 1 2 4 4
Player Scott Brune Tim Gudex Austin Seward Kevin Sunderman Justin Toole Jeff Maitland Luke O'Loughlin Steve Turnbull	.291 ERA 1.29 1.96 2.05 2.84 2.92 4.25 5.04 6.35	W 0 1 5 2 0 3 1 0 0	L 0 2 3 1 2 4 4 2	954 APP 8 14 8 9 6 8 9 8	GS 0 1 8 0 8 4	278 CG 0 0 3 0 0 3 1 0	SHO 0 0 1 0 0 0 0 0 0	CBO 0 1 1 0 0 0 0	SV 0 6 0 0 0 0 0 0 0	149 IP 7.0 23.0 44.0 12.2 12.1 48.2 50.0 22.2	384 H 11 13 40 11 12 59 57 24	.403 R 3 10 20 6 5 27 34 18	107 ER 1 5 10 4 4 23 28 16	BB 6 9 12 8 4 11 25 10	SO 5 25 21 4 12 27 25 13	2B 2 2 6 1 2 7 10 3	.384 3B 0 0 0 1 1 1 2	13 HR 0 4 2 0 0 4 1 0	26 31 79 162 46 46 197 187 82	3/Av .355 .165 .247 .239 .261 .299 .305 .293	50 gwP 1 0 3 2 3 5 4 3 1	747 HBP 1 3 4 1 6 14 4	340 BK 0 0 2 0 0 1 0 0	SFA 1 0 0 0 0 5 3	.956 SHA 1 5 1 2 4 4 2
Player Scott Brune Tim Gudex Austin Seward Kevin Sunderman Justin Toole Jeff Maitland Luke O'Loughlin Steve Turnbull Chris Zinn	.291 ERA 1.29 1.96 2.05 2.84 2.92 4.25 5.04 6.35 6.48	W 0 1 5 2 0 3 1 0 0 0	L 0 2 3 1 2 4 4 2 0	954 APP 8 14 8 9 6 8 9 8 5	GS 0 1 8 0 0 8 8 4 0	278 CG 0 0 3 0 0 3 1 0 0	SHO 0 0 1 0 0 0 0 0 0 0 0	CBO 0 1 1 0 0 0 0 0	SV 0 6 0 0 0 0 0 0 0 0	149 7.0 23.0 44.0 12.2 12.1 48.2 50.0 22.2 8.1	384 H 11 13 40 11 12 59 57 24 12	.403 R 3 10 20 6 5 27 34 18 7	107 ER 1 5 10 4 4 23 28 16 6	BB 6 9 12 8 4 11 25 10 4	50 5 25 21 4 12 27 25 13 6	2B 2 2 6 1 2 7 10 3 2	.384 3B 0 0 0 0 1 1 1 2 0 2	13 HR 0 4 2 0 0 4 1 0 2	26 31 79 162 46 46 197 187 82 35	3/Av; 355 .165 .247 .239 .261 .299 .305 .293 .343	50 gwP 1 0 3 2 3 5 4 3 1	747 HBP 1 3 4 4 1 6 14 4 2	340 BK 0 0 2 0 0 1 0 0 0	50 SFA 1 0 0 0 0 0 5 3 2	.956 SHA 1 5 1 2 4 4 2 1
Player Scott Brune Tim Gudex Austin Seward Kevin Sunderman Justin Toole Jeff Maitland Luke O'Loughlin Steve Turnbull Chris Zinn Aaron Reasland	.291 ERA 1.29 1.96 2.05 2.84 2.92 4.25 5.04 6.35 6.48 12.46	W 0 1 5 2 0 3 1 0 0 0 0 0	L 0 2 3 1 2 4 4 2 0 0	954 APP 8 14 8 9 6 8 9 8 5 2	GS 0 1 8 0 0 8 8 4 0 0	278 CG 0 0 3 0 0 3 1 0 0 0	SHO 0 0 1 0 0 0 0 0 0 0 0 0	CBO 0 1 1 0 0 0 0 0 0 0	SV 0 6 0 0 0 0 0 0 0 0 0 0	149 7.0 23.0 44.0 12.2 12.1 48.2 50.0 22.2 8.1 4.1	384 H 11 13 40 11 12 59 57 24 12 10	.403 R 3 10 20 6 5 27 34 18 7 7	107 ER 1 5 10 4 4 23 28 16 6 6	BB 6 9 12 8 4 11 25 10 4 4	147 SO 5 25 21 4 12 27 25 13 6 3	2B 2 2 6 1 2 7 10 3 2 1	.384 3B 0 0 0 0 1 1 2 0 2	13 HR 0 4 2 0 0 4 1 0 2	26 31 79 162 46 46 197 187 82 35 23	3/Av. .355 .165 .247 .239 .261 .299 .305 .293 .343 .435	50 gwP 1 0 3 2 3 5 4 3 1	747 HBP 1 3 4 1 6 14 4 2 1	340 BK 0 0 2 0 0 1 0 0 0 0	50 SFA 1 0 0 0 0 5 3 2 1	.956 SHA 1 5 1 2 4 4 2 1 0
Player Scott Brune Tim Gudex Austin Seward Kevin Sunderman Justin Toole Jeff Maitland Luke O'Loughlin Steve Turnbull Chris Zinn Aaron Reasland Chase Stephens	.291 ERA 1.29 1.96 2.05 2.84 2.92 4.25 5.04 6.35 6.48 12.46 14.40	W 0 1 5 2 0 3 1 0 0 0 0 0	L 0 2 3 1 2 4 4 2 0 0 0 0	APP 8 14 8 9 6 8 9 8 5 2 3	GS 0 1 8 0 0 8 8 4 0 0 0	278 CG 0 0 3 0 0 0 3 1 0 0 0 0 0 0	SHO 0 0 1 0 0 0 0 0 0 0 0 0 0 0	8 CBO 0 1 1 0 0 0 0 0 0	SV 0 6 0 0 0 0 0 0 0 0 0 0 0	149 7.0 23.0 44.0 12.2 12.1 48.2 50.0 22.2 8.1 4.1 5.0	384 H 11 13 40 11 12 59 57 24 12 10 13 16	.403 R 3 10 20 6 5 27 34 18 7 7 13	107 ER 1 5 10 4 4 23 28 16 6 6 8	BB 6 9 12 8 4 11 25 10 4 4 5	SO 5 25 21 4 12 27 25 13 6 3 0	2B 2 2 6 1 2 7 10 3 2 1 2	.384 3B 0 0 0 0 1 1 2 0 2 0 2	HR 0 4 2 0 0 4 1 0 2 0 1	26 ABB 31 79 162 46 46 197 187 82 35 23 29	3/Av, .355 .165 .247 .239 .261 .299 .305 .293 .343 .435	50 gWP 1 0 3 2 3 5 4 3 1 1 1 1	747 HBP 1 3 4 1 6 14 4 2 1 1	340 BK 0 0 2 0 0 1 0 0 0 0 1	50 SFA 1 0 0 0 0 5 3 2 1 0	.956 SHA 1 5 1 2 4 4 2 1 0 0

Hawkeye Honors Ve Baseball

All-Americans

1949 Jack Bruner, P Coaches Association/First Team

1949 Jack Dittmer, 2B Coaches Association/Second Team

1971 Jim Cox, 2B

1975 Bryan Jones, 2B The Sporting News/First Team

1989 Tim Costo, SS
Collegiate Baseball/Third Team
Chris Hatcher, OF
Baseball America/Third Team

1990 Tim Costo, SS

Baseball America/First Team
The Sporting News/First Team

1992 Brett Backlund, P/IF Collegiate Baseball/Second Team

1999 Brad Carlson, 1B
Baseball America/Second Team
Louisville Slugger Freshman
All-American
Alex Dvorsky, C/OF
Louisville Slugger Freshman
All-American

2000 Reed Pawelk, P Louisville Slugger Freshman All-American

2001 Ryan Mentkowski, P Louisville Slugger Freshman All-American



Jack Bruner



Brad Carlson



Alex Dvorsky



Bryan Jones



Ryan Mentkowski



Reed Pawelk

All-Big Ten

First	Team
1949	Jack Bruner, P
	Jack Dittmer, 2B
1950	Glenn Drahn, P
	Murland Moran, OF
	Bob Primrose, 3B
1953	Jack Lindquist, CF
1333	Don Waldron, SS
1954	Ed Lindsey, LF
1956	Les Hawthorne, CF
1956	Don Dobrino, P
195 <i>1</i> 1959	
	Dick Weatherly, C
1963	Jim Freese, C
1965	Mickey Moses, LF
1969	Gary Breshears, 2B
1970	Gary Breshears, 2B
1971	Jim Cox, 2B
	Fred Mims, OF
1972	Fred Mims, OF
	Bill Heckroth, P
	Tom Hurn, 1B
	Larry Schutzius, OF
1974	Steve Stumwpff, 1B
1975	Mark Ewell, P
	Brad Trickey, 3B
1976	Steve Stumpff, 1B
1977	Tom Steinmetz, 2B
1980	Dave Hoeksema, SS
	John Hoyman, 1B
	Tom Mullen, P
	Lance Platz, OF
1981	Ed Garton, 3B
1984	John Knapp, 3B
1985	Rob Eddie, OF
1987	Luis Ramirez, OF
1988	Keith Noreen, 3B
1989	Tim Costo, SS
	Chris Hatcher, OF
	Keith Noreen, 3B
1990	Tim Costo, SS
	John DeJarld, P
	Chris Hatcher, OF
	Keith Noreen, 3B
	Brian Wujcik, OF
1992	Brett Backlund, P/IF
1995	Kurt Belger, P
1997	Brian Mitchell, 3B
2002	Brad Carlson, 1B
2004	Nathan Johnson, P
2005	Tim Gudex, P
2006	Tim Gudex, P

Second	d Team
1984	Craig Conti
1987	Mark Boland
1988	Bill Heinz
1991	Brett Backlund
1992	Tim Killeen
1993	Jay Polson
	Steve Weimer
1994	Matt Ostrom
	Colin Mattiace
2002	Ian Mattiace
2003	Kyle Thousand
2004	Nate Yoho
2005	Nate Price

Third Team

2006

Inira	ream
1984	Jeff Gurtcheff
1986	Jeff Gurtcheff
1988	Mark Denkinger
1991	Danan Hughes
1993	Colin Mattiace
1996	C.J. Theileke
1999	Brad Carlson
	Jim Magrane
2001	Kurt Vitense
2002	Kyle Thousand
2003	Nathan Johnson
2005	Jason White
	Andy Lytle

Austin Seward



Two-Time First Team All-Big Ten closer Tim Gudex.

Hawkeye Basellonors

Acade	mic All-Big Te
1990	Brian Wujcik, OF
1991	Matt Johnson, IF
	Curt Martin, C
	John Pratt, OF
	Hank Sprinkle, P
1992	Matt Johnson, IF
	Bob Morris, IF
1993	Bob Morris, IF
	Jay Witter, P
1994	Matt Austin, P
	Kurt Belger, P/SS
	Matt Kraus, OF
1995	Matt Austin, P
	Rober Holst, P
	Kevin Lawler, P
	Robert Lehnherr, IF
	Colin Mattiace, P
	Joe Muniz, IF
	John Ostwald, OF
	Jeff Steinfeldt, C
1996	Matt Austin, P
	Moshe Greenberg, P
	Michael Kron, P
	Kevin Lawler, P
	Robert Lehnherr, IF
	Colin Mattiace, P
	Jeremy Meccage, P
	Joe Muniz, IF
	Jeff Schley, OF
1997	Kurt Belger, P
	Brian Mitchell, IF
	Kevin Lawler, C
	Joe Muniz, IF
1998	Toby Humes, C
	Brian Mitchell, IF
	Troy Wulf, P
1999	Brad Carlson, IF
	Matt Gruber, P
	Toby Humes, C
	Kurt Vitense, IF
	Troy Wulf, P
2000	Chad Blackwell, P
	Brad Carlson, IF
	Matt Gruber, P
	Toby Humes, C
	Andy Jansen, OF
	lan Mattiace, IF
	Ryan Prahm, P

2001	Chad Blackwell, P
	Brad Carlson, IF
	Lance Guyer, OF
	Andy Jansen, OF
	Luis Leon, IF
	lan Mattiace, IF
2002	Brad Carlson, IF
	Chris Groth, IF
	Lance Guyer, OF
	Andy Jansen, OF
	Luis Leon, IF
	lan Mattiace, IF
	B. Dutch Mendenhall, C
2003	Aaron Reasland
	Jim Reid
	Austin Seward
	Chris Steele
	Kyle Thousand
2004	Ryan Dupic
	Tim Gudex
	Brent Jackson
	Nathan Johnson
	Mike Mogard
	Aaron Reasland
	Jim Reid
	Austin Seward
2005	Neal Coleman
	Brian Furlong
	Tim Gudex
	L.J. Mims
	Mike Mogard
	Casey O'Rourke Aaron Reasland
	Austin Seward
2006	Austin Seward Austin Seward
2000	Aaron Reasland
	Mike Mogard
	L.J. Mims
	Jeff Maitland
	Tim Gudex
	Neal Coleman
	Tom Moreland

Chris Zinn

Ben Geelan

Bob Oldis, Jr. MVP Award

Awarded to Iowa's team MVP

1986	Rob Eddie, OF
1987	Luis Ramirez, OF
1988	Keith Noreen, 3B
1989	John DeJarld, P
1990	Brian Wujcik, OF
1991	Brett Backlund, P/IF
1992	Brett Backlund, O/IF
1993	Jay Polson, OF
1994	Matt Ostrom, OF
1995	Kurt Belger, P
1996	Colin Mattiace, P
1997	Brian Mitchell, 3B
1998	Nate Frese, SS
1999	Jim Magrane, P

2000	Kurt Vitense, IF
	Reed Pawelk, P
2001	Kurt Vitense, IF
2002	Brad Carlson, IF
	Dyson Miguel, P
2003	Nathan Johnson, P
2004	Nathan Johnson, P
2005	Tim Gudex, P
	Kris Welker, C
2006	Tim Gudey P



Kurt Vitense, IF

Hay Keye Baseball

	Batt	ing Average -	(Minimum of	f 50 at bats
	1.	Jim George Jeff Gurtcheff Jeff Gurtcheff	.447	1939
	2.	Jeff Gurtcheff	.444	1985
	3.	Jeff Gurtcheff	.435	1986
	4.	John Knapp		1986
		Jeff Wick	.419	1998
d		Chris Hatcher		1989
	7.	Rob Eddie	.402	1986
	8.	John Knapp		1984
	9.	Keith Noreen		1989
		Chris Hatcher		1990
	10.	Mickey Moses		1965
	12.	Brian Wujik	.391	1990
	12.	Dilair Wajik	.001	1550
	Hits			
	1.	John Knapp	91	1986
	2.	Chris Hatcher		1990
	3.	Chris Hatcher	79	1989
	4.	Brad Carlson	77	1999
		Jeff Gurtcheff	77	1986
	6.	Rob Eddie	76	1985
		Andy Lytle	76	2005
		Keith Noreen	76	1989
	9.	Ed Garton	75	1981
		Rob Eddie	74	1986
		Tim Costo	73	1990
		Dick Turelli	73	1981
		bles		1000
		John Knapp	24	1986
	2.	Bill Heinz	20	1986
	3.	Brian Wujick	19	1989
	4.	Bill Heinz	18	1987
	5.	Rob Eddie	18	1985
	6.	Kyle Thousand		2003
	7.	lan Mattiace	17	2002
	8.	Brad Carlson	17	1999
	9.	Bob Morris	17	1992
	10.	Jeff Gremley	16	2003
		Andy Jansen	16	1999
		Dave Hoekser		1979
		Kris Welker	16	2005
	Trip	loc		
	Trip	ies Kyle Thousand	d 8	2002
	1.	Rob Eddie	8	1985
		Brad Trickey	8	1974
		Diad Thokey	0	13/7



In 1986, John Knapp set Iowa single season highs in hits (91), doubles (24), home runs (22), RBIs (81) and runs scored (80).

4.	Bob Morris	7	1991	3.	Brad Carlson	77	1999
	Chris Hatcher	7	1989		Tim Costo	77	1989
	Randy Frakes	7	1987	5.	Ed Garton	76	1981
	Craig Conti	7	1986	6.	Chris Hatcher	67	1989
	Craig Conti	7	1984		Bill Heinz	67	1986
	Lance Platz	7	1980	8.	Tim Costo	64	1990
	Larry Rathje	7	1967	9.	Rick Jennings	63	1986
				10.	Jeff Gurtcheff	60	1985
Hoi	me Runs						
1.	John Knapp	22	1986	Rui	ns		
2.	Brad Carlson	21	1999	1.	John Knapp	80	1986
	Tim Costo	21	1989	2.	Tony Burley	70	1981
4.	Brian Mitchell	20	1997	3.	Craig Conti	68	1985
5.	Jeff Gurtcheff	18	1986		Craig Conti	68	1986
6.	Bill Heinz	17	1986	5.	Chris Hatcher	66	1989
7.	Brad Carlson	16	2002		Randy Frakes	66	1985
	Tim Costo	16	1990	7.	Rob Eddie	62	1986
9.	Rob Eddie	15	1986		Keith Noreen	62	1989
10.	Randy Frakes	14	1985	9.	Dick Turelli	60	1981
	Chris Hatcher	14	1989	10.	Tim Costo	59	1990
Rui	ns Batted In			Sto	len Bases		
1.	John Knapp	81	1986	1.	Tony Burley	42	1981
2.	Jeff Gurtcheff	79	1986	2.	Lance Platz	37	1979

										100	
5.	Tim Gassmann	29	1981	7.	Bob Schauenberg	g 1.38	1965	Inni	ngs Pitched	. /	
	Tom Steinmetz	29	1977	8.	Merle Jensen	1.44	1953	1.	•	107.2	1999
7.	Craig Conti	28	1986	9.	Alan Schuette	1.53	1968	2.	John DeJarld	105.3	1990
	Tony Burley	28	1980	10.	Al Lenski	1.61	1951	3.	Brett Backlund	102.0	1991
9.	Tim Gassmann	25	1982	11.	Craig Cordt	1.62	1975	4.	Don Dobrino	98.0	1956
10.	Dave Krull	22	1970	12.	Frank Renner	1.62	1967	5.	Nate Johnson	96.1	2004
	Travis Sweet	22	2006					6.	Jack Bruner	95.0	1948
11.	Craig Conti	21	1985	Win	S			7.	Wes Obermueller	88.1	1999
12.	Kyle Thousand	20	2003	1.	Brett Backlund	11	1992	8.	John DeJarld	87.7	1989
	lan Mattiace	20	2002	2.	John DeJarld	11	1990	9.	Mark Boland	87.2	1987
	Craig Conti	20	1983	3.	Harold Haub	11	1940	10.	Chad Blackwell	85.0	2000
				4.	Tim Gudex	9	2005	11.	Dick Hoeksema	83.3	1950
Hit	By Pitch			5.	Brett Backlund	8	1991	12.	Colin Mattiace	83.0	1994
1.	Kris Welker	17	2004		Chuck Georganta	is 8	1985				
2.	lan Mattice	16	2002		Jeff Ott	8	1984	Stri	keouts		
3.	Kevin Hoef	15	2006		Bill Drambel	8	1981	1.	Jim Magrane	110	1999
					Tom Mullen	8	1980	2.	Brett Backlund	94	1991
Ear	ned Run Average				Rich Carlucci	8	1978	3.	Wes Obermueller	91	1999
(Mir	nimum of 20 innings				Mike Boddicker	8	1977	4.	Mike Boddicker	84	1977
1.	Mike Boddicker	0.79	1976		Bob Stepp	8	1977	5.	Jack Bruner	81	1948
2.	Carl Burnst	0.95	1964		Mark Ewell	8	1975	6.	Jack Bruner	79	1949
3.	Tim Gudex	1.15	2006		Mark Ewell	8	1974	7.	John DeJarld	78	1990
4.	Glen Van Fassen	1.23	1958		Bill Heckroth	8	1972	8.	Allen Rath	77	1988
5.	Fernando Arango	1.33	1971		Mark Tschopp	8	1972	9.	Allen Rath	76	1987
6.	Jim Koering	1.35	1967		Dick Hoesksema	8	1950	10.	Jim Koering	75	1969

Tim Gudex posted a 1.15 ERA during his senior season in 2005, the thirdhighest single-season mark in Iowa baseball history.



Harvice Baseball

Offensive Career Leaders

Games Played 220, Craig Conti, 1983-86

At Bats Career 781, Craig Conti, 1983-86

Career 267, Keith Noreen, 1987-90

Runs Scored Career 221, Craig Conti, 1983-86

RBIs Career 193, Keith Noreen, 1987-90

Game-winning RBI Career 27, Keith Noreen, 1987-90

Total Bases Career 441, Keith Noreen, 1987-90

Batting Average Career .400, Jeff Gurtcheff, 1986

Slugging Percentage Career .738, J. Gurtcheff, 1983-86

Singles Career 183, Keith Noreen, 1987-90

Doubles Career 54, Bill Heinz, 1984, 86-88

Triples Career 19, Craig Conti, 1983-86

Home Runs Career 45, Brad Carlson, 1999-2002

Stolen Bases Career 103, Craig Conti, 1983-86

Stolen Base Attempts
Career 121, Craig Conti, 1983-86



Brad Carlson (1999-2002) is the Hawkeyes' all time home run king with 45 career dingers.

Base on Balls Career 127, Craig Conti, 1983-86

Hit By Pitch Career 31, Ian Mattiace, 1999-2002

Sacrifice Hits Career 30, Kurt Vitense, 1998-01

Sacrifice Flies Career 15, Brian Mitchell, 1996-98

Defensive Career Leaders

Putouts Career 1,262, Brad Carlson, 1999-01

Assists
Career 472, Kurt Vitense, 1998-2001

Double Plays Career 174, Brad Carlson, 1999-02

Pitching Career Leaders

Wins
Career 25, on three occasions (last by Brett Backlund)

Winning Percentage

Innings Career 277.2, Mark Boland, 1985-88

Strikeouts Career 246, Allen Rath, 1987-90

Career 2.29, Jim Koering, 1967-69

Appearances Career 76, Kurt Belger, 1993-97

Complete Games Career 23, Mark Boland, 1985-88

Shutouts Career 6, Mike Boddicker, 1976-78

Career 22, Kurt Belger, 1993-97

Individual Hitting

At bats

7, on 11 occasions (last by Ryan Gryzwa vs. Nebraska, 2006)

Hits

5, on nine occasions (last by Travis Sweet vs. Illinois, 2006)

Runs

5, on two occasions (last by John Mahoney vs. Wm. Penn, 1978)

Runs Batted In 10, Brian Wujcik at III., 1989

Total Bases 16, Bill Heinz at Minn., 1988

Singles

4, on many occasions (last by Luis Andrulonis vs. Minnesota and Jim Reid vs. Purdue, 2004)

Doubles

3, on eight occasions (last by Nate Yoho vs. Penn State, 2004)

Triples

2, on 12 occasions (last by Brian Burks vs. St. Louis, 1999)

Homeruns

4, Bill Heinz vs. Minnesota, 1988

Stolen Bases


5, Lance Platz at Purdue, 1979

Stolen Base Attempts

5, Lance Platz at Purdue, 1979

Walks

4, on eight occasions (last by Nate Price vs. NDSU, 2006)



Bill Heinz set a Hawkeye record in 1988 by hitting four home runs in a game.

Hit by pitches

2, on many occasions (last by 9 players, 2006)

Sacrifice Hits

2, on 17 occasions (last by Jason White vs. Penn State, 2006)

Sacrifice Flies

2, on eight occasions (last by Dusty Napoleon vs. Northwestern)

Individual Defense

Putouts

20, Steve Stumpff vs. Tulsa, 1975

Assists

9, on four occasions (last by Jeff Gremley vs. Southern Illinois, 2003)

Double Plays

5, Andy Lytle, Mike Best, 2003 vs. Ohio State

Individual Pitching

Innings

13.2, Mark Ewell vs. Tulsa, 1975

Strikeouts

(9 inn.) 17, on two occasions (last by Jim Magrane vs. Western Illinois, 1999) (7 inn.) 16, Chuck Johnson vs. Central, 1979

Games

Season 65 in 1981

At Bats

Game 54 vs Murray State, 1986

Season 1,905 in 1999

Hits

Game 27 vs. Murray State, 1986

Season 623 in 1986

Runs

Inning 15 vs. Northern Iowa (4th),

1985

Game 32 vs. Quincy, 1989

Season 548 in 1986

Runs Batted In

Game 32 vs. Quincy, 1989

Season 505 in 1986

Total Bases

Game 37, on two occasions

(last vs. Iowa State, 1991)

Season 1,118 in 1986

Batting Average

Season .351 in 1986

Slugging Percentage

Season .629 in 1986

Singles

.

Olligies

Game 19 vs. Quincy, 1989

Season 426 in 2005

Doubles

Game 10 vs. Long Island University,

2003

Season 141 in 1986

Triples

Game 5 vs. Upper Iowa, 1979

Season 31 in 1985

Homeruns

Game 8 vs. Murray State, 1986

Season 100 in 1986

Stolen Bases

Game 10, on two occasions (last vs.

Loras,1980)

Season 127 in 1981

Stolen Base Attempts

Game 10, on two occasions (last vs.

Loras, 1980)

Season 157 in 1981

Walks

Game 16 vs. Northwestern, 1960

Season 312 in 1981

Hit-by-pitches

Game 5, on four occasions (last vs.

Nebraska, 2006)

Season 74 in 2006

Sacrifice Hits

Game 4, on eight occasions (last vs.

Penn State, 2006)

Season 55 in 2006

Sacrifice Flies

Game 3, on five occasions (last vs.

Northwestern, 2006)

Season 27 in 1986

Team Defense

Putouts

Game 45, on two occasions (last vs.

Western Illinois, 1968)

Season 1,400 in 2005

Assists

Game 21, two occasions (Fordham,

2001, Southern Illinois, 2003)

Season 665 in 2000

Double Plays

Game 5, two occasions (Rider, 2000,

Ohio State, 2003)

Season 65 in 2000

Team Pitching

Wins

Season 44 in 1981

Winning Percent (min. 10 games)

Season 85.4 in 1940 (20-3-1)

Innings

Season 466.2 in 2005

Strikeouts

Season 379 in 1999

Earned Run Average

Season 3.63 in 1971

Complete Games

Season 28 in 1989

Shutouts

Season 10, on two occasions

(last in 1981)

Saves

Season 15 in 2002

Low-hit Games

Perfect Game (9 inn.)

Bob Schauenberg vs. Central (4-0),

April 20,1965

Perfect Game (7 inn.)

Chad Blackwell vs. Northwestern (4-0),

April 29, 2000

No Hitter (9 inn.)

Bill Ricke vs. Iowa State, 1933

Eugene Hinrichs vs. Western III., 1936

No Hitter (7 inn.)

Lee Paterson vs. Luther, 1963

Tom Staack vs. Coe, 1967

Allan Schuette vs. Western III., 1970

Bill Drambel vs. Kansas State, 1979

One Hitter (9 inn.)

Harold Manders vs. Notre Dame, 1937

Bob Faber vs. Chicago, 1942

Bill Schoof vs. Northwestern, 1954 Ron Reifert vs. Wisconsin, 1960

Ron Reifert vs. Luther, 1962

Tom Staack vs. Michigan State, 1966

Troy Wulf vs. SW Missouri State, 1998

Hawkeye gear-by-Year Leaders

Batting	g Average		1974	Dave Marshal
(Min. 5 2006	Travis Sweet	.304	1973	Dave Marshal
2005	Kris Welker	.354	1972 1971	Ray Smith
2005	Jim Reid	.334	1971	Jim Cox
2004	Kyle Thousand	.355	1970	Gary Breshea Jim Cox
2002	lan Mattiace	.347		JIII COX
2001	Jim Reid	.338	Double	•
2000	Kurt Vitense	.316	2006	Nate Price
1999	Brad Carlson	.367	2005	Kris Welker
1998	Jeff Wick	.419	2004	Nate Yoho
1997	Jeff Wick	.359	2003	Kyle Thousan
1996	Nate Frese	.333	2002	lan Mattiace
1995	Jeremy Lewis	.328	2001	Humes/Mattia
	Matt Ostrom	.328	2000	Kurt Vitense
1994	Matt Ostrom	.374	1999	Brad Carlson
1993	Cory Larsen	.380	1998	Nate Frese
1992	Bob Morris	.339	1997	Bill Stafford
1991	Kevin Minchk	.353	1996	Brian Mitchell
1990	Chris Hatcher	.393	1995	Matt Ostrom
1989	Chris Hatcher	.405	1994	Matt Ostrom
1988	Bill Heinz	.351	1993	Cory Larsen
1987	Keith Noreen	.371	1992	Bob Morris
1986	Jeff Gurtcheff	.435	1991	Bob Morris
1985	Jeff Gurtcheff	.444	1990	Tim Costo
1984	John Knapp	.395	1989	Keith Noreen
1983	Rob Eddie	.381	1988	Tim Costo
1982 1981	Nick Fegen	.339 .365	1007	Bill Heinz Bill Heinz
1980	Dick Turelli John Hoyman	.390	1987 1986	John Knapp
1979	Lance Platz	.366	1985	Rob Eddie
1978	Mike Boddicker	.350	1984	John Knapp
1977	Ron Hess	.387	1983	Nick Fegen
1976	Steve Stumpff	.385	1982	Nick Fegen
1975	Bryan Jones	.341	1981	Ed Garton
1974	Brad Trickey	.362	1980	Ed Lash
1973	Tom DeAngelo	.364	1979	Dave Hoeksei
1972	Ray Smith	.313	1978	Mike Boddicke
1971	Fred Mims	.383		John Mahone
1970	Jim Cox	.360	1977	Ron Hess
			1976	Mike Boddicke
Hits			1975	Jon Brase
2006	Nate Price	59	1974	Tim Hilinski
2005	Andy Lytle	76	1973	Tom Hilinski
2004	Nate Yoho	63	1972	Ray Smith
2003	Kyle Thousand	59 67	1971	Jim Cox
2002	lan Mattiace		1970	three with
2001 2000	Kurt Vitense Kurt Vitense	56 60	Triples	
2000 1999	Brad Carlson	77	2006	Jason White
1998	Terry Ramsey	56	2005	Jason White
1997	Eric Martinez	58	2003	Jesse Browne
1996	C.J.Thieleke	54	2007	Jeff Gremley
1995	Matt Ostrom	62	2003	Lance Guyer
1994	Matt Ostrom	68	2002	Kyle Thousan
1993	Cory Larsen	62	2001	Jim Reed
1992	Bob Morris	56	2000	Brian Bucklin
1991	Bob Morris	69	1999	Andy Jansen
1990	Chris Hatcher	81	1998	Eric Martinez
1989	Chris Hatcher	79	1997	Eric Martinez
1988	Bill Heinz	66	1996	C.J. Thieleke
1987	Keith Noreen	69	1995	Matt Ostrom
1986	John Knapp	91	1994	Curtis Reed
1985	Rob Eddie	76	1993	three with
1984	John Knapp	64	1992	three with
1984 1983		64 47 47	1992 1991	three with Bob Morris Chris Hatcher

360		Ċ	100
SECOND 1	10	6	
982	Dick Turelli	5	1973

49 49

54445825524344337337377874

1974

Bryan Jones

Nate Price led the 2006 Hawkeyes in hits (59), doubles (12) and RBIs (33). After the season, he signed a professional contract with the Chicago Cubs.

	The state of the s	COLUMN TWO	50
		175	
1982	Dick Turelli	5	19
1981	Dick Turelli	4	13
1980	Lance Platz	7	19
1979	Jeff Lueders	3	19
1010	Del Ryan	3	19
1978	John Mahoney	6	10
1977	Tom Steinmetz	4	R
1976	Bob Rasley	4	20
1975	Greg Fetter	3	20
1974	Brad Trickey	8	20
1973	three with	2	20
1972	Tom Hurn	4	20
1971	Ray Smith	6	20
1970	Gary Breshears	6	20
	,		19
Home	Runs		19
2006	four tied at	2	19
2005	Nate Yoho	8	19
2004	Nate Yoho	4	19
2003	Lance Guyer	7	19
2002	Brad Carlson	16	19
2001	lan Mattiace	9	19
2000	three tied at	5	19
1999	Brad Carlson	21	19
1998	Brian Mitchell	11	19
1997	Brian Mitchell	20	19
1996	Colin Mattiace	8	19
1995	Jeremy Lewis	8	19
	Matt Ostrom	8	19
1994	Jeremy Lewis	8	19
1993	Jay Polson	13	19
1992	Tim Killeen	12	19
1991	John Pratt	10	19
1990	Tim Costo	16	19
1989	Tim Costo	21	19
1988	Chris Hatcher	12	19
	Bill Heinz	12	19
1987	Bill Heinz	10	19
1986	John Knapp	22	19
1985	Randy Frakes	14	19
1984	Lenny Turelli	11	19
1983	Jim Drahozal	5	19
1982	Nick Fegen	8	19
1981	Ed Garton	10	19
1980	Ed Lash	6 9	
1979	Ed Lash	8	R
1978	Jerry Blixt		20
1977	Jeff Jones	10	20
1976	Steve Stumpff	6	20
1975	Bryan Jones	13	20

Tom DeAngelo	4
Bryan Jones	4
Jim Sundberg	8
Jim Cox	12
Jim Cox	5
atted in	
	33
	46
	48
	32
,	54
	33
,	37
Brad Carlson	77
Brian Mitchell	49
	50
	35
	51
	40
Jay Polson	42
Tim Killeen	36
John Pratt	44
	64
	77
	46
	50
	81
Jeff Gurtcheff	60
Lenny Turelli	48
•	30
	51
Ed Garton	76
Dave Hoeksema	35
Dave Hoeksema	33
Del Ryan	42
Del Ryan	43
Bob Rasley	30
	50
Steve Stumpff	37
Dave Marshall	23
Larry Schutzius	35
Jim Cox	38
Gary Breshears	32
Nate Price	41
	46
	35
Kyle Thousand	30 42
	Bryan Jones Jim Sundberg Jim Cox Jim Cox atted In Nate Price Kris Welker Nate Yoho Jeff Gremley Brad Carlson Alex Dvorsky Brad Carlson Brad Carlson Brad Carlson Brian Mitchell Brian Mitchell Steve Boros Jeremy Lewis Jeremy L

2003

2002

Kyle Thousand

Ian Mattiace

Craig Conti Tim Gassmann

Nick Fegen

Lance Platz Lance Platz

Jeff Leuders

Bob Rasley

Tim Hilinski

Tom Steinmetz

Ed Garton

1982

1981

1980

1979

1978

1977

1976

1975

1991 1990

1989 1988 1987

1986

1985

1984

1983

Bob Morris Chris Hatcher

Errol Shirer

Chris Hatcher

three with Randy Frakes Craig Conti

Craig Conti Tim Gassmann

Rob Eddie

42

Baseball Year-by-Year Leaders

1999 1998

1997

1996 1995

1994 1993

2001	lan Mattiace	30
2000	Brain Burks	34
1999	Andy Jansen	49
1998	Nate Frese	39
1997	Brian Mitchell	39
1996	C.J. Thieleke	42
1995	Matt Ostrom	43
	C.J. Thieleke	43
1994	Curtis Reed	48
1993	Jay Polson	46
1992	Brett Backlund	35
	Tim Killeen	35
1991	Danan Hughes	40
	Bob Morris	40
1990	Tim Costo	59
1989	Chris Hatcher	66
1988	Bill Heinz	43
1987	Randy Frakes	50
1986	John Knapp	80
1985	Craig Conti	68
1984	Craig Conti	50
	John Knapp	50
1983	Craig Conti	35
	Brian Charipar	35
1982	Tim Davis	42
1981	Tony Burley	70
1980	Dave Hoeksema	36
	Lance Platz	36
1979	Lance Platz	46
1978	John Mahoney	44
1977	Tom Steinmetz	56
1976	Bob Rasley	30
1975	Bryan Jones	45
1974	Tom Hilinski	40
1973	Tom Hilinski	22
	Brad Trickey	22
1972	Fred Mims	35
1971	Ray Smith	46
1970	Gary Breshears	43
Stolen		
2006	Travis Sweet	22
2005	Andy Lytle	20
2004	Jeff Gremley	14
2003	Kyle Thousand	20
2002	lan Mattiace	20
2001	Bryce Coppieters/Mattiace	8
2000	lan Mattiace	7

	Brian Burks	12
	Terry Ramsey	7
	Eric Martinez	7
	Eric Martinez	16
	Eric Martinez	ç
	Eric Martinez	12
	Curtis Reed	19
	Matt Kraus	14
	Curtis Reed	12
	Danan Hughes	16
	Chris Hatcher	17
	Errol Shirer	18
	Chris Hatcher	7
	Bart Givens	
	Craig Conti	28
	Craig Conti	21
	Craig Conti	34
	Craig Conti	20
	Tim Gassmann	25
	Tony Burley	42
	Lance Platz	29
	Lance Platz	37
	John Mahoney	Ś
	Tom Steinmetz	29
	Tom Steinmetz	
	Tom Hilinski	14
	Tom Hilinski	11
	Tom Hilinski	12
	Fred Mims	11
	Ray Smith	3
	Dave Krull	22
	lun Average	
0	Innings)	

Brett Backlund John DeJarld

Brian Kennedy

John DeJarld

Earned

(Min. 20 Innings)								
2006	Tim Gudex	1.15						
2005	Tim Gudex	2.55						
2004	Nathan Johnson	3.36						
2003	Nathan Johnson	3.38						
2002	Nick Jensen	2.16						
2001	Mitch Price	3.57						
2000	Reed Pawelk	3.18						
1999	Jim Magrane	4.43						
1998	Jeremy Meccage	4.55						
1997	David Kot	3.22						
1996	Robert Holst	4.65						
1995	Brent Glendinning	2.17						
1994	Brent Glendinning	4.14						
1993	Steve Weimer	2.70						
1992	Brett Backlund	2.04						

Jeff Maitland led the 2006 Hawkeyes with 48 strikeouts in a team-high 76 innings pitched.



6	1988	John DeJarld	2.03	1998
9 2	1987 1986	Allen Rath Scott Flynn	3.32 4.09	1997 1996
9	1985	Chuck Georgantas	4.05	1995
4	1984	Ed Murphy	2.38	1994
2 6	1983	Mike Hoeg	2.66	1993
b 7	1982 1981	Brian Hobaugh Mike Hoeg	2.15 2.52	1992 1991
8	1980	Brian Hobaugh	2.54	1990
4 7	1979	Tom Mullen	2.26	1989
	1978	Rich Carlucci	2.98	1988
8 1	1977 1976	Rich Carlucci Mike Boddicker	2.90 0.79	1987 1986
4	1975	Craig Cordt	1.62	1985
0	1974	Jim Linn	2.40	1984
5	1973	Jim Linn	3.12	1983
2 9	1972 1971	Jim Wise Fernando Arango	2.01 1.33	1982 1981
7	1970	Chet Teklinski	2.37	1980
9				1979
9 8	Wins 2006	Austin Seward	6	1978 1977
o 4	2006	Tim Gudex	9	1977
1	2004	Nathan Johnson	6	1975
2 1	2003	Nathan Johnson	6	1974
1 8	2002 2001	Matt Hasz Blackwell/Jensen	5 4	1973 1972
2	2001	Ryan Prahm	6	1972
	1999	Jim Magrane	6	1970
	1998	Jim Magrane	5	a
5	1997	Jeremy Meccage Jeremy Meccage	5 5	Strikeou 2006
5 5	1996	Colin Mattiace	5	2005
6	1995	Matt Austin	6	2004
8	1994	Colin Mattiace	6	2003
6 7	1993	Colin Mattiace Steve Weimer	7 7	2002 2001
8	1992	Brett Backlund	11	2000
3	1991	Brett Backlund	8	1999
5	1990	John DeJarld	11	1998
2 5	1989 1988	four with Allen Rath	7 6	1996 1996
7	1987	Mark Boland	7	1995
4	1986	Chuck Georgantas	6	1994
0 4	1985 1984	Chuck Georgantas Jeff Ott	8 8	1993
+	1983	Mike Darby	6	1993
	1982	three with	5	1991
н	1981	Bill Drambel	8	1990
	1980 1979	Tom Mullen Bill Drambel	8 6	1989 1988
	1373	Chuck Johnson	6	1987
	1978	Rich Carlucci	8	1986
	1977	Mike Boddicker	8	1985
	1976	Bob Stepp Bob Stepp	8 6	1984 1983
	1975	Mark Ewell	8	1982
	1974	Mark Ewell	8	1981
	1973 1972	Jim Linn Bill Heckroth	4 8	1980 1979
	1972	Mark Tschopp	8	1979
	1971	Bill Heckroth	4	1977
	4070	Mark Tschopp	4	1976
	1970	Mark Tschopp	5	1975 1974
	Innings	Pitched		1974
	2006	Jeff Maitland	76.0	1972
	2005	Casey O'Rourke	69.2	1971
	2004 2003	Nathan Johnson Reed Pawelk	96.1 66.2	1970
	2003	Reed Pawelk	81.1	

3.88 2.56 2.51 2.03

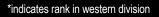
Chad Blackwell Chad Blackwell

Jimmy Magrane Jeremy Meccage

64.0 85.0 107.2 61.1

1998 1997 1996 1995 1994 1993 1992 1991 1990 1989 1988 1987 1986 1985 1985 1984 1983 1982 1981	Jeremy Meccage Nate Frese Jeremy Meccage Jeremy Meccage Colin Mattiace Colin Mattiace Brett Backlund John DeJarld John DeJarld John DeJarld Calvin Eldred Mark Boland Mark Boland Mike Darby Jeff Ott Jeff Ott Brian Hobaugh Bill Drambel Tom Mullen	61.1 66.1 60.1 66.1 83.0 75.7 79.3 102.0 105.3 87.7 78.3 87.2 74.1 70.0 72.0 58.6 65.6 64.3
1979 1978	Chuck Johnson Mike Boddicker	60.0 66.6
1977 1976	Mike Boddicker Tom Steen	65.6 67.6
1975	Mark Ewell	73.6
1974 1973	Mark Ewell Mark Ewell	61.6 53.0
1972	Bill Heckroth	80.3
1971 1970	Mark Tschopp Chet Teklinski	60.3 68.3
Strikeou		00.0
2006	Jeff Maitland	48
2005	Tim Gudex	47
2004 2003	Nathan Johnson Nathan Johnson	73 53
2002	Reed Pawelk	62
2001 2000	Chad Blackwell Chad Blackwell	46 55
1999	Jim Magrane	ວວ 110
1998	Jeremy Meccage	45
1996 1996	Nate Frese Matt Austin	61 46
1995	Jeremy Meccage	55
1994	Kurt Belger	34
1993	Brent Glendinning Steve Weimer	34 53
1992	Brett Backlund	65
1991	Brett Backlund	94 78
1990 1989	John DeJarld Calvin Eldred	78 64
1988	Allen Rath	77
1987 1986	Allen Rath Mark Boland	76 59
1985	Mike Darby	51
1984	Jeff Ott	49
1983 1982	Jeff Ott Jeff Green	50 44
1981	Mark Radosevich	56
1980 1979	Jeff Green Chuck Johnson	45 61
1978	Mike Boddicker	68
1977	Mike Boddicker	84
1976 1975	Tom Steen Mark Ewell	58 49
1974	Tom Steen	41
1973 1972	Tom Steen	39
1971	Mark Tschopp Bill Heckroth	62 43
1970	Chet Teklinski	58

Year	Coach	W-L-T	Big Ten	Year	Coach	W-L-T	Big Ten	Year	Coach	W-L-T	Big Ten
1890	none	2-1-0		1930	Vogel	12-9-0		1970	Schultz	10-9-0	
1891	none	3-0-0		1931	Vogel	7-10-0	9th		Banks	14-13-0	9th
1892	none	2-1-0		1932	Vogel	5-9-0	5th	1971	Banks	28-17-0	5th
1893	none	3-9-0		1933	Vogel	12-10-0	T4th	1972	Banks	25-17-0	1st
1894	none	not available		1934	Vogel	18-12-1	T5th	1973	Banks	16-14-1	T7th
1895	none	6-7-0		1935	Vogel	13-12-0	8th	1974	Banks	27-13-0	T1st
1896	none	5-2-0		1936	Vogel	16-6-0	3rd	1975	Banks	29-14-0	2nd
1897	none	6-6-0		1937	Vogel	13-15-0	8th	1976	Banks	23-16-0	T5th
1898	none	5-2-1		1938	Vogel	12-12-0	T1st	1977	Banks	40-14-0	T4th
1899	none	5-6-1		1939	Vogel	19-5-0	1st	1978	Banks	28-17-0	4th
1900	Knipe	13-2-0		1940	Vogel	20-3-1	3rd	1979	Banks	32-12-0	5th
1901	Knipe	12-6-0		1941	Vogel	22-6-0	2nd	1980	Banks	31-14-0	3rd
1902	Williams	7-13-0		1942	Vogel	15-2-1	T1st	1981	Banks	44-21-0	3rd*
1903	Williams	11-7-0		1943	Davis	8-4-0	5th	1982	Banks	31-23-0	5th*
1904	Chalmers	12-4-0		1944	Davis	3-5-0	8th	1983	Banks	32-21-1	2nd*
1905	Chalmers	12-2-0		1945	Davis	4-6-0	8th	1984	Banks	31-26-0	3rd*
1906	Griffith	9-5-0	8th	1946	Vogel	11-6-0	T3rd	1985	Banks	40-20-0	T2nd*
1907	Storey	8-4-0	10th	1947	Vogel	13-11-1	5th	1986	Banks	29-27-0	5th*
1908	Kent	7-9-0	8th	1948	Vogel	15-12-0	T5th	1987	Banks	29-28-0	3rd*
1909	Kirk	9-3-0		1949	Vogel	14-8-0	T1st	1988	Banks	29-25-0	5th
1910	Green	8-6-0	7th	1950	Vogel	19-6-0	3rd	1989	Banks	37-20-0	T2nd
1911	Stewart	9-9-0	7th	1951	Vogel	11-13-0	T8th	1990	Banks	38-19-0	1st
1912	Stewart	7-3-1	6th	1952	Vogel	12-14-0	9th	1991	Banks	26-28-1	9th
1913	Lindeman	8-8-0	8th	1953	Vogel	15-10-1	4th	1992	Banks	26-28-0	7th
1914	Kent	10-6-0	7th	1954	Vogel	10-15-1	7th	1993	Banks	32-20-0	6th
1915	Kent	12-3-2	4th	1955	Vogel	6-18-0	T9th	1994	Banks	22-32-1	T3rd
1916	Kent	9-6-0	7th	1956	Vogel	11-16-1	7th	1995	Banks	29-24-0	7th
1917	Kent	4-6-1	5th	1957	Vogel	9-10-0	T2nd	1996	Banks	25-22-0	7th
1918	Kent	7-5-0	5th	1958	Vogel	9-19-2	10th	1997	Banks	17-30-0	10th
1919	Jones	10-6-0	3rd	1959	Vogel	10-18-1	9th	1998	Broghamer	19-27-0	T6th
1920	Ashmore	8-4-1	3rd	1960	Vogel	7-17-0	10th	1999	Broghamer	22-34-0	10th
1921	Ashmore	5-9-0	8th	1961	Vogel	8-16-0	8th	2000	Broghamer	19-35	T7th
1922	Ashmore	10-7-0	6th	1962	Vogel	13-16-1	T7th	2001	Broghamer	19-29	T9th
1923	Barry	9-7-0	6th	1963	Schultz	20-9-0	2nd	2002	Broghamer	26-29-1	5th
1924	Barry	10-8-0	8th	1964	Schultz	13-16-1	T7th	2003	Broghamer	18-29	10th
1925	Vogel	9-8-1	T5th	1965	Schultz	13-12-0	T4th	2004	Dahm	20-35	8th
1926	Vogel	11-10-0	10th	1966	Schultz	14-15-0	8th	2005	Dahm	28-29	3rd
1927	Vogel	10-7-1	T1st	1967	Schultz	19-12-1	5th	2006	Dahm	23-33	9th
1928	Vogel	12-7-0	T6th	1968	Schultz	19-11-1	9th	Totals		1820-1515-2	
1929	Vogel	21-11-0	2nd	1969	Schultz	21-24-0	 T8th				





lowa's all-time winningest coach, Duane Banks

Coach	Years	Won	Lost	Tied	Pct
Duane Banks	1970-1997	810	575	4	.585
Otto Vogel	1925-42, 46-62	440	382	13	535
Dick Schultz	1963-70	129	106	3	.548
Scott Broghamer	1998-03	123	183	1	.401
Jack Dahm	2004-present	71	97	0	428
Maury Kent	1914-18	49	35	3	.580
	1900-01		8	0	758
John Chalmers	1904-05	24	6	0	.800
James Ashmore	1920-22	23	20	1	.534
Sam Barry	1923-24	19	15	0	559
S.C. Williams	1902-03	18	20	0	.474
Walt Stewart		16			569
J.E. Davis	1943-45	15	15	0	.500
Howard Jones	1919	10			.625
John Griffith	1906	9	5		.643
Charles Kirk	1909	9	3	0	.750
Ted Green	1910	8	6	0	.571
Viva Lindeman	1913	8	8	0	.500
L.J. Storey	1907	8	4	0	.667

Academic Student Services

Since its inception in 1979, Athletics Student Services has evolved from a two-person, academic support service to a broad-based, nationally prominent student support services operation. Its purpose is to assist student athletes to become tomorrow's leaders by offering academic and personal support services to assist them in making timely and satisfactory progress toward their degrees.

Athletic Student Services focuses on four important areas — academic counseling and monitoring, educational and support programs, retention programs and compliance services — when working with student-athletes. Following are descriptions of some of the programs, services and opportunities available to student-athletes in those areas.

Athletics Learning Center

The \$4.6 million Russell A. and Ann Gerdin Athletics Learning Center opened in August of 2003 and gives all lowa student-athletes a state of the art facility to help them with their educations.

The Athletics Learning Center is a multilevel, 20,000 square foot facility which provides a computer center, study areas, classes and meeting places for all Hawkeye student-athletes.

The Learning Center features an auditor um that converts into two classrooms, separate study rooms for under and upper-class student-athletes that feature 28 study carrels, a computer lab, five tutorial rooms, the book loan repository,



The Russell A. and Ann Gerdin Athletics Learning Center is the headquarters for the University of Iowa's Athletic Student Services.

office space for lowa's Student Services staff and a display area to recognize the academic accomplishments of lowa's student-athletes.

Academic Counseling and Monitoring

Athletics coordinators work closely with student-athletes and their university-assigned advisors from the time they arrive on campus until the time they leave the University. Along with focusing on academic planning matters such as goal-setting, plans of study, choosing majors and degree requirements, athletics coordinators also help student-athletes understand NCAA,

Big Ten and University academic policies. They also solicit feedback from instructors on academic progress made by student-athletes.

Tutoring

Tutoring is available free of charge to all student-athletes. Tutors, who are post-graduates and teachers, help with course content as well as study strategies and are available in virtually all general education program subjects.

Retention

A full-time staff member directs the retention program, which identifies student-athletes



The Russell
A. and Ann
Gerdin
Athletics
Learning
Center has a
large computer
center for use
by all Hawkeye
athletes.

"The learning center is a great place to quietly study. The atmosphere is designed to help you get the most of your studying. Friendly people, such as Troy Wulf, are there to help answer as many questions as they can that you may have. If you need extra help with a subject, then you can sign up for a free tutor through the learning center. Overall, the learning center is a great place to aid you in your strive for academic excellence."

Nick Erdman

Hav/Ke Academic Student Services

"The Gerdin Athletic Learning Center offers our student-athletes at the University of Iowa the most modern, state of the art academic facilities at their disposal. It is located in the heart of campus, right across from the Hillcrest dorm. When you combine our facilities with the outstanding leadership of our Academic Student Services staff, our student-athletes are provided the direction and assistance needed to be very successful in their academic pursuits."

- Head Coach Jack Dahm

who may need tailored academic assistance and structure, and implements individualized learning plans to help them succeed. Such plans may include daily and weekly planning sessions with athletics coordinators and retention staff, tutoring, study groups, mainstreaming into on-campus services like the writing center, math labs and services for students with learning disabilities.

Transition Seminar

The Transition Seminar runs for 12 weeks (90 minutes per week) at the beginning of the fall semester. This seminar, which is attended by all new students, explores personal and academic issues stemming from the transition from high school to college and adjustment issues that are unique to student-athletes. Its purpose is to help student-athletes improve their performance and persistence at lowa.

These are highly interactive sessions with emphasis on group discussion in order for the student-athletes may learn from each other. Some of the topics are introduction to the University library, personal and academic goal-setting, time management, personal responsibility and accountability, substance abuse, relating to professors, study skills, diversity and ethics.



Located near Hillcrest residence hall, the Russell A. and Ann Gerdin Athletics Learning Center is easily assessable to Hawkeve athletes.



The Gerdin Athletic Learning Center has plenty of places for Hawkeyes to study.

Educational Programs

Throughout the year, Athletic Student Services sponsors and conducts educational programs. These are seminars, speakers, workshops and short courses on issues of personal growth and life skills, with a primary focus on alcohol and other drugs. These programs, which are often topics suggested by student-athletes, appeal to a variety of audiences, including specific teams, age groups (i.e., freshmen, fourth-year seniors) or department-wide.

Subjects that have been addressed in the past include alcohol and self-esteem, healthy intimacy, sexual assault, personal responsibility and accountability, communicating with coaches, stress management, racial diversity, time management, learning strategies and transitions from college to professional life.

Minority Enrichment Program

This program offers a culturally supportive environment in which minority student-athletes have the opportunity to develop friendships and a support network in the university. A core focus group of students and staff coordinate programs such as guest speakers, holiday celebrations, community service activities with the local neighborhood centers, events with Cultural Centers and networking with minority faculty, staff, professional and business leaders.

Compare the Numbers

lowa's student-athletes have outperformed the University's entire student population each year since the NCAA started requiring a report of student-athlete graduation rates.

Hawkeye Academics Baseball

Career Guidance and Development

Planning a meaningful career and a fulfilling life is an ongoing process of expanding and narrowing choices, beginning when the student-athlete arrives on campus and continuing throughout their college career and lifetime. This process includes learning about who you are (e.g., your values, abilities and interests) and using that information to choose courses leading eventually to an academic major by the end of the second year.

The process continues with "building a resume" and exploring other college and community activities (e.g., campus organizations, student government, community service, church involvement). An important step is to learn about the world of work, growing industries, employment forecasts and how the student-athlete interests and abilities fit. Summer internships, fieldwork and volunteering are all valuable experiences that lead to reasonable decisions about a career.

As the student-athlete approaches their senior year, they need to explore their options for life after graduation (i.e., full time work, graduate or professional school or professional sports). Those decisions will require further planning, whether it is to develop a job strategy and resume, or to apply to graduate schools and take entrance exams.

Athletic Student Services offers individual consultation, career development seminars and workshops, referrals to other campus offices and special events, such as the Polk County Senior Recognition Banquet for graduating student-athletes. This event is an opportunity for graduating seniors to be recognized by the governor for their contributions to the people of lowa and to meet and network with professional and business executives across the state of lowa.

Athletic counselors and staff members from Athletic Student Services help student-athletes identify their choices, clarify their plans and refer them for further assistance to other student service offices on campus.

Career Planning Timetable

All the activity in career planning boils down to the tasks of expanding and narrowing . . . and of exploring and choosing.

First Year: EXPLORING

- Get to know who you are: interests, skills, work values through inventories and assessments
- Get introduced to the Discover Software Program
- Take a variety of introductory courses to learn about academic programs
- Explore college majors with athletics counselor, academic adviser, faculty, family, friends
- Investigate the academic departments, their admission requirements, required courses/prerequisites
- Take 7C:081, Making a Vocational Educational Choice for two credits
- Attend a career exploration workshop
- Visit Career Development Services, 315 Calvin Hall, to find out sources of career information
- Volunteer on campus or in the community

Second Year: NARROWING

- Get involved in a campus activity; join a campus organization
- Take 7C:081, Making a Vocational Educational Choice for two credits
- Work with academic advisors/athletics counselors to identify academic majors that fit your academic performance, interests, skills
- Begin to define the things that are important to you in a job
- Learn as much as you can about available careers, occupations, employment outlook
- Talk to professionals in the field you are considering
- Research in the Career Development Services
- Attend a workshop on choosing a major
- Attend Careers Day in September
- Investigate internships and seek out summer jobs and volunteer work related to your career interest
- · Draft a resume
- Choose a major; apply to an academic department
- · Attend the Summer Jobs Fair in February
- · Volunteer on campus or in the community

Third Year: FOCUS

- Determine a graduation plan with advisor; tentative graduate date, degree requirements, required internships, field experiences, student teaching
- Begin to Network: Get to know faculty, professionals, former teammates in interest areas
- Explore graduate or professional school possibilities after graduation
- Identify career goals based on skills, interests, work values
- Update/add to your resume
- · Seek out a summer internship, quality work experience related to interest area
- · Attend Careers Day in September. Distribute resume and meet employers
- Take leadership role in campus activity/organization
- Attend the Summer Jobs Fair in February
- Volunteer on campus or in the community

Fourth Year: TAKE ACTION

- Request and get a graduation analysis. Are you ready to graduate?
- Develop a job search strategy
- Take an inventory of skills and abilities you have developed and make sure you can speak to what you can do
- · Refine, finalize resume
- · Attend workshops on writing resumes, interviews, job search process
- Register at Business and Liberal Arts, Engineering or Education Placement Office for on-campus interviews
- Research employers, companies to interview
- Attend Career Day in September. Distribute final resume and meet employers
- Attend Polk County Senior Recognition Banquet and continue to network
- Step-up Networking activities and talk to faculty, employers, friends and former teammates
- Complete all graduate/professional school applications; register and take graduate entrance exams
- Attend senior transition workshops

Hawkeye Academics

University of lowa students have more than 100 programs to choose from when deciding on a field of study. And, they can take their time in selecting a course of study or career. One out of four students begin their college career as an open major prior to selecting a major once their college career is underway.

COLLEGE OF LIBERAL ARTS AND SCIENCES

Actuarial Science

African American World Studies

American Studies

Ancient Civilization

Anthropology

Applies Physics

Art

Art History

Asian Languages and Literature

Astronomy

Athletic Training

Biochemistry

Biology

Chemistry

Cinema

Classics

Communication Studies

Comparative Literature

Computer Science

Dance

Economics

Elementary Education

English

Environmental Sciences

Exercise Science

French

Geography

Geoscience

German

Greek

Health and Sport Studies

History

Interdepartmental Studies

International Studies

Italian

Journalism and Mass Communication

Latin

Leisure Studies

Linguistics

Literature, Science, and the Arts

Mathematics

Microbiology

Music

Performing Arts Entrepreneurship

Philosophy

Physics

Political Science

Portuguese

Psychology

Religious Studies

Russian

Science Education

Social Work

Sociology

Spanish

Speech and Hearing Science

Statistics

Theatre Arts

Women's Studies

COLLEGE OF BUSINESS

Accounting

Economics

Finance

Management

Management Information Systems

Marketing

COLLEGE OF DENTISTRY

Oral Health Sciences

COLLEGE OF EDUCATION

Elementary Education Secondary Education

COLLEGE OF ENGINEERING

Biomedical

Chemical and Biochemical

Civil and Environmental

Electrical and Computer

Industrial

Mechanical

COLLEGE OF MEDICINE

Clinical Laboratory Science Nuclear Medicine Technology

Radiation Sciences

COLLEGE OF NURSING

B.S. in Nursing (B.S.N.)

COLLEGE OF PHARMACY

Doctor of Pharmacy six-year program (Pharm.D.)

The University of Iowa also offers preparatory programs for persons who will major in the following at another institution: Chiropractic, Mortuary Science, Optometry, Podiatric Medicine, and Veterinary Medicine.

On April 21, 2004, the University of Iowa and the University of Northern Iowa ushered in a new era of Iowa collegiate baseball with the inaugural I-380 Corridor Classic. The game, played at Memorial Stadium – home of the Class A Cedar Rapids Kernels, will pit the two intrastate rivals against each other annually.

The game is a real event for eastern lowa baseball fans, featuring spirit squads from both teams, variety of outstanding promotions, fireworks and the "Kiss a Pig" contest where fans are able to see local celebrities lip-lock with a pig while getting a chance to win a trip valued at over \$5,000. The "Kiss a Pig" promotion is sponsored by the American Diabetes Association.

In 2005, Hawkeye football players Drew Tate and Warren Holloway re-enacted their famous, game-winning Hail Mary from the 2005 Capital One Bowl for the ceremonial first pitch.

"The Corridor Classic has been very successful and we're looking forward to making it even bigger and better. We feel the event will evolve into one of the premier college baseball games in the country. This event would not have been possible without the cooperation and hard work of KCRG TV-9, the Cedar Rapids Kernels, the American Diabetes Association of Iowa and the marketing departments at Northern Iowa and Iowa."

- Head Coach Jack Dahm

The Panthers won the first Corridor Classic, 8-3, in front of 2,098 fans. UNI took the second Corridor Classic by a score of 8-6. Last year, the Panthers kept their streak alive with a come-frombehind, 4-2 win over the Hawkeyes.





The Hawkeyes battle the AAA lowa Cubs at Principal Park on April 7, 2004.

During the Jack Dahm era, the Hawkeyes have always taken on the best. In the 2004 and 2006 seasons, the Hawkeyes ventured into the world of professional baseball when they took on the Chicago Cubs Class AAA affiliate lowa Cubs in exhibition games at Principal Park in Des Moines. IA.

In front of 4,173 fans in 2004, the Hawkeyes gave the I-Cubs all they could handle before falling 4-2. Last season, lowa fell 20-0 against a team featuring future and former major leaguers Rich Hill, Angel Guzman, Felix Pie, Michael Restovich and Augie Ojeda. The game drew 4,878 fans.

The games have been a rousing success and give lowa fans in central lowa a chance to see their Hawkeyes dig in against top professional talent.



THe Hawkeyes have battled the I-Cubs twice in the Jack Dahm era.



Jack Dahm exchanges lineup cards with I-Cubs manager Mike Quade.

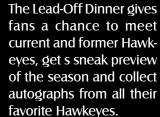


Hawkeye Football players Chad Greenway and Ed Hinkel throw out the first pitch at last year's I-Cubs exhibition.

The Hawkeye baseball program likes to kick off each season in style, and that's what they have done each of the past three years with the Lead-Off Dinner. It's a chance for fans to meet this year's team and get a sneak preview of the upcoming season.

The Lead-Off Dinner also features guest speakers such as 2006 NL Manager of the Year Joe Girardi, former Los Angeles Dodgers and Hall of Fame Manager Tommy Lasorda, Chicago Cubs General Manager Jim Hendry, former NBC President and Pulitzer Prize winner Michael Gartner, and former Hawkeye and Atlanta Braves pitcher Wes Obermueller. There is also a chance for baseball fans to get their hands on great memorabilia in the live and silent auctions. Past items have included autographed items from Hall of Famers Tom Seaver, Reggie Jackson and Ryne Sandberg; current stars Roger Clemens, Randy Johnson, Alex Rodriguez and Mark Prior; and great baseball experiences such as luxury suite at a Cedar Rapids Kernels game, honorary bat child during a Chicago Cubs game in the friendly confines of Wrigley Field, Chicago Cubs and Colorado Rockies "Dream Package" including tickets, accommodations and the opportunity to throw out the first pitch at the game.







Baseball Legend Tommy Lasorda with Iowa Coach Jack Dahm at the 2006 Lead-Off Dinner.

Photo by Harry Baumert, Copyright 2006, The Des Moines Register and Tribune Company. Reprinted with permission.



Yano Mangiameli throws out the first pitch at a Rockies game after winning the "Dream Package" at the 2004 Lead-Off Dinner.

Hawkeye Raschall Hawkeyes in the Media



If Hawkeye baseball fans can't make it out to Banks Field for a game, they are in luck because all lowa home games and most road games, including all Big Ten contests, are broadcast on AM 800 KXIC in the lowa City area. Brent Balbinot calls the play-by-play for the Hawkeyes.

For Hawkeye baseball fans who can't get enough Black and Gold news, Head Coach Jack Dahm has a weekly call-in show hosted by the voice of Iowa baseball, Brent Balbinot. The show originates every Monday night from Flannigan's Bar and Grill in Coralville.

On top of the radio coverage, lowa City is a media saturated environment. And with no professional teams in the area, the Hawkeyes get tremendous coverage from newspapers, television and the internet.

Launching in August of 2007, the Big Ten Network is dedicated to covering both the athletic and academic content of the Big Ten member institutions on a national level. Showcasing a wide array of sports as well as original programming produced by the conference's 11 institutions, the Big Ten Network will operate 24 hours a day, 365 days a year. It will be available to all carriers and distributors nationwide. The Big Ten Network's first affiliate, DIRECTV, will deliver the Network to its Total Choice Package subscribers at launch. Many events will be produced in High-Definition television (HDTV). In addition to traditional distribution through cable and satellite, select Big Ten Network content will also be available through alternative media platforms such as the Internet, iPods, cell phones and/or other emerging technologies.



The Big Ten Network will carry many of the games and events previously available only through syndication, providing greater exposure for these and other Big Ten sports. The sports programming on the Big Ten Network and/or through alternative Big Ten Network platforms will include multiple baseball games each season, along with the Big Ten Tournament.

In addition, each school will have the right to provide 60 hours of its own content annually. The Big Ten Network will launch

in August 2007 and will be available for cable operators and satellite distributors nationwide to carry on their basic tiers. Fox will work to secure carriage agreements with all distributors. Fox has already entered into a charter affiliation agreement with DIRECTV, which will carry the Network at launch nationwide on Total Choice, its most broadly distributed package, currently received by more than 15.4 million households.

Strength and Conditioning



Damon DavisStrength & Conditioning Coach
Second Year

Our Strength and Conditioning mission is to provide scientifically based and continually progressive training methods that will increase athletic potential and decrease injuries.

The University of Iowa Baseball Strength and Conditioning program is composed of two main objectives, injury prevention and performance improvement. These are developed through a year-round, progression based training program. Injury prevention is accomplished through individual evaluation and assessment, which is addressed using joint stability and flexibility exercises. Performance is increased through improvements in work capacity strength, power and speed. Each is addressed year round with one having a greater emphasis at times throughout the year.

- Work Capacity capability to perform repeated efforts and recover quickly
- Strength ability to apply maximal force
- Power capacity to apply force quickly
- Speed maximum velocity in shortest time possible.





Our training objectives are met through incorporating three basic training principles when choosing methods of training. The majority of all exercises selected should be ground based (standing), multi-joint and multi-dimensional. These principles apply to almost all sports requirements and are therefore important for inclusion into the strength and conditioning program. Training is performed in smaller groups to allow more individualization for each athlete. Athletic nutrition is emphasized to help maximize recovery, improve body composition (muscle v. fat) and increase energy for competition and practice.

Hawke Strength and Conditioning



The Hawkeye Baseball team lifts weights in the Recreation Building training room, which is right next door to Banks Field. The room features Olympic style free weights, along with nontraditional training devices like exercise balls and plyometric boxes.



During the offseason, the Hawkeyes work out in the Bubble, a gigantic indoor training facility featuring a 100-yard field turf field and multiple batting cages.

Walk-ons Reball

With the NCAA limiting the number of scholarships a team can give, a successful walk-on program is essential for any team hoping to compete at a high level. No where is this more evident then at the University of Iowa, where Head Coach Jack Dahm has a history of developing walk-on players.

In his career, Coach Dahm has had nine players begin as walkons and end up playing professional baseball.

Over the last two years, former walk-on Tim Gudex enjoyed unprecedented success as the Hawkeye closer. He was a two-time first team all-Big Ten selection after leading the league in conference wins (7), saves (6), ERA (1.11), appearances (19), games in relief (19), games finished (19) and opponent's batting average (.205). He also led the conference in overall ERA at 2.56.


Last year, former walk-on Austin Seward turned in a career season and earned second team all-Big Ten laurels.




"Joining the University of Iowa baseball team as a walk-on gives a young player the chance to grow and mature as an athlete, as well as an opportunity to get an outstanding education," Dahm said. "The entire coaching staff is committed to the deveopment of our walk-on program, because there is no question that in order to build a championship caliber program, you need a program that allows kids to develop and contribute to the success of the team."

"Coming out of high school, I had no D-I scholarship offers, but lowa asked me to come and walk on. For me, it was an easy choice. It was a chance to play baseball and attend a school with a great academic reputation. Before college, I told myself I would want to attend a school that had great academics if baseball did not work out, and lowa was the school. Luckily baseball ended up working out, and it has helped me accomplish both of my goals. The coaching staff gave me a great chance to prove myself. I was treated like a scholarship athlete, both on and off the field. When Coach Dahm informed me I was going to be receiving scholarship money, I was thrilled. To me it was recognition for all the hard work I had put in throughout my baseball career. As a walk-on, it made me push myself more and shoot to be better than those who were on scholarship. It gave me strength and a vision to prove to all that I deserved and belonged to be there."

> Tim Gudex (2002-06) Two-time first team all-Big Ten Appleton, WI



Austin Seward



Skyler Moss


Hawkeye Multi-Sport Athle

Student-athletes who have the talent and desire to excel in two sports have the opportunity to do so at the University of lowa.

Bo Porter (left) was a standout on both the Hawkeye baseball and football teams. Porter signed with the Chicago Cubs and played in Chicago's minor league system prior to his senior year of football. After his final year as a defensive back for the Hawkeyes, he resumed his baseball career and played in the Major Leagues for the Coloroado Rockies and Texas Rangers. He is now the third base coach for the Florida Marlins.

Danan Hughes (below) also played baseball and football for lowa. Hughes was an all-Big Ten selection in both baseball and football at lowa, then played in the Milwaukee Brewers organization before beginning a lengthy professional football career with the Kansas City Chiefs.





Two members of the 2005 team are twosport athletes at the University of Iowa. Junior Kyle Riffel joins the team after playing three years with the Hawkeye football team, where he was a wide reciever. Freshman Kevin Hoef was also a member of the Hawkeye Football team last year, working as a punter.



Kyle Riffel

Kevin Hoef

Danan Hughes

Hawkeye Administration



Gary Fethke Interim President

Interim President Gary Fethke is the former dean of The University of Iowa Henry B. Tippie College of Business and the Leonard A. Hadley Professor of Leadership. A professor of management sciences and economics, he received both his B.A. and Ph.D. degrees in economics from The University of Iowa.

He was appointed dean in 1994 after serving one year as interim dean. From 1988 to 1993 Dean Fethke served as the senior associate dean of academic affairs in the Tippie College of Business, and before that he served as chairman of the department of management sciences.

In the years between receiving his Ph.D. at Iowa and returning to the College as a faculty member, he served on the faculty at Bradley University (1968-74). In addition, he taught at the London School of Economics for one year (1981-82) and several summers (1984, '86, '88 and '90). He has published numerous articles in the areas of industrial organization, macroeconomics, and labor economics. His recent research interest focuses on the economics of public higher education.

Dean Fethke spearheaded the expansion of the Evening and Executive MBA Programs. The Evening MBA is currently being offered in Cedar Rapids, Newton, Des Moines, and the Quad Cities. The Executive MBA Program is now available both on campus and in other lowa cities, as needed, and internationally, in Hong Kong and Beijing, China. A dual degree (MBA-Master's in Systems Engineering) EMBA Program has been taught in Cedar Rapids. During his tenure as dean, the undergraduate program of the College raised the academic profile of entering students and began an early admissions program to admit outstanding high school students directly into the Tippie College in their first year on campus.

Fethke headed the planning and coordination of construction for the John Pappajohn Business Building and the Pomerantz Center on The University of Iowa campus, the Ul-Cedar Rapids Area Conference and Education Center in Cedar Rapids, and the MBA facilities at the Des Moines W. A. Krause Center and the Newton Polytechnic Campus.

In his role as dean, Fethke was responsible for coordinating the fundraising endeavors of the College with UI Foundation staff. These efforts led to the development of the John Pappajohn Entrepreneurial Center in 1996, the Hawkinson Institute of Business Finance in 1998, the naming of the Henry B. Tippie College of Business in 1999, and a major commitment from Jerre and Mary Joy Stead in 2003. The Tippie College of Business raised \$125 million in the recent University campaign.

His wife, Carol, is a faculty member of the economics and marketing departments at The University of Iowa. They have two grown sons.



Gary BartaDirector of Athletics

Gary Barta became the University of Iowa's 11th Director of Intercollegiate Athletics on August 1, 2006. His selection was announced on June 23, 2006.

A native Midwesterner, Barta signed a five-year contract to lead one of the most successful athletic programs in the nation. His wife Connie is a native of Waterloo, IA.

Barta has 19 years of university and athletic administration experience. Before accepting the lowa position he had been the Wyoming AD since October of 2003. From November 1996 to October 2003, he was senior associate athletic director for external relations and sports programs at the University of Washington in Seattle. From 1990 to 1996, he was associated with the University of Northern Iowa in Cedar Falls, where he was director of athletic development and external relations. He also served as associate director of development at North Dakota State University in Fargo, from 1988-90, where he was responsible for fund raising for athletics, the colleges of business and engineering, and the University's annual fund.

Wyoming received the NCAA Division I-A Program of Excellence Award earlier this year, which honors athletics programs that are superior athletically, academically, and in student-athlete life skill preparation.

The Barta led program at Wyoming was credited with a number of significant accomplishments. The Cowboys played in the 2004 Las Vegas Bowl and posted a victory over UCLA. The women's basketball team won 21 games during the 2005-06 season, a top 20 placing by the women's track team in the NCAA championships in 2005; and a top 25 finish in men's NCAA swimming in 2004. During his three-year tenure, seven Wyoming coaches won Mountain West Conference Coach of the Year awards.

The new lowa Athletics Director has been a successful fund raiser, having helped secure more than \$150 million in private contributions and corporate sponsorships over the past 10 years.

Prior to taking over at Wyoming, he served as Washington's Senior Associate Athletics Director for External Relations and Sports Programs. He was responsible for generating revenue to fund Washington's \$40 million annual intercollegiate athletics budget. While at Washington, Barta was directly involved in a variety of duties including: hiring of coaches and administrative staff; coordinating the schedule for men's basketball; initiating and managing sponsorship relationships and negotiating radio network contracts.

Barta earned his Bachelor of Science degree in mass communication and broadcast journalism from North Dakota State University in 1987. He was an option quarterback for Bison football squads that won the Division II NCAA National Championships in 1983, 1985 and 1986. He returned to NDSU to begin his career in 1988 as an associate director of development and later director of development.

Barta, and his wife, Connie, have a son, Luke (8) and a daughter, Madison (6). He was born Sept. 4, 1963 in Minneapolis, MN.

Hawkeye A Complete Program

The University of Iowa Athletic Department, under the direction of Athletic Director Gary Barta, is regarded as one of the top intercollegiate programs in the nation.

The men's and women's departments, operating separately for over 25 years, merged in 2001 under Bowlsby's direction. It combined nationally recognized programs for both genders into one successful and progressive athletic unit.

Combining their successes on the playing fields with continued success and recognition in the classroom, UI student-athletes practice and perform in some of the best facilities in the nation, while knowing the support of their efforts and attendance by Hawkeye fans ranks among the best in the country.

While the Hawkeyes continue to compete with the best in the nation in a variety of sports, lowa continues to boast some of the most impressive athletic facilities in the nation, operated by one of the most respected departments.

Several new projects are underway on the lowa campus. Some of the latest additions to the UI campus are the Roy G. Karro Athletics Hall of Fame and Visitors Center and the Russell and Ann Gerdin Athletic Learning Center.

Kinnick Stadium recieved a major up-grading and renovation that will be completed just prior to the 2006 season. The \$90 million project includes the replacing of the south end zone stands and building a four-level press box that will house 47 guest suites, along with new scoreboards, video walls, cocession stands and restrooms.

Additional priorities for the lowa program include the establishment and development of endowments for all sports programs, the continued enhancement of graduation rates, and the implementation of a long-range plan to ensure lowa's financial, academic and competitive future. As an example, all of lowa's 13 scholarships for men's basketball are fully endowed.

lowa has hosted many postseason championships, including the 2005 Big Ten wrestling championships.



Kinnick Stadium just finished a \$90-million renovation, which includes new stands in the south endzone and a press box complete with luxury suites.

The graduation rate of lowa's studentathletes has improved in each of the past 10 years and has consistently ranked above the graduation rate of all UI students. Hawkeye athletes have garnered more than 70 academic All-America honors since 1992. The 2005-06 school-year saw the University of lowa produce 138 academic all-Big Ten athletes.

lowa athletes have been recognized as all-Americans in their sport on 207 occasions during the past 15 years.

lowa's athletic teams during the 2005-06 athletic year continued its trend of success, on the playing fields and in academic pursuits.

The Hawkeye football team enjoyed another good year on the gridiron, going 7-5 and making it's fourth-consecutive January bowl game when it was selected to play the Florida Gators in the Outback Bowl.

lowa followed its 11-2 mark of 2002 with a 10-3 record in 2003 and a 10-2 mark in 2004, finishing each of those seasons ranked eighth nationally.

lowa's men's and women's basketball teams have advanced to post-season play in each of the last six seasons. The men's squad

finished with a 25-9 record and won the Big Ten Tournament. They earned a No. 3 seed in the 2006 NCAA tournament.

The women's team advanced to the NCAA tournament for the 16th time.

The lowa wrestling squad will be under new leadership this season as former Hawkeye three-time NCAA Champion and Olympic Gold Medalist Tom Brands returns to his alma mater as head coach. He will be joined on his staff by the legendary Dan Gable, who led lowa to 15 NCAA titles and 21 Big Ten Championships in his 21 seasons as head coach.

lowa's men's and women's and gymnastics teams continue to rank among the best in the nation. The men's team again advanced to the NCAA Championships and the women's gymnastics squad has been in the NCAA meet two of the last four years.

The Hawkeye men's cross country team advanced to the NCAA Championships for the second-consecutive year in the fall of 2004, while sophomore Kineke Alexander won the NCAA Championship in the women's indoor 400-meters.

lowa's women's softball team advanced to NCAA regional action for the 11th time in 13 seasons. lowa has advanced to the softball World Series on four occasions over the past 12 seasons and Coach Gayle Blevins is one of three coaches to reach 1,000 career victories.

From the rankings on the courts and playing fields, to the rankings in the classroom, to the rankings in fan and community support, to the ranking as a program that boasts some of the best athletic facilities in the nation, it's easy to understand why lowa fans everywhere truly believe, "It's great to be a Hawkeye."

Distinguished Alumni Baseball

When student-athletes consider their future, they should consider prospects beyond athletics. A list of all University of Iowa alumni who have distinguished themselves professionally would be difficult to assemble and could never be complete. However, some are truly outstanding in their area of expertise.

Leland C. Adams, Former president, Amoco Production

John J. Balles, former president, Federal Reserve Bank of San Francisco

Arthur A. Collins, Founder, Collins Radio (Rockwell

Kathleen A. Dore, Executive vice president and general manager, Bravo Television Network & the Independent Film Channel

John W. English, former vice president and chief investment officer, Ford Foundation

H. John Hawkinson, former president and director of funds, Kemper Financial Services Inc.

Richard O. Jacobson, President, Jacobson Warehouse Co.

Bill Krause, President, Krause Gentle Corp. Richard Levitt, Chairman & CEO, Nellis Corporation

John Pappajohn, Venture capitalist, entrepreneur; President, Equity Dynamics, Inc.



Former NBC News Anchorman Tom Brokaw



Juanita Kidd Stout

Joseph N. Crowley, President, University of Nevada at Reno and former NCAA president

R. Wayne Duke, Former commissioner, Big Ten Confer-

E.F. Lindquist, Co-founder, American College Testing (ACT) Program

John B. McLendon, First black coach inducted into The Basketball Hall of Fame

Eddie Robinson, Legendary football coach, Grambling State University

Wilbur Schramm, International authority on communications and founder, Iowa Writers' Workshop

Richard Schultz, Executive Director, United States Olympic Committee;

Former Executive Director, NCAA

James Van Allen, Space Physicist

Entertainment

Simon Estes, International opera star

John Falsey, Executive producer of television's "Northern Exposure" & "I'll Fly Away"

Al Jarreau, Grammy Award-winning singer

Mark Johnson, Film producer and Oscar Award winner for Rainman

Alex Karras, former NFL All-Pro, Detroit Lions; actor, Victor, Victoria; Blazing Saddles; "Webster"

Barry Kemp, television producer, creator of the hit series "Coach'

Dave Keuning, guitarist, The Killers

Shirley Rich Krohn, Casting director for Kramer vs Kramer, Three Days of the Condor, Taps, Saturday Night Fever

Richard Maibaum, Writer of James Bond motion picture scripts

Brandon Routh, Actor, Superman Returns Gene Wilder, Actor, Silver Streak, Young Frankenstein, Stir Crazy

Government

David Bonior, U.S. House of Representatives, Mt. Clemons, MI

Terry Branstad, former Governor of Iowa General Charles A. Horner, Architect of the US air war against Iraq during the Persian Gulf War/Desert Storm Mary Louise Smith, noted political party leader and civil rights proponent

Juanita Kidd Stout, First black woman elected to a state Supreme Court

Literature

Mildred Wirt Benson, Author of 23 Nancy Drew mysteries and first woman to receive master's degree in journalism at Iowa

John Irving, Writer, The World According to Garp. The Cider House Rules W.P. Kinsella, Writer, Shoeless Joe Margaret Walker, Writer, Jubilee

Media

Alan Abelson, Editor, Barron's Tom Brokaw, Former Anchorman, NBC News

John Cochran, Correspondent, ABC News

Paul Conrad, Political cartoonist and three-time winner of the Pulitzer Prize

George Gallup, Founder, The Gallup Poll

Charles Guggenheim, Documentary filmmaker, Peabody and Oscar award winner

Bob Miller, Broadcaster, Los Angeles Kings

Herbert Nipson, Executive Editor, Ebony Brian Ross, Correspondent, ABC News, NBC News; Peabody and Emmy award winner Carole Simpson, Anchor, ABC News

Medicine

Dr. Nancy Andreasen, Psychiatrist renowned for her research on schizophrenia, as well as creativity

Dr. Johann L. Ehrenhaft, Pioneer in field of open heart surgery

Dr. Robert C. Hardin, Developed blood bank protocols during WW II based on seminal work on blood preserva-

Dr. Don H. O'Donoghue, sports medicine pioneer Dr. Emory D. Warner, World recognized pathologist

Pulitzer Prize Winners

Marquis Childs, 1970, St. Louis Post Dispatch Rita Dove, 1987, Thomas and Beulah;

U.S. Poet Laureate

Jorie Graham, 1996, The Dream of the Unified Field: New and Selected Poems

J. Tracy Kidder, 1982, The Soul of a New Machine James A. McPherson, 1978, Elbow Room

Jane Smiley, 1992, A Thousand Acres

Tennessee Williams, 1948, A Streetcar Named Desire; 1955, Cat on a Hot Tin Roof

Hawkeye The University of Iowa

An Exceptional Choice

Since 1847, The University of Iowa has distinguished itself as a leader among public universities. Today its programs in health, business, engineering, education, law, the arts, communications, and the sciences are known worldwide for their excellence and innovation.

Outstanding Academic Opportunities

lowa offers degrees in 11 colleges: Business, Dentistry, Education, Engineering, Law, Liberal Arts and Sciences, Medicine, Nursing, Pharmacy, Public Health, and the Graduate College. Undergraduates can choose from more than 100 areas of study.

A Fun Place to Call Home

lowa City is a classic university town where learning and creating truly matter. The city blends the vibrant University campus and the natural beauty of the lowa River with nearby shopping, entertainment, and residential areas.

Commanding Resources

The University operates one of the largest research library systems in the country. Iowa equips its classrooms and laboratories with the latest in computer technology. Students benefit from this technology-rich environment coupled with the high personal attention of University faculty and staff. Visit the University's web site at www.uiowa.edu to take a virtual campus tour or find out more about its programs of study.

More Than a Taste of the Arts

Hancher Auditorium, the University's outstanding arts showplace, presents an amazing array of world-renowned performers, and students may purchase tickets to performances at reduced rates. Premier works of art are displayed not only at the Museum of Art but in most University buildings and plazas throughout campus. Students may participate in theater, music, and dance groups.

Time and Space to Play

Every year about 90 percent of lowa's students make use of the University's recreational facilities. Each season offers a full schedule of intramural and club sports, ranging from rugby, tennis, and golf to volleyball, soccer, and swimming. Individual workouts are a part of many students' daily routines. Students also make use of campus walking and running trails, bikeways, ski trails, golf courses, and canoe and sailboat rentals to relax and enjoy leisure time.



U.S. News & World Report ranked UI as the 21st best public university in the nation in 2004 and 2005.

What Distinguishes an Iowa Education?

Success. lowa's philosophy is that if students meet the entrance requirements, the University is going to do everything it can to help students to graduate. An lowa degree spells success in the job market, giving students the skills to continue learning and growing throughout their careers.

Excellence. The faculty is stellar. Students are amazed not only at how much they know but at how enthused they are about sharing that knowledge and getting students excited about their subject.

Comfortable class sizes

Here are average class sizes for some typical firstyear courses:

Rhetoric	22 in class
Biology	600 in lecture
	24 in lab
Western Civilization	260 in lecture
	22 in discussion group
Calculus	25 in class
German	15 in class
First-year seminar	13 in class

Consider Iowa's Advantages:

- According to the Fiske Guide to Colleges, the University of Iowa is a "Best Buy" for an outstanding, affordable education.
- lowa celebrates diversity—the University attracts students from 100 countries and all 50 U.S. states.
- lowa's students and faculty have an enthusiasm for learning and for having fun.
- Iowa is part of the Big Ten Conference, sharing academic and athletic traditions among a group of America's leading universities.
- lowa's faculty members not only offer a full range of academic offerings for students, they actively engage in innovative research projects within their specialty areas.
- Students can easily travel a half day by car to a number of large American cities, including Chicago, Minneapolis/St. Paul, Kansas City, St. Louis, and Omaha.
- lowa City holds a cosmopolitan charm all its own as a gathering place for the world's writers, for world-renowned artists, and for noted visiting lecturers.
- The University's 400+ student organizations include fraternities, sororities, and many professional and cultural societies.
- ◆ The University's career and placement services match students with companies for internships and other professional experiences throughout their education.
- The University's graduates excel in their careers, often holding leadership positions within their professions and communities.

THE COLLEGES

Freshmen who enroll at The University of Iowa are admitted to either the College of Liberal Arts and Sciences or the College of Engineering. The General Education Program allows students to sample courses in more than 100 areas of study. At Iowa, students are required to take electives, major courses, and general education course work.

LIBERAL ARTS & SCIENCES

Undergraduate Degrees Offered - Bachelor of Arts (BA) and Science (BS) in 58 major fields; Bachelor of Fine Arts (BFA) in Music (BM) and of Liberal Studies (BLS).

Admission - Freshmen and transfer students are to meet the college's admissions requirements.

ENGINEERING

Undergraduate Degrees Offered - Bachelor of Science in Engineering (BSE) in six majors- biomedical, chemical, civil, electrical, industrial, and mechanical engineering.

Admission - Students must meet the college's high admissions requirements.

BUSINESS

Undergraduate Degrees Offered - Bachelor of Business Administration (BBA) in six majors: accounting, economics, finance, management, management information systems, and marketing.

Admission - Requires two years of pre-business study in the College of Liberal Arts and Sciences. Details at www.biz.uiowa.edu/upo/admissions/.

EDUCATION

Teacher Education Programs - Elementary Education, Art Education, English Education, Foreign Language Education, Mathematics Education, Music Education, Science Education, and Social Studies Education. Additional teaching minors in Coaching, ESL (English as a Second Language), Hearing Impaired, Journalism, and Talented and Gifted. **Admission -** Review all admission requirements and program guides at www. education.uiowa.edu/tess/

NURSING

Undergraduate Degrees Offered - Bachelor of Science in Nursing (BSN)

Admission - Students complete one year of pre-requisite courses in the College of Liberal Arts and Sciences and apply for admission during the second semester of the first year. The College of Nursing has competitive admission. The BSN requires three years of study once the student earns admission.

PHARMACY

Professional Degree Offered - Doctor of Pharmacy (PharmD)

Admission - Students must successfully complete required pre-pharmacy course work in the College of Liberal Arts and Sciences. These requirements may be met in two years but do not guarantee admission. Students must also complete the Pharmacy College Admission Test (PCAT).

GRADUATE AND PROFESSIONAL DEGREES

Many student-athletes who have attended The University of Iowa and completed their undergraduate degrees continue their education at the University.

Student-athletes who attend graduate or professional school must first complete course work toward a bachelor's degree in their field of study. The University also offers undergraduates the opportunity to participate in research and overseas study programs, as well as internships that will help prepare them for graduate school.



The state-of-the-art Pappajohn Business Building.



The University Museum of Art houses 12,000 permanent works of art.







The University of lowa College of Law is one of the best and most respected law schools in the country.



Hawkeye The University of Iowa

RESIDENCE

Each athletics team has its own rules regarding residence of incoming freshmen. Across the University, about 90 percent of freshmen choose to live on campus in one of the 10 residence halls. Most student-athletes live at least two years on campus.

The residence halls have full-service dining rooms, study lounges, laundry facilities, recreational facilities, vending, and bank machines. Each room has high-speed computer connections for e-mail and Internet access. Iowa also offers wireless networking in 52 buildings and several outdoor areas, providing more than 265 access points across campus.

SAFETY

- * 11:55 p.m. 2:10 a.m.: Free SafeRide buses take students home Fridays and Saturdays during the fall and spring semesters.
- * Special telephones with blue lights are stationed across campus with a direct link to the UI Department of Public Safety.
- * University of Iowa Police personnel educate students on safety during summer orientation.
- * The Rape Victim Advocacy Program cooperates with the UI Department of Public Safety and participates in Sexual Crime Awareness Week.

LIBRARIES

The University of Iowa Libraries supports the academic achievement of all student-athletes with specialized courses, one-on-one consultations with librarians, 24/7 access to electronic resources through the web site (www.lib.uiowa. edu), and extended hours, which can accommodate complicated practice and travel schedules. UI Librarians help students find answers, whether they're on a web site, in a book, journal, government document, or database. Librarians also plan and teach students how to find, evaluate, and use information from a variety of sources--skills they will use throughout their lives.

COMPUTERS

There are 26 Instructional Technology Centers all over the campus which are filled with 1,200 computers. These facilities are open at least 50 hours a week. Some are open 24 hours. Also, the Information Arcade in the Main Library provides a variety of specialized computing tools.

The Computer Demo Center provides information for students who want to purchase computers and software.

CAREER PLANNING

Finding and pursuing a career takes careful planning. The Pomerantz Career Center is extremely valuable for student-athletes and can help identify stills that transfer from athletics to the workplace. The program suggests a timeline each student-athlete may follow throughout his or her stay at lowa. The components of the program include:

- *Individualized career advising
- *Career education programs
- *Summer job/internship opportunities
- *Resume and cover-letter development
- *Preparing for life after college athletics

SKILLS LABS

Many academic departments offer skills labs to help students improve skills necessary to succeed at lowa, such as writing, speaking, math, science, and foreign language. Assistance with skills such as note-taking, time-management, and test-taking are available through resources such as the College Transition Seminar (a credit-bearing course offered through University College), University Counseling Services, and Athletic Student Services staff.



HEALTH SERVICES

The University of Iowa provides the student-athlete with the most up-todate and highest-quality medical care available. Students at Iowa can go to Student Health Service, which is open Monday through Friday. The service is supported by a fee paid by all full-time students. It offers students unlimited free office visits (there is a charge for other procedures done in the office, such as blood tests).

CULTURAL CENTERS

Four cultural centers on campus provide a welcoming setting where students from various cultures can find cultural, academic, and personal support services: the Latino and Native American Cultural Center, the Afro American Cultural Center, the Asian Pacific American Cultural Center, and the Lesbian, Gay, Bisexual, and Transgender Resource and Education Center.

CAMBUS

There are six primary bus routes throughout the lowa campus. The University Cambus provides over three million free rides to class and to the dorms for students each year. Some routes run seven days a week, and some run until 2:30 a.m. Cambus also operates a specialized transportation service for persons with disabilities.



The University of Iowa ranks as one of the 10 best values among public universities nationwide, based on tuition costs, average scores on college entrance exams, student-to-teacher ratios and graduation rates.

Kiplinger's Personal Finance Magazine



Some universities offer the large city atmosphere. Others offer the college town experience. The University of Iowa is uniquely situated to offer student athletes the very best of both of these different worlds.

Once the state capital, Iowa City is considered one of the truly great college towns in America. The city swells with excitement on football Saturdays when more than 70,000 Hawkeye fans from across the Midwest converge on Kinnick Stadium to tailgate and cheer the Hawkeyes to another victory.

Carver-Hawkeye Arena, the home of lowa basketball with a seating capacity of 15,500, is the site of performances and concerts by some of the more popular entertainers and musicians. Stars to pass through lowa City in recent years include the following:

Red Hot Chili Peppers
The Backstreet Boys
Goo Goo Dolls
Tina Turner
Bill Cosby
Paul Simon
James Taylor
Brooks & Dunn
Death Cab For Cutie

Elton John
Billy Joel
Foo Fighters
Metallica
Whitney Houston
Garth Brooks
U2
John Mayer
The Decemberists

lowa City's downtown area is alive and thriving. Restaurants and shops face onto pedestrian malls full of people watchers, street entertainers, and vendors selling popcorn, bagels, sandwiches and soft drinks.

Attractive in size and friendliness, lowa City is big in the sense that it offers all the advantages and conveniences of much larger metropolitan areas like summer and permanent employment opportunities, live entertainment and concerts, fine dining and shopping, industry and commerce.

lowa City is known regionally for the excellence of small bands that originate here and its resident comedy troupes.



The Red Hot Chili Peppers

Hawkeye The University of Iowa

lowa City is located in the heart of eastern lowa, within easy driving distance of several major Midwestern cities including the state capital, Des Moines, as well as Chicago, St. Louis, Kansas City and Minneapolis.

Each year, the University of Iowa boasts a student population that includes young men and women from all 50 states and more than 100 foreign countries. The record shows that Hawkeyes don't grow up only in Iowa they come from virtually all parts of the world.

According to a recent annual report conducted by Morgan Quitno Press, a publishing and research company located in Lawrence, KS, lowa ranks as the second most livable state. The report is based on 43 factors which access a state's quality of life.

The state of Iowa ranks as the fifth best state to raise a family, according to a recent study released by the Children's Rights Council, a Washington, D.C. based organization.

According to the annual study by Forbes Magazine, lowa City ranks third among small cities on a national list of best places to do business and advance careers. Iowa City has ranked in the top three in the Forbes rankings in four of the past five years.

The Best Places list, released on Forbes' website, ranked 200 of the nation's largest metropolitan areas, based on government data for employment and wage growth over both one- and five-year periods. The study was based on salary and job growth and high-tech output and included cities that range in size from 24,000 to 83,000.

"I think most people around the country would be really surprised, if they haven't been to lowa City, to come here and see how cosmopolitan it is, how many things there are to do here in lowa City. The people here could not be nicer."

TERRY GANNON AND TIM BRANT ABC-TV Sports



lowa City and Cedar Rapids Offer Eastern lowans Variety

Cedar Rapids, with a population over 170,000, is located just minutes to the north, as is the Eastern Iowa Municipal Airport, Iowa City's link to every major airport in the Midwest and nation.

The second largest city in Iowa, Cedar Rapids is the principal industrial and business city of Eastern Iowa. Known as the City of Five Seasons, Cedar Rapids joins with Iowa City in providing a high quality of life in both a rural and metropolitan setting.

lowa City was selected as the best metropolitan area to live in, according to the Editor & Publisher Market Guide. The magazine cited the cost of living index, crime index and education levels as key factors to formulate the Better Living list, which rated 315 metropolitan areas around the nation.

The Eastern Iowa Airport: The Hawkeyes' Link to the Nation

When the Iowa Hawkeyes, University of Iowa faculty, staff and students, and eastern Iowans travel by air, they depart from the Eastern Iowa Airport, located just minutes north of Iowa City. The Eastern Iowa Airport is serviced by American Airlines, United Airlines, TWA, U.S. Air and Northwest, and provides quick and easy access to all major cities across the nation including New York City, Minneapolis, Chicago, Kansas City, Denver, Dallas, Atlanta and others.

Hawkeye Traditions Baseball

THE HAWKEYE NICKNAME

The University of Iowa borrowed its athletic nickname from the state of Iowa many years ago.

The name Hawkeye was originally the name of the hero in the fictional novel, The Last of the Mohicans, written by James Fenimore Cooper. Cooper had the Delaware Indians bestow the name on a white scout who lived with them.

In 1838, 12 years after the book was published, people in the territory of lowa acquired the nickname, chiefly through the efforts of Judge David Rorer of Burlington and James Edwards of Fort Madison.

Edwards, editor of the Fort Madison Patriot, moved his paper to Burlington in 1843 and renamed it the Burlington Hawkeye. The two men continued their campaign to popularize the name, and territorial officials eventually gave it their formal approval.

HERKY THE HAWKEYE

The Hawkeye nickname gained a tangible symbol in 1948 when a cartoon character, later to be named Herky the Hawkeye was hatched. The creator was Richard Spencer III, instructor of journalism at Iowa.

The impish Hawk was an immediate hit and acquired a name through a statewide contest staged by the athletic department. John Franklin, a Belle Plaine alumnus, was the man who suggested Herky.

Since his birth more than 45 years ago, Herky has symbolized lowa athletics and epitomized University life. He even donned a military uniform during the Korean War and became the insignia of the 124th Fighter Squadron.

During the mid-1950s, Herky came to life at a football game as the lowa mascot. Since that time, Herky has been a familiar figure at lowa athletics events.

SCHOOL COLORS

For 40 years lowa was without school colors, but in 1887 a group of 50 seniors met on the steps of the Old Capitol to decide what are now the school official colors. They chose Old Gold, the color of lowa's vast corn fields and Black, the color of the rich soil.





SCHOOL FIGHT SONG

The lowa Fight Song was written in 1950 by Mason City, Iowa, native Meredith Willson. Best known as the creator of Broadway's "The Music Man," Willson was awarded a 1963 University of Iowa Alumni Association Distinguished Service Award for "setting the spirit of Iowa to music." The lively cheer is sung hundreds of times during Iowa athletics events the year around.

The word is Fight, Fight,
Fight for IOWA

Let every loyal lowan sing;
The word is Fight, Fight
Fight for IOWA

Until the walls and
rafters ring
(Go Hawks!)
Come on and cheer,
cheer, cheer
for IOWA

Come on and cheer until you hear
the final gun.

The word is Fight, Fight, Fight for IOWA
Until the game is won.

Hawkeye Baseball All-Time Results

1890 (2-1-0)	B	4	Monmouth	W	21-0	Chicago	L	3-9	Coe	W	10-5	Drake	W	5-2	Ames	L	1-6
Cornell	W	9-6	Nebraska	L	7-14	Minnesota	L	0-5	Ames	L	0-1	Grinnell	W	6-0	Cornell	W	7-2
Cornell	L	6-12	Cornell	L	5-6	lowa Normal	W	9-1	Grinnell	W	9-4	Drake	W	7-1	Ames	W	5-4
Vinton	W	27-3	Oak Park	L	3-8	Coe	W	14-4	Cornell	W	5-0	Grinnell	W	1-0	Grinnell	W	1-0
A	v		Chicago	۱L.	6-10	Coe	L	1-3				Illinois	L	1-3	Grinnell	W	4-2
1891 (3-0-0)	7		Grinnell	L	3-9	Illinois	L	3-4	1905 (12-2-0)			Illinois	L	0-2	Illinois	Τ	1-1
Cornell	W	15-2	Grinnell	W	5-3				Coe	W	7-2						
Grinnell	W	7-4				1902 (7-13-0	D)		Chicago	W	5-3	1909 (9-3-0)			1913 (8-8-0)		
Grinnell	W	5-4	1888 (5-2-1)			Grinnell	W	8-4	Northwestern	W	7-4	Morningside	W	6-4	Chicago	L	7-12
			Cornell	W	7-4	Iowa Normal	W	11-4	Knox	L	3-7	Upper Iowa	W	7-4	Wabash	W	3-2
1892 (2-1-0)			Missouri	L	6-8	Knox	L	2-8	Nebraska	L	1-3	South Dakota	W	2-1	Indiana	L	2-4
Grinnell	W	7-5	Missouri	W	13-5	Cornell	L	8-9	Cornell	W	4-3	Ames	W	3-1	Illinois	L	1-6
Minnesota	W	5-3	Cornell	L	3-4	Nebraska	L	2-7	Nebraska	W	1-0	Coe	W	6-1	Coe	W	8-2
la. Agric.	L	2-10	Upper Iowa	W	7-2	Coe	L	5-8	Iowa Normal	W	9-4	Ames	L	5-6	Minnesota	L	3-4
			Luther	W	5-3	Iowa Normal	W	12-3	Coe	W	9-5	Cornell	W	9-4	Illinois	L	3-4
1893 (3-9-0)			Highland	W	3-2	Minnesota	L	1-6	Grinnell	W	5-0	Drake	W	1-0	Cornell	W	4-1
Luther	Ļ	0-12	Grinnell	Т	7-7	Luther	L	5-15	Iowa Normal	W	11-2	Grinnell	L	0-1	Ames	W	3-2
Luther	L	3-8	4000 17 4 0			Upper Iowa	L	4-7	Luther	W	4-1	Coe	L	5-6	St. Joe's	W	9-4
Grinnell	L	2-9	1899 (5-6-1)	144	0.0	Knox	L	5-8	Grinnell	W	2-0	Drake	W	8-7	Minnesota	W	9-6
Chicago	L	2-6	Knox	W	2-0	Lombard	L	0-8	Cornell	W	4-3	Cornell	W	5-2	Nebraska	W	7-4
Northwestern	Ļ	3-7	Upper lowa	W	7-4	Illinois	L	1-16	4004 10			101010			Cornell		2-6
Wisconsin	L	5-7	Highland Park	W	8-4	Purdue	L	2-5	1906 (9-5-0)	144	10.0	1910 (8-6-0)	14/	2.0	Grinnell		1-3
Coe	W	14-7	Upper Iowa	L	5-6	Grinnell	W	15-4	Luther	W	10-6	Coe	W	3-0	Ames	L	4-5
Drake	W	10-9	Luther	W	11-1	Upper Iowa	W	7-0	Minnesota		2-4	Morningside	W	6-0	Grinnell	W	11-3
la. Agric.	W	5-4	Cornell	L	1-2	Ames	L	0-2	Minnesota	L	1-2	Beliot	W	5-2			
Wisconsin	L	6-15	Nebraska	L	1-5	Cornell	W	12-4	Coe	W	3-1	Wisconsin	L	1-6	1914 (10-6-0		C 4
la. Agric.	L	2-10	Highland Park	L	2-3	Minnesota	L	2-3	Nebraska	W	3-2	Illinois	L	0-5	Highland Park	W	6-4
Drake	L	2-4	Grinnell	Ţ	3-3 10-11	Coe	W	5-0	Cornell	W	3-0	St. Joe's (Dub.)	L	1-2 4-3	Chicago	L	0-8
4004			Grinnell	L		4002/44 7/	0.1		Coe	W	10-1	Minnesota	W	-	Cornell	W	4-3
1894			Cornell	L \//	1-6 8-5	1903 (11-7-0		2.0	Grinnell	W	1-0	Minnesota	L	1-2	St. Joe's	W	7-6 2-0
No scores of reco	ra		Iowa Normal	W	0-0	Luther	L	3-9	Cornell		3-7	Ames	W	1-0	Coe	W	2-0
						Droko	14/			١٨/	111	A-ma-a		2.4	Ct lools	14/	
1005 // 7.0)			1000 (12.2.0)			Drake	W	5-0	lowa Normal	W	14-1	Ames	L	3-4	St. Joe's	W	3-1
1895 (6-7-0)	Ţ	7 12	1900 (13-2-0)		12.5	Iowa Normal	W	5-0 21-13	lowa Normal Ames	L	2-12	Wisconsin	L L	0-1	Minnesota	L	3-1 2-8
Grinnell	L	7-13	Cornell	W	12-5	lowa Normal Upper Iowa	W L	5-0 21-13 0-3	lowa Normal Ames Simpson	L W	2-12 7-1	Wisconsin Minnesota	L L W	0-1 5-2	Minnesota Minnesota	W L W	3-1 2-8 5-3
Grinnell Grinnell	W	15-5	Cornell Bradley	W W	13-2	lowa Normal Upper Iowa Drake	W L W	5-0 21-13 0-3 5-2	Iowa Normal Ames Simpson Ames	L	2-12 7-1 3-2	Wisconsin Minnesota Cornell	L W W	0-1 5-2 4-3	Minnesota Minnesota Ames	L	3-1 2-8 5-3 1-2
Grinnell Grinnell Ia. Agric.	W W	15-5 14-4	Cornell Bradley Knox	W W W	13-2 14-7	lowa Normal Upper Iowa Drake Nebraska	W L W	5-0 21-13 0-3 5-2 7-3	lowa Normal Ames Simpson	L W	2-12 7-1	Wisconsin Minnesota	L L W	0-1 5-2	Minnesota Minnesota Ames Highland Park	L	3-1 2-8 5-3 1-2 2-3
Grinnell Grinnell Ia. Agric. Illinois	W W L	15-5 14-4 8-10	Cornell Bradley Knox Kansas	W W	13-2 14-7 10-3	lowa Normal Upper lowa Drake Nebraska Coe	W L W W	5-0 21-13 0-3 5-2 7-3 6-3	lowa Normal Ames Simpson Ames Grinnell	L W	2-12 7-1 3-2	Wisconsin Minnesota Cornell Cornell	L W W	0-1 5-2 4-3	Minnesota Minnesota Ames Highland Park Northwestern	L W L L	3-1 2-8 5-3 1-2 2-3 5-6
Grinnell Grinnell Ia. Agric. Illinois Wabash	W W	15-5 14-4 8-10 11-0	Cornell Bradley Knox Kansas Wisconsin	W W W L	13-2 14-7 10-3 6-11	lowa Normal Upper Iowa Drake Nebraska Coe Knox	W L W W L	5-0 21-13 0-3 5-2 7-3 6-3 5-10	lowa Normal Ames Simpson Ames Grinnell 1907 (8-4-0)	L W	2-12 7-1 3-2 2-4	Wisconsin Minnesota Cornell Cornell	L W W	0-1 5-2 4-3 3-0	Minnesota Minnesota Ames Highland Park Northwestern Coe	L W L L W	3-1 2-8 5-3 1-2 2-3 5-6 17-6
Grinnell Grinnell la. Agric. Illinois Wabash Lake Forest	W W L W L	15-5 14-4 8-10 11-0 3-6	Cornell Bradley Knox Kansas Wisconsin Knox	W W W L W	13-2 14-7 10-3 6-11 14-5	lowa Normal Upper Iowa Drake Nebraska Coe Knox Cornell	W L W W L	5-0 21-13 0-3 5-2 7-3 6-3 5-10 7-5	lowa Normal Ames Simpson Ames Grinnell 1907 (8-4-0) Missouri	L W L L	2-12 7-1 3-2 2-4	Wisconsin Minnesota Cornell Cornell 1911 [9-9-0] Leander Clark	L W W W	0-1 5-2 4-3 3-0	Minnesota Minnesota Ames Highland Park Northwestern Coe Minnesota	L W L L W W	3-1 2-8 5-3 1-2 2-3 5-6 17-6 3-0
Grinnell Grinnell la. Agric. Illinois Wabash Lake Forest Rush. Med. Ctr.	W W L W L	15-5 14-4 8-10 11-0 3-6 17-19	Cornell Bradley Knox Kansas Wisconsin Knox Bradley	W W W L W	13-2 14-7 10-3 6-11 14-5 10-2	lowa Normal Upper lowa Drake Nebraska Coe Knox Cornell Coe	W L W W L W	5-0 21-13 0-3 5-2 7-3 6-3 5-10 7-5 5-2	lowa Normal Ames Simpson Ames Grinnell 1907 (8-4-0) Missouri St. Thomas (MN)	L W W L L L .	2-12 7-1 3-2 2-4 3-4 5-8	Wisconsin Minnesota Cornell Cornell 1911 [9-9-0] Leander Clark Chicago	L L W W W L .	0-1 5-2 4-3 3-0 1-0 1-8	Minnesota Minnesota Ames Highland Park Northwestern Coe Minnesota Ames	L W L L W W	3-1 2-8 5-3 1-2 2-3 5-6 17-6 3-0 7-2
Grinnell Grinnell la. Agric. Illinois Wabash Lake Forest Rush. Med. Ctr. Northwestern	W W L W L	15-5 14-4 8-10 11-0 3-6 17-19 8-7	Cornell Bradley Knox Kansas Wisconsin Knox Bradley Illinois	W W W L W W L	13-2 14-7 10-3 6-11 14-5 10-2 0-17	lowa Normal Upper lowa Drake Nebraska Coe Knox Cornell Coe Luther	W L W W L W	5-0 21-13 0-3 5-2 7-3 6-3 5-10 7-5 5-2 5-0	lowa Normal Ames Simpson Ames Grinnell 1907 [8-4-0] Missouri St. Thomas (MN) Minnesota	L W W L L L L	2-12 7-1 3-2 2-4 3-4 5-8 0-5	Wisconsin Minnesota Cornell Cornell 1911 [9-9-0] Leander Clark Chicago Illinois	L L W W W L L	0-1 5-2 4-3 3-0 1-0 1-8 2-10	Minnesota Minnesota Ames Highland Park Northwestern Coe Minnesota Ames Grinnell	L W L L W W	3-1 2-8 5-3 1-2 2-3 5-6 17-6 3-0 7-2 6-1
Grinnell Grinnell la. Agric. Illinois Wabash Lake Forest Rush. Med. Ctr. Northwestern Chicago	W W L W L L W L	15-5 14-4 8-10 11-0 3-6 17-19 8-7 6-38	Cornell Bradley Knox Kansas Wisconsin Knox Bradley Illinois Northwestern	W W W L W W L	13-2 14-7 10-3 6-11 14-5 10-2 0-17 10-8	lowa Normal Upper lowa Drake Nebraska Coe Knox Cornell Coe Luther Ames	W L W W L W W	5-0 21-13 0-3 5-2 7-3 6-3 5-10 7-5 5-2 5-0 0-5	lowa Normal Ames Simpson Ames Grinnell 1907 (8-4-0) Missouri St. Thomas (MN) Minnesota lowa State	L W W L L L L W	2-12 7-1 3-2 2-4 3-4 5-8 0-5 11-4	Wisconsin Minnesota Cornell Cornell 1911 (9-9-0) Leander Clark Chicago Illinois Illinois	L L W W W L L L	0-1 5-2 4-3 3-0 1-0 1-8 2-10 1-14	Minnesota Minnesota Ames Highland Park Northwestern Coe Minnesota Ames	L W L L W W	3-1 2-8 5-3 1-2 2-3 5-6 17-6 3-0 7-2
Grinnell Grinnell la. Agric. Illinois Wabash Lake Forest Rush. Med. Ctr. Northwestern Chicago Cornell	W W L W L W W	15-5 14-4 8-10 11-0 3-6 17-19 8-7 6-38 8-6	Cornell Bradley Knox Kansas Wisconsin Knox Bradley Illinois Northwestern Iowa Normal	W W W L W W W	13-2 14-7 10-3 6-11 14-5 10-2 0-17 10-8 5-2	lowa Normal Upper lowa Drake Nebraska Coe Knox Cornell Coe Luther Ames Simpson	W W W W W W W	5-0 21-13 0-3 5-2 7-3 6-3 5-10 7-5 5-2 5-0 0-5 10-1	lowa Normal Ames Simpson Ames Grinnell 1907 (8-4-0) Missouri St. Thomas (MN) Minnesota Iowa State Iowa Normal	L	2-12 7-1 3-2 2-4 3-4 5-8 0-5 11-4 4-2	Wisconsin Minnesota Cornell Cornell 1911 [9-9-0] Leander Clark Chicago Illinois Illinois Ames	L W W W L L L	0-1 5-2 4-3 3-0 1-0 1-8 2-10 1-14 0-2	Minnesota Minnesota Ames Highland Park Northwestern Coe Minnesota Ames Grinnell Grinnell		3-1 2-8 5-3 1-2 2-3 5-6 17-6 3-0 7-2 6-1
Grinnell Grinnell la. Agric. Illinois Wabash Lake Forest Rush. Med. Ctr. Northwestern Chicago Cornell Michigan	W W L W L L W L	15-5 14-4 8-10 11-0 3-6 17-19 8-7 6-38 8-6 4-16	Cornell Bradley Knox Kansas Wisconsin Knox Bradley Illinois Northwestern	W W W L W W L	13-2 14-7 10-3 6-11 14-5 10-2 0-17 10-8 5-2 11-7	lowa Normal Upper lowa Drake Nebraska Coe Knox Cornell Coe Luther Ames	W L W W L W W	5-0 21-13 0-3 5-2 7-3 6-3 5-10 7-5 5-2 5-0 0-5	lowa Normal Ames Simpson Ames Grinnell 1907 (8-4-0) Missouri St. Thomas (MN) Minnesota lowa State	L W W L L L L W	2-12 7-1 3-2 2-4 3-4 5-8 0-5 11-4 4-2 5-2	Wisconsin Minnesota Cornell Cornell 1911 [9-9-0] Leander Clark Chicago Illinois Illinois Ames Minnesota	L L W W W W L L L L L L	0-1 5-2 4-3 3-0 1-0 1-8 2-10 1-14 0-2 0-2	Minnesota Minnesota Ames Highland Park Northwestern Coe Minnesota Ames Grinnell Grinnell		3-1 2-8 5-3 1-2 2-3 5-6 17-6 3-0 7-2 6-1 1-2
Grinnell Grinnell la. Agric. Illinois Wabash Lake Forest Rush. Med. Ctr. Northwestern Chicago Cornell Michigan Nebraska	W W L W L W L W L	15-5 14-4 8-10 11-0 3-6 17-19 8-7 6-38 8-6 4-16 5-4	Cornell Bradley Knox Kansas Wisconsin Knox Bradley Illinois Northwestern Iowa Normal Minnesota Ames	W W W L W W W W W W	13-2 14-7 10-3 6-11 14-5 10-2 0-17 10-8 5-2 11-7 7-0	lowa Normal Upper lowa Drake Nebraska Coe Knox Cornell Coe Luther Ames Simpson Drake Ames	W L W W L W W L	5-0 21-13 0-3 5-2 7-3 6-3 5-10 7-5 5-2 5-0 0-5 10-1 15-0 3-7	lowa Normal Ames Simpson Ames Grinnell 1907 (8-4-0) Missouri St. Thomas (MN) Minnesota lowa State lowa Normal Nebraska Grinnell	L W W L L L W W W W W	2-12 7-1 3-2 2-4 3-4 5-8 0-5 11-4 4-2 5-2 4-2	Wisconsin Minnesota Cornell Cornell 1911 [9-9-0] Leander Clark Chicago Illinois Illinois Ames Minnesota Morningside	L L W W W W L L L L L L L	0-1 5-2 4-3 3-0 1-0 1-8 2-10 1-14 0-2 0-2 7-8	Minnesota Minnesota Ames Highland Park Northwestern Coe Minnesota Ames Grinnell Grinnell 1915 [12-3-2] Chicago	LWLLLWWWL	3-1 2-8 5-3 1-2 2-3 5-6 17-6 3-0 7-2 6-1 1-2
Grinnell Grinnell la. Agric. Illinois Wabash Lake Forest Rush. Med. Ctr. Northwestern Chicago Cornell Michigan	W W L W L W L W L W	15-5 14-4 8-10 11-0 3-6 17-19 8-7 6-38 8-6 4-16	Cornell Bradley Knox Kansas Wisconsin Knox Bradley Illinois Northwestern Iowa Normal Minnesota Ames Simpson	W W W W W W W W W	13-2 14-7 10-3 6-11 14-5 10-2 0-17 10-8 5-2 11-7 7-0 9-6	lowa Normal Upper lowa Drake Nebraska Coe Knox Cornell Coe Luther Ames Simpson Drake Ames Upper lowa	& L & & & L & & L & & & L & & & & & & &	5-0 21-13 0-3 5-2 7-3 6-3 5-10 7-5 5-2 5-0 0-5 10-1 15-0 3-7 4-0	lowa Normal Ames Simpson Ames Grinnell 1907 (8-4-0) Missouri St. Thomas (MN) Minnesota lowa State lowa Normal Nebraska Grinnell Cornell	L W W L L L W W W W W W	2-12 7-1 3-2 2-4 3-4 5-8 0-5 11-4 4-2 5-2 4-2 2-0	Wisconsin Minnesota Cornell Cornell 1911 [9-9-0] Leander Clark Chicago Illinois Illinois Ames Minnesota Morningside Ames	L	0-1 5-2 4-3 3-0 1-0 1-8 2-10 1-14 0-2 0-2 7-8 1-5	Minnesota Minnesota Ames Highland Park Northwestern Coe Minnesota Ames Grinnell Grinnell 1915 (12-3-2) Chicago Penn	L	3-1 2-8 5-3 1-2 2-3 5-6 17-6 3-0 7-2 6-1 1-2 5-5 9-1
Grinnell Grinnell la. Agric. Illinois Wabash Lake Forest Rush. Med. Ctr. Northwestern Chicago Cornell Michigan Nebraska Illinois	W W L W L W L W L W	15-5 14-4 8-10 11-0 3-6 17-19 8-7 6-38 8-6 4-16 5-4	Cornell Bradley Knox Kansas Wisconsin Knox Bradley Illinois Northwestern Iowa Normal Minnesota Ames Simpson Cornell	W W W W W W W W W W W W W W W W W W W	13-2 14-7 10-3 6-11 14-5 10-2 0-17 10-8 5-2 11-7 7-0 9-6 15-2	lowa Normal Upper lowa Drake Nebraska Coe Knox Cornell Coe Luther Ames Simpson Drake Ames Upper lowa Grinnell	W L W W W L W W L W L W L W L W W L W L	5-0 21-13 0-3 5-2 7-3 6-3 5-10 7-5 5-2 5-0 0-5 10-1 15-0 3-7 4-0 1-2	lowa Normal Ames Simpson Ames Grinnell 1907 (8-4-0) Missouri St. Thomas (MN) Minnesota lowa State lowa Normal Nebraska Grinnell Cornell Cornell	L W W L L L W W W W W W W W	2-12 7-1 3-2 2-4 3-4 5-8 0-5 11-4 4-2 5-2 4-2 2-0 6-2	Wisconsin Minnesota Cornell Cornell 1911 [9-9-0] Leander Clark Chicago Illinois Illinois Ames Minnesota Morningside Ames Cornell	L	0-1 5-2 4-3 3-0 1-0 1-8 2-10 1-14 0-2 0-2 7-8 1-5 1-0	Minnesota Minnesota Ames Highland Park Northwestern Coe Minnesota Ames Grinnell Grinnell 1915 [12-3-2 Chicago Penn Minnesota	L W L L L W W W W L T W L	3-1 2-8 5-3 1-2 2-3 5-6 17-6 3-0 7-2 6-1 1-2 5-5 9-1 2-7
Grinnell Grinnell la. Agric. Illinois Wabash Lake Forest Rush. Med. Ctr. Northwestern Chicago Cornell Michigan Nebraska Illinois	W W L W L W L W L	15-5 14-4 8-10 11-0 3-6 17-19 8-7 6-38 8-6 4-16 5-4 3-4	Cornell Bradley Knox Kansas Wisconsin Knox Bradley Illinois Northwestern Iowa Normal Minnesota Ames Simpson	W W W W W W W W W	13-2 14-7 10-3 6-11 14-5 10-2 0-17 10-8 5-2 11-7 7-0 9-6	lowa Normal Upper lowa Drake Nebraska Coe Knox Cornell Coe Luther Ames Simpson Drake Ames Upper lowa	& L & & & L & & L & & & L & & & & & & &	5-0 21-13 0-3 5-2 7-3 6-3 5-10 7-5 5-2 5-0 0-5 10-1 15-0 3-7 4-0	lowa Normal Ames Simpson Ames Grinnell 1907 (8-4-0) Missouri St. Thomas (MN) Minnesota lowa State lowa Normal Nebraska Grinnell Cornell Cornell Grinnell	L W W L L L W W W W W W	2-12 7-1 3-2 2-4 3-4 5-8 0-5 11-4 4-2 5-2 4-2 2-0 6-2 2-1	Wisconsin Minnesota Cornell Cornell 1911 [9-9-0] Leander Clark Chicago Illinois Illinois Ames Minnesota Morningside Ames Cornell St. Joe's	$\begin{array}{cccccccccccccccccccccccccccccccccccc$	0-1 5-2 4-3 3-0 1-0 1-8 2-10 1-14 0-2 0-2 7-8 1-5 1-0 3-2	Minnesota Minnesota Ames Highland Park Northwestern Coe Minnesota Ames Grinnell Grinnell 1915 [12-3-2 Chicago Penn Minnesota Cornell	LWLLLWWWL	3-1 2-8 5-3 1-2 2-3 5-6 17-6 3-0 7-2 6-1 1-2 5-5 9-1 2-7 7-2
Grinnell Grinnell la. Agric. Illinois Wabash Lake Forest Rush. Med. Ctr. Northwestern Chicago Cornell Michigan Nebraska Illinois	W W L W L W L W L W	15-5 14-4 8-10 11-0 3-6 17-19 8-7 6-38 8-6 4-16 5-4 3-4	Cornell Bradley Knox Kansas Wisconsin Knox Bradley Illinois Northwestern Iowa Normal Minnesota Ames Simpson Cornell Grinnell	W W W W W W W W W W	13-2 14-7 10-3 6-11 14-5 10-2 0-17 10-8 5-2 11-7 7-0 9-6 15-2	lowa Normal Upper lowa Drake Nebraska Coe Knox Cornell Coe Luther Ames Simpson Drake Ames Upper lowa Grinnell Grinnell	W L W W L W W L L	5-0 21-13 0-3 5-2 7-3 6-3 5-10 7-5 5-2 5-0 0-5 10-1 15-0 3-7 4-0 1-2	lowa Normal Ames Simpson Ames Grinnell 1907 (8-4-0) Missouri St. Thomas (MN) Minnesota lowa State lowa Normal Nebraska Grinnell Cornell Cornell	L	2-12 7-1 3-2 2-4 3-4 5-8 0-5 11-4 4-2 5-2 4-2 2-0 6-2	Wisconsin Minnesota Cornell Cornell 1911 [9-9-0] Leander Clark Chicago Illinois Illinois Ames Minnesota Morningside Ames Cornell	L	0-1 5-2 4-3 3-0 1-0 1-8 2-10 1-14 0-2 0-2 7-8 1-5 1-0	Minnesota Minnesota Ames Highland Park Northwestern Coe Minnesota Ames Grinnell Grinnell 1915 [12-3-2] Chicago Penn Minnesota Cornell Northwestern		3-1 2-8 5-3 1-2 2-3 5-6 17-6 3-0 7-2 6-1 1-2 5-5 9-1 2-7
Grinnell Grinnell la. Agric. Illinois Wabash Lake Forest Rush. Med. Ctr. Northwestern Chicago Cornell Michigan Nebraska Illinois 1896 (5-2-0) Grinnell Toledo	W W L W L W L W L W L	15-5 14-4 8-10 11-0 3-6 17-19 8-7 6-38 8-6 4-16 5-4 3-4	Cornell Bradley Knox Kansas Wisconsin Knox Bradley Illinois Northwestern Iowa Normal Minnesota Ames Simpson Cornell	W W W W L W W W W W W W W W W W W W W W	13-2 14-7 10-3 6-11 14-5 10-2 0-17 10-8 5-2 11-7 7-0 9-6 15-2 16-2	lowa Normal Upper lowa Drake Nebraska Coe Knox Cornell Coe Luther Ames Simpson Drake Ames Upper lowa Grinnell	W L W W L W W L L L L DO)	5-0 21-13 0-3 5-2 7-3 6-3 5-10 7-5 5-2 5-0 0-5 10-1 15-0 3-7 4-0 1-2	lowa Normal Ames Simpson Ames Grinnell 1907 (8-4-0) Missouri St. Thomas (MN) Minnesota Iowa State Iowa Normal Nebraska Grinnell Cornell Cornell Grinnell Iowa State	L	2-12 7-1 3-2 2-4 3-4 5-8 0-5 11-4 4-2 5-2 4-2 2-0 6-2 2-1 9-5	Wisconsin Minnesota Cornell Cornell 1911 [9-9-0] Leander Clark Chicago Illinois Illinois Ames Minnesota Morningside Ames Cornell St. Joe's Minnesota	$\begin{matrix} \begin{matrix} \begin{matrix} \begin{matrix} \begin{matrix} \begin{matrix} \begin{matrix} \end{matrix} \end{matrix}\end{matrix}\end{matrix}\end{matrix}\end{matrix}\end{matrix}$	0-1 5-2 4-3 3-0 1-0 1-8 2-10 1-14 0-2 0-2 7-8 1-5 1-0 3-2 5-2	Minnesota Minnesota Ames Highland Park Northwestern Coe Minnesota Ames Grinnell Grinnell 1915 [12-3-2] Chicago Penn Minnesota Cornell Northwestern Chicago		3-1 2-8 5-3 1-2 2-3 5-6 17-6 3-0 7-2 6-1 1-2 5-5 9-1 2-7 7-2 14-4 7-4
Grinnell Grinnell la. Agric. Illinois Wabash Lake Forest Rush. Med. Ctr. Northwestern Chicago Cornell Michigan Nebraska Illinois 1896 (5-2-0) Grinnell Toledo la. Agric.	W W L W L W L W L W L W	15-5 14-4 8-10 11-0 3-6 17-19 8-7 6-38 8-6 4-16 5-4 3-4 5-3 5-20 3-2	Cornell Bradley Knox Kansas Wisconsin Knox Bradley Illinois Northwestern Iowa Normal Minnesota Ames Simpson Cornell Grinnell	W W W W W W W W W W	13-2 14-7 10-3 6-11 14-5 10-2 0-17 10-8 5-2 11-7 7-0 9-6 15-2 16-2	lowa Normal Upper lowa Drake Nebraska Coe Knox Cornell Coe Luther Ames Simpson Drake Ames Upper lowa Grinnell Grinnell 1904 [12-4-6] Missouri	W L W W L W W L L	5-0 21-13 0-3 5-2 7-3 6-3 5-10 7-5 5-2 5-0 0-5 10-1 15-0 3-7 4-0 1-2 4-7	lowa Normal Ames Simpson Ames Grinnell 1907 (8-4-0) Missouri St. Thomas (MN) Minnesota Iowa State Iowa Normal Nebraska Grinnell Cornell Cornell Grinnell Iowa State	L	2-12 7-1 3-2 2-4 3-4 5-8 0-5 11-4 4-2 5-2 4-2 2-0 6-2 2-1 9-5	Wisconsin Minnesota Cornell Cornell 1911 [9-9-0] Leander Clark Chicago Illinois Illinois Ames Minnesota Morningside Ames Cornell St. Joe's Minnesota Wisconsin Cornell	$\begin{array}{cccccccccccccccccccccccccccccccccccc$	0-1 5-2 4-3 3-0 1-0 1-8 2-10 1-14 0-2 0-2 7-8 1-5 1-0 3-2 5-2 5-2 3-2	Minnesota Minnesota Ames Highland Park Northwestern Coe Minnesota Ames Grinnell Grinnell 1915 [12-3-2] Chicago Penn Minnesota Cornell Northwestern		3-1 2-8 5-3 1-2 2-3 5-6 17-6 3-0 7-2 6-1 1-2 5-5 9-1 2-7 7-2 14-4 7-4 7-0
Grinnell Grinnell la. Agric. Illinois Wabash Lake Forest Rush. Med. Ctr. Northwestern Chicago Cornell Michigan Nebraska Illinois 1896 (5-2-0) Grinnell Toledo	W W L W L W L W L W L	15-5 14-4 8-10 11-0 3-6 17-19 8-7 6-38 8-6 4-16 5-4 3-4	Cornell Bradley Knox Kansas Wisconsin Knox Bradley Illinois Northwestern Iowa Normal Minnesota Ames Simpson Cornell Grinnell 1901 (12-6-0) Knox Grinnell	W W W W L W W W W W W W W W W W W W W W	13-2 14-7 10-3 6-11 14-5 10-2 0-17 10-8 5-2 11-7 7-0 9-6 15-2 16-2	lowa Normal Upper lowa Drake Nebraska Coe Knox Cornell Coe Luther Ames Simpson Drake Ames Upper lowa Grinnell Grinnell	W L W W W L W W L L L DD W W	5-0 21-13 0-3 5-2 7-3 6-3 5-10 7-5 5-2 5-0 0-5 10-1 15-0 3-7 4-0 1-2 4-7	lowa Normal Ames Simpson Ames Grinnell 1907 (8-4-0) Missouri St. Thomas (MN) Minnesota lowa State lowa Normal Nebraska Grinnell Cornell Cornell Grinnell lowa State Minnesota	L	2-12 7-1 3-2 2-4 3-4 5-8 0-5 11-4 4-2 5-2 4-2 2-0 6-2 2-1 9-5 1-2	Wisconsin Minnesota Cornell Cornell 1911 [9-9-0] Leander Clark Chicago Illinois Illinois Ames Minnesota Morningside Ames Cornell St. Joe's Minnesota Wisconsin Cornell Waseda		0-1 5-2 4-3 3-0 1-0 1-8 2-10 1-14 0-2 0-2 7-8 1-5 1-0 3-2 5-2 5-2	Minnesota Minnesota Ames Highland Park Northwestern Coe Minnesota Ames Grinnell Grinnell 1915 [12-3-2 Chicago Penn Minnesota Cornell Northwestern Chicago Cornell		3-1 2-8 5-3 1-2 2-3 5-6 17-6 3-0 7-2 6-1 1-2 5-5 9-1 2-7 7-2 14-4 7-0 5-1
Grinnell Grinnell la. Agric. Illinois Wabash Lake Forest Rush. Med. Ctr. Northwestern Chicago Cornell Michigan Nebraska Illinois 1896 (5-2-0) Grinnell Toledo la. Agric. Grinnell	W W L W L W L W L W W W	15-5 14-4 8-10 11-0 3-6 17-19 8-7 6-38 8-6 4-16 5-4 3-4 5-3 5-20 3-2 12-4	Cornell Bradley Knox Kansas Wisconsin Knox Bradley Illinois Northwestern Iowa Normal Minnesota Ames Simpson Cornell Grinnell 1901 (12-6-0) Knox Grinnell Augustana S.D.	W W W W L W W W W W W W W W W W W W W W	13-2 14-7 10-3 6-11 14-5 10-2 0-17 10-8 5-2 11-7 7-0 9-6 15-2 16-2	lowa Normal Upper lowa Drake Nebraska Coe Knox Cornell Coe Luther Ames Simpson Drake Ames Upper lowa Grinnell Grinnell 1904 [12-4-0] Missouri Kansas Kansas	W L W W L L W L L C P) W L	5-0 21-13 0-3 5-2 7-3 6-3 5-10 7-5 5-2 5-0 0-5 10-1 15-0 3-7 4-0 1-2 4-7	lowa Normal Ames Simpson Ames Grinnell 1907 (8-4-0) Missouri St. Thomas (MN) Minnesota lowa State lowa Normal Nebraska Grinnell Cornell Cornell Grinnell lowa State Minnesota	L	2-12 7-1 3-2 2-4 3-4 5-8 0-5 11-4 4-2 5-2 4-2 2-0 6-2 2-1 9-5	Wisconsin Minnesota Cornell Cornell 1911 [9-9-0] Leander Clark Chicago Illinois Illinois Ames Minnesota Morningside Ames Cornell St. Joe's Minnesota Wisconsin Cornell	$\begin{matrix} \bot & \bot & \lor &$	0-1 5-2 4-3 3-0 1-0 1-8 2-10 1-14 0-2 0-2 7-8 1-5 1-0 3-2 5-2 5-2 5-2 3-2 0-2	Minnesota Minnesota Ames Highland Park Northwestern Coe Minnesota Ames Grinnell Grinnell 1915 [12-3-2 Chicago Penn Minnesota Cornell Northwestern Chicago Cornell Dubuque		3-1 2-8 5-3 1-2 2-3 5-6 17-6 3-0 7-2 6-1 1-2 5-5 9-1 2-7 7-2 14-4 7-4 7-0 5-1 9-7
Grinnell Grinnell la. Agric. Illinois Wabash Lake Forest Rush. Med. Ctr. Northwestern Chicago Cornell Michigan Nebraska Illinois 1896 (5-2-0) Grinnell Toledo la. Agric. Grinnell Cornell Monmouth	W W L W L W L W L W W W W	15-5 14-4 8-10 11-0 3-6 17-19 8-7 6-38 8-6 4-16 5-4 3-4 5-3 5-20 3-2 12-4 15-4 1-0	Cornell Bradley Knox Kansas Wisconsin Knox Bradley Illinois Northwestern Iowa Normal Minnesota Ames Simpson Cornell Grinnell 1901 [12-6-0] Knox Grinnell Augustana S.D. Nebraska	W W W W W W W W W W W W W W W W W W W	13-2 14-7 10-3 6-11 14-5 10-2 0-17 10-8 5-2 11-7 7-0 9-6 15-2 16-2	lowa Normal Upper lowa Drake Nebraska Coe Knox Cornell Coe Luther Ames Simpson Drake Ames Upper lowa Grinnell Grinnell 1904 (12-4-0) Missouri Kansas Kansas lowa Normal	W L W W L L C P) W L L	5-0 21-13 0-3 5-2 7-3 6-3 5-10 7-5 5-2 5-0 0-5 10-1 15-0 3-7 4-0 1-2 4-7	lowa Normal Ames Simpson Ames Grinnell 1907 (8-4-0) Missouri St. Thomas (MN) Minnesota lowa State lowa Normal Nebraska Grinnell Cornell Grinnell lowa State Minnesota 1908 (7-9-0) Chicago		2-12 7-1 3-2 2-4 3-4 5-8 0-5 11-4 4-2 5-2 4-2 2-0 6-2 2-1 9-5 1-2	Wisconsin Minnesota Cornell Cornell 1911 [9-9-0] Leander Clark Chicago Illinois Illinois Ames Minnesota Morningside Ames Cornell St. Joe's Minnesota Wisconsin Cornell Waseda Waseda		0-1 5-2 4-3 3-0 1-0 1-8 2-10 1-14 0-2 0-2 7-8 1-5 1-0 3-2 5-2 5-2 5-2 3-2 0-2 2-0	Minnesota Minnesota Ames Highland Park Northwestern Coe Minnesota Ames Grinnell Grinnell 1915 (12-3-2) Chicago Penn Minnesota Cornell Northwestern Chicago Cornell Dubuque Minnesota Minnesota Minnesota		3-1 2-8 5-3 1-2 2-3 5-6 17-6 3-0 7-2 6-1 1-2 5-5 9-1 2-7 7-2 14-4 7-4 7-0 5-1 9-7 0-3
Grinnell Grinnell la. Agric. Illinois Wabash Lake Forest Rush. Med. Ctr. Northwestern Chicago Cornell Michigan Nebraska Illinois 1896 (5-2-0) Grinnell Toledo la. Agric. Grinnell Cornell	W W L W L W L W L W W W W	15-5 14-4 8-10 11-0 3-6 17-19 8-7 6-38 8-6 4-16 5-4 3-4 5-3 5-20 3-2 12-4 15-4	Cornell Bradley Knox Kansas Wisconsin Knox Bradley Illinois Northwestern Iowa Normal Minnesota Ames Simpson Cornell Grinnell 1901 [12-6-0] Knox Grinnell Augustana S.D. Nebraska Ames	W	13-2 14-7 10-3 6-11 14-5 10-2 0-17 10-8 5-2 11-7 7-0 9-6 15-2 16-2 9-5 10-1 8-1 2-5 21-3	lowa Normal Upper lowa Drake Nebraska Coe Knox Cornell Coe Luther Ames Simpson Drake Ames Upper lowa Grinnell Grinnell 1904 (12-4-0 Missouri Kansas Kansas lowa Normal Simpson	W L W W L L W W L L W W W W W W W W W W	5-0 21-13 0-3 5-2 7-3 6-3 5-10 7-5 5-2 5-0 0-5 10-1 15-0 3-7 4-0 1-2 4-7	lowa Normal Ames Simpson Ames Grinnell 1907 (8-4-0) Missouri St. Thomas (MN) Minnesota lowa State lowa Normal Nebraska Grinnell Cornell Cornell Grinnell lowa State Minnesota 1908 (7-9-0) Chicago Coe Luther		2-12 7-1 3-2 2-4 3-4 5-8 0-5 11-4 4-2 5-2 4-2 2-0 6-2 2-1 9-5 1-2 3-6 3-4 6-1	Wisconsin Minnesota Cornell Cornell 1911 [9-9-0] Leander Clark Chicago Illinois Illinois Ames Minnesota Morningside Ames Cornell St. Joe's Minnesota Wisconsin Cornell Waseda Waseda Minnesota		0-1 5-2 4-3 3-0 1-0 1-8 2-10 1-14 0-2 0-2 7-8 1-5 1-0 3-2 5-2 5-2 3-2 0-2 2-0 3-5	Minnesota Minnesota Ames Highland Park Northwestern Coe Minnesota Ames Grinnell Grinnell 1915 (12-3-2) Chicago Penn Minnesota Cornell Northwestern Chicago Cornell Dubuque Minnesota Minnesota Minnesota Ames		3-1 2-8 5-3 1-2 2-3 5-6 17-6 3-0 7-2 6-1 1-2 5-5 9-1 2-7 7-2 14-4 7-0 5-1 9-7 0-3 2-2
Grinnell Grinnell la. Agric. Illinois Wabash Lake Forest Rush. Med. Ctr. Northwestern Chicago Cornell Michigan Nebraska Illinois 1896 (5-2-0) Grinnell Toledo la. Agric. Grinnell Cornell Monmouth Grinnell	W W L W L W L W L W W W W	15-5 14-4 8-10 11-0 3-6 17-19 8-7 6-38 8-6 4-16 5-4 3-4 5-3 5-20 3-2 12-4 15-4 1-0	Cornell Bradley Knox Kansas Wisconsin Knox Bradley Illinois Northwestern Iowa Normal Minnesota Ames Simpson Cornell Grinnell 1901 (12-6-0) Knox Grinnell Augustana S.D. Nebraska Ames Coe		13-2 14-7 10-3 6-11 14-5 10-2 0-17 10-8 5-2 11-7 7-0 9-6 15-2 16-2 9-5 10-1 8-1 2-5 21-3 10-1	lowa Normal Upper lowa Drake Nebraska Coe Knox Cornell Coe Luther Ames Simpson Drake Ames Upper lowa Grinnell Grinnell 1904 [12-4-0 Missouri Kansas Kansas lowa Normal Simpson Ames	W L W W L W L L W W W L L W W L L W W L L W W W L L W W L L W W L L W W W L L W W W L W W L W W L W W L W W L W W L W W L W W L W W L W W L W W L W W L W W L W W L W W W L W W W L W W W L W W W L W W W L W W W L W	5-0 21-13 0-3 5-2 7-3 6-3 5-10 7-5 5-2 5-0 0-5 10-1 15-0 3-7 4-0 1-2 4-7 2-1 5-9 6-10 12-0 11-10 6-7	lowa Normal Ames Simpson Ames Grinnell 1907 (8-4-0) Missouri St. Thomas (MN) Minnesota lowa State lowa Normal Nebraska Grinnell Cornell Cornell Grinnell lowa State Minnesota 1908 (7-9-0) Chicago Coe Luther Minnesota		2-12 7-1 3-2 2-4 3-4 5-8 0-5 11-4 4-2 5-2 4-2 2-0 6-2 2-1 9-5 1-2 3-6 3-4 6-1 2-3	Wisconsin Minnesota Cornell Cornell 1911 [9-9-0] Leander Clark Chicago Illinois Illinois Ames Minnesota Morningside Ames Cornell St. Joe's Minnesota Wisconsin Cornell Waseda Waseda Minnesota Grinnell		0-1 5-2 4-3 3-0 1-0 1-8 2-10 1-14 0-2 0-2 7-8 1-5 1-0 3-2 5-2 5-2 3-2 0-2 2-0 3-5	Minnesota Minnesota Ames Highland Park Northwestern Coe Minnesota Ames Grinnell Grinnell 1915 (12-3-2) Chicago Penn Minnesota Cornell Northwestern Chicago Cornell Dubuque Minnesota Minnesota Ames Purdue		3-1 2-8 5-3 1-2 2-3 5-6 17-6 3-0 7-2 6-1 1-2 5-5 9-1 2-7 7-2 14-4 7-4 7-0 5-1 9-7 0-3 2-2 9-0
Grinnell Grinnell la. Agric. Illinois Wabash Lake Forest Rush. Med. Ctr. Northwestern Chicago Cornell Michigan Nebraska Illinois 1896 (5-2-0) Grinnell Toledo la. Agric. Grinnell Cornell Monmouth Grinnell 1897 (6-6-0)	***************************************	15-5 14-4 8-10 11-0 3-6 17-19 8-7 6-38 8-6 4-16 5-4 3-4 5-3 5-20 3-2 12-4 15-4 1-0 9-10	Cornell Bradley Knox Kansas Wisconsin Knox Bradley Illinois Northwestern Iowa Normal Minnesota Ames Simpson Cornell Grinnell 1901 (12-6-0) Knox Grinnell Augustana S.D. Nebraska Ames Coe Iowa Normal	W	13-2 14-7 10-3 6-11 14-5 10-2 0-17 10-8 5-2 11-7 7-0 9-6 15-2 16-2 9-5 10-1 8-1 2-5 21-3 10-1 7-6	lowa Normal Upper lowa Drake Nebraska Coe Knox Cornell Coe Luther Ames Simpson Drake Ames Upper lowa Grinnell Grinnell 1904 (12-4-0 Missouri Kansas Kansas lowa Normal Simpson Ames Missouri	W L W W L W L L W W W L W W L W W W L W W L W W W L W W L W W W L W W W L W W W L W W W L W W W L W W W L W W W L W	5-0 21-13 0-3 5-2 7-3 6-3 5-10 7-5 5-2 5-0 0-5 10-1 15-0 3-7 4-0 1-2 4-7 2-1 5-9 6-10 12-0 11-10 6-7 4-0	lowa Normal Ames Simpson Ames Grinnell 1907 (8-4-0) Missouri St. Thomas (MN) Minnesota lowa State lowa Normal Nebraska Grinnell Cornell Cornell Grinnell lowa State Minnesota 1908 (7-9-0) Chicago Coe Luther Minnesota Minnesota		2-12 7-1 3-2 2-4 3-4 5-8 0-5 11-4 4-2 5-2 4-2 2-0 6-2 2-1 9-5 1-2 3-6 3-4 6-1 2-3 4-6	Wisconsin Minnesota Cornell Cornell 1911 [9-9-0] Leander Clark Chicago Illinois Illinois Ames Minnesota Morningside Ames Cornell St. Joe's Minnesota Wisconsin Cornell Waseda Waseda Minnesota Grinnell 1912 [7-3-1]	11888 81111111888881818	0-1 5-2 4-3 3-0 1-0 1-8 2-10 1-14 0-2 0-2 7-8 1-5 1-0 3-2 5-2 5-2 5-2 3-2 0-2 2-0 3-5 4-0	Minnesota Minnesota Ames Highland Park Northwestern Coe Minnesota Ames Grinnell Grinnell 1915 [12-3-2] Chicago Penn Minnesota Cornell Northwestern Chicago Cornell Dubuque Minnesota Ames Purdue Upper lowa		3-1 2-8 5-3 1-2 2-3 5-6 17-6 3-0 7-2 6-1 1-2 5-5 9-1 2-7 7-2 14-4 7-0 5-1 9-7 0-3 2-2 9-0 4-0
Grinnell Grinnell Ia. Agric. Illinois Wabash Lake Forest Rush. Med. Ctr. Northwestern Chicago Cornell Michigan Nebraska Illinois 1896 (5-2-0) Grinnell Toledo Ia. Agric. Grinnell Cornell Monmouth Grinnell 1897 (6-6-0) Knox	*****************	15-5 14-4 8-10 11-0 3-6 17-19 8-7 6-38 8-6 4-16 5-4 3-4 5-3 5-20 3-2 12-4 1-0 9-10	Cornell Bradley Knox Kansas Wisconsin Knox Bradley Illinois Northwestern Iowa Normal Minnesota Ames Simpson Cornell Grinnell 1901 (12-6-0) Knox Grinnell Augustana S.D. Nebraska Ames Coe Iowa Normal Minnesota	**************************************	13-2 14-7 10-3 6-11 14-5 10-2 0-17 10-8 5-2 11-7 7-0 9-6 15-2 16-2 9-5 10-1 8-1 2-5 21-3 10-1 7-6 2-8	lowa Normal Upper lowa Drake Nebraska Coe Knox Cornell Coe Luther Ames Simpson Drake Ames Upper lowa Grinnell Grinnell T904 (12-4-0 Missouri Kansas Kansas lowa Normal Simpson Ames Missouri lowa Normal	W L W W L W W L L W W L L W W W L W	5-0 21-13 0-3 5-2 7-3 6-3 5-10 7-5 5-2 5-0 0-5 10-1 15-0 3-7 4-0 1-2 4-7 2-1 5-9 6-10 12-0 11-10 6-7 4-0 10-4	lowa Normal Ames Simpson Ames Grinnell 1907 (8-4-0) Missouri St. Thomas (MN) Minnesota Iowa State Iowa Normal Nebraska Grinnell Cornell Grinnell Iowa State Minnesota 1908 (7-9-0) Chicago Coe Luther Minnesota Nebraska Minnesota Nebraska		2-12 7-1 3-2 2-4 3-4 5-8 0-5 11-4 4-2 5-2 4-2 2-0 6-2 2-1 9-5 1-2 3-6 3-4 6-1 2-3 4-6 2-5	Wisconsin Minnesota Cornell Cornell 1911 [9-9-0] Leander Clark Chicago Illinois Illinois Ames Minnesota Morningside Ames Cornell St. Joe's Minnesota Wisconsin Cornell Waseda Waseda Minnesota Grinnell 1912 [7-3-1] Illinois	11888 81111111888881818 1	0-1 5-2 4-3 3-0 1-0 1-8 2-10 1-14 0-2 0-2 7-8 1-5 1-0 3-2 5-2 5-2 5-2 2-0 3-5 4-0	Minnesota Minnesota Ames Highland Park Northwestern Coe Minnesota Ames Grinnell Grinnell 1915 [12-3-2] Chicago Penn Minnesota Cornell Northwestern Chicago Cornell Dubuque Minnesota Ames Purdue Upper Iowa Northwestern		3-1 2-8 5-3 1-2 2-3 5-6 17-6 3-0 7-2 6-1 1-2 5-5 9-1 2-7 7-2 14-4 7-0 5-1 9-7 0-3 2-2 9-0 4-0 0-4
Grinnell Grinnell la. Agric. Illinois Wabash Lake Forest Rush. Med. Ctr. Northwestern Chicago Cornell Michigan Nebraska Illinois 1896 (5-2-0) Grinnell Toledo la. Agric. Grinnell Cornell Monmouth Grinnell 1897 (6-6-0) Knox Dubuque	***************************************	15-5 14-4 8-10 11-0 3-6 17-19 8-7 6-38 8-6 4-16 5-4 3-4 5-3 5-20 3-2 12-4 15-4 1-0 9-10	Cornell Bradley Knox Kansas Wisconsin Knox Bradley Illinois Northwestern Iowa Normal Minnesota Ames Simpson Cornell Grinnell 1901 [12-6-0] Knox Grinnell Augustana S.D. Nebraska Ames Coe Iowa Normal Minnesota Simpson	**************************************	13-2 14-7 10-3 6-11 14-5 10-2 0-17 10-8 5-2 11-7 7-0 9-6 15-2 16-2 9-5 10-1 8-1 2-5 21-3 10-1 7-6 2-8 8-4	lowa Normal Upper lowa Drake Nebraska Coe Knox Cornell Coe Luther Ames Simpson Drake Ames Upper lowa Grinnell Grinnell 412-4-6 Missouri Kansas Iowa Normal Simpson Ames Missouri Iowa Normal Cornell	W L W W L W L L W W W L W W L W W W L W W L W W W L W W L W W W L W W W L W W W L W W W L W W W L W W W L W W W L W	5-0 21-13 0-3 5-2 7-3 6-3 5-10 7-5 5-2 5-0 0-5 10-1 15-0 3-7 4-0 1-2 4-7 2-1 5-9 6-10 12-0 11-10 6-7 4-0 10-4 7-0	lowa Normal Ames Simpson Ames Grinnell 1907 (8-4-0) Missouri St. Thomas (MN) Minnesota lowa State lowa Normal Nebraska Grinnell Cornell Cornell Grinnell lowa State Minnesota 1908 (7-9-0) Chicago Coe Luther Minnesota Minnesota		2-12 7-1 3-2 2-4 3-4 5-8 0-5 11-4 4-2 5-2 4-2 2-0 6-2 2-1 9-5 1-2 3-6 3-4 6-1 2-3 4-6 2-5 1-4	Wisconsin Minnesota Cornell Cornell 1911 [9-9-0] Leander Clark Chicago Illinois Illinois Ames Minnesota Morningside Ames Cornell St. Joe's Minnesota Wisconsin Cornell Waseda Waseda Minnesota Grinnell 1912 [7-3-1] Illinois Chicago	11888 81111111888881818	0-1 5-2 4-3 3-0 1-0 1-8 2-10 1-14 0-2 0-2 7-8 1-5 1-0 3-2 5-2 5-2 5-2 2-0 3-5 4-0	Minnesota Minnesota Ames Highland Park Northwestern Coe Minnesota Ames Grinnell Grinnell 1915 (12-3-2) Chicago Penn Minnesota Cornell Northwestern Chicago Cornell Dubuque Minnesota Ames Purdue Upper Iowa Northwestern Coe		3-1 2-8 5-3 1-2 2-3 5-6 17-6 3-0 7-2 6-1 1-2 5-5 9-1 2-7 7-2 14-4 7-4 7-0 5-1 9-0 4-0 0-4 5-1
Grinnell Grinnell la. Agric. Illinois Wabash Lake Forest Rush. Med. Ctr. Northwestern Chicago Cornell Michigan Nebraska Illinois 1896 (5-2-0) Grinnell Toledo la. Agric. Grinnell Cornell Monmouth Grinnell 1897 (6-6-0) Knox Dubuque Grinnell	***************************************	15-5 14-4 8-10 11-0 3-6 17-19 8-7 6-38 8-6 4-16 5-4 3-4 5-3 5-20 3-2 12-4 15-4 1-0 9-10	Cornell Bradley Knox Kansas Wisconsin Knox Bradley Illinois Northwestern Iowa Normal Minnesota Ames Simpson Cornell Grinnell 1901 [12-6-0] Knox Grinnell Augustana S.D. Nebraska Ames Coe Iowa Normal Minnesota Simpson Grinnell	**************************************	13-2 14-7 10-3 6-11 14-5 10-2 0-17 10-8 5-2 11-7 7-0 9-6 15-2 16-2 9-5 10-1 8-1 2-5 21-3 10-1 7-6 2-8 8-4 17-12	lowa Normal Upper lowa Drake Nebraska Coe Knox Cornell Coe Luther Ames Simpson Drake Ames Upper lowa Grinnell Grinnell 412-4-6 Missouri Kansas Kansas lowa Normal Simpson Ames Missouri lowa Normal Cornell Minnesota	W L W W L W L L W W L L W W W W W W W W	5-0 21-13 0-3 5-2 7-3 6-3 5-10 7-5 5-2 5-0 0-5 10-1 15-0 3-7 4-0 1-2 4-7 2-1 5-9 6-10 12-0 11-10 6-7 4-0 10-4 7-0 4-0	lowa Normal Ames Simpson Ames Grinnell 1907 (8-4-0) Missouri St. Thomas (MN) Minnesota Iowa State Iowa Normal Nebraska Grinnell Cornell Grinnell Iowa State Minnesota 1908 (7-9-0) Chicago Coe Luther Minnesota Nebraska Minnesota Cornell		2-12 7-1 3-2 2-4 3-4 5-8 0-5 11-4 4-2 5-2 4-2 2-0 6-2 2-1 9-5 1-2 3-6 3-4 6-1 2-3 4-6 2-5 1-4 7-2	Wisconsin Minnesota Cornell Cornell 1911 [9-9-0] Leander Clark Chicago Illinois Illinois Ames Minnesota Morningside Ames Cornell St. Joe's Minnesota Wisconsin Cornell Waseda Waseda Minnesota Grinnell 1912 [7-3-1] Illinois Chicago Morningside	11888 8111111188881818 118	0-1 5-2 4-3 3-0 1-0 1-8 2-10 1-14 0-2 0-2 7-8 1-5 1-0 3-2 5-2 5-2 5-2 3-5 4-0 3-5 0-10 5-4	Minnesota Minnesota Ames Highland Park Northwestern Coe Minnesota Ames Grinnell Grinnell 1915 (12-3-2) Chicago Penn Minnesota Cornell Northwestern Chicago Cornell Dubuque Minnesota Ames Purdue Upper lowa Northwestern Coe Grinnell		3-1 2-8 5-3 1-2 2-3 5-6 17-6 3-0 7-2 6-1 1-2 5-5 9-1 2-7 7-2 14-4 7-4 7-0 5-1 9-0 4-0 0-4 5-1 5-1
Grinnell Grinnell la. Agric. Illinois Wabash Lake Forest Rush. Med. Ctr. Northwestern Chicago Cornell Michigan Nebraska Illinois 1896 (5-2-0) Grinnell Toledo la. Agric. Grinnell Cornell Monmouth Grinnell 1897 (6-6-0) Knox Dubuque	***************************************	15-5 14-4 8-10 11-0 3-6 17-19 8-7 6-38 8-6 4-16 5-4 3-4 5-3 5-20 3-2 12-4 15-4 1-0 9-10	Cornell Bradley Knox Kansas Wisconsin Knox Bradley Illinois Northwestern Iowa Normal Minnesota Ames Simpson Cornell Grinnell 1901 [12-6-0] Knox Grinnell Augustana S.D. Nebraska Ames Coe Iowa Normal Minnesota Simpson	**************************************	13-2 14-7 10-3 6-11 14-5 10-2 0-17 10-8 5-2 11-7 7-0 9-6 15-2 16-2 9-5 10-1 8-1 2-5 21-3 10-1 7-6 2-8 8-4	lowa Normal Upper lowa Drake Nebraska Coe Knox Cornell Coe Luther Ames Simpson Drake Ames Upper lowa Grinnell Grinnell 412-4-6 Missouri Kansas Iowa Normal Simpson Ames Missouri Iowa Normal Cornell	W L W W L W L L W W L L W W W W W W W W	5-0 21-13 0-3 5-2 7-3 6-3 5-10 7-5 5-2 5-0 0-5 10-1 15-0 3-7 4-0 1-2 4-7 2-1 5-9 6-10 12-0 11-10 6-7 4-0 10-4 7-0	lowa Normal Ames Simpson Ames Grinnell 1907 (8-4-0) Missouri St. Thomas (MN) Minnesota Iowa State Iowa Normal Nebraska Grinnell Cornell Cornell Grinnell Iowa State Minnesota 1908 (7-9-0) Chicago Coe Luther Minnesota Nebraska Minnesota Nebraska Minnesota		2-12 7-1 3-2 2-4 3-4 5-8 0-5 11-4 4-2 5-2 4-2 2-0 6-2 2-1 9-5 1-2 3-6 3-4 6-1 2-3 4-6 2-5 1-4	Wisconsin Minnesota Cornell Cornell 1911 [9-9-0] Leander Clark Chicago Illinois Illinois Ames Minnesota Morningside Ames Cornell St. Joe's Minnesota Wisconsin Cornell Waseda Waseda Minnesota Grinnell 1912 [7-3-1] Illinois Chicago	11888 81111111888881818 11	0-1 5-2 4-3 3-0 1-0 1-8 2-10 1-14 0-2 0-2 7-8 1-5 1-0 3-2 5-2 5-2 5-2 2-0 3-5 4-0	Minnesota Minnesota Ames Highland Park Northwestern Coe Minnesota Ames Grinnell Grinnell 1915 (12-3-2) Chicago Penn Minnesota Cornell Northwestern Chicago Cornell Dubuque Minnesota Ames Purdue Upper Iowa Northwestern Coe		3-1 2-8 5-3 1-2 2-3 5-6 17-6 3-0 7-2 6-1 1-2 5-5 9-1 2-7 7-2 14-4 7-4 7-0 5-1 9-0 4-0 0-4 5-1

															607		
1916 (9-6-0)			1920 (8-4-1)			Michigan	L	4-7	Carleton	W	5-4	Meiji (Japan)	L	4-5	Carleton	L	10-1
	W	2-1	Coe	W	1-0	Notre Dame	L	2-3	Michigan	L	3-5	Meiji (Japan)	W	8-3	Mich. Normal	L	11-1
9	L	1-3	Coe	W	8-4	Chicago	W	2-1	Minnesota	L	0-11	Chicago	W	8-1	Michigan St.	N.L	
	W	8-0	Upper Iowa	W	3-0	Minnesota	W	3-1	Indiana	W	12-7	Iowa Teachers	W	12-5	Michigan St.	L	3-
Cornell	W	3-0	Purdue	T	1-1							Michigan	L	1-2	Wisconsin	W	
Cornell	L	1-3	Illinois	W	4-3	1924 (10-8-0)		1927 (10-7-	1)		Chicago	W	5-3	Wisconsin	L	1-
Ames	W	5-4	Indiana	W	5-0	Purdue	W	8-4	Miss. Coll.	L	3-8	Minnesota	W	8-3	Notre Dame	L	5-
Wisconsin	L	8-12	Indiana	W	8-2	Northwestern	W	8-1	Miss. Coll.	L	5-6	Indiana	W	5-0	Notre Dame	W	5-
Chicago	W	5-4	Illinois	L	1-2	Minnesota	L	1-6	Miss. State	L	0-2	Butler	W	3-2	Minnesota	L	8-
Waseda	W	8-2	Ames	W	12-3	Illinois	L	4-5	Mississippi	L	0-3	Cincinnati	L	6-7	Minnesota	W	8-
Wisconsin	W	3-0	Notre Dame	L	8-9	Illinois	L	4-6	St. Louis	W	12-2	Boston	L	1-11			
Purdue	L	4-6	Michigan	L	3-12	Minnesota	L	4-9	Wisconsin	W	4-2	Holy Cross	L	3-8	1933 (12-10	0-0)	
Indiana	L	0-3	Purdue	W	2-0	Michigan	L	2-3	Illinois	L	1-6	U.S. Sub Base	W	11-3	Western Mich.	Ĺ	3-
Grinnell	W	7-2	Notre Dame	L	2-3	Michigan	L	1-5	Northwestern	W	9-6	U.S. Naval T.S.	W	9-3	Western Mich.	L	3-
Ames	L	2-3				Notre Dame	W	3-2	Notre Dame	W	8-4	Providence	W	2-1	Michigan St.	L	0-
Grinnell	W	2-1	1921 (5-9-0)			Notre Dame	L	6-9	Minnesota	W	3-1	Amherst	W	7-3	Hillsdale	W	5-
			Coe	W	7-1	Chicago	W	3-1	Illinois	Т	1-1				Upper Iowa	W	
1917 (4-6-1)			Northwestern	W	9-0	Coe	W	5-2	Indiana	W	8-7	1930 (12-9-	0)		Monmouth	L	5-
	W	9-7	Purdue	L	3-5	Coe	W	13-3	Notre Dame	W	2-0	Missouri	W	14-0	Luther	L	4-
Coe	Т	3-3	Illinois	L	2-12	Coe	W	10-6	Michigan	L	0-6	Texas A&M	L	6-9	Carleton	W	
	L	4-5	Cornell	W	7-3	Cornell	W	4-1	Indiana	Ē	3-9	Texas A&M	L	0-9	Minnesota	L	3-2
	L	1-8	Notre Dame	L	2-4	Meiji (Japan)	W	8-2	Northwestern	W	8-4	Texas	Ĺ	9-14	lowa Teachers	W	
	L	0-8	Mich. Aggies	W	5-3	Chicago	W	9-7	Michigan	W	4-3	S. Pacific RR	W	6-2	Notre Dame	L	5-
	L	3-4	Michigan	L	4-9	Northwestern	L	0-1	Minnesota	W	14-7	M.K. & T. RR	W	3-2	Notre Dame	L	0-
	W	5-3	Illinois	L	2-5							Concordia Sem.		1-6	Northwestern	W	
	L	7-8	Indiana	L	4-5	1925 (9-8-1)			1928 (12-7-	01		Iowa Teachers	W	4-1	Northwestern	L	1-
	L	4-7	Indiana	L	1-3	St. Louis	L	5-8	St. Louis	W	5-0	Bradley	W	3-2	Carleton	W	
	W	12-5	Michigan	L	2-10	Tulane	W	5-1	Louisiana St.	W	13-1	Nebraska	L	0-2	Wisconsin	W	
	W	11-7	Northwestern	W	4-2	Tulane	W	6-4	Louisiana St.	W	3-0	Nebraska	W	3-2	Wisconsin	W	
			Chicago	L	4-7	Louisiana St.	W	4-3	Tulane	Ĺ	1-2	Drake	W	6-3	Upper Iowa	L	3-
1918 (7-5-0)			ooago			Louisiana St.	Т	4-4	Tulane	W	6-1	Notre Dame	L	4-5	lowa State	W	
	W	8-3	1922 (10-7-0)			Illinois	Ĺ	1-4	Miss. State	Ĺ	5-8	Lake Forest	W	15-2	Iowa State	W	
	W	17-2	lowa Teachers	W	7-0	Northwestern	W	9-6	Washington	W	3-2	Luther	L	2-4	Iowa State	W	
	W	6-3	Cornell	W	12-1	Chicago	W	5-3	Michigan	Ĺ	6-7	Carleton	W	4-1	Iowa State	W	
	W	7-4	Coe	W	12-8	Illinois	W	9-7	Wisconsin	W	5-4	Luther	W	4-3			
	W	10-2	Upper Iowa	W	8-3	Notre Dame	L	2-5	Northwestern	W	11-8	Notre Dame	L	4-8	1934 (18-12	2-11	
	L	0-3	Upper Iowa	L	0-5	Minnesota	W	1-0	Indiana	W	6-1	Lake Forest	W	7-6	Western III.	W	7-
	L	1-3	Coe	W	10-1	Northwestern	W	4-1	Minnesota	W	2-1	Amour Tech	W	21-1	Bradley	W	
	W	6-3	Illinois	L	5-6	Indiana	L	1-2	Michigan	L	1-6				Bradley	W	
Notre Dame	W	2-1	Purdue	L	1-5	Minnesota	L	6-7	Notre Dame	W	6-5	1931 (7-10-	0)		Iowa State	W	
Michigan	L	0-2	De Pauw	W	7-2	Michigan	L	2-4	Illinois	L	0-4	Luther	W	3-2	Iowa State	W	
	L	3-4	Michigan	L	1-7	Ohio State	L	0-3	Illinois	W	4-2	Luther	W	8-3	Iowa State	W	
Michigan	L	2-7	Chicago	L	6-11	Michigan	W	8-4	Wisconsin	L	6-9	Luther	L	4-5	lowa State	W	
ŭ			Wisconsin	W	8-6	Notre Dame	L	1-4	Northwestern	W	4-3	Luther	W	11-10	lowa Teachers	W	
1919 (10-6-0)			Wisconsin	L	1-10				Minnesota	L	0-2	Iowa Teachers	W	3-2	Chicago	W	
	W	5-4	Michigan	L	9-10	1926 (11-10-	0)					Iowa Teachers	W	4-2	Chicago	L	3-
	W	4-2	Purdue	W	7-4	Coe	W	6-4	1929 (21-11	1-0)		Northwestern	L	6-10	Luther	W	
	W	6-5	Minnesota	W	6-1	Coe	W	10-2	St. Mary's (Kan.		3-4	Michigan	L	5-12	Carleton	L	4-
	W	7-6	Minnesota	W	7-1	Miss. State	W	4-2	Rice	, W	6-0	Notre Dame	L	4-10	Minnesota	W	
	W	4-3				Mississippi	W	6-5	Rice	L	4-7	Chicago	L	7-10	Minnesota	L	4-
	W	5-4	1923 (9-7-0)			Miss. State	L	4-12	Miss. Coll.	W	8-2	Northwestern	L	0-7	Monmouth	W	
	L	3-4	Coe	W	7-0	Mississippi	W	2-0	Miss. Coll.	W	12-3	Wisconsin	L	1-2	Northwestern	L	
	L	1-8	Coe	W	8-0	Illinois	L	3-8	S.W. Louisiana	L	0-2	Chicago	L	8-9	Northwestern	W	
	L	1-11	Coe	W	7-2	Northwestern	L	7-11	S.W. Louisiana	W	14-1	Michigan	L	0-2	Notre Dame	W	
•	L	0-8	Illinois	L	0-7	Carleton	L	8-2	Washington	W	8-3	Minnesota	Ĺ	2-4	Notre Dame	L	
	L	3-4	Carleton	W	3-2	Notre Dame	Ĺ	1-5	Monmouth	W	11-0	Notre Dame	W	8-1	Carleton	W	
	L	1-4	Chicago	W	13-2	Northwestern	Ĺ	2-5	Illinois	L	1-3	Minnesota	W	8-4	Wisconsin	L	2-
	W	10-8	Kansas	L	5-7	Notre Dame	W	3-2	Notre Dame	W	13-7	Willingsold	V V	J-T	Wisconsin	L	5-
	W	5-3	Kansas	W	4-1	Chicago	W	18-0	Northwestern	W	7-3	1932 (5-9-0			Minnesota	W	
	W	5-3 7-3	Illinois	W	7-2	St. Louis	W	3-2	Illinois	L	7-3 0-5	Luther	L	6-7	Minnesota	W	
	W	7-3 9-0	Minnesota	vv L	7-2 3-4	Illinois	L L	3-2 4-11			0-5 2-7	Luther		6- <i>1</i> 5-6			4- 1-
- Conneil	VV	3-0			3-4 6-7				Notre Dame	L			L		Michigan	L	
			Michigan	L		Minnesota	L	1-5	Northwestern	W	9-5	Northwestern	W		Mich. Normal	W	
			Notre Dame	L	0-1	Michigan	L	5-6	Minnesota	W	5-3	lowa Teachers	W	5-0	Mich. Normal	Т	

Western Mich.	-10	2-8	Chicago	W	8-1	Chicago	W	9-6 I	Ohio State	W	6-0	Bradley	L	2-4	Western Mich.	1	4-6
Western Mich.	Œ	3-5	Chicago	L	6-7	Luther	W	14-6	Ohio State	W	5-1	Bradley	W	5-0	Ohio State	W	10-5
Michigan St.	Ĺ	0-6	Michigan	W	3-2	Luther	W	11-3				lowa Preflight	W	6-0	Ohio State	L	1-4
Michigan St.	L	1-6	Michigan	L	3-5	Northwestern	W	1-0	1942 (15-2-1)		Purdue	W	6-3	Louisiana Tech	W	11-3
4	W		Luther	, L	1-4	Northwestern	W	7-3	Luther	W	14-1	Purdue	W	5-1	Louisiana Tech	W	7-3
1935 (13-12-	0)		Minnesota		2-4	Notre Dame	W	8-4	Bradley	T	6-6	Minnesota	L	4-7	Purdue	L	3-9
Western Mich.	L	3-6	Minnesota	L	3-5	Notre Dame	L	0-1	Minnesota	W	19-2	Minnesota	L	7-10	Purdue	L	3-7
Western Mich.	L	3-10	Wisconsin	W	5-1	Wisconsin	W	8-0	Minnesota	W	5-3	Wisconsin	L	1-6			
Carleton	W	3-2	Wisconsin	L	4-6	Wisconsin	L	1-8	Notre Dame	W	10-5	Notre Dame	L	0-3	1949 (14-8-0		- 4
Western III.	W	12-5	Western State	L	1-6	4040 (30.3.4			Notre Dame	W	4-1	Notre Dame	L	4-9	Bradley	W	5-4
Bradley	W W	4-1 5-4	Northwestern	W W	4-3 7-3	1940 (20-3-1 SW Louisiana	•	6.4	Indiana	L W	0-7 15-10	Chicago	W W	1-0 5-0	Bradley Notre Dame	L W	5-12 8-1
Bradley Notre Dame	W	5 -4 11-1	Northwestern Minnesota	VV I	7-3 0-8	SW Louisiana SW Louisiana	W W	6-4 3-0	Indiana Northwestern	W	5-10 5-1	Chicago Northwestern	W	5-0 4-1	Notre Dame	VV	o-1 3-4
Notre Dame	L	3-5	Minnesota	ī	0-6	SW Louisiana	W	18-1	Northwestern	W	12-1	Northwestern	W	5-1	Western Mich.	ī	4-5
Northwestern	Ĺ	2-3	Notre Dame	W	4-1	Louisiana Tech	W	10-7	Western Mich.	W	5-0	Northwestern	**	0 1	Western Mich.	Ĺ	1-3
Northwestern	W	4-3	Notre Dame	L	2-3	Louisiana Tech	W	7-4	Chicago	W	1-0	1947 (13-11-	1)		Monmouth	W	4-0
Wisconsin	L	1-3	Michigan St.	L	1-3	Louisiana Tech	Т	2-2	Chicago	W	8-0	SW Louisiana	W	6-5	Clinton	W	7-1
Wisconsin	W	3-1	Michigan St.	W	7-5	Bradley	W	15-8	Michigan St.	W	9-2	SW Louisiana	Τ	6-6	Illinois	W	3-0
Chicago	L	4-5	Western State	L	0-8	Luther	W	9-3	Wisconsin	L	4-7	Louisiana St.	W	6-3	Illinois	L	12-13
Chicago	L	6-7	Western State	W	3-2	Luther	W	1-0	Wisconsin	W	4-3	Louisiana Tech	L	1-4	LaPlant-Choate	W	9-3
Luther	W	12-5				Purdue	W	2-0	Ohio State	W	10-1	Louisiana Tech	L	8-9	Purdue	W	6-1
Carleton	W	3-1	1938 (12-12-	0)		Illinois	W	7-4	Ohio State	W	7-5	Concordia	W	18-7	Purdue	L	3-6
Minnesota	W	6-5	Bradley	W	14-6	Illinois	L	3-4				Western Mich.	W	14-3	Rockford	W	14-7
Minnesota	L	5-6	Bradley	W	10-9	Wisconsin	W	5-0	1943 (8-4-0)			Purdue	W	6-1	Indiana	W	7-2
Minnesota	L	3-5	Concordia	W	17-3	Wisconsin	W	4-3	Upper Iowa	W	8-1	Purdue	W	5-4	Indiana	L	4-5
Minnesota	L	6-7	Millsaps	Ļ	4-7	Chicago	W	14-3	Western III.	W	7-1	Luther	W	12-4	Wisconsin	W	3-2
Mich. Normal	W	4-2	Millsaps	L	2-4	Chicago	W	12-2	Michigan	W	4-3	Wisconsin	W	4-3	Wisconsin	W	7-6
Mich. Normal Western Mich.	W L	4-0 0-3	Louisiana Tech Louisiana Tech	L	0-2 1-3	Northwestern Northwestern	L L	5-13 3-4	Michigan Northwestern	W	3-7 13-4	Wisconsin Notre Dame	L	4-5 2-3	Minnesota Minnesota	W	2-0 9-4
Michigan St.	W	0-3 5-2	Louisiana Tech	L	1-3 2-8	Michigan St.	W	3- 4 8-4	Northwestern	W	5-2	Michigan	L L	1-10	Northwestern	VV I	8-10
Michigan St.	ı	3-2 4-5	Missouri		0-13	Michigan St.	W	4-0	Wisconsin	W	6-1	Michigan		3-7	Northwestern	W	20-3
Michigan St.					0-13	iviiciligan ot.	V V	4-0	VVISCOLISILI	VV	0-1	Iviiciligari		3-1	NOTHWESTEIN	VV	20-3
				W	5-2	Western State	W	4-3	Wisconsin		1-4	Ohio State	1	2-3			
1936 (16-6-0)		Northwestern	W	5-2 7-2	Western State Western State	W	4-3 6-4	Wisconsin Minnesota	L L	1-4 3-7	Ohio State Ohio State	L W	2-3 4-3	1950 (19-6-0	,	
1936 (16-6-0 Illinois Coll.	_	11-12		W W W	7-2	Western State	W W W	4-3 6-4 7-2	Wisconsin Minnesota Minnesota	L L L	3-7	Ohio State	L W L	2-3 4-3 5-6	1950 (19-6-0 Washington) W	6-5
	_	11-12 5-0	Northwestern Northwestern	W		1	W	6-4	Minnesota Minnesota	L L W			W	4-3	1950 (19-6-0 Washington Arkansas Teach		6-5 13-3
Illinois Coll.	L		Northwestern Northwestern Notre Dame	W	7-2 13-9	Western State Minnesota	W W	6-4 7-2	Minnesota Minnesota Chicago	L L W W	3-7 2-5	Ohio State Louisiana Tech	W L	4-3 5-6	Washington	W	
Illinois Coll. Western III.	L W	5-0	Northwestern Northwestern Notre Dame Notre Dame	W W L	7-2 13-9 1-2	Western State Minnesota	W W W	6-4 7-2	Minnesota Minnesota		3-7 2-5 18-2	Ohio State Louisiana Tech Louisiana Tech	W L W	4-3 5-6 10-3	Washington Arkansas Teach	W	13-3
Illinois Coll. Western III. Bradley	L W W	5-0 18-8	Northwestern Northwestern Notre Dame Notre Dame Michigan St.	W W L L	7-2 13-9 1-2 2-5 5-3 6-8	Western State Minnesota Minnesota	W W W	6-4 7-2 8-3	Minnesota Minnesota Chicago		3-7 2-5 18-2	Ohio State Louisiana Tech Louisiana Tech Luther	W L W W	4-3 5-6 10-3 8-0	Washington Arkansas Teach Arkansas Teach	W W L	13-3 0-1
Illinois Coll. Western III. Bradley Bradley	W W W W	5-0 18-8 11-3 7-4 8-1	Northwestern Northwestern Notre Dame Notre Dame Michigan St. Michigan St.	W W L L	7-2 13-9 1-2 2-5 5-3 6-8 2-3	Western State Minnesota Minnesota 1941 (22-6-0	W W W	6-4 7-2 8-3 8-2 8-5	Minnesota Minnesota Chicago Chicago		3-7 2-5 18-2 18-2 11-1	Ohio State Louisiana Tech Louisiana Tech Luther Minnesota	W L W W	4-3 5-6 10-3 8-0 8-7 0-2 7-11	Washington Arkansas Teach Arkansas Teach Arkansas Poly	W W L W	13-3 0-1 6-4 7-1 18-3
Illinois Coll. Western III. Bradley Bradley Northwestern Northwestern Chicago	W W W W W	5-0 18-8 11-3 7-4 8-1 3-2	Northwestern Northwestern Notre Dame Notre Dame Michigan St. Michigan St. Luther Minnesota Wisconsin	W W L W L L	7-2 13-9 1-2 2-5 5-3 6-8 2-3 3-4	Western State Minnesota Minnesota 1941 (22-6-0 Louisiana Tech Louisiana Tech SW Louisiana	W W W	6-4 7-2 8-3 8-2 8-5 11-8	Minnesota Minnesota Chicago Chicago 1944 (3-5-0) Chicago Chicago	W	3-7 2-5 18-2 18-2 11-1 11-3	Ohio State Louisiana Tech Louisiana Tech Luther Minnesota Minnesota Bradley Northwestern	W L W W L L	4-3 5-6 10-3 8-0 8-7 0-2 7-11 4-3	Washington Arkansas Teach Arkansas Teach Arkansas Poly Arkansas Poly Coll. Of Ozarks Coll. Of Ozarks	W W L W W	13-3 0-1 6-4 7-1 18-3 16-1
Illinois Coll. Western III. Bradley Bradley Northwestern Northwestern Chicago Chicago	W W W W W W	5-0 18-8 11-3 7-4 8-1 3-2 9-1	Northwestern Northwestern Notre Dame Notre Dame Michigan St. Michigan St. Luther Minnesota Wisconsin Wisconsin	W W L L W L L W	7-2 13-9 1-2 2-5 5-3 6-8 2-3 3-4 5-2	Western State Minnesota Minnesota 1941 (22-6-0 Louisiana Tech Louisiana Tech SW Louisiana SW Louisiana	W W W W W W	6-4 7-2 8-3 8-2 8-5 11-8 2-1	Minnesota Minnesota Chicago Chicago 1944 (3-5-0) Chicago Chicago Wisconsin	W	3-7 2-5 18-2 18-2 11-1 11-3 1-7	Ohio State Louisiana Tech Louisiana Tech Luther Minnesota Minnesota Bradley	W L W W L L	4-3 5-6 10-3 8-0 8-7 0-2 7-11	Washington Arkansas Teach Arkansas Teach Arkansas Poly Arkansas Poly Coll. Of Ozarks Coll. Of Ozarks St. Louis	W W L W W W	13-3 0-1 6-4 7-1 18-3 16-1 11-8
Illinois Coll. Western III. Bradley Bradley Northwestern Northwestern Chicago Chicago Luther	W W W W W W W	5-0 18-8 11-3 7-4 8-1 3-2 9-1 7-1	Northwestern Northwestern Notre Dame Notre Dame Michigan St. Michigan St. Luther Minnesota Wisconsin Wisconsin Chicago	W W L L W W W	7-2 13-9 1-2 2-5 5-3 6-8 2-3 3-4 5-2 14-6	Western State Minnesota Minnesota 1941 (22-6-0 Louisiana Tech Louisiana Tech SW Louisiana SW Louisiana Louisiana St.	W W W W W L	6-4 7-2 8-3 8-2 8-5 11-8 2-1 3-4	Minnesota Minnesota Chicago Chicago 1944 (3-5-0) Chicago Chicago Wisconsin Michigan	W	3-7 2-5 18-2 18-2 11-1 11-3 1-7 0-7	Ohio State Louisiana Tech Louisiana Tech Luther Minnesota Minnesota Bradley Northwestern Northwestern	W L W L L W L	4-3 5-6 10-3 8-0 8-7 0-2 7-11 4-3	Washington Arkansas Teach Arkansas Teach Arkansas Poly Arkansas Poly Coll. Of Ozarks Coll. Of Ozarks St. Louis Illinois	W W L W W	13-3 0-1 6-4 7-1 18-3 16-1 11-8 6-3
Illinois Coll. Western III. Bradley Bradley Northwestern Northwestern Chicago Chicago Luther Carleton	W W W W W W W W	5-0 18-8 11-3 7-4 8-1 3-2 9-1 7-1 9-3	Northwestern Northwestern Notre Dame Notre Dame Michigan St. Michigan St. Luther Minnesota Wisconsin Wisconsin Chicago Chicago	W W L L W W W W	7-2 13-9 1-2 2-5 5-3 6-8 2-3 3-4 5-2 14-6 6-0	Western State Minnesota Minnesota 1941 (22-6-0 Louisiana Tech Louisiana Tech SW Louisiana SW Louisiana Louisiana St. Louisiana St.	W W W W W W L W	6-4 7-2 8-3 8-2 8-5 11-8 2-1 3-4 3-2	Minnesota Minnesota Chicago Chicago 1944 (3-5-0) Chicago Chicago Wisconsin Michigan Michigan	W	3-7 2-5 18-2 18-2 11-1 11-3 1-7 0-7 2-20	Ohio State Louisiana Tech Louisiana Tech Luther Minnesota Minnesota Bradley Northwestern Northwestern	W L W W L L W L	4-3 5-6 10-3 8-0 8-7 0-2 7-11 4-3 1-2	Washington Arkansas Teach Arkansas Teach Arkansas Poly Arkansas Poly Coll. Of Ozarks Coll. Of Ozarks St. Louis Illinois	W W L W W W L	13-3 0-1 6-4 7-1 18-3 16-1 11-8 6-3 0-11
Illinois Coll. Western III. Bradley Bradley Northwestern Northwestern Chicago Chicago Luther Carleton Minnesota	L W W W W W W W	5-0 18-8 11-3 7-4 8-1 3-2 9-1 7-1 9-3 5-2	Northwestern Northwestern Notre Dame Notre Dame Michigan St. Michigan St. Luther Minnesota Wisconsin Wisconsin Chicago Chicago Ohio State	W W L L W W W W W	7-2 13-9 1-2 2-5 5-3 6-8 2-3 3-4 5-2 14-6 6-0 3-2	Western State Minnesota Minnesota 1941 (22-6-0 Louisiana Tech Louisiana Tech SW Louisiana SW Louisiana Louisiana St. Louisiana St. Notre Dame	W W W W W W W W W W W W W W W W W W W	6-4 7-2 8-3 8-2 8-5 11-8 2-1 3-4 3-2 3-0	Minnesota Minnesota Chicago Chicago 1944 (3-5-0) Chicago Chicago Wisconsin Michigan Michigan Western Mich.	W W L L L	3-7 2-5 18-2 18-2 11-1 11-3 1-7 0-7 2-20 3-4	Ohio State Louisiana Tech Louisiana Tech Luther Minnesota Minnesota Bradley Northwestern Northwestern 1948 (15-12- Louisiana Tech	W L W W L L W L	4-3 5-6 10-3 8-0 8-7 0-2 7-11 4-3 1-2	Washington Arkansas Teach Arkansas Teach Arkansas Poly Arkansas Poly Coll. Of Ozarks Coll. Of Ozarks St. Louis Illinois Bradley	W W L W W W	13-3 0-1 6-4 7-1 18-3 16-1 11-8 6-3 0-11 1-0
Illinois Coll. Western III. Bradley Bradley Northwestern Northwestern Chicago Chicago Luther Carleton Minnesota Wisconsin	W W W W W W W W W	5-0 18-8 11-3 7-4 8-1 3-2 9-1 7-1 9-3 5-2 8-6	Northwestern Northwestern Notre Dame Notre Dame Michigan St. Michigan St. Luther Minnesota Wisconsin Wisconsin Chicago Chicago Ohio State Minnesota	W W L L W W W W W W W	7-2 13-9 1-2 2-5 5-3 6-8 2-3 3-4 5-2 14-6 6-0 3-2 10-6	Western State Minnesota Minnesota 1941 (22-6-0 Louisiana Tech Louisiana Tech SW Louisiana SW Louisiana Louisiana St. Louisiana St. Notre Dame Notre Dame	W W W W W L W W L	8-2 8-5 11-8 2-1 3-4 3-2 3-0 2-4	Minnesota Minnesota Chicago Chicago 1944 (3-5-0) Chicago Chicago Wisconsin Michigan Michigan Western Mich. Northwestern	W W L L L W	3-7 2-5 18-2 18-2 11-1 11-3 1-7 0-7 2-20 3-4 1-0	Ohio State Louisiana Tech Louisiana Tech Luther Minnesota Minnesota Bradley Northwestern Northwestern 1948 (15-12- Louisiana Tech Louisiana Tech	W L W W L L W L	4-3 5-6 10-3 8-0 8-7 0-2 7-11 4-3 1-2	Washington Arkansas Teach Arkansas Teach Arkansas Poly Arkansas Poly Coll. Of Ozarks Coll. Of Ozarks St. Louis Illinois Illinois Bradley Bradley	W W L W W W L	13-3 0-1 6-4 7-1 18-3 16-1 11-8 6-3 0-11 1-0 2-6
Illinois Coll. Western Ill. Bradley Bradley Northwestern Northwestern Chicago Chicago Luther Carleton Minnesota Wisconsin	W W W W W W W L	5-0 18-8 11-3 7-4 8-1 3-2 9-1 7-1 9-3 5-2 8-6 8-10	Northwestern Northwestern Notre Dame Notre Dame Michigan St. Michigan St. Luther Minnesota Wisconsin Wisconsin Chicago Chicago Ohio State	W W L L W W W W W	7-2 13-9 1-2 2-5 5-3 6-8 2-3 3-4 5-2 14-6 6-0 3-2	Western State Minnesota Minnesota 1941 (22-6-0 Louisiana Tech Louisiana Tech SW Louisiana SW Louisiana Louisiana St. Louisiana St. Notre Dame Notre Dame Upper Iowa	W W W W W W L W W L W	8-2 8-5 11-8 2-1 3-4 3-2 3-0 2-4 4-3	Minnesota Minnesota Chicago Chicago 1944 (3-5-0) Chicago Chicago Wisconsin Michigan Michigan Western Mich.	W W L L L	3-7 2-5 18-2 18-2 11-1 11-3 1-7 0-7 2-20 3-4	Ohio State Louisiana Tech Louisiana Tech Luther Minnesota Minnesota Bradley Northwestern Northwestern 1948 (15-12- Louisiana Tech Louisiana Tech Arkansas Teach	W L W W L L W L W L W W W W W W W W W W	4-3 5-6 10-3 8-0 8-7 0-2 7-11 4-3 1-2 2-0 1-2 14-4	Washington Arkansas Teach Arkansas Teach Arkansas Poly Arkansas Poly Coll. Of Ozarks Coll. Of Ozarks St. Louis Illinois Illinois Bradley Bradley Indiana	W W L W W W L L L	13-3 0-1 6-4 7-1 18-3 16-1 11-8 6-3 0-11 1-0 2-6 4-5
Illinois Coll. Western Ill. Bradley Bradley Northwestern Northwestern Chicago Chicago Luther Carleton Minnesota Wisconsin Wisconsin	L W W W W W W W W W	5-0 18-8 11-3 7-4 8-1 3-2 9-1 7-1 9-3 5-2 8-6 8-10 4-1	Northwestern Northwestern Notre Dame Notre Dame Michigan St. Michigan St. Luther Minnesota Wisconsin Wisconsin Chicago Chicago Ohio State Minnesota Minnesota	W W L L W W W W W L	7-2 13-9 1-2 2-5 5-3 6-8 2-3 3-4 5-2 14-6 6-0 3-2 10-6	Western State Minnesota Minnesota 1941 (22-6-0 Louisiana Tech Louisiana Tech SW Louisiana SW Louisiana Louisiana St. Louisiana St. Notre Dame Notre Dame Upper Iowa Indiana	W W W W W W L W W W W W W W W W W W W W	8-2 8-5 11-8 2-1 3-4 3-2 3-0 2-4 4-3 9-3	Minnesota Minnesota Chicago Chicago 1944 (3-5-0) Chicago Chicago Wisconsin Michigan Michigan Western Mich. Northwestern Northwestern	W W L L L W	3-7 2-5 18-2 18-2 11-1 11-3 1-7 0-7 2-20 3-4 1-0	Ohio State Louisiana Tech Louisiana Tech Luther Minnesota Minnesota Bradley Northwestern Northwestern 1948 (15-12- Louisiana Tech Louisiana Tech Arkansas Teach Arkansas Teach	W L W W W L L W L O) W L W L	4-3 5-6 10-3 8-0 8-7 0-2 7-11 4-3 1-2 2-0 1-2 14-4 7-11	Washington Arkansas Teach Arkansas Teach Arkansas Poly Arkansas Poly Coll. Of Ozarks Coll. Of Ozarks St. Louis Illinois Illinois Bradley Bradley Indiana Indiana	W W L W W W L L W L L W	13-3 0-1 6-4 7-1 18-3 16-1 11-8 6-3 0-11 1-0 2-6 4-5 6-1
Illinois Coll. Western Ill. Bradley Bradley Northwestern Northwestern Chicago Chicago Luther Carleton Minnesota Wisconsin Wisconsin Minnesota Minnesota	W W W W W W W W W W W W W W W W W W W	5-0 18-8 11-3 7-4 8-1 3-2 9-1 7-1 9-3 5-2 8-6 8-10 4-1 3-0	Northwestern Northwestern Notre Dame Notre Dame Michigan St. Michigan St. Luther Minnesota Wisconsin Wisconsin Chicago Chicago Chicago Chicago Chio State Minnesota Minnesota Minnesota	W W L L W W W W W L	7-2 13-9 1-2 2-5 5-3 6-8 2-3 3-4 5-2 14-6 6-0 3-2 10-6 5-6	Western State Minnesota Minnesota 1941 (22-6-0 Louisiana Tech Louisiana Tech SW Louisiana SW Louisiana Louisiana St. Louisiana St. Notre Dame Notre Dame Upper Iowa Indiana Indiana	W W W W W W L W W W W W W W W W W W W W	8-2 8-5 11-8 2-1 3-2 3-0 2-4 4-3 9-3 6-5	Minnesota Minnesota Chicago Chicago 1944 (3-5-0) Chicago Chicago Wisconsin Michigan Michigan Western Mich. Northwestern Northwestern	W W L L L W L	3-7 2-5 18-2 18-2 11-1 11-3 1-7 0-7 2-20 3-4 1-0 1-16	Ohio State Louisiana Tech Louisiana Tech Luther Minnesota Minnesota Bradley Northwestern Northwestern 1948 (15-12- Louisiana Tech Louisiana Tech Arkansas Teach Arkansas Teach Arkansas St.	W L W W L L W L W L W L W L W	4-3 5-6 10-3 8-0 8-7 0-2 7-11 4-3 1-2 2-0 1-2 14-4 7-11 15-2	Washington Arkansas Teach Arkansas Teach Arkansas Poly Arkansas Poly Coll. Of Ozarks Coll. Of Ozarks St. Louis Illinois Illinois Bradley Bradley Indiana Indiana Purdue	W W W W W W L L W W W	13-3 0-1 6-4 7-1 18-3 16-1 11-8 6-3 0-11 1-0 2-6 4-5 6-1 6-5
Illinois Coll. Western III. Bradley Bradley Northwestern Northwestern Chicago Chicago Luther Carleton Minnesota Wisconsin Wisconsin Minnesota Minnesota Northern III.	L W W W W W W W W W	5-0 18-8 11-3 7-4 8-1 3-2 9-1 7-1 9-3 5-2 8-6 8-10 4-1 3-0 16-2	Northwestern Northwestern Notre Dame Notre Dame Michigan St. Michigan St. Luther Minnesota Wisconsin Wisconsin Chicago Chicago Chicago Ohio State Minnesota Minnesota Minnesota Minnesota 1939 (19-5-0 Millsaps	W W L L W W W W W L L L W W W W W W W W	7-2 13-9 1-2 2-5 5-3 6-8 2-3 3-4 5-2 14-6 3-2 10-6 5-6	Western State Minnesota Minnesota 1941 (22-6-0 Louisiana Tech Louisiana Tech SW Louisiana SW Louisiana Louisiana St. Louisiana St. Notre Dame Notre Dame Upper Iowa Indiana Indiana Luther	W W W W W L W W W W W W W W W W W W W W	8-2 8-5 11-8 2-1 3-4 3-2 3-0 2-4 4-3 9-3 6-5 5-3	Minnesota Minnesota Chicago Chicago 1944 (3-5-0) Chicago Chicago Wisconsin Michigan Michigan Western Mich. Northwestern Northwestern 1945 (4-6-0) Ottumwa NAS	W W L L L W	3-7 2-5 18-2 18-2 11-1 11-3 1-7 0-7 2-20 3-4 1-0 1-16	Ohio State Louisiana Tech Louisiana Tech Luther Minnesota Minnesota Bradley Northwestern Northwestern 1948 (15-12- Louisiana Tech Louisiana Tech Arkansas Teach Arkansas Teach Arkansas St. Washington	W L W W W L L W L W L W W W	4-3 5-6 10-3 8-0 8-7 0-2 7-11 4-3 1-2 2-0 1-2 14-4 7-11 15-2 6-1	Washington Arkansas Teach Arkansas Teach Arkansas Poly Arkansas Poly Coll. Of Ozarks Coll. Of Ozarks St. Louis Illinois Illinois Bradley Bradley Indiana Indiana Purdue Michigan St.	W W L W W W L L W L L W	13-3 0-1 6-4 7-1 18-3 16-1 11-8 6-3 0-11 1-0 2-6 4-5 6-1 6-5 5-3
Illinois Coll. Western III. Bradley Bradley Northwestern Northwestern Chicago Chicago Luther Carleton Minnesota Wisconsin Wisconsin Minnesota Minnesota Northern III. Notre Dame	L W W W W W W W W W	5-0 18-8 11-3 7-4 8-1 3-2 9-1 7-1 9-3 5-2 8-6 8-10 4-1 3-0 16-2 10-5	Northwestern Northwestern Notre Dame Notre Dame Michigan St. Michigan St. Luther Minnesota Wisconsin Wisconsin Chicago Chicago Ohio State Minnesota Minnesota Minnesota 1939 (19-5-0 Millsaps Millsaps	W W L L W W W W W L W W W W W W W W W W	7-2 13-9 1-2 2-5 5-3 6-8 2-3 3-4 5-2 14-6 3-2 10-6 5-6	Western State Minnesota Minnesota 1941 (22-6-0 Louisiana Tech Louisiana Tech SW Louisiana SW Louisiana Louisiana St. Louisiana St. Notre Dame Notre Dame Upper Iowa Indiana Luther Minnesota	W W W W W L W W W L W W W L W W W L W W W L W W W W L W	6-4 7-2 8-3 8-2 8-5 11-8 2-1 3-2 3-0 2-4 4-3 9-3 6-5 5-3 3-4	Minnesota Minnesota Chicago Chicago 1944 (3-5-0) Chicago Chicago Wisconsin Michigan Michigan Western Mich. Northwestern Northwestern 1945 (4-6-0) Ottumwa NAS Wisconsin	W W L L L W L	3-7 2-5 18-2 18-2 11-1 11-3 1-7 0-7 2-20 3-4 1-0 1-16	Ohio State Louisiana Tech Louisiana Tech Luther Minnesota Minnesota Bradley Northwestern Northwestern 1948 (15-12- Louisiana Tech Louisiana Tech Arkansas Teach Arkansas Teach Arkansas St. Washington Luther	W L W W L L W L W L W W W W W	4-3 5-6 10-3 8-0 8-7 0-2 7-11 4-3 1-2 2-0 1-2 14-4 7-11 15-2 6-1 17-0	Washington Arkansas Teach Arkansas Teach Arkansas Poly Arkansas Poly Coll. Of Ozarks Coll. Of Ozarks St. Louis Illinois Illinois Bradley Bradley Indiana Indiana Purdue Michigan St. Michigan St.	W W W W W W L L W W W	13-3 0-1 6-4 7-1 18-3 16-1 11-8 6-3 0-11 1-0 2-6 4-5 6-1 6-5 5-3 6-7
Illinois Coll. Western III. Bradley Bradley Northwestern Northwestern Chicago Chicago Luther Carleton Minnesota Wisconsin Wisconsin Minnesota Minnesota Northern III.	L W W W W W W W W W	5-0 18-8 11-3 7-4 8-1 3-2 9-1 7-1 9-3 5-2 8-6 8-10 4-1 3-0 16-2	Northwestern Northwestern Notre Dame Notre Dame Michigan St. Michigan St. Luther Minnesota Wisconsin Wisconsin Chicago Chicago Chicago Ohio State Minnesota Minnesota Minnesota Minnesota 1939 (19-5-0 Millsaps	W W L L W W W W W L L L W W W W W W W W	7-2 13-9 1-2 2-5 5-3 6-8 2-3 3-4 5-2 14-6 3-2 10-6 5-6	Western State Minnesota Minnesota 1941 (22-6-0 Louisiana Tech Louisiana Tech SW Louisiana SW Louisiana Louisiana St. Louisiana St. Notre Dame Notre Dame Upper Iowa Indiana Luther Minnesota Minnesota	W W W W W L W W W W W W W W W W W W W W	8-2 8-5 11-8 2-1 3-4 3-2 3-0 2-4 4-3 9-3 6-5 5-3	Minnesota Minnesota Chicago Chicago 1944 (3-5-0) Chicago Chicago Wisconsin Michigan Michigan Western Mich. Northwestern Northwestern 1945 (4-6-0) Ottumwa NAS	W W W L L L L W L W L L	3-7 2-5 18-2 18-2 11-1 11-3 1-7 0-7 2-20 3-4 1-0 1-16	Ohio State Louisiana Tech Louisiana Tech Luther Minnesota Minnesota Bradley Northwestern Northwestern 1948 (15-12- Louisiana Tech Louisiana Tech Arkansas Teach Arkansas Teach Arkansas St. Washington Luther Luther	W L W W W L L W L W L W W W	4-3 5-6 10-3 8-0 8-7 0-2 7-11 4-3 1-2 2-0 1-2 14-4 7-11 15-2 6-1	Washington Arkansas Teach Arkansas Teach Arkansas Poly Arkansas Poly Coll. Of Ozarks Coll. Of Ozarks St. Louis Illinois Illinois Bradley Bradley Indiana Indiana Purdue Michigan St.	W W W W W W L L W W W	13-3 0-1 6-4 7-1 18-3 16-1 11-8 6-3 0-11 1-0 2-6 4-5 6-1 6-5 5-3
Illinois Coll. Western III. Bradley Bradley Northwestern Northwestern Chicago Chicago Luther Carleton Minnesota Wisconsin Wisconsin Minnesota Minnesota Northern III. Notre Dame Michigan	L W W W W W W W W W	5-0 18-8 11-3 7-4 8-1 3-2 9-1 7-1 9-3 5-2 8-6 8-10 4-1 3-0 16-2 10-5 6-8	Northwestern Northwestern Notre Dame Notre Dame Michigan St. Michigan St. Luther Minnesota Wisconsin Chicago Chicago Chicago Ohio State Minnesota Minnesota 1939 (19-5-0 Millsaps Millsaps Millsaps	W W L L W W W W W W W W W W W W W W W W	7-2 13-9 1-2 2-5 5-3 6-8 2-3 3-4 5-2 14-6 5-6 14-3 1-0 4-0	Western State Minnesota Minnesota 1941 (22-6-0 Louisiana Tech Louisiana Tech SW Louisiana SW Louisiana Louisiana St. Louisiana St. Notre Dame Notre Dame Upper Iowa Indiana Luther Minnesota		6-4 7-2 8-3 8-2 8-5 11-8 2-1 3-4 3-2 3-0 2-4 4-3 9-3 6-5 5-3 3-4 2-3	Minnesota Minnesota Chicago Chicago 1944 (3-5-0) Chicago Chicago Wisconsin Michigan Michigan Western Mich. Northwestern Northwestern 1945 (4-6-0) Ottumwa NAS Wisconsin Wisconsin	W W W L L L L W L W L L	3-7 2-5 18-2 18-2 11-1 11-3 1-7 0-7 2-20 3-4 1-0 1-16	Ohio State Louisiana Tech Louisiana Tech Luther Minnesota Minnesota Bradley Northwestern Northwestern 1948 (15-12- Louisiana Tech Louisiana Tech Arkansas Teach Arkansas Teach Arkansas St. Washington Luther	W L W W W L L W L W W W W W W	4-3 5-6 10-3 8-0 8-7 0-2 7-11 4-3 1-2 2-0 1-2 14-4 7-11 15-2 6-1 17-0 7-0	Washington Arkansas Teach Arkansas Teach Arkansas Poly Arkansas Poly Coll. Of Ozarks Coll. Of Ozarks St. Louis Illinois Illinois Bradley Bradley Indiana Indiana Purdue Michigan St. Michigan St. Wisconsin	W	13-3 0-1 6-4 7-1 18-3 16-1 11-8 6-3 0-11 1-0 2-6 4-5 6-1 6-5 5-3 6-7 5-6
Illinois Coll. Western III. Bradley Bradley Northwestern Northwestern Chicago Chicago Luther Carleton Minnesota Wisconsin Wisconsin Minnesota Minnesota Northern III. Notre Dame Michigan Western State	W W W W W W W W W W W W W W W W W W W	5-0 18-8 11-3 7-4 8-1 3-2 9-1 7-1 9-3 5-2 8-6 8-10 4-1 3-0 16-2 10-5 6-8 10-2	Northwestern Northwestern Notre Dame Notre Dame Michigan St. Michigan St. Luther Minnesota Wisconsin Chicago Chicago Chicago Ohio State Minnesota Minnesota 1939 (19-5-0 Millsaps Millsaps Louisiana Tech	* * * * * * * * * * * * * * * * * * *	7-2 13-9 1-2 2-5 5-3 6-8 2-3 3-4 5-2 14-6 6-0 3-2 10-6 5-6	Western State Minnesota Minnesota 1941 (22-6-0 Louisiana Tech Louisiana Tech SW Louisiana SW Louisiana Louisiana St. Louisiana St. Notre Dame Notre Dame Upper Iowa Indiana Indiana Luther Minnesota Minnesota Chicago		6-4 7-2 8-3 8-2 8-5 11-8 2-1 3-4 3-2 3-0 2-4 4-3 9-3 6-5 5-3 3-4 2-3 12-1	Minnesota Minnesota Chicago Chicago 1944 (3-5-0) Chicago Chicago Wisconsin Michigan Michigan Western Mich. Northwestern Northwestern 1945 (4-6-0) Ottumwa NAS Wisconsin Wisconsin Ottumwa NAS	W W W L L L L W L W L L	3-7 2-5 18-2 18-2 11-1 11-3 1-7 0-7 2-20 3-4 1-0 1-16	Ohio State Louisiana Tech Louisiana Tech Luther Minnesota Minnesota Bradley Northwestern Northwestern 1948 (15-12- Louisiana Tech Louisiana Tech Arkansas Teach Arkansas Teach Arkansas St. Washington Luther Luther Bradley	& L	4-3 5-6 10-3 8-0 8-7 0-2 7-11 4-3 1-2 2-0 1-2 14-4 7-11 15-2 6-1 17-0 7-0 3-6	Washington Arkansas Teach Arkansas Teach Arkansas Poly Arkansas Poly Coll. Of Ozarks Coll. Of Ozarks St. Louis Illinois Illinois Bradley Bradley Indiana Indiana Purdue Michigan St. Michigan St. Wisconsin	W W W W W W W L L W W W L L W	13-3 0-1 6-4 7-1 18-3 16-1 11-8 6-3 0-11 1-0 2-6 4-5 6-1 6-5 5-3 6-7 5-6 9-3
Illinois Coll. Western III. Bradley Bradley Northwestern Northwestern Chicago Chicago Luther Carleton Minnesota Wisconsin Wisconsin Minnesota Minnesota Northern III. Notre Dame Michigan Western State	L	5-0 18-8 11-3 7-4 8-1 3-2 9-1 7-1 9-3 5-2 8-6 8-10 4-1 3-0 16-2 10-5 6-8 10-2	Northwestern Northwestern Notre Dame Notre Dame Michigan St. Michigan St. Luther Minnesota Wisconsin Chicago Chicago Ohio State Minnesota Minnesota 1939 (19-5-0 Millsaps Millsaps Millsaps Louisiana Tech Louisiana Tech	**************************************	7-2 13-9 1-2 2-5 5-3 6-8 2-3 3-4 5-2 14-6 6-0 3-2 10-6 5-6 14-3 1-0 4-0 8-12 8-5 9-3 10-1	Western State Minnesota Minnesota 1941 (22-6-0 Louisiana Tech Louisiana Tech SW Louisiana SW Louisiana Louisiana St. Louisiana St. Notre Dame Notre Dame Upper Iowa Indiana Indiana Luther Minnesota Minnesota Chicago Chicago	*	8-2 8-5 11-8 2-1 3-4 3-2 3-0 2-4 4-3 9-3 6-5 5-3 3-4 2-3 12-1 12-1 2-3 8-7	Minnesota Minnesota Chicago Chicago 1944 (3-5-0) Chicago Chicago Wisconsin Michigan Michigan Western Mich. Northwestern Northwestern 1945 (4-6-0) Ottumwa NAS Wisconsin Wisconsin Ottumwa NAS Illinois	W W W L L L L W L W L L	3-7 2-5 18-2 18-2 11-1 11-3 1-7 0-7 2-20 3-4 1-0 1-16 14-5 3-4 3-4 12-15 2-4 0-4 6-3	Ohio State Louisiana Tech Louisiana Tech Luther Minnesota Minnesota Bradley Northwestern Northwestern Northwestern 1948 (15-12- Louisiana Tech Louisiana Tech Arkansas Teach Arkansas Teach Arkansas St. Washington Luther Luther Bradley Bradley		4-3 5-6 10-3 8-0 8-7 0-2 7-11 4-3 1-2 2-0 1-2 14-4 7-11 15-2 6-1 17-0 7-0 3-6 5-3	Washington Arkansas Teach Arkansas Teach Arkansas Poly Arkansas Poly Coll. Of Ozarks Coll. Of Ozarks St. Louis Illinois Illinois Bradley Bradley Indiana Indiana Purdue Michigan St. Michigan St. Wisconsin Wisconsin	W W W W W W W L L W W W W W W W W W W W	13-3 0-1 6-4 7-1 18-3 16-1 11-8 6-3 0-11 1-0 2-6 4-5 6-1 6-5 5-3 6-7 5-6 9-3 3-0 7-1 6-0
Illinois Coll. Western III. Bradley Bradley Northwestern Northwestern Chicago Chicago Luther Carleton Minnesota Wisconsin Wisconsin Minnesota Northern III. Notre Dame Michigan Western State	L	5-0 18-8 11-3 7-4 8-1 3-2 9-1 7-1 9-3 5-2 8-6 8-10 4-1 3-0 16-2 10-5 6-8 10-2	Northwestern Northwestern Notre Dame Notre Dame Michigan St. Michigan St. Luther Minnesota Wisconsin Chicago Chicago Ohio State Minnesota Minnesota 1939 (19-5-0 Millsaps Millsaps Millsaps Louisiana Tech Louisiana Tech Louisiana Tech St. Louis Purdue	**************************************	7-2 13-9 1-2 2-5 5-3 6-8 2-3 3-4 5-2 14-6 6-0 3-2 10-6 5-6 14-3 1-0 4-0 8-12 8-5 9-3 10-1 1-4	Western State Minnesota Minnesota 1941 (22-6-0 Louisiana Tech Louisiana Tech SW Louisiana SW Louisiana Louisiana St. Louisiana St. Notre Dame Notre Dame Upper lowa Indiana Indiana Luther Minnesota Minnesota Chicago Chicago Northwestern Northwestern Luther	*	8-2 8-5 11-8 2-1 3-4 3-2 3-0 2-4 4-3 9-3 6-5 5-3 3-4 2-3 12-1 12-1 2-3 8-7 9-0	Minnesota Minnesota Chicago Chicago 1944 (3-5-0) Chicago Chicago Wisconsin Michigan Michigan Western Mich. Northwestern Northwestern 1945 (4-6-0) Ottumwa NAS Wisconsin Wisconsin Ottumwa NAS Illinois Illinois	W	3-7 2-5 18-2 18-2 11-1 11-3 1-7 0-7 2-20 3-4 1-0 1-16 14-5 3-4 3-4 12-15 2-4 0-4 6-3 5-4	Ohio State Louisiana Tech Louisiana Tech Luther Minnesota Minnesota Bradley Northwestern Northwestern 1948 (15-12- Louisiana Tech Louisiana Tech Arkansas Teach Arkansas Teach Arkansas St. Washington Luther Luther Bradley Bradley Michigan	8 L 8 8 8 L L 8 L 8 8 8 8 L 8 L L L	4-3 5-6 10-3 8-0 8-7 0-2 7-11 4-3 1-2 2-0 1-2 14-4 7-11 15-2 6-1 17-0 7-0 3-6 5-3 2-5 7-9 7-8	Washington Arkansas Teach Arkansas Teach Arkansas Poly Arkansas Poly Coll. Of Ozarks Coll. Of Ozarks St. Louis Illinois Illinois Bradley Bradley Indiana Indiana Purdue Michigan St. Michigan St. Wisconsin Wisconsin Minnesota Minnesota	W	13-3 0-1 6-4 7-1 18-3 16-1 11-8 6-3 0-11 1-0 2-6 4-5 6-1 6-5 5-3 6-7 5-6 9-3 3-0 7-1 6-0 15-2
Illinois Coll. Western III. Bradley Bradley Northwestern Northwestern Chicago Chicago Luther Carleton Minnesota Wisconsin Wisconsin Minnesota Northern III. Notre Dame Michigan Western State Western State		5-0 18-8 11-3 7-4 8-1 3-2 9-1 7-1 9-3 5-2 8-6 8-10 4-1 3-0 16-2 10-5 6-8 10-2 1-5	Northwestern Northwestern Notre Dame Notre Dame Michigan St. Michigan St. Luther Minnesota Wisconsin Chicago Chicago Ohio State Minnesota Minnesota 1939 (19-5-0 Millsaps Millsaps Millsaps Louisiana Tech Louisiana Tech Louisiana Tech St. Louis Purdue Illinois	**************************************	7-2 13-9 1-2 2-5 5-3 6-8 2-3 3-4 5-2 14-6 6-0 3-2 10-6 5-6 14-3 1-0 4-0 8-12 8-5 9-3 10-1 1-4 12-2	Western State Minnesota Minnesota 1941 (22-6-0 Louisiana Tech Louisiana Tech SW Louisiana SW Louisiana Louisiana St. Louisiana St. Notre Dame Notre Dame Upper lowa Indiana Luther Minnesota Minnesota Chicago Chicago Northwestern Northwestern Luther Luther		6-4 7-2 8-3 8-2 8-5 11-8 2-1 3-4 3-2 3-0 2-4 4-3 9-3 6-5 5-3 3-4 2-3 12-1 2-3 8-7 9-0 4-3	Minnesota Minnesota Chicago Chicago 1944 (3-5-0) Chicago Chicago Wisconsin Michigan Michigan Western Mich. Northwestern Northwestern 1945 (4-6-0) Ottumwa NAS Wisconsin Wisconsin Ottumwa NAS Illinois Illinois Northwestern	8 88111181 81111881	3-7 2-5 18-2 18-2 11-1 11-3 1-7 0-7 2-20 3-4 1-0 1-16 14-5 3-4 12-15 2-4 0-4 6-3 5-4 1-4	Ohio State Louisiana Tech Louisiana Tech Luther Minnesota Minnesota Bradley Northwestern Northwestern 1948 (15-12- Louisiana Tech Louisiana Tech Arkansas Teach Arkansas Teach Arkansas St. Washington Luther Luther Bradley Bradley Michigan Michigan	& L & & & L & L & &	4-3 5-6 10-3 8-0 8-7 0-2 7-11 4-3 1-2 2-0 1-2 14-4 7-11 15-2 6-1 17-0 7-0 3-6 5-3 2-5 7-9 7-8 4-3	Washington Arkansas Teach Arkansas Teach Arkansas Poly Coll. Of Ozarks Coll. Of Ozarks St. Louis Illinois Illinois Bradley Bradley Indiana Indiana Purdue Michigan St. Wisconsin Wisconsin Minnesota Minnesota Northwestern	W	13-3 0-1 6-4 7-1 18-3 16-1 11-8 6-3 0-11 1-0 2-6 4-5 5-3 6-7 5-6 9-3 3-0 7-1 6-0 15-2 3-0
Illinois Coll. Western III. Bradley Bradley Northwestern Northwestern Chicago Chicago Luther Carleton Minnesota Wisconsin Wisconsin Minnesota Northern III. Notre Dame Michigan Western State Western State 1937 (13-15- Louisiana St.		5-0 18-8 11-3 7-4 8-1 3-2 9-1 7-1 9-3 5-2 8-6 8-10 4-1 3-0 16-2 10-5 6-8 10-2 1-5	Northwestern Northwestern Notre Dame Notre Dame Michigan St. Michigan St. Luther Minnesota Wisconsin Chicago Chicago Ohio State Minnesota Minnesota 1939 (19-5-0 Millsaps Millsaps Millsaps Louisiana Tech Louisiana Tech Louisiana Tech St. Louis Purdue	**************************************	7-2 13-9 1-2 2-5 5-3 6-8 2-3 3-4 5-2 14-6 6-0 3-2 10-6 5-6 14-3 1-0 4-0 8-12 8-5 9-3 10-1 1-4 12-2 0-8	Western State Minnesota Minnesota 1941 (22-6-0 Louisiana Tech Louisiana Tech SW Louisiana SW Louisiana Louisiana St. Louisiana St. Notre Dame Notre Dame Upper lowa Indiana Luther Minnesota Minnesota Chicago Chicago Northwestern Northwestern Luther Luther Wisconsin		6-4 7-2 8-3 8-2 8-5 11-8 2-1 3-4 3-2 3-0 2-4 4-3 9-3 6-5 5-3 3-4 2-3 12-1 12-1 2-3 8-7 9-0 4-3 6-0	Minnesota Minnesota Chicago Chicago 1944 (3-5-0) Chicago Chicago Wisconsin Michigan Michigan Western Mich. Northwestern Northwestern 1945 (4-6-0) Ottumwa NAS Wisconsin Ottumwa NAS Illinois Illinois Northwestern Northwestern Northwestern		3-7 2-5 18-2 18-2 11-1 11-3 1-7 0-7 2-20 3-4 1-0 1-16 14-5 3-4 3-4 12-15 2-4 0-4 6-3 5-4	Ohio State Louisiana Tech Louisiana Tech Luther Minnesota Minnesota Bradley Northwestern Northwestern 1948 (15-12- Louisiana Tech Louisiana Tech Arkansas Teach Arkansas Teach Arkansas St. Washington Luther Luther Bradley Bradley Michigan Michigan Notre Dame Notre Dame Northwestern	& L & & & L & L & &	4-3 5-6 10-3 8-0 8-7 0-2 7-11 4-3 1-2 2-0 1-2 14-4 7-11 15-2 6-1 17-0 7-0 3-6 5-3 2-5 7-9 7-8 4-3 7-1	Washington Arkansas Teach Arkansas Teach Arkansas Poly Coll. Of Ozarks Coll. Of Ozarks St. Louis Illinois Illinois Bradley Bradley Indiana Indiana Purdue Michigan St. Michigan St. Wisconsin Minnesota Minnesota Northwestern Northwestern	W	13-3 0-1 6-4 7-1 18-3 16-1 11-8 6-3 0-11 1-0 2-6 4-5 6-1 6-5 5-3 6-7 5-6 9-3 3-0 7-1 6-0 15-2
Illinois Coll. Western III. Bradley Bradley Northwestern Northwestern Chicago Chicago Luther Carleton Minnesota Wisconsin Wisconsin Minnesota Northern III. Notre Dame Michigan Western State Western State 1937 (13-15- Louisiana St. Louisiana Tech Louisiana Tech		5-0 18-8 11-3 7-4 8-1 3-2 9-1 7-1 9-3 5-2 8-6 8-10 4-1 3-0 16-2 10-5 6-8 10-2 1-5 4-6 10-1 6-3	Northwestern Northwestern Notre Dame Notre Dame Michigan St. Michigan St. Luther Minnesota Wisconsin Chicago Chicago Chicago Ohio State Minnesota Minnesota 1939 (19-5-0 Millsaps Millsaps Millsaps Louisiana Tech Louisiana Tech Louisiana Tech St. Louis Purdue Illinois Illinois Luther	**************************************	7-2 13-9 1-2 2-5 5-3 6-8 2-3 3-4 5-2 14-6 6-0 3-2 10-6 5-6 14-3 1-0 4-0 8-12 8-5 9-3 10-1 1-4 12-2 0-8 11-4	Western State Minnesota Minnesota 1941 (22-6-0 Louisiana Tech SW Louisiana SW Louisiana Louisiana St. Louisiana St. Notre Dame Notre Dame Upper lowa Indiana Luther Minnesota Minnesota Chicago Chicago Northwestern Northwestern Luther Luther Uther Uther Uthsconsin Wisconsin		6-4 7-2 8-3 8-2 8-5 11-8 2-1 3-4 3-2 3-0 2-4 4-3 9-3 6-5 5-3 3-4 2-3 12-1 12-1 2-3 8-7 9-0 4-3 6-0 4-1	Minnesota Minnesota Chicago Chicago 1944 (3-5-0) Chicago Chicago Wisconsin Michigan Michigan Western Mich. Northwestern Northwestern 1945 (4-6-0) Ottumwa NAS Wisconsin Wisconsin Ottumwa NAS Illinois Illinois Illinois Northwestern Northwestern Northwestern Minnesota Minnesota	8 88111181 811118818	3-7 2-5 18-2 18-2 11-1 11-3 1-7 0-7 2-20 3-4 1-0 1-16 14-5 3-4 12-15 2-4 0-4 6-3 5-4 1-4	Ohio State Louisiana Tech Louisiana Tech Luther Minnesota Minnesota Bradley Northwestern Northwestern 1948 (15-12- Louisiana Tech Louisiana Tech Arkansas Teach Arkansas Teach Arkansas St. Washington Luther Luther Bradley Bradley Michigan Michigan Notre Dame Notre Dame Northwestern Northwestern	& L & & & L & L & & & & & & & & & & & &	4-3 5-6 10-3 8-0 8-7 0-2 7-11 4-3 1-2 2-0 1-2 14-4 7-11 15-2 6-1 17-0 7-0 3-6 5-3 2-5 7-9 7-8 4-3 7-1 3-1	Washington Arkansas Teach Arkansas Teach Arkansas Poly Coll. Of Ozarks Coll. Of Ozarks St. Louis Illinois Illinois Bradley Bradley Indiana Indiana Purdue Michigan St. Michigan St. Wisconsin Wisconsin Minnesota Minnesota Northwestern Northwestern Western Mich. Western Mich.		13-3 0-1 6-4 7-1 18-3 16-1 11-8 6-3 0-11 1-0 2-6 4-5 6-1 6-5 5-3 6-7 5-6 9-3 3-0 7-1 6-0 15-2 3-0
Illinois Coll. Western III. Bradley Bradley Northwestern Northwestern Chicago Chicago Luther Carleton Minnesota Wisconsin Wisconsin Minnesota Northern III. Notre Dame Michigan Western State Western State 1937 (13-15- Louisiana St. Louisiana Tech Louisiana Tech St. Louis		5-0 18-8 11-3 7-4 8-1 3-2 9-1 7-1 9-3 5-2 8-6 8-10 4-1 3-0 16-2 10-5 6-8 10-2 1-5 4-6 10-1 6-3 16-1	Northwestern Northwestern Notre Dame Notre Dame Michigan St. Michigan St. Luther Minnesota Wisconsin Chicago Chicago Chicago Chicago Chicago Chisate Minnesota Minnesota 1939 (19-5-0 Millsaps Millsaps Millsaps Louisiana Tech Louisiana Tech Louisiana Tech St. Louis Purdue Illinois Illinois Luther Carleton	**************************************	7-2 13-9 1-2 2-5 5-3 6-8 2-3 3-4 5-2 14-6 6-0 3-2 10-6 5-6 14-3 1-0 4-0 8-12 8-5 9-3 10-1 1-4 12-2 0-8 11-4 18-5	Western State Minnesota Minnesota 1941 (22-6-0 Louisiana Tech Louisiana Tech SW Louisiana SW Louisiana Louisiana St. Louisiana St. Notre Dame Notre Dame Upper lowa Indiana Indiana Luther Minnesota Minnesota Chicago Chicago Northwestern Luther Luther Uther Uther Uther Wisconsin Wisconsin Michigan St.		6-4 7-2 8-3 8-2 8-5 11-8 2-1 3-4 3-2 3-0 2-4 4-3 9-3 6-5 5-3 3-4 2-3 12-1 12-1 2-3 8-7 9-0 4-3 6-0 4-1 3-2	Minnesota Minnesota Chicago Chicago 1944 (3-5-0) Chicago Chicago Wisconsin Michigan Michigan Western Mich. Northwestern Northwestern 1945 (4-6-0) Ottumwa NAS Wisconsin Wisconsin Ottumwa NAS Illinois Illinois Illinois Northwestern Northwestern Northwestern Minnesota Minnesota	8 88111181 811118818	3-7 2-5 18-2 18-2 11-1 11-3 1-7 0-7 2-20 3-4 1-0 1-16 14-5 3-4 3-4 12-15 2-4 0-4 6-3 5-4 1-4 6-4	Ohio State Louisiana Tech Louisiana Tech Luther Minnesota Minnesota Bradley Northwestern Northwestern 1948 (15-12- Louisiana Tech Louisiana Tech Arkansas Teach Arkansas Teach Arkansas Teach Arkansas St. Washington Luther Luther Bradley Bradley Michigan Michigan Notre Dame Northwestern Northwestern Minnesota	& L & & & L L & L & & & & & & & & & & &	4-3 5-6 10-3 8-0 8-7 0-2 7-11 4-3 1-2 2-0 1-2 14-4 7-11 15-2 6-1 17-0 7-0 3-6 5-3 2-5 7-9 7-8 4-3 7-1 3-1 5-4	Washington Arkansas Teach Arkansas Teach Arkansas Poly Coll. Of Ozarks Coll. Of Ozarks St. Louis Illinois Illinois Illinois Bradley Bradley Indiana Indiana Purdue Michigan St. Michigan St. Wisconsin Wisconsin Minnesota Minnesota Northwestern Northwestern Western Mich. Western Mich.	W	13-3 0-1 6-4 7-1 18-3 16-1 11-8 6-3 0-11 1-0 2-6 4-5 5-3 6-7 5-6 9-3 3-0 7-1 6-0 15-2 3-0 6-3
Illinois Coll. Western III. Bradley Bradley Northwestern Northwestern Chicago Chicago Luther Carleton Minnesota Wisconsin Wisconsin Minnesota Northern III. Notre Dame Michigan Western State Western State 1937 (13-15- Louisiana St. Louisiana Tech Louisiana Tech St. Louis Bradley		5-0 18-8 11-3 7-4 8-1 3-2 9-1 7-1 9-3 5-2 8-6 8-10 4-1 3-0 16-2 10-5 6-8 10-2 1-5 4-5 4-6 10-1 6-3 16-1 5-3	Northwestern Northwestern Notre Dame Notre Dame Michigan St. Michigan St. Luther Minnesota Wisconsin Chicago Chicago Chicago Chicago Chicago Chisate Minnesota Minnesota 1939 (19-5-0 Millsaps Millsaps Millsaps Millsaps Louisiana Tech Louisiana Tech Louisiana Tech St. Louis Purdue Illinois Illinois Luther Carleton Minnesota	**************************************	7-2 13-9 1-2 2-5 5-3 6-8 2-3 3-4 5-2 14-6 6-0 3-2 10-6 5-6 14-3 1-0 4-0 8-12 8-5 9-3 10-1 1-4 12-2 0-8 11-4 18-5 11-2	Western State Minnesota Minnesota 1941 (22-6-0 Louisiana Tech Louisiana Tech SW Louisiana SW Louisiana Louisiana St. Louisiana St. Notre Dame Notre Dame Upper lowa Indiana Luther Minnesota Chicago Chicago Northwestern Luther Luther Luther Wisconsin Wisconsin Michigan St. Michigan St.		6-4 7-2 8-3 8-2 8-5 11-8 2-1 3-4 3-2 3-0 2-4 4-3 9-3 6-5 5-3 3-4 2-3 12-1 12-1 2-3 8-7 9-0 4-3 6-0 4-1 3-2 5-2	Minnesota Minnesota Chicago Chicago 1944 (3-5-0) Chicago Chicago Wisconsin Michigan Michigan Western Mich. Northwestern Northwestern 1945 (4-6-0) Ottumwa NAS Wisconsin Wisconsin Ottumwa NAS Illinois Illinois Northwestern Northwestern Northwestern Minnesota Minnesota 1946 (11-6-0) Iowa Preflight	&	3-7 2-5 18-2 18-2 11-1 11-3 1-7 0-7 2-20 3-4 1-0 1-16 14-5 3-4 3-4 12-15 2-4 0-4 6-3 5-4 1-4 6-4	Ohio State Louisiana Tech Louisiana Tech Luther Minnesota Minnesota Bradley Northwestern Northwestern 1948 (15-12- Louisiana Tech Louisiana Tech Arkansas Teach Arkansas Teach Arkansas Teach Arkansas St. Washington Luther Luther Bradley Bradley Michigan Michigan Notre Dame Northwestern Northwestern Minnesota Minnesota	& L & & & L L & L & & & & & & & & & & &	4-3 5-6 10-3 8-0 8-7 0-2 7-11 4-3 1-2 2-0 1-2 14-4 7-11 15-2 6-1 17-0 7-0 3-6 5-3 2-5 7-9 7-8 4-3 7-1 3-1 5-4 4-3 4-3 4-3 4-3 4-3 4-3 4-3 4	Washington Arkansas Teach Arkansas Teach Arkansas Poly Coll. Of Ozarks Coll. Of Ozarks St. Louis Illinois Illinois Illinois Bradley Indiana Indiana Purdue Michigan St. Michigan St. Wisconsin Wisconsin Winnesota Northwestern Northwestern Vestern Mich. Western Mich. 1951 (11-13- SW Louisiana	*	13-3 0-1 6-4 7-1 18-3 16-1 11-8 6-3 0-11 1-0 2-6 4-5 6-1 6-5 5-3 6-7 5-6 9-3 3-0 7-1 6-0 15-2 3-0 6-3
Illinois Coll. Western III. Bradley Bradley Northwestern Northwestern Chicago Chicago Luther Carleton Minnesota Wisconsin Wisconsin Minnesota Northern III. Notre Dame Michigan Western State Western State 1937 (13-15- Louisiana St. Louisiana Tech Louisiana Tech St. Louis		5-0 18-8 11-3 7-4 8-1 3-2 9-1 7-1 9-3 5-2 8-6 8-10 4-1 3-0 16-2 10-5 6-8 10-2 1-5 4-6 10-1 6-3 16-1	Northwestern Northwestern Notre Dame Notre Dame Michigan St. Michigan St. Luther Minnesota Wisconsin Chicago Chicago Chicago Chicago Chicago Chisate Minnesota Minnesota 1939 (19-5-0 Millsaps Millsaps Millsaps Louisiana Tech Louisiana Tech Louisiana Tech St. Louis Purdue Illinois Illinois Luther Carleton	**************************************	7-2 13-9 1-2 2-5 5-3 6-8 2-3 3-4 5-2 14-6 6-0 3-2 10-6 5-6 14-3 1-0 4-0 8-12 8-5 9-3 10-1 1-4 12-2 0-8 11-4 18-5	Western State Minnesota Minnesota 1941 (22-6-0 Louisiana Tech Louisiana Tech SW Louisiana SW Louisiana Louisiana St. Louisiana St. Notre Dame Notre Dame Upper lowa Indiana Indiana Luther Minnesota Minnesota Chicago Chicago Northwestern Luther Luther Uther Uther Uther Wisconsin Wisconsin Michigan St.		6-4 7-2 8-3 8-2 8-5 11-8 2-1 3-4 3-2 3-0 2-4 4-3 9-3 6-5 5-3 3-4 2-3 12-1 12-1 2-3 8-7 9-0 4-3 6-0 4-1 3-2	Minnesota Minnesota Chicago Chicago 1944 (3-5-0) Chicago Chicago Wisconsin Michigan Michigan Western Mich. Northwestern Northwestern 1945 (4-6-0) Ottumwa NAS Wisconsin Wisconsin Ottumwa NAS Illinois Illinois Illinois Northwestern Northwestern Northwestern Minnesota Minnesota	8 88111181 811118818	3-7 2-5 18-2 18-2 11-1 11-3 1-7 0-7 2-20 3-4 1-0 1-16 14-5 3-4 3-4 12-15 2-4 0-4 6-3 5-4 1-4 6-4	Ohio State Louisiana Tech Louisiana Tech Luther Minnesota Minnesota Bradley Northwestern Northwestern 1948 (15-12- Louisiana Tech Louisiana Tech Arkansas Teach Arkansas Teach Arkansas Teach Arkansas St. Washington Luther Luther Bradley Bradley Michigan Michigan Notre Dame Northwestern Northwestern Minnesota	& L & & & L L & L & & & & & & & & & & &	4-3 5-6 10-3 8-0 8-7 0-2 7-11 4-3 1-2 2-0 1-2 14-4 7-11 15-2 6-1 17-0 7-0 3-6 5-3 2-5 7-9 7-8 4-3 7-1 3-1 5-4	Washington Arkansas Teach Arkansas Teach Arkansas Poly Coll. Of Ozarks Coll. Of Ozarks St. Louis Illinois Illinois Illinois Bradley Bradley Indiana Indiana Purdue Michigan St. Michigan St. Wisconsin Wisconsin Minnesota Minnesota Northwestern Northwestern Western Mich. Western Mich.	W	13-3 0-1 6-4 7-1 18-3 16-1 11-8 6-3 0-11 1-0 2-6 4-5 5-3 6-7 5-6 9-3 3-0 7-1 6-0 15-2 3-0 6-3

															100 mg/		
Arkansas Teach	W	14-7	Luther	W	6-1	Ohio State	L	5-7	Arizona	W	8-3	Arizona	L	6-7	Michigan	L	6-9
Arkansas Teach	W	13-0	Western III.	W	10-7	Ohio State	W	10-0	Luther	W	6-2	Arizona	L	5-10	Michigan St.	W	13-10
Louisiana Tech	W	12-9	Michigan St.	L	2-3	Northwestern	L	4-6	Luther	W	11-8	Luther	W	6-2	Michigan St.	N.L	5-7
Luther	W	9-0	Michigan	W	4-2	Wisconsin	L	1-4	Western III.	W	4-3	Luther	W	4-3	Indiana	W	8-6
Luther	L	6-5	Michigan	W	5-3	Wisconsin	L	2-3	Western III.	W	5-1	Bradley	L	1-3	Ohio State	L	1-8
Notre Dame	L	0-3	Purdue	W	11-3				Western III.	Т	4-4	Bradley	L	0-16	Ohio State	L	4-7
Notre Dame	L	10-11	Indiana	W	8-3	1956 (11-16-	1)		Bradley	L	1-2	Bradley	N.	3-7	Wisconsin	L	2-7
Northwestern	L	3-9	Indiana	W	1-0	Arizona	Ĺ	7-13	Bradley	L	7-10	Michigan	L	0-6	Wisconsin	W	4-3
Northwestern	L	4-8	Wisconsin	L	2-5	Arizona	L	0-20	Bradley	L	0-3	Indiana	L	2-4	Purdue	L	4-5
Michigan	W	4-3	Northwestern	W	7-3	Arizona	L	7-8	Western Mich.	Т	7-7	Northwestern	L	5-11	Illinois	L	2-6
	W	9-8	Northwestern	W	6-0	Arizona	L	3-5	Ohio State	L	3-7	Wisconsin	W	2-0	Illinois	L	0-1
	W	7-1	Ohio State	W	10-2	Arizona	L	2-4	Indiana	L	3-6	Wisconsin	W	2-1	Minnesota	W	4-1
	W	5-8	Ohio State	L	1-2	Arizona	L	2-5	Indiana	L	5-6	Coe	W	5-2	Minnesota	L	3-4
Michigan St.	L	9-12	Illinois	ī	3-7	Western Mich.	W	6-4	Wisconsin	ī	3-4	Purdue	L	2-1	Minnesota	W	5-1
Minnesota	L	1-6			•	Western III.	W	13-3	Northwestern	Ē	2-5	Illinois	W	4-1			
Minnesota	L	2-3	1954 (10-15-	11		Luther	W	9-0	Northwestern	W	1-0	Illinois	Ľ	2-3	1963 (20-9-0)		
Illinois	W	4-3	Western Mich.	W	7-6	Luther	W	11-3	Illinois	W	8-7	Minnesota	Ĺ	3-17	Western III.	W	7-3
Illinois	L	2-5	Western Mich.	T	6-6	Notre Dame	L	4-5	Purdue	W	3-2	Minnesota	Ĺ	0-7	Western III.	W	
Wisconsin	L	2-5 1-9	Arizona	Ĺ	6-6 3-4	Notre Dame	W	4-5 6-1	Purdue	-VV	3-2 2-4	Minnesota	Ĺ	0- <i>1</i> 0-8	Western III.	W	15-0
	W	1-9 5-0	Arizona	W	3-4 3-2	Bradley	vv L	0-1 2-6	Minnesota	L	2 -4 1-5	Willinesola	L	0-0	Western III.	W	15-0 11-6
Wisconsin		5-0 3-4	Arizona Arizona	VV	3-2 5-6	•	W	2-6 7-2		L	1-5 1-4	1061 10 16	1			W	11-6 6-3
Western Mich.	L	3-4			5-6 9-17	Bradley		7-2 1-2	Minnesota	L	1-4 1-6	1961 (8-16-0	1	3-8	Western III.		6-3 7-5
4052/42/44			Arizona	L		Northwestern	L		Minnesota	L		Arizona			Western III.	W	
1952 (12-14-0	"	0.0	Arizona	L	5-6	Wisconsin	L	0-2	Michigan St.	L	2-5	Arizona	Ŀ	12-13	Bradley	L	4-5
Arizona	Ļ	0-3	Arizona	W	13-1	Purdue	W	2-1	Michigan	L	3-7	Arizona	<u>ا</u> .	0-15	Bradley	Ļ	9-10
Arizona	L	4-11	Illinois	L	5-6	Illinois	W	9-0	Michigan	L	5-6	Arizona	L	4-6	Bradley	L	7-8
Arizona	W	8-6	Purdue	W	9-5	Illinois	L	7-8				Arizona	L	7-11	Bradley	W	8-7
Arizona	L	3-4	Purdue	W	7-1	Minnesota	L	0-7	1959 (10-18-			Arizona	L	5-6	Bradley	L	0-6
Arizona	L	2-7	Minnesota	W	3-2	Minnesota	L	7-17	Arizona	T	6-6	Luther	W	8-4	Bradley	W	8-4
Arizona	L	3-8	Minnesota	L	1-6	Minnesota	L	8-18	Arizona	W	12-9	Western III.	L	4-5	Luther	W	
	W	7-2	Minnesota	L	0-7	Michigan	L	2-6	Arizona	L	3-12	Western III.	W	14-13	Luther	W	9-0
	W	3-2	Western III.	W	10-1	Michigan St.	W	5-3	Arizona	L	3-9	Bradley	W	4-0	Luther	W	5-0
Bradley	W	5-2	Michigan St.	L	3-6	Michigan St.	W	8-3	Arizona	L	6-7	Michigan St.	L	2-3	Minnesota	W	3-2
Bradley	L	2-10	Michigan	L	3-8	Indiana	W	2-1	Arizona	W	10-4	Ohio State	W	6-5	Minnesota	L	8-9
Luther	W	11-7	Michigan	L	1-2	Ohio State	L	3-5	Western III.	W	5-4	Indiana	L	2-9	Minnesota	W	2-1
Minnesota	L	0-6	Ohio State	L	2-8	Ohio State	T	4-4	Western III.	L	6-7	Indiana	L	6-8	Michigan St.	L	8-16
Minnesota	W	6-1	Indiana	W	11-3				Western III.	W	3-2	Wisconsin	W	5-4	Indiana	W	6-5
Minnesota	L	0-4	Indiana	L	2-6	1957 (9-10-0)		Luther	W	5-4	Northwestern	L	1-6	Ohio State	W	11-3
Western III.	W	7-0	Notre Dame	W	18-1	Arizona	W	10-7	Bradley	L	5-6	Northwestern	W	7-6	Ohio State	W	3-1
Michigan	L	3-10	Notre Dame	L	1-4	Arizona	L	3-4	Bradley	L	3-4	Illinois	L	0-4	Northwestern	W	6-5
Michigan St.	W	4-1	Wisconsin	L	4-21	Arizona	L	13-22	Bradley	L	1-6	Purdue	L	8-19	Wisconsin	W	15-9
Michigan St.	L	0-1	Northwestern	W	2-0	Arizona	L	15-16	Western Mich.	L	5-6	Purdue	W	10-6	Wisconsin	L	7-8
Purdue	L	2-3	Northwestern	L	0-2	Arizona	L	6-12	Western Mich.	L	2-6	Coe	W	6-3	Illinois	L	6-7
Purdue	L	1-4				Arizona	L	6-8	Indiana	L	4-6	Minnesota	L	2-5	Illinois	W	9-5
Coe	W	12-1	1955 (6-18-0)			Luther	W	3-1	Ohio State	L	8-9	Minnesota	L	2-3			
Wisconsin	L	4-7	Arizona	L	5-6	Wisconsin	W	3-1	Ohio State	L	2-7	Minnesota	L	0-7	1964 (13-16	-1)	
	W	5-2	Arizona	L	7-27	Western III.	L	2-10	Northwestern	L	5-6				Arizona	T	7-7
	W	5-1	Arizona	L	2-3	Illinois	W	3-2	Wisconsin	L	1-4	1962 (13-16	-1)		Arizona	W	
Illinois	L	1-4	Arizona	L	6-7	Purdue	L	9-19	Wisconsin	W	3-2	Western III.	W	10-3	Arizona	L	8-9
	W	4-3	Arizona	W	18-17	Purdue	W	9-6	Purdue	W	7-3	Western III.	L	5-10	Arizona	W	
		الي	Arizona		1-4	Minnesota	W	3-2	Illinois		4-7	Western III.	L	3-4	Arizona		3-10
1953 (15-10-1	n_		Western Mich.		0-1	Minnesota	W	6-4	Illinois	W	4-3	Western III.	W	10-8	Arizona		0-4
Arizona	L	9-10	Western Mich.		5-6	Michigan St.	L	5-6	Minnesota	ï	1-3	Western III.	T	10-10	Luther	W	10-0
Arizona	L	4-5	Bradley	Ĺ	2-4	Michigan	L	8-9	Minnesota	ī	1-2	Luther	W	9-0	Luther	W	23-0
Arizona	L	7-10	Purdue	ī	3-4	Ohio State	W	4-3	Minnesota	ī	3-5	Luther	W	21-1	Western III.	i.	2-4
		15-12	Western III.	W	3-1	Indiana	W	1-0	Michigan St.	W	4-1	Luther	L	6-7	Western III.	ī	5-13
Arizona	L	6-7	Minnesota	W	7-3	Indiana	L	1-8	Michigan St.	W	2-0	Bradley	W	3-2	Western III.		1-4
	W	6- <i>7</i> 7-3	Minnesota	VV L	7-3 2-5	Illularia	_	1-0	Wildingan St.	VV	Z-V	Bradley	W	3-2 4-3	Bradley	W	1-4 4-0
					2-5 5-11	1050 10 10-3			1060 /7 17							VV	4-0 6-13
	W	6-5	Minnesota	L		1958 (9-19-2		1 11	1960 (7-17-0		11.4	Bradley	L	8-10	Bradley	L	
Western Mich.	L	0-2	Luther	W	3-2	Arizona	L	4-11	Luther	W	11-4	Bradley	L	9-12	Bradley	L	2-4
Notre Dame	T	4-4	Michigan	L	2-4	Arizona	L	0-8	Arizona	L	5-11	Bradley	L	5-7	Coe	W	11-4
Notre Dame	L	2-8	Michigan St.	L	6-9	Arizona	L	6-7	Arizona	L	6-18	Bradley	W	5-1	Illinois	W	8-2
Bradley	W	5-4	Michigan St.	L	1-2	Arizona	L	6-16	Arizona	L	6-23	Western III.	W	8-5	Purdue	L	4-6
Bradley	W	6-1	Indiana	W	4-2	Arizona	W	9-7	Arizona		1-15	Western III.	L	6-7	Purdue		0-3

וו וות																	
Minnesota	L	2-9	Minnesota	L	1-8	Illinois	W	1-0	Arizona	W	8-4	Iowa State	W	2-1	W. Illinois	L	4-5
Minnesota	ď.	0-4	Minnesota	L	0-7	Wayne St. (Neb)	W	4-0	Arizona	L	5-11	Loras	W	5-1	**NCAA Playoffs:	**	
Minnesota	L	0-2	Minnesota	L	0-3	Wayne St. (Neb)	W	2-1	Tulsa	W	7-5	Loras	W	11-2	Central Mich.	L	2-7
Michigan St.	W	5-4	Michigan	W	4-1	Minnesota	L	6-9	Arizona	L	2-5	Cornell	W	17-3	Northern III.	W	8-1
Michigan	W	6-2	Michigan St.	Ŀ	2-4	Minnesota	L	1-5	Cochise	W	6-3	Cornell	W	7-1	Central Mich.	W	4-3
Michigan	Н	3-5	Michigan St.	'n	0-1 3-4	Simpson	W	2-0	Arizona	L	2-6	Indiana	W	6-2 5-3	Bowling Green	W	4-2
Ohio State Indiana	L W	0-3 10-6	Indiana	-	3-4	Simpson Drake	W L	8-3 1-2	Arizona Arizona	L	6-7 4-15	Indiana Ohio State	W W	5-3 7-3	Bowling Green **World Series:**	W	7-5
Indiana	L VV	1-2	1967 (19-12-	11		Drake	W	5-2	Arizona	L	1-5	Ohio State	W	6-0	Arizona St.	L	1-2
Wisconsin	W	5-4	Luther	W	1-0	Michigan St.	L	3-2 2-5	lowa State	W	1-3 1-0	Northern III.	L	5-7	Temple	L	9-13
Northwestern	W	14-4	Luther	1	3-5	Michigan St.	T	4-4	Minot State	W	2-0	Northern III.	W	14-4	Temple	_	J-10
Northwestern	W	11-2	Luther	T	0-0	morngan ot.		•	Minot State	W	10-0	Northwestern	L	3-8	1973 (16-14-	1)	
			Bradley	W	3-1	1969 (21-24-	0)		Minot State	W	2-1	Northwestern	W	7-5	Wyoming	L	7-10
1965 (13-12-	0)		Bradley	L	0-1	Luther	W	2-1	Minot State	W	14-0	Wisconsin	W	2-1	Arizona	W	3-2
Luther	W	10-1	Simpson	W	5-3	Arizona	L	3-4	Cornell	W	5-1	Wisconsin	L	2-3	Arizona	L	5-8
Luther	W	11-1	Simpson	W	14-1	Arizona	L	3-14	Cornell	W	7-1	Upper lowa	W	8-1	N. Arizona	Τ	7-7
Arizona	L	0-2	Northwestern	W	4-1	Grand Canyon	L	4-6	Western III.	L	6-9	Upper lowa	W	4-2	W. Colorado	W	7-0
Arizona	L	1-12	Wisconsin	L	0-8	Grand Canyon	L	3-7	Western III.	W	6-5	Iowa State	L	5-11	Luther	W	2-0
Arizona	L	7-9	Wisconsin	L	4-5	Arizona	L	1-7	Western III.	W	3-0	Iowa State	W	8-4	Luther	W	4-1
Arizona		3-10	Coe	W	6-0	Arizona	L	0-1	Western III.	W	6-0	Purdue	L	7-8	Cornell	W	9-2
Arizona	L	0-6	Coe	L	0-1 2-3	Arizona	L	3-11	Upper Iowa	W	7-0 3-5	Purdue	W	6-5	Cornell	W	11-1 4-14
Arizona	L	0-2 4-0	Purdue	W	2-3 6-0	Cochise	W L	8-5 2-12	Upper lowa	L	3-5 2-7	Illinois Illinois	W	5-4 2-4	Minnesota	L W	4-14 4-3
Central Bradley	W L	1-3	Purdue Illinois	VV I	6-0 2-3	Arizona Arizona	L	2-12 4-8	Michigan Michigan	L W	2- <i>1</i> 4-1	Warburg	L W	3-2	Minnesota Northern Ia.	L VV	4-3 4-7
Illinois	L	2-5	Illinois	W	7-0	Minot State	W	3-1	Michigan St.	L	1-7	Wartburg	W	3-2 4-3	Northern Ia.	L	10-11
Northern III.	W	4-0	Northern III.	W	4-2	Minot State	L	1-3	Michigan St.	W	4-3	Minnesota	L	2-3	Michigan St.	L	1-5
Minnesota	W	5-3	Northern III.	W	13-4	Monmouth	W	2-1	Coe	W	9-6	Minnesota (For.)	W	7-0	Michigan St.	L	1-2
Minnesota	L	0-1	Minnesota	L	3-9	Monmouth	W	5-2	Coe	W	22-3				Michigan	W	2-1
Minnesota	W	3-2	Minnesota	W	4-2	Creighton	W	5-0	Indiana	W	9-3	1972 (25-17-	0)		Michigan	W	2-0
Coe	W	5-0	Wayne St. (Neb)	W	6-2	Creighton	W	5-1	Indiana	W	17-3	Grand Canyon	W	11-5	Drake	W	6-5
Michigan St.	L	3-4	Wayne St. (Neb)	W	5-1	Upper lowa	W	4-1	Ohio State	L	1-3	Wyoming	L	4-5	Drake	W	8-7
Michigan	L	3-4	Michigan	L	0-2	Upper Iowa	L	2-7	Ohio State	L	8-0	Arizona	L	1-10	Ohio State	L	5-8
Michigan	W	2-1	Michigan	W	6-4	Ohio State	L	0-4	Northern III.	W	21-9	Arizona	W	9-2	Ohio State	L	1-12
Cornell	W	6-2	Michigan St.	W	3-0	Ohio State	L	3-7	Northern III.	W	16-6	Arizona	L	6-7	Indiana	W	2-1
Ohio State	L	0-3	Michigan St.	W	4-3	Indiana	W	2-1	Northwestern	W	3-0	Arizona N. Arizona	L	13-22	Indiana	W	2-0
Indiana Wisconsin	W W	10-0 2-0	Drake Drake	W W	15-3 4-2	Indiana Coe	W	3-0 7-2	Northwestern Wisconsin	L	2-4 0-1	N. Arizona Drake	W W	10-8 19-1	Wisconsin Wisconsin	L L	5-6 2-6
Northwestern	W	10-0	Indiana	W	6-0	Coe	W	4-0	Purdue	W	15-2	Drake	W	3-1	Northwestern	W	12-7
Northwestern	W	6-2	Indiana	ï	4-6	Wisconsin	L	1-3	Purdue	L	1-5	Cornell	W	4-0	Northwestern	L	4-8
		Ĭ-	Ohio State	L	1-2	Wisconsin	L	2-5	Illinois	L	2-3	Cornell	W	7-2	Illinois	L	0-2
1966 (14-15-	0)		Ohio State	L	0-1	Northwestern	W	5-0	Illinois	L	3-8	Iowa State	L	1-3	Illinois	L	5-6
Western III.	L	5-6				Northwestern	L	5-6	Minnesota	L	1-2	Iowa State	L	0-1	Purdue	W	11-3
Western III.	W	5-4	1968 (19-11-	1)		Northern III.	L	4-6	Minnesota	L	4-5	Ohio State	L	2-3	Purdue	W	7-5
Western III.	W	4-1	Western III.	L	0-2	Northern III.	L	2-3				Ohio State	W	9-3			
Arizona	L	2-7	Western III.	W	4-1	Illinois	L	1-3	1971 (28-17-			Indiana	W	7-3	1974 (27-13)		
Arizona	W	6-5	Western III.	W	3-0	Illinois	W	5-3	Arizona	L	1-5	Indiana	L	1-2	Wyoming	W	11-7
Arizona	L	1-6	Western III.	W	7-1	Purdue	W	9-5	Arizona	L	1-10	Northern Ia.	L	1-8	Wyoming	W	10-8
Arizona	L	4-6	Luther	W	7-0	Purdue	W	4-2	Cochise	W	3-2	Northern Ia.	W	10-5	Arizona	L	4-13
Arizona Arizona	L	4-8 4-18	Luther Luther	W W	3-1 11-0	Drake Drake	W W	11-1 6-2	Arizona Arizona	L W	3-4 6-1	Michigan Michigan	L W	3-9 1-0	Arizona Arizona	L L	3-7 0-23
Luther	L W	7-0	Luther	W	1-0	Minnesota	L VV	0-8	Arizona	L VV	4-11	Creighton	L L	4-5	Arizona	L	6-11
Luther	L	2-4	Northern III.	W	1-0	Minnesota	W	6-5	Grand Canyon	W	9-4	Creighton	Ĺ	6-9	Oklahoma	Ĺ	4-8
Luther	W	4-0	Ohio State	L	3-5	Penn	W	3-1	Wyoming	W	10-5	Illinois	W	5-4	Western Colo.	W	13-0
Luther	W	7-0	Ohio State	W	2-0	Penn	W	4-0	Western Colo.	W	21-2	Illinois	W	3-0	Western Colo.	W	10-5
Coe	W	2-0	Indiana	W	2-1	Michigan St.	L	0-5	Wyoming	L	7-11	Purdue	W	4-0	Western Colo.	W	15-1
Coe	W	5-0	Indiana	L	3-5	Michigan St.	L	5-14	Western Colo.	W	15-2	Purdue	W	12-1	Wartburg	W	5-1
Northwestern	W	9-0	Central	W	3-0	Michigan	L	2-3	Drake	L	7-8	Minnesota	W	3-2	Warrburg	W	12-3
Wisconsin	L	1-6	Central	W	5-0	Michigan	L	6-7	Drake	W	11-1	Minnesota	W	6-2	Cornell	W	7-6
Wisconsin	W	2-0	Wisconsin	L	3-5				Michigan	W	1-0	Wisconsin	W	10-2	Cornell	W	13-1
Wayne St. (Neb.)	L	2-4	Wisconsin	L	0-10	1970 (24-22-			Michigan	L	1-2	Wisconsin	W	4-0	Luther	W	14-0
Wayne St. (Neb.)	W	2-0	Northwestern	W	6-1	Grand Canyon	L	1-11	Michigan St.	L	6-7	Northwestern	W	6-1	Luther	W	20-2
Purdue	W	7-3	Northwestern	L	1-2	Grand Canyon	L	2-4	Michigan St.	L	0-2	Northwestern	W	10-8	Minnesota	W	4-3
Northern III.	W	3-2	Illinois	L	0-4	Arizona	L	7-20	Iowa State	L	1-4	W. Illinois	L	3-4	Minnesota	L	2-8

														<i>,</i>	mic negui	•	
Wisconsin St.	L	3-4	Illinois	W	4-1	Louisville	L	7-10	*Lewis	W	2-1	*Coe	W	9-5	Wis-LaCrosse	W	6-1
Wisconsin St.	W	6-0	Illinois	W	8-4	III. Central	L	8-11	*William Penn	W	10-1	*Coe	W	13-7	Wis-LaCrosse	W	7-2
Michigan	L	2-11	**NCAA Playoffs:	**		III. Central	W	11-2	*William Penn	W	23-1	Northwestern	W	6-3	Wis-LaCrosse	W	10-6
Michigan	W	8-1	Tulsa	L	2-3	Louisville	W	15-12	Upper Iowa	W	4-0	Northwestern	W	9-3	Wis-LaCrosse	W	6-5
Michigan St.	W	9-8	Texas A&M	L	6-9	*Cornell	W	12-0	Upper Iowa	W	12-2	*Upper Iowa	W	13-0	Missouri	L	3-4
Michigan St.	W	10-4	Big Ten	2nd		*Cornell	W	2-1	*Illinois	W	3-1	*Upper Iowa	W	19-3	Missouri	W	5-3
Drake	W	7-0	407/1004/			Northern Iowa	W	7-2	*Illinois	W	3-1	*lowa State	W	16-6	Missouri	Ŀ	1-5
Drake	W	10-2	1976 (23-16)		0.45	Northern Iowa	W	24-6	*Purdue	W	5-1	*lowa State	W	13-2	Missouri	L VA/	1-2
Indiana	W W	12-8 9-1	Buffalo	L W	2-15 4-2	*Lewis *Lewis	W W	8-6 4-2	*Purdue Ohio State	-	0-2 6-7	Michigan	L L	1-3 1-2	Murray St. Wstrn Kentucky	W	14-4 1-9
Indiana Ohio State	W	9-1 5-0	Missouri Michigan	L VV	4-2 5-6	*Luther	W	4-2 5-4	Ohio State	W	11-0	Michigan Big Ten Finish	5th	1-2	Murray St.	<u> </u>	3-15
Onio State Ohio State	W	0-1	Missouri	L	6-13	*Luther	W	24-3	Indiana	VV I	5-6	big tell Fillisti	Jui		Murray St.	W	2-0
lowa State	W	7-6	Michigan	W	8-6	Michigan St.	L	4-5	lowa State	W	12-5	1980 (31-14			Murray St.	I	2-0 0-7
Iowa State	L	5-8	Buffalo	ï	5-16	Michigan St.	Ĺ	3-4	Iowa State	ï	2-7	SW Missouri	, r	4-6	Indiana St.	w	6-3
Northwestern	W	3-0	Buffalo	W	6-5	Michigan	W	3-1	Cornell	W	12-0	Mesa	ũ	5-9	Murray St.	ï	8-9
Northwestern	W	6-2	Missouri	L	4-8	Michigan	L	1-8	Coe	W	14-2	Mesa	w	10-7	Kent. Wesleyan	W	22-2
Wisconsin	L	2-3	Michigan	L	3-5	*St. Francis	W	3-1	Minnesota	Ĺ	5-6	Neb-Omaha	W	10-8	Murray St.	L	9-14
Wisconsin	W	8-7	Buffalo	W	9-2	*Wartburg	W	10-0	Minnesota	W	6-1	New Mexico	L	7-16	SE Missouri	W	6-2
Northern Iowa	W	5-3	Missouri	L	6-11	*Wartburg	W	3-0	Wisconsin	W	5-2	Neb-Omaha	W	21-0	Murray St.	W	16-11
Northern Iowa	L	2-8	Cornell	W	9-0	*Illinois	W	9-7	Wisconsin	L	5-6	New Mexico	L	6-11	Murray St.	L	4-11
Illinois	W	5-4	Cornell	W	2-1	*Illinois	L	4-5	*Northern la	W	21-1	Neb-Omaha	W	5-4	*Monmouth	W	20-3
Illinois	L	3-4	Luther	W	2-1	*Purdue	W	8-7	*Northern la	W	11-4	Neb-Omaha	W	6-3	*Monmouth	W	4-2
			Luther	W	3-1	*Purdue	W	9-1	*Northwestern	W	3-1	Texas-El Paso	L	7-8	Creighton	W	7-2
1975 (29-14)			Northern Iowa	W	17-5	*Augustana	W	7-1	*Northwestern	W	5-1	New Mexico	L	2-3	Creighton	W	5-1
Memphis State	W	7-3	Northern Iowa	W	13-1	*Augustana	W	10-1	*Michigan	L	1-10	Iowa State	L	2-4	Creighton	L	3-4
Mississippi St.	L	8-11	Western III.	W	14-1	*Central	W	7-2	*Michigan	W	1-0	Iowa State	L	3-4	Creighton	W	6-3
Vanderbilt	W	6-0	Western III.	W	4-1	*Central	W	20-2	Big Ten Finish	4th		*William Penn	W	3-2	*Luther	W	8-1
Illinois St.	W	5-0	Michigan St.	W	5-1	Wisconsin	L	2-9				*William Penn	W	7-3	*Luther	W	12-3
New Orleans	L	1-4	Michigan St.	W	12-11	Wisconsin	W	2-1	1979 (32-12)			*Milton	W	3-1	*Milton	W	7-2
Illinois St.	L	1-2	Michigan	L	3-14	Northwestern	W	8-7	Missouri	L	5-7	*Milton	W	5-2	*Illinois	W	9-8
New Orleans	W	8-6	Michigan	L	7-8	Northwestern	W	7-3	Missouri	Ļ	4-5	Northern Iowa	W	1-0	*Illinois	L	2-10
Tulane	W	15-4	Illinois	W	3-0	*William Penn	W	7-1	Missouri	L	2-6	Northern Iowa	W	6-0	*William Penn	W W	8-0
South Alabama South Alabama	L L	1-5 5-8	Illinois Purdue	W	2-0 1-5	*William Penn *Iowa State	W L	5-0 6-7	Eastern Mich. Arkansas	L	1-3 4-7	Luther Luther	W W	5-4 6-0	*William Penn Wisc. Platteville	W	6-0 5-1
Missouri	W	3-6 3-1	Purdue	L W	1-0	*lowa State	W	7-1	Eastern Mich.	L	0-3	*Purdue	W	4-3	Wisc. Platteville	W	5-1 5-0
New Orleans	W	7-2	Creighton	V V	0-2	*Ohio State	L	0-6	Kansas St.	W	4-0	*Purdue	W	10-2	*Loras	W	3-0
Northern III.	W	5-2	Creighton	ī	4-6	*Ohio State	L	1-2	Kansas St.	W	1-0	*Illinois	I	9-10	*Loras	W	4-3
Northern III.	L	4-7	Wisconsin	W	2-0	*Indiana	W	8-6	Kansas St.	W	6-0	*Illinois	L	2-3	*N.E. Missouri	W	15-7
Minnesota	W	8-0	Wisconsin	L	3-4	*Indiana	W	10-1	Kansas St.	W	7-4	Western III.	w	10-5	Western III.	W	6-3
Minnesota	L	2-12	Northwestern	W	9-2	*Minnesota	W	6-2	*Northern la	W	11-1	Western III.	W	12-7	Western III.	W	5-3
Western III.	L	1-2	Northwestern	W	8-7	*Minnesota	L	1-10	*Northern la	W	2-0	*Loras	W	8-1	Iowa State	L	10-12
Western III.	L	6-7	Indiana	L	2-3	Big Ten Finish	4th		*Northern la	W	9-3	*Loras	L	7-8	Iowa State	L	8-9
Luther	W	14-3	Indiana	L	3-7				*Northern la	W	14-1	Indiana	W	10-5	Wisconsin	W	3-0
Luther	W	4-0	Iowa State	W	4-3	1978 (28-17)			*Loras	W	1-0	Indiana	L	1-4	Wisconsin	W	5-3
Northern Iowa	W	5-3	Iowa State	W	4-1	Colorado St.	L	2-13	*Loras	W	5-3	Ohio State	W	6-2	Wisconsin	W	5-3
Wartburg	L	4-1	Minnesota	W	2-1	New Mexico	W	8-1	*Central	W	7-2	Ohio State	W	9-5	Wisconsin	W	8-4
Wartburg	W	9-1	Minnesota	L	1-2	Tulsa	L	4-7	*Central	W	5-0	Coe	W	8-4	Wartburg	W	7-5
Indiana	W	10-4	Big Ten	5th		Wyoming	L	5-6	Illinois	W	3-1	Coe	W	5-1	Wartburg	W	15-0
Indiana	W	5-3				New Mexico	L	3-8	Illinois	W	5-4	*Northwestern	W	2-1	Northern Iowa	W	14-1
Ohio State	W	9-8	1977 (40-14)			N.M. Highland	W	12-3	Purdue	W	16-10	*Northwestern	W	6-5	*Coe	W	4-3
Ohio State	L	6-7	St. Louis	W	10-3	New Mexico	L	6-14	Purdue	W	15-4	*Wartburg	W	10-2	*Coe	Ŀ	4-11
Cornell	W	9-1	St. Louis	W	9-1	N.M. Highland	W	8-1	Luther	W	2-0	*Wartburg	W	11-1	*Minnesota	Ŀ	0-7
Cornell	W	12-3	SE Missouri	L	6-9	New Mexico	L	3-7	Luther	W	5-0	Wisconsin	W	6-1	*Minnesota		11-18
Iowa State	W	11-0	SE Missouri	W	14-5	Wyoming	L	3-7	Warthurg	W	15-0	Wisconsin	L	2-3	*Minnesota	W	10-9
lowa State	W	8-0 2-3	Memphis St. Memphis St.	W	6-3 2-6	New Mexico Tulsa	W	8-3 4-6	Wartburg *Ohio State	W	18-3 2-7	Minnesota	L	5-7 4-3	*Minnesota	L \A/	4-8 14-0
Northwestern Northwestern	L W	2-3 13-9	Mississippi	L W	2-6 11-10	Wyoming	L	4-6 4-5	*Ohio State *Ohio State	L W	2- <i>1</i> 2-1	Minnesota *Michigan St.	W W	4-3 5-2	*Central *Central	W W	9-0
Wisconsin	W	4-2	Illinois Circle	W	7-0	*W. Illinois	W	4-5 11-4	*Indiana	W	2-1 10-2	*Michigan St.	W	5-2 1-0	*Iowa State	VV	9-0 3-16
Wisconsin	W	4-2 5-3	Murray State	vv L	7-0 2-9	*W. Illinois	W	9-1	*Indiana	W	2-1	Big Ten Finish	3rd	1-0	*lowa State		3-16 1-13
Central	W	21-0	Illinois Circle	W	2-9 9-3	*W. Illinois	W	9-1 9-0	*Minnesota	W	7-3	Big Ten Tillisii	Jiu		Northwestern		0-3
Central	W	11-4	Murray State	W	9-3 12-6	*W. Illinois	W	5-1	*Minnesota	L	1-5	1981 (44-21)		Northwestern	W	5-1
Purdue	W	5-3	Illinois Circle	W	14-1	*Lewis	W	17-5	*Wisconsin	Ī	5-8	Evangel	W	9-0	Northwestern		7-8
Purdue	W	10-3	Murray State	W	4-1	*Lewis	L	2-12	*Wisconsin		2-3	Evangel	W	8-1	Northwestern	W	7-5
			3) 51010									30.					

1982 (31-23)	A		SW Missouri	L	1-11	Stetson	L	0-10	NM Highland	W	17-3	#Stetson	L	2-13	Quincy College	W	7-6
Kansas St.	W	6-5	Hawaii Pacific	W	6-2	Vermont	W	7-3	New Mexico	L	3-12	#Rider	W	13-2	, ,	W	3-2
Kansas St.	L	4-8	Hawaii Pacific	W	7-6	Mercer	L	10-20	New Mexico	L	10-21	#Virginia Tech	L	3-5	at NW Missouri	W	17-6
Kansas St.	L	6-14	Calif. Poly.	W	3-2	Mercer	L	8-10	NM State	L	6-8	*Augustana	W	11-4	Luther	W	16-1
Baker Univ.	W	12-4	Hawaii	'n-	3-15	Brown	L	4-9	*William Penn	W	13-7	Murray St.	W	26-3	Luther	W	8-0
Missouri	/-	0-4	Nagoya-Japan	W	10-3	Vermont	L	6-12	*William Penn	W	3-2	Murray St.	W	10-0	Wartburg 	W	20-1
Missouri	L	3-11	Wichita St.	Ŀ	8-10	Murray St.	W	16-11	Mankato St.	W	7-2	Murray St.	W	14-4	Illinois	W	8-7
N.M. Highlands N.M. Highlands	W	10-1 9-2	Wichita St.	L	7-15 1-2	Murray St.	L	2-13 5-4	Mankato St.	W	4-2 8-4	Murray St.	L	15-28 23-4	Illinois	W	5-2 8-10
Bradley	L	9-2 5-7	Nagoya-Japan Calif. Poly.	W	1-2 3-2	Western Mich. Western Mich.	W W	5-4 8-2	*Wartburg *Wartburg	W	8-4 14-6	*Luther *Luther	W W	23-4 14-4	Illinois Illinois	W	6-3
SW Missouri	Ĺ	1-6	Hawaii	W	5-2 5-4	Murray St.	L	3-7	*NW Mo. St.	W	8-3	Illinois	L	3-7	at Northwestern	L	1-3
Southern III.	W	7-3	*Wis. Platteville	W	9-3	*Loras	W	12-1	*NW Mo. St.	W	8-1	Illinois	W	13-7		W	3-2
Toledo	W	8-6	*Wis. Platteville	W	13-1	*Loras	W	5-1	St. Francis	W	7-3	Illinois	L	8-22	at Northwestern	Ĺ	2-8
New Mexico	L	3-5	*William Penn	W	8-0	*NW Missouri	L	2-9	St. Francis	L	5-16	Illinois	L	3-6		W	5-0
Bradley	W	4-2	*William Penn	W	6-0	*NW Missouri	L	5-7	St. Xavier	L	3-6	*Cornell	W	11-0	St. Ambrose	W	13-7
SW Missouri	L	1-4	*Illinois	L	4-11	Wis.Platteville	W	17-1	St. Xavier	W	12-5	*Northwestern	L	2-6	at Iowa State	L	6-7
Bradley	W	3-1	*Illinois	W	7-3	Wis.Platteville	W	22-0	*Grandview	W	5-2	*Northwestern	L	3-6		W	15-2
New Mexico	L	1-11	*Illinois	W	5-2	Northern Iowa	L	1-5	*Grandview	W	16-7	*Northwestern	L	0-5	at Kansas		11-10
*Wis. Platteville	W	15-4	*Illinois	W	9-8	Northern Iowa	L	0-4	Iowa State	L	7-10	*Northwestern	L	5-6	at Kansas	L	8-9
*Loras	W	11-0	*Luther	W	12-3	Illinois	L	2-3	Iowa State	W	5-2	*Quincy	W	7-0	Grand View	L	1-2
*Loras	W	3-2 9-3	*Luther	W	18-2 4-9	Illinois	L	1-7	*Augustana	W	10-2	*Quincy	W	13-5		W	5-4
*Milton *Milton	W L	9-3 4-5	*Grandview *Grandview	L W	4-9 10-2	Illinois Grandview	W W	14-8 9-7	*Augustana *Illinois	W W	18-12 8-7	*Iowa State *Iowa State	L W	5-7 8-7	Agustana College Coe College	W	9-8 14-4
Luther	W	5-1	*Wartburg	W	9-4	Grandview	W	9- <i>1</i> 12-6	*Illinois	V V	7-14	*Wartburg	W	19-8		W	3-1
Luther	W	13-4	*Wartburg	L	5-8	Luther	W	14-7	*Illinois	W	13-12	*Grandview	W	20-8	at Wisconsin	W	7-2
*William Penn	W	3-0	*Central	W	7-5	Luther	W	14-4	*Illinois	L	4-9	*Grandview	W	18-7	at Wisconsin	W	15-7
*William Penn	W	3-0	*Central	W	6-3	*William Penn	W	11-3	St. Ambrose	W	17-1	*St. Ambrose	W	22-6	at Wisconsin	L	7-8
Illinois	L	0-9	*Creighton	W	7-3	*William Penn	W	6-3	Wisconsin	W	2-1	Iowa State	W	11-2		W	6-4
Illinois	L	0-2	*Creighton	L	1-5	Wartburg	W	14-5	Wisconsin	W	9-8	Iowa State	L	8-12	at Northern Iowa	L	5-6
Illinois	L	5-7	*Creighton	W	2-1	Wartburg	W	27-1	Wisconsin	W	8-7	Northern Ia	W	15-8	Iowa State	L	2-12
Illinois	L	0-12	*Creighton	L	1-6	St. Ambrose	W	23-6	Wisconsin	W	7-6	*Wisconsin	L	7-10	Iowa State	L	6-10
*Western III.	W	6-4	*Iowa State	L	4-10	*Wisconsin	W	9-5	*UNI	W	20-5	*Wisconsin	L	6-7	Minnesota	L	2-4
*Western III.	W	2-1	*Iowa State	W	10-1	*Wisconsin	W	9-8	Grandview	W	5-1	*Wisconsin	L	4-10		W	6-3
*lowa State *lowa State	W	7-6 5-9	*Coe	W	17-8	*Wisconsin	L	6-11	Grandview	L	3-5	*Wisconsin	L	3-13	Minnesota	L	0-3
*Wartburg	L W	5-9 13-6	Wisconsin Wisconsin	W	11-9 0-1	*Wisconsin *Northern la	L W	2-7 17-5	*Coe *Minnesota	W	9-3 2-10	Coe Minnesota	W W	18-0 7-5	Minnesota %Michigan	L W	8-15 9-4
*Wartburg	W	15-0	Wisconsin	W	11-9	*Northern la	L	4-7	*Minnesota	W	12-4	Minnesota	L	8-10	%Purdue	ı	0-4
*Northern la	W	8-7	Wisconsin	L	8-12	*Coe	W	8-6	*Minnesota	ï	5-11	Minnesota	Ĺ	5-10	%Michigan	ī	1-7
*Northern la	W	12-0	St. Ambrose	W	15-9	*Northwestern	W	10-6	*Minnesota	L	5-8	•at Iowa City			, como ingan		
Grandview	W	2-1	Northwestern	L	0-2	*Northwestern	W	6-5	Northwestern	W	11-2	•+ at Springfield, I	Misso	ouri	# at Springfield, Mi	issou	uri
Grandview	W	4-0	Northwestern	W	2-0	*Northwestern	W	17-3	Northwestern	L	3-7	•# at Deland, Flor	ida		* at Phoenix, Arizo		
Iowa State	L	2-3	Northwestern	W	16-10	*Northwestern	L	1-12	Northwestern	W	10-6				\$ at Minneapolis, N	Minne	esota
Iowa State	W	3-2	Northwestern	L	2-3	Minnesota	L	3-7	Northwestern	L	6-12				% at Big Ten Chan	npior	nships
*Wisconsin	W	6-2	*Minnesota	L	5-13	Minnesota	L	0-4				1987 (29-28)					
*Wisconsin	L	8-9	*Minnesota	L	4-6	Minnesota	L	1-3	1986 (29-27)			at Missouri	L	7-8			
*Wisconsin	L	0-1	Michigan	L	0-1	Minnesota	W	6-4	SE Missouri St.	L	1-13	at Missouri	L	11-28	1988 (29-25)	14/	17.4
*Wisconsin Minnesota	L W	7-8 8-1	Michigan St. Minnesota	W W	6-2 2-0	100F /40 30V			SE Missouri St. SE Missouri St.	W	13-14 21-6	at Missouri at Missouri	L L	1-2 0-11	#NW Missouri at SW Missouri	W	17-4 0-3
Minnesota	W	10-6	Michigan	L	12-3	1985 (40-20) Evangel	W	3-2	SE Missouri St.	W		at SW Missouri	L	6-10		W	11-2
Minnesota	L	1-2	Big Ten Finish	2nd		Evangel	W	3-0	Missouri West.	W	27-3	at SW Missouri	W	7-2			16-10
Minnesota	W	4-2	Dig for t mion	2.10		SW Missouri	W	8-5	+Evangel	L	9-10	at SW Missouri	L	5-6		W	3-2
*Northwestern	W	4-0	1984 (31-26)			SW Missouri	L	5-17	+Missouri West.	W	4-3	at SW Missouri		18-13	at San Diego State		2-9
*Northwestern	L	5-9	Evangel	L	5-6	SE Missouri	W	8-4	+SW Missouri St.		6-7	#Missouri Wester		8-4	at San Diego State		6-2
*Northwestern	L	1-5	Western Mo.	L	4-8	SE Missouri	W	8-2	+SW Missouri St.	W	13-11	at Grand Canyon	L	8-10	at Cal-San Diego	W	6-3
*Northwestern	L	5-6	Evangel	W	13-12	MO- St. Louis	W		+SW Missouri St.		1-4	*E. Washington	W	12-11	at San Diego	L	4-11
Big Ten Finish	5th		SW Missouri	W	11-6	Wash. Univ.	W			W	11-6	*Lewis & Clark	L	5-8	at San Diego	L	3-7
			SW Missouri	L	1-2	Utah	W	5-4	#Shippensburg	W	6-1	*Lewis & Clark	L	7-12	at Point Loma	L	2-9
1983 (32-21-	-	0.0	SW Missouri	L	3-8	New Mexico	L	0-4	#Brown	L	5-7	*Willamette	W	18-9	at U.S. Internation		6-2
Evangel (for.)	W	2-0	New Hampshire	W	6-1	Wyoming	W	7-2	#Rider	L	11-17	*Utah	L	6-8	at U.S. Internation		7-8
Missouri West.	T W	0-0	Columbia	W	9-4	Missouri	L	8-9	#Virginia Tech	W	4-3	at Grand Canyon		7-13	\$Maine \$Weekington State	L	4-5
Evangel SW Missouri	vv L	12-1 5-9	Vermont Stetson	W	13-6 2-6	Utah New Mexico	L	4-6 13-27	#Stetson #Rider	L	4-10 3-14	\$Mankato State \$Mankato State	L W	3-5 8-4	\$Washington State \$Florida State	, L L	2-6 0-8
SW Missouri	L	0-2	Mercer	Ī	2-6 0-4	NM Highland		16-15	#Virginia Tech	W	3-14 11-2	Quincy College	L	0-4 4-5		W	0-6 7-6
OW MISSOUT		- 	MCICCI		0-4	Minighianu	V V	10-13	"Virginia Teon	V V	11-2	Quintry College	_	4-0	at willingsold	v V	-7-0

Hawkeye Baseha

												1					
Augustana	W	9-2	at Grand View	W	10-3	Augustana	W	16-2	#Bowling Green	L	5-12	Northwestern	W	13-10	at Ohio State	W	4
Mankato State	L	7-13	at Grand View	L	7-8	Northern Iowa	W	13-4	Western Illinois	W	5-0	Northwestern	L	3-4	at Ohio State	W	1
Mankato State	W	9-7	Northern Iowa	W	7-1	at Michgan	W	4-0	Western Illinois	W	7-2	Northwestern	W	14-3	St. Olaf	W	11
Qunicy College	L	6-8	Augustana	W	17-0	at Michigan	W	2-1	Western Illinois	L	7-17	Mankato State	L	2-9	Northern Iowa	W	10
, ,	W	4-1	Indiana	W	5-1	at Michigan	L	1-3	Mankato State	W	5-4	Mankato State	L	2-6	Indiana	L	0-1
	W	3-1	Indiana	W	13-1	at Michigan	W	9-0	Mankato State	Т	4-4	at Indiana	W	5-2	Indiana	L	2
	W	6-5	Indiana	W	10-6	Minnesota	W	13-0	Northern Iowa	W	5-2	at Indiana	Ĺ	3-4	Indiana	L	2
	L	1-5	Indiana	W	7-3	Minnesota	W	8-6	at Northern Iowa		7-3	at Indiana	W	3-2	Indiana	w	- 5
	W	13-1	Minnesota	W	9-8	Ohio State	W	4-1	Michigan	W	7-6	at Indiana	Ľ	2-7	Upper Iowa	W	2
	W	6-3	Minnesota	L	4-5	Ohio State	W	3-2	Michigan	W	6-5	at Northern Iowa		3-2	Minnesota	Ľ	1-1
	L	0-3	at Illinois	W	5-4	Ohio State	W	9-1	Michigan	W	8-1	Upper Iowa	W	15-0	Minnesota	W	
at Western Illinois		14-9	at Illinois	W	7-2	Ohio State	L	4-11	Michigan	1	6-7	Illinois	W	1-0	Western Illinois	L	0
	L	1-2	at Illinois	L	3-13	at Minnesota	W	5-3	Augustana	W	11-1	Illinois	L	2-16	St. Ambrose	W	
Illinois	L	4-8	at Illinois		13-14	at Minnesota	W	3-2	at Grand View	W	9-0	Illinois	Ĺ	5-6	Michigan State	W	
Illinois	L	2-5		W	11-2	Northwestern	W	3- <u>2</u> 8-1	at Grand View	W	9-0	Illinois	L	3-0 2-4	Michigan State	W	
	L	2-5 4-7								٧٧				2 -4 15-1			2-1
			Wisconsin	W	11-9	Northwestern	W	6-2	Indiana	L	4-5	at Western Illinois			Michigan State	L	
		19-10	Wisconsin	W	8-7	Northwestern	W	6-5	Indiana	L	0-8	St. Ambrose	W	11-2	Michigan State	W	
	W	4-1	Wisconsin	W	3-2	Northwestern	L	7-8	Indiana	L	4-5	St. Ambrose	W	9-4	at Northern Iowa	W	13
	W	17-3	Wisconsin	W	22-3	Iowa State	L	5-12	Indiana	L	6-21	at Purdue	W	2-1	Purdue	W	4
	W	5-2	at Minnesota	W	2-0	Iowa State	Ŀ	15-18	Minnesota	W	6-1	at Purdue	W	7-2	Purdue	W	8
	L	3-11	at Minnesota	L	2-3	!Bradley	L	3-16	Minnesota	L	3-6	at Purdue	L	2-5	Purdue	L	2
	W	7-5	at Michigan State		7-5	Illinois	W	9-8	Wisconsin	L	2-3	at Purdue	W	5-1	Purdue	L	8-1 -
	W	2-1	at Michigan State		2-3	Illinois	W	10-9	Wisconsin	W	6-0	Ohio State	W	2-0	at Grand View	L	5
•	W	3-2	at Michigan State		1-9	Illinois	W	6-4	Wisconsin	W	3-1	Ohio State	L	3-4	at Grand View	W	
	W	5-2	at Michigan State		4-6	Illinois	W	4-3	Wisconsin	W	7-0	Ohio State	L	0-1	Grand View	W	6
	W	4-3	Purdue	L	1-5	at Indiana	L	3-4	at Minnesota	L	1-2	Ohio State	W	7-6	Grand View	W	
3	L	1-2		W	12-7	at Indiana	W	7-2	at Minnesota	L	3-6	at Iowa State	L	0-3	at Iowa State	L	2
Iowa State	W	6-5	Purdue	W	3-2	at Indiana	W	11-7	at Ohio State	L	2-5	at Iowa State	L	5-6	at Iowa State	L	0
	L	0-12	Purdue	W	6-0	at Indiana	L	0-3	at Ohio Sate	W	8-6	Grand View	W	11-6	Iowa State	W	7
at Wisconsin	L	1-2	at Iowa State	W	5-4	at Iowa State	W	4-3	at Ohio State	L	2-4	Grand View	W	12-2	Iowa State	L	4
at Wisconsin	L	1-2	at Iowa State	L	3-6	at Iowa State	L	4-5	at Ohio State	L	3-6	at Michigan State	W	7-6	at Northwestern	W	3
at Wisconsin	W	8-2	at Northwestern	L	2-3	at Wisconsin	W	8-1	Iowa State	W	18-1	at Michigan State	: L	0-10	at Northwestern	L	3
Grand View	W	8-2	at Northwestern	L	2-4	at Wisconsin	L	2-3	Iowa State	W	7-6	at Michigan State	: L	3-5	at Northwestern	L	1
Northwestern	L	3-7	at Northwestern	W	3-1	at Wisconsin	W	10-8	at Iowa State	L	14-16	at Michigan State	e L	2-3	at Northwestern	L	4
Northwestern	L	2-3	at Northwestern	L	4-8	at Wisconsin	W	14-3	at Northwestern	L	1-5	Iowa State	L	2-4			
Northwestern	L	2-18	+Illinois	L	7-8	+Ohio State	W	6-4	at Northwestern	L	6-7	Iowa State	L	5-7	* Spring Trip		
Northwestern	W	7-1	+at Ohio State	L	2-4	+Illinois	L	7-11	at Northwestern	W	10-7	at Minnesota	L	5-6			
						+Ohio State	L	5-8	at Northwestern	W	9-7	at Minnesota	L	1-10	1994 (22-32))	
# at Springfield, Mis	ssou	ıri	* at College Station	n, Te	xas	*Maine	L	3-4	at Illinois	W	12-7	at Minnesota	L	1-5	#NE Illinois	W	6
\$ at Minneapolis, N	/linne	esota	\$ at DeLand, Florid	da		*North Carolina	L	3-5	at Illinois	L	2-12	at Minnesota	L	3-4	#NE Illinois	L	3
			% at Orlando, Flori	ida					at Illinois	L	4-5				#NE Missouri St.	W	14
			# at Lakeland, Flor	rida		# at Spingfield, M	issou	ıri	at Illinois	L	1-7	# at Carbondale,	Illinoi	S	#NE Missouri St.	Τ	4
1989 (37-20)			+ at Big Ten Tourna	amer	nt	% at Orlando, Flo						% at Ft. Myers, F	lorida		&Eastern Michiga	an W	9
*Kentucky	W	17-6				\$ at DeLand, Flor	ida		\$ at St. Louis, Mis	ssour	i				&Eastern Illinois	L	0
*Maine	W	5-2				! at Galesburg, III			% at Lakeland, FI	orida		1993 (32-20)		at Southern Illinoi	is L	3
	L	1-7	1990 (38-19)			+ at Big Ten tourr		nt	# at Orlando, Flor			at SW Missouti S		6-4	at Missouri	L	3
*Maine		12-14	at Missouri	L	1-11	* at NCAA playoff						at SW Missouri S		7-3	at Missouri	L	3
*Kentucky	L	4-12	at Missouri	L	3-4							at SW Missouri S		7-2	at Missouri	L	0-1
at Texas A&M	L	4-7	at Missouri	W	7-3				1992 (26-28)			at SW Missouri S		3-4	*Augustana	W	
	W	11-8	#NW Missouri St.		7-3	1991 (26-28-	1)		#Northern Illinois		3-4	at Kansas	L.	6-7	*at Washington, MC		
%South Alabama		15-2	at SW Missouri St.		7-4	at Missouri	W	4-2	at Southern Illinoi		8-5	at Kansas	W	9-5	*at Mississippi	L	1
	W	3-1	at SW Missouri St.		5-9	at Missouri	L	0-5	#Eastern Kentuck		9-1	*Youngstown Sta		11-8	*at Memphis	L	3
	W	6-1	at SW Missouri St.		6-3	at Missouri	L	2-13	at SW Missouri S		8-9	*Bucknell	W	12-5	*at SE Missouri S		3
	W	8-1	%Bradley	W	8-7	\$SW Missouri St.		3-5	at SW Missouri S		5-7	*Vermont	W	13-2	*at SE Missouri S		1
	W	15-6	%Bradley	L L	2-4	\$Northern Illinois		3-3 16-3	at SW Missouri S		3-4	*NE IIIlinois	W	6-3	*at St. Louis	W. L	
	W	8-3	\$William Patterson		13-4	at St. Louis	L	3-6	at SW Missouri S		1-5	*Central Conn. S		7-4	Northwestern	W	
	L	4-5		W	18-9	%Bradley	L	10-11	%Canisus	W	18-3	*Youngstown Sta		9-5	Northwestern	W	
	W	8-1	\$Missouri Baptist		9-8	%Bradley	W	4-2	%Central Conn. S		9-5	at Illinois	W	6-4	Northwestern	W	
	W	5-3		W	5-0	at South Florida	L	0-11	%Central Conn. S		9-12	at Illinois	W	4-0	Northwestern	L	3
	W	9-1	%Rider	W	10-6	at South Florida	L	8-10	%Plymouth State		23-0	at Illinois	L	1-2	Mankato State	L	9-1
Mankato State							a I	6-7	%Winona State	W	11-5	at Illinois	14/	12.0		14/	0
Mankato State Quincy College	W	10-0	\$Illinois Chicago	W	4-2	at St. Leo College		<u> </u>	/077IIIOIIa Otato			at IIIII1015	W	13-8	Purdue	W	8
Mankato State Quincy College			\$Illinois Chicago Nortern Iowa	W W	4-2 9-4	at St. Leo College #Illinois Chicago		7-3	%Mankato State	L	2-9	at Ohio State	VV L	13-8 5-6	Purdue Purdue	VV L	3

Purdue	W	8-5	NE Missouri St.	W	16-5	at Iowa State	L	3-12	at Michigan State	L	3-4	*vs. St. Francis	W	15-4	vs. Rider	W	6-3
Northern Iowa	L	3-7	at Purdue	L	2-8	at Northern Iowa	W	8-6	at Michigan State	W	4-1	*vs. Rider	L	2-6	vs. Butler	L	4-5
Norhthern Iowa	W	5-4	at Purdue	L	6-7	Iowa State	W	15-14	at Michigan State	L	10-11	*vs. Vermont	W	12-5	Mount Saint Clare	W	7-0
at Minnesota	L	1-6	at Purdue	W	3-1	Purdue	L	4-7				*vs. Rutgers	W	15-6	at Illinois	L	1-15
at Minnesota	L	1-10	at Purdue	L	2-11	Purdue	W	6-5	1998 (19-27)			*vs. Drexel	W	12-10	at Illinois	L	7-9
at Minnesota	W	4-2	Iowa State	W	7-2	Purdue	W	4-3	vs. Michigan State	W	3-2	*vs. Miami	W	8-6	at Illinois	L	8-10
at Minnesota	L	1-4	at Illinois	W	6-2	Purdue	W	6-1	vs. Providence	L	8-11	Iowa State	W	10-4	at Illinois	W	5-4
at Northern Iowa	W	12-7	at Illinois	L	6-14	at Illinois State	L	2-7	vs. Troy State	L	8-22	vs. St. Ambrose	W	12-2	Northern Illinois	L	2-4
at Michigan	W	4-3	at Illinois	L	3-11	St. Ambrose	L	2-7	at Southern Illinois	: L	2-6	Michigan	L	3-6	at Ohio State	L	1-2
at Michigan	L	3-9	at IllinoisL	L	3-4	WisMilwaukee	L	5-8	at Southern Illinois	. L	1-7	Michigan	W	7-1	at Ohio State	W	4-2
at Michigan	L	1-5	Grand View	W	22-4	WisMilwaukee	L	0-2	at SW Missouri St.	L	14-15	Michigan	L	1-9	at Ohio State	W	10-4
at Michigan	W	6-0	at Northern Iowa	L	0-6	at Minnesota	W	6-5	at SW Missouri St.		3-0	Michigan	L	12-13	at Ohio State	L	1-11
at Iowa State	W	8-2	Iowa State	L	1-6	at Minnesota	L	1-5	Loras	W	22-5	at Iowa State	L	5-6	Iowa State	W	16-3
at Iowa State	L	3-6	Michigan State	W	4-0	at Minnesota	L	6-9	Loras	W	14-0	Grand View	W	20-16	Purdue	L	4-5
Penn State	L	4-6	Michigan State	W	6-4	at Minnesota	L	2-3	Luther	W	9-0	at Michigan State	L	4-5	Purdue	W	2-0
Penn State	L	4-8	Michigan State	L	1-3				Luther	W	13-3	at Michigan State	W	7-1	Purdue	W	5-4
Penn State	L	13-14	Michigan State	W	3-2	# at Des Moines, la	Α		Michigan State	W	7-2	at Michigan State		15-5	Purdue	W	1-0
Penn State	W	16-2	at Northwestern	L	2-5	=			Michigan State	L	0-4	at Michigan State	W	10-1	at Iowa State	L	1-15
Iowa State	L	4-8	at Northwestern	L	3-7	1997 (17-30)			Michigan State	W	16-5	Northern Iowa	W	17-16	Northern Iowa	L	3-10
Illinois	W	6-5		W	6-1	vs Arkansas	L	6-26	Michigan State	W	9-1	Minnesota	L	3-5	Penn State	L	
Illinois	W	8-7	at Northwestern	L	5-6	at Texas-Arlington		1-11	at Creighton	L	6-14	Minnesota	L	3-5	Penn State	L	2-15
Illinois	ï	4-7	Illinois State	w	9-3	vs Kansas State	L	6-9	at Minnesota	Ĺ	5-11	Minnesota	L	5-9	Penn State	L	0-3
Illinois	Ĺ	9-11	St. Ambrose	L	1-6	at Mississippi	L	1-13	at Minnesota	Ĺ	0-3	Minnesota	L	5-13	Penn State	L	1-8
at Illinois State	L	9-10		W	10-4	at Mississippi	L	6-11	at Minnesota	L	5-14	vs. Western Illinois		13-7	at Minnesota	L	5-8
at Western Illinois	L ·	12-17	WisMilwaukee	W	6-4	vs Memphis	L	1-3	at Minnesota	Ĺ	0-1	Purdue	L	8-12	at Minnesota	L	1-2
%Grand View	L	6-7	at Penn State	L	0-2	vs Butler	W	9-3	Iowa State	L	3-8	Purdue	L	1-3	at Minnesota	L	1-13
at Michigan State	L	5-6	at Penn State	L	1-3	at SW Missouri	L	0-5	at Purdue	L	7-12	Purdue	L	8-10	at Minnesota	L	2-8
at Michigan State		10-13	at Penn State	W	15-1	vs Northern Illinois		6-2	at Purdue	W	8-0	Purdue	W	10-9		W	6-4
at Michigan State		1-7	at Penn State	W	10-9	at Ohio State	L	10-15	at Purdue	W	8-7	Bradley	L	6-10	Northwestern	L	4-8
at Michigan State		15-6				at Ohio State	L	1-2	at Purdue	W	8-2	Bradley	W	6-5	Northwestern	W	4-0
g			1996 (25-22)			at Ohio State	W	8-1	Grand View	L	2-4	Illinois	L	3-8	Northwestern	W	6-3
# at Metrodome, N	/linne	apo-	at Eastern Illinois	W	10-7	at Ohio State	L	2-9	Grand View	W	7-4	Illinois	L	4-12	Northwestern	W	8-6
lis, MN			at Eastern Illinois		8-7	at Missouri	L	4-11	Penn State	W	3-2	Illinois	L	2-3	Truman State	W	4-1
& at Saluki/Best in	ıns Cl	assic.	at Eastern Illinois		3-7	at Missouri	L	5-24	Penn State	W	5-4	Illinois	L	3-4	Illinois-Chicago	L	9-14
Carbondale, IL		,	at Tennessee Tech		2-4		W	6-5	Penn State	W	6-2	at Northern Iowa	L	5-6	Illinois-Chicago	L	5-9
* Spring Trip			at St. Louis	W	22-5	at Northwestern	L	0-6	Penn State	L	9-15	at Penn State	L	1-9	Illinois-Chicago	L	7-15
% at Carroll Class	ic. Ca	ırroll.	at Ohio State	W	5-2		W	5-3	St. Ambrose	W	3-0	at Penn State	L	0-10	at Michigan	L	2-6
IA		,	at Ohio State	W	8-5		W	4-3	St. Ambrose	L	7-8	at Penn State	W	4-1	at Michigan	L	0-3
			at Ohio State	L	2-7	Truman State	W	18-0		Ĺ	4-16	at Penn State	L	10-15	at Michigan	W	3-2
1995 (29-24)				L	3-12	Penn State	Ľ	5-11	at Illinois	ī	5-9	Rockhurst	W	7-5	at Michigan	W	8-5
at Missouri	W	9-7	Mankato State	W	3-2	Penn State	W	7-6	at Illinois	L	8-10	Rockhurst	W	2-1	g		
at Missouri	W	6-0		L	3-4	Penn State	L	15-21	at Illinois	L	0-10	Rockhurst	W	9-8	2001 (19-29)		
at Missouri	W	5-4	Northwestern	W	4-1	at Northern Iowa	L	1-5	at Northern Iowa	Ĺ	3-6	at Northwestern	W	3-0	at Belmont	L	1-2
at Kansas	L	3-4	Northwestern	L	4-7	Western Illinois	W	11-5	at Iowa State	Ĺ	6-10	at Northwestern	L	4-6	at Belmont	L	1-2
at Kansas	L	0-6	Northwestern	L	0-1	Western Illinois	W	2-0	Northwestern	L	9-11	at Northwestern	L	6-7	at Belmont	W	13-7
at Kansas	W	7-6	Northwestern	W	9-8	Grand View	W	4-2	Northwestern	L	0-18	at Northwestern	L	4-7	Dayton	W	7-4
at Kansas State	L	4-7	Luther	W	23-4	Creighton	L	4-12	Northwestern	Ĺ	1-8	*Homestead (FL)	Chal		at Evansville	L	3-8
at Kansas State	W	6-2	NE Missouri State		14-4	Creighton	W	5-4	Northwestern	Ĺ	1-8			. 3.	at Beth. Cookman	w	9-8
at Kansas State	L	3-7	at Penn State	L	1-6	Creighton	W	9-6	at Bradley	W	8-2	2000 (19-35)			at Beth. Cookman		5-3
at Baylor	Ĺ	7-12	at Penn State	L	1-5	Creighton	W	9-8	at Bradley	L	6-7	at Belmont	L	1-3		W	7-6
at Texas-Arlington		4-2	at Penn State	W	7-4	St. Ambrose	W	17-1	at Bradley	W	13-8	at Belmont	L	1-4	vs. Lehigh	W	8-0
at Texas-Arlington		9-3	at Penn State	L	3-7	WisMilwaukee	L	0-1	at Diadicy	V V	10-0	at Belmont	L	1-2	_	W	7-6
Michigan	L	3-9	at Grand View	L	8-24	WisMilwaukee	L	1-2	1999 (22-34)			at Wichita State	L	2-10	vs. Coll. of St. Ros		2-3
Michigan	W	5-4	Northern Iowa	L	8-21	at Purdue	L	6-7	vs. Kansas State		4-9	at Wichita State	L	4-13	vs. Northern Illinois		6-0
Michigan	W	4-0	Indiana	W	5-2	at Purdue	L	3-4	vs. Kansas State	Ĺ	4-5	at Wichita State	L	6-16	vs. Maine	L	1-5
Michigan	Ľ	2-3	Indiana	L	1-7	at Purdue	W	10-4	vs. Air Force	W	12-6	vs. Northwestern	L	0-4	vs. Michigan	Ĺ	3-4
Mankato State	W	22-3	Grand View	W	7-6	at Purdue	L L	3-5	vs. Air Force	vv L	9-10	at Evansville	L	4-5	at Iowa State	Ĺ	3-5
	W	3-0	at Western Illinois		19-2	Northern Iowa	L	ა-ა 9-14	at NW Louisiana	L	1-9	vs. Butler	W	5-2	Ohio State	L	4-7
	W	5-3	#lowa State	W	6-5	Minnesota	L	9-14 5-12	vs. SW Louisiana		8-6	vs. Cent. Michigar		3-9	Ohio State	L	1-8
Minnesota Minnesota	V V	5-4	Michigan State	W	7-6	Minnesota					8-6 5-8	vs. Cent. Michigan	L	3-9 2-6	Ohio State	L	5-6
Minnesota	\//					AVIII DI DI CASTO I IST	L	5-13	vs. Iowa State	L	D-0	vs. IIII1015		2-0	Onio State		
Minnesota Minnesota	W		•					4.0	of Ct. Louis		6.7	ve Butter	W	12	Ohio State	14/	
Minnesota Minnesota Minnesota	L	1-5	Michigan State	W	11-3	Minnesota	L	1-2	at St. Louis	L	6-7	vs. Butler	W	4-3 14-0	Ohio State	W	7-1 8-1
Minnesota Minnesota Minnesota	L W		•				L	1-2 11-19 5-6	at St. Louis at St. Louis *vs. Rutgers	L L L	6-7 5-7 1-10	vs. Butler vs. Rider vs. Notre Dame	W W L	4-3 14-0 2-3	Ohio State lowa State at Penn State	W W L	7-1 8-1 1-3

Hawkeye Basehall All-Time Results

at Michigan

at Michigan

at Michigan

0-1

1-4

1-3

at Penn State	W	7-6	Western Illinois	W	14-1	at Northwestern	W	4-0	Purdue	W	9-2	at Illinois		0-3
at Penn State	L	0-1	at Northern Iowa	W	6-4	at Northwestern	L	6-7	Purdue	L	4-6	at Illinois	w	2-1
at Penn State	W	10-3	Michigan State	W	14-3	at Bradley	L	2-5	Purdue	W	8-3	at Illinois	W	7-1
Mount Mercy	L	8-9	Michigan State	W	4-3	Minnesota	L	7-8	Purdue	L	7-11	vs. Minnesota#	L	7-14
Illinois	L	3-8	Michigan State	L	0-3	Minnesota	W	4-3	at Illinois State	W	8-2	vs. Michigan#	L	6-8
Illinois	w	2-0	Northern Iowa	T	1-1	Minnesota	W	11-10	Illinois	L	8-11	rer meniganii		
Illinois	W	7-0	Northwestern	Ĺ	3-7	Minnesota	L	3-7	Illinois	L	6-8	#Big Ten Tournam	ent	
Illinois	ï	3-4	Northwestern	W	12-9	at Illinois	W	6-4	Illinois	W	9-8	indig for fourname	OHL	
Northern Iowa	ī	6-10	Northwestern	L	0-1	at Illinois	W	5-4	Illinois	W	7-3			
Minnesota	ī	9-12	Northwestern	W	9-6	at Illinois	L	3-9	11111013	**	1-5	2006 (23-33)		
Minnesota	ī	3-8	UW-Milwaukee	L	5-8	at Illinois	L	3-3 4-6	2005 (28-29)			at Austin Peay St.	W	12-10
Minnesota	ī	1-11	UW-Milwaukee	L	3-7	at illinois	-	∓ -0	vs. Troy*	L	1-6	vs. Illinois St.	W	10-0
Minnesota	L	3-9	at Minnesota	W	5-3	*Florida Jamboree	. Da	utona	vs. Mid. Tenn. St.*		9-11	vs. Dayton	W	6-3
at Northern Iowa	L	6-8	at Minnesota	L	2-5	Beach, FL	Da	ytoria	at SW Missouri St.		11-1	at LA-Lafayette	L	9-14
at Northwestern	L	2-13	at Minnesota	L	5-8	Deach, 1 L			at SW Missouri St.		6-8	vs. Evansville	W	6-4
at Northwestern	L	1-3	at Minnesota	W	12-6	2004 /20 2EV			at SW Missouri St.		7-8	vs. N'western St.	W	2-0
		2-0	Illinois	L	4-5	2004 (20-35)	14/	11 E			13-9	at UTSA	L L	1-3
at Northwestern	W					at Centenary	W	11-5	vs. Toledo vs. Rider	W				
	W	9-2	Illinois	W	6-4	at Centenary	L	3-7		W	16-2	vs. Notre Dame	L	2-16
	W	12-5	Illinois	W	8-5	at Centenary	L	8-13	vs. Rider	W	20-4	vs. LA-Lafayette	L	2-3
at Bradley	W	6-5	Illinois	W	5-3	at SW Missouri St		5-8	vs. N. Florida	L	4-5	vs. Notre Dame	L	2-6
at Illinois-Chicago	L	5-11	#vs. Indiana	L	4-7	at SW Missouri St		5-17	vs. Illinois-Chicago		1-2	vs. S. Illinois	W	4-3
at Illinois-Chicago	L	3-4	#vs. Michigan Sta		9-13	at SW Missouri St		2-13	vs. Illinois Chicago		4-5	vs. Notre Dame	L	5-7
at Illinois-Chicago		1-4	*Florida Jambore	e Da	ytona	vs. Maine	W	5-3	at Wichita State	L	1-6	vs. S. Illinois	W	15-9
at Purdue	L	1-8	Beach, FL			vs. Maine	L	2-3	at Wichita State	L	6-17	vs. Notre Dame	W	10-8
at Purdue	L	1-3	#Big Ten Tournam	ent		vs. Stetson	W	9-7	at Wichita State	L	3-7	IPFW	W	5-1
at Purdue	W	2-1				vs. UMass	L	2-4	at Illinois State	L	2-5	IPFW	L	0-1
at Purdue	L	0-10	2003 (18-29)			vs. Bucknell	W	9-3	Michigan State	L	1-3	IPFW	W	11-1
			at Wichita State	L	2-3	vs. Miami (OH)	W	9-3	Michigan State	W	7-6	Illinois State	L	3-7
2002 (26-29-1			at Wichita State	L	2-13	vs. Dartmouth	W	4-3	Michigan State	L	5-11	Ohio State	L	5-12
at Belmont	W	1-0	at Southern Illinois		13-1	vs. Army	L	2-6	Michigan State	W	10-7	Ohio State	W	7-1
at Vanderbilt	L	1-2	at Southern Illinois	s L	2-4	Western Illinois	L	2-4	at Nebraska	L	1-6	Ohio State	L	4-6
at SW Missouri St.	L	5-9	at Southern Illinois	s L	3-5	Northern Colorado	L	0-5	at Michigan	W	13-12	Ohio State	L	1-15
at SW Missouri St.	L	2-12	*Fordham	W	6-2	Minnesota [^]	L	7-19	at Michigan	L	2-4	at Illinois State	L	2-5
at SW Missouri St.	L	4-5	*Maine	W	3-1	Northern Illinois [^]	W	4-2	at Michigan	W	5-3	at Penn State	W	6-1
*vs. Long Island	W	5-4	*Maine	L	6-8	at Michigan State	L	0-1	at Michigan	W	7-6	at Penn State	W	11-3
*vs. Long Island	W	11-7	*Long Island	W	13-0	at Michigan State	L	4-5	Northern Iowa	W	9-7	at Penn State	W	2-1
*vs. Maine	L	3-11	at Jacksonville	W	9-1	at Michigan State	L	3-6	Northern Illinois	L	8-7	at Penn State	L	10-11
*at Beth. Cookmar	١L	6-9	*Fordham	W	5-3	at Michigan State	L	1-12	Indiana	W	6-0	Nebrasksa	L	14-16
*at Beth. Cookmar	١W	5-4	*at Beth. Cookma	n L	5-12	Illinois State	W	11-10	Indiana	W	7-6	Minnesota	L	0-9
*vs. David Lipscon	nb L	7-12	Michigan	W	9-5	vs. I-Cubs (exhib.)) L	2-4	Indiana	W	3-2	Minnesota	L	2-5
*at Beth. Cookmar	١W	11-7	Michigan	L	0-4	Michigan	W	6-5	Indiana	L	7-11	Minnesota	W	3-1
*vs. NebOmaha	W	4-1	Michigan	L	5-9	Michigan	L	0-6	ND State	W	4-1	Minnesota	L	1-12
Illinois State	L	6-14	Michigan	L	4-20	Michigan	L	0-4	Penn State	W	6-5	N. Dakota St.	L	8-11
at Michigan	L	0-3	Northern Illinois	L	7-15	Michigan	L	1-2	Penn State	L	4-5	N. Dakota St.	W	13-8
at Michigan	L	0-6	Indiana	L	2-4	Northern Iowa	L	6-8	Penn State	W	13-3	at Illinois	L	3-12
at Michigan	W	7-4	Indiana	L	2-4	at Indiana	W	7-3	Penn State	W	10-3	at Illinois	L	3-4
at Michigan	L	1-4	Indiana	L	1-5	at Indiana	L	4-5	vs. Northern Iowa	L	6-8	at Illinois	L	2-10
Mount Saint Claire	W	5-3	Indiana	W	8-5	at Indiana	W	12-7	Western Illinois	L	1-4	at Illinois	W	17-3
Bradley	W	4-3	at Illinois State	W	11-4	at Indiana	L	9-25	at Northwestern	L	5-6	vs. UNI	L	2-4
at Indiana	L	7-10	at Ohio State	L	1-4	vs. Northern Iowa		3-8	at Northwestern	L	4-8	Northwestern	L	5-9
at Indiana	L	1-5	at Ohio State	L	1-6	at Penn State	W	6-3	at Northwestern	L	6-7	Northwestern	L	8-9
at Indiana	L	1-6	at Ohio State	L	5-9	at Penn State	L	1-2	at Northwestern	W	6-5	Northwestern	L	6-7
at Indiana	W	17-13	at Ohio State	L	9-11	at Penn State	L	1-4		W	5-1	Northwestern	W	16-2
Northern Illinois	W	11-9	Purdue	L	5-9	at Penn State	W	6-2	WiscMilwaukee	W	8-2	at Indiana	W	3-2
Ohio State	L	1-7	Purdue	W	5-4	at Northern Iowa	L	8-9	Minnesota	L	2-3	at Indiana	W	4-3
Ohio State	Ĺ	1-2	Purdue	L	6-18	Northwestern	W	3-0	Minnesota	W	3-1	at Indiana	W	6-0
Ohio State	W	5-4	Western Illinois	W	9-8	Northwestern	W	10-4	Minnesota	W	10-9	at Indiana	Ľ	5-10
Ohio State	L	1-11	at Michigan State		6-2	Northwestern	L	2-8	Minnesota	W	7-3	Purdue	W	4-2
at Illinois State	L	4-7	at Michigan State		3-11	Northwestern	L	0-3	at Purdue	W	7-3	Purdue	L	0-1
at Purdue	L	2-4	at Michigan State		4-1	at Minnesota	Ĺ	2-3	at Purdue	L	7-8	Purdue	W	2-0
at Purdue	W	9-3	at Michigan State		7-11	at Minnesota	L	2-3	at Purdue	L	3-4	Purdue	L	2-4
at Purdue	W	9-3 3-0	at Northwestern	L	3-18	at Minnesota	L	2-3 6-7	at Purdue	L	3-4 3-10	at UNI	L	2-4 5-6
	W	3-0 3-2	at Northwestern	L	3-16 1-6		W	6- <i>1</i> 8-4		W	3-10 12-9		L	5-6 1-2
at Purdue	VV	J - Z	at Northwestern		1-0	at Minnesota	٧V	0-4	at Illinois	VV	12-9	at Michigan	L	1-2